



# Dillard's The Style of Your Life.

FOR TICKETS CALL 1-800-982-HOGS OR LOG IN AT ARKANSASRAZORBACKS.COM

VANDERBILIT VANDERBILIT														
EXAS A&M	ENNESSEE	SOUTH CAROLINA	MISSOURI	NISSISSIPPI STATE	OLE MISS	LSU	ENTUCKY	GEORGIA	FLORIDA	AUBURN	RKANSAS	<b>ALABAMA</b>	Date Team	
KENT STATE College Station	BOWLING GREEN Knoxville (Sept. 2)	EASTERN ILLINOIS Columbia	CENTRAL MICHIGAN Columbia	LOUISIANA TECH Starkville	LOUISVILLE Atlanta (Sept. 6)	UCLA Pasadena	LOUISIANA- MONROE Lexington	CLEMSON Charlotte	FLORIDA ATLANTIC Gainesville	AKRON Auburn	RICE Fayetteville	MIAMI Atlanta	Sept. 4	
COLORADO Denver	PITT Knoxville	EAST CAROLINA Greenville	KENTUCKY Lexington	NC STATE Starkville	AUSTIN PEAY Oxford	MCNEESE STATE Baton Rouge	MISSOURI Lexington	UAB Athens	SOUTH FLORIDA Tampa	ALABAMA STATE Auburn	TEXAS Fayetteville	MERCER Tuscaloosa	Sept. 11	
NEW MEXICO College Station	TENNESSEE TECH Knoxville	GEORGIA Athens	SOUTHEAST MISSOURI Columbia	MEMPHIS Memphis	TULANE Oxford	CENTRAL MICHIGAN Baton Rouge	CHATTANOOGA Lexington	SOUTH CAROLINA Athens	ALABAMA Gainesville	PENN STATE University Park	GEORGIA SOUTHERN Fayetteville	FLORIDA Gainesville	Sept. 18	
ARKANSAS Arlington	FLORIDA Gainesville	KENTUCKY Columbia	BOSTON COLLEGE Chestnut Hill	LSU Starkville		MISSISSIPPI STATE Starkville	SOUTH CAROLINA Columbia	VANDERBILT Nashville	TENNESSEE Gainesville	GEORGIA STATE Auburn	TEXAS A&M Arlington	SOUTHERN MISS Tuscaloosa	Sept. 25	
MISSISSIPPI STATE College Station	MISSOURI Columbia	TROY Columbia	TENNESSEE Columbia	TEXAS A&M College Station	ALABAMA Tuscaloosa	AUBURN Baton Rouge	FLORIDA Lexington	ARKANSAS Athens	KENTUCKY Lexington	LSU Baton Rouge	GEORGIA Athens	OLE MISS Tuscaloosa	Oct. 2	(As of N
ALABAMA College Station	SOUTH CAROLINA Knoxville	TENNESSEE Knoxville	NORTH TEXAS Columbia		ARKANSAS Oxford	KENTUCKY Lexington	LSU Lexington	AUBURN Auburn	VANDERBILT Gainesville	GEORGIA Auburn	OLE MISS Oxford	TEXAS A&M College Station	Oct. 9	(As of May 14 - Tentative and Subject to Change)
MISSOURI Columbia	OLE MISS Knoxville	VANDERBILT Columbia	TEXAS A&M Columbia	ALABAMA Starkville	TENNESSEE Knoxville	FLORIDA Baton Rouge	GEORGIA Athens	KENTUCKY Athens	LSU Baton Rouge	ARKANSAS Fayetteville	AUBURN Fayetteville	MISSISSIPPI STATE Starkville	Oct. 16	e and Subject to
SOUTH CAROLINA College Station	ALABAMA Tuscaloosa	TEXAS A&M College Station		VANDERBILT Nashville	LSU Oxford	OLE MISS Oxford					PINE BLUFF Little Rock	TENNESSEE Tuscaloosa	Oct. 23	Change)
			VANDERBILT Nashville	KENTUCKY Starkville	AUBURN Auburn		MISSISSIPPI STATE Starkville	FLORIDA Jacksonville	GEORGIA Jacksonville	OLE MISS Auburn			Oct. 30	
AUBURN College Station	KENTUCKY Lexington	FLORIDA Columbia	GEORGIA Athens	ARKANSAS Fayetteville	LIBERTY Oxford	ALABAMA Tuscaloosa	TENNESSEE Lexington	MISSOURI Athens	SOUTH CAROLINA Columbia	TEXAS A&M College Station	MISSISSIPPI STATE Fayetteville	LSU Tuscaloosa	Nov. 6	
OLE MISS Oxford	GEORGIA Knoxville	MISSOURI Columbia, Mo.	SOUTH CAROLINA Columbia, Mo.	AUBURN Auburn	TEXAS A&M Oxford	ARKANSAS Baton Rouge	VANDERBILT Nashville	TENNESSEE Knoxville	SAMFORD Gainesville	MISSISSIPPI STATE Auburn	LSU Baton Rouge	NEW MEXICO STATE Tuscaloosa	Nov. 13	
PRAIRIE VIEW College Station	SOUTH ALABAMA Knoxville	AUBURN Columbia	FLORIDA Columbia	TENNESSEE STATE Starkville	VANDERBILT Oxford	LOUISIANA- MONROE Baton Rouge	NEW MEXICO STATE Lexington	CHARLESTON SOUTHERN Athens	MISSOURI Columbia	SOUTH CAROLINA Columbia	ALABAMA Tuscaloosa	ARKANSAS Tuscaloosa	Nov. 20	
LSU Baton Rouge	VANDERBILT Knoxville	CLEMSON Columbia	ARKANSAS Fayetteville (Nov. 26)	OLE MISS Starkville (Nov. 25)	MISSISSIPPI STATE Starkville (Nov. 25)	TEXAS A&M Baton Rouge	LOUISVILLE Louisville	GEORGIA TECH Atlanta	FLORIDA STATE Gainesville	ALABAMA Auburn	MISSOURI Fayetteville (Nov. 26)	AUBURN Auburn	Nov. 27	NETWORX
	COLORADO         NEW MEXICO         ARKANSAS         MISSISSIPPI STATE         ALABAMA         MISSOURI         COUTH         AUBURN         OLE MISS         PRAIRIE VIEW           Deriver         College Station         Arrington         College Station         Oxford         College Station         College S	BOWLING GREEN         PITT         TENNESSEE TECH         FLORIDA Gainesvile         MISSOURI Gainesvile         SOUTH CAROLINA         OLE MISS         ALABAMA         KENTUCKY         GEORGIA Laxington         SOUTH ALABAMA           Knoxville (Sept. 2)         Knoxville         Knoxville         Gainesville         Columbia         CAROLINA         Knoxville         Tuscolosa         Laxington         Lexington         ALABAMA           KENT STATE College Station         COLORADO         NEW MEXICO         ARKANSAS         MISSISSIPPI STATE College Station         ALABAMA         MISSOURI College Station         SOUTH College Station         AUBURN         OLE MISS         PRAIRIE VIEW	SOUTHEASTERNEASTGEORGIAKENTUCKYTROYTENNESSEVANDERBILTTEXAS A&MFLORIDAFLORIDAMISSOURIAUBURNTENNESSEBOWLING GREEN,PITTTENNESSEFLORIDAMISSOURIColumbiaColumbi	MISSOURI MISSOURI ColumbiaCENTRAL LENIQ ColumbiaCOUTHEAST COLUEGE COlumbiaBOSTON COLLEGE COLUMbiaTENNESSEE COLUBA ColumbiaVANDERBIL ColumbiaVANDERBIL NativilieGEORGIA AntensSOUTH CAROLINA ColumbiaSOUTH CAROLINA ColumbiaEAST CAROLINA ColumbiaCOUTHEAST COLUBA ColumbiaBOSTON COLLEGE ColumbiaTENNESSEE ColumbiaVANDERBIL ColumbiaVANDERBIL NativilieVANDERBIL AntensCAROLINA AntensSOUTH CAROLINA ColumbiaFLORIDA ColumbiaFLORIDA ColumbiaCOURDA Columbia <td>MISSISPELOUISIANA TECHNC STATEMEMPHISLSUTEXAS &amp;MCLAS &amp; AMALBAMAVANDERBILTKENTUCKYARKANSAAUBUNTENNESSEEMISSOURICENITRAL ColumbiaKENTUCKYSurkvileSUTHSUNHCENTERN ColumbiaKENTUCKYSUNHCOLLEGE ColumbiaNORTH TEXASSURVIleSurkvileSurkvileSurkvileSurkvileSurkvileSurkvileSurkvileSurkvileSurkvileSurkvileSurkvileSurkvileSurkvileSurkvileSurkvileSurkvileAuburnSurkvileSurkvileAuburnSurkvileSurkvil</td> <td>OLEMISSInclusivelyInclusivelyAUSTIN PEAXOndodTULAREALABAMAARKANSASTENNESSEELSUAUBURNUBERTYTEXAS A&amp;MOndodMISISSIPPUCUISIANA TECHNC STATEMEMPHISLSUTEXAS A&amp;MOndodALABAMAANDERBILTKentruckyAuburnOndodOndodOndodOndodOndodMISISSIPPTECHStarkvilleNC STATEMEMPHISStarkvilleStarkvilleStarkvilleStarkvilleStarkvilleALABAMAANADERBILTKENTUCKYAuburnOndodTENNESSEESOUTH ColumbiaColumbiaCENTRAL LituNOSKENTUCKYMISOURICLERESOCUTHE ColumbiaCOLOREGCOLOREGCOLOREGCOLOREGStarkville<td< td=""><td>LSUUCLAMCNEESEMCNEE</td><td>ENTUCIONLCUIGNAMEMUSSCUPPREANTEGEGEORGALSUGEORGAMISSUSPPMISSUSPPREANTEGEMUSSCUPPREANTEGE<t< td=""><td>GEORGIACIEMSONUMBSQUTMVMNDERBILTARKANSASAUBURNKENTUCKYFLORIDAFLORIDAMISSOURIMISSOURIFLORIDAMISSOURIFLORIDAMISSOURIFLORIDAMISSOURIFLORIDAMISSOURI</td><td>FLORIDAFLORIDASOUTH LangenSOUTH LangenKENTUCKYVANDERBLTVANDERBLTKENTUCKYSOUTH LangenSOU</td><td>AUBUNDANGRONALARAM MannERN STATEGEORGA ALARAMCENTCAL ManneGEORGAANRANSA MISSISERCENTCAL ManneGEORGAANRANSA MISSISERCENTCAL ManneGEORGAANRANSA MISSISERCENTCAL MISSISERGEORGAANRANSA MISSISERCENTCAL MISSISERGEORGAANRANSA MISSISERCENTCAL MISSISERGEORGAANRANSA MISSISERCENTCAL MISSISER<td>ARKANKSSFILCSSCREMCHTEMAS AGMGEORGAGEORGAGEORGAMUBBINPINE BLUFSUBSMUSSINFSUBSMUSSINFSUBSMUSSINFSUBSMUSSINF<td></td><td>Date FermionSpr.4Spr.3Spr</td></td></td></t<></td></td<></td>	MISSISPELOUISIANA TECHNC STATEMEMPHISLSUTEXAS &MCLAS & AMALBAMAVANDERBILTKENTUCKYARKANSAAUBUNTENNESSEEMISSOURICENITRAL ColumbiaKENTUCKYSurkvileSUTHSUNHCENTERN ColumbiaKENTUCKYSUNHCOLLEGE ColumbiaNORTH TEXASSURVIleSurkvileSurkvileSurkvileSurkvileSurkvileSurkvileSurkvileSurkvileSurkvileSurkvileSurkvileSurkvileSurkvileSurkvileSurkvileSurkvileAuburnSurkvileSurkvileAuburnSurkvileSurkvil	OLEMISSInclusivelyInclusivelyAUSTIN PEAXOndodTULAREALABAMAARKANSASTENNESSEELSUAUBURNUBERTYTEXAS A&MOndodMISISSIPPUCUISIANA TECHNC STATEMEMPHISLSUTEXAS A&MOndodALABAMAANDERBILTKentruckyAuburnOndodOndodOndodOndodOndodMISISSIPPTECHStarkvilleNC STATEMEMPHISStarkvilleStarkvilleStarkvilleStarkvilleStarkvilleALABAMAANADERBILTKENTUCKYAuburnOndodTENNESSEESOUTH ColumbiaColumbiaCENTRAL LituNOSKENTUCKYMISOURICLERESOCUTHE ColumbiaCOLOREGCOLOREGCOLOREGCOLOREGStarkville <td< td=""><td>LSUUCLAMCNEESEMCNEE</td><td>ENTUCIONLCUIGNAMEMUSSCUPPREANTEGEGEORGALSUGEORGAMISSUSPPMISSUSPPREANTEGEMUSSCUPPREANTEGE<t< td=""><td>GEORGIACIEMSONUMBSQUTMVMNDERBILTARKANSASAUBURNKENTUCKYFLORIDAFLORIDAMISSOURIMISSOURIFLORIDAMISSOURIFLORIDAMISSOURIFLORIDAMISSOURIFLORIDAMISSOURI</td><td>FLORIDAFLORIDASOUTH LangenSOUTH LangenKENTUCKYVANDERBLTVANDERBLTKENTUCKYSOUTH LangenSOU</td><td>AUBUNDANGRONALARAM MannERN STATEGEORGA ALARAMCENTCAL ManneGEORGAANRANSA MISSISERCENTCAL ManneGEORGAANRANSA MISSISERCENTCAL ManneGEORGAANRANSA MISSISERCENTCAL MISSISERGEORGAANRANSA MISSISERCENTCAL MISSISERGEORGAANRANSA MISSISERCENTCAL MISSISERGEORGAANRANSA MISSISERCENTCAL MISSISER<td>ARKANKSSFILCSSCREMCHTEMAS AGMGEORGAGEORGAGEORGAMUBBINPINE BLUFSUBSMUSSINFSUBSMUSSINFSUBSMUSSINFSUBSMUSSINF<td></td><td>Date FermionSpr.4Spr.3Spr</td></td></td></t<></td></td<>	LSUUCLAMCNEESEMCNEE	ENTUCIONLCUIGNAMEMUSSCUPPREANTEGEGEORGALSUGEORGAMISSUSPPMISSUSPPREANTEGEMUSSCUPPREANTEGE <t< td=""><td>GEORGIACIEMSONUMBSQUTMVMNDERBILTARKANSASAUBURNKENTUCKYFLORIDAFLORIDAMISSOURIMISSOURIFLORIDAMISSOURIFLORIDAMISSOURIFLORIDAMISSOURIFLORIDAMISSOURI</td><td>FLORIDAFLORIDASOUTH LangenSOUTH LangenKENTUCKYVANDERBLTVANDERBLTKENTUCKYSOUTH LangenSOU</td><td>AUBUNDANGRONALARAM MannERN STATEGEORGA ALARAMCENTCAL ManneGEORGAANRANSA MISSISERCENTCAL ManneGEORGAANRANSA MISSISERCENTCAL ManneGEORGAANRANSA MISSISERCENTCAL MISSISERGEORGAANRANSA MISSISERCENTCAL MISSISERGEORGAANRANSA MISSISERCENTCAL MISSISERGEORGAANRANSA MISSISERCENTCAL MISSISER<td>ARKANKSSFILCSSCREMCHTEMAS AGMGEORGAGEORGAGEORGAMUBBINPINE BLUFSUBSMUSSINFSUBSMUSSINFSUBSMUSSINFSUBSMUSSINF<td></td><td>Date FermionSpr.4Spr.3Spr</td></td></td></t<>	GEORGIACIEMSONUMBSQUTMVMNDERBILTARKANSASAUBURNKENTUCKYFLORIDAFLORIDAMISSOURIMISSOURIFLORIDAMISSOURIFLORIDAMISSOURIFLORIDAMISSOURIFLORIDAMISSOURI	FLORIDAFLORIDASOUTH LangenSOUTH LangenKENTUCKYVANDERBLTVANDERBLTKENTUCKYSOUTH LangenSOU	AUBUNDANGRONALARAM MannERN STATEGEORGA ALARAMCENTCAL ManneGEORGAANRANSA MISSISERCENTCAL ManneGEORGAANRANSA MISSISERCENTCAL ManneGEORGAANRANSA MISSISERCENTCAL MISSISERGEORGAANRANSA MISSISERCENTCAL MISSISERGEORGAANRANSA MISSISERCENTCAL MISSISERGEORGAANRANSA MISSISERCENTCAL MISSISER <td>ARKANKSSFILCSSCREMCHTEMAS AGMGEORGAGEORGAGEORGAMUBBINPINE BLUFSUBSMUSSINFSUBSMUSSINFSUBSMUSSINFSUBSMUSSINF<td></td><td>Date FermionSpr.4Spr.3Spr</td></td>	ARKANKSSFILCSSCREMCHTEMAS AGMGEORGAGEORGAGEORGAMUBBINPINE BLUFSUBSMUSSINFSUBSMUSSINFSUBSMUSSINFSUBSMUSSINF <td></td> <td>Date FermionSpr.4Spr.3Spr</td>		Date FermionSpr.4Spr.3Spr

2021 SEC CHAMPIONSHIP GAME · DECEMBER 4 · MERCEDES-BENZ STADIUM · ATLANTA, GA

# **TABLE OF CONTENTS**

# RAZORBACKS FOOTBALL Quick Facts

### **COACHES & STAFF**

Head Coach Sam Pittman	8
Assistant Coach Barry Odom	
Assistant Coach Scott Fountain	12
Assistant Coach Kendal Briles	14
Assistant Coach Jermial Ashley	16
Assistant Coach Sam Carter	
Assistant Coach Kenny Guiton	
Assistant Coach Cody Kennedy	22
Assistant Coach Dowell Loggains	
Assistant Coach Michael Scherer	
Assistant Coach Jimmy Smith	
Director of Strength & Conditioning	
Jamil Walker	
Senior Associate Director of	
Strength & Conditioning Ed Ellis	31
Support Staff	
oapport oto	

### PLAYERS

Rosters	.36
Returners	
Newcomers	

#### **2020 REVIEW**

2020 Game Recaps	
2020 Statistics	

#### **HISTORY**

.. 4

1964 National Champions	122
National Award Winners	
All-Americans	132
All-SEC Selections	134
SEC Weekly Awards	136
All-SWC Selections	138
Retired Numbers	139
Honors	
All-Time Letterwinners	146
All-Time Coaching Staffs	152
All-Time Overall Records	154
Season-By-Season Results	156
vs. All Opponents	167
vs. 2021 Opponents	168
Overtime Games	
Bowl History	171
Bowl Records	172

### PRO HOGS

Pro Hogs in the Draft	
Pro Hogs in the NFL	
Pro Hogs in the Super Bowl	
, , ,	

#### **RECORD BOOK**

Individual Records	182
Team Records	206
National/Conference Leaders	216
Opponent/Attendance Records	

#### **MEDIA & UNIVERSITY**

Media Information	220
Razorback Sports Properties	221
Vice Chancellor	
and Director of Athletics Hunter Yuracheck.	222
Facilities	224
Head Coaches	230
Senior Athletics Staff	231
Univeristy of Arkansas	232
Board of Trustees	
and Faculty Athletics Representative	236
Razorback Club	237
The Southeastern Conference	238
SEC Football Championship	240



## **TABLE OF CONTENTS**

#### CREDITS

The official 2021 Arkansas Football Media Guide is published by the University of Arkansas and Learfield.

Editors: Kyle Parkinson, Associate AD/Communications; Oliver Grigg, Assistant Communications Director; Jacob Pavilack, Assistant Communications Director. Editorial Staff: Rick Thorpe, Deputy AD for External Engagement; Kevin Trainor, Associate AD for Public Relations; Jimmy Sanchez, Director of Marketing, Jeri Thorpe, Director of Licensing. Design: Learfield; Trent Daniel, Graphic Designer; AJ Enloe, Graphic Designer; Taylor McGillis, Associate AD for Marketing & Brand Development. Photography: Walt Beazley, Getty Images, SEC Office, University Relations, National Football Foundation, Little Rock TD Club, Gunnar Rathbun, Beth Hall, Wesley Hitt, Christina Long, Tom Ewart, Melissa Purdy, Gary Yandell, John Bunch, Erica Erck Photography, Kevin Koski, James D. Smith, Eric Alder/New England Patriots, Buffalo Bills, Dallas Cowboys, Detroit Lions, Los Angeles Chargers, Philadelphia Eagles, Seattle Seahawks.

#### **RAZORBACK SPORTS PROPERTIES**


Associate General Manager: Todd Curtis; Director, Partnership Services: Krissy Gilbertson; Senior Account Executives: Justin DeLille, Sean Rochelle, Will Roth; Coordinator, Partnership Services: Caroline Brock; Social Content Specialist: AJ Enloe

#### LEARFIELD

President and CEO, LEARFIELD: Cole Gahagan

#### LEARFIELD PUBLISHING

Managing Editor: Jonathan Stark; Project Editors: Kristin Pratt, Matt Montavon, Seth Raborn, Jen Brown; Project Designer: Kristy Marques; Vice President, Publishing: Kirk Phillips; Directors: Chad Laytham, Matt Coy, Jason Crister, Clerrinda Queen; Managers: Richard Groves, Kimberly Sanders; Senior Graphic Designer: Sarah Jane Snowden; Graphic Designer: Kim Hoskins; Senior Publication Specialists: Dan Peters, Courtney Birnbaum; Publication Specialists: Casey Castle, Andrew Campbell





#### **GENERAL INFORMATION**

Location: Fayetteville, Ark. Founded: 1871 Nickname: Razorbacks Enrollment: 27,55 Official Athletics Website: www.ArkansasRazorbacks.com Faculty Athletics Representative: Gerald Jordan (Arkansas, 1970) Conference: Southeastern (West) Colors: Cardinal (PMS 201) and White Stadium (Capacity): Donald W. Reynolds Razorback Stadium (76,000) Location: Fayetteville, Ark. Playing Surface: Natural Grass Record: 194-107-2 (.646) Stadium (Capacity): War Memorial Stadium (54,120) Location: Little Rock, Ark. Playing Surface: Field Turf Record: 151-62-4 (.705) Stadium (Capacity): AT&T Stadium (71,815) Location: Arlington, Texas Playing Surface: Matrix Field Turf Record: 4-6 (.400)

#### FOOTBALL INFORMATION 2020 Overall Record: 3-7

2020 SEC Record/Finish: 3-7/6th (West)

#### Letterwinners Returning/Lost

Total: 57/17 (21 returning starters) Offense: 25/8 (9 returning starters) Defense: 28/7 (10 returning starters)

#### First Year of Football: 1894

All-Time Record: 720-521-40 (.578 in 127 seasons) All-Time Conference Record: 343-333-18 (.507 in 107 seasons) Southeastern Conference (1992-Present): 94-138-2 (.406 in 29 seasons) Southwest Conference (1915-91): 249-195-16 (.559 in 78 seasons) All-Time Bowl Record: 15-24-3 (.393) National Championships: 1 - 1964 (FWAA and Helms Athletic Foundation) Conference Championships: 13 (SWC) 1936, 1946, 1954, 1959, 1960, 1961, 1964, 1965, 1968, 1975, 1979, 1988, 1989 SEC Western Division Championships: 4 - 1995, 1998, 2002, 2006 All-America Selections: 58 players, 72 times All-Conference Selections (First Team Only): 219 players, 322 times All-SEC (First Team Only): 47 players, 86 times

All-SWC (First Team Only): 172 players, 236 times All-Time NFL Draft Picks: 272 (23 in first round)

#### 2021 FOOTBALL SCHEDULE

Sept. 4	Rice	Razorbacks lead series, 35-29-3		
Sept. 11	Texas	Longhorns lead series, 56-22		
Sept. 18	Georgia Southern	First meeting		
Sept. 25	vs. Texas A&M*	Razorbacks lead series, 41-33-3		
0ct. 2	at Georgia*	Bulldogs lead series, 11-4		
0ct. 9	at Ole Miss*	Razorbacks lead series, 37-29-1		
Oct. 16	Auburn*	Tigers lead series, 18-11-1		
Oct. 23	UAPB	First meeting		
Nov. 6	Mississippi State*	Razorbacks lead series, 17-13-1		
Nov. 13	at LSU*	Tigers lead series, 42-22-2		
Nov. 20	at Alabama*	Crimson Tide lead series, 23-8		
Nov. 26	Missouri*	Tigers lead series, 9-3		
* - denotes SEC game				

#### FOOTBALL COMMUNICATIONS

Kyle Parkinson, Associate AD for Communications
Phone: 479-387-4753 (cell)
Email: kparkin@uark.edu
Oliver Grigg, Assistant Director of Communications
Phone: 479-502-6577 (cell)
Email: ogrigg@uark.edu
Jacob Pavilack, Assistant Director of Communications
Phone: 479-463-0736 (cell)
Email: jlpavila@uark.edu
Mailing Address: Communications Office, P.O. Box 7777, Fayetteville, AR 72702
Overnight Address: Communications Office, 350 N Razorback Road,
Fayetteville, AR 72701
Press Box Phone (Razorback Stadium): 479-575-6622
Press Box Phone (War Memorial Stadium): 501-663-0514

FOOTBALL STAFF

#### **HEAD COACH SAM PITTMAN**

Alma Mater, Year: Pittsburg State (Kan.), 1986 B.S. Education Record at Arkansas: 3-7 (Second Season) Career Record: 3-7 Twitter: @CoachSamPittman

#### **FOOTBALL STAFF**

Barry Odom, (Missouri 2000). Associate Head Coach/Defensive Coordinator/Safeties
Scott Fountain, (Samford 1988)Assistant Head Coach/Special Teams Coordinator
Kendal Briles, (Houston 2005)Offensive Coordinator
Sam Carter, (TCU 2015) Cornerbacks
Cody Kennedy, (Southeastern Louisiana 2012) Offensive Line
Dowell Loggains (Arkansas, 2003)Tight Ends
Jermial Ashley, (Kansas 2008) Defensive Line
Michael Scherer, (Missouri 2016)Linebackers
Jimmy Smith, (Fayetteville State (N.C.) 2002) Running Backs
Kenny Guiton, (Ohio State 2013) Wide Receivers
Jamil Walker, (Wisconsin 2008)Director of Strength & Conditioning Coach
Ed Ellis, (Alabama 1987)Sr. Associate Director of Strength & Conditioning
Nick Tulloch (W. Connecticut State (2016) Assistant Strength & Conditioning Coach
Chris Hightower (Georgia 2016) Assistant Strength & Conditioning Coach
Emmanuel Hibbler (Wheaton College 2012)Associate Director of Strength & Conditioning

Patrick Do	oherty	Director of Football Operations
Amanda (	ilpin	Assistant Director of Football Operations
Fernando	Velasco	Director of Player Development
Michael A	nthony	Quality Control - Offense
Mark Cala		Quality Control - Offense
Arthur Ra	у	Quality Control - Offense
Joe Cauth	ien	Quality Control - Defense
Kenji Jacl	(son	Quality Control - Defense
Jake Trun	np	Quality Control - Defense
Collin Gei	er	Quality Control - Defense
Mike Krys	I	Special Teams Analyst
Kresean F	leed	Graduate Assistant - Defense
Ryan Yura	ichek	Graduate Assistant - Offense
Scott Win	terton	Graduate Assistant - Special Teams
Butler Bei	nton	Executive Director of Recruiting & Player Personnel
Cody Vinc	ent	Assistant Director of Recruiting / Graphic Design
Callie Con	way	Director of On-Campus Recruiting
Madison F	200l	Associate Director of On-Campus Recruiting
Jesse Sto	ne	Director of Personnel for Offense
Dustin Sh	ippey	Director of Football Video
Brooks Co	ckrell	Assistant Director of Football Video / Creative Media
Brian Ove	rtonA	ssistant Director of Player Personnel and Recruiting
Laurie Hio	:ks	Administrative Assistant to Head Coach
Michele C	lements	Administrative Assistant

## HEAD COACH SAM PITTMAN



Sam Pittman, one of the nation's premier recruiters, was named the 34th head coach in Razorback history prior to the 2020 season.

Preaching belief, it did not take long for Pittman to make the state proud. Under the first-year head coach, Arkansas compiled a 3-7 record against an ultra-challenging SEC-only schedule in a season marred by the COVID-19 pandemic. In week two, the Razorbacks defeated No. 16 Mississippi State on the road, 21-14, snapping a 20-game SEC losing streak and claiming their first win against a ranked team since November 2016. Pittman oversaw immediate change on both sides of the ball with the offense averaging 51 more total yards per game and the defense forcing seven more interceptions than the 2019 team. Linebacker Grant Morgan earned Walter Camp second-team All-America honors, becoming the 16th Razorback in program history to earn the nod from the nation's oldest All-America team.

Pittman guided the Razorbacks to their 43rd alltime bowl berth, becoming the fifth coach in school history to lead the team to a bowl in his first season and first since Houston Nutt in 1998 (Florida Citrus Bowl). The 2020 Texas Bowl, however, was canceled due to COVID-19 issues within TCU's program.

Before his return to Fayetteville, Pittman spent four seasons on staff at Georgia, including the 2019 season when he served as associate head coach and offensive line coach for the Bulldogs. He arrived in Athens in 2016 as the offensive line coach as part of Kirby Smart's first staff. In his four seasons with the Bulldogs, Pittman helped Georgia to unprecedented success including three-straight Southeastern Conference Eastern Division titles. Pittman's linemen paved the way for the Bulldogs' rushing attack in 2019 led by D'Andre Swift, who finished fourth in the league with 1,216 yards just ahead of Arkansas' Rakeem Boyd (1,133). Andrew Thomas, Isaiah Wilson and Solomon Kindley led the way up front on Pittman's o-line and later heard their names called in the NFL Draft with Thomas and Wilson going in the first round.

The 2017 Bulldogs were a special team, winning 13 games, the SEC championship and making the school's first-ever College Football Playoff appearance – a win over Oklahoma in the Rose Bowl. Georgia's offense that year was the best in the SEC and ninth nationally in rushing, led by Nick Chubb and Sony Michel. During his four seasons in Athens, he was part of a staff that produced four Top 10 recruiting classes, including the nation's No. 1 class in 2018.

An original member of Bret Bielema's staff at Arkansas in 2013, Pittman helped build the Razorbacks' offensive line into one of the league's best. He quickly made an impact, helping Travis Swanson earn first-team All-America honors and Rimington Trophy finalist honors in 2013. His first two offensive lines at Arkansas led the SEC in sacks allowed per game and his offensive line in 2014 paved

## HEAD COACH SAM PITTMAN

the way for two 1,000-yard rushers in Jonathan Williams and Alex Collins. The unit averaged 328.4 pounds per player, making it the largest offensive line in the FBS and NFL that season.

In Pittman's final year in Fayetteville his offensive line contributed to an offense that finished second in the SEC in total offense (456.8 ypg), second in scoring (40.2 ppg) and third in passing offense (264.2 ypg). During his tenure with the Razorbacks, Pittman mentored some of the best offensive linemen at Arkansas in recent memory, including Swanson, Sebastian Tretola, Dan Skipper and Frank Ragnow.

The Oklahoma native has coached at seven different Power 5 schools during his 32 years of coaching, including Oklahoma, Missouri, Kansas, North Carolina and Tennessee. With a wealth of experience, Pittman is widely regarded as one of the nation's best offensive line coaches. He has coached 17 players that have been selected in the NFL Draft since 2013, including first round picks Andrew Thomas (4th in 2020), Isaiah Wilson (29th in 2020), Ragnow (20th in 2018), Isaiah Wynn (23rd overall in 2018), Ja'Wuan James (19th overall in 2014) and Jonathan Cooper (7th overall in 2013).

Overall, Pittman has coached seven offensive linemen that were selected in the first round of the NFL Draft, including Stockar McDougle (20th overall in 2000). Swanson also became the highest drafted Razorback center in school history at the time when he was picked 76th overall in 2014.

Pittman's coaching career began in 1987 as the head coach at Princeton (Mo.) HS. He coached at Hutchinson (Kan.) CC for three seasons, including the final two as the head coach, before getting his first FBS opportunity as Northern Illinois' offensive line coach in 1994. He later returned to NIU to help the Huskies to a pair of division championships and two bowl games and was the first assistant head coach in program history. While in DeKalb, Pittman's offensive line paved the way for Garrett Wolfe and Michael Turner, two standout running backs. Wolfe led the nation rushing for 1,928 yards in 2006, while Turner finished second in the nation as a senior at Northern Illinois in 2003 with 1,648 yards.

Pittman got his first experience in the SEC in 2012 when he joined the staff at Tennessee.

Pittman played defensive end at Pittsburg State, where he was a first-team NAIA All-American and twice earned all-conference recognition. He graduated with a bachelor's degree in education in 1986 and was inducted into the PSU Athletics Hall of Fame in 1998. As a senior at Grove High School, Pittman won the state Class 3A shot put title. He and his wife, Jamie, reside in Fayetteville.



### THE PITTMAN FILE

Birthdate: Nov. 28, 1961 Birthplace: El Reno, Okla. High School: Grove HS - Grove, Okla. College: Pittsburg State (Kan.), 1986 B.S. Education Family: Wife - Jamie

#### **COACHING EXPERIENCE**

1004.05	Difference Chate (Vers.) (Charles Lines 1)
1984-85	Pittsburg State (Kan.) (Student Assistant)
1986	Beggs (Okla.) HS (Assistant Coach)
1987-88	Princeton (Mo.) HS (Head Coach)
1989-90	Trenton (Mo.) HS (Head Coach)
1991	Hutchinson (Kan.) CC (Offensive Line)
1992-93	Hutchinson (Kan.) CC (Head Coach)
1994-95	Northern Illinois (Offensive Line)
1996	Cincinnati (Offensive Tackles/Tight Ends)
1997-98	Oklahoma (Offensive Line)
1999	Western Michigan (Offensive Line)
2000	Missouri (Offensive Line)
2001	Kansas (Offensive Line)
2003	Northern Illinois (Offensive Line)
2004-06	Northern Illinois (Assistant Head Coach/Offensive Line)
2007-10	North Carolina (Offensive Line)
2011	North Carolina (Associate Head Coach/Offensive Line)
2012	Tennessee (Offensive Line)
2013-15	Arkansas (Assistant Head Coach/Offensive Line/Recruiting Coordinator)
2016-18	Georgia (Offensive Line)
2019	Georgia (Associate Head Coach/Offensive Line)
2020-pres.	Arkansas (Head Coach)

#### PLAYING EXPERIENCE

1980-83 Pittsburg State (Kan.)

First team NAIA All-American, twice All-Conference ... Inducted into PSU Athletics Hall of Fame in 1998.



#### BARRY ODOM

### Associate Head Coach/ Defensive Coordinator/Safeties

Former Missouri head coach Barry Odom enters his second season as the Razorbacks' defensive coordinator/associate head coach in 2021, while also coaching the Arkansas safeties. Since arriving on The Hill, Odom has wasted no time developing one of the most turnover-happy defenses in the country.

Under Odom's watch, the Hogs' 18 takeaways during the 2020 campaign ranked 25th nationally. Arkansas' 13 interceptions were second most in the SEC and 13th most in the FBS. The Razorback defense featured the nation's only freshman duo to record three or more interceptions in Hudson Clark (3) and Jalen Catalon (3). The defense improved, allowing nine points per game fewer than 2019, and showed a 10% upgrade on opponent third down conversion percentage. Linebacker Grant Morgan earned first-team All-SEC and Walter Camp second-team All-America honors, becoming the 16th Razorback in program history to earn the nod from the nation's oldest All-America team. Morgan anchored Odom's first defense by leading the nation in tackles per game despite playing in only nine games. Morgan led the SEC in tackles per game to become the third linebacker in Odom's system to lead the league in tackles per game. He paired with fellow linebacker Bumper Pool to produce 212 tackles (Morgan 111, Pool 101). Catalon was also named a FWAA Freshman All-American.

Prior to his arrival at Arkansas, Odom spent four years as head coach at Mizzou, his alma mater, leading the Tigers to a pair of bowl games and finishing the 2018 regular season ranked 23rd in the College Football Playoff poll.

Odom's Missouri teams were known for their stout defenses thanks to his prowess on that side of the ball. The Tigers ended the 2019 regular season as one of the nation's top defenses, ranking 14th nationally and third in the SEC in total defense (312.0 ypg). His defense also did not allow many points, giving up just 19.4 points per game to rank 17th in FBS. The defense was particularly strong against the pass, ranking sixth in the nation and second in the SEC with just 179.3 yards per game allowed. Linebacker Nick Bolton led the way, making a league-leading 107 tackles, earning first-team All-SEC recognition.

Odom became just the fourth coach in Missouri history to lead the Tigers to a bowl game in two of his first three seasons when Mizzou earned a berth in the AutoZone Liberty Bowl in 2018. That Tiger team finished strong for the second year in a row, going 4-0 in November including a 38-17 win at No. 11 Florida that was Missouri's largest road win over a ranked opponent since 2008. His 2017 team won six-straight to finish the regulation season 7-5 and earn a trip to the Texas Bowl. That season saw Odom turn the program around after starting 0-4 in SEC play, winning the next four league games to become the first SEC team to start conference play 0-4 and finish 4-4.

Odom returned to Missouri in 2015 as the program's defensive coordinator and produced immediately with the Tigers ranking ninth nationally in total defense, allowing just 302.0 yards per game. That defense became the first Mizzou defense to rank inside the nation's Top 10 since the NCAA started keeping defensive stats in 1978. The same defense ranked seventh nationally in scoring defense (16.2 ppg) & pass defense (16.2 ypg) and second in tackles for loss (8.8 per game).

The Maysville, Oklahoma, native earned his first defensive coordinator gig at Memphis in 2012, transforming Memphis into a defensive power. In 2014, his defense ranked fifth nationally in scoring defense (17.1 ppg) and 22nd nationally in total defense (343.3 ypg) to help Memphis go 10-3. That season marked an incredible turnaround for the Tigers' defense that ranked 117th nationally prior to his arrival. Memphis improved defensively each year under Odom rising from 50th nationally in total defense (383.6 ypg) in 2012 to 39th (370.7 ypg) in 2013 to 22nd in his final year.



Odom's Missouri roots run deep having started as a linebacker for the Tigers 1996-99, which included a pair of bowl game trips (1997, 1998). He ended his career with 362 tackles and a spot inside the school's Top 10 all time. He also served as a team captain as a senior in 1999.

Following graduation, he worked for the Tiger Scholarship Fund while working on his master's in education. After a brief three-year stint as a high school coach - first at his alma mater Ada (Okla.) HS as an assistant then as head coach for two years at Rock Bridge HS in Columbia, Missouri - he returned to Missouri as a graduate assistant in 2003. He began his climb in the organization a year later when then head coach Gary Pinkel promoted him to Director of Football Recruiting. After two years, Pinkel again promoted Odom making him the Director of Football Operations in 2006. He moved back onto the field in 2009 when he took over the Tigers' safeties for three seasons before heading to Memphis.

Odom and his wife, Tritia, have three children - sons, James Trump and Garyt Robert, and daughter, Anna Lockwood.

### THE ODOM FILE

Birthdate: November 26, 1976 Birthplace: Lawton, Okla. High School: Ada HS - Ada, Okla. College: Missouri, 1999 B.S. Education, 2004 M.Ed Family: Wife - Tritia; Sons - James Trump and Garyt Robert; Daughter - Anna Lockwood

#### **COACHING EXPERIENCE**

2000	Ada (Okla.) HS (Assistant Coach)
2001-02	Rock Bridge (Mo.) HS (Head Coach)
2003	Missouri (Administrative Graduate Assistant)
2004-05	Missouri (Director of Football Recruiting)
2006	Missouri (Director of Football Operations)
2007-08	Missouri (Assistant Athletic Director/Director of Football Operations)
2009-11	Missouri (Safeties)
2012-14	Memphis (Defensive Coordinator/Linebackers)
2015	Missouri (Defensive Coordinator/Linebackers)
2016-19	Missouri (Head Coach)
2020-pres.	Arkansas (Associate Head Coach/Defensive Coordinator/Safeties)

PLAYING EXPERIENCE

1996-99 Missouri



#### SCOTT FOUNTAIN

### Assistant Head Coach/ Special Teams Coordinator

Scott Fountain enters his second season as assistant head coach and special teams coordinator at Arkansas.

In his first year in Fayetteville, the Razorbacks received steady play from long snapper Jordan Silver, who graded out as one of the top long snappers in the SEC. Arkansas' kickers combined to go 8-for-12 on field goals while the team's punters averaged 42.1 yards per punt. De'Vion Warren averaged 20 yards per kickoff return before suffering a season-ending injury at Florida.

Fountain came to Arkansas after spending 2019 at Georgia in the same role. The Bulldogs saw immediate success with Fountain at the controls, led by kicker and Lou Groza Award winner Rodrigo Blankenship. The first-team All-SEC kicker capped an impressive career at UGA going 27-for-33 (81.8%) on field goals and making all 46 extra points as the Bulldogs won the 2020 Allstate Sugar Bowl. Blankenship was also a weapon on kickoffs allowing just 14 returns all season. Punter Jake Camarda improved in 2019 as well, upping his average to 46.8 yards per punt to rank sixth nationally.

In 2018, Georgia had two of the SEC's top special teams players in return man Mecole Hardman and Blankenship. Hardman led the SEC in punt return average (20.1), was fifth in kick return average (25.2) and was named to the ESPN.com All-America first team.

A Lou Groza semifinalist, Blankenship earned second team All-SEC honors after finishing fifth in the SEC in scoring by kickers (8.7 points per game) and booted his school record 154th consecutive PAT. He also posted 82 kickoff touchbacks (season record) extending his school career record to 170.

As a team, the Bulldogs were first in the SEC in punt return yards (366) and punt return average (16.6; seventh nationally) and tied for first in punt return touchdowns (2).

Fountain also contributed to the Bulldogs' emergence on special teams in 2017. Hardman averaged 25.3 yards per kick return, ranking second in the SEC and 21st nationally. Georgia's special teams unit also held opponents to 5.9 yards per punt return and 19.5 yards per kick return. Those numbers were all reduced from a year prior, as opponents averaged 6.1 yards per punt return, 23.8 yards per kick return and notched two 95-yard kickoff returns versus the Bulldogs in 2016.

Additionally, Blankenship hit on 20 of his 23 field goal attempts, including a 55-yarder in the 2018 Rose Bowl vs. Oklahoma and a 51-yarder in overtime of the national championship game. He made all 63 of his PAT attempts, kicked 67 touchbacks (a Georgia season record at the time and third nationally) and was named a semifinalist for the 2017 Lou Groza Award. Punter Cameron Nizialek averaged 45.0 yards per punt to rank ninth nationally and was named a semifinalist for the 2017 Ray Guy Award.

Fountain joined Georgia's full time, on-field staff, in 2018, after filling the same position at Mississippi State during the offseason. Fountain was the special teams analyst at Georgia during the 2017 season.

Before joining Georgia's staff, Fountain had spent the previous eight years as a member of the football program at Auburn, the first four as the Tigers' player personnel director and the latter four coaching tight ends and special teams. From 2014-16, Fountain coached kicker Daniel Carlson, a three-time Lou Groza Award finalist.



Fountain, a part of three SEC championship teams, led Auburn's administrative and recruiting efforts from 2009-12. He followed Gene Chizik to Auburn after spending two seasons (2007-08) on Chizik's staff at Iowa State as tight ends coach and recruiting coordinator.

Fountain has coached in four national championship games (1997, 2010, 2013, 2017) since beginning his collegiate coaching career at Florida State (1994-96) as an offensive graduate assistant. He then spent seven seasons as an offensive line coach and recruiting coordinator at Central Florida. Before his eight-year stint at Auburn, Fountain also made coaching stops at Middle Tennessee (2004-05), Georgia Southern (2006) and Iowa State (2007-08).

He began his coaching career in high school, making four stops in Alabama, including Flomaton HS (1988) and W.S. Neal HS (1989), his alma mater. He became a head coach for the first time at Frisco City HS (1990-92) and made his final high school stop at Monroe County (1993).

Fountain earned a bachelor's degree in physical education from Samford in 1988 and a master's degree in educational leadership from Florida State in 1998.

He is married to the former Rosie Hidalgo and the couple has four sons: Brookes, Hunter, Tanner and Skyler.

### THE FOUNTAIN FILE

Birthdate: February 28, 1966 Birthplace: Brewton, Ala.

High School: W.S. Neal HS - Brewton, Ala.

College: Samford, 1988 B.S. Physical Education; Florida State, 1998

M.A. Educational Leadership

Family: Wife, the former Rosie Hidalgo; Sons - Brookes, Hunter, Tanner and Skyler

#### **COACHING EXPERIENCE**

1988	Flomaton (Ala.) HS (Assistant Coach)
1989	W.S. Neal (Ala.) HS (Assistant Coach)
1990-92	Frisco City (Ala.) HS (Head Coach)
1993	Monroe County (Ala.) HS (Head Coach)
1994-96	Florida State (Offensive Graduate Assistant)
1997-03	Central Florida (Offensive Line/Recruiting Coordinator)
2004-05	Middle Tennessee (Offensive Line)
2006	Georgia Southern (Offensive Line)
2007-08	Iowa State (Tight Ends/Recruiting Coordinator)
2009-12	Auburn (Player Personnel Director)
2013-16	Auburn (Tight Ends/Special Teams)
2017	Georgia (Special Teams Analyst)
2018-19	Georgia (Special Teams Coordinator)
2020-pres.	Arkansas (Assistant Head Coach/Special Teams Coordinator)



#### KENDAL BRILES

### Offensive Coordinator

Kendal Briles, one of the brightest offensive minds in college football, enters his second season as the Razorbacks' offensive coordinator in 2021.

Running back Trelon Smith and wide receiver Treylon Burks broke out during the 2020 season, thriving in Briles' explosive offense. Arkansas averaged 391.5 total yards of offense per game, more than a 50-yard increase from the previous year.

Smith led the Hogs with 710 rushing yards (10th in SEC) and five touchdowns, turning in a career-best effort at Missouri with 172 yards on the ground and three touchdowns. Burks, meanwhile, ranked fifth in the SEC and 22nd nationally with 820 receiving yards, the most by a Razorback receiver since 2015. Burks led Arkansas with seven touchdown receptions and ranked third in the SEC in receiving yards per game (91.1). Additionally, quarterback Feleipe Franks set the school's single-season competition percentage recording, connecting on 68.5% (163-of-238) of his passes. Franks passed for 2,107 yards and 17 touchdowns, including the first four-touchdown game of his career at Auburn to make him the first Razorback since 2015 with four TD passes in a game. Franks was steady all season for the Hogs, throwing at least one touchdown pass in eight of the nine games he played in and multiple TDs in five games. He also passed for at least 200 yards in eight games and eclipsed the 300-yard mark twice, including a career-high 339 yards against LSU.

Briles owns a wealth of knowledge and a track record of success as a play caller throughout his coaching career. The 2015 Broyles Award finalist led offenses at each of his four coaching stops – Florida State, Houston, Florida Atlantic and Baylor. Since taking over play-calling duties prior to the Cotton Bowl at the end of the 2014 season, when his Baylor offense set an NCAA bowl record with 601 passing yards against Michigan State, Briles' offenses have averaged 39.5 points per game.

At Florida State, Briles took over a struggling offense that ranked 103rd in total offense (361.2 ypg) and 113th in scoring (21.9 ppg) in 2018. In his lone season with the Seminoles, he engineered an offense that improved greatly in both categories gaining 403.2 yards per game and scoring 29.1 points per game. The Noles' running game saw the biggest improvement going from one of the worst in the FBS (91.1 ypg) in 2018 to 133.8 yards per game this season. The FSU offense also saw huge turnarounds in the red zone (78.1% in 2018, 86.5% in 2019) and third down conversions (29.1% in 2018, 37.5% in 2019). Briles' offense was led by a pair of All-ACC performers this season in RB Cam Akers and WR Tamorrion Terry. Akers ran for 1,144 yards and 14 touchdowns during the regular season to rank 20th in the nation with 104 yards per game. His rushing yards are the sixth-highest in a single-season at FSU with his 14 rushing scores ranking seventh all time.

Briles called one of the most explosive offenses in the nation in 2018 at Houston, ranking in the top 10 in both total offense (7th - 512.5 ypg) and points per game (5th - 43.9 ppg). The Cougars were one of just three teams to rank in the top 25 nationally in passing and rushing, averaging 295.5 yards (16th in FBS) through the air and 216.8 yards (24th) on the ground. Houston's offense was explosive, scoring at least 30 points in each of the first 12 games of the season, including a NCAA-leading 10 games of at least 40 points. The offense put points on the board in 47 of 52 quarters and opened the year with a program-best eight straight games of 40-plus points. The Cougars had 42 scoring drives of less than two minutes and ranked fifth in the country with 92 plays of 20-plus yards with the offense's 44 plays of at least 30 yards ranking seventh in the nation.

Junior quarterback D'Eriq King flourished under Briles' direction, putting together one of the best seasons in the nation in 2018. King, who was injured in the team's 11th game, needed only 10 games to break the American Athletic Conference's single-season touchdown responsibility record with 50. His average of 27.5 points responsible for per game led the nation and was four points higher than the next-closest competitor, Heisman Trophy finalist Dwayne Haskins. King also led the AAC in total offense, passing touchdowns, passing efficiency and completion percentage. His 36 passing touchdowns ranked sixth in the nation, while his pass efficiency rating of 167.0 and his 332.4 yards of total offense per game ranked seventh. King, who was a semifinalist for the Maxwell Award and Davey O'Brien Award, had at least two passing touchdowns and one rushing score in all 10 games the finished in 2018, the longest streak by an FBS player in more than 20 years, and against USF became only the 13th player in FBS history to pass for 400 yards and rush for 100 yards in the same game.

Briles coordinated the offense at FAU in 2017 helping the Owls to the sixth-best rushing attack in the FBS with 285.3 yards per game. The same offense ranked eighth nationally with 40.6 points per game and ninth in total offense with 498.4 yards per game. The Owls' offense helped lead the program to its first Conference USA championship and an 11-3 record, including a win in the Boca Raton Bowl. RB Devin Singletary became FAU's first Associated Press All-American and was named C-USA MVP after leading the nation with 32 rushing touchdowns. He rushed for 1,920 yards before being picked in the third round of the NFL Draft by the Chicago Bears.



Briles spent the first nine years of his coaching career at Baylor helping the Bears to unprecedented success, including back-to-back Big 12 titles. He served in numerous roles for the Bears as the inside wide receivers coach, passing game coordinator and recruiting coordinator before taking over as the offensive coordinator and quarterbacks coach for his final two seasons in Waco. His recruiting efforts were recognized in 2013 and 2014 as the Big 12's Recruiter of the Year.

He was a Broyles Award finalist in 2015 after leading Baylor's offense to historic numbers, leading the NCAA with 48.1 points per game and 616.2 yards of total offense - the third-highest average in a single season in NCAA history. OL Spencer Drago was a consensus All-American and WR Corey Coleman won the Biletnikoff Award leading nine Bears on the All-Big 12 teams. Briles and Baylor ended that season with a win over No. 10 North Carolina in the Russell Athletic Bowl racking up a NCAA bowl-record 645 rushing yards and a bowl record 756 yards of total offense. His 2016 offense led the Big 12 in rushing with 241.2 yards per game. Baylor's 2013 offense produced the second-highest total offense season average in NCAA history with 618.8 yards per game.

During his seven years as the Bears' wide receivers coach, he tutored four All-Americans and five eventual NFL receivers, including Terrance Williams and Kendall Wright. Williams, who was a third-round pick by the Dallas Cowboys in the 2013 NFL Draft, broke the Baylor single-season receiving record and led the nation with 1,832 yards on his way to being only the sixth unanimous All-American in program history. Wright, the 20th overall selection in the 2012 NFL Draft, was an All-American in 2011 and broke every major school receiving record.

He was an outstanding high school quarterback in Texas, earning Texas 4A Offensive Player of the Year in each of his final two seasons after generating 9,322 yards of total offense and accounting for 98 touchdowns. He began his collegiate playing career at Texas, where he redshirted in 2001 before playing seven games at safety and intercepting two passes in 2002. He then transferred to Houston and moved to wide receiver, catching 70 passes for 680 yards and a score. He earned his bachelor's degree in sport management from Houston in 2005 and was inducted into the Texas High School Football Hall of Fame in 2014.

Briles and his wife, Sarah, have three children: sons, Jaytn and Kru, and daughter, Kinley.

#### THE BRILES FILE

Birthdate: November 10, 1982 Birthplace: Stephenville, Texas High School: Wolfforth Frenship HS - Wolfforth, Texas College: Houston, 2005 B.S. Sports Management Family: Wife - Sara; Sons - Jaytn and Kru; Daughter - Kinley

#### **COACHING EXPERIENCE**

2008-11	Baylor (Assistant Coach/Inside Wide Receivers/
	Offensive Recruiting Coordinator)
2012-14	Baylor (Passing Game Coordinator/Wide Receivers/
	Offensive Recruiting Coordinator)
2015-16	Baylor (Offensive Coordinator/Quarterbacks)
2017	Florida Atlantic (Assistant Head Coach/Offensive Coordinator/Quarterback
2018	Houston (Associate Head Coach/Offensive Coordinator/Quarterbacks)
2019	Florida State (Offensive Coordinator/Quarterbacks)
2020-pres.	Arkansas (Offensive Coordinator/Quarterbacks)

#### PLAYING EXPERIENCE

2001-02	Texas
2003-05	Houston

2

ks)



#### JERMIAL ASHLEY

**Defensive Line** 

Jermial Ashley begins his first season as Arkansas' defensive line coach in 2021 after spending the last six seasons (2015-20) in the same role at Tulsa.

Ashley helped Tulsa produce one of the American Athletic Conference's top defenses in 2020, allowing just 333 yards per game, trailing only Cincinnati. Jaxon Player was named All-AAC First Team and recorded 9.5 tackles for loss as the Golden Hurricane reached the AAC Championship Game and appeared in the Lockheed Martin Armed Forces Bowl.

In 2019, Ashley coached a defensive line that saw Trevis Gipson get selected in the fifth round of the NFL Draft by Chicago. In 2018, he helped the Tulsa defense transition from a base 4-man front to a 3-3-5 alignment, improving defensive numbers. The team recorded the nation's eighth-best pass defense, while allowing opponents 120+ yards less in total offense than a year earlier. Ashley's second season saw an improvement by 110.1 yards and 10 points per game. He was part of two more bowl appearances at Tulsa in the 2015 Camping World Independence Bowl and 2016 Miami Beach Bowl.

Ashley spent 2013-14 at Trinity Valley Community College in Texas, helping the Cardinals go 22-2. In his first season, the Cardinal defense led the Southwest Junior College Football Conference (SWJCFC) in total defense, rushing defense, scoring defense and quarterback sacks. TVCC posted a 10-2 record that season, while winning the SWJCFC title, regional championship and the Heart of Texas Bowl with a 72-23 win over Mesa (Ariz.) College. TVCC repeated as conference, regional and Heart of Texas Bowl Champions in 2014 while compiling a perfect 12-0 record.

Ashley was a graduate assistant at Oklahoma State for three seasons (2010-12) working with defensive coordinator and defensive line coach Bill Young. Ashley was on staff when the Cowboys went to the 2010 Alamo Bowl, 2011 Fiesta Bowl and 2012 Heart of Texas Bowl. During his time at OSU, Ashley helped coached three defensive linemen who earned all-Big 12 honors, including Ugo Chinasa, Jaimie Blatnik and Big 12 Newcomer of the Year Calvin Barnett.

A native of Fort Worth, Texas, Ashley attended Keller Fossil Ridge High School and played two seasons at Tyler Junior College, where he was an NJCAA All-America defensive end. He then enrolled at Kansas, where he was a two-year starting defensive end for the Jayhawks and earned All-Big 12 honors in 2004 and 2005.

Following his playing career, Ashley signed a free agent contract with the Cleveland Browns. He also spent a few years in private business before entering the coaching profession at Oklahoma State in 2010.

Ashley earned his bachelor's degree in economics from Kansas in 2008. He and his wife, Calli, have two daughters, Eliana and Emory, and son Miles.



### THE ASHLEY FILE

Birthdate: January 28, 1983 Birthplace: Fort Worth, Texas High School: Fossil Ridge HS - Fort Worth, Texas College: Kansas, 2008 B.S. Economics Family: Wife - Calli; Daughers - Eliana and Emory; Son - Miles

#### **COACHING EXPERIENCE**

2010-12	Oklahoma State (Graduate Assistant - Defensive Line)
2013-14	Trinity Valley Community College (Defensive Line)
2015-20	Tulsa (Defensive Line)
2021-pres.	Arkansas (Defensive Line)

#### PLAYING EXPERIENCE

2004-05	Kansas
2002-03	Tyler Junior College



### SAM CARTER

Cornerbacks

Sam Carter enters his second season as the Razorbacks' cornerbacks coach in 2021.

In year one under Carter's tutelage, Arkansas' secondary quickly displayed its prowess as a talented ballhawking group. The Hogs' 13 interceptions during the season were second most in the SEC and 13th most in FBS. The Razorback defensive backfield featured the nation's only freshman duo to record three or more interceptions in Hudson Clark (3) and Jalen Catalon (3).

Carter joined the Hogs from Missouri where he served as a defensive quality control and analyst for Barry Odom, now the Razorbacks' defensive coordinator. Carter helped the Tigers' defense rank as one of the best in the nation, particularly in the secondary, in 2019. Missouri's pass defense ranked sixth in the FBS and second in the Southeastern Conference allowing only 179.3 yards per game. The Tigers were even tougher with the ball in the air, leading the nation by allowing opponents to complete just 50.3% of passes for 2,151 yards – seventh fewest in FBS.

Mizzou had four players inside the SEC's top 25 of passes defended, including three defensive backs in Joshuah Bledsoe, Khalil Oliver and Tyree Gillespie. Carter was a standout, All-Big 12 safety at TCU prior to starting his coaching career. The New Orleans native played in 49 games for the Horned Frogs from 2011-14, starting 39 including all 38 over his final three years. As a senior, he was a semifinalist for the Jim Thorpe Award, a Senior CLASS Award finalist and a Senior CLASS Award second-team All-American.

### THE CARTER FILE

Birthdate: October 20, 1990 Birthplace: New Orleans, La. High School: Alief Hastings HS - Houston, Texas College: Texas Christian University, 2014 B.S. Sociology

### COACHING EXPERIENCE

2016-19Missouri (Defensive Quality Control/Analyst)2020-pres.Arkansas (Cornerbacks)

PLAYING EXPERIENCE

2011-14 TCU





#### KENNY GUITON

Wide Receivers

Kenny Guiton enters his first season as Arkansas' wide receivers coach in 2021.

The former Ohio State quarterback spent the 2020 season at Colorado State as part of head coach Steve Addazio's coaching staff. Despite the Rams playing only four games due to COVID-19, wide receiver Dante Wright finished second in the Mountain West in receiving yards per game (105).

Guiton guided the wide receivers at Louisiana Tech in 2019, helping the Bulldogs to a 10-3 record and a win over Miami (Fla.) in the Walk On's Independence Bowl. He tutored one of the best receiving corps in Conference USA as the team had the fourth-best passing offense in the league. He developed Adrian Hardy and Malik Stanley into All-Conference USA honorable-mention performers, led by Hardy's 42 catches for 534 yards and Stanley's 40 receptions for a team-high 649 yards.

He spent 2017-18 as the wide receiver coach at Houston, working with Arkansas offensive coordinator Kendal Briles while he was the Cougars' offensive coordinator in 2018. The Cougars ranked fifth nationally in scoring (43.9 ppg), seventh in total offense (512.5 ypg) and 16th in passing offense (295.5 ypg). Houston scored 30+ points in all 12 regular season games and 40+ in 10 of those games.

Under Guiton's tutelage, Marquez Stevenson earned All-American Athletic Conference honors, catching 75 passes for 1,019 yards. Steven Dunbar earned the same honor in 2017 after catching 76 passes for 1,070 yards and three touchdowns.


Guiton spent four months at Texas as a quality control coach before returning to Houston to lead the team's wide receivers for head coach Major Applewhite. He began his career in coaching as a graduate assistant at Houston from 2015-16, working under head coach Tom Herman, his former offensive coordinator at Ohio State. Guiton was part of Cougars teams that went 13-1 and 9-4 as a graduate assistant, which included the 2015 Chick-fil-a Peach Bowl victory over No. 9 Florida State. Over his four total years at Houston, he saw the program reach four straight bowl games and helped produce a 1,000-yard receiver in all four seasons.

Guiton played quarterback at Ohio State from 2009-13, appearing in 22 games while throwing for 893 yards and 16 touchdowns. As a senior, he started two games and played in eight total, completing 69% of his passes and tossing 14 touchdowns for the 12-2 Buckeyes. In his second career start, he set a program-record with six first-half touchdown passes against Florida A&M.

As a professional, Guiton participated in mini-camp for the Buffalo Bills in 2014 before joining the Arena Football League's LA KISS.

He earned a bachelor's degree from Ohio State in family resource management in 2013.

He and his wife, Rachell, have two sons: Jordan and Jaxson.



### THE GUITON FILE

Birthdate: June 27, 1991 Birthplace: Houston, Texas High School: Aldine Eisenhower HS - Houston, Texas College: Ohio State, 2013 B.S. Family Resource Management Family: Wife - Rachell; Sons - Jordan, Jaxson

#### **COACHING EXPERIENCE**

2015-16	Houston (Graduate Assistant)
2017	Texas (Quality Control)
2017-18	Houston (Wide Receivers)
2019	Louisiana Tech (Wide Receivers)
2020	Colorado State (Wide Receivers)
2021-pres.	Arkansas (Wide Receivers)

#### PLAYING EXPERIENCE

2009-13	Ohio State
2014	Buffalo Bills
2014	LA KISS (Arena Football League



#### CODY Kennedy

Offensive Line

Cody Kennedy begins his first season as Arkansas' offensive line coach in 2021 after originally being hired to coach the Razorbacks' tight ends following a brief stint at Southern Miss during the 2020 offseason as the team's run game coordinator and offensive line coach.

He joined new Southern Miss head coach Will Hall in Hattiesburg after spending the 2019 and 2020 seasons working with Hall, then Tulane's offensive coordinator, as the Green Wave's offensive line coach. Kennedy helped Tulane establish one of nation's premier rushing offenses, ranking inside the FBS top 20 in each of his two seasons in New Orleans.

In 2020, Tulane scored 32 touchdowns on the ground, tied for seventh-most in the nation, and ranked 17th nationally averaging 217.1 rushing yards per game, leading the American Athletic Conference in rushing for the second straight year. Kennedy helped guide Tulane to its second bowl berth in as many seasons, mentoring offensive linemen Corey Dublin and Sincere Haynesworth to All-AAC Second Team recognition.

The Green Wave produced a school-record 3,162 rushing yards in Kennedy's first season in 2019, ranking second in program history in rushing yards per game (243.2), rushing touchdowns (33) and rushing first downs (166). Nationally, Tulane placed 11th in rushing yards per game and 15th in total rushing yards. Dublin was named All-AAC Honorable Mention at the year's end.

Kennedy spent the 2018 season as a graduate assistant at Georgia, working under Arkansas head coach Sam Pittman, who was the offensive line coach at UGA. The Bulldogs ran for 238.8 yards per game, the best mark in the SEC and 16th-best nationally, earning a top-10 ranking in the final AP Poll.

From 2016-17, Kennedy served his second stint at West Georgia as offensive line coach. The Wolves ranked inside Division II's top 50 in total offense (418.2), rushing offense (182.8 ypg) and first down offense (283) and registered a 9-4 record. Four of his offensive linemen earned All-Gulf South Conference honors while center Harley Vaughan and tackle Austin Kastl were both named All-Americans.

In 2016, Kennedy worked as Hall's offensive line coach and helped West Georgia to a 7-4 record. Prior to that season, Kennedy was the offensive line coach at UNC Pembroke and assisted the Braves to a 6-4 record, a four-win improvement from the previous season.

As West Georgia's offensive line coach in 2014, the Wolves went 12-4 and advanced to the NCAA quarterfinals. Kennedy oversaw a unit that paved the way for a league-leading 226.6 rushing yards per game (20th nationally) and 34 touchdowns (T-13th nationally).

Kennedy spent 2012-13 as a graduate assistant at West Alabama where he helped lead the Tigers to a pair of Gulf South Conference titles, a postseason appearance



and a 17-7 record. The Tigers led the league (18th nationally) in rushing offense (225.1 yards/game) in 2012, and ranked 20th, nationally, in rushing offense in 2013.

Kennedy played offensive line at Southeastern Louisiana from 2008-11 and graduated with a bachelor's degree in physical education. He later earned a master's degree in teaching physical education from West Alabama in 2014.

### THE KENNEDY FILE

Birthdate: July 1, 1989 Birthplace: Norfolk, Va. High School: Florence HS - Florence, Ala. College: Southeastern Louisiana, 2012 B.S. Physical Education; West Alabama, 2014 M. Ed Teaching Physical Education

**COACHING EXPERIENCE** 

2012-13	West Alabama (Graduate Assistant, Offensive Line)
2014	West Georgia (Offensive Line)
2015	UNC Pembroke (Offensive Line)
2016-17	West Georgia (Offensive Line)
2018	Georgia (Graduate Assistant)
2019-20	Tulane (Offensive Line)
2020	Southern Miss (Run Game Coordinator/Offensive Line)
2021-pres.	Arkansas (Offensive Line)

#### PLAYING EXPERIENCE

2008-11 Southeastern Louisiana



#### DOWELL LOGGAINS

### Tight Ends

Arkansas alum Dowell Loggains begins his first season as tight ends coach for the Razorbacks in 2021 after spending 16 years in the NFL primarily as a quarterbacks coach, including seven seasons as an offensive coordinator. From 2010-20, he was either an offensive coordinator or quarterbacks coach for the Tennessee Titans, Cleveland Browns, Chicago Bears, Miami Dolphins or New York Jets.

Most recently, Loggains spent the 2019 and 2020 seasons as the New York Jets offensive coordinator and quarterbacks coach. During Loggains' first season at The Meadowlands, he guided an offense that was among the league's most proficient on opening drives, scoring 40 first possession points - tied for ninth most in the NFL. Quarterback Sam Darnold's numbers saw an uptick from his rookie campaign, increasing his win total, completion percentage, passing yards, touchdown passes and passer rating while also lowering his interceptions.

Before joining the Jets, Loggains oversaw a Miami offense that averaged 4.68 yards per rush, the NFL's ninth-best mark. The Dolphins also ranked second in the league with 14 passing touchdowns of 20+ yards. Additionally, he helped running back Kenyan Drake become one of just nine players in the league to register at least four rushing and receiving touchdowns while producing over 1,000 total yards.

In three seasons with Chicago, his first as the quarterbacks coach in 2015, Loggains mentored Jay Cutler to a career season as the 10-year veteran posted then single-season bests in passer rating and yards per attempt, all while reducing his interception total by seven from the previous season.

The following season in 2016, Loggains was promoted to offensive coordinator and helped running back Jordan Howard finish sixth in the league with 1,313 yards rushing as a rookie. In 2017, he helped Mitchell Trubisky, the second overall selection in the draft, transition to NFL starter as the quarterback finished second among rookie passers in yards and passer rating in 12 starts.

He also groomed another rookie that season, fourth-round pick Tarik Cohen. The running back became the first rookie since 1965 and first player since 1975 to record a rushing, passing, receiving and punt return touchdown in the same season. Both running back Jordan Howard and guard Josh Sitton earned Pro Bowl selections under Loggains' watch during the year as Howard again produced 1,000+ yards rushing.

In one season with the Browns, Loggains helped quarterback Brian Hoyer to a career season as the six-year veteran won seven games (in 13 starts) and threw for over 3,000 yards while the offense produced 31 passes of 25+ yards, the 10th most of any team in the league. He worked under offensive coordinator Kyle Shanahan, now the San Francisco 49ers head coach.

Beginning his coaching career with the Titans in 2006, Loggains spent eight seasons in Tennessee in a variety of roles, ultimately serving as the offensive coordinator for the final five games of 2012 and all of 2013. After head coach Mike Munchak elevated him to full-time offensive coordinator, he helped wide receiver Kendall Wright and running back Chris Johnson become just the organization's fifth 1,000-yard receiving/rushing combo as Wright brought in 94 catches for 1,079 yards and Johnson gained 1,077 yards on the ground.



He began his career with the Titans as a coaching administrative assistant (2006-07) and quality control coach (2008-09) before spending the next three seasons as the quarterbacks/passing game coordinator, helping quarterback Vince Young achieve a career-high passer rating in 2010, garnering a Pro Bowl appearance.

Earning his start in the NFL with Dallas while working as a scouting assistant for legendary coach Bill Parcells, he helped the Cowboys with opponent film breakdown and statistical analysis to be used for game-plan preparation.

Loggains walked on at Arkansas in 2000 as a quarterback and holder before earning a scholarship and becoming a four-year letterman, appearing in 50 games. In his career as a quarterback, he completed one pass for 11 yards and ran twice for five yards.

Loggains and his wife Beth - a former Arkansas cheerleader who he met on the 2000 Las Vegas Bowl trip - have four children: daughters Reese, Aven and Connor and son, Ryne.

### THE LOGGAINS FILE

Birthdate: Oct. 1, 1980 Birthplace: Newport, Ark. High School: Abilene Cooper HS - Abilene, Texas College: Arkansas: B.S. Kinesiology, (2003) and M.ed. Education (2005) Family: Wife - Beth; Daughters - Reese, Aven and Connor; Son - Ryne

#### **COACHING EXPERIENCE**

2005	Dallas Cowboys (Scouting Assistant)
2006-13	Tennessee Titans (Coaching Administrative Assistant, Quality Control,
	Quarterbacks/Passing Game Coordinator/Offensive Coordinator)
2014	Cleveland Browns (Quarterbacks)
2015-17	Chicago Bears (Quarterbacks, Offensive Coordinator)
2018	Miami Dolphins (Offensive Coordinator)
2019-20	New York Jets (Offensive Coordinator/Quarterbacks)
2021-pres.	Arkansas (Tight Ends)

#### PLAYING EXPERIENCE

2000-04 Arkansas



#### MICHAEL SCHERER

### Linebackers

Michael Scherer enters his first season as Arkansas' linebackers coach in 2021 after his promotion from defensive analyst by head coach Sam Pittman.

Scherer came with associate head coach/defensive coordinator Barry Odom from Missouri to Arkansas in 2020. He was vital in the turnaround of the Razorback defense, stepping into an on-field coaching role during the Florida week when Odom served as head coach during Pittman's absence due to COVID-19.

A former linebacker at Missouri, Scherer reunited with Odom, his college coach, in 2019 when he was hired as a graduate assistant.

Scherer played linebacker at Mizzou from 2012-16, totaling 266 tackles, 17.0 tackles for loss, 1.0 sack and one interception, seeing action in 38 games over his fouryear career. A knee injury suffered against Middle Tennessee limited him to seven games as a senior after posting back-to-back seasons of 90+ tackles to rank second on the team each season.

Scherer graduated with a bachelor's degree in business from Missouri in 2016.

### THE SCHERER FILE


Birthdate: Nov. 15, 1993 Birthplace: St. Louis, Mo. High School: Country Day HS - St. Louis, Mo. College: Missouri, 2016 B.S. Business

#### **COACHING EXPERIENCE**

2019Missouri (Graduate Assistant)2020Arkansas (Defensive Analyst)2021-pres.Arkansas (Linebackers)

#### PLAYING EXPERIENCE

2012-16 Missouri





#### JIMMY SMITH

**Running Backs** 

Jimmy Smith enters his second season as Arkansas' running backs coach in 2021.

Smith oversaw a rushing offense that produced 151.3 rushing yards per game in 2020 against an SEC-only schedule in his first year in Fayetteville. Trelon Smith emerged as the team's feature back, producing a team-high 710 rushing yards while ranking seventh in the SEC averaging 5.3 yards per carry. Smith ran for 172 yards and three touchdowns against Missouri, becoming the first Razorback ball carrier to reach those marks since 2016.

Smith spent 2019 as the running backs coach at Georgia State. The Panthers featured one of the best running attacks in the Sun Belt led by first-team All-Sun Belt running back Tra Barnett, who paced the league and ranked 11th nationally in rushing yards per game (111.8). Barnett and the Panthers ranked 13th nationally accruing 241.6 rushing yards per game on the ground as a team.

Smith was a part of Georgia State's historic upset win at Tennessee when the Panthers outrushed the Volunteers, 213-93, winning, 38-30, on the season-opening weekend for the program's first-ever win over a Power 5 opponent.

Prior to jumping to college football, Smith spent 12 years at Cedar Grove High School in Metro Atlanta, including his last six years as athletic director, head football coach and head track and field coach.

In six seasons at the helm of the football program, he led the Saints to a 67-14-1 record. From 2015-18, Smith guided Cedar Grove to two Class AAA state championships in 2016 and 2018 - the first two state titles in school history - as well as berths in the state final four in 2015 and 2017, all while winning 51 games.

Smith earned numerous coaching accolades, including a pair of Georgia Coach of the Year awards in Class AAA (2016 and 2018) as well as multiple region and county coach of the Year honors. He coached six prep All-Americans and more than 30 of his former student-athletes went on to play at the collegiate level.

Smith arrived at Cedar Grove in 2007 as an assistant football coach, working with receivers and defensive backs before being elevated to offensive coordinator in 2010 for three seasons. He took over as head coach in 2013. As the head track and field coach, Smith led Cedar Grove to four consecutive state titles (2015-18) as well as the first state titles in school history. He was honored as the 2018 Region 5-AAA Athletic Director of the Year.

He began his coaching career at Darlington (S.C.) High School, his alma mater, where he was the offensive coordinator and quarterbacks coach for one season in 2005.

Smith was a quarterback at Tennessee State, helping the Tigers to back-to-back Ohio Valley Conference championships in 1998 and 1999. He earned his bachelor's degree in business administration from Fayetteville State in 2002 and added a master's of education from Georgia State in 2009.

Smith, a native of Darlington, S.C., and his wife, Quanisha, have a son, Jermaine II, and a daughter, Joss.



### THE SMITH FILE

Birthdate: July 27, 1979 Birthplace: Darlington, S.C. High School: Darlington (S.C.) HS - Darlington, S.C. College: Fayetteville State (N.C.), 2002 B.S. Business Administration; Georgia State, 2009 M.Ed Family: Wife - Quanisha; Son - Jermaine II; Daughter - Joss

#### **COACHING EXPERIENCE**

2005	Darlington (S.C.) HS (Offensive Coordinator/QBs)
2007-09	Cedar Grove (Ga.) HS (Assistant Coach)
2010-12	Cedar Grove (Ga.) HS (Offensive Coordinator)
2013-18	Cedar Grove (Ga.) HS (Head Coach)
2019	Georgia State (Running Backs)
2020-pres.	Arkansas (Running Backs)

#### PLAYING EXPERIENCE

1998-99 Tennessee State



#### JAMIL WALKER

### Director of Strength & Conditioning Coach

Jamil Walker's presence in the Arkansas program as the Director of Strength and Conditioning is obvious headed into his second season in Fayetteville.

Along with his staff, Walker's work with the Razorbacks to evolve the team into a bigger, more physical team took shape last summer and showed up on game days in the fall. Headed into this season the strength staff's work with the team's offensive line has been the most impressive with every member of the unit weighing over 300 pounds.

Walker joined the Razorbacks from Georgia, where he was the associate strength and conditioning coach for the Bulldogs for three years.

Prior to Georgia, he was an assistant football strength and conditioning coach at Wisconsin. The former Badger remained at his alma mater as an intern in the strength and conditioning program in 2008 and became an assistant coach during the spring of 2009.

At the time of his graduation, Walker was part of the winningest senior class in Wisconsin history, going 40-11 over his four-year playing career. Walker and the Badgers won the 2006 Capital One Bowl and followed that with a 12-1 record during the 2006 season and another win in the 2007 Capital One Bowl.

Walker graduated from UW with a bachelor's degree in 2008 and is certified through the CSCCA and USAW.

He is originally from Rolling Meadows, Illinois and has a son Julian.







#### ED ELLIS

### Senior Associate Director of Strength & Conditioning

Ed Ellis begins his second year at Arkansas, rejoining the Razorbacks after working as the senior associate director of strength and conditioning at Georgia for four years.

Ellis enters into his 35th year in the field in 2021 including 25 years as a head strength and conditioning coach with stops at UCF, Georgia Tech, Wake Forest, Illinois State, Ole Miss and Arkansas. Ellis has worked with teams that have appeared in 19 bowl games.

In May of 2003, Ellis was awarded the highest honor in his field of expertise when he was certified as a master strength and conditioning coach (MSCC). The title of master strength and conditioning coach represents professionalism, knowledge, experience, expertise as well as longevity in the field. He is also CPR/AED certified. He serves on the Board of Directors for the CSCCA.

At UCF, Ellis worked directly with the football program while overseeing the strength, speed and conditioning efforts for UCF's 16 sport athletics program. During his time at UCF, the Knights recorded four 10-win seasons including 12-1 in 2013 and 2014 Fiesta Bowl victory over Baylor.

Ellis spent time in the same capacity at Georgia Tech from 2001-04. While head strength and conditioning coach at Wake Forest from 1994-2001, Ellis was named the 2000 Collegiate Strength and Conditioning Professional of the Year for the Atlantic Coast Conference by the National Strength and Conditioning Association.

Prior to his stretch at Wake Forest, Ellis spent four years, from 1991-94, as head strength and conditioning coordinator at Illinois State and two years (1989-91) as an assistant strength coach at Ole Miss. He began his career as a graduate assistant at Arkansas from 1987-89.

Ellis earned his bachelor's degree in physical education and health from Alabama in 1987 and received a master's degree in education from Arkansas in 1989.

He is married to the former Dyann Edmondston of Medford, New York. The couple have two daughters, Jessica and Nicole, and two sons, Eric and Brian.

# SUPPORT STAFF



PATRICK DOHERTY **Director of Football** Operations



AMANDA AUSTIN VAN GILPIN POUCKE Assistant Director of **Graduate Assistant** Football Operations Football Operations



RION RHOADES Special Assistant to the Head Coach



FERNANDO VELASCO **Director of Player** Development



DANNY WHEELER Assistant Director of **Player Development** 



CALA

Offense

Quality Control -

DEMERICK

**Graduate Assistant** 

GARY

Defense



MICHAEL ANTHONY **Quality Control -**Offense



JAKE TRUMP Quality Control -Defense



COLLIN GEIER **Defensive Quality** Control



JACKSON

Control

**Defensive Quality** 

MIKE KRYSL **Special Teams Analyst** 



SCOTT WINTERTON Graduate Assistant Special Teams



RYAN YURACHEK Graduate Assistant -Offense



KRESEAN REED Graduate Assistant -Defense



BUTLER BENTON Executive Director of **Recruiting and Player** Personnel



CALLIE CONWAY Director of On **Campus Recruiting** 



MADDIE POOL Associate Director of **On Campus Recruiting** 



CHARLIE WILLIAMS



BRIAN OVERTON Assistant Director of Player Personnel and Recruiting



EJ HIBBLER Associate Director of Strength and **Conditioning Coach** 



CHRIS HIGHTOWER Assistant Strength and Conditioning Coach



NICK

Coach





TULLOCH **Assistant Strength** and Conditioning



DAVE POLANSKI **Director of Athletic** Training



TAMARIA HIBBLER **Assistant Athletic** Trainer

JON MELIA **Assistant Athletic** Trainer



CHRIS COOVER Athletic Training **Graduate Assistant** 



SAM STARLING Athletic Training **Graduate Assistant** 



LAURIE HICKS Administrative Assistant - Head Coach



JAKE ROSCH Director of Football Equipment Operations



MICHELE **CLEMENTS** 



DALTON WITHROW **Assistant Football Equipment Manager** 



JAKE QUALLS **Graduate Assistant** Equipment



DUSTIN SHIPPEY **Director of Football** Video



BROOKS COCKRELL **Assistant Director** of Football Video / **Creative Media** 



IAN BREWER Video Graduate Assistant











# 2021 ROSTER

### NUMERICAL ROSTER

### ALPHABETICAL ROSTER

Name	Pos.	114		01					
		Ht.	Wt.	CI.	Exp.	Hometown (High School/Previous School)	No.	Name	Pos.
AJ Green	RB	5-11	194	Fr.	HS	Tulsa, Okla. (Union HS)	25	Marco Avant	LB
									DL
									Р
									TE
									DB
			215			San Antonio, Texas (Cornerstone Christian School)	15		DB
Nick Turner	DB	5-11	190	R-Fr.		New Orleans, La. (Brother Martin HS)		Brooks Both	LB
Malik Chavis	DB	6-2	198	R-So.	1L	Rison, Ark. (Rison HS)	44	Andy Boykin	DL
Malik Hornsby	QB	6-2	190	R-Fr.	RS	Missouri City, Texas (Ft. Bend Marshall HS)	9	Greg Brooks Jr.	DB
Dorian Gerald	DL	6-3	255	R-Sr.*	2L	Florence, S.C. (College of the Canyons [Calif.])	21	Montaric Brown	DB
Raheim Sanders	RB	6-2	220	Fr.	HS	Rockledge, Fla. (Rockledge HS)	26	Donte Buckner	RB
									WR
		6-2						Kelin Burrle	LB
Joe Foucha		5-11	206					Devin Bush	CB
									K
							50		OL
1									DL
,									LS
									DB
i pri in							6		WR
									DB
							17		DB
									OL OL
							)C		OL
									WR
							3		QB
							26		WR
									DB
								,	OL
									OL
									OL
								Levi Draper	LB
Kade Renfro									LB
Khari Johnson	DB	6-0	193	So.	1L	Boston, Mass. (Suffield Academy)	94	Patrick Foley	Р
Tyson Morris	WR	6-1	196	R-Sr.*	3L	Helena-West Helena, Ark. (Fayetteville HS)	7	Joe Foucha	DB
Dominique Johnson	RB	6-1	240	So.	1L	Crowley, Texas (Crowley HS)	5	Dorian Gerald	DL
Zach Zimos	DB	6-4	235	R-So.	1L	Sugar Land, Texas (Fort Bend Travis HS)	18	Trent Gordon	DB
Montaric Brown	DB	6-0	195	R-Sr.			0	AJ Green	RB
							50	Eric Gregory	DL
							36		DB
									RB
									LB
									DL
									WR
									OL
									LB
									TE
									DL
							4		QB
							31		RB
							2		WR
									TE
									QB
						Greenwood, Ark. (Greenwood HS)		Dominique Johnson	RB
Chase Lowery			180	Fr.					DB
Reid Turner	RB		181	R-So.	SQ		19	Khari Johnson	DB
Kelin Burrle	LB	6-0	208	R-Fr.	RS	Harvey, La. (Helen Cox HS)	39	Nathan Johnson	TE
J.T. Towers	LB	6-4	220	R-Fr.	RS	Little Rock, Ark. (Joe T. Robinson HS)	9	John Stephen Jones	QB
Jake Yurachek	LB	6-0				Friendswood, Texas (Friendswood HS/Colorado)	70	Luke Jones	OL
									TE
Erin Outley	TE	6-4	255	Fr.	HS	Little Rock, Ark. (Parkview HS)	7	Trey Knox	WR
		6-3	260	S0.	11	Pensacola, Fla. (Booker T. Washington HS)	62	Brady Latham	OL
Eric Thomas Jr.	DL	h-1							
	Malik HornsbyDorian GeraldRaheim SandersKendall CatalonJacorrei TurnerJoe FouchaTrey KnoxJayden JohnsonGreg Brooks Jr.John Stephen JonesBumper PoolDe'vion WarrenJaquayln CrawfordMataio SoliJaener NedBryce StephensSimeon BlairLandon RogersTreylon BurksKeuan ParkerHudson ClarkJohn StohnsonZach ZimosMontaric BrownJavion HuntDeon EdwardsJorion SithDominique JohnsonZach ZimosMontaric BrownJavion HuntDeon EdwardsTrelon SmithDevin BushJosh OglesbyLaDarrius BishopMarco AvantDonte BucknerKevin ComptonHayden HenryAndrew ParkerCam LittleCade PearsonReid BauerLevi DraperGrant MorganChase LoweryReid BurreJanerike Hamilton-Jordan	KJ JeffersonOBKetron Jackson Jr.WRMyles SlusherDBLucas ColeyOBNick TurnerDBMalik ChavisDBMalik HornsbyOBDorian GeraldDLRaheim SandersRBKendall CatalonWRJacorrei TurnerDBJoe FouchaDBTrey KnoxWRJayden JohnsonDBGreg Brocks Jr.DBJohn Stephen JonesOBBumper PoolLBDe'Vion WarrenWRJaquayln CrawfordWRNathan ParodiDBBryce StephensWRKeuan ParkerDBJohn David WhiteWRTreyton BurksWRKeuan ParkerDBJohn David WhiteWRTrent GordonDBKade RenfroOBJavion HuntRBJavion HuntRBJavion HuntRBJavin HuntRBJavin HuntRBDominique JohnsonDBJavin HuntRBDominique JohnsonBBJavion HuntRBDer EdwardsLBDominique JohnsonBBJavin HuntRBDen EdwardsLBDominique JohnsonBBJavin HuntRBDen EdwardsLBDominique JohnsonBBJavin HuntRBDen EdwardsLBDorte BucknerRBKevin Compton	KJ JeffersonQB6-3Ketron Jackson Jr.WR6-2Myles SlusherDB6-0Lucas ColeyQB6-2Nick TurnerDB5-11Malik ChavisDB6-2Malik HornsbyQB6-2Dorian GeraldDL6-3Raheim SandersRB6-2Kendall CatalonWR5-9Jacorrei TurnerDB6-2Joe FouchaDB5-11Trey KnoxWR6-5Jayden JohnsonDB6-2Greg Broks Jr.DB5-11John Stephen JonesQB5-11Bumper PoolLB6-2De'Vion WarrenWR5-10Jaquayln CrawfordWR5-10Jaquayln CrawfordWR6-3Nathan ParodiDB5-11Hudson ClarkDB6-1John David WhiteWR6-3Keuan ParkerDB5-11Hudson ClarkDB6-1John David WhiteWR6-1Treylon BurksWR6-1John NorrisWR6-1John MorrisWR6-1John StephenDB6-0Tyson MorrisWR6-1John StephenDB6-0John David WhiteWR5-11Hudson ClarkDB6-0John StephenDB6-0John StephenDB6-0John BushDB6-0John Golesby <td< td=""><td>KJ Jefferson         OB         6-3         240           Ketron Jackson Jr.         WR         6-2         205           Myles Slusher         DB         6-0         196           Lucas Coley         OB         6-2         215           Nick Turner         DB         5-11         190           Malik Chavis         DB         6-2         198           Malik Khornsby         OB         6-2         190           Dorian Gerald         DL         6-3         255           Raheim Sanders         RB         6-2         2020           Kendall Catalon         WR         5-9         185           Jacorrei Turner         DB         6-2         217           Joe Foucha         DB         5-11         188           John Stephen Jones         OB         5-11         188           John Stephen Jones         OB         5-10         175           Mataio Soli         DL         6-4         240           Jaedon Wilson         WR         6-10         170           Simeon Blair         DB         5-9         170           Bryce Stephens         WR         6-1         220</td><td>KJ Jefferson         QB         6-3         240         R-So.           Ketron Jackson Jr.         WR         6-2         205         Fr.           Myles Slusher         DB         6-0         196         So.           Lucas Coley         OB         6-2         215         Fr.           Mick Turner         DB         5-11         190         R-Fr.           Dorian Gerald         DL         6-3         255         R-Sr.*           Raheim Sanders         RB         6-2         190         R-Fr.           Jocorrei Turner         DB         6-2         197         R-Fr.           Jacorrei Turner         DB         6-2         197         R-Fr.           Joe Foucha         DB         5-11         206         Sr.           Trey Knox         WR         6-5         209         Jr.           Jayden Johnson         DB         6-2         215         Fr.           Gree Brooks Jr.         DB         5-11         188         Jr.           JaquayIn Crawford         WR         5-10         185         Sr.*           JaquayIn Crawford         WR         5-10         175         Fr.</td><td>KJ Jefferson         0B         6-3         240         R-So.         IL           Ketron Jackson Jr.         WR         6-2         205         Fr.         HS           Myles Slusher         DB         6-0         196         So.         IL           Lucas Coley         DB         6-1         190         R-Fr.         RS           Maik Hornsby         DB         6-2         190         R-Fr.         RS           Dorian Gerald         DL         6-3         255         R-Sr."         2L           Raheim Sanders         RB         6-2         200         Fr.         HS           Joe Foucha         DB         6-2         197         R-Fr.         RS           Joe Foucha         DB         6-1         206         Sr.         3L           Trey Knox         WR         6-5         209         Jr.         2L          Jayden Johnson         DB         6-2         215         Fr.         HS           Jaquayln Crawford         WR         5-10         175         R-Jr.         TR           Mataio Soli         DL         6-4         240         Jr.         2L           Jaquayln Crawford         <td< td=""><td>LJ efferson         0.8         6-3         240         R-So.         LL         Startis, Miss, (Morth Paniol HS)           Keton Lackson Jr.         NR         6-2         225         Fr.         HS         San Antonio, Teras (Correstone Thristin Schotter)           Ki Lurez         0.8         6-2         225         Fr.         HS         San Antonio, Teras (Correstone Thristin Schotter)           Maik Chavis         0.8         6-2         190         R-Fr.         RS         Maik Chavis         B8         6-2         190         R-Fr.         RS         Missouf Chy, Tesson, Ark (Roota)         Bissouf Chy, Tesson, Ark (Roota)         Bissouf Chy, Tesson, Ark (Roota)         Roota)         Read Markall HS)           Darian Geraid         DU         6-3         225         R-Fr.         RS         Markall Antonio, HR, Roota)         Roota)</td><td>KJ. Jefferson         OB         6-3         24.00         R-So.         IL         Startis, Kivoth Panois KIV, SI         90           Kerton Lackson, L.         WR 6-2         205         Fr.         HS         Bayken Arrow, KIS, SI         84           Majes Slustaer         DB         6-0         196         Sa.         11         Bayken Arrow, KIS, SI         84           Mark Colory         DB         6-2         196         R-Fr.         RS         New Internas, La, Colore Hartin, KIA, KIS, KIA, KIA, KIA, KIA, KIA, KIA, KIA, KIA</td><td>CL-defense         OB         e-32         UL         Stardis, Nics, NichT, Pasid, Nich, Singer, Chir, Singer, Chir, Nich, Singer, Chir, Singer, Singer</td></td<></td></td<>	KJ Jefferson         OB         6-3         240           Ketron Jackson Jr.         WR         6-2         205           Myles Slusher         DB         6-0         196           Lucas Coley         OB         6-2         215           Nick Turner         DB         5-11         190           Malik Chavis         DB         6-2         198           Malik Khornsby         OB         6-2         190           Dorian Gerald         DL         6-3         255           Raheim Sanders         RB         6-2         2020           Kendall Catalon         WR         5-9         185           Jacorrei Turner         DB         6-2         217           Joe Foucha         DB         5-11         188           John Stephen Jones         OB         5-11         188           John Stephen Jones         OB         5-10         175           Mataio Soli         DL         6-4         240           Jaedon Wilson         WR         6-10         170           Simeon Blair         DB         5-9         170           Bryce Stephens         WR         6-1         220	KJ Jefferson         QB         6-3         240         R-So.           Ketron Jackson Jr.         WR         6-2         205         Fr.           Myles Slusher         DB         6-0         196         So.           Lucas Coley         OB         6-2         215         Fr.           Mick Turner         DB         5-11         190         R-Fr.           Dorian Gerald         DL         6-3         255         R-Sr.*           Raheim Sanders         RB         6-2         190         R-Fr.           Jocorrei Turner         DB         6-2         197         R-Fr.           Jacorrei Turner         DB         6-2         197         R-Fr.           Joe Foucha         DB         5-11         206         Sr.           Trey Knox         WR         6-5         209         Jr.           Jayden Johnson         DB         6-2         215         Fr.           Gree Brooks Jr.         DB         5-11         188         Jr.           JaquayIn Crawford         WR         5-10         185         Sr.*           JaquayIn Crawford         WR         5-10         175         Fr.	KJ Jefferson         0B         6-3         240         R-So.         IL           Ketron Jackson Jr.         WR         6-2         205         Fr.         HS           Myles Slusher         DB         6-0         196         So.         IL           Lucas Coley         DB         6-1         190         R-Fr.         RS           Maik Hornsby         DB         6-2         190         R-Fr.         RS           Dorian Gerald         DL         6-3         255         R-Sr."         2L           Raheim Sanders         RB         6-2         200         Fr.         HS           Joe Foucha         DB         6-2         197         R-Fr.         RS           Joe Foucha         DB         6-1         206         Sr.         3L           Trey Knox         WR         6-5         209         Jr.         2L          Jayden Johnson         DB         6-2         215         Fr.         HS           Jaquayln Crawford         WR         5-10         175         R-Jr.         TR           Mataio Soli         DL         6-4         240         Jr.         2L           Jaquayln Crawford <td< td=""><td>LJ efferson         0.8         6-3         240         R-So.         LL         Startis, Miss, (Morth Paniol HS)           Keton Lackson Jr.         NR         6-2         225         Fr.         HS         San Antonio, Teras (Correstone Thristin Schotter)           Ki Lurez         0.8         6-2         225         Fr.         HS         San Antonio, Teras (Correstone Thristin Schotter)           Maik Chavis         0.8         6-2         190         R-Fr.         RS         Maik Chavis         B8         6-2         190         R-Fr.         RS         Missouf Chy, Tesson, Ark (Roota)         Bissouf Chy, Tesson, Ark (Roota)         Bissouf Chy, Tesson, Ark (Roota)         Roota)         Read Markall HS)           Darian Geraid         DU         6-3         225         R-Fr.         RS         Markall Antonio, HR, Roota)         Roota)</td><td>KJ. Jefferson         OB         6-3         24.00         R-So.         IL         Startis, Kivoth Panois KIV, SI         90           Kerton Lackson, L.         WR 6-2         205         Fr.         HS         Bayken Arrow, KIS, SI         84           Majes Slustaer         DB         6-0         196         Sa.         11         Bayken Arrow, KIS, SI         84           Mark Colory         DB         6-2         196         R-Fr.         RS         New Internas, La, Colore Hartin, KIA, KIS, KIA, KIA, KIA, KIA, KIA, KIA, KIA, KIA</td><td>CL-defense         OB         e-32         UL         Stardis, Nics, NichT, Pasid, Nich, Singer, Chir, Singer, Chir, Nich, Singer, Chir, Singer, Singer</td></td<>	LJ efferson         0.8         6-3         240         R-So.         LL         Startis, Miss, (Morth Paniol HS)           Keton Lackson Jr.         NR         6-2         225         Fr.         HS         San Antonio, Teras (Correstone Thristin Schotter)           Ki Lurez         0.8         6-2         225         Fr.         HS         San Antonio, Teras (Correstone Thristin Schotter)           Maik Chavis         0.8         6-2         190         R-Fr.         RS         Maik Chavis         B8         6-2         190         R-Fr.         RS         Missouf Chy, Tesson, Ark (Roota)         Bissouf Chy, Tesson, Ark (Roota)         Bissouf Chy, Tesson, Ark (Roota)         Roota)         Read Markall HS)           Darian Geraid         DU         6-3         225         R-Fr.         RS         Markall Antonio, HR, Roota)         Roota)	KJ. Jefferson         OB         6-3         24.00         R-So.         IL         Startis, Kivoth Panois KIV, SI         90           Kerton Lackson, L.         WR 6-2         205         Fr.         HS         Bayken Arrow, KIS, SI         84           Majes Slustaer         DB         6-0         196         Sa.         11         Bayken Arrow, KIS, SI         84           Mark Colory         DB         6-2         196         R-Fr.         RS         New Internas, La, Colore Hartin, KIA, KIS, KIA, KIA, KIA, KIA, KIA, KIA, KIA, KIA	CL-defense         OB         e-32         UL         Stardis, Nics, NichT, Pasid, Nich, Singer, Chir, Singer, Chir, Nich, Singer, Chir, Singer, Singer

# **2021 ROSTER**

### AL PHABETICAL ROSTER

NU	MERICAL ROS	TER						AL	PHABETICAL ROSTER	
No.	Name	Pos.	Ht.	Wt.	CI.	Exp.	Hometown (High School/Previous School)	No.	Name	Pos.
39	Nathan Johnson	TE	6-4	205	R-Fr.	RS	Little Rock, Ark. (Catholic HS)	55	Beaux Limmer	OL
40	Chris Paul Jr.	LB	6-1	240	Fr.	HS	Cordele, Ga. (Crisp County HS)	29	Cam Little	K/P
41	T.J. Hammonds	RB	5-10	190	R-Sr.*	4L	Little Rock, Ark. (Joe T. Robinson HS)	32	Chase Lowery	DB
42	Zach Lee	TE	6-5	220	R-Fr.	HS	Bentonville, Ark. (Bentonville HS)	42	Sam Loy	Р
42	Sam Loy	Р	6-1	188	R-Sr.*	2L	San Clemente, Calif. (Colorado)	65	Devon Manuel	OL
43	Brooks Both	LB	6-0	235	R-Fr.	RS	Harrison, Ark. (Harrison HS)	90	Marcus Miller	DL
44	Andy Boykin	DL	6-4	304	R-Fr.	RS	Lagrange, Ga. (Troup County HS)	31	Grant Morgan	LB
45	Jackson Woodard	LB	6-3	235	R-Fr.	RS	Little Rock, Ark. (LR Christian Academy)	19	Tyson Morris	WR
46	Francisco Castro	LS	6-1	220	Fr.	HS	Miami, Fla. (Columbus HS)	93	Isaiah Nichols	DL
47	Jordan Hanna	LB	6-2	214	Fr.	HS	Greenwood, Ark. (Greenwood HS)	54	Austin Nix	OL
48	Jordan Silver	LS	6-1	243	R-Sr.	3L	Branson, Mo. (Branson HS)	52	John Oehrlein	OL
49	McKinley Williams	LB	6-1	215	R-Jr.	2L	Sheridan, Ark. (Sheridan HS)	23	Josh Oglesby	RB
50	Cole Carson	OL	6-5	290	Fr.	HS	Bogata, Texas (Rivercrest HS)	36	Erin Outley	TE
50	Eric Gregory	DL	6-4	298	R-So.	1L	Memphis, Tenn. (IMG Academy)	28	Andrew Parker	LB
51	Ricky Stromberg	OL	6-4	316	Jr.	2L	Tulsa, Okla. (Union HS)	16	Keuan Parker	DB
52	John Oehrlein	OL	6-1	239	R-So.	SQ	Austin, Texas (Westlake HS)	28	Andrew Parker	LB
52	Solomon Wright	DL	6-0	270	Fr.	HS	Vian, Okla. (Vian HS)	14	Nathan Parodi	DB
53	Ty'Kieast Crawford	OL	6-5	355	So.	TR	Carthage, Texas (Carthage HS/Charlotte)	40	Chris Paul Jr.	LB
55 54	Austin Nix	OL	6-2	310	R-Jr.	2L	Texarkana, Ark. (Arkansas HS)	29	Cade Pearson	DB
55	Beaux Limmer	OL	6-5	300	R-So.	1L	Tyler, Texas (Tyler Lee HS)	80	Matthew Phillips	P
55	Tre Williams	DL	6-5	260	r so. R-Sr.	TR	Columbia, Mo. (Rock Bridge HS/Missouri)	10	Bumper Pool	LB
56	Marcus Henderson	OL	6-5	295	R-Fr.	RS	Memphis, Tenn. (Memphis University School)	79	Dylan Rathcke	OL
									Austin Renfro	
56	Zach Williams	DL	6-4	255	Jr.	2L	Little Rock, Ark. (Joe T. Robinson HS)	18		QB
57	Shane Clenin	OL	6-6	320	R-Sr.	3L	Festus, Mo. (Jefferson HS)	99 15	John Ridgeway	DL
58	Jashaud Stewart	DL	6-2	240	So.	11	Jonesboro, Ark. (Jonesboro HS)	15 F	Landon Rogers	QB
62	Brady Latham	OL	6-5	300	R-So.	11	Jenks, Okla. (Jenks HS)	5	Raheim Sanders	RB
63	Terry Wells	OL	6-5	306	Fr.	HS	Parkin, Ark. (Wynne HS)	48	Jordan Silver	LS
65	Devon Manuel	OL	6-9	292	Fr.	HS	Sunset, La. (Beau Chene HS)	2	Myles Slusher	DB
66	Ty Clary	OL	6-4	315	Sr.*	4L	Fayetteville, Ark. (Fayetteville HS)	22	Trelon Smith	RB
67	Josh Street	OL	6-6	290	Fr.	HS	Bentonville, Ark. (Bentonville HS)	11	Mataio Soli	DL
70	Luke Jones	OL	6-5	310	R-Jr.	1L	Little Rock, Ark. (Pulaski Academy/Notre Dame)	74	Jalen St. John	OL
71	Ryan Winkel	OL	6-6	305	R-Jr.	2L	Memphis, Tenn. (Christian Brothers HS)	14	Bryce Stephens	WR
72	Drew Vest	OL	6-6	310	R-So.	SQ	Searcy, Ark. (Searcy HS)	58	Jashaud Stewart	DL
74	Jalen St. John	OL	6-5	340	R-Fr.	RS	St. Louis, Mo. (Trinity Catholic HS)	67	Josh Street	OL
75	Ray Curry Jr.	OL	6-5	300	R-Fr.	RS	Memphis, Tenn. (White Station HS)	51	Ricky Stromberg	OL
76	Myron Cunningham	OL	6-6	330	R-Sr.*	2L	Warren, Ohio (Iowa Central CC)	80	Collin Sutherland	TE
78	Dalton Wagner	OL	6-9	325	R-Sr.	3L	Spring Grove, III. (Richmond Burton HS)	37	Eric Thomas Jr.	DL
79	Dylan Rathcke	OL	6-5	310	R-So.	SQ	Baton Rouge, La. (University Lab HS)	84	Warren Thompson	WR
80	Matthew Phillips	K/P	5-10	173	R-Jr.	1L	Brentwood, Tenn. (Brentwood HS)	34	J.T. Towers	LB
80	Collin Sutherland	TE	6-5	225	R-Fr.	RS	Flower Mound, Texas (Marcus HS)	81	Darin Turner	WR
81	Darin Turner	WR	6-3	206	R-Fr.	RS	Memphis, Tenn. (Central HS)	6	Jacorrei Turner	LB
82	Hudson Henry	TE	6-5	255	R-So.	1L	Little Rock, Ark. (Pulaski Academy)	3	Nick Turner	DB
83	Chris Harris	WR	5-10	186	R-Fr.	SQ	Dumas, Ark. (Dumas HS)	32	Reid Turner	RB
84	Warren Thompson	WR	6-3	201	R-Jr.	TR	Seffner, Fla. (Armwood HS/Florida State)	98	Markell Utsey	DL
85	Harper Cole	WR	5-9	175	R-Fr.	RS	Aurora, III. (Waubonsie Valley HS)	72	Drew Vest	OL
87	Blake Kern	TE	6-4	255	R-Sr.*	3L	Lamar, Ark. (Lamar HS)	78	Dalton Wagner	OL
88	Koilan Jackson	TE	6-2	220	R-Sr.	3L	Little Rock, Ark. (Joe T. Robinson HS)	10	De'Vion Warren	WR
89	Nathan Bax	TE	6-4	255	R-So.	1L	Jefferson City, Mo. (Helias Catholic HS/III. St.)	63	Terry Wells	OL
90	Vito Calvaruso	K	6-2	191	So.	1L	Jefferson City, Mo. (Helias Catholic HS)	17	John David White	WR
90	Marcus Miller	DL	6-5	315	R-So.	1L	Warren, Ark. (Warren HS)	97	Jalen Williams	DL
91	Taurean Carter	DL	6-3	300	R-So.	1L	Mansfield, Texas (Mansfield Legacy HS)	49	McKinley Williams	LB
92	Cameron Ball	DL	6-5	303	Fr.	HS	Atlanta, Ga. (Tri-Cities HS)	55	Tre Williams	DL
93	Isaiah Nichols	DL	6-3	290	R-Jr.	2L	Springdale, Ark. (Springdale HS)	56	Zach Williams	DL
94	Patrick Foley	P	6-3	200	Fr.	HS	Omaha, Neb. (Creighton Prep)	13	Jaedon Wilson	WR
94	Jon Hill	DL	6-5	235	Fr.	HS	Dumas, Ark. (Dumas HS)	71	Ryan Winkel	OL
95	Morgan Hanna	DL	6-4	242	R-So.	SQ	Greenwood, Ark. (Greenwood HS)	45	Jackson Woodard	LB
95 97	Jalen Williams	DL	6-3	305	к зо. Jr.	TR	Tylertown, Miss. (Tylertown HS/Jones College)	4J 52	Solomon Wright	DL
91 98	Markell Utsey	DL	6-4	295	JI. R-Sr.*	TR	Little Rock, Ark. (Parkview HS/Missouri)	35	Jake Yurachek	LB
90 99	John Ridgeway	DL	0-4 6-6	325	R-Sr.	TR	Bloomington, III. (Bloomington HS/III. St.)	20	Zach Zimos	DB
	sonn nugeway	νL	00	JLJ	N JI.	111	טוטטוווווקנטו, ווו. (טוטטוווווקנטו ווא/ווו. 3נ.)	LU	Luch Lillius	טע

Roster by Class: Senior - 23 | Junior - 26 | Sophomore - 27 | Freshman - 46



#### REID BAUER

### P | 5-11 | 204 | Redshirt Junior Magnolia, Texas (Magnolia HS)

**2020 (REDSHIRT SOPHOMORE):** Played in nine games and punted a team-high 39 times for 1,698 yards ... Averaged 43.5 yards per punt with 10 downed inside the 20-yard line and eight of 50+ yards ... Punted a season-high seven times averaging 46.9 yards per kick, including a season-best 62-yard kick in the win over Ole Miss (Oct. 17) ... Averaged a season-high 47.4 yards per punt and tied a season-high with seven kicks against LSU (Nov. 21) ... According to Pro Football Focus, played in 41 special teams snaps and posted a season punting grade of 72.1.

**2019 (SOPHOMORE):** Punted three times, totaling 110 yards in 2019, playing in two games of the season ... Hit a 36-yard punt in the season opener against Portland State on Aug. 31 ... Punted twice against Western Kentucky, posting two 37-yard kicks in the game.

2018 (FRESHMAN): Played in all 12 games during his freshman season with the Razorbacks ... Recorded 56 punts, traveling a total distance of 2,176 yards for an average of 38.9 yards per punt ... Highest average yardage by a Razorback specialist since 2016 ... Placed 14 punts inside the opponent 20-yard line, with all four of his punts against Tulsa (Oct. 20) landing inside the 20-yard marker ... Had five games with multiple kicks inside the 20-yard line, also accomplishing the feat at Colorado State (Sept. 8), vs. Ole Miss (Oct. 13), against LSU (Nov. 10) and at Missouri (Nov. 23) ... Launched a season-long 64-yard punt against the Rebels in Little Rock, while averaging a season-best 47.5 yards per punt ... It was one of four to travel over 50 yards in 2018 ... Booted two 50-yard punts against Texas A&M on Sept. 29 in Arlington ... Matched a season-high of eight attempts in that contest vs. the Aggies, totaling 346 yards for a clip of 43.3 yards per punt ... Performance against Texas A&M earned him a 72.2 grade from Pro Football Focus, his highest marks of the year ... Also hit a 53-yard punt in the season finale at Missouri in Columbia ... Punted eight times against the Tigers, finishing the year with three games of eight punts, the other coming on the road at Auburn on Sept. 22 ... Capped his freshman campaign with a 61.2 overall grade from PFF.

**HIGH SCHOOL:** Three-year letterwinner at Magnolia High School in Magnolia, Texas ... Recorded 27 punts as a senior in 2017, traveling a distance of 1,115 yards for an average of 41.3 per kick ... Pinned 10 kicks inside the 20-yard-line, while hitting a career-long 62 yards ... 2017 Texas All State Honorable Mention Punter ... Named to the All-Greater Houston second team by the Houston Chronicle for his senior year performance ... Participated in the Blue-Grey All-American game in Jacksonville, Florida ... Totaled 29 punts the year before over 12 games, averaging 38.9 yards per kick after accumulating 1,127 yards overall ... Hit a season-long 56-yard punt and dropped nine inside the opponent 20-yard line ... First Team 2016 20-5A All-District Punter ... Also played outside linebacker for the Bulldogs, racking up 83 total stops, 50 solo, with 11 tackles for loss and 3.0 sacks during his high school career ... Second Team 2016 20-5A All-District Linebacker ... Earned a five-star rating from Kohl's Kicking and the No. 14 punter in the nation.

CAREER KICKING STATS											
	GP/GS	NO.	YARDS	LG	AVG	FC	120				
2018	12/0	56	2176	64	38.9	23	14				
2019	2/0	3	110	37	36.7	1	0				
2020	10/0	39	1698	62	43.5	13	10				
TOTAL	24/0	98	3984	64	40.7	37	24				



TE | 6-4 | 255 | Redshirt Sophomore Jefferson City, Mo. (Helias Catholic HS/Illinois St.)

#### 2020 FALL SEC ACADEMIC HONOR ROLL

**2020 (REDSHIRT FRESHMAN):** Played in nine games, predominately on special teams ... Registered four tackles (two solo) all on special teams ... Made a tackle in four games against Ole Miss (Oct. 17), Texas A&M (Oct. 31), LSU (Nov. 21) and Alabama (Dec. 12) ... According to Pro Football Focus, played in 141 special teams plays and two offensive plays ... Received a 70.6 season long special teams grade ... Both plays of offensive action came against Alabama.

AT ILLINOIS STATE: Redshirted the 2018 season.

NATHAN

BAX

**HIGH SCHOOL:** Two-year varsity starter for head coach Tim Rolo at Helias Catholic High School ... Two-way standout as a wide receiver and defensive lineman ... Finished senior season with 23 receptions, averaging 13.8 yards per catch ... On defense, recorded 73 total tackles, 4.5 sacks and 8.0 TFLs ... Earn all-district honors as a junior and senior for his work on the gridiron ... As a junior averaged 30.5 yards per reception and recorded 46 stops on defense, with 3.0 sacks and 13 TFLs ... Was also a standout on the basketball court, earning all-district honors twice and helping Helias to a third-place finish in the state as a sophomore ... Named a team captain for both football and basketball.

**PERSONAL:** Born August 18, 1999, in Jefferson City, Missouri ... Son of Doug and Kimie Bax ... Youngest of four boys ... His brothers, David and Adam, played football at Central Missouri and his other brother, Ryan, played basketball at Benedictine ... Member of the honor roll every semester and named the Rotary Student of the Month ... Earned the Carl Vogel Award for academic excellence.

#### **CAREER RECEIVING STATS**

	GP/GS	REC	YDS	AVG/C	TD	LG
2020	9/0	0	0	0.0/0	0	-
TOTAL	9/0	0	0	0.0/0	0	-

12



#### 

### DB | 6-0 | 196 | Redshirt Junior Ashdown, Ark. (Ashdown HS)

**2020 (REDSHIRT SOPHOMORE):** Played in all 10 games and made one start at cornerback in the season finale against Alabama (Dec. 12) ... Logged 17 total tackles (eight solo) with 1.0 tackle for loss and two passes broken up ... Made at least one tackle in each of the first four games of the season, totaling one stop against Georgia (Sept. 26), Ole Miss (Oct. 17) and Texas A&M (Oct. 31) and three in the road win at Mississippi State (Oct. 3) ... Broke up first pass of the year in the win over Tennessee (Nov. 7) and broke up his second pass of the year and made one tackle the following week at Florida (Nov. 14) ... Recorded two tackles against LSU (Nov. 21) and one at Missouri (Dec. 5) ... Concluded the season making his only start of the year and recorded a season-best seven tackles with four solo stops and 1.0 tackle for loss ... Registered a tackle for loss for loss of two yards on third down, forcing a punt ... According to Pro Football Focus, played 233 defensive and 207 special teams snaps ... Posted a season defensive grade of 71.7 and a tackling grade of 81.7.

**2019 (REDSHIRT FRESHMAN):** Played in 10 games, starting three at cornerback for the Razorbacks in 2019 ... Got the starting nod against San Jose State (Sept. 21), Mississippi State (Nov. 2) and at LSU (Nov. 23) ... Totaled 387 plays, according to Pro Football Focus, seeing 267 snaps on defense, with the other 120 coming on Arkansas' various special teams units ... Recorded 22 tackles, 15 solo, with one for loss, breaking up one pass and recovering a fumble that was returned 25 yards for a touchdown against Colorado State on Sept. 14 ... First career fumble recovery ... Didn't have a tackle until the fourth game of the year, going off for eight solo stops against San Jose State ... Posted his top tackling grade from PFF against the Spartans with a mark of 83.2 ... After one tackle vs. Kentucky (Oct. 12), posted two stops in three-straight games vs. Alabama (Oct. 26), Mississippi State (Nov. 2) and Western Kentucky (Nov. 9), with a tackle for loss against the Hilltoppers ... Tallied seven stops in his final game of the year at LSU on Nov. 23 ... Finished the year with an overall tackling grade of 85.3 from PFF.

**2018 (FRESHMAN):** Played in two games in his first season with the Razorbacks ... saw action against North Texas on Sept. 15 and LSU on Nov. 10 ... Totaled four snaps, three in punt return and one in defensive coverage against a Tiger receiver.

**HIGH SCHOOL:** A four-star recruit according to Rivals ... Rated as the No. 2 player in the state of Arkansas and the No. 28 cornerback in the nation by Rivals ... ThreeStar prospect by ESPN and 247Sports ... Rated by 247Sports Composite rankings as the No. 5 player in the state and No. 49 cornerback nationally ... Ranked as the No. 69 cornerback nationally by ESPN ... Played in the Offense-Defense AllAmerican Bowl in New Orleans on Dec. 29 ... Clocked under 4.4 in the 40-yard dash ... As senior, rushed for 249 yards and three TDs on just 25 carries ... Added 29 receptions for 485 yards and five touchdowns ... Averaged 13.6 yards per touch on offense ... Had nine tackles and two interceptions on defense ... As a junior, registered 36 tackles, one INT and five pass breakups ... Added 406 receiving yards and four TDs to go along with 136 rushing yards and one TD ... Chose Arkansas over Florida, Mississippi State, Oklahoma State, Baylor, Memphis, Purdue, Illinois, Iowa State and others.

#### **CAREER DEFENSIVE STATS**

	GP/GS	UA	A	TOTAL	TFL	SACK	FF/FR	INT	QBH	PD
2018	2/0	0	0	0	0.0	0.0	0/0	0	0	0
2019	10/3	15	7	22	1.0	0.0	0/1	0	0	1
2020	10/1	8	9	17	1.0	0.0	0/0	0	0	2
TOTAL	22/4	23	16	39	2.0	0.0	0/1	0	0	3





#### 2020 FALL SEC ACADEMIC HONOR ROLL

**2020 (REDSHIRT SOPHOMORE):** Played in nine games and made two starts the first two weeks of the season at boundary safety against Georgia (Sept. 26) and Mississippi State (Oct. 3) ... Totaled 23 tackles (10 solo) with two passes broken up ... Made his first career start in the season-opener against Georgia, logging three tackles with a pass broken up ... Registered a career-high six tackles twice against Mississippi State and Texas A&M (Oct. 31), totaling a season-high four solo stops against the Aggies ... Recorded three or more tackles in five games ... Notched two tackles on special teams ... According to Pro Football Focus, saw action in 244 defensive and 121 special teams snaps, posting a season-best defensive game grade of 74.2 against Georgia.

**2019 (REDSHIRT FRESHMAN):** Played in 11 of 12 games for the Razorbacks in 2019, seeing most of his action on special teams ... Totaled 184 plays according to Pro Football Focus ... Recorded one tackle against Western Kentucky on Nov. 9, a solo stop on special teams ... Lined up defensively against Auburn (Oct. 19) and at LSU (Nov. 23).

**2018 (FRESHMAN):** Did not appear in any games during the 2018 season.

**HIGH SCHOOL:** Varsity letterwinner at Pine Bluff High School in Pine Bluff, Arkansas as a quarterback and defensive back ... Threw for over 1,641 yards and 20 touchdowns on 102 completions, averaging 182.3 yards per game, helping the Zebras to the second round of the 2016 Centennial Bank State Playoffs.

#### **CAREER DEFENSIVE STATS**

O'AILE										
	GP/GS	UA	A	TOTAL	TFL	SACK	FF/FR	INT	QBH	PD
2019	11/0	1	0	1	0.0	0.0	0/0	0	0	0
2020	9/2	10	13	23	0.0	0.0	0/0	0	0	2
TOTAL	20/2	11	13	24	0.0	0.0	0/0	0	0	2



#### BROOKS BOTH

### LB | 6-0 | 235 | Redshirt Freshman Harrison, Ark. (Harrison HS)

2020 (FRESHMAN): Redshirted and did not play in any games in 2020.

HIGH SCHOOL: Three-year varsity letter winner at Harrison High School for head coach Joel Wells as a linebacker and fullback ... Named 2019 Farm Bureau Insurance Arkansas 5A Defensive Player of the Year... Selected to the 2019 Arkansas Sports Media High School Football Super Team, which is comprised of the best 27 seniors from across the state ... Played in 37 games over three seasons for the Goblins ... Comes from a winning culture at Harrison, which amassed a 32-6 record over his three seasons and qualified for the state playoffs each year ... Named a captain and served as the signal caller defensively from his linebacker position while contributing offensively as a reliable blocking fullback ... Finished high school career with 330 total tackles and 10.0 sacks ... As a senior made 88 total tackles (47 solo, 41 asst.) with 4.5 tackles for loss, 2.5 sacks, one forced fumble and one fumble recovery in 12 games played ... Offensively, carried the ball eight times for 67 yards (8.4 ypc) and scored one touchdown while making one reception out of the backfield and contributing 38 kickoff return yards ... In junior campaign posted 124 total tackles (50 solo, 74 asst.) over 13 games while adding 6.5 tackles for loss, 4.5 sacks and one fumble recovery ... As a fullback rushed 20 times for 142 yards (7.1 ypc), scored four touchdowns and hauled in two catches for 59 yards ... As a sophomore registered 124 total tackles (56 solo, 53 asst.) in 12 games while adding 4.0 tackles for loss and 3.0 sacks ... Ran the ball four times for 57 yards (14.3 ypc) and scored a touchdown ... In his high school debut as a sophomore, recorded 16 tackles against Mountain Home ... The following week scampered for a career-best 50-yard touchdown run versus Siloam Springs ... As a junior, part of a Goblins squad that captured the 5A-West Conference Championship, finished the regular season 10-0 and reached the semifinals of the state playoffs ... Recognized for his contributions in a win over Huntsville by garnering Brandon Burlsworth Foundation Player of Game honors ... During senior season named Brandon Burlsworth Foundation Player of the Game for his contributions against Siloam Springs ... Also a member of the Harrison track and field team competing in discus and shotput.



DL | 6-4 | 304 | Redshirt Freshman Lagrange, Ga. (Troup County HS)

**2020 (FRESHMAN):** Appeared in one game against Ole Miss (Oct. 17) and did not record any statistics.

ANDY

BOYKIN

**HIGH SCHOOL:** Three-star prospect by Rivals, 247Sports and ESPN ... Rated as the No. 37 strongside defensive end in the country by 247Sports ... Ranked 51st in the state of Georgia by ESPN ... Four-year varsity letterwinner at Troup County High School in LaGrange, Georgia ... Recorded 65 total tackles, with nine tackles for loss and five sacks as a senior in 2019, while blocking four kicks ... Helped Troup County HS to a berth in the 2019 Georgia 4A High School Football playoffs ... Named to the All-Region 5-4A Defensive team ... Made a run through the 2018 state tournament, reaching the semifinals during his junior campaign ... CHOSE ARKANSAS OVER: Alabama, Auburn, Florida, Georgia, Tennessee, Florida State, Miami, Oregon, USC, Wisconsin and others.

**PERSONAL:** Andy Boykin ... Born Oct. 15, 2001 ... Parents are Cathy and Andy Boykin Sr.

Q



## DB | 5-11 | 188 | Junior Harvey, La. (West Jefferson HS)

GREG

**BROOKS JR.** 

2020 (SOPHOMORE): Played in nine games, making eight starts at nickelback ... Logged 39 tackles (22 solo), sixth-most on the team and fourth-most by a defensive back ... Also added 3.0 tackles for loss, two interceptions, one pass broken up and two guarterback hurries ... Recorded a team-best 79 interception return yards ... Made two tackles with a quarterback hurry in the season opener against Georgia (Sept. 26) ... Recorded Arkansas' first interception return for a touchdown since 2016, picking off QB K.J. Costello and returning it 69 yards for a touchdown on the game's first drive in the win at Mississippi State (Oct. 3) ... Posted four tackles with 1.0 tackle for loss at Auburn (Oct. 10) ... Made his second interception of the season, picking off QB Matt Corral, and recorded a careerhigh seven total tackles and 1.5 tackles for loss in the win over Ole Miss (Oct. 17) ... Also added his second quarterback hurry of the year against the Rebels ... Combined with Myles Mason to stop Ole Miss on a 4th-and-goal play from the one yard line on the opening drive of the second half ... Notched 0.5 tackles for loss at Texas A&M (Oct. 31), making a stop behind the line of the scrimmage for the second straight week ... Registered three tackles with a pass broken up in the win over Tennessee (Nov. 7) ... Totaled three tackles against Florida (Nov. 14) and five against LSU (Nov. 21) ... Made five tackles, including a season-high five solo tackles against Missouri (Dec. 5) ... Did not play in the season finale against Alabama (Dec. 12) ... According to Pro Football Focus, played 584 defensive and 115 special teams snaps ... Tallied a 58.7 defensive grade and a single-game high grade of 67.9 against Missouri.

**2019 (FRESHMAN):** Started all 12 games at nickelback for the Razorbacks in 2019 ... Played in 515 snaps in his debut season, the most of any freshman at Arkansas in 2019 ... Recorded 25 total tackles, 13 solo, with three pass breakups, a quarterback hurry and an interception ... Notched his first collegiate tackle at Ole Miss on Sept. 7 as part of a four-tackle night ... It would be one of two times he tallied three solo stops, also doing so against Western Kentucky on Nov. 9 ... Racked up five tackles in the game against WKU, matching a season-high set earlier in the year vs. San Jose State (Sept. 21) ... Had at least one tackle in five of the last six games ... Did not record a stop against Missouri, but picked off the first pass of the second half against the Tigers on Nov. 29 in Little Rock for his first career interception ... Earned a coverage grade of 81.6 from Pro Football Focus vs. Missouri.

**HIGH SCHOOL:** Four-star prospect by Rivals and ESPN ... Rated as the No. 35 cornerback in the nation and 18th overall in the state of Louisiana by ESPN ... Fouryear varsity letterwinner at West Jefferson High School in Harvey, Louisiana ... Racked up 55 tackles and five interceptions as a junior in 2017 for the Buccaneers ... Father Greg Brooks Sr. played collegiate football as a defensive back for one year at Michigan and three seasons at Southern Miss before being drafted in the sixth round of the 2004 NFL Draft by the Cincinnati Bengals ... CHOSE ARKANSAS OVER: Mississippi State, Ole Miss, Missouri, Vanderbilt and others.

**PERSONAL:** Born Aug. 30, 2001 ... Son of Pim Barnes and Gregory Brooks Sr. ... Has four siblings, Ava, London, Jada and Paris.

CAREER DEFENSIVE STATS											
	GP/GS	UA	A	TOTAL	TFL	SACK	FF/FR	INT	QBH	PD	
2019	12/12	13	12	25	0.0	0.0	0/0	1	1	4	
2020	9/8	22	17	39	3.0	0.0	0/0	2	2	3	
TOTAL	21/20	35	29	64	3.0	0.0	0/0	3	3	7	



21



## BROWN DB | 6-0 | 195 | Redshirt Senior

MONTARIC

# Ashdown, Ark. (Ashdown HS)

2020 (REDSHIRT JUNIOR): Played and started in eight games at cornerback ... Logged 31 tackles (20 solo) with 2.0 tackles for loss, one interception and one forced fumble ... Led the team with six passes broken up ... In the season opener, intercepted a pass, made three tackles and broke up a pass against Georgia (Sept. 26) ... Picked off Georgia QB D'Wan Mathis at the Arkansas 5-yard line, thrwarting a 91-yard drive ... Registered three tackles with his first tackle for loss of the year in the win at Mississippi State (Oct. 3) ... Sustained an injury at Mississippi State, played a season-low 35 snaps and missed the next two games against Auburn (Oct. 3) and Ole Miss (Oct. 10) ... Returned to action by making three tackles at Texas A&M (Oct. 31) ... In the win over Tennessee (Nov. 7) made one tackle and broke up his second pass of the year ... Closed out the season making at least five tackles in each of the last four games of the season ... Recorded five tackles and 1.0 tackle for loss at Florida (Nov. 14) ... Forced the first fumble of his career in the second guarter, which was recovered by DB Myles Slusher, and made five stops for the second straight week against LSU (Nov. 21) ... For the third straight week, logged five tackles, including a season-best four solo stops, and tied a career-high with two passes broken up at Missouri (Dec. 5) ... Tied a careerhigh with six tackles and broke up a pass for the third consecutive game in the season finale against Alabama (Dec. 12) ... According to Pro Football Focus, saw action in 576 defensive and 80 special teams plays ... Posted a season defensive grade of 70.9 with a single-game high of 76.4 against Mississippi State ... Recorded a season-best 81.7 tackling grade against Alabama.

2019 (REDSHIRT SOPHOMORE): Started all 10 games at cornerback he played in for the Razorbacks in 2019 ... Totaled 760 plays, according to Pro Football Focus, with 659 snaps on defense, also seeing time on Arkansas' various special teams units ... Recorded 39 total tackles, 25 solo, with one for loss, as well as three pass breakups, an interception and a fumble recovery ... Posted multiple tackles in all 10 games he played, opening the year with three against both Portland State (Aug. 30) and Ole Miss (Sept. 7) ... Tallied four stops against Colorado State on Sept. 14, recovering a fumble caused by McTelvin Agim in the second quarter ... Added four more tackles, three solo, against Texas A&M on Sept. 28 in Arlington, followed by a season-high five at Kentucky on Oct. 12 ... Matched his season-best of five against Western Kentucky on Nov. 9 after a string of three (Auburn), two (Alabama) and four (Mississippi State) tackles before the Fayetteville finale ... Closed the year by topping his season-high mark in total tackles with six against Missouri in Little Rock on Nov. 29, including a tackle for loss ... Posted his top tackling grade from PFF against the Hilltoppers at 81.1 ... Had his best overall grade against Colorado State, finishing the game with a mark of 81.3 after a 78.8 in tackling and an 80.4 in coverage.

**2018 (REDSHIRT FRESHMAN):** Played in 11 games, starting three for the Razorbacks in 2018 ... Totaled 203 defensive snaps, with 117 coming in run defense, a category he graded out at 66.7 according to Pro Football Focus ... Recorded nine tackles, eight unassisted, with one pass breakup coming in the season finale at Missouri on Nov. 23 ... Opened the season with two tackles against Eastern Illinois (Sept. 1), then posted one in each game against Alabama (Oct. 6) and Tulsa (Oct. 20), before posting a season-best of five unassisted in the finale in Columbia ... Tallied tackling grades of 73.5 or better in three of the four games he was credited with a stop ... Wrapped his first collegiate season with a 63.6 defensive grade from PFF.

2017 (FRESHMAN): Redshirted during his first year on campus.

HIGH SCHOOL: Consensus four-star prospect by ESPN, Rivals, Scout and 247Sports ... No. 1 ranked player in Arkansas by Rivals, Scout and 247Sports ... Tabbed a top 200 player in the Class of 2017 by ESPN, Rivals and 247Sports ...

Ranked the No. 113 overall prospect and No. 12 safety by 247Sports ... Earned a scout grade of 82 and the No. 191 position on the ESPN300 as the No. 12 safety ... Pegged the No. 172 overall prospect and No. 16 safety by Scout ... Tabbed the No. 163 overall prospect, No. 18 safety and the top player in the state of Arkansas in the 247Sports Composite ranking ... Played for the East Team at the U.S. Army All-American game making three tackles in the 27-17 win over the West ... Made 110 tackles and recorded seven interceptions as a senior at Ashdown High School ... Returned one interception for a 71-yard TD while also hauling in 52 receptions on offense for 813 yards and seven scores ... As a junior in 2015, he recorded 122 tackles and five interceptions, highlighted by three for touchdowns ... Also had seven total TDs on offense and kick returns ... Chose Arkansas over Alabama, Auburn, LSU, Oklahoma, Oklahoma State, Baylor, Missouri and others.

**PERSONAL:** Born on Aug. 24, 1999 ... Son of Danica Richard and Patrick Brown, and stepson of Eddie Richard.

#### CAREER DEFENSIVE STATS

	GP/GS	UA	A	TOTAL	TFL	SACK	FF/FR	INT	QBH	PD
2018	11/3	8	1	9	0.0	0.0	0/0	0	0	1
2019	10/10	25	14	39	1.0	0.0	0/1	1	0	4
2020	8/8	20	11	31	2.0	0.0	1/0	1	0	7
TOTAL	29/21	53	26	79	3.0	0.0	1/1	2	0	12





2020 (FRESHMAN): Did not see any action and redshirted in 2020.

5



WR | 6-3 | 225 | Junior Warren, Ark. (Warren HS)

#### 2020 ALL-SEC SECOND TEAM (WR) 2019 ALL-SEC SECOND TEAM (PR/KR) 2019 SEC ALL-FRESHMAN TEAM 2020 FALL SEC ACADEMIC HONOR ROLL 2019-20 FIRST-YEAR SEC ACADEMIC HONOR ROLL

TREYLON

**BURKS** 

2020 (SOPHOMORE): Played and started in nine games ... Led the team with 51 catches, 820 yards (16.1 ypc) and seven touchdowns to set new career-best marks ... Rushed 15 times for 75 yards (5.0 ypc) ... Also returned one punt for four yards ... Finished third in the SEC averaging 91.1 receiving yards per game and fifth in total receiving yards, despite missing one game ... One of only two FBS receivers, joining Florida's Kadarius Toney, to log 800+ receiving yards and 70+ rushing yards ... Accrued six games of 90+ receiving yards and four games of 100+ receiving vards ... First Arkansas receiver to record four 100+ vard receiving games in the same season since Cobi Hamilton in 2012 ... Tied Boo Williams (1999-00) as the fastest Razorback receiver (18 games) to reach 1,000 career receiving yards since 1997 ... Made five grabs of 40+ yards, tied for ninth-most in FBS ... Totaled four catches of 50+ yards, tied for sixth-most in FBS ... Posted first 100+ yard receiving game, making seven receptions for 102 yards in the season opener against Georgia (Sept. 26) ... Hooked up with QB Feleipe Franks for a 49-yard touchdown reception on the second drive of the game, the first scoring reception of his career, giving Arkansas a 7-0 lead ... Played in just 12 first half offensive snaps at Mississippi State (Oct. 3) due to injury, and missed the following week's game at Auburn (Oct. 10) ... Returned from injury making a career-high 11 catches for 137 yards with a touchdown, which was the No. 1 play on SportsCenter, and rushed for a career-high 46 yards in the win over Ole Miss (Oct. 17) ... Recorded one of only six games by a Razorback since 1997 with 10+ receptions for 100+ yards and a touchdown ... One of three FBS players to record 130+ receiving yards and 40+ rushing yards in the same game this season ... First Razorback receiver to make at least 11 catches since Cobi Hamilton in 2012 against Texas A&M ... His 7-yard touchdown reception in the fourth guarter extended Arkansas' lead to 26-14 ... Recorded a career-long rush of 18 yards ... Made seven catches for 117 yards and two touchdowns at Texas A&M (Oct. 31), his second straight 100+ yard receiving game ... Hauled in a 6-yard touchdown reception on the team's opening drive and scored on a 16-yard catch in the fourth quarter ... Recorded the first two touchdown game of his career and became the first Razorback to log back-to-back 100+ receiving yard games since Keon Hatcher in 2016 ... Made five receptions for a game-high 95 yards and scored a touchdown for the third straight week in the win over Tennessee (Nov. 7) ... Became the first Razorback to record a receiving touchdown in three straight games since Jonathan Nance in 2017 ... Scored on a 57-yard catch in the third quarter, extending Arkansas' lead to 21-13 ... Caught three passes for 47 yards at Florida (Nov. 14) ... Hauled in five catches for 90 yards and a touchdown against LSU (Nov. 21) ... Scored his sixth touchdown of the year on a 65-yard grab in the first quarter ... Turned in a performance for the record books at Missouri (Dec. 5), making 10 catches for 206 yards with a touchdown, while also rushing three times for 14 yards ... Tallied the fifth-most single-game receiving yards in program history and the most since Jarius Wright totaled 281 yards against Texas A&M in 2011 ... Scored his seventh touchdown of the year on a 68-yard reception in the second guarter, the longest of his career, tying the game at 13 ... Registered the most receiving yards by a Razorback receiver in the alltime series against Missouri ... Caught two passes for 16 yards in the season finale against Alabama (Dec. 12) ... According to Pro Football Focus, played 515 offensive and 38 special teams snaps ... Set a season-high offensive grade against Ole Miss (84.7) and season-high receiving grade (88.2) against Missouri.

**2019 (FRESHMAN):** Played in 11 games, starting nine as a freshman for the Razorbacks at wide receiver ... Used in every aspect of the offense - receiving,

rushing, throwing - plus as a returner on special teams ... Lined up primarily in the slot with 361 snaps at the position, according to Pro Football Focus, with 62 coming out wide ... Totaled 488 plays, also seeing time on Arkansas' punt and kickoff return formations ... Hauled in 29 passes for 475 yards, leading the team in receiving yards ... Averaged 16.4 yards per catch and 43.2 yards per game, both ranking second among conference freshmen ... Team's main punt returner, fielding 12 punts for 130 yards, averaging 10.8 yards per return ... Also used on kickoff returns, taking 10 back for 226 yards for an average of 22.6 yards per kickoff return ... Finished second on the team in all-purpose vards with 866, averaging 78.7 per game ... Recorded multiple receptions in eight games ... Opened the season with three catches for 52 yards against Portland State (Aug. 30), with a long of 20 yards ... Also returned two punts for 16 yards ... Had two receptions for 28 yards and two punt returns for 28 yards in the SEC opener at Ole Miss on Sept. 7 ... Posted a season-high four catches and 92 receiving yards the following week against Colorado State, with two of his receptions going over 20 yards, giving him a total of five 20+ vard catches through three games ... Missed the San Jose State game, but returned to put up four receptions for 58 yards against Texas A&M in Arlington on Sept. 28 ... Also had a 32-yard punt return in the game that set up Arkansas' go-ahead touchdown in the second guarter ... Hauled in two passes for 25 yards at Kentucky and returned a punt 26 yards that put the ball at the Wildcat 29-yard line, propelling the Hogs to a touchdown for a 20-17 lead in the fourth guarter ... Had three receptions for 28 yards vs. Auburn (Oct. 19) and one for 15 yards at Alabama (Oct. 26) ... Made his debut as a kickoff return man against Mississippi State, racking up 134 return yards on five kickoffs, with a returns of 20, 38 and 42 yards in the game ... It was the most kickoff return yards by a Razorback since De'Vion Warren's 141 vs. Ole Miss on Oct. 28, 2017 ... Brought in one pass for 32 yards from KJ Jefferson, setting up a touchdown for the Hogs in the fourth guarter against Western Kentucky ... Recorded five receptions for 59 yards vs. WKU, a punt return for 18 yards and two kickoff returns for 29 yards ... Totaled 80 yards on three catches at LSU on Nov. 23, with receptions of 31 and 38 yards in the game ... Finished the year with a catch (six yards) and two kickoff returns (47 yards) against Missouri in Little Rock ... Posted four PFF overall offensive grades of 70.0 or higher, with a best of 77.0 against Colorado State, with his best receiving grade over the year also coming in the contest at 75.8 ... Part of an offense that finished with 4,081 total yards and 28 touchdowns, including 2,315 yards and 14 scores through the air.



HIGH SCHOOL: Four-star prospect by Rivals, 247Sports and ESPN ... Rated as the top player in the state of Arkansas by 247Sports ... Slotted as the No. 11 wide receiver in the nation and is listed at 82nd in the ESPN's Top 300 in this year's recruiting class ... Four-year varsity letterwinner at Warren High School in Warren. Arkansas ... Also lettered in basketball and baseball ... Hauled in eight catches for 244 yards, scoring four times in his senior season ... Went 4 of 7 passing, throwing for 137 yards and three touchdowns, while also returning three punts for 88 yards ... Played on both sides of the ball, tallying 17 tackles with one sack, two forced fumbles and a fumble recovery ... Joins a long list of Razorbacks to come from Warren HS, including December signee Marcus Miller ... Racked up 1.090 receiving vards and 12 touchdowns on 45 catches as a junior for the Lumberjacks in 2017 ... Was also a force in the running attack for Warren HS, rushing for 936 yards on 114 carries, scoring 27 touchdowns en route to 13-2 mark and a berth in the Arkansas 4A state championship game last year ... Closed his high school career with 151 receptions for 3.403 vards and 43 touchdowns ... CHOSE ARKANSAS OVER: Auburn. LSU, Ole Miss, South Carolina, Florida State, Michigan and others.

PERSONAL: Born March 23, 2000 ... Son of Shafreda Strickland.

#### CAREER RUSHING/RECEIVING STATS

			RUS	HING			RECIEVING					
	GP/GS	ATT	YDS	AVG	TD	LNG	REC	YDS	AVG	TD	LNG	
2019	11/9	9	35	3.2	0	11	29	475	16.4	0	38	
2020	9/9	15	75	8.3	0	18	51	820	16.1	7	68	
TOTAL	20/18	24	110	5.5	0	18	80	1295	16.2	7	68	

#### CAREER PUNT RETURNS/KICK RETURN STATS

			KICK RETURNS							
	NO.	YDS	TD	LNG	AVG	NO.	YDS	TD	LNG	AVG
2019	12	130	0	32	10.8	10	226	0	42	22.6
2020	1	4	0	4	4.0	0	0	0	0	0.0
TOTAL	13	134	0	32	10.3	10	226	0	42	22.6



2020 (FRESHMAN): Did not appear in any games and redshirted.

**HIGH SCHOOL:** Three-star prospect by Rivals, 247Sports and ESPN ... Rated as the No. 22 player in the state of Louisiana by Rivals ... Four-year varsity letterwinner at Helen Cox High School in Harvey, Louisiana ... Played linebacker for the Cougars, making the playoffs in two of the last three years of his high school career ... Helped Helen Cox HS to its first playoff victory in over a decade in 2018 ... CHOSE ARKANSAS OVER: Kentucky, LSU, Tennessee, Texas A&M, West Virginia and others.

**PERSONAL:** Kelin Burrle (BURR-lay) ... Son of Lashanona Burrle.



### DB | 6-0 | 199 | Redshirt Sophomore New Orleans, La. (Edna Karr HS)

**SOPHOMORE (2020):** Played in three games ... Saw action on four defensive snaps and five special teams snaps ... Played all four defensive snaps at cornerback in the win over Ole Miss (Oct. 17) ... Played one special teams snap at Florida (Nov. 14) and four against LSU (Nov. 21).

DEVIN

BUSH

**FRESHMAN (2019):** Played in four games of the first five games as a true freshman for the Razorbacks in 2019, missing the season opener ... Appeared in 29 snaps, 10 on defense and 19 on various special teams plays ... Did not record any statistics.

**HIGH SCHOOL:** Four-star prospect by Rivals, 247Sports and ESPN ... Ranked as the No. 16 cornerback in the country by ESPN ... Rated as the 13th overall player in the state of Louisiana according to ESPN and Rivals ... Landed in ESPN's Top 300 at No. 219 in the 2019 recruiting class ... Three-year varsity letterwinner at Edna Karr High School in New Orleans, Louisiana ... Helped Edna Karr to a spotless 15-0 overall record, claiming the 2018 Allstate Sugar Bowl/LHSAA Non-Select Prep Classic Class 4A Championship by a score of 28-20 as the top overall seed on Dec. 8 ... Second-straight 15-win season ... Third consecutive state title, also leading Edna Karr High School to championship victories in 2016 & 2017 ... Posted two interceptions as a junior on the 2017 squad ... CHOSE ARKANSAS OVER: Auburn, Florida, Georgia, Kentucky, LSU, Mississippi State, South Carolina, Tennessee, Clemson, Florida State, Oklahoma and others.

PERSONAL: Born April 12, 2001 ... Son of Brandy and Michael Bush Jr.

#### **CAREER DEFENSIVE STATS**

OANE				~ ~						
	GP/GS	UA	A	TOTAL	TFL	SACK	FF/FR	INT	QBH	PD
2019	4/0	0	0	0	0.0	0.0	0/0	0	0	0
2020	2/0	0	0	0	0.0	0.0	0/0	0	0	0
TOTAL	4/0	0	0	0	0.0	0.0	0/0	0	0	0

g



# **CALVARUSO**

K 6-2 191 Sophomore Jefferson City, Mo. (Helias Catholic HS)

**2020 (FRESHMAN):** Played in all 10 games, serving as the Razorbacks kickoff specialist ... Totaled 48 kickoffs for 3,087 yards (64.3 ypk) with 33 touchbacks and four kickoffs out of bounds ... Made two tackles on kickoffs, both in his first career game against Georgia (Sept. 26) ... According to Pro Football Focus, posted a season kickoff grade of 79.3 and earned a season-best 73.4 game grade against LSU (Nov. 21).

VITO

**HIGH SCHOOL:** Played four years of varsity football for head coach Chris Hentges at Helias High School ... Two-time Missouri Class 4 All-State First Team selection in 2018 and 2019 ... Three-time Missouri Central All-District selection ... Tabbed to the Missouri Central All-District Team at both the kicker and punter positions as a senior ... Named a Kicking World All-American as a junior ... Named Capital City Area Player of the Year by Sports Locker Magazine ... Part of a Helias High School program that gualified for the Missouri Class 4 state playoffs in each of his four seasons ... Rated a five-star kicker, four-star punter and No. 20 overall kicker in the nation by Kohl's Kicking ... Possesses a strong leg and excels at kickoffs ... Competed at the Kicking World National Showcase in Austin, Texas and finished first in the kickoff competition ... Attended the Kohl's 2019 Midwest December Showcase and impressed during the kickoff charting phase

... Connected on 25-of-31 field goal attempts and 122-of-129 extra point attempts during his high school career ... Over his last two high school seasons, 80 percent of kickoffs resulted in touchbacks ... Owns Helias High School records of 11 field goals in a single-season and 25 career field goals ... Converted 11-of-15 field goals attempts and 42-of-43 extra point attempts as a senior ... Averaged 39.4 yards per punt as a senior, registering a long of 67 yards ... Also threw a 20-yard touchdown pass on a botched field goal try ... Drilled a Helias High School record 50-yard field goal in a 27-20 win against Rock Bridge ... Member of a Crusaders squad that finished 9-2 and reached the district semifinal ... As a junior in 2018, totaled 42 touchbacks on 56 kickoffs, made 9-of-11 field goal attempts and drilled 42of-43 extra point attempts ... Reached the district semifinal as a junior ... As a sophomore part of an 8-4 team that qualified for the district championship ... Was also a member of the Helias High School golf team ... CHOSE ARKANSAS OVER: Mississippi State, Army, Iowa State, Memphis, Virginia Tech and others.



DL | 6-3 | 300 | Redshirt Sophomore Mansfield, Texas (Mansfield Legacy HS)

#### 2020 FALL SEC ACADEMIC HONOR ROLL

**REDSHIRT FRESHMAN (2020):** Played in eight games and made one start against LSU (Nov. 21) ... Totaled 11 tackles (four solo) and one pass broken up ... Made two stops in the season opener and broke up a pass against Georgia (Sept. 26) ... Had one tackle at Texas A&M (Oct. 31) ... Totaled a career-high three tackles in the win against Tennessee (Nov. 7) ... Wrapped up one tackle at Florida (Nov. 14) ... Tied career-high with three stops against LSU (Nov. 21) ... Registered one tackle in the season finale against Alabama (Dec. 12) ... According to Pro Football Focus, played in 155 defensive and 10 special teams snaps ... Posted a season-best defensive game grade of 71.1 against Georgia ... Recorded three games with a tackling grade over 70.

FRESHMAN (2019): Did not play during the 2019 season.

TAUREAN

CARTER

HIGH SCHOOL: Three-star prospect by Rivals, 247Sports and ESPN ... Rated as the No. 30 defensive tackle in the country by Rivals ... Ranked No. 51 overall in the state of Texas by 247Sports ... Four-year varsity letterwinner at Mansfield Legacy High School in Mansfield, Texas ... Tallied 28 total tackles, eight for loss with four sacks, 15 guarterback hurries and a forced fumble in 2018 ... Invited to play in the Offense-Defense All-American Bowl on Dec. 31 ... Racked up 63 total tackles, 38 solo, with 14 for loss as a junior in 2017 ... Posted seven sacks with a forced fumble, helping the Broncos to a 10-3 overall record and a berth in the Texas High School Football 5A-II semifinals ... Had 66 tackles, 39 solo, with six for loss, all sacks, and seven QBH as a sophomore on the 11-3 state guarterfinal Mansfield Legacy squad ... CHOSE ARKANSAS OVER: Florida, Michigan State, Oklahoma State, Purdue, TCU, Texas, Texas Tech, Wisconsin and others.

PERSONAL: Taurean Carter (tour-ee-an) ... Born March 5, 2001 ... Son of Chantal Brown and Taurean Carter Sr. ... Has four siblings, Z'Kharyah, Anthony, Don and Natilya.

#### **CAREER DEFENSIVE STATS**

	GP/GS	UA	A	Total	TFL	SACK	FF/FR	INT	QBH	PD
2020	8/1	4	7	11	0.0	0.0	0/0	0	0	1
TOTAL	8/1	4	7	11	0.0	0.0	0/0	0	0	1



#### JALEN CATALON

### DB | 5-10 | 198 | Redshirt Sophomore Mansfield, Texas (Mansfield Legacy HS)

2020 ALL-SEC FIRST TEAM (AP) 2020 ALL-SEC SECOND TEAM (COACHES) 2020 PHIL STEELE THIRD TEAM ALL-AMERICAN 2020 FWAA FRESHMAN ALL-AMERICAN 2020 JIM THORPE AWARD SEMIFINALIST 2020 THE ATHLETIC FRESHMAN ALL-AMERICAN 2020 SEC DEFENSIVE PLAYER OF THE WEEK 2020 JIM THORPE AWARD PLAYER OF THE WEEK 2020 FALL SEC ACADEMIC HONOR ROLL

2020 (REDSHIRT FRESHMAN): Tabbed to the All-SEC First Team by the AP and Second Team by the coaches ... First Razorback defensive back to earn All-SEC honors from the league's coaches since Michael Grant (2007) ... Named a FWAA Freshman All-American, the first Razorback since Dre Greenlaw (2015) ... Garnered Phil Steele Third Team All-American recognition ... Selected to The Athletic's Freshman All-American Team ... Played in all 10 games and started nine at strong safety ... Logged 99 total tackles (51 solo), 2.0 tackles for loss, three interceptions, four passes broken up, one fumble recovery and two forced fumbles ... Led the team in solo tackles, tied for the lead in interceptions and ranked third in total tackles ... Averaged 9.9 tackles per game, ranking tied for the FBS freshman lead and fourth among all SEC defenders ... Only FBS freshman to post 95+ tackles and at least three interceptions during the regular season ... First SEC freshman since Tennessee's Eric Berry (2007) to post at least 86 tackles with three picks ... First SEC freshman since 2012 to record 70+ tackles with three or more interceptions ... Finished third on the team with nine tackles while also forcing a fumble in his first career start against Georgia (Sept. 26) ... Logged 13 tackles in the win at Mississippi State (Oct. 3) ... Led the team making 14 tackles at No. 13 Auburn (Oct. 10) ... Recorded his first career interception, returning it 35 yards for a touchdown, and also registered nine tackles and a forced fumble in the win over Ole Miss (Oct. 17) ... First SEC player to log at least nine tackles with an interception return for a touchdown and a forced fumble since at least 2000 ... Limited to one tackle and left the game after being penalized for targeting at Texas A&M (Oct. 31) ... Named SEC Defensive Player of the Week for his 12 tackles, one interception and one forced fumble in the win over Tennessee (Nov. 7) ... Also named Jim Thorpe Award Player of the Week for his performance against Tennessee ... Made 12 tackles and recorded an interception for the second straight game and broke up a career-high two passes at No. 6 Florida (Nov. 14) ... Became the first Razorback to intercept a pass in back-to-back games since at least 1997 ... Made a career-high 16 tackles against LSU (Nov. 21), recording his third straight 10+ tackle game (Tennessee, Florida, LSU) ... Posted three tackles against Missouri (Dec. 5) ... Recorded his sixth 10+ tackle game of the season, making 10 stops against No. 1 Alabama (Dec. 12) ... Totaled five games of 12 or more tackles, ranking second nationally behind teammate Grant Morgan ... According to Pro Football Focus, saw action in 712 defensive and 92 special teams snaps ... Turned in a season defensive grade of 79.4 and an 80.7 coverage grade.

**2019 (FRESHMAN):** Played in four games as a true freshman for the Razorbacks in 2019 ... Appeared in games against Ole Miss (Sept. 7), San Jose State (Sept. 21), Kentucky (Oct. 12) and Western Kentucky (Nov. 9) ... Saw action on 33 defensive snaps and 14 special teams plays over the course of the season, with a majority of time on defense against WKU in the home finale ... Tallied 29 snaps against the Hilltoppers, 10 in coverage, recording six tackles, three solo, with a PBU and a forced fumble ... Finished the year with an overall defensive grade of 85.3 from Pro Football Focus, with a mark of 75.5 in coverage.

HIGH SCHOOL: Four-star prospect by Rivals, 247Sports and ESPN ... Ranked No. 20 in the nation at the safety position by Rivals ... Rated 29th overall in

the state of Texas according to 247Sports ... Four-year varsity letterwinner at Mansfield Legacy High School in Mansfield, Texas ... Also lettered in basketball and baseball ... Played in one game as a senior before an injury forced him to miss the rest of the season ... A key member on both sides of the ball for the Broncos in 2017, starting at safety and guarterback for Legacy HS as a junior ... Racked up 101 tackles, including 70 solo, with six for loss ... Also had three interceptions, six forced fumbles and six fumble recoveries on the defensive side of the field ... Passed the 1,000-yard threshold both through the air and on the ground at the helm of the Bronco offense, throwing for 1,122 yards and 15 touchdowns while rushing for 1,064 yards and 13 scores ... Led Legacy to the 2017 Texas High School Football Class 5A-II state semifinals and a 12-3 overall record ... Earned four 2017 Defensive Player of the Year honors from SportsDay, The Fort Worth Star Telegram, Associated Press and District 10-5A ... Credited with 183 total tackles, 139 solo, as a sophomore in 2016, posting seven for loss with nine interceptions, three forced fumbles and one fumble recovery ... Joins Mansfield Legacy teammates Taurean Carter and Enoch Jackson Jr., who signed with the Razorbacks in December ... CHOSE ARKANSAS OVER: Alabama, Florida, Missouri, Oklahoma, Ohio State, TCU, Texas, Texas Tech, Wisconsin and others.

**PERSONAL:** Born March 15, 2001 ... Son of Phyllis and Sherman Catalon ... Brother Kendall Catalon is a wide receiver for the Razorbacks.

#### **CAREER DEFENSIVE STATS**

2019	<b>GP/GS</b> 4/0	UA	<b>A</b>	Total	TFL	SACK	<b>FF/FR</b> 1/0	INT	QBH	<b>PD</b>
2019	10/9	5 51		6 99	0.0 2.0	0.0 0.0	2/1	3	0	7
TOTAL	14/9	54	51	105	2.0	0.0	3/1	3	0	8



#### 2020 FALL SEC ACADEMIC HONOR ROLL

2020 (REDSHIRT JUNIOR): Did not see game action.

**2019 (REDSHIRT SOPHOMORE):** Sat out due to transfer rules.

**PRIOR TO ARKANSAS:** Played two seasons at Southern University in Baton Rouge, Louisiana as a wide receiver ... Leading receiver for the Jaguars last season as a sophomore, racking up 28 catches for 275 yards and three touchdowns ... Also had eight rushes for 69 yards and three scores on the ground ... Posted 56 catches for 758 yards and seven touchdowns over his two-year stint with Southern ... Spent his high school career at Mansfield Legacy HS in Mansfield, Texas, as a quarterback ... Passed for 3,801 yards and 64 touchdowns during his prep career, to go with 2,349 rushing yards and 24 rushing TDs before transitioning to receiver in college ... Son of Phyllis and Sherman Catalon ... Brother Jalen plays safety for the Razorbacks.





#### 2020 FALL SEC ACADEMIC HONOR ROLL

**2020 (REDSHIRT FRESHMAN):** Played in seven games, registering one tackle ... Saw action in two games on defense against Florida (Nov. 14) and Missouri (Dec. 5) ... Recorded only tackle of the season against Florida ... Played a season-high 36 defensive snaps against Missouri ... According to Pro Football Focus, played 39 defensive and 49 special teams snaps ... Posted a 61.3 season defensive grade.

**2019 (FRESHMAN):** Played in two games for the Razorbacks in 2019, seeing time against Mississippi State (Nov. 2) and Western Kentucky (Nov. 9) ... Totaled 38 plays as a freshman, seeing 21 lined up defensively and 17 on Arkansas' various special teams units, according to Pro Football Focus ... Recorded two tackles, with a solo stop against the Bulldogs.

**HIGH SCHOOL:** Three-star prospect by Rivals, 247Sports and ESPN ... No. 7 overall recruit in the state of Arkansas by Rivals and ESPN ... Four-year varsity football letterwinner at Rison High School in Rison, Arkansas ... Also lettered in basketball, baseball and track & field ... Played on both sides of the ball as a defensive back and running back ... Recorded 46 tackles, one for loss, along with six pass breakups ... Rushed for 939 yards on 91 carries, scoring 11 touchdowns on the ground and two via TD receptions ... Helped the Wildcats to a 14-1 overall record, with the only loss of the season coming in the Arkansas state 3A semifinal on Dec. 1 ... Totaled 29 tackles and two interceptions as a junior, while rushing for 998 yards and 14 touchdowns and hauling in 13 passes for 201 yards and two touchdowns through the air ... CHOSE ARKANSAS OVER: Memphis and others.

**PERSONAL:** Born Sept. 25, 2000 ... Son of Pamela and Johnny Chavis ... Has one sibling, Aaliyah.

#### **CAREER DEFENSIVE STATS**

	GP/GS	UA	A	Total	TFL	SACK	FF/FR	INT	QBH	PD
2019	2/0	1	1	2	0.0	0.0	0/0	0	0	0
2020	7/0	1	0	1	0.0	0.0	0/0	0	0	0
TOTAL	9/0	2	1	3	0.0	0.0	0/0	0	0	0



#### 2020 SEC FRESHMAN OF THE WEEK 2020 JIM THORPE AWARD PLAYER OF THE WEEK 2020 FALL SEC ACADEMIC HONOR ROLL

**2020:** (**REDSHIRT FRESHMAN**): Played in eight games and made seven starts at cornerback as a walk-on ... Team's fifth-leading tackler, posting 47 stops (32 solo) and tied for the team lead making three interceptions ... Tied for fifth on the team breaking up three passes ... Saw his first collegiate action in the win at Mississippi State (Oct. 3), playing 49 snaps and making two tackles ... Earned his first career start the following week at Auburn (Oct. 10), making seven tackles, all solo, with a pass broken up ... Turned in a career performance against Ole Miss (Oct. 17), registering five tackles and three interceptions in the win ... He

tied the school record for second-most picks in a single-game and tied for third in the SEC record book ... First freshman in Arkansas history to intercept three passes in the same game and first SEC freshman since Mississippi State's Darren Williams in 2003 against Troy ... Earned SEC co-Freshman of the Week, Jim Thorpe Award Player of the Week and PFF College MVP for his performance against the Rebels ... Registered nine tackles at Texas A&M (Oct. 31), wrapping up seven solo stops ... Broke up his second pass of the year and made three tackles in the win over Tennessee (Nov. 7) ... Logged seven tackles at Florida (Nov. 14) ... Totaled first double-digit tackle game, making a career-high 10 stops with his first career tackle for loss at Missouri (Dec. 5) ... Did not play in the season finale against Alabama (Dec. 12) ... During the season, head coach Sam Pittman announced on SEC Network that Clark will receive a scholarship in January ... According to Pro Football Focus, saw action in 592 defensive and 53 special teams snaps ... Recorded a season-high defensive grade of 81.7 against Ole Miss.

**2019 (FRESHMAN):** Did not play during the 2019 season.

**HIGH SCHOOL:** Four-year letterwinner at Highland Park High School in Dallas, Texas, winning three 5A state championships ... first team all-state selection as a senior and first team all-district all-district as a senior and junior ... 31-1 as a varsity starter for his career, losing only his first start ... Tabbed academic all-state in 2015 and 2016 ... Team Captain as a senior for the Scots, helping the team to a spotless 16-0 record and the program's third consecutive 5A State Championship ... Finished the year with 40 tackles, 31 solo, three for loss and nine interceptions ... Earned Dave Campbell's Texas Football Player to Watch and Dallas Morning News Player of the Week in senior season ... Posted 55 total stops as a junior in 2017, with 46 unassisted, along with 14 passes defended, two interceptions, two fumbles recovered and a fumble forced, pushing Highland Park to a 15-1 overall mark ... Also lettered in basketball as a junior and senior ... Competed in football, basketball and track and field.

**PERSONAL:** Son of Travis and Jennifer Clark, both graduates of the University of Arkansas ... Dad Travis works for the Dallas Cowboys as Senior Director of Suites & Events ... Grandfather, Ronnie Clark, is in the Arkansas High School Coaches Association Hall of Fame after a 27-year tenure as head football coach of Berryville.

#### **CAREER DEFENSIVE STATS**

CANELI			L 31							
	GP/GS	UA	A	Total	TFL	SACK	FF/FR	INT	QBH	PD
2020	8/7	32	15	47	1.0	0.0	0/0	3	0	6
TOTAL	8/7	32	15	47	1.0	0.0	0/0	3	0	6





# CLARY

TY

66

### OL | 6-4 | 315 | Senior Fayetteville, Ark. (Fayetteville HS)

**2020 (SENIOR):** Played in the season's last eight games and started the last seven, making five starts at right guard and two at center ... Made his season debut at Auburn (Oct. 10) seeing action on 57 snaps at right guard ... Earned first start of the year at right guard in the win over Ole Miss (Oct. 17), recording a season-high 82.2 run blocking grade ... Started for the first time at center against Texas A&M (Oct. 31), playing 15 snaps before playing 29 snaps at right guard ... Started the next four games at right guard before starting the season finale at center against Alabama (Dec. 12) ... Penalized two times, the fewest among Razorback offensive lineman that played at least 400 snaps ... According to Pro Football Focus, saw action in 461 offensive snaps - 384 at right guard and 76 at center - and 29 special teams snaps ... Posted a team-high 74.7 run blocking grade.

**2019 (JUNIOR):** Started all 12 games at center for the Razorbacks in 2019, appearing in 767 total plays, the most of any Arkansas player ... Played every offensive snap in five of the first six games, missing one in weeks three & eight, as well as the season finale against Missouri ... Did not allow a sack in 443 pass protection plays, with only two quarterback hits in 2019 ... Posted PFF grades of over 76.0 in pass blocking in five games, including three of the first four, hitting a high of 80.5 against Portland State on Aug. 30 ... Put together his top overall offensive grade from the outlet with a 77.3 against Colorado State on Sept. 14 ... Blocked for an offense that scored 28 times and racked up 4,081 total yards, including 2,315 passing yards, 1,766 rushing yards and 14 touchdowns both through the air and on the ground.

**2018 (SOPHOMORE):** Played in all 12 games for the Razorbacks in 2018, starting each of the last 11 contests on the offensive line ... Appeared in the season opener, but started at left guard against Colorado State and North Texas before finishing out the year as the team's center ... Totaled 674 snaps on the line, with 366 coming in pass protection, according to Pro Football Focus ... Finished fourth on the team in total snaps played, with games over 70 on five different occasions, putting up season-highs of 74 at Auburn (Sept. 22) and at home against Alabama (Oct. 6) ... Began the year with an 84.7 offensive grade from PFF, including an 83.3 mark in run blocking ... Racked up grades over 80.0 in pass protection twice, grading out at 84.6 against Ole Miss in Little Rock (Oct. 13) and a season-best 86.8 at Mississippi State (Nov. 17) ... Almost tripled his time spent on the field from his freshman year, where he played just 230 snaps on the offensive line ... Helped the Arkansas offense to 4,028 yards of total offense and 28 touchdowns, with 2,307 yards and 17 scores coming through the air.

**2017 (FRESHMAN):** Played in seven games overall, including starts in the first four at right guard ... Saw action in 230 snaps, including 115 in pass protection ... Earned a 77.6 overall grade from Pro Football Focus ... Did not allow a sack on the year ... Allowed only two quarterback hits and five quarterback hurries ... Committed only one penalty ... Credited with a 79.9 run-blocking grade by PFF ... Became the first true freshman offensive lineman to start a season opener since Mitch Smothers, who started at left tackle in 2011 ... vs. Florida A&M (Aug. 31): Started at right guard and allowed zero pressures on 24 pass-blocking attempts in his debut ... Earned a season-high 87.4 game grade by PFF ... vs. No. 23 TCU (Sept. 9): Posted his best pass-blocking grade of the year (82.3) by PFF in his second career start at right guard ... Totaled 58 snaps, including 34 in pass protection ... Allowed only one pressure.

**HIGH SCHOOL:** A three-star recruit according to 247Sports ... Rated the No. 15 offensive guard in the state of Arkansas ... A three-year varsity letter winner and two-year starter who helped Fayetteville High School become one of state's top offenses ... Helped Fayetteville High School to two-consecutive Class 7A state titles his junior and senior years ... Served as a team captain in 2016 ... Tabbed

the Class 7A All-State Outstanding Offensive Lineman ... Named to the Arkansas Democrat-Gazette All-Arkansas Preps first team ... Earned Class 7A-West All-Conference honors in both 2015 and 2016 ... Named to the KURM Radio 2016 Dream Team ... Coached by Bill Blankenship ... Member of USA Football's International Federation of American Football (IFAF) Under-19 World Championships team in China ... Member of the track and field team ... Chose Arkansas over Cincinnati, Kansas, Tulsa, Air Force, Arkansas State and others.

**PERSONAL:** Born on May 7, 1999 ... Son of Jennifer and Josh Clary ... Has one sister, Emma ... Mother, Jennifer, was a member of the swim team at John Brown University from 1995-96 ... Father, Josh, played soccer at John Brown University from 1992-96 and went on to earn his master's degree at the University of Arkansas in 2000 ... Grandfather, Larry Clary, played cornerback at Arkansas A&M from 1966-70 ... Aunt, Sarah Clary Rogers, played soccer at University of the Ozarks from 1996-2000 ... Undecided on a major.





SHANE CLENIN

OL | 6-6 | 320 | Redshirt Senior Festus, Mo. (Jefferson HS)

# 2017 FALL SEC ACADEMIC HONOR ROLL 2020 FALL SEC ACADEMIC HONOR ROLL

**2020 (REDSHIRT JUNIOR):** Played in seven games, seeing almost all of his action on special teams ... According to Pro Football Focus, saw action in 42 special teams snaps, all coming on the field goal unit, and 4 offensive snaps ... Played in a season-high seven special teams snaps at Texas A&M (Oct. 31) ... Totaled a season-high three offensive snaps in the season opener against Georgia (Sept. 26).

**2019** (**REDSHIRT SOPHOMORE**): Played in 11 games for the Razorbacks in 2019, starting once at left guard against Mississippi State on Nov. 2 ... Totaled 149 plays, 104 on the offensive line, also entering for field goal/extra point opportunities, according to Pro Football Focus ... Did not allow a sack in 55 pass blocking plays, posting his top pass protection grade from PFF at 79.2 against Alabama on Nov. 26 ... Blocked for an offense that scored 28 times and racked up 4,081 total yards, including 2,315 passing yards, 1,766 rushing yards and 14 touchdowns both through the air and on the ground.

**2018 (REDSHIRT FRESHMAN):** Played in seven games as a redshirt freshman for the Razorbacks in 2018, starting the season opener at left tackle ... Appeared in each of the last five games, while also entering in the matchup with Texas A&M in Arlington on Sept. 29 ... Totaled 61 snaps according to Pro Football Focus, including a season-high 50 against Eastern Illinois ... Graded out at 69.9 overall in the contest against the Panthers, putting up a season-high 72.9 in pass protection in week one ... Helped the Arkansas offense to 4,028 yards of total offense and 28 touchdowns, with 2,307 yards and 17 scores coming through the air.

2017 (FRESHMAN): Redshirted during his first year on campus.

HIGH SCHOOL: Enrolled in January 2017 and participated in spring practice ... Consensus three-star prospect by ESPN, Rivals, Scout and 247Sports ... Rated the No. 1 offensive tackle in the state of Missouri by Scout ... Tabbed the No. 6 player in the state by ESPN and No. 8 by both 247Sports and Rivals ... Ranked the No. 59 player at his position in the class according to Scout, No. 68 by ESPN and No. 92 by 247Sports ... Coached by Alex Rouggly ... The first-ever Division I signee from Jefferson High School ... Led an offensive line that blocked for a rushing attack that totaled 3,700 yards in two years ... Named to the all-conference first team and all-district second team as an offensive tackle in 2016 ... Also earned a spot on the all-region first team as both an offensive and defensive tackle ... Earned academic all-state honors for three straight years ... Played in the Offense-Defense All-American Bowl Week in Atlanta on Dec. 29 ... Helped the Blue Jays to a 6-4 record with a 4-2 mark in district play in 2016 ... Racked up 60 pancake blocks ... Paved the way for the offense to average 381 yards rushing per game ... Recorded 33 total tackles, including four tackles for loss ... Picked up all-conference, all-region, all-district and all-state honors as both an offensive and defensive tackle during his junior season in 2015 ... Helped Jefferson High School to a Class 2 District runner-up finish ... Earned all-conference and all-district status as a sophomore defensive lineman in 2014 ... Three-year member of the track team and one-year member of the basketball team ... Picked Arkansas over scholarship offers from Indiana, Northwestern, Iowa State, New Mexico, Colorado State and others.

**PERSONAL:** Born on March 26, 1999 ... Son of Chris and Darla Clenin ... Father, Chris, played football at Southeast Missouri State from 1985-88 ... Has an older brother, Stefan ... Engineering major.



WR | 5-9 | 175 | Redshirt Freshman Aurora, III. (Waubonsie Valley HS) 85

**2020 (FRESHMAN):** Did not play in any games and redshirted.

HARPER

COLE

**HIGH SCHOOL:** Three-year varsity letterwinner at Waubonsie Valley High School in Aurora, Illinois, for coach Paul Murphy ... Helped the Warriors to a 7-4 record in 2018 and a second-round berth in the Illinois High School Playoffs ... Defeated Bolingbrook in the opening round of the state tournament, 38-21, before falling to Maine South to end his senior season ... It was the highest win total for Waubonsie Valley since 2015.



2020 (FRESHMAN): Did not see any action and redshirted in 2020.



**2020 (REDSHIRT FRESHMAN):** Did not play in his first year with the football program.

**FRESHMAN (2019):** Redshirted his first year on campus as part of the track & field program.

**HIGH SCHOOL:** Letter Winner for coach Drew Yoakum at Fayetteville High School... Competed in the 100-meters, 200-meters, and relays.

**PERSONAL:** Born January 18, 1999... Son of Michael and Regina Conley... Has three siblings, Michael, Jordan, Sydney... Father Michael, is one of the most decorated athletes in Arkansas track & field program history... Majoring in Business Management.



## CRAWFORD WR | 5-10 | 175 | Redshirt Junior Rockdale, Texas (Rockdale HS/<u>Oklahoma)</u>

**2020 (REDSHIRT SOPHOMORE):** Did not appear in any games in 2020.

JAQUAYLN

**AT OKLAHOMA:** As redshirt freshman in 2019 played in one game against South Dakota (Sept. 7) but did not record any statistics ... Redshirted in 2018 with lone action coming against Kansas (Nov. 17).

**HIGH SCHOOL:** A four-star recruit by 247Sports, ESPN and Rivals ... Rated No. 146 nationally by ESPN and No. 179 by 247Sports ... Rated as the country's No. 8 athlete by 247Sports, No. 13 by ESPN and No. 22 by Rivals ... Touted as the No. 17 prospect in the state of Texas by 247Sports, No. 21 by ESPN and No. 39 by Rivals ... Recorded over 150 receptions, 2,500 receiving yards and 33 receiving touchdowns, rushed for more than 1,200 yards and 18 TDs and tallied over 500 return yards during his high school career ... Also held offers from Auburn, Georgia, Notre Dame and others.

**PERSONAL:** First name pronounced juh-KWAY-lin.



**PRIOR TO ARKANSAS:** Played his first season at Charlotte, playing in six games and started three on the 49ers the offensive line ... Saw all of his action at right tackle, playing 151 snaps, according to Pro Football Focus ... Did not allow a sack on 55 pass blocking plays ... Turned in a season-high pass blocking grade of 76.5 against Duke.

**HIGH SCHOOL:** Four-star prospect by ESPN.com, 247Sports and Rivals.com ... Had a reported 19 Power 5 scholarship offers ... 247Sports ranks him as the 19th-best offensive tackle in the country ... Carthage went 16-0 and won the 4A D1 state championship with a 42-28 victory over La Vega in his senior season ... In his junior year, the Bulldogs were 14-1 and won their region in the state playoffs to reach the state's 4A D1 semifinals.

**PERSONAL:** Born March 19, 2001 ... Parents are Lakeshia Watts and Derrick Jones ... Has a sister, Aaliyah Fagan ... Enjoys music and watching Hulu.



MYRON CUNNINGHAM

# 76

OL | 6-6 | 330 | Redshirt Senior Warren, Ohio (Iowa Central CC)

**2020 (SENIOR):** Anchored the offensive line at left tackle, starting all 10 games, one of two Razorback offensive lineman to do so (Brady Latham) ... Collected 705 snaps on the Hogs' offensive line, playing every offensive snap of the 2020 season at left tackle, and also played 42 snaps on Arkansas' field goal unit ... Logged the most snaps of any Razorback ... Posted best blocking grade in Arkansas' win at Mississippi State (Oct. 3) with an 81.3 grade according to Pro Football Focus, including a season-best run grade of 78.1 ... Recorded season-best 88.1 pass blocking grade at Missouri (Dec. 5) ... Overall, produced four games of passing grades of 80+ ... Allowed only two sacks and was flagged four times during the season.

**2019 (JUNIOR):** Started in 10 of 11 games played, missing only one game in his first year with the Razorbacks in 2019 ... Totaled 705 plays, with 690 on the offensive line, as well as 15 on field goal/extra point opportunities, according to Pro Football Focus ... Played every offensive snap in eight games ... Allowed just one sack in 383 pass blocking plays ... Posted his best pass protection grade from PFF at Alabama on Oct. 29 with a mark of 87.8 ... Blocked for an offense that scored 28 times and racked up 4,081 total yards, including 2,315 passing yards, 1,766 rushing yards and 14 touchdowns both through the air and on the ground.

**PRIOR TO ARKANSAS:** Three-star prospect by Rivals and 247Sports ... Rated as the No. 6 offensive tackle in the country by ESPN ... Ranked fifth overall in the state of Ohio among the junior college rankings by 247Sports ... Spent last season at Iowa Central Community College in Fort Dodge, Iowa, as a redshirt sophomore ... Started in all 12 games in 2018, helping Iowa Central to an 8-4 record behind 397 total points and 33.1 points per game ... Propelled the Tritons to 4,670 yards of total offense, averaging 389.2 per contest, with 2,884 passing yards and 46 total touchdowns ... Helped the Tritons defeat Monroe College, 34-20, in the Graphic Edge Bowl on Dec. 2 ... First Team NJCAA All-American ... Began his collegiate career at Western Illinois, but did not make an appearance for the Leathernecks ... Played high school football at Warren G. Harding HS in Warren, Ohio ... CHOSE ARKANSAS OVER: Kentucky, Mississippi State, Missouri, Oklahoma, Arizona, Nebraska, Pittsburgh, Texas and others.

PERSONAL: Born Oct. 21, 1997 ... Son of Mary and Myron Cunningham Sr.





2020 (FRESHMAN): Did not see game action and redshirted.

**HIGH SCHOOL:** Three-star prospect by Rivals, 247Sports and ESPN ... Rated as the No. 10 player in the state of Tennessee by ESPN ... Four-year varsity letterwinner at White Station High School in Memphis, Tennessee ... Helped the Spartans to a 7-5 overall record as a senior and a second round berth in the Class 6A-I Tennessee state playoffs ... Was a member of three state playoff teams, including the 2017 squad that made it to the third round of the postseason tournament ... CHOSE ARKANSAS OVER: Auburn, Kentucky, Ole Miss, Mississippi State, Missouri, South Carolina, Tennessee, Vanderbilt, Louisville, Michigan, Nebraska and others.

**PERSONAL:** Ray Curry ... Born April 9, 2002 ... Son of Alicia and Ray Curry Sr. ... Brother of Arayvia.



**2020 (REDSHIRT JUNIOR):** Played in the season opener against Georgia (Sept. 26), and missed the remainder of the year due to injury ... According to Pro Football Focus, played 12 special teams snaps against the Bulldogs.

**AT OKLAHOMA:** Played in all 14 games, primarily on special teams in 2019 making three solo tackles... tallied first two career tackles against South Dakota (9/7)... was credited with a stop against Texas Tech (9/28)... played in all 14 games, primarily on special teams in 2018 but did not record any stats... redshirted in 2017 High School: Early enrollee at Oklahoma... ranked as a four-star recruit by 247Sports, ESPN, Rivals and Scout ... ranked as the No. 82 player in the country by Scout, No. 118 by 247Sports, No. 194 by ESPN and No. 215 by Rivals... touted as the No. 2 inside linebacker in the nation by Scout, No. 4 by 247Sports and No. 6 by ESPN and Rivals... rated as the top player in the state of Oklahoma by 247Sports and No. 2 by ESPN and Rivals... U.S. Army All-American... invited to the finals of The Opening... made 143 tackles with four sacks and two interceptions as a senior and was named first-team all-state by The Oklahoman... helped lead Collinsville to the state championship game as a junior... chose Oklahoma over Alabama, Clemson and Florida State, among others.



2020 FALL SEC ACADEMIC HONOR ROLL

**2020 (REDSHIRT SENIOR):** Played in five games, seeing action primarily on special teams ... Totaled two tackles (one solo) ... Recovered a crucial fumble on a muffed punt in the fourth quarter of the win at Mississippi State

(Oct. 3) ... Saw action in a season-high four defensive snaps against Missouri (Dec.
 5) ... Tallied both tackles of the year in the season finale against Alabama (Dec. 12)
 ... According to Pro Football Focus, played 60 special teams and 6 defensive snaps
 ... Posted a season-best special teams grade of 67.3 against Mississippi State.

**2019 (REDSHIRT JUNIOR):** Played in 11 of 12 games for the Razorbacks in 2019, seeing most of his time on special teams ... Totaled 216 plays, 33 on defense, according to Pro Football Focus ... Recorded five tackles, all solo, with two for loss ... Posted tackles in four games, with stops against Colorado State (Sept. 14), Auburn (Oct. 19), Alabama (Oct. 26) and Missouri (Nov. 29), with two in the finale against the Tigers in Little Rock ... Tallied TFLs against the Crimson Tide and Missouri.

**2018 (REDSHIRT SOPHOMORE):** Played in all 12 games for the Razorbacks in 2018, primarily on special teams ... Totaled 161 snaps over the course of his sophomore campaign, according to Pro Football Focus ... Recorded five tackles, one solo and 0.5 for loss, with the latter coming in the season opener against Eastern Illinois ... Posted two tackles in that contest vs. the Panthers, then followed it up with another two-tackle performance on the road at Colorado State on Sept. 8 ... Notched his final stop of the season in week three against North Texas ... Earned his best special teams grades from PFF in the first game of the year with a mark of 77.1, as two of his tackles came on the specialist units ... Part of a defensive crew that racked up 882 total tackles over the course of the 2018 campaign.

**2017 (REDSHIRT FRESHMAN):** Played in nine games, primarily on special teams ... Recorded six tackles – five on special teams and one on defense – in late-game action in the season opener against Florida A&M (Aug. 31).

**2016 (FRESHMAN):** Redshirted during initial year with the program.

**HIGH SCHOOL:** A consensus three-star by ESPN, Rivals, Scout and 247Sports ... Ranked as a top 75 safety in the class by ESPN, 247Sports and Scout with a best of No. 49 by ESPN ... Tabbed the No. 113 player in the state of Florida by ESPN ... Listed as the No. 115 player in the state by 247Sports ... Three-star ESPN ranking came with a grade of 77 ... Named Daily Commercial All-Area Defensive Player of the Year ... Earned Class 7A Associated Press All-State third team honors ... Finished senior year with 115 total tackles, including 13 for loss, three pass breakups and one interception ... Helped lead Lake Minneola and head coach Walter Banks to a 6-4 record ... As a junior, had 73 tackles, including 10 for loss, one sack and one interception in only eight games ... Tallied 64 total tackles, including one for loss, one sack and seven interceptions as a sophomore ... Has a 34-inch vertical jump ... Also played basketball ... Chose Arkansas over South Carolina, Missouri, Louisville, North Carolina State, South Florida and Indiana.

**PERSONAL:** Born on Dec. 5, 1997 ... Son of Dwayne Edwards and Lisa Jordan ... Recreation and sport management major.

#### **CAREER DEFENSIVE STATS**

	GP/GS	UA	A	Total	TFL	SACK	FF/FR	INT	QBH	PD
2017	9/0	3	3	6	0.0	0.0	0/0	0	0	0
2018	12/0	1	4	5	0.5	0.0	0/0	0	0	0
2019	11/0	5	0	5	2.0	0.0	0/0	0	0	0
2020	5/0	1	1	2	0.0	0.0	0/1	0	0	0
TOTAL	37/0	10	8	18	2.5	0.0	0/1	0	0	0



#### 2020 SEC CO-DEFENSIVE PLAYER OF THE WEEK

2020 (JUNIOR): Played all 10 games and started the final eight of the year at boundary safety ... Finished fourth on the team in tackles, making 60 total stops (18 solo) with 3.0 tackles for loss, 1.0 sack, two interceptions, three passes broken up, one fumble recovery and one forced fumble ... Named SEC co-Defensive Player of the Week alongside teammate Bumper Pool for his two interception game in Arkansas' win at Mississippi State (Oct. 3) ... Also had 0.5 tackles for loss against the Bulldogs and two total tackles ... His two interceptions against Mississippi State set career-high and the first two interception game with at least 0.5 tackles for loss by a Razorback since Michael Grant in 2006 against Louisiana-Monroe ... First Hog to pick off two passes in a game since Dre Greenlaw in 2018 against Texas A&M ... Posted five tackles at Auburn (Oct. 10) ... Recorded only doubledigit tackle performance of the year with a season-high 10 takedowns in the win over Ole Miss (Oct. 17) ... Wrapped up four tackles with his first pass broken up of the year at Texas A&M (Oct. 31) ... Registered first career sack in the win over Tennessee (Nov. 7) and made eight tackles ... Made nine tackles, his second-most on the year, with 0.5 tackles for loss at Florida (Nov. 14) ... Forced his first career fumble and made eight stops against LSU (Nov. 21) ... Tied a career-high with two passes broken up and made a season-high four solo tackles with five total stops at Missouri (Dec. 5) ... Recorded a fumble recovery and six tackles in the season finale against Alabama (Dec. 12) ... Registered two or more tackles in all 10 games ... According to Pro Football Focus, saw action in 633 defensive snaps, tied for the fourth-most on the team and posted a defensive grade of 64.0 ... Posted a singlegame defensive grade high of 74.9 at Mississippi State.

2019 (SOPHOMORE): Started all 12 games for the Razorbacks in 2019 at free safety ... Participated in 853 plays as a sophomore at Arkansas, according to Pro Football Focus, seeing time in both defensive coverages and special teams units ... Finished third on the team in total tackles with 87, including 44 solo stops ... Recorded an interception, recovered a fumble, broke up four passes, credited with a quarterback hurry and earned one tackle for loss ... Hauled in his first interception of his career to seal Arkansas' 20-13 win over Portland State in the season opener on Aug. 30 ... Tallied seven tackles, six solo, at Ole Miss on Sept. 7, for a then-career-high total ... Recovered a fumble in the third quarter against the Rebels ... Posted six stops in two of the next three games, doing so against Colorado State (Sept. 14) and Texas A&M (Sept. 28) ... Put together his first doubledigit tackle performance, notching 11 at Kentucky on Oct. 12 with eight solo tackles ... After eight stops against Auburn (Oct. 19), set another personal-best at Alabama (Oct. 26) with 13 tackles, including a career-high nine solo stops ... Finished the year with eight performances of at least five tackles, with nine against Mississippi State (Nov. 2), wrapping up the season finale with 12 total stops ... All three of his double-digit tackle games came against SEC opponents ... Posted PFF grades over 84.0 in three games, including a mark of 89.3 against Alabama.

**2018 (FRESHMAN):** Played in nine games for the Razorbacks in 2018, starting in the season finale at Missouri in the free safety slot ... Totaled 192 snaps played over the course of his freshman campaign, with 141 coming on defense and 51 on special teams, according to Pro Football Focus ... Recorded 11 total tackles, six solo ... Opened the season with two stops against Eastern Illinois (Sept. 1), then had one against North Texas (Sept. 15) and Tulsa (Oct. 20) before a season-high of four at Mississippi State (Nov. 17) and three to end the year at Missouri (Nov. 23) ... Posted his best overall defensive grade of the year against Eastern Illinois with a mark of 78.9 ... Had his top coverage grade come in that contest vs. the Panthers at 82.5 (PFF) ... Put together his top tackling mark at Mississippi State at 78.9, while earning his top run defense grade at 72.6 the following week at Missouri ... Part of a defensive crew that racked up 882 total tackles over the course of the 2018 campaign.

**HIGH SCHOOL:** Consensus three-star recruit by 247Sports, ESPN and Rivals ... Listed as the No. 548 ranked overall player in the nation, No. 21 ranked player in Louisiana and No. 43 safety according to 247Sports ... Considered the No. 18 player in Louisiana and No. 33 safety by Rivals ... Named to the 2017 LSWA AllState Class 4A Football Team as a senior ... Had 68 tackles, five interceptions, six forced fumbles, four fumble recoveries and 15 pass breakups ... As a junior, had 59 tackles, six interceptions, four forced fumbles, two fumble recoveries and scored five touchdowns in 2016 as a tremendous weapon in the kick return game as well ... Coached by Wayne Reese ... Chose Arkansas over Alabama, Auburn, Texas A&M, LSU, Tennessee, Mississippi State, Ole Miss, Vanderbilt, Texas, Florida State, Michigan, TCU, Baylor, Oregon, Virginia Tech, Arizona and others.

	GP/GS	UA	A	TOTAL	TFL	SACK	FF/FR	INT	QBH	PD
2018	9/1	6	5	11	0.0	0.0	0/0	0	0	0
2019	12/12	44	43	87	1.0	0.0	1/0	1	1	5
2020	10/8	18	42	60	3.0	1.0	1/1	2	0	5
TOTAL	31/21	68	90	158	4.0	1.0	2/1	3	1	10



5



#### DORIAN GERALD

#### DL | 6-3 | 255 | Redshirt Senior Florence, S.C. (College of the Canyons [Calif.])

**2020 (REDSHIRT SENIOR):** Played in six games and made one start ... Logged five tackles with 1.5 tackles for loss, 1.5 sacks and one quarterback hurry ... Made his only start of the season at defensive end while recording a season-high four tackles with 1.5 tackles for loss and 1.5 sacks in the season opener against Georgia (Sept. 26) ... Wrapped up Georgia QB D'Wan Mathis for a loss of 17 yards, his first career sack as a Razorback ... Combined with teammate Bumper Pool for halfa-sack, taking down Georgia QB Stetson Bennett for a loss of six yards ... Missed time with a leg injury sustained against Georgia ... Recorded a quarterback hurry against Florida (Nov. 14) ... According to Pro Football Focus, played 102 defensive and 10 special teams snaps ... Posted a season single-game high 66.8 defensive grade against Georgia.

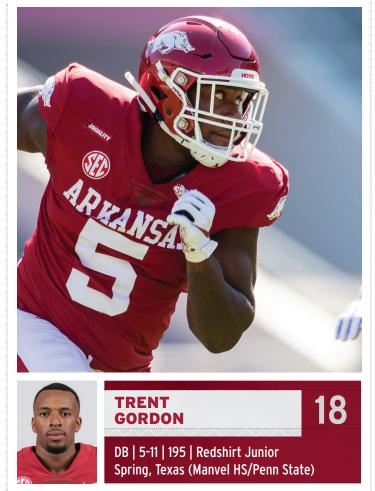
**2019 (REDSHIRT JUNIOR):** Played in the opening contest against Portland State, appearing in 20 snaps ... Had one tackle in the game against the Vikings and one pass breakup ... Suffered a season-ending injury during the contest and redshirted the remainder of the season.

**2018 (JUNIOR):** Played in eight games during his first season with the Razorbacks, starting the final two road matchups at defensive end ... Totaled 275 snaps of the course of the year, according to Pro Football Focus, with 245 coming on the D-line ... Racked up 21 tackles, eight solo, with 2.5 TFL for 13 yards ... Also broke up two passes and was credited with two quarterback hurries ... Opened the season with two tackles against Eastern Illinois (Sept. 1) ... Recorded multi-tackle performances in each of the last five games of the year, topping off with nine at Mississippi State on Nov. 17 ... Graded out above 71.0 in tackling from PFF in seven contests, hitting a season-high on the road against the Bulldogs at 79.2 ... Finished the year with an 83.4 overall mark in tackling from PFF ... Part of a defensive crew that racked up 882 total tackles over the course of the 2018 campaign.

**HIGH SCHOOL:** Four-star prospect per ESPN ... Rated the No. 1 defensive end in the country by ESPN and the No. 4 overall player on the ESPNJC50 list ... Considered the No. 1 strongside defensive end by 247Sports ... No. 17 overall JUC0 prospect in the nation by 247Sports ... Totaled 96 tackles, including 43.0 for loss and 22.0 sacks, over the last two seasons ... Also broke up five passes, forced six fumbles and recovered two fumbles ... Collected 42 tackles, including 19.0 for loss and 10.0 sacks, to go along with two PBUs, two fumbles forced and one fumble recovered in 10 games played in 2017 ... In 2016, posted 54 tackles, including 24.0 for loss and a conference-best 12.0 sacks, in addition to four breakups, four fumbles forced and one fumble recovered ... Earned first-team SCFA All-Conference honors ... Was the all-time sack leader when he left West Florence High School ... Chose Arkansas over Florida, Florida State, Georgia, LSU, Miami, Nebraska, Oklahoma, South Carolina, Tennessee and others.

#### **CAREER DEFENSIVE STATS**

	GP/GS	UA	A	Total	TFL	SACK	FF/FR	INT	QBH	PD
2018	8/2	8	13	21	2.5	0.0	0/0	0	2	1
2019	1/1	0	1	1	0.0	0.0	0/1	0	0	1
2020	5/1	3	2	5	1.5	1.5	0/0	0	1	0
TOTAL	14/4	11	16	27	4.0	1.5	0/1	0	3	3



**PRIOR TO ARKANSAS:** Played three seasons at Penn State, appearing in 17 games in three seasons ... In 2020 as a redshirt sophomore, appeared in three games and did not record any statistics ... In 2019 as a redshirt freshman, appeared in 10 games recording 20 tackles (13 solo), 1.0 tackle for loss and five passes broken up ... Registered a career-high five tackles against Memphis in the Cotton Bowl ... As a freshman in 2018, played in four games and redshirted, totaled one tackle in collegiate debut against Kent State.

**HIGH SCHOOL:** Tabbed a four-star recruit by ESPN and Rivals...Earned three stars from 247Sports...Ranked as the No. 56 cornerback and No. 80 player in Texas by 247Sports...Ranked as No. 36 cornerback, No. 50 recruit in Texas and No. 63 prospect in the region by ESPN ... Rated the No. 29 safety and No. 45 player in Texas by Rivals ... Two-time letterman for head coach Kirk Martin at Manvel High School ... Two-time team captain ... Guided the Mavericks to a 14-1 record in 2017 with the lone loss coming in the University Interscholastic League (UIL) 5A State Championship Gam e... Helped the Mavericks to a 13-1 record on the way to district and regional championships as a junior ... Named second-team all-district as a junior ... Accounted for 81 total tackles, including 60 solo, 10 pass breakups, two interceptions, two fumble recoveries and one forced fumble as a junior ... Had 29 tackles and one pass deflected as a sophomore at Conroe Oak Ridge High School ... Lettered twice in track and field.

**PERSONAL:** Full name is Trent Christopher Lavalius Gordon ... Son of Tanya and Lavalius Gordon Jr .... Has one brother, Grant, and two sisters, Alexa and Bria ... Father, Lavalius Jr., played football and basketball at North Texas ... Grandfather, Lavalius Sr., was the first African-American player in Oklahoma State basketball history ... Hobbies include watching throwback movies ... Would like to play professional football or become an anesthesiologist ... Majoring in health policy/ administration ... Born April 28, 2000 in Missouri City, Texas

50



#### ERIC GREGORY

### DL | 6-4 | 298 | Redshirt Sophomore Memphis, Tenn. (IMG Academy)

2020 (REDSHIRT FRESHMAN): Played in nine games and made seven starts at defensive end ... Totaled 27 tackles (12 solo) and 3.0 tackles for loss ... Led the team with 2.5 sacks and also had one guarterback hurry and one interception ... Made three tackles with his first career quarterback hurry in the season opener against Georgia (Sept. 26) ... Recorded three tackles for the second straight week and tallied first sack of the year in his first career start in the win at Mississippi State (Oct. 3) ... Tallied a career-high six tackles with half-a-sack, recording a stop behind the line for the second week in a row, at Auburn (Oct. 10) ... Registered one tackle against Ole Miss (Oct. 17) and did not record any statistics at Texas A&M (Oct. 31) ... Totaled five tackles and 0.5 tackles for loss in the win over Tennessee (Nov. 7) and recorded his first career interception, picking off QB Harrison Bailey in the fourth quarter ... First interception by an Arkansas defensive lineman since JaMichael Winston in 2013 against Louisiana ... Logged four stops at Florida (Nov. 14) and sacked QB Kyle Trask for a 10-yard loss in the third guarter ... Did not play against LSU (Nov. 21) ... Started the final two games of the year, logging two tackles at Missouri (Dec. 5) and three against Alabama (Dec. 12) ... According to Pro Football Focus, saw action in 396 defensive and 42 special teams plays ... Posted highest defensive game grade of 70.8 against Tennessee ... Totaled five games with tackle grades of 70-plus, with a season-high of 77.1 against Tennessee.

**2019 (FRESHMAN):** Played in two games as a freshman in 2019, appearing against Auburn (Oct. 19) and Mississippi State (Nov. 2) ... Totaled 27 snaps, 25 on the defensive line, according to Pro Football Focus ... Recorded four tackles, with two coming against Auburn and two against Mississippi State.

**HIGH SCHOOL:** Four-star prospect by Rivals and ESPN ... Rated as the No. 32 strongside defensive end in the country and 38th overall player in the state of Florida by Rivals ... Three-year varsity letterwinner, playing his final high school season at IMG Academy in Bradenton, Florida ... Totaled 17 tackles, 10 solo, along with 3.5 tackles for loss, including 1.5 sacks as a senior ... Helped IMG Academy to a 7-1 record in 2018 ... Racked up 56 tackles, 16 for loss, with 12 sacks as a junior at Memphis Central High School in 2017 ... CHOSE ARKANSAS OVER: Auburn, LSU, Mississippi State, Ole Miss, South Carolina, Tennessee, Memphis and others.

PERSONAL: Born Sept. 13, 2000 ... Son of Aneesah Wallace ... Has one sibling, Aariona.

#### **CAREER DEFENSIVE STATS**

	GP/GS	UA	A	Total	TFL	SACK	FF/FR	INT	QBH	PD
2019	2/0	1	3	4	0.0	0.0	0/0	0	0	0
2020	9/7	12	15	27	3.0	2.5	0/0	1	1	1
TOTAL	11/7	13	18	31	3.0	2.5	0/0	1	1	1





RB | 5-10 | 190 | Redshirt Senior Little Rock, Ark. (Joe T. Robinson HS)

#### 2020 FALL SEC ACADEMIC HONOR ROLL

T.J.

HAMMONDS

**2020 (REDSHIRT SENIOR):** Played in eight games, seeing time both lined up at wide receiver and in the backfield ... For the season, rushed 14 times and ranked fourth on the team rushing for 101 yards (7.2 ypc) and caught three passes for 63 yards (21.0 ypc) ... Carried the ball one time for a loss of 14 yards in the season opener against Georgia (Sept. 26) ... Did not record any statistics over the next three games played against Mississippi State (Oct. 3), Auburn (Oct. 10) and Tennessee (Nov. 7) and did not play against Ole Miss (Oct. 17) and Texas A&M (Oct. 31) ... Recorded one rushing attempt for nine yards against Florida (Nov. 14) ... Hauled in a reception for a season-high 51 yards and rushed one time for 29 yards against LSU (Nov. 21) ... Tied career-high with two catches for 12 yards and totaled season-highs of six rushes for 52 yards at Missouri (Dec. 5) ... Recorded five rushes for 25 yards in the season finale against Alabama (Dec. 12) ... According to Pro Football Focus, saw action in 56 offensive and 31 special teams snaps ... Posted three offensive game grade of 70-plus, with a season-high 98.2 grade against LSU.

**2019 (REDSHIRT JUNIOR):** Played in five games for the Razorbacks in 2019 ... Totaled 47 plays, 36 on offense, according to Pro Football Focus ... Recorded 65 rushing yards on eight carries, while hauling in four passes for 10 yards, with three kick returns for a total of 61 yards ... Caught two passes for eight yards in his first game of the year against Texas A&M on Sept. 28 ... Had one rush against both Auburn (three yards) and Alabama (seven yards) ... Ran the ball once vs. Western Kentucky (Nov. 9) for 29 yards, his longest of the season, caught a pass for seven yards and returned all three of his kickoffs for 61 yards, the longest going for 34 yards ... Totaled 26 yards in his final game of the year at LSU on five carries.

**2018 (JUNIOR):** Played in four games for the Razorbacks as a junior in 2018 ... Totaled 40 snaps on offense, according to Pro Football Focus, participating in each of the first three games of the year, as well as the fifth week of the season against Texas A&M ... Ran for 28 yards on 10 carries, averaging 2.8 yards per rush ... Hauled in four catches for 84 yards and a touchdown, rattling off a longest reception of 64 yards at Colorado State on Sept. 8 ... Longest catch of the year by a Razorback in 2018 ... Posted a 2018-best of 14 yards on three carries in the season opener against Eastern Illinois .. One of three games with three carries, also doing so against Colorado State (eight yards) and Texas A&M (six yards) ... Caught two passes vs. North Texas for 17 yards on Sept. 15 ... Helped the Arkansas offense to 4,028 yards of total offense and 28 touchdowns, including 1,721 yards on the ground and 2,307 through the air.

**2017 (SOPHOMORE):** Saw action in all 12 games ... Rushed 32 times and was fourth on the team in rushing yards (262) ... Found the end zone twice – an 88-yard run and a 60-yard catch ... Turned a pair of receptions into 64 yards, highlighted by a 60-yard touchdown grab ... Logged nine runs for a first down, nine for 10-plus yards and four for 20-plus yards ... at 0le Miss (Oct. 28): Rushed a season-high 11 times for 84 yards ... Had a pair of 20-plus yard runs and four carries that resulted in first downs ... vs. Coastal Carolina (Nov. 4): Followed up with a career performance that included 119 yards (his first 100-yard game) and an 88-yard score on the ground and a 60-yard score on his first career reception ... His 88-yard touchdown run came in the fourth quarter and was the sixth-longest run in school history and the team's longest play from scrimmage on the season ... Finished with 179 all-purpose yards ... Averaged 22.4 yards per play with three of his eight touches resulting in more than 20 yards ... Became just the fourth player in school history to score multiple 60-yard touchdowns in a single game since 1997.

ARKANSASRAZORBACKS.COM

**2016 (FRESHMAN):** Flashed big play ability as a true freshman ... Rushed 15 times for 88 yards, good for a 5.9 yard per carry average ... Produced three 10-yard runs out of his 15 touches ... Rushed for four first downs ... Used in wildcat formations ... Also used on kick-off return and had one return for 16 yards ... vs. Alcorn State (Oct. 1): Scored his first career touchdown on a 5-yard run in the fourth quarter to cap a 29-yard day on the ground in his hometown of Little Rock ... at Mississippi State (Nov. 19): Broke a season-long 30-yard run during a 58-42 win in which Arkansas ran for 357 yards.

HIGH SCHOOL: Consensus four-star recruit by ESPN. Rivals. Scout and 247Sports ... Consensus national top 250 overall ranking by every recruiting service, with a best of No. 205 by Scout ... National top 20 athlete ranking by Rivals, Scout and 247 Sports, with a best of No. 13 by 247Sports ... No. 2 overall ranking in the state of Arkansas by ESPN and Rivals and No. 3 by 247Sports ... Earned 2015 ALL-USA Arkansas Football first team honors ... Named to the 2015 All-Arkansas Preps second team as a running back ... Chosen as Hawgs247 Class of 2016 All-State running back ... As a senior, had 27 receptions for 662 yards and six touchdowns, while rushing 100 times for 1,404 yards and 22 touchdowns ... Selected as the THV11 Red Zone Player of the Week after running four times for 65 vards and four touchdowns in Joe T. Robinson High School's 43-13 win over Clinton on Oct. 16, 2015 ... As a junior, had 42 receptions for 1.109 vards and 11 touchdowns. while rushing 66 times for 835 yards and six touchdowns ... Chosen as a Scout Top Performer after rushing for 301 yards on 13 carries in Joe T. Robinson High School's 59-20 victory over Baptist Prep on Sept. 25, 2015 ... Carried the ball 52 times for 675 yards and eight touchdowns, while hauling in 11 receptions for 225 vards and four touchdowns as a sophomore ... Coached by Todd Eskola ... Chose Arkansas over Georgia, Vanderbilt, Oklahoma State, TCU, Arizona, Arizona State, Duke and others.

**PERSONAL:** Born on April 24, 1998 ... Son of Theron Hammonds and Nikkita Neely ... Full name is Theron JaQuwn Hammonds ... Kinesiology major.

#### CAREER RUSHING/RECEIVING STATS

	RUSHING								RECIE	/ING	
	GP/GS	ATT	YDS	AVG	TD	LNG	REC	YDS	AVG	TD	LNG
2016	8/0	15	88	11.0	1	30	0	0	0.0	0	0
2017	12/0	32	262	21.8	1	88	2	64	32.0	1	60
2018	4/0	10	28	7.0	0	10	4	84	21.0	1	64
2019	5/0	8	65	13.0	0	29	4	10	2.5	0	7
2020	8/0	14	101	12.6	0	29	3	63	21.0	0	51
TOTAL	37/0	79	544	14 7	2	88	13	221	17.0	2	64

#### CAREER KICK RETURN STATS

	NO.	YDS	TD	LG	AVG/R
2016	1	16	0	16	16.0
2017	0	0	0	0	0.0
2018	0	0	0	0	0.0
2019	3	61	0	34	20.3
2020	0	0	0	0	0.0
TOTAL	4	77	0	34	19.2



### DL | 6-4 | 242 | Redshirt Sophomore Greenwood, Ark. (Greenwood HS)

95

2020 FALL SEC ACADEMIC HONOR ROLL

MORGAN

HANNA

**REDSHIRT FRESHMAN (2020):** Did not appear in any games during the 2020 season.

**FRESHMAN (2019):** Did not appear in any games during the 2019 season and redshirted.

**HIGH SCHOOL:** Three-year varsity letterwinner at Greenwood High School in Greenwood, Arkansas ... Recorded 90 total tackles, 19 for loss, to go with eight sacks and 12 quarterback hurries over his senior season ... Helped the Bulldogs to a 12-1 overall record en route to the 2018 6A State Championship, the program's second consecutive title ... Tallied 74 total stops in 2017, with 25 tackles for loss, including seven sacks and a forced fumble as part of a spotless 13-0 season for Greenwood.

**PERSONAL:** Brother, Jordan, is a linebacker for the Razorbacks.



2020 (FRESHMAN): Did not play in any games and redshirted.

**HIGH SCHOOL:** Three-year varsity letterwinner at Dumas High School ... Primarily played quarterback in high school, but also saw action as a defensive back and kick returner ... Threw for 2,592 yards and 30 touchdowns while producing 2,247 rushing yards and 30 rushing scores over his three-year career

... Played in four games as a senior, completing 29-of-54 passes for 380 yards, five touchdowns and four interceptions ... Also rushed 69 times for 414 yards (6.0 ypc), recording seven touchdowns and a pair of 100+ yard games ... Posted best season as a junior, completing 133-of-208 passes for 1,807 yards, 19 touchdowns and four interceptions while leading the Bobcats to a 12-2 record and Class 4A state semifinal appearance ... Was lethal on the ground, running 191 times for 1,539 yards (8.1 ypc) with eight 100+ yard games and 21 touchdowns ... Threw for a career-high 254 yards against Warren High School on 16-for-24 passing ... Ran for a career-high 240 yards with three touchdowns against Crossett High School and set a career-high of four rushing touchdowns against DeWitt High School ... Named to the Arkansas Democrat-Gazette All-Arkansas Preps second team ... As a sophomore completed 31-of-52 passes for 405 yards, six touchdowns and three interceptions and also ran for 294 yards (5.3 ypc) on 55 carries with two touchdowns ... Also played basketball at Dumas where he played for his dad, Larry Harris ... As a senior on the hardwood, part of a team that went 26-4 and went 14-0 in league play ... Preferred walk-on that chose Arkansas over preferred walk-on interest from Arkansas State and Memphis.

56



### MARCUS Henderson

#### OL | 6-5 | 295 | Redshirt Freshman Memphis, Tenn. (Memphis University School)

**2020 (FRESHMAN):** Played in five games, predominately on special teams ... Saw action against Georgia (Sept. 26), Mississippi State (Oct. 3), Auburn (Oct. 10), Ole Miss (Oct. 17) and Texas A&M (Oct. 31) ... According to Pro Football Focus, took part in 23 special teams and 3 offensive snaps ... Played a season-high seven special teams snaps against Texas A&M ... Worked with tight ends during camp before moving back to offensive line.

**HIGH SCHOOL:** Four-star prospect by 247Sports and ESPN ... Rated as the No. 6 offensive guard in the country and sixth-ranked prospect in the state of Tennessee by ESPN ... Slotted in ESPN's Top 300 at 164 ... Four-year varsity letterwinner at Memphis University School in Memphis, Tennessee ... Blocked for an offense that racked up 3,192 yards, including 1,665 on the ground in 2019, producing 46 total touchdowns with 29 rushing scores ... Also recorded 22 tackles on defense, including six tackles for loss and two sacks ... Helped the Owls to a 10-2 overall record as a senior, reaching the semifinals of the Class 3A-II Tennessee state playoffs ... Propelled the Memphis University School offense to 4,079 yards of total offense during his junior season in 2018, blocking for a passing attack that racked up 2,762 yards and 26 touchdowns, with 25 scores coming from the ground game ... Was a member of the state runner-up team in 2018, falling in the Class 3A-II title game ... CHOSE ARKANSAS OVER: Alabama, Auburn, Florida, Georgia, LSU, Ole Miss, Mississippi State, Missouri, South Carolina, Tennessee, Texas A&M, Ohio State, Oklahoma and others.

**PERSONAL:** Marcus Henderson ... Born Feb. 26, 2002 ... Son of Adrienne and Marcus Henderson III ... Brother to Shaiana.





### LB | 6-2 | 225 | Senior Little Rock, Ark. (Pulaski Academy)

27

# 2018 FALL SEC ACADEMIC HONOR ROLL 2020 FALL SEC ACADEMIC HONOR ROLL

HAYDEN

**HENRY** 

**2020 (SENIOR):** Played in all 10 games and made three starts at linebacker ... Logged a career season-best 25 tackles (14 solo) with 3.0 tackles for loss, 1.0 sack and one pass broken up ... Made at least one tackle in eight of 10 games, opening the year with a single stop against Georgia (Sept. 26) ... Registered three tackles in the win at Mississippi State (Oct. 3) ... Recorded four stops while making his first sack of the year at Auburn (Oct. 10) ... Earned first starting nod of the year and posted career-highs of eight tackles (six solo) and 2.0 tackles for loss in the win over Ole Miss (Oct. 17) ... Also broke up his only pass of the year against the Rebels ... Totaled one tackle at Texas A&M (Oct. 31) and three in the win over Tennessee (Nov. 7) ... Did not record any statistics against Florida (Nov. 14) and LSU (Nov. 21) ... Started the last two games of the year against Missouri (Dec. 5) and Alabama (Dec. 12), tallying two tackles against the Tigers and three versus the Crimson Tide ... According to Pro Football Focus, played 198 defensive and 168 special teams snaps ... Posted a single-game season-high defensive grade of 78.8 against Mississippi State and a season-high tackle grade of 78.9 against Tennessee.

**2019 (JUNIOR):** Played in 10 games for the Razorbacks in 2019 ... Saw time at both linebacker and on special teams, totaling 366 plays, with 197 coming in defensive snaps ... Recorded 31 tackles, 16 solo, with 2.5 for loss, including a sack, with two pass breakups and a forced fumble ... Only tackle in the season opener against Portland State was a sack for seven yards ... Tallied four stops in the first SEC game of the year at Ole Miss on Sept. 7 ... Racked up a season-high seven tackles, with 1.5 for loss, against Colorado State on Sept. 14 ... Forced a fumble in the fourth quarter, that was returned for a touchdown by LaDarrius Bishop to put away the Rams ... Had a tackle against both San Jose State and Texas A&M in each of the next two games, before racking up four at Kentucky, all solo, on Oct. 12 ... Posted two solo stops against Auburn, followed by four at Alabama (Oct. 26), six against Mississippi State (Nov. 2) and one in the home finale against Western Kentucky, his final game of the 2019 season ... Put together six PFF tackling grades over 73.0, with a season-best 80.1 at Kentucky ... Notched his best coverage grade at 80.8 vs. Colorado State, with his top overall defensive mark in the season opener vs. Portland State at 73.3.

**2018 (SOPHOMORE):** Played in all 12 games for the Razorbacks as a sophomore in 2018, starting week five vs. Texas A&M (Sept. 29) at the weak side inside linebacker spot ... Totaled 413 snaps over the course of the season, according to Pro Football Focus, including 115 on the defensive side of the ball, while also spending time on Arkansas' various special teams units ... Recorded 24 total tackles, nine solo ... Opened the season with three tackles vs. Eastern Illinois and followed it up with a two-tackle game at Colorado State on Sept. 8, both solo ... Produced a then-season-best six tackles vs. Alabama on Oct. 6, before increasing that total to eight in the home finale against LSU ... Put together three tackling grades from PFF above 77.0, beginning the year with a 7.4 mark vs. EIU ... Topped out at 81.3 in the category vs. the Aggies, then hit 80.1 in week nine vs. Vanderbilt (Oct. 27) ... Part of a defensive crew that racked up 882 total tackles over the course of the 2018 campaign.

**2017 (FRESHMAN):** Saw action in all 12 games ... Played a key role on special teams and recorded three tackles ... Earned a scholarship following the season.

HIGH SCHOOL: A three-star recruit by 247Sports ... Ranked as the No. 13 player in the state of Arkansas by 247Sports ... Named the Arkansas Democrat-

Gazette All-Arkansas Preps Defensive Player of the Year in 2016 ... Earned 2016 ALL-USA Arkansas honors ... Named the 2016 Arkansas Class 5A Player of the Year by the Little Rock Touchdown Club ... Also tabbed the Class 5A Defensive Player of the Year by Hooten's Arkansas Football ... Helped Pulaski Academy to a 13-1 record in 2016 and win three consecutive state championships ... Ranked second on the team with 93 tackles, 9.5 tackles for loss and a team-best four interceptions in 14 games played as a senior ... Added one sack, defended 10 passes, recovered three fumbles and forced fumble ... Led the team with 39 solo stops ... Made a tackle in all 14 contests ... Posted double-digit tackles three times, including a season-high 18 in the state championship against Wynne ... As a junior, finished second on the team with 89 tackles ... Tallied 6.0 tackles for loss, eight pass breakups and one quarterback hurry ... Made 35 tackles, forced four interceptions and had two fumble recoveries as a sophomore ... Coached by Kevin Kelley ... Chose Arkansas over Air Force, Navy and others.

**PERSONAL:** Born on Feb. 14, 1999 ... Son of Jenny and Mark Henry ... Mark, played football for the Razorbacks from 1988-1991 and was an All-Southwest Conference center as a senior ... Jenny also attended the University of Arkansas ... Grandson of Skip Coffman, who played basketball for Arkansas from 1957-62 ... Has three siblings: Hunter, Hudson and Hope ... Hunter was an All-American tight end for the Razorbacks from 2013-15 and went on to be selected by San Diego in the second round of the 2016 NFL draft with the 35th overall pick ... Finance major.

#### **CAREER DEFENSIVE STATS**

	GP/GS	UA	A	Total	TFL	SACK	FF/FR	INT	QBH	PD
2017	12.0	3	0	3	0.0	0.0	0/0	0	0	0
2018	12/1	9	15	24	0.0	0.0	0/0	0	0	0
2019	10.0	16	15	31	2.5	1.0	1/0	0	0	2
2020	10/3	14	11	25	3.0	1.0	0/0	0	0	1
TOTAL	44/4	42	41	83	5.5	2.0	1/0	0	0	3





#### 2020 SEC ALL-FRESHMAN TEAM 2020 FALL SEC ACADEMIC HONOR ROLL

HUDSON

**HENRY** 

**2020 (REDSHIRT FRESHMAN):** Played in six games and made four starts ... Hauled in 16 receptions for 92 yards (5.8 ypc) with one touchdown ... Earned SEC All-Freshman honors, the first Razorback tight end to do so since his brother Hunter in 2013 ... Made four catches for 20 yards and scored his first career touchdown on a 12-yard reception in the win at Mississippi State (Oct. 3) ... Earned first career start and made two catches for 22 yards, including a season-long 13-yard grab, in the win over Ole Miss (Oct. 17) ... Registered career-highs of six receptions for 33 yards at Texas A&M (Oct. 31) ... Hauled in three catches for 16 yards in the win over Tennessee (Nov. 7) ... Made one grab for one yard against LSU (Nov. 21) ... Did not play in three of the season's final four games ... According to Pro Football Focus, saw action in 208 offensive snaps ... Turned in season-high receiving grade of 70.2 against Mississippi State.

TE | 6-5 | 255 | Redshirt Sophomore

Little Rock, Ark. (Pulaski Academy)

82

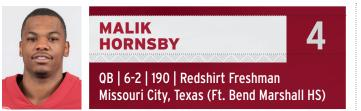
**2019 (FRESHMAN):** Played in three games as a freshman for the Razorbacks in 2019 ... Totaled 52 snaps on offense according to Pro Football Focus, seeing 18 against both Mississippi State (Nov. 2) and LSU (Nov. 23) ... Hauled in three passes for 15 yards, including a 14-yard catch against LSU as part of a two-reception, 17-yard day ... Earned an 80.4 offensive grade from PFF against the Tigers.

**HIGH SCHOOL:** Four-star prospect by Rivals, 247Sports and ESPN ... Ranked as the top tight end in the country and the No. 1 player in the state of Arkansas by ESPN ... Landed in the outlet's Top 300 players at 52nd in the 2019 recruiting class ... Four-year varsity letterwinner at Pulaski Academy in Little Rock, Arkansas ... Racked up 1,207 receiving yards on a team-high 86 catches as a senior for the Bruins ... Averaging 14.0 yards per catch and 92.8 yards per game through 14 contests, hauling in 14 touchdowns in 2018 ... Helped Pulaski Academy to a 12-2 overall record, 7-0 in district play, falling in the 2018 Centennial Bank State 5A championship game on Dec. 2 ... Three-time Arkansas state champion, propelling the Bruins to titles in 2015, 2016 and 2017, putting together a 53-3 overall record as a high school tight end ... Tallied 984 yards on 72 receptions in 2017, averaging 13.7 yards per catch and 70.3 per game to go with 10 touchdowns ... Found the end zone 27 times in high school, totaling 2,509 receiving yards over four years ... Under Armour All-American ... 2018 All-USA Today Preseason High School Football Team ... Invited to play in the Under Armour All-American Game on Jan. 3 ... Continues a long lineage of Henry family members to sign collegiately at Arkansas: Grandfather Skip Coffman played basketball for the Razorbacks (1959-63), father Mark Henry earned All-Southwest Conference honors as an offensive lineman for the football program (1988-91), brother Hunter picked up All-America honors as a tight end at Arkansas (2013-15) and is currently in the NFL with the San Diego Chargers, and brother Hayden is currently a linebacker for the Razorbacks (2017-present) ... CHOSE ARKANSAS OVER: Alabama, Auburn, Florida, LSU, Ole Miss, Tennessee, Vanderbilt, Clemson, Michigan, Notre Dame, Ohio State, Oregon, Penn State, Stanford, Wisconsin and others.

**PERSONAL:** Born Nov. 20, 2000 ... Son of Jenny and Mark Henry.

#### CAREER RECEIVING STATS

	GP/GS	REC	YDS	AVG/C	TD	LG
2019	3/0	3	15	5.0	0	14
2020	6/4	16	92	5.8	1	13
TOTAL	9/4	19	107	5.6	1	14



**2020 (FRESHMAN):** Appeared in one game against Auburn (Oct. 10) ... Rushed twice in a goal-to-go situation for -1 yard.

HIGH SCHOOL: Four-star prospect by 247Sports and ESPN ... Rated as the No. 5 dual-threat guarterback in the country and 14th overall player in the state of Texas by 247Sports ... Slotted at No. 228 in ESPN's Top 300 ... Two-year varsity letterwinner at Fort Bend Marshall High School in Missouri City. Texas ... Threw for 2,279 yards on 115-of-201 passing as a senior in 2019 ... Threw for 29 touchdowns and rushed for 17, carrying the ball 130 times for 1,587 yards on the ground ... Helped the Buffalos to a 14-2 overall record in his final year of prep ball, falling by three points in a high-scoring Class 5A state championship game at the end of the 2019 campaign ... Selected to play in the 2020 U.S. Army All-American Bowl ... Tallied 1,969 passing yards on a 75-for-128 clip as a junior, connecting on 23 TDs through the air ... Carried the ball 81 times for 772 yards and 13 scores as part of a 15-1 record, ending the year in the 2018 Texas High School Football 5A title game ... Went 25-3 as the starting guarterback over his two years at the helm of the Buffalo offense, amassing over 5,000 yards of total offense with only four interceptions, two in each season ... CHOSE ARKANSAS OVER: Alabama, Auburn, Florida State, Georgia, Mississippi State, Oregon, Tennessee, Baylor, Texas A&M, Purdue and others.

PERSONAL: Malik Hornsby ... Born Nov. 7, 2000 ... Son of Seth McCoy.

#### **CAREER PASSING STATS**

	GP/GS	COMP	ATT	PCT	YDS	TD	INT	LG
2020	1/0	0	0	0.0	0	0	0	-
TOTAL	1/0	0	0	0.0	0	0	0	•
CAREE	R RUSHI	NG STA	TS					
CAREE	R RUSHI	NG STA	ATS	ATT	YDS	AVG/G	TD	LG
<b>CAREE!</b> 2020	R RUSHI	NG STA	ATS	ATT 2	<b>YDS</b> -1	<b>AVG/G</b> -1.0	TD 0	LG 1



2020 (REDSHIRT SENIOR): Did not play in any games due to injury.

**2019 (REDSHIRT JUNIOR):** Played in 11 of 12 games for the Razorbacks in 2019, starting once at wide receiver against Texas A&M on Sept. 28 ... Totaled 186 snaps over the course of the season, 168 on offense ... Recorded three catches for 38 yards, scoring one touchdown ... Averaged 12.7 yards per catch ... Hauled in his first pass of the season at Ole Miss in the conference opener on Sept. 7, which was a 13-yard pass in the fourth quarter ... Scored later on the same drive on a six-yard pass from Nick Starkel for his lone TD of the year ... His third reception and longest of the season came against Texas A&M, bringing in a 19-yard pass from Ben Hicks in the third quarter at the start of an eight-play, 84-yard touchdown drive.

**2018 (REDSHIRT FRESHMAN):** Played in three games for the Razorbacks in 2018, appearing in the season opener and the final two contests

of the year ... Totaled eight snaps over the course of the three games, all on the offensive side of the ball, according to Pro Football Focus ... Caught one pass for 13 yards in the last game of the season at Missouri (Nov. 23) on the final play of the regulation ... Targeted twice over his eight snaps played (PFF), with the other coming the week before at Mississippi State on a pass over the middle of the field from within 10 yards of the line of scrimmage.

**2017 (FRESHMAN):** Redshirted during initial year with the program after a knee injury during fall camp.

**HIGH SCHOOL:** A four-star prospect according to ESPN ... Tabbed as a topfive player in the state of Arkansas by ESPN, 247Sports and Rivals, with a best of No. 2 by 247Sports ... Ranked as the No. 26 wide receiver in the class by 247Sports as well as the No. 2 wide receiver in the state of Arkansas by Scout ... Rated as the No. 167 overall player in the nation by 247Sports ... Helped Joe T. Robinson High School to a 12-2 overall record with a 6-1 mark in conference play in 2016 ... Finished his senior season with 57 receptions for 1,206 yards and 12 touchdowns ... Added 487 rushing yards and eight touchdowns on 56 carries ... Also completed 5 of 9 passes for 80 yards and three touchdowns ... Logged seven games of 100 or more receiving yards ... Averaged 21.2 yards per catch and 92.8 receiving yards per contest ... Racked up 469 receiving yards and nine total touchdowns through the team's first four games ... Totaled 100 or more receiving yards in four of the team's first five games ... Had a streak of three straight 100-yard receiving games later in the season ... Rumbled for 141 yards and one TD on 19 carries, while going 1 for 3 passing for 15 yards against Warren High School in the Class 4A guarterfinals ... Had four receptions for 106 yards and two touchdowns from 38 and 27 yards out without playing in the second half of Joe T. Robinson's 51-28 season-opening win over Lakeside High School ... Made six catches for 128 yards and a TD in a win over Arkadelphia High School ... Hauled in five receptions for 176 yards and three touchdowns to help Joe T. Robinson in a 47-18 win over Fountain Lake High School ... Transferred to Joe T. Robinson from Parkview High School following his junior season in 2015 ... Produced 3,000 yards of total offense and 38 touchdowns in 2015 as the guarterback for Parkview ... Chose Arkansas over Illinois, Memphis, Louisiana-Monroe, Army and others.

**PERSONAL:** Born on Sept. 20, 1999 ... Son of Melanie and two-time All-America and All-Pro tight end Keith Jackson Sr. ... Keith, a member of the College Football Hall of Fame, played at Oklahoma from 1984-87 and served as a member of the Razorback Sports Network as a color analyst on radio broadcasts from 2000-16 ... Has two brothers, Keith Jr. and Kenyon ... Keith Jr., was an All-SEC defensive tackle for the Razorbacks from 2003-06 before playing in the NFL for the St. Louis Rams and San Diego Chargers ... Kenyon is a sophomore defensive lineman at Illinois ... Undecided on a major.

#### CAREER RECEIVING STATS

	GP/GS	Rec	Yds	Avg/C	TD	Lg
2018	3/0	1	13	13.0	0	13
2019	11/1	3	38	12.7	1	19
2020	0/0	0	0	0.0	0	0
TOTAL	14/1	4	51	12.8	1	19

TOTAL



#### 2020 FALL SEC ACADEMIC HONOR ROLL

2020 (REDSHIRT FRESHMAN): Played in five games, making one start ... Completed 20-of-41 (48.8%) passes for 295 yards and three touchdowns ... Rushed 28 times for 67 yards (2.4 ypc) and scored two touchdowns ... Saw first action of the season in the second half of the season opener against Georgia (Sept. 26), plaving nine snaps and completing 1-of-2 passes for three vards and rushing for 16 vards ... Played two snaps at Mississippi State (Oct. 3) rushing twice ... Scored first rushing touchdown of the season on a 12-vard run in the fourth guarter at Florida (Nov. 14). seeing action in nine snaps ... Made his first start of the year and set multiple career marks, completing 18-of-33 passes for 274 yards with three touchdowns and also ran 13 times for 32 vards and a touchdown at Missouri (Dec. 5) ... Completed his first career touchdown pass in the first guarter, a 2-yard completion to tight end Blake Kern ... Hooked up with wide receiver Treylon Burks for a 68-yard touchdown pass, the longest throw of his career ... Registered the most passing yards by a Razorback freshman guarterback since 2008 ... Became the first Arkansas guarterback since 2010 to throw for at least 270 yards and three touchdowns while also rushing for a score ... First Razorback guarterback to throw for two or more touchdowns and rush for a score in SEC play since 2017 ... Engineered an offense that posted 566 total yards, Arkansas' highest total since 2016 ... Played a career-high 87 snaps ... Played 21 snaps coming off the bench in the season finale against Alabama (Dec. 12), completing 1-of-6 passes for 18 yards and rushing six times for 11 yards ... According to Pro Football Focus, played 128 snaps and received a 57.1 passing grade.

**2019** (FRESHMAN): Played in three games, starting one, as a true freshman for the Razorbacks in 2019 ... Appeared in games against Mississippi State (Nov. 2) and Western Kentucky (Nov. 9), before making his first collegiate start at LSU on Nov. 23 ... Made his debut against the Bulldogs and immediately made his presence known, rushing for 21 yards on his first snap ... After a 32-yard pass to Treylon Burks, Jefferson completed his first collegiate drive (four plays, 75 yards) with a five-yard touchdown run ... Saw 40 snaps against WKU, throwing for 60 yards on 6-of-15 passing, while rushing for 32 yards on 16 carries, scoring on a two-yard run ... Started against the top-ranked Tigers, going 7-of-14 for 105 yards passing in Baton Rouge ... First 100-yard passing game by an Arkansas QB since Oct. 19 against Auburn.

HIGH SCHOOL: Four-star prospect by Rivals, 247Sports and ESPN ... Rated as the fourth-ranked dual-threat quarterback in the country by 247Sports ... Slotted as the 12th overall player in the state of Mississippi by Rivals ... Placed in the Rivals Top 250 at No. 248 ... Four-year varsity letterwinner in football and basketball at North Panola High School in Sardis, Mississippi ... Helped the Cougars to the Mississippi state 3A semifinals, finishing the 2018 campaign with a 12-2 overall record ... Racked up 3,180 yards through the air on 166 of 275 passing in 14 games for a .604 completion percentage ... Averaged 227.1 yards per game, 19.2 per reception, with 37 passing touchdowns ... Second on the team in rushing by 40 yards, carrying the ball 115 times for 916 yards and seven touchdowns ... Played in the 2018 Alabama vs. Mississippi All-Star Game on Dec. 17 and set to play for USA Football in the 2019 International Bowl ... Back-to-back years throwing for 3,000+ yards, also doing so in 2017 ... Totaled 3,028 yards on 150 of 236 passing as the starting QB for the Cougars as a junior ... Tossed 36 touchdowns and three interceptions for a .636 completion percentage, averaging 216.3 yards per game ... Had a career year on the ground, rushing for 1,325 yards on 139 carries, scoring eight times with six games over 100 yards rushing ... Dropped the state semifinal game, completing 2017 with a 13-1 mark ... Completed his high school career with 40 wins, 9,582 passing yards, 2,922 rushing yards and 143 total touchdowns, including 119 passing ... CHOSE ARKANSAS OVER: Georgia, Kentucky, Mississippi State, Missouri, Ole Miss, Texas A&M, Vanderbilt, Baylor and others.

**PERSONAL:** Born May 20, 2001 ... Son of Katorie and James Moore ... Has one sibling, Jakaelyn.

#### CAREER PASSING STATS

	GP/GS	COMP	ATT	PCT	YDS	TD	INT	LG
2019	3/1	14	31	45.2	197	0	1	38
2020	5/1	20	41	48.8	295	3	0	68
TOTAL	8/2	34	72	47.2	492	3	1	68
CAREEI	R RUSHI	NG STA	TS					
				ATT	YDS	AVG/G	TD	LG
2019				30	58	19.3	2	21
2020				28	67	13.4	2	19

58

125

15.6

21

19





DB | 6-0 | 193 | Sophomore Boston, Mass. (Suffield Academy)

KHARI

JOHNSON

**2020 (FRESHMAN):** Played in nine games and earned first career start at cornerback ... Registered eight total tackles (3 solo) and one pass broken up ... Made first collegiate tackle and pass broken up while recording four total stops at Auburn (Oct. 10) ... Made one tackle in the win against Ole Miss (Oct. 17) ... Recorded three tackles at Florida (Nov. 14) ... According to Pro Football Focus, played 110 defensive and 90 special teams snaps ... Earned a tackling grade of 73.5 against Ole Miss.

**HIGH SCHOOL:** Three-star prospect by 247Sports and ESPN ... Rated as the No. 14 player in the state by 247Sports ... Letterwinner at Suffield Academy in Suffield, Connecticut ... Played on both sides of the ball, recording 36 tackles, one for loss, with four interceptions, a pick six, two forced fumbles and 12 pass breakups as a senior in 2019 ... Helped the Tigers to a perfect 9-0 record and the 2019 New England Preparatory School Athletic Council Class A Championship ... He tallied 29 receptions for 578 yards and five touchdowns, carrying the ball 10 times for 55 yards on the offensive side of the ball in his final year of prep ball ... CHOSE ARKANSAS OVER: Georgia, Navy, Pittsburgh and others.

**PERSONAL:** Khari Johnson ... Born Nov. 3, 2000 ... Son of Jessica and Bernard Johnson ... Brother to Esai.

	GP/GS	UA		Total	TFL	SACK	FF/FR	INT	QBH	PD
2020	8/1	3	5	8	0.0	0.0	0/0	0	0	1
TOTAL	8/1	3	5	8	0.0	2.0	0/0	0	0	1



### RB | 6-1 | 240 | Sophomore Crowley, Texas (Crowley HS)

DOMINQUE

JOHNSON

**2020 (FRESHMAN):** Played in seven games, primarily seeing action on special teams ... Did not record any statistics ... According to Pro Football Focus, saw action in 59 special teams plays, predominately on kickoff return and coverage units, and 2 offensive plays ... Played one offensive snap against Mississippi State (Oct. 3) and Ole Miss (Oct. 17).

**HIGH SCHOOL:** Three-star prospect by Rivals, 247Sports and ESPN ... Threeyear varsity letterwinner at Crowley High School in Crowley, Texas ... Guided the Eagles to a 9-2 overall record in 2019, including a first-round appearance in the Texas state 5A playoffs ... Earned All-District honors after his junior season ... Rushed for 1,109 yards and 15 touchdowns in 2018, helping the Eagles to a 7-4 record and a berth in the 5A playoffs ... Rushed for over 100 yards in six games, including a season-high 231 yards and three touchdowns against Brewer HS on Sept. 20 ... CHOSE ARKANSAS OVER: Missouri and others.

**PERSONAL:** Dominique Johnson ... Son of Naquisha Gipson.



2020 (FRESHMAN): Did not appear in any games and redshirted.

**HIGH SCHOOL:** Played wide receiver for head coach John Fogleman at Catholic High School ... As a senior in 2019, hauled in 28 receptions for 483 yards (17.3 ypc) and five touchdowns ... Posted a season-high 113 receiving yards on four grabs with two touchdowns in a win over North Little Rock HS ... His junior year made three catches for 76 yards (25.3 ypc) ... Also played basketball for the Rockets.



#### 2020 FALL SEC ACADEMIC HONOR ROLL

2020 (REDSHIRT SOPHOMORE): Did not play in any games in 2020.

**2019 (REDSHIRT FRESHMAN):** Played in three games in 2019, starting Arkansas' home finale against Western Kentucky on Nov. 9 ... Appeared in 62 snaps, seeing the most action against Alabama in Tuscaloosa in relief on Oct. 29 ... Completed 13 passes for 101 yards, connecting for two touchdowns on the year ... Also rushed for 22 yards on 11 attempts ... Saw his first action of the year against the Crimson Tide, going 6-for-7 for 49 yards and a touchdown, hitting C.J. O'Grady for an eight-yard pass at the beginning of the fourth quarter, his first career touchdown pass ... Threw another TD pass against Mississippi State on Nov. 2, finding Mike Woods for an 11-yard score in the third quarter of the contest ...

Finished the game with a 4-of-9 line for 25 yards ... Made his first collegiate start against WKU, going 3-for-10 for 27 yards ... Part of an offense that finished with 4,081 total yards and 28 touchdowns, including 2,315 yards and 14 scores through the air.

**2018** (FRESHMAN): Played in three games for the Razorbacks as a freshman ... Totaled 20 snaps over his appearances against North Texas, Mississippi State and Missouri, according to Pro Football Focus, with a high of nine in the season finale against the Tigers in Columbia ... Completed two passes on eight attempts, going for 18 yards with a long of 13 against Missouri ... His first completion of the year came at Mississippi State on a five-yard play.

HIGH SCHOOL: Rated a three-star prospect by 247Sports and ESPN ... Ranked the No. 42 pro-style guarterback in the class and the No. 154 overall recruit from the state of Texas, according to the 247Sports ... Completed 505 of 777 passes for 7.965 vards, 90 touchdowns and 12 interceptions and ran 265 times for 674 vards and 19 touchdowns during his career at Highland Park ... As a senior, led Highland Park to a second straight state title in December ... Finished the season with 5,200 total yards and 71 touchdowns, and was voted District 15-5A MVP, allstate honorable mention and won the 2017 Landry Award ... Finished with 564 vards and four touchdowns on 37-of-58 passing in the 53-49 win over Manvel at AT&T Stadium, becoming the first player to throw for more than 500 yards in a University Interscholastic League championship game and setting title-game records for completions and attempts ... Led his team on a nine-play drive that included a 4th-and-15 conversion and concluded with a go ahead touchdown pass, his 61st of the season with 34 seconds remaining ... Named the Offensive MVP of the state championship game, the Dallas Morning News SportsDay Area Offensive Player of the Year and the Built Ford Tough Class 5A Player of the Year in Texas ... Is the grandson of Dallas Cowboys owner Jerry Jones, who was a co-captain on Arkansas' 1964 national title team ... His father, Stephen Jones, also played for the Razorbacks and is the Cowboys vice president ... Coached by Randy Allen at Highland Park ... Chose Arkansas over Texas Tech, SMU and others.

#### **CAREER PASSING STATS**

CAREEN		10 517						
	GP/GS	COMP	ATT	PCT	YDS	TD	INT	LG
2018	3/0	2	8	25.0	18	0	1	13
2019	3/1	13	26	50.0	101	2	1	12
2020	0/0	0	0	0.0	0	0	0	0
TOTAL	6/1	15	34	44.1	119	2	2	13
CAREER	RUSHI	NG ST/	ATS					
				ATT	YDS	AVG/G	TD	LG

2018	3	15	5.0	0	15
2019	11	22	7.3	0	12
2020	0	0	0.0	0	0
TOTAL	14	37	6.2	0	15



#### 2020 FALL SEC ACADEMIC HONOR ROLL

**REDSHIRT SOPHOMORE (2020):** Played in all 10 games ... According to Pro Football Focus, saw action in 84 offensive and 100 special teams plays ... Participated in Arkansas' punt coverage and field goal units ... Played a season-high 34 offensive snaps, all at left guard, against Missouri (Dec. 5).

**REDSHIRT FRESHMAN (2019):** Sat out due to transfer rules.

**PRIOR TO ARKANSAS:** Spent his first year at Notre Dame, but did not play in any games ... Four-year letterwinner at Pulaski Academy in Little Rock, Arkansas ... Rated as the No. 43 offensive tackle nationally by 247Sports.com and No. 4 player from Arkansas by 247Sports & Rivals ... Named to 2017 USA Today American Family Insurance All-USA Arkansas Football Team ... Helped Pulaski Academy to four consecutive Arkansas 5A State Championships ... Pulaski Academy registered a 54-2 record over his four-year varsity career, including a 49-1 mark as a starter ... Captured the 2017 Willie Roaf Award, which is presented to the top Arkansas high school offensive lineman ... 2017 Arkansas Activities Association Football Class 5A First Team All-State.



# 2020 FALL SEC ACADEMIC HONOR ROLL 2018 FALL SEC ACADEMIC HONOR ROLL

2020 (REDSHIRT SENIOR): Played in all 10 games and made five starts in the most productive year of his career ... Logged 20 catches for 201 yards (10.1 ypc) with two touchdowns ... Ranked fourth on the team in receptions and receiving yards ... Made first career reception for nine yards in the season opener against Georgia (Sept. 26) ... Earned first career start in the win at Mississippi State (Oct. 3) ... Set career highs recording four catches for 59 yards with a 35-yard grab at Auburn (Oct. 10) ... Had one catch for three yards against Ole Miss (Oct. 17) ... Hauled in two grabs for 21 yards at Texas A&M (Oct. 31) ... Tallied three catches for 40 yards and scored his first career touchdown in the win over Tennessee (Nov. 7) ... Grabbed first career touchdown on a 6-yard reception in the third guarter, giving Arkansas a 14-13 lead it would not relinguish ... Tied career-high with four catches for 31 yards at Florida (Nov. 14) ... Made two catches for 17 yards against LSU (Nov. 21) ... Started the final two games of the season, making one catch for two yards, scoring his second touchdown of the year at Missouri (Dec. 5) ... Had two receptions for 19 yards against Alabama (Dec. 12) ... According to Pro Football Focus, played in 448 offensive and 44 special teams snaps ... Posted a season-best 71.8 receiving grade against Georgia.

**2019 (REDSHIRT JUNIOR):** Played in all 12 games for the Razorbacks in 2019, seeing time lined up at both tight end and on special teams ... Appeared in a total of 216 plays, with 66 at TE for Arkansas, according to Pro Football Focus ... Did not record any statistics ... Posted his top PFF offensive grade against WKU on Nov. 9 at 74.4, seeing nine of his 10 plays in run blocking schemes.

**2018 (REDSHIRT SOPHOMORE):** Played in 10 games for the Razorbacks in 2018 ... Totaled 59 snaps over the course of his sophomore season, according to Pro Football Focus, 10 at the tight end spot and 49 on field goal/extra point kicks ... Did not record any statistics.

2017 (REDSHIRT FRESHMAN): Did not play in any games.

**2016 (FRESHMAN):** Redshirted during initial year with the program.

**HIGH SCHOOL:** Hauled in 16 receptions for 332 yards and nine touchdowns as a senior ... Rushed for 675 yards on 88 carries and six touchdowns ... Recorded 61 tackles, 2.0 tackles for loss, 2.0 sacks, three interceptions, a forced fumble, a recovered fumble and one pass deflection at defensive end ... Coached by Josh Jones.

**PERSONAL:** Born on Aug. 25, 1997 ... Son of Bart and Aimee English ... Has a younger sister, Taylor English ... Recreation and sport management major.

#### CAREER RECEIVING STATS

0/111											
		KICK RETURNS									
	GP/GS	ATT	YDS	AVG	TD	LNG	NO.	YDS	TD	LNG	AVG
2018	10/0	0	0	0	0	0					
2019	12/0	0	0	0	0	0	1	11	0	11	11.0
2020	10/5	20	201	10.1	2	35					
TOTAL	32/5	20	201	10.1	2	35	1	11	0	11	11.0





#### 2020 FALL SEC ACADEMIC HONOR ROLL

**2020 (SOPHOMORE):** Played in all 10 games and made six starts, recording seven catches for 70 yards (10.0 ypc) ... Recorded season-highs of three catches for 31 yards in the win at Mississippi State (Oct. 3) ... Hauled in a season-long catch of 22 yards at Missouri (Dec. 5) ... Made a reception in the final three games of the season against LSU (Nov. 21), Missouri (Dec. 5) and Alabama (Dec. 12) ... According to Pro Football Focus, saw action in 228 offensive snaps and 25 special teams snaps ... Tallied a 66.1 single-game offensive grade against Mississippi State, his highest of the year.

2019 (FRESHMAN): Started all 11 games he played at wide receiver as a freshman for the Razorbacks in 2019 ... Saw most of his snaps (512) out wide with 21 coming in the slot and four lined up in the backfield according to Pro Football Focus ... Hauled in 28 passes for 385 yards, scoring three times, averaging 13.8 yards per catch and 35.0 yards per game ... Ranked third among SEC freshman receivers in yards (385), yards per catch (13.8), receptions per game (2.5) and yards per game (35.0) ... Was third on the team in receiving yards ... Totaled 96 yards after catch ... Caught one pass in the season opener vs. Portland State for 38 yards ... Racked up a team-best six catches and 88 yards in the conferenceopening game at Ole Miss on Sept. 7 ... Had a 49-yard reception in the contest, which was the longest play from scrimmage for the second consecutive game and the longest reception by a true freshman since Hunter Henry's 52-yard catch against Texas A&M (Sept. 28, 2003) ... Added six more catches for 90 yards against Colorado State, scoring his first touchdown on a 24-yard pass from Nick Starkel in the first quarter ... Hauled in another touchdown the following week against San Jose State, with a season-high eight receptions on 83 yards ... Scored on an eight-yard pass from Starkel in the fourth guarter to tie the game ... Posted his best receiving grades from PFF against the Spartans, with an 84.0 mark and a total offensive grade of 85.3 in the game ... One of three Razorbacks to record a touchdown catch in back-to-back games in 2019 ... Returned from injury to catch two passes for 24 yards against Kentucky (Oct. 12) and three for 34 yards vs. Auburn (Oct. 19) ... Only tallied two receptions over the final five games, one against Mississippi State (Nov. 2) for nine yards and a 19-yard TD catch vs. Missouri (Nov. 29) in the season finale ... Part of an offense that recorded 2,315 passing yards and 14 touchdowns through the air.

HIGH SCHOOOL: Four-star prospect by Rivals, 247Sports and ESPN ... Ranked as the No. 16 wide receiver in the country and the No. 4 player in the state of Tennessee by Rivals ... Rated 274th in ESPN's Top 300 in this year's recruiting class ... Four-year varsity letterwinner at Blackman High School in Murfreesboro, Tennessee ... Racked up 558 receiving yards on 35 receptions and four touchdowns in 10 games for the Blaze, averaging 16.1 yards per catch ... Also rushed for 301 yards on 34 carries with five TDs ... Played on both sides of the ball, recording 19 tackles, 12 solo, with five for loss and three sacks ... Helped Blackman HS to a 10-2 record and a second round berth in the 2018 Tennessee High School Football Division I Class 6A playoffs ... Led the team in receiving as a junior with 667 yards on 52 receptions, scoring five times in 12 contests in 2017 ... Propelled the Blaze to a 9-3 season and a second round appearance in the Tennessee state Division I Class 6A tournament ... Posted a career-best 669 receiving yards on 54 catches and 10 touchdowns, all the best marks among Blackman HS receivers ... CHOSE ARKANSAS OVER: Auburn, Florida, Kentucky, LSU, Mississippi State, Ole Miss, South Carolina, Tennessee, Vanderbilt, Clemson, Notre Dame, Ohio State, Penn State and others.

**PERSONAL:** Born Aug. 14, 2001 ... Son of Katina and William Knox ... Has two siblings, Rachel and Katera.

CAREER RECEI		SIAIS
	V II V U	JIAIJ

	GP/GS	Rec	Yds	Avg/C	TD	Lg
2019	11/11	28	385	13.8	3	49
2020	10/6	7	70	10.0	0	22
TOTAL	21/17	35	455	13.0	3	49





2020 SEC ALL-FRESHMAN TEAM 2020 FALL SEC ACADEMIC HONOR ROLL

**2020 (REDSHIRT FRESHMAN):** Started all 10 games at left guard, one of two Razorback offensive lineman to start every game (Myron Cunningham) ... Named to the SEC All-Freshman Team, the first Arkansas offensive lineman since Denver Kirkland in 2013 ... Played every offensive snap of the game four times ... Penalized three times ... Earned first career start in the season opener against Georgia (Sept. 26) ... According to Pro Football Focus, did not allow a sack on 351 pass blocking snaps ... Saw action in 630 offensive snaps, the third most on the team, with 628 at left guard and two at right tackle ... 72.3 pass blocking grade ranked nine among SEC guards that played over 350 pass blocking snaps ... Posted a season-best 86.8 pass blocking grade against Ole Miss (Oct. 17).

**2019 (FRESHMAN):** Played in three games as a freshman for the Razorbacks in 2019, seeing time against Colorado State (Sept. 14), Alabama (Oct. 26) and Mississippi State (Nov. 2) ... Totaled seven snaps on the offensive line, three in both SEC games, according to Pro Football Focus ... Six of his seven plays were in run protection schemes ... Blocked for an offense that scored 28 times and racked up 4,081 total yards, including 2,315 passing yards, 1,766 rushing yards and 14 touchdowns both through the air and on the ground.

**HIGH SCHOOL:** Three-star prospect by Rivals, 247Sports and ESPN ... Rated as the No. 11 player in the state of Oklahoma by 247Sports ... Lettered in both football and baseball at Jenks High School in Jenks, Oklahoma ... 2018 Preseason All-World honoree for top offensive lineman by the Tulsa World ... Helped Jenks to an 11-2 record and No. 2 team ranking in the state of Oklahoma as a senior ... Anchored the offensive line to the OSSAA Class 6A-I Championship game on Nov. 30 ... Father Bob Latham Jr. started at center for Oklahoma in 1988, lettering at OU from 1985-88 ... CHOSE ARKANSAS OVER: New Mexico, Missouri State, Utah State and others.

**PERSONAL:** Latham (lay-them) ... Born Sept. 30, 2000 ... Son of Christy and Bob Latham ... Has one sibling, Lucy.



**HIGH SCHOOL:** Played wide receiver at Bentonville High School ... Originally committed to Harding University.



#### 2020 FALL SEC ACADEMIC HONOR ROLL

**2020 (REDSHIRT SOPHOMORE):** Played in seven games and made five starts, all coming at right guard ... Started the first three games of the year against Georgia (Sept. 26), Mississippi State (Oct. 3) and Auburn (Oct. 10) and against Texas A&M (Oct. 31) and Alabama (Dec. 12) ... Penalized three times ... According to Pro Football Focus, played 310 offensive - all at right guard - and 10 special teams snaps ... Played every snap against Mississippi State ... Did not allow a sack in 171 pass blocking plays ... Recorded a season-high 85.1 pass blocking grade against Texas A&M.

**2019 (REDSHIRT FRESHMAN):** Played in four games as a freshman for the Razorbacks in 2019, seeing action against Colorado State (Sept. 14), Mississippi State (Nov. 2), Western Kentucky (Nov. 9) and Missouri (Nov. 29) ... Totaled 30 snaps over the four games, according to Pro Football Focus, seeing a seasonhigh 19 snaps against the Hilltoppers ... Did not allow a sack or quarterback hit in 16 pass protection plays ... Blocked for an offense that scored 28 times and racked up 4,081 total yards, including 2,315 passing yards, 1,766 rushing yards and 14 touchdowns both through the air and on the ground.

**HIGH SCHOOL:** Three-star prospect by Rivals, 247Sports and ESPN ... Rated as the No. 67 offensive tackle in the nation by 247Sports ... Two-year varsity letterwinner ... Helped Tyler Lee High School to 2,346 yards on the ground, 1,159 yards through the air and 26 total offensive touchdowns during his senior season ... Propelled Tyler Lee HS to a six-win campaign in 2017, as the offense put up almost 3,000 rushing yards and over 1,500 passing yards in his junior year ... CHOSE ARKANSAS OVER: Missouri, Oklahoma State, Baylor, Northwestern and others.

**PERSONAL:** Born June 10, 2001 ... Son of Susan and David Limmer ... Has one sibling, Miranda.



### P | 6-1 | 188 | Redshirt Senior San Clemente, Calif. (Colorado)

42

SAM

LOY

**2020** (SENIOR): Played in two games against Georgia (Sept. 26) and Tennessee (Nov. 7) ... Punted five times for 176 yards and averaged 35.2 yards per punt with one downed inside the 20-yard line ... Punted three times for 121 yards (40.3 avg.) in the season opener against Georgia ... Kicked twice for 55 yards (27.5 avg.) in the win over Tennessee ... According to Pro Football Focus, appeared in five special teams plays and recording a punting grade of 64.7.

**2019 (JUNIOR):** Punted in all 12 games in 2019 for the Razorbacks ... Recorded 56 punts, totaling 2,210 yards for an average of 39.5 per kick ... Put 19 inside the 20-yard line, with only four touchbacks, booting eight over 50 yards ... Longest of the year came on a 59-yard boom against Mississippi State on Nov. 2 ... Had four inside the 20-yard line against both Portland State (Aug. 30) and at LSU (Nov. 23) ... Only had seven of his 56 punts returned, totaling 27 yards on the year.

AT COLORADO: Enrolled at CU for summer classes and joined the team for offseason workouts ... Sat out the 2018 season in accordance with NCAA transfer regulations.

AT VANDERBILT: Was a 2016 second-team freshman All-SEC punter selection by Athlon Sports ... He played right away as a true freshman for the Commodores and in his two seasons in Nashville he punted 132 times for 5,407 yards, an average of 41.0 yards per boot ... 34 of his punts were downed inside of the 20-yard line and another 34 were fair caught while he only had 10 touchbacks in two seasons ... boomed 20 punts of over 50 yards, including a season-best 12 as a freshman in 2016 ... Long punt of his career as a Commodore was 67 yards ... Vanderbilt netted 36.5 yards off his 68 punts in 2016 and 36.1 on 64 punts in 2017 ... As a sophomore in 2017, he ranked fourth in the SEC in punting at 40.23 yards per punt ... Produced 14 punts that landed in the opponent's 20-yard line and eight punts of 50 or more yards ... Averaged 44.9 yards during late-season stretch against Western Kentucky, Kentucky and Missouri ... Averaged 43.7 yards on career-high nine punts against Kansas ... Three of four punts at South Carolina were downed inside the Gamecock 20-yard line ... As a true freshman in 2016 he led all SEC freshmen with a 41.6-yard average on 68 punts ... Helped change field possession, placing 22 attempts inside the opponent 20-yard line ... Averaged more than 45 yards per punt against four opponents: Middle Tennessee, Florida, Kentucky and Auburn ... Opposing teams averaged just 7.1 yards per return on his punts.

**HIGH SCHOOL:** Ranked by the Kornblue Kicking Service as five-star prospect and nation's top senior punter ... Recipient of Orange County Specialist of the Year and All-Trinity League MVP Punter awards as senior punter ... Averaged 42.0 yards as senior, with 15-of-35 attempts landing inside opponent's 20-yard line ... Boomed punts of 69 and 75 yards as senior ... None of his punts resulted in touchbacks as senior ... Named Orange County Register's No. 26 top prospect ... Allowed just one return in 51 kickoffs as senior ... Transferred to Catholic as a senior after playing at San Clemente High school his first three prep years.

**PERSONAL:** He was born Feb. 18, 1998 ... Hobbies include playing soccer and golf.

#### CAREER PUNTING STATS

OANEEN	CAREER FORTING STATS												
	GP/GS	NO.	YARDS	LG	AVG	FC	120	50+					
2019	12/0	56	2210	59	39.5	31	19	8					
2020	2/0	5	176	44	35.2	3	1	0					
TOTAL	14/0	61	2386	59	39.1	31	19	8					



#### MARCUS MILLER

#### DL | 6-5 | 315 | Redshirt Sophomore Warren, Ark. (Warren HS)

**2020 (REDSHIRT FRESHMAN):** Played in three games against Florida (Nov. 14), LSU (Nov. 21) and Alabama (Dec. 12), seeing action on the defensive line ... Totaled seven tackles (three solo) ... Made season debut at Florida and did not record any statistics ... Logged a career-high six tackles and played a careerbest 46 snaps against LSU ... Registered one tackle in the season finale against Alabama ... According to Pro Football Focus, saw action in 55 defensive and 8 special teams snaps ... Posted a rush defensive grade of 69.4.

**2019 (FRESHMAN):** Played in two games during his freshman season at Arkansas, appearing in the season opener against Portland State (Aug. 30) and at Kentucky (Oct. 12) ... Recorded one tackle, going for a one-yard loss against the Wildcats ... Totaled four snaps in the contest in Lexington.

**HIGH SCHOOL:** Three-star prospect by Rivals and 247Sports ... Rated as the No. 8 player in the state of Arkansas by Rivals ... Four-year varsity letterwinner at Warren High School in Warren, Arkansas ... Also lettered in basketball ... Racked up 52 total tackles, seven for loss, including two sacks to go with four quarterback hurries and one recovered fumble as a senior ... Helped the Lumberjacks to a 9-2 overall record and a berth in the second round of the Arkansas state 4A playoffs ... Posted 78 tackles and eight sacks, as well as six PBUs as a junior in 2017, propelling Warren HS to 13-2 mark and a heart-breaking one point loss in the 2017 Centennial Bank Arkansas state 4A championship game ... CHOSE ARKANSAS OVER: Missouri, Tennessee and others.

**PERSONAL:** Born Nov. 19, 1999 ... Son of Karmalisa York and Mark Miller ... Has one sibling, Xavion.

#### CAREER DEFENSIVE STATS

	GP/GS	UA	A	TOTAL	TFL	SACK	FF/FR	INT	QBH	PD
2019	2/0	1	0	1	1.0	0.0	0/0	0	0	0
2020	3/0	3	4	7	0.0	0	0/0	0	0	0
TOTAL	5/0	4	4	8	1.0	0.0	0/0	0	0	0





GRANT Morgan

# 31

LB | 5-11 | 230 | Redshirt Senior Greenwood, Ark. (Greenwood HS)

2020 WALTER CAMP SECOND-TEAM ALL-AMERICA 2020 AFCA SECOND-TEAM ALL-AMERICA 2020 THIRD-TEAM PHIL STEELE ALL-AMERICA 2020 FIRST-TEAM ALL-SEC (AP, COACHES) 2020 BURLSWORTH TROPHY FINALIST 2020 GRADUATE - MASTER OF SCIENCE IN OPERATIONS MANAGEMENT 2019 GRADUATE - BACHELOR OF SCIENCE IN KINESIOLOGY WITH EXERCISE SCIENCE CONCENTRATION 2017-20 FALL SEC ACADEMIC HONOR ROLL

2020 (REDSHIRT SENIOR): Walter Camp and AFCA Second Team All-American ... Burlsworth Trophy Finalist ... Tabbed a Third Team All-American by Phil Steele ... Selected First Team All-SEC by both the coaches and AP ... Joined Martrell Spaight (2014) as the only two Razorback defenders to garner both AP and coaches All-SEC recognition in the last 10 seasons ... Started nine games at linebacker posting a team-best 111 total tackles and 7.5 tackles for loss with 2.0 sacks ... Also intercepted one pass, broke up five passes and registered one guarterback hurry ... Tied for the nation's lead alongside Akron's Bubba Arslanian averaging 12.3 tackles per game ... Made his first career start in the season opener against No. 4 Georgia and made 13 tackles ... Made 15 tackles with 0.5 tackles for loss and broke up a pass in the win over No. 16 Mississippi State (Oct. 3) ... Named co-SEC Defensive Player of the Week, Bronko Nagurski National Player of the Week and Chuck Bednarik Player of the Week for his career-high 19 tackle, 3.0 tackles for loss, 1.0 sack, two passes broken up and an interception return for a touchdown performance in the win over Ole Miss (Oct. 17) ... He became just the second FBS player since 2000 to record at least 15 tackles with 3.0 tackles for loss with an interception return for a touchdown ... Registered 12 tackles with a guarterback hurry in the win over Tennessee (Nov. 7) ... Logged 15 tackles including seven solo stops at No. 6 Florida ... The following week, tied his career-high of 19 tackles with 1.5 tackles for loss, 1.0 sack, one guarterback hurry and one pass broken up against LSU (Nov. 21) ... First SEC player to record two games with at least 19 tackles since 2012 ... Became the first Razorback since 2003 to make 15+ tackles in back-to-back games ... Played in 45 straight games before missing the regular season finale against No. 1 Alabama due to injury ... Recorded 15 or more tackles four times, the most by a Razorback since 2003 and the most by an SEC player since 2015 ... First SEC player with two 19 or more tackle games in the same season since 2012 ... Nation's only FBS player to post six games of at least 12 tackles ... Saw action on 662 defensive snaps and 74 special teams snaps, according to Pro Football Focus ... Posted a PFF defensive grade of 73.4 and a coverage grade of 84.5, the latter leading all SEC linebackers.

**2019 (REDSHIRT JUNIOR):** Played in all 12 games for the Razorbacks in 2019 ... Totaled 388 plays, according to Pro Football Focus, seeing time both lined up in the box at linebacker (148 snaps) and on Arkansas' various special teams units ... Recorded 39 tackles, nine solo, with three for loss, including a sack ... Opened the season with four tackles against Portland State on Aug. 31, with one TFL ... Tallied five stops in the SEC opener at Ole Miss (Sept. 7) ... Notched four tackles against Colorado State, with 1.5 for loss, including a sack ... Had a stop in each of the next two games vs. San Jose State and Texas A&M, with half-a-tackle-for-loss against the Aggies in Arlington ... Posted four tackles vs. both Kentucky (Oct. 12) and Auburn (Oct. 19), followed by five at Alabama on Oct. 26 ... Put together a season-best performance seven tackles vs. Western Kentucky on Nov. 9 after one stop against Mississippi State the week before ... Ended the season with two stops at LSU (Nov. 23) and one vs. Missouri (Nov. 29) in Little Rock ... Consistently put together strong tackling marks from PFF, staying up above

73.0 in each of the first seven games, with two above 82.0 against Portland State (82.8) and Kentucky (82.0) ... Top defensive grade came at Ole Miss at 84.3.

ARKANSASRAZORBACKS.COM

2018 (REDSHIRT SOPHOMORE): Played in all 12 games for the Razorbacks in 2018 ... Totaled 299 snaps over the course of his sophomore season, according to Pro Football Focus, seeing 110 on defense and 189 on Arkansas special teams units ... Recorded 24 total tackles, eight solo, including 2.5 for loss, while also getting credit for two guarterback hurries and one pass breakup ... Opened the season with five tackles against Eastern Illinois, including 0.5 TFL for a yard ... Posted at least half-a-tackle for loss in each of the first three contests, notching the same line at Colorado State behind a total of four stops ... Added three tackles vs. North Texas, which featured a TFL for two vards ... Other half-a-tackle for loss came against Alabama on Oct. 6 as part of a five-tackle performance, including a season-best three solo stops ... Tallied tackles in seven of the last eight games of the year ... Earned tackling grades over 73.0 from PFF in four games, with a 2018-high of 80.6 coming in the first game of the season against the Panthers ... Also topped out in run defense in that contest at 73.7 ... Recorded his best overall defensive grade in the finale at Missouri, putting together a mark of 76.9 ... Finished the season with a defensive pressure grade of 83.0 from the outlet ...

Part of a defensive crew that racked up 882 total tackles over the course of the 2018 campaign.

2017 (REDSHIRT FRESHMAN): Played in all 12 games for the Razorbacks in 2017 ... Recorded 38 total tackles. 22 solo. 3.5 tackles for loss. 1.0 sacks, two passes broken up, two guarterback hurries and one forced fumble ... Totaled 553 snaps according to Pro Football Focus, with 169 occurring on special teams ... Recorded at least one tackle in all 12 games and made a solo stop in all but one game ... Made five tackles, including two solo stops and a pass broken up, in his collegiate debut in a 49-7 win over Florida A&M (Aug. 31) ... The following week assisted on his first tackle for loss at TCU (Sept. 9) ... Broke up his second pass of the year and made three solo stops in a win over New Mexico State (Sept. 30) ... Forced his first career fumble against Auburn (Oct. 21) ... Registered his first career sack against Mississippi State (Nov. 18) and finished with 2.0 tackles for loss and four total tackles ... Made a season-high eight tackles in the season finale against Missouri (Nov. 24) ... Put together his best overall defensive grade of 90.4 against New Mexico State in conjunction with his best coverage grade of 85.1 ... Top run defense grade of the year was 79.9 against Mississippi State and scored his best pass rush grade of 75.4 versus Missouri.

**2016 (FRESHMAN):** Redshirted during initial year with the program.

**HIGH SCHOOL:** Tabbed the No. 22 player in the state of Arkansas and the No. 71 inside linebacker in the class by 247Sports ... A three-year letter winner at Greenwood High School ... Named the 2015 Arkansas Democrat-Gazette Defensive Player of the Year, Southwest Times Record Player of the Year and earned Arkansas Democrat-Gazette All-Prep honors as a senior ... Selected to the All-Arkansas Varsity first team defense ... Finished the season with 149 tackles, including 25 for loss, three sacks, four pass deflections and two fumble recoveries ... Also had 11 receptions for 283 yards and five touchdowns ... Helped Greenwood High School to a 12-1 record and the 6A state championship where he tallied 13 tackles ... Earned All-State honors as a junior ... Logged 80 tackles, including 10 for loss, one sack, three interceptions and three fumble recoveries ... Also caught six passes for 122 yards and two touchdowns, helping the Bulldogs to a 7-5 record and the second round of the 6A state playoffs ... As a sophomore, registered 88 tackles, including 17 for loss, two guarterback hurries, two forced fumbles, three interceptions and one pass breakup ... Also had 16 receptions for 202 yards and six touchdowns ... Coached by head coach Rick Jones ... Chose Arkansas over Air Force, Central Arkansas, Tulsa and others.

**PERSONAL:** Born on Jan. 23, 1998 ... Married to Sydnie ... Son of Matt Morgan and Annie Shaw ... Younger brother of former Arkansas wide receiver Drew Morgan ... Also has four younger sisters, Paige, MJ, Ella, and Hattie, and a younger brother Braden ... Graduated in 2019 with a degree in Kinesiology ... Graduated with a master's degree in Operations Management in 2020.

#### CAREER DEFENSIVE STATS

	GP/GS	UA	A	Total	TFL	SACK	FF/FR	INT	QBH	PD
2017	12/0	22	16	38	3.5	1.0	1/0	0	2	2
2018	12/0	8	16	24	2.5	0.0	0/0	0	2	1
2019	12/0	9	30	39	3.0	1.0	0/0	0	0	0
2020	9/9	40	71	111	7.5	2.0	0/0	1	2	6
TOTAL	45/9	79	133	212	16.5	4.0	1/0	1	6	9

TYSON



### MORRIS WR | 6-1 | 196 | Redshirt Senior Helena-West Helena, Ark. (Fayetteville HS)

19

**2020 (REDSHIRT SENIOR):** Appeared in all 10 games, made seven catches for 67 yards (9.6 ypc) and scored one touchdown ... Hauled in first catch of the year for six yards at Auburn (Oct. 10) ... Registered season highs of two catches for 32 yards, including a 17-yard grab, in the win over Ole Miss (Oct. 17) ... Recorded a reception for the third consecutive week and scored only touchdown of the year on a one-yard reception in the second quarter at Texas A&M (Oct. 31) ... Finished the season making one catch against Florida (Nov. 14), LSU (Nov. 21) and Missouri (Dec. 5), tallying his second-longest catch of the year against LSU for 12 yards ... According to Pro Football Focus, played in 433 offensive and 2 special teams plays ... Posted a season-best run blocking grade of 77.4 against LSU.

**2019 (REDSHIRT JUNIOR):** Played in 11 games for the Razorbacks in 2019 ... Totaled 351 plays, according to Pro Football Focus, seeing 240 snaps in the slot, while lining up 74 times out wide ... Caught 13 passes for 155 yards, scoring once, averaging 11.9 yards per catch ... Recorded a catch in each of the first seven games of the year, the only Hog to do so ... Posted one reception in each of the first three games, followed by a season-high four catches for 60 yards against San Jose State on Sept. 21 ... Found the end zone against the Spartans on a 30-yard pass from Nick Starkel in the fourth quarter, his longest reception of the season ... Followed it up with two receptions for 26 yards against Texas A&M in Arlington on Sept. 28 ... Hauled in a pass each against Kentucky (Oct. 12) and Auburn (Oct. 19), with his final catches coming against Mississippi State (Nov. 2), tallying two for 18 yards against the Bulldogs ... Part of an offense that finished with 4,081 total yards and 28 touchdowns, including 2,315 yards and 14 scores through the air.

**2018 (REDSHIRT SOPHOMORE):** Played in 11 of 12 games for the Razorbacks in 2018 ... Totaled 181 snaps over the course of his redshirt-freshman season, according to Pro Football Focus, with 82 coming on offense and 99 on Arkansas' kick & punt return units ... Caught four passes for 30 yards and a touchdown, averaging 7.5 yards per reception ... Posted his first catch of his collegiate career on an 11-yard play vs. Alabama on Oct. 6 ... Racked up his other three receptions against Vanderbilt (Oct. 20), going 19 yards ... Earned his first touchdown of the season vs. the Commodores, scoring on another 11-yard pass from Ty Storey in the fourth quarter ... Returned two kickoffs, one at Colorado State on Sept. 1 and another in the season finale at Missouri on Nov. 23 that was returned 19 yards ... Also recorded one tackle on special teams against North Texas (Sept. 15).

2017 (REDSHIRT FRESHMAN): Sat out 2017 season due to transfer rules.

**2016 (FRESHMAN):** Redshirted during initial year at Central Oklahoma.

**HIGH SCHOOL:** Earned all-state and all-conference honors after helping lead his team to a Class 7A state championship as a senior ... Named to the 2015 ALL-USA Arkansas Football Team ... Earned first team all-conference honors as a junior and second team all-conference honors as a sophomore ... Coached by Daryl Patton.

**PERSONAL:** Born on March 23, 1998 ... Son of Isaiah and Synetra Morris ... Father, Isaiah, played basketball for Arkansas from 1990-92 and was a second-round pick in the 1992 NBA Draft to the Miami Heat ... Has one sibling, Devin Morris ... Signed with Central Oklahoma out of high school.

#### CAREER RECEIVING/KICK RETURN STATS

•	RECEIVING							KICK RETURNS					
	GP/GS	ATT	YDS	AVG	TD	LNG	NO.	YDS	TD	LNG	AVG		
2018	11/0	4	30	7.5	1	11	2	19	0	19	9.5		
2019	11/0	13	155	11.9	1	30	0	0	0	0	0.0		
2020	10/0	7	67	9.6	1	17	0	0	0	0	0.0		
TOTAL	32/0	24	252	10.5	3	30	2	19	0	19	9.5		



**2020** (**REDSHIRT SOPHOMORE**): Played in nine games, making seven starts ... Totaled 24 tackles (six solo), 0.5 tackles for loss, 0.5 sacks and one quarterback hurry ... Made first career start and recorded three tackles and a quarterback hurry in the season opener against Georgia (Oct. 26) ... Had one tackle at Mississippi State (Oct. 3) ... Logged three tackles, including 0.5 sacks and 0.5 tackles for loss at Auburn (Oct. 10) ... Did not record any statistics at Ole Miss (Oct. 17) ... Made at least two stops in every game played for the remainder of the year ... Collected two tackles at Texas A&M (Oct. 31) and three against Tennessee (Nov. 7) and at Florida (Nov. 14) ... Did not play against LSU (Nov. 21) ... Recorded three tackles at Missouri (Dec. 5) ... Tallied a career-high six tackles in the season finale against Alabama (Dec. 12) ... According to Pro Football Focus, played 457 defensive and 105 special teams snaps ... Posted five games with a tackle grade over 70, with a season-high 75.0 at Florida.

**2019 (REDSHIRT FRESHMAN):** Played in all 12 games for the Razorbacks in 2019, appearing in 437 plays, including 296 on the defensive line, according to Pro Football Focus ... Recorded 17 total tackles, seven solo, with one tackle for loss, including half-a-sack in the season finale against Missouri (Nov. 29) ... His other half-TFL came against Colorado State on Sept. 14 in Fayetteville ... Posted a tackle in nine of 12 games, with three multi-tackle performances - three at Ole Miss (Sept. 7), four vs. Colorado State (Sept. 14) and three vs. Mississippi State (Nov. 2) ... Earned a rush defense grade of 81.9 against CSU, his top mark of the year from PFF ... Part of a defensive unit that tallied 845 total stops in 2019.



**2018 (FRESHMAN):** Played in three games for the Razorbacks in 2018 ... Totaled 45 snaps during his first season of collegiate football, according to Pro Football Focus, with 42 coming on the defensive line ... Recorded one tackle in the season opener against Eastern Illinois, a solo stop.

**HIGH SCHOOL:** Consensus three-star prospect by ESPN, Rivals and 247Sports as both a strong-side defensive end and defensive tackle ...Rated the No. 6 player in the state of Arkansas by ESPN and the No. 59 defensive tackle in the class ... 247Sports Composite ranking tabbed him the No. 37 ranked strong-side defensive end and No. 8 player in the state ... Coached by Zak Clark at Springdale High School ... Produced a staggering 43 tackles for loss his final two seasons ... Finalist for the Hooten's Arkansas Football Class 7A/6A Defensive Player of the Year ... Despite being double and triple-teamed as a senior, he finished with 73 tackles, 30.5 tackles for loss, 8.5 sacks and 49 quarterback hurries ... As a junior, he totaled 54 tackles, 12.5 tackles for loss and 2.5 sacks ... Chose Arkansas over Mississippi State, Missouri, NC State, Kansas State, Iowa State, UCF, Memphis, Louisiana Tech, Kansas, Tulsa and others.

#### CAREER DEFENSIVE STATS

	GP/GS	UA	A	TOTAL	TFL	SACK	FF/FR	INT	QBH	PD
2018	3/0	1	0	1	0.0	0.0	0/0	0	0	0
2019	12/0	7	10	17	1.0	0.5	0/0	0	0	0
2020	9/7	6	18	24	0.5	0.5	0/0	0	0	1
TOTAL	24/7	14	28	42	1.5	1.0	0/0	0	0	1



#### 2020 FALL SEC ACADEMIC HONOR ROLL

**2020 (REDSHIRT SOPHOMORE):** Played in the last seven games of the year, seeing action predominately on special teams ... According to Pro Football Focus, played in 115 special teams snaps and one offensive snap ... Recorded a season-high 67.0 special teams grade against Florida (Nov. 14) ... Played a season-high 21 snaps at Missouri (Dec. 5).

**2019 (REDSHIRT FRESHMAN):** Played in two games for the Razorbacks in 2019, seeing time against Mississippi State (Nov. 2) and Western Kentucky (Nov. 9) ... Totaled nine snaps played on field goal/extra point plays, according to Pro Football Focus.

**HIGH SCHOOL:** Two-year varsity letterwinner at Arkansas High School in Texarkana, Arkansas, as a two-sport athlete ... Blocked as a center for a squad that reached the second round of the 2017 Centennial Bank State 6A playoffs as a senior ... Team captain ... Also lettered in baseball for the Razorbacks in high school.



#### 2020 FALL SEC ACADEMIC HONOR ROLL

**2020 (REDSHIRT FRESHMAN):** Did not appear in any games during the 2020 season.

**2019 (FRESHMAN):** Did not appear in any games during the 2019 season and redshirted.

**HIGH SCHOOL:** Two-year letterwinner at Westlake High School in Austin, Texas ... Helped the Chaparrals to a 13-2 overall record as a senior and a semifinal berth in the 2018 Texas 6A Division II High School Football state tournament ... Marked back-to-back seasons to play as one of the final four teams remaining in the playoffs, also doing so in 2017.



**2020 (REDSHIRT SOPHOMORE):** Missed his entire first season of football after suffering a foot injury in preseason camp.

AS A TRACK & FIELD ATHLETE AT ARKANSAS SOPHOMORE (2020): Indoors: Competed in 60m at Razorback Invitational, ran 6.81 in prelims and 6.84 in final.

**FRESHMAN (2019):** Competed in 11 meets... Set a personal-best of 6.74 (tied for No. 10 in program history) in the 60-meters at the SEC Indoor Championships... Ran a lifetime-best of 10.44 in the 100-meters at the Michael Johnson Invite in Waco, Texas... Set a personal-best in the 200-meters at the National Relay Championships running 21.46... Bronze medalist as a member of the 4 x 100-meter relay at the SEC Outdoor Championships... First-team All-American in the 4 x 100-meter relay running the opening leg of the sprint relay that finished fourth in 38.58.

**HIGH SCHOOL:** Letter winner for coach Gary Joseph at Katy High School... District and Area Champion in the 100-meters... Regional Runner-up at 100-meters... Bronze medalist in the 100-meters at the State Meet... Holds PR of 10.38 in the 100-meters... Also lettered in football.

**PERSONAL:** Born July 28, 1999... Son of John and Candice Oglesby... Has one sibling, John Oglesby II... Father played football at TCU... Majoring in Business Marketing.



### LB | 6-2 | 245 | Redshirt Junior New Orleans, La. (Sophie B. Wright HS)

28

**2020 (REDSHIRT SOPHOMORE):** Played in all 10 games, seeing action at linebacker and on various special teams units ... Totaled 12 tackles (three solo) ... Recorded a tackle in five games, logging multiple tackles in four contests ... Registered first stop of the year in the season opener against Georgia (Sept. 26) ... Tallied two tackles in both victories against Ole Miss (Oct. 17) and Tennessee (Nov. 7) ... Registered three tackles at Florida (Nov. 14) ... Made a career-high four tackles in the season finale against Alabama (Dec. 12) ... According to Pro Football Focus, saw action in 143 defensive and 122 special teams snaps ... Posted two single-game defensive grades over 70.0, with a season-high 73.3 grade against Ole Miss.

**2019 (REDSHIRT FRESHMAN):** Played in seven games for the Razorbacks in 2019 ... Totaled 96 plays, 72 on defense according to Pro Football Focus ... Posted five tackles coming in four games, with a two-stop performance against Mississippi State on Nov. 2.

2018 (FRESHMAN): Did not play during the 2018 season.

ANDREW

PARKER

**HIGH SCHOOL:** Consensus three-star prospect by 247Sports and ESPN ... Ranked as the No. 33 inside linebacker, and the No. 34 player in Louisiana, according to 247Sports ... Rated the No. 60 player in the state and the No. 49 inside linebacker in the country by ESPN ... Played on both sides of the ball ... Lined up at both inside and outside linebacker as a senior in 2017 ... Named to Louisiana Sportsline's 9-3A All-District Team ... Credited with 107 tackles, 26.0 tackles for loss, three forced fumbles and one recovered fumble while rushing for 275 yards and a touchdown on 14 carries ... Chose Arkansas over Texas A&M, Texas, TCU and others.

	GP/GS	UA	A	TOTAL	TFL	SACK	FF/FR	INT	QBH	PD
2019	7/0	2	3	5	0.0	0.0	0/0	0	0	0
2018	10/0	3	9	12	0.0	0.0	0/0	0	0	0
TOTAL	17/0	5	12	17	0.0	0.0	0/0	0	0	0



#### NATHAN PARODI

### DB | 5-9 | 170 | Redshirt Junior Austin, Texas (Lake Travis HS)

**2020 (REDSHIRT SOPHOMORE):** Played in eight games, seeing action exclusively on special teams ... Returned a team-high three punts for 14 yards (4.7 ypr) ... Finished second on the team posting three kickoff returns for 37 yards (12.3 ypr) ... Returned both of his season-long kick return (18 yards) and punt return (15 yards) in the season finale against Alabama (Dec. 12) ... According to Pro Football Focus, saw action in 72 special teams plays, 45 on kickoff returns and 27 on punt returns, registering a 66.3 punt return grade.

**2019 (REDSHIRT FRESHMAN):** Played in each of the last 11 games of the 2019 season, appearing primarily on specials teams ... Totaled 113 plays according to Pro Football Focus ... Recorded five tackles, four solo, coming in four games ... Had stops against Ole Miss (Sept. 7), Auburn (Oct. 19), Western Kentucky (Nov. 9) and Missouri (Nov. 29), with two solo tackles against the Hilltoppers ... Also returned two punts and fielded two kickoffs ... Posted a 30-yard punt return against Missouri in the season finale ... Fielded kicks against Ole Miss and Alabama.

2018 (FRESHMAN): Did not play during the 2018 season.

**HIGH SCHOOL:** Two-year varsity letterwinner at Lake Travis High School in Austin, Texas ... Played in all three phases of the game, recording 90 tackles as a senior, including 53 solo, with seven interceptions and three passes defended in 16 games in 2017 ... Also racked up 493 kick return yards and 96 punt return yards, helping Lake Travis HS to a runner-up finish in the 2017 Texas State 6A Conference Championship game ... Posted 35 tackles, 24 solo, with 2.0 tackles for loss, as well as 10 passes defended and a fumble recovery ... Lettered in lacrosse in 2017.

#### **CAREER DEFENSIVE STATS**

	GP/GS	UA	A	TOTAL	TFL	SACK	FF/FR	INT	QBH	PD
2019	11/0	4	1	5	0.0	0.0	0/0	0	0	0
2020	8/0	0	0	0	0.0	0.0	0/0	0	0	0
TOTAL	19/0	4	1	5	0.0	0.0	0/0	0	0	0

#### CAREER PUNT RETURN STATS

	No.	Yds	TD	Lg	Avg/R
2019	2	30	0	30	15.0
2020	3	14	0	15	4.7
TOTAL	5	44	0	30	8.8



DB | 6-3 | 212 | Redshirt Junior Texarkana, Texas (Texas HS/North Texas)

29

**2020 (REDSHIRT SOPHOMORE):** Did not appear in any games in 2020.

CADE

PEARSON

**AT NORTH TEXAS:** 2018: Made one appearance, the first of his career, completing all four passes for 17 yards in the win vs. Incarnate Word on 9/8 ... 2017: Redshirted his first season in Denton.

**HIGH SCHOOL:** Rated a two-star prospect by 247Sports, Scout and Rivals ... Completed 149-of-234 passes for 2,400 yards with 24 TDs with only three interceptions as a senior, leading Texas High to a 10-1 record and a playoff appearance ... As a junior in 2015, completed 108-of-200 passes for 1,665 yards with 18 TDs and nine interceptions for Texas High, who finished 8-3 ... In his first year as a starter as a sophomore, was 131-of-249 for 1642 yards with 16 TDs and eight interceptions.



2020 FALL SEC ACADEMIC HONOR ROLL

**2020 (REDSHIRT SOPHOMORE):** Played in one game, the season finale against Alabama (Dec. 12) ... Made his first career field goal, a 26-yarder against Alabama.

**2019 (SOPHOMORE):** Played in one game, seeing special teams action at Ole Miss on Sept. 7 ... Did not record any statistics and redshirted.

**2018 (FRESHMAN):** Punted four times for a total of 152 yards, averaging 38.0 per kick with a longest of 47 yards coming against Alabama on Oct. 6 in Fayetteville.

**HIGH SCHOOL:** Letterwinner at Brentwood High School in Brentwood, Tennessee ... Ranked as the No. 33 punter by Kohl's Kicking ... Averaged 38.0 yards per punt and made eight of 12 field goals as a senior ... Region 6-6A Kicker of the Year in 2017 and All-Region defensive back as a junior ... Chose Arkansas over Army, Vanderbilt, Western Kentucky and others.

**PERSONAL:** Son of Bruce and Nancy Phillips ... Both parents graduated from the University of Arkansas.

#### CAREER PUNTING STATS

	GP/GS	No.	Yards	Lg	Avg	FC	120	50+
2018	5/0	4	152	47	38.0	2	0	0
2019	1/0	0	0	0	0.0	0	0	0
2020	1/0	0	0	0	0.0	0	0	0
TOTAL	6/0	4	152	47	38.0	2	0	0

#### **CAREER FIELD GOAL STATS**

	Att	Made	Lg	Pct
2020	1	1	26	100.0
TOTAL	1	1	26	100.0



BUMPER POOL 10

LB | 6-2 | 230 | Senior Lucas, Texas (Lovejoy HS)

#### 2020 ALL-SEC SECOND TEAM (COACHES) 2020 CO-SEC DEFENSIVE PLAYER OF THE WEEK 2020 BRONKO NAGURSKI NATIONAL DEFENSIVE PLAYER OF THE WEEK 2018-20 FALL SEC ACADEMIC HONOR ROLL

**2020 (JUNIOR):** Named to the All-SEC Second Team by the coaches ... Lott IMPACT Trophy Semifinalist ... Played and started in nine games at linebacker, missing the Ole Miss (Oct. 17) game due to a shoulder injury ... Finished second on the team making 101 total tackles (40 solo) and tied for second with 6.5 tackles for loss and five passes broken up ... Ranked second in the SEC and ninth in FBS averaging 11.2 tackles per game ... Also recorded 0.5 sacks and one quarterback hurry ... Team's leading tackler in a team-best six games ... Posted 11 tackles with half-a-sack, 1.0 tackle for loss and a pass broken up in the season opener against Georgia (Sept. 26) ... Named SEC co-Defensive Player of the Week, alongside teammate Joe Foucha, and earned Bronko Nagurski National Defensive Player of the Week for his career-high 20 tackles and two passes broken up performance in the win at Mississippi State (Oct. 3) ... His 20 tackles were most by a Razorback since Jerry Franklin's 20 in 2010 against Mississippi State ... The performance is tied for 10th-most in a game in school history and second-most in FBS this season

... Broke up a pass for the third straight week and made five tackles at Auburn (Oct. 10) ... Made a game-high 14 tackles with a career-high 3.0 tackles for loss at Texas A&M (Oct. 31) ... Led the team in tackles for the second straight week, making 14 stops with 1.5 tackles for loss and a quarterback hurry in the win over Tennessee (Nov. 7) ... Collected seven tackles at Florida (Nov. 14) ... Registered 11 tackles with a pass broken up against LSU (Nov. 21) ... Recorded six tackles with 1.0 tackle for loss at Missouri (Dec. 5) ... Led the team in tackles, making a game-high 13 tackles against Alabama (Dec. 12) in the season finale ... Registered six double-digit tackle games ... According to Pro Football Focus, played 663 defensive and 67 special teams snaps ... Recorded a single-game best defensive grade of 69.0 against Texas A&M.


2019 (SOPHOMORE): Started all 12 games for the Razorbacks in 2019 at the WILL linebacker spot ... Appeared in 698 plays as a sophomore (Pro Football Focus), with 623 lined up on defense, also seeing time on Arkansas' various special teams units ... Finished second on the team in total tackles with 94, a career-high ... Tallied 38 solo stops, 6.5 for loss with half-a-sack, breaking up five passes and getting credit for a guarterback hurry ... Opened the season with a team-high six tackles against Portland State (Aug. 30) ... Registered his first TFL at Ole Miss (Sept. 7) as part of a nine-tackle showing against the Rebels, leading the team again for the second-straight week ... Sandwiched seven stops vs. San Jose State between a pair of four-tackle games against Colorado State (Sept. 14) and Texas A&M (Sept. 28), with a half-tackle-for-loss vs. the Aggies in Arlington ... Set a career-high in TFLs with 1.5 and matched a personal-best in total stops with 10 at Kentucky on Oct. 12, his first game in 2019 with double-digit tackles ... Notched his only sack of the season against Auburn on Oct. 19, finishing with nine stops in the game ... Followed a five-tackle showing at Alabama with a career-high 13 tackles vs. Mississippi State on Nov. 2, which included another 1.5 TFLs ... Third game to lead the team in tackles in 2019 ... Had nine tackles and half-a-tackle-for-loss vs. WKU (Nov. 9), followed by a five-tackle game at LSU ... Wrapped up the year with another 13-tackle performance against Missouri in Little Rock, tallying a TFL in the contest ... Posted three tackling grades over 81.0 from PFF, with a season-best 83.5 against the Hilltoppers ... Finished the year with a 77.9 overall quarterback pressure grade from the outlet.

**2018 (FRESHMAN):** Played in 10 games in his first season with the Razorbacks, starting four at the weak inside linebacker position ... Totaled 340 snaps played in 2018, according to Pro Football Focus, with 275 coming on defense

and 65 on Arkansas' special teams units ... Recorded 29 total tackles, 14 solo, with 2.5 tackles for loss (four yards) ... Broke up four passes, created with a quarterback hurry, blocked a kick and recovered a fumble ... His blocked field goal came in the season opener against Eastern Illinois in the second quarter ... Also recovered and returned a fumble in the contest against the Panthers 60 yards in the third quarter, setting up a Connor Limpert chip-shot field goal ... Finished the season opener with six tackles, then followed it up with four at Colorado State and three against North Texas before SEC play ... Didn't record another stop until facing Vanderbilt, posting 10 for his first double-digit tackle performance of his career ... Ended the year with six stops at Missouri ... Earned a 91.3 special teams grade from PFF for his efforts against EIU ... Put together a season-best 81.0 overall defensive grade on homecoming vs. Tulsa ... Part of a defensive crew that racked up 882 total tackles over the course of the 2018 campaign.

HIGH SCHOOL: Four-star recruit by 247Sports and Rivals ... No. 236 ranked overall prospect by 247Sports ... No. 12 inside linebacker in Texas by 247Sports and No. 14 according to Rivals ... Top-40 player in Texas by 247Sports (No. 27) and Rivals (No. 37) ... Recorded more than 300 tackles in his four-year career at Lovejoy ... As a senior, totaled 166 tackles (108 solo), recorded 14 tackles for loss, broke up four passes, forced three fumbles, had three interceptions and blocked one PAT ... Also was used in a wildcat role on offense and found the end zone six times ... Tallied 12 tackles, blocked a PAT, broke up a pass and returned an interception 42 yards for a touchdown in a 63-15 win over Forney ... Registered 30 tackles over the first three games of the season ... Ran for 51 yards and two touchdowns on nine carries in a 45-29 win over Sulphur Springs ... Accepted an invitation to participate in The 88 Offense-Defense All-American Bowl featuring 88 of the top high school recruits in the 2018 class ... Among 51 players on the Butkus Award's high school watch list ... Named the linebacker MVP out of 31 other prospects at his position at the Nike Football The Opening Regional Dallas ... As a junior in 2016, had 110 tackles, 6 tackles for loss, 2 pass deflections, 1 pass breakups, 1 interception, 1 forced fumble and 1 recovered fumble ... Earned a spot on the 15-5A Football All-District second team ... As a sophomore in 2015, collected 148 tackles, 18 tackles for loss, four sacks, a guarterback hurry, six pass breakups, five forced fumbles and two recovered fumbles ... Coached by Todd Ford ... A four-sport athlete who also wrestles, plays golf and competes in track ... Chose Arkansas over Alabama, LSU, Texas A&M, USC, Michigan, Oklahoma State, TCU, Arizona, Maryland and SMU.

	GP/GS	UA	A	Total	TFL	SACK	FF/FR	INT	QBH	PD
2018	10/4	14	15	29	2.5	0.0	0/1	0	1	4
2019	12/12	38	56	94	6.5	0.5	0/0	0	1	5
2020	9/9	40	61	101	6.5	0.5	0/0	0	1	5
TOTAL	31/25	92	132	224	15.5	1.0	0/1	0	3	14





RATHCKE OL | 6-5 | 310 | Redshirt Sophomore Baton Rouge, La. (University Lab HS)

2020 (REDSHIRT FRESHMAN): Did not appear in any games in 2020.

DYLAN

2019 (FRESHMAN): Did not appear in any games in 2019 and redshirted.

**HIGH SCHOOL:** Three-star prospect by Rivals, 247Sports and ESPN ... Ranked as the No. 28 player in the state of Louisiana by Rivals ... Three-year varsity letterwinner at University Lab High School ... Helped his squad to 26-straight victories, dating back to a state championship winning season in 2017 ... Added another LHSAA Non-Select Prep Classic Division II title on Dec. 7, picking up a 55-46 victory over St. Thomas More ... Blocked for a squad that tallied 40+ points in all three playoff games this season and 12 of 13 games in 2018 ... Propelled the Cubs to five games with 50 or more points, including a season-best 70-0 victory on Oct. 19 ... 2017 All-USA Louisiana First Team honoree ... 2016 MaxPreps Sophomore All-American ... CHOSE ARKANSAS OVER: Kentucky, Louisville, South Alabama, UAB and others.

**PERSONAL:** Rathcke (wrath-key) ... Born March 8, 2000 ... Son of Jennifer and Erik Rathcke ... Has one sibling, Morgan.



**PRIOR TO ARKANSAS:** Spent the 2020 season at Ole Miss and did not appear in any games ... Moved from quarterback to wide receiver at the start of fall camp.

**HIGH SCHOOL:** Ranked as a three-star prospect by 247Sports and ESPN ... Tabbed as the No. 27 pro-style quarterback in the nation by 247Sports, coming in as the 109th-rated player in the state of Texas ... Listed as the nation's No. 44 pocket passer by ESPN ... Passed for 2,372 yards with 17 touchdowns as a senior ... Completed 59.3 percent of passes, averaging 215 yards per game ... Also carried the ball 91 times for 211 yards ... Registered 1,840 passing yards and 17 touchdowns during junior season ... Earned first team 5-4A all-district honors in 2018 ... Led the Yellow Jackets to back-to-back bi-district titles ... Earned MVP honors at the Elite 11 Houston Regional ... Out of high school, chose Ole Miss over offers from Florida State and UCF ... Coached by Sterling Doty.



DL | 6-6 | 325 | Redshirt Senior <u>Bloomington, III. (Blooming</u>ton HS/III. St.)

99

**PRIOR TO ARKANSAS:** Played from 2017-2021 at Illinois State ... In Illinois State's 2021 season, which was played in the spring due to COVID-19, tied for the team-lead making 22 tackles and added 3.0 tackles for loss, one interception, one pass broken up and three quarterback hurries over four games ... In 2019 was named All-Missouri Valley Football Conference Honorable Mention ... started all 15 games at nose guard for the Redbirds, who ranked No. 4 in the country in scoring defense (16.0) and No. 1 in sacks (52) ... Totaled 50 tackles, 3.0 tackles for loss, two passes broken up and a forced fumble ... Recorded a career-high nine stops against No. 1 North Dakota State ... In 2018 was named FCS Freshman All-America by Phil Steele and a MVFC All-Newcomer ... Played in all 11 games, making 10 starts at nose guard ... Logged 30 tackles, 2.0 tackles for loss, 1.0 sack and a fumble recovery ... Returned a fumble 32 yards in the season finale against Youngstown State ... Redshirted in 2017.

JOHN

**RIDGEWAY** 

**HIGH SCHOOL:** Three-time varsity letterwinner for football under coaches Rigo Schmelzer and Joe Walters ... All Big-12 offensive line selection and all-state defensive line selection in 2017 ... Four-year letterwinner in wrestling, winning the Illinois state championship title in 2017 after placing fourth at the championships in 2016 ... Competed in the shot put and discus during his sophomore and senior years ... Named Bloomington High School's Athlete of the Year in 2017 ... Also participated in Bass Fishing as a freshman.

**PERSONAL:** Full name is John Robert Ridgeway, III ... Son of Katie and John Ridgeway, Jr. ... Has a younger sister, Grace ... Born May 7, 1999 in Bloomington, III. ... Intended major is criminal justice.

	GP/GS	UA	Ā	TOTAL	TFL	SACK	FF/FR	INT	QBH	PD
2018	11/10	9	21	30	2.0	1.0	0/1	0	0	0
2019	15/15	28	22	50	3.0	0.0	1/0	0	0	2
2020	4/4	14	8	22	3.0	0.0	0/0	1	3	2
TOTAL	30/29	51	51	102	8.0	1.0	1/1	1	3	4



#### 2020 FALL SEC ACADEMIC HONOR ROLL

**2020 (REDSHIRT JUNIOR):** Played in all 12 games, serving as the team's only long snapper ... Registered first career tackle at Texas A&M (Oct. 31) ... According to Pro Football Focus, totaled 110 snaps and earned a season long 68.5 special teams grade.

**2019 (REDSHIRT SOPHOMORE):** Played in all 12 games for the Razorbacks in 2019, serving as the team's long snapper on field goal/extra point plays, as well as punts ... Totaled 112 snaps, according to Pro Football Focus ... Recovered one fumble on a muffed punt against Mississippi State on Nov. 2 ... First fumble recovery of his career.

**2018 (REDSHIRT FRESHMAN):** Played in all 12 games for the Razorbacks in 2018 as the team's long snapper ... Totaled 112 snaps according to Pro Football Focus, 70 coming in punt coverage and 42 on field goal/extra point plays ... Did not record any statistics, but finished with a special teams grade of 77.2 for the season from PFF.

**2017 (FRESHMAN):** Redshirted during initial year with the program.

**HIGH SCHOOL:** Rated as a five-star prospect and the No. 13 long snapper in the class according to Kohl's Kicking, the premier specialist program in the country ... Under Armour All-America honorable mention ... Snapped 44 times as a senior ... Attended the National Invitational Scholarship Camp, which is America's largest camp for kickers, punters and snappers ... Earned a spot in the final Under Armour Competition at the camp after he scored on 10 of his 12 snaps with an average snap time of .68 seconds ... His snaps to a punter have been regularly clocked at 38 mph ... Chose Arkansas over Oklahoma State, Oklahoma and Baylor.

**PERSONAL:** Born on March 8, 1998 ... Son of Lynnie and John Silver ... Has one brother, Justin ... Chemistry major.



DB | 6-0 | 196 | Sophomore Broken Arrow, Okla. (Broken Arrow HS)

2

**2020** (FRESHMAN): Played in seven games and made one start at dimeback ... Totaled 15 tackles (nine solo) with 1.0 tackle for loss ... Tied for the team-lead recovering two fumbles ... In his first career game, recovered a fumble against Georgia (Sept. 26) ... Earned first career start in Arkansas' win at No. 16 Mississippi State (Oct. 3), making three tackles ... Set career-highs registering five tackles, all solo stops, with a forced fumble, fumble recovery and first career tackle for loss against LSU (Nov. 21) ... First SEC freshman to record at least five solo tackles, one forced fumble and one fumble recovery in a game since 2011 ... According to Pro Football Focus, played 199 snaps and earned a 65.7 defensive grade ... Posted a season-high defensive grade of 78.2 against LSU ... Saw action on 199 defensive and 18 special teams plays.

**MYLES** 

**SLUSHER** 

**HIGH SCHOOL:** Four-star prospect by Rivals, 247Sports and ESPN ... Rated as the No. 5 safety in the country by 247Sports ... Ranked second in the state of Oklahoma by 247Sports and ESPN ... Slotted in ESPN's Top 300 at 204 ... Four-year varsity letterwinner at Broken Arrow High School in Broken Arrow, Oklahoma ... Recorded 26 tackles, two for loss, with one sack, an interception and four pass breakups as a senior in 2019 ... Helped the Tigers to a 9-3 overall record with a semifinal appearance in the Class 6A-I Oklahoma playoffs ... Tallied 68 total stops, three TFLs, with two interceptions and a recovered fumble during his junior campaign ... Guided Broken Arrow HS to a spotless 13-0 record and the Oklahoma Class 6A-I state championship after a 28-20 victory over Jenks ... Racked up 41 total tackles, 37 solo, with four interceptions in 2017 ... CHOSE ARKANSAS OVER: Alabama, LSU, Ole Miss, Missouri, Texas A&M, Nebraska, Notre Dame, Oregon and others.

**PERSONAL:** Myles Slusher ... Born March 1, 2002 ... Son of Blanca and PJ Slusher ... Has five siblings: Phillip, Jessica, Austin, Anthony and Reality.

	GP/GS				TFL	SACK	FF/FR	INT	QBH	PD
2020	6/2	9	6	15	1.0	0.01	1/2	0	0	0
TOTAL	6/2	9	6	15	1.0	0.01	1/2	0	0	0

22



### RB | 5-9 | 190 | Redshirt Junior Houston, Texas (Arizona State)

TRELON

SMITH

2020 (REDSHIRT JUNIOR): Played in all 10 games and made four starts. earning feature back duties the last three weeks of the season ... Produced teambests by rushing 134 times for 710 yards (5.3 ypc) and five touchdowns ... Led the team in rushing in eight games ... Ranked as the team's third-leading receiver catching 22 passes for 159 yards (7.2 ypc), the fifth-most catches on the team, and one score ... Tallied the team's second-most all-purpose vards with 869 (86.9 vpg) ... Ran for a team-high 38 vards on six carries and caught three passes for 13 yards in his first game as a Razorback against Georgia (Sept. 26) ... Carried the ball 14 times for a team-best 48 yards and made five grabs for 22 yards in the win at Mississippi State (Oct. 3) ... Rushed 21 times for a team-high 81 yards and hauled in six catches for a career-high 78 receiving yards and a touchdown at Auburn (Oct. 10) ... Scored his first career touchdown on a five-vard reception against the Tigers in the third guarter, bringing Arkansas within two points ... First Razorback since at least 1997 to total both 70+ rushing and receiving yards in the same game ... Led the team in rushing for the fourth straight week, carrying the ball 15 times for 54 yards in the win over Ole Miss (Oct. 17) ... Accrued 30 rushing yards on a season-low five carries at Texas A&M (Oct. 31) ... Contributed a team-best 72 rushing yards on nine attempts in the win over Tennessee (Nov. 7) ... Registered his first career 100-yard game, rushing for 118 yards on eight carries and his first career rushing score at Florida (Nov. 14) ... Scored first career rushing touchdown on a career-long 83-yard run against the Gators for Arkansas' longest touchdown run against an SEC opponent since Joe Adams' 92-yard run in 2011 against Auburn ... Ran for 28 yards and a touchdown against LSU (Nov. 21), scoring on a oneyard run in the third guarter ... Posted career-highs of 172 rushing yards on 26 carries and three touchdowns at Missouri (Dec. 5), becoming the first Razorback to run for three scores in a game since 2016 and the first 170+ yard rushing game against an SEC opponent since Rawleigh Williams against Mississippi State in 2016 ... Scored on runs of eight, 15 and 16 yards in the second, third and fourth quarters ... Over a three-game stretch against Florida, LSU and Missouri, scored a touchdown in every game, totaling five scores ... Finished the year rushing for a team-best 69 yards on 19 carries while making one grab for 24 yards in the season finale against Alabama (Dec. 12) ... According to Pro Football Focus, played 440 offensive snaps, the ninth-most by all Razorback offensive players, and 8 special teams snaps ... Earned a season-high 72.5 offensive game grade against Florida and posted two 70+ passing grades against Auburn (77.7) and Florida (73.6) ... Posted two 70+ rushing game grades against Florida (74.7) and Tennessee (71.6).

#### 2019 (REDSHIRT SOPHOMORE): Sat out due to transfer rules.

**PRIOR TO ARKANSAS:** Spent his first two years at Arizona State, redshirting the 2018 season after playing four games ... Ran for 56 yards on 11 carries as a sophomore ... Eight of his 11 attempts came in the season opener vs. Washington, tallying 45 yards, as well as three receptions for 16 yards through the air ... Had one rushing attempt in each of the next three games played ... Freshman (2017): Played in nine games for the Sun Devils in his true freshman season, seeing action as a reserve running back and kick returner ... Managed to see the field because of his explosiveness despite two senior running backs ahead of him on the depth chart ... Did most of his work on kick returns, attempting five returns that gained 90 yards (18.0 YPR).

**HIGH SCHOOL:** Played high school football at Cypress Ridge High School in Houston, Texas ... Named the MVP of District 17-6A, the highest division in the state of Texas, after both his junior and senior season ... Received honorable mention All-State honors in 2015 from the Texas Sports Writers Association ... Led Cypress Ridge High School to its first Regional Final in school history ... Received All-Midlands region honors as a running back from PrepStar ... Consensus three-star prospect according to major recruiting services; Tabbed by 24/7 sports composite rankings as the No. 10 all-purpose back in the country; Scout listed him as the No. 36 running back in the nation and the No. 6 running back in the state of Texas; Ranked as the No. 31 running back nationally and the No. 6 running back in the state of Texas by Rivals; Regarded as the No. 43 running back in the country by ESPN ... Totaled over 4,400 rushing yards and over 500 receiving yards while 2017 adding 52 total touchdowns in his varsity career ... Rushed for 2,270 yards with 29 rushing touchdowns while adding 23 receptions for 327 yards and four receiving touchdowns during his outstanding senior season ... Carried the ball 228 times for 1,807 yards and 17 touchdowns in his first year as the featured back on varsity as a junior.

#### CAREER RUSHING/RECEIVING STATS

							RECEIVING				
	GP/GS	ATT	YDS	AVG	TD	LNG	REC	YDS	AVG	TD	LG
2020	10/4	134	710	71.0	5	83	22	159	7.2	1	25
TOTAL	10/4	134	710	71.0	5	83	22	159	7.2	1	25





### SOLI DL | 6-4 | 240 | Junior Douglasville, Ga. (Douglas County HS)

#### 2020 FALL SEC ACADEMIC HONOR ROLL

ΜΑΤΑΙΟ

**2020 (SOPHOMORE):** Played in nine games and made only start of the season at defensive end against LSU (Nov. 21) ... Registered five tackles (one solo) with a half-tackle for loss and a quarterback hurry ... Tied career-high making three tackles, including a half-tackle for loss, in the win over Ole Miss (Oct. 17) ... Registered a tackle and quarterback hurry against LSU (Nov. 21) ... According to Pro Football Focus, played in 213 defensive and 96 special teams plays, recording a season-high game defensive grade of 68.1 against Tennessee (Nov. 7).

**2019 (FRESHMAN):** Played in all 12 games as a freshman for the Razorbacks in 2019, starting the last 11 at defensive end ... Totaled 550 plays, with 497 coming on the defensive line, according to Pro Football Focus ... Recorded 19 tackles, nine solo, with 1.5 for loss, getting credit for two quarterback hurries ... Had at least one stop in 11 games ... Posted a season-high three stops, two solo, against both Ole Miss (Sept. 7) and Auburn (Oct. 19) ... Tallied multi-tackle games against San Jose State (Sept. 21), Kentucky (Oct. 12), Alabama (Oct. 26) and Missouri (Nov. 29) ... Put together PFF tackling grades over 71.0 in eight games, with a season-high 76.5 at Ole Miss ... Finished with his best overall defensive marks against the Rebels at 76.7.

**HIGH SCHOOL:** Four-star prospect by Rivals and 247Sports ... Rated as the No. 16 weakside defensive end in the country and 28th overall player in the state of Georgia by 247Sports ... Four-year varsity letterwinner at Douglas County High School in Douglasville, Georgia ... Racked up 84 total tackles, 60 solo, with 29 tackles for loss, including 22.5 sacks to go with four quarterback hurries, two forced fumbles and one fumble recovery as a senior ... Region 5-6A Player of the Year ... Helped the Tigers to an 8-3 overall record, including a 7-1 mark in district play, and an appearance in the 2018 Georgia High School Football 6A state playoffs ... Tallied 77 total tackles as a junior, 49 solo and 20 for loss with 18 sacks en route to a 10-2 record in 2017 ... Advanced to the second round of the Georgia 6A state tournament ... Posted 50 or more tackles in each of his last three years of high school football ... Parents are Arkansas graduates ... Father Junior Soli earned All-SEC honors during his collegiate career with the Razorbacks (1992-95) as a nose guard and was drafted in the fifth round of the 1996 NFL Draft by the San Diego Chargers ... CHOSE ARKANSAS OVER: Alabama, Auburn, Florida, Kentucky, Vanderbilt, Clemson, Florida State, Notre Dame, Oregon, Stanford, Wisconsin and others.

**PERSONAL:** Mataio Soli (mah-tye-oh) ... Born March 4, 2001 ... Son of Karen and Junior Soli ... Has two siblings, Solomon and Skylar.

#### CAREER DEFENSIVE STATS

	GP/GS	UA	A	Total	TFL	SACK	FF/FR	INT	QBH	PD
2019	12/11	9	10	19	1.5	0.0	0/0	0	2	0
2020	9/1	1	4	5	0.5	0.0	0/0	0	1	0
TOTAL	21/12	10	14	24	2.0	0.0	0/0	0	3	0



OL | 6-5 | 340 | Redshirt Freshman St. Louis, Mo. (Trinity Catholic HS) 74

**2020 (FRESHMAN):** Did not see any game action and redshirted.

JALEN

**ST. JOHN** 

**HIGH SCHOOL:** Four-star prospect by Rivals ... Rated as the No. 9 offensive guard in the country and seventh overall player in the state of Missouri by Rivals ... Four-year varsity letterwinner at Trinity Catholic High School in St. Louis, Missouri ... Blocked for an offense that racked up over 4,000 yards of total offense, including 2,325 yards on the ground, with 28 rushing touchdowns, as well as 1,743 passing yards and 17 TDs through the air in 2019 ... Helped the Titans to a 9-4 overall record and a semifinal appearance in the 2019 Missouri Class 3 High School Football playoffs ... Stood in the trenches for an offensive unit that built up more than 5,400 yards of offense in 2018, as the Trojans rushed for 3,281 yards and 49 touchdowns to go with 2,178 passing yards and 30 touchdowns during his junior season ... Trinity Catholic posted a 13-2 record in 2018 en route to the 2018 Missouri Class 3 State Championship ... CHOSE ARKANSAS OVER: Auburn, Ole Miss, Mississippi State, Missouri, Tennessee, Florida State, Iowa State, Memphis, Nebraska and others.

**PERSONAL:** Jalen St. John ... Born Nov. 12, 2001 ... Son of Krystal Dinkins and Willie St. John ... Brother to Areon, Willie and Deveon.



**2020 (FRESHMAN):** Played in eight games seeing action predominately on special teams ... Did not record any statistics ... According to Pro Football Focus, played in 66 special teams and 5 defensive snaps ... Played a season-high 17 snaps at Mississippi State (Oct. 3).

**HIGH SCHOOL:** Three-star prospect by Rivals, 247Sports and ESPN ... Rated as the 20th overall outside linebacker in the country and No. 2 player in the state of Arkansas by 247Sports ... Three-year varsity letterwinner at Jonesboro High School in Jonesboro, Arkansas ... Racked up 114 total tackles, including 85 solo, in 12 games for the Hurricane in 2019 ... Totaled 23.0 tackles for loss, with 17 sacks, as well as 14 quarterback hurries, three forced fumbles and two fumble recoveries as a senior ... Helped Jonesboro HS to an 8-4 record and a second round berth in the Arkansas 6A state playoffs ... Racked up 89 total stops as a junior in 2018, with 65 solo and 24.0 for loss, including six sacks ... He recovered four fumbles, forced three and picked off one pass ... Dropped a heartbreaker in the second round of the 2018 6A state tournament by a score of 38-37 ... Earned All-State accolades in both 2018 and 2019 for his performance on the field ... CHOSE ARKANSAS OVER: Houston, Kansas, Memphis, SMU and others.

**PERSONAL:** Jashaud (juh-SHOD) Stewart ... Born May 29, 2001 ... Son of Toria and Jerry Stewart ... Brother to Mirikil.

#### ARKANSASRAZORBACKS.COM



#### 2020 FALL SEC ACADEMIC HONOR ROLL

**2020 (SOPHOMORE):** Played in nine games and made eight starts, seeing all of his action at center ... According to Pro Football Focus, played 628 offensive snaps, the fourth most on the team and third most among offensive linemen ... Also saw action on 13 special teams snaps ... Played every offensive snap of the game seven times ... Penalized five times ... Totaled a 69.7 season run blocking grade, ranking second among Razorback offensive linemen ... Allowed one sack on 355 pass blocking plays, posting six games with a pass blocking grade of 70-plus with a season-best 84.1 against Texas A&M (Oct. 31) ... Logged a season-best 78.5 offensive grade against Missouri (Dec. 5) ... Did not play in the season finale against Alabama (Dec. 12).

**2019 (FRESHMAN):** Started each of the last 11 games of the year, playing in all 12, with his first two starts coming at left guard and his final nine at right guard ... Totaled 741 snaps as a freshman on Arkansas' offensive line, according to Pro Football Focus, participating in every offensive play in five games ... Did not allow a sack in 417 pass protection plays, recording three grades over 80.0 from PFF in the category, including a season-high 87.9 against Western Kentucky on Nov. 9 ... Blocked for an offense that scored 28 times and racked up 4,081 total yards, including 2,315 passing yards, 1,766 rushing yards and 14 touchdowns both through the air and on the ground.

**HIGH SCHOOL:** Four-star prospect by 247Sports ... Rated as the No. 19 offensive guard in the country and third overall prospect in the state of Oklahoma by 247Sports ... Three-year varsity letterwinner at Union High School in Tulsa, Oklahoma ... Played on both sides of the ball, but primarily on the offensive line ... Helped the Redskins to a 9-3 record and a No. 4 state rank behind a semifinal berth in the 2018 Oklahoma High School Football Class 6A-1 playoffs ... District 6A-1-2 Offensive Lineman of the Year ... Slotted at seventh overall in OKPreps 2019 Rankings heading into his senior season, as well as the top offensive lineman in the category ... Propelled Union HS to an 11-2 mark as a sophomore and a state championship in 2016, as well as a 12-1 record as a junior, falling in the 6A-1 title game in 2017 ... CHOSE ARKANSAS OVER: Tulsa, Colorado State, North Texas, Utah State and others.

**PERSONAL:** Born Nov. 10, 2000 ... Son of Diane and Scott Stromberg ... Has three siblings, Timmy, Bonnie and Scotty.





TE | 6-5 | 225 | Redshirt Freshman Flower Mound, Texas (Marcus HS) **80** 

**2020 (FRESHMAN):** Did not play in any games and redshirted.

**SUTHERLAND** 

COLLIN

**HIGH SCHOOL:** Three-star prospect by 247Sports and ESPN ... Rated as the No. 39 tight end in the country by ESPN ... Four-year varsity letterwinner at Marcus High School in Flower Mound, Texas ... Recorded 35 receptions for 329 yards and eight touchdowns as a senior in 2019 ... Helped the Marauders to an 11-2 season in his final year of prep ball, including a third-round appearance in the 2019 Texas High School Football 6A playoffs ... Played in four games, catching six passes for 52 yards as a junior for Marcus HS ... CHOSE ARKANSAS OVER: Florida State, UNLV and others.



**2020 (FRESHMAN):** Played in the season's final seven games, seeing action predominately on special teams ... Totaled four tackles (3 solo) with 1.0 tackle for loss ... Wrapped up first career tackle in his first game against Ole Miss (Oct. 17) ... Logged a season-high two tackles with his first career tackle for loss, a stop of -1 yard in the second quarter, against LSU (Nov. 21) ... Made one stop against Missouri (Dec. 5) ... According to Pro Football Focus, played 17 defensive and 48 special teams snaps ... Logged all 17 defensive snaps against LSU ... Earned a season special teams grade of 72.4.

**HIGH SCHOOL:** Three-star prospect by Rivals, 247Sports and ESPN ... Rated as the No. 49 weakside defensive end in the country by 247Sports ... Fouryear letterwinner at Booker T. Washington High School in Pensacola, Florida ... Recorded 60 total tackles, 46 solo, with 27 tackles for loss as a senior in 2019 ... Racked up 14.5 sacks, while also forcing six fumbles and a pick six ... Helped the Wildcats to an 8-2 overall record and a first-round appearance in the 2019 FHSAA Football Class 6A state playoffs ... Tallied 4.5 sacks in the Subway Pensacola All-Star Game ... Notched 69 stops as a junior for Booker T. Washington HS, with 49 solo tackles, two tackles for loss, an interception and a forced fumble ... CHOSE ARKANSAS OVER: Colorado State and others.

**PERSONAL:** Eric Thomas Jr. ... Born Feb. 4, 2002 ... Son of Octavia and Eric Thomas Sr. ... Brother to Devante, Cohagen, Tylin, Tylon, Tatyana, Camisha and Starrika.

#### **CAREER DEFENSIVE STATS**

	GP/GS	UA	A	Total	TFL	SACK	FF/FR	INT	QBH	PD
2020	7/0	3	1	4	1.0	0.0	0/0	0	0	0
TOTAL	7/0	3	1	4	1.0	0.0	0/0	0	0	0

ARKANSASRAZORBACKS.COM



#### WARREN THOMPSON

#### WR | 6-3 | 201 | Redshirt Junior Seffner, Fla. (Armwood HS/Florida State)

**PRIOR TO ARKANSAS:** Played from 2018-20 at Florida State ... In 2020, appeared in six games with one start for the Seminoles and caught five passes for 104 yards and one touchdown ... First collegiate touchdown was a 24-yard reception at North Carolina State ... In 2019, appeared in six games and made six catches for 91 yards, registering his first two collegiate receptions, totaling 50 yards, in the season opener against Boise State ... Redshirted the 2018 season ... Appeared in four games and did not record statistics.

**HIGH SCHOOL:** Consensus four-star recruit ranked as the No. 154 player in the country by 247Sports composite ... Slotted 201st in ESPN300 ... Caught 50 passes for 866 yards and 10 touchdowns over his final two seasons at Armwood, including 487 yards and six touchdowns as a senior ... Helped lead Armwood to the 6A state championship game in 2017 ... Caught a five-yard touchdown in the state championship game that gave Armwood a 9-0 lead over Miami Northwestern ... Chose Florida State over: Florida, Alabama, LSU, Oregon and others.

#### **CAREER RECEIVING STATS**

	GP/GS	REC	YDS	AVG/C	TD	LG
2018	4/0	0	0	0.00	0	0
2019	6/0	6	91	15.2	0	51
2020	6/3	5	104	20.8	1	33
TOTAL	16/3	11	195	17.7	1	51



**2020 (FRESHMAN):** Did not play in any games and redshirted.

**HIGH SCHOOL:** Three-star prospect by Rivals, 247Sports and ESPN ... Rated as the No. 45 inside linebacker in the country by ESPN ... Ranked as the ninth overall player in the state of Arkansas by 247Sports ... Four-year varsity letterwinner, played his senior season at Joe T. Robinson High School in Little Rock, Arkansas ... Led the team with a whopping 171 total tackles as a senior in 2019, producing 105 solo stops and 47 tackles for loss, including 11 sacks ... Also forced four fumbles and recovered another, while rushing for 107 yards, passing for 60 and catching a pass for 14 yards on the offensive side of the ball ... Helped the Senators to a 14-1 record and No. 7 ranking in the state, rolling to the 2019 4A State Championship behind a 56-28 victory in the title game ... Played quarterback at Glen Rose High School, completing 84-of-190 passes as a junior for 1,331 yards and 11 touchdowns, while rushing 124 times for 735 yards and 14 touchdowns ... Led the Beavers to a 9-2 record and a second round berth in the 2018 Texas State 3A tournament ... CHOSE ARKANSAS OVER: Army, Oklahoma, Memphis, Navy, Texas Tech and others.

**PERSONAL:** JT Towers ... Born July 4, 2001 ... Son of Christy & Roger Rasico and Melanie & Jim Towers ... Brother to Ty.



### DB | 5-11 | 190 | Redshirt Freshman New Orleans, La. (Brother Martin HS)

3

NICK

TURNER

**2020** (**FRESHMAN**): Played in nine games and made one start at nickelback, recording 13 total tackles (six solo) ... Saw action on defense in four games ... Made one tackle on special teams units ... Registered first career stop as part of a three tackle performance at Auburn (Oct. 10) ... Posted two tackles in the win over Ole Miss (Oct. 17) ... Earned his first career start at nickelback in the regular season finale against Alabama (Dec. 12) and logged career-highs of seven total tackles and five solo stops ... According to Pro Football Focus, played in 77 defensive and 86 special teams snaps, recording an 83.6 tackle grade for the season ... Registered a season-high special teams game grade of 67.4 against Ole Miss.

**HIGH SCHOOL:** Three-star prospect by Rivals, 247Sports and ESPN ... Rated as the No. 49 defensive back in the country and ranked 21st in the state of Louisiana by Rivals ... Three-year varsity letterwinner at Brother Martin High School in New Orleans, Louisiana ... Tallied 31 tackles, eight pass breakups and two interceptions, while allowing only five receptions on 26 targets ... Helped the Crusaders to a 10-3 overall record as a senior in 2019, including a No. 6 ranking in the state, as well as a semifinal berth in the 2019 Allstate Sugar Bowl/LHSAA Non-Select Prep Classic Division I playoffs ... Recorded a pick six in the semifinal contest against Archbishop Rummel ... Was part of a 9-5 team in 2018, with a second round appearance in the state playoffs as a junior ... Also lettered in basketball at Brother Martin HS ... CHOSE ARKANSAS OVER: Tennessee, Penn State, Baylor, Georgia Tech, Houston, Memphis, Texas Tech and others.

**PERSONAL:** Nick Turner ... Born Nov. 3, 2001 ... Son of Nikki and Wil Turner ... Brother to Tre and Jeremy.

#### CAREER DEFENSIVE STATS

	GP/GS	UA		TOTAL	TFL	SACK	FF/FR	INT	QBH	PD
2020	9/1	6	7	13	0.0	0.0	0/0	0	0	0
TOTAL	9/1	6	7	13	0.0	0.0	0/0	0	0	0



2020 (FRESHMAN): Redshirted during initial year with the program.

**HIGH SCHOOL:** Three-star prospect by Rivals, 247Sports and ESPN ... Rated inside the top 100 at his position and in the state of Georgia by ESPN ... Fouryear varsity letterwinner in both football and basketball at Woodward Academy in College Park, Georgia ... Recorded 45 total tackles as a senior in 2019 for the War Eagles, including 31 solo and 10 for loss ... Also forced two fumbles and earned a pass breakup, as well as 27 receptions on offense for 437 yards and seven touchdowns ... Helped Woodward Academy to a 13-1 overall record and a semifinal appearance in the 2019 Georgia High School Football Class 4A playoffs ... Tallied 51 stops, 39 solo, seven for loss, with two interceptions over 12 games as a junior ... Hauled in 11 receptions and a touchdown pass over 107 yards on the offensive side of the ball ... Helped Woodward Academy reach the second round of the 2018 state tournament ... Earned First-Team All-Region Defensive team honors for Region 4-4A ... CHOSE ARKANSAS OVER: Cincinnati, Louisville, Memphis and others.

**PERSONAL:** Jacorrei Turner ... Born Jan. 25, 2002 ... Son of Brittany Goodwin and Torrie Turner ... Brother to Zoey and Britain.



**REDSHIRT FRESHMAN (2020):** Did not appear in a game in 2020.

FRESHMAN (2019): Redshirted and did not appear in a game.

**HIGH SCHOOL:** Three-year varsity letter winner at Farmington High School for head coach Mike Adams as a running back and cornerback ... Finished his high school career with 1,566 rushing yards and 15 total touchdowns in 27 games played ... As a senior carried the ball 140 times for a team-leading 879 yards (6.3 vpc) and scored seven touchdowns while making two receptions for 65 yards and a touchdown over 10 games played ... Contributed three tackles (2 solo, 1 asst.) as a cornerback ... Ran for over 100 yards in a game four times ... Tied career-high of three total touchdowns by posting a career-best 196 yards on the ground with two scores and made a 39-yard touchdown grab in a 38-13 victory over Clarksville ... Registered a career-high three rushing touchdowns while running for 184 yards (16.7 ypc) in a 49-2 win over Gravette ... Played on the defensive side of the ball for the first time in his career ... As a junior accrued 49 carries for 354 yards (7.2 ypc) and scored three touchdowns in eight games played ... Ran for a season-high 84 yards in a 61-41 win over Clarksville ... As a sophomore totaled 71 carries for 333 yards (4.7 ypc) and four touchdowns in nine games played ... Achieved first 100-plus yard rushing game picking up 102 yards and a touchdown as part of a 22-13 win over Vilonia ... In first career varsity game scored a touchdown against Prairie Grove ... Also ran track at Farmington, competing in the 400 meters and 4x400 relay.



**2020 (FRESHMAN):** Did not play in any games and redshirted.

**HIGH SCHOOL:** Four-star prospect by 247Sports and ESPN ... Rated as the No. 14 receiver in the country by Rivals ... Ranked third in the state of Tennessee by ESPN ... Slotted in ESPN's Top 300 at 114 ... Four-year varsity letterwinner at Memphis Central High School in Memphis, Tennessee ... Played on both sides of the ball, also lining up at free safety ... Was also a letterwinner in basketball for the Warriors ... Caught 17 passes for 304 yards as of Nov. 8, scoring five touchdowns ... Totaled 12.5 tackles, one for loss, with five interceptions and five pass breakups in coverage for the Warriors ... Helped Central HS to a second round berth in the 2019 Class 6A-I Tennessee state playoffs ... High school teammates with current Razorbacks Eric Gregory and Shamar Nash, before the duo transferred to IMG Academy in Florida for their senior seasons ... CHOSE ARKANSAS OVER: Auburn, LSU, Ole Miss, Mississippi State, Tennessee, Clemson, Oklahoma and others.

**PERSONAL:** Darin (DARE-in) Turner ... Born March 9, 2002 ... Son of Kennisha and Darin Turner Sr. ... Has three sisters, Kadeaja, Kiara and Leasha.



### DL | 6-4 | 295 | Redshirt Senior Little Rock, Ark. (Parkview HS/Missouri)

98

**PRIOR TO ARKANSAS:** Played from 2016-20 at Missouri ... Totaled nine games played with 19 tackles, 2.0 tackles for loss and one pass broken up as a senior in 2020 ... Ranked ninth on the team in tackles ... In 2019 played 12 games with nine tackles, 1.0 tackle for loss and a forced fumble ... Redshirted in 2018 and played in three games, making one tackle ... In 2017 logged 11 games played making six tackles, 1.0 tackle for loss and 1.0 sack ... Played in seven games as a true freshman in 2016, totaling five tackles.

MARKELL

**UTSEY** 

**PERSONAL:** Enjoys working out, swimming, playing video games and listening to R&B music away from football ... Parents are Alphonso Utsey and Crystal Braadland.

#### **CAREER DEFENSIVE STATS**

	GP/GS	UA	A	TOTAL	TFL	SACK	FF/FR	INT	QBH	PD
2016	7/0	2	3	5	0.0	0.0	0/0	0	0	0
2017	11/6	3	3	6	1.0	1.0	0/0	0	0	0
2018	3/0	1	0	1	0.0	0.0	0/0	0	1	0
2019	12/0	5	4	9	1.0	0.0	1/0	0	0	0
2020	9/8	16	3	19	2.0	0.0	0/0	0	0	1
TOTAL	42/14	27	13	40	4.0	1.0	1/0	0	1	1



OL | 6-6 | 310 | Redshirt Sophomore Searcy, Ark. (Searcy HS)

2020 FALL SEC ACADEMIC HONOR ROLL

**REDSHIRT FRESHMAN (2020):** Did not play during the 2020 season.

FRESHMAN (2019): Did not play during the 2019 season.

DREW

VEST

**HIGH SCHOOL:** Three-year letterwinner at Searcy High School in Searcy, Arkansas ... Blocked for an offense that racked up 3,349 passing yards and 1,535 rushing yards en route to a 9-3 overall season and a second round berth in the 2018 Centennial Bank State 6A playoffs in 2018 ... Helped the Lions to a 10-3 mark as a junior behind 4,246 passing yards and 1,949 rushing yards, finishing the year in the third round of the 2017 6A tournament.

8



OL | 6-9 | 325 | Redshirt Senior Spring Grove, III. (Richmond Burton HS)

# 2018 FALL SEC ACADEMIC HONOR ROLL 2020 FALL SEC ACADEMIC HONOR ROLL

DALTON

WAGNER

**2020 (REDSHIRT JUNIOR):** Played in eight games and started the final five at right tackle ... Made first start of the year in the win over Tennessee (Nov. 7) ... Penalized three times ... Played every snap of a game three times ... According to Pro Football Focus, played in 413 snaps all at right tackle, also played 13 special teams snaps according to Pro Football Focus ... Logged a 69.2 pass blocking grade ... Turned in a season-high 77.5 pass blocking grade in the season opener against Georgia (Sept. 26).

**2019** (**REDSHIRT SOPHOMORE**): Started all 12 games for the Razorbacks at right tackle in 2019 ... Totaled 798 plays, including 751 on the offensive line, the second-most of all Arkansas offensive players ... Played every snap in each of the first two games (Portland State, Ole Miss) and three of the first five (Texas A&M), as well as at Kentucky and in the season finale against Missouri in Little Rock ... Put together two pass blocking grades from PFF over 81.0, with an 82.6 against Portland State (Aug. 30) and at LSU (Nov. 23) ... Finished with his highest overall offensive grade at 72.8 vs. Western Kentucky (Nov. 9) ... Blocked for an offense that scored 28 times and racked up 4,081 total yards, including 2,315 passing yards, 1,766 rushing yards and 14 touchdowns both through the air and on the ground.

**2018 (REDSHIRT FRESHMAN):** Played in 11 of 12 games for the Razorbacks in 2018, starting once on homecoming against Tulsa at the left tackle position ... Totaled 205 snaps during his freshman season according to Pro Football Focus, with 160 coming on offensive plays and 45 on field goal/extra point opportunities ... Appeared in a season-high 73 snaps vs. the Golden Hurricane ... Had only participated in seven plays at LT before that week eight contest, seeing the rest of his time at right tackle leading up to and after the game ... Did not allow a sack or a QB hit in 65 pass protection snaps ... Put together three grades from PFF of 72.0 or higher in pass blocking, topping out at 81.1 at Colorado State on Sept. 8 ... Helped the Arkansas offense to 4,028 yards of total offense and 28 touchdowns, with 2,307 yards and 17 scores coming through the air.

2017 (FRESHMAN): Redshirted during initial year with the program.

HIGH SCHOOL: Enrolled in January 2017 and participated in spring practice ... Consensus three-star prospect according to ESPN, Rivals, Scout and 247Sports ... Rated the No. 256 overall prospect in the class by 247Sports ... Tabbed a top 50 prospect at his position by 247Sports (No. 32) and Scout (No. 46) ... Touted as the No. 1 offensive tackle in the state of Illinois according to Scout ... Ranked as the No. 4 player in the state by 247Sports, No. 8 by Scout and No. 19 by ESPN ... A three-year starter on the offensive line at Richmond-Burton ... Coached by Pat Elder ... Earned a spot on the Northwest Herald All-Area first team in 2016 for the second straight season ... Named to the Illinois High School Football Coaches Association Class 4-A All-State team and All-Kishwaukee River Conference team ... Helped Richmond-Burton to a 6-4 record with a 5-1 mark in conference play and the program's 10th consecutive Class 4A playoff appearance in 2016 ... Paved the way for the Rockets to score 30 or more points four times ... Add 14 total tackles, one tackle for loss and a half-sack on defense in 2016 ... Helped Richmond-Burton advance to the second round of the state playoffs in 2015 ... Was one of 600 players selected to the 2016 U.S. Army All-American Combine in San Antonio ... Chose Arkansas over Louisville, Utah, California, Vanderbilt, Virginia, Illinois, Indiana. Purdue and others.

PERSONAL: Born on Oct. 5, 1998 ... Son of Brad and Nancy Wagner ... Father,

Brad, is a former offensive lineman at Western Illinois ... Has three siblings, Bryce, Melanie and Wyatt ... Brother, Bryce, is a junior offensive lineman at Southern Illinois ... Business economics major.





#### 2020 FALL SEC ACADEMIC HONOR ROLL

**2020 (SENIOR):** Played in seven games and started six before his season was cut short due to injury ... Made 15 grabs for 278 yards (18.5 ypc), scored three touchdowns, and rushed four times for 35 yards (8.8 ypc) ... Also returned six kicks for 120 yards (20.0 ypr) ... Finished second on the team in yards per catch and third in receiving yards, receiving touchdowns and receiving yards per game (39.7) ... 12 of 15 receptions went for a first down or a touchdown ... Moved into second place in the program record book with 65 career kickoff returns and third place totaling 1,610 return yards ... Collected at least one catch in all seven games played ... Opened the year with a 28-yard grab against Georgia (Sept. 26) ... Registered his first career 100-yard game, hauling in four catches for 100 yards and a touchdown in the win at Mississippi State (Oct. 3) ... Made a career-long 52-yard reception against the Bulldogs and scored a touchdown in the second guarter on a 19-yard reception ... Totaled a career-high five catches for 95 yards with two touchdowns at Auburn (Oct. 10), becoming the first Razorback to have two receiving touchdowns in the same game since 2018 ... Scored on a seven-vard catch in the second quarter and a 30-yard reception in the fourth quarter against the Tigers ... Made one catch in each game against Ole Miss (Oct. 17) and Texas A&M (Oct. 31) ... Ran for a career-high 41 yards on two carries and caught one pass for eight yards in the win over Tennessee (Nov. 7) ... Logged two catches for 17 yards and returned four kicks for a season-best 84 yards with a season-best 32-yard run back, the longest by any Razorback this season, at Florida (Nov. 14) ... According to Pro Football Focus, saw action in 261 offensive and 79 special teams plays ... Posted a season offensive grade of 68.8 and a season single-game high of 77.0 against Mississippi State.

**2019 (JUNIOR):** Played in nine games for the Razorbacks in 2019 ... Appeared in 180 snaps as a junior, with 104 coming on offense ... Regular on Arkansas' special teams units, seeing time at kick returner as well as on coverage squads ... Returned a team-high 16 kickoffs for 326 yards, averaging 20.4 yards per return ... His longest of the season came on a 37-yard return at Ole Miss on Sept. 7 ... Followed it up with a 36-yarder the next week against Colorado State ... Finished the year with nine of his 16 returns going for 20+ yards ... Caught four passes for 19 yards, while also rushing five times for 51 yards.

2018 (SOPHOMORE): Played in nine games for the Razorbacks in 2018 ... Totaled 167 snaps during his sophomore season, according to Pro Football Focus. including 98 as a receiver and 69 in kick return & coverage units ... Primarily used on kickoffs, returning 14 for 399 yards, averaging 28.5 per return ... Recorded his longest return of the season against Alabama on Oct. 6, taking a kick back 78 yards in the fourth guarter to set up an Arkansas touchdown ... Returned a season-high four kicks vs. Eastern Illinois for 102 yards ... Also had a 71-yarder at Mississippi State on Nov. 17 ... Posted three catches for 14 yards, hauling in two receptions at Colorado State on Sept. 8 ... His other catch was a touchdown reception against the Crimson Tide on a 17-yard pass from Ty Storey in the fourth guarter ... Part of an offense that racked up 4,028 yards during the 2018 campaign. 2017 (FRESHMAN): Played in all 12 games ... Led the SEC and ranked 13th nationally with a 26.38 kickoff return average ... Returned 29 kicks for 765 yards, which ranks third in single-season school history ... Led the SEC with four 40-plus yard kickoff returns ... Longest kick return was a 100-vard touchdown against No. 21 Auburn on Oct. 21 ... Had a kickoff return of 39 or more yards in five of eight SEC games ... Against Auburn, returned a kickoff in the third guarter 100 yards for a touchdown to become the first Razorback since 2014 to return a kickoff for a score ... It was the longest kickoff return for a score since Felix Jones' 100-yard kickoff return in 2006 against Ole Miss and also equaled the longest touchdown in Arkansas history ... Earned SEC Special Teams Player of the Week after totaling 141 yards on kickoff returns at Ole Miss on Oct. 28 ... Broke his second-longest return of the season in the fourth guarter, going for 45 yards.

**HIGH SCHOOL:** A four-star prospect by ESPN ... Ranked as the No. 18 player in Louisiana by ESPN ... Tabbed as the No. 5 athlete in Louisiana and the No. 28 athlete in the south by Scout ... Rated as the No. 34 athlete in the class by ESPN ... Listed as the No. 37 player in the class by 247Sports ... A three-year letterman at Ouachita Parish High School ... A three-time all-district selection and two-time all-northeast honoree ... Named a Louisiana Sports Writer's Association All-State Class 5A honorable mention as a senior in 2016 ... Earned a spot on the Central Louisiana All-District first team ... Was responsible for 39 total touchdowns ... Tallied 1,361 yards on the ground ... Completed 57 of 128 passes against just one interception for 1,022 yards ... Had 317 total yards and seven touchdowns in a 54-35 win against Natchitoches (La.) Central High School ... Followed that performance with 136 rushing yards and six touchdowns against Alexandria (La.) High School ... Rushed 26 times for 215 yards and four TDs against Ruston ... As a junior in 2015, played guarterback and had more than 2,200 yards of total offense and 27 TDs ... Threw for 235 yards and three scores as a sophomore in 2014 ... Also rushed for 628 yards and six TDs ... Coached by Jeff Fitzgerald ... Chose Arkansas over Colorado State.

**PERSONAL:** Born on Nov. 1, 1998 ... Son of Roxanne and Lavell Warren ... Has a younger brother, Jakob ... Graduated with a degree in sports management.

CARI		AIS												
			RECE	IVING				RUSHING						
	GP/GS	REC	YDS	AVG	TD	LNG	ATT	YDS	AVG	TD	LG			
2017	12/0	1	5	5.0	0	5	2	10	5.0	0	6			
2018	9/0	3	14	4.7	1	17	2	-3	-0.3	0	10			
2019	9/0	4	19	4.8	0	15	5	51	5.7	0	17			
2020	7/6	15	278	18.5	3	52	4	35	5.0	0	22			
TOTAL	37/6	23	316	13.8	4	52	11	83	22	0	22			

#### CAREER KICK RETURNS STATS

CADEED DUCHING /DECEIVING STATE

	No.	Yds	TD	Lg	Avg/R
2017	29	765	1	100	26.4
2018	14	399	0	78	28.5
2019	16	326	0	37	20.4
2020	6	120	0	32	20.0
TOTAL	65	1,610	1	100	24.8





#### JOHN DAVID WHITE

WR | 5-11 | 180 | Redshirt Sophomore

Little Rock, Ark. (Pulaski Academy)

#### 2020 FALL SEC ACADEMIC HONOR ROLL

**2020 (REDSHIRT FRESHMAN):** Played in seven games, did not record any statistics ... According to Pro Football Focus, saw action in 50 offensive and 4 special teams plays ... Participated in a season-high 15 plays at Mississippi State (Oct. 3).

**2019 (FRESHMAN):** Played in the final two games of the year against LSU and Missouri ... Caught two passes for 27 yards at LSU on Nov. 23 ... Hauled in a 14-yard pass from Nick Starkel in the third quarter, followed by a 13-yard reception from Jack Lindsey on the second-to-last play of the game.

HIGH SCHOOL: Three-year letterwinner at Pulaski Academy in Little Rock, Arkansas ... Racked up a team-best 1,732 receiving yards on 86 catches over 14 games as a senior, finding the end zone 30 times ... Helped the Bruins to a 12-2 overall record and a berth in the 2018 Centennial Bank State 5A Football championship game for the third-straight year ... Hauled in 43 receptions for 835 yards and eight touchdowns as a junior on the 14-0 state title team in 2017 ... Continues a long family lineage of donning an Arkansas uniform ... Great-grandfather Harold "Greasy" Rees played football for the Razorbacks, grandfather John Rees played receiver from 1968-70, uncle John Aaron Rees played from 2005-08 and father David played golf at Arkansas in the early 1990s.

#### **CAREER RECEIVING STATS**

2019	<b>GP/GS</b> 2/0	<b>REC</b> 2	<b>YDS</b> 27	AVG/C 13.5	<b>TD</b> 0	<b>LG</b> 14
2020	8/0	0	0	0.0	0	0
TOTAL	10/0	2	27	13.5	0	14



#### 2020 FALL SEC ACADEMIC HONOR ROLL

2020 (REDSHIRT SOPHOMORE): Did not appear in any games in 2020.

**2019 (REDSHIRT FRESHMAN):** Played in three games for the Razorbacks in 2019, seeing action against San Jose State (Sept. 21), LSU (Nov. 23) and Missouri (Nov. 29) ... Totaled 16 snaps on special teams, according to Pro Football Focus ... Did not record any statistics.

2018 (FRESHMAN): Did not play during the 2018 season.

#### **CAREER DEFENSIVE STATS**

	GP/GS	UA	A	TOTAL	TFL	SACK	FF/FR	INT	QBH	PD
2019	3/0	0	0	0	0.0	0.0	0/0	0	0	0
2020	0/0	0	0	0	0.0	0.0	0/0	0	0	0
TOTAL	3/0	0	0	0	0.0	0.0	0/0	0	0	0



**PRIOR TO ARKANSAS:** Played from 2016-19 at Missouri and was named SEC All-Freshman Team (Coaches) ... In 2019 played in 11 games, making eight starts and tallied 24 tackles, 3.0 tackles for loss, 1.0 sack and five quarterback hurries ... Ranked second on the team in quarterback hurries ... In 2018 played in 12 games and made six starts while recording 20 tackles, 5.0 tackles for loss, 2.5 sacks and three quarterback hurries ... As a freshman in 2017, played in 11 games and made 20 tackles, 4.0 tackles for loss, 3.0 sacks and five quarterback hurries.

**PERSONAL:** Enjoys basketball, music, weight lifting and socializing with friends and teammates when away from football ... Parents are Tony Crews and Teresa Williams-Crews.

#### CAREER DEFENSIVE STATS

	GP/GS	UA	A	TOTAL	TFL	SACK	FF/FR	INT	QBH	PD
2017	11/0	15	5	20	4.0	3.0	1/0	0	5	0
2018	12/6	7	13	20	5.0	2.5	0/0	0	3	0
2019	11/8	13	11	24	3.0	1.0	0/0	0	5	0
2020	8/4	14	7	21	2.5	2.0	1/0	0	3	0
TOTAL	42/18	49	36	85	14.5	8.5	2/0	0	16	0



**2020 (SOPHOMORE):** Played in nine games and made four starts on the defensive line ... Registered 22 tackles (9 solo) with 1.5 tackles for loss, 1.0

sack and one quarterback hurry ... Made a career-high seven tackles while also recording a career-best 1.5 tackles for loss and 1.0 sack in the season opener against Georgia (Sept. 26) ... Wrapped up Georgia QB D'Wan Mathis for an eight-yard loss on his first career sack ... Later in the game, combined with Bumper Pool for a half tackle for loss ... Registered six tackles and made his first career start the following week in the win over Mississippi State (Oct. 3) ... Logged four tackles at Auburn (Oct. 10), totaling 17 of his 22 tackles on the year in the season's first three weeks ... Recorded two tackles in the win over Ole Miss (Oct. 17) ... Did not record any statistics at Texas A&M (Oct. 31) ... Made one tackle in each game against Tennessee (Nov. 7) and at Florida (Nov. 14) and tallied his first career quarterback hurry against the Gators ... Did not record any statistics in the season finale against Alabama (Dec. 12) ... According to Pro Football Focus, saw action in 305 defensive and 40 special teams snaps ... Posted five games with a tackle grade over 70, with a season-best 78.8 mark against Georgia.

**2019 (FRESHMAN):** Played in nine games as a freshman for the Razorbacks in 2019, primarily on the defensive line (130 snaps), while seeing a limited number of plays (14) on Arkansas' special teams units ... Totaled 12 tackles, six solo, registering a season-high four in his first SEC game at Ole Miss on Sept. 7 ... Added two more stops against Colorado State (Sept. 14) and Kentucky (Oct. 12) ... Posted a tackle against both Auburn (Oct. 19) and Alabama (Oct. 26), before tallying two more against Mississippi State on Nov. 2 ... Notched tackling grades over 71.0 from PFF in every game with a mark, including a season-best 75.9 against Ole Miss to finish the year at 81.0 overall in the category.

**HIGH SCHOOL:** Four-star prospect by 247Sports and ESPN ... Rated as the No. 15 weakside defensive end in the country by 247Sports ... Ranked fourth overall player in the state of Arkansas by 247Sports and ESPN ... Three-year varsity letterwinner at Joe T. Robinson High School in Little Rock, Arkansas ... Racked up 97 tackles, 56 solo, with a team-best 31 for loss as a senior for the Senators ... Also paced the squad in sacks with 17.0, totaling 165 yards lost on the plays ... Caused five fumbles and recovered three, helping Robinson HS to a 12-3 overall record, falling in the 2018 Centennial Bank Arkansas state 4A football championship game on Dec. 8 ... Invited to play in the Pro Football Hall of Fame World All-Star Bowl on Dec. 22 ... Totaled 65 tackles as a junior, 34 solo and 28 for loss, with 11 sacks in 2017 ... Forced two fumbles and recovered three, pushing the Senators to a 13-1 mark, as the only loss of the season came in the Arkansas state 4A semifinal game ... CHOSE ARKANSAS OVER: Alabama, Florida, Georgia, Tennessee, Vanderbilt, California, Purdue, Texas, Texas Tech and others.

**PERSONAL:** Zach Williams ... Born Jan. 5, 2001 ... Son of Keli and Rickey Williams, former Arkansas linebacker (1984-87) ... Has two siblings, Sydni and Shelbi.

	GP/GS	UA	A	TOTAL	TFL	SACK	FF/FR	INT	QBH	PD
2019	9/0	6	6	12	0.0	0.0	0/0	0	0	0
2020	9/4	9	13	22	1.5	1.0	0/0	0	1	0
TOTAL	18/4	15	19	34	1.5	1.0	0/0	0	1	0



9



### JALEN WILLIAMS

#### DL | 6-3 | 305 | Junior Tylertown, Miss. (Tylertown HS/Jones College)

**PRIOR TO ARKANSAS:** Played two seasons of JUCO ball at Jones College in Mississippi ... Rated a three-star junior college prospect by both 247Sports and ESPN ... Rated the No. 1 junior college defensive tackle in the country by ESPN and the No. 6 junior college player overall ... Started all five games for Jones College in the shortened 2020 seasons ... Earned Second Team All-MACCC honors twice and Academic All-MACCC honors and JCGridiron.com DT Watch List recognition as a sophomore ... Finished fifth on the team with 30 tackles, while added 2.5 tackles for loss and 1.0 sack ... Set a career-high with 11 tackles against Pearl River CC ... As a freshman in 2019, played in all 10 games and earned six starts ... Made 28 tackles, 4.0 tackles for loss, 1.0 sack and two guarterback hurries ... Made a season-high eight stops at Southwest Mississippi CC.

HIGH SCHOOL: Played on the defensive and offensive lines for head coach Osborn Holmes at Tylertown HS ... As a senior, made 111 tackles, 20.0 tackles for loss and registered 13 quarterback hurries ... As a junior made 102 tackles ... Named all-district three times ... Dad, Jason Holmes, played basketball at Ole Miss ... CHOSE ARKANSAS OVER: Missouri, Auburn, Baylor, Duke and others.



#### 2020 FALL SEC ACADEMIC HONOR ROLL

2020 (REDSHIRT SOPHOMORE): Did not play in any games in 2020.

**2019 (REDSHIRT FRESHMAN):** Played in 11 of 12 games for the Razorbacks in 2019, seeing 119 snaps over the course of the season, including 53 on the offensive line ... Saw double-digit plays in three contests: San Jose State (12), Western Kentucky (19) and at LSU (12) ... Earned an 81.3 pass blocking grade from Pro Football Focus for his work against SJSU on Sept. 21 ... Finished the year with a 75.0 mark in pass protection, posting a 76.6 in his final game on the line at LSU (Nov. 23) ... Blocked for an offense that racked up 4,081 total yards and 28 touchdowns in 2019, with 2,315 passing yards and 14 TDs through the air.

**2018 (FRESHMAN):** Did not play during the 2018 season after tearing his pectoral muscle prior to the season.

**HIGH SCHOOL:** A three-star prospect according to the 247Sports Composite ... No. 32 ranked player in the state of Tennessee and the No. 96 offensive tackle in the class by 247Sports ... Named a first-team all-state selection in Division II-AAA and a first-team Commercial Appeal all-metro pick as a senior ... Helped Christian Brothers to a 12-1 record ... Part of an offensive line that paved the way for 2,417 rushing yards, including one 1,000-yard rusher, and 34 rushing touchdowns ... Cleared paths for the Purple Wave to top the 200-yard rushing mark six times, highlighted by three 300-plus yard games ... Blocked for a rushing attack that averaged 6.2 yards per carry ... Provided time for his quarterbacks to throw for 1,312 yards and 13 touchdowns ... As a junior, started every game in his first season with Christian Brothers and made first team all-region and all-conference ... Played at Bearden High School in Knoxville at the varsity level during his freshman and sophomore seasons ... Earned first-team honorable mention honors as a sophomore ... Played in six games as a freshman ... Chose Arkansas over Mississippi State, Tennessee, Nebraska, Northwestern, Virginia, UCF and others.



### LB | 6-3 | 235 | Redshirt Freshman Little Rock, Ark. (LR Christian Academy)

45

**2020 (FRESHMAN):** Played in four games, seeing action at linebacker and on special teams ... Registered two total tackles, both assisted stops ... Made a tackle in his first career game against Ole Miss (Oct. 17) ... Made second tackle of the year against Florida (Nov. 14) ... Also played against Texas A&M (Oct. 31) and LSU (Nov. 21) ... According to Pro Football Focus, played in eight defensive and 16 special teams plays ... Saw action in a season-high 11 plays against Texas A&M.

JACKSON

WOODARD

**HIGH SCHOOL:** Three-year letterwinner at Little Rock Christian Academy in Little Rock, Arkansas ... Also lettered in baseball for the Warriors during his prep days ... Helped Coach Eric Cohu and LRCA to a 13-1 record and No. 5 state ranking, with the team's only loss coming in the 5A State Championship game ... Earned Arkansas Democrat-Gazette All-Preps second team honors after tallying 153 tackles, two sacks and four forced fumbles as a senior in 2019 ... Came on the heels of a 14-1 season in 2018, ending the year with the 5A state title after a 52-38 rout of Pulaski Academy.

	GP/GS	UA	A	TOTAL	TFL	SACK	FF/FR	INT	QBH	PD
2020	4/0	0	2	2	0.0	0.0	0/0	0	0	0
TOTAL	4/0	0	2	2	0.0	0.0	0/0	0	0	0



#### 2020 FALL SEC ACADEMIC HONOR ROLL

**2020 (REDSHIRT SOPHOMORE):** Played in seven games, primarily on special teams ... Did not record any statistics ... According to Pro Football Focus, played in 99 special teams and 1 defensive snap ... Played one defensive snap against Ole Miss (Oct. 17) ... Saw action in a season-high 20 snaps at Missouri (Dec. 5) ... Turned in best special teams grade, posting a 64.8 grade against Ole Miss.

**2019 (REDSHIRT FRESHMAN):** Played in four games for the Razorbacks in 2019, seeing action against Colorado State (Sept. 14), Western Kentucky (Nov. 9), LSU (Nov. 23) and Missouri (Nov. 29) ... Appeared in a total of 16 special teams plays, according to Pro Football Focus ... Did not record any statistics.

**AT COLORADO:** Redshirted his freshman season at Colorado after playing in one game in 2018 ... A three-year starter at Friendswood High School in Friendswood, Texas, helping lead his team to the area championship all three years ... A first-team All-State, All-Houston Area, Galveston County MVP and District 24-6A MVP selection his senior year ... A first-team All-District selection his junior year when he led his team to a 10-3 record ... As a senior playing inside linebacker, he posted 193 tackles (130 solo) with 15 tackles for losses and eight sacks ... He also had eight guarterback hurries, forced two fumbles, recovered one, had one interception, three pass breakups and blocked a field goal ... Junior year he posted 57 tackles playing at outside linebacker, four for losses, two sacks, forced two fumbles, had one interception and one pass breakup ... As a sophomore he had 42 tackles at outside linebacker, five for losses and one interception ... He played two other CU signees in high school: beating TB Alex Fontenot's George Ranch High School in the 2016 Texas Class 5A Playoffs and faced OT Frank Fillip's Clear Lake team all four years of their prep careers, Yurachek's team winning three of the four matchups ... Also played basketball in high school.

**PERSONAL:** He was born in Franklin, Tenn. on Jan. 6, 2000 ... His father, Hunter, is the vice chancellor and athletics director at the University of Arkansas; he played collegiate basketball at Guilford College ... Like his father, he too would like to join the athletic administration field after his playing days are over ... Older brother, Ryan, played collegiately as a tight end at Marshall where he caught 143 passes for 1,354 yards and 26 TD in his career; in the 2017 Gildan New Mexico Bowl against Colorado State, he caught seven passes for 60 yards and one TD in leading the Thundering Herd to the victory over the Rams ... Ryan signed with the Oakland Raiders as an undrafted free agent on June 22, 2018.

#### **CAREER DEFENSIVE STATS**

	GP/GS	UA	A	TOTAL	TFL	SACK	FF/FR	INT	QBH	PD
2019	4/0	0	0	0	0.0	0.0	0/0	0	0	0
2020	7/0	0	0	0	0.0	0.0	0/0	0	0	0
TOTAL	11/0	0	0	0	0.0	0.0	0/0	0	0	0



DB | 6-4 | 235 | Redshirt Sophomore Sugar Land, Texas (Fort Bend Travis HS)

20

2020 (REDSHIRT FRESHMAN): Did not play in any games in 2020.

ZACH

ZIMOS

**2019 (FRESHMAN):** Played in the final four games of 2019 as a freshman for the Razorbacks ... Totaled 17 plays, according to Pro Football Focus, seeing most of his time on special teams ... Did not record any statistics.

**HIGH SCHOOL:** Four-star prospect by Rivals ... Rated as the No. 22 outside linebacker in the country and 39th overall player in the state by Rivals ... Threeyear varsity letterwinner at Fort Bend Travis High School in Richmond, Texas ... Racked up 98 total tackles as a senior, 80 unassisted, with six tackles for loss

... Posted three quarterback hurries, two passes defended and two fumble recoveries, while also blocking a punt for the Tigers ... Helped Fort Bend Travis HS to an 8-3 mark and a first round appearance in the 2018 Texas High School Football State 6A-I playoffs ... Recorded 56 total tackles, 47 unassisted, with five for loss, including a sack, as a junior ... Had a team-high two interceptions, with two fumble recoveries and one forced fumble in 2017 ... Completed his high school career with 188 total tackles, averaging 6.3 per game, with 156 solo tackles and seven interceptions as a Tiger ... CHOSE ARKANSAS OVER: Missouri, California, Purdue, Texas Tech, Boise State and others.

**PERSONAL:** Zach Zimos (ZIE-mus) ... Born Jan. 4, 2001 ... Son of Brandy and Scott Zimos ... Has two siblings, Alex and Avery.

	GP/GS	UA	A	TOTAL	TFL	SACK	FF/FR	INT	QBH	PD
2019	4/0	0	0	0	0.0	0.0	0/0	0	0	0
2020	0/0	0	0	0	0.0	0.0	0/0	0	0	0
TOTAL	4/0	0	0	0	0.0	0.0	0/0	0	0	0



### LB | 6-3 | 208 | Freshman Forrest City, Ark. (Jonesboro HS)

MARCO

AVANT

**HIGH SCHOOL:** Rated a consensus three-star prospect by 247Sports, Rivals and ESPN ... Rated the No. 4 player overall in Arkansas by both ESPN and 247Sports ... Rated the No. 46 outside linebacker in his class ... Played linebacker for head coach Randy Coleman at Jonesboro High School ... As a senior, made 91 tackles with 3.0 sacks and a forced fumble in 10 games ... Made a season-best 18 tackles against Sylvan Hills ... As a junior at Forrest City High School, registered 83 tackles with 12.0 tackles for loss in eight games ... Part of a team that went 8-3 ... In 10 games as a sophomore, posted 67 tackles with 4.0 sacks and two interceptions ... CHOSE ARKANSAS OVER: Louisiana, Southern Miss, Tulane, Houston and others



**HIGH SCHOOL:** Rated a consensus three-star prospect by 247Sports, Rivals and ESPN ... Ranked the No. 35 defensive tackle in his class by Rivals ... Rated the No. 29 overall player in Georgia by 247Sports ... Played for head coach Cuevas Dargan at Tri-Cities High School ... Played in six games as a senior making 42 tackles with 6.0 tackles for loss and 4.0 sacks ... Also broke up three passes, recovered two fumbles and forced one fumble ... As a junior played in six games, making 30 tackles with 3.0 tackles for loss and 2.0 sacks ... Also recovered one fumble and forced two fumbles ... CHOSE ARKANSAS OVER: Arizona State, Georgia Tech, Duke, Minnesota, Boston College and others.



**HIGH SCHOOL:** Consensus three-star prospect by 247Sports, Rivals and ESPN ... Rated the No. 45 offensive tackle in his class by Rivals ... Ranked the No. 77 player in Texas by 247Sports ... Played both offensive and defensive tackle for head coach Lance Connot at Rivercrest High School ... As a senior, played on a 7-4 Rivercrest team that reached the second round of the playoffs ... His junior season, helped Rivercrest to an 11-2 record and third round playoff appearance ... Also earned first-team all-district recognition as a junior ... co-owns a 400-acre ranch with his grandfather ... CHOSE ARKANSAS OVER: Auburn, Vanderbilt, Ole Miss, Baylor, Colorado, Duke and others.



### **FRANCISCO CASTRO** LS | 6-1 | 220 | Freshman Miami, Fla. (Columbus HS)

**HIGH SCHOOL:** Played both long snapper and tight end at Christopher Columbus High School for head coach Dave Dunn ... 2021 North vs. South Blue-Grey All-American Bowl ... In 2019, won the Class 8A State Championship ... Ranked No. Class of 2021 long snapper at the 2019 Kohl's Future Stars Camp ... Chose Arkansas over West Virginia and Miami (Fla.).



**HIGH SCHOOL:** Rated a four-star prospect by ESPN and a three-star prospect by 247Sports and Rivals ... Rated the No. 9 dual threat quarterback in the country by ESPN ... Ranked the No. 59 player in Texas by ESPN ... Played quarterback for head coach John Bachman at Cornerstone Christian High School ... Led the Warriors to a 10-1 record as a senior ... In 10 games as a senior, threw for 1,100-plus yards, 13 touchdowns and one interception with almost 500 rushing yards and 11 scores ... In his senior year, totaled five touchdowns against Frisco Legacy Christian, completing 9-of-15 passes for 171 yards and two touchdowns, while added 95 yards on the ground and three touchdowns ... Accounted for over 3,000 yards of total offense and 30 touchdowns in his junior season for a 7-3 Cornerstone Christian team ... CHOSE ARKANSAS OVER: Virginia Tech, Tennessee, Illinois, Louisville, Houston, Yale, Vanderbilt and others.



**HIGH SCHOOL:** Rated a five-star punter by Kohl's Kicking and a four-anda-half-star kicker ... Ranked the No. 14 punter in the country by Kohl's Kicking ... Handled both kicking and punting duties for head coach Tim Johnk at Creighton Preparatory School ... During his junior season named an all-state, all-metro, allconference and all-academic state punter ... As a senior, was 6-for-7 on field goals with a long of 45 yards and missed his only attempt of the season on a 55-yard try ... Converted 28-of-28 point after tries ... Also punted 40 times for an average of 40.7 yards per with nine downed inside the 20-yard line ... As a junior, made eightof-eight field goal attempts and 36-of-37 point after tries ... Punted 41 times for an average of 39.0 yards per punt ... CHOSE ARKANSAS OVER: South Dakota State, North Dakota State, Nebraska, Kansas State and others.



### AJ GREEN

### RB | 5-11 | 194 | Freshman Tulsa, Okla. (Union HS)

**HIGH SCHOOL:** Rated a four-star prospect by 247Sports and ESPN and a three-star prospect by Rivals ... Rated the No. 2 player in Oklahoma by 247Sports and No. 3 player in the state by ESPN ... Listed as an athlete by recruiting services ... Slotted in ESPN's Top 300 at No. 188 ... Played running back and cornerback for head coach Kirk Fridrich at Oklahoma power Union High School ... Named 6AI-2's co-MVP ... MaxPreps Preseason Oklahoma all-state ... His senior year rushed for 1,325 yards (7.8 ypc) and 19 touchdowns, leading Union to a state semifinal appearance ... During his senior season, ran for 808 yards and averaged 12.1 yards per carry over a five-game winning streak ... Scored five first half touchdowns (3 rushing, 2 receiving) in a win over Enid High School ... As a junior, rushed for 939 yards and nine touchdowns despite battling injuries ... Also competed in track and field, recording a wind-aided 10.38 time in the 100m dash at the Class 6A state meet as a freshman ... CHOSE ARKANSAS OVER: Oklahoma, Oklahoma State, LSU, Baylor, South Carolina, Texas Tech and others.



**HIGH SCHOOL:** Consensus three-star prospect according to 247Sports, Rivals and ESPN ... Rated the No. 8 player in Missouri by ESPN ... Rated the No. 51 outside linebacker in his class ... Played both linebacker and running back for head coach William Lowe at Lincoln College Prep ... As a senior made 91 tackles, 17.0 tackles for loss, two interceptions with a touchdown and one fumble recovery ... Rushed for 441 yards (12.6 ypc) and seven touchdowns, and also had seven catches for 111 yards (15.9 ypc) and a score ... His junior season, totaled 150 tackles, 18.0 tackles for loss, 5.0 sacks, an interception and a forced fumble for 12-1 Lincoln College Prep ... Named the Ronald Warren Outstanding Linebacker by the Kansas City Football Coaches Association ... Offensive coordinator in high school was Donnell Fletcher, a former Arkansas running back (1995-96) ... CHOSE ARKANSAS OVER: Iowa State, Kansas State, Kansas, Washington State and others.



**HIGH SCHOOL:** Played linebacker at Greenwood High School ... As a senior, totaled 118 tackles, 16.0 tackles for loss, 9.0 sacks, one fumble and one forced fumble for the Class 6A state champion Bulldogs ... Logged a season-high 18 tackles against Searcy High School ... Totaled a season-high 3.0 tackles for loss against Siloam Springs High School ... Preferred walk-on that CHOSE ARKANSAS OVER: Southern Miss and Austin Peay.

**PERSONAL:** Brother, Morgan, plays defensive line for the Razorbacks.



### P | 6-3 | 200 | Freshman Omaha, Neb. (Creighton Prep)

JON

HILL

**HIGH SCHOOL:** Two-year letter winner for head coach George Shelton at Dumas High School ... Finished his high school career with 103 total tackles, 13.0 sacks and a forced fumble ... As a senior, totaled 85 tackles (55 solo), including 3.0 for loss, and 10.0 sacks in 13 games to lead the Bobcats to a 9-4 record ... 18 total tackles (16 solo), including 2.0 for loss, and three sacks as a junior during the 2019 campaign.



**HIGH SCHOOL:** Rated a four-star prospect by ESPN and a three-star prospect by 247Sports and Rivals ... Rated the No. 6 player in the state by ESPN and the No. 7 player by 247Sports ... Rated the No. 19 running back in the country by ESPN and the No. 23 back by 247Sports ... Ranked No. 6 on The Oklahoman's Super 30 list ... Played running back and safety for head coach Jimmy Corley at Carl Albert High School ... Three-year starter at running back ... As a senior rushed for 771 yards (6.1 ypc) and 12 touchdowns while also madding five catches for 61 yards (12.2 ypc) ... As a junior ran for 1,114 yards (7.0 ypc) and 25 touchdowns while catching 12 passes for 135 yards (11.3 ypc) and a touchdown ... Dad, Jay, played football at Oklahoma ... CHOSE ARKANSAS OVER: Ole Miss, Baylor, Minnesota, Nebraska, Iowa State and others.



**HIGH SCHOOL:** Consensus four-star prospect by 247sports, Rivals and ESPN ... Rated the No. 21 wide receiver in the country and the No. 21 prospect in Texas by 247Sports ... Slotted in ESPN's Top 300 at No. 219 ... Played for head coach David Petroff at Royse City High School in the Dallas Metroplex ... Two-time All-District 8-5A selection ... As a senior, made 39 catches for 765 yards (19.6 ypc) and scored 10 touchdowns ... Also played snaps as a defensive back, making two interceptions ... Made four catches for a career-high 197 yards and registered two touchdown grabs while also returning a kickoff 90 yards for a score against Forney ... Made an interception on the game's final play, securing a 55-48 win over Greenville ... In his junior season, hauled in 61 catches for 889 yards (14.6 ypc) and six touchdowns ... Grabbed a career-high 13 receptions for 190 vards against Aledo ... Member of a 5-2 team his senior year and a 9-3 state playoff team as a junior ... Also an accomplished track and field athlete, competing in long jump, triple-jump and the 4x200 relay ... Led all Dallas-area athletes in long jump (24-11) and ranked third in triple-jump (47-6) ... CHOSE ARKANSAS OVER: Alabama, LSU, Auburn, Baylor, TCU, Oregon State and others.

8



### DB | 6-2 | 215 | Freshman Cedartown, Ga. (Cedartown HS)

JAYDEN

JOHNSON

**HIGH SCHOOL:** Consensus three-star prospect by 247Sports, Rivals and ESPN ... Rated the No. 44 safety in the country by ESPN ... Played on both sides of the ball, seeing time at quarterback, wide receiver, running back, cornerback and safety for head coach Jamie Abrams at Cedartown High School ... Named the No. 26 player in Georgia by 247Sports ... As a senior, rushed 48 times for 347 yards (7.2 ypc) and five touchdowns, made 17 receptions for 336 yards (19.8 ypc) and three touchdowns, while also adding 17 tackles, three interceptions, a pass deflection, a forced fumble and a fumble recovery ... As a senior, won a Region 7A-4 Conference championship ... CHOSE ARKANSAS OVER: South Carolina, Georgia Tech, Oklahoma, Kansas State, Virginia and others.



**HIGH SCHOOL:** According to Kohl's Kicking, rated a five-star punter and kicker and is the No. 2 kicker and No. 5 punter in his class ... Consensus threestar prospect by 247Sports, Rivals and ESPN ... Ranked as the No. 1 kicker in his class by 247Sports ... Handled place kicking, kickoff and punting duties for head coach Josh Norman at Southmoore High School ... As a senior was named Central Oklahoma Athletic Conference Special Teams Player of the Year ... Selected an Adidas All-American and named to the Under Armour All-American Game roster ... USA Today Preseason Second Team All-American ... As a junior was named to the Tulsa World All-State Second Team and Oklahoman Big All-City Second Team ... Was also named Central Oklahoma Athletic Conference Special Teams Player of the Year and Oklahoman All-State Honorable Mention ... As a senior, made 6-of-10 field goals with a long of 49 yards and made 24-of-24 point after tries ... Punted 41 times, placing nine inside the 20-yard line ... CHOSE ARKANSAS OVER: Colorado, Oklahoma State, Nevada, Air Force, Navy, Army and others.



**HIGH SCHOOL:** Rated a consensus three-star prospect by 247Sports, Rivals and ESPN ... Rated the No. 42 cornerback in his class and No. 74 overall prospect in Texas by 247Sports ... Played on both sides of the ball for head coach Jeff Harbert at Frisco High School ... As a senior, made 14 grabs for 403 yards (28.8 ypc) and two touchdowns while making 26 tackles, four interceptions, one pass broken up, one fumble recovery and one forced fumble in seven games ... As a junior, made 31 catches for 709 yards (22.9 ypc) and seven touchdowns while also making 44 tackles with four interceptions, one interception return for a score, eight passes defended and one forced fumble ... Named District 7-5A D-II MVP for Frisco, who finished 11-2 and reached the third round of the playoffs ... CHOSE ARKANSAS OVER: Texas Tech, Purdue, Michigan State, Memphis, Pitt, San Diego State, Oregon State and others.

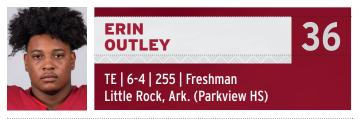


### DEVON MANUEL

# 65

### OL | 6-9 | 292 | Freshman Sunset, La. (Beau Chene HS)

**HIGH SCHOOL:** Consensus three-star prospect by 247Sports, Rivals and ESPN ... Rated the No. 28 player in Louisiana by 247Sports and the No. 78 overall offensive tackle ... Played for head coach Sal Diesi at Beau Chene High School ... Also played basketball in high school ... CHOSE ARKANSAS OVER: Iowa State, Michigan State, Houston, Indiana, Louisiana and others.



**HIGH SCHOOL:** Consensus three-star prospect according to 247Sports, Rivals and ESPN ... Rated the No. 4 player in Arkansas by Rivals ... Ranked the No. 19 tight end in his class by ESPN ... Played tight end for head coach Brad Bolding at Little Rock Parkview ... As a senior, made two catches for 90 yards (45.0 ypc) and a touchdown ... Missed the majority of the season with a meniscus injury ... As a junior, made 48 catches for 721 yards (15.0 ypc) with eight touchdowns ... Hauled in 27 catches for 322 yards (11.9 ypc) and six touchdowns as a sophomore ... His freshman season made 22 grabs for 331 yards (15.0 ypc) ... Little Rock Parkview teammate Landon Rogers is also part of the 2020 signing class ... CHOSE ARKANSAS OVER: LSU, Texas A&M, Tennessee, Oregon, Michigan, Michigan State and others.



**HIGH SCHOOL:** Consensus three-star prospect by 247Sports, Rivals and ESPN ... Rated the No. 2 player in Oklahoma by Rivals and No. 10 by 247Sports ... Rated the No. 32 cornerback in his class by 247Sports ... Ranked No. 8 on the Oklahoman's Super 30 list ... In addition to playing corner, also lined up at strong safety for head coach Jonathan Brown at Booker T. Washington High School

... As a senior, played in seven games and made 20 tackles with 1.0 tackle for loss, one interception and one forced fumble ... Played in nine games his junior season, making 45 tackles with 1.0 sack, two interceptions and 14 passes broken up, while going 6-5 and reaching the state playoffs ... Saw action in 10 games as a sophomore, registering 29 tackles and three interceptions for a Booker T. Washington squad that reached the state semifinals ... Also competed in track and field ... CHOSE ARKANSAS OVER: Baylor, Kansas, Michigan State, Nebraska, SMU and others.



### LB | 6-1 | 240 | Freshman Cordele, Ga. (Crisp County HS)

CHRIS

PAUL JR.

**HIGH SCHOOL:** Rated a consensus three-star prospect by 247Sports, Rivals and ESPN ... Rated the No. 22 inside linebacker in his class ... Ranked the No. 61 player in Georgia by Rivals ... Played linebacker and running back for head coach Brad Barber at Crisp County High School ... As a senior, made 91 total tackles in 11 games and added 20.0 tackles for loss and 2.5 sacks ... Also forced one fumble and blocked one punt ... Offensively, rushed eight times for 67 yards (8.4 ypc) and a touchdown and made four grabs for 57 yards (14.3 ypc) and a touchdown ... As a junior, made 157 tackles with 10.0 tackles for loss and 4.5 sacks, leading Crisp County to an 11-4 record ... He also rushed 13 times for 113 yards (8.7 ypc) and three touchdowns and also made 10 catches for 112 yards (11.2 ypc) and two touchdowns ... As a sophomore, recorded 92 tackles, 12.0 tackles for loss and 6.5 sacks, while reaching the state championship game ... CHOSE ARKANSAS OVER: Nebraska, Cincinnati, Louisville, Tennessee and others.



**HIGH SCHOOL:** Consensus three-star prospect according to 247Sports, Rivals and ESPN ... Rated the No. 5 player in Arkansas by Rivals ... Ranked the No. 35 dual threat quarterback in his class by 247Sports ... Played quarterback for head coach Brad Bolding at Little Rock Parkview ... One of two 2020 commits from Little Rock Parkview, alongside tight end Erin Outley ... His senior season completed 92-of-150 passes for 1,247 yards and six touchdowns while also rushing 150 times for 1,148 yards (7.7 ypc) and 22 touchdowns ... As a junior, completed 99-of-182 passes for 1,661 yards with 19 touchdowns, he also ran 93 times for 584 yards (6.3 ypc) and 10 touchdowns ... As a sophomore, completed 64-of-102 passes for 713 yards with eight touchdowns and ran for 135 yards and seven scores ... CHOSE ARKANSAS OVER: Houston, Kansas, North Texas, Louisiana and others.



RB | 6-2 | 220 | Freshman Rockledge, Fla. (Rockledge HS)

RAHEIM

SANDERS

5

**HIGH SCHOOL:** Rated a four-star prospect by 247Sports and Rivals and a three-star prospect by ESPN ... Rated the No. 19 player in Florida by 247Sports and No. 8 athlete in the country ... Slotted at No. 160 in the Top247 list ... Ranked No. 250 in Rivals250 ... Played running back, wide receiver and linebacker for head coach Wayne Younger at Rockledge High School ... As a senior, rushed for 317 vards (15.9 vpc) and four touchdowns while making 24 catches for 391 vards (16.3 vpc) with four touchdowns ... Also totaled 237 kick return vards with a touchdown ... As a junior rushed for 33 yards (6.6 ypc) and a touchdown, made 15 catches for 368 yards (24.5 ypc) with two scores and registered 225 kickoff return yards ... Defensively, made 24 tackles in his high school career, totaling 8.0 tackles for loss and 6.0 sacks as a junior ... Made a career-high six catches for 165 yards and two touchdowns in a win over Bayside High School ... Appeared in the state playoffs each of the last two seasons, finishing with a 7-2 record as a senior and an 8-2 record as a junior ... Also, played basketball and competed in track and field at Rockledge ... Averaged 9.5 points and 5.7 rebounds as a junior ... CHOSE ARKANSAS OVER: Oklahoma, Auburn, Miami (Fla.), Florida State, UCF and others.



**HIGH SCHOOL:** Consensus three-star prospect by 247Sports, Rivals and ESPN ... Ranked the No. 86 wide receiver in his class by Rivals ... Rated the No. 8 player in Oklahoma by Rivals ... Played wide receiver for head coach Jeff Horrocks at John Marshall High School ... As a senior, played in eight games, making 32 catches for 686 yards (21.4 ypc) and nine touchdowns ... His junior year, made 21 grabs for 416 yards (19.8 ypc) and six touchdowns in nine games ... Also ran 11 times for 224 yards (20.4 ypc) and three touchdowns ... Hauled in 43 receptions for 1,004 yards (23.3 ypc) and 15 touchdowns in 11 games as a sophomore ... Also competed in track and field in 100m and 200m events ... CHOSE ARKANSAS OVER: Oklahoma State, TCU, Tulsa, Iowa State, Nebraska and others.



67

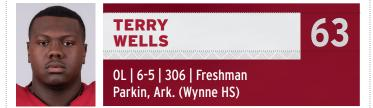


### 0L | 6-6 | 290 | Freshman Bentonville, Ark. (Bentonville HS)

JOSH

STREET

**HIGH SCHOOL:** Played senior season at Bentonville High School after previously playing at Danville High School ... As a senior in 2020, member of 10-1 Tigers squad ... Named all-state while at Danville ... Came to Arkansas as a preferred walk-on ... CHOSE ARKANSAS OVER: Southeastern Louisiana, Maryland, Kansas, Louisiana-Monroe and others.



**HIGH SCHOOL:** Rated a four-star prospect by 247Sports and a three-star prospect by Rivals and ESPN ... Rated the No. 1 player in Arkansas by Rivals and the No. 2 player by both 247Sports and ESPN ... Played both offensive and defensive tackle for head coach Van Paschal at Wynne High School ... MaxPreps Preseason Arkansas all-state selection ... All-state and all-district honoree as a junior ... Named the outstanding lineman at the U.S. Army All-American National Combine ... Played in the playoffs each of the last two years and was part of a 13-1 Yellowjackets team that reached the state championship as a senior ... CHOSE ARKANSAS OVER: Miami (Fla.), Mississippi State, Kansas, Arkansas State and Southern Miss.



### WR | 6-3 | 175 | Freshman DeSoto, Texas (DeSoto HS)

13

JAEDON

WILSON

**HIGH SCHOOL**: Rated a consensus three-star prospect by 247Sports, Rivals and ESPN ... Rated the No. 96 wide receiver in his class and the No. 96 overall player in Texas by 247Sports ... Played wide receiver and was a senior captain for head coach Claude Mathis at DeSoto High School ... As a senior, made 25 catches for 488 yards (19.5 ypc) and eight touchdowns ... Totaled three two-touchdown games against Lake Ridge, Midway and Waco ... As a junior, hauled in 28 receptions for 520 yards (18.6 ypc) and seven touchdowns ... Made three grabs for a careerhigh 137 yards and two touchdowns against Mansfield ... In his sophomore year, made 29 grabs for 276 yards (9.5 ypc) ... CHOSE ARKANSAS OVER: Illinois, Louisville, Northwestern, Oregon State, Houston and others.



**HIGH SCHOOL:** Rated a consensus three-star prospect by 247Sports, Rivals and ESPN ... Rated the No. 9 player in Oklahoma by 247Sports ... Listed as the No. 26 defensive tackle in the country ... No. 12 on The Oklahoman's Super 30 list ... Played for head coach Gary Willis at Vian High School ... Member of a 9-2 Wolverines team his senior season, reaching the state playoffs ... As a junior, made 124 tackles and 14.0 sacks while helping Vian High School to a 12-2 record and a state-runner up finish ... As a sophomore, made 91 stops with 11.0 sacks, five forced fumbles and an interception return for a touchdown ... As a freshman, made 48 tackles with 3.0 sacks ... Son of Kenyatta Wright, who played for Oklahoma State and in the NFL for six years ... CHOSE ARKANSAS OVER: Texas Tech, Iowa State, Missouri, Oklahoma State, Memphis, Kansas and others.

# GAME 1: GEORGIA

#4/3 Georgia (1-0, 1-0)	.37
Arkansas (0-1, 0-1)	. 10

September 26, 2020 | Fayetteville, Ark.

Donald W. Reynolds Razorback Stadium | Time: 3 p.m. | Attendance: 16,500 TV: SEC Network > Dave Neal (PBP), D.J. Shockley (Analyst) & Tera Talmadge (Sideline)

GEORGIA RUSHING Zamir White James Cook Stetson Bennett Kenny McIntosh Kendall Milton Daijun Edwards D'Wan Mathis TEAM	<b>Att</b> 13 7 5 3 1 1 10 2	<b>Gain</b> 71 26 26 6 4 34 0	Lost 0 0 0 0 0 0 30 14	<b>Net</b> 71 26 20 6 4 4 4 -14	<b>TD</b> 1 0 0 0 0 0 0 0 0	<b>Long</b> 20 7 11 3 4 4 9 0	<b>Avg</b> 5.5 3.7 4.0 2.0 4.0 4.0 0.4 -7.0
<b>PASSING</b> Stetson Bennett D'Wan Mathis TEAM	<b>Comp</b> 20 8 0	<b>Att</b> 29 17 1	<b>Yds</b> 211 55 0	<b>TD</b> 2 0 0	<b>Int</b> 0 1 0	<b>Long</b> 26 12 0	<b>Sack</b> 1 2 0
RECEIVING Kearis Jackson George Pickens D. Robertson Matt Landers J. FitzPatrick RosemyJacksaint James Cook Zamir White D. Washington Jermaine Burton Brett Seither Kenny McIntosh	<b>No</b> 6 4 2 2 2 2 2 1 1 1 1	<b>Yds</b> 62 47 29 27 19 12 10 9 26 13 12 0	<b>TD</b> 0 1 0 0 1 0 0 0 0 0 0 0 0 0	Long 16 19 23 12 6 5 9 26 13 12 0			
<b>PUNTING</b> Jake Camarda	<b>No</b> 7	<b>Yds</b> 349	<b>Avg</b> 49.9	<b>Long</b> 63	<b>120</b> 5	<b>50+</b> 4	<b>TB</b> 1
FIELD GOALS Jack Podlesny	Made 2	<b>Att</b> 2	Long 38	<b>Kicks</b> 38,38			
					<b>TD</b> 0 0 0 0 0 0	<b>Long</b> 11 5 19 7 3 0	<b>Avg</b> 6.3 1.9 4.0 2.6 3.0 -14.0
Jack Podlesny ARKANSAS RUSHING Trelon Smith Rakeem Boyd KJ Jefferson Feleipe Franks Treylon Burks	2 <b>Att</b> 6 11 4 5 1	2 Gain 38 22 27 18 3	38 <b>Lost</b> 0 1 11 5 0	38,38 <b>Net</b> 38 21 16 13 3	0 0 0 0	11 5 19 7 3	6.3 1.9 4.0 2.6 3.0
Jack Podlesny ARKANSAS RUSHING Trelon Smith Rakeem Boyd KJ Jefferson Feleipe Franks Treylon Burks TJ Hammonds PASSING Feleipe Franks KJ Jefferson	2 Att 6 11 4 5 1 1 1 <b>Comp</b> 19 1	2 Gain 38 22 27 18 3 0 0 Att 36 2	38 Lost 0 1 11 5 0 14 Yds 200 3	38,38 <b>Net</b> 38 21 16 13 3 -14 <b>TD</b> 1 0	0 0 0 0 0 0 0 0 0 0 0 0 0 0 0 0 0 0 0	11 5 19 7 3 0 <b>Long</b> 49 3	6.3 1.9 4.0 2.6 3.0 -14.0 Sack 1 1
Jack Podlesny ARKANSAS RUSHING Trelon Smith Rakeem Boyd KJ Jefferson Feleipe Franks Treylon Burks TJ Hammonds PASSING Feleipe Franks KJ Jefferson Treylon Burks RECEIVING Treylon Burks Rakeem Boyd Mike Woods Trelon Smith De'Vion Warren Blake Kern	2 Att 6 11 1 5 1 1 1 Comp 19 1 0 No 7 4 3 3 1 1 1 1 0	2 Gain 38 22 27 18 3 0 <b>Att</b> 36 2 1 <b>Yds</b> 102 8 40 132 8 9	38 Lost 0 1 11 5 0 14 Yds 2000 3 0 TD 1 0 0 0 0 0 0 0 0 0 0 0 0 0	38,38 Net 38 21 16 13 3 -14 TD 1 0 0 Long 49 6 15 6 28 9	0 0 0 0 0 0 0 0 0 0 0 0 0 0 0 0 0 0 0	11 5 19 7 3 0 <b>Long</b> 49 3	6.3 1.9 4.0 2.6 3.0 -14.0 Sack 1 1



**WR TREYLON BURKS** hauled in his first career touchdown to give Arkansas an early lead against Georgia. Burks also recorded his first career 100-yard game with seven catches for 102 yards.

		1	2	3	4	FINAI
Georg		0	5	22	10	3
Arkar	isas	7	0	3	0	1(
QTR.	TEAM	SCORING PLAY				
1st	۸D	Traulan Durka 40 ud	· · · ·			
151	AR	Treylon Burks 49 yd j	oass from Fele	ipe Franks (A.	J Reed kick)	, 7-91 2:17
		TEAM safety	bass from Fele	ipe Franks (A.	J Reed kick)	, 7-91 2:17
2nd					J Reed kick)	, 7-91 2:17
2nd	UGA	TEAM safety	field goal, 8-59		J Reed kick)	, 7-91 2:17
	UGA UGA	TEAM safety Jack Podlesny 38 yd AJ Reed 25 yd field g	field goal, 8-59 oal, 11-43 4:15	9 1:00		
2nd	UGA UGA AR	TEAM safety Jack Podlesny 38 yd AJ Reed 25 yd field g George Pickens 19 yd	field goal, 8-59 oal, 11-43 4:15 pass from S. E	9 1:00 Bennett (S. Be	ennett rush)	, 6-57 2:23
2nd	UGA UGA AR UGA UGA	TEAM safety Jack Podlesny 38 yd AJ Reed 25 yd field g George Pickens 19 yd J. FitzPatrick 7 yd pa	field goal, 8-59 oal, 11-43 4:15 pass from S. B ss from Stetso	9 1:00 Bennett (S. Be n Bennett (J. 1	ennett rush) Podlesny kio	, 6-57 2:23
2nd	UGA UGA AR UGA	TEAM safety Jack Podlesny 38 yd AJ Reed 25 yd field g George Pickens 19 yd	field goal, 8-59 oal, 11-43 4:15 pass from S. E ss from Stetso erception retu	9 1:00 Bennett (S. Be n Bennett (J. 1 rn (Jack Podl	ennett rush) Podlesny kio esny kick)	, 6-57 2:23

### **TEAM STATISTICS**

FIRST DOWNS	GEORGIA 19	ARKANSAS	
RUSHES-YARDS (NET)	42-121	28-77	
PASSING YDS (NET)	266	203	
Passes Att-Comp-Int	47-28-1	39-20-3	
TOTAL OFFENSE PLAYS-YARDS	89-387	67-280	
Fumble Returns-Yards	0-0	1-7	
Punt Returns-Yards	3-57	0-0	
Kickoff Returns-Yards	2-91	1-10	
Interception Returns-Yards	3-68	1-0	
Punts (Number-Avg)	7-49.9	9-42.0	
Fumbles-Lost	3-1	2-0	
Penalties-Yards	12-108	10-53	
Possession Time	35:46	24:14	
Third-Down Conversions	6 of 20	3 of 14	
Fourth-Down Conversions	2 of 3	0 of 1	
Red-Zone Scores-Chances	3-4	1-1	
Sacks By: Number-Yards	2-16	3-31	

### **GAME 2: AT MISSISSIPPI STATE**

Arkansas (1-1, 1-1)
#16/14 Mississippi State (1-1, 1-1)14

October 3, 2020 | Starkville, Miss. Davis Wade Stadium | Time: 6:30 p.m. | Attendance: 13,564 TV: SEC Network Alt > Roy Philpott (PBP), Kelly Stouffer (Analyst) & Tera Talmadge (Sideline)

ARKANSAS							
RUSHING	Att	Gain	Lost	Net	TD	Long	Avg
Trelon Smith	14	50	2	48	0	11	3.4
Rakeem Boyd	8	28	0	28	0	5	3.5
Feleipe Franks	8	21	13	8	0	9	1.0
KJ Jefferson	2	1	1	0	0	1	0.0
De'Vion Warren	2	3	9	-6	0	3	-3.0
TEAM	3	0	15	-15	0	0	-5.0
PASSING	Comp	Att	Yds	TD	Int	Long	Sack
Feleipe Franks	20	28	212	2	0	52	3
RECEIVING	No	Yds	TD	Long			
Trelon Smith	5	22	0	10			
De'Vion Warren	4	100	1	52			
Hudson Henry	4	20	1	12			
Trey Knox	3	31	0	12			
Mike Woods	3	29	0	20			
Treylon Burks	1	10	0	10			
PUNTING	No	Yds	Avg	Long	120	50+	ТВ
Reid Bauer	1	38	38.0	38	1	0	0
George Caratan	7	300	42.9	48	3	0	1
MISSISSIPPI STATE							
RUSHING	Att	Gain	Lost	Net	TD	Long	Avg
	Att 9	<b>Gain</b> 39	<b>Lost</b> 0	<b>Net</b> 39	<b>TD</b> 1	Long 9	<b>Avg</b> 4.3
RUSHING							-
<b>RUSHING</b> Dillon Johnson	9	39	0	39	1	9	4.3
<b>RUSHING</b> Dillon Johnson J. Marks	9 10	39 39	0 2	39 37	1 0	9 10	4.3 3.7
<b>RUSHING</b> Dillon Johnson J. Marks Kylin Hill	9 10 1 4	39 39 7 15	0 2 0	39 37 7 4	1 0 0 0	9 10 7 7	4.3 3.7 7.0 1.0
<b>RUSHING</b> Dillon Johnson J. Marks Kylin Hill K.J. Costello	9 10 1	39 39 7	0 2 0 11	39 37 7	1 0 0	9 10 7	4.3 3.7 7.0
RUSHING Dillon Johnson J. Marks Kylin Hill K.J. Costello PASSING	9 10 1 4 <b>Comp</b>	39 39 7 15 <b>Att</b>	0 2 0 11 Yds	39 37 7 4 <b>TD</b>	1 0 0 0	9 10 7 7 <b>Long</b>	4.3 3.7 7.0 1.0 Sack
RUSHING Dillon Johnson J. Marks Kylin Hill K.J. Costello <b>PASSING</b> K.J. Costello	9 10 1 4 <b>Comp</b> 43	39 39 7 15 <b>Att</b> 59	0 2 0 11 <b>Yds</b> 313	39 37 7 4 <b>TD</b> 1 0	1 0 0 0 <b>Int</b> 3	9 10 7 7 <b>Long</b> 34	4.3 3.7 7.0 1.0 <b>Sack</b> 1
RUSHING Dillon Johnson J. Marks Kylin Hill K.J. Costello PASSING K.J. Costello TEAM	9 10 1 4 <b>Comp</b> 43 0	<ul> <li>39</li> <li>39</li> <li>7</li> <li>15</li> <li>Att</li> <li>59</li> <li>1</li> </ul>	0 2 0 11 <b>Yds</b> 313 0	39 37 7 4 <b>TD</b> 1	1 0 0 0 <b>Int</b> 3	9 10 7 7 <b>Long</b> 34	4.3 3.7 7.0 1.0 <b>Sack</b> 1
RUSHING Dillon Johnson J. Marks Kylin Hill K.J. Costello PASSING K.J. Costello TEAM RECEIVING	9 10 1 4 <b>Comp</b> 43 0 <b>No</b>	39 39 7 15 <b>Att</b> 59 1 <b>Yds</b>	0 2 0 11 <b>Yds</b> 313 0 <b>TD</b>	39 37 7 4 <b>TD</b> 1 0 <b>Long</b>	1 0 0 0 <b>Int</b> 3	9 10 7 7 <b>Long</b> 34	4.3 3.7 7.0 1.0 <b>Sack</b> 1
RUSHING Dillon Johnson J. Marks Kylin Hill K.J. Costello PASSING K.J. Costello TEAM RECEIVING J. Marks	9 10 1 4 <b>Comp</b> 43 0 <b>No</b> 10	39 39 7 15 <b>Att</b> 59 1 <b>Yds</b> 50	0 2 0 11 <b>Yds</b> 313 0 <b>TD</b> 0	39 37 7 4 <b>TD</b> 1 0 <b>Long</b> 13	1 0 0 0 <b>Int</b> 3	9 10 7 7 <b>Long</b> 34	4.3 3.7 7.0 1.0 <b>Sack</b> 1
RUSHING Dillon Johnson J. Marks Kylin Hill K.J. Costello PASSING K.J. Costello TEAM RECEIVING J. Marks Dillon Johnson	9 10 1 4 <b>Comp</b> 43 0 <b>No</b> 10 8	39 39 7 15 <b>Att</b> 59 1 <b>Yds</b> 50 35	0 2 0 11 <b>Yds</b> 313 0 <b>TD</b> 0 0	39 37 7 4 <b>TD</b> 1 0 <b>Long</b> 13 10	1 0 0 0 <b>Int</b> 3	9 10 7 7 <b>Long</b> 34	4.3 3.7 7.0 1.0 <b>Sack</b> 1
RUSHING Dillon Johnson J. Marks Kylin Hill K.J. Costello PASSING K.J. Costello TEAM RECEIVING J. Marks Dillon Johnson Jaden Walley	9 10 1 4 <b>Comp</b> 43 0 <b>No</b> 10 8 6	39 39 7 15 <b>Att</b> 59 1 <b>Yds</b> 50 35 56	0 2 0 11 <b>Yds</b> 313 0 <b>TD</b> 0 0 0	39 37 7 4 <b>TD</b> 1 0 <b>Long</b> 13 10 16	1 0 0 0 <b>Int</b> 3	9 10 7 7 <b>Long</b> 34	4.3 3.7 7.0 1.0 <b>Sack</b> 1
RUSHING Dillon Johnson J. Marks Kylin Hill K.J. Costello PASSING K.J. Costello TEAM RECEIVING J. Marks Dillon Johnson Jaden Walley Osirus Mitchell	9 10 1 4 <b>Comp</b> 43 0 <b>No</b> 10 8 6 5 5 3	39 39 7 15 <b>Att</b> 59 1 <b>Yds</b> 50 35 56 61	0 2 0 11 <b>Yds</b> 313 0 <b>TD</b> 0 0 0 0	39 37 7 4 <b>TD</b> 1 0 <b>Long</b> 13 10 16 34	1 0 0 0 <b>Int</b> 3	9 10 7 7 <b>Long</b> 34	4.3 3.7 7.0 1.0 <b>Sack</b> 1
RUSHING Dillon Johnson J. Marks Kylin Hill K.J. Costello PASSING K.J. Costello TEAM RECEIVING J. Marks Dillon Johnson Jaden Walley Osirus Mitchell Malik Heath Cameron Gardner Tyrell Shavers	9 10 1 4 <b>Comp</b> 43 0 <b>No</b> 10 8 6 5 5	39 39 7 15 <b>Att</b> 59 1 <b>Yds</b> 50 35 56 61 27	0 2 0 11 <b>Yds</b> 313 0 <b>TD</b> 0 0 0 0 0	39 37 7 4 <b>TD</b> 1 0 <b>Long</b> 13 10 16 34 12	1 0 0 0 <b>Int</b> 3	9 10 7 7 <b>Long</b> 34	4.3 3.7 7.0 1.0 <b>Sack</b> 1
RUSHING Dillon Johnson J. Marks Kylin Hill K.J. Costello PASSING K.J. Costello TEAM RECEIVING J. Marks Dillon Johnson Jaden Walley Osirus Mitchell Malik Heath Cameron Gardner	9 10 1 4 <b>Comp</b> 43 0 <b>No</b> 10 8 6 5 5 3	39 39 7 15 <b>Att</b> 59 1 <b>Yds</b> 50 35 56 61 27 32	0 2 0 11 <b>Yds</b> 313 0 <b>TD</b> 0 0 0 0 0 0	39 37 7 4 <b>TD</b> 1 0 <b>Long</b> 13 10 16 34 12 12	1 0 0 0 <b>Int</b> 3	9 10 7 7 <b>Long</b> 34	4.3 3.7 7.0 1.0 <b>Sack</b> 1
RUSHING Dillon Johnson J. Marks Kylin Hill K.J. Costello PASSING K.J. Costello TEAM RECEIVING J. Marks Dillon Johnson Jaden Walley Osirus Mitchell Malik Heath Cameron Gardner Tyrell Shavers	9 10 1 4 <b>Comp</b> 43 0 <b>No</b> 10 8 6 5 5 3 3 3	39 39 7 15 <b>Att</b> 59 1 <b>Yds</b> 50 35 56 61 27 32 21	0 2 0 11 <b>Yds</b> 313 0 <b>TD</b> 0 0 0 0 0 0 0 0 0	39 37 7 4 <b>TD</b> 1 0 <b>Long</b> 13 10 16 34 12 12 11	1 0 0 0 <b>Int</b> 3	9 10 7 7 <b>Long</b> 34	4.3 3.7 7.0 1.0 <b>Sack</b> 1
RUSHING Dillon Johnson J. Marks Kylin Hill K.J. Costello PASSING K.J. Costello TEAM RECEIVING J. Marks Dillon Johnson Jaden Walley Osirus Mitchell Malik Heath Cameron Gardner Tyrell Shavers JaVonta Payton	9 10 1 4 <b>Comp</b> 43 0 <b>No</b> 10 8 6 5 5 3 3 3 2	39 39 7 15 <b>Att</b> 59 1 <b>Yds</b> 50 35 56 61 27 32 21 23	0 2 0 11 <b>Yds</b> 313 0 <b>TD</b> 0 0 0 0 0 0 0 0 0 1 0 0	39 37 7 4 <b>TD</b> 1 0 <b>Long</b> 13 10 16 34 12 12 11 17	1 0 0 0 <b>Int</b> 3	9 10 7 7 <b>Long</b> 34	4.3 3.7 7.0 1.0 <b>Sack</b> 1
RUSHING Dillon Johnson J. Marks Kylin Hill K.J. Costello PASSING K.J. Costello TEAM RECEIVING J. Marks Dillon Johnson Jaden Walley Osirus Mitchell Malik Heath Cameron Gardner Tyrell Shavers JaVonta Payton Garrett Shrader	9 10 1 4 <b>Comp</b> 43 0 <b>No</b> 10 8 6 5 5 3 3 2 1	<ul> <li>39</li> <li>39</li> <li>7</li> <li>15</li> <li>Att</li> <li>59</li> <li>1</li> <li>Yds</li> <li>50</li> <li>35</li> <li>56</li> <li>61</li> <li>27</li> <li>32</li> <li>21</li> <li>23</li> <li>8</li> </ul>	0 2 0 11 <b>Yds</b> 313 0 <b>TD</b> 0 0 0 0 0 0 0 0 0 1 0 0	39 37 7 4 <b>TD</b> 1 0 <b>Long</b> 13 10 16 34 12 12 11 17 8	1 0 0 0 <b>Int</b> 3 0	9 10 7 <b>Long</b> 34 0	4.3 3.7 7.0 1.0 <b>Sack</b> 1 0



LB BUMPER POOL led an incredible defensive effort at No. 16 Mississippi State with a career-best 20 tackles. Pool's 20 stops were the most by a Razorback since Jerry Franklin at Mississippi State in 2010.

	•	SCORIN				
		1	2	3	4	FINA
Arkan	sas	7	7	7	0	2
Missis	sippi State	7	0	7	0	14

MS	JaVonta Payton 17 yd pass from K.J. Costello (B. Ruiz kick), 15-75 7
AR	DeVion Warren 19 yd pass from Feleipe Franks (AJ Reed kick), 8-69
٨D	Hudson Honry 12 vd pass from Foloing Franks (A   Dood kick) 11-75

AR Hudson Henry 12 yd pass from Feleipe Franks (AJ Reed kick), 11-75 3:39 MS Dillon Johnson 6 yd run (Brandon Ruiz kick), 14-76 7:21

#### **TEAM STATISTICS**

	ARKANSAS	MISSISSIPPI ST.	
FIRST DOWNS	17	24	
RUSHES-YARDS (NET)	37-63	24-87	
PASSING YDS (NET)	212	313	
Passes Att-Comp-Int	28-20-0	60-43-3	
TOTAL OFFENSE PLAYS-YARDS	65-275	84-400	
Fumble Returns-Yards	0-0	0-0	
Punt Returns-Yards	11	3-21	
Kickoff Returns-Yards	0-0	2-49	
Interception Returns-Yards	3-95	0-0	
Punts (Number-Avg)	8-42.2	5-42.6	
Fumbles-Lost	2-2	1-1	
Penalties-Yards	5-40	4-25	
Possession Time	23:40	36:20	
Third-Down Conversions	5 of 14	6 of 17	
Fourth-Down Conversions	0 of 1	4 of 6	
Red-Zone Scores-Chances	2-3	2-4	
Sacks By: Number-Yards	1-11	3-13	

2nd 3rd 9 2:33

### GAME 3: AT AUBURN

Arkansas (1-2, 1-2)	8
#13/13 Auburn (2-1, 2-1)	0

October 10, 2020 | Auburn, Ala. Jordan-Hare Stadium | Time: 3 p.m. | Attendance: 17,490 TV: ESPN > Taylor Zarzour (PBP), Matt Stinchcomb (Analyst) & Lauren Sisler (Sideline)

ARKANSAS RUSHING Trelon Smith Feleipe Franks AMontae Spivey Malik Hornsby	<b>Att</b> 21 15 4 2	<b>Gain</b> 87 38 13 1	<b>Lost</b> 6 10 2 2	<b>Net</b> 81 28 11 -1	<b>TD</b> 0 0 0	<b>Long</b> 15 9 5 1	<b>Avg</b> 3.9 1.9 2.8 -0.5
<b>PASSING</b> Feleipe Franks	<b>Comp</b> 22	<b>Att</b> 30	<b>Yds</b> 318	<b>TD</b> 4	Int 0	Long 44	Sack 3
<b>RECEIVING</b> Mike Woods Trelon Smith De'Vion Warren Blake Kern Tyson Morris Trey Knox	<b>No</b> 6 5 4 1 0	<b>Yds</b> 81 78 95 59 6 -1	<b>TD</b> 1 2 0 0 0	Long 19 25 44 35 6 0			
<b>PUNTING</b> Reid Bauer George Caratan TEAM	<b>No</b> 1 4 1	<b>Yds</b> 33 179 0	<b>Avg</b> 33.0 44.8 0.0	<b>Long</b> 33 51 0	<b>120</b> 0 1 0	<b>50+</b> 0 1 0	<b>TB</b> 0 0 0
FIELD GOALS A.J. Reed	<b>Made</b> 1	Att 1	<b>Long</b> 23	<b>Kicks</b> 23			
AUBURN RUSHING Tank Bigsby D.J. Williams Bo Nix J.J. Pegues A. Schwartz	<b>Att</b> 20 8 10 2 1	<b>Gain</b> 148 71 48 12 0	Lost 2 0 18 0 0	<b>Net</b> 146 71 30 12 0	<b>TD</b> 0 1 0 0	<b>Long</b> 26 41 17 11 0	Avg 7.3 8.9 3.0 6.0 0.0
<b>PASSING</b> Bo Nix J.J. Pegues	<b>Comp</b> 17 1	<b>Att</b> 28 1	<b>Yds</b> 187 0	<b>TD</b> 1 0	<b>Int</b> 0 0	<b>Long</b> 32 0	<b>Sack</b> 3 0
<b>RECEIVING</b> A. Schwartz Tank Bigsby Seth Williams D.J. Williams	<b>No</b> 10 4 3 1	<b>Yds</b> 100 16 70 1	<b>TD</b> 1 0 0 0	<b>Long</b> 25 8 32 1			
<b>PUNTING</b> Aidan Marshall Bo Nix	<b>No</b> 4 1	<b>Yds</b> 167 20	<b>Avg</b> 41.8 20.0	<b>Long</b> 48 20	<b>120</b> 3 0	<b>50+</b> 0 0	<b>TB</b> 0 0
FIELD GOALS Anders Carlson	Made 3	<b>Att</b> 4	Long 47	<b>Kicks</b> 47,25,3	4x,39		



**QB FELEIPE FRANKS** passed for 318 yards and became the first Arkansas quarterback since Brandon Allen in 2015 to throw four touchdowns, including two to De'Vion Warren.

SCORING SUMMARY									
		1	2	3	4	FINA			
Arkan	ISas	0	12	6	10	28			
Aubu	'n	10	10	0	10	30			
QTR.	TEAM	SCORING PLAY							
1st	AU	Barton Lester 0 yd block	ed punt returr	(Anders Carl	son kick)				
	AU	Anders Carlson 47 yd fiel	d goal, 5-47 2:	34					
2nd	AU	Bo Nix 15 yd run (Anders	Carlson kick),	10-80 4:49					
	AR	Mike Woods 4 yd pass fro	om F. Franks (T	EAM kick faile	d), 8-65 2:58				
	AR	DeVion Warren 7 yd pass	from F. Franks	; (F. Franks pa	ss failed), 6-7	5 2:00			
	AU	Anders Carlson 25 vd fiel	d goal, 6-57 1.3	37					
3rd	AR	Trelon Smith 5 vd pass fr	om F. Franks (I	F. Franks pass	failed), 13-85	5:30			
4th	AU	A. Schwartz 17 vd pass fr	om B. Nix (And	ers Carlson ki	ick), 9-64 4:12	)			
	AR	AJ Reed 23 vd field goal,							
	AR	DeVion Warren 30 yd pas		ks (AJ Reed ki	ck). 10-70 4:5	0			

FIRST DOWNS	ARKANSAS	AUBURN 24
RUSHES-YARDS (NET)	42-119	41-259
PASSING YDS (NET)	318	187
Passes Att-Comp-Int	30-22-0	29-18-0
TOTAL OFFENSE PLAYS-YARDS	72-437	70-446
Fumble Returns-Yards	0-0	0-0
Punt Returns-Yards	0-0	4-34
Kickoff Returns-Yards	0-0	4-106
Interception Returns-Yards	0-0	0-0
Punts (Number-Avg)	6-35.3	5-37.4
Fumbles-Lost	0-0	1-0
Penalties-Yards	6-26	7-52
Possession Time	27:42	32:18
Third-Down Conversions	6 of 15	6 of 15
Fourth-Down Conversions	1 of 1	0 of 0
Red-Zone Scores-Chances	4-4	4-5
Sacks By: Number-Yards	3-16	3-10

## GAME 4: OLE MISS

Ole Miss (1-3, 1-3)	.21
Arkansas (2-2, 2-2)	33

October 17, 2020 | Fayetteville, Ark.

Donald W. Reynolds Razorback Stadium | Time: 2:30 p.m. | Attendance: 16,500 TV: SECN > Dave Flemming (PBP), Rod Gilmore (Analyst) & Tera Talmadge (Sideline)

-							
OLE MISS							
RUSHING	Att	Gain	Lost	Net	TD	Long	Avg
Jerrion Ealy	23	113	1	112	1	15	4.9
MoMo Sanogo	1	47	0	47	0	47	47.0
Snoop Conner	15	46	6	40	0	13	2.7
Matt Corral	12	47	18	29	0	9	2.4
Elijah Moore	1	8	0	8	0	8	8.0
Tylan Knight	1	6	0	6	0	6	6.0
PASSING	Comp	Att	Yds	TD	Int	Long	Sack
Matt Corral	20	38	200	2	6	34	2
RECEIVING	No	Yds	TD	Long			
Elijah Moore	11	113	1	34			
Snoop Conner	3	9	0	13			
Jonathan Mingo	2	31	1	21			
Jerrion Ealy	2	10	0	14			
Braylon Sanders	1	23	0	23			
D. Drummond	1	14	0	14			
PUNTING	No	Yds	Avg	Long	120	50+	ТВ
Mac Brown	3	122	40.7	48	1	0	0
ARKANSAS		. ·			-		
RUSHING	Att	Gain	Lost	Net		Long	Avg
Trelon Smith	15	61	7	54	0	15	3.6
Treylon Burks	4	46	0	46	0	18	11.5
Rakeem Boyd	14	40	1	39	1	8	2.8
Feleipe Franks	14	36	20	16	0	14	1.1
TEAM	1	0	5	-5	0	0	-5.0
PASSING	Comp	Att	Yds	TD	Int	Long	Sack
Feleipe Franks	21	34	244	1	1	55	3
RECEIVING	No	Yds	TD	Long			
Treylon Burks	11	137	1	55			
Mike Woods	2	35	0	18			
Tyson Morris	2	32	0	17			
Hudson Henry	2	22	0	13			
Rakeem Boyd	2	7	0	5			
•	_						
De'Vion Warren	1	8	0	8			
Blake Kern	1	3	0	3			
PUNTING	No	Yds	Avg	Long	120	50+	ТВ
Reid Bauer	7	328	46.9	62	2	3	2
FIELD GOALS	Made	Att	Long	Kicks			
A.J. Reed	2	2	32	23,32			



LB GRANT MORGAN had a career day with career-best 19 tackles, 3.0 tackles for loss, a sack and pick-six on his way to earning the Crip Hall Award for the outstanding senior on Homecoming in the Razorbacks' win.

SCORING SUMMARY									
		1	2	3	4	FINAL			
Ole Mi	SS	0	0	7	14	2			
Arkan	sas	7	13	0	13	33			
QTR.	TEAM	SCORING PLAY							
1st	AR	Rakeem Boyd 1 yd run (	AJ Reed kick	(), 11-95 4:11					
2nd	AR	AJ Reed 23 yd field goa	al, 7-42 2:25						
	AR	Jalen Catalon 35 yd int	erception ref	turn (AJ Ree	d kick)				
	AR	AJ Reed 32 yd field goa	al, 12-50 3:21						
3rd	ОМ	Elijah Moore 7 yd pass	from Matt Co	orral (Luke Lo	igan kick), 1	0-56 4:07			
4th	ОМ	Jonathan Mingo 21 yd y	bass from M.	Corral (Luke	Logan kick)	, 8-66 2:34			
	AR	Treylon Burks 7 yd pas	s from F. Fran	nks (F. Franks	rush failed	), 11-70 4:3			
	ОМ	Jerrion Ealy 1 yd run (L	uke Logan ki	ck), 7-73 2:06					
	AR	Grant Morgan 23 vd int	erception ret	turn (AJ Reed	d kick)				

	OLE MISS	ARKANSAS	
FIRST DOWNS	23	24	
RUSHES-YARDS (NET)	53-242	48-150	
PASSING YDS (NET)	200	244	
Passes Att-Comp-Int	38-20-6	34-21-1	
TOTAL OFFENSE PLAYS-YARDS	91-442	82-394	
Fumble Returns-Yards	0-0	0-0	
Punt Returns-Yards	1-8	0-0	
Kickoff Returns-Yards	2-37	0-0	
Interception Returns-Yards	1-0	6-86	
Punts (Number-Avg)	3-40.7	7-46.9	
Fumbles-Lost	1-1	1-1	
Penalties-Yards	6-35	3-15	
Possession Time	29:31	30:29	
Third-Down Conversions	4 of 16	6 of 17	
Fourth-Down Conversions	5 of 9	1 of 1	
Red-Zone Scores-Chances	2-5	4-5	
Sacks By: Number-Yards	3-11	2-14	

### GAME 5: AT TEXAS A&M

Arkansas (2-3, 2-3)	31
#8/8 Texas A&M (4-1, 4-1)	2

October 31, 2020 | College Station, Texas Kyle Field | Time: 6:30 p.m. | Attendance: 27,114 TV: SECN > Taylor Zarzour (PBP), Matt Stinchcomb (Analyst) & Lauren Sisler (Sideline)

ARKANSAS							
RUSHING	Att	Gain	Lost	Net	TD	Long	Avg
Rakeem Boyd	18	104	4	100	1	16	5.6
Feleipe Franks	16	111	20	91	0	28	5.7
Trelon Smith	5	30	0	30	0	9	6.0
Treylon Burks	3	1	0	1	0	1	0.3
PASSING	Comp	Att	Yds	TD	Int	Long	Sack
Feleipe Franks	23	31	239	3	0	36	4
Treylon Burks	0	1	0	0	0	0	0
RECEIVING	No	Yds	TD	Long			
Treylon Burks	7	117	2	36			
Hudson Henry	6	33	0	9			
Mike Woods	4	35	0	12			
Blake Kern	2	21	0	14			
De'Vion Warren	1	22	0	22			
Rakeem Boyd	1	9	0	9			
Tyson Morris	1	1	1	1			
Trelon Smith	1	1	0	1			
PUNTING	No	Yds	Avg	Long	120	50+	ТВ
Reid Bauer	3	130	43.3	51	1	1	0
FIELD GOALS	Made	Att	Long	Kicks			
FIELD GOALS A.J. Reed	<b>Made</b> 1	<b>Att</b> 3	<b>Long</b> 34	<b>Kicks</b> 48x,4			
	1	3	34				
A.J. Reed TEXAS A&M RUSHING	1 Att	3 Gain	-		9x,34 <b>TD</b>	Long	Avg
A.J. Reed TEXAS A&M RUSHING Isaiah Spiller	1 <b>Att</b> 21	3	34	48x,4 <b>Net</b> 82	9x,34 <b>TD</b> 1	15	3.9
A.J. Reed <b>TEXAS A&amp;M</b> <b>RUSHING</b> Isaiah Spiller Devon Achane	1 <b>Att</b> 21 4	3 <b>Gain</b> 90 40	34 Lost	48x,4 <b>Net</b> 82 39	9x,34 <b>TD</b>		3.9 9.8
A.J. Reed <b>TEXAS A&amp;M</b> <b>RUSHING</b> Isaiah Spiller Devon Achane Kellen Mond	1 <b>Att</b> 21 4 6	3 <b>Gain</b> 90 40 32	34 Lost 8	48x,4 Net 82 39 32	9x,34 <b>TD</b> 1 1 0	15 30 14	3.9 9.8 5.3
A.J. Reed <b>TEXAS A&amp;M</b> <b>RUSHING</b> Isaiah Spiller Devon Achane Kellen Mond Ainias Smith	1 <b>Att</b> 21 4 6 3	3 <b>Gain</b> 90 40	34 Lost 8 1 0 0	48x,4 <b>Net</b> 82 39 32 31	9x,34 <b>TD</b> 1 1	15 30 14 15	3.9 9.8 5.3 10.3
A.J. Reed <b>TEXAS A&amp;M</b> <b>RUSHING</b> Isaiah Spiller Devon Achane Kellen Mond	1 <b>Att</b> 21 4 6	3 <b>Gain</b> 90 40 32	34 Lost 8 1 0	48x,4 Net 82 39 32	9x,34 <b>TD</b> 1 1 0	15 30 14	3.9 9.8 5.3
A.J. Reed <b>TEXAS A&amp;M</b> <b>RUSHING</b> Isaiah Spiller Devon Achane Kellen Mond Ainias Smith	1 <b>Att</b> 21 4 6 3	3 <b>Gain</b> 90 40 32 31	34 Lost 8 1 0 0	48x,4 <b>Net</b> 82 39 32 31	9x,34 <b>TD</b> 1 1 0 1	15 30 14 15	3.9 9.8 5.3 10.3
A.J. Reed <b>TEXAS A&amp;M</b> <b>RUSHING</b> Isaiah Spiller Devon Achane Kellen Mond Ainias Smith TEAM	1 Att 21 4 6 3 2	3 <b>Gain</b> 90 40 32 31 0	34 Lost 8 1 0 2	48x,4 <b>Net</b> 82 39 32 31 -2	9x,34 <b>TD</b> 1 1 0 1 0	15 30 14 15 0	3.9 9.8 5.3 10.3 -1.0
A.J. Reed TEXAS A&M RUSHING Isaiah Spiller Devon Achane Kellen Mond Ainias Smith TEAM PASSING	1 Att 21 4 6 3 2 Comp	3 Gain 90 40 32 31 0 <b>Att</b>	34 Lost 8 1 0 2 Yds 260	48x,4 <b>Net</b> 82 39 32 31 -2 <b>TD</b>	9x,34 TD 1 0 1 0 Int	15 30 14 15 0 <b>Long</b>	3.9 9.8 5.3 10.3 -1.0 Sack
A.J. Reed TEXAS A&M RUSHING Isaiah Spiller Devon Achane Kellen Mond Ainias Smith TEAM PASSING Kellen Mond	1 Att 21 4 6 3 2 2 <b>Comp</b> 21	3 Gain 90 40 32 31 0 <b>Att</b> 26	34 Lost 8 1 0 2 Yds 260	48x,4' <b>Net</b> 82 39 32 31 -2 <b>TD</b> 3	9x,34 TD 1 0 1 0 Int	15 30 14 15 0 <b>Long</b>	3.9 9.8 5.3 10.3 -1.0 Sack
A.J. Reed TEXAS A&M RUSHING Isaiah Spiller Devon Achane Kellen Mond Ainias Smith TEAM PASSING Kellen Mond RECEIVING	1 Att 21 4 6 3 2 2 <b>Comp</b> 21 <b>No</b>	3 Gain 90 40 32 31 0 Att 26 Yds	34 Lost 8 1 0 0 2 Yds 260 TD	48x,4' <b>Net</b> 82 39 32 31 -2 <b>TD</b> 3 Long	9x,34 TD 1 0 1 0 Int	15 30 14 15 0 <b>Long</b>	3.9 9.8 5.3 10.3 -1.0 Sack
A.J. Reed TEXAS A&M RUSHING Isaiah Spiller Devon Achane Kellen Mond Ainias Smith TEAM PASSING Kellen Mond RECEIVING J Wydermyer	1 Att 21 4 6 3 2 2 <b>Comp</b> 21 <b>No</b> 6	3 Gain 90 40 32 31 0 <b>Att</b> 26 <b>Yds</b> 92	34 Lost 8 1 0 0 2 Yds 260 TD 2	48x,4 <b>Net</b> 82 39 32 31 -2 <b>TD</b> 3 <b>Long</b> 32	9x,34 TD 1 0 1 0 Int	15 30 14 15 0 <b>Long</b>	3.9 9.8 5.3 10.3 -1.0 Sack
A.J. Reed TEXAS A&M RUSHING Isaiah Spiller Devon Achane Kellen Mond Ainias Smith TEAM PASSING Kellen Mond RECEIVING J Wydermyer Ainias Smith	1 Att 21 4 6 3 2 2 <b>Comp</b> 21 <b>No</b> 6 6	3 Gain 90 40 32 31 0 40 32 31 0 <b>Att</b> 26 <b>Yds</b> 92 67	34 Lost 8 1 0 0 2 Yds 260 Yds 260 TD 2 1	48x,4' <b>Net</b> 82 39 32 31 -2 <b>TD</b> 3 <b>Long</b> 32 35	9x,34 TD 1 0 1 0 Int	15 30 14 15 0 <b>Long</b>	3.9 9.8 5.3 10.3 -1.0 Sack
A.J. Reed TEXAS A&M RUSHING Isaiah Spiller Devon Achane Kellen Mond Ainias Smith TEAM PASSING Kellen Mond RECEIVING J Wydermyer Ainias Smith Hezekiah Jones	1 Att 21 4 6 3 2 2 <b>Comp</b> 21 <b>No</b> 6 6 5	3 Gain 90 40 32 31 0 <b>Att</b> 26 <b>Yds</b> 92 67 47	34 Lost 8 1 0 0 2 Yds 260 Yds 260 TD 2 1 0	48x,4' <b>Net</b> 82 39 32 31 -2 <b>TD</b> 3 <b>Long</b> 32 35 15	9x,34 TD 1 0 1 0 Int	15 30 14 15 0 <b>Long</b>	3.9 9.8 5.3 10.3 -1.0 Sack
A.J. Reed TEXAS A&M RUSHING Isaiah Spiller Devon Achane Kellen Mond Ainias Smith TEAM PASSING Kellen Mond RECEIVING J Wydermyer Ainias Smith Hezekiah Jones Chase Lane	1 Att 21 4 6 3 2 2 <b>Comp</b> 21 <b>No</b> 6 6 5 3	3 Gain 90 40 32 31 0 <b>Att</b> 26 <b>Yds</b> 92 67 47 50	34 Lost 8 1 0 0 2 Yds 260 TD 2 1 0 0 0 0	48x,4' <b>Net</b> 82 39 32 31 -2 <b>TD</b> 3 <b>Long</b> 32 35 15 26	9x,34 TD 1 0 1 0 Int	15 30 14 15 0 <b>Long</b>	3.9 9.8 5.3 10.3 -1.0 Sack



**RB RAKEEM BOYD** notched his ninth career 100-yard game as a Razorback with 100 yards on 18 carries at No. 8 Texas A&M. Boyd also scored his second touchdown of the season with a fourth quarter score.

SCORING SUMMARY								
		1	2	3	4	FINA		
Arkar	isas	7	7	3	14	3		
Texas	A&M	14	14	14	0	4		
QTR.	TEAM	SCORING PLAY						
1st	AR	Treylon Burks 6 yd pass	from Feleipe	Franks (AJ Re	ed kick), 12-8	37 4:49		
	TAMU	Ainias Smith 35 yd pass	from Kellen M	Aond (Seth Sm	all kick), 8-7	5 4:12		
	TAMU	Ainias Smith 15 yd run (S	Seth Small kic	:k), 4-58 2:22				
2nd	TAMU	J Wydermyer 6 yd pass	from Kellen M	lond (Seth Sm	all kick), 11-6	9 5:35		
	AR	Tyson Morris 1 yd pass fi	rom Feleipe Fr	ranks (AJ Ree	d kick), 8-75	2:30		
	TAMU	Isaiah Spiller 6 yd run (S	eth Small kicl	k), 7-74 3:00				
3rd	AR	AJ Reed 34 yd field goal	, 11-58 4:38					
	TAMU	J Wydermyer 15 yd pass	from Kellen M	Mond (Seth Sm	nall kick), 9-7	'5 5:00		
	TAMU	Devon Achane 30 yd rur	ı (Seth Small I	kick), 6-68 2:3	6			
4th	AR	Treylon Burks 16 yd pass	from Feleipe	Franks (AJ Re	ed kick), 8-7	75 2:47		

	ARKANSAS	TEXAS A&M
FIRST DOWNS	29	25
RUSHES-YARDS (NET)	42-222	36-182
PASSING YDS (NET)	239	260
Passes Att-Comp-Int	32-23-0	26-21-0
TOTAL OFFENSE PLAYS-YARDS	74-461	62-442
Fumble Returns-Yards	0-0	0-0
Punt Returns-Yards	0-0	3-23
Kickoff Returns-Yards	0-0	1-20
Interception Returns-Yards	0-0	0-0
Punts (Number-Avg)	3-43.3	4-41.5
Fumbles-Lost	1-0	0-0
Penalties-Yards	5-51	9-100
Possession Time	27:01	32:59
Third-Down Conversions	3 of 11	7 of 11
Fourth-Down Conversions	1 of 2	0 of 0
Red-Zone Scores-Chances	5-5	4-4
Sacks By: Number-Yards	0-0	4-18

### **GAME 6: TENNESSEE**

Tennessee (2-4, 2-4)	i
Arkansas (3-3, 3-3)24	r

November 7, 2020 | Fayetteville, Ark.

Donald W. Reynolds Razorback Stadium | Time: 6:30 p.m. | Attendance: 16,500 TV: SECN > Tom Hart (PBP), Jordan Rodgers (Analyst) & Cole Cubelic (Sideline)

TENNESSEE							
<b>RUSHING</b> Gray,E.	<b>Att</b> 31	<b>Gain</b> 128	Lost 5	Net 123	<b>TD</b>	Long 11	<b>Avg</b> 4.0
Guarantano, J.	5	33	2	31	0	20	6.2
Small,J.	8	20	2	18	0	7	2.2
Bailey,H. Jones Jr.,V.	2 1	7 3	0 0	7 3	0 0	5 3	3.5 3.0
Maurer,B.	2	3 4	1	3	0	3 4	3.0 1.5
Chandler,T.	1	0	0	0	0	0	0.0
PASSING	Comp	Att	Yds	TD	Int	Long	Sack
Bailey,H.	6	9	65	0	2	24	0
Guarantano,J.	5	8	42	0	0	18	1
Maurer,B.	0	4	0	0	0	0	1
	No	<b>Yds</b> 27	TD	Long			
Gray,E. Palmer,J.	3 2	21	0 0	9 18			
Small,J.	2	14	0	9			
Hyatt,J.	2	7	0	7			
Johnson,B.	1	24	0	24			
Keyton,R.	I	7	0	7			
<b>PUNTING</b> Brooks,P.	<b>No</b> 6	<b>Yds</b> 274	<b>Avg</b> 45.7	Long 54	<b>120</b>	<b>50+</b> 3	<b>TB</b> 0
	0	214	43.1	J4	1	5	0
<b>FIELD GOALS</b> Cimaglia,B.	Made 2	Att 2	Long 50	<b>Kicks</b> 50,48			
ARKANSAS							
RUSHING	Att	Gain	Lost	Net	TD	Long	Avg
Trelon Smith Rakeem Boyd	9 19	72 69	0 4	72 65	0 0	23 7	8.0 3.4
De'Vion Warren	2	41	0	41	0	22	20.5
Feleipe Franks	14	50	32	18	0	24	1.3
Treylon Burks	1	2	0				
			0	2	0	2	2.0
PASSING	Comp	Att	Yds	TD	0 Int	2 Long	2.0 Sack
Feleipe Franks	18	24	<b>Yds</b> 215	<b>TD</b> 3	Int 0	<b>Long</b> 59	Sack 4
			Yds	TD	Int	Long	Sack
Feleipe Franks De'Vion Warren <b>RECEIVING</b>	18 0 No	24 1 <b>Yds</b>	<b>Yds</b> 215 0 <b>TD</b>	<b>TD</b> 3 0 <b>Long</b>	Int 0	<b>Long</b> 59	Sack 4
Feleipe Franks De'Vion Warren <b>RECEIVING</b> Treylon Burks	18 0 <b>No</b> 5	24 1 <b>Yds</b> 95	<b>Yds</b> 215 0 <b>TD</b> 1	<b>TD</b> 3 0 <b>Long</b> 59	Int 0	<b>Long</b> 59	Sack 4
Feleipe Franks De'Vion Warren RECEIVING Treylon Burks Mike Woods	18 0 <b>No</b> 5 3	24 1 <b>Yds</b> 95 64	<b>Yds</b> 215 0 <b>TD</b> 1	<b>TD</b> 3 0 <b>Long</b> 59 56	Int 0	<b>Long</b> 59	Sack 4
Feleipe Franks De'Vion Warren <b>RECEIVING</b> Treylon Burks	18 0 <b>No</b> 5	24 1 <b>Yds</b> 95	<b>Yds</b> 215 0 <b>TD</b> 1	<b>TD</b> 3 0 <b>Long</b> 59	Int 0	<b>Long</b> 59	Sack 4
Feleipe Franks De'Vion Warren RECEIVING Treylon Burks Mike Woods Blake Kern Hudson Henry Trelon Smith	18 0 <b>No</b> 5 3 3 3 2	24 1 <b>Yds</b> 95 64 40 16 -7	<b>Yds</b> 215 0 <b>TD</b> 1 1 1 0 0	<b>TD</b> 3 0 <b>Long</b> 59 56 24 9 3	Int 0	<b>Long</b> 59	Sack 4
Feleipe Franks De'Vion Warren RECEIVING Treylon Burks Mike Woods Blake Kern Hudson Henry Trelon Smith De'Vion Warren	18 0 <b>No</b> 5 3 3 3 2 1	24 1 <b>Yds</b> 95 64 40 16 -7 8	<b>Yds</b> 215 0 <b>TD</b> 1 1 1 0 0 0	<b>TD</b> 3 0 <b>Long</b> 59 56 24 9 3 8	Int 0	<b>Long</b> 59	Sack 4
Feleipe Franks De'Vion Warren <b>RECEIVING</b> Treylon Burks Mike Woods Blake Kern Hudson Henry Trelon Smith De'Vion Warren Rakeem Boyd	18 0 <b>No</b> 5 3 3 3 2 1 1	24 1 <b>Yds</b> 95 64 40 16 -7 8 -1	<b>Yds</b> 215 0 <b>TD</b> 1 1 1 0 0 0 0 0	<b>TD</b> 3 0 <b>Long</b> 59 56 24 9 3 8 0	<b>Int</b> 0 0	<b>Long</b> 59 0	Sack 4
Feleipe Franks De'Vion Warren RECEIVING Treylon Burks Mike Woods Blake Kern Hudson Henry Trelon Smith De'Vion Warren Rakeem Boyd PUNTING	18 0 <b>No</b> 5 3 3 3 2 1 1 <b>No</b>	24 1 <b>Yds</b> 95 64 40 16 -7 8 -1 <b>Yds</b>	<b>Yds</b> 215 0 <b>TD</b> 1 1 1 1 0 0 0 0 0 <b>Avg</b>	<b>TD</b> 3 0 <b>Long</b> 59 56 24 9 3 8 0 <b>Long</b>	<b>Int</b> 0 0	<b>Long</b> 59 0	Sack 4 0
Feleipe Franks De'Vion Warren RECEIVING Treylon Burks Mike Woods Blake Kern Hudson Henry Trelon Smith De'Vion Warren Rakeem Boyd PUNTING Reid Bauer	18 0 <b>No</b> 5 3 3 3 2 1 1 1 <b>No</b> 4	24 1 <b>Yds</b> 95 64 40 16 -7 8 -1 <b>Yds</b> 170	<b>Yds</b> 215 0 <b>TD</b> 1 1 1 1 0 0 0 0 0 0 <b>Avg</b> 42.5	<b>TD</b> 3 0 <b>Long</b> 59 56 24 9 3 8 0 <b>Long</b> 51	<b>Int</b> 0 0	<b>Long</b> 59 0 <b>50+</b> 1	<b>Sack</b> 4 0
Feleipe Franks De'Vion Warren RECEIVING Treylon Burks Mike Woods Blake Kern Hudson Henry Trelon Smith De'Vion Warren Rakeem Boyd PUNTING	18 0 <b>No</b> 5 3 3 3 2 1 1 <b>No</b>	24 1 <b>Yds</b> 95 64 40 16 -7 8 -1 <b>Yds</b> 170 55	<b>Yds</b> 215 0 <b>TD</b> 1 1 1 1 0 0 0 0 0 <b>Avg</b>	<b>TD</b> 3 0 <b>Long</b> 59 56 24 9 3 8 0 <b>Long</b>	<b>Int</b> 0 0	<b>Long</b> 59 0	Sack 4 0



SAFETY JALEN CATALON was all over the place in the win over Tennessee with 12 tackles, a forced fumble and his second interception of the season.

SCORING SUMMARY										
		1	2	3	4	FINAL				
Tenne	ssee	3	10	0	0	13				
Arkan	sas	0	0	24	0	24				
QTR.	TEAM	SCORING PLAY								
1st	UT	Cimaglia, B. 50 yd field	goal, 12-42 5	:35						
2nd	UT	Gray, E. 1 yd run (Cimag	lia,B. kick), 16	5-81 8:29						
	UT	Cimaglia, B. 48 yd field	goal, 8-49 3:	53						
3rd	AR	Mike Woods 1 vd pass f	rom Feleipe	Franks (AJ Re	ed kick), 17-	75 5:14				
	AR	Blake Kern 6 vd pass fr	om Feleipe F	ranks (AJ Ree	ed kick), 3-6	57 1:00				

- Treylon Burks 59 yd pass from Feleipe Franks (AJ Reed kick), 2-81 0:29 AJ Reed 48 yd field goal, 7-49 3:04 AR

	TENNESSEE	ARKANSAS
FIRST DOWNS	19	2
RUSHES-YARDS (NET)	50-185	45-198
PASSING YDS (NET)	107	21
Passes Att-Comp-Int	21-11-2	25-18-0
TOTAL OFFENSE PLAYS-YARDS	71-292	70-41
Fumble Returns-Yards	0-0	0-0
Punt Returns-Yards	1-1	1-4
Kickoff Returns-Yards	0-0	1-20
Interception Returns-Yards	0-0	2-0
Punts (Number-Avg)	6-45.7	6-37.5
Fumbles-Lost	1-0	4-(
Penalties-Yards	3-30	2-20
Possession Time	32:59	27:0
Third-Down Conversions	5 of 15	9 of 1
Fourth-Down Conversions	0 of 1	0 of (
Red-Zone Scores-Chances	1-2	2-3
Sacks By: Number-Yards	4-28	2-3

## GAME 7: AT FLORIDA

Arkansas (3-4, 3-4)	35
#6/5 Florida (5-1, 5-1)	63

November 14, 2020 | Gainesville, Fla. Ben Hill Griffin Stadium | Time: 6 p.m. | Attendance: 16,116 TV: ESPN > Bob Wischusen (PBP), Dan Orlovsky (Analyst) & Allison Williams (Sideline)

ARKANSAS RUSHING Trelon Smith Rakeem Boyd Feleipe Franks TJ Hammonds KJ Jefferson Treylon Burks PASSING	Att 8 12 6 1 3 2 Comp	<b>Gain</b> 118 62 28 9 14 6 <b>Att</b>	Lost 0 16 0 6 1 Yds	Net 118 56 12 9 8 5 <b>TD</b>	<b>TD</b> 1 0 0 1 0 <b>Int</b>	Long 83 13 14 9 12 6 <b>Long</b>	Avg 14.8 4.7 2.0 9.0 2.7 2.5 Sack
Feleipe Franks KJ Jefferson	15 0	19 0	250 0	2 0	0 0	82 0	3 1
<b>RECEIVING</b> Blake Kern Treylon Burks Mike Woods De'Vion Warren Rakeem Boyd Trelon Smith Tyson Morris	No 4 3 2 2 2 1 1	<b>Yds</b> 31 47 129 17 10 8 8	<b>TD</b> 0 2 0 0 0 0 0	Long 13 25 82 12 15 8 8 8			
<b>PUNTING</b> Reid Bauer	<b>No</b> 5	<b>Yds</b> 217	<b>Avg</b> 43.4	Long 51	<b>120</b> 2	<b>50+</b> 1	<b>TB</b> 0
FLORIDA RUSHING Pierce,D. Wright,N. Jones,E. Davis,M. Trask,K. Lingard,L. Richardson,A. Toney,K.	Att 12 9 6 8 7 1 1 1	<b>Gain</b> 69 50 37 40 18 4 4 0	Lost 0 0 3 10 0 0 1	Net 69 50 37 37 8 4 4 -1	<b>TD</b> 0 1 0 0 0 0 0	Long 10 14 11 5 4 4 0	Avg 5.8 5.6 6.2 4.6 1.1 4.0 4.0 -1.0
<b>PASSING</b> Trask,K. Jones,E. Toney,K. Richardson,A.	<b>Comp</b> 23 4 0 0	<b>Att</b> 29 7 1	<b>Yds</b> 356 29 0 0	<b>TD</b> 6 1 0 0	Int 0 0 1	<b>Long</b> 43 12 0 0	<b>Sack</b> 1 0 0
RECEIVING Toney,K. Grimes,T. Henderson,X. Zipperer,K. Wells, R. Wright,N. Copeland,J. Shorter,J. Whittemore,T. Davis,M.	No 7 6 3 2 2 1 1 1 1 1	<b>Yds</b> 57 109 62 47 24 7 33 21 13 12	<b>TD</b> 0 2 1 2 0 0 1 1 1 0 0	Long 21 30 43 31 12 6 33 21 13 12			
<b>PUNTING</b> Finn,J.	<b>No</b> 1	<b>Yds</b> 42	<b>Avg</b> 42.0	<b>Long</b> 42	<b>120</b> 0	<b>50+</b> 0	<b>TB</b> 0



**RB TRELON SMITH** turned in the first 100-yard game of his career with 118 yards on just eight carries, thanks to a career-best 83-yard TD run for the first rushing score of his career.

SCORING SUMMARY								
		1	2	3	4	FINA		
Arkan	sas	7	7	7	14	3		
Florid	а	7	28	7	21	6		
QTR.	TEAM	SCORING PLAY						
1st	UF	Grimes,T. 9 yd pass fro	m Trask,K. (M	cPherson,E. k	kick), 14-75 7	7:24		
	AR	Mike Woods 47 yd pas	s from Feleipe	e Franks (AJ F	Reed kick), S	5-75 1:33		
2nd	UF	Grimes,T. 23 yd pass fr						
	UF	Shorter, J. 21 yd pass fi	om Trask,K. (	McPherson,E.	. kick), 4-74	1:11		
	AR	Trelon Smith 83 yd rui	n (AJ Reed kic	k), 1-83 0:11				
	UF	Copeland, J. 33 yd pass	s from Trask,K	. (McPherson	n,E. kick), 5-	65 2:22		
	UF	Zipperer,K. 5 yd pass f	rom Trask,K. (	McPherson,E	. kick), 7-53	2:40		
3rd	AR	Rakeem Boyd 12 yd ru	n (AJ Reed kic	:k), 9-75 3:00				
	UF	Jones, E. 1 yd run (McP	herson,E. kick	), 8-83 4:06				
4th	UF	Zipperer,K. 11 yd pass f	rom Trask,K. (	McPherson,E	. kick), 8-76	2:31		
	UF	Carter, Z. 35 yd fumble	recovery (Mc	Pherson,E. ki	ick)			
	AR	Mike Woods 82 vd pas	s from Feleipe	Franks (AJ F	Reed kick), 1	-82 0:17		
	UF	Henderson, X. 9 vd pas						

	ARKANSAS	FLORIDA
FIRST DOWNS	18	36
RUSHES-YARDS (NET)	32-208	45-208
PASSING YDS (NET)	250	385
Passes Att-Comp-Int	19-15-0	38-27-1
TOTAL OFFENSE PLAYS-YARDS	51-458	83-593
Fumble Returns-Yards	0-0	1-35
Punt Returns-Yards	0-0	1-0
Kickoff Returns-Yards	5-96	0-0
Interception Returns-Yards	1-9	0-0
Punts (Number-Avg)	5-43.4	1-42.0
Fumbles-Lost	1-1	0-0
Penalties-Yards	9-79	3-35
Possession Time	21:12	38:48
Third-Down Conversions	3 of 9	9 of 12
Fourth-Down Conversions	0 of 1	1 of 2
Red-Zone Scores-Chances	2-2	6-7
Sacks By: Number-Yards	1-10	4-22



LSU (3-3, 3-3)
Arkansas (3-5, 3-5)24

November 21, 2020 | Fayetteville, Ark.

Donald W. Reynnolds Razorback Stadium | Time: 11 a.m. | Attendance: 16,500 TV: SECN > Taylor Zarzour (PBP), Matt Stinchcomb (Analyst) & Tera Talmadge (Sideline)

LSU								
RUSHING	Att	Gain	Lost	Net	TD	Long	Avg	
Ty Davis-Price	24	104	0	104	1	22	4.3	
John Emery	12	38	5	33	0	7	2.8	
TJ Finley	8	23	8	15	0	8	1.9	
Chris Curry	3	2	1	1	0	1	0.3	
TEAM	2	0	5	-5	0	0	-2.5	
PASSING	Comp	Att	Yds	TD	Int	Long	Sack	
TJ Finley	27	42	271	2	0	30	1	
DEAEW/INA			-					
RECEIVING	No	Yds	TD	Long				
T. Marshall	7	57	0	20				
Arik Gilbert	5	55	0	16				
Racey McMath	3	48	1	30				
Jaray Jenkins	3	43	1	18				
Kayshon Boutte	3	31	0	15				
John Emery	3	7	0	7				
Ty Davis-Price	2	11	0	9				
Jontre Kirklin	1	19	0	19				
PUNTING	No	Yds	Δva	Long	120	50+	ТВ	
Z. Von Rosenberg	7	342	48.9	61	5	4	0	
2. Von Novemberg		012	10.7	01	0		Ũ	
FIELD GOALS	Made	Att	Long	Kicks				
Cade York	2	2	49	49,24				
ARKANSAS		0	1 4	N-4	TD			
RUSHING	Att	Gain	Lost	Net		Long	Avg	
<b>RUSHING</b> Feleipe Franks	14	57	14	43	1	13	3.1	
<b>RUSHING</b> Feleipe Franks TJ Hammonds	14 1	57 29	14 0	43 29	1 0	13 29	3.1 29.0	
<b>RUSHING</b> Feleipe Franks TJ Hammonds Trelon Smith	14 1 11	57 29 28	14 0 0	43 29 28	1 0 1	13 29 7	3.1 29.0 2.5	
<b>RUSHING</b> Feleipe Franks TJ Hammonds	14 1	57 29	14 0	43 29	1 0	13 29	3.1 29.0	
<b>RUSHING</b> Feleipe Franks TJ Hammonds Trelon Smith	14 1 11 1	57 29 28 4	14 0 0	43 29 28	1 0 1 0	13 29 7 4	3.1 29.0 2.5 4.0	
RUSHING Feleipe Franks TJ Hammonds Trelon Smith Treylon Burks	14 1 11	57 29 28	14 0 0	43 29 28 4	1 0 1	13 29 7	3.1 29.0 2.5	
RUSHING Feleipe Franks TJ Hammonds Trelon Smith Treylon Burks PASSING	14 1 11 1 <b>Comp</b>	57 29 28 4 <b>Att</b>	14 0 0 0 <b>Yds</b>	43 29 28 4 <b>TD</b>	1 0 1 0 Int	13 29 7 4 <b>Long</b>	3.1 29.0 2.5 4.0 Sack	
RUSHING Feleipe Franks TJ Hammonds Trelon Smith Treylon Burks PASSING Feleipe Franks RECEIVING	14 1 11 1 <b>Comp</b> 17 <b>No</b>	57 29 28 4 <b>Att</b> 26 <b>Yds</b>	14 0 0 <b>Yds</b> 339 <b>TD</b>	43 29 28 4 <b>TD</b>	1 0 1 0 Int	13 29 7 4 <b>Long</b>	3.1 29.0 2.5 4.0 Sack	
RUSHING Feleipe Franks TJ Hammonds Trelon Smith Treylon Burks PASSING Feleipe Franks RECEIVING Treylon Burks	14 1 11 1 <b>Comp</b> 17	57 29 28 4 <b>Att</b> 26 <b>Yds</b> 90	14 0 0 <b>Yds</b> 339 <b>TD</b> 1	43 29 28 4 <b>TD</b> 1 <b>Long</b> 65	1 0 1 0 Int	13 29 7 4 <b>Long</b>	3.1 29.0 2.5 4.0 Sack	
RUSHING Feleipe Franks TJ Hammonds Trelon Smith Treylon Burks PASSING Feleipe Franks RECEIVING Treylon Burks Mike Woods	14 1 11 1 1 <b>Comp</b> 17 <b>No</b> 5 4	57 29 28 4 <b>Att</b> 26 <b>Yds</b> 90 140	14 0 0 <b>Yds</b> 339 <b>TD</b> 1 0	43 29 28 4 <b>TD</b> 1 <b>Long</b> 65 50	1 0 1 0 Int	13 29 7 4 <b>Long</b>	3.1 29.0 2.5 4.0 Sack	
RUSHING Feleipe Franks TJ Hammonds Trelon Smith Treylon Burks PASSING Feleipe Franks RECEIVING Treylon Burks Mike Woods Trelon Smith	14 1 11 1 <b>Comp</b> 17 <b>No</b> 5 4 2	57 29 28 4 <b>Att</b> 26 <b>Yds</b> 90 140 19	14 0 0 <b>Yds</b> 339 <b>TD</b> 1 0 0	43 29 28 4 <b>TD</b> 1 <b>Long</b> 65 50 12	1 0 1 0 Int	13 29 7 4 <b>Long</b>	3.1 29.0 2.5 4.0 Sack	
RUSHING Feleipe Franks TJ Hammonds Trelon Smith Treylon Burks PASSING Feleipe Franks RECEIVING Treylon Burks Mike Woods Trelon Smith Blake Kern	14 1 11 1 <b>Comp</b> 17 <b>No</b> 5 4 2 2	57 29 28 4 <b>Att</b> 26 <b>Yds</b> 90 140 19	14 0 0 <b>Yds</b> 339 <b>TD</b> 1 0 0 0	43 29 28 4 <b>TD</b> 1 <b>Long</b> 65 50 12 13	1 0 1 0 Int	13 29 7 4 <b>Long</b>	3.1 29.0 2.5 4.0 Sack	
RUSHING Feleipe Franks TJ Hammonds Trelon Smith Treylon Burks PASSING Feleipe Franks RECEIVING Treylon Burks Mike Woods Trelon Smith Blake Kern TJ Hammonds	14 1 11 1 <b>Comp</b> 17 <b>No</b> 5 4 2 2 2 1	57 29 28 4 <b>Att</b> 26 <b>Yds</b> 90 140 19 17 51	14 0 0 <b>Yds</b> 339 <b>TD</b> 1 0 0 0 0	43 29 28 4 <b>TD</b> 1 <b>Long</b> 65 50 12 13 51	1 0 1 0 Int	13 29 7 4 <b>Long</b>	3.1 29.0 2.5 4.0 Sack	
RUSHING Feleipe Franks TJ Hammonds Trelon Smith Treylon Burks PASSING Feleipe Franks RECEIVING Treylon Burks Mike Woods Trelon Smith Blake Kern TJ Hammonds Tyson Morris	14 1 11 1 <b>Comp</b> 17 <b>No</b> 5 4 2 2 2 1 1	57 29 28 4 <b>Att</b> 26 <b>Yds</b> 90 140 19 17 51 12	14 0 0 <b>Yds</b> 339 <b>TD</b> 1 0 0 0 0 0 0	43 29 28 4 <b>TD</b> 1 <b>Long</b> 65 50 12 13 51 12	1 0 1 0 Int	13 29 7 4 <b>Long</b>	3.1 29.0 2.5 4.0 Sack	
RUSHING Feleipe Franks TJ Hammonds Trelon Smith Treylon Burks PASSING Feleipe Franks RECEIVING Treylon Burks Mike Woods Trelon Smith Blake Kern TJ Hammonds Tyson Morris Trey Knox	14 1 11 1 <b>Comp</b> 17 <b>No</b> 5 4 2 2 2 1 1 1	57 29 28 4 <b>Att</b> 26 <b>Yds</b> 90 140 19 17 51 12 9	14 0 0 <b>Yds</b> 339 <b>TD</b> 1 0 0 0 0 0 0 0	43 29 28 4 <b>TD</b> 1 <b>Long</b> 65 50 12 13 51 12 9	1 0 1 0 Int	13 29 7 4 <b>Long</b>	3.1 29.0 2.5 4.0 Sack	
RUSHING Feleipe Franks TJ Hammonds Trelon Smith Treylon Burks PASSING Feleipe Franks RECEIVING Treylon Burks Mike Woods Trelon Smith Blake Kern TJ Hammonds Tyson Morris	14 1 11 1 <b>Comp</b> 17 <b>No</b> 5 4 2 2 2 1 1	57 29 28 4 <b>Att</b> 26 <b>Yds</b> 90 140 19 17 51 12	14 0 0 <b>Yds</b> 339 <b>TD</b> 1 0 0 0 0 0 0	43 29 28 4 <b>TD</b> 1 <b>Long</b> 65 50 12 13 51 12	1 0 1 0 Int	13 29 7 4 <b>Long</b>	3.1 29.0 2.5 4.0 Sack	
RUSHING Feleipe Franks TJ Hammonds Trelon Smith Treylon Burks PASSING Feleipe Franks RECEIVING Treylon Burks Mike Woods Trelon Smith Blake Kern TJ Hammonds Tyson Morris Trey Knox Hudson Henry	14 1 11 1 <b>Comp</b> 17 <b>No</b> 5 4 2 2 1 1 1 1 1	57 29 28 4 <b>Att</b> 26 <b>Yds</b> 90 140 19 17 51 12 9 1	14 0 0 <b>Yds</b> 339 <b>TD</b> 1 0 0 0 0 0 0 0 0 0	43 29 28 4 <b>TD</b> 1 <b>Long</b> 65 50 12 13 51 12 9 1	1 0 1 0 <b>Int</b> 1	13 29 7 4 <b>Long</b> 65	3.1 29.0 2.5 4.0 <b>Sack</b> 2	
RUSHING Feleipe Franks TJ Hammonds Trelon Smith Treylon Burks PASSING Feleipe Franks RECEIVING Treylon Burks Mike Woods Trelon Smith Blake Kern TJ Hammonds Tyson Morris Trey Knox Hudson Henry	14 1 11 1 7 <b>Comp</b> 17 17 <b>No</b> 5 4 2 2 1 1 1 1 1 1 1 1 No	57 29 28 4 <b>Att</b> 26 <b>Yds</b> 90 140 19 17 51 12 9 1 12 9 1 <b>Yds</b>	14 0 0 <b>Yds</b> 339 <b>TD</b> 1 0 0 0 0 0 0 0 0 0 0 0 0 0 0 0 0 0 0	43 29 28 4 <b>TD</b> 1 <b>Long</b> 65 50 12 13 51 12 9 1 2 9	1 0 1 0 Int 1	13 29 7 4 <b>Long</b> 65	3.1 29.0 2.5 4.0 Sack 2	
RUSHING Feleipe Franks TJ Hammonds Trelon Smith Treylon Burks PASSING Feleipe Franks RECEIVING Treylon Burks Mike Woods Trelon Smith Blake Kern TJ Hammonds Tyson Morris Trey Knox Hudson Henry	14 1 11 1 <b>Comp</b> 17 <b>No</b> 5 4 2 2 1 1 1 1 1	57 29 28 4 <b>Att</b> 26 <b>Yds</b> 90 140 19 17 51 12 9 1	14 0 0 <b>Yds</b> 339 <b>TD</b> 1 0 0 0 0 0 0 0 0 0	43 29 28 4 <b>TD</b> 1 <b>Long</b> 65 50 12 13 51 12 9 1	1 0 1 0 <b>Int</b> 1	13 29 7 4 <b>Long</b> 65	3.1 29.0 2.5 4.0 <b>Sack</b> 2	
RUSHING Feleipe Franks TJ Hammonds Trelon Smith Treylon Burks PASSING Feleipe Franks RECEIVING Treylon Burks Mike Woods Trelon Smith Blake Kern TJ Hammonds Tyson Morris Trey Knox Hudson Henry	14 1 11 1 7 <b>Comp</b> 17 17 <b>No</b> 5 4 2 2 1 1 1 1 1 1 1 1 No	57 29 28 4 <b>Att</b> 26 <b>Yds</b> 90 140 19 17 51 12 9 1 12 9 1 <b>Yds</b> 332	14 0 0 <b>Yds</b> 339 <b>TD</b> 1 0 0 0 0 0 0 0 0 0 0 0 0 0 0 0 0 0 0	43 29 28 4 <b>TD</b> 1 <b>Long</b> 65 50 12 13 51 12 9 1 2 9	1 0 1 0 Int 1	13 29 7 4 <b>Long</b> 65	3.1 29.0 2.5 4.0 Sack 2	



**WR MIKE WOODS** caught four passes for a career-high 140 yards against LSU for his second straight 100-yard game. In his last two games, he had 269 yards on six catches.

		SCORIN	IG SUM	MARY		
		1	2	3	4	FINAL
LSU		3	17	0	7	27
Arkar	isas	7	7	7	3	24
QTR.	TEAM	SCORING PLAY				
1st	LSU	Cade York 49 vd field o	joal, 8-51 2:16,	LSU 3 - AR 0		
151						
151	AR	Treylon Burks 65 yd pa	iss from Felei	pe Franks (A.	J Reed kick)	, 4-92 1:05
	AR	Treylon Burks 65 yd pa	ass from TJ F	inley (Cade Y		
	AR LSU	Treylon Burks 65 yd pa Racey McMath 30 yd p	ass from TJ F (Cade York ki	inley (Cade Y ick), 1-1 0:03	ork kick), 10	
2nd	AR LSU LSU	Treylon Burks 65 yd pa Racey McMath 30 yd p Ty Davis-Price 1 yd run	ass from TJ F (Cade York ki ın (AJ Reed ki	inley (Cade Y ick), 1-1 0:03 ck), 3-75 0:37	ork kick), 10	
	AR LSU LSU AR	Treylon Burks 65 yd pa Racey McMath 30 yd p Ty Davis-Price 1 yd run Feleipe Franks 10 yd ru	ass from TJ F (Cade York ki In (AJ Reed ki Joal, 14-69 3:4	inley (Cade Y ick), 1-1 0:03 ck), 3-75 0:37 4	ork kick), 10	
2nd	AR LSU LSU AR LSU	Treylon Burks 65 yd pa Racey McMath 30 yd p Ty Davis-Price 1 yd run Feleipe Franks 10 yd ru Cade York 24 yd field g	ass from TJ F (Cade York ki In (AJ Reed ki Joal, 14-69 3:4 AJ Reed kick)	inley (Cade Y ick), 1-1 0:03 ck), 3-75 0:37 4	ork kick), 10	

	LSU	ARKANSAS	
FIRST DOWNS	24	14	
RUSHES-YARDS (NET)	49-148	27-104	
PASSING YDS (NET)	271	339	
Passes Att-Comp-Int	42-27-0	26-17-1	
TOTAL OFFENSE PLAYS-YARDS	91-419	53-443	
Fumble Returns-Yards	0-0	0-0	
Punt Returns-Yards	4-8	0-0	
Kickoff Returns-Yards	0-0	0-0	
Interception Returns-Yards	1-36	0-0	
Punts (Number-Avg)	7-48.9	7-47.4	
Fumbles-Lost	5-1	0-0	
Penalties-Yards	9-70	5-42	
Possession Time	41:43	18:17	
Third-Down Conversions	12 of 23	0 of 10	
Fourth-Down Conversions	2 of 2	1 of 1	
Red-Zone Scores-Chances	3-3	3-3	
Sacks By: Number-Yards	2-12	1-5	

### GAME 9: AT MISSOURI

Arkansas (3-6, 3-6)	18
Missouri (5-3, 5-3)	0

December 5, 2020 | Columbia, Mo. Memorial Stadium | Time: 11 a.m. | Attendance: 11,738 TV: SECN > Dave Neal (PBP), D.J. Shockley (Analyst) & Dawn Davenport (Sideline)

ARKANSAS							
RUSHING	Att	Gain	Lost	Net	TD	Long	Avg
Trelon Smith	26	172	0	172	3	21	6.6
TJ Hammonds KJ Jefferson	6 13	52 39	0 7	52 32	0	21 16	8.7 2.5
Jack Lindsey	13	39 20	0	32 20	0	20	2.5 20.0
Treylon Burks	3	14	0	14	0	10	4.7
Mike Woods	1	2	0	2	0	2	2.0
		-	0	-	Ũ	-	2.0
PASSING	Comp	Att	Yds	TD	Int	Long	Sack
KJ Jefferson	18	33	274	3	0	68	1
Treylon Burks	0	1	0	0	0	0	0
RECEIVING	No	Yds	TD	Long			
Treylon Burks	10	206	1	68			
Mike Woods	2	23	1	14			
TJ Hammonds	2	12	0	9			
Trey Knox	1	22	0	22			
Tyson Morris	1	8	0	8			
Blake Kern	1	2	1	2			
Trelon Smith	1	1	0	1			
PUNTING	No	Yds	Avg	Long	120	50+	тв
Reid Bauer	5	207	41.4	49	2	0	0
MISSOURI							
RUSHING	Att	Gain	Lost	Net	TD	Long	Avg
Larry Rountree	27	188	3	185	3	<b>Long</b> 46	6.9
Tyler Badie	6	81	2	79	2	46	13.2
Jalen Knox	1	14	0	14	0	14	14.0
D'ionte Smith	1	9	0	9	0	9	9.0
Connor Bazelak	3	2	16	-14	0	2	-4.7
PASSING	Comp	Att	Yds	TD	Int	Long	Sack
Connor Bazelak	32	49	380	0	0	32	1
RECEIVING	No	Yds	TD	Long			
Keke Chism B. Banister	6 6	113 60	0 0	29 18			
Damon Hazelton	5	98	0	32			
Tauskie Dove	5	46	0	15			
Tyler Badie	3	12	0	8			
Jalen Knox	2	19	0	13			
Micah Wilson	2	10	0	8			
Daniel Parker	1	8	0	8			
Larry Rountree	1	8	0	8			
Niko Hea	1	6	0	6			
PUNTING	No	Yds	Avg	Long	120	50+	ТВ
Grant McKinnis	2	79	39.5	40	0	0	0
FIELD GOALS	Made	Att	Long	Kicks			
Harrison Mevis	5	5	51		37,40,3	2	



WR TREYLON BURKS caught 10 passes for a career-best 206 yards and a TD to become the first Razorback since Cobi Hamilton in 2012 to go over 200 yards receiving in a game.

SCORING SUMMARY							
			1	2	3	4	FINAL
Arkan	sas		6	21	6	15	48
Misso	uri	1	0	10	3	27	50
QTR.	TEAM	SCORING PLAY					
1st	MU	Harrison Mevis 51	yd fielo	d goal, 7-37 2:4	18		
	MU	Larry Rountree 2					
	AR	Blake Kern 2 yd pa				k failed), 12-7	'5 4:29
2nd	MU	Harrison Mevis 29					
	AR	Treylon Burks 68					0:35
	MU	Larry Rountree 6	•			3:31	
	AR	Trelon Smith 8 yd					
Jrd	AR	KJ Jefferson 1 yd i					
3rd	MU AR	Harrison Mevis 37 Trelon Smith 15 vd				05	
4th	AR MU	Harrison Mevis 40				00	
401	AR	Trelon Smith 16 vd					
	MU	Tyler Badie 46 yd				4	
	MU	Larry Rountree 9					
	MU	Tyler Badie 25 yc					
	AR	Woods 14 yd pass f					5 4:04
	MU	Harrison Mevis 3					

	ARKANSAS	MISSOURI
FIRST DOWNS	34	37
RUSHES-YARDS (NET)	50-292	38-273
PASSING YDS (NET)	274	380
Passes Att-Comp-Int	34-18-0	49-32-0
TOTAL OFFENSE PLAYS-YARDS	84-566	87-653
Fumble Returns-Yards	0-0	0-0
Punt Returns-Yards	1-0	0-0
Kickoff Returns-Yards	1-7	2-32
Interception Returns-Yards	0-0	0-0
Punts (Number-Avg)	5-41.4	2-39.5
Fumbles-Lost	2-0	1-0
Penalties-Yards	11-95	8-57
Possession Time	26:28	33:32
Third-Down Conversions	6 of 14	9 of 15
Fourth-Down Conversions	3 of 3	0 of 0
Red-Zone Scores-Chances	6-6	6-6
Sacks By: Number-Yards	1-13	1-7

### GAME 10: ALABAMA

Alabama (10-0, 10-0)	2
Arkansas (3-7, 3-7)	}

December 12, 2020 | Fayetteville, Ark.

Donald W. Reynolds Razorback Stadium | Time: 11 a.m. | Attendance: 16,500 TV: ESPN > Bob Wischusen (PBP), Dan Orlovsky (Analyst) & Kris Budden (Sideline)

ALABAMA							
RUSHING	Att	Gain	Lost	Net	TD	Long	Avg
Jase McClellan	6	95	0	95	1	80	15.8
B. Robinson Jr.	13	54	0	54	3	8	4.2
Najee Harris	14	47	1	46	2	17	3.3
R. Williams	4	19	0	19	0	7	4.8
Mac Jones	1	2	0	2	0	2	2.0
PASSING	Comp	Att	Yds	TD	Int	Long	Sack
Mac Jones	24	29	208	0	0	23	0
Bryce Young	3	4	19	0	0	15	0
RECEIVING	No	Yds	TD	Long			
M. Forristall	6	52	0	13			
John Metchie	5	72	0	23			
Slade Bolden	4	43	0	17			
B. Robinson Jr.	4	22	0	7			
DeVonta Smith	3	22	0	10			
Javon Baker	2	15	0	15			
Najee Harris	1	2	0	2			
Jase McClellan	1	1	0	1			
T. Jones-Bell	1	-2	0	0			
PUNTING	No	Yds	Avg	Long	120	50+	ТВ
Charlie Scott	2	75	37.5	39	0	0	0
FIELD GOALS	Made	Att	Long	Kicks			
Will Reichard	1	1	45	45			
ARKANSAS							
RUSHING	Att	Gain	Lost	Net	TD	Long	Avg
Trelon Smith	19	71	2	69	0	16	3.6
TJ Hammonds	5	28	3	25	0	17	5.0
KJ Jefferson	6	18	7	11	0	9	1.8
Feleipe Franks	13	28	53	-25	0	11	-1.9
PASSING	Comp	Att	Yds	TD	Int	Long	Sack
Feleipe Franks	8	10	90	0	0	24	7
KJ Jefferson	1	6	18	0	0	18	1
Treylon Burks	0	1	0	0	1	0	0
RECEIVING	No	Yds	TD	Long			
Mike Woods	3	43	0	18			
Blake Kern	2	19	0	11			
Treylon Burks	2	16	0	11			
Trelon Smith	1	24	0	24			
Trey Knox	1	6	0	6			
PUNTING	No	Yds	Avg		120	50+	ТВ
Reid Bauer	6	243	40.5	48	0	0	0
FIELD GOALS	Made	Att	Long	Kicks			



LB BUMPER POOL led the Razorbacks with 13 tackles – his sixth doubledigit tackles game of the season and the fourth time he led the Hogs in tackles.

SCORING SUMMARY								
		1	2	3	4	FINA		
Alaba	ma	10	28	7	7	5		
Arkan	ISAS	3	0	0	0			
QTR.	TEAM	SCORING PLAY						
1st	UA	Will Reichard 45 yd fie	ld goal, 7-19 2	:22				
	AR	M. Phillips 26 yd field o	joal, 11-66 3:3	6				
	UA	DeVonta Smith 84 yd p	unt return (W	/ill Reichard I	(ick)			
2nd	UA	Najee Harris 1 yd run (	Will Reichard	kick), 8-49 3:	52			
	UA	Najee Harris 5 yd run (	Will Reichard	kick), 1-5 0:0	4			
	UA	B. Robinson Jr. 1 yd rur	n (Will Reichai	rd kick), 8-72	3:45			
	UA	B. Robinson Jr. 4 vd ru	n (Will Reicha	rd kick), 13-7(	) 4:31			
3rd	UA	B. Robinson Jr. 4 yd ru	n (Will Reicha	rd kick), 14-8	9 7:36			
4th	UA	Jase McClellan 80 yd r	un (Will Reich	nard kick), 1-8	0 0:13			

FIRST DOWNS	ALABAMA 24	ARKANSAS	
RUSHES-YARDS (NET)	38-216	43-80	
PASSING YDS (NET)	227	108	
Passes Att-Comp-Int	33-27-0	17-9-1	
TOTAL OFFENSE PLAYS-YARDS	71-443	60-188	
Fumble Returns-Yards	1-0	0-0	
Punt Returns-Yards	3-111	1-15	
Kickoff Returns-Yards	1-10	1-18	
Interception Returns-Yards	1-0	0-0	
Punts (Number-Avg)	2-37.5	6-40.5	
Fumbles-Lost	1-1	4-3	
Penalties-Yards	2-23	8-36	
Possession Time	33:15	26:45	
Third-Down Conversions	10 of 14	5 of 15	
Fourth-Down Conversions	0 of 1	0 of 0	
Red-Zone Scores-Chances	5-6	1-1	
Sacks By: Number-Yards	8-49	0-0	

### 2020 TEAM & INDIVIDUAL STATISTICS

#### **2020 SCHEDULE & RESULTS**

D.1.	0	<b>6</b>	0		-	
Date	Opponent	Score	Overall	SEC	Time	Attend
*Sept. 26	#3 Georgia	L, 10-37	0-1	0-1	3:44	16,500
* Oct. 3	at #16 Mississippi St.	W, 21-14	1-1	1-1	3:19	13,564
* Oct. 10	at #13 Auburn	L, 28-30	1-2	1-2	3:37	17,490
* Oct. 17	OLE MISS	W, 33-21	2-2	2-2	3:20	16,500
* Oct. 31	at #8 Texas A&M	L, 31-42	2-3	2-3	3:22	27,114
* Nov. 7	TENNESSEE	W, 24-13	3-3	3-3	2:59	16,500
* Nov. 14,	at #6 Florida	L, 35-63	3-4	3-4	3:21	16,116
* Nov. 21	LSU	L, 24-27	3-5	3-5	3:36	16,500
* Dec. 5	at Missouri	L, 48-50	3-6	3-6	3:53	11,738
* Dec. 12	#1 ALABAMA	L, 3-52	3-7	3-7	3:04	16,500

TEAM STATISTICS	ARAKANSAS 257	<b>OPPONENTS</b> 349
Points Per Game	257	349 349
Points Off Turnovers	41	54.9 42
FIRST DOWNS	207	255
Rushina	88	103
Passing	100	134
Penalty	100	18
RUSHING YARDAGE	1,513	1.921
Yards gained rushing	1,812	2,105
Yards lost rushing	299	184
Rushing Attempts	394	416
Average Per Rush	3.8	4.6
Average Per Game	151.3	192.1
TDs Rushing	11	21
PASSING YARDAGE	2,402	2,596
Comp-Att-Int	183-284-6	254-383-13
Average Per Pass	8.5	6.8
Average Per Catch	13.1	10.2
Average Per Game	240.2	259.6
TDs Passing	20	18
TOTAL OFFENSE	3,915	4,517
Total Plays	678	799
Average Per Play	5.8	5.7
Average Per Game KICK RETURNS: #-Yards	391.5 9-157	451.7 14-345
PUNT RETURNS: #-Yards	4-18	23-263
INT RETURNS: #-Yards	13-190	6-104
KICK RETURN AVERAGE	17.4	24.6
PUNT RETURN AVERAGE	4.5	11.4
INT RETURN AVERAGE	14.6	17.3
FUMBLES-LOST	17-7	14-5
PENALTIES-Yards	64-457	63-535
Average Per Game	45.7	53.5
PUNTS-Yards	62-2,610	42-1849
Average Per Punt	42.1	44.0
Net punt average	36.2	43.1
KICKOFFS-Yards	52-3,321	65-3,891
Average Per Kick	63.9	59.9
Net kick average	41.4	40.9
TIME OF POSSESSION/Game	25:17	34:43
3RD-DOWN Conversions	46/136	74/158
3rd-Down Pct 4TH-DOWN Conversions	34% 7/11	47%
4th-Down Pct	64%	14/24 58%
SACKS BY-Yards	14-103	34-186
MISC YARDS	0	0
TOUCHDOWNS SCORED	34	43
FIELD GOALS-ATTEMPTS	8-12	15-16
ON-SIDE KICKS	0-1	0-0
RED-ZONE SCORES	(30-33) 91%	(36-46) 78%
RED-ZONE TOUCHDOWNS	(23-33) 70%	(30-46) 65%
PAT-ATTEMPTS	(27-30) 90%	(42-42) 100%
ATTENDANCE	82,500	86,022
Games/Avg Per Game	5/16,500	5/17,204
Neutral Site Games		0/0

<b>SCORE BY QUARTERS</b> Arkansas Opponents				<b>1ST</b> 51 64	<b>2ND</b> 74 122		<b>1D</b> 53 57	<b>4TH</b> 69 96	<b>TOTAL</b> 257 349
INDIVIDUAL	STAT	ISTICS	5						
PASSING	GP	Effic	Cmp	-Att-Int	Pct	Yards	TD	Long	Avg/G
Feleipe Franks	9	163.1	16	3-238-4	68.5	2,107	17	82	234.1
KJ Jefferson	5	133.4		20-41-0	48.8	295	3	68	59.0
Treylon Burks	9	-100.0		0-4-2	0.0	0	0	0	0.0
DeVion Warren	7	0.0	10	0-1-0	0.0	0	0	0	0.0
Total	10	154.5		3-284-6	64.4	2,402	20	82	240.2
Opponents	10	132.0	204	4-383-13	66.3	2,596	18	43	259.6
RUSHING	GP	Att	Gain	Loss	Net	Avg	TD	Long	Avg/G
Trelon Smith	10	134	727	17	710	5.3	5	83	71.0
Rakeem Boyd	7	82	325	16	309	3.8	3	16	44.1
Feleipe Franks	9	105	387	183	204	1.9	1	28	22.7
TJ Hammonds	8	14	118	17	101	7.2	0	29	12.6
Treylon Burks	9	15	76	1	75	5.0	0	18	8.3
KJ Jefferson	5	28	99	32	67	2.4	2	19	13.4
DeVion Warren	7 5	4	44 20	9 0	35 20	8.8	0	22 20	5.0
Jack Lindsey AMontae Spivey	5	4	13	2	11	20.0 2.8	0	20	4.0 2.2
Mike Woods	10	1	2	0	2	2.0	0	2	0.2
Malik Hornsby	1	2	1	2	-1	-0.5	0	1	-1.0
TEAM	5	4	0	20	-20	-5.0	0	0	-4.0
Total	10	394	1,812	299	1,513	3.8	11	83	151.3
Opponents	10	416	2.105	184	1,921	4.6	21	80	192.1
RECEIVING			GP	No.	Yards	Avq	TD	Long	Avg/G
Treylon Burks			9	51	820	16.1	7	68	91.1
Mike Woods			10	32	619	19.3	5	82	61.9
Trelon Smith			10	22	159	7.2	1	25	15.9
Blake Kern			10	20	201	10.1	2	35	20.1
Hudson Henry			6	16	92	5.8	1	13	15.3
DeVion Warren			7	15	278	18.5	3	52	39.7
Rakeem Boyd			7	10	33	3.3	0	15	4.7
Trey Knox			10 10	7 7	70 67	10.0	0	22 17	7.0
Tyson Morris TJ Hammonds			8	3	63	9.6 21.0	0	51	6.7 7.9
Total			10	183	2,402	13.1	20	82	240.2
Opponents			10	254	2,596	10.2	18	43	259.6
TOTAL OFFENSE				GP	Plays	Rush	Pass	Total	Avg/G
Feleipe Franks				9	343	204	2107	2311	256.8
Trelon Smith				10	134	710	0	710	71.0
KJ Jefferson				5	69	67	295	362	72.4
Rakeem Boyd				7	82	309	0	309	44.1
TJ Hammonds				8	14	101	0	101	12.6
TJ Hammonds Treylon Burks				8 9	19	75	0	75	8.3
TJ Hammonds Treylon Burks DeVion Warren				8 9 7	19 5	75 35	0	75 35	8.3 5.0
TJ Hammonds Treylon Burks DeVion Warren Jack Lindsey				8 9 7 5	19 5 1	75 35 20	0 0 0	75 35 20	8.3 5.0 4.0
TJ Hammonds Treylon Burks DeVion Warren Jack Lindsey AMontae Spivey				8 9 7 5 5	19 5 1 4	75 35 20 11	0 0 0 0	75 35 20 11	8.3 5.0 4.0 2.2
TJ Hammonds Treylon Burks DeVion Warren Jack Lindsey AMontae Spivey Mike Woods				8 9 7 5 5 5	19 5 1 4 1	75 35 20 11 2	0 0 0 0	75 35 20 11 2	8.3 5.0 4.0 2.2 0.2
TJ Hammonds Treylon Burks DeVion Warren Jack Lindsey AMontae Spivey Mike Woods Malik Hornsby				8 9 7 5 5 5 10 1	19 5 1 4 1 2	75 35 20 11 2 -1	0 0 0 0 0	75 35 20 11 2 -1	8.3 5.0 4.0 2.2 0.2 -1.0
TJ Hammonds Treylon Burks DeVion Warren Jack Lindsey AMontae Spivey Mike Woods				8 9 7 5 5 5	19 5 1 4 1	75 35 20 11 2	0 0 0 0	75 35 20 11 2	8.3 5.0 4.0 2.2 0.2

### **2020 INDIVIDUAL STATISTICS**

PUNT RETURNS						I	No.	Yards	Avg	TD	Long
Nathan Parodi							3	14 4	4.7	0	15
Treylon Burks Total							4	4	4.0 <b>4.5</b>	0	4 15
Opponents							23	263	11.4	2	84
						_					
INTERCEPTIONS							No.	Yards	Avg	TD	Long
Hudson Clark Jalen Catalon							3 3	18 44	6.0 14.7	0	18 35
Greg Brooks Jr.							2	79	39.5	1	69
Joe Foucha							2	26	13.0	0	26
Montaric Brown							1	0	0.0	0	0
Grant Morgan Eric Gregory							1	23 0	23.0 0.0	1 0	23 0
Total							13	190	14.6	3	69
Opponents							6	104	17.3	1	38
						_					
KICK RETURNS							No.	Yards 120	Avg	TD	Long 32
DeVion Warren Nathan Parodi							6	37	20.0	0	32 18
Total							9	157	17.4	Ő	32
Opponents							14	345	24.6	0	48
								Varia	A	TD	Lana
FUMBLE RETURNS Myles Slusher						1	No. 1	Yards 7	Avg 7.0	TD O	Long 7
Total							1	ż	7.0	Ő	ź
Opponents							2	35	17.5	1	35
							-				
SCORING	т	DI	Gs	Kick		PA Rush	Rcv	Pass	DXP	Saf	Points
AJ Reed	. (		7-11	27-2		0-0	0	0-0	0	0	48
Treylon Burks	1		0-0	0-0		0-0	0	0-0	0	0	42
Trelon Smith	6		)-0	0-0		0-0	0	0-0	0	0	36
Mike Woods DeVion Warren	5		)-0 )-0	0-0 0-0		0-0 0-0	1	0-0 0-0	0	0 0	32 18
Rakeem Boyd			)-0	0-0		0-0	0	0-0	0	0	18
Blake Kern	2	2 (	0-0	0-0		0-0	0	0-0	0	0	12
KJ Jefferson	2		0-0	0-0		0-0	0	1-1	0	0	12
Greg Brooks Jr.	1		)-0 )-0	0-0 0-0		0-0 0-1	0	0-0 0-2	0	0	6 6
Feleipe Franks Grant Morgan	1		)-0	0-0		0-0	0	0-0	0	0	6
Jalen Catalon	1		)-O	0-0		0-0	Û	0-0	Û	Û	6
Tyson Morris	1		0-0	0-0		0-0	0	0-0	0	0	6
Hudson Henry	1		)-0	0-0		0-0	0	0-0	0	0 0	6
M. Phillips TEAM	(		1-1 )-0	0-0 0-1		0-0 0-0	0 0	0-0 0-0	0	0	3 0
Total	3		-12	27-3	0	0-1	1	1-3	ŏ	ŏ	257
Opponents	4	3 1	5-16	42-4	2	1-1	0	0-0	0	1	349
FIELD GOALS	Made-A	tt Po	4	01-19	20-	.20	30-39	40-49	50-99	) Long	Blkd
AJ Reed		-11 63.		0-0		4-5	2-2		JU-95	,	DIKU 1
M. Phillips		-1 100.		0-0		1-1	0-0		0-0		0
								Automaa		0.	
FG SEQUENCE Georgia								Arkansas (25)		Uļ	<b>ponents</b> (38),(38)
Mississippi State								(23)			(30),(30)
Auburn								(23)		(47),(2	5),34,(39)
Ole Miss								(23),(32)			-
Texas A&M								48,49,(34)			-
Tennessee Florida								21,(48)			(50),(48)
LSU								(22),44			(49),(24)
Missouri								-	(51	),(29),(37)	
Alabama Numbers in (parentheses)	indianta	field and	1	mada				(26)			(45)
Numbers in (parentneses,	) indicate	liela goa	I WdS	made.							
PUNTING	No.	Yards	Av	rg L	.ong		TB	FC	120	50+	Blkd
Reid Bauer	39	1698	43	.5	62		3	13	10	8	0
George Caratan	16	727	45		57		2	4	4	4	2
Sam Loy TEAM	5 2	176 9	35 4	.2 .5	44 9		0 0	3 0	1 0	0 0	0 0
Total	62	2610	42		62		5	20	15	12	2
Opponents	42	1849	44		63		1	16	17	12	0

<b>KICKOFFS</b> Vito Calvaruso	No.	Yards 48	<b>Avg</b> 3087	<b>TB</b> 64.3	<b>OB</b> 33	Retn 4	Net	YdLn	
AJ Reed		4	234	58.5	0	1			
Total		52	3321	63.9	33	5	24.6	41.4	23
Opponents		65	3891	59.9	43	2	17.4	40.9	24
ALL PURPOSE		GP	Rush	Rcv	PR	KR	IR	Total	Avg/G
Treylon Burks		9	75	820	4	0	0	899	99.9
Trelon Smith		10	710	159	0	0	0	869	86.9
Mike Woods		10	2	619	0	0	0	621	62.1
DeVion Warren		7	35	278	0	120	0	433	61.9
Rakeem Boyd		7	309	33	0	0	0	342	48.9
Feleipe Franks		9	204	0	0	0	0	204	22.7
Blake Kern		10	0	201	0	0	0	201	20.1
TJ Hammonds		8	101	63	0	0	0	164	20.5
Hudson Henry		6	0	92	0	0	0	92	15.3
Greg Brooks Jr.		9	0	0	0	0	79	79	8.8
Trey Knox		10	0	70	0	0	0	70	7.0
KJ Jefferson		5	67	0	0	0	0	67	13.4
Tyson Morris		10	0	67	0	0	0	67	6.7
Nathan Parodi		8	0	0	14	37	0	51	6.4
Jalen Catalon		10	0	0	0	0	44	44	4.4
Joe Foucha		10	0	0	0	0	26	26	2.6
Grant Morgan		9	0	0	0	0	23	23	2.6
Jack Lindsey		5	20	0	0	0	0	20	4.0
Hudson Clark		8	0	0	0	0	18	18	2.2
AMontae Spivey		5	11	0	0	0	0	11	2.2
Malik Hornsby		1	-1	0	0	0	0	-1	-1.0
TEAM		5	-20	0	0	0	0	-20	-4.0
Total		10	1513	2402	18	157	190	4280	428.0
Opponents		10	1921	2596	263	345	104	5229	522.9



TREYLON BURKS recorded seven touchdowns in 2020.

### **2020 INDIVIDUAL DEFENSIVE STATISTICS**

				TACKLES			SACKS	PAS	S DEFEN	SE		FUMBLE	s	BLKD		
	SIVE LEADERS	GP	SOLO	AST	TOTAL	TFL-YDS	NO-YDS	INT-YDS	BU	PD	QBH	RCV-YDS	FF	KICK	SAF	
31	Grant Morgan	9	40	71	111	7.5-23	2.0-9	1-23	5	6	2					
10	Bumper Pool	9	40	61	101	6.5-11	0.5-3		5	5	1					
1	Jalen Catalon	10	51	48	99	2.0-7		3-44	4	7		1-0	2			
7	Joe Foucha	10	18	42	60	3.0-6	1.0-1	2-26	3	5		1-0	1			
1H	Hudson Clark	8	32	15	47	1.0-1		3-18	3	6						
9	Greg Brooks Jr.	9	22	17	39	3.0-7		2-79	1	3	2					
42	J. Marshall	10	20	15	35	6.5-21	1.0-7		1	1	4		1			
18	Myles Mason	8	11	22	33	0.5-0										
21	Montaric Brown	8	20	11	31	2.0-7		1-0	6	7			1			
50	Eric Gregory	9	12	15	27	3.0-22	2.5-21	1-0		1	1					
27	Hayden Henry	10	14	11	25	3.0-11	1.0-8		1	1						
93	Isaiah Nichols	9	6	18	24	0.5-1	0.5-1		1	1						
15	Simeon Blair	9	10	13	23				2	2						
56	Zach Williams	9	9	13	22	1.5-9	1.0-8				1					
1C	Julius Coates	7	11	7	18	3.0-24	2.0-23				2		1			
24	L. Bishop	10	8	9	17	1.0-2			2	2						
OJ	Jerry Jacobs	4	17		17	1.0-1										
2	Myles Slusher	6	9	6	15	1.0-1						2-7	1			
3T	Nick Turner	9	6	7	13			-			-					
28	Andrew Parker	10	3	9	12											
91	Taurean Carter	8	4	7	11		•	•	1	1	•	•	•	•	•	
0	Khari Johnson	8	3	5	8				1	1	•		•		•	
97	Xavier Kelly	9	3	5	8	1.0-2	1.0-2	•			2	•	•	•	•	
90	Marcus Miller	3	3	4	7						L				•	
5G	Dorian Gerald	5	3	2	5	1.5-20	1.5-20	•	•	•	. 1	•	•	•	•	
11	Mataio Soli	9	1	4	5	0.5-0					1	•				
37	Eric Thomas Jr.	7	3	4	4	1.0-1		•	•	•	1		•	•	•	
46	Nathan Bax	9	2	2	4	1.0-1			•		•	•	·		•	
40 1W	DeVion Warren	9	1	2		•		•	•			•	•	•	•	
9C	Vito Calvaruso	10	2	2	3 2	•		•	•		•	•				
	Deon Edwards	5	1	. 1		•	•			•			•			
32		5 10	1	1	2	•	•		•			1-0				
62	Brady Latham		2		2				•							
45	Jackson Woodard	4	•	2	2	•	•		•							
87	Blake Kern	10			1											
4	Malik Chavis	7														
70	Luke Jones	10	1		1						-					
22	Trelon Smith	10	1		1											
33	Karch Gardiner	1	1	;	1											
48	Jordan Silver	10		1	1											
8	Mike Woods	10	1		1											
89	Blayne Toll	7		1	1											
7K	Trey Knox	10	1		1											
	Total	10	393	448	841	50-177	14-103	13-190	36	49	17	5-7	7			
	Opponents	10	376	278	654	65-261	34-186	6-104	28	34	28	7-35	10	4	1	

#### **TAKEAWAYS/GIVEAWAYS**

	TAKE	EAWAYS			GIV	EAVAYS			
OPPONENT	FUM	INT	TOT	PTS OFF	FUM	INT	TOT	PTS OFF	MARGIN
#3 Georgia	1	1	2	3	0	3	3	14	-
at #16 Mississippi St.	1	3	4	7	2	0	2	0	+2
at #13 Auburn	0	0	0	0	0	0	0	0	C
OLE MISS	1	6	7	24	1	1	2	0	+5
at #8 Texas A&M	0	0	0	0	0	0	0	0	C
TENNESSEE	0	2	2	0	0	0	0	0	+2
at #6 Florida	0	1	1	7	1	0	1	7	C
LSU	1	0	1	0	0	1	1	7	C
at Missouri	0	0	0	0	0	0	0	0	C
#1 ALABAMA	1	0	1	0	3	1	4	14	-3
TOTAL	5	13	18	41	7	6	13	42	+5



**JALEN CATALON** recorded 99 tackles and three interceptions in 2020.

### **2020 GAME-BY-GAME STATISTICS**

GAME-BY-GAME OPPONENT LT Georgia Cunningt at Mississippi State Cunningt at Auburn Cunningt Ole Miss Cunningt at Texas A&M Cunningt Tennessee Cunningt At Florida Cunningt LSU Cunningt Alabama Cunningt	L( am Lath am Lath am Lath am Lath am Lath am Lath am Lath am Lath am Lath	G aam aam aam aam aam aam aam aam	Carters C Stromberg Stromberg Stromberg Clary Stromberg Stromberg Stromberg Stromberg Clary	Limmer G Limmer G Clary G Limmer G Clary W Clary W Clary W Clary W	Gatlin Gatlin Hi Gatlin Hi Gatlin Hi Gagner Hi Gagner	TE arren (W Kern Kern ud. Hen ud. Hen Kern ud. Hen Kern Kern	ry ry ry	Wo Woo Woo Woo Woo Woo Woo Woo	/WR/FB ds (WR) ods (WR) ods (WR) ods (WR) ods (WR) ods (WR) ods (WR) ods (WR) ods (WR)		<b>OB</b> Franks Franks Franks Franks Franks Franks Franks Jefferson Franks	<b>RB</b> Boyd T. Smith Boyd Boyd Boyd Boyd T. Smith T. Smith T. Smith	WR Burks Burks Warren Burks Burks Burks Burks Burks Burks Burks		Kr Kr Wa Wa Wa Kr Kr	<b>/R</b> 10X 10X 10X 10X 10X 10X 10X			
GAME-BY-GAME           OPPONENT         JACK           Georgia         Gerald           at Mississippi State         Z. Willia           at Auburn         Z. Willia           Ole Miss         Z. Willia           at Texas A&M         Kelly           Tennessee         Z. Willia           at Florida            LSU         Soli           at Missouri         Coate:           Alabama	D Nich ns ns Nich ns Nich ns Nich Nich	T nols - nols - nols nols - nols	ARTERS DT Marshall Marshall Marshall Marshall Marshall Marshall Marshall Marshall Marshall Marshall Marshall Marshall	Coates Gregory Gregory H Coates Gregory Gregory Carter Gregory	Pool Pool Jenry Pool Pool Pool Pool Pool	MIKE Morgan Morgan Morgan Morgan Morgan Morgan Morgan Morgan ay. Hen	       	J J K. J	<b>CB</b> acobs acobs lohnson Clark Clark Clark Clark Clark Clark Clark Slark Clark		SS J. Catalon J. Catalon J. Catalon J. Catalon J. Catalon J. Catalon J. Catalon J. Catalon Mason J. Catalon	Blair Foucha Foucha Foucha Foucha Foucha Foucha Foucha	CB Brown Brown Clark Clark Brown Brown Brown Brown Brown Brown	ł	Broo Broo Broo Broo Broo Broo Broo Broo	IB ks Jr. ks Jr. ks Jr. ks Jr. ks Jr. ks Jr. ks Jr. nry (Li mer	В)	DIME  Slusher  Mason  Mason  Mason	
CAREER START OFFENSE Feleipe Franks, OB, Sr. Ty Clary, OL, Sr. Mike Woods, WR, Jr. *Rakeem Boyd, RB, Sr. Ricky Stromberg, OL, So. Myron Cunningham, OL, R-Sr. Trey Knox, WR, So. Dalton Wagner, OL, R-Jr. Trey Knox, WR, So. Brady Latham, OL, R-Fr. Noah Gatlin, OL, R-So. De'Vion Warren, WR, Sr. Hudson Henry, TE, R-Fr. Beaux Limmer, OL, R-Fr. Blake Kern, TE, R-Sr. Trelon Smith, RB, R-Jr. KJ Jefferson, OB, R-Fr.	' <b>20 '19</b> 9 *3	'18         '17           *13         *8           11         4           7         -           8         -           -         -           1         -           -         -           1         -           -         -           0         0           -         -           0         0           -         -           0         0           -         -	TOTAL         CONS           33         1           34         7           29         23           26         -           19         -           20         15           18         7           10         10           7         -           6         -           5         -           6         1           5         2           4         3           2         -	OFFENSE Shane Clenin, O Koilan Jackson, John Stephen J Jack Lindsey, O <i>^ opted out of .</i> DEFENSE Bumper Pool, LI Greg Brooks Jr. Montaric Brown Joe Foucha, DB ^ Jarques McCle ^ Jerry Jacobs, Mataio Soli, DL, Jonathan Marsl Grant Morgan, I Jalen Catalon, Hudson Clark, D	WR, R-Jr. Iones, OB, R-So. B, R-Sr. 2020 season B, Jr. J, DB, Jr. J, Jr. Jlion, DB, Jr. JJr. So. hall, DL, R-Sr. JB, R-Sr. DB, R-Fr. DB, R-Fr.	0 - 0 <b>'20</b> 9 9	1 1 1 1 1 1 1 12 12 10 12 11	1 - - <b>'18</b> 4 - 3 1 8 *11 -	-	2 1 1 1	CONS - - - - - - - - - - - - - - - - - - -	DEFENSE Eric Gregory, DL, R-Fr. Isaiah Nichols, DL, R-Fr. Zach Williams, DL, So. Dorian Gerald, DL, R-Sr. Myles Mason, DB, Jr. LaDarrius Bishop, DB, R Hayden Henry, LB, Sr. Simeon Blair, DB, R-So. Julius Coates, DL, R-Jr. Myles Slusher, DB, Fr. Khari Johnson, DB, Fr. Xavier Kelly, DL, R-Sr. Taurean Carter, DL, R-Fr. Nick Turner, DB, Fr.	-\$0. T.	<b>'20</b> 7 7 4 1 5 1 3 2 2 2 1 1 1 1	<b>'19</b> - 0 2 1 3 - 0 - - 0 0 -	<b>'18</b> - - 2 - 1 - - 0 0	<b>'17</b> 0 0	<b>TOTAL</b> 7 4 4 5 4 4 2 3 2 1 1 1 1 1	<b>CONS</b> 2 2 - 1 1 2 - - - - 1

### **2020 SCORING DRIVES**

SCORING P Scoring F J. Podlesny 38 yd field o G. Pickens 19 yd pass from S. Ben J. FitzPatrick 7 yd pass from S. Ben Z. White 6 yd J. Podlesny 38 yd field o J. Podlesny 38 yd field o A. Carlson 47 yd field o A. Carlson 47 yd field o A. Carlson 25 yd field o A. Schwartz 17 yd pass from B.	TIME Time 1:00 2:23 1:11 5:38 2:36	<b>YARDS</b> Yards 59 57	<b>PLAYS</b> Plays 8	<b>START</b> Start GA20	OPPONENT Opp	<b>SCORING PLAY</b> T. BURKS 49 YD PASS FROM F. FRANKS	<b>TIME</b> 2:17	<b>YARDS</b> 91	PLAYS 7	<b>START</b> Aro9	<b>PPONENT</b> Ga
J. Podlesny 38 yd field g G. Pickens 19 yd pass from S. Beni J. FitzPatrick 7 yd pass from S. Beni Z. White 6 yd J. Podlesny 38 yd field g J. Payton 17 yd pass from K.J. Cost D. Johnson 6 yd A. Carlson 47 yd field g A. Carlson 25 yd field g A. Schwartz 17 yd pass from B.	1:00 2:23 1:11 5:38	59	8			T. BURKS 49 YD PASS FROM F. FRANKS	2:17	91	7	AR09	C A
G. Pickens 19 yd pass from S. Ben J. FitzPatrick 7 yd pass from S. Ben Z. White 6 yd J. Podlesny 38 yd field g J. Payton 17 yd pass from K.J. Cost D. Johnson 6 yd A. Carlson 47 yd field g A. Carlson 25 yd field g A. Schwartz 17 yd pass from B.	2:23 1:11 5:38			GA20	1104						UA
J. FitzPatrick 7 yd pass from S. Ben Z. White 6 yd J. Podlesny 38 yd field y J. Payton 17 yd pass from K.J. Cost D. Johnson 6 yd A. Carlson 47 yd field y B. Nix 15 yd A. Carlson 25 yd field y A. Schwartz 17 yd pass from B.	1:11 5:38	57			UGA	AJ REED 25 YD FIELD GOAL	4:15	43	11	AR49	GA
Z. White 6 yd J. Podlesny 38 yd field y J. Payton 17 yd pass from K.J. Cost D. Johnson 6 yd A. Carlson 47 yd field y B. Nix 15 yd A. Carlson 25 yd field y A. Schwartz 17 yd pass from B.	5:38		6	GA43	UGA	D. WARREN 19 YD PASS FROM F. FRANKS	2:33	69	8	AR31	r msu
J. Podlesny 38 yd field y J. Payton 17 yd pass from K.J. Cost D. Johnson 6 yd A. Carlson 47 yd field y B. Nix 15 yd A. Carlson 25 yd field y A. Schwartz 17 yd pass from B.		24	4	AR24	UGA	H. HENRY 12 YD PASS FROM F. FRANKS	3:39	75	11	AR25	MSU
J. Payton 17 yd pass from K.J. Cost D. Johnson 6 yd A. Carlson 47 yd field g B. Nix 15 yd A. Carlson 25 yd field g A. Schwartz 17 yd pass from B.	2.36	81	13	GA19	UGA	M. WOODS 4 YD PASS FROM F. FRANKS	2:58	65	8	AR35	AUB
D. Johnson 6 yd A. Carlson 47 yd field g B. Nix 15 yd A. Carlson 25 yd field g A. Schwartz 17 yd pass from B.	L.30	22	6	AR43	UGA	D. WARREN 7 YD PASS FROM F. FRANKS	2:00	75	6	AR25	r aub
A. Carlson 47 yd field y B. Nix 15 yd A. Carlson 25 yd field y A. Schwartz 17 yd pass from B.	7:45	75	15	MS25	at MSU	T. SMITH 5 YD PASS FROM F. FRANKS	5:30	85	13	AR15	AUB
B. Nix 15 yd A. Carlson 25 yd field g A. Schwartz 17 yd pass from B.	7:21	76	14	MS24	at MSU	AJ REED 23 YD FIELD GOAL	3:14	70	10	AR25	AUB
A. Carlson 25 yd field y A. Schwartz 17 yd pass from B.	2:34	47	5	AU23	at AUB	D. WARREN 30 YD PASS FROM F. FRANKS	4:50	70	10	AR30	AUB
A. Schwartz 17 yd pass from B.	4:49	80	10	AU20	at AUB	R. BOYD 1 YD RUN	4:11	95	11	AR05	Λ
	1:37	57	6	AU35	at AUB	AJ REED 23 YD FIELD GOAL	2:25	42	7	0M48	Λ
A Carlson 39 vd field o	4:12	64	9	AU36	at AUB	AJ REED 32 YD FIELD GOAL	3:21	50	12	AR35	1
A. Gulisoli sz yu liciu g	1:59	23	7	AR45	at AUB	T. BURKS 7 YD PASS FROM F. FRANKS	4:30	70	11	AR30	1
E. Moore 7 yd pass from M. Co	4:07	56	10	0M44	ОМ	T. BURKS 6 YD PASS FROM FELEIPE FRANKS	4:49	87	12	AR13	TAMU
J. Mingo 21 yd pass from M. Co	2:34	66	8	0M34	OM	T. MORRIS 1 YD PASS FROM FELEIPE FRANKS	2:30	75	8	AR25	TAMU
J. Ealy 1 yd	2:06	73	7	0M27	ОМ	AJ REED 34 YD FIELD GOAL	4:38	58	11	AR25	TAMU
A. Smith 35 yd pass from K. N	4:12	75	8	TAMU25	at TAMU	T. BURKS 16 YD PASS FROM FELEIPE FRANKS	2:47	75	8	AR25	TAMU
A. Smith 15 yd	2:22	58	4	TAMU42	at TAMU	R. BOYD 14 YD RUN	1:29	69	6	AR31	TAMU
J. Wydermyer 6 yd pass from K. N	5:35	69	11	TAMU31	at TAMU	M. WOODS 1 YD PASS FROM F. FRANKS	5:14	75	17	AR25	IN
I. Spiller 6 yc	3:00	74	7	TAMU26	at TAMU	B. KERN 6 YD PASS FROM F. FRANKS	1:00	67	3	AR33	N
J. Wydermyer 15 yd pass from K. M	5:00	75	9	TAMU25	at TAMU	T. BURKS 59 YD PASS FROM F. FRANKS	0:29	81	2	AR19	N
D. Achane 30 y	2:36	68	6	TAMU32	at TAMU	AJ REED 48 YD FIELD GOAL	3:04	49	7	AR20	N
B. Cimaglia 50 yd field	5:35	42	12	UT25	TENN	M. WOODS 47 YD PASS FROM FELEIPE FRANKS	1:33	75	5	AR25	JF
E. Gray 1 y	8:29	81	16	UT19	TENN	T. SMITH 83 YD RUN	0:11	83	1	AR17	JF
B. Cimaglia 48 yd field	3:53	49	8	UT20	TENN	R. BOYD 12 YD RUN	3:00	75	9	AR25	JF
T. Grimes 9 yd pass from K.	5.55 7:24	49 75	0 14	FL25	at UF	M. WOODS 82 YD PASS FROM FELEIPE FRANKS	0:17	82	1	AR18	JF
T. Grimes 23 yd pass from K.	4:53	49	9	AR49	at UF	KJ JEFFERSON 12 YD RUN	1:25	23	4	FL23	IF
	4.55 1:11	49 74	4					23 92	4		
J. Shorter 21 yd pass from K. 1				FL26	at UF	T. BURKS 65 YD PASS FROM F. FRANKS	1:05			AR08	
J. Copeland 33 yd pass from K.	2:22	65 52	5	FL35	at UF	F. FRANKS 10 YD RUN	0:37	75	3	AR25	
K. Zipperer 5 yd pass from K. 1	2:40	53	7	FL47	at UF	T. SMITH 1 YD RUN	1:30	95	6	AR05	
E. Jones 1 y	4:06	83	8	FL17	at UF	AJ REED 22 YD FIELD GOAL	2:24	88	7	AR08	
K. Zipperer 11 yd pass from K. T	2:31	76	8	FL24	at UF	B. KERN 2 YD PASS FROM KJ JEFFERSON	4:29	76	12	AR25	MIZ
X. Henderson 9 yd pass from E. J	6:10	75	12	FL25	at UF	T. BURKS 68 YD PASS FROM KJ JEFFERSON	0:35	89	3	AR11	MIZ
C. York 49 yd field	2:16	51	8	LS19	LSU	T. SMITH 8 YD RUN	4:06	75	13	AR25	MIZ
R. McMath 30 yd pass from TJ F	4:46	75	10	LS25	LSU	KJ JEFFERSON 1 YD RUN	1:50	70	9	AR30	MIZ
T. Davis-Price 1 ye	0:03	1	1	AR01	LSU	T. SMITH 15 YD RUN	2:05	75	8	AR25	AIZ
C. York 24 yd field	3:44	69	14	LS25	LSU	T. SMITH 16 YD RUN	1:35	75	7	AR25	MIZ
J. Jenkins 13 yd pass from TJ F	3:31	67	10	L\$33	LSU	WOODS 14 YD PASS FROM JEFFERSON	4:04	75	13	AR25	11Z
H. Mevis 51 yd field	2:48	37	7	MU29	at MIZ	M. PHILLIPS 26 YD FIELD GOAL	3:36	66	11	AR25	
L. Rountree 2 y	5:19	69	12	MU31	at MIZ						
H. Mevis 29 yd field	4:52	63	12	MU25	at MIZ						
L. Rountree 6 y	3:31	75	8	MU25	at MIZ						
H. Mevis 37 yd field	3:07	60	6	MU20	at MIZ						
H. Mevis 40 yd field	5:34	61	14	MU16	at MIZ						
T. Badie 46 y	0:34	75	2	MU25	at MIZ						
L. Rountree 9 y	2:07	82	8	MU18	at MIZ						
T. Badie 25 y	1:26	80	4	MU20	at MIZ						
H. Mevis 32 yd field	0:43	60	7	MU25	at MIZ						
W. Reichard 45 yd field	2:22	19	7	AR47	ALA						
N. Harris 1 yı	3:52	49	8	AR49	ALA						
N. Harris 5 yı	0:04	5	1	AR05	ALA						
B. Robinson Jr. 1 y	3:45	5 72	8	AL28	ALA						
B. Robinson Jr. 4 yd	4:31	70	13	AL20	ALA						
B. Robinson Jr. 4 yc	7:36	89	13	ALJU AL11	ALA						
J. McClellan 80 yd	0:13	89 80	14 1	ALTI AL20	ALA						

### **2020 MISCELLANEOUS STATISTICS**

#### ARKANSAS INSIDE THE OPPONENT REDZONE

ANNANS	ARRANSAS INSIDE THE OFF ONENT REDZONE													
	TIMES	TIMES	TOTAL		RUSH	PASS	FGS	FGS		FAILI	ED TO S	CORE		
	IN RZ	SCORED	PTS	TDS	TDS	TDS	MADE	FGA	DOWNS	INT	FUMB	HALF	GAME	
Georgia	1	1	3	0	0	0	1	0	0	0	0	0	0	
at Mississippi Sta	ate 3	2	14	2	0	2	0	0	0	0	1	0	0	
at Auburn	4	4	21	3	0	3	1	0	0	0	0	0	0	
OLE MISS	5	4	19	2	1	1	2	0	0	0	0	1	0	
at Texas A&M	5	5	31	4	1	3	1	0	0	0	0	0	0	
TENNESSEE	3	2	14	2	0	2	0	1	0	0	0	0	0	
at Florida	2	2	14	2	2	0	0	0	0	0	0	0	0	
LSU	3	3	17	2	2	0	1	0	0	0	0	0	0	
at Missouri	6	6	41	6	4	2	0	0	0	0	0	0	0	
ALABAMA	1	1	3	0	0	0	1	0	0	0	0	0	0	
<b>TOTALS</b> 30 of 33 (90.9%)	<b>33</b>	30	177	23	10	13	7	1	0	0	1	1	0	

#### **OPPONENTS INSIDE THE ARKANSAS REDZONE** TIMES TIMES TOTAL RUSH PASS FGS FGS |-----FAILED TO SCORE------IN RZ SCORED PTS TDS TDS TDS MADE FGA DOWNS INT FUMB HALF GAME Georgia at Mississippi State 4 0 0 Auburn -5 OLE MISS at Texas A&M TENNESSEE at Florida LSU at Missouri ALABAMA TOTAL 36 of 46 (78.3%)

SCORING DRIVE BREAKDOWN YARDAGE No drive	ARKA TD 3	NSAS Fg	OPPOI TD 4	IENT Fg
Neg. Yards	-	-	-	-
0-9	-	-	2	-
10-19	-	-	-	1
20-29	1	-	1	2
30-39	-	-	-	1
40-49	-	3	3	3
50-59	-	2	4	3
60-69	4	1	7	5
70-79	16	1	15	
80-89	6	-	7	-
90-99	4	-		
TOTALS	34	7	43	15

THREE & OUT DRIVES	ARKANSAS Three-&-outs/drives	OPPONENT Three-&-outs/drives
Georgia	8/16 (50.0%)	1/16 (6.3%)
at Mississippi State	4/13 (30.8%)	3/13 (23.1%)
at Auburn	4/13 (30.8%)	1/11 (9.1%)
Ole Miss	3/14 (21.4%)	2/16 (12.5%)
at Texas A&M	1/11 (9.1%)	2/12 (16.7%)
Tennessee	1/11 (9.1%)	5/12 (41.7%)
at Florida	3/13 (23.1%)	0/12 (0.0%)
LSU	6/13 (46.2%)	3/14 (21.4%)
at Missouri	2/12 (16.7%)	1/13 (7.7%)
Alabama	5/13 (38.5%)	2/12 (16.7%)
TOTALS	37/129 (28.7%)	20/131 (15.3%)

### 20+ YARD BREAKDOWN BY YARDS

DI TARUS		
LONG PLAYS BY YARDS	NO.	TD
100+	0	0
90-99	0	0
80-89	2	2
70-79	0	0
60-69	3	3
50-59	7	1
40-49	4	2
30-39	5	2
20-29	27	1
TOTAL		

### 20+ YARD BREAKDOWN BY TYPE

LONG PLAYS BY YARDS	NO.	TD
Rushing	11	1
Passing	30	7
Punt returns	0	0
Kick returns	3	0
Interceptions	4	3
Fumble returns	0	0
Other	0	0
TOTAL	48	11

#### **20-YARD PLUS BY PLAYER**

PLAYER	NO.	TD	R	P	KR	PR	IR	FR
Treylon Burks	12	4	0	12	0	0	0	0
DeVion Warren	9	1	1	5	3	0	0	0
Mike Woods	7	2	0	7	0	0	0	0
Trelon Smith	6	1	4	2	0	0	0	0
Feleipe Franks	3	0	3	0	0	0	0	0
TJ Hammonds	3	0	2	1	0	0	0	0
Blake Kern	2	0	0	2	0	0	0	0
Jalen Catalon	1	1	0	0	0	0	1	0
Greg Brooks Jr	1	1	0	0	0	0	1	0
Grant Morgan	1	1	0	0	0	0	1	0
Trey Knox	1	0	0	1	0	0	0	0
Joe Foucha	1	0	0	0	0	0	1	0
Jack Lindsey	1	0	1	0	0	0	0	0
TOTAL	48	11	11	30	3	0	4	0

#### SPECIAL TEAMS TACKLES

Player	Total	KO	Punt
Nathan Bax	4	0	4
Nick Turner	4	4	0
L. Bishop	3	0	3
Deon Edwards	2	1	1
Vito Calvaruso	2	2	0
Eric Thomas Jr	2	2	0
Simeon Blair	2	0	2
Hayden Henry	2	0	2
Montaric Brown	2	1	1
Jalen Catalon	2	2	0
Greg Brooks Jr	2	1	1
J. Marshall	2	0	2
DeVion Warren	1	0	1
Jordan Silver	1	0	1
Blayne Toll	1	1	0
Luke Jones	1	0	1
Isaiah Nichols	1	0	1
Joe Foucha	1	1	0
TOTALS	35	15	20

#### LONGEST PLAYS OF THE YEAR

Rushing	83	Trelon Smith vs Florida (11/14/2020)
Rushing Touchdown	83	Trelon Smith vs Florida (11/14/2020)
Passing	82	Mike Woods from Feleipe Franks vs Florida (11/14/2020)
Passing Touchdown	82	Mike Woods from Feleipe Franks vs Florida (11/14/2020)
Punt Return	15	Nathan Parodi vs Alabama (12/12/2020)
Kick Return	32	DeVion Warren vs Florida (11/14/20
Interception Return	69	Greg Brooks Jr vs Mississippi State (10/3/2020)
Fumble Return	7	Myles Slusher vs UGA (9/26/2020)
Punt	62	Reid Bauer vs Ole Miss (10/17/2020)
Field Goal	48	AJ Reed vs Tennessee (11/7/2020)

### **2020 SEASON HIGHS**

#### INDIVIDUAL GAME HIGHS

INDIVIDUA	LG	AME HIGHS
Rushes	26	Trelon Smith at Missouri (Dec 05, 2020)
Yards Rushing	172	Trelon Smith at Missouri (Dec 05, 2020)
TD Rushes	3	Trelon Smith at Missouri (Dec 05, 2020)
Long Rush	83	Trelon Smith at Florida (Nov 14,2020)
Pass attempts	36	Feleipe Franks vs UGA (Sep 26, 2020)
Pass completions	23	Feleipe Franks at Texas A&M (Oct 31, 2020)
Yards Passing	339	Feleipe Franks vs LSU (Nov 21, 2020)
TD Passes	4	Feleipe Franks at Auburn (Oct 10, 2020)
Long Pass	82	Feleipe Franks at Florida (Nov 14,2020)
Receptions	11	Treylon Burks vs Ole Miss (Oct 17, 2020)
Yards Receiving	206	Treylon Burks at Missouri (Dec 05, 2020)
TD Receptions	2	DeVion Warren at Auburn (Oct 10, 2020)
		Treylon Burks at Texas A&M (Oct 31, 2020)
		Mike Woods at Florida (Nov 14,2020)
Long Reception	82	Mike Woods at Florida (Nov 14,2020)
Field Goals	2	AJ Reed vs Ole Miss (Oct 17, 2020)
Long Field Goal	48	AJ Reed vs Tennessee (Nov 07, 2020)
Punts	7	George Caratan at Mississippi State (Oct 03, 2020)
		Reid Bauer vs Ole Miss (Oct 17, 2020)
		Reid Bauer vs LSU (Nov 21, 2020)
Punting Avg	49.6	George Caratan vs UGA (Sep 26, 2020)
Long Punt	62	Reid Bauer vs Ole Miss (Oct 17, 2020)
Punts inside 20	3	George Caratan at Mississippi State (Oct 03, 2020)
Long Punt Return	15	Nathan Parodi vs Alabama (Dec 12,2020)
Long Kickoff Return	32	DeVion Warren at Florida (Nov 14,2020)
Tackles	20	Bumper Pool at Mississippi State (Oct 03, 2020)
Sacks	1.5	Dorian Gerald vs UGA (Sep 26, 2020)
Tackles For Loss	3.0	Grant Morgan vs Ole Miss (Oct 17, 2020)
		Bumper Pool at Texas A&M (Oct 31, 2020)
Interceptions	3	Hudson Clark vs Ole Miss (Oct 17, 2020)

#### **TEAM GAME HIGHS**

Rushes	50	at Missouri (Dec 05, 2020)
Yards Rushing	292	at Missouri (Dec 05, 2020)
Yards Per Rush	6.5	at Florida (Nov 14,2020)
TD Rushes	4	at Missouri (Dec 05, 2020)
Pass attempts	39	vs UGA (Sep 26, 2020)
Pass completions	23	at Texas A&M (Oct 31, 2020)
Yards Passing	339	vs LSU (Nov 21, 2020)
Yards Per Pass	13.2	at Florida (Nov 14,2020)
TD Passes	4	at Auburn (Oct 10, 2020)
Total Plays	84	at Missouri (Dec 05, 2020)

Total Offense	566	at Missouri (Dec 05, 2020)
Yards Per Play	9.0	at Florida (Nov 14,2020)
Points	48	at Missouri (Dec 05, 2020)
Sacks By	3	vs UGA (Sep 26, 2020)
		at Auburn (Oct 10, 2020)
First Downs	34	at Missouri (Dec 05, 2020)
Penalties	11	at Missouri (Dec 05, 2020)
Penalty Yards	95	at Missouri (Dec 05, 2020)
Turnovers	4	vs Alabama (Dec 12,2020)
Interceptions By	6	vs Ole Miss (Oct 17, 2020)
Punts	9	vs UGA (Sep 26, 2020)
Punting Avg	47.4	vs LSU (Nov 21, 2020)
Long Punt	62	vs Ole Miss (Oct 17, 2020)
Punts inside 20	4	at Mississippi State (Oct 03, 2020)
Long Punt Return	15	vs Alabama (Dec 12,2020)

#### **OPPONENT INDIVIDUAL GAME HIGHS**

Rushes	31	Gray,E., vs Tennessee (Nov 07, 2020)
Yards Rushing	185	Larry Rountree, at Missouri (Dec 05, 2020)
TD Rushes	3	Larry Rountree, at Missouri (Dec 05, 2020)
		B. Robinson Jr., vs Alabama (Dec 12,2020)
Long Rush	80	Jase McClellan, vs Alabama (Dec 12,2020)
Pass attempts	59	K.J. Costello, at Mississippi State (Oct 03, 2020)
Pass completions	43	K.J. Costello, at Mississippi State (Oct 03, 2020)
Yards Passing	380	Connor Bazelak, at Missouri (Dec 05, 2020)
TD Passes	6	Trask,K., at Florida (Nov 14,2020)
Long Pass	43	Trask,K., at Florida (Nov 14,2020)
Receptions	11	Elijah Moore, vs Ole Miss (Oct 17, 2020)
Yards Receiving	113	Elijah Moore, vs Ole Miss (Oct 17, 2020)
		Keke Chism, at Missouri (Dec 05, 2020)
TD Receptions	2	J Wydermyer, at Texas A&M (Oct 31, 2020)
		Grimes, T., at Florida (Nov 14,2020)
		Zipperer,K., at Florida (Nov 14,2020)
Long Reception	43	Henderson,X., at Florida (Nov 14,2020)
Field Goals	5	Harrison Mevis, at Missouri (Dec 05, 2020)
Long Field Goal	51	Harrison Mevis, at Missouri (Dec 05, 2020)
Punts	7	Jake Camarda, vs UGA (Sep 26, 2020)
		Z.Von Rosenberg, vs LSU (Nov 21, 2020)
Punting Avg	49.9	Jake Camarda, vs UGA (Sep 26, 2020)
Long Punt	63	Jake Camarda, vs UGA (Sep 26, 2020)
Punts inside 20	5	Jake Camarda, vs UGA (Sep 26, 2020)
		Z.Von Rosenberg, vs LSU (Nov 21, 2020)
Long Punt Return	84	DeVonta Smith vs Alahama (Dec 12 2020)

Long Punt Return 84 DeVonta Smith, vs Alabama (Dec 12,2020)

Long Kickoff Return	48	Kenny McIntosh, vs UGA (Sep 26, 2020)
Tackles	13	Erroll Thompson, at Mississippi State (Oct 03, 2020)
		Zakoby McClain, at Auburn (Oct 10, 2020)
		Ryder Anderson, vs Ole Miss (Oct 17, 2020)
		Devin Nicholson, at Missouri (Dec 05, 2020)
Sacks	2.0	Bennett,K., vs Tennessee (Nov 07, 2020)
		Andre Anthony, vs LSU (Nov 21, 2020)
		W. Anderson Jr., vs Alabama (Dec 12,2020)
		C. Barmore, vs Alabama (Dec 12,2020)
Tackles For Loss	2.5	Diabate,M., at Florida (Nov 14,2020)
Interceptions	2	R. LeCounte, vs UGA (Sep 26, 2020)

#### **OPPONENT TEAM GAME HIGHS**

OTTORER		
Rushes	53	
Yards Rushing	273	at Missouri (Dec 05, 2020)
Yards Per Rush	7.2	at Missouri (Dec 05, 2020)
TD Rushes	6	vs Alabama (Dec 12,2020)
Pass attempts	60	at Mississippi State (Oct 03, 2020)
Pass completions	43	at Mississippi State (Oct 03, 2020)
Yards Passing	385	at Florida (Nov 14,2020)
Yards Per Pass	10.1	at Florida (Nov 14,2020)
TD Passes	7	at Florida (Nov 14,2020)
Total Plays	91	vs Ole Miss (Oct 17, 2020)
		vs LSU (Nov 21, 2020)
Total Offense	653	at Missouri (Dec 05, 2020)
Yards Per Play	7.5	at Missouri (Dec 05, 2020)
Points	63	at Florida (Nov 14,2020)
Sacks By	8	vs Alabama (Dec 12,2020)
First Downs	37	at Missouri (Dec 05, 2020)
Penalties	12	vs UGA (Sep 26, 2020)
Penalty Yards	108	vs UGA (Sep 26, 2020)
Turnovers	7	vs Ole Miss (Oct 17, 2020)
Interceptions By	3	vs UGA (Sep 26, 2020)
Punts	7	vs UGA (Sep 26, 2020)
		vs LSU (Nov 21, 2020)
Punting Avg	49.9	vs UGA (Sep 26, 2020)
Long Punt	63	vs UGA (Sep 26, 2020)
Punts inside 20	5	vs UGA (Sep 26, 2020)
		vs LSU (Nov 21, 2020)
Long Punt Return	84	vs Alabama (Dec 12, 2020)

## 2020 SEC RECAP

					NAL STAI		-					
Eastern Division	SEC	Pct	PF	PA	Overall	РСТ	PF	PA	Home	Away	Neut	Streak
Florida%	8-2	.800	412	263	8-4	.667	478	370	4-1	3-1	1-2	Lost 3
Georgia	7-2	.778	299	179	8-2	.800	323	200	3-0	4-1	1-1	Won 4
Missouri	5-5	.500	267	323	5-5	.500	267	323	4-2	1-3	0-0	Lost 2
Kentucky	4-6	.400	217	264	5-6	.455	240	285	3-2	1-4	1-0	Won 2
Tennessee	3-7	.300	215	301	3-7	.300	215	301	1-4	2-3	0-0	Lost 1
South Carolina	2-8	.200	235	360	2-8	.200	235	360	1-4	1-4	0-0	Lost 6
Vanderbilt	0-9	.000	133	336	0-9	.000	133	336	0-5	0-4	0-0	Lost 9
Western Division	SEC	Pct	PF	PA	Overall	РСТ	PF	PA	Home	Away	Neut	Streak
Alabama^	10-0	1.000	495	168	13-0	1.000	630	252	5-0	5-0	3-0	Won 13
Texas A&M	8-1	.889	285	190	9-1	.900	326	217	4-0	4-1	1-0	Won 8
Auburn	6-4	.600	257	237	6-5	.545	276	272	4-1	2-3	0-1	Lost 1
LSU*	5-5	.500	320	349	5-5	.500	320	349	2-2	3-3	0-0	Won 2
Ole Miss	4-5	.444	366	363	5-5	.500	392	383	2-3	2-2	1-0	Won 1
Mississippi State	3-7	.300	207	283	4-7	.364	235	309	2-3	1-4	1-0	Won 2
Arkansas	3-7	.300	257	349	3-7	.300	257	349	2-3	1-4	0-0	Lost 4

% - SEC Championship Game Eastern Division Representative; ^ - SEC Championship Game Western Division Representative; \* - Not eligible for postseason play; vs. Top 25 - Record vs. teams in Top 25 (AP, USA Today) when game was played; Teams listed in alphabetical order unless tie-breaker applicable

#### COLLEGE FOOTBALL PLAYOFF NATIONAL CHAMPIONSHIP

Alabama, 52, Ohio State 24 Attendance: 14,926 • TV: ESPN Jan. 11 • Hard Rock Stadium • Miami Gardens, Fla. Offensive MVP: DeVonta Smith, Alabama; Defensive MVP: Christian Barmore, Alabama

#### SEC BOWL RESULTS UNION HOME MORTGAGE GASPARILLA BOWL

South Carolina vs. UAB: Canceled Dec. 26 • Raymond James Stadium Tampa, Fla.

GOODYEAR COTTON BOWL Oklahoma 55, Florida 20 Dec. 30 • AT&T Stadium Arlington, Texas

**TRANSPERFECT MUSIC CITY BOWL** Iowa vs. Missouri: Canceled Dec. 30 • Nissan Stadium Nashville, Tenn.

#### LOCKHEED MARTIN ARMED FORCES BOWL Mississippi State 28, Tulsa 26 Dec. 31 • Amon G. Carter Stadium

Fort Worth, Texas
MERCARI TEXAS BOWL

Arkansas vs. TCU: Canceled Dec. 31 • NRG Stadium Houston, Texas

**CHICK-FIL-A PEACH BOWL** Georgia 24, Cincinnati 21 Jan. 1 • Mercedes-Benz Stadium Atlanta, Ga.

#### VRBO CITRUS BOWL

Northwestern 35, Auburn 19 Jan. 1 • Camping World Stadium Orlando, Fla.

#### OUTBACK BOWL

Minnesota 31, Auburn 24 Jan. 1 • Raymond James Stadium Tampa, Fla.

#### **ROSE BOWL GAME**

Alabama 31. Notre Dame 14 Jan. 1 • AT&T Stadium Arlington, Texas

#### TAXSLAYER GATOR BOWL

Kentucky 23, NC State 21 Jan. 2 • TIAA Bank Field Jacksonville, Fla.

#### OUTBACK BOWL

Ole Miss 26, Indiana 20 Jan. 2 • Raymond James Stadium Tampa, Fla.

#### CAPITAL ONE ORANGE BOWL

Texas A&M 41, North Carolina 27 Jan. 2 • Hard Rock Stadium Miami Gardens, Fla.

ATEGORY	VALUE	SEC	NCAA
rd Down Conversion Pct (127 ranked)	0.338	12	105
rd Down Conversion Pct Defense (127 ranked)	0.468	11	110
th Down Conversion Pct (127 ranked)	0.636	5	34
th Down Conversion Pct Defense (127 ranked)	0.583	8	79
llocked Kicks (34 ranked)			
llocked Kicks Allowed (127 ranked)	4	14	120
llocked Punts (13 ranked)			
Rocked Punts Allowed (127 ranked)	2	14	116
Completion Percentage (127 ranked)	0.644	6	28
Jefensive TDs (40 ranked)	3	4	7
ewest Penalties (127 ranked)	64	10	91
ewest Penalties Per Game (127 ranked)	6.4	13	81
ewest Penalty Yards (127 ranked)	457	3	68
ewest Penalty Yards Per Game (127 ranked)	45.7	4	35
irst Downs Defense (127 ranked)	255	11	115
irst Downs Offense (127 ranked)	207	10	48
umbles Lost (127 ranked)	7	9	88
umbles Recovered (120 ranked)	5	8	66
lickoff Return Defense (127 ranked)	24.64	10	111
lickoff Returns (127 ranked)	17.44	11	108
let Punting (127 ranked)	36.24	12	100
Passes Had Intercepted (127 ranked)	6	4	46
asses Intercepted (125 ranked)	13	2	13
Passing Offense (127 ranked)	240.2	8	52
Passing Yards Allowed (127 ranked)	259.6	9	102
Passing Yards per Completion (127 ranked)	13.13	5	44
unt Return Defense (127 ranked)	11.43	11	101
unt Returns (127 ranked)	4.5	12	98
led Zone Defense (127 ranked)	0.783	4	36
ted Zone Offense (127 ranked)	0.909	3	15
Rushing Defense (127 ranked)	192.1	12	92
tushing Offense (127 ranked)	151.3	8	78
iacks Allowed (127 ranked)	3.4	14	115
icoring Defense (127 ranked)	34.9	10	98
icoring Offense (127 ranked)	25.7	8	86
ackles for Loss Allowed (127 ranked)	6.5	11	78
eam Passing Efficiency (127 ranked)	154.5	4	23
eam Passing Efficiency Defense (127 ranked)	131.97	2	52
eam Sacks (127 ranked)	1.4	12	109
eam Tackles for Loss (127 ranked)	5	9	95
ime of Possession (127 ranked)	25:17	14	125
iotal Defense (127 ranked)	451.7	11	125
otal Offense (127 ranked)	391.5	8	66
urnover Margin (127 ranked)	0.5	5	30
unover margin (127 ranked) Turnovers Gained (127 ranked)	0.5 18	э 4	25
	13	4	20 65
urnovers Lost (127 ranked) Vinning Percentage (119 ranked)	0.3	э 11	60 98

# 2020 SEC RECAP

#### COACHES' SEC AWARDS

OFFENSIVE PLAYER OF THE YEAR DeVonta Smith, Alabama DEFENSIVE PLAYER OF THE YEAR Patrick Surtain II, Alabama SPECIAL TEAMS PLAYER OF THE YEAR Jake Camarda, Georgia FRESHMAN OF THE YEAR Connor Bazelak, Missouri\* Tank Bigsby, Auburn\* SCHOLAR-ATHLETE OF THE YEAR Mac Jones, Alabama

JACOBS BLOCKING TROPHY Landon Dickerson, Alabama\* Alex Leatherwood, Alabama\* COACH OF THE YEAR Nick Saban, Alabama

#### COACHES' ALL-SEC TEAMS FIRST TEAM OFFENSE

- TE Kyle Pitts, Florida
- OL Alex Leatherwood, Alabama Landon Young, Kentucky Ben Cleveland, Georgia Trey Smith, Tennessee\* Deonte Brown, Alabama\*
- C Landon Dickerson, Alabama
- WR DeVonta Smith, Alabama Elijah Moore, Ole Miss
- QB Mac Jones, Alabama
- RB Najee Harris, Alabama Isaiah Spiller, Texas A&M
- AP Kadarius Toney, Florida

#### FIRST TEAM DEFENSE

- DL Christian Barmore, Alabama Kingsley Enagbare, South Carolina Trajan Jeffcoat, Missouri Bobby Brown III, Texas A&M
- LB Nick Bolton, Missouri Dylan Moses, Alabama Grant Morgan, Arkansas
- DB Patrick Surtain II, Alabama Kaiir Elam, Florida Richard LeCounte, Georgia Derek Stingley, LSU

#### FIRST TEAM SPECIAL TEAMS

- PK Cade York, LSU
- P Jake Camarda, Georgia
- RS Kadarius Toney, Florida

#### SECOND TEAM OFFENSE

- TE Jalen Wydermyer, Texas A&M OL Darian Kinnard, Kentucky
- Kenyon Green, Texas A&M Dan Moore Jr., Texas A&M Carson Green, Texas A&M
- C Drake Jackson, Kentucky
- WR Kadarius Toney, Florida

- Treylon Burks, Arkansas
- QB Kyle Trask, Florida
- RB Kevin Harris, South Carolina Larry Rountree, Missouri AP Jerrion Ealy, Ole Miss

#### SECOND TEAM DEFENSE

- DL Big Kat Bryant, Auburn Jordan Davis, Georgia Dayo Odeyingbo, Vanderbilt Ali Gaye, LSU
- LB Azeez Ojulari, Georgia Bumper Pool, Arkansas Christopher Allen, Alabama
- DB Eric Stokes, Georgia Malachi Moore, Alabama Jalen Catalon, Arkansas Jaycee Horn, South Carolina

#### SECOND TEAM SPECIAL TEAMS

- PK Anders Carlson, Auburn
- P Zach Von Rosenberg, LSU
- RS Jaylen Waddle, Alabama \* - *Ties*

AP SEC AWARDS OFFENSIVE PLAYER OF THE YEAR DeVonta Smith, Alabama DEFENSIVE PLAYER OF THE YEAR Patrick Surtain II, Alabama NEWCOMER OF THE YEAR Tank Bigsby, Auburn COACH OF THE YEAR Nick Saban, Alabama

#### AP ALL-SEC TEAMS FIRST TEAM OFFENSE

#### QB Mac Jones, Alabama

- RB u-Najee Harris, Alabama Kevin Harris, South Carolina
- T u-Alex Leatherwood, Alabama Darian Kinnard, Kentucky
- C Landon Dickerson, Alabama G Trey Smith, Tennessee
- Ben Cleveland, Georgia TE u-Kyle Pitts, Florida
- WR u-DeVonta Smith, Alabama
- Elijah Moore, Ole Miss
- AP Kadarius Toney, Florida K Anders Carlsen, Auburn

#### **FIRST TEAM DEFENSE**

- DE Dayo Odeyingbo, Vanderbilt Trajan Jeffcoat, Missouri
- DT Christian Barmore, Alabama Bobby Brown III, Texas A&M
- LB Nick Bolton, Missouri Grant Morgan, Arkansas Monty Rice, Georgia
- CB Patrick Surtain II, Alabama



#### **GRANT MORGAN** earned first-team defense All-SEC honors last season.

Erik Stokes, Georgia

- S Richard LeCounte, Georgia
- Jalen Catalon, Arkansas
- P Jake Camarda, Georgia

#### SECOND TEAM OFFENSE

- QB Kyle Trask, Florida
- RB Isaiah Spiller, Texas A&M
- RB Tank Bigsby, Auburn
- T Landon Young, Kentucky
- T Carson Green, Texas A&M
- G Kenyon Green, Texas A&M
- G Deonte Brown, Alabama
- C Drake Jackson, Kentucky
- TE Jalen Wydermyer, Texas A&M
- WR Treylon Burks, Arkansas
- WR Kadarius Toney, Florida
- AP Jerrion Ealy, Ole Miss

#### SECOND TEAM DEFENSE

- DE Ali Gaye, LSU
- Brenton Cox Jr., Florida DT Kingsley Enagbare, South Carolina
- Jonathan Marshall, Arkansas LB Azeez Ojulari, Georgia
- Willie Anderson Jr., Alabama Henry To'o To'o, Tennessee
- CB Kaiir Elam, Florida Eli Ricks, LSU
- S Smoke Munday, Auburn
- Malachi Moore, Alabama P Max Duffy, Kentucky
- u Unanimous

### **1964 NATIONAL CHAMPIONS**

Without question, the proudest moment in the history of Arkansas Razorback football is the 1964 national championship. Head coach Frank Broyles led his 1964 team to an undefeated 10-0 regular season record and a 10-7 Cotton Bowl victory over Nebraska.

The 1964 national championship was historic not so much for who won but for when the title was awarded.

In 1964, seven different entities named a mythical national champion. The two most notable polls to fans at the time – The Associated Press and the United Press International – did not wait until after the bowl games to award their champion. Because of that, Alabama was named the national champ by the AP, UPI and Litkenhous groups. However, the Crimson Tide went on to lose 21-17 to Texas in the Orange Bowl and finish 10-1 on the year.

Arkansas remained the only undefeated team in the country at 11-0 with its victory over Nebraska. Two groups who waited until after the bowl games to name their champion – The Football Writers Association of America and the Helms Athletic Foundation – named Broyles' Razorbacks as national champs. Notre Dame and Michigan also were honored by lesser known polls. Both the AP (1965) and UPI (1974) eventually changed their procedure, choosing to wait until after the bowls to announce their final polls.



**FIRST ROW (L-R):** 1. Gary Robinson; 2. Ronnie Mac Smith; 3. Tom McKnelly; 4. Fred Marshall; 5. Jerry Welch; 6. Jim Finch; 7. Dick Hatfield; 8. Ken Hatfield; 9. Jim Lindsey; 10. Johnny Majors. **SECOND ROW:** 11. Bill Ferrell; 12. Randy Stewart; 13. Jerry Jones; 14. Mike Jordan; 15. Tommy Sain; 16. Bobby Roper; 17. Jim Williams; 18. Larry Watkins; 19. Loyd Phillips; 20. Bobby Burnett; 21. Lee Johnson; 22. Melvin Gibbs; 23. Glen Ray Hines; 24. Mike Bender; 25. Jim Mackenzie. **THIRD ROW:** 26. Lon Ferrell; 27. Merv Johnson; 28. Eddie Woodlee; 29. Martine Bercher; 30. Dick Cunningham; 31. Harry Jones; 32. Jimmy Johnson. **FOURTH ROW:** 33. Bobby Nix; 34. Richard Trail; 35. Tommy Burnett; 36. Guy Jones; 37. Joe Black; 38. Bill Gray; 39. Claud Smithey; 40. Jackie Brausuell; 41. Stu Berryhill; 42. Bobby Crockett; 43. Charles Daniel.

#### **1964 GAME-BY-GAME**

#### ARKANSAS 14, OKLAHOMA STATE 10 SEPT. 19, 1964 • LITTLE ROCK, ARK.

- The Hogs earned 235 yards rushing including touchdown runs by Jim Lindsey and Bobby Burnett.
- Arkansas staged a 64-yard game-winning drive in the third quarter to secure the victory.

#### ARKANSAS 31, TULSA 22

#### SEPT. 26, 1964 • FAYETTEVILLE, ARK.

- Arkansas scored 31 straight points after trailing 14-0 midway through the first quarter.
- Arkansas All-American linebacker Ronnie Caveness returned an interception for a touchdown and recovered a fumble in the win.

#### ARKANSAS 29, TCU 6

#### OCT. 3, 1964 • FORT WORTH, TEXAS

- The Razorbacks intercepted TCU six times in the victory including two thefts by defensive halfback Bill Gray.
- Arkansas quarterback Fred Marshall threw for 157 yards and scored a rushing touchdown.

#### ARKANSAS 17, BAYLOR 6 OCT. 10, 1964 • LITTLE ROCK, ARK.

• Arkansas racked up 342 yards of total offense.

• The Hogs collected six Baylor turnovers including three interceptions and three fumble recoveries.

#### ARKANSAS 14, TEXAS 13 OCT. 17, 1964 • AUSTIN, TEXAS

- Ken Hatfield's 81-yard punt return for a touchdown set the tone for the Arkansas victory.
- Arkansas linebacker Ronnie Caveness tallied 25 tackles against the Longhorns.

#### ARKANSAS 17, WICHITA STATE 0 OCT. 24, 1964 • LITTLE ROCK, ARK.

- Arkansas blanked the Shockers in the first of its schoolrecord-tying five straight shutouts.
- Quarterback Fred Marshall ran for a score and passed to Jim Lindsey for another in the win.

#### ARKANSAS 17, TEXAS A&M 0 OCT. 31, 1964 • COLLEGE STATION, TEXAS

- The Arkansas defense limited Texas A&M to seven yards rushing in the final 30 minutes of the game.
- Arkansas offensive halfback Jack Brasuell scored twice on the ground in the win over the Aggies.

#### ARKANSAS 21, RICE 0 NOV. 7, 1964 • FAYETTEVILLE, ARK.

- Rice snapped the ball in Arkansas territory on only one play the entire game.
- Harry Jones returned an Owls' errant pass for a 35-yard touchdown.

#### ARKANSAS 44, SMU 0 NOV. 14, 1964 • FAYETTEVILLE, ARK.

- Arkansas racked up 340 yards in total offense.
- Ken Hatfield essentially cemented his national punt return crown by returning a punt 78 yards for a touchdown against the Ponies.

#### ARKANSAS 17, TEXAS TECH O NOV. 21, 1964 • LUBBOCK, TEXAS

- The Razorbacks tied a school record with their fifth straight shutout.
- Bobby Roper blocked two Texas Tech field goal attempts and recovered a fumble in the regular-season finale against the Red Raiders.

#### **ARKANSAS 10, NEBRASKA 7**

#### JAN. 1, 1965 • COTTON BOWL • DALLAS, TEXAS

- The Hogs' victory coupled with a loss by Alabama in the Orange Bowl established Arkansas as the only undefeated team in the nation. Both The Football Writers Association of America and the Helms Athletic Foundation voted Arkansas the 1964 national champion.
- Arkansas trailed 7-3 before mounting an 80-yard scoring drive in the fourth quarter to secure the win and the national crown.



DARREN McFADDEN

Little Rock, Ark. Running Back

2007 WALTER CAMP PLAYER OF THE YEAR 2007 DOAK WALKER AWARD 2007 SPORTING NEWS PLAYER OF THE YEAR 2007 UNANIMOUS FIRST TEAM ALL-AMERICAN 2006 DOAK WALKER AWARD 2006 CONSENSUS FIRST TEAM ALL-AMERICAN



#### McFADDEN'S HONORS

#### 2007

- Walter Camp Player of the Year
- Doak Walker Award
- Heisman Trophy Runner-Up
- Unanimous First Team All-American (AFCA, AP, CBSSports.com, College Football News, FWAA, Phil Steele, Pro Football Weekly, Rivals.com, Sporting News, Walter Camp)
- Sporting News Player of the Year
- Maxwell Award Finalist
- SEC Coaches Offensive Player of the Year
- First Team All-SEC (AP, Coaches)

#### 2006

- Doak Walker Award
- Heisman Trophy Runner-Up
- Consensus First Team All-American (AFCA, AP, CBSSports.com, FWAA, Rivals. com, Sports Illustrated, Pro Football Weekly, Scout.com, Walter Camp)
- Walter Camp Player of the Year Finalist
- Associated Press SEC Offensive Player of the Year
- SEC Coaches Offensive Player of the Year
- First Team All-SEC (AP, Coaches)
- SEC Co-Offensive Player of the Week (Nov. 24 vs. LSU)

#### 2005

- First Team Freshman All-American (FWAA, College Football News, ESPN.com, Rivals.com, Scout.com, Sporting News)
- SEC Freshman of the Year (AP, Coaches, College Football News)
- First Team All-SEC (AP, Coaches)
- ESPN.com SEC Newcomer of the Year
- College Football News All-SEC Team
- ESPN.com All-SEC Team
- Scout.com All-SEC Team
- SEC All-Freshman Team (Coaches, Sporting News)

#### McFADDEN IN THE ARKANSAS RECORD BOOK

CATEGORY	STAT	RANK
Rushing Attempts	785	1
Rushing Yards	4,590	3
Rushing Touchdowns	41	2
100-Yard Rushing Games	22	1









### SI'S TOP 10 USC LSU FLORID/ WEST VIRGINIA MICHIGAN VIRGINIA TECH TEXAS OKLAHOMA WISCONSIN

## THE YEAR OF THE RUNNING BACK KANSA

The No.1 Back in the Land


AN'T-MISS GAMES P.79 BOWL PICKS P. 129 KINGS 1-119 HEISMAN RACI

# COLLEGE FOOTBALL IS BACK! 36 PACKED PREVIEW PAGES... AND ONLY 3 ON USC PLUS: NASCAR'S NEW JUNIOR - TOTALLY CRUSHIN ON THE INNERS -THE FANTASY CHEAT SHEET YOU CAN'T LIVE WITHOUT (BUT YOU CAN TEAR OUT)



### McFADDEN'S QUICK HITS

- Ranks second on the SEC career rushing list with 4,590 yards.
- Only the second two-time winner of the Doak Walker Award (Ricky Williams, Texas, 1997-98).
- One of only three players in conference history to rush for 1,000 yards in his freshman, sophomore and junior seasons along with former Razorback Alex Collins and Georgia great Herschel Walker.
- Averaged 120.8 yards rushing per game during his career, which ranks third all-time in the SEC.
- Ranks second in the SEC in career all-purpose yards with 5,881 and third in career yards per game • average with 154.8.
- Ranks fourth in the SEC in single-season all-purpose yardage with 2,310 in 2007.
- Owns the two highest rushing totals in school history with 1,830 yards in 2007 and 1,647 yards in 2006.
- Rushed for 100 yards or more a school-record 22 times in 38 career games, including 10 of 13 games • in 2007.
- Averaged 129.8 yards per game in his career against ranked opponents (2,337 in 18 games). ٠
- Boasted a rushing average of 120.8 per game in his Razorback career, including a 130.9 yard average in • SEC games.



#### McFADDEN'S CAREER STATISTICS

			RUSHING			RECEIVING				PASSING				KICKOFF F	RETURNS	
	G/GS	ATT	YARDS	TD	REC	YARDS	TD	СОМР	ATT	YARDS	TD	INT	NO.	YARDS	TD	LONG
2005	11/8	176	1,1113	11	14	52	0	1	2	13	0	0	12	348	0	81
2006	14/14	284	1,647	14	11	149	1	7	9	69	3	1	10	262	1	92
2007	13/12	325	1,830	16	21	164	1	6	11	123	4	0	16	316	0	33
TOTAL	38/34	785	4,590	41	46	365	2	14	22	205	7	1	38	926	1	92

45



D.J. WILLIAMS

Little Rock, Ark. Tight End

#### 2010 JOHN MACKEY AWARD 2010 DISNEY SPIRIT AWARD

### WILLIAMS' HONORS 2010

#### 2010

- John Mackey Award
- Disney Spirit Award
- Second Team All-American (Scout.com, Sports Illustrated)
- Third Team All-American (AP)
- First Team All-SEC (AP, Coaches)

#### 2008

• First Team All-SEC (AP)

#### 2007


• SEC All-Freshman Team

#### WILLIAMS' CAREER STATISTICS

		RECEIVING				
	G/GS	REC.	YDS.	AVG.	TD	LG
2007	13/2	5	94	18.8	0	28
2008	12/8	61	723	11.9	3	76
2009	13/9	32	411	12.8	3	69
2010	13/13	54	627	11.6	4	46
Total	51/32	152	1,855	12.2	10	76

### WILLIAMS' QUICK HITS

- Named the first Mackey Award winner in Arkansas history after becoming the school's first semifinalist in 2008.
- Finished the 2010 season with a team-leading 54 receptions for 627 yards and a career-high four touchdowns.
- Named to the All-SEC first team in 2010 after helping the Razorbacks be the only team in the country with a 3,000-yard passer, a 1,000-yard rusher and five 600-yard receivers.
- Finished his career with 152 receptions, at the time the second-highest total in school history and the most by a non-wide receiver, 1,855 receiving yards, which ranked eighth on the school's all-time list, and 10 touchdowns.
- Totaled three 100-yard receiving games in 2008, which is the most by a non-wide receiver in a season in school history.
- Tied with fellow tight end Hunter Henry for the most 100-yard receiving games by a non-wide receiver for a career in school history with four.





#### **2021 RAZORBACK FOOTBALL**

8



#### HUNTER HENRY

#### Little Rock, Ark. Tight End

#### 2015 JOHN MACKEY AWARD 2015 CONSENSUS FIRST TEAM ALL-AMERICAN

#### **HENRY'S HONORS**

#### 2015

- John Mackey Award
- Consensus First Team All-American (AFCA, AP, Athlon, ESPN. com, Phil Steele, Sporting News, USA Today, Walter Camp)
- Second Team All-American (Sports Illustrated)
- First Team All-SEC (AP, Coaches, Athlon, Phil Steele, ESPN.com, USA Today)

#### 2014

- Second Team All-SEC (Coaches)
- All-SEC Honorable Mention (AP)
- CFPA Tight End of the Week Honorable Mention (Nov. 1)

#### 2013

- Freshman All-American (FWAA, Sporting News, Athlon, Phil Steele, College Football News)
- Second Team All-SEC (AP, Athlon, Phil Steele)
- SEC All-Freshman Team

#### HENRY'S CAREER STATISTICS

		RECEIVING				
	G/GS	REC.	YDS.	AVG.	TD	LG
2013	12/7	28	409	14.6	4	52
2014	13/10	37	513	13.9	2	38
2015	13/13	51	739	14.5	3	51
Total	38/30	116	1,661	14.3	9	52

### **HENRY'S QUICK HITS**

- Became the second Razorback to win the John Mackey Award awarded annually to the most outstanding tight end in college football – joining D.J. Williams (2010) and making Arkansas the only school to produce multiple winners.
- Totaled four 100-yard receiving games, equaling Williams' program record by a tight end.
- 93 of his 116 career receptions resulted in a first down or touchdown, for a conversion rate of 80 percent.
- His receptions on third down passing plays resulted in a first down or touchdown 97.4 percent of the time (36 first downs, two touchdowns).
- Led all FBS tight ends with 739 yards receiving on 51 receptions in 2015.
- Did not drop a single pass during the 2015 season.
- Topped SEC tight ends in first down catches each of his three seasons.







ADAMS

Wide Receiver

JOE

## 2011 JOHNNY "THE JET" RODGERS AWARD

### ADAMS' HONORS

#### 2011

• Johnny "The Jet" Rodgers Award

2011 CONSENSUS ALL-AMERICAN


- First Team All-American (Pro Football Weekly, FWAA, Sporting News)
- Second Team All-American (AP, Sports Illustrated, Walter Camp, Phil Steele)
   First Team All-SEC (AP, Coaches)
- SEC Special Teams Player of the Year
- Paul Hornung Award Finalist
- Best Play ESPY Award Winner for his 60-yard punt return touchdown vs. Tennessee
- SEC Special Teams Player of the Week (Sept. 3)

#### 2009

Second Team All-SEC (AP)

#### ADAMS' QUICK HITS

- Recorded four punt return touchdowns and averaged 16.89 yards per return in 2011.
- His touchdown total tied the single-season SEC record, and his average led the conference, ranked second in the NCAA and was the fourth-highest average in school history.
- Tied an SEC record with two punt return touchdowns in a game, a feat he accomplished in the season opener vs. Missouri State while breaking the Arkansas single-game punt return yardage record with 174.
- Concluded his career with five punt return touchdowns, tied for third in SEC history, and an average of 15.83 yards per punt return that ranks second all-time at Arkansas.
- Ranks third on Arkansas' all-time career receptions list with 164.
- Fifth in school history with 2,410 career receiving yards, seven career 100-yard receiving games and 17 career receiving touchdowns.





#### ADAMS' CAREER STATISTICS

ABAMO	ADAMS CAREER CHATCHES												
			RECEIVING				PUNT RETURNS			KICKOFF RETURNS			
	G/GS	REC	YARDS	TD	LG	NO.	YARDS	AVG.	TD	NO.	YARDS	AVG.	TD
2008	12/7	31	377	1	33	0	0	0.0	0	1	20	20.0	0
2009	10/7	29	568	7	78	1	0	0.0	0	2	41	20.5	0
2010	12/4	50	813	6	85	16	249	15.6	1	4	63	15.8	0
2011	13/11	54	652	3	67	19	321	16.9	4	0	0	0	0
TOTAL	47/29	164	2,410	17	85	36	570	15.8	5	7	124	17.7	0

63



#### JONATHAN LUIGS

Little Rock, Ark. Center

#### 2007 RIMINGTON TROPHY 2007 CONSENSUS FIRST TEAM ALL-AMERICAN

#### LUIGS' HONORS 2007


- Dimin
- Rimington Trophy Jacobs Blocking Trophy
- Consensus First Team All-American (FWAA, CBSSports.com, College Football News, Phil Steele, Rivals.com, Sporting News, Walter Camp)
- Second Team All-American (AP)
- First Team All-SEC (AP, Coaches)


#### 2006

- Rimington Trophy Finalist
- Third Team All-American (AP)
- First Team All-SEC (AP, Coaches)

#### 2005

SEC All-Freshman Team







#### LUIGS' QUICK HITS

- Helped Arkansas lead the SEC and rank fourth in the nation in rushing (286.5), rank 17th in total offense (450.0) and 13th in scoring (37.3) in 2007.
- Helped clear the way for Darren McFadden, the Heisman Trophy runner-up and Doak Walker Award winner, to rush for 1,830 yards and 16 touchdowns and for All-American Felix Jones, who ran for 1,162 yards and 11 scores in 2007.
- In 2007, Arkansas set school records with 3,750 rushing yards on the season and ranked fourth in the nation, with 5,850 yards of total offense, and in scoring with 485 total points and 37.3 points per game.
- Led the offensive line with a 90.4 percent grade average including team-leading averages in run (86.1 percent) and pass (96.9 percent) blocking in 2007.
- Helped Arkansas lead the SEC and rank fourth in the nation in rushing.



#### LOYD PHILLIPS

Longview, Texas Tackle

#### 1966 OUTLAND TROPHY 1966 CONSENSUS FIRST TEAM ALL-AMERICAN 1965 CONSENSUS FIRST TEAM ALL-AMERICAN



#### PHILLIPS' HONORS

- 1966
- Outland Trophy
- Consensus First Team All-American (AFCA, AP, FWAA, Sporting News, Walter Camp)
- First Team All-SWC

#### 1965

- Consensus First Team All-American (AFCA, AP, Walter Camp)
- First Team All-SWC

#### 1964

• First Team All-SWC

#### PHILLIPS' QUICK HITS

- Finished his career with 304 tackles, including a 22-tackle performance against Tulsa.
- Made 100 stops in 1965 and 97 in 1966.





### BILL "BUD" BROOKS

# 64

Wynne, Ark. Guard/Defensive Tackle

1954 OUTLAND TROPHY 1954 CONSENSUS FIRST TEAM ALL-AMERICAN

#### BROOKS' HONORS 1954

- Outland Trophy
- Consensus First Team All-American (AFCA, AP, FWAA, Walter Camp)
- First Team All-SWC

#### **BROOKS' QUICK HITS**

- Helped the Hogs win the SWC championship with an 8-3 record and earn a trip to the 1955 Cotton Bowl against Georgia Tech.
- MVP of the south team in the Senior Bowl.

# **ALL-AMERICANS**

FIRST TEAM		Bobby Crockett, End	FWAA	1981		2003	
1929		Loyd Phillips, DT	AFCA, AP, WC	Bruce Lahay, K/P	FWAA	Shawn Andrews, OT	AFCA, AP, CFN,
Wear Schoonover, End	GR, NYS			Billy Ray Smith Jr., D	E AFCA, AP,	CNNSI, ESPN.c	om, FWAA, SN, WC
		1966			FWAA, SN, WC		
1936		Martine Bercher, S	AFCA, UPI			2005	
Jack Robbins, QB	AABF	Loyd Phillips, DT AF	CA, AP, FWAA, SN, WC	1982		Felix Jones, KR/RB	CFN
				Steve Korte, OG	AFCA, AP, FWAA, SN		
1937		1968		Billy Ray Smith Jr., D		2006	
Jim Benton, End	NANA	Jim Barnes, OG	AP	, , , , , , , ,	FWAA, SN, WC	Darren McFadden, RB	AFCA, AP, CBS,
							PFW, SI, Scout, WC
1948		1969		1983			1 11, 01, 00000, 110
	AFCA, AP	Rodney Brand, C	AP, FWAA, WC	Ron Faurot, DE	UPI	2007	
		Cliff Powell, LB	AFCA	Non radiot, DE	UT	Jonathan Luigs, C	CBS, CFN, FWAA,
1954		Chuck Dicus, End	AFCA	1986			PS, Rivals, SN, WC
Bud Brooks, OG/DT AFCA, AP,		CHUCK DICUS, LIIU	ALCA	Greg Horne, P	AFCA	Felix Jones, KR/RB P	
DUU DIOOKS, OG/DI AFCA, AF,	rwaa, wu	1970		oreg norme, r	AFCA	Darren McFadden, RB	
1050			<b>E14/A A</b>	1987			PS, Rivals, SN, WC
1959	4.0	Bruce James, DE	FWAA		4504	CFIN, FWAA, PFW,	PS, RIVAIS, SIN, WC
Jim Mooty, Back	AP	Dick Bumpas, DT	AP	Tony Cherico, NG	AFCA	2011	
		Chuck Dicus, End	AFCA, AP, WC			2011	
1960		Bill McClard, K	AFCA	1988		Joe Adams, PR/AP	PFW, FWAA, SN
Wayne Harris , LB	FWAA			Wayne Martin, DT	AP, FWAA, SN		
		1971		Kendall Trainor, K	AFCA, AP, SN, WC	2013	
1961		Bill McClard, K	FWAA, SN			Travis Swanson, C	USA Today
Lance Alworth, Back	FWAA	1976		1989			
		Steve Little, K/P	AFCA	Jim Mabry, OT	AFCA, AP, WC	2015	
1962						Hunter Henry, TE	AFCA, AP, Athlon,
Billy Moore, QB	FWAA	1977		1998		ESPN.com, PS, S	SN, USA Today, WC
		Leotis Harris, OG	AFCA, AP, WC	Brandon Burlsworth	, OG FN	Sebastian Tretola, OG	i SI
1963		Steve Little, K/P	AFCA, FWAA, SN				
Ronnie Caveness, LB	FN			2001		2016	
		1978		Jermaine Petty, LB	AAFF, AFCA	Frank Ragnow, OL	PFF
1964		Dan Hampton, DT	AFCA			, , , , , , , , , , , , , , , , , , ,	
Ronnie Caveness, LB AFCA, A	AP. FWAA.	Jimmy Walker, DT	FWAA	2002		2017	
	NEA, SN			Ken Hamlin, FS	CFN	Frank Ragnow, OL	CBS, PFF
	,	1979		Shawn Andrews, OT	AFCA, CFN,		
1965		Greg Kolenda, OT	AFCA AP FWAA WC		CNNSI, ESPN.com,		
Glen Ray Hines, OT AFCA, AP,	FWΔΔ WC				FWAA, SN		
oren nay miles, or Al CA, Al,	1 1177, 110	•			1 1177, 31	1	



A first-team All-American and the nation's top-graded center by Pro Football Focus in 2016 and 2017, FRANK RAGNOW was a three-year starter for the Razorbacks and team captain as a senior. He played in 42 games with 33 consecutive starts, participating in 2,603 snaps and never allowed a sack.



A finalist for the Outland Trophy and Lombardi Award as a junior in 2003, SHAWN ANDREWS was also named the SEC's Offensive Player of the Year by College Football News and won the Jacobs Blocking Trophy as the SEC's best blocker for the second straight season.



2nd (Scout, SI),

3rd (AP)

3rd (AP, PS)

2nd (SI)

4th (PS)

2nd (AFCA)

2nd (FWAA, PS),

SN)

#### **OTHER ALL-AMERICANS**

1929 Wear Schoonover, End 2nd (UPI), 3rd (AP, INS)

1937 Jim Benton, End 2nd (ChP), 3rd (AP, CP)

1959 3rd (NEA) Jim Mooty, Back

1979

2nd (UPI) Ish Ordonez, K

1998

Brandon Burlsworth, OG 2nd (AP)

#### 1999

Kenoy Kennedy, FS Anthony Lucas, SE

#### 2006

Jonathan Luigs,	С	3rd (AP)
Stephen Parker,	OG	2nd (SN)
Tony Ugoh, OT	2nd (Rivals),	3rd (AP)

			3rd (AP)
2007			
Felix Jones, KR/RB	2rd (AP)	2020	
Jonathan Luigs, C	2nd (AP)	Grant Morgan	2nd (WC, AFCA)
Robert Felton, OG	2nd (AP, PS, Rivals)		3rd (PS)
		Jalen Catalon, DB	3rd (PS)

3rd (AP)

3rd (AP)

2010

2011

2012

2013

2015

2016

2017

D.J. Williams, TE

Cobi Hamilton, WR

Hunter Henry, TE

Frank Ragnow, OL

Frank Ragnow, OL

Dan Skipper, OL

Joe Adams, PR/AP 2nd (AP, PS, SI, WC)

Travis Swanson, C 2nd (CSM), 4th (PS)

Alex Collins, RB 3rd (Athlon), 4th (PS)

Sebastian Tretola, OG 2nd (AP, Athlon,

### **CONSENSUS ALL-AMERICANS**

1948	1977	2002
Clyde Scott, Back	Leotis Harris, OG	Shawn Andrews, OT
	Steve Little, K/P	
1954		2003
Bud Brooks, OG/DT	1979	Shawn Andrews, OT
	Greg Kolenda, OT	
1965		2006
Glen Ray Hines, OT	1981	Darren McFadden, RB
Loyd Phillips, DT	Billy Ray Smith Jr., DE	
		2007
1966	1982	Jonathan Luigs, C
Loyd Phillips, DT	Steve Korte, OG	Felix Jones, KR/RB
	Billy Ray Smith Jr., OG	Darren McFadden, RE
1968		
Jim Barnes, OG	1988	2011
	Wayne Martin, DT	Joe Adams, PR/AP
1969	Kendall Trainor, K	
Rodney Brand, C		2015
	1989	Hunter Henry, TE
1970	Jim Mabry, OT	
Dick Bumpas, DT		<b>BOLD</b> indicates
		unanimous selection



In addition to winning the 2015 John Mackey Award, HUNTER HENRY earned first-team All-America nods from four of the five outlets used to determine which players receive consensus status - AFCA, Associated Press, The Sporting News and the Walter Camp Football Foundation.

### AWARDS ORGANIZATIONS LEGEND

A A R F	
	American FB Coaches Association
	Associated Press
	CBSSports.com
	CNN Sports Illustrated
CP	
	Football News
FWAA	Football Writers Association of America
GR	Grantland Rice
NS	International News Service
NANA	North American Newspaper Alliance
	Newspaper Enterprise Association
NYS	New York Sun
	Pro Football Focus
PFW	Pro Football Weekly
	Phil Steele College Football
\$I	Sports Illustrated
SN	Sporting News
JPI	United Press International
WC	Walter Camp Foundation

### **ALL-SEC SELECTIONS**

#### **FIRST TEAM**

1992 Kirk Botkin, TE Pete Raether, P

#### 1993

Henry Ford, DE AP, Coaches Orlando Watters, CB

Coaches

Coaches

AP, Coaches

AP, Coaches

Coaches

AP

AP

AP

Coaches

Coaches

Coaches

Coaches

AP

AΡ

Russ Brown, OG

C.J. McLain, DE

AP, Coaches

AP, Coaches

AP, Coaches

AP, Coaches

AP, Coaches

Coaches

AP. Coaches

AP, Coaches

AP, Coaches

AP. Coaches

Coaches

AP, Coaches

AP

#### 1995

Madre Hill, RB Mark Smith, LB Steven Conley, DE

#### 1998

Brandon Burlsworth, OG AP, Coaches Melvin Bradley, NG Coaches Zac Painter, S AP. Coaches

#### 1999

Anthony Lucas, WR Kenoy Kennedy, FS

#### 2000

Quinton Caver, LB

#### 2001

Jermaine Petty, LB Ken Hamlin, FS

#### 2002

Fred Talley, RB Ken Hamlin, FS Shawn Andrews, OT 2003 Ahmad Carroll, CB Cedric Cobbs, RB Shawn Andrews, OT Tony Bua, LB/FS

#### 2004

Jeb Huckeba, DE

#### 2005

Darren McFadden, RB AP, Coaches

#### 2006

Chris Houston. CB Darren McFadden, RB Jamaal Anderson, DE Jonathan Luigs, C Keith Jackson, DT Sam Olajubutu, LB Tony Ugoh, OT Zac Tubbs, OT


#### 2007

Darren McFadden, RB AP, Coaches AP, Coaches Felix Jones, RB/KR Jonathan Luigs, C AP. Coaches

Mitch Petrus, OG Robert Felton, OG	Coaches AP, Coaches
<b>2008</b> D.J. Williams, TE	AP
<b>2009</b> Mitch Petrus, OG <b>2010</b>	AP, Coaches
D.J. Williams, TE DeMarcus Love, OT Knile Davis, RB	AP, Coaches AP, Coaches AP
<b>2011</b> Jake Bequette, DE Jarius Wright, WR Joe Adams, WR/PR Tyler Wilson, QB	AP, Coaches AP, Coaches
<b>2012</b> Cobi Hamilton, WR	AP, Coaches
<b>2013</b> Travis Swanson, C	AP
<b>2014</b> Martrell Spaight, LB	AP, Coaches
<b>2015</b> Hunter Henry, TE Sebastian Tretola, OG	AP, Coaches AP, Coaches
<b>2016</b> Dan Skipper, OL Rawleigh Williams III, RB	AP, Coaches AP
<b>2020</b> Jalen Catalon, S Grant Morgan, LB	AP AP, Coaches
SECOND TEAM	
Kirk Botkin, TE Pete Raether, P Orlando Watters, CB	AP Coaches Coaches
<b>1993</b> Kirk Botkin, TE Isaac Davis, OG	AP Coaches Coaches AP Coaches AP, Coaches AP, Coaches AP, Coaches
1995	Casabaa
Tracy Cantlope, CB Steven Conley, DE Vorl Mitchell, OC	Coaches AP
Verl Mitchell, OG Junior Soli, NG	AP, Coaches AP, Coaches
<b>1996</b> Melvin Bradley, NG Russ Brown, OG	Coaches



JARIUS WRIGHT became one of three Razorback wide receivers to top the 1,000-yard plateau for a single season when he totaled 1,117 receiving yards in 2011. He finished his career as Arkansas' all-time leading receiver with 2,934 yards.



KEN HAMLIN left as Arkansas' record holder for career tackles with 381. In 2000, he became the first Razorback freshman to lead the team in tackles before becoming a first-team All-American in 2002 and a two-time All-SEC first team (2001, '02) choice.

Coaches

Coaches

### **ALL-SEC SELECTIONS**

Melvin Bradley, NG AP, Coaches Brandon Burlsworth, OG AP, Coaches

1998	
Melvin Bradley, NG	AP
Kenoy Kennedy, FS	AP
Todd Latourette, K	AP, Coaches
Anthony Lucas, WR	AP, Coaches
C.J. McLain, DE	AP
Clint Stoerner, QB	AP
1999	
David Barrett, CB	AP, Coaches
Joe Dean Davenport, TE	Coaches
Kenoy Kennedy, FS	AP
Anthony Lucas, WR	Coaches
Clint Stoerner, QB	AP
Bobbie Williams, OT	Coaches
2000	
Richie Butler, P	AP, Coaches
Nichie Dutiel, F	AI, CUALITES
2001	
	10

Shawn Andrews, OT
Tony Bua, LB/FS
Carlos Hall, DE
Kenny Sandlin, C
Fred Talley, RB

#### 2002

Tony Bua, LB/FS Ahmad Carroll, CB Fred Talley, RB

Coaches AP, Coaches Coaches AP

Tony Bua, LB/FS Caleb Miller, LB Jason Peters, TE George Wilson, SE	AP AP, Coaches Coaches AP
<b>2004</b> Matt Jones, QB	Coaches
<b>2005</b> Keith Jackson, DT Felix Jones, RB/KR Sam Olajubutu, LB Kyle Roper, C	AP Coaches AP AP
<b>2006</b> Felix Jones, RB/KR Stephen Parker, OG	AP, Coaches AP
<b>2007</b> Nate Garner, OT Michael Grant, FS Marcus Harrison, DT Matt Hewitt, SS	AP, Coaches AP, Coaches AP AP
<b>2008</b> Jeremy Davis, P Jonathan Luigs, C Malcolm Sheppard, DE Michael Smith, RB D.J. Williams, TE	AP AP, Coaches AP, Coaches AP, Coaches Coaches

2003

AP

AP

AP

AP

<b>2009</b> Joe Adams, WR/PR Ryan Mallett, QB Malcolm Sheppard, DE D.J. Williams, TE	AP AP, Coaches AP, Coaches Coaches	<b>2014</b> Trey Flowers, DE Hunter Henry, TE Darius Philon, DT Jonathan Williams, RB	Coaches Coaches AP AP
<b>2010</b> Jake Bequette, DE Knile Davis, RB Jerry Franklin, LB Ryan Mallett, QB Tramain Thomas, S	AP, Coaches Coaches Coaches AP, Coaches AP	2015 Dan Skipper, OT Alex Collins, RB Drew Morgan, WR 2016	AP, Coaches AP, Coaches AP
<b>2011</b> Alvin Bailey, OG Dylan Breeding, P Jerry Franklin, LB Dennis Johnson, RB	AP, Coaches AP, Coaches AP, Coaches AP	Frank Ragnow, OL Rawleigh Williams III, RE <b>2017</b> Frank Ragnow, OL De'Jon Harris, LB	AP Coaches AP AP
<b>2012</b> Dylan Breeding, P Travis Swanson, C	AP, Coaches AP	<b>2018</b> Hjalte Froholdt, OL De'Jon Harris, LB	AP AP
<b>2013</b> Trey Flowers, DE Hunter Henry, TE Zach Hocker, K Chris Smith, DE Travis Swanson, C	Coaches AP AP Coaches Coaches	2019 Treylon Burks, KR/PR De'Jon Harris, LB 2020 Treylon Burks, WR	Coaches AP
		Jalen Catalon, S Jonathan Marshall, DL Bumper Pool, LB	Coaches AP Coaches



1992 1993	Oscar Malone, RB Don Struebing, C Mark Smith, LB	2005	Jonathan Luigs, OL Casey Dick, QB Darren McFadden, RB*	2011	Trey Flowers, DL Tevin Mitchell, DB Marquel Wade, RS
1994	Matt Wait, P		Freddie Fairchild, LB	2012	A.J. Turner, LB
1995	Anthony Lucas, WR		Felix Jones, RS		Otha Peters, LB
	Russ Brown, OL	2006	Ben Cleveland, TE		Rohan Gaines, DB
1996	D.J. Cooper, DL		Damian Williams, WR	2013	Hunter Henry, TE
1997	Randy Garner, LB		Wendel Davis, LB		Denver Kirkland, OL
	Quentin Caver, LB	2007	D.J. Williams, TE		Alex Collins, RB*
1998	Carlos Hall, DL		Damario Ambrose, DL		Darius Philon, DL
	Orlando Green, DB		Freddy Burton, LB	2014	Frank Ragnow, C
1999	Cedric Cobbs, RB		Alex Tejada, PK	2015	Dre Greenlaw, LB
	Richie Butler, P	2008	Grant Cook, OL		Rawleigh Williams III, RI
2000	Richard Smith, WR		Jake Bequette, DL	2016	McTelvin Agim, DL
	Caleb Miller, LB		Zach Stadther, DL		De'Jon Harris, LB
	Ken Hamlin, DB		Jerry Franklin, LB	2017	De'Vion Warren, RS
2001	Shawn Andrews, OL		Dennis Johnson, RS	2019	Treylon Burks, WR
	Jeb Huckeba, LB	2009	Tenarius Wright, DL	2020	Jalen Catalon, S
	Ahmad Carroll, DB	2010	Alvin Bailey, OL		Hudson Henry, TE
2004	Marcus Monk, WR		Travis Swanson, C		Brady Latham, OL
	Robert Felton, OL		Byran Jones, DL	* Fres	hman of the Year
	Matt Gilbow, OL		Zach Hocker, PK		
	Jeremy Davis, P				



In 2013, ALEX COLLINS became the first freshman in SEC history to begin his career with three straight 100-yard rushing games and the first true freshman in the FBS since Oklahoma's Adrian Peterson in 2004.

### SEC WEEKLY AWARDS

#### OFFENSIVE

**1992** Todd Wright (Oct. 10)

**1995** Madre Hill (Sept. 9) Madre Hill (Sept. 30) Madre Hill (Oct. 28)

**1999** Clint Stoerner (Oct. 30) Clint Stoerner (Co) (Nov. 13)

2002 Fred Talley (Oct. 14)

2003 Cedric Cobbs (Sept. 6) Cedric Cobbs (Sept. 27)

**2006** Darren McFadden (Co) (Nov. 24)

2007

Darren McFadden (Nov. 3) Casey Dick (Nov. 17) Darren McFadden (Nov. 23)

**2008** Michael Smith (Oct. 11) Casey Dick (Nov. 1)

**2009** Ryan Mallett (Nov. 7) Ryan Mallett (Nov. 21)

#### 2010

Ryan Mallett (Sept. 18) Ryan Mallett (Oct. 30) Knile Davis (Nov. 6)


#### 2011

Tyler Wilson (Co) (Oct. 1) Jarius Wright (Co) (Oct. 1) Dennis Johnson (Oct. 22) Tyler Wilson (Nov. 19)

**2012** Cobi Hamilton (Co) (Sept. 22)

**2014** Alex Collins (Sept. 13)

#### **2015** Brandon Allen (Nov. 7)



The only player in program history to win SEC Defensive Player of the Week multiple times in a season, **QUINTON CAVER** earned the honors three times in 2000. His final weekly honor in 2000 came after a 14-3 win over No. 24 LSU at War Memorial Stadium where he had a 33-yard interception return for a touchdown.

#### 2016

Austin Allen (Sept. 10) Rawleigh Williams III (Oct. 15) Rawleigh Williams III (Co) (Nov. 5) Rawleigh Williams III (Nov. 19)

#### DEFENSIVE

**1992** Orlando Watters (Sept. 12) Kelvin Knight (Oct. 10)

#### 1993

Darwin Ireland (Oct. 2) Orlando Watters (Nov. 27)

#### 1995

Mark Smith (Sept. 16) Steven Conley (Nov. 4)

#### 1998

Jeromy Flowers (Sept. 26) Kenoy Kennedy (Nov. 7) David Barrett (Nov. 28)

### 2000

Quinton Caver (Sept. 23) Quinton Caver (Nov. 16) Quinton Caver (Nov. 23)

#### 2001

Ken Hamlin (Sept. 1) Jermaine Petty (Nov. 3)

#### **2002** Tony Bua (Sept. 9) Ken Hamlin (Dec. 2)

Caleb Miller (Sept. 13) Arrion Dixon (Nov. 1) Tony Bua (Nov. 8)

2003

#### **2006** Randy Kelly (Sept. 23) Chris Houston (Nov. 18)

**2010** Tramain Thomas (Oct. 9) Jerry Franklin (Nov. 20) Jerico Nelson (Nov. 27)

**2011** Jerry Franklin (Co) (Oct. 29)

### SEC WEEKLY AWARDS

**2014** Martrell Spaight (Co) (Nov. 15)

#### 2020

Joe Foucha (Co) (Oct. 5) Bumper Pool (Co) (Oct. 5) Grant Morgan (Co) (Oct. 19) Jalen Catalon (Nov. 9)

### SPECIAL TEAMS 2002

Tom Crowder (Oct. 28) David Carlton (Nov. 11)

**2004** Pierre Brown (Nov. 20)

**2006** Felix Jones (Oct. 21) Anthony Brown (Nov. 4)

2007 Felix Jones (Sept. 1)

#### 2009

Dennis Johnson (Co) (Sept. 5) Dennis Johnson (Oct. 10)

**2010** Joe Adams (Oct. 23)

#### 2011

Joe Adams (Sept. 3) Zach Hocker (Oct. 29) Dennis Johnson (Nov. 5) Joe Adams (Nov. 12)

**2012** Zach Hocker (Tri) (Oct. 13)

**2013** Alan D'Appollonio (Sept. 14) Sam Irwin-Hill (Oct. 12)

2014 Sam Irwin-Hill (Nov. 22)

**2016** Dan Skipper (Co) (Oct. 3)

**2017** De'Vion Warren (Oct. 28)

**2019** Connor Limpert (Sept. 26)

OFFENSIVE LINEMAN 2004

Kyle Roper (Nov. 13)

2006 Jonathan Luigs (Oct. 7) Stephen Parker (Oct. 28) Tony Ugoh (Nov. 11)

#### 2007

Jonathan Luigs (Oct. 20) Mitch Petrus (Nov. 3) Nate Garner (Nov. 17)

**2009** Mitch Petrus (Oct. 31)

2010

DeMarcus Love (Nov. 20)

#### 2011

Alvin Bailey (Sept. 10)

#### 2014

Sebastian Tretola (Oct. 25) Dan Skipper (Nov. 15)

#### 2015

Sebastian Tretola (Oct. 3) Mitch Smothers (Oct. 31) Dan Skipper (Nov. 14)

#### 2016

Dan Skipper (Sept. 10) Frank Ragnow (Sept. 17) Dan Skipper (Co) (Nov. 19)

#### DEFENSIVE LINEMAN 2004

Arrion Dixon (Sept. 5) Jeremy Harrell (Sept. 25)

**2005** Jamaal Anderson (Nov. 19)

**2006** Jamaal Anderson (Oct. 7) Keith Jackson (Oct. 14)

**2007** Damario Ambrose (Sept. 29)

**2008** Adrian Davis (Oct. 11)

**2009** Tenarius Wright (Oct. 3)

**2011** Jake Bequette (Co) (Nov. 5)



**RAWLEIGH WILLIAMS III** became just the 13th running back in SEC history to win the league's Offensive Player of the Week honor three times in a season. His third SEC weekly award of 2016 came after a career-high 205 rushing yards and four touchdowns in a win at Mississippi State.

#### **2012** Chris Smith (Co) (Sept. 1)

Trey Flowers (Oct. 6) Chris Smith (Co) (Nov. 3)

**2013** Trey Flowers (Aug. 31) Chris Smith (Sept. 21)

**2014** Trey Flowers (Sept. 20) Darius Philon (Nov. 22)

**2015** Deatrich Wise Jr. (Nov. 27)

**2016** Deatrich Wise Jr. (Sept. 3)

FRESHMAN 2005 Felix Jones (Sept. 3) Darren McFadden (Oct. 15) Darren McFadden (Oct. 22) Casey Dick (Nov. 12) **2006** Mitch Mustain (Sept. 16)

2008 Joe Adams (Sept. 6) Dennis Johnson (Nov. 28)

**2011** Tevin Mitchell (Oct. 8)

**2013** Alex Collins (Sept. 7) Alex Collins (Sept. 14)

**2015** Dre Greenlaw (Oct. 24) Dre Greenlaw (Nov. 14)

**2017** Chase Hayden (Aug. 31) Cole Kelley (Oct. 28)

**2020** Hudson Clark (Oct. 19)

### ALL-SWC SELECTIONS (1915-91)

R FB Billy Moore (1962)

Henry Moore (1954-55)

#### (First team selections only)

Gary Adams (1966-68) HB В Lance Alworth (1960-61) RB Gary Anderson (1982) S Steve Atwater (1986, 1988) HB Herman Bagby (1924) Ε Alton Baldwin (1946) G Jim Barnes (1968) WR Teddy Barnes (1975) FB Garland Beavers (1928) G Mike Bender (1965) Ε Jim Benton (1936-37) Т W.R. Benton Jr. (1934) С Jay Bequette (1982) S Martine Bercher (1966) Ε Clifford Blackburn (1924) LB Mike Boschetti (1970) ΗB Danny Brabham (1962) HB Jesse Branch (1962) С Rodney Brand (1968-69) HB Jack Brasuell (1965-66) Jon Brittenum (1965-66) QB DT Bud Brooks (1954) DT Dick Bumpas (1970) DT Earl Buckingham (1982) ΤB Bill Burnett (1969-70) В Bobby Burnett (1965) ΤB Tommy Burnett (1966) S Bo Busby (1975) QB Ron Calcagni (1977) Mike Campbell (1975) NG F Preston Carpenter (1955) LB Ronnie Caveness (1963-64) NG Tony Cherico (1985-87) Κ Tommy Cheyne (1975) Freddie Childress (1986, 1988) OG Τ John Childress (1961) QB George Cole (1927) James Coleman (1919) Jimmy Collier (1960-61) Anthoney Cooney (1989) David Cooper (1967) Charles Corgan (1923) Ben Cowins (1976-78) Steve Cox (1979-80) Elbert Crawford (1989) Steve Creekmore Sr. (1910) Bobby Crockett (1965) Dick Cunningham (1966) Jack Dale (1930) Gene Davidson (1917, 1919) David Dickey (1966, 67) Chuck Dicus (1968-70) Jay Donathan (1957)

06	Marcus Elliott (1983-84)
Т	Dan Estes (1913)
FS	Kevin Evans (1979-80)
WR	Robert Farrell (1979)
DE	Ron Faurot (1983)
QB	Joe Ferguson (1971)
RB	lke Forte (1974-75)
LB	Lynn Garner (1968)
G	Dean Garrett (1961)
С	Melvin Gibbs (1966)
C	Bob Griffin (1951)
QB	Quinn Grovey (1988)
DT	Dan Hampton (1978)
E	Hartford Hamilton (1966-67)
0G	Ronnie Hammers (1970)
T	Dave Hanner (1950-51)
E	Harry Hansard (1921)
OG	Leotis Harris (1977)
LB	Wayne Harris (1959-60)
HB	Ken Hatfield (1964)
C	Mark Henry (1991)
T	Glen Ray Hines (1964-65)
Т	Percy Hinton (1912)
С	Phil Huntly (1911)
LB	Larry Jackson (1977-78)
Т	Charlie Jamerson (1921)
E	Bruce James (1970)
СВ	Michael James (1991)
Т	Gus Japp (1925)
G	Jim Johnson (1964)
WB	Harry Jones (1965)
E	Ronnie Jones (1971)
DE	Ivan Jordan (1973-75)
0T	Mike Kelson (1970-71)
Т	Rick Kersey (1969)
0T	Greg Koch (1975)
0T	Greg Kolenda (1978-79)
OG	Steve Korte (1981-82)
С	Richard LaFargue (1975)
K	Bruce Lahay (1981)
E	Jerry Lamb (1963-64)
S	Greg Lasker (1985)
K	Steve Little (1974-75, 1977)
T	Charles Lively (1946)
DB	Vaughn Lusby (1977-78)
OT	Jim Mabry (1988-89)
QB	Fred Marshall (1964)
DB	Patrick Martin (1977)
DT	Wayne Martin (1988)
HB	Russell May (1913)
T	Jerry Mazzanti (1962)
LB	Hal McAfee (1975)
K	Bill McClard (1970-71)
QB	Lamar McHan (1951-53)
DE	Johnnie Meadors (1975)
Т	John Measel (1933)
<b>FD</b>	011 1 1111 1 (10.0.0)

Marcus Elliott (1983-84)

0G

DB Jerry Moore (1970) В Jim Mooty (1958-59) QB Bill Montgomery (1970) TE Pat Morrison (1970) TB Dickey Morton (1972-73) FB Tom Murphy (1933) FB Gerald Nesbitt (1956-57) Κ Ish Ordonez (1979-80) OLB Kerry Owens (1988) 0G Limbo Parks (1985) G Leon Pense (1943) T. Stanley Phillips (1909) Loyd Phillips (1964-66) Т LB Cliff Powell (1968-69) G Tom Reed (1971-72) Ε Mike Reppond (1971) С Ron Revard (1971) DT Jon Rhiddlehoover (1973) Danny Rhodes (1971, 1973) LB NG Richard Richardson (1982) QB Jack Robbins (1936) Ε Bobby Roper (1965) Ε Glen Rose (1927) Ε Paul Rucker (1933) Т Ernest Ruple (1967) E Floyd Sagely (1953) S Howard Sampson (1977) QB Kevin Scanlon (1979) Ε Wear Schoonover (1929) Ε Mike Schumchyk (1944) Brad Scott (1926) Т R Clyde Scott (1946-48) DT Michael Shepherd (1988-89) SE James Shibest (1984, 1986) 0T Gerald Skinner (1975-76) Т Billy Ray Smith Sr. (1956) DE Billy Ray Smith Jr. (1981-82) DB Rollen Smith (1973) С Bill Spivey (1934) 0G George Stewart (1979) C Randy Stewart (1965) HB Terry Stewart (1969) OG/C R.C. Thielemann (1975-76) Ray Trail (1962) G Kendall Trainor (1988) Κ HB Tommy Trantham (1965-67) Clyde Van Sickle (1928) G DT Jimmy Walker (1975-78) Danny Walters (1982) СВ Jim Williams (1964-65) Т Rickey Williams (1987) IB HB Ben Winkelman (1921) TE Billy Winston (1988) Κ Todd Wright (1989)



BILLY RAY SMITH SR. earned first-team All-Southwest Conference honors in 1956.



BILLY RAY SMITH JR. made the All-Southwest Conference first team in 1981 and 1982.



LAMAR McHAN, who led the SWC in passing in 1953, was a three-time All-Southwest Conference selection from 1951-53.

#### С Ε CB G Ε ΤB Ρ С QB Ε Т FB QB

- RB Ε Ε
- G Jerry Dossey (1969)
- Kay Eakin (1939) HB
- RB Jerry Eckwood (1975)

ARKANSASRAZORBACKS.COM

FB

0T

Clinton Milford (1909)

Alfred Mohammed (1982)

Kevin Wyatt (1984)


Bert Zinamon (1983)


СВ

LB

## **RETIRED NUMBERS**

The ultimate honor is to have your jersey number retired, and in the 122 years the Razorbacks have been on the football field, only two players have had the honor bestowed upon them. Clyde Scott (No. 12) and Brandon Burlsworth (No. 77) have worn numbers no future Razorback will ever wear.





#### CLYDE "SMACKOVER" SCOTT

1946-49

Following a glamorous career in the 1940s, the athletic department decided to retire No. 12. Nicknamed "Smackover" for his hometown, Clyde Scott made a name for himself in 1948, winning the silver medal in the hurdles at the Olympic Games in August and then reporting to football practice where he would earn All-America honors during his senior year.

12

Scott rushed for 1,463 yards during his career for a school record at the time. In 1948 he had an impressive 7.0 yards-per-carry average, gaining 670 yards on 95 attempts. Scott was the first Razorback athlete to win an Olympic medal as most of Arkansas' track success didn't come until 1978 with the arrival of John McDonnell.

When Arkansas was recruiting Steve Little, coach Frank Broyles asked Scott if Little could wear his retired No. 12. Scott graciously agreed and Little went on to an All-American career. Scott passed away in Little Rock, Arkansas, on Jan. 30, 2018, at the age of 93.

#### BRANDON BURLSWORTH

1994-98

The athletics department did not see fit to retire another football jersey until after the 1998 campaign, when the No. 77 worn by Razorback All-American offensive guard Brandon Burlsworth was retired.

One of the most inspiring stories in Razorback history, Burlsworth joined the Razorbacks in 1994 as a walk-on. Following a redshirt year, he earned a scholarship with his work ethic in the weight room. After serving as a backup guard for the 1995 SEC Western Division champions, he earned a starting position in the spring of '96 and never yielded it. He went on to start 34 consecutive games, concluding with the Florida Citrus Bowl on Jan. 1, 1999.

Burlsworth was an All-SEC offensive guard in 1997. In 1998 he not only earned all-conference honors, but was named a first-team All-American by The Football News. He was the leader of an offensive line that helped the Razorback offense score more points than it had since 1970 and produce more yards than it had since the 1989 season.

In the classroom, Burlsworth was equally astounding. He earned his bachelor's degree in marketing management in 1997 and immediately went to work on his master's in business administration. In December 1998, Burlsworth completed his master's requirements to become the first Razorback football player to complete a master's degree before playing in his final game.

Burlsworth was drafted in the third round by the Indianapolis Colts, but tragically died in an automobile accident less than two weeks later. The entire state of Arkansas was stunned and head coach Houston Nutt recommended that Burlsworth's jersey be retired. Athletics director Frank Broyles quickly agreed.



#### NATIONAL FOOTBALL FOUNDATION & COLLEGE

F00	TBALL HALL OF FAM
1954	Hugo Bezdek (HC)
1967	Wear Schoonover (P)
1971	Clyde Scott (P)
1983	Frank Broyles (HC)
1984	Lance Alworth (P)
1987	Johnny Majors (AC)
1992	Loyd Phillips (P)
1997	Bowden Wyatt (HC)
1999	Chuck Dicus (P)
2000	Billy Ray Smith Jr. (P)
2001	Barry Switzer (AC)
2003	Doug Dickey (AC)
	Hayden Fry (AC)
2004	Wayne Harris (P)
	Tracy Rocker (AC)
2008	Lou Holtz (HC)
2010	Ronnie Caveness (P)
2012	Jimmy Johnson (P/AC)
2017	Danny Ford (HC)
2019	Darren McFadden (P)
(HC) -	Head Coach
(AC) -	Assistant Coach
(P) - P	layer

#### ARKANSAS SPORTS HALL OF FAME

Established in January 1959 to honor individuals who have made a special contribution to athletics in Arkansas. 1959 Jim Lee Howell, football

- Wear Schoonover, football
  Wear Schoonover, football
  John Barnhill, football, college athletics
  Steve Creekmore, football, golf
  Hugo Bezdek, football, baseball,
- 1963 Clyde Scott, football, track George Cole, football, college athletics Russell May, football
- Russell May, football 1964 Glen Rose, basketball, football Dan Estes, football
- 1965 Gordon Carpenter, basketball Tom Murphy, basketball, football J.L. Carter, football
- 1966 Francis Schmidt, football
- 1967 Frank Broyles, football, college athletics
- 1968 Howard "Red" Hickey, football Gene "Sodie" Davidson, football
- 1970 Melvin McGaha, baseball, basketball, football
- Fred Thomsen, football 1971 Wilson Matthews, football
- Pat Summerall, football 1972 Maurice "Footsie" Britt, football Dave Hanner, football
- Boyd Cypert, college athletics 1973 Ray Hamilton, football
- Sam Coleman, high school athletics 1974 Jack Robbins, football
- 1975 Miller Barber, golf Lamar McHan, football
- 1976 Billy Ray Smith, Sr., football 1977 Leon "Muscles" Campbell,
- football Tom Pickell, basketball 1978 Fred Williams, football
- 1979 Lance Alworth, football Johnny Adams, basketball
- 1980 Barry Switzer, football
- 1981 Clifford Shaw, officiating Jim Mooty, football
- Wayne Harris, football
- 1982 Aubrey "Cobb" Fowler, football, track

- Milan Creighton, football 1983 Lou Holtz, football
- Eddie Sutton, basketball 1984 Fred Akers, football
- 1984 Fred Akers, football Kay Eakin, football
- 1985 Eugene Lambert, basketball Floyd Sagely, football
   1986 Loyd Phillips, football
- W. Howard Pearce, football, stadium management 1987 John McDonnell, track Jim Lindsey, football
- Alton Baldwin, football 1988 George Kok, basketball Dwight Sloan, football
- Lewis Carpenter, football 1989 Ken Hatfield, football Harold Horton, football Brad Scott, football
- R.H. Sikes, golf 1990 Henry Moore, football 1991 Norm DeBriyn, baseball
- Pat Foster, basketball Gerald Nesbitt, football 1992 Preston Carpenter, football
- Dan Hampton, football 1993 Sidney Moncrief, basketball Buddy Bob Benson, football
- 1994 Joe Ferguson, football Ron Brewer, basketball Ike Poole, football, basketball
- 1995 Billy Ray Smith Jr., football Chuck Dicus, football
- Bill Burnett, football Kevin McReynolds, baseball Raymond Peters, football
   Bill Montgomery, football Billy Moore, football
- Mike Conley, track 1998 Nolan Richardson, basketball Marvin Delph, basketball Jimmy Johnson, football Firmon Bynum, football
- 1999 Ronnie Caveness, football Jerry Jones, football
  2000 Tommy Boyer, basketball Bobby Burnett, football
- 2001 Orville Henry, journalism Jerry Lamb, football
- Ken <sup>†</sup>lurner, football 2002 Steve Atwater, football Brandon Burlsworth, football Joe Kleine, basketball
- Cliff Powell, football 2003 O'Neale Adams, football Louis Schaufele, football, baseball
- Darrell Walker, basketball 2004 Jesse Branch, football Bud Campbell, journalism Bud Canada, football Steve Cox, football
- Wayne Martin, football 2005 William "Bud" Brooks, football Scott Hastings, basketball
- 2006 Gary Anderson, football John Daly, golf Paul Eells, television and radio play-by-play Fred Grim, basketball Bettye Fiscus Dickey, basketball
- 2007 Bobby Crockett, football Tom Pagnozzi, baseball George Walker, football
- Jim Elder, journalism 2008 Todd Day, basketball Bruce James, football
- Jon Richardson, football 2009 Martine Bercher, football R.C. Thielemann, football
- Corliss Williamson, basketball
- Jarrell Williams, football 2010 Bill Ferrell, trainer and baseball coach

1964 National Championship football team Dick Bumpas, football 2011 Jerry Carlton, basketball Ben Cowins, football Quinn Grovey, football Cliff Horton, football Cliff Lee, baseball 2012 Harry Jones, football Lee Mayberry, basketball U.S. Reed, basketball Bob Ford, football 1994 National Championship basketball team Stacy Lewis, golf 2013 Frank O'Mara, track and field David Bazzel, football 2014 Gary Blair, women's basketball coach Dennis Winston, football 2015 Pat Bradley, basketball Ron Calcagni, football Stephen Jones, football Christy Smith, basketball Bowden Wyatt, football coach 2016 Greg Koch, football Fred Marshall, football Almer Lee, basketball Niall O'Shaughnessy, track Larry Jackson, football 2017 Darren McFadden, football Shawn Andrews, football Jerry Eckwood, football 2018 Brison Manor, football Kevin Scanlon, football Dean Weber, trainer 2019 Gary Adams, football Madre Hill, football Dave Van Horn, baseball Jerry Jones Jr., football Houston Nutt, football 2020 Veronica Campbell Brown, track & field Jim Counce, basketball Ike Forte, football Anthony Lucas, football Gus Malzahn, football Ron Marvel, basketball John Tate, basketball

Leotis Harris, football Scotty Thurman, basketball

John Tate, basketball 2021 Lisa Cornwell, golf Lance Harter, track Tim Horton, football Joe Johnson, basketball Johnny Ray, baseball

(Only inductees that coached, played or were closely affiliated with University of Arkansas athletics are listed)

#### COTTON BOWL HALL OF FAME

1999	Frank Broyles
2001	Loyd Phillips
2005	Lance Alworth
2010	Warren Lyles
2012	Jim Williams
2016	Fred Marshall
2018	Houston Nutt
2020	Jerry Jones

#### PRO FOOTBALL HALL OF FAME

1978 Lance Alworth
2002 Dan Hampton
2017 Jerry Jones
2020 Steve Atwater Jimmy Johnson

#### UNIVERSITY OF ARKANSAS SPORTS HALL OF HONOR

The University of Arkansas Sports Hall of Honor was established in 1988 as a means of honoring the all-time great athletes and coaches that have done so much in

University of Arkansas athletics. Only former Razorback letterwinners are allowed to vote. 1988 Lance Alworth John Barnhill Frank Broyles Sidney Moncrief Glen Rose Clyde Scott 1989 Jim Benton George Cole Wayne Harris Wilson Matthews Kevin McReynolds Wear Schoonover 1990 Miller Barber Mel McGaha John McDonnell Lovd Phillips Jack Robbins .lim Lee Howell 1991 Leon Campbell Mike Conley Norm DeBriyn Dan Hampton Dave Hanner Fred Williams 1993 Ron Brewer Chuck Dicus Joe Ferguson Lamar McHan Pat Summerall 1994 George Kok Maurice Britt Bill Ferrell Steve Little Bettye Fiscus Billy Ray Smith Sr. Niall O'Shaughnessy John Daly 1995 Bill Burnett Ken Hatfield Eddie Sutton R.H. Sikes Tim Lollar J. William Fulbright Bud Brooks Preston Carpenter Bob Cheyne 1996 Joe Falcon Eugene Lambert Bill Montgomery Billy Moore Nolan Richardson Barry Switzer Melody Sye Harold Horton 1997 Jim Mooty Lon Farrell Billy Ray Smith Jr. Johnny Ray Frank O'Mara Jim Lindsey Henry Moore Floyd Sagely 1998 Steve Atwater Marvin Delph Paul Donovan Bev Lewis Eddie Bradford Ike Poole Steve Creekmore Sr. 1999 Fred Akers Tommy Boyer Ronnie Caveness Jimmy Johnson Gordon Long Gerald Nesbitt

establishing a tradition of excellence in

Tom Pagnozzi

George Walker

Stanley Redwine



2000 Jesse Branch Bobby Burnett Lew Carpenter Delmonica DeHornev Howard "Red" Hickey Jeff Kina Joe Kleine Tom Murphy Dean Weber 2001 Alton Baldwin Jim Bone Deena Drossin Pat Foster Quinn Grovey Glen Ray Hines Cliff Powell Reuben Reina Jarrell Williams 2002 Todd Dav Bobby Crockett Martine Bercher **Rick Schaeffer** Deane Pappas Amber Nicholas Shirey Harold E. "Sonney" Henson Ronnie Underwood Ray Hamilton 2003 Johnny Adams Gary Anderson Bud Canada Chip Hooper Fred Marshall Jerry Mazzanti Cynthia Moore Scott Tabor Corliss Williamson 2004 Brandon Burlsworth Jerry Carlton Peter Doohan Harry Jones Jerry Jones Seneca Lassiter Wayne Martin Lee Mayberry Tracy Webb Rice 2005 Dick Booth Bill Gray Leotis Harris Scott Hastings Steve Krueger Jerry Lamb Jon Richardson Christy Smith R.C. Thielemann 2006 Scott Bull Dick Bumpas Jay Donathan Ron Hightower Bobby Proctor Louis Schaufele Martin Terry Amy Yoder Begley Lance Harter 2007 Jim Barnes Jackie Brasuell Ben Cowins Megan Flowers Dean Garrett Brenden Pappas Randy Stewart Phillip Stidham Scotty Thurman 2008 Rodney Brand Tommy Brasher Bruce James Daniel Lincoln Ryan Lundquist George McKinney Gi-Gi Miller Darrell Walker Steed White 2009 Shawn Andrews

**Richard Bell** Ron Calcagni Veronica Campbell-Brown Dr. Jim Counce Alistair Cragg Billy Joe Moody Tom Pucci 2010 Bubba Carpenter Milan Creighton Ike Forte Karen Gorham Greg Koch Kevin Scanlon U.S. Reed Tracy Robertson Terry Don Phillips Erick Walder Jim Williams 2011 Gary Adams Steve Cox Jessica Koch Dailey Fred Grim Almer Lee Brison Manor Jr. Jessica Field Phelan Godfrey Siamusiye Pat Serret Jimmy Walker 2012 Edrick Floreal Andrew Lang Bruce Maxwell Bill McClard Clyde Rhoden Ronn Reynolds Jodi Rittenhouse Lisa Sparks Terry Stewart Dennis Winston 2013 Charles Balentine Don Christian Greg D'Alexander Calvin Davis Barry Foster Edel Hackett Cheryl McArton Ward Dickey Morton Buddy Sutton 2014 Pat Bradley Freddie Childress Shameka Christon Robert Cox Graham Hood Kenoy Kennedy Stacy Lewis Pat Morrison Louis Ramsay DeeDee Brown-Campbell 2015 Niall Bruton Robin Ford Lynn Garner Derek Hood Steve Korte Mike Logains Ron Meyer Kendall Trainor Gregory Lasker 2016 Oliver Miller Lou Holtz Kenderick Moore Roddie Haley Christin Wurth-Thomas Tammy Kincaid Dustin Tom Pickell Danny Rhodes Bo Busby 2017 Louis Campbell Troy Eklund Ken Hamlin Madre Hill Chin Bee Khoo Jack O'Keefe Melvin Lister

Amy Wright Ron Faurot 2018 Steve Loy Svtia Messer Nick Schmidt Jerry Spencer Greg Horne Randy Stephens Jonathon Modica Ivan Jordan Kim Storey Dana McQuillin Dahlke April Steiner Bennett Ewell Lee Rickey Medlock Bruce Lahay Mike Bender 2019 Tony Cherico Bill Dorothy Greg Kolenda Jim Mabry Ruthie Miller Krystal Osborne Maria Pavlidou Dean Pryor Tag Ridings James "Doc" Sexton Tim Siegel Gerald Skinner Shelly Wallace 2020 Corey Beck Jon Brittenum Ralph Kraus Amanda McCurdy Darren McFadden Ken Turner (Only inductees that coached, played or were closely affiliated with University of Arkansas athletics are listed) ALL-CENTURY TEAM (selected by fan ballot prior to the 1994 season as part of the UA football centennial celebration) OFFENSIVE LINEMEN Bud Brooks Freddie Childress Leotis Harris Glen Rav Hines Steve Korte R.C. Thielemann RECEIVERS Jim Benton Bobby Crockett Chuck Dicus Wear Schoonover RUNNING BACKS Lance Alworth Leon Campbell Barry Foster Jim Áootv Clyde Scott QUARTERBACKS Joe Ferauson Quinn Grovey Lamar McHan **Bill Montgomery** DEFENSIVE LINEMEN Dan Hampton Dave Hanner Wayne Martin Loyd Phillips Billy Ray Smith Sr. Billy Ray Smith Jr. Fred Williams LINEBACKERS **Ronnie Caveness** Wavne Harris Cliff Powell

Alton Baldwin Martine Bercher Ken Hatfield Billy Moore **KICKERS** Steve Cox Steve Little Pat Summerall ALL-DECADE TEAMS 2010-19 OFFENSE Hunter Henry TE Dan Skipper Frank Ragnow Travis Swanson Sebastian Tretola DeMarcus Love WR Joe Adams Jarius Wright WR 0R Rvan Mallett RB Knile Davis RB Alex Collins K Zack Hock 2010-19 DEFENSE Zack Hocker Jake Bequette Darius Philon McTelvin Agim Trey Flowers LB Jerry Franklin LB De'Jon Harris OLB Martrell Spaight Tevin Mitchell СВ СВ Henre' Toliver Tramain Thomas Kamren Curl Dylan Breeding 2000-09 OFFENSE TE D.J. Williams Shawn Andrews Mitch Petrus Jonathan Luigs Robert Felton Tony Ugoh WR Marcus Monk WR George Wilson QB Matt Jones RB Darren McFadden RR Felix Jones K Alex Tejada 2000-09 DEFENSE Alex Teiada Jamaal Anderson Marcus Harrison Keith Jackson Jeb Huckeba LB Quinton Caver LB Sam Olajubutu OLB Jermaine Petty СВ Ahmad Carroll СВ Chris Houston Ken Hamlin Tony Bua Jeremy Davis 1990-99 OFFENSE Kirk Botkin TF Bobbie Williams Brandon Burlsworth Grant Garrett Isaac Davis Chad Abernathy WR Anthony Lucas WR Anthony Eubanks QB Clint Stoerner RB Madre Hill RB Chrys Chukwuma Todd Wright 1990-99 DEFENSE Henry Ford Melvin Bradley Junior Soli Steven Conley LB Jamel Harris

Т

G

Ĉ

G

Т

Ε

Τ

Τ

Ε

S S P

Τ

G

С

G

Τ

Τ

Τ

Ε

S S

P

Т

G

С

G

Τ

K

F

Τ

T

E

IB

Mark Smith

#### ARKANSASRAZORBACKS.COM

Dennis Winston

Steve Atwater

SECONDARY



OLB	Darwin Ireland
CB CB	David Barrett Orlando Watters
S	Kenoy Kennedy
S	Zac Painter
P	Pete Raether
1980-8 TE	9 OFFENSE Billy Winston
Ť	Jim Mabry
G	Steve Korte
C G	Elbert Crawford Freddie Childress
T	Alfred Mohammed
WR	James Shibest
QB	Quinn Grovey
RB RB	Gary Anderson James Rouse
RB	Barry Foster
K	Kendall Trainor
1980-8 E	9 DEFENSE Billy Ray Smith Jr.
T	Wayne Martin
NG	Tony Cherico
T E	Michael Shepherd
LB	Kerry Owens Rickey Williams
LB	Bert Zinamon
CB	Danny Walters
CB S	Richard Brothers Steve Atwater
S	Greg Lasker
P	Greg Horne
1970-19	9 OFFENSE Charles Clay
T	Greg Koch
G	Leotis Harris
C G	R. C. Thielemann George Stewart
T	Greg Kolenda
WR	Chuck Dicus
WR QB	Mike Reppond Joe Ferguson
RB	Ben Cowins
RB	Dickey Morton
K	Steve Little 9 DEFENSE
E	Dennis Winston
T	Jimmy Walker
NG T	Dale White Dan Hampton
É	Ivan Jordan
LB	Danny Rhodes
LB CB	Larry Jackson Vaughn Lusby
CB	Louis Campbell
S	Howard Sampson
S P	Bo Busby Steve Little
	9 OFFENSE
E	Bobby Crockett
T G	Glen Ray Hines Jim Barnes
Č	Rodney Brand
G	Jerry Dossey
T E	Dick Cunningham Jerry Lamb
Ē	Chuck Dicus
В	Bill Montgomery
B B	Jon Brittenum Bill Burnett
B	Bruce Maxwell
В	Lance Alworth
K 1960-6	Ronny South 9 DEFENSE
E	Hartford Hamilton
L	John Childress
L	Jimmy Johnson Loyd Phillips
E	Rick Kersey
LB	Wayne Harris
LB LB	Ronnie Caveness Cliff Powell
20	

D	Come Adoms	
B B	Gary Adams	
B	Tommy Trantham Billy Moore	
В	Terry Stewart	
Р	Bobby Nix	
1950-		
E T	Floyd Sagely Billy Ray Smith	
Ġ	Bud Brooks	
C	Jay Donathan	
G	Dave Hanner	
T	Bob Griffin	
E B	Pat Summerall Lamar McHan	
B	Henry Moore	
В	Lewis Carpenter	
В	Gerald Nesbitt	
B B	Preston Carpenter	
1940-	Jim Mooty 49	
E	Mike Schumchyk	
Т	Charles Lively	
G	Leon Pense	
C G	Billy Ray Thomas Theron Roberts	
T	Ray Peters	
Ē	Alton Baldwin	
В	Clyde Scott	
В	Leon Campbell	
B B	Geno Mazzanti Ross Pritchard	
B	Louis Schaufele	
1930-3		
E	Jim Benton	
T G	W. R. Benton	
C	Clifford Van Sickle Bill Spivey	
Ğ	John Measel	
Т	Howard "Red" Hickey	
E	Paul Rucker	
B B	Ray Hamilton Kay Fakin	
B	Kay Eakin Jack Robbins	
В	Jack Dale	
B	Tom Murphy	
1920-1 E	29 Wear Schoonover	
T	Charlie Jamerson	
G	Brad Scott	
С	Herman Boozman	
G	Clyde Van Sickle	
T E	Gus Japp Glen Rose	
B	Herman Bagby	
В	Ben Winkleman	
В	George Cole	
B PRE-1	Garland Beavers	
L	John Shirley Wood	
Ĺ	Stanley Phillips	
L	J. Tate McGill	
L	Phil C. Huntley	
L	Percy Hinton Dan Estes	
Ĺ	James Coleman	
В	Gene "Sodie" Davidson	
В	Steve Creekmore	
В	Clinton C. Milford	
DAN	IA X. BIBLE AWARD	
(Outs	tanding Player of the Year in the	,
	west Conference as selected by Texa	s/
Arkan 1975	sas Football Magazine.) Scott Bull	QB
1979	Kevin Scanlon	QB
		0.5
1955 1957	George Walker Jerry Ford	QB C
1201	Gerald Nesbitt	FB
1959		
	Wayne Harris	С
1960	Wayne Harris Joe Paul Alberty	C FB



KEN HATFIELD was an Academic All-American on Arkansas' 1964 National Championship team. His 81-yard punt return for a touchdown keyed the 14-13 victory at No. 1 Texas as Arkansas went 11-0 in 1964.

1961	Lance Alworth	HB
1964	Ken Hatfield	HB
1965	Randy Stewart	С
	Jim Lindsey	WB
	Jack Brasuell	HB
1968	Bob White	K
1969	Bill Burnett	RB
	Terry Stewart	S
1978	Brad Shoup	DB
1991	Mick Thomas	LB
1992	Owen Kelly	NG
1993	Chris Oliver	OT
2003	Jerry Reith	OT
2012	Dylan Breeding	Р
2015	Brooks Ellis	LB
2016	Brooks Ellis	LB

ABC-TV CHEVROLET PLAYER OF THE YEAR 1977 Larry Jackson LB/Defense

### NATIONAL FOOTBALL FOUNDATION SCHOLAR

1969	Terry Stewart	S
1976	Bo Busby	S
1978	Brad Shoup	DB
2016	Brooks Ellis	LB

### NCAA POST GRADUATE

SCHOLARSHIP				
1969	Terry Stewart	Football		
1978	Niall O'Shaughnessy	Track		
	Brad Shoup	Football		
1984	Don S. Denis	Swimming		
1993	Chris Oliver	Football		
2005	Matt Gunn	Track		

### HOUSTON POST AWARD

(Outstanding Player of the Year in the				
South	Southwest Conference)			
1928	Garland "Bevo" Beavers	FB		
1933	Tom Murphy	FB		
1937	Jim Benton	E		
1954	William "Bud" Brooks	G		
1960	Wayne Harris	С		
1962	Billy Moore	QB		
1964	Fred Marshall	QB		
1965	Bobby Crockett	E		

### 1965 Glen Ray Hines 1969 Cliff Powell Т LB 1970 Dick Bumpus DT 1978 Dan Hampton

### SPORTSMANSHIP AWARDS

1948	Gordon Long	Swede Nelson
		National Award
1953	Lamar McHan	SWC Trophy
1957	George Walker	SWC Trophy
1961	Lance Alworth	SWC Trophy
1966	Jon Brittenum	SWC Trophy
1970	Bill Burnett	SWC Trophy
1970	Bill Burnett	Kerns Tips Award
1975	Scott Bull	Ft. Worth
		Kiwanis Award
1979	Kevin Scanlon	Ft. Worth
		Kiwanis Award
1987	Tony Cherico	Ft. Worth
		Kiwanis Award
1988	Jim Kremers	SWC Trophy
		. ,

## DELBERT SWARTZ OUTSTANDING ACADEMIC ACHIEVEMENT AWARD

1962	Lance Alworth	Football
1963	Danny Brabham	Football
1964	John Derdorff	Track
1965	Ken Hatfield	Football
1966	J. D. McConnell	Basketball
1967	Ken Sharp	Track
1968	Hartford Hamilton	Football
1969	Bob White	Football
1970	Dewitt Smith III	Football
1971	Steve Walters	Football
1972	Tom Reed	Football
1973	Tom Reed	Football
1974	Randy Jackson	Tennis
1975	Rickey Medlock	Basketball
1976	Tommy Cheyne	Football
1977	Ray Buckner	Basketball
1978	Jimmy Counce	Basketball
1979	Brad Shoup	Football
1980	Kevin Scanlon	Football
1981	Mark Anderson	Track
1982	Pat Vaughn	Track
1983	Tom Moloney	Track
1984	Bill Jasinski	Track



1985	Mark Lee	Football
1986	Chris Bequette	Football
1987	Jim Kremers	Baseball
1988	Shawn Baker	Basketball
1989	Odis Lloyd	Football
1990	Wade Hill	Football
J. FF	RANK BROYLES	AWARD
(UA's T	op Male Athlete)	
1977	Niall O'Shaughnessy	Track
1978	Tim Lollar	Baseball
1979	Sidney Moncrief	Basketball
1980	Steve Krueger	Baseball
1981	U.S. Reed	Basketball
1982	Randy Stephens	Track
1983	Frank O'Mara	Track
1984	Mike Conley	Track
1985	Mike Conley	Track
1986	Ralph Kraus	Baseball
1987	Jim Kremers	Baseball
1988	Joe Falcon	Track
1989	Joe Falcon	Track
1990	Edrick Floreal	Track
1991	Quinn Grovey	Football
1992	Todd Day	Basketball
1993	Erick Walder	Track
1994	Corliss Williamson	Basketball
1995	Corliss Williamson	Basketball
1996	Godfrey Siamusiye	Track
1997	Robert Howard	Track
1998	Robert Howard	Track
1999	Brandon Burlsworth	Football
2000	Melvin Lister	Track
2001	Quinton Caver	Football
2002	Jermaine Petty	Football
2003	Alistair Cragg	Track
2004	Alistair Cragg	Track
2004	Wallace Spearmon	Track
2005	Josphat Boit	Track
2006	Darren McFadden	Football
2007	Darren McFadden	Football
GAR	RETT UEKMAN	

## GARRETT UEKMAN MEMORIAL SCHOLARSHIP

	ONIAE SCHOLANSIII	
2014	Luke Charpentier	OG/C
2015	Alex Voelzke	TE
2016	Jeremy Sprinkle	TE
2017	Kevin Richardson	DB
2018	Jeremy Patton	TE

### **CRIP HALL HOMECOMING** PERFORMANCE BY A

SEN	IOR AWARD	
1950	Frank Fischel	E
1951	Lamar McHan	QB
1952	Larry Hogue	FB
1953	Lamar McHan	TB
1954	Bobby Proctor	В
1955	Preston Carpenter	HB
1956	Billy Ray Smith	Т
	Ronnie Underwood	HB
1957	Gerald Nesbitt	FB
1958	Billy Gilbow	G
1959	Jim Mooty	HB
1960	Wayne Harris	С
1961	Lance Alworth	HB
1962	Billy Moore	QB
1963	Jim John	E
1964	Fred Marshall	QB
1965	Bobby Burnett	TB
1966	Martine Bercher	S
1967	Ronny South	QB
1968	Max Peacock	E
1969	Bruce Maxwell	FB
1970	Bill Montgomery	QB
1971	Bill McClard	K
1972	Louis Campbell	CB
	Don Wunderly	DT
1973	Dickey Morton	TB
	Danny Rhodes	LB
1974	Jon Rhiddlehoover	DT
	Billy Burns	LB

1975	Scott Bull	QB
1976	Harvey Hampton	DT
1977	Steve Little	K/P
1978	Jimmy Walker	DT
1979	Robert Farrell	WR
1980	Ish Ordonez	K
1981	Cliff Henry	S
1982	Gary Anderson	RB
1983	Mark Mistler	WR
1984	Danny Nutt	QB
1985	Mark Calcagni	QB
1986	Derrick Thomas	FB
1987	Rickey Williams	LB
1988	Kendall Trainor	K
1989 1990	James Rouse	HB
	Derek Russell	WR
1991 1992	Michael James Pete Raether	CB
1992	Darwin Ireland	LB
1993	Lance Ellison	K
1995	Barry Lunney Jr.	QB
1996	Oscar Malone	TB
1997	Anthony Eubanks	WR
1998	Brandon Burlsworth	OG
1999	Clint Stoerner	QB
2000	J.J. Jones	LB
2001	Carlos Hall	DE
2002	Fred Talley	RB
2003	Caleb Miller	LB
2004	Jeb Huckeba	DE
2005	Kyle Roper	С
2006	Keith Jackson	DT
2007	Peyton Hillis	FB
2008	Casey Dick	QB
2009	Lucas Miller	WR
2010	D.J. Williams	TE
2011 2012	Jarius Wright Cobi Hamilton	WR WR
2012	Chris Smith	DE
2013	Martrell Spaight	LB
2015	Brandon Allen	QB
2016	Toby Baker	P
2017	David Williams	RB
2018	Armon Watts	DL
2019	De'Jon Harris	LB
2020	Grant Morgan	LB
	SM REED OUTSTANDIN	
	IOR FOR LEADERSHIP	
1964	Jim Johnson	NG
1965	Jack Brasuell	В
1966	Eddie Woodlee	FB
1967 1968	Alvin Jones	DT
1960	Tommy Dixson	DB DE
1909	Gordon McNulty Bobby Field	DB
1971	Bobby Nichols	TE
1972	Louis Campbell	CB
1973	Danny Rhodes	LB
1974	Jon Rhiddlehoover	DT
1975	Tommy Cheyne	P
1976	Bo Busby	S
1977	Steve Heim	OT
1978	Jimmy Walker	DT
1979	Chuck Herman	OG

1997	Anthony Eubanks	WR
1998	Grant Garrett	С
1999	Marvin Caston	FB
2000	Quinton Caver	LB
2001	Jermaine Petty	LB
2002	Fred Talley	RB
2003	George Wilson	WR
2004	Matt Jones	QB
2005	Clarke Moore	DE
2006	Brett Goode	LS
2007	Weston Dacus	LB
2008	Jonathan Luigs	С
2009	Michael Smith	RB
2010	Van Stumon	FB
2011	Grant Cook	OL
2012	Tyler Wilson	QB
2013	Kiero Small	FB
2014	Martrell Spaight	LB
2015	Brandon Allen	QB
2016	Drew Morgan	WR
2017	Austin Allen	QB
2018	Dre Greenlaw	LB

### **GORDON CAMPBELL** SENIOR SPIRIT AWARD

3614		
1969	Bob Stankovich	OT
1970	Steve Walters	S
1971	Ronnie Jones	DE
1972	Tom Reed	OG
1973	Danny Rhodes	LB
1974	Floyd Hogan	FS
1975	Hal McAfee	LB
1976	Gerald Skinner	OT
1977	Howard Sampson	SS
1978	Dan Hampton	DT
1979	Robert Farrell	WR
1980	George Stewart	OG
1981	Darryl Mason	TE
1982	Richard Richardson	NG
1983	Bert Zinamon	LB
1984	Brad Taylor	QB
1985	David Bazzel	LB
1986	James Shibest	WR
1987	Tony Cherico	NG
1988	Odis Lloyd	LB
1989	Tim Horton	WR
1990	Quinn Grovey	QB
1991	Curtis Banks	SS
1992	Scott Long	DT
1993	Chris Oliver	OT
1994	Dean Peevy	CB
1995	Earl Scott	С
1996	Scott Rivers	OT
1997	Ken Anderson	DE
1998	Russ Brown	OG
1999	Nathan Norman	FB
2000	Jeremiah Harper	DB
2001	La'Zerius White	OG
2002	Nathan Ball	OG
2003	Bo Lacy	OT
2004	DeCori Birmingham	RB
2005	Vickiel Vaughn	FS
2006	Desmond Sims	LB
2007	Robert Felton	OT

### JIM WELLONS DEDICATION AWARD 19

1978	Ron Calcagni	QB
1979	Kevin Scanlon	QB
1980	Keith Houfek	С
1981	Steve Clyde	TE
1982	Tom Jones	QB
1983	Milton Fields	LB
1984	Mark Lee	LB
1985	Mark Calcagni	QB
1986	Theo Young	TE
1987	Greg Thomas	QB
	Chris Bequette	OT
1988	John Bland	QB
1989	Billy Winston	TE
1991	Greg Switzer	LB
1992	Gary Adams	S

1774	WITTE JOHNSON	LD
1995	Spencer Brown	CB
1996	Vincent Bradford	LB
1997	Bill Carson	LS
1998	Benji Mahan	LS
1999	Joe Dean Davenport	TE
2000	Randy Garner	DE
2001	Josh Foliart	LB
2002	Raymond House	DE
2003		OG
2004		WR
2005	Kyle Dickerson	RB
2006		OT
2007	Robert Johnson	WR
	VE LITTLE AWARD	
· · /· · · ·	al Teams)	
1982	Keith Burns	DB
1983		LB
	Nathan Jones	DB
	Todd Wright	K
1994		S
1995	J. J. Meadors	WR
1996		FB
1997	Matt Wait	Р
1998	Todd Latourette	K
1999	Tony Dodson	K
	Chris Akin	Р
2000		WR
2001		SS
2002		Р
	Tom Crowder	WR
	David Carlton	K
2005		Р
	Jacob Skinner	Р
2007	Kevin Woods	FS
	CE MITCHELL AWARD	
(Тона	IDESSI	

DE LB

1993 Henry Ford 1994 Willie Johnson

(Tough	nness)	
1982	Ed Jackson	DE
1983	Orson Weems	OT
1984	Marcus Elliott	OG
1985	Greg Lasker	S
1986	Derrick Thomas	FB
1987	Rickey Williams	LB
1988	Eric Bradford	S
1989	Anthoney Cooney	CB
1990	Derek Russell	WR
1992	E. D. Jackson	RB
1993	Darwin Ireland	LB
1994	Trent Knapp	LB
1995	Junior Soli	NG
1996	Anthony Hicks	LB
1997	Shannon Sidney	WR
1998	C.J. McLain	DE
1999		DB
2000	Jim Ed Reed	LB
2001	Sacha Lancaster	FB
2002	Gavin Walls	DE
2003		LB/S
2004		LB
2005		FB
2006		LB
2007	Farod Jackson	FB

### HAROLD HORTON AWARD

(LOYAITY)			
1999	Anthony Lucas		WR
2000	Rod Stinson		FB
2001	Curt Davis		NG
2002	Raymond House		DE
2003	Caleb Miller		LB
2004	Jeb Huckeba		DE
2005	Kyle Dickerson		RB
2006	Stephen Parker		0G
2007	Nate Garner		0T

### NELSON RAINEY AWARD

(LNAFACTEF)			
	2000	Jeremiah Harper	DB
	2001	Kennv Sandlin	OG

OG

0T

0T

WR

ΤE

С

FB

FB

С QB

DE LB

QB

QB

LB

Basketball

Basketball

Basketball

1979 Chuck Herman

Phillip Moon 1981 Ronnie Trusty

Kim Dameron

Derrick Thomas

Tony Cherico

Keith Wilson

Quinn Grovey 1991 Arlyn Bowers

Jason Allen

1995 Barry Lunney

1996 Mark Smith

Ray Lee Johnson Tyrone Chatman

1989 Elbert Crawford

1983 Jim Schoolcraft

1985 Andy Upchurch

Joe Kleine

1980

1982

1984

1986

1987

1988

1990

1992

1993

1994



2002 Josh Melton C 2003 Jerry Reith 0Ğ DE 2004 Jeb Huckeba 2005 Pierre Brown LB 2006 Zac Tubbs 0T 2007 Marcus Monk WR

### **BRANDON BURLSWORTH AWARD**

(Acade	emics and one-time non-scholars	hip)
2001	Jerry Reith	OG
2002	George Wilson	S
2003	Chuck Nalley	LS
2004	Tom Crowder	WR
2005	Dowell Loggains	QB/H
2006	Richard Bracken	WR
2007	Stephen Parker	OG
2008	Jeremy Davis	Р
2009	Lucas Miller	WR
2010	Seth Armbrust	SS
2011	No recipient	-
2012	Seth Armbrust	SS
2013	David Hurd	0T
2014	Austin Jones	LB
2015	Josh Harris	LB
2016	Adam McFain	K

### LITTLE ROCK TD CLUB TEAM MVP

2004	Matt Jones	QB
2005	Darren McFadden	RB
2006	Darren McFadden	RB
2007	Darren McFadden	RB
2008	DJ Williams	TE
2009	Ryan Mallett	QB
2010	Ryan Mallett	QB
2011	Jarius Wright	WR
2012	Tyler Wilson	QB
2013	Trey Flowers	DE
2014	Jonathan Williams	RB
2015	Alex Collins	RB
2016	Austin Allen	QB
2017	Santos Ramirez	DB
2018	De'Jon Harris	LB
2019	Rakeem Boyd	RB

### PAUL EELLS AWARD

(Perseverance, determination, courage and

resorv		
2006	Robert Johnson	WR/QB
2007	Peyton Hillis	RB
2008	Casey Dick	QB
2009	Joe Adams	WR
2010	DJ Williams	TE
2011	Garrett Uekman	TE
2012	Dennis Johnson	RB
2013	Kiero Small	RB
2014	Martrell Spaight	LB
2015	Brandon Allen	QB
2016	Rawleigh Williams III	RB
2017	Kevin Richardson II	DB
2018	Armon Watts	DL
2019	McTelvin Agim	DL

### DAN HAMPTON AWARD

(Best I	D-lineman from an Arkansas college)	
2013	Trey Flowers	DE
2014	Trey Flowers	DE
2018	Armon Watts	DL

### WILLIE ROAF AWARD

(Best O-lineman from an Arkansas college)			
	2013	Travis Swanson	С
	2015	Sebastian Tretola	G
	2016	Dan Skipper	Τ
	2017	Frank Ragnow	С

### DARREN McFADDEN AWARD

(Best	<i>RB from an Arkansas college)</i>	
2018	Rakeem Boyd	RB

### **DR. LON FARRELL AWARD**

1987 Jack Gregory Magness Swi	mmino
1988 Shawn Baker Bas	ketbal

1989	Cheryl McArton	Swimming
1990	Allen Meancham	Football
1991	Mary Farmer	Swimming
1992	Amber Nicholas	Basketball
1993	Cynthia TerPoorten	Swimming
1994	Kim Mount	Track
1995	Rene Pillow	Track
1996	Kristen DeArmand	Swimming
1997	Kelly Cook	Cross Country
1998	Alicyn Hennis	Soccer
1999	Louise Ostling	Tennis
2000	Kimberly Mourton	Soccer
2001	Julie Sloniger	Volleyball
2002	Tiffany Woolley	Softball

### SEC FOOTBALL LEGENDS

SEC	FUUIDALL LEGENL	5
994	Lance Alworth	HB
995	Joe Ferguson	QB
996	Chuck Dicus	WR
997	Jim Benton	E
998	Clyde Scott	В
999	Bill Montgomery	QB
2000	Ronnie Caveness	LB
2001	Steve Atwater	FS
2002	Loyd Phillips	DT
2003	Wayne Harris	LB
2004	Fred Marshall	QB
2005	Quinn Grovey	QB
2006	Cliff Powell	LB
2007	Ken Hatfield	DB
2008	Billy Ray Smith Jr.	LB
2009	Gary Anderson	RB
2010	Frank Broyles	Head Coach
2011	Leotis Harris	OG
2012	Pat Summerall	K/DE/TE
2013	Wayne Martin	DE
2014	Jerry Lamb	E
2015	Madre Hill	RB
2016	Shawn Andrews	T
2017	Dan Hampton	DT
2018	Darren McFadden	RB
2019	Dennis Winston	LB

2

2

2

2

### **BROYLES RAZORBACK AWARD**

(Presented to senior who exemplifies Coach Broyles) 2019 T.J. Smith DI

### ALL-AMERICAN BOWL

(Tampa, FTa.)			
1970	Gary Adams	S	
1971	Bill Montgomery	QB	
	Dick Bumpus	T	
	Bruce James (South MVP Award)	Ε	
	Pat Morrison	TE	
	Ronnie Jones	DE	
1972	David Reavis	DT	
1973	Brison Manor	DT	
1975	Tommy Harris	DB	
1976	Greg Koch	0T	
1979	Larry Jackson	LB	

### **ALL-AMERICAN CLASSIC**

(L			
20	003	Tony Bua	FS
		Bo Lacy	OT
20	)05	DeCori Birmingham	RB
		Steven Harris	WR

### ALL-AMERICAN GAME

(Lubbo	ock, Texas)	
1961	Wayne Harris	LB
1963	Jesse Branch	HB
1965	Ronnie Caveness	LB
1966	Jim Lindsey	HB
	Bobby Crockett	Ε
	Glen Ray Hines	T
1967	Martine Bercher	HB
	Jon Brittenum	QB
	Loyd Phillips	T
1970	Rodney Brand	С
	Cliff Powell	LB



AUSTIN ALLEN was named the Razorback Team MVP for the 2016 season at the 13th annual Little Rock Touchdown Club awards banquet where National Football Foundation Chairman Archie Manning served as guest speaker.

1971	Chuck Dicus Jerry Moore	E DB
1972	Tom Mabry	OT
1973	Dickey Morton	TB
ALL-	STAR GRIDIRON CLASSIC	
	do, Fla.)	
1998		RB
	Todd Latourette	Κ
	Ryan Hale	NG
2002	Fred Talley	RB
	Raymond House	DE
	E-GRAY GAME	
	gomery, Ala.)	
1950		G
	Louis Schaufele	FB
1952		HB
	Lewis Carpenter	FB
1953	Lamar McHan	QB
	Harold Spain	G
1966	Joe Black	LB
	Martine Bercher	S
1967	David Cooper	G

### 1938 Jim Benton Jack Robbins 1949 Clyde Scott Bud Canada 1952 Bob Griffin

(Chicago, III.)

COLLEGE ALL-STAR GAME

1952	Bob Griffin	С
1954	Lamar McHan	QB
1956	Preston Carpenter	HB
	Henry Moore	FB
1957	Ronnie Underwood	HB
1960	Jim Mooty	HB
1961	Lance Alworth	HB
1963	Danny Brabham	FB
1965	Ronnie Caveness	LB
1966	Jim Lindsey	HB
	Glen Ray Hines	T
	Bobby Crockett	E
1967	Harry Jones	HB

### **COLLEGE GRIDIRON SHOWCASE** (Arlington, Texas)

СВ

Ε

QB

HB

E

### EAST-WEST SHRINE GAME

2015 Tevin Mitchel

F 0R

QB

Ε

Т

DB

DT

WR

WR

LB

DE

0T

DE

WR

DF

0G

TE S

LB

WR

DT

RB

DT

S

0T DT

IB

(Vario	us Locations)	
1938	Jim Benton	E
	Dwight Sloan	HB
1940	Kay Eakin	QB
1941	Howard Hickey	E
1946	Earl Wheeler	G
1949	Ed Hamilton	E
1951	Ken Jones	0T
1956	Preston Carpenter	HB
	Henry Moore	FB
1957	Gerald Nesbitt (Offensive MVP)	FB
1958	Donnie Stone	HB
1963	Wesley Bryant	T
1966	Loyd Phillips	Т
	Dick Cunningham	T
1967	Ernie Ruple	T
1976	R. C. Thielemann	С
	Gerald Skinner	T
1980	Kevin Evans	FS
1985	Greg Lasker	S
1989	Steve Atwater (Defensive MVP)	S
1990	Michael Shepherd	DT
1998	C. J. McLain	DE
1999	D. J. Cooper	DT
2003	Lawrence Richardson	CB
2005	Jeb Huckeba	DE
2006		Coach
	De'Arrius Howard	RB
	Brandon Kennedy	FB
	Kyle Roper	C S
2007	Vickiel Vaughn	د LB
2007	Sam Olajubutu Keith Jackson	DT
	VEILII JACKSOII	DI

1967

1970

1971

1972

1973

1974

1982 1992

1993

1994

1996

1997

(Tucson, Ariz.)

Ronny South

Bruce James

Jack Morris

Mike Kelson

David Reavis

Jim Hodge

Jack Ettinger

Rollen Smith

Phillip Boren

Henry Ford

Isaac Davis

Kirk Botkin

Mark Smith

Anthony Eubanks

COLLEGE ALL-STAR BOWL

CASINO DEL SOL ALL-STAR GAME

David Sanders

Carl Kidd

2012 Broderick Green

David Hurd

Byron Jones Jarrett Lake

2013 Jared Green

(Greenville, S.C.) 2014 Eric Bennett

Ray Lee Johnson

Ron Dickerson Jr.

Danny Rhodes

Bill Montgomery

Dick Bumpas (MVP Award)

Hartford Hamilton



NG

WR

Т

Т

Athletic Trainer

2008	Michael Grant	FS
2012	Greg Childs	WR
	Jerry Franklin	LB
	Jarius Wright	WR
2013	Dylan Breeding	Р
2014	Zach Hocker	K
2014		
	Kiero Small	FB
2015	AJ Derby (injured)	TE
2017	Jeremiah Ledbetter	DE
	Brooks Ellis (sick)	LB
	Drew Morgan	WR
	Dan Skipper	Т
	Deatrich Wise Jr.	DE
2018	Brian Wallace	0L
2010	Armon Watts	DL
2020	McTelvin Agim	DL
	De'Jon Harris (injured)	LB
нш	A BOWL	
	lulu, Hawaii)	
1961	Lance Alworth (MVP Award	) HB
1964	Wesley Bryant	T
1965	Ronnie Caveness	LB
1700		Ē
10//	Jerry Lamb	
1966	Glen Ray Hines	Т
	Jim Williams	T
1967	Loyd Phillips	T
	Harry Jones	WB
10/0		
1968	Tommy Trantham	DB
1970	Rodney Brand	С
	Cliff Powell	LB
1971	Chuck Dicus	WR
	Bill Burnett	TB
1072		
1972	Mike Kelson	OT
	Tom Mabry	OT
1973	Tom Reed	OG
	Mike Reppond	WR
	Joe Ferguson	QB
1974	Dickey Morton	TB
	Danny Rhodes	LB
1975	Floyd Hogan	DB
1976	Ike Forte	RB
1977	R. C. Thielemann	С
1978	Steve Little	K
	Patrick Martin	DB
	Howard Sampson (injured)	DB
	Lootic Harris (injured)	G
	Leotis Harris (injured)	
1979	Ron Calcagni	QB
	Jimmy Walker	T
	Ben Cowins	RB
	Lou Holtz	Head Coach
1980		
1900	Greg Kolenda	OT
	Robert Farrell	WR
1981	Joe Shantz	OT
1982	Darryl Mason	TE
1983	Jessie Clark	FB
1984	Ron Faurot	DE
1985	Marcus Elliott	OG
	Eddie White	TE
1986	Andy Upchurch	С
	Kevin Wyatt	CB
1007		
1987	Limbo Parks	0G
1988	Tony Cherico	NG
	Bryan White	С
1989	Kendall Trainor	K
1991	Derek Russell	WR
2001	Shannon Money	OT
2003	Caleb Miller	LB
2005	Arrion Dixon	DT
		21
	AN BOWL	
( IOKVO	Japan)	

(100,00	Jupuni		
1978	Steve Little		K
	Patrick Martin		DB
	Howard Sampson (inju	red)	DB
1979	Ron Calcagni		QB
	Jerry Eckwood		RB
	Larry Jackson		LB
	Dean Weber	Athletic	Trainer
1980	Kevin Scanlon		QB
1982	Darryl Mason		TE
	Bruce Lahay		K

### RB WR 1987 James Shibest 1988 Tony Cherico NG Eric Whitted LB 1990 Jim Mabry Michael Shepherd 1992 Mick Thomas LB MEDAL OF HONOR BOWL (Charleston, S.C.) 2014 Javontee Herndon David Hurd WR 0L

1983 Richard Richardson

Dean Weber

Mark Mistler

Bobby Joe Edmonds

1984

1986

		UL
2015	Brey Cook	OL
	Cameron Jefferson	0L
	Tevin Mitchel	CB
	Demetrius Wilson	WR

### NFLPA COLLEGIATE BOWL

(Carso	n, Calif.)	
2014	Kiero Small	FB
2015	Braylon Mitchell	LB
2017	Keon Hatcher	WR
2018	Austin Allen	QB
	Henre' Toliver	DB
	David Williams	RB
2019	Hjalte Froholdt	0L
	Randy Ramsey	DE
2020	Cheyenne O'Grady	TE
2021	Rakeem Boyd	RB
	Jerry Jacobs	DB

### NORTH-SOUTH CLASSIC

(Hous	ton, Texas)	
2007	Keith Jackson	DT
	Randy Kelly	SS
	Stephen Parker	OG

### NORTH-SOUTH SHRINE GAME

(Miam	ni, Fla.)	
1957	Jay Donathan	С
	George Walker	QB
1967	Tommy Trantham	DB
1971	Ronnie Jones	DE
	Tom Mabry	OT
1972	Don Wunderly	DT
	Tom Reed	OG
	Mike Reppond	WR
1070	Joe Ferguson	QB
1973	Danny Rhodes	LB
	Jack Ettinger	WR
(Ponti	iac, Mich.)	
1976	Curtis Townsend	LB
1710	Dennis Winston	DE
		DL
SEN	IOR BOWL	
(Mobi	le, Ala.)	
1950	Theron Roberts	G
1951	Buddy Brown	G
	Buddy Rogers	HB
1952	Bob Griffin	С
	Fred Williams	T
1953	Buddy Sutton	HB
1955	Bud Brooks (MVP - South Team)	G
1956	Henry Moore	FB
1957	Jay Donathon	C
1050	George Walker	QB
1959 1961	Jim Mooty	HB
1961	Paul Dudley	HB FB
1962	Danny Brabham Bobby Burnett	TB
1900	Jim Lindsey	WB
	Bobby Crockett	Ε
1968	Ernie Ruple	T
1969	Jim Barnes	G
1971	Jerry Moore	DB
1976	Richard LaFargue	C
1977	Gerald Skinner	T
1978	Vaughn Lusby	DB
		00



DAVID WILLIAMS led the National Team in rushing and had a touchdown run during the 2018 NFLPA Collegiate Bowl in Pasadena, California.

Greg Kolenda Chuck Herman	OT OG	2013	Cobi Hamilton Tyler Wilson
Billy Ray Smith	DE	2014	Chris Smith
Steve Korte	OG		Travis Swanson
Kendall Trainor	К	2015	Martrell Spaight
Ron Dickerson Jr.	WR		Trey Flowers
Henry Ford	DE	2016	Brandon Allen
Isaac Davis	OG		Sebastian Tretola
Steven Conley	DE		Jonathan Williams
Brandon Burlsworth	OG	2017	Toby Baker
Anthony Lucas	WR		Jeremy Sprinkle
David Barrett	CB	2018	
Kenoy Kennedy	S	2019	
Joe Dean Davenport	TE	2020	McTelvin Agim
Bobbie Williams	OT	2021	Feleipe Franks
Quinton Caver	LB		
Density Common			
Randy Garner	DE	SPIF	RAL TROPICAL BOWL
Boo Williams	DE WR		<b>RAL TROPICAL BOWL</b> ona Beach, Fla.)
	WR DE		ona Beach, Fla.)
Boo Ŵilliams	WR	(Dayto	ona Beach, Fla.)
Boo Ŵilliams Carlos Hall	WR DE	(Dayto	ona Beach, Fla.) Robert Decker
Boo Ŵilliams Carlos Hall Cedric Cobbs	WR DE TB	(Dayto 2018 2021	na Beach, Fla.) Robert Decker Dwayne Eugene Jr. Xavier Kelly
Boo Ŵilliams Carlos Hall Cedric Cobbs Matt Jones	WR DE TB QB/WR	(Dayto 2018 2021	ona Beach, Fla.) Robert Decker Dwayne Eugene Jr.
Boo Williams Carlos Hall Cedric Cobbs Matt Jones Brett Goode	WR DE TB QB/WR LB	(Dayto 2018 2021 <b>TEX</b>	na Beach, Fla.) Robert Decker Dwayne Eugene Jr. Xavier Kelly
Boo Ŵilliams Carlos Hall Cedric Cobbs Matt Jones Brett Goode Tony Ugoh	WR DE TB QB/WR LB OT	(Dayto 2018 2021 <b>TEX</b> (El Pas	na Beach, Fla.) Robert Decker Dwayne Eugene Jr. Xavier Kelly AS VS. THE NATION
Boo Ŵilliams Carlos Hall Cedric Cobbs Matt Jones Brett Goode Tony Ugoh Robert Felton Marcus Harrison Peyton Hillis	WR DE TB OB/WR LB OT OG DT FB	(Dayto 2018 2021 <b>TEX</b> (El Pas	na Beach, Fla.) Robert Decker Dwayne Eugene Jr. Xavier Kelly AS VS. THE NATION to, Texas)
Boo Ŵilliams Carlos Hall Cedric Cobbs Matt Jones Brett Goode Tony Ugoh Robert Felton Marcus Harrison Peyton Hillis Jonathan Luigs	WR DE TB OB/WR LB OT OG DT FB C	(Dayto 2018 2021 <b>TEX</b> (El Pas	na Beach, Fla.) Robert Decker Dwayne Eugene Jr. Xavier Kelly AS VS. THE NATION Io, Texas) Jamar Love
Boo Ŵilliams Carlos Hall Cedric Cobbs Matt Jones Brett Goode Tony Ugoh Robert Felton Marcus Harrison Peyton Hillis	WR DE TB OB/WR LB OT OG DT FB C OL	(Dayto 2018 2021 <b>TEX</b> (El Pas 2009	na Beach, Fla.) Robert Decker Dwayne Eugene Jr. Xavier Kelly AS VS. THE NATION Io, Texas) Jamar Love
Boo Ŵilliams Carlos Hall Cedric Cobbs Matt Jones Brett Goode Tony Ugoh Robert Felton Marcus Harrison Peyton Hillis Jonathan Luigs Mitch Petrus DeMarcus Love	WR DE TB OB/WR LB OT OG DT FB C OL OL	(Dayto 2018 2021 <b>TEX</b> (El Pas 2009	nna Beach, Fla.) Robert Decker Dwayne Eugene Jr. Xavier Kelly AS VS. THE NATION Io, Texas) Jamar Love Jose Valdez Texas)
Boo Ŵilliams Carlos Hall Cedric Cobbs Matt Jones Brett Goode Tony Ugoh Robert Felton Marcus Harrison Peyton Hillis Jonathan Luigs Mitch Petrus DeMarcus Love D.J. Williams	WR DE TB OB/WR LB OT OG DT FB C OL OL TE	(Dayto 2018 2021 <b>TEX</b> (EI Pas 2009 (Allen,	nna Beach, Fla.) Robert Decker Dwayne Eugene Jr. Xavier Kelly AS VS. THE NATION to, Texas) Jamar Love Jose Valdez Texas) DeQuinta Jones Ronnie Wingo Jr.
Boo Ŵilliams Carlos Hall Cedric Cobbs Matt Jones Brett Goode Tony Ugoh Robert Felton Marcus Harrison Peyton Hillis Jonathan Luigs Mitch Petrus DeMarcus Love	WR DE TB OB/WR LB OT OG DT FB C OL OL	(Dayto 2018 2021 <b>TEX</b> (EI Pas 2009 (Allen,	nna Beach, Fla.) Robert Decker Dwayne Eugene Jr. Xavier Kelly AS VS. THE NATION to, Texas) Jamar Love Jose Valdez Texas) DeQuinta Jones
Boo Ŵilliams Carlos Hall Cedric Cobbs Matt Jones Brett Goode Tony Ugoh Robert Felton Marcus Harrison Peyton Hillis Jonathan Luigs Mitch Petrus DeMarcus Love D.J. Williams	WR DE TB OB/WR LB OT OG DT FB C OL OL TE	(Dayto 2018 2021 <b>TEX</b> (EI Pas 2009 (Allen,	nna Beach, Fla.) Robert Decker Dwayne Eugene Jr. Xavier Kelly AS VS. THE NATION to, Texas) Jamar Love Jose Valdez Texas) DeQuinta Jones Ronnie Wingo Jr.

1980

1983

1989

1992 1994

1996 1998 1999

2000

2001

2003

2005

2007 2008

2009 2010 2011

2012

WR QB

DE C LB

DE QB

0G RB P

TE CLB DL QB

LS

LB

DL


СВ 0T

DT RB CB

welcol source *deno A Abern Adair, Adam: Alan: Alcorr Alexar Ale	Athy, Chad Marcus s, Dave s, Gary s, Gary s, Gary s, Gary s, Oliver s, Oliver s, Oliver s, Oliver s, Jim ck, Kirby s, Jim k, Kirby k, K	from authentic	Barnes, Charlie Barnes, Javid Barnes, J.J. Barnes, J.J. Barnes, Teddy Barnett, Brandon Barnett, Brandon Barnett, David Barrow, Bubba Barwegen, Doug Basore, George Bass, Bill Battle, Khiry Bauer, Reid Bax, Nathan Baxter, John Baxter, Robert Bayne, Louis Bazzel, David Beachum, Rodney Beane, Colmore Beanum, Tevin Beard, Abner H. Beard, Chip Beard, Chip Beard, Chip Beard, Chip Beard, Chip Beard, Scott Oscar Beasley, Jimmy Beavers, Garland Belk, Mark Bell, Geno Bell, Jamario Bell, Mark Bell, Geno Bell, Mark Bell, Clay Bennett, Archie Bennett, Archie Bennett, Richard Bennett, Richard Bennett, Ronnie Bennett, Ronnie Bennett, Ronnie Bennett, Ronnie Bennett, Ronnie Bennett, Ronnie	1958 1957 1966, 67, 68* 1901 1973, 74, 75 2007, 08, 09 1957 1996, 97, 98, 99* 1986, 87, 88, 89 1975, 76, 77 1919, 20, 21 1947, 48, 49 2008 2018, 19, 20 2020 1979 1979 1974 1981, 82, 84, 85* 1982, 83, 84, 85* 1993, 94, 95, 97 2018, 19 1967, 58* 2010, 11, 12, 13 1955, 56, 57 1969, 70 1970, 1970	seasons. An All 31 for loss and	-SEC selection i 23.5 sacks.			Captain during h recer with 126 tack	
Allisor	n, Robert	1939	Benson, Ken	1989, 90	Bonneau, Rob	1989	Brooks, John	1991	Butz, Sam	1949
	th, Lance ose, Damario	1959, 60, 61 2007, 08, 09, 10	Benson, Mike Benton, James "Jim"	1986, 87 1935, 36, 37*	Bonner, Mark Booth, Marc	2005, 06, 07 1991	Brooks, Sam Brooks, William Bud	1994, 96, 97 1952, 53, 54	Bynum, Firmon	1940, 41
	William son, Gary	1921, 22 1979, 80, 81, 82*	Benton, Jim Benton, W.R.	1970, 71, 72 1932, 33, 34*	Boozman, H. Boozman, John	1924, 25, 26* 1971, 72	Brothers, Richard Brown, Anthony	1985, 86, 87, 88 2005, 06	C Cain, Dustin	2010
Ander	son, Jamaal	2004, 05, 06	Bentz, J.L.	1895	Boren, Phillip	1979, 81, 82, 83	Brown, Anthony W.	2014	Cain, Terrance	1988
	rson, Ken rson, Kevin	1994, 95, 96, 97* 1984, 85	Bequette, Chris Bequette, George	1984, 85, 86, 87* 1954, 55, 56	Boschetti, Mike Botkin, Kirk	1968, 69, 70* 1990, 91, 92, 93*	Brown, Charlie Brown, Fred I.	1974 1900, 01*	Cain, Tim Calcagni, Mark	1988 1984, 85
Ander	rson, Paul	1944, 45	Bequette, Jake	2008, 09, 10*, 11*	Boulware, David	1993	Brown, J.R.	1986, 87	Calcagni, Ron	1975, 76, 77, 78*
	ws, Shawn ne, Anthony	2001, 02, 03 2014, 15	Bequette, Jay Bercher, Martine	1980, 81, 82 1964, 65, 66	Boutwell, Dale Bowles, Darryl	1956 1979, 80, 81, 82	Brown, Justin Brown, Larry	1995, 96 1973, 75	Caldwell, Ravin Caldwell, Tracy	1982, 83, 84, 85 1990, 91, 92, 93
Apols	kis, Rick	1986, 87, 88, 89	Berezansky, Chris	2008	Boyd, Bill	1964	Brown, Montaric	2018, 19, 20	Calloway, Chevin	2017
Arenz,	, Terry e, Patrick	1958 2014	Berner, Dennis Berry, Benny	1967, 68, 69 1954, 56	Boyd, Cordale Boyd, Rakeem	2013, 14, 15 2018, 19, 20*	Brown, Pierre Brown, Russ	2002, 03, 04, 05* 1995, 96, 97, 98	Calvin, Carlton Calvaruso, Vito	1991, 92, 93, 94 2020
Armbr	rust, Seth	2009, 11	Berry, Charlie	1956	Boydstun, Brian	1997	Brown, Spencer	1992, 93, 94, 95	Cameron, Pat	1989, 90
	ndariz, Richard v, Lavunce	1984 2008, 09, 10	Berry, D'Andre Berry, Greg	1998, 99, 00, 01 1983	Brabham, Danny Bracey, Bill	1960, 61, 62 1951	Brown, Thomas Brown, Vann	1978, 81, 82 1934, 35, 36	Campbell, Charles Campbell, Dean	1915, 16 1972
Atiga,	Robert	2011, 13	Berry, Homer	1922, 23, 24	Bracken, Richard	2005	Brown, William Buddy	1948, 49, 50*	Campbell, Jason	2001
	son, Drexel erry, Dwight	1948, 49 1990, 91	Berry, Matt Berryhill, Stuart	2018, 19 1964, 65, 66	Bradford, Carl Bradford, Eddie	1985, 86, 87 1952, 53, 54	Browne, Leshon Browning, Eric	1986 1989, 90, 91, 92	Campbell, Joe Campbell, Leon	1939 1946, 47, 48, 49
Atwate	er, Steve	1985, 86, 87, 88*	Bettis, Evan	2008	Bradford, Eric	1985, 86, 87, 88	Bruick, Kevin	1985	Campbell, Louis	1970, 71, 72*
Atwoo Audas	od, Ralph s Stan	1937, 38, 39 1973, 75	Beutelschies, Gene Bexley, Carleton	1962 1996	Bradford, Mike Bradford, Vincent	1978, 80 1993, 94, 95, 96	Bryan, Cameron Bryan, Frank	2009, 12 1910	Campbell, Marcus Campbell, Mike	1994, 95, 96, 97 1973, 74, 75*
Ausley	y, Peyton	2019	Bickerstaff, Ray	1945	Bradford, W.	1909, 10, 11, 12	Bryan, Lemuel B.	1901, 02*	Campbell, R. Roy	1894
Avery, Avlos,	, Steve Nick	1973, 75 1973*	Biddle, Joe Billings, Fred M.	1932, 33 1902	Bradford, William Bradley, Freddie	1921 1991	Bryant, Larry Gunn Bryant, Thakkeus "Baı	1983 m″ 2002	Campbell, Steadman Canada, Eugene Bud	2000, 01 1945, 46, 47, 48
	, James	1925, 26	Billingsley, Mickey	1974, 76, 77	Bradley, Melvin	1996, 97, 98	Bryant, Trent	1977, 78, 79, 80	Cantlope, Tracy	1992, 93, 94, 95
В			Binnion, Scott Biocic, Jerry	1970, 71, 72 1986, 87	Bradsher, Bobby Branch, Eric	1971 1997, 98, 99	Bryant, Wesley Bua, Tony	1961, 62, 63 2000, 01, 02, 03*	Cantrell, Austin Capps, Austin	2016, 17, 18 2016, 17, 18, 19
	Tommy /, Herman	1957, 58, 59 1923, 24	Birdwell, Steve Birmingham, DeCori	1969, 70, 71 2001, 02, 03, 04*	Branch, Jesse Branch, Job	1961, 62 1984, 85	Buckalew, Hollis Buckingham, Earl	1928, 29, 30 1980, 81, 82	Capshaw, Gary Caratan, George	1972 2020
Bailey	r, Alvin	2010, 11, 12	Bishop, La'Darrius	2019	Brand, Mike		Buehner, Brian	2011, 12, 13	Carder, David	1957
Bailey Bailey		1950 1999	Black, Charles Black, Bo	1932, 33 1967, 68	Brand, Rodger Brand, Rodney	1971, 72 1967, 68, 69*	Bull, Scott Bumpas, Dick	1972, 74, 75* 1968, 69, 70*	Carlton, David Carpenter, J.P.	2001, 02, 03, 04 1943
Bailey	r, Mitchell	2008	Black, Joe	1964, 65, 66	Brandt, Jason	1988, 89, 90	Burchfield, Mike	1977, 78, 79	Carpenter, Lewis	1950, 51, 52
Bain, S Baker,		1915, 16, 19 2003, 04, 06, 07	Blackburn, Claud Blackburn, Clifford	1924 1923, 24	Brannon, Robert Brasher, Tommy	1983, 84 1961, 62, 63	Burks, Pete Burks, Treylon	1995, 96 2019, 20	Carpenter, Preston Carr, Daunte	1953, 54, 55* 2011, 12, 13, 14
Baker,	, Ed	1995	Blackmer, D.	1901	Brasuell, Jackie	1963, 64, 65*	Burleson, C.H.	1943	Carroll, Ahmad "Batma	n" 2001, 02, 03
Baker, Baker,		2000 1994, 95, 96, 97	Blair, Simeon Blakely, Gervis T.	2019, 20 1910	Braswell, J.C. Brawner, Jim	1894 1971, 72	Burlingame, Mike Burlsworth, Brandon	1977, 78, 79 1995, 96, 97, 98*	Carroll, J.J. Carson, Bill	1915 1994, 95, 96, 97
Baker, Baker,	, Pat	1993, 94 2015, 16	Blakely, Ronnie Bland, John	1961 1985, 86, 87, 88*	Bray, Don Brazil, Ernest	1994, 95 1917, 18	Burnett, Bill Burnett, Bobby	1968, 69, 70* 1964, 65*	Carter, Bill Carter, Bubba	1969, 70, 71 1983
Baker,	, Victor	1980	Bledsoe, Fred	2004, 07	Breeden, Sam	2000, 01	Burnett, Tommy	1965, 66	Carter, Damani	2015, 18
	idge, Joe rin, Alton	1949 1943, 44, 45, 46	Blevins, Paul Bloom, John R.	1969 1903, 04	Breeding, Dylan Brewer, Nick	2009, 10, 11, 12 2010, 12	Burns, Billy Burns, Keith	1972, 73, 74* 1980, 81, 82	Carter, Elmo Carter, Harry	1896, 97 1942, 46
Baldw	rin, Jake	1945, 49	Boatwright, William	1897, 98	Briggs, Oscar Garner	1899	Burns, Olan	1954, 55, 56	Carter, Jan	1938, 39, 40
	lathan iro, Chris	1999, 00, 01, 02 2003, 04, 05	Bobo, Donny Boepple, Emil	1976, 77, 78 1932, 33	Britt, Maurice Britt, Tommy	1938, 39, 40 1951	Burris, Pat Burstein, Matt	1989, 90 1999, 00	Carter, J.N. Carter, Taurean	1913 2020
Banks	, Curtis	1988, 89, 90, 91	Bogard, Jerry	1951, 52, 53	Brittenum, Jon	1963, 65, 66	Burton, Freddy	2007, 08, 09, 10	Caruthers, Ernie	1978
Banks Banks	s, Reggie s, Tim	2003, 04 1965	Bohanon, Alex Bokermann, Mark	1993 2000, 01, 02, 03	Broadway, Ramon Brooks, Chris	2007, 08, 09, 10* 1998, 99	Busby, Bo Bush, Devin	1973, 74, 75, 76 2019, 20	Castillo, Eric Castleberry, Mike	1989 1983
Banks	ton, Bill		Boles, John	1956, 57	Brooks Jr., Greg	2019, 20	Butler, Richie	1999, 00, 01, 02*	Caston, Marvin	1996, 97, 98, 99
Barkei	r, Hubert	1940, 41	Bolton, Andy	1973	Brooks, Jermaine	1999, 00, 01	Butler, Steve	1958, 59, 60*	Catalon, Jalen	2019, 20

### **2021 RAZORBACK FOOTBALL**

1939, 40, 41\* Cato, Daryl Cauthron, Jim 1952, 53 1997, 98, 99, 00 Caver, Quinton Cawood, Jim Brown 1894 Caveness, Ronnie 1962, 63, 64\* Ceaser Caleb 2003 1983, 85, 86 Centers, Donnie Chalene, Scott 1981, 83 1996 97 98 99 Chalmers Chris Chambers, Anthony 1985, 86, 87, 88 Chambers, Joe 1929, 30, 32 Chapman, Johnson 1901 02 2011, 12, 13, 14 Charpentier, Luke Chatman, Tyrone 1990, 91, 92, 93\* Chavis, Malik 2019 20 1984, 85, 86, 87\* Cherico, Tony Cherry, Mike 1993, 94 Cheyne, Bob 1973 1973, 74, 75 Chevne, Tommy Childress, Bob 1956, 57 1985 86 87 88 Childress, Freddie Childress, John 1959, 60, 61<sup>3</sup> Childs, E. 1902 Childs, Greg 2008, 09, 10, 11 Childs, James L. 1904 Chinn, John 1932 Chipman, Marvin 1925, 26 Christenbury, Tom 1980.81 Christian, Don 1955, 56, 57 Chukwuma, Chrys 1996, 97, 98, 99 Chunn, Del 1990 Cialone, Felice 1942 Cissell, Mickey 1960, 61 Clabom, Joe Clark, Elbert 1945 48 1900, 01, 02 Clark, Hudson 2020 1940, 41 Clark, Jack 1981, 82\* Clark, Jessie Clark, Leon 1994 Clark, W.H. 1930 2000.01 Clark, Zak 2017, 18, 19, 20 Clary, Ty Clavelle, Marcus 1997 Clay Billy 1960 63 Clay, Charles 1975, 76, 77, 78 Clay, Collin 2019 Clayton Michael R 1957 Clenin, Shane 2018, 19, 20 Cleveland, Ben 2006, 08, 09, 10 Cleveland Jav 1986 Clinton, Chris 2002 Clyde, Steve 1977, 79, 80, 81 Coats, Jeff 1939, 40, 41 Coates, Julius 2020 Cobbs, Cedric 1999, 01, 02, 03 Cochran, Maurice 1915 16 Cody, Russell 1967, 68, 69 Coe, Michael 2003, 04, 05 Colbert, Cameron 2015, 16 1993 Cole. Bob Cole, Charles 1956 Cole, George Cole, Johnny 1925, 26, 27 1950, 51, 52 Cole, Nathan 1995, 96, 97, 98 Cole, Ray 1937, 38, 39\* Coleman, Eusell 1925, 26, 27 1916, 17, 18, 19\* Coleman, James W. Coleman, Richard 1968, 69 Coleman, Rod 2006.07 1921, 22, 23\*, 24 Coleman, Sam Coleman, Tiquention 2013, 14 Coleman Will 2012 Coley, De'Andre 2014, 15, 16, 17 Collier, Jimmy 1959, 60, 61 Collins Alex 2013 14 15 Collins, Jared 2013, 14, 15, 16 Collins, Kirk 1988, 89, 90, 91\* Collins, Ronnie 1976 Collins, Shane 2002 Collins, Terrell 2018 Conger, Marvin 1944 1992, 93, 94, 95\* Conley, Steve Connor, Paul 1965, 66, 67 Cook, Brey 2011, 12, 13, 14 Cook, Grant 2008. 09. 10. 11 Cook, Jake 1913, 14 Cook, John D. 1954 1995 Cooks, Mark Cooney, Anthoney 1986, 87, 88, 89\* Cooney, Mike 1958 1965, 66, 67 Cooper, David 1996, 97, 98, 99 Cooper, D.J. Cope, Larry Cope, Robert 1943.44



JOE FERGUSON passed for 4,431 yards in three seasons from 1970-72.

Corbett, Lundy 1936 1970, 71 Cordell, Corkey Cordelli, Mark 1986 Corgan, Charles 1923 2014. 15. 16, 17, 18 Cornelius, Jared Cornelius, Jessie 1994, 95, 96 Cornish, Bryan 1991, 92, 93, 94 Corrotto, Leo 1933 Corv. A.B. 1894 Cory, Henry J. 1894 Cotton, Delano 1962 1991, 92, 93 Cotton, Kotto Counce, Dale 1945, 46, 47 Courtney, J.G. 1898 1956 Covington Pete Cowan, D, Arthur 2012, 13 Cowger, James 1925, 26, 27 1975, 76, 77, 78\* Cowins Ben Cox, Curtis 1959, 60 Cox, David 1968.69 Cox Harold Farl 1943 48 Cox, Harold Eugene 1952 Cox, James 1947 Cox Steve 1971 Cox, Steve 1979, 80 Crabaugh, Alfred J. 1921, 22, 23 Crabaugh, Quentin Crafton, James 1927 28 29 1947, 48 Craig, Reggie 1972, 73, 74 Craig, Tim 2000 Crawford, Danny 1973, 74 Crawford, Elbert 1986, 87, 88, 89\* Crawford, Kerry 1985 86 87 88 Crawford, London 2006, 07, 08, 09 Creekmore, Steve 1908, 09, 10\* Creighton, Milan 1928, 29, 30\* Crim, Rudell 2009.10 Criswell, Oliver 1933.34 Crocker, Patrick 1989 90 1963, 64, 65\* Crockett, Bobby Cross, Bob 1950 Cross, Gary 2017, 18 Crow, Olan Crowder, Tom 1945 2001, 02, 03 Crowley, L.G. 1896 1954, 55, 56 1904, 05, 06, 07 Culpepper, Oren Culwell, J.D. Cunningham, Dick 1964, 65, 66 Cunningham, Myron 2019, 20\* 2017, 18, 19 Curl, Kamren 1970 Curry, Ken 2008, 09, 10, 11 2018, 19 Curtis, De'Anthony Curtis, Jordon Cypert, Boyd 1910, 11, 12 D'Appollonio, Alan 2011, 12, 13, 14 Dacus, Weston 2004, 05, 06, 07\* 1999, 00 Daily, Adam Daily, Marvin 1973, 74, 75 Dale, Jack 1928, 29, 30 Dalton, Dallas 1950 Dalton, Nate 2017, 18 Dameron, Kim 1979, 80, 81, 82 Danenhauer, Marcus 2015

Daniel, Charles Danielowicz, Mark Darr, Earl Daugherty, Ray Davenport, Joe Dean Davenport, Scott Daves, Joe Paul David, Richard Davidson, Gene Davie, Andrew Davis, Adrian Davis, Alfred Davis, Curt Davis, Elijah Davis Isaac Davis, Jeff Davis, Jeremy Davis Knile Davis, Mike Davis, Vincent Davis Wendel Davis, William Jake Davis, Raymond L. Davis Walter Deacon, Adam Deacon, Tyler Dean, Brian Dean, Demetrius Dean, DJ Deason, Jess DeBorde, Skipper Decker, Robert Delco, Del Delmanego, Frank Deloney, Ernest D. Derby, AJ Derry, Lee De Salvo, Henry Dew, Robert Dew. Tommy Dewey, Mark Dhonau, Lloyd Dick Casev Dick, Nathan Dickerson, Kyle Dickerson Jr Ron Dickey, David Dickson, Earnest Dickson Enos H Dicus, Chuck Dingler, Lamar Dixon, Arrion Dixon, Tommy Dodson, Matt Dodson, Tony Dominguez, Rav Donaldson, John Donathan, Jav Donathan, Jeff Donoho, Tommy Dossey, Jerry Doughty, Dan Douglas, Freddie Douglas, Mark Douglas, Steve

1963.64\* 1984.85 1929, 30, 31 1947 1996, 97, 98, 99 2000, 01, 02, 03 1966, 67 1990, 91, 92 1915, 16, 17\*, 18, 19 2006, 07, 08 2006, 07, 08, 09 2009, 10, 11, 12\* 1998, 99, 00, 01\* 1973, 74, 75, 76 1990, 91, 92, 93 199 2004, 06, 07, 08 2009 10 12 1971, 72 1991 2006, 07, 08, 09 1946, 49 1907, 08, 09, 10 1943 2014 2011, 12 1999 2012 2013, 14, 15, 16 1955 1971 2016, 17 1992, 93, 95 1941, 42 1905 2013, 14 1923, 24 1947 1969 1967. 68. 69 1978, 79 1925, 26 2005, 06, 07, 08\* 2008 2002, 03, 04, 05\* 1989 90 91 92 1966, 67, 68 1907, 08 1906 1968, 69, 70 1943\*, 44\* 2001, 02, 03, 04\* 1967.68 2016 1999 2007, 08, 09, 10 1935, 37 1955, 56, 57\* 1926, 27 1944 1967. 68. 69 2002.03 1972, 73, 74, 75 1979 80 81 82 1979, 80, 81

Douglass, Bill	1965
Downey, Tim	1973
Drake, Randy	1972, 73, 74
Draper, Levi Drover, W.H.	2020
	1910, 11
Drummonds, Lamar	1957
Dubs, Ford	1913, 15
Duckworth, Bobby	1977, 78, 79, 80
Dudley, David	1983, 84, 85, 86
Dudley, Paul	1959, 61
Duffy, Richard	1984
Dugan, Joe	1949
Duke, Alvin C.	1946, 47, 48, 49*
Dumas, Sammy	1951, 52
Dunagin, Sean Duncan, William Robe	1980
Duncan, William Robe	
Dunkelgod, Dennis	1973
Durmon, John	2008, 09
E	
	1027 20 20*
Eakin, Kay	1937, 38, 39* 1902, 03, 04
Eason, Alcuin P. Eason, Darrel	1902, 03, 04
East, Jack	1922
Eckert, George	1948, 49, 50*
Eckwood, Jerry	1975, 76, 78
Edmonds, Bobby Joe	1983, 84, 85
Edmondson, Jim	1930, 31, 32
Edwards, Deon	2018, 19, 20
Edwards, Fred	1969, 70
Edwards, George	1957
Edwards, Kendrick	2014
Edwards, Ross	1917
Edwards, T.A.	1895, 96
Egan, Bob	1950
Eichler, John	1967, 68, 69
Eldson, Gus	1932, 33, 34
Ellington, T.E.	1905.06.07.08.09
Elliott, Jim	1905, 06, 07, 08, 09 1977, 78, 79, 80
Elliott, Marcus	1982, 83, 84*
Ellis, Brooks	2013, 14, 15*, 16*
Ellis, William Y.	1900, 01
Ellison, Lance	1991, 92, 93, 94
Elton, Murry	1991, 92, 93, 94 1951, 52
Emert, Nathan	2007
Emrich, Matt	2013, 14, 15, 16
Epp, Marlin	1958, 59, 60
Erwin, J.L. Buzz	1968
Erwin, Judson L.	1930, 31, 32
Estes, Benny	1965
Estes, Dan	1908, 10, 11*, 13
Ettinger, Jack	1971, 72, 73*
Eubanks, Anthony	1994, 95, 96, 97*
Eugene Jr., Dwayne	2014, 15, 16, 17
Evans, Caleb	2009
Evans, Denzell	2014, 15
Evans, Hoover	1960, 61, 62
Evans, Kevin	1976, 78, 79, 80
Ewart, James B.	1917, 19, 20
-	
F	
Fairchild, Freddie	2005, 07
Farr, Ryan	2011
Farrell, Robert	1976, 77, 78, 79
Faulkinberry, Charles	1952
Faurot, Ron	1980, 81, 82, 83*
Felton, Robert	2004, 05, 06, 07
Fenton, Aaron	2008
Ferguson, Jerry	1956, 57
Ferguson, Joe	1970, 71, 72 1948, 49
Ferguson, John Ferguson, Pedro	1940, 49
Fergusson, John Bub	
Field, Bobby	1968, 69, 70
	1959, 60
Fields, Johnny Fields, Milton	1980, 81, 82, 83
Fillmore, Sedric	1989
Finch, James	1962, 63, 64*
Finney, Tom	1930
Fischel, Frank	1949, 50, 51
Fish, Reggie	2005, 06, 07, 09
Fishback, Herbert	1894, 95*, 96*, 97*
Fisher Jr., Kelvin	2012
Flemina. Bert R.	1907, 08, 09
Fletcher, Marion	1936, 37, 38
Fletcher, Reed	1913
Floor, Ben	1987, 88, 90
Flores, Shon	1989, 90
Flowers, Jeromy	1996, 97, 98, 99
Flowers, Trey	2011, 12, 13, 14*
Flowers, Trey Floyd, Cornelius	2011, 12, 13, 14* 2014, 15
Flowers, Trey Floyd, Cornelius Flynn, Austin	2011, 12, 13, 14* 2014, 15 2012
Flowers, Trey Floyd, Cornelius Flynn, Austin Foliart, Josh	2011, 12, 13, 14* 2014, 15 2012 2000, 01
Flowers, Trey Floyd, Cornelius Flynn, Austin	2011, 12, 13, 14* 2014, 15 2012

1965	Ford, Elton	2008, 09, 10, 11
1973	Ford, Henry	1943, 44, 45*, 46
3, 74	Ford, Henry	1990, 91, 92, 93
2020	Ford, Jerry	1954, 56, 57
0, 11	Foreman, Jim	1953
1957	Foreman, Marshall	1984, 85, 86
3, 15	Forrest, Micheal	1975, 76, 77, 78
9, 80	Forrester, William Ron	1952, 53
. 02	Forsythe, Charles	1945
5, 86	Forsythe, changes	
9, 61	Forte, Elston	2005, 06, 07, 08
984	Forte, Ike	1974, 75*
1949	Forte, Robert	1940, 41, 42*
49*	Forte, Rod	1984, 85
1, 52	Foster, Barry	1987, 88, 89
980	Foucha, Joe	2018, 19, 20
1953	Fowler, Aubrey	1946, 47
1973	Fowler, Tommy	1961
00	Franklin, Bill	
8, 09	Fidikili, Dili	1946, 47
	Franklin, Jerry	2008, 09, 10*, 11*
	Franklin, Kenny	1986
39*	Franklin, Luther	1982, 83, 84, 85
8, 04	Franks, Feleipe	2020*
), 84	Frappia, L.A.	1915
1922	Frazier, E.H.	1912, 15
50*	Freeland, Stuart	1971, 72
5, 78	Freeman, Grant	2008, 09, 10, 11
i, 85	Freeman, Reggie	1975, 76, 77
1 22	Erooman Stan	1978, 79
1, 32	Freeman, Stan	
9, 20	Freeman, William A.	1897, 98, 99, 00
9, 70	French, Keith	1971
1957	Frieberger, John	1938, 39, 40
2014	Froholdt, Hjalte	2015, 16, 17, 18*
1917	Fryer, Jimmy	1970
5, 96	Fuchs, Rolland	1973, 74, 75
950	Fulbright, Bill	1921, 22, 23, 24
3, 69	Fulbright, Jack	1918
2 2 1	Fulcher Den	
3, 34	Fulcher, Don	1975, 76
8, 09	Fulcher, Ron	1973, 74, 75
9, 80	Fuller, Bill	1953, 54, 55
84*	Fuller, Dick	1970
, 16*	Fulton, Earl	1933
0, 01	Furo, Sammy	1949, 50
3, 94	Futrall, Byron	1923, 24
i, 52		
2007	G	
5, 16	Gaines, Rohan	2012, 13, 14, 15
0, 60	Gallon, Jimarr	2001, 02
, 00 1968	Calloway Pob	
1 22	Galloway, Bob	1976
1, 32	Galloway, Neal	1981, 82
1965	Garber, Russ	1969, 70, 71
*, 13	Garcia, Desmond	1999, 00
73*	Gardiner, Karch	2019, 20
97*	Gardner, Carnall	1927, 28, 29
6, 17	Gardner, Ellis	1934
009	Gardner, Gerald	1958, 59
4, 15	Garner, Lynn	1967, 68, 69
1, 62	Garner, Nate	2004, 05, 06, 07
02	Corpor Bondy	
9,80	Garner, Randy	1997, 98, 99, 00
9, 20	Garlington, Tom	1951, 52
	Garrett, Dean	1959, 60, 61
	Garrett, Grant	1995, 96, 97, 98*
5, 07	Garrett, Wayne	1955
2011	Garrison, Greg	1981, 82, 83, 84
3, 79	Gatlin, Noah	2020
1952	Gatson, Carlos	1988
83*	Gatson, Greg	2010, 11
5, 07	Gatson, Greg	1982, 83, 84, 85
008	Gaston, James	1959, 60
6, 57	Gels, Clarence	1927, 28, 29*
1, 72	Geiser, Elvin O.	1932, 33, 34
1,12	Coltaer, Livili U.	1999, 00
8, 49	Geitner, John	
1957	Gentry, Williams	1926
960	Geoghagen, Danny	1968
9,70	Gerald, Dorian	2018, 19, 20
9, 60	Gervasi, Ray	2012, 13
2, 83	Gibbs, Melvin	1964, 65, 66
1989	Gibson, Johnny	2016, 17, 18
64*	Gifford, Todd	1988, 89, 90
1930	Gilbert, Tyler	2011
0, 51	Gilbow, Billy	1956, 57, 58
7, 09	Gilbow, Matt	2004
97*	Gilliam, Bobby	1953, 54, 55
2012	Gilmore, George	1935, 34, 35
1 00	Ginn Charlos	
8,09 7.20	Ginn, Charles	1980, 81, 82
7, 38	Ginn, Tom	1976, 78, 79
1913	Glover, Steve	1972
1, 90	Goff, Jeff	1978, 79, 80, 81
9, 90	Gold, Paul	1917, 18*
3, 99	Golden, Colby	
,14*	Goode, Brett	2003, 04, 05, 06
4, 15	Goodman, John Ed	1983
2012	Gordan, David	2009
D, 01	Ford, Elton Ford, Henry Ford, Henry Ford, Henry Foreman, Jim Foreman, Marshall Forrest, Micheal Forrester, William Ron Forsythe, Charles Forte, Elston Forte, Robert Forte, Robert Forte, Robert Forte, Robert Forte, Robert Forte, Robert Forte, Robert Fowler, Aubrey Fowler, Jommy Fowler, Jommy Franklin, Jerry Franklin, Bill Franklin, Jerry Franklin, Bill Franklin, Jerry Franklin, Luther Franklin, Luther Franks, Feleipe Frappia, L.A. Frazier, E.H. Freeland, Stuart Freeman, Grant Freeman, Grant Freeman, Grant Freeman, Grant Freeman, Grant Freeman, Stan Freench, Keith Frieberger, John Froholdt, Hjalte Fryer, Jimmy Fuchs, Rolland Fuller, Bill Fuller, Dick Fulton, Earl Fuller, Bill Fuller, Dick Fulton, Earl Furo, Sammy Futrall, Byron <b>G</b> Gaines, Rohan Galloway, Neal Garner, Carnall Gardner, Carnal Gartett, Grant Garnett, Grant Gartett, Grant Gartett, Grant Gartett, Grant Gartett, Grant Gartett, Grant Gartett, Grant Gartert, Wayne Gartson, Greg Gatson, Johnng Gibbs, Melvin Gibbson, Johnny Gifbdr, Todd Gilbert, Tyler Gibbs, Melvin Gibbson, Johnny Gifbdr, David Golden, Colby Godde, Brett Goddman, John Ed Gordan, David Gordon, Minor Gordon, Nathan	1916
1958	Gordon, Nathan	
		1936, 37

D

Corton Draw	2015
Gorton, Drew Gotto, Bill	1971, 73
Grabiel, Kent	1921
Gragg, Chris	2008, 10, 11, 12
Gragg, Will	2017
Gramlich, Billy Grant, Michael	1960 2004, 05, 06, 07
Graves, Cecil Buster	1951 52 53
Gray, Bill	1962, 63, 64*
Gray, Cord	2006, 08
Gray, Kenneth	1949
Gray, Oscar	1992, 93, 95 2007, 08, 09, 10
Grayson, Wade Green, Broderick	2007, 08, 09, 10 2009, 10, 11
Green, Jared	2011, 12
Green, Jerry	1958, 59
Green, Orlando	1998, 99, 00
Green, Robert Greenlaw, Dre	1941, 42 2015, 16, 17, 18*
Greenwell, Lynn	1958
Gregory, Chip	2007
Gregory, Eric	2019, 20
Griffin, Mike	1970, 71, 72
Griffin, Robert Grizzle, Jim	1949, 50, 51 1961, 62, 63*
Grooms, Richard	1988
Grovey, Quinn	1987, 88, 89, 90*
Guest, Gordon	1963
Guidry, Briston	2017, 18 1984
Guillot, David Gullett, Ryan	2003
Gunderson, Blake	2011
Gunn, David	1986
Gunn, Johnson	1952
Gunnell, G.W.	1896 2016, 18, 19
Gunter, Grayson Guynes, W.M.	2016, 16, 19
ouynes, w.m.	1710, 11
Н	
Hackett, Khalia	2014, 15, 16 1933, 34, 35
Haden, Jack Hagan, Chester Farl	1933, 34, 35
Hagan, Chester Earl Hager, James	1946
Hale, Harver	1915, 16
Hale, Ryan	1995, 96, 97, 98*
Hales, Mike Hall, Carlos	1962 1998, 99, 00, 01*
Hall, DeAnthony	1995, 96
Hall, George	1978, 79, 80, 81
Hall, Jake Hall, Reggie	2016, 17 1985, 86, 87, 88
Hallum, Charles	1951, 52, 53
Halstead, Glenn	1944, 49
Ham, H.H.	1897, 99
Hamberg, Harold Hamberg, Walter	1940 1938, 39
Hamilton, Cobi	2009, 10, 11 12
Hamilton, Ed	1946, 48
Hamilton, Hartford	1965, 66, 67*
Hamilton, Norman Hamilton, Ray	1922, 23, 24 1935, 36, 37
Hamilton, Sparky	1999 00 01 02*
Hamlin, Ken	2000, 01, 02
Hammers, Ronnie	1968, 69, 70
Hammonds, T.J. Hampton, Dan	2016, 17, 19, 20
Hampton, Harvey	1975, 76, 77, 78 1973, 74, 75, 76
Hampton, Robby	1999, 00
Hampton, William	1975, 76, 77, 78
Hanes, Bob	1965
Hanner, Dave Hannah Jackson	1949, 50, 51* 2017
Hannah, Jackson Hansard, Harry	1920, 21, 22
Hardin, T.H.	1915, 16, 17, 18
Hardwick, Richard	1954
Harmon, Neil Harnish, Roger	1927 1969, 70
Harper, David	1707,10
Harper, Harb	1912
Harper, LaSalle	1987, 88 1997, 98, 99, 00
Harper, Jeremiah Harrell, Chase	2018, 19
Harrell, Gary	1967
Harrell, Derrick	1995
Harrell, Jeremy	2003, 04, 05, 06
Harrinton, Leroy Harris, Albert	1921, 22 1986, 87, 89, 90
Harris, Alex	1995, 96, 97
Harris, Bret	2008, 09, 11
Harris, Corey G.	2000, 01
Harris, De'Jon Harris, Elliott	2016, 17, 18*, 19* 2001, 02, 03, 04
Harris, Elliott Harris, Harold	2001, 02, 03, 04 1998, 99, 01
Harris, Jamel	1996, 97, 98, 99

Harris, Josh	2015, 16
Harris, Leotis	1974, 75, 76, 77*
Harris, Leotis Harris, Matt	2008, 09
Harris, Mike	1981, 82, 83
Harris, Muskie	1973, 74, 76, 77
	2000 01 02 04*
Harris, Steven	2000, 01, 03, 04*
Harris, Tommy	1972, 73, 74, 75
Harris, Wayne	1958, 59, 60*
Harrison, Charles D.	1898, 99, 00
Harrison, Galloway C.	1911
Harrison, Marcus	2004, 05, 06, 07*
Harrison, Ralph	1925, 26
Harrison, William Ring	
Harriss, Al	1934
Harshaw, JuJu	1987, 88, 89
Hartsfield, Eddie	1973
Harvell, Don	
Harvell, Gary	1967
Hatcher, Keon	2012, 13, 14, 16
Hatfield, Dick	1962, 63, 64*
Hatfield, Ken	1962, 63, 64*
Haun, Bobby	1982, 83
Hawkins, Eric	2013, 14, 15
Hawkins, Wayman	1974, 75
Hay, Bruce	1976, 77, 78
Hayden, Chase	2017 18 19
Hayden, Kenneth	2017, 18, 19 1940, 41
Hayden, W.W.	1894
Hayes, Bob	1957
Hayes, Orin	1928, 29, 30
Hayes, Phillip	1994, 95, 96
Hayes, Rockie	1982
Hayfron, Kweku	2001
	1940, 41
Haynes, Bratton	
Haynes, David Haynie, Bracy	1980
Haynie, Bracy	1921, 22
Hays, Dylan	2017
Hebert, Dexter	1993, 95
Hedgepeth, Steve	1971, 72, 73*
Hedlund, Cole	2015, 16, 17
	1975, 76, 77
Heim, Steve	1915, 16, 11
Henderson, Charles	1914
Henderson, Dematt	1899, 00
Henderson, Ed	1948
Henderson, Gerald	1956
Henderson, Marcus	2020
Henderson, Mark	1997
Henderson, Paul	1958, 59, 60
Hendren, Mike	1967, 69
Henry, Cliff	1979, 80, 81
Henry, Hayden	2017, 18, 19, 20
Henry, Hudson	2019, 20
Henry, Hunter	2013, 14, 15
Henry, Joseph	2009
Henry, Mark	1988, 89, 90, 91*
Henry, Michael	1995, 96, 97
Henry, Nathan	2001
Henry, Tyrone	1994, 95
Henson, David	1987
Henson, John	2012, 14
Henson, Harold Elgin	1945, 47, 48
Heringer, Al	1995, 97, 98
Herman, Chuck	1977, 78, 79
Hermann, Troy	1957
Herndon, Javontee	2010, 11, 12, 13
Hewitt, Matt	2006, 07
	1938, 39, 40*
Hickey, Howard	2004
Hickey, P.J.	
	1993, 94, 95, 96
Hicks, Anthony	
Hicks, Anthony Hicks, Ben	2019
Hicks, Anthony Hicks, Ben	
Hicks, Anthony Hicks, Ben Hicks, Jared	2019
Hicks, Anthony Hicks, Ben Hicks, Jared Higgins, Mike	2019 2002, 03, 04, 05 1994
Hicks, Anthony Hicks, Ben Hicks, Jared Higgins, Mike Highsmith, Alonzo	2019 2002, 03, 04, 05 1994 2011, 12*
Hicks, Anthony Hicks, Ben Hicks, Jared Higgins, Mike Highsmith, Alonzo Hilburn, Sam	2019 2002, 03, 04, 05 1994 2011, 12* 1962
Hicks, Anthony Hicks, Ben Hicks, Jared Higgins, Mike Higghsmith, Alonzo Hilburn, Sam Hile, Kevin	2019 2002, 03, 04, 05 1994 2011, 12* 1962 1994
Hicks, Anthony Hicks, Ben Hicks, Jared Higgins, Mike Highsmith, Alonzo Hilburn, Sam Hile, Kevin Hill, J.W.	2019 2002, 03, 04, 05 1994 2011, 12* 1962 1994 1903
Hicks, Anthony Hicks, Jared Hicks, Jared Higgins, Mike Highsmith, Alonzo Hilburn, Sam Hile, Kevin Hill, JW. Hill, Madre	2019 2002, 03, 04, 05 1994 2011, 12* 1962 1994 1903 1994, 95, 98*
Hicks, Anthony Hicks, Jared Hicks, Jared Higgins, Mike Highsmith, Alonzo Hilburn, Sam Hile, Kevin Hill, JW. Hill, Madre	2019 2002, 03, 04, 05 1994 2011, 12* 1962 1994 1903
Hicks, Anthony Hicks, Jared Hicks, Jared Higgins, Mike Highsmith, Alonzo Hilburn, Sam Hile, Kevin Hill, V.W. Hill, Madre Hill, Tom	2019 2002, 03, 04, 05 1994 2011, 12* 1962 1994 1903 1994, 95, 98* 1984, 85
Hicks, Anthony Hicks, Jared Hicks, Jared Higgins, Mike Highsmith, Alonzo Hilburn, Sam Hill, Kevin Hill, J.W. Hill, Madre Hill, Madre Hill, Wade	2019 2002, 03, 04, 05 1994 2011, 12* 1962 1994 1903 1994, 95, 98* 1984, 85 1991
Hicks, Anthony Hicks, Ben Hicks, Jared Higgins, Mike Highsmith, Alonzo Hilburn, Sam Hile, Kevin Hill, Kevin Hill, Wu Hill, Madre Hill, Tom Hill, Wade Hills, Peyton	2019 2002, 03, 04, 05 1994 2011, 12* 1962 1994 1903 1994, 95, 98* 1984, 85 1991 2004, 05, 06, 07
Hicks, Anthony Hicks, Jared Hicks, Jared Higgins, Mike Highsmith, Alonzo Hilburn, Sam Hile, Kevin Hill, JW. Hill, JW. Hill, Madre Hill, Tom Hill, Wade Hillis, Peyton Hines, Glen Ray	2019 2002, 03, 04, 05 1994 2011, 12* 1962 1994 1903 1994, 95, 98* 1984, 85 1991 2004, 05, 06, 07 1963, 64, 65*
Hicks, Anthony Hicks, Jared Hicks, Jared Higgins, Mike Highsmith, Alonzo Hilburn, Sam Hill, Kevin Hill, J.W. Hill, Madre Hill, Wade Hill, S. Peyton Hines, Glen Ray Hines, Glen Ray	2019 2002, 03, 04, 05 1994 2011, 12* 1964 1993 1994, 95, 98* 1984, 85 1991 2004, 05, 06, 07 1963, 64, 65* 1989, 90
Hicks, Anthony Hicks, Ben Hicks, Jared Higgins, Mike Highsmith, Alonzo Hilburn, Sam Hile, Kevin Hill, Kevin Hill, Madre Hill, Madre Hill, Tom Hills, Peyton Hines, Glen Ray Hines, Glen Ray Hines, Will	2019 2002, 03, 04, 05 1994 2011, 12* 1964 1994 1994, 95, 98* 1984, 85 1991 2004, 05, 06, 07 1963, 64, 65* 1989, 90 2012, 13
Hicks, Anthony Hicks, Jared Hicks, Jared Higgins, Mike Highsmith, Alonzo Hilburn, Sam Hill, Kevin Hill, J.W. Hill, Madre Hill, Wade Hill, S. Peyton Hines, Glen Ray Hines, Glen Ray	2019 2002, 03, 04, 05 1994 2011, 12* 1964 1993 1994, 95, 98* 1984, 85 1991 2004, 05, 06, 07 1963, 64, 65* 1989, 90
Hicks, Anthony Hicks, Ben Hicks, Jared Higgins, Mike Highsmith, Alonzo Hilburn, Sam Hile, Kevin Hill, Kevin Hill, Madre Hill, Madre Hill, Tom Hills, Peyton Hines, Glen Ray Hines, Glen Ray Hines, Will	2019 2002, 03, 04, 05 1994 2011, 12* 1964 1994 1994, 95, 98* 1984, 85 1991 2004, 05, 06, 07 1963, 64, 65* 1989, 90 2012, 13
Hicks, Anthony Hicks, Jared Hicks, Jared Higgins, Mike Highsmith, Alonzo Hilburn, Sam Hile, Kevin Hill, Sam Hill, Wadr Hill, Wadr Hill, Wade Hills, Peyton Hines, Glen Ray Hines, Glen Ray Hines, Will Hinson, Dock Newton Hinton, LE. Percy	2019 2002, 03, 04, 05 1994 2011, 12* 1994 1994, 95, 98* 1994, 95, 98* 1994, 95, 98* 1991 2004, 05, 06, 07 1963, 64, 65* 1989, 90 2012, 11 1918 1910, 11, 12*
Hicks, Anthony Hicks, Ben Hicks, Jared Higgins, Mike Highsmith, Alonzo Hilburn, Sam Hile, Kevin Hill, Kevin Hill, Wade Hill, Madre Hill, Madre Hill, Seyton Hines, Glen Ray Hines, Glen Ray Hines, Will Hinson, Dock Newton Hinton, LE. Percy Hirschfield, Hal	2019 2002, 03, 04, 05 1994 2011, 12* 1964 1994 1994, 95, 98* 1984, 85 1991 2004, 05, 06, 07 1963, 64, 65* 1989, 90 2012, 13 1910, 11, 12*
Hicks, Anthony Hicks, Ben Hicks, Jared Higgins, Mike Highsmith, Alonzo Hilburn, Sam Hile, Kevin Hill, JW. Hill, Madre Hill, Tom Hill, Wade Hills, Peyton Hines, Glen Ray Hines, Glen Ray Hines, Glen Ray Hinson, Dock Newton Hinson, D.E. Percy Hirschrield, Hal Hix, Billy	2019 2002, 03, 04, 05 1994 2011, 12* 1962 1994 1993 1994, 95, 98* 1994, 95, 98* 1991 2004, 05, 06, 07 1963, 64, 65* 1989, 90 2012, 13 1910, 11, 12* 1973 1948, 49
Hicks, Anthony Hicks, Jared Hicks, Jared Higgins, Mike Highsmith, Alonzo Hilburn, Sam Hile, Kevin Hill, Sam Hill, Sam Hill, Wade Hills, Peyton Hines, Glen Ray Hines, Glen Ray Hines, Glen Ray Hines, Glen Ray Hines, Will Hinson, Dock Newton Hinton, L.E. Percy Hirschfield, Hal Hix, Billy Hixson, Guy	2019 2002, 03, 04, 05 1994 2011, 12* 1994 1993 1994, 95, 98* 1984, 85 1991 2004, 05, 06, 07 1963, 64, 65* 1989, 90 2012, 13 1988, 90 2012, 13 1918, 1918, 45 1910, 11, 12* 1974, 84, 49 1907, 08, 09
Hicks, Anthony Hicks, Ben Hicks, Bared Higgins, Mike Highsmith, Alonzo Hilburn, Sam Hile, Kevin Hill, Wk Hill, Madre Hill, Madre Hill, Madre Hill, Seyton Hines, Glen Ray Hines, Glen Ray Hines, Will Hinson, Dock Newton Hinton, L.E. Percy Hirschfield, Hal Hix, Suily Hixson, Guy Hobbs, Gary	2019 2002, 03, 04, 05 1994 2011, 12* 1964 1994 1994, 95, 98* 1984, 85 1991 2004, 05, 06, 07 1963, 64, 65* 1989, 90 2012, 13 1918 1910, 11, 12* 1973 1948, 49 1907, 08, 09 1998
Hicks, Anthony Hicks, Ben Hicks, Jared Higgins, Mike Highsmith, Alonzo Hilburn, Sam Hile, Kevin Hill, JW. Hill, Madre Hill, Tom Hill, Wade Hill, Poyton Hines, Glen Ray Hines, Glen Ray Hines, Glen Ray Hines, Glen Ray Hinson, Dock Newton Hinson, Dock Newton Hinson, LE. Percy Hirschrield, Hal Hix, Billy Hixson, Guy Hobbs, Gary Hobbs, Wilburn D.	2019 2002, 03, 04, 05 1994 2011, 12* 1962 1994 1993 1994, 95, 98* 1984, 85 1991 2004, 05, 06, 07 1963, 64, 65* 1989, 90 2012, 13 1910, 11, 12* 1973 1948, 49 1907, 08, 09 1998 1898, 99
Hicks, Anthony Hicks, Ben Hicks, Bared Higgins, Mike Highsmith, Alonzo Hilburn, Sam Hile, Kevin Hill, Wk Hill, Madre Hill, Madre Hill, Madre Hill, Seyton Hines, Glen Ray Hines, Glen Ray Hines, Will Hinson, Dock Newton Hinton, L.E. Percy Hirschfield, Hal Hix, Suily Hixson, Guy Hobbs, Gary	2019 2002, 03, 04, 05 1994 2011, 12* 1962 1994 1993 1994, 95, 98* 1984, 85 1991 2004, 05, 06, 07 1963, 64, 65* 1989, 90 2012, 13 1910, 11, 12* 1973 1948, 49 1907, 08, 09 1998 1898, 99
Hicks, Anthony Hicks, Jared Hicks, Jared Higgins, Mike Highsmith, Alonzo Hilburn, Sam Hile, Kevin Hill, Nar Hill, Nar Hill, Wade Hills, Peyton Hines, Glen Ray Hines, Glen Ray Hines, Glen Ray Hines, Glen Ray Hines, Will Hinson, Dock Newton Hinton, L.E. Percy Hirschfield, Hal Hix, Billy Hixson, Guy Hobbs, Gary Hooker, Zach	2019 2002, 03, 04, 05 1994 2011, 12* 1994 1993 1994, 95, 98* 1984, 85 1991 2004, 05, 06, 07 1963, 64, 65* 1989, 90 2012, 13 1988, 90 2012, 13 1918 1910, 11, 12* 1973, 1948, 49 1907, 08, 09 1998 1898, 99 2010, 11, 12, 13
Hicks, Anthony Hicks, Ben Hicks, Bared Higgins, Mike Highsmith, Alonzo Hilburn, Sam Hile, Kevin Hill, Sam Hill, Wade Hill, Madre Hill, Seyton Hines, Glen Ray Hines, Glen Ray Hines, Will Hinson, Dock Newton Hinton, L.E. Percy Hirschfield, Hal Hix, Sailly Hixson, Guy Hobbs, Gary Hobbs, Gary Hocker, Zach Hockersmith, Glen	2019 2002, 03, 04, 05 1994 2011, 12* 1962 1994, 95, 98* 1984, 95, 98* 1991 2004, 05, 06, 07 1963, 64, 65* 1989, 90 2012, 13 1918 1910, 11, 12* 1973 1948, 49 1907, 08, 09 1998 1898, 99 2010, 11, 12, 13 1967, 68
Hicks, Anthony Hicks, Ben Hicks, Bared Higgsmith, Alonzo Higgsmith, Alonzo Hilburn, Sam Hile, Kevin Hill, JW. Hill, Madre Hill, Tom Hill, Wade Hill, Poyton Hines, Glen Ray Hines, Glen Ray Hines, Glen Ray Hinson, Dock Newton Hinton, L.E. Percy Hirschfield, Hal Hix, Billy Hixson, Guy Hobbs, Gary Hobbs, Gary Hobbs, Wilburn D. Hockersmith, Steve	2019 2002, 03, 04, 05 1994 2011, 12* 1964 1994 1994, 95, 98* 1984, 85 1991 2004, 05, 06, 07 1963, 64, 65* 1989, 90 2012, 13 1910, 11, 12* 1973 1948, 49 1907, 08, 09 1998 1898, 99 2010, 11, 12, 13 1967, 68
Hicks, Anthony Hicks, Ben Hicks, Bared Higgins, Mike Highsmith, Alonzo Hilburn, Sam Hile, Kevin Hill, Sam Hill, Wade Hill, Madre Hill, Seyton Hines, Glen Ray Hines, Glen Ray Hines, Will Hinson, Dock Newton Hinton, L.E. Percy Hirschfield, Hal Hix, Sailly Hixson, Guy Hobbs, Gary Hobbs, Gary Hocker, Zach Hockersmith, Glen	2019 2002, 03, 04, 05 1994 2011, 12* 1964 1994 1994, 95, 98* 1984, 85 1991 2004, 05, 06, 07 1963, 64, 65* 1989, 90 2012, 13 1910, 11, 12* 1973 1948, 49 1907, 08, 09 1998 1898, 99 2010, 11, 12, 13 1968, 1969 2012, 13, 14, 15

Hodge, Jim	1970, 71, 72*
Houge, onn	10/5 // /7
Hoehn, Steve	1965, 66, 67
Hoffman, John	1945, 46
Hogan, Brad	1993
Hogan, Floyd	1973, 74
Hogue, David	1969, 70, 71*
Hogue, Larry	1950, 51, 52
Holderby, R.H.	1920
Holland, Kenneth	1946, 47
Hollander, Jim	1958, 59
Hollingsworth, Mark	1971, 72
	2014 15 16
Hollister, Cody	2014, 15, 16
Holloway, Derek	1980, 81, 82
Holloway, Judson	
	2002
Holly, Zeylon	1940
Holmes, Brandon	2000, 01, 02, 03
Holmes, Nate	2012
Holmes, O. Wendell	1928, 30, 31
	2012 12
Holmes, Price	2012, 13
Holmes, Tony	1986, 87
Holt, Jack	1935, 36, 37
	1733, 30, 31
Holthoff, Corky	
Hooper, Tommy	1968
Hopkins, Terry	1969, 70
Hopper, Tom	1969, 70
	1000
Hopson, E.E.	1906
Horne, Greg Horner, John	1983, 84, 85, 86
Horner John	1984
Horsfall, Frank	1895, 96, 97
Horton, Don	1955, 57, 58
Horton, Harold	1960, 61*
Horton, Julian	2010, 11, 12, 13
	100( 07 00 00*
Horton, Tim	1986, 87, 88, 89*
Houfek, Keith	1979, 80*
House, Raymond	2000, 01, 02*
Houston, Chris	2004, 05, 06
Houston, Rex	1930
Howard, De'Arrius	2002, 03, 04, 05
Howard, Dexter	1991, 92, 93
Howard, Gerald	1998, 00, 01, 02
Howard, Gary	1961, 62, 63
Howard, Jim Howard, Shedrick	1977, 78, 79*
Howard, Shedrick	1989
	1933, 34, 35
Howell, Jim Lee	1755, 54, 55
Hubbell, Webb	1967, 68
Huckeba, Jeb	2001, 02, 03, 04*
Hudson, Bryan	1994
Hudson, Steve	1988, 89, 90
Huffman, Bo	1957
Hughes, Howard	1947, 48
Hughes, Max	1980
Hughes, Max Humphrey, Maudrecus	
Humphrey, Maudrecus	2010, 11
Humphrey, Maudrecus Hunt, Jackie	2010, 11 1962, 63
Humphrey, Maudrecus	2010, 11
Humphrey, Maudrecus Hunt, Jackie Hunter, Billy	2010, 11 1962, 63 1936
Humphrey, Maudrecus Hunt, Jackie Hunter, Billy Hunter, Chris	2010, 11 1962, 63 1936 1986, 87, 88, 89
Humphrey, Maudrecus Hunt, Jackie Hunter, Billy	2010, 11 1962, 63 1936 1986, 87, 88, 89 1911, 12
Humphrey, Maudrecus Hunt, Jackie Hunter, Billy Hunter, Chris Huntley, Bruce W.	2010, 11 1962, 63 1936 1986, 87, 88, 89 1911, 12
Humphrey, Maudrecus Hunt, Jackie Hunter, Billy Hunter, Chris Huntley, Bruce W. Huntley, P.C.	2010, 11 1962, 63 1936 1986, 87, 88, 89 1911, 12 1908, 09, 10, 11
Humphrey, Maudrecus Hunt, Jackie Hunter, Billy Hunter, Chris Huntley, Bruce W. Huntley, P.C. Huntl, David	2010, 11 1962, 63 1936 1986, 87, 88, 89 1911, 12 1908, 09, 10, 11 2012, 13
Humphrey, Maudrecus Hunt, Jackie Hunter, Billy Hunter, Chris Huntley, Bruce W. Huntley, P.C. Huntl, David	2010, 11 1962, 63 1936 1986, 87, 88, 89 1911, 12 1908, 09, 10, 11 2012, 13
Humphrey, Maudrecus Hunt, Jackie Hunter, Billy Hunter, Chris Huntley, Bruce W. Huntley, PC. Hund, Pavid Hust, A.S.	2010, 11 1962, 63 1936 1986, 87, 88, 89 1911, 12 1908, 09, 10, 11 2012, 13 1898
Humphrey, Maudrecus Hunt, Jackie Hunter, Billy Hunter, Chris Huntley, Bruce W. Huntley, PC. Hurd, David Hust, A.S. Hutton, Counts	2010, 11 1962, 63 1986, 87, 88, 89 1911, 12 1908, 09, 10, 11 2012, 13 1898 1904, 05
Humphrey, Maudrecus Hunt, Jackie Hunter, Billy Hunter, Chris Huntley, Bruce W. Huntley, PC. Hurd, David Hust, A.S. Hutton, Counts	2010, 11 1962, 63 1936 1986, 87, 88, 89 1911, 12 1908, 09, 10, 11 2012, 13 1898
Humphrey, Maudrecus Hunt, Jackie Hunter, Billy Hunter, Chris Huntley, Bruce W. Huntley, PC. Hurd, David Hust, A.S. Hutton, Counts Hyatt, Daulton	2010, 11 1962, 63 1986, 87, 88, 89 1911, 12 1908, 09, 10, 11 2012, 13 1898 1904, 05 2018
Humphrey, Maudrecus Hunt, Jackie Hunter, Billy Hunter, Chris Huntley, Bruce W. Huntley, PC. Hurd, David Hust, A.S. Hutton, Counts	2010, 11 1962, 63 1986, 87, 88, 89 1911, 12 1908, 09, 10, 11 2012, 13 1898 1904, 05
Humphrey, Maudrecus Hunt, Jackie Hunter, Billy Hunter, Chris Huntley, Bruce W. Huntley, P.C. Hurd, David Hust, A.S. Hutton, Counts Hyatt, Daulton Hyatt, Robert F.	2010, 11 1962, 63 1986, 87, 88, 89 1911, 12 1908, 09, 10, 11 2012, 13 1898 1904, 05 2018
Humphrey, Maudrecus Hunt, Jackie Hunter, Billy Hunter, Chris Huntley, Bruce W. Huntley, PC. Hurd, David Hust, A.S. Hutton, Counts Hyatt, Daulton	2010, 11 1962, 63 1986, 87, 88, 89 1911, 12 1908, 09, 10, 11 2012, 13 1898 1904, 05 2018
Humphrey, Maudrecus Hunt, Jackie Hunter, Billy Hunter, Chris Huntley, Bruce W. Huntley, PC. Hurd, David Hust, A.S. Hutton, Counts Hyatt, Daulton Hyatt, Robert F.	2010, 11 1962, 63 1936 1986, 87, 88, 89 1911, 12 1908, 09, 10, 11 2012, 13 1898 1904, 05 2018 1906
Humphrey, Maudrecus Hunt, Jackie Hunter, Billy Hunter, Chris Huntley, Bruce W. Huntley, PC. Hurd, David Hust, A.S. Hutton, Counts Hyatt, Daulton Hyatt, Robert F.	2010, 11 1962, 63 1936 1986, 87, 88, 89 1911, 12 1908, 09, 10, 11 2012, 13 1898 1904, 05 2018 1906
Humphrey, Maudrecus Hunt, Jackie Hunter, Billy Hunter, Chris Huntley, Bruce W. Huntley, PC. Hurd, David Hust, A.S. Hutton, Counts Hyatt, Daulton Hyatt, Robert F.	2010, 11 1962, 63 1936 1986, 87, 88, 89 1911, 12 1908, 09, 10, 11 2012, 13 1898 1904, 05 2018 1906
Humphrey, Maudrecus Hunt, Jackie Hunter, Billy Hunter, Chris Huntley, Bruce W. Huntley, P.C. Hurd, David Hust, A.S. Hutton, Counts Hyatt, Daulton Hyatt, Robert F. I Ihrie, Mike Ireland, Darwin	2010, 11 1962, 63 1936 1986, 87, 88, 89 1911, 12 1908, 09, 10, 11 2012, 13 1898 1904, 05 2018 1906 1982, 84
Humphrey, Maudrecus Hunt, Jackie Hunter, Billy Hunter, Chris Huntley, Bruce W. Huntley, PC. Hurd, David Hust, A.S. Hutton, Counts Hyatt, Daulton Hyatt, Robert F. I Inrie, Mike Ireland, Darwin Irwin, Clark	2010, 11 1962, 63 1936 1986, 87, 88, 89 1911, 12 1908, 09, 10, 11 2012, 13 1898 1904, 05 2018 1906 1982, 84 1990, 91, 92*, 93 2007
Humphrey, Maudrecus Hunt, Jackie Hunter, Billy Hunter, Chris Huntley, Bruce W. Huntley, P.C. Hurd, David Hust, A.S. Hutton, Counts Hyatt, Daulton Hyatt, Robert F. I Ihrie, Mike Ireland, Darwin	2010, 11 1962, 63 1936 1986, 87, 88, 89 1911, 12 1908, 09, 10, 11 2012, 13 1898 1904, 05 2018 1906 1982, 84
Humphrey, Maudrecus Hunt, Jackie Hunter, Billy Hunter, Chris Huntley, Bruce W. Huntley, PC. Hurd, David Hust, A.S. Hutton, Counts Hyatt, Daulton Hyatt, Robert F. I Ihrie, Mike Ireland, Darwin Irwin, Clark	2010, 11 1962, 63 1936 1986, 87, 88, 89 1911, 12 1908, 09, 10, 11 2012, 13 1898 1904, 05 2018 1906 1982, 84 1990, 91, 92*, 93 2007 1971, 72
Humphrey, Maudrecus Hunt, Jackie Hunter, Billy Hunter, Chris Huntley, Bruce W. Huntley, P.C. Hurd, David Hust, A.S. Hutton, Counts Hyatt, Daulton Hyatt, Robert F. Inrie, Mike Irreland, Darwin Irwin, Clark Irwin, Clark Irwin, Clark Irwin, Jim	2010, 11 1962, 63 1936 1986, 87, 88, 89 1911, 12 1908, 09, 10, 11 2012, 13 1898 1904, 05 2018 1906, 1982, 84 1990, 91, 92*, 93 2007 1971, 72
Humphrey, Maudrecus Hunt, Jackie Hunter, Billy Hunter, Chris Huntley, Bruce W. Huntley, PC. Hurd, David Hust, A.S. Hutton, Counts Hyatt, Daulton Hyatt, Robert F. I Ihrie, Mike Ireland, Darwin Irwin, Clark Irwin, Clark Irwin, Jim Irwin, Judson	2010, 11 1962, 63 1936 1986, 87, 88, 89 1911, 12 1908, 09, 10, 11 2012, 13 1898 1904, 05 2018 1906 1982, 84 1990, 91, 92*, 93 2007 1971, 72 1971, 72 1932*
Humphrey, Maudrecus Hunt, Jackie Hunter, Billy Hunter, Chris Huntley, Bruce W. Huntley, PC. Hurd, David Hust, A.S. Hutton, Counts Hyatt, Daulton Hyatt, Robert F. I Ihrie, Mike Ireland, Darwin Irwin, Clark Irwin, Clark Irwin, Jim Irwin, Judson	2010, 11 1962, 63 1936 1986, 87, 88, 89 1911, 12 1908, 09, 10, 11 2012, 13 1898 1904, 05 2018 1906 1982, 84 1990, 91, 92*, 93 2007 1971, 72 1971, 72 1932*
Humphrey, Maudrecus Hunt, Jackie Hunter, Billy Hunter, Chris Huntley, Bruce W. Huntley, PC. Hurd, David Hust, A.S. Hutton, Counts Hyatt, Daulton Hyatt, Robert F. I Ihrie, Mike Ireland, Darwin Irwin, Clark Irwin, Clark Irwin, Jim Irwin, Judson Irwin, Terry	2010, 11 1962, 63 1936 1986, 87, 88, 89 1911, 12 1908, 09, 10, 11 2012, 13 1898 1904, 05 2018 1906 1982, 84 1990, 91, 92*, 93 2007 1971, 72 1971, 72 1932*
Humphrey, Maudrecus Hunt, Jackie Hunter, Billy Hunter, Chris Huntley, Bruce W. Huntley, PC. Hurd, David Hust, A.S. Hutton, Counts Hyatt, Daulton Hyatt, Robert F. I Ihrie, Mike Ireland, Darwin Irwin, Clark Irwin, Clark Irwin, Jim Irwin, Judson	2010, 11 1962, 63 1936 1986, 87, 88, 89 1911, 12 1908, 09, 10, 11 2012, 13 1898 1904, 05 2018 1906 1982, 84 1990, 91, 92*, 93 2007 1971, 72 1971, 72 1932*
Humphrey, Maudrecus Hunt, Jackie Hunter, Billy Hunter, Chris Huntley, Bruce W. Huntley, Pc. Hurd, David Hust, A.S. Hutton, Counts Hyatt, Daulton Hyatt, Robert F. I Inrie, Mike Ireland, Darwin Irwin, Clark Irwin, Clark Irwin, Jim Irwin, Terry Irwin-Hill, Sam	2010, 11 1962, 63 1936 1986, 87, 88, 89 1911, 12 1908, 09, 10, 11 2012, 13 1898 1904, 05 2018 1906 1982, 84 1990, 91, 92*, 93 2007 1971, 72 1971, 72 1932*
Humphrey, Maudrecus Hunt, Jackie Hunter, Billy Hunter, Chris Huntley, Bruce W. Huntley, Pc. Hurd, David Hust, A.S. Hutton, Counts Hyatt, Daulton Hyatt, Robert F. I Inrie, Mike Ireland, Darwin Irwin, Clark Irwin, Clark Irwin, Jim Irwin, Terry Irwin-Hill, Sam	2010, 11 1962, 63 1936 1986, 87, 88, 89 1911, 12 1908, 09, 10, 11 2012, 13 1898 1904, 05 2018 1906 1982, 84 1990, 91, 92*, 93 2007 1971, 72 1971, 72 1932*
Humphrey, Maudrecus Hunt, Jackie Hunter, Billy Hunter, Chris Huntley, Bruce W. Huntley, PC. Hurd, David Hust, A.S. Hutton, Counts Hyatt, Daulton Hyatt, Bobert F. I Inrie, Mike Ireland, Darwin Irwin, Clark Irwin, Clark Irwin, Jim Irwin, Judson Irwin, Terry Irwin-Hill, Sam J	2010, 11 1962, 63 1936 1986, 87, 88, 89 1911, 12 2012, 13 1898 1904, 05 2018 1906, 91, 924, 93 1990, 91, 92*, 93 2007 1971, 72 1971, 72 1972 1932* 1974 2013, 14
Humphrey, Maudrecus Hunt, Jackie Hunter, Billy Hunter, Chris Huntley, Bruce W. Huntley, PC. Hurd, David Hust, A.S. Hutton, Counts Hyatt, Daulton Hyatt, Robert F. I Ihrie, Mike Ireland, Darwin Irwin, Clark Irwin, Clark Irwin, Jim Irwin, Judson Irwin, Jerry Irwin-Hill, Sam Jackson, Aaron	2010, 11 1962, 63 1936 1936, 87, 88, 89 1911, 12 1908, 09, 10, 11 2012, 13 1898 1904, 05 2018 1906 1982, 84 1990, 91, 92*, 93 2007 1971, 72 1971, 72 1971, 72 1932* 1974 2013, 14
Humphrey, Maudrecus Hunt, Jackie Hunter, Billy Hunter, Chris Huntley, Bruce W. Huntley, PC. Hurd, David Hust, A.S. Hutton, Counts Hyatt, Daulton Hyatt, Robert F. I Ihrie, Mike Ireland, Darwin Irwin, Clark Irwin, Clark Irwin, Jim Irwin, Judson Irwin, Jerry Irwin-Hill, Sam Jackson, Aaron	2010, 11 1962, 63 1936 1936, 87, 88, 89 1911, 12 1908, 09, 10, 11 2012, 13 1898 1904, 05 2018 1906 1982, 84 1990, 91, 92*, 93 2007 1971, 72 1971, 72 1971, 72 1932* 1974 2013, 14
Humphrey, Maudrecus Hunt, Jackie Hunt, Jackie Hunter, Billy Hunter, Chris Huntley, Bruce W. Huntley, Pc. Hurd, David Hust, A.S. Hutton, Counts Hyatt, Daulton Hyatt, Robert F. I Ihrie, Mike Ireland, Darwin Irwin, Clark Irwin, Clark Irwin, Clark Irwin, Jim Irwin, Judson Irwin, Terry Irwin-Hill, Sam Jackson, Alfred	2010, 11 1962, 63 1936 1936, 87, 88, 89 1911, 12 1908, 09, 10, 11 2012, 13 1898 1904, 05 2018 1906 1982, 84 1990, 91, 92*, 93 2007 1971, 72 1971, 72 1971, 72 1932* 1974 2013, 14
Humphrey, Maudrecus Hunt, Jackie Hunte, Billy Hunter, Chris Huntley, Bruce W. Huntley, PC. Hurd, David Hust, A.S. Hutton, Counts Hyatt, Daulton Hyatt, Bobert F. I Inrie, Mike Ireland, Darwin Irwin, Clark Irwin, Clark Irwin, Jim Irwin, Clark Irwin, Jim Irwin, Judson Irwin, Terry Irwin-Hill, Sam Jackson, Aaron Jackson, Bijhon	2010, 11 1962, 63 1936 1936, 87, 88, 89 1911, 12 1908, 09, 10, 11 2012, 13 1898 1904, 05 2018 1906 1982, 84 1990, 91, 92*, 93 2007 1971, 72 1971, 72 1971, 72 1972 1932* 1974 2013, 14
Humphrey, Maudrecus Hunt, Jackie Hunter, Billy Hunter, Billy Hunter, Chris Huntley, Bruce W. Huntley, PC. Hurd, David Hust, A.S. Hutton, Counts Hyatt, Daulton Hyatt, Robert F. I Inrie, Mike Ireland, Darwin Irwin, Clark Irwin, Jam Irwin, Jark Irwin, Jum Irwin, Jum Irwin, Jum Irwin, Jum Jackson, Aaron Jackson, Bijhon Jackson, Carl	2010, 11 1962, 63 1936 1986, 87, 88, 89 1911, 12 2012, 13 1908, 09, 10, 11 2012, 13 1904, 05 2018 1906 1982, 84 1990, 91, 92*, 93 2007 1971, 72 1971, 72 1974 2013, 14 1986, 88, 89, 90 1991, 92, 93 2014, 15, 16, 17 1943
Humphrey, Maudrecus Hunt, Jackie Hunter, Billy Hunter, Billy Hunter, Chris Huntley, Bruce W. Huntley, PC. Hurd, David Hust, A.S. Hutton, Counts Hyatt, Daulton Hyatt, Robert F. I Inrie, Mike Ireland, Darwin Irwin, Clark Irwin, Jam Irwin, Jark Irwin, Jum Irwin, Jum Irwin, Jum Irwin, Jum Jackson, Aaron Jackson, Bijhon Jackson, Carl	2010, 11 1962, 63 1936 1986, 87, 88, 89 1911, 12 2012, 13 1908, 09, 10, 11 2012, 13 1904, 05 2018 1906 1982, 84 1990, 91, 92*, 93 2007 1971, 72 1971, 72 1974 2013, 14 1986, 88, 89, 90 1991, 92, 93 2014, 15, 16, 17 1943
Humphrey, Maudrecus Hunt, Jackie Hunt, Jackie Hunter, Billy Hunter, Chris Huntley, Bruce W. Huntley, Pc. Hurd, David Hust, A.S. Hutton, Counts Hyatt, Daulton Hyatt, Robert F. I Inrie, Mike Ireland, Darwin Irwin, Clark Irwin, Clark Irwin, Clark Irwin, Judson Irwin, Judson Irwin, Jum Irwin, Judson Irwin, Terry Jackson, Aaron Jackson, Aaron Jackson, Carl Jackson, Colton	2010, 11 1962, 63 1936 1986, 87, 88, 89 1911, 12 2012, 13 1898 1904, 05 2018 1906 1982, 84 1990, 91, 92*, 93 2007 1971, 72 1971, 72 1971, 72 1974, 2013, 14 1986, 88, 89, 90 1991, 92, 93 2014, 15, 16, 17 1943 2016, 17, 18, 19
Humphrey, Maudrecus Hunt, Jackie Hunt, Jackie Hunter, Billy Hunter, Chris Huntley, Bruce W. Huntley, PC. Hurd, David Hust, A.S. Hutton, Counts Hyatt, Daulton Hyatt, Daulton Hyatt, Robert F. I Inrie, Mike Ireland, Darwin Irwin, Clark Irwin, Clark Irwin, Clark Irwin, Clark Irwin, Clark Irwin, Jim Irwin, Judson Irwin, Terry Irwin-Hill, Sam Jackson, Alfred Jackson, Carl Jackson, Colton Jackson, Ed	2010, 11 1962, 63 1936 1986, 87, 88, 89 1911, 12 1908, 09, 10, 11 2012, 13 1898 1904, 05 2012, 13 1906 1982, 84 1990, 91, 92*, 93 2007 1971, 72 1971, 72 1971, 72 1971, 72 1972* 1974 2013, 14 1986, 88, 89, 90 1991, 92, 93 2014, 15, 16, 17 1943 2016, 17, 18, 19
Humphrey, Maudrecus Hunt, Jackie Hunt, Jackie Hunter, Billy Hunter, Chris Huntley, Bruce W. Huntley, PC. Hurd, David Hust, A.S. Hutton, Counts Hyatt, Daulton Hyatt, Daulton Hyatt, Robert F. I Inrie, Mike Ireland, Darwin Irwin, Clark Irwin, Clark Irwin, Clark Irwin, Clark Irwin, Clark Irwin, Jim Irwin, Judson Irwin, Terry Irwin-Hill, Sam Jackson, Alfred Jackson, Carl Jackson, Colton Jackson, Ed	2010, 11 1962, 63 1936 1986, 87, 88, 89 1911, 12 1908, 09, 10, 11 2012, 13 1898 1904, 05 2012, 13 1906 1982, 84 1990, 91, 92*, 93 2007 1971, 72 1971, 72 1971, 72 1971, 72 1972* 1974 2013, 14 1986, 88, 89, 90 1991, 92, 93 2014, 15, 16, 17 1943 2016, 17, 18, 19
Humphrey, Maudrecus Hunt, Jackie Hunter, Billy Hunter, Chris Huntley, Bruce W. Huntley, PC. Hurd, David Hust, A.S. Hutton, Counts Hyatt, Daulton Hyatt, Robert F. I Inrie, Mike Ireland, Darwin Irwin, Clark Irwin, Clark Irwin, Jim Irwin, Jim Irwin, Judson Irwin, Judson Irwin, Judson Irwin, Jackson, Alfred Jackson, Alfred Jackson, Colton Jackson, Colton Jackson, Enoch	2010, 11 1962, 63 1936 1986, 87, 88, 89 1911, 12 2012, 13 1908, 09, 10, 11 2012, 13 1908, 09, 10, 11 2012, 13 1904, 05 2018 1900, 91, 92*, 93 2007 1971, 72 1932* 1974, 2013, 14 1986, 88, 89, 90 1991, 92, 93 2014, 15, 16, 17 1943 2016, 17, 18, 19 1979, 80, 81, 82 2019, 20
Humphrey, Maudrecus Hunt, Jackie Hunt, Jackie Hunter, Billy Hunter, Chris Huntley, Bruce W. Huntley, Pc. Hurd, David Hust, A.S. Hutton, Counts Hyatt, Daulton Hyatt, Robert F. I Inrie, Mike Ireland, Darwin Irwin, Clark Irwin, Clark Irwin, Clark Irwin, Clark Irwin, Judson Irwin, Judson Irwin, Terry Jackson, Aaron Jackson, Aaron Jackson, Colton Jackson, Colton Jackson, ED	2010, 11 1962, 63 1936 1986, 87, 88, 89 1911, 12 2012, 13 1908, 09, 10, 11 2012, 13 1908, 09, 10, 11 2012, 13 1904, 05 2018 1900, 91, 92*, 93 2007 1971, 72 1932* 1974, 2013, 14 1986, 88, 89, 90 1991, 92, 93 2014, 15, 16, 17 1943 2016, 17, 18, 19 1979, 80, 81, 82 2019, 20
Humphrey, Maudrecus Hunt, Jackie Hunter, Billy Hunter, Chris Huntley, Bruce W. Huntley, PC. Hurd, David Hust, A.S. Hutton, Counts Hyatt, Daulton Hyatt, Robert F. I Inrie, Mike Ireland, Darwin Irwin, Clark Irwin, Clark Irwin, Jim Irwin, Jim Irwin, Judson Irwin, Judson Irwin, Judson Irwin, Jackson, Alfred Jackson, Alfred Jackson, Colton Jackson, Colton Jackson, Enoch	2010, 11 1962, 63 1936, 87, 88, 89 1911, 12 1908, 09, 10, 11 2012, 13 1898 1904, 05 2012, 13 1906, 05 2018 1906, 91, 92*, 93 2007 1971, 72 1971, 72 1971, 72 1971, 72 1971, 72 1972, 2013, 14 1986, 88, 89, 90 1991, 92, 93 2014, 15, 16, 17 1943 2016, 17, 18, 19 1979, 80, 81, 82 2019, 20, 19, 22* 2000, 01, 02, 03
Humphrey, Maudrecus Hunt, Jackie Hunt, Jackie Hunter, Billy Hunter, Chris Huntley, Bruce W. Huntley, Pc. Hurd, David Hust, A.S. Hutton, Counts Hyatt, Daulton Hyatt, Robert F. I Inrie, Mike Ireland, Darwin Irwin, Clark Irwin, Clark Irwin, Clark Irwin, Clark Irwin, Clark Irwin, Clark Irwin, Clark Irwin, Jim Irwin, Judson Irwin, Terry Irwin-Hill, Sam Jackson, Alfred Jackson, Colton Jackson, Ed Jackson, Ed	2010, 11 1962, 63 1936, 87, 88, 89 1911, 12 1908, 09, 10, 11 2012, 13 1898 1904, 05 2012, 13 1906, 05 2018 1906, 91, 92*, 93 2007 1971, 72 1971, 72 1971, 72 1971, 72 1971, 72 1972, 2013, 14 1986, 88, 89, 90 1991, 92, 93 2014, 15, 16, 17 1943 2016, 17, 18, 19 1979, 80, 81, 82 2019, 20, 19, 22* 2000, 01, 02, 03
Humphrey, Maudrecus Hunt, Jackie Hunter, Billy Hunter, Chris Huntley, Bruce W. Hurd, PC. Hurd, David Hust, A.S. Hutton, Counts Hyatt, Daulton Hyatt, Auduton Hyatt, Robert F. I Inrie, Mike Ireland, Darwin Irwin, Clark Irwin, Clark Irwin, Clark Irwin, Clark Irwin, Clark Irwin, Clark Irwin, Jim Irwin, Judson Irwin, Judson Irwin, Judson Irwin, Hill, Sam Jackson, Aaron Jackson, Afred Jackson, Bijhon Jackson, Ed Jackson, Ed Jackson, Ed Jackson, Ed Jackson, Ed Jackson, Elb Jackson, Elb	2010, 11 1962, 63 1936 1986, 87, 88, 89 1911, 12 2012, 13 1898 1904, 05 2012, 13 1908, 09, 10, 11 2012, 13 1990, 91, 92*, 93 2007 1971, 72 1971, 72 1971, 72 1971, 72 1971, 72 1972, 1932* 1974 2013, 14 1986, 88, 89, 90 1991, 92, 93 2014, 15, 16, 17 1943 2016, 17, 18, 19 1979, 80, 81, 82 2019, 20 1989, 90, 91, 92* 2000, 01, 02, 03 1946, 47
Humphrey, Maudrecus Hunt, Jackie Hunt, Jackie Hunter, Billy Hunter, Chris Huntley, Bruce W. Huntley, Pc. Hurd, David Hust, A.S. Hutton, Counts Hyatt, Daulton Hyatt, Robert F. I Inrie, Mike Ireland, Darwin Irwin, Clark Irwin, Clark Irwin, Clark Irwin, Clark Irwin, Judson Irwin, Judson Irwin, Judson Irwin, Jum Irwin, Judson Irwin, Jackson, Aaron Jackson, Aaron Jackson, Affred Jackson, Colton Jackson, Ed Jackson, ED. Jackson, ED. Jackson, Edlie Jackson, Edlie Jackson, Edlie Jackson, Edlie	2010, 11 1962, 63 1986, 87, 88, 89 1911, 12 1908, 09, 10, 11 2012, 13 1898 1904, 05 2018 1906, 91, 92*, 93 2007 1971, 72 1971, 72 1971, 72 1971, 72 1974, 2013, 14 1986, 88, 89, 90 1991, 92, 93 2014, 15, 16, 17 1979, 80, 81, 82 2019, 20, 1943 2016, 17, 18, 19 1979, 80, 81, 82 2019, 20, 19, 22* 2004, 05, 06, 07
Humphrey, Maudrecus Hunt, Jackie Hunt, Jackie Hunter, Billy Hunter, Chris Huntley, Bruce W. Huntley, Pc. Hurd, David Hust, A.S. Hutton, Counts Hyatt, Daulton Hyatt, Robert F. I Inrie, Mike Ireland, Darwin Irwin, Clark Irwin, Clark Irwin, Clark Irwin, Clark Irwin, Judson Irwin, Judson Irwin, Judson Irwin, Jum Irwin, Judson Irwin, Jackson, Aaron Jackson, Aaron Jackson, Affred Jackson, Colton Jackson, Ed Jackson, ED. Jackson, ED. Jackson, Edlie Jackson, Edlie Jackson, Edlie Jackson, Edlie	2010, 11 1962, 63 1936 1986, 87, 88, 89 1911, 12 2012, 13 1898 1904, 05 2012, 13 1908, 09, 10, 11 2012, 13 1990, 91, 92*, 93 2007 1971, 72 1971, 72 1971, 72 1971, 72 1971, 72 1972, 1932* 1974 2013, 14 1986, 88, 89, 90 1991, 92, 93 2014, 15, 16, 17 1943 2016, 17, 18, 19 1979, 80, 81, 82 2019, 20 1989, 90, 91, 92* 2000, 01, 02, 03 1946, 47
Humphrey, Maudrecus Hunt, Jackie Hunt, Jackie Hunter, Billy Hunter, Chris Huntley, Bruce W. Huntley, Pc. Hurd, David Hust, A.S. Hutton, Counts Hyatt, Daulton Hyatt, Robert F. I Inrie, Mike Ireland, Darwin Irwin, Clark Irwin, Clark Irwin, Clark Irwin, Clark Irwin, Clark Irwin, Clark Irwin, Clark Irwin, Clark Irwin, Clark Irwin, Jim Irwin, Terry Jackson, Aaron Jackson, Alfred Jackson, Alfred Jackson, Colton Jackson, Ed Jackson, Ed Jackson, Ed Jackson, Ed Jackson, Edle Jackson, John	2010, 11 1962, 63 1936 1986, 87, 88, 89 1911, 12 2012, 13 1898 1904, 05 2012, 13 1908, 09, 10, 11 2012, 13 1906 1982, 84 1990, 91, 92*, 93 2007 1971, 72 1971, 72 1971, 72 1971, 72 1974, 2013, 14 1986, 88, 89, 90 1991, 92, 93 2014, 15, 16, 17 1942, 18, 19 1979, 80, 81, 82 2019, 20 2019, 90, 91, 92* 2000, 01, 02, 03 1946, 47 2004, 05, 06, 07 2002, 03, 04
Humphrey, Maudrecus Hunt, Jackie Hunter, Billy Hunter, Chris Huntley, Bruce W. Hurd, PC. Hurd, David Hust, A.S. Hutton, Counts Hyatt, Daulton Hyatt, Auduton Hyatt, Robert F. I Inrie, Mike Ireland, Darwin Irwin, Clark Irwin, Clark Irwin, Clark Irwin, Clark Irwin, Clark Irwin, Clark Irwin, Clark Irwin, Clark Irwin, Jim Irwin, Judson Irwin, Terry Irwin-Hill, Sam Jackson, Aaron Jackson, Aaron Jackson, Bijhon Jackson, Bijhon Jackson, Ed Jackson, Ed Jackson, Ench Jackson, Ed Jackson, Ed Jackson, Ed Jackson, Eddie Jackson, John Jackson, John	2010, 11 1962, 63 1936 1986, 87, 88, 89 1911, 12 2012, 13 1898 1904, 05 2012, 13 1908, 09, 10, 11 2012, 13 1996, 91, 92*, 93 2007 1971, 72 1971, 72 1971, 72 1971, 72 1971, 72 1972, 10 1974, 2013, 14 1986, 88, 89, 90 1991, 92, 93 2014, 15, 16, 17 1943 2016, 17, 18, 19 1979, 80, 81, 82 2019, 20 1989, 90, 91, 92* 2000, 01, 02, 03 1946, 47 2002, 03, 04 2003, 04, 05, 06*
Humphrey, Maudrecus Hunt, Jackie Hunt, Jackie Hunter, Billy Hunter, Chris Huntley, Bruce W. Huntley, Pc. Hurd, David Hust, A.S. Hutton, Counts Hyatt, Daulton Hyatt, Robert F. I Ireland, Darwin Irwin, Clark Irwin, Clark Irwin, Clark Irwin, Clark Irwin, Clark Irwin, Judson Irwin, Judson Irwin, Judson Irwin, Judson Irwin, Jackson, Afred Jackson, Afred Jackson, Colton Jackson, ED Jackson, ED Jackson, ED Jackson, Farod Jackson, Farod Jackson, Farod Jackson, Farod Jackson, Farod Jackson, Farod Jackson, Keith Jackson, Keith	2010, 11 1962, 63 1986, 87, 88, 89 1911, 12 2012, 13 1898 1904, 05 2012, 13 1898 1904, 05 2018 1906 1982, 84 1990, 91, 92*, 93 2014, 15, 16, 17 1971, 72 1971, 72 1971, 72 1971, 72 1971, 72 1971, 72 1971, 72 1971, 72 1971, 72 1972, 1974 2013, 14 1986, 88, 89, 90 1991, 92, 93 2014, 15, 16, 17, 18 1989, 90, 91, 92* 2004, 05, 06, 07 2002, 03, 04 2003, 04, 05, 06* 2015, 16, 17, 18
Humphrey, Maudrecus Hunt, Jackie Hunt, Jackie Hunter, Billy Hunter, Chris Huntley, Bruce W. Huntley, Pc. Hurd, David Hust, A.S. Hutton, Counts Hyatt, Daulton Hyatt, Robert F. I Ireland, Darwin Irwin, Clark Irwin, Clark Irwin, Clark Irwin, Clark Irwin, Clark Irwin, Judson Irwin, Judson Irwin, Judson Irwin, Judson Irwin, Jackson, Afred Jackson, Afred Jackson, Colton Jackson, ED Jackson, ED Jackson, ED Jackson, Farod Jackson, Farod Jackson, Farod Jackson, Farod Jackson, Farod Jackson, Farod Jackson, Keith Jackson, Keith	2010, 11 1962, 63 1986, 87, 88, 89 1911, 12 2012, 13 1898 1904, 05 2012, 13 1898 1904, 05 2018 1906 1982, 84 1990, 91, 92*, 93 2014, 15, 16, 17 1971, 72 1971, 72 1971, 72 1971, 72 1971, 72 1971, 72 1971, 72 1971, 72 1971, 72 1972, 1974 2013, 14 1986, 88, 89, 90 1991, 92, 93 2014, 15, 16, 17, 18 1989, 90, 91, 92* 2004, 05, 06, 07 2002, 03, 04 2003, 04, 05, 06* 2015, 16, 17, 18
Humphrey, Maudrecus Hunt, Jackie Hunt, Jackie Hunter, Billy Hunter, Chris Huntley, Bruce W. Huntley, Pc. Hurd, David Hust, A.S. Hutton, Counts Hyatt, Daulton Hyatt, Robert F. I Inrie, Mike Ireland, Darwin Irwin, Clark Irwin, Clark Irwin, Clark Irwin, Clark Irwin, Clark Irwin, Clark Irwin, Clark Irwin, Clark Irwin, Clark Irwin, Jim Irwin, Jim Irwin, Jim Jackson, Alfred Jackson, Alfred Jackson, Alfred Jackson, Alfred Jackson, EdD Jackson, EdD Jackson, EdD Jackson, EdD Jackson, Edle Jackson, Edle Jackson, John Jackson, John Jackson, Keith Jackson, Keith	2010, 11 1962, 63 1936 1986, 87, 88, 89 1911, 12 2012, 13 1898 1904, 09, 10, 11 2012, 13 1898 1904, 05 2018 1906 1982, 84 1990, 91, 92*, 93 2007 1971, 72 1971, 72 1971, 72 1971, 72 1974, 2013, 14 1986, 88, 89, 90 1991, 92, 93 2014, 15, 16, 17 1947 2016, 17, 18, 19 1979, 80, 81, 82 2019, 20 2014, 15, 16, 17 1989, 90, 91, 92* 2000, 01, 02, 03 1946, 47 2004, 05, 06, 07 2002, 03, 04, 05, 06* 2013, 161, 17, 18
Humphrey, Maudrecus Hunt, Jackie Hunte, Billy Hunter, Chris Huntley, Bruce W. Huntley, PC. Hurd, David Hust, A.S. Hutton, Counts Hyatt, Daulton Hyatt, Bobert F. I Inrie, Mike Ireland, Darwin Irwin, Clark Irwin, Clark Irwin, Clark Irwin, Clark Irwin, Clark Irwin, Clark Irwin, Jim Irwin, Clark Irwin, Jim Irwin, Judson Irwin, Terry Irwin-Hill, Sam Jackson, Aaron Jackson, Alfred Jackson, Bijhon Jackson, Ed Jackson, Ed Jackson, Ed Jackson, Ed Jackson, Ed Jackson, Farod Jackson, Farod Jackson, Keith Jackson, Keith Jackson, Keith Jackson, Keilan Jackson, Larry	2010, 11 1962, 63 1936 1986, 87, 88, 89 1911, 12 1908, 09, 10, 11 2012, 13 1898 1904, 05 2012, 13 1906 1982, 84 1990, 91, 92*, 93 2007 1971, 72 1971, 72 1971, 72 1971, 72 1972* 1974 2013, 14 1986, 88, 89, 90 1991, 92, 93 2014, 15, 16, 17 1943 2016, 17, 18, 19 1979, 80, 81, 82 2019, 20 1989, 90, 91, 92* 2004, 05, 06, 07 2003, 04, 05, 06* 2015, 16, 17, 18
Humphrey, Maudrecus Hunt, Jackie Hunt, Jackie Hunter, Billy Hunter, Chris Huntley, Bruce W. Huntley, Pc. Hurd, David Hust, A.S. Hutton, Counts Hyatt, Daulton Hyatt, Robert F. I Inrie, Mike Ireland, Darwin Irwin, Clark Irwin, Clark Irwin, Clark Irwin, Clark Irwin, Clark Irwin, Clark Irwin, Clark Irwin, Clark Irwin, Clark Irwin, Jim Irwin, Jim Irwin, Jim Jackson, Alfred Jackson, Alfred Jackson, Alfred Jackson, Alfred Jackson, EdD Jackson, EdD Jackson, EdD Jackson, EdD Jackson, Edle Jackson, Edle Jackson, John Jackson, John Jackson, Keith Jackson, Keith	2010, 11 1962, 63 1936 1986, 87, 88, 89 1911, 12 2012, 13 1898 1904, 09, 10, 11 2012, 13 1898 1904, 05 2018 1906 1982, 84 1990, 91, 92*, 93 2007 1971, 72 1971, 72 1971, 72 1971, 72 1974, 2013, 14 1986, 88, 89, 90 1991, 92, 93 2014, 15, 16, 17 1947 2016, 17, 18, 19 1979, 80, 81, 82 2019, 20 2014, 15, 16, 17 1989, 90, 91, 92* 2000, 01, 02, 03 1946, 47 2004, 05, 06, 07 2002, 03, 04, 05, 06* 2013, 161, 17, 18
Humphrey, Maudrecus Hunt, Jackie Hunt, Jackie Hunter, Billy Hunter, Chris Huntley, Bruce W. Huntley, Pc. Hurd, David Hust, A.S. Hutton, Counts Hyatt, Robert F. Inrie, Mike Ireland, Darwin Irwin, Clark Irwin, Clark Irwin, Clark Irwin, Clark Irwin, Clark Irwin, Judson Irwin, Terry Jackson, Aaron Jackson, Aaron Jackson, Aaron Jackson, Carl Jackson, Carl Jackson, ED Jackson, ED Jackson, ED Jackson, Farod Jackson, Farod Jackson, Farod Jackson, Keith Jackson, Keith Jackson, Keith Jackson, Keith Jackson, Karry	2010, 11 1962, 63 1936, 87, 88, 89 1911, 12 1908, 09, 10, 11 2012, 13 1898 1904, 05 2018 1906, 91, 92*, 93 2007 1971, 72 1971, 72 1971, 72 1932* 1974 2013, 14 1986, 88, 89, 90 1991, 92, 93 2014, 15, 16, 17 1979, 80, 81, 82 2019, 20 1989, 90, 91, 92* 2000, 01, 02, 03 1946, 47 2004, 05, 06, 07 2002, 03, 04 2003, 04, 05, 06* 2015, 16, 17, 18 2018, 19
Humphrey, Maudrecus Hunt, Jackie Hunt, Jackie Hunter, Billy Hunter, Chris Huntley, Bruce W. Huntley, Pc. Hurd, David Hust, A.S. Hutton, Counts Hyatt, Daulton Hyatt, Robert F. I Inrie, Mike Ireland, Darwin Irwin, Clark Irwin, Clark Irwin, Clark Irwin, Clark Irwin, Clark Irwin, Clark Irwin, Clark Irwin, Clark Irwin, Clark Irwin, Jim Irwin, Jim Irwin, Jim Irwin, Jim Jackson, Aaron Jackson, Alfred Jackson, Alfred Jackson, Alfred Jackson, Golton Jackson, ED Jackson, ED Jackson, John Jackson, Keith Jackson, Keith Jackson, Keith Jackson, Koilan Jackson, Kilan	2010, 11 1962, 63 1936, 87, 88, 89 1911, 12 1908, 09, 10, 11 2012, 13 1898 1904, 05 2018, 1906 1982, 84 1990, 91, 92*, 93 2007 1971, 72 1971, 72 1971, 72 1971, 72 1971, 72 1974, 2013, 14 1986, 88, 89, 90 1991, 92, 93 2014, 15, 16, 17 1947 2016, 17, 18, 19 1979, 80, 81, 82 2019, 20 1989, 90, 91, 92* 2004, 05, 06, 07 2002, 03, 04 2003, 104, 05, 06* 2015, 16, 17, 18 2018, 19 1976, 77, 78* 2001, 03 1995
Humphrey, Maudrecus Hunt, Jackie Hunt, Jackie Hunter, Billy Hunter, Chris Huntley, Bruce W. Huntley, Pc. Hurd, David Hust, A.S. Hutton, Counts Hyatt, Daulton Hyatt, Robert F. I Inrie, Mike Ireland, Darwin Irwin, Clark Irwin, Clark Irwin, Clark Irwin, Clark Irwin, Clark Irwin, Clark Irwin, Clark Irwin, Clark Irwin, Clark Irwin, Jim Irwin, Jim Irwin, Jim Irwin, Jim Jackson, Aaron Jackson, Alfred Jackson, Alfred Jackson, Alfred Jackson, Golton Jackson, ED Jackson, ED Jackson, John Jackson, Keith Jackson, Keith Jackson, Keith Jackson, Koilan Jackson, Kilan	2010, 11 1962, 63 1936, 87, 88, 89 1911, 12 1908, 09, 10, 11 2012, 13 1898 1904, 05 2012, 13 1906, 91, 92, 93 2014, 15 1990, 91, 92*, 93 2014, 15, 16, 17 1932* 1971, 72 1971, 72 1971, 72 1972, 2007 1971, 88, 88, 89, 90 1991, 92, 93 2014, 15, 16, 17 1943, 2019, 20 1989, 90, 91, 92* 2004, 01, 02, 03 1946, 47 2004, 01, 02, 03 1946, 47 2003, 04, 05, 06, 97 2003, 04, 05, 06* 2015, 16, 17, 18
Humphrey, Maudrecus Hunt, Jackie Hunt, Jackie Hunter, Billy Hunter, Chris Huntley, Bruce W. Huntley, Pc. Hurd, David Hust, A.S. Hutton, Counts Hyatt, Robert F. Inrie, Mike Ireland, Darwin Irwin, Clark Irwin, Clark Irwin, Clark Irwin, Clark Irwin, Clark Irwin, Judson Irwin, Terry Jackson, Aaron Jackson, Aaron Jackson, Aaron Jackson, Carl Jackson, Carl Jackson, ED Jackson, ED Jackson, ED Jackson, Farod Jackson, Farod Jackson, Farod Jackson, Keith Jackson, Keith Jackson, Keith Jackson, Keith Jackson, Karry	2010, 11 1962, 63 1936, 87, 88, 89 1911, 12 1908, 09, 10, 11 2012, 13 1898 1904, 05 2018, 1906 1982, 84 1990, 91, 92*, 93 2007 1971, 72 1971, 72 1971, 72 1971, 72 1971, 72 1974, 2013, 14 1986, 88, 89, 90 1991, 92, 93 2014, 15, 16, 17 1947 2016, 17, 18, 19 1979, 80, 81, 82 2019, 20 1989, 90, 91, 92* 2004, 05, 06, 07 2002, 03, 04 2003, 104, 05, 06* 2015, 16, 17, 18 2018, 19 1976, 77, 78* 2001, 03 1995

	-0	
s 6		
	A	

A four-year starting guarterback, QUINN GROVEY threw 18 touchdowns as a senior captain in 1990.

Jackson, T.Q.	2019	Jones, David P.	1941, 42
Jacobs, Jerry	2020	Jones, DeQuinta	2009, 10, 11 12
Jacobs, Mike	1968	Jones, Felix	2005, 06, 07
Jamerson, Charlie	1919, 20, 21	Jones, Guy	1964, 65
James, Bruce	1968, 69, 70	Jones, Harry	1964, 65, 66
James, Dennis	1971, 72	Jones, Herschel	1952
James, Frank D.	1894, 96, 99	Jones, Jamie	1971
James, Michael	1989, 90, 91	Jones, Jerry	1962, 63, 64*
Japp, Gus	1924, 25, 26	Jones, Jeryl	1983, 84, 85
Jarvis, Hunter	2011	Jones, J.J.	1996, 97, 98, 00
Jasper, Glen	2006	Jones, John Stephen	2018, 19
Jean-Baptiste, Alexy	2018	Jones, Jordan	2017, 18
Jefferies, Elrod B.	1934, 35	Jones, Luke	2020
Jeffers, Solomon L.	1897	Jones, Matt	2001, 02, 03, 04*
Jefferson, Cameron	2014	Jones, Meredith	1941, 42
Jefferson, K.J.	2019, 20	Jones, Nathan	1981, 82, 83, 84
Jefferson, Mike	1997	Jones, Patrick	2007, 08, 09, 10
Jeffery, Tony	1991, 92	Jones, Ricky	1982
Jenkins, John	1971	Jones, Ronnie	1969, 70, 71*
Jenkins, J.R.	1984	Jones, Steve	1971
Jenkins, J.K.	1904	Jones, Steve	1984, 85, 86, 87
Jernigan, Hugh	1978, 79, 80	Jones, Todd	1987, 88
Jett, William	1904, 05*	Jones, Tom	1979, 80, 81, 82
John, Jim	1961, 62, 63	Jones, Tommy	1991
Johnson, Blake	2017, 18	Jordan, Clark	1932, 33, 34
Johnson, Carl	1991, 92, 94, 95	Jordan, George	1932, 33
Johnson, Charles	1943, 44	Jordan, George	1958
Johnson, Cordale	1992, 94	Jordan, Ivan	1972, 73, 74, 75
Johnson, Curtis	1988	Jordan, Jim	1968
Johnson, David	1974	Jordan, Mike	1964, 65, 66
Johnson, Dennis	2008, 09, 11 12	Jurecka, Mike	1975
Johnson, Derrick	1998, 99	Jurney, Bill	1950, 51
Johnson, Dominique	2020		
Johnson, Hayden	2016, 17, 18, 19	K	
Johnson, James	2002	Kaiser, Earl	1952
Johnson, Jimmy	1962, 63, 64*	Karr, Elwin	1931
Johnson, Joe	1985, 86, 87, 88	Kauffman, Charlie	1751
Johnson, John	2003, 04, 05, 06	Keaton, Byron	2016
	2003, 04, 03, 08		1935, 36
Johnson, Khari		Keen, Allen	
Johnson, Lee	1964, 65, 66	Keith, Lee	1991
Johnson, Lewis	1931, 32, 33*	Kelleybrew, Kaelon	2012
Johnson, Marius	1992, 93, 94, 95	Kelley, Cole	2017, 18
Johnson, Rashaad	2007	Kelly, M. LeRoy	1929, 30, 31
Johnson, Ray Lee	1990, 91	Kelly, Owen	1989, 90, 91, 92*
Johnson, Robert	2004, 05, 06, 07*	Kelly, Randy	2004, 05, 06
Johnson, Robert	1935	Kelly, Xavier	2020
Johnson, Shedrick	2005, 06, 07, 08	Kelly-Thomas, Darrell	2012
Johnson, Taiwan	2014, 15, 16	Kelson, Mike	1969, 70, 71*
Johnson, Virgil	1941, 42	Kempf, Kevin	1992
Johnson, Willie	1991, 92, 93, 94*	Kennedy, Bill	1970, 71
Jones, Alvin	1965, 66, 67	Kennedy, Brandon	2002, 03, 04, 05*
Jones, Austin	2012, 13	Kennedy, Kenoy	1996, 97, 98, 99*
Jones, Ben	1942, 43*	Kennedy, Kerry	1990, 91, 92
Jones, Byran	2010, 11, 12, 13	Kenney, James S.	1913, 14
Jones, Carroll	1944	Kent, Delancey	1996, 97, 98, 99
Jones, Chadd	1944	Kerby, Kent	1990, 91, 90, 99
Jones, Charles	1997	Kern, Blake	2018, 19, 20
Jones, Chris	2014, 15, 16		
JUIRS, CIILIS	2014, 13, 16	Kersey, Rick	1968, 69, 70

### **2021 RAZORBACK FOOTBALL**

2018, 19

Keesterne Kee	1004.04.07
Kessinger, Jim Kestner, Trov	1984, 86, 87 1991, 92
Kestner, Troy Ketcher, William	1966, 67
Keyes, Morgan	1997
Keyser, Dick	1953
Kidd, Carl Kidd, Keith	1993, 94 1981, 82, 83
Kilbourn, Rex	1921, 22
Kilgore, Larry	1970, 71 1982, 83
King, Bobby	1982, 83
King, Cyrus	1924
King, Lee King, Les	1972, 73, 74 1977
King, Steve	1972
Kingsby, Jim	1982
Kinnebrew, Chris	1992, 93, 94
Kinyo, John	1989
Kirby, Chris Kirek, Paul	1990, 91 1979
Kirkland, Denver	2013 14 15
Kirkland, Mike	1972, 73, 74, 75 1992, 93, 94
Knapp, Trent	1992, 93, 94
Knox, Trey Kobel, Raleigh	2019, 20
Kobza, Marty	1894 1982
Koch, Greg	1973, 74, 75, 76
Koehler, Reeve	2015
Kolb, Jim	1954
Kolenda, Greg	1976, 77, 78, 79 1981, 82
Korte, Steve Kraus, Jack	2015, 16, 17
Kyle, Winton	1929, 30
Kyser, Billy	1957, 58, 59
L	
Lackey, Greg	1968
Lacy, Bo	2001, 02, 03*
LaFargue, Richard	1973, 74, 75
LaForge, Ralph	1932, 33, 34
LaFrance, Giovanni	2018
Lahay, Bruce Lairamore, Chad	1978, 79, 81
Lairmore, F.G.	1938
Lake, Howard	1933, 34
Lake, Jarrett	2010, 11, 12, 13
Lalman, Ed Lamb, Jerry	1936, 37 1962, 63, 64*
Lambert, Eugene	1927, 28
Lambright, Frank	1944, 47, 48
Lancaster, Sacha	1998, 99, 00, 01
Lancelot, John	1957 1944, 45
Lane, Calvin Langston James	1944, 45
Langston, James Langston, Tim	1960, 61, 62
Lashley, David	1951, 52, 53
Lasker, Greg	1982, 83, 84, 85*
Latham, Brady Latourette, Todd	2019, 20 1995, 96, 97, 98
	1940, 41, 42
Lawhorn, Jay Leandre, Walner	2007, 08
Ledbetter, Homer	1929, 30, 31
Ledbetter, Jeremiah	2015, 16
Lee, Mark Lemond, Martin	1981, 82, 83, 84* 1976
Lenz, Bill	1985
Leon, Anthony	2009, 10
Letsinger, Leslie	1958, 59, 60
Leverett, Charles D. Leverett, G.V.	1906 1914
Levine, M.H.	1714
Lewis, Brandon	2013, 14, 15, 16
Lewis, Garrett	2003
Lewis, Mark	1974, 75, 77
Lewis, Robert Liddell, Josh	1969 2014, 15, 16, 17
Limmer, Beaux	2019, 20
Limpert, Connor	2016, 17, 18, 19
Lindsey, Jack	2018, 19, 20
Lindsey, Jim	1963, 64, 65*
Lindsey, Lyndy Lindsey, Marvin	1988, 89, 90, 91 1943
Lindsey, Marvin Lindsey, Wright	1894*
Linebarier, Bob	1951, 52
Linebarier, Chester	1949
Lineberger, Jerry	1960, 61, 62 1966
Lineberger, Phil Linton, Morgan	2012, 13
Lisko, Frankie	1983, 84
Little, Emmett	1900, 01
Little, Steve	1974, 75, 76, 77*
Lively, Bill Lively, Charles	1971 1942, 46, 47
Lively, Charles Lloyd, Odis	1942, 46, 47 1985, 86, 87, 88*
Lockhart. Tony	1998

Locke, Birt Loewen, Mitchell Logan, Cedric Loggains, Dowell Logsden, Robert Loque Donald London, Jack Long, Francis Lona, Gordon Long, Jim Long, Scott Looney, Stacy Loudermilk, Hubert Loudemilk, J.W. 2007 08 09\* 10\* Love, DeMarcus 2005, 06, 07, 08\* Love, Jamar Love, Jermaine Lowe Defonta Lowe, Glen Loy, Sam Lubker, Herman Lucas, Anthony Lucas, Ryder Lucky, Art Lueders, Jamie Luigs, Jonathan 2005, 06, 07, 08\* Lunday, Kenneth 1992, 93, 94, 95\* Lunney, Barry Lunney, John Luplow, Billy Luplow, Rollie Lusby, Vaughn Luther, Mark Lyons, Bill Lvons, Flovd м Mabry, Jim Mabry, Tom Madden, George Madison, Isaac Mahan, Benji Mallet, James Mallett Rvan Malone, Michael Malone, Oscar Manor Brison Marlow, Ronnie Maroney, Mickey Marshall Fred Marshall, Herbert Marshall, Jonathan Marshall, Korliss Marshall, Matt Marshall, Steven Marshall, Wavne Martin, Brandon Martin, Drew Martin, E. G. Martin, Finis Martin, Herbert Ray Martin, Kenneth Martin, Lee Martin, Neal Martin, Neil Martin, Patrick Martin, Robert Martin, Wayne Mason, Darry Mason, Myles Mason, Ty Massa Kenn Massey, Mike Massey, Shane Matheny, Ronald Matthews, Walter Matthews, Wilson Mauldin, Travis Maxwell, Bruce May, Bill May, Pat May, Russell Mayes, Jim Mays, Dudley Mazza, Carl Mazzanti, Francis Mazzanti, Geno Mazzanti, Jerry Mazzanti, Paul McAfee, Hal McAndrews, Joe A McBride, Jared McCall, J.K. McClard, Bill

1977, 78, 79 McClellion, Jarques 2012, 13, 14, 15 McClure, D'Von McClure, John 2005 2001, 02, 03, 04 McCollough, W McConkey, Hor 1950 1949 50 McCov James McDaniel, Arth 1963 1952 McDonald, Gar 1944, 46, 47, 48 McDoniel Este 1972 McDougle, Carl 1989, 90, 91, 92 McElvogue, Do 1947 49 McEntire Rust 1996, 97, 98, 99 McFadden, Dar 1952 McFadden, Ger McFain Adam McFarland, Ter 2007, 08, 09, 10 McGaha, Melvir 2012 McGaughey, Cl 1970, 71, 72 McGee, David 2019, 20 McGill, J. Tate 1942 46 McGill, Leiahto 1995, 97, 98, 99\* McGowan, Jam 2015, 16, 17, 18 McHan, Lamar 1975 McIntosh Ellis 1984, 85 McKay, Mekale McKinney, Chu 1935, 36 McKinney, Davy McKinney, Geo 1946, 47, 48, 49 McKnelly, Tom 1958, 59\* McLain, C.J. McLeod, Georg 1955, 56, 57 1974, 76, 77, 78 McMurray, Gera 2001 McNair, Bill 1954.55 McNatt Drew 1937, 38, 39 McNulty, Gordo McPherson, Con McQuay, Ken 1986, 87, 88, 89 Meacham, Alle Meadors, J.J. 1969, 70, 71 2018 Meadors, John 2007. 08. 10. 11 Measel, John Melton, Josh 1991 Merrick, Jalen 2009\* 10\* Mever, Percy B 2002 Meyers, J.C. 1992, 93, 94, 96 Michael, Billy 1973 74 Michael Edwar 1989 Milam, Charles 1965, 66 Miles, Wayne 1962, 63, 64 Miles-Nash Co 1951, 52 Milford, C.C. 2017, 18, 19, 20\* Miller, Caleb 2013 Miller Carl 2009, 10, 11, 12 Miller, Chris 1988 Miller, Lucas 1942 Miller, Marcus 2017 Miller, Mark 1936, 37 Miller, Nick 1897. 98\* Miller Reid Miller, Richard 1932 Miller, Richey 1959 Miller, Scott 1912 Mills, E.F. 1938 Minde, Josh 1954, 55, 56\* 1975, 76, 77 Minor, James Minor, Keante 1934, 35, 36 Miros, Greg 1985, 86, 87, 88 Mistler, Mark 1978, 79, 80, 81<sup>\*</sup> Mitcham, Marty 2018, 19, 20 Mitchel, Tevin 1988, 89, 90, 91 Mitchell, Brand 1986 Mitchell Bravic 1976, 77, 78, 79 Mitchell, Bruce 1986 Mitchell, Damo 1979, 80, 81 Mitchell Frnest 1954, 55 Mitchell, Jame 1942 Mitchell, Jerry 1965, 66 Mitchell Monro 1966, 68, 69\* Mitchell, Verl 1958 Mobra, Frank 1967, 68 Moffitt, Mike 1910, 11, 12, 13\* Mohammed, Al 1962, 63 Mohr. Mike 1937, 38, 39 Monday, James Money, Shanno 1952 1955 Monk, Marcus 1948, 49 Monroe, James 1960, 61, 62 Montaomery, E 1958 Montgomery, L 1973, 74, 75\* Moody, Billy Jo 1898.00 Mook, Ed 2000 Moon, Phillip 1899 Moore, Billy 1969, 70, 71 Moore, Charlie

ques e	2016, 19	
illiam	2014 1922	
ner	1921 1987, 88, 89	
ur J. V	1894, 95, 96 1957	
s us	1939, 40 1997, 98	
n /	1966, 67 2003	
ren	2005, 06, 07	
ald	1954, 55 2014, 16	
ry 1	1970 1944, 46, 47*	
iris	1990 1983, 84, 85	
n	1916, 19, 20* 1925, 26	
es	1983 1951, 52, 53	
	1943 2012	
ck	1974	
yon rge	2012, 13, 14, 15 1959, 60, 61*	
	1962, 63, 64* 1995, 96, 98	
e E. ald	1957 1981	
	1942	
n nnor	1968, 69 2017	
	1987, 88, 89	
n	1988, 89 1992, 93, 94, 95	
nie	1974, 75, 76 1933, 34	
	1999, 00, 01, 02 2016, 17	
	1899 1902, 03	
d	1956, 57, 58* 1945	
u	1943, 48, 49, 50	
lton	1972 2009, 10, 11, 12	
1904,	05, 06, 07*, 08, 09 2000, 01, 02, 03*	
	1982, 83, 84, 85 1995	
	2006, 07, 08, 09 2019, 20	
	1973, 74, 75 1983, 84, 85*	
	2015 16 17	
	1927, 28, 29 1985, 86, 87, 88 1990	
	1913	
	2008 1946, 47*	
	2011, 12 1985	
ý	1981, 82, 83* 1977, 78, 79	
on	2011. 12. 13. 14	
on	2010, 11, 12 2011, 12, 13, 14 1973, 74, 76	
n t	2015, 16 2005, 06, 07, 08	
S	1895, 96 2010, 11, 12, 13	
De	1983	
	1992, 93, 94, 95 1949	
fred	2007 1978, 79, 81, 82	
S	1984 1984	
n	1998, 99, 00, 01 2004, 05, 06, 07*	
s Bill	1956, 58, 59* 1968, 69, 70	
loyd	1936, 37	
e	1960, 61, 62 1994	
	1978, 79, 80 1960, 61, 62*	
	1960, 61	

Mooty, Jim

Mosley, Bo

Mullins, T.C.

Murrey, J.T



Over his three seasons, JONATHAN WILLIAMS racked up 2,321 yards on the ground, highlighted by nine 100-yard games, a 5.7 yards per rush average and 16 touchdowns.

2002, 03, 04, 05 Moore, Clarke N Moore Derek Nagy, Tonv 1992 94 2004 Nalley, Chuck 1999, 00, 01, 02\* 1905 Moore, George J. Moore, H. Dade 1894 Nalley, Louis 1966, 67, 68 1953, 54, 55\* Nance Jonathan Moore Henry 2017 1931, 32 Moore, James L 1895 Nations, Leslie Moore, Jerry 1961 Neal, Aubrey 1938, 40, 41 1968 69 70 Moore, Jerry Nealon Richard 1950 1931 1903, 04\* Neely, Walter Moore, Jess Moore, Joe Faye 1927, 28, 29 Nelson, Jerico 2008, 09, 10, 11\* Moore, Tommy 1961, 62, 63 Nelson Saint 1996 Nelson, Walter 1971, 72 Mooty, Jerry 1965 1957, 58, 59 Nelson, Willis J. 1907, 08\*, 09 Moran, Jack 1965, 66 Nero Norman 1995, 96, 97, 98 Nesbit, Robert 1950 Moranz, George 1952 Morgan, Claud 1923 Nesbit, Gerald 1955, 56, 57\* 1933, 34 1943 Morgan, Drew 2013, 14, 15, 16 Newby, Jack Nicholas, Rhody 2017.18.19.20\* Morgan, Grant Morgan, Tyler 2004, 05 Nichols, Cory 1995, 96, 97 Morreale, Rossi 1997, 98, 99 Nichols Bobby 1969, 70, 71\* Nichols, Isaiah 2019, 20 Morris, Jack 1970 1985, 87, 88 Morris, James Nichols, Q.B. 1912 Morris, Teddy 1978, 79, 80, 81\* Nix, Austin 2019, 20 1951, 52, 53 Nix, Edsel Morris, Tyson 2018, 19, 20 Morrison, Matt 1972, 73, 74 1957 Nix, John Morrison, Pat 1968, 69, 70 Nix, Robert 1964, 65\* Norman, Nathan Morrow, David G. 1996, 97, 98, 99 1975, 76 Morrow, Ric Norman, W.S. 1894 Mortensen, Alex 2005, 08 Northern, Buddy 1971, 72, 73\* 1905 Morton, Dickey Norton Delbert A Morton, Lock 1923 Norton, Jerell 2006, 07, 09 Mosely, Frank 1937, 38 Norwood, Gordon 1967, 68 Moseley, John 1972 Norwood Rav 1910 2000, 01, 02, 03 Nunnerly, Mike 1992, 93, 94, 95 Mosley, Eddie 1995, 96 Nutt, Danny Nutt, Houston 1984 1976, 77 Mosier, Cody 1988 91 2009 Moss, Austin 2003 0 Moss, Jacob 1996, 97, 98, 99 2000, 01 O'Brien Kelvin 1973 74 Moss, Ontraia 2000, 01, 02, 03 Muldrew, Correy O'Donohoe, Brennan Mullins, Jim 1967, 68, 69 O'Grady, Cheyenne 2017, 18, 19 1904, 05 O'Neal, Wesley 2001 02 Mulrenin, Cass Oden, Anthony 2009 1917 2017, 18 1993 Munson, Derrick Okoli, Ramon 1985 1931, 32, 33 2003, 04, 05, 06\* Munson, Mike Olaiubutu, Sam 1990, 91, 92, 93 Oliver, Chris Murphy, Tom 2012, 13 Murphy, Wes 2002, 03, 05, 06 Ollison, Grady 1913 Ollison, Tony 1987 88 89 90 Murrey, Joe H. 1903.04.05 1914 Olney, Lee S Mustain, Mitch 2006 Ordonez, Ish 1978, 79, 80

### ARKANSASRAZORBACKS.COM

Lockhart, Tony

### **2021 RAZORBACK FOOTBALL**

1907.08.09

2000.02

Orrick, C.E.

Osborne, Pervis

### Ousley, Carlos Overby, Rogers Owen, B.A. Owenby, Tatum 1985. 86, 87, 88° Owens, Kerry

2002, 03

1955, 56

1936, 37

2000, 01

R

Owens, Kerry	1985, 86, 87, 88*
Owens, Lewis F.	1896, 97, 98
Owens, W.B. Oxner, Seth	1938 2008, 09, 10
	2000, 07,10
Ρ	
Painter, Zac	1995, 96, 97, 98
Paldino, Paul Palmor, Courtnov	1941, 42
Palmer, Courtney Palmer, L.L.	1990 1905, 06
Papageorge, George	1948, 49
Parchman, O.D.	1913, 14
Parker, Andrew	2019, 20
Parker, Curtis	1924, 25
Parker, Dudley Parker, Guy	1975 1968, 69, 70
	1895
Parker, J.H. Parker, Mike	1962, 63*
Parker, Sam	1938, 39
Parker, Shelton Parker, Stephen	2000, 01, 02
Parker, Stephen Parks, Eric	2004, 05, 06 1998
Parks, Limbo	1985, 86
Parks, Ray	1976
Parmer, Mike	1973, 75
Parodi, Nathan Parrish, Norm	2019, 20
Parson, Gary	1977 1968, 69
Patton, Jeremy	2017, 18
Payne, Kyle	2005
Peacock, Jason	2011, 12
Peacock, Max Pearce, Howard	1967, 68 1940
Pearce, LeRoy	1940
Pearson, Bobby	1955
Pearson, Radale	2000
Peebles, Titus	2003, 04
Peevy, Dean Pennington, Don	1990, 92, 93, 94 1948
Pense, Leon	1943, 44
Pensell, Larkus	1958
Perdue, Gordon	1917
Perdue, Monroe	1919
Perry, Caleb Perry, Gene	2000, 02, 03 2003, 04
Perry, James	1993
Perry, Pat	1952
Perry, Stuart	1955, 56, 57
Perryman, S.S.	2001 02 02
Peters, Jason Peters, Jim	2001, 02, 03 2000, 01
Peters, Otha	2012, 13
Peters, Raymond	1947, 48
Peterson, Skye	2004
Petray, Allen Petrus, Mitch	1973, 74, 75 2005, 06, 07, 09
Petty, Jermaine	2005, 06, 07, 09 1999, 00, 01
Pettway, La'Michael	2016, 17, 18
Phillip, H.E.	1906, 07, 09, 10, 11
Phillips, Chief	1912 1977, 78, 79, 80
Phillips, Danny Phillips, Harold Jiggs	1977, 78, 79, 80
Phillips, Loyd	1964, 65, 66
Phillips, Mackenzie	1988, 89, 91
Phillips, Matthew	2018, 19, 20
Phillips, M.R. Stanley Phillips, Terry Don	1907, 08, 09*
Phillins Terry Don	1907, 08, 09* 1966, 68, 69
Phillins Terry Don	1907, 08, 09* 1966, 68, 69 2016 1930, 31, 32
Phillips, Terry Don Phillips, Tyler Phillips, William H. Philon, Darius	1907, 08, 09* 1966, 68, 69 2016 1930, 31, 32 2013, 14
Phillips, Terry Don Phillips, Tyler Phillips, William H. Philon, Darius Pickens, Billy	1907, 08, 09* 1966, 68, 69 2016 1930, 31, 32 2013, 14 1951, 52, 53
Phillips, Terry Don Phillips, Tyler Phillips, William H. Philon, Darius Pickens, Billy Pickett, Daryal	1907, 08, 09* 1966, 68, 69 2016 1930, 31, 32 2013, 14 1951, 52, 53 1980, 81
Phillips, Terry Don Phillips, Tyler Phillips, William H. Philon, Darius Pickens, Billy Pickett, Daryal Pickett, Ivan Pierce, Bill	1907, 08, 09* 1966, 68, 69 2016 1930, 31, 32 2013, 14 1951, 52, 53 1980, 81 1991, 92
Phillips, Terry Don Phillips, Tyler Phillips, William H. Philon, Darius Pickens, Billy Pickett, Daryal	1907, 08, 09* 1966, 68, 69 2016 1930, 31, 32 2013, 14 1951, 52, 53 1980, 81 1991, 92 1980 2001, 02, 03
Phillips, Terry Don Phillips, Tyler Phillips, William H. Philon, Darius Pickets, Daryal Pickett, Daryal Pickett, Ivan Pierce, Bill Pierce, Mark Pinkston, Greg	1907, 08, 09* 1966, 68, 69 2016 1930, 31, 32 2013, 14 1951, 52, 53 1980, 81 1991, 92 1980, 2001, 02, 03 1955, 56, 57
Phillips, Terry Don Phillips, Tyler Phillips, William H. Philon, Darius Pickets, Daryal Pickett, Daryal Pickett, Ivan Pierce, Bill Pierce, Mark Pinkston, Greg	1907, 08, 09* 1966, 68, 69 2016 1930, 31, 32 2013, 14 1951, 52, 53 1980, 81 1991, 92 1980 2001, 02, 03 1955, 56, 57 1944* 47
Phillips, Terry Don Phillips, Tyler Phillips, William H. Phillon, Darius Pickens, Billy Pickett, Daryal Pickett, Ivan Pierce, Bill Pierce, Mark Pinkston, Greg Pipkin, Joyce Pipkin, Joyce	1907, 08, 09* 1966, 68, 69 2016 1930, 31, 32 2013, 14 1951, 52, 53 1980, 81 1991, 92 1980, 2001, 02, 03 1955, 56, 57 1946*, 47 1989, 90
Phillips, Terry Don Phillips, Tyler Phillips, William H. Philon, Darius Pickets, Daryal Pickett, Daryal Pickett, Ivan Pierce, Bill Pierce, Mark Pinkston, Greg	1907, 08, 09* 1966, 68, 69 2016 1930, 31, 32 2013, 14 1951, 52, 53 1980, 81 1991, 92 1980 2001, 02, 03 1955, 56, 57 1944* 47
Phillips, Terry Don Phillips, Tyler Phillips, Tyler Phillips, Milliam H. Phillon, Darius Pickett, Daryal Pickett, Ivan Pierce, Bill Pierce, Bill Pierce, Bill Pierce, Mark Pinkston, Greg Pipkin, Joyce Pitner, Matt Pits, R.C. Plafcan, Cole Plunk, Jim	1907, 08, 09* 1966, 68, 69 2016 1930, 31, 32 2013, 14 1951, 52, 53 1980, 81 1991, 92 1980 2001, 02, 03 1955, 56, 57 1946*, 47 1989, 90 1941 1994
Phillips, Terry Don Phillips, Tyler Phillips, William H. Phillon, Darius Pickets, Billy Pickett, Daryal Pickett, Ivan Pierce, Bill Pierce, Mark Pinkston, Greg Pipkin, Joyce Piths, R.C. Plafcan, Cole Plunk, Jim Poff, A.A.	1907, 08, 09* 1966, 68, 69 2016 1930, 31, 32 2013, 14 1951, 52, 53 1980, 81 1991, 92 1980 2001, 02, 03 1955, 56, 57 1946*, 47 1989, 90 1941 1994 1997 1912
Phillips, Terry Don Phillips, Tyler Phillips, William H. Phillon, Darius Pickets, Daryal Pickett, Joaryal Pickett, Ivan Pierce, Bill Pierce, Mark Pinkston, Greg Pipkin, Joyce Pitner, Matt Pitts, R.C. Plafcan, Cole Plunk, Jim Poff, A.A. Polk, Tommy	1907, 08, 09* 1966, 68, 69 2016 1930, 31, 32 2013, 14 1951, 52, 53 1980, 81 1991, 92 1980, 81 1991, 92 2001, 02, 03 1955, 56, 57 1946*, 47 1989, 90 1941 1994 1997 1912
Phillips, Terry Don Phillips, Tyler Phillips, William H. Phillips, William H. Philon, Darius Pickett, Daryal Pickett, Daryal Pickett, Daryal Pickett, Nan Pierce, Mark Pinkston, Greg Pipkin, Joyce Pither, Matt Piths, R.C. Plafcan, Cole Plunk, Jim Pofk, A.A. Polk, Tommy Pollard, J.W.	1907, 08, 09* 1966, 68, 69 2016 1930, 31, 32 2013, 14 1951, 52, 53 1980, 81 1991, 92 1980 2001, 02, 03 1955, 56, 57 1946*, 47 1989, 90 1941 1997 1912 1961, 62 1995, 96
Phillips, Terry Don Phillips, Tyler Phillips, William H. Phillips, William H. Philon, Darius Pickett, Daryal Pickett, Ivan Pierce, Bill Pierce, Mark Pinkston, Greg Pipkin, Joyce Pitner, Matt Piths, R.C. Plafcan, Cole Plunk, Jim Poff, A.A. Polk, Tommy Polk, Tommy Poole, Dedrick	1907, 08, 09* 1966, 68, 69 2016 1930, 31, 32 2013, 14 1951, 52, 53 1980, 81 1991, 92 1980, 2011, 02, 03 1955, 56, 57 1946*, 47 1989, 90 1941 1994 1994 1997 1912 1961, 62 1895, 96 2018, 19, 20 2002, 04, 05
Phillips, Terry Don Phillips, Tyler Phillips, William H. Phillips, William H. Phillips, William H. Pickett, Daryal Pickett, Daryal Pickett, Ivan Pierce, Mark Pinkston, Greg Pipkin, Joyce Pither, Matt Piths, R.C. Plafcan, Cole Plunk, Jim Poff, A.A. Polk, Tommy Pollard, J.W. Poole, Bumper Poole, Dedrick Poole, H.L. Ike	1907, 08, 09* 1966, 68, 69 2016 1930, 31, 32 2013, 14 1951, 52, 53 1980, 81 1991, 92 1980, 2001, 02, 03 1955, 56, 57 1946*, 47 1989, 90 1941 1997 1912 1961, 62 1895, 96 2018, 19, 20 2002, 04, 05
Phillips, Terry Don Phillips, Tyler Phillips, William H. Phillips, William H. Philon, Darius Pickett, Daryal Pickett, Ivan Pierce, Bill Pierce, Mark Pinkston, Greg Pipkin, Joyce Pitner, Matt Piths, R.C. Plafcan, Cole Plunk, Jim Poff, A.A. Polk, Tommy Polk, Tommy Poole, Dedrick	1907, 08, 09* 1966, 68, 69 2016 1930, 31, 32 2013, 14 1951, 52, 53 1980, 81 1991, 92 1980, 2011, 02, 03 1955, 56, 57 1946*, 47 1989, 90 1941 1994 1994 1997 1912 1961, 62 1895, 96 2018, 19, 20 2002, 04, 05



orbacks to an 11-0 record and JIM LINDSEY helped the Ra: a national championship in 196 went on to a seven-year profess Minnesota Vikings in the Nation legendary Coach Bud Grant from

1969

1980

1992, 93

1963, 64

1953, 54\*

1950, 51, 52\*

2015, 16, 18

1990, 91, 92

1922, 23

1940, 41 1953

1943

1943

1912, 13

2016, 17

1936, 37

1998, 00

1970, 71, 72

1981.82.83

1934

2010

2020

2014, 16, 17, 18

2009, 10, 11 12

1967

2017

1901, 02, 03\*

1982

1973

1998

1905

1992

1919

1964

2019

1896


2003, 05, 06

Powell, William Powers, Ryan 2007, 08, 09, 10 Poydras, Marcellus 1999, 00, 01, 02 Prescott, Mark Pressley, Chase Preston, Doyle Price, Jim Price, John Price, Kerwin 1988, 89, 90, 91 Price, Donny 1946, 47, 48, 50 Pritchard, Ross Procter, Bobby Proud, Bryan Pruitt Grant Pruett, John R. Pryor, Jerry Prvor R Dean Ptak, James V. Pullen, James Pulley, Ryan Purifoy, Trey Putman, L.E. Raether, Pete Ragland, H.S. 2014, 15, 16, 17\* Ragnow, Frank Rainwater, Elmer Ramey, Paul Ramirez, Paul Ramirez, Santos 2015, 16, 17\*, 18\* Ramsay, Louis Ramsey, Charles Ramsey, Randy Randolph, Billy R. Rankin, Roxie Rasner, Ross Ratcliff, E.M. Raulerson, Jake Rawlings, Ralph Ray, Alvin Ray, Herman Ray, Lance Reavis, David Reber, Kent Reed, A.J.

4. A team captain in 1965, I	۱e
sional football career with th	
al Football League playing f	OF
n 1966-72.	
	•••••
Reed, Dominique 2015,	16
	56
Reed, Jim Ed 1997, 99,	
	)12 )12
	94
	83
Reed, Tom 1970, 71, 7	2*
Rees, John Aaron 2005, 06, 07,	
Rees, John 1968, 69,	
Reginelli, Phillip 1951,	
Reichardt, Chris 1914, 15, 1 Reichert, James 1947,	
	40 56
	76
Reith, Jerry 2002,	
	23
Reppond, Mike 1970, 71,	
Reuter, Buddy 1958, Revard, Ron 1971,	59
	62 )16
Rhiddlehoover, Jon 1972, 73,	
Rhodes, Danny 1971, 72, 7	
Rhyne, Jake O. 19	912
	47
Richard, Jack S. 1948,	
Richardson, Ernie 19 Richardson, Gabe 2018,	65
Richardson, Jon 1970, 71,	
Richardson II, Kevin 2014, 15, 16, 17*,	18
Richardson, Lawrence 2001, 02,	03
Richardson, Matterral 2004, 05, 06, 0	
Richardson, Rhett 2007, 08, 09,	
Richardson, Richard 1979, 80, 81, 8	
Reiderer, Don 1948, 49, Riley, Ozzie 1977, 78,	
Rinehart, Jim 1949, 50,	51
Rinehart, Jim 1949, 50, Ritschel, Don 1956, 57,	58
Rivers, Scott 1994, 95, 9	6*
Robbins, Jack 1935, 36, 3	
	37
Roberts, Theron 1946, 47, Departs, Wayland 1953, 54	49
Roberts, Wayland 1953, 54, Robinson, Antwain 2005, 06, 07,	
Robinson, Gary 196	

But in the last	1000 00 01
Robinson, Jack	1929, 30, 31
Robinson, Lerinezo	2002, 03, 04, 05
Robinson, Michael	2003, 04
Robinson, Silas	2019
Roebuck, Gene	1958
Roesler, Karl	2014, 15, 16, 17
Rogers, Darren	2002, 03, 04
Rogers, Tommy H. Rogers, William Buddy	1894, 95 1948, 49, 50
Rogers, William Buddy	1948, 49, 50
Rogers, Yandell	1922, 23, 24*
Rogers, Tanuen	
Rogers, Zach	2015, 16, 17
Rolen, Chad	1987, 88, 89, 90*
Roper, Bobby	1964, 65*
Roper, Gary	1974
Roper, oary	
Roper, Kyle	2002, 03, 04, 05*
Rose, Glen	1925, 26, 27
Ross, J.R.	1976, 77
Rossi, Luke	2015
Roth, Jim	1952, 53, 54*
Rouse, James	1985, 87, 88, 89
Rowland, Eckel	1949
Rownd, Ed	1971, 72, 73
Rucker, Choice	1933, 34, 35*
Rucker, Jeff	1924, 25
Rucker, Paul	1932, 34
Ruckers, Madison	1942
Rudasill, Bill	
	1983
Rudd, James T.	1912, 13, 14*, 15*
Ruggles, William A.	1900, 01, 02
Ruple, Ernest	1965, 66, 67*
Rusher, Gus	1969, 70, 71
Rushing, Gerald	1920, 21, 22
Rushing, Jack	1948, 49, 50
Russell, Derek	1948, 49, 50 1987, 88, 89, 90
Russell, Randy	1989
Rutherford, R.P.	1895, 96
Rutledge, John	2000
Rystrom, Tom	1976
Nystroni, toni	1710
6	
3	
Sadler, Dennis	1972
Sadler, Nelson	1927
Sadler, William P.	1914, 15
Sdulei, Willidill P.	
Sagley, Floyd	1951, 52, 53
Saling, Lane	2015
Sain, Tommy	1964 65
	1964, 65 1970, 71, 72
Saint, Mike	1710, 11, 12
Saint Pierre, Bob	1952
Sales, Roland	1977, 78, 79*
Saliba, Eddie	1937
Salley, Bryan	1979
Salley, Diyali	
Sallings, Max	1941, 42
Salters, Carlton	2007, 08, 09
Sampson, Howard	1974, 75, 76, 77*
Sanders, C.F.	1895
Sanders, Carrel	1917
Sanders, Curtis	1998, 99
Sanders, David	1994, 95, 96, 97
Sanders, Percy	1994, 95, 96, 97 1935, 36
	1998, 99, 00, 01*
Sandlin, Kenny	
Saunders, Chris	2015
Savage, Jeff	1992
Saxton, Jerry	1977 78
Scanlon, Kevin	1977, 78 1978, 79
Scalet, Joe	1938
Scarbrough, David	1941, 42
Coloris Coloris	
Schalchin, George	1912
	1912
Schaufele, Louis	1912 1948, 49, 50
Schaufele, Louis Schaufele, Mike	1912 1948, 49, 50 1967
Schaufele, Louis Schaufele, Mike Scheel, Doug	1912 1948, 49, 50 1967 1971, 73
Schaufele, Louis Schaufele, Mike	1912 1948, 49, 50 1967
Schaufele, Louis Schaufele, Mike Scheel, Doug Schell, David	1912 1948, 49, 50 1967 1971, 73 1984, 85, 86, 87
Schaufele, Louis Schaufele, Mike Scheel, Doug Schell, David Schmidt, Harold	1912 1948, 49, 50 1967 1971, 73 1984, 85, 86, 87 1940
Schaufele, Louis Schaufele, Mike Scheel, Doug Schell, David Schmidt, Harold Schoolcraft, Jim	1912 1948, 49, 50 1967 1971, 73 1984, 85, 86, 87 1940 1982, 83
Schaufele, Louis Schaufele, Mike Scheel, Doug Schell, David Schmidt, Harold Schoolcraft, Jim Schoonover, Wear	1912 1948, 49, 50 1967 1971, 73 1984, 85, 86, 87 1940 1982, 83 1927, 28, 29
Schaufele, Louis Schaufele, Mike Scheel, Doug Schell, David Schmidt, Harold Schoolcraft, Jim Schoonover, Wear	1912 1948, 49, 50 1967 1971, 73 1984, 85, 86, 87 1940 1982, 83
Schaufele, Louis Schaufele, Mike Scheel, Doug Schell, David Schmidt, Harold Schoolcraft, Jim Schoonover, Wear Schumchyk, Frank	1912 1948, 49, 50 1967 1971, 73 1984, 85, 86, 87 1940 1982, 83 1927, 28, 29 1944
Schaufele, Louis Schaufele, Mike Scheel, Doug Schell, David Schonlot, Harold Schoolcraft, Jim Schoonover, Wear Schounchyk, Frank Schumchyk, Mike	1912 1948, 49, 50 1967 1971, 73 1984, 85, 86, 87 1940 1982, 83 1927, 28, 29 1944 1944, 45, 48
Schaufele, Louis Schaufele, Mike Scheel, Doug Schell, David Schmidt, Harold Schoolcraft, Jim Schoonover, Wear Schumchyk, Frank Schumchyk, Frank Schumchyk, Brad	1912 1948, 49, 50 1967 1971, 73 1984, 85, 86, 87 1940 1982, 83 1927, 28, 29 1944
Schaufele, Louis Schaufele, Mike Scheel, Doug Schell, David Schmidt, Harold Schoolcraft, Jim Schoonover, Wear Schumchyk, Frank Schumchyk, Mike Scott, Brad Scott, Brad	1912 1948, 49, 50 1967 1971, 73 1984, 85, 86, 87 1940 1982, 83 1927, 28, 29 1944 1944, 45, 48 1924, 25*, 26
Schaufele, Louis Schaufele, Mike Scheel, Doug Schell, David Schmidt, Harold Schoolcraft, Jim Schoonover, Wear Schumchyk, Frank Schumchyk, Frank Schumchyk, Brad	1912 1948, 49, 50 1967 1971, 73 1984, 85, 86, 87 1940 1982, 83 1927, 28, 29 1944 1944, 45, 48
Schaufele, Louis Schaufele, Mike Scheel, Doug Schell, David Schoolcraft, Jim Schoonover, Wear Schounchyk, Frank Schumchyk, Mike Scott, Brad Scott, Carl L. Scott, Clyde	1912 1948, 49, 50 1967 1971, 73 1984, 85, 86, 87 1940 1982, 83 1927, 28, 29 1944 1944, 45, 48 1924, 25*, 26
Schaufele, Louis Schaufele, Mike Scheel, Doug Schell, David Schmidt, Harold Schoolcarft, Jim Schoonover, Wear Schumchyk, Frank Schumchyk, Frank Schumchyk, Brad Scott, Carl L. Scott, Clyde Scott, Earl	1912 1948, 49, 50 1967 1971, 73 1984, 85, 86, 87 1982, 83 1927, 28, 29 1944, 45, 48 1924, 25*, 26 1946, 47, 48*
Schaufele, Louis Schaufele, Mike Scheel, Doug Schell, David Schonlot, Jan Schoonover, Wear Schumchyk, Frank Schumchyk, Frank Schumchyk, Mike Scott, Brad Scott, Carl L. Scott, Clyde Scott, Earl Scott, Earl Scott, John T.	1912 1948, 49, 50 1967 1971, 73 1984, 85, 86, 87 1940 1982, 83 1927, 28, 29 1944 1944, 45, 48 1924, 25*, 26 1946, 47, 48* 19946, 47, 48*
Schaufele, Louis Schaufele, Mike Scheel, Doug Schell, David Schmidt, Harold Schoolcraft, Jim Schoonover, Wear Schumchyk, Frank Schumchyk, Mike Scott, Brad Scott, Carl L. Scott, Clyde Scott, Earl Scott, John T. Scott, John T.	912 1948, 49, 50 1967 1971, 73 1984, 85, 86, 87 1940 1982, 83 1927, 28, 29 1944, 45, 48 1924, 25*, 26 1946, 47, 48* 1992, 93, 94, 95 1946, 02, 03*
Schaufele, Louis Schaufele, Mike Scheel, Doug Schell, David Schmidt, Harold Schoolcraft, Jim Schoonover, Wear Schumchyk, Frank Schumchyk, Frank Scott, Brad Scott, Carl L. Scott, Clyde Scott, Earl Scott, John T. Scott, Justin Scott, Justin Scott, Justin	1912 1948, 49, 50 1967 1971, 73 1984, 85, 86, 87 1940 1982, 83 1927, 28, 29 1944 1944, 45, 48 1924, 25*, 26 1946, 47, 48* 19946, 47, 48*
Schaufele, Louis Schaufele, Mike Scheel, Doug Schell, David Schmidt, Harold Schoolcraft, Jim Schoonover, Wear Schumchyk, Frank Schumchyk, Frank Scott, Brad Scott, Carl L. Scott, Clyde Scott, Earl Scott, John T. Scott, Justin Scott, Justin Scott, Justin	912 1948, 49, 50 1967 1971, 73 1984, 85, 86, 87 1940 1982, 83 1927, 28, 29 1944, 45, 48 1924, 25*, 26 1946, 47, 48* 1992, 93, 94, 95 1900, 02, 03*
Schaufele, Louis Schaufele, Mike Scheel, Doug Schell, David Schoilt, Harold Schoolcraft, Jim Schoonover, Wear Schumchyk, Frank Schumchyk, Mike Scott, Brad Scott, Carl L. Scott, Clyde Scott, Larl Scott, Justin Scott, Justin Scott, Justin Scott, Justin Scott, Jiracy	912 1948, 49, 50 1967 1971, 73 1984, 85, 86, 87 1940 1982, 83 1927, 28, 29 1944, 45, 48 1924, 25*, 26 1946, 47, 48* 1992, 93, 94, 95 1900 2001, 02, 03* 1976, 77, 78 1949
Schaufele, Louis Schaufele, Mike Scheel, Doug Schell, David Scholl, David Schoolcraft, Jim Schoonover, Wear Schumchyk, Frank Schumchyk, Mike Scott, Brad Scott, Brad Scott, Clyde Scott, Carl L. Scott, Clyde Scott, Earl Scott, Justin Scott, Justin Scott, Justin Scott, Mike Scott, Tracy Seamster, Savoy	912 1948, 49, 50 1967 1971, 73 1984, 85, 86, 87 1940 1982, 83 1927, 28, 29 1944, 45, 48 1924, 25*, 26 1946, 47, 48* 1992, 93, 94, 95 1946, 47, 78 1946, 77, 78 1949 1935
Schaufele, Louis Schaufele, Mike Scheel, Doug Schell, David Schmidt, Harold Schoncraft, Jim Schounchyk, Frank Schumchyk, Mike Scott, Carl L. Scott, Carl L. Scott, Carl Scott, Earl Scott, John T. Scott, Justin Scott, Justin Scott, Tracy Seamster, Savoy Seawell, A.C.	912 1948, 49, 50 1967 1971, 73 1984, 85, 86, 87 1940, 1982, 83 1927, 28, 29 1944, 45, 48 1924, 25*, 26 1946, 47, 48* 1992, 93, 94, 95 1900, 02, 03* 1976, 77, 78 1949 1935 1895
Schaufele, Louis Schaufele, Mike Scheel, Doug Schell, David Schmidt, Harold Schoncraft, Jim Schounchyk, Frank Schumchyk, Mike Scott, Carl L. Scott, Carl L. Scott, Carl Scott, Earl Scott, John T. Scott, Justin Scott, Justin Scott, Tracy Seamster, Savoy Seawell, A.C.	912 1948, 49, 50 1967 1971, 73 1984, 85, 86, 87 1940 1982, 83 1927, 28, 29 1944, 45, 48 1924, 25*, 26 1946, 47, 48* 1992, 93, 94, 95 1946, 47, 78 1946, 77, 78 1949 1935
Schaufele, Louis Schaufele, Mike Scheel, Doug Schell, David Schmidt, Harold Schoolcraft, Jim Schoonover, Wear Schumchyk, Frank Schumchyk, Frank Scott, Brad Scott, Carl L. Scott, Clyde Scott, Carl L. Scott, Justin Scott, Justin Scott, Justin Scott, Justin Scott, Tracy Seamsler, Savoy Seawell, A.C.	1912 1948, 49, 50 1967 1971, 73 1984, 85, 86, 87 1982, 83 1927, 28, 29 1944, 45, 48 1924, 25*, 26 1946, 47, 48* 1992, 93, 94, 95 1990 2001, 02, 03* 1976, 77, 78 1975, 77, 78 1949 1935 1895
Schaufele, Louis Schaufele, Mike Scheel, Doug Schell, David Schmidt, Harold Schoolcraft, Jim Schoonover, Wear Schumchyk, Frank Schumchyk, Mike Scott, Brad Scott, Carl L. Scott, Clyde Scott, Earl Scott, Justin Scott, Justin Scott, Justin Scott, Justin Scott, Mike Scott, Tracy Seamster, Savoy Seawell, &C. Seawell, WL	912 1948, 49, 50 1967 1971, 73 1984, 85, 86, 87 1940 1982, 83 1927, 28, 29 1944, 45, 48 1924, 25*, 26 1946, 47, 48* 1992, 93, 94, 95 1992, 93, 94, 95 1946, 47, 48* 1947, 17, 78 1949 1935 1895 1895 1895
Schaufele, Louis Schaufele, Mike Scheel, Doug Schell, David Schmidt, Harold Schoncraft, Jim Schounchyk, Frank Schumchyk, Knike Scott, Carl L. Scott, Carl L. Scott, Clyde Scott, John T. Scott, Justin Scott, Justin Scott, Tracy Seamster, Savoy Seawell, A.C. Seawell, ML. Secrest, Larl Secrest, Larl	912 1948, 49, 50 1967 1971, 73 1984, 85, 86, 87 1940, 1982, 83 1927, 28, 29 1944, 45, 48 1924, 25*, 26 1946, 47, 48* 1992, 93, 94, 95 1900, 2001, 02, 03* 1976, 77, 78 1949 1935, 1895 1895 1895 1930, 31*
Schaufele, Louis Schaufele, Mike Scheel, Doug Schell, David Schmidt, Harold Schonicart, Jim Schoonover, Wear Schumchyk, Frank Schumchyk, Frank Schumchyk, Frank Scott, Brad Scott, Carl L. Scott, Clyde Scott, Larl Scott, John T. Scott, Justin Scott, Justin Scott, Justin Scott, Tracy Seawell, A.C. Seawell, W.L. Secrest, Earl Secrest, Lack Sellers, Jimmy D.	912 1948, 49, 50 1967 1971, 73 1984, 85, 86, 87 1940 1982, 83 1927, 28, 29 1944, 45, 48 1924, 25*, 26 1946, 47, 48* 1992, 93, 94, 95 1902, 03, 94, 95 1976, 77, 78 1976, 77, 78 1975, 1895 1895 1895 1895 1990, 31* 1957
Schaufele, Louis Schaufele, Mike Scheel, Doug Schell, David Schmidt, Harold Schonicart, Jim Schoonover, Wear Schumchyk, Frank Schumchyk, Frank Schumchyk, Frank Scott, Brad Scott, Carl L. Scott, Clyde Scott, Larl Scott, John T. Scott, Justin Scott, Justin Scott, Justin Scott, Tracy Seawell, A.C. Seawell, W.L. Secrest, Earl Secrest, Lack Sellers, Jimmy D.	912 1948, 49, 50 1967 1971, 73 1984, 85, 86, 87 1940, 1982, 83 1927, 28, 29 1944, 45, 48 1924, 25*, 26 1946, 47, 48* 1992, 93, 94, 95 1900, 2001, 02, 03* 1976, 77, 78 1949 1935, 1895 1895 1895 1930, 31*
Schaufele, Louis Schaufele, Mike Scheel, Doug Schell, David Schmidt, Harold Schoolcraft, Jim Schoonover, Wear Schumchyk, Frank Schumchyk, Mike Scott, Brad Scott, Carl L. Scott, Clyde Scott, Earl Scott, Justin Scott, Justin Scott, Justin Scott, Justin Scott, Justin Scott, Mike Scott, Tracy Seamster, Savoy Seawell, &C. Seawell, WL. Secrest, Earl Secrest, Jack Sellers, Jimmy D. Shaddox, John	912 1948, 49, 50 1967 1971, 73 1984, 85, 86, 87 1940 1982, 83 1927, 28, 29 1944, 45, 48 1924, 25*, 26 1946, 47, 48* 1992, 93, 94, 95 1992, 93, 94, 95 1976, 77, 78 1945 1895 1895 1895 1930, 31* 1927 1946, 49
Schaufele, Louis Schaufele, Mike Scheel, Doug Schell, David Schmidt, Harold Schonicart, Jim Schounchyk, Frank Schumchyk, Frank Schumchyk, Mike Scott, Carl L. Scott, Carl L. Scott, Carl Scott, Brad Scott, John T. Scott, John T. Scott, Justin Scott, Justin Scott, Mike Scott, Tracy Seamsler, Savoy Seamsler, Savoy Seawell, A.C. Seawell, W.L. Secrest, Jack Sellers, Jack Sellers, John Shakelford, J.M.	912 1948, 49, 50 1967 1971, 73 1984, 85, 86, 87 1940, 1982, 83 1927, 28, 29 1944, 45, 48 1924, 25*, 26 1946, 47, 48* 1992, 93, 94, 95 1990, 2001, 02, 03* 1976, 77, 78 1949 1935 1895 1895 1930, 31* 1929
Schaufele, Louis Schaufele, Mike Scheel, Doug Schell, David Schmidt, Harold Schoolcarft, Jim Schoonover, Wear Schumchyk, Frank Schumchyk, Frank Schumchyk, Frank Scott, Brad Scott, Carl L. Scott, Carl L. Scott, John T. Scott, John T. Scott, Justin Scott, Justin Scott, Justin Scott, Tracy Seawell, A.C. Seawell, A.C. Seawell, A.C. Seawell, A.C. Seawell, M.L. Secrest, Jack Sellers, Jimmy D. Shaddox, John Shakelford, J.M.	912 1948, 49, 50 1967 1971, 73 1984, 85, 86, 87 1982, 83 1927, 28, 29 1944, 45, 48 1924, 25*, 26 1946, 47, 48* 1992, 93, 94, 95 1990, 2001, 02, 03* 1976, 77, 78 1949 1930, 31* 1929 1957 1946, 49 1956, 41, 82 1946, 49 1946, 49 1947, 49 1948, 49
Schaufele, Louis Schaufele, Mike Scheel, Doug Schell, David Schmidt, Harold Schonicart, Jim Schounchyk, Frank Schumchyk, Frank Schumchyk, Mike Scott, Carl L. Scott, Carl L. Scott, Carl Scott, Brad Scott, John T. Scott, John T. Scott, Justin Scott, Justin Scott, Mike Scott, Tracy Seamsler, Savoy Seamsler, Savoy Seawell, A.C. Seawell, W.L. Secrest, Jack Sellers, Jack Sellers, John Shakelford, J.M.	912 1948, 49, 50 1967 1971, 73 1984, 85, 86, 87 1940, 1982, 83 1927, 28, 29 1944, 45, 48 1924, 25*, 26 1946, 47, 48* 1992, 93, 94, 95 1990, 2001, 02, 03* 1976, 77, 78 1949 1935 1895 1895 1930, 31* 1929

20 20 21	Shavers Marous	2005 04 07
29, 30, 31 )3, 04, 05	Shavers, Marcus Shaw, Calvin	2005, 06, 07 1980, 81, 82, 83
2003, 04	Shaw, Homer	1900, 01, 02, 03
2019	Shaw, Thurman	1979, 80, 81
1958	Shelby, Shannon	1993, 95
, 15, 16, 17	Shepherd, Mike	1986, 87, 88, 89*
02, 03, 04	Sheppard, Malcolm	2006, 07, 08* 09*
1894, 95	Sherland, Mark	1932, 33, 34
18, 49, 50	Shibest, James	1983, 84, 85, 86*
2, 23, 24*	Shimer, Ted	1987, 88, 89, 90
015, 16, 17 3, 89, 90*	Shockley, Brett Shofner, Jim	1999, 00 1945
1964, 65*	Shoup, Brad	1945
1974	Showers, Carlos	1993, 94, 95, 96
3, 04, 05*	Shumaker, Rick	1976, 77, 78
25, 26, 27	Sickle, Clifford	1936*
1976, 77	Sidney, Shannon	1994, 95, 96, 97
2015	Sigman, Mike	1966, 67, 68
2, 53, 54*	Silliman, W.E.	1911
37, 88, 89 1949	Silver, Jordan Siminaton Milton	2018, 19, 20
1747	Simington, Milton Simpson, Jim	1938, 39, 40 1986, 87, 88
3, 34, 35*	Simpson, Travis	1948, 49, 50
1924, 25	Sims, Buddy	1964, 65
1932, 34	Sims, Chuck	1972, 73
1942	Sims, Desmond	2003, 04, 05, 06*
1983	Singer, Saul	1938, 39
3, 14*, 15*	Sisson, Walter	1941
00, 01, 02	Skillern, James	1915
5, 66, 67*	Skinner, Gerald	1973, 74, 75, 76
69, 70, 71 20, 21, 22	Skinner, Jacob Skinner, Jerol	2003, 04, 05, 06 1991
29, 30, 31 33, 04, 05 2003, 04 2019 1958 1,15, 16, 17 12, 03, 04 1894, 95 12, 03, 04 1894, 95 2, 23, 24* 1944, 95 2, 23, 24* 1954, 67* 1976, 77 2015 2, 53, 54* 37, 88, 90 1924, 25 1932, 34 1949 1924, 25 1932, 34 1949 1924, 25 1932, 34 1949 1924, 25 1932, 34 1949 1924, 25 1932, 34 1949 1924, 25 1932, 34 1949 1924, 25 1932, 34 1949 1927 1914, 15 51, 52, 53 2015 1956, 65 70, 71, 72 2015 2, 78, 79* 1937, 36 1977 1976 1977 1978, 99 1979 1974, 15 51, 52, 53 2015 1976 1977 1979 1974, 15 51, 52, 53 2015 1976 1977 1979 1974, 15 51, 52, 55 1977, 78 1977 1978 1977 1978 1977 1978 1977 1978 1977	Skipper, Dan	2013, 14, 15*, 16
8, 89, 90	Slaughter, Justin	2004
1989	Slay, T.C.	1997, 00
1895, 96	Sloan, Chester C.	1898, 99*
2000	Sloan, Dwight	1936, 37
1976	Slusher, Myles	2020
	Small, Kiero	2011, 13*
1072	Smart, David	1985, 86 1917, 20, 21
1972 1927	Smith, Arlis Smith Sr., Billy Ray	1917, 20, 21
1914, 15	Smith Jr., Billy Ray	1979, 80, 81, 82*
51, 52, 53	Smith, Calvin	1945
2015	Smith, Carl C.	1899
1964, 65	Smith, Chris	2010, 11, 12, 13*
70, 71, 72	Smith, Clarence	1920, 21, 22*
1952	Smith, Cornelius	1976, 77
7, 78, 79* 1937	Smith, Darrell Smith, Darrell	2010 1999
1979	Smith, Demetrius	1990, 91, 93, 94
1941, 42	Smith, Dewitt	1967, 68, 69
07, 08, 09	Smith, Elmer	1949
5, 76, 77*	Smith, Emanuel	1996, 97, 98, 99
1895	Smith, Fred	1924
1917	Smith, Gerald	1986, 87
1998, 99	Smith, Hezekiah	2006, 07
95, 96, 97 1935, 36	Smith, Howard	1949, 50, 51
9, 00, 01*	Smith, James H. Smith, James R.	1945
2015	Smith, Jarrette D.	1948, 49
1992	Smith, L.P.	1916, 17, 18, 19
	Smith, Mark	1986
1978, 79	Smith, Mark	1993, 94, 95, 96*
1938	Smith, Martin	1982
1941, 42 1912	Smith, Micahh Smith, Michael	2017, 18, 19, 20 2006, 07, 08, 09*
1912 18, 49, 50	Smith, Michael Smith, Minor	2006, 07, 08, 09* 1924, 25, 26
1967	Smith, Richard	2000, 01, 02, 03
1971, 73	Smith, Robin	1977, 78
35, 86, 87	Smith, Rollen	1973, 74*
1940	Smith, Ronnie Mac	1962, 63, 64*
1982, 83	Smith, Tim	1987
27, 28, 29	Smith, T.J.	2016, 17, 18, 19*
1944 14, 45, 48	Smith, Trelon	2020 1982
4, 25*, 26	Smith, Trey Smith, William Joseph	1962
., 23 , 20	Smith, Zack	1938
6, 47, 48*	Smithey, Claud	1964, 65, 66
93, 94, 95	Smothers, Mitch	2011, 13, 14, 15
1900	Snider, Zach	2005
1, 02, 03*	Snowden, Michael	1996, 97, 98, 00
76, 77, 78 1949	Soli, Junior	1992, 93, 94, 95 2019, 20
1947	Soli, Mataio Sorahan, Ryan	
1949 1935 1895	Soli, Mataio Sorahan, Ryan Souter, Ted	2001, 02, 03
1945 1935 1895 1895	Soli, Mataio Sorahan, Ryan Souter, Ted South, Ronny	2001, 02, 03 1954, 55, 56*
1949 1935 1895 1895 1930, 31*	Soli, Mataio Sorahan, Ryan Souter, Ted South, Ronny Southerland, William	2001, 02, 03 1954, 55, 56* 1965, 67 1938
1949 1935 1895 1895 1930, 31* 1929	Soli, Mataio Sorahan, Ryan Souter, Ted South, Ronny Southerland, William Spain, Harold	2001, 02, 03 1954, 55, 56* 1965, 67 1938 1951, 52, 53
1949 1935 1895 1895 1930, 31* 1929 1957	Soli, Mataio Sorahan, Ryan Souter, Ted South, Ronny Southerland, William Spain, Harold Spaight, Martrell	2001, 02, 03 1954, 55, 56* 1965, 67 1938 1951, 52, 53 2013, 14
1949 1935 1895 1895 1930, 31* 1929 1957 1946, 49	Soli, Mataio Sorahan, Ryan Souter, Ted South, Ronny Southerland, William Spain, Harold Spaight, Martrell Spangler, Shannon Spang Dwayno	2001, 02, 03 1954, 55, 56* 1965, 67 1938 1951, 52, 53 2013, 14 1989
1949 1935 1895 1895 1930, 31* 1929 1957 1946, 49 1916 80, 81, 82	Soit, Mataio Sorahan, Ryan Souter, Ted South, Ronny Southerland, William Spain, Harold Spaight, Martrell Spangler, Shannon Spann, Dwayne Sparke Claude	2001, 02, 03 1954, 55, 56* 1955, 67 1938 1951, 52, 53 2013, 14 1989 1988
1935 1895 1895 1930, 31* 1929 1957 1946, 49	Soit, Mataio Sorahan, Ryan Souter, Ted South, Ronny Southerland, William Spain, Harold Spaint, Martrell Spangler, Shannon Spann, Dwayne Sparks, Claude Sparks, Stan	2001, 02, 03 1954, 55, 56* 1965, 67 1938 1951, 52, 53 2013, 14 1989



In 2015, SEBASTIAN TRETOLA was the co-re of the Jacobs Blocking Trophy while earning first-tea America honors from Sports Illustrated. He started 24 s games to end his career.

•••••••••••••••••••••••••••••••••••••••		
Spencer, Edward	1954	Stringer, Chris
Spencer, Terry	1990, 91, 92	Stringer, Tom
Sperring, James	1951, 52	Stromberg, Ricky
Spillers, Ray	1934, 35, 36	Struebing, Don
Spivey, A'Montae	2019, 20	Stumon, Van
Spivey, Bill	1933, 34	Sykes, Willie
Spriggs, David	1974	Sullivan, Jerry
Sprinkle, Jeremy	2013, 14, 15, 16	Summerall, Pat
Stadther, Zach	2008, 09, 10, 11	Summers, Scott
Stallings, Randall	1936, 37, 38	Sutherland, Bruce
Stancil, William	1948, 49	Sutton, John
Stankovitch, Bob	1968, 69	Sutton, John
Stanley, Tom E.	1902, 03, 05	Sutton, William Buddy
Stansberry, E.E.	1914, 15, 16	Swanson, Bill
Starkel, Nick	2019	Swanson, Travis
Stavely, Mark	2002	Swartz, Anthony
Steelman, Harold	1954, 55	Swartz, Matt
Steelman, Tyler	2007	Switzer, Barry
Steger, Curtis	1984	Switzer, Greg
Stendel, Marvin	1950	_
Stevenson, James E.	1916	Т
Stewart, Andru	2009, 10	Tackett, Buddy
Stewart, Deon	2016, 17, 18	Tallent, Major
Stewart, George	1978, 79, 80*	Talley, Fred
Stewart, Jashaud	2020	Tanner, Terry
Stewart, Randy	1963, 64, 65*	Tate, Austin
Stewart, Terry	1967, 68, 69*	Tatum, Terry
Stewart, Wayne	1986, 87, 88	Taylor, Brad
Stiggers, Gary	1977, 78, 79, 80	Taylor, Brad
Stinson, Rod	1997, 98, 99, 00	Taylor, Jim
Stitten, John	1984, 85, 86, 87	Taylor, John
Stockdell, Cary	1968, 69	Taylor II, Michael
Stockton, Harold	1948, 50	Tegethoff, Carl
Stoerner, Clint	1996, 97, 98, 99*	Temple, Charlie
Stolt, Alan		Templeton, Mason
Stone, Donnie	1956, 57, 58	Tejada, Alex
Storey, Shane	1987	Thielemann, R.C.
Storey, Ty	2017, 18	Thomas, Barry
Stout, Louis	1930, 31, 32	Thomas, Bill
Stout, Robert	1937, 38, 39	Thomas, Brad
Stover, Donald	1912	Thomas, Billy Ray
Strain, Ray	1972	Thomas, Champ
Straschinske, Ray	1990, 91, 92, 93	Thomas, Curtis
Street, Russell	1999	Thomas, Derrick
Strickland, J.S.	1897	: Thomas, Floyd

	: Thomas, Greg
	Thomas, Mick
	Thomas Daha
	Thomas, Rober
	Thomas, Trama
	Thomas, Travis
	Thomas, 11dVIS
	: Thomas, Will
	Thomas, Zham
	Thomas Cmill
	Thomas-Smith
	Thomason, Geo
	Thomason, Uet
	Thomason, Joe
	E Thompson, Dav
	Thompson, De
	The second secon
	Thompson, Lar
	Thompson, Ski
	Theres Wilfred
	Thorpe, Wilfred
	Thornton, DuVa
	Thurman, Scot
lla	Tibbits, Joe
	E Tidwell, Chris
	Tolbort Jamos
	Tolbert, James
	Toliver, Henre'
	Toll, Blayne
	Ton, bidyne
	Toole, Drew
	Toussaint, Jam
A CONTRACTOR OF A	Towler Coorgo
05	Towler, George
14	Townsend, Cur
	Trail, Ray
	i i dii, Nay
K State	Trail, Richard
	Trainor, Kendal
	Trantham T
	Trantham, Tom
	: Tranum, Billy
	Travis, Tony
	Tratal: City
There is an and the second	Tretola, Sebast
and the second second second	Tribble, Russ
	Triesch Conro
and the second second	Triesch, Conrad
and the second	Troillett, Ralph
Contraction of the second	Troxell, Billy F.
and the second second	Trovell Ind
a la star and a se a	Troxell, Jack
and the second second second	: Trusty, Reggie
co-recipient	Trusty, Ronnie
co-recipient	Turke 7
	Tubbs, Zac
st-team All-	Tuck, Crosby
	Tucker, Austin
d 24 straight	Tuckel, Austin
	Tunnah, B.
	Turner, A.J.
	Turper A C
	Turner, A.S.
2012, 14	Turner, Alan
1951	Turner John
	Turner, John
2019, 20	🗄 Turner, Keith
1993	Turner, Nick
	Turner, Terry
2008, 09, 10	Turner, Terry
2015	Tutt, Britto
1977, 78	1
	U
1949, 50, 51*	U U
2002	Uekman, Garre
1978, 81	Ilgob Tony
	Ugoh, Tony
1975	Underwood, Ro
1940, 41	Upchurch, And
	Untmoor Pore
1950, 51, 52*	Uptmoor, Bern
1983	÷
2010, 11, 12*, 13*	
1994, 95	V
	V
	V Vail, Cameron
2000	V Vail, Cameron Van Dover, Jim
2000	Van Dover, Jim
2000 1957, 58, 59*	
2000	
2000 1957, 58, 59*	
2000 1957, 58, 59*	
2000 1957, 58, 59* 1988, 89, 90, 91	
2000 1957, 58, 59*	
2000 1957, 58, 59* 1988, 89, 90, 91 1962, 63	
2000 1957, 58, 59* 1988, 89, 90, 91 1962, 63 1948	
2000 1957, 58, 59* 1988, 89, 90, 91 1962, 63 1948 2000, 01, 02*	
2000 1957, 58, 59* 1988, 89, 90, 91 1962, 63 1948 2000, 01, 02*	
2000 1957, 58, 59* 1988, 89, 90, 91 1962, 63 1948 2000, 01, 02* 1980	
2000 1957, 58, 59* 1988, 89, 90, 91 1962, 63 1948 2000, 01, 02* 1980 2010, 11, 12, 13	
2000 1957, 58, 59* 1988, 89, 90, 91 1962, 63 1948 2000, 01, 02* 1980 2010, 11, 12, 13	
2000 1957, 58, 59* 1988, 89, 90, 91 1962, 63 1948 2000, 01, 02* 1980 2010, 11, 12, 13 1982, 83, 84, 85	
2000 1957, 58, 59* 1988, 89, 90, 91 1962, 63 1948 2000, 01, 02* 1980, 20, 10, 12, 13 1982, 83, 84, 85 1981, 82, 83, 84	
2000 1957, 58, 59* 1988, 89, 90, 91 1962, 63 1948 2000, 01, 02* 1980, 2010, 11, 12, 13 1982, 83, 84, 85 1981, 82, 83, 84 2012, 13	
2000 1957, 58, 59* 1988, 89, 90, 91 1962, 63 1948 2000, 01, 02* 1980, 2010, 11, 12, 13 1982, 83, 84, 85 1981, 82, 83, 84 2012, 13	
2000 1957, 58, 59* 1988, 89, 90, 91 1962, 63 1948 2000, 01, 02* 1980, 2010, 11, 12, 13 1982, 83, 84, 85 1981, 82, 83, 84 2012, 13	
2000 1957, 58, 59* 1988, 89, 90, 91 1962, 63 1948 2000, 01, 02* 1980 2010, 11, 12, 13 1982, 83, 84, 85 1981, 82, 83, 84 2012, 13 1971, 72 1975, 76	
2000 1957, 58, 59* 1988, 89, 90, 91 1962, 63 1948 2000, 01, 02* 1980, 2010, 11, 12, 13 1982, 83, 84, 85 1981, 82, 83, 84 2012, 13	
2000 1957, 58, 59* 1988, 89, 90, 91 1962, 63 1948 2000, 01, 02* 1980 2010, 11, 12, 13 1982, 83, 84, 85 1981, 82, 83, 84 2012, 13 1971, 72 1975, 76 2018	
2000 1957, 58, 59* 1988, 89, 90, 91 1962, 63 1948 2000, 01, 02* 1980 2010, 11, 12, 13 1982, 83, 84, 85 1981, 82, 83, 84 2012, 13 1971, 72 1975, 76 2018 1981, 82	
2000 1957, 58, 59* 1988, 89, 90, 91 1962, 63 1948 2000, 01, 02* 1980 2010, 11, 21 1982, 83, 84, 85 1981, 82, 83, 84 2012, 13 1971, 72 1975, 76 2018 1981, 82 1981, 82 1989	
2000 1957, 58, 59* 1988, 89, 90, 91 1962, 63 1948 2000, 01, 02* 1980 2010, 11, 21 1982, 83, 84, 85 1981, 82, 83, 84 2012, 13 1971, 72 1975, 76 2018 1981, 82 1981, 82 1989	
2000 1957, 58, 59* 1988, 89, 90, 91 1962, 63 1948 2000, 01, 02* 1980, 200, 01, 02* 1980, 200, 01, 02* 1981, 82, 83, 84, 85 1981, 82, 83, 84, 85 1981, 82, 83, 84, 85 1981, 82, 83, 84 2012, 13 1971, 72 1975, 76 2018 1981, 82 1949 2004, 05, 06	
2000 1957, 58, 59* 1988, 89, 90, 91 1962, 63 1948 2000, 01, 02* 1980, 200, 01, 02* 1980, 200, 01, 02* 1981, 82, 83, 84, 85 1981, 82, 83, 84, 85 1981, 82, 83, 84, 85 1981, 82, 83, 84 2012, 13 1971, 72 1975, 76 2018 1981, 82 1949 2004, 05, 06	
2000 1957, 58, 59* 1988, 89, 90, 91 1962, 63 1948 2000, 01, 02* 1980 2010, 11, 12, 13 1982, 83, 84, 85 1981, 82, 83, 84, 85 1981, 82, 83, 84 2012, 13 1971, 72 1975, 76 2018 1981, 82 1949 2004, 05, 06 2007, 08, 09, 10 1973, 74, 75, 76	
2000 1957, 58, 59* 1988, 89, 90, 91 1962, 63 1948 2000, 01, 02* 1980 2010, 11, 12, 13 1982, 83, 84, 85 1981, 82, 83, 84, 85 1981, 82, 83, 84 2012, 13 1971, 72 1975, 76 2018 1981, 82 1949 2004, 05, 06 2007, 08, 09, 10 1973, 74, 75, 76	
2000 1957, 58, 59* 1988, 89, 90, 91 1962, 63 1948 2000, 01, 02* 1980 2010, 11, 12, 13 1982, 83, 84, 85 1981, 82, 83, 84 2012, 13 1971, 72 1975, 76 2018 1981, 82 1949 2004, 05, 06 2007, 08, 09, 10 1973, 74, 75, 76 1982, 83	
2000 1957, 58, 59* 1988, 89, 90, 91 1962, 63 1948 2000, 01, 02* 1980 2010, 11, 12, 13 1982, 83, 84, 85 1981, 82, 83, 84 2012, 13 1971, 72 1975, 76 2018 1981, 82 1943 2004, 05, 06 2007, 08, 09, 10 1973, 74, 75, 76 1982, 83 1943	
2000 1957, 58, 59* 1988, 89, 90, 91 1962, 63 1948 2000, 01, 02* 1980 2010, 11, 12, 13 1982, 83, 84, 85 1981, 82, 83, 84 2012, 13 1971, 72 1975, 76 2018 1981, 82 1943 2004, 05, 06 2007, 08, 09, 10 1973, 74, 75, 76 1982, 83 1943	
2000 1957, 58, 59* 1988, 89, 90, 91 1962, 63 1948 2000, 01, 02* 1980, 200, 01, 02* 1980, 200, 01, 02* 1981, 82, 83, 84, 85 1981, 82, 83, 84 2012, 11, 22, 13 1971, 72 1975, 76 2018 1948, 82 1949 2004, 05, 06 2007, 08, 09, 10 1973, 74, 75, 76 1982, 83 1943 1973, 74, 75	
2000 1957, 58, 59* 1988, 89, 90, 91 1962, 63 1948 2000, 01, 02* 1980 2010, 11, 12, 13 1982, 83, 84, 85 1981, 82, 83, 84 2012, 13 1971, 72 1975, 76 2018 1981, 82 1949 2004, 05, 06 2007, 08, 09, 10 1973, 74, 75, 76 1942, 83 1943, 46, 47, 48	
2000 1957, 58, 59* 1988, 89, 90, 91 1962, 63 1948 2000, 01, 02* 1980 2010, 11, 12, 13 1982, 83, 84, 85 1981, 82, 83, 84 2010, 11, 12, 13 1982, 83, 84, 85 1981, 82, 83, 84 2012, 13 1977, 76 2018 1981, 82 1949 2004, 05, 06 2007, 08, 09, 10 1973, 74, 75, 76 1982, 83 1943 1973, 74, 75	
2000 1957, 58, 59* 1988, 89, 90, 91 1962, 63 1948 2000, 01, 02* 1980 2010, 11, 12, 13 1982, 83, 84, 85 1981, 82, 83, 84 2010, 11, 12, 13 1982, 83, 84, 85 1981, 82, 83, 84 2012, 13 1977, 76 2018 1981, 82 1949 2004, 05, 06 2007, 08, 09, 10 1973, 74, 75, 76 1982, 83 1943 1973, 74, 75	
2000 1957, 58, 59* 1988, 89, 90, 91 1962, 63 1948 2000, 01, 02* 1980 2010, 11, 12, 13 1982, 83, 84, 85 1981, 82, 83, 84 2012, 13, 2018 1971, 72 1975, 76 2018 1981, 82 1949 2004, 05, 06 2007, 08, 09, 10 1973, 74, 75, 76 1982, 83 1943 1973, 74, 75 1944, 46, 47, 48 1967 1991, 93, 94	
2000 1957, 58, 59* 1988, 89, 90, 91 1962, 63 1948 2000, 01, 02* 1980 2010, 11, 12, 13 1982, 83, 84, 85 1981, 82, 83, 84 2012, 13 1971, 72 1975, 76 2018 1948, 82 1949 2004, 05, 06 2007, 08, 09, 10 1973, 74, 75, 76 1942, 83 1943 1973, 74, 75 1944, 46, 47, 48 1967	
2000 1957, 58, 59* 1988, 89, 90, 91 1962, 63 1948 2000, 01, 02* 1980 2010, 11, 12, 13 1982, 83, 84, 85 1981, 82, 83, 84 2012, 13, 2018 1971, 72 1975, 76 2018 1981, 82 1949 2004, 05, 06 2007, 08, 09, 10 1973, 74, 75, 76 1982, 83 1943 1973, 74, 75 1944, 46, 47, 48 1967 1991, 93, 94	Van Dyke, Sam Van Es, Wendel Van Sickle, Cily Van Sickle, Cily Vanderventer, Vanvalkenburg Vaughn, Vickie Vavra, Brian Vernon, Thoma Vestal, Steve Vickers, Rick Villarreal, Ernik Vincenheller, A Vinnett, Darius Voelzke, Alex Volentine, Paul W Wade, Chris Wade, Vernon Wait, Matt Walker, Dee
2000 1957, 58, 59* 1988, 89, 90, 91 1962, 63 1948 2000, 01, 02* 1980 2010, 11, 12, 13 1982, 83, 84, 85 1981, 82, 83, 84 2012, 13 1971, 72 1975, 76 2018 1948, 82 1949 2004, 05, 06 2007, 08, 09, 10 1973, 74, 75, 76 1942, 83 1943 1973, 74, 75 1944, 46, 47, 48 1967	

reg	1984, 85, 86, 87*	1	Wa
ick	1989, 90, 91		Wa
obert amain	2011, 12, 13* 2008, 09, 10, 11		Wá Wá
avis	1922, 23, 24		Wa
ill	1901		Wa
hamal nith, Nick	2009, 10 2015		Wa
George	1950, 51, 52		Wa
, Joe , David	1953, 54, 55 2004, 05		Wa
Derrick	1992		Wa
, Lance	2005, 06, 07, 08		Wa
, Skip Ifred	1987, 88 1937, 38, 39		Wa Wa
DuVall	1947, 48, 49		Wa
Scotty	2015		Wa
e ris	1941, 42 1995		Wá Wá
mes	1979, 80, 81		Wa
nre'	2014, 15, 16, 17		Wa
e V	2020 1971, 72		Wa
James	2002		Wa
orge F. Curtis	1898 1975, 76		Wá Wá
Curtis	1960, 61, 62*		Wa
ird	1964, 65, 66		Wá
ndall Tommy	1985, 86, 87, 88 1965, 66, 67		Wá Wá
lly	1957, 58, 59		We
y hastion	1992		We
bastian ss	2014, 15 1973, 75		We
nrad	1914		We
alph	1952, 53* 1948		We
ly F. ck	1940		We
ıgie	1988, 89		We
nie	1980, 81 2002, 03, 04, 06*		We
by	2002, 03, 04, 00		We
stin	2009, 10		We
	1910 2012		We We
	1911, 13, 14		W
n	2011, 12, 13, 14*		W
nn th	1970 2000, 02		Wi
k	2020		Wb
ry	1970		W
	2017, 18, 19		Wi
			Wb
arrett '	2011 2003, 04, 05, 06*		Wi
d, Ronnie	1954, 55, 56		W
Andy	1983, 84, 85*		W
Bernard	1928, 29, 30		Wi
			W
ron	2020		W
Jimmy Sammy	1956, 58 1984, 85, 86, 87		Wi
ndell	1701,00,00,01		W
e, M.L.	1024 25 27*		Wi
Clifford Clyde	1934, 35, 36* 1927, 28, 29		Wi Wi
se	2006, 07, 08		Wi
ter, James burgh, Horac	1899 e 1904, 05		Wi Wi
burgh, Willia	m M. 1906		Wi
ckiel	2002, 03, 04, 05*		Wi
n omas Jerry	2005, 06, 07 1951		Wi Wi
ve	1970		Wi
ck	1970		Wi
Ernie er, Ashton	1984, 86 1897, 98, 99, 00*		Wi Wi
irius	2004, 06*		Wi
ex	2012, 13, 14, 15		Wi
Paul	1913		Wi Wi
			Wi
امىيە	2006, 07		Wi Wi
quel Ion	2011 1992, 93, 94		Wi
ilton	2018, 19, 20 1994, 95, 96, 97		Wi
ء	1994, 95, 96, 97 2017, 18		Wi Wi
orge	1954, 55, 57*		Wi

alker, George Rea	1962, 63*
alker .limmv	1975 76 77 78*
alker, Jimmy alker, Kody	1975, 76, 77, 78* 2013, 14, 15*, 16*
allace, Brian	2015, 16, 17, 18
alls, Gavin	2001, 02*
alls, Stephen	1990, 91, 92
alston, Dave	1962, 63
alters, Danny	1980, 81, 82 1969, 70
alters, Steve	
ard, Bill	1950
arren, Billy	1983, 84
arren, Chris	1975, 76
arren, Corey	2000
'arren, De'Vion 'arren, Earl	2017, 18, 19, 20
arren, Robert	1953 1952, 53
ashburn, Jeremiah	1997, 98, 99
ashington, Carroll	2013, 14
ashington, Cedric	2003, 04, 05, 06
ashington, Charles	1983, 84, 85, 86
ashington, Dallas	2004, 06, 07, 08
atkins, James	1906
atkins, Larry	1906 *1964, 65, 67
atkins, Ronald	2010, 1
atkins, Wayne	1952
atkins, William	1973
atson, Alan	1973, 74
atson, John R.	1903
atters, Orlando	1991, 92, 93
atts, Armon	2015, 18 1994
eatherford, Zach eatherton Jr., Carl	1994
ebb, Charles W.	1902
ebster, Tim	1968, 69, 70
eems, Orson	1981, 82, 83
elch, Charles	1923
elch, Jerry	1962, 63, 64*
ells, Ira	1983, 84
ells, John A.	1948
esley, Donte	1998
essinger, Randy	1978, 79, 80
est, A.L.	1898
esterman, Bruce	1990
estphal, Benny	1973, 75
ewetzer, Jeff	1988, 89
'haley, Devwah 'heat, John	2016, 17, 18, 19
heeler, Earl	1971, 72 1943, 44, 45*, 46
hisenhunt, Jim	1966
hite, Barnabas	1974, 76, 77
hite, Bob	1966, 67, 68
hite, Bryan	1984, 85, 86, 87 1975, 76, 77, 78
hite, Dale	1975, 76, 77, 78
hite, Eddie	1981, 82, 84
hite, J.D.	2019, 20
hite, Larry	1975, 76
hite, La'Zerius	1999, 00, 01* 1972, 73
'hite, Marsh 'hite, Nathaniel	1982, 84, 85, 86
hite, Steed	1946, 47
hitfield, Billy	1957
hitmore, Marcus	2003, 04*
hittaker, Leon	1947
'hittaker, Leon 'hitted, Erik	1984, 85, 86, 87
'hitworth, Charles	1955, 56, 57
ilber, Rusty	1955, 56, 57 1976, 77 1982, 83, 84
ilcoxen, Robert	1982, 83, 84
iley, Brian	2000
ilkins, Charles	1925
illiams, Bobbie illiams, Bobby	1996, 97, 98, 99 1960
filiams, Calvin	1984, 85
illiams, D.J.	2007 08 09 10*
'illiams, Dale	2007, 08, 09, 10* 1984, 85
illiams, Damian	2006
illiams, Darrell	1959, 60, 6
illiams, David	2017
illiams, Demetrius	2012
illiams, Desmond	2005, 06, 07
illiams, Eddie "Boo"	1999, 00
illiams, Fred	1949, 50, 5
illiams, Gary	1978
'illiams, Jarrell 'illiams, Jim	1959, 60 1963, 64, 65*
'illiams, Jimmy	1963, 64, 65 1988, 89
'illiams, John	1900, 05
'illiams, Jonathan	2012, 13, 14, 15*
illiams, Josh	2014. 15. 16
illiams, Les	2014, 15, 16 1970, 71, 72
illiams, Maleek	2018
illiams, McKinley	2019

1962, 63*	Williams, Michael	1996, 97, 98, 99
5, 76, 77, 78*	<ul> <li>Williams, Michael</li> <li>Williams, Patrick</li> <li>Williams, Paul X.</li> <li>Williams, Ray E.</li> <li>Williams, Rickey</li> <li>Williams, Rickey</li> <li>Williams, Terrell</li> <li>Williams, Torn</li> <li>Wilson, Clint</li> <li>Wilson, Clint</li> <li>Wilson, George</li> <li>Wilson, John Arrry</li> <li>Wilson, George</li> <li>Wilson, Joe Bill</li> <li>Wilson, William O.</li> <li>Wingfield, Greg</li> <li>Winson, William O.</li> <li>Wingfield, Greg</li> <li>Winson, William O.</li> <li>Winston, J.R. Ronnie</li> <li>Winkel, Ryan</li> <li>Winkteman, Charles</li> <li>Winston, Jamichael</li> <li>Winston, Janius</li> <li>Winston, Janius</li> <li>Winston, Adarc</li> <li>Winston, Narc</li> <li>Winston, Marc</li> <li>Winston, Adarc</li> <li>Winston, Adarchael</li> <li>Winston, Marc</li> <li>Winston, Adarchael</li> <li>Winston, Marc</li> <li>Winston, Adarchael</li> <li>Winston, Vaylon</li> <li>Withers, Art</li> <li>Wity, Eldo</li> <li>Wood, Clark</li> <li>Wood, Clark</li> <li>Wood, Sanley</li> <li>Woodds, Gary</li> <li>Woods, Gary</li> <li>Woods, Gary</li> <li>Woods, Kirk</li> <li>Worrell, Darren</li> <li>Wordfolk, Kirk</li> <li>Worrell, Darren</li> <li>Wordfolk, Kirk</li> <li>Worrell, Darren</li> <li>Wordfolk, Kirk</li> <li>Worrell, Darren</li> <li>Wordfolk, Samay</li> <li>Wright, Sam</li> <li>Wright, Sam</li> <li>Wright, Sam</li> <li>Wright, Sam</li> <li>Wright, Todd</li> </ul>	1987, 88, 89
3, 14, 15*, 16* 015, 16, 17, 18	Williams, Paul X. Williams III. Rawleigh	1928 2015, 16
2001, 02*	Williams, Ray E.	1920, 21, 22
1990, 91, 92	Williams, Rickey	1984, 85, 86, 87*
1962, 63 1980, 81, 82	Williams, Stanley Williams, Terrell	1977, 78 2009, 10, 11 12
1969, 70	Williams, Tom	1923
1950	Williams, Zach	2019, 20
1983, 84 1975, 76	Williamson, John Wilson, Bill	1989 1957
2000	Wilson, Clint	1983
017, 18, 19, 20 1953	Wilson, Demetrius	2012, 14 2001, 02, 03*
1952, 53	Wilson, George Wilson, Harry	1997, 98
1997, 98, 99	Wilson, Jeremy	1996
2013, 14 3, 04, 05, 06	Wilson, Joe Bill Wilson, Richard	1954 1980
3, 84, 85, 86	Wilson, Tyler	2009, 10, 11* 12*
4, 06, 07, 08	Wilson, William	1915, 16, 17
1906 1964, 65, 67*	Wilson, William O. Wingfield, Greg	1902, 03 1985
2010, 11	Wingo Jr., Ronnie	2009, 10, 11 12
1952	Winkel, Ryan	2018, 19
1973 1973, 74	Winkleman, Ben Winkleman, Charles	1917, 18, 19, 20, 21* 1924
1903	Winston, Billy	1986, 87, 88, 89
1991, 92, 93 2015, 18	Winston, Darius Winston, Dennis	2009, 10, 11, 12 1973, 74, 75, 76
1994	Winston, JaMichael	2013, 14, 15*, 16
1944	Winston, Marc	2005
1902 1968, 69, 70	Winston, Rodney Winters, Alva	1988, 89, 90 1926, 27, 28*
1981, 82, 83	Wise Jr., Deatrich	2013, 14, 15, 16*
1923 962, 63, 64*	Wise, Floyde Wishon, Waylon	1928 1992, 93, 94
1983, 84	Withers, Art	1992, 93, 94
1948	Witty, Eldo	1924
1998 1978, 79, 80	Wood, Charles Fox Wood, Clark	1900, 01, 02 1900, 01, 02
1898	Wood, John Shirley	1904, 05, 06*
1990 1973, 75	Wood, Stanley Woodbury, Derrick	1922 1992
1988, 89	Woodell, Lloyd	1936, 37, 38*
016, 17, 18, 19 1971, 72	Woodlee, Eddie Woodman, Lloyd	1964, 65, 66 1954
, 44, 45*, 46	Woods, Gary	1954
1966	Woods, Kevin	2004, 05, 06, 07*
1974, 76, 77 1966, 67, 68	Woods, Mike Woods, Wayne	2018, 19, 20 1956
4, 85, 86, 87	Woolfolk, Kirk	1977, 78, 80
75, 76, 77, 78 1981, 82, 84	Worrell, Darren Worthington, Jim	1986, 87, 89 1961, 62
2019, 20	Wren, Hudson	1927, 28
1975, 76	Wren, Ronnie	1974
1999, 00, 01* 1972, 73	Wright, A.E. Wright, Jarius	1908, 09 2008, 09, 10, 11*
2, 84, 85, 86	Wright, Lindsay	1894*
1946, 47 1957	Wright, Sam Wright, Shannon	1906 1989, 90, 92
2003, 04*	Wright, Tenarius Wright, Todd	2009, 10, 11 12*
1947	Wright, Todd Wunderly, Den	1989, 90, 91, 92 1971, 72*
4, 85, 86, 87 1955, 56, 57	Wunderly, Don Wyatt, Kevin	1982, 83, 84, 85
1976, 77	Wynn, Robert	1988
1982, 83, 84 2000	Wynn, Roger Wynne, Clayton	1976 1940, 41, 42*
1925	Wynne, Tommy	1935
16, 97, 98, 99 1960	Y	
1984, 85	Yager, Richard	1991, 92, 93
7, 08, 09, 10* 1984, 85	Yarborough, Byron Yates, A.J.	1984, 85, 86 1938, 39, 40*
2006	Yeager, Kelly	1991, 92, 93
1959, 60, 61	Yoder, Douglas	1972, 73, 74, 75
2017 2012	Yoes, Oran C. Young, Brenden	1920 2017, 18, 19
2005, 06, 07	Young, Charles	1949
1999, 00 1949, 50, 51	Young, Clint Young, Henderson	1910, 11 1919
1949, 50, 51	Young, James	1943, 44*
1959, 60	Young, Michael	2004
963, 64, 65* 1988, 89	Young, Theo Youngblood, Jim	1983, 84, 85, 86 2009
1920	Yurachek, Jake	2019, 20
12, 13, 14, 15* 2014, 15, 16	Z	
1970, 71, 72	Zimos, Zach	2019
2018 2019	Zinamon, Berg Zoll, Alan A.	1980, 81, 82, 83* 1915, 16
2017	. Lon, Alun A.	1713, 10

# ALL-TIME COACHING STAFF

### 2021

Hunter Yurachek, AD Sam Pittman, HC Barry Odom, Assoc. HC/DC/S Scott Fountain Asst HC/ ST Coord

Kendal Briles, OC Jermial Ashley, DL Sam Carter, CB Kenny Guiton, WR Cody Kennedy, OL Dowell Loggains, TE Michael Scherer LB Jimmy Smith RB

### 2020

Hunter Yurachek, AD Sam Pittman, HC Barry Odom, Assoc. HC/DC/S Scott Fountain, Asst. HC/ ST Coord

Kendal Briles, OC Sam Carter, CB Jon Cooper, TE Brad Davis, OL Derrick LeBlanc, DL Rion Rhoades, LB Jimmy Smith, RB Justin Stepp, WR

### 2019

Hunter Yurachek, AD Chad Morris, HC John Chavis, DC/LB Joe Craddock, OC/QB Steve Caldwell, DL Ron Cooper, DB Dustin Frv. OL Kenny Ingram, DT Barry Lunney Jr., TE/ST Mark Smith, DB Justin Stepp, WR Jeff Traylor, Assoc. HC/RB

### 2018

Hunter Yurachek AD Chad Morris, HC John Chavis, DC/LB Joe Craddock IV, OC/QB Steve Caldwell, DL Ron Cooper, DB Dustin Fry, OL Barry Lunney Jr., TE John Scott Jr., DL Mark Smith, DB Justin Stepp, WR Jeff Traylor, Assoc. HC/RB

### 2017

Jeff Long, AD Bret Bielema HC Dan Enos, OC/QB Paul Rhoads, DC/Secondary Kurt Anderson, OL Vernon Hargreaves, ILB Barry Lunney Jr., TE Reggie Mitchell, RB John Scott Jr DI Michael Smith, WR Chad Walker, OLB

### 2016

Jeff Long, AD Bret Bielema, HC Dan Enos, OC/QB Robb Smith, DC/Secondary Kurt Anderson, OL Vernon Hargreaves, LB Barry Lunney Jr., TE Reggie Mitchell, RB Paul Rhoads, DB Rory Segrest, DL/Specialists Michael Smith, WR

2015 Jeff Long, AD Bret Bielema, HC Dan Enos, OC/QB Robb Smith, DC/Secondary Sam Pittman, Assoc. HC/Rec./OL Jemal Singleton, ST/RB Vernon Hargreaves, LB Clay Jennings, DB Barry Lunney Jr., TE

Rory Segrest, DL/Specialists

## Michael Smith, WR

2014 Jeff Long, AD Bret Bielema, HC Jim Chaney, OC/QB Robb Smith, DC/Secondary Randy Shannon Sr., Assoc. HC/LB Sam Pittman, Assoc. HC/Rec./OL Clay Jennings, DB Barry Lunney Jr., TE Rory Segrest, DL/Specialists Michael Smith, WR Joel Thomas, RB

### 2013

Jeff Long, AD Bret Bielema, HC Chris Ash, DC/Secondary Jim Chaney, OC/QB Sam Pittman, Assoc. HC/Rec./OL Charlie Partridge, Asst. HC/DL Taver Johnson, CB Barry Lunney Jr., TE Randy Shannon, LB Michael Smith, WR Joel Thomas, RB

### 2012

2011

Jeff Long, AD

Willy Robinson

Bobby Allen, DT

Steve Caldwell, DE

Kris Cinkovich, WR

Chris Klenakis. OL

Jeff Long, AD

Willy Robinson,

Bobby Allen, DT

2010

Tim Horton, RB/Rec.

Bobby Petrino, HC

DC/Secondary

Jeff Long, AD John L. Smith, HC Paul Haynes\*, DC/Secondary Paul Petrino, OC/QB Steve Caldwell, DE/STC Taver Johnson, Asst. HC/LB Bobby Allen, Secondary Kris Cinkovich, WR Tim Horton, RB/Rec Chris Klenakis, OL Kevin Peoples, DT

Garrick McGee, OC/QB Roy Wittke, John L. Smith, OLB/STC Reggie Johnson, ILB

Bobby Petrino, HC Garrick McGee, OC/QB DC/Secondary John L. Smith, STC/OLB Steve Caldwell, DE Kris Cinkovich, WR Tim Horton, RB/Rec. Reggie Johnson, ILB Chris Klenakis, OL

2009

2008

Jeff Long, AD Bobby Petrino, HC Mike Summers, Asst. HC/OL Paul Petrino, OC/WR Willy Robinson, DC/S John L. Smith, STC/OLB Bobby Allen, DT Kirk Botkin, DE Tim Horton, RB/Rec. Reggie Johnson, ILB Garrick McGee, QB

## Jeff Long, AD

Bobby Petrino, HC Mike Summers, Asst. HC/OL Paul Petrino, OC/WR Willy Robinson, DC/S Bobby Allen, DT Kirk Botkin, DE/ST Tim Horton, RB/TE/Rec. Reggie Johnson, LB Garrick McGee, QB Lorenzo Ward, Secondary 2007 Frank Broyles, AD

Houston Nutt, HC Reggie Herring, DC/LB David Lee, OC/QB Mike Markuson. OL/Run Game Coord Alex Wood, WR/Pass Game Coord. Bobby Allen, CB Tim Horton, RB Tracy Rocker, DL James Shibest, TE/Specialists Chris Vaughn, S

### 2006

Frank Broyles, AD Houston Nutt, HC Gus Malzahn OC/WR Mike Markuson. Alex Wood, Bobby Allen, CB Danny Nutt, RB Tracy Rocker, DL James Shibest, TE/Specialists

## 2004

Houston Nutt, HC Mike Markuson, Rov Wittke. Clifton Ealy, TE Danny Nutt, RB Tracy Rocker, DL

2003

Frank Broyles, AD Houston Nutt, HC Dave Wommack, DC/ILB Mike Markuson, OL/Run Game Coord. Roy Wittke, QB/Pass Game Coord. Bobby Allen, CB/FS Clifton Ealy, TE Danny Nutt, RB Tracy Rocker, DL James Shibest, WR/Specialists Chris Vaughn, OLB/SS/Rec.

2002 Frank Broyles, AD Houston Nutt, HC Dave Wommack, DC/CB/FS Bobby Allen, ILB/MLB David Lee, QB Mike Markuson, OL Danny Nutt, RB George Pugh, TE/Rec. Kacy Rodgers, DL James Shibest, WR/Specialists Chris Vaughn, OLB/SS

2001 Frank Broyles, AD Houston Nutt. HC John Thompson, DC/ILB Bobby Allen, DL David Lee, QB Mike Markuson, OL Danny Nutt, RB George Pugh, Rec./WR James Shibest. TE/Specialists Chris Vaughn, OLB Dave Wommack, Secondary

2000

Fitz Hill,

Frank Broyles, AD

Houston Nutt. HC

John Thompson,

Joe Ferguson, QB

Mike Markuson, OL

Bill Johnson, DL

Danny Nutt, RB

James Shibest

Chris Vaughn,

Frank Broyles, AD

Houston Nutt. HC

Joe Ferguson, QB

Mark Hutson, TE/STC

Keith Burns.

Fitz Hill, WR

Bill Keopple, DL

Danny Nutt, RB

1998

Mike Markuson, OL

Frank Broyles, AD

Houston Nutt, HC

Joe Ferguson, QB

Fitz Hill, WR

Mark Hutson,

Bill Keopple, DL

Danny Nutt, RB

Mike Markuson, OL

Bobby Allen, Co-DC/ILB

Keith Burns, Co-DC/Secondary

Clifton Ealy, Bandits/Rovers

TE/Special Teams

1999

Bobby Allen, Co-DC/LB

Co-DC/Secondary

TE/Special Teams

Bandits/Rovers

Bobby Allen, Co-DC/ILB

Co-DC/Secondary

Clifton Ealy, Bandits/Rovers

Asst. HC/Rec. Coord./WR

Reggie Herring, DC/LB OL/Run Game Coord. QB/Pass Game Coord Louis Campbell, Secondary

### 2005

Frank Broyles, AD Houston Nutt, HC Reggie Herring, DC/LB Mike Markuson, OL/Run Game Coord. QB/Pass Game Coord Bobby Allen, CB Clifton Ealy, TE Danny Nutt, RB Tracy Rocker, DL James Shibest, WR/Specialists Chris Vaughn, S/Rec.

## Frank Broyles, AD

Dave Wommack, DC/ILB OL/Run Game Coord. QB/Pass Game Coord. Bobby Allen, Secondary James Shibest, WR/Specialists Chris Vaughn, OLB/Rec.

### 1997

Frank Broyles, AD Danny Ford, HC Miles Aldridge, DC/LB Kay Stephenson, OC/RB Louis Campbell, Asst. HC/DB Mike Bender OG/C Joe Ferguson, QB Fitz Hill, WR Charley North, OT/TE Jim Washburn, DL Dennis Winston, OLB 1996

Frank Broyles, AD Danny Ford, HC Miles Aldridge, DC/LB Mike Bender, OL Louis Campbell, Asst. HC/DB Rockey Felker, QB Fitz Hill WR David Mitchell RB . Charley North, OT/TE Joe Pate, LB Jim Washburn, DL

### 1995

Frank Broyles, AD Danny Ford, HC Mike Bender, OL Louis Campbell, DB Joe Lee Dunn, DC Rockey Felker, QB Fitz Hill, WR David Mitchell, RB Charley North, OT/TE Joe Pate. LR Jim Washburn. DL

### 1994

Frank Broyles, AD Danny Ford, HC Louis Campbell, DB Rockey Felker, QB Fitz Hill, WR Buddy King, OT/TE Joe Kines, Asst. HC/DC David Mitchell, RB Joe Pate, LB Larry Van Der Heyden, OG/C Jim Washburn, DL

### 1993

Frank Broyles, AD Danny Ford, HC Louis Campbell, DB Greg Davis, QB Rockey Felker, RB Fitz Hill, WR Buddy King, OT/TE Joe Kines, Asst. HC/DC loe Pate DI Scott Smith, LB Larry Van Der Heyden, OG/C

### 1992

Frank Broyles, AD Jack Crowe, HC\* Joe Kines, DC/ILB/HC# Louis Campbell, DB Scott Conley, TE Greg Davis, OC/QB J.B. Grimes, OL Fitz Hill, DB/LB Houston Nutt, WR Joe Pate, Asst. HC/DL Ken Rucker, RB

### Frank Broyles, AD Jack Crowe, HC Louis Campbell, DB Scott Conley, TE J.B. Grimes, OL Bill Johnson, DL Joe Kines, DC/ILB Houston Nutt, WR Joe Pate, Asst. HC/OLB Ken Rucker, RB Charlie Weatherbie, QB

1991

1990 Frank Brovles, AD Jack Crowe, HC Louis Campbell, DB Scott Conley, OLB J.B. Grimes, OL Bill Johnson, DL Houston Nutt. WR Joe Pate DC/LB Jerry Pullen, TE Ken Rucker, RB Charlie Weatherbie, QB

### 1989

Frank Broyles, AD Ken Hatfield HC Wally Ake II B Larry Beckman, OG/C Larry Brinson, RB/FB Dick Bumpas, DL Jack Crowe, OC/QB J.B. Grimes, OT/TE Roger Hinshaw, OL Bob Trott DB Richard Wilson WR

### 1988

Frank Brovles, AD Ken Hatfield, HC Wally Ake, DL Larry Beckman, OL Larry Brinson, RB Fred Goldsmith, DC/ILB Jim Goodman, WR Roger Hinshaw, OLB David Lee, QB/FB Bob Trott, DB Ken Turner, TE/K

### 1987

Frank Brovles, AD Ken Hatfield, HC Wally Ake, DL Larry Beckman, OL Larry Brinson, RB Fred Goldsmith, DC/ILB Jim Goodman, WR Roger Hinshaw, OLB David Lee, QB/FB Bob Trott, DB Ken Turner, TE/K

### 1986

Frank Brovles, AD Ken Hatfield HC Wally Ake, DL Larry Beckman, OL Larry Brinson, RB Fred Goldsmith, DC/ILB Jim Goodman, WR Roger Hinshaw, OLB David Lee, QB/FB Bob Trott, DB Ken Turner, TE/K

### 1985

Frank Broyles, AD Ken Hatfield, HC Wally Ake, DL Larry Beckman, OL Jesse Branch, WR Larry Brinson. RB Fred Goldsmith, DC/ILB Roger Hinshaw, OLB David Lee, QB/FB Bob Trott, DB Ken Turner, TE/K

### 1984

Frank Broyles, AD Ken Hatfield, HC Wally Ake, DL Larry Beckman, OL Jesse Branch, WR Larry Brinson, RB Fred Goldsmith, DC/ILB Roger Hinshaw, OLB David Lee OB/FR Bob Trott, DB Ken Turner, TE/K

### 1983

Frank Broyles, AD Lou Holtz, HC Jesse Branch, OB Pete Cordelli, WR Harvey Hampton, DE Rich Olson, DB Bob Shaw, LB Jim Strong, OT/TE Mike Tolleson, DL Don Lindsey, Asst. HC/DC Ken Turner, OG/C/K

### 1982

Frank Broyles, AD Lou Holtz, HC Larry Beightol, OC/OL Jesse Branch, WR Sam Goodwin, OB Don Lindsey, Asst. HC/DC John Mitchell, DE Rich Olson, DB Ken Turner, TE/K Bob Shaw, LB

### 1981

Frank Broyles, AD Lou Holtz, HC Larry Beightol, OC/OL Jesse Branch, WR Sam Goodwin, OB Don Lindsey, DC/LB John Mitchell, DE Rich Olson, DB Ken Turner, TE/OL/K Fred von Appen, DL

### 1980

Frank Broyles, AD Lou Holtz, HC Larry Beightol, Asst. HC/OL Jesse Branch, DB Don Breaux, OB Bob Cope, DC Harold Horton, DL John Konstantinos, WR John Mitchell, DE Ken Turner, TE/K

### 1979

Frank Broyles, AD Lou Holtz, HC Jesse Branch, WR Don Breaux, OB Bob Cope, DB Harold Horton, DL Monte Kiffin, DC/Asst. HC John Konstantinos, TE John Mitchell, DE Ken Turner, OL/K

# ALL-TIME COACHING STAFF

1966

John Barnhill, AD

Frank Broyles, HC

Charley Coffey, DL

Mervin Johnson, OL

Johnny Majors, DB

Wilson Matthews, LB

Gordon Smith, OE

Bill Pace, OB

1965

1964

### 1978

Frank Broyles, AD Lou Holtz, HC Larry Beightol, OC Jesse Branch, WR Don Breaux, OB Bob Cone DB Harold Horton, DL Monte Kiffin DC John Mitchell, DE Ken Turner, OL/K

### 1977

Frank Brovles, AD Lou Holtz HC Larry Beightol, OC Jesse Branch, WR Don Breaux, OB Bob Cope, DB Harold Horton, DL Monte Kiffin DC John Mitchell DF Ken Turner TF/K

### 1976

Frank Broyles, AD/HC Don Boyce, OL Jesse Branch, OB Frank Falks, DE Bob Gatling, WR Harold Horton, LB Jim Johnson, DL Bill Lewis, DB Ken Turner, OL/K

### 1975

Frank Broyles, AD/HC Don Boyce, OL Jesse Branch, WR Frank Falks, DE Harold Horton, LB Jim Johnson, DL Pat Jones, DL Bill Lewis, DB Bo Rein, OC Ken Turner TF

1974 Frank Broyles, AD/HC Frank Falks, DE Harold Horton, LB .lim.lohnson DI Mervin Johnson Ol Bill Lewis DB Gordon Norwood, QB Ken Turner, OL Richard Williamson, OB

## 1973

Frank Broyles, AD/HC Frank Falks, DE Harold Horton I B Jim Johnson, DL Mervin Johnson, OL Bill Lewis, DB Don Trull, QB/WR Ken Turner, OL Richard Williamson, OB

1972 George Cole, AD Frank Broyles, HC Buddy Bennett, DB Raymond Berry, WR Lon Farrell, DE Joe Gibbs, OL Harold Horton. LB Mervin Johnson, DL Ken Turner, B Team Richard Williamson, OB

## 1971

George Cole, AD Frank Broyles, HC Mervin Johnson, DL Lon Farrell, DE Harold Horton, LB Buddy Bennett, DB Don Breaux, OB Raymond Berry, WR Joe Gibbs, OL

George Cole, AD Frank Broyles, HC Raymond Berry, WR Don Breaux, OB Charley Coffey, DL Harold Horton, LB Marvin Johnson, OL Bill Kinard, DB

John Barnhill, AD

Frank Broyles, HC

Charley Coffey. DL

Harold Horton, LB

Hootie Ingram, DB

Mervin Johnson, OL

Bob Ford, Asst.

John Barnhill, AD

Frank Brovles, HC

Charley Coffey, DL

Hootie Ingram, DB

Mervin Johnson, OL

Richard Williamson, WR

Harold Horton, LB

John Barnhill, AD

Frank Broyles, HC

Charley Coffey, DL

Hootie Ingram, DB

Mervin Johnson, OL

Johnny Majors, OB

Gordon Smith, OE

Bob Ford, Asst.

Wilson Matthews, LB

Bob Ford, Asst.

1967

Don Breaux, OB

1968

Richard Williamson, WR

Don Breaux, OB

1970

1969

John Barnhill, AD Frank Broyles, HC Jim Mackenzie, Asst. HC/DC Mervin Johnson, OL Johnny Majors, DB Wilson Matthews, LB Bill Pace, OB Barry Switzer, OE

John Barnhill, AD Frank Broyles, HC Jim Mackenzie, Asst. HC/DC Mervin Johnson, OL Johnny Majors, DB Wilson Matthews, LB Bill Pace, OB Barry Switzer, OE

1963 John Barnhill, AD Frank Broyles, HC Doug Dickey, OB Jim Mackenzie, DL Wilson Matthews, LB/DE Steed White, OE/OL Bill Pace, DB Mervin Johnson, OL

### 1962

John Barnhill, AD Frank Broyles, HC Doug Dickey, OB Mervin Johnson, OL Bill Pace, DB Jim Mackenzie, DL Wilson Matthews, LB/DE Steed White, OE/OL

1961 John Barnhill, AD Frank Broyles, HC Doug Dickey, DB Hayden Fry, OB Jim Mackenzie, OL Wilson Matthews, LB Dixie White, OL

Steed White, OE/OL

### 1960

John Barnhill, AD Frank Broyles, HC Doug Dickey, DB Merrill Green, OB Jim Mackenzie, DL Wilson Matthews, LB/DE Dixie White, OL Steed White, OE

### 1959

John Barnhill, AD Frank Broyles, HC Doug Dickey, DB Merrill Green, OB Jim Mackenzie, DL Wilson Matthews, LB/DE Dixie White, OL Steed White, OE

### 1958

John Barnhill, AD Frank Broyles, HC Doug Dickey, DB Merrill Green, OB Jim Mackenzie, DL Wilson Matthews, LB/DE Dixie White, OL Steed White, OE

1957 John Barnhill, AD Jack Mitchell, HC George Barnhardt Ab Bidwell George Cole Gene Corrotto Bill Pace Dixie White Steed White

1956

John Barnhill, AD Jack Mitchell, HC George Barnhardt Ab Bidwell Bert Clark George Cole Gene Corrotto Bobby Proctor Tracy Scott Dixie White

### 1955 John Barnhill, AD Jack Mitchell, HC George Barnhardt Ab Bidwell George Cole Bobby Proctor Tracy Scott

Dixie White 1954 John Barnhill, AD Bowden Wyatt, HC , John Bailey George Cafego George Cole Dick Hitt LeRoy Pearce

Tracy Scott 1953 John Barnhill, AD Bowden Wyatt, HC , John Bailey George Cafego George Cole Dick Hitt LeRov Pearce Tracy Scott 1952

### John Barnhill, AD Otis Douglas, HC George Cole

Bill Ferrell Charles Grav Charles Hanks Dick Humbert Clyde Van Sickle

George Pugh 2001-02 Jerry Pullen, 1990 Bo Rein, 1975 Paul Rhoads, 2016-17 Rion Rhoades, 2020 Willy Robinson, 2008-11 Tracy Rocker, 2003-07 Kacy Rodgers, 2002 Ken Rucker, 1990-92 Michael Scherer 2021-pres John Scott Jr., 2017-18 Tracy Scott 1953-56 Rory Segrest, 2014-16 Randy Shannon, 2013-14 Bob Shaw, 1982-83 James Shibest, 2000-07 Jemal Singleton 2015 Gordon Smith, 1966-67 Jimmy Smith, 2021-pres. John L. Smith, 2008-11; 2012 (HC) Mark Smith, 2018-19 Michael Smith, 2013-17 Robb Smith, 2014-16 Scott Smith, 1993 Kay Stephenson, 1997 Justin Stepp, 2018-20

### 1951 John Barnhill, AD Otis Douglas, HC

1950 John Barnhill, AD Otis Douglas, HC

### 1949

John Barnhill, AD/HC Bill Barnes H.B. Brackett George Cole Charles Gray Hobart Hooser Charles McGibbony Clyde Van Sickle

1948 John Barnhill, AD/HC

1947 John Barnhill, AD/HC

1946 John Barnhill, AD/HC

### War-Time AD George Cole

\*1 game # named head coach after 1st game

## **ALL-TIME COACHING STAFF ROSTER**

Wallv Ake, 1984-89 Miles Aldridge 1996-97 Bobby Allen, 1998-2012 Kurt Anderson 2016-17 Chris Ash, 2013 Jermial Ashley, 2021-pres. John Bailey, 1953-54 Bill Barnes, 1949 George Barnhardt 1955-57 John Barnhill, 1946-49 (HC); 1946-69 (AD) Larry Beckman, 1984-89 Larry Beightol 1980-82 Mike Bender, 1995-97 Buddy Bennett, 1971-72 Raymond Berry, 1970-72 Ab Bidwell, 1955-57 Bret Bielema 2013-17 (HC) Kirk Botkin, 2008-09 Don Bovce, 1975-76 H.B. Brackett, 1949 Jesse Branch 1975-85 Don Breaux, 1968-71, 1977-80 Kendal Briles, 2021-pres, Larry Brinson, 1984-89 Frank Broyles, 1958-76 (HC); 1973-2007 (AD) Dick Bumpas, 1989

Keith Burns, 1998-99 George Cafego 1953-54 Steve Caldwell, 2010-12, 2018-19 Louis Campbell, 1990-97, 2006 Sam Carter, 2020-pres. Jim Chanev, 2013-14 John Chavis, 2018-19 Kris Cinkovich 2010-12 Charley Coffey, 1966-70 George Cole, 1949, 1952-57; 1970-72 (AD) Scott Conley, 1990-92 Jon Cooper, 2020 Ron Cooper. 2018-19 Bob Cope, 1977-80 Pete Cordelli, 1983 Gene Corrotto 1956-57 Joe Craddock, 2018-19 Jack Crowe, 1989; 1990-92 (HC) Brad Davis, 2020 Greg Davis 1992-93 Doug Dickey, 1958-63 Otis Douglas, 1950-52 (HC) Joe Lee Dunn, 1995 Clifton Ealy, 1998-99, 2003-05 Dan Enos. 2015-17

Frank Falks 1973-76

Lon Farrell, 1971-72 Rockey Felker 1993-96 Joe Ferguson, 1997-2000 Bill Ferrell 1952 Danny Ford, 1993-97 (HC) Scott Fountain, 2020-pres. Dustin Fry, 2018-19 Hayden Fry, 1961 Bob Gatling, 1976 Joe Gibbs, 1971-72 Fred Goldsmith 1984-88 Jim Goodman, 1986-88 Sam Goodwin 1981-82 Charles Gray, 1949, 1952 Merrill Green, 1958-60 J.B. Grimes, 1989-92 Kenny Guiton, 2021-pres. Harvey Hampton, 1983 Charles Hanks, 1952 Vernon Hargreaves, 2015-17 Ken Hatfield, 1984-89 (HC) Paul Havnes 2011\*-12 Reggie Herring, 2005-07 Fitz Hill, 1992-2000 Roger Hinshaw, 1984-89 Dick Hitt, 1953-54 Lou Holtz, 1977-83 (HC) Harold Horton, 1968-80

Tim Horton, 2007-12 Hohart Hooser 1949 Dick Humbert, 1952 Mark Hutson 1998-99 Hootie Ingram, 1967-69 Kenny Ingram, 2019 Clay Jennings, 2014-15 Bill Johnson, 1990-91, 2000 Jimmy Johnson, 1973-76 Mervin Johnson, 1962-74 Requie Johnson 2008-11 Taver Johnson, 2012-13 Pat Jones 1975 Cody Kennedy, 2021-pres. Bill Keopple, 1998-99 Monte Kiffin, 1977-79 Bill Kinard 1970 .loe Kines 1991-94 Buddy King, 1993-94 Chris Klenakis 2010-12 John Konstantinos, 1979-80 Derrick LeBlanc 2020 David Lee, 1984-88, 2001-02.07 Bill Lewis, 1973-76 Don Lindsey, 1981-83 Dowell Loggains, 2021-pres. Barry Lunney Jr., 2013-19

Jim Mackenzie, 1958-65 Johnny Majors 1964-67 Gus Malzahn, 2006 Mike Markuson, 1998-2007 Wilson Matthews, 1958-67 Garrick McGee, 2008-11 Charles McGibbony, 1949 David Mitchell, 1994-96 Jack Mitchell 1955-57 (HC) John Mitchell, 1977-82 Requie Mitchell 2016-17 Chad Morris, 2018-19 (HC) Charley North 1995-97 Gordon Norwood 1974 Danny Nutt, 1998-07 Houston Nutt, 1990-92; 1998-2007 (HC) Barry Odom, 2020-pres. Rich Olson, 1981-83 Bill Pace, 1962-66 Charlie Partridge, 2013 .loe Pate 1990-96 Kevin Peoples, 2011\*-12 Bobby Petrino, 2008-11 (HC) Paul Petrino, 2008-09; 2011\*-12 LeRoy Pearce, 1953-54 Sam Pittman, 2013-15. 2020-pres. (HC)

Bobby Proctor, 1955-56

Jim Strong, 1983 Mike Summers 2008-09 Barry Switzer, 1964-65 Joel Thomas 2013-14 John Thompson, 2000-01 Mike Tolleson, 1983 Jeff Travlor, 2018-19 Bob Trott, 1984-89 Don Trull 1973 Ken Turner, 1972-88 Fred von Appen, 1981 Larry Van Der Heyden, 1993-94 Clyde Van Sickle 1949 1952 Chris Vaughn, 2000-05, 2007 Chad Walker, 2017 Jim Washburn, 1994-97 Lorenzo Ward, 2008 Charlie Weatherbie 1990-91 Dixie White, 1955-61 Steed White, 1957-63 Richard Williamson, 1972-74 Richard Wilson 1989 Dennis Winston, 1997 Rov Wittke, 2003-05 Dave Wommack, 2001-04 Alex Wood, 2006-07 Bowden Wyatt, 1953-54 (HC)

# **ALL-TIME OVERALL RECORDS**

	ALI	. GAMI	ES		CON	IFEREN	CE GA	MES			
YEAR	W	L	T	Pct.	W	L	T	Pct.	FINISH	BOWL	HEAD COACH
1894	2	1	0	.667	-	-	-	-	-	-	John C. Futrall
1895	1	0	0	1.000	-	-	-	-	-	-	John C. Futrall
1896	2	1	0	.667	-	-	-	-	-	-	John C. Futrall
1897	2	0	1	.833	-	-	-	-	-	-	B.N. Wilson
1898 1899	2	1	0	.667 .700	-	-	-	-	-	-	B.N. Wilson
1899	2	1	1	.625	-	-	-	-	-	-	Colbert Searles Colbart Searles
1900	3	5	0	.375	-	-	-	-	-	-	Charles Thomas
1902	6	3	0	.667	-	-	-	-	-	-	Charles Thomas
1903	3	4	0	.429	-	-	-	-	-	-	D.A. McDaniel
1904	4	3	0	.571	-	-	-	-	-	-	A.D. Brown
1905	2	6	0	.250		-	-	-	-	-	A.D. Brown
1906	2	4	2	.375	-	-	-	-	-	-	F.C. Longman
1907	3	4	1	.438	-	-	-	-	-	-	F.C. Longman
1908	5	4	0	.556	-	-	-	-	-	-	Hugo Bezdek
1909	7	0	0	1.000	-	-	-	-	-	-	Hugo Bezdek
1910	7	1	0	.875	-	-	-	-	-	-	Hugo Bezdek
1911	6	2	1	.722	-	-	-	-	-	-	Hugo Bezdek
1912 1913	4	6 2	0	.400 .778	-	-	-	-	-	-	Hugo Bezdek E.T. Pickering
1913	4	5	0	.110	-	-	-	-	-	-	E.T. Pickering
1714	4	J	0	.444		SOUT			NCE PLAY		L.I. FICKETING
1915	4	2	1	.643	1	1	0	.500	T2	-	T.T. McConnell
1916	4	4	0	.500	0	2	0	.000	T5	-	T.T. McConnell
1917	5	1	1	.786	0	1	1	.250	6	-	Norman Paine
1918	3	2	0	.600	0	1	0	.000	T6	-	Norman Paine
1919	3	4	0	.429	1	2	0	.333	5	-	J.B. Craig
1920	3	2	2	.571	2	0	1	.833	2	-	G.W. McLaren
1921	5	3	1	.611	2	1	0	.667	3	-	G.W. McLaren
1922	5	4	0	.556	1	3	0	.250	6	-	Francis Schmidt
1923	6	2	1	.722	2	2	0	.500	T4	-	Francis Schmidt
1924 1925	7	2	1	.750 .500	1	2	1	.375 .500	7 T4	-	Francis Schmidt Francis Schmidt
1926	5	5	0	.500	2	2	0	.500	T3	-	Francis Schmidt
1927	8	1	0	.889	3	1	0	.750	3	-	Francis Schmidt
1928	7	2	Ő	.788	3	1	0	.750	2	-	Francis Schmidt
1929	7	2	0	.778	3	2	0	.600	3	-	Fred Thomsen
1930	3	6	0	.333	2	2	0	.500	5	-	Fred Thomsen
1931	3	5	1	.389	0	4	0	.000	7	-	Fred Thomsen
1932	1	6	2	.222	1	4	0	.200	7	-	Fred Thomsen
1933	7	3	1	.682	4	1	0	.800	1*	Dixie	Fred Thomsen
1934	4	4	2	.500	2	3	1	.417	5	-	Fred Thomsen
1935	4	5 3	1 0	.450	2 5	4	0	.333	5	-	Fred Thomsen
1936 1937	7 6	2	2	.700 .700	3	1 2	0	.833 .583	1	-	Fred Thomsen Fred Thomsen
1938	2	7	1	.250	1	5	0	.363	5 T6	-	Fred Thomsen
1939	4	5	1	.450	2	3	1	.417	5	-	Fred Thomsen
1940	4	6	0	.400	1	5	0	.167	6	-	Fred Thomsen
1941	3	7	0	.300	0	6	0	.000	7	-	Fred Thomsen
1942	3	7	0	.200	0	6	0	.000	7	-	George Cole
1943	2	7	0	.200	1	4	0	.200	T5	-	John Tomlin
1944	5	5	1	.500	2	2	1	.500	3	-	Glen Rose
1945	3	7	0	.300	1	5	0	.167	7	-	Glen Rose
1946	6	3	1	.650	5	1	0	.833	T1	Cotton	John Barnhill
1947	6	4	1	.590	1	4	1	.250	T5	Dixie	John Barnhill
1948 1949	5 5	5 5	0	.500	2	4	0	.333	5	-	John Barnhill John Barnhill
1949	2	5	0	.500 .200	2	4 5	0	.333 .167	6 7	-	Otis Douglas
1950	5	o 5	0	.200	2	э 4	0	.333	6	-	Otis Douglas Otis Douglas
1952	2	8	0	.200	1	5	0	.167	7	-	Otis Douglas
1953	3	7	0	.300	2	4	0	.333	5	-	Bowden Wyatt
1954	8	3	0	.727	5	1	0	.833	1	Cotton	Bowden Wyatt
1955	5	4	1	.550	3	2	1	.583	4	-	Jack Mitchell
1956	6	4	0	.600	3	3	0	.500	4	-	Jack Mitchell
1957	6	4	0	.600	2	4	0	.333	T5	-	Jack Mitchell
1958	4	6	0	.400	2	4	0	.333	T5	-	Frank Broyles
1959	9	2	0	.818	5	1	0	.833	T1	Gator	Frank Broyles
1960	8	3	0	.727	6	1	0	.857	1	Cotton	Frank Broyles
1961	8	3	0	.727	6	1	0	.857	T1	Sugar	Frank Broyles
1962	9	2	0	.818	6	1	0	.857	2	Sugar	Frank Broyles
1963 1964	5 11	5 0	0	.500 1.000	3 7	4	0	.429 1.000	4	– Cotton/National Champs	Frank Broyles Frank Broyles
1964 1965	10	1	0	.909	7	0	0	1.000	1	Cotton/National Champs Cotton	Frank Broyles Frank Broyles
1966	8	2	0	.800	5	2	0	.714	T2	-	Frank Broyles
1967	4	5	1	.450	3	3	1	.500	5	-	Frank Broyles
1968	10	1	0	.909	6	1	0	.857	T1	Sugar	Frank Broyles
1969	9	2	0	.818	6	1	0	.857	2	Sugar	Frank Broyles
1970	9	2	0	.818	6	1	0	.857	2	-	Frank Broyles
1971	8	3	1	.708	5	1	1	.786	2	Liberty	Frank Broyles
1972	6	5	0	.546	3	4	0	.429	T4	-	Frank Broyles



In 19 seasons, **FRANK BROYLES** amassed a record of 144-58-5, seven SWC titles, 10 bowl bids, 20 All-Americans and 88 All-SWC selections.

SEASO		
19	Frank Broyles	1958-76
13	Fred Thomsen	1929-4
10	Houston Nutt	1998-200
7	Francis Schmidt	1922-28
7	Lou Holtz	1977-83
6	Ken Hatfield	1984-8
5	Hugo Bezdek	1908-1
5	Bret Bielema	2013-1
5	Danny Ford	1993-9
WINS		
144	Frank Broyles	144-58-5 [.708
75	Houston Nutt	75-48-0 [.610
60	Lou Holtz	60-21-2 [.735
56	Fred Thomsen	56-61-10 [.480
55	Ken Hatfield	55-17-1 [.760
42	Francis Schmidt	42-20-3 [.669
WINNI	NG PERCENTAGE (MIN	I. 4 SEASONS)
.760	Ken Hatfield	55-17-1, 6 season
.735	Lou Holtz	60-21-2, 7 season
.708	Frank Broyles	144-58-5, 19 season
.686	Hugo Bezdek	29-13-1, 5 season
.669	Francis Schmidt	42-20-3, 7 season
.667	Bobby Petrino	34-17-0, 4 season
BOWLS	5	
10	Frank Broyles	19 season
8	Houston Nutt	10 season
6	Lou Holtz	7 season
6	Ken Hatfield	6 season
3	Bret Bielema	5 season
3	Bobby Petrino	4 season

# ALL-TIME OVERALL RECORDS

		L GAME	2		CON	FEREN	CE GA	MES			
YEAR	W	L	T	Pct.	W	L	T	Pct.	FINISH	BOWL	HEAD COACH
1973	5	5	1	.500	3	3	1	.500	T4	-	Frank Broyles
1974	6	4	1	.591	3	3	1	.500	T4	-	Frank Broyles
1975	10	2	0	.833	6	1	0	.859	T1	Cotton	Frank Broyles
1976	5	5	1	.500	3	4	1	.438	6	-	Frank Broyles
1977	11	1	0	.917	7	1	0	.875	2	Orange	Lou Holtz
1978	9	2	1	.792	6	2	0	.750	T2	Fiesta	Lou Holtz
1979	10	2	0	.833	7	1	Õ	.875	T1	Sugar	Lou Holtz
1980	7	5	0	.583	3	5	0	.375	T6	Hall of Fame	Lou Holtz
1981	8	4	0	.667	5	3	0	.625	4	Gator	Lou Holtz
1982	9	2	1	.792	5	2	1	.688	3	Bluebonnet	Lou Holtz
1983	6	5	0	.546	4	4	0	.500	5	Didebolinet	Lou Holtz
1984	7	4	1	.636	5	3	0	.625	T3	Liberty	Ken Hatfield
1985	10	2	0	.833	6	2	0	.023	T2	Holiday	Ken Hatfield
1986	9	3	0	.033	6	2	0	.750	T2	Orange	Ken Hatfield
1900	9	4	0	.692	5	2	0	.730	T2	Liberty	Ken Hatfield
1988	10	2	0	.833	5 7	0	0	1.000	12	Cotton	Ken Hatfield
1966 1989			-			-	-				
	10 3	2	0	.833	7	1	0	.875	1	Cotton	Ken Hatfield
1990	-	-	-	.273			-	.125		-	Jack Crowe
1991	6	6	0	.600	5	3 5011741	0 EASTEI	.625	T2 Rence play B	Independence	Jack Crowe
1992	3	7	1	.318	3	4	1	.438	4 West	-	Jack Crowe/Joe Kines
1993	6	4	1	.591	4	3	1	.438	T2 West	_	Danny Ford
994	4	7	0	.364	2	6	0	.450	T4 West	-	Danny Ford
1995	8	5	0	.615	6	2	0	.750	1 West	CarQuest	Danny Ford
1995	4	7	0	.363	2	6	0	.250	5 West	Calquest	Danny Ford
1990	4	7	0	.363	2	6	0	.250	5 West	-	Danny Ford
1998	9	3	0	.750	6	2	0	.750	T1 West	Citrus	Houston Nutt
1990	8	4	0	.667	4	4	0	.500	T3 West	Cotton	Houston Nutt
2000	6	4	0	.500	4	4	0	.375	T5 West	Las Vegas	Houston Nutt
	7	5	0	.500	3	5 4	0	.500		Cotton	
2001 2002	9	5 5	0	.563	4	4	0	.500	T3 West T1 West		Houston Nutt
		-	-		-	-	-			Music City	Houston Nutt
2003	9	4	0	.692	4	4	0	.500	4 West	Independence	Houston Nutt
2004	5	6	0	.455	3	5	0	.375	T3 West		Houston Nutt
2005	4	7	0	.364	2	6	0	.250	4 West		Houston Nutt
2006	10	4	0	.714	7	1	0	.875	1 West	Capital One	Houston Nutt
2007	8	5	0	.615	4	4	0	.500	T3 West	Cotton	Houston Nutt/Reggie Herring
2008	5	7	0	.416	2	6	0	.250	T4 West	-	Bobby Petrino
2009	8	5	0	.615	3	5	0	.375	T4 West	Liberty	Bobby Petrino
2010	10	3	0	.769	6	2	0	.750	T2 West	Sugar	Bobby Petrino
2011	11	2	0	.846	6	2	0	.750	3 West	Cotton	Bobby Petrino
2012	4	8	0	.333	2	6	0	.250	6 West	-	John L. Smith
2013	3	9	0	.250	0	8	0	.000	7 West	-	Bret Bielema
2014	7	6	0	.538	2	6	0	.250	7 West	Texas	Bret Bielema
2015	8	5	0	.615	5	3	0	.625	T3 West	Liberty	Bret Bielema
2016	7	6	0	.538	3	5	0	.375	T5 West	Belk	Bret Bielema
2017	4	8	0	.333	1	7	0	.125	7 West	-	Bret Bielema
2018	2	10	0	.167	0	8	0	.000	7 West	-	Chad Morris
2019	2	10	0	.167	0	8	0	.000	7 West	-	Chad Morris/Barry Lunney Jr.
	3	7	0	.300	3	7	0	.300	5 West	Texas (Canceled)	Sam Pittman



**KEN HATFIELD** posted an Arkansas-record .760 winning percentage and averaged more than nine wins per year from 1984-89. He led the Razorbacks to a bowl game all six seasons.

			ARKANSAS A	LL-TIME	COACHIN	IG RECOR	DS		
COACH	TENURE (SEASONS)	CONFERENCE W-L-T (PCT.)	OVERALL W-L-T (PCT.)	BOWLS	СОАСН	TENURE (SEASONS)	CONFERENCE W-L-T (PCT.)	OVERALL W-L-T (PCT.)	BOWL
John C. Futrall	1894-96 (3)	-	5-2-0 (.714)	-	Frank Broyles	1958-76 (19)	91-36-5 (.708)	144-58-5 (.708)	
B.N. Wilson	1897-98 (2)		4-1-1 (.750)		Lou Holtz	1977-83 (7)	37-18-1 (.670)	60-21-2 (.735)	
Colbert Searles	1899-1900 (2)		5-2-2 (.667)		Ken Hatfield	1984-89 (6)	36-10-0 (.783)	55-17-1 (.760)	
Charles Thomas	1901-02 (2)		9-8-0 (.529)		Jack Crowe^	1990-91 (2+)	6-10-0 (.375)	9-15-0 (.375)	
D.A. McDaniel	1903 (1)		3-4-0 (.429)		Joe Kines#	1992 (1)	3-4-1 (.438)	3-6-1 (.350)	
A.D. Brown	1904-05 (2)		6-9-0 (.400)		Danny Ford	1993-97 (5)	16-23-1 (.413)	26-30-1 (.465)	
F.C. Longman	1906-07 (2)		5-8-3 (.406)		Houston Nutt	1998-2007 (10)	42-38-0 (.525)	75-48-0 (.610)	
Hugo Bezdek	1908-12 (5)		29-13-1 (.686)		Reggie Herring*	2007		0-1-0 (.000)	
E.T. Pickering	1913-14 (2)		11-7-0 (.611)		Bobby Petrino	2008-11 (4)	17-15-0 (.531)	34-17-0 (.667)	
T.T. McConnell	1915-16 (2)	1-3-0 (.250)	8-6-1 (.567)		John L. Smith	2012 (1)	2-6-0 (.250)	4-8-0 (.333)	
Norman Paine	1917-18 (2)	0-2-1 (.167)	8-3-1 (.708)		Bret Bielema	2013-17 (5)	11-29 (.275)	29-34 (.460)	
J.B. Craig	1919 (1)	1-2-0 (.333)	3-4-0 (.429)		Chad Morris	2018-19 (1+)	0-14 (.000)	4-18 (.182)	
G.W. McLaren	1920-21 (2)	4-1-1 (.750)	8-5-3 (.594)		Barry Lunney Jr.*'	* 2019	0-2 (.000)	0-2 (.000)	
Francis Schmidt	1922-28 (7)	14-13-2 (.517)	42-20-3 (.669)		Sam Pittman	2020	3-7 (.300)	3-7 (.300)	
Fred Thomsen	1929-41 (13)	26-42-3 (.387)	56-61-10 (.480)		TOTALS	1894-2020 (130)	343-333-18 (.49	4)720-521-40 (.562)	4
George Cole	1942 (1)	0-6-0 (.000)	3-7-0 (.300)						
John Tomlin	1943 (1)	1-4-0 (.200)	2-7-0 (.222)						
Glen Rose	1944-45 (2)	3-7-1 (.318)	8-12-1 (.405)						
John Barnhill	1946-49 (4)	10-13-1 (.438)	22-17-3 (.560)	2					
Otis Douglas	1950-52 (3)	4-14-0 (.222)	9-21-0 (.300)		^ Including first	game of 1992 sea	son; # Interim hea	d coach after first game o	of the seaso
Bowden Ŵyatt	1953-54 (2)	7-5-0 (.583)	11-10-0 (.524)		* Reggie Herring s	erved as interim hea	d coach during the 2	2008 Cotton Bowl; ** • Lunney	served as t
Jack Mitchell	1955-57 (3)	8-9-1 (.472)	17-12-1 (.583)		interim head coaci	h for the final two ga	ames of 2019 season		

### 2021 RAZORBACK FOOTBALL

8

42

son; the

NOTES: Home games in ALL CAPS. Rankings at time of game, beginning in 1936, are from The Associated Press. College Football Playoff Rankings during the second half of the regular season for the 2014, 2015 and 2016 seasons.



### JOHN C. FUTRALL 3 seasons | 1894-96

5-2

John C. Futrall served as both manager and head coach of the Arkansas football program during its first three years of existence. For the next 16 years, Futrall served as the team's manager, chairman of the school's athletic committee, or both.

1894 • (	2-1)					
Captain DATE Oct. 13	: Wright Lindsey OPPONENT FORT SMITH (ARK.) HS	UA/OPP RK	TV	W L T W	<b>UA</b> 42	<b>OPP</b> 0
Oct. 27	FORT SMITH (ARK.) HS			W	38	0
Nov. 22	at Texas			L	0	54
<b>1895 • (</b> Captain DATE Oct. 12	1 <b>-0)</b> : Herbert Fishback OPPONENT Fort Smith (ARK.) HS	UA/OPP RK	TV	W L T W	<b>UA</b> 30	<b>OPP</b> O
1896 • ( Captain DATE Oct. 3	2-1) : Herbert Fishback OPPONENT FORT SMITH (ARK ) HS	UA/OPP RK	TV	WLT	<b>UA</b> 10	<b>OPP</b>



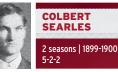


B.N. WILSON 2 seasons | 1897-98 4-1-1

The second head coach in the history of Arkansas football, B.N. Wilson guided his teams to two wins in three games in each of his two seasons at the helm.

### 1897 • (2-0-1)

10/1 (						
Captain	: Herbert Fishback					
DATE	OPPONENT	UA/OPP RK	TV	WLT	UA	OPP
Nov. 6	FORT SMITH (ARK.) HS			W	12	0
Nov. 20	at Drury			T	6	6
Nov. 25	at Ouachita Baptist			W	24	0
1898 • (	2-1)					
	Edward Martin					
DATE	OPPONENT	UA/OPP RK	TV	WLT	UA	OPP
Oct. 22	DRURY			W	17	0
Nov. 5	at Drury			W	12	6
Nov. 19	at Fort Scott (Kan.) HS			L	8	36



Colbert Searles directed the Arkansas football program to a 5-2-2 record over a two-year span that included just six different opponents.

	: Chester Sloan					
DATE	OPPONENT	UA/OPP RK	TV	WLT	UA	OPP
)ct. 14	DRURY			W	10	0
)ct. 28	TULSA			W	11	0
Vov. 3	at Tulsa			T	0	0
Nov. 4	at Oklahoma#			L	5	11
Nov. 18	JOPLIN (MO.) HS			W	11	10
# Shaw	nee. Okla.					

### 1900 • (2-1-1) Cap DAT

D 0

0

N N t

Captain: DATE Oct. 27	Ashton Vincenheller OPPONENT WEBB CITY (MO.) HS	UA/OPP RK	TV	WLT	<b>UA</b> 15	<b>OPP</b> 0
				Π	10	U
Nov. 3	at Joplin (Mo.) HS			T	6	6
Nov. 10	PIERCE CITY (MO.)			W	10	0
Nov. 24	at Drury			L	5	17



Though the schedules still included several high school foes, Charles Thomas' two seasons at the helm of the UA football program were marked by the beginning of the LSU series in 1901 and a 6-3 record in 1902 - his second and final season.

## 1901 • (3-5)

PP
5
0
17
5
0
10
15
0

## 1902 • (6-3)

Captain: Lemuel Bryan									
DATE	OPPONENT	UA/OPP RK	TV	WLT	UA	OPP			
0ct. 4	at Neosho (Mo.) HS			W	6	0			
Oct. 11	at Kingfisher (Okla.)			W	15	6			
Oct. 13	at Oklahoma			L	0	28			
Oct. 22	at Tulsa			W	33	0			
Nov. 1	TAHLEQUAH SEMINARY			W	50	0			
Nov. 8	at State College of Mo.			L	5	15			
Nov. 10	at Pierce City (Mo.)			L	2	24			
Nov. 17	FORT SCOTT (KAN.) HS			W	16	0			
Nov. 27	MISSOURI-ROLLA			W	11	0			

D.A.
McDANIEL 1 season   1903
3-4

While Arkansas managed just three wins in its only season under D.A. McDaniel, one of those victories was its first over Oklahoma – a 12-0 win over the Sooners in Fayetteville in the season finale.

1903 • (						
DATE	Henry Ragland OPPONENT	UA/OPP RK	TV	WLT	UA	OPP
Oct. 10	ST. COLLEGE OF MO.			L	5	10
Oct. 16	at Missouri-Rolla			L	6	17
Oct. 17	at Drury			W	10	6
Oct. 30	at Texas			L	0	15
Oct. 31	at Texas A&M			L	0	6
Nov. 7	FORT SMITH (ARK.) HS			W	17	9
Nov. 21	OKLAHOMA			W	12	0



## After a 4-3 record in its initial campaign under A.D. Brown, Arkansas managed just two wins in the second and final season of his tenure.

1904 • (/ Captain:	4-3) : Jess Moore					
DATE	OPPONENT	UA/OPP RK	TV	WLT	UA	OPP
Oct. 15	DRURY			L	0	12
Oct. 22	FORT SCOTT (KAN.) HS			W	22	0
Nov. 4	at Dallas Medics			L	0	5
Nov. 5	at Baylor			L	6	17
Nov. 12	WICHITA STATE			W	12	6
Nov. 19	at Fort Smith (Ark.) HS			W	11	5
Nov. 26	MISSOURI-ROLLA			W	11	10
1905 • (i						
	William Jett					
DATE	OPPONENT	UA/OPP RK	TV	WLT	UA	OPP
0ct. 7				L	0	6
Oct. 14	at Washington (Mo.)			L	0	6
Oct. 16	at Drury			L	0	12
Oct. 26	CHILOCCO (KAN.)			W	6	0
Oct. 31	TEXAS			L	0	4
Nov. 12	TRANSYLVANIA			L	0	6
Nov. 17	at Missouri-Rolla			L	0	16
Nov. 30	KANSAS CITY MEDICS			W	26	0



F.C. Longman was the final faculty member to serve as the football program's volunteer coach. Though the Cardinals suffered five shutouts during his tenure, they also earned a shutout win at Tulane and began Arkansas' series with Tennessee during the 1907 season.

DATE	John S. Wood Opponent Chilocco (Kan.)	UA/OPP RK	TV	WLT	UA 0	<b>0PP</b> 6
Oct. 8	DRURY			I	0	0
Oct. 13	at Kansas			L	5	37
Oct. 30	TEXAS			L	0	11
Nov. 6	SE MISSOURI ST.+			W	12	0
Nov. 10	at Missouri			L	0	11
Nov. 24	at Tulane			W	22	0
Nov. 30	at LSU			T	6	6
+ Little k	Pock, Ark.					-

D <b>ATE</b> Det. 5	OPPONENT HASKELL INDIAN NATIONS	UA/OPP RK	TV	WLT	UA O	<b>OPP</b> 0
)ct. 12	DRURY			W	23	0
)ct. 19	at Drury			W	17	6
)ct. 26	at Saint Louis			L	6	42
lov. 2	TEXAS			L	6	26
lov. 9	LSU+			L	12	17
lov. 16	vs. Tennessee#			L	2	14
Vov. 23	MISSOURI-ROLLA			W	7	5



### HUGO BEZDEK 5 seasons | 1908-12

29-13-1

The first full-time, paid coach in Arkansas football history, Hugo Bezdek Ine first full-time, paid coach in Arkansas football history, hugo bezdek guided the Cardinals to a 5-4 campaign in his first season. In 1909 he led UA to what is widely regarded as the program's breakthrough season – a 7-0-0 campaign during which Arkansas outscored its foes 186-18. Upon the team's return from a win over LSU in Memphis, Tenn., that season, Bezdek told students his team had played "like a wild band of razorback hogs." The students liked the nickname and officially adopted it prior to the 1910 season.

1908 • ( Captain:	5-4) : Willis Nelson					
DATE	OPPONENT	UA/OPP RK	TV	WLT	UA	OPP
Oct. 3	HASKELL INDIAN NATIONS			W	6	0
Oct. 10	OLE MISS			W	33	0
Oct. 17	at Saint Louis			L	0	24
Oct. 24	HENDERSON (ARK.) ST.			W	51	0
Oct. 31	at Oklahoma			L	5	27
Nov. 7	at Texas			L	0	21
Nov. 14	PITTSBURG (KAN.) ST.			W	42	12
Nov. 21	OUACHITA BAPTIST			W	73	0
Nov. 26	LSU+			L	4	36
+ Little I	Rock, Ark.					

### 1909 • (7-0)

Captain:	Stanley Phillip					
DATE	OPPONENT	UA/OPP RK	TV	WLT	UA	OPP
Oct. 2	HENDERSON (ARK.) ST.			W	24	0
Oct. 16	at Drury			W	12	6
Oct. 23	(3) FAIRMOUNT			W	22	6
Oct. 30	OKLAHOMA			W	21	6
Nov. 13	vs. LSU#			W	16	0
Nov. 15	at Ouachita Baptist			W	55	0
Nov. 25	WASHINGTON (MO.)+			W	34	0
+ Little R	ock, Ark.					
# Memph	nis, Tenn.					

### 1910 • (7-1)

Captain	: Steve Creekmore					
DATE	OPPONENT	UA/OPP RK	TV	WLT	UA	OPP
Oct. 1	DRURY			W	33	0
Oct. 9	HENDERSON (ARK.) ST.			W	63	0
Oct. 15	KANSAS STATE			L	0	5
Oct. 22	SOUTHWESTERN (TEX.)			W	13	12
Oct. 29	TEXAS A&M			W	5	0
Nov. 5	at Washington (Mo.)			W	50	0
Nov. 15	MISSOURI-ROLLA			W	6	2
Nov. 24	LSU+			W	51	0
+ Little I	Rock, Ark.					

### 1911 • (6-2-1)

Captain: DATE	Dan Estes OPPONENT	UA/OPP RK	TV	WLT	UA	OPP
Sept. 30	MISSOURI STATE	UNJUTT NK		W	100	0
0ct. 7	DRURY			W	65	5
Oct. 14	HENDRIX			W	45	0
Oct. 21	at Texas			L	0	12
Oct. 28	at Southwestern (Texas)			T	0	0
Nov. 4	vs. Missouri-Rolla^			W	44	3
Nov. 11	at Kansas State#			L	0	3
Nov. 18	at Washington (Mo.)			W	3	0
Nov. 23	LSU+			W	11	0
+ Little R	Pock, Ark.					
# Kansas	City. Mo.					

^ Joplin, Mo.

## 1912 • (4-6)

Captain:	Percy Hinton					
DATE	OPPONENT	UA/OPP RK	TV	WLT	UA	OPP
Sept. 28	HENDERSON (ARK.) ST.			W	39	6
Oct. 5	HENDRIX			W	52	0
Oct. 12	OKLAHOMA STATE			L	7	13
Oct. 18	vs. Texas A&M#			L	0	27
Oct. 19	at Baylor			L	0	7
Oct. 26	SOUTHWESTERN (TEX.)			W	25	0
Nov. 2	at Wisconsin			L	7	64
Nov. 9	LSU+			L	6	7
Nov. 16	at Washington (Mo.)			W	13	7
Nov. 21	at Texas			L	0	48
+ Little R	Rock, Ark.					
# Dallas,	Texas					

E.T. PICKERING 2 seasons | 1913-14 11-7

After beginning his tenure 5-0 en route to a 7-2-0 debut season, E.T. Pickering's second and final season at the helm of the UA program is best known for a contest against Ole Miss that is still disputed more than a century later. Arkansas claims a 1-0 forfeit victory due to the Rebels' use of an ineligible player; Ole Miss denies the allegation and claims a 13-7 win on the field. The dispute led to the suspension of the series until 1924.

## 1913 • (7-2) Captain: Russell May DATE OPPONENT

UA 3 26 3 34 26 7 10 14	0PP 0 0 0 0 7 12
26 3 34 26 7 10	0 0 0 7 12
3 34 26 7 10	0 0 7 12
34 26 7 10	0 7 12
26 7 10	7 12
7 10	12
10	
14	21
14	3
14	0
UA	OPP
13	7
9	15
	.0
26	0
0	0 44
	0 44 46
0	0 44 46 12
0 0 20 1	0 44 46
0 0 20	0 44 46 12
0 0 20 1	0 44 46 12 0
0 0 20 1 7	0 44 46 12 0 35
	<b>UA</b> 13



The beginning of T.T. McConnell's tenure as head coach at Arkansas coincided with the inaugural season of Southwest Conference football. After a 4-2-1 debut in 1915 and four-consecutive wins to open the 1916 season, McConnell's tenure culminated with consecutive losses to LSU, Texas, Oklahoma and Mississippi State.

## ARKANSAS BEGINS SOUTHWEST CONFERENCE PLAY

1915 • (4	-2-1, 1-1 SWC - T-3rd)						
	James Rudd						
DATE	OPPONENT	UA/OPP RK	TV	W	LT	UA	OPP
0ct. 2	HENDRIX			W		41	0
Oct. 9	OUACHITA BAPTIST			W		13	9
Oct. 16	OKLAHOMA STATE*^			W		14	9
Oct. 30	at Saint Louis				T	0	0
Nov. 6	vs. LSU#				L	7	13
Nov. 14	OKLAHOMA*				L	0	24
Nov. 20	MISSOURI-ROLLA			W		46	0
	est Conference game						
# Shreve <sub>l</sub>							
^ Fort Sm	nith, Ark.						
	-4, 0-2 SWC - T-5th)						
	Chris Reichardt						
DATE	OPPONENT	UA/OPP RK	TV		LT	UA	OPP
	PITTSBURG (KAN.) ST.			W		34	20
Oct. 7	HENDRIX			W		58	0
Oct. 14	EASTERN OKLAHOMA STATE			W		82	0
Oct. 21	MISSOURI-ROLLA			W		60	0
Nov. 4	vs. LSU#				L	7	17
Nov. 18	at Texas*				L	0	52
Nov. 23	OKLAHOMA*^				L	13	14
Nov. 25	vs. Mississippi State&				L	7	20
*Southwe	est Conference game					7	20
*Southwe # Shreve <sub>l</sub>	est Conference game port, La.					7	20
*Southwe	est Conference game port, La. iith, Ark.					7	20



1

### NORMAN PAINE 2 seasons | 1917-18 8-3-1

Only a loss at Texas in the season finale prevented Norman Paine from an undefeated record in his first season, which began with five consecutive wins. His 1917 win over LSU was Arkansas' only victory against the Tigers in six games from 1915 to 1921. After playing the Sooners to a scoreless tie in 1917, Paine's 1918 team suffered the worst defeat in school history – a 103-0 loss at Oklahoma.

	-1-1, O-1-1 SWC - 6th) Gene Davidson					
DATE	OPPONENT	UA/OPP RK	TV	WLT	UA	OPP
Oct. 6	CENTRAL MISSOURI ST.			W	34	0
Oct. 13	HENDRIX			W	19	0
Oct. 20	MISSOURI-ROLLA			W	32	0
Oct. 27	TULSA			W	19	7
Nov. 3	vs. LSU#			W	14	0
Nov. 10	OKLAHOMA*^			T	0	0
Nov. 17	at Texas*			L	0	20
	vest Conference game					
# Shreve						
^ Fort Sn	nith, Ark.					
1918 • (3	-2, 0-1 SWC - T-6th)					
	Paul Gold					
DATE	OPPONENT	UA/OPP RK	TV	WLT	UA	OPP
	CAMP PIKE			L	0	6
Oct. 5	MISSOURI-ROLLA			W	6	0
Oct. 19	at Oklahoma*			L	0	103
Oct. 26	TULSA			W	23	6
Nov. 2	at Missouri State			W	12	6
* Southw	est Conference game					



Although J.B. Craig's only season included a lopsided 63-7 loss to Tulsa (then known as Henry Kendlul), it concluded with a 7-6 win over Oklahoma in the Razorbacks' most recent home meeting with the Sooners. The win avenged the 103-0 loss in Norman, Okla., the year before.

	3-4, 1-2 SWC - 5th) James Coleman					
DATE	OPPONENT	UA/OPP RK	TV	WLT	UA	OPP
Oct. 11	HENDRIX			W	7	0
Oct. 18	MISSOURI-ROLLA			W	20	0
Oct. 25	vs. LSU#			L	0	20
Nov. 1	TULSA			L	7	63
Nov. 8	at Texas*			L	7	35
Nov. 15	OKLAHOMA*			W	7	6
Nov. 22	at Rice*			L	7	40
* South	vest Conference game					
# Shreve	eport, La.					



GW. McLaren's Razorback teams yielded just 19 points in the six Southwest Conference games during his two-year tenure. His inaugural Arkansas team in 1920 shut out SWC foes SMU, Phillips and Rice en route to a 2-0-1 league mark. Because the SWC did not count ties toward winning percentage until 1925, the 1920 team is credited with a 1000 league winning percentage but was not credited with a share of the league title won by Texas with a 5-0 conference mark.

### 1920 • (3-2-2, 2-0-1 SWC - T-1st)

	J. late McGill					
DATE	OPPONENT	UA/OPP RK	TV	WLT	UA	OPP
Oct. 9	HENDRIX			T	0	0
Oct. 16	TCU			L	2	19
Oct. 23	at SMU*			W	6	0
Oct. 30	MISSOURI-ROLLA			W	14	0
Nov. 6	vs. LSU#			L	0	3
Nov. 13	at Phillips*			W	20	0
Nov. 20	at Rice*			T	0	0
* South	west Conference game					
# Shreve	eport, La.					

### 1921 • (5-3-1, 2-1 SWC - 3rd)

Captain:	Ben Winkleman					
DATE	OPPONENT	UA/OPP RK	TV	WLT	UA	OPP
Oct. 1	HENDRIX			W	28	0
Oct. 8	DRURY			W	40	0
Oct. 15	vs. Ouachita Baptist+			W	28	0
Oct. 22	at Oklahoma State*			L	0	7
Oct. 29	SMU*^			W	14	0
Nov. 5	vs. LSU#			L	7	10
Nov. 12	PHILLIPS			T	0	0
Nov. 19	BAYLOR*			W	13	12
Nov. 24	at TCU			L	14	19
* Southw	vest Conference game					
+ Little R	Pock, Ark.					
# Shreve	port, La.					
^ Fort Sr	nith, Ark.					



Led by George Cole, Glen Rose and Wear Schoonover, Francis Schmidt's 1927 Razorback team won a then-school-record eight games. After guiding the Hogs to a 7-2 campaign in 1928, Schmidt left UA to take over the TCU program.

## 1922 • (5-4, 1-3 SWC - 6th)

	Clarence Smith					
DATE Sept. 30	OPPONENT Hendrix	UA/OPP RK	TV	WLT W	<b>UA</b> 39	<b>OPP</b> 0
0ct. 7	DRURY			W	22	0
Oct. 14	vs. Ouachita Baptist+			L	7	13
Oct. 21	at Baylor*			L	13	60
Oct. 28	vs. LSU#			W	40	6
Nov. 4	TULSA~			W	1	0
Nov. 11	at Rice*			L	7	31
Nov. 18	SMU (HC)*			W	9	0
Nov. 30	OKLAHOMA STATE*^			L	0	13
* Southw	vest Conference game					
+ Little k	Rock, Ark.					
# Shreve	eport, La.					
^ Fort Sr	nith, Ark.					
~ Arkans	as victory by forfeit					
1923 • ()	5-2-1, 2-2 SWC - T-4th)					
	Sam Coleman					
DATE	OPPONENT	UA/OPP RK	TV	WLT	UA	OPP
	OPPONENT	UA/OPP RK	TV	WLT W	<b>UA</b> 32	<b>OPP</b> 0
Sept. 29		UA/OPP RK	TV			
Sept. 29 Oct. 6	<b>OPPONENT</b> CENTRAL ARKANSAS	UA/OPP RK	TV	W	32	0
Sept. 29 Oct. 6 Oct. 13	<b>OPPONENT</b> Central Arkansas Drury	UA/OPP RK	TV	W W	32 26	0
Sept. 29 Oct. 6 Oct. 13 Oct. 20	<b>OPPONENT</b> CENTRAL ARKANSAS DRURY RICE*	UA/OPP RK	TV	W W W	32 26 23	0 0 0
Sept. 29 Oct. 6 Oct. 13 Oct. 20 Oct. 27	OPPONENT CENTRAL ARKANSAS DRURY RICE* BAYLOR*	UA/OPP RK	TV	W W W	32 26 23 0	0 0 0 14
Sept. 29 Oct. 6 Oct. 13 Oct. 20 Oct. 27 Nov. 3	OPPONENT CENTRAL ARKANSAS DRURY RICE* BAYLOR* vs. LSU#	UA/OPP RK	TV	W W U U	32 26 23 0 26	0 0 0 14 13
Sept. 29 Oct. 6 Oct. 13 Oct. 20 Oct. 27 Nov. 3 Nov. 10	OPPONENT CENTRAL ARKANSAS DRURY RICE* BAYLOR* VS. LSU# OUACHITA BAPTIST (HC)	UA/OPP RK	TV	W W U W T	32 26 23 0 26 0	0 0 14 13 0
Sept. 29 Oct. 6 Oct. 13 Oct. 20 Oct. 27 Nov. 3 Nov. 10 Nov. 24 Dec. 1	OPPONENT CENTRAL ARKANSAS DRURY RICE* BAYLOR* ULSUH OUACHITA BAPTIST (HC) at SMU* vs. Phillips& OKLAHOMA STATE**	UA/OPP RK	TV	W W W W T L	32 26 23 0 26 0 6	0 0 14 13 0 13
Sept. 29 Oct. 6 Oct. 13 Oct. 20 Oct. 27 Nov. 3 Nov. 10 Nov. 24 Dec. 1	OPPONENT CENTRAL ARKANSAS DRURY RICE* BAYLOR* VS. LSU# OUACHITA BAPTIST (HC) at SMU* vs. Phillips&	UA/OPP RK	TV	W W W W T L W	32 26 23 0 26 0 6 32	0 0 14 13 0 13 0
Sept. 29 Oct. 6 Oct. 13 Oct. 20 Oct. 27 Nov. 3 Nov. 10 Nov. 24 Dec. 1 * Southw # Shreve	OPPONENT CENTRAL ARKANSAS DRURY RICE* BAYLOR* VS. ISU# OUACHITA BAPTIST (HC) at SMU* VS. Phillips& OKLAHOMA STATE** vest Conference game port, La	UA/OPP RK	TV	W W W W T L W	32 26 23 0 26 0 6 32	0 0 14 13 0 13 0
Sept. 29 Oct. 6 Oct. 13 Oct. 20 Oct. 27 Nov. 3 Nov. 10 Nov. 24 Dec. 1 * Southw # Shreve & Musko,	OPPONENT CENTRALARKANSAS DRURY RICE" BAYLOR" VS. ISUIH OUACHITA BAPTIST (HC) at SMU" vs. Phillips& OKLAHOMA STATE*^ evest Conference game upport, La. gee, Okia.	UA/OPP RK	TV	W W W W T L W	32 26 23 0 26 0 6 32	0 0 14 13 0 13 0
Sept. 29 Oct. 6 Oct. 13 Oct. 20 Oct. 27 Nov. 3 Nov. 10 Nov. 24 Dec. 1 * Southw # Shreve	OPPONENT CENTRALARKANSAS DRURY RICE" BAYLOR" VS. ISUIH OUACHITA BAPTIST (HC) at SMU" vs. Phillips& OKLAHOMA STATE*^ evest Conference game upport, La. gee, Okia.	UA/OPP RK	TV	W W W W T L W	32 26 23 0 26 0 6 32	0 0 14 13 0 13 0

### 1924 • (7-2-1, 1-2-1 SWC - 7th)

Captain:	Yandell Rogers					
DATE	OPPONENT	UA/OPP RK	TV	WLT	UA	OPP
Sept. 27	NORTHEASTERN STATE			W	54	6
Oct. 4	MISSOURI STATE			W	47	0
Oct. 11	HENDRIX			W	34	3
Oct. 18	at Baylor*			L	0	13
Oct. 25	OLE MISS+			W	20	0
Nov. 1	vs. LSU#			W	10	7
Nov. 8	SMU (HC)*			T	14	14
Nov. 15	PHILLIPS <sup>*</sup>			W	28	6
Nov. 21	at Oklahoma State*			L	0	20
Nov. 27	TCU*			W	20	0
* Southw	est Conference game					
+ Little R	ock, Ark.					
# Shreve	oort, La.					
^ Fort Sm	nith, Ark.					

### 1925 • (4-4-1, 2-2-1 SWC- T4th)

Captain:	Brad Scott					
DATE	OPPONENT	UA/OPP RK	TV	WLT	UA	OPP
Oct. 3	at Iowa			L	0	26
Oct. 10	OKLAHOMA BAPTIST			L	0	6
Oct. 17	at Rice*			L	9	13
Oct. 24	PHILLIPS			W	45	0
Oct. 31	vs. LSU*#			W	12	0
Nov. 7	at SMU*			T	0	0
Nov. 14	at TCU*			L	0	3
Nov. 21	OKLAHOMA STATE (HC)*			W	9	7
Nov. 26	at Tulsa			W	20	7
* Southw	est Conference game					
# Shreve	port. La.					

NOTE: The LSU and Oklahoma State games were officially recognized as conference games

DATE	OPPONENT	UA/OPP RK	TV	WLT	UA	OPP
Sept. 26	CENTRAL ARKANSAS			W	60	0
Oct. 2	OLE MISS*			W	21	6
Oct. 9	at Oklahoma			L	6	13
Oct. 16	vs. Hendrix+			W	14	7
Oct. 23	CENTENARY*			W	33	6
Oct. 30	at Kansas State			L	7	16
Nov. 6	vs. LSU*#			L	0	14
Nov. 12	TCU (HC)*			L	7	10
Nov. 19	at Oklahoma State			W	24	2
Nov. 25	at Tulsa			L	7	14

# Shreveport, La.

NOTE: The Ole Miss, Centenary and LSU games were officially recognized as conference games

### 1927 • (8-1, 3-1 SWC - 3rd)

Captain:	Eusell Coleman					
DATE	OPPONENT	UA/OPP RK	TV	WLT	UA	OPP
Oct. 1	COLLEGE OF THE OZARKS			W	32	0
Oct. 8	BAYLOR*			W	13	6
Oct. 15	at Texas A&M*			L	6	40
Oct. 22	MISSOURI-ROLLA			W	34	0
Oct. 29	LSU*#			W	28	0
Nov. 5	at TCU*			W	10	3
Nov. 12	OKLAHOMA STATE (HC)			W	33	20
Nov. 19	AUSTIN			W	42	0
Nov. 26	vs. Hendrix+			W	20	7
* Southw	est Conference game					
+ Little R	ock, Ark.					
# Shreve	port, La.					
NOTE: The	e LSU game was officially re	cognized as a c	onferen	ce game		

1928 • (7-2, 3-1 SWC - 2nd) Captain: Alva Winters

ouptum.	Altu Hillers					
DATE	OPPONENT	UA/OPP RK	TV	WLT	UA	OPP
Sept. 29	at Ole Miss			L	0	25
Oct. 6	COLLEGE OF THE OZARKS			W	21	0
Oct. 13	vs. Baylor*^			W	14	0
Oct. 27	at Texas*			L	7	20
Oct. 29	TEXAS A&M (HC)*			W	27	12
Nov. 3	vs. LSU*#			W	7	0
Nov. 17	MISSOURI-ROLLA			W	45	6
Nov. 24	OKLAHOMA BAPTIST			W	57	0
Nov. 29	RHODES COLLEGE			W	73	0
*Southw	est Conference game					
# Shreve	port, La.					
A T	and the					

^ Texarkana, Ark.

NOTE: The LSU game was officially recognized as a conference game



### THOMSEN 13 seasons | 1929-41 56-61-10

Still the second-longest tenured head coach in Arkansas football history, Still the second-longest tenured nead coach in Arkansa football history, Fred Thomsen was an offensive innovator who made the passing game an integral part of the UA attack. He led the Hogs to what would have been their first Southwest Conference title in 1933 only to vacate the championship for using an ineligible player. All-SWC performances by Jack Robbins and Jim Benton helped the Hogs to the SWC crown in 1936 and a tie for 18th in the final Associated Press poll in its first year of existence.

DATE	OPPONENT	UA/OPP RK	TV	WLT	UA	OPP
Sept. 28				W	37	0
Oct. 5	HENDERSON (ARK.) ST.			W	30	7
Oct. 12	TEXAS*			L	0	27
Oct. 19	at Baylor*			L	20	31
Oct. 26	at Texas A&M*			W	14	13
Nov. 2	LSU#*			W	32	0
Nov. 9	EAST CENTRAL OKLAHOMA			W	52	7
Nov. 16	CENTENARY (HC)			W	13	2
	at Oklahoma State* vest Conference game			W	32	6
# Shreve NOTE: Th	port, La. e LSU and Oklahoma State (	games were off	icially rec	ognized as co	nference	games
	3-6, 2-2 SWC - T-4th)					
	Milan Creighton		TV	w I T		000
DATE	OPPONENT College of the ozarks	UA/OPP RK	TV	WLT	UA 27	OPP
Sept. 27 Oct. 4	at Tulsa			W	27	0 26
Oct. 4 Oct. 11	at TCU*			L	0	40
Oct. 18	RICE (HC)*			W	7	40
Oct. 16 Oct. 25	TEXAS A&M*+			W	13	0
Nov. 1	vs. LSU#			" L	12	27
Nov. 8	OKLAHOMA STATE			L	0	26
	BAYLOR*			Ĺ	7	22
Nov. 27	at Centenary			Ĺ	6	7
	vest Conference game					
	Pock, Ark.					
# Shreve	port, La.					
1021 . /2	E 1 0 4 CWO 74L)					
	-5-1, 0-4 SWC - 7th)					
Captain:	Earl Secrest	IIA/OPP RK	TV	WIT	IIA	0PP
Captain: DATE	Earl Secrest OPPONENT	UA/OPP RK	TV	WLT	<b>UA</b> 13	<b>0PP</b>
Captain:	Earl Secrest OPPONENT	UA/OPP RK	TV	WLT W	<b>UA</b> 13 19	<b>OPP</b> 6
Captain: DATE Sept. 26	Earl Secrest OPPONENT College of the Ozarks	UA/OPP RK	TV	W	13	6
Captain: DATE Sept. 26 Oct. 3	Earl Secrest OPPONENT College of the Ozarks Hendrix	UA/OPP RK	TV	W	13 19	6 0
Captain: DATE Sept. 26 Oct. 3 Oct. 10	Earl Secrest OPPONENT COLLEGE OF THE OZARKS HENDRIX SMU*	UA/OPP RK	TV	W W L	13 19 6	6 0 42
Captain: DATE Sept. 26 Oct. 3 Oct. 10 Oct. 17	Earl Secrest OPPONENT COLLEGE OF THE OZARKS HENDRIX SMU* at Baylor*	UA/OPP RK	TV	W W L	13 19 6 7	6 0 42 19
Captain: DATE Sept. 26 Oct. 3 Oct. 10 Oct. 17 Oct. 24 Oct. 31 Nov. 3	Earl Secrest OPPONENT COLLEGE OF THE OZARKS HENDRIX SMU* at Baylor* vs. LSU#	UA/OPP RK	TV	W W L L L L T	13 19 6 7 6 0 13	6 0 42 19 13 7 13
Captain: DATE Sept. 26 Oct. 3 Oct. 10 Oct. 17 Oct. 24 Oct. 31	Earl Secrest OPPONENT COLLEGE OF THE OZARKS HENDRIX SMU* at Baylor* vs. LSU# TCU (HC)*	UA/OPP RK	TV	W W L L L L L	13 19 6 7 6 0 13 12	6 0 42 19 13 7 13 26
Captain: DATE Sept. 26 Oct. 3 Oct. 10 Oct. 17 Oct. 24 Oct. 31 Nov. 3 Nov. 21 Nov. 26	Earl Secrest OPPORT COLLEGE OF THE OZARKS HENDRIX SMU* at Baylor* vs. LSU# TCU (HC)* at Chicago at Rice* at Centenary	UA/OPP RK	TV	W W L L L L T	13 19 6 7 6 0 13	6 0 42 19 13 7 13
Captain: DATE Sept. 26 Oct. 3 Oct. 10 Oct. 17 Oct. 24 Oct. 31 Nov. 3 Nov. 21 Nov. 26 * Southm	Earl Secrest OPPORNT COLLEGE OF THE OZARKS HENDRIX SMU* at Baylor* vs. ISUH TCU (HC)* at Chicago at Chicago at Centenary est Conference game	UA/OPP RK	TV	W W L L L L L	13 19 6 7 6 0 13 12	6 0 42 19 13 7 13 26
Captain: DATE Sept. 26 Oct. 3 Oct. 10 Oct. 17 Oct. 24 Oct. 31 Nov. 3 Nov. 21 Nov. 26 * Southm	Earl Secrest OPPORNT COLLEGE OF THE OZARKS HENDRIX SMU* at Baylor* vs. ISUH TCU (HC)* at Chicago at Chicago at Centenary est Conference game	UA/OPP RK	TV	W W L L L L L	13 19 6 7 6 0 13 12	6 0 42 19 13 7 13 26
Captain: DATE Sept. 26 Oct. 3 Oct. 10 Oct. 17 Oct. 24 Oct. 31 Nov. 3 Nov. 21 Nov. 26 * Southw # Shreve 1932 - (1	Earl Secrest OPPORT COLLEGE OF THE OZARKS HENDRIX SMU* at Baylor* vs. LSUH TCU (HC)* at Chicago at Rice* at Centenary vest Conference game port, La. -6-2, 1-4 SWC - 7th)	UA/OPP RK	TV	W W L L L L L	13 19 6 7 6 0 13 12	6 0 42 19 13 7 13 26
Captain: DATE Sept. 26 Oct. 3 Oct. 10 Oct. 17 Oct. 24 Oct. 31 Nov. 3 Nov. 21 Nov. 26 * Southw # Shreve 1932 - (1 Captain:	Earl Secrest OPPONENT CULEGE OF THE OZARKS HENDRIX SMU" at Baylor" vs. LSU# TCU (HC)" at Chicago at Rice" at Chicago at Rice" at Chicago ord, La Sufference game port, La Sufference The Sufference Secret Sufference Secret Suffere			W W L L U T V	13 19 6 7 6 0 13 12 6	6 0 42 19 13 7 13 26 0
Captain: DATE Sept. 26 Oct. 3 Oct. 10 Oct. 17 Oct. 24 Oct. 31 Nov. 3 Nov. 21 Nov. 26 * Southm # Shreve 1932 - (1 Captain: DATE	Earl Secrest OPPORNT COLLEGE OF THE OZARKS HENDRIX SMU* at Baylor* vs. ISUH TCU (HC)* at Chicago at Rice* at Centenary at Centenary est Conference game port, La Gentenary -6-2, 1-4 SWC - 7th) Judson Irwin OPPONENT	UA/OPP RK	TV	W W L L L T V W	13 19 6 7 6 0 13 12 6	6 0 42 19 13 7 13 26 0
Captain: DATE Sept. 26 Oct. 3 Oct. 10 Oct. 17 Oct. 24 Oct. 31 Nov. 21 Nov. 26 * Southm # Shrevee 1932 • (1 Captain: DATE Sept. 24	Earl Secrest OPPONENT CULEGE OF THE OZARKS HENDRIX SMU" at Baylor" vs. LSU# TCU (HC)" at Chicago at Rice" at Chicago at Rice" at Chicago ord, La Sufference game port, La Sufference The Sufference Secret Sufference Secret Suffere			W W L L U T V	13 19 6 7 6 0 13 12 6	6 0 42 19 13 7 13 26 0
Captain: DATE Sept. 26 Oct. 3 Oct. 10 Oct. 17 Oct. 24 Oct. 31 Nov. 3 Nov. 21 Nov. 26 * Southm # Shreve 1932 - (1 Captain: DATE	Earl Secrest OPPONENT CULLEE OF THE OZARKS HENDRIX SMU" at Baylor" vs. ISUH TCU (HC)" at Chicago at Rice" at Chicago at Rice" at Centenary vest Conference game port, La. -6-C, 1-A SWC - 7th) Judson Irwin OPPONENT HENDRIX			W W L L L V W	13 19 6 7 6 0 13 12 6 UA 0	6 0 42 19 13 7 13 26 0
Captain: DATE Sept. 26 Oct. 3 Oct. 10 Oct. 17 Oct. 24 Oct. 31 Nov. 21 Nov. 26 * Southm # Shrevee 1932 • (1 Captain: DATE Sept. 24 Oct. 1	Earl Secrest OPPONENT COLLEGE OF THE OZARKS HENDRIX SMU" at Baylor" vs. LSU# TCU (HC)" at Chicago at Rice" at Chicago at Rice" at Chicago at Rice" at Chicago the Chicago at Rice" at Chicago at Chicag			W W L L L V W W	13 19 6 7 6 0 13 12 6 0 UA 0 19	6 0 42 19 13 7 13 26 0 0
Captain: DATE Sept. 26 Oct. 3 Oct. 10 Oct. 17 Oct. 24 Nov. 3 Nov. 21 Nov. 26 * Southm # Shreve 1932 • (1 Captain: DATE Sept. 24 Oct. 1 Oct. 8	Earl Secrest OPPORNT COLLEE OF THE OZARKS HENDRIX SMU* at Baylor* vs. ISUH TCU (HC)* at Chicago at Rice* at Centenary vest Conference game pport, La Sudson Irwin OPPONENT HENDRIX MISSOURI-ROLLA at TCU*			W W L L L V W W W L T T L	13 19 6 7 6 0 13 12 6 0 <b>UA</b> 0 19 12	6 0 42 19 13 7 13 26 0 0 <b>OPP</b> 0 20 34
Captain: DATE Sept. 26 Oct. 3 Oct. 10 Oct. 4 Oct. 4 Nov. 2 Nov. 21 Nov. 26 * Southm # Shreve 1932 • (1 Captain: DATE Sept. 24 Oct. 1 Oct. 8 Oct. 10	Earl Secrest OPPORNT COLLEE OF THE OZARKS HENDRIX SMU* at Baylor* vs. ISUH TCU (HC)* at Chicago at Chicago at Centenary est Conference game pport, La. 			W W L L L V W	13 19 6 7 6 0 13 12 6 0 <b>UA</b> 0 19 12 20	6 0 42 19 13 7 7 13 26 0 0 <b>OPP</b> 0 20 34 6
Captain: DATE Sept. 26 Oct. 3 Oct. 10 Oct. 17 Oct. 24 Oct. 31 Nov. 26 * Southm # Shreve 1932 • (1) Captain: DATE Sept. 24 Oct. 1 Oct. 8 Oct. 10 Oct. 9 Oct. 9	Earl Secrest OPPONENT COLLEGE OF THE OZARKS HENDRIX SMU" at Baylor" vs. LSU# TCU (HC)" at Chicago at Rice" at Chicago at at Chicago at Chi			W W L L T T L W W U L L	13 19 6 7 6 0 13 12 6 0 13 12 6 0 19 12 20 0 7 7	6 0 42 19 13 7 13 26 0 0 <b>OPP</b> 0 20 34 6 14 13 13
Captain: DATE Sept. 26 Oct. 3 Oct. 10 Oct. 17 Oct. 24 Oct. 31 Nov. 26 * Southw # Shreve 1932 - (1 Captain: DATE Sept. 24 Oct. 1 Oct. 8 Oct. 10 Oct. 9 Oct.	Earl Secrest OPPONENT COLLEGE OF THE OZARKS HENDRIX SMU* at Baylor* vs. ISUH TCU (HC)* at Chicago at Chicago at Rice* at Centenary vest Conference game pport. La. -6-2, 1-4 SWC - 7th) Judison Irwin OPPONENT HENDRIX MISSOURI ROLLA at TCU* BAYLOR** vs. ISUH RICE (HC)*			W W L L L T L W W U L L	13 19 6 7 6 0 13 12 6 0 13 12 6 0 19 12 20 0 0 7	6 0 42 19 13 7 13 26 0 0 <b>OPP</b> 0 20 34 6 14
Captain: DATE Sept. 26 Oct. 3 Oct. 10 Oct. 17 Oct. 24 Oct. 31 Nov. 20 Nov. 21 Nov. 26 * Southan # Shreve 1932 • (1 Captain: DATE Sept. 24 Oct. 10 Oct. 8 Oct. 9 Oct. 9	Earl Secrest OPPONENT COLLEGE OF THE OZARKS HENDRIX SMU* at Baylor* vs. ISUH TCU (HC)* at Chicago at Chicago at Chicago at Chicago at Rice* at Centenary vest Conference game port. La. -6-2, 1-4 SWC - 7th) Judson Irwin OPPONENT HENDRIX MISSOURI*ROLLA at TCU* BAYLOR** vs. ISUH RICE (HC)* at Centenary			W W L L T T L W W U L L	13 19 6 7 6 0 13 12 6 0 13 12 6 0 19 12 20 0 7 7	6 0 42 19 13 7 13 26 0 0 <b>OPP</b> 0 20 34 6 14 13 13
Captain: DATE Sept. 26 Oct. 3 Oct. 30 Oct. 10 Oct. 24 Oct. 17 Oct. 24 Oct. 17 Oct. 24 Nov. 26 Nov. 20 Nov. 20 Nov. 20 Nov. 20 Sept. 24 Oct. 10 Oct. 15 Oct. 22 Nov. 5 Nov. 12 Nov. 26 Nov. 26 Nov. 12 Nov. 26 Nov. 26 Nov. 26 Nov. 20 Nov. 20	Earl Secrest OPPONENT COLLEGE OF THE OZARKS HENDRIX SMU" at Baylor" vs. ISUH TCU (HC)" at Chicago at Rice" at Centenary eset Conference game port, La. 			W W L L T L W W U T L L L L L L L	13 19 6 7 6 0 13 12 6 <b>UA</b> 0 19 12 20 0 7 7 7 0	6 0 42 19 13 7 13 26 0 0 <b>OPP</b> 0 20 34 6 14 13 13 34
Captain: DATE Sept. 26 Oct. 3 Oct. 10 Oct. 41 Oct. 24 Nov. 26 Nov. 21 Nov. 26 Nov. 21 Nov. 20 Captain: DATE Sept. 24 Oct. 10 Oct. 8 Oct. 8 Oct. 8 Oct. 10 Oct. 8 Oct. 8 Oct. 8 Oct. 10 Oct. 8 Oct. 8 Oct. 9 Oct. 8 Oct. 8 Oct	Earl Secrest OPPONENT COLLEGE OF THE OZARKS HENDRIX SMU" at Baylor" vs. LSU# TCU (HC)" at Chicago at Rice" at Chicago at at Chicago sect. Conference game port, La. 			W W L L T L W W U T L L L L L L L	13 19 6 7 6 0 13 12 6 <b>UA</b> 0 19 12 20 0 7 7 7 0	6 0 42 19 13 7 13 26 0 0 <b>OPP</b> 0 20 34 6 14 13 13 34
Captain: DATE Sept. 26 Oct. 3 Oct. 30 Oct. 10 Oct. 24 Oct. 17 Oct. 24 Oct. 17 Oct. 24 Nov. 26 Nov. 20 Nov. 20 Nov. 20 Nov. 20 Sept. 24 Oct. 10 Oct. 15 Oct. 22 Nov. 5 Nov. 12 Nov. 26 Nov. 26 Nov. 12 Nov. 26 Nov. 26 Nov. 26 Nov. 20 Nov. 20	Earl Secrest OPPONENT COLLEGE OF THE OZARKS HENDRIX SMU" at Baylor" vs. LSU# TCU (HC)" at Chicago at Rice" at Chicago at at Chicago sect. Conference game port, La. 			W W L L T L W W U T L L L L L L L	13 19 6 7 6 0 13 12 6 <b>UA</b> 0 19 12 20 0 7 7 7 0	6 0 42 19 13 7 13 26 0 0 <b>OPP</b> 0 20 34 6 14 13 13 33

	/-3-1, 4-1 SWC - 1st) Lewis Johnson					
DATE	OPPONENT	UA/OPP RK	TV	WLT	UA	OPP
Sept. 23	COLLEGE OF THE OZARKS			W	40	0
Sept. 30 Oct. 7	OKLAHOMA BAPTIST TCU*			W	42 13	7 0
Dot. 14	BAYLOR*+			W	19	7
oct. 14 Oct. 21	at LSU#			"L	0	20
Oct. 21 Oct. 28	SMU (HC)*			W	3	0
Nov. 11	at Rice*			" L	6	7
Nov. 18	HENDRIX			W	63	0
Nov. 24	at Texas*			W	20	6
Nov. 30	at Tulsa				0	7
Jan. 1	vs. Centenary>			Ī	ĩ	7
* Southv	vest Conference game Pock, Ark.					
> Dixie C	port, La. lassic (Dallas, Texas) SWC champion recognize	d in 1933.				
	I-4-2, 2-3-1 SWC - 5th) W. R. Benton					
DATE	OPPONENT	UA/OPP RK	TV	WLT	UA	OPP
Sept. 29	COLLEGE OF THE OZARKS			W	13	0
Oct. 6	at TCU*			W	24	10
Oct. 13	BAYLOR*+			W.	6	0
Oct. 20	vs. LSU#			L	0	16
Oct. 27	MISSOURI-ROLLA			W	20	0
Nov. 3	at Texas A&M*			1	7	7
Nov. 10 Nov. 17	RICE (HC)* at SMU*			L	0	7 10
Nov. 17 Nov. 23	at SMU* TEXAS*			L	6 12	10 19
NOV. 23 Nov. 29	at Tulsa			L	12	19
	est Conference aame				1	1
+ Little H	port, La.					
Captain:	5-5, 2-4 SWC - 5th) Choice Rucker					
DATE	OPPONENT	UA/OPP RK	TV	WLT	UA 12	OPP
Sept. 28	PITTSBURG (KAN.) ST.			W	12	0
Oct. 5 Oct. 12	TCU* at Baylor*			L	7	13
Oct. 12 Oct. 19	at Baylor* vs. LSU#			L	6	13 13
Oct. 19 Oct. 26	COLLEGE OF THE OZARKS			W	51	6
Nov. 2	TEXAS A&M*+			W	14	7
NOV. 2 Nov. 8	at Rice*			"L	7	20
Nov. 16	SMU (HC)*			L	6	17
Nov. 22	at Texas*			W	28	13
Nov. 28	at Tulsa			W	14	7
# Shreve	vest Conference game port, La. Pock, Ark.					
1936 • (i	/-3, 5-1 SWC - 1st)					
	MPION • T-18th AP Clifford Van Sickle OPPONENT	UA/OPP RK	TV	WLT	UA	OPP
Sept. 26				W	53	0
				W	14	18
	at TCU*			L		
Oct. 3	at TCU* BAYLOR*				14	10
Oct. 3 Oct. 10 Oct. 16	BAYLOR* at George Washington			L W L	6	13
Oct. 3 Oct. 10 Oct. 16	BAYLOR*	NR/13		L W		
Oct. 3 Oct. 10 Oct. 16 Oct. 24 Oct. 31	BAYLOR* at George Washington vs. LSU# at Texas A&M*	NR/13		L W L L W	6 7 18	13 19 0
Oct. 3 Oct. 10 Oct. 16 Oct. 24 Oct. 31 Nov. 7	BAYLOR* at George Washington vs. LSU# at Texas A&M* RICE (HC)*			L W L W W	6 7 18 20	13 19 0 14
Dct. 3 Dct. 10 Dct. 16 Dct. 24 Dct. 31 Nov. 7 Nov. 14	BAYLOR* at George Washington vs. LSU# at Texas A&M* RICE (HC)* at SMU*	NR/13 NR/19		L W L W W W	6 7 18 20 17	13 19 0 14 0
Oct. 3 Oct. 10 Oct. 16 Oct. 24 Oct. 31 Nov. 7 Nov. 14 Nov. 26	BAYLOR* at George Washington vs. LSU# at Texas A&M* RICE (HC)* at SMU* at Tulsa	NR/19		L W L W W W W	6 7 18 20 17 23	13 19 0 14 0 13
Oct. 3 Oct. 10 Oct. 16 Oct. 24 Oct. 31 Nov. 7 Nov. 7 Nov. 26 Dec. 3	BAYLOR* at George Washington vs. LSU# at Texas A&M* RICE (HC)* at SMU* at Tulsa TEXAS*+			L W L W W W	6 7 18 20 17	13 19 0 14 0
Oct. 3 Oct. 10 Oct. 16 Oct. 24 Oct. 31 Nov. 7 Nov. 7 Nov. 26 Dec. 3 * Southy + Little h	BAYLOR" at George Washington vs. ISU# at Texas A&M" RICE (HC)" at SMU" at Tulsa TEXAS"+ <i>est Conference game</i> <i>tock, Ark.</i>	NR/19		L W L W W W W	6 7 18 20 17 23	13 19 0 14 0 13
Oct. 3 Oct. 10 Oct. 16 Oct. 24 Oct. 31 Nov. 7 Nov. 14 Nov. 26 Dec. 3 * Southu + Little h # Shreve 1937 • (0 T-14th Al	BAYLOR" at George Washington vs. ISUH at Texas A&M" RICE (HC)" at SMU" at Tulsa TEXAS"+. sest Conference game tock, Ark. port, La. 5-2-2, 3-2-1 SWC - 3rd)	NR/19 18/NR		L W L W W W W	6 7 18 20 17 23	13 19 0 14 0 13
Oct. 3 Oct. 10 Oct. 16 Oct. 24 Oct. 31 Nov. 7 Nov. 14 Nov. 26 Dec. 3 * Southn + Little h # Shreve 1937 • (0 T-14th Al Captains DATE Sept. 25	BAYLOR" at George Washington vs. ISUH at Texas A&M" RICE (HC)" at SMU" at Tulsa TEXAS"+ vest Conference game vest, Ark. port, La. 	NR/19 18/NR	TV	L W L W W W W	6 7 18 20 17 23	13 19 0 14 0 13
Oct. 3 Oct. 10 Oct. 16 Oct. 24 Oct. 31 Nov. 7 Nov. 14 Nov. 26 Dec. 3 * Southw + Little H # Shreve 1937 • (( T-14th Al Captains DATE Sept. 25 Oct. 2	BAYLOR" at George Washington vs. LSUH at Texas A&M" RICE (HC)" at SMU" at Tulka TEXAS"+. Set Conference game tock, Ark. port, La. cyc., 3-2-1 SWC - 3rd) Cash Robbins, Jim Benl OPPONENT CENTRAL (OKLA.) ST. TCU"	NR/19 18/NR	TV	L U W W W W W W W T	6 7 18 20 17 23 6 0 <b>UA</b> 25 7	13 19 0 14 0 13 0 <b>OPP</b> 0 7
Oct. 3 Oct. 3 Oct. 10 Oct. 16 Oct. 24 Oct. 21 Nov. 14 Nov. 26 Oct. 3 Nov. 14 Nov. 26 Oct. 3 South H * South H * South H * South K * South So	BAYLOR" at George Washington vs. ISUH at Texas A&M" RICE (HC)" at SMU" at Tulsa TEXAS*+ set Conference game lock, Ark. port, La. 	NR/19 18/NR	TV	L W W W W W W W W T	6 7 18 20 17 23 6 0 <b>UA</b> 25 7 14	13 19 0 14 0 13 0 0 <b>OPP</b> 0 7 20
Oct. 3 Oct. 10 Oct. 16 Oct. 24 Nov. 7 Nov. 14 Nov. 7 Nov. 14 Nov. 26 Dec. 3 * South + Little k # Shrevee 1937 • (I Captains DATE Sopt. 25 Sopt. 25 Sopt. 25 Sopt. 29 Oct. 2 Oct. 9 Oct. 16	BAYLOR" at George Washington vs. ISUH at Texas A&M" RICE (HC)" at SMU" at Tulsa TEXAS*- vest Conference game bock, Ark. port, La. <b></b>	NR/19 18/NR	TV	L W U W W W W W T L U	6 7 18 20 17 23 6 0 <b>UA</b> 25 7 7 14 21	13 19 0 14 0 13 0 0 <b>OPP</b> 0 7 20 10
Oct. 3 Oct. 3 Oct. 10 Oct. 16 Oct. 24 Oct. 31 Nov. 7 Nov. 14 Nov. 26 Dec. 3 * South + Little k # Shrevee 1937 • (I Captains DATE Sept. 25 Doct. 2 Oct. 9 Oct. 16 Oct. 23	BAYLOR" at George Washington vs. ISUH at Texas A&M" RICE (HC)" at SMU" at Tulka TEXAS"+. sest Conference game tock, Ark. port, La. SZ-2, 3-2-1 SWC - 3rd) CACR Robbins, Jim Benl OPPONENT CENTRAL (OKLA, ST. TCU" at Baylor" at Texas" SMU"^A	NR/19 18/NR ton UA/OPP RK	TV	L W U W W W W W W T L U W	6 7 18 20 17 23 6 <b>UA</b> 25 7 14 121 13	13 19 0 14 0 13 0 <b>OPP</b> 0 7 20 10 0
Oct. 3 Oct. 10 Oct. 10 Oct. 12 Oct. 14 Oct. 31 Nov. 7 Nov. 14 Nov. 26 Dec. 3 <i>* Southn</i> Nov. 26 Dec. 3 <i>* Southn</i> + <i>Little k</i> + <i>H Shreve</i> <b>1937 • (</b> ( <b>tr-14th Al</b> <b>Captains</b> <b>DATE</b> Sept. 25 Oct. 2 Oct. 9 Oct. 16 Oct. 23 Oct. 30	BAYLOR" at George Washington vs. ISUH at Texas A&M" RICE (HC)" at Tulsa tTUSa tTUSAS"+ vscf Conference game tock, Ark. port, La. c-2-2, 3-2-1 SWC - 3rd) c-2-2, 3-2-2, 3-2-2, 3-2-2, 3-2, 3-2, 3-2	NR/19 18/NR ton UA/OPP RK 20/NR	TV	L U U W W W W W W T L U W W W	6 7 18 20 17 23 6 <b>UA</b> 25 7 14 25 7 14 1 13 26	13 19 0 14 0 13 0 <b>OPP</b> 0 7 20 7 20 10 0 13
Oct. 3 Oct. 10 Oct. 16 Oct. 24 Oct. 31 Nov. 7 Nov. 7 Nov. 26 Dec. 3 * Southw Nov. 26 Dec. 3 * Southw Nov. 26 Dec. 3 * Southw H Shreve Captains DATE Sept. 25 Oct. 2 Oct. 9 Oct. 16 Oct. 13 Oct. 30 Oct. 30 Nov. 6	BAYLOR" at George Washington vs. ISUH at Texas A&M" RICE (HC)" at SMU" at Tulsa at Tulsa trEXAS*- vest Conference game vest Conference game ves	NR/19 18/NR tom UA/OPP RK 20/NR 16/NR	TV	W L T W W W W W W W W W U U U U U U U U U U	6 7 18 20 17 23 6 <b>UA</b> 25 7 7 14 21 13 26 20	13 19 0 14 0 13 0 0 0 7 20 10 0 13 26
Dct. 3 Dct. 10 Dct. 16 Dct. 24 Dct. 31 Nov. 7 Nov. 8 Nov. 8 Nov. 8 Nov. 13	BAYLOR" at George Washington vs. ISUH at Texas A&M" RICE (HC)" at SMU" at Tulsa TEXAS"*. Seck, Ark. port, La. <b>52-2, 3-2-1 SWC - 3rd)</b> <b>53-24 Robbins, Jim Bent</b> <b>0PPONENT</b> CENTRAL (OKLA) ST. TCU" at Texas" SMU" <sup>A</sup> TEXAS & KM (HC)" at Rice" vs. Ole Miss#	NR/19 18/NR ton UA/OPP RK 20/NR	τv	L U U W W W W W W U U U W U U U W	6 7 18 20 17 23 6 <b>UA</b> 25 7 7 14 21 13 26 20 32	13 19 0 14 0 13 0 0 0 7 20 10 0 13 26 6
Oct. 3 Oct. 10 Oct. 16 Oct. 44 Oct. 31 Nov. 7 Nov. 14 Nov. 26 Dec. 3 <i>* Southn</i> <i>* Little h</i> <i># Shreve</i> <b>1937 • (</b> ( <b>17-14th Al</b> <b>Captains</b> <b>DATE</b> Soct. 2 Oct. 9 Oct. 9 Oct. 16 Oct. 2 Oct. 9 Oct. 16 Oct. 2 Oct. 9 Nov. 6 Nov. 6 Nov. 20	BAYLOR" at George Washington vs. ISUH at Texas A&M" RICE (HC)" at Tulsa tTUSa tTUSAS"+ vset Conference game tock, Ark. port, La. c-2-2, 3-2-1 SWC - 3rd) c-2-2, 3-2-2, 3-2-2, 3-2-2, 3-2, 3-2, 3-2	NR/19 18/NR tom UA/OPP RK 20/NR 16/NR	TV	L U U W W W W W W U U U U U U U U U U U	6 7 18 20 17 23 6 <b>UA</b> 25 7 14 21 3 26 20 32 2 0	13 19 0 14 0 13 0 0 0 7 20 10 0 0 13 26 6 0
Oct. 3 Oct. 3 Oct. 4 Oct. 4 Nov. 2 Nov. 7 Nov. 14 Nov. 2 Dec. 3 * South * Little k # Shreve 1937 • (t Captains DATE Sept. 25 Oct. 9 Oct. 9 Oct. 9 Oct. 9 Oct. 9 Oct. 9 Oct. 9 Oct. 9 Nov. 6 Nov. 13 Nov. 13 Nov. 20 Nov. 25	BAYLOR" at George Washington vs. ISUH at Texas A&M" RICE (HC)" at SMU" at Tutsa trEXAS*- vest Conference game ock, Ark. port, La. c-2-2, 3-2-1 SWC - 3rd) c-2-2, 3-2-1 SWC - 3rd) c-2-2	NR/19 18/NR tom UA/OPP RK 20/NR 16/NR	TV	L U U W W W W W W U U U W U U U W	6 7 18 20 17 23 6 <b>UA</b> 25 7 7 14 21 13 26 20 32	13 19 0 14 0 13 0 0 0 7 20 10 0 13 26 6
Oct. 3 Oct. 3 Oct. 16 Oct. 44 Oct. 31 Nov. 7 Nov. 44 Nov. 26 Dec. 3 <i>"Southn</i> + Little <i>H</i> Shreve <b>1937</b> - ((1) <b>Captains</b> <b>DATE</b> Sept. 25 Oct. 9 Oct. 9 Oct. 9 Oct. 9 Oct. 9 Oct. 9 Oct. 9 Oct. 9 Nov. 26 Nov. 20	BAYLOR" at George Washington vs. ISUH at Texas A&M" RICE (HC)" at Tulsa tTUSa tTUSAS"+ vset Conference game tock, Ark. port, La. c-2-2, 3-2-1 SWC - 3rd) c-2-2, 3-2-2, 3-2-2, 3-2-2, 3-2, 3-2, 3-2	NR/19 18/NR tom UA/OPP RK 20/NR 16/NR	TV	L U U W W W W W W U U U U U U U U U U U	6 7 18 20 17 23 6 <b>UA</b> 25 7 14 21 3 26 20 32 2 0	13 19 0 14 0 13 0 0 0 7 20 10 0 0 13 26 6 0

Cantain:	2-7-1, 1-5 SWC - 7th) Lloyd Woodell							
DATE Sept. 24	OPPONENT OKLAHOMA STATE	UA/OPP RK	TV	W	L	T	<b>UA</b> 27	<b>0PP</b> 7
Oct. 1	at TCU*			"	L		14	21
Oct. 8	BAYLOR*				L		6	9
Oct. 15	TEXAS*+			W			42	6
Oct. 22	at Santa Clara	NR/6			L		6	21
Oct. 29	at Texas A&M*	11140			L		7	13
Nov. 5	RICE (HC)*				L		0	3
Nov. 12	at SMU*				L		6	19
Nov. 16	Ole Miss#				L		14	20
Nov. 24 * <i>South</i>	at Tulsa vest Conference game					T	6	6
+ Little k # Mempi	Pock, Ark.							
	1-5-1, 2-3-1 SWC - 5th) :: Kay Eakin, Ray Cole							
DATE Sept. 23	OPPONENT Oklahoma state	UA/OPP RK	TV	W	L	T	<b>UA</b> 32	<b>OPP</b> 6
Sept. 30					L		0	19
Oct. 7	TCU*			W	1		14	13
Oct. 14	at Baylor*				L		7	19
Oct. 21	at Texas*				L		13	14
Oct. 28	at Villanova				L		0	7
Nov. 4	TEXAS A&M (HC)*	NR/5			L		0	27
Nov. 11	at Rice*					T	12	12
Nov. 17	SMU*+	NR/17		W			14	0
Nov. 30	at Tulsa			W			23	0
Captains	4-6, 1-5 SWC - 6th) :: A.J. Yates, Howard Hic OPPONENT		TV	W	L	т	UA	OPP
Captains DATE		key UA/OPP RK	TV	W	L	T	<b>UA</b> 38	OPP 0
Captains DATE Sept. 28	: A.J. Yates, Howard Hic OPPONENT		TV		L	T		
Captains DATE Sept. 28 Oct. 5	: A.J. Yates, Howard Hic OPPONENT E. CENT. (OKLA.) ST.	UA/OPP RK	TV			T	38	0 20 6
Captains DATE Sept. 28 Oct. 5 Oct. 12	<b>: A.J. Yates, Howard Hic</b> <b>OPPONENT</b> E. CENT. (OKLA.) ST. at TCU*		TV	W		T	38 0 12 0	0 20 6 21
Captains DATE Sept. 28 Oct. 5 Oct. 12 Oct. 19	: A.J. Yates, Howard Hic OPPONENT E. CENT. (OKLA.) ST. at TCU* BAYLOR*	NR/14	TV	W	L	T	38 0 12 0 21	0 20 6
Captains DATE Sept. 28 Oct. 5 Oct. 12 Oct. 19 Oct. 26 Nov. 2	: A.J. Yates, Howard Hic OPPONENT E. CENT. (OKLA.) ST. at TCU" BAYLOR" TEXAS"+ vs. Ole Miss# at Texas A&M"	UA/OPP RK	TV	W	L	T	38 0 12 0 21 0	0 20 6 21 20 17
Captains DATE Sept. 28 Oct. 5 Oct. 12 Oct. 19 Oct. 26 Nov. 2 Nov. 9	: A.J. Yates, Howard Hic OPPONENT E. CENT. (OKLA.) ST. at TCU" BAYLOR" TEXAS"* vs. Ole Miss# at Texas A&M" RICE (HC)*	NR/14 NR/5	TV	W W W	L	T	38 0 12 0 21 0 7	0 20 6 21 20 17 14
Captains DATE Sept. 28 Oct. 5 Oct. 12 Oct. 19 Oct. 26 Nov. 2 Nov. 9 Nov. 16	: A.J. Yates, Howard Hic OPPONENT E. CENT. (OKLA.) ST. at TCU" BAYLOR" TEXAS"*. vs. Ole Miss# at Texas A&M" RICC (HC)" at SMU"	UA/OPP RK NR/14 NR/5 NR/20	TV	W W W	L L L	T	38 0 12 0 21 0 7 0	0 20 6 21 20 17 14 28
Captains DATE Sept. 28 Oct. 5 Oct. 12 Oct. 19 Oct. 26 Nov. 2 Nov. 9 Nov. 16 Nov. 21	: A.J. Yates, Howard Hic OPPONENT E. CENT. (OKLA.) ST. at TCU* BAYLOR* TEXAS*+ vs. Ole Miss# at Texas A&M* RICE (HC)* at SMU* at Fordham	NR/14 NR/5	TV	W	L	T	38 0 12 0 21 0 7 0 7	0 20 6 21 20 17 14 28 27
Captains DATE Sept. 28 Oct. 5 Oct. 12 Oct. 19 Oct. 26 Nov. 2 Nov. 9 Nov. 16 Nov. 21 Nov. 28	: A.J. Yates, Howard Hic OPPONENT E. CENT. (OKLA.) ST. at TCU" BAYLOR" TEXAS"+ vs. Ole Miss# at Texas A&M" RICE (HC)" at SMU" at Fordham at Tusas	UA/OPP RK NR/14 NR/5 NR/20	TV	W W W	L L L	T	38 0 12 0 21 0 7 0	0 20 6 21 20 17 14 28
Captains DATE Sept. 28 Oct. 5 Oct. 12 Oct. 19 Oct. 26 Nov. 2 Nov. 2 Nov. 9 Nov. 16 Nov. 21 Nov. 28 * Southm + Little h	: A.J. Yates, Howard Hic OPPONENT E. CENT. (OKLA.) ST. at TCU* BAYLOR* TEXAS*+ vs. Ole Miss# at Texas A&M* RICE (HC)* at SMU* at Fordham at Tulsa set Conference game lock, Ark.	UA/OPP RK NR/14 NR/5 NR/20	TV	W	L L L	T	38 0 12 0 21 0 7 0 7	0 20 6 21 20 17 14 28 27
Captains DATE Sept. 28 Oct. 5 Oct. 12 Oct. 19 Oct. 26 Nov. 2 Nov. 2 Nov. 7 Nov. 16 Nov. 21 Nov. 21 Nov. 22 Nov. 22 Nov. 22 Nov. 2 Nov.	: A.J. Yates, Howard Hic OPPONENT E. CENT. (OKLA.) ST. at TCU* BAYLOR* TEXAS*+ vs. Ole Miss# at Texas A&M* RICE (HC)* at SMU* at Fordham at Tulsa vest Conference game bock, Ark. bis, Tenn. -7, O-6 SWC - 7th) Daryl Cato	UA/OPP RK NR/14 NR/5 NR/20 NR/15	TV	W	L L L		38 0 12 0 21 0 7 0 7 27	0 20 6 21 20 17 14 28 27 21
Captains DATE Sept. 28 Oct. 5 Oct. 12 Oct. 19 Oct. 26 Nov. 2 Nov. 2 Nov. 2 Nov. 2 Nov. 21 Nov. 21 Nov. 21 Nov. 22 Nov. 21 Nov. 22 Nov. 24 Nov. 21 Nov. 24 Nov. 21 Nov. 21 Nov. 24 Nov. 21 Nov. 22 Nov. 21 Nov. 21 Nov. 22 Nov. 21 Nov. 22 Nov. 21 Nov.	: A.J. Yates, Howard Hic OPPONENT E. CENT. (N(LA.) ST. at TCU* TEXAS** vs. Ole Miss# at Texas A&M* RICC (HC)* at SMU* at SMU* at Fordham at Tukas At Tukas at Tukas at Tukas rest Conference game lock, Ark. his, Tenn. -7, 0-6 SWC - 7th) Daryl Cato OPPONENT	UA/OPP RK NR/14 NR/5 NR/20		W	L L L		38 0 12 0 21 0 7 0 7 27	0 20 6 21 20 17 14 28 27 21
Captains DATE Sept. 28 Oct. 5 Oct. 12 Oct. 12 Oct. 26 Nov. 2 Nov. 2 Nov. 21 Nov. 21 Nov. 28 * Southm + Little k # Mempi 1941 - (3 Captain: DATE Sept. 27	: A.J. Yates, Howard Hic OPPONENT E. CENT. (OKLA.) ST. at TCU* BAYLOR* TEXAS*+ vs. Ole Miss# at Texas A&M* RICE (HC)* at SMU* at Fordham at Tulsa vest Conference game bock, Ark. bis, Tenn. -7, O-6 SWC - 7th) Daryl Cato	UA/OPP RK NR/14 NR/5 NR/20 NR/15		w	L L L		38 0 12 0 21 0 7 0 7 27	0 20 6 21 20 17 14 28 27 21
Captains DATE Sept. 28 Oct. 5 Oct. 12 Oct. 4 Nov. 2 Nov. 10 Nov. 2 Nov.	: A.J. Yates, Howard Hic OPPONENT E. CENT. (OKLA.) ST. at TCU* BAYLOR* TEXAS*+ vs. Ole Miss# at Texas A&M* RICE (HC)* at SMU* at Fordham at Tulsa vest Conference game bock, Ark. his, Tenn. -7, O-6 SWC - 7th) Daryl Cato OPPONENT E. CENTRAL (OKLA.) ST. TCU*	UA/OPP RK NR/14 NR/5 NR/20 NR/15		w			38 0 12 0 21 0 7 0 7 27 UA 56	0 20 6 21 20 17 14 28 27 21
Captains DATE Sept. 28 Oct. 5 Oct. 12 Oct. 12 Oct. 12 Oct. 12 Oct. 12 Oct. 12 Oct. 26 Nov. 2 Nov. 2	: A.J. Yates, Howard Hic OPPONENT E. CENT. (N(KL.) ST. at TCU* BAYLOR* TEXAS** vs. Ole Miss# at Texas A&M* RICC (HC)* at SMU* at SMU* at Gordham at Tuka RICC (HC)* at SMU* at Tuka at	UA/OPP RK NR/14 NR/5 NR/20 NR/15		w			38 0 12 0 21 0 7 0 7 27 UA 56 0	0 20 6 21 20 17 14 28 27 21 0PP 0 9
Captains DATE Sept. 28 Oct. 5 Oct. 12 Oct. 12 Oct. 12 Oct. 12 Oct. 12 Oct. 12 Oct. 26 Nov. 2 Nov. 2	: A.J. Yates, Howard Hic OPPONENT E. CENT. (OKLA.) ST. at TCU* BAYLOR* TEXAS** vs. Ole Miss# at Texas A&M* RICE (HC)* at Fordham at Tulsa eset Conference game lock, Ark. is, Tenn. -7, O-6 SWC - 7th) Daryl Cato OPPONENT E. CENTRAL (OKLA.) ST. TCU* at Texas*	UA/OPP RK NR/14 NR/5 NR/20 NR/15		w			38 0 12 0 21 0 7 0 7 27 27 <b>UA</b> 56 0 7	0 20 6 21 20 17 14 28 27 21 <b>OPP</b> 0 9 20 48
Captains DATE Sept. 28 Oct. 5 Oct. 12 Oct. 12 Oct. 12 Oct. 12 Oct. 26 Nov. 2 Nov. 2 No	: A.J. Yates, Howard Hic OPPONENT E. CENT. (OKLA.) ST. at TCU* BAYLOR* TEXAS*+ vs. Ole Miss# at Texas A&M* RICE (HC)* at SMU* at Fordham at Tulsa vest Conference game lock, Ark. his, Tenn. F-7, O-6 SWC - 7th) Daryl Cato OPPONENT E. CENTRAL (OKLA.) ST. TCU* at Baylor* at Detroit	UA/OPP RK NR/14 NR/5 NR/20 NR/15 UA/OPP RK NR/2		W			38 0 12 0 7 0 7 27 <b>UA</b> 56 0 7 14	0 20 6 21 20 17 14 28 27 21 0 0PP 0 9 20 48 6
Captains DATE Sept. 28 Oct. 5 Oct. 12 Oct. 12 Oct. 12 Oct. 12 Oct. 12 Oct. 12 Nov. 28 Nov. 21 Nov. 20 Nov. 21 Nov. 20 Nov. 21 Nov. 20 Nov. 21 Nov. 20 Nov. 21 Nov. 20 Nov. 21 Nov. 20 South Mempui 1941 - Gata Sept. 27 Oct. 4 Oct. 11 Oct. 18 Oct. 4 Nov. 18	: A.J. Yates, Howard Hic OPPONENT E. CENT. (OKLA.) ST. at TCU* TEXAS** vs. Ole Miss# at Texas A&M" RICC (HC)* at SMU* at SMU* at Gordham at Tukas function at Tukas at Baylor* at Baylor* at Detroit TEXAS A&M*+	UA/OPP RK NR/14 NR/5 NR/20 NR/15		W W W			38 0 12 0 12 0 7 7 7 7 7 7 7 7 7 7 7 7 7 7 7 7 7 7	0 20 6 21 20 17 14 28 27 21 0 0PP 0 9 20 48 6 7
Captains DATE Sept. 28 Oct. 5 Oct. 12 Oct. 12 Oct. 12 Oct. 19 Oct. 26 Nov. 20 Nov. 70 Nov. 20 Nov. 20	: A.J. Yates, Howard Hic OPPONENT E. CENT. (OKLA.) ST. at TCU* BAYLOR* TEXAS** vs. Ole Miss# at Texas A&M* RICE (HC)* at Fordham at	UA/OPP RK NR/14 NR/5 NR/20 NR/15 UA/OPP RK NR/2		W W W			38 0 12 0 21 0 7 7 7 7 7 7 7 7 7 7 7 7 7 7 7 7 7 7	0 20 6 21 20 17 14 28 27 21 0 0PP 0 9 20 48 6
Captains DATE Sept.28 Oct.5 Oct.12 Oct.19 Oct.26 Nov. 21 Nov. 9 Nov. 16 Nov. 21 Nov. 28 * South + Little k # Mempu 1941 • (3 Captain: DATE Sept.27 Oct.4 Oct.18 Oct.18 Oct.18 Oct.18 Oct.18 Oct.18 Oct.18 Oct.18 Oct.18 Oct.18 Nov. 8 Nov. 15	: A.J. Yates, Howard Hic OPPONENT E. CENT. (OKLA) ST. at TCU* BAYLOR* TEXAS*+ vs. Ole Miss# at Texas A&M* RICE (HC)* at SMU* at Fordham at Fordham at Tulsa RICE (HC)* at SMU* at Fordham at Tulsa at Todreance game bock, Ark. bis. Jean. -7, O-6 SWC - 7th) Daryl Cato OPPONENT E. CENTRAL (OKLA.) ST. TCU* at Baylor* at Detroit TEXAS A&M*+ at Rice* SWU (HC)*	UA/OPP RK NR/14 NR/5 NR/20 NR/15 UA/OPP RK NR/2		W W W			38 0 12 0 12 0 7 7 7 27 <b>UA</b> 56 0 7 14 9 0 12	0 20 6 21 20 17 17 14 28 27 21 0PP 0 9 20 0 PP 0 9 20 48 6 7 21
Captains DATE Sept. 28 Oct. 5 Oct. 12 Oct. 12 Oct. 12 Oct. 12 Oct. 12 Oct. 12 Oct. 26 Nov. 2 Nov. 3 Nov. 2 Nov. 2	: A.J. Yates, Howard Hic OPPONENT E. CENT. (N(LA.) ST. at TCU* BAYLOR* TEXAS** vs. Ole Miss# at Texas A&M" RICC (HC)* at SMU* at SMU* at Gordham at Tusa At Baylor* at Baylor* at Baylor* at Detroit TEXAS A&M*+ at Rice* SMU (HC)* vs. Ole Miss#	UA/OPP RK NR/14 NR/5 NR/20 NR/15 UA/OPP RK NR/2		W W W			38 0 21 0 7 7 7 7 7 7 7 7 7 7 7 7 7 7 7 7 7 7	0 20 6 21 20 17 17 14 28 27 21 21 <b>OPP</b> 0 9 20 48 6 7 21 14 18
Captains DATE Sept. 28 Oct. 5 Oct. 5 Oct. 12 Oct. 19 Oct. 26 Nov. 2 Nov. 9 Nov. 16 Nov. 2 Nov. 9 Nov. 16 Nov. 2 Nov. 9 Nov. 16 Captain: DATE Captain: DATE Captain: DATE Captain: Nov. 8 Nov. 10 Oct. 4 Oct. 14 Oct. 14 Captain: Nov. 10 Nov. 20 Nov. 10 Nov. 20 Nov. 10 Nov. 20 Nov.	: A.J. Yates, Howard Hic OPPONENT E. CENT. (OKLA) ST. at TCU* BAYLOR* TEXAS*+ vs. Ole Miss# at Texas A&M* RICE (HC)* at SMU* at Fordham at Fordham at Tulsa RICE (HC)* at SMU* at Fordham at Tulsa at Todreance game bock, Ark. bis. Jean. -7, O-6 SWC - 7th) Daryl Cato OPPONENT E. CENTRAL (OKLA.) ST. TCU* at Baylor* at Detroit TEXAS A&M*+ at Rice* SWU (HC)*	UA/OPP RK NR/14 NR/5 NR/20 NR/15 UA/OPP RK NR/2		W W W W			38 0 12 0 21 0 7 7 27 <b>UA</b> 56 0 7 7 14 9 0 12 7	0 20 6 21 20 17 14 28 27 21 0 0PP 0 9 20 0 9 20 0 48 8 6 7 21



# GEORGE COLE

The first of just two Arkansas graduates to serve as head football coach at his alma mater, George Cole went on to serve as athletic director at the school from 1970 to 1972. An All-Southwest Conference quarterback and a shortsop on the UA baseball team during his collegiate career, Cole began his administrative career as a line coach for the Razorbacks in 1936 and served as assistant athletic director under John Barnhill. Arkansas' baseball facility, Baum Stadium at George Cole Field, bears his name.

DATE Sept. 26	OPPONENT Wichita State	UA/OPP RK	TV	WLT	UA 27	<b>OPP</b> 0
Oct. 3	at TCU*			"	6	13
Oct. 10	BAYLOR*			L.	7	20
Oct. 17	TEXAS*+	NR/20		L	6	47
Oct. 24	vs. Ole Miss#			W	7	6
Oct. 31	at Texas A&M*			L	0	41
Nov. 7	RICE (HC)*			L	9	40
Nov. 14	at SMU*			L	6	14
Nov. 21	at Detroit			W	14	7
Nov. 26	at Tulsa	NR/6		L	7	40
	est Conference game ock. Ark.					



The Razorbacks managed just two wins and tied for fifth place in the Southwest Conference in their only season under John Tomlin. His brief tenure ended with one of the most lopsided losses in UA history, a 61-0 loss at Tulsa.

### 1943 • (2-7, 1-4 SWC - T-5th) Captains: Lamar Dingler, Ben Jones

Captains:	Lamar Dingler, Ben J	ones				
DATE	OPPONENT	UA/OPP RK	TV	WLT	UA	OPP
Sept. 25	MISSOURI-ROLLA			W	59	0
Oct. 2	TCU*+			L	0	13
Oct. 9	MONTICELLO NAVY			L	12	20
Oct. 16	at Texas*			L	0	34
Oct. 30	TEXAS A&M (HC)*	NR/19		L	0	13
Nov. 6	at Rice*			L	7	20
Nov. 13	at SMU*#			W	14	12
Nov. 19	OKLAHOMA STATE <sup>*</sup>			L	13	19
Nov. 25	at Tulsa	NR/20		L	0	61
* Southw	est Conference game					
+ Little Ro	ock, Ark.					
# San Ani	tonio Texas					

# San Antonio, Texas ^ Fort Smith, Ark.



## ROSE 2 seasons | 1944-45

**GLEN** 

8-12-1

While guiding the Razorback football program through the final years of the World War II era, Glen Rose recorded back-to-back wins over Ole Miss and directed the Hogs in their most recent game against an in-state opponent – a 41-0 win over Arkansas-Monticello (then known as Arkansas A&M) in the 1944 season finale.

### 1944 • (5-5-1, 2-2-1 SWC - 3rd)

Sept. 23         at Missouri^         W           Sept. 29         at Kikahoma State &         Oct. 7           Oct. 7         at CTU*         Oct. 14           NORMAN NAVY         Oct. 24         NORMAN NAVY           Oct. 28         vs. 01e Miss#         W           Nov. 4         at Lezas A&M*         W	I L T								
Sept. 29         at Oklahoma State&           Oct. 7         at TCU*           Oct. 14         NORMAN NAVY           Oct. 21         TEXAS*+           Oct. 28         vs. Ole Miss#           Nov. 4         at Texas A&M*		UA	OPP						
Oct. 7         at TCU*           Oct. 4         NOBMAN NAVY           Oct. 21         TEKAS*+           Oct. 28         vs. Ole Miss#           Nov. 4         at Texas A&M*	I	7	6						
Oct. 14         NORMAN NAVY           Oct. 21         TEXAS*+           Oct. 28         vs. 01e Missit           W0v. 4         at Texas A&M"	L	0	19						
0ct. 21 TEXAS** 0ct. 28 vs. 0le Miss# W Nov. 4 at Texas A&M* W	T	6	6						
Oct. 28 vs. Ole Miss# W Nov. 4 at Texas A&M* W	L	7	27						
Nov. 4 at Texas A&M* W	L	0	19						
	1	26	18						
	I	7	6						
Nov. 11 RICE (HC)* W	1	12	7						
Nov. 18 at SMU*	L	12	20						
Nov. 23 at Tulsa	L	2	33						
Dec. 2 ARKANSAS-MONTICELLO W	1	41	0						
* Southwest Conference game									
+ Little Rock, Ark.									
# Memphis, Tenn.									
^ St. Louis, Mo.									
& Oklahoma City, Okla.									
1945 • (3-7, 1-5 SWC - 7th)									

Captains	: Earl Wheeler, Henry Ford						
DATE	OPPONENT	UA/OPP RK	TV	WLT	UA	OPP	
Sept. 22	at Barksdale AFB#			W	12	6	
Sept. 29	OKLAHOMA STATE			L	14	19	
Oct. 6	TCU*			W	27	14	
Oct. 13	at Baylor*			L	13	23	
Oct. 20	TEXAS*+	NR/10		L	7	34	
Oct. 27	vs. Ole Miss^			W	19	0	
Nov. 3	TEXAS A&M (HC)*			L	0	34	
Nov. 10	at Rice*			L	7	26	
Nov. 17	at SMU*			L	0	21	
Nov. 23	at Tulsa	NR/17		L	13	45	
	est Conference game						
+ Little R	ock, Ark.						
# Shreve,							
^ Memph	is. Tenn.						



# JOHN

BARNHILL 4 seasons | 1946-49

22-17-3

Widely credited with uniting the state of Arkansas behind the Razorback program, John Barnhill led UA to a share of the Southwest Conference title and its first Cotton Bowl berth in the first of his four seasons before retiring from coaching to focus on his duties as athletic director. His coaching tenure included the debut of War Memorial Stadium in Little Rock, Ark., the Hogs' second and third bowl appearances and the recruitment of 1948 All-American and Olympic silver medal winner Clyde Scott.

T١

WLT

W

W

UA OPP

21 14

21 21

34 14

### 1946 • (6-3-2, 5-1 SWC - T-1st) SWC CO-CHAMPION • 16th AP Captain: Joyce Pipkin DATE OPPONENT Sept. 21 N'WESTERN (LA.) ST. UA/OPP RK Sept. 28 at Oklahoma State Oct. 5 at TCU\* 10/10

Oct. 19         at Texas*         14/3         L         0         20           Oct. 26         vs. 0 le Miss#         L         7         9           Nov. 2         at Texas & MM*         W         7         0           Nov. 9         RICE*+         NR/5         W         7         0           Nov. 6         SMU (HC)*         17/NR         W         13         0           Nov. 8         at Tulsa         10/NR         L         13         14           Jan. 1         vs. LSU>         16/8         T         0         0           * Southwest Conference game         + Little Rock, Ark.         +         Hemphis: Tenn.         >         1947 Cotton Bowl (Dallas, Texas)	UCL IZ	BATLUK	18/ NK	W	13	U	
Nov. 2         at Texas A&M*         W         7         0           Nov. 9         RICE*+         NR/5         W         7         0           Nov. 16         SMU (HC)*         17/NR         W         13         0           Nov. 28         at Tuska         10/NR         L         13         14           Jan. 1         vs. LSU>         16/8         T         0         °           * Southmest Conference game         +         Little Rock, Ark.         +         Little Rock, Ark.	Oct. 19	at Texas*	14/3	L	0	20	
Nov. 9         RICE*+         NR/5         W         7         0           Nov. 16         SMU (HC)*         17/NR         W         13         0           Nov. 28         at Tulsa         10/NR         L         13         14           Jan. 1         vs. LSU>         16/8         T         0         0           * Southmest Conference game         +         Little Rock, Ark.         Hemphis, Tenn.         Hemphis, Tenn.	Oct. 26	vs. Ole Miss#		L	7	9	
Nov. 16         SMU (HC)*         17/NR         W         13         0           Nov. 28         at Tulsa         10/NR         L         13         14           Jan. 1         vs. LSU>         16/8         T         0         0           * Southwest Conference game         +         14         14         14         14         14           Jan. 1         vs. LSU>         16/8         T         0         0         *           * Southwest Conference game         +         111tl: Rock, Ark.         #         Memphis, Tenn.         *         *	Nov. 2	at Texas A&M*		W	7	0	
Nov. 28         at Tulsa         10/NR         L         13         14           Jan. 1         vs. LSU>         16/8         T         0         0         *         southwest Conference game         +         +         +         +         +         0         +	Nov. 9	RICE*+	NR/5	W	7	0	
Jan.1 vs.LSU> 16/8 T O O * Southwest Conference game + Little Rock, Ark. # Memphis, Tenn.	Nov. 16	SMU (HC)*	17/NR	W	13	0	
* Southwest Conference game + Little Rock, Ark. # Memphis, Tenn.	Nov. 28	at Tulsa	10/NR	L	13	14	
	* Southw + Little R # Mempl	vest Conference game lock, Ark. nis, Tenn.		Ţ	0	0	

Captain: James Minor DATE OPPONENT UA/OPP RK TV WLT UA OPP Sept. 20 N'WESTERN (LA.) ST. 0 Sept. 27 NORTH TEXAS+ Oct. 4 TCU\* 0 12 W 0 Oct. 11 at Baylor\* 17 9 Oct. 18 vs. Texas\*# Oct. 25 vs. Ole Miss# 21 14 NR/3 19 W TEXAS A&M (HC)\* Nov. 1 21 21 Nov. 8 at Rice\* 0 26 NR/4 Nov. 15 at SMU 14 6 Nov. 27 at Tulsa 27 13 W Jan. 1 vs. William & Mary> \* Southwest Conference game NR/14 W 21 19 + Little Rock, Ark. # Memohis Tenn > 1948 Dixie Bowl (Birmingham, Ala.)

1948 • (5-5, 2-4 SWC - 5th)

1947 • (6-4-1, 1-4-1 SWC - T-5th)

5, 2 4 500 500					
Clyde Scott					
OPPONENT	UA/OPP RK	TV	WLT	UA	OPP
ABILENE CHRISTIAN+			W	40	6
EAST TEXAS STATE			W	46	7
at TCU*		NA	W	27	14
BAYLOR*	13/NR		L	7	23
at Texas*			L	6	14
at Texas A&M*			W	28	6
RICE*+			L	6	25
SMU (HC)*	NR/7		L	12	14
TULSA+			W	55	18
WILLIAM & MARY+	NR/20		L	0	19
est Conference game					
ock, Ark.					
	Clyde Scott OPPORNT ABILINC CHRISTIAN+ EAST TEXAS STATE at TCU" BAYLOR" at Texas" at Texas SAM" RICE"+ SMU (HC)" TULSA+ WILLIAM & MARY+ est Conference game	Clyde Scott UA/OPP RK OPPORNT UA/OPP RK ABILINE CHRISTIAN+ EAST TEXAS STATE at TCU" BAYLOR" 13/NR at Texas" at Texas A&M" RICE"+ SMU (HC)" NR/7 TULSA* WILLIAN & MRY+ NR/20 St Conference game	Ciyde Scott UA/OPP RK U/OPPORKIT UA/OPP RK U/OR EAST TEXAS STATE at TCU* AT CU* AT CU* AT CU* AT CASA SAM* RICE*+ SMU (HC)* NR/7 TULSA+ WILLIAM & MRY+ NR/20 set Conference game	Ciryde Scott         UA/OPP RK         TV         W L T           OPPONENT         UA/OPP RK         W         W           EAST TEXAS STATE         W         W           EAST TEXAS STATE         NA         W           BAYLOR*         13/NR         L           at Texas"         L         States"           at Texas"         L         States"           SWICP*         13/NR         L           STERSTARMS         W         W           RICE*+         L         SMU (HC)*           VU(HC)*         NR/7         L           SULLAR & MRY+         NR/20         L           st Conference game         State         State	Ciryde Scott         UA/OPP RK         TV         W L T         UA           OPPONENT         WA/OPP RK         W         40           BATIENC CHRISTIAN+         W         40           EAST TEXAS STATE         W         46           at TCU*         NA         W         27           BAYLOR*         13/NR         L         7           at Texas*         L         6         6           at Texas ASAM*         W         28           RICE*+         L         6           SMUC (HC)*         NR/7         L         12           TULSA+         W         55         WILLIAM & MRY+         NR/20         L         0

1949 • (5-5, 2-4 SWC - 6th)	
Captain: Alvin Duke	

Captain:	Alvin Duke					
DATE	OPPONENT	UA/OPP RK	TV	WLT	UA	OPP
Sept. 24	NORTH TEXAS+			W	33	19
Oct. 1	TCU*			W	27	7
Oct. 8	at Baylor*			L	13	35
Oct. 15	TEXAS*+	NR/16		L	14	27
Oct. 22	at Vanderbilt			W	7	6
Oct. 29	TEXAS A&M (HC)*			W	27	6
Nov. 5	at Rice*	NR/8		L	0	14
Nov. 12	at SMU*	NR/12		L	6	34
Nov. 19	WILLIAM & MARY+			L	0	20
Nov. 26	TULSA			W	40	7
* Southw	vest Conference game					

+ Little Rock. Ark

	OTIS DOUGLAS
3	3 seasons   1950-52 9-21

Despite personnel that included future NFL stars Fred Williams, Dave "Hawg" Hanner, Pat Summerall, Lamar McHan, Floyd Sagely and Lewis Carpenter, the Razorbacks managed just nine wins during Douglas' three-year tenure. The highlight of his stay was a 16-14 win over Texas in 1951 - the Razorbacks' first win over the Longhorns in Fayetteville.

	2-8, 1-5 SWC - 7th) George Eckert					
DATE	OPPONENT	UA/OPP RK	TV	WLT	UA	OPP
Sept. 23	OKLAHOMA STATE+			L	7	12
Sept. 30	NORTH TEXAS			W	50	6
Oct. 7	at TCU*			L	6	13
Oct. 14	BAYLOR*			W	27	6
Oct. 21	at Texas*	NR/7		L	14	19
Oct. 28	VANDERBILT+			L	13	14
Nov. 4	at Texas A&M*			L	13	42
Nov. 11	RICE (HC)*			L	6	9
Nov. 18	SMU*+	NR/14		L	7	14
Nov. 23	at Tulsa			L	13	28
* Southw	vest Conference game					
+ Little R	Pock, Ark.					

### 1951 • (5-5, 2-4 SWC - 6th) Captains: Dave Hanner, Pat Summerall DATE OPPONENT UA UA/OPP RK TV WL1 UA OPP Sept. 22 at Oklahoma State 42 13 17 Sept. 29 ARIZONA STATE 30 W Oct. 6 TCU\*+ Oct. 13 at Baylor' NR/12 9 Oct. 20 TEXAS\* Oct. 27 SANTA CLARA+ 14 21 NR/4 W 16 12 19/NR TEXAS A&M (HC)\* Nov. 3 NR/18 W 33 21 6 47 Nov. 10 at Rice\* 20/NR 0 Nov. 17 at SMU\* Nov. 24 TULSA+ 24 7 \* Southwest Conference aame + Little Rock, Ark. 1952 • (2-8 1-5 SWC - 7th)

DATE	OPPONENT	UA/OPP RK	TV	WLT	UA	OPP
Sept. 20	OKLAHOMA STATE+			W	22	20
Sept. 27	HOUSTON			L	7	17
Oct. 4	at TCU*			L	7	13
Oct. 11	BAYLOR*+			W	20	17
Oct. 18	at Texas*			L	7	44
Oct. 25	OLE MISS+			L	7	34
Nov. 1	at Texas A&M*			L	12	31
Nov. 8	RICE*			L	33	35
Nov. 15	SMU (HC)*			L	17	27
Nov. 22	at Tulsa			L	34	44

+ Little Rock, Ark.

1052 . (2 7 2 4 CWO 54b)



After an inauspicious 3-7-0 mark in his initial campaign. Bowden Wvatt led the "25 Little Pigs" to Arkansas' second Southwest Conference title in 1954. That season also saw the Hogs earn their first win at Texas in 17 years, followed the next week by a 6-0 upset of Ole Miss on a 66-yard touchdown pass from Bob Benson to Preston Carpenter known to Razorback fans as the "Powder River Play." Wyatt left after the 1954 season to coach Tennessee, his alma mater.

1953 • (3		IFOIIIETT				
Captains DATE	: Jim Speering, Ralph OPPONENT	UA/OPP RK	TV	WLT	UA	OPP
Sept. 26				l	6	7
Oct. 3	TCU*			W	13	6
Oct. 10	at Baylor*	NR/9		L	7	14
Oct. 17	TEXAS (HC)*			L	7	16
Oct. 24	vs. Ole Miss#		ABC	L	0	28
Oct. 31	TEXAS A&M*+			W	41	14
Nov. 7	at Rice*			L	0	47
Nov. 14	at SMU*			L	7	13
Nov. 21	LSU+			L	8	9
Nov. 28	TULSA vest Conference game			W	27	7
# Mempi	Rock, Ark. his, Tenn. 8-3, 5-1 SWC - 1st)					
# Mempl 1954 • (8 SWC CHA Captains	his, Tenn. 8-3, 5-1 SWC - 1st) IMPION • 10th AP/8th U 5: Bobby Proctor, Jim R	oth	TV	WIT	IIA	OPP
# Mempi 1954 • (8 SWC CHA Captains DATE	his, Tenn. 8-3, 5-1 SWC - 1st) IMPION • 10th AP/8th U S: Bobby Proctor, Jim R OPPONENT		TV	W L T W	<b>UA</b> 41	OPP 0
# Mempl 1954 • (8 SWC CHA Captains DATE Sept. 25	his, Tenn. 8-3, 5-1 SWC - 1st) IMPION • 10th AP/8th U S: Bobby Proctor, Jim R OPPONENT	oth	TV			
# Mempl 1954 • (8 SWC CHA Captains DATE Sept. 25 Oct. 2	his, Tenn. 8-3, 5-1 SWC - 1st) IMPION • 10th AP/8th U 5: Bobby Proctor, Jim R OPPONENT TULSA	oth	TV	W	41	0
# Mempi 1954 • (8 SWC CHA	his, Tenn. 8-3, 5-1 SWC - 1st) IMPION • 10th AP/8th U IS Bobby Proctor, Jim R OPPONENT TULSA at TCU*	oth	TV	W	41 20	0
# Mempl 1954 • (8 SWC CHA Captains DATE Sept. 25 Oct. 2 Oct. 9	his, Tenn. 8-3, 5-1 SWC - 1st) IMPION • 10th AP/8th U I: Bobby Proctor, Jim R OPPONENT TULSA at TCU* BAYLOR*	UA/OPP RK 12/NR 7/5	TV	W	41 20 21	0 13 20 7 0
# Mempl 1954 • (8 SWC CHA Captains DATE Sept. 25 Oct. 2 Oct. 2 Oct. 9 Oct. 16 Oct. 23	his, Tenn. 8-3, 5-1 SWC - 1st) MPION + 10th AP/8th U I: Bobby Proctor, Jim R OPPONENT TULSA at TCU* BAYLOR* at Texas*	<b>UA/OPP RK</b> 12/NR 7/5 4/NR	TV	W W W	41 20 21 20	0 13 20 7
# Mempl 1954 • (6 SWC CHA Captains DATE Sept. 25 Oct. 2 Oct. 2 Oct. 2 Oct. 9 Oct. 16 Oct. 23 Oct. 30 Nov. 6	his, Tenn. 8-3, 5-1 SWC - 1st) IMPION - 10th AP/8th U I: Bobby Proctor, Jim R OPPONENT TULSA at TCU* BAYLOR* at Texas At Texas* OLE MISS+ at Texas & & * Texas & & & * RICE*+	UA/OPP RK 12/NR 7/5 4/NR 4/15	TV	W W W W W	41 20 21 20 6 14 28	0 13 20 7 0 7 15
# Mempl 1954 • (8 SWC CHA Captains DATE Sept. 25 Oct. 2 Oct. 2 Oct. 9 Oct. 16 Oct. 23 Oct. 30 Nov. 6 Nov. 13	his, Tenn. 8-3, 5-1 SWC - 1st) IMPION - 10th AP/8th U I: Bobby Proctor, Jim R OPPONENT TULSA at TCU" BAYLOR" at Texas" OLE MISS+ at Texas A&M" RICE"+ SWU (HC)"	12/NR 12/NR 7/5 4/NR 4/15 4/19	TV	W W W W W W W	41 20 21 20 6 14 28 14	0 13 20 7 0 7 15 21
# Mempl 1954 • (8 SWC CHA Captains DATE Sept. 25 Oct. 2 Oct. 2 Oct. 9 Oct. 16 Oct. 23 Oct. 30 Nov. 6 Nov. 13 Nov. 20	his, Tenn. 8-3, 5-1 SWC - 1st) IMPION + 10th AP/8th U IS BOBby Proctor, Jim R OPPONENT TULSA at TCU" BAYLOR" at Texas Max At Texas A&M" RICE"+ SMU (HC)" vs. LSUH	UA/OPP RK 12/NR 12/NR 4/NR 4/15 4/19 9/NR	TV	W W W W W W L L	41 20 21 20 6 14 28 14 6	0 13 20 7 0 7 15 21 7
# Mempl 1954 • (8 SWC CHA Captains DATE Sept. 25 Oct. 2 Oct. 2 Oct. 2 Oct. 9 Oct. 16 Oct. 23 Oct. 30 Nov. 6 Nov. 13	his, Tenn. 8-3, 5-1 SWC - 1st) IMPION - 10th AP/8th U I: Bobby Proctor, Jim R OPPONENT TULSA at TCU" BAYLOR" at Texas" OLE MISS+ at Texas A&M" RICE"+ SWU (HC)"	12/NR 12/NR 7/5 4/NR 4/15 4/19	TV	W W W W W W W	41 20 21 20 6 14 28 14	0 13 20 7 0 7 15 21

\* Southwest Conference game + Little Rock. Ark.

# Shrevenort, La.

> 1955 Cotton Bowl (Dallas, Texas)



## MITCHELL 3 seasons | 1955-57

JACK

17-12-1

Jack Mitchell led Arkansas to three winning seasons and consecutive wins over Texas in 1955 and 1956 and consecutive wins over unbeaten Ole Miss teams in 1956 and 1957 before leaving UA for Kansas following the 1957 season.

### 1955 • (5-4-1, 3-2-1 SWC - 4th)

Captains	: Preston Carpenter, Hen	ry Moore				
DATE	OPPONENT	UA/OPP RK	TV	WLT	UA	OPP
Sept. 17	TULSA			W	21	6
Sept. 24	OKLAHOMA STATE+	17/NR		W	21	0
Oct. 1	TCU*	NR/10		L	0	26
Oct. 8	at Baylor*			L	20	25
Oct. 15	TEXAS*+			W	27	20
Oct. 22	at Ole Miss			L	7	17
Oct. 29	TEXAS A&M (HC)*	NR/11		T	7	7
Nov. 5	at Rice*		NA	W	10	0
Nov. 12	at SMU*		NA	W	6	0
Nov. 19	LSU+			L	7	13
* South	vest Conference game					
+ Little H	Pock, Ark.					

### 1956 • (6-4, 3-3 SWC - 4th)

Captains: Neil Marti	n, Ted Souter					
DATE OPPONENT	U	A/OPP RK	TV W	V L T	UA	OPP
Sept. 22 HARDIN-SIM	AMONS		V	V	21	6
Sept. 29 OKLAHOMA	STATE+		V	V	19	7
Oct. 6 at TCU*			NA	L	6	41
Oct. 13 BAYLOR*				L	7	14
Oct. 20 at Texas*			V	V	32	14
Oct. 27 OLE MISS+			V	V	14	0
Nov. 3 at Texas A&	M*		NA	L	0	27
Nov. 10 RICE (HC)*			V	V	27	12
Nov. 17 SMU*+			V	V	27	13
Nov. 24 vs. LSU#				L	7	21
* Southwest Conference	nce game					
+ Little Rock, Ark.						
# Shreveport. La.						

### 1957 • (6-4, 2-4 SWC - T-5th)

DATE	: Jay Donathan, Gerald OPPONENT	UA/OPP RK	TV	WLT	UA	OPP
Sept. 21	OKLAHOMA STATE+			W	12	0
Sept. 28	TULSA			W	41	14
Oct. 5	TCU*+	NR/18		W	20	7
Oct. 12	at Baylor*	11/NR		W	20	17
Oct. 19	TEXAS*	10/NR		L	0	17
Oct. 26	vs. Ole Miss#	NR/6		W	12	6
Nov. 2	TEXAS A&M (HC)*	11/1		L	6	7
Nov. 9	at Rice*	12/NR	NA	L	7	13
Nov. 16	at SMU*			L	22	27
Nov. 23	TEXAS TECH+			W	47	26

### + Little Rock, Ark.

# Memnhis Tenn

NOTE: The Texas Tech game was not officially recognized as a conference game because Texas Tech was not a full SWC member.



FRANK BROYLES 19 seasons | 1958-76 144-58-5

Frank Broyles' arrival at Arkansas prior to the 1958 season marked the beginning of a relationship between Broyles and the institution. He served as athletic director from 1973-2007. With 144 wins in 19 seasons, Broyles ranks as the winningest and longest-tenured head football coach in UA history. His 1964 team went 11-0 to earn the school's only national championship and No. 1 final ranking by the Football Writers Association of America. He led the Razorbacks to 10 bowl appearances, including nine New Year's Day Bowls.

## 1958 • (4-6, 2-4 SWC - T-5th)

Captains	: Richard Bell, Billy Mi	cheal				
DATE	OPPONENT	UA/OPP RK	TV	WLT	UA	OPP
Sept. 20	BAYLOR*+			L	0	12
Sept. 27	TULSA			L	14	27
Oct. 4	at TCU*			L	7	12
Oct. 11	RICE*			L	0	24
Oct. 18	TEXAS*	NR/7		L	6	24
Oct. 25	OLE MISS+	NR/6		L	12	14
Nov. 1	at Texas A&M*			W	21	8
Nov. 8	HARDIN-SIMMONS+			W	60	15
Nov. 15	SMU (HC)*	NR/15		W	13	6
Nov. 22	at Texas Tech			W	14	8
* Southw	est Conference name					

+ Little Rock. Ark.

NOTE: The Texas Tech game was not officially recognized as a conference game because Texas Tech was not a full SWC member

### 1959 • (9-2, 5-1 SWC - T-1st) SWC CO-CHAMPION • 9th AP/9th UPI

DATE	Billy Luplow, James Mo OPPONENT	UA/OPP RK	TV	WLT	UA	OPP
Sept. 19	TULSA			W	28	0
Sept. 26	OKLAHOMA STATE+			W	13	7
Oct. 3	TCU*			W	3	0
Oct. 10	at Baylor*	19/NR		W	23	7
Oct. 17	TEXAS*+	12/3		L	12	13
Oct. 24	vs. Ole Miss#	10/4		L	0	28
Oct. 31	TEXAS A&M (HC)*	17/NR	NA	W	12	7
Nov. 7	at Rice*	16/NR		W	14	10
Nov. 14	at SMU*	20/NR	NA	W	17	14
Nov. 21	TEXAS TECH+	13/NR		W	27	8
+ Little k # Mempl > 1960 Ga NOTE: Th			NA nized as a	W a conference ga	14 ame beca	7 use Texa

## 1960 • (8-3, 6-1 SWC - 1st) SWC CHAMPION • 7th AP/7th UPI

0110 0111							
Captains: Steve Butler, Wayne Harris							
DATE	OPPONENT	UA/OPP RK	TV	WLT	UA	OPP	
Sept. 17	OKLAHOMA STATE+	19/NR		W	9	0	
Sept. 24	TULSA			W	48	7	
Oct. 1	at TCU*	14/NR		W	7	0	
Oct. 8	BAYLOR*	20/3		L	14	28	
Oct. 15	at Texas*	NR/11	ABC	W	24	23	
Oct. 22	OLE MISS+	14/2		L	7	10	
Oct. 29	at Texas A&M*	12/NR		W	7	3	
Nov. 5	RICE*+	16/10		W	3	0	
Nov. 12	SMU (HC)*	9/NR		W	26	3	
Nov. 19	at Texas Tech*	7/NR		W	34	6	
Jan. 1 * Southw	vs. Duke> vest Conference game	7/10	CBS	L	6	7	

+ Little Rock Ark

> 1961 Cotton Bowl (Dallas, Texas)

### UA/OPP RK Sept. 23 at Ole Miss# Sept. 30 TULSA 12/9 ABC-N ۵ 16 0 6 NR/18 0ct. 7 TCU\*+ 28 Oct. 14 at Baylor\* Oct. 21 TEXAS\* 13 20/9 23 10/333 Oct. 28 N'WESTERN (LA.) ST.+ 42 7 Nov. 4 TEXAS A&M (HC)\* 22/NR W 15 8 Ů Nov. 11 at Rice\* 10 18/NR W Nov. 18 at SMU\* 14/NR Nov. 25 TEXAS TECH\*+ 9/NR 28 0 W vs. Alabama> NA-N 9/1 Jan. 1 3 10 \* Southwest Conference game + Little Rock. Ark. # Jackson, Miss. > 1962 Sugar Bowl (New Orleans, La.) 1962 • (9-2, 6-1 SWC - 2nd) 6th AP/6th UPI Captains: Billy Moore, Ray Trail DATE OPPONENT UA/OPP RK TV UA OPP WL1 Sept. 22 OKLAHOMA STATE+ 15/NR 34 Sept. 29 TULSA 11/NR 42 14 W 0ct. 6 15/NF 42 14 at TCU' Oct. 13 BAYLOR\* 8/NR 28 21 Oct. 20 at Texas\* Oct. 27 HARDIN-SIMMONS+ 7/1 9/NR 49 7 at Texas A&M\* 9/NR Nov. 3 Nov. 10 RICE (HC)\* 14 6/NR W 28 SMU\*+ 7/NR Nov. 17 W Nov. 24 at Texas Tech\* 7/NR 34 0 W Jan. 1 vs. Ole Miss> \* Southwest Conference game 6/3 NRC 13 17 + Little Rock, Ark. > 1963 Sugar Bowl (New Orleans, La.) 1963 • (5-5, 3-4 SWC - 4th) Captains: Jim Grizzle, Mike Parker DATE OPPONENT UA/OPP RK TV UA OPP WL1 Sept. 21 OKLAHOMA STATE+ 8/NR 21 0 Sept. 28 MISSOURI+ 8/NR L 6 7 Oct. 5 TCU\* 12/25 18 Oct. 12 at Baylor' Oct. 19 TEXAS\*+ 12/NR 10 14 17 12/1 Oct. 26 TULSA 11/NR 56 7 Nov. 2 TEXAS A&M\*+ 11/NR 21 . 7 14 Nov. 9 at Rice\* Nov. 16 at SMU\* 0 Nov. 23 TEXAS TECH (HC)\* 27 20 \* Southwest Conference game + Little Rock, Ark.

1961 • (8-3, 6-1 SWC - T-1st) SWC CO-CHAMPION • 9th AP/8th UPI Captains: John Childress, Harold Horton, George McKinney

TV

WI1

UA OPP

DATE

OPPONENT

### 1964 • (11-0, 7-0 SWC - 1st) NATIONAL CHAMPION • SWC CHAMPION • 1st FWAA/2nd AP/2nd UPI **Captains: Seniors**

DATE Sept. 19	<b>OPPONENT</b> OKLAHOMA STATE+	UA/OPP RK 11/NR	TV	WLT W	<b>UA</b> 14	<b>OPP</b> 10
Sept. 26	TULSA	11/NR	NA	W	31	22
Oct. 3	at TCU*	11/NR		W	29	6
Oct. 10	BAYLOR*+	9/NR		W	17	6
Oct. 17	at Texas*	8/1		W	14	13
Oct. 24	WICHITA STATE+	4/NR		W	17	0
Oct. 31	at Texas A&M*	4/NR		W	17	0
Nov. 7	RICE*	4/NR		W	21	0
Nov. 14	SMU (HC)*	3/NR		W	44	0
Nov. 21	at Texas Tech*	3/NR		W	17	0
Jan. 1 * Southw	vs. Nebraska> vest Conference game Pook Ark	2/6	CBS	W	10	7

+ Little Rock, Ark. > 1965 Cotton Bowl (Dallas, Texas)

-						
SWC CHA	10-1, 7-0 SWC - 1st) IMPION • 3rd AP/2nd UPI :: Seniors					
DATE	OPPONENT	UA/OPP RK	TV	WLT	UA	OPP
Sept. 18	OKLAHOMA STATE+	6/NR		W	28	14
Sept. 25	TULSA	5/NR		W	20	12
0ct. 2	TCU*+	4/NR		W	28	0
Oct. 9	at Baylor*	3/NR		W	38	7
Dct. 16	TEXAS*	3/1	NBC-N	W	27	24
Oct. 23	NORTH TEXAS+	1/NR		W	55	20
Oct. 30	TEXAS A&M*+	2/NR		W	31	0
Nov. 6	at Rice*	2/NR		W	31	0
Nov. 13 Nov. 20	at SMU* TEXAS TECH (HC)*	2/NR 2/9	NA-R	W	24 42	3 24
Jan. 1	vs. LSU>	2/9 2/NR	CBS-N	Ľ	42	14
	vest Conference game	L/ MA	603 N	-	'	17
+ Little H	Pock, Ark.					
> 1966 Cd	ntton Bowl (Dallas, Texas)					
13th UPI	8-2, 5-2 SWC - T-2nd) :: Seniors					
DATE	OPPONENT	UA/OPP RK	TV	WLT	UA	OPP
Sept. 17	OKLAHOMA STATE+	5/NR		W	14	10
Sept. 24		6/NR		W	27	8
Oct. 1	at TCU*	7/NR		W	21	0
Oct. 8	BAYLOR*	5/12		L	0	7
)ct. 15	at Texas*	12/NR	NBC	W	12	7
)ct. 22	WICHITA STATE+	11/NR		W	41	0
)ct. 29	at Texas A&M*	9/21		W	34	0
lov. 5	RICE*+	8/NR		W	31	20
lov. 12	SMU (HC)*	6/15		W.	22	0
Nov. 19 * Couthy	at Texas Tech*	6/NR		L	16	21
	vest Conference game Rock, Ark.					
	4-5-1, 3-3-1 SWC - 5th) :: Hartford Hamilton, Ern	act Dunla Larri	, Watkine			
Captains DATE	OPPONENT	UA/OPP RK	TV	WLT	UA	OPP
Sept. 23	OKLAHOMA STATE+	11/NR		"L I	6 6	7
Sept. 23		17 MA		L	12	14
Oct. 7	TCU*			W	26	0
Oct. 14	at Baylor*			T	10	10
Oct. 21	TEXAS*+		ABC	L	12	21
Dct. 28	KANSAS STATE+			W	28	7
lov. 4	TEXAS A&M (HC)*			L	21	33
Nov. 11	at Rice*			W	23	9
Nov. 18	at SMU*		NI 4	W	35	17
Nov. 25 * Couthy	TEXAS TECH*+		NA	L	27	31
	vest Conference game Rock, Ark.					
	10-1, 6-1 SWC - T-1st) Champion • 6th Ap/9th	UPI				
	: Gary Adams, Jim Barne	es				
DATE	OPPONENT	UA/OPP RK	TV	WLT	UA	OPP
Sept. 21	OKLAHOMA STATE+			W	32	15
iept. 28	TULSA	00.000		W	56	13
)ct. 5	at TCU*	20/NR		W	17	7
)ct. 12	BAYLOR*	14/NR		W	35	19
)ct. 19 )ct. 26	at Texas*	9/17 14/ND		L W	29	39
)ct. 26	NORTH TEXAS+	16/NR		W	17	15
lov. 2	at Texas A&M*	17/NR 14/NR		W	25	22 21
Nov. 9 Nov. 16	RICE (HC)* SMU*+	14/NR 10/NR	NA	W	46 35	21 29
NOV. 16 Nov. 23	SMU"+ at Texas Tech*	10/NR 9/NR	NA	W	35 42	29 7
vov. 25 Jan. 1	vs. Georgia>	9/NK 9/4	NBC	W	42	2
	vest Conference game	//*1	1100	"	10	2
+ Little H	Pock, Ark.					
	igar Bowl (New Orleans, L	d.)				
7th AP/3	9-2, 6-1 SWC - 2nd) rd UPI :: Rodney Brand, Bruce N	laxwell Cliff Do	well Terry	Stewart		
DATE	OPPONENT	UA/OPP RK	Well, lefty TV	WLT	UA	OPP
Sept. 20	OKLAHOMA STATE+	2/NR		W	39	0
Sept. 20	TULSA	3/NR		W	55	0
)ct. 4	TCU*+	3/NR		W	24	6
)ct. 11	at Baylor*	3/NR		W	21	7
)ct. 25	WICHITA STATE+	4/NR		W	52	14
lov. 1	TEXAS A&M (HC)*	4/NR	ABC	W	35	13
lov. 8	at Rice*	4/NR		W	30	6
lov. 15	at SMU*	4/NR		W	28	15
lov. 27	TEXAS TECH*+	2/NR	NA	W	33	0
)ec. 6	TEXAS*	2/1	ABC	L	14	15
Jan. 1	vs. Ole Miss> vest Conference name	3/13	ABC	L	22	27

\* Southwest Conference game

+ Little Rock, Ark. > 1970 Sugar Bowl (New Orleans, La.)

### 1970 • (9-2, 6-1 SWC - 2nd)

11th AP/1	2th UPI							
Captains: Bill Burnett, Bill Montgomery, Dick Bumpas, Mike Boschetti								
DATE	OPPONENT	UA/OPP RK	TV	WLT	UA	OPP		
Sept. 12	STANFORD+	4/10	NA	L	28	34		
Sept. 19	OKLAHOMA STATE+	11/NR		W	23	7		
Sept. 26	TULSA	12/NR		W	26	7		
Oct. 3	at TCU*	11/NR		W	49	14		
Oct. 10	BAYLOR*+	10/NR		W	41	7		
Oct. 24	WICHITA STATE+	9/NR		W	62	0		
Oct. 31	at Texas A&M*	8/NR		W	45	6		
Nov. 7	RICE*	7/NR		W	38	14		
Nov. 14	SMU (HC)*	7/NR		W	36	3		
Nov. 21	at Texas Tech*	6/19		W	24	10		
Dec. 5	at Texas*	4/1	NA	L	7	42		
* Southw	est Conference game							
, 1:441_0 D								

+ Little Rock, Ark.

### 1971 • (8-3-1, 5-1-1 SWC - 2nd) • 16th AP/T20th UPI Captains: David Hoque, Ronnie Jones, Mike Kelson, Kay Maybry, Bobby Nichols

Captains: David Hogue, Konnie Jones, Mike Keison, Kay Maydry, Boddy Nichois							
DATE	OPPONENT	UA/OPP RK	TV	WLT	UA	OPP	
Sept. 11	CALIFORNIA+	7/NR		W	51	20	
Sept. 18	OKLAHOMA STATE+	6/NR		W	18	10	
Sept. 25	TULSA	7/NR		L	20	21	
Oct. 2	TCU*	18/NR		W	49	15	
Oct. 9	at Baylor*	17/NR		W	35	7	
Oct. 16	TEXAS*+	16/NR	ABC	W	31	7	
Oct. 23	NORTH TEXAS	9/NR		W	60	21	
Oct. 30	TEXAS A&M*+	8/NR		L	9	17	
Nov. 6	at Rice*	16/NR		T	24	24	
Nov. 13	at SMU*	18/NR	ABC	W	18	13	
Nov. 20	TEXAS TECH (HC)*	17/NR		W	15	0	
Dec. 20	vs. Tennessee>	18/9	ABC	L	13	14	
* Southw	est Conference game						

+ Little Rock, Ark.

> 1971 Liberty Bowl (Memphis, Tenn.)

### 1972 • (6-5, 3-4 SWC - T-4th) Cantains: Louis Campbell. Jim Hodge, Tom Reed, Don Wunderly

Captains: Louis Campdeil, Jim Hodge, Iom Reed, Jon Wunderly							
DATE	OPPONENT	UA/OPP RK	TV	WLT	UA	OPP	
Sept. 9	SOUTHERN CALIFORNIA+	4/8		L	10	31	
Sept. 23	OKLAHOMA STATE+			W	24	23	
Sept. 30	TULSA			W	21	20	
Oct. 7	at TCU*			W	27	13	
Oct. 14	BAYLOR*	20/NR		W	31	20	
Oct. 21	at Texas*	17/14	ABC	L	15	35	
Oct. 28	NORTH TEXAS+	18/NR		W	42	16	
Nov. 4	at Texas A&M*	20/NR		L	7	10	
Nov. 11	RICE*+			L	20	23	
Nov. 18	SMU (HC)*			L	7	22	
Nov. 25 * <i>Southw</i>	at Texas Tech* est Conference game	NR/20		W	24	14	

### + Little Rock, Ark.

### 1973 • (5-5-1, 3-3-1 SWC - T-4th) Captains: Nick Avlos, Jack Ettinger, Steve Hedgepeth, Dickey Morton, Danny Rhodes

<b>DATE</b> Sept. 15	OPPONENT at Southern California	UA/OPP RK NR/1	TV	WLT L	<b>UA</b> O	<b>OPP</b> 17
Sept. 22	OKLAHOMA STATE+		NA	L	6	38
Sept. 29	IOWA STATE			W	21	19
Oct. 6	TCU*+			W	13	5
Oct. 13	at Baylor*			W	13	7
Oct. 20	TEXAS*			L	6	34
Oct. 27	TULSA+			W	20	6
Nov. 3	TEXAS A&M (HC)*			W	14	10
Nov. 10	at Rice*			L	7	17
Nov. 17	at SMU*			T	7	7
Nov. 24 * Southw + Little k	TEXAS TECH*+ vest Conference game Pock, Ark.	NR/12		L	17	24

## 1974 • (6-4-1, 3-3-1 SWC - T-4th)

Captains	: Billy Burns, Rollen Smit	h				
DATE	OPPONENT	UA/OPP RK	TV	WLT	UA	OPP
Sept. 14	SOUTHERN CALIFORNIA+	NR/5		W	22	7
Sept. 21	OKLAHOMA STATE+	10/NR		L	7	26
Sept. 28	TULSA			W	60	0
Oct. 5	at TCU*	20/NR		W	49	0
Oct. 12	BAYLOR*	14/NR		L	17	21
Oct. 19	at Texas*	NR/16	ABC	L	7	38
Oct. 26	COLORADO STATE+			W	43	9
Nov. 2	at Texas A&M*	NR/8		L	10	20
Nov. 9	RICE (HC)*			W	25	6
Nov. 16	SMU*+			T	24	24
Nov. 23	at Texas Tech*			W	21	13
* Southw	vest Conference game					
+ Little R	Pock, Ark.					

### 1975 • (10-2, 6-1 SWC - T-1st) SWC CO-CHAMPION • 7th AP/6th UPI Captains: Scott Bull, Mike Campbell, Ike Forte, Hal McAfee DATE OPPONENT Sept. 13 AIR FORCE+ Sept. 20 at Oklahoma State UA/OPP RK TV WLT UA OPP 0 20 35 13 W 16/NR Sept. 27 TULSA 15 31 Oct. 4 TCU\*+ Oct. 11 at Baylor\* 8 19 W W 41 3 Oct. 18 TEXAS\* Oct. 25 UTAH STATE+ 20/8 18 24 ARC L W 31 0 Nov. 8 at Rice\* Nov. 15 at SMU\* 16 20 35 Nov. 22 TEXAS TECH (HC)\* Dec. 6 TEXAS A&M\*+ 14 19/NR W 31 31 18/2 ABC W 6 Jan. 1 vs. Georgia> \* Southwest Conference game + Little Rock, Ark. 18/19 CBS W 31 10 > 1976 Cotton Bowl (Dallas, Texas) 1976 • (5-5-1, 3-4-1 SWC - 6th)

DATE	OPPONENT	UA/OPP RK	TV	WLT	UA	OPP
Sept. 11	UTAH STATE+	13/NR		W	33	16
Sept. 18	OKLAHOMA STATE+	12/NR		W	16	10
Sept. 25	TULSA	12/NR		L	3	9
Oct. 2	TCU*			W	46	14
Oct. 23	at Houston*	15/14		W	14	7
Oct. 30	RICE (HC)*	14/NR		W	41	16
Nov. 6	at Baylor*	12/NR		T	7	7
Nov. 13	TEXAS A&M*+	13/16	ABC	L	10	31
Nov. 20	vs. SMU*#			L	31	35
Nov. 27	TEXAS TECH*+	NR/9		L	7	30
Dec. 4 * Southw + Little K	at Texas* vest Conference game Pock Ark		ABC	L	12	29

+ Little Rock, Ark. # Shreveport, La.



One of just three head coaches to lead Arkansas to six consecutive bowl appearances, Lou Holtz's first Razorback team in 1977 recorded one of Arkansas' two 11-win seasons and posted one of the biggest upsets in school history with a 31-6 win over No. 2 Oklahoma in the 1978 Orange Bowl.

### 1977 • (11-1, 7-1 SWC - 2nd)

DATE	OPPONENT	UA/OPP RK	TV	WLT	UA	OPP
Sept. 10	NEW MEXICO STATE+			W	53	10
Sept. 17	OKLAHOMA STATE+	NR/15		W	28	6
Sept. 24	TULSA	16/NR		W	37	3
Oct. 1	at TCU*	12/NR		W	42	6
Oct. 15	TEXAS*	9/2	ABC	L	9	13
Oct. 22	HOUSTON*+	9/NR		W	34	0
Oct. 29	at Rice*	8/NR		W	30	7
Nov. 5	BAYLOR*+	8/NR		W	35	9
Nov. 12	at Texas A&M*	8/11		W	26	20
Nov. 19	SMU (HC)*	8/NR		W	47	7
Nov. 24	at Texas Tech*	6/NR	NA	W	17	14
Jan. 2	vs. Oklahoma>	6/2	NBC	W	31	6
* Southw	vest Conference game					
+ Little R	ock. Ark.					

DATE	OPPONENT	UA/OPP RK	TV	WLT	UA	OPP
Sept. 16	VANDERBILT+	2/NR		W	48	17
	at Oklahoma State	2/NR		W	19	7
Sept. 30	TULSA	2/NR		W	21	13
Oct. 7	TCU*+	4/NR	ABC	W	42	3
Oct. 21	at Texas*	3/8		L	21	28
Oct. 28	at Houston*	9/11		L	9	20
Nov. 4	RICE (HC)*	17/NR		W	37	7
Nov. 11	at Baylor*	16/NR		W	27	14
Nov. 18	TEXAS A&M*+	13/NR	ABC	W	26	7
Nov. 25	at SMU*	11/NR		W	27	14
Dec. 2	TEXAS TECH*	8/NR		W	49	7
Dec. 25	vs. UCLA>	8/15	NBC	I	10	10

SWC CO-	0-2, 7-1 SWC - T-1st) CHAMPIONS • 8th AP/ : Jim Howard, Roland					
DATE	OPPONENT	UA/OPP RK	TV	WLT	UA	OPP
	COLORADO STATE+	17/NR		W	36	3
Sept. 22	OKLAHOMA STATE+	15/NR		W	27	7
Sept. 29	TULSA	13/11		W	33	8
Oct. 6	at TCU*	13/NR		W	16	13
Oct. 13	at Texas Tech*	12/NR	ABC	W	20	6
Oct. 20	TEXAS*+	10/2		W	17	14
Oct. 27	HOUSTON*	4/6	ABC	L	10	13
Nov. 3	at Rice*	9/NR		W	34	7
Nov. 10	BAYLOR (HC)*	9/17		W	29	20
Nov. 17	at Texas A&M*	8/NR		W	22	10
Nov. 24	SMU*+	7/NR		W	31	7
Jan. 1	vs. Alabama>	6/2	ABC	L	9	24
* Southu	ast Conforance asmo					

\* Southwest Conference game + Little Rock, Ark.

> 1980 Sugar Bowl (New Orleans, La.)

### 1980 • (7-5, 3-5 SWC - T-6th)

	: Keith Houfek, George	Stewart				
DATE	OPPONENT	UA/OPP RK	TV	WLT	UA	OPP
Sept. 1	at Texas*	6/10	ABC	L	17	23
Sept. 20	OKLAHOMA STATE+	17/NR		W	33	20
Sept. 27	TULSA	15/NR		W	13	10
Oct. 4	TCU*	14/NR		W	44	7
Oct. 11	WICHITA STATE	15/NR		W	27	7
Oct. 25	at Houston*	15/NR		L	17	24
Nov. 1	RICE*+			L	16	17
Nov. 8	at Baylor*	NR/16	NA	L	15	42
Nov. 15	TEXAS A&M (HC)*		ABC	W	27	24
Nov. 22	at SMU*			L	7	31
Nov. 29	TEXAS TECH*+			W	22	16
Dec. 27	vs. Tulane>		NA	W	34	15
* Southw	vest Conference game					
+ Little k	Pock, Ark.					

> 1980 Hall of Fame Bowl (Birmingham, Ala.)

### 1981 • (8-4, 5-3 SWC - 4th)

### 16th UPI IGCH UPI Captains: Darryl Mason, Teddy Morris DATE OPPONENT UA, Sept. 12 TULSA Sept. 19 NORTHWESTERN+ UA/OPP RK TV WLT UA OPP 14 10 7 38 Sept. 26 at Ole Miss# Oct. 3 at TCU\* Oct. 10 at Texas Tech\* 27 13 18/NR 28 14 24 26 -L ABC Oct. 17 TEXAS\* Oct. 24 HOUSTON\*+ NR/1 42 11 20 7 12/NR 17 Oct. 31 at Rice\* 20/NR 41 Nov. 7 BAYLOR\*+ Nov. 14 at Texas A&M\* Nov. 21 SMU (HC)\* 19/NR ESPN 41 39 7 32 16/NR ABC 10 W 18 16/6 Dec. 28 vs. North Carolina> ABC NR/10 27 31 \* Southwest Conference game

+ Little Rock, Ark. # Jackson, Miss.

> 1981 Gator Bowl (Jacksonville, Fla.)

### 1982 • (9-2-1, 5-2-1 SWC - 3rd)

9th AP/8	ith UPI/8th USA IC	iday				
Captains	: Gary Anderson,	Jessie Clark, Richard I	Richardsor	ı, Billy Ray Sn	nith	
DATE	OPPONENT	UA/OPP RK	TV	WLT	UA	OPP
Sept. 11	TULSA	13/NR		W	38	0
Sept. 18	NAVY+	9/NR		W	29	17
Sept. 25	OLE MISS+	9/NR		W	14	12
Oct. 2	TCU*+	10/NR	TBS	W	35	0
Oct. 9	TEXAS TECH*	9/NR		W	21	3
Oct. 23	at Houston*	6/NR	CBS	W	38	3
Oct. 30	RICE (HC)*	5/NR		W	24	6
Nov. 6	at Baylor*	5/NR		L	17	24
Nov. 13	TEXAS A&M*+	10/NR		W	35	0
Nov. 20	at SMU*	9/2	ABC	T	17	17
Dec. 4	at Texas*	6/12	ABC	L	7	33
Dec. 31	vs. Florida>	14/NR	Mizlou	W	28	24

\* Southwest Conference game

+ Little Rock, Ark.

> 1982 Bluebonnet Bowl (Houston, Texas)

### 1983 • (6-5, 4-4 SWC - 5th) Containe: Pon Faurot, Mark Mistler, Milton Fields

Captains	: Ron Faurot, Mark Mistl	er, Milton Fields				
DATE	OPPONENT	UA/OPP RK	TV	WLT	UA	OPP
Sept. 10	TULSA			W	17	14
Sept. 17	NEW MEXICO+			W	17	0
Sept. 24	at Ole Miss#		NA	L	10	13
Oct. 1	at TCU*			W	38	21
Oct. 15	TEXAS*+	NR/2	CBS	L	3	31
Oct. 22	HOUSTON*			W	24	3
Oct. 29	RICE*+			W	35	0
Nov. 5	BAYLOR (HC)*			L	21	24
Nov. 12	at Texas A&M*			L	23	36
Nov. 19	SMU*+	NR/6	ABC	L	0	17
Nov. 26 * Southn + Little h # Jackso				W	16	13

KEN HATFIELD 6 seasons | 1984-89 55-17-1

One of just two Arkansas graduates to serve as head football coach at his alma mater, Ken Hatfield posted a UA-best. 760 winning percentage and averaged better than nine wins per season during his six-year tenure. Hatfield led the Razorbacks to a bowl game all six years.

### 1984 • (7-4-1, 5-3 SWC - T-3rd)

	: Marcus Elliott, Mark Lee		TV	w I <b>T</b>		000
DATE	OPPONENT	UA/OPP RK	TV	WLT	UA	OPP
Sept. 15					14	14
Sept. 22	TULSA			W	18	9
Sept. 29	NAVY+		ESPN	W	33	10
Oct. 6	TCU*			L	31	32
Oct. 13	TEXAS TECH*+			W	24	0
Oct. 20	at Texas*	NR/3		L	18	24
Oct. 27	at Houston*			W	17	3
Nov. 3	RICE*+			W	28	6
Nov. 10	at Baylor*			W	14	9
Nov. 17	TEXAS A&M (HC)*		Raycom	W	28	0
Nov. 24	at SMU*		ESPN	L	28	31
Dec. 27	vs. Auburn>	NR/11	KATZ	L	15	21
* Southw	vest Conference game					
+ Little k	Pock, Ark.					

> 1984 Liberty Bowl (Memphis, Tenn.)

### 1985 • (10-2, 6-2 SWC - T-2nd) 12th AP/12th UPI/15th USA Today

Captains	: David Bazzel, Greg Laske	r, Nick Miller,	Andy Upch	urch		
DATE	OPPONENT	UA/OPP RK	TV	WLT	UA	OPP
Sept. 14	at Ole Miss#	14/NR		W	24	19
Sept. 21	TULSA+	14/NR		W	24	0
Sept. 28	NEW MEXICO STATE+	10/NR		W	45	13
Oct. 5	at TCU*	10/NR	Raycom	W	41	0
Oct. 12	at Texas Tech*	6/NR		W	30	7
Oct. 19	TEXAS*	4/NR	ABC	L	13	15
Oct. 26	HOUSTON*+	14/NR	Raycom	W	57	27
Nov. 2	at Rice*	14/NR		W	30	15
Nov. 9	BAYLOR*+	12/11	ABC	W	20	14
Nov. 16	at Texas A&M*	9/NR	ESPN	L	6	10
Nov. 23	SMU (HC)*	18/NR		W	15	9
Dec. 22	vs. Arizona State>	14/NR	LSN	W	18	17
* Southw	vest Conference game					
+ Little k	Pock, Ark.					
# Jackso	on, Miss					
> 1985 Hu	oliday Bowl (San Diego, Calit	f.)				

### 1986 • (9-3, 6-2 SWC - T-2nd) 15th AP/16th UPI/17th USA Today

Captains DATE	: James Shibest, Derrick OPPONENT	Thomas, Theo UA/OPP RK	Young TV	WLT	UA	OPP
Sept. 13	OLE MISS+	18/NR		W	21	0
Sept. 20	TULSA	12/NR		W	34	17
Sept. 27	NEW MEXICO STATE+	9/NR		W	42	11
Oct. 4	TCU*	8/NR	Raycom	W	34	17
Oct. 11	TEXAS TECH*	8/NR		L	7	17
Oct. 18	at Texas*	14/NR	ESPN	W	21	14
Oct. 25	at Houston*	14/NR		W	30	13
Nov. 1	RICE (HC)*	13/NR		W	45	14
Nov. 8	at Baylor*	10/NR	Raycom	L	14	29
Nov. 15	TEXAS A&M*+	17/7	ABC	W	14	10
Nov. 22	at SMU*	11/NR		W	41	0
Jan. 1	vs. Oklahoma>	9/3	NBC	L	8	42
+ Little k	vest Conference game Rock, Ark.					

> 1987 Orange Bowl (Miami, Fla.)

DATE	OPPONENT	UA/OPP RK	TV	WLT	UA	OPP
Sept. 12		13/NR		W	31	10
Sept. 19		12/NR	NA	W	30	15
Sept. 26		10/5	ESPN	L	7	51
Oct. 3	at TCU*			W	20	10
Oct. 10	at Texas Tech*	20/NR		W	31	0
Oct. 17	TEXAS*+	15/NR	ESPN	L	14	16
Oct. 24	HOUSTON*			W	21	17
Oct. 31	at Rice*		NA	W	38	14
Nov. 7	BAYLOR (HC)*			W	10	7
Nov. 14	at Texas A&M*	20/19		L	0	14
Nov. 28				W	43	25
Dec. 5	at Hawaii	NR/15	ESPN	W	38	20 20
# Jacks						
1988 • ( SWC CH/ Captains	iberty Bowl (Memphis, Te 10-2, 7-0 SWC - 1st) AMPION • 12th AP/13th S: Steve Atwater, John OPPONENT	UPI/14th USA Tod Bland, Odis Lloyd	, Kerry Owe			ADD
1988 • ( SWC CH/ Captains DATE	10-2, 7-0 SWC - 1st) AMPION • 12th AP/13th S: Steve Atwater, John OPPONENT	UPI/14th USA Tod		WLT	<b>UA</b> 63	<b>OPP</b> 14
1988 • ( SWC CH/ Captains DATE Sept. 3	10-2, 7-0 SWC - 1st) AMPION • 12th AP/13th S: Steve Atwater, John Opponent Pacific (calif.)+	UPI/14th USA Tod Bland, Odis Lloyd	, Kerry Owe	WLT W	63	14
1988 • ( SWC CH/ Captains DATE Sept. 3 Sept. 10	10-2, 7-0 SWC - 1st) AMPION • 12th AP/13th I s: Steve Atwater, John I OPPONENT PACIFIC (CALIF.)+ TULSA	UPI/14th USA Tod Bland, Odis Lloyd	, Kerry Owe	WLT W	63 30	14 26
1988 • ( SWC CH/ Captains DATE Sept. 3 Sept. 10 Sept. 17	10-2, 7-0 SWC - 1st) IMPION • 12th AP/13th Is: Steve Atwater, John OPPONENT PACIFIC (CALIF.)+ TULSA OLE MISS+	UPI/14th USA Tod Bland, Odis Lloyd	, Kerry Owe TV	WLT W W	63 30 21	14 26 13
1988 • ( SWC CH/ Captains DATE Sept. 3 Sept. 10 Sept. 17 Oct. 1	10-2, 7-0 SWC - 1st) IMPION • 12th AP/13th IS: Steve Atwater, John OPPONENT PACIFIC (CALIF.)+ TULSA OLE MISS+ TCU*	UPI/14th USA Tod Bland, Odis Lloyd UA/OPP RK	, Kerry Owe	WLT W W W	63 30 21 53	14 26 13 10
1988 • ( SWC CH/ Captains DATE Sept. 3 Sept. 10 Sept. 17 Oct. 1 Oct. 8	10-2, 7-0 SWC - 1st) AMPION - 12th AP/13th is: Steve Atwater, John i Opponent Pacific (Calif.)+ Tulsa Ole Miss+ TCU* TEVAS TECH*+	UPI/14th USA Tod Bland, Odis Lloyd UA/OPP RK 20/NR	, Kerry Owe TV Raycom	WLT W W W W	63 30 21 53 31	14 26 13 10 10
1988 • ( SWC CH/ Captains DATE Sept. 3 Sept. 10 Sept. 17 Oct. 1 Oct. 1 Oct. 8 Oct. 15	10-2, 7-0 SWC - 1st) AMPION - 12th AP/13th is: Steve Atwater, John 1 OPPONENT PACIFIC (CALIF.)+ TULSA OLE MISS+ TCU* TEXAS TECH*+ at Texas*	UPI/14th USA Tod Bland, Odis Lloyd UA/OPP RK 20/NR 17/NR	, <b>Kerry Owe</b> TV Raycom HSE	WLT W W W W W	63 30 21 53 31 27	14 26 13 10 10 24
1988 • ( SWC CH/ Captains DATE Sept. 3 Sept. 10 Sept. 17 Oct. 1 Oct. 8 Oct. 15 Oct. 22	10-2, 7-0 SWC - 1st) IMPION - 12th AP/1sth I S Steve Atwater, Johni OPPONENT PACIFIC (CALIF.)* TULSA OLE MISS* TCU* TEXAS TECH*+ at Texas* at Houston*	UPI/14th USA Tod Bland, Odis Lloyd UA/OPP RK 20/NR 17/NR 13/NR	, Kerry Owe TV Raycom	WLT W W W W W W W	63 30 21 53 31 27 26	14 26 13 10 10 24 21
1988 • ( SWC CH/ Captains DATE Sept. 3 Sept. 10 Sept. 17 Oct. 1 Oct. 4 Oct. 15 Oct. 22 Oct. 29	10-2, 7-0 SWC - 1st) MPION + 12th AP/13th s: Steve Atwater, John I OPPONENT PACIFIC (CALIF.)+ TULSA OLE MISS+ TCU* TEXAS TECH*+ at Texas* at Houston* RICE*+	UPI/14th USA Tod Bland, Odis Lloyd UA/OPP RK 20/NR 17/NR 13/NR 11/NR	, Kerry Owe TV Raycom HSE Raycom	WLT W W W W W W W W	63 30 21 53 31 27 26 21	14 26 13 10 10 24 21 14
1988 • ( SWC CH/ Captains DATE Sept. 3 Sept. 10 Sept. 17 Oct. 1 Oct. 8 Oct. 15 Oct. 22 Oct. 29 Nov. 5	10-2, 7-0 SWC - 1st) MPION - 12th AP/13th i S: Steve Atwater, John i OPPONENT PACIFIC (CALIF.)+ TULSA OLE MISS+ TCU* TEXAS TECH*+ at Texas* at Houston* RICE*+ at Baylor*	UPI/14th USA Tod Bland, Odis Lloyd UA/OPP RK 20/NR 17/NR 13/NR 11/NR 11/NR	, Kerry Owe TV Raycom HSE Raycom HSE	WLT W W W W W W W W W W	63 30 21 53 31 27 26 21 33	14 26 13 10 10 24 21 14 3
1988 • ( SWC CH/ Captains DATE Sept. 3 Sept. 10 Sept. 17 Oct. 1 Oct. 1 Oct. 1 Oct. 15 Oct. 22 Oct. 29 Nov. 5 Nov. 12	10-2, 7-0 SWC - 1st) IMPION - 12th AP/13th II Steve Atwater, Johni OPPONENT PACIFIC (CALIF.)+ TULSA OLE MISS+ TCU* TEXAS TECH*+ at Texas* at Houston* RICE*+ at Baylor* TEXAS AGM (HC)*	UPI/14th USA Tod Bland, Odis Lloyd UA/OPP RK 20/NR 17/NR 13/NR 11/NR 11/NR 11/NR	, Kerry Owe TV Raycom HSE Raycom HSE HSE	WLT W W W W W W W W W W W W	63 30 21 53 31 27 26 21 33 25	14 26 13 10 10 24 21 14 3 20
1988 • ( SWC CH/	10-2, 7-0 SWC - 1st) IMPION - 12th AP/13th II Steve Atwater, Johni OPPONENT PACIFIC (CALIF.)+ TULSA OLE MISS+ TCU* TEXAS TECH*+ at Texas* at Houston* RICE*+ at Baylor* TEXAS AGM (HC)*	UPI/14th USA Tod Bland, Odis Lloyd UA/OPP RK 20/NR 17/NR 13/NR 11/NR 11/NR	, Kerry Owe TV Raycom HSE Raycom HSE	WLT W W W W W W W W W W	63 30 21 53 31 27 26 21 33	14 26 13 10 10 24 21 14 3

### 1989 • (10-2, 7-1 SWC - 1st) SWC CHAMPION • 13th AP/13th UPI/13th USA Today

DATE	OPPONENT	UA/OPP RK	TV	WLT	UA	OPP
Sept. 16	TULSA	9/NR		W	26	7
Sept. 23	at Ole Miss#	8/NR		W	24	7
Sept. 30	TEXAS-EL PASO+	8/NR		W	39	7
Oct. 7	at TCU*	7/NR		W	41	19
Oct. 14	at Texas Tech*	7/NR		W	45	13
Oct. 21	TEXAS*	7/NR	Raycom	L	20	24
Oct. 28	HOUSTON*+	18/12		W	45	39
Nov. 4	at Rice*	11/NR	Raycom	W	38	17
Nov. 11	BAYLOR (HC)*	10/NR	EŚPN	W	19	10
Nov. 24	at Texas A&M*	9/14	CBS	W	23	22
Dec. 2	SMU*+	9/NR		W	38	24
Jan. 1	vs. Tennessee>	10/8	CBS	L	27	31

+ LITTIE KOCK, ATK. # Jackson, Miss.

> 1990 Cotton Bowl (Dallas, Texas)



Arkansas' final head coach of the Southwest Conference era, Jack Crowe directed the Razorbacks to a 14-13 win in their last meeting with rival Texas as league foes and an Independence Bowl berth in 1991.

DATE	OPPONENT	len UA/OPP RK	TV	WLT	UA	OPP
Sept. 15	TULSA	15/NR		W	28	3
Sept. 22	OLE MISS+	13/NR	Raycom	L	17	21
Sept. 29	COLORADO STATE+	23/NR		W	31	20
Oct. 6	TCU*+	21/NR		L	26	54
Oct. 13	TEXAS TECH (HC)*			L	44	49
Oct. 20	at Texas*	NR/19	Raycom	L	17	49
Oct. 27	at Houston*	NR/6		L	28	62
Nov. 3	RICE*+			L	11	19
Nov. 10	at Baylor*		Raycom	L	3	34
Nov. 17	TEXAS A&M*			L	16	20
Nov. 24	at SMU*			W	42	29

1991 •	(6-6,	5-3 S	WC - 1	-2nd	)
0	· · · · · ·	1.0.		diam'r.	

Captains	: Kirk Collins, Mark Henry					
DATE	OPPONENT	UA/OPP RK	TV	WLT	UA	OPP
Aug. 31	MIAMI (FLA.)+	NR/3	ABC	L	3	31
Sept. 7	SMU*+			W	17	6
Sept. 21	LOUISIANA-LAFAYETTE			W	9	7
Sept. 28	at Ole Miss#			L	17	24
Oct. 5	at TCU*			W	22	21
Oct. 12	HOUSTON (HC)*			W	29	17
Oct. 19	TEXAS*+	25/NR	Raycom	W	14	13
Nov. 2	BAYLOR*	24/21	ABC	L	5	9
Nov. 9	at Texas Tech*			L	21	38
Nov. 16	at Texas A&M*	NR/13	ESPN	L	3	13
Nov. 23	RICE*+			W	20	0
Dec. 29	vs. Georgia>	NR/24	ABC	L	15	24
	vest Conference game					

+ Little Rock, Ark

# Jackson, Miss.

> 1991 Independence Bowl (Shreveport, La.)

### ARKANSAS JOINS SOUTHEASTERN CONFERENCE

### 1992 • (3-7-1 3-4-1 SEC - 4th/West)

	s: Darwin Ireland, E	.D. Jackson, Owen Kell	y			
DATE	OPPONENT	UA/OPP RK	TV	WLT	UA	OPP
Sept. 5	THE CITADEL			L	3	10



Named interim head coach after the first game of the 1992 season, Joe Kines' 10-game tenure included Arkansas' first Southeastern Conference win and the Razorbacks' first win at Tennessee.

<b>DATE</b> Sept. 12	OPPONENT at South Carolina*	UA/OPP RK	TV	WLT W	<b>UA</b> 45	<b>OPP</b> 7
Sept. 19	ALABAMA*+	NR/9		L	11	38
Sept. 26	at Memphis			L	6	22
Oct. 3	GEORGIA (HC)*	NR/16	JP	L	3	27
Oct. 10	at Tennessee*	NR/4	JP	W	25	24
Oct. 17	OLE MISS*+			L	3	17
Oct. 31	at Auburn*			T	24	24
Nov. 7	at Mississippi State*	NR/19	JP	L	3	10
Nov. 21	SMU+			L	19	24
Nov. 27	LSU*		ESPN	W	30	6
* Southe	astern Conference name					

+ Little Rock, Ark.



DANNY FORD 5 seasons | 1993-97 26-30-1

The architect of Clemson's 1981 national championship, Danny Ford directed Arkansas to its first Southeastern Conference Western Division title and first SEC championship game appearance in 1995. His tenure included two on-the-field wins at Alabama, his alma mater, and another win over the Crimson Tide by NCAA sanction.

### 1993 • (6-4-1, 4-3-1 SEC - 2nd/West)

Captains: Kirk Botkin, Tyrone Chatman							
DATE	OPPONENT	UA/OPP RK	TV	WLT	UA	OPP	
Sept. 4	at SMU			W	10	6	
Sept. 11	SOUTH CAROLINA*	NR/19		W	18	17	
Sept. 18	at Alabama*@	NR/2	JP	W	3	43	
Sept. 25	MEMPHIS+			L	0	6	
Oct. 2	at Georgia*			W	20	10	
Oct. 9	TENNESSEE*+	NR/11	JP	L	14	28	
Oct. 16	at Ole Miss*#		JP	L	0	19	
Oct. 30	AUBURN (HC)*			L	21	31	
Nov. 6	MISSISSIPPI STATE*+			T	13	13	
Nov. 13	TULSA			W	24	11	
Nov. 27	at LSU*		ESPN	W	42	24	
* Southe	eastern Conference name						

+ Little Rock Ark

# Jackson, Miss.

Arkansas victory by NCAA-imposed forfeit
 NOTE: SEC Western Division championship vacated by Alabama per NCAA sanction in 1993.

### 1994 • (4-7, 2-6 SEC - T-4th/West)

Captains	: Jason Allen, Willie John	son				
DATE	OPPONENT	UA/OPP RK	TV	WLT	UA	OPP
Sept. 3	SMU+			W	34	14
Sept. 10	at South Carolina*			L	0	14
Sept. 17	ALABAMA*	NR/12	ABC	L	6	13
Sept. 25	at Memphis			L	15	16
Oct. 1	VANDERBILT*+			W	42	6
Oct. 8	at Tennessee*			L	21	38
Oct. 15	OLE MISS (HC)*			W	31	7
Oct. 29	at Auburn*	NR/4	JP	L	14	31
Nov. 5	at Mississippi State*	NR/24	JP	L	7	17
Nov. 12	NORTHERN ILLINOIS			W	30	27
Nov. 26	LSU*+			L	12	30
* Southe	astern Conference game					
+ Little k	Pock, Ark.					

### 1995 • (8-5, 6-2 SEC - 1st/West) SEC WESTERN DIVISION CHAMPION

	Change Coming Description						
	: Steve Conley, Barry Lunn						
DATE	OPPONENT	UA/OPP RK	TV	WLT	UA	OPP	
Sept. 2	at SMU			L	14	17	
Sept. 9	SOUTH CAROLINA*			W	51	21	
Sept. 16	at Alabama*	NR/13	JP	W	20	19	
Sept. 23	MEMPHIS+			W	27	20	
Sept. 30	at Vanderbilt*	23/NR		W	35	7	
Oct. 7	TENNESSEE (HC)*	18/10		L	31	49	
Oct. 14	at Ole Miss*#			W	13	6	
Oct. 28	AUBURN*+	NR/11	ESPN	W	30	28	
Nov. 4	MISSISSIPPI STATE*+	18/NR	JP	W	26	21	
Nov. 11	LOUISIANA-LAFAYETTE	15/NR		W	24	13	
Nov. 18	at LSU*	14/NR	ABC	L	0	28	
Dec. 2	vs. Florida<	23/2	ABC	L	3	34	
Dec. 30	vs. North Carolina>	24/NR	TBS	L	10	20	
* Southe	astern Conference						
+ Little R	ock, Ark.						
# Mempl	nis, Tenn.						
< 1005 CE	C Championchin Camo (Atla	onta Cal					

< 1995 SEC Championship Game (Atlanta, Ga.) > 1995 CarQuest Bowl (Miami, Fla.)

### 1996 • (4-7, 2-6 SEC - 5th/West)

Captains	s: Scott Rivers, Mark Smit	h				
DATE	OPPONENT	UA/OPP RK	TV	WLT	UA	OPP
Sept. 7	SMU			L	10	23
Sept. 21	ALABAMA*+	NR/13	JP	L	7	17
Sept. 28	LOUISIANA-MONROE			W	38	21
Oct. 5	FLORIDA*	NR/1	JP	L	7	42
Oct. 12	LOUISIANA TECH+			W	38	21
Oct. 19	at South Carolina*			L	17	23
Nov. 2	at Auburn*		ESPN2	L	7	28
Nov. 9	OLE MISS (HC)*			W	13	7
Nov. 16	at Tennessee*	NR/12	JP	L	14	55
Nov. 23	at Mississippi State*			W (OT)	16	13
Nov. 29	LSU*+	NR/19	CBS	L	7	17
* Southe	eastern Conference game					
+ Little I	Rock. Ark.					

### 1997 • (4-7, 2-6 SEC - T-5th/West)

	: Ken Anderson, Anthony					
DATE	OPPONENT	UA/OPP RK	TV	WLT	UA	OPP
Sept. 6	LOUISIANA-MONROE			W	28	16
Sept. 13	vs. SMU#			L	9	31
Sept. 20	at Alabama*	NR/11	JP	W	17	16
Sept. 27	LOUISIANA TECH+			W	17	13
Oct. 4	at Florida*	NR/1	ESPN2	L	7	56
Oct. 18	SOUTH CAROLINA*+			L	13	39
Oct. 25	AUBURN (HC)*	NR/11	ESPN2	L	21	26
Nov. 6	at Ole Miss*		ESPN	L	9	19
Nov. 15	TENNESSEE*+	NR/5	ESPN2	L	22	30
Nov. 22	MISSISSIPPI STATE*	NR/14		W	17	7
Nov. 28	at LSU*	NR/17	CBS	L	21	31
* Southe	astern Conference game					

+ Little Rock, Ark.

# Shreveport, La.

## HOUSTON NUTT 10 seasons | 1998-2007 75-49

Houston Nutt was the third Arkansas head coach to take the Razorbacks to a bowl game in each of his first six seasons. He led the Hogs to three SEC Western Division crowns, eight bowl games, two bowl victories, three final national rankings and four nine-win seasons. Nutt's 8-0 start in 1998 marked the best debut ever for a UA head coach and helped UA reach its first New Year's Day game since 1990. In 2001 and 2006, Nutt was voted SEC Coach of the Year by the Associated Press and league coaches.

### 1998 • (9-3, 6-2 SEC - T-1st/West)

SEC WESTERN DIVISION CO-CHAMPION • 16th AP/17th USA Today Captains: Brandon Burlsworth, Grant Garrett, Ryan Hale, Madre Hill								
DATE	OPPONENT	UA/OPP RK	TV	WLT	UA	OPP		
Sept. 5	LOUISIANA-LAFAYETTE			W	38	17		
Sept. 19	SMU+			W	44	17		
Sept. 26	ALABAMA*	NR/22	ESPN2	W	42	6		
Oct. 3	KENTUCKY*+	22/NR	ESPN2	W	27	20		
Oct. 10	at Memphis	20/NR	FX	W	23	9		
Oct. 17	at South Carolina*	17/NR		W	41	28		
Oct. 31	at Auburn*	14/NR		W	24	21		
Nov. 7	OLE MISS (HC)*	11/NR	JP	W	34	0		
Nov. 14	at Tennessee*	10/1	CBS	L	24	28		
Nov. 21	at Mississippi State*	9/NR	JP	L	21	22		
Nov. 27	LSU*+	13/NR	CBS	W	41	14		
Jan. 1	vs. Michigan>	11/15	ABC	L	31	45		
* Southe	astern Conference game							

+ Little Rock, Ark.

> 1999 Florida Citrus Bowl (Orlando, Fla.)

### 1999 • (8-4, 4-4 SEC - T-3rd/West)

17th AP/19th USA Today Captains: David Barrett, Kenoy Kennedy, Anthony Lucas, Clint Stoerner								
DATE	OPPONENT	UA/OPP RK	TV	WLT	UA	OPP		
Sept. 4	at SMU	18/NR		W	26	0		
Sept. 18	LOUISIANA-MONROE+	15/NR		W	44	6		
Sept. 25	at Alabama*	14/NR	CBS	L	28	35		
Oct. 2	at Kentucky*	20/NR		L	20	31		
Oct. 9	MIDDLE TENNNESSEE ST.			W	58	6		
Oct. 16	SOUTH CAROLINA*+			W	48	14		
Oct. 30	AUBURN (HC)*		JP	W	34	10		
Nov. 6	at Ole Miss*	NR/23	ESPN2	L	16	38		
Nov. 13	TENNESSEE*	NR/3	JP	W	28	24		
Nov. 20	MISSISSIPPI STATE*+	22/12	ESPN2	W	14	9		
Nov. 26	at LSU*	17/NR	CBS	L	10	35		
Jan. 1	vs. Texas>	24/14	Fox	W	27	6		
* Southe	astern Conference game							

+ Little Rock, Ark. > 2000 Cotton Bowl (Dallas, Texas)

DATE	OPPONENT	UA/OPP RK	TV	WLT	UA	OPP
Sept. 2	MISSOURI STATE+			W	38	0
Sept. 16	BOISE STATE+			W	38	31
Sept. 23	ALABAMA*		ESPN2	W	28	21
Sept. 30	GEORGIA*	NR/25	JP	L	7	38
Oct. 7	LOUISIANA-MONROE (HC)			W	52	6
Oct. 14	at South Carolina*	NR/24	JP	L	7	27
Oct. 28	at Auburn*	NR/25		L	19	21
Nov. 4	OLE MISS*			L	24	38
Nov. 11	at Tennessee*		JP	L	20	63
Nov. 18	at Mississippi State*	NR/13		W (OT)	17	10
Nov. 24	LSU*+	NR/24	CBS	W	14	3
Dec. 21	vs. UNLV>		ESPN2	L	14	31

+ Little Rock, Ark. > Las Vegas Bowl IX (Las Vegas, Nev.)

DATE	OPPONENT	UA/OPP RK	TV	WLT	UA	OPP
Aug. 30	UNLV+		ESPN	W	14	10
Sept. 8	TENNESSEE*	NR/8	ESPN2	L	3	13
Sept. 22	at Alabama*		CBS	L	10	31
Sept. 29	at Georgia*		ESPN2	L	23	34
Oct. 6	WEBER ST.			W	42	19
Oct. 13	SOUTH CAROLINA*+	NR/9	CBS	W	10	7
Oct. 27	AUBURN*	NR/17	JP	W	42	17
Nov. 3	at Ole Miss*		ESPN2	W (7 OT)	58	56
Nov. 10	UCF (HC)			W	27	20
Nov. 17	MISSISSIPPI STATE*			W	24	21
Nov. 23	at LSU*	24/NR	CBS	L	38	41
Jan. 1	vs. Oklahoma>	NR/10	Fox	L	3	10

> 2002 Cotton Bowl (Dallas, Texas)

## 2002 • (9-5, 5-3 SEC - T-1st/West) SEC WESTERN DIVISION CO-CHAMPIO

		k Nalley, Sparky Hai	nilton, Ra	ymond House	, Fred Ta	lley,
DATE	OPPONENT	UA/OPP RK	TV	WLT	UA	OPP
Sept. 7	BOISE STATE			W	41	14
Sept. 14	SOUTH FLORIDA+			W	42	3
Sent 28	ALABAMA*		ESPN		12	30

36hr. 70	ALADAMA		LOLIN	L	12	20
Oct. 5	at Tennessee*	NR/10	ESPN	L(6 OT)	38	41
Oct. 12	at Auburn*	NR/24	JP	W	38	17
Oct. 19	KENTUCKY*			L	17	29
Oct. 26	OLE MISS (HC)*			W	48	28
Nov. 2	TROY+			W	23	0
Nov. 9	at South Carolina*		JP	W	23	0
Nov. 16	LOUISIANA-LAFAYETTE			W	24	17
Nov. 23	at Mississippi State*			W	26	19
Nov. 29	LSU*+	NR/18	CBS	W	21	20
Dec. 7	vs. Georgia<	22/4	CBS	L	3	30
Dec. 30	vs. Minnesota>		ESPN	L	14	29

\* Southeastern Conference game + Little Rock. Ark.

< 2002 SEC Championship Game (Atlanta, Ga.)

> 2002 Gaylord Hotels Music City Bowl (Nashville, Tenn.)

### 2003 • (9-4, 4-4 SEC - 4th/West)

Captains	: Jimmy Beasley, Tony		eb Miller,	Justin Scott, G	eorge V	Vilson
DATE	OPPONENT	UA/OPP RK	TV	WLT	UA	OPP
Sept. 6	TULSA			W	45	13
Sept. 13	at Texas	NR/5	ABC	W	38	28
Sept. 20	NORTH TEXAS+	14/NR		W	31	7
Sept. 27	at Alabama*	9/NR	CBS	W (2 OT)	34	31
Oct. 11	AUBURN (HC)*	7/NR	JP	L	3	10
Oct. 18	FLORIDA*	11/NR	CBS	L	28	33
Oct. 25	at Ole Miss*	21/NR	ESPN2	L	7	19
Nov. 1	at Kentucky*		ESPN2	W (7 OT)	71	63
Nov. 6	SOUTH CAROLINA*+		ESPN	W	28	6
Nov. 15	NEW MEXICO STATE			W	48	20
Nov. 22	MISSISSIPPI STATE*			W	52	6
Nov. 28	at LSU*	NR/3	CBS	L	24	55
Dec. 31	vs. Missouri>		ESPN	W	27	14
* Southe	astern Conference game	2				
+ Little R	ock, Ark.					

> 2003 Mainstay Independence Bowl (Shreveport, La.)

### 2004 • (5-6, 3-5 SEC - T-3rd/West)

Captains: DeCori Birmingham,	Arrion Dixon,	Steven Harris,	Jeb Huckeba,	Matt Jones,
Marcus Whitmore				

mui cus i	mumore						
<b>DATE</b> Sept. 4	OPPONENT New Mexico State	UA/OPP RK	TV	WLT W	<b>UA</b> 63	<b>OPP</b> 13	
Sept. 11	TEXAS	NR/7	ESPN	L	20	22	
Sept. 18	LOUISIANA-MONROE+			W	49	20	
Sept. 25	ALABAMA*		CBS	W	27	10	
Oct. 2	at Florida*	NR/16	CBS	L	30	45	
Oct. 16	at Auburn*	NR/4	CBS	L	20	38	
Oct. 23	GEORGIA (HC)*	NR/6	ESPN2	L	14	20	
Nov. 6	at South Carolina*		JP	L	32	35	
Nov. 13	OLE MISS*		JP	W	35	3	
Nov. 20	at Mississippi State*			W	24	21	
Nov. 26 * <i>Southe</i> + Little K	LSU*+ astern Conference game Pock, Ark.	NR/14	CBS	L	14	43	

### 2005 + (A-7 2-6 SEC - Ath/West)

	:: Pierre Brown, Kyle Dick	erson Brandon	Kennedv	Kvle Roner	/ickiel Va	առիո
DATE	OPPONENT	UA/OPP RK	TV	WLT	UA	OPP
Sept. 3	MISSOURI STATE			W	49	17
Sept. 10	VANDERBILT*			L	24	28
Sept. 17	at Southern California^	NR/1	FSN	L	17	70
Sept. 24	at Alabama*^		JP	L	13	24
Oct. 8	LOUISIANA-MONROE+			W	44	15
Oct. 15	AUBURN*	NR/21		L	17	34
Oct. 22	at Georgia*	NR/4	JP	L	20	23
Nov. 5	SOUTH CAROLINA (HC)*		JP	L	10	14
Nov. 12	at Ole Miss*			W	28	17
Nov. 19	MISSISSIPPI STATE*+			W	44	10
Nov. 25 + Little F	at LSU* Rock. Ark.	NR/3	CBS	L	17	19

\* Southeastern Conference game

^ USC and Alabama later vacated wins due to NCAA Committee on Infractions penalty

2006 • (10-4, 7-1 SEC - 1st/West) 15th AP/16th USA Today Captains: Keith Jackson, Sam Olajubutu, Desmond Sims, Zac Tubbs, Tony Ugoh,

Darius V	innett					
DATE	OPPONENT	UA/OPP RK	TV	WLT	UA	OPP
Sept. 2	SOUTHERN CALIFORNIA	NR/6	ESPN	L	14	50
Sept. 9	UTAH STATE			W	20	0
Sept. 16	at Vanderbilt*		LFS	W	21	19
Sept. 23	ALABAMA*	NR/22	CBS	W (2 OT)	24	23
Oct. 7	at Auburn*	NR/2	CBS	W	27	10
Oct. 14	SE MISSOURI ST. (HC)	17/NR		W	63	7
Oct. 21	OLE MISS*	15/NR	LFS	W	38	3
Oct. 28	LOUISIANA-MONROE+	13/NR	ESPNU	W	44	10
Nov. 4	at South Carolina*	12/NR	ESPN	W	26	20
Nov. 11	TENNESSEE*	11/13	ESPN2	W	31	14
Nov. 18	at Mississippi State*	5/NR		W	28	14
Nov. 24	LSU*+	5/9	CBS	L	26	31
Dec. 2	vs. Florida<	8/4	CBS	L	28	38
Jan. 1	vs. Wisconsin>	12/6	ABC	L	14	17
	eastern Conference game Rock Ark					

< 2006 SEC Championship Game (Atlanta, Ga.)

> 2007 Capital One Bowl (Orlando, Fla.)

### 2007 • (8-5, 4-4 SEC - T-3rd/West)

### Captains: Weston Dacus, Marcus Harrison, Robert Johnson, Marcus Monk, Matterral Richardson, Kevin Woods

matterial Nichaluson, Nevin Woous								
DATE	OPPONENT	UA/OPP RK	TV	WLT	UA	OPP		
Sept. 1	TROY	21/NR		W	46	26		
Sept. 15	at Alabama*^	16/NR	ESPN	L	38	41		
Sept. 22	KENTUCKY*	NR/21	ESPN2	L	29	42		
Sept. 29	NORTH TEXAS			W	66	7		
Oct. 6	CHATTANOOGA+			W	34	15		
Oct. 13	AUBURN*	NR/22	ESPN	L	7	9		
Oct. 20	at Ole Miss*			W	44	8		
Oct. 27	FIU (HC)			W	58	10		
Nov. 3	SOUTH CAROLINA*	NR/23	ESPN2	W	48	36		
Nov. 10	at Tennessee*	NR/22	LFS	L	13	34		
Nov. 17	MISSISSIPPI STATE*+			W	45	31		
Nov. 23	at LSU*	NR/1	CBS	W (3 OT)	50	48		
Jan. 1 * Southe	Missouri>& astern Conference game	25/7	FOX	L	7	38		
+ Littla k								

> 2008 Cotton Bowl (Dallas Texas)

& Reggie Herring served as interim head coach

^ Alabama later vacated win due to NCAA Committee on Infractions penalty



Bobby Petrino was introduced as the head coach of the Razorbacks on Dec. 11, 2007. In just his third season, he led Arkansas to the first BCS game in school history against Ohio State in the Allstate Sugar Bowl. In his final season, he took the Razorbacks to a school-record-tying 11 wins and the first top-five AP finish since 1977.

### 2008 • (5-7, 2-6 SEC - T-4th/West)

Captains DATE	: Casey Dick, Jonathan L OPPONENT	uigs, Jamar Lo UA/OPP RK	ve, Malcolı TV	n Sheppard W L T	UA	OPP
Aug. 30	WESTERN ILLINOIS			W	28	24
Sept. 6	LOUISIANA-MONROE+		RSP	W	28	27
Sept. 20	ALABAMA*	NR/9	Raycom	L	14	49
Sept. 27	at Texas	NR/7	ABC	L	10	52
Oct. 4	FLORIDA*	NR/12	Raycom	L	7	38
Oct. 11	at Auburn*	NR/20	RSP	W	25	22
Oct. 18	at Kentucky*		ESPNU	L	20	21
Oct. 25	OLE MISS*		RSP	L	21	23
Nov. 1	TULSA (HC)	NR/19	RSP	W	30	23
Nov. 8	at South Carolina*		ESPN	L	21	34
Nov. 22	at Mississippi State*			L	28	31
Nov. 28	LSU*+		CBS	W	31	30
* Southe	astern Conference game					

+ Little Rock, Ark.

### 2009 • (8-5, 3-5 SEC - T-4th/West) Captains: Adrian Davis, Wendel Davis, DeMarcus Love, Ryan Mallett, Malcolm Sheppard, Michael Smith DATE OPPONENT Sept. 5 MISSOURI STATE+ Sept. 19 GEORGIA\* UA/OPP RK TV WL1 UA OPP 10 52 RSP 48 NR/23 ESPN L 41 Sept. 26 at Alabama NR/3 35 CBS Oct. 3 vs. Texas A&M^ Oct. 10 AUBURN\* 19 23 ESPN2 W 47 NR/17 ESPN W 44 Oct. 17 at Florida\* NR/1 CBS 20 23 L Oct. 24 at Ole Miss\* Oct. 31 EASTERN MICHIGAN (HC) SEC-R 17 30 ESPNU 27 W 63 SOUTH CAROLINA\* SEC-R Nov. 7 Nov. 14 TROY Nov. 21 MISSISSIPPI STATE\*+ 22.0 56 42 20 W SEC-R 21 W Nov. 28 at LSU\* NR/17 ESPN L (OT) 30 33 Jan. 2 vs. East Carolina> \* Southeastern Conference game W (OT) FSPN 20 17 + Little Rock, Ark.

^ Arlington, Texas > 2010 Liberty Bowl (Memphis, Tenn.)

# 2010 • (10-3, 6-2 SEC - T-2nd/West) 12th AP/12th USA Today Captains: Jake Bequette, Ramon Broadway, Jerry Franklin, DeMarcus Love,

Ryan Ma	llett, D.J. Williams					
DATE	OPPONENT	UA/OPP RK	TV	WLT	UA	OPP
Sept. 4	Tennessee Tech	17/NR	RSP	W	44	3
Sept. 11	LOUISIANA-MONROE+	14/NR	FSN	W	31	7
Sept. 18	at Georgia*	12/NR	ESPN	W	31	24
Sept. 25	ALABAMA*	10/1	CBS	L	20	24
Oct. 9	vs. Texas A&M^	11/NR	ABC	W	24	17
Oct. 16	at Auburn*	12/7	CBS	L	43	65
Oct. 23	OLE MISS*	21/NR	SEC-R	W	38	24
Oct. 30	VANDERBILT (HC)*	19/NR	FSN	W	49	14
Nov. 6	at South Carolina*	17/18	ESPN	W	41	20
Nov. 13	UTEP	14/NR	ESPNU	W	58	21
Nov. 20	at Mississippi State*	13/22	ESPN	W (2 OT)	38	31
Nov. 27	LSU*+	12/6	CBS	W	31	23
Jan. 4	vs. Ohio State>&	8/6	ESPN	L	26	31
* Southe	eastern Conference Game					
+ Little I	Rock, Ark.					
^ Arling	ton, Texas					
> 2011 SL	ıgar Bowl (New Orleans, La.)					

& Ohio State later vacated win due to NCAA investigation

### 2011 • (11-2, 6-2 SEC - 3rd/West)

# Sth AP/Sth USA Today Captains: Jake Bequette, Knile Davis, Jerry Franklin, Jerico Nelson, Tyler Wilson,

Jarius Wright									
DATE	OPPONENT	UA/OPP RK	TV	WLT	UA	OPP			
Sept. 3	MISSOURI STATE	15/NR	RSP	W	51	7			
Sept. 10	NEW MEXICO+	14/NR	ESPNU	W	52	3			
Sept. 17	TROY	14/NR	CSS	W	38	28			
Sept. 24	at Alabama*	14/3	CBS	L	14	38			
Oct. 1	vs. Texas A&M^	18/14	ESPN	W	42	38			
Oct. 8	AUBURN*	10/15	ESPN	W	38	14			
Oct. 22	at Ole Miss*	10/NR	SEC-R	W	29	24			
Oct. 29	at Vanderbilt*	8/NR	SEC-R	W	31	28			
Nov. 5	SOUTH CAROLINA (HC)*	8/10	ESPN	W	44	28			
Nov. 12	TENNESSEE*	8/NR	ESPN2	W	49	7			
Nov. 19	MISSISSIPPI STATE*+	6/NR	CBS	W	44	17			
Nov. 25	at LSU*	3/1	CBS	L	17	41			
Jan. 6	vs. Kansas State>	7/11	FOX	W	29	16			
* Southe	astern Conference game								

+ Little Rock, Ark.

^ Arlington, Texas

> 2012 Cotton Bowl (Arlington, Texas)



On April 23, 2012, John L. Smith returned to Arkansas as the Razorbacks' head coach for the 2012 season. Smith, who was an assistant at Arkansas from 2009-11, was named a head coach for the sixth time in his career after stops at Idaho, Utah State, Louisville, Michigan State and Weber State

### 2012 • (4-8, 2-6 SEC - 6th/West)

## Captains: Alfred Davis, Knile Davis, Alonzo Highsmith, Travis Swanson, Tyler Wilson. Tenarius Wright

1,101 1111	son, renarias might					
DATE	OPPONENT	UA/OPP RK	TV	WLT	UA	OPP
Sept. 1	JACKSONVILLE ST.	10/NR	PPV	W	49	24
Sept. 8	LOUISIANA-MONROE+	8/NR	ESPNU	L(OT)	31	34
Sept. 15	ALABAMA*	NR/1	CBS	L	0	52
Sept. 22	RUTGERS		ESPNU	L	26	35
Sept. 29	at Texas A&M*		SEC-R	L	10	58
Oct. 6	at Auburn*		ESPN2	W	24	7
Oct. 13	KENTUCKY*		FSN	W	49	7
Oct. 27	OLE MISS*+&		SEC-R	L	27	30
Nov. 3	TULSA (HC)		SEC-R	W	19	15
Nov. 10	at South Carolina*	NR/12	CBS	L	20	38
Nov. 17	at Mississippi State*		SEC-R	L	14	45
Nov. 23	LSU*	NR/8	CBS	L	13	20
* Southe	astern Conference name					

епсе дате + Little Rock. Ark.

& Ole Miss later vacated win due to NCAA Committee on Infractions penalty



BRET **BIELEMA** 5 seasons | 2013-17 29-34

Named the 32nd head coach in program history in December of 2012, Bielema came to Arkansas after having spent seven years as head coach at Wisconsin. He led Arkansas to three straight bowl appearances, highlighted by wins over Texas at the 2014 Texas Bowl and Kansas State at the 2016 Liberty Bowl. In 2014, Arkansas became the first unranked team in college football history to post back-to-back shutouts over ranked opponents after blanking No. 20 LSU and No. 8 Ole Miss.

### 2012 • (2-0 0-8 SEC - 7th/Wort)

2013 - (3	5-7, 0-0 SEC - 1 (II/ WESL)					
Captains	: Kiero Small, Travis Swa	nson, Chris Sm	ith, Rober	t Thomas		
DATE	OPPONENT	UA/OPP RK	TV	WLT	UA	OPP
Aug. 31	LOUISIANA-LAFAYETTE		FSN	W	34	14
Sept. 7	SAMFORD+		PPV	W	31	21
Sept. 14	SOUTHERN MISS		SEC-R	W	24	3
Sept. 21	at Rutgers		ESPN	L	24	28
Sept. 28	TEXAS A&M*	NR/10	ESPN2	L	33	45
Oct. 5	at Florida*	NR/18	ESPN2	L	10	30
Oct. 12	SOUTH CAROLINA (HC)*	NR/14	SEC-R	L	7	52
Oct. 19	at Alabama*	NR/1	ESPN	L	0	52
Nov. 2	AUBURN*	NR/8	ESPN2	L	17	35
Nov. 9	at Ole MIss*&		SEC-R	L	24	34
Nov. 23	MISSISSIPPI STATE*+		SEC-R	L (OT)	17	24
Nov. 29	at LSU*	NR/15	CBS	L	27	31
* Southe	astern Conference game					

+ Little Rock. Ark.

& Ole Miss later vacated win due to NCAA Committee on Infractions penalty

### -----

2014 • (7	7-6, 2-6 SEC - 7th/West)					
Captains	: Brandon Allen, Brey Coo	ok, Trey Flowe	rs, Alan Turi	1er		
DATE	OPPONENT	UA/OPP RK	TV	WLT	UA	OPP
Aug. 30	at Auburn*	NR/6	SECN	L	21	45
Sept. 6	NICHOLLS		SECN-Alt	W	73	7
Sept. 13	at Texas Tech		ABC	W	49	28
Sept. 20	NORTHERN ILLINOIS		ESPNU	W	52	14
Sept. 27	vs. Texas A&M*^	NR/6	CBS	L (OT)	28	35
Oct. 11	ALABAMA*	NR/7	ESPN2	L	13	14
Oct. 18	GEORGIA*+	NR/10	SECN	L	32	45
Oct. 25	UAB (HC)		SECN	W	45	17
Nov. 1	at Mississippi State*	NR/1	ESPN2	L	10	17
Nov. 15	LSU*	NR/20	ESPN2	W	17	0
Nov. 22	OLE MISS*	NR/8	CBS	W	30	0
Nov. 28	at Missouri*	NR/17	CBS	L	14	21
Dec. 29	vs. Texas>		ESPN	W	31	7
* Southe	astern Conference game					

+ Little Rock, Ark.

^ Arlington, Texas > 2014 AdvoCare V100 Texas Bowl (Houston, Texas)

### 2015 • (8-5, 5-3 SEC - 3rd/West)

Captains	Captains: Brandon Allen, Jonathan Williams, Brooks Ellis, JaMichael Winston									
DATE	OPPONENT	UA/OPP RK	TV	WLT	UA	OPP				
Sept. 5	UTEP	18/NR	ESPNU	W	48	13				
Sept. 12	TOLEDO+	18/NR	SECN-Alt	L	12	16				
Sept. 19	TEXAS TECH		ESPN2	L	24	35				
Sept. 26	vs. Texas A&M*^	NR/14	ESPN	L(OT)	21	28				
Oct. 3	at Tennessee*		ESPN2	W	24	20				
Oct. 10	at Alabama*	NR/8	ESPN	L	14	27				
Oct. 24	AUBURN*		SECN	W (4 OT)	54	46				
Oct. 31	UT MARTIN (HC)		SECN	W	63	28				
Nov. 7	at Ole Miss*	NR/18	CBS	W (OT)	53	52				
Nov. 14	at LSU*	NR/9	ESPN	W	31	14				
Nov. 21	MISSISSIPPI STATE*		ESPN	L	50	51				
Nov. 27	MISSOURI*		CBS	W	28	3				
Jan. 2	vs. Kansas State>		ESPN	W	45	23				
* Southe	astern Conference game									
+ Little R	ock, Ark.									
^ Arlingto	on, Texas									

> 2016 Autozone Liberty Bowl (Memphis, Tenn)

### 2016 • (7-6, 3-5 SEC - T-5th/West)

	Brooks Ellis, Dan Skippe					
DATE	OPPONENT	UA/OPP RK	TV	WLT	UA	OPP
Sept. 3	LOUISIANA TECH		SECN	W	21	20
Sept. 10	at TCU	NR/15	ESPN	W (2 OT)	41	38
Sept. 17	TEXAS STATE	24/NR	SECN-Alt	W	42	3
Sept. 24	vs. Texas A&M*^	17/10	ESPN	L	24	45
Oct. 1	ALCORN STATE+	20/NR	SECN-Alt	W	52	10
Oct. 8	ALABAMA*	16/1	ESPN	L	30	49
Oct. 15	OLE MISS* (HC)	22/12	ESPN	W	34	30
Oct. 22	at Auburn*	17/21	ESPN	L	3	56
Nov. 5	FLORIDA*	NR/11	CBS	W	31	10
Nov. 12	LSU*	25/24	ESPN	L	10	38
Nov. 19	at Mississippi State*		ESPNU	W	58	42
Nov. 25	at Missouri*		CBS	L	24	28
*Southea + Little Ru ^ Arlingto		NR/22	ESPN	L	24	35

### 2017 • (4-8, 1-7 SEC - 7th/West)

Captains	Captains: Austin Allen, Frank Ragnow, Santos Ramirez, Kevin Richardson II										
DATE	OPPONENT	UA/OPP RK	TV	WLT	UA	OPP					
Aug. 31	FLORIDA A&M+		SECN	W	49	7					
Sept. 9	TCU	NR/23	CBS	L	7	28					
Sept. 23	vs. Texas A&M*^		ESPN	L (OT)	43	50					
Sept. 30	NEW MEXICO STATE		SECN	W	42	24					
Oct. 7	at South Carolina*		SECN	L	22	48					
Oct. 14	at Alabama*	NR/1	ESPN	L	9	41					
Oct. 21	AUBURN*	NR/21	SECN	L	20	52					
Oct. 28	at Ole Miss*		SECN	W	38	37					
Nov. 4	COASTAL CAROLINA (HC)		SECN-Alt	W	39	38					
Nov. 11	at LSU*	NR/24	ESPN	L	10	33					
Nov. 18	MISSISSIPPI STATE*	NR/16	CBS	L	21	28					
Nov. 24	MISSOURI*		CBS	L	45	48					
* Southe	astern Conference game										
+ Little k	Pock. Ark.										

^ Arlington, Texas



Chad Morris was named the 33rd head football in University of Arkansas history on Dec. 6, 2017, Under Morris' fast-paced, no-huddle spread attack from 2010-14, Clemson shattered 127 offensive records (89 individual; 38 team). During his three seasons at SMU (2015-17), Morris turned a 1-11 program before he took over to the program's first bowl bid since 2012 in 2017.

### 2018 • (2-10, 0-8 SEC - 7th/West)

Captains: Hjalte Froholdt, Dre Greenlaw, De'Jon Harris, Santos Ramirez										
DATE	OPPONENT	UA/OPP RK	TV	WLT	UA	OPP				
Sept. 1	EASTERN ILLINOIS		SECN	W	55	20				
Sept. 8	at Colorado State		CBSSN	L	27	34				
Sept. 15	NORTH TEXAS		SECN-Alt	L	17	44				
Sept. 22	at Auburn*	NR/7	SECN	L	3	34				
Sept. 29	vs. Texas A&M*^		ESPN	L	17	24				
Oct. 6	ALABAMA*	NR/1	ESPN	L	31	65				
Oct. 13	OLE MISS*+		SECN	L	33	37				
Oct. 20	TULSA (HC)		SECN	W	23	0				
Oct. 27	VANDERBILT*		SECN	L	31	45				
Nov. 10	LSU*	NR/13	SECN	L	17	24				
Nov. 17	at Mississippi State*	NR/24	ESPN	L	6	52				
Nov. 23	at Missouri*		CBS	L	0	38				
* Southe	astern Conference game									
+ Little R	'ock, Ark.									
^ Arlinati	on. Texas									

## 2019 • (2-10, 0-8 SEC - 7th/West)

Captains: McTelvin Agim, De'Jon Harris, T.J. Smith DATE OPPONENT UA/OPP RK TV W L T UA OPP										
	UA/UPP KK				OPP					
PORTLAND STATE		SECN	W	20	13					
at Ole Miss*		SECN	L	17	31					
COLORADO STATE		SECN	W	55	34					
SAN JOSE STATE		SECN	L	24	31					
vs. Texas A&M*^	NR/23	ESPN	L	27	31					
at Kentucky*		SECN	L	20	24					
AUBURN*	NR/11	SECN	L	10	51					
at Alabama*	NR/1	ESPN	L	7	48					
MISSISSIPPI STATE*		SECN	L	24	54					
WESTERN KENTUCKY		SECN	L	19	45					
at LSU*&	NR/1	ESPN	L	20	56					
MISSOURI*+&		CBS	L	14	24					
astern Conference game										
ock, Ark.										
	OPPONENT PORTLAND STATE at OLE MISS* COLORADO STATE SAN JOSE STATE VS. Texas AGM** at Kentucky* AUBURM* at Kentucky* MISSISSIPPISTATE* WESTERN KENTUCKY at LSU*& MISSOURI*& Stern Conference game	OPPONENT         UA/OPP RK           PORTLAND STATE         COLORADO STATE           SAN UDES STATE         SAN UDES STATE           VS. Texas A&M***         NR/23           at Kentucky*         AUBURN*           AUBURN*         NR/11           at Alabama*         NR/1           MISSSSEPT STATE*         WESTERN KENTUCKY           at ISU*&         NR/1           MISSOURI**&         NR/1	OPPONENT         UA/OPP RK         TV           PORTLAND STATE         SECN         SECN           at OLe Miss"         SECN         SECN           COLORADO STATE         SECN         SECN           SAN JOSE STATE         SECN         SECN           XSA VASE STATE         SECN         SECN           AGMENTARY         NR/23         SEPN           At Kentucky"         SECN         SECN           MUBURN*         NR/1         SECN           MISSSSIPPI STATE"         SECN         SECN           WESTERN KENTUCKY         SECN         At SUP*           At USU *         NR/1         SECN           MISSOURI**&         NR/1         SECN	OPPONENT         UA/OPP RK         TV         W L T           PORTLAND STATE         SECN         W           at OLE MISS*         SECN         W           SAU OLES STATE         SECN         W           SAN JOBE STATE         SECN         L           SAN JOBE STATE         SECN         L           AUBURN*         NR/23         ESPN         L           AUBURN*         NR/11         SECN         L           AUBURN*         NR/11         SECN         L           MISSISSIPPI TATE*         SECN         L           MISSURI*&         NR/1         ESPN         L           At ALBATMA*         NR/1         SECN         L           MISSISSIPPI TATE*         SECN         L           MISSURI**&         NR/1         ESPN         L           MISSURI**&         CBS         L           MISSOURI**&         CBS         L           Stern Conference game         Stern         L	OPPONENT         UA/OPP RK         TV         W L T         UA           OPRTLAND STATE         SECN         W         20           At DIe Miss"         SECN         L         17           COLORADO STATE         SECN         L         17           COLORADO STATE         SECN         L         24           VS. Texas A&M**         NR/23         SEPN         L         27           AUBUR*         NR/11         SECN         L         20           AUBUR*         NR/1         SECN         L         20           MISSISSIPPI STATE*         SECN         L         24           WESTERN KENTUCKY         SECN         L         24           WESTERN KENTUCKY         SECN         L         24           WESTERN KENTUCKY         SECN         L         24           MISSOURI**&         NR/1         ESPN         L         24           WESTERN KENTUCKY         SECN         L         19         at ISU*&         20           MISSOURI**&         CBS         L         20         MISSOURI**&         20					

^ Arlington, Texas & Barry Lunney Jr. served as interim head coach



On Dec. 9, 2019, Sam Pittman was introduced as the 34th head coach in program history. Facing an SEC-only schedule in his first season due to the COVID-19 pandemic, Pittman guided the Razorbacks to a 3-7 record and notched his first career win at Mississippi State, the program's first over a ranked team since 2016. The team was slated to play in the Texas Bowl, but a COVID-19 outbreak within TCU's program canceled the game.

### 2020 • (3-7, 3-7 SEC - 5th/West)

Captains Marshall	: Rakeem Boyd,	Myron Cunningham,	Feleipe Fi	anks, Grant	Morgan,	Jonatha
mai silali DATE	OPPONENT	UA/OPP RK	TV	WLT	UA	OPP
Sept. 26	GEORGIA*	NR/4	SECN	L	10	37
Oct. 3	at Mississippi Sta	te* NR/16	SECN-Alt	W	21	14
Oct. 10	at Auburn*	NR/13	ESPN	L	28	30
Oct. 17	OLE MISS*		SECN	W	33	21
Dct. 31	at Texas A&M*	NR/8	SECN	L	31	42
Nov. 7	TENNESSEE*		SECN	W	24	13
Nov. 14	at Florida*	NR/6	ESPN	L	35	63
Nov. 21	LSU*		SECN	L	24	27
Dec. 5	at Missouri*		SECN	L	48	50
Dec. 12	ALABAMA*	NR/1	ESPN	L	3	52
Dec. 31	vs. TCU>\$					

> 2020 Mercari Texas Bowl (Houston, Texas)

\$ Canceled

# **AGAINST ALL OPPONENTS**

## ALL-TIME RECORDS

In Season Openers	
On Homecomina	

127 (99-24-4, .795) 99 (61-34-4, .636)

OPPONENT	w	L	т	FIRST MTG	LAST MTG	OPPONENT	w	L	т	FIRST MTG	LAST MTG
Abilene Christian	1	0	0	1948	1948	Hendrix College	15	0	2	1911	1933
Air Force	1	0	0	1975	1975	Houston	12	6	0	1952	1991
Alabama	8	23	0	1961*	2020	lowa	0	1	0	1925	1925
Alabama-Birmingham	1	0	0	2014	2014	lowa State	1	0	0	1973	1973
Alcorn State	1	0	0	2016	2016	Jacksonville State	1	0	0	2012	2012
Arkansas A&M	1	0	0	1944	1944	Joplin (Mo.) High	1	0	1	1899	1901
Arizona State	2	0	0	1951	1985*	Kansas	0	2	0	1905	1906
Auburn	11	18	1	1984*	2020	Kansas City Medics	1	1	0	1901	1905
Austin College	2	0	0	1913	1927	Kansas State	2	3	0	1910	2015*
Barksdale Field	1	0	0	1945	1945	Kentucky	3	5	0	1998	2019
Baylor	35	33	2	1904	1991	Kingfisher College	1	0	0	1902	1902
Boise State	2	0	0	2000	2002	Little Rock (Ark.) High	0	1	0	1901	1901
California	1	0	0	1971	1971	Louisiana	5	0	0	1991	2013
Camp Pike	0	1	0	1918	1918	Louisiana-Monroe	9	1	0	1996	2012
Centenary	3	1	2	1926	1933*	Louisiana Tech	4	0	0	1901	2016
Central Arkansas	2	0	0	1923	1926	LSU	22	42	2	1901	2020
Central Florida	1	0	0	2001	2001	Memphis	2	3	0	1992	1998
Central Missouri State	1	0	0	1917	1917	Miami (Fla.)	0	3	0	1987	1991
Central Oklahoma St.	1	0	0	1937	1937	Michigan	0	1	0	1998*	1998*
Chattanooga	1	0	0	2007	2007	Middle Tennessee	1	0	0	1999	1999
Chicago	0	0	1	1931	1931	Minnesota	0	1	0	2002*	2002*
Chiloco College	1	1	0	1905	1906	Mississippi State	17	13	1	1916	2020
The Citadel	0	1	0	1992	1992	Missiosippi state	3	9	0	1906	2020
Coastal Carolina	1	0	0	2017	2017	Missouri State	7	0	0	1911	2011
College of the Ozarks	8	0	0	1927	1935	Missouri-Rolla	15	4	0	1902	1943
Colorado State	4	1	0	1974	2019	Monticello Navy	0	1	0	1943	1943
Dallas Medics	0	1	0	1904	1904	Navy	2	0	0	1982	1984
Detroit	2	0	0	1941	1942	Nebraska	1	0	0	1964*	1964*
Drury College	13	5	2	1896	1923	Neosho (Mo.) High	1	0	0	1902	1902
Duke	0	1	0	1960*	1960*	New Mexico	3	0	0	1983	2011
East Carolina	1	0	0	2009*	2009*	New Mexico State	6	0	0	1977	2017
East Central Oklahoma	4	0	0	1929	1941	Nicholls	1	0	0	2014	2014
East Texas State	1	0	0	1948	1948	Northeastern (Okla.) St.	1	0	0	1924	1924
Eastern Illinois	1	0	0	2018	2018	Norman Navy	0	1	0	1944	1944
Eastern Michigan	1	0	0	2009	2009	North Carolina	0	2	0	1981*	1995*
Fairmont College	2	0	0	1904	1909	Northern Illinois	2	0	0	1994	2014
Florida	2	10	0	1982*	2020	North Texas	9	1	0	1947	2018
Florida A&M	1	0	0	2017	2017	Northwestern	1	0	0	1981	1981
Florida International	1	0	0	2007	2007	Northwestern (La.) St.	3	0	0	1946	1961
Fordham	0	1	0	1940	1940	Ohio State	0	1	0	2010*	2010*
Ft. Scott (Kan.) High	2	2	0	1898	1904	Oklahoma	4	9	1	1899	2001*
Ft. Smith (Ark.) High	8	0	0	1894	1904	Oklahoma Baptist	2	1	0	1925	1933
George Washington	0	1	1	1936	1904	Oklahoma Mines	1	0	0	1925	1955
Georgia	4	11	0	1956	2020	Oklahoma State	30	15	1	1910	1910
Georgia Tech	4	1	0	1966*	1959*	Ole Miss	30 37	15 29	1	1912	2020
Hardin-Simmons		0	0			Ouachita College	6	29	1		
	3	0	1	1956 1907	1962	Pacific		2	0	1897 1088	1923
Haskell College Hawaii	1	0	0	1907	1908 1987	Pacific Phillips College	1	0	1	1988	1988 1925
	1									1920	
Henderson State	6	0	0	1908	1929	Pierce City College	1	2	0	1900	1902

OPPONENT	W	L	т	FIRST MTG	LAST MTG
Pittsburg (Kan.) State	4	0	0	1908	1936
Portland State	1	0	0	2019	2019
Rhodes College	1	0	0	1928	1928
Rice	35	29	3	1919	1991
Rutgers	0	2	0	2012	2013
Saint Louis	1	2	1	1907	1915
Samford	1	0	0	2013	2013
San Jose State	0	1	0	2019	2019
Santa Clara	0	2	0	1938	1951
South Carolina	13	10	0	1992	2017
South Florida	1	0	0	2002	2002
SE Missouri State	2	0	0	1906	2006
Southern California	1	4	0	1972	2006
Southern Methodist	37	31	5	1920	1999
Southern Miss	31 1	0	0	2013	2013
Stanford	0	1	0	1970	1970
State College of Misso	-	2	0	1902	1903
Tahlequah Seminary	1	0	0	1902	1903
Tennessee	6	13	0	1902	2020
Tennessee-Martin	0	0	0	2015	2020
Tennessee Tech	1	0	0	2015	2010
	22	56	0		2010
Texas Texas ASM			-	1894	
Texas A&M	41	33	3	1903	2020
TCU	44	24	2	1920	2017
Texas-El Paso	3	0	0	1989	2015
Texas Southwestern	2	0	1	1910	1912
Texas Tech	29	8	0	1957	2015
Texas State	1	0	0	2016	2016
Toledo	0	1	0	2015	2015
Transylvania (Ky.)	0	1	0	1905	1905
Troy	4	0	0	2002	201
Tulane	3	0	0	1906	1980*
Tulsa	56	14	3	1899	2018
UCLA	0	1	1	1978*	1988*
UNLV	1	1	0	2000*	200
Utah State	3	0	0	1975	2006
Vanderbilt	7	3	0	1949	2018
Villanova	0	1	0	1939	1939
Virginia Tech	0	1	0	2016*	2016*
Washington (Mo.)	4	1	0	1905	1912
Webb City (Mo.) High	1	0	0	1900	1900
Weber State	1	0	0	2001	2001
Western Illinois	1	0	0	2008	2008
Western Kentucky	0	1	0	2019	2019
Wichita State	6	0	0	1904	1980
William & Mary	1	2	0	1947*	1949

# **VS. 2021 OPPONENTS**

W, 38-17

## DICE

RICE				Nov. 4, 1989	11/NR	Houston, Texa
Arkansas lead	s the sei	ries 35-29-3		Nov. 3, 1990		Little Rock, A
	UA/OPF	<b>b</b>		Nov. 23, 1991		Little Rock, A
DATE	RANK	SITE	RESULT			
ov. 27, 1919		Houston, Texas	L, 40-7			
iv. 25, 1920		Houston, Texas	T, 0-0	TEXAS		50.00
ov. 11, 1922		Houston, Texas	L, 31-7	Texas leads th		
ct. 13, 1923		Little Rock, Ark.	W, 23-0		UA/OPF	
ct. 17, 1925		Houston, Texas	L, 13-9	DATE	RANK	
ct. 18, 1930 ov. 21, 1931		Fayetteville, Ark. Houston, Texas	W, 7-6 L, 26-14	Oct. 30, 1906 Oct. 30, 1907		Austin, Texas Fayetteville, A
lov. 5, 1932		Fayetteville, Ark.	L, 20 14 L, 12-7	Nov. 7, 1908		Austin, Texas
lov. 11, 1933		Houston, Texas	L, 12 T	Oct. 28, 1911		Austin, Texas
lov. 10, 1934		Fayetteville, Ark.	L, 7-0	Nov. 28, 1912		Austin, Texas
lov. 9, 1935		Houston, Texas	L, 20-7	Nov. 14, 1916		Austin, Texas
lov. 7, 1936		Fayetteville, Ark.	W, 20-14	Nov. 29, 1917		Austin, Texas
lov. 6, 1937	16/NR	Houston, Texas	L, 26-20	Nov. 8, 1919		Austin, Texas
lov. 5, 1938		Fayetteville, Ark.	L, 3-0	Oct. 20, 1928		Austin, Texas
lov. 11, 1939		Houston, Texas	T, 12-12	Oct. 12, 1929		Fayetteville,
lov. 9, 1940		Fayetteville, Ark.	L, 14-7	Nov. 18, 1932		Fayetteville,
lov. 8, 1941		Houston, Texas	L, 21-12	Nov. 24, 1933		Austin, Texas
lov. 7, 1942		Fayetteville, Ark.	L, 40-9	Nov. 23, 1934		Fayetteville,
lov. 6, 1943		Houston, Texas	L, 20-7	Nov. 22, 1935		Austin, Texas
lov. 11, 1944		Fayetteville, Ark.	W, 12-7	Dec. 3, 1936		Little Rock, A
lov. 10, 1945		Houston, Texas	L, 26-7	Oct. 16, 1937		Austin, Texas
lov. 9, 1946	NR/5	Little Rock, Ark.	W, 7-0	Oct. 15, 1938		Little Rock, A
lov. 8, 1947		Houston, Texas	L, 26-0	Oct. 21, 1939		Austin, Texas
lov. 6, 1948		Little Rock, Ark.	L, 25-6	Oct. 19, 1940	NR/14	Little Rock, A
lov. 5, 1949	NR/8	Houston, Texas	L, 14-0	Oct. 18, 1941	NR/2	Austin, Texas
Vov. 11, 1950		Fayetteville, Ark.	L, 9-6	Oct. 17, 1942	NR/20	Little Rock, A
lov. 10, 1951	20/NR	Houston, Texas	L, 6-0	Oct. 16, 1943		Austin, Texas
lov. 8, 1952		Fayetteville, Ark.	L, 35-33	Oct. 21, 1944		Little Rock, A
lov. 7, 1953		Houston, Texas	L, 47-0	Oct. 20, 1945	NR/10	Little Rock, A
lov. 6, 1954	4/15	Little Rock, Ark.	W, 28-15	Oct. 19, 1946	14/3	Austin, Texas
lov. 5, 1955		Houston, Texas	W, 10-0	Oct. 18, 1947	NR/3	Memphis, Ter
lov. 10, 1956		Fayetteville, Ark.	W, 27-12	Oct. 16, 1948		Austin, Texas
Nov. 9, 1957	12/NR	Houston, Texas	L, 13-7	Oct. 15, 1949		Little Rock, A
Oct. 11, 1958	14/40	Fayetteville, Ark.	L, 24-0	Oct. 21, 1950	NR/7	Austin, Texas
Nov. 7, 1959		Houston, Texas	W, 14-10	Oct. 20, 1951	NR/4	Fayetteville,
Nov. 5, 1960	16/10		W, 3-0	Oct. 18, 1952		Austin, Texas
Nov. 11, 1961	¢/ND	Houston, Texas	W, 10-0	Oct. 17, 1953	12/ND	Fayetteville,
Nov. 10, 1962	6/NR	Fayetteville, Ark. Houston, Texas	W, 28-14	Oct. 16, 1954 Oct. 15, 1955	12/NR	Austin, Texas Little Rock, A
Nov. 9, 1963 Nov. 7, 1964	4/NR	Fayetteville, Ark.	L, 7-0 W, 21-0	Oct. 13, 1955 Oct. 20, 1956		Austin, Texas
Nov. 6, 1965	2/NR	Houston, Texas	W, 21 0 W, 31-0	Oct. 19, 1957	10/NR	
Nov. 5, 1965	8/NR	Little Rock, Ark.	W, 31-20	Oct. 18, 1958	NR/7	Austin, Texas
Nov. 11, 1967	0/111	Houston, Texas	W, 23-9	Oct. 17, 1959	12/3	Little Rock, A
Nov. 9, 1968	14/NR	Fayetteville, Ark.	W, 46-21	Oct. 15, 1960	NR/11	Austin, Texas
Nov. 8, 1969	4/NR	Houston, Texas	W, 30-6	Oct. 21, 1961	10/3	Fayetteville,
Nov. 7, 1970	7/NR	Fayetteville, Ark.	W, 38-14	Oct. 20, 1962	7/1	Austin, Texas
Nov. 6, 1971	16/NR	Houston, Texas	T, 24-24	Oct. 19, 1963	NR/1	Little Rock, A
Nov. 11, 1972	,	Little Rock, Ark.	L, 23-20	Oct. 17, 1964	8/1	Austin, Texas
Nov. 10, 1973		Houston, Texas	L, 17-7	Oct. 16, 1965	3/1	Fayetteville,
Nov. 9, 1974		Fayetteville, Ark.	W, 25-6	Oct. 15, 1966		Austin, Texas
Vov. 8, 1975		Houston, Texas	W, 20-16	Oct. 21, 1967		Little Rock, A
Oct. 30, 1976	14/NR	Fayetteville, Ark.	W, 41-16	Oct. 19, 1968	9/17	Austin, Texas
Oct. 29, 1977	8/NR	Houston, Texas	W, 30-7	Dec. 6, 1969	2/1	Fayetteville,
Nov. 4, 1978	17/NR	Fayetteville, Ark.	W, 37-7	Dec. 5, 1970	4/1	Austin, Texas
Nov. 3, 1979	9/NR	Houston, Texas	W, 34-7	Oct. 16, 1971	16/10	Little Rock, A
Nov. 1, 1980		Little Rock, Ark.	L, 17-16	Oct. 21, 1972	17/14	Austin, Texas
Oct. 31, 1981	20/NR	Houston, Texas	W, 41-7	Oct. 20, 1973		Fayetteville,
Oct. 30, 1982	5/NR	Fayetteville, Ark.	W, 24-6	Oct. 19, 1974	NR/16	Austin, Texas
Oct. 29, 1983		Little Rock, Ark.	W, 35-0	Oct. 18, 1975	20/8	Fayetteville,
Nov. 3, 1984		Little Rock, Ark.	W, 28-6	Dec. 4, 1976		Austin, Texas
Nov. 2, 1985	14/NR	Houston, Texas	W, 30-15	Oct. 15, 1977	8/2	Fayetteville,
101. 2, 1703				0.4 01 1070	0/0	A 11 T
	13/NR	Fayetteville, Ark.	W, 45-14	Oct. 21, 1978	3/8	Austin, lexas
Nov. 1, 1986 Dct. 31, 1987	13/NR	Fayetteville, Ark. Houston, Texas Little Rock, Ark.	W, 45-14 W, 38-14 W, 21-14	Oct. 21, 1978 Oct. 20, 1979	3/8 10/2	Austin, Texas Little Rock, A Austin, Texas

1989	11/NR	Houston, Texas	W, 38-17
1990		Little Rock, Ark.	L, 19-11
, 1991		Little Rock, Ark.	W, 20-0
(AS			
	e series	53-22	
	UA/OPF		
	-		DECULT
1007	RANK		RESULT
, 1906		Austin, Texas	L, 11-0
, 1907		Fayetteville, Ark.	L, 26-6
1908		Austin, Texas	L, 21-0
, 1911		Austin, Texas	L, 12-0
, 1912		Austin, Texas	L, 48-0
, 1916		Austin, Texas	L, 52-0
, 1917		Austin, Texas	L, 20-0
1919		Austin, Texas	L, 35-7
, 1928		Austin, Texas	L, 20-7
1929		Fayetteville, Ark.	L, 27-0
, 1932		Fayetteville, Ark.	L, 34-0
, 1933		Austin, Texas	W, 20-6
, 1934		Fayetteville, Ark.	L, 19-12
, 1935		Austin, Texas	W, 28-13
1936		Little Rock, Ark.	W, 6-0
1937		Austin, Texas	W, 21-10
1938		Little Rock, Ark.	W, 42-6
1939		Austin, Texas	L, 14-13
1940	NR/14	Little Rock, Ark.	L, 21-0
1941	NR/2	Austin, Texas	L, 48-14
1942	NR/20		L, 40 14 L, 47-6
1943	NII LU	Austin, Texas	L, 41 0 L, 34-0
1945			
	ND/10	Little Rock, Ark.	L, 19-0
, 1945		Little Rock, Ark.	L, 34-7
1946	14/3	Austin, Texas	L, 20-0
1947	NR/3	Memphis, Tenn.	L, 21-6
1948		Austin, Texas	L, 14-6
1949		Little Rock, Ark.	L, 27-14
1950	NR/7	Austin, Texas	L, 19-14
, 1951	NR/4	Fayetteville, Ark.	W, 16-14
1952		Austin, Texas	L, 44-7
1953		Fayetteville, Ark.	L, 16-7
1954	12/NR	Austin, Texas	W, 20-7
1955		Little Rock, Ark.	W, 27-20
, 1956		Austin, Texas	W, 32-14
1957	10/NR	Fayetteville, Ark.	L, 17-0
1958	NR/7	Austin, Texas	L, 24-6
1959	12/3	Little Rock, Ark.	L, 13-12
1960	NR/11	Austin, Texas	W, 24-23
1961	10/3	Fayetteville, Ark.	L, 33-7
, 1962	7/1	Austin, Texas	L, 7-3
1963	NR/1	Little Rock, Ark.	L, 17-13
1964	8/1	Austin, Texas	W, 14-13
1965	3/1	Fayetteville, Ark.	W, 27-24
1966		Austin, Texas	W, 12-7
1967		Little Rock, Ark.	L, 21-12
1968	9/17	Austin, Texas	L, 39-29
1969	2/1	Fayetteville, Ark.	L, 15-14
1970	4/1	Austin, Texas	L, 42-7
1971	16/10	Little Rock, Ark.	W, 31-7
1972	17/14	Austin, Texas	L, 35-15
, 1973	17/14	Fayetteville, Ark.	
	ND/1/		L, 34-6
1974 1075	NR/16	Austin, Texas	L. 38-7
1975	20/8	Fayetteville, Ark.	L, 24-18
1976	0.10	Austin, Texas	L, 29-12
1977	8/2	Fayetteville, Ark.	L, 13-9
1978	3/8	Austin, Texas	L, 28-21
, 1979	10/2	Little Rock, Ark.	W, 17-14

-	Oct. 17, 1981	NR/1	Fayetteville, Ark.	W, 42-11	Oct. 30, 1971
	Dec. 4, 1982	6/12	Austin, Texas	L, 33-7	Nov. 4, 1972
	Oct. 15, 1983	NR/2	Little Rock, Ark.	L, 31-3	Nov. 3, 1973
	Oct. 20, 1984	NR/3	Austin, Texas	L, 24-18	Nov. 2, 1974
	Oct. 19, 1985	4/NR	Fayetteville, Ark.	L, 15-13	Dec. 6, 1975
	Oct. 18, 1986	14/NR	Austin, Texas	W, 21-14	Nov. 13, 1976
	Oct. 17, 1987	15/NR	Little Rock, Ark.	L, 16-14	Nov. 12, 1977
	Oct. 15, 1988 Oct. 21, 1989	17/NR 7/NR	Austin, Texas Fayetteville, Ark.	W, 27-24 L, 24-20	Nov. 18, 1978 Nov. 17, 1979
	Oct. 21, 1989 Oct. 20, 1990	NR/19	Austin, Texas	L, 24 20 L, 49-17	Nov. 15, 1980
	Oct. 19, 1991	THIQ 12	Little Rock, Ark.	W, 14-13	Nov. 14, 1981
	Jan 1, 2000	24/14	Dallas, Texas	W, 27-6	Nov. 13, 1982
	Sept. 13, 2003	NR/6	Austin, Texas	W, 38-28	Nov. 12, 1983
	Sept. 11, 2004	NR/7	Fayetteville, Ark.	L, 22-20	Nov. 17, 1984
	Sept. 27, 2008	NR/7	Austin, Texas	L, 52-10	Nov. 16, 1985
	Dec. 29, 2014		Houston, Texas	W, 31-7	Nov. 15, 1986
	GEODC		OUTHERN		Nov. 14, 1987 Nov. 12, 1988
	First meeting		OUTHERN		Nov. 12, 1988 Nov. 24, 1989
	inst meeting				Nov. 17, 1990
	TEXAS	A&I	Μ		Nov. 16, 1991
	Arkansas leads	the se	ries 41-33-3		Oct. 3, 2009
	1	UA/OPF			Oct. 9, 2010
	DATE	RANK		RESULT	Oct. 1, 2011
	Oct. 31, 1903		Arlington, Texas	L, 6-0	Sept. 29, 2012
	Oct. 29, 1910 Oct. 18, 1912		Fayetteville, Ark. Dallas, Texas	W, 5-0 L, 27-0	Sept. 28, 2013 Sept. 27, 2014
	Oct. 16, 1912 Oct. 15, 1927		College Station, Texas	L, 27-0 L, 40-6	Sept. 26, 2014
	Oct. 29, 1928		Fayetteville, Ark.	W, 27-12	Sept. 24, 2016
	Oct. 26, 1929		College Station, Texas	W, 14-13	Sept. 23, 2017
	Oct. 25, 1930		Little Rock, Ark.	W, 13-0	Sept. 29, 2018
	Nov. 3, 1934		College Station, Texas	T, 7-7	Sept. 28. 2019
	Nov. 2, 1935		Little Rock, Ark.	W, 14-7	Oct. 31, 2020
	Oct. 31, 1936	20/ND	College Station, Texas	W, 18-0	GEORG
	Oct. 30, 1937 Oct. 29, 1938	20/NR	Fayetteville, Ark. College Station, Texas	W, 26-13 L, 13-7	Georgia leads
	Nov. 4, 1939	NR/5	Fayetteville, Ark.	L, 27-0	
	Nov. 2, 1940	NR/5	College Station, Texas	L, 17-0	DATE
	Nov. 1, 1941	NR/5	Little Rock, Ark.	L, 7-0	Jan. 1, 1969
	Oct. 31, 1942		College Station, Texas	L, 41-0	Jan. 1, 1976
	Oct. 30, 1943	NR/19	Fayetteville, Ark.	L, 13-0	Dec. 29, 1987
	Nov. 4, 1944 Nov. 3, 1945		College Station, Texas Fayetteville, Ark.	W, 7-6 L, 34-0	Dec. 29, 1991 Oct. 3, 1992
	Nov. 2, 1945		College Station, Texas	W, 7-0	Oct. 3, 1992 Oct. 2, 1993
	Nov. 1, 1947		Fayetteville, Ark.	T, 21-21	Sept. 30, 2000
	Oct. 30, 1948		College Station, Texas	W, 28-6	Sept. 29, 2001
	Oct. 29, 1949		Fayetteville, Ark.	W, 27-6	Dec. 7, 2002
	Nov. 4, 1950		College Station, Texas	L, 42-13	Oct. 23, 2004
	Nov. 3, 1951	NR/18	Fayetteville, Ark.	W, 33-21	Oct. 22, 2005
	Nov. 1, 1952 Oct. 31, 1953		College Station, Texas Little Rock, Ark.	L, 31-12 W, 41-14	Sept. 19, 2009 Sept. 18, 2010
	Oct. 30, 1955	4/NR	College Station, Texas	W, 41 14 W, 14-7	Oct. 18, 2014
	Oct. 29, 1955	NR/11	Fayetteville, Ark.	T, 7-7	Sept. 26, 2020
	Nov. 3, 1956		College Station, Texas	L, 27-0	,
	Nov. 2, 1957	11/1	Fayetteville, Ark.	L, 7-6	OLE MI
	Nov. 1, 1958		College Station, Texas	W, 21-8	Arkansas leads
	Oct. 31, 1959	17/NR	Fayetteville, Ark.	W, 12-7	
	Oct. 29, 1960	12/NR	College Station, Texas	W, 7-3	DATE
	Nov. 4, 1961 Nov. 3, 1962	22/NR 8/NR	Fayetteville, Ark. College Station, Texas	W, 15-8 W 17-7	Oct. 10, 1908 Nov. 15, 1913
	Nov. 2, 1962	0/ INR 11/NR	Little Rock, Ark.	W, 17-7 W, 21-7	Nov. 13, 1913 Nov. 14, 1914
	Oct. 31, 1964	4/NR	College Station, Texas	W, 17-0	Oct. 25, 1924
	Oct. 30, 1965	2/NR	Little Rock, Ark.	W, 31-0	Oct. 2, 1926
	Oct. 29, 1966	9/21	College Station, Texas	W, 34-0	Sept. 29, 1928
	Nov. 4, 1967		Fayetteville, Ark.	L, 33-21	Nov. 13, 1937
	Nov. 2, 1968	17/NR	College Station, Texas	W, 25-22	Nov. 16, 1938
	Nov. 1, 1969	4/NR	Fayetteville, Ark.	W, 35-13	Oct. 26, 1940
	Oct. 31, 1970	8/NR	College Station, Texas	W, 45-6	Nov. 22, 1941

Oct. 30, 1971	8/NR	Little Rock, Ark.	L, 17-9
Nov. 4, 1972	20/NR	College Station, Texas	L, 10-7
Nov. 3, 1973		Fayetteville, Ark.	W, 14-10
Nov. 2, 1974	NR/8	College Station, Texas	L, 20-10
Dec. 6, 1975	18/2	Little Rock, Ark.	W, 31-6
Nov. 13, 1976	13/16	Little Rock, Ark.	L, 31-10
Nov. 12, 1977	8/11	College Station, Texas	W, 26-20
Nov. 18, 1978	13/NR	Little Rock, Ark.	W, 26-7
Nov. 17, 1979	8/NR	College Station, Texas	W, 22-10
Nov. 15, 1980		Fayetteville, Ark.	W, 27-24
Nov. 14, 1981	16/NR	College Station, Texas	W, 10-7
Nov. 13, 1982	10/NR	Little Rock, Ark.	W, 35-0
Nov. 12, 1983		College Station, Texas	L, 36-23
Nov. 17, 1984	0/110	Fayetteville, Ark.	W, 28-0
Nov. 16, 1985	9/NR	College Station, Texas	L, 10-6
Nov. 15, 1986	17/7	Little Rock, Ark.	W, 14-10
Nov. 14, 1987	20/19	College Station, Texas	L, 14-0
Nov. 12, 1988	11/NR	Fayetteville, Ark.	W, 25-20
Nov. 24, 1989	9/14	College Station, Texas	W, 23-22 L, 20-16
Nov. 17, 1990 Nov. 16, 1991	NR/13	Fayetteville, Ark. College Station, Texas	L, 20-16 L, 13-3
Oct. 3, 2009	NIN/ IJ	Arlington, Texas	W, 47-19
Oct. 9, 2009	11/NR	Arlington, Texas	W, 24-17
Oct. 1, 2011	18/14	Arlington, Texas	W, 42-38
Sept. 29, 2012	10/11	College Station, Texas	L, 58-10
Sept. 28, 2013	NR/10	Fayetteville, Ark.	L, 45-33
Sept. 27, 2014	NR/6		, 35-28 (OT)
Sept. 26, 2015	NR/14		, 28-21 (OT)
Sept. 24, 2016	17/10	Arlington, Texas	L, 45-24
Sept. 23, 2017			50-43 (OT)
Sept. 29, 2018		Arlington, Texas	L, 24-17
Sept. 28. 2019	NR/23	Arlington, Texas	L, 31-27
Oct. 31, 2020	NR/8	College Station, Texas	L, 42-31
~~~~~			
GEORG		11 4	
Georgia leads			
	UA/OPF RANK		DECILIT
<b>DATE</b> Jan. 1, 1969	9/4	SITE New Orleans, La.	<b>RESULT</b> W, 16-14
Jan. 1, 1909 Jan. 1, 1976	18/12	Dallas, Texas	W, 10 14 W, 31-10
Dec. 29, 1987	NR/15	Memphis, Tenn.	L, 20-17
Dec. 29, 1991	NR/24	Shreveport, La.	L, 24-15
Oct. 3, 1992	NR/16	Fayetteville, Ark.	L, 27-3
Oct. 2, 1993	111010	Athens, Ga.	W, 20-10
Sept. 30, 2000	NR/25	Favetteville, Ark.	L, 38-7
Sept. 29, 2001		Athens, Ga.	L, 34-23
Dec. 7, 2002	22/4	Atlanta, Ga.	L, 30-3
Oct. 23, 2004	NR/10	Fayetteville, Ark.	L, 20-14
Oct. 22, 2005	NR/4	Athens, Ga.	L, 23-20
Sept. 19, 2009	NR/23	Fayetteville, Ark.	L, 52-41
Sept. 18, 2010	12/NR	Athens, Ga.	W, 31-24
Oct. 18, 2014	NR/10	Little Rock, Ark.	L, 45-32
Sept. 26, 2020	NR/4	Fayetteville, Ark.	L, 37-10
OLE MI	SS		
Arkansas leads	s the ser		
DATE	UA/OPF RANK		RESULT

	UA/OPF	)	
DATE	RANK	SITE	RESULT
Oct. 10, 1908		Fayetteville, Ark.	W, 33-0
Nov. 15, 1913		Little Rock, Ark.	L, 21-10
Nov. 14, 1914		Little Rock, Ark.	W, 1-0
Oct. 25, 1924		Little Rock, Ark.	W, 20-0
Oct. 2, 1926		Fayetteville, Ark.	W, 21-6
Sept. 29, 1928		Oxford, Miss.	L, 25-0
Nov. 13, 1937	20/NR	Memphis, Tenn.	W, 32-6
Nov. 16, 1938		Memphis, Tenn.	L, 20-14
Oct. 26, 1940		Memphis, Tenn.	W, 21-20
Nov. 22, 1941		Memphis, Tenn.	L, 18-0

L, 23-17

# **VS. 2021 OPPONENTS**

Oct. 24, 1942 Oct. 28, 1944		Memphis, Tenn. Memphis, Tenn.	W, 7-6 W, 26-18	Oct. 28, 1995 Nov. 2, 1996		Little Rock, Ark. Auburn, Ala.	W, 30-28 L, 28-7	<b>LSU</b> LSU leads the				Nov. 23, 2019 Nov. 21, 2020	NR/1	Baton Rouge, La. Fayetteville, Ark.	L, 56-20 L, 27-24
Oct. 27, 1945		Memphis, Tenn.	W, 19-0	Oct. 25, 1997		Fayetteville, Ark.	L, 26-21	:	UA/OPI		DECULT				
Oct. 26, 1946		Memphis, Tenn.	L, 9-7	Oct. 31, 1998	14/NK	Auburn, Ala	W, 24-21	DATE	RANK		RESULT	ALABA		22.0	
Oct. 25, 1947		Memphis, Tenn.	W, 19-14	Oct. 30, 1999		Fayetteville, Ark.	W, 34-10	Nov. 22, 1901		Baton Rouge, La.	L, 15-0	Alabama leads			
Oct. 25, 1952		Little Rock, Ark.	L, 34-7	Oct. 28, 2000			L, 21-19	Nov. 30, 1906		Baton Rouge, La.	T, 6-6		UA/OP		DECULT
Oct. 24, 1953	7/5	Memphis, Tenn.	L, 28-0	Oct. 27, 2001		Fayetteville, Ark.	W, 42-17	Nov. 9, 1907		Little Rock, Ark.	L, 17-12	DATE		SITE	RESULT
Oct. 23, 1954	7/5	Little Rock, Ark.	W, 6-0	Oct. 12, 2002			W, 38-17	Nov. 26, 1908		Little Rock, Ark.	L, 36-4	Jan. 1, 1961	9/1	New Orleans, La.	L, 10-3
Oct. 22, 1955		Oxford, Miss.	L, 17-7	0ct. 11, 2003		Fayetteville, Ark.	L, 10-3	Nov. 13, 1909		Memphis, Tenn.	W, 16-0	Jan. 1, 1980		New Orleans, La.	L, 24-9
Oct. 27, 1956		Little Rock, Ark.	W, 14-0	Oct. 16, 2004		Auburn, Ala.	L, 38-20	Nov. 24, 1910		Little Rock, Ark.	W, 51-0	Sept. 19, 1992		Little Rock, Ark.	L, 38-11
Oct. 26, 1957		Memphis, Tenn.	W, 12-6	Oct. 15, 2005		Fayetteville, Ark.	L, 34-17	Nov. 23, 1911		Little Rock, Ark.	W, 11-0	Sept. 18, 1993		Tuscaloosa, Ala.	W, 3-43@
Oct. 25, 1958	NR/6	Little Rock, Ark.	L, 14-12	Oct. 7, 2006		Auburn, Ala.	W, 27-10	Nov. 9, 1912		Little Rock, Ark.	L, 7-6	Sept. 17, 1994	NR/12	Fayetteville, Ark.	L, 13-6
Oct. 24, 1959	10/4	Memphis, Tenn.	L, 28-0	Oct. 13, 2007	NR/22	Fayetteville, Ark.	L, 9-7	Nov. 8, 1913		Shreveport, La.	L, 12-7	Sept. 16, 1995	NR/13	Tuscaloosa, Ala.	W, 20-19
Oct. 22, 1960	14/2	Little Rock, Ark.	L, 10-7	Oct. 11, 2008	NR/20	Auburn, Ala.	W, 25-22	Nov. 7, 1914		Shreveport, La.	W, 20-12	Sept. 21, 1996	NR/13	Little Rock, Ark.	L, 17-7
Sept. 23, 1961		Jackson, Miss.	L, 16-0	Oct. 10, 2009	NR/17	Fayetteville, Ark.	W, 44-23	Nov. 6, 1915		Shreveport, La.	L, 13-7	Sept. 20, 1997	NR/11	Tuscaloosa, Ala.	W, 17-16
Jan. 1, 1963	6/3	New Orleans, La.	L, 17-13	Oct. 16, 2010	12/7	Auburn, Ala.	L, 65-43	Nov. 4, 1916		Shreveport, La.	L, 17-7	Sept. 26, 1998	NR/22	Fayetteville, Ark.	W, 42-6
Jan. 1, 1970	3/13	New Orleans, La.	L, 27-22	Oct. 8, 2011	10/15	Fayetteville, Ark.	W, 38-14	Nov. 3, 1917		Shreveport, La.	W, 14-0	Sept. 25, 1999	14/NR	Tuscaloosa, Ala.	L, 35-28
Sept. 26, 1981		Jackson, Miss.	W, 27-13	Oct. 6, 2012		Auburn, Ala.	W, 24-7	Oct. 25, 1919		Shreveport, La.	L, 20-0	Sept. 23, 2000		Fayetteville, Ark.	W, 28-21
Sept. 25, 1982	9/NR	Little Rock, Ark.	W, 14-12	Nov. 2, 2013	NR/8	Fayetteville, Ark.	L, 35-17	Nov. 6, 1920		Shreveport, La.	L, 3-0	Sept. 22, 2001		Tuscaloosa, Ala.	L, 31-10
Sept. 24, 1983		Jackson, Miss.	L, 13-10	Aug. 30, 2014	NR/6	Auburn, Ala.	L, 45-21	Nov. 5, 1921		Shreveport, La.	L, 10-7	Sept. 28, 2002		Fayetteville, Ark.	L, 30-12
Sept. 15, 1984		Little Rock, Ark.	T, 14-14	Oct. 24, 2015		Fayetteville, Ark.		Oct. 28, 1922		Shreveport, La.	W, 40-6			Tuscaloosa, Ala.	W, 34-31 (20T)
	14/NR	Jackson, Miss.	W, 24-19	Oct. 22, 2016	17/21	Auburn, Ala.	L, 56-3	Oct. 27, 1923		Shreveport, La.	W, 26-13	Sept. 25, 2004		Fayetteville, Ark.	W, 27-10
		Little Rock, Ark.	W, 21-0	Oct. 21, 2017		Fayetteville, Ark.	L, 52-20	Nov. 1, 1924		Shreveport, La.	W, 10-7	Sept. 24, 2005		Tuscaloosa, Ala.	L, 24-13^
		Jackson, Miss.	W, 31-10	Sept. 22, 2018		Auburn, Ala.	L, 34-3	Oct. 31, 1925		Shreveport, La.	W, 12-0			Fayetteville, Ark.	W, 24-23 (20T)
Sept. 12, 1988		Little Rock, Ark.	W, 21-13	Oct. 19, 2019		Fayetteville, Ark.	L, 51-10	Nov. 6, 1926		Shreveport, La.	L, 14-0			Tuscaloosa, Ala.	L, 41-38^
	8/NP	Jackson, Miss.	W, 24-17	Oct. 10, 2010		,	L, 30-28	Oct. 29, 1927		Shreveport, La.	W, 28-0			Fayetteville, Ark.	L, 49-14
	-	Little Rock, Ark.	L, 21-17	001.10,2020	NIN/15	Auburn, Ala.	L, 30 20	Nov. 3, 1928		Shreveport, La.	W, 20 0 W, 7-0	1		Tuscaloosa, Ala.	L, 35-7
Sept. 22, 1990 Sept. 28, 1991	1J/ NIN	Jackson, Miss.	L, 21-17	UAPB				Nov. 2, 1920		Shreveport, La.	W, 7 0 W, 32-0	Sept. 20, 2009 Sept. 25, 2010		Fayetteville, Ark.	L, 35 T
Oct. 17, 1992		Little Rock, Ark.	L, 17-3	First meeting				Nov. 1, 1930		Shreveport, La.	L, 27-12	Sept. 24, 2011		Tuscaloosa, Ala.	L, 38-14
Oct. 16, 1993		Jackson, Miss.	L, 19-0	MICCIC	CID	PI STATE		Oct. 24, 1931		Shreveport, La.	L, 13-6	Sept. 15, 2012		Fayetteville, Ark.	L, 52-0
Oct. 15, 1994		Fayetteville, Ark.	W, 31-7					Oct. 22, 1932		Shreveport, La.	L, 14-0	Oct. 19, 2013		Tuscaloosa, Ala.	L, 52-0
Oct. 14, 1995		Memphis, Tenn.	W, 13-6	Arkansas lead				Oct. 21, 1933		Shreveport, La.	L, 20-0	Oct. 11, 2014		Fayetteville, Ark.	L, 14-13
Nov. 9, 1996		Fayetteville, Ark.	W, 13-7	1	UA/OP			Oct. 20, 1934		Shreveport, La.	L, 16-0	Oct. 10, 2015		Tuscaloosa, Ala.	L, 27-14
Nov. 6, 1997		Oxford, Miss.	L, 19-9	DATE	RANK	SITE	RESULT	Oct. 19, 1935		Shreveport, La.	L, 13-7	Oct. 8, 2016		Fayetteville, Ark.	L, 49-30
Nov. 7, 1998	11/NR	Fayetteville, Ark.	W, 34-0	Nov. 25, 1916		Memphis, Tenn.	L, 20-7	Oct. 24, 1936	NR/13	Shreveport, La.	L, 19-7	Oct. 14, 2017	NR/1	Tuscaloosa, Ala.	L, 41-9
Nov. 6, 1999	NR/23	Oxford, Miss.	L, 38-16	Sept. 30, 1939		Memphis, Tenn.	L, 19-0	Jan. 1, 1947	16/8	Dallas, Texas	T, 0-0	Oct. 6, 2018		Fayetteville, Ark.	L, 65-31
Nov. 4, 2000		Fayetteville, Ark.	L, 38-24	Nov. 7, 1992	NR/19	Starkville, Miss.	L, 10-3	Nov. 21, 1953		Little Rock, Ark.	L, 9-8	Oct. 26, 2019	NR/1	Tuscaloosa, Ala.	L, 48-7
Nov. 3, 2001		Oxford, Miss.	W, 58-56 (70T)	Nov. 6, 1993		Little Rock, Ark.	T, 13-13	Nov. 20, 1954	9/NR	Shreveport, La.	L, 7-6	Dec. 12, 2020	NR/1	Fayetteville, Ark.	L, 52-3
Oct. 26, 2002		Fayetteville, Ark.	W, 48-28	Nov. 5, 1994	NR/24	Starkville, Miss.	L, 17-7	Nov. 19, 1955		Little Rock, Ark.	L, 13-7	@ Arkansas vi	ctory by	NCAA-imposed forf	eit
Oct. 25, 2003	21/NR	Oxford, Miss.	L, 19-7	Nov. 4, 1995		Little Rock, Ark.	W, 26-21	Nov. 24, 1956		Shreveport, La.	L, 21-7	^ Win vacate	d due	to NCAA Committee	e on Infractions
Nov. 13, 2004		Fayetteville, Ark.	W, 35-3	Nov. 23, 1996		Starkville, Miss.	W, 16-13 (OT)	Jan. 1, 1966	2/NR	Dallas, Texas	L, 14-7	penalty			
Nov. 12, 2005		Oxford, Miss.	W, 28-17	Nov. 22, 1997	NR/14	Fayetteville, Ark.	W, 17-7	Nov. 27, 1992		Fayetteville, Ark.	W, 30-6				
Oct. 21, 2006	15/NR	Fayetteville, Ark.	W, 38-3	Nov. 21, 1998	9/NR	Starkville, Miss.	L, 22-21	Nov. 27, 1993		Baton Rouge, La.	W, 42-24	MISSO	JRI		
Oct. 20, 2007		Oxford, Miss.	W, 44-8	Nov. 20, 1999		Little Rock, Ark.	W, 14-9	Nov. 26, 1994		Little Rock, Ark.	L, 30-12	Missouri leads	the se	ies 9-3	
Oct. 25, 2008		Fayetteville, Ark.	L, 23-21			Starkville, Miss.	W, 17-10 (OT)	Nov. 18, 1995	14/NR		L, 28-0	-	UA/OP		
Oct. 24, 2009		Oxford, Miss.	L, 30-17	Nov. 17, 2001	ing io	Fayetteville, Ark.	W, 24-21			Little Rock, Ark.	L, 17-7	DATE	-	SITE	RESULT
	21/NP	Fayetteville, Ark.	W, 38-24	Nov. 23, 2002		Starkville, Miss.	W, 24 21 W, 26-19	Nov. 29, 1990		Baton Rouge, La	L, 31-21	Nov. 10, 1906		Columbia, Mo.	L, 11-0
		Oxford, Miss.	W, 30 24 W, 29-24	Nov. 22, 2002		Fayetteville, Ark.	W, 2019 W, 52-6	Nov. 27, 1998		Little Rock, Ark.	W, 41-14	Sept. 23, 1944		Columbia, Mo.	U, 11 0 W, 7-6
oct. 22, 2011 Oct. 27, 2012	IU/INF(			1		Starkville, Miss.		1					8/ND		w, 7-6 L, 7-6
		Little Rock, Ark.	L, 30-27^	Nov. 20, 2004			W, 24-21	:		Baton Rouge, La.	L, 35-10	1 1	U/ INK	Little Rock, Ark.	
Nov. 9, 2013	ND/C	Oxford, Miss.	L, 34-24^	Nov. 10, 2005		Little Rock, Ark.	W, 44-10			Little Rock, Ark.	W, 14-3	Dec. 31, 2003	25/7	Shreveport, La.	W, 27-14
lov. 22, 2014		Fayetteville, Ark.	W, 30-0	1	5/NR	Starkville, Miss.	W, 28-14	1		Baton Rouge, La.	L, 41-38	Jan. 1, 2008		Dallas, Texas	L, 38-7
lov. 7, 2015		Oxford, Miss.	W, 53-52 (OT)	Nov. 17, 2007		Little Rock, Ark.	W, 45-31	Nov. 29 2002		Little Rock, Ark.	W, 21-20		NK/1/	Columbia, Mo.	L, 21-14
	22/12	Fayetteville, Ark.	W, 34-30	Nov. 22, 2008		Starkville, Miss.	L, 31-28	Nov. 28, 2003		Baton Rouge, La.	L, 55-24	Nov. 27, 2015		Fayetteville, Ark.	W, 28-3
		Oxford, Miss.	W, 38-37	Nov. 21, 2009		Little Rock, Ark.	W, 42-21			Little Rock, Ark.	L, 43-14	Nov. 25, 2016		Columbia, Mo.	L, 35-24
)ct. 28, 2017	,				12/22	Starkville, Miss.	W, 38-31 (20T)	Nov. 19 2005		Baton Rouge, La	L, 19-17	Nov. 24, 2017		Fayetteville, Ark.	L, 48-45
Oct. 28, 2017 Oct. 13, 2018	22,12	Little Rock, Ark.	L, 37-33	1					F /0	L'III D. I.A.I	L, 36-26	Nov. 23, 2018		Columbia, Mo.	L, 38-0
Oct. 28, 2017 Oct. 13, 2018				Nov. 20, 2010 Nov. 19, 2011		Little Rock, Ark.	W, 44-17	Nov. 24, 2006	5/9	Little Rock, Ark.	L, JU 20			ooranibia, mo.	
Oct. 28, 2017 Oct. 13, 2018 Gept. 7, 2019		Little Rock, Ark.	L, 37-33	1		Little Rock, Ark. Starkville, Miss	W, 44-17 L, 45-14	Nov. 24, 2006 Nov. 23, 2007		Little Rock, Ark. Baton Rouge, La.		Nov. 29, 2019		Little Rock, Ark.	L, 24-14
Oct. 28, 2017 Oct. 13, 2018 Sept. 7, 2019 Oct. 17, 2020		Little Rock, Ark. Oxford, Miss.	L, 37-33 L, 31-17 W, 33-21	Nov. 19, 2011											
Oct. 28, 2017 Oct. 13, 2018 Gept. 7, 2019 Oct. 17, 2020 Win vacated		Little Rock, Ark. Oxford, Miss. Fayetteville, Ark.	L, 37-33 L, 31-17 W, 33-21	Nov. 19, 2011 Nov. 17, 2012		Starkville, Miss	L, 45-14	Nov. 23, 2007 Nov. 28, 2008	NR/1	Baton Rouge, La.	W, 50-48 (30T)	Nov. 29, 2019		Little Rock, Ark.	
Oct. 28, 2017 Oct. 13, 2018 Gept. 7, 2019 Oct. 17, 2020 Win vacated		Little Rock, Ark. Oxford, Miss. Fayetteville, Ark.	L, 37-33 L, 31-17 W, 33-21	Nov. 19, 2011 Nov. 17, 2012 Nov. 23, 2013		Starkville, Miss Little Rock, Ark.	L, 45-14 L, 24-17	Nov. 23, 2007 Nov. 28, 2008	NR/1	Baton Rouge, La. Little Rock, Ark.	W, 50-48 (30T) W, 31-30	Nov. 29, 2019		Little Rock, Ark.	
Oct. 28, 2017 Oct. 13, 2018 Sept. 7, 2019 Oct. 17, 2020 Min vacated Denalty	d due i	Little Rock, Ark. Oxford, Miss. Fayetteville, Ark.	L, 37-33 L, 31-17 W, 33-21	Nov. 19, 2011 Nov. 17, 2012 Nov. 23, 2013 Nov. 1, 2014 Nov. 21, 2015		Starkville, Miss Little Rock, Ark. Starkville, Miss. Fayetteville, Ark.	L, 45-14 L, 24-17 L, 17-10 L, 51-50	Nov. 23, 2007 Nov. 28, 2008 Nov. 28, 2009 Nov. 27, 2010	NR/1 NR/17 12/6	Baton Rouge, La. Little Rock, Ark. Baton Rouge, La. Little Rock, Ark.	W, 50-48 (30T) W, 31-30 L, 33-30 (0T) W, 31-23	Nov. 29, 2019		Little Rock, Ark.	
Dct. 28, 2017 Dct. 13, 2018 Sept. 7, 2019 Dct. 17, 2020 Min vacated benalty	d due i	Little Rock, Ark. Oxford, Miss. Fayetteville, Ark. to NCAA Committee	L, 37-33 L, 31-17 W, 33-21	Nov. 19, 2011 Nov. 17, 2012 Nov. 23, 2013 Nov. 1, 2014 Nov. 21, 2015 Nov. 18, 2016	6/NR	Starkville, Miss Little Rock, Ark. Starkville, Miss. Fayetteville, Ark. Starkville, Miss.	L, 45-14 L, 24-17 L, 17-10 L, 51-50 W, 58-42	Nov. 23, 2007 Nov. 28, 2008 Nov. 28, 2009 Nov. 27, 2010 Nov. 25, 2011	NR/1 NR/17 12/6 3/1	Baton Rouge, La. Little Rock, Ark. Baton Rouge, La. Little Rock, Ark. Baton Rouge, La.	W, 50-48 (30T) W, 31-30 L, 33-30 (0T) W, 31-23 L, 41-17	Nov. 29, 2019		Little Rock, Ark.	
Dct. 28, 2017 Dct. 13, 2018 Sept. 7, 2019 Dct. 17, 2020 * Win vacated benalty AUBUR Auburn leads t	d due i <b>RN</b> the seri	Little Rock, Ark. Oxford, Miss. Fayetteville, Ark. to NCAA Committee	L, 37-33 L, 31-17 W, 33-21	Nov. 19, 2011 Nov. 17, 2012 Nov. 23, 2013 Nov. 1, 2014 Nov. 21, 2015 Nov. 18, 2016 Nov. 18, 2017	6/NR NR/16	Starkville, Miss Little Rock, Ark. Starkville, Miss. Fayetteville, Ark. Starkville, Miss. Fayetteville, Ark.	L, 45-14 L, 24-17 L, 17-10 L, 51-50 W, 58-42 L, 28-21	Nov. 23, 2007 Nov. 28, 2008 Nov. 28, 2009 Nov. 27, 2010 Nov. 25, 2011 Nov. 23, 2012	NR/1 NR/17 12/6 3/1 NR/8	Baton Rouge, La. Little Rock, Ark. Baton Rouge, La. Little Rock, Ark. Baton Rouge, La. Fayetteville, Ark.	W, 50-48 (30T) W, 31-30 L, 33-30 (0T) W, 31-23 L, 41-17 L, 20-13	Nov. 29, 2019		Little Rock, Ark.	
penalty <b>AUBUR</b> Auburn leads t	d due a RN the seria	Little Rock, Ark. Oxford, Miss. Fayetteville, Ark. to NCAA Committee es 18-11-1 P	L, 37-33 L, 31-17 W, 33-21 e on Infractions	Nov. 19, 2011 Nov. 17, 2012 Nov. 23, 2013 Nov. 1, 2014 Nov. 21, 2015 Nov. 18, 2016 Nov. 18, 2017 Nov. 17, 2018	6/NR NR/16	Starkville, Miss Little Rock, Ark. Starkville, Miss. Fayetteville, Ark. Starkville, Miss. Starkville, Miss.	L, 45-14 L, 24-17 L, 17-10 L, 51-50 W, 58-42 L, 28-21 L, 52-6	Nov. 23, 2007 Nov. 28, 2008 Nov. 28, 2009 Nov. 27, 2010 Nov. 25, 2011 Nov. 23, 2012 Nov. 29, 2013	NR/1 NR/17 12/6 3/1 NR/8 NR/15	Baton Rouge, La. Little Rock, Ark. Baton Rouge, La. Little Rock, Ark. Baton Rouge, La. Fayetteville, Ark. Baton Rouge, La.	W, 50-48 (30T) W, 31-30 L, 33-30 (0T) W, 31-23 L, 41-17 L, 20-13 L, 31-27	Nov. 29, 2019		Little Rock, Ark.	L, 24-14 L, 50-48
Doct. 28, 2017 Doct. 13, 2018 Sept. 7, 2019 Doct. 17, 2020 ^ Win vacated poenalty AUBUR Auburn leads t DATE	d due i <b>N</b> the seri- <b>UA/OP</b> <b>RANK</b>	Little Rock, Ark. Oxford, Miss. Fayetteville, Ark. to NCAA Committee es 18-11-1 P SITE	L, 37-33 L, 31-17 W, 33-21 e on Infractions	Nov. 19, 2011 Nov. 17, 2012 Nov. 23, 2013 Nov. 1, 2014 Nov. 21, 2015 Nov. 18, 2016 Nov. 18, 2017 Nov. 17, 2018 Nov. 2, 2019	6/NR NR/16 NR/24	Starkville, Miss Little Rock, Ark. Starkville, Miss. Fayetteville, Ark. Starkville, Miss. Fayetteville, Ark. Starkville, Miss. Fayetteville, Ark.	L, 45-14 L, 24-17 L, 17-10 L, 51-50 W, 58-42 L, 28-21 L, 52-6 L, 54-24	Nov. 23, 2007 Nov. 28, 2008 Nov. 28, 2009 Nov. 27, 2010 Nov. 25, 2011 Nov. 23, 2012 Nov. 29, 2013 Nov. 15, 2014	NR/1 NR/17 12/6 3/1 NR/8 NR/15 NR/20	Baton Rouge, La. Little Rock, Ark. Baton Rouge, La. Little Rock, Ark. Baton Rouge, La. Fayetteville, Ark. Baton Rouge, La. Fayetteville, Ark.	W, 50-48 (30T) W, 31-30 L, 33-30 (0T) W, 31-23 L, 41-17 L, 20-13 L, 31-27 W, 17-0	Nov. 29, 2019		Little Rock, Ark.	
Det. 28, 2017 Det. 13, 2018 Sept. 7, 2019 Det. 17, 2020 <i>Min vacated</i> <i>benalty</i> AUBUR Auburn leads t DATE Dec. 27, 1984	d due i <b>N</b> the seri- <b>UA/OP</b> <b>RANK</b>	Little Rock, Ark. Oxford, Miss. Fayetteville, Ark. to NCAA Committee es 18-11-1 P SITE Memphis, Tenn.	L, 37-33 L, 31-17 W, 33-21 e on Infractions <b>RESULT</b> L, 21-15	Nov. 19, 2011 Nov. 17, 2012 Nov. 23, 2013 Nov. 1, 2014 Nov. 21, 2015 Nov. 18, 2016 Nov. 18, 2017 Nov. 17, 2018	6/NR NR/16 NR/24	Starkville, Miss Little Rock, Ark. Starkville, Miss. Fayetteville, Ark. Starkville, Miss. Starkville, Miss.	L, 45-14 L, 24-17 L, 17-10 L, 51-50 W, 58-42 L, 28-21 L, 52-6	Nov. 23, 2007 Nov. 28, 2008 Nov. 28, 2009 Nov. 27, 2010 Nov. 25, 2011 Nov. 23, 2012 Nov. 29, 2013 Nov. 15, 2014 Nov. 14, 2015	NR/1 NR/17 12/6 3/1 NR/8 NR/15 NR/20 NR/9	Baton Rouge, La. Little Rock, Ark. Baton Rouge, La. Little Rock, Ark. Baton Rouge, La. Fayetteville, Ark. Baton Rouge, La. Fayetteville, Ark. Baton Rouge, La.	W, 50-48 (30T) W, 31-30 L, 33-30 (0T) W, 31-23 L, 41-17 L, 20-13 L, 31-27 W, 17-0 W, 31-14	Nov. 29, 2019		Little Rock, Ark.	
Dct. 28, 2017 Dct. 13, 2018 Sept. 7, 2019 Dct. 17, 2020 * Win vacated benalty AUBUR Auburn leads t DATE	d due i <b>N</b> the seri- <b>UA/OP</b> <b>RANK</b>	Little Rock, Ark. Oxford, Miss. Fayetteville, Ark. to NCAA Committee es 18-11-1 P SITE	L, 37-33 L, 31-17 W, 33-21 e on Infractions	Nov. 19, 2011 Nov. 17, 2012 Nov. 23, 2013 Nov. 1, 2014 Nov. 21, 2015 Nov. 18, 2016 Nov. 18, 2017 Nov. 17, 2018 Nov. 2, 2019	6/NR NR/16 NR/24	Starkville, Miss Little Rock, Ark. Starkville, Miss. Fayetteville, Ark. Starkville, Miss. Fayetteville, Ark. Starkville, Miss. Fayetteville, Ark.	L, 45-14 L, 24-17 L, 17-10 L, 51-50 W, 58-42 L, 28-21 L, 52-6 L, 54-24	Nov. 23, 2007 Nov. 28, 2008 Nov. 28, 2009 Nov. 27, 2010 Nov. 25, 2011 Nov. 23, 2012 Nov. 29, 2013 Nov. 15, 2014	NR/1 NR/17 12/6 3/1 NR/8 NR/15 NR/20 NR/9 25/24	Baton Rouge, La. Little Rock, Ark. Baton Rouge, La. Little Rock, Ark. Baton Rouge, La. Fayetteville, Ark. Baton Rouge, La. Fayetteville, Ark.	W, 50-48 (30T) W, 31-30 L, 33-30 (0T) W, 31-23 L, 41-17 L, 20-13 L, 31-27 W, 17-0	Nov. 29, 2019		Little Rock, Ark.	

# OVERTIME GAMES

### **ARKANSAS' NCAA RECORDS SET IN OVERTIME**

- Longest games in NCAA history: seven overtimes (Arkansas at Kentucky, 2003; Arkansas at Ole Miss, 2001; North Texas at FIU, 2006; and LSU at Texas A&M, 2018)
- Fourth-longest game in NCAA history: six overtimes (Arkansas at Tennessee, 2002)
- Most points scored in overtime: 47 at Kentucky, 2003
- Most points scored in overtime (both teams): 86, UA at Kentucky, 2003
- Second-most points scored in an overtime game (both teams): 134, UA at Kentucky, 2003



On one of the most memorable plays in recent program history, **HUNTER HENRY** helped Arkansas convert a first down on 4th-and-25 in overtime at Ole Miss in 2015. The Razorbacks scored two plays later and won the game with a two-point conversion.

### Arkansas 71, Kentucky 63 (7 OT)

Nov. 1, 2003 • L	exington,	Ky.											
	10	20	30	40	10T	20T	30T	40T	50T	60T	70T	TOTAL	
ARKANSAS	7	14	0	3	7	7	3	8	6	8	8	71	
KENTUCKY	7	0	7	10	7	7	3	8	6	8	0	63	

### SCORING SUMMARY

1st - UA DeCori Birmingham 10 run (Chris Balseiro kick); UK Andrew Hopewell 6 blocked punt return (Taylor Begley kick)

2nd - UA Richard Smith 26 pass from Matt Jones (Balseiro kick); UA Tom Crowder recovered blocked punt in end zone (Balseiro kick)

- 3rd UK Alexis Bwenge 51 pass from Jared Lorenzen (Begley kick)
- 4th UK Begley 34 field goal; UA Balseiro 37 field goal; UK Chris Benard 13 pass from Lorenzen (Begley kick)
- 1st OT UA Mark Pierce 1 run (Balseiro kick); UK Bwenge 2 run (Begley kick)

2nd OT - Bwenge 7 run (Begley kick); UA Jason Peters 7 pass from Matt Jones (Balseiro kick)

3rd OT - UA Balseiro 25 field goal; UK Begley 24 field goal

4th OT - Lorenzen 1 run (Derek Abney pass from Lorenzen); UA Jones 3 run (Pierce pass from Jones)

5th OT - George Wilson 15 pass from Jones (pass failed); UK Lorenzen 2 run (pass failed)

6th OT - Lorenzen 1 run (Tommy Cook pass from Lorenzen); UA Pierce 2 run (Wilson pass from Jones)

	ARKANSAS	KENTUCKY
First Downs	29	29
Rushing	15	13
Passing	14	12
Penalty	0	4
Rushing Attempts-Net Yards	71-334	52-180
Net Yards Passing	271	326
Passing	28-17-0	51-28-1
Total Plays-Total Offense	99-605	103-506
Punts	6-34.3	7-40.0
Fumbles	5-2	2-1
Penalties	12-87	8-60
Possession Time	32:53	27:07
Third-Down Conversions	13-22	10-22
Fourth-Down Conversions	1-1	2-3
Sacks By: Number-Yards	2-13	2-17

### INDIVIDUAL STATISTICS

RUSHING: UA - DeCori Birmingham 40-196; Matt Jones 15-112; Cedric Cobbs 9-46; Carlos Ousley 1-9; Mark Pierce 2-3; Steven Harris 1-(-15); Ryan Sorahan 3-(-17). UK - Alexis Bwenge 22-89; Jared Lorenzen 15-39; Draak Davis 5-35; Shane Boyd 4-17; Derek Abney 1-2; Ronald Johnson 1-1; Team 1-0; Keenan Burton 3-(-3).

PASSING: UA - Matt Jones 25-16-0, 260; Ryan Sorahan 3-1-0, 11. UK Jared Lorenzen 49-28-1, 326; Shane Boyd 2-0-0.

RECEIVING: UA - George Wilson 9-172; Richard Smith 5-69; Carlos Oulsey 1-12; Jared Hicks 1-11; Jason Peters 1-7. UK Derek Abney 10-91; Chris Bernard 4-82; Tommy Cook 4-39; Draak Davis 4-13; Jeremi Drobney 2-25; Alexis Bwenge 1-51; Glenn Holt 1-17; Keenan Burton 1-7; Shane Boyd 1-1.

### Arkansas 58. Ole Miss 56 (7 OT) Nov. 3, 2001 • Oxford, Miss. 10 20 30 101 20T 30T 40T 50T 60T 70T TOTAL ARKANSAS 0 7 3 7 0 8 58 7 6 6 8 6 56 22IM 310 ٥ ۵ 8 6

**IN OVERTIME** 

W

W

W

Т

W

W

W

W

1

W

W

L

1

Т

L

W

W

W

Т

16-13

17-10

58-56

41-38

34-31

71-63

24-23

50-48

33-30

20-17

38-31

34-31

24-17

35-28

28-21

54-46

53-52

41-38

50-43

0T

0T

7 OT

6 OT

2 OT

7 OT

2 OT

3 OT

0T

0T

2 OT

0T

0T

0T

0T

4 OT

2 OT

0T

0T

**IN OVERTIME (12-7)** 

2001 at Ole Miss

2002 at Tennessee

2003 at Alabama

2003 at Kentucky

2009 vs. East Carolina

2013 Mississippi State

2014 Texas A&M

2015 Auburn

2016 at TCU

2015 at Ole Miss

2017 Texas A&M

2015 vs. Texas A&M

2010 at Mississippi State

2006 Alabama

2007 at LSU

2009 at LSU

2012 ULM

1996 at Mississippi State

2000 at Mississippi State

### SCORING SUMMARY

1st - UM Joe Gunn 1 run (Nichols kick);

2nd - UA Cedric Cobbs 2 run (O'Donohoe kick)

3rd - UA Brennan O'Donohoe 45 field goal; UM Jonathon Nichols 32 field goal

4th - UA Mark Pierce 2 run (O'Donohoe kick); UM Jason Armstead 3 pass from Eli Manning (Nichols kick)

1st OT - UA Cobbs 16 run (O'Donohoe kick); UM Armstead 11 pass from Manning (Nichols kick)

3rd OT - UA Matt Jones 25 run (rush failed); UM Gunn 1 run (pass failed)

4th OT - UM Bill Flowers 21 pass from Manning (pass failed); UA George Wilson 24 pass from Jones (rush failed)

5th OT - UA Jones 8 run (pass failed); UM Doug Zeigler 12 pass from Manning (pass failed)

6th OT - UM Zeigler 15 pass from Manning (Charles Stackhouse run); UA Pierce 2 run (Peters pass from Jones)

7th OT - UA Pierce 2 run (Birmingham pass from Jones); UM Armstead 3 pass from Manning (pass failed)

	ARKANSAS	OLE MISS
First Downs	32	28
Rushing	22	10
Passing	10	17
Penalty	0	1
Rushing Attempts-Net Yards	80-370	50-145
Net Yards Passing	161	312
Passing	26-12-1	42-27-0
Total Plays-Total Offense	106-531	92-457
Punts	5-37.6	5-36.2
Fumbles	1-1	1-1
Penalties	4-40	4-16
Possession Time	33:34	26:26
Third-Down Conversions	16-26	7-17
Fourth-Down Conversions	3-3	2-2
Sacks By: Number-Yards	1-3	0-0

INDIVIDUAL STATISTICS

RUSHING: UA - Fred Talley 23-113; Matt Jones 18-110; Cedric Cobbs 22-100; Mark Pierce 11-39; Zak Clark 2-5; DeCori Birmingham 4-3. UM - Joe Gunn 31-102; Robert Williams 5-34; Charles Stackhouse 8-27; Toward Sanford 1-0; Eli Manning 4-(-9).

PASSING: UA - Zak Clark 9-20-1, 100; Matt Jones 3-6-0, 61. UM - Eli Manning 27-42-0, 312.

RECEIVING: UA - George Wilson 8-105; Mark Pierce 2-19; Nathan Ball 1-23; Marcellus Poydras 1-0. UM - Bill Flowers 7-97; Doug Zeigler 5-102; Jason Armstead 5-27; Charles Stackhouse 4-40; Chris Collins 3-15; Omar Rayford 2-19; Robert Williams 1-2.





**1934 DIXIE CLASSIC** Jan. 1, 1934 Dallas, Texas Centenary, T 7-7



1963 SUGAR BOWL Jan. 1, 1963 New Orleans La Ole Miss, L 17-13



**1978 ORANGE BOWL** Jan. 2, 1978 Miami, Fla. Oklahoma, W 31-6



**1985 HOLIDAY BOWL** Dec. 22, 1985 San Diego, Calif. Arizona State, W 18-17



1999 FLORIDA CITRUS BOWL Jan. 1, 1999 Orlando, Fla Michigan, L 45-31



2008 COTTON BOWL Jan. 1. 2008 Dallas, Texas Missouri, L 38-7



Jan. 1, 1947 Dallas, Texas LSU, T 0-0



1965 COTTON BOWL Jan. 1, 1965 Dallas Texas Nebraska, W 10-7



**1978 FIESTA BOWL** Dec. 25, 1978 Tempe, Ariz. UCLA, T 10-10



**1987 ORANGE BOWI** Jan 1 1987 Miami, Fla. Oklahoma, L 42-8



2000 COTTON BOWL Jan. 1, 2000 Dallas, Texas Texas, W 27-6



2010 LIBERTY BOWL Jan 2 2010 Memphis, Tenn. E. Carolina, W 20-17 (OT)



**1948 DIXIE BOWL** Jan. 1, 1948 Birmingham, Ala. William & Mary, W 21-19



**1966 COTTON BOWL** Jan. 1, 1966 Dallas, Texas LSU, L 14-7



**1980 SUGAR BOWL** Jan, 1, 1980 New Orleans, La. Alabama, L 24-9



**1987 LIBERTY BOWL** Dec. 29, 1987 Memphis, Tenn. Georgia, L 20-17



2000 LAS VEGAS BOWL Dec. 21, 2000 Las Vegas, Nev. UNLV, L 31-14



2011 SUGAR BOWL Jan 4 2011 New Orleans, La Ohio State, L 31-26^



Jan. 1, 1955 Dallas, Texas Georgia Tech, L 14-6



1969 SUGAR BOWL Jan. 1, 1969 New Orleans, La. Georgia, W 16-2



1980 HALL OF FAME BOWL Dec. 27, 1980 Birmingham, Ala. Tulane, W 34-15



**1989 COTTON BOWL** Jan. 2, 1989 Dallas, Texas UCLA, L 17-3



2002 COTTON BOWL Jan. 1, 2002 Dallas, Texas Oklahoma, L 10-3



2012 COTTON BOWL Jan 7 2012 Arlington, Texas Kansas State, W 29-16



1960 GATOR BOWL Jan. 2, 1960 Jacksonville, Fla. Georgia Tech, W 14-7



**1970 SUGAR BOWL** Jan. 1, 1970 New Orleans, La. Ole Miss, L 27-22



1981 GATOR BOWL Dec. 28, 1981 Jacksonville, Fla. North Carolina, L 31-27



1990 COTTON BOWL Jan 1 1990 Dallas, Texas Tennessee, L 31-27



2002 MUSIC CITY BOWL Dec. 30, 2002 Nashville, Tenn. Minnesota, L 29-14



2014 TEXAS BOWL Dec 29 2014 Houston, Texas Texas, W 31-7



1961 COTTON BOWL Jan. 1, 1961 Dallas, Texas Duke, L 7-6




**1971 LIBERTY BOWL** 





**1982 BLUEBONNET BOWL** Dec. 31, 1982 Houston, Texas Florida, W 28-24



Dec 29 1991 Shreveport, La Georgia, L 24-15



2003 INDEPENDENCE BOWL Dec. 31, 2003 Shreveport, La. Missouri, W 27-14



2016 LIBERTY BOWL Jan 2 2016 Memphis, Tenn Kansas Štate, W 45-23



1976 COTTON BOWL Jan. 1, 1976 Dallas, Texas Georgia, W 31-10

1962 SUGAR BOW

Jan. 1. 1962

New Orleans, La.

Alabama, L 10-3

RGIA/ARKANSAS

1.1



**1984 LIBERTY BOWL** Dec. 27, 1984 Memphis, Tenn. Auburn, L 21-15



**1995 CARQUEST BOWL** Dec 30 1995 Miami, Fla. North Carolina, L 20-10



**2007 CAPITAL ONE BOWL** Jan. 1. 2007 Orlando, Fla. Wisconsin, L 17-14




2016 BELK BOWL Dec 29 2016 Charlotte, N.C. Virginia Tech, L 35-24

# **BOWL RECORDS**

### INDIVIDUAL

INDIVIDUAL Most Carries Marius Johnson	North Carolina	1995 Carquest Bowl	29
Most Yards Gained Rus Roland Sales	<b>shing</b> Oklahoma	1978 Orange Bowl	205
<b>Longest Run From Scr</b> i Felix Jones	i <b>mmage</b> Wisconsin	2007 Capital One Bowl	76
<b>Most Passes Attempte</b> Ryan Mallett	<b>d</b> Ohio State	2011 Sugar Bowl	47
<b>Most Passes Complete</b> Ryan Mallett	<b>d</b> Ohio State	2011 Sugar Bowl	24
Most Yards Gained Pas		zon sugar bown	24
Bill Montgomery	Olé Miss	1970 Sugar Bowl	338
Most Touchdown Pass Austin Allen Brandon Allen Tyler Wilson Ryan Mallett Robby Hampton Clint Stoerner Brad Taylor Bill Montgomery Most Consecutive Pas:	Virginia Tech Texas Kansas State Ohio State UNLV Michigan North Carolina Ole Miss	2016 Belk Bowl 2014 Texas Bowl 2012 Cotton Bowl 2011 Sugar Bowl 2000 Las Vegas Bowl 1999 Florida Citrus Bowl 1981 Gator Bowl 1970 Sugar Bowl	2 2 2 2 2 2 2 2
Austin Allen	Virginia Tech	2016 Belk Bowl	11
<b>Longest Pass Complet</b> B. Gray-J. Lamb	ole Miss	1963 Sugar Bowl	68
Most Pass Receptions Chuck Dicus	Georgia	1969 Sugar Bowl	12
<b>Most Yards Gained Red</b> Chuck Dicus Derek Holloway	<b>ceiving</b> Ole Miss North Carolina	1970 Sugar Bowl 1981 Gator Bowl	171 171
<b>Most Touchdown Rece</b> 32 players (last: Keon H		wl)	1
		wl) 1934 Dixie Classic	1 572
32 players (last: Keon F Most Punting Yards	latcher 2016 Belk Bo		
32 players (last: Keon H Most Punting Yards Tom Murphy Most Punts	latcher 2016 Belk Bo Centenary	1934 Dixie Classic	572
32 players (last: Keon F Most Punting Yards Tom Murphy Most Punts Tom Murphy Best Punting Average	latcher 2016 Belk Bo Centenary Centenary	1934 Dixie Classic 1934 Dixie Classic 1989 Cotton Bowl	572
32 players (last: Keon F Most Punting Yards Tom Murphy Most Punts Tom Murphy Best Punting Average Allen Meacham Longest Punt	latcher 2016 Belk Bo Centenary Centenary UCLA	1934 Dixie Classic 1934 Dixie Classic 1989 Cotton Bowl (6 punts, 295 yards)	572 13 49.2
32 players (last: Keon H Most Punting Yards Tom Murphy Best Punting Average Allen Meacham Longest Punt Allen Meacham Most Interceptions Austin Allen	iatcher 2016 Belk Bo Centenary Centenary UCLA UCLA Virginia Tech Tennessee	1934 Dixie Classic 1934 Dixie Classic 1989 Cotton Bowl (6 punts, 295 yards) 1989 Cotton Bowl 2016 Belk Bowl	572 13 49.2 71 3
32 players (last: Keon F Most Punting Yards Tom Murphy Most Punts Tom Murphy Best Punting Average Allen Meacham Longest Punt Allen Meacham Most Interceptions Austin Allen Louis Campbell Most Interception Reti	iatcher 2016 Belk Bo Centenary Centenary UCLA UCLA Virginia Tech Tennessee <b>urn Yards</b> William & Mary	1934 Dixie Classic 1934 Dixie Classic 1989 Cotton Bowl (6 punts, 295 yards) 1989 Cotton Bowl 2016 Belk Bowl 1971 Liberty Bowl	572 13 49.2 71 3 3
32 players (last: Keon F Most Punting Yards Tom Murphy Best Punting Average Allen Meacham Longest Punt Allen Meacham Most Interceptions Austin Allen Louis Campbell Most Interception Retor Mel McGaha	iatcher 2016 Belk Bo Centenary Centenary UCLA UCLA Virginia Tech Tennessee William & Mary Return William & Mary S Kansas State	1934 Dixie Classic 1934 Dixie Classic 1989 Cotton Bowl (6 punts, 295 yards) 1989 Cotton Bowl 2016 Belk Bowl 1971 Liberty Bowl 1948 Dixie Bowl	572 13 49.2 71 3 3 70 70 259
32 players (last: Keon H Most Punting Yards Tom Murphy Most Punts Tom Murphy Best Punting Average Allen Meacham Longest Punt Allen Meacham Most Interceptions Austin Allen Louis Campbell Most Interception Retu Mel McGaha Longest Interception I Mel McGaha	iatcher 2016 Belk Bo Centenary Centenary UCLA UCLA Virginia Tech Tennessee William & Mary Return William & Mary S Kansas State (25 plays, 185 yards al Offense Ole Miss	1934 Dixie Classic 1934 Dixie Classic 1989 Cotton Bowl (6 punts, 295 yards) 1989 Cotton Bowl 2016 Belk Bowl 1971 Liberty Bowl 1948 Dixie Bowl 1948 Dixie Bowl 2016 Liberty Bowl	572 13 49.2 71 3 3 70 70 70 259 rrds) 360
32 players (last: Keon H Most Punting Yards Tom Murphy Most Punts Tom Murphy Best Punting Average Allen Meacham Most Interceptions Austin Allen Louis Campbell Most Interception Retu Mel McGaha Longest Interception F Mel McGaha Most All-Purpose Yard Alex Collins	iatcher 2016 Belk Bo Centenary Centenary UCLA UCLA Virginia Tech Tennessee William & Mary Return William & Mary S Kansas State (25 plays, 185 yards al Offense Ole Miss	1934 Dixie Classic 1934 Dixie Classic 1989 Cotton Bowl (6 punts, 295 yards) 1989 Cotton Bowl 2016 Belk Bowl 1971 Liberty Bowl 1948 Dixie Bowl 2016 Liberty Bowl 2016 Liberty Bowl 5 rushing, 74 kick return ya	572 13 49.2 71 3 3 70 70 70 259 rrds) 360



RYAN MALLETT broke the Arkansas bowl record for pass attempts and pass completions and tied the school record for most passing touchdowns in a bowl game at the 2011 Allstate Sugar Bowl against Ohio State.

<b>Longest Punt Return</b> Gary Anderson	Tulane	1980 Hall of Fame Bowl	80
Steven Harris James Rouse	Oklahoma	2008 Cotton Bowl 2002 Music City Bowl 2000 Las Vegas Bowl 1987 Liberty Bowl 1987 Orange Bowl 1962 Sugar Bowl	4 4 4 4 4
<b>Most Kickoff Return Y</b> Marshall Foreman		1987 Orange Bowl	92
Longest Kickoff Return Alex Collins	<b>n</b> Kansas State	2016 Liberty Bowl	68
Most Points Scored Alex Collins	Kansas State	2016 Liberty Bowl (3 TDs)	18
Most Touchdowns Sco Alex Collins	<b>red</b> Kansas State	2016 Liberty Bowl	3
<b>Most Field Goals</b> Chris Balseiro	Missouri	2003 Independence Bowl	4
Most Field Goal Attem Bob White	<b>pts</b> Georgia	1969 Sugar Bowl	5
Most PATs Cole Hedlund	Kansas State	2016 Liberty Bowl	6
<b>Most PAT Attempts</b> Cole Hedlund	Kansas State	2016 Liberty Bowl	6

<b>Longest Scoring Run</b> Felix Jones	Wisconsin	2007 Capital One Bowl	76
<b>Longest Scoring Pass</b> B. Taylor-D. Holloway	North Carolina	1981 Gator Bowl	66
<b>Longest Field Goal</b> Kendall Trainor	UCLA	1989 Cotton Bowl	49
<b>Longest Scoring Interc</b> Mel McGaha	<b>ception Return</b> William & Mary	1948 Dixie Bowl	70
Longest Scoring Punt Gary Anderson	<b>Return</b> Tulane	1980 Hall of Fame Bowl	80
<b>TEAM</b> Most First Downs Tennessee		1990 Cotton Bowl	31
<b>Most First Downs Rust</b> Florida	ning	1982 Bluebonnet Bowl	22
<b>Most First Downs Pass</b> Kansas State Ohio State	ing	2016 Liberty Bowl 2011 Sugar Bowl	14 14
<b>Most First Downs Pena</b> Georgia	llty	1991 Independence Bowl	5
<b>Most Yards Rushing</b> Tulane		1980 Hall of Fame Bowl	383
<b>Most Carries</b> Tennessee		1990 Cotton Bowl	72
<b>Most Yards Passing</b> Ole Miss		1970 Sugar Bowl	338
Most Attempts Passing Ohio State	]	2011 Sugar Bowl	47
<b>Most Completions</b> Ohio State		2011 Sugar Bowl	24
<b>Most Passes Had Inter</b> Oklahoma Georgia	cepted	1987 Orange Bowl 1991 Independence Bowl	5 5
Most Touchdown Passo Virginia Tech Texas Kansas State Ohio State Minnesota UNLV Michigan North Carolina Ole Miss	25	2016 Belk Bowl 2014 Texas Bowl 2012 Cotton Bowl 2011 Sugar Bowl 2002 Music City Bowl 2000 Las Vegas Bowl 1999 Citrus Bowl 1991 Gator Bowl 1970 Sugar Bowl	2 2 2 2 2 2 2 2 2 2 2 2
<b>Most Yards Total Offen</b> Kansas State	se	2016 Kansas Bowl	569
<b>Most Plays Total Offen</b> Tennessee	se	1990 Cotton Bowl	94
<b>Most Penalties</b> Virginia Tech		2016 Belk Bowl	12
Wisconsin Most Vardo Depolited		(75 yards) 2007 Capital One Bowl (123 yards)	12
Most Yards Penalized Wisconsin		2007 Capital One Bowl (12 penalties)	123
<b>Fewest Penalties</b> Tulane Alabama LSU		1980 Hall of Fame Bowl 1980 Sugar Bowl 1947 Cotton Bowl	1 1 1
<b>Fewest Yards Penalize</b> LSU	d	1947 Cotton Bowl	5

# **BOWL RECORDS**

<b>Most Fumbles</b> Georgia		1976 Cotton Bowl	6
<b>Most Fumbles Lost</b> Missouri		2008 Cotton Bowl	4
<b>Most Interceptions</b> Tennessee Georgia		1971 Liberty Bowl 1969 Sugar Bowl	3 3
Most Interception Retu William & Mary	ırn Yards	1948 Dixie Bowl	70
<b>Most Punt Returns</b> Texas		2000 Cotton Bowl	6
<b>Most Punt Return Yard</b> Tulane	S	1980 Hall of Fame Bowl	80
<b>Most Kickoff Returns</b> Missouri Minnesota		2008 Cotton Bowl 2002 Music City Bowl	7 7
<b>Most Kickoff Return Ya</b> Missouri	ırds	2008 Cotton Bowl	168
<b>Most Points Scored</b> Kansas State		2016 Liberty Bowl	45
Fewest Points Scored LSU		1947 Cotton Bowl	0
<b>Most Points Allowed</b> Michigan		1999 Citrus Bowl	45
Fewest Points Allowed LSU		1947 Cotton Bowl	0
INDIVIDUAL ( Most Carries	•	Г)	
Dominque Lindsay		2010 Liberty Bowl	33
Most Yards Gained Rus Tony Temple	s <b>hing</b> Missouri	2008 Cotton Bowl	281
Most Passes Attempte Nickie Hall	<b>d</b> Tulane	1980 Hall of Fame Bowl	37
Most Passes Complete Nate Hybl	<b>d</b> Oklahoma	2002 Cotton Bowl	24
<b>Most Yards Gained Pas</b> Archie Manning	<b>sing</b> Ole Miss	1970 Sugar Bowl	273
<b>Most Touchdown Passe</b> Jason Thomas Bob Hewko	<b>es</b> UNLV Florida	2000 Las Vegas Bowl 1982 Bluebonnet Bowl	3 3
<b>Most Pass Receptions</b> Quentin Griffin	Oklahoma	2002 Cotton Bowl	9
Most Yards Gained Rec Tai Streets	<b>:eiving</b> Michigan	1999 Citrus Bowl	129
Most Touchdown Recept Dwayne Dixon	<b>ptions</b> Florida	1982 Bluebonnet Bowl	3
<b>Most Punts</b> Spike Jones	Georgia	1969 Sugar Bowl	10
<b>Most Punting Yards</b> Spike Jones	Georgia	1969 Sugar Bowl	386
Most Interceptions Pat Pinkney John Stocco Michael Lehan Sonny Brown George Wilson	East Carolina Wisconsin Minnesota Oklahoma Alabama	2010 Liberty Bowl 2007 Capital One Bowl 2002 Music City Bowl 1987 Orange Bowl 1962 Sugar Bowl	2 2 2 2 2
Most Interception Yard lan Gold	<b>is Returned</b> Michigan	1999 Citrus Bowl	46



ALEX COLLINS set Arkansas bowl records for most all-purpose yards, longest kickoff return, most points scored and most touchdowns in the Razorbacks' 45-23 win over Kansas State in the 2016 AutoZone Liberty Bowl.

<b>Most All-Purpose Yard</b> Tony Temple	<b>s</b> Missouri	2008 Cotton Bowl	281
<b>Most Yards Gained Tot</b> Terrelle Pryor	<b>al Offense</b> Ohio State	2011 Sugar Bowl	336
<b>Most Punt Returns</b> Curtis Fagan	Oklahoma	2002 Cotton Bowl	7
<b>Most Punt Return Yard</b> Troy Mason	ls UNLV	2000 Las Vegas Bowl	51
Most Points Scored Tony Temple	Missouri	2008 Cotton Bowl	24
Most Touchdowns Sco Tony Temple	<b>red</b> Missouri	2008 Cotton Bowl	4
<b>Most Field Goals Made</b> Dan Nystrom	Minnesota	2002 Music City Bowl	5
<b>Longest Field Goal</b> Taylor Mehlhaff Cloyce Hinton	Wisconsin Ole Miss	2007 Capital One Bowl 1970 Sugar Bowl	52 52
<b>Longest Run From Scr</b> Chuck Webb	<b>immage</b> Tennessee	1990 Cotton Bowl	78
<b>Longest Scoring Run</b> Chuck Webb	Tennessee	1990 Cotton Bowl	78
<b>Longest Pass Complet</b> A. Kelly-A. Morgan	<b>ion</b> Tennessee	1990 Cotton Bowl	84
<b>Longest Scoring Pass</b> A. Kelly-A. Morgan	Tennessee	1990 Cotton Bowl	84

<b>Longest Interception Return</b> Eddie Brown Tennessee	1971 Liberty Bowl	47
TEAM (OPPONENT) Most Rushing Attempts North Carolina	1981 Gator Bowl	65
<b>Most Net Yards Rushing</b> Missouri	2008 Cotton Bowl	323
<b>Most Passes Completed</b> Oklahoma Texas	2002 Cotton Bowl 2000 Cotton Bowl	24 24
<b>Most Yards Passing</b> Ole Miss	1970 Sugar Bowl	273
<b>Most Total Offense Yards</b> Tennessee	1990 Cotton Bowl	47(
<b>Most Punts</b> Centenary	1934 Dixie Classic	13
<b>Most Points</b> Michigan	1999 Citrus Bowl	45
Most Field Goals Made Minnesota	2002 Music City Bowl	į
<b>Fewest First Downs</b> Texas	2014 Texas Bowl	
<b>Fewest First Downs Rushing</b> Texas Wisconsin	2014 Texas Bowl 2007 Capital One Bowl	
<b>Fewest First Downs Passing</b> Alabama	1962 Sugar Bowl	(
<b>Most Fumbles</b> Georgia	1969 Sugar Bowl	ī
<b>Most Fumbles Lost</b> Georgia	1969 Sugar Bowl	į
<b>Most Penalties</b> UNLV Michigan	2000 Las Vegas Bowl 1999 Citrus Bowl	12 12
<b>Most Penalty Yards</b> UNLV	2000 Las Vegas Bowl	11
Fewest Rushing Attempts Kansas State	2016 Liberty Bowl	2
Fewest Net Yards Rushing Texas	2000 Cotton Bowl	-2
<b>Most Yards Lost</b> Georgia	1969 Sugar Bowl	9(
Fewest Passes Completed Oklahoma	1987 Orange Bowl	
Fewest Total Offense Plays Kansas State	2016 Liberty Bowl	4
Fewest Total Offense Yards Nebraska	1965 Cotton Bowl	168
Fewest Passes Attempted Oklahoma	1987 Orange Bowl	, IO
Fewest Yards Passing	1962 Sugar Bowl	20

# PRO HOGS IN THE DRAFT

2021	Team	Pos	RD	Pick
Jonathan Marshall	New York Jets	DL	6	207
2020	Team	Pos	RD	Pick
McTelvin Agim	Denver	DL	3	95
Kamren Curl	Washington	DB	7	216
2010	-			<b>D</b> ' (
2019	Team	Pos	RD	Pick
Hjalte Froholdt Dre Greenlaw	New England San Francisco	G	4 5	118 148
Armon Watts	Minnesota	LB DT	5 6	140
ATTION Walls	WIIIIIesola	וט	0	190
2018	Team	Pos	RD	Pick
Frank Ragnow	Detroit	C	1	20
David Williams	Denver	RB	7	226
2017	Team	Pos	RD	Pick
Deatrich Wise Jr.	New England	DE	4	131
Jeremy Sprinkle	Washington	TE	5	154
Jeremiah Ledbetter	Detroit	DE	6	205
2016	Teer	Dee	00	Dick
2016	Team	Pos TE		Pick 35
Hunter Henry Jonathan Williams	San Diego Buffalo	RB	2 5	35 156
Alex Collins	Seattle	RB	5	171
Sebastian Tretola	Tennessee	G	6	193
Brandon Allen	Jacksonville	QB	6	201
brandon Anten	oucksonnine	QD	0	201
2015	Team	Pos	RD	Pick
Trey Flowers	New England	DE	4	101
Martrell Spaight	Washington	LB	5	141
Tevin Mitchel	Washington	СВ	6	182
Darius Philon	San Diego	DT	6	192
AJ Derby	New England	TE	6	202
2014	Team	Pos	חח	Pick
Travis Swanson	<b>Team</b> Detroit	<u>rus</u> C	<b>RD</b> 3	76
Chris Smith	Jacksonville	DE	5	159
Kiero Small	Seattle	FB	7	227
Zach Hocker	Washington	K	7	228
	·····			
2013	Team	Pos	RD	Pick
Knile Davis	Kansas City	RB	3	96
Tyler Wilson	Oakland	QB	4	112
Cobi Hamilton	Cincinnati	WR	6	197
Chris Gragg	Buffalo	TE	7	222
2012	Team	Pos	RD	Pick
Jake Beguette	New England	DE	3	90
Joe Adams	Carolina	WR	4	104
Jarius Wright	Minnesota	WR	4	118
Greg Childs	Minnesota	WR	4	134
2011	Team	Pos	RD	Pick
Ryan Mallett	New England	QB	3	74
D.J. Williams	Green Bay	TE	5	141
DeMarcus Love	Minnesota	Т	6	168
2010	Team	Pos	RD	Pick
	ew York Giants	G	5	147
toni etius IV		0	5	
2009	Team	Pos	RD	Pick
Jonathan Luigs	Cincinnati	С	4	106
2				



**FRANK RAGNOW** became the second-highest drafted Razorback offensive lineman in NFL Draft history when the Detroit Lions called his name in the first round with the No. 20 overall pick of the 2018 NFL Draft.

2008	Team	Pos	RD	Pick
Darren McFadden	Oakland	RB	1	4
Felix Jones	Dallas	RB	1	22
Marcus Harrison	Chicago Bears	DT	3	90
Nate Garner	New York Jets	Т	7	211
Peyton Hillis	Denver	FB	7	227
Marcus Monk	Chicago Bears	WR	7	248
2007	Team	Pos	RD	Pick
Jamaal Anderson	Atlanta	DE	1	8
Chris Houston	Atlanta	DB	2	41
Tony Ugoh	Indianapolis	Т	2	42
Keith Jackson Jr.	St. Louis Rams	DT	7	248
2006	Team	Pos	RD	Pick
Vickiel Vaughn	San Francisco	DB	7	254
rionioi raagini	Sun muncisco	00		201
nomer raagini	San maneises	00	'	201
2005	Team	Pos	RD	Pick
-				
2005	Team	Pos	RD	Pick
2005 Matt Jones Jeb Huckeba	<b>Team</b> Jacksonville Seattle	Pos WR LB	<b>RD</b> 1 5	<b>Pick</b> 21 159
2005 Matt Jones Jeb Huckeba 2004	<b>Team</b> Jacksonville Seattle <b>Team</b>	Pos WR LB Pos	<b>RD</b> 1 5 <b>RD</b>	<b>Pick</b> 21 159 <b>Pick</b>
2005 Matt Jones Jeb Huckeba 2004 Shawn Andrews	<b>Team</b> Jacksonville Seattle <b>Team</b> Philadelphia	Pos WR LB Pos G	<b>RD</b> 1 5 <b>RD</b> 1	<b>Pick</b> 21 159 <b>Pick</b> 16
2005 Matt Jones Jeb Huckeba 2004 Shawn Andrews Ahmad Carroll	Team Jacksonville Seattle Team Philadelphia Green Bay	Pos WR LB Pos G DB	<b>RD</b> 1 5 <b>RD</b> 1 1	<b>Pick</b> 21 159 <b>Pick</b> 16 25
2005 Matt Jones Jeb Huckeba 2004 Shawn Andrews Ahmad Carroll Caleb Miller	Team Jacksonville Seattle Team Philadelphia Green Bay Cincinnati	Pos WR LB Pos G DB LB	<b>RD</b> 1 5 <b>RD</b> 1 1 3	Pick 21 159 Pick 16 25 80
2005 Matt Jones Jeb Huckeba 2004 Shawn Andrews Ahmad Carroll	Team Jacksonville Seattle Team Philadelphia Green Bay Cincinnati New England	Pos WR LB Pos G DB	<b>RD</b> 1 5 <b>RD</b> 1 1 3 4	<b>Pick</b> 21 159 <b>Pick</b> 16 25 80 128
2005 Matt Jones Jeb Huckeba 2004 Shawn Andrews Ahmad Carroll Caleb Miller Cedric Cobbs Tony Bua	Team Jacksonville Seattle Team Philadelphia Green Bay Cincinnati New England Miami	Pos WR LB Pos G DB LB RB LB	<b>RD</b> 1 5 <b>RD</b> 1 1 3 4 5	Pick           21           159           Pick           16           25           80           128           160
2005 Matt Jones Jeb Huckeba 2004 Shawn Andrews Ahmad Carroll Caleb Miller Cedric Cobbs	Team Jacksonville Seattle Team Philadelphia Green Bay Cincinnati New England	Pos WR LB Pos G DB LB RB	<b>RD</b> 1 5 <b>RD</b> 1 1 3 4	<b>Pick</b> 21 159 <b>Pick</b> 16 25 80 128
2005 Matt Jones Jeb Huckeba 2004 Shawn Andrews Ahmad Carroll Caleb Miller Cedric Cobbs Tony Bua	Team Jacksonville Seattle Team Philadelphia Green Bay Cincinnati New England Miami	Pos WR LB Pos G DB LB RB LB	<b>RD</b> 1 5 <b>RD</b> 1 1 3 4 5	Pick           21           159           Pick           16           25           80           128           160
2005 Matt Jones Jeb Huckeba 2004 Shawn Andrews Ahmad Carroll Caleb Miller Cedric Cobbs Tony Bua Bo Lacy	Team Jacksonville Seattle Philadelphia Green Bay Cincinnati New England Miami Pittsburgh	Pos WR LB Pos G DB LB RB LB T	<b>RD</b> 1 5 <b>RD</b> 1 1 3 4 5 6	<b>Pick</b> 21 159 <b>Pick</b> 16 25 80 128 160 177

Carlos HallTennesseeDE72402001TeamPosRDPickQuinton CaverPhiladelphiaLB255Randy GarnerAtlantaDE61672000TeamPosRDPickKenoy KennedyDenverDB245Bobbie WilliamsPhiladelphiaG261David BarrettArizonaDB4102Anthony LucasGreen BayWR4114Emanuel SmithJacksonvilleWR61961999TeamPosRDPickBrandon BurlsworthIndianapolisG363Melvin BradleyArizonaDE72251998TeamPosRDPickDavid SandersOaklandDE72351997TeamPosRDPickDavid SandersOaklandDE72351997TeamPosRDPickAnthony HicksGreen BayLB372Junior SoliSan DiegoDT51551994TeamPosRDPickRaylee JohnsonSan DiegoDE4951991TeamPosRDPickDavid SandsesSan DiegoDE126Jaac DavisSan DiegoDE4951991TeamPosRDPickDaree R	2002	Team	Pos	RD	Pick
Quinton Caver Randy GarnerPhiladelphia AtlantaLB255Randy GarnerAtlantaDE61672000Team MennedyPors DenverRDPickBobbie Williams Bobbie Williams Philadelphia GC245Bobbie Williams David BarrettArizona ArizonaDB4102Anthony Lucas Emanuel SmithGreen Bay JacksonvilleWR4114Emanuel SmithJacksonvilleWR61961999Team PosRDPickBrandon BurlsworthIndianapolis ArizonaG363Melvin Bradley Madre HillCleveland Browns RBT207Ryan HaleNew York Giants DTT2251998Team PosRDPickDavid SandersOaklandDE72351997Team PosRDPickAnthony HicksGreen Bay Geren BayLB3721996Team PosRDPickSan DiegoDT126Isaac DavisSan DiegoDE4951994Team PosRDPickRaylee JohnsonSan DiegoDE4951991Team PosRDPickBarry Foster PittsburghRB51281990Team PosRDPickBarry Foster PittsburghRB5128James RouseC				7	
Randy GarnerAtlantaDE61672000TeamPosRDPickKenoy KennedyDenverDB245Bobbie WilliamsPhiladelphiaG261David BarrettArizonaDB4102Anthony LucasGreen BayWR4114Emanuel SmithJacksonvilleWR61961999TeamPosRDPickBrandon BurlsworthIndianapolisG363Melvin BradleyArizonaDE6202Madre HillCleveland BrownsRB7207Ryan HaleNew York GiantsDT72251998TeamPosRDPickDavid SandersOaklandDE72351997TeamPosRDPickAnthony HicksGreen BayLB372Junior SoliSan DiegoDT51551994TeamPosRDPickRaylee JohnsonSan DiegoDE4951991TeamPosRDPickBarry FosterPittsburghRB5128James RouseChicago BearsRB2301990TeamPosRDPickBarry FosterPittsburghRB5128James RouseChicago BearsRB2200Elbert Crawford Los Angeles RamsG			Pos	RD	Pick
2000TeamPosRDPickKenoy KennedyDenverDB245Bobbie WilliamsPhiladelphiaG261David BarrettArizonaDB4102Anthony LucasGreen BayWR4114Emanuel SmithJacksonvilleWR61961999TeamPosRDPickBrandon BurlsworthIndianapolisG363Melvin BradleyArizonaDE6202Madre HillCleveland BrownsRB7207Ryan HaleNew York GiantsDT72251998TeamPosRDPickDavid SandersOaklandDE72351997TeamPosRDPickAnthony HicksGreen BayLB372Junior SoliSan DiegoDT51551994TeamPosRDPickHenry FordHoustonDT126Isaac DavisSan DiegoDE4951991TeamPosRDPickRaylee JohnsonSan DiegoDE4951990TeamPosRDPickDariek RussellDenverWR4891990TeamPosRDPickBarry FosterPittsburghRB5128James RouseChicago BearsDB12310 </td <td></td> <td>,</td> <td></td> <td></td> <td></td>		,			
Kenoy Kennedy Bobbie Williams Denver Bobbie Williams Denvid BarrettDenver Arizona Arizona DB245Bobbie Williams David BarrettArizona Arizona DBC261Anthony Lucas Emandon BurlsworthGreen Bay JacksonvilleWR4114Emanuel SmithJacksonvilleWR61961999Team PosPos RDRDPickBrandon BurlsworthIndianapolis Arizona DEG363Melvin Bradley Madre HillCleveland Browns RBRB7207Ryan HaleNew York Giants DTT2251998Team PosRDPickDavid SandersOaklandDE72351997Team PosRDPickAnthony HicksGreen Bay LBLB372Junior SoliSan DiegoDT51551994Team PosRDPickPickNaNePickAnthony Ford Isaac DavisHouston San DiegoDT1262431993Team PosRDPickPickPickRaylee JohnsonSan DiegoDE4951991Pick1990Team PosRDPickPickPickBarry Foster James RouseChicago Bears Chicago Bears DB123101989Team PosRDPickPickMaylee Albrhory Coney Chicago BearsDE1 <td>Randy Garner</td> <td>Atlanta</td> <td>DE</td> <td>6</td> <td>167</td>	Randy Garner	Atlanta	DE	6	167
Bobbie WilliamsPhiladelphia ArizonaG261David BarrettArizona DBDB4102Anthony LucasGreen Bay WRWR4114Emanuel SmithJacksonvilleWR61961999Team PosPosRDPickBrandon BurlsworthIndianapolis Arizona DEG363Melvin BradleyArizona New York GiantsDE6202Madre HillCleveland Browns New York GiantsDT72251998Team PosPosRDPickDavid SandersOaklandDE72351997Team PosRDPickAnthony HicksGreen Bay San DiegoLB372Junior SoliSan DiegoDT126Isaac DavisSan DiegoDT126Isaac DavisSan DiegoDE4951991Team PosRDPickRaylee JohnsonSan DiegoDE4891990Team PosRDPickBarry FosterPitsburgh RBS128James RouseChicago Bears Chicago BearsDB12James RouseChicago Bears Chicago BearsDB12James RouseChicago Bears Chicago BearsDB12James RouseChicago Bears Chicago BearsDB12James RouseChicago Bears Chicago BearsDB </td <td></td> <td>Team</td> <td></td> <td></td> <td></td>		Team			
David BarrettArizonaDB4102Anthony LucasGreen BayWR4114Emanuel SmithJacksonvilleWR61961999TeamPosRDPickBrandon BurlsworthIndianapolisG363Melvin BradleyArizonaDE6202Madre HillCleveland BrownsRB7207Ryan HaleNew York GiantsDT72251998TeamPosRDPickDavid SandersOaklandDE72351997TeamPosRDPickAnthony HicksGreen BayLB51601996TeamPosRDPickAnthony HicksGreen BayLB372Junior SoliSan DiegoDT51551994TeamPosRDPickHenry FordHoustonDT126Isaac DavisSan DiegoDE4951991TeamPosRDPickBarry FosterPittsburghRB51281990TeamPosRDPickBarry FosterPittsburghRB5128James RouseChicago BearsRB8200Elbert Crawford Los Angeles RamsG8216Anthony CooneyChicago BearsDE119Steve AtwaterDenverDE1 <td></td> <td></td> <td></td> <td></td> <td></td>					
Anthony Lucas Emanuel SmithGreen Bay JacksonvilleWR4114 14 1461999Team Mare HillPos Arizona Madre HillPos Cleveland Browns RB7207 2251998Team Mare HillNew York Giants OaklandDT72251998Team Pos Mare HillPos RDPick PickDavid SandersOaklandDE72351997Team Pos RDPos RDPick PickAnthony HicksGreen Bay S an DiegoLB372 Team1996Team Pos RDPos RDPick PickSteve Conley Junior SoliPittsburgh San DiegoLB372 Team1994Team Henry Ford Isaac DavisPos San DiegoRDPick Pick Pick1993Team Pos RDPos RDRDPick Pick1991Team Pos RDPos RDRDPick Pick1990Team Pos RDPos RDRDPick PickDary Foster Pittsburgh Anthony Cooney Chicago Bears Clicago Bears RB8200 Elbert Crawford Los Angeles Rams G8216 Anthony Cooney Chicago Bears Clicago Bears DB1201989Team Pos RDPickPick RB1191989Team Pos RDPick1191989Team Pos RDRDPick RB21989Team Pos RDR					
Emanuel SmithJacksonvilleWR61961999TeamPosRDPickBrandon BurlsworthIndianapolisG363Melvin BradleyArizonaDE6202Madre HillCleveland BrownsRB7207Ryan HaleNew York GiantsDT72251998TeamPosRDPickDavid SandersOaklandDE72351997TeamPosRDPickAnthony HicksGreen BayLB51601996TeamPosRDPickSteve ConleyPittsburghLB372Junior SoliSan DiegoDT51551994TeamPosRDPickHenry FordHoustonDT126Isaac DavisSan DiegoDE4951993TeamPosRDPickRaylee JohnsonSan DiegoDE4951990TeamPosRDPickDarry FosterPittsburghRB5128James RouseChicago BearsRB8200Elbert Crawford Los Angeles RamsG8216Anthony CooneyChicago BearsDB120Fred ChildressCincinnatiG255Kendall TrainorNew OrleansDE119Steve AtwaterDenverDB					
1999TeamPosRDPickBrandon BurlsworthIndianapolisG363Melvin BradleyArizonaDE6202Madre HillCleveland BrownsRB7207Ryan HaleNew York GiantsDT72251998TeamPosRDPickDavid SandersOaklandDE72351997TeamPosRDPickAnthony HicksGreen BayLB51601996TeamPosRDPickAnthony HicksGreen BayLB372Junior SoliSan DiegoDT51551994TeamPosRDPickHenry FordHoustonDT126Isaac DavisSan DiegoG2431993TeamPosRDPickRaylee JohnsonSan DiegoDE4951991TeamPosRDPickBarry FosterPittsburghRB5128James RouseChicago BearsRB8200Elbert Crawford Los Angeles RamsG8216Anthony CooneyChicago BearsDB120Fred ChildressCincinnatiG255Kenya LawaterDenverDB120James RouseChicago BearsDB120Fred ChildressCincinnatiG2	,	,			
Brandon BurlsworthIndianapolisG363Melvin BradleyArizonaDE6202Madre HillCleveland BrownsRB7207Ryan HaleNew York GiantsDT72251998TeamPosRDPickDavid SandersOaklandDE72351997TeamPosRDPickAnthony HicksGreen BayLB51601996TeamPosRDPickSteve ConleyPittsburghLB372Junior SoliSan DiegoDT51551994TeamPosRDPickHenry FordHoustonDT126Isaac DavisSan DiegoDE4951993TeamPosRDPickRaylee JohnsonSan DiegoDE4951990TeamPosRDPickBarry FosterPittsburghRB5128James RouseChicago BearsDB123101989TeamPosRDPickMayne MartinNew OrleansDE119Steve AtwaterDenverDB120Fred ChildressCincinnatiG255Kerry OwensCincinnatiG255Kerry OwensCincinnatiB255Steve RothersChicago BearsDB718		Jacksonvine	VVIX	0	170
Melvin BradleyArizonaDE6202Madre HillCleveland BrownsRB7207Ryan HaleNew York GiantsDT72251998TeamPosRDPickDavid SandersOaklandDE72351997TeamPosRDPickAnthony HicksGreen BayLB51601996TeamPosRDPickSteve ConleyPittsburghLB372Junior SoliSan DiegoDT51551994TeamPosRDPickHenry FordHoustonDT126Isaac DavisSan DiegoG2431993TeamPosRDPickRaylee JohnsonSan DiegoDE4951991TeamPosRDPickBarry FosterPittsburghRB5128James RouseChicago BearsRB8200Elbert Crawford Los Angeles RamsG8216Anthony CooneyChicago BearsDB120Fred ChildressCincinnatiG255Kerry OwensCincinnatiLB489Richard BrothersChicago BearsDB120Fred ChildressCincinnatiB489Richard BrothersChicago BearsDB120Fred ChildressCincinnati <t< td=""><td></td><td></td><td></td><td></td><td></td></t<>					
Madre Hill Ryan HaleCleveland Browns New York GiantsRB7207Ryan HaleNew York GiantsDT72251998Team PosPos RDPick PickDavid SandersOaklandDE72351997Team TeamPos RDRDPick PickAnthony HicksGreen BayLB51601996Team TeamPos RDRDPick PickSteve Conley Junior SoliPittsburgh San DiegoLB372 ToJunior SoliSan DiegoDT51551994Team HoustonPos RDRDPick Pick PickHenry Ford Hony Ford HonsonHouston San DiegoDT126 21993Team PosPos RDPick PickRaylee JohnsonSan DiegoDE4951991Team Pos RDPos RDPick PickBarry Foster James Rouse Elbert Crawford Los Angeles Rams Chicago Bears Chicago Bears RB8200 2Elbert Crawford Los Angeles Rams Chicago Bears Chicago Bears RD1101989Team Pos RD1123101989Team Poenixt K9234 234 23419811986Team Poes RDPick RD1121986Team Poes RDPick RD1391986Team Res S1313 <br< td=""><td></td><td>,</td><td></td><td></td><td></td></br<>		,			
Ryan HaleNew York GiantsDT72251998TeamPosRDPickDavid SandersOaklandDE72351997TeamPosRDPickAnthony HicksGreen BayLB51601996TeamPosRDPickSteve ConleyPittsburghLB372Junior SoliSan DiegoDT51551994TeamPosRDPickHenry FordHoustonDT126Isaac DavisSan DiegoG2431993TeamPosRDPickRaylee JohnsonSan DiegoDE4951991TeamPosRDPickDerek RussellDenverWR4891990TeamPosRDPickBarry FosterPittsburghRB5128James RouseChicago BearsRB8200Elbert Crawford Los Angeles RamsG8216Anthony CooneyChicago BearsDB120Fred ChildressCincinnatiG255Kerry OwensCincinnatiLB489Richard BrothersChicago BearsDB120Fred ChildressCincinnatiG255Kerry OwensCincinnatiLB489Richard BrothersChicago BearsDB7 <t< td=""><td></td><td></td><td></td><td></td><td></td></t<>					
1998TeamPosRDPickDavid SandersOaklandDE72351997TeamPosRDPickAnthony HicksGreen BayLB51601996TeamPosRDPickSteve ConleyPittsburghLB372Junior SoliSan DiegoDT51551994TeamPosRDPickHenry FordHoustonDT126Isaac DavisSan DiegoG2431993TeamPosRDPickRaylee JohnsonSan DiegoDE4951991TeamPosRDPickDerek RussellDenverWR4891990TeamPosRDPickBarry FosterPittsburghRB5128James RouseChicago BearsRB8200Elbert Crawford Los Angeles RamsG8216Anthony CooneyChicago BearsDB120Fred ChildressCincinnatiG255Kerry OwensCincinnatiLB489Richard BrothersChicago BearsDB120Fred ChildressCincinnatiG253Kendall TrainorPhoenixK9234LaSalle HarperChicago BearsDB7189Kendall TrainorPhoenixK923					
David SandersOaklandDE72351997TeamPosRDPickAnthony HicksGreen BayLB51601996TeamPosRDPickSteve ConleyPittsburghLB372Junior SoliSan DiegoDT51551994TeamPosRDPickHenry FordHoustonDT126Isaac DavisSan DiegoG2431993TeamPosRDPickRaylee JohnsonSan DiegoDE4951991TeamPosRDPickDerek RussellDenverWR4891990TeamPosRDPickBarry FosterPittsburghRB5128James RouseChicago BearsRB8200Elbert Crawford Los Angeles RamsG8216Anthony CooneyChicago BearsDE119Steve AtwaterDenverDB120Fred ChildressCincinnatiG255Kerry OwensCincinnatiG255Kerry OwensCincinnatiB489Richard BrothersChicago BearsDB7189Kendall TrainorPhoenixK9234LaSalle HarperChicago BearsDB7139Theo YoungPittsburghTE12 <t< td=""><td>Kydii Iidie in</td><td></td><td>וט</td><td>1</td><td>LLJ</td></t<>	Kydii Iidie in		וט	1	LLJ
1997TeamPosRDPickAnthony HicksGreen BayLB51601996TeamPosRDPickSteve ConleyPittsburghLB372Junior SoliSan DiegoDT51551994TeamPosRDPickHenry FordHoustonDT126Isaac DavisSan DiegoG2431993TeamPosRDPickRaylee JohnsonSan DiegoDE4951991TeamPosRDPickDerek RussellDenverWR4891990TeamPosRDPickBarry FosterPittsburghRB5128James RouseChicago BearsRB8200Elbert Crawford Los Angeles RamsG8216Anthony CooneyChicago BearsDB11Steve AtwaterDenverDB120Fred ChildressCincinnatiG255Kerry OwensCincinnatiB489Richard BrothersChicago BearsDB7189Kendall TrainorPhoenixK9234LaSalle HarperChicago BearsLB92431987TeamPosRDPickGreg LaskerNew York GiantsDB253Ravin CaldwellWashingtonLB5 <td< td=""><td></td><td></td><td></td><td></td><td></td></td<>					
Anthony HicksGreen BayLB51601996TeamPosRDPickSteve ConleyPittsburghLB372Junior SoliSan DiegoDT51551994TeamPosRDPickHenry FordHoustonDT126Isaac DavisSan DiegoG2431993TeamPosRDPickRaylee JohnsonSan DiegoDE4951991TeamPosRDPickDerek RussellDenverWR4891990TeamPosRDPickBarry FosterPittsburghRB5128James RouseChicago BearsRB8200Elbert Crawford Los Angeles RamsG8216Anthony CooneyChicago BearsDB120Fred ChildressCincinnatiG253Kerry OwensCincinnatiG253Richard BrothersChicago BearsDB7189Kendall TrainorPhoenixK9234LaSalle HarperChicago BearsLB92431986TeamPosRDPickGreg LaskerNew York GiantsDB253Ravin CaldwellWashingtonLB5113Bobby Edmonds Jr.SeattleWR5126Nick MillerCleveland Browns<	vavia Sanders	Uakland	DF	1	235
1996TeamPosRDPickSteve ConleyPittsburghLB372Junior SoliSan DiegoDT51551994TeamPosRDPickHenry FordHoustonDT126Isaac DavisSan DiegoG2431993TeamPosRDPickRaylee JohnsonSan DiegoDE4951991TeamPosRDPickDerek RussellDenverWR4891990TeamPosRDPickBarry FosterPittsburghRB5128James RouseChicago BearsRB8200Elbert Crawford Los Angeles RamsG8216Anthony CooneyChicago BearsDB120Fred ChildressCincinnatiG255Kerry OwensCincinnatiG255Kerry OwensCincinnatiB4891987TeamPosRDPickGreg HorneCincinnatiB92431986TeamPosRDPickGreg LaskerNew York GiantsDB253Ravin CaldwellWashingtonLB5113Bobby Edmonds Jr.SeattleWR5126Nick MillerCleveland BrownsLB5127					
Steve Conley Junior SoliPittsburgh San DiegoLB372Junior SoliSan DiegoDT51551994TeamPosRDPickHenry Ford HoustonHoustonDT126Isaac DavisSan DiegoG2431993TeamPosRDPickRaylee JohnsonSan DiegoDE4951991TeamPosRDPickDerek RussellDenverWR4891990TeamPosRDPickBarry FosterPittsburgh PittsburghRB5128James RouseChicago Bears Chicago BearsB200Elbert Crawford Los Angeles Rams Steve AtwaterG8216Nathony CooneyChicago BearsDB123101989TeamPosRDPickWayne MartinNew OrleansDE119Steve AtwaterDenverDB120Fred ChildressCincinnatiG253Kendall TrainorPhoenixK9234LaSalle HarperChicago BearsDB7139Theo YoungPittsburghTE123171986TeamPosRDPickGreg LaskerNew York GiantsDB253Ravin CaldwellWashingtonLB5113Bobby Edmonds Jr.SeattleWR <t< td=""><td>Anthony Hicks</td><td>Green Bay</td><td>LB</td><td>5</td><td>160</td></t<>	Anthony Hicks	Green Bay	LB	5	160
Junior SoliSan DiegoDT51551994TeamPosRDPickHenry FordHoustonDT126Isaac DavisSan DiegoG2431993TeamPosRDPickRaylee JohnsonSan DiegoDE4951991TeamPosRDPickDerek RussellDenverWR4891990TeamPosRDPickBarry FosterPittsburghRB5128James RouseChicago BearsRB8200Elbert Crawford Los Angeles RamsG8216Anthony CooneyChicago BearsDB123101989TeamPosRDPickWayne MartinNew OrleansDE119Steve AtwaterDenverDB120Fred ChildressCincinnatiG255Kerry OwensCincinnatiB489Richard BrothersChicago BearsDB7189Kendall TrainorPhoenixK9234LaSalle HarperChicago BearsLB92431986TeamPosRDPickGreg LaskerNew York GiantsDB253Ravin CaldwellWashingtonLB5113Bobby Edmonds Jr.SeattleWR5126Nick MillerCleveland Browns <t< td=""><td>1996</td><td>Team</td><td>Pos</td><td>RD</td><td>Pick</td></t<>	1996	Team	Pos	RD	Pick
1994TeamPosRDPickHenry FordHoustonDT126Isaac DavisSan DiegoG2431993TeamPosRDPickRaylee JohnsonSan DiegoDE4951991TeamPosRDPickDerek RussellDenverWR4891990TeamPosRDPickBarry FosterPittsburghRB5128James RouseChicago BearsRB8200Elbert Crawford Los Angeles RamsG8216Anthony CooneyChicago BearsDB123101989TeamPosRDPickWayne MartinNew OrleansDE119Steve AtwaterDenverDB120Fred ChildressCincinnatiG255Kerry OwensCincinnatiB489Richard BrothersChicago BearsDB7189Kendall TrainorPhoenixK9234LaSalle HarperChicago BearsLB92431987TeamPosRDPickGreg HorneCincinnatiP5139Theo YoungPittsburghTE123171986TeamPosRDPickGreg LaskerNew York GiantsDB253Ravin CaldwellWashingtonLB5<	Steve Conley	Pittsburgh	LB	3	72
Henry Ford Isaac DavisHouston San DiegoDT G126Isaac DavisSan DiegoG2431993Team PosPos RDRDPickRaylee JohnsonSan DiegoDE4951991Team Derek RussellDenverWR4891990Team PosPos RDRDPickBarry Foster James RouseChicago Bears Chicago Bears RB8200Elbert Crawford Los Angeles Rams Anthony CooneyG8216Anthony CooneyChicago Bears Chicago BearsDB123101989Team PosPos RDRDPickWayne Martin New OrleansDE119Steve Atwater VoenesDenver Cincinnati LB489Richard Brothers Kendall Trainor Hasper Chicago Bears Phoenix LaSalle HarperPos Cincinnati RD92341987Team Pos Pos RDPick92341986Team Pos RDPic RD92431986Team Pos RDPic RD133171986Team Pos RDPos RDPick RD5139Theo YoungPittsburgh RDTE123171986Team Pos RDPos RDPick RD73Bobby Edmonds Jr. Nick MillerCleveland Browns LB5127	Junior Soli	San Diego	DT	5	155
Isaac DavisSan DiegoG2431993TeamPosRDPickRaylee JohnsonSan DiegoDE4951991TeamPosRDPickDerek RussellDenverWR4891990TeamPosRDPickBarry FosterPittsburghRB5128James RouseChicago BearsRB8200Elbert Crawford Los Angeles RamsG8216Anthony CooneyChicago BearsDB123101989TeamPosRDPickWayne MartinNew OrleansDE119Steve AtwaterDenverDB120Fred ChildressCincinnatiG255Kerry OwensCincinnatiB489Richard BrothersChicago BearsDB7189Kendall TrainorPhoenixK9234LaSalle HarperChicago BearsLB92431987TeamPosRDPickGreg HorneCincinnatiP5139Theo YoungPittsburghTE123171986TeamPosRDPickGreg LaskerNew York GiantsDB253Ravin CaldwellWashingtonLB5113Bobby Edmonds Jr.SeattleWR5126Nick MillerCleveland Browns <td></td> <td></td> <td></td> <td></td> <td></td>					
1993TeamPosRDPickRaylee JohnsonSan DiegoDE4951991TeamPosRDPickDerek RussellDenverWR4891990TeamPosRDPickBarry FosterPittsburghRB5128James RouseChicago BearsRB8200Elbert Crawford Los Angeles RamsG8216Anthony CooneyChicago BearsDB123101989TeamPosRDPickWayne MartinNew OrleansDE119Steve AtwaterDenverDB120Fred ChildressCincinnatiG255Kerry OwensCincinnatiB489Richard BrothersChicago BearsDB7189Kendall TrainorPhoenixK9234LaSalle HarperChicago BearsLB92431987TeamPosRDPickGreg HorneCincinnatiP5139Theo YoungPittsburghTE123171986TeamPosRDPickGreg LaskerNew York GiantsDB253Ravin CaldwellWashingtonLB5113Bobby Edmonds Jr.SeattleWR5126Nick MillerCleveland BrownsLB5127					
Raylee JohnsonSan DiegoDE4951991TeamPosRDPickDerek RussellDenverWR4891990TeamPosRDPickBarry FosterPittsburghRB5128James RouseChicago BearsRB8200Elbert Crawford Los Angeles RamsG8216Anthony CooneyChicago BearsDB123101989TeamPosRDPickWayne MartinNew OrleansDE119Steve AtwaterDenverDB120Fred ChildressCincinnatiG255Kerry OwensCincinnatiB7189Richard BrothersChicago BearsDB7189Kendall TrainorPhoenixK9234LaSalle HarperChicago BearsLB92431987TeamPosRDPickGreg HorneCincinnatiP5139Theo YoungPittsburghTE123171986TeamPosRDPickGreg LaskerNew York GiantsDB253Ravin CaldwellWashingtonLB5113Bobby Edmonds Jr.SeattleWR5126Nick MillerCleveland BrownsLB5127	Isaac Davis	San Diego	G	2	43
1991TeamPosRDPickDerek RussellDenverWR4891990TeamPosRDPickBarry FosterPittsburghRB5128James RouseChicago BearsRB8200Elbert Crawford Los Angeles RamsG8216Anthony CooneyChicago BearsDB123101989TeamPosRDPickWayne MartinNew OrleansDE119Steve AtwaterDenverDB120Fred ChildressCincinnatiG255Kerry OwensCincinnatiB489Richard BrothersChicago BearsDB7189Kendall TrainorPhoenixK9234LaSalle HarperChicago BearsLB92431987TeamPosRDPickGreg HorneCincinnatiP5139Theo YoungPittsburghTE123171986TeamPosRDPickGreg LaskerNew York GiantsDB253Ravin CaldwellWashingtonLB5113Bobby Edmonds Jr.SeattleWR5126Nick MillerCleveland BrownsLB5127					-
Derek RussellDenverWR489 <b>1990</b> TeamPosRDPickBarry FosterPittsburghRB5128James RouseChicago BearsRB8200Elbert Crawford Los Angeles RamsG8216Anthony CooneyChicago BearsDB12310 <b>1989</b> TeamPosRDPickWayne MartinNew OrleansDE119Steve AtwaterDenverDB120Fred ChildressCincinnatiG255Kerry OwensCincinnatiG255Kendall TrainorPhoenixK9234LaSalle HarperChicago BearsLB9243 <b>1987</b> TeamPosRDPickGreg HorneCincinnatiP5139Theo YoungPittsburghTE12317 <b>1986</b> TeamPosRDPickGreg LaskerNew York GiantsDB253Ravin CaldwellWashingtonLB5113Bobby Edmonds Jr.SeattleWR5126Nick MillerCleveland BrownsLB5127	Raylee Johnson	San Diego	DE	4	95
1990TeamPosRDPickBarry FosterPittsburghRB5128James RouseChicago BearsRB8200Elbert Crawford Los Angeles RamsG8216Anthony CooneyChicago BearsDB123101989TeamPosRDPickWayne MartinNew OrleansDE119Steve AtwaterDenverDB120Fred ChildressCincinnatiG255Kerry OwensCincinnatiLB489Richard BrothersChicago BearsDB7189Kendall TrainorPhoenixK9234LaSalle HarperChicago BearsLB92431987TeamPosRDPickGreg HorneCincinnatiP5139Theo YoungPittsburghTE123171986TeamPosRDPickGreg LaskerNew York GiantsDB253Ravin CaldwellWashingtonLB5113Bobby Edmonds Jr.SeattleWR5126Nick MillerCleveland BrownsLB5127					
Barry FosterPittsburghRB5128James RouseChicago BearsRB8200Elbert Crawford Los Angeles RamsG8216Anthony CooneyChicago BearsDB12310 <b>1989</b> TeamPosRDPickWayne MartinNew OrleansDE119Steve AtwaterDenverDB120Fred ChildressCincinnatiG255Kerry OwensCincinnatiLB489Richard BrothersChicago BearsDB7189Kendall TrainorPhoenixK9234LaSalle HarperChicago BearsLB9243 <b>1987</b> TeamPosRDPickGreg HorneCincinnatiP5139Theo YoungPittsburghTE12317 <b>1986</b> TeamPosRDPickGreg LaskerNew York GiantsDB253Ravin CaldwellWashingtonLB5113Bobby Edmonds Jr.SeattleWR5126Nick MillerCleveland BrownsLB5127	Derek Russell	Denver	WR	4	89
James RouseChicago Bears Anthony CooneyRB Angeles Rams B8200Elbert Crawford Los Angeles Rams Anthony CooneyG8216DB123101989Team PosPos BRDPickWayne MartinNew Orleans DenverDE119Steve AtwaterDenver DenverDB120Fred ChildressCincinnati CincinnatiG255Kerry OwensCincinnati Chicago BearsDB7189Richard BrothersChicago Bears DBDB7189Kendall Trainor LaSalle HarperChicago Bears Chicago BearsDB7189Greg Horne Theo YoungCincinnati PittsburghP5139Theo YoungPittsburgh WashingtonDB253Ravin Caldwell New York GiantsDB253Bobby Edmonds Jr. Nick MillerCleveland BrownsLB5112		Team	Pos	RD	Pick
Elbert Crawford Los Angeles Rams Anthony CooneyG8216Anthony CooneyChicago BearsDB123101989TeamPosRDPickWayne MartinNew OrleansDE119Steve AtwaterDenverDB120Fred ChildressCincinnatiG255Kerry OwensCincinnatiLB489Richard BrothersChicago BearsDB7189Kendall TrainorPhoenixK9234LaSalle HarperChicago BearsLB92431987TeamPosRDPickGreg HorneCincinnatiP5139Theo YoungPittsburghTE123171986TeamPosRDPickGreg LaskerNew York GiantsDB253Ravin CaldwellWashingtonLB5113Bobby Edmonds Jr.SeattleWR5126Nick MillerCleveland BrownsLB5127	Barry Foster				
Anthony CooneyChicago BearsDB123101989TeamPosRDPickWayne MartinNew OrleansDE119Steve AtwaterDenverDB120Fred ChildressCincinnatiG255Kerry OwensCincinnatiLB489Richard BrothersChicago BearsDB7189Kendall TrainorPhoenixK9234LaSalle HarperChicago BearsLB92431987TeamPosRDPickGreg HorneCincinnatiP5139Theo YoungPittsburghTE123171986TeamPosRDPickGreg LaskerNew York GiantsDB253Ravin CaldwellWashingtonLB5113Bobby Edmonds Jr.SeattleWR5126Nick MillerCleveland BrownsLB5127	'				128
1989TeamPosRDPickWayne MartinNew OrleansDE119Steve AtwaterDenverDB120Fred ChildressCincinnatiG255Kerry OwensCincinnatiLB489Richard BrothersChicago BearsDB7189Kendall TrainorPhoenixK9234LaSalle HarperChicago BearsLB92431987TeamPosRDPickGreg HorneCincinnatiP5139Theo YoungPittsburghTE123171986TeamPosRDPickGreg LaskerNew York GiantsDB253Ravin CaldwellWashingtonLB5113Bobby Edmonds Jr.SeattleWR5126Nick MillerCleveland BrownsLB5127	James Rouse	Chicago Bears	RB	8	128 200
Wayne MartinNew OrleansDE119Steve AtwaterDenverDB120Fred ChildressCincinnatiG255Kerry OwensCincinnatiLB489Richard BrothersChicago BearsDB7189Kendall TrainorPhoenixK9234LaSalle HarperChicago BearsLB9243 <b>1987</b> TeamPosRDPickGreg HorneCincinnatiP5139Theo YoungPittsburghTE12317 <b>1986</b> TeamPosRDPickGreg LaskerNew York GiantsDB253Ravin CaldwellWashingtonLB5113Bobby Edmonds Jr.SeattleWR5126Nick MillerCleveland BrownsLB5127	James Rouse Elbert Crawford Los	Chicago Bears Angeles Rams	RB G	8 8	128 200 216
Steve AtwaterDenverDB120Fred ChildressCincinnatiG255Kerry OwensCincinnatiLB489Richard BrothersChicago BearsDB7189Kendall TrainorPhoenixK9234LaSalle HarperChicago BearsLB92431987TeamPosRDPickGreg HorneCincinnatiP5139Theo YoungPittsburghTE123171986TeamPosRDPickGreg LaskerNew York GiantsDB253Ravin CaldwellWashingtonLB5113Bobby Edmonds Jr.SeattleWR5126Nick MillerCleveland BrownsLB5127	James Rouse Elbert Crawford Los	Chicago Bears Angeles Rams	RB G	8 8	128 200 216
Fred ChildressCincinnatiG255Kerry OwensCincinnatiLB489Richard BrothersChicago BearsDB7189Kendall TrainorPhoenixK9234LaSalle HarperChicago BearsLB9243 <b>1987</b> TeamPosRDPickGreg HorneCincinnatiP5139Theo YoungPittsburghTE12317 <b>1986</b> TeamPosRDPickGreg LaskerNew York GiantsDB253Ravin CaldwellWashingtonLB5113Bobby Edmonds Jr.SeattleWR5126Nick MillerCleveland BrownsLB5127	James Rouse Elbert Crawford Los Anthony Cooney 1989	Chicago Bears Angeles Rams Chicago Bears <b>Team</b>	RB G DB Pos	8 8 12 <b>RD</b>	128 200 216 310 <b>Pick</b>
Kerry Owens Richard BrothersCincinnati Chicago BearsLB489Richard Brothers Kendall Trainor LaSalle HarperChicago Bears Chicago BearsDB71891987 Greg Horne Theo YoungChicago Bears Chicago BearsLB92431987 Greg Horne Theo YoungCincinnati PittsburghP51391986 Greg Lasker Ravin Caldwell Bobby Edmonds Jr.New York Giants Seattle WRDB253Ravin Caldwell Nick MillerWashington Cleveland BrownsLB5113	James Rouse Elbert Crawford Los Anthony Cooney 1989 Wayne Martin	Chicago Bears Angeles Rams Chicago Bears <b>Team</b> New Orleans	RB G DB Pos DE	8 8 12 <b>RD</b> 1	128 200 216 310 <b>Pick</b> 19
Richard Brothers Kendall Trainor LaSalle HarperChicago Bears Phoenix Chicago BearsDB7189 234 2431987 Greg Horne Theo YoungTeam PittsburghPos FDRDPick Pick 7121986 Greg Lasker Ravin Caldwell Neby Edmonds Jr.Team Seattle VallePos FDRDPick Pick FD1986 Greg Lasker New York Giants Bobby Edmonds Jr.New York Giants Seattle VRDB FD253 FD1000000000000000000000000000000000000	James Rouse Elbert Crawford Los Anthony Cooney 1989 Wayne Martin Steve Atwater	Chicago Bears Angeles Rams Chicago Bears <b>Team</b> New Orleans Denver	RB G DB Pos DE DB	8 8 12 <b>RD</b> 1 1	128 200 216 310 <b>Pick</b> 19 20
Kendall Trainor LaSalle HarperPhoenix Chicago BearsK92341987 Greg Horne Theo YoungTeam PittsburghPos TERDPick1986 Greg Lasker Ravin Caldwell Bobby Edmonds Jr.New York Giants Seattle WRDB S S S S S S S S S S S S S S S S S S S S S S S S S S S S S S S S S S S S S S S S S S S S S S S S S S S S S S S S S S S S S S S S S S S S S S S S S S S S S S S S S S 	James Rouse Elbert Crawford Los Anthony Cooney 1989 Wayne Martin Steve Atwater Fred Childress	Chicago Bears s Angeles Rams Chicago Bears <b>Team</b> New Orleans Denver Cincinnati	RB G DB <b>Pos</b> DE DB G	8 8 12 <b>RD</b> 1 1 2	128 200 216 310 <b>Pick</b> 19 20 55
LaSalle HarperChicago BearsLB92431987TeamPosRDPickGreg HorneCincinnatiP5139Theo YoungPittsburghTE123171986TeamPosRDPickGreg LaskerNew York GiantsDB253Ravin CaldwellWashingtonLB5113Bobby Edmonds Jr.SeattleWR5126Nick MillerCleveland BrownsLB5127	James Rouse Elbert Crawford Los Anthony Cooney 1989 Wayne Martin Steve Atwater Fred Childress Kerry Owens	Chicago Bears s Angeles Rams Chicago Bears New Orleans Denver Cincinnati Cincinnati	RB G DB <b>Pos</b> DE DB G LB	8 8 12 <b>RD</b> 1 1 2 4	128 200 216 310 <b>Pick</b> 19 20 55 89
1987TeamPosRDPickGreg HorneCincinnatiP5139Theo YoungPittsburghTE123171986TeamPosRDPickGreg LaskerNew York GiantsDB253Ravin CaldwellWashingtonLB5113Bobby Edmonds Jr.SeattleWR5126Nick MillerCleveland BrownsLB5127	James Rouse Elbert Crawford Los Anthony Cooney 1989 Wayne Martin Steve Atwater Fred Childress Kerry Owens Richard Brothers	Chicago Bears s Angeles Rams Chicago Bears New Orleans Denver Cincinnati Cincinnati Chicago Bears	RB G DB Pos DE DB G LB DB	8 8 12 <b>RD</b> 1 1 2 4 7	128 200 216 310 <b>Pick</b> 19 20 55 89 189
Greg Horne Theo YoungCincinnati PittsburghP51391986Team PosPos RDRD PickPickGreg LaskerNew York GiantsDB253Ravin CaldwellWashingtonLB5113Bobby Edmonds Jr.SeattleWR5126Nick MillerCleveland BrownsLB5127	James Rouse Elbert Crawford Los Anthony Cooney 1989 Wayne Martin Steve Atwater Fred Childress Kerry Owens Richard Brothers Kendall Trainor	Chicago Bears s Angeles Rams Chicago Bears <b>Team</b> New Orleans Denver Cincinnati Cincinnati Chicago Bears Phoenix	RB G DB Pos DE DB G LB DB K	8 8 12 <b>RD</b> 1 1 2 4 7 9	128 200 216 310 <b>Pick</b> 19 20 55 89 189 234
Theo YoungPittsburghTE12317 <b>1986</b> TeamPosRDPickGreg LaskerNew York GiantsDB253Ravin CaldwellWashingtonLB5113Bobby Edmonds Jr.SeattleWR5126Nick MillerCleveland BrownsLB5127	James Rouse Elbert Crawford Los Anthony Cooney 1989 Wayne Martin Steve Atwater Fred Childress Kerry Owens Richard Brothers Kendall Trainor LaSalle Harper	Chicago Bears s Angeles Rams Chicago Bears New Orleans Denver Cincinnati Cincinnati Chicago Bears Phoenix Chicago Bears	RB G DB DE DB G LB DB K LB	8 8 12 <b>RD</b> 1 1 2 4 7 9 9	128 200 216 310 <b>Pick</b> 19 20 55 89 189 234 243
Greg LaskerNew York GiantsDB253Ravin CaldwellWashingtonLB5113Bobby Edmonds Jr.SeattleWR5126Nick MillerCleveland BrownsLB5127	James Rouse Elbert Crawford Los Anthony Cooney 1989 Wayne Martin Steve Atwater Fred Childress Kerry Owens Richard Brothers Kendall Trainor LaSalle Harper 1987	Chicago Bears s Angeles Rams Chicago Bears New Orleans Denver Cincinnati Cincinnati Chicago Bears Phoenix Chicago Bears	RB G DB DE DB G LB DB K LB B B K	8 8 12 <b>RD</b> 1 1 2 4 7 9 9 9 <b>RD</b>	128 200 216 310 <b>Pick</b> 19 20 55 89 189 234 243 <b>Pick</b>
Greg LaskerNew York GiantsDB253Ravin CaldwellWashingtonLB5113Bobby Edmonds Jr.SeattleWR5126Nick MillerCleveland BrownsLB5127	James Rouse Elbert Crawford Los Anthony Cooney 1989 Wayne Martin Steve Atwater Fred Childress Kerry Owens Richard Brothers Kendall Trainor LaSalle Harper 1987 Greg Horne	Chicago Bears s Angeles Rams Chicago Bears New Orleans Denver Cincinnati Cincinnati Chicago Bears Phoenix Chicago Bears Phoenix Chicago Bears	RB G DB Pos DE DB G LB DB K LB Pos	8 8 12 <b>RD</b> 1 1 1 2 4 7 9 9 9 <b>RD</b> 5	128 200 216 310 <b>Pick</b> 19 20 55 89 189 234 243 243 <b>Pick</b> 139
Ravin CaldwellWashingtonLB5113Bobby Edmonds Jr.SeattleWR5126Nick MillerCleveland BrownsLB5127	James Rouse Elbert Crawford Los Anthony Cooney 1989 Wayne Martin Steve Atwater Fred Childress Kerry Owens Richard Brothers Kendall Trainor LaSalle Harper 1987 Greg Horne Theo Young	Chicago Bears s Angeles Rams Chicago Bears New Orleans Denver Cincinnati Cincinnati Chicago Bears Phoenix Chicago Bears Phoenix Chicago Bears <u>Team</u> Cincinnati Pittsburgh	RB G DB Pos DE DB G LB DB K LB B K LB Pos P TE	8 8 12 1 1 2 4 7 9 9 9 8 <b>RD</b> 5 12	128 200 216 310 <b>Pick</b> 19 20 55 89 189 234 243 243 <b>Pick</b> 139 317
Nick Miller Cleveland Browns LB 5 127	James Rouse Elbert Crawford Los Anthony Cooney 1989 Wayne Martin Steve Atwater Fred Childress Kerry Owens Richard Brothers Kendall Trainor LaSalle Harper 1987 Greg Horne Theo Young 1986 Greg Lasker	Chicago Bears s Angeles Rams Chicago Bears New Orleans Denver Cincinnati Chicago Bears Phoenix Chicago Bears	RB G DB DE DB G LB DB K LB <b>Pos</b> P TE <b>Pos</b>	8 8 12 <b>RD</b> 1 1 2 4 7 9 9 9 <b>RD</b> 5 12 <b>RD</b> 2	128 200 216 310 <b>Pick</b> 19 20 55 89 189 234 243 243 243 243 <b>Pick</b> 139 317 <b>Pick</b> 53
	James Rouse Elbert Crawford Los Anthony Cooney <b>1989</b> Wayne Martin Steve Atwater Fred Childress Kerry Owens Richard Brothers Kendall Trainor LaSalle Harper <b>1987</b> Greg Horne Theo Young <b>1986</b> Greg Lasker Ravin Caldwell	Chicago Bears s Angeles Rams Chicago Bears New Orleans Denver Cincinnati Cincinnati Chicago Bears Phoenix Chicago Bears Phoenix Phoenix Phoenix Phoenix Phoenix Phoenix Phoenix Phoenix Phoenix Phoenix Phoenix Phoenix Phoenix Phoenix Phoenix Phoenix Phoenix Phoenix Phoenix Phoenix Phoenix Phoenix Phoenix Phoenix Phoenix Phoenix Phoenix Phoenix Phoenix Phoenix Phoenix Phoenix Phoenix Phoenix Phoenix Phoenix Phoenix Phoenix Phoenix Phoenix Phoenix Phoenix Phoenix Phoenix Phoenix Phoenix Phoenix Phoenix Phoenix Phoenix Phoenix Phoenix Phoenix Phoenix Phoenix Phoenix Phoenix Phoenix Phoenix Phoenix Phoenix Phoenix Phoenix Phoenix Phoenix Phoenix Phoenix Phoenix Phoenix Phoenix Phoenix Phoenix Phoenix Phoenix Phoenix Phoenix Phoenix Phoenix Phoenix Phoenix Phoenix Phoenix Phoenix Phoenix Phoenix Phoenix Phoenix Phoenix Phoenix Phoenix Phoenix Phoenix Phoenix Phoenix Phoenix Phoenix Phoenix Phoenix Phoenix Phoenix Phoenix Phoenix Phoenix Phoenix Phoenix Phoenix Phoenix Phoenix Phoenix Phoenix Phoenix Phoenix Phoenix Phoenix Phoenix Phoenix Phoenix Phoenix Phoenix Phoenix Phoenix Phoenix Phoenix Phoenix Phoenix Phoenix Phoenix Phoenix Phoenix Phoenix Phoenix Phoenix Phoenix Phoenix Phoenix Phoenix Phoenix Phoenix Phoenix Phoenix Phoenix Phoenix Phoenix Phoenix Phoenix Phoenix Phoenix Ph	RB G DB DB DB G LB DB K LB P TE P TE DB LB	8 8 12 <b>RD</b> 1 1 2 4 7 9 9 <b>RD</b> 5 12 <b>RD</b> 2 5	128 200 216 310 <b>Pick</b> 19 20 55 89 189 234 243 243 243 <b>Pick</b> 139 317 <b>Pick</b> 53 113
kevin wyatt Miami DB 5 136	James Rouse Elbert Crawford Los Anthony Cooney <b>1989</b> Wayne Martin Steve Atwater Fred Childress Kerry Owens Richard Brothers Kendall Trainor LaSalle Harper <b>1987</b> Greg Horne Theo Young <b>1986</b> Greg Lasker Ravin Caldwell Bobby Edmonds Jr.	Chicago Bears s Angeles Rams Chicago Bears Denver Cincinnati Cincinnati Chicago Bears Phoenix Chicago Bears	RB G DB DB DB G LB DB K LB P TE P TE DB LB WR	8 8 12 <b>RD</b> 1 1 2 4 7 9 9 <b>RD</b> 5 12 <b>RD</b> 2 5 5 5	128 200 216 310 <b>Pick</b> 19 20 55 89 189 234 243 243 243 243 <b>Pick</b> 139 317 <b>Pick</b> 53 113 126
	James Rouse Elbert Crawford Los Anthony Cooney <b>1989</b> Wayne Martin Steve Atwater Fred Childress Kerry Owens Richard Brothers Kendall Trainor LaSalle Harper <b>1987</b> Greg Horne Theo Young <b>1986</b> Greg Lasker Ravin Caldwell Bobby Edmonds Jr. Nick Miller	Chicago Bears s Angeles Rams Chicago Bears Denver Cincinnati Cincinnati Chicago Bears Phoenix Chicago Bears	RB G DB DB DB G LB DB K LB P TE P TE DB LB WR LB	8 8 12 <b>RD</b> 1 1 2 4 7 9 9 <b>RD</b> 5 12 <b>RD</b> 2 5 5 5 5 5	128 200 216 310 <b>Pick</b> 19 20 55 89 189 234 243 234 243 <b>Pick</b> 139 317 <b>Pick</b> 53 113 126 127

# **PRO HOGS IN THE DRAFT**

1984	Team	Pos	RD	Pick
Ron Faurot	New York Jets	DE	1	15
Keith Kidd	Minnesota	WR	9	235
1983	Team	Pos	RD	Pick
Billy Ray Smith Jr	: San Diego	LB	1	5
Gary Anderson	San Diego	RB	1	20
Steve Korte	New Orleans	С	2	38
Danny Walters	San Diego	DB	4	95
1982	Team	Pos	RD	Pick
Jeff Goff	Washington	LB	12	322
1981	Team	Pos	RD	Pick
Steve Cox C	leveland Browns	Р	5	134
Bobby Duckworth	San Diego	WR	6	162
Kevin Evans	New Orleans	DB	8	215
Hugh Jernigan	Detroit	DB	9	238
Trent Bryant	Baltimore Colts	DB	10	259
1980	Team	Pos	RD	Pick
Tom Ginn	Detroit	C	5	120
Mike Massey	Oakland	LB	11	291
Roland Sales C	leveland Browns	RB	11	294
	os Angeles Rams	QB	12	332
1979	Team	Pos	RD	Pick
Dan Hampton	Chicago Bears	DT	1	4
Jerry Eckwood	Tampa Bay	RB	3	60
Vaughn Lusby	Cincinnati	DB	4	91
Ben Cowins	Philadelphia	RB	4	94
Michael Forrest	Kansas City	RB	12	305
1978	Team	Dee	RD	Pick
	leam	POS		
	Team	Pos K	1	
Steve Little St	Louis Cardinals Green Bay	K G		15 144
Steve Little St Leotis Harris	. Louis Cardinals	K G	1	15
Steve Little St Leotis Harris <b>1977</b>	. Louis Cardinals Green Bay	K	1 6	15 144
Steve Little St Leotis Harris <b>1977</b> R. C. Thielemann	. Louis Cardinals Green Bay <b>Team</b>	K G Pos	1 6 <b>RD</b>	15 144 <b>Pick</b>
Steve Little St Leotis Harris <b>1977</b> R. C. Thielemann Greg Koch	. Louis Cardinals Green Bay <b>Team</b> Atlanta Green Bay	K G Pos G	1 6 <b>RD</b> 2	15 144 <b>Pick</b> 36
Steve Little St Leotis Harris <b>1977</b> R. C. Thielemann Greg Koch Gerald Skinner	. Louis Cardinals Green Bay <b>Team</b> Atlanta	K G Pos G T	1 6 <b>RD</b> 2 2	15 144 <b>Pick</b> 36 39
Steve Little St Leotis Harris <b>1977</b> R. C. Thielemann Greg Koch Gerald Skinner Dennis Winston	: Louis Cardinals Green Bay <b>Team</b> Atlanta Green Bay New England	K G Pos G T T	1 6 <b>RD</b> 2 2 4	15 144 <b>Pick</b> 36 39 109
Steve Little St Leotis Harris <b>1977</b> R. C. Thielemann Greg Koch Gerald Skinner Dennis Winston Curtis Townsend	: Louis Cardinals Green Bay <b>Team</b> Atlanta Green Bay New England Pittsburgh San Diego	K G Pos G T T LB LB LB	1 6 <b>RD</b> 2 2 4 5	15 144 <b>Pick</b> 36 39 109 132 265
Steve Little St Leotis Harris 1977 R. C. Thielemann Greg Koch Gerald Skinner Dennis Winston Curtis Townsend 1976	. Louis Cardinals Green Bay Atlanta Green Bay New England Pittsburgh San Diego Team	K G Pos G T T LB	1 6 <b>RD</b> 2 2 4 5 10 <b>RD</b>	15 144 <b>Pick</b> 36 39 109 132 265 <b>Pick</b>
Steve Little St Leotis Harris 1977 R. C. Thielemann Greg Koch Gerald Skinner Dennis Winston Curtis Townsend 1976 Ike Forte	. Louis Cardinals Green Bay Atlanta Green Bay New England Pittsburgh San Diego Team New England	K G Pos G T T LB LB LB B B RB	1 6 <b>RD</b> 2 2 4 5 10 <b>RD</b> 2	15 144 <b>Pick</b> 36 39 109 132 265 <b>Pick</b> 35
Steve Little St Leotis Harris <b>1977</b> R. C. Thielemann Greg Koch Gerald Skinner Dennis Winston Curtis Townsend <b>1976</b> Ike Forte Mike Kirkland	. Louis Cardinals Green Bay Atlanta Green Bay New England Pittsburgh San Diego Team	K G T T LB LB B B B RB QB	1 6 <b>RD</b> 2 2 4 5 10 <b>RD</b> 2 5	15 144 <b>Pick</b> 36 39 109 132 265 <b>Pick</b> 35 143
Steve Little St Leotis Harris <b>1977</b> R. C. Thielemann Greg Koch Gerald Skinner Dennis Winston Curtis Townsend <b>1976</b> Ike Forte Mike Kirkland Scott Bull	. Louis Cardinals Green Bay Atlanta Green Bay New England Pittsburgh San Diego <b>Team</b> New England Baltimore Colts San Francisco	K G Fos G T T LB LB LB Pos RB QB QB	1 6 <b>RD</b> 2 2 4 5 10 <b>RD</b> 2 5 6	15 144 <b>Pick</b> 36 39 109 132 265 <b>Pick</b> 35 143 177
Steve Little St Leotis Harris I <b>1977</b> R. C. Thielemann Greg Koch Gerald Skinner Dennis Winston Curtis Townsend Ite Forte Mike Kirkland Scott Bull Richard LaFargue	. Louis Cardinals Green Bay Atlanta Green Bay New England Pittsburgh San Diego <b>Team</b> New England Baltimore Colts San Francisco	K G T T LB LB B B B RB QB	1 6 <b>RD</b> 2 2 4 5 10 <b>RD</b> 2 5	15 144 <b>Pick</b> 36 39 109 132 265 <b>Pick</b> 35 143
Steve Little St Leotis Harris <b>1977</b> R. C. Thielemann Greg Koch Gerald Skinner Dennis Winston Curtis Townsend Ite Forte Mike Kirkland Scott Bull Richard LaFargue Rolland Fuchs	. Louis Cardinals Green Bay Atlanta Green Bay New England Pittsburgh San Diego <b>Team</b> New England Baltimore Colts San Francisco Philadelphia	K G Fos T T LB LB LB RB QB QB C	1 6 <b>RD</b> 2 2 4 5 10 <b>RD</b> 2 5 6 8	15 144 <b>Pick</b> 36 39 109 132 265 <b>Pick</b> 35 143 177 216 319
Steve Little St Leotis Harris <b>1977</b> R. C. Thielemann Greg Koch Gerald Skinner Dennis Winston Curtis Townsend Ite Forte Mike Kirkland Scott Bull Richard LaFargue Rolland Fuchs <b>1975</b>	. Louis Cardinals Green Bay Atlanta Green Bay New England Pittsburgh San Diego <b>Team</b> New England Baltimore Colts San Francisco Philadelphia Pittsburgh	K G T T LB LB RB QB C RB C RB Pos	1 6 <b>RD</b> 2 2 4 5 10 <b>RD</b> 2 5 6 8 8 11 <b>RD</b>	15 144 <b>Pick</b> 36 39 109 132 265 <b>Pick</b> 35 143 177 216 319 <b>Pick</b>
Steve Little St Leotis Harris I977 R. C. Thielemann Greg Koch Gerald Skinner Dennis Winston Curtis Townsend Ite Forte Mike Kirkland Scott Bull Richard LaFargue Rolland Fuchs I975 Rollen Smith	. Louis Cardinals Green Bay Atlanta Green Bay New England Pittsburgh San Diego <b>Team</b> New England Baltimore Colts San Francisco Philadelphia Pittsburgh	K G G T T LB LB LB RB QB QB C RB <b>Pos</b> DB	1 6 <b>RD</b> 2 2 4 5 10 <b>RD</b> 2 5 6 8 11	15 144 <b>Pick</b> 36 39 109 132 265 265 143 177 216 319 <b>Pick</b> 145
Steve Little St Leotis Harris <b>1977</b> R. C. Thielemann Greg Koch Gerald Skinner Dennis Winston Curtis Townsend Ite Forte Mike Kirkland Scott Bull Richard LaFargue Rolland Fuchs <b>1975</b> Rollen Smith Floyd Hogan C	. Louis Cardinals Green Bay Atlanta Green Bay New England Pittsburgh San Diego <b>Team</b> New England Baltimore Colts San Francisco Philadelphia Pittsburgh <b>Team</b> Cincinnati	K G G T T LB LB LB RB QB QB C RB QB C RB DB DB	1 6 <b>RD</b> 2 2 4 5 10 <b>RD</b> 2 5 6 8 11 <b>RD</b> 6 9	15 144 <b>Pick</b> 36 39 109 132 265 265 35 143 177 216 319 <b>Pick</b> 145 215
Steve Little St Leotis Harris 1977 R. C. Thielemann Greg Koch Gerald Skinner Dennis Winston Curtis Townsend Ite Forte Mike Kirkland Scott Bull Richard LaFargue Rolland Fuchs 1975 Rollen Smith Floyd Hogan C Marsh White	. Louis Cardinals Green Bay Atlanta Green Bay New England Pittsburgh San Diego <b>Team</b> New England Baltimore Colts San Francisco Philadelphia Pittsburgh <b>Team</b> Cincinnati leveland Browns	K G G T T LB LB LB RB QB QB C RB <b>Pos</b> DB	1 6 <b>RD</b> 2 2 4 5 10 <b>RD</b> 2 5 6 8 8 11 <b>RD</b> 6	15 144 <b>Pick</b> 36 39 109 132 265 265 143 177 216 319 <b>Pick</b> 145
Steve Little St Leotis Harris <b>1977</b> R. C. Thielemann Greg Koch Gerald Skinner Dennis Winston Curtis Townsend Ite Forte Mike Kirkland Scott Bull Richard LaFargue Rolland Fuchs <b>1975</b> Rollen Smith Floyd Hogan C Marsh White Brison Manor	. Louis Cardinals Green Bay Atlanta Green Bay New England Pittsburgh San Diego <b>Team</b> New England Baltimore Colts San Francisco Philadelphia Pittsburgh <b>Team</b> Cincinnati leveland Browns New York Giants New York Jets	K G G T T LB LB LB RB QB QB C RB QB C RB DB RB DB RB DT	1 6 <b>RD</b> 2 2 4 5 10 <b>RD</b> 2 5 6 8 11 <b>RD</b> 6 9 12 15	15 144 36 39 109 132 265 265 143 377 216 319 <b>Pick</b> 145 215 287 380
Steve Little St Leotis Harris <b>1977</b> R. C. Thielemann Greg Koch Gerald Skinner Dennis Winston Curtis Townsend Ite Forte Mike Kirkland Scott Bull Richard LaFargue Rolland Fuchs <b>1975</b> Rollen Smith Floyd Hogan C Marsh White Brison Manor <b>1974</b>	. Louis Cardinals Green Bay Atlanta Green Bay New England Pittsburgh San Diego <b>Team</b> New England Baltimore Colts San Francisco Philadelphia Pittsburgh <b>Team</b> Cincinnati leveland Browns New York Giants	K G T T LB LB LB RB QB C RB QB C RB DB RB DB RB DT POS	1 6 <b>RD</b> 2 2 4 5 10 <b>RD</b> 2 5 6 8 11 <b>RD</b> 6 9 12 15 <b>RD</b>	15 144 <b>Pick</b> 36 39 109 132 265 <b>Pick</b> 35 143 177 216 319 <b>Pick</b> 145 215 287 380 <b>Pick</b>
Steve Little St Leotis Harris <b>1977</b> R. C. Thielemann Greg Koch Gerald Skinner Dennis Winston Curtis Townsend <b>1976</b> Ike Forte Mike Kirkland Scott Bull Richard LaFargue Rolland Fuchs <b>1975</b> Rollen Smith	. Louis Cardinals Green Bay Atlanta Green Bay New England Pittsburgh San Diego <b>Team</b> New England Baltimore Colts San Francisco Philadelphia Pittsburgh <b>Team</b> Cincinnati leveland Browns New York Giants New York Jets	K G G T T LB LB LB RB QB QB C RB QB C RB DB RB DB RB DT	1 6 <b>RD</b> 2 2 4 5 10 <b>RD</b> 2 5 6 8 11 <b>RD</b> 6 9 12 15	15 144 36 39 109 132 265 265 143 377 216 319 <b>Pick</b> 145 215 287 380




Selected with the fourth overall pick in the 2008 NFL Draft by the Oakland Raiders, **DARREN** McFADDEN joined Dan Hampton as the highest choice in program history in the draft's modern era (1970-present).

1073	Team	Dec	חח	Diek
1973 Joe Ferguson	Team Buffalo	Pos QB	<b>RD</b> 3	Pick 57
Dave Reavis	Pittsburgh	DE	з 5	106
Tom Reed	Atlanta	G	8	195
	Buffalo	WR	9	215
Mike Reppond		DT	9 10	258
Don Wunderly Mike Griffin	Pittsburgh Chicago Bears	G	10 12	200 291
	Atlanta	WR	12	428
Jim Hodge	Alidiild	WR	17	428
1972	Team	Pos	RD	Pick
Bill McClard	San Diego	Κ	3	61
Tom Mabry	New York Giants	Т	8	184
Mike Kelson	New England	Т	9	220
Ronnie Jones	St. Louis Cardinals	LB	11	265
1971	Team	Pos	RD	Pick
Jerry Moore	Chicago Bears	DB	4	89
Chuck Dicus	San Diego	WR	7	169
Bill Burnett	Baltimore Colts	RB	9	234
Bruce James	Philadelphia	IB	16	395
Pat Morrison	Buffalo	TE	17	419
1970	Team	Pos	RD	Pick
Terry Stewart	New York Jets	DB	6	150
Jerry Dossey	Dallas	G	8	205
Bruce Maxwell	Detroit	RB	10	253
Bob Stankovich		G	10	260
Rodney Brand	New York Giants	С	14	350
Cliff Powell	St. Louis Cardinals	LB	17	423
1969	Team	Pos	RD	Pick
Jim Barnes	Minnesota	G	5	121
Webster Hubbe	ll Chicago Bears	G	8	197
Gary Adams	Philadelphia	DB	12	288
·				

1968	Team	Pos	RD	Pick
Ernie Ruple	Pittsburgh	Т	2	36
Ronnie South	New Orleans	QB	5	115
1967	Team	Pos	RD	Pick
Loyd Phillips	Chicago Bears	DE	1	10
Harry Jones	Philadelphia	RB	1	19
Martine Berche	er Atlanta	DB	6	151
1966	Team	Pos	RD	Pick
James Lindsey	Minnesota	RB	2	27
Dick Cunningha	am Detroit	Т	9	136
Mike Bender	Atlanta	G	10	141
Bobby Burnett	Chicago Bears	RB	10	152
Jim Williams	Minnesota	DE	16	237
Bobby Crocket	t New York Giants	WR	19	282
1965	Team	Pos	RD	Pick
	Team St. Louis Cardinals	Pos T	<b>RD</b> 6	<b>Pick</b> 82
	St. Louis Cardinals			
Glen Ray Hines Ronnie Caveness 1964	St. Louis Cardinals	Т	6	82
Glen Ray Hines Ronnie Caveness	St. Louis Cardinals Los Angeles Rams	T LB	6 9	82 121
Glen Ray Hines Ronnie Caveness 1964	St. Louis Cardinals Los Angeles Rams <b>Team</b>	T LB Pos	6 9 <b>RD</b>	82 121 Pick
Glen Ray Hines Ronnie Caveness 1964 Wes Bryant	St. Louis Cardinals Los Angeles Rams <b>Team</b> Minnesota	T LB Pos T	6 9 <b>RD</b> 7	82 121 <b>Pick</b> 90
Glen Ray Hines Ronnie Caveness <b>1964</b> Wes Bryant Jerry Lamb	St. Louis Cardinals Los Angeles Rams <b>Team</b> Minnesota St. Louis Cardinals Washington <b>Team</b>	T LB <b>Pos</b> T E	6 9 <b>RD</b> 7 7	82 121 <b>Pick</b> 90 93
Glen Ray Hines Ronnie Caveness <b>1964</b> Wes Bryant Jerry Lamb Gordon Quest	St. Louis Cardinals Los Angeles Rams <b>Team</b> Minnesota St. Louis Cardinals Washington	T LB <b>Pos</b> T E QB	6 9 <b>RD</b> 7 7 20	82 121 <b>Pick</b> 90 93 270
Glen Ray Hines Ronnie Caveness 1964 Wes Bryant Jerry Lamb Gordon Quest 1963	St. Louis Cardinals Los Angeles Rams <b>Team</b> Minnesota St. Louis Cardinals Washington <b>Team</b>	T LB Pos T E QB Pos	6 9 <b>RD</b> 7 7 20 <b>RD</b>	82 121 <b>Pick</b> 90 93 270 <b>Pick</b>
Glen Ray Hines Ronnie Caveness 1964 Wes Bryant Jerry Lamb Gordon Quest 1963 Danny Brabham	St. Louis Cardinals Los Angeles Rams Minnesota St. Louis Cardinals Washington Team St. Louis Cardinals	T LB <b>Pos</b> T E QB <b>Pos</b> LB	6 9 <b>RD</b> 7 7 20 <b>RD</b> 3	82 121 <b>Pick</b> 90 93 270 <b>Pick</b> 30
Glen Ray Hines Ronnie Caveness 1964 Wes Bryant Jerry Lamb Gordon Quest 1963 Danny Brabham Billy Moody	St. Louis Cardinals Los Angeles Rams Minnesota St. Louis Cardinals Washington Team St. Louis Cardinals Los Angeles Rams	T LB Pos T E QB Pos LB HB	6 9 <b>RD</b> 7 7 20 <b>RD</b> 3 12	82 121 <b>Pick</b> 90 93 270 <b>Pick</b> 30 155
Glen Ray Hines Ronnie Caveness 1964 Wes Bryant Jerry Lamb Gordon Quest 1963 Danny Brabham Billy Moody Dave Adams	St. Louis Cardinals Los Angeles Rams Minnesota St. Louis Cardinals Washington Team St. Louis Cardinals Los Angeles Rams Washington	T LB Pos T E QB Pos LB HB G	6 9 <b>RD</b> 7 7 20 <b>RD</b> 3 12 16	82 121 <b>Pick</b> 90 93 270 <b>Pick</b> 30 155 218

# PRO HOGS IN THE DRAFT



Baltimore running back **ALEX COLLINS**, who was drafted in the fifth round by Seattle in 2016, finished the 2017 season ninth in the NFL and fourth in the AFC with a 4.6 ypc rushing average, posting career and team highs in rushing yards (973), attempts (212) and rushing touchdowns (6).

1962	Team	Pos	RD	Pick
Lance Alworth	San Francisco	WR	1	8
John Childress	Washington	G	10	127
George McKinney	Philadelphia	В	13	180
Jerry Mazzanti	Philadelphia	DE	16	223
1961	Team	Pos	RD	Pick
Paul Dudley	Green Bay	В	4	54
Jim Collier	New York Giants	TE	7	95
1959	Team	Pos	RD	Pick
Charley Sample	Green Bay	В	20	229
Donnie Stone	Chicago Bears	HB	21	249
1958	Team	Pos	RD	Pick
<b>1958</b> Don Christian	<b>Team</b> San Francisco	<b>Pos</b> B	<b>RD</b> 21	<b>Pick</b> 251
Don Christian				251
Don Christian 1957	San Francisco <b>Team</b>	B Pos	21 RD	251 Pick
Don Christian	San Francisco <b>Team</b>	В	21	251
Don Christian <b>1957</b> Billy Ray Smith Sr. Lo George Walker Cl	San Francisco Team os Angeles Rams eveland Browns	B Pos DT B	21 <b>RD</b> 3 3	251 Pick 26 28
Don Christian 1957 Billy Ray Smith Sr. Lo	San Francisco Team os Angeles Rams eveland Browns	B Pos DT	21 <b>RD</b> 3	251 Pick 26
Don Christian <b>1957</b> Billy Ray Smith Sr. Lo George Walker Cl	San Francisco Team os Angeles Rams eveland Browns	B Pos DT B	21 <b>RD</b> 3 3	251 Pick 26 28
Don Christian <b>1957</b> Billy Ray Smith Sr. Lo George Walker Cl	San Francisco Team os Angeles Rams eveland Browns	B Pos DT B	21 <b>RD</b> 3 3	251 Pick 26 28
Don Christian 1957 Billy Ray Smith Sr. Lo George Walker Cl Ronnie Underwood	San Francisco Team os Angeles Rams eveland Browns Baltimore Colts Team	B Pos DT B B	21 <b>RD</b> 3 3 5	251 Pick 26 28 54
Don Christian <b>1957</b> Billy Ray Smith Sr. Lo George Walker Cl Ronnie Underwood <b>1956</b> Preston Carpenter Cl	San Francisco Team os Angeles Rams eveland Browns Baltimore Colts Team	B Pos DT B B Pos	21 <b>RD</b> 3 3 5 <b>RD</b>	251 <b>Pick</b> 26 28 54 <b>Pick</b>
Don Christian <b>1957</b> Billy Ray Smith Sr. Lo George Walker Cl Ronnie Underwood <b>1956</b> Preston Carpenter Cl	San Francisco Team os Angeles Rams leveland Browns Baltimore Colts Team leveland Browns	B Pos DT B B B Pos E	21 <b>RD</b> 3 3 5 <b>RD</b> 1	251 <b>Pick</b> 26 28 54 <b>Pick</b> 13
Don Christian <b>1957</b> Billy Ray Smith Sr. Lc George Walker Cl Ronnie Underwood <b>1956</b> Preston Carpenter Cl Henry Moore Buddy Benson	San Francisco Team os Angeles Rams leveland Browns Baltimore Colts Team leveland Browns New York Giants	B DT B B Pos E DB	21 <b>RD</b> 3 3 5 <b>RD</b> 1 2	251 <b>Pick</b> 26 28 54 <b>Pick</b> 13 19

	_		
1955 Team Bud Brooks Detroit	Pos G	<b>RD</b> 5	13
A. J. Baker Washington	B	27	316
	D		010
<u>1954</u> Team	Pos	RD	Pick
Lamar McHan Chicago Cardinals	QB	1	2
Floyd Sagely San Francisco	DB	6	71
Tom Garlington Chicago Bears	T G	8 14	90 158
Sammy Dumas Chicago Cardinals Jack Troxell Chicago Cardinals	B	14	194
Buster Graves Detroit	T	19	229
	·		22/
<u>1953 Team</u>	Pos	RD	Pick
Lew Carpenter Detroit	HB	8	97
John Cole Baltimore Colts	В	10	110
Buddy Sutton Baltimore Colts	В	15	170
1952 Team	Pos	RD	Pick
Bob Griffin Los Angeles	LB	2	25
Pat Summerall Detroit	Ε	4	45
Dave Hanner Green Bay	DT	5	52
Fred Williams Chicago Bears	DT	5	56
Billy Jurney Chicago Bears	E	8	92
Bill Ward New York Yanks	G	13	146
Frank Fischel Chicago Cardinals	E	20	232
1951 Team	Pos	RD	Pick
Jack Richards Philadelphia	Ε	8	93
Louis Schaufele Philadelphia	В	10	116
Buddy Brown Washington	G	26	221
Buddy Rogers Chicago Bears	В	26	312
Fred Williams Cleveland Browns	DT	26	315
Marv Stendel Philadelphia Leon Campbell Chicago Bears	E FB	28 28	332 336
Leon campbell chicago bears	ТD	20	330
1950 Team	Pos	RD	Pick
1950TeamLeon CampbellBaltimore Colts	<b>Pos</b> FB	2	<b>Pick</b> 15
Leon Campbell Baltimore Colts Bill Bass Baltimore Colts	FB B	2	15 106
Leon CampbellBaltimore ColtsBill BassBaltimore ColtsJohn LunneyLos Angeles Rams	FB B G	2 9 12	15 106 155
Leon Campbell Baltimore Colts Bill Bass Baltimore Colts John Lunney Los Angeles Rams Billy Hix Philadelphia	FB B G E	2 9 12 14	15 106 155 183
Leon Campbell Baltimore Colts Bill Bass Baltimore Colts John Lunney Los Angeles Rams Billy Hix Philadelphia Alvin Duke Washington	FB B G E B	2 9 12 14 18	15 106 155 183 227
Leon Campbell Baltimore Colts Bill Bass Baltimore Colts John Lunney Los Angeles Rams Billy Hix Philadelphia	FB B G E	2 9 12 14	15 106 155 183
Leon CampbellBaltimore ColtsBill BassBaltimore ColtsJohn LunneyLos Angeles RamsBilly HixPhiladelphiaAlvin DukeWashingtonGeno MazzantiBaltimore Colts1949Team	FB B G E B	2 9 12 14 18	15 106 155 183 227
Leon CampbellBaltimore ColtsBill BassBaltimore ColtsJohn LunneyLos Angeles RamsBilly HixPhiladelphiaAlvin DukeWashingtonGeno MazzantiBaltimore Colts1949TeamJohn HoffmanChicago Bears	FB B G E HB HB	2 9 12 14 18 26 <b>RD</b> 5	15 106 155 183 227 327 <b>Pick</b> 49
Leon CampbellBaltimore ColtsBill BassBaltimore ColtsJohn LunneyLos Angeles RamsBilly HixPhiladelphiaAlvin DukeWashingtonGeno MazzantiBaltimore Colts1949TeamJohn HoffmanChicago BearsRoss PritchardWashington	FB B G E B HB HB HB B	2 9 12 14 18 26 <b>RD</b> 5 17	15 106 155 183 227 327 <b>Pick</b> 49 168
Leon CampbellBaltimore ColtsBill BassBaltimore ColtsJohn LunneyLos Angeles RamsBilly HixPhiladelphiaAlvin DukeWashingtonGeno MazzantiBaltimore Colts1949TeamJohn HoffmanChicago BearsRoss PritchardWashingtonEd HamiltonLos Angeles Rams	FB B G E HB HB HB B B E	2 9 12 14 18 26 <b>RD</b> 5 17 22	15 106 155 183 227 327 <b>Pick</b> 49 168 217
Leon CampbellBaltimore ColtsBill BassBaltimore ColtsJohn LunneyLos Angeles RamsBilly HixPhiladelphiaAlvin DukeWashingtonGeno MazzantiBaltimore Colts1949TeamJohn HoffmanChicago BearsRoss PritchardWashington	FB B G E B HB HB HB B	2 9 12 14 18 26 <b>RD</b> 5 17	15 106 155 183 227 327 <b>Pick</b> 49 168
Leon CampbellBaltimore ColtsBill BassBaltimore ColtsJohn LunneyLos Angeles RamsBilly HixPhiladelphiaAlvin DukeWashingtonGeno MazzantiBaltimore Colts1949TeamJohn HoffmanChicago BearsRoss PritchardWashingtonEd HamiltonLos Angeles RamsFrank LambrightGreen Bay	FB B G E B HB HB HB B E G	2 9 12 14 18 26 <b>RD</b> 5 17 22 25	15 106 155 183 227 327 <b>Pick</b> 49 168 217 243
Leon CampbellBaltimore ColtsBill BassBaltimore ColtsJohn LunneyLos Angeles RamsBilly HixPhiladelphiaAlvin DukeWashingtonGeno MazzantiBaltimore Colts1949TeamJohn HoffmanChicago BearsRoss PritchardWashingtonEd HamiltonLos Angeles Rams	FB B G E HB HB HB B B E	2 9 12 14 18 26 <b>RD</b> 5 17 22	15 106 155 183 227 327 <b>Pick</b> 49 168 217
Leon CampbellBaltimore ColtsBill BassBaltimore ColtsJohn LunneyLos Angeles RamsBilly HixPhiladelphiaAlvin DukeWashingtonGeno MazzantiBaltimore Colts1949TeamJohn HoffmanChicago BearsRoss PritchardWashingtonEd HamiltonLos Angeles RamsFrank LambrightGreen Bay1948Team	FB G E HB HB E G HB HB T	2 9 12 14 18 26 <b>RD</b> 5 17 22 5 77 22 5 <b>RD</b> 1 4	15 106 155 183 227 327 <b>Pick</b> 49 168 217 243 <b>Pick</b> 8 25
Leon CampbellBaltimore ColtsBill BassBaltimore ColtsJohn LunneyLos Angeles RamsBilly HixPhiladelphiaAlvin DukeWashingtonGeno MazzantiBaltimore Colts1949TeamJohn HoffmanChicago BearsRoss PritchardWashingtonEd HamiltonLos Angeles RamsFrank LambrightGreen Bay1948TeamClyde ScottPhiladelphiaJim MinorDetroitDon RichardsGreen Bay	FB B E HB HB HB E G <b>Pos</b> HB T T	2 9 12 14 18 26 <b>RD</b> 5 17 22 25 <b>RD</b> 1 4 5	15 106 155 183 227 327 <b>Pick</b> 49 168 217 243 <b>Pick</b> 8 25 27
Leon CampbellBaltimore ColtsBill BassBaltimore ColtsJohn LunneyLos Angeles RamsBilly HixPhiladelphiaAlvin DukeWashingtonGeno MazzantiBaltimore Colts1949TeamJohn HoffmanChicago BearsRoss PritchardWashingtonEd HamiltonLos Angeles RamsFrank LambrightGreen Bay1948TeamClyde ScottPhiladelphiaJim MinorDetroitDon RichardsGreen BayAubrey FowlerPhiladelphia	FB B G E B HB HB B E G FOS HB T T HB	2 9 12 14 18 26 <b>RD</b> 5 17 22 25 <b>RD</b> 1 4 5 18	15 106 155 183 227 327 <b>Pick</b> 49 168 217 243 <b>Pick</b> 8 25 27 162
Leon CampbellBaltimore ColtsBill BassBaltimore ColtsJohn LunneyLos Angeles RamsBilly HixPhiladelphiaAlvin DukeWashingtonGeno MazzantiBaltimore Colts1949TeamJohn HoffmanChicago BearsRoss PritchardWashingtonEd HamiltonLos Angeles RamsFrank LambrightGreen Bay1948TeamClyde ScottPhiladelphiaJim MinorDetroitDon RichardsGreen BayAubrey FowlerPhiladelphiaFloyd ThomasGreen Bay	FB B G E B HB HB B E G HB T T HB C	2 9 12 14 18 26 <b>RD</b> 5 17 22 5 77 22 5 <b>RD</b> 1 4 5 18 20	15 106 155 183 227 327 <b>Pick</b> 49 168 217 243 <b>Pick</b> 8 25 27 162 181
Leon CampbellBaltimore ColtsBill BassBaltimore ColtsJohn LunneyLos Angeles RamsBilly HixPhiladelphiaAlvin DukeWashingtonGeno MazzantiBaltimore Colts1949TeamJohn HoffmanChicago BearsRoss PritchardWashingtonEd HamiltonLos Angeles RamsFrank LambrightGreen Bay1948TeamClyde ScottPhiladelphiaJim MinorDetroitDon RichardsGreen BayAubrey FowlerPhiladelphia	FB B G E B HB HB B E G HB T T HB	2 9 12 14 18 26 <b>RD</b> 5 17 22 25 <b>RD</b> 1 4 5 18	15 106 155 183 227 327 <b>Pick</b> 49 168 217 243 <b>Pick</b> 8 25 27 162
Leon CampbellBaltimore ColtsBill BassBaltimore ColtsJohn LunneyLos Angeles RamsBilly HixPhiladelphiaAlvin DukeWashingtonGeno MazzantiBaltimore Colts1949TeamJohn HoffmanChicago BearsRoss PritchardWashingtonEd HamiltonLos Angeles RamsFrank LambrightGreen Bay1948TeamClyde ScottPhiladelphiaJim MinorDetroitDon RichardsGreen BayFloyd ThomasGreen BayTheron RobertsNew York Giants1947Team	FB B G E B HB HB B E G F D S B F B B E G HB T T HB C	2 9 12 14 18 26 <b>RD</b> 5 17 22 5 77 22 5 <b>RD</b> 1 4 5 18 20	15 106 155 183 227 327 <b>Pick</b> 49 168 217 243 <b>Pick</b> 8 25 27 162 181 206 <b>Pick</b>
Leon CampbellBaltimore ColtsBill BassBaltimore ColtsJohn LunneyLos Angeles RamsBilly HixPhiladelphiaAlvin DukeWashingtonGeno MazzantiBaltimore Colts1949TeamJohn HoffmanChicago BearsRoss PritchardWashingtonEd HamiltonLos Angeles RamsFrank LambrightGreen BayOn RichardsGreen BayLiyde ScottPhiladelphiaJim MinorDetroitDon RichardsGreen BayFloyd ThomasGreen BayTheron RobertsNew York Giants1947TeamAlton BaldwinBoston Yanks	FB B G E B HB HB B E G HB T T HB C G G E E	2 9 12 14 18 26 <b>RD</b> 5 17 22 25 <b>RD</b> 1 4 5 18 20 23 <b>RD</b> 4	15 106 155 183 227 327 <b>Pick</b> 49 168 217 243 <b>Pick</b> 8 25 27 162 181 206 <b>Pick</b> 25
Leon CampbellBaltimore ColtsBill BassBaltimore ColtsJohn LunneyLos Angeles RamsBilly HixPhiladelphiaAlvin DukeWashingtonGeno MazzantiBaltimore Colts1949TeamJohn HoffmanChicago BearsRoss PritchardWashingtonEd HamiltonLos Angeles RamsFrank LambrightGreen Bay1948TeamClyde ScottPhiladelphiaJim MinorDetroitDon RichardsGreen BayAubrey FowlerPhiladelphiaFloyd ThomasGreen BayTheron RobertsNew York Giants1947TeamAlton BaldwinBoston YanksEarl WheelerWashington	FB B G E B HB HB B E G HB T T HB C G G E C	2 9 12 14 18 26 <b>RD</b> 5 17 22 25 <b>RD</b> 1 4 5 18 20 23 <b>RD</b> 23 <b>RD</b> 4 15	15 106 155 183 227 327 <b>Pick</b> 49 168 217 243 <b>Pick</b> 8 25 27 162 181 206 <b>Pick</b> 25 128
Leon CampbellBaltimore ColtsBill BassBaltimore ColtsJohn LunneyLos Angeles RamsBilly HixPhiladelphiaAlvin DukeWashingtonGeno MazzantiBaltimore Colts1949TeamJohn HoffmanChicago BearsRoss PritchardWashingtonEd HamiltonLos Angeles RamsFrank LambrightGreen Bay1948TeamClyde ScottPhiladelphiaJim MinorDetroitDon RichardsGreen BayFloyd ThomasGreen BayTheron RobertsNew York Giants1947TeamAlton BaldwinBoston Yanks	FB B G E B HB HB B E G HB T T HB C G G E E	2 9 12 14 18 26 <b>RD</b> 5 17 22 25 <b>RD</b> 1 4 5 18 20 23 <b>RD</b> 4	15 106 155 183 227 327 <b>Pick</b> 49 168 217 243 <b>Pick</b> 8 25 27 162 181 206 <b>Pick</b> 25
Leon CampbellBaltimore ColtsBill BassBaltimore ColtsJohn LunneyLos Angeles RamsBilly HixPhiladelphiaAlvin DukeWashingtonGeno MazzantiBaltimore Colts1949TeamJohn HoffmanChicago BearsRoss PritchardWashingtonEd HamiltonLos Angeles RamsFrank LambrightGreen Bay1948TeamClyde ScottPhiladelphiaJim MinorDetroitDon RichardsGreen BayAubrey FowlerPhiladelphiaFloyd ThomasGreen BayTheron RobertsNew York Giants1947TeamAlton BaldwinBoston YanksEarl WheelerWashington	FB B G E B HB HB B E G HB T T HB C G G E C	2 9 12 14 18 26 <b>RD</b> 5 17 22 25 <b>RD</b> 1 4 5 18 20 23 <b>RD</b> 23 <b>RD</b> 4 15	15 106 155 183 227 327 <b>Pick</b> 49 168 217 243 <b>Pick</b> 8 25 27 162 181 206 <b>Pick</b> 25 128
Leon CampbellBaltimore ColtsBill BassBaltimore ColtsJohn LunneyLos Angeles RamsBilly HixPhiladelphiaAlvin DukeWashingtonGeno MazzantiBaltimore Colts1949TeamJohn HoffmanChicago BearsRoss PritchardWashingtonEd HamiltonLos Angeles RamsFrank LambrightGreen Bay1948TeamClyde ScottPhiladelphiaJim MinorDetroitDon RichardsGreen BayAubrey FowlerPhiladelphiaFloyd ThomasGreen BayTheron RobertsNew York Giants1947TeamAlton BaldwinBoston YanksEarl WheelerWashington	FB B G E B HB HB B E G HB T T HB C G G E C	2 9 12 14 18 26 <b>RD</b> 5 17 22 25 <b>RD</b> 1 4 5 18 20 23 <b>RD</b> 23 <b>RD</b> 4 15	15 106 155 183 227 327 <b>Pick</b> 49 168 217 243 <b>Pick</b> 8 25 27 162 181 206 <b>Pick</b> 25 128

1946	Team	Pos	RD	Pick
Mike Schumchyk		E	9	80
Alton Baldwin	Chicago Cardinals	E	29	271
1945	Team	Pos	RD	Pick
Leon Pense	Pittsburgh	DB	9	79
Lamar Dingler	Green Bay	Е	9	87
Ben Jones	Boston Yanks	Ε	11	102
Jim Young	New York Giants	Т	11	108
Bob Boozer	New York Giants	Т	13	130
Marv Lindsey	Green Bay	В	14	142
Charley Lively	Brooklyn	Т	20	199
Ray Pipkin	New York Giants	В	29	306
1944	Team	Pos	RD	Pick
Virgil Johnson	Green Bay	Ε	11	104
David Jones	Cleveland Rams	В	22	229
Paul Paladino	Green Bay	G	29	302
1943	Team	Pos	RD	Pick
Bob Forte	Green Bay	В	11	98
Jay Lawhorn	Philadelphia	Т	23	212
Harry Wynne	Pittsburgh	Ε	24	227
Bob Green	Brooklyn	T	27	254
1942	Team	Pos	RD	Pick
Firman Bynum	Detroit	Pos T	<b>RD</b> 16	145
Firman Bynum	Detroit	T E	16	145 157
Firman Bynum R. C. Pitts <b>1941</b>	Detroit Brooklyn <b>Team</b>	Т	16 17	145
Firman Bynum R. C. Pitts	Detroit Brooklyn	T E Pos	16 17 RD	145 157 <b>Pick</b>
Firman Bynum R. C. Pitts <b>1941</b> Red Hickey	Detroit Brooklyn <b>Team</b> Philadelphia	Т Е <b>Роз</b> Е	16 17 <b>RD</b> 6	145 157 <b>Pick</b> 98
Firman Bynum R. C. Pitts <b>1941</b> Red Hickey Milt Simington	Detroit Brooklyn <b>Team</b> Philadelphia Cleveland Rams Detroit	T E Pos E G	16 17 <b>RD</b> 6 9	145 157 <b>Pick</b> 98 74
Firman Bynum R. C. Pitts <b>1941</b> Red Hickey Milt Simington Maurice Britt Johnny Frieberg <b>1940</b>	Detroit Brooklyn Philadelphia Cleveland Rams Detroit er Green Bay <b>Team</b>	T E Pos E G E	16 17 <b>RD</b> 6 9 13	145 157 <b>Pick</b> 98 74 115
Firman Bynum R. C. Pitts <b>1941</b> Red Hickey Milt Simington Maurice Britt Johnny Frieberg	Detroit Brooklyn Philadelphia Cleveland Rams Detroit er Green Bay <b>Team</b> Pittsburgh	T E Pos E G E E	16 17 <b>RD</b> 6 9 13 15	145 157 <b>Pick</b> 98 74 115 13
Firman Bynum R. C. Pitts <b>1941</b> Red Hickey Milt Simington Maurice Britt Johnny Frieberg <b>1940</b> Kay Eakin Saul Singer	Detroit Brooklyn Philadelphia Cleveland Rams Detroit er Green Bay <b>Team</b>	T E E G E E E Pos	16 17 <b>RD</b> 6 9 13 15 <b>RD</b> 1 6	145 157 <b>Pick</b> 98 74 115 13 <b>Pick</b>
Firman Bynum R. C. Pitts <b>1941</b> Red Hickey Milt Simington Maurice Britt Johnny Frieberg <b>1940</b> Kay Eakin Saul Singer Wilfred Thorpe	Detroit Brooklyn Philadelphia Cleveland Rams Detroit er Green Bay <b>Team</b> Pittsburgh	T E Pos E G E E E HB	16 17 <b>RD</b> 6 9 13 15 <b>RD</b> 1	145 157 <b>Pick</b> 98 74 115 13 <b>Pick</b> 3
Firman Bynum R. C. Pitts <b>1941</b> Red Hickey Milt Simington Maurice Britt Johnny Frieberg <b>1940</b> Kay Eakin Saul Singer	Detroit Brooklyn Philadelphia Cleveland Rams Detroit er Green Bay Pittsburgh Philadelphia	T E G E E E HB T	16 17 <b>RD</b> 6 9 13 15 <b>RD</b> 1 6	145 157 <b>Pick</b> 98 74 115 13 <b>Pick</b> 3 43
Firman Bynum R. C. Pitts <b>1941</b> Red Hickey Milt Simington Maurice Britt Johnny Frieberg <b>1940</b> Kay Eakin Saul Singer Wilfred Thorpe Bolo Perdue <b>1939</b>	Detroit Brooklyn Philadelphia Cleveland Rams Detroit er Green Bay Pittsburgh Philadelphia Cleveland Rams Washington <b>Team</b>	T E E G E E HB T G DE Pos	16 17 <b>RD</b> 6 9 13 15 <b>RD</b> 16 <b>RD</b>	145 157 <b>Pick</b> 98 74 115 13 <b>Pick</b> 3 43 75 148 <b>Pick</b>
Firman Bynum R. C. Pitts <b>1941</b> Red Hickey Milt Simington Maurice Britt Johnny Frieberg <b>1940</b> Kay Eakin Saul Singer Wilfred Thorpe Bolo Perdue	Detroit Brooklyn Philadelphia Cleveland Rams Detroit er Green Bay Pittsburgh Philadelphia Cleveland Rams Washington	T E G E E HB T G DE	16 17 <b>RD</b> 6 9 13 15 <b>RD</b> 1 6 9 16	145 157 <b>Pick</b> 98 74 115 13 <b>Pick</b> 3 43 75 148
Firman Bynum R. C. Pitts <b>1941</b> Red Hickey Milt Simington Maurice Britt Johnny Frieberg <b>1940</b> Kay Eakin Saul Singer Wilfred Thorpe Bolo Perdue <b>1939</b> Lloyd Woodell <b>1938</b>	Detroit Brooklyn Philadelphia Cleveland Rams Detroit er Green Bay Pittsburgh Philadelphia Cleveland Rams Washington Team New York Giants	T E G E E E HB T G DE DE <b>Pos</b>	16 17 <b>RD</b> 6 9 13 15 <b>RD</b> 16 <b>RD</b> 7 <b>RD</b>	145 157 <b>Pick</b> 98 74 115 13 <b>Pick</b> 3 43 75 148 <b>Pick</b> 60 <b>Pick</b>
Firman Bynum R. C. Pitts <b>1941</b> Red Hickey Milt Simington Maurice Britt Johnny Frieberg <b>1940</b> Kay Eakin Saul Singer Wilfred Thorpe Bolo Perdue <b>1939</b> Lloyd Woodell <b>1938</b> Jack Robbins	Detroit Brooklyn Philadelphia Cleveland Rams Detroit er Green Bay Pittsburgh Philadelphia Cleveland Rams Washington <b>Team</b> New York Giants <b>Team</b>	T E E G E E E HB T G DE DE <b>Pos</b> C <b>Pos</b> HB	16 17 <b>RD</b> 6 9 13 15 <b>RD</b> 16 <b>RD</b> 7 <b>RD</b> 7 <b>RD</b>	145         157         9k         74         115         13         Pick         3         43         75         148         Pick         60         Pick         5
Firman Bynum R. C. Pitts <b>1941</b> Red Hickey Milt Simington Maurice Britt Johnny Frieberg <b>1940</b> Kay Eakin Saul Singer Wilfred Thorpe Bolo Perdue <b>1939</b> Lloyd Woodell <b>1938</b> Jack Robbins Jim Benton	Detroit Brooklyn Philadelphia Cleveland Rams Detroit er Green Bay Pittsburgh Philadelphia Cleveland Rams Washington <b>Team</b> New York Giants <b>Team</b> Chicago Cardinals Cleveland Rams	T E E G E E E HB T G DE DE <b>Pos</b> C <b>Pos</b> HB E	16 17 <b>RD</b> 6 9 13 15 <b>RD</b> 1 6 9 16 <b>RD</b> 7 <b>RD</b> 7 <b>RD</b> 1 2	145         157         Pick         98         74         115         13         Pick         3         43         75         148         Pick         60         Pick         5         11
Firman Bynum R. C. Pitts <b>1941</b> Red Hickey Milt Simington Maurice Britt Johnny Frieberg <b>1940</b> Kay Eakin Saul Singer Wilfred Thorpe Bolo Perdue <b>1939</b> Lloyd Woodell <b>1938</b> Jack Robbins Jim Benton Ray Hamilton	Detroit Brooklyn Philadelphia Cleveland Rams Detroit er Green Bay Pittsburgh Philadelphia Cleveland Rams Washington <b>Team</b> New York Giants <b>Team</b>	T E E G E E E HB T G DE DE <b>Pos</b> C <b>Pos</b> HB	16 17 <b>RD</b> 6 9 13 15 <b>RD</b> 1 6 9 16 <b>RD</b> 7 <b>RD</b> 7 <b>RD</b>	145         157         9k         74         115         13         Pick         3         43         75         148         Pick         60         Pick         5

## NFL DRAFT QUICK FACTS

- At least one player drafted in 26 straight drafts.
- A defensive lineman has been drafted in four of the last five years and six of the last eight.
- Highlighted by six over a five-year span from 2004-08, 23 players have gone in the first round.
- McTelvin Agim is Arkansas' highest-drafted defensive lineman since 2012.

# **PRO HOGS IN THE NFL**



During his 10 seasons with the Denver Broncos, **STEVE ATWATER** was selected to the Pro Bowl eight times, second-most in franchise history. Atwater started all 155 games while he was with Denver, including Super Bowl XXXI, where he posted one of the best performances ever by a safety in a Super Bowl.

1		
	Ahmad Carroll*	Green Bay [2004-05]; Jacksonville [2006]; Orlando (AFL) [2008];
		New York Jets [2008-09]; Virginia (UFL) [2011]; Orlando (UFL) [2012];
		Orlando (AFL) [2012]; Arizona (AFL) [2012]; Toronto (CFL) [2012]
	Albert Casey	St. Louis Browns
	Daryl Cato	Miami (AAFC) [1946]
	Ronnie Caveness	Kansas City [1965]; Houston [1966-68]
	Quinton Caver	Philadelphia [2001-02]; Kansas City [2002-04]; Dallas [2005-06]
		Hamilton (CFL) [2007]
	Tyrone Chatman	British Columbia (CFL) [1994-97]
	Freddie Childress	New England [1991]; Cleveland [1992]; Shreveport (CFL) [1994];
		Birmingham (CFL) [1995]; Calgary (CFL) [1997-03];
		Sasakatchewan (CFL) [2004-06]
	Greg Childs	Minnesota [2012-13]
	Chrys Chukwuma	Dallas [2000]; Las Vegas (XFL) [2001]; Tennessee [2001];
		Edmonton (CFL) [2002]; Montgomery (AIFA) [2005]; Arkansas (NIFL) [2006]
	Jessie Clark	Green Bay [1983-87]; Detroit [1988]; Phoenix [1988-89]; Minnesota [1989-90]
	Thomas Cobb	Kansas City [1926]; Cleveland [1927]; Detroit [1928]; Chicago Cardinals [1931]
	Cedric Cobbs	New England [2004-05]; Denver [2006]; Arkansas (AF2) [2008]
	Raymond Cole	Milwaukee [1940-41]
	James Collier	New York Giants [1962]; Washington [1963]
	Alex Collins	Seattle [2016-17]; Baltimore [2017-19]; Seattle [2020-pres.]
	Steven Conley	Pittsburgh [1996-98]; Indianapolis [1998]; Saskatchewan (CFL) [1999];
		Chicago (XFL) [2001]
	Brey Cook	Washington [2015]
	Grant Cook	Green Bay [2012]; Minnesota [2012]
	Anthoney Cooney	Chicago [1990]; San Antonio (WLAF) [1991-92]
	D.J. Cooper	New Orleans; Memphis (XFL) [2001]
	Charles Corgan	Kansas City [1924-26]; Hartford [1926] ; New York Giants [1927]
	Ben Cowins	Philadelphia [1979]; Kansas City [1979]; Toronto, (CFL) [1980]
	Steve Cox	Cleveland [1981-84]; Washington [1985-88]
	Reggie Craig	Kansas City [1975-76]; Buffalo [1977]; Cleveland [1977]
	Elbert Crawford	Los Angeles Rams [1990]; New England [1990-91]; Denver [1992]
	Milan Creighton	Chicago Cardinals [1931-37]
	Bobby Crockett	Buffalo [1966-69]
	Tom Crowder	Dallas [2004-06]
	Dick Cunningham	Detroit [1966]; Buffalo [1967-72]; Philadelphia [1973]; Houston [1973]
	De'Anthony Curtis	Tampa Bay [2012]
	Kamren Curl	Washington [2020-pres.]

Α	
Chad Abernathy	Minnesota, Scottish (NFLE) [2000]
Gary Adams	Philadelphia [1969]; Pottstown (ACFL) [1969]
Joe Adams	Carolina [2012-13]; Edmonton (CFL) [2014]; Houston [2014]
	British Columbia (CFL) [2014]; Texas (CIF) [2016-17]; San Jose (AFL) [2016]
O'Neal Adams	New York Giants [1942-45]; Brooklyn (AAFC) [1946-47]
McTelvin Agim	Denver [2020-pres.]
Anders Akerstrom	New Orleans [2005]; Frankfurt (NFLE) [2005]; Hamburg (NFLE) [2006]
Winston Alderson	Houston, Amsterdam (NFLE) [1998]
Austin Allen	Tampa Bay [2018]; Salt Lake (AAF) [2019]
Brandon Allen	Jacksonville [2016-17]; Los Angeles Rams [2017-18];
	Denver [2019]; Cincinnati [2020-pres.]
Lance Alworth*	San Diego [1962-70]; Dallas [1971-72]
Gary Anderson*	Tampa Bay (USFL) [1983-85]; San Diego [1985-88]; Tampa Bay [1990-93]
	Detroit [1993]; Memphis (CFL) [1995]
Jamaal Anderson*	
	Cincinnati [2012-13]; Chicago [2013]
Ken Anderson	Chicago [1999]; Rhein (NFLE) [2000]; Orlando (XFL) [2001]
Shawn Andrews*	Philadelphia [2004-09]; New York Giants [2010]
Rick Apolskis	New York Giants; Barcelona (WLAF) [1991]; Birmingham (WLAF) [1992]
Steve Atwater*	Denver [1989-98]; New York Jets [1999]
В	
Herman Bagby	Brooklyn (AAFC) [1926]; Cleveland (AAFC) [1927]
Alvin Bailey	Seattle [2013-15]: Cleveland [2016-17]

Herman Bagby	Brooklyn (AAFC) [1926]; Cleveland (AAFC) [1927]
Alvin Bailey	Seattle [2013-15]; Cleveland [2016-17]
Alton Baldwin	Buffalo (AAFC) [1947-49]; Green Bay [1950]; Ottawa (CFL) [1951-52]
	Hamilton (CFL) [1953]
Hubert Barker	Patterson (AA) [1942]; New York Giants [1942-45]
David Barrett	Arizona [2000-03]; New York Jets [2004-08]
Jake Bequette	New England [2012-15]
Jay Bequette	Oklahoma (USFL) [1984]
Geno Bell	New York Jets [1998-99]; Cleveland [2000]
Mike Bender	Atlanta (1966)
Ken Benson T	oronto (CFL) [1992-93]; Baltimore (CFL) [1995-96]; Toronto (CFL) [1996-97]
	Sasakatchewan (CFL) [1998-99]
Jim Benton	Cleveland Rams [1938-42]; Chicago [1943]; Cleveland Rams [1944-45]
	Los Angeles [1946-47]
DeCori Birmingham	
200011 2nininginan	New York Giants [2006-07]; Indianapolis [2007]; Carolina [2007-09];
	Toronto (CFL) [2010]
Kirk Botkin	New England [1994]; New Orleans [1994-95]; Pittsburgh [1996-97]
Danny Brabham	Houston [1963-67]; Cincinnati [1968]
Vincent Bradford	San Francisco [1997]; Rhein (NFLE) [1998-00]
Melvin Bradley	Arizona [1999]; Calgary (CFL) [2002]; Winnipeg (CFL) [2004]
Jesse Branch	Calgary (CFL) [1963-64]; Edmonton (CFL) [1965]
Robert Brannon	Portland (USFL) [1985]; Cleveland [1987]; New Orleans [1987]
Sam Breeden	New Orleans [2004]; Green Bay [2005]; Frankfurt (NFLE) [2005]
Salli Dieeueli	Sasakatchewan (CFL) [2005]
Jermaine Brooks	Dallas [2003-05]
Richard Brothers	Chicago [1989]; Toronto (CFL) [1989]
Anthony Brown Maurice Britt	Chicago [2007]
	Detroit [1941]
Jon Brittenum	San Diego [1968]; Arkansas (COFL) [1969]
Bud Brooks	Detroit [1955]
Richard Brothers	Chicago [1989]; Toronto (CFL) [1989]
Bill Brown	Washington [1951-52]; Green Bay [1953-56]
Trent Bryant	Kansas City [1982-83, 87]; Washington [1981]; Chicago (USFL) [1984];
	Arizona (USFL) [1985]; Los Angeles (USFL) [1985];
	Sasakatchewan (CFL) [1986-87)
Wes Bryant	Minnesota [1964]; Toronto (CFL) [1965]
Tony Bua	Miami [2004-05]; Cincinnati [2006]; Calgary (CFL) [2007]
Scott Bull	San Francisco [1976-78]
Dick Bumpas	British Columbia (CFL) [1974]; Pittsburgh; Memphis (WFL) [1974-76]
Brandon Burlswort	
Bobby Burnett	Buffalo [1966-67]; Denver [1969]; Las Vegas (COFL) [1969]
С	
Ron Calcagni	Montreal (CFL) [1979]; Ottawa (CFL) [1980-81]
Ravin Caldwell	Washington [1987-92]
Leon Campbell	Baltimore [1950]; Chicago [1952-54]; Pittsburgh [1955]
Low Corportor	Detroit [1952-55]: Cloveland [1957-58]: Groop Bay [1959-62]

Leon CampbellBaltimore [1950]; Chicago [1952-54]; Pittsburgh [1955]Lew CarpenterDetroit [1953-55]; Cleveland [1957-58]; Green Bay [1959-63]Preston Carpenter\*Cleveland [1956-59]; Pittsburgh [1960-63]; Washington [1964-66];<br/>Minnesota [1966]; Miami [1967]

# PRO HOGS IN THE NFL



As a rookie in 2016, **HUNTER HENRY** led the Chargers with eight touchdown catches – tied for most in the NFL by a tight end and tied for second in the league among rookies.

ł.		01. 0070.001
	Dan Hampton*	Chicago [1979-90]
ł	William Hampto	
ł	Dave Hanner	Green Bay [1952-64]
ł	LaSalle Harper	Chicago [1989]; New York Giants [1989]
ł	Chase Harrell	San Francisco [2020]
ł	Corey Harris	Atlanta
ł	Elliott Harris	Pittsburgh [2005]; Houston [2006]
ł	De'Jon Harris	Green Bay [2020-pres.]
ł	Leotis Harris	Green Bay [1978-83]
ł	Steven Harris	Washington [2005-07]
ł	Wayne Harris	Calgary (CFL) [1961-72]
ł	Marcus Harrison	
i	Keon Hatcher	Oakland [2017-18]; Detroit [2018]; Green Bay [2018-19];
ł		Oakland [2018]; New York Jets [2019-pres.]
i	Ken Hayden	Philadelphia [1942]; Washington [1943]
ł	Hunter Henry	San Diego/Los Angeles Chargers [2016-20]; New England [2021-pres.]
ł	Chuck Herman	Atlanta [1980]
ł	Javontee Hernd	on San Diego [2014-16]; Dallas [2017]
ł	Howard Hickey	Pittsburgh [1941]; Kenosha [1941];
ł		Cleveland/Los Angeles Rams [1941, 45-48]
i	Anthony Hicks	Green Bay [1997]; Jacksonville
ł	Alonzo Highsmi	th Miami [2013]; Kansas City [2014]; Omaha (FXFL) [2014];
÷		
с.		Washington [2015]; Hudson Valley (FXFL) [2015]
-	Madre Hill	Washington [2015]; Hudson Valley (FXFL) [2015] [2001]; Cleveland [1999-2000; Berlin (NFLE) [2001]; San Diego [2001]; Oakland [2002]
	Madre Hill Peyton Hillis	
		Cleveland [1999-2000; Berlin (NFLE) [2001]; San Diego [2001]; Oakland [2002]
		Cleveland [1999-2000; Berlin (NFLE) [2001]; San Diego [2001]; Oakland [2002] Denver [2008-09]; Cleveland [2010-11]; Kansas City [2012];
	Peyton Hillis	Cleveland [1999-2000; Berlin (NFLE) [2001]; San Diego [2001]; Oakland [2002] Denver [2008-09]; Cleveland [2010-11]; Kansas City [2012]; Tampa Bay [2013]; New York Giants [2013-14]
	Peyton Hillis	Cleveland [1999-2000; Berlin (NFLE) [2001]; San Diego [2001]; Oakland [2002] Denver [2008-09]; Cleveland [2010-11]; Kansas City [2012]; Tampa Bay [2013]; New York Giants [2013-14] Houston [1966-70]; New Orleans [1971-72]; Pittsburgh [1973]
	Peyton Hillis Glen Ray Hines	Cleveland [1999-2000; Berlin (NFLE) [2001]; San Diego [2001]; Oakland [2002] Denver [2008-09]; Cleveland [2010-11]; Kansas City [2012]; Tampa Bay [2013]; New York Giants [2013-14] Houston [1966-70]; New Orleans [1971-72]; Pittsburgh [1973] Houston/Shreveport (WFL) [1974]
	Peyton Hillis Glen Ray Hines Bill Hix	Cleveland [1999-2000; Berlin (NFLE) [2001]; San Diego [2001]; Oakland [2002] Denver [2008-09]; Cleveland [2010-11]; Kansas City [2012]; Tampa Bay [2013]; New York Giants [2013-14] Houston [1966-70]; New Orleans [1971-72]; Pittsburgh [1973] Houston/Shreveport (WFL) [1974] Philadelphia [1950] Kansas City Washington [2014]; Miami [2015]; New Orleans [2015]; St. Louis [2015];
	Peyton Hillis Glen Ray Hines Bill Hix Gary Hobbs	Cleveland [1999-2000; Berlin (NFLE) [2001]; San Diego [2001]; Oakland [2002] Denver [2008-09]; Cleveland [2010-11]; Kansas City [2012]; Tampa Bay [2013]; New York Giants [2013-14] Houston [1966-70]; New Orleans [1971-72]; Pittsburgh [1973] Houston/Shreveport (WFL) [1974] Philadelphia [1950] Kansas City Washington [2014]; Miami [2015]; New Orleans [2015]; St. Louis [2015];
	Peyton Hillis Glen Ray Hines Bill Hix Gary Hobbs	Cleveland [1999-2000; Berlin (NFLE) [2001]; San Diego [2001]; Óakland [2002] Denver [2008-09]; Cleveland [2010-11]; Kansas City [2012]; Tampa Bay [2013]; New York Giants [2013-14] Houston [1966-70]; New Orleans [1971-72]; Pittsburgh [1973] Houston/Shreveport (WFL) [1974] Philadelphia [1950] Kansas City
	Peyton Hillis Glen Ray Hines Bill Hix Gary Hobbs Zach Hocker John Hoffman	Cleveland [1999-2000; Berlin (NFLE) [2001]; San Diego [2001]; Oakland [2002] Denver [2008-09]; Cleveland [2010-11]; Kansas City [2012]; Tampa Bay [2013]; New York Giants [2013-14] Houston [1966-70]; New Orleans [1971-72]; Pittsburgh [1973] Houston/Shreveport (WFL) [1974] Philadelphia [1950] Kansas City Washington [2014]; Miami [2015]; New Orleans [2015]; St. Louis [2015]; Cincinnati [2016]; Tampa Bay [2017]
	Peyton Hillis Glen Ray Hines Bill Hix Gary Hobbs Zach Hocker	Cleveland [1999-2000; Berlin (NFLE) [2001]; San Diego [2001]; Oakland [2002] Denver [2008-09]; Cleveland [2010-11]; Kansas City [2012]; Tampa Bay [2013]; New York Giants [2013-14] Houston [1966-70]; New Orleans [1971-72]; Pittsburgh [1973] Houston/Shreveport (WFL) [1974] Philadelphia [1950] Kansas City Washington [2014]; Miami [2015]; New Orleans [2015]; St. Louis [2015]; Cincinnati [2016]; Tampa Bay [2017] Chicago [1949-56]
	Peyton Hillis Glen Ray Hines Bill Hix Gary Hobbs Zach Hocker John Hoffman Floyd Hogan	Cleveland [1999-2000; Berlin (NFLE) [2001]; San Diego [2001]; Oakland [2002] Denver [2008-09]; Cleveland [2010-11]; Kansas City [2012]; Tampa Bay [2013]; New York Giants [2013-14] Houston [1966-70]; New Orleans [1971-72]; Pittsburgh [1973] Houston/Shreveport (WFL) [1974] Philadelphia [1950] Kansas City Washington [2014]; Miami [2015]; New Orleans [2015]; St. Louis [2015]; Cincinnati [2016]; Tampa Bay [2017] Chicago [1949-56] British Columbia (CFL) [1975]
	Peyton Hillis Glen Ray Hines Bill Hix Gary Hobbs Zach Hocker John Hoffman Floyd Hogan Cody Hollister	Cleveland [1999-2000; Berlin (NFLE) [2001]; San Diego [2001]; Oakland [2002] Denver [2008-09]; Cleveland [2010-11]; Kansas City [2012]; Tampa Bay [2013]; New York Giants [2013-14] Houston [1966-70]; New Orleans [1971-72]; Pittsburgh [1973] Houston/Shreveport (WFL) [1974] Philadelphia [1950] Kansas City Washington [2014]; Miami [2015]; New Orleans [2015]; St. Louis [2015]; Cincinnati [2016]; Tampa Bay [2017] Chicago [1949-56] British Columbia (CFL) [1975] New England [2017-18]; Tennessee [2019-pres.]
	Peyton Hillis Glen Ray Hines Bill Hix Gary Hobbs Zach Hocker John Hoffman Floyd Hogan Cody Hollister	Cleveland [1999-2000; Berlin (NFLE) [2001]; San Diego [2001]; Oakland [2002] Denver [2008-09]; Cleveland [2010-11]; Kansas City [2012]; Tampa Bay [2013]; New York Giants [2013-14] Houston [1966-70]; New Orleans [1971-72]; Pittsburgh [1973] Houston/Shreveport (WFL) [1974] Philadelphia [1950] Kansas City Washington [2014]; Miami [2015]; New Orleans [2015]; St. Louis [2015]; Cincinnati [2016]; Tampa Bay [2017] Chicago [1949-56] British Columbia (CFL) [1975] New England [2017-18]; Tennessee [2019-pres.] Michigan (USFL) [1983-84]; Oakland (USFL) [1985]; Washington [1986]
	Peyton Hillis Glen Ray Hines Bill Hix Gary Hobbs Zach Hocker John Hoffman Floyd Hogan Cody Hollister	Cleveland [1999-2000; Berlin (NFLE) [2001]; San Diego [2001]; Oakland [2002] Denver [2008-09]; Cleveland [2010-11]; Kansas City [2012]; Tampa Bay [2013]; New York Giants [2013-14] Houston [1966-70]; New Orleans [1971-72]; Pittsburgh [1973] Houston/Shreveport (WFL) [1974] Philadelphia [1950] Kansas City Washington [2014]; Miami [2015]; New Orleans [2015]; St. Louis [2015]; Cincinnati [2016]; Tampa Bay [2017] Chicago [1949-56] British Columbia (CFL) [1975] New England [2017-18]; Tennessee [2019-pres.] Michigan (USFL) [1983-84]; Oakland (USFL) [1985]; Washington [1986] Tampa Bay [1987]; Calgary (CFL) [1991]; Sacramento (WLAF) [1991];
	Peyton Hillis Glen Ray Hines Bill Hix Gary Hobbs Zach Hocker John Hoffman Floyd Hogan Cody Hollister Derek Holloway	Cleveland [1999-2000; Berlin (NFLE) [2001]; San Diego [2001]; Öakland [2002] Denver [2008-09]; Cleveland [2010-11]; Kansas City [2012]; Tampa Bay [2013]; New York Giants [2013-14] Houston [1966-70]; New Orleans [1971-72]; Pittsburgh [1973] Houston/Shreveport (WFL) [1974] Philadelphia [1950] Kansas City Washington [2014]; Miami [2015]; New Orleans [2015]; St. Louis [2015]; Cincinnati [2016]; Tampa Bay [2017] Chicago [1949-56] British Columbia (CFL) [1975] New England [2017-18]; Tennessee [2019-pres.] Michigan (USFL) [1983-84]; Oakland (USFL) [1985]; Washington [1986] Tampa Bay [1987]; Calgary (CFL) [1991]; Sacramento (WLAF) [1991] Detroit (AFL) [1992]; Buffalo (AFL) [1999]
	Peyton Hillis Glen Ray Hines Bill Hix Gary Hobbs Zach Hocker John Hoffman Floyd Hogan Cody Hollister Derek Holloway	Cleveland [1999-2000; Berlin (NFLE) [2001]; San Diego [2001]; Öakland [2002] Denver [2008-09]; Cleveland [2010-11]; Kansas City [2012]; Tampa Bay [2013]; New York Giants [2013-14] Houston [1966-70]; New Orleans [1971-72]; Pittsburgh [1973] Houston/Shreveport (WFL) [1974] Philadelphia [1950] Kansas City Washington [2014]; Miami [2015]; New Orleans [2015]; St. Louis [2015]; Cincinnati [2016]; Tampa Bay [2017] Chicago [1949-56] British Columbia (CFL) [1975] New England [2017-18]; Tennessee [2019-pres.] Michigan (USFL) [1983-84]; Oakland (USFL) [1985]; Washington [1986] Tampa Bay [1987]; Calgary (CFL) [1991]; Sacramento (WLAF) [1991] Cincinnati [1987]; St. Louis/Phoenix [1987-88]; Washington London (WLAF) [1991]; Montreal (WLAF) [1992]
	Peyton Hillis Glen Ray Hines Bill Hix Gary Hobbs Zach Hocker John Hoffman Floyd Hogan Cody Hollister Derek Holloway Greg Horne	Cleveland [1999-2000; Berlin (NFLE) [2001]; San Diego [2001]; Öakland [2002] Denver [2008-09]; Cleveland [2010-11]; Kansas City [2012]; Tampa Bay [2013]; New York Giants [2013-14] Houston [1966-70]; New Orleans [1971-72]; Pittsburgh [1973] Houston/Shreveport (WFL) [1974] Philadelphia [1950] Kansas City Washington [2014]; Miami [2015]; New Orleans [2015]; St. Louis [2015]; Cincinnati [2016]; Tampa Bay [2017] Chicago [1949-56] British Columbia (CFL) [1975] New England [2017-18]; Tennessee [2019-pres.] Michigan (USFL) [1983-84]; Oakland (USFL) [1985]; Washington [1986] Tampa Bay [1987]; Calgary (CFL) [1991]; Sacramento (WLAF) [1991]; Detroit (AFL) [1992]; Buffalo (AFL) [1992] Cincinnati [1987]; St. Louis/Phoenix [1987-88]; Washington [1982] London (WLAF) [1991]; Montreal (WLAF) [1992]
	Peyton Hillis Glen Ray Hines Bill Hix Gary Hobbs Zach Hocker John Hoffman Floyd Hogan Cody Hollister Derek Holloway Greg Horne Julian Horton	Cleveland [1999-2000; Berlin (NFLE) [2001]; San Diego [2001]; Oakland [2002] Denver [2008-09]; Cleveland [2010-11]; Kansas City [2012]; Tampa Bay [2013]; New York Giants [2013-14] Houston [1966-70]; New Orleans [1971-72]; Pittsburgh [1973] Houston/Shreveport (WFL) [1974] Philadelphia [1950] Kansas City Washington [2014]; Miami [2015]; New Orleans [2015]; St. Louis [2015]; Cincinnati [2016]; Tampa Bay [2017] Chicago [1949-56] British Columbia (CFL) [1975] New England [2017-18]; Tennessee [2019-pres.] Michigan (USFL) [1983-84]; Oakland (USFL) [1985]; Washington [1986] Tampa Bay [1987]; Calgary (CFL) [191]; Sacramento (WLAF) [1991]; Detroit (AFL) [1992]; Buffalo (AFL) [1992] Cincinnati [1987]; St. Louis/Phoenix [1987-88]; Washington London (WLAF) [1991]; Montreal (WLAF) [1992] Tennessee [2014]
	Peyton Hillis Glen Ray Hines Bill Hix Gary Hobbs Zach Hocker John Hoffman Floyd Hogan Cody Hollister Derek Holloway Greg Horne Julian Horton Raymond House	Cleveland [1999-2000; Berlin (NFLE) [2001]; San Diego [2001]; Oakland [2002] Denver [2008-09]; Cleveland [2010-11]; Kansas City [2012]; Tampa Bay [2013]; New York Giants [2013-14] Houston [1966-70]; New Orleans [1971-72]; Pittsburgh [1973] Houston/Shreveport (WFL) [1974] Philadelphia [1950] Kansas City Washington [2014]; Miami [2015]; New Orleans [2015]; St. Louis [2015]; Cincinnati [2016]; Tampa Bay [2017] Chicago [1949-56] British Columbia (CFL) [1975] New England [2017-18]; Tennessee [2019-pres.] Michigan (USFL) [1983-84]; Oakland (USFL) [1985]; Washington [1986] Tampa Bay [1987]; Calgary (CFL) [191]; Sacramento (WLAF) [1991]; Detroit (AFL) [1992]; Buffalo (AFL) [1992] Cincinnati [1987]; St. Louis/Phoenix [1987-88]; Washington London (WLAF) [1991]; Montreal (WLAF) [1992] Tennessee [2014] Mathanta [2007-09]; Detroit [2010-13]; Carolina [2015]
	Peyton Hillis Glen Ray Hines Bill Hix Gary Hobbs Zach Hocker John Hoffman Floyd Hogan Cody Hollister Derek Holloway Greg Horne Julian Horton Raymond House Chris Houston	Cleveland [1999-2000; Berlin (NFLE) [2001]; San Diego [2001]; Oakland [2002] Denver [2008-09]; Cleveland [2010-11]; Kansas City [2012]; Tampa Bay [2013]; New York Giants [2013-14] Houston [1966-70]; New Orleans [1971-72]; Pittsburgh [1973] Houston/Shreveport (WFL) [1974] Philadelphia [1950] Kansas City Washington [2014]; Miami [2015]; New Orleans [2015]; St. Louis [2015]; Cincinnati [2016]; Tampa Bay [2017] Chicago [1949-56] British Columbia (CFL) [1975] New England [2017-18]; Tennessee [2019-pres.] Michigan (USFL) [1983-84]; Oakland (USFL) [1985]; Washington [1986] Tampa Bay [1987]; Calgary (CFL) [191]; Sacramento (WLAF) [1991]; Detroit (AFL) [1992]; Buffalo (AFL) [1992] Cincinnati [1987]; St. Louis/Phoenix [1987-88]; Washington London (WLAF) [1991]; Montreal (WLAF) [1992] Tennessee [2014] Michigan (WLAF) [1992]; Mathata [2003-04]; Ottawa (CFL) [2004] Atlanta [2007-09]; Detroit [2010-13]; Carolina [2015]
	Peyton Hillis Glen Ray Hines Bill Hix Gary Hobbs Zach Hocker John Hoffman Floyd Hogan Cody Hollister Derek Holloway Greg Horne Julian Horton Raymond House Chris Houston De'Arrius Howai	Cleveland [1999-2000; Berlin (NFLE) [2001]; San Diego [2001]; Oakland [2002] Denver [2008-09]; Cleveland [2010-11]; Kansas City [2012]; Tampa Bay [2013]; New York Giants [2013-14] Houston [1966-70]; New Orleans [1971-72]; Pittsburgh [1973] Houston/Shreveport (WFL) [1974] Philadelphia [1950] Kansas City Washington [2014]; Miami [2015]; New Orleans [2015]; St. Louis [2015]; Cincinnati [2016]; Tampa Bay [2017] Ochicago [1949-56] British Columbia (CFL) [1983-84]; Oakland (USFL) [1985]; Washington [1986] Tampa Bay [1987]; Calgary (CFL) [191]; Sacramento (WLAF) [1991]; Detroit (AFL) [1992]; Buffalo (AFL) [1997] Cincinnati [1987]; St. Louis/Phoenix [1987-88]; Washington London (WLAF) [1991]; Montreal (WLAF) [1992] Tennessee [2014] Mtlanta [2007-09]; Detroit [2010-13]; Carolina [2015] d

D	
Weston Dacus	Kansas City [2008-09]; Florida (UFL) [2010]; Virginia (UFL) [2011]
Kim Dameron	Memphis (USFL) [1984]
Joe Dean Davenport	San Francisco; Indianapolis [2001-03]
Andrew Davie	New York Jets [2009]; Carolina [2009]
Brandon Davis#	Cleveland [2002]; Philadelphia [2003]
Curt Davis	Atlanta [2001]
Isaac Davis	San Diego [1994-97]; New Orleans [1997]; Minnesota [1998];
	Oakland [1999]; Memphis (XFL) [2001]
Knile Davis	Kansas City [2013-16]; Green Bay [2016]; New York Jets [2016];
	Kansas City [2017]; Pittsburgh [2017] ; Chicago [2018]
,	ngland [2015-16]; Denver [2016-17]; Miami [2017-18]; New Orleans [2019]
Ron Dickerson Jr.	Kansas City [1993-94]; Scottish (NFLE) [1996-97]; London (NFLE) [1997]
Chuck Dicus	San Diego [1971-72]; Pittsburgh [1973]
Arrion Dixon	Kansas City [2005-06]
Ray Dominguez	Green Bay [2011]; Carolina [2012]; Dallas [2013]; Orlando (AFL) [2015]
Freddie Douglas	Pittsburgh; Tampa Bay [1976]
Bobby Duckworth	San Diego [1982-84]; Los Angeles Rams [1985-86]; Philadelphia [1986]
Paul Dudley	New York Giants [1962]; Philadelphia [1963];
	Calgary (CFL) [1964-65]; Sasakatchewan (CFL) [1966]
E	
L Kara Falita ¥	New Year Ciarts (1040, 41), Niami (4450) (1044)

Kay Eakin*	New York Giants [1940-41]; Miami (AAFC) [1946]
Jerry Eckwood	Tampa Bay [1979-81]
Bobby Joe Edmonds	Seattle [1986-88]; Los Angeles Raiders [1989];
	Detroit [1989];Tampa Bay [1995]
Brooks Ellis	New England [2017]; Jacksonville [2018]
Anthony Eubanks	Dallas [1998]
Jack Ettinger	Memphis (WFL) [1974]

F	
Ron Faurot	New York Jets [1984-85]
Robert Felton	Buffalo [2008]; Oakland [2008]
Joe Ferguson	Buffalo [1973-84]; Detroit [1985-87]; Tampa Bay [1988-89];
	Indianapolis [1990]; San Antonio (CFL) [1995]
Milton Fields	Birmingham (USFL) [1984]; Washington [1984]
Trey Flowers	New England [2015-18]; Detroit [2019-pres.]
Henry Ford*	Houston/Tennessee [1994-2002]; New Orleans [2003]
Ike Forte	New England [1976-77]; Washington [1978-80]; New York Giants [1981]
Robert Forte	Green Bay [1946-53]
Barry Foster	Pittsburgh [1990-94]
Aubrey Fowler	Baltimore Colts [1948]
Jerry Franklin	Denver [2012]; Carolina [2012]; Dallas [2012]; Chicago [2012-13]
	Kansas City [2014]; New Orleans [2014-15]; Detroit [2016]
Hjalte Froholdt	New England [2019-20]; Houston [2020-pres.]

#### G

<b>.</b>	
Rohan Gaines	Los Angeles Rams [2016]
Nate Garner	New York Jets [2008]; Miami Dolphins [2008-14]
Randy Garner	Atlanta [2001]; Jacksonville [2002]; Rhein Fire(NFLE) [2004];
	Denver Broncos [2004]
Grant Garrett	Green Bay [1998]; Kansas City [1999]; Berlin (NFLE) [2000]
Greg Gatson	San Diego [2012-13]
Johnny Gibson J	Ir. Philadelphia [2019]
Tom Ginn	Detroit [1980-81]
Jeff Goff	Washington [1982]; Edmonton (CFL) [1983]
Brett Goode	Jacksonville [2007]; Green Bay [2008-17]
Chris Gragg	Buffalo [2013-16]; New York Jets [2017]
Michael Grant	Jacksonville [2008]; Kansas City [2008]; Washington [2008-09]
	Florida (UFL) [2009]; Cleveland [2009]; Toronto (CFL) [2010]
Oscar Gray	Seattle [1996-97]
Dre Greenlaw	San Francisco [2019-pres.]
Bob Griffin	Los Angeles Rams [1953-57]; Calgary (WIFU) [1959] St. Louis Cardinals [1961]
н	
John Haden	New York Giants [1936-38]
Ryan Hale	New York Giants [1999-2000]
Carlos Hall	Tennessee [2002-05]; Kansas City [2005-06]; Denver [2007]
Cobi Hamilton	Cincinnati [2013-14, 14-15]; Philadelphia [2014]; Miami [2015];
Carolina	[2016]; Pittsburgh [2016]; Houston [2017]; Arizona [2018]; Indianapolis [2018]
Ray Hamilton	Detroit [1939]; Philadelphia [1940];
,	

Cleveland/Los Angeles Rams [1938, 44-45; 46-47] Seattle [2003-06]; Dallas [2007-09]; Baltimore [2010]; Indianapolis [2010-11]

Ken Hamlin

# **PRO HOGS IN THE NFL**



Arguably the greatest tackle in Philadelphia Eagles history, JASON PETERS has made nine Pro Bowl appearances and earned six All-Pro selections in his 16 NFL seasons.

937-38]		
[2007]	J.J. Meadors	Edmonton (CFL)
05-07]	Peter Merloni	Boston Braves
[2001]	Caleb Miller	Cincinnati [2004-07]
[1987]	Nick Miller	Cleveland [1987]
[2018]	Tevin Mitchel	Washington [2015]; Indianapolis [2015-17]; Oakland [2017-18];
976-78]		Hamilton (CFL) [2019]; Saskatchewan (CFL) [2020]
83-89]	Braylon Mitchell	Oakland [2015]
[1987]	Verl Mitchell	Atlanta
	Marcus Monk	Chicago [2008]; New York Giants [2008]; Carolina [2009]
	Charles Moore	Washington [1962]
[2004];	Henry Moore	New York Giants [1956]; Baltimore Colts [1957]
[2006]	Jerry Moore	Chicago [1971-72]; New Orleans [1973-74]
[1964]	Jim Mooty	Dallas [1960]
[2003];	Drew Morgan	Miami [2017-18]; Memphis (AAF) [2019]
[2005];	Alex Mortensen	Tennessee [2009]
[2007];	Dickey Morton	Pittsburgh [1974]; Toronto (CFL) [1975]
.) [2011]	Lock Morton	Newark
[1988]	Tom Murphy	Chicago Cardinals [1934]
932-33]	Wes Murphy	Kansas City [2007]
-pres.]		
[2018]	Ν	
966-72]	Jerico Nelson	New Orleans [2012]; Texas (CIF) [2016-17]
978-80]	Gerald Nesbitt	Ottawa (CFL) [1958-61]
[2019]		
[2014];	0	
[2015]	Sam Olajubutu	Tampa Bay [2007]; Saskatchewan (CFL) [2008]
[2009];	Tony Ollison	Indianapolis [1990]; San Antonio (USFL) [1990]
[2012];	Kerry Owens	Cincinnati [1989]; Cleveland [1989]; Ohio (WLAF) [1992]
3-15, 17]		
Dallas	P	Deller
[2009]	Zac Painter	Dallas
46-47]	Stephen Parker	Miami [2007] Ditteburgh [1045]
[1980]	Leon Pense	Pittsburgh [1945]
	Jason Peters	Buffalo [2004-08]; Philadelphia [2009-20]
[2012]	Mitch Petrus	New York Giants [2010-12]; New England [2012]; Tennessee [2012]
: [2012] :015-17]	Jermaine Petty Loyd Phillips*	Cincinnati [2002]; Green Bay [2003] Chicago [1967-69]; New Orleans
[1984]	Darius Philon	San Diego/Los Angeles Chargers [2015-19]; Arizona [2019]
y (CFL)	Joyce Pipkin	New York Giants [1948]; Los Angeles (AAFC) [1949]
-2000]	Ryan Pulley	Arizona [2019]; Carolina [2019]
83-85]	Nyun nuncy	
[1950]	R	
[1967]	Frank Ragnow*	Detroit [2018-pres.]
[1970]	Santos Ramirez	New York Jets [2019]; Seattle (XFL) [2020]
015-17]	Randy Ramsey	Green Bay Packers [2019-pres.]
973-75]	David Reavis	Pittsburgh [1974-75]; Tampa Bay [1976-83]
59-60];	Mike Reppond	Chicago [1973]; Chicago (WFL) [1974]; British Columbia (CFL)
[1965]	Lawrence Richardson	Buffalo [2004]; Hamburg (NFLE) [2005]
		· · · · · · · · · · · · · · · · · · ·

-	
Darwin Ireland	
Sam Irwin-Hill	

J	
Bijhon Jackson	Los Angeles Chargers [2018]
Eddie Jackson	Carolina [2004]; Miami [2005-06]; New England [2007];
	Washington [2008]
Keith Jackson	St. Louis [2007]; San Diego [2008]
Charles Jamerson	Hartford [1926]
Michael James	Dallas
Cameron Jefferson	Chicago [2015]; Denver [2015-16]; Buffalo [2017];
	Washington [2017-18]; Saskatchewan (CFL) [2019-pres.]
Michael Jenkins	Toronto (CFL) [2000-01]; Houston [2002]; Montreal (CFL) [2005]
	Edmonton (CFL) [2005]
Dennis Johnson	Houston [2013]; Cleveland [2013]; Brooklyn Bolts (FXFL) [2014]
Ray Lee Johnson	San Diego [1993-03]; Denver [2004]
Felix Jones*	Dallas [2008-12]; Philadelphia [2013]; Pittsburgh [2013]
Harry Jones*	Philadelphia [1967-70]
J.J. Jones	Dallas [2001]; New Orleans [2002-03]; Scottish (NFLE) [2004]
Matt Jones*	Jacksonville [2005-08]; Cincinnati [2010]

Chicago [1994-95] Dallas [2017]; Washington [2018]; San Diego (AAF) [2019]; Atlanta [2019-pres.]

### Κ

I.

n	
Allen Keen	Philadelphia [1937-38]
Randy Kelly	Kansas City [2007]
Kenoy Kennedy	Denver [2000-04]; Detroit [2005-07]
Carl Kidd	Oakland [1995-96]; British Columbia (CFL) [2000-06]; Minnesota [2001]
Keith Kidd	Minnesota [1987]
Denver Kirkland	Oakland [2016-18]; Arizona [2018]
Mike Kirkland	Baltimore Colts [1976-78]
Steve Korte	New Orleans [1983-89]
Greg Koch	Green Bay [1977-85]; Miami [1986-87]; Minnesota [1987]
L	
Bo Lacy	Pittsburgh [2004]; Cleveland [2004]; Chicago [2004];
	Indianapolis [2005]; Atlanta [2006]
Jerry Lamb	Kansas City [1964]
Sacha Lancaster	Los Angeles (AFL) [2002]; Arkansas (AF2) [2003];
	New Orleans (AFL) [2004]; Detroit (AFL) [2004]; Hamburg (NFLE) [2005];
	Rhein (NFLE) [2006]; British Columbia (CFL) [2007];
	Hamilton (CFL) [2008]; Jacksonville (NAL) [2011]
Greg Lasker	New York Giants [1986-88]; Phoenix [1988]; Chicago [1988]
Homer Ledbetter	Staten Island [1932]; Chicago Cardinals [1932-33]
Jeremiah Ledbette	the second se
Josh Liddell	Tampa Bay [2018]
Jim Lindsey	Minnesota [1966-72]
Steve Little*	St. Louis [1978-80]
Mitchell Loewen	New Orleans [2016-18]; Detroit [2018]; New Orleans [2019]
DeMarcus Love	Minnesota [2011-13]; Jacksonville [2013]; New York Giants [2014];
	New Orleans [2014]; Denver [2014]; Atlanta [2015]
Jamar Love	New England [2009]; Dallas [2009]; Tampa Bay [2009]; Tennessee [2009];
	Saskatchewan (CFL) [2011]; Tampa Bay (AFL) [2012];
	Cleveland (AFL) [2013]; Nebraska (IFL) [2013-15, 17]
Anthony Lucas	Green Bay; Dallas
Jonathan Luigs	Cincinnati [2009]
Konnoth Lunday	New Vork Giants [1937-41 46-47]

Jonathan Luigs	Cincinnati [2009
Kenneth Lunday	New York Giants [1937-41, 46-47
Vaughn Lusby	Cincinnati [1979]; Chicago [1980

#### Μ

141		MILLII FELIUS
Isaac Madison	Dallas [2012]; Detroit [2012]	Jermaine Petty
Ryan Mallett	New England [2011-14]; Houston [2014-15]; Baltimore [2015-17]	Loyd Phillips*
Brison Manor	Denver [1977-84]; Tampa Bay [1984]	Darius Philon
Fred Marshall	Calgary (CFL)	Joyce Pipkin
Wayne Martin*	New Orleans [1989-2000]	Ryan Pulley
Darryl Mason	Birmingham (USFL) [1983-85]	
Geno Mazzanti	New York Yanks [1950]	R
Jerry Mazzanti	Philadelphia [1963]; Detroit [1966]; Pittsburgh [1967]	Frank Ragnow*
Bruce Maxwell	Detroit [1970]	Santos Ramirez
Darren McFadden*	0akland [2008-14]; Dallas [2015-17]	Randy Ramsey
Bill McClard	San Diego [1972]; New Orleans [1973-75]	David Reavis
Lamar McHan*	Chicago Cardinals [1954-58]; Green Bay [1959-60];	Mike Reppond
	Baltimore Colts [1961-63]; San Francisco [1963]; Toronto (CFL) [1965]	Lawrence Richardson

# **PRO HOGS IN THE NFL**



**DEATRICH WISE JR.** had 5.0 sacks during the regular season and 2.0 in the playoffs as a rookie in 2017.

<b>U</b> Tony Ugoh	Indianapolis [2007-09]; Detroit [2010]; Indianapolis [2011];
Ronnie Underwood	New York Giants [2011]; Kansas City [2012] Chicago; Baltimore [1957]
Nonnie onder nood	
V	
Jose Valdez	Atlanta [2009-11]; St. Louis [2012]; Virginia (UFL) [2012] Saskatchewan (CFL) [2013]
Clyde Van Sickle	Frankfort [1930]; Green Bay [1932-33]
Vickiel Vaughn	San Francisco [2006]; Washington [2007];
	Berlin (NFLE) [2007]; Denver [2008]
Darius Vinnett	St. Louis [2007-08]; Florida (UFL) [2009-10]; Virginia (UFL) [2011-12]
w	
Jimmy Walker	Edmonton (CFL) [1979]; Ottawa [1980-81]; Birmingham (USFL) [1983-84]; Memphis (USFL) [1984]; Minnesota [1987]
Brian Wallace	Denver [2019]
Gavin Walls	Minnesota [2003]; Scottish (NFLE) [2004];
	Winnipeg (CFL) [2005-10]; Montreal (CFL) [2010-11]
Danny Walters	San Diego [1983-87]
Charles Washington	Green Bay [1987]
Armon Watts	Minnesota [2019-pres.]
Orlando Watters	Seattle [1994]
Tim Webster	Green Bay [1971]
Marsh White	New York Giants [1975-77]
Bobbie Williams Boo Williams	Philadelphia [2000-03]; Cincinnati [2004-11]; Baltimore [2012] New Orleans [2001-05]: New York Giants [2006]; Kansas (AFL) [2007-08]
David Williams	Denver [2018]; Indianapolis [2007 00]
D.J. Williams	Green Bay [2011-12]; Jacksonville [2013]; New England [2013];
	Tampa Bay [2014]; Washington [2015]
Fred Williams	Chicago [1952-63]; Washington [1964-65]
Jonathan Williams	Buffalo [2016-17]; New Orleans [2017-18]; Indianapolis [2018-19];
	Detroit [2020]; Washington [2020]
Patrick Williams Demetrius Wilson	New York Jets
George Wilson	San Diego [2015] Detroit [2004]; Buffalo [2005-12]; Tennessee [2013-14]
Tyler Wilson	Oakland [2013]; Tennessee [2013]; Cincinnati [2014]
Ronnie Wingo Jr.	Atlanta [2013]; Kinemiari [2013]; Buffalo [2013-14];
ine ininge en	Atlanta [2014-15]; Hamilton (CFL) [2015-16]
Ben Winkleman	Milwaukee [1922-24]
Bill Winston	New York Jets
Dennis Winston	Pittsburgh [1977-81, 85-86]; New Orleans [1982-85]
Deatrich Wise Jr.	New England [2017-pres.]
Jarius Wright Don Wunderly	Minnesota [2012-17]; Carolina [2018-19] Bitteburgh [1072]: Britich Columbia (CEL) [1074-77]
Kevin Wyatt	Pittsburgh [1973]; British Columbia (CFL) [1974-77] Miami [1986]; San Diego [1986]; Kansas City [1987]
Harry Wynne	Boston Yanks [1944]; New York Giants [1945]
Υ	
Thee Veuna	Dittaburgh [1007]

#### Theo Young

\* Drafted first round; # Played basketball at Arkansas Years spent with each team not available for all players.

Matternal Disk and a	
Matterral Richardso	
Demonstra Discolaria	Cleveland [2009]; Toronto (CFL) [2011]
Danny Rhodes	Baltimore Colts [1974]; Saskatchewan (CFL) [1975]
Jack Robbins*	Chicago Cardinals [1938-39]
Kyle Roper	Baltimore [2006]
James Rouse	Chicago [1990-91]
Coy Ernest Ruple	Pittsburgh [1968-69]
Derek Russell	Denver [1991-94]; Houston/Tennessee [1995-97]
Delek Russell	
S	
Floyd Sagely	San Francisco [1954-56]; Chicago Cardinals [1957]
Roland Sales	Toronto (CFL); Montreal (CFL) [1980]
Howard Sampson	Green Bay [1978-79]
David Sanders	Oakland [1998]; Amsterdam (NFLE) [1999-2000]; San Francisco (XFL)
Kenny Sandlin	Carolina [2002]; Minnesota [2003]; Scottish (NFLE) [2003]
Kevin Scanlon	Los Angeles Rams [1980]; Hamilton (CFL) [1980]
Clyde Scott*	Philadelphia [1949-52]; Detroit [1952]
Earl Scott	Tampa Bay (AFL) [1997]; Amsterdam (WLAF) [1997];
	Amsterdam (NFLE) [1998-2000]; San Jose (AFL) [1998];
	Toronto (CFL) [2001]; Memphis (XFL) [2001]
Malcolm Sheppard	Houston [2010]; Tennessee [2010-11]; San Jose (AFL) [2013]
Milt Simington	Cleveland [1941]; Pittsburgh [1942]
Desmond Sims	New Orleans [2007]
Gerald Skinner	Green Bay [1978]
Dan Skipper	Dallas [2017]; Detroit [2017-18; 2019-pres.]; Denver [2018-19];
	New England [2019]; Houston [2019]; Detroit [2020]
Dwight Sloan	Chicago Cardinals [1938]; Detroit [1939-40]
Kiero Small	Seattle [2014]; Cleveland [2014]; Baltimore [2014-15]
Billy Ray Smith Sr.	Los Angeles Rams [1957]; Pittsburgh [1958-60];
	Baltimore Colts [1961, 63-70]
Billy Ray Smith Jr.*	San Diego [1983-92]
Chris Smith	Jacksonville [2014-16]; Cincinnati [2017-18]; Cleveland [2018-19];
	Carolina [2020]; Las Vegas [2020]
Emanuel Smith	Jacksonville [2000]
Mark Smith	Kansas City [1997]
Richard Smith	Kansas City [2004-05]; Washington [2006]; Hamburg (NFLE) [2006]
	Edmonton (CFL) [2007]
Rollen Smith	St. Louis [1975]
TJ Smith	Los Angeles Chargers [2020-pres.]
Michael Snowden	Tennessee [2001]
Junior Soli	San Diego [1996]
Ryan Sorahan	New Orleans [2004]
Ronny South	New Orleans [1968]
Martrell Spaight	Washington [2015-18]; Miami [2018]; Jacksonville [2018-19];
. ,	Kansas City [2019]
Ray Spillers	Philadelphia [1937]; Wilmington (AA) [1938]
Jeremy Sprinkle	Washington (2017-pres.)
Bob Stankovitch	Kansas City [1970]
George Stewart	Kansas City
Clint Stoerner	Dallas [2000-02]; Scottish (NFLE) [2001]; Miami [2004];
A	msterdam (NFLE) [2004] ; Dallas (AFL) [2005]; Nashville (AFL) [2006-07];
	Philadelphia (AFL) [2007]; Alabama (AFL) [2010]
Donnie Stone	Calgary (CFL) [1959-61]; Denver [1961-64]; Buffalo [1965]; Houston [1966]
Pat Summerall	Detroit [1952]; Chicago Cardinals [1953-57]; New York Giants [1958-61]
Buddy Sutton	Baltimore
Travis Swanson	Detroit [2014-18]; New York Jets [2018]; Miami [2018]
T Frad Tallan Atlan	
,	ta [2003]; Edmonton (CFL) [2004]; Montreal (CFL) [2005]; Atlanta [2006]
Brad Taylor	Edmonton (CFL) [1985-86]; Ottawa (CFL) [1987]
R.C. Thielemann	Atlanta [1977-84]; Washington [1985-88]
Mick Thomas	Atlanta
Robert Thomas	Washington [2014-15]; Seattle [2015]; New England [2015]; Miami [2015];
	Carolina [2016]; New York Giants [2016-18]; Buffalo [2018]
Tramain Thomas	
Tramain Thomas	Tampa Bay [2012]; Iowa (AFL) [2014]
Wilfred Thorpe	Cleveland [1941-42]
Henre' Toliver	Indianapolis [2018]; Salt Lake (AAF) [2019]; New York Giants [2019]
Curtis Townsend	San Diego [1977]; St. Louis [1978]
Kendall Trainor	Phoenix [1989]; Sacramento (WLAF) [1991];
	New York/New Jersey (WLAF) [1991-92]
Sebastian Tretola	Tennessee [2016]; Houston (XFL) [2020]

etola Tennessee [2016]; Houston (XFL) [2020] Buffalo [2007]; Sioux Falls (IFL) [2009-10]; Allen (CIF) [2012] Pittsburgh [1987]


Zac Tubbs

# HOGS IN THE SUPER BOWL

PLAYER		SUPER BOWL (OPPONENT)
Brandon Allen, QB^ Lance Alworth, WR	Los Angeles Dallas	LIII (New England) VI (Miami)
Steve Atwater, S	Denver	XXIV (San Francisco), XXXII (Green Bay), XXXIII (Atlanta)
Alvin Bailey, OT	Seattle	XLVIII (Denver), XLIX (New England)
Jake Bequette, DE^	New England	XLIX (Seattle)
Ravin Caldwell, LB	Washington	XXII (Denver), XXVI (Buffalo)
Mike Cherry, QB	New York Giants	s XXXV (Baltimore)
Steve Cox, P	Washington	XXII (Denver)
Trey Flowers, DE	New England	LI (Atlanta), LII (Philadelphia) LIII (Los Angeles)
Henry Ford, DT/DE	Tennessee	XXXIV (St. Louis)
Brett Goode, LS	Green Bay	XLV (Pittsburgh)
Dre Greenlaw	San Francisco	LIV (Kansas City)
Ryan Hale, DT	New York Giants	
Dan Hampton, DE	Chicago	XX (New England)
Madre Hill, RB Cody Hollister, WR^	Oakland New England	XXXVII (Tampa Bay) LII (Philadelphia), LIII (Los Angeles)
Tavaris Jackson, QB	Seattle	XLVIII (Denver)
Cameron Jefferson, OT^		50 (Carolina)
Raylee Johnson, DE	San Diego	XXIX (San Francisco)
Greg Lasker, S	New York Giants	
Jeremiah Ledbetter, DL	Tampa Bay	LV (Kansas City)
Jim Lindsey, RB	Minnesota	IV (Kansas City)
Ryan Mallett, QB	New England	XLVI (New York Giants)
Brison Manor, DE	Denver	XII (Dallas)
Jason Peters, OL	Philadelphia	LII (New England)
Mitch Petrus, OG	New York Giants	s XLVI (New England)
Dave Reavis, OT	Pittsburgh	IX (Minnesota), X (Dallas)
Dan Skipper, OT^	New England	LIII (Los Angeles)
Billy Ray Smith, DT	Baltimore Colts	
R.C. Thielemann, OG	Washington	XXII (Denver)
Tony Ugoh, OT	Indianapolis New York Giants	XLIV (New Orleans)
Bobbie Williams, OG	Baltimore	s XLVI (New England) XLVII (San Francisco)
Dennis Winston, LB	Pittsburgh	XIII (Dallas), XIV (Los Angeles Rams)
Deatrich Wise Jr., DL	New England	LII (Philadelphia), LII (Los Angeles)
^ Practice squad	Hen England	
COACH	TEAM	SUPER BOWL (OPPONENT)
Raymond Berry* Don Breaux*	New England	XX (Chicago)
DOIL PLEARX	Washington	XVII (Miami) XVIII (Los Angeles Raiders)
		XVIII (LOS Aligeles Raiders) XXII (Denver)
		XXII (Deliver) XXVI (Buffalo)
Pete Carroll*	Seattle	XLVIII (Denver)
	ocutic	XLIX (New England)
Joe Gibbs*	Washington	XVII (Miami)
	<b>,</b>	XVIII (Los Angeles Raiders)
		XXII (Denver)
		XXVI (Buffalo)
Bill Johnson*	New Orleans	XLIV (Indianapolis)
Jimmy Johnson*	Dallas	XXVII (Buffalo)
		XXVIII (Buffalo)
John Mitchell*	Pittsburgh	XXX (Dallas)
		XL (Seattle)
		XLIII (Arizona)
Pat Ruel*	Seattle	XLV (Green Bay) XLVIII (Denver)
	Seattle	XLVIII (Deliver) XLIX (New England)
Barry Switzer*	Dallas	XXX (Pittsburgh)
Fred Von Appen*	San Francisco	XIX (Miami)
	54	XXIII (Cincinnati)
*Coached at Arkansas		
OWNER	TEAM	SUPER BOWL (OPPONENT)
Jerry Jones	Dallas	XXVII (Buffalo)
ourly ounco	Sanas	XXVII (Buffalo)
		Artin (Banalo)



**TREY FLOWERS** had 2.5 sacks and five total quarterback hits in the New England Patriots' 34-28 Super Bowl LI win over the Atlanta Falcons. He is the 25th former Razorback to win the Super Bowl as a player on an active roster.



**JERRY JONES** (left) and **JIMMY JOHNSON** (right) celebrate with the Lombardi Trophy after the Dallas Cowboys defeated the Buffalo Bills in Super Bowl XXVIII for their second straight Super Bowl victory.

# **INDIVIDUAL RUSHING RECORDS**

#### **RUSHING ATTEMPTS**

GAI	ME		
1.	45	Madre Hill vs. Auburn (186 yards, 1 TD)	1995
2.	42	Brandon Holmes vs. LSU (143 yards, 1 TD)	2000
3.	40	DeCori Birmingham at Kentucky (196 yards, 2 TD)	2003
4.	38	David Dickey vs. SMU (133 yards, 2 TD)	1966
5.	36	Cedric Cobbs at Alabama (198 yards, 1 TD)	2003
	36	Dickey Morton at SMU (189 yards, O TD)	1973
7.	35	Michael Smith at Kentucky (192 yards, 1 TD)	2008
	35	Michael Smith at Auburn (176 yards, 1 TD)	2008
	35	Bill Burnett at Baylor (133 yards, 3 TD)	1969
	35	Bill Burnett vs. North Texas (185 yards, 2 TD)	1968
SE/	SON		
1.	325	Darren McFadden (1,830 yards, 16 TD)	2007
2.	307	Madre Hill (1,387 yards, 15 TD)	1995
3.	284	Darren McFadden (1,647 yards, 14 TD)	2006
4.	271	Alex Collins (1,577 yards, 20 TD)	2015
5.	245	Rawleigh Williams III (1,360 yards, 12 TD)	2016
6.	242	Dickey Morton (1,188 yards, 6 TD)	1972
7.	232	Bobby Burnett (947 yards, 16 TD)	1965
8.	227	Cedric Cobbs (1,320 yards, 10 TD)	2003
9.	226	Dickey Morton (1,298 yards, 5 TD)	1973
10.	220	Ben Cowins (1,192 yards, 14 TD)	1977
CAI	REER		
1.	785	Darren McFadden (4,590 yards, 41 TD)	2005-07
2.	665	Alex Collins (3,703 yards, 36 TD)	2013-15
3.	635	Ben Cowins (3,570 yards, 30 TD)	1975-78
4.	595	Dickey Morton (3,317 yards, 16 TD)	1971-73
5.	589	Cedric Cobbs (3,018 yards, 26 TD)	1999-2003
6.	559	James Rouse (2,887 yards, 38 TD)	1985-89
7.	541	Madre Hill (2,407 yards, 25 TD)	1994-98
8.	526	Bill Burnett (2,204 yards, 46 TD)	1968-70
9.	505	E.D. Jackson (2,061 yards, 9 TD)	1989-92
10.	498	Fred Talley (2,661 yards, 11 TD)	1999-2002
_			
		ING YARDS	
GAI	ME		0007
<b>GAI</b> 1.	<b>NE</b> 321	Darren McFadden vs. South Carolina (34 rushes, 1 TD)	
<b>GAI</b> 1. 2.	<b>ME</b> 321 271	Darren McFadden vs. South Carolina (34 rushes, 1 TD) Dickey Morton at Baylor (28 rushes, 2 TD)	1973
<b>GAI</b> 1. 2. 3.	<b>JE</b> 321 271 241	Darren McFadden vs. South Carolina (34 rushes, 1 TD) Dickey Morton at Baylor (28 rushes, 2 TD) Fred Talley at Auburn (21 rushes, 1 TD)	1973 2002
<b>GAI</b> 1. 2. 3. 4.	<b>ME</b> 321 271 241 236	Darren McFadden vs. South Carolina (34 rushes, 1 TD) Dickey Morton at Baylor (28 rushes, 2 TD) Fred Talley at Auburn (21 rushes, 1 TD) Leon Campbell vs. North Texas (15 rushes, 2 TD)	1973 2002 1949
<b>GAI</b> 1. 2. 3.	ME 321 271 241 236 219	Darren McFadden vs. South Carolina (34 rushes, 1 TD) Dickey Morton at Baylor (28 rushes, 2 TD) Fred Talley at Auburn (21 rushes, 1 TD) Leon Campbell vs. North Texas (15 rushes, 2 TD) Darren McFadden at South Carolina (25 rushes, 2 TD)	1973 2002 1949 2006
<b>GAI</b> 1. 2. 3. 4. 5.	ME 321 271 241 236 219 219	Darren McFadden vs. South Carolina (34 rushes, 1 TD) Dickey Morton at Baylor (28 rushes, 2 TD) Fred Talley at Auburn (21 rushes, 1 TD) Leon Campbell vs. North Texas (15 rushes, 2 TD) Darren McFadden at South Carolina (25 rushes, 2 TD) James Rouse vs. New Mexico (19 rushes, 4 TD)	1973 2002 1949 2006 1987
GAI 1. 2. 3. 4. 5. 7.	ME 321 271 241 236 219 219 215	Darren McFadden vs. South Carolina (34 rushes, 1 TD) Dickey Morton at Baylor (28 rushes, 2 TD) Fred Talley at Auburn (21 rushes, 1 TD) Leon Campbell vs. North Texas (15 rushes, 2 TD) Darren McFadden at South Carolina (25 rushes, 2 TD) James Rouse vs. New Mexico (19 rushes, 4 TD) Ike Forte vs. Texas Tech (32 rushes, 2 TD)	1973 2002 1949 2006 1987 1974
<b>GAI</b> 1. 2. 3. 4. 5. 7. 8.	ME 321 271 241 236 219 219 219 215 214	Darren McFadden vs. South Carolina (34 rushes, 1 TD) Dickey Morton at Baylor (28 rushes, 2 TD) Fred Talley at Auburn (21 rushes, 1 TD) Leon Campbell vs. North Texas (15 rushes, 2 TD) Darren McFadden at South Carolina (25 rushes, 2 TD) James Rouse vs. New Mexico (19 rushes, 4 TD) Ike Forte vs. Texas Tech (32 rushes, 2 TD) Fred Talley vs. Ole Miss (29 rushes, 2 TD)	1973 2002 1949 2006 1987 1974 2000
GAI 1. 2. 3. 4. 5. 7. 8. 9.	ME 321 271 241 236 219 219 215 214 212	Darren McFadden vs. South Carolina (34 rushes, 1 TD) Dickey Morton at Baylor (28 rushes, 2 TD) Fred Talley at Auburn (21 rushes, 1 TD) Leon Campbell vs. North Texas (15 rushes, 2 TD) Darren McFadden at South Carolina (25 rushes, 2 TD) James Rouse vs. New Mexico (19 rushes, 4 TD) Ike Forte vs. Texas Tech (32 rushes, 2 TD) Fred Talley vs. Ole Miss (29 rushes, 2 TD) Alex Collins at Texas Tech (27 rushes, 2 TD)	1973 2002 1949 2006 1987 1974 2000 2014
GAI 1. 2. 3. 4. 5. 7. 8. 9.	ME 321 271 241 236 219 219 219 215 214	Darren McFadden vs. South Carolina (34 rushes, 1 TD) Dickey Morton at Baylor (28 rushes, 2 TD) Fred Talley at Auburn (21 rushes, 1 TD) Leon Campbell vs. North Texas (15 rushes, 2 TD) Darren McFadden at South Carolina (25 rushes, 2 TD) James Rouse vs. New Mexico (19 rushes, 4 TD) Ike Forte vs. Texas Tech (32 rushes, 2 TD) Fred Talley vs. Ole Miss (29 rushes, 2 TD)	1973 2002 1949 2006 1987 1974 2000
GAI 1. 2. 3. 4. 5. 7. 8. 9. 10.	ME 321 271 241 236 219 219 215 214 212 206	Darren McFadden vs. South Carolina (34 rushes, 1 TD) Dickey Morton at Baylor (28 rushes, 2 TD) Fred Talley at Auburn (21 rushes, 1 TD) Leon Campbell vs. North Texas (15 rushes, 2 TD) Darren McFadden at South Carolina (25 rushes, 2 TD) James Rouse vs. New Mexico (19 rushes, 4 TD) Ike Forte vs. Texas Tech (32 rushes, 2 TD) Fred Talley vs. Ole Miss (29 rushes, 2 TD) Alex Collins at Texas Tech (27 rushes, 2 TD)	1973 2002 1949 2006 1987 1974 2000 2014
GAI 1. 2. 3. 4. 5. 7. 8. 9. 10. SEA	ME 321 271 241 236 219 219 219 215 214 212 206 SON	Darren McFadden vs. South Carolina (34 rushes, 1 TD) Dickey Morton at Baylor (28 rushes, 2 TD) Fred Talley at Auburn (21 rushes, 1 TD) Leon Campbell vs. North Texas (15 rushes, 2 TD) Darren McFadden at South Carolina (25 rushes, 2 TD) James Rouse vs. New Mexico (19 rushes, 4 TD) Ike Forte vs. Texas Tech (32 rushes, 2 TD) Fred Talley vs. Ole Miss (29 rushes, 2 TD) Alex Collins at Texas Tech (27 rushes, 2 TD) Darren McFadden at LSU (32 rushes, 3 TD)	1973 2002 1949 2006 1987 1974 2000 2014 2007
GAI 1. 2. 3. 4. 5. 7. 8. 9. 10. <b>SE</b> <i>I</i> 1.	ME 321 271 241 236 219 219 219 215 214 212 206 <b>ISON</b> 1,830	Darren McFadden vs. South Carolina (34 rushes, 1 TD) Dickey Morton at Baylor (28 rushes, 2 TD) Fred Talley at Auburn (21 rushes, 1 TD) Leon Campbell vs. North Texas (15 rushes, 2 TD) Darren McFadden at South Carolina (25 rushes, 2 TD) James Rouse vs. New Mexico (19 rushes, 4 TD) Ike Forte vs. Texas Tech (32 rushes, 2 TD) Fred Talley vs. Ole Miss (29 rushes, 2 TD) Alex Collins at Texas Tech (27 rushes, 2 TD) Darren McFadden (325 rushes, 16 TD)	1973 2002 1949 2006 1987 1974 2000 2014 2007 2007
GAI 1. 2. 3. 4. 5. 7. 8. 9. 10. <b>SE</b> 1. 2.	ME 321 271 241 236 219 219 219 215 214 212 206 <b>ISON</b> 1,830 1,647	Darren McFadden vs. South Carolina (34 rushes, 1 TD) Dickey Morton at Baylor (28 rushes, 2 TD) Fred Talley at Auburn (21 rushes, 1 TD) Leon Campbell vs. North Texas (15 rushes, 2 TD) Darren McFadden at South Carolina (25 rushes, 2 TD) James Rouse vs. New Mexico (19 rushes, 4 TD) Ike Forte vs. Texas Tech (32 rushes, 2 TD) Fred Talley vs. Ole Miss (29 rushes, 2 TD) Alex Collins at Texas Tech (27 rushes, 3 TD) Darren McFadden at LSU (32 rushes, 3 TD) Darren McFadden (325 rushes, 16 TD) Darren McFadden (284 rushes, 14 TD)	1973 2002 1949 2006 1987 1974 2000 2014 2007 2007 2006
GAI 1. 2. 3. 4. 5. 7. 8. 9. 10. <b>SE</b> / 1. 2. 3.	ME 321 271 241 236 219 219 215 214 212 206 <b>ISON</b> 1,830 1,647 1,577	Darren McFadden vs. South Carolina (34 rushes, 1 TD) Dickey Morton at Baylor (28 rushes, 2 TD) Fred Talley at Auburn (21 rushes, 1 TD) Leon Campbell vs. North Texas (15 rushes, 2 TD) Darren McFadden at South Carolina (25 rushes, 2 TD) James Rouse vs. New Mexico (19 rushes, 4 TD) Ike Forte vs. Texas Tech (32 rushes, 2 TD) Fred Talley vs. Ole Miss (29 rushes, 2 TD) Alex Collins at Texas Tech (27 rushes, 2 TD) Darren McFadden at LSU (32 rushes, 3 TD) Darren McFadden (325 rushes, 16 TD) Darren McFadden (284 rushes, 14 TD) Alex Collins (271 rushes, 20 TD)	1973 2002 1949 2006 1987 1974 2000 2014 2007 2007 2006 2015
GAI 1. 2. 3. 4. 5. 7. 8. 9. 10. <b>SE</b> / 1. 2. 3. 4.	ME 321 271 241 236 219 219 215 214 212 206 SON 1,830 1,647 1,577 1,387	Darren McFadden vs. South Carolina (34 rushes, 1 TD) Dickey Morton at Baylor (28 rushes, 2 TD) Fred Talley at Auburn (21 rushes, 1 TD) Leon Campbell vs. North Texas (15 rushes, 2 TD) Darren McFadden at South Carolina (25 rushes, 2 TD) James Rouse vs. New Mexico (19 rushes, 4 TD) Ike Forte vs. Texas Tech (32 rushes, 2 TD) Fred Talley vs. Ole Miss (29 rushes, 2 TD) Alex Collins at Texas Tech (27 rushes, 2 TD) Darren McFadden (325 rushes, 16 TD) Darren McFadden (325 rushes, 16 TD) Darren McFadden (284 rushes, 14 TD) Alex Collins (271 rushes, 20 TD) Madre Hill (307 rushes, 15 TD)	1973 2002 1949 2006 1987 1974 2000 2014 2007 2006 2015 2005 2015 1995
GAI 1. 2. 3. 4. 5. 7. 8. 9. 10. 8. 9. 10. 2. 3. 4. 5.	ME 321 271 241 236 219 219 215 214 212 206 SON 1,830 1,647 1,577 1,387 1,360	Darren McFadden vs. South Carolina (34 rushes, 1 TD) Dickey Morton at Baylor (28 rushes, 2 TD) Fred Talley at Auburn (21 rushes, 1 TD) Leon Campbell vs. North Texas (15 rushes, 2 TD) Darren McFadden at South Carolina (25 rushes, 2 TD) James Rouse vs. New Mexico (19 rushes, 4 TD) Ike Forte vs. Texas Tech (32 rushes, 2 TD) Fred Talley vs. Ole Miss (29 rushes, 2 TD) Alex Collins at Texas Tech (27 rushes, 2 TD) Darren McFadden (325 rushes, 16 TD) Darren McFadden (325 rushes, 16 TD) Darren McFadden (284 rushes, 14 TD) Alex Collins (271 rushes, 20 TD) Madre Hill (307 rushes, 15 TD) Rawleigh Williams III (245 rushes, 12 TD)	1973 2002 1949 2006 1987 1974 2000 2014 2007 2006 2015 2006 2015 1995 2016
GAI 1. 2. 3. 4. 5. 7. 8. 9. 10. 10. <b>SE</b> 1. 2. 3. 4. 5. 6.	ME 321 271 241 236 219 219 215 214 212 206 SON 1,830 1,647 1,577 1,387 1,360 1,322	Darren McFadden vs. South Carolina (34 rushes, 1 TD) Dickey Morton at Baylor (28 rushes, 2 TD) Fred Talley at Auburn (21 rushes, 1 TD) Leon Campbell vs. North Texas (15 rushes, 2 TD) Darren McFadden at South Carolina (25 rushes, 2 TD) James Rouse vs. New Mexico (19 rushes, 4 TD) Ike Forte vs. Texas Tech (32 rushes, 2 TD) Fred Talley vs. Ole Miss (29 rushes, 2 TD) Alex Collins at Texas Tech (27 rushes, 2 TD) Darren McFadden (325 rushes, 16 TD) Darren McFadden (325 rushes, 16 TD) Darren McFadden (284 rushes, 14 TD) Alex Collins (271 rushes, 20 TD) Madre Hill (307 rushes, 15 TD) Rawleigh Williams III (245 rushes, 12 TD) Knile Davis (204 rushes, 13 TD)	1973 2002 1949 2006 1987 1974 2000 2014 2007 2007 2006 2015 1995 2016 2010
GAI 1. 2. 3. 4. 5. 7. 8. 9. 10. <b>SE</b> 1. 2. 3. 4. 5. 6. 7.	ME 321 271 241 236 219 219 215 214 212 206 SON 1,830 1,647 1,577 1,387 1,360 1,322 1,320	Darren McFadden vs. South Carolina (34 rushes, 1 TD) Dickey Morton at Baylor (28 rushes, 2 TD) Fred Talley at Auburn (21 rushes, 1 TD) Leon Campbell vs. North Texas (15 rushes, 2 TD) Darren McFadden at South Carolina (25 rushes, 2 TD) James Rouse vs. New Mexico (19 rushes, 4 TD) Ike Forte vs. Texas Tech (32 rushes, 2 TD) Fred Talley vs. Ole Miss (29 rushes, 2 TD) Alex Collins at Texas Tech (27 rushes, 2 TD) Darren McFadden (325 rushes, 10 TD) Darren McFadden (325 rushes, 16 TD) Darren McFadden (284 rushes, 14 TD) Alex Collins (271 rushes, 20 TD) Madre Hill (307 rushes, 15 TD) Rawleigh Williams III (245 rushes, 12 TD) Knile Davis (204 rushes, 13 TD) Cedric Cobbs (227 rushes, 10 TD)	1973 2002 1949 2006 1987 1974 2000 2014 2007 2006 2015 1995 2016 2010 2003
GAI 1. 2. 3. 4. 5. 7. 8. 9. 10. SEA 1. 2. 3. 4. 5. 6. 7. 8. 8. 9. 10. 5. 6. 7. 8. 9. 10. 5. 7. 8. 9. 10. 7. 8. 9. 10. 7. 8. 9. 10. 7. 8. 9. 10. 7. 8. 9. 10. 7. 8. 9. 10. 7. 8. 9. 10. 7. 8. 9. 10. 7. 8. 9. 10. 7. 8. 9. 10. 7. 8. 9. 10. 7. 8. 9. 10. 7. 8. 9. 10. 7. 8. 9. 10. 7. 8. 9. 10. 7. 8. 9. 10. 7. 8. 9. 10. 7. 8. 9. 10. 7. 8. 9. 10. 7. 8. 9. 10. 7. 8. 8. 9. 10. 8. 9. 10. 7. 8. 8. 9. 10. 7. 8. 8. 9. 10. 7. 8. 8. 9. 10. 7. 8. 8. 9. 10. 7. 8. 8. 9. 10. 7. 8. 8. 9. 7. 8. 8. 8. 8. 9. 8. 8. 8. 8. 8. 8. 8. 8. 8. 8	ME 321 271 241 236 219 219 215 214 212 206 SON 1,830 1,647 1,577 1,387 1,360 1,322 1,320 1,298	Darren McFadden vs. South Carolina (34 rushes, 1 TD) Dickey Morton at Baylor (28 rushes, 2 TD) Fred Talley at Auburn (21 rushes, 1 TD) Leon Campbell vs. North Texas (15 rushes, 2 TD) Darren McFadden at South Carolina (25 rushes, 2 TD) James Rouse vs. New Mexico (19 rushes, 4 TD) Ike Forte vs. Texas Tech (32 rushes, 2 TD) Alex Collins at Texas Tech (27 rushes, 2 TD) Darren McFadden (325 rushes, 16 TD) Darren McFadden (325 rushes, 16 TD) Darren McFadden (284 rushes, 14 TD) Alex Collins (271 rushes, 20 TD) Madre Hill (307 rushes, 15 TD) Rawleigh Williams III (245 rushes, 12 TD) Knile Davis (204 rushes, 13 TD) Cedric Cobbs (227 rushes, 10 TD) Dickey Morton (226 rushes, 5 TD)	1973 2002 1949 2006 1987 1974 2000 2014 2007 2006 2015 1995 2016 2010 2010 2010 2010 2010
GAI 1. 2. 3. 4. 5. 7. 8. 9. 10. SEA 1. 2. 3. 4. 5. 6. 7. 8. 9. 9. 10. 3. 4. 5. 9. 10. 5. 6. 7. 8. 9. 10. 7. 8. 9. 10. 7. 8. 9. 10. 7. 8. 9. 10. 7. 8. 9. 10. 7. 8. 9. 10. 7. 8. 9. 10. 7. 8. 9. 10. 7. 8. 9. 10. 7. 8. 9. 10. 7. 8. 9. 10. 7. 8. 9. 10. 7. 8. 9. 10. 7. 8. 9. 10. 7. 8. 9. 10. 7. 8. 9. 10. 7. 8. 9. 10. 7. 8. 9. 10. 7. 8. 9. 10. 7. 8. 9. 10. 7. 8. 9. 10. 7. 8. 9. 9. 10. 7. 8. 9. 9. 9. 9. 10. 9. 9. 9. 9. 9. 9. 9. 9. 9. 9	ME 321 271 241 236 219 215 214 212 206 SON 1,830 1,647 1,577 1,387 1,360 1,322 1,320 1,298 1,192	Darren McFadden vs. South Carolina (34 rushes, 1 TD) Dickey Morton at Baylor (28 rushes, 2 TD) Fred Talley at Auburn (21 rushes, 1 TD) Leon Campbell vs. North Texas (15 rushes, 2 TD) Darren McFadden at South Carolina (25 rushes, 2 TD) James Rouse vs. New Mexico (19 rushes, 4 TD) Ike Forte vs. Texas Tech (32 rushes, 2 TD) Alex Collins at Texas Tech (27 rushes, 2 TD) Darren McFadden (325 rushes, 10 TD) Darren McFadden (325 rushes, 16 TD) Darren McFadden (284 rushes, 14 TD) Alex Collins (271 rushes, 20 TD) Madre Hill (307 rushes, 15 TD) Rawleigh Williams III (245 rushes, 12 TD) Knile Davis (224 rushes, 13 TD) Cedric Cobbs (227 rushes, 10 TD) Dickey Morton (226 rushes, 5 TD) Ben Cowins (220 rushes, 14 TD)	1973 2002 1949 2006 1987 1974 2000 2014 2007 2006 2015 1995 2016 2010 2010 2013 1973
GAI 1. 2. 3. 4. 5. 7. 8. 9. 10. SEA 1. 2. 3. 4. 5. 6. 7. 8. 8. 9. 10. 5. 6. 7. 8. 9. 10. 5. 7. 8. 9. 10. 7. 8. 9. 10. 7. 8. 9. 10. 7. 8. 9. 10. 7. 8. 9. 10. 7. 8. 9. 10. 7. 8. 9. 10. 7. 8. 9. 10. 7. 8. 9. 10. 7. 8. 9. 10. 7. 8. 9. 10. 7. 8. 9. 10. 7. 8. 9. 10. 7. 8. 9. 10. 7. 8. 9. 10. 7. 8. 9. 10. 7. 8. 9. 10. 7. 8. 9. 10. 7. 8. 9. 10. 7. 8. 9. 10. 7. 8. 8. 9. 10. 8. 9. 10. 7. 8. 8. 9. 10. 7. 8. 8. 9. 10. 7. 8. 8. 9. 10. 7. 8. 8. 9. 10. 7. 8. 8. 9. 10. 7. 8. 8. 9. 7. 8. 8. 8. 8. 9. 8. 8. 8. 8. 8. 8. 8. 8. 8. 8	ME 321 271 241 236 219 219 215 214 212 206 SON 1,830 1,647 1,577 1,387 1,360 1,322 1,320 1,298	Darren McFadden vs. South Carolina (34 rushes, 1 TD) Dickey Morton at Baylor (28 rushes, 2 TD) Fred Talley at Auburn (21 rushes, 1 TD) Leon Campbell vs. North Texas (15 rushes, 2 TD) Darren McFadden at South Carolina (25 rushes, 2 TD) James Rouse vs. New Mexico (19 rushes, 4 TD) Ike Forte vs. Texas Tech (32 rushes, 2 TD) Alex Collins at Texas Tech (27 rushes, 2 TD) Darren McFadden (325 rushes, 16 TD) Darren McFadden (325 rushes, 16 TD) Darren McFadden (284 rushes, 14 TD) Alex Collins (271 rushes, 20 TD) Madre Hill (307 rushes, 15 TD) Rawleigh Williams III (245 rushes, 12 TD) Knile Davis (204 rushes, 13 TD) Cedric Cobbs (227 rushes, 10 TD) Dickey Morton (226 rushes, 5 TD)	1973 2002 1949 2006 1987 1974 2000 2014 2007 2006 2015 1995 2016 2010 2010 2010 2010 2010
GAI 1. 2. 3. 4. 5. 7. 8. 9. 10. <b>SEA</b> 1. 2. 3. 4. 5. 6. 7. 8. 9. 10.	ME 321 271 241 236 219 215 214 212 206 SON 1,647 1,380 1,647 1,387 1,380 1,298 1,320 1,298 1,192 1,192	Darren McFadden vs. South Carolina (34 rushes, 1 TD) Dickey Morton at Baylor (28 rushes, 2 TD) Fred Talley at Auburn (21 rushes, 1 TD) Leon Campbell vs. North Texas (15 rushes, 2 TD) Darren McFadden at South Carolina (25 rushes, 2 TD) James Rouse vs. New Mexico (19 rushes, 4 TD) Ike Forte vs. Texas Tech (32 rushes, 2 TD) Alex Collins at Texas Tech (27 rushes, 2 TD) Darren McFadden (325 rushes, 10 TD) Darren McFadden (325 rushes, 16 TD) Darren McFadden (284 rushes, 14 TD) Alex Collins (271 rushes, 20 TD) Madre Hill (307 rushes, 15 TD) Rawleigh Williams III (245 rushes, 12 TD) Knile Davis (224 rushes, 13 TD) Cedric Cobbs (227 rushes, 10 TD) Dickey Morton (226 rushes, 5 TD) Ben Cowins (220 rushes, 14 TD)	1973 2002 1949 2006 1987 1974 2000 2014 2007 2006 2015 1995 2016 2010 2010 2013 1973
GAI 1. 2. 3. 4. 5. 7. 8. 9. 10. <b>SEA</b> 1. 2. 3. 4. 5. 6. 7. 8. 9. 10. <b>SEA</b> 1. 2. 3. <b>CA</b>	ME 321 271 241 236 219 219 215 214 212 206 SON 1,830 1,830 1,647 1,577 1,360 1,322 1,320 1,298 1,192 1,190 REER	Darren McFadden vs. South Carolina (34 rushes, 1 TD) Dickey Morton at Baylor (28 rushes, 2 TD) Fred Talley at Auburn (21 rushes, 1 TD) Leon Campbell vs. North Texas (15 rushes, 2 TD) Darren McFadden at South Carolina (25 rushes, 2 TD) James Rouse vs. New Mexico (19 rushes, 4 TD) Ike Forte vs. Texas Tech (32 rushes, 2 TD) Fred Talley vs. Ole Miss (29 rushes, 2 TD) Alex Collins at Texas Tech (27 rushes, 2 TD) Darren McFadden (325 rushes, 16 TD) Darren McFadden (325 rushes, 16 TD) Darren McFadden (284 rushes, 14 TD) Alex Collins (271 rushes, 20 TD) Madre Hill (307 rushes, 15 TD) Rawleigh Williams III (245 rushes, 12 TD) Knile Davis (204 rushes, 13 TD) Cedric Cobbs (227 rushes, 10 TD) Dickey Morton (226 rushes, 5 TD) Ben Cowins (220 rushes, 14 TD) Jonathan Williams (211 rushes, 12 TD)	1973 2002 1949 2006 1974 2000 2014 2000 2014 2007 2006 2015 1995 2016 2010 2003 1977 2014
GAI 1. 2. 3. 4. 5. 7. 8. 9. 10. SEA 1. 2. 3. 4. 5. 6. 7. 8. 9. 10. CAI 1. 2. 2. 3. 4. 5. 5. 7. 8. 9. 10. 5. 7. 8. 9. 10. 7. 8. 9. 10. 7. 8. 9. 10. 7. 8. 9. 10. 7. 8. 9. 10. 7. 8. 9. 10. 7. 8. 9. 10. 7. 8. 9. 10. 7. 8. 9. 10. 7. 8. 9. 10. 7. 8. 9. 10. 7. 8. 9. 10. 7. 8. 9. 10. 7. 8. 9. 10. 7. 8. 9. 10. 7. 8. 9. 10. 7. 8. 9. 10. 7. 8. 9. 10. 7. 8. 9. 10. 7. 8. 9. 10. 7. 8. 9. 10. 7. 8. 9. 10. 7. 8. 9. 10. 7. 8. 9. 10. 7. 8. 9. 10. 7. 8. 9. 10. 7. 8. 9. 10. 7. 8. 9. 10. 7. 8. 9. 10. 7. 10. 7. 10. 7. 10. 7. 10. 7. 10. 10. 10. 10. 10. 10. 10. 10	ME 321 271 241 236 219 219 215 214 212 206 SON 1,830 1,647 1,577 1,360 1,322 1,320 1,298 1,192 1,192 REER 4,590	Darren McFadden vs. South Carolina (34 rushes, 1 TD) Dickey Morton at Baylor (28 rushes, 2 TD) Fred Talley at Auburn (21 rushes, 1 TD) Leon Campbell vs. North Texas (15 rushes, 2 TD) Darren McFadden at South Carolina (25 rushes, 2 TD) James Rouse vs. New Mexico (19 rushes, 4 TD) Ike Forte vs. Texas Tech (32 rushes, 2 TD) Fred Talley vs. Ole Miss (29 rushes, 2 TD) Alex Collins at Texas Tech (27 rushes, 2 TD) Darren McFadden (325 rushes, 16 TD) Darren McFadden (325 rushes, 16 TD) Darren McFadden (284 rushes, 14 TD) Alex Collins (271 rushes, 20 TD) Madre Hill (307 rushes, 15 TD) Rawleigh Williams III (245 rushes, 12 TD) Knile Davis (204 rushes, 13 TD) Cedric Cobbs (227 rushes, 13 TD) Cedric Cobbs (227 rushes, 16 TD) Dickey Morton (226 rushes, 5 TD) Ben Cowins (220 rushes, 14 TD) Jonathan Williams (211 rushes, 12 TD)	1973 2002 1949 2006 1987 1974 2000 2014 2007 2006 2015 2006 2015 2016 2010 2003 1973 1977 2014 2005-07
GAI 1. 2. 3. 4. 5. 7. 8. 9. 10. SEA 1. 2. 3. 4. 5. 6. 7. 8. 9. 10. SEA 1. 2. 3. 4. 5. CAI 1. 2. 2. 2. 3. 4. 5. 5. 5. 5. 5. 5. 5. 5. 5. 5	ME 321 271 241 236 219 219 215 214 212 206 SON 1,830 1,647 1,387 1,360 1,322 1,320 1,298 1,192 1,190 REER 4,590 3,703	Darren McFadden vs. South Carolina (34 rushes, 1 TD) Dickey Morton at Baylor (28 rushes, 2 TD) Fred Talley at Auburn (21 rushes, 1 TD) Leon Campbell vs. North Texas (15 rushes, 2 TD) Jarren McFadden at South Carolina (25 rushes, 2 TD) James Rouse vs. New Mexico (19 rushes, 4 TD) Ike Forte vs. Texas Tech (32 rushes, 2 TD) Fred Talley vs. Ole Miss (29 rushes, 2 TD) Alex Collins at Texas Tech (27 rushes, 2 TD) Darren McFadden (325 rushes, 16 TD) Darren McFadden (325 rushes, 16 TD) Darren McFadden (284 rushes, 14 TD) Alex Collins (271 rushes, 20 TD) Madre Hill (307 rushes, 15 TD) Rawleigh Williams III (245 rushes, 12 TD) Knile Davis (204 rushes, 13 TD) Cedric Cobbs (227 rushes, 13 TD) Cedric Cobbs (227 rushes, 17D) Ben Cowins (220 rushes, 14 TD) Jonathan Williams (211 rushes, 12 TD) Darren McFadden (785 rushes, 41 TD) Alex Collins (665 rushes, 36 TD)	1973 2002 1949 2006 1987 1974 2000 2014 2007 2006 2015 2016 2010 2003 1973 1977 2014 2005-07 2013-15
GAI 1. 2. 3. 4. 5. 7. 8. 9. 10. SEL 1. 2. 3. 4. 5. 6. 7. 8. 9. 10. SEL 1. 2. 3. 4. 5. 6. 7. 8. 9. 10. SEL 1. 2. 3. 4. 5. 5. 5. 5. 5. 5. 5. 5. 5. 5	WE 321 271 241 236 219 215 214 212 206 SON 1,830 1,647 1,577 1,360 1,322 1,320 1,320 1,928 1,192 1,90 SEER 4,590 3,703 3,570	Darren McFadden vs. South Carolina (34 rushes, 1 TD) Dickey Morton at Baylor (28 rushes, 2 TD) Fred Talley at Auburn (21 rushes, 1 TD) Leon Campbell vs. North Texas (15 rushes, 2 TD) Darren McFadden at South Carolina (25 rushes, 2 TD) James Rouse vs. New Mexico (19 rushes, 4 TD) Ike Forte vs. Texas Tech (32 rushes, 2 TD) Alex Collins at Texas Tech (27 rushes, 2 TD) Darren McFadden (325 rushes, 10 TD) Darren McFadden (325 rushes, 16 TD) Darren McFadden (325 rushes, 16 TD) Darren McFadden (284 rushes, 14 TD) Alex Collins (271 rushes, 20 TD) Madre Hill (307 rushes, 15 TD) Rawleigh Williams III (245 rushes, 12 TD) Knile Davis (204 rushes, 13 TD) Cedric Cobbs (227 rushes, 10 TD) Dickey Morton (226 rushes, 17 TD) Ben Cowins (220 rushes, 14 TD) Jonathan Williams (211 rushes, 12 TD) Darren McFadden (785 rushes, 41 TD) Alex Collins (645 rushes, 36 TD) Ben Cowins (635 rushes, 30 TD)	1973 2002 1949 2006 1987 1974 2000 2014 2007 2007 2006 2015 1995 2016 2010 2003 1973 1977 2014 2005-07 2013-15 1975-78
GAI 1. 2. 3. 4. 5. 7. 8. 9. 10. SEL 1. 2. 3. 4. 5. 6. 7. 8. 9. 10. SEL 1. 2. 3. 4. 5. 6. 7. 8. 9. 10. SEL 1. 2. 3. 4. 5. 5. 10. 5. 5. 5. 5. 5. 5. 5. 5. 5. 5	WE 321 271 241 236 219 215 214 212 206 SON 1,830 1,647 1,577 1,367 1,320 1,320 1,298 1,192 1,190 REER 4,590 3,570 3,317	Darren McFadden vs. South Carolina (34 rushes, 1 TD) Dickey Morton at Baylor (28 rushes, 2 TD) Fred Talley at Auburn (21 rushes, 1 TD) Leon Campbell vs. North Texas (15 rushes, 2 TD) Darren McFadden at South Carolina (25 rushes, 2 TD) James Rouse vs. New Mexico (19 rushes, 4 TD) Ike Forte vs. Texas Tech (32 rushes, 2 TD) Alex Collins at Texas Tech (27 rushes, 2 TD) Darren McFadden (325 rushes, 10 TD) Darren McFadden (325 rushes, 16 TD) Darren McFadden (284 rushes, 14 TD) Alex Collins (271 rushes, 20 TD) Madre Hill (307 rushes, 15 TD) Rawleigh Williams III (245 rushes, 12 TD) Knile Davis (224 rushes, 13 TD) Cedric Cobbs (227 rushes, 13 TD) Cedric Cobbs (227 rushes, 14 TD) Jonathan Williams (211 rushes, 12 TD) Marren McFadden (785 rushes, 14 TD) Alex Collins (665 rushes, 36 TD) Ben Cowins (635 rushes, 36 TD) Ben Cowins (635 rushes, 30 TD) Dickey Morton (595 rushes, 30 TD)	1973 2002 1949 2006 1987 1974 2000 2014 2007 2006 2017 2006 2015 1995 2016 2010 2003 1973 1977 2014 2005-07 2013-15 1975-78 1971-73
GAI 1. 2. 3. 4. 5. 7. 8. 9. 10. SEL 1. 2. 3. 4. 5. 6. 7. 8. 9. 10. SEL 1. 2. 3. 4. 5. 6. 7. 8. 9. 10. SEL 4. 5. 5. 6. 7. 8. 9. 10. 5. 6. 7. 8. 9. 10. 5. 6. 7. 8. 9. 10. 5. 6. 7. 8. 9. 10. 5. 6. 7. 8. 9. 10. 5. 6. 7. 8. 9. 10. 5. 6. 7. 8. 9. 10. 5. 6. 7. 8. 9. 10. 5. 6. 7. 8. 9. 10. 5. 6. 7. 8. 9. 10. 5. 6. 7. 8. 9. 10. 5. 6. 7. 8. 9. 10. 5. 6. 7. 8. 9. 10. 5. 6. 7. 8. 9. 10. 5. 6. 7. 8. 9. 10. 5. 6. 7. 8. 9. 10. 5. 6. 7. 8. 9. 10. 5. 6. 7. 8. 9. 10. 5. 6. 7. 8. 9. 10. 5. 6. 7. 8. 9. 10. 5. 6. 7. 8. 9. 10. 5. 6. 7. 5. 6. 7. 5. 6. 7. 5. 5. 5. 5. 5. 5. 5. 5. 5. 5	ME 321 271 241 236 219 215 214 212 206 SON 1,830 1,647 1,577 1,387 1,360 1,320 1,228 1,192 1,190 REER 4,590 3,703 3,570 3,317 3,018	Darren McFadden vs. South Carolina (34 rushes, 1 TD) Dickey Morton at Baylor (28 rushes, 2 TD) Fred Talley at Auburn (21 rushes, 1 TD) Leon Campbell vs. North Texas (15 rushes, 2 TD) Darren McFadden at South Carolina (25 rushes, 2 TD) James Rouse vs. New Mexico (19 rushes, 4 TD) Ike Forte vs. Texas Tech (32 rushes, 2 TD) Fred Talley vs. Ole Miss (29 rushes, 2 TD) Alex Collins at Texas Tech (27 rushes, 2 TD) Darren McFadden (325 rushes, 10 TD) Darren McFadden (325 rushes, 16 TD) Darren McFadden (284 rushes, 14 TD) Alex Collins (271 rushes, 20 TD) Madre Hill (307 rushes, 15 TD) Rawleigh Williams III (245 rushes, 12 TD) Ninle Davis (224 rushes, 13 TD) Cedric Cobbs (227 rushes, 14 TD) Jonathan Williams (211 rushes, 12 TD) Darren McFadden (785 rushes, 14 TD) Jonathan Williams (211 rushes, 12 TD) Darren McFadden (785 rushes, 41 TD) Alex Collins (665 rushes, 30 TD) Dickey Morto (595 rushes, 30 TD) Dickey Morto (595 rushes, 30 TD) Dickey Mich (595 rushes, 30 TD)	1973 2002 1949 2006 1987 1974 2000 2014 2007 2006 2015 1995 2016 2010 2003 1973 1977 2014 2005-07 2013-15 1975-78 1997-2003
GAI 1. 2. 3. 4. 5. 7. 8. 9. 10. SEA 1. 2. 3. 4. 5. 6. 7. 8. 9. 10. SEA 1. 2. 3. 4. 5. 6. 7. 8. 9. 10. SEA 1. 2. 3. 4. 5. 6. 7. 8. 9. 10. 5. 6. 7. 8. 9. 10. 5. 6. 7. 8. 9. 10. 5. 6. 7. 7. 8. 9. 10. 5. 6. 7. 7. 8. 9. 10. 5. 6. 7. 7. 8. 9. 10. 5. 6. 7. 8. 9. 10. 5. 6. 7. 6. 7. 8. 9. 10. 5. 6. 7. 6. 7. 8. 9. 10. 7. 8. 9. 10. 7. 8. 9. 10. 7. 8. 9. 10. 7. 8. 9. 10. 7. 8. 9. 10. 7. 8. 9. 10. 7. 8. 9. 10. 7. 8. 9. 10. 7. 8. 9. 10. 7. 6. 7. 8. 9. 10. 7. 6. 7. 7. 8. 9. 10. 7. 6. 7. 6. 7. 7. 8. 9. 10. 7. 6. 7. 6. 7. 7. 8. 9. 10. 7. 6. 7. 7. 6. 7. 7. 6. 7. 6. 7. 7. 6. 7. 7. 6. 7. 7. 6. 7. 7. 7. 7. 7. 7. 7. 7. 7. 7	ME 321 271 241 236 219 215 214 212 206 SON 1,647 1,577 1,380 1,647 1,577 1,380 1,647 1,577 1,380 1,298 1,320 1,298 1,999 1,190 REER 4,590 3,703 3,570 3,018 2,956	Darren McFadden vs. South Carolina (34 rushes, 1 TD) Dickey Morton at Baylor (28 rushes, 2 TD) Fred Talley at Auburn (21 rushes, 1 TD) Leon Campbell vs. North Texas (15 rushes, 2 TD) James Rouse vs. New Mexico (19 rushes, 4 TD) Ike Forte vs. Texas Tech (32 rushes, 2 TD) Fred Talley vs. Ole Miss (29 rushes, 2 TD) Alex Collins at Texas Tech (27 rushes, 2 TD) Darren McFadden (325 rushes, 10 TD) Darren McFadden (325 rushes, 16 TD) Darren McFadden (325 rushes, 16 TD) Darren McFadden (284 rushes, 14 TD) Alex Collins (271 rushes, 20 TD) Madre Hill (307 rushes, 15 TD) Rawleigh Williams III (245 rushes, 12 TD) Dickey Morton (226 rushes, 13 TD) Cedric Cobbs (227 rushes, 10 TD) Dickey Morton (226 rushes, 14 TD) Jonathan Williams (211 rushes, 12 TD) Darren McFadden (785 rushes, 14 TD) Alex Collins (665 rushes, 30 TD) Dickey Morton (535 rushes, 30 TD) Dickey Morton (535 rushes, 30 TD) Dickey Morton (595 rushes, 36 TD) Ben Cowins (635 rushes, 36 TD) Dickey Morton (595 rushes, 26 TD) Felix Jones (386 rushes, 20 TD)	1973 2002 1949 2006 1987 1974 2000 2014 2007 2006 2010 2006 2010 2003 1975 2016 2010 2003 1977 2014 2005-07 2013-15 1975-78 1977-73 1999-2003 2005-07
GAI 1. 2. 3. 4. 5. 7. 8. 9. 10. SEA 1. 2. 3. 4. 5. 6. 7. 8. 9. 10. SEA 1. 2. 3. 4. 5. 6. 7. 8. 9. 10. SEA 7. 8. 9. 10. SEA 7. 8. 9. 10. SEA 7. 8. 9. 10. SEA 7. 8. 9. 10. SEA 7. 8. 9. 10. SEA 7. 8. 9. 10. SEA 7. 8. 9. 10. SEA 7. 8. 9. 10. SEA 7. 8. 9. 10. SEA 7. 8. 9. 10. SEA 7. 8. 9. 10. SEA 7. 8. 9. 10. SEA 7. 8. 9. 10. SEA 7. 8. 9. 10. SEA 7. 8. 9. 10. SEA 7. 8. 9. 10. SEA 7. 8. 9. 10. SEA 7. 8. 9. 10. SEA 7. 8. 9. 10. SEA 7. 8. 9. 10. SEA 7. 8. 9. 10. SEA 7. 8. 9. 10. SEA 7. 8. 9. 10. SEA 7. 7. 8. 9. 10. 7. 7. 8. 9. 7. 7. 7. 7. 8. 9. 7. 7. 7. 7. 7. 7. 7. 7. 7. 7	NE           321           321           271           241           236           219           215           214           225           214           212           206           ISON           1,830           1,647           1,320           1,322           1,320           1,298           1,192           1,190           KEER           4,590           3,703           3,570           3,018           2,956           2,887	Darren McFadden vs. South Carolina (34 rushes, 1 TD) Dickey Morton at Baylor (28 rushes, 2 TD) Fred Talley at Auburn (21 rushes, 1 TD) Leon Campbell vs. North Texas (15 rushes, 2 TD) Darren McFadden at South Carolina (25 rushes, 2 TD) James Rouse vs. New Mexico (19 rushes, 4 TD) Kle Forte vs. Texas Tech (32 rushes, 2 TD) Fred Talley vs. Ole Miss (29 rushes, 2 TD) Alex Collins at Texas Tech (32 rushes, 2 TD) Darren McFadden (325 rushes, 16 TD) Darren McFadden (325 rushes, 16 TD) Darren McFadden (284 rushes, 14 TD) Alex Collins (271 rushes, 20 TD) Madre Hill (307 rushes, 15 TD) Rawleigh Williams III (245 rushes, 12 TD) Knile Davis (204 rushes, 13 TD) Cedric Cobbs (227 rushes, 10 TD) Dickey Morton (226 rushes, 5 TD) Ben Cowins (220 rushes, 14 TD) Jonathan Williams (211 rushes, 12 TD) Carren McFadden (785 rushes, 41 TD) Alex Collins (655 rushes, 36 TD) Ben Cowins (635 rushes, 36 TD) Dickey Morton (595 rushes, 26 TD) Feir Jones (386 rushes, 20 TD) Dickey Morton (595 rushes, 26 TD) Feir Jones (386 rushes, 20 TD) James Rouse (559 rushes, 36 TD)	1973 2002 1949 2006 1987 1974 2000 2014 2007 2006 2015 1995 2016 2010 2003 1977 2014 2005-07 2013-15 1975-78 1977-73 1997-203 2005-07 1985-89
GAI 1. 2. 3. 4. 5. 7. 8. 9. 10. SEA 1. 2. 3. 4. 5. 6. 7. 8. 9. 10. <b>CAI</b> 1. 2. 3. 4. 5. 6. 7. 8. 9. 10. <b>CAI</b> 5. 6. 7. 8. 9. 10. <b>CAI</b> 5. 5. 7. 8. 9. 10. 7. 8. 9. 10. 7. 8. 9. 10. 7. 8. 9. 10. 7. 8. 9. 10. 7. 8. 9. 10. 7. 8. 9. 10. 7. 8. 9. 10. 7. 8. 9. 10. 7. 8. 9. 10. 7. 8. 9. 10. 7. 8. 9. 10. 7. 8. 8. 9. 10. 7. 8. 8. 9. 10. 7. 8. 8. 9. 10. 7. 8. 8. 9. 10. 7. 8. 8. 9. 10. 7. 8. 8. 9. 10. 7. 8. 8. 9. 10. 7. 8. 8. 7. 8. 8. 9. 10. 7. 8. 8. 9. 10. 7. 7. 8. 8. 9. 10. 7. 8. 8. 9. 10. 7. 8. 7. 8. 8. 9. 10. 7. 8. 7. 8. 8. 9. 10. 7. 8. 8. 9. 10. 7. 8. 7. 8. 8. 9. 10. 7. 8. 8. 9. 10. 7. 8. 8. 9. 10. 7. 8. 8. 8. 9. 10. 7. 8. 8. 9. 10. 7. 8. 8. 8. 8. 8. 8. 7. 8. 8. 9. 10. 7. 8. 8. 8. 7. 8. 8. 8. 7. 8. 8. 8. 7. 8. 8. 8. 7. 8. 8. 8. 8. 8. 8. 8. 8. 8. 8. 8. 8. 8.	NE           321           271           241           236           219           215           214           225           214           212           206           ISON           1,830           1,647           1,577           1,380           1,322           1,320           1,321           1,322           1,320           1,321           1,300           3,2703           3,018           2,9566           2,887           2,661	Darren McFadden vs. South Carolina (34 rushes, 1 TD) Dickey Morton at Baylor (28 rushes, 2 TD) Fred Talley at Auburn (21 rushes, 1 TD) Leon Campbell vs. North Texas (15 rushes, 2 TD) James Rouse vs. New Mexico (19 rushes, 4 TD) Ike Forte vs. Texas Tech (32 rushes, 2 TD) Fred Talley vs. Ole Miss (29 rushes, 2 TD) Alex Collins at Texas Tech (32 rushes, 2 TD) Darren McFadden (325 rushes, 10 TD) Darren McFadden (325 rushes, 16 TD) Darren McFadden (325 rushes, 16 TD) Darren McFadden (284 rushes, 14 TD) Alex Collins (271 rushes, 20 TD) Madre Hill (307 rushes, 15 TD) Rawleigh Williams III (245 rushes, 12 TD) Knile Davis (204 rushes, 13 TD) Cedric Cobbs (227 rushes, 13 TD) Cedric Cobbs (227 rushes, 14 TD) Jonathan Williams (211 rushes, 12 TD) Darren McFadden (785 rushes, 41 TD) Alex Collins (665 rushes, 36 TD) Ben Cowins (635 rushes, 36 TD) Dickey Morton (595 rushes, 16 TD) Dickey Morton (595 rushes, 16 TD) Dickey Morton (595 rushes, 16 TD) Dickey Morton (595 rushes, 36 TD) Ben Cowins (635 rushes, 36 TD) Dickey Morton (595 rushes, 36 TD) Felix Jones (386 rushes, 26 TD) Felix Jones (386 rushes, 26 TD) Fred Talley (498 rushes, 11 TD)	1973 2002 1949 2006 1987 1974 2000 2014 2007 2006 2015 2016 2010 2003 1973 1977 2016 2010 2003 1973 1977 2014 2005-07 2013-15 1975-78 1979-2003
GAI 1. 2. 3. 4. 5. 7. 8. 9. 10. SEA 1. 2. 3. 4. 5. 6. 7. 8. 9. 10. CAI 1. 2. 3. 4. 5. 6. 7. 8. 9. 10. SEA 1. 2. 3. 4. 5. 5. 5. 7. 8. 9. 10. 5. 7. 8. 9. 10. 5. 7. 8. 9. 10. 5. 7. 8. 9. 10. 5. 7. 8. 9. 10. 7. 8. 9. 10. 7. 8. 9. 10. 7. 8. 9. 10. 7. 8. 9. 10. 7. 8. 9. 10. 7. 8. 9. 10. 7. 8. 9. 10. 7. 8. 9. 10. 7. 8. 9. 10. 7. 8. 9. 10. 7. 8. 9. 10. 7. 8. 9. 10. 7. 8. 9. 10. 7. 8. 9. 10. 7. 8. 9. 10. 7. 8. 9. 10. 7. 8. 9. 10. 7. 8. 9. 10. 7. 8. 9. 10. 7. 7. 8. 9. 10. 7. 8. 9. 10. 7. 8. 9. 10. 7. 8. 9. 10. 7. 8. 9. 10. 7. 8. 9. 10. 7. 8. 9. 10. 7. 8. 9. 10. 7. 8. 9. 10. 7. 8. 9. 10. 7. 8. 9. 10. 7. 8. 9. 10. 7. 8. 9. 10. 7. 8. 9. 10. 7. 8. 9. 10. 7. 8. 9. 10. 7. 8. 9. 10. 7. 8. 9. 10. 7. 8. 9. 10. 7. 8. 9. 10. 7. 8. 9. 10. 7. 8. 9. 10. 7. 8. 9. 9. 7. 8. 9. 9. 10. 7. 8. 9. 7. 8. 9. 7. 7. 8. 9. 7. 7. 8. 9. 7. 7. 8. 9. 7. 7. 8. 9. 7. 8. 9. 7. 7. 8. 9. 7. 7. 8. 9. 7. 8. 9. 9. 7. 7. 7. 7. 8. 9. 7. 7. 7. 7. 8. 9. 9. 7. 7. 8. 9. 9. 7. 7. 7. 8. 9. 9. 7. 8. 7. 7. 7. 8. 9. 7. 7. 8. 9. 7. 7. 7. 7. 7. 7. 7. 7. 7. 7. 7. 7. 7.	NE           321           321           271           241           236           219           215           214           225           214           212           206           ISON           1,830           1,647           1,320           1,322           1,320           1,298           1,192           1,190           KEER           4,590           3,703           3,570           3,018           2,956           2,887	Darren McFadden vs. South Carolina (34 rushes, 1 TD) Dickey Morton at Baylor (28 rushes, 2 TD) Fred Talley at Auburn (21 rushes, 1 TD) Leon Campbell vs. North Texas (15 rushes, 2 TD) Darren McFadden at South Carolina (25 rushes, 2 TD) James Rouse vs. New Mexico (19 rushes, 4 TD) Kle Forte vs. Texas Tech (32 rushes, 2 TD) Fred Talley vs. Ole Miss (29 rushes, 2 TD) Alex Collins at Texas Tech (32 rushes, 2 TD) Darren McFadden (325 rushes, 16 TD) Darren McFadden (325 rushes, 16 TD) Darren McFadden (284 rushes, 14 TD) Alex Collins (271 rushes, 20 TD) Madre Hill (307 rushes, 15 TD) Rawleigh Williams III (245 rushes, 12 TD) Knile Davis (204 rushes, 13 TD) Cedric Cobbs (227 rushes, 10 TD) Dickey Morton (226 rushes, 5 TD) Ben Cowins (220 rushes, 14 TD) Jonathan Williams (211 rushes, 12 TD) Carren McFadden (785 rushes, 41 TD) Alex Collins (655 rushes, 36 TD) Ben Cowins (635 rushes, 36 TD) Dickey Morton (595 rushes, 26 TD) Feir Jones (386 rushes, 20 TD) Dickey Morton (595 rushes, 26 TD) Feir Jones (386 rushes, 20 TD) James Rouse (559 rushes, 36 TD)	1973 2002 1949 2006 1987 1974 2000 2014 2007 2006 2015 1995 2016 2010 2003 1977 2014 2005-07 2013-15 1975-78 1977-73 1997-203 2005-07 1985-89



ALEX COLLINS broke Arkansas' single-season record for rushing touchdowns (20) in 2015, while equaling Darren McFadden's program records for 100-yard games (10) and 100-yard games in SEC action (6).

#### YARDS PER RUSH SEASON (min. 99 rushes) 1. 8.74 Felix Jones (133 rushes, 1,156 yards) 2007 2. 7.62 Jerry Eckwood (104 rushes, 792 yards) 1975 3. 7.58 Felix Jones (154 rushes, 1,168 yards) 2006 4. 6.54 Dickey Morton (127 rushes, 831 yards) 1971 Knile Davis (204 rushes, 1,322 yards) 2010 5. 6.48 6. 6.34 Ben Cowins (183 rushes, 1,162 yards) 1976 Dennis Johnson (106 rushes, 670 yards) 2011 7 6.32 6.32 Darren McFadden (176 rushes, 1,113 yards) 2005 6.32 Felix Jones (99 rushes, 626 yards) 2005 10. 6.16 Rakeem Boyd (184 rushes, 1,133 yards) 2019 CAREER Felix Jones (386 rushes, 2,956 yards) 2005-07 1. 7.66 2. 6.64 Matt Jones (382 rushes, 2,535 yards) 2001-04 3. 5.98 Dennis Johnson (345 rushes, 2,036 yards) 2008-12 4. 5.85 Michael Smith (359 rushes, 2,103 yards) 2006-09 Darren McFadden (785 rushes, 4,590 yards) 5.85 2005-07 6. 5.72 Jonathan Williams (406 rushes, 2,321 yards) 2012-15 1975-78 7. 5.62 Ben Cowins (635 rushes, 3,570 yards) 8. 5.59 Rakeem Boyd (389 rushes, 2,176 yards) 2018-20 9. 5.57 Alex Collins (665 rushes, 3,703 yards) 2013-15 Jerry Eckwood (340 rushes, 1,895 yards) 1974-76, 78 5.57

**RUSHING TOUCHDOWNS** GAME

Un			
1.	6	Madre Hill vs. South Carolina	1995
2.	5	Alex Collins vs. UT Martin	2015
	5	Jessie Clark vs. Baylor	1981
	5	Gene Davidson vs. Oklahoma Mines	1916
	5	Gene Davidson vs. Hendrix	1915
SE	ASON		
1.	20	Alex Collins	2015
2.	19	Bill Burnett	1969
3.	17	James Rouse	1987
4.	16	Darren McFadden	2007
	16	Bobby Burnett	1965
6.	15	Madre Hill	1995
	15	Bill Burnett	1968
8.	14	Darren McFadden	2006
	14	Ben Cowins	1977
	14	Billy Moore	1962
CA	REER		
1.	46	Bill Burnett	1968-70
2.	41	Darren McFadden	2005-07
3.	38	James Rouse	1985-89

4.	36	Alex Collins	2013-15
5.	30	Ben Cowins	1975-78
6.	26	Cedric Cobbs	1999-2003
7.	25	Madre Hill	1994-98
	25	David Dickey	1966-68
9.	24	Matt Jones	2001-04
	24	Chrys Chukwuma	1996-99

#### **100-YARD RUSHING GAMES** SFASON

	ASON		
1.	10	Alex Collins	2015
	10	Darren McFadden	2007
3.	7	Rawleigh Williams III	2016
	7	Darren McFadden	2006
	7	Cedric Cobbs	2003
6.	6	Knile Davis	2010
	6	Felix Jones	2007
	6	Madre Hill	1995
	6	Ben Cowins	1977
	6	Dickey Morton	1973
	6	Dickey Morton	1972
12.	5	Rakeem Boyd	2019
	5	Jonathan Williams	2014
	5	Michael Smith	2008
	5	Felix Jones	2006
	5	Darren McFadden	2005
	5	Ben Cowins	1978
	5	Ben Cowins	1976
	5	Jerry Eckwood	1975
	5	Bill Burnett	1969
	5	Bobby Burnett	1965
CA	REER		
1.	22	Darren McFadden	2005-07
2.	17	Alex Collins	2013-15
3.	16	Ben Cowins	1975-78
	10	Dickey Morton	1071 70
4.	15		1971-73
4. 5	13	Felix Jones	1971-73 2005-07
5	13	Felix Jones Cedric Cobbs	2005-07
5	13 11	Felix Jones	2005-07 1999-2003 1999-2002
5 6.	13 11 11	Felix Jones Cedric Cobbs Fred Talley	2005-07 1999-2003 1999-2002 2012-15
5 6.	13 11 11 9	Felix Jones Cedric Cobbs Fred Talley Jonathan Williams	2005-07 1999-2003 1999-2002 2012-15 1992-94, 96
5 6.	13 11 11 9 9	Felix Jones Cedric Cobbs Fred Talley Jonathan Williams Oscar Malone Bill Burnett	2005-07 1999-2003 1999-2002 2012-15 1992-94, 96 1968-70
5 6. 8.	13 11 11 9 9 9 9 8	Felix Jones Cedric Cobbs Fred Talley Jonathan Williams Oscar Malone Bill Burnett Rakeem Boyd	2005-07 1999-2003 1999-2002 2012-15 1992-94, 96 1968-70 2018-pres.
5 6. 8.	13 11 11 9 9 9	Felix Jones Cedric Cobbs Fred Talley Jonathan Williams Oscar Malone Bill Burnett Rakeem Boyd Rawleigh Williams III	2005-07 1999-2003 1999-2002 2012-15 1992-94, 96 1968-70 2018-pres. 2015-16
5 6. 8.	13 11 11 9 9 9 9 8 8 8 8	Felix Jones Cedric Cobbs Fred Talley Jonathan Williams Oscar Malone Bill Burnett Rakeem Boyd	2005-07 1999-2003 1999-2002 2012-15 1992-94, 96 1968-70 2018-pres. 2015-16 2001-04
5 6. 8.	13 11 11 9 9 9 9 8 8 8	Felix Jones Cedric Cobbs Fred Talley Jonathan Williams Oscar Malone Bill Burnett Rakeem Boyd Rawleigh Williams III Matt Jones	2005-07 1999-2003 1999-2002 2012-15 1992-94, 96 1968-70 2018-pres. 2015-16

# **100-YARD RUSHING GAMES (336)**



One of only two players to win the Doak Walker Award twice, **DARREN** McFADDEN owns the two highest season rushing totals in school history with 1,830 yards in 2007 and 1,647 yards in 2006.

Player	Date	Att	Yds	Avg	TD	Opponent
Alex Collins	10/3/15	27	154	5.7	2	Tennessee
Madre Hill	10/14/95	26	154	5.9	1	Ole Miss
Jon Richardson	9/18/71	24	154	6.4	2	Oklahoma State
Jonathan Williams	10/25/14	18	153	8.5	1	UAB
lke Forte	10/26/74	20	153	7.7	2	Colorado State
Knile Davis	11/27/10	30	152	5.1	1	LSU
Alex Collins	9/26/15	26	151	5.8	1	Texas A&M
Jonathan Williams	8/31/13	18	151	8.4	1	Louisiana
Darren McFadden	9/1/07	24	151	6.3	1	Troy
Madre Hill	11/11/95	27	151	5.6	1	Louisiana Lafayette
Oscar Malone	9/3/94	19	151	7.9	2	SMU
Felix Jones	1/1/07	14	150	10.7	2	Wisconsin
Cedric Cobbs	11/22/03	30	150	5.0	2	Mississippi State
Marshall Foreman	10/6/84	21	150	7.1	1	TCU
Ben Cowins	12/2/78	19	148	7.8	2	Texas Tech
Rawleigh Williams III	11/5/16	26	148	5.7	2	Florida
Ben Cowins	11/20/76	28	147	5.3	1	SMU
Dickey Morton	11/3/73	27	147	5.4	0	Texas A&M
Jerry Eckwood	9/27/75	19	146	7.7	1	Tulsa
Mike Kirkland	11/16/74	23	146	6.3	1	SMU
Dickey Morton	10/23/71	13	146	11.2	1	North Texas
Jonathan Williams	9/13/14	22	145	6.6	4	Texas Tech
Michael Smith	10/10/09	18	145	8.1	1	Auburn
Darren McFadden	10/7/06	28	145	5.2	1	Auburn
Cedric Cobbs	9/6/03	12	145	12.1	1	Tulsa
Ben Cowins	9/16/78	15	144	9.6	0	Vanderbilt
Jonathan Williams	9/6/14	4	143	35.8	1	Nicholls
Brandon Holmes	11/24/00	42	143	3.4	1	LSU
Oscar Malone	11/27/93	10	143	14.3	2	LSU
lke Forte	10/25/75	21	143	6.8	2	Utah State
Jerry Eckwood	9/13/75	11	143	13.0	1	Air Force
Fred Talley	11/11/00	27	142	5.3	1	Tennessee
Chrys Chukwuma	9/19/98	17	142	8.4	0	SMU
Alex Colins	11/14/15	16	141	8.8	2	LSU
Felix Jones	10/6/07	13	141	10.8	2	Chattanooga
Felix Jones	10/28/06	9	141	15.7	1	Louisiana Monroe
Cedric Cobbs	12/31/03	27	141	5.2	1	Missouri
Oscar Malone	9/11/93	22	141	6.4	1	South Carolina
Russell Cody	10/23/67	33	140	4.2	0	Oklahoma State
Geno Mazzanti	10/22/49	16	140	8.8	0	Vanderbilt

Player	Date	Att	Yds	Avg	TD	Opponent
Darren McFadden	11/3/07	34	321	9.4	1	South Carolina
Dickey Morton	10/13/73	28	271	9.7	2	Baylor
Fred Talley	10/12/02	21	241	11.5	1	Auburn
Leon Campbell	9/24/49	15	236	15.7	2	North Texas
Darren McFadden James Rouse	11/4/06 11/28/87	25 19	219 219	8.8 11.5	2	South Carolina New Mexico
lke Forte	11/23/74	32	219	6.7	2	Texas Tech
Fred Talley	11/4/00	29	214	7.4	2	Ole Miss
Alex Collins	9/13/14	27	212	7.9	2	Texas Tech
Darren McFadden	11/23/07	32	206	6.4	3	LSU
Roland Sales	1/1/78	22	205	9.3	2	Oklahoma
Rawleigh Williams III	11/19/16	16	205	12.8	4	Mississippi State
Ben Cowins	9/17/77	21 29	203	9.7	2	Oklahoma State
Madre Hill Cedric Cobbs	9/30/95 9/27/03	29 36	200 198	6.9 5.5	1	Vanderbilt Alabama
DeCori Birmingham	11/1/03	40	196	4.9	2	Kentucky
Darren McFadden	9/15/07	33	195	5.9	2	Alabama
Michael Smith	10/18/08	35	192	5.5	1	Kentucky
Darren McFadden	10/22/05	31	190	6.1	2	Georgia
Fred Talley	11/10/01	27	189	7.0	2	Central Florida
Dickey Morton	11/17/73	36	189	5.3	0	SMU
Lamar McHan Knile Davis	11/3/51 11/20/10	26 30	189 187	7.3 6.2	2	Texas A&M Mississippi State
Darren McFadden	11/20/10	30	187	5.8	0	South Carolina
Madre Hill	10/28/95	45	186	4.1	1	Auburn
Ben Cowins	10/23/76	21	186	8.9	1	Houston
Rakeem Boyd	11/9/19	8	185	23.1	2	Western Kentucky
Alex Collins	1/2/16	23	185	8.0	3	Kansas State
Bill Burnett	10/26/68	35	185	5.3	2	North Texas
Darren McFadden	9/9/06	20	184	9.2	2	Utah State
E.D. Jackson	11/24/90	29	184	6.3	2	SMU
Knile Davis Darren McFadden	11/13/10 11/24/06	11 21	182 182	16.5 8.7	1	UTEP LSU
Fred Talley	10/19/02	24	182	7.6	0	Kentucky
Darren McFadden	11/11/06	30	181	6.0	2	Tennessee
Ray Parks	10/14/50	21	180	8.6	2	Baylor
Rawleigh Williams III	10/15/16	27	180	6.7	0	Ole Miss
Madre Hill	9/9/95	31	178	5.7	6	South Carolina
Marius Johnson	11/13/93	34	177	5.2	2	Tulsa
Knile Davis	10/23/10	22	176 176	8.0	3	Ole Miss Auburn
Michael Smith Barry Foster	10/11/08 10/7/89	35 17	176	5.0 10.4	1	AUDUTH TCU
Cedric Cobbs	9/16/00	34	174	5.1	2	Boise State
Alex Collins	10/31/15	16	173	10.8	5	UT Martin
Darren McFadden	9/22/07	29	173	6.0	1	Kentucky
Trelon Smith	12/5/20	26	172	6.6	3	Missouri
Alex Collins	9/7/13	24	172	7.2	1	Samford
Alex Collins	9/19/15	28	170	6.1	1	Texas Tech
Cedric Cobbs	11/28/03	21 16	169	8.0	1 2	LSU Texas A&M
Darryl Bowles Ken Holland	11/17/79 9/20/47	9	169 168	10.6 18.7	3	Northwestern (La.) State
E.D. Jackson	9/5/92	29	167	5.8	0	Citadel
Felix Jones	11/3/07	13	166	12.8	3	South Carolina
Chrys Chukwuma	11/27/98	29	166	5.7	2	LSU
Devwah Whaley	9/8/18	26	165	6.3	1	Colorado State
Darren McFadden	11/19/05	21	165	7.9	2	Mississippi State
Geno Mazzanti	11/26/49	23	165	7.2	2	Tulsa
Buddy Sutton Ben Cowins	11/22/52 9/18/76	21 17	164 163	7.8 9.6	1 0	Tulsa Oklahoma State
Jerry Eckwood	10/4/75	14	162	11.6	1	Okidiioilid State
Dennis Johnson	10/27/12	27	161	6.0	1	Ole Miss
Fred Talley	10/28/00	26	161	6.2	1	Auburn
Gary Anderson	12/31/82	26	161	6.2	2	Florida
Ike Forte	9/13/75	26	161	6.2	3	Air Force
Dennis Johnson	10/22/11	15	160	10.7	1	Ole Miss
Mark Calcagni	11/2/85	22	160	7.3	1	Rice
Mike Saint Michael Smith	11/20/71 9/6/08	29 22	160 157	5.5 7.1	0	Texas Tech Louisiana Monroe
Dickey Morton	10/27/72	34	157	4.6	2	Baylor
Gary Anderson	12/27/80	11	156	14.2	1	Tulane
Ben Cowins	9/10/77	17	156	9.2	1	New Mexico State
Jerry Eckwood	9/20/75	20	156	7.8	1	Oklahoma State
Dickey Morton	10/27/73	17	156	9.2	1	Tulsa

# **100-YARD RUSHING GAMES (336)**



**RAWLEIGH WILLIAMS III** not only finished as the SEC regular-season rushing leader in 2016, but also led the conference in total yards from scrimmage (1,580).

Player	Date	Att	Yds	Avg	TD	Opponent
Dickey Morton	10/2/71	14	123	8.8	1	TCU
Harry Jones	10/23/65	6	123	20.5	1	North Texas
Gerald Nesbitt	10/20/56	11	123	11.2	2	Texas
Rakeem Boyd	9/14/19	20	122	6.1	2	Colorado State
Darren McFadden	10/6/07	25	122	4.9	1	Chattanooga
Bruce Maxwell	9/24/66	27	122	4.5	2	Tulsa
Harry Jones	10/2/65	11	122	11.1	2	TCU
Don Christian	10/27/56	23	122	5.3	2	Ole Miss
Jack Robbins	11/26/36	21	122	5.8	1	Tulsa
De'Arrius Howard	11/23/02	25	121	4.8	0	Mississippi State
James Rouse	10/10/87	18	121	6.7	1	Texas Tech
Gary Anderson	11/1/80	14	121	8.6	1	Rice
Ben Cowins	10/30/76	20	121	6.1	1	Rice
Dickey Morton	10/28/72	21	121	5.8	1	North Texas
Jack Brasuell	11/7/64	26	121	4.7	0	Rice
Rawleigh Williams III	9/17/16	19	121	6.4	2	Texas State
Chase Hayden	8/31/17	14	120	8.6	1	Florida A&M
De'Arrius Howard	9/3/05	12	120	10.0	0	Missouri State
Madre Hill	9/26/98	20	120	6.0	1	Alabama
E.D. Jackson	11/23/91	20	120	6.0	0	Rice
Jerry Eckwood	10/11/75	15	120	8.0	1	Baylor
Jim Mooty	10/25/58	14	120	8.6	2	Ole Miss
T.J. Hammonds	11/4/17	7	119	17.0	1	Coastal Carolina
Devwah Whaley	9/30/17	19	119	6.3	1	New Mexico State
Mike Kirkland	9/13/75	12	119	9.9	1	Air Force
Bill Burnett	9/20/69	19	119	6.3	1	Oklahoma State
Clyde Scott	9/18/48	10	119	11.9	0	Abilene Christian
Trelon Smith	11/14/20	8	118	14.8	1	Florida
Fred Talley	11/29/02	15	118	7.9	1	LSU
Oscar Malone	11/21/92	12	118	9.8	1	SMU
Marshall Foreman	10/13/84	24	118	4.9	0	Texas Tech
Ben Cowins	9/30/78	21	118	5.6	2	Tulsa
Darren McFadden	11/10/07	22	117	5.3	0	Tennessee
Ben Cowins	11/4/78	23	117	5.1	0	Rice
Ben Cowins	9/24/77	16	117	7.3	1	Tulsa
Fred Marshall	10/10/64	23	117	5.1	1	Baylor
Gerald Nesbitt	10/13/56	20	117	5.9	0	Baylor
Rawleigh Williams III	11/25/16	25	117	4.7	1	Missouri
Alex Collins	9/28/13	14	116	8.3	1	Texas A&M
Jonathan Williams	9/14/13	16	116	7.2	1	Southern Miss
Michael Smith	10/14/06	8	116	14.5	2	Southeast Missouri State

<b>Player</b> Clyde Scott	<b>Date</b> 10/2/48	Att 17	<b>Yds</b> 140	Avg 8.2	<b>TD</b> 3	<b>Opponent</b> TCU
Knile Davis	1/4/11	26	139	5.3	0	Ohio State
De'Arrius Howard	9/10/05	21	139	6.6	1	Vanderbilt
Darren McFadden	9/29/07	19	138	7.3	2	North Texas
Darryl Bowles	9/18/82	27	138	5.1	1	Navy
Felix Jones	11/24/06	16	137	8.6	1	LSU
Felix Jones	9/3/05	8	137	17.1	1	Missouri State
Dickey Morton	9/29/73	27	137	5.1	1	Iowa State
Dickey Morton	9/30/72	26	137	5.3	0	Tulsa
Rawleigh Williams III	9/10/16	28 20	137 136	4.9 6.8	0	TCU Ole Miss
Fred Talley Marius Johnson	10/26/02 12/30/95	20	136	0.0 4.7	0	North Carolina
Peyton Hillis	9/3/05	14	135	9.6	3	Missouri State
Fred Talley	10/6/01	17	135	7.9	1	Weber State
Dickey Morton	11/25/72	33	135	4.1	0	Texas Tech
Devwah Whaley	10/1/16	9	135	15.0	1	Alcorn State
Rakeem Boyd	10/12/19	15	134	8.9	2	Kentucky
Broderick Green	10/31/09	9	134	14.9	2	Eastern Michigan
Henry Moore	10/30/54	26	134	5.2	1	Texas A&M
Michael Smith	10/4/08	20	133	6.7	1	Florida
Felix Jones	9/22/07	12	133	11.1	0	Kentucky
James Rouse	11/11/89	28	133	4.8	1	Baylor
James Rouse	10/14/89	19	133	7.0	1	Rice
Dickey Morton	9/23/72	26	133	5.1	1	Oklahoma State
Bill Burnett	10/11/69	35	133	3.8	3	Baylor
David Dickey	11/12/66	38	133	3.5	2	SMU
Felix Jones	9/29/07	7 7	132	18.9	2 3	North Texas
Matt Jones	11/15/03	12	132 132	18.9 11.0	3	New Mexico State Louisiana Lafayette
Chrys Chukwuma Bobby Burnett	9/5/98 11/20/65	30	132	4.4	3	Texas Tech
Bobby Burnett	10/23/65	18	132	7.3	3	North Texas
Alex Collins	9/27/14	21	132	6.2	1	Texas A&M
Alex Collins	9/6/14	13	131	10.0	3	Nicholls
Alex Collins	8/31/13	21	131	6.2	0	Louisiana
Matt Jones	11/17/01	10	131	13.1	0	Mississippi State
Ike Forte	9/27/75	17	131	7.7	0	Tulsa
Lance Alworth	11/14/59	15	131	8.7	1	SMU
Alex Collins	11/27/15	30	130	4.3	3	Missouri
Michael Forrest	10/29/77	25	130	5.2	1	Rice
Bill Burnett	11/8/69	25	130	5.2	2	Rice
Bill Burnett	11/23/68	29	130	4.5	2	Texas Tech
Michael Smith	10/25/08	19	129	6.8	1	Ole Miss
Felix Jones	9/1/07	12	129	10.8	1	Troy
Darren McFadden	10/28/06	18	129	7.2	1	Louisiana Monroe
Matt Jones Lewis Carpenter	11/16/02 11/24/51	13 20	129 129	9.9 6.5	0	Louisiana Lafayette Tulsa
Oscar Malone	10/8/94	15	12.9	8.5	1	Tennessee
Harry Jones	9/18/65	6	128	21.3	1	Oklahoma State
Alex Collins	9/5/15	12	120	10.6	1	UTEP
Dennis Johnson	11/28/08	18	127	7.1	1	LSU
DeCori Birmingham	9/18/04	14	127	9,1	1	Louisiana Monroe
Ron Calcagni	10/22/77	18	127	7.1	0	Houston
Jonathan Williams	9/7/13	17	126	7.4	1	Samford
Matt Jones	11/13/04	5	126	25.2	1	Ole Miss
Oscar Malone	11/9/96	32	126	3.9	0	Ole Miss
Ben Cowins	9/11/76	16	126	7.9	2	Utah State
Billy Moore	9/29/62	9	126	14.0	2	Tulsa
Geno Mazzanti	11/5/49	15	126	8.4	0	Rice
Rawleigh Williams III	10/1/16	13	126	9.7	0	Alcorn State
Darren McFadden	10/8/05	11	125	11.4	2	Louisiana Monroe
De'Arrius Howard	11/20/04	29	125	4.3	1	Mississippi State
Barry Foster	10/28/89	20	125	6.3	0	Houston Taxaa Taab
James Rouse James Tolbert	10/12/85	14 29	125 125	8.9 4.3	1	Texas Tech Texas A&M
Henry Moore	11/15/80 10/16/54	13	125	4.5 9.6	1	Texas Texas
Lamar McHan	10/3/53	21	125	6.0	0	TCU
Leon Campbell	9/25/48	19	125	6.6	2	East Texas State
Michael Jenkins	9/9/99	9	124	13.8	1	Middle Tennessee State
B.J. Edmonds	10/6/84	13	124	9.5	1	TCU
Oscar Malone	10/19/96	20	123	6.2	0	South Carolina
		14	123	8.8	2	
Carlton Calvin	11/27/93	14	ILJ	0.0	L	LSU

# **100-YARD RUSHING GAMES (336)**

Player	Date	Att	Yds	Avg	TD	Opponent
Jessie Clark	9/11/82	11	116	10.5	1	Tulsa
Scott Bull	10/11/75	10	116	11.6	2	Baylor
Bobby Burnett	11/6/65	28	116	4.1	2	Rice
Alex Collins Cedric Cobbs	9/14/13	25	115	4.6	1	Southern Miss
Chrys Chukwuma	9/13/03 10/30/99	20 19	115 115	5.8 6.1	1	Texas Auburn
James Rouse	10/30/99	20	115	5.8	1	SMU
Greg Thomas	9/14/85	24	115	4.8	0	Ole Miss
Ben Cowins	11/19/77	19	115	6.1	2	SMU
Henry Moore	10/15/55	21	115	5.5	0	Texas
Clyde Scott	11/1/47	22	115	5.2	1	Texas A&M
Rakeem Boyd	11/2/19	11	114	10.4	1	Mississippi State
Rakeem Boyd	8/31/19	18	114	6.3	1	Portland State
James Rouse	10/28/89	19	114	6.0	1	Houston
Ben Cowins	10/29/77	15	114	7.6	2	Rice
Jon Richardson	11/21/70	31	114	3.7	2	Texas Tech
Rakeem Boyd	10/27/18	19	113	5.9	1	Vanderbilt
Fred Talley	11/3/01	23	113	4.9	0	Ole Miss
Oscar Malone	9/17/94	9	113	12.6	0	Alabama
Greg Thomas	11/22/86	16	113	7.1	3	SMU
James Tolbert	10/31/81	12	113	9.4	2	Rice
lke Forte	11/16/74	17	113	6.6	0	SMU
Dickey Morton	10/9/71	17	113	6.6	1	Baylor
Clyde Scott	10/9/48	16	113	7.1	1	Baylor
Darren McFadden	9/23/06	25	112	4.5	1	Alabama
Matt Jones	11/1/03	15	112	7.5	1	Kentucky
E.D. Jackson	12/29/91	28	112	4.0	2	Georgia
Marshall Foreman	10/27/84	29	112	3.9	1	Houston
Russ Garber	11/7/70 11/8/69	18 8	112 112	6.2 14.0	0	Rice
Russell Cody John Eichler	10/7/67	0 15	112	7.5	1	Rice TCU
Jim Mooty	10/1/01	19	112	5.9	2	Texas A&M
Devwah Whaley	11/19/16	19	112	5.9	1	Mississippi State
Matt Jones	11/6/04	10	111	11.1	1	South Carolina
Fred Talley	10/13/01	33	111	3.4	0	South Carolina
Gary Anderson	9/19/81	14	111	7.9	Ő	Northwestern
James Tolbert	10/4/80	20	111	5.6	0	TCU
Ben Cowins	11/12/77	30	111	3.7	2	Texas A&M
Bill Burnett	11/16/68	24	111	4.6	3	SMU
Bobby Burnett	10/30/65	25	111	4.4	2	Texas A&M
Danny Brabham	10/6/62	21	111	5.3	2	TCU
Clyde Scott	9/20/47	8	111	13.9	2	Northwestern (La.) State
Knile Davis	11/6/10	22	110	5.0	3	South Carolina
Darren McFadden	10/20/07	22	110	5.0	0	Ole Miss
Matt Jones	11/3/01	18	110	6.1	2	Ole Miss
JuJu Harshaw	10/7/89	16	110	6.9	2	TCU
Ben Cowins	11/11/78	26	110	4.2	0	Baylor
Geno Mazzanti	11/12/49	16	110	6.9	0	SMU
Rakeem Boyd	10/13/18	7	109	15.6	1	Ole Miss
Dennis Johnson	11/3/12	22	109	5.0	2	Tulsa
Ronnie Wingo Jr.	9/17/11	20	109	5.5	2	Troy
De'Arrius Howard	9/18/04	13	109	8.4	1	Louisiana Monroe
Rod Stinson	11/15/97	19	109	5.7	1	Tennessee
Oscar Malone Bill Burnett	10/12/96	16 27	109 109	6.8 4.0	1 2	Louisiana Tech
Alex Collins	10/10/70 11/7/15	17	109	6.4	0	Baylor Ole Miss
Jonathan Williams	10/18/14	18	108	6.0	0	Georgia
Darren McFadden	10/16/14	13	108	8.3	2	Auburn
James Rouse	9/19/88	22	100	4.9	2	Tulsa
Bruce Maxwell	1/1/70	8	108	13.5	0	Ole Miss
Bruce Maxwell	10/25/69	18	100	6.0	1	Wichita State
Dennis Johnson	10/17/09	14	100	7.6	0	Florida
Cedric Cobbs	11/13/99	15	107	7.1	0	Tennessee
Roland Sales	9/13/79	20	107	5.4	0	Texas Tech
Kay Eakin	9/24/38	20	107	5.4	1	Oklahoma State
Felix Jones	10/14/06	5	106	21.2	1	Southeast Missouri State
Madre Hill	10/3/98	23	106	4.6	0	Kentucky
Marius Johnson	11/27/93	19	106	5.6	Û	LSU
Marshall Freeman	10/4/86	31	106	3.4	1	TCU
Nathan Jones	10/19/82	7	106	15.1	0	Texas Tech
	10/11/75	23	106	4.6	2	Baylor
lke Forte	10/11/13	26	100	1.0	L	Dayioi



**FELIX JONES'** career 7.66 yards per carry average is a program record and over a yard better than the SEC record set by Bo Jackson (Auburn), but his 386 career carries are just short of the minimum of 400.

Opponent	TD	Avg	Yds	Att	Date	Player
Baylor	1	7.1	106	15	10/10/64	Fred Marshall
Auburn	1	4.2	105	25	10/24/15	Alex Collins
Texas	1	4.6	105	23	12/29/14	Jonathan Williams
North Texas	1	6.6	105	16	9/29/07	Brandon Barnett
Alabama	0	4.0	105	26	9/16/95	Madre Hill
Texas Tech	1	13.1	105	8	10/14/89	Quinn Grovey
Baylor	1	5.3	105	20	11/5/88	JuJu Harshaw
Texas	0	4.8	105	22	10/21/72	Dickey Morton
Wichita State	1	5.0	105	21	10/24/70	Mike Saint
Ole Miss	0	8.1	105	13	10/22/55	Gerald Nesbitt
Auburn	0	6.9	104	15	11/2/13	Jonathan Williams
Auburn	1	8.0	104	13	10/7/06	Felix Jones
North Texas	2	5.2	104	20	9/20/03	Cedric Cobbs
Louisiana Tech	1	8.6	103	12	10/12/96	Chrys Chukwuma
Miami	1	12.9	103	8	11/26/88	Barry Foster
Navy	0	12.9	103	8	9/29/84	Derrick Thomas
Texas	1	11.4	103	9	9/1/80	Gary Anderson
California	0	5.7	103	18	9/11/71	Jon Richardson
SMU	2	4.0	103	26	11/15/69	Bill Burnett
Alabama	0	6.8	102	15	10/6/18	Rakeem Boyd
Louisiana Monroe	2	7.3	102	14	10/8/05	Felix Jones
Texas	1	8.5	102	12	9/13/03	Matt Jones
SMU	1	3.9	102	26	11/13/65	Bobby Burnett
Baylor	1	3.2	102	32	10/10/64	Jack Brasuell
Ole Miss	2	6.7	101	15	10/20/07	Felix Jones
Mississippi State	3	5.6	101	18	11/17/01	Cedric Cobbs
Texas	1	5.6	101	18	10/15/88	Quinn Grovey
Wichita State	0	7.8	101	13	10/11/80	Gary Anderson
SMU	0	4.2	101	24	11/15/75	Rolland Fuchs
Texas	0	9.2	101	11	10/27/28	Richard Miller
Texas A&M	1	5.6	100	18	10/31/20	Rakeem Boyd
Tennessee	0	7.1	100	14	10/3/15	Rawleigh Williams III
Ole Miss	2	4.5	100	22	11/3/01	Cedric Cobbs
Tulsa	2	6.7	100	15	10/29/79	Roland Sales
Oklahoma State	0	7.1	100	14	9/23/78	Jerry Eckwood
Baylor	0	5.6	100	18	10/12/74	Ike Forte
Texas Tech	3	5.0	100	20	11/27/69	Bill Burnett
Ole Miss	0	5.6	100	18	10/26/57	Gerald Nesbitt

# **INDIVIDUAL PASSING RECORDS**

# ATTEMPTS GAME

UA			
1.	59	Tyler Wilson at Texas A&M	2012
2.	53	Brandon Allen vs. Toledo	2015
3.	52	Tyler Wilson vs. LSU	2012
	52	Clint Stoerner at Alabama	1999
5.	51	Tyler Wilson vs. Texas A&M	2011
	51	Joe Ferguson vs. Texas A&M	1971
7.	50	Nick Starkel vs. San Jose State	2019
8.	47	Ryan Mallett vs. Ohio State	2010
9.	45	Brandon Allen vs. Georgia	2014
	45	Brandon Allen at Ole Miss	2013
	ASON		
1.	438	Tyler Wilson	2011
2.	411	Ryan Mallett	2010
3.	403	Ryan Mallett	2009
4.	401	Austin Allen	2016
	401	Tyler Wilson	2012
6.	370	Brandon Allen	2015
7.	357	Casey Dick	2008
	357	Clint Stoerner	1997
9.	339	Brandon Allen	2014
10.	317	Clint Stoerner	1999
	REER		
1.	1,023	Clint Stoerner	1996-99
2.	1,016	Brandon Allen	2012-15
3.	948	Tyler Wilson	2008-12
4.	856	Barry Lunney Jr.	1992-95
5.	850	Casey Dick	2005-08
6.	814	Ryan Mallett	2009-10
7.	755	Matt Jones	2001-04
8.	644	Brad Taylor	1981-84
9.	611	Joe Ferguson	1970-72
10.	607	Austin Allen	2014-17

## PASS COMPLETIONS

GA	MC		
1.	33	Brandon Allen at Ole Miss	2015
2.	32	Brandon Allen vs. Toledo	2015
	32	Tyler Wilson vs. Mississippi State	2011
4.	31	Tyler Wilson vs. LSU	2012
	31	Joe Ferguson vs. Texas A&M	1971
6.	30	Brandon Allen vs. Mississippi State	2015
	30	Tyler Wilson vs. Texas A&M	2011
8.	29	Tyler Wilson at Texas A&M	2012
9.	28	Brandon Allen vs. Georgia	2014
	28	Ryan Mallett vs. Louisiana Monroe	2010
SE	ASON		
1.	277	Tyler Wilson	2011
2.	266	Ryan Mallett	2010
3.	249	Tyler Wilson	2012
4.	245	Austin Allen	2016
5.	244	Brandon Allen	2015
6.	225	Ryan Mallett	2009
7.	205	Casey Dick	2008
8.	190	Brandon Allen	2014
9.	180	Barry Lunney Jr.	1995
10.	177	Clint Stoerner	1999
	REER		
1.	593	Tyler Wilson	2008-12
2.	583	Brandon Allen	2012-15
3.	528	Clint Stoerner	1996-99
4.	491	Ryan Mallett	2009-10
5.	476	Barry Lunney Jr.	1992-95

2005-08

2001-04

2014-17

1968-70

1981-84

9.

.615

10. .611

Greg Thomas (67-109)

Austin Allen (245-401)



BRANDON ALLEN broke Arkansas' single-game record with six touchdown passes at Ole Miss (Nov. 7, 2015) and his own record two weeks later with seven touchdown passes against Mississippi State (Nov. 21, 2015) to equal the SEC record.

1986

2016

# COMPLETION PERCENTAGE

GAI	ME (13-1	9 PASS ATT.)	
1.	.875	Ryan Mallett (14-16) vs. Eastern Michigan	2009
2.	.857	Billy Moore (12-14) vs. Tulsa	1962
3.	.846	Brad Taylor (11-13) vs. Tulsa	1984
4.	.823	Casey Dick (14-17) vs. Mississippi State	2007
5.	.813	Matt Jones (13-16) vs. New Mexico State	2004
6.	.812	Clint Stoerner (13-16) vs. South Carolina	1999
7.	.800	Mitch Mustain (12-15) vs. Ole Miss	2006
	.800	Kevin Scanlon (12-15) at Texas A&M	1979
	.800	Joe Ferguson (12-15) vs. North Texas	1972
	.800	Bill Montgomery (12-15) vs. Oklahoma State	1970
GAI	ME (MIN	. 20 PASS ATT.)	
1.	.875	Ryan Mallett (21-24) vs. Tennessee Tech	2010
2.	.852	Ryan Mallett (23-27) vs. South Carolina	2009
3.	.818	Ronny South (18-22) vs. Texas A&M	1967
4.	.815	Barry Lunney Jr. (22-27) vs. Tennessee	1995
5.	.800	Brandon Allen (20-25) vs. Texas A&M	2015
	.800	Kevin Scanlon (16-20) vs. Rice	1979
7.	.793	Tyler Wilson (23-29) at Mississippi State	2012
8.	.773	Ryan Mallett (17-22) vs. Missouri State	2009
	.773	Robby Hampton (17-22) vs. Missouri State	2000
10.	.769	Brandon Allen (20-26) vs. Kansas State	2015
SE/		IN. 100 PASS ATT.)	
1.	.685	Feleipe Franks (163-238)	2020
2.	.662	Kevin Scanlon (92-139)	1979
3.	.659	Brandon Allen (244-370)	2015
4.	.647	Ryan Mallett (266-411)	2010
5.	.632	Tyler Wilson (277-438)	2011
6.	.625	Jack Robbins (95-162)	1935
7.	.621	Tyler Wilson (249-401)	2012
8.	.616	Barry Lunney Jr. (180-292)	1995
0	/1F	Cree Themes (/7 100)	1007

## PASSING YARDS

GAI	ME		
1.	510	Tyler Wilson vs. Texas A&M	2011
2.	442	Brandon Allen at Ole Miss	2015
3.	419	Tyler Wilson vs. Rutgers	2012
4.	412	Brandon Allen vs. Toledo	2015
5.	409	Ryan Mallett vs. Vanderbilt	2010
6.	408	Ryan Mallett vs. Georgia	2009
7.	406	Brandon Allen vs. Mississippi State	2015
8.	405	Ryan Mallett vs. Troy	2009
9.	400	Austin Allen vs. Alabama	2016
	400	Ryan Mallett vs. Louisiana Monroe	2010
SE/	ASON		
1.	3,869	Ryan Mallett (266-411, 32 TD, 12 INT)	2010
2.	3,638	Tyler Wilson (277-438, 24 TD, 6 INT)	2011
3.	3,624	Ryan Mallett (225-403, 30 TD, 7 INT)	2009
4.	3,440	Brandon Allen (244-370, 30 TD, 8 INT)	2015
5.	3,430	Austin Allen (245-401, 35 TD, 15 INT)	2016
б.	3,387	Tyler Wilson (249-401, 21 TD, 13 INT)	2012
7.	2,629	Clint Stoerner (167-312, 26 TD, 8 INT)	1998
3.	2,586	Casey Dick (205-357, 13 TD, 14 INT)	2008
9.	2,347	Clint Stoerner (173-357, 12 TD, 13 INT)	1997
0.	2,293	Clint Stoerner (177-317, 19 TD, 10 INT)	1999
CAI	REER		
1.	7,765	Tyler Wilson	2008-12
2.	7,493	Ryan Mallett	2009-10
3.	7,463	Brandon Allen	2012-15
4.	7,422	Clint Stoerner	1996-99
5.	5,857	Matt Jones	2001-04
б.	5,856	Casey Dick	2005-08
Ϊ.	5,782	Barry Lunney Jr.	1992-95
8.	5,045	Austin Allen	2014-17
9.	4,802	Brad Taylor	1981-84
0.	4,590	Bill Montgomery	1968-70

6. 473

10. 333

7. 8. 359

9. 337

417

Casey Dick

Matt Jones

Austin Allen

Brad Taylor

**Bill Montgomery** 

# **INDIVIDUAL PASSING RECORDS**



**RYAN MALLETT** is one of just six quarterbacks in SEC history to throw 30 or more touchdown passes in a single season twice and is Arkansas' all-time leader with 14 300-yard passing games.

# TOUCHDOWN PASSES

GA	ME		
1.	7	Brandon Allen vs. Mississippi State	2015
2.	6	Brandon Allen at Ole Miss	2015
3.	5	Tyler Wilson vs. Kentucky	2012
	5	Ryan Mallett vs. UTEP	2010
	5	Ryan Mallett vs. Mississippi State	2009
	5	Ryan Mallett vs. Troy	2009
	5	Ryan Mallett vs. Georgia	2009
8.	4	Feleipe Franks at Auburn	2020
	4	Brandon Allen vs. Nicholls	2014
	4	Tyler Wilson at Auburn	2010
	4	Ryan Mallett vs. Texas A&M	2009
	4	Casey Dick vs. Mississippi State	2007
	4	Matt Jones vs. Louisiana Monroe	2004
	4	Robby Hampton vs. Louisiana Monroe	2000
	4	Brad Taylor vs. Rice	1983
	4	Joe Ferguson at TCU	1972
	4	Ronny South vs. SMU	1967
SE	ASON		
1.	32	Ryan Mallett	2010
2.	30	Brandon Allen	2015
	30	Ryan Mallett	2009
4.	26	Clint Stoerner	1998

9. 19	Clint Stoerner	1999
10. 18	Casey Dick	2007
18	Matt Jones	2003
18	Quinn Grovey	1990
CAREEF	8	
1. 64	Brandon Allen	2012-15
2. 62	Ryan Mallett	2009-10
3. 57	Clint Stoerner	1996-99
4. 53	Matt Jones	2001-04
5. 52	Tyler Wilson	2008-12
6. 47	Casey Dick	2005-08
7. 36	Austin Allen	2014-17
8. 33	Barry Lunney Jr.	1992-95
9. 29	Quinn Grovey	1987-90
29	Bill Montgomery	1968-70

### **CONSECUTIVE PASSES W/O INT**

1.	184	Tyler Wilson	2011
2.	146	Austin Allen	2016
3.	141	Ryan Mallett	2009
4.	134	Brandon Allen	2014-15
	134	Clint Stoerner	1997-98

2010

2015

2012

# 300-YARD PASSING GAMES SEASON

2016

2011

2012

2014

SE	ASON	
1.	9	Ryan Mallett
2.	5	Brandon Allen
	5	Tyler Wilson

	5	Ryan Mallett	2009
5.	4	Austin Allen	2016
	4	Tyler Wilson	2011
SE	ASON -	- SEC GAMES	
1.	6	Ryan Mallett	2010
2.	4	Austin Allen	2016
3.	3	Tyler Wilson	2012
	3	Ryan Mallett	2009
5.	2	Feleipe Franks	2020
	2	Brandon Allen	2015
	2	Tyler Wilson	2011
CA	REER		
1.	14	Ryan Mallett	2009-10
	10	Tyler Wilson	2008-12
3.	5	Austin Allen	2014-17
	5	Brandon Allen	2012-15
	4	Clint Stoerner	1996-99
CA	REER -	- SEC GAMES	
1.	9	Ryan Mallett	2009-10
2.	6	Tyler Wilson	2008-12
3.	5	Austin Allen	2014-17
4.		Clint Stoerner	1996-99
5.	2	Feleipe Franks	2020
	2	Brandon Allen	2012-15

Austin Allen

Tyler Wilson

Tyler Wilson

Brandon Allen

5. 25

6. 24 7. 21

8. 20

# **300-YARD PASSING GAMES (51)**

Player	Date	Att	Comp	Yds	TD	Int	Opponent
Tyler Wilson	10/1/11	51	30	510	3	0	Texas A&M
Brandon Allen	11/7/15	45	33	442	6	0	Ole Miss
Tyler Wilson	9/22/12	39	20	419	3	2	Rutgers
Brandon Allen	9/12/15	53	32	412	0	1	Toledo
Ryan Mallett	10/30/10	44	27	409	3	0	Vanderbilt
Ryan Mallett	9/19/09	39	21	408	5	0	Georgia
Brandon Allen	11/21/15	43	30	406	7	0	Mississippi State
Ryan Mallett	11/14/09	30	23	405	5	1	Troy
Ryan Mallett	9/11/10	43	28	400	3	1	Louisiana Monroe
Austin Allen	10/8/16	25	48	400	3	3	Alabama
Clint Stoerner	11/28/97	38	18	387	2	0	LSU
Casey Dick	11/1/08	38	25	385	1	1	Tulsa
Ryan Mallett	9/18/10	33	21	380	3	0	Georgia
Tyler Wilson	9/29/12	59	29	373	1	2	Texas A&M
Tyler Wilson	10/13/12	31	23	372	5	0	Kentucky
Austin Allen	9/24/16	28	42	371	2	0	Texas A&M
Tyler Wilson	9/1/12	27	19	367	3	0	Jacksonville State
Tyler Wilson	11/19/11	43	32	365	3	0	Mississippi State
Tyler Wilson	11/23/12	52	31	369	1	1	LSU
Ryan Mallett	9/25/10	38	25	357	1	3	Alabama
Nick Starkel	9/21/19	50	28	356	3	5	San Jose State
Austin Allen	11/25/16	24	39	348	1	2	Missouri
Joe Ferguson	10/30/71	51	31	345	0	1	Texas A&M
Feleipe Franks	11/21/20	26	17	339	1	1	LSU
Bill Montgomery	1/1/70	34	17	338	2	1	Ole Miss
Ronny South	11/25/67	33	18	335	3	2	Texas Tech

Int	TD	Yds	Comp	Att	Date	Player
v	-				1 1	Clint Stoerner
-						Nathan Dick
2	4					Tyler Wilson
0	0					Ryan Mallett
1	-	325	20	43	10/25/97	Clint Stoerner
0	2	323	22	34	9/2/08	Casey Dick
2	3	320	13	23	11/27/10	Ryan Mallett
0	4	318	22	30	10/10/20	Feleipe Franks
1	2	318	25	41	8/30/08	Casey Dick
0	1	316	27	43	10/29/11	Tyler Wilson
1	1	316	24	52	9/25/99	Clint Stoerner
1	1	315	26	20	1/2/16	Brandon Allen
1	2	313	29	14	11/24/17	Austin Allen
2	5	313	18	34	11/21/09	Ryan Mallett
1	3	310	27	38	10/9/10	Ryan Mallett
0	1	309	17	22	9/5/09	Ryan Mallett
0	4	308	14	18	9/5/15	Brandon Allen
0	2	307	14	29	12/28/81	Brad Taylor
0	3	305	20	35	9/14/19	Nick Starkel
1	3	305	17	26	11/20/10	Ryan Mallett
0	4	304	20	32	10/7/72	Joe Ferguson
0	2	303	25	18	11/19/16	Austin Allen
1	2	303	23	36		Tyler Wilson
1	1	303	21	30	11/6/10	Ryan Mallett
1	3	301	21	24	9/4/10	Ryan Mallett
	0 1 2 0 1 0 2 0 1 0 1 0 1 1 1 2 1 0 0 0 0	2         0           3         1           4         2           0         0           2         1           2         0           3         2           4         0           2         1           1         0           1         1           2         1           1         0           4         0           2         0           3         1           4         0           2         0           3         0           3         1           4         0           2         0           3         0           3         0           2         0           2         0           2         0           2         0           2         1	$\begin{array}{cccccccccccccccccccccccccccccccccccc$	27         334         2         0           25         333         3         1           25         332         4         2           23         329         0         0           20         325         2         1           22         323         2         0           13         320         3         2           22         318         4         0           25         318         2         1           27         316         1         0           24         316         1         1           26         313         2         1           27         316         1         0           24         316         1         1           26         313         2         1           18         313         5         2           27         310         3         1           17         309         1         0           14         307         2         0           20         305         3         1           20         304         4         0 </td <td><math display="block">\begin{array}{cccccccccccccccccccccccccccccccccccc</math></td> <td><math display="block">\begin{array}{c ccccccccccccccccccccccccccccccccccc</math></td>	$\begin{array}{cccccccccccccccccccccccccccccccccccc$	$\begin{array}{c ccccccccccccccccccccccccccccccccccc$



In his first season as a starter in 2016, **AUSTIN ALLEN** led the SEC with 3,430 yards passing thanks to four 300-yard games in conference play.



**TYLER WILSON** holds the school record for single-game passing yards with 510 against Texas A&M in 2011.

# **INDIVIDUAL RECEIVING RECORDS**

### RECEPTIONS

GA	ME		
1.	13	Jarius Wright vs. Texas A&M (281 yards, 2 TD)	2011
	13	James Shibest at SMU (199 yards, 2 TD)	1984
	13	Wear Schoonover at Baylor (152 yards, O TD)	1929
4.	12	Cobi Hamilton vs. Ole Miss (146 yards, O TD)	2012
	12	Greg Childs vs. Louisiana Monroe (146 yards, 2 TD)	2010
	12	Mike Reppond at Rice (204 yards, 0 TD)	1971
	12	Chuck Dicus vs. Georgia (169 yards, 0 10)	1968
0			
8.	11	Treylon Burks vs. Ole Miss (137 yards, 1 TD)	2020
	11	Cobi Hamilton vs. Tulsa (177 yards, O TD)	2012
	11	Cobi Hamilton at Texas A&M (162 yards, O TD)	2012
SE	ASON		
1.	90	Cobi Hamilton (1,335 yards, 5 TD)	2012
2.	66	Jarius Wright (1,117 yards, 12 TD)	2011
3.	65	Drew Morgan (739 yards, 3 TD)	2016
4.	63	Drew Morgan (843 vards, 10 TD)	2015
5.	62	J.J. Meadors (584 yards, 2 TD)	1995
6.	61	D.J. Williams (723 yards, 3 TD)	2008
0. 7.	56		1971
		Mike Reppond (986 yards, 3 TD)	
8.	54	Joe Adams (625 yards, 3 TD)	2011
	54	D.J. Williams (627 yards, 4 TD)	2010
10.	52	Boo Williams (739 yards, 7 TD)	2000
c			
	REER		
1.	175	Cobi Hamilton (2,854 yards, 18 TD)	2009-12
2.	168	Jarius Wright (2,934 yards, 24 TD)	2008-11
3.	164	Joe Adams (2,410 yards, 17 TD)	2008-11
4.	153	Anthony Eubanks (2,440 yards, 16 TD)	1994-97
 5.	152	D.J. Williams (1.855 vards, 10 TD)	2007-10
6.	144	George Wilson (2,151 yards, 16 TD)	2000-03
0. 7.	138	Drew Morgan (1,763 yards, 14 TD)	2013-16
1.	138		
0		Marcus Monk (2,151 yards, 27 TD)	2004-07
9.	137	Anthony Lucas (2,879 yards, 23 TD)	1996-99
10.	135	Richard Smith (1,858 yards, 17 TD)	2000-03
D	FCF	IVING YARDS	
GA		TVING TARDS	
1.	303	Cabi Hamilton va Dutgara (10 astabas 2 TD)	2012
		Cobi Hamilton vs. Rutgers (10 catches, 3 TD)	2012
2.	281	Jarius Wright vs. Texas A&M (13 catches, 2 TD)	2011
3.	206	Treylon Burks at Missouri (10 catches, 1 TD)	2020
4.	204	Mike Reppond vs. Rice (12 catches, 0 TD)	1971
5.	201	Lucas Miller at Mississippi State (10 catches, 1 TD)	2008
6.	199	James Shibest at SMU (13 catches, 2 TD)	1984
7.	194	Anthony Lucas at SMU (6 catches, 3 TD)	1999
8.	193	Chuck Dicus vs. Rice (8 catches, 2 TD)	1968
9.	192	Marcus Monk at South Carolina (8 catches, 1 TD)	2006
10.	177	Cobi Hamilton vs. Tulsa (11 catches, O TD)	2012
	177	Anthony Lucas at Ole Miss (4 catches 2 TD)	1998
			1770
SF/	ASON		
1.	1.335	Cobi Hamilton (90 catches, 5 TD)	2012
2.	1,333	Jarius Wright (66 catches, 12 TD)	2012
		Anthony Lucas (43 catches, 10 TD)	
3.	1,004		1998
4.	986	Mike Reppond (56 catches, 3 TD)	1971
5.	962	Marcus Monk (50 catches, 11 TD)	2006
6.	907	James Shibest (51 catches, 7 TD)	1984
7.	900	George Wilson (50 catches, 6 TD)	2003
8.	897	Derek Russell (43 catches, 8 TD)	1990
9.	894	Greg Childs (48 catches, 7 TD)	2009
10.		Anthony Eubanks (51 catches, 5 TD)	1997
CA	REER		
1.	2,934	Jarius Wright (168 catches, 24 TD)	2008-11
2.	2,879	Anthony Lucas (137 catches, 23 TD)	1995-99
3.	2,854	Cobi Hamilton (175 catches, 18 TD)	2009-12
4.	2,440	Anthony Eubanks (153 catches, 16 TD)	1994-97
5.	2,410	Joe Adams (164 catches, 17 TD)	2008-11
6.	2,151	Marcus Monk (138 catches, 27 TD)	2004-07
	2,151	George Wilson (144 catches, 16 TD)	2000-03
8.	2,066	Greg Childs (133 catches, 15 TD)	2008-11
9.	1,920	James Shibest (97 catches, 10 TD)	1983-86
10.		Derek Russell (91 catches, 16 TD)	1987-90

### RECEIVING YARDS

COI	NSECUTI	VE GAMES					
1.	465	Cobi Hamilton (303 vs. Rutgers, 162 at Texas A&M)	2012				
2.	367	Derek Holloway (141 vs. North Carolina*, 196 vs. Tulsa)	1981				
3.	357	Jarius Wright (281 vs. Texas A&M, 76 vs. Auburn)	2011				
4.	349	Anthony Lucas (177 vs. Ole Miss, 172 at Tennessee)	1998				
5.	329	Marcus Monk (192 at South Carolina, 137 vs. Tennessee)	2006				
6.	323	Cobi Hamilton (146 vs. Ole Miss, 177 vs. Tulsa)	2012				
7.	317	Cobi Hamilton (14 vs. Alabama, 303 vs. Rutgers)	2012				
	317	Chuck Dicus (146 vs. Texas, 171 vs. Ole Miss**)	1969				
9.	308	Mike Reppond (137 at Baylor, 171 vs. Texas)	1971				
10.	307	Jarius Wright (26 at Alabama, 281 vs. Texas A&M)	2011				
* 19	* 1981 Gator Bowl   ** 1970 Sugar Bowl						

### **TOUCHDOWN RECEPTIONS**

	ME
1.	3

3	Jeremy Sprinkle vs. Mississippi State	2015
3	Drew Morgan at Ole Miss	2015
3	Cobi Hamilton vs. Rutgers	2012
3	Anthony Lucas at SMU	1999
3	Alton Baldwin vs. TCU	1945
3	Alton Baldwin vs. Arkansas A&M	1944

#### SEASON


3	njun		
1.	12	Jarius Wright	2011
2.	11	Marcus Monk	2006
3.	10	Drew Morgan	2015
	10	Anthony Lucas	1998
5.	8	Keon Hatcher	2016
	8	Derek Russell	1990
	8	Chuck Dicus	1968
8.	7	Treylon Burks	2020
	7	Joe Adams	2009
	7	Greg Childs	2009
	7	Marcus Monk	2005
	7	Richard Smith	2003
	7	George Wilson	2002
	7	Boo Williams	2000
	7	James Shibest	1984
	7	Jim Benton	1937
	7	Wear Schoonover	1929

### CAREER

LA	KEEK		
1.	27	Marcus Monk	2004-07
2.	24	Jarius Wright	2008-11
3.	23	Anthony Lucas	1995-99
4.	19	Keon Hatcher	2012-16
5.	18	Cobi Hamilton	2009-12
6.	17	Joe Adams	2008-11
	17	Richard Smith	2000-03
8.	16	George Wilson	2000-03
	16	Anthony Eubanks	1994-97
	16	Derek Russell	1987-90
	16	Chuck Dicus	1968-70

### **100-YARD RECEIVING GAMES**

SE	ASON		
1.	5	Anthony Lucas	1998
	5	Anthony Eubanks	1997
3.	4	Cobi Hamilton	2012
	4	Jarius Wright	2011
	4	George Wilson	2003
	4	Mike Reppond	1971
7.	3	Jared Cornelius	2016
	3	Drew Morgan	2015
	3	Joe Adams	2010
	3	Greg Childs	2009
	3	D.J. Williams	2008
	3	Marcus Monk	2006
	3	Anthony Eubanks	1996
	3	Derek Russell	1990
	3	James Shibest	1984
	3	Chuck Dicus	1969



All three of **DREW MORGAN'S** 100-yard receiving games in SEC play came away from home in 2015. He led the conference with 10 touchdown catches during the regular season.

1.	11	Anthony Lucas	1995-99
2.	9	Jarius Wright	2008-11
	9	Anthony Eubanks	1994-97
4.	8	Cobi Hamilton	2009-12
5.	7	Joe Adams	2008-11
6.	6	George Wilson	2001-03
7.	5	Greg Childs	2008-11
	5	Derek Russell	1987-90
	5	Chuck Dicus	1968-70
10.	4	Keon Hatcher	2012-16
	4	Hunter Henry	2013-15
	4	D.J. Williams	2007-10
	4	James Shibest	1983-86
	4	Mike Reppond	1970-72

# **100-YARD RECEIVING GAMES (147)**

<b>Player</b> Cobi Hamilton	<b>Date</b> 9/22/12	<b>Rec</b> 10	<b>Yds</b> 303	TD 3	<b>Opponent</b> Rutgers
Jarius Wright	10/1/11	13	281	2	Texas A&M
Treylon Burks	12/5/20	10	206	1	Missouri
Mike Reppond	11/6/71	12	204	0	Rice
Lucas Miller James Shibest	11/22/08	10 13	201 199	1	Mississippi State
Derek Holloway	11/24/84 9/11/82	5	199	1	SMU Tulsa
Anthony Lucas	9/4/99	6	194	3	SMU
Chuck Dicus	11/9/68	8	193	2	Rice
Marcus Monk	11/4/06	8	192	1	South Carolina
Cobi Hamilton	11/3/12	11	177 177	0	Tulsa Ole Miss
Anthony Lucas George Wilson	11/7/98 11/1/03	4	172	2	Kentucky
Anthony Lucas	11/14/98	8	172	2	Tennessee
Boo Williams	9/16/00	5	171	2	Boise State
Mike Reppond	10/16/71	8	171	1	Texas
Chuck Dicus	1/1/70	6	171	1	Ole Miss
Chuck Dicus	1/1/69 10/25/97	12 9	169 167	1	Georgia Auburn
Anthony Eubanks Derek Russell	10/23/91	9	166	2	TCU
Cobi Hamilton	11/27/10	3	164	2	LSU
Greg Childs	10/16/10	9	164	2	Auburn
Derek Russell	10/28/89	6	164	2	Houston
Cobi Hamilton	9/29/12	11	162	0	Texas A&M
James Shibest Chuck Dicus	9/29/84 10/4/69	9 9	156 156	2	Navy TCU
Drew Morgan	9/26/15	9	155	1	Texas A&M
Wear Schoonover	10/19/29	13	152	0	Baylor
Jonathan Williams	10/13/12	3	150	2	Kentucky
Chuck Dicus	10/3/70	6	150	0	TCU
Anthony Lucas	10/3/98	6 7	149 149	1	Kentucky
Max Peacock Gary Stiggers	11/25/67 10/28/78	5	149	0	Texas Tech Houston
Cobi Hamilton	10/27/12	12	146	0	Ole Miss
Greg Childs	9/11/10	12	146	2	Louisiana Monroe
Chuck Dicus	12/6/69	9	146	1	Texas
Jared Cornelius	10/8/16	5	146	0	Alabama
Anthony Eubanks Mike Woods	11/28/97 11/21/20	4	142 140	1	LSU LSU
Greg Childs	9/19/09	5	140	2	Georgia
Jarius Wright	9/5/09	6	139	0	Missouri State
Joe Adams	9/4/10	6	138	2	Tennessee Tech
Anthony Eubanks	10/12/96	8	138	1	Louisiana Tech
Treylon Burks D.J. Williams	10/17/20 11/7/09	11 7	137 137	1 0	Ole Miss South Carolina
Marcus Monk	11/11/09	8	137	2	Tennessee
Anthony Lucas	11/28/97	6	137	1	LSU
Derek Russell	10/1/88	4	137	1	TCU
Mike Reppond	10/9/71	5	137	2	Baylor
Bruce Maxwell	1/1/70	9	137	1	Ole Miss
Derek Russell Jarius Wright	11/24/90 10/29/11	5 10	136 135	1	SMU Vanderbilt
Greg Childs	10/17/09	4	135	1	Florida
Steven Harris	9/18/04	6	133	2	Louisiana Monroe
Mike Reppond	10/2/71	7	133	0	TCU
Lance Alworth	11/18/61	6	133	1	SMU
Jordan Jones Cobi Hamilton	9/1/18 9/10/11	5 5	132 132	1	Eastern Illinois New Mexico
Jarius Wright	9/25/10	6	131	0	Alabama
Cobi Hamilton	11/21/09	3	131	2	Mississippi State
Joe Adams	9/18/10	6	130	0	Georgia
Anthony Eubanks	9/28/96	8	130	1	Louisiana Monroe
Mike Woods	11/14/20	2	129	2	Florida Missississi State
Hunter Henry D.J. Williams	11/21/15 11/1/08	7 6	129 129	2 0	Mississippi State Tulsa
D.J. Williams	10/25/08	10	129	0	Ole Miss
Bobby Crockett	1/1/66	10	129	1	LSU
Derek Russell	9/22/90	7	128	0	Tulsa
James Shibest	10/20/84	7	128	1	Texas
J.J. Meadors	9/3/94	5 7	127	2 0	SMU Southern California
Jim Hodge Jared Cornelius	9/9/72 9/24/16	7	127 126	1	Southern California Texas A&M
Richard Smith	10/5/02	3	125	1	Tennessee



**COBI HAMILTON** set the Razorback single-game receiving record with 303 yards on 10 receptions against Rutgers in 2012. The 303 receiving yards is still an SEC record.

Player	Date	Rec	Yds	TD	Opponent
Chuck Dicus	10/11/69	4	125	0	Baylor
Joe Adams	10/22/11	4	124	0	Ole Miss
Greg Childs	11/28/09	5	124	0	LSU
D.J. Williams	9/6/08	5	124	2	Louisiana Monroe
Marcus Monk	9/16/06	5	124	1	Vanderbilt
Richard Smith	10/18/03	6	123	1	Florida
David Dickey	11/25/67	6	123	1	Texas Tech
Jordan Jones	11/24/17	2	122	1	Missouri
Drew Morgan	11/7/15	9	122	3	Ole Miss
Brandon Mitchell	9/1/12	4	122	0	Jacksonville State
Richard Smith	9/6/03	3	122	1	Tulsa
James Shibest	10/4/86	5	121	0	TCU
Joe Adams	1/4/11	9	120	1	Ohio State
Harry Jones	10/1/66	2	120	2	TCU
Bobby Crockett	10/30/65	5	120	1	Texas A&M
Chris Gragg	11/19/11	8	119	1	Mississippi State
Donny Bobo	9/10/77	2	119	1	New Mexico State
Floyd Sagely	11/28/53	6	118	1	Tulsa
Treylon Burks	10/31/20	7	117	2	Texas A&M
Hunter Henry	9/12/15	8	117	0	Toledo
Jonathan Nance	10/7/17	8	116	1	South Carolina
Jim Benton	11/20/37	8	116	0	George Washington
Mike Woods	9/21/19	4	115	1	San Jose State
George Wilson	11/23/01	7	115	1	LSU
Jim Hodge	11/14/70	4	115	0	SMU
Steven Harris	10/2/04	6	114	0	Florida
Anthony Lucas	9/5/98	4	113	2	Louisiana Lafayette
Gerald McMurray	11/7/81	5	113	0	Baylor
Jarius Wright	11/1/08	5	112	0	Tulsa
Cobi Hamilton	11/6/10	7	111	1	South Carolina
George Wilson	9/13/03	5	111	1	Texas
George Wilson	12/30/02	8	111	1	Minnesota
Boo Williams	9/2/00	4	111	1	Missouri State
Anthony Eubanks	10/5/96	6	111	0	Florida
Anthony Lucas	10/7/95	4	111	2	Tennessee
Drew Morgan	10/3/15	5	110	0	Tennessee
Hunter Henry	11/1/14	7	110	0	Mississippi State

Player	Date	Rec	Yds	TD	Opponent
Chris Gragg	9/1/12	7	110	2	Jacksonville State
Joe Adams	10/3/09	3	110	0	Texas A&M
Gary Anderson	10/9/82	4	110	1	Texas Tech
Hunter Henry	9/28/13	4	109	0	Texas A&M
Joe Adams	9/17/11	8	109	1	Troy
Joe Adams	10/31/09	3	109	2	Eastern Michigan
Jarius Wright	9/3/11	6	108	2	Missouri State
Jarius Wright	9/19/09	4	108	1	Georgia
Anthony Eubanks	10/28/95	8	108	1	Auburn
Donnie Centers	11/1/86	3	108	1	Rice
Donnie Centers	9/27/86	4	108	1	New Mexico State
Keon Hatcher	9/20/14	6	107	1	Northern Illinois
Keon Hatcher	9/5/15	6	106	2	UTEP
Anthony Lucas	9/23/95	6	106	1	Memphis
Lewis Carpenter	9/27/52	3	106	1	Houston
Jared Cornelius	10/1/16	4	106	2	Alcorn State
Keon Hatcher	11/25/16	3	106	0	Missouri
Dominique Reed	11/7/15	7	105	2	Ole Miss
Jarius Wright	11/20/10	2	105	1	Mississippi State
George Wilson	11/3/01	8	105	1	Ole Miss
Keon Hatcher	12/29/16	6	105	1	Virginia Tech
George Wilson	10/25/03	6	104	0	Ole Miss
Anthony Eubanks	9/20/97	7	104	1	Alabama
Jarius Wright	11/5/11	4	103	2	South Carolina
Anthony Lucas	10/14/95	5	103	0	Ole Miss
Treylon Burks	9/26/20	7	102	1	Georgia
Anthony Lucas	11/6/99	6	102	0	Ole Miss
Bobby Nichols	10/30/71	9	102	0	Texas A&M
Bobby Crockett	10/16/65	8	102	1	Texas
Cedric Washington	11/20/04	5	101	0	Mississippi State
Anthony Eubanks	11/6/97	7	101	1	Ole Miss
Bobby Duckworth	9/20/80	4	101	1	Oklahoma State
Jonathan Nance	9/23/17	3	100	1	Texas A&M
George Wilson	9/20/03	4	100	1	North Texas
Anthony Lucas	9/19/98	3	100	1	SMU
Anthony Eubanks	9/27/97	5	100	1	Louisiana Tech
Donny Bobo	10/1/77	5	100	1	TCU

# INDIVIDUAL TOTAL OFFENSE RECORDS

### **PLAYS**

GAI	ME		
1.	62	Tyler Wilson at Texas A&M (3 rushes, 59 passes, 1 TD)	2012
2.	61	Tyler Wilson vs. LSU (9 rushes, 52 passes, 1 TD)	2012
3.	57	Tyler Wilson vs. Texas A&M (6 rushes, 51 passes, 3 TD)	2011
4.	56	Brandon Allen vs. Toledo (3 rushes, 53 passes, 0 TD)	2015
	56	Joe Ferguson vs. Texas A&M (5 rushes, 51 passes, 1 TD)	1971
6.	54	Clint Stoerner at Alabama (2 rushes, 52 passes, 1 TD)	1999
	54	Clint Stoerner at Ole Miss (15 rushes, 39 passes, 0 TD)	1997
	54	Clint Stoerner vs. Auburn (11 rushes, 43 passes, 2 TD)	1997
	54	Bill Montgomery at Texas (19 rushes, 35 passes, 1 TD)	1968
10.	53	Cole Kelley at Alabama (11 rushes, 42 passes, TD)	2017
	SON		
1.	498	Tyler Wilson (60 rushes, 438 passes, 28 TD)	2011
2.	466	Austin Allen (65 rushes, 401 passes, 27 TD)	2016
3.	461	Ryan Mallett (58 rushes, 403 passes, 32 TD)	2009
4.	455	Ryan Mallett (44 rushes, 411 passes, 36 TD)	2010
5.	442	Tyler Wilson (41 rushes, 401 passes, 21 TD)	2012
6.	438	Clint Stoerner (81 rushes, 357 passes, 14 TD)	1997
7.	429	Casey Dick (72 rushes, 357 passes, 16 TD)	2008
8.	426	Brandon Allen (56 rushes, 370 passes, 31 TD)	2015
9.	404	Barry Lunney Jr. (112 rushes, 292 passes, 15 TD)	1995
10.	381	Brandon Allen (42 rushes, 339 passes, 20 TD)	2014
CAR	REER		
1.	1.200	Clint Stoerner (177 rushes, 1,023 passes, 62 TD)	1996-99
2.	1,192	Barry Lunney Jr. (336 rushes, 856 passes, 40 TD)	1992-95
3.	1,151	Brandon Allen (135 rushes, 1,016 passes, 68 TD)	2012-15
4.	1,137	Matt Jones (382 rushes, 755 passes, 77 TD)	2001-04
5.	1,058	Tyler Wilson (110 rushes, 948 passes, 56 TD)	2008-12
6.	978	Quinn Grovey (452 rushes, 526 passes, 50 TD)	1987-90
7.	973	Brad Taylor (329 rushes, 644 passes, 35 TD)	1981-84
8.	959	Casey Dick (105 rushes, 850 passes, 4 rec, 51 TD)	2005-08
9.	916	Rvan Mallett (102 rushes, 814 passes, 68 TD)	2009-10
10.	896	Bill Montgomery (294 rushes, 602 passes, 42 TD)	1981-84
	ARD	S	
GAI			
1.	481	Tyler Wilson vs. Texas A&M (-29 rushing, 510 passing, 3 TD)	2011
2.	448	Brandon Allen at Ole Miss (6 rushing, 442 passing, 6 TD)	2015
3.	435	Brandon Allen vs. Toledo (23 rushing, 412 passing, 0 TD)	2015
4.	426	Tyler Wilson vs. Rutgers (7 rushing, 419 passing, 3 TD)	2012
5.	414	Ryan Mallett vs. Georgia (6 rushing, 408 passing, 5 TD)	2009
6.	411	Brandon Allen vs. Miss. St. (5 rushing, 406 passing, 7 TD)	
7.	402	Ryan Mallett vs. Vanderbilt (-7 rushing, 409 passing, 3 TC	)) 2010

#### TOUCHDOWN RESPONSIBILITY

GA	ME		
1.	7	Brandon Allen vs. Mississippi State	2015
2.	6	Brandon Allen at Ole Miss	2015
	6	Rvan Mallett vs. UTEP	2010
	6	Madre Hill vs. South Carolina	1995
5.	5	Alex Collins vs. UT Martin	2015
	5	Tyler Wilson vs. Kentucky	2012
	5	Ryan Mallett vs. Mississippi State	2009
	5	Ryan Mallett vs. Troy	2009
	5	Ryan Mallett vs. Georgia	2009
	5	Quinn Grovey vs. Houston	1989
	5	Jessie Clark vs. Baylor	1981
	5	Gene Davidson vs. Oklahoma Mines	1916
	5	Gene Davidson vs. Hendrix	1915
SE	ASON		
1.	36	Ryan Mallett (4 rushing, 32 passing)	2010
2.	32	Ryan Mallett (2 rushing, 30 passing)	2009
3.	31	Brandon Allen (1 rushing, 30 passing)	2015
4.	28	Tyler Wilson (4 rushing, 24 passing)	2011
5.	27	Austin Allen (2 rushing, 25 passing)	2016
	27	Clint Stoerner (1 rushing, 26 passing)	1998
7.	26	Matt Jones (8 rushing, 18 passing)	2003
8.	23	Quinn Grovey (5 rushing, 18 passing)	1990
9.	22	Brandon Allen (2 rushing, 20 passing)	2014
10.	21	Tyler Wilson (O rushing, 21 passing)	2012
	21	Matt Jones (6 rushing, 15 passing)	2004
	21	Matt Jones (5 rushing, 16 passing)	2002
	21	Clint Stoerner (2 rushing, 19 passing)	1999
CA	REER		
1.	77	Matt Jones (24 rushing, 53 passing)	2001-04
•	<b>/</b> 0		0.010 15

2010

2012

2009

2010

2011

2009

2015

2012

2016

2004

2003

1998

2008

8.	50	Quinn Grovey (21 rushing, 29 passing)	1987-90
9.	46	Bill Burnett (46 rushing, 0 passing)	1968-70
10.	42	Bill Montgomery (13 rushing, 29 passing)	1968-70
v			
		DS PER PLAY MIN. 150 PLAYS)	
эся 1	8.34	Ryan Mallett (455 for 3,795)	2010
2.	8.33	Brandon Allen (426 for 3,547)	2015
с. 3.		Matt Jones (326 for 2,624)	2003
э. 4.	7.80	Ryan Mallett (461 for 3,595)	2009
	7.77	Matt Jones (347 for 2,695)	2004
		Tyler Wilson (442 for 3,394)	2012
	7.58	Felix Jones (154 for 1,168)	2006
	7.34	Jack Robbins (213 for 1,564)	1935
9.	7.30	Tyler Wilson (498 for 3,635)	2011
10.	7.12	Quinn Grovey (208 for 1,481)	1988
lai 1.	8.07 8.07	<b>AIN. 500 PLAYS)</b> Ryan Mallett (916 for 7,390)	2009-10
1. 2.	7.35	Matt Jones (1,137 for 8,352)	200910
		Tyler Wilson (1,058 for 7,721)	2008-12
J. 4.	6.60	Brandon Allen (1.151 for 7.596)	2012-15
ч. 5.	6.38	Quinn Grovey (978 for 6,242)	1987-90
6.	5.94	Darren McFadden (807 for 4,795)	2005-07
o. 7.	5.91	Jack Robbins (577 for 3,408)	1935-37
8.	5.87	Clint Stoerner (1,200 for 7,049)	1996-99
9.	5.86	Casey Dick (959 for 5,624)	2005-08

Joe Ferguson (771 for 4,429)

Ryan Mallett (6 rushing, 62 passing)

Clint Stoerner (5 rushing, 57 passing)

Tyler Wilson (4 rushing, 52 passing)

Casey Dick (3 rushing, 47 passing, 1 receiving)

Darren McFadden (41 rush, 7 pass, 2 rec., 1 ko ret.)

68

56

51

10. 5.74

4. 62

5.

6. 51 2009-10

1996-99

2008-12

2005-08

2005-07

1970-72



Arkansas' all-time leader in career yards (8,392) and career touchdowns (77), quarterback MATT JONES led the Razorbacks to a 7-1 record when he ran for 100 yards.

•		-	
r.,	١ĸ	ы	 2
<b>U</b> 1	m	-	١.

8. 401

10. 386

SEASON 3,795

9 397

1.

2. 3,635

3. 3,595

4.

7 2.695 8. 2,624

9. 2,572

3,547 5. 3,394

6. 3,304

CAREER				
1.	8,392	Matt Jones (2,535 rushing, 5,947 passing, 77 TD)	2001-04	
2.	7,721	Tyler Wilson (-44 rushing, 7,765 passing, 56 TD)	2008-12	
3.	7,596	Brandon Allen (133 rushing, 7,463 passing, 68 TD)	2012-15	
4.	7,390	Ryan Mallett (-103 rushing, 7,493 passing, 68 TD)	2009-10	
5.	7,049	Clint Stoerner (-373 rushing, 7,422 passing, 62 TD)	1996-99	
6.	6,242	Quinn Grovey (1,756 rushing, 4,496 passing, 50 TD)	1987-90	
7.	5,887	Barry Lunney Jr. (105 rushing, 5,782 passing, 40 TD)	1992-95	
8.	5,623	Casey Dick (-233 rushing, 5,856 passing, 51 TD)	2005-08	
9.	5,145	Brad Taylor (343 rushing, 4,802 passing, 35 TD)	1981-84	
10.	5,052	Bill Montgomery (462 rushing, 4,590 passing, 42 TD)	1968-70	

Ryan Mallett vs. La. Monroe (1 rushing, 400 passing, 4 TD)

Tyler Wilson vs. LSU (38 rushing, 359 passing, 1 TD)

Ryan Mallett (-74 rushing, 3,869 passing, 36 TD)

Tyler Wilson (-3 rushing, 3,638 passing, 28 TD)

Ryan Mallett (-29 rushing, 3,624 passing, 32 TD)

Brandon Allen (107 rushing, 3,440 passing, 31 TD)

Austin Allen (-126 rushing, 3,430 passing, 27 TDs)

Matt Jones (622 rushing, 2,073 passing, 21 TD)

Matt Jones (707 rushing, 1,917 passing, 26 TD)

10. 2,535 Casey Dick (-51 rushing, 2,586 passing, 17 TD)

Clint Stoerner (-57 rushing, 2,629 passing, 27 TD)

Tyler Wilson (7 rushing, 3,387 passing, 21 TD)

Ryan Mallett vs. Troy (-19 rushing, 405 passing, 5 TD)

# **INDIVIDUAL ALL-PURPOSE RECORDS**

# ALL-PURPOSE YARDAGE

1.	355	Darren McFadden vs. South Carolina (38 plays, 1 TD)	2007
2.	315	Darren McFadden at South Carolina (29 plays, 2 TD)	2006
3.	303	Cobi Hamilton vs. Rutgers (10 plays, 3 TD)	2012
4.	293	Harry Jones vs. Oklahoma State (11 plays, 2 TD)	1965
5.	287	Felix Jones vs. Troy (16 plays, 2 TD)	2007
6.	281	Jarius Wright vs. Texas A&M (13 plays, 2 TD)	2011
7.	271	Dickey Morton at Baylor (28 plays, 2 TD)	1973
8.	259	Alex Collins vs. Kansas State (25 plays, 3 TD)*	2016
9.	253	Michael Smith at Kentucky (40 plays, 2 TD)	2008
10.	252	Dennis Johnson vs. South Carolina (21 plays, 1 TD)	2011
*2	2016 Auto	oZone Liberty Bowl	
	ASON		
1.	2,310	Darren McFadden (362 plays, 17 TD)	2007
2.	2,058	Darren McFadden (305 plays, 16 TD)	2006
3.	1,990	Felix Jones (171 plays, 13 TD)	2007
4.	1,829	Felix Jones (192 plays, 10 TD)	2006
5.	1,746	Alex Collins (276 plays, 20 TD)	2015
6.	1,604	Dickey Morton (243 plays, 5 TD)	1973
7.	1,583	Madre Hill (330 plays, 16 TD)	1995
8.	1,580	Rawleigh Williams III (260 plays, 13 TDs)	2016
9.	1,513	Darren McFadden (202 plays, 11 TD)	2005
10.	1,472	Lance Alworth (169 plays, 5 TD)	1961
	REER		
1.	5,881	Darren McFadden (869 plays, 44 TD)	2005-07
2.	5,330	Dennis Johnson (527 plays, 20 TD)	2008-12
3.	5,099	Felix Jones (488 plays, 27 TD)	2005-07
4.	4,535	Gary Anderson (630 plays, 19 TD)	1979-82
5.	4,057	Alex Collins (698 plays, 36 TD)	2013-15
6.	4,070	Dickey Morton (647 plays, 17 TD)	1971-73
7.	3,750	Ben Cowins (662 plays, 30 TD)	1975-78
8.	3,657	Cedric Cobbs (636 plays, 28 TD)	1999-2003
9.	3,610	DeCori Birmingham (403 plays, 13 TD)	2001-04
10.	3,583	James Rouse (614 plays, 39 TD)	1985-89

### SCORING - POINTS

#### GAME

vn			
1.	36	Madre Hill vs. South Carolina (6 TD)	1995
2.	33	Gene Davidson vs. Oklahoma Mines (5 TD, 3 PAT)	1916
	33	Gene Davidson vs. Hendrix (5 TD, 3 PAT)	1915
4.	30	Alex Collins vs. UT Martin (5 TD)	2015
	30	Jessie Clark vs. Baylor (5 TD)	1981
6.	26	Richard Miller vs. Central Missouri (4 TD, 2 PAT)	1927
	26	Gene Davidson vs. Central Missouri (4 TD, 2 PAT)	1917
8.	24	Rawleigh Williams III at Mississippi State (4 TD)	2016
	24	Jonathan Williams at Texas Tech (4 TD)	2014
	24	Darren McFadden vs. Florida International (4 TD)	2007
	24	James Rouse vs. New Mexico (4 TD)	1987
	24	Darryl Bowles vs. TCU (4 TD)	1980
SE	ASON		
1.	120	Alex Collins (20 TD)	2015
	120	Bill Burnett (20 TD)	1969
3.	118	Zach Hocker (21 FG, 55 PAT)	2011
4.	109	Alex Tejada (17 FG, 58 PAT)	2007
5.	106	Alex Tejada (16 FG, 58 PAT)	2009

6.	104	Zach Hocker (16 FG, 56 PAT)	2010
7,	102	Darren McFadden (17 TD)	2007
	102	Kendall Trainor (24 FG, 30 PAT)	1988
	102	James Rouse (17 TD)	1987
10.	98	Darren McFadden (16 TD, 1 PAT)	2006
	98	Todd Wright (20 FG, 38 PAT)	1989



DARREN McFADDEN is Arkansas' all-time career leader in all-purpose yards (5,881) and is the only Razorback to ever accumulate more than 2,000 all-purpose yards in a season (2006 and 2007).

#### CAREER

1.	354	Zach Hocker (61 FG, 171 PAT)	2010-13
2.	294	Bill Burnett (49 TD)	1968-70
3.	280	Steve Little (53 FG, 121 PAT)	1974-77
4.	268	Darren McFadden (44 TD, 2 two-point)	2005-07
5.	267	Todd Wright (60 FG, 87 PAT)	1989-92
6.	264	Kendall Trainor (51 FG, 111 PAT)	1985-88
7.	252	Todd Latourette (47 FG, 111 PAT)	1995-98
8.	247	Alex Tejada (37 FG, 136 PAT)	2007-10
9.	238	James Rouse (39 TD, 2 two-point)	1985-89
10.	220	Ish Ordonez (44 FG, 88 PAT)	1978-80
Μ	OST	TOUCHDOWNS	
GAI	ME		
4	/	Martin Hilling Could Courting	1005

I.	6	Madre Hill vs. South Calolilla	1995
2.	5	Alex Collins vs. UT Martin	2015
	5	Jessie Clark vs. Baylor	1981
	5	Gene Davidson vs. Oklahoma Mines	1916
	5	Gene Davidson vs. Hendrix	1915
6.	4	14 others (Most recent: R. Williams III at Mississippi St.)	2016

ĺ.	20	Alex Collins	201
	20	Bill Burnett	196
3.	17	Darren McFadden	200
	17	James Rouse	198
5.	16	Darren McFadden	200
	16	Madre Hill	199
	16	Bill Burnett	196
	16	David Dickey	196
	16	Bobby Burnett	196
10.	14	Jonathan Williams	201
	14	Knile Davis	201
	14	Ben Cowins	197
	14	Billy Moore	196
CAI	REER		
1.	49	Bill Burnett	1968-7
2.	44	Darren McFadden	2005-0
3.	39	James Rouse	1985-8
4.	36	Alex Collins	2013-1
5.	30	Ben Cowins	1975-7
6.	28	Cedric Cobbs	1999-200
	28	David Dickey	1966-6
8.	27	Felix Jones	2005-0
	27	Marcus Monk	2004-0
	27	Madre Hill	1994-9

# **INDIVIDUAL KICKING RECORDS**

		D GOAL ATTEMPTS	
6A 1.	ME 6	Brennan O'Donohoe at Tennessee (made 3)	2002
	6	Greg Horne vs. Tulsa (made 4)	1984
3.	5	Zach Hocker vs. South Carolina (made 3)	2011
	5	Todd Wright at Tennessee (made 4)	1992
	5	Kendall Trainor vs. Texas A&M (made 5)	1988
	5	Kendall Trainor vs. TCU (made 5)	1988
	5	Steve Little vs. Tulsa (made 3)	1977
	5	Bill McClard vs. SMU (made 3)	1970
CE.	ASON		
эсі 1.	<b>3</b> 0	Steve Little (made 19)	1977
2.	27	Zach Hocker (made 21)	2011
L.	27	Kendall Trainor (made 24)	1988
4.	25	Todd Wright (made 17)	1992
5.	24	Connor Limpert (made 19)	2018
	24	Todd Latourette (made 17)	1998
	24	Bruce Lahay (made 19)	1981
8.	23	Alex Tejada (made 17)	2007
	23	Todd Wright (made 20)	1989
	23	Steve Little (made 11)	1976
1.	REER 89	Steve Little (made 53)	1974-77
2.	79	Zach Hocker (made 61)	2010-13
L.	79	Todd Wright (made 60)	1989-92
4.	71	Todd Latourette (made 47)	1995-98
5.	69	Kendall Trainor (made 51)	1985-88
6.	62	Ish Ordonez (made 44)	1978-80
7.	54	Alex Tejada (made 37)	2007-10
8.	53	Greg Horne (made 29)	1983-84
9.	52	Connor Limpert (made 41)	2016-19
10.	46	Bill McClard (made 29)	1969-71
	IEL Me	D GOALS MADE	
1.	5	Kendall Trainor vs. Texas A&M (att. 5)	1988
	5	Kendall Trainor vs. TCU (att. 5)	1988
3.	4	Connor Limpert vs. Ole Miss (att. 4)	2018
	4	Chris Balseiro vs. Missouri (att. 4)	2003
	4	Todd Wright at Auburn (att. 4)	1992
	4	Todd Wright at Tennessee (att. 5)	1992
	4	Todd Wright vs. UTEP (att. 4) Kendall Trainor at Houston (att. 4)	1989 1988
	4	Greg Horne vs. Tulsa (att. 6)	1900
	4	Bruce Lahay at Texas Tech (att. 4)	1981
	4	Steve Little at Rice (att. 4)	1975
SE	ASON		
1.	24	Kendall Trainor (att. 27)	1988
2.	21	Zach Hocker (att. 27)	2011
3.	20	Todd Wright (att. 23)	1989
4.	19	Connor Limpert (att. 24)	2018
	19 19	Bruce Lahay (att. 24) Steve Little (att. 30)	1981 1977
7.	19	Ish Ordonez (att. 22)	1977
1.		Alex Tejada (att. 23)	
8	1/		2007
8.	17 17		2007 1998
8.	17 17 17	Todd Latourette (att. 24) Todd Wright (att. 25)	2007 1998 1992
8.	17	Todd Latourette (att. 24)	1998
	17	Todd Latourette (att. 24)	1998
<b>CA</b> 1.	17 17 <b>REER</b> 61	Todd Latourette (att. 24) Todd Wright (att. 25) Zach Hocker (att. 79)	1998 1992 2010-13
<b>CA</b> 1. 2.	17 17 <b>REER</b> 61 60	Todd Latourette (att. 24) Todd Wright (att. 25) Zach Hocker (att. 79) Todd Wright (att. 79)	1998 1992 2010-13 1989-92
<b>CA</b> 1. 2. 3.	17 17 <b>REER</b> 61 60 53	Todd Latourette (att. 24) Todd Wright (att. 25) Zach Hocker (att. 79) Todd Wright (att. 79) Steve Little (att. 89)	1998 1992 2010-13 1989-92 1974-77
<b>CA</b> 1. 2. 3. 4.	17 17 <b>REER</b> 61 60 53 51	Todd Latourette (att. 24) Todd Wright (att. 25) Zach Hocker (att. 79) Todd Wright (att. 79) Steve Little (att. 89) Kendall Trainor (att. 69)	1998 1992 2010-13 1989-92 1974-77 1985-88
<b>CA</b> 1. 2. 3. 4. 5.	17 17 <b>REER</b> 61 60 53 51 47	Todd Latourette (att. 24) Todd Wright (att. 25) Zach Hocker (att. 79) Todd Wright (att. 79) Steve Little (att. 89) Kendall Trainor (att. 69) Todd Latourette (att. 71)	1998 1992 2010-13 1989-92 1974-77 1985-88 1995-98
<b>CA</b> 1. 2. 3. 4.	17 17 <b>REER</b> 61 60 53 51	Todd Latourette (att. 24) Todd Wright (att. 25) Zach Hocker (att. 79) Todd Wright (att. 79) Steve Little (att. 89) Kendall Trainor (att. 69)	1998 1992 2010-13 1989-92 1974-77 1985-88

### FIELD GOAL PERCENTAGE

SE/	SON (M	IN. 10 MADE)			
1.	.889	Kendall Trainor (24-27)	1988		
2.	.870	Todd Wright (20-23)	1989		
3.	.867	Zach Hocker (13-15)	2013		
4.	.842	Zach Hocker (16-19)	2010		
5.	.818	Ish Ordonez (18-22)	1979		
6.	.792	Connor Limpert (19-24)	2018		
	.792	Bruce Lahay (19-24)	1981		
8.	.786	Todd Wright (11-14)	1990		
9.	.778	Zach Hocker (21-27)	2011		
10.	.769	Kendall Trainor (10-13)	1986		
CARFER (MIN. 20 MADE)					

UN	ULFU ()		
1.	.786	Connor Limpert (41-52)	2016-19
2.	.772	Zach Hocker (61-79)	2010-13
3.	.759	Todd Wright (60-79)	1989-92
4.	.739	Kendall Trainor (51-69)	1985-88
5.	.710	Ish Ordonez (44-62)	1978-80
6.	.700	Chris Balseiro (28-40)	2002-05
7.	.688	Brennan O'Donohoe (22-32)	2000-02
8.	.682	Alex Tejada (37-54)	2007-10
9.	.662	Todd Latourette (47-71)	1995-98
10.	.630	Bill McClard (29-46)	1969-71

#### LONGEST FIELD GOALS

1.	67	Steve Little vs. Texas	1977
2.	61	Steve Little vs. Tulsa	1976
3.	60	Bill McClard vs. SMU	1970
4.	58	Kendall Trainor vs. Miami	1988
5.	57	Steve Little vs. Baylor	1977
	57	Steve Little vs. Oklahoma State	1976
7.	55	Connor Limpert vs. Vanderbilt	2018
	55	Kendall Trainor vs. Tulsa	1986
9.	54	Connor Limpert vs. Colorado State	2019
	54	Connor Limpert vs. North Texas	2019
	54	Adam McFain at Auburn	2016
	54	Zach Hocker vs. Mississippi State	2013

#### MOST CONSECUTIVE FGS MADE

1988

1. 24 Kendall Trainor



ZACH HOCKER finished his career in 2013 as Arkansas' all-time leading scorer, totaling 354 points. Hocker also holds Razorback records for career field goals and field goal percentage.

Alex Tejada (att. 54)

Greg Horne (att. 53)

Bill McClard (att. 46)

2007-10

1983-86

1969-71

8. 37

9. 29

29

# **INDIVIDUAL KICKING RECORDS**

### **PAT ATTEMPTS**

GA	ME		
1.	9	Cole Hedlund vs. UT Martin	2015
	9	John Henson vs. Nicholls	2014
	9	Alex Tejada vs. Eastern Michigan	2009
	9	Alex Tejada vs. North Texas	2007
	9	Jeremy Davis vs. Southeast Missouri State	2006
	9	Chris Balseiro vs. New Mexico State	2004
	9	Kendall Trainor vs. Pacific	1988
	9	Elvin Geiser vs. Hendrix	1933
9.	8	Alex Tejada vs. Troy	2009
	8	Bill McClard vs. North Texas State	1971
	8	Bill McClard vs. Wichita State	1970
	8	Bob White vs. Tulsa	1968
	8	Tom McKnelly vs. Tulsa	1963
SE	ASON		
1.	60	Alex Tejada (made 58)	2007
2.	59	Alex Tejada (made 58)	2009
3.	58	Cole Hedlund (made 58)	2015
4.	57	Zach Hocker (made 55)	2011
5.	56	Zach Hocker (made 56)	2010
6.	51	Bill McClard (made 50)	1970
7.	48	Jeremy Davis (made 46)	2006
8.	44	Bill McClard (made 40)	1969
	44	Ronny South (made 42)	1965
10.	41	Chris Balseiro (made 40)	2004
	41	Chris Balseiro (made 40)	2003
	41	Todd Latourette (made 41)	1998
	41	Bob White (made 36)	1968
	REER		
1.	173	Zach Hocker (made 171)	2010-13
2.	140	Alex Tejada (made 136)	2007-10
3.	133	Bill McClard (made 125)	1969-71
4.	131	Steve Little (made 121)	1974-77
5.	116	Kendall Trainor (made 111)	1985-88
6.	114	Chris Balseiro (made 111)	2002-05
7.	113	Todd Latourette (made 111)	1995-98
8.	93	Connor Limpert (made 91)	2016-19
4.0	93	Ish Ordonez (made 88)	1978-80
10.	91	Cole Hedlund (made 91)	2015-17

#### PATS MADE

91

GAME

Todd Wright (made 87)

UA	ME		
1.	9	Cole Hedlund vs. UT Martin	2015
	9	John Henson vs. Nicholls	2014
	9	Alex Tejada vs. Eastern Michigan	2009
	9	Alex Tejada vs. North Texas	2007
	9	Jeremy Davis vs. Southeast Missouri State	2006
	9	Chris Balseiro vs. New Mexico State	2004
	9	Kendall Trainor vs. Pacific	1988
	9	Elvin Geiser vs. Hendrix	1933
9.	8	Alex Tejada vs. Troy	2009
	8	Bill McClard vs. Wichita State	1970
	8	Bob White vs. Tulsa	1968
	8	Tom McKnelly vs. Tulsa	1963
SE	ASON		
1.	58	Cole Hedlund (att. 58)	2015
	58	Alex Tejada (att. 59)	2009
	58	Alex Tejada (att. 60)	2007
4.	56	Zach Hocker (att. 56)	2010
5.	55	Zach Hocker (att. 57)	2011
6.	50	Bill McClard (att. 51)	1970
7.	46	Jeremy Davis (att. 48)	2006
8.	42	Ronny South (att. 44)	1965
9.	41	Todd Latourette (att. 41)	1998
10.	40	Chris Balseiro (att. 41)	2004
	40	Chris Balseiro (att. 41)	2003
	40	Bill McClard (att. 44)	1969

### CAREFR

UAI	VEEN.		
1.	171	Zach Hocker (att. 173)	2010-13
2.	136	Alex Tejada (att. 141)	2007-10
3.	125	Bill McClard (att. 133)	1969-71
4.	121	Steve Little (att. 131)	1974-77
5.	111	Chris Balseiro (att. 114)	2002-05
	111	Todd Latourette (att. 113)	1995-98
	111	Kendall Trainor (att. 116)	1985-88
8.	91	Connor Limpert (att. 93)	2016-19
	91	Cole Hedlund (att. 91)	2015-17
10.	88	Ish Ordonez (att. 93)	1978-80

### **KICK SCORING**

#### GAM

1989-92

GA	MŁ		
1.	19	Kendall Trainor vs. TCU (5-5 FG, 4-4 PAT)	1988
2.	17	Alex Tejada vs. Troy (4-4 FG, 5-5 PAT)	2007
3.	16	Alex Tejada vs. Florida International (3-3 FG, 7-7 PAT)	2007
4.	15	Todd Wright vs. UTEP (4-4 FG, 3-4 PAT)	1989
	15	Kendall Trainor vs. Texas A&M (5-5 FG, 0-0 PAT)	1988
6.	14	Zach Hocker vs. Mississippi State (3-4 FG, 5-5 PAT)	2011
	14	Zach Hocker vs. South Carolina (3-5 FG, 5-5 PAT)	2011
	14	Tony Dodson vs. Louisiana Monroe (3-3 FG, 5-5 PAT)	1999
	14	Todd Latourette vs. SMU (3-3 FG, 5-5 PAT)	1998
	14	Kendall Trainor at Houston (4-4 FG, 2-2 PAT)	1988
	14	Bruce Lahay at Texas Tech (4-4 FG, 2-2 PAT)	1981
	14	Steve Little vs. TCU (3-3 FG, 5-5 PAT)	1976
	14	Bill McClard vs. Wichita State (2-2 FG, 8-8 PAT)	1970

#### SEASON

	120N		
1.	118	Zach Hocker (21 FG, 55 PAT)	2011
2.	109	Alex Tejada (17 FG, 58 PAT)	2007
3.	106	Alex Tejada (16 FG, 58 PAT)	2009
4.	104	Zach Hocker (16 FG, 56 PAT)	2010
5.	102	Kendall Trainor (24 FG, 30 PAT)	1988
6.	98	Todd Wright (20 FG, 38 PAT)	1989
7.	94	Steve Little (19 FG, 37 PAT)	1977
8.	92	Todd Latourette (17 FG, 41 PAT)	1998
9.	88	Bruce Lahay (19 FG, 31 PAT)	1981
10.	86	Connor Limpert (19 FG, 29 PAT)	2018
CA	REER		
1.	354	Zach Hocker (61 FG, 171 PAT)	2010-13
1. 2.		Zach Hocker (61 FG, 171 PAT) Steve Little (53 FG, 121 PAT)	2010-13 1974-77
	354		
2.	354 280	Steve Little (53 FG, 121 PAT)	1974-77
2. 3.	354 280 267	Steve Little (53 FG, 121 PAT) Todd Wright (60 FG, 87 PAT)	1974-77 1989-92
2. 3. 4.	354 280 267 264	Steve Little (53 FG, 121 PAT) Todd Wright (60 FG, 87 PAT) Kendall Trainor (51 FG, 111 PAT)	1974-77 1989-92 1985-88
2. 3. 4. 5.	354 280 267 264 252	Steve Little (53 FG, 121 PAT) Todd Wright (60 FG, 87 PAT) Kendall Trainor (51 FG, 111 PAT) Todd Latourette (47 FG, 111 PAT)	1974-77 1989-92 1985-88 1995-98
2. 3. 4. 5. 6.	354 280 267 264 252 247	Steve Little (53 FG, 121 PAT) Todd Wright (60 FG, 87 PAT) Kendall Trainor (51 FG, 111 PAT) Todd Latourette (47 FG, 111 PAT) Alex Tejada (37 FG, 136 PAT)	1974-77 1989-92 1985-88 1995-98 2007-10
2. 3. 4. 5. 6. 7.	354 280 267 264 252 247 220	Steve Little (53 FG, 121 PAT) Todd Wright (60 FG, 87 PAT) Kendall Trainor (51 FG, 111 PAT) Todd Latourette (47 FG, 111 PAT) Alex Tejada (37 FG, 136 PAT) Ish Ordonez (44 FG, 88 PAT)	1974-77 1989-92 1985-88 1995-98 2007-10 1978-80
2. 3. 4. 5. 6. 7. 8. 9.	354 280 267 264 252 247 220 214	Steve Little (53 FG, 121 PAT)           Todd Wright (60 FG, 87 PAT)           Kendall Trainor (51 FG, 111 PAT)           Todd Latourette (47 FG, 111 PAT)           Alex Tejada (37 FG, 136 PAT)           Ish Ordonez (44 FG, 88 PAT)           Connor Limpert (41 FG, 91 PAT)	1974-77 1989-92 1985-88 1995-98 2007-10 1978-80 2016-19



ALEX TEJADA registered two of the three highest-scoring seasons in Razorback history in 2007 and 2009 and was named to Arkansas' all-decade team for the 2000s.

# **INDIVIDUAL PUNTING RECORDS**

#### **PUNTS**

GA	ME		
1.	11	Greg Horne at Baylor (445 yards for 40.4 avg)	1984
	11	Bobby Nix at SMU (506 yards for 46.0 avg)	1963
3.	10	Toby Baker at Auburn (415 yards for 41.5 avg)	2016
	10	Toby Baker at Alabama (402 yards for 40.2 avg)	2015
	10	Richie Butler vs. UNLV (434 yards for 43.4 avg)	2001
	10	Drew Toole vs. Rice (365 yards for 36.5 avg)	1972
	10	Lance Alworth vs. Tulsa (301 yards for 30.1 avg)	1961
	10	Lamar McHan vs. Santa Clara (395 yards for 39.5 avg)	1951
	10	Lamar McHan vs. Texas (382 yards for 38.2 avg)	1951
	10	George Cole at Oklahoma State (390 yards for 39.0 av	g) 1926
	10	Gene Davidson vs. Oklahoma (245 yards for 24.5 avg)	1915
CE.	ASON		
1.	70	Matt Wait (2,935 yards for 41.9 avg.)	1997
2.	69	Richie Butler (2,715 vards for 39.3 avg.)	2002
L.	69	Matt Wait (2,777 yards for 40.3 avg.)	1996
4.	68	Pete Raether (2,938 yards for 43.2 avg.)	1992
ч. 5.	67	Richie Butler (2,848 yards for 42.5 avg.)	2001
6.	65	Richie Butler (2,784 yards for 42.8 avg.)	2000
0.	65	Pete Raether (2,836 yards for 43.6 avg.)	1991
8.	64	Lamar McHan (2,377 yards for 37.1 avg.)	1951
0.	64	Aubrey Fowler (2,214 yards for 34.6 avg.)	1946
	64	Kay Eakin (2,448 vards for 38.3 avg.)	1939
	04	kay Lakin (L,440 yalas loi 50.5 avg.)	1/J/
CA	REER		
1.	251	Matt Wait (10,177 yards for 40.5 avg.)	1994-97
2.	231	Richie Butler (9,546 yards for 41.3 avg.)	1999-02
3.	219	Dylan Breeding (9,387 yards for 42.9 avg.)	2009-12
4.	192	Jacob Skinner (7,554 yards for 39.3 avg.)	2003-06
5.	180	Greg Horne (8,000 yards for 44.4 avg.)	1983-86
6.	157	Pete Raether (6,743 yards for 42.9 avg.)	1990-92
7.	145	Lamar McHan (5,504 yards for 38.0 avg.)	1951-53
8.	142	Jeremy Davis (5,842 yards for 41.1 avg.)	2004-08
9.	133	Kay Eakin (5,250 yards for 39.5 avg.)	1937-39
10.	129	Bruce Lahay (5,011 yards for 38.8 avg.) 1	978-79, 81
	ONG	EST PUNTS	
1.	86	Steve Cox vs. Texas	1986
2.	83	Pete Raether vs. Louisiana	1991
L.	83	Harold Cox vs. SMU	1943
4.	81	Lamar McHan vs. Texas	1951
1.	81	Kav Eakin vs. TCU	1938
6.	80	Allen Meacham vs. Baylor	1988
0. 7.	79	Sam Irwin-Hill vs. South Carolina	2013
1.	79	Richie Butler vs. Alabama	2002
	79	Jack Robbins vs. TCU	1937
10.		Gerald Nesbitt vs. SMU	1955
10.	78	Louis Schaufele vs. William & Mary	1948
	78	Louis Schaufele vs. Texas A&M	1948
_			
		ING YARDAGE	
<b>GA</b> 1.	<b>ME</b> 506	Bobby Nix at SMU (11 punts)	1965
2.	445	Greg Horne at Baylor (11 punts)	1905
2. 3.	445	Richie Butler vs. UNLV (10 punts)	2001
э. 4.	434	Toby Baker at Auburn (10 punts)	2001
4. 5.	413	Matt Wait vs. South Carolina (9 punts)	1997
J. 6.	402	Toby Baker at Alabama (10 punts)	2015
0. 7.	40Z 395	Lamar McHan vs. Santa Clara (10 punts)	1951
8.	390	George Cole vs. Oklahoma State (10 punts)	1926
υ.	010	soonge oole to. ontanonia otate (io pullto)	1/20



DYLAN BREEDING was a two-time All-SEC punter for the Razorbacks and ranks in the top five in career punting yardage and punting average.

2003-06

1990-92

2004-08

1951-53

1937-39

2003-06

1980

1988

2012

#### SEASON

JLF	13011		
1.	2,938	Pete Raether (68 for 43.2 avg.)	1992
2.	2,935	Matt Wait (70 for 41.9 avg.)	1997
3.	2,848	Richie Butler (67 for 42.5 avg.)	2001
4.	2,836	Pete Raether (65 for 43.6 avg.)	1991
5.	2,797	Steve Little (63 for 44.4 avg.)	1976
6.	2,784	Richie Butler (65 for 42.8 avg.)	2000
7.	2,777	Matt Wait (69 for 40.3 avg.)	1996
8.	2,715	Richie Butler (69 for 39.3 avg.)	2002
9.	2,532	Toby Baker (57 for 44.4 avg)	2016
10.	2,460	Jeremy Davis (57 for 41.1 avg.)	2008
CAF	REER		
1.	10,177	Matt Wait (251 for 40.5 avg.)	1994-97
2.	9,546	Richie Butler (231 for 41.3 avg.)	1999-2002
3.	9,387	Dylan Breeding (219 for 42.9 avg.)	2009-12
4.	8,000	Greg Horne (180 for 44.4 avg.)	1983-86

4.	0,000	GIEG HOITIE (100 TOT 44.4 dVg.)
5.	7,554	Jacob Skinner (192 for 39.3 avg.)
6.	6,743	Pete Raether (157 for 42.9 avg.)
7.	5,842	Jeremy Davis (142 for 41.1 avg.)
8.	5,504	Lamar McHan (145 for 38.0 avg.)
0	E 0E 0	K E L' (100 ( 00 E )

9. 5,250 Kay Eakin (133 for 39.5 avg.) 10. 5,227 Jacob Skinner (131 for 39.9 avg.)

### **PUNTING AVERAGE**

2002

1951

#### GAME (MIN. 2 PUNTS) 1. 70.0 Steve Cox at Texas (2 punts) 2. 59.0 Allen Meacham at Baylor (2 punts) 58.3 57.8 3. Dylan Breeding vs. Tulsa (3 punts) 4. Poto Raothor at Toyas Toch (4 n

4.	57.8	Pete Raether at Texas Tech (4 punts)	1991
5.	57.0	Zach Hocker at Rutgers (3 punts)	2013
6.	56.5	Mike Kirkland at Texas Tech (2 punts)	1972
7.	54.6	Greg Horne at Texas Tech (3 punts)	1983
8.	54.5	Gerald Nesbitt at SMU (2 punts)	1957
9.	53.5	Sam Irwin-Hill vs. South Carolina (4 punts)	2013
	53.5	Richie Butler vs. Boise State (4 punts)	2000

SEASON (MIN. 4 PUNTS PER (	GAME)
----------------------------	-------

1.	47.2	Greg Horne (49 for 2,313 yards)	1986
2.	46.5	Steve Cox (47 for 2,186 yards)	1980
3.	45.6	Dylan Breeding (53 for 2,416 yards)	2012
4.	45.3	Dylan Breeding (53 for 2,400 yards)	2011
5.	44.4	Toby Baker (57 for 2,532 yards)	2016
	44.4	Steve Little (63 for 2,797 yards)	1976
7.	44.3	Steve Little (48 for 2,127 yards)	1977
8.	43.8	Greg Horne (51 for 2,234 yards)	1984
9.	43.6	Pete Raether (65 for 2,836 yards)	1991
10.	43.2	Jeremy Davis (57 for 2,460 yards)	2008
	43.2	Pete Raether (68 for 2,938 yards)	1992
CA	REER (M	IN. 85 PUNTS)	
1.	45.2	Steve Cox (89 for 4,026 yards)	1979-80
2.	44.4	Greg Horne (180 for 8,000 yards)	1983-86
	44.4	Stove Little (111 for 4 024 yards)	1074-77

1.	45.2	Steve Cox (89 for 4,026 yards)	1979-80
2.	44.4	Greg Horne (180 for 8,000 yards)	1983-86
	44.4	Steve Little (111 for 4,924 yards)	1974-77
4.	43.0	Toby Baker (101 for 4,340 yards)	2014-16
5.	42.9	Dylan Breeding (219 for 9,387 yards)	2009-12
	42.9	Pete Raether (157 for 6,743 yards)	1990-92
7.	42.0	Sam Irwin-Hill (104 for 4,364 yards)	2013-14
8.	41.7	Brad Taylor (99 for 4,131 yards)	1981-83
9.	41.3	Richie Butler (231 for 9,546 yards)	1999-2002
10.	41.1	Jeremy Davis (142 for 5,842 yards)	2004-08

Richie Butler vs. Alabama (8 punts)

Lamar McHan vs. Texas (10 punts)

9. 389

10. 382

# INDIVIDUAL RETURN RECORDS

PUNT RETURN AVERAGE

#### PUNT RETURNS

	ME		
1.	9	Ken Hatfield vs. Rice (89 yards)	1964
2.	8	Bobby Joe Edmonds at Ole Miss (53 yards)	1985
4	8	Gary Anderson at Texas Tech (130 yards)	1979
4.	7 7	Jack Morris vs. North Texas (146 yards) Gary Adams at TCU (59 yards)	1971 1968
	7	Gary Adams vs. TCU (91 vards)	1960
	7	Gary Adams vs. Oklahoma State (33 yards)	1967
	7	Lance Alworth vs. Tulsa (136 yards)	1961
			1701
SE/	SON		
1.	40	Bobby Joe Edmonds (466 yards)	1985
2.	36	Orlando Watters (290 yards)	1992
	36	Vaughn Lusby (294 yards)	1977
4.	34	Gary Anderson (286 yards)	1979
5.	31	Ken Hatfield (518 yards)	1964
6.	29	Gary Anderson (222 yards)	1982
	29 29	Gary Anderson (252 yards) Vaughn Lusby (161 yards)	1981 1976
9.	28	DeCori Birmingham (342 yards)	2002
7.	28	Orlando Watters (157 yards)	1993
	28	Gary Adams (290 yards)	1967
	28	Lance Alworth (336 yards)	1961
CAI	REER		
1.	115	Gary Anderson (1,004 yards)	1979-82
2.	93	Bobby Joe Edmonds (959 yards)	1982-85
3.	86	Vaughn Lusby (625 yards)	1974, 76-78
4.	78	Tim Horton (657 yards)	1986-89
5.	72	Ken Hatfield (1,153 yards)	1962-64
6. 7.	64 53	Orlando Watters (447 yards) Marvin Jackson (594 yards)	1991-93
1. 8.	52	DeCori Birmingham (546 yards)	2001, 03 2001-04
0. 9.	51	Lance Alworth (690 yards)	1959-61
10.		Gary Adams (505 yards)	1966-68
10.	17		1700 00
-			
Р	υΝΤ	RETURN YARDAGE	
P Gai			
<b>GA</b> 1.	<b>ME</b> 174	Joe Adams vs. Missouri State (6 returns)	2011
<b>GA</b> 1. 2.	ME 174 146	Joe Adams vs. Missouri State (6 returns) Jack Morris vs. North Texas State (7 returns)	1971
<b>GA</b> 1. 2. 3.	ME 174 146 136	Joe Adams vs. Missouri State (6 returns) Jack Morris vs. North Texas State (7 returns) Lance Alworth vs. Tulsa (7 returns)	1971 1961
<b>GA</b> 1. 2. 3. 4.	ME 174 146 136 134	Joe Adams vs. Missouri State (6 returns) Jack Morris vs. North Texas State (7 returns) Lance Alworth vs. Tulsa (7 returns) Terry Stewart vs. Wichita State (4 returns)	1971 1961 1969
<b>GA</b> 1. 2. 3. 4. 5.	ME 174 146 136 134 130	Joe Adams vs. Missouri State (6 returns) Jack Morris vs. North Texas State (7 returns) Lance Alworth vs. Tulsa (7 returns) Terry Stewart vs. Wichita State (4 returns) Gary Anderson at Texas Tech (8 returns)	1971 1961 1969 1979
<b>GA</b> 1. 2. 3. 4. 5. 6.	ME 174 146 136 134 130 120	Joe Adams vs. Missouri State (6 returns) Jack Morris vs. North Texas State (7 returns) Lance Alworth vs. Tulsa (7 returns) Terry Stewart vs. Wichita State (4 returns) Gary Anderson at Texas Tech (8 returns) Joe Adams vs. Ole Miss (3 returns)	1971 1961 1969 1979 2010
<b>GA</b> 1. 2. 3. 4. 5.	ME 174 146 136 134 130 120 104	Joe Adams vs. Missouri State (6 returns) Jack Morris vs. North Texas State (7 returns) Lance Alworth vs. Tulsa (7 returns) Terry Stewart vs. Wichita State (4 returns) Gary Anderson at Texas Tech (8 returns) Joe Adams vs. Ole Miss (3 returns) Marvin Jackson at Kentucky (4 returns)	1971 1961 1969 1979 2010 2003
<b>GA</b> 1. 2. 3. 4. 5. 6. 7.	ME 174 146 136 134 130 120 104 104	Joe Adams vs. Missouri State (6 returns) Jack Morris vs. North Texas State (7 returns) Lance Alworth vs. Tulsa (7 returns) Terry Stewart vs. Wichita State (4 returns) Gary Anderson at Texas Tech (8 returns) Joe Adams vs. Ole Miss (3 returns) Marvin Jackson at Kentucky (4 returns) Orlando Watters at South Carolina (5 returns)	1971 1961 1969 1979 2010 2003 1992
GA 1. 2. 3. 4. 5. 6.	ME 174 146 136 134 130 120 104	Joe Adams vs. Missouri State (6 returns) Jack Morris vs. North Texas State (7 returns) Lance Alworth vs. Tulsa (7 returns) Terry Stewart vs. Wichita State (4 returns) Gary Anderson at Texas Tech (8 returns) Joe Adams vs. Ole Miss (3 returns) Marvin Jackson at Kentucky (4 returns)	1971 1961 1969 1979 2010 2003
<b>GA</b> 1. 2. 3. 4. 5. 6. 7.	ME 174 146 136 134 130 120 104 104 104 102	Joe Adams vs. Missouri State (6 returns) Jack Morris vs. North Texas State (7 returns) Lance Alworth vs. Tulsa (7 returns) Terry Stewart vs. Wichita State (4 returns) Gary Anderson at Texas Tech (8 returns) Joe Adams vs. Ole Miss (3 returns) Marvin Jackson at Kentucky (4 returns) Orlando Watters at South Carolina (5 returns) Marvin Jackson vs. New Mexico State (3 returns)	1971 1961 1969 1979 2010 2003 1992 2003
GAI 1. 2. 3. 4. 5. 6. 7. 9.	ME 174 146 136 134 130 120 104 104 104 102	Joe Adams vs. Missouri State (6 returns) Jack Morris vs. North Texas State (7 returns) Lance Alworth vs. Tulsa (7 returns) Terry Stewart vs. Wichita State (4 returns) Gary Anderson at Texas Tech (8 returns) Joe Adams vs. Ole Miss (3 returns) Marvin Jackson at Kentucky (4 returns) Orlando Watters at South Carolina (5 returns) Marvin Jackson vs. New Mexico State (3 returns)	1971 1961 1969 1979 2010 2003 1992 2003
GAI 1. 2. 3. 4. 5. 6. 7. 9. 9. 9. SE/ 1.	ME 174 146 136 134 130 120 104 104 104 102 102 102 <b>XSON</b> 518	Joe Adams vs. Missouri State (6 returns) Jack Morris vs. North Texas State (7 returns) Lance Alworth vs. Tulsa (7 returns) Terry Stewart vs. Wichita State (4 returns) Gary Anderson at Texas Tech (8 returns) Joe Adams vs. Ole Miss (3 returns) Marvin Jackson at Kentucky (4 returns) Orlando Watters at South Carolina (5 returns) Marvin Jackson vs. New Mexico State (3 returns) Michael James vs. SMU (2 returns) Ken Hatfield (31 returns)	1971 1961 1969 1979 2010 2003 1992 2003 1991 1964
GAI 1. 2. 3. 4. 5. 6. 7. 9. 9. SE/ 1. 2.	ME 174 146 136 134 130 120 104 104 104 102 102 <b>SON</b> 518 466	Joe Adams vs. Missouri State (6 returns) Jack Morris vs. North Texas State (7 returns) Lance Alworth vs. Tulsa (7 returns) Terry Stewart vs. Wichita State (4 returns) Gary Anderson at Texas Tech (8 returns) Joe Adams vs. Ole Miss (3 returns) Marvin Jackson at Kentucky (4 returns) Orlando Watters at South Carolina (5 returns) Marvin Jackson vs. New Mexico State (3 returns) Michael James vs. SMU (2 returns) Ken Hatfield (31 returns) Bobby Joe Edmonds (40 returns)	1971 1961 1969 1979 2010 2003 1992 2003 1991 1964 1985
GAI 1. 2. 3. 4. 5. 6. 7. 9. 9. 9. <b>SE/</b> 1. 2. 3.	ME 174 146 136 134 130 120 104 104 102 102 102 <b>ASON</b> 518 466 395	Joe Adams vs. Missouri State (6 returns) Jack Morris vs. North Texas State (7 returns) Lance Alworth vs. Tulsa (7 returns) Terry Stewart vs. Wichita State (4 returns) Gary Anderson at Texas Tech (8 returns) Joe Adams vs. Ole Miss (3 returns) Marvin Jackson at Kentucky (4 returns) Orlando Watters at South Carolina (5 returns) Marvin Jackson vs. New Mexico State (3 returns) Michael James vs. SMU (2 returns) Ken Hatfield (31 returns) Bobby Joe Edmonds (40 returns) Aubrey Fowler (23 returns)	1971 1961 1969 1979 2010 2003 1992 2003 1991 1964 1985 1947
GAI 1. 2. 3. 4. 5. 6. 7. 9. 9. 9. 1. 2. 3. 4.	ME 174 146 136 134 130 120 104 104 102 102 102 102 <b>XSON</b> 518 466 395 375	Joe Adams vs. Missouri State (6 returns) Jack Morris vs. North Texas State (7 returns) Lance Alworth vs. Tulsa (7 returns) Terry Stewart vs. Wichita State (4 returns) Gary Anderson at Texas Tech (8 returns) Joe Adams vs. Ole Miss (3 returns) Marvin Jackson at Kentucky (4 returns) Orlando Watters at South Carolina (5 returns) Marvin Jackson vs. New Mexico State (3 returns) Michael James vs. SMU (2 returns) Ken Hatfield (31 returns) Bobby Joe Edmonds (40 returns) Aubrey Fowler (23 returns) Martine Bercher (24 returns)	1971 1961 1969 1979 2010 2003 1992 2003 1991 1964 1985 1947 1966
GAI 1. 2. 3. 4. 5. 6. 7. 9. 9. 9. 9. 1. 2. 3. 4. 5.	ME 174 146 136 134 130 120 104 104 102 102 102 102 102 102 102 102 103 104 104 105 108 106 105 105 105 105 105 105 105 105 105 105	Joe Adams vs. Missouri State (6 returns) Jack Morris vs. North Texas State (7 returns) Lance Alworth vs. Tulsa (7 returns) Terry Stewart vs. Wichita State (4 returns) Gary Anderson at Texas Tech (8 returns) Joe Adams vs. Ole Miss (3 returns) Marvin Jackson at Kentucky (4 returns) Orlando Watters at South Carolina (5 returns) Marvin Jackson vs. New Mexico State (3 returns) Michael James vs. SMU (2 returns) Ken Hatfield (31 returns) Abbey Joe Edmonds (40 returns) Aubrey Fowler (23 returns) Martine Bercher (24 returns) Ken Hatfield (21 returns)	1971 1961 1969 1979 2010 2003 1992 2003 1991 1964 1965 1947 1966 1963
GAI 1. 2. 3. 4. 5. 6. 7. 9. 9. 9. 9. 8. 4. 2. 3. 4. 5. 6.	ME 174 146 136 134 130 120 104 104 102 102 102 102 102 102 102 102 102 103 104 104 104 102 102 105 105 105 105 105 105 105 105 105 105	Joe Adams vs. Missouri State (6 returns) Jack Morris vs. North Texas State (7 returns) Lance Alworth vs. Tulsa (7 returns) Terry Stewart vs. Wichita State (4 returns) Gary Anderson at Texas Tech (8 returns) Joe Adams vs. Ole Miss (3 returns) Marvin Jackson at Kentucky (4 returns) Orlando Watters at South Carolina (5 returns) Marvin Jackson vs. New Mexico State (3 returns) Michael James vs. SMU (2 returns) Michael James vs. SMU (2 returns) Mobby Joe Edmonds (40 returns) Aubrey Fowler (23 returns) Martine Bercher (24 returns) Ken Hatfield (21 returns) DeCori Birmingham (28 returns)	1971 1961 1969 1979 2010 2003 1992 2003 1992 2003 1992 2003 1994 1966 1964 1966 1963 2002
GAI 1. 2. 3. 4. 5. 6. 7. 9. 9. 9. 9. 9. 1. 2. 3. 4. 5. 6. 7.	ME 174 146 136 134 130 120 104 104 104 102 102 102 102 102 102 102 102 102 102	Joe Adams vs. Missouri State (6 returns) Jack Morris vs. North Texas State (7 returns) Lance Alworth vs. Tulsa (7 returns) Terry Stewart vs. Wichita State (4 returns) Gary Anderson at Texas Tech (8 returns) Joe Adams vs. Ole Miss (3 returns) Marvin Jackson at Kentucky (4 returns) Orlando Watters at South Carolina (5 returns) Marvin Jackson vs. New Mexico State (3 returns) Michael James vs. SMU (2 returns) Ken Hatfield (31 returns) Bobby Joe Edmonds (40 returns) Aubrey Fowler (23 returns) Martine Bercher (24 returns) Ken Hatfield (21 returns) DeCori Birmingham (28 returns) Lance Alworth (28 returns)	1971 1961 1969 1979 2010 2003 1992 2003 1991 1964 1985 1997 1966 1963 2002 1961
GAI 1. 2. 3. 4. 5. 6. 7. 9. 9. 9. 9. 9. 9. 9. 9. 9. 9. 9. 9. 9.	ME 174 146 136 134 130 120 104 104 104 104 102 102 102 102 102 102 102 102 102 103 103 103 103 103 103 103 103 103 103	Joe Adams vs. Missouri State (6 returns) Jack Morris vs. North Texas State (7 returns) Terry Stewart vs. Wichita State (4 returns) Gary Anderson at Texas Tech (8 returns) Joe Adams vs. Ole Miss (3 returns) Marvin Jackson at Kentucky (4 returns) Orlando Watters at South Carolina (5 returns) Marvin Jackson vs. New Mexico State (3 returns) Michael James vs. SMU (2 returns) Ken Hatfield (31 returns) Bobby Joe Edmonds (40 returns) Aubrey Fowler (23 returns) Martine Bercher (24 returns) Ken Hatfield (21 returns) DeCori Birmingham (28 returns) Marvin Jackson (26 returns)	1971 1961 1969 1979 2010 2003 1992 2003 1991 1964 1985 1947 1965 1947 1963 2002 1961 2003
GAI 1. 2. 3. 4. 5. 6. 7. 9. 9. 9. 9. 9. 1. 2. 3. 4. 5. 6. 7.	ME 174 146 136 134 130 120 104 104 104 102 102 102 102 102 102 102 102 102 102	Joe Adams vs. Missouri State (6 returns) Jack Morris vs. North Texas State (7 returns) Lance Alworth vs. Tulsa (7 returns) Terry Stewart vs. Wichita State (4 returns) Gary Anderson at Texas Tech (8 returns) Joe Adams vs. Ole Miss (3 returns) Marvin Jackson at Kentucky (4 returns) Orlando Watters at South Carolina (5 returns) Marvin Jackson vs. New Mexico State (3 returns) Michael James vs. SMU (2 returns) Ken Hatfield (31 returns) Bobby Joe Edmonds (40 returns) Aubrey Fowler (23 returns) Martine Bercher (24 returns) Ken Hatfield (21 returns) DeCori Birmingham (28 returns) Lance Alworth (28 returns)	1971 1961 1969 1979 2010 2003 1992 2003 1991 1964 1985 1947 1966 1965 1947 1966 1963 2002 1961 2003 2011
GAI 1. 2. 3. 4. 5. 6. 7. 9. SE/ 1. 2. 3. 4. 5. 6. 7. 8. 9.	ME 174 146 136 134 130 120 104 104 102 102 102 102 102 102 102 102 102 102	Joe Adams vs. Missouri State (6 returns) Jack Morris vs. North Texas State (7 returns) Terry Stewart vs. Wichita State (4 returns) Gary Anderson at Texas Tech (8 returns) Joe Adams vs. OIe Miss (3 returns) Marvin Jackson at Kentucky (4 returns) Orlando Watters at South Carolina (5 returns) Marvin Jackson vs. New Mexico State (3 returns) Michael James vs. SMU (2 returns) Michael James vs. SMU (2 returns) Martine Barcher (24 returns) Martine Bercher (24 returns) Martine Bercher (28 returns) Lance Alworth (28 returns) Joe Adams (19 returns)	1971 1961 1969 1979 2010 2003 1992 2003 1991 1964 1985 1947 1965 1947 1963 2002 1961 2003
GAI 1. 2. 3. 4. 5. 6. 7. 9. 9. 9. 1. 2. 3. 4. 5. 6. 7. 8. 9. 10.	ME 174 146 136 134 130 120 104 104 102 102 102 102 102 102 102 102 102 102	Joe Adams vs. Missouri State (6 returns) Jack Morris vs. North Texas State (7 returns) Terry Stewart vs. Wichita State (4 returns) Gary Anderson at Texas Tech (8 returns) Joe Adams vs. OIe Miss (3 returns) Marvin Jackson at Kentucky (4 returns) Orlando Watters at South Carolina (5 returns) Marvin Jackson vs. New Mexico State (3 returns) Michael James vs. SMU (2 returns) Michael James vs. SMU (2 returns) Martine Barcher (24 returns) Martine Bercher (24 returns) Martine Bercher (28 returns) Lance Alworth (28 returns) Joe Adams (19 returns)	1971 1961 1969 1979 2010 2003 1992 2003 1991 1964 1985 1947 1966 1965 1947 1966 1963 2002 1961 2003 2011
GAI 1. 2. 3. 4. 5. 6. 7. 9. SE/ 1. 2. 3. 4. 5. 6. 7. 8. 9. 10. CAI 1.	ME 174 174 174 174 174 174 174 174	Joe Adams vs. Missouri State (6 returns) Jack Morris vs. North Texas State (7 returns) Lance Alworth vs. Tulsa (7 returns) Terry Stewart vs. Wichita State (4 returns) Gary Anderson at Texas Tech (8 returns) Joe Adams vs. Ole Miss (3 returns) Marvin Jackson at Kentucky (4 returns) Orlando Watters at South Carolina (5 returns) Marvin Jackson vs. New Mexico State (3 returns) Michael James vs. SMU (2 returns) Ken Hatfield (31 returns) Bobby Joe Edmonds (40 returns) Aubrey Fowler (23 returns) Martine Bercher (24 returns) Ken Hatfield (21 returns) DeCori Birmingham (28 returns) Lance Alworth (28 returns) Joe Adams (19 returns) Lance Alworth (18 returns)	1971 1961 1969 1979 2010 2003 1992 2003 1992 2003 1991 1964 1964 1965 1967 1960 2003 2011 1960
GAI 1. 2. 3. 4. 5. 6. 7. 9. 9. SE/ 1. 2. 3. 4. 5. 6. 7. 9. 8. 9. 10. CAI 1. 2. 3. 4. 5. 6. 7. 7. 8. 9. 10. 10. 10. 10. 10. 10. 10. 10	ME 174 174 174 174 174 174 174 174	Joe Adams vs. Missouri State (6 returns) Jack Morris vs. North Texas State (7 returns) Lance Alworth vs. Tulsa (7 returns) Terry Stewart vs. Wichita State (4 returns) Gary Anderson at Texas Tech (8 returns) Joe Adams vs. Ole Miss (3 returns) Marvin Jackson at Kentucky (4 returns) Orlando Watters at South Carolina (5 returns) Marvin Jackson vs. New Mexico State (3 returns) Michael James vs. SMU (2 returns) Mother James vs. SMU (2 returns) Martine Bercher (24 returns) Martine Bercher (24 returns) Martine Bercher (24 returns) Lance Alworth (28 returns) Marvin Jackson (26 returns) Lance Alworth (18 returns) Lance Alworth (18 returns)	1971 1961 1969 1979 2010 2003 1992 2003 1992 2003 1991 1964 1965 1965 1965 2002 1961 2003 2011 1960 1960
GAI 1. 2. 3. 4. 5. 6. 7. 9. SE/ 1. 2. 3. 4. 5. 6. 7. 8. 9. 10. CAI 1. 2. 3. 3. 4. 5. 6. 7. 8. 9. 10. 2. 3. 4. 5. 6. 7. 7. 8. 9. 1. 2. 3. 4. 5. 6. 7. 7. 8. 9. 1. 2. 3. 4. 5. 6. 7. 7. 7. 8. 9. 1. 2. 3. 4. 5. 6. 7. 7. 8. 9. 1. 2. 5. 6. 7. 7. 8. 9. 1. 2. 5. 6. 7. 7. 8. 9. 1. 2. 3. 4. 5. 6. 7. 8. 9. 10. 2. 3. 1. 2. 3. 7. 8. 9. 10. 7. 8. 9. 10. 7. 7. 8. 9. 10. 7. 8. 9. 10. 7. 7. 8. 9. 10. 10. 7. 8. 9. 10. 10. 10. 10. 10. 10. 10. 10	ME 174 146 134 130 120 104 104 102 102 102 102 102 102 102 102	Joe Adams vs. Missouri State (6 returns) Jack Morris vs. North Texas State (7 returns) Terry Stewart vs. Wichita State (4 returns) Gary Anderson at Texas Tech (8 returns) Joe Adams vs. Ole Miss (3 returns) Marvin Jackson at Kentucky (4 returns) Orlando Watters at South Carolina (5 returns) Marvin Jackson vs. New Mexico State (3 returns) Michael James vs. SMU (2 returns) Michael James vs. SMU (2 returns) Mattie (31 returns) Bobby Joe Edmonds (40 returns) Aubrey Fowler (23 returns) Martine Bercher (24 returns) DeCori Birmingham (28 returns) Marvin Jackson (26 returns) Joe Adams (19 returns) Lance Alworth (18 returns) Lance Alworth (18 returns)	1971 1961 1969 1979 2010 2003 1992 2003 1991 1964 1985 1997 1966 1963 2002 1961 2003 2011 1960 1960
GAI 1. 2. 3. 4. 5. 6. 7. 9. SEA 1. 2. 3. 4. 5. 6. 7. 8. 9. 10. CAI 1. 2. 3. 4. 4. 5. 6. 7. 8. 9. 10. 10. 10. 10. 10. 10. 10. 10	ME 174 146 137 130 120 104 102 102 102 102 102 102 102 102	Joe Adams vs. Missouri State (6 returns) Jack Morris vs. North Texas State (7 returns) Terry Stewart vs. Wichita State (4 returns) Gary Anderson at Texas Tech (8 returns) Joe Adams vs. OIe Miss (3 returns) Marvin Jackson at Kentucky (4 returns) Orlando Watters at South Carolina (5 returns) Marvin Jackson vs. New Mexico State (3 returns) Michael James vs. SMU (2 returns) Michael James vs. SMU (2 returns) Martine Bercher (24 returns) Martine Bercher (24 returns) DeCori Birmingham (28 returns) Joe Adams (19 returns) Lance Alworth (18 returns) Lance Alworth (18 returns) Ken Hatfield (72 returns) Joe Adams (19 returns) Lance Alworth (18 returns) Lance Alworth (18 returns) Babby Joe Edmonds (93 returns) Lance Alworth (51 returns) Lance Alworth (51 returns)	1971 1961 1969 1979 2010 2003 1999 2003 1991 1964 1985 1997 1965 1947 1966 2003 2002 1961 2003 2011 1960 1965 2003 2011 1960
GAI 1. 2. 3. 4. 5. 6. 7. 9. SE/ 1. 2. 3. 4. 5. 6. 7. 8. 9. 10. CAI 1. 2. 3. 4. 5. 6. 7. 8. 9. 10. 2. 3. 4. 5. 6. 7. 1. 2. 3. 4. 5. 6. 7. 1. 2. 3. 4. 5. 6. 7. 1. 2. 3. 4. 5. 6. 7. 1. 2. 3. 4. 5. 6. 7. 1. 2. 3. 4. 5. 6. 7. 8. 9. 10. 10. 10. 10. 10. 10. 10. 10	ME 174 174 146 137 130 120 104 102 102 102 102 102 102 102 102	Joe Adams vs. Missouri State (6 returns) Jack Morris vs. North Texas State (7 returns) Terry Stewart vs. Wichita State (4 returns) Gary Anderson at Texas Tech (8 returns) Joe Adams vs. Ole Miss (3 returns) Marvin Jackson at Kentucky (4 returns) Orlando Watters at South Carolina (5 returns) Marvin Jackson vs. New Mexico State (3 returns) Michael James vs. SMU (2 returns) Michael James vs. SMU (2 returns) Matrine Bercher (24 returns) Matrine Bercher (24 returns) Marvin Jackson (26 returns) Lance Alworth (28 returns) Marvin Jackson (26 returns) Lance Alworth (18 returns) Lance Alworth (18 returns) Lance Alworth (15 returns) Lance Alworth (15 returns) Matrins (78 returns) Lance Alworth (16 returns) Matrins (78 returns) Lance Alworth (16 returns) Matrins (78 returns)	1971 1961 1969 1979 2010 2003 1992 2003 1992 2003 1991 1964 1985 1947 1966 1963 2002 1961 2003 2011 1960 1966 1969 2003 2011 1960
GAI 1. 2. 3. 4. 5. 6. 7. 9. SE/ 1. 2. 3. 4. 5. 6. 7. 8. 9. 10. CAI 1. 2. 3. 4. 5. 6. 7. 8. 9. 10. 10. 2. 3. 4. 5. 6. 7. 1. 2. 3. 4. 5. 6. 7. 1. 2. 3. 4. 5. 6. 7. 1. 2. 3. 4. 5. 6. 7. 1. 2. 3. 4. 5. 6. 7. 1. 2. 3. 4. 5. 6. 7. 8. 9. 10. 10. 10. 10. 10. 10. 10. 10	ME 174 174 174 174 174 174 174 174	Joe Adams vs. Missouri State (6 returns) Jack Morris vs. North Texas State (7 returns) Terry Stewart vs. Wichita State (4 returns) Gary Anderson at Texas Tech (8 returns) Joe Adams vs. Ole Miss (3 returns) Marvin Jackson at Kentucky (4 returns) Orlando Watters at South Carolina (5 returns) Marvin Jackson vs. New Mexico State (3 returns) Michael James vs. SMU (2 returns) Michael James vs. SMU (2 returns) Mathie Barcher (24 returns) Mathie Bercher (24 returns) Martine Bercher (24 returns) Lance Alworth (28 returns) Marvin Jackson (26 returns) Joe Adams (19 returns) Lance Alworth (18 returns) Lance Alworth (18 returns) Lance Alworth (18 returns) Mathield (72 returns) Joe Adams (19 returns) Lance Alworth (18 returns) Mathield (72 returns) Mathield (72 returns) Mathield (72 returns) Mathield (73 returns) Mathield (74 returns) Mathield (75 returns) Mathield (76 returns) Mathield (76 returns) Mathield (76 returns) Mathield (77 returns) Mathield (78 returns) Mathield (78 returns) Mathield (78 returns) Mathield (78 returns) Mathield (76 returns) Mathield (77 returns) Mathield (78 returns) Mathield (78 returns) Mathield (78 returns) Mathield (78 returns) Mathield (78 returns) Mathield (76 returns) Mathield (76 returns) Mathield (76 returns) Mathield (76 returns) Mathield (76 returns) Mathield (76 returns)	1971 1961 1969 1979 2010 2003 1992 2003 1991 1964 1985 1947 1966 1963 2002 1961 2003 2011 1960 1961 2003 2011 1960
GAI 1. 2. 3. 4. 5. 6. 7. 9. SE/ 1. 2. 3. 4. 5. 6. 7. 8. 9. 10. CAI 1. 2. 3. 4. 5. 6. 7. 8. 9. 10. CAI 1. 2. 3. 4. 5. 6. 7. 7. 9. 8. 9. 10. 7. 8. 9. 10. 7. 8. 9. 10. 7. 8. 9. 10. 7. 8. 9. 10. 7. 8. 9. 10. 7. 8. 9. 10. 7. 8. 9. 10. 7. 8. 9. 10. 7. 8. 9. 10. 7. 8. 9. 10. 7. 8. 9. 10. 7. 8. 9. 10. 7. 8. 9. 10. 7. 8. 9. 10. 7. 8. 9. 10. 7. 8. 9. 10. 7. 8. 9. 10. 7. 8. 9. 10. 7. 8. 9. 10. 7. 7. 8. 9. 10. 7. 7. 8. 9. 10. 7. 7. 8. 9. 10. 7. 7. 8. 9. 10. 7. 7. 7. 7. 8. 9. 10. 7. 7. 7. 7. 7. 7. 7. 7. 7. 7	ME 174 174 174 174 174 174 174 175 175 175 175 175 175 175 175	Joe Adams vs. Missouri State (6 returns) Jack Morris vs. North Texas State (7 returns) Terry Stewart vs. Wichita State (4 returns) Gary Anderson at Texas Tech (8 returns) Joe Adams vs. Ole Miss (3 returns) Marvin Jackson at Kentucky (4 returns) Orlando Watters at South Carolina (5 returns) Marvin Jackson vs. New Mexico State (3 returns) Marvin Jackson vs. New Mexico State (3 returns) Michael James vs. SMU (2 returns) Methield (31 returns) Bobby Joe Edmonds (40 returns) Aubrey Fowler (23 returns) Martine Bercher (24 returns) DeCori Birmingham (28 returns) Lance Alworth (28 returns) Joe Adams (19 returns) Lance Alworth (18 returns) Cary Anderson (115 returns) Bobby Joe Edmonds (93 returns) Lance Alworth (51 returns) Iance Alworth (51 returns) Iance Alworth (51 returns) Iance Alworth (51 returns) Aubrey Fowler (45 returns) Aubrey Fowler (45 returns) Aubrey Fowler (45 returns) Aubrey Fowler (45 returns)	1971 1961 1969 1979 2003 1992 2003 1991 1964 1964 1964 1965 1947 1966 1963 2002 1961 2003 2011 1960 1965 1965 1965 1962-64 1979-82 1982-85 1986-89 1956-61 1956-61 1956-67 1956-67
GAI 1. 2. 3. 4. 5. 6. 7. 9. SE/ 1. 2. 3. 4. 5. 6. 7. 8. 9. 10. CAI 1. 2. 3. 4. 5. 6. 7. 8. 9. 10. 10. 2. 3. 4. 5. 6. 7. 1. 2. 3. 4. 5. 6. 7. 1. 2. 3. 4. 5. 6. 7. 1. 2. 3. 4. 5. 6. 7. 1. 2. 3. 4. 5. 6. 7. 1. 2. 3. 4. 5. 6. 7. 8. 9. 10. 10. 10. 10. 10. 10. 10. 10	ME 174 174 174 174 174 174 174 174	Joe Adams vs. Missouri State (6 returns) Jack Morris vs. North Texas State (7 returns) Terry Stewart vs. Wichita State (4 returns) Gary Anderson at Texas Tech (8 returns) Joe Adams vs. Ole Miss (3 returns) Marvin Jackson at Kentucky (4 returns) Orlando Watters at South Carolina (5 returns) Marvin Jackson vs. New Mexico State (3 returns) Marvin Jackson vs. New Mexico State (3 returns) Michael James vs. SMU (2 returns) Mortin Jackson vs. New Mexico State (3 returns) Matrine Bercher (24 returns) DeCori Birmingham (28 returns) Marvin Jackson (26 returns) Joe Adams (19 returns) Lance Alworth (18 returns) Lance Alworth (18 returns) Lance Alworth (16 returns) Marvin Jackson (15 returns) Lance Alworth (51 returns) Marvin Joe Kong (93 returns) Lance Alworth (51 returns) Mathey Fowler (45 returns) Mathey Fowler (45 returns) Mathey Fowler (45 returns) Mathey Sowler (45 returns) Mathe	1971 1961 1969 1979 2003 1992 2003 1992 2003 1991 1964 1965 1964 1965 1967 2003 2002 1961 2003 2011 1960 1960 1960 1962-64 1979-82 1956-61 1956-63 1956-63 1956-63 1956-63 1956-63 1956-63 1956-63 1956-63 1956-63 1956-63 1956-63 1956-63 1956-63 1956-63 1956-63 1956-63 1956-63 1956-63 1956-63 1956-63 1956-63 1956-63 1956-63 1956-63 1956-63 1956-63 1956-63 1956-63 1956-63 1956-63 1956-63 1956-63 1956-63 1956-63 1956-63 1956-63 1956-63 1956-63 1956-63 1956-63 1956-63 1956-63 1956-63 1956-63 1956-63 1956-63 1956-63 1956-63 1956-63 1956-63 1956-63 1956-63 1956-63 1956-63 1956-63 1956-63 1956-63 1956-63 1957-63 1957-63 1957-63 1957-63 1957-63 1957-63 1957-63 1957-63 1957-63 1957-63 1957-63 1957-63 1957-63 1957-63 1957-63 1957-63 1957-63 1957-63 1957-63 1957-63 1957-63 1957-63 1957-63 1957-63 1957-63 1957-63 1957-63 1957-63 1957-63 1957-63 1957-63 1957-63 1957-63 1957-63 1957-63 1957-63 1957-63 1957-63 1957-63 1957-63 1957-63 1957-63 1957-63 1957-63 1957-63 1957-63 1957-63 1957-63 1957-63 1957-63 1957-63 1957-63 1957-63 1957-63 1957-63 1957-63 1957-63 1957-63 1957-63 1957-63 1957-63 1957-63 1957-63 1957-63 1957-63 1957-63 1957-63 1957-63 1957-63 1957-63 1957-63 1957-63 1957-63 1957-63 1957-63 1957-63 1957-63 1957-63 1957-63 1957-63 1957-63 1957-63 1957-63 1957-63 1957-63 1957-63 1957-63 1957-63 1957-63 1957-63 1957-63 1957-63 1957-63 1957-63 1957-63 1957-63 1957-63 1957-63 1957-63 1957-63 1957-63 1957-63 1957-63 1957-63 1957-63 1957-63 1957-63 1957-63 1957-63 1957-63 1957-63 1957-63 1957-63 1957-63 1957-63 1957-63 1957-63 1957-63 1957-63 1957-63 1957-63 1957-63 1957-63 1957-63 1957-63 1957-63 1957-63 1957-63 1957-63 1957-63 1957-63 1957-63 1957-63 1957-63 1957-63 1957-63 1957-63 1957-63 1957-63 1957-63 1957-63 1957-63 1957-63 1957-63 1957-63 1957-63 1957-63 1957-63 1957-63 1957-63 1957-63 1957-63 1957-63 1957-63 1957-63 1957-63 1957-63 1957-63 1957-63 1957-63 1957-63 1957-63 1957-63 1957-63 1957-63 1957-63 1957-63 1957-63 1957-63 1957-63 1957-63 1957-63 1957-63 1957-63 1957-63 1957-63 1957-63 1957-63 1957-63 1957-63 195
GAI 1. 2. 3. 4. 5. 6. 7. 9. SE/ 1. 2. 3. 4. 5. 6. 7. 8. 9. 10. CAI 1. 2. 3. 4. 5. 6. 7. 8. 9. 10. CAI 1. 2. 3. 4. 5. 6. 7. 7. 9. 8. 9. 10. 7. 8. 9. 10. 7. 8. 9. 10. 7. 8. 9. 10. 7. 8. 9. 10. 7. 8. 9. 10. 7. 8. 9. 10. 7. 8. 9. 10. 7. 8. 9. 10. 7. 8. 9. 10. 7. 8. 9. 10. 7. 8. 9. 10. 7. 8. 9. 10. 7. 8. 9. 10. 7. 8. 9. 10. 7. 8. 9. 10. 7. 8. 9. 10. 7. 8. 9. 10. 7. 8. 9. 10. 7. 8. 9. 10. 7. 7. 8. 9. 10. 7. 7. 8. 9. 10. 7. 7. 8. 9. 10. 7. 7. 8. 9. 10. 7. 7. 7. 7. 8. 9. 10. 7. 7. 7. 7. 7. 7. 7. 7. 7. 7	ME 174 174 174 174 174 174 174 174	Joe Adams vs. Missouri State (6 returns) Jack Morris vs. North Texas State (7 returns) Terry Stewart vs. Wichita State (4 returns) Gary Anderson at Texas Tech (8 returns) Joe Adams vs. Ole Miss (3 returns) Marvin Jackson at Kentucky (4 returns) Orlando Watters at South Carolina (5 returns) Marvin Jackson vs. New Mexico State (3 returns) Marvin Jackson vs. New Mexico State (3 returns) Michael James vs. SMU (2 returns) Michael James vs. SMU (2 returns) Matine Bercher (24 returns) DeCori Birmingham (28 returns) Marvin Jackson (26 returns) Lance Alworth (28 returns) Joe Adams (19 returns) Lance Alworth (18 returns) Ken Hatfield (72 returns) Marvin Jackson (15 returns) Joe Adams (19 returns) Lance Alworth (18 returns) Iance Alworth (18 returns) Iance Alworth (17 returns) Marvin Jackson (19 returns) Iance Alworth (18 returns) Marvin Jackson (19 returns) Iance Alworth (18 returns) Bobby Joe Edmonds (93 returns) Lance Alworth (51 returns) Aubrey Fowler (45 returns) Aubrey Fowler (45 returns) Aubrey Fowler (45 returns)	1971 1961 1969 1979 2003 1992 2003 1991 1964 1964 1964 1965 1947 1966 1963 2002 1961 2003 2011 1960 1965 1965 1965 1965 1962-64 1979-82 1982-85 1986-89 1956-61 1956-67 1956-67 1956-67

#### SEASON (MIN. 15 RETURNS) 18.31 Johnny Cole (16 for 293 vards) 1950 1 2. 17.17 Aubrey Fowler (23 for 395 yards) 1947 Lance Alworth (18 for 307 yards) 17.06 1960 3. 4. 16.89 Joe Adams (19 for 321 yards) 2011 5. 16.71 Ken Hatfield (31 for 518 yards) 1964 6. 16.67 Ken Hatfield (21 for 350 yards) 1963 7. 15.63 Martine Bercher (24 for 375 yards) 1966 8. 15.56 Joe Adams (16 for 249 yards) 2010 9. 15.53 Johnny Cole (15 for 233 yards) 1951 10. 14.32 Michael James (19 for 272 yards) 1991 **CAREER (MIN. 25 RETURNS)** Ken Hatfield (72 for 1.153 vards) 1962-64 16.01 1 2. 15.83 Joe Adams (36 for 570 yards) 2008-11 Johnny Cole (38 for 594 yards) 1950-52 3. 15.63 4. 15.32 1965-66 Martine Bercher (25 for 383 yards) 5. 14.27 Aubrey Fowler (45 for 642 yards) 1946-47 Lance Alworth (51 for 690 vards) 1959-61 6. 13.53 Dean Pryor (25 for 323 yards) 7 12 92 1950-52 8. 11.21 Marvin Jackson (53 for 594 yards) 2001, 03 9 10 50 DeCori Birmingham (52 for 546 yards) 2001-04 10. 10.31 Bobby Joe Edmonds (93 for 959 yards) 1982-85 Garv Adams (49 for 505 vards) 10.31 1966-68 **KICKOFF RETURNS** GAMF 2010 1 8 Cobi Hamilton at Auburn (142 yards) 2. 7 Deon Stewart vs. LSU (117 yards) 2016 D'Arthur Cowan at Mississippi State (108 yards) 7 2012 7 Fred Talley vs. Boise State (135 yards) 2000 Dennis Johnson vs. LSU (103 vards) 2008 5 6 Dennis Johnson at Texas (150 yards) 6 2008 Dennis Johnson vs. Alabama (142 yards) 2008 6 6 DeCori Birmingham vs. Alabama (197 yards) 2002 Steven Harris vs. Ole Miss (124 yards) 2000 6 Rod Stinson vs. Tennessee (109 yards) 6 1999 Donnie Centers at Baylor (145 yards) 1986 6 6 Carl Miller at SMU (111 yards) 1984 SEASON Dennis Johnson (905 yards) 2008 1. 41 2. 40 Dennis Johnson (1,031 yards) 2009 De'Vion Warren (765 vards) 3. 29 2017 DeCori Birmingham (638 yards) 4. 28 2002 5. 25 Cedric Washington (497 yards) 2003 Lance Ray (518 yards) 2010 6. 23 23 Felix Jones (554 yards) 2006 23 Barry Foster (445 vards) 1988 9. 22 Felix Jones (652 yards) 2007 22 Jon Richardson (501 yards) 1972 CAREER 119 Dennis Johnson (2,784 vards) 1 2. 65 De'Vion Warren (1,610 yards) 201 3. 62 Felix Jones (1,749 yards) 2 DeCori Birmingham (1,321 yards) 4. 61 5. 55 Derek Holloway (1,209 yards) 6. 51 Barry Foster (1,008 yards)

2.	152	Derek Holloway at Houston (4 returns)	1980
3.	150	Dennis Johnson at Texas (6 returns)	2008
4.	147	Felix Jones at Southern California (4 returns)	2005
5.	146	Carl Miller vs. Baylor (3 returns)	1983
6.	145	Dennis Johnson vs. Auburn (3 returns)	2009
	145	Donnie Centers at Baylor (6 returns)	1986
8.	144	Felix Jones vs. Troy (3 returns)	2007
9.	142	Cobi Hamilton at Auburn (8 returns)	2010
10.	142	Dennis Johnson vs. Alabama (6 returns)	2008
SE/	ASON		
1.	1,031	Dennis Johnson (40 returns)	2009
2.	905	Dennis Johnson (41 returns)	2008
3.	765	De'Vion Warren (29 returns)	2017
4.	652	Felix Jones (22 returns)	2007
5.	638	DeCori Birmingham (28 returns)	2002
6.	554	Felix Jones (23 returns)	2006
7.	543	Felix Jones (17 returns)	2005
8.	518	Lance Ray (23 returns)	2010
9.	501	Jon Richardson (22 returns)	1972
10.	497	Cedric Washington (25 returns)	2003
	497	Ron Dickerson (20 returns)	1992
	REER		0000 10
1.	2,784	Dennis Johnson (119 returns)	2008-12
2.	1,749	Felix Jones (62 returns)	2005-07
	1.610	De'Vion Warren (65 returns)	
3.		· · · · · · · · · · · · · · · · · · ·	2017-pres.
4.	1,321	DeCori Birmingham (61 returns)	2001-04
4. 5.	1,321 1,209	DeCori Birmingham (61 returns) Derek Holloway (55 returns)	2001-04 1979-82
4. 5. 6.	1,321 1,209 1,016	DeCori Birmingham (61 returns) Derek Holloway (55 returns) Carl Miller (43 returns)	2001-04 1979-82 1982-85
4. 5. 6. 7.	1,321 1,209 1,016 1,008	DeCori Birmingham (61 returns) Derek Holloway (55 returns) Carl Miller (43 returns) Barry Foster (51 returns)	2001-04 1979-82 1982-85 1987-89
4. 5. 6. 7. 8.	1,321 1,209 1,016 1,008 926	DeCori Birmingham (61 returns) Derek Holloway (55 returns) Carl Miller (43 returns) Barry Foster (51 returns) Darren McFadden (38 returns)	2001-04 1979-82 1982-85 1987-89 2005-07
4. 5. 6. 7. 8. 9.	1,321 1,209 1,016 1,008 926 780	DeCori Birmingham (61 returns) Derek Holloway (55 returns) Carl Miller (43 returns) Barry Foster (51 returns) Darren McFadden (38 returns) Jon Richardson (35 returns)	2001-04 1979-82 1982-85 1987-89 2005-07 1970-72
4. 5. 6. 7. 8. 9.	1,321 1,209 1,016 1,008 926	DeCori Birmingham (61 returns) Derek Holloway (55 returns) Carl Miller (43 returns) Barry Foster (51 returns) Darren McFadden (38 returns)	2001-04 1979-82 1982-85 1987-89 2005-07
4. 5. 6. 7. 8. 9. 10.	1,321 1,209 1,016 1,008 926 780 776	DeCori Birmingham (61 returns) Derek Holloway (55 returns) Carl Miller (43 returns) Barry Foster (51 returns) Darren McFadden (38 returns) Jon Richardson (35 returns) Ron Dickerson (31 returns)	2001-04 1979-82 1982-85 1987-89 2005-07 1970-72
4. 5. 6. 7. 8. 9. 10.	1,321 1,209 1,016 1,008 926 780 776	DeCori Birmingham (61 returns) Derek Holloway (55 returns) Carl Miller (43 returns) Barry Foster (51 returns) Darren McFadden (38 returns) Jon Richardson (35 returns) Ron Dickerson (31 returns) DOFF RETURN AVERAGE	2001-04 1979-82 1982-85 1987-89 2005-07 1970-72
4. 5. 6. 7. 8. 9. 10. <b>K</b>	1,321 1,209 1,016 1,008 926 780 776	DeCori Birmingham (61 returns) Derek Holloway (55 returns) Carl Miller (43 returns) Barry Foster (51 returns) Darren McFadden (38 returns) Jon Richardson (35 returns) Ron Dickerson (31 returns) OFF RETURN AVERAGE IIN. 13 RETURNS)	2001-04 1979-82 1982-85 1987-89 2005-07 1970-72 1989-92
4. 5. 6. 7. 8. 9. 10. <b>K</b> <b>SE</b> / 1.	1,321 1,209 1,016 1,008 926 780 776 ICK ASON (M 31.94	DeCori Birmingham (61 returns) Derek Holloway (55 returns) Carl Miller (43 returns) Barry Foster (51 returns) Darren McFadden (38 returns) Jon Richardson (35 returns) Ron Dickerson (31 returns) <b>OFF RETURN AVERAGE</b> IIN. 13 RETURNS) Felix Jones (17 for 543 yards)	2001-04 1979-82 1982-85 1987-89 2005-07 1970-72 1989-92 2005
4. 5. 6. 7. 8. 9. 10. <b>K</b> <b>SE</b> 1. 2.	1,321 1,209 1,016 1,008 926 780 776 ICK( ASON (M 31.94 29.64	DeCori Birmingham (61 returns) Derek Holloway (55 returns) Carl Miller (43 returns) Barry Foster (51 returns) Darren McFadden (38 returns) Jon Richardson (35 returns) Ron Dickerson (31 returns) <b>DFF RETURN AVERAGE</b> IN. 13 RETURNS) Felix Jones (17 for 543 yards) Felix Jones (22 for 652 yards)	2001-04 1979-82 1982-85 1987-89 2005-07 1970-72 1989-92 2005 2005 2007
4. 5. 6. 7. 8. 9. 10. <b>K</b> <b>SE</b> 1. 2. <b>3.</b>	1,321 1,209 1,016 1,008 926 780 776 ICK ASON (M 31.94 29.64 28.50	DeCori Birmingham (61 returns) Derek Holloway (55 returns) Carl Miller (43 returns) Barry Foster (51 returns) Darren McFadden (38 returns) Jon Richardson (35 returns) Ron Dickerson (31 returns) <b>DFF RETURN AVERAGE</b> <b>IN. 13 RETURNS)</b> Felix Jones (17 for 543 yards) Felix Jones (22 for 652 yards) De'Vion Warren (14 for 399 yards)	2001-04 1979-82 1982-85 1987-89 2005-07 1970-72 1989-92 2005 2007 2018
4. 5. 6. 7. 8. 9. 10. <b>K</b> <b>SE</b> 1. 2. <b>3.</b> 4.	1,321 1,209 1,016 1,008 926 780 776 ICK ASON (M 31.94 29.64 28.50 26.38	DeCori Birmingham (61 returns) Derek Holloway (55 returns) Carl Miller (43 returns) Barry Foster (51 returns) Darren McFadden (38 returns) Jon Richardson (35 returns) Ron Dickerson (31 returns) <b>DFF RETURN AVERAGE</b> IIN. 13 RETURNS) Felix Jones (17 for 543 yards) Felix Jones (22 for 652 yards) De'Vion Warren (14 for 399 yards) De'Vion Warren (29 for 765 yards)	2001-04 1979-82 1982-85 1987-89 2005-07 1970-72 1989-92 2005 2007 2018 2017
4. 5. 6. 7. 8. 9. 10. <b>K</b> <b>SE</b> / 1. 2. <b>3.</b> <b>4.</b> 5.	1,321 1,209 1,016 1,008 926 780 776 ICK ASON (M 31.94 29.64 28.50 26.38 25.78	DeCori Birmingham (61 returns) Derek Holloway (55 returns) Carl Miller (43 returns) Barry Foster (51 returns) Darren McFadden (38 returns) Jon Richardson (35 returns) Ron Dickerson (31 returns) <b>OFFF RETURN AVERAGE</b> <b>IN. 13 RETURNS)</b> Felix Jones (17 for 543 yards) Felix Jones (22 for 652 yards) De'Vion Warren (14 for 399 yards) De'Vion Warren (29 for 765 yards) Dennis Johnson (40 for 1,031 yards)	2001-04 1979-82 1982-85 1987-89 2005-07 1970-72 1989-92 2005 2007 2007 2018 2017 2019
4. 5. 6. 7. 8. 9. 10. <b>K</b> 5. 5. 6.	1,321 1,209 1,016 1,008 926 780 776 <b>ICK</b> <b>ASON (M</b> 31.94 29.64 <b>28.50</b> <b>26.38</b> 25.78 25.61	DeCori Birmingham (61 returns) Derek Holloway (55 returns) Carl Miller (43 returns) Barry Foster (51 returns) Darren McFadden (38 returns) Jon Richardson (35 returns) Ron Dickerson (31 returns) <b>OFFF RETURN AVERAGE</b> <b>IIN. 13 RETURNS)</b> Felix Jones (17 for 543 yards) Felix Jones (17 for 543 yards) De'Vion Warren (14 for 399 yards) De'Vion Warren (29 for 765 yards) Dennis Johnson (40 for 1,031 yards) Dennis Johnson (18 for 461 yards)	2001-04 1979-82 1982-85 1987-89 2005-07 1970-72 1989-92 2005 2007 2018 2017
4. 5. 6. 7. 8. 9. 10. <b>K</b> <b>SE</b> 1. 2. <b>3.</b> <b>4.</b> 5. 6. 7.	1,321 1,209 1,016 1,008 926 780 776 ICK( ASON (M 31.94 29.64 28.50 26.38 25.78 25.61 25.57	DeCori Birmingham (61 returns) Derek Holloway (55 returns) Carl Miller (43 returns) Barry Foster (51 returns) Darren McFadden (38 returns) Jon Richardson (35 returns) Ron Dickerson (31 returns) OFF RETURN AVERAGE IIN. 13 RETURNS) Felix Jones (17 for 543 yards) Felix Jones (22 for 652 yards) De'Vion Warren (14 for 399 yards) Denix Johnson (40 for 1,031 yards) Dennis Johnson (18 for 461 yards) Marquel Wade (14 for 358 yards)	2001-04 1979-82 1982-85 1987-89 2005-07 1970-72 1989-92 2005 2007 2018 2017 2009 2011 2009
4. 5. 6. 7. 8. 9. 10. <b>K</b> 5. 5. 6.	1,321 1,209 1,016 1,008 926 780 776 <b>ICK</b> <b>ASON (M</b> 31.94 29.64 <b>28.50</b> <b>26.38</b> 25.78 25.61	DeCori Birmingham (61 returns) Derek Holloway (55 returns) Carl Miller (43 returns) Barry Foster (51 returns) Darren McFadden (38 returns) Jon Richardson (35 returns) Ron Dickerson (31 returns) OFFF RETURN AVERAGE IIN. 13 RETURNS) Felix Jones (17 for 543 yards) Felix Jones (22 for 652 yards) De'Vion Warren (14 for 399 yards) Denis Johnson (40 for 1,031 yards) Dennis Johnson (18 for 461 yards) Marquel Wade (14 for 358 yards) Jack Brasuell (13 for 329 yards)	2001-04 1979-82 1982-85 1987-89 2005-07 1970-72 1989-92 2005 2007 2018 2017 2018
4. 5. 6. 7. 8. 9. 10. <b>K</b> 5. 6. 7. 8. 9.	1,321 1,209 1,016 1,008 926 780 776 <b>I C K(</b> <b>4SON (M</b> 31,94 29,64 <b>28,50</b> <b>26,38</b> 25,78 25,57 25,57 25,57 25,57 25,57 25,57 24,85	DeCori Birmingham (61 returns) Derek Holloway (55 returns) Carl Miller (43 returns) Barry Foster (51 returns) Darren McFadden (38 returns) Jon Richardson (35 returns) Ron Dickerson (31 returns) <b>COFF RETURN AVERAGE</b> IIN. 13 RETURNS) Felix Jones (17 for 543 yards) Felix Jones (17 for 543 yards) Felix Jones (22 for 652 yards) De Yion Warren (14 for 399 yards) Dennis Johnson (40 for 1,031 yards) Dennis Johnson (18 for 461 yards) Marquel Wade (14 for 358 yards) Jack Brasuell (13 for 329 yards)	2001-04 1979-82 1982-85 1987-89 2005-07 1970-72 1989-92 2005 2007 <b>2018</b> <b>2017</b> 2009 2001 2009 2001 2001
4. 5. 6. 7. 8. 9. 10. <b>K</b> 5. 6. 7. 8. 9.	1,321 1,209 1,016 1,008 926 780 776 <b>I C K</b> <b>( ASON (M</b> 31,94 29,64 <b>28,50</b> <b>26,38</b> 25,78 25,57 25,57 25,57	DeCori Birmingham (61 returns) Derek Holloway (55 returns) Carl Miller (43 returns) Barry Foster (51 returns) Darren McFadden (38 returns) Jon Richardson (35 returns) Ron Dickerson (31 returns) OFFF RETURN AVERAGE IIN. 13 RETURNS) Felix Jones (17 for 543 yards) Felix Jones (22 for 652 yards) De'Vion Warren (14 for 399 yards) Denis Johnson (40 for 1,031 yards) Dennis Johnson (18 for 461 yards) Marquel Wade (14 for 358 yards) Jack Brasuell (13 for 329 yards)	2001-04 1979-82 1982-85 1987-89 2005-07 1970-72 1989-92 2005 2007 2018 2017 2009 2011 2011 1963 1992
4. 5. 6. 7. 8. 9. 10. <b>K</b> 5. 6. 7. 8. 9. 10.	1,321 1,209 1,016 1,008 926 780 776 <b>I C K (</b> <b>4 SON (M</b> 31,94 <b>29,64</b> <b>28,50</b> <b>26,38</b> 25,78 25,57 25,51 24,85 24,09	DeCori Birmingham (61 returns) Derek Holloway (55 returns) Carl Miller (43 returns) Barry Foster (51 returns) Darren McFadden (38 returns) Jon Richardson (35 returns) Ron Dickerson (31 returns) <b>COFF RETURN AVERAGE</b> IIN. 13 RETURNS) Felix Jones (17 for 543 yards) Felix Jones (17 for 543 yards) Felix Jones (22 for 652 yards) De Yion Warren (14 for 399 yards) Dennis Johnson (40 for 1,031 yards) Dennis Johnson (18 for 461 yards) Marquel Wade (14 for 358 yards) Jack Brasuell (13 for 329 yards)	2001-04 1979-82 1982-85 1987-89 2005-07 1970-72 1989-92 2005 2007 2018 2017 2009 2011 2011 1963 1992
4. 5. 6. 7. 8. 9. 10. <b>K</b> 5. 6. 7. 8. 9. 10.	1,321 1,209 1,016 1,008 926 780 776 <b>I C K (</b> <b>4 SON (M</b> 31,94 <b>29,64</b> <b>28,50</b> <b>26,38</b> 25,78 25,57 25,51 24,85 24,09	DeCori Birmingham (61 returns) Derek Holloway (55 returns) Carl Miller (43 returns) Barry Foster (51 returns) Darren McFadden (38 returns) Jon Richardson (35 returns) Ron Dickerson (31 returns) <b>CFF RETURN AVERAGE</b> IN. 13 RETURNS) Felix Jones (17 for 543 yards) Felix Jones (17 for 543 yards) De Yion Warren (14 for 399 yards) De Yion Warren (14 for 399 yards) Dennis Johnson (18 for 461 yards) Marquel Wade (14 for 358 yards) Jack Brasuell (13 for 329 yards) Ron Dickerson (20 for 497 yards) Felix Jones (23 for 554 yards)	2001-04 1979-82 1982-85 1987-89 2005-07 1970-72 1989-92 2005 2007 2018 2017 2009 2011 2011 1963 1992
4. 5. 6. 7. 8. 9. 10. <b>K</b> 5. 6. 7. 8. 9. 10. <b>CA</b>	1,321 1,209 1,016 1,008 926 780 776 <b>I C K</b> (0 <b>ASON (M</b> 31,94 <b>29.64</b> <b>28.50</b> <b>26.38</b> 25.78 25.57 25.51 24.85 24.09 <b>REER (M</b>	DeCori Birmingham (61 returns) Derek Holloway (55 returns) Carl Miller (43 returns) Barry Foster (51 returns) Darren McFadden (38 returns) Jon Richardson (35 returns) Ron Dickerson (31 returns) <b>OFFF RETURN AVERAGE</b> <b>IN. 13 RETURNS)</b> Felix Jones (17 for 543 yards) Felix Jones (17 for 543 yards) De'Yion Warren (14 for 399 yards) De'Yion Warren (19 for 765 yards) Dennis Johnson (40 for 1,031 yards) Dennis Johnson (18 for 461 yards) Marquel Wade (14 for 358 yards) Jack Brasuell (13 for 529 yards) Ron Dickerson (20 for 497 yards) Felix Jones (23 for 554 yards)	2001-04 1979-82 1982-85 1987-89 2005-07 1970-72 1989-92 2005 2007 2018 2017 2009 2011 2011 2011 1963 1992 2006

**KICKOFF RETURN YARDAGE** 

DeCori Birmingham vs. Alabama (6 returns)

2002

GAME

1. 197

1970-72

	2.	26.14	Dickey Morton (22 for 575 yards)
2008-12	3.	25.03	Ron Dickerson (31 for 776 yards)
017-pres.	4.	24.77	De'Vion Warren (59 returns for 1490 yards)
2005-07	5.	24.80	Korliss Marshall (28 for 693 yards)
2001-04	6.	24.40	Darren McFadden (38 for 926 yards)
1979-82	7.	23.87	Lance Alworth (31 for 740 yards)
1987-89	8.	23.63	Carl Miller (43 for 1,016 yards)
1983-85	9.	23.39	Dennis Johnson (119 for 2,784 yards)
2005-07	10.	22.48	David Dickey (21 for 472 yards)
2003-06			

Carl Miller (1,016 yards)

Darren McFadden (926 yards)

Cedric Washington (701 vards)

Jon Richardson (780 yards)

7. 43

8. 38

9 36 10.35 2017-19

2013-14

2005-07

1959-61

1983-85

2008-12

1966-68


# **INDIVIDUAL RETURN RECORDS**

### UDNO

		L RETURNS	
GA		Debter to Educe de et Ole Mise (O DD 1 (D)	1005
1.	9	Bobby Joe Edmonds at Ole Miss (8 PR, 1 KR)	1985
2	9	Ken Hatfield vs. Rice (9 PR, 0 KR)	1964
3.	8	Cobi Hamilton at Auburn (O PR, 8 KR)	2010
	8	DeCori Birmingham vs. Alabama (2 PR, 6 KR)	2002 1979
	8	Gary Anderson at Texas Tech (8 PR, 0 KR)	
7	8	Mike Higgins vs. Ole Miss (4 PR, 1 KR)	1994
7.	7	12 times (Most recent: Deon Stewart vs. LSU)	2016
SE/	ASON		
1.	56	DeCori Birmingham (28 PR, 28 KR)	2002
2.	50	Gary Anderson (34 PR, 16 KR)	1979
3.	46	Orlando Watters (28 PR, 18 KR)	1993
4.	43	Ken Hatfield (31 PR, 12 KR)	1964
5.	41	Dennis Johnson (O PR, 41 KR)	2008
	41	Bobby Joe Edmonds (40 PR, 1 KR)	1985
	41	Lance Alworth (28 PR, 13 KR)	1961
8.	40	Dennis Johnson (O PR, 40 KR)	2009
9.	37	Orlando Watters (36 PR, 1 KR)	1992
10.	36	Vaughn Lusby (36 PR, O KR)	1977
CA	REER		
1.	137	Gary Anderson (115 PR, 22 KR)	1979-82
2.	119	Dennis Johnson (O PR, 119 KR)	2008-12
3.	113	DeCori Birmingham (52 PR, 61 KR)	2001-04
4.	96	Bobby Joe Edmonds (93 PR, 3 KR)	1982-85
5.	91	Vaughn Lusby (86 PR, 5 KR)	1974, 76-78
	91	Ken Hatfield (72 PR, 19 KR)	1962-64
7.	83	Orlando Watters (64 PR, 19 KR)	1991-92
8.	82	Lance Alworth (51 PR, 31 KR)	1959-61
9.	80	Tim Horton (78 PR, 2 KR)	1986-89
10.	65	De'Vion Warren (O PR, 65 KR)	2017-pres.
Т	ота	L RETURN YARDAGE	
GA			
1.	219	DeCori Birmingham vs. Alabama (8 returns)	2002
2.	174	Joe Adams vs. Missouri State (6 returns)	2011
3.	152	Derek Holloway vs. Houston (4 returns)	1980
4.	150	Dennis Johnson at Texas (6 returns)	2008
5.	147	Felix Jones vs. Southern California (4 returns)	2005
6.	146	Carl Miller vs. Baylor (3 returns)	1983
	146	Jack Morris vs. North Texas (7 returns)	1971
8.	145	Dennis Johnson vs. Auburn (3 returns)	2009
	145	Donnie Centers vs. Baylor (6 returns)	1986
10.	144	Felix Jones vs. Troy (3 returns)	2007
SE/	ASON		
1.	1,031	Dennis Johnson (40/1,031 KR)	2009
2.	980	DeCori Birmingham (28/342 PR, 28/638 KR)	2002
3.	905	Dennis Johnson (41/905 KR)	2008
4.	771	Ken Hatfield (31/518 PR, 12/253 KR)	1964
5.	765	De'Vion Warren (29/765 KR)	2017
6.	652	Felix Jones (22/652 KR)	2007
7.	636	Lance Alworth (28/336 PR, 13/300 KR)	1961
8.	635	Lance Alworth (18/307 PR, 14/328 KR)	1960
9.	629	Gary Anderson (34/286 PR, 16/343 KR)	1979
	554	Felix Jones (23/554 KR)	2006
	554	Felix Jones (1/11 PR, 17/543 KR)	2005

### CAREER

1.	2,784	Dennis Johnson (19/2,784 KR)	2008-12
2.	1,867	DeCori Birmingham (52/546 PR, 61/1,321 KR)	2001-04
3.	1,760	Felix Jones (1/11 PR, 62/1,749 KR)	2005-07
4.	1,604	Ken Hatfield (72/1,153 PR, 19/451 KR)	1962-64
5.	1,461	Gary Anderson (115/1,004 PR, 22/457 KR)	1979-82
6.	1,430	Lance Alworth (51/690 PR, 31/740 KR)	1959-61
7.	1,253	Derek Holloway (4/44 PR, 55/1,209 KR)	1979-82
8.	1,020	Bobby Joe Edmonds (93/959 PR, 3/61 KR)	1982-85
9.	1,016	Carl Miller (43/1,016 KR)	1983-85
10.	1,008	Barry Foster (51/1,008 KR)	1987-89




An All-SEC selection in 2012, DENNIS JOHNSON holds SEC records in both career kickoff returns (119) and career kickoff return yardage (2,784).

# **INDIVIDUAL DEFENSE RECORDS**

### **TACKLES**

T	ACK	LES	
GA			
1.	29	Ronnie Caveness vs. Texas	1963
2.	25	Ronnie Caveness at Texas	1964
3.	24	Cliff Powell vs. Texas	1969
4.	23	Ronnie Caveness vs. Missouri	1963
5.	22	Ken Hamlin vs. Troy	2002
	22 22	Quinton Caver vs. Alabama	2000 1965
8.	21	Loyd Phillips vs. Tulsa William Hampton vs. Oklahoma State	1905
0.	21	Ronnie Caveness vs. Baylor	1911
10	20	Bumper Pool	2020
10.	20	Jerry Franklin at Mississippi State	2010
	20	Tony Bua at Georgia	2001
	20	Jermaine Petty at Ole Miss	2001
	20	LaSalle Harper vs. UCLA	1988
SE/	ASON		
1.	174	Wayne Harris (62 UT, 112 AT)	1960
	159	Ken Hamlin (97 UT, 62 AT)	2002
	155	Ronnie Caveness (87 UT, 68 AT)	1964
4.	154	Cliff Powell (72 UT, 82 AT)	1968
	154	Ronnie Caveness (34 UT, 120 AT)	1963
	150	Jermaine Petty (85 UT, 65 AT)	2001
7.	140	Rickey Williams (87 UT, 53 AT)	1987
	136	Mick Thomas (74 UT, 62 AT)	1990
9.	134	Cliff Powell (70 UT, 64 AT)	1969
10.	133	Caleb Miller (84 UT, 49 AT)	2003
CA	REER		
1.	408	Tony Bua (248 UT, 160 AT)	2000-03
2.	382	Jerry Franklin (199 UT, 183 AT)	2008-11
3.	381	Ken Hamlin (221 UT, 160 AT)	2000-02
4.	372	Sam Olajubutu (223 UT, 149 AT)	2003-06
5.	371	De'Jon Harris (198 UT, 173 AT)	2016-19
6.	368	Caleb Miller (232 UT, 136 AT)	2000-03
7.	367	Cliff Powell (172 UT, 195 AT)	1967-69
8.	357	Ronnie Caveness (133 UT, 224 AT)	1962-64
9.	343	Rickey Williams (210 UT, 133 AT)	1984-87
10.	335	Bert Zinamon (175 UT, 160 AT)	1980-83
Т	АСК	LES FOR LOSS	
GA			
1.	5	Jermaine Brooks vs. Auburn	2001
	5	Henry Ford vs. Memphis	1993
	5	Mark Smith at Alabama	1993
	5	Wayne Martin vs. Ole Miss	1988
5.	4.5	Desmond Sims vs. South Carolina	2005
6.	4	7 times (most recent: Anthony Leon vs. Tennessee Teo	ch) 2010
CE/	ICON		
эс <i>і</i> 1.	ASON 23	Steven Conley (175 yards)	1995
1.	23	Henry Ford (116 yards)	1993
3.	20.5	Jamaal Anderson (113 yards)	2006
4.	19	Billy Ray Smith Jr. (128 yards)	1981
	19	Jimmy Walker (125 yards)	1978
6.	18	Wayne Martin (110 yards)	1987
	18	Dan Hampton (62 yards)	1978
8.	17	Ray Lee Johnson (89 yards)	1992
	17	Billy Ray Smith Jr. (86 yards)	1980
10.	16	Junior Soli (53 yards)	1995
CA	REER		
1.	63	Billy Ray Smith Jr. (343 yards)	1979-82
2.	47.5	Trev Flowers (250 vards)	2011-14
3.	46	Henry Ford (224 yards)	1990-93
4.	37	Wayne Martin (189 yards)	1985-88
	37	Jimmy Walker (216 yards)	1975-78
6.	36	Malcolm Sheppard (124 yards)	2006-09
	36	Caleb Miller (116 yards)	2000-03
	36	Johnnie Meadors (157 yards)	1974-76
9.	35	Steven Conley (251 yards)	1992-95
10.	33	Jeb Huckeba (92 yards)	2001-04



The MVP of the 1989 East-West Shrine Game, STEVE ATWATER is Arkansas' all-time leader with 14 career interceptions. Atwater was an eight-time Pro Bowl selection with the Denver Broncos.

#### SACKS GAMF

GA	ME		
1.	5	Wayne Martin vs. Ole Miss	1988
SE	ASON		
1.	14	Steven Conley	1995
	14	Henry Ford	1993
3.	13.5	Jamaal Anderson (95 yards)	2006
4.	13	Wayne Martin	1988
5.	11	Ray Lee Johnson	1992
6.	10	Jake Bequette (88 yards)	2011
7.	9.5	Chris Smith (65 yards)	2012
8.	8.5	Chris Smith (71 yards)	2013
	8.5	Antwain Robinson (63 yards)	2006
10.	8	Deatrich Wise Jr. (43 yards)	2015
	8	Henry Ford	1991
CA	REER		
1.	25.5	Wayne Martin	1985-88
2.	25	Henry Ford	1990-93
3.	23.5	Jake Bequette (165 yards)	2008-11
4.	21.5	Chris Smith (157 yards)	2010-13
5.	21	Steven Conley	1992-95
6.	19	Marcus Adair	1993-95
7.	18	Trey Flowers (178 yards)	2011-14
	18	Scott Long	1989-92
9.	17.5	Jamaal Anderson (128 yards)	2004-06

# INTERCEPTIONS GAME

1.	5	Wear Schoonover at Texas A&M	1929
2.	3	Hudson Clark vs. Ole Miss (18 yards)	2020
	3	Michael Grant vs. Louisiana Monroe (O yards)	2006
	3	David Hogue vs. SMU (20 yards)	1970
	3	Louis Campbell vs. Tennessee (12 yards)	1971
	3	Billy Moore at SMU (4 yards)	1961
	3	Kay Eakin vs. SMU (O yards)	1937
7.	2	35 times (most recent: Joe Foucha at Mississippi State)	2018
SE	ASON		
1.	10	Jim Rinehart (106 yards, O TD)	1949
2.	7	Louis Campbell (86 yards, 1 TD)	1971
	7	Gary Adams (93 yards, O TD)	1966
4.	6	Orlando Watters (185 yards, 2 TD)	1993
	6	Patrick Williams (57 yards, 1 TD)	1988
	6 6	David Hogue (45 yards, 1 TD) Tommy Trantham (104 yards, 0 TD)	1970 1967
	6	George Walker (90 yards, 0 TD)	1954
9.	5	13 times (most recent: Tramain Thomas, 70 yards, 0 TD)	2011
			2011
	REER	Church Hundrer (00 model 1 TD)	1005 00
1.	14	Steve Atwater (99 yards, 1 TD)	1985-88
2. 3.	13 12	Gary Adams (113 yards, O TD) Tramain Thomas (131 yards, 1 TD)	1966-68 2008-11
J.	12	Orlando Watters (250 yards, 3 TD)	1991-93
	12	Louis Campbell (114 yards, 1 TD)	1970-72
	12	Tommy Trantham (300 yards, 0 TD)	1965-67
7.	11	Anthoney Cooney (53 yards, 1 TD)	1986-89
8.	10	Charles Washington (36 yards, O TD)	1983-86
	10	George Walker (130 yards, O TD)	1954-57
	10	Jim Rinehart (106 yards, O TD)	1949-51
	10	Louis Schaufele (183 yards, O TD)	1948-50
11	ΝΤΕΙ	RCEPTION RETURN YARDA	GE
	ME		-
1.	129	Chris Houston at Mississippi State (2 int.)	2006
2.	100	Rohan Gaines vs. Ole Miss (1 int.)	2014
	100	Jerell Norton vs. North Texas (1 int.)	2007
4.	99 98	Orlando Watters at LSU (1 int.)	1993
5. 6.	96 96	James Skillern vs. Hendrix (1 int.) Wear Schoonover vs. Centenary (1 int.)	1915 1929
0. 7.	94	Jimmy Fryer at Texas A&M (1 int.)	1970
8.	93	Danny Walters at Houston (1 int.)	1982
9.	92	Floyd Hogan vs. Southern California (2 int.)	1974
	92	Stu Berryhill vs. Wichita State (1 int.)	1966
¢۲	ASON		
эц 1.	185	Orlando Watters (6 int.)	1993
2.	174	Jerell Norton (5 int.)	2007
3.	158	Tommy Trantham (4 int.)	1965
4.	129	Chris Houston (3 int.)	2006
5.	106	Jim Rinehart (10 int.)	1949
6.	104	Jerry Moore (5 int.)	1968
	104	Tommy Trantham (6 int.)	1967
8.	100	Rohan Gaines (1 int.)	2014
9.	98 98	Danny Walters (4 int.) James Skillern (1 int.)	1981 1915
	70		1715
	REER		
1.	300	Tommy Trantham (12 int.)	1965-67
2.	250	Orlando Watters (12 int.)	1991-93
3. 1	194 191	Henre' Toliver (8 int.) Danny Walters (7 int.)	2014-17 1981-82
4. 5.	171	Kenov Kennedv (5 int.)	
	187		1996-90
	187 174		1996-99 2006-09
6.	174	Jerell Norton (5 int.)	2006-09
6. 7.	174 155	Jerell Norton (5 int.) Greg Lasker (9 int.)	2006-09 1982-85

# LONGEST PLAY TOUCHDOWNS

#### RUSHING

1.	99	Broderick Green vs. Eastern Michigan	2009
2.	92	Joe Adams vs. Auburn	2011
3.	90	Jonathan Williams vs. Nicholls	2014
	90	Billy Moore vs. Tulsa	1962
5.	89	Ben Cowins vs. Houston	1976
6.	88	T.J. Hammonds vs. Coastal Carolina	2017.
7.	86	Rakeem Boyd vs. Western Kentucky	2019
	86	Ralph LaForge vs. Baylor	1932
9.	85	Felix Jones vs. Southeast Missouri State	2006
	85	Aubrey Fowler vs. SMU	1946
_			
Ρ.	ASS	ING	
1.	92	Matt Jones to Richard Smith vs. Tennessee	2002
2.	89	Ryan Mallett to Jarius Wright vs. Mississippi State	2010

1.	92	Matt Jones to Richard Smith vs. Tennessee	2002
2.	89	Ryan Mallett to Jarius Wright vs. Mississippi State	2010
3.	87	Nathan Dick to Lucas Miller vs. Mississippi State	2008
	87	Clint Stoerner to Anthony Lucas vs. SMU	1998
	87	Jimmy Williams to Derek Russell vs. TCU	1988
6.	85	Ryan Mallett to Cobi Hamilton vs. LSU	2010
	85	Ryan Mallett to Joe Adams vs. Tennessee Tech	2010
8.	84	Gordon Long to Alton Baldwin vs. Tulsa	1946
9.	83	Ryan Mallett to Ronnie Wingo Jr. vs. Troy	2009
10.	82	Feleipe Franks to Mike Woods at Florida	2020
	82	Robert Reed to Carl Johnson vs. Tennessee	1994

#### **PUNT RETURNS**

1.	97	Joe Adams vs. Ole Miss	2010
2.	95	Ken Hatfield vs. Tulsa	1963
3.	90	Terry Stewart vs. Wichita State	1969
4.	87	Orlando Watters vs. South Carolina	1992
5.	81	Ken Hatfield vs. Texas	1964
6.	80	Gary Anderson vs. Tulane	1980
	80	Ken Hatfield vs. Texas Tech	1963
8.	79	Gary Adams vs. Baylor	1968
9.	78	Ken Hatfield vs. Texas Tech	1964
10.	75	Michael James vs. Texas Tech	1991
	75	Aubrey Fowler vs. North Texas	1947
K	ICK	OFF RETURNS	

### K

1.	100	De'Vion Warren vs. Auburn	2017
	100	Felix Jones vs. Ole Miss	2006
	100	Felix Jones vs. Mississippi State	2005
	100	Madre Hill vs. LSU	1994
	100	Carl Miller vs. Baylor	1983
	100	Jim Mooty vs. Hardin-Simmons	1958
	100	Billy Kyser vs. Hardin-Simmons	1958
	100	Boyd Cypert vs. Missouri School of Mines	1911
	100	Boyd Cypert vs. Drury	1911
10.	99	Oscar Malone vs. Memphis	1992

#### **INTERCEPTION RETURNS**

1.	100	Rohan Gaines vs. Ole Miss	2014
	100	Jerell Norton vs. North Texas	2007
3.	99	Orlando Watters vs. LSU	1993
4.	98	James Skillern vs. Hendrix	1915
5.	96	Wear Schoonover vs. Centenary	1929
6.	94	Jimmy Fryer vs. Texas A&M	1970
7.	93	Danny Walters vs. Houston	1982
8.	92	Stu Berryhill vs. Wichita State	1966
9.	91	Herman Bagby vs. Oklahoma State	1923
10.	88	Jermaine Petty vs. Auburn	2001

## **BLOCKED FG RETURNS**

76	Pierre Brown vs. Mississippi State	2004
----	------------------------------------	------



JOE ADAMS scored a touchdown on one of Arkansas' 10 longest pass, rush and punt return plays. His 97-yard punt return touchdown against Ole Miss in 2010 is the longest punt return in Razorback history.

DUC	HINC				;	DAC	SING							DEC	EIVING			
YEAR	HING PLAYER	ATT	YDS	AVG	TD	YEAR	PLAYER	COMP	ATT	PCT	TD	INT	YDS	YEAR	PLAYER	REC	YDS	TD
2020	Trelon Smith, Jr.	134	710	5.3	5	2020	Feleipe Franks, Sr.	163	238	.685	17	4	2,107	2020	Trelon Burks, So.	51	820	7
2019	Rakeem Boyd, Jr.	184	1,133	6.2	8	2019	Nick Starkel, Jr.	96	179	.536	7	10	1,152	2019	Mike Woods, So.	33	423	4
2018 2017	Rakeem Boyd, So. David Williams, Sr.	123 117	734 656	6.0 5.6	2	2018 2017	Ty Storey, Jr. Austin Allen, Sr.	143 105	250 187	.572 .561	11 10	10 5	1,584 1,427	2018	Cheyenne O'Grady, Sr. La'Michael Pettway, Jr.	33 30	372 499	3
2011	Rawleigh Williams III, So.	245	1.360	5.6	12	2017	Austin Allen, Jr.	245	401	.501	25	15	3.430	2010	Chevenne O'Grady, Jr.	30	477	6
2015	Alex Collins, Jr.	271	1,577	5.6	20	2015	Brandon Allen, Sr.	244	370	.659	30	8	3,440	2017	Jonathan Nance, Jr.	37	539	5
2014	Jonathan Williams, Jr.	211	1,190	5.6	12	2014	Brandon Allen, Jr.	190	339	.560	20	5	2,285	2016	Drew Morgan, Sr.	65	739	3
2013 2012	Alex Collins, Fr. Dennis Johnson, Sr.	190 137	1,026 757	5.4 5.5	4	2013 2012	Brandon Allen, So. Tyler Wilson, Sr.	128 249	258 401	.496 .621	13 21	10 13	1,552 3.387	2015 2014	Drew Morgan, Jr. Keon Hatcher, Jr.	63 43	843 558	10 6
2012	Dennis Johnson, Jr.	106	670	6.3	3	2012	Tyler Wilson, Jr.	277	438	.632	24	6	3,638	2013	Javontee Herndon	31	437	4
2010	Knile Davis, So.	204	1,322	6.5	13	2010	Ryan Mallett, Jr.	266	411	.647	32	12	3,869	2012	Cobi Hamilton, Sr.	90	1,335	5
2009	Broderick Green, So.	104	442	4.2	11	2009	Ryan Mallett, So.	225	403	.558	30	7	3,624	2011	Jarius Wright, Sr.	66	1,117	12
2008 2007	Michael Smith, Jr. Darren McFadden, Jr.	207 325	1,072 1,830	5.2 5.6	8 16	2008 2007	Casey Dick, Sr. Casey Dick, Jr.	205 150	357 262	.574 .573	13 18	14 10	2,586 1,695	2010	D.J. Williams, Sr. Joe Adams, Jr.	54 50	627 813	4
2001	Darren McFadden, So.	284	1,630	5.8	14	2001	Casey Dick, Sr.	65	132	.492	9	6	991	2009	Greg Childs, So.	48	894	7
2005	Darren McFadden, Fr.	176	1,113	6.3	11	2005	Robert Johnson, So.	89	158	.563	5	6	876	2008	D.J. Williams, So.	61	723	3
2004	Matt Jones, Sr.	83	622	7.5	6	2004	Matt Jones, Sr.	151	264	.572	15	12	2,073	2007	Peyton Hillis, Sr.	49	537	5
2003 2002	Cedric Cobbs, Sr. Fred Talley, Sr.	227 197	1,320 1,119	5.8 5.7	10 2	2003 2002	Matt Jones, Jr. Matt Jones, So.	132 122	230 234	.574 .521	18 16	8	1,917 1,592	2006 2005	Marcus Monk, Jr. Peyton Hillis, So.	50 38	962 402	11
2002	Fred Talley, Jr.	164	774	4.7	4	2002	Zak Clark, So.	88	179	.492	6	4	1,000	2003	Marcus Monk, So.	35	402	7
2000	Fred Talley, So.	137	768	5.6	5	2000	Robby Hampton, So.	145	261	.556	3	8	1,548	2004	Steven Harris, Sr.	37	617	4
1999	Cedric Cobbs, Fr.	116	668	5.8	3	1999	Clint Stoerner, Sr.	177	317	.558	19	10	2,293		Marcus Monk, Fr.	37	569	6
1998 1997	Chrys Chukwuma, Jr. Rod Stinson, Fr.	149 111	870 413	5.8 3.7	8	1998 1997	Clint Stoerner, Jr. Clint Stoerner, So.	167 173	312 357	.535 .485	26 12	8 13	2,629 2,347	2003 2002	George Wilson, Jr. George Wilson, So.	50 49	900 626	6
1996	Oscar Malone, Sr.	197	814	4.1	4	1996	Pete Burks, So.	115	224	.403	6	9	1,390	2002	George Wilson, Fr.	40	568	3
1995	Madre Hill, So.	307	1,387	4.5	15	1995	Barry Lunney Jr., Sr.	180	292	.616	12	10	2,181	2000	Boo Williams, Sr.	52	739	7
1994	Oscar Malone, Jr.	99	597	6.0	3	1994	Barry Lunney Jr., Jr.	101	183	.552	11	6	1,345	1999	Anthony Lucas, Sr.	37	822	5
1993	Oscar Malone, So.	89	555	6.2	5	1993	Barry Lunney Jr., So.	104	202	.515	6	7	1,241	1998	Michael Williams, Jr.	44	560	5
1992 1991	E.D. Jackson, Sr. E.D. Jackson, Jr.	118 143	466 641	4.0 4.5	2	1992 1991	Barry Lunney Jr., Fr. Jason Allen, Fr.	91 48	189 102	.482 .471	4	5	1,015 603	1997	Anthony Lucas, Jr. Anthony Eubanks, Sr.	43 51	1,004 870	10 5
1991	E.D. Jackson, So.	145	596	4.5	3	1991	Quinn Grovey, Sr.	40	235	.511	18	10	1,886	1991	Anthony Eubanks, Sr. Anthony Eubanks, Jr.	51	809	5
1989	James Rouse, Sr.	163	895	5.3	7	1989	Quinn Grovey, Jr.	72	132	.550	5	9	1,149	1995	Anthony Eubanks, So.	43	596	4
1988	Barry Foster, So.	132	660	5.0	8	1988	Quinn Grovey, So.	62	98	.633	4	3	966	1994	J.J. Meadors, Jr.	43	613	5
1987 1986	James Rouse, Jr. Greg Thomas, Jr.	182 141	1,004 461	5.5 3.3	17 8	1987 1986	Quinn Grovey, Fr. Greg Thomas, Jr.	38 67	62 109	.613 .615	2	4	495 1,032	1993 1992	J.J. Meadors, So. Kirk Botkin, Jr.	28 33	429 257	3
1900	James Rouse, Fr.	99	550	5.6	0 8	1900	Mark Calcagni, Sr.	27	47	.574	3	2	561	1992	Ron Dickerson, Sr.	32	437	4
1984	Marshall Foreman, So.	183	804	4.4	7	1984	Brad Taylor, Sr.	82	147	.558	7	11	1,166	1991	Ron Dickerson, Jr.	25	372	3
1983	Derek Thomas, Fr.	117	432	3.7	4	1983	Brad Taylor, Jr.	139	257	.541	9	8	1,837	1990	Derek Russell, Fr.	43	897	8
1982	Daryl Bowles, Sr.	155	619	4.0	2	1982	Brad Taylor, So.	59	141	.418	6	9	1,073	1989	Tim Horton, Sr.	23	454	0
1981 1980	Gary Anderson, Jr.	121 140	616 571	5.1 4.1	3	1981 1980	Brad Taylor, Fr.	53 93	99 166	.535 .560	6	4	726	1988	Tim Horton, Jr.	16 15	319 396	1
1960	James Tolbert, Jr. Roland Sales, Sr.	140	625	4.1	3	1900	Tom Jones, So. Kevin Scanlon, Sr.	93	139	.560	9	6	1,161 1,212	1987	Derek Russell, Fr. Derek Russell, Fr.	15	297	3
1978	Ben Cowins, Sr.	188	1,006	5.4	6	1978	Ron Calcagni, Sr.	62	103	.602	4	5	807	1986	James Shibest, Sr.	22	473	0
1977	Ben Cowins, Jr.	220	1,192	5.4	14	1977	Ron Calcagni, Jr.	73	137	.533	10	7	1,147	1985	James Shibest, Jr.	20	446	2
1976	Ben Cowins, So.	183	1,162	6.3	7	1976	Ron Calcagni, So.	17	57	.300	2	4	366	1984	James Shibest, So.	51	907	7
1975 1974	lke Forte, Sr. Ike Forte, Jr.	174 187	983 974	5.6 5.3	10 9	1975 1974	Scott Bull, Sr. Scott Bull, Jr.	33 14	71 32	.465 .438	3	6	570 238	1983 1982	Mark Mistler, Sr. Gary Anderson, Sr.	33 26	401 486	2
1974	Dickey Morton, Sr.	226	1.298	5.7	5	1973	Mike Kirkland, So.	75	151	.430	3	13	990	1702	Derek Holloway, Sr.	20	400 529	2
1972	Dickey Morton, Jr.	242	1,188	4.9	6	1972	Joe Ferguson, Sr.	119	254	.469	9	15	1,484	1981	Gary Anderson, Jr.	26	263	3
1971	Dickey Morton, So.	127	831	6.5	5	1971	Joe Ferguson, Jr.	160	271	.590	11	12	2,203		Darryl Mason, Sr.	23	285	3
1970	Bill Burnett, Sr.	110	445	4.1	12	1970	Bill Montgomery, Sr.	110	195	.564	10	9 7	1,662	1980	Gary Anderson, So.	23	153	0
1969 1968	Bill Burnett, Jr. Bill Burnett, So.	209 207	900 859	4.3 4.1	19 15	1969 1968	Bill Montgomery, Jr. Bill Montgomery, So.	93 134	173 234	.538 .573	9 10	8	1,333 1,595	1979	Bobby Duckworth, Sr. Gary Stiggers, Jr.	20 23	461 221	2
1967	Russell Cody, So.	95	383	4.0	1	1967	Ronny South, Sr.	84	142	.592	11	8	1,159	1717	Robert Farrell, Sr.	21	401	1
1966	David Dickey, So.	115	447	3.9	8	1966	Jon Brittenum, Sr.	76	143	.531	7	7	1,103	1978	Robert Farrell, Jr.	13	229	4
1965	Bobby Burnett, Sr.	232	947	4.1	16	1965	Jon Brittenum, Jr.	75	149	.503	8	7	1,103	1077	Jerry Eckwood, Sr.	13	99	0
1964 1963	Jack Brasuell, Jr. Jim Lindsey, So.	173 130	542 444	3.1 3.4	3	1964 1963	Fred Marshall, Sr. Bill Gray, Jr.	50 34	94 79	.532 .430	4	8 5	656 483	1977 1976	Donny Bobo, So. Charles Clay, So.	22	454 174	5
1962	Billy Moore, Sr.	131	585	4.5	14	1962	Billy Moore, Sr.	51	91	.560	5	2	673	1975	Freddie Douglas, Sr.	13	232	0
1961	Lance Alworth, Sr.	110	516	4.7	5	1961	George McKinney, Sr.	32	68	.471	6	5	426	1974	Freddie Douglas, Jr.	15	332	3
1960	Lance Alworth, Jr.	106	375	3.5	3	1960	George McKinney, Jr.	39	90	.433	9	6	728	1973	Jack Ettinger, Sr. Mile Bonnend, Sr.	28	411	1
1959 1958	Jim Mooty, Sr. Jim Mooty. Jr.	93 71	519 395	5.6 5.6	5	1959 1958	James Monroe, Sr. James Monroe, Jr.	19 41	30 96	.633 .427	3	3	202 512	1972 1971	Mike Reppond, Sr. Mike Reppond, Jr.	36 56	475 986	4
1957	Gerald Nesbitt, Jr.	145	624	4.3	7	1957	George Walker, Sr.	35	63	.556	4	4	587	1970	Chuck Dicus. Sr.	38	577	4
1956	Gerald Nesbitt, So.	129	663	5.1	7	1956	Don Christian, So.	18	53	.340	2	0	260	1969	Chuck Dicus, Jr.	42	688	4
1955	Henry Moore, Sr.	134	701	5.2	3	1955	George Walker, Jr.	22	47	.468	2	3	347	1968	Max Peacock, Sr.	39	497	2
1954 1953	Henry Moore, Jr. Lamar McHan, Sr.	153 143	670 409	4.4 2.9	8	1954 1953	George Walker, So. Lamar McHan, Sr.	45 78	85 150	.529 .520	4	9 11	603 1,107	1967	Chuck Dicus, So. Max Peacock, Sr.	38 30	589 468	8 5
1955	Buddy Sutton, Sr.	145	409	4.5	3	1955	Lamar McHan, Jr.	55	136	.520	0 5	17	743	1967	Tommy Burnett, Sr.	29	400	2
1951	Lamar McHan, So.	127	433	3.4	4	1951	Lamar McHan, So.	53	135	.393	6	14	724	1965	Bobby Crockett, Sr.	30	487	3
1950	Buddy Rogers, Sr.	118	476	4.0	3	1950	Jim Rinehart, Jr.	59	139	.424	3	15	756	1964	Jim Lindsey, Jr.	24	331	2
1949	Geno Mazzanti, Sr. Clude Scott	123	757	6.2	3	1949	Don Logue, So.	31	79	.392	6	8	374	1963	Jerry Lamb, Jr.	16	240	2
1948 1947	Clyde Scott Clyde Scott	95 152	670 659	7.1 4.3	6	1948 1947	Gordon Long Ken Holland	32 25	56 46	.571 .543	4	4	449 360	1962 1961	Jerry Lamb, So. Lance Alworth, Sr.	23 18	378 320	4
1946	Ken Holland	112	397	3.5	2	1946	Aubrey Fowler	18	40	.450	-	-	320	1960	Jimmy Collier, Jr.	17	356	3
1945	John Hoffman	139	587	4.3	3	1945	Bud Canada	24	69	.348	2	3	272	1959	Steve Butler, Jr.	9	107	2
						1939	Kay Eakin	78	193	.404	5	18	962	1958	Charlie Barnes, So.	15	175	2
						1938 1937	Kay Eakin Jack Robbins	34 49	111 130	.306 .377	3	4	467 554	1957 1956	Billy Kyser, So. Ronnie Underwood, Jr.	10	179 154	2
						1931	Jack Robbins	49	107	.458	0 4	10	583	1955	Preston Carpenter, Sr.	11	154	0
						1935	Jack Robbins	95	152	.625	7	7	1,219	1954	Preston Carpenter, Jr.	21	234	2
														1953	Floyd Sagely, Sr.	30	542	3
														1952	Lewis Carpenter	19	335	2
														1951 1950	Pat Summerall, Sr. Bill Jurney, Jr.	24 22	358 335	3
														1950	Pat Summerall, So.	17	298	3
														1948	Ross Pritchard	17	311	5
														1947	Ross Pritchard	15	266	4
														1946	Clyde Scott	11	183	0
														1945	Alton Baldwin John Hoffman	10 11	213 196	2
														1945	Jim Benton	48	814	7
														1936	Jim Benton	35	489	5
														1929	Wear Schoonover	33	342	7

sco	RING				
YEAR	PLAYER	TD	PAT	FG	PTS
2020 2019	A.J. Reed, Sr. Connor Limpert, Sr.	0	27 29	7 14	48 71
2018	Connor Limpert, Jr.	0	29	19	86
2017	David Williams, Sr.	10	0	0	60
2016	Rawleigh Williams III, So.	13	0	0	78
2015	Alex Collins, Jr.	20 14	0	0	120
2014 2013	Jonathan Williams, Jr. Zach Hocker, Sr.	0	0 28	13	84 67
2012	Zach Hocker, Jr.	0	32	11	65
2011	Zach Hocker, So.	0	55	21	118
2010	Zach Hocker, Fr.	0	56	16	104
2009	Alex Tejada, Jr.	0	58	16	106
2008	Michael Smith, Jr. Alex Tejada, Fr.	10 0	0 58	0 17	60 109
2006	Darren McFadden, So.	16	1	0	98
2005	Chris Balseiro, Sr.	0	31	13	70
2004	Chris Balseiro, Jr.	0	40	4	52
2003	Chris Balseiro, So.	0	40	11	73
2002 2001	David Carlton, Jr. Brennan O'Donohoe, So.	0	28 29	12 12	64 65
2000	Boo Williams, Sr.	7	1	0	44
1999	Tony Dodson, Sr.	0	31	12	67
1998	Todd Latourette, Sr.	0	41	17	92
1997	Todd Latourette, Jr.	0	20	7	41
1996 1995	Todd Latourette, So. Madre Hill, So.	0 16	18 0	9 0	45 96
1995	Lance Ellison, Sr.	0	24	6	90 42
1993	Oscar Malone, So.	5	0	0	30
1992	Todd Wright, Sr.	0	11	17	62
1991	Todd Wright, Jr.	0	14	12	50
1990	Todd Wright, So.	0	24	11	57
1989 1988	Todd Wright, Fr. Kendall Trainer, Sr.	0	38	20 24	98
1988	Kendall Trainor, Sr. James Rouse, Jr.	17	30 0	0	102 102
1986	Kendall Trainor. So.	0	39	10	69
1985	James Rouse, Fr.	9	1	0	56
1984	Greg Horne, So.	0	14	10	44
1983	Greg Horne, Fr.	0	16	14	58
1982	Gary Anderson, Sr.	9	0	0	54
1981 1980	Bruce Lahay, Sr.	0	31 23	19 13	88 62
1979	Ish Ordonez, Sr. Ish Ordonez, Jr.	0	26	18	80
1978	Ish Ordonez, So.	0	39	13	78
1977	Steve Little, Sr.	0	37	19	94
1976	Steve Little, Jr.	0	23	11	56
1975	Steve Little, So.	0	32	11	65
1974 1973	Steve Little, Fr.	0	29 5	12	65 34
1973	Mike Kirkland, So. Mike Kirkland, Fr.	0	26	8	50
1971	Bill McClard, Sr.	Ű	35	12	71
1970	Bill McClard, Jr.	0	50	10	80
1969	Bill Burnett, Jr.	20	0	0	120
1968	Bill Burnett, So.	16	0	0	96
1967 1966	David Dickey, Jr. David Dickey, So	16 8	0	0	96 48
1965	David Dickey, So. Bobby Burnett, Sr.	16	0	0	96
1964	Tom McKnelly, Sr.	0	29	6	47
1963	Bill Gray, Jr.	5	0	0	30
1962	Billy Moore, Sr.	14	0	0	84
1961	Mickey Cissell, Jr.	1	21	2	33
1960 1959	Mickey Cissell, So. Jim Mooty, Sr.	0 5	21 0	2	27 30
1959	Donnie Stone, Sr.	5	0	0	30
1957	Gerald Nesbitt, Sr.	7	9	Ű	51
1956	Gerald Nesbitt, Jr.	7	7	0	49
1955	George Walker, Jr.	4	14	1	41
1954	George Walker, So.	7	6	0	48
1953 1952	Lamar McHan, Sr. Lamar McHan, Jr.	4	8 0	0	32 24
1/JL	Lewis Carpenter	4	Ő	0	24
1951	Buddy Sutton, Jr.	6	Ů	Û	36
1950	Bill Jurney, Jr.	4	0	0	24
1949	Don Logue, So.	6	0	0	36
1948	Leon Campbell	9	0	0	54
1947 1946	Clyde Scott	6 3	0 11	0	36 29
1940	Aubrey Fowler Alton Baldwin	5	0	0	30
1944	Alton Baldwin	5	0	0	30
1943	Alton Baldwin	5	Ů	Û	30
1942	Bob Forte	3	0	0	18
1941	Frank Delmonego	1	13	1	22
1940	Howard Hickey	3	2	0	20
1939 1938	O'Neil Adams Neil Martin	4	0	0	24 18
1930	Jim Benton	6	0	0	30
1936	Ralph Rawlings	6	0	0	30
	Jim Benton	6	0	0	30
1935	Allan Keen	6	0	0	30
1934	Elvin Geiser	2	5	1	20
1933 1932	Ralph LaForge Joe Biddle	9 4	3 1	0	57 25



**ALEX COLLINS'** program record 20 rushing touchdowns in 2015 also tied Bill Burnett's scoring record of 120 points set in 1969.

1931	Homer Ledbetter	8	0	0	48	1987	Tim Horton, So.	25	224	9.0	0
1930	Homer Ledbetter	4	0	0	24	1986	James Shibest, Sr.	20	211	10.6	0
1929	Richard Miller	13	0	0	78	1985	Bobby Joe Edmonds, Sr.	40	466	11.7	0
1928	Garland Beavers	13	0	0	78	1984	Bobby Joe Edmonds, Jr.	25	294	11.8	0
1927	George Cole	11	16	1	85	1983	Bobby Joe Edmonds, So.	23	177	7.7	0
1926	George Cole	9	15	i	72	1982	Gary Anderson, Sr.	29	222	7.7	Ő
1925	George Cole	3	4	7	43	1981	Gary Anderson, Jr.	29	252	8.7	0
1917	Gene Davidson	12	5	0	77	1980	Gary Anderson, So.	23	244	10.6	ů 0
1916	Gene Davidson	12	13	Ő	85	1979	Gary Anderson, Fr.	34	286	8.4	1
1915	Gene Davidson	3	2	Ő	20	1978	Vaughn Lusby, Sr.	21	170	8.1	0
			-	Ũ	20	1977	Vaughn Lusby, Jr.	36	294	8.2	Ű
PUN	IT RETURNS					1976	Vaughn Lusby, So.	29	161	5.6	Ő
YEAR	PLAYER	NO	YDS	AVG	TD	1975	Jerry Eckwood, So.	15	105	7.0	0
2020	Nathan Parodi, So.	3	14	4.7	0	1974	Flovd Hogan, Sr.	27	128	4.7	0
2019	Treylon Burks, Fr.	12	130	10.8	Ŭ	1973	Teddy Barnes, So.	11	46	4.2	Ů
2018	Deon Stewart, Jr.	9	91	10.1	0	1	Floyd Hogan, Jr.	8	64	8.0	0
2017	Henre' Toliver, Sr.	4	51	12.8	0	1972	John Mosely, Sr.	19	182	9.6	0
2016	Jared Cornelius. Jr.	12	85	7.1	Ō	1971	Jack Morris, Sr.	24	216	9.0	0
2015	Jared Cornelius, So.	7	93	13.3	0	1970	Jerry Moore, Sr.	15	191	12.8	0
	DJ Dean, Jr.	7	93	13.3	0	1969	Terry Stewart, Sr.	19	134	7.1	-
2014	DJ Dean, So.	11	121	11.0	õ	1968	Gary Adams, Sr.	28	215	10.2	2
2013	Javontee Herndon, Sr.	9	67	7.4	0	1967	Gary Adams, Jr.	28	290	10.4	-
2012	Nate Holmes. Fr.	11	70	6.4	0	1966	Martine Bercher, Sr.	24	375	15.6	
2011	Joe Adams, Sr.	19	321	16.9	4	1965	Jack Brasuell, Sr.	21	285	13.6	-
2010	Joe Adams, Jr.	16	249	15.6	1	1964	Ken Hatfield, Sr.	31	518	16.7	
2009	Jerell Norton, Jr.	9	77	8.6	0	1963	Ken Hatfield, Jr.	21	350	16.7	-
2008	Jarius Wright, Fr.	6	15	2.5	Ō	1962	Ken Hatfield, So.	7	198	28.3	
2007	Jerell Norton, So.	18	142	7.9	0		George Rea Walker, So.	7	200	28.6	-
2006	Reagie Fish. So.	16	98	6.1	0	1961	Lance Alworth, Sr.	28	336	12.0	-
2005	Peyton Hillis, So.	16	165	10.3	0	1960	Lance Alworth, Jr.	18	307	17.1	
2004	DeCori Birmingham, Sr.	17	115	6.8	0	1959	Lance Alworth, So.	5	47	9.4	-
2003	Marvin Jackson, Sr.	26	329	12.7	1	1958	Jim Mooty, Jr.	9	77	8.5	
2002	DeCori Birmingham, So.	28	342	12.2	0		Freddy Akers, Jr.	8	91	11.4	-
2001	Marvin Jackson, Jr.	27	265	9.8	1	1957	Donnie Stone, Jr.	7	80	11.4	-
2000	Steadman Campbell, So.	16	103	6.4	0		George Walker, Sr.	7	100	14.3	-
1999	Rossi Morreale, Jr.	14	79	5.6	0	1956	Rogers Overby, Sr.	11	121	11.0	
1998	Rossi Morreale, So.	18	130	7.2	0	1955	Don Horton, So.	7	173	24.7	-
1997	Jeromy Flowers, So.	25	157	6.3	0	1954	George Walker, So.	8	142	17.3	1
1996	Anthony Eubanks, Jr.	21	101	4.8	0	1953	Lamar McHan, Sr.	21	233	11.1	-
1995	J.J. Meadors, Sr.	11	52	4.7	0	1952	Johnny Cole, Sr.	8	68	8.5	
1994	Carl Kidd, Sr.	22	165	7.5	0	1951	Johnny Cole, Jr.	15	233	15.5	-
1993	Orlando Watters, Sr.	28	157	5.6	0	1950	Johnny Cole, So.	16	293	18.3	1
1992	Orlando Watters, Jr.	36	290	8.1	2	1949	Jim Rinehart, So.	21	230	10.9	-
1991	Michael James, Sr.	19	272	14.3	1	1948	Ross Pritchard	10	203	20.3	
1990	Michael James, Jr.	8	13	1.6	0	1947	Aubrey Fowler	23	395	17.1	-
	Dean Peevy, Fr.	5	48	9.6	0	1946	Aubrey Fowler	22	247	11.2	-
1989	Tim Horton, Sr.	20	124	6.2	0	1945	Bud Canada	21	264	12.5	-
1988	Tim Horton, Jr.	26	258	9.9	0						

кіс	KOFF RETURNS					PUN	TING				FIEL	LD GOALS			
YEAR	PLAYER	NO	YDS	AVG	TD	YEAR	PLAYER	NO	YDS	AVG	YEAR	PLAYER	FGM	FGA	PCT
2020 2019	De'Vion Warren, Sr. De'Vion Warren, Jr.	6 16	120 326	20.0 20.4	0	2020 2019	Reid Bauer, So. Sam Loy, Jr.	39 56	1,698 2,210	43.5 39.5	2020 2019	A.J. Reed, Sr. Connor Limpert, Sr.	14	11 19	.636 .737
2018	De'Vion Warren, So.	14	399	28.5	0	2018	Reid Bauer, Fr.	56	2,176	38.9	2018	Connor Limpert, Jr.	19	24	.792
2017	De'Vion Warren, Fr.	29	765	26.4	1	2017	Blake Johnson, So.	59	2,277	38.6	2017	Connor Limpert, So.	8	9	.889
2016 2015	Deon Stewart, R-Fr. Eric Hawkins, Sr.	21 10	419 223	20.0 22.3	0	2016 2015	Toby Baker, Sr. Toby Baker, Jr.	57 43	2532 1.772	44.4 41.2	2016 2015	Adam McFain, Sr. Cole Hedlund, Fr.	8	10 15	.800
2014	Korliss Marshall, So.	9	271	30.1	1	2014	Sam Irwin-Hill, Sr.	58	2,327	40.1	2014	Adam McFain, So.	7	10	.700
2013 2012	Korliss Marshall, Fr.	19 17	422 309	22.2 18.2	0	2013 2012	Sam Irwin-Hill, Jr.	46 53	2,038 2.416	44.3 45.6	2013 2012	Zach Hocker, Sr. Zach Hocker, Jr.	13 11	15 18	.867 .611
2012	Dennis Johnson, Sr. Dennis Johnson, Jr.	18	461	25.6	1	2012	Dylan Breeding, Sr. Dylan Breeding, Jr.	53	2,410	45.3	2012	Zach Hocker, Jr. Zach Hocker, So.	21	27	.011
2010	Lance Ray, Fr.	23	518	22.5	0	2010	Dylan Breeding, So.	52	2,212	42.5	2010	Zach Hocker, Fr.	16	19	.842
2009 2008	Dennis Johnson, So. Dennis Johnson, Fr.	40 41	1,031 905	25.8 22.1	1	2009 2008	Dylan Breeding, Fr. Jeremv Davis, Sr.	61 57	2,359 2.460	38.7 43.2	2009 2008	Alex Tejada, Jr. Shay Haddock, So.	16 5	22 7	.727 .714
2008	Felix Jones, Jr.	22	652	29.6	2	2008	Jeremy Davis, Sr. Jeremy Davis, Jr.	60	2,400	40.0	2000	Alex Tejada, Fr.	17	23	.714
2006	Felix Jones, So.	23	554	24.1	1	2006	Jacob Skinner, Sr.	61	2,327	38.1	2006	Jeremy Davis, So.	6	13	.462
2005	Felix Jones, Fr. Cedric Washington, So.	17 11	543 204	31.9 18.5	1	2005 2004	Jacob Skinner, Jr. Jacob Skinner, So.	50 29	2,091 1,062	41.8 36.6	2005 2004	Chris Balseiro, Sr. Chris Balseiro, Jr.	13	18 7	.708 .571
2004	DeCori Birmingham, Sr.	10	217	21.7	0	2004	Jeremy Davis, Fr.	25	979	39.2	2004	Chris Balseiro, So.	11	15	.733
2003	Cedric Washington, Fr.	25	497	19.9	0	2003	Jacob Skinner, Fr.	52	2,074	39.9	2002	David Carlton, So.	12	16	.750
2002 2001	DeCori Birmingham, So. Lawrence Richardson, Fr.	28 18	638 416	22.8 23.1	0	2002 2001	Richie Butler, Sr. Richie Butler, Jr.	69 67	2,715 2.848	39.3 42.5	2001 2000	Brennan O'Donohoe, So. Brennan O'Donohoe, Fr.	12	17 6	.706 .667
2001	Steven Harris, Fr.	20	410	23.1	0	2000	Richie Butler, So.	65	2,040	42.3	1999	Tony Dodson, Sr.	12	18	.667
1999	Cedric Cobbs, Fr.	12	328	27.3	1	1999	Richie Butler, Fr.	30	1,199	40.0	1998	Todd Latourette, Sr.	17	24	.708
1998	Hubert Loudermilk, Jr. Rod Stinson, So.	8 7	155 156	19.4 22.3	0	1998 1997	Chris Akin, Jr. Matt Wait, Sr.	48 70	1,883 2,935	39.2 41.9	1997 1996	Todd Latourette, Jr. Todd Latourette, So.	7	12 14	.583
1997	Mark Henderson, Fr.	15	284	18.9	0	1991	Matt Wait, Jr.	69	2,935	41.9	1996	Todd Latourette, So.	9	21	.667
1996	Ontraia Moss, Fr.	14	296	21.1	0	1995	Matt Wait, So.	59	2,275	38.6	1994	Lance Ellison, Sr.	6	15	.400
1995 1994	Cory Nichols, Fr. Madre Hill, Fr.	19 7	399 223	21 31.9	0	1994 1993	Matt Wait, Fr. Doyle Preston, So.	54 56	2,190 2.109	40.6 37.7	1993 1992	Lance Ellison, Jr.	4	10 25	.400 .680
1994	Orlando Watters, Sr.	18	392	21.8	0	1995	Pete Raether, Jr.	50 68	2,109	43.2	1992	Todd Wright, Sr. Todd Wright, Jr.	12	17	.000
1992	Ron Dickerson, Sr.	20	497	24.9	0	1991	Pete Raether, So.	65	2,836	43.6	1990	Todd Wright, So.	11	14	.786
1991 1990	Freddie Bradley, Jr. Tracy Caldwell, Fr.	16	388 317	24.3 18.6	0	1990 1989	Pete Raether, Fr.	24 37	969 1.398	40.4 37.8	1989 1988	Todd Wright, Fr. Kendall Trainer, Sr.	20 24	23 27	.870 .889
1990	Barry Foster, Jr.	17 20	445	22.3	0	1909	Allen Meacham, Sr. Allen Meacham, Jr.	53	2.203	41.6	1900	Kendall Trainor, Sr. Kendall Trainor, Jr.	13	20	.650
1988	Barry Foster, So.	23	445	19.3	0	1987	Kendall Trainor, Jr.	58	2,285	39.4	1986	Kendall Trainor, So.	10	13	.769
1987	James Rouse, Jr.	12	244	20.3	0	1986	Greg Horne, Sr.	49	2,313	47.2	1985	Greg Horne, Sr.	5	13	.385
1986	Marshall Foreman, Sr. Donnie Centers, Jr.	11 11	270 279	24.5 25.4	0	1985 1984	Greg Horne, Jr. Greg Horne, So.	54 51	2,301 2,234	42.6 43.8	1984 1983	Greg Horne, Jr. Greg Horne, So.	10 14	18 22	.556 .636
1985	Carl Miller, Sr.	14	326	23.3	0	1983	Brad Taylor, Jr.	38	1,639	43.1	1982	Ernie Villarreal, Fr.	4	10	.400
1984	Carl Miller, Jr.	18	390	21.7	0	1000	Greg Horne, Fr.	26	1,152	44.3	1981	Bruce Lahay, Sr.	19	24	.792
1983 1982	Carl Miller, So. Derek Holloway, Sr.	11 12	300 262	27.3 21.8	1	1982 1981	Brad Taylor, So. Bruce Lahay, Sr.	60 63	2,451 2,436	40.9 38.7	1980 1979	lsh Ordonez, Sr. Ish Ordonez, Jr.	13 18	21 22	.619 .818
1981	Derek Holloway, Jr.	20	419	21	0	1980	Steve Cox, Sr.	47	2,186	46.5	1978	Ish Ordonez, So.	13	19	.684
1980	Derek Holloway, So.	17	407	23.9	1	1979	Steve Cox, Jr.	42	1,840	43.8	1977	Steve Little, Sr.	19	30	.633
1979 1978	Gary Anderson, Fr. Thomas Brown, Fr.	16 15	343 354	21.4 23.6	0	1978 1977	Bruce Lahay, So. Steve Little, Sr.	54 48	2,185 2,127	40.5 44.3	1976 1975	Steve Little, Jr. Steve Little, So.	11	23 20	.478 .550
1977	Gary Stiggers, Fr.	7	109	15.6	0	1976	Steve Little, Jr.	63	2,797	44.3	1974	Steve Little, Fr.	12	16	.750
1976	Barnabus White, Jr.	13	256	19.7	0	1975	Tommy Cheyne, Sr.	37	1,590	43.0	1973	Mike Kirkland, So.	3	12	.250
1975 1974	Teddy Barnes, Sr. Barnabus White, So.	10 7	218 119	21.8 17	0	1974 1973	Mike Kirkland, Jr. Tommy Cheyne, So.	45 63	1,812 2,312	40.3 36.7	1972 1971	Mike Kirkland, Fr. Bill McClard, Sr.	8	16 22	.500 .545
1973	Dickey Morton, Sr.	12	278	23.2	0	1972	Drew Toole, Jr.	49	1,838	37.5	1970	Bill McClard, Jr.	10	15	.667
1972	Jon Richardson, Sr.	22	501	22.8	0	1971	Drew Toole, So.	45	1,573	34.9	1969	Bill McClard, So.	7	9	.778
1971 1970	Dickey Morton, So. Jon Richardson, So.	9 11	269 151	29.9 22.1	1	1970 1969	Ken Curry, Sr. Cary Stockdell, Sr.	34 52	1,255 1,949	36.9 37.5	1968 1967	Bob White, Sr. Bob White, Jr.	4	7	.571 .500
1969	Bill Burnett, Jr.	6	134	22.3	0	1968	Cary Stockdell, Jr.	55	2,195	39.9	1966	Bob White, So.	5	7	.714
1968	Bill Burnett, So.	12	206	17.2		1967	Paul Conner, Sr.	63	2,249	35.7	1965	Ronnie South, Jr.	5	-	-
1967 1966	David Dickey, Jr. David Dickey. So.	13 7	294 164	22.6 23.4	-	1966 1965	Paul Conner, Jr. Bobby Nix, Sr.	52 53	2,076 2,158	40.0 40.7	1964 1963	Tom McKnelly, Sr. Tom McKnelly, Jr.	6	4	.250
1965	Jack Brasuell, Sr.	6	93	15.5	-	1964	Bobby Nix, Jr.	50	1,823	36.5	1962	Tom McKnelly, So.	3	-	.230
1964	Ken Hatfield, Sr.	12	253	21.1	-	1963	Tommy Moore, Sr.	51	1,810	35.5	1961	Mickey Cissel, Jr.	2	-	-
1963 1962	Jack Brasuell, So. Ken Hatfield, So.	13	329 198	25.3 28.3	0	1962 1961	Tommy Moore, Jr. Tommy Moore, So.	38 17	1,467 634	38.6 37.3	1960 1959	Mickey Cissel, So. Freddy Akers, Sr.	2	-	
1702	George Rae Walker, So.	7	200	28.6			Lance Alworth, Sr.	32	1,132	35.3	1958	None	L		
1961	Lance Alworth, Sr.	13	300	23.1	0	1960	Lance Alworth, Jr.	48	1,602	33.4	1957	None			
1960 1959	Lance Alworth, Jr. Jim Mooty, Sr.	14 8	428 147	30.6 18.4		1959 1958	Lance Alworth, So. Mike Cooney, Sr.	37 39	1,313 1,515	35.5 38.8	1956 1955	None George Walker, Jr.	1		-
1958	Jim Mooty, Jr.	9	210	23.3	-	1957	Gerald Nesbitt, Sr.	32	1,343	41.9	1954	Preston Carpenter, Jr.	1	-	-
1957	Donnie Stone, Jr.	8	166	20.7	-	1956	Gerald Nesbitt, Jr.	12	484	40.3	1953	None			
1956 1955	Donnie Stone, So. Ronnie Underwood, Jr.	11	239 121	21.7 40.3		1955	Don Christian, Jr. Gerald Nesbitt, So.	25 13	975 609	39.0 46.8	1952 1951	Carl Mazza Pat Summerall, Sr.	2	-	
1755	Don Christian, So.	3	83	27.7	-	1755	George Walker, Jr.	47	1,779	37.9	1950	Pat Summerall, Jr.	1		
	George Walker, Jr.	3	65	21.7	-	1954	George Walker, So.	49	1,953	39.9					
	Don Horton, So. Joe Thomason, Sr.	3 3	54 48	18 16	-	1953 1952	Lamar McHan, Sr. Bob St. Pierre	46 22	1,851 844	40.2 38.4					
1954	Buddy Benson, So.	6	110	18.3		1752	Lamar McHan, Jr.	35	1,276	36.5					
10-1	George Walker, So.	6	154	25.7		1951	Lamar McHan, So.	64	2,377	37.1					
1953 1952	Preston Carpenter, So. Lewis Carpenter, Sr	5 11	107 159	21.4 14.4	•	1950 1949	Louis Schaufele, Sr. Louis Schaufele, Jr.	60 59	2,316 2,273	38.4 38.4					
17JL	Jack Troxell, Jr.	7	212	30.3	-	1949	Harold Cox	39 39	1,431	36.7					
1951	Larry Hogue, Jr.	8	144	18	-		Gordon Long	22	881	40.0					
1950 1949	Buddy Rogers, Sr.	9	146 138	16.2 23	-	1947 1946	Aubrey Fowler	47	1,693 2,218	36.0 34.6					
1949	Joe Dugan, So. Joe Baldridge, So.	6	138	23 25.3	-	1946	Aubrey Fowler Alton Baldwin	64 32	2,218	34.6					
1948	Clyde Scott	8	195	24.4	-	1943	Harold Cox	42	1,745	41.7					
1947	Clyde Scott	8	196	24.5	-	1938	Kay Eakin Kay Fakin	41	1,688	41.4					
1946	Clyde Scott	6	140	23.3	-	1937	Kay Eakin	28	1,121	40.0					

ТАС	KLES					2000	LB	Quinton Caver, Sr.		10.0	36		CB	DJ Dean, So.	2	9	0
YEAR	POS	PLAYER	UA	AT	TOTAL	1999	DE	Randy Garner, Jr.		13.0	50		CB	Henre' Toliver, Fr.	2	46	ŏ
2020	LB	Grant Morgan, Sr.	40	79	111	1998	DE	Carlos Hall, Fr.		11.0	61		CB	Tevin Mitchel, Sr.	2	-7	Ő
2019	LB	De'Jon Harris, Sr.	52	49	101		LB	C.J. McLain, Sr.		11.0	55	2013	S	Alan Turner, Jr.	2	24	Ů
2019	LB	De'Jon Harris, Jr.	62	56	118	1997	E	Geno Bell, Sr.		10.0	28	2012	S	Ross Rasner, Sr.	3	34	0
2017	LB	De'Jon Harris, So.	66	49	115		E	Ryan Hale, Jr.		10.0	42	2011	S	Tramain Thomas, Sr.	5	70	0
2016	LB	Brooks Ellis, Sr.	38	45	83	1996	NG	Melvin Bradley, So.		14.0	60	2010	S	Tramain Thomas, Jr.	4	24	0
2015	LB	Brooks Ellis, Jr.	45	57	102	1995	E	Steven Conley, Sr.		23.0	175	2009	LB	Jerry Franklin, Jr.	3	61	0
2013	LB	Martrell Spaight, Sr.	43	65	128	1994	E	Marcus Adair. Jr.		12.0	77	2007	S	Tramain Thomas. So.	3	37	1
2014	S	Alan Turner, Jr.	37	60	97	1774	Ē	Steven Conley, Jr.		12.0	76	2008	CB	Ramon Broadway, So.	2	26	0
			49			1002						2000	LB		2		0
2012	S	Ross Rasner, Sr.		43	92	1993	E	Henry Ford, Sr.		23.0	116	2007		Jerry Franklin, Fr.	2	11	0
2011	LB	Jerry Franklin, Sr.	46	55	101	1992	LB	Ray Lee Johnson, Sr.		17.0	89	2007	CB	Jerell Norton, So.	5	174	
2010	LB	Jerry Franklin, Jr.	48	52	100	1991	T	Henry Ford, So.		14.0	62	2006	CB	Chris Houston, Jr.	3	129	I
2009	LB	Jerry Franklin, So.	51	43	94	1990	LB	Ray Lee Johnson, So.		6.0	20	0005	FS	Michael Grant, Jr.	3	0	0
2008	LB	Jerry Franklin, Fr.	54	33	87		NG	Owen Kelly, So.		6.0	28	2005	CB	Vickiel Vaughn, Sr.	4	13	0
2007	SS	Matt Hewitt, Sr.	63	55	118	1989	NG	Chad Rolen, Jr.		10.0	63	2004	FS	Vickiel Vaughn, Jr.	2	92	0
2006	LB	Sam Olajubutu, Sr.	70	45	115	1988	T	Wayne Martin, Sr.		18.0	110		SS	Lerinezo Robinson, Jr.	2	29	0
2005	LB	Sam Olajubutu, Jr.	69	49	118	1987	T	Wayne Martin, Jr.		9.0	32		CB	Michael Coe, So.	2	7	0
2004	FS	Vickiel Vaughn, Jr.	47	19	66	1986	T	Wayne Martin, So.		10.0	47	2003	CB	Ahmad Carroll, Jr.	3	0	0
2003	LB	Caleb Miller, Sr.	84	49	133	1985	LB	Rickey Williams, So.		7.0	40	2002	FS	Ken Hamlin, Jr.	4	33	0
2002	FS	Ken Hamlin, Jr.	97	62	159		LB	David Dudley, Jr.		7.0	36		CB	Lawrence Richardson, So.	4	25	0
2001	LB	Jermaine Petty, Sr.	80	60	140		LB	Nick Miller, Sr.		7.0	15	2001	FS	Ken Hamlin, So.	3	33	0
2000	FS	Ken Hamlin, Fr.	57	47	104	1984	E	Ravin Caldwell, Jr.		10.0	57		CB	Lawrence Richardson, Fr.	3	45	1
1999	FS	Kenoy Kennedy, Sr.	58	40	98		NG	Tony Cherico, Fr.		10.0	40	2000		Four with two (one TD, Eddie Jackson)			
1998	FS	Kenoy Kennedy, Jr.	66	29	95	1983	T	Ron Faurot, Sr.		10.0	52	1999	FS	Kenoy Kennedy, Sr.	3	97	0
1997	NG	Melvin Bradley, Jr.	44	27	71	1982	E	Billy Ray Smith, Sr.		15.0	85		CB	David Barrett, Sr.	3	45	1
1996	NG	Melvin Bradley, So.	51	38	89	1981	E	Billy Ray Smith, Jr.		19.0	128	1998	R	Zac Painter, Sr.	5	36	0
1995	LB	Mark Smith, Jr.	60	55	115	1980	E	Billy Ray Smith, So.		17.0	86	1997	В	Jeromy Flowers, So.	2	36	0
1994	LB	Mark Smith, So.	35	44	79	1979	T	Jim Elliott, Jr.		13.0	88		CB	Ontraia Moss, So.	2	19	0
1993	LB	Darwin Ireland, Sr.	37	56	93	1978	T	Jimmy Walker, Sr.		19.0	125		CB	Marcus Campbell, Sr.	2	(-)2	0
1992	LB	Kevin Kempf, Jr.	51	51	102	1977	T	Jimmy Walker, Jr.		15.0	87	1996	CB	Marcus Campbell, Jr.	5	52	0
1991	LB	Mick Thomas, Sr.	55	42	97	1976	E	Dennis Winston, Sr.		13.0	50	1995	CB	Spencer Brown, Sr.	5	43	0
1990	LB	Mick Thomas, Jr.	74	62	136	1975	E	Johnnie Meadors, Jr.		10.0	54	1994	LB	Mark Smith, So.	2	16	0
1989	LB	Mick Thomas, So.	57	40	97	1974	Ε	Johnnie Meadors, So.		14.0	59	1993	CB	Orlando Watters, Sr.	6	185	2
1988	LB	LaSalle Harper, Sr.	61	58	119							1992	CB	Dean Peevy, So.	5	37	0
1987	LB	Rickey Williams, Sr.	87	53	140	SAC	KS					1991	CB	Michael James, Sr.	5	75	1
1986	LB	Rickey Williams, Jr.	67	43	110	YEAR	POS	PLAYER	:	Sacks	YDS	1990	CB	Michael James, Jr.	2	21	0
1985	LB	Nick Miller, Sr.	59	53	112	2020	DL	Eric Gregory, Fr.		2.5	21	1989	CB	Anthoney Cooney, Sr.	3	14	0
1984	LB	David Bazzel, Jr.	62	51	113	2019	DE	McTelvin Agim, Sr.		5.0	24	1988	R	Patrick Williams, Jr.	6	57	1
	LB	Nick Miller, Jr.	55	58	113	2018	DT	Armon Watts, Sr.		7.0	50	1987	S	Steve Atwater, Jr.	4	53	1
1983	LB	Milton Fields, Sr.	57	56	113	2017	LB	De'Jon Harris, So.		3.5	18	1986	CB	Charles Washington, Sr.	5	32	0
1982	LB	Bert Zinamon, Jr.	47	63	110	2016	DL	Jeremiah Ledbetter, Sr.		5.5	44	1985	LB	David Dudley, Jr.	3	79	1
1981	LB	Teddy Morris, Sr.	46	26	72	2015	DE	Deatrich Wise Jr., Jr.		8.0	43		CB	Kevin Wyatt, Sr.	3	59	1
	Ε	Billy Ray Smith, Jr.	50	22	72	2014	DE	Trey Flowers, Sr.		6.0	71	1984	CB	Kevin Wyatt, Jr.	5	22	0
1980	T	Richard Richardson, So.	40	48	88	2013	DE	Chris Smith, Sr.		8.5	71	1983	S	Greg Lasker, So.	3	72	0
1979	LB	Mike Massey, Sr.	46	38	84	2012	DE	Chris Smith, Jr.		9.5	65		DB	Greg Gaston, So.	3	7	0
	LB	Teddy Morris, So.	59	25	84	2011	DE	Jake Bequette, Sr.		10.0	88		DB	Charles Washington, Fr.	3	0	0
1978	LB	Larry Jackson, Sr.	64	38	102	2010	DE	Jake Bequette, Jr.		7.0	36	1982	DB	Keith Burns, Sr.	4	10	0
1977	LB	Larry Jackson, Jr.	86	37	123	2009	DE	Jake Bequette, So.		5.5	37	1981	DB	Danny Walters, Jr.	4	98	1
1976	LB	Curtis Townsend, Sr.	67	52	110	2008	DE	Malcolm Sheppard, Jr.		6.5	30	1980	FS	Kevin Evans, Sr.	2	21	0
1975	T	Mike Campbell, Sr.	85	35	120	2007	LB	Freddie Fairchild, So.		4.5	31	1979	FS	Kevin Evans, Jr.	4	54	0
1974	T	Jon Rhiddlehoover, Sr.	58	49	107	2006	DE	Jamaal Anderson, Jr.		14.0	100	1978	E	William Hampton, Sr.	3	30	0
1973	T	Jon Rhiddlehoover, Jr.	81	48	129	2005	DE	Desmond Sims, Jr.		5.5	33	1977	LB	Mike Massey, So.	3	31	0
1972		not available				2004	DE	Jeb Huckeba, Sr.		6.5	41		FB	Vaughn Lusby, Jr.	3	0	0
1971		not available				2003	DE	Justin Scott, Sr.		3.0	14	1976		Six with two (no TDs)			
1970		not available				2002	DE	Gavin Walls, Sr.		6.0	34	1975	CB	Tommy Harris, Sr.	3	28	0
1969	LB	Cliff Powell, Jr.	70	64	134	2001	DT	Jermaine Brooks, Jr.		3.5	19	1974	FS	Floyd Hogan, Sr.	2	92	0
1968	LB	Cliff Powell, So.	72	82	154	2000		Six players tied		2.0	-	1973	CB	Rollen Smith, Jr.	4	27	0
1967	LB	Lynn Garner, So.	27	83	110	1999	E	Randy Garner, Jr.		5.5	28	1972	SS	Mark Hollingsworth, Sr.	4	39	0
1966	T	Loyd Phillips, Sr.	58	39	97	1998	LB	C.J. McLain, Sr.		7.0	48	1971	CB	Louis Campbell, Jr.	7	86	1
1965	T	Loyd Phillips, Jr.	42	58	100	1997	Ε	Ryan Hale, Jr.		5.0	26	1970	HB	David Hogue, Jr.	6	45	1
1964	LB	Ronnie Caveness, Sr.	87	68	155	1996	NG	Melvin Bradley, So.		7.0	47	1969	MM	Bobby Field, Jr.	4	70	0
1963	LB	Ronnie Caveness, Jr.	34	120	154	1995	E	Steven Conley, Sr.		14.0	122	1968	HB	Jerry Moore, So.	5	104	1
1962	E	Jim Grizzle, Jr.	19	65	84	1994	E	Steven Conley, Jr.		7.0	63		HB	Gary Adams, Sr.	5	6	0
1961	LB	Danny Brabham, Jr.	25	45	80	1993	E	Henry Ford, Sr.		14.0	85	1967	HB	Tommy Trantham, Sr.	6	104	0
1960	LB	Wayne Harris	62	112	174	1992	DE	Ray Lee Johnson, Sr.		11.0	73	1966	HB	Gary Adams, So.	7	93	0
						1991	E	Henry Ford, So.		8.0	50	1965	LB	Joe Black, Jr.	4	-	-
		FOR A LOSS				1990	T	Scott Long, So.		4.0	16		HB	Tommy Trantham, So.	4	-	-
YEAR	POS	PLAYER		TFL	YDS	1989	T	Scott Long, Fr.		7.0	41	1964	HB	Bill Gray, Sr.	3	22	0
2020	LB	Grant Morgan, Sr.		7.5	23	1988	T	Wayne Martin, Sr.		13.0	-	1963	HB	Ken Hatfield, Jr.	3	45	0
2019	DE	McTelvin Agim, Sr.		8.5	30	1987	T	Wayne Martin, Jr.		6.5	-	1962	HB	Ken Hatfield, So.	3	-	-
2018	DE	McTelvin Agim, Jr.		10.0	44	1986	T	Wayne Martin, So.		6.0	-	1961	HB	Billy Moore, Jr.	3	-	-
2017	LB	De'Jon Harris, So.		8.5	25	1985	LB	Rickey Williams, So.		5.0	-	1960		George McKinney, Jr.	2	23	0
2016	DL	Jeremiah Ledbetter, Sr.		7.5	52	1984	E	Ravin Caldwell, Jr.		5.5	-	1959		not available			
2015	DE	Deatrich Wise Jr., Jr.		10.5	52	1983	T	Ron Faurot, Sr.		7.0	-	1958	HB	Don Horton, Sr.	2	24	0
2014	DE	Trey Flowers, Sr.		15.5	95		E	Marcus Adair, Jr.		7.0	51			Jim Mooty, Jr.	2	8	0
2013	DE	Trey Flowers, Jr.		13.5	58							1957		George Walker, Sr.	2	18	0
2012	DE	Chris Smith, Jr.		13.0	70			PTIONS				1956		Gerald Nesbitt, Jr.	4	95	0
	DE	Trey Flowers, So.		13.0	76	YEAR	POS	PLAYER	INT	YDS	TD	1955		Don Christian, Jr.	4	83	0
2011	LB	Alonzo Highsmith, Jr.		12.5	51	2020	S	Jalen Catalon, Fr.	3	44	1	1954		George Walker, So.	6	90	0
2010	LB	Jerry Franklin, Jr.		13.0	60		CB	Hudson Clark, Fr.	3	18	0	1953		Floyd Sagely, Sr.	3	51	0
2009	DE	Malcolm Sheppard, Sr.		11.0	39	2019	CB	Kamren Curl, Jr.	2	22	0	1952		Johnny Cole, Sr.	3	33	0
2008	DE	Malcolm Sheppard, Jr.		14.5	56	2018	CB	Ryan Pulley, Jr.	3	0	0			Edsel Nix, Jr.	3	13	0
2007	DT	Ernest Mitchell, Jr.		10.5	46	2017	DB	Henre' Toliver, Sr.	3	66	0	1951		not available			
	DE	Malcolm Sheppard, So.		10.5	32		DB	Kevin Richardson II, Sr.	3	7	0	1950		not available			
2006	DE	Jamaal Anderson, Jr.		20.5	113	2016	S	Josh Liddell, Jr.	2	2	0	1949		Jim Rinehart, So.	10	106	0
2005	LB	Sam Olajubutu, Jr.		14.5	40		CB	Ryan Pulley, So.	2	75	1	1948		Gordon Long	4	60	0
2004	DE	Jeb Huckeba, Sr.		13.0	51		CB	Henre' Toliver, Jr.	2	70	1						
2003	LB	Caleb Miller, Sr.		15.0	38	2015	CB	DJ Dean, Jr.	2	0	0						
2002	DE	Gavin Walls, Sr.		11.0	50		S	Josh Liddell, So.	2	0	0						
0001	LB	Jermaine Petty, Sr.		13.0	30	2014	LB	Brooks Ellis, So.	2	63	0	÷					
2001	LD																

YEAR	POS	BROKEN UP PLAYER	PBU
	CB		
2020		Montaric Brown, Jr.	6
2019	LB	Bumper Pool, Jr.	5
2018	CB	Ryan Pulley, Jr.	7
	CB	Jarques McClellion, R-Fr.	7
2017	DB	Henre' Toliver, Sr.	8
	DB	Santos Ramirez, Jr.	8
	DB	Kamren Curl, Fr.	8
2016	CB	Ryan Pulley, So.	13
2015	CB	Jared Collins, Jr.	9
2014	CB	Jared Collins, So.	13
2013	S	Alan Turner, Jr.	5
	CB	Tevin Mltchel, Jr.	5
2012	S	Ross Rasner, Sr.	6
LUIL	CB	Kaelon Kelleybrew, Sr.	6
2011	S	Tramain Thomas, Sr.	6
2010	CB		
		Ramon Broadway, Sr.	6
2009	CB	Ramon Broadway, Jr.	4
	CB	Rudell Crim, Jr.	4
2008	CB	Ramon Broadway, So.	10
2007	FS	Michael Grant, Sr.	20
2006	CB	Chris Houston, Jr.	13
2005	CB	Michael Coe, Jr.	8
	CB	Chris Houston, So.	8
2004	LB	Sam Olajubutu, Jr.	4
2003	CB	Eddie Jackson, Sr.	10
2002	CB	Lawrence Richardson, So.	13
2002	CB	Lawrence Richardson, St.	20
2000	SS	D'Andre Berry, Jr.	12
1999	FS	Kenoy Kennedy, Sr.	10
1998	CB	David Barrett, Jr.	8
1997	CB	Marcus Campbell, Sr.	9
1996	CB	Marcus Campbell, Jr.	11
1995	CB	Spencer Brown, Sr.	7
1994	CB	Tracy Cantlope, Jr.	4
1993	CB	Orlando Watters, Sr.	8
1992	CB	Dean Peevy, So.	4
1991	CB	Orlando Watters, So.	6
1990	CB		3
1990		Curtis Banks, Jr.	
	CB	Pat Burris, Sr.	3
1989	S	Aaron Jackson, Jr.	10
1988	S	Steve Atwater, Sr.	9
1987	R	Odis Lloyd, Jr.	9
1986	S	Steve Atwater, So.	12
1985	S	Greg Lasker, Sr.	10
1984	S	Greg Lasker, Jr.	11
1983	CB	Greg Gaston, So.	6
	CB	Kevin Wyatt, So.	6
1982	CB	Danny Walters, Sr.	7
1981	SS	Keith Burns, Jr.	8
1980	CB	Trent Bryant, Sr.	6
1979	S	Kevin Evans, Jr.	8
1978	CB	Brad Shoup, Sr.	6
1977	SS	Howard Sampson, Sr.	7
1976		Bo Busby, Sr.	6
		Patrick Martin, Jr.	6
1975		Howard Sampson, Jr.	8
1974		Brad Thomas, Jr.	8
1973		not available	
1972		not available	
1971		not available	
		not available	
1970			
1969		not available	
1968	HB	Jerry Moore, So.	8
1967	HB	Tommy Trantham, Sr.	12
1966	HB	Gary Adams, So.	8
1965	MM	Mike Jordan, Jr.	9
1964	HB	Bill Gray, Sr.	9
1963	MM	Charles Daniel, Jr.	4
		Tommy Moore, Sr.	4
		Mike Parker, Sr.	4
1962	ЦD	Ken Hatfield, Jr.	
1702	HB		5
10./1	0	Mike Parker, Jr.	5
1961	С	Tommy Brasher, So.	5

FOR	CED	FUMBLES	
YEAR	POS	PLAYER	FF
2020	S	Jalen Catalon, Fr.	2
2019	LB	De'Jon Harris, Sr.	2
2018	DT	Armon Watts, Sr.	3
	DE	McTelvin Aaim. Jr.	3
2017	DB	Santos Ramirez, Jr.	3
2016	DE/LB	Randy Ramsey, So.	3
2015	DE	Deatrich Wise Jr., Jr.	3
2014	LB	Martrell Spaight, Sr.	2
LUII	LB	Brooks Ellis. So.	2
2013	DE	Trev Flowers, Jr.	3
2012	S	Ross Rasner. Sr.	2
LUIL	CB	Tevin Mitchel, So.	2
2011	DE	Jake Bequette. Sr.	5
2010	S	Tramain Thomas. Jr.	4
2009	DE	Tenarius Wright, Fr.	3
2007	DE	Malcolm Sheppard, Jr.	2
2008	SS	Matt Hewitt, Sr.	4
2006	33	Three with two	2
2005	DE	Desmond Sims. Jr.	2
2003	UL	Seven with one	1
2004	LB	Caleb Miller, Sr.	3
2003	FS	Ken Hamlin, Jr.	4
2002	FS	Ken Hamlin, So.	4
2001	L9	Five with one	4
1999	В	Jeromy Flowers. Sr.	3
1999	FS		3
1998	F5 R	Kenoy Kennedy, Sr. Zac Painter. Sr.	3
1990	LB		3
		C.J. McLain, Jr.	
1996	LB	C.J. McLain, So.	2
1995	E	Geno Bell, Jr.	
	LB	Mark Smith, Jr.	2
1994	-	Four with two	2
1993	E	Henry Ford, Sr.	3
1992	LB	Tyrone Chatman, Jr.	4
1991		Six players	1
1990	E	Ken Benson, Sr.	2
	FS	Ben Floor, Sr.	2
1989		Seven players with one	1
1988	T	Wayne Martin, Sr.	7
1987	T	Wayne Martin, Jr.	2
1986	T	Wayne Martin, So.	2
	T	David Schell, Jr.	2
	LB	Rickey Williams, Jr.	2
1985	T	Rodney Beachum, Sr.	4
1984	R	Nathan Jones, Sr.	4
	LB	Nick Miller, Sr.	4

YEAR 2020	POS	RECOVERIES PLAYER Myles Slusher, Fr.	FF
2020 2019	LB	De'Jon Harris, Sr.	1
2017			
	CB	Kamren Curl, Jr.	í.
2018	DB	Chevin Calloway, So.	î
2017	DL	Briston Guidry, R-Fr.	2
2016		Four Players	î
2015		Seven Players	
	DT	1	
2014	DT	Darius Philon, So.	3
2013		Six Players	
2012		Five Players	
2011	LB	Jerry Franklin, Sr.	î
2010	S	Tramain Thomas, Jr.	í
_010	CB		2
		Darius Winston, So.	
	LB	Freddy Burton, Sr.	1
2009	CB	Ramon Broadway, Jr.	3
2008	LB	Jerry Franklin, Fr.	i
2007	SS	Matt Hewitt, Sr.	
2006	CB	Jerell Norton, Fr.	i
2005	DT	Keith Jackson, Jr.	3
2004	LB	Pierre Brown, Jr.	i
-004			
	CB	Dallas Washington, Fr.	1
2003		Seven Players	1
2002		Four Players	î
2001	FS	Ken Hamlin, So.	
2000	DE	Carlos Hall, Jr.	
999	CB	Orlando Green, So.	1
	FS	Kenoy Kennedy, Sr.	1
	T	Sacha Lancaster, So.	î
998	E	D.J. Cooper, Jr.	1
//0			
	CB	Rossi Morreale, So.	1
	LB	Harry Wilson, Sr.	1
997	NG	Melvin Bradley, Jr.	4
996	E	D.J. Cooper, Fr.	í
///0			
	LB	C.J. McLain, So.	î
1995	E	Marcus Adair, Sr.	1
994	LB	Don Bray, Jr.	1
	E	Steven Conley, Jr.	2
	FS	Del Delco, Jr.	Ĩ
1993	T	Henry Ford, Sr.	1
1992	LB	Darwin Ireland, Jr.	2
	NG	Owen Kelly, Sr.	î
	SS	-	
		Mike Nunnerley, Fr.	
1991	CB	Michael James, Sr.	3
1990	LB	Darwin Ireland, Fr.	Ę
1989	R	Kirk Collins, So.	î
988	T	Wayne Martin, Sr.	
1987		Seven Players	
1986	NG	Tony Cherico, Jr.	1
	LB	Kerry Owens, So.	2
985	T	Rodney Beachum, Sr.	í
984	DE	Ravin Caldwell, Jr.	4
1983	T	Ron Faurot, Sr.	3
982	T	Earl Buckingham, Sr.	3
981	LB	Steve Douglas, Jr.	
980	LB	Jeff Goff, Jr.	
700			
	LB	Ed Jackson, So.	3
	Ε	Billy Ray Smith, So.	3
979	DB	Trent Bryant, Jr.	3
	E	Jeff Goff. So.	
070			
1978	T	Dan Hampton, Sr.	
	LB	Mike Massey, Jr.	3
	T	Dale White, Sr.	3
1977	T	Jimmy Walker, Jr.	
	T		
1976		Dale White, So.	4
	E	Dennis Winston, Sr.	4
1975	E	Johnnie Meadors, Jr.	6
974	E	Ivan Jordan, Jr.	5
973		not available	
1972		not available	
1971		not available	
970		not available	
969		not available	
	т		
968	T	Gordon McNulty, Jr.	4
1967	HB	Gary Adams, Jr.	3
	MG	David Cooper, Sr.	
	LB	Lynn Garner, So.	
966	T	Loyd Phillips, Sr.	3
965	LB	Joe Black, Jr.	4
964	MG	Jimmy Johnson, Sr.	3
1963	T	Jim Williams, So.	4
0.00		Billy Moore, Sr.	4
1962			

	OFFENSE												
<b>YEAR</b> 2020	<b>PLAYER</b> Feleipe Franks, Sr.	<b>RUSH ATT</b> 105	RUSH YDS 204	RUSH TD	PASS ATT 238	PASS COMP 163	PCT .685	PASS YDS 2,107	PASS TD 17	INT 4	TOTAL PLAYS 343	TOTAL YDS 2,311	TOTAL TD 18
2020	Nick Starkel, Jr.	6	-16	0	230 96	105	.536	1,152	7	4	545 185	1,136	7
2019	Ty Storey, Jr.	67	146	1	250	143	.572	1,132	11	10	317	1,730	12
2017	Austin Allen, Sr.	37	-20	1	187	105	.561	1,427	10	5	224	1,407	11
2016	Austin Allen, Jr.	65	-126	2	401	245	.611	3430	25	15	466	3,304	27
2015	Brandon Allen, Sr.	56	107	1	370	244	.659	3,440	30	8	426	3,547	31
2014	Brandon Allen, Jr.	42	0	2	339	190	.560	2,285	20	5	381	2,285	22
2013 2012	Brandon Allen, So. Tyler Wilson, Sr.	29 41	29 7	1	258 401	128 249	.496 .621	1,552 3,387	13 21	10 13	287 442	1,581 3,394	14 21
2012	Tyler Wilson, Jr.	60	-3	4	401	249 277	.632	3,638	24	6	442 498	3,635	28
2010	Ryan Mallett, Jr.	44	-74	4	411	266	.647	3,869	32	12	455	3,795	36
2009	Ryan Mallett, So.	58	-29	2	403	225	.558	3,624	30	7	461	3,595	32
2008	Casey Dick, Sr.	72	-51	3	357	205	.574	2,586	13	14	429	2,535	16
2007	Darren McFadden, Jr.	325	1,830	16	11	6	.545	123	4	0	336	1,953	20
2006	Darren McFadden, So.	284	1,647	14	9	7	.778	69	3	1	293	1,716	17
2005	Darren McFadden, Fr.	176	1,113	11	0	0	.000	0	0	0	176	1,113	11
2004 2003	Matt Jones, Sr. Matt Jones, Jr.	83 96	622 707	6	264 230	151 132	.572 .574	2,073 1,917	15 18	12	347 326	2,695 2,624	21 26
2002	Matt Jones, So.	129	614	5	234	122	.521	1,592	16	8	363	2,206	21
2001	Zak Clark, So.	22	-42	0	179	88	.492	1,000	6	4	201	958	6
2000	Robby Hampton, So.	29	-19	1	261	145	.556	1,548	13	8	290	1,529	14
1999	Clint Stoerner, Sr.	27	-60	2	317	177	.558	2,293	19	10	344	2,233	21
1998	Clint Stoerner, Jr.	51	-57	1	312	167	.535	2,629	26	8	363	2,572	27
1997	Clint Stoerner, So.	81	-267	2	357	173	.485	2,347	12	13	438	2,080	14
1996 1995	Pete Burks, So. Barry Lunney Jr., Sr.	92 112	74 65	2	224 292	115 180	.513 .616	1,464 2,206	6 12	9 10	316 404	1,464 2,246	8 15
1995	Barry Lunney Jr., Jr.	91	40	2	183	100	.552	1,345	12	6	274	1,385	13
1993	Barry Lunney Jr., So.	74	140	2	202	104	.515	1,241	6	7	276	1,381	8
1992	Barry Lunney Jr., Fr.	40	-140	0	189	91	.481	1,015	4	5	229	875	4
1991	Jason Allen, Fr.	47	98	0	102	48	.471	603	6	6	149	701	6
1990	Quinn Grovey, Sr.	104	326	5	235	120	.511	1,886	18	10	339	2,212	23
1989	Quinn Grovey, Jr.	120	565	8	131	72	.550	1,149	5	9	251	1,714	13
1988 1987	Quinn Grovey, So. James Rouse, Jr.	110 182	515 1,004	7 17	98 0	62 0	.633 .000	966 0	4	3	208 182	1,481 1,004	11 17
1986	Greg Thomas, Jr.	141	461	8	109	67	.615	1,032	6	1	250	1,004	14
1985	Greg Thomas, So.	118	365	1	72	33	.458	554	4	2	190	919	5
1984	Brad Taylor, Sr.	109	135	5	147	82	.558	1,166	7	11	256	1,301	12
1983	Brad Taylor, Jr.	91	-31	3	257	139	.541	1,837	9	8	348	1,806	12
1982	Brad Taylor, So.	74	108	3	141	59	.418	1,073	6	9	215	1,181	9
1981	Tom Jones, Jr.	68	219	3	109	60	.551	684	7	7	177	903	10
1980	Tom Jones, So.	95	178	3	166	93	.560	1,161	6	8	261	1,339	9
1979 1978	Kevin Scanlon, Sr. Ron Calcagni, Sr.	120 153	248 448	11	139 103	92 62	.662 .602	1,212 807	9	6 5	259 256	1,460 1,255	16 15
1977	Ron Calcagni, Jr.	125	546	4	105	73	.533	1,147	10	7	262	1,693	14
1976	Ben Cowins, So.	183	1,162	7	0	0	.000	0	0	0	183	1,162	7
1975	Ike Forte, Sr.	174	983	10	0	0	.000	0	0	0	174	983	10
1974	Ike Forte, Jr.	187	974	9	0	0	.000	0	0	0	187	974	9
1973	Dickey Morton, Sr.	226	1,298	5	0	0	.000	0	0	0	226	1,298	5
1972	Joe Ferguson, Sr.	73	68	2	254	119	.469	1,484	9	15	327	1,552	11
1971 1970	Joe Ferguson, Jr. Bill Montagmary, Sr.	63 86	39 157	6	271 195	160 110	.590 .570	2,203 1,662	11 10	12 9	334 281	2,242 1,819	17 16
1970	Bill Montgomery, Sr. Bill Montgomery, Jr.	92	66	3	195	93	.570	1,002	9	9	265	1,019	10
1968	Bill Montgomery, So.	116	239	4	234	134	.572	1,595	10	8	350	1,834	14
1967	Ronnie South, Sr.	55	-38	0	142	84	.592	1,159	11	8	197	1,121	11
1966	Jon Brittenum, Sr.	81	168	1	143	76	.531	1,103	7	7	224	1,271	8
1965	Jon Brittenum, Jr.	81	224	6	149	75	.503	1,103	8	7	230	1,327	14
1964	Fred Marshall, Sr.	104	438	3	94	50	.532	656	4	8	198	1,094	7
1963	Bill Gray, Jr.	51	36	5	79	34	.430	483	4	5	130	519	9
1962 1961	Billy Moore, Sr. George McKinney, Sr.	131 68	585 244	14	91 68	51 32	.560 .471	673 426	5	2 5	222 136	1,258 670	19 10
1960	George McKinney, Jr.	84	193	4	90	39	.411	728	9	6	174	921	10
1959	Jim Mooty, Sr.	93	519	5	0	0	.000	0	0	0	93	519	5
1958	James Monroe, Jr.	67	174	3	96	41	.427	512	3	8	163	686	6
1957	George Walker, Sr.	34	84	3	63	35	.556	587	4	4	97	671	7
1956	Don Christian, Jr.	96	412	5	53	18	.340	260	2	0	149	672	7
1955	Henry Moore, Sr.	134	701	3	0	0	.000	0	0	0	134	701	3
1954	George Walker, So	79	301	7	85	45	.529	603	4	9	164	904	11
1953 1952	Lamar McHan, Sr. Lamar McHan, Jr.	143 62	409 162	4	150 136	78 55	.520 .404	1,107 743	8 5	11 17	293 198	1,516 905	12 9
1952	Lamar McHan, So.	62	433	4	136	53	.404	724	5 6	17 14	262	905	9
1950	Jim Rinehart, Jr.	72	142	2	135	59	.424	756	3	14	211	898	5
1949	Geno Mazzanti, Sr.	123	757	3	0	0	.000	0	0	0	123	757	3
1948	Clyde Scott	95	670	6	20	9	.450	198	2	2	115	868	8
1947	Clyde Scott	152	659	6	41	14	.341	258	2	1	193	917	8
1946	Ken Holland	112	397	2	44		-	242	2	Ñ	156	639	4
1938	Kay Eakin	119	482	4	193	78	.404	962	5	18	312	1,344	9
1937	Jack Robbins	57	195	4	130	49	.377	780	8	18 7	187	910	12
1936 1935	Jack Robbins Jack Robbins	73 61	315 345	2	104 152	54 95	.519 .625	554 1,219	4	7	177 213	869 1,564	6
1700	Soon nooding	UI	515	т	IJL	70	.uLJ	1,617		1	213	1,001	

# **TEAM RUSHING RECORDS**

# RUSHING ATTEMPTS

GAME			
1	. 85	TCU (475 yards)	1980
2	2. 81	at Rice (421 yards)	1981
3	8. 80	at Ole Miss (370 yards)	2001
	80	Utah State (385 yards)	1975
Ę	j. 78	Tulsa (344 yards)	1987
6	5. 77	Colorado State (410 yards)	1974
	77	Oklahoma State (349 yards)	1969
8	8. 75	at Houston (296 yards)	1988
	75	TCU (316 yards)	1986
	75	Texas A&M (266 yards)	1984
	75	Texas Tech (527 yards)	1978
	75	Tulsa (365 yards)	1974

### SEASON

1.	753	3,196 yards in 11 games	1987
2.	685	2,922 yards in 11 games	1985
3.	680	3,456 yards in 11 games	1989
4.	677	3,119 yards in 11 games	1978
5.	674	2,898 yards in 11 games	1974
6.	668	2,721 yards in 11 games	1986
7.	659	3,523 yards in 11 games	1975
8.	644	2,348 yards in 11 games	1982
9.	643	3,065 yards in 14 games	2002
10.	640	2,420 yards in 11 games	1984

#### **RUSHING YARDS**

1.	594	Pittsburg (Kan.) State (54 rushes)	1936		
2.	542	South Carolina	2007		
3.	541	Florida International (58 rushes)	2007		
4.	527	TCU (75 rushes)	1978		
5.	512	SMU (73 rushes)	1977		
6.	503	Northwestern (La.) State (47 rushes)	1947		
7.	502	New Mexico (71 rushes)	1987		
8.	501	Air Force (62 rushes)	1975		
9.	495	Nicholls (40 rushes)	2014		
10.	493	Missouri State (51 rushes)	2005		
SE/	SEASON				

1.	3,725	625 rushes in 13 games	2007
2.	3,523	659 rushes in 11 games	1975
3.	3,456	680 rushes in 11 games	1989
4.	3,199	539 rushes in 14 games	2006
5.	3,196	753 rushes in 12 games	1987
6.	3,145	626 rushes in 13 games	2003
7.	3,119	677 rushes in 11 games	1978
8.	3,065	643 rushes in 14 games	2002
9.	3,011	604 rushes in 11 games	1977
10.	2,922	685 rushes in 11 games	1985



**FELIX JONES** teamed with Darren McFadden and Peyton Hillis in 2007 to create the most prolific rushing attack in Razorback history. The trio helped Arkansas rush for 3,725 yards on just 625 carries (5.96 avg.), setting school records for total rushing yards and yards per rush.

R	<b>RUSHING YARDS PER GAME</b>						
SE	SEASON						
1	320.3	3 523 yards in 11 names					

1.	320.3	3,523 yards in 11 games	1975
2.	314.2	3,456 yards in 11 games	1989
3.	286.5	3,725 yards in 13 games	2007
4.	283.5	3,119 yards in 11 games	1978
5.	273.7	3,011 yards in 11 games	1977
6.	266.3	3,196 yards in 12 games	1987
7.	265.6	2,922 yards in 11 games	1985
8.	263.4	2,898 yards in 11 games	1974
9.	247.4	2,721 yards in 11 games	1986
10.	246.7	2,714 yards in 11 games	1988

### YARDS PER RUSH

### GAME

1.	12.38	Nicholls (40 for 495 yards)	2014
2.	11.00	Pittsburg (Kan.) State (54 for 594 yards)	1936
3.	10.70	Northwestern (La.) State (47 for 503 yards)	1947
4.	9.73	Eastern Michigan (30 for 292 yards)	2009
5.	9.50	Missouri State (51 for 483 yards)	2005
6.	9.47	at Auburn (45 for 426 yards)	2002
7.	9.33	South Carolina (58 for 541 yards)	2007
8.	9.29	Alcorn State (38 for 353 yards)	2016
	9.29	Southeast Missouri State (41 for 381 yards)	2006
10.	8.70	at Mississippi State (41 for 357)	2016

SE	ASON		
1.	5.96	625 for 3,725 yards	2007
2.	5.94	539 for 3,199 yards	2006
3.	5.35	659 for 3,523 yards	1975
4.	5.28	474 for 2,504 yards	2013
5.	5.08	557 for 2,834 yards	2014
6.	5.08	680 for 3,456 yards	1989
7.	5.02	626 for 3,145 yards	2003
8.	5.01	512 for 2,565 yards	2015
9.	4.99	604 for 3,011 yards	1977
10.	4.96	481 for 2,386 yards	2005

# RUSHING TOUCHDOWNS

SE/	ASON	
1.	35	1970
2.	34	2003
	34	1989
	34	1978
	34	1965
6.	33	2007
	33	1975
	33	1969
9.	32	1971
10.	31	2015
	31	2014
	31	1988
	31	1987
	31	1974

# **TEAM PASSING RECORDS**

### **PASS ATTEMPTS**

GAI	ME		
1.	59	at Texas A&M (29 completions)	2012
2.	53	Toledo (32 completions)	2015
	53	LSU (31 completions)	2012
	53	Alabama (24 completions)	1999
5.	51	Texas A&M (30 completions)	2011
	51	Texas A&M (31 completions)	1971
7.	50	San Jose State (28 completions)	2019
8.	49	at Auburn (35 completions)	2010
	49	at Kentucky (25 completions)	1999
10.	48	Alabama (25 completions)	2016
	48	Vanderbilt (28 completions)	2010
	ASON		
1.	471		
		299 completions	2011
2.	465	301 completions	2010
2. 3.		301 completions 272 completions	
	465	301 completions	2010
3.	465 459	301 completions 272 completions	2010 2012
3. 4.	465 459 443	301 completions 272 completions 253 completions	2010 2012 2008
3. 4. 5.	465 459 443 439	301 completions         272 completions         253 completions         247 completions         202 completions         247 completions         247 completions         247 completions	2010 2012 2008 2009
3. 4. 5. 6.	465 459 443 439 407	301 completions 272 completions 253 completions 247 completions 202 completions	2010 2012 2008 2009 2019
3. 4. 5. 6. 7. 8. 9.	465 459 443 439 407 406 374 371	301 completions         272 completions         253 completions         247 completions         202 completions         247 completions         247 completions         247 completions	2010 2012 2008 2009 2019 2016
3. 4. 5. 6. 7. 8. 9.	465 459 443 439 407 406 374	301 completions         272 completions         253 completions         247 completions         202 completions         247 completions         247 completions         247 completions         256 completions	2010 2012 2008 2009 2019 2016 2015

### PASS COMPLETIONS

GAI	ME		
1.	35	at Auburn (49 attempts)	2010
2.	33	Mississippi State (45 attempts)	2011
3.	32	Toledo (53 attempts)	2015
4.	31	LSU (53 attempts)	2012
	31	Texas A&M (51 attempts)	1971
6.	30	Mississippi State (43 attempts)	2015
	30	Texas A&M (51 attempts)	2011
	30	Missouri State (41 attempts)	2009
9.	29	at Texas A&M (59 attempts)	2012
10.	28	San Jose State (50 attempts)	2019
	28	vs. Texas A&M (42 attempts)	2016
	28	Georgia (45 attempts)	2014
	28	Missouri State (35 attempts)	2011
	28	Vanderbilt (48 attempts)	2010
	28	Louisiana Monroe (43 attempts)	2010
SE/	ASON		
1.	301	465 attempts	2010
2.	299	471 attempts	2011
3.	272	459 attempts	2012
4.	253	443 attempts	2008
5.	247	406 attempts	2016
	247	439 attempts	2009
7.	246	374 attempts	2015
8.	204	371 attempts	1999
9.	202	407 attempts	2019
	202	370 attempts	2018

## **COMPLETION PERCENTAGE**

SEASON		
1658	246 of 374	2015
2647	301 of 465	2010
3644	183 of 284	2020
4639	122 of 191	1979
5635	299 of 471	2001
6610	183 of 300	1995
7608	247 of 406	2016
8600	78 of 130	1986
9593	272 of 459	2012
10580	170 of 293	1971



Behind quarterback RYAN MALLETT in 2010, Arkansas led the SEC and ranked in the top six nationally in total passing yards (4,338), passing yards per game (333.7) and touchdown passes (36), all of which are program records.

# PASSING YARDS

GAI	ME		
1.	510	Texas A&M (30-51, 3 TD, 0 INT)	2011
2.	447	Missouri State (30-41, 3 TD, 1 INT)	2009
3.	442	at Ole Miss (33-45, 6 TD, 0 INT)	2015
4.	428	at Auburn (35-49, 5 TD, 2 INT)	2010
5.	419	Rutgers (20-39, 3 TD, 2 INT)	2012
6.	417	Vanderbilt (28-48, 3 TD, 0 INT)	2010
7.	412	Toledo (32-53, 0 TD, 1 INT)	2015
8.	408	Georgia (21-39, 5 TD, 0 INT)	2009
9.	406	Mississippi State (30-43, 7 TD, 0 INT)	2015
10.	405	Troy (23-30, 5 TD, 1 INT)	2009

#### SEASON

1.	4,338	301 of 465	2010
2.	3,909	299 of 471	2011
3.	3,842	247 of 439	2009
4.	3,618	272 of 459	2012
5.	3,486	246 of 374	2015
6.	3,434	247 of 406	2016
7.	3,115	253 of 443	2008
8.	2,668	170 of 321	1998
9.	2,576	204 of 371	1999
10.	2,463	192 of 340	2017

# PASSING YARDS PER GAME

2	LASUN		
1.	333.7	4,338 in 13 games	2010
2.	301.5	3,618 in 12 games	2012
3.	300.7	3,909 in 13 games	2011
4.	278.8	3,624 in 13 games	2009
5.	268.2	3,486 in 13 games	2015
6.	264.2	3,434 in 13 games	2016
7.	259.6	3,115 in 12 games	2008
8.	242.5	2,668 in 11 games	1998
9.	234.2	2,576 in 11 games	1999
10	. 225.5	2,448 in 11 games	1970

### **PASSING YARDS PER ATTEMPT**

SE/	ASON		
1.	9.45	112 for 1,058	1957
2.	9.43	130 for 1,226	1986
3.	9.33	465 for 4,338	2010
4.	9.32	374 for 3,486	2015
	9.32	120 for 1,118	1985
6.	8.99	403 for 3,624	2009
7.	8.96	164 for 1,470	1989
8.	8.70	180 for 1,566	1988
9.	8.62	284 for 2,448	1970
10.	8.46	406 for 3,434	2016

#### **TOUCHDOWN PASSES**

GAME		
1. 7	Mississippi State	2015
2. 6	at Ole Miss	2015
6	Pittsburg (Kan.) State	1936
4. 5	Kentucky	2012
5	UTEP	2010
5	at Auburn	2010
5	Mississippi State	2009
5	Troy	2009
5	Georgia	2009
5	Mississippi State	2007
5	Vanderbilt	1994
SEASON		

 SLI	13011	
1.	36	2010
2.	32	2009
3.	31	2015
4.	26	2016
	26	2011
	26	1998
7.	24	2007
8.	23	2012
	23	2006
10.	21	2014
	21	1999

# **TEAM OFFENSE RECORDS**

# TOTAL PLAYS

GAI	ME		
1.	110	Wichita State (63 rushes, 47 passes, 545 yards, 4 TD)	1969
2.	107	at Rice (81 rushes, 26 passes, 620 yds, 5 TD)	1981
	107	Oklahoma State (77 rushes, 30 passes, 500 yds, 6 TD)	1969
4.	106	at Ole Miss (80 rushes, 26 passes, 531 yards, 8 TD)	2001
5.	99	at Kentucky (71 rushes, 28 passes, 9 TD)	2003
6.	98	at Texas A&M (39 rushes, 59 passes, 515 yards, 1 TD)	2012
7.	97	at Houston (56 rushes, 41 passes, 1 TD)	1990
	97	TCU (85 rushes, 12 passes, 610 yds, 6 TD)	1980
9.	95	Texas Tech (60 rushes, 35 passes, 1 TD)	1990
	95	TCU (75 rushes, 20 passes, 4 TD)	1986
SE/	ASON		
1.	942	643 rushes, 299 passes, 40 TD	2002
2.	938	625 rushes, 313 passes, 57 TD	2007
3.	930	626 rushes, 304 passes, 54 TD	2003
4.	923	517 rushes, 406 passes, 47 TD	2016
5.	916	557 rushes, 359 passes, 52 TD	2014
6.	893	644 rushes, 249 passes, 33 TD	1982
7.	886	512 rushes, 374 passes, 62 TD	2015
	886	421 rushes, 465 passes, 58 TD	2010
9.	883	412 rushes, 471 passes, 51 TD	2011
10.	879	753 rushes, 126 passes, 34 TD	1987
т	<b>OTA</b>		

## TOTAL YARDS

859 713 684 661	Pittsburg (Kan.) State (594 rush, 265 pass, 86 plays, 8 TD) North Texas (446 rush, 267 pass, 80 plays, 8 TD) Nicholls (495 rush, 189 pass, 54 plays, 10 TD)	1936 2007 2014
684		
	Nicholls (495 rush, 189 pass, 54 plays, 10 TD)	2014
661		
	at Mississippi State (357 rush, 304 pass, 67 plays, 8 TD)	2016
658	at TCU (296 rush, 362 pass, 83 plays, 7 TD)	1970
650	South Carolina (541 rush, 109 pass, 69 plays, 7 TD)	2007
647	Houston (391 rush, 256 pass, TD)	1989
632	New Mexico (259 rush, 373 pass, 81 plays, 6 TD)	2011
620	UTEP (366 rush, 254 pass, TD)	1989
620	at Rice (421 rush, 199 pass, 107 plays, 5 TD)	1981
SON		
6,273	1,935 rushing, 4,338 passing, 58 TD	2010
6,051	2,565 rushing, 3,486 passing, 62 TD	2015
5,850	3,725 rushing, 2,125 passing, 57 TD	2007
5,695	1,786 rushing, 3,909 passing, 51 TD	2011
5,607	3,145 rushing, 2,462 passing, 54 TD	2003
5,569	2,135 rushing, 3,434 passing, 47 TD	2016
5,555	1,713 rushing, 3,842 passing, 55 TD	2009
5,292	3,199 rushing, 2,093 passing, 49 TD	2006
5,278	2,834 rushing, 2,444 passing, 52 TD	2014
5,042	1,424 rushing, 3,618 passing, 35 TD	2012
-,		
	647 632 620 620 <b>SON</b> 6,273 6,051 5,850 5,695 5,569 5,555 5,292 5,278	647         Houston (391 rush, 256 pass, TD)           632         New Mexico (259 rush, 373 pass, 81 plays, 6 TD)           630         UTEP (366 rush, 254 pass, TD)           620         at Rice (421 rush, 199 pass, 107 plays, 5 TD)           620         at Rice (421 rush, 199 pass, 107 plays, 5 TD)           620         at Rice (421 rush, 199 pass, 107 plays, 5 TD)           620         at Rice (421 rush, 199 passing, 58 TD           6,051         2,565 rushing, 4,338 passing, 58 TD           6,051         2,565 rushing, 3,486 passing, 62 TD           5,850         3,725 rushing, 2,125 passing, 57 TD           5,695         1,786 rushing, 3,909 passing, 51 TD           5,607         3,145 rushing, 2,462 passing, 54 TD           5,555         1,713 rushing, 3,842 passing, 47 TD           5,292         3,199 rushing, 2,093 passing, 49 TD           5,278         2,834 rushing, 2,444 passing, 52 TD

1.	482.5	6,273 in 13 games	2010
2.	465.5	6,051 in 13 games	2015
3.	450.0	5,850 in 13 games	2007
4.	447.8	4,926 in 11 games	1989
5.	445.3	4,898 in 11 games	1971
6.	438.1	5,695 in 13 games	2011
7.	431.3	5,607 in 13 games	2003
8.	428.4	5,564 in 13 games	2016
9.	427.3	5,555 in 13 games	2009
10.	420.2	5,042 in 12 games	2012

#### TOTAL YARDS PER PLAY

1		L YARDS PER PLAY					
GAI	GAME						
1.	12.67	Nicholls (54 for 684 yards)	2014				
2.	10.76	Northwestern (La.) State (49 for 527 yards)	1947				
3.	10.33	Eastern Michigan (57 for 589 yards)	2009				
4.	9.99	Alcorn State (56 for 559 yards)	2016				
	9.99	Pittsburg (Kan.) State (86 for 859 yards)	1936				
6.	9.42	South Carolina (69 for 650 yards)	2007				
7.	9.87	at Mississippi State (67 for 661 yards)	2016				
8.	9.10	Troy (61 for 592 yards)	2009				
9.	9.07	UTEP (54 for 490 yards)	2015				
10.	8.95	Tennessee Tech (58 for 519 yards)	2010				
	SON						
1.	7.08	886 for 6,273 yards	2010				
2.	6.83	886 for 6,051 yards	2015				
3.	6.66	834 for 5,555 yards	2009				
4.	6.45	883 for 5,695 yards	2011				
5.	6.29	841 for 5,292 yards	2006				
6.	6.24	938 for 5,850 yards	2007				
7.	6.10	826 for 5,042 yards	2012				
8.	6.03	930 for 5,607 yards	2003				
9.	6.00	923 for 5,569 yards	2016				
10	5.84	844 for 4,926 yards	1989				

# RUSHING FIRST DOWNS

1.	29	TCU	1980
2.	24	at Texas Tech	2014
	24	Oklahoma State	1969
4.	23	North Texas State	1971
5.	22	South Carollina	2007
	22	at Ole Miss	2001
7.	21	Northwestern (La.) State	1961
	21	at SMU	1959
9.	20	Missouri State	2005
	20	Rice	1956

### SEASON

1.	183	1989
	183	1987
3.	172	1978
4.	165	2007
5.	157	1986
	157	1985
7.	156	1975
8.	153	1974
9.	152	1971
10.	150	2002

### PASSING FIRST DOWNS

GAME			
1.	24	at Ole Miss	2015
2.	21	Mississippi State	2015
3.	20	Toledo	2015
4.	19	Mississippi State	2011
	19	Texas A&M	2011
	19	at Auburn	2010
	19	Louisiana Monroe	2010
	19	Troy	2009
	19	Missouri State	2009
10.	18	New Mexico	2011



**KNILE DAVIS** totalled 1,458 all-purpose yards in 2010 to help the Hogs average a school-record 482.5 yards of total offense, which also ranked second in the SEC and ninth nationally.

SEASON	
1. 173	2010
2. 167	2015
3. 166	2011
4. 150	2016
5. 147	2009
6. 142	2012
7. 134	2008
8. 120	2014
9. 117	2003
10. 111	2019
111	1999

# TOTAL FIRST DOWNS

GA	ME		
1.	37	at TCU	1980
2.	35	at Ole Miss	2015
3.	34	New Mexico	2011
	34	South Florida	2002
	34	Navy	1982
	34	at Rice	1981
	34	Oklahoma State	1969
8.	32	at Texas Tech	2014
	32	Ole Miss	2001
	32	Wichita State	1969
SE	ASON		
1.	305	129 rush, 167 pass, 9 penalty	2015
2.	291	105 rush, 173 pass, 13 penalty	2010
3.	288	116 rush, 150 pass, 22 penalty	2016
	288	146 rush, 120 pass, 22 penalty	2014
5.	288 279	146 rush, 120 pass, 22 penalty 93 rush, 166 pass, 20 penalty	2014 2011
5. 6.			
	279	93 rush, 166 pass, 20 penalty	2011
	279 273	93 rush, 166 pass, 20 penalty 165 rush, 97 pass, 11 penalty	2011 2007
6.	279 273 273	93 rush, 166 pass, 20 penalty 165 rush, 97 pass, 11 penalty 142 rush, 117 pass, 14 penalty	2011 2007 2003

# **TEAM PUNTS/RETURNS/SCORING RECORDS**

#### TOTAL DUNTS

T	OTAL	. PUNTS	
GAI	ME		
1.	13	Oklahoma State	1946
2.	12	TCU (442 for 36.8 average)	1959
3.	11	at SMU (506 for 46.0 average)	1965
4.	10	at Auburn (415 for 41.5 average)	2016
	10	at Alabama (402 for 40.2 average)	2015
	10	at Alabama (358 for 35.8 average)	2009
	10	UNLV (434 for 43.4 average)	2001
	10	at Texas A&M (379 for 37.9 average)	1987
	10	Texas Tech (495 for 49.5 average)	1986
	10	at Rice (349 for 34.9 average)	1963
	10	Tulsa (301 for 30.1 average)	1961
	10	Texas (350 for 35.0 average)	1959
	10	at Baylor (330 for 33.0 average)	1955
	10	at baylor (550 101 55.0 average)	1/55
CE/	ASON		
3E# ].	76		1992
ı. 2.	74	40.5 average	
		36.9 average	2002
3. 4.	73	37.5 average	1955
	70	36.7 average	1957
5.	69	40.3 average	1996
6.	68	37.5 average	2018
	68	42.2 average	1991
	68	36.8 average	1958
10	68	37.9 average	1949
10.	67	42.5 average	2001
	67	41.7 average	2000
	67	38.1 average	1950
P Gai		ING YARDS	
1.	506	SMU (11 punts)	1965
2.	495	Texas Tech (10 punts)	1986
3.	442	TCU (12 punts)	1959
4.	434	UNLV (10 punts)	2001
5.	419	Texas A&M (8 punts)	1976
6.	415	at Auburn (10 punts)	2016
7.	402	at Alabama (10 punts)	2015
8.	401	Houston (8 punts)	1983
9.	389	Alabama (8 punts)	2002
10.	387	at Baylor (9 punts)	1986
SE/	ASON		
1.	3,075	76 for 40.5 average	1992
2.	2,867	68 for 42.2 average	1991
3.	2,848	67 for 42.5 average	2001
4.	2,801	65 for 43.1 average	1976
5.	2,793	67 for 41.7 average	2000
6.	2,791	64 for 43.6 average	1983
7.	2,777	69 for 40.3 average	1996
8.	2,737	73 for 37.5 average	1955
9.	2,729	74 for 36.9 average	2002
10.		59 for 44.5 average	1949
Р	υΝΤΙ	ING AVERAGE	
GAI	ME		
1.	61.0	at Texas (3 punts)	1980
2	59.0	at Baylor (2 punts)	1988
3.	58.3	Tulsa (3 punts)	2012
4	E4.0	Tarras ACM (1 pupt)	1000

#### **TOTAL PUNT RETURNS** GAM

7 7 at Georgia (125 yards)

Boise State (135 yards)

1959

2013

2016

1985

1976

1977

1959

1986

2001

1984

2012

2016

1977

1983

1980

1976

1975

1.	ME		
	9 9	North Texas (165 yards)	1971
	9	Rice (89 yards)	1964
3.	8	Missouri State (188 yards)	2011
	8	at Ole Miss (53 yards)	1985
	8	at Texas Tech (130 yards)	1979
	8	TCU (107 yards)	1967
	8	Tulsa (137 yards)	1961
8.	7	Baylor (110 yards)	1970
	7	Wichita State (159 yards)	1969
	7	TCU (59 yards)	1968
	7	Oklahoma State (33 yards)	1967
	7	Tulsa (95 yards)	1957
CE/	ASON		
эся 1.	45	700 yards	1950
2.	44	544 yards	1985
3.	43	319 yards	1982
J.	43	423 yards	1957
5.	41	300 yards	1992
б.	40	305 yards	1977
o. 7.	37	439 yards	2002
1.	37	433 yards	1967
9.	36	247 yards	1901
/.	36	291 yards	1974
		,	
	UNT	RETURN YARDAG	E
GAI 1.	ME 188	Missouri State (8 returns)	2011
2.	165	North Texas (9 returns)	1971
г. 3.	159	Wichita State (7 returns)	1969
4.	144	Ole Miss (4 returns)	2010
5.	137	Tulsa (8 returns)	1961
6.	127	at Kentucky (5 returns)	2003
o. 7.	110	Baylor (7 returns)	1970
8.	107	TCU (8 returns)	1967
o. 9.	95	Tulsa (7 returns)	1957
	SON	15 1	1050
1.	700	45 returns	1950
2.	544	44 returns	1985
3.	536	27 returns	1948
4.	534	32 returns	1964
5.	463	33 returns	1962
6.	441	34 returns	2003
7.	439	37 returns	2002
	433	37 returns	1967
9.	423	43 returns	1957
8. 9. 10.		43 returns 26 returns	1957 1963
9. 10.	423	26 returns	1963
9. 10. <b>P</b> SE/	423 421 <b>UNT</b> Ason	26 returns	1963 E
9. 10. <b>P</b> SE/ 1.	423 421 UNT (Son 19.85	26 returns RETURN AVERAG 27 for 536 yards	1963 E 1948
9. 10. <b>P</b> SE/ 1. 2.	423 421 UNT ASON 19.85 16.69	26 returns RETURN AVERAG 27 for 536 yards 32 for 534 yards	1963 E 1948 1964
9. 10. <b>P</b> SE/ 1. 2. 3.	423 421 <b>UNT</b> ASON 19.85 16.69 16.19	26 returns RETURN AVERAG 27 for 536 yards 32 for 534 yards 26 for 421 yards	1963 E 1948 1964 1963
9. 10. <b>P</b> SE/ 1. 2. 3. 4.	423 421 <b>UNT</b> ISON 19.85 16.69 16.19 15.96	26 returns <b>RETURN AVERAG</b> 27 for 536 yards 32 for 534 yards 26 for 421 yards 25 for 399 yards	1963 E 1948 1964 1963 1955
9. 10. <b>P</b> <b>SE/</b> 1. 2. 3. 4. 5.	423 421 <b>UNT</b> ISON 19.85 16.69 16.19 15.96 15.56	26 returns <b>RETURN AVERAG</b> 27 for 536 yards 32 for 534 yards 26 for 421 yards 25 for 399 yards 45 for 700 yards	1963 E 1948 1964 1963 1955 1950
9. 10. <b>P</b> <b>SE/</b> 1. 2. 3. 4. 5. 6.	423 421 <b>UNT</b> ISON 19.85 16.69 16.19 15.96 15.56 15.55	26 returns <b>RETURN AVERAG</b> 27 for 536 yards 32 for 534 yards 26 for 421 yards 25 for 399 yards 45 for 700 yards 20 for 311 yards	1963 E 1948 1964 1963 1955 1955 1950 2010
9. 10. <b>P</b> SE/ 1. 2. 3. 4. 5. 6. 7.	423 421 <b>UNT</b> (SON 19.85 16.69 16.19 15.96 15.56 15.55 15.00	26 returns <b>RETURN AVERAG</b> 27 for 536 yards 32 for 534 yards 26 for 421 yards 25 for 399 yards 45 for 700 yards 20 for 311 yards 27 for 405 yards	1963 E 1948 1964 1963 1955 1950 2010 1966
9. 10. <b>P</b> <b>SE/</b> 1. 2. 3. 4. 5. 6. 7. 8.	423 421 <b>UNT</b> 19.85 16.69 16.19 15.96 15.56 15.55 15.00 14.75	26 returns <b>RETURN AVERAG</b> 27 for 536 yards  32 for 534 yards 25 for 399 yards 25 for 399 yards 45 for 700 yards 20 for 311 yards 27 for 405 yards 28 for 413 yards	1963 E 1948 1964 1963 1955 1950 2010 1966 1960
9. 10. <b>P</b> <b>SE/</b> 1. 2. 3. 4. 5. 6. 7. 8. 9.	423 421 <b>UNT</b> (SON 19.85 16.69 16.19 15.56 15.55 15.00 14.75 14.03	26 returns <b>RETURN AVERAG</b> 27 for 536 yards  32 for 534 yards  26 for 421 yards  25 for 399 yards  45 for 700 yards  20 for 311 yards  27 for 405 yards  33 for 463 yards  33 for 463 yards	1963 E 1948 1964 1963 1955 1950 2010 1966 1960 1962
9. 10. <b>P</b>	423 421 <b>UNT</b> 19.85 16.69 16.19 15.96 15.56 15.55 15.00 14.75	26 returns <b>RETURN AVERAG</b> 27 for 536 yards  32 for 534 yards 25 for 399 yards 25 for 399 yards 45 for 700 yards 20 for 311 yards 27 for 405 yards 28 for 413 yards	1963 E 1948 1964 1963 1955 1950 2010 1966 1960
9. 10. <b>P</b> <b>SE/</b> 1. 2. 3. 4. 5. 6. 7. 8. 9. 10.	423 421 <b>ISON</b> 19.85 16.69 16.19 15.96 15.55 15.00 14.75 14.03 13.67	26 returns <b>RETURN AVERAG</b> 27 for 536 yards  32 for 534 yards  26 for 421 yards  25 for 399 yards  45 for 700 yards  20 for 311 yards  27 for 405 yards  33 for 463 yards  33 for 463 yards	1963 <b>E</b> 1948 1964 1963 1955 1950 2010 1960 1960 1962 1954
9. 10. <b>P</b> <b>SE/</b> 1. 2. 3. 4. 5. 6. 7. 8. 9. 10. <b>T</b> <b>GA</b>	423 421 <b>UNT</b> ASON 19.85 16.69 16.19 15.56 15.55 15.00 14.75 14.03 13.67 <b>OTA</b> ME	26 returns <b>RETURN AVERAG</b> 27 for 536 yards  32 for 534 yards 25 for 399 yards 25 for 399 yards 25 for 399 yards 25 for 309 yards 20 for 311 yards 27 for 405 yards 28 for 413 yards 33 for 463 yards 12 for 164 yards <b>LKICKOFF RETURN</b>	1963 E 1948 1964 1963 1955 1950 2010 1966 1960 1962 1954 NS
9. 10. <b>P</b> <b>SE</b> 1. 2. 3. 4. 5. 6. 7. 8. 9. 10. <b>T</b> <b>GAI</b> 1.	423 421 <b>ISON</b> 19.85 16.69 15.56 15.55 15.00 14.75 14.03 13.67 <b>DTA</b> <b>IME</b> 10	26 returns <b>RETURN AVERAG</b> 27 for 536 yards  32 for 534 yards 26 for 421 yards 25 for 399 yards 45 for 700 yards 20 for 311 yards 27 for 405 yards 28 for 413 yards 12 for 164 yards 12 for 164 yards <b>LKICKOFF RETURN</b> at Auburn (179 yards)	1963 E 1948 1964 1963 1955 2010 1966 1960 1962 1954 NS 2010
9. 10. <b>P</b> <b>SE</b> 1. 2. 3. 4. 5. 6. 7. 8. 9. 10. <b>T</b> <b>GAI</b> 1.	423 421 <b>ISON</b> 19.85 16.69 16.19 15.56 15.56 15.50 14.75 14.03 13.67 <b>OTA</b> <b>N</b> <b>K</b> 10 8	26 returns <b>RETURN AVERAG</b> 27 for 536 yards  32 for 534 yards  26 for 421 yards  25 for 399 yards  45 for 700 yards  20 for 311 yards  20 for 311 yards  27 for 405 yards  28 for 413 yards  33 for 463 yards  12 for 164 yards <b>KICKOFF RETURN</b> at Auburn (179 yards)  Alabama (184 yards)	1963 E 1948 1964 1963 1955 1950 2010 1960 1960 1962 1954 N S 2010 2008
9. 10. <b>P</b> <b>SE</b> 1. 2. 3. 4. 5. 6. 7. 8. 9. 10. <b>T</b> <b>GAI</b> 1.	423 421 <b>ISON</b> 19.85 16.69 16.19 15.96 15.56 15.50 14.75 14.03 13.67 <b>DTAI</b> <b>ME</b> 10 8 8	26 returns <b>RETURN AVERAG</b> 27 for 536 yards  32 for 534 yards  26 for 421 yards  25 for 399 yards  45 for 700 yards  20 for 311 yards  27 for 405 yards  28 for 413 yards  33 for 463 yards  12 for 164 yards <b>KICKOFF RETURN</b> at Auburn (179 yards)  Alabama (184 yards)  at LSU (103 yards)	1963 E 1948 1964 1963 1955 1950 2010 1966 1960 1962 1954 NS 2010 2008 2003
9. 10. <b>P</b> <b>SE</b> 1. 2. 3. 4. 5. 6. 7. 8. 9. 10. <b>T</b> <b>GAI</b> 1.	423 421 <b>INT</b> ISON 19.85 16.69 15.96 15.56 15.55 15.00 14.75 14.03 13.67 <b>INE</b> 10 8 8 8 8	26 returns  RETURN AVERAG  27 for 536 yards  32 for 534 yards 26 for 421 yards 25 for 399 yards 45 for 700 yards 20 for 311 yards 27 for 405 yards 28 for 413 yards 33 for 463 yards 12 for 164 yards  Alabama (184 yards) at LSU (103 yards) Minnesota (128 yards)	1963 E 1948 1964 1963 1955 1950 2010 1966 1960 1962 1954 NS 2010 2008 2010 2008 2003 2002
9. 10. <b>P</b> <b>SE</b> 1. 2. 3. 4. 5. 6. 7. 8. 9. 10. <b>T</b> <b>GAI</b> 1.	423 421 <b>ISON</b> 19.85 16.69 15.56 15.55 15.00 14.75 14.03 13.67 <b>OTAI</b> 8 8 8 8 8	26 returns <b>RETURN AVERAG</b> 27 for 536 yards  32 for 534 yards 25 for 399 yards 25 for 399 yards 45 for 700 yards 20 for 311 yards 27 for 405 yards 28 for 413 yards 12 for 164 yards 12 for 164 yards <b>LKICKOFF RETURN</b> at Auburn (179 yards) Alabama (184 yards) at LSU (103 yards) Minnesota (128 yards) at Tennessee (161 yards)	1963 <b>E</b> 1948 1964 1963 1955 2010 1966 1960 1962 1954 <b>N S</b> 2010 2008 2003 2002 2000
9. 10. <b>P</b> 5. 4. 5. 6. 7. 8. 9. 10. <b>T</b> <b>GAI</b> 1. 2.	423 421 <b>UNT</b> 150N 19.85 16.69 15.56 15.55 15.00 14.75 14.03 13.67 <b>OTA</b> 1 <b>ME</b> 10 8 8 8 8 8 8	26 returns <b>RETURN AVERAG</b> 27 for 536 yards  32 for 534 yards  26 for 421 yards  25 for 399 yards  45 for 700 yards  20 for 311 yards  27 for 405 yards  28 for 413 yards  33 for 463 yards  12 for 164 yards <b>LKICKOFF RETURN</b> at Auburn (179 yards)  Alabama (184 yards)  at 1Ennesota (128 yards)  at Tulsa (222 yards)  at Tulsa (222 yards)	1963 E 1948 1964 1963 1955 1950 2010 1966 1960 1962 1954 NS 2010 2008 2010 2008 2003 2002
9. 10. <b>P</b> 5. 4. 5. 6. 7. 8. 9. 10. <b>T</b> <b>GAI</b> 1. 2.	423 421 UNT 19.85 16.69 16.19 15.56 15.55 15.00 14.75 14.03 13.67 <b>DTAI</b> 10 8 8 8 8 8 8 8 8 8 7	26 returns <b>RETURN AVERAG</b> 27 for 536 yards  32 for 534 yards 26 for 421 yards 25 for 399 yards 45 for 700 yards 20 for 311 yards 27 for 405 yards 28 for 413 yards 33 for 463 yards 12 for 164 yards <b>KICKOFF RETURN</b> at Auburn (179 yards) Alabama (184 yards) at LSU (103 yards) Minnesota (128 yards) at Tusnessee (161 yards) at Tusnessee (161 yards) at Use (222 yards) at Use (156 yards)	1963 E 1948 1964 1963 1955 2010 1966 1960 1966 1962 1954 NS 2010 2008 2003 2000 2008 2003 2002 2000 1955 2017
9. 10. <b>P</b> <b>SE/</b> 1. 2. 3. 4. 5. 6. 7. 8. 9. 10.	423 421 UNT 19.85 16.69 15.56 15.55 15.00 14.75 14.03 13.67 <b>DTAI</b> 10 8 8 8 8 8 8 8 8 8 7 7	26 returns <b>RETURN AVERAG</b> 27 for 536 yards  32 for 534 yards  26 for 421 yards  25 for 399 yards  45 for 700 yards  20 for 311 yards  27 for 405 yards  28 for 413 yards  33 for 463 yards  12 for 164 yards <b>KICKOFF RETURN</b> at Auburn (179 yards)  Alabama (184 yards)  at LSU (103 yards)  Minnesota (128 yards)  at Usu (22 yards)  at Ulak (222 yards)  at Ulak (222 yards)  at Johnessee (161 yards)  at John	1963 E 1948 1964 1963 1955 1950 2010 1966 1960 1962 1954 NS 2010 2008 2003 2002 2000 1955 2010 2008 2003 2002 2000 1955 2010 2010 2010 2010 2010 2010 2010 2010 2010 2010 2010 2010 2010 2010 2010 2010 2010 2010 2010 2010 2010 2010 2010 2010 2010 2010 2010 2010 2010 2010 2010 2010 2010 2010 2010 2010 2010 2010 2010 2010 2010 2010 2010 2010 2010 2010 2010 2010 2010 2010 2010 2010 2010 2010 2010 2010 2010 2010 2010 2010 2010 2010 2010 2010 2010 2010 2010 2010 2010 2010 2010 2010 2010 2010 2010 2010 2010 2010 2010 2010 2010 2010 2010 2010 2010 2010 2010 2010 2010 2010 2010 2010 2010 2010 2010 2010 2010 2010 2010 2010 2010 2010 2010 2010 2010 2010 2010 2010 2010 2010 2010 2010 2010 2010 2010 2010 2010 2010 2010 2010 2010 2010 2010 2010 2010 2010 2010 2010 2010 2010 2010 2010 2010 2010 2010 2011 2011 2011 2011 2011 2011 2011 2011 2011 2011 2011 2011 2011 2011 2011 2011 2011 2011 2011 2011 2011 2011 2011 2011 2011 2011 2011 2011 2011 2011 2011 2011 2011 2011 2011 2011 2011 2011 2011 2011 2011 2011 2011 2011 2011 2011 2011 2011 2011 2011 2011 2011 2011 2011 2011 2011 2011 2011 2011 2011 2011 2011 2011 2011 2011 2011 2011 2011 2011 2011 2011 2011 2011 2011 2011 2011 2011 2011 2011 2011 2011 2011 2011 2011 2011 2011 2011 2011 2011 2011 2011 2011 2011 2011 2011 2011 2011 2011 2011 2011 2011 2011 2011 2011 2011 2011 2011 2011 2011 2011 2011 2011 2011 2011 2011 2011 2011 2011 2011 2011 2011 2011 2011 2011 2011 2011 2011 2011 2011 2011 2011 2011 2011 2011 2011 2011 2011 2011 2011 2011 2011 2011 2011 2011 2011 2011 2011 2011 2011 2011 2011 2011 2011 2011 2011 2011 2011 2011 2011 2011 2011 2011 2011 2011 2011 2011 2011 2011 2011 2011 2011 2011 2011 2011 2011 2011 2011 2011 2011 2011 2011 2011
9. 10. <b>P</b> 5. 4. 5. 6. 7. 8. 9. 10. <b>T</b> <b>GAI</b> 1. 2.	423 421 UNT ISON 19.85 16.69 16.19 15.96 15.55 15.00 14.75 14.03 13.67 <b>DTAI</b> ME 10 8 8 8 8 8 8 8 8 7 7 7 7	26 returns  RETURN AVERAG  27 for 536 yards  32 for 534 yards 26 for 421 yards 25 for 399 yards 45 for 700 yards 20 for 311 yards 27 for 405 yards 28 for 413 yards 33 for 463 yards 12 for 164 yards LKICKOFF RETURN at Auburn (179 yards) Alabama (184 yards) at LSU (103 yards) at Tennessee (161 yards) at Tennessee (161 yards) at Ole Miss (156 yards) at Albama (129 yards) at Ole Miss (156 yards) at Albama (129 yards) at Missinsippi State (108 yards)	1963 <b>E</b> 1948 1964 1963 1955 1950 2010 1966 1960 1962 1954 <b>N S</b> 2010 2008 2003 2002 2000 1952 2010 1952 2010 2020 2020 2020 2020 2020 2020 2020 2020 2020 2020 2020 2020 2020 2020 2020 2020 2020 2020 2020 2020 2020 2020 2020 2020 2020 2020 2020 2020 2020 2020 2020 2020 2020 2020 2020 2020 2020 2020 2020 2020 2020 2020 2020 2020 2020 2020 2020 2020 2020 2020 2020 2020 2020 2020 2020 2020 2020 2020 2020 2020 2020 2020 2020 2020 2020 2020 2020 2020 2020 2020 2020 2020 2020 2020 2020 2020 2020 2020 2020 2020 2020 2020 2020 2020 2020 2020 2020 2020 2020 2020 2020 2020 2020 2020 2020 2020 2020 2020 2020 2020 2020 2020 2020 2020 2020 2020 2020 2020 2020 2020 2020 2020 2020 2020 2020 2020 2020 2020 2020 2020 2020 2020 2020 2020 2020 2020 2020 2020 2020 2020 2020 2020 2020 2020 2020 2020 2020 2020 2020 2020 2020 2020 2020 2020 2020 2020 2020 2020 2020 2020 2020 2020 2020 2020 2020 2020 2020 2020 2020 2020 2020 2020 2020 2020 2020 2020 2020 2020 2020 2020 2020 2020 2020 2020 2020 2020 2020 2020 2020 2020 2020 2020 2020 2020 2020 2020 2020 2020 2020 2020 2020 2020 2020 2020 2020 2020 2020 2020 2020 2020 2020 2020 2020 2020 2020 2020 2020 2020 2020 2020 2020 2020 2020 2020 2020 2020 2020 2020 2020 2020 2020 2020 2020 2020 2020 2020 2020 2020 2020 2020 2020 2020 2020 2020 2020 2020 2020 2020 2020 2020 2020 2020 2020 2020 2020 2020 2020 2020 2020 2020 2020 2020 2020 2020 2020 2020 2020 2020 2020 2020 2020 2020 2020 2020 2020 2020 2020 2020 2020 2020 2020 2020 2020 2020 2020 2020 2020 2020 2020 2020 2020 2020 2020 2020 2020 2020 2020 2020 2020 2020 2020 2020 2020 2020 2020 2020 2020 2020 2020 2020 2020 2020 2020 2020 2020 2020 2020 2020 2020 2020 2020 2020 2020 2020 2020 2020 2020 2020 2020
9. 10. <b>P</b> 5. 4. 5. 6. 7. 8. 9. 10. <b>T</b> <b>GAI</b> 1. 2.	423 421 UNT ISON 19.85 16.69 16.19 15.56 15.55 15.50 14.75 14.03 13.67 OTAI ME 10 8 8 8 8 8 8 8 8 8 7 7 7 7 7	26 returns <b>RETURN AVERAG</b> 27 for 536 yards  32 for 534 yards 26 for 421 yards 25 for 399 yards 45 for 700 yards 20 for 311 yards 27 for 405 yards 28 for 413 yards 33 for 463 yards 12 for 164 yards <b>LKICKOFF RETURN</b> at Auburn (179 yards) Alabama (184 yards) at Tulsa (222 yards) at Tulsa (222 yards) at Alabama (129 yards) at Minesota (128 yards) at Alabama (129 yards) at Alabama (129 yards) at Mississipi State (108 yards) LSU (109 yards)	1963 <b>E</b> 1948 1964 1963 1955 2010 1966 1960 1962 1954 <b>N S</b> 2010 2008 2003 2002 2000 1952 2017 2013 2012 2008
9. 10. <b>P</b> 5. 4. 5. 6. 7. 8. 9. 10. <b>T</b> <b>GAI</b> 1. 2.	423 421 UNT ISON 19.85 16.69 16.19 15.96 15.55 15.00 14.75 14.03 13.67 <b>DTAI</b> ME 10 8 8 8 8 8 8 8 8 7 7 7 7	26 returns  RETURN AVERAG  27 for 536 yards  32 for 534 yards 26 for 421 yards 25 for 399 yards 45 for 700 yards 20 for 311 yards 27 for 405 yards 28 for 413 yards 33 for 463 yards 12 for 164 yards LKICKOFF RETURN at Auburn (179 yards) Alabama (184 yards) at LSU (103 yards) at Tennessee (161 yards) at Tennessee (161 yards) at Ole Miss (156 yards) at Albama (129 yards) at Ole Miss (156 yards) at Albama (129 yards) at Missinsippi State (108 yards)	1963 <b>E</b> 1948 1964 1963 1955 1950 2010 1966 1960 1962 1954 <b>N S</b> 2010 2008 2003 2002 2000 1952 2010 1952 2010 2020 2020 2020 2020 2020 2020 2020 2020 2020 2020 2020 2020 2020 2020 2020 2020 2020 2020 2020 2020 2020 2020 2020 2020 2020 2020 2020 2020 2020 2020 2020 2020 2020 2020 2020 2020 2020 2020 2020 2020 2020 2020 2020 2020 2020 2020 2020 2020 2020 2020 2020 2020 2020 2020 2020 2020 2020 2020 2020 2020 2020 2020 2020 2020 2020 2020 2020 2020 2020 2020 2020 2020 2020 2020 2020 2020 2020 2020 2020 2020 2020 2020 2020 2020 2020 2020 2020 2020 2020 2020 2020 2020 2020 2020 2020 2020 2020 2020 2020 2020 2020 2020 2020 2020 2020 2020 2020 2020 2020 2020 2020 2020 2020 2020 2020 2020 2020 2020 2020 2020 2020 2020 2020 2020 2020 2020 2020 2020 2020 2020 2020 2020 2020 2020 2020 2020 2020 2020 2020 2020 2020 2020 2020 2020 2020 2020 2020 2020 2020 2020 2020 2020 2020 2020 2020 2020 2020 2020 2020 2020 2020 2020 2020 2020 2020 2020 2020 2020 2020 2020 2020 2020 2020 2020 2020 2020 2020 2020 2020 2020 2020 2020 2020 2020 2020 2020 2020 2020 2020 2020 2020 2020 2020 2020 2020 2020 2020 2020 2020 2020 2020 2020 2020 2020 2020 2020 2020 2020 2020 2020 2020 2020 2020 2020 2020 2020 2020 2020 2020 2020 2020 2020 2020 2020 2020 2020 2020 2020 2020 2020 2020 2020 2020 2020 2020 2020 2020 2020 2020 2020 2020 2020 2020 2020 2020 2020 2020 2020 2020 2020 2020 2020 2020 2020 2020 2020 2020 2020 2020 2020 2020 2020 2020 2020 2020 2020 2020 2020 2020 2020 2020 2020 2020 2020 2020 2020 2020 2020 2020 2020 2020 2020 2020 2020 2020 2020 2020 2020 2020 2020 2020 2020 2020 2020 2020 2020 2020 2020 2020 2020 2020 2020 2020 2020 2020 2020 2020 2020 2020 2020 2020 2020 2020 2020 2020 2020 2020 2020 2020

CE /	ASON			SEV.	SON	
).	54	1,047 yards	2010	ЭЕА ].	485	13 gi
	54	1,283 yards	2009	2.	478	13 gi
3.	53	1,004 yards	1990	3.	474	13 gi
4.	52	1,104 yards	2008	4.	468	13 gi
5.	51	1,125 yards	2007	5.	467	13 gi
6.	45	957 yards	2017	6.	436 415	13 gi
7. 8.	44 42	872 yards 974 yards	1952 2011	7. 8.	415	13 gi 14 gi
0.	42	872 yards	2002	0. 9.	402	11 ga
10.	41	867 yards	2001	10.	394	13 gi
	41	688 yards	1987			,
v			DACE			rs I
GAI		OFF RETURN YAR	DAGE	SEA 1	<b>SON</b> 37.3	485
1.	222	at Tulsa (8 returns)	1952	2.	36.8	478
2.	200	Hardin-Simmons (2 returns)	1958	3.	36.5	474 i
3.	197	Alabama (6 returns)	2002		36.5	402
4.	194	Stanford (6 returns)	1970	5.	36.0	468
5.	184	Alabama (8 returns)	2008	6.	35.9	467
7	184	Southern California (6 returns)	2005	7.	33.5	436
7. 8.	179 178	at Auburn (10 returns)	2010	8. 9.	32.6	261 i
o. 9.	168	South Carolina (4 returns) Missouri (7 returns)	2011 2007	9. 10.	32.5 32.4	390 389
10.	163	Troy (4 returns)	2007	10.	JL.T	507
		, (,		Т	ΟΤΑΙ	L T(
	ASON			GAN		
1.	1,283	54 returns	2009	1.	12	Oklat
2.	1,125 1,104	51 returns 52 returns	2007 2008	2.	10 10	Nich
3. 4.	1,104	54 returns	2008	4.	9	North UT M
4. 5.	1.004	53 returns	1990	4.	9	New
6.	974	42 returns	2011		9	at Ke
7.	965	33 returns	2005		9	Norti
8.	957	45 returns	2017	8.	8	at Mi
9.	921	37 returns	2006		8	Troy
10.		42 returns	2002		8	Easte
	872	44 returns	1952		8	North South
к	іско	FF RETURN AVE	RAGE		8	Pitts
	ASON				8	North
1.	29.20	33 for 965 yards	2005		8	Wichi
2.	25.70	24 for 617 yards	2014			
3.	25.48	29 for 739 yards	1992	SEA 1.	<b>SON</b> 62	
4. 5.	24.89 24.74	37 for 921 yards 19 for 470 yards	2006	ι.	62	
6.	23.75	54 for 1,283 yards	2009	3.	60	
7.	23.19	42 for 974 yards	2011		60	
8.	23.04	23 for 530 yards	2018	5.	59	
9.	23.00	26 for 598 yards	1986	6.	56	
10.	22.29	24 for 535 yards	1980	٥	56	
т	οται	POINTS		8. 9.	55 53	
GAI				10.	51	
1.	100	Southwest Missouri State (100-0)	1911			
2.	82	Oklahoma Mines (82-0)	1916		ELD	G
3.	73	Nicholls (73-7) Texas Southwestern (73-0)	2014		SON	
5.	73 72	Ouachita College (72-0)	1928 1908	1. 2.	24 21	
J. 6.	71	at Kentucky (71-63 70T)	2003	2. 3.	20	
7.	66	North Texas (66-7)	2007	4.	19	
8.	65	Drury College (65-6)	1911		19	
9.	64	Northwestern (La.) State (64-0)	1947		19	
10.	63	UT Martin (63-28)	2015		19	
	63	Eastern Michigan (63-27)	2009	8.	18	
	63 63	Southeast Missouri State (63-7) New Mexico State (63-13)	2006 2004	9.	17 17	
	63	Pacific (63-14)	1988		17	
	63	Hendrix (63-0)	1933			
	63	Henderson State (63-0)	1910	P	ATs	
					SON	
				1.	58	
					58 58	
				4.	58 56	
				4. 5.	55	
				6.	52	
				7.	50	
					50	

#### 2007 ames 2011 ames ames 2010 2009 ames ames 2015 ames 2003 ames 2014 ames 2006 ames 1970 ames 2016 PER GAME 10 2007

31.3	485 in 13 games	2007
36.8	478 in 13 games	2011
36.5	474 in 13 games	2010
36.5	402 in 11 games	1970
36.0	468 in 13 games	2009
35.9	467 in 13 games	2015
33.5	436 in 13 games	2003
32.6	261 in 8 games	1916
32.5	390 in 12 games	1998
32.4	389 in 12 games	1977

## OUCHDOWNS

GAN	AE .		
1.	12	Oklahoma Mines	1916
2.	10	Nicholls (6 rush, 4 pass)	2014
	10	Northwestern (La.) State (9 rush, 1 pass)	1947
4.	9	UT Martin (6 rush, 3 pass)	2015
	9	New Mexico St. (5 rush, 3 pass, 1 blocked punt)	2004
	9	at Kentucky (5 rush, 3 pass, 1 blocked punt)	2003
	9	North Texas (7 rush, 2 pass)	1971
8.	8	at Mississippi State (5 rush, 3 pass)	2016
	8	Troy (3 rush, 5 pass)	2009
	8	Eastern Michigan (4 rush, 3 pass, 1 blocked punt)	2009
	8	North Texas (5 rush, 3 pass)	2007
	8	Southeast Missouri St. (5 rush, 3 pass)	2006
	8	Pittsburg (Kan.) St. (2 rush, 6 pass)	1936
	8	North Texas (7 rush, 1 pass)	1965
	8	Wichita State (3 rush, 3 pass, 1 Int. Ret., 1 punt ret.)	1970
	SON		
1.	62		2015
	62		2007
3.	60		2010
	60		2009
5.	59		2011
6.	56		2014
	56		2003
8.	55		2006
9.	53		1970
10.	51		2016

#### OALS

	<b>JE</b> A	2014	
	1.	24	1988
	2.	21	2011
	3.	20	1989
	4.	19	2018
		19	1981
		19	1979
		19	1977
	8.	18	2002
	9.	17	2007
		17	1998
		17	1992
	P/ SEA	ATs Son	
	1.	58	2015
-		58	2009
		58	2007

2010

2011

2006

1970

2014

2003

2016

50

10. 45

54.0

53.5

4. 5.

6. 52.8

7 525

8. 52.4

9 52.3

1. 46.2

2. 45.3

3. 44.9

5. 44.5

7.

9. 43.1

10. 52.0

SEASON

4. 44.7

6. 44.3

8. 43.3

43.6

Texas A&M (1 punt)

Alabama (4 punts) at TCU (2 punts)

Texas A&M (8 punts)

at Rice (3 punts)

Texas A&M (1 punt)

54 for 2,493 yards

53 for 2,400 yards

51 for 2,234 yards

54 for 2,416 yards

59 for 2,626 yards

48 for 2,127 yards

64 for 2,791 yards

54 for 2,340 yards

65 for 2,801 yards

10. 43.0 37 for 1,590 yards

South Carolina (4 punts)

2001

2000

# **TEAM MISCELLANEOUS RECORDS**



Behind quarterback **BRANDON ALLEN**, Arkansas set a program record with four 50-point scoring performances in 2015, including a record three in SEC play. In the four games against Auburn (54), UT Martin (63), Ole Miss (53) and Mississippi State (50), Allen went a combined 96-of-138 for 1,346 yards and 18 touchdowns through the air.

# TOTAL PENALTIES

UA	mL.		
1.	17	Air Force (144 yards)	1975
2.	15	Tulsa (120 yards)	1963
	15	Texas Tech (142 yards)	1957
4.	14	Texas A&M (112 yards)	2011
	14	at Georgia (97 yards)	2001
	14	at Texas A&M (100 yards)	1964
7.	13	Vanderbilt (130 yards)	2010
	13	Texas A&M (108 yards)	2010
	13	at Kentucky (102 yards)	2008
	13	Troy (112 yards)	2002
	13	Utah State (112 yards)	1976
	13	Oklahoma State (155 yards)	1956

### TOTAL PENALTY YARDS

••••			
1.	155	Oklahoma State (13)	1956
2.	144	Air Force (17)	1975
3.	142	Texas Tech (15)	1957
4.	132	at TCU (12)	1974
5.	130	Vanderbilt (13)	2010
6.	123	Wisconsin (12)	2006
7.	120	Tulsa (15)	1963
8.	119	TCU (12)	1971
9.	117	at Texas A&M (11)	1974
10.	115	Kentucky (12)	1998
	115	Tulsa (9)	1970

### Games played: 1,281 in 127 seasons Games won: 720 Games lost: 521 Games tied: 40 Fayetteville: 312-140-10 (.686) Little Rock: 168-68-5 (.708) Donald W. Reynolds Razorback Stadium: 194-107-2 (.644) War Memorial Stadium: 151-61-4 (.708) AT&T Stadium: 4-6 (.400) Home: 487-213-15 (.692)\* Road: 195-248-22 (.443) Neutral: 38-60-6 (.394) Overtime Games: 12-7 (.632) SEC record: 94-138-2 (.406) Final Southwest Conference record: 249-195-16 (.559) National championships: 1; 1964 (FWAA and Helms Athletic Foundation) SWC Championships: 13; 1936, 1946, 1954, 1959, 1960, 1961, 1964, 1965, 1968, 1975, 1979, 1988, 1989 SEC Western Division championships: 4; 1995, 1998, 2002, 2006

### **HOGS BY THE NUMBERS**

Longest winning streak: 22, 1963-65 Longest string of games without defeat: 22, 1963-65 Undefeated seasons: 2; 1909, 1964 Untied, unbeaten seasons: 2; 1909, 1964 Undefeated SWC seasons: 4; 1920, 1964, 1965, 1988 Untied, unbeaten SWC seasons: 3; 1964, 1965, 1988 Most victories in one season: 11; 1964, 1977, 2011 Highest game score by Arkansas: 100 (SMS, 1911) Highest game score by opponent: 103 (Oklahoma, 1918) Largest victory margin: 100 (100-0, SMS, 1911) Largest defeat margin: 103 (103-0, Oklahoma, 1918) Most teams held scoreless by Arkansas: 6, 1923 Fewest games played by Arkansas: 1, 1895 Most games played by Arkansas: 14, 2002, 2006 Consecutive games scoring streak: 188, 1995-2012 Consecutive passes without an interception: 166, Texas A&M-South Carolina, 2011

Arkansas has 206 shutouts in 127 seasons

\*Arkansas' home record also includes a 6-3-1 mark in games played in Fort Smith, Ark. and a 1-0 mark in games played in Texarkana, Ark.

# **TEAM RUSHING DEFENSE RECORDS**

### **RUSHING ATTEMPTS**

GAME					
1.	14	New Mexico State (11 yards)	2017		
	14	Florida (12 yards)	2016		
3.	3. 15 at South Carolina (51 yards)				
	15	South Florida (48 yards)	2002		
	15	Auburn (91 yards)	1995		
6.	16	at LSU (260 yards)	2019		
	16	at Texas A&M (32 yards)	1966		
8.	17	Baylor (89 yards) 19			
	17	Missouri School of Mines (32 yards)	1943		
10.	18	Texas (2 yards)	2014		
	18	at Rice (15 yards)	1981		
	18	North Texas (14 yards)	1965		

### SEASON

1.	355	(765 yards)	1965
2.	377	(1,294 yards)	1989
3.	382	(907 yards)	1962
4.	388	(997 yards)	1966
5.	390	(1,050 yards)	1998
6.	392	(1,136 yards)	1999
7.	393	(1,198 yards)	1987
8.	394	(1,010 yards)	1988
9.	400	(970 yards)	1964
10.	403	(1,514 yards)	2015
	403	(1,879 yards)	2005
	403	(1,441 yards)	1986

### **RUSHING YARDS**

### GAME

1.	-27	Texas (25 rushes)	1999
2.	-25	at Texas Tech (39 rushes)	1981
3.	-23	Tulsa (35 rushes)	1973
4.	-20	Pittsburg (Kan.) State (42 rushes)	1936
5.	-19	Oklahoma State (22 rushes)	1969
6.	-15	at Texas A&M (46 rushes)	1970
7.	-9	SMU (22 rushes)	1950
8.	-5	Wisconsin (28 rushes)	2006
9.	-2	Northwestern (La.) State (23 rushes)	1947
10.	2	Texas (18 rushes)	2014

#### SEASON

1.	756	355 rushes	1965
2.	907	382 rushes	1962
3.	970	400 rushes	1964
4.	997	388 rushes	1966
5.	1,010	394 rushes	1988
6.	1,050	390 rushes	1998
7.	1,064	420 rushes	1982
8.	1,131	342 rushes	1996
9.	1,136	392 rushes	1999
10.	1,145	428 rushes	1961



The **RAZORBACK DEFENSE** moved into the record books following Arkansas' 31-7 Texas Bowl win over Texas in 2014. The Razorbacks allowed just two rushing yards against the Longhorns, the 10th-best performance in school history. The 0.11 yards per rush allowed also cracked the top 10.

RUSHING YARDS PER GAME SEASON					
1.	75.6	756 yards in 10 games	1965		
2.	90.7	907 yards in 10 games	1962		
3.	91.8	1,010 yards in 11 games	1988		
4.	95.5	1,050 yards in 11 games	1998		
5.	96.7	1,064 yards in 11 games	1982		
6.	97.0	970 yards in 10 games	1964		
7.	99.7	997 yards in 10 games	1966		
8.	99.8	1,198 yards in 12 games	1987		
9.	102.8	1,131 yards in 11 games	1996		
10.	103.3	1,136 yards in 11 games	1999		

# YARDS PER RUSH

GAI	ME		
1.	-1.08	Texas, (25 for -27 yards)	1999
2.	-0.86	Oklahoma State (22 for -19 yards)	1969
3.	-0.66	Tulsa (35 for -23 yards)	1973
4.	-0.64	at Texas Tech (39 for -25 yards)	198
5.	-0.48	Pittsburg (Kan.) State (42 for -20 yards)	1936
6.	-0.41	SMU (22 for -9 yards)	1950
7.	-0.33	Texas A&M (46 for -15 yards)	1970
8.	-0.18	Wisconsin (28 for -5 yards)	2006
9.	-0.09	Northwestern (La.) State (23 for -2 yards)	1947
10.	0.11	Texas (18 for 2 yards)	2014
SE/	ASON		
1.	2.13	355 for 756 yards	1965
2.	2.37	382 for 907 yards	1962
3.	2.43	400 for 970 yards	1964
4.	2.53	420 for 1,064 yards	1982
5.	2.56	394 for 1,010 yards	1988
6.	2.57	388 for 997 yards	1966
7.	2.66	461 for 1,226 yards	195
1.			
1. 8.	2.67	468 for 1,250 yards	1978
	2.67 2.68	468 for 1,250 yards 428 for 1,145 yards	1978 196

# **TEAM PASSING DEFENSE RECORDS**



BROOKS ELLIS was one of four Razorbacks to return an interception for a touchdown in 2016, good for the program's most INTs for TDs dating back to at least 1985.

#### **PASS ATTEMPTS** CAME

GA	ME				
1.	1	at Rice (1 comp)			
2.	3	at Texas (1 comp)			
	3	at Texas (1 comp)	1972		
4.	4	at SMU (O comp)	1975		
5.	5	at TCU (3 coamp)	1979		
	5	at Texas (3 comp)	1970		
	5	Oklahoma State (O comp)	1953		
8.	6	Texas A&M (5 comp)	1976		
	6	at Oklahoma State (3 comp)	1975		
	6	at Texas A&M (3 comp)	1960		
	6	TCU (4 comp)	1955		
SE	ASON				
1.	121 57 completions 1961				

1	121	E7 completions	10/1
Ι.	171	57 completions	1961
	121	54 completions	1960
3.	122	48 completions	1954
4.	144	70 completions	1957
	144	73 completions	1953
6.	149	58 completions	1955
7.	161	72 completions	1948
8.	162	61 completions	1950
9.	163	79 completions	1947
10.	164	84 completions	1959

### PASS COMPLETIONS

GAME			
1.	0	at SMU (4 attempts)	1975
	0	Oklahoma State (5 attempts)	1960
	0	at Texas A&M (8 attempts)	1956
	0	Ole Miss (8 attempts)	1956
	0	Oklahoma State (7 attempts)	1953
	0	at Rice (8 attempts)	1943

SE/	SON		
1.	48	122 attempts	1954
2.	54	121 attempts	1960
3.	57	121 attempts	1961
4.	58	149 attempts	1955
5.	61	162 attempts	1950
6.	70	144 attempts	1957
7.	72	161 attempts	1948
8.	73	144 attempts	1953
9.	75	192 attempts	1974
10.	77	166 attempts	1964

#### **COMPLETION PERCENTAGE** SEASON

1.	.377	61 of 162	1950
2.	.389	58 of 149	1955
3.	.391	75 of 192	1974
4.	.393	48 of 122	1954
5.	.415	98 of 236	1949
6.	.430	80 of 156	1951
7.	.432	98 of 227	1977
8.	.441	87 of 197	1975
9.	.446	54 of 121	1960
10.	.447	72 of 161	1948

#### **PASSING YARDS** GAMF

GAME				
1.	0	at SMU (0-for-4)	1975	
	0	Oklahoma State (O-for-7)	1960	
	0	at Texas A&M (O-for-8)	1956	
	0	Ole Miss (0-for-8)	1956	
	0	Oklahoma State (O-for-5)	1953	
	0	Northwestern (La.) State	1947	
	0	at Rice (0-for-8)	1943	
8.	3	Pittsburg (Kan.) State (1-for-14)	1936	
9.	6	Houston (1-for-13)	1977	
	6	at Rice (1-for-1)	1961	

#### SEASON

SEI	42014		
1.	538	48 for 122	1954
2.	629	57 for 121	1961
3.	641	54 for 121	1960
4.	797	58 for 148	1955
5.	835	77 for 166	1964
6.	839	72 for 161	1948
7.	866	79 for 163	1947
8.	949	84 for 164	1959
9.	958	73 for 144	1953
10.	964	87 for 185	1956

### **PASSING TOUCHDOWNS**

SEASON	
1. 1	1977
2. 2	1973
3. 3	1975
3	1969
3	1964
3	1960
3	1959
8. 4	1982
4	1979
4	1966

#### **MOST INTERCEPTIONS** CAME

GA	ME		
1.	9	SMU	1970
2.	8	at SMU	1951
3.	7	at Texas Tech	1968
	7	Rice	1966
5.	6	Mississippi State	2003
	6	at Baylor	1965
	6	at TCU	1964
	6	Tulsa	1963
9.	5	Florida International	2007
	5	Louisiana Monroe	2006
	5	Wichita State	1970
	5	Texas Tech	1969
	5	Texas	1955
	5	at Rice	1949

#### **INTERCEPTION RETURN YARDS** GAMF

UA	ML		
1.	136	Ole Miss (3 returns)	2014
2.	129	at Mississippi State (2 returns)	2006
3.	114	Tulsa (6 returns)	1963
4.	109	at Texas (2 returns)	1956
5.	105	at Auburn (2 returns)	2001
6.	100	North Texas (2 returns)	2007
7.	94	SMU (9 returns)	1970
8.	90	at Texas Tech (7 returns)	1968

# **TEAM DEFENSE RECORDS**

### **FEWEST TOTAL PLAYS**

GAI	ME		
1.	24	Northwestern (La.) State	1947
2.	39	at Rice	1981
	39	at Rice	1961
4.	40	Kentucky	2012
	40	Baylor	1964
	40	Abilene Christian	1948
7.	41	Tulsa	1961
8.	42	Missouri State	2000
	42	at TCU	1964
	42	Texas Tech	1959
SFA	SON		
1.	549	428 rush, 121 pass	1961
2.	553	432 rush, 121 pass	1960
3.	566	400 rush, 166 pass	1964
4.	581	382 rush, 199 pass	1962
5.	592	431 rush, 161 pass	1948
6.	610	446 rush, 164 pass	1959
7.	616	421 rush, 195 pass	1963
8.	645	496 rush, 149 pass	1955
9.	646	355 rush, 291 pass	1965
10.	647	461 rush, 186 pass	1951

#### **FEWEST TOTAL YARDS** GAME

1.	-17	Pittsburg (Kan.) State (-20 rushing, 3 passing)	1936
2.	-2	Northwestern (La.) State (-2 rushing, 0 passing)	1947
3.	40	Abilene Christian (26 rushing, 14 passing)	1948
4.	59	Texas (2 rushing, 57 passing)	2014
5.	64	Northwestern (La.) State (32 rushing, 32 passing)	1946
6.	65	TCU (28 rushing, 37 passing)	1982
7.	74	Northwestern (La.) State (52 rushing, 22 passing)	1961
8.	77	at Rice (71 rushing, 6 passing)	1961
9.	78	Oklahoma State (-19 rushing, 97 passing)	1969
10.	83	Tulsa (62 rushing, 21 passing)	1961
SE/	ASON		
<b>SE/</b> 1.	<b>ASON</b> 1,774	1,145 rushing, 629 passing	1961
		1,145 rushing, 629 passing 970 rushing, 835 passing	1961 1964
1.	1,774		
1. 2.	1,774 1,805	970 rushing, 835 passing	1964
1. 2. 3.	1,774 1,805 1,971	970 rushing, 835 passing 1,330 rushing, 641 passing	1964 1960
1. 2. 3. 4.	1,774 1,805 1,971 2,001	970 rushing, 835 passing 1,330 rushing, 641 passing 907 rushing, 1,094 passing	1964 1960 1962
1. 2. 3. 4. 5.	1,774 1,805 1,971 2,001 2,136	970 rushing, 835 passing 1,330 rushing, 641 passing 907 rushing, 1,094 passing 1,297 rushing, 839 passing	1964 1960 1962 1948

### **FEWEST YARDS PER GAME**

9. 2,456 756 rushing, 1,700 passing

10. 2,504 997 rushing, 1,507 passing

SE	ASON
1	177 4

JLF	13011		
1.	177.4	1,774 in 10 games	1961
2.	180.5	1,805 in 10 games	1964
3.	197.1	1,971 in 10 games	1960
4.	200.1	2,001 in 10 games	1962
5.	213.6	2,136 in 10 games	1948
6.	220.9	2,209 in 10 games	1963
7.	241.7	2,417 in 10 games	1959
8.	241.8	2,418 in 10 games	1951
9.	244.1	2,685 in 11 games	1978
10.	245.6	2,456 in 10 games	1965

#### **RUSHING FIRST DOWNS ALLOWED**

GAN	ME	Into This Toomis A	
1.	0	Northwestern (La.) State	1947
2.	1	Florida	2016
	1	Texas	2014
	1	Wisconsin	2006
	1	Southeast Missouri State	2006
	1	Tulsa	1966
	1	Texas A&M	1965
	1	at TCU	1964
	1	Texas A&M	1963
10.	2	New Mexico State	2017
	2	Kansas State	2015
	2	Louisiana Monroe	2008
	2	at Ole Miss	2005
	2	at Georgia	2005
	2	at Mississippi State	2000
	2	Southwest Missouri State	2000
	2	TCU	1982
	2	North Texas	1965
	2	at Baylor	1965
	2	Tulsa	1965
SEA	SON		
1.	53		1965
2	56		1962

1.	53	1965
2.	56	1962
3.	60	1964
	60	1951
5.	65	1985
6.	66	1988
7.	68	1963
	68	1961
	68	1948

#### PASSING FIRST DOWNS ALLOWED GAME

16		
0	Chattanooga	2007
0	Tulsa	1981
0	Houston	1977
0	at SMU	1975
0	Rice	1964
0	Oklahoma State	1961
0	Rice	1960
0	Oklahoma State	1960
0	Texas A&M	1956
0	Ole Miss	1956
0	Oklahoma State	1953
0	Northwestern (La.) State	1947
0	Rice	1943

#### TOTAL FIRST DOWNS ALLOWED CAME

UP	ME	
1.	0	

1965

1966

1.

1.	0	Northwestern (La.) State	1947
2.	2	TCU	1982
3.	4	at Rice	1981
4.	5	at Texas A&M	1962
	5	at Rice	1961
	5	at Northwestern (La.) State	1961
	5	Tulsa	1961

SEASON				
1.	104	60 rush, 38 pass, 6 penalty	1951	
2.	106	68 rush, 32 pass, 6 penalty	1961	
3.	114	68 rush, 41 pass, 5 penalty	1948	
4.	117	60 rush, 43 pass, 14 penalty	1964	
5.	121	56 rush, 56 pass, 9 penalty	1962	
6.	122	81 rush, 32 pass, 9 penalty	1960	
	122	86 rush, 28 pass, 8 penalty	1950	
8.	129	68 rush, 50 pass, 10 penalty	1963	
9.	135	61 rush, 68 pass, 6 penalty	1982	

1947

### **POINTS ALLOWED**

135 NA rush, 46 pass, NA penalty

205 times (Most recent: Ole Miss, 2014) 1. 0

### CENCON

GAME

2EA20M			
1.	61	11 games	1933
2.	64	11 games	1964
3.	69	10 games	1924
4.	73	10 games	1966
5.	76	10 games	1934
6.	87	11 games	1960
	87	10 games	1936
8.	88	10 games	1926
9.	89	10 games	1937
10.	92	11 games	1946

## **MOST SACKS**

SEASON				
1.	40	308		1998
2.	39	N/A		1988
3.	37	229		2010
	37	262		2006
	37	287		1995
6.	33	248		2005
	33	249		1994
	33	248		1989
	33	N/A		1985
10.	31	224		1999
	31	200		1992

#### **MOST TACKLES FOR LOSS** CLACON

ASON		
103	491	1998
95	378	2010
95	470	2006
91	389	1999
91	393	1978
89	262	2001
87	348	2002
86	373	2007
86	405	2005
85	339	2009
85	247	2003
	103 95 95 91 91 89 87 86 86 86 85	103     491       95     378       95     470       91     389       91     393       89     262       87     348       86     373       86     405       85     339

# **OFFENSIVE STATISTICS**

Bowl game statistics not counted from 1947-2001. Bowl game statistics included from 2002-present.

Phile         Phile <th< th=""><th><b>YEAR</b> 1947</th><th><b>G</b> 10</th><th><b>1ST DN</b> 102</th><th>RUSH ATT</th><th><b>RUSH YDS</b> 1,733</th><th>RUSH TD</th><th>PASS CMP 53</th><th>PASS ATT 111</th><th><b>PASS YDS</b> 818</th><th><b>CMP PCT</b> .477</th><th>PASS TD</th><th>INT</th><th><b>TOT OFF</b> 2,551</th><th><b>TOT PTS</b> 191</th><th>PUNT</th><th><b>PUNT AVG</b> 35.8</th></th<>	<b>YEAR</b> 1947	<b>G</b> 10	<b>1ST DN</b> 102	RUSH ATT	<b>RUSH YDS</b> 1,733	RUSH TD	PASS CMP 53	PASS ATT 111	<b>PASS YDS</b> 818	<b>CMP PCT</b> .477	PASS TD	INT	<b>TOT OFF</b> 2,551	<b>TOT PTS</b> 191	PUNT	<b>PUNT AVG</b> 35.8
BH8         III         III         III         III         IIII         IIII         IIIII         IIIIII         IIIIIIIIIIIIIIIIIIIIIIIIIIIIIIIIIIII				441		25					9					38.4
NBM         O         MS         MS         NB         MD         MD<											-					37.9
BAC         D         Me         Me<										.403	5	26	2,946		67	38.1
193         10         17         346         149         4         9         13         130         16         9         331           1955         10         177         440         1354         24         98         331         455         4         10         248         10         248         10         248         10         248         10         248         10         248         10         248         10         248         10         248         10         248         10         248         10         248         10         248         10         248         10         248         10         248         10         248         10         248         10         10         248         10         10         248         10         10         248         10         10         248         10         10         248         10         10         248         10         10         248         10         248         10         248         10         248         10         248         10         248         10         248         10         248         10         248         10         248         248											•		2,947			37.1
PBA         D         D         D         D         D         D         D         D         D         D         D         D         D         D         D         D         D         D         D         D         D         D         D         D         D         D         D         D         D         D         D         D         D         D         D         D         D         D         D         D         D         D         D         D         D         D         D         D         D         D         D         D         D         D         D         D         D         D         D         D         D         D         D         D         D         D         D         D         D         D         D         D         D         D         D         D         D         D         D         D         D         D         D         D         D         D         D         D         D         D         D         D         D         D         D         D         D         D         D         D         D         D <thd< th="">         D         <thd< th=""> <thd< th=""></thd<></thd<></thd<>											•		2,817			31.2
PB5     O     U     U     H4     D     A     Q     B     D     D     D     D     D     D     D     D     D     D     D     D     D     D     D     D     D     D     D     D     D     D     D     D     D     D     D     D     D     D     D     D     D     D     D     D     D     D     D     D     D     D     D     D     D     D     D     D     D     D     D     D     D     D     D     D     D     D     D     D     D     D     D     D     D     D     D     D     D     D     D     D     D     D     D     D     D     D     D     D     D     D     D     D     D     D     D     D     D     D     D     D     D     D     D     D     D     D     D     D     D     D     D     D     D     D     D     D     D     D     D     D     D     D     D     D     D     D     D     D     D     D     D     D     D     D <thd< td=""><td></td><td></td><td></td><td></td><td></td><td></td><td></td><td></td><td></td><td></td><td>-</td><td></td><td></td><td></td><td></td><td>31.1</td></thd<>											-					31.1
PB66         III         III         ABI         23B         2B8         2         8         22/41         B60         52         23           PB79         III         IIII         IIIII         IIIIIII         IIIIIIIIIIIIIIIIIIIIIIIIIIIIIIIIIIII											-		2,400			37.5
B/S         10         16         514         214         216         123         123         123         124         123         12         123         12         123         12         123         12         123         13         10         2233         10         2233         10         2233         110         233         33         33         33         33         33         33         33         33         33         33         33         33         33         33         33         33         33         33         33         33         33         33         33         33         33         33         33         33         33         33         33         33         33         33         33         33         33         33         33         33         33         33         33         33         33         33         33         33         33         33         33         33         33         33         33         33         33         33         33         33         33         33         33         33         33         33         33         33         33         33         33         33         33											2		2,724			37.1
Bits										.563			3,104			36.7
Pich         O         Md         Sist         Zist											-					36.8
Piel       10       Hol       455       2.48       11       Hol       13       765       4.94       8       0       2.55       Hol       Hol       46       33.0         Piel       10       Hol       Hol       10       2.447       12       11       11       11       10       10       10       2.448       11       10       10       10       2.448       11       10       10       10       2.448       11       10       10       10       2.448       11       10       2.448       11       10       2.448       11       10       2.448       10       2.448       10       2.448       10       2.448       10       2.448       10       2.448       10       2.448       10       2.448       10       2.448       10       2.448       10       2.448       10       2.448       10       2.448       10       2.448       10       2.448       10       2.448       10       10       3.33       10       10       3.348       10       10       3.348       10       10       10       10       10       10       10       10       10       10       10       10													2,638			36.6
PRA         O         PMO         SU0         2.4.2         28         N         N         D         T         D         SU0         D         SU2         SU2 <th< td=""><td></td><td></td><td></td><td></td><td></td><td></td><td></td><td></td><td></td><td></td><td></td><td></td><td>2,030</td><td></td><td></td><td>33.9</td></th<>													2,030			33.9
Bis         Di         Mot         Add         Add         Pio         Pio         Add         Pio													3.570			35.2
BiolBiolBiolBiolBiolBiolBiolBiolBiolBiolBiolBiolBiolBiolBiolBiolBiolBiolBiolBiolBiolBiolBiolBiolBiolBiolBiolBiolBiolBiolBiolBiolBiolBiolBiolBiolBiolBiolBiolBiolBiolBiolBiolBiolBiolBiolBiolBiolBiolBiolBiolBiolBiolBiolBiolBiolBiolBiolBiolBiolBiolBiolBiolBiolBiolBiolBiolBiolBiolBiolBiolBiolBiolBiolBiolBiolBiolBiolBiolBiolBiolBiolBiolBiolBiolBiolBiolBiolBiolBiolBiolBiolBiolBiolBiolBiolBiolBiolBiolBiolBiolBiolBiolBiolBiolBiolBiolBiolBiolBiolBiolBiolBiolBiolBiolBiolBiolBiolBiolBiolBiolBiolBiolBiolBiolBiolBiolBiolBiolBiolBiolBiolBiolBiolBiolBiolBiolBiolBiolBiolBiolBiolBiolBiolBiolBiolBiolBiolBiolBiolBiolBiolBiolBiolBiolBiolB											7	10				37.4
Birb         ID         Birb											-	-	2,739			36.1
BAT         10         164         413         154         16         16         202         543         11         43         315         200         64         331           BH6         11         231         540         232         33         132         241         132         133         12         440         333         52         331         12         440         333         52         331         12         440         333         52         331         12         440         433         45         331         12         440         433         44         44         333         12         440         440         433         44         44         451         440         44         443         440         46         440         451         431         431         431         431         431         431         431         431         431         431         431         431         431         431         431         431         431         431         431         431         431         431         431         431         431         431         431         431         431         431         431         431												8	3,603			40.5
PR64         ID         220         585         191         10         372         334         55         397           PM01         II         2217         560         21/2         331         62         71         10         333         52         375           PM11         II         231         551         241/2         533         12         71         4144         933         52         935           PM11         II         234         552         236         224         224         124         535         224         43         843         84         334           PM11         II         245         646         236         447         13         14         535         237         224         843         84         84         84         84         84         84         84         84         84         84         84         84         84         84         84         84         84         84         84         84         84         84         84         84         84         84         84         84         84         84         84         84         84         84         84											-	14	3,837			39.6 25.1
Bies         II         217         560         2.122         33         M45         272         1.971         5.33         12         7         4.499         533         52         375           Biri         II         240         571         2.116         552         771         10         228         2.227         530         11         16         4.564         4.40         542         4.55         4.51           1977         II         246         546         2.028         1.41         82         1.65         4.67         1.8         3.297         1.26         6.55         4.51           1977         II         2.66         559         2.324         1.8         1.04         6.66         3.55         1.3         1.2         4.40         1.5         4.51           1976         II         2.66         559         2.324         1.2         1.1         1.30         5.55         1.1         1.1         1.1         2.4         5.43         3.65         1.3         1.2         4.54         3.56         5.7         4.41           1977         II         2.05         5.2         1.01         1.01         1.01 <td< td=""><td></td><td></td><td></td><td></td><td></td><td></td><td></td><td></td><td></td><td></td><td></td><td></td><td>3,155</td><td></td><td></td><td>30.1</td></td<>													3,155			30.1
18/10         11         249         532         160         244         2.432         530         15         15         454         402         40         953           1871         11         249         552         2.51         2.21         2.50         11         16         468         462         351           1871         11         128         2.218         531         1225         124         63         54         54         54         54         54         54         54         54         54         54         54         54         54         54         54         54         54         54         54         54         54         54         54         54         54         54         54         54         54         54         54         54         54         54         54         54         54         54         54         54         54         54         54         54         44         431         555         51         54         54         54         54         54         54         54         54         54         54         54         54         55         441         55         55 <td></td> <td></td> <td></td> <td></td> <td></td> <td></td> <td></td> <td></td> <td></td> <td>.533</td> <td></td> <td></td> <td>4.049</td> <td></td> <td></td> <td>37.5</td>										.533			4.049			37.5
B/T1         II         269         512         2.57         580         III         16         6488         463         46         500           B/T3         II         Close         Add         9         T         3698         263         63         361           B/T3         II         Close         Add         9         T         3698         2351         Close         364         361           B/T3         II         Close         Add         S371         Close         S43         371         Close         S43         371         Close         S43         371         Close         S43         371         Close         S43		11	240	571	2,116	35	160	284	2,448	.563		15	4,564			36.5
19/1       11       173       586       2.216       14       62       165       1.02       477       3       13       3.225       124       63       547         19/15       11       216       659       3.323       33       53       116       637       477       5       9       4.340       305       37       4.10         19/17       11       221       664       3.31       40       666       3.56       3       32       43       433         19/17       11       221       664       3.31       34       85       151       1144       510       13       9       4.327       255       44       433         19/17       11       220       854       2.438       17       117       13       350       13       34       85       131       144       540       11       13       357       253       44       443         19/18       11       220       854       234       10       134       240       14       440       145       445       147       446       14       440       440       440       443       443       443				582				293								34.0
IPM       II       B8       6/4       2.298       31       40       9/6       6/7       4/7       6       5       3.377       265       54       39.4         IPM5       II       2/6       6/5       3.33       33       15       16       637       4.77       5       9       4.360       205       37       4.50         IPM5       II       2/13       6/4       3.011       30       98       19/4       1531       556       13       12       4.562       555       40.8       4.431         IPM8       II       2/10       6/6       2.428       17       12/2       19/1       1.453       530       11       18       4.217       215       55       40.8         IPM8       II       2/25       6/4       2.248       2/2       10       1.444       542       9       9       3.50       2/24       6/4       4.34         IPM8       II       2/10       6/6       2.02       2/2       10       1.444       555       10       5       4.406       2.02       4.410       4.444       4.444       4.444       4.444       4.444       4.444       4.444											,					35.1
1975       11       216       639       3,233       33       53       16       637       4,47       5       9       4,360       305       37       4,30         1977       11       213       604       3,011       30       98       194       1,531       505       13       12       4,542       358       48       443         1978       11       241       647       319       34       85       197       1148       544       6       9       4,377       226       55       40,40         1979       11       246       644       234       64       533       64       433         1980       11       225       597       2,553       20       152       249       1,664       530       11       64       433         1984       11       276       648       232       11       116       446       11       13       4,47       208       64       4,42         1984       11       270       645       2,722       29       61       121       118       508       7       1       4,56       233       41,6         1984			1/3		2,200								3,235 3,517			36.1 20.4
1976       11       156       535       2,26       65       431         1977       11       213       664       3019       30       98       194       1,53       555       13       12       452       358       48       44.31         1978       11       213       664       3019       326       55       40.4         1980       11       120       552       2.318       20       109       201       1.317       542       7       11       3.655       238       54       4.33         1981       11       225       572       2.338       20       112       249       1.841       530       11       13       4.475       64       4.337         1982       11       226       644       2.348       2.242       116       1.846       552       11       15       4.106       63.3       51       4.42.6         1983       11       206       643       2.470       20       173       319.6       31       72       14.6       40.0       305       54       42.6         1984       12       240       733       316.6       34       9											-		4 360			43.0
1977       11       23       614       3,01       30       98       194       1,531       505       13       12       4,542       358       48       44.3         1978       11       20       566       2,428       17       122       191       1,563       6.59       11       9       3,991       2,75       55       40.4         1978       11       225       597       2,253       20       152       249       1,664       530       11       13       4,277       228       64       4,331         1981       11       225       597       2,253       20       112       249       1,864       466       11       16       44,85       27.5       61       44,10         1983       11       206       64       2,470       13.8       7       4       4,441       305       54       4,62         1984       12       2,401       73       3,196       31       72       128       440       555       11       15       4,156       233       54       4,62         1987       12       2,401       73       31       72       14       14,42 <td></td> <td>-</td> <td>,</td> <td></td> <td></td> <td></td> <td>43.1</td>											-	,				43.1
1979       11       20       56       2.4.3       17       D2       191       15.33       6.59       11       9       3.971       275       55       40.8         1980       11       125       597       2.533       20       132       249       1.644       530       11       13       4.277       288       54       4.33         1981       11       236       544       2.348       22       116       249       1.844       542       9       9       3.350       204       64       4.33         1983       11       200       645       2722       29       61       120       1.844       542       9       9       3.350       204       4.4       4.43         1985       11       200       645       2722       29       61       120       118       506       7       4       4.040       305       54       4.42         1986       11       226       653       210       3       7       4.36       233       31       7       133       4.26       133       4.62       138       146       145       131       7       4.462       133<		11	213	604	3,011			194			13	12	4,542			44.3
1980         11         192         592         2.38         2.0         199         2.01         1.377         5.32         7         11         3.695         2.38         5.4         4.33           1982         11         225         644         2.348         2.2         116         2.49         1.64         5.10         11         13         4.217         2.98         6.4         4.33           1983         11         120         640         2.400         2.0         117         2.10         1.666         5.55         11         15         4.006         2.53         5.4         4.43           1985         11         2.00         648         2.271         90         7.8         1.90         1.226         6.00         7         2         3.947         3.03         5.4         4.6.2           1987         11         2.26         6.03         2.714         31         9.0         180         1.566         5.5         5         4.289         3.68         3.61         1.33         6.1         3.34         6.1         3.351           1989         11         2.64         5.83         2.012         1.44         1.414											-					40.4
198         11         225         977         2553         20         122         249         1.664         4.50         11         13         4.17         298         6.4         387           1983         11         109         518         1.506         13         141         2.00         1.844         542         9         9         3.350         2.04         64         4.35           1995         11         209         645         2.922         2.9         61         1.0         1.186         5.56         9         9         3.350         2.04         64         4.35           1996         11         2.21         6.66         2.722         2.9         61         1.0         1.18         5.50         7         2         3.947         4.64         4.25           1987         12         2.40         753         2.11         3.1         7         4.316         2.03         3.416         3.3         4.16         3.43         3.3         4.16         3.3         3.3         4.17         4.93         4.23         3.44         4.22         1.99         1.1         4.26         5.93         3.3         3.15         1.16 <td></td> <td></td> <td></td> <td></td> <td></td> <td></td> <td>122</td> <td></td> <td></td> <td></td> <td>11</td> <td></td> <td></td> <td></td> <td></td> <td>40.8</td>							122				11					40.8
1993       11       236       644       2,348       22       116       249       1,837       4,66       11       16       4,185       275       61       4,100         1993       11       209       640       2,400       20       117       211       1,666       555       11       15       4,060       233       51       4,338         1995       11       209       648       2,721       30       78       130       122       4,040       571       3       7       4,336       305       54       44,62         1996       11       266       631       2,714       31       70       180       555       7       1       4,925       338       33       31,6         1999       11       264       633       2,112       14       124       245       1,958       506       18       10       4,070       335       5       4,230       346       36.5       117       168       36.5       117       4,925       358       30.5       17       14,926       338       33       37.1       169       16.1       6.1       3,16       14.1       24.2       14.1       <											11					43.3
P88       II       P19       518       L506       II       P20       9       9       3,350       204       64       44       45         P86       II       200       665       2922       29       61       120       L186       555       II       15       4106       233       54       44.2.6         P86       II       221       668       2721       30       17       13       7       4       4.040       305       54       44.2.6         P86       II       221       668       271       30       7       4       4.040       305       54       44.2.2         P87       II       226       663       2.114       31       90       180       1.56       500       5       4.200       348       33       31         P89       II       261       640       3.455       2.4       1.90       181       10       4.010       2.53       63       34.3       415         P89       II       261       640       83       31.3       71       14.3       42.6       133       142       14.456       14.2       14.456       14.2       14																41.0
1984       11       209       640       2420       200       117       211       1.686       555       11       15       4.106       223       51       4.38         1985       11       221       648       212       240       753       3.196       31       72       128       940       571       3       7       4.136       233       64       44.2         1987       12       240       753       3.196       31       72       128       940       555       7       11       4.926       338       33       41.6         1988       11       226       6601       3.456       34       91       164       1.470       555       7       11       4.926       338       33       31.1         1991       11       176       533       2.029       6       83       2.01       1.016       4.43       8       12       3.045       60       03       3.471       163       64       4.22         1992       11       145       4.151       131       17       148       202       172       263       1.433       6       10       3.426       10																43.6
1986         11         221         668         2.721         30         78         130         126         600         7         2         3947         303         54         44.2           1987         12         240         753         3374         31         90         180         1566         500         5         5         4.280         346         53         416           1989         11         226         631         2.714         14         124         124         1789         556         7         11         4.976         358         38         371           1990         11         214         640         3.425         1598         506         18         10         4.010         266         42.2           1991         11         716         538         2.029         6         83         201         1.016         413         8         12         3.045         160         63         3.477         165         56         3.77           1993         11         1970         483         3.00         2.206         60         12         11         4.061         2.474         59         3.94		11		640	2,420			211		.555	11	15	4,106			43.8
1987       12       240       73       319       72       126       940       571       3       7       4136       283       60       39.3         1988       11       226       631       2714       31       90       180       1.566       500       5       5       420       346       53       416         1990       11       244       553       2.112       14       124       245       1958       506       18       10       4.000       268       60       365       1       1       145       1131       7       148       302       1554       449       6       10       2.659       172       76       4055         1993       11       145       415       1131       7       148       302       1254       449       6       10       3.477       165       56       37.7         1994       11       197       513       1866       12       132       2.49       1796       530       14       10       3.662       12       56       37.7       16       40.43       13       149       40.43       14       19       14       40       <											7					42.6
1988       11       226       631       2714       31       90       180       156       500       5       4.200       346       53       4.16         1999       11       234       653       2.12       14       124       245       1958       506       18       10       4.070       253       60       36.5       36.5       160       68       42.2         1991       11       16       538       2.029       6       83       2.01       1.016       .413       8       12       3.045       160       68       42.2         1993       11       2.00       498       2.123       1.41       114       223       1.528       .490       6       10       3.471       155       56       3.77         1994       11       197       138       1.866       12       132       2.49       1.796       5.50       14       10       3.662       127       2.65       3.171       2.66       610       11       4.061       2.14       59       39.5       3.93       1.977       1.483       4.061       2.14       59       3.93       1.977       1.483       4.64       4.77 <td></td> <td>1</td> <td></td> <td></td> <td></td> <td></td> <td>46.2</td>											1					46.2
1999       11       261       660       34.65       34       91       164       1/10       555       7       11       49/26       358       38       371         1990       11       263       553       2.029       6       83       201       1016       .413       8       12       3.045       160       68       422         1992       11       145       415       1.131       7       148       302       1.528       .490       6       12       2.659       17       165       56       317.1         1993       11       204       498       1.354       .449       6       10       3.642       212       56       391.1         1995       12       2.44       1.45       1.53       .500       14       10       3.662       212       56       391.1         1996       11       193       486       1.665       15       177       2.433       .517       .463       6       15       3.030       181       71       41.3         1997       11       2.03       3.63       1.411       16       2.04       3.71       2.556       50       21													4,130			39.3 /1.6
1990       11       234       553       2112       14       124       245       1988       506       18       10       4070       263       60       36.5         1991       11       176       533       2,029       6       83       201       1,016       .413       8       12       3,045       160       68       42.2         1993       11       200       498       2,123       14       114       233       1,354       .499       6       10       3,477       165       56       37.7         1994       11       197       513       1866       12       122       249       1,776       530       14       10       3,662       212       56       331.1         1995       12       22.4       5.46       1,855       20       183       300       2,206       .610       12       15       3,003       181       71       43.3         1996       11       223       431       1,665       18       170       32.12       2,668       550       21       13       4,061       32.5       51       33.3       14       193       4,071       32.6 <td< td=""><td></td><td></td><td></td><td></td><td></td><td></td><td></td><td></td><td></td><td></td><td>-</td><td></td><td></td><td></td><td></td><td>37.1</td></td<>											-					37.1
1991       11       176       538       20.9       6       83       201       1.016       4.13       8       12       3.045       160       64       42.2         1993       11       200       498       21.23       1.4       114       233       1.354       .490       6       10       3.417       165       56       37.7         1994       11       197       513       1.866       12       132       2.449       1.776       5.50       14       10       3.662       212       56       33.1         1995       12       22       24       546       1.655       167       177       273       2.331       .478       12       15       3.067       174       69       40.3         1997       11       168       3.44       6.22       7       177       370       2.361       .576       21       13       4.067       32.6       51       33.3       199         1997       11       168       3.44       6.22       7       177       370       2.266       550       21       13       4.067       32.6       51       33.3       159       14       1					2,112						18					36.5
1993       11       200       498       2123       14       114       233       1354       A89       6       10       3477       165       56       37.7         1994       11       197       513       1866       12       132       249       1796       530       14       10       3662       212       56       39.1         1995       12       224       546       1,855       20       183       300       2,206       .610       12       11       4,061       214       59       39.6         1996       11       193       466       1,695       15       127       243       417       165       32.67       114       69       40.3         1997       11       68       344       622       7       177       370       2,381       478       12       15       30.03       181       171       41.3         1998       11       201       363       1,491       16       204       371       2,576       550       21       13       4,067       32.69       569       363       264       67       41.7         2000       11       198						6					•					42.2
1994       11       197       513       1.866       12       132       2.49       1.796       5.50       14       10       3.662       2.12       5.6       39.1         1995       12       2.24       5.46       1.855       2.0       183       300       2.206       .610       12       11       4.061       2.74       59       39.6         1997       11       168       3.44       6.62       7       177       370       2.381       4.78       12       15       3.003       181       71       4.13         1998       11       201       363       1.491       16       2.04       371       2.576       5.50       21       13       4.067       32.6       51       39.3         2000       11       198       494       1950       23       133       2.68       1.613       .496       10       11       3.563       2.91       67       42.5         2001       11       198       494       1950       23       133       2.68       1.613       .496       10       11       3.563       2.91       67       42.5         2002       14       2.56<			145			7					-					40.5
1995       12       224       546       1855       20       183       300       2206       610       12       11       4061       274       59       396         1996       11       193       486       1.695       15       127       263       1.572       .483       6       15       3.267       174       69       40.3         1998       11       223       431       1.665       18       170       321       2.668       530       26       8       4.333       359       50       381         1999       11       201       363       1.491       16       204       371       2.576       550       21       13       4.067       326       51       39.3         2000       11       198       425       1.653       18       178       326       10       11       3.563       291       67       42.5         2001       14       255       643       3.065       22       148       299       1885       495       18       13       4.950       370       74       359         2003       13       273       626       3.145       34									1,354							31.1 20.1
1996       11       193       486       1.095       15       127       263       1572       483       6       15       3.267       174       69       40.3         1997       11       168       344       622       7       177       370       2.381       .478       12       15       3.003       181       71       41.3         1999       11       223       431       1.665       18       170       321       2.668       5.30       26       8       4.333       359       50       38.1         2000       11       198       494       1.500       23       133       268       1.613       .496       10       11       3.563       291       67       41.7         2001       14       255       6.43       3.065       22       148       299       1885       .495       18       13       4.950       370       74       36.9         2003       13       273       6.26       3.145       34       167       304       2.462       .549       20       9       5.607       436       54       39.3         2004       11       216       467									2 206							39.6
197       11       168       344       622       7       177       370       2,81       478       12       15       3,003       181       71       413         1998       11       223       431       1,665       18       170       321       2,668       530       26       8       4,333       359       50       381         1999       11       201       363       1,491       16       204       371       2,576       550       21       13       4,067       326       51       393         2000       11       198       425       1,653       18       178       352       1,916       506       14       15       3,569       2,64       67       41,77         2001       14       255       643       3,065       22       148       299       1,885       495       18       13       4,950       370       74       36,99         2003       13       273       626       3,145       34       167       304       2,462       5,49       20       9       5,607       436       54       39,3         2004       11       26       467													3,267			40.3
1999       11       201       363       1,491       16       204       371       2,576       550       21       13       4,067       326       51       393         2000       11       198       4425       1,653       18       178       352       1,916       5.06       14       15       3,569       264       67       41,7         2001       11       198       494       1,950       23       133       268       1,613       496       10       11       3,569       264       67       41,7         2002       14       255       643       3,065       22       148       299       1,885       .495       18       13       4,950       370       74       36.9         2004       11       216       467       2,061       22       162       286       2,316       5.566       19       13       4,377       328       50       41.8         2005       11       206       441       2,386       19       150       280       1,515       13       12       3,967       283       50       41.8         2006       14       250       539 <t< td=""><td></td><td></td><td></td><td></td><td></td><td></td><td></td><td></td><td></td><td></td><td></td><td></td><td></td><td></td><td></td><td>41.3</td></t<>																41.3
2000       11       198       425       1,653       18       178       352       1,916       5.06       14       15       3,569       264       67       41.7         2001       11       198       494       1,950       23       133       268       1,613       .496       10       11       3,563       291       67       42.5         2002       14       255       643       3,065       22       148       299       188       .495       18       13       4,950       370       74       36.9         2003       13       273       626       3,145       34       167       304       2,462       .549       20       9       5,607       436       54       39.3         2004       11       216       467       2,061       22       162       286       2,316       .566       19       13       4,377       328       54       37.8         2005       14       226       539       3,199       26       154       302       2,093       .510       23       18       5,292       404       63       36.9         2007       13       273 <td< td=""><td></td><td></td><td></td><td></td><td></td><td></td><td></td><td></td><td></td><td></td><td></td><td></td><td></td><td></td><td></td><td>38.1</td></td<>																38.1
2001       11       198       494       1950       23       133       268       1,613       .496       10       11       3,563       291       67       42,5         2002       14       255       643       3,065       22       148       299       1,885       .495       18       13       4,950       370       74       36,9         2003       13       273       626       3,145       34       167       304       2,462       .549       20       9       5,607       436       54       39,3         2004       11       216       467       .2,061       22       162       286       .2,316       .566       19       13       .4,377       328       54       37.8         2005       11       208       481       .2,386       19       150       280       1,581       .536       13       12       3,967       283       50       418         2007       13       273       625 <b>3,725</b> 33       179       313       2,125       .572       24       11       5,850       468       65       37.8         2008       12       232				363 425	1,491		204 179	3/1 352	2,5/6 1,014		21 14			326		39.3 11.7
2002       14       255       643       3,065       22       148       299       1,885       .495       18       13       4.950       370       74       36.9         2003       13       273       626       3,145       34       167       304       2,462       5,49       20       9       5,607       436       54       39.3         2004       11       216       467       2,061       22       162       286       2,316       5,66       19       13       4,377       328       54       37.8         2005       11       208       481       2,386       199       26       154       302       2,093       510       23       18       5,292       404       63       36.9         2007       13       273       625 <b>3,725</b> 33       179       313       2,125       577       24       11       5,850 <b>485</b> 61       40.0         2008       12       232       378       1,362       13       253       443       3,115       571       19       18       4,477       263       58       42.6         2009       13												15				41.1
$\begin{array}{c c c c c c c c c c c c c c c c c c c $																
2004       11       216       467       2,061       22       162       286       2,316       566       19       13       4,377       328       54       37.8         2005       11       208       481       2,386       19       150       280       1,581       5.36       13       12       3,967       283       50       41.8         2006       14       250       539       3,199       26       154       302       2,093       510       23       18       5,292       404       63       36.9         2007       13       273       625 <b>3,725</b> 33       179       313       2,125       572       24       11       5,850       485       61       40.0         2008       12       232       378       1,362       13       253       443       3,115       571       19       18       4,477       56       58       42.6         2009       13       254       395       1,713       23       247       439       3,842       .563       32       9       5,555       468       65       37.8         2010       13       291	2003	13	273	626	3,145	34	167	304	2,462	.549	20	9	5,607	436	54	39.3
2006       14       250       539       3,199       26       154       302       2,093       .510       23       18       5,292       404       63       36.9         2007       13       273       625       3,725       33       179       313       2,125       .572       24       11       5,850       485       61       40.0         2008       12       232       378       1,362       13       253       443       3,115       .571       19       18       4,477       263       58       42.6         2009       13       254       395       1,713       23       247       439       3,842       .563       32       9       5,555       468       65       37.8         2010       13       291       421       1935       22       301       465       4,338       647       36       15       6,273       474       54       418       2011       13       279       412       178       309       6.35       26       7       5,695       478       54       45.3         2012       12       253       367       1,424       12       272       459																37.8
2007       13       273       625 <b>3,725</b> 33       179       313       2,125       .572       24       11       5,850 <b>485</b> 61       40.0         2008       12       232       378       1,362       13       253       443       3,115       571       19       18       4,477       263       58       42.6         2009       13       254       395       1,713       23       247       439       3,842       .563       32       9       5,555       468       65       37.8         2010       13       291       421       1,935       22       301       465 <b>4,338</b> .647       36       15 <b>6,273</b> 474       54       418         2011       13       279       412       1,786       25       299 <b>471</b> 3,909       .635       26       7       5,695       478       53       44.7         2012       12       253       367       1,424       12       272       459       3,618       .593       23       16       5,042       282       54       44.7         2013       12       222					2,386				1,581					283		41.8
2008       12       232       378       1,362       13       253       443       3,115       .571       19       18       4,477       263       58       42.6         2009       13       254       395       1,713       23       247       439       3,842       .563       32       9       5,555       468       65       37.8         2010       13       291       421       1.935       22 <b>301</b> 465 <b>4,338</b> .647 <b>36</b> 15 <b>6,273</b> 474       54       41.8       2011       13       279       412       1,786       25       299 <b>471</b> 3,909       6.35       26       7       5,695       478       53       44.3         2011       13       279       412       1,786       25       299 <b>471</b> 3,909       6.35       26       7       5,695       478       53       44.7         2012       12       253       367       1,424       12       272       459       3,618       593       23       16       5042       282       54       44.7         2013       12       222       474																36.9
2009       13       254       395       1,713       23       247       439       3,842       .563       32       9       5,555       468       65       37.8         2010       13       291       421       1935       22       301       465       4,338       .647       36       15       6,273       474       54       41.8         2011       13       279       412       1,786       25       299       471       3,909       .635       26       7       5,695       478       53       45.3         2012       12       253       367       1,424       12       272       459       3,618       .593       23       16       5,042       282       54       44.7         2013       12       222       474       410       150       301       1.783       .498       15       11       4.286       428       53       44.5         2014       13       288       557       2,834       31       199       359       2,444       .554       21       6       5,278       415       59       40.1         2015       13       305       512       2																
2010       13       291       421       1935       22 <b>301</b> 465 <b>4,338</b> 6.47 <b>36</b> 15 <b>6,273</b> 474       54       41.8         2011       13       279       412       1,786       25       299 <b>471</b> 3,909       .635       26       7       5,695       478       53       45.3         2012       12       253       367       1,424       12       272       459       3,618       593       23       16       5,042       282       54       44.7         2013       12       222       474       2,504       14       150       301       1,783       .498       15       11       4,286       248       53       44.5         2014       13       288       557       2,834       31       199       359       2,444       .554       21       6       5,278       415       59       40.1         2015       13 <b>305</b> 512       2,565       31       246       374       3,486       .658       31       8       6,051       467       44       40.3         2016       13       288	2009			395	1,713		247	439	3,842		32	9				37.8
2012       12       253       367       1,424       12       272       459       3,618       593       23       16       5,042       282       54       44.7         2013       12       222       474       2,504       14       150       301       1,783       .498       15       11       4,286       248       53       44.5         2014       13       286       557       2,834       31       199       359       2,444       .554       21       6       5,278       415       59       40.1         2015       13 <b>305</b> 512       2,565       31       246       374       3,486       .658       31       8       6,051       467       44       40.3         2016       13       288       517       2,135       21       247       406       3,434       .608       26       15       5,569       394       59       34.6         2017       12       238       462       2,016       24       192       340       2,465       .565       18       9       4,481       345       59       38.6         2017       12       219 <t< td=""><td>2010</td><td>13</td><td>291</td><td>421</td><td>1,935</td><td>22</td><td>301</td><td>465</td><td>4,338</td><td>.647</td><td>36</td><td>15</td><td>6,273</td><td>474</td><td>54</td><td>41.8</td></t<>	2010	13	291	421	1,935	22	301	465	4,338	.647	36	15	6,273	474	54	41.8
2013       12       222       474       2,504       14       150       301       1,783       .498       15       11       4,286       248       53       44.5         2014       13       286       557       2,834       31       199       359       2,444       .554       21       6       5,278       415       59       40.1         2015       13 <b>305</b> 512       2,565       31       246       374       3,486       .658       31       8       6,051       467       44       40.3         2016       13       288       517       2,135       21       247       406       3,434       .608       26       15       5,569       394       59       44.5         2017       12       238       462       2,016       24       192       340       2,465       .565       18       9       4,481       345       59       38.6         2017       12       238       462       2,016       24       192       370       2,465       .565       18       9       4,481       345       59       38.6         2018       12       219 <t< td=""><td></td><td></td><td></td><td></td><td></td><td></td><td></td><td></td><td></td><td></td><td></td><td></td><td></td><td></td><td></td><td>45.3</td></t<>																45.3
2014         13         288         557         2,834         31         199         359         2,444         .554         21         6         5,278         415         59         40.1           2015         13 <b>305</b> 512         2,565         31         246         374         3,486         .658         31         8         6,051         467         44         40.3           2016         13         288         517         2,135         21         247         406         3,434         .608         26         15         5,569         394         59         44.5           2017         12         238         462         2,016         24         192         340         2,465         .565         18         9         4,481         345         59         38.6           2017         12         238         462         2,016         24         192         340         2,465         .565         18         9         4,481         345         59         38.6           2018         12         219         440         1721         11         202         370         546         17         18         4																44.(
2015       13 <b>305</b> 512       2,565       31       246       374       3,486       .658       31       8       6,051       467       44       40.3         2016       13       288       517       2,135       21       247       406       3,434       .608       26       15       5,569       394       59       44.5         2017       12       238       462       2,016       24       192       340       2,465       .565       18       9       4,481       345       59       38.6         2018       12       219       440       1,721       11       202       370       2,465       17       18       4,028       260       68       37.5         2019       12       219       370       1,766       14       202       407       2,315       .496       14       15       4,081       257       59       39.3					2,304				1,103 2 <u>44</u> 4							44.0 40.1
2016132885172,135212474063,434.60826155,5693945944.52017122384622,016241923402,465.5651894,4813455938.62018122194401,721112023702,30754617184,0282606837.52019122193761,766142024072,315.49614154,0812575939.3																40.3
2017         12         238         462         2,016         24         192         340         2,465         .565         18         9         4,481         345         59         38.6           2018         12         219         440         1,721         11         202         370         2,307         546         17         18         4,028         260         68         37.5           2019         12         219         376         1,766         14         202         407         2,315         .496         14         15         4,081         257         59         39.3			288	517	2,135		247	406	3,434					394		44.5
2019 12 219 376 1,766 14 202 407 2,315 .496 14 15 4,081 257 59 39.3	2017	12	238	462	2,016	24	192	340	2,465	.565	18	9	4,481	345	59	38.6
									2,307							37.5
LULU IU LUI J/T 1,JIJ II IUJ LUT L,HUL .UHH LU U J,7IJ ŽJI OL 42.1									2,315							39.3 42.1
	LULU	10	LUI	3/4	1,010	11	100	204	L, TUL	.017	LU	0	3,713	LJI	UL	76.1

Bold indicates all-time best

# **DEFENSIVE STATISTICS**

Bowl game statistics not counted from 1947-2001. Bowl game statistics included from 2002-present.

<b>YEAR</b> 1947	<b>G</b> 10	<b>1st dn</b> 135	RUSH ATT	<b>RUSH YDS</b> 1,709	RUSH TD	PASS CMP 79	PASS ATT	PASS YDS	<b>CMP PCT</b> .485	PASS TD	INT	<b>TOT OFF</b> 2,575	TOT PTS	PUNT	PUNT AVG 37.1
1947	10	135	431	1,709	-	72	163 161	866 839	.400 .447	-	15	2,575	145 136	71	35.6
1949	10	152	452	1,541	-	98	236	1,407	.415	-	32	2,948	175	66	35.7
1950	10	122	491	1,886	-	61	162	1,068	.377	-	13	2,954	163	82	37.7
1951	10	104	461	1,226	-	80	186	1,192	.430	-	13	2,418	162	80	37.1
1952	10	196	604	2,131	-	96	209	1,599	.459	-	13	3,730	282	43	34.7
1953 1954	10 10	156	526 544	2,102 2,260	-	73 <b>48</b>	144 122	958 <b>538</b>	.507 .393	-	9 17	3,060 2,798	161 90	53 43	34.6
1954	10	156 145	496	1,785	-	<b>40</b> 58	149	797	.393	-	18	2,190	90 115	43 58	<b>33.8</b> 37.9
1956	10	171	544	2,066	-	87	185	964	.470	-	14	3,030	155	47	36.6
1957	10	153	535	1,880	-	70	144	976	.486	-	8	2,856	134	69	38.9
1958	10	167	487	1,836	-	103	210	1,147	.490	-	12	2,983	150	49	36.3
1959	10	139	446	1,468	10	84	164	949	.512	3	10	2,417	94	56	34.7
1960 1961	10 10	122 106	432 428	1,330 1,145	7	54 57	121 121	641 629	.446 .471	3	12 10	1,971 <b>1,774</b>	80 87	52 68	38.8 35.5
1961	10	121	382	907	9	95	199	1,094	.477	5	10	2,001	88	60	37.8
1963	10	129	421	1,177	7	89	195	1,032	.456	6	15	2,209	96	63	37.0
1964	10	117	400	970	5	77	166	835	.464	3	15	1,805	57	69	37.1
1965	10	148	355	756	8	154	291	1,700	.529	5	24	2,456	104	61	38.2
1966	10	150	388	997	6	138	288	1,507	.479	4	23	2,504	73	63	39.3
1967 1968	10 10	160 204	472 430	1,415 1,380	14 10	117 175	230 312	1,346 2,093	.509 .561	6 16	15 20	2,761 3,473	149 187	74 51	38.1 38.5
1969	10	151	408	1,202	-	138	297	1,553	.465	3	13	2,755	76	JI -	38.4
1970	11	170	503	1,353	14	131	278	1,585	.471	5	32	2,938	144	67	37.0
1971	11	140	479	1,419	7	112	239	1,334	.469	11	24	2,753	155	86	37.4
1972	11	176	580	2,344	23	90	197	1,270	.457	5	15	3,614	227	70	37.2
1973	11	177	570	2,208	18	103	190	1,315	.542	2	10	3,523	184	63	37.4
1974 1975	11 11	169 190	554 604	2,024 2,086	11 11	75 87	192 197	1,082 1,131	.391 .442	5	9 10	3,106 3,217	164 113	61 65	39.3 38.8
1976	11	186	536	1,719	12	119	224	1,151	.531	11	16	3,281	204	66	41.3
1977	11	165	539	1,741	10	98	227	984	.432	1	17	2,725	95	81	40.7
1978	11	156	468	1,250	10	116	238	1,435	.487	8	11	2,685	137	82	41.9
1979	11	183	519	2,162	7	103	220	1,280	.468	4	13	3,442	108	63	42.8
1980	11	192	556	2,195	22	106	219	1,407	.484	7	7	3,602	221	71	36.8
1981 1982	11 11	175 135	467 420	1,429 1,064	11 8	145 126	282 270	1,793 1,670	.514 .467	10	17 14	3,312 2,734	188 115	71 83	41.7 41.9
1983	11	187	510	2,033	15	120	238	1,706	.521	7	13	3,739	172	59	41.1
1984	11	156	417	1,616	8	150	294	1,883	.510	6	15	3,219	138	65	39.8
1985	11	169	425	1,278	2	158	319	1,983	.495	10	20	3,261	129	65	41.5
1986	11	179	403	1,441	10	171	321	1,790	.533	6	22	3,231	142	53	43.3
1987	12	208	393	1,198	9	230	425	2,677	.541	13	22	3,875	199	61	38.2
1988 1989	11 11	179 206	394 377	1,010 1,294	12 8	203 198	340 347	2,230 2,395	.597 .571	9 14	21 15	3,240 3,689	173 199	66 55	40.2 40.0
1990	11	254	475	1,996	17	190	286	2,430	.664	23	6	4,426	360	45	40.9
1991	11	217	467	1,833	16	182	317	2,175	.574	5	17	4,008	179	53	37.2
1992	11	199	495	1,905	14	160	275	1,720	.582	7	17	3,625	209	66	38.9
1993	11	223	463	1,853	13	171	302	2,072	.566	7	13	3,925	208	48	39.1
1994 1995	11 12	185 236	442 424	1,634 1,251	14 15	153 225	282 392	1,929 2,659	.543 .574	10 16	6 16	3,563 3,910	213 263	68 61	38.6 38.8
1996	11	194	379	1,231	12	186	336	2,505	.554	21	10	3,636	267	64	41.7
1997	11	210	419	1,449	12	190	348	2,419	.546	21	9	3,868	284	59	38.2
1998	11	191	390	1,050	6	193	368	2,320	.524	14	17	3,370	182	65	42.5
1999	11	187	392	1,109	14	180	340	2,218	.529	12	12	3,354	208	66	42.2
2000	11	175	412	1,530	15	143	302	1,683	.474	14	10	3,213	258	75	37.5
2001 2002	11 14	208 267	420 504	1,615 1,590	13 11	193 267	357 483	2,502 3,283	.541 .553	19 17	17 19	4,117 4,873	269 277	60 69	39.7 38.8
2002	13	201	505	2,041	14	207	405 399	2,431	.533	17	17	4,015	305	66	30.0
2004	11	209	435	1,983	15	172	287	2,386	.599	18	6	4,369	270	57	40.0
2005	11	202	403	1,458	13	171	336	2,303	.509	20	12	3,761	271	63	40.2
2006	14	243	461	1,604	10	215	433	2,591	.497	20	16	4,195	256	82	38.3
2007	13	271	503	2,083	18	220	484	2,670	.455	21	20	4,753	345	82	38.2
2008 2009	12 13	229 267	461 501	2,049 1,985	20 15	185 239	347 404	2,453 3,230	.533 .592	22 22	11 13	4,502 5,215	374 326	51 63	41.8 39.4
2009	13	236	501	2,114	21	187	340	2,409	.592	13	13	4,523	304	72	42.1
2010	13	244	505	2,179	21	232	407	2,538	.570	12	12	4,717	289	84	40.0
2012	12	257	440	1,489	21	262	419	3,430	.625	24	6	4,919	365	62	40.9
2013	12	266	458	2,141	21	231	356	2,820	.649	25	8	4,961	369	48	41.9
2014	13	225	429	1,490	11	217	392	2,714	.550	33	12	4,204	250	66	42.8
2015 2016	13 13	261 224	403 452	1,514 2,986	25 39	280 218	436 370	3,577 2,875	.642 .589	18 12	11 10	5,091 5,546	356 404	52 61	41.8 42.5
2016	13	224 257	452 469	2,900	28	205	346	2,015	.509	23	8	5,246 5,259	404 434	46	42.5
2018	12	259	480	2,014	25	220	347	2,944	.634	22	5	4,958	417	52	43.8
2019	12	271	486	2,658	29	227	341	2,750	.666	25	6	5,408	442	44	44.5
2020	10	255	416	1,921	21	254	383	2,596	.663	18	13	4,517	349	42	44.0

Bold indicates all-time best

# NCAA/SEC/SWC INDIVIDUAL LEADERS

SEC	LEA	<b>\DE</b>	RS
RUSHIN	G		
V DI			,

#### YPG Year Player 2007 Darren McFadden 140.8 2006 Darren McFadden 117.6 2003 Cedric Cobbs 110.0

PASSING						
Year	Player	YPG				
2012	Tyler Wilson	307.9				
2011	Tyler Wilson	279.8				
2010	Ryan Mallett	297.6				
2009	Ryan Mallett	278.8				

RECEPTIONS Year Player 2012 Cobi Hamilton

RECEIVING YARDS Year Player 2012 Cobi Hamilton

2011 Jarius Wright YDS PER RECEPTION

Year Player 1998 Anthony Lucas

TOTAL OFFENSE

Year Player 2011 Tyler Wilson 2009 Ryan Mallett

	2001		111.1
110.0	2006	Darren McFadden	147.0
		GOALS	
YPG		Player	FGPG
307.9	1998	Todd Latourette	1.70
279.8			
297.6	PAT M	(ICK PCT.	
278.8	Year	Player	Avg
	2012	Zach Hocker	100.0
	2010	Zach Hocker	100.0
RPG			
7.5	SCOR	ING	
	Year	Player	Pts
	2006	Darren McFadden	98
YPG			
<b>YPG</b> 111.2	PUNT	ING	
		'ING Player	Avg
111.2			<b>Avg</b> 45.28
111.2	Year	Player	
111.2	<b>Year</b> 2011	Player	
111.2 93.1	Year 2011 PUNT	<b>Player</b> Dylan Breeding	
111.2 93.1 YPR	Year 2011 PUNT	Player Dylan Breeding RET. AVG.	45.28
111.2 93.1 <b>YPR</b> 23.35	<b>Year</b> 2011 <b>PUNT</b> <b>Year</b> 2011	Player Dylan Breeding RET. AVG. Player Joe Adams	45.28 <b>YPR</b>
111.2 93.1 YPR	<b>Year</b> 2011 <b>PUNT</b> <b>Year</b> 2011	Player Dylan Breeding RET. AVG. Player	45.28 <b>YPR</b>
111.2 93.1 <b>YPR</b> 23.35	Year 2011 PUNT Year 2011 KICK	Player Dylan Breeding RET. AVG. Player Joe Adams	45.28 <b>YPR</b>
111.2 93.1 <b>YPR</b> 23.35 <b>YPG</b>	Year 2011 PUNT Year 2011 KICK Year	Player Dylan Breeding RET. AVG. Player Joe Adams RET. AVG.	45.28 <b>YPR</b> 16.9

2007 Felix Jones

2005 Felix Jones

Yds

1,162

900 947

585

Att

271

150

193

Comp 160

78

78

Yds

TDs 11

8

1961

Lance Alworth

587

1,188

ALL-PURPOSE

2008 Michael Smith

2007 Darren McFadden 177.7

Year Player

i cui	Player	Tkls
2020	Grant Morgan	111
2018	De'Jon Harris	118
2014	Martrell Spaight	128
TACK	LES FOR LOSS	
Year	Player	TFL
1995	Steven Conley	23.0
QB S	ACKS	
Year	Player	Sacks
	Jake Bequette	10
2006	Jamaal Anderson	10
1995	Steven Conley	14
FORC	ED FUMBLES	
Year	Player	FFPG
<b>Year</b> 2011	<b>Player</b> Jake Bequette	<b>FFPG</b> 0.5
2011		
2011 Intei	Jake Bequette	
2011 INTEI Year	Jake Bequette RCEPTIONS	0.5
2011 INTEI Year 2005	Jake Bequette RCEPTIONS Player	0.5
2011 INTEI Year 2005 1998	Jake Bequette RCEPTIONS Player Vickiel Vaughn Zac Painter	0.5
2011 INTEL Year 2005 1998 PASS	Jake Bequette RCEPTIONS Player Vickiel Vaughn Zac Painter ES BROKEN UP	0.5 Int 4 5
2011 INTEL Year 2005 1998 PASS Year	Jake Bequette RCEPTIONS Player Vickiel Vaughn Zac Painter ES BROKEN UP Player	0.5 Int 4 5 PBU
2011 INTEL Year 2005 1998 PASS Year 2014	Jake Bequette RCEPTIONS Player Vickiel Vaughn Zac Painter ES BROKEN UP	0.5 Int 4 5

TACKLES

YPG

141.4

29.6

31.9

PASSI	NG					6		24	
Year	Player	CI.	G	Att	Comp	Int	Pct	Yds	TD
1939	Kay Eakin	Sr.	10	193	78	18	.404	962	5
RECE	IVING								
Year	Player				CI.	G	Rec	Yds	TD
1937	Jim Benton				Sr.	10	47	754	7
	GOALS								
Year	Player				CI.	G	FG	FGA	Pct
1988	Kendall Trainor				Sr.	11	24	27	.889
1981	Bruce Lahay				Sr.	11	19	24	.792
1979	Ish Ordonez				Jr.	11	18	22	.818
PUNT									
Year	Player				CI.	G	No.	Yds	Avg
1986	Greg Horne				Sr.	11	49	2,313	47.2
1980	Steve Cox				Sr.	11	47	2,186	46.5
1943	Harold Cox				Fr.	8	37	1,518	41.0
	RETURNS								
Year	Player					CI.	No.	Yds	Avg
1964	Ken Hatfield					Sr.	31	518	16.7
1963	Ken Hatfield					Jr.	21	350	16.7
1961	Lance Alworth					Sr.	28	336	12.0
1960	Lance Alworth					Jr.	18	307	17.1
INTER	CEPTION RETURNS								
Year	Player					CI.	No.	Yds	Avg
1949	Jim Rinehart					So.	10	106	10.6

NCAA LEADERS

#### SWC LEADERS

2110					
RUSHING YARDS					
Year	Player				
1976	Ben Cowins				
1972	Dickey Morton				
1969	Bill Burnett				
1965	Bobby Burnett				
1962	Billy Moore				
1945	John Hoffman				

RUSHIN	G AVERAGE
Voar	Diavor

Year	Player	YPC
1976	Ben Cowins	6.3
1969	Bill Burnett	4.3
1965	Bobby Burnett	4.1
1962	Billy Moore	4.5

PASS ATTEMPTS

Year Plaver 1971 Joe Ferguson 1953 Lamar McHan 1939 Kay Eakin

PASS	COMPLETIONS

Year	Player
1971	Joe Ferguson
1953	Lamar McHan
1939	Kay Eakin

#### PASSING YARDS

Year	Player	Yds
1971	Joe Ferguson	2,203
1953	Lamar McHan	1,107
1937	Dwight Sloan	1,074
1935	Jack Robbins	1,219
тоисн	IDOWN PASSES	

Year	Player	
1971	Joe Ferguson	
1953	Lamar McHan	

COMPL	ETION PERCENTAGE	
Year	Player	Pct
1988	Quinn Grovey	.633
1986	Greg Thomas	.615
1980	Tom Jones	.560
1979	Kevin Scanlon	.662
1971	Joe Ferguson	.590
1953	Lamar McHan	.520
1937	Dwight Sloan	.476
1935	Jack Robbins	.625
	OFFENSIVE PLAYS	
Year	Player	Plays
1953	Lamar McHan	293
1939	Kay Eakin	312
	OFFENSE YARDS	
Year	Player	Yds
1979	Kevin Scanlon	1,460
1971	Joe Ferguson	2,242
1953	Lamar McHan	1,516
1939	Kay Eakin	1,344
DECEDI	IONC	
RECEPT		VDD
<b>Year</b> 1984	Player James Shibest	<b>YPR</b> 51
1904	Mike Reppond	56
1971	Flovd Sagely	30
1933	Jim Benton	30 47
1937	Wear Schoonover	33
1929	Medi 20100110/61	55
ALL-PU	RPOSE	
	REC ONLY)	
Year	Plaver	Yds
1975	Jerry Eckwood	115.0*
1973	Dickey Morton	1,326
1972	Dickey Morton	1,274
1969	Bill Burnett	947

SCORI	NG		PUNT	RETURN
Year	Player	Pts	Year	Playe
1987	James Rouse	102	1984	Bobby
1979	Ish Ordonez	80	1966	Martir
1978	Ish Ordonez	78	1965	Jack I
1969	Bill Burnett	120	1964	Ken H
1968	Bill Burnett	96	1963	Ken H
1967	David Dickey	96	1962	Ken H
1962	Billy Moore	84	1961	Lance
1931	Homer Ledbetter	42	1960	Lance
1928	Bevo Beavers	84	1955	Don H
			1953	Lamai
	IDOWNS			
Year	Player	TDs	1	FF RETU
1969	Bill Burnett	20	Year	Playe
1968	Bill Burnett	16	1982	Derek
1967	David Dickey	16	1980	Derek
1962	Billy Moore	14	1961	Lance
1957	Gerald Nesbitt	7	1960	Lance
			1946	Clyde
CONVE	ERSIONS MADE		1945	Alton
Year	Player	PATs	1944	Alton
1971	Bill McClard	35		
1960	Mickey Cissel	21	INTER	CEPTION
			Year	Playe
PUNTI			1988	Patric
Year	Player	Avg	1971	Louis
	Greg Horne	47.2	1970	David
1986				
	Steve Cox	46.5	1966	Gary
1986 1980 1979		46.5 43.8	1966 1956	
1980	Steve Cox Steve Cox Tommy Cheyne			Geral
1980 1979	Steve Cox Steve Cox	43.8	1956	Geral Don C
1980 1979 1975	Steve Cox Steve Cox Tommy Cheyne	43.8 43.0	1956 1955	Gary / Gerald Don C Georg
1980 1979 1975 1955	Steve Cox Steve Cox Tommy Cheyne Gerald Nesbitt	43.8 43.0 46.9	1956 1955 1954	Gerald Don C
1980 1979 1975 1955 1953 1943	Steve Cox Steve Cox Tommy Cheyne Gerald Nesbitt Lamar McHan	43.8 43.0 46.9 40.2	1956 1955 1954	Geral Don C Georg
1980 1979 1975 1955 1953	Steve Cox Steve Cox Tommy Cheyne Gerald Nesbitt Lamar McHan Harold Cox	43.8 43.0 46.9 40.2 41.0	1956 1955 1954	Gerald Don C Georg

Year	RETURN YARDS Player	Yds
1984	Bobby Joe Edmonds	294
1966	Martine Bercher	375
1965	Jack Brasuell	285
1964	Ken Hatfield	518
1963	Ken Hatfield	350
1962	Ken Hatfield	267
1961	Lance Alworth	366
1960	Lance Alworth	307
1955	Don Horton	173
1953	Lamar McHan	233
кіско	FF RETURN YARDS	
Year	Player	Yds
1982	Derek Holloway	21.7*
1980	Derek Holloway	407
1961	Lance Alworth	300
1701	Lance Alworth	328
1960		
	Clyde Scott	170
1960	Clyde Scott Alton Baldwin	170 242

INTERN	INTERCET HONS			
Year	Player	INTs		
1988	Patrick Williams	6		
1971	Louis Campbell	7		
1970	David Hogue	6		
1966	Gary Adams	7		
1956	Gerald Nesbitt	4		
1955	Don Christian	4		
1954	George Walker	6		

r-game average

836

# **SEC/SWC TEAM LEADERS**

#### **TOTAL OFFENSE**

SWC					
YEAR	GAMES	RUSH YARDS	PASS YARDS	TOTAL YARDS	AVG./GAME
1971	11	2,571	2,327	4,898	445.3
1965	10	2,262	1,341	3,603	360.3
1962	10	2,412	1,158	3,570	357.0
1937	10	NA	NA	2,823	282.3
SEC					
YEAR	GAMES	RUSH YARDS	PASS YARDS	TOTAL YARDS	AVG./GAME
2011	13	1,786	2,909	5,695	438.1
	FENCE				

#### RUSHING OFFENSE

SWC				
YEAR	GAMES	ATTEMPTS	RUSH YARDS	AVG./GAME
1989	11	680	3,456	314.2
1986	11	668	2,721	247.4
1985	11	685	2,922	265.6
1975	11	659	3,523	320.3
1965	10	515	2,262	226.2
1962	10	570	2,412	241.2

SEC				
YEAR	GAMES	ATTEMPTS	RUSH YARDS	AVG./GAME
2007	13	625	3,725	286.5
2006	14	539	3,199	228.5
2005	11	481	2,386	216.9
2003	13	626	3,145	241.9
2002	14	643	3,065	218.9

## PASSING OFFENSE

GAMES	ATTEMPTS	COMPLETIONS	PASS YARDS	AVG./GAME
11	293	170	2,327	211.5
11	286	160	2,448	222.5
10	NA	NA	1,850	185.0
	11 11	11 293 11 286	11 293 170 11 286 160	11         293         170         2,327           11         286         160         2,448

SEC					
YEAR	GAMES	ATTEMPTS	COMPLETIONS	PASS YARDS	AVG./GAME
2011	13	471	299	3,909	300.7
2010	13	465	301	4,338	333.7
2009	13	403	225	3.624	278.8

#### SCORING OFFENSE

SWC			
YEAR	GAMES	TOTAL POINTS	AVG./GAME
1971	11	343	31.2
1966	10	218	21.8
1965	10	324	32.4
1964	10	221	22.1
1962	10	286	28.6
1960	10	179	17.9
1957	10	187	18.7
1937	10	NA	18.6
1933	10	NA	20.6
1928	9	NA	27.9
SEC			

YEAR	GAMES	TOTAL POINTS	AVG./GAME
2011	13	478	36.8
2009	13	468	36.0

# THIRD DOWN DEFENSE

JLC				
YEAR	GAMES	CONV	ATT	PCT
2010	13	62	185	.335

#### **RED ZONE OFFENSE**

SEC						
Year	Games	Red Zone	Pct.	TDs	RUSH TD/PASS TD	FGM-FGA
2010	13	44-49	.898	34	17/17	10-10
2009*	13	47-49	.959	35	19/16	12-14
2004	11	35-40	.875	32	20/12	3-5

#### **TURNOVER MARGIN**

SEC		G	aine	d		-Lost				
Year	Games	Fum	Int	Tot	Fum	Int	Tot	Marg	Per/G	
2003	13	16	17	33	13	9	22	+11	0.85	
2002	14	17	19	36	6	13	19	+17	1.21	

TOTAL DEF	ENSE				
YEAR	GAMES	RUSH YARDS	PASS YARDS	TOTAL YARDS	AVG./GAME
1960	10	1,330	641	1,971	197.1
1962	10	907	1,094	2,001	200.1
1964	10	970	835	1,805	180.5
1966	10	997	1,507	2,504	250.4
1967	10	1,415	1,346	2,761	276.1
1970	11	1,353	1,585	2,938	267.1
1971	11	1,419	1,334	2,753	250.3
1982	11	1,064	1,670	2,734	248.5
1984	11	1,336	1,883	3,219	292.6
SEC					
YEAR	GAMES	RUSH YARDS	PASS YARDS	TOTAL YARDS	AVG./GAME
2000	11	1,530	1,683	3,213	292.1
	DEFENSE				
YEAR		GAMES	ATTEMPTS	RUSH YARDS	AVG./GAME
1951		10	461	1,226	122.6
1962		10	382	907	90.7
1965		10	355	756	75.6
1966		10	388	997	99.7
1968		10	430	1,380	138.0
1971		11	479	1,419	129.0
1982		11 11	479 420	1,419 1,064	129.0 96.7
1982 1985		11 11 11	479 420 425	1,419 1,064 1,278	129.0 96.7 116.2
1982		11 11	479 420	1,419 1,064	129.0 96.7

<b>SEC</b> <b>YEAR</b> 1995	GAMES 12	ATTEMPTS 424	RUSH YARDS 1,251	<b>AVG./GAME</b> 104.3	
PASSING DEFENSE					

#### SWC

<b>YEAR</b> 1954	GAMES 10	ATTEMPTS 122	COMPLETIONS 48	PASS YARDS 538	AVG./GAME 53.8
1961	10	121	57	629	62.9
1977	11	227	98	984	89.5
SEC					
YEAR	GAMES	ATTEMPTS	COMPLETIONS	PASS YARDS	AVG./GAME
2000	11	302	143	1,683	153.0

# SCORING DEFENSE

500			
YEAR	GAMES	TOTAL POINTS	AVG./GAME
1954	10	90	9.0
1964*	10	57	5.7
1965	10	104	10.4
1966	10	73	7.3
1969	10	76	7.6
1977	11	95	8.6
1982	11	115	10.5
1984	11	138	12.5
1985	11	129	11.7
1986	11	142	12.9
1988	11	173	15.7

#### **KICKOFF RETURNS**

<b>SEC</b> <b>YEAR</b> 2005*	GAMES 11	<b>RET</b> 33	YARDS 965	<b>TDS</b> 1	<b>AVG</b> . 29.2
PUNTING SEC YEAR 2012		GAMES 12	PUNTS 54	<b>YARDS</b> 2416	<b>AVG./PUNT</b> 44.7
PUNT RETURN SEC YEAR 2010	IS GAMES 13	<b>RET</b> 20	YARDS 311	<b>TDS</b>	<b>AVG</b> . 15.6
PAT KICKING SEC YEAR 2012		GAMES 12	<b>MADE</b> 33	<b>ATT</b> 33	<b>PCT</b> 100.0 NCAA Leader

# **OPPONENT/ATTENDANCE RECORDS**

#### ATTENDANCE RECORDS

		10					
Seas	son Total		games, 2009	, 900,982	in 13 games, 20	15; 844,611 in 12 (	james, 200
	ie Games						
		ille)				3 vs. Alabama, 2	010 (DWRR
		ck)					
		eville)					
		Rock)					
Seas	son Total (Both).					554,621 in 200	6 (8 game
		/etteville)					
		tle Rock)					
seas	son Average (Bo	th)				6	9,581 in 20
		ZORBACK STADIUM TO		Year	Fayetteville	Little Rock	Totals
Rk (		Date	Attend.	1962	(3) 92,800	(3) 114,200	207,000
	Alabama	Sept. 25, 2010	76,808	1963	(3) 83,230	(4) 163,700	246,930
	ennessee	Nov. 11, 2006	76,728	1964	(3) 92,150	(3) 118,640	210,790
	JSC	Sept. 2, 2006	76,564	1965	(3) 115,350	(4) 178,500	293,850
	exas	Sept. 11, 2004	75,671	1966	(3) 122,900	(3) 135,050	257,950
	Alabama	Oct. 8, 2016	75,459	1967	(3) 121,953	(4) 187,634	309,587
	.SU	Nov. 12, 2016	75,156	1968	(3) 126,958	(3) 148,221	275,179
	Alabama	Sept. 23, 2006	74,687	1969	(3) 131,355	(4) 170,717	302,072
	Alabama	Sept. 15, 2012	74,617	1970	(3) 123,000	(4) 194,000	317,000
	lorida	Nov. 5, 2016	74,432	1971	(4) 163,977	(4) 217,244	381,22
0. (	Georgia	Sept. 19, 2009	74,210	1972	(3) 120,015	(4) 209,102	329,111
				1973	(3) 120,439	(4) 179,542	299,98
	MEMORIAL STADIUM			1974	(3) 120,500	(4) 200,309	320,809
	)pp	Date	Attend.	1975	(3) 118,460	(4) 201,575	320,03
	Alabama	Sept. 19, 1992	55,912	1976	(3) 121,657	(4) 194,462	316,11
	exas	Oct. 20, 1979	55,838	1977	(3) 131,611	(4) 214,991	346,60
I. I	.SU	Nov. 24, 2006	55,833	1978	(3) 135,284	(3) 164,266	299,550
I. I.	.SU	Nov. 27, 1998	55,831	1979	(3) 132,345	(4) 221,686	354,03
i. I	.SU	Nov. 26, 2004	55,829	1980	(3) 122,047	(4) 214,874	336,92
i. 1	lorth Texas	Sept. 20, 2003	55,825	1981	(3) 129,991	(3) 163,710	293,70
ſ. (	)klahoma State	Sept. 20, 1980	55,822	1982	(3) 132,486	(4) 217,904	350,390
3. 5	South Florida	Sept. 14, 2002	55.817	1983	(3) 131,102	(4) 193,160	324,26
). (	)klahoma State	Sept. 22, 1979	55,812	1984	(3) 123,908	(4) 219,568	343,476
10. L	.SU	Nov. 27, 2010	55,808	1985	(2) 104,856	(4) 218,640	323,496
				1986	(4) 191,880	(3) 165,248	357,128
ON TI	HE ROAD TOP 10 CRO	WDS		1987	(3) 132,734	(3) 137,412	270,146
Rk (	Эрр	Date	Attend.	1988	(3) 138,066	(4) 205,390	343,456
. 1	ennessee	Nov. 11, 2000	107,262	1989	(3) 156,366	(3) 150,464	306,830
2. 1	ennessee	Nov. 14, 1998	106,365	1990	(3) 146,650	(4) 199,842	346,492
3. 1	ennessee	Oct. 5, 2002	105,688	1991	(3) 131,420	(4) 191,578	322,991
	ennessee	Nov. 10, 2007	104,459	1992	(3) 118,001	(3) 150,505	268,506
	ennessee	Nov. 16, 1996	103,158	1993	(3) 125,946	(3) 155,928	281,874
	Alabama	Oct. 14, 2017	101,821	1994	(3) 139,757	(3) 149,419	289,17
	Alabama	Oct. 10, 2015	101,821	1995	(3) 144,116	(3) 162,835	306,95
	labama	Oct. 19, 2013	101,821	1996	(3) 139,549	(4) 172,313	311,86
	Vlabama	Sept. 24, 2011	101,821	1997	(3) 127,020	(3) 153,704	280,724
	.SU	Nov. 14, 2015	101,699	1998	(3) 148,440	(3) 167,157	315,59
	ennessee	Oct. 3, 2015	101,265	1999	(3) 155,844	(3) 165,996	321,840
U. I	CIIIIC33CC	001. J, 2013	101,203	2000	(4) 203,238	(3) 152,214	355,45
/FAR	LY ATTENDANCE			2000		(2) 105,727	
'ear	Fayetteville	Little Rock	Totals	2001	(5) 319,207 (5) 331,832		424,93
				2002		(3) 154,184	486,01
944 D45	(3) 10,820	(1) 11043	21,863		(5) 333,677	(2) 111,442	445,11
945	(3) 26,908	(1) 13,878	40,786	2004	(5) 353,446	(1) 55,829	409,27
946	(4) 35,175	(1) 16,624	51,799	2005	(4) 272,149	(2) 109,921	382,07
947	(3) 41,976	(1) 13,934	55,910	2006	(6) 443,368	(2) 111,253	554,62
948	(3) 43,440	(4) 96,092	139,532	2007	(6) 418,239 (E) 257,112	(2) 110,021	528,260
949	(3) 45,213	(3) 65,129	110,342	2008	(5) 357,113 (E) 244 E77	(2) 110,373	467,48
950	(3) 41,970	(3) 67,017	108,987	2009	(5) 344,577	(2) 111,206	455,78
951	(3) 49,563	(3) 54,334	103,897	2010	(5) 357,783	(2) 111,513	469,29
952	(3) 38,563	(3) 64,327	102,890	2011	(5) 360,566	(2) 108,367	468,93
953	(3) 41,155	(3) 62,231	103,386	2012	(6) 420,943	(2) 108,467	529,410
954	(3) 55,189	(2) 70,454	125,643	2013	(5) 338,618	(2) 92,556	431,174
955	(3) 60,597	(3) 92,882	153,479	2014	(6) 399,124	(1) 54,959	454,08
956	(3) 57,806	(3) 96,127	153,933	2015	(6) 421,688	(1) 49,591	471,27
957	(3) 68,482	(3) 92,230	160,712	2016	(6) 440,079	(1) 46,988	487,06
958	(3) 71,412	(3) 98,040	169,452	2017	(6) 406,514	(1) 36,055	442,56
959	(3) 73,327	(3) 109,997	183,324	2018	(6) 367,748	(1) 51,438	419,18
			207,620	2019	(6) 322,556	(1) 33,961	356,51
	(3) 87,200	(3) 120,420	201,020	LUIT	(0) 011,000	(1) 00,701	000,01
960 961	(3) 87,200 (3) 82,500	(3) 120,420	196,500	2020	(5) 82,500	(0) N/A	82,50

#### **OPPONENT RECORDS**

#### INDIVIDUAL OFFENSE Rushing Attempts: 41, Travis Stephens, Tennessee, 2001

Rushing Yards: 281, Tony Temple, Missouri, 2007 Rushing TDs: 4, four times, last - Nick Fitzgerald, Mississippi State, 2016 Pass Attempts: 67, Kolton Browning, Louisiana Monroe, 2012; Tim Couch, Kentucky, 1998 Pass Completions: 47, Tim Couch, Kentucky, 1998 Passing Yards: 508, Dak Prescott, Mississippi State, 2015 Completion Percentage: .895 (17-19), Jason Campbell, Auburn, 2004 Interceptions Thrown: 8, Gary Carter, SMU, 1970 TD Passes: 7, David Klingler, Houston, 1990 Receptions: 17, Willie Gosha, Auburn, 1995 Receiving Yards: 222, Willie Gosha, Auburn, 1995 Yards Per Catch: 37.8 (4-151), Edward Pope, Texas A&M, 2014 TD Receptions: 3, A Hollins, EIU 2018; J. Armstead, Ole Miss, 2001; Cedrick Wilson, Tennessee, 2000; Reidel Anthony, Florida, 1996; Emanuel Tolbert, SMU, 1976; Don Ellis, Texas A&M, 1952 Total Offensive Plays: 83, Kolton Browning, Louisiana Monroe, 2012 Total Offensive Yards: 557 (104 rushing, 453 passing), Johnny Manziel, Texas A&M, 2012 Total Punts: 14, Eddie Hare, Tulsa, 1978 Punting Yards: 578, Eddie Hare, Tulsa, 1978 Punting Average: 56.8 (5-284), Ryan Stonehouse, Colorado State, 2018 Punt Returns: 8, Robert Dunn (58 yards), Auburn, 2007 Punt Return Yards: 125, Marquis Maze, Alabama, 2011 Interceptions: 4, Jack Boring, Texas A&M, 1952 Interception Return Yards: 114, Minkah Fitzpatrick (3 interceptions), Alabama, 2016 Kickoff Returns: 9, Johnny Sears (200 yards), Eastern Michigan, 2009 Kickoff Return Yards: 225, Chris Gulliver (8 returns), South Carolina, 2007 Touchdowns Responsible For: 7, David Klingler, Houston, 1990 Points Responsible For: 42, David Klingler, Houston, 1990 Extra Points Made: 9, Alex Walls, Tennessee, 2000 Field Goals Attempted: 7, Abby Daigle, Oklahoma State, 1974 Field Goals Made: 5, Dan Nystrom, Minnesota, 2002; Brian Hazelwood, Mississippi State, 1998; Jeff Ward, Texas, 1985 Longest Rushing Play: 97, John Avery, Ole Miss, 1997
Longest Passing Play: 99, Gino Torretta to Horace Copeland, Miami, 1991 Longest Punt Return: 92, Tyrann Mathieu, LSU, 2011; Fred Jacob, Rice, 1942 Longest Kickoff Return: 100, Jashaun Corbin, Texas A&M, 2018; Christian Kirk, Texas A&M, 2017; Marlon McClure, UTEP, 2010; Deuce McAllister, Ole Miss, 1999; Arthur Washington, SMU, 1974; Anthony Davis, Southern Cal, 1974 Longest Punt: 88, Larry Isbell, Baylor, 1950 Longest Field Goal: 58, Russell Erxleben, Texas, 1977 TEAM OFFENSE First Downs: 37, Missouri, 2020 First Downs Rushing: 26, Texas, 1970 First Downs Passing: 22, Texas A&M, 2012; Louisiana Monroe, 2012 Rushing Attempts: 90, Texas, 1970 Rushing Yards: 543, Auburn, 2016 Pass Attempts: 68, Louisiana Monroe, 2012 Pass Completions: 47, Kentucky, 1998 Passing Yards: 508, Mississippi State, 2015 TD Passes: 7, Houston, 1990 Total Offense Plays: 103, Louisiana Monroe, 2012; Kentucky, 2003 (70T) Total Offense Yards: 736, Southern California, 2005 Total Punts: 14, Tulsa, 1978 Punt Yards: 578, Tulsa, 1978 Fewest Punts: 0, Alabama, 2018; Northwestern (La.) State, 1947 Punt Returns: 8, Auburn (58 yards), 2007 Punt Return Yards: 125, Alabama, 2011 Kickoff Returns: 11, North Texas (215 yards), 2007 Kickoff Return Yards: 271, UTEP (10 returns), 2010 Total Points: 103, Oklahoma, 1918 Extra Points Made: 10, Southern California, 2005 Field Goals Attempted: 7. Oklahoma State, 1974 Field Goals Made: 5, Minnesota, 2002; Mississippi State, 1998; Texas, 1985 **TEAM DEFENSE** Fewest Arkansas First Downs: 3, vs. Baylor, 1958 Fewest Arkansas First Downs Rushing: 0, vs. Florida, 1997 Fewest Arkansas First Downs Passing: 0, 14 times (Last time vs. SMU, 1991) Fewest Arkansas Rushing Attempts: 19, vs. LSU, 2018; vs. Rutgers, 2012; at Alabama, 2011 Fewest Arkansas Net Rushing Yards: -56, vs. Florida, 1997 Fewest Arkansas Passes Attempted: 0, vs. Oklahoma State, 1976 Fewest Arkansas Passes Completed: 0, Five times (Last time vs. Texas A&M, 1991) Most Arkansas Passes Intercepted: 8, vs. SMU, 1951 Most Interception Return Yards: 132, vs. Tennessee (3 interceptions), 2007 Fewest Arkansas Yards Passing: -11, vs. USC, 1974 Fewest Arkansas Total Offensive Plays: 26, vs. Texas, 1947 Fewest Arkansas Total Offensive Yards: 42, vs. UCLA, 1988 (21 rush, 21 pass)

# **MEDIA INFORMATION**

#### **ARKANSAS COMMUNICATIONS**

The Arkansas Communications Office appreciates your interest in Razorback football and strives to assist you in your coverage. A list of our staff members, our address and our telephone numbers follows:

#### OFFICE: (479) 575-2751

#### FAX: (479) 575-7481 FAYETTEVILLE PRESS BOX: (479) 575-6622 LITTLE ROCK PRESS BOX: (501) 663-0514

MAILING ADDRESS:

Arkansas Communications P.O. Box 7777 Fayetteville, AR 72701

#### **OVERNIGHT/PHYSICAL ADDRESS:**

University of Arkansas Arkansas Communications 1240 W. LeRoy Pond Drive Fayetteville, AR 72701

#### **FOOTBALL CONTACTS**



#### **KYLE PARKINSON**

Associate AD/Communications Cell: (479) 387-4753 Office: (479) 575-2751 Email: kparkin@uark.edu Twitter: @TheOtherKP



#### OLIVER GRIGG Assistant Communications Director

Cell: (479) 502-6577 Office: (479) 575-2751 Email: ogrigg@uark.edu Twitter: @Oliver Grigg



#### JACOB PAVILACK

Assistant Communications Director Cell: (479) 463-0736 Office: (479) 575-2751 Email: jlpavila@uark.edu Twitter: @jacobpavs

#### **COMMUNICATIONS STAFF**







MIKE CAWOOD Associate Director

MARIO BRAVANTE Associate Director

SHAWN PRICE Assistant Director

WALT BEAZLEY Photographer

#### INTERVIEWS

Interviews with our coaches and student-athletes are encouraged, but we require all interview arrangements be made via the Arkansas Communications Office. University of Arkansas football student-athletes are generally available for interviews during a game week. All student-athlete and assistant coach interview requests must be made at least one day in advance to allow time to facilitate the notification process. Telephone interviews can be arranged, but student-athletes' telephone numbers will not be provided and student-athletes are instructed to direct all interview requests to the Arkansas Communications Office. Student housing, the training room, the weight room and locker rooms are off-limits to members of the media.

#### DAILY PRACTICE

Please consult with the Arkansas Communications Office for practice information regarding times, days and accessibility. Following select practice sessions, select members of the coaching staff and/or student-athletes will be available for group interviews with the media. All media members, including video and still photographers, from accredited media outlets wishing to shoot practices are asked to consult with the Arkansas Communications Office for current guidelines prior to arrival at the practice field.

#### WEEKLY PRESS CONFERENCE OPPORTUNITIES

Please consult the Arkansas Communications Office for the schedule of weekly press opportunities for Coach Pittman and student-athletes.

#### SEC WEEKLY COACHES' TELECONFERENCE

In conjunction with the Southeastern Conference, head coach Sam Pittman will participate each week in the league's teleconference of football coaches. The teleconferences will be conducted each Wednesday from Sept. 1 to Nov. 24 from 10 a.m. CT to 12:10 p.m. CT. Accredited media members only may access the broadcast-quality teleconference. Callers may participate in the question-and-answer session with an individual coach or all SEC coaches. For more information and the teleconference number, contact the SEC Media Relations Office at (205) 458-3000.

10:00 a.m.	Ed Orgeron, LSU	11:10 a.m.	Eliah Drinkwitz, Missouri
10:10 a.m.	Kirby Smart, Georgia	11:20 a.m.	Lane Kiffin, Ole Miss
10:20 a.m.	Dan Mullen, Florida	11:30 a.m.	Jimbo Fisher, Texas A&M
10:30 a.m.	Clark Lea, Vanderbilt	11:40 a.m.	Mark Stoops, Kentucky
10:40 a.m.	Nick Saban, Alabama	11:50 a.m.	Mike Leach, Mississippi State
10:50 a.m.	Josh Heupel, Tennessee	Noon	Shane Beamer, South Carolina
11:00 a.m.	Sam Pittman, Arkansas	12:10 p.m.	Bryan Harsin, Auburn

#### **ARKANSAS FTP SITE**

An FTP site is available for members of the media. For more information concerning the FTP site, contact Michelle Glover (mlglover@uark.edu).

#### GAME CREDENTIAL REQUESTS

All requests for media and/or photo credentials must be online at SportsSystems.com/ Arkansas. Requests should be made at least 10 days in advance.

Credentials must be requested and will be granted on a game-by-game basis only. No multigame or full season credentials will be issued.

Please see media credentialing guidelines online at SportsSystems.com/Arkansas. Space limitations prevent accommodation of weekly media representatives.

Only fully accredited personnel directly involved in the coverage of the game will be admitted. Credentials are non-transferable. The Arkansas Communications Office reserves the right to revoke any credential: (1) used by an individual other than the one for whom it was granted; (2) any individual who refuses to comply with press box and/or photographic area guidelines; (3) any individual who is not an accredited member of the media; (4) any individual under the age of 16.

Credentials will not be mailed. They may be picked up beginning three hours prior to kickoff at the media will call station at the base of the elevator at both Donald W. Reynolds Razorback Stadium in Fayetteville and War Memorial Stadium in Little Rock. Photo identification is required when picking up credentials.

#### GAMEDAY PARKING

Limited parking is available in Fayetteville and Little Rock for media members. Those media members needing parking should make the request at least two weeks in advance to allow time for mailing.

#### LIVE STATS Live in-game stats will be provided for the media at RazorbackStats.com.

#### WIRELESS INTERNET

The Arkansas press box does have wireless access. Information for accessing the network is available in the press box.

# **RAZORBACK SPORTS PROPERTIES**

The University of Arkansas Athletic Department and Learfield are in their 14th year of a powerful partnership that created Razorback Sports Properties. As the multimedia rights-holder, Razorback Sports Properties (RSP) is responsible for the corporate marketing and advertising for all 19 sports.

Along with corporate branding through the Razorbacks, RSP also creates new programming and publications for Razorback fans. This statewide radio network, consisting of 45-plus affiliates, covers all of Arkansas and parts of all six surrounding states.

The official radio and television shows of Razorback football continue to grow in attendance and viewership. The radio show is held weekly at the Catfish Hole and airs live on the Razorback Sports Network. The official television show is aired statewide on Sunday nights and regionally throughout the week during football season.





#### CHUCK BARRETT - PLAY-BY-PLAY

Barrett is entering his 15th season as the play-by-play announcer for the Razorbacks, and he's no stranger to Arkansas fans or the Razorback Sports Network broadcast team. This is his 27th year on the broadcast crew, including spending 14 years as the executive producer. Prior to taking over play-by-play responsibilities in the 2007 season, his duties included hosting the pregame show, halftime and scoreboard shows, and the football

version of the Razorback Report. He has also worked as the play-by-play man for baseball from 1992 to 2014 and added men's basketball play-by-play to his duties prior to the 2010-11 season. Barrett was recognized by the National Sportswriters and Sportscasters Hall of Fame as the 2007, 2008 and 2009 Arkansas Sportscaster of the Year.



#### **QUINN GROVEY - ANALYST**

Grovey is entering his 24th overall season on the network, including his fourth as the analyst. The former Hog quarterback previously served as co-host of the pregame and postgame shows and the network's sideline reporter. A three-year starter for the Razorbacks, Grovey led Arkansas to Southwest Conference titles in 1988 and 1989, and was named to the program's 1980s All-Century team.



#### **GENO BELL - CO-HOST & SIDELINE**

Bell is entering his fifth season on the broadcast team as a sideline reporter, taking over the role from Grovey. Bell was a four-year letterwinner on the defensive line for the Razorbacks from 1993-95. He totaled 185 tackles, including 28 for loss, 11 sacks, four pass breakups and three fumble recoveries. Following his collegiate career, Bell played in the NFL with the New York Jets and the Cleveland Browns. He returned to Arkansas

after his playing career and is a senior director of transportation at the worldwide headquarters of Walmart in Bentonville.



#### **RICK SCHAEFFER – CO-HOST**

Schaeffer is entering his 28th year with Razorback football. He was the analyst for 10 seasons and is now a co-host for the pregame, halftime and postgame shows. Schaeffer worked in the Arkansas Sports Information Department for 24 years, 21 of those years serving as director. Schaeffer is the co-host of Drive Time Sports on 103.7 The Buzz.

#### **2021 AFFILIATES**

Batesville	KWOZ-FM	103.3
Batesville	KBTA-AM	1340
Camden	KCXY-FM	95.3
Camden	KAMD-FM	97.1
	KAGH-FM	104.9
Crossett		
Crossett	KAGH-AM	800
Conway	KASR-FM	92.7
DeQueen	KDQN-FM	92.1
DeWitt	KDEW-FM	97.3
El Dorado	KMRX-FM	96.1
El Dorado	KAGL-FM	93.3
El Dorado	KELD-FM	107.1
Fayetteville	KQSM-FM	92.1
Fayetteville	KYNG-AM	1590
Forrest City	KBFC-FM	93.5
Forrest City	KJXK-FM	106.5
Forrest City	KJXK-AM	950
Fort Smith	KERX-FM	95.3
Fort Smith	KFPW-AM	1230
Fort Smith	KHGG-AM	1580
Glenwood	KHGZ-FM	98.9
Glenwood	KHGZ-AM	670
Hot Springs/Mena	KTTG-FM	96.3
Jonesboro	KEGI-FM	100.5
Jonesboro	KDXY-FM	104.9
Little Rock	KABZ-FM	103.7
Magnolia	KZHE-FM	100.5
Marshall	KBCN-FM	100.3
Mena	KENA-FM	104.3
Monett, MO	KKBL-FM	95.9
Monticello	KGPQ-FM	99.9
Morrilton	KCON-FM	99.3
Mountain Home	KOMT-FM	93.5
	KDYN-FM	95.5
Ozark	KDYN-AM	
Ozark		1540
Rogers	KURM-FM	100.3
Rogers	KURM-AM	790
Russellville	KARV-FM	101.3
Russellville	KARV-AM	610
Ruston, LA	KWXM-FM	102.3
Searcy	KRZS-FM	99.1
Stuttgart	KWAK-FM	105.5
Texarkana	KKTK-AM	1400
Wynne	KWYN-FM	92.5

As of July 2021

## VICE CHANCELLOR AND DIRECTOR OF ATHLETICS HUNTER YURACHEK

Entering his fourth full year as vice chancellor and director of athletics at the University of Arkansas, Hunter Yurachek has helped guide the Razorback program to record-breaking success since being announced as vice chancellor and director of athletics on Dec. 4, 2017.

At the University of Arkansas, Yurachek has implemented a program wide strategic plan that focuses on fostering student-athlete success and centered on achieving the program's mission of building Champions and Razorbacks for Life. Thanks to the dedicated efforts of Razorback student-athletes, coaches, administrators, Razorback Foundation members and fans, results are being realized on and off the field.

Last year, Razorback Athletics turned in one of the most successful years in school history, including a programbest eighth place finish in the 2020-21 Learfield IMG Directors' Cup. Arkansas' previous best finish was 14th in the competition that tracks the nation's most successful intercollegiate athletics programs.

In 2020-21, the Razorbacks won another NCAA title (Women's Indoor Track & Field), earned eight Top-10 NCAA finishes and a remarkable 10 Southeastern Conference regular season and tournament championships, including SEC triple crown sweeps in both men's and women's cross country & track and field, a second-straight soccer regular season crown, the program's first softball regular season title and a baseball regular season and tournament championship. Arkansas' championship total led the league and doubled the next closest SEC program.

Meanwhile, Razorback student-athletes combined for a 3.25 GPA and 104 student-athletes graduated from the University of Arkansas. A multi-million-dollar renovation of the Randal Tyson Track Center was completed, while brand new facilities, including the \$27 million J.B. and Johnelle Hunt Family Baseball Development Center and the \$15 million Frank O'Mara Track and Field High Performance Center were constructed.

The many accomplishments came despite the challenges of dealing with a global pandemic. With more than 28,500 COVID-19 tests conducted, Razorback Athletics had a positivity rate of less than one percent and was not the cause of an event cancellation in any sport due to COVID-19. Yurachek's leadership is also making a difference within Arkansas, the SEC and throughout intercollegiate athletics. Arkansas Governor Asa Hutchinson named Yurachek to the Governor's Economic Recovery Task Force, to help guide state reopening in the wake of COVID-19. In April 2021, Yurachek was named to the NCAA Football Oversight Committee, after previously serving on the NCAA Football Competition Committee.

While 2020-21 was the culmination, the program's trend of success under Yurachek's leadership was taking shape in previous years. Even in an abbreviated 2019-20 competition schedule, Razorback Athletics built an impressive resume, including winning its first NCAA championship in women's cross country and its first SEC title in soccer. In addition, the Razorbacks earned SEC championships in women's cross country and men's and women's indoor track and field. Razorback student-athletes followed suit in the classroom, earning a 3.24 cumulative GPA with 107 student-athletes adding their names to Senior Walk as University of Arkansas graduates.

Razorback Athletics was also at the forefront of several key initiatives in 2019-20. In October, Nolan Richardson Court was dedicated at Bud Walton Arena. The Eddie Sutton Men's Basketball Practice gymnasium was created at the Basketball Performance Center.

In 2018-19, Arkansas finished No. 23 in the Learfield IMG College Directors' Cup, including finishing first among programs with 19 or fewer teams. Arkansas captured two NCAA team championships (women's indoor and outdoor track & field), four SEC team championships (women's cross country, women's indoor and outdoor track & field, men's golf) and four SEC team runner-up finishes (soccer, men's cross country, men's indoor track & field and women's basketball).

In addition, the Razorback Baseball team won a share of the SEC Western Division title and advanced to its second straight College World Series. A total of 14 programs were nationally ranked during 2018-19, including five in the top 10. Arkansas had four NCAA individual and 22 SEC individual champions.

Razorback student-athletes continued to achieve at a high level in the classroom, posting a cumulative GPA of 3.24. The program graduated 98% of student-athletes who exhausted their athletic eligibility.



In 2018-19, Arkansas hosted its first NCAA Men's and Women's Golf Championships at Blessings Golf Club. In addition, Arkansas was home to the 2019 SEC Indoor and Outdoor Track & Field Championships as well as both an NCAA Baseball Regional and Super Regional at Baum-Walker Stadium.



Yurachek launched several initiatives to further engage Arkansas and Razorback fans around the world. In August 2018, as part of the One Razorback campaign, the inaugural One Hog Call event was held in Fayetteville, Little Rock and around the globe. Razorback fans from more than 16 countries and 40 states participated in a simultaneous Hog Call.

Yurachek's first full year in Fayetteville saw tremendous success. Arkansas tied a program record with a No. 16 finish in the 2017-18 Learfield Sports Directors Cup, and first in the nation among schools with 19 or fewer sports.

In 2017-18, Arkansas captured four SEC championships (men's and women's cross country, women's indoor track, women's golf), including the school's first SEC crown in women's golf. The Razorbacks earned three top-five national finishes including national championship runnerup finishes at the 2018 NCAA Women's Indoor Track and Field Championships and the 2018 College World Series. Four Arkansas student-athletes earned individual national championships.

In the 2018 spring semester, Razorback student-athletes earned a record-tying 3.25 GPA and 282 student-athletes secured a spot on the department honor roll. Nearly 125 Razorback student-athletes added their name to Senior Walk as graduates of the University of Arkansas.

Yurachek came to Arkansas from the University of Houston where he served as the vice president for athletics. Prior to Houston, Yurachek served as Director of Athletics at Coastal Carolina University, where Coastal won 29 Big South Conference championships. Yurachek was named Under Armor FCS Athletic Director of the Year in 2014. He has also worked at the University of Akron, the University of Virginia, Western Carolina University, Vanderbilt University and Wake Forest University.

In Yurachek's first two years at Houston, the Cougars' sport programs eclipsed 225 points in the Learfield Directors' Cup in back-to-back years for the first time in department history, securing top-three finishes in The American Athletic Conference both years. The Cougars improved to second in 2016-17 after finishing third in 2015-16. Houston's programs combined for a league-leading five American Conference team championships and 22 American Conference individual titles.

The success was not limited to the field of play, however, as UH student-athletes opened the fall semester with a record 96 student-athletes on the Dean's List. That record was short lived as 109 student-athletes earned Dean's List honors in the spring semester. Houston student-athletes combined for the highest spring GPA (2.95), highest cumulative GPA following a spring semester (2.93) and the highest average hours passed in a spring semester (14.1) in department history.

The 2016-17 year also saw the continuation of an aggressive

# VICE CHANCELLOR AND DIRECTOR OF ATHLETICS HUNTER YURACHEK

facilities plan as construction began on the \$60 million renovation of the Fertitta Center, the football indoor practice facility and a baseball player development center and clubhouse with more than \$85 million of projects all privately funded.

In his first year in the role, Houston recorded its highest finish in the Learfield Directors' Cup since 1999-2000 and its second-highest finish in school history with 296.5 points to finish 73rd nationally. The 2015-16 academic year saw the Houston Football program capture The American Athletic Conference Championship and a Chick-fil-A Peach Bowl win over Florida State, the Houston Men's Track & Field program win The American Indoor and Outdoor Championships and the Houston Women's Golf program claim an American Championship in only its second year with a full team. In addition, the Men's Basketball program returned to the NCAA postseason for the 29th time in program history and the Men's Golf program advanced to the NCAA Championships for the third straight year.

All of the athletic achievements occurred while UH student-athletes recorded the second-best fall GPA, 2.91, and second-best spring GPA, 2.87, in athletic department history while placing a record 88 student-athletes on the University's Dean's Honor List in the spring.

Yurachek led the Houston Athletics fundraising charge with a record amount \$5.2 million in private donations to the Athletics general scholarship fund in the 2014-15 fiscal year. Focused on improving the student-athlete experience, Yurachek also led a department that unveiled the completed Guy V. Lewis Development Center for the Houston Men's and Women's Basketball programs, Carolyn and Ron Yokubaitis Field at Carl Lewis International Track & Field Complex, one of the nation's largest collegiate baseball video boards, a renovated Houston Football locker room and a short game facility for the Houston Men's and Women's Golf programs.

Named by Chancellor Dr. Renu Khator as Chair for a campus-wide steering committee established to oversee the grand opening events for the \$128 million TDECU Stadium, Yurachek assisted in the cultivation, solicitation and securing of a 10-year, \$15 million-naming rights agreement for TDECU Stadium with the per year value ranking in the top ten nationally for collegiate venue naming rights agreements.

Yurachek was instrumental in the national search and hiring of football and men and women's basketball head coaches (Tom Herman, Kelvin Sampson, Ronald Hughey) while overseeing the development and implementation of a \$500,000 remodeling project to the men and women's basketball locker rooms.

He served as liaison with an architectural design firm on the plans for the \$25-million Guy V. Lewis Development Center as well as overseeing the development and implementation of a \$500,000 facility enhancement to the Athletics/Alumni Center, including the addition of Cougar Cafe, a student-athlete nutrition center.

Yurachek came to Houston after serving four years as Director of Athletics at Coastal Carolina University where he oversaw a department featuring 18 men's and women's NCAA Division I sport programs. A testament of his vision, Yurachek was named the 2014 Under Armour FCS Athletic Director of the Year in May of 2014.

Under Yurachek's leadership, the Chanticleers won a total of 29 Big South Championships (both regular season and tournament championships), made 30 NCAA appearances



and finished a program-best 79th in the 2012-13 Learfield Director's Cup.

During Yurachek's time of leadership, Coastal hosted an NCAA Baseball Regional; NCAA Baseball Super Regional; NCAA Division I Football championship contests in 2010 and '13; and NCAA Men's Soccer Championship matches in 2011, '12 and '13, as well as winning a competitive bid to host the VisitMyrtleBeach.com Men's and Women's Big South Basketball Championships in 2013, 2014 and 2015, sponsored by the Myrtle Beach Area Chamber of Commerce.

Coastal Carolina student-athletes posted a 3.028 grade point average (GPA) for the fall 2013 semester and saw its overall GPA rise from 3.053 to 3.108. Of the 434 studentathletes, 253 - or 58.3 percent - posted a GPA between 4.0 and 3.0, including 28 who earned President's List (4.0 GPA for the semester) and an additional 117 who earned Dean's List recognition.

In addition, during Yurachek's tenure Coastal Carolina student-athletes earned:

- 363 All-Big South honors
- 31 All-Big South Player of the Year honors along with 13 Big South Freshman of the Year honors
- 28 All-America honors
- 11 Big South Scholar-Athlete of the Year honors in their respective sports
- 5 Academic All-America honors
- 4 national postgraduate scholarships
- 3 Big South Conference Christenberry Awards for Academic Excellence

With all the success, the Coastal Carolina department operated within a balanced budget during Yurachek's tenure, thanks to his zero-budget initiative and the unprecedented revenues generated since his arrival with his restructuring of the external relations department. In his first year, the department revenue was at \$560,000, including \$316,000 in ticket sales and sponsorships at \$250,000. After the 2012-13 year, revenue came in at \$1.4 million, thanks to \$549,000 in ticket sales and \$600,000 in sponsorships. Since 2010, the Department of Athletics added women's lacrosse; launched Champions for Life, a life skills enhancement program for student-athletes; signed a fiveyear \$1.1 million contract with an athletic apparel provider; established the Letterwinners Association; successfully completed NCAA Cycle 3 Recertification; and has been featured on the front page of the sports section of USA Today with the headline reading "Coastal Carolina Piles up Sports Success."

Also, during Yurachek's tenure, several major projects that supported intercollegiate athletics totaling more than \$250 million were included in the University's ongoing capital improvements across the campus.

Prior to his appointment at Coastal Carolina University, Yurachek was executive senior associate athletics director at the University of Akron. He led and managed the Zips' external relations unit, which included marketing and promotions, media relations, ticket operations, development (Z-Fund), video operations and merchandising. In addition, he was the sport administrator for men's basketball, men's golf and women's golf and worked closely with the football program.

Yurachek has also held various athletics administration leadership positions at the University of Virginia, Western Carolina University, Vanderbilt University and Wake Forest University.

He earned his bachelor's degree in business management at Guilford College in 1990, where he was a four-year letter winner in basketball. He earned his master's degree in sports administration from the University of Richmond in 1994.

Born in Richmond, Va., and raised in Charlotte, N.C., Yurachek, and his wife Jennifer have three sons: Ryan, Jake and Brooks. Ryan is a former Marshall University football student-athlete and is a graduate assistant on the Razorback Football staff. Ryan and his wife Morgan reside in Fayetteville. Jake is a redshirt-junior football studentathlete at the University of Arkansas. Brooks is a junior at Fayetteville High School and is a member of the football and boys' basketball teams.

## DONALD W. REYNOLDS RAZORBACK STADIUM



Donald W. Reynolds Razorback Stadium (DWRRS) will serve as the home of Razorback Football for the 84th season during the 2021 campaign. Since opening in 1938, the Razorbacks have played 303 games at the current site, winning more than 64 percent of their contests.

Located on the western side of campus, DWRRS was formerly known as Razorback Stadium before being renamed in 2001 in honor of the late Donald W. Reynolds. The playing field is named in honor of former athletics director and the winningest, longest-tenured head football coach in University of Arkansas history, Frank Broyles.

Upon undergoing many modifications, DWRRS gives the University of Arkansas one of the finest football facilities in the nation. A \$160 million stadium renovation and north end addition was completed prior to the 2018 season. All existing suites and club areas were renovated, and additional elevators were constructed in the northwest and northeast corners of the stadium. As part of the same project, a south video board was added in time for the 2017 season. The north end addition is home to the new Broyles Athletics Center as well as suites, loge boxes, club seats and club areas. The addition also provided new concessions and restrooms as well as a stadium-wide concourse that allows the flow of fans throughout the stadium. A new football team locker room, press conference room, other team areas and various displays celebrating Razorback history and traditions were also part of the north end addition.

Prior to the 2001 season, the stadium underwent a dramatic advancement – a \$110 million project, which included a \$20 million gift from the Donald W. Reynolds Foundation, increased the seating capacity from 51,000 to 72,000.

The renovation included reconstructed concourses with a brick facade that completely enclosed the concrete and steel below the stands. In addition, the concourses were widened, and concession areas and restrooms were replaced.

Known as "Championship Alley," the east concourse displays all 13 conference championships, the 1964 national title and every football letterman. The south end zone concourse, "All-American Alley," is dedicated to the 57 Razorback All-Americans. The west concourse, "Bowl Alley," commemorates each of the program's 43 bowl teams.

Another noticeable addition was the enclosure of the south end zone, which features chair back seating and the addition of approximately 7,300 total seats as well as a food court with vendor space.

Along with an expanded press box, which includes Orville Henry Press Row, 68 luxury suites/skyboxes were added, bringing the total to 134.

The 3,800 square foot Wilson Matthews A Club was added on the east side next to a 6,500-seat upper deck that is complemented by enclosed premium club seating. The stadium's capacity includes 8,950 club seats, inside and out.

One of the first expansion projects occurred in 1950 and included the

construction of a new press box and 5,200 more seats on the west side. Another 5,200-seat addition to the east side was completed in 1957.

Earlier building efforts in 1965 and 1969 raised capacity to 42,678 - a figure held steady for more than a decade.

Prior to 2001, the last previous expansion occurred before the 1985 season and added additional seats and skyboxes, bringing the facility to 50,000 seats.

Astroturf was added in 1969. The playing surface then returned to natural grass in 1995 prior to its transition to synthetic turf in 2009. The surface reverted to a natural grass beginning with the 2019 season.

Making its debut on Sept. 24, 1938, as Arkansas defeated Oklahoma A&M, 27-7, the stadium was dedicated later that year on Oct. 8 when the Razorbacks hosted Baylor.

Constructed as a Works Progress Administration project with an original capacity of 13,500, the facility was first enlarged upon the arrival of John Barnhill as athletic director in 1947 when an additional 2,500 seats were added to the north end of the east and west grandstands.

Prior to 1938, the Razorbacks played in a 300-seat stadium built in 1901 on land atop "The Hill," now occupied by Mullins Library and the Fine Arts Center.

#### **REYNOLDS RAZORBACKS QUICK FACTS**

Capacity: 76,000

First Game: Sept. 24, 1938 - Arkansas 27, Oklahoma A&M 7 Dedicated: Oct. 8, 1938 - Baylor 9, Arkansas 6 DWRRS Record: 194-107-2 (.644) Fayetteville Record: 312-140-10 (.686)

ALL-TIME	TOP 1	0 C	ROWDS

RANK	OPPONENT	DATE	ATTENDANCE
1.	Alabama	Sept. 25, 2010	76,808
2.	Tennessee	Nov. 11, 2006	76,728
3.	Southern California	Sept. 2, 2006	76,564
4.	Texas	Sept. 11, 2004	75,671
5.	Alabama	Oct. 8, 2016	75,459
6.	LSU	Nov. 12, 2016	75,156
7.	Alabama	Sept. 23, 2006	74,687
8.	Alabama	Sept. 15, 2012	74,617
9.	Florida	Nov. 5, 2016	74,432
10.	Georgia	Sept. 19, 2009	74,210



For more than five decades, Frank Broyles helped shape intercollegiate athletics as a legendary coach, nationally respected administrator and a tireless goodwill ambassador for his university and state.



In July 2014, Broyles stepped away from his day-to-day

duties with the Razorback Foundation after a combined 55 years of service with the Department of Intercollegiate Athletics and Razorback Foundation. Broyles served as Athletics Director Emeritus.

In his 19-year stint as Arkansas' head coach, the Razorbacks posted a record of 144-58-5, captured seven SWC championships, one national championship and earned 10 bowl berths. Broyles was a six-time SWC Coach of the Year and became the mentor to dozens of assistant coaches preparing them for successful head coaching careers in both college and pro football. His impact on the coaching profession is best measured in the development of more than 40 head coaches. Former Broyles' assistant coaches have combined to win five Super Bowls, five national championships, more than 40 conference titles and more than 2,000 games. His legacy is celebrated annually with the presentation of the Broyles Award to the nation's top assistant football coach.

Broyles assumed the role of athletics director in July 1973 and remained in that position long after retiring from coaching in 1976. While universally recognized for his coaching prowess, it was his keen administrative and business skills that allowed Broyles to charter a steady course of success for the Razorbacks. Broyles laid the groundwork for transforming the athletic program into an all sport program that produced 41 national championships, 57 SWC and 48 SEC championships, 22 bowl appearances and a bevy of other team and individual accomplishments under his tenure.

On Nov. 3, 2007, Frank Broyles Field, the on-campus football playing field for the Arkansas Razorbacks within Donald W. Reynolds Razorback Stadium, was named for the longtime head football coach and athletics director. The field was dedicated at halftime of the Arkansas-South Carolina game in an on-field ceremony that included Broyles once again leading former Razorback football lettermen through the "A" and a surprise visit from broadcasting legend and Broyles' former ABC Sports broadcasting partner Keith Jackson. The dedication culminated a memorable weekend that also included a reunion of former football lettermen spanning Coach Broyles' 19-year career as the Razorbacks' head football coach.

On Nov. 23, 2013, a bronze statue was dedicated in Broyles honor in front of the Broyles Athletic Center. The statue, sculpted by Dr. Gary Renegar, stands seven and a half feet and weighs more than 700 pounds.

Broyles, 92, died from complications of Alzheimer's Disease, on Aug. 14, 2017.





# WAR MEMORIAL STADIUM



The Razorbacks' home venue in Central Arkansas for 71 years, War Memorial Stadium/AT&T Field will host Arkansas football games through 2025. Arkansas is slated to face UAPB (2021, 2024), Western Carolina (2023) and Arkansas State (2025) in Little Rock.

Three-year Arkansas letterman and Medal of Honor recipient Maurice (Footsie) Britt was the featured speaker during dedication ceremonies for War Memorial Stadium on Sept. 18, 1948. On that day, a crowd of 24,950 (a record football attendance in Arkansas at that time) watched the Razorbacks defeat Abilene Christian, 40-6.

During its existence, the facility has expanded from its original capacity of 31,000 to its current figure of 54,120.

A complete lighting system and Astroturf surface were added for the 1970 season with a new artificial surface to follow in 1974. Ten years later, another new layer of artificial turf was installed before a return to natural grass was made in 1994. AstroPlay was installed for the 2002 season. War Memorial Stadium installed a new turf manufactured by Field Turf during the summer of 2010 and the field was named AT&T Field. In addition, a new \$7.5 million press box that includes 500 club seats was constructed for the 2010 football season. The War Memorial Stadium Commission, along with the University of Arkansas Athletic Department, has renovated the Razorback Letterman's Club and Recruit Room.

In 1974, the press box was honored as the best in the nation by the Football Writers Association of America, a recognition for the facility and the services provided. The press floor is now named for longtime sportswriter and an authority on Razorback history, Orville Henry.

#### WAR MEMORIAL STADIUM QUICK FACTS

CAPACITY: 54,120 FIRST GAME AND DEDICATION: Sept. 18, 1948 - Arkansas 40, Abilene Christian 6 WMS RECORD: 151-61-4 (.708) LITTLE ROCK RECORD: 168-68-5 (.708)



# AT&T STADIUM



In 2008, Arkansas and Texas A&M officials agreed to enter into an agreement with AT&T Stadium, home of the Dallas Cowboys in Arlington, Texas, to renew its long-time storied rivalry under the name "Southwest Classic."

After a 16-year absence, the 2009 season marked the return of the rivalry between the former Southwest Conference foes. This time, the Razorbacks and Aggies clashed in a non-conference showdown where Arkansas claimed a 47-19 victory. The matchup followed suit in 2010 and 2011, both resulting in Razorback victories.

Due to scheduling conflicts associated with the Aggies' move to the SEC in 2012, the schools were forced to alternate home venues for the 2012 and 2013 contests; however, the contest returned to Arlington in 2014 and kicked off the first game of an 11-year agreement.

Arkansas leads the all-time series versus the Aggies, 41-33-3.

One of the most expensive sports venues ever built, AT&T Stadium was completed in 2009 and is fourth-largest in capacity in the NFL. Capacity can expand to seat upwards of 85,000 people. The \$1.15 billion project was spearheaded by Dallas Cowboys owner and former co-captain of the Arkansas 1964 national championship team, Jerry Jones.

Containing the world's largest column-free interior and the fourth largest high definition video screen, which hangs from 20-yard line to 20-yard line, the facility also serves as a multi-purpose venue for concerts and other college and high school athletic events.

### AT&T STADIUM QUICK FACTS

CAPACITY: 71,815

FIRST ARKANSAS GAME: Oct. 3, 2009 - Arkansas 47, Texas A&M 19 AT&T STADIUM RECORD: 4-6 (.400)




# FRED W. SMITH FOOTBALL CENTER



The 80,000 square-foot Fred W. Smith Football Center opened in 2013 and includes a spacious locker room, team meeting rooms, training room, equipment room, a student-athlete lounge and study area, coaches' offices, a recruiting reception area and football displays celebrating the tradition of Razorback Football. In the fall of 2012 as part of the football center project, two new practice fields and a parking deck were completed south of the Walker Family Training Center providing the football team with spectacular new practice venues and university faculty and students with approximately 225 covered parking spaces.

Fred W. Smith, former chairman of the Donald W. Reynolds Foundation and longtime benefactor of the University of Arkansas and Razorback Athletics, passed away at age 84 on April 29 in Santa Monica, California. Through his work with the Donald W. Reynolds Foundation, Mr. Smith was instrumental in the university's securement of several multi-million-dollar gifts, including the Donald W. Reynolds Razorback Stadium expansion, the Jerry and Gene Jones Family Student-Athlete Success Center and the Student-Athlete Development program, within Razorback Athletics.

In 2011, under Mr. Smith's leadership, the Donald W. Reynolds Foundation issued a \$10 million challenge grant to help generate funding for a new football operations building for the University of Arkansas. In 2013, the \$40 million Fred W. Smith Football Center was dedicated providing Razorback Football with a new home.



## JONES FAMILY STUDENT-ATHLETE SUCCESS CENTER



The Jerry and Gene Jones Family Student-Athlete Success Center helps address the academic, nutritional, personal and professional development of more than 460 student-athletes in an approximately 55,000 square foot facility, creating an integrated academic support program focused on graduation of all student-athletes at the University of Arkansas.

- 31 Tutor Rooms
- (11 large rooms for 6-8 people and 20 small rooms for 2-4 people).
- 5,000 square feet of open study / lounge space.
- 2,300 square feet of Computer Lab Space (2 computer labs large and small).
- 1,500 square feet of Group Lab Space.
- 25 Offices for staff and academic counselors.
- 1,500 square feet in the Multi-Purpose Room with capacity of 90 or more.
- 150 Seat Auditorium (Designed for hosting the Razorback Leadership Academy, seminars, guest speakers, large group presentations and other Athletic Academic programming with full A/V capabilities).
- Designated area for Educational Enrichment Services.
- Designated area for Student-Athlete Development.
- Wellness area with offices for staff psychologist and nutritionist.
- Dining Hall with full-service kitchen and seating for approximately 250 people.



# HEAD COACHES



CHRIS BUCKNAM Men's Cross Country Men's Track & Field 14th Season



COURTNEY DEIFEL Softball 7th Season



COLBY HALE Soccer 10th Season



NEIL HARPER Swimming & Diving 6th Season



LANCE HARTER Women's Cross Country Women's Track & Field 32nd Season



ANDY JACKSON Men's Tennis 9th Season



BRAD McMAKIN Men's Golf 16th Season



ERIC MUSSELMAN Men's Basketball 3rd Season



MIKE NEIGHBORS Women's Basketball 5th Season



SAM PITTMAN Football 2nd Season



CRISTINA SANCHEZ-QUINTANAR Women's Tennis 1st Season



SHAUNA TAYLOR Women's Golf 15th Season



DAVE VAN HORN Baseball 20th Season



JASON WATSON Volleyball 6th Season



JORDYN WIEBER Gymnastics 3rd Season

# SENIOR ATHLETICS STAFF



HUNTER YURACHEK Vice Chancellor & Director of Athletics



JON FAGG Deputy AD/ Student-Athlete Experience



CLAYTON HAMILTON Deputy AD/Internal Engagement, Finance & Capital Projects



DERITA RATCLIFFE Deputy AD/ Student-Athlete Wellness/SWA



RICK THORPE Deputy AD/ External Engagement



KAT DEVENPORT Chief of Staff



KEVIN TRAINOR Senior Associate AD/ Public Relations & Former Student-Athlete Engagement



MATT TRANTHAM Senior Associate AD/Capital Projects, Facility Maintenance, Grounds, Equipment



TERRY PRENTICE Sr. Associate Athletics Dir./ Athlete Brand Development & Inclusive Excellence



MATT McCOY Senior Associate General Counsel for Athletics



JULIE CAIN Associate AD/ Event Management



PETE HEIM Associate AD/ Ticket Operations & Sales



JUSTIN MALAND Associate AD/ Facilities



TAYLOR McGILLIS Associate AD/ Marketing & Brand Development



ELVIS MOYA Associate AD/ Community Relations & Fan Development



KYLE PARKINSON Associate AD/ Communications



FELECIA SAINE Associate AD/ Academics



TRACEY STEHLIK Associate AD/ Compliance



CHRIS BADER Assistant AD/ Mental Health & Performance



MICHELLE GLOVER Assistant AD/ Broadcast Services



WILL LANDRETH Assistant AD/ Compliance



LACY NEEDHAM Assistant AD/ Business Operations



SCOTT SARGENT Assistant AD/ Facilities





# There's a reason...

...the University of Arkansas is one of the nation's top public research universities. Nestled in the Ozarks, we learn in one of the **best places to live** in the nation. This is where **tradition and innovation** merge, creating **life-changing opportunities** and discoveries that **improve our world**, one student at a time. The University of Arkansas is among the **top public research** universities in the U.S., that's why federal agencies like NASA and top industries turn to us to **solve problems** and **advance technology**. We are **dedicated to Arkansas** and **determined to build a better world**.



# MOST DEGREE PROGRAMS IN THE STATE



More than 200 baccalaureate, master's, doctoral, professional and specialist degree programs.

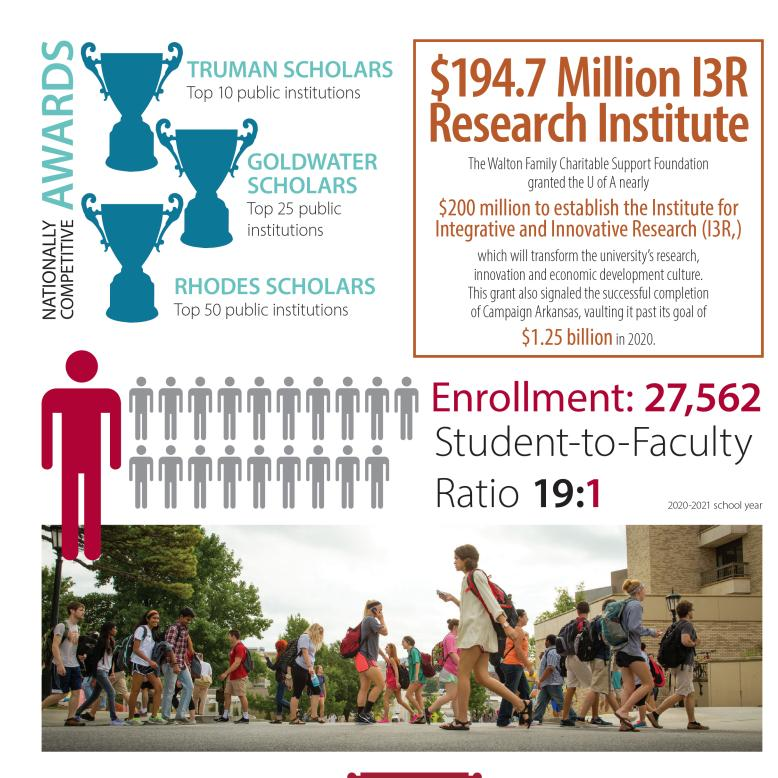
# Arkansas is in the Nation's Top 20 for female inventors

about half of invention disclosures in FY20 involved female researchers



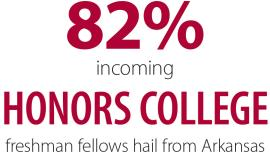
# SCHOLARSHIP AWARDS

MORE THAN \$94 MILLION In FY20, more than \$94 million in academic and need-based scholarships and grants were awarded to undergraduate students



RAZORBACK STUDENT





recorded a program cumulative 3.25 GPA in 2020-2021

# Senior Walk

Our greatest achievements are etched in stone at the University of Arkansas, with more than 3.5 miles of sidewalk bearing the names of all of our graduates. Stretching across campus, Senior Walk is a unique tradition that includes the names of more than 200,000 graduates, and counting.

# **Notable Graduates**

Jerry Jones, owner of the Dallas Cowboys Veronica Campbell-Brown, Olympic gold medalist T.J. Holmes, ABC News Correspondent and Good Morning America Host Doug McMillon, President and CEO of WalMart Stores, Inc.

#1 in the Nation for Supply Chain

The supply chain management undergraduate program at the Sam M. Walton College of Business is ranked No. 1 in North America by a leading global research firm, Gartner.





The Carnegie Foundation for the Advancement of Teaching places the U of A in its highest research category, a status shared by only 3 precent of the nation's universities.

# **BOARD OF TRUSTEES & FACULTY ATHLETICS REPRESENTATIVE**

The University of Arkansas System Board of Trustees serves as the institution's governing body. The board is comprised of 10 trustees representing each of the state's four congressional districts. The president is the chief executive officer of the University of Arkansas System and reports to the Board of Trustees. Each campus has a chancellor as its chief executive officer, reporting directly to the president.



STEPHEN BROUGHTON, M.D. Chairman Pine Bluff (2022)



GIBSON III Vice Chairman Monticello (2023)



томму BOYER Secretary Fayetteville (2027)



MORRIL HARRIMAN Assistant Secretary Little Rock (2024)



KELLY EICHLER Assistant Secretary Little Rock (2026)



SHEFFIELD NELSON Little Rock (2025)



Jonesboro (2028)



ED FRYAR, PH.D. Rogers (2029)



TED DICKEY Stuttgart/Little Rock (2030)



JEREMY WILSON Bentonville (2031)

#### **GERALD JORDAN**, FACULTY ATHLETICS REPRESENTATIVE

Gerald Jordan, associate professor of journalism, worked 25 years for metropolitan daily newspapers before he joined the UofA faculty in 1995. His 2017 appointment as Faculty Athletics Representative (FAR) marks a return to his student journalism days when he was sports editor of the Arkansas Traveler and covered the Razorbacks.

сох

Like his predecessor Dr. Sharon Hunt, Jordan is an Arkansas alumnus and he becomes only the fourth UofA faculty member to fill this position. Chancellor Joe Steinmetz appointed Jordan to take on the responsibility to certify the eligibility of student-athletes and serve as the university's representative to the NCAA and the Southeastern Conference.

Jordan graduated from the University of Arkansas in 1970 with a degree in journalism and earned his master's degree in journalism at Northwestern University in 1971. He is a 1982 Nieman Fellow at Harvard University.

Jordan began his career as a sports reporter for The Kansas City Star, where he subsequently wrote editorials and was a TV columnist. He wrote editorials for The Boston Globe. At The Philadelphia Inquirer, Jordan was a reporter, a Washington correspondent and worked as an editor in several departments before joining the journalism faculty.

He returned to The Inquirer as an editor for 15 summers. He also worked two summers on News21, a national investigative journalism project at the Walter Cronkite School, Arizona State University. Jordan has been an innovative teacher, developing the Digital Media Lab, a semester block of journalism courses designed

to provide intensive teaching and training for a limited number of students in a realistic multimedia news environment. He also helped create the Lemke Journalism Project, which has brought minority high school students interested in journalism to the university for the past 17 years.

Jordan served as president of the Arkansas Alumni Association Board of Directors, and he is the founding leader of two alumni societies for UofA graduates.

He received the UofA's Silas Hunt Legacy Award in 2010, and a Lifetime Achievement Award from the Northwest Arkansas Martin Luther King Jr. Planning Committee.

Jordan was also the first faculty member to receive the university's national award as Volunteer of the Year.

He has been honored by Associated Student Government and the Student Alumni Board as Teacher of the Year and nominated an additional three times.

Jordan was presented the Faculty Gold Medal Award in 2013 by the UofA's State and National Awards committee.

The Arkansas Press Association presented Jordan with its 2016 Distinguished Service Award.

In 2017, the American Society of News Editors and the Association of Opinion Journalists presented Jordan with the Barry Bingham Sr. Fellowship for his careerlong work to increase newsroom diversity.

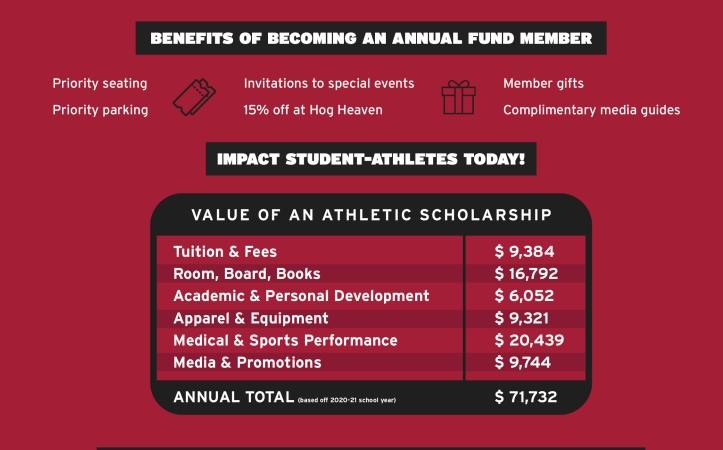
ARKANSASRAZORBACKS.COM



## ABOUT THE RAZORBACK FOUNDATION

The mission of The Razorback Foundation, Inc., is to support the athletic endeavors of the University of Arkansas Razorbacks. Razorback Athletics is one of a handful of NCAA Division I Athletic Departments in the nation that is financially self-sustaining and requires no UA student fees or taxpayer support.

Razorback Foundation Annual Fund members supply student-athletes with a first-class education and championship-caliber facilities while providing the yearly financial support needed to operate 19 Razorback sport programs.



#### UNIQUE WAYS TO SUPPORT RAZORBACK STUDENT-ATHLETES

**Cardinal & White** - Cardinal & White is a philanthropic gift fund of the Razorback Foundation (gifts of \$25,000 and above) to support facility construction and renovations, student-athlete development opportunities, scholarships and other operations of the Athletic Department designed to enhance the student-athlete experience. Supporters of Cardinal & White receive a variety of unique experiences.

**ONE Razorback Fund** - Tax-deductible gifts of \$15 or more will continue to support the Razorback student-athletes and other athletic endeavors. Whether you live in Arkansas, another state or even another country, the goal of the ONE Razorback Fund is simple – generate support from EVERY Razorback alumnus, friend, family member and fan who loves the Hogs.

**Small Business Member Program** - For just \$100 annually, Small Business Members receive a Razorback Foundation Small Business Member window cling, priority points, a Razorback Foundation membership packet and a business listing on our website for other members to browse.

#### **CONTACTS US TO LEARN MORE OR JOIN!**

479-443-9000 gohogs@razorbackfoundation.com RazorbackFoundation.com Text ONERazorback to 91999



# THE SOUTHEASTERN CONFERENCE

#### GREG SANKEY, COMMISSIONER, SEC

Greg Sankey became the eighth Commissioner of the Southeastern Conference on June 1, 2015, and immediately embarked on a journey to build upon the SEC's recognized success, strong foundations and rich traditions.



Sankey has successfully introduced change and advancement for the conference while respecting the institutional traditions that make the SEC unique. With an understanding of the highly competitive environment of college sports, he has fostered the collaborative culture of the SEC that sets the conference apart and supports its continuing success.

Sankey brings a big picture approach to his position through continuing focus on a vision that positions the SEC to leverage its athletics success and popularity for a greater overall cultural and economic impact on the region, the nation and the world.

Based upon conference-wide success and growth, the SEC was the only college conference named a finalist for the Sports Business Journal's League of the Year Award in 2017-18, a nomination shared with the National Basketball Association (NBA), Major League Baseball (MLB), Ladies' Professional Golf Association (LPGA), National Hockey League (NHL) and Major League Soccer (MLS).

During his first major address as Commissioner, he introduced his concept of "Scholars. Champions. Leaders." to describe the ultimate potential of the SEC. "Educating scholars and supporting champions provides the platform for developing leaders who will influence the world," Sankey said in his opening remarks at SEC Football Media Days in 2015

#### ADVOCATING FOR STUDENT-ATHLETE OPPORTUNITY

Now in his fifth year as Commissioner of the SEC, Sankey has established himself as an advocate for the student-athlete, creating a framework to provide young people in the Conference with challenging leadership opportunities and expanded resources to succeed at the highest levels of academic and competitive success. New student-athlete focused initiatives under Sankey's leadership include:

- Creation of a new position in the SEC office for a Director of Student-Athlete Engagement, a role focused on offering student-athletes the opportunity to participate in Conference leadership and prepare for life after their intercollegiate athletics participation concludes. (August 2015)
- Introduction of Student-Athlete Leadership Councils for Football, Men's Basketball and Women's Basketball which, in addition to the Conference's longstanding Student-Athlete Advisory Committee, provide studentathletes with enhanced opportunities to engage with campus leaders and Conference office staff. (May 2016)
- Introduction of a Student-Athlete Career Tour during SEC Football Championship Week in Atlanta, which annually provides a group of student-athletes with opportunities to engage in career exploration with high level corporations and businesses. (December 2016, 2017, 2018)
- Expansion of the student-athlete role at the annual SEC Spring Meetings when sdent-athlete leaders participate in a robust agenda of interaction with administrators and coaches to provide their perspectives to Conference leaders. (May 2017, 2018, 2019)
- Increased funding for the SEC H. Boyd McWhorter Post-Graduate Scholarship, established in 1986 to honor outstanding student-athletes in the SEC for their accomplishments in athletics and academics. The value of the post-graduate scholarships increased to \$20,000 each for the two winners and \$10,000 each for the 26 finalists. (December 2017)

#### ADVANCING THE CONFERENCE

Sankey has been intentional and diligent in addressing issues critical to college athletics, with an emphasis on integrity, ethics and sportsmanship;

- Appointed a Working Group on Student-Athlete Conduct to develop recommendations for updated Conference policies governing conduct expectations for student-athletes. As a result, the SEC adopted a serious misconduct policy governing transfers that has served as a model for similar policies subsequently adopted by other conferences and institutions (June 2016, expanded definition June 2017), and later expanded the policy to include all incoming prospective student-athletes. (June 2018)
- Appointed a Working Group on Compliance, Enforcement and Governance, designed to review and update principles which form the foundation of the Conference membership's commitment to SEC and NCAA rules compliance.
- Amended an SEC Bylaw to now require a university president or chancellor to consult directly with the SEC Commissioner before hiring someone "who has engaged in unethical conduct as defined under NCAA Bylaws or who has participated in activity that resulted, or may result, in a Level I, Level II, or major infraction." (June 2017)
- Appointed a Task Force on Sports Gambling to identify issues and solutions with the goal of working with other leaders in sports, both on the collegiate and professional level, as well as governmental leaders, to educate student-athletes on issues related to sports wagering and ensure the integrity of athletics events. (July 2018)

Sankey prioritized the enhancement of Conference championship events to meet the goal of providing studentathletes with life-long memories and exceptional experiences for fans, which has included:

- An agreement with Atlanta's new Mercedes Benz Stadium to serve as the long-term home for the SEC Football Championship Game, (September 2015)
- An agreement with the City of Hoover, AL, to continue as host of the SEC Baseball Tournament after the city committed to construction of a \$70 million baseball campus to enhance the baseball tournament experience for student-athletes and fans. (June 2016)
- Engagement with a security consulting firm to review and develop consistent and effective security plans for SEC Championship events. (August 2016)
- A three-year agreement with Greenville, SC, to provide a multi-year home for the SEC Women's Basketball Tournament at Bon Secours Wellness Arena. (May 2018)

Sankey has focused resources on the development of Conference officiating with a series of measures blending technology with effective leadership to create greater accuracy and consistency for officiating in all sports, includina:

- Hiring new coordinators of officials in the sports of men's basketball, women's basketball and softball.
- Working with the NCAA to gain approval for a collaborative instant replay process in the sport of football, which was implemented successfully beginning with the Fall 2016 season. (May 2016)
- Collaborating with the American Athletic and Atlantic Sun conferences to create a men's basketball officiating consortium, later adding the Sun Belt Conference. (July 2016, May 2017)

- Securing NCAA approval to implement a collaborative instant replay process in the sport of men's basketball beginning with the 2017-18 season. (May 2017)
- Engaging in a consulting agreement with Bob Delaney, an accomplished former NBA official and executive with extensive experience in leadership training, to assume the role of Special Advisor for Officiating Development and Performance. (August 2018)
- Working with the NCAA to expand the number of permissible plays evaluated through video replay in the sport of baseball for the 2018 season (August 2017), and implementing the first centralized replay system in the sport the following year. (March 2019)
- Commissioning Deloitte's Advisory practice to conduct a comprehensive analysis to identify best practices and program standards for the SEC Football Officiating Program. (January 2019)

Another priority under Sankey's leadership is growing exposure for the Conference and effectively publicizing success stories of the SEC. Strategies pursued to achieve this objective include:

- Engagement with The Richards Group, a renowned national marketing agency, to develop a comprehensive branding campaign. The theme - "It Just Means More" - communicates the history, legacy and overall positive impact the SEC has on its region, the nation and the world. (January 2016)
- Introduction of the SEC Graduate Patch, a logo placed on the uniforms of every sport displayed by SEC student-athletes who have earned their undergraduate degree and are continuing their participation in intercollegiate athletics. (October 2016)
- Ongoing collaboration with the SEC Network to create unique exposure opportunities for Conference universities, teams and student-athletes, including behind-the-scenes programming, expanding live championship coverage for Olympic Sports and other unique programming.
- An agreement with SiriusXM to create the first college branded satellite radio channel, SiriusXM SEC Radio, an exclusive 24/7 audio channel dedicated to SEC sports. (November 2017)
- Move of SEC Football Media Days to a new market, taking the signature event to the College Football Hall of Fame in Atlanta while adding a fan event in Centennial Olympic Park to expand the kickoff week to five days of activities. (July 2018)

#### A CAREER IN COLLEGE ATHLETICS

On March 12, 2015, the Presidents and Chancellors of the SEC announced Greg Sankey would succeed Mike Slive as Commissioner of the SEC.

Sankey, 55, first joined the SEC staff in 2002 as Associate Commissioner for Governance. Enforcement and Compliance and later added supervision of the league's championships staff to his responsibilities. He was elevated to Executive Associate Commissioner and Chief Operating Officer for the league office in 2012, becoming responsible for the day-to-day operation of the SEC Office.

Sankey has been active within the NCAA committee structure. He has served on the Division I Legislative Council, the Committee on Academic Performance and the NCAA Committee on Infractions, and most recently served on the Enforcement/Infractions Working Group created to address recommendations from the independent Commission on College Basketball

Before moving to the SEC, Sankey served as Commissioner of the Southland Conference for nearly seven years. He joined the Southland Conference staff in 1992 where he served as both assistant and associate commissioner before he was named its Commissioner in 1996 at the age of 31.

Prior to his term at the Southland Conference, he was Director of Compliance and Academic Services at Northwestern State University in Natchitoches, LA. While at Northwestern State, Sankey also coached the Demons' golf teams for two years, earning the Golf Coaches Association of America District VI Coach of the Year award in 1991. Before his tenure at Northwestern State, he was the Director of Intramural Sports at Utica College in upstate New York.

A native of Auburn, NY, Sankey earned his master's degree from Syracuse University and his undergraduate degree from the State University of New York College at Cortland. Sankey and his wife, Cathy, reside in Birmingham, AL, and have two adult daughters, Hannah and Moriah.

#### **THE SANKEY FILE**

#### YFAR-BY-YFAR

Utica College, Director of 1987-89 Intramural Sports Northwestern State University 1989-91 2002-pres. Director of Compliance & Academic Services, 1990-92 Head Golf Coach 1990-92 1992-2001 Southland Conference

NATIONAL CHAMPIONSHIPS WON BY SEC SCHOOLS IN GREG SANKEY ERA 2015-16

- Football Alabama Women's Swimming & Diving - Georgia Equestrian - Auburn
- Men's Outdoor Track & Field Florida Women's Outdoor Track & Field - Arkansas 2016-17 Men's Indoor Track & Field - Texas A&M Women's Basketball - South Carolina Equestrian - Texas A&M
- . Women's Tennis Florida
- Men's Outdoor Track & Field Florida Baseball Florida

Assistant Commissioner, 1992-94 Associate Commissioner, 1994-96 Commissioner, 1996-2002 Southeastern Conference Associate Commissioner, 2002-12 Exec. Assoc. Commissioner/ COO. 2012-15 Commissioner. 2015-present

#### 2017-18

- Football Alabama Women's Indoor Track & Field - Georgia Men's Indoor Track & Field - Florida Equestrian - Auburn Men's Outdoor Track & Field - Georgia 2018-19 Bowling - Vanderbilt Rifle - Kentucky Men's Indoor Track & Field - Florida Women's Indoor Track & Field - Arkansas Equestrian - Auburn
  - Women's Outdoor Track & Field Arkansas
  - Baseball Vanderbilt

2019-20

Women's Cross Country - Arkansas Football - LSU

# **SEC FOOTBALL CHAMPIONSHIP**

The Southeastern Conference's Eastern and Western Division winners will meet in Atlanta's newly constructed Mercedes-Benz Stadium to battle for the league championship and the right to represent the conference in the College Football Playoff. The 30th-annual title game is set for December 4 and will be televised nationally by CBS.

The game was born as a result of 1992 conference expansion, which saw Arkansas and South Carolina become the first members added in SEC history. Under NCAA regulations, a conference with 12 members may play an additional football game to determine its champion, provided the regular season is played in divisions.

The participants of the game are determined each year during the eight-game regularseason conference schedule as the teams with the best overall SEC winning percentage in each division.

The 2017 SEC Championship Game was the highest rated game in the nation for the entire regular season. No. 7 Georgia's 28-7 win over No. 2 Auburn drew an average overnight rating of 8.4 and 18 share, the best for CBS since 2013, when the Iron Bowl drew an 8.6/18 rating and share. Those figures are up 20 percent from last year's SEC Championship Game between Alabama and Florida (7.0/15).

The 2009 SEC Championship Game earned an 11.8 rating and a 24 share, marking the highest-rated SEC Championship Game in history. The game matched the No. 1 Florida Gators (12-0) vs. the No. 2 Alabama Crimson Tide (12-0).

The SEC Championship Game has drawn 24 capacity crowds in its 26-year history. Only 1993 (Birmingham) and 1995 (Atlanta) were not sellouts.

The SEC, along with AMB Sports & Entertainment (AMBSE) and the Georgia World Congress Center Authority (GWCCA), have an agreement to host the SEC Championship Game at Mercedes-Benz Stadium in Atlanta through 2026. The new agreement allows the SEC the option of adding up to two successive five-year extensions.

The Georgia Dome hosted the SEC Championship Game for 23 years beginning in 1994, with capacity crowds in the last 21 consecutive years. By the end of the new agreement, including options, the Championship will have been played in Atlanta a total of 43 years.

#### ARKANSAS IN THE SEC CHAMPIONSHIP GAME 2006: Florida 38, Arkansas 28

Florida scored a touchdown with nine minutes left in the game and held on for the 38-28 victory over Arkansas. Down 17-7 at the half, Arkansas took a 21-17 third-quarter lead on a two-yard reception by Felix Jones and a 40-yard interception return by Antwain Robinson. Arkansas could have had a chance to build on the lead, but the Gators recovered a fumbled punt in the end zone to move back in front 24-21 with 3:47 left in the third period. Percy Harvin, who scored on a 37-yard pass from Chris Leak in the second quarter, scored on a 67-yard run early in the fourth to put Florida up 31-21. Jones scored his second touchdown on a 29-yard pass from Cedric Washington to cut the margin to three. Darren McFadden finished with 73 yards on 15 carries and Jones 57 on 13. Casey Dick was 10-of-22 passing for Florida, which went on to win the national title at 13-1, while Leak was 16-of-30 for 189 yards with a touchdown and two interceptions.

#### 2002: Georgia 30, Arkansas 3

Georgia scored on its first five possessions for a 23-0 halftime lead and posted a 30-3 victory. Georgia claimed the SEC title just 75 miles from its Athens campus. Musa Smith rushed for 106 yards and two touchdowns. David Greene threw for 237 yards and a score, earning the game's MVP award. Terrence Edwards had seven catches for 92 yards, becoming the SEC's career leader in receiving yards. Arkansas had won six in a row to earn its second trip to the league championship game. The Razorbacks had a punt blocked by Decory Bryant on their first possession and Thomas Davis scooped up the loose ball and ran to the Arkansas 2-yard line. On Georgia's next possession, Smith, who scored after the blocked punt, finished off the drive with a 17-yard scoring run. Georgia's next three possessions ended with field goals by Billy Bennett, who connected from 29, 42 and 39 yards to provide the halftime margin. Arkansas led the SEC in rushing offense with an average of 243 yards per game but managed just 65 against Georgia. Fred Talley, a 1,000-yard rusher, was held to 51 yards on 17 carries while Matt Jones managed only 12 yards on nine carries. Jones completed 9-of-17 passes for 60 yards.

#### 1995: Florida 34, Arkansas 3

A prime-time (ABC) television audience and a sell-out crowd (71,325) in the Georgia Dome saw Florida post a 34-3 victory. Florida out-gained Arkansas by only 97 yards, 396-299, but the Gators committed no turnovers while Arkansas lost the ball four times. Arkansas got on the scoreboard first when Todd Latourette kicked a 36-yard field goal with 7:26 left in the first quarter. The Razorbacks were dealt some bad news on that drive, however. Sophomore running back Madre Hill, who finished third in the conference in rushing, was lost for the game with a knee injury.



#### 2021 SEC CHAMPIONSHIP

DATE: Saturday, December 4 SITE: Mercedes-Benz Stadium; Atlanta, Ga. CAPACITY: 73,000 TIME: TBD TELEVISION: CBS



SEC TICKET OFFICE 2201 Richard Arrington Blvd. North Birmingham, AL 35203 (205) 458-3000 www.secticketoffice.com

MERCEDES-BENZ STADIUM CONTRACT: Through 2026 game CBS SPORTS CONTRACT: Through 2024 game HIGHEST TV RATING: 11.8 (24 share) - 2009 LARGEST CROWD: 83,091 (Alabama vs. Florida, Legion Field) - 1992 LARGEST GEORGIA DOME CROWD: 75,892 (Alabama vs. Florida) - 2008 LARGEST MERCEDES-BENZ STADIUM CROWD: 77,141 (Georgia vs. Alabama) - 2018

#### ALL-TIME RESULTS

Since the first SEC Championship Game in 1992, there have been record crowds, millions of television viewers and eventual national champions.

Year	Result	Site	Attendance
1992	Alabama 28, Florida 21	Birmingham	83,091
1993	Florida 28, Alabama 13	Birmingham	76,345
1994	Florida 24, Alabama 23	Atlanta	74,751
1995	Florida 34, Arkansas 3	Atlanta	71,325
1996	Florida 45, Alabama 30	Atlanta	74,132
1997	Tennessee 30, Auburn 29	Atlanta	74,896
1998	Tennessee 24, Mississippi St. 14	Atlanta	74,795
1999	Alabama 34, Florida 7	Atlanta	74,309
2000	Florida 28, Auburn 6	Atlanta	73,427
2001	LSU 31, Tennessee 20	Atlanta	74,843
2002	Georgia 30, Arkansas 3	Atlanta	74,835
2003	LSU 34, Georgia 14	Atlanta	74,913
2004	Auburn 38, Tennessee 28	Atlanta	74,892
2005	Georgia 34, LSU 14	Atlanta	73,717
2006	Florida 38, Arkansas 28	Atlanta	73,374
2007	LSU 21, Tennessee 14	Atlanta	73,832
2008	Florida 31, Alabama 20	Atlanta	75,892
2009	Alabama 32, Florida 13	Atlanta	75,514
2010	Auburn 56, South Carolina 17	Atlanta	75,802
2011	LSU 42, Georgia 10	Atlanta	75,515
2012	Alabama 32, Georgia 28	Atlanta	75,624
2013	Auburn 59, Missouri 42	Atlanta	75,632
2014	Alabama 42, Missouri 13	Atlanta	73,526
2015	Alabama 29, Florida 15	Atlanta	75,320
2016	Alabama 54, Florida 16	Atlanta	74,632
2017	Georgia 28, Auburn 7	Atlanta	76,534
2018	Alabama 35, Georgia 28	Atlanta	77,141
2019	LSU 37, Georgia 10	Atlanta	74,150
2020	Alabama 52, Florida 46	Atlanta	16,520

