

Scoring Summary (Final) 2016 Arkansas Razorbacks Football



TEXAS STATE vs #24 Arkansas (Sep 17, 2016 at Fayetteville, Ark.)

TEXAS STATE (1-1) vs. Arkansas (3-0)

Date: Sep 17, 2016 • Site: Fayetteville, Ark. • Stadium: DWRRS

Attendance: 72114

| Score by Quarters | 1 | 2 | 3 | 4 | Total |
|-------------------|----|----|---|---|-------|
| TEXAS STATE | 0 | 0 | 3 | 0 | 3 |
| Arkansas | 14 | 21 | 7 | 0 | 42 |

| Qtr | Time | Scoring Play | V-H |
|-----|-------|--|--------|
| 1st | 09:15 | AR - Keon Hatcher 9 yd pass from Austin Allen (Cole Hedlund kick), 10-82 5:45 | 0 - 7 |
| | 04:36 | AR - Kody Walker 1 yd run (Cole Hedlund kick), 5-87 2:20 | 0 - 14 |
| 2nd | 11:31 | AR - Ryan Pulley 25 yd interception return (Cole Hedlund kick) | 0 - 21 |
| | 05:22 | AR - Jeremy Sprinkle 10 yd pass from Austin Allen (Cole Hedlund kick), 7-50 4:03 | 0 - 28 |
| | 00:44 | AR - Rawleigh Williams 1 yd run (Cole Hedlund kick), 8-93 1:57 | 0 - 35 |
| 3rd | 09:56 | TXST - James Sherman 39 yd field goal, 16-53 5:04 | 3 - 35 |
| | 01:02 | AR - Rawleigh Williams 15 yd run (Cole Hedlund kick), 15-82 8:54 | 3 - 42 |

Kickoff time: 6:39 PM • End of Game: 9:34 PM • Total elapsed time: 2:55 Officials: Referee: Brad Rogers; Umpire: Walt Hill; Linesman: John Langlois; Line judge: Kirk Lewis; Back judge: Michael Watson; Field judge: Grant Jackson;

Side judge: Chris Jamison; Center judge: Kevin Vicknair;

Temperature: 79 deg • Wind: Calm • Weather: Scattered Clouds Both coaches agreed to play a 10 minute 4th quarter due to

weather.



Team Statistics (Final) 2016 Arkansas Razorbacks Football



TEXAS STATE vs #24 Arkansas (Sep 17, 2016 at Fayetteville, Ark.)

| | TXST | AR |
|--------------------------------|---------|---------|
| FIRST DOWNS | 8 | 26 |
| Rushing | 5 | 15 |
| Passing | 3 | 9 |
| Penalty | 0 | 2 |
| NET YARDS RUSHING | 22 | 226 |
| Rushing Attempts | 26 | 44 |
| Average Per Rush | 0.8 | 5.1 |
| Rushing Touchdowns | 0 | 3 |
| Yards Gained Rushing | 63 | 233 |
| Yards Lost Rushing | 41 | 7 |
| NET YARDS PASSING | 83 | 241 |
| Completions-Attempts-Int | 11-26-1 | 16-22-0 |
| Average Per Attempt | 3.2 | 11.0 |
| Average Per Completion | 7.5 | 15.1 |
| Passing Touchdowns | 0 | 2 |
| TOTAL OFFENSE YARDS | 105 | 467 |
| Total offense plays | 52 | 66 |
| Average Gain Per Play | 2.0 | 7.1 |
| Fumbles: Number-Lost | 0-0 | 1-1 |
| Penalties: Number-Yards | 5-45 | 7-40 |
| PUNTS-YARDS | 8-365 | 4-174 |
| Average Yards Per Punt | 45.6 | 43.5 |
| Net Yards Per Punt | 45.5 | 43.2 |
| Inside 20 | 4 | 3 |
| 50+ Yards | 3 | 1 |
| Touchbacks | 0 | 0 |
| Fair catch | 2 | 3 |
| KICKOFFS-YARDS | 2-120 | 7-444 |
| Average Yards Per Kickoff | 60.0 | 63.4 |
| Net Yards Per Kickoff | 47.0 | 45.1 |
| Touchbacks | 0 | 3 |
| Punt returns: Number-Yards-TD | 1-1-0 | 2-1-0 |
| Average Per Return | 1.0 | 0.5 |
| Kickoff returns: Number-Yds-TD | 3-53-0 | 2-26-0 |
| Average Per Return | 17.7 | 13.0 |
| Interceptions: Number-Yds-TD | 0-0-0 | 1-25-1 |
| Fumble Returns: Number-Yds-TD | 0-0-0 | 0-0-0 |
| Miscellaneous Yards | 0 | 0 |
| Possession Time | 20:31 | 34:29 |
| 1st Quarter | 4:51 | 10:09 |
| 2nd Quarter | 4:46 | 10:14 |
| 3rd Quarter | 6:06 | 8:54 |
| 4th Quarter | 4:48 | 5:12 |
| Third-Down Conversions | 3 of 14 | 4 of 9 |
| Fourth-Down Conversions | 1 of 1 | 1 of 1 |
| Red-Zone Scores-Chances | 1-1 | 5-5 |
| Touchdowns | 0-1 | 5-5 |
| Field goals | 1-1 | 0-5 |
| Sacks By: Number-Yards | 1-6 | 4-40 |
| PAT Kicks | 0-0 | 6-6 |
| Field Goals | 1-1 | 0-0 |
| Points off turnovers | 0 | 7 |



Individual Statistics (Final) 2016 Arkansas Razorbacks Football



TEXAS STATE vs #24 Arkansas (Sep 17, 2016 at Fayetteville, Ark.)

TEXAS STATE

Rushing No. Gain Loss Net TD Lg Avg S. Mayberry 10 34 34 6 3.4 Eddie Printz 2 19 0 19 0 13 9.5 J. Worrell 4 2 0 2 0 2 0.5 Tyler Jones 10 8 41 -33 0 -3.3 Totals 26 63 41 22 0.8 0 13

| Passing | C-A-I | Yds | TD | Long | Sack |
|-------------|---------|-----|----|------|------|
| Tyler Jones | 11-26-1 | 83 | 0 | 24 | 4 |
| Totals | 11-26-1 | 83 | 0 | 24 | 4 |

| Receiving | No. | Yards | TD | Long |
|--------------|-----|-------|----|------|
| S. Mayberry | 3 | 13 | 0 | 6 |
| T. Morbley | 2 | 19 | 0 | 10 |
| Gabe Schrade | 2 | 12 | 0 | 8 |
| Tyler Watts | 2 | 6 | 0 | 4 |
| Elijah King | 1 | 24 | 0 | 24 |
| Eric Luna | 1 | 9 | 0 | 9 |
| Totals | 11 | 83 | 0 | 24 |

| Punting | No. | Yds | Avg | Long | In20 | TB |
|-----------|-----|-----|------|------|------|----|
| Lumi Kaba | 8 | 365 | 45.6 | 57 | 4 | 0 |
| Totals | 8 | 365 | 45.6 | 57 | 4 | 0 |

| | | Punt | Kickoff | | | Intercept | | | |
|-------------|----|------|---------|----|-----|-----------|----|-----|----|
| Returns | No | Yds | Lg | No | Yds | Lg | No | Yds | Lg |
| B. McDowell | 1 | 1 | 1 | 1 | 15 | 15 | 0 | 0 | 0 |
| T. Morbley | 0 | 0 | 0 | 1 | 15 | 15 | 0 | 0 | 0 |
| Tyler Watts | 0 | 0 | 0 | 1 | 23 | 23 | 0 | 0 | 0 |
| Totals | 1 | 1 | 1 | 3 | 53 | 23 | 0 | 0 | |

| Field goals | Qtr | Time | Dist | Result |
|---------------|-----|-------|----------|--------|
| James Sherman | 3rd | 09:56 | 39 yards | Good |

| Kickoffs | No. | Yards | Avg | TB | ОВ |
|-----------|-----|-------|------|----|----|
| Lumi Kaba | 2 | 120 | 60.0 | 0 | 0 |

| All-purpose | Run | Rcv | KR | PR | IR | Total |
|-------------|-----|-----|----|----|----|-------|
| S. Mayberry | 34 | 13 | 0 | 0 | 0 | 47 |
| T. Morbley | 0 | 19 | 15 | 0 | 0 | 34 |
| Tyler Watts | 0 | 6 | 23 | 0 | 0 | 29 |
| Elijah King | 0 | 24 | 0 | 0 | 0 | 24 |

FUMBLES: TEXAS STATE-None. Arkansas-Austin Allen 1-1.

| Rushing | No. | Gain | Loss | Net | TD | Lg | Avg |
|-------------------|-----|------|------|-----|----|----|------|
| Rawleigh Williams | 19 | 122 | 1 | 121 | 2 | 18 | 6.4 |
| Devwah Whaley | 11 | 50 | 0 | 50 | 0 | 9 | 4.5 |
| Kody Walker | 7 | 23 | 0 | 23 | 1 | 12 | 3.3 |
| Dominique Reed | 1 | 15 | 0 | 15 | 0 | 15 | 15.0 |
| Austin Allen | 4 | 21 | 6 | 15 | 0 | 8 | 3.8 |
| Damon Mitchell | 2 | 2 | 0 | 2 | 0 | 2 | 1.0 |
| Totals | 44 | 233 | 7 | 226 | 3 | 18 | 5.1 |

| Passing | C-A-I | Yds | TD | Long | Sack |
|--------------|---------|-----|----|------|------|
| Austin Allen | 16-21-0 | 241 | 2 | 73 | 1 |
| Ty Storey | 0-1-0 | 0 | 0 | 0 | 0 |
| Totals | 16-22-0 | 241 | 2 | 73 | 1 |

| Receiving | No. | Yards | TD | Long |
|-----------------|-----|-------|----|------|
| Keon Hatcher | 3 | 96 | 1 | 73 |
| Cody Hollister | 3 | 38 | 0 | 19 |
| Drew Morgan | 3 | 28 | 0 | 15 |
| Jeremy Sprinkle | 3 | 20 | 1 | 10 |
| Dominique Reed | 2 | 36 | 0 | 32 |
| Austin Cantrell | 1 | 12 | 0 | 12 |
| Kody Walker | 1 | 11 | 0 | 11 |
| Totals | 16 | 241 | 2 | 73 |

| Punting | No. | Yds | Avg | Long | In20 | TB |
|---------------|-----|-----|------|------|------|----|
| Toby Baker | 2 | 80 | 40.0 | 50 | 2 | 0 |
| Blake Johnson | 2 | 94 | 47.0 | 48 | 1 | 0 |
| Totals | 4 | 174 | 43.5 | 50 | 3 | 0 |

| | | Punt | ŀ | Cickot | | Intercept | | | |
|----------------|----|------|----|--------|-----|-----------|----|-----|----|
| Returns | No | Yds | Lg | No | Yds | Lg | No | Yds | Lg |
| Drew Morgan | 2 | 1 | 1 | 0 | 0 | 0 | 0 | 0 | 0 |
| Dominique Reed | 0 | 0 | 0 | 2 | 26 | 13 | 0 | 0 | 0 |
| Ryan Pulley | 0 | 0 | 0 | 0 | 0 | 0 | 1 | 25 | 25 |
| Totals | 2 | 1 | 1 | 2 | 26 | 13 | 1 | 25 | 25 |

| Field goals | Qtr | Time | Dist | Result | |
|-------------|-----|------|------|--------|--|
| | | | | | |

| Kickoffs | No. | Yards | Avg | TB | OB |
|----------------|-----|-------|------|----|----|
| Connor Limpert | 7 | 444 | 63.4 | 3 | 1 |

| All-purpose | Run | Rcv | KR | PR | IR | Total |
|-------------------|-----|-----|----|----|----|-------|
| Rawleigh Williams | 121 | 0 | 0 | 0 | 0 | 121 |
| Keon Hatcher | 0 | 96 | 0 | 0 | 0 | 96 |
| Dominique Reed | 15 | 36 | 26 | 0 | 0 | 77 |
| Devwah Whaley | 50 | 0 | 0 | 0 | 0 | 50 |



Totals

Defensive Statistics (Final) 2016 Arkansas Razorbacks Football TEXAS STATE vs #24 Arkansas (Sep 17, 2016 at Fayetteville, Ark.)



| ## TEXAS STATE | Solo | Ast | Total | Sacks-Yds | TFL-Yds | FF | FR-Yds | Int-Yds | BrUp | Blks | QBH |
|--|------|-----|--------|-----------|---------|----|--------|---------|--------|------|-----|
| 55 Bryan London | 2 | 8 | 10 | - | - | - | - | - | - | - | - |
| 23 C. Guidry III | 3 | 6 | 9 | - | - | - | - | - | - | - | - |
| 4 Quinn Tiggs | 4 | 4 | 8 | - | - | - | - | - | - | - | - |
| 2A Gabe Loyd | 1 | 7 | 8 | - | 0.5-0 | - | - | - | - | - | - |
| 27 Gavin Graham | 3 | 4 | 7 | - | 0.5-1 | - | - | - | 1 | - | - |
| 24 Javante O'Roy | 2 | 5 | 7 | - | - | - | - | - | - | - | - |
| 6 B. McDowell | 3 | 3 | 6 | - | - | - | - | - | - | - | - |
| 63 D. McClarty | 0 | 4 | 4 | - | - | - | - | - | - | - | - |
| 8 T. Fitzgerald | 1 | 2 | 3 | - | - | - | - | - | - | - | - |
| 14 Easy Anyama | 0 | 3 | 3 | - | - | - | - | - | - | - | - |
| 30 N. Daniels | 2 | 0 | 2 | 1.0-6 | 1.0-6 | 1 | 1-0 | - | - | - | - |
| 20 S. Johnson | 1 | 1 | 2 | - | - | - | - | - | - | - | - |
| 58 Hal Vinson | 1 | 1 | 2 | - | - | - | - | - | - | - | - |
| 93 Stan Kanu | 1 | 1 | 2 | - | - | - | - | _ | _ | _ | _ |
| 17 Damani Alexcee | 0 | 2 | 2 | - | - | _ | - | _ | - | _ | _ |
| 51 Jordan Mittie | 0 | 2 | 2 | - | - | _ | - | _ | _ | _ | - |
| 1A Ishmael Davis | 0 | 2 | 2 | _ | _ | _ | _ | _ | 1 | _ | _ |
| 81 Inoke Langi | 1 | 0 | 1 | _ | _ | _ | _ | _ | | _ | _ |
| 99 Jeremy Miller | 0 | 1 | 1 | _ | _ | _ | _ | _ | _ | _ | _ |
| 1B J. Eastling | 0 | 1 | 1 | <u>-</u> | - | _ | _ | _ | 1 | | _ |
| 40 Stephen Smith | 0 | 1 | 1 | - | - | - | - | - | | - | - |
| 5A Andrew Aneke | 0 | 1 | 1 | - | - | - | - | - | _ | | - |
| 94 Dean Taylor | 0 | 1 | 1 | - | - | - | - | - | - | - | - |
| Totals | 25 | 60 | 85 | 1.0-6 | 2.0-7 | | 1-0 | 0-0 | 3 | 0 | |
| Totals | 25 | 60 | 65 | 1.0-6 | 2.0-7 | ı | 1-0 | 0-0 | 3 | U | U |
| ## Arkansas | Solo | Ast | | Sacks-Yds | TFL-Yds | FF | FR-Yds | Int-Yds | BrUp | Blks | QBH |
| 51 Brooks Ellis | 4 | 3 | 7 | - | 1.0-1 | - | - | - | 1 | - | - |
| 23 Dre Greenlaw | 5 | 1 | 6 | - | - | - | - | - | - | - | - |
| 55 Jeremiah Ledbetter | 3 | 1 | 4 | 1.5-15 | 1.5-15 | - | - | - | 2 | - | - |
| 99 Brandon Lewis | 1 | 3 | 4 | 0.5-5 | 0.5-5 | - | - | - | - | - | - |
| 11 Ryan Pulley | 3 | 0 | 3 | - | - | - | - | 1-25 | 1 | - | - |
| 96 Karl Roesler | 1 | 1 | 2 | - | - | - | - | - | - | - | - |
| 48 Deatrich Wise | 1 | 1 | 2 | 0.5-5 | 0.5-5 | - | - | - | - | - | - |
| 9 Santos Ramirez | 1 | 1 | 2 | - | - | - | - | - | - | - | - |
| 45 Josh Harris | 1 | 1 | 2 | - | - | - | - | - | - | - | - |
| 10 Randy Ramsey | 1 | 1 | 2 | - | - | - | - | - | - | - | - |
| 20 De'Andre Coley | 1 | 1 | 2 | - | - | - | - | - | - | - | - |
| 35 Dwayne Eugene | 0 | 2 | 2 | - | - | - | - | - | - | - | - |
| 28 Josh Liddell | 0 | 2 | 2 | - | - | - | - | - | - | - | - |
| 8A De'Jon Harris | 0 | 2 | 2 | - | - | - | - | - | - | - | - |
| 3A McTelvin Agim | 1 | 0 | 1 | - | - | - | - | - | - | - | 1 |
| 97 Tevin Beanum | 1 | 0 | 1 | - | - | - | - | _ | _ | _ | - |
| 5 Henre' Toliver | 1 | 0 | 1 | - | - | - | _ | _ | - | _ | - |
| 6 JaMichael Winston | 0 | 1 | 1 | 0.5-5 | 0.5-5 | _ | - | _ | _ | _ | _ |
| 94 Taiwan Johnson | 0 | 1 | 1 | - | - | _ | - | _ | _ | _ | _ |
| 41 Austin Capps | 0 | 1 | 1 | 0.5-4 | 0.5-4 | - | _ | | _ | _ | _ |
| 78 Bijhon Jackson | 0 | 1 | 1 | 0.5-4 | 0.5-4 | - | - | - | - | - | _ |
| 52 T.J. Smith | 0 | 1 | 1 | 0.5-6 | 0.3-0 | - | - | - | - | | - |
| | | 1 | | - | - | - | - | - | - | - | - |
| 2B Ryder Lucas | 0 | 1 | 1 1 | - | - | - | - | | - | | - |
| 39 Byron Keaton | 0 | | | | - | - | | - | - | - | - |
| | | | | | | | | | | | |
| 2 DJ Dean29 Jared Collins | 0 | 1 | 1 | - | - | - | - | - | - 1 | _ | _ |

4.0-40

5.0-41

1-25



Participation Report (Final) 2016 Arkansas Razorbacks Football



TEXAS STATE vs #24 Arkansas (Sep 17, 2016 at Fayetteville, Ark.)

TEXAS STATE

Arkansas

| Pos | ## | OFFENSE | Pos | ## | OFFENSE |
|--|---|---|--|---|--|
| QB | 2 | Tyler Jones | WR | 4 | Keon Hatcher |
| RB | 26 | S. Mayberry | WR | 3 | Dominique Reed |
| WR | 11 | Eric Luna | TE | 83 | Jeremy Sprinkle |
| WR | 13 | Tyler Watts | LT | 70 | Dan Skipper |
| WR | 3 | Elijah King | LG | 5A | Hjalte Froholdt |
| TE | 32 | Gabe Schrade | С | 50 | Jake Raulerson |
| LT | 76 | Ryan Melton | RG | 72 | Frank Ragnow |
| LG | 5C | Aaron Brewer | RT | 74 | Colton Jackson |
| С | 74 | G. Cattaneo | QB | 8 | Austin Allen |
| RG | 77 | Felix Romero | RB | 22 | Rawleigh Williams |
| RT | 67 | T. Mizerak | FB | 32 | Hayden Johnson |
| | | | | | |
| | | | | | |
| Pos | ## | DEFENSE | Pos | ## | DEFENSE |
| DE | ## 1A | DEFENSE Ishmael Davis | Pos DE | ## 97 | DEFENSE Tevin Beanum |
| | | | | | |
| DE | 1A | Ishmael Davis | DE | 97 | Tevin Beanum |
| DE NT | 1A 63 | Ishmael Davis D. McClarty | DE DT | 97 94 | Tevin Beanum Taiwan Johnson |
| DE NT DE | 1A 63 51 | Ishmael Davis D. McClarty Jordan Mittie | DE DT DT | 97 94 55 | Tevin Beanum Taiwan Johnson Jeremiah Ledbetter |
| DE NT DE OLB | 1A 63 51 14 | Ishmael Davis D. McClarty Jordan Mittie Easy Anyama | DE DT DT DE | 97 94 55 48 | Tevin Beanum Taiwan Johnson Jeremiah Ledbetter Deatrich Wise |
| DE NT DE OLB ILB | 1A 63 51 14 2A | Ishmael Davis D. McClarty Jordan Mittie Easy Anyama Gabe Loyd | DE DT DT DE MLB | 97 94 55 48 51 | Tevin Beanum Taiwan Johnson Jeremiah Ledbetter Deatrich Wise Brooks Ellis |
| DE NT DE OLB ILB ILB | 1A 63 51 14 2A 55 | Ishmael Davis D. McClarty Jordan Mittie Easy Anyama Gabe Loyd Bryan London | DE DT DT DE MLB WLB | 97 94 55 48 51 23 | Tevin Beanum Taiwan Johnson Jeremiah Ledbetter Deatrich Wise Brooks Ellis Dre Greenlaw |
| DE NT DE OLB ILB ILB OLB | 1A 63 51 14 2A 55 27 | Ishmael Davis D. McClarty Jordan Mittie Easy Anyama Gabe Loyd Bryan London Gavin Graham | DE DT DT DE MLB WLB CB | 97 94 55 48 51 23 29 | Tevin Beanum Taiwan Johnson Jeremiah Ledbetter Deatrich Wise Brooks Ellis Dre Greenlaw Jared Collins |
| DE NT DE OLB ILB ILB OLB CB | 1A 63 51 14 2A 55 27 6 | Ishmael Davis D. McClarty Jordan Mittie Easy Anyama Gabe Loyd Bryan London Gavin Graham B. McDowell | DE DT DT DE MLB WLB CB FS | 97 94 55 48 51 23 29 28 | Tevin Beanum Taiwan Johnson Jeremiah Ledbetter Deatrich Wise Brooks Ellis Dre Greenlaw Jared Collins Josh Liddell |
| DE NT DE OLB ILB OLB CB CB | 1A 63 51 14 2A 55 27 6 23 | Ishmael Davis D. McClarty Jordan Mittie Easy Anyama Gabe Loyd Bryan London Gavin Graham B. McDowell C. Guidry III | DE DT DT DE MLB WLB CB FS SS | 97 94 55 48 51 23 29 28 9 | Tevin Beanum Taiwan Johnson Jeremiah Ledbetter Deatrich Wise Brooks Ellis Dre Greenlaw Jared Collins Josh Liddell Santos Ramirez |

TEXAS STATE: 1B-J. Eastling, 1F-JaShon Waddy, 1E-Fred Nixon, 1-L.G. Williams, 5-Eddie Printz, 5B-J. Washington, 5A-Andrew Aneke, 7-Kumonde Hines, 8-T. Fitzgerald, 9-Lumi Kaba, 10-Mason Hays, 16-Marcus Ripley, 17-Damani Alexcee, 20-S. Johnson, 21-T. Siudzinski, 22-T. Morbley, 25-Anthony Taylor, 28-Anthony Taylor, 29-Camyron Brown, 30-N. Daniels, 36-Kolby Kolek, 40-Stephen Smith, 43-James Sherman, 45-J. Worrell, 58-Hal Vinson, 70-N. Pletschette, 71-W. Williams, 73-Jaquel Pierce, 81-Inoke Langi, 82-B. Rushing, 93-Stan Kanu, 94-Dean Taylor, 99-Jeremy Miller.

Arkansas: 2B-Ryder Lucas, 2A-Josh Williams, 2-DJ Dean, 3A-McTelvin Agim, 5B-Ty Storey, 6-JaMichael Winston, 6A-T.J. Hammonds, 7-Damon Mitchell, 8A-De'Jon Harris, 8B-Blake Johnson, 9A-Cole Hedlund, 10-Randy Ramsey, 13-Deon Stewart, 14-River Warnock, 16-L. Pettway, 19-Anthony Antwine, 20-De'Andre Coley, 21-Devwah Whaley, 24-Kody Walker, 34-Kendrick Jackson, 35-Dwayne Eugene, 37-Toby Baker, 38-Reid Miller, 39-Byron Keaton, 41-Austin Capps, 42-Connor Limpert, 44-Austin Cantrell, 45-Josh Harris, 49-Robert Decker, 52-T.J. Smith, 56-Matt Emrich, 60-Brian Wallace, 62-Johnny Gibson, 64-Jake Hall, 75-Zach Rogers, 76-Paul Ramirez, 78-Bijhon Jackson, 80-Drew Morgan, 81-Cody Hollister, 84-D'Vone McClure, 85-Cheyenne O'Grady, 87-Jack Kraus, 89-Grayson Gunter, 96-Karl Roesler, 99-Brandon Lewis.



Drive Chart (By Team) (Final) 2016 Arkansas Razorbacks Football TEXAS STATE vs #24 Arkansas (Sep 17, 2016 at Fayetteville, Ark.)



| | | | Drive | Drive Started | | | ve Ended | Consum | Consumed | |
|------|-----|------|-------|---------------|------|-------|--------------|----------|----------|--|
| Team | Qtr | Spot | Time | Obtained | Spot | Time | How lost | PI - Yds | TOP | |
| TXST | 1st | T25 | 09:15 | Kickoff | T43 | 06:56 | Punt | 5 - 18 | 2:19 | |
| TXST | | T35 | 04:36 | Kickoff | T31 | 03:06 | Punt | 3 - (4) | 1:30 | |
| TXST | | T16 | 02:07 | Punt | T25 | 01:05 | Punt | 3 - 9 | 1:02 | |
| TXST | 2nd | T17 | 12:07 | Punt | T19 | 11:31 | Interception | 3 - 2 | 0:36 | |
| TXST | | T15 | 11:31 | Kickoff | T11 | 09:25 | Punt | 3 - (4) | 2:06 | |
| TXST | | T23 | 05:22 | Kickoff | T27 | 04:29 | Punt | 3 - 4 | 0:53 | |
| TXST | | A42 | 03:08 | Fumble | A47 | 02:41 | Punt | 3 - (5) | 0:27 | |
| TXST | | T21 | 00:44 | Kickoff | T22 | 00:00 | End of half | 1 - 1 | 0:44 | |
| TXST | 3rd | T25 | 15:00 | Kickoff | A22 | 09:56 | *FIELD GOAL | 16 - 53 | 5:04 . | |
| TXST | | T25 | 01:02 | Kickoff | T43 | 13:26 | Punt | 6 - 18 | 2:36 | |
| TXST | 4th | T25 | 09:52 | Punt | T14 | 09:02 | Punt | 3 - (11) | 0:50 | |
| TXST | | T14 | 07:24 | Punt | T38 | 05:00 | | 4 - 24 | 2:24 | |

| | 1st | 2nd | 3rd | 4th | 1st | 2nd | |
|------------------------|-------|-------|-------|-------|-------|-------|-------|
| TEXAS STATE | Qtr | Qtr | Qtr | Qtr | Half | Half | Total |
| Time of possession | 04:51 | 04:46 | 06:06 | 04:48 | 09:37 | 10:54 | 20:31 |
| 3rd down conversions | 0-3 | 0-4 | 3-5 | 0-2 | 0-7 | 3-7 | 3-14 |
| Average field position | T25 | T26 | T25 | T19 | T26 | T22 | T24 |
| 4th down conversions | 0-0 | 0-0 | 1-1 | 0-0 | 0-0 | 1-1 | 1-1 |

| | | | Drive | Started | | Dri | ive Ended | Consum | ed |
|------|-----|------|-------|--------------|------|-------|------------|----------|--------|
| Team | Qtr | Spot | Time | Obtained | Spot | Time | How lost | PI - Yds | TOP |
| AR | 1st | A18 | 15:00 | Kickoff | T00 | 09:15 | *TOUCHDOWN | 10 - 82 | 5:45 . |
| AR | | A13 | 06:56 | Punt | T00 | 04:36 | *TOUCHDOWN | 5 - 87 | 2:20 . |
| AR | | A32 | 03:06 | Punt | A35 | 02:07 | Punt | 3 - 3 | 0:59 |
| AR | | A18 | 01:05 | Punt | T47 | 12:07 | Punt | 6 - 35 | 3:58 |
| AR | 2nd | T00 | 11:31 | Interception | T00 | 11:31 | *TOUCHDOWN | 0 - 0 | 0:00 |
| AR | | A50 | 09:25 | Punt | T00 | 05:22 | *TOUCHDOWN | 7 - 50 | 4:03 . |
| AR | | A32 | 04:29 | Punt | A42 | 03:08 | Fumble | 4 - 10 | 1:21 |
| AR | | A07 | 02:41 | Punt | T00 | 00:44 | *TOUCHDOWN | 8 - 93 | 1:57 . |
| AR | 3rd | A18 | 09:56 | Kickoff | T00 | 01:02 | *TOUCHDOWN | 15 - 82 | 8:54 . |
| AR | 4th | A03 | 13:26 | Punt | A29 | 09:52 | Punt | 5 - 26 | 3:34 |
| AR | | A34 | 09:02 | Punt | A38 | 07:24 | Punt | 3 - 4 | 1:38 |

| | 1st | 2nd | 3rd | 4th | 1st | 2nd | |
|------------------------|-------|-------|-------|-------|-------|-------|-------|
| Arkansas | Qtr | Qtr | Qtr | Qtr | Half | Half | Total |
| Time of possession | 10:09 | 10:14 | 08:54 | 05:12 | 20:23 | 14:06 | 34:29 |
| 3rd down conversions | 2-3 | 0-1 | 2-3 | 0-2 | 2-4 | 2-5 | 4-9 |
| Average field position | A20 | A29 | A18 | A18 | A24 | A18 | A22 |
| 4th down conversions | 0-0 | 0-0 | 1-1 | 0-0 | 0-0 | 1-1 | 1-1 |



Drive Chart (By Quarter) (Final) 2016 Arkansas Razorbacks Football TEXAS STATE vs #24 Arkansas (Sep 17, 2016 at Fayetteville, Ark.)



| | | | Drive S | Started | | Dri | ive Ended | Consumed | | |
|------|-----|------|---------|--------------|------|-------|--------------|----------|--------|--|
| Team | Qtr | Spot | Time | Obtained | Spot | Time | How lost | PI - Yds | TOP | |
| AR | 1st | A18 | 15:00 | Kickoff | T00 | 09:15 | *TOUCHDOWN | 10 - 82 | 5:45 . | |
| TXST | | T25 | 09:15 | Kickoff | T43 | 06:56 | Punt | 5 - 18 | 2:19 | |
| AR | | A13 | 06:56 | Punt | T00 | 04:36 | *TOUCHDOWN | 5 - 87 | 2:20 . | |
| TXST | | T35 | 04:36 | Kickoff | T31 | 03:06 | Punt | 3 - (4) | 1:30 | |
| AR | | A32 | 03:06 | Punt | A35 | 02:07 | Punt | 3 - 3 | 0:59 | |
| TXST | | T16 | 02:07 | Punt | T25 | 01:05 | Punt | 3 - 9 | 1:02 | |
| AR | | A18 | 01:05 | Punt | T47 | 12:07 | Punt | 6 - 35 | 3:58 | |
| TXST | 2nd | T17 | 12:07 | Punt | T19 | 11:31 | Interception | 3 - 2 | 0:36 | |
| AR | | T00 | 11:31 | Interception | T00 | 11:31 | *TOUCHDOWN | 0 - 0 | 0:00 | |
| TXST | | T15 | 11:31 | Kickoff | T11 | 09:25 | Punt | 3 - (4) | 2:06 | |
| AR | | A50 | 09:25 | Punt | T00 | 05:22 | *TOUCHDOWN | 7 - 50 | 4:03 . | |
| TXST | | T23 | 05:22 | Kickoff | T27 | 04:29 | Punt | 3 - 4 | 0:53 | |
| AR | | A32 | 04:29 | Punt | A42 | 03:08 | Fumble | 4 - 10 | 1:21 | |
| TXST | | A42 | 03:08 | Fumble | A47 | 02:41 | Punt | 3 - (5) | 0:27 | |
| AR | | A07 | 02:41 | Punt | T00 | 00:44 | *TOUCHDOWN | 8 - 93 | 1:57 . | |
| TXST | | T21 | 00:44 | Kickoff | T22 | 00:00 | End of half | 1 - 1 | 0:44 | |
| TXST | 3rd | T25 | 15:00 | Kickoff | A22 | 09:56 | *FIELD GOAL | 16 - 53 | 5:04 . | |
| AR | | A18 | 09:56 | Kickoff | T00 | 01:02 | *TOUCHDOWN | 15 - 82 | 8:54 . | |
| TXST | | T25 | 01:02 | Kickoff | T43 | 13:26 | Punt | 6 - 18 | 2:36 | |
| AR | 4th | A03 | 13:26 | Punt | A29 | 09:52 | Punt | 5 - 26 | 3:34 | |
| TXST | | T25 | 09:52 | Punt | T14 | 09:02 | Punt | 3 - (11) | 0:50 | |
| AR | | A34 | 09:02 | Punt | A38 | 07:24 | Punt | 3 - 4 | 1:38 | |
| TXST | | T14 | 07:24 | Punt | T38 | 05:00 | | 4 - 24 | 2:24 | |







| | TXST | AR |
|----------------------------|---------|---------|
| Score | 3 | 42 |
| FIRST DOWNS | 8 | 26 |
| RUSHES-YARDS (NET) | 26-22 | 44-226 |
| PASSING YDS (NET) | 83 | 241 |
| Passes Att-Comp-Int | 26-11-1 | 22-16-0 |
| TOTAL OFFENSE PLAYS-YARDS | 52-105 | 66-467 |
| Fumble Returns-Yards | 0-0 | 0-0 |
| Punt Returns-Yards | 1-1 | 2-1 |
| Kickoff Returns-Yards | 3-53 | 2-26 |
| Interception Returns-Yards | 0-0 | 1-25 |
| Punts (Number-Avg) | 8-45.6 | 4-43.5 |
| Fumbles-Lost | 0-0 | 1-1 |
| Penalties-Yards | 5-45 | 7-40 |
| Possession Time | 20:31 | 34:29 |
| Third-Down Conversions | 3 of 14 | 4 of 9 |
| Fourth-Down Conversions | 1 of 1 | 1 of 1 |
| Red-Zone Scores-Chances | 1-1 | 5-5 |

TEXAS STATE

Rushing S. Mayberry Eddie Printz No. Gain Loss Net TD Lg Avg 3.4 9.5 J. Worrell 0.5 Tyler Jones -33 -3.3

| Passing | C-A-I | Yds | TD | Long | Sack |
|-------------|---------|-----|----|------|------|
| Tyler Jones | 11-26-1 | 83 | 0 | 24 | 4 |

| Receiving | No. | Yards | TD | Long |
|--------------|-----|-------|----|------|
| S. Mayberry | 3 | 13 | 0 | 6 |
| T. Morbley | 2 | 19 | 0 | 10 |
| Gabe Schrade | 2 | 12 | 0 | 8 |
| Tyler Watts | 2 | 6 | 0 | 4 |

| Punting | No. | Yds | Avg | Long | In20 | TB |
|-----------|-----|-----|------|------|------|----|
| Lumi Kaba | 8 | 365 | 45.6 | 57 | 4 | 0 |

| Punt Returns | No. | Yards | TD | Long |
|--------------|-----|-------|----|------|
| B McDowell | 1 | 1 | 0 | 1 |

| Kick Returns | No. | Yards | TD | Long |
|--------------|-----|-------|----|------|
| B. McDowell | 1 | 15 | 0 | 15 |
| Tyler Watts | 1 | 23 | 0 | 23 |

| Tackles | UA-A | Total | Sacks | TFL |
|---------------|------|-------|-------|-----|
| Bryan London | 2-8 | 10 | 0.0 | 0.0 |
| C. Guidry III | 3-6 | 9 | 0.0 | 0.0 |
| Quinn Tiggs | 4-4 | 8 | 0.0 | 0.0 |
| Gabe Loyd | 1-7 | 8 | 0.0 | 0.5 |

| Rushing | No. | Gain | Loss | Net | TD | Lg | Avg |
|-------------------|-----|------|------|-----|----|----|------|
| Rawleigh Williams | 19 | 122 | 1 | 121 | 2 | 18 | 6.4 |
| Devwah Whaley | 11 | 50 | 0 | 50 | 0 | 9 | 4.5 |
| Kody Walker | 7 | 23 | 0 | 23 | 1 | 12 | 3.3 |
| Dominique Reed | 1 | 15 | 0 | 15 | 0 | 15 | 15.0 |

| Passing | C-A-I | Yds | TD | Long | Sack |
|--------------|---------|-----|----|------|------|
| Austin Allen | 16-21-0 | 241 | 2 | 73 | 1 |
| Tv Storev | 0-1-0 | 0 | 0 | 0 | 0 |

| Receiving | No. | Yards | TD | Long |
|-----------------|-----|-------|----|------|
| Keon Hatcher | 3 | 96 | 1 | 73 |
| Cody Hollister | 3 | 38 | 0 | 19 |
| Drew Morgan | 3 | 28 | 0 | 15 |
| Jeremy Sprinkle | 3 | 20 | 1 | 10 |

| Punting | No. | Yds | Avg | Long | In20 | TB |
|---------------|-----|-----|------|------|------|----|
| Toby Baker | 2 | 80 | 40.0 | 50 | 2 | 0 |
| Blake Johnson | 2 | 94 | 47.0 | 48 | 1 | 0 |

| Punt Returns | No. | Yards | TD | Long |
|--------------|-----|-------|----|------|
| Drew Morgan | 2 | 1 | 0 | |

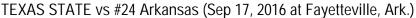
| Kick Returns | No. | Yards | TD | Long |
|----------------|-----|-------|----|------|
| Dominique Reed | 2 | 26 | 0 | 13 |

| Tackles | UA-A | Total | Sacks | TFL |
|--------------------|------|-------|-------|-----|
| Brooks Ellis | 4-3 | 7 | 0.0 | 1.0 |
| Dre Greenlaw | 5-1 | 6 | 0.0 | 0.0 |
| Jeremiah Ledbetter | 3-1 | 4 | 1.5 | 1.5 |
| Brandon Lewis | 1-3 | 4 | 0.5 | 0.5 |

| Qtr | Time | Scoring Play | V-H |
|-----|-------|--|--------|
| 1st | 09:15 | AR - Keon Hatcher 9 yd pass from Austin Allen (Cole Hedlund kick), 10-82 5:45 | 0 - 7 |
| | 04:36 | AR - Kody Walker 1 yd run (Cole Hedlund kick), 5-87 2:20 | 0 - 14 |
| 2nd | 11:31 | AR - Ryan Pulley 25 yd interception return (Cole Hedlund kick) | 0 - 21 |
| | 05:22 | AR - Jeremy Sprinkle 10 yd pass from Austin Allen (Cole Hedlund kick), 7-50 4:03 | 0 - 28 |
| | 00:44 | AR - Rawleigh Williams 1 yd run (Cole Hedlund kick), 8-93 1:57 | 0 - 35 |
| 3rd | 09:56 | TXST - James Sherman 39 yd field goal, 16-53 5:04 | 3 - 35 |
| | 01:02 | AR - Rawleigh Williams 15 yd run (Cole Hedlund kick), 15-82 8:54 | 3 - 42 |



Play-by-Play Summary (1st quarter)





R5

R6

Texas State Captains: T. Jones, Loyd, Schrade, Melton Arkansas Captains: Wise Jr., Skipper, Ellis, Walker

Texas State won the toss, defers.

1-10 Txst 35 TXST ball on TXST35.

Lumi Kaba kickoff 60 yards to the AR5, Dominique Reed return 13 yards to the AR18 (T.

Fitzgerald; Damani Alexcee).

1-10 AR 18 Austin Allen pass complete to Keon Hatcher for 14 yards to the AR32, 1ST DOWN AR (B. McDowell), PENALTY TXST face mask (B. McDowell) 15 yards to the AR47, 1ST DOWN AR.

1-10 AR 47 1st and 10.

1-10 AR 47 R. Williams rush for 1 yard to the AR48 (Gabe Loyd).

2-9 AR 48 Austin Allen rush for 8 yards to the TXST44 (Bryan London; Gavin Graham).

3-1 Txst 44 Kody Walker rush for 4 yards to the TXST40, 1ST DOWN AR (Jordan Mittie;Bryan London). R3
1-10 Txst 40 Austin Allen pass complete to Drew Morgan for 12 yards to the TXST28, 1ST DOWN AR P4

(Javante O'Roy; B. McDowell).

1-10 Txst 28 R. Williams rush for 11 yards to the TXST17, 1ST DOWN AR (Easy Anyama; Quinn Tiggs).
1-10 Txst 17 R. Williams rush for 14 yards to the TXST3, 1ST DOWN AR (Javante O'Roy; Gavin Graham).

1-G Txst 03 R. Williams rush for no gain to the TXST3 (D. McClarty, Javante O'Roy).

2-G Txst 03 PENALTY AR false start (Hjalte Froholdt) 5 yards to the TXST8.

2-G Txst 08 R. Williams rush for loss of 1 yard to the TXST9 (Gavin Graham; Gabe Loyd).

3-G Txst 09 Austin Allen pass complete to Keon Hatcher for 9 yards to the TXST0, TOUCHDOWN, clock 09:15.

Cole Hedlund kick attempt good.

Arkansas 7, TEXAS STATE 0

10 plays, 82 yards, 5:45

Connor Limpert kickoff 65 yards to the TXST0, touchback.

TEXAS STATE drive start at 09:15.

Txst 03

1-G

| 1-10 | Txst 25 | Tyler Jones pass complete to Eric Luna for 9 yards to the TXST34 (Dre Greenlaw;Santos | |
|------|---------|--|----|
| | | Ramirez). | |
| 2-1 | Txst 34 | S. Mayberry rush for 2 yards to the TXST36, 1ST DOWN TXST (Tevin Beanum). | R1 |
| 1-10 | Txst 36 | Tyler Jones rush for loss of 1 yard to the TXST35 (Brooks Ellis). | |
| 2-11 | Txst 35 | Tyler Jones pass complete to S. Mayberry for 6 yards to the TXST41 (Dre Greenlaw). | |
| 3-5 | Txst 41 | Tyler Jones pass complete to S. Mayberry for 2 yards to the TXST43 (Brooks Ellis; Josh Liddell). | |
| 4-3 | Txst 43 | Lumi Kaba punt 44 yards to the AR13, downed. | |

5 plays, 18 yards, 2:19

ARKANSAS drive start at 06:56.

| 1-10 | AR 13 | Austin Allen pass complete to Drew Morgan for 1 yard to the AR14 (Javante O'Roy). | |
|------|---------|---|----|
| 2-9 | AR 14 | Austin Allen pass complete to Cody Hollister for 9 yards to the AR23, 1ST DOWN AR (C. | P7 |
| | | Guidry III). | |
| 1-10 | AR 23 | Kody Walker rush for 3 yards to the AR26 (Gabe Loyd; B. McDowell). | |
| 2-7 | AR 26 | Austin Allen pass complete to Keon Hatcher for 73 yards to the TXST1, 1ST DOWN AR (C. | P8 |
| | | Guidry III). | |
| 1-G | Txst 01 | Kody Walker rush for 1 yard to the TXST0, TOUCHDOWN, clock 04:36. | |
| 1-G | Txst 03 | Cole Hedlund kick attempt good | |

Arkansas 14, TEXAS STATE 0

5 plays, 87 yards, 2:20

Connor Limpert kickoff 60 yards to the TXST5, out-of-bounds, TXST ball on TXST35.

TEXAS STATE drive start at 04:36.

| 1-10 Tx | st 35 T | yler Jones pass complete to Gabe Schrade for 4 yards to the TXST39 (Ryan Pulley). |
|----------|---------|--|
| 2-6 Tx | st 39 S | . Mayberry rush for 1 yard to the TXST40 (Dre Greenlaw). |
| 3-5 Tx | st 40 T | yler Jones sacked for loss of 9 yards to the TXST31 (Deatrich Wise; Austin Capps). |
| 4 4 4 Tv | ot 24 | imi Kaha nunt 27 yarda ta tha AD22 fair actab by Draw Margan |

4-14 Txst 31 Lumi Kaba punt 37 yards to the AR32, fair catch by Drew Morgan. 3 plays, minus 4 yards, 1:30

ARKANSAS drive start at 03:06.

| 1-10 | AR 32 | Devwah Whaley rush for 3 yards to the AR35 (Bryan London; Jeremy Miller). |
|------|-------|--|
| 2-7 | AR 35 | Austin Allen pass incomplete to Drew Morgan (Ishmael Davis). |
| 3-7 | AR 35 | Austin Allen pass incomplete to Keon Hatcher (Gavin Graham). |
| 4-7 | AR 35 | Toby Baker punt 50 yards to the TXST15, B. McDowell return 1 yards to the TXST16 (Santos |
| | | Ramirez). |

3 plays, 3 yards, 0:59

TEXAS STATE drive start at 02:07.

| 1-10 | Txst 16 | Tyler Jones pass incomplete to Eric Luna (J. Ledbetter). |
|------|---------|---|
| 2-10 | Txst 16 | Tyler Jones pass complete to T. Morbley for 9 yards to the TXST25 (Dre Greenlaw). |
| 3-1 | Txst 25 | J. Worrell rush for no gain to the TXST25 (J. Ledbetter). |
| 4-1 | Txst 25 | Lumi Kaba punt 57 yards to the AR18, fair catch by Drew Morgan. |
| | | 3 plays, 9 yards, 1:02 |

ARKANSAS drive start at 01:05.



Play-by-Play Summary (1st quarter)
TEXAS STATE vs #24 Arkansas (Sep 17, 2016 at Fayetteville, Ark.)



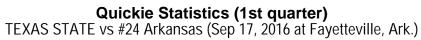
1-10 AR 36

R. Williams rush for 3 yards to the AR39 (N. Daniels).

| END OF 1st QUARTER: Arkansas 14 | . TEXAS STATE 0 |
|---------------------------------|-----------------|
|---------------------------------|-----------------|

| | | Time | | 1st D | owns | | Conve | rsions | | | |
|-----------------|-------|-------|---|-------|------|---|-------|--------|---------|-----------|-----------|
| Quarter Summary | Score | Poss | R | Р | Х | T | 3rd | 4th | Rushing | Passing | Penalties |
| TEXAS STATE | 0 | 04:51 | 1 | 0 | 0 | 1 | 0-3 | 0-0 | 5-(-7) | 5-6-0-30 | 1-15 |
| Arkansas | 14 | 10:09 | 4 | 4 | 1 | 9 | 2-3 | 0-0 | 12-65 | 6-8-0-118 | 1-5 |







2.7 8.0 3.0

| | TXST | AR |
|----------------------------|--------|--------|
| Score | 0 | 14 |
| FIRST DOWNS | 1 | 9 |
| RUSHES-YARDS (NET) | 57 | 12-65 |
| PASSING YDS (NET) | 30 | 118 |
| Passes Att-Comp-Int | 6-5-0 | 8-6-0 |
| TOTAL OFFENSE PLAYS-YARDS | 11-23 | 20-183 |
| Fumble Returns-Yards | 0-0 | 0-0 |
| Punt Returns-Yards | 1-1 | 0-0 |
| Kickoff Returns-Yards | 0-0 | 1-13 |
| Interception Returns-Yards | 0-0 | 0-0 |
| Punts (Number-Avg) | 3-46.0 | 1-50.0 |
| Fumbles-Lost | 0-0 | 0-0 |
| Penalties-Yards | 1-15 | 1-5 |
| Possession Time | 04:51 | 10:09 |
| Third-Down Conversions | 0 of 3 | 2 of 3 |
| Fourth-Down Conversions | 0 of 0 | 0 of 0 |

| TEXAS STATE | Arkansas |
|-------------|----------|
|-------------|----------|

| Rushing | No. | Gain | Loss | Net | TD | Lg | Avg | Rushing | No. | Gain | Loss | Net | TD | Lg |
|-------------|-----|------|------|-----|----|----|------|-------------------|-----|------|------|-----|----|----|
| S. Mayberry | 2 | 3 | 0 | 3 | 0 | 2 | 1.5 | Rawleigh Williams | 7 | 47 | 1 | 46 | 0 | 18 |
| J. Worrell | 1 | 0 | 0 | 0 | 0 | 0 | 0.0 | Kody Walker | 3 | 8 | 0 | 8 | 1 | 4 |
| Tyler Jones | 2 | 0 | 10 | -10 | 0 | 0 | -5.0 | Austin Allen | 1 | 8 | 0 | 8 | 0 | 8 |
| - | | | | | | | | Devwah Whalev | 1 | 3 | 0 | 3 | 0 | 3 |

| Passing | C-A-I | Yds | TD | Long | Sack | Passing | C-A-I | Yds | TD | Long | Sack |
|-------------|-------|-----|----|------|------|--------------|-------|-----|----|------|------|
| Tyler Jones | 5-6-0 | 30 | 0 | 9 | 1 | Austin Allen | 6-8-0 | 118 | 1 | 73 | 0 |

| Receiving | No. | Yards | TD | Long | Receiving | No. | Yards | TD | Long |
|--------------|-----|-------|----|------|----------------|-----|-------|----|------|
| S. Mayberry | 2 | 8 | 0 | 6 | Keon Hatcher | 3 | 96 | 1 | 73 |
| T. Morbley | 1 | 9 | 0 | 9 | Drew Morgan | 2 | 13 | 0 | 12 |
| Eric Luna | 1 | 9 | 0 | 9 | Cody Hollister | 1 | 9 | 0 | 9 |
| Gaha Schrada | 1 | 1 | Λ | 1 | · | | | | |

| Punting | No. | Yds | Avg | Long | In20 | TB | Punting | No. | Yds | Avg | Long | In20 | TB |
|-----------|-----|-----|------|------|------|----|------------|-----|-----|------|------|------|----|
| Lumi Kaba | 3 | 138 | 46.0 | 57 | 2 | 0 | Toby Baker | 1 | 50 | 50.0 | 50 | 1 | 0 |

| Punt Returns | No. | Yards | TD | Long | Punt Returns | No. | Yards | TD | Long |
|--------------|-----|-------|----|------|--------------|-----|-------|----|------|
| B. McDowell | 1 | 1 | 0 | 1 | | | | | |

| Kick Returns | No. | Yards | TD | Long | Kick Returns | No. | Yards | TD | Long |
|--------------|-----|-------|----|------|----------------|-----|-------|----|------|
| | | | | | Dominique Reed | 1 | 13 | 0 | 13 |

| Tackles | UA-A | Total | Sacks | TFL | Tackles | UA-A | Total | Sacks | TFL |
|---------------|------|-------|-------|-----|----------------|------|-------|-------|-----|
| Javante O'Roy | 1-3 | 4 | 0.0 | 0.0 | Dre Greenlaw | 3-1 | 4 | 0.0 | 0.0 |
| Gabe Loyd | 1-2 | 3 | 0.0 | 0.5 | Brooks Ellis | 1-1 | 2 | 0.0 | 1.0 |
| B. McDowell | 1-2 | 3 | 0.0 | 0.0 | Santos Ramirez | 1-1 | 2 | 0.0 | 0.0 |
| Gavin Graham | 0-3 | 3 | 0.0 | 0.5 | Rvan Pullev | 1-0 | 1 | 0.0 | 0.0 |

| Qtr | Time | Scoring Play | V-H |
|-----|-------|---|--------|
| 1st | 09:15 | AR - Keon Hatcher 9 yd pass from Austin Allen (Cole Hedlund kick), 10-82 5:45 | 0 - 7 |
| | 04:36 | AR - Kody Walker 1 vd run (Cole Hedlund kick), 5-87 2:20 | 0 - 14 |



1-10 AR 22

Play-by-Play Summary (2nd quarter)
TEXAS STATE vs #24 Arkansas (Sep 17, 2016 at Fayetteville, Ark.)



X17

| 2-7 AR 39 | Start of 2nd quarter, clock 15:00. | |
|----------------------------|---|------|
| 2-7 AR 39 | R. Williams rush for 11 yards to the 50 yardline, 1ST DOWN AR (Gavin Graham). | R10 |
| 1-10 AR 50 | Austin Allen rush for 5 yards to the TXST45, out-of-bounds, PENALTY AR holding (Frank | |
| | Ragnow) 10 yards to the AR40, NO PLAY. | |
| 1-20 AR 40 | Kody Walker rush for 2 yards to the AR42 (Gavin Graham; Dean Taylor). | |
| 2-18 AR 42 3-7 Txst 47 | Austin Allen pass complete to Kody Walker for 11 yards to the TXST47 (Gavin Graham). Austin Allen pass incomplete to Drew Morgan (J. Eastling). | |
| 4-7 Txst 47 | Toby Baker punt 30 yards to the TXST17, fair catch by B. McDowell. | |
| | 6 plays, 35 yards, 3:58 | |
| TEXAS STATE drive st | tart at 12:07. | |
| 1-10 Txst 17 | J. Worrell rush for 2 yards to the TXST19 (Karl Roesler;Brooks Ellis). | |
| 2-8 Txst 19 3-8 Txst 19 | Tyler Jones pass incomplete to J. Worrell. | |
| 3-8 Txst 19 | Tyler Jones pass intercepted by Ryan Pulley at the TXST25, Ryan Pulley return 25 yards to the TXST0, TOUCHDOWN, clock 11:31, QB hurry by McTelvin Agim. | |
| | 3 plays, 2 yards, 0:36 | |
| 1-G Txst 03 | Cole Hedlund kick attempt good. | |
| | Arkansas 21, TEXAS STATE 0 | |
| | Connor Limpert kickoff 65 yards to the TXST0, B. McDowell return 15 yards to the TXST15 | |
| TEXAS STATE drive st | (Dwayne Eugene;Josh Harris). | |
| 1-10 Txst 15 | Tyler Jones sacked for loss of 10 yards to the TXST5 (J. Ledbetter). | |
| 2-20 Txst 05 | Tyler Jones rush for no gain to the TXST5 (J. Ledbetter). | |
| 3-20 Txst 05 | S. Mayberry rush for 6 yards to the TXST11 (Randy Ramsey; Taiwan Johnson). | |
| 4-14 Txst 11 | Lumi Kaba punt 40 yards to the AR49, Drew Morgan return 1 yards to the 50 yardline (Gavin | |
| | Graham). | |
| ARKANSAS drive star | 3 plays, minus 4 yards, 2:06 | |
| 1-10 AR 50 | Austin Allen pass complete to Austin Cantrell for 12 yards to the TXST38, 1ST DOWN AR | P11 |
| | (Easy Anyama; C. Guidry III). | |
| 1-10 Txst 38 | Devwah Whaley rush for 2 yards to the TXST36. | |
| 2-8 Txst 36 | Dominique Reed rush for 15 yards to the TXST21, 1ST DOWN AR (B. McDowell). | R12 |
| 1-10 Txst 21 | Devwah Whaley rush for 6 yards to the TXST15 (Quinn Tiggs). | D.10 |
| 2-4 Txst 15 1-G Txst 10 | Devwah Whaley rush for 5 yards to the TXST10, 1ST DOWN AR (Quinn Tiggs;Gabe Loyd). PENALTY AR false start (Frank Ragnow) 5 yards to the TXST15. | R13 |
| 1-G Txst 15 | Devwah Whaley rush for 5 yards to the TXST10 (Easy Anyama;Ishmael Davis). | |
| 2-G Txst 10 | Austin Allen pass complete to Jeremy Sprinkle for 10 yards to the TXST0, TOUCHDOWN, clock | |
| | 05:22. | |
| 1-G Txst 03 | Cole Hedlund kick attempt good. | |
| | Arkansas 28, TEXAS STATE 0 | |
| | 7 plays, 50 yards, 4:03 Connor Limpert kickoff 65 yards to the TXST0, Tyler Watts return 23 yards to the TXST23 | |
| | (Josh Harris). | |
| TEXAS STATE drive st | | |
| 1-10 Txst 23 | Tyler Jones pass incomplete to T. Morbley. | |
| 2-10 Txst 23 | Tyler Jones pass incomplete to Elijah King. | |
| 3-10 Txst 23 | Tyler Jones rush for 4 yards to the TXST27, out-of-bounds. | |
| 4-6 Txst 27 | Lumi Kaba punt 41 yards to the AR32, Drew Morgan return 0 yards to the AR32 (Inoke Langi). 3 plays, 4 yards, 0:53 | |
| ARKANSAS drive star | | |
| 1-10 AR 32 | R. Williams rush for 8 yards to the AR40 (D. McClarty; Stan Kanu). | |
| 2-2 AR 40 | R. Williams rush for 8 yards to the AR48, 1ST DOWN AR (C. Guidry III;D. McClarty). | R14 |
| 1-10 AR 48 | Austin Allen pass incomplete to Dominique Reed. | |
| 2-10 AR 48 | Austin Allen sacked for loss of 6 yards to the AR42 (N. Daniels), fumble by Austin Allen | |
| | recovered by TXST N. Daniels at AR42. 4 plays, 10 yards, 1:21 | |
| TEXAS STATE drive st | | |
| 1-10 AR 42 | Tyler Jones pass incomplete to Mason Hays. | |
| 2-10 AR 42 | Tyler Jones pass incomplete to Gabe Schrade (Brooks Ellis). | |
| 3-10 AR 42 | Tyler Jones pass incomplete (J. Ledbetter). | |
| 4-10 AR 42 | PENALTY TXST delay of game 5 yards to the AR47. | |
| 4-15 AR 47 | Lumi Kaba punt 40 yards to the AR7, downed. 3 plays, minus 5 yards, 0:27 | |
| ARKANSAS drive star | | |
| 1-10 AR 07 | Kody Walker rush for no gain to the AR7 (Bryan London; C. Guidry III). | |
| 2-10 AR 07 | Timeout Arkansas, clock 02:00. | |
| 2-10 AR 07 | Austin Allen pass complete to Drew Morgan for 15 yards to the AR22, 1ST DOWN AR (B. | P15 |
| 4.40 45.00 | McDowell). | V47 |

Kody Walker rush for 12 yards to the AR34, 1ST DOWN AR (Quinn Tiggs), PENALTY TXST face

mask (Quinn Tiggs) 15 yards to the AR49, 1ST DOWN AR.



Play-by-Play Summary (2nd quarter)

TEXAS STATE vs #24 Arkansas (Sep 17, 2016 at Fayetteville, Ark.)



| | | 4.1 4.1 4.1 4.1 4.1 4.1 4.1 4.1 4.1 4.1 | |
|------|---------|---|-----|
| 1-G | Txst 03 | Cole Hedlund kick attempt good. | |
| 1-G | Txst 01 | R. Williams rush for 1 yard to the TXST0, TOUCHDOWN, clock 00:44. | |
| 2-5 | Txst 09 | Austin Allen rush for 8 yards to the TXST1, 1ST DOWN AR (Bryan London). | R19 |
| 2-5 | Txst 09 | Timeout Arkansas, clock 00:56. | |
| 1-10 | Txst 14 | R. Williams rush for 5 yards to the TXST9 (Bryan London; C. Guidry III). | |
| | | (Javante O'Roy). | |
| 2-5 | Txst 46 | Austin Allen pass complete to Dominique Reed for 32 yards to the TXST14, 1ST DOWN AR | P18 |
| 1-10 | AR 49 | Austin Allen pass complete to Jeremy Sprinkle for 5 yards to the TXST46, out-of-bounds. | |
| 1-10 | AR 49 | 1st and 10. | |
| | | | |

Arkansas 35, TEXAS STATE 0

8 plays, 93 yards, 1:57
Connor Limpert kickoff 59 yards to the TXST6, T. Morbley return 15 yards to the TXST21 (Byron Keaton; Ryder Lucas).

TEXAS STATE drive start at 00:44.

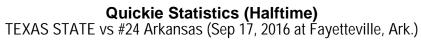
Tyler Jones rush for 1 yard to the TXST22 (Brooks Ellis). 1-10 Txst 21

End of half, clock 00:00.

1 play, 1 yard, 0:44 END OF 2nd QUARTER: Arkansas 35, TEXAS STATE 0

| | | Time | | 1st D | owns | | Conve | rsions | | | |
|-----------------|-------|-------|---|-------|------|----|-------|--------|---------|----------|-----------|
| Quarter Summary | Score | Poss | R | Р | Х | Т | 3rd | 4th | Rushing | Passing | Penalties |
| TEXAS STATE | 0 | 04:46 | 0 | 0 | 0 | 0 | 0-4 | 0-0 | 6-3 | 0-7-1-0 | 2-20 |
| Arkansas | 21 | 10:14 | 6 | 3 | 1 | 10 | 0-1 | 0-0 | 15-82 | 6-8-0-85 | 2-15 |







| | TXST | AR |
|----------------------------|--------|---------|
| Score | 0 | 35 |
| FIRST DOWNS | 1 | 19 |
| RUSHES-YARDS (NET) | 114 | 27-147 |
| PASSING YDS (NET) | 30 | 203 |
| Passes Att-Comp-Int | 13-5-1 | 16-12-0 |
| TOTAL OFFENSE PLAYS-YARDS | 24-26 | 43-350 |
| Fumble Returns-Yards | 0-0 | 0-0 |
| Punt Returns-Yards | 1-1 | 2-1 |
| Kickoff Returns-Yards | 3-53 | 1-13 |
| Interception Returns-Yards | 0-0 | 1-25 |
| Punts (Number-Avg) | 6-43.2 | 2-40.0 |
| Fumbles-Lost | 0-0 | 1-1 |
| Penalties-Yards | 3-35 | 3-20 |
| Possession Time | 09:37 | 20:23 |
| Third-Down Conversions | 0 of 7 | 2 of 4 |
| Fourth-Down Conversions | 0 of 0 | 0 of 0 |

| Т | F | ΧΔ | S | ST | Δ٦ | ٦F |
|---|---|----|----|--------------|---------------|----|
| | | ~~ | ·· | \mathbf{v} | $\overline{}$ | _ |

Rushing S. Mayberry J. Worrell No. Gain Loss Net TD 3 2 9 9 3.0 2 2 0 0 1.0 Tyler Jones 6 5 20 -15 0 4 -2.5

| Passing | C-A-I | Yds | TD | Long | Sack |
|-------------|--------|-----|----|------|------|
| Tyler Jones | 5-13-1 | 30 | 0 | 9 | 2 |

| Receiving | No. | Yards | TD | Long |
|--------------|-----|-------|----|------|
| S. Mayberry | 2 | 8 | 0 | 6 |
| T. Morbley | 1 | 9 | 0 | 9 |
| Eric Luna | 1 | 9 | 0 | 9 |
| Gabe Schrade | 1 | 4 | 0 | 4 |

| Punting | No. | Yds | Avg | Long | In20 | TB |
|-----------|-----|-----|------|------|------|----|
| Lumi Kaha | 6 | 259 | 43.2 | 57 | 3 | |

| Punt Returns | No. | Yards | TD | Long |
|--------------|-----|-------|----|------|
| B. McDowell | 1 | 1 | 0 | 1 |

| Kick Returns | No. | Yards | TD | Long |
|--------------|-----|-------|----|------|
| Tyler Watts | 1 | 23 | 0 | 23 |
| T. Morbley | 1 | 15 | 0 | 15 |

| Tackles | UA-A | Total | Sacks | TFL |
|---------------|------|-------|-------|-----|
| Gavin Graham | 3-4 | 7 | 0.0 | 0.5 |
| C. Guidry III | 2-4 | 6 | 0.0 | 0.0 |
| Bryan London | 1-5 | 6 | 0.0 | 0.0 |
| Quinn Tiggs | 3-2 | 5 | 0.0 | 0.0 |

| Rushing | No. | Gain | Loss | Net | TD | Lg | Avg |
|-------------------|-----|------|------|-----|----|----|------|
| Rawleigh Williams | 12 | 80 | 1 | 79 | 1 | 18 | 6.6 |
| Kody Walker | 6 | 22 | 0 | 22 | 1 | 12 | 3.7 |
| Devwah Whaley | 5 | 21 | 0 | 21 | 0 | 6 | 4.2 |
| Dominique Reed | 1 | 15 | 0 | 15 | 0 | 15 | 15.0 |

| Passing | C-A-I | Yds | TD | Long | Sack |
|--------------|---------|-----|----|------|------|
| Austin Allen | 12-16-0 | 203 | 2 | 73 | 1 |

| Receiving | No. | Yards | TD | Long |
|-----------------|-----|-------|----|------|
| Keon Hatcher | 3 | 96 | 1 | 73 |
| Drew Morgan | 3 | 28 | 0 | 15 |
| Jeremy Sprinkle | 2 | 15 | 1 | 10 |
| Dominique Reed | 1 | 32 | 0 | 32 |

| Punting | No. | Yds | Avg | Long | In20 | TB |
|------------|-----|-----|------|------|------|----|
| Toby Baker | 2 | 80 | 40.0 | 50 | 2 | 0 |

| Punt Returns | No. | Yards | TD | Long |
|--------------|-----|-------|----|------|
| Drew Morgan | 2 | 1 | 0 | 1 |

| Kick Returns | No. | Yards | TD | Long |
|----------------|-----|-------|----|------|
| Dominique Reed | 1 | 13 | 0 | 13 |

| Tackles | UA-A | Total | Sacks | TFL |
|--------------------|------|-------|-------|-----|
| Dre Greenlaw | 3-1 | 4 | 0.0 | 0.0 |
| Brooks Ellis | 2-2 | 4 | 0.0 | 1.0 |
| Jeremiah Ledbetter | 3-0 | 3 | 1.0 | 1.0 |
| Josh Harris | 1-1 | 2 | 0.0 | 0.0 |

| Qtr | Time | Scoring Play | V-H |
|-----|-------|--|--------|
| 1st | 09:15 | AR - Keon Hatcher 9 yd pass from Austin Allen (Cole Hedlund kick), 10-82 5:45 | 0 - 7 |
| | 04:36 | AR - Kody Walker 1 yd run (Cole Hedlund kick), 5-87 2:20 | 0 - 14 |
| 2nd | 11:31 | AR - Ryan Pulley 25 yd interception return (Cole Hedlund kick) | 0 - 21 |
| | 05:22 | AR - Jeremy Sprinkle 10 yd pass from Austin Allen (Cole Hedlund kick), 7-50 4:03 | 0 - 28 |
| | 00:44 | AR - Rawleigh Williams 1 yd run (Cole Hedlund kick), 8-93 1:57 | 0 - 35 |



Play-by-Play Summary (3rd quarter)

TEXAS STATE vs #24 Arkansas (Sep 17, 2016 at Fayetteville, Ark.)



P6

Start of 3rd quarter, clock 15:00.

2-9 Txst 22 AR ball on AR35.

Connor Limpert kickoff 65 yards to the TXST0, touchback.

| TEXAS | STATE | drive | start a | t 15:00. |
|-------|-------|-------|---------|----------|
|-------|-------|-------|---------|----------|

| 1-10 | Txst 25 | S. Mayberry rush for 2 yards to the TXST27 (Dre Greenlaw). | |
|------|---------|--|----|
| 2-8 | Txst 27 | Tyler Jones pass incomplete to Eric Luna (Jared Collins). | |
| 3-8 | Txst 27 | Tyler Jones pass complete to Gabe Schrade for 8 yards to the TXST35, 1ST DOWN TXST (Ryan | P2 |
| | | Pulley). | |
| 1-10 | Txst 35 | S. Mayberry rush for 4 yards to the TXST39 (Dre Greenlaw). | |
| 2-6 | Txst 39 | Tyler Jones pass complete to Tyler Watts for 4 yards to the TXST43 (Henre' Toliver). | |
| 3-2 | Txst 43 | S. Mayberry rush for 5 yards to the TXST48, 1ST DOWN TXST (Brooks Ellis). | R3 |
| 1-10 | Txst 48 | Tyler Jones pass incomplete to Elijah King (Ryan Pulley). | |
| 2-10 | Txst 48 | PENALTY TXST false start (Jacob Fryrear) 5 yards to the TXST43. | |
| 2-15 | Txst 43 | Tyler Jones pass complete to Elijah King for 24 yards to the AR33, 1ST DOWN TXST. | P4 |
| 1-10 | AR 33 | Tyler Jones pass complete to Tyler Watts for 2 yards to the AR31 (Ryan Pulley). | |
| 2-8 | AR 31 | PENALTY AR OF (McTelvin Agim) 5 yards to the AR26. | |
| 2-3 | AR 26 | Tyler Jones pass incomplete to Eric Luna. | |
| 3-3 | AR 26 | Tyler Jones rush for 2 yards to the AR24 (Karl Roesler). | |
| 4-1 | AR 24 | S. Mayberry rush for 4 yards to the AR20, 1ST DOWN TXST (Deatrich Wise). | R5 |
| 1-10 | AR 20 | S. Mayberry rush for 3 yards to the AR17 (Brooks Ellis; Josh Liddell). | |
| 2-7 | AR 17 | Tyler Jones pass incomplete to Tyler Watts. | |
| 3-7 | AR 17 | Tyler Jones sacked for loss of 10 yards to the AR27 (J. Winston; J. Ledbetter). | |
| 4-17 | AR 27 | PENALTY AR substitution infraction 5 yards to the AR22. | |

James Sherman field goal attempt from 39 GOOD, clock 09:56. Arkansas 35, TEXAS STATE 3

16 plays, 53 yards, 5:04

Lumi Kaba kickoff 60 yards to the AR5, Dominique Reed return 13 yards to the AR18 (Damani Alexcee;Andrew Aneke).

ARKANSAS drive start at 09:56.

AR 22

| 1-10 | AR 18 | R. Williams rush for 2 yards to the AR20 (Bryan London;Gabe Loyd). | |
|------|---------|--|-----|
| 2-8 | AR 20 | Austin Allen pass complete to Jeremy Sprinkle for 5 yards to the AR25 (Bryan London;C. | |
| | | Guidry III). | |
| 3-3 | AR 25 | Austin Allen pass complete to Cody Hollister for 10 yards to the AR35, 1ST DOWN AR. | P20 |
| 1-10 | AR 35 | R. Williams rush for no gain to the AR35 (T. Fitzgerald). | |
| 2-10 | AR 35 | R. Williams rush for 15 yards to the 50 yardline, 1ST DOWN AR (Quinn Tiggs;Javante O'Roy). | R21 |
| 1-10 | AR 50 | R. Williams rush for 2 yards to the TXST48 (B. McDowell;Gabe Loyd). | |
| 2-8 | Txst 48 | Austin Allen pass complete to Dominique Reed for 4 yards to the TXST44, out-of-bounds. | |
| 3-4 | Txst 44 | R. Williams rush for 5 yards to the TXST39, 1ST DOWN AR (T. Fitzgerald; Javante O'Roy). | R22 |
| 1-10 | Txst 39 | R. Williams rush for 3 yards to the TXST36 (Gabe Loyd;D. McClarty). | |
| 2-7 | Txst 36 | Devwah Whaley rush for 1 yard to the TXST35 (Gabe Loyd;Bryan London). | |
| 3-6 | Txst 35 | Austin Allen rush for 5 yards to the TXST30 (Hal Vinson, Quinn Tiggs). | |
| 4-1 | Txst 30 | Kody Walker rush for 1 yard to the TXST29, 1ST DOWN AR (C. Guidry III;Ishmael Davis). | R23 |
| 1-10 | Txst 29 | Austin Allen pass incomplete to Dominique Reed. | |
| 2-10 | Txst 29 | PENALTY AR false start (Colton Jackson) 5 yards to the TXST34. | |
| 2-15 | Txst 34 | Austin Allen pass complete to Cody Hollister for 19 yards to the TXST15, 1ST DOWN AR (C. | P24 |
| | | Guidry III). | |
| 1-10 | Txst 15 | R. Williams rush for 15 yards to the TXST0, 1ST DOWN AR, TOUCHDOWN, clock 01:02. | R25 |
| 1-G | Txst 03 | Cole Hedlund kick attempt good. | |
| | | Automore 40 TEVAC OTATE 0 | |

Arkansas 42, TEXAS STATE 3 15 plays, 82 yards, 8:54

Connor Limpert kickoff 65 yards to the TXST0, touchback.

TEXAS STATE drive start at 01:02.

| 1-10 Tx | /c+ 25 T | Vier Jones pass complete to | S. Maybarry for 5 yards to th | o TYCT20 (Brooks Ellic) |
|---------|----------|------------------------------|--------------------------------|-----------------------------|
| 1-10 17 | (5173) | . VIEL JOHES DASS COMDIER TO | S. Maybelly 101 3 valus 10 III | IE I AO IOU IDIUUKS EIIISI. |

2-5 Txst 30 S. Mayberry rush for 2 yards to the TXST32 (McTelvin Agim).

3-3 Txst 32 Tyler Jones pass complete to T. Morbley for 10 yards to the TXST42, 1ST DOWN TXST (De'Andre Coley).

END OF 3rd QUARTER: Arkansas 42, TEXAS STATE 3

| | | Time | | 1st D | owns | | Conve | rsions | | | |
|-----------------|-------|-------|---|-------|------|---|-------|--------|---------|-----------|-----------|
| Quarter Summary | Score | Poss | R | Р | Х | T | 3rd | 4th | Rushing | Passing | Penalties |
| TEXAS STATE | 3 | 06:06 | 2 | 3 | 0 | 5 | 2-4 | 1-1 | 8-12 | 6-10-0-53 | 1-5 |
| Arkansas | 7 | 08:54 | 4 | 2 | 0 | 6 | 2-3 | 1-1 | 10-49 | 4-5-0-38 | 3-15 |



Quickie Statistics (3rd quarter)
TEXAS STATE vs #24 Arkansas (Sep 17, 2016 at Fayetteville, Ark.)



| | TXST | AR |
|----------------------------|---------|---------|
| Score | 3 | 42 |
| FIRST DOWNS | 6 | 25 |
| RUSHES-YARDS (NET) | 19-8 | 37-196 |
| PASSING YDS (NET) | 83 | 241 |
| Passes Att-Comp-Int | 23-11-1 | 21-16-0 |
| TOTAL OFFENSE PLAYS-YARDS | 42-91 | 58-437 |
| Fumble Returns-Yards | 0-0 | 0-0 |
| Punt Returns-Yards | 1-1 | 2-1 |
| Kickoff Returns-Yards | 3-53 | 2-26 |
| Interception Returns-Yards | 0-0 | 1-25 |
| Punts (Number-Avg) | 6-43.2 | 2-40.0 |
| Fumbles-Lost | 0-0 | 1-1 |
| Penalties-Yards | 4-40 | 6-35 |
| Possession Time | 15:43 | 29:17 |
| Third-Down Conversions | 3 of 12 | 4 of 7 |
| Fourth-Down Conversions | 1 of 1 | 1 of 1 |

| Т | F | ΧΔ | S | ST | Δ٦ | ٦F |
|---|---|----|----|--------------|---------------|----|
| | | ~~ | ·· | \mathbf{v} | $\overline{}$ | _ |

Rushing S. Mayberry J. Worrell No. Gain Loss Net TD 29 2 9 3.2 2 0 2 0 1.0 Tyler Jones 8 7 30 -23 0 4 -2.9

| Passing | C-A-I | Yds | TD | Long | Sack |
|-------------|---------|-----|----|------|------|
| Tyler Jones | 11-23-1 | 83 | 0 | 24 | 3 |

| Receiving | No. | Yards | TD | Long |
|--------------|-----|-------|----|------|
| S. Mayberry | 3 | 13 | 0 | 6 |
| T. Morbley | 2 | 19 | 0 | 10 |
| Gabe Schrade | 2 | 12 | 0 | 8 |
| Tyler Watts | 2 | 6 | 0 | 4 |

| Punting | No. | Yds | Avg | Long | In20 | TB |
|-----------|-----|-----|------|------|------|----|
| Lumi Kaba | 6 | 259 | 43 2 | 57 | 3 | 0 |

| Punt Returns | No. | Yards | TD | Long |
|--------------|-----|-------|----|------|
| B McDowell | 1 | 1 | 0 | 1 |

| Kick Returns | No. | Yards | TD | Long |
|--------------|-----|-------|----|------|
| B. McDowell | 1 | 15 | 0 | 15 |
| Tyler Watts | 1 | 23 | 0 | 23 |

| Tackles | UA-A | Total | Sacks | TFL |
|---------------|------|-------|-------|-----|
| C. Guidry III | 3-6 | 9 | 0.0 | 0.0 |
| Bryan London | 1-8 | 9 | 0.0 | 0.0 |
| Gabe Loyd | 1-7 | 8 | 0.0 | 0.5 |
| Gavin Graham | 3-4 | 7 | 0.0 | 0.5 |

| Rushing | No. | Gain | Loss | Net | TD | Lg | Avg |
|-------------------|-----|------|------|-----|----|----|------|
| Rawleigh Williams | 19 | 122 | 1 | 121 | 2 | 18 | 6.4 |
| Kody Walker | 7 | 23 | 0 | 23 | 1 | 12 | 3.3 |
| Devwah Whaley | 6 | 22 | 0 | 22 | 0 | 6 | 3.7 |
| Dominique Reed | 1 | 15 | 0 | 15 | 0 | 15 | 15.0 |

| Passing | C-A-I | Yds | TD | Long | Sack |
|--------------|---------|-----|----|------|------|
| Austin Allen | 16-21-0 | 241 | 2 | 73 | 1 |

| Receiving | No. | Yards | TD | Long |
|-----------------|-----|-------|----|------|
| Keon Hatcher | 3 | 96 | 1 | 73 |
| Cody Hollister | 3 | 38 | 0 | 19 |
| Drew Morgan | 3 | 28 | 0 | 15 |
| Jeremy Sprinkle | 3 | 20 | 1 | 10 |

| Punting | No. | Yds | Avg | Long | In20 | TB |
|------------|-----|-----|------|------|------|----|
| Toby Baker | 2 | 80 | 40.0 | 50 | 2 | 0 |

| Punt Returns | No. | Yards | TD | Long |
|--------------|-----|-------|----|------|
| Drew Morgan | 2 | 1 | 0 | 1 |

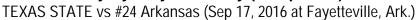
| Kick Returns | No. | Yards | TD | Long |
|----------------|-----|-------|----|------|
| Dominique Reed | 2 | 26 | 0 | 13 |

| Tackles | UA-A | Total | Sacks | TFL |
|--------------------|------|-------|-------|-----|
| Brooks Ellis | 4-3 | 7 | 0.0 | 1.0 |
| Dre Greenlaw | 5-1 | 6 | 0.0 | 0.0 |
| Jeremiah Ledbetter | 3-1 | 4 | 1.5 | 1.5 |
| Ryan Pulley | 3-0 | 3 | 0.0 | 0.0 |

| Qtr | Time | Scoring Play | V-H |
|-----|-------|--|--------|
| 1st | 09:15 | AR - Keon Hatcher 9 yd pass from Austin Allen (Cole Hedlund kick), 10-82 5:45 | 0 - 7 |
| | 04:36 | AR - Kody Walker 1 yd run (Cole Hedlund kick), 5-87 2:20 | 0 - 14 |
| 2nd | 11:31 | AR - Ryan Pulley 25 yd interception return (Cole Hedlund kick) | 0 - 21 |
| | 05:22 | AR - Jeremy Sprinkle 10 yd pass from Austin Allen (Cole Hedlund kick), 7-50 4:03 | 0 - 28 |
| | 00:44 | AR - Rawleigh Williams 1 yd run (Cole Hedlund kick), 8-93 1:57 | 0 - 35 |
| 3rd | 09:56 | TXST - James Sherman 39 yd field goal, 16-53 5:04 | 3 - 35 |
| | 01:02 | AR - Rawleigh Williams 15 yd run (Cole Hedlund kick), 15-82 8:54 | 3 - 42 |



Play-by-Play Summary (4th quarter)





| 1-10 | Txst 42 | Start of 4th quarter, clock 15:00. | |
|-------|--------------|---|-----|
| 1-10 | Txst 42 | Tyler Jones rush for 1 yard to the TXST43 (Brandon Lewis). | |
| 2-9 | Txst 43 | S. Mayberry rush for 5 yards to the TXST48 (Brandon Lewis; De'Jon Harris). | |
| 3-4 | Txst 48 | PENALTY TXST false start (Pj Anderson) 5 yards to the TXST43. | |
| 3-9 | Txst 43 | Tyler Jones pass incomplete to Pj Anderson. | |
| 4-9 | Txst 43 | Lumi Kaba punt 54 yards to the AR3, downed. | |
| | | 6 plays, 18 yards, 2:36 | |
| ARKAN | SAS drive st | tart at 13:26. | |
| | 1-10 AR 03 | Ty Storey at QB for Arkansas. | |
| | 1-10 AR 03 | B Devwah Whaley rush for 9 yards to the AR12 (Quinn Tiggs). | |
| | 2-1 AR 12 | Devwah Whaley rush for 8 yards to the AR20, 1ST DOWN AR (S. Johnson). | R26 |
| | 1-10 AR 20 | Devwah Whaley rush for 7 yards to the AR27 (Bryan London). | |
| | 2-3 AR 27 | 7 Damon Mitchell rush for 2 yards to the AR29 (J. Eastling;Jordan Mittie). | |
| ; | 3-1 AR 29 | Damon Mitchell rush for no gain to the AR29 (Hal Vinson). | |
| | 4-1 AR 29 | Blake Johnson punt 46 yards to the TXST25, fair catch by B. McDowell. | |
| | | 5 plays, 26 yards, 3:34 | |
| TEXAS | STATE drive | e start at 09:52. | |
| 1-10 | Txst 25 | Tyler Jones sacked for loss of 11 yards to the TXST14 (Bijhon Jackson;Brandon Lewis). | |
| 2-21 | Txst 14 | Tyler Jones pass incomplete to L.G. Williams. | |
| 3-21 | Txst 14 | Tyler Jones pass incomplete to Fred Nixon. | |
| 4-21 | Txst 14 | Lumi Kaba punt 52 yards to the AR34, downed. | |
| | | 3 plays, minus 11 yards, 0:50 | |

ARKANSAS drive start at 09:02.

Both coaches agreed to a 10 minute 4th quarter due to weather.

1-10 AR 34 Ty Storey pass incomplete to Anthony Antwine.

2-10 AR 34 Devwah Whaley rush for 4 yards to the AR38 (Stephen Smith;S. Johnson).

3-6 AR 38 Devwah Whaley rush for no gain to the AR38 (Stan Kanu).

4-6 AR 38 Blake Johnson punt 48 yards to the TXST14, fair catch by B. McDowell.

3 plays, 4 yards, 1:38

TEXAS STATE drive start at 07:24.

| 1-10 | Txst 14 | Eddie Printz at QB for TEXAS STATE. | |
|------|---------|--|----|
| 1-10 | Txst 14 | J. Worrell rush for no gain to the TXST14 (Brandon Lewis;Dwayne Eugene). | |
| 2-10 | Txst 14 | Eddie Printz rush for 13 yards to the TXST27, 1ST DOWN TXST (De'Jon Harris;DJ Dean). | R7 |
| 1-10 | Txst 27 | J. Worrell rush for no gain to the TXST27 (T.J. Smith;De'Andre Coley). | |
| 2-10 | Txst 27 | PENALTY AR OF (T.J. Smith) 5 yards to the TXST32. | |
| 2-5 | Txst 32 | Eddie Printz rush for 6 yards to the TXST38, 1ST DOWN TXST (Randy Ramsey). | R8 |
| 1-10 | Txst 38 | Clock 05:00. | |

4 plays, 24 yards, 2:24

Arkansas 42, TEXAS STATE 3

| | | Time | | 1st D | owns | | Conve | rsions | | | |
|-----------------|-------|-------|---|-------|------|---|-------|--------|---------|---------|-----------|
| Quarter Summary | Score | Poss | R | Р | Х | T | 3rd | 4th | Rushing | Passing | Penalties |
| TEXAS STATE | 0 | 04:48 | 2 | 0 | 0 | 2 | 0-2 | 0-0 | 7-14 | 0-3-0-0 | 1-5 |
| Arkansas | 0 | 05:12 | 1 | 0 | 0 | 1 | 0-2 | 0-0 | 7-30 | 0-1-0-0 | 1-5 |



Quickie Statistics (4th quarter)
TEXAS STATE vs #24 Arkansas (Sep 17, 2016 at Fayetteville, Ark.)



| | TXST | AR |
|----------------------------|---------|---------|
| Score | 3 | 42 |
| FIRST DOWNS | 8 | 26 |
| RUSHES-YARDS (NET) | 26-22 | 44-226 |
| PASSING YDS (NET) | 83 | 241 |
| Passes Att-Comp-Int | 26-11-1 | 22-16-0 |
| TOTAL OFFENSE PLAYS-YARDS | 52-105 | 66-467 |
| Fumble Returns-Yards | 0-0 | 0-0 |
| Punt Returns-Yards | 1-1 | 2-1 |
| Kickoff Returns-Yards | 3-53 | 2-26 |
| Interception Returns-Yards | 0-0 | 1-25 |
| Punts (Number-Avg) | 8-45.6 | 4-43.5 |
| Fumbles-Lost | 0-0 | 1-1 |
| Penalties-Yards | 5-45 | 7-40 |
| Possession Time | 20:31 | 34:29 |
| Third-Down Conversions | 3 of 14 | 4 of 9 |
| Fourth-Down Conversions | 1 of 1 | 1 of 1 |
| | | |

| Т | E) | KΑ | ١S | Sī | ГΑ | Т | Ε |
|---|----|----|----|----|----|---|---|
| | | | | | | | |

Rushing S. Mayberry Eddie Printz No. Gain Loss Avg Net TD 10 34 3.4 19 2 0 19 0 9.5 13 J. Worrell 2 2 4 0 2 0 0.5 Tyler Jones 10 8 41 -33 0 -3.3

| Passing | C-A-I | Yds | TD | Long | Sack |
|-------------|---------|-----|----|------|------|
| Tyler Jones | 11-26-1 | 83 | 0 | 24 | 4 |

| Receiving | No. | Yards | TD | Long |
|--------------|-----|-------|----|------|
| S. Mayberry | 3 | 13 | 0 | 6 |
| T. Morbley | 2 | 19 | 0 | 10 |
| Gabe Schrade | 2 | 12 | 0 | 8 |
| Tyler Watts | 2 | 6 | 0 | 4 |

| Punting | No. | Yds | Avg | Long | In20 | TB |
|-----------|-----|-----|------|------|------|----|
| Lumi Kaba | 8 | 365 | 45.6 | 57 | 4 | 0 |

| Punt Returns | No. | Yards | TD | Long |
|--------------|-----|-------|----|------|
| B. McDowell | 1 | 1 | 0 | 1 |

| Kick Returns | No. | Yards | TD | Long |
|--------------|-----|-------|----|------|
| B. McDowell | 1 | 15 | 0 | 15 |
| Tyler Watts | 1 | 23 | 0 | 23 |

| Tackles | UA-A | Total | Sacks | TFL |
|---------------|------|-------|-------|-----|
| Bryan London | 2-8 | 10 | 0.0 | 0.0 |
| C. Guidry III | 3-6 | 9 | 0.0 | 0.0 |
| Quinn Tiggs | 4-4 | 8 | 0.0 | 0.0 |
| Gabe Lovd | 1-7 | 8 | 0.0 | 0.5 |

| Rushing | No. | Gain | Loss | Net | TD | Lg | Avg |
|-------------------|-----|------|------|-----|----|----|------|
| Rawleigh Williams | 19 | 122 | 1 | 121 | 2 | 18 | 6.4 |
| Devwah Whaley | 11 | 50 | 0 | 50 | 0 | 9 | 4.5 |
| Kody Walker | 7 | 23 | 0 | 23 | 1 | 12 | 3.3 |
| Dominique Reed | 1 | 15 | 0 | 15 | 0 | 15 | 15.0 |

| Passing | C-A-I | Yds | TD | Long | Sack |
|--------------|---------|-----|----|------|------|
| Austin Allen | 16-21-0 | 241 | 2 | 73 | 1 |
| Ty Storey | 0-1-0 | 0 | 0 | 0 | 0 |

| Receiving | No. | Yards | TD | Long |
|-----------------|-----|-------|----|------|
| Keon Hatcher | 3 | 96 | 1 | 73 |
| Cody Hollister | 3 | 38 | 0 | 19 |
| Drew Morgan | 3 | 28 | 0 | 15 |
| Jeremy Sprinkle | 3 | 20 | 1 | 10 |

| Punting | No. | Yds | Avg | Long | In20 | TB |
|---------------|-----|-----|------|------|------|----|
| Toby Baker | 2 | 80 | 40.0 | 50 | 2 | 0 |
| Blake Johnson | 2 | 94 | 47 N | 48 | 1 | Λ |

| Punt Returns | No. | Yards | TD | Long |
|--------------|-----|-------|----|------|
| Drew Morgan | 2 | 1 | 0 | 1 |

| Kick Returns | No. | Yards | TD | Long |
|----------------|-----|-------|----|------|
| Dominique Reed | 2 | 26 | 0 | 13 |

| Tackles | UA-A | Total | Sacks | <u>TFL</u> |
|--------------------|------|-------|-------|------------|
| Brooks Ellis | 4-3 | 7 | 0.0 | 1.0 |
| Dre Greenlaw | 5-1 | 6 | 0.0 | 0.0 |
| Jeremiah Ledbetter | 3-1 | 4 | 1.5 | 1.5 |
| Brandon Lewis | 1-3 | 4 | 0.5 | 0.5 |

| Qtr | Time | Scoring Play | V-H |
|-----|-------|--|--------|
| 1st | 09:15 | AR - Keon Hatcher 9 yd pass from Austin Allen (Cole Hedlund kick), 10-82 5:45 | 0 - 7 |
| | 04:36 | AR - Kody Walker 1 yd run (Cole Hedlund kick), 5-87 2:20 | 0 - 14 |
| 2nd | 11:31 | AR - Ryan Pulley 25 yd interception return (Cole Hedlund kick) | 0 - 21 |
| | 05:22 | AR - Jeremy Sprinkle 10 yd pass from Austin Allen (Cole Hedlund kick), 7-50 4:03 | 0 - 28 |
| | 00:44 | AR - Rawleigh Williams 1 yd run (Cole Hedlund kick), 8-93 1:57 | 0 - 35 |
| 3rd | 09:56 | TXST - James Sherman 39 yd field goal, 16-53 5:04 | 3 - 35 |
| | 01:02 | AR - Rawleigh Williams 15 yd run (Cole Hedlund kick), 15-82 8:54 | 3 - 42 |