

SCORE BY QUARTERS

Team	1st	2nd	3rd	4th	Total
Penn St.	0	10	0	0	10
Arkansas	7	0	17	0	24

SCORING SUMMARY

Qtr	Time	Scoring Play	V-H
1st	00:00	ARK - #5 R.Sanders 3 yd rush (#29 C.Little kick), 12-61, 05:42	0-7
2nd	10:53	PSU - #13 K.Lambert-Smith 42 yd pass from #14 S.Clifford (#92 J.Pinegar kick), 1-42, 00:07	7-7
2nd	05:19	PSU - #92 J.Pinegar 43 yd FG, 7-61, 02:40	10-7
3rd	12:42	ARK - #1 K.Jefferson 8 yd rush (#29 C.Little kick), 7-75, 02:18	10-14
3rd	06:29	ARK - #29 C.Little 36 yd FG, 10-45, 04:32	10-17
3rd	02:08	ARK - #5 R.Sanders 1 yd rush (#29 C.Little kick), 4-79, 01:38	10-24

TIME DETAILS

Kickoff time: 12:05 PM End of Game: 03:53 PM Total elapsed: 03:47

OFFICIALS

Referee: Tuta Salaam Umpire: Rick Podesta Linesman: Rick Smith Line judge: Kelly Deterding Back judge: Daniel Young Field judge: Daniel Young Side judge: Jim Murphy Center judge: Dan Scanlan Replay Official: Rick Loumiet

WEATHER

Weather: Sunny





Points off Turnover

FULL GAME	PSU	ARK
FIRST DOWNS	17	25
Rushing	8	21
Passing	8	3
Penalty	1	1
NET YARDS RUSHING	125	353
Rushing Attempts	28	58
Average Per Rush	4.5	6.1
Rushing Touchdowns	0	3
Yards Gained Rushing	152	398
Yards Lost Rushing	27	45
NET YARDS PASSING	198	98
Completions-Attempts-Int	15-35-2	14-20-2
Average Per Attempt	5.7	4.9
Average Per Completion	13.2	7.0
	1	0
Passing Touchdowns TOTAL OFFENSE YARDS	323	451
Total offense plays	63 5.1	78 5.8
Average Gain Per Play		
Fumbles: Number-Lost	1-0	1-0
Penalties: Number-Yards	3-10	6-40
PUNTS-YARDS	5-197	5-222
Average Yards Per Punt	39.4	44.4
Net Yards Per Punt	37.8	39.8
Inside 20	1	3
50+ Yards	0	2
Touchbacks	0	0
Fair catch	4	1
KICKOFF-YARDS	3-195	5-325
Average Yards Per Kickoff	65.0	65.0
Net Yards Per Kickoff	40	40
Touchbacks	3	5
Fair Catch Yards	0	0
Punt returns: Number-Yards-TD	2-23-0	1-8-0
Average Per Return	11.5	8.0
Kickoff returns: Number-Yds-TD	0-0-0	0-0-0
Average Per Return	0.0	0.0
Interceptions: Number-Yds-TD	2-0-0	2-0-0
Fumble Returns: Number-Yds-TD	0-0-0	0-0-0
Miscellaneous Yards	0	0
Possession Time	23:47	36:13
1st Quarter	04:44	10:16
2nd Quarter	07:29	07:31
3rd Quarter	06:32	08:28
4th Quarter	05:02	09:58
Third-Down Conversions	6-15	4-14
Fourth-Down Conversions	1-2	3-3
Red-Zone Scores-Chances	1-3	4-6
Touchdowns	0-3	3-6
Field goals	1-3	1-6
Sacks By: Number-Yards	5-24	2-23
PAT Kicks	1-1	3-3
Field Goals	1-2	1-1
Beinte off Turneyer		0



0

0



FULL GAME

PENN ST.

RUSHING	No.	Gain	Loss	Net	TD	Lg	Avg
Sean Clifford	12	60	14	46	0	14	3.8
Keyvone Lee	4	35	0	35	0	25	8.8
Noah Cain	5	28	0	28	0	16	5.6
Parker Washington	2	12	0	12	0	6	6.0
Devyn Ford	1	4	0	4	0	4	4.0
Christian Veilleux	2	13	10	3	0	13	1.5
ТЕАМ	2	0	3	-3	0	0	-1.5
Totals:	28	152	27	125	0	25	4.5

PASSING			C-A	- -I	Yds	T	D	Lo	ng	Sac	:k
Sean Clifford			14-3	2-2	195	1	1	4	2	1	
Christian Veilleux			1-2	-0	3	0)	3	3	1	
Jordan Stout			0-1	-0	0	C)	C)	0	
	Totals:		15-3	5-2	198	1	1	4	2	2	
RECEIVING			TAR	No.	Yard	s	YA	C	TD	Lor	ng
Parker Washington			8	7	98		2	6	0	42	2
KeAndre Lambert-Smith			8	3	74		2	В	1	42	2
Noah Cain			2	2	12		7	'	0	7	
Keyvone Lee			1	1	15		6	5	0	15	5
Tyler Warren			1	1	0		C)	0	0	
Brenton Strange			5	1	-1		C)	0	0	
Theo Johnson			3	0	0		C)	0	0	
Malick Meiga			3	0	0		C)	0	0	
Cam Sullivan-Brown			3	0	0		C)	0	0	
	Tot	als:	34	15	198	;	6	7	1	42	2
PUNTING			No.	Yds	Avg		Lor	ng	In20	T	В
Jordan Stout			5	197	39.4	Ļ	45	5	1	(0
	Tot	als:	5	197	39.4	ŀ	45	5	1	(0
RETURNS		Pun	t		Kicko	ff		I	ntero	cept	
	No	Yds	s Lg	No	Yds	L	g	No	Yd	s L	-g
Parker Washington	2	23	18	0	0	(0	0	0		0
Ji'Ayir Brown	0	0	0	0	0	(0	2	0		0
Totals:	2	23	18	0	0	(0	2	0		0

FIELD GOALS	Qtr	Time		Dist	Result	
Jake Pinegar	1st	12:3	9	50	MIS	SED
Jake Pinegar	2nd	05:1	9	43	G	DOD
KICKOFFS	No.	Yard	s.	Avg	тв	OB
Jordan Stout	3	195		65.0	3	0
ALL-PURPOSE	Rush	Rcv	KR	PR	IR	Total
ALL-PURPOSE Parker Washington	Rush 12	Rcv 98	KR 0	PR 23	IR 0	Total 133
Parker Washington	12	98	0	23	0	133

FUMBLES

Arkansas - K.J. Jefferson 1-0

ARKANSAS

K.J. Jefferson

Warren Thompson

RUSHING	No.	Gain	Loss	Net	TD	Lg	Avg
K.J. Jefferson	20	135	25	110	1	34	5.5
Raheim Sanders	13	79	0	79	2	14	6.1
Dominique Johnson	11	77	0	77	0	25	7.0
Malik Hornsby	4	74	7	67	0	32	16.8
AJ Green	4	26	0	26	0	17	6.5
Trelon Smith	2	6	0	6	0	4	3.0
De'Vion Warren	2	1	7	-6	0	1	-3.0
TEAM	2	0	6	-6	0	0	-3.0
Tota	ls: 58	398	45	353	3	34	6.1
PASSING	C	C-A-I	Yds	TD	Lor	ng	Sack

14-19-1

0-1-1

98

0

98

0

0

0

21

0

21

5

0

5

RECEIVING	TAR	No.	Yards	YAC	TD	Long
De'Vion Warren	3	3	33	10	0	17
Tyson Morris	5	3	32	12	0	21
Bryce Stephens	3	3	5	0	0	6
Trey Knox	2	2	11	1	0	6
Warren Thompson	2	1	12	5	0	12
Blake Kern	1	1	8	7	0	8
Dominique Johnson	1	1	-3	0	0	0
AJ Green	3	0	0	0	0	0
Tota	ls: 20	14	98	35	0	21

Totals: 14-20-2

PUNTING			No.	Yds	Avg	Lo	ng	In20	тв
Reid Bauer			5	222	44.4	5	8	3	0
	Tot	als:	5	222	44.4	5	8	3	0
RETURNS		Pun	t	1	Kickof	f	I	nterce	pt
	No	Yds	Lg	No	Yds	Lg	No	Yds	Lg
Nathan Parodi	1	8	8	0	0	0	0	0	0
Greg Brooks, Jr.	0	0	0	0	0	0	1	0	0
Joe Foucha	0	0	0	0	0	0	1	0	0
Totals:	1	8	8	0	0	0	2	0	0
FIELD GOALS	_		Qtr	т	ime	Di	st	Res	ult
Cam Little			3rd	0	6:29	3	6	GO	DD

KICKOFFS	No.	Yard	s .	Avg	тв	OB
Cam Little	5	325		65.0	5	0
ALL-PURPOSE	Rush	Rcv	KR	PR	IR	Total
K.J. Jefferson	110	0	0	0	0	110
Raheim Sanders	79	0	0	0	0	79
Dominique Johnson	77	-3	0	0	0	74
Malik Hornsby	67	0	0	0	0	67



Penn St. - TEAM 1-0



FULL GAME PENN ST.

# Name	Solo	Ast	Total	Sacks-Yds	TFL-Yds	FF	FR-Yds	Int-Yds	BrUp	Blks	QBH
23 Curtis Jacobs	8	2	10	1.0-0	1.0-0	0	0-0	0-0	0	0	0
40 Jesse Luketa	4	5	9	0.0-0	1.0-1	0	0-0	0-0	0	0	0
46 Nick Tarburton	3	5	8	1.0-7	2.0-14	0	0-0	0-0	0	0	0
4 Kalen King	4	3	7	0.0-0	0.0-0	0	0-0	0-0	1	0	0
16 Ji'Ayir Brown	5	1	6	0.0-0	0.0-0	0	0-0	2-0	0	0	0
2 Keaton Ellis	4	2	6	0.0-0	0.0-0	0	0-0	0-0	0	0	0
43 Tyler Elsdon	5	0	5	0.0-0	0.0-0	0	0-0	0-0	0	0	0
52 Jordan van den Berg	3	2	5	0.0-0	1.0-3	0	0-0	0-0	0	0	0
0 Jonathan Sutherland	2	3	5	0.0-0	0.0-0	0	0-0	0-0	0	0	0
92 Smith Vilbert	3	1	4	3.0-17	3.0-17	0	0-0	0-0	0	0	0
56 Amin Vanover	2	1	3	0.0-0	1.0-7	0	0-0	0-0	0	0	0
3 Johnny Dixon	1	1	2	0.0-0	0.0-0	0	0-0	0-0	0	0	0
36 Zuriah Fisher	1	1	2	0.0-0	0.0-0	0	0-0	0-0	0	0	0
9 Joey Porter Jr.	1	1	2	0.0-0	0.0-0	0	0-0	0-0	0	0	0
7 Jaylen Reed	1	1	2	0.0-0	0.0-0	0	0-0	0-0	0	0	0
86 Brenton Strange	1	0	1	0.0-0	0.0-0	0	0-0	0-0	0	0	0
99 Coziah Izzard	1	0	1	0.0-0	0.0-0	0	0-0	0-0	0	0	0
91 Dvon Ellies	0	1	1	0.0-0	0.0-0	0	0-0	0-0	0	0	0
6 Zakee Wheatley	0	1	1	0.0-0	0.0-0	0	0-0	0-0	0	0	0
37 Drew Hartlaub	0	1	1	0.0-0	0.0-0	0	0-0	0-0	0	0	0
91 Chris Stoll	0	1	1	0.0-0	0.0-0	0	0-0	0-0	0	0	0
8 Marquis Wilson	0	1	1	0.0-0	0.0-0	0	0-0	0-0	0	0	0
Tot	als 49	34	83	5.0-24	9.0-42	0	0-0	2-0	1	0	0

ARKANSAS

# Name		Solo	Ast	Total	Sacks-Yds	TFL-Yds	FF	FR-Yds	Int-Yds	BrUp	Blks	QBH
7 Joe Foucha		6	2	8	1.0-10	1.0-10	0	0-0	1-0	0	0	1
27 Hayden Henry		4	2	6	1.0-13	1.5-14	0	0-0	0-0	0	0	0
2 Myles Slusher		5	0	5	0.0-0	1.0-1	0	0-0	0-0	0	0	0
10 Bumper Pool		4	1	5	0.0-0	0.0-0	0	0-0	0-0	0	0	1
31 Grant Morgan		2	3	5	0.0-0	0.0-0	0	0-0	0-0	0	0	0
9 Greg Brooks, Jr.		4	0	4	0.0-0	0.0-0	0	0-0	1-0	1	0	1
93 Isaiah Nichols		1	3	4	0.0-0	0.0-0	0	0-0	0-0	0	0	0
50 Eric Gregory		2	1	3	0.0-0	1.5-1	0	0-0	0-0	0	0	0
17 Hudson Clark		1	2	3	0.0-0	0.0-0	0	0-0	0-0	1	0	0
15 Simeon Blair		2	0	2	0.0-0	0.0-0	0	0-0	0-0	0	0	0
19 Tyson Morris		1	0	1	0.0-0	0.0-0	0	0-0	0-0	0	0	0
4 Malik Chavis		1	0	1	0.0-0	0.0-0	0	0-0	0-0	0	0	0
57 Shane Clenin		1	0	1	0.0-0	0.0-0	0	0-0	0-0	0	0	0
19 Khari Johnson		1	0	1	0.0-0	0.0-0	0	0-0	0-0	0	0	0
21 Montaric Brown		0	1	1	0.0-0	0.0-0	0	0-0	0-0	1	0	0
0 Markell Utsey		0	1	1	0.0-0	0.0-0	0	0-0	0-0	0	0	1
	Totals	35	16	51	2.0-23	5.0-26	0	0-0	2-0	3	0	4





PENN ST.

			Drive Sta	rted		Drive I	Consu	med	
Team	Qtr	Spot	Time	Obtained	Spot	Time	How lost	PI - Yds	TOP
PSU	1st	PSU25	15:00	Kickoff	ARK32	12:39	Missed FG	9 - 43	02:21
PSU		PSU20	09:24	Interception	PSU26	08:51	Interception	2 - 6	00:33
PSU		PSU08	07:32	Punt	PSU16	05:42	Punt	3 - 8	01:50
PSU	2nd	PSU25	15:00	Kickoff	ARK36	12:04	Punt	7 - 39	02:56
PSU		ARK42	11:00	Punt	ARK00	10:53	*TOUCHDOWN	1 - 42	00:07
PSU		PSU24	07:59	Punt	ARK15	05:19	*FIELD GOAL	7 - 61	02:40
PSU		PSU16	02:16	Punt	ARK36	00:45	Downs	6 - 48	01:31
PSU		PSU18	00:15	Interception	PSU15	00:00	End of half	13	00:15
PSU	3rd	PSU25	12:42	Kickoff	PSU27	11:01	Punt	3 - 2	01:41
PSU		PSU25	06:29	Kickoff	PSU37	03:46	Punt	6 - 12	02:43
PSU		PSU25	02:08	Kickoff	ARK10	12:39	Interception	14 - 65	04:29
PSU	4th	PSU09	08:30	Punt	PSU24	05:49	Punt	6 - 15	02:41

Penn St.	Q1	Q2	Q3	Q4	H1	H2	Total
Time of possession	04:44	07:29	06:32	05:02	12:13	11:34	23:47
3rd down conversions	1-3	1-4	3-6	1-2	2-7	4-8	6-15
Average field position	PSU18	PSU28	PSU25	PSU09	PSU24	PSU21	PSU23
4th down conversions	0-0	0-1	1-1	0-0	0-1	1-1	1-2

ARKANSAS

			Driv	e Started			Drive En	ded	Cons	umed
Team	Qtr	Spot	Time	Ob	tained	Spot	Time	How lost	PI - Yds	TOP
ARK	1st	ARK32	12:39	FieldG	oalMissed	PSU11	09:24	Interception	7 - 57	03:15
ARK		PSU42	08:51	Inte	rception	PSU41	07:32	Punt	3 - 1	01:19
ARK		ARK39	05:42	Punt Punt Kickoff Kickoff Downs		PSU00	00:00	*TOUCHDOWN	12 - 61	05:42
ARK	2nd	ARK10	12:04	I	Punt	ARK06	11:00	Punt	34	01:04
ARK		ARK25	10:53	К	ckoff	ARK40	07:59	Punt	6 - 15	02:54
ARK		ARK25	05:19	К	ckoff	ARK31	02:16	Punt	6 - 6	03:03
ARK		ARK36	00:45	D	owns	PSU38	00:15	Interception	4 - 26	00:30
ARK	3rd	ARK25	15:00	К	ckoff	PSU00	12:42	*TOUCHDOWN	7 - 75	02:18
ARK		ARK37	11:01	I	Punt	PSU18	06:29	*FIELD GOAL	10 - 45	04:32
ARK		ARK21	03:46	I	Punt	PSU00	02:08	*TOUCHDOWN	4 - 79	01:38
ARK	4th	ARK20	12:39	Inte	rception	PSU50	08:30	Punt	8 - 30	04:09
ARK		ARK36	05:49	I	Punt	PSU19	00:00	End of half	9 - 45	05:49
Arkansas				Q1	Q2	Q3	Q4	H1	H2	Total
Time of po	ossession			10:16	07:31	08:28	09:58	17:47	18:26	36:13
3rd down o	conversion	S		1-4	2-5	0-2	1-3	3-9	1-5	4-14
Average fi	ield positio	n		ARK43	ARK24	ARK28	ARK28	ARK32	ARK28	ARK30
4th down o	conversion	s		2-2	0-0	1-1	0-0	2-2	1-1	3-3





			Drive	Started		Drive	Consu	med	
Team	Qtr	Spot	Time	Obtained	Spot	Time	How lost	PI - Yds	TOP
PSU	1st	PSU25	15:00	Kickoff	ARK32	12:39	Missed FG	9 - 43	02:21
ARK		ARK32	12:39	FieldGoalMissed	PSU11	09:24	Interception	7 - 57	03:15
PSU		PSU20	09:24	Interception	PSU26	08:51	Interception	2 - 6	00:33
ARK		PSU42	08:51	Interception	PSU41	07:32	Punt	3 - 1	01:19
PSU		PSU08	07:32	Punt	PSU16	05:42	Punt	3 - 8	01:50
ARK		ARK39	05:42	Punt	PSU00	00:00	*TOUCHDOWN	12 - 61	05:42
PSU	2nd	PSU25	15:00	Kickoff	ARK36	12:04	Punt	7 - 39	02:56
ARK		ARK10	12:04	Punt	ARK06	11:00	Punt	34	01:04
PSU		ARK42	11:00	Punt	ARK00	10:53	*TOUCHDOWN	1 - 42	00:07
ARK		ARK25	10:53	Kickoff	ARK40	07:59	Punt	6 - 15	02:54
PSU		PSU24	07:59	Punt	ARK15	05:19	*FIELD GOAL	7 - 61	02:40
ARK		ARK25	05:19	Kickoff	ARK31	02:16	Punt	6 - 6	03:03
PSU		PSU16	02:16	Punt	ARK36	00:45	Downs	6 - 48	01:31
ARK		ARK36	00:45	Downs	PSU38	00:15	Interception	4 - 26	00:30
PSU		PSU18	00:15	Interception	PSU15	00:00	End of half	13	00:15
ARK	3rd	ARK25	15:00	Kickoff	PSU00	12:42	*TOUCHDOWN	7 - 75	02:18
PSU		PSU25	12:42	Kickoff	PSU27	11:01	Punt	3 - 2	01:41
ARK		ARK37	11:01	Punt	PSU18	06:29	*FIELD GOAL	10 - 45	04:32
PSU		PSU25	06:29	Kickoff	PSU37	03:46	Punt	6 - 12	02:43
ARK		ARK21	03:46	Punt	PSU00	02:08	*TOUCHDOWN	4 - 79	01:38
PSU		PSU25	02:08	Kickoff	ARK10	12:39	Interception	14 - 65	04:29
ARK	4th	ARK20	12:39	Interception	PSU50	08:30	Punt	8 - 30	04:09
PSU		PSU09	08:30	Punt	PSU24	05:49	Punt	6 - 15	02:41
ARK		ARK36	05:49	Punt	PSU19	00:00	End of half	9 - 45	05:49





PENN ST.

-	-				
Pos	##	OFFENSE	Pos	##	OFFENSE
WR	3	Washington, Parker	QB	1	Jefferson, K.J.
WR	6	Sullivan-Brown, Cam	WR	10	Warren, De'Vion
WR	13	Lambert-Smith, KeAndre	WR	19	Morris, Tyson
QB	14	Clifford, Sean	RB	20	Johnson, Dominique
RB	24	Lee, Keyvone	OL	51	Stromberg, Ricky
OL	68	Wilson, Eric	OL	55	Limmer, Beaux
OL	70	Scruggs, Juice	OL	62	Latham, Brady
OL	73	Miranda, Mike	OL	76	Cunningham, Myron
OL	74	Fashanu, Olumuyiwa	OL	78	Wagner, Dalton
OL	79	Wallace, Caedan	WR	84	Thompson, Warren
TE	86	Strange, Brenton	TE	87	Kern, Blake
Pos	##	DEFENSE	Pos	##	DEFENSE
S	0	Sutherland, Jonathan	DL	0	Utsey, Markell
S	2	Ellis, Keaton	DB	2	Slusher, Myles
CB	4	King, Kalen	DB	7	Foucha, Joe
CB	9	Porter Jr., Joey	DB	9	Brooks, Jr., Greg
S	16	Brown, Ji'Ayir	DB	15	Blair, Simeon
LB	23	Jacobs, Curtis	DB	17	Clark, Hudson
LB	40	Luketa, Jesse	DB	21	Brown, Montaric
DE	46	Tarburton, Nick	LB	27	Henry, Hayden
DL	91	Ellies, Dvon	LB	31	Morgan, Grant
DE	92	Vilbert, Smith	DL	50	Gregory, Eric
ТК	99	Izzard, Coziah	DL	99	Ridgeway, John
IIX				•••	

ARKANSAS

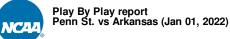
Penn St.

3-Dixon, Johnny, 6-Wheatley, Zakee, 7-Reed, Jaylen, 8-Wilson, Marquis, 9-Veilleux, Christian, 19-Dottin, Jaden, 21-Cain, Noah, 25-Hardy, Daequan, 28-Ford, Devyn, 29-Costantini, Sebastian, 30-Brown, Kaleb, 34-DeLuca, Dominic, 36-Fisher, Zuriah, 37-Hartlaub, Drew, 39-Dwyer, Robbie, 43-Elsdon, Tyler, 44-Warren, Tyler, 45-Katshir, Charlie, 48-Romano, Cody, 50-Chizmar, Max, 52-van den Berg, Jordan, 55-Whigan, Anthony, 55-Mulbah, Fatorma, 56-Vanover, Amin, 58-Tengwall, Landon, 66-Dawkins, Nick, 80-Meiga, Malick, 83-Weller, Justin, 84-Johnson, Theo, 85-Wallace III, Harrison, 87-Wilson, Benjamin, 90-Checa, Rafael, 91-Stoll, Chris, 92-Pinegar, Jake, 98-Stout, Jordan

Arkansas

0-Green, AJ, 2-Jackson Jr., Ketron, 3-Turner, Nick, 4-Hornsby, Malik, 4-Chavis, Malik, 5-Sanders, Raheim, 6-Turner, Jacorrei, 6-Catalon, Kendall, 7-Knox, Trey, 8-Johnson, Jayden, 10-Pool, Bumper, 14-Stephens, Bryce, 14-Parodi, Nathan, 17-White, John David, 18-Gordon, Trent, 19-Johnson, Khari, 22-Smith, Trelon, 22-Edwards, Deon, 24-Bishop, LaDarrius, 28-Parker, Andrew, 29-Little, Cam, 30-Bauer, Reid, 35-Yurachek, Jake, 37-Thomas Jr., Eric, 40-Paul Jr., Chris, 41-Hammonds, T.J., 45-Woodard, Jackson, 48-Silver, Jordan, 53-Crawford, Ty'Kieast, 54-Nix, Austin, 56-Williams, Zach, 57-Clenin, Shane, 58-Stewart, Jashaud, 66-Clary, Ty, 70-Jones, Luke, 82-Henry, Hudson, 85-Cole, Harper, 89-Bax, Nathan, 91-Carter, Taurean, 93-Nichols, Isaiah





1st Quarter

1st Quarter	
Arkansas wins toss and defers; PSU will receive; ARK will defend North end-zone.	
#29 C.Little kickoff 65 yards to the PSU00, Touchback. Penn St. drive starts at 15:00	
1-10 PSU25 #24 K.Lee rush for 2 yards gain to the PSU27 (#50 E.Gregory).	
2-8 PSU27 #14 S.Clifford pass incomplete to #86 B.Strange broken up by #9 G.Brooks, Jr	
3-8 PSU27 #14 S.Clifford rush for 9 yards gain to the PSU36 (#27 H.Henry), 1ST DOWN.	R1
1-10 PSU36 #24 K.Lee rush for 3 yards gain to the PSU39 (#31 G.Morgan; #21 M.Brown).	_
2-7 PSU39 #14 S.Clifford pass complete to #3 P.Washington for 42 yards to the ARK19 (#2 M.Slusher), 1ST DOWN.	P2
1-10 ARK19 #14 S.Clifford pass incomplete to #86 B.Strange. 2-10 ARK19 #14 S.Clifford pass incomplete.	
3-10 ARK19 #14 S.Clifford pass incomplete QB hurried by #27 H.Henry PENALTY PSU Intentional Grounding (#14 S.Clifford).	
4-23 ARK32 #92 J.Pinegar field goal attempt from 50 yards NO GOOD, clock 12:39, End Of Play.	
9 plays, 43 yards, 02:21	
Arkansas drive starts at 12:39	
1-10 ARK32 #1 K.Jefferson rush for 0 yards to the ARK32 (#23 C.Jacobs).	
 2-10 ARK32 #20 D.Johnson rush for 1 yard gain to the ARK33 (#46 N.Tarburton; #92 S.Vilbert). 3-9 ARK33 #1 K.Jefferson pass complete to #19 T.Morris for 21 yards to the PSU46 (#2 K.Ellis; #4 K.King), 1ST DOWN. 	P1
1-10 PSU46 #20 D.Johnson rush for 25 yards gain to the PSU21 (#4 K.King; #46 N.Tarburton), 1ST DOWN.	R2
1-10 PSU21 #20 D.Johnson rush for 3 yards gain to the PSU18 (#4 K.King).	112
2-7 PSU18 #20 D.Johnson rush for 7 yards gain to the PSU11 (#16 J.Brown), 1ST DOWN.	R3
1-10 PSU11 #1 K.Jefferson pass intercepted by #16 J.Brown at PSU00, Touchback.	
7 plays, 57 yards, 03:15	
Penn St. drive starts at 09:24 1-10 PSU20 #3 P.Washington rush for 6 yards gain to the PSU26 (#7 J.Foucha).	
2-4 PSU26 #14 S.Clifford pass intercepted by #9 G.Brooks, Jr. at PSU42 #9 G.Brooks, Jr. return 0 yards to the PSU42 (#86 B.Strange).	
2 plays, 6 yards, 00:33	
Arkansas drive starts at 08:51	
1-10 PSU42 #20 D.Johnson rush for 1 yard gain to the PSU41 (#40 J.Luketa; #91 D.Ellies).	
 2-9 PSU41 #1 K.Jefferson sacked for loss of 0 yards to the PSU41 (#23 C.Jacobs). 3-9 PSU41 #1 K.Jefferson pass incomplete to #19 T.Morris broken up by #4 K.King. 	
 3-9 PSU41 #1 K.Jefferson pass incomplete to #19 T.Morris broken up by #4 K.King. 4-9 PSU41 #30 R.Bauer punt 33 yards to the PSU08, out of bounds. 	
3 plays, 1 yards, 01:19	
Penn St. drive starts at 07:32	
1-10 PSU08 #21 N.Cain rush for 2 yards gain to the PSU10 (#93 I.Nichols; #7 J.Foucha).	
2-8 PSU10 #14 S.Clifford pass complete to #86 B.Strange for 1 yard loss to the PSU09 (#2 M.Slusher).	
 3-9 PSU09 #14 S.Clifford pass complete to #21 N.Cain for 7 yards to the PSU16 (#10 B.Pool; #27 H.Henry). 4-2 PSU16 #98 J.Stout punt 45 yards to the ARK39 fair catch by #14 N.Parodi at ARK39. 	
<i>3 plays. 8 yards. 01:50</i>	
Arkansas drive starts at 05:42	
1-10 ARK39 #1 K.Jefferson pass complete to #14 B.Stephens for 6 yards to the ARK45 (#40 J.Luketa).	
2-4 ARK45 #5 R.Sanders rush for 7 yards gain to the PSU48 (#40 J.Luketa), 1ST DOWN.	R4
1-10 PSU48 #1 K.Jefferson sacked for loss of 4 yards to the ARK48 (#92 S.Vilbert).	
2-14 ARK48 #1 K.Jefferson pass complete to #14 B.Stephens for 1 yard loss to the ARK47 (#40 J.Luketa). 3-15 ARK47 #1 K.Jefferson pass complete to #84 W.Thompson for 12 yards to the PSU41 (#3 J.Dixon).	
4-3 PSU41 #1 K.Jefferson rush for 13 yards gain to the PSU28 (#16 J.Brown), 1ST DOWN.	R5
1-10 PSU28 #5 R.Sanders rush for 14 yards gain to the PSU14 (#16 J.Brown), 1ST DOWN.	R6
1-10 PSU14 #1 K.Jefferson pass complete to #87 B.Kern for 12 yards to the PSU02 (#23 C.Jacobs) PENALTY ARK Ineligible Downfield	
on Pass (#55 B.Limmer) 5 yards from PSU14 to PSU19. NO PLAY.	
1-15 PSU19 #5 R.Sanders rush for 3 yards gain to the PSU16 (#46 N.Tarburton).	
2-12 PSU16 #1 K.Jefferson rush for 5 yards gain to the PSU11 (#52 J.van den Berg).	
 3-7 PSU11 #1 K.Jefferson rush for 5 yards gain to the PSU06 (#40 J.Luketa; #46 N.Tarburton). 4-2 PSU06 #5 R.Sanders rush for 3 yards gain to the PSU03 (#2 K.Ellis), 1ST DOWN. 	R7
1-G PSU03 #5 R.Sanders rush for 3 yards gain to the PSU00 TOUCHDOWN, clock 00:00.	
PSU03 #29 C.Little kick attempt good.	
Penn St. 0, Arkansas 7.	
12 plays, 61 yards, 05:42	

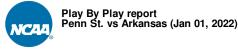
		Time		1st D	owns		Conve	ersions			Donaltico
Summary	Score	Poss	R	Р	Х	т	3rd	4td	Rushing	Passing	Penalties
Penn St.	0	04:44	1	1	0	2	1-3	0-0	6-9	3-7-1-48	1-0
Arkansas	7	10:16	6	1	0	7	1-4	2-2	16-86	4-6-1-38	1-5





FIRST QUARTER									PSU				ARK	(
Score									0				7		
FIRST DOWNS									2				7		
RUSHES-YARDS (NE	T)								6-9				16-8	6	
PASSING YDS (NET)									48				38		
Passes Cmp-Att-Int								3	3-7-1				4-6-	1	
TOTAL OFFENSE PL	AYS-YAF	DS						1	3-57				22-12	24	
Fumble Returns-Yards											0-0				
Punt Returns-Yards											0-0				
Kickoff Returns-Yards									0-0						
Interception Returns-Y	ards								1-0				1-0		
Punts (Number-Avg)								1	-45.0				1-33.	0	
Fumbles-Lost									0-0				0-0		
Penalties-Yards									1-0				1-5		
Possession Time								C	4:44				10:1	6	
Third-Down Conversion	าร							1	of 3				1 of	4	
Fourth-Down Conversion	ons							0	of 0				2 of	2	
Red-Zone Scores-Cha	nces								0-1				1-2		
	1	PENN	ST.						Α	RKA	NSAS				
Rushing	No.	Gain	Loss	Net	TD	Lg	Avg	Rushing	No.	Gain	Loss	Net	TD	Lg	Avg
Parker Washington	1	6	0	6	0	6	6.0	Dominique Johnson	5	37	0	37	0	25	7.4
Keyvone Lee	2	5	0	5	0	3	2.5	Raheim Sanders	5	30	0	30	1	14	6.0
Noah Cain	1	2	0	2	0	2	2.0	K.J. Jefferson	6	23	4	19	0	13	3.2
Sean Clifford	2	9	13	-4	0	9	-2.0								
Passing	C-A-I	Y	ds	TD	Lon	g	Sack	Passing	C-A-I	Y	′ds ⁻	ГD	Long	9	Sack
Sean Clifford	3-7-1	4	8	0	42		1	K.J. Jefferson	4-6-1		38	0	21		2
Receiving	TAR	No.	Yards	s YA	AC	TD	Long	Receiving	TAR	No.	Yards	S YA	AC	TD	Long
Parker Washington	1	1	42	C)	0	42	Bryce Stephens	2	2	5	()	0	6
Noah Cain	1	1	7	2	2	0	7	Tyson Morris	2	1	21	2	2	0	21
Brenton Strange	4	1	-1	C)	0	0	Warren Thompson	2	1	12	Ę	5	0	12
Punting	No.	Yds	Avg	Lor	ng	In20	ТВ	Punting	No.	Yds	Avg	Loi	ng	In20	тв
Jordan Stout	1	45	45.0	45	5	0	0	Reid Bauer	1	33	33.0	33	3	1	0
Punt Returns	No.		Yards	-	TD	L	.ong	Punt Returns	No.		Yards		TD	L	ong
Kick Returns	No.		Yards	•	TD	L	.ong	Kick Returns	No.		Yards		TD	L	ong
Tackles	UA-A	1	Total	(Sacks	;	TFL	Tackles	UA-/	4	Total	:	Sacks		TFL
Jesse Luketa	3-2		5		0.0		1.0	Hayden Henry	2-1		3		1.0		1.0
Nick Tarburton	1-3		4		0.0		0.0	Joe Foucha	1-1		2		0.0		0.0
Ji'Ayir Brown	3-0		3		0.0		0.0	Myles Slusher	2-0		2		0.0		1.0
Kalen King	1-2		3		0.0		0.0	Bumper Pool	0-1		1		0.0		0.0
Ralen Ring	1 4		0		0.0		0.0	Dumper i ooi	01				0.0		0.0





P3

R4

2nd Quarter

#29 C.Little kickoff 65 yards to the PSU00, Touchback.

Penn St. drive starts at 15:00

1-10 PSU25 #14 S.Clifford rush for 4 yards gain to the PSU29 (#4 M.Chavis).

- PSU29 #14 S.Clifford pass incomplete to #13 K.Lambert-Smith. 2-6
- 3-6 PSU29 #14 S.Clifford pass complete to #3 P.Washington for 19 yards to the PSU48 (#9 G.Brooks, Jr.), 1ST DOWN.
- 1-10 PSU48 #21 N.Cain rush for 16 yards gain to the ARK36 (#7 J.Foucha), 1ST DOWN.
- 1-10 ARK36 Penn St. rush for 0 yards to the ARK36, End Of Play.
- 2-10 ARK36 #14 S.Clifford pass incomplete to #84 T.Johnson QB hurried by #9 G.Brooks, Jr..
- 3-10 ARK36 #14 S.Clifford pass incomplete to #13 K.Lambert-Smith.
- 4-10 ARK36 #98 J.Stout punt 26 yards to the ARK10 fair catch by #14 N.Parodi at ARK10.

7 plays, 39 yards, 02:56

Arkansas drive starts at 12:04

1-10 ARK10 #1 K.Jefferson pass incomplete to #0 A.Green.

2-10 ARK10 #1 K.Jefferson pass incomplete to #0 A.Green.

3-10 ARK10 #1 K.Jefferson sacked for loss of 4 yards to the ARK06 (#92 S.Vilbert).

- 4-14 ARK06 #30 R.Bauer punt 54 yards to the PSU40 #3 P.Washington return 18 yards to the ARK42 (#57 S.Clenin).
 - 3 plays, -4 yards, 01:04

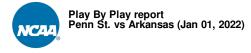
Penn St. drive starts at 11:00

P5 1-10 ARK42 #14 S.Clifford pass complete to #13 K.Lambert-Smith for 42 yards to the ARK00 TOUCHDOWN, clock 10:53, 1ST DOWN. ARK03 #92 J.Pinegar kick attempt good. Ponn St 7 Arkansas 7

		Penn St. 7, Arkansas 7.	
		1 plays, 42 yards, 00:07	
		#98 J.Stout kickoff 65 yards to the ARK00, Touchback.	
		ve starts at 10:53	
		#5 R.Sanders rush for 5 yards gain to the ARK30 (#56 A.Vanover).	
		#5 R.Sanders rush for 2 yards gain to the ARK32 (#36 Z.Fisher).	
		#1 K.Jefferson pass complete to #87 B.Kern for 8 yards to the ARK40 (#4 K.King), 1ST DOWN.	P8
		#10 D.Warren rush for 1 yard gain to the ARK41 (#23 C.Jacobs).	
		#1 K.Jefferson pass complete to #7 T.Knox for 6 yards to the ARK47 (#43 T.Elsdon).	
3-3	ARK47	#1 K.Jefferson sacked for loss of 7 yards to the ARK40 (#46 N.Tarburton).	
4-10	ARK40	#30 R.Bauer punt 36 yards to the PSU24, out of bounds.	
		6 plays, 15 yards, 02:54	
		e starts at 07:59	
		#24 K.Lee rush for 25 yards gain to the PSU49 (#15 S.Blair), 1ST DOWN.	R6
		#14 S.Clifford pass complete to #24 K.Lee for 15 yards to the ARK36 (#17 H.Clark; #93 I.Nichols), 1ST DOWN.	P7
-10	ARK36	#14 S.Clifford rush for 2 yards gain to the ARK34 (#15 S.Blair) PENALTY ARK Illegal Substitution 5 yards from ARK36 to	
		ARK31. NO PLAY.	
-5	ARK31	#14 S.Clifford pass complete to #3 P.Washington for 17 yards to the ARK14 (#9 G.Brooks, Jr.), 1ST DOWN.	P8
-10	ARK14	#14 S.Clifford pass incomplete to #80 M.Meiga.	
-10	ARK14	#14 S.Clifford pass complete to #3 P.Washington for 1 yard loss to the ARK15 (#50 E.Gregory).	
-11	ARK15	#14 S.Clifford pass incomplete to #13 K.Lambert-Smith.	
		(05:28) Timeout by PSU.	
-11	ARK15	#92 J.Pinegar field goal attempt from 43 yards GOOD, clock 05:19.	
		Penn St. 10, Arkansas 7.	
		7 plays, 61 yards, 02:40	
		#98 J.Stout kickoff 65 yards to the ARK00, Touchback.	
		ve starts at 05:19	
-10	ARK25	#1 K.Jefferson rush for 0 yards to the ARK25 (#0 J.Sutherland; #23 C.Jacobs).	
		#1 K.Jefferson pass complete to #10 D.Warren for 7 yards to the ARK32 (#2 K.Ellis).	D 2
		#20 D.Johnson rush for 4 yards gain to the ARK36 (#56 A.Vanover; #6 Z.Wheatley), 1ST DOWN.	R9
		#1 K.Jefferson pass complete to #19 T.Morris for 2 yards to the ARK38, End Of Play.	
		#1 K.Jefferson sacked for loss of 9 yards to the ARK29 (#92 S.Vilbert).	
-17	ARK29	#1 K.Jefferson rush for 7 yards gain to the ARK36 (#23 C.Jacobs).	
10		(02:50) Timeout by PSU.	
		PENALTY ARK False Start (#58 J.Stewart) 5 yards from ARK36 to ARK31. NO PLAY.	
-15	ARK31	#30 R.Bauer punt 58 yards to the PSU11 #3 P.Washington return 5 yards to the PSU16 (#15 S.Blair).	
lonn	Ct 444	e starts at 02:16	
			VO
-10	F3016	#28 D.Ford rush for 4 yards gain to the PSU20 (#10 B.Pool) PENALTY ARK Personal Foul 15 yards from PSU20 to PSU35,	X9
10		1ST DOWN. #14 S Clifford page complete to #12 K Lambert Smith for 22 yards to the APK22 (#7 L Equates), 1ST DOWN	D10
		#14 S.Clifford pass complete to #13 K.Lambert-Smith for 32 yards to the ARK33 (#7 J.Foucha), 1ST DOWN.	P10
-10		#14 S.Clifford pass incomplete to #84 T.Johnson. #14 S.Clifford pass complete to #44 T.Warren for 0 yards to the ARK33 (#31 G.Morgan).	
		PENALTY PSU False Start (#74 O.Fashanu) 5 yards from ARK33 to ARK38. NO PLAY.	
)-10	AUV39	#14 S.Clifford rush for 2 yards gain to the ARK36 (#9 G.Brooks, Jr.).	
1 12	VDKJE	(00:53) Timeout by ARK. #98 J.Stout pass incomplete to #86 B.Strange.	
-13	AUV30		
Arka	nsae dri	6 plays, 48 yards, 01:31 ve starts at 00:45	
		#1 K.Jefferson pass complete to #10 D.Warren for 9 yards to the ARK45 (#99 C.Izzard).	
-10	7111/30	(00:39) Timeout by ARK.	
2_1	ARK 45	#5 R.Sanders rush for 12 yards gain to the PSU43 (#43 T.Elsdon), 1ST DOWN.	R10
	AU1(4)		1110

- ARK45 #5 R.Sanders rush for 12 yards gain to the PSU43 (#43 T.Elsdon), 1ST DOWN. 2-1
- 1-10 PSU43 #1 K.Jefferson pass complete to #7 T.Knox for 5 yards to the PSU38 (#23 C.Jacobs).
- PSU38 #84 W.Thompson pass intercepted by #16 J.Brown at PSU18 #16 J.Brown return 0 yards to the PSU18 (#19 T.Morris), out 2-5

POWERED BY Zenius sports



of bounds.

4 plays, 26 yards, 00:30

Penn St. drive starts at 00:15

1-10 PSU18 Kneel down by #14 S.Clifford at PSU15 for loss of 3 yards. 1 plays, -3 yards, 00:15

		Time		1st D	owns		Conve	ersions			
Summary	Score	Poss	R	Р	Х	Т	3rd	4td	Rushing	Passing	Penalties
Penn St.	10	07:29	2	5	1	8	1-4	0-1	7-48	7-14-0-124	1-5
Arkansas	0	07:31	2	1	0	3	2-5	0-0	10-11	6-9-1-37	3-25





10-0

SECOND QUARTER									PSU				ARK	[
Score									10				0		
FIRST DOWNS									8				3		
RUSHES-YARDS (NET)									7-48 124				10-1	1	
PASSING YDS (NET)								-					37		
Passes Cmp-Att-Int									'-14-0				6-9-		
TOTAL OFFENSE PLA	12-1AH	105						2	1-172				19-4		
Fumble Returns-Yards									0-0				0-0		
Punt Returns-Yards									2-23				0-0		
Kickoff Returns-Yards	.I								0-0				0-0		
Interception Returns-Yar	as								1-0				0-0		
Punts (Number-Avg)								1	-26.0				3-49.		
Fumbles-Lost									1-0				0-0		
Penalties-Yards									1-5				3-25		
Possession Time									07:29				07:3		
Third-Down Conversions	-								l of 4				2 of		
Fourth-Down Conversion								l) of 1				0 of		
Red-Zone Scores-Chanc		PENN	IST.						1-1 A	RKAI	NSAS		0-0		
Rushing	No.	Gain	Loss	Net	TD	Lg	Avg	Rushing	No.	Gain	Loss	Net	TD	Lg	Α
Keyvone Lee	1	25	0	25	0	25	25.0	Raheim Sanders	3	19	0	19	0	12	
Noah Cain	1	16	0	16	0	16	16.0	Dominique Johnson	1	4	0	4	0	4	4
Sean Clifford	2	6	0	6	0	4	3.0	De'Vion Warren	1	1	0	1	0	1	1
Devyn Ford	1	4	0	4	0	4	4.0	K.J. Jefferson	5	7	20	-13	0	7	-2
Passing	C-A-I		Yds	TD	Lon	g	Sack	Passing	C-A-I	Y	′ds T	ГD	Long	g	Sac
Sean Clifford	7-13-0)	124	1	42		0	K.J. Jefferson	6-8-0	:	37	0	9		3
Jordan Stout	0-1-0		0	0	0		0	Warren Thompson	0-1-1		0	0	0		0
Receiving	TAR	No.	. Yard	s Y	AC	TD	Long	Receiving	TAR	No.	Yards	Y/	AC	TD	Lor
Parker Washington	3	3	35		18	0	19	De'Vion Warren	2	2	16	1	0	0	9
KeAndre Lambert-Smith	5	2	74	2	28	1	42	Trey Knox	2	2	11		1	0	6
Keyvone Lee	1	1	15		6	0	15	Blake Kern	1	1	8		7	0	8
Tyler Warren	1	1	0		0	0	0	Tyson Morris	2	1	2	(0	0	2
Punting	No.	Yds	Avg	Lo	ng	In20	тв	Punting	No.	Yds	Avg	Loi	ng	In20	٦
Jordan Stout	1	26	26.0	20	6	1	0	Reid Bauer	3	148	49.3	58	8	1	
Punt Returns	No.		Yards		TD	L	.ong	Punt Returns	No.		Yards		TD	L	ong
Parker Washington	2		23		0		18								
Kick Returns	No.		Yards		TD	L	ong	Kick Returns	No.		Yards		TD	L	ong
Tackles	UA-A		Total		Sacks		TFL	Tackles	UA-A	1	Total		Sacks		TF
Curtis Jacobs	3-1		4		0.0		0.0	Greg Brooks, Jr.	3-0		3		0.0		0.0
Amin Vanover	1-1		2		0.0		0.0	Joe Foucha	2-0		2		0.0		0.0
Smith Vilbert	2-0		2		2.0		2.0	Simeon Blair	2-0		2		0.0		0.0
-					0.0		0.0	Bumper Pool	1-0		1		0.0		0.0
Tyler Elsdon	2-0		2		0.0		0.0	Dumper Foor	10				0.0		

2nd 05:19 PSU - #92 J.Pinegar 43 yd FG, 7-61, 02:40



3rd Quarter

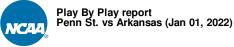
		#00 Chaut l	ial aff CE	voudo to th		0 Taua	SIU GU					
∆rkan	eae driv	#98 J.Stout k e starts at 15		yards to tr	16 ARKU	U, TOUC	праск.					
		#1 K.Jefferso		r 10 vards	o nain to	the ARk	K35 (#0.1	Sutherland		/N		R11
		#20 D.Johns							,, 101 201			
		(14:31) Time		/ _ ,	3							
2-8	ARK37			r 14 yards	gain to	the PSl	J49 (#9 J.	Porter Jr.),	out of bour	ds, 1ST DOWN		R12
1-10	PSU49	#20 D.Johns	on rush fo	or 5 yards	gain to t	he PSU	J44 (¥23 (C.Jacobs; #	46 N.Tarbu	rton).		
		(13:35) Time										
										eta), 1ST DOWN	l.	R13
1-10	PSU30	#20 D.Johns	on rush fo	or 22 yard	s gain to	the PS	U08 (#9 J	.Porter Jr.;	#16 J.Brow	n), 1ST DOWN.		R14
1-G	PSU08	#1 K.Jefferso	on rush to	r 8 yards (gain to th	ne PSU		HDOWN, CI	OCK 12:42.			
	PS003	#29 C.Little k	lick attem	pt good.		Ponr	St 10 /	Arkansas 1	4			
								ards, 02:18				
		#29 C.Little k	kickoff 65	vards to th	ne PSU0			arus, 02.70				
Penn	St. drive	starts at 12:	42	<i>ju.ue te t</i>		0, . 000						
1-10	PSU25	#14 S.Clifford	d rush for	3 yards g	ain to the	e PSU2	8 (#31 G.	Morgan; #0	M.Utsey).			
		#14 S.Clifford										
										cha and #0 M.Ut		
4-8	PSU27	#98 J.Stout p	ount 44 ya	ards to the	ARK29				to the ARK	37 (#37 D.Hartla	ub; #91 C.Stoll).	
Autom			.01			3 r	olays, 2 ya	ards, 01:41				
		e starts at 11		r 10 varda	anin ta		144 (#40)	T Eleden)				
		#1 K.Jefferso								f bounds, 1ST D		R15 P16
		#22 T.Smith							5021, Out 0			FIU
2-6	PSU23	#22 T.Smith	rush for 2	vards nai	in to the	PSU21	(#23 C.1	acobs)				
3-4	PSU21	#1 K.Jefferso	on rush for	r 3 vards o	gain to th	ie PSU:	(#23 C	Jacobs).				
4-1	PSU18	#20 D.Johns	on rush fo	or 1 vard o	ain to th	e PSU1	17 (#4 K.K	(ing). 1ST E	OWN.			R17
1-10	PSU17	#10 D.Warre	n rush for	7 yards lo	oss to th	e PSU2	4 (#46 N.	Tarburton).	-			
2-17	PSU24	#1 K.Jefferso	on pass co	omplete to	#20 D.J	Johnson	n for 3 yar	ds loss to tl	ne PSU27 (i	#52 J.van den B	erg).	
		#1 K.Jefferso							18 (#23 C.	Jacobs).	•	
4-11	PSU18	#29 C.Little f	ield goal a	attempt fro	om 36 ya							
							,	Arkansas 1				
		"00 0 L !!!!			DOLIO	10 r	olays, 45	vards, 04:3	2			
Donn	Ct drive	#29 C.Little k starts at 06:	CICKOTT 65	yards to tr	ne PSU0	0, Touc	спраск.					
		#14 S.Clifford		moloto to	#2 D Wa	chinata	n for 5 vo	rde to tho E		(Sluchor)		
		#14 S.Clifford								n.olusiter).		
										rk), 1ST DOWN		P11
		#21 N.Cain r							(#1711.014	,, 101 20111		
									he PSU37 (#7 J.Foucha; #1	7 H.Clark).	
3-9	PSU37	#14 S.Clifford	d pass inc	complete to	o #6 C.S	Sullivan-I	Brown bro	oken up by	#17 H.Clark	κ.	,	
4-9	PSU37	#98 J.Stout p	ount 42 ya	ards to the	ARK21	fair cato	ch by #14	N.Parodi a	t ARK21.			
						6 p	olays, 12 y	ards, 02:43	}			
-		e starts at 03	-									
1-10	ARK21	#1 K.Jefferso	on rush to	r 34 yards	s gain to	the PSL	J45 (#2 K	.Ellis), out c	of bounds, 1	ST DOWN.		R18
		#5 R.Sander								IST DOWN.		R19
		#4 M.Hornsb										R20
	PSU01 PSU03	#5 R.Sander #29 C.Little k	s rush ior	i yaru ya nt good	un to the	F3000			K U2.00.			
	13003	#23 O.LIIIIE M		pi 9000.		Penr	st 10 /	Arkansas 2	4			
L								ards, 01:38				
		#29 C.Little k	kickoff 65	vards to th	ne PSU0							
Penn	St. drive	starts at 02:		,		.,						
1-10	PSU25	#14 S.Clifford	d pass inc	complete to	o #80 M.	.Meiga I	broken up	by #21 M.	Brown.			
		#14 S.Clifford	d rush for	2 yards g								
		(01:13) Time	out by PS	SU.			-					
	PSU27	#14 S.Clifford										R12
								-oucha), ou	it of bounds	, 1ST DOWN.		R13
		#14 S.Clifford							ut of barrad	_		
2-10	AHN40	#3 P.Washin	gion rush	ior 6 yard	is gain to	June AF	nr∖40 (#10	в. P00I), 0	ut of bounds	5.		
			Time		1st D	owne		Conve	rsions			
Summ	arv	Score	Poss	R	P	X	т	3rd	4td	Rushing	Passing	Penalties
Penn		0	06:32	2	1	0	3	2-4	0-0	8-39	3-7-0-10	0-0
Arkans		17	08:28	9	1	Ō	10	0-2	1-1	17-176	3-3-0-23	0-0





THIRD QUARTER							F	PSU				ARK		
Score								0				17		
FIRST DOWNS								3				10		
RUSHES-YARDS (NET))						8	3-39				17-17	6	
PASSING YDS (NET)								10				23		
Passes Cmp-Att-Int							3	-7-0				3-3-0)	
TOTAL OFFENSE PLA	YS-YAF	rds					1	5-49				20-19	9	
Fumble Returns-Yards								0-0				0-0		
Punt Returns-Yards								0-0				1-8		
Kickoff Returns-Yards								0-0				0-0		
Interception Returns-Ya	rds							0-0				0-0		
Punts (Number-Avg)							2-	43.0				0-0.0)	
Fumbles-Lost								0-0				0-0		
Penalties-Yards								0-0				0-0		
Possession Time							0	6:32				08:28	3	
Third-Down Conversions	;						2	of 4				0 of 2	2	
Fourth-Down Conversior	າຣ						0	of 0				1 of	1	
Red-Zone Scores-Chanc	ces							0-1				3-3		
		PENN	ST.					4	ARKAN	ISAS				
Rushing	No.	Gain	Loss	Net T	D Lg	Avg	Rushing	No.	Gain	Loss	Net	TD	Lg	Ave
Sean Clifford	6	33	1	32 () 14	5.3	K.J. Jefferson	7	102	0	102	1	34	14.
Parker Washington	1	6	0	6 () 6	6.0	Malik Hornsby	1	32	0	32	0	32	32.
Noah Cain	1	1	0	1 () 1	1.0	Dominique Johnson	4	30	0	30	0	22	7.5
							Raheim Sanders	2	13	0	13	1	12	6.5
Passing	C-A-I	Y	ds Tl	D Lo	ng	Sack	Passing	C-A-	I Y	ds 1	D	Long	3	Sack
Sean Clifford	3-7-0	1	0 0) :	5	0	K.J. Jefferson	3-3-0) 2	23	0	17		0
Receiving	TAR	No.	Yards	YAC	TD	Long	Receiving	TAR	No.	Yards	YA	С	TD	Long
Parker Washington	1	1	5	5	0	5	De'Vion Warren	1	1	17	0		0	17
Noah Cain	1	1	5	5	0	5	Tyson Morris	1	1	9	1()	0	9
KeAndre Lambert-Smith	3	1	0	0	0	0	Dominique Johnson	1	1	-3	0		0	0
Cam Sullivan-Brown	1	0	0	0	0	0								
Punting	No.	Yds	Avg	Long	In20	тв	Punting	No.	Yds	Avg	Lon	g	In20	TE
Jordan Stout	2	86	43.0	44	0	0								
Punt Returns	No.		Yards	TD	L	.ong	Punt Returns	No.		Yards	1	D	L	ong
							Nathan Parodi	1		8		0		8
Kick Returns	No.		Yards	TD	L	.ong	Kick Returns	No.		Yards	1	D	L	ong
Tackles	UA-A	4	Total	Sac	ks	TFL	Tackles	UA-	A	Total	5	acks		TFL
Curtis Jacobs	3-1		4	0.0)	0.0	Bumper Pool	2-0)	2		0.0		0.0
Jesse Luketa	0-2		2	0.0)	0.0	Grant Morgan	0-2	2	2		0.0		0.0
Ji'Ayir Brown	1-1		2	0.0)	0.0	Hayden Henry	1-1		2		0.0		0.5
Joey Porter Jr.	1-1		2	0.0		0.0	Hudson Clark	1-1		2		0.0		0.0
Qtr Time Scoring Pl														V-H
3rd 12:42 ARK - #1 K	-	on 8 vd	rush (#29	C. Little k	(ick) 7-7	5. 02:18								0-7
3rd 06:29 ARK - #29 (•			0, 02.10								0-10
	J. LILIU C	Ju yu i '	\sim , 10 ± 0 ,	04.02										0.10





4th Quarter

o 4		(01:13) Timeout by PSU.	
		#14 S.Clifford pass incomplete to #80 M.Meiga. #14 S.Clifford rush for 7 yards gain to the ARK33 (#10 B.Pool), out of bounds, 1ST DOWN.	R14
		#14 S.Clifford pass incomplete to #6 C.Sullivan-Brown.	n14
		#14 S.Clifford pass incomplete to #6 C.Sullivan-Brown.	
		#14 S.Clifford pass complete to #3 P.Washington for 13 yards to the ARK20 (#9 G.Brooks, Jr.), 1ST DOWN.	P15
1-10	ARK20	#14 S.Clifford rush for 5 yards gain to the ARK15 (#19 K.Johnson), out of bounds.	
		#24 K.Lee rush for 5 yards gain to the ARK10 (#27 H.Henry), 1ST DOWN.	R16
1-G	ARK10	#14 S.Clifford pass intercepted by #7 J.Foucha at ARK00 QB hurried by #10 B.Pool, Touchback.	
Arkor	nono driv	14 plays, 65 yards, 04:29 ve starts at 12:39	
		#1 K.Jefferson rush for 3 yards gain to the ARK23 (#52 J.van den Berg; #40 J.Luketa).	
		#1 K.Jefferson pass incomplete to #0 A.Green.	
		#5 R.Sanders rush for 6 yards gain to the ARK29 (#40 J.Luketa), out of bounds.	
4-1	ARK29	#5 R.Sanders rush for 4 yards gain to the ARK33 (#43 T.Elsdon) PENALTY PSU Illegal Substitution 5 yards from ARK29 to	X21
		ARK34, 1ST DOWN. NO PLAY.	
1-10	ARK34	#5 R.Sanders rush for 5 yards gain to the ARK39 (#7 J.Reed).	
		#5 R.Sanders rush for 6 yards gain to the ARK45 (#43 T.Elsdon), 1ST DOWN.	R22
1-10	ARK45	#20 D.Johnson rush for 6 yards gain to the PSU49 (#4 K.King). (10:08) Timeout.	
2-4	PSI 149	#1 K.Jefferson rush for 1 yard loss to the PSU50 fumbled by #1 K.Jefferson at PSU50 recovered by ARK #1 K.Jefferson at	
2 4	1 00 10	PSU50, End Of Play.	
3-5	PSU50	#1 K.Jefferson pass complete to #14 B.Stephens for 0 yards to the PSU50 (#16 J.Brown).	
4-5	PSU50	#30 R.Bauer punt 41 yards to the PSU09 fair catch by #3 P.Washington at PSU09.	
_	.	8 plays, 30 yards, 04:09	
		e starts at 08:30	
		#21 N.Cain rush for 6 yards gain to the PSU15 (#2 M.Slusher). #9 C.Veilleux pass complete to #3 P.Washington for 3 yards to the PSU18 (#2 M.Slusher).	
2-4 3-1	PSI 18	#9 C.Veilleux rush for 13 yards gain to the PSU31 (#7 J.Foucha), 1ST DOWN.	R17
		#21 N.Cain rush for 3 yards gain to the PSU34 (#31 G.Morgan).	,
		#9 C.Veilleux sacked for loss of 10 yards to the PSU24 (#7 J.Foucha).	
		(06:02) Timeout by PSU.	
		#9 C.Veilleux pass incomplete to #3 P.Washington.	
4-17	PSU24	#98 J.Stout punt 40 yards to the ARK36 fair catch by #14 N.Parodi at ARK36.	
Arkor	nono driv	6 plays, 15 yards, 02:41	
		ve starts at 05:49 #0 A.Green rush for 1 yard gain to the ARK37 (#52 J.van den Berg).	
		#0 A.Green rush for 4 yards gain to the ARK41 (#0 J.Sutherland).	
		#4 M.Hornsby rush for 24 yards gain to the PSU35 (#7 J.Reed; #3 J.Dixon), out of bounds, 1ST DOWN.	R23
		(04:15) Timeout.	
		PENALTY ARK Illegal Snap (#51 R.Stromberg) 5 yards from PSU35 to PSU40. NO PLAY.	
1-15	PSU40	#0 A.Green rush for 4 yards gain to the PSU36 (#52 J.van den Berg; #46 N.Tarburton).	
	DOLIGO	(03:33) Timeout by PSU.	
		#4 M.Hornsby rush for 18 yards gain to the PSU18 (#2 K.Ellis; #4 K.King), 1ST DOWN.	R24
		#4 M.Hornsby rush for 7 yards loss to the PSU25 (#56 A.Vanover). #0 A.Green rush for 17 yards gain to the PSU08 (#0 J.Sutherland; #36 Z.Fisher), 1ST DOWN.	R25
1-G	PSU08	PENALTY ARK Delay Of Game 5 yards from PSU08 to PSU13. NO PLAY.	1120
1-G	PSU13	Kneel down by Arkansas at PSU16 for loss of 3 yards.	
2-G	PSU16	Kneel down by Arkansas at PSU19 for loss of 3 yards.	
		O playa AF yarda OF:40	

9 p.	lays, 45	5 yards,	05:49
------	----------	----------	-------

			1st D	owns		Conve	ersions				
Summary	Score	Poss	R	Р	Х	Т	3rd	4td	Rushing	Passing	Penalties
Penn St.	0	05:02	3	1	0	4	2-4	1-1	7-29	2-7-1-16	1-5
Arkansas	0	09:58	4	0	1	5	1-3	0-0	15-80	1-2-0-0	2-10





V-H

FOURTH QUARTER										PSU				ARK	(
Score										0				0				
FIRST DOWNS										4				5				
RUSHES-YARDS (NET	Т)									7-29				15-8	0			
PASSING YDS (NET)										16				0				
Passes Cmp-Att-Int										2-7-1				1-2-()			
TOTAL OFFENSE PL	AYS-YAF	DS								14-45				17-8	0			
Fumble Returns-Yards										0-0				0-0				
Punt Returns-Yards				0-0				0-0										
Kickoff Returns-Yards										0-0				0-0				
Interception Returns-Ya	ards									0-0				1-0				
Punts (Number-Avg)										1-40.0				1-41.	0			
Fumbles-Lost										0-0				1-0				
Penalties-Yards										1-5				2-10)			
Possession Time										05:02				09:5	В			
Third-Down Conversion	IS									2 of 4				1 of	3			
Fourth-Down Conversion	ons									0 of 0								
Red-Zone Scores-Char	nces									0-0				0-1				
		PENN	IST.						ARKANSAS									
Rushing	No.	Gain	Loss	Net	TD	Lg	Avg		Rushing	No.	Gain	Loss	Net	TD	Lg	Avg		
Sean Clifford	2	12	0	12	0	7	6.0		Malik Hornsby	3	42	7	35	0	24	11.7		
Noah Cain	2	9	0	9	0	6	4.5		AJ Green	4	26	0	26	0	17	6.5		
Keyvone Lee	1	5	0	5	0	5	5.0		Raheim Sanders	3	17	0	17	0	6	5.7		
Christian Veilleux	2	13	10	3	0	13	1.5		Dominique Johnson	1	6	0	6	0	6	6.0		
Passing	C-A-I	Y	′ds	TD	Long	g	Sack		Passing	C-A-I	Y	′ds	TD	Long	g	Sack		
Sean Clifford	1-5-1		13	0	13		0		K.J. Jefferson	1-2-0		0	0	0		0		
Christian Veilleux	1-2-0		3	0	3		1											
Receiving	TAR	No.	Yard	s Y/	AC	TD	Long		Receiving	TAR	No.	Yard	s Y	AC	TD	Long		
Parker Washington	3	2	16	÷	3	0	13		Bryce Stephens	1	1	0		0	0	0		
Malick Meiga	1	0	0	(C	0	0		AJ Green	1	0	0		0	0	0		
Cam Sullivan-Brown	2	0	0	(C	0	0											
Theo Johnson	1	0	0	(C	0	0											
Punting	No.	Yds	Avg	Lo	ng	In20	тв		Punting	No.	Yds	Avg	Lo	ng	In20	ТВ		
Jordan Stout	1	40	40.0	40	C	0	0		Reid Bauer	1	41	41.0	2	1	1	0		
Punt Returns	No.		Yards		TD	L	ong		Punt Returns	No.	No.			TD		ong		
Kick Returns	No.		Yards		TD	L	Long		Kick Returns	No.		Yards		TD		ong		
Tackles	UA-A	1	Total		Sacks	;	TFL		Tackles	UA-	A	Total	'otal Sa			TFL		
Jordan van den Berg	1-2		3		0.0		0.0	Joe Foucha		2-0		2		1.0		1.0		
Jaylen Reed	1-1		2		0.0		0.0		Myles Slusher 2-		2-0 2		0.0		0.0			
Jesse Luketa	1-1		2		0.0		0.0		Bumper Pool	1-0		1		0.0		0.0		
Jonathan Sutherland 1-1			2	0.0			0.0		Grant Morgan	1-0	1			0.0		0.0		

Qtr Time Scoring Play

