	10	AETRICS •	
ICAA NET:		1 1: 4-6 Quad 2: 2-6 AA SOS: 32	Quad 3: 10-0 Quad 4: 4-0 • Non-Conf SOS: 12
EN POM RATINGS	• ••	SOS: 64	60P
SPN BPI: Real time RPI:	47 49	SOS: 72 SOS: 34	SOR: 60
VARREN NOLAN R	PI: 49	SOS: 37 NON	-CONF RPI/SOS: 4/1
AGARIN RATINGS ICAA ATTENDANC	• •-	SOS: 60 AVG: 12 (15,487)	
ICAA TOUGHEST S		V Pct 58.9%; 617-431)	
	2019-20	RAZORBA	CK
	SCHEDU	LE/RESUL	TS
	Rice Owls	FAYETTEVILLE Bud Walton Arena	
Nov. 12 🔌 I Tuesday	VORTH TEXAS MEAN GREEN	FAYETTEVILLE Bud Walton Arena	🎯 🔤 W 66 4
	Montana + Grizzlies	FAYETTEVILLE Bud Walton Arena	<u>@==</u> ₩ 64 4
Nov. 19 🦛 1	exas Southern +	FAYETTEVILLE	🚛 W 82 🗄
	Tigers South Dakota +	BUD WALTON ARENA Fayetteville	🚛 W 77 5
	<i>Coyotes</i> I T Georgia Tech	BUD WALTON ARENA ATLANTA, GA. McCAMISH PAVILION	ACCN WOT 62
Monday	Yellow Jackets Vorthern Kentucky +	McCamish Pavilion Fayetteville	@ W 66 6
SATURDAY	Norse Austin Peay	BUD WALTON ARENA	W 69 (
TUESDAY 🖤	Governors The Western Kentucky	BUD WALTON ARENA	- 197
SATURDAY 💙	HILLTOPPERS	E.A. DIDDLE ARENA	
SATURDAY 7	ULSA Golden Hurricane	AYETTEVILLE Bud Walton Arena	W 98 7
SATURDAY data	IS VALPARAISO Crusaders	NORTH LITTLE ROC Simmons Bank Arena	ж W 726
	T Indiana Hoosiers	BLOOMINGTON, IND SIMON SKJODT ASSEMBLY H	A11
Jan. 4 🎞 1	EXAS A&M * Aggies	FAYETTEVILLE BUD WALTON ARENA	👔 👔 🖉 🚳 🚳
JAN. 8 LEU A	ut LSU *	BATON ROUGE, LA.	. 📷 L 77 7
	tigers It Ole Miss *	MARAVICH ASSEMBLY CEN Oxford, Miss.	🚛 W 76 7
Jan. 15 🔸 V	Rebels ANDERBILT *	THE PAVILION FAYETTEVILLE	0000 W 75 5
Wednesday 🐣 Jan. 18 😈 #	Commodores 10/12 Kentucky *	BUD WALTON ARENA FAYETTEVILLE	E 1 66 7
SATURDAY	Wildcats T Mississippi State *	BUD WALTON ARENA STARKVILLE, MISS.	L 70 7
WEDNESDAY	BULLDOGS	HUMPHREY COLISEUM	
SATURDAY	Horned Frogs South Carolina *	BUD WALTON ARENA	
WEDNESDAY 🖤	GAMECOCKS	BUD WALTON ARENA	W 02 7
SATURDAY SATURDAY	T ALABAMA * Crimson Tide	IUSCALOOSA, ALA. Coleman Coliseum	@ W 82 7
TUESDAY 🤎	10/11 AUBURN * Tigers	FAYETTEVILLE Bud Walton Arena	@eee or L 76 7
FEB. 8 < FEB. B	t Missouri * Tigers	COLUMBIA, MO. Mizzou Arena	@eee orL 79 8
TUESDAY 📥	T TENNESSEE * Volunteers	Knoxville, Tenn. Thompson-Boling Aren	" 🛞 📷 L 61 8
Feb. 15 🚲 I	HISSISSIPPI STATE *	FAYETTEVILLE Bud Walton Arena	👔 👔 👔 👔
Feb. 18 被 A	t Florida *	GAINESVILLE, FLA.	🎫 L 59 7
Feb. 22 👞 I	Gators Missouri *	EXACTECH ARENA FAYETTEVILLE	@mage W 78 6
	Tigers ENNESSEE *	BUD WALTON ARENA FAYETTEVILLE	0 86 W
WEDNESDAY 📕 FEB. 29 🚗 A	Volunteers NT GEORGIA *	Bud Walton Arena Athens, Ga.	@ L 89 9
SATURDAY	BULLDOGS	STEGEMAN COLISEUM FAYETTEVILLE	W 00 0
Wednesday	Tigers I t Texas A&M *	Bud Walton Arena College Station, Texa	
SATURDAY	Aggies	Reed Arena	diament.
Wednesday 🔍	VS #14 VANDERBILT Commodores	Nashville, Tenn. Bridgestone Arena	1 W 86
Mar. 12 (SD) V Thursday	IS #6 SOUTH CAROLINA GAMECOCKS	NASHVILLE, IENN. Bridgestone Arena	Canceled
ROLD - Home Game + - Collegiate Hoop	s Roadshow - Razorback		SEC Game - Big 12/SEC Challenge
* - SEC Tournament		negional 70	big it sto bilancinge

www.ArkansasRazorbacks.com

www.CoachMuss.com

O

@RazorbackMBB

/RazorbackMBB

@RazorbackMBB

@EricPMusselman

7 ARKANSAS **LAZORBACK**

2019-20 SEASON IN REVIEW



At Arkansas: 20-12 (1st Yr) • Collegiate HC Record: 130-46 (5th Yr)

Season Ends Abruptly

· Arkansas, seeded 11th, cruised to an 86-73 victory over 14-seed Vanderbilt in the first round of the SEC Tournament.

 Following the game, it was announced that only staff and family members would be able to attend the second round games due to concerns associated with the Corona Virus (COVID-19). However, the next morning (Mar. 12), the NCAA and SEC announced that all tournament games were suspended. Later, it was announced by the NCAA that all winter and spring championships were canceled.

DID YOU KNOWS from the SEC Tournament Win:

• Arkansas made 12 3-pointers, the most by a Razorback team in an SEC Tournament game.

 Mason Jones became the first Razorback to have at least 22 points, six rebounds and six assists in an SEC Tournament game.

 Arkansas is 27-27 all-time in the SEC Tournament, including 5-1 versus Vandy.

Much Too Early Top 25

• The success and foundation laid by the 2019-20 Razorbacks is leading to a bright future. Four websites are putting Arkansas in its "much too early top 25" lists for 2020-21. ۰Aá

14th
20th
22nd
23rd
24th

20 Wins for Musselman

 Eric Musselman was 1 of 10 NCAA Division I coaches in their first year at a program to win at least 20 games this season. He was the only one from a power conference to do so.

Coach Muss has won at least 20 games in each of his five years as a collegiate head coach.

Attendance Soars

 Arkansas had five sell-outs in 2019-20 and ranked eighth in the NCAA in total attendance (294,262) - 12th in season average (15,487). ^ Season tickets: 9,326 - the most since 2015-16

^ Attendance for SEC games up 6% (from 15,851 to 16,852)

- only had four Saturday SEC home games compared to usual five ^ Crowd of 15,630 at North Little Rock was 5th-largest at the facility ^ Sell-outs included Texas A&M (Jan. 4), Kentucky (Jan. 18), TCU (Jan.

25), Mississippi State (Feb. 15) and Missouri (Feb. 22) ^ This year's average is the third-highest over the last 11 years behind the 2014-15 and 2017-18 seasons

Jones Finalist for Jerry West Award

• Mason Jones was 1 of 5 finalists for the Jerry West Shooting Guard of the Year Award, given by the Naismith Memorial Basketball Hall of Fame. ^ Others finalists were Myles Powell (Seton Hall), Kamar Baldwin (Butler), Ty-Shon Alexander (Creighton) and Anthony Edwards (Georgia)

Jones Voted to AP All-America Team

• Mason Jones was named 2020 Associated Press All-America honorable mention, being 1 of 20 players to be recognized by the AP.

^ Jones becomes the 31st Razorback to be named an All-American and the fourth since 2000, joining Joe Johnson (2001), Bobby Portis (2015) and Daniel Gafford (2019).

^ Jones and Immanuel Quickley (Kentucky), also an honorable mention selection, were the only SEC players recognized on the AP All-America team.).

Jones SEC Player of the Year; Consensus 1st Team All-SEC

• Mason Jones was named SEC co-Player of the Year by the league's media (Mississippi State's Reggie Perry).

SEASON I	PECOPD	
Overall:	20-12	SEC: 7-1
Home:	14-4	5-4
Awav:		
Home: Away: Neutral:	2-0	
		T_10

QUICK HITS:

20 Wins

Arkansas won 20 games for the 33rd time in 96 years of basketball. Eric Musselman has won at least 20 games in each of his five years as a

collegiate head coach. Musselman and John Pelphrey (2007 08) are the only Razorback head coaches to win at least 20 games in their first year.

NCAA/SEC Leader

Arkansas held opponents to shooting 27.2% from 3-pt range to lead the NCAA. The percentage was also a school record with the previous low being 29.6% in 1993-94

Arkansas also led the SEC in:

- Fewest Turnovers / Gm	11.5 (47th NCAA)
- Fewest Turnovers	369 (59th NCAA)
- FT Made	567 (3rd NCAA)
- Steals / Gm	7.9 (41st NCAA)
- Total Steals	253 (34th NCAA)
- Turnover Margin	+4.5 (9th NCAA)
- Turnovers Forced / Gm	16.0 (29th NCAA)

Hogs as NCAA/SEC Leaders MASON JONES

Led NCAA in FT Made (233) and Attempts (282); Set UA records for both; 5th on SEC single-season list for makes and most since 1980.

8th in NCAA in scoring (22.0 ppg); 1st Razorback to lead the SEC in scoring. ISAIAH JOE

4th in NCAA in 3's made/gm (3.62 avg);

18th in NCAA/1st in SEC for total 3' made (94) despite missing six games. 14th in FT% (.890); 10th on UA single season list.

JIMMY WHITT JR.

14th in the NCAA/2nd in SEC by averaging 37:02 min/gm -3rd-bestin UA history; His total minutes of 1,185:13 led the SEC and ranked 15th nationally.

Razorback Plaver Honors

MASON JONES 1 of 5 Finalists for Jerry West Award AP All-America honorable mention USBWA All-District VII NABC 1st team All-District 20 SEC co-Player of the Year (AP) 1st Team All-SEC (Coaches and AP) 4x SEC Player of the Week (league record) ISAIAH JOE 1 of 10 Listed on Feb. Jerry West Award USBWA All-District VII

ADRIO BAILEY SEC Community Service Team

Team Record Book Update

	- pane
1,365 pts in SEC Games	7ťh
75.8 ppg in SEC Games	9th
243 3's Made	10th
134 3's Made SEC Games	5th-t
728 3's Attempted	8th
· 394 3's Att SEC Games	2nd
347 FT Made SEC Games	1st
481 FT Att. SEC Games	1st
• 73.1 FT%	9th-t
• 72.1 FT% SEC Games	4th
386 Fouls SEC Games	4th



ERIC MUSSELMAN ARKANSAS HEAD COACH

130-46 • 5th year as head collegiate coach 503-291 • 14 seasons as professional head coach

COLLEGIATE HEAD COACHING RECORD

Year	Record	Conf	erence	Postseason
2015-16	24-14	10-8	MW (T4th)	CBI Champion
2016-17	28-7	14-4	MW (1st) ^ *	NCAA 1st Round
2017-18	29-8	15-3	MW (1st) ^	NCAA Sweet 16
2018-19	29-5	15-3	MW (1st) ^	NCAA 1st Round
2019-20	20-12	7-11	SEC (T10th)	Canceled
Totals	130-46	61-29		

- Regular season champion / * - Tournament champion

Eric Musselman was named Arkansas' 13th head men's basketball coach on April 7, 2019. He has over 30 years of coaching experience, including four as a head coach at Nevada and 14 as a professiona head coach.

In his four years as Nevada head coach, Musselman won at least 24 games each season (24, 28, 29 and 29) to post a 110-34 record and .764 winning percentage - sixth-best among active Division I coaches. Prior to entering the collegiate head coaching ranks, Musselman was a head coach for seven professional teams, including two seasons with the Golden State Warriors (2002-04) and one with the Sacramento Kings (2006-07). He has won over 550 games as a professional head coach with a combined winning percentage of .626 (553-330).

Musselman is married to Danyelle Sargent Musselman who has worked at ESPN, Fox Sports and the NFL Network as a broadcaster. Musselman has two sons Michael and Matthew and the couple has a daughter Mariah.

Musselman's father Bill was also an NBA head coach and they were the first father-son combination to become head coaches in the NBA

	2019-20 RAZORBACKS								
No.	Name	Pos.	Yr.	Ht.	Wt.	Hometown	Н	igh School/Previous School	
0	Jeantal Cylla	F	Gr.Sr.	6-7	215	Lake Worth,	Fla. Lake Worth Cl	nristian / UNC Wilmington	
1	Isaiah Joe	G	So.	6-5	180	Fort Smith, A	rk.	Fort Smith Northside HS	
2	Adrio Bailey	F	Sr.	6-6	222	Clarence, La		Lakeview HS	
3	Desi Sills	G	So.	6-1	196	Jonesboro, A	\rk.	Jonesboro HS	4
5	Jalen Harris G Jr. 6-2 172 Wilson, N.C. Word of God Christian Acad. / New M		stian Acad. / New Mexico						
12	Ty Stevens	y Stevens G Jr. 6-2 187 Republic, Mo. Repu		Republic HS					
13	Emeka Obukwelu	F	R-Jr.	6-8	230	Plano, Texas	Texas West Plano HS (UT Ty		
14	Jamario Bell	F	GrSr.	6-5	250	Junction City	n City, Ark. Junction City		
15	Mason Jones	G	Jr.	6-5	207	Desoto, Texa	Desoto, Texas Triple A Academy / Connors State C		
24	Ethan Henderson	F	So.	6-8	210	210 Little Rock, Ark. Parkview M		Parkview Magnet HS	
33	Jimmy Whitt Jr.	: G Gr.Sr. 6-3 175 Columbia, Mo. Hickm		Hickman HS / SMU					
35	35 Reggie Chaney		So.	6-8	222	Tulsa, Okla.	Findla	y Prep (Henderson, Nev.)	
11	JD Notae	G	Jr.	6-2	185	Covington, Ga	1.	Newton HS / Jacksonville	
22	Abayomi (Bay-Bey) Iyiola	F	Jr.	6-9	210	Atlanta, Ga.	Greenforest-McCale	p Christian Acad. / Stetson	
23	Connor Vanover	F	So.	7-3	225	Little Rock, Al	rk. Fino	llay Prep (Nev.) / California	4
Hea	d Coach			Eric	Musseln	nan	San Diego, 1987	1st Season at Arkansas	
Ass	ociate Head Coach			Chris	s Crutch	field	Nebraska-Omaha, 1992	1st Season at Arkansas	
Assi	istant Coach			Core	y Williar	ns	Oklahoma State, 2002	1st Season at Arkansas	
	stant Coach				Moser		Wisconsin-La Crosse, 1987	1st Season at Arkansas	1
	ctor of Operations				iony Rut	a	Arizona State, 2012	1st Season at Arkansas	
Special Assistant to Head C				Hays	Myers		LSU, 2016	1st Season at Arkansas	1

Arkansas, 2016

San Diego, 2018

Arkansas, 1989

Detroit Mercy, 2016

Louisiana-Monroe, 1989

Trey Thompson (Arkansas, 2018)

Alec Kobre (Pacific, 2016

Alex Dellett (Arkansas, 2018)

Bilal Rabbani (Emerson, 2017)

MUSSELMAN FILE · Hometown: Ashland, Ohio

• Birth Date: November 19, 1964 Wife: Danyelle · Children: Michael, Matthew, Mariah

RAZORBACK ACTIVE ROSTER



3 Desi Sills

Freshmen (0)

NONE

24 Connor Vanover

Desoto

Plano

Tulsa

15 Mason Jones

35 Reggie Chaney

Oklahoma (1)

4 Emeka Obukwelu

Guard

Formwad

Student Assistant: Khalil Garland

Video Coordinator

Director of Recruiting

Recruiting Coordinator

Head Athletic Trainer

Head Strength Coach

Graduate Assistants

Managers: Clay Cunningham • Jacob Leonard • Tyson Hicks • Jack Hutchinson • Ethan Westerman Michael Justus • Greg Croll • Luke Loveless • Jarod Summons • Zeb Wilson

Riley Hall

Mark O'Neal

Michael Musselman

Patrick Ackerman

Dave Richardson

Velton Kennedy (Arkansas, 2017)

Jeremiah Bonsu (Dayton, 2017)

Max Pendery (Ohio, 2014)

Sean Bair (Dickinson College, 2012)



#PACE&SPACE MUSSELMAN CAREER HEAD COACHING RECORD

- * Professional basketball DOES NOT count postseason in overall W-L records
 - 2003 NBA Coach of the Year Runner-Up

 - 2012 NBA D-League Coach of the Year 2016 Bleacher Report Mountain West Coach of the Year 2017 USBWA District VIII Coach of the Year 2018 USBWA District VIII NABC District 17 Mountain West Coach of the Year

COLLEGIAT		5th Season		7-4 Postseason 7-4 Postseason
	Nevada Arkansas	4 years 1st year	110-34 30-12	Postseason canceled
PROFESSIO	NAL	14 Seasons	503-291	50-39 Postseason * (553-330)
	CBA Rapid City Florida	7 years 5 years 2 years	270-122 191-89 79-33	39-34 Postseason * 27-25 Postseason * 12-9 Postseason *
	USBL Florida	2 years 2 years	53-3	4-0 Postseason * 4-0 Postseason *
	NBA Golden State Sacramento	3 years 2 years 1 year	108-138 75-89 33-49	
	D-League	2 years	72-28	7-5 Postseason *
	Reno Los Angeles	1 year 1 year	34-16 28-12	2-3 Postseason * 5-2 Postseason *
INTERNATI	ONAL	3 Years	24-14	
	Dominican Venezuelan	1 years 2 years	5-1 19-13	

MUSSELMAN AS HEAD COACH BY YEAR

					Reg. Season		
Year	Team	League	Record	Note for the Season	Div,/Conf. Finish	Postseason	
1989-90	Rapid City	CBA	42-14	MOST WINS IN CBA	1st National Conf.	Finals (8-8)	
1991-92	Rapid City	CBA	37-19	2nd-most wins in CBA	1st National Conf.	Finals (9-7)	
1992-93	Rapid City	CBA	44-12	MOST WINS IN CBA	1st National Conf.	Conf. Finals (5-3)	
1993-94	Rapid City	CBA	37-19	MOST WINS IN CBA	1st National Conf.	Conf. Finals (5-5)	
1994-95	Rapid City	CBA	31-25	6th-most wins in CBA	5th National Conf.	Conf. 1st Rd (0-2)	
1995-96	Florida	CBA	41-15	MOST WINS IN CBA	1st National Conf.	Conf. Finals (5-3)	
1996-97	Florida	CBA	38-18	2nd-most wins in CBA	1st American Conf.	Finals (7-6)	
1995	Florida	USBL	25-2	MOST WINS IN USBL	1st Overall	Champion (1-0)	
1996	Florida	USBL	28-1	MOST WINS IN USBL	1st Southern Div.	Champion (3-0)	
2002-03	Golden State	NBA	38-44	6th Pacific Division	11th Western Conf.		
2003-04	Golden State	NBA	37-45	T4th Pacific Division	11th Western Conf.		
2006-07	Sacramento	NBA	33-49	5th Pacific Division			
2010-11	Reno	D-League	34-16	2nd-most wins in NBADL 1st Western Conf. S		Semifinals (2-3)	
2011-12	Los Angeles	D-League	38-12	MOST WINS IN NBADL	1st Western Conf.	Finals (5-2)	
2015-16	Nevada	NCAA	24-14	T49th - Most wins NCAA	T4th Mountain West	CBI Champion (5-1)	
2016-17	Nevada	NCAA	28-7	T16th - Most wins NCAA	1st Mountain West	NCAA 1st Rd (0-1)	
2017-18	Nevada	NCAA	29-8	T11th - Most wins NCAA	1st Mountain West	NCAA Sweet 16 (2-1)	
2018-19	Nevada	NCAA	29-5	T15th - Most wins NCAA	1st Mountain West	NCAA 1st Rd (0-1)	
2019-20	Arkansas	NCAA	20-12	T79th - Most wins NCAA T10th SEC Canceled			
2010	Dominican Team 5-		5-1	Silver Medal Centrobasket Championship			
2011	Venezuelan Te	am	12-9	5th FIBA Americas Champio	onship		
2012	Venezuelan Te	am	7-4	Silver Medal FIBA South An	nerican Championship		

MUSSELMAN COACHING JOBS BY YEAR

1989-90	Head Coach	Rapid City Thrillers	CBA	2004-05	Asst. Coach	Memphis Grizzlies	NBA
1990-91	Asst. Coach	Minnesota Timberwolves	NBA	2005-06	Asst. Coach	Memphis Grizzlies	NBA
1991-92	Head Coach	Rapid City Thrillers	CBA	2006-07	Head Coach	Sacramento Kings	NBA
1992-93	Head Coach	Rapid City Thrillers	CBA	2007-10	DID N	OT COACH	
1993-94	Head Coach	Rapid City Thrillers	CBA	2010-11	Head Coach	Reno Bighorns	NBADL
1994-95	Head Coach	Rapid City Thrillers	CBA	2011-12	Head Coach	Los Angeles Defenders	NBADL
Spring '95	Head Coach	Florida Sharks	USBL	2012-13	Asst. Coach	Arizona State Sun Devils	NCAA
1995-96	Head Coach	Florida Beachdogs	CBA	2013-14	Assoc HC	Arizona State Sun Devils	NCAA
Spring '96	Head Coach	Florida Sharks	USBL	2014-15	Assoc. HC	LSU Tigers	NCAA
1996-97	Head Coach	Florida Beachdogs	CBA	2015-16	Head Coach	Nevada Wolf Pack	NCAA
1998-99	Asst. Coach	Orlando Magic	NBA	2016-17	Head Coach	Nevada Wolf Pack	NCAA
1999-00	Asst. Coach	Orlando Magic	NBA	2017-18	Head Coach	Nevada Wolf Pack	NCAA
2000-01	Asst. Coach	Atlanta Hawks	NBA	2018-19	Head Coach	Nevada Wolf Pack	NCAA
2001-02	Asst. Coach	Atlanta Hawks	NBA	2019-20	Head Coach	Arkansas Razorbacks	NCAA
2002-03	Head Coach	Golden State Warriors	NBA				
2003-04	Head Coach	Golden State Warriors	NBA				

* This is the fourth time (3rd player) a Razorback has earned SEC Player of the Year. OTHERS: Bobby Portis (consensus 2015) Corliss Williamson (consensus 1994 and '95). Jones was named first team All-SEC by the coaches and media.

- ^ Jones and Reggie Perry were the only players to be unanimous 1st team picks by AP.
- ^ Jones was not on one preseason All-SEC team.
- ^ This is the 10th time (7th player) an Arkansas player has been consensus first team All-SEC. OTHERS: Daniel Gafford (2019), Bobby Portis (2015), Ronnie Brewer (2006), Scotty Thurman (1994 & '95), Corliss Williamson (1994 & '95), Todd Day (1992), Lee Mayberry (1992).
- SEC Scoring Leader 22.03 ppg the 1st Razorback to lead the SEC in scoring
- 22.03 ppg ranked 8th in the NCAA.
- SEC Scoring Leader (SEC Games) 23.6 ppg (Arkansas single-season record and best in the SEC since 2010 -by USC's Devan Downey: 26.2 ppg)
- Only player in the SEC top 20 in scoring (1st), rebounding (20th), assists (10th) and steals (6th)
- 1 of 2 players in the SEC to lead team in scoring and rebounding
- 683 Points Scored 11th in the NCAA and 7th on UA season list
- Set Arkansas record for Points Scored (SEC Season) 424
- Led NCAA in FT Made (233) and FT Attempts (282)
- Set Arkansas record for FT made in a season 233
- ^ 5th on SEC single-season list; most since '80 (233 by Jon Stroud Ole Miss)
- Set Arkansas record for FT made (SEC Season) 146

Joe and Jones Named All-District

· Mason Jones was voted All-District 20 by the National Association of Basketball Coaches.

First Team	Second Team
Skylar Mays, LSU	Anthony Edwards, Georgia
Nick Richards, Kentucky	Samir Doughty, Auburn
Reggie Perry, Mississippi State	Kira Lewis Jr., Alabama
Breein Tyree, Ole Miss	Immanuel Quickley, Kentucky
Mason Jones, Arkansas	Isaac Okoro, Auburn

Mason Jones, Arkansas

Isaiah Joe and Mason Jones were tabbed All-District VII by the US Basketball Writers Association.

- * This is the 2nd straight year Joe has been named to the team and Jones' first honor. ^ This is the 3rd year in a row Arkansas has placed two on the team and the fifth time
- in the eight years to have two honored.
- Mason Jones, Arkansas
- Skylar Mays, LSU

- Jhivvan Jackson, UTSA - Javion Hamlet, North Texas - Nijal Pearson, Texas State

Desmond Bane, TCU Jared Butler, Baylor (District POY) Isaiah Joe, Arkansas Markquis Nowell, Little Rock Sha'markus Kennedy, McNeese

BEST SCORING DUO IN SEC / AMONG BEST IN NCAA

• Arkansas was the only team in the SEC to feature two players in the league's top 10 for scoring - Mason Jones (1st / 22.0 ppg) · Isaiah Joe (7th / 16.9 ppg)

Jimmy Whitt Jr., ranked 15th in the SEC in scoring (14.0 ppg).

^ Arkansas and Alabama were the only two schools with three in the league's top 15. Jones and Joe were the ONLY scoring duo from the same school among the NCAA

top 125 among the Power 6 Conferences.

- Jones and Joe are also the 3rd-best scoring duo in Arkansas single-season history
- 1. 45.9 ppg by Martin Terry (28.3 ppg) and Dean Tolson (17.6 ppg) in 1972-73
- 2. 39.8 ppg by Martin Terry (24.3 ppg) and Dean Tolson (15.5 ppg) in 1971-72
- 3. 28.9 ppg by Mason Jones (22.0 ppg) and Isaiah Joe (16.9 ppg) in 2019-20

Arkansas was 1 of 10 schools to have two players among the NCAA top 125 in scoring.

- The following were the NCAA top scoring duos:
- 46.8 Jermaine Marrow (24.8 3rd NCAA) Ben Stanley (22.0 9th NCAA) ^ Hampton
- ^ UTSA 45.6 Jhivann Jackson (26.8 - 2nd NCAA) • Keaton Wallace (18.8 - 55th NCAA)
- ^ Marguette 40.9 Markus Howard (27.8 ppg - 1st NCAA) • Sacar Amin (13.1 ppg - not in top 250) ^ UT Martin 39.4 Quintin Dove (20.2 - 25th NCAA) • Parker Stewart (19.2 - 44th NCAA)
- ^ Austin Peay 39.2 Terry Taylor (21.8 13th NCAA) Jordyn Adams (17.4 102nd NCAA)
- ^ Arkansas 38.9 Mason Jones (22.0 8th NCAA) Isaiah Joe (16.9 125th NCAA)

HOGS #1 IN NCAA IN DEFENDING 3; How Hogs Create Possessions

• The Razorbacks held opponents to shooting 29 percent or worse from 3-point range 20 times. In SEC play, Arkansas held Texas A&M to 28.6% (1/4), LSU to 26.7% (1/8), Ole Miss to 23.1%. Vandy to 25%. Alabama to 25.8%. Auburn to 25.8%. Missouri to 18.3% (2/8). Missouri to 19.0% (2/22), Tennessee to 23.5% (2/26) and Vandy to 25% (3/11). ^ Arkansas' 27.2% 3-point defense Led the NCAA / was 1st in the SEC

Arkansas only committed 11.5 turnovers/gm for the season and just 10.1 in SEC play both were the fewest in SEC - while forcing a league-best 16.0 turnovers/gm. + Overall, Arkansas committed single-digit turnovers 10 times: 8 vs South Dakota, 8 vs

Tulsa, 9 versus Texas A&M, 7 at LSU, 7 vs Vandy, 7 at Mississippi State, 8 vs Mizzou, 7 vs Tennessee, 6 at Georgia and 5 vs LSU. + Opponents had five steals or less 21 times, including zero versus Vanderbilt (1/15).

^ Arkansas' +4.5 turnover margin Ranked 9th in the NCAA / 1st in the SEC

Arkansas had an SEC-best 253 steals for the season and 128 in SEC games – trailing South Carolina for the lead. Arkansas has double-digit steals eight times this year - 14 vs Rice, 13 vs Texas Southern, 11 vs North Texas, 11 vs Montana, 15 at Georgia Tech, 12 vs Tulsa, 11 at Alabama and 14 vs Auburn.

^ Arkansas' 253 total steals Ranked 34th in the NCAA / 1st in the SEC

	Į		N	Е	1
--	---	--	----------	---	---

1 RAZORBACK						
	IISCE	LLAN	EOUS	STA	TS •	
DOUBLE-FI			NG GAN		40.00	<u>,</u>
<u>Player</u> Jones	<u>15-16</u> NA	<u>16-17</u> NA	<u>17-18</u> NA	<u>18-19</u> 22	<u>19-20</u> 27	<u>Career</u> 49
Whitt Jr.	9	NA	16	19	24	68
Joe Sills	N A N A	N A N A	N A N A	28 5	22 17	50 22
Harris	NA	2	NA	11	2	15
Bailey Chaney	N A N A	1 NA	3 NA	5 6	7 3	16 9
Henderson	NA	NA	NA	-	1	1
Cylla	14	11	NA	22	-	47
20+ POINT	SCORI 15-16	NG GA 16-17	MES 17-18	18-19	19-20	Caroor
<u>Player</u> Jones	NA	NA	NA	7	19-20	<u>Career</u> 24
Joe	NA	NA	NA	5	9	14
Whitt Jr. Cylla	1 3	N A O	1	6 7	8	14 10
Sílls	NA	ŇĂ	NA	0	3	3
Bailey	NA	0	0	1	-	1
30+ POINT Player	15-16	ING GA 16-17		18-19	19-20	Career
Jones	NA	NA	NA	2	9	11
Joe Whitt Jr.	N A O	N A N A	N A O	1 0	2 1	3 1
3+ THREE-	-		-			
Player	15-16	16-17	17-18	18-19	19-20	Career
Joe Jones	N A N A	N A N A	N A N A	20 12	18 11	38 23
Sills	NA	NA	NA	4	7	11
Cylla	3	2	NA	3	-	8
5+ THREE- Player	POINTI 15-16	ERS IN 16-17	A GAN 17-18	1E 18-19	19-20	Career
Joe	NA	NA	NA	8	9	17
Jones Sills	N A N A	N A N A	N A N A	4 0	3	7 1
Cylla	1	0	NA	1	-	ż
	GURE I					0
<u>Player</u> Whitt Jr.	<u>15-16</u> 0	<u>16-17</u> NA	<u>17-18</u> 2	<u>18-19</u> 5	<u>19-20</u> 3	<u>Career</u> 10
Chaney	NA	NA	NA	0	3	3
Bailey Jones	N A N A	0	0	Q	1	1
		NA	NA			
Cylla	1 1	NA 1	N A N A	1 1	1 -	2 3
Cylla DOUBLE FI	GURE	ASSIST	NA 'S gam	i ES	-	
Cylla DOUBLE FI <u>Player</u>	1 GURE 1 15-16	1	NA	1 ES 18-19	1 - 19-20	Career
Cylla DOUBLE FI	1 GURE / 15-16 NA	1 ASSIST <u>16-17</u> 0	NA 'S GAM 17-18	i ES	-	
Cylla DOUBLE FI <u>Player</u> Harris DOUBLE-D Player	1 GURE / 15-16 NA DUBLE 15-16	1 ASSIST <u>16-17</u> 0 S 16-17	NA 'S GAM <u>17-18</u> NA 17-18	i ES <u>18-19</u> 5 18-19	<u>19-20</u> - 19-20	Career 5 Career
Cylla DOUBLE FI <u>Player</u> Harris DOUBLE-D <u>Player</u> Whitt Jr.	1 GURE 1 15-16 NA DUBLE	1 ASSIST <u>16-17</u> 0 S	NA 'S GAM <u>17-18</u> NA	1 ES <u>18-19</u> 5 <u>18-19</u> 5	<u>- 19-20</u> - 19-20 3	Career 5 Career
Cylla DOUBLE FI <u>Player</u> Harris DOUBLE-D Player Whitt Jr. Jones Bailey	1 GURE / NA DUBLE: 15-16 0 NA NA	1 ASSIST <u>16-17</u> 0 S <u>16-17</u> NA NA 0	NA TS GAM <u>17-18</u> NA <u>17-18</u> 0 NA 0	1 ES <u>18-19</u> 5 <u>18-19</u> 5 1 0	<u>19-20</u> - <u>19-20</u> 3 1 1	Career 5 Career
Cylla DOUBLE FI <u>Player</u> Harris DOUBLE-DO Player Whitt Jr. Jones Bailey Chaney	1 GURE / NA DUBLE: 15-16 0 NA NA NA NA	1 ASSIST <u>16-17</u> 0 S <u>16-17</u> NA NA 0 NA	NA TS GAM <u>17-18</u> NA <u>17-18</u> 0 NA 0 NA	1 ES <u>18-19</u> 5 <u>18-19</u> 5 1 0 0	<u>19-20</u> - <u>19-20</u> 3 1	Career 5 Career
Cylla DOUBLE FI <u>Player</u> Harris DOUBLE-D Player Whitt Jr. Jones Bailey	1 GURE / NA DUBLE: 15-16 0 NA NA	1 ASSIST <u>16-17</u> 0 S <u>16-17</u> NA NA 0	NA TS GAM <u>17-18</u> NA <u>17-18</u> 0 NA 0	1 ES <u>18-19</u> 5 <u>18-19</u> 5 1 0	<u>19-20</u> - <u>19-20</u> 3 1 1	<u>Career</u> 5
Cylla DOUBLE FI Player Harris DOUBLE-DO Player Whitt Jr. Jones Bailey Chaney Cylla Harris TRIPLE-DO	1 GURE A 15-16 NA DUBLE 15-16 0 NA NA NA NA 1 NA UBLES	1 ASSIST 16-17 0 S 16-17 NA NA 0 NA 1 0	NA TS GAM <u>17-18</u> NA <u>17-18</u> 0 NA 0 NA 0 NA NA NA	1 ES <u>18-19</u> 5 <u>18-19</u> 5 1 0 0 1 2	<u>19-20</u> - <u>19-20</u> 3 1 1 1 -	Career 5 Career 8 2 1 1 3 2
Cylla DOUBLE FI Player Harris DOUBLE-DO Player Whitt Jr. Jones Bailey Chaney Cylla Harris TRIPLE-DO Player	1 GURE A 15-16 NA DUBLE 15-16 0 NA NA NA 1 NA UBLES 15-16	1 ASSIST <u>16-17</u> S <u>16-17</u> NA 0 NA 1 0 <u>16-17</u>	NA TS GAM <u>17-18</u> NA <u>17-18</u> 0 NA 0 NA 0 NA 0 NA 17-18	1 ES <u>18-19</u> 5 <u>18-19</u> 5 1 0 0 1 2 <u>18-19</u> <u>18-19</u>	<u>19-20</u> - <u>19-20</u> 3 1 1	Career 5 Career
Cylla DOUBLE FI Player Harris DOUBLE-DO Player Whitt Jr. Jones Bailey Chaney Cylla Harris TRIPLE-DO Player Whitt Jr.	1 GURE A 15-16 NA DUBLE 15-16 0 NA NA 1 NA 1 NA UBLES 15-16 0	1 ASSIST 16-17 0 S 16-17 NA 0 NA 1 0 16-17 NA	NA TS GAM <u>17-18</u> NA <u>17-18</u> 0 NA 0 NA 0 NA NA NA	1 ES <u>18-19</u> 5 <u>18-19</u> 5 1 0 0 1 2	<u>19-20</u> - <u>19-20</u> 3 1 1 1 -	Career 5 Career 8 2 1 1 3 2
Cylla DOUBLE FI Player Harris DOUBLE-DU Player Whitt Jr. Jones Bailey Cylla Harris TRIPLE-DO Player Whitt Jr. 5+ ASSIST Player	1 GURE 1 15-16 NA DUBLES 15-16 0 NA NA 1 NA UBLES 15-16 0 GAME: 15-16	1 ASSIST 16-17 0 S 16-17 NA 0 NA 1 0 16-17 NA S 16-17	NA TS GAM <u>17-18</u> NA <u>17-18</u> 0 NA NA NA <u>17-18</u> 0 <u>17-18</u>	i ES <u>18-19</u> 5 1 0 0 1 2 <u>18-19</u> 1 18-19	- <u>19-20</u> - <u>19-20</u> <u>3</u> 1 1 - <u>-</u> <u>19-20</u> - <u>19-20</u>	Career 5 Career 8 2 1 3 2 Career 1 Career
Cylla DOUBLE FI Player Harris DOUBLE-DO Player Whitt Jr. Jones Bailey Chaney Cylla Harris TRIPLE-DO Player Whitt Jr. 5+ ASSIST Player Jones	1 GURE A 15-16 NA DUBLES 15-16 0 NA NA 1 NA UBLES 15-16 0 GAMES 15-16 NA	1 ASSIST 16-17 0 S 16-17 NA 0 NA 1 0 16-17 NA S 16-17 NA	NA 17-18 NA 17-18 0 NA 0 NA NA NA 17-18 0 <u>17-18</u> NA	i ES <u>18-19</u> 5 1 0 0 1 2 <u>18-19</u> 1 <u>18-19</u> 5	- <u>19-20</u> 3 1 1 1 - <u>19-20</u> <u>19-20</u> <u>6</u> 4	Career 5 Career 8 2 1 1 3 2 Career 1 Career 1
Cylla DOUBLE FI Player Harris DOUBLE-DU Player Whitt Jr. Jones Bailey Chaney Cylla Harris TRIPLE-DO Player Whitt Jr. 5+ ASSIST Player Jones Harris Whitt Jr.	1 GURE A 15-16 NA DUBLE: 15-16 0 NA NA 1 NA 1 UBLES 0 GAME: 15-16 NA NA 0 GAME: 15-16 0 GAME: 15-16 0 GAME: 15-16 0 GAME: 15-16 0 GAME: 15-16 0 GAME: 15-16 0 GAME: 15-16 0 GAME: 15-16 0 GAME: 15-16 0 GAME: 15-16 0 GAME: 15-16 0 GAME: 15-16 0 GAME: 15-16 0 GAME: 15-16 0 GAME: 15-16 0 GAME: 15-16 0 GAME: 15-16 0 GAME: 15-16 0 GAME: 15-16 0 GAME: 15-16 0 GAME: 15-16 0 GAME: 15-16 0 GAME: 15-16 0 GAME: 15-16 0 GAME: 15-16 0 GAME: 15-16 0 GAME: 15-16 0 GAME: 15-16 0 GAME: 15-16 0 GAME: 15-16 0 GAME: 15-16 0 GAME: 15-16 0 GAME: 15-16 0 GAME: 15-16 0 0 GAME: 15-16 0 0 0 GAME: 15-16 0 0 0 0 0 0 0 0 0 0 0 0 0	1 ASSIST 16-17 0 S 16-17 NA 0 NA 1 0 16-17 NA 5 16-17 NA 1 NA	NA 17-18 NA 17-18 0 NA 0 NA 0 NA NA 17-18 0 17-18 0 17-18 NA 8	i ES <u>18-19</u> 5 <u>18-19</u> 0 0 0 1 2 <u>18-19</u> 1 <u>18-19</u> 5 <u>19</u> 11	- <u>19-20</u> <u>1</u> <u>1</u> <u>1</u> <u>1</u> <u>1</u> <u>1</u> <u>1</u> <u>1</u>	<u>Career</u> 5 <u>Career</u> 1 <u>2</u> 2 <u>Career</u> 11 <u>Career</u> 11 24 22
Cylla DOUBLE FI Player Harris DOUBLE-DO Player Whitt Jr. Jones Bailey Cylla Harris TRIPLE-DO Player Whitt Jr. 5+ ASSIST Player Jones Harris Whitt Jr. Sills	1 GURE 1 15-16 NA DUBLES 15-16 0 NA NA 1 NA UBLES 15-16 0 GAME : 15-16 NA NA 0 0 GAME : 15-16 NA	1 ASSIST <u>16-17</u> 0 S <u>16-17</u> NA 0 NA 1 0 <u>16-17</u> NA S <u>16-17</u> NA S <u>16-17</u> NA NA 1 0 NA NA 1 0 NA NA NA NA NA NA NA NA NA NA	NA 17-18 NA 17-18 0 NA 0 NA NA NA 17-18 0 17-18 NA NA NA NA NA NA NA NA NA	i ES <u>18-19</u> 5 18-19 0 0 1 2 <u>18-19</u> 1 <u>18-19</u> 5 19 11 4	- <u>19-20</u> 3 1 1 - <u>19-20</u> <u>19-20</u> <u>6</u> 4 3 -	<u>Career</u> 5 2 1 3 2 <u>Career</u> 1 <u>Career</u> 11 24 22 24 22 4
Cylla DOUBLE FI Player Harris DOUBLE-DU Player Whitt Jr. Jones Bailey Chaney Cylla Harris TRIPLE-DO Player Whitt Jr. 5+ ASSIST Player Jones Harris Whitt Jr.	1 GURE A 15-16 NA DUBLE: 15-16 0 NA NA 1 NA 1 UBLES 0 GAME: 15-16 NA NA 0 GAME: 15-16 0 GAME: 15-16 0 GAME: 15-16 0 GAME: 15-16 0 GAME: 15-16 0 GAME: 15-16 0 GAME: 15-16 0 GAME: 15-16 0 GAME: 15-16 0 GAME: 15-16 0 GAME: 15-16 0 GAME: 15-16 0 GAME: 15-16 0 GAME: 15-16 0 GAME: 15-16 0 GAME: 15-16 0 GAME: 15-16 0 GAME: 15-16 0 GAME: 15-16 0 GAME: 15-16 0 GAME: 15-16 0 GAME: 15-16 0 GAME: 15-16 0 GAME: 15-16 0 GAME: 15-16 0 GAME: 15-16 0 GAME: 15-16 0 GAME: 15-16 0 GAME: 15-16 0 GAME: 15-16 0 GAME: 15-16 0 GAME: 15-16 0 GAME: 15-16 0 0 GAME: 15-16 0 0 GAME: 15-16 0 0 GAME: 15-16 0 0 0 GAME: 15-16 0 0 0 0 0 0 0 0 0 0 0 0 0	1 ASSIST 16-17 0 S 16-17 NA 0 NA 1 0 16-17 NA 5 16-17 NA 1 NA	NA 17-18 NA 17-18 0 NA 0 NA 0 NA NA 17-18 0 17-18 0 17-18 NA 8	i ES <u>18-19</u> 5 <u>18-19</u> 0 0 0 1 2 <u>18-19</u> 1 <u>18-19</u> 5 <u>19</u> 11	- <u>19-20</u> <u>1</u> <u>1</u> <u>1</u> <u>1</u> <u>1</u> <u>1</u> <u>1</u> <u>1</u>	<u>Career</u> 5 <u>Career</u> 1 <u>2</u> 2 <u>Career</u> 11 <u>Career</u> 11 24 22
Cylla DOUBLE FI Player Harris DOUBLE-DU Player Whitt Jr. Jones Bailey Chaney Cylla Harris TRIPLE-DO Player Whitt Jr. 5+ ASSIST Player Jones Harris Whitt Jr. Sills Joe Chaney 3+ STEALS	1 GURE 1 15-16 NA DUBLE 15-16 0 NA NA 1 SIS -16 0 GAME 15-16 NA 0 GAME 15-16 NA NA 0 NA NA 15-16 0 NA NA 15-16 0 NA NA 15-16 0 NA NA 15-16 0 NA NA 15-16 0 NA NA 15-16 0 NA NA 15-16 0 NA NA 15-16 0 NA NA 15-16 0 NA NA 15-16 0 0 GAME 15-16 0 GAME 15-16 0 GAME 15-16 0 GAME 15-16 NA NA 15-16 0 GAME 15-16 NA NA 15-16 0 GAME 15-16 NA NA 15-16 0 GAME 15-16 NA NA 15-16 0 GAME 15-16 NA NA NA NA NA NA NA NA NA NA	1 ASSIST 16-17 0 S 16-17 NA 0 NA 1 0 16-17 NA 5 A NA NA NA NA NA SAME	NA 17-18 NA 17-18 0 NA 0 NA NA NA 17-18 0 17-18 0 17-18 NA NA NA NA NA NA NA NA NA NA	i ES <u>18-19</u> <u>5</u> <u>18-19</u> <u>5</u> <u>18-19</u> <u>5</u> <u>18-19</u> <u>5</u> <u>19</u> <u>11</u> <u>4</u> <u>2</u> 0	- <u>19-20</u> 3 1 <u>1</u> <u>1</u> - <u>19-20</u> 6 4 3 - 2 1	<u>Career</u> 5 2 1 3 2 <u>Career</u> 1 <u>Career</u> 1 24 22 4 4 1
Cylla DOUBLE FI Player Harris DOUBLE-DU Player Whitt Jr. Jones Bailey Cylla Harris TRIPLE-DO Player Whitt Jr. 5+ ASSIST Player Jones Harris Joe Chaney 3+ STEALS Player	1 GURE 1 15-16 NA DUBLE: 15-16 0 NA NA 1 SIS-16 0 GAME: 15-16 NA NA 0 GAME: 15-16 0 GAME: 15-16 0 GAME: 15-16 0 GAME: 15-16 0 GAME: 15-16 0 GAME: 15-16 0 GAME: 15-16 0 GAME: 15-16 0 GAME: 15-16 0 GAME: 15-16 0 GAME: 15-16 0 GAME: 15-16 0 GAME: 15-16 0 GAME: 15-16 0 GAME: 15-16 0 GAME: 15-16 0 GAME: 15-16 0 GAME: 15-16 0 GAME: 15-16 0 GAME: 15-16 0 GAME: 15-16 0 GAME: 15-16 0 GAME: 15-16 0 GAME: 15-16 0 GAME: 15-16 0 GAME: 15-16 0 GAME: 15-16 0 GAME: 15-16 0 GAME: 15-16 0 GAME: 15-16 0 GAME: 15-16 0 GAME: 15-16 0 GAME: 15-16 0 GAME: 15-16 0 0 GAME: 15-16 0 0 0 0 0 0 0 0 0 0 0 0 0	1 ASSIST 16-17 0 S 16-17 NA 0 NA 1 0 16-17 NA 5 16-17 NA 1 NA NA NA NA NA	NA 17-18 NA 17-18 0 NA 0 NA NA NA 17-18 0 17-18 NA NA NA NA NA NA 17-18 0 17-18 8 NA NA NA NA NA NA NA NA NA NA	i ES <u>18-19</u> 5 1 0 0 1 2 <u>18-19</u> 1 <u>18-19</u> 1 <u>18-19</u> 5 <u>19</u> 1 <u>1</u> 4 2 0 <u>14</u> - 19 <u>1</u> 4 2 0 <u>19</u> <u>7</u> 1 <u>18</u> - 19 <u>7</u> 1 <u>1</u> <u>7</u> <u>7</u> <u>1</u> <u>8</u> <u>1</u> <u>8</u> <u>1</u> <u>9</u> <u>1</u> <u>1</u> <u>1</u> <u>1</u> <u>1</u> <u>1</u> <u>1</u> <u>1</u>	- <u>19-20</u> <u>3</u> <u>1</u> <u>1</u> <u>19-20</u> <u>6</u> <u>4</u> <u>3</u> <u>-</u> <u>19-20</u> <u>7</u>	<u>Career</u> 5 2 1 3 2 <u>Career</u> 1 24 22 4 4 1 24 22 4 4 1 22 22
Cylla DOUBLE FI Player Harris DOUBLE-DU Player Whitt Jr. Jones Bailey Chaney Cylla Harris TRIPLE-DO Player Whitt Jr. 5+ ASSIST Player Jones Harris Whitt Jr. Sills Chaney Sills Sills Player Whitt Jr. Sills Soe Chaney StEALS Player Whitt Jr. Soe Chaney Sills Sill	1 GURE 1 15-16 NA DUBLES 15-16 0 NA NA 1 NA UBLES 15-16 0 GAMES 15-16 0 GAMES 15-16 0 NA NA NA NA 0 SA 0 0 NA 1 S-16 0 NA 1 NA 1 S-16 0 NA 1 NA 1 S-16 0 NA 1 S-16 0 NA 1 S-16 0 NA 1 S-16 0 NA 1 S-16 0 NA NA 1 S-16 0 NA 1 S-16 0 NA NA 1 S-16 0 NA NA 1 S-16 0 NA NA 1 S-16 0 NA NA NA 0 NA 1 S-16 0 NA NA NA NA NA NA NA NA NA NA	1 ASSIST 16-17 0 S 16-17 NA 0 16-17 NA 1 0 16-17 NA 1 NA NA NA SAME 16-17 NA	NA 17-18 NA 17-18 0 NA 0 NA NA NA 17-18 0 17-18 NA NA NA NA NA NA NA NA NA NA	i ES <u>18-19</u> <u>5</u> <u>18-19</u> <u>5</u> <u>18-19</u> <u>5</u> <u>19</u> <u>11</u> <u>4</u> <u>2</u> <u>0</u> <u>18-19</u> <u>7</u> <u>3</u>	- <u>19-20</u> <u>3</u> <u>1</u> <u>1</u> <u>1</u> <u>1</u> <u>1</u> <u>1</u> <u>1</u> <u>1</u>	<u>Career</u> 5 <u>Career</u> 1 <u>Career</u> 1 <u>Career</u> 1 24 22 4 4 1 <u>Career</u> 22 1 0
Cylla DOUBLE FI Player Harris DOUBLE-DU Player Whitt Jr. Jones Bailey Chaney Cylla Harris TRIPLE-DO Player Whitt Jr. 5+ ASSIST Player Jones Harris Whitt Jr. Sills Joe Chaney 3+ STEALS Player Whitt Jr. Jones Player Whitt Jr. Sills Joe	1 GURE 1 15-16 NA DUBLES 15-16 0 NA NA 1 NA 15-16 0 GAME : 15-16 NA NA NA NA S INA 0 NA S INA 0 S S S S S S S S	1 ASSIST 16-17 0 S 16-17 NA 0 NA 1 0 16-17 NA S 16-17 NA S 16-17 NA S 16-17 NA S 16-17 NA NA NA NA NA NA NA NA NA NA	NA 17-18 NA 17-18 0 NA 0 NA NA NA 17-18 0 17-18 0 17-18 NA NA NA NA NA NA NA NA NA NA	i ES <u>18-19</u> 5 1 0 0 1 2 1 1 1 1 1 1 1 1 1 1 1 1 1	19-20 19-20 3 1 19-20 6 4 3 - 19-20 6 4 3 - 1 19-20 7 4	<u>Career</u> 5 <u>Career</u> 1 3 2 <u>Career</u> 11 24 22 4 4 1 <u>Career</u> 11 24 22 4 1 <u>Career</u> 11 24 22 4 1 1 24 22 1 1 1 24 22 1 1 1 24 22 1 1 1 24 22 1 1 1 24 22 1 1 1 24 22 1 1 24 22 1 1 24 22 1 1 24 22 1 1 24 22 1 1 24 22 1 1 24 22 1 1 24 22 1 1 24 22 1 1 24 22 1 1 24 22 1 1 24 22 1 1 24 22 1 1 24 22 1 1 24 22 1 1 24 22 1 1 24 22 1 1 24 22 1 1 1 24 22 1 1 1 24 22 1 1 1 24 22 1 1 1 1 1 24 22 1 1 1 1 1 24 22 1 1 1 1 1 1 1 24 22 1 1 1 1 1 1 1 1 1 1 1 1 1
Cylla DOUBLE FI Player Harris DOUBLE-DO Player Whitt Jr. Jones Bailey Cylla Harris TRIPLE-DO Player Whitt Jr. 5+ ASSIST Player Jones Harris Sills Joe Chaney 3+ STEALS Player Whitt Jr. Jones Harris Whitt Jr. Sills Joe Chaney 3+ STEALS Player Whitt Jr. Jones Jones Harris Sills Jones Harris Sills Jones Harris Sills Jones Harris Sills Jones Harris Sills Jones Harris Harris Bailey Harris Harris Bailey Harris	1 GURE 1 15-16 NA DUBLES 15-16 0 NA NA 1 NA UBLES 15-16 0 GAME: 15-16 0 GAME: 15-16 0 NA NA NA NA NA NA NA NA NA NA	1 ASSIST 16-17 0 S 16-17 NA 0 NA 1 0 16-17 NA 5 16-17 NA 1 NA 1 NA NA NA NA NA NA NA NA NA NA NA NA NA	NA 17-18 NA 17-18 0 NA 0 NA NA NA 17-18 0 17-18 NA NA NA NA NA NA NA NA NA NA	i ES <u>18-19</u> <u>5</u> <u>18-19</u> <u>5</u> <u>18-19</u> <u>19</u> <u>11</u> <u>4</u> <u>2</u> <u>0</u> <u>18-19</u> <u>7</u> <u>3</u> <u>6</u> <u>3</u> <u>4</u>	- <u>19-20</u> 3 1 <u>1</u> - <u>19-20</u> - <u>19-20</u> 6 4 3 - <u>2</u> 1 <u>19-20</u> 7 7 4 5 3	<u>Career</u> 5 <u>Career</u> 1 3 2 <u>Career</u> 11 24 22 4 4 1 <u>Career</u> 11 24 22 4 1 <u>Career</u> 11 24 22 4 1 1 24 22 1 1 1 24 22 1 1 1 24 22 1 1 1 24 22 1 1 1 24 22 1 1 1 24 22 1 1 24 22 1 1 24 22 1 1 24 22 1 1 24 22 1 1 24 22 1 1 24 22 1 1 24 22 1 1 24 22 1 1 24 22 1 1 24 22 1 1 24 22 1 1 24 22 1 1 24 22 1 1 24 22 1 1 24 22 1 1 24 22 1 1 24 22 1 1 1 24 22 1 1 1 24 22 1 1 1 24 22 1 1 1 1 1 24 22 1 1 1 1 1 24 22 1 1 1 1 1 1 1 24 22 1 1 1 1 1 1 1 1 1 1 1 1 1
Cylla DOUBLE FI Player Harris DOUBLE-DU Player Whitt Jr. Jones Bailey Chaney Cylla Harris TRIPLE-DO Player Whitt Jr. 5+ ASSIST Player Jones Harris Whitt Jr. Sills Joe Chaney 3+ STEALS Player Whitt Jr. Jones Jones Jones Jones Bailey Harris Chaney	1 GURE 1 15-16 NA DUBLE: 15-16 0 NA NA 1 SID: 15-16 0 GAME: 15-16 NA NA NA NA NA NA NA NA NA NA	T ASSIST 16-17 0 S 16-17 NA 0 16-17 NA 1 0 16-17 NA S 16-17 NA S 16-17 NA S 16-17 NA NA 0 0 16-17 NA 0 0 0 0 0 0 0 0 0 0 0 0 0	NA 17-18 NA 17-18 0 NA 0 NA NA NA 17-18 0 17-18 0 17-18 NA NA NA NA NA NA NA NA NA NA	i ES <u>18-19</u> <u>5</u> <u>18-19</u> <u>1</u> <u>18-19</u> <u>19</u> <u>11</u> <u>4</u> <u>2</u> <u>0</u> <u>18-19</u> <u>5</u> <u>19</u> <u>11</u> <u>4</u> <u>2</u> <u>0</u> <u>13-19</u> <u>5</u> <u>13-19</u> <u>5</u> <u>13-19</u> <u>5</u> <u>13-19</u> <u>5</u> <u>13-19</u> <u>5</u> <u>13-19</u> <u>5</u> <u>13-19</u> <u>5</u> <u>13-19</u> <u>5</u> <u>13-19</u> <u>5</u> <u>13-19</u> <u>5</u> <u>13-19</u> <u>5</u> <u>13-19</u> <u>5</u> <u>13-19</u> <u>5</u> <u>11-19</u> <u>5</u> <u>11-19</u> <u>5</u> <u>11-19</u> <u>5</u> <u>11-19</u> <u>5</u> <u>11-19</u> <u>5</u> <u>11-19</u> <u>5</u> <u>11-19</u> <u>5</u> <u>11-19</u> <u>11-19</u> <u>5</u> <u>11-19</u> <u>11-19</u> <u>5</u> <u>11-19</u> <u>11-19</u> <u>5</u> <u>11-19</u> <u>11-19</u> <u>5</u> <u>11-19</u> <u>11-19</u> <u>5</u> <u>11-19</u> <u>11-4</u> <u>4</u> <u>2</u> <u>0</u> <u>13-19</u> <u>7</u> <u>3</u> <u>6</u> <u>3</u> <u>4</u> <u>4</u> <u>2</u>	- <u>19-20</u> <u>3</u> <u>1</u> <u>1</u> <u>1</u> <u>1</u> <u>1</u> <u>1</u> <u>1</u> <u>1</u>	<u>Career</u> 5 <u>Career</u> 1 3 2 <u>Career</u> 1 <u>Career</u> 1 24 22 4 4 1 22 4 1 22 2 1 0
Cylla DOUBLE FI Player Harris DOUBLE-DO Player Whitt Jr. Jones Bailey Cylla Harris TRIPLE-DO Player Whitt Jr. 5+ ASSIST Player Jones Harris Sills Joe Chaney 3+ STEALS Player Whitt Jr. Jones Harris Whitt Jr. Sills Joe Chaney 3+ STEALS Player Whitt Jr. Jones Jones Harris Sills Jones Harris Sills Jones Harris Sills Jones Harris Sills Jones Harris Sills Jones Harris Harris Bailey Harris Harris Bailey Harris	1 GURE 1 15-16 NA DUBLES 15-16 0 NA NA 1 NA UBLES 15-16 0 GAME: 15-16 0 GAME: 15-16 0 NA NA NA NA NA NA NA NA NA NA	1 ASSIST 16-17 0 S 16-17 NA 0 NA 1 0 16-17 NA 5 16-17 NA 1 NA 1 NA NA NA NA NA NA NA NA NA NA NA NA NA	NA 17-18 NA 17-18 0 NA 0 NA NA NA 17-18 0 17-18 NA NA NA NA NA NA NA NA NA NA	i ES <u>18-19</u> <u>5</u> <u>18-19</u> <u>5</u> <u>18-19</u> <u>19</u> <u>11</u> <u>4</u> <u>2</u> <u>0</u> <u>18-19</u> <u>7</u> <u>3</u> <u>6</u> <u>3</u> <u>4</u>	- <u>19-20</u> 3 1 <u>1</u> - <u>19-20</u> - <u>19-20</u> 6 4 3 - <u>2</u> 1 <u>19-20</u> 7 7 4 5 3	Career 5 Career 1 3 2 Career 1 24 22 4 1 Career 11 24 22 4 1 Career 1 21 10
Cylla DOUBLE FI Player Harris DOUBLE-DU Player Whitt Jr. Jones Bailey Cylla Harris TRIPLE-DO Player Jones Harris S+ ASSIST Player Jones Harris S+ ASSIST Player Whitt Jr. Sills Joe Chaney S+ STEALS Player Whitt Jr. Sills Joe Chaney Sills Joe Bailey Harris Chaney Sills Chaney Sills Chaney Sills Chaney Sills Soe Chaney Sills Chaney Sills Soe Chaney Sills Chaney Chaney Sills Chaney Sills Chaney Sills Chaney Sills Chaney Chane	1 GURE 1 15-16 NA DUBLES 15-16 0 NA NA 1 NA UBLES 15-16 0 GAME: 15-16 0 GAME: 15-16 0 NA NA 0 NA NA 0 NA NA 0 S IN A C	1 ASSIST <u>16-17</u> 0 S <u>16-17</u> NA 0 16-17 NA S <u>16-17</u> NA S <u>16-17</u> NA S <u>16-17</u> NA S <u>16-17</u> NA S <u>16-17</u> NA S <u>16-17</u> NA S <u>16-17</u> NA S <u>16-17</u> NA S <u>16-17</u> NA S <u>16-17</u> NA S <u>16-17</u> NA S <u>16-17</u> NA S <u>16-17</u> NA S <u>16-17</u> NA S <u>16-17</u> NA S <u>16-17</u> NA S <u>16-17</u> NA S <u>16-17</u> NA S <u>16-17</u> NA S <u>16-17</u> NA S <u>16-17</u> NA S <u>16-17</u> NA S <u>16-17</u> NA S <u>16-17</u> NA S <u>16-17</u> NA S <u>16-17</u> NA S <u>16-17</u> NA S <u>16-17</u> NA S <u>16-17</u> NA S <u>16-17</u> NA S <u>16-17</u> NA S <u>16-17</u> NA S <u>16-17</u> NA S <u>16-17</u> NA S <u>16-17</u> NA S <u>16-17</u> NA S <u>16-17</u> NA S <u>16-17</u> NA S <u>16-17</u> NA S <u>16-17</u> NA S <u>16-17</u> NA S ME 16-17 S 16-17 S 16-17 S 16-17 NA 17 NA NA NA NA NA NA NA NA NA NA NA NA NA NA SAME 1 S SAME 1 SAME 1 SAME 1 SAME 1 SAME 1 SAME 1 SAME 1 SAME 1 SAME 1 SAME 1 SAME 1 SAME 1 SAME 1 SAME 1 SAME 1 SAME 1 SAME 1 SAME 1 SAME 1 SAME 1 SAME 1 SAME 1 SAME 1 SAME 1 SAME 1 SAME 1 SAME 1 SAME 1 S 1 1 1 1 1 1 1 1	NA 17-18 NA 17-18 0 NA 0 NA NA NA 17-18 0 17-18 NA NA NA NA NA NA NA NA NA NA	i ES <u>18-19</u> 5 1 0 0 1 2 <u>18-19</u> 1 <u>18-19</u> 1 <u>18-19</u> 1 <u>18-19</u> 1 <u>18-19</u> 3 <u>6</u> 3 4 2 1 0 0 0 0 0 0 0 0 0 0 0 0 0	<u>19-20</u> <u>3</u> <u>1</u> <u>19-20</u> <u>6</u> <u>4</u> <u>3</u> <u>19-20</u> <u>6</u> <u>4</u> <u>3</u> <u>7</u> <u>7</u> <u>4</u> <u>5</u> <u>3</u> <u>1</u> <u>1</u> <u>-</u>	Career 5 Career 1 3 2 Career 1 24 22 4 1 24 20 10 10 9 3 2
Cylla DOUBLE FI Player Harris DOUBLE-DU Player Whitt Jr. Jones Bailey Chaney Cylla Harris TRIPLE-DO Player Whitt Jr. 5+ ASSIST Player Whitt Jr. Sills Chaney Sills Cylla S+ BLOCKS Player	1 GURE 1 15-16 NA DUBLES 15-16 0 NA NA 1 NA UBLES 15-16 0 GAME: 15-16 0 NA NA NA NA NA NA NA NA NA 0 SID-16 0 NA NA 1 NA 0 SID-16 0 NA NA 1 NA 0 SID-16 0 NA NA 1 NA 1 NA 0 SID-16 0 NA NA 1 NA 0 SID-16 0 NA NA 1 NA 0 SID-16 0 NA NA NA 0 NA NA 1 NA 0 NA NA 0 NA NA 0 NA NA 0 NA NA 0 NA NA 0 0 NA 0 NA 0 0 SID-16 0 0 NA NA 0 0 SID-16 0 0 NA NA 0 0 SID-16 0 0 NA NA 0 0 SID 0 0 NA 0 0 SID 1 0 0 SID 0 0 SID 0 0 SID 0 0 SID 0 0 SID 0 SID 0 SID 0 SID 0 SID 0 SID 0 SID 0 SID 0 SID 0 SID 0 SID 0 SID 0 SID 0 SID SID 0 SID SID SID SID SID SID SID SID	1 ASSIST 16-17 0 S 16-17 NA NA 0 16-17 NA 1 0 16-17 NA S 16-17 NA NA 1 0 16-17 NA NA 1 0 16-17 NA NA 0 NA 1 0 16-17 NA NA 0 NA 1 0 16-17 NA NA 1 0 16-17 NA NA 1 0 16-17 NA NA 1 0 16-17 NA NA 1 0 16-17 NA NA 1 0 16-17 NA NA 1 0 16-17 NA NA 1 0 16-17 NA NA 1 0 16-17 NA NA 1 0 16-17 NA NA 1 0 16-17 NA NA 1 0 16-17 NA 1 NA 1 NA 1 NA 1 NA 1 NA 1 NA 1 NA 1 NA 1 NA 1 NA 1 NA 1 NA 1 NA 1 NA 1 NA 1 NA 1 NA NA 1 NA 1 NA 1 NA 1 NA 1 NA NA 1 NA NA 1 NA 1 NA 1 NA 1 NA 1 NA 1 NA 1 NA 1 NA 1 NA 1 NA 1 NA 1 NA 1 NA 1 NA 1 NA 1 NA 1 NA NA NA NA NA NA NA NA NA NA	NA 17-18 NA 17-18 0 NA 0 NA NA NA NA 17-18 0 17-18 NA NA NA NA NA NA NA NA NA NA	i ES <u>18-19</u> <u>5</u> <u>18-19</u> <u>18-19</u> <u>7</u> <u>3</u> <u>6</u> <u>3</u> <u>4</u> <u>2</u> <u>1</u> <u>18-19</u> <u>7</u> <u>3</u> <u>6</u> <u>3</u> <u>4</u> <u>2</u> <u>1</u> <u>1</u> <u>1</u> <u>1</u> <u>1</u> <u>1</u> <u>1</u> <u>1</u>	- <u>19-20</u> <u>3</u> <u>1</u> <u>1</u> <u>19-20</u> <u>6</u> <u>4</u> <u>3</u> <u>-</u> <u>19-20</u> <u>7</u> <u>7</u> <u>4</u> <u>5</u> <u>3</u> <u>1</u> <u>1</u> <u>1</u> <u>1</u> <u>1</u> <u>1</u> <u>1</u> <u>1</u>	Career 5 Career 1 3 2 Career 11 24 24 24 24 21 10 9 3 2 10 9 3 2 10 9 3 2 10 10 9 3 2 10 10 9 3 2 1 Career
Cylla DOUBLE FI Player Harris DOUBLE-DU Player Whitt Jr. Jones Bailey Cylla Harris TRIPLE-DO Player Player Jones Harris Whitt Jr. 5+ ASSIST Player Jones Harris Whitt Jr. Sills Joe Chaney 3+ STEALS Player Bailey Harris Chaney Sills Chaney Sills Soe Bailey Harris Chaney Sills Soe Bailey Harris Chaney Sills Soe Bailey Harris Chaney Sills Soe Bailey Harris Chaney Sills Soe Bailey Harris Chaney Sills Soe Bailey Harris Chaney Sills Soe Bailey Harris Chaney Sills Soe Bailey Harris Chaney Sills Soe Bailey Harris Chaney Sills Soe Bailey Harris Chaney Sills Soe Bailey Harris Chaney Sills Soe Bailey Harris Chaney Sills Soe Bailey Harris Chaney Sills Soe Chaney	1 GURE 1 15-16 NA DUBLES 15-16 0 NA NA 1 15-16 0 GAMES 15-16 0 GAMES 15-16 0 NA NA NA NA NA 0 NA NA 0 NA NA 0 NA NA 0 SIN A 0 15-16 0 NA NA 1 NA 0 SIS-16 0 SA NA NA 1 NA 0 SIS-16 0 SA NA NA 1 NA 0 SIS-16 0 SA NA NA 1 NA 1 NA 0 SIS-16 0 SA NA NA 1 NA 0 SIS-16 0 SA NA NA 1 NA 0 SIS-16 0 SA NA NA 1 NA 0 SIS-16 0 SA NA NA 0 NA NA NA NA 0 NA NA NA NA NA NA NA NA NA NA	1 ASSIST 16-17 0 S 16-17 NA 0 16-17 NA 1 0 16-17 NA S 16-17 NA S 16-17 NA 1 NA NA 0 2 NA NA 0 2 NA NA 0 2 NA NA 0 2 NA NA 0 2 NA NA 0 2 NA NA 0 1 1 0 1 0 1 1 0 1 1 0 1 1 1 1 0 1 1 1 1 1 1 1 1 1 1 1 1 1	NA 17-18 NA 17-18 0 NA 0 NA 0 NA NA NA 17-18 0 17-18 NA NA NA NA NA NA NA NA NA NA	i ES 18-19 5 1 0 0 1 2 18-19 5 19 11 4 2 0 18-19 7 3 6 3 4 2 1 0 1 1 1 1 1 1 1 1 1 1 1 1 1	- <u>19-20</u> 3 1 <u>19-20</u> 6 4 3 - <u>19-20</u> 7 7 7 7 4 5 3 1 - <u>19-20</u> 4 <u>1</u> - <u>19-20</u> 4 <u>1</u> - <u>19-20</u> <u>4</u> <u>1</u> <u>1</u> <u>1</u> <u>1</u> <u>1</u> <u>1</u> <u>1</u> <u>1</u>	<u>Career</u> 5 <u>Career</u> 1 3 2 <u>Career</u> 11 24 22 4 4 1 22 24 22 4 4 1 0 9 9 3 2 1 10 9 9 3 2 1 10 7
Cylla DOUBLE FI Player Harris DOUBLE-DU Player Whitt Jr. Jones Bailey Cylla Harris TRIPLE-DO Player Whitt Jr. S+ ASSIST Player Jones Harris S+ ASSIST Player Whitt Jr. Sills Joe Chaney Sills Joe Bailey Hatris Chaney Sills Chaney Sills Cylla 3+ BLOCKS Player Bailey Henderson Chaney	1 GURE 1 15-16 NA DUBLES 15-16 0 NA NA 1 NA UBLES 15-16 0 GAME: 15-16 NA NA 0 SIN A C 15-16 0 NA NA NA 0 SIN A C 15-16 0 NA NA 0 NA NA 0 SIN A C 15-16 0 NA NA NA 0 SIN A C 15-16 0 NA NA NA 0 SIN A C 15-16 0 NA NA NA 1 NA NA 1 NA NA 1 NA NA 1 NA 1 NA NA 1 NA NA 1 NA 1 NA 1 NA NA 1 NA 1 NA NA 1 NA NA NA NA NA NA NA NA NA NA	1 ASSIST <u>16-17</u> 0 S <u>16-17</u> NA 0 16-17 NA S <u>16-17</u> NA S <u>16-17</u> NA S <u>16-17</u> NA S <u>16-17</u> NA S <u>16-17</u> NA S <u>16-17</u> NA S <u>16-17</u> NA S <u>16-17</u> NA S <u>16-17</u> NA S <u>16-17</u> NA S <u>16-17</u> NA S <u>16-17</u> NA S <u>16-17</u> NA S <u>16-17</u> NA S <u>16-17</u> NA S <u>16-17</u> NA S <u>16-17</u> NA S <u>16-17</u> NA S <u>16-17</u> NA S <u>16-17</u> NA S <u>16-17</u> NA S <u>16-17</u> NA S <u>16-17</u> NA S <u>16-17</u> NA S <u>16-17</u> NA S <u>16-17</u> NA S <u>16-17</u> NA S <u>16-17</u> NA S <u>16-17</u> NA S <u>16-17</u> NA S <u>16-17</u> NA S <u>16-17</u> NA S <u>16-17</u> NA S <u>16-17</u> NA S <u>16-17</u> NA S <u>16-17</u> NA S <u>16-17</u> NA S <u>16-17</u> NA NA NA NA NA NA NA NA NA NA	NA 17-18 NA 17-18 0 NA 0 NA NA NA NA 17-18 0 17-18 NA NA NA NA NA NA NA NA NA NA	i ES <u>18-19</u> 5 1 0 0 1 2 <u>18-19</u> 1 <u>18-19</u> 1 <u>18-19</u> 7 3 6 3 4 2 0 1 <u>1</u> 2 0 5 1 0 0 0 1 2 0 1 2 0 0 0 1 2 0 0 0 1 2 0 0 0 0 1 2 0 0 0 0 1 2 0 0 0 0 1 2 0 0 0 0 1 2 0 0 0 0 1 2 0 0 0 0 1 2 0 0 0 0 1 2 0 0 0 0 1 2 0 0 0 0 1 2 0 0 0 0 0 1 1 2 0 0 0 0 1 1 2 0 0 0 0 1 1 2 0 0 0 0 0 0 1 1 2 0 0 0 0 1 1 2 0 0 0 0 0 1 1 2 0 0 0 0 0 1 1 2 0 0 0 0 1 1 1 4 2 0 0 0 0 0 0 1 1 1 4 2 0 0 0 0 0 1 1 1 4 2 0 0 0 0 0 0 1 1 1 1 0 0 0 0 0 0 0 0 0 0 0 0 0	- <u>19-20</u> <u>3</u> <u>1</u> <u>1</u> <u>19-20</u> <u>6</u> <u>4</u> <u>3</u> <u>-</u> <u>19-20</u> <u>7</u> <u>7</u> <u>4</u> <u>5</u> <u>3</u> <u>1</u> <u>1</u> <u>1</u> <u>1</u> <u>1</u> <u>1</u> <u>1</u> <u>1</u>	Career 5 Career 1 3 2 Career 11 24 24 24 24 21 10 9 3 2 10 9 3 2 10 9 3 2 10 9 3 2 1
Cylla DOUBLE FI Player Harris DOUBLE-DU Player Whitt Jr. Jones Bailey Chaney Cylla Harris TRIPLE-DO Player Whitt Jr. 5+ ASSIST Player Whitt Jr. Sills Chaney Sills Cylla S+ BLOCKS Player Bailey Henderson Chaney Whitt Jr. Chaney Sills Cylla S+ BLOCKS Player Bailey Henderson Chaney Whitt Jr.	1 GURE 1 15-16 NA DUBLES 15-16 0 NA NA 1 NA UBLES 15-16 0 GAME: 15-16 0 NA NA NA NA NA NA NA NA NA NA	1 ASSIST 16-17 0 S 16-17 NA NA 0 16-17 NA 1 0 16-17 NA NA NA NA NA NA NA SAME 16-17 NA 1 NA NA 1 0 3 16-17 NA NA 1 0 3 16-17 NA NA 1 0 3 16-17 NA NA 1 0 16-17 NA NA 1 0 16-17 NA NA 1 0 16-17 NA NA 1 0 16-17 NA NA 1 0 16-17 NA NA 1 0 16-17 NA NA 1 0 16-17 NA NA 1 0 16-17 NA NA 1 0 16-17 NA NA 1 0 16-17 NA 1 NA 1 0 16-17 NA 1 NA 1 NA 1 NA 1 NA 1 NA 1 NA 1 NA 1 NA 1 NA 1 NA NA NA 1 NA NA 1 NA NA NA 1 NA NA NA NA NA NA NA NA NA NA	NA 17-18 NA 17-18 0 NA 0 NA NA NA NA 17-18 0 17-18 NA NA NA NA NA NA NA NA NA NA	i ES <u>18-19</u> 5 1 0 0 1 2 1 8-19 1 2 1 1 8-19 1 1 2 1 1 8-19 7 3 6 3 4 2 0 1 1 1 1 1 1 1 1 1 1 1 1 1	- <u>19-20</u> 3 1 <u>19-20</u> 6 4 3 - <u>19-20</u> 7 7 7 7 4 5 3 1 - <u>19-20</u> 4 <u>1</u> - <u>19-20</u> 4 <u>1</u> - <u>19-20</u> <u>4</u> <u>1</u> <u>1</u> <u>1</u> <u>1</u> <u>1</u> <u>1</u> <u>1</u> <u>1</u>	<u>Career</u> 5 <u>Career</u> 1 3 2 <u>Career</u> 11 24 22 4 4 1 22 24 22 4 4 1 0 10 9 9 3 2 1 10 9 9 3 2 1 10 7
Cylla DOUBLE FI Player Harris DOUBLE-DU Player Whitt Jr. Jones Bailey Cylla Harris TRIPLE-DO Player Whitt Jr. 5+ ASSIST Player Jones Harris Whitt Jr. 5+ ASSIST Player Whitt Jr. Sills Joe Bailey Harris Chaney Sills Chaney Sills Chaney Bailey Harris Chaney Sills Chaney Bailey Harris Chaney Bailey Harderson Chaney Whitt Jr. RAZORBAC	1 GURE 1 15-16 NA DUBLE: 15-16 0 NA NA 1 15-16 0 GAME: 15-16 0 GAME: 15-16 0 NA NA NA 0 SIN A (15-16 0 NA NA 0 NA NA 0 SIN A (15-16 0 NA NA 0 SIN A (15-16 0 NA NA 0 SIN A (15-16 0 NA NA 0 NA NA 0 SIN A (15-16 0 NA NA 0 SIN A (15-16 0 NA NA NA 0 NA NA NA 0 NA NA NA NA NA NA NA NA NA NA	T ASSIST 16-17 0 S 16-17 NA 0 NA 1 0 16-17 NA S 16-17 NA S 16-17 NA S 16-17 NA S 16-17 NA S 16-17 NA S 16-17 NA NA 0 S 16-17 NA 0 S 16-17 NA 0 S 16-17 NA 1 0 S 16-17 NA 1 0 S 16-17 NA 1 0 S 16-17 NA 1 0 S 16-17 NA 1 0 S 16-17 NA 1 0 S 16-17 NA 1 0 S 16-17 NA S 16-17 NA S 16-17 NA S 16-17 NA S 16-17 NA S 16-17 NA S 16-17 NA S 16-17 NA S 16-17 NA S 16-17 NA S 16-17 NA S 16-17 NA S A NA NA NA NA NA NA NA NA NA	NA 17-18 NA 17-18 0 NA 0 NA 0 NA NA NA NA 17-18 0 17-18 NA NA NA NA NA NA NA NA NA NA	i ES 18-19 5 1 18-19 1 1 18-19 1 1 1 1 1 1 1 1 1 1 1 1 1	<u>19-20</u> <u>19-20</u> <u>3</u> <u>1</u> <u>1</u> <u>1</u> <u>19-20</u> <u>6</u> <u>4</u> <u>3</u> <u>-</u> <u>19-20</u> <u>6</u> <u>4</u> <u>3</u> <u>-</u> <u>19-20</u> <u>7</u> <u>7</u> <u>7</u> <u>7</u> <u>7</u> <u>7</u> <u>7</u> <u>7</u> <u>7</u> <u>7</u>	Career 5 Career 1 3 2 1 3 2 Career 11 24 22 4 1 24 22 4 1 0 9 3 2 10 9 3 2 10 9 3 7 3 7 2 6 (5-1)
Cylla DOUBLE FI Player Harris DOUBLE-DU Player Whitt Jr. Jones Bailey Chaney Cylla Harris TRIPLE-DO Player Whitt Jr. 5+ ASSIST Player Whitt Jr. Sills Chaney Sills Cylla 3+ STEALS Player Whitt Jr. Jones Bailey Harris Chaney Sills Cylla S+ BLOCKS Player Bailey Henderson Chaney Whitt Jr. SHALS Chaney Sills Cylla S+ BLOCKS Player Bailey Henderson Chaney Whitt Jr. RAZORBAC	1 GURE 1 15-16 NA DUBLE: 15-16 0 NA NA 1 15-16 0 GAME: 15-16 0 GAME: 15-16 0 NA NA NA 0 SIN A (15-16 0 NA NA 0 NA NA 0 SIN A (15-16 0 NA NA 0 SIN A (15-16 0 NA NA 0 SIN A (15-16 0 NA NA 0 NA NA 0 SIN A (15-16 0 NA NA 0 SIN A (15-16 0 NA NA NA 0 NA NA NA 0 NA NA NA NA NA NA NA NA NA NA	T ASSIST 16-17 0 S 16-17 NA 0 NA 1 0 16-17 NA S 16-17 NA S 16-17 NA S 16-17 NA S 16-17 NA S 16-17 NA S 16-17 NA NA 0 S 16-17 NA 0 S 16-17 NA 0 S 16-17 NA 1 0 S 16-17 NA 1 0 S 16-17 NA 1 0 S 16-17 NA 1 0 S 16-17 NA 1 0 S 16-17 NA 1 0 S 16-17 NA 1 0 S 16-17 NA S 16-17 NA S 16-17 NA S 16-17 NA S 16-17 NA S 16-17 NA S 16-17 NA S 16-17 NA S 16-17 NA S 16-17 NA S 16-17 NA S 16-17 NA S A NA NA NA NA NA NA NA NA NA	NA 17-18 NA 17-18 0 NA 0 NA 0 NA NA NA 17-18 0 17-18 0 17-18 NA NA NA NA NA NA NA NA NA NA	i ES 18-19 5 1 18-19 1 1 18-19 1 1 1 1 1 1 1 1 1 1 1 1 1	- <u>19-20</u> <u>3</u> <u>1</u> <u>1</u> <u>19-20</u> <u>6</u> <u>4</u> <u>3</u> <u>-</u> <u>19-20</u> <u>6</u> <u>4</u> <u>3</u> <u>1</u> <u>19-20</u> <u>7</u> <u>7</u> <u>4</u> <u>5</u> <u>3</u> <u>1</u> <u>1</u> <u>1</u> <u>1</u> <u>2</u> <u>1</u> <u>1</u> <u>1</u> <u>1</u> <u>1</u> <u>1</u> <u>1</u> <u>1</u>	Career 5 Career 1 3 2 Career 1 2 Career 1 24 22 4 1 24 22 4 1 Career 10 10 9 3 2 10 10 10 10 2 1 Career 7 3 7 2 6 (5-1) 4 (3-1)

^ Arkansas' 7.9 steals per game Ranked 38th in the NCAA / 1st in the SEC

The Razorbacks forced at least 15 turnovers 20 times this season, including a season-high 27 in the season opener versus Rice. TCU had 19. Auburn had 18 turnovers; Texas A&M (2x), Alabama and Missouri had 17 turnovers; Ole Miss, Vanderbilt, Kentucky, South Carolina and Miss State (2/15) each had 16 and Florida into 15.

#PACE&SPACE

- ^ The 16.0 turnovers forced Ranked 28th in the NCAA / 1st in the SEC
- Prior to having 16 turnovers in the finale at A&M, Arkansas only committed 26 turnovers in four games (8 vs Mizzou, 7 vs Tennessee, 6 at Georgia and 5 vs LSU). The Hogs committed just 10 turnovers at Alabama and versus Auburn. Overall, the Hogs committed 10 or less turnovers 15 times this season.
- ^ The 11.5 turnovers committed ranked 47th-fewest in the NCAA / 1st in the SEC
- ^ The 369 turnovers committed ranked 59th-fewest in the NCAA / 1st in the SEC

Non NCAA Stats

- Arkansas ranked 3rd in the nation in points per possession (0.976) according to Synergy Stats.
- ^ Top 2 were Oregon (1.054) and South Dakota (.980)
- Arkansas ranked 5th in the nation in FT Rate (42.5) while opponents were 320th (40.9) according to KenPom.com.

Old Rivals; Hogs Win its Challenge

- Arkansas played three of its oldest rivals in 2019-20 as former Southwest Conference foes Rice, Texas A&M, and TCU
- were all on the Razorbacks' schedule in 1923-24 Arkansas' first year of basketball. ^ Arkansas has 100 victories over three programs including TCU (105), Rice (103) and Texas A&M (103).
- Arkansas played in its sixth consecutive Big 12/SEC Challenge, defeating TCU 79-67.
- ^ The Razorbacks are 3-3 in the Big 12/SEC Challenge with wins over Texas Tech (2016), Oklahoma State (2018) and TCU (2020) at home. Arkansas lost at Iowa State (2015), at Oklahoma State (2017) and at Texas Tech (2019).
- ^ The Big 12 and SEC each won five games in the 10-game challenge.

More On Being Turnover Margin Leader

- OVERALL: Arkansas ranked 9th in the NCAA and leads the SEC in turnover margin at +4.6.
- ^ The next closest in the SEC was South Carolina at +2.4.
- ^ Arkansas forced an SEC-best 16.0 turnovers per game.
- ^ Arkansas (512) and South Carolina (482) were the only teams in the SEC to force over 450 turnovers this season. ^ Arkansas led in the SEC in fewest turnovers (368 total • 11.5 avg).
- IN SEC PLAY, Arkansas led the league in turnover margin at +4.3.
- ^ The next closest in the SEC was South Carolina at +2.4.
- ^ Arkansas forced 14.4 turnovers per game 3rd-best in SEC play.
- ^ Arkansas had an SEC-low 10.1 turnovers per game only team below 12.0 per game.
- ^ Arkansas committed just 182 turnovers. The next closest was LSU with 202.
- Arkansas was been up and down this year when it came to committing turnovers.
- Arkansas started the season by committing 18 in each exhibition game and 21 in the season opener versus Rice –

tying for the most by an Eric Musselman-coached team. After the season opener, Arkansas ranked 280th of 305 DI teams for turnovers.

- Thanks to its improvement since SEC play began, ARKANSAS GOT TO AS LOW AS 33RD before combining for 29 in the final two games (16 vs Texas A&M and 13 vs Vanderbilt) and dropped to 47th in the NCAA in turnovers (11.5 avg.).
- COACH MUSSELMAN HAS A HISTORY OF SHOWING IMPROVEMENT IN LIMITING TURNOVERS: ^ Nevada went from ranking 200-plus in turnovers per game in year one to ranking inside the NCAA top 26::
- Year 1: 208th (13.0) in NCAA >> Year 2: 26th (11.0) in NCAA >> Year 3: 4th (9.6) in NCAA
- ^ Arkansas went from ranking 205th in the NCAA (7th SEC) in turnovers per game in 2018-29 to 47th NCAA (1st SEC) in Musselman's first year:
- 2018-19: 205th NCAA 7th SEC (13.2 per game) >> 2019-20: 47th NCAA 1st SEC (11.5 per game)

Nothing But NET

- Arkansas was 1-of-4 SEC teams and 1-of-10 teams nationally who have played two or fewer games against teams ranked above 200 in the NET.
- ^ Other SEC teams include Mississippi State, Alabama and Florida.
- ^ Others nationally include West Virginia, Cal, Duke, Georgia Tech, Minnesota and Oregon.
- Arkansas' schedule was 40th on the NCAA Toughest Schedule Report as opponents' winning percentage was .589 (617-431).

• DID YOU KNOW?

- ^ Arkansas served as a "QUAD 1" game for its opponents in 19 of 31 contests this season.
- ^ Arkansas was 14-5 when being a "QUAD 1" game for an opponent
- ^ Three losses came in Joe's absence: overtime vs Auburn, one-pt loss at the buzzer to Miss State, two pts to South Carolina. Arkansas was 4-6 when playing a "QUAD 1" opponent
- ^ Three wins of the four wins were on the road: at Georgia Tech, at Indiana and at Alabama
- Arkansas was a combined 13-0 versus QUAD 3 and QUAD 4 teams
- ^ 1 of 35 of the 353 Division I teams to go undefeated vs Q3 and Q4 opponents

Recapping Non-Conference

- Here is a quick recap of Arkansas' non-conference season:
- ^ The NCAA NET had Arkansas' non-conference Strength of Schedule at #12 2nd-best in the SEC (LSU is 8). ^ The NCAA NET had Arkansas' overall Strength of Schedule at #25.
- WarrenNolan.com had Arkansas' non-conference RPI as #4 and non-conference SOS is #11.
- ^ Was 3-0 versus Power 5 Conferences (won at Georgia Tech. won at Indiana and defeated TCU at home).
- ^ Arkansas' 12-1 non-conference record was second-best in the SEC behind Auburn (13-0).
- NOTABLE FROM THE NON-CONFERENCE:
- ^ 3 conference champions (North Texas and Tulsa, regular season Northern Kentucky tournament) ^ 7 20-win teams
- ^ 8 teams finished among their leagues' top three
- ^ 12 of 13 finished .500 or better
- NOTE: Georgia Tech was fifth in the ACC
- NOTE: Indiana was widely considered among those "in" the NCAA tourney
- NOTE: Although not part of the official schedule, Arkansas defeated Little Rock, 79-64, in an exhibition on Oct. 20. The Trojans (21-10 / 15-5) won the Sun Belt regular-season title.

OVERALL: 0 (0-0) OVERALL: 0 (0-0) OVERALL: 9 (0-0)

FOR UA: 2 (1-1) FOR UA: 1 (0-1)

FOR UA: 1 (0-1)

Jalen Harris

Reggie Chaney

Isaiah Joe

- North Texas
- South Dakota
- Northern Kentucky
- Austin Peay
- Western Kentucky
- Tulsa
- Indiana

20-11 / 14-4 • C-USA Champion 20-12 / 10-6 • 3rd in Summit (behind co-champions) 23-9 / 13-5 • Horizon League tournament champion 21-12 / 14-4 • 3rd in OVC (1 game out of 1st) 20-10 / 13-5 • 2nd (to North Texas) in C-USA 21-10 / 13-5 • AAC regular-season champion 20-12 / 9-11

- **3-Ball Streak Continues**
- LAST YEAR: Mason Jones made a 3-pointer at 18:43 of the first half at South Carolina (Feb. 9, 2019) to mark the 1,000thstraight game Arkansas made at least one triple.
- Arkansas fans were getting nervous the streak might end versus Texas Southern. The Razorbacks were 0-of-13 from distance in the first half. However, Isaiah Joe opened the second half with a triple and would make six in the period en route to 29 second-half points - 33 total.
- Arkansas ranks fourth on the NCAA active list of teams that have made at least one 3-pointer.
- 1. UNLV 1,102 consecutive games
- 2. Duke 1,090 consecutive games
- 3. ARKANSAS 1,043 CONSECUTIVE GAMES
- 4. Western Kentucky 1,040 consecutive games
- UNLV and Princeton have made a 3-pointer in every game since the NCAA adopted the rule in 1986-87. Kentucky and Vanderbilt are the only other teams to make a 3-pointer in over 1,000 games.
- ^ The Wildcats' streak ended March 2018 at 1,047 games (0-for-6 vs. Davidson in NCAA first round).
- ^ The Commodores' streak ended Jan. 15, 2020 at 1,080 games (0-for-25 vs. Tennessee).

• The last game Arkansas did not make a 3-pointer was when the Razorbacks went 0-for-2 at Texas on Jan. 07, 1989.

Comeback Kids

· Arkansas erased several double-digit deficits this season, winning four.

• WON AT INDIANA after going down 11, Arkansas closed out the game on a 32-14 run, including a 19-3 run over the game's final 8:08.

[^] At one point, the Hoosiers missed eight consecutive shots. In fact, Arkansas' defense held the Hoosiers scoreless from the field for nearly eight minutes (8:08 mark of the 2nd half until 21.3 seconds left), interrupted only by one made free throw (at 3:17).

^ After Isaiah Joe drained three 3-pointers to cut an 11-point deficit a 2-point game, Indiana went on a run to go up nine, 61-52 at the 9:01 mark. It was from that point Arkansas went on its 19-3 run to end the game and get the win.

• WON AT OLE MISS after going down 11 with 14:20 to go Arkansas went on an 11-4 run with seven points coming from Isaiah Joe (including a 4-point play) with 10:33 to play.

[^] Down nine with 7:11 to play, Arkansas went on an 11-2 run to tie the game at 64 with 5:33 left. The run was **bolstered by a 5-point play** (Joe made a 3-pointer and Adrio Bailey was fouled under the basket. Bailey made both free throws. [^] Down four with 4:33 to play, Arkansas closed the game on a 12-4 run, including eight points from Joe, who had two steals inside the final 2:33.

^ INSIDE THE FINAL 7 MINUTES: Arkansas out-scored Ole Miss 25-10 ... Arkansas forced 5 turnovers and blocked three shots ... Ole Miss was 3-of-12 FG / Breein Tyree was 1-of-4 FG (a layup with 12 seconds left).

- WON AT ALABAMA after the Crimson Tide scored the first 12 points of the game.
- ^ Arkansas went on an 8-6 run to tie the game, 18-18.
- ^ The Razorbacks took their first lead, 23-22 with 7:15 left in the first half, but trailed three (39-36) at the half.
- ^ Arkansas trailed by as many as 8 (48-40) in the second half (17:19). The Hogs used a 17-9 run to lead by two (59-57) with 10:50 left and held the advantage the rest of the way.
- WON VS MISSOURI. Arkansas was down 13 with 9:59 left in the first half.
- A The Hogs outscored the Tigers 22-7 to take its first lead (33-31) with 1:22 left before the break and never relinquished the lead.
 CUTTING DEFICITS IN LOSSES.

^ KENTUCKY: After going down 11 with 18:47 to go, Arkansas went on an 20-6 run with nine points coming from Mason Jones to take a 3-point lead (47-44) with 8:19 left. Kentucky answered with 15-0 run to win.

^ MISS STATE (Feb. 15): Arkansas was down 17 with 14:37 left ... The Hogs went on a 17-4 run to get to within five (60-56). then tied the game, 72-72, on two Jones free throws with 2:31 left and went up three (75-72) on a Desi Sills triple. The Bulldogs scored four straight to go up one, 76-75, with 1:15 left. Mason Jones answered with two free throws with 59 ticks left to put Arkansas back up one, 77-76. Neither team scored on their ensuing possessions. With 11 seconds left, the Bulldogs grabbed a defensive rebound and Tyson Carter drove the lane, missing a layup with one second left only to see Abdul Ado score his only basket, a tip-in with six-tenths of a second left for the win.

AT FLORIDA: Arkansas faced a 19-point deficit with 7:37 left in the first half at Florida and got to within two twice but did not ever overcome the deficit ... Arkansas outscored the Gators 22-6, thanks to 12 points from Adrio Bailey, to close the first half and open the second half. The Hogs got to within two, 42-40 with 14:44 to play and 44-42 with 12:45 left to play ... The Razorbacks were only down four, 56-52, after a Bailey basket with seven minutes left to play. From that point, Florida went on a 10-0 run to lead 66-52 with 3:39 remaining to secure the win.

AT GEORGIA: Arkansas was down 14-0 to start the game, trailed by as many as 18 midway through the first half and was down 11 with 10:52 left in the game ... Mason Jones led a rally, accounting for 12 points (scored eight and dished out two assists), to get the Hogs to within one (73-72). The Hogs were also down one after two free throws by Jalen Harris (83-82) with 2:45 remaining and two free throws by Isaiah Joe (85-84) at the 2:12 mark but could not get over the hump.

<u>20-20</u>

 Prior to this season, the last time Arkansas had the same two players score at least 20 points in back-to-back game was Michael Washington and Courtney Fortson in 2008-09 versus NC Central and Austin Peay.

• riksi:	~ IZ/ I4/ I9	luisa	JOE: 20 / JONES: 41
	^ 12/21/19	Valpo	Joe: 21 / Jones: 20
	^ 12/29/19	at Indiana	Joe: 24 / Jones: 21

* The time the same two Razorbacks teamed up to score 20+ in three straight games was Corliss Williamson and Scotty Thurman in 1994-95.

^ 01/22/20	Miss State	Whitt: 20 / Jones: 20
^ 01/25/20	TCU	Whitt: 20 / Jones: 20
^ 02/26/20	Tennessee	Joe: 22 / Jones: 37
^ 02/29/20	at Georgia	Joe: 26 / Jones: 26
	^ 01/22/20 ^ 01/25/20 ^ 02/26/20	^ 01/22/20 Miss State ^ 01/25/20 TCU ^ 02/26/20 Tennessee

2020 SEC POSTSEASON HONORS

FIRST TEAM ALL-SEC - AP

Kira Lewis Jr., Alabama **u-MASON JONES, ARKANSAS** u-Reggie Perry, Mississippi State Nick Richards, Kentucky Immanuel Quickley, Kentucky

SECOND TEAM ALL-SEC - AP

Samir Doughty, Auburn Anthony Edwards, Georgia Keyontae Johnson, Florida Skylar Mays, LSU Breein Tyree, Mississippi

"OF THE YEAR" HONORS - AP

co-Player of the Year - MASON JONES, ARKANSAS Reggie Perry, Mississippi State Coach of the year - Buzz Williams, Texas A&M Newcomer of the year - Anthony Edwards, Georgia

u-unanimous selection

FIRST TEAM ALL-SEC - COACHES

Kira Lewis Jr., Alabama MASON JONES, ARKANSAS

MASON JUNES, AKKANSAS Samir Doughty, Auburn Keyontae Johnson, Florida Immanuel Quickley, Kentucky Nick Richards, Kentucky Skylar Mays, LSU Breein Tyree, Ole Miss Reggie Perry, Mississippi State

SECOND TEAM ALL-SEC - COACHES

John Petty Jr., Alabama Isaac Okoro, Auburn Kerry Blackshear Jr., Florida Anthony Edwards, Georgia Tyrese Maxey, Kentucky Maik Kotsar, South Carolina John Fulkerson, Tennessee Saben Lee, Vanderbilt

SEC ALL-FRESHMAN - COACHES

Jaden Shackelford, Alabama Isaac Okoro, Auburn Scottie Lewis, Florida Anthony Edwards, Georgia Tyrese Maxey, Kentucky Trendon Watford, LSU Jermaine Couisnard, South Carolina Scotty Pippen Jr., Vanderbilt

SEC ALL-DEFENSIVE - COACHES

Herbert Jones, Alabama Isaac Okoro, Auburn Ashton Hagans, Kentucky Nick Richards, Kentucky Yves Pons, Tennessee

"OF THE YEAR" HONORS - COACHES

Coach of the Year: John Calipari, Kentucky Player of the Year: Immanuel Quickley, Kentucky Scholar-Athlete of the Year: Skylar Mays, LSU Freshman of the Year: Anthony Edwards, Georgia Sixth-Man of the Year: Tyson Carter, Mississippi State Defensive Player of the Year: Yves Pons, Tennessee

SEC COMMUNITY SERVICE TEAM

Herbert Jones, Alabama **ADRIO BAILEY, ARKANSAS** Austin Wiley, Auburn Anthony Duruji, Florida Rayshaun Hammonds, Georgia Nate Sestina, Kentucky Marshall Graves, LSU Franco Miller Jr., Ole Miss Abdul Ado, Mississippi State Reed Nikko, Missouri Nathan Nelson, South Carolina John Fulkerson, Tennessee Wendell Mitchell, Texas A&M Isaiah Rice, Vanderbilt

2019-20 RECORD BREAKDOWN •

RECORD BREAKDOWN

At Home	14-4
On The Road	4-8
Neutral	2-0
White Uniforms	6-0
White '94 Throwback Uniforms	8-2
White "Hog" Uniforms	1-2
Cardinal Uniforms	4-7
Anthracite Uniforms	0-1

GENERAL

When Arkansas controls the tip	
When opponent controls the tip	
When Arkansas scores first	
When opponent scores first	

LEADS AND DEFICITS

Leading at the half			16-1
h	ome: 14-0 ro	oad: 1-1 ne	eutral 1-0
Tied at the half			0-0
ho	me: 0-0 roa	d: 0-0 ne	utral 0-0
Trailing at the half			4-11
h	ome: 0-4 roa	ad: 3-7 ne	utral: 1-0
Games decided by 5 p	oints or fewe	r	4-5
Games decided by 10 pc	oints or fewer		9-10
With 5:00 left Lead	ing: 16-3 Tra	iling: 4-7	Tied: 0-0
With 2:00 left Lead	ling: 19-4 Tra	ailing: 1-6	Tied: 0-1

1-3 **Overtime games**

OFFENSE

Scoring less than 70 points	6-4
Scoring 70-79 points	7-7
Scoring 80-89 points	4-1
Scoring 90-99 points	3-0
Scoring 100+ points	0-0
2 Players Or Less in Double Figures	2-2
3 Players in Double Figures	12-9
4 Players in Double Figures	4-0
5 Players in Double Figures	2-1
6 Players in Double Figures	0-0
1 Player Scores 20+ Points	7-3
2+ Players Score 20+ Points	9-5
When shooting 50 percent or higher	4-0
When shooting less than 50 percent	16-12

REBOUNDING/TURNOVERS

When out-rebounding opponent	4-0
When out-rebounded	16-12
When rebounds are even	0-1
When grabbing 10+ offensive reb	4-4
When forcing 15+ turnovers	12-8
When committing less than 15 turnovers	17-9
When committing 15+ turnovers	3-3

When Top Scorer Is (Includes Ties)

10 (111010000 1100)	
Season: 12-9	Career: 19-12
Season: 7-1	Career: 9-5
Season: 0-0	Career: 1-1
Season: 1-0	Career: 1-1
Season: 5-2	Career: 10-9
Season: 0-0	Career: 3-8
Season: 0-1	Career: 0-1
	Season: 12-9 Season: 7-1 Season: 0-0 Season: 1-0 Season: 5-2 Season: 0-0

When Top Rebounder Is (Includes Ties)

Mason Jones	Season: 6-4	Career: 8-6
Adrio Bailey	Season: 4-4	Career: 6-4
Jimmy Whitt Jr.	Season: 5-4	Career: 11-13
Reggie Chaney	Season: 3-2	Career: 5-2
Jeantal Cylla	Season: 0-0	Career: 0-4
Desi Sills	Season: 1-1	Career: 1-1
Isaiah Joe	Season: 2-1	Career: 2-1
Ethan Henderson	Season: 1-1	Career: 1-1

Months

6

In November	7-0
In December	4-1
In January	4-3
In February	3-6
In March	2-1

30-30-30

12-4

8-8 9-4

11-8

^ @ GA TECH

^ @ Indiana

^ KENTUCKY: ^ MISSOURI:

^ @ GEORGIA:

^ Tulsa

^ @ LSU:

• A Razorback scored at least 30 points a school-record 12 times in 2019-20. That was the most since having 10 in 1972-73 (all 10 that season were by Martin Terry).

- ^ Mason Jones had nine, 30-point games: 41 vs Tulsa 40 vs Auburn 38 vs Miss State 37 vs Tenn 36 vs LSU
 - 34 vs South Carolina 32 vs Rice 30 at Alabama 30 at Texas A&M
- 34 at Ole Miss 33 vs Texas Southern ^ Isaiah Joe had two, 30-points games: ^ Jimmy Whitt Jr., scored a career-high 30 points versus Vanderbilt
- Arkansas also had three players score at least 30 last season, including Daniel Gafford (32 vs LSU)
 Mason Jones (30 vs Florida 30 vs Miss State) · Isaiah Joe (34 vs FIU).

30 9x ... 4TH-MOST IN THE NCAA IN '19-20 / MOST SEC IN THE LAST 20 YEARS

- Mason Jones ranked fourth in the NCAA for most 30-point games with nine.
 15 by Markus Howard (Marquette) 12 by Jhivvan Jackson (UTSA) 10 by Jermaine Marrow (Hampton)
- Jones' nine 30-point games was the most in the SEC over the last 20 years.

30, 30, 30 - 40-40

• Mason Jones is the first Razorback to score 30-plus in three straight games (34 vs USC, 30 at Bama and 40 vs Auburn). Mason Jones is the first Razorback to have multiple 40-point games in a season since Dean Tolson had two in 1973-74.

FREE MASON: Jones Led NCAA Free Throws

- Mason Jones made 18-of-21 from the free throw line versus Mississippi State on Feb. 15 to take the NCAA lead in both free throws made and attempted. He maintained the lead through the end of the season after going:
- ^ 7-10 at Florida 7-8 vs Missouri 12-15 vs Tennessee 9-9 at Georgia 12-14 vs LSU 4-7at Texás A&M 10-11 vs Vandy • For the season, Jones had NCAA bests for both free throws (233) and attempted (282).
- The 18 makes vs Miss State were 3rd-most in the NCAA for the season, is an Arkansas single-game record in an SEC game while ranking third (tied) overall. The 21 attempts are the second-most by a Razorback in an SEC game behind Corliss Williamson's 22 in 1995 and ties for fifth-most overall.
- Jones made 16 FT versus South Carolina, which ranked 16th-most in the NCAA this season.
- Jones made a school-record 233 FT this season, surpassing Sydney Moncrief (212 in 1978-79).
- Jones set a school-record with 146 FT in SEC games this season, surpassing Corliss Williamson (109 in 1994-95). DID YOU KNOW, Jones made more FT (233) than FG (191) but ranked in the SEC top 4 in both (1st for FT made and 5th for FG made). He additionaly ranked sixth in the SEC in 3-pointers made (68).

Jones Tops 1,000 Career Points; Gets to 28th on School's Career List

- Mason Jones scored 37 points in the win over Tennessee to surpass 1,000 career points for his two-year career. His
- 1,000th point was -appropriately enough a free throw at the 15:58 mark of the 1st half.
- He is the 44th Razorback to reach 1,000 career points and moved to 28th on the school's all-time scoring list (1,146) at season's end.
- Jones was just the eighth player to score 1,000 points in his first two years as a Razorback, joining Todd Day, Scotty Thurman, Dusty Hannahs, Bobby Portis, Jaylen Barford, Daryl Macon and Martin Terry.
- Jones was the fifth-fastest to Razorback to reach 1,000 points, doing so in 61 career games. The five fastest were Martin Terry (41 games), Corliss Williamson (56 games), George Kok (58 games), Scotty Thurman (60 games).

Joe & Jones: The Dynamic Duo

- · Last year, Isaiah Joe and Mason Jones rarely had good games on the same day. Their best games together include FIU (Joe 34 & Jones 19) and Tennessee (Joe 23 & Jones 18).
- The Dynamic Duo scored in double figures in 18 of the 25 games they have played together in 2019-20 and each scored at least 20 points in the same game seven times:
- Over a 3-game span, Joe and Jones each scored at least 20 (last time that happed was 1994-95 with Corliss Williamson and Scotty Thurman). ^ RICE:

Joe: 24 / Jones: 32	^ NORTH TEXAS:	Joe: 16 / Jones: 16 (tied for team high)
Joe: 13 / Jones: 24	^ AUSTIN PEAY:	Joe: 16 / Jones: 16
Joe: 20 / Jones: 41	^ vs Valpo	Joe: 21 / Jones: 20
Joe: 24 / Jones: 21	^ TEXAS A&M:	Joe: 17 / Jones: 17
Joe: 13 / Jones: 24	^ @ OLE MISS:	Joe: 34 / Jones: 13
Joe: 13 / Jones: 19	^ SOUTH CAROLINA:	Joe: 16 / Jones: 34
Joe: 21 / Jones: 12	^ TENNESSEE:	Joe: 22 / Jones: 37
Joe: 26 / Jones: 26	^ LSU:	Joe: 11 / Jones: 37
Joe: 22 / Jones 30	^ vs_Vanderbilt	Joe: 18 / Jones 22

^ at Texas A&M · Jones and Joe combined to make all 14 of the team's triples in the season finale at Texas A&M. Jones drained a career-high 8 and Joe made 6, the eighth time he made at least six triples in a game for his career.

Joe Sets FT Record in SEC Games

- After his return to the lineup after knee surgery on Feb. 9, Isaiah Joe ended the season going 34-of-34 at the free throw line.
- Overall, Joe was 89.0% (81-of-91) from the stripe to rank 14th NCAA/3rd SEC.
- ^ Joe's 89.0% ties for 10th-best on the school's single-season list.
- IN SEC GAMES, Joe was 43-of-45 at the line and his 95.3% set a school record.
- * The previous school record was 94.1%, held jointly by Pat Bradley (32-34 in 1997) and Darrell Hawkins (32-34 in 1992). By going 12-of-12 at the free throw line versus Tennessee:
- ^ He was the first Razorback since Daryl Macon (14-of-14 vs. Texas Dec. 17, 2016) and ninth Razorback to go perfect at the line with at least 11 attempts.

^ Joe's 12-of-12 is the best by a Razorback in an SEC game, becoming the fourth player with at least 10 attempts to be perfect at the line.

Joe Was Impressive After Surgery; Avgeraged 20.4 ppg

- · Isaiah Joe returned to the Razorback lineup versus Missouri after missing five games due to knee surgery. The Razorbacks were 0-5 with Joe out of the lineup including two overtime losses (vs Auburn & at Missouri) and a loss at the buzzer vs Mississippi State.
- OVERALL, WITH JOE IN THE LINEUP, ARKANSAS WAS 19-7.
- IN HIS SIX GAMES BACK JOE SCORED 20-PLUS FOUR TIMES AND DOUBLE FIGURES IN ALL SIX

#PACE&SPACE

Record Book Update / \		
Season Scoring Average:	Mason Jones	22.03 ppg / 6th (record is 28.27)
SEC Season Scoring Avg:	Mason Jones	23.56 ppg / 1st (previous, Todd Day 23.00 in '92)
Points in a Season:	Mason Jones	683 / 7th (record is 786)
SEC Season Points Scored:	Mason Jones	424 / 1st (previous, Todd Day 368 in 1992)
Points in a Career:	Mason Jones	1,146 / 28th (record is 2,395)
Points in a Career SEC:	Mason Jones	681 / 7th (record is 866)
FG Made - SEC Game:	Jimmy Whitt Jr.	14 vs Vandy / 2nd
	Mason Jones	12 vs Auburn / 5th
FG Made - SEC Season:	Mason Jones	118 / 6th (record is 136)
	Jimmy Whitt Jr.	98 / 4 shy of top 10 (102)
FG Attempts - SEC Season:	Mason Jones	270 / 1st (previous, Jaylen Barford 261 in '18)
FT Pct Season	Isaiah Joe	89.0% / 10th (record is 93.9%)
FT Pct - SEC Season:	Isaiah Joe	95.6% / 1st (previous, 94.1 by two others)
FT Made in a Game	Mason Jones	18 vs Miss State / 3rd-t
	Mason Jones	15 vs South Carolina / 8th
FT Made in an SEC Game	Mason Jones	18 vs Miss State / 1st
	Mason Jones	15 vs South Carolina / 3rd
	Isaiah Joe	12 vs Tennessee / 7th-t
FT Attempts in a Game	Mason Jones	21 vs Miss State / 5th-t
FT ATT - SEC Game:	Mason Jones	21 vs Miss State / 2nd
Free Throws Made- Season:		233 / 1st (previous, Sidney Moncrief 212 in '79)
FT Made - SEC Season:	Mason Jones	146 / 1st (previous, Corliss Williamson 109 in '95)
Free Throws Atts - Season:	Mason Jones	282 / 2nd (record is 304)
FT Attempts - SEC Season:		184 / 1st (previous, Corliss Williamson 158 in '95)
3-Pointers Made - Season:	Isaiah Joe	94 / 6th (record is 113 by Joe)
3-Ptrs Made - SEC Season:	Isaiah Joe	45 / 10th (record is 60 by Joe)
3-Pointers Att - Season:	Isaiah Joe	275 / 1st (previous, Isaiah Joe 273 in '19)
3-Pointers Att - SEC Season:	Isaiah Joe	131 / 2ND (record is 141 by Joe)
	Mason Jones	119 / 5th
3-Pt FG Made - Career:	Isaiah Joe	207 / 7th (record is 366)
3-Pt FG Made - SEC Career:	Isaiah Joe	105 / 5th (record if 159)
3-Pt FG Att - Career:	Isaiah Joe	548 / 6th (record is 915)

^ Joe averaged 20.0 ppg || was 34-of-34 from FT || shot 34.9% from 3PT || 6 steals

^ MISSOURI: Joe finished with a game-high **21 points** in his return (5-of-10 from 3PT) with three rebounds, three assists, one steal and one charge taken.

^ TENNESSEE: Joe followed that with a **22-point** performance in a win over Tennessee. He was 12-of-12 from the free throw line, took two charges and had two steals.

^ AT GEORGIA: Joe tied for game-high honors with **26 points**, making four triples and going 6-of-6 at the free throw line. He added two steals and took a charge. With Arkansas down 15, Joe scored nine points in an 11-4 run to make it an eight-point game at the break.

^ LSU: Only scored 11 points, making one "3" and going 8-of-8 FT, but had an assist, blocked shot and drew two charges.

^ AT TEXAS A&M: scored 22 points, making six 3-pointers, with four rebounds. Was 4-of-8 from deep in the 2nd half.

^ VS VANDERBILT: Scored **18 points**, making four triples, and took a charge.

No Ordinary Joe; Incredible to Think.....

• Just a reminder of the value Isaiah Joe.

- ^ Joe ranked 7th in the SEC in scoring (16.9 ppg).
- ^ Joe led the SEC and ranked 4th in the NCAA by making 3.62 3-pointers per game.
- ^ Among active NCAA Division I players, Joe was third by making 3.45 treys per game for his career.

^ Joe missed a total of six games, five straight due to his surgery. In those last five games, Arkansas was 0-5 with overtime losses to Auburn and Missouri and a loss at the buzzer to Mississippi State.

• DESPITE MISSING SIX GAMES, JOE LED THE SEC and RANKED 18th IN THE NCAA in total 3's made (94 in 26 games).

^ Alabama's John Petty Jr., was 2nd in the SEC by making 85 in 29 games and Jaden Shackelford made 84 in 31 games.
^ Joe's 94 3's rank sixth on the school's single-season list.

Sills Deals With Coming off the Bench

onis Deals Mith ovin					
 Desi Sills came off the b 	ench in eac	h of the last six g	ames, scoring doubl	e figures five tim	es.
^ LAST 6 GMS: 14.7 pp	og and shot	t 56.7% (17-of-3	30) from 3-pont rai	nge with career-	high 21 points at Georgia
and 20 points vs Vand	ferbilt in t	he SEC Tournam	ent.		
• 1ST 18 GAMES:	9.2 ppg	62-154 FG (.403)	16-75 3PT FG (.213)	26-39 FT (.667)	29.8 min/gm
 LAST 14 GAMES: 	12.4 ppg	55-121 FG (.455)	31-68 3PT FG (.456)	33-52 FT (.635)	32.9 min/gm
• BIG GAMES OVER THE	LAST 14 GA	MES - 10 GAMES	S IN DOUBLE FIGUR	ES.	
^ Sills scored 18 vs TCU	7	'-8 FG • 3-3 3PT	with 2 steals		
^ Sills scored 14 vs Aubu	ırn 4	I-10 FG ∙ 4-6 3PT w	rith career-high fou	r steals	
^ Sills scored 15 vs Miss	State 1	5 tied then caree	er-high in an SEC ga	ime	
^ Sills scored 17 vs Misso	ouri 1	7 was a then SEC	career high, was 4-	of-6 from 3-point	t range.
^ Sills scored 21 at Geore	gia 2	21 is a career hig	h with six rebound	s, 2nd-best care	er total
^ Sills scored 13 vs LSU	h	nis two 3's early to	o give UA lead it wou	ldn't give up and	spark 55-point half
^ Sills scored 20 vs Vand	dy 6	5-of-8 FG * 5-of-6	3PT • 3-of-4 FT		

		SEASON FT MADE	2020
1. 2.	233 212	MASON JONES Sidney Moncrief	2020 1979
<u>۲</u> .	212		1919
ARI	KANSAS	SEASON FT MADE SEC	GAMES ONLY
1.	146	MASON JONES	2020
2.	102	Corliss Williamson	1995
	KANCAC	SEASON FT PCT SEC G	
ARI 1.	.956	ISAIAH JOE (43-45)	
2.	.941	Pat Bradley (32-34)	1997
<u> </u> .	.941	Darrell Hawkins (32-34)	
ARI	CANSAS	SEASON POINTS	
1.	786	Todd Day	1991
2.	773	Joe Kleine	1985
3.	770	Corliss Williamson	1995
4.	735	Martin Terry	1973
5.	695	Corliss Williamson	1994
6.	684	Todd Day	1990
7.	683	MASON JONES	2020
ARI	KANSAS	SEASON POINTS SEC	AMES ONLY
1.	394	MASON JONES	2020
2.	368	Todd Day	1992
Ark		areer - 1,000 POINTS (
1.	2395	Todd Day	1989-92
24.	1247	Derek Hood	1996-99
25.	1200	Moses Kingsley	2014-17
26.	11/0	Maria Cradit	1007 00
27.	1162	Mario Credit	1987-90
	1149	Charles Thomas	1149
28.	1149		
28. Ark	1149 1146	Charles Thomas	1149
28.	1149 1146	Charles Thomas MASON JONES Career - 3's Made Pat Bradley	1149
28. Ark 1. 4.	1149 1146 ansas C	Charles Thomas MASON JONES Career - 3's Made Pat Bradley Anthion Bell	1149 2019-PRES.
28. Ark 1.	1149 1146 ansas C 366	Charles Thomas MASON JONES Career - 3's Made Pat Bradley Anthlon Bell Todd Day	1149 2019-PRES. <u>1996-99</u> 2013-16 1989-92
28. Ark 1. 4. 5. 6.	1149 1146 ansas C 366 237 226 218	Charles Thomas MASON JONES Career - 3's Made Pat Bradley Anthlon Bell Todd Day Lee Mayberry	1149 2019-PRES. 1996-99 2013-16 1989-92 1989-92
28. Ark 1. 4. 5.	1149 1146 ansas 0 366 237 226	Charles Thomas MASON JONES Career - 3'S Made Pat Bradley Anthion Bell Todd Day Lee Mayberry ISAIAH JOE	1149 2019-PRES. 1996-99 2013-16 1989-92 1989-92 2019-PRES.
28. Ark 1. 4. 5. 6. 7. 8.	1149 1146 ansas C 366 237 226 218 207 168	Charles Thomas MASON JONES Career - 3'S Made Pat Bradley Anthion Bell Todd Day Lee Mayberry ISAIAH JOE Jannero Pargo	1149 2019-PRES. 1996-99 2013-16 1989-92 1989-92 2019-PRES. 2001-02
28. Ark 1. 4. 5. 6. 7.	1149 1146 ansas C 366 237 226 218 207	Charles Thomas MASON JONES Career - 3'S Made Pat Bradley Anthion Bell Todd Day Lee Mayberry ISAIAH JOE	1149 2019-PRES. 1996-99 2013-16 1989-92 1989-92 2019-PRES.

RECORD WATCI

ONE

Arkansas Career - 3's Attempted

MASON JONES

2019-PRES.

144

	ansas v	areer JSAttemp	lcu
1.	915	Pat Bradley	1996-99
5.	588	Todd Day	1989-92
6.	548	ISAIAH JOE	2019-PRES.
10.	431	Brandon Dean	1999-02
	402	MASON JONES	2019-PRES.

Arkansas Career 3's Made SEC GAMES ONLY

1.	159	Pat Bradley	1996-99
2.	136	Rotnei Clarke	2009-11
3.	130	Scotty Thurman	1993-95
4.	120	Anthlon Bell	2013-16
5.	105	ISAIAH JOE	2019-PRES.



ABOUT ARKANSAS •

Location	Fayetteville, Ark.
Enrollment	
Founded	
Colors	Cardinal (PMS 201) and White
Nickname	Razorbacks
Conference	Southeastern (SEC)
System President	Dr. Donald R. Bobbitt (Arkansas, 1980)
Chancellor Dr.	Joseph E. Steinmetz (C. Michigan, 1977)
Vice Chancellor / AD	Hunter Yurachek (Guilford, 1990)
Faculty Representative	Gerald Jordan (Arkansas, 1970)
Arena (Capacity)	Bud Walton Arena (19,200)

HISTORY

First Year of Basketball	
Seasons	
Overall Conference Championshi	os 24 (2 SEC, 22 SWC)
NCAA Tournament Bids	
NCAA Tournament Record	
National Championships	
National Runner-Up	
NCAA Final Fours	41, 1945, 1978, 1990, 1994, 1995)
NCAA Elite Eight	.6 (1978, 1979, 1990, 1994, 1995)
NCAA Sweet 16	
NIT Record (App.)	6-5 (4)

BASKETBALL STAFF

Head CoachEric Musselman
• Alma Mater/YearSan Diego, 1987
• at Arkansas20-11 (1st year)
^ SEC Record
^ In Bud Walton Arena14-4 (1st year)
As Collegiate Head Coach130-45 (5th year)
As Professional Head Coach
Assoc HC Chris Crutchfield (Nebraska-Omaha, 1992 • 1st yr)
Asst Coach Corey Williams (Oklahoma State, 2002 • 1st yr)
Asst CoachClay Moser (Wisconsin-La Crosse, 1987 • 1st yr)
Dir. of OpsAnthony Ruta (Arizona State, 2012 • 1st yr)
Special Asst to HC Hays Myers (LSU, 2016 • 1st yr)
Video CoordRiley Hall (Arkansas, 2016 • 4th yr)
Dir. of Recruiting Michael Musselman (San Diego, 2018 • 1st yr)
Recruiting CoordPatrick Ackerman (Detroit Mercy, 2016 • 1st yr)
Dir. of S-A DevelEarl Boykins (Eastern Michigan, 1998 • 1st yr)
Dir. of MultimediaMartina Wood (North Carolina, 2010 • 1st yr)

LAST YEAR vs THIS YEAR

	2018-19	RAN	(ING	2019-20	RAN	KING
	Value	NCAA	SEC	Value	NCAA	SEC
Scoring Off	75.3	104	7	75.8.	56	
Scoring Def	72.3	197	10	69.6 .	185	9
Scoring Margin	+3.0	128	8	+6.2.	70	4
FG Pct	.446	166	7	.428 .	169	12
FG Pct Def	.424	95	6	.428 .	169	12
3PT FG/Gm	7.6	187	6	7.6 .	143	4
3PT FG Made	259	166	7	243.	129	4
3PT FG Att	751	151	5	728.	114	5
3PT Pct	.345	167	8	.334 .	175	5
3PT Pct Def	.333	119	6	.272 .	1	1
FT Made	514	64	5	567.	3	1
FT Att	769	36	3	776.	8	2
FT Pct	.668	306	13	.731 .	102	6
Total Reb	1,143	194	11	1,009 .		14
Total Reb/Gm	33.62	274	13	31.53 .	332	14
Off. Reb/Gm	10.15	164	13	7.50.	325	14
Def. Reb/Gm	23.47	300	12	24.03 .	287	12
Reb Margin	-4.6	328	14	-6.8 .	342	14
Fouls/Gm	20.4	330	14	19.9 .	311	11
Fewest Fouls	694	333	13	638.	322	12
Assists	543	24	3	381.	251	10
Assists/Gm	16.0	22	2	11.9 .	266	10
Ass/TO Ratio		75		1.03 .	140	4
Turnover Margin	ı 3.0	28	2	4.5 .	9	1
Turnovers/Gm		205		11.5 .	47	1
Fewest TO	450	245	7	369.	59	1
TO Forced	16.26	14	2	16.0 .	29	1
Total Steals		27		253.	34	1
Steals/Gm		22			41	
Blocked Shots	172	11	4	124 .	81	7
Blkd Shots/Gm	5.1	12	3	3.9 .	84	9

8

Just A Minute

- Jimmy Whitt Jr., Isaiah Joe and Mason Jones ranked among the SEC top 10 in minutes played.
 - A Jimmy Whitt Jr. 19th NCAA / 2nd SEC A Isaiah Joe 41st NCAA / 3rd SEC
 - ^ Mason Jones
 - 189th NCAA / 10th SEC
- Desi Sills averaged 31.2 minutes per game.
- This is not a new phenomenon for Coach Musselman. At Nevada, three players ranked among the Mountain West top 10 in minutes played (each over 34) last season while two players were among the top four in minutes played in 2016-17 and 2017-18.

37:02 minutes per game 36:04 minutes per game

33:45 minutes per game

Whitt: 40-Minute Man

- · Jimmy Whitt Jr., played a complete game at LSU ... figuratively and literally as he scored a then SEC career-high in points (22) and he played ALL 40 MINUTES VS THE TIGERS.
- Whitt then played all 40 minutes in the win over TCU. Not only did he score 20 points, he completely shut down TCU's top scorer Desmond Bane by face-guarding him the whole game. Bane was just 3-of-6 and scored just six points.
- Whitt is the first Razorback to play all 40 minutes of a regulation game since Julysses Nobles (Louisville 11/17/09). ^ At Western Kentucky: 43:28 ^ At Georgia Tech: 43:47
- ^ Vs Auburn: ^ At Missouri: 40:00 (including 35 minutes in the 2nd half and OT) 40:21
- Whitt led the NCAA for minutes played by a graduate transfer. In fact, he was the only grad transfer to rank among the NCAA top 350 for minutes played,

Using His Whitt to Be Master of the Midrange

- Whitt ranked 7th in the SEC in FG% (.487) while ranking 7th in the SEC in field goals made (181).
- Whitt ranks 25th in the NCAA / 2nd in the SEC among guards in FG% (.487).
- Whitt was the only grad transfer to move to a power conference and average more points per game.

• (@HogStats) In the 3-point era, Razorback guards have scored 20-plus points in a game without making a 3-pointer 10 times. Whitt has accomplished the feat eight of those 10 times while Corey Beck and Robert Shepherd each did it once.

UT

LSU

40 12-26/.462 5-15/.333

55 17-32/.531 5-14/.357

@UGA 39 11-30/.367 6-15/.400

@A&M 30 10-24/.417 5-14/.357

vVandy 38 13-31/.419 6-16/.375

- WHITT SHINES ON SENIOR NIGHT, despite 36 points from Mason Jones.
- ^ Whitt recorded his 8th career double-double 3rd as a Razorback
- ^ Scored 26 points (2nd-best career effort) with a career-high 15 rebounds
- ^ Added five assists, a season high and career-high in an SEC game, with two steals

STATS BY HALF - OPPONENTS

• IA	-					
					half <u>does not</u>	
	-	- 1ST HAI	LF		- 2nd HA	LF
	PTS		3PT	PTS		3PT
Rice	19	8-25/.320	2-13 /.154	24	8-31/.258	0-12/
NTX	16	7-26/.269	0-9/	27	10-25/.400	
MONT	18	8-31/.258	0-6/	28	10-25/.400	
TXSOU	24	9-30/.300	1-7/.143	27	10-25/.400	
S DAK	24	10-30/.333	1-6/.167	32	12/25/.480	2-6/.333
@GT	30	10-21/.476	2-9/.222	29	11-27/.407	0-2/
NKU	28	12-26/.385	5-13/.385	32	10-25/.400	3-11/.273
APSU	30	10-25/.400	2-8/.250	31	12-28/.429	4-11/.364
@WKU	33	13-32/.406	3-11/.273	40	14-29/.483	2-7/.286
Tulsa	34	12-29/.414	1-6/.167	45	16-35/.457	3-12/.250
vValpo	34	14-36/.389	2-10/.200	34	13-36/.361	5-15/.333
@Ind	38	15-32/.469	2-8/.250	26	10-27/.370	3-13/.231
A&M	33	11-26/.432	3-11/.273	26	10-19/.526	1-3/.333
@LSU	37	13-33/.394	3-10/.300	42	14-33/.424	1-5/.200
@0M	33	10-26/.385	3-8/.375	39	12-28/.429	0-5/
VANDY	28	10-25/.400	3-11/.273	27	9-23/.391	2-9/.222
UK	36	14-32/.438	4-7/.571	37	10-22/.455	1-7/.143
@MSU	30	10-33/.303	4-11/.384	47	12-24/.500	2-8/.250
TCU	29	11-24/.458	2-8/.250	38	13-26/.500	4-11/.364
USC	38	16-28/.571	2-9/.222	41	28-55/.509	4-11/.364
@BAMA	39	14-30/.467	4-15/.267	39	13-30/.433	4-16/.250
AUB	34	11-28/.393	4-16/.250	35	13-24/.542	4-13/.308
@MIZ	36	10-31/.323	1-8/.125	31	10-24/.417	2-8/.250
@UT	40	11-23/.478	4-9/.444	42	15-30/.500	2-7/.286
MSU	40	18-29/.621	1-2/.500	38	12-22/.545	2-5/.400
@FLA	33	11-27/.407	5-12/.417	40	12-19/.632	1-4/.250
MIZ	33	14-26/.538	3-11/.273	35	10-30/.333	1-10/.100
UT	27	10-27/.370	3-11/.273	42	14-27/.519	1-6/.167
@UGA	47	19-34.559	5-11/.455	52	19-33/.576	5-12/.417
LSU	34	11-31/.355	5-13/.385	56	17-32/.513	6-14/.429
@A&M	33	12-32/.387	3-11/.273	44	13-22/.591	5-9/.565
vVandy	26	6-25/.240	3-13/.231	47	17-35/.486	3-11/.273
/						

	I-	- 121 HA	2nd HALF		
	PTS	FG	3PT	PTS FG 3PT	
Rice	39	16-33/.485	4-12 /.333	52 21-34/.462 6-13/.462	
NTX	28	11-23/.478	3-10/.300	38 9-22/.409 3-12/.250	
MONT	31	10-28/.357	3-13/.231	33 10-26/.385 1-7/.143	
TXSOU	37	15-34/.441	0-13/.000	45 16-37/.432 6-13/.262	
S DAK	39	15-35/.429	4-14/.286	38 16-31/.516 0-6/.000	
@GT	30	12-31/.387	5-15/.333	26 9-23/.391 1-7/.143	
NKU	33	14-31/.452	2-10/.200	33 9-24/.375 1-8/.125	
APSU	34	12-21/.571	6-11/.545	35 10-25/.400 3-12/.250	
@WKU	28	12-27/.406	3-11/.273	45 14-33/.424 6-16/.375	
Tulsa	50	17-31/.548	6-15/.400	48 17-29/.586 5-15/.333	
vValpo	32	12-28/.429	4-13/.308	40 9-24/.375 6-14/.429	
@Ind	33	12-36/.343	4-14/.286	38 13-27/.481 8-17/.471	
A&M	42	13-24/.542	6-15/.400	27 11-24/.324 4-14/.286	
@LSU	40	16-31/.516	5-13/.385	37 10-27/.370 3-12/.250	
@0M	27	8-30/.267	3-12/.250	49 15-26/.577 5-8/.625	
VANDY	34	14-34/.412	1-11/.091	41 17-30/.567 4-9/.444	
UK	27	9-23/.391	6-10/.600	39 10-34/.294 2-16/.125	
@MSU	26	12-28/.429	2-10/.200	44 18-35/.514 2-10/.200	
TCU	33	13-26/.500	3-4/.750	45 14-26/.583 3-5/.600	
USC	32	10-31/.323	4-16/.250	45 12-23/.522 3-10/.300	
@Bama	36	14-32/.438	3-11/.273	46 14-27/.519 3-5/.600	
AUB	32	12-29/.414	6-12/.500	37 11-24/.458 4-10/.400	
@MIZ	30	8-25/.320	2-8/.250	37 11-26/.423 0-4/.000	
@UT	23	7-25/.280	3-10/.300	38 8-24/.333 2-6/.333	
MSU	32	11-27/.407	3-8/.375	45 13-25/.520 3-8/.375	
@FLA	26	9-28/.321	1-9/.111	33 13-27/.481 2-7/.286	
MIZ	35	12/24/.500	5-10/.500	43 13-29/.448 7-15/.467	

STATS BY HALF - ARKANSAS

I-- 1ST HALF --I

* 2nd half does not include OT

46 13-26/.500 4-8/.500

50 18-32/.563 3-9/.333

44 11-24/.458 2-7/.286

39 12/27/.444 9-18/.500

48 12-20/.600 6-12/.500

|-- 2nd HALE --|

#PACE&SPACE



- FIRST: Scored a then career-high 32 points in the seasonopening win over Rice. He not only set a career high for points, but he established career highs in field goals made (12), field goals attempted (18) and steals (5). He had seven rebounds (his 3rd-best career total), was 4-of-8 from 3-point range and 4-of-4 from the free throw line.
- The 32 points by Jones were the second-most by a Razorback in a season opener and marked the third, 30-point game in Jones' career. His 17 first-half points nearly matched that of the Rice team (19).



- Selected the SEC Co-Player of the Week after leading the 11-1 Razorbacks to a win at Indiana. Joe shared the honor with Kentucky's Nick Richards.
- Joe scored 24 points and added five rebounds as Arkansas claimed its first-ever road win at a Big Ten member (1-7).
- Joe played all 20 minutes of the second half and scored 18 points in the period. He helped Arkansas overcome a 38-33 halftime deficit, an 11-point deficit with 16 minutes to play and a 9-point deficit with eight minutes left.
- With Arkansas down 11, Joe scored 15 or Arkansas' final 32 points as the Razorbacks closed the game on a 32-14 run, including a 19-3 run over the final eight minutes.
- First, Joe made three 3-pointers to trim Arkansas' 11-point deficit to two. Later, with Arkansas down nine, Joe hit a turnaround jumper on the right elbow to tie the game, 61-61. Joe sealed the win by going 4-of-4 at the free throw line over the final 27 seconds.



- **SECOND**: Scored a career-high 41 points and added six rebounds, while leading the team in assists (4) and steals (4). He tied career highs by going 12-of-18 from the field (7-of-7 from 2-point range) while going 5-of-11 from 3-point range and 12-of-13 at the free throw line.
- 41 points ties for 6th-most in the NCAA this season and ties for 7th-most in Arkansas history.
- In the first half, Jones scored 20 points, including a long 3-pointer at the buzzer for a 16-point halftime lead. He also had three steals, two assists and a blocked shot.
- In the second half, after Tulsa worked its 16-point deficit to nine (68-59 with 11:49 left), Jones scored 15 straight for the Razorbacks during an 18-5 run to give Arkansas a 22-point lead (86-64) with 6:00 left.



- THIRD: Jones had a pair of 30-point games and was rewarded by being named the SEC Men's Basketball Player of the Week for a league-best third time. Jones shared the honor with Mississippi State's Reggie Perry. • For the week, Jones averaged 32 points, 8.5 rebounds,
- 2.5 assists and 1.5 steals.
- Versus South Carolina, Jones scored 34 points while grabbing a career-high 12 rebounds to record his second double-double of the season. He was the first Razorback to have at least 34 points and 12 rebounds in a game since 1989. Jones scored 26 of his 34 in the second half on the strength of making 13-of-14 from the free throw line.
- At Alabama, Jones scored 30 points with five rebounds and two steals. He helped Arkansas overcome a 12-0 deficit to start the game. Jones made 10-of-20 FG while going 4-of-7 from 3-point range. He scored 17 of his 30 points in the first half. Jones made three free throws inside the final 31 seconds to secure the win.



- FOURTH: Jones averaged 31.5 points and broke the 1,000-point barrier for his career to earn his fourth SEC Player of the Week honor this season, sharing the award with Kentucky's Immanuel Quickley.
- Jones is just the third player in SEC history to be a four-time Player of the Week selection since the award started in 1985, joining Kentucky's Jodie Meeks (2008-09) and Vanderbilt's Shan Foster (2007-08).
- Jones led Arkansas to an 86-69 victory over Tennessee by scoring 37 points. He scored 11 of Arkansas' first 13 points for an early 16-3 lead. In the second half after UT cut a 15-point deficit to two with 14:10 left, Arkansas would go on an 18-8 run to put the game out of reach with Jones scoring 12 in the run.
- At Georgia, Jones scored 26 points with five assists in the loss. In the second half and Arkansas down 11 with 10:52 to play, Jones accounted for 12 points (scoring eight and assisting on two baskets) to get the Razorbacks to within one (73-72).
- Former Razorback Derek Hood (1996-99) has been named Arkansas' 2020 Allstate® SEC Basketball Legend. He, will be honored at the SEC Men's Basketball Tournament, held March 11-15 at Bridgestone Arena in Nashville, Tenn.
- Hood was a two-time All-SEC selection (third team in 1997 and second team in 1999) and tabbed second team All-District by the National Association of Basketball Coaches. Hood helped Arkansas reach the 1999 SEC championship game and was named All-Tournament.
- Hood holds the distinction of being 1-of-2 Razorbacks to record at least 1,000 points and have at least 1,000 rebounds.
 The finished his career with 1,247 points (24th on the school's all-time list) and 1,002 (2nd in school history). Sidney Moncrief also accomplished the feat with 2,066 career points (2nd all-time) and 1,015 career rebounds (school record).
- Hood owns the school record for rebounds in a season (349) and he led the SEC in field goal percentage (.565) during the 1998-99 season. He also led the SEC in rebounding twice, averaging 8.0 boards in 1996-97 and 10.3 in 1998-99.
- The Razorbacks reached the NCAA Sweet 16 in Hood's freshman season (1995-96) and finished 18th in the final polls. Arkansas also went to the NCAA Tournament in Hood's junior and senior years while finishing 17th in the final AP poll both seasons.
- After his Arkansas career, Hood played with the Charlotte Hornets during the 1999-00 season as part of a seven=year
 professional career. He was inducted into the University of Arkansas Sports Hall of Honor in 2015.



For the second consecutive year, Arkansas senior Adrio Bailey has been named to the SEC Community Service Team.

Bailey uses his infectious out-going personality to be the "glue" of the Razorback men's basketball program and be a positive representative for the University in the community. His service off the court includes visits to Katherine's Place (an assisted living center) and Boys and Girls Club. In addition to his service in the community, Bailey is a three-year member of SAAC and two-year member of the SEC Men's Basketball Leadership Council. As part of his SAAC service, Bailey has participated in Sweat Hawgs (elementary program focusing on health and wellness), Book Hogs (encourages students at the elementary school level to enjoy reading), Shop with SAAC (raising money and going shopping with several deserving kids in the Fayetteville community) and Lift Up America (NWA Food Bank to help bring the gift of food to the area's less fortunate).





0	N	E,	/

RAZORBACK		
Overall:	-	130-46
- At Arkansas	5	20-12
Home:		at Arkansas
Away:		3 at Arkansas
Neutral:		<u>) at Arkansas</u>
Conference	Games:	61-29
- At Arkansas	James.	7-11
<u>Away:</u>	25-20	
Against Ran	ked Teams:	1-5
	5	
Home:	0-2	2 at Arkansas
) at Arkansas
Record by M	lonth: 	
When Loadir	ng at Halftimo:	00-E
at Ark	ng at Halftime: ansas	<u> </u>
Whon Trailin	a at Halftimo:	20-40
when hann	ig at Halftime: ansas	29-40
When Tied a	t Ualftimo:	
when heu a	t Halftime: ansas	2-1
dl AIN	ding Opp.	<u>0-0</u> 74_10
Out-Reboun	ding Opp: ansas	14-10
dl AIN	diisds	
Being Out-R	ebounded: ansas	49-33
dt Ark	diisds	
Rebounds A	re Even: ansas	1-2
With an Countin		0-1
When Scorin	ng First:	<u>0-1</u> 75-20
When Scorin at Ark	ng First: Jansas	75-20
When Scorin at Ark	ng First: Jansas	75-20
When Scorin at Ark When Oppon at Ark	ng First: ansas nent Scores First: ansas	75-20 9-4 55-26 11-8
When Scorin at Ark When Oppon at Ark	ng First: ansas nent Scores First: ansas	75-20 9-4 55-26 11-8
When Scorin at Ark When Oppon at Ark One-Posses at Ark	ng First: ansas nent Scores First: ansas sion Games: ansas	75-20
When Scorin at Ark When Oppon at Ark One-Posses at Ark	ng First: ansas nent Scores First: ansas sion Games: ansas	75-20
When Scorin at Ark When Oppon at Ark One-Posses at Ark Overtime Ga at Ark	ng First: ansas nent Scores First: ansas sion Games: ansas ames: ansas	75-20 9-4 55-26 11-8 16-12 1-4 7-6 1-3
When Scorin at Ark When Oppon at Ark One-Posses at Ark Overtime Ga at Ark	ng First: ansas nent Scores First: ansas sion Games: ansas ames: ansas	75-20 9-4 55-26 11-8 16-12 1-4 7-6 1-3
When Scorin at Ark When Oppon at Ark One-Possess at Ark Overtime Ga at Ark Games Decir at Ark	ng First: ansas nent Scores First: ansas sion Games: ansas ames: ansas ded by 1-5 Pts or Less: ansas	75-20 9-4 55-26 11-8 16-12 1-4 7-6 1-3 28-19 4-5
When Scorin at Ark When Oppon at Ark One-Possess at Ark Overtime Ga at Ark Games Decir at Ark	ng First: ansas nent Scores First: ansas sion Games: ansas ames: ansas ded by 1-5 Pts or Less: ansas	75-20 9-4 55-26 11-8 16-12 1-4 7-6 1-3 28-19 4-5
When Scorin at Ark When Oppon at Ark One-Posses: at Ark Overtime Ga at Ark Games Decir at Ark Games Decir at Ark	ng First: ansas nent Scores First: ansas sion Games: ansas ames: ansas ded by 1-5 Pts or Less: ansas ded by 6-10 Pts: ansas	75-20 9-4 55-26 11-8 16-12 1-4 7-6 28-19 28-19 28-19 28-19 28-19 28-13 6-5
When Scorin at Ark When Oppon at Ark One-Posses: at Ark Overtime Ga at Ark Games Decir at Ark Games Decir at Ark	ng First: ansas nent Scores First: ansas sion Games: ansas ames: ansas ded by 1-5 Pts or Less: ansas ded by 6-10 Pts: ansas	75-20 9-4 55-26 11-8 16-12 1-4 7-6 28-19 28-19 28-19 28-19 28-19 28-13 6-5
When Scorin at Ark When Oppon at Ark One-Posses: at Ark Overtime Ga at Ark Games Decin at Ark Games Decin at Ark Games Decin at Ark	ng First: ansas nent Scores First: ansas sion Games: ansas ames: ansas ded by 1-5 Pts or Less: ansas ded by 6-10 Pts: ansas ded by 11-19 Pts: ansas	75-20 9-4 55-26 11-8 16-12 1-4 7-6 28-19 28-19 28-19 28-19 21-13 6-5 38-9 5-1
When Scorin at Ark When Oppon at Ark One-Posses: at Ark Overtime Ga at Ark Games Decir at Ark Games Decir at Ark Games Decir at Ark Games Decir	ng First: ansas ient Scores First: ansas sion Games: ansas ames: ansas ded by 1-5 Pts or Less: ansas ded by 6-10 Pts: ansas ded by 11-19 Pts: ansas ded by 20-plus Pts:	75-20 9-4 55-26 11-8 16-12 1-4 7-6 28-19 28-19 28-19 28-19 28-19 21-13 6-5 38-9 5-1 33-5
When Scorin at Ark When Oppon at Ark One-Posses: at Ark Overtime Ga at Ark Games Decid at Ark Games Decid at Ark Games Decid at Ark Games Decid at Ark	ng First: ansas nent Scores First: ansas sion Games: ansas ames: ansas ded by 1-5 Pts or Less: ansas ded by 6-10 Pts: ansas ded by 11-19 Pts: ansas ded by 20-plus Pts: ansas	75-20 9-4 55-26 11-8 16-12 16-12 16-12 1-4 7-6 1-3 28-19 28-19 28-19 28-19 5-1 38-9 5-1 33-5 5-1
When Scorin at Ark When Oppon at Ark One-Posses: at Ark Overtime Ga at Ark Games Decid at Ark Games Decid at Ark Games Decid at Ark Games Decid at Ark	ng First: ansas nent Scores First: ansas sion Games: ansas ames: ansas ded by 1-5 Pts or Less: ansas ded by 6-10 Pts: ansas ded by 11-19 Pts: ansas ded by 20-plus Pts: ansas	75-20 9-4 55-26 11-8 16-12 16-12 16-12 1-4 7-6 1-3 28-19 28-19 28-19 28-19 5-1 38-9 5-1 33-5 5-1
When Scorin at Ark When Oppon at Ark One-Posses: at Ark Overtime Ga at Ark Games Decid at Ark Games Decid at Ark Games Decid at Ark Games Decid at Ark Games Decid at Ark Shooting 50 at Ark	ng First: ansas nent Scores First: ansas sion Games: ansas ames: ansas ded by 1-5 Pts or Less: ansas ded by 6-10 Pts: ansas ded by 11-19 Pts: ansas ded by 20-plus Pts: ansas ded by 20-plus Pts: ansas 0 percent or Better: ansas	75-20 9-4 55-26 11-8 16-12 16-12 7-6 1-3 28-19
When Scorin at Ark When Oppon at Ark One-Posses: at Ark Overtime Ga at Ark Games Decid at Ark Games Decid at Ark Games Decid at Ark Games Decid at Ark Games Decid at Ark Shooting 50 at Ark	ng First: ansas nent Scores First: ansas sion Games: ansas ames: ansas ded by 1-5 Pts or Less: ansas ded by 6-10 Pts: ansas ded by 11-19 Pts: ansas ded by 20-plus Pts: ansas ded by 20-plus Pts: ansas 0 percent or Better: ansas	75-20 9-4 55-26 11-8 16-12 16-12 7-6 1-3 28-19
When Scorin at Ark When Oppon at Ark One-Posses: at Ark Overtime Ga at Ark Games Decir at Ark Games Decir at Ark Games Decir at Ark Games Decir at Ark Shooting 50 at Ark Shooting Pc at Ark	ng First: ansas tent Scores First: ansas sion Games: ansas ames: ansas ded by 1-5 Pts or Less: ansas ded by 6-10 Pts: ansas ded by 11-19 Pts: ansas ded by 20-plus Pts: ansas ded by 20-plus Pts: ansas D percent or Better: ansas t. Better Than Opp: ansas	75-20 9-4 55-26 11-8 16-12 16-12 1-3 28-19 28-19 28-19 28-19 21-13 38-9 5-1 33-5 38-9 5-1 33-5 5-1 42-1 42-1 4-0 105-8 16-3
When Scorin at Ark When Oppon at Ark One-Posses: at Ark Overtime Ga at Ark Games Decir at Ark Games Decir at Ark Games Decir at Ark Games Decir at Ark Shooting 50 at Ark Shooting Pc at Ark	ng First: ansas tent Scores First: ansas sion Games: ansas ames: ansas ded by 1-5 Pts or Less: ansas ded by 6-10 Pts: ansas ded by 11-19 Pts: ansas ded by 20-plus Pts: ansas ded by 20-plus Pts: ansas D percent or Better: ansas t. Better Than Opp: ansas	75-20 9-4 55-26 11-8 16-12 16-12 1-3 28-19 28-19 28-19 28-19 21-13 38-9 5-1 33-5 38-9 5-1 33-5 5-1 42-1 42-1 4-0 105-8 16-3
When Scorin at Ark When Oppon at Ark One-Posses: at Ark Overtime Ga at Ark Games Decir at Ark Games Decir at Ark Games Decir at Ark Games Decir at Ark Shooting 50 at Ark Shooting Pc at Ark	ng First: ansas nent Scores First: ansas sion Games: ansas ames: ansas ded by 1-5 Pts or Less: ansas ded by 6-10 Pts: ansas ded by 11-19 Pts: ansas ded by 20-plus Pts: ansas ded by 20-plus Pts: ansas t. Better Than Opp: ansas t. Worse Than Opp: ansas	75-20 9-4 55-26 11-8 16-12 16-12 1-4 7-6 1-3 28-19 28-19 28-19 28-19 28-19 28-19 33-5 21-13 33-5 38-9 5-1 33-5 5-1 42-1 42-1 42-0 105-8 105-8 16-3 23-37 3-9
When Scorin at Ark When Oppon at Ark One-Posses: at Ark Overtime Ga at Ark Games Decir at Ark Games Decir at Ark Games Decir at Ark Games Decir at Ark Shooting 50 at Ark Shooting Pc at Ark	ng First: ansas nent Scores First: ansas sion Games: ansas ames: ansas ded by 1-5 Pts or Less: ansas ded by 6-10 Pts: ansas ded by 11-19 Pts: ansas ded by 20-plus Pts: ansas ded by 20-plus Pts: ansas t. Better Than Opp: ansas t. Worse Than Opp: ansas	75-20 9-4 55-26 11-8 16-12 16-12 1-4 7-6 1-3 28-19 28-19 28-19 28-19 28-19 28-19 33-5 21-13 33-5 38-9 5-1 33-5 5-1 42-1 42-1 42-0 105-8 105-8 16-3 23-37 3-9
When Scorin at Ark When Oppon at Ark One-Posses: at Ark Overtime Ga at Ark Games Decid at Ark Games Decid at Ark Games Decid at Ark Games Decid at Ark Games Decid at Ark Shooting 50 at Ark Shooting Pc at Ark Shooting Pc at Ark	ng First: ansas nent Scores First: ansas sion Games: ansas ames: ansas ded by 1-5 Pts or Less: ansas ded by 6-10 Pts: ansas ded by 6-10 Pts: ansas ded by 20-plus Pts: ansas ded by 20-plus Pts: ansas b percent or Better: ansas t. Better Than Opp: ansas t. Worse Than Opp: ansas t. Same as Opp: ansas	75-20 9-4 55-26 11-8 16-12 1-4 7-6 1-3 28-19 29-10 29-37 3-9 1-1 0-0
When Scorin at Ark When Oppon at Ark One-Posses: at Ark Overtime Ga at Ark Games Decid at Ark Games Decid at Ark Games Decid at Ark Games Decid at Ark Games Decid at Ark Shooting 50 at Ark Shooting Pc at Ark Shooting Pc at Ark	ng First: ansas nent Scores First: ansas sion Games: ansas ames: ansas ded by 1-5 Pts or Less: ansas ded by 6-10 Pts: ansas ded by 6-10 Pts: ansas ded by 20-plus Pts: ansas ded by 20-plus Pts: ansas b percent or Better: ansas t. Better Than Opp: ansas t. Worse Than Opp: ansas t. Same as Opp: ansas	75-20 9-4 55-26 11-8 16-12 1-4 7-6 1-3 28-19 29-10 29-37 3-9 1-1 0-0
When Scorin at Ark When Oppon at Ark One-Posses: at Ark Overtime Ga at Ark Games Decid at Ark Games Decid at Ark Games Decid at Ark Games Decid at Ark Games Decid at Ark Shooting Pc at Ark	ng First: ansas nent Scores First: ansas sion Games: ansas ded by 1-5 Pts or Less: ansas ded by 6-10 Pts: ansas ded by 20-plus Pts: ansas ded by 20-plus Pts: ansas D percent or Better: ansas t. Better Than Opp: ansas t. Worse Than Opp: ansas t. Same as Opp: ansas (Opp Bench: ansas	75-20 9-4 55-26 11-8 16-12 16-12 16-12 1-4 7-6 1-3 28-19
When Scorin at Ark When Oppon at Ark One-Posses: at Ark Overtime Ga at Ark Games Decid at Ark Games Decid at Ark Games Decid at Ark Games Decid at Ark Games Decid at Ark Shooting Pc at Ark	ng First: ansas nent Scores First: ansas sion Games: ansas ded by 1-5 Pts or Less: ansas ded by 6-10 Pts: ansas ded by 20-plus Pts: ansas ded by 20-plus Pts: ansas D percent or Better: ansas t. Better Than Opp: ansas t. Worse Than Opp: ansas t. Same as Opp: ansas (Opp Bench: ansas	75-20 9-4 55-26 11-8 16-12 16-12 16-12 1-4 7-6 1-3 28-19
When Scorin at Ark When Oppon at Ark One-Posses: at Ark Overtime Ga at Ark Games Decid at Ark Games Decid at Ark Games Decid at Ark Games Decid at Ark Games Decid at Ark Games Decid at Ark Shooting PC at Ark Shooting PC at Ark Shooting PC at Ark Shooting PC at Ark Out-Scored at Ark	ng First: ansas ient Scores First: ansas sion Games: ansas ames: ansas ded by 1-5 Pts or Less: ansas ded by 6-10 Pts: ansas ded by 20-plus Pts: ansas ded by 20-plus Pts: ansas t. Better Than Opp: ansas t. Worse Than Opp: ansas t. Same as Opp: ansas by Opp Bench: ansas By Opp Bench: ansas	75-20 9-4 55-26 11-8 16-12 16-12 16-12 28-19
When Scorin at Ark When Oppon at Ark One-Posses: at Ark Overtime Ga at Ark Games Decid at Ark Games Decid at Ark Games Decid at Ark Games Decid at Ark Games Decid at Ark Games Decid at Ark Shooting PC at Ark Shooting PC at Ark Shooting PC at Ark Shooting PC at Ark Out-Scored at Ark	ng First: ansas ient Scores First: ansas sion Games: ansas ames: ansas ded by 1-5 Pts or Less: ansas ded by 6-10 Pts: ansas ded by 20-plus Pts: ansas ded by 20-plus Pts: ansas t. Better Than Opp: ansas t. Worse Than Opp: ansas t. Same as Opp: ansas by Opp Bench: ansas By Opp Bench: ansas	75-20 9-4 55-26 11-8 16-12 16-12 16-12 28-19
When Scorin at Ark When Oppon at Ark One-Posses: at Ark Overtime Ga at Ark Games Decid at Ark Games Decid at Ark Games Decid at Ark Games Decid at Ark Games Decid at Ark Games Decid at Ark Shooting PC at Ark Shooting PC at Ark Shooting PC at Ark Shooting PC at Ark Out-Scored at Ark	ng First: ansas nent Scores First: ansas sion Games: ansas ded by 1-5 Pts or Less: ansas ded by 6-10 Pts: ansas ded by 20-plus Pts: ansas ded by 20-plus Pts: ansas D percent or Better: ansas t. Better Than Opp: ansas t. Worse Than Opp: ansas t. Same as Opp: ansas (Opp Bench: ansas	75-20 9-4 55-26 11-8 16-12 16-12 16-12 28-19

MUSSELMAN VERSUS CONFERENCES

American Athletic	3-0	CAA	1-0	Ohio Valley	3-1
American East	1-0	C-USA	2-1	Pac-12	5-1
ACC	1-0	Horizon League	2-0	Patriot League	0-0
Atlantic Sun	0-0	Ind./Non D1	2-0	SEC	8-12
Atlantic 10	3-0	lvy League	0-0	SoCon	0-0
Big East	0-0	MAAC	1-1	Southland	0-0
Big Sky	6-0	Mid-American	1-0	SWAC	1-0
Big South	2-0	MEAC	0-0	Summit League	2-0
Big Ten	1-0	Missouri Valley	6-2	Sun Belt	2-0
Big 12	2-3	Mountain West	60-21	WCC	8-2
Big West	5-2	Northeast	0-0	WAC	2-0

10

MUSSELMAN MISCELLANEOUS STATS

Scoring Below !	50 Points:	0-0
- At Arkansas		0-0
Home:	0-0	0-0 at Arkansas
Away:	0-0	0-0 at Arkansas
Neutral:	0-0	0-0 at Arkansas
Scoring 50-59	Points:	0-8
	•••••••••••••••••••••••••••••••••••••••	0-0
		0-0 at Arkansas
		0-0 at Arkansas
Neutral:		0-0 at Arkansas
Scoring 60-69	Points:	14-14
- At Arkansas	••••••	6-3
		5-1 at Arkansas
		1-2 at Arkansas
Neutral:		0-0 at Arkansas
Scoring 70-79 I	Points:	44-16
- At Arkansas		
Home:	24-4	4-2 at Arkansas
Away:	14-9	2-3 at Arkansas
Neutral:	6-3	1-0 at Arkansas
Scoring 80-89	Points:	46-3
- At Arkansas		4-1
Home:	25-0	2-0 at Arkansas
Away:		1-1 at Arkansas
		1-0 at Arkansas
Scoring 90-99	Points:	18-1
- At Arkansas	••••••	
		3-0 at Arkansas
		0-0 at Arkansas
		0-0 at Arkansas
Scoring 100 or	More Points:	8-1
- At Arkansas		0-0
		0-0 at Arkansas
		0-0 at Arkansas
Neutral:		0-0 at Arkansas

		ML	ISSELM	IAN VERS
Opponent	Overall	at Nevada	at Arkansas	Last Meeting
Air Force	7-0	7-0	0-0	03/05/19
Akron	1-0	1-0	0-0	12/22/18
Alabama	1-0	0-0	1-0	02/01/20
Arizona State	1-0	1-0	0-0	12/07/18
Arkansas-Little Rock	1-0	1-0	0-0	11/16/18
Alabama	0-1	0-0	0-1	02/04/20
Austin Peay	1-0	0-0	1-0	11/12/19
Boise State	7-2	7-2	0-0	02/02/19
Bradley	1-0	1-0	0-0	12/03/16
Buffalo	1-0	1-0	0-0	11/25/16
BYU	1-0	1-0	0-0	11/06/18
Cal State Fullerton	0-1	0-1	0-0	11/28/15
California Baptist	1-0	1-0	0-0	11/19/18
Cincinnati	1-0	1-0	0-0	03/18/18
Coastal Carolina	1-0	1-0	0-0	11/13/15
Colorado State	7-1	7-1	0-0	02/02/19
Davidson	1-0	1-0	0-0	11/21/17
Drake	1-0	1-0	0-0	12/12/15
Eastern Washington	1-0	1-0	0-0	03/21/16
Florida	0-2	0-1	0-1	02/18/20
Fresno Pacific	1-0	1-0	0-0	12/09/15
Fresno State	6-3	6-3	0-0	02/23/19
LSU	1-1	0-0	1-1	03/05/20
Georgia Tech	1-0	0-0	1-0	11/25/19
Grand Canyon	1-0	1-0	0-0	12/09/18
Hawai'i	1-1	1-1	0-0	11/24/17
Holy Names	1-0	1-0	0-0	11/30/15
Idaho	1-0	1-0	0-0	11/10/17
Illinois State	1-0	1-0	0-0	11/29/17
Indiana	1-0	0-0	1-0	12/29/19
lona	1-1	1-1	0-0	11/26/16
Iowa State	0-1	0-1	0-0	03/16/17
Kentucky	0-1	0-0	0-1	01/19/20
LSU	0-1	0-0	0-1	01/08/20
Loyola-Chicago	1-1	1-1	0-0	11/28/18
Loyola Marymount	1-0	1-0	0-0	11/14/16
Ole Mis	1-0	0-0	1-0	01/11/20
Mississippi State	0-2	0-0	0-2	02/15/20
Missouri	1-1	0-0	1-1	02/21/20
Montana	2-0	1-0	1-0	11/16/19
Montana State	1-0	1-0	0-0	11/15/15
Morehead State	2-1	2-1	0-0	04/01/16
New Mexico	5-3	5-3	0-0	02/09/19

#PACE&SPACE

Opponent Sc	ores Below 50 Points:	5-0
	••••••	3-0
Away:		0-0 at Arkansas
Neutral:	0-0	0-0 at Arkansas
Opponent Sc	ores 50-59 Points:	22-1
Home:		
Away:	6-0	0-0 at Arkansas
Neutral:	1-0	0-0 at Arkansas
Opponent Sc	ores 60-69 Points:	52-6
	31-0.	
Away:		1-0 at Arkansas
Neutral:	9-4	1-0 at Arkansas
	ores 70-79 Points:	
- At Arkansas		4-7
Home.		1-4 at Arkansas
Neutral:		1-0 at Arkansas
Opponent Sc	ores 80-89 Points:	13-13
- At Arkansas		
	5-2	
Awav:		0-3 at Arkansas
Neutral:		0-0 at Arkansas
Opponent Sc	ores 90-99 Points:	2-4
- At Arkansas		1-1
	2-2	
Awav:	0-1	
	0-1	
Opponent Sc	ores 100 or More Point	ts: 1-2
	0-0	
	0-0	

SSELMAN VERSUS ALL OPPONENTS

Opponent	Overall	at Nevada	at Arkansas	Last Meeting
North Texas	1-0	0-0	1-0	11/12/19
Northern Kentucky	1-0	0-0	1-0	11/30/19
Oakland	1-0	1-0	0-0	11/23/16
Oregon State	1-1	1-1	0-0	11/18/16
Pacific	4-0	4-0	0-0	11/09/18
Portland State	1-0	1-0	0-0	11/25/15
Radford	1-0	1-0	0-0	12/17/17
Rhode Island	1-0	1-0	0-0	11/13/17
Rice	1-0	0-0	1-0	11/05/1
Saint Mary's	0-1	0-1	0-0	11/11/16
San Diego State	3-7	3-7	0-0	03/0/19
San Francisco	0-1	0-1	0-0	12/23/1
San Jose State	6-0	6-0	0-0	01/09/1
Santa Clara	2-0	2-0	0-0	11/15/17
South Carolina	0-1	0-0	0-1	01/29/2
South Dakota	1-0	0-0	1-0	11/22/1
South Dakota State	1-0	1-0	0-0	12/15/1
Southern Cal	1-0	1-0	0-0	12/01/1
Southern Illinois	1-0	1-0	0-0	12/22/1
Tennessee	1-1	0-0	1-1	02/26/2
Texas	1-0	1-0	0-0	03/16/1
Texas A&M	1-1	0-0	1-1	03/07/2
TCU	1-1	0-1	1-0	01/25/2
Texas Southern	1-0	0-0	1-0	11/19/1
Texas Tech	0-1	0-1	0-0	12/05/1
Towson	1-0	1-0	0-0	12/21/1
Tulsa	2-0	1-0	1-0	12/14/1
UC Davis	1-0	1-0	0-0	12/19/1
UC Irvine	2-0	2-0	0-0	12/02/1
UC Santa Barbara	1-0	1-0	0-0	12/22/1
UMass	1-0	1-0	0-0	11/23/18
UNLV	7-2	7-2	0-0	02/27/1
Utah	1-0	1-0	0-0	12/29/1
Utah State	7-2	7-2	0-0	03/02/1
Valparaiso	1-0	0-0	1-0	12/21/1
Vanderbilt	2-0	0-0	2-0	03/11/2
Vermont	1-0	1-0	0-0	03/23/1
Washington	1-0	1-0	0-0	12/11/16
Western Kentucky	0-1	0-0	0-1	12/07/1
Wichita State	0-1	0-1	0-0	12/22/1
Wvomina	5-1	5-1	0-0	02/16/9
Totals	130-46	110-34	20-12	

BEST WINNING PERCENTAGE among active NCAA Division I head coaches

(min 4 yrs) (stats.NCAA.org/head_coaches • Thru 2019-20 Season)

	· -			
1	Mark Few, Gonzaga	.828	599-124	21st yr
2	Chris Jans, New Mexico State	.782	104-29	4th yr
3	Roy Williams, North Carolina	.778	885-253	32nd yr
4	John Calipari, Kentucky	.773	733-215	28th yr
5	Bill Self, Kansas	.768	708-214	27th yr
6	Mike Krzyzewski, Duke	.768	1157-350	45th yr
7	Rick Croy, Cal Baptist (2nd in DI)	.758	169-54	7th yr
8	Steve Forbes, ETSU	.751	130-43	5th yr
9	ERIC MUSSELMAN, ARKANSAS	.739	130-46	5th yr
10	Sean Miller, Arizona	.734	405-147	16th yr
_				

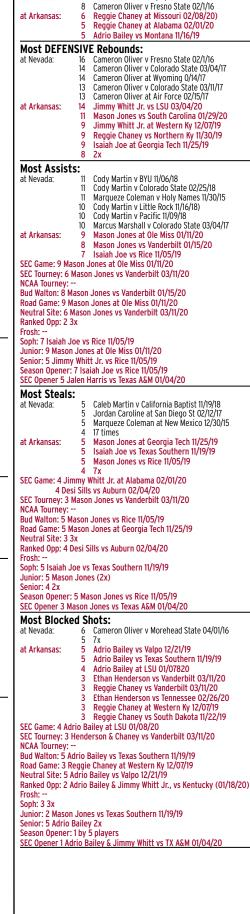


- Named General Manager of CBA's Rapid City Thrillers at age of 22. The next year, became head coach of the Thrillers at he age of 23, the youngest coach in CBA history.
- From 1990-1997, had 24 players called up to the NBA, the highest number in the league during that span ... The only person in CBA history to coach in five league All-Star Games (1990, 1992, 1993, 1994, 1997)
- The first coach in professional basketball history to win 100 games by the age of 28.
- At the age of 37, named head coach of the Golden State Warriors ... He and his father, Bill, were first father-son combination to both become head coaches in NBA history.
- In 2003, was runner-up to San Antonio's Gregg Popovich for NBA Coach of the Year Award voting (231 points, including 26 first-place votes).
- Only needed 130 games to win his 100th game as a collegiate head coach.

INDIVIE)U	AL GAME HIGHS:
Most Points	::	
at Nevada:	45	Jordan Caroline at New Mexico 01/07/17
	40 37	Jordan Caroline at Colorado St 02/06/19 D.J. Fenner v UNLV 02/08/17
	34	Margueze Coleman at Hawai'i 11/16/15
	33	Caleb Martin at Utah 12/29/18
	32 32	Marcus Marshall at Wyoming 01/14/17 Marcus Marshall at Washington 12/11/16
	32	Tyron Criswell v E. Washington 03/21/16
	30	4x
at Arkansas:	41 40	Mason Jones vs Tulsa 12/14/19 Mason Jones vs Auburn 02/04/20
	38	Mason Jones vs Miss State 02/15/20
	37	Mason Jones vs Tennessee 02/26/20
	36 34	Mason Jones vs LSU 03/04/20 Mason Jones vs South Carolina 01/29/20
	34	Isaiah Joe at Ole Miss 01/11/20
	33	Isaiah Joe vs Texas Southern 11/19/19
	32 30	Mason Jones vs Rice 11/05/19 Mason Jones at Texas A&M 03/07/20
	30	Mason Jones at Alabama 02/01/20
	30	Jimmy Whitt Jr. vs Vanderbilt 01/15/20
		Jones vs Auburn 02/04/20
NCAA Tourney: 22		on Jones vs Vanderbilt 03/11/20
		1 Jones vs Tulsa 12/14/19
		h Joe at Ole Miss 01/11/20
		on Jones vs Vanderbilt 03/11/20 on Jones vs Auburn 02/04/20
Frosh:	must	50 50 C3 V3 Auburn 62/04/20
		at Ole Miss 01/11/20
		es vs Tulsa 12/14//19 itt Jr. vs Vanderbilt 01/15/20
		ason Jones vs Rice 11/05/19
		Joe & Mason Jones vs TX A&M 01/04/20
Most Field		
at Nevada:	17	Jordan Caroline at New Mexico 01/07/17
	13 12	Cody Martin v Utah State 02/17/18 Jordan Caroline at UNLV 02/25/17
	12	Cameron Oliver v E. Washington 03/21/16
at Arkansas:	12 14	D.J. Fenner v UNLV 02/08/17
at Arkansas:	12	Jimmy Whitt Jr. vs Vanderbilt 01/15/20 Mason Jones vs Auburn 02/04/20
	12	Mason Jones vs Tulsa 12/14/19
	12	Mason Jones vs Rice 11/05/19
	11 11	Mason Jones vs Tennessee 02/26/20 Isaiah Joe at Ole Miss 01/11/20
	- 11	Jimmy Whitt Jr. vs South Dakota 11/19/19
	11	Jimmy Whitt Jr. at Alabama 02/01/20
Most 3-Poir		and the second se
at Nevada:	8 7	Marcus Marshall at UNLV 02/25/17 6x
at Arkansas:	8	Mason Jones at Texas A&M 03/07/20
	7	Isaiah Joe at Ole Miss 01/11/20
	6 6	Isaiah Joe at Texas A&M 03/07/20 Isaiah Joe at Indiana 12/29/19
	6	Isaiah Joe vs Texas Southern 11/19/19
Most Free T	'hrov	
at Nevada:	15	Marcus Marshall v Boise State 02/22/17
	15	Marqueze Coleman v UNLV 01/23/16
	15 14	Marqueze Coleman at Hawai'i 11/16/15 Jordan Caroline v Rhode Island 11/13/17
	14	Marcus Marshall at Wyoming 01/14/17
at Arkansas:	18	Mason Jones vs Miss State 02/15/20
	15 12	Mason Jones vs South Carolina 01/29/20 Mason Jones vs LSU 03/04/20
	12	Isaiah Joe vs Tennessee 02/26/20
	12	Mason Jones vs Tulsa 12/14/19
	11 11	Jimmy Whitt Jr. at Tennessee 02/11/20 Mason Jones at Missouri 02/08/20
	11	Mason Jones vs Auburn 02/04/20
Most Rebou	nds	
at Nevada:	24	Cameron Oliver v Fresno State 02/1/16
	21 17	Cameron Oliver at UNLV 02/20/16 Cameron Oliver v Colorado State 03/04/17
	16	6x
at Arkansas:	15	Jimmy Whitt Jr. vs LSU 03/04/20
	12	Mason Jones vs South Carolina 01/29/20
	12 11	Jimmy Whitt Jr. at Western Ky 12/07/19 Reggie Chaney at Missouri 02/08/20)
	- 11	Reggie Chaney at Alabama 02/01/20
	11	Reggie Chaney vs Northern Ky 11/30/19
SEC Game: 15	11 immv	Adrio Bailey vs Montana 11/16/19 Whitt Jr. vs LSU 03/04/20
		y Whitt Jr. vs Vanderbilt 03/11/20
NCAA Tourney:		
Bud Walton: 15 . Road Game: 12	Jimm	y Whitt Jr. vs LSU 03/04/20 y Whitt Jr. at Western Ky 12/07/19
Neutral Site: 9	Masor	1 Jones vs Valpo 12/21/19
Ranked Opp: 7 \		and Bailey vs Auburn 02/04/20
Frosh: Soph: 11 (3x) Re	nnio (Chaney (N. Ky, at Bama at Mizzou)
		es vs South Carolina 01/29/20

Senior 15 Jimmy Whitt Jr. vs LSU 03/04/20 Season Opener: 9 Adrio Bailev vs Rice 11/05/19

ener 6 Mason Jones vs Texas A&M 01/04/20



ONE

AJ West at Pacific 11/21/15

11 8

PLAYER HIGHS UNDER MUSSELMAN Most OFFENSIVE Rebounds: at Nevada:



2019-20 SEC STANDINGS

2019-20 SEC STANDINGS										
Ŭ	SEC	PCT.	HOME	AWAY	OVERALL	PCT.	HOME	ROAD	NEUTRAL	STRK
1. Kentucky	15-3	.833	8-1	7-2	25-6	.807	16-2	8-2	1-2	W1
2. Auburn	12-6	.667	8-1	4-5	25-6	.807	16-1	5-5	4-0	W1
LSU	12-6	.667	8-1	4-5	21-10	.677	15-2	5-6	1-2	W1
4. Florida	11-7	.611	7-2	4-5	19-12	.613	11-4	4-7	4-1	L1
Mississippi State	11-7	.611	8-1	3-6	20-11	.645	14-2	4-7	2-2	W1
6. South Carolina	10-8	.556	7-2	3-6	18-13	.581	12-5	6-6	0-2	L1
Texas A&M	10-8	.556	5-4	5-4	16-14	.533	11-6	5-4	0-4	W2
8. Tennessee	9-9	.500	5-4	4-5	17-14	.548	11-6	4-7	2-1	L1
9. Alabama	8-10	.444	5-4	3-6	16-15	.516	10-5	4-8	2-2	L2
10. Arkansas	7-11	.389	5-4	2-7	20-12	.625	14-4	4-8	1-0	W1
Missouri	7-11	.389	6-3	1-8	15-16	.484	12-4	2-10	1-2	W1
12. Ole Miss	6-12	.333	5-4	1-8	15-17	.469	12-5	1-10	2-1	L2
13. Georgia	5-13	.278	4-5	1-8	16-16	.500	12-5	2-9	1-2	W1
14. Vanderbilt	3-15	.167	2-7	1-8	11-21	.344	10-10	1-9	0-1	L1

	AP (FINAL)				COACHES (ARKA	NSAS	5 IN T	HE		
1	Kansas (63)	28-3	1,623	1	Kansas (29)	28-3	795	R	ANKI	NGS	
2	Gonzaga (1)	31-2	1,547	2	Gonzaga (3)	31-2	760	WEEK	AP	COACH	NET
3	Dayton (1)	29-2	1,505	3	Dayton	29-2	741	Preseaso			N/A
4	Florida State	26-5	1,381	4	Baylor	26-4	677			NI /A	
5	Baylor	26-4	1,337	5	Florida State	26-5	656	Nov. 11	RV/11	N/A	N/A
6	San Diego State	30-2	1,279	6	San Diego State	30-2	601	Nov. 18	RV/3	RV/9	N/A
7	Creighton	24-7	1,154	7	KENTUCKY	25-6	569	Nov. 25	RV/13	RV/12	N/A
8	KENTUCKY	25-6	1,118	8	Duke	25-6	507	Dec. 2	RV/17	RV/8	N/A
9	Michigan State	22-9	1,023	9	Villanova	24-7	501	Dec. 9		RV/1	N/A
10	Villanova	24-7	1,011		Creighton	24-7	501	Dec. 16	RV/1	RV/10	23
11	Duke	25-6	990	11	Maryland	24-7	486				
12	Maryland	24-7	924	12	Michigan State	22-9	472	Dec. 23		RV/2	34
13	Oregon	24-7	892	13	Louisville	24-7	427	Dec. 30	RV/19	RV/14	26
14	Louisville	24-7	768	14	Oregon	24-7	405	Jan. 6	RV/38	RV/16	24
15	Seton Hall	21-9	727	15	Seton Hall	21-9	387	Jan. 13	RV/65	RV/44	24
16	Virginia	23-7	586	16	BYU	24-8	306	Jan. 20	RV/19	RV/12	32
17	Wisconsin	21-10	539	17	Virginia	23-7	224	Jan. 27	RV/3	RV/6	28
18 19	BYU Obio State	24-8	537	18	Ohio State	21-10	218				
	Ohio State AUBURN	21-10 25-6	459 453		Wisconsin AUBURN	21-10 25-6	216 213	Feb. 3			34
	Illinois	25-0 21-10	455 263		Butler	25-6 22-9		Feb. 10			38
	Houston	23-8	179		Illinois	21-10	130 124	Feb. 17			48
	Butler	23-0	165		Houston	23-8	124	Feb. 24			45
	West Virginia	21-10	159		West Virginia	21-10	109	Mar. 2			47
	lowa	20-11	109		lowa	20-11	91	Mar. 9			47
25	lowa	20 11	107	LJ	lowd	20 11	71				
RE	CEIVING VOTES: St	ephen F	. Austin	RE	CEIVING VOTES:	East Tenr	nessee	FINAL			43
78	, East Tennessee S	State 66	, Provi-	Stá	ate 34, Penn Sta	te 32, Mi	chigan				
de	nce 63, Michigan	62, Uta	h State	25	, Arizona 18, Step	hen F. Aus	stin 15,				
36	, Saint Mary's 33,	Penn S	tate 21,	Tex	xas Tech 8, Libert ^y	y 8, LSU 5	, Utah	The last			
Ar	izona 7, Rutgers	6, Richn	10nd 6,	Stá	ate 5, USC 4, No	orthern Io	owa 4,	was ran	iked in	the AP	-
	w Mexico State 4						Colora-	Poll Top 25: #	122	01/	01/18
Tech 3, UCLA 2, Vermont 2, Utah 1,				do	3, UCLA 3, Rutger	s 2.		Top 25: #			4/00

#PACE&SPACE ARKANSAS AT SEC:

Overall:	ISAS A	「 SEC: 7 (28 app)
	1PION: 200	0 (7 Finals • 14 Semis)
<u>Opponent</u> Alabama	Record 1-1	<u>Last Meeting</u> 1995, W, 69-58 (semis)
Auburn	1-0	2000, W, 75-67 (final)
Florida Georgia	2-5 6-3	2019, L, 66-50 (2nd) 2015, W, 60-49 (semis)
Kentúcky	1-9	2017 L 82-65 (final)
LSU Ole Miss	2-2 1-0	2012, W, 70-54 (1st) 2017, W, 73-72 (quarters)
Miss State	2-0	2007, W, 81-72 (semis)
Missouri South Carolir	0-0 na 3-2	 2018, W. 69-64 (2nd)
Tennessee	3-4	2018, L 84-66 (semis)
Texas A&M Vanderbilt	0-0 5-1	 2020, W 86-73 (1st)
1992 (Biri	mingham, <i>I</i>	Ala.) - SEMIFINALS 73, Georgia 60
Quarter Semi	Arkansas Alabama 9	73, Georgia 60 90 Arkansas 89
1993 (Lex	ington, Ky.	90, Arkansas 89 .) - SEMIFINALS
Quarter Semi	Arkansas Kentucky	65, Georgia 60 92, Arkansas 82
1994 (Meı Quarter	mphis, Ten	92, Arkańsas 82 n.) - SEMIFINALS 95, Georgia 83
		90, Arkansas 78 • FINAL
1995 (Atla Quarter	anta, Ga.) · Arkansas	- FINAL 73, Vanderbilt 72
Semi	Arkansas	69, Alabama 58
FINAL 1996 (Nev	Kentucky v Orleans.	95, Arkansas 94 (OT) La.) - SEMIFINALS
Quarter	Arkansas	80, South Carolina 58
	iphis, Tenn.	95, Arkansas 75) - QUARTERFINALS
Quarter	Georgia 6	5, Arkansas 63 - SEMIFINALS
Quarter	Arkansas	102, Tennessee 96
Semi 1999 (Atla	Kentucky	99, Arkansas 74 - FINAL
Quarter	Arkansas	75. Florida 74
Semi Final	Arkansas Kentucky	84, Miss. St. 79 (OT) 76, Arkansas 63
2000 (Atl	anta. Ga.)	- CHAMPION
1st Rd Quarter	Arkansas	71, Georgia 64 86, Kentucky 72
Semi Final	Arkansas	69, LSU 67 75, Auburn 67
		75, Auburn 67 n.) - SEMIFINALS
Quarter Semi	Arkansas Kentuckv	77, LSU 72 87. Arkansas 78
		87, Arkansas 78 - 1st Rd
1st Rd 2003 (Ne	w Orleans,	e 68, Arkansas 61 La.) - 1st Rd
1st Rd	LSU 85, Ai I anta, Ga.)	rkansas 56
1st Rd	South Car	olina 91, Arkansas 81
2005 (Atl 1st Rd	anta, Ga.) Tennessee	- 1st Rd e 65, Arkansas 46
2006 (Atl	anta, Ga.)	- QUARTERFINALS
1st Rd Quarter	Florida 74	80, Georgia 67 , Arkansas 71
2007 (Atl	anta, Ga.)	- FINAL
Quarter	Arkansas	82, South Carolina 52 72, Vanderbilt 71
Semi FINAL		81, Mississippi St. 72 , Arkansas 56
2008 (Atl	anta, Ga.)	- FINAL
Quarter Semi	Arkansas	81, Vanderbilt 75 92, Tennessee 91
FINAL	Georgia 6 npa, Fla.) ·	6, Arkansas 57
1st Rd	Florida 73	, Arkansas 58
2010 (Nas 1st Rd		n.) - 1st Rd 7, Arkansas 64
2011 (Atla	inta, Ga.) -	1st Rd
1st Rd 2012 (Nev	v Orleans,	e 74, Arkansas 68 La.) - 1st Rd
1st Rd 2013 (Nas	LSU 70, Ar hville Ten	kansas 54 n.) - 2nd Rd
2nd Rd	Vanderbil	t 75, Arkansas 72
2014 (Atla	anta. Ga.) •	- 2nd Rd
		olina 71, Arkansas 69
2nd Rd 2015 (Nas	South Car Shville, Ten	olina 71, Arkansas 69 n.) - FINAL
2nd Rd	South Car shville, Ten Arkansas Arkansas	n.) - FINAL 80, Tennessee 72 60, Georgia 49
2nd Rd 2015 (Nas Quarter Semi Final	South Car shville, Ten Arkansas Arkansas Kentucky	n.) - FINAL 80, Tennessee 72 60, Georgia 49 78, Arkansas 63
2nd Rd 2015 (Nas Quarter Semi Final 2016 (Nas 2nd Rd	South Car shville, Ten Arkansas Arkansas Kentucky shville, Ten Florida 68	n.) - FINAL 80, Tennessee 72 60, Georgia 49 78, Arkansas 63 n.) 2nd Rd 8, Arkansas 61
2nd Rd 2015 (Nas Quarter Semi Final 2016 (Nas 2nd Rd	South Car shville, Ten Arkansas Arkansas Kentucky shville, Ten Florida 68 shville, Ten	n.) - FINAL 80, Tennessee 72 60, Georgia 49 78, Arkansas 63 n.) 2nd Rd 8, Arkansas 61 n.) - FINAL
2nd Rd 2015 (Nas Quarter Semi Final 2016 (Nas 2017 (Nas Quarter Semi	South Car shville, Ten Arkansas Arkansas Kentucky shville, Ten Florida 68 shville, Ten Arkansas Arkansas	n.) - FINAL 80, Tennessee 72 60, Georgia 49 78, Arkansas 63 n.) 2nd Rd 8, Arkansas 61 n.) - FINAL 73, Ole Miss 72 76, Vanderbilt 62
2nd Rd 2015 (Nas Quarter Semi Final 2016 (Nas 2017 (Nas Quarter Semi Final 2018 (St.	South Car shville, Ten Arkansas Arkansas Kentucky shville, Ten Florida 68 shville, Ten Arkansas Arkansas Kentucky Louis Mo.)	n.) - FINAL 80, Tennessee 72 60, Georgia 49 78, Arkansas 63 n.) 2nd Rd 8, Arkansas 61 n.) - FINAL 73, Ole Miss 72 76, Vanderbilt 62 82, Arkansas 65 - SEMIFINALS
2nd Rd 2015 (Nas Ouarter Semi Final 2016 (Nas 2nd Rd 2017 (Nas Ouarter Semi Final 2018 (St. 2nd Rd	South Car shville, Ten Arkansas Arkansas Kentucky shville, Ten Florida 68 shville, Ten Arkansas Arkansas Kentucky Louis Mo.) Arkansas	n.) - FINAL 80, Tennessee 72 60, Georgia 49 78, Arkansas 63 n.) 2nd Rd , Arkansas 61 n.) - FINAL 73, Ole Miss 72 76, Vanderbilt 62 82, Arkansas 65 - SEMIFINALS 69, South Carolina 64
2nd Rd 2015 (Nas Ouarter Semi 2016 (Nas 2nd Rd 2017 (Nas Ouarter Semi Final 2018 (St. 2nd Rd Ouarter Semi	South Car shville, Ten Arkansas Arkansas Kentucky shville, Ten Florida 68 shville, Ten Arkansas Kentucky Louis Mo.) Arkansas Tennessee	n.) - FINAL 80, Tennessee 72 60, Georgia 49 78, Arkansas 63 n.) 2nd Rd 8, Arkansas 61 n.) - FINAL 73, Ole Miss 72 76, Vanderbilt 62 82, Arkansas 65 - SEMIFINALS 69, South Carolina 64 80, Florida 72 e 84, Arkansas 66
2nd Rd 2015 (Nas Ouarter Semi 2016 (Nas 2nd Rd 2017 (Nas Ouarter Semi Final 2018 (St. 2nd Rd Ouarter Semi	South Car shville, Ten Arkansas Arkansas Kentucky Ishville, Ten Florida 68 shville, Ten Arkansas Arkansas Kentucky Louis Mo.) Arkansas Arkansas Tennessee shville, Ten	n.) - FINAL 80, Tennessee 72 60, Georgia 49 78, Arkansas 63 n.) 2nd Rd , Arkansas 61 n.) - FINAL 73, Ole Miss 72 76, Vanderbilt 62 82, Arkansas 65 - SEMIFINALS 69, South Carolina 64 80, Florida 72
2nd Rd 2015 (Nas Ouarter Semi Final 2016 (Nas 2017 (Nas Quarter Semi Final 2018 (St. 2nd Rd Quarter Semi 2019 (Nas 2nd Rd 2020 (Nas	South Car shville, Ten Arkansas Arkansas Kentucky shville, Ten Florida 68 shville, Ten Arkansas Kentucky Louis Mo.) Arkansas Tennessee shville, Ten Florida 66 shville, Ter	n.) - FINAL 80, Tennessee 72 60, Georgia 49 78, Arkansas 63 n.) 2nd Rd 8, Arkansas 61 n.) - FINAL 73, Ole Miss 72 76, Vanderbilt 62 82, Arkansas 65 - SEMIFINALS 69, South Carolina 64 80, Florida 72 e 84, Arkansas 66 n.) - 2nd Rd o, Arkansas 50 in.) - 2nd Rd
2nd Rd 2015 (Nas Ouarter Semi Final 2016 (Nas 2nd Rd 2017 (Nas Quarter Semi 2018 (St. 2nd Rd Quarter Semi 2019 (Nas 2nd Rd	South Car shville, Ten Arkansas Arkansas Kentucky Ishville, Ten Florida 68 shville, Ten Arkansas Arkansas Kentucky Arkansas Arkansas Arkansas Tennessee shville, Ten Florida 66 shville, Ten Arkansas	n.) - FINAL 80, Tennessee 72 60, Georgia 49 78, Arkansas 63 n.) 2nd Rd , Arkansas 61 n.) - FINAL 73, Ole Miss 72 76, Vanderbilt 62 82, Arkansas 65 - SEMIFINALS 69, South Carolina 64 80, Florida 72 e 84, Arkansas 66 n.) - 2nd Rd , Arkansas 50

ARKANSAS » 2019-20 RAZORBACK BASKETBALL

Top 15: #15

Top 10: #6

Top 5: #5

No. 1: #1 11/14/00

03/07/95

1995 Final Poll

'94-95 Preseason

12

Purdue 1, Belmont 1, Liberty 1.

#PACE&SPACE Versus 2019-20 Opponents

NON-CONFERENCE

School	GMS PLAYED	Series Record	Н	A	N	Last Meeting
AUSTIN PEAY	5	Arkansas Leads, 5-0	5-0	0-0	0-0	H - W, 69-61 (12/03/19)
GEORGIA TECH	7	Arkansas Trails, 2-5	0-1	1-2	1-2	A - W, 62-61 ot (11/25/19)
INDIANA	5	Arkansas Leads, 3-2	1-0	1-2	1-0	A - W, 71-64 (12/22/19)
Montana	1	Arkansas Leads, 1-0	1-0	0-0	0-0	H - W, 64-46 (11/16/19)
North Texas	15	Arkansas Leads, 15-0	9-0	1-0	5-0	H - W, 66-43 (11/12/19)
Northern Kentuck	or 1	Arkansas Leads, 1-0	1-0	0-0	0-0	H - W, 66-60 (11/30/19)
RICE	144	ARKANSAS LEADS, 103-41	55-11	41-29	7-1	H - W, 91-43 (11/05/19)
South Dakota	2	Arkansas Leads, 2-0	1-0	1-0	0-0	H - W, 77-56 (11/22/19)
TCU	143	Arkansas Leads, 105-38	55-15	46-21	4-2	H - W, 78-67 (01/25/20)
Texas Southern	7	Arkansas Leads, 7-0	5-0	0-0	2-0	H - W, 82-51 (11/19/19)
Tulsa	61	Arkansas Leads, 37-24	25-8	9-15	3-1	H - W, 98-79 (12/14/119)
WESTERN KENTUCKY	8	Series Tied, 4-4	0-2	0-2	4-0	A - L, 79-86 ot (12/07/19)
VALPARAISO	1	Arkansas Leads, 1-0	0-0	0-0	1-0	N - W, 72-68 (12/21/19)

SOUTHEASTERN CONFERENCE

School	GMS PLAYED	Series Record	H A N	Last Meeting
ALABAMA	63	Arkansas Leads, 35-28	19-6 8-20 8-2	A - W, 82-78 (02/01/20)
SEC Only	53	Arkansas Leads, 28-25	19-6 8-18 1-1	
AUBURN	54	Arkansas Leads, 34-20	21-5 12-14 1-1	H - L, 76-79 ot (02/04/20)
SEC Only	53	Arkansas Leads, 34-19	21-5 12-14 1-0	
Florida	38	Arkansas Trails, 12-26	8-7 2-14 2-5	A - L, 59-73 (02/18/20)
SEC Only	38	Arkansas Trails, 12-26	8-7 2-14 2-5	
GEORGIA	39	Arkansas Leads, 23-16	11-3 6-10 6-3	A - L, 89-99 (02/29/20)
SEC Only	39	Arkansas Leads, 23-16	11-3 6-10 6-3	
Kentucky	44	Arkansas Trails, 11-33	7-8 3-15 1-10	H - L, 66-73 (01/18/20)
SEC Only	39	Arkansas Trails, 11-28	7-8 3-13 1-8	
LSU	69	Arkansas Leads, 37-32	20-8 12-18 5-6	H - W, 99-90 (03/04/20)
SEC Only	60	Arkansas Leads, 33-27	20-8 11-17 2-2	
Ole Miss	82	Arkansas Leads, 49-33	16-11 9-20 24-2	2 A - W, 76-72 (01/11/20)
SEC Only	53	Series Tied. 27-27	16-10 9-18 1-0	
Mississippi State	64	Arkansas Leads, 33-31	21-8 7-22 5-1	H - L, 77-78 (02/15/20)
SEC Only	55	Arkansas Leads, 28-27	20-7 6-20 2-0	
Missouri	53	Arkansas Leads, 28-25	17-9 10-16 1-0	H - W, 78-68 (02/22/20)
SEC Only	16	Arkansas Leads. 9-7	7-1 2-6 0-0	
South Carolina	35	Arkansas Leads, 20-15	11-5 6-8 3-2	H - L, 77-79 (01/29/20)
 SEC Only 	35	Arkansas Leads, 20-15	11-5 6-8 3-2	
Tennessee	43	Arkansas Trails, 21-22	11-4 4-13 6-5	H - W, 86-69 (02/26/20)
SEC Only	39	Arkansas Trails, 18-21	11-4 4-13 3-4	
Texas A&M	160	Arkansas Leads, 103-57	58-15 38-38 7-4	A - L, 69-77 (03/07/20)
SEC Only	14	Arkansas Leads 8-6	6-1 2-5 0-0	
VANDERBILT	40	Arkansas Leads, 28-12	16-3 7-8 5-1	N - W, 86-73 (03/11/20)
SEC Only	38	Arkansas Leads 27-11	15-3 7-7 5-1	

RAZORBACK SPORTS NETWORK RADIO AFFILIATES https://tunein.com/radio/Arkansas-Basketball-s308162/?_branch_match_id=730822869045812831

Batesville (Games)	KW0Z-FM - 103.3	Glenwood	KHGZ-AM - 670
Camden	KAMD-FM - 97.1	Hot Springs / Mena	KTTG-FM - 6.3
Crossett	KAGH-FM - 104.9	Jonesboro	KEGI-FM - 100.5
Crossett	KAGH-AM - AM 800	Little Rock	KABZ-FM - 103.7
DeQueen	KDQN-FM - 92.1	Magnolia	KZHE-FM - 100.5
DeWitt	KDEW-FM - 97.3	Marshall	KBCN-FM - 104.3
El Dorado	KAGL-FM - 93.3	Mena	KENA-FM - 104.1
Fayetteville	KQSM-FM - 92.1	Monett, MO	KKBL-FM - 95.9
Fayetteville (Games)	KYNG-AM - AM 1590	Monticello	KGPQ-FM - 99.9
Fayetteville	KAKS-FM - 99.5	Morrilton	KCON-FM - 99.3
Fayetteville	KUOA-AM - 1290	Mountain Home	KOMT-FM - 93.5
Fayetteville	KUOA-FM - 95.3	Ozark	KDYN-FM - 96.7
Fayetteville	KBVA-FM - HD3 106.5	Ozark	KDYN-AM - AM 1540
Forrest City	KBFC-FM - 93.5	Searcy	KRZS-FM - 99.1
Fort Smith	KERX-FM - 95.3	Texarkana	KKTK-AM - 1400
Glenwood	KHGZ-FM - 98.9	Wynne	KWYN-FM - 92.5

ARKANSAS IN THE 2019-20 NCAA/SEC

(Through Games of FINAL)		-	U
TEAM IN THE NCAA/SEC	NCAA	SEC	NO.
3-pt Field Goal Attempts (350 ranked)	115	5	728
Assist Turnover Ratio (350 ranked)	140	4	1.03
Assists Per Game (350 ranked)	266	10	11.9
Blocked Shots Per Game (350 ranked)	84	9	3.9
Defensive Rebounds per Game (350 ranked)	287	12	24.03
Fewest Fouls (350 ranked)	322	12	638
Fewest Turnovers (350 ranked)	59	1	369
Field-Goal Percentage (350 ranked)	147	6	44.3
Field-Goal Percentage Defense (350 ranked)	169	12	42.8
Free Throw Attempts (350 ranked)	8	2	776
Free Throws Made (350 ranked)	3	1	567
Free-Throw Percentage (350 ranked)	102	6	73.1
Offensive Rebounds Per Game (350 ranked)	325	14	7.5
Personal Fouls Per Game (350 ranked)	311	11	19.9
Rebound Margin (350 ranked)	342	14	-6.8
Scoring Defense (350 ranked)	185	9	69.6
Scoring Margin (350 ranked)	70	4	6.2
Scoring Offense (350 ranked)	56	5	75.8
Steals Per Game (350 ranked)	41	1	7.9
Three Pt FG Defense (350 ranked)	1	1	27.2
Three-Point Field Goals Per Game (350 ranked)	143	4	7.6
Three-Point Field-Goal Percentage (350 ranked)	175	5	33.4
Total 3-point FGM (350 ranked)	129	4	243
Total Assists (350 ranked)	251	10	381
Total Blocks (350 ranked)	81	7	124
Total Rebounds (350 ranked)	306	14	1,009
Total Rebounds Per Game (350 ranked)	332	14	31.53
Total Steals (350 ranked)	34	1	253
Turnover Margin (346 ranked)	9	1	4.5
Turnovers Forced (350 ranked)	29	1	16
Turnovers Per Game (349 ranked)	47	1	11.5
Won-Lost Percentage (350 ranked)	89	5	62.5

	RAZORBACKS IN THE NCAA/SEC	PLAYER	NCAA	SEC	NO.
	3-pt Field Goal Attempts (247 ranked)	Isaiah Joe Mason Jones	9 130	1 4	275 194
	Assist Turnover Ratio (250 ranked)	 Mason Jones	226	10	3.4
	Assists Per Game (250 ranked) Blocked Shots Per Game (249 ranked)	Adrio Bailey	104	6	5.4 1.41
	Defensive Rebounds per Game (250 ranked)		POL	U	111
	Double Doubles (247 ranked)	 limmy Whitt Ir	105	7	48.7
	Field-Goal Percentage (250 ranked)	Jimmy Whitt Jr. Mason Jones	105 157	7 11	40.7
)	Free Throw Attempts (246 ranked) Free Throws Made (249 ranked) Free-Throw Percentage (250 ranked)	Mason Jones Mason Jones Isaiah Joe	1 1 14	1 1 3	282 233 89
		Mason Jones	97	7	82.6
	Minutes Per Game (250 ranked)	Jimmy Whitt Jr.	19	2	37:02
2		Isaiah Joe	41	3	36:04
	Office size Data and Day Come (240 sector)	Mason Jones	189	10	33:45
	Offensive Rebounds Per Game (248 ranked) Points Per Game (250 ranked)	Mason Jones	8	1	22
;	runits rei Game (250 Tankeu)	Isaiah Joe	125	7	16.9
	Rebounds Per Game (249 ranked)		IL5	'	10.7
	Steals Per Game (246 ranked)	Mason Jones	119	6	1.61
		Isaiah Joe	227	10	1.42
	Three-Point Field Goals Per Game (235 ranked)		4	1	3.62
	Three-Point Field-Goal Percentage (90 ranked)	Mason Jones Isaiah Joe	168 82	7 4	2.19 34.2
	Total 3-point FGM (245 ranked)	Isaiah Joe	18	1	54.2 94
		Mason Jones	156	6	68
	Total Assists (245 ranked)	Mason Jones	217	10	106
;	Total Blocks (244 ranked)	Adrio Bailey	88	6	45
	Total Field Goal Attempts (247 ranked)	Mason Jones Jimmy Whitt Jr.	103 218	4 7	422 372
	Total Field Goals Made (245 ranked)	Mason Jones	101	5	191
)		Jimmy Whitt Jr.	144	7	181
	Total Minutes (250 ranked)	Jimmy Whitt Jr.	15	1	1185:13
		Mason Jones	199		1046:30
	Total Points (246 ranked)	Mason Jones	11	1	683
	Total Rebounds (250 ranked) Total Steals (246 ranked)	 Mason Jones	109	6	50
		Jimmy Whitt Jr.	203	10	44





Hogs Sign Davonte Davis

- Arkansas head coach Eric Musselman announced on Nov. 19 that Davonte Davis, a fourstar recruit from Jacksonville, signed a National Letter of Intent with the Razorbacks.
- · Davis (6-4, 175) is rated 80th on the ESPN Top 100 while ESPN has him the 18th-best shooting guard, the 18th-best player in the region and the second-best player in the state of Arkansas.
- "Our coaching staff is so excited to announce the signing of Davonte "Devo" Davis," Musselman said. "Devo will bring tremendous toughness and versatility to our Arkansas Razorbacks team. We love Devo's ability to be both a playmaker and a scorer at all three levels. He is an elite free throw attempt player and does a great job finishing through contact. From a defensive perspective, Devo will add a long, athletic defender that can guard multiple positions. He is an exhilarating, exciting point guard that Hog fans will love to watch and teammates will love to play with him."
- In other recruiting services, Davis is 100th on the 247Sports Composite and 16th among point guards. Rivals has him ranked 128th nationally and 29th at his position while 247Sports puts him 139th nationally and 21st among point guards. He is also #3 in the state by 247Sports.
- Davis was named to the 2019 USA TODAY All-Arkansas first team as a junior as he averaged 18.5 points, 5.3 rebounds and six assists per game. He played for Woodz Elite in the Nike EYBL.
- · He is a three-time Arkansas Activities Association All-State selection, making the 2019 5A team with Jacksonville HS and the 2A teams in 2017 and 2018 while playing at Jacksonville Lighthouse.
- As a sophomore, Davis averaged 18.4 points, 8 assists, 7 rebounds and 2 steals. As a freshman, Davis averaged 16 points and seven rebounds in leading Lighthouse to conference and regional championships as well as the Class 2A state semifinal.

Nolan Richardson Court

- · Last March, the University of Arkansas System Board of Trustees unanimously approved a resolution to name the court at Bud Walton Arena for Hall of Fame coach Nolan Richardson.
- The University unveiled Nolan Richardson Court at Bud Walton Arena on October 20 prior to exhibition game with Little Rock. Arkansas won the game 79-64 on the newly-named court.
- Richardson was 389-169 in 17 seasons as Arkansas head coach and set a school record for wins. Among his many honors are NABC and Naismith Coach of the Year (1994), USBWA Most Courageous Award (1995), University of Arkansas Sports Hall of Honor (1996), Arkansas Sports Hall of Fame (1998), College Basketball Hall of Fame (2008) and the Naismith Memorial Basketball Hall of Fame (2014). He was honored with a banner in the rafters of Bud Walton Arena in 2015.
- He led the Razorbacks to 13 NCAA Tournament appearances including six Sweet 16's (1990, 1991, 1993, 1994, 1995, 1996), four Elite Eights (1990, 1991, 1994, 1995), three Final Fours (1990, 1994, 1995) a national runner-up finish (1995) and the 1994 NCAA Championship.
- In Richardson's 22 combined years as a head coach at the collegiate level at Western Texas Junior College, the University of Tulsa and the University of Arkansas – he compiled a record of 508-206 (.711) and became the only head coach in college basketball history to win a National Junior College Championship, NIT Championship and NCAA Championship.

#PACE&SPACE PR 🕅 H » Arkansas has had 38 all-time

NBA Draft selections from 36

different players in program

game appearances by Joe

and Alvin Robertson (4).

history.







» Arkansas has 12 first round NBA Draft picks in program history with Sidney Moncrief going No. 5 overall in 1979.

America (ECBL)		Israel
Kareem Reid	Rowan County	Rashad Madde
America (BIG 3)		Italy
Joe Johnson	Triplets	Jaylen Barford
Sergerio Gipson	Triplets	Charles Thoma
Jannero Pargo	Triplets	Latvia (Russia
Austria	_	Jabril Durham
Anton Beard	UBSC Raiffeisen Graz	Lebanon
Canada		Darian Townes
Olu Famutimi	Guelph	Norway
Marvell Waithe	London	Anthlon Bell
China		Puerto Rico
Courtney Fortson	Sichuan	Coty Clarke
Sonny Weems	Guangdong ST	Saudi Arabia
Finland		Arlando Cook
Dustin Thomas	Ura Basket	Michael Qualls
Greece	_	Slovakia
Moses Kingsley	Peristeri GS	Alandise Harris
JaCorey Williams	PAOK Thessaloniki	Delvon Johnso
Iran		Spain
Willy Kouassi	Shahrdari BA	Marshawn Pow

2019-20 PROHOGS PATRICK BEVERLEY CLIPPERS • 8th Year to Play in NBA · 2009 - 2nd RD/42nd overall DANIEL GAFFORD BULLS 1st Year to Play in NBA • 2019 - 2nd RD/38th overall » The Razorbacks have 16 All-Star DUSTY HANNAHS GRIZZLIES - signed 10-day contract 2/21/20 Johnson (7), Sidney Moncrief (5) 2nd Year to Play in NBA · G League - Memphis Hustle DARYL MACON HEAT - signed 2-way contract • 2nd Year to Play in NBA • G League - Sioux Falls Skyforce **BOBBY PORTIS KNICKS** 5th Year to Play in NBA · 2015 - 1st RD/2nd overall

ECBL)		Israel	
id	Rowan County	Rashad Madden	Netanya
BIG 3)		Italy	
on	Triplets	Jaylen Barford	Pesaro
ipson	Triplets	Charles Thomas	Basket RAV
argo	Triplets	Latvia (Russia)	
		Jabril Durham	Vostak 65
ď	UBSC Raiffeisen Graz	Lebanon	
		Darian Townes	Al Riyadi
mi	Guelph	Norway	
ithe	London	Anthlon Bell	Nidaros Jets
		Puerto Rico	
ortson	Sichuan	Coty Clarke	Piratas de Quebradillas
ms	Guangdong ST	Saudi Arabia	
		Arlando Cook	Abha
mas	Ura Basket	Michael Qualls	Al Fateh Al Hasa
		Slovakia	
isley	Peristeri GS	Alandise Harris	Levice
lliams	PAOK Thessaloniki	Delvon Johnson	Prievidza
	—	<u>Spain</u>	
ssi	Shahrdari BA	Marshawn Powell	Cafes Candelas Breogan





GENE-tall SILL-uh ... Played one season at UNC Wilmington after beginning his career at Florida Atlantic. In addition to his collegiate experience ... Member of the Haitian National Team.

Received his B.A. in Communication Studies from UNCW in May 2019 ... Is pursuing an M.Ed. in Adult and Lifelong Learning at Arkansas.

2019-20 HIGHLIGHTS:

- Pulled down six boards in the season-opening win over Rice.
- Scored his 1,000th career point (in his 101st game) versus South Dakota ... Added season-high seven points, including his first 3-pointer of the season, with four rebounds.
- Got first start as a Razorback vs Northern Kentucky.
- Only played briefly versus Texas A&M, but came through with a big hustle play that led to Desi Sills' 3-pointer as time expired in the first half.
- Had only played 11 minutes over a seven-game span prior to Ole Miss ... However, was the first Razorback off the bench versus the Rebels and he played 11 first-half minutes and led the team with five rebounds.
- Made both his shots, including a 3-pointer, in scoring five points at Mississippi State ... Added two rebounds and an assist ... His layup at 12:07 in the first half was his first made field goal since the South Dakota game on Nov. 22 ... Played 16:42 (had only played 19 minutes the previous 11 games).
- $\boldsymbol{\cdot}$ Grabbed four rebounds with an assist and blocked shot in 13 minutes in the win over TCU.
- \cdot Played an SEC-high 18:20 at Tennessee, getting a dunk and making 2-of-3 from the line.

JEANTAL CYLLA 2019-20 GAME STATS

Opponent			/in		FGA	Pct	3FG	3A	Pct	FT	FTA	Pct	0	D	Tot	Avg	PF	F0	A	T0	Blk	Stl	Pts	Avg
RICE	11/05/19		21	2	7	.286	0	1	.000	1	2	.500	1	5	6	6.0	2	0	0	2	1	0	5	5.0
NORTH TEXAS	11/12/19		18	1	4	.250	0	3	.000	0	0	.000	0	2	2	4.0	2	0	0	1	0	0	2	3.5
MONTANA	11/16/19		19	0	0	.000	0	0	.000	0	0	.000	1	1	2	3.3	2	0	0	3	0	0	0	2.3
TEXAS SOUTHERN	11/19/19		10	1	3	.333	0	2	.000	0	0	.000	0	1	1	2.8	1	0	0	0	1	0	2	2.3
SOUTH DAKOTA	11/22/19)	14	3	7	.429	1	2	.500	0	0	.000	1	3	4	3.0	2	0	0	0	1	0	7	3.2
at Georgia Tech	11/25/19)	8	0	2	.000	0	2	.000	0	0	.000	0	1	1	2.7	2	0	0	0	0	0	0	2.7
NORTHERN KY	11/30/19) *	6	0	0	.000	0	0	.000	0	0	.000	0	0	0	2.3	0	0	0	0	0	0	0	2.3
AUSTIN PEAY	12/03/19	9	2	0	1	.000	0	0	.000	0	0	.000	0	0	0	2.0	1	0	0	0	0	0	0	2.0
at Western Kentucky	12/07/19) (0+	0	0	.000	0	0	.000	0	0	.000	0	0	0	1.8	0	0	0	0	0	0	0	1.8
TULSA	12/14/19)	4	0	0	.000	0	0	.000	0	0	.000	0	0	0	1.6	0	0	0	0	0	0	0	1.6
vs Valparaiso	12/21/19)	4	0	0	.000	0	0	.000	0	0	.000	0	2	2	1.6	1	0	0	1	0	0	0	1.5
at Indiana	12/29/19	9 DI	NP																					
TEXAS A&M	01/04/2	20	1	0	0	.000	0	0	.000	0	0	.000	1	0	1	1.6	0	0	0	0	0	0	0	1.3
at LSU	01/08/2	20 DI	NP																					
at Ole Miss	01/11/20)	11	0	2	.000	0	0	.000	1	4	.250	1	4	5	1.8	2	0	0	1	0	0	1	1.3
VANDERBILT	01/15/2	0	1	0	0	.000	0	0	.000	0	0	.000	0	0	0	1.7	0	0	0	1	0	0	0	1.2
KENTUCKY	01/18/2	0 DI	NP																					
at Mississippi St.	01/22/2	20	17	2	2	1.000	1	1	1.000	0	0	.000	0	2	2	1.7	2	0	1	0	0	0	5	1.5
TCU	01/25/2	20	13	0	1	.000	0	0	.000	0	0	.000	1	3	4	1.9	1	0	1	2	1	0	0	1.4
SOUTH CAROLINA	01/29/2	0	3	0	2	.000	0	1	.000	0	0	.000	0	0	0	1.8	0	0	0	0	0	1	0	1.3
at Alabama	02/01/2	20	1	0	0	.000	0	0	.000	0	0	.000	0	2	2	1.8	0	0	0	0	0	0	0	1.2
AUBURN	02/04/2	20	2	0	0	.000	0	0	.000	0	0	.000	0	0	0	1.7	1	0	0	0	0	1	0	1.2
at Missouri	02/08/2		5	0	0	.000	0	0	.000	0	0	.000	0	2	2	1.7	3	0	1	0	0	0	0	1.1
at Tennessee	02/11/2		19	1	1	1.000	0	0	.000	2	3	.667	1	0	1	1.7	3	0	1	0	0	0	4	1.2
MISSISSIPPI ST.	02/15/2	20	7	0	1	.000	0	0	.000	0	0	.000	0	1	1	1.6	3	0	0	0	0	0	0	1.2
at Florida	02/18/2	20	10	0	2	.000	0	1	.000	2	21	.000	1	1	2	1.7	2	0	0	1	0	1	2	1.2
MISSOURI	02/22/2	20	2	0	0	.000	0	0	.000	0	0	.000	0	0	0	1.6	0	0	0	0	0	0	0	1.2
TENNESSEE	02/26/2	20	1	0	0	.000	0	0	.000	0	0	.000	0	0	0	1.5	0	0	0	0	0	0	0	1.1
at Georgia	02/29/2	20 DI	NP																					
LSU	03/04/2	20 (0+	0	0	.000	0	0	.000	0	0	.000	0	0	0	1.5	0	0	0	0	0	0	0	1.1
at Texas A&M	03/07/2	20	1	0	0	.000	0	0	.000	0	0	.000	0	0	0	1.4	0	0	0	0	0	0	0	1.0
vs Vanderbilt	03/11/2	0	4	0	0	.000	0	0	.000	1	2	.500	0	1	1	1.4	0	0	0	0	0	0	1	1.0
Totals		28/1 20	04	10	35	.286	2	13	.154	7	13	.538	8	31	39	1.4	30	0	4	12	4	3	29	1.0

JEANTAL CYLLA CAREER STATISTICS

Year	GP	GS	Min	Avg	FG	FGA	Pct	3FG	3FGA	Pct	FT	FTA	Pct	0ff	Def	Tot	Avg	PF	F0	Ast	T0	Blk	Stl	Pts	Avg
2015-16 (FAU)	33	24	870	26.4	105	272	.386	44	128	.344	65	89	.730	25	89	114	3.5	85	4	16	44	15	17	319	9.7
2016-17 (FAU)	30	30	660	22.0	75	196	.383	23	87	.264	41	56	.732	28	70	98	3.3	58	0	13	29	10	13	214	7.1
2017-18 - RE	DSHI	RTED	AT UN	CW																					
2018-19 (UNCW	n 33	32	930	28.2	156	365	.427	33	106	.311	106	125	.848	48	103	151	4.6	86	2	18	46	17	17	451	13.7
2019-20 (ARK)	28	1	204	7.3	10	35	.286	2	13	.154	7	13	.538	8	31	39	1.4	30	0	4	12	4	3	29	1.0
TOTAL	124	87	2664	21.5	346	868	.399	102	334	.305	219	283	.774	109	293	402	3.2	259	6	51	131	46	50	1013	8.2

ZU 18-19 (JF. @ UNCW)												
Opp	Pts	Rebs										
at Mercer	19	10										
2016-17 (So). @ FAU	1)										
Opp		Rebs										
Webber	10	10										
2015-16 (Fr	. @ FAU											
Onn	Pts	Rebs										
	24	12										
UIJA	17	12										

DOUBLE-DOUBLES (3)

FG MADE	SEC ONLY
Season: 3 vs South Dakota (11/22/19)	2 at Miss State (01/22/20)
Career: 9 at UTEP (01/21/16)	2 at Miss State (01/22/20)
FG ATTEMPTED	SEC ONLY
Season: 7 (2x) last vs S Dakota (11/22/19)	2 (3x) last at Florida (02/18/20)
Career: 18 at Hofstra (01/17/19)	2 (3x) last at Florida (02/18/20)
3-POINT FG MADE	SEC ONLY
Season: 1 vs South Dakota (11/22/19)	1 at Miss State (01/22/20)
Career: 5 (2x) last vs Gardner-Webb (11/24/18)	1 at Miss State (01/22/20)
3-PT FG ATTEMPTS	SEC ONLY
Season: 2 vs South Dakota (11/22/19)	1 at Miss State (01/22/20)
Career: 8 at Rice (02/18/16)	1 at Miss State (01/22/20)
FT MADE	SEC ONLY
Season: 2 at Tennessee (02/11/20)	2 at Tennessee (02/11/20)
Career: 9 at Elon (02/21/9)	2 at Tennessee (02/11/20)
FT ATTEMPTED	SEC ONLY
Season: 4 at Ole Miss (01/11/20)	4 at Ole Miss (01/11/20)
Career: 11 at Elon (02/21/9)	4 at Ole Miss (01/11/20)
REBOUNDS	SEC ONLY
Season: 6 vs Rice (11/05/19)	5 at Ole Miss (01/11/20)
Career: 10 (2x) last at Mercer (12/21/18)	5 at Ole Miss (01/11/20)
ASSISTS	SEC ONLY
Season: 1 (4x) last at Tennessee (02/11/20)	1 (3x) last at Tennessee (02/11/20)
Career: 3 vs UNC Greensboro (11/13/18)	1 (3x) last at Tenn. (02/11/20)
STEALS	SEC ONLY
Season: 1 (3x) last at Florida (02/18/20)	1 (3x) last at Florida (02/18/20)
Career: 4 vs Webber (12/21/16)	1 (3x) last at Florida (02/18/20)
BLOCKED SHOTS Season: 1 (4x) last vs TCU (01/25/20) Career: 2 (6x) last vs JMU (02/02/19)	SEC ONLY
MINUTES	SEC ONLY
Season: 21:36 vs Rice (11/05/19)	18:20 at Tennessee (02/11/20)
Career: 38 at Ohio State (12/06/16)	18:20 at Tennessee (02/11/20)
GRADU ATE	RBACKS

• PERSONAL

POINTS

Season: 7 vs South Dakota (11/22/19)

Career: 25 at UTEP (01/21/16)



SEC ONLY

5 at Miss State (01/22/20)

5 at Miss State (01/22/20)

2019-20 ARKANSAS BASKETBALL » RAZORBACKS 15

NAS 1 of 10 FINALISTS FOR JERRY WEST SHOOTING GUARD OF THE YEAR

ISAIAH **JOE** G • So. • 6-5 • 167 Fort Smith, Ark. || Fort Smith Northside HS

• 2019 and 2020 USBWA All-Distirct VII

• 94 3's this season; 6th on UA season list ... Set UA season record with 113 last season ... 207 CAREER 3'S; 7TH ON THE SCHOOL'S ALL-TIME TOP 10. • SEC PLAYER OF THE WEEK (Dec. 30): 24 pts - 5 rebs / Scored 14 of team's final 32 pts in come-from-behind win at Indiana.

 AMONG ACTIV 	• AMONG ACTIVE NCAA DI PLAYERS, RANKS 3RD IN CAREER 3-POINTERS MADE PER GAME (3.45)														
• 3PT FGM/GM	3.62	4th NCAA	1st SEC	 3PT Made 	94	18th NCAA	1st SEC								
• 3PT Att	275	9th NCAA	1st SEC	• FT Pct.	89.0%	14th NCAA	3rd SEC								
• 3PT Pct.	34.2%	82nd NCAA	4th SEC	 Minutes/GM 	36:04	41st NCAA	3rd SEC								
 Steals/Gm 	1.42	227th NCAA	10th SEC	 Points/Gm 	16.9	125th NCAA	7th SEC								

• Games in double figure points: 50 for career ● 22 for 2019-20 ... Games Making 3+ 3's: 38 for career ● 18 for 2019-20

• Has made at least one 3-pointer in 57 of his 60 career games ... Had a streak of 34 gms with at least 1 trey snapped at Alabama (Feb. 2) • Had successful right knee arthroscopic debridement surgery prior to Auburn (Feb. 4) due to recurring inflammation ^ Missed five games after the surgery ... team was 0-5

* SINCE RETURN: 20.0 ppg (21 vs Mizzou • 22 vs Tenn • 26 at UGa • 11 vs LSU • 22 at A&M • 18 vs Vandy) - TOOK 7 CHARGES; MADE 34-of-34 FT ^ Despite missing a total of six games due to injury ... Still ranked 18th in the NCAA/1st SEC in 3-pointers made (94)

• Was 12-of-12 FT vs Tennessee ... The 9th Hog to shoot 100% in a game with at least 11 attempts ... UA BEST in an SEC gam

• SET ARKANSAS RECORD FOR FT% IN A SEASON - SEC GAMES: 95.6% (43-of-45) - OVERALL SEASON FT% .890; 10th on UA SEASON LIST · Had team-high 18 charges drawn; had team-high 27 charges drawn last season ... 2nd on team with 44 steals; had a team-best 51 last season.

2019-20 HIGHLIGHTS:

ONE/

Preseason 2nd team All-SEC ... Was 1 of 10 on the mid-season list for Jerry West Award

can stroke it -- probably the best in America." RECORD BOOK: 275 3's Att (single-season school record) • 95.6 FT% in SEC Gms (single-season school record) • 89.0 FT% (10th on single-season school list) • 94 3's Made (6th on single-season school list). • Scored 24 in the season opener versus Rice with a career-high seven assists • Tied Mason Jones with a team-high 16 points versus North Texas ... Was 4-of-6 from 3-point range, making his last four • After a slow start vs Texas Southern, had 33 points and five steals – both were one shy of career highs ... In the first half, was 0-of-4 from 3-point range (team was 0-of-13) with four points ... Opened second half with a trey and had 29 points with four steals in the period, making 6-of-9 from 3-point range ... Also was 9-of-11 at the free throw line – both career bests • Had a career-high nine rebounds and tied a career-high with six steals in the win at Georgia Tech ... One of his steals was huge in overtime ... After missing a 3 in the deep right corner, Joe sprinted down the court and intercepted a pass in the lane that would have been an easy layup for Tech • Led the team with six rebounds versus Austin Peay • Scored eight early points for a 12-5 lead versus Tulsa and finished with 20 points, making 4-of-10 3-pointers • Had a team-high 21 points in the win versus Valpo, making 5 3-pointers and grabbing seven rebounds ... In come-from-behind win, scored five inside final 4:14 during 12-2 run with a key steal and assist • Named SEC PLAYER OF THE WEEK as he scored 24 in the come-from-behind win at Indiana ... Scored 18 in the second half, including 14 of the teams' final 32 to erase an 11-point deficit ... Hit six triples, including three straight to start rally
Scored 17 versus Texas A&M ... In fact, he scored 11 as part of a 19-11 run to end the game ... Added five rebounds • Tied a career high with 34 points in the come-from-behind win at Ole Miss ... Scored 26 in the second half (8-10 FG; 5-7 3PT, 5-5 FT) with two keys steals inside the final two minutes ... Also had two blocks, one in the second half that led to a fast-break layup ... Down four with 4:49 to play, Arkansas finished the game on a 12-4 run with Joe scoring eight points with two steals • Only scored 5 points on 2-of-13 shooting (1-of-8 3FG) but had an SEC career-best seven rebounds with three assists • After missing five games, returned versus Missouri (Feb. 22) and scored a game-high 21 points (making 5-of-10 from 3PT) with three rebounds, three assists, one steal and one charge taken ... Made his first field goal - a 3-pointer - with 6:05 in the first half to cut an eight-point deficit to five ... Hit his second triple at 1:22 before halftime to give Arkansas its first lead - one it would not relinguish ... With Arkansas up two with 214 to play, Joe drained a 3-pointer ... A minute later with Arkansas up three, Joe hit a triple from the top of the key to secure the win

30-PT GAMES (3)

33

11/19/19 • TEXAS SOUTHERN

01/11/20 • at Ole Miss

12/01/18 • FIU

• Had 22 points with two steals and two charges taken in win vs Tennessee ... Was career-best 12-of-12 at the free throw line to become ninth Razorback to go perfect at the line with at least 11 attempts. Joe's 12-of-12 is the best by a Razorback in an SEC game • Tied for game-high honors, scoring 26 at Georgia, making 4 triples ... Was 6-of-6 at FT line and added two steals • Was 8-of-8 at FT line in scoring 11 points with two charges taken in the LSU win • Drained six 3-pointers (4-of-8 2nd half) and scored 22 points at Texas A&M, adding four rebounds • Had 18 points, making four 3's, in the SEC Tourney win over Vanderbilt ... Added five rebounds.

ISAIAH JOE 2019-20 GAME STATS

Opponent	Date G/	GS	Min	FG	FGA	Pct	3FG	3A	Pct	i FT	FTA	Pct	0 1	D	Tot	Ava	i PF	FO	A	TO I	Blk	Stl	Pts Ava
RICE	11/05/19	*	32	10	18	.556	4	11	.364	0	0	.000	0	5	5	5.0	1	0	7	5	0	0	24 24.0
NORTH TEXAS	11/12/19	*	38	5	9	.556	4	6	.667	2	2	1.000	0	3	3	4.0	0	0	2	3	1	3	16 20.0
MONTANA	11/16/19	*	37	2	13	.154	2	9	.222	3	5	.600	0	5	5	4.3	1	0	2	0	0	0	9 16.3
TEXAS SOUTHERN	11/19/19	*	37	9	20	.450	6	13	.462	9	11	.818	3	1	4	4.3	2	0	1	1	0	5	33 20.5
SOUTH DAKOTA	11/22/19	*	35	2	10	.200	1	6	.167	0	0	.000	2	3	5	4.4	2	0	5	1	0	0	5 17.4
at Georgia Tech	11/25/19	*	43	4	15	.267	3	11	.273	2	2	1.000	0	9	9	5.2	3	0	1	1	0	6	13 16.7
NORTHERN KY	11/30/19	*	39	2	11	.182	2	10	.200	4	5	.800	0	0	0	4.4	1	0	4	3	0	0	10 15.7
AUSTIN PEAY	12/03/19	*	39	4	14	.286	3	10	.300	5	5	1.000	2	4	6	4.6	1	0	1	3	0	2	16 15.8
at Western Kentucky	12/07/19	*	42	6	15	.400	5	14	.357	1	3	.333	1	3	4	4.6	1	0	2	5	1	0	18 16.0
TULSA	12/14/19	*	28	8	14	.571	4	10	.400	0	0	.000	0	3	3	4.4	4	0	1	0	1	3	20 16.4
vs Valparaiso	12/21/19	*	38	5	16	.313	5	14	.357	6	7	.857	0	7	7	4.6	2	0	1	1	1	1	21 16.8
at Indiana	12/29/19	*	39	7	20	.350	6	17	.353	4	4	1.000	1	4	5	4.7	0	0	0	2	0	0	24 17.4
TEXAS A&M	01/04/20	*	39	6	14	.429	5	12	.417	0	0	.000	1	4	5	4.7	2	0	2	1	0	2	17 17.4
at LSU	01/08/20	*	31	4	13	.308	2	9	.222	3	4	.750	1	2	3	4.6	2	0	1	1	0	2	13 17.1
at Ole Miss	01/11/20	*	39	11	18	.611	7	13	.538	5	5	1.000	0	4	4	4.5	0	0	2	2	2	2	34 18.2
VANDERBILT	01/15/20	*	32	4	12	.333	4	11	.364	0		.000	0	4	4	4.5	1	0	3	0	0	1	12 17.8
KENTUCKY	01/18/20	*	37	4	14	.286	3	11	.273	2	2	1.000	2	3	5	4.5	2	0	0	1	0	2	13 17.5
at Mississippi St.	01/22/20	*	36	2	13	.154	1	8	.125	0	0	.000	0	7	7	4.7	4	0	3	3	0	1	5 16.8
TCU	01/25/20		DNP	- Inj																			
SOUTH CAROLINA	01/29/20		36	5	16	.313	5	14	.357	1	2	.500	0	1	1	4.5	1	0	0	2	0	1	16 16.8
at Alabama	02/01/20	*	21	0	3	.000	0	3	.000	0	0	.000	0	1	1	4.3	2	0	0	0	0	0	0 16.0
AUBURN	02/04/20)	DNP	- Inj																			
at Missouri	02/08/20)	DNP	- Inj																			
at Tennessee	02/11/20		DNP	- Inj																			
MISSISSIPPI ST.	02/15/20		DNP	- Inj																			
at Florida	02/18/20		DNP	- Inj																			
MISSOURI	02/22/20) *	37	6	12	.500	5	10	.500	4	4	1.000	0	3	3	4.2	1	0	3	2	0	1	21 16.2
TENNESSEE	02/26/20		34	4	12	.333	2	8	.250	12	12	1.000	0	3	3	4.2	3	0	1	2	0	2	22 16.5
at Georgia	02/29/20		40	8	18	.444	4	10	.400	6	-	1.000	0	3	3	4.1	1	0	1	0	0	2	26 16.9
LSU	03/04/20		38	1	7	.143	1	7	.143	8		1.000	0	3	3	4.1	2	0	1	1	1	0	11 16.6
at Texas A&M	03/07/20		37	7	17	.412	6	15	.400	2		1.000	0	4	4	4.1	4	0	0	3	0	1	22 16.8
vs Vanderbilt	03/11/20	*	33	6	16	.375	4	13	.308	2		1.000	1	4	5	4.1	5	1	1	2	0	0	18 16.9
Totals	26/	25	937	132	360	.367	94	275	.342	81	91	.890	14	93	107	4.1	48	1	45	45	7	36	439 16.9

ISAIAH JOE CAREER STATISTICS

Year	GP	GS	Min	Avg	FG	FGA	Pct	3FG	3FGA	Pct	FT	FTA	Pct	Off	Def	Tot	Avg	PF F	0	Ast	T0	Blk	Stl	Pts	Avg
2018-19	34	34	1024	30.1	148	358	.413	113	273	.414	62	82	.756	21	73	94	2.8	64	0	58	42	5	51	471	13.9
2019-20	26	25	937	36.0	132	360	.367	94	275	.342	81	91	.890	14	93	107	4.1	48	1	45	45	7	36	439	16.9
TOTAL	60	59	1961	32.7	280	718	.390	207	548	.378	143	173	.827	35	166	201	3.4	112	1	103	87	12	87	910	15.2



Cuonzo Martin - Missouri Head Coach "Not many guys can shoot the ball like that. He

• PERSONAL BESTS •

SEC ONLY

POINTS

ARKANSAS » 2019-20 RAZORBACK BASKETBALL 16

Season: 34 at Ole Miss (01/11/20)	34 at Ole Miss (01/11/20)
Career: 34 (2x) last at Ole Miss (01/11/20)	34 at Ole Miss (01/11/20)
Gareer: 34 (2x) last at ole Miss (0)/11/20) FG MADE Season: 11 at Ole Miss (01/11/20) Career: 11 (2x) last at Ole Miss (01/11/20)	SEC ONLY 11 at Ole Miss (01/11/20) 11 at Ole Miss (01/11/20)
FG ATTEMPTED	SEC ONLY
Season: 20 (2x) last at Indiana (12/29/19)	18 at Ole Miss (01/11/20)
Career: 20 (2x) last at Indiana (12/29/19)	18 (2x) last at Ole Miss (01/11/20)
3-POINT FG MADE	SEC ONLY
Season: 7 at Ole Miss (01/11/20)	7 at Ole Miss (01/11/20)
Career: 10 vs. FIU (12/01/18)	7 (2x) last at Ole Miss (01/11/20)
3-PT FG ATTEMPTS	SEC ONLY
Season: 17 at Indiana (12/29/19)	15 at Texas A&M (03/07/20)
<u>Career: 17 at Indiana (12/29/19)</u>	15 aaat Texas A&M (03/07/20)
FT MADE	SEC ONLY
Season: 12 vs Tennessee (02/26/20)	12 vs Tennessee (12/26/20)
Career: 12 vs Tennessee (02/26/20)	12 vs Tennessee (02/26/20)
FT ATTEMPTED	SEC ONLY
Season: 12 vs Tennessee (02/26/20)	12 vs Tennessee (12/26/20)
Career: 12 vs Tennessee (02/26/20)	12 vs Tennessee (02/26/20)
REBOUNDS	SEC ONLY
Season: 9 at Georgia Tech (11/25/19)	7 at Miss State (01/22/20)
Career: 9 at Georgia Tech (11/25/19)	7 at Miss State (01/22/20)
ASSISTS	SEC ONLY
Season: 7 vs Rice (11/05/19)	3 (2x) last at Miss State (01/22/20)
Career: 7 vs Rice (11/05/19)	5 vs Vanderbilt (02/05/19)
STEALS Season: 6 at Georgia Tech (11/25/19)	SEC ONLY
Career: 6 (2x) last at Ga Tech (11/25/19)	2 (5x) last at Georgia (02/29/20) 6 vs Alabama (03/09/19)
	2 (5x) last at Georgia (02/29/20)
Career: 6 (2x) last at Ga Tech (11/25/19) BLOCKED SHOTS Season: 2 at Ole Miss (01/11/20)	2 (5x) last at Georgia (02/29/20) 6 vs Alabama (03/09/19) SEC ONLY 2 at Ole Miss (01/11/20)

#PACE&SPACE



DOUBLE-DOUBLES (1)

11/16/19 • MONTANA 12 pts 11 reb

- Named to the 2019 AND 2020 SEC Community Service Team.
- ${\boldsymbol{\cdot}}$ Named the SEC Defensive Player of the Year by HoopsHD.com.
- Represented Arkansas on the SEC Men's Basketball Leadership Council ... Member of the Arkansas Student-Athlete Advisory Committee.
 Blocks 45 88th NCAA 6th SEC Blocks/Gm 141 104th NCAA 6th SEC
- Had at least one blocked shot in 26 of 32 games this season and at least one steal 21 times.
- With 100 blocks and 92 steals for his career, Bailey is 1 of 5 Razorbacks with 100+ blocks and 90+ steals, joining Steven Hill, Derek Hood, Oliver Miller and Todd Day.
- Led the team in deflections with 139 deflections (9 vs Valpo & Auburn / 8 vs South Dakota & @ LSU)
 Was 2-of-12 from 3-point range last season (and career) ... Was 15-of-39 (...385) from deep this season
- •For his career in SEC play, has made 12 3-pointers 11 in 2020 (1-of-6 in 2019 and 11-of-29 -37.9% in 2020)
- ^1 each at LSU '19, at LSU '20, vs Kentucky '20, vs Auburn '20 at Mizzou '20, vs Mizzou '20
- ^ 2 each at Tennessee '20, vs Miss State '20 and at Florida '20

2019-20 HIGHLIGHTS:

Pulled down a then career-high nine rebounds and tied then career-high with three steals versus Rice

 Had a career-high four steals versus North Texas
 Recorded first career double-double with 12 points and career-high 11 rebounds in the win over Montana
 Accounted for five of Arkansas' 10 blocked shots vs. Texas Southern ... The five rejections tied a career high
 For the four games of the Collegiate Hoops Roadshow, averaged 6.8 points and 5.3 rebounds ... Led the team with seven blocked shots and hit two free throws with 11 seconds left versus Northern Kentucky to put the Hogs up four and seal the win
 Scored 10 points vs Valpo, making 2-of-3 from 3-pt range ... Had five rebounds, three steals and nine deflections ... Tied a career high with five blocked shots, including a one to secure the win with 43 seconds left
 Played 33 minutes at Indiana ... Only scored three points, but had a team-best eight rebounds and team-best six deflections with a steal and two blocked shots ... Held big man Trayce Jackson-Davis, who scored 20 points, to just four second-half points and zero field goal attempts the final nine minutes ... "Give them credit to for the adjustment. They switched to No. 2 (Bailey) to guard me. He was a lot bigger and stronger. It was a good adjustment," Jackson-Davis said
 Had four blocked shots at LSU and played over 30 minutes – both career-highs in SEC play
 Versus Kentucky, registered three steals and two blocked shots with five rebounds and an early 3-pointer
 Bounced backs from a tough outing at Alabama (0 pts, 1 reb) to have perhaps his best game versus SEC competition vs Auburn ... Had then SEC career highs in points (11) and rebounds (7) with an assist, blocked shot and two steals
 Lee was a lot bigger and stronger. If was a good adjustment (7, FG attempts (14), 3FG made (2

ADRIO BAILEY 2019-20 GAME STATS

RİČE 11/05/19 * 21 4 7 .571 0 0.000 2 7 9 9.0 3 0 1 3 1			0/00							P (= 0		-				
NORTH TEXAS 11/12/19 * 28 3 4 7.50 1 2 500 2 3 5 7.0 1 0 0 1 4 8 8.0 MONTANA 11/16/19 * 31 4 7 .571 0 1.000 4 6.667 5 6 11 8.1 4 0 1 1 0 12 9.3 TEXAS SOUTHERN 11/12/19 * 12 3 7 7.8 0 0 0 0 0 2 2 5.7 3 0 3 1 2 8 7.8 at Georgia Tech 11/22/19 * 32 5 .600 0 0.000 2 2 5.7 3 0 3 3 1 4 7.8 7.8 7.8 7.8 7.8 7.8 7.8 7.8 7.8 7.8 7.8 7.8 7.8 7.8 <t< td=""><td>Opponent</td><td>Date</td><td>G/GS</td><td>Min</td><td></td><td>FGA</td><td>Pct</td><td>3FG</td><td>3A</td><td>Pct</td><td></td><td></td><td>Pct</td><td>0</td><td>D</td><td>Tot</td><td>Avg</td><td></td><td></td><td>A</td><td></td><td>BIK</td><td></td><td>Pts</td><td>Avg</td></t<>	Opponent	Date	G/GS	Min		FGA	Pct	3FG	3A	Pct			Pct	0	D	Tot	Avg			A		BIK		Pts	Avg
MONTANA II/16/19 * 31 4 7 571 0 1.000 4 6.667 5 6 11 8.3 4 0 1 1 0 12 9.3 TEXAS SOUTHERN II/19/19 * 17 2 6 333 0 1.000 0 0.000 1 3 4 7.3 3 0 3 5.4 4 0 0 1 1 1 0 1 3 7 7.8 af Georgia Tech II/25/19 * 32 3 5.600 0 0.000 2 2 5.3 0 0 1 3 0 1 4 7.3 AUSTIN PEAY 12/03/19 * 18 1 1.000 0 0.000 2 2 4 8.8 4 0 0 1 4 7.3 5 600 0 0.000 2 2 4 4.8 0 0 1 0 1 0 1 7.3 5 600			·		· ·	7		0	-		0	•		-	7			3		1	3	1	-	-	
TEXAS SOUTHERN 11/10/19 * 17 2 6 333 0 1 000 0 0.000 1 3 4 7.3 3 0 1			/		-			1	2		1	2		-		-		1	-	0	1	1		-	
SOUTH DAKOTA 11/22/19 * 21 3 7 429 1 11.000 0 0.000 0 3 3 6.4 4 0 1 1 3 7 7.8 at Georgia Tech 11/25/19 * 3 5 6.00 0 0.000 2 2 5.7 3 0 1 3 7 7.8 AUSTIN PEAY 11/30/19 * 19 1 5 2.00 0 1.000 2 2 4.9 2 0 2 2 4 6.9 AUSTIN PEAY 12/03/19 * 18 1 11.000 0 0.000 2 2 4 4.8 4 0 0 1 7 7.6 TULSA 12/07/19 * 30 3 6.500 0 0.000 1 2 3 4.6 3 0 0 1 3 6 7.6 TULSA 12/19 * 3 5.600 2 3.667 2 5.400 <td< td=""><td></td><td></td><td>2</td><td></td><td>· ·</td><td>7</td><td></td><td>0</td><td>1</td><td></td><td>4</td><td>6</td><td></td><td>5</td><td></td><td>11</td><td></td><td></td><td>0</td><td>1</td><td>_1</td><td></td><td>0</td><td>12</td><td></td></td<>			2		· ·	7		0	1		4	6		5		11			0	1	_1		0	12	
at Georgia Tech 1/25/19 * 3 5 600 0 0.000 2 2 5.7. 3 0 3 3 1 2 8 7.8 NORTHERN KY 11/30/19 * 19 1 5.200 0 1.000 2 3.667 1 2 3 5.3 0 0 1 4 7.3 AUSTIN PEAY 12/03/19 * 18 1 1.000 0 0.000 2 2 4.9 2 0 2 2 4 6.9 at Western Kentucky 12/07/19 * 3 5 .600 0 0.000 2 4 4.8 4 0 0 1 7.6 7 ULSA 12/14/19 * 12 3 5.600 1 2 5 4.00 1 1 2 2 8 7.0 7 3 5.60 1 2 5 4.0 1 1 2 6.5 7.3 1 1 1 2 2 8	TEXAS SOUTHERN	11/19/1	9 *		2	6	.333	0	1	.000	0	0	.000	1	3	4	7.3	3	0	3	0	5	1	4	8.0
NORTHERN KY 11/30/19 * 19 1 5 .200 0 1 .000 2 3 .667 1 2 3 5.3 0 0 1 3 0 1 4 7.3 AUSTIN PEAY 12/03/19 * 18 1 11.000 0 0.000 2 2 4.9 2 0 2 2 4 6.9 at Western Kentucky 12/14/19 * 19 3 5 .600 0 0.000 2 4 .500 1 2 3 4.6 3 0 0 2 2 8 7.0 vs Valparaiso 12/21/19 * 27 3 5 .600 2 3 .667 1 2 .50 1 7.3 3 .67 1 3 .5 8 .49 2 0 0 1 1 0 2 .5 .40 0 1 1 0 2 .6.5 .4 .4 0 0 1	SOUTH DAKOTA	11/22/1	9 *	21	3	7	.429	1	1	1.000	0	0	.000	0	3	3	6.4	4	0	0	1	1	3	7	7.8
AUSTIN PEAY 12/03/19 * 18 1 11.000 0 0.000 2 2 1000 0 2 2 4.9 2 0 2 2 4 6.9 at Western Kentucky 12/07/19 * 30 3 6.500 0 1.000 1 2 5.500 2 2 4 4.8 4 0 0 1 0 7 6.9 TULSA 12/14/19 * 19 3 5.600 2 3.667 2 5.400 1 4 5 4.6 1 0 0 1 7.3 at Indiana 12/29/19 * 32 1 6 167 0 0.000 1 1 4 5 4.6 1 0 0 1 3 6.5 at Isu 01/08/20 * 29 3 5 600 1 2.500 1 1 1 0 2 0 1 1 0 2 6.5 at Iole Miss 01/1/20 *	at Georgia Tech	11/25/1	9 *	32	3	5	.600	0	0	.000	2	2	1.000	0	2	2	5.7	3	0	3	3	1	2	8	
at Western Kentucky 12/07/19 * 30 3 6 .500 0 1 000 1 2 2 4 4.8 4 0 0 1 0 7 6.9 TULSA 12/14/19 * 19 3 5 .600 2 3 .667 2 5 .400 1 4 5 .46 10 0 1 5 .3 10 7.3 at Indiana 12/29/19 * 32 1 6 .167 0 0.000 1 2 .500 3 5 8 .49 2 0 0 1 0 2 6.53 .500 0 .000 0 0 0 0 1 0 2 5 .60 1 1 .60 0 1 0 2 0 0 1 0 0 1 0 0 1 0 0 1 0 0 1 0 0 1 0 0 1 0 0<	NORTHERN KY	11/30/1	9 *	19	1	5	.200	0	1	.000	2	3	.667	1	2	3	5.3	0	0	1	3	0	1	4	7.3
at Western Kentucky 12/07/19 * 30 3 6 .500 0 1.000 1 2 .500 1 2 3 4.6 3 0 0 2 2 2 4 4.8 4 0 0 0 1 0 1 0 1 0 0 2 2 2 4 4.8 4 0 0 0 1 0 1 0 1 0 0 1 0 1 0 1 0 1 0 0 1 0 0 1 0 1 0 0 1 0 0 1 0 0 1 0 0 1 0 0 1 0 0 0 0 0 1 1 0 1 1 0 1 1 0 1 0 0 1 0 0 1 1 0 1 0 0 1 0 0 1 0 1 1 1 0 1	AUSTIN PEAY	12/03/	19 *	18	1	1	1.000	0	0	.000	2	2	1.000	0	2	2	4.9	2	0	2	0	2	2	4	6.9
vs Valparaiso 12/21/19 * 27 3 5 .600 2 3 .667 2 5 .400 1 4 5 4.6 1 0 0 1 5 3 10 7.3 at Indiana 12/29/19 * 32 1 6 .167 0 0.000 1 2 5 8 4.9 2 0 0 1 2 1 3 6.9 TEXAS A&M 01/04/20 * 18 1 2 .500 1 1.000 1 6 7 4.8 4 0 0 1 4 5 4.8 0 1 4 1 8 6.6 at Ole Miss 01/11/20 * 25 3 6 .500 0 1.000 2 2.1000 0 5 5 4.8 4 0 1 1 0 3 5.5 At Indisa 01/18/20 * 24 5 .400 1 1 0 3 1	at Western Kentucky	12/07/	9 *	30	3	6	.500	0	1	.000	1	2	.500	2	2	4	4.8	4	0	0	0	1	0	7	
vs Valparaiso 12/21/19 * 27 3 5 .600 2 3 .667 2 5 .400 1 4 5 4.6 1 0 0 1 5 3 10 7.3 at Indiana 12/29/19 * 32 1 6 .167 0 0.000 1 2 5 8 4.9 2 0 0 1 2 1 3 6.9 TEXAS A&M 01/04/20 * 18 1 2 .500 1 1.000 1 6 7 4.8 4 0 0 1 4 5 4.8 0 1 4 1 8 6.6 at Ole Miss 01/11/20 * 25 3 6 .500 0 1.000 2 2.1000 0 5 5 4.8 4 0 1 1 0 3 5.5 At Indisa 01/18/20 * 24 5 .400 1 1 0 3 1	TULSA	12/14/1	9 *	19	3	5	.600	0	0	.000	2	4	.500	1	2	3	4.6	3	0	0	2	2	2	8	7.0
TEXAS A&M 01/04/20 * 18 1 2 .500 0 0.000 0 0.000 0 1 1.4.6 4 0 0 1 0 2 6.5 at LSU 01/08/20 * 29 3 5 .600 1 2 .500 1 11.000 1 6 7 4.8 4 0 0 1 4 1 8 6.6 at Ole Miss 01/11/20 * 25 3 6 .500 0 1.000 2 2 1.4 5 4.8 4 0 1 1 0 3 6 .50 VANDERBILT 01/15/20 * 18 0 3 .000 0 .000 3 7 .429 1 4 5 .8 3 0 2 0 3 .6 .6.5 KENTUCKY 01/18/20 * 20 3 5 .600 0 .000 1 1.000 2 4 .8 4 0 <td>vs Valparaiso</td> <td>12/21/1</td> <td>9 *</td> <td>27</td> <td>3</td> <td>5</td> <td>.600</td> <td>2</td> <td>3</td> <td>.667</td> <td>2</td> <td>5</td> <td>.400</td> <td>1</td> <td>4</td> <td>5</td> <td>4.6</td> <td>1</td> <td>0</td> <td>0</td> <td>1</td> <td>5</td> <td>3</td> <td>10</td> <td></td>	vs Valparaiso	12/21/1	9 *	27	3	5	.600	2	3	.667	2	5	.400	1	4	5	4.6	1	0	0	1	5	3	10	
at LSU 01/08/20 * 29 3 5 .600 1 2 .500 1 1 100 1 6 7 4.8 4 0 0 1 4 1 8 6.6 at Ole Miss 01/11/20 * 25 3 6 .500 0 1 .000 2 2 1.000 0 5 5 4.8 4 0 1 0 2 0 8 6.7 VANDERBILT 01/18/20 * 24 2 5 .400 1 3 .333 1 6.167 1 4 5 4.8 3 0 2 0 2 3 5.600 0 1.000 1 3 4.8 4 0 0 1 1 6 6.4 CU 01/22/20 * 3 5 .600 0 .000 1 0 1 1 0 3 1 0 3 1 0 .64 8 4 0 0	at Indiana	12/29/	19 *	32	1	6	.167	0	0	.000	1	2	.500	3	5	8	4.9	2	0	0	1	2	1	3	6.9
at Ole Miss 01/11/20 * 25 3 6 .500 0 1 .000 2 2 1.000 0 5 5 4.8 4 0 1 0 2 0 8 6.7 VANDERBILT 01/15/20 * 18 0 3 .000 0 0.000 3 7 .429 1 4 5 4.8 5 1 0 1 1 0 3 .6.5 KENTUCKY 01/18/20 * 24 2 5 .400 1 3 .333 1 6 .64 .6.7 1 4 5 4.8 4 0 0 1 1 0 6 .6.4 TCU 01/25/20 3 3 5 600 0 0.000 1 10.000 2 4 6 0 3 1 0 6 6.4 CU 01/25/20 34 3 5 600 0 0.000 0 0.000 1 1 1	TEXAS A&M	01/04/	20 *	18	1	2	.500	0	0	.000	0	0	.000	0	1	1	4.6	4	0	0	1	1	0	2	6.5
VANDERBILT 0/1/5/20 * 18 0 3 .000 0 0.000 3 7 .429 1 4 5 4.8 5 1 0 1 1 0 3 6.5 KENTUCKY 01/18/20 * 24 2 5 .400 1 3 .333 1 6 .167 1 4 5 4.8 3 0 2 0 2 3 6 .6.5 at Mississippi St. 01/22/20 * 20 3 5 .600 0 1.000 0 2 .000 1 3 4 4.8 4 0 0 1 1 0 6 6.4 TCU 01/25/20 * 33 5 .600 0 0.000 0 0.000 0 2 4 7 4 0 0 1 1 7 6.5 SOUTH CAROLINA 01/29/20 * 13 2 4 .000 0 0.000 1 0 1 <td>at LSU</td> <td>01/08/</td> <td>20 *</td> <td>29</td> <td>3</td> <td>5</td> <td>.600</td> <td>1</td> <td>2</td> <td>.500</td> <td>1</td> <td>1</td> <td>1.000</td> <td>1</td> <td>6</td> <td>7</td> <td>4.8</td> <td>4</td> <td>0</td> <td>0</td> <td>1</td> <td>4</td> <td>1</td> <td>8</td> <td>6.6</td>	at LSU	01/08/	20 *	29	3	5	.600	1	2	.500	1	1	1.000	1	6	7	4.8	4	0	0	1	4	1	8	6.6
KENTUCKY 01/18/20 * 24 2 5 .400 1 3 .333 1 6 .167 1 4 5 4.8 3 0 2 0 2 3 5 .600 0 1 .000 0 2 .000 1 3 .333 1 6 .167 1 4 5 4.8 4 0 0 1 1 0 6 6.4 TCU 01/22/20 * 34 3 5 .600 0 0.000 1 1 0 0 1 1 0 6 6.4 SOUTH CAROLINA 01/22/20 * 13 2 4 .500 0 0.000 0 0.000 0 2 2 4.7 4 0 0 1 1 0 4 6.4 At labama 02/01/20 * 13 3 100 0 0.000 1 0 1 0 0 0 0 0 0 0	at Ole Miss	01/11/2	0 *	25	3	6	.500	0	1	.000	2	2	1.000	0	5	5	4.8	4	0	1	0	2	0	8	6.7
at Mississippi St. 01/22/20 * 20 3 5 600 0 1 000 0 2 000 1 3 4 4.8 4 0 0 1 0 6 6.4.4 TCU 01/25/20 * 34 3 5 600 0 0.000 1 1 0 0 1 1 0 6 6.4.4 TCU 01/25/20 * 13 2 4 500 0 0.000 0 0.000 0 2 2 4.7 4 0 0 1 1 7 6.5 SOUTH CAROLINA 01/25/20 * 13 2 4 500 0 0.000 1 0 1 4 6 4.4 4 0 0 1 0 0 0 0 0 0 0 0 0 0 0 0 0 0 0 0 0 0 1 1 1 1 0 0 0 0	VANDERBILT	01/15/	20 *	18	0	3	.000	0	0	.000	3	7	.429	1	4	5	4.8	5	1	0	1	1	0	3	6.5
TCU 01/25/20 * 34 3 5 600 0 0.000 1 1 1000 2 4 6 4.8 4 0 0 1 1 7 6.5 SOUTH CAROLINA 01/25/20 * 13 2 4 .500 0 0.000 0 0.000 0 2 2 4.7 4 0 0 1 1 0 6 4.4 4 <td< td=""><td>KENTUCKY</td><td>01/18/</td><td>20 *</td><td>24</td><td>2</td><td>5</td><td>.400</td><td>1</td><td>3</td><td>.333</td><td>1</td><td>6</td><td>.167</td><td>1</td><td>4</td><td>5</td><td>4.8</td><td>3</td><td>0</td><td>2</td><td>0</td><td>2</td><td>3</td><td>6</td><td>6.5</td></td<>	KENTUCKY	01/18/	20 *	24	2	5	.400	1	3	.333	1	6	.167	1	4	5	4.8	3	0	2	0	2	3	6	6.5
SOUTH CAROLINA 01/29/20 * 13 2 4 .500 0 0.000 0 2 2 4.7 4 0 0 3 1 0 4 6.4 at Alabama 02/01/20 6 0 3 .000 0 0.000 1 0 1 4.50 0 0 1 0 0 0 0 0.000 1 0 1 4.54 0 0 1 0	at Mississippi St.	01/22/	20 *	20	3	5	.600	0	1	.000	0	2	.000	1	3	4	4.8	4	0	0	1	1	0	6	6.4
at Alabama 02/01/20 6 0 3.000 0 0.000 1 0 1 4.5 0 0 1 0 0 6.00 AUBURN 02/01/20 * 35 5 6 .833 1 2 .500 0 2 0.000 1 6 7 4.6 4 0 1 1 1 2 11 6.3 at Missouri 02/04/20 * 20 3 3 1.000 1 11.000 3 5 6.00 1 2 3 4.6 5 1 1 4 1 2 11 6.3 at Tennessee 02/11/20 * 20 2 4 .500 2 3 .667 0 0.000 0 3 3 4.5 5 1 0 1 0 6.6 MISSISIPIST. 02/15/20 * 30 7 14 .500 2 5 400 0 0.000 2 2 4 5 1	TCU	01/25/	20 *	34	3	5	.600	0	0	.000	1	1	1.000	2	4	6	4.8	4	0	0	1	1	1	7	6.5
AUBURN 02/04/20 * 35 5 6 .833 1 2 .500 0 2 .000 1 6 7 4.6 4 0 1 1 1 2 11 6.33 at Missouri 02/08/20 * 29 3 3 1.000 1 11000 3 5 600 1 2 3 4.6 5 1 1 4 1 2 10 6.4 at Tennessee 02/11/20 * 20 2 4 .500 2 3 .667 0 0.000 0 3 3 4.5 5 1 0 1 0 2.6 6.4 MISSISIPPI ST. 02/15/20 * 28 4 8 .500 2 3 .667 0 0.000 2 2 4 4.5 1 1 1 10 6.6 MISSOURI 02/22/20 * 31 4 8 .500 1 3 .333 2 3 .667 1 4 5 1 <td>SOUTH CAROLINA</td> <td>01/29/</td> <td>20 *</td> <td>13</td> <td>2</td> <td>4</td> <td>.500</td> <td>0</td> <td>0</td> <td>.000</td> <td>0</td> <td>0</td> <td>.000</td> <td>0</td> <td>2</td> <td>2</td> <td>4.7</td> <td>4</td> <td>0</td> <td>0</td> <td>3</td> <td>1</td> <td>0</td> <td>4</td> <td>6.4</td>	SOUTH CAROLINA	01/29/	20 *	13	2	4	.500	0	0	.000	0	0	.000	0	2	2	4.7	4	0	0	3	1	0	4	6.4
Att Missouri 02/08/20* 29 3 1.000 1 1.000 1 2 1 <th1< th=""> <th< td=""><td>at Alabama</td><td>02/01/</td><td>20</td><td>6</td><td>0</td><td>3</td><td>.000</td><td>0</td><td>0</td><td>.000</td><td>0</td><td>0</td><td>.000</td><td>1</td><td>0</td><td>1</td><td>4.5</td><td>0</td><td>0</td><td>0</td><td>1</td><td>0</td><td>0</td><td>0</td><td>6.0</td></th<></th1<>	at Alabama	02/01/	20	6	0	3	.000	0	0	.000	0	0	.000	1	0	1	4.5	0	0	0	1	0	0	0	6.0
at Tennessee 02/11/20 * 20 2 4 .500 2 3 .667 0 0 000 0 3 3 4.5 5 1 0 1 0 2 6 6.4 MISSISSIPPI ST. 02/15/20 * 28 4 8 .500 2 3 .667 0 0 0.000 2 2 4 4.5 3 0 1 4 1 1 10 6.6 at Florida 02/18/20 * 30 7 14 .500 2 5 .400 0 0.000 2 6 8 4.6 4 0 0 1 0 1 16 6.9 MISSIOURI 02/22/20 * 11 1 2 .500 0 1 .000 0 2 2 4.5 5 1 0 0 1 2 .69 at Georgia 02/29/20 * 21 2 5 .400 0 0 0 2	AUBURN	02/04	/20 *	35	5	6	.833	1	2	.500	0	2	.000	1	6	7	4.6	4	0	1	1	1	2	11	6.3
MISSISSIPPI ST. 02/15/20 * 28 4 8 500 2 3 667 0 0.000 2 2 4 4.5 3 0 1 4 1 1 10 6.6 at Florida 02/15/20 * 30 7 14 .500 2 3 .667 0 0.000 2 2 4 4.5 3 0 1 4 1 1 10 6.6 at Florida 02/18/20 * 30 7 14 .500 2 5 .400 0 0.000 2 6 8 4.6 4 0 0 1 1 16 6.9 MISSURI 02/22/20 * 11 1 2 .500 0 1.000 0 0.000 0 2 2 4.5 5 1 0 0 1 2 6.9 at Georgia 02/29/20 21 2 5 .400 0 1 0.00 2 2 .500 <t< td=""><td>at Missouri</td><td>02/08</td><td>/20 *</td><td>29</td><td>3</td><td>3</td><td>1.000</td><td>1</td><td>1</td><td>1.000</td><td>3</td><td>5</td><td>.600</td><td>1</td><td>2</td><td>3</td><td>4.6</td><td>5</td><td>1</td><td>1</td><td>4</td><td>1</td><td>2</td><td>10</td><td>6.4</td></t<>	at Missouri	02/08	/20 *	29	3	3	1.000	1	1	1.000	3	5	.600	1	2	3	4.6	5	1	1	4	1	2	10	6.4
at Florida 02/18/20 * 30 7 14 .500 2 5 .400 0 0.000 2 6 8 4.6 4 0 1 0 1 16 6.9 MISSOURI 02/22/20 * 31 4 8 .500 1 3 .333 2 3 .667 1 4 5 4.6 5 1 0 0 1 2 .617 .1 4 5 4.6 5 1 0 0 1 2 .11 .71	at Tennessee	02/11/	20 *	20	2	4	.500	2	3	.667	0	0	.000	0	3	3	4.5	5	1	0	1	0	2	6	6.4
at Florida 02/18/20 * 30 7 14 .500 2 5 .400 0 0.000 2 6 8 4.6 4 0 1 0 1 16 6.9 MISSOURI 02/22/20 * 31 4 8 .500 1 3 .333 2 3 .667 1 4 5 4.6 5 1 0 0 1 2 .617 .1 4 5 4.6 5 1 0 0 1 2 .11 .71	MISSISSIPPI ST.	02/15/	20 *	28	4	8	.500	2	3	.667	0	0	.000	2	2	4	4.5	3	0	1	4	1	1	10	6.6
MISSOURI 02/22/20 * 31 4 8 500 1 3 333 2 3 667 1 4 5 4.6 5 1 0 0 1 2 11 7.1 TENNESSEE 02/26/20 * 11 1 2 .500 0 1 .000 0 2 2 4.5 5 1 0 0 1 2 6.9 at Georgia 02/29/20 * 21 2 5 .400 0 1 .000 2 2 4.5 5 1 0 0 2 0 6.9 LSU 03/04/20 * 14 0 2 .000 0 .000 1 2 500 0 2 2 4.4 3 0 1 0 1 6.7 LSU 03/07/20 * 22 0 3 .000 0 0.000 1 4 5 4.5		02/18/	20 *		7	14		2	5		0	0	.000	2		8	4.6		0	0	1	0	1		
TENNESSEE 02/26/20 * 11 1 2 .500 0 1.000 0 0.000 0 2 2 4.5 5 1 0 0 1 2 6.9 at Georgia 02/29/20 * 21 2 5 .400 0 1.000 2 4 .50 1 3 4 4.5 5 1 0 0 2 0 6.9 LSU 03/04/20 * 14 0 2 .000 0 2 .000 1 2 .500 0 2 2 4.4 3 0 1 0 1 6.7 at Texas A&M 03/07/20 * 22 0 3 .000 0 .000 1 4 5 4.5 2 0 1 3 1 6 6.5 vs Vanderbilt 03/11/20 5 0 0.000 0 0.000 1 2 3 4.4		02/22	20 *	31	4		.500	1	3	.333	2	3	.667	1	4	5	4.6	5	1	0	0	1	2		
at Georgia 02/29/20 * 21 2 5 400 0 1 000 2 4 500 1 3 4 4.5 5 1 0 0 2 0 6 6.9 LSU 03/04/20 * 14 0 2 000 0 2 000 1 2 500 0 2 2 4.4 3 0 1 0 1 6.7 LSU 03/04/20 * 14 0 2 000 0 2 000 1 2 500 0 2 2 4.3 0 1 0 1 6.7 at Texas A&M 03/07/20 * 22 0 3 0.000 0 0.000 1 0 </td <td></td> <td></td> <td></td> <td></td> <td>1</td> <td></td> <td></td> <td>0</td> <td>1</td> <td></td> <td>0</td> <td>0</td> <td></td> <td>0</td> <td></td> <td></td> <td></td> <td></td> <td>1</td> <td>0</td> <td>Ō</td> <td>0</td> <td>1</td> <td></td> <td></td>					1			0	1		0	0		0					1	0	Ō	0	1		
LSU 03/04/20 * 14 0 2 .000 0 2 .000 1 2 .500 0 2 2 4.4 3 0 1 0 1 6.7 at Texas A&M 03/07/20 * 22 0 3 .000 0 1 00 0 0.000 1 4 5 4.5 2 0 1 3 1 0 6.5 vs Vanderbilt 03/11/20 5 0 0.000 0 0.000 1 2 3 4.4 2 0 1 0 2 6.3	at Georgia				2	5	.400	-	1	.000		4	.500	1		4	4.5		1	0	0	2	0	6	
at Texas A&M 03/07/20 * 22 0 3 .000 0 1 .000 0 0 .000 1 4 5 4.5 2 0 0 1 3 1 0 6.5 vs Vanderbilt 03/11/20 5 0 0 .000 0 0 .000 2 4 .500 1 2 3 4.4 2 0 1 0 0 0 2 6.3					-	2		0	2		1			0	2	2			0	1	0	1	0	1	
vs Vanderbilt 03/11/20 5 0 0 .000 0 0 .000 2 4 .500 1 2 3 4.4 2 0 1 0 0 0 2 6.3					0	3		-	1		0			1				-	-	0	1	3	1	0	
					-	-		-	0		-	-		1		-		_	-	1	0	0	0	-	
	Totals			728	76	-	.484	-	-	.385	35	67	.522	35	106	141	4.4	105	-	19	37	45	39	202	6.3

ADRIO BAILEY CAREER STATISTICS

Year	GP	GS	Min	Avg	FG	FGA	Pct	3FG	3FGA	Pct	FT FT	FTA	Pct	Off	Def	Tot	Avg	PF	F0	Ast
2016-17	27	2	200	7.4	22	39	.564	0	0	.000	6	19	.316	13	22	35	1.3	29	0	7
2017-18	31	16	439	14.2	53	98	.541	0	0	.000	20	33	.606	29	50	79	2.5	59	1	17
2018-19	34	26	634	18.6	76	171	.444	2	12	.167	36	57	.632	27	74	101	3.0	89	2	25
2019-20	31	30	723	23.3	76	157	.484	15	39	.385	33	63	.524	34	104	138	4.5	103	6	18
TOTAL	123	74	1996	16.2	227	465	.488	17	51	.333	95	172	.552	103	250	353	2.9	280	9	67



PERSONAI	L BESTS •
POINTS	SEC ONLY
Season: 16 at Florida (02/18/20)	16 at Florida (02/18/20)
Career: 20 vs. UC Davis (11/12/18)	16 at Florida (02/18/20)
FG MADE	SEC ONLY
Season: 7 at Florida (02/18/20)	7 at Florida (02/18/20)
Career: 7 (3x), last at Florida (02/18/20)	7 at Florida (02/18/20)
FG ATTEMPTED	SEC ONLY
Season: 14 at Florida (02/18/20)	14 at Florida (02/18/20)
Career: 14 at Florida (02/18/20)	14 at Florida (02/18/20)
3-POINT FG MADE	SEC ONLY
Season: 2 (4x) last at Florida (02/18/20)	2 (3x) last at Florida (02/18/20)
Career: 2 (4x) last at Florida (02/18/20)	2 (3x) last at Florida (02/18/20)
3-PT FG ATTEMPTS	SEC ONLY
Season: 5 at Florida (02/18/20)	5 at Florida (02/18/20)
Career: 5 at Florida (02/18/20)	5 at Florida (02/18/20)
FT MADE	SEC ONLY
Geason: 4 vs Montana (11/16/19)	3 (2x) last at Missouri (02/08/20)
Career: 9 vs. UC Davis (11/12/18)	3 (3x) last at Missouri (01/08/20)
FT ATTEMPTED	SEC ONLY
Season: 6 (2x) last vs Kentucky (01/18/20)	7 vs Vanderbilt (01/15/20)
Career: 11 vs. UC Davis (11/12/18)	7 vs Vanderbilt (01/15/20)
REBOUNDS	SEC ONLY
Geason: 11 vs Montana (11/16/19)	8 at Florida (02/18/20)
Career: 11 vs Montana (11/16/19)	8 at Florida (02/18/20)
ASSISTS	SEC ONLY
Geason: 3 at Georgia Tech (11/25/19)	2 vs Kentucky (01/18/20)
Career: 3 (4x), last at Ga Tech (11/25/19)	3 (3x), last vs. LSU (01/12/19)
STEALS	SEC ONLY
Geason: 4 vs North Texas (11/12/19)	3 vs Kentucky (01/18/20)
Career: 4 vs North Texas (11/12/19)	3 (2x) last vs Kentucky (01/18/20)
BLOCKED SHOTS	SEC ONLY
Geason: 5 (2x) last vs Valpo (12/21/19)	4 at LSU (01/08/20)
Career: 5 (3x) last vs Valpo (12/21/19)	4 at LSU (01/08/20)
MINUTES	SEC ONLY
Season: 34:57 vs Auburn (02/04/20)	34:57 vs Auburn (02/04/20)
Career: 35:00 vs Texas (11/09/18)	34:57 vs Auburn (02/04/20)
	0 Blk Stl Pts Avg 1 7 14 50 1.9
79 2.5 59 1 17 18 01 3.0 89 2 25 2 88 4.5 103 6 18 3	7 25 25 190 5.6
53 2.9 280 9 67 9	



• Despite shooting 32.9%	from 3-pt fo	r the season, SHOT	A TEAM-BEST 45.6% (31	-of-68) FROM "3"	OVER THE LAST 14.
^ 1ST 18 GAMES:	9.2 ppg	62-154 FG (.403)	16-75 3PT FG (.213)	26-39 FT (.667)	29.8 min/gm
^ LAST 14 GAMES:	12.4 ppg	55-121 FG (.455)	31-68 3PT FG (.456)	33-52 FT (.635)	32.9 min/gm

Strong play began when Isaiah Joe first sat out (vs TCU) ... Scored in double figures 10 times over the last 14 games.
 In those 10 games: 15.4 ppg / 55.6% 3PT / 33.3 minutes

• Named Collegiate Hoops Roadshow All-Tournament ... Scored 17 points in the finale versus Northern Kentucky and had five steals over the four games.

2019-20 HIGHLIGHTS:

Tied for the team lead with six rebounds versus North Texas ... Added his **first career blocked shot** • Scored 10 points, including eight in the first half, vs. Texas Southern • Had 11 points at Georgia Tech, including three shots at the rim over one of the nation's top shot blockers James Banks III ... Led team with season-high four assists while grabbing four rebounds • Led the team for the first time in his career in scoring as he pumped in a then career-high 20 points at Western Kentucky ... Was 7-of-11 from the field, making three 3's ... **Scored 18 of his 20 in the second half** (6-of-6 from the field , 3-of-3 from 3PT and 3-of-3

at the free throw line) • Scored 10 at Indiana, hitting a key trey late in the game to get the Hogs to within two (61-59) ... Added five rebounds • Scored 13 versus Texas A&M - 11 in the first half ... Singled out by Aggie head coach Buzz Williams for his "pesky" play • Scored nine in playing a regulation career-high 35:23 at Ole Miss ... Hit a shot in the lane with 3:56 left to tie the game (68-68) ... Drew seven fouls in the game • Grabbed a **career-high seven rebounds** versus Vanderbilt, adding 13 points, two assists and two steals • With Isaiah Joe out with injury, had **best game versus TCU** ... Scored 18 points in his first game coming off the bench this season ... Was 7-of-8 from the field, including 3-of-3 from 3-point range ... Added two steals ... Was team's Player of the Game • Had a sneaky really good game at Alabama, playing an SEC career-high 39:07 minutes and tying a career-high with three steals ... Only scored seven points, but they were all big ... Down 12-0, he got Arkansas on the board with a layup at 16:34 ... Drained a 3-pointer at 7:41 to get Arkansas to within one, 22-21 at 7:41 ... Got a steal that led to two made free throws for a six-point lead (30-24 at 4:22) ... In the second half, had a steal at 13:46 and one at 9:01 as Arkansas would go up seven (64-57) • Stepped up big again with Isaiah Joe's absence Had **best career SEC game** versus Auburn ... 14 points with career-highs in 3's made (4), steals (4) and minutes (40:50) • Tied then SEC career-high with 17 points vs Miss State (2-of-4 from 3PT Made three clutch triples down the stretch – up two with 7:45 to put Hogs up five; up to with 6:14 left to go back up five and with 1:33 left made trey to go up eight and secured wim • Continued strong play off the bench, scoring 13 with four rebounds, in the win over Tennessee Made back-to-back 3's in the first half first half first half After going down 14-0 to start the game, Sills came off the bench and immediately scored 10 points (hit 3 treys and a layup) • Hit two ea

DESI SILLS 2019-20 GAME STATS

																						1			
Opponer	nt	Date	G/GS	Min	FG	FGA	Pct	3FG	3A	Pct	FT	FTA	Pct	0	D	Tot	Avg	PF	F0,	A	T0	Blk	Stl	Pts	Avg
RICE		11/05/1	9 *	29	4	8	.500	0	3	.000	0	0	.000	0	1	1	1.0	3	0	2	3	0	1	8	8.0
NORTH	TEXAS	11/12/19) *	34	3	8	.375	0	4	.000	3	5	.600	0	6	6	3.5	2	0	1	2	1	1	9	8.5
MONTAN	NA A	11/16/19) *	25	2	8	.250	0	4	.000	1	2	.500	1	2	3	3.3	4	0	0	3	0	2	5	7.3
TEXAS S	OUTHERN	11/19/19) *	30	4	15	.267	0	5	.000	2	2	1.000	2	0	2	3.0	2	0	2	1	0	1	10	8.0
SOUTH	DAKOTA	11/22/1	9 *	24	2	8	.250	1	6	.167	1	1	1.000	0	4	4	3.2	2	0	1	3	0	0	6	7.6
at Geor	gia Tech	11/25/1	9 *	39	5	9	.556	1	3	.333	0	0	.000	2	2	4	3.3	4	0	4	2	0	1	11	8.2
NORTHE	ERN KY	11/30/1	9 *	39	7	15	.467	0	5	.000	3	5	.600	0	4	4	3.4	3	0	1	2	1	2	17	9.4
AUSTIN	PEAY	12/03/1	9 *	24	3	6	.500	2	5	.400	0	0	.000	0	1	1	3.1	4	0	1	1	0	2	8	9.3
at West	ern Kentucky	12/07/1	9 *	36	7	11	.636	3	7	.429	3	3	1.000	0	1	1	2.9	4	0	0	3	0	2	20	10.4
TULSA		12/14/1	9 *	30	3	10	.300	2	8	.250	1	4	.250	0	0	0	2.6	2	0	3	1	1	0	9	10.3
vs Valpa	araiso	12/21/1	9 *	20	1	4	.250	1	3	.333	1	2	.500	1	4	5	2.8	0	0	0	1	1	1	4	9.7
at India	na	12/29/1	9 *	31	3	9	.333	2	4	.500	2	2	1.000	0	5	5	3.0	5	1	1	0	0	1	10	9.8
TEXAS A	A&M	01/04/	20 *	30	4	9	.444	1	4	.250	4	6	.667	1	3	4	3.1	3	0	1	0	0	2	13	10.0
at LSU		01/08/	20 *	32	2	7	.286	1	6	.167	3	3	1.000	1	1	2	3.0	1	0	1	1	0	1	8	9.9
at Ole N	liss	01/11/2	0 *	33	4	8	.500	0	1	.000	1	2	.500	1	2	3	3.0	2	0	0	0	0	0	9	9.8
VANDER	BILT	01/15/2	:0 *	36	6	9	.667	1	2	.500	0	0	.000	0	7	7	3.3	3	0	2	0	0	2	13	10.0
KENTUC	KY	01/18/2	:0 *	26	1	6	.167	1	3	.333	1	2	.500	1	1	2	3.2	5	1	1	1	0	0	4	9.6
at Missi	ssippi St.	01/22/	20 *	18	1	4	.250	0	2	.000	0	0	.000	0	1	1	3.1	2	0	2	0	0	0	2	9.2
TCU		01/25/2	20	34	7	8	.875	3	3	1.000	1	2	.500	0	2	2	3.0	4	0	1	2	0	2	18	9.7
SOUTH	CAROLINA	01/29/2	20	29	2	6	.333	0	3	.000	5	8	.625	0	3	3	3.0	4	0	1	1	0	0	9	9.7
at Alaba	ama	02/01/2	20 *	39	2	6	.333	1	4	.250	2	2	1.000	0	1	1	2.9	3	0	2	3	0	3	7	9.5
AUBURN	N	02/04/	20 *	40	4	10	.400	4	6	.667	2	4	.500	0	1	1	2.8	5	1	2	2	0	4	14	9.7
at Misso	ouri	02/08/	20 *	33	4	10	.400	2	6	.333	2	3	.667	1	3	4	2.9	4	0	1	1	0	0	12	9.8
at Tenno	essee	02/11/2	:0 *	34	2	14	.143	2	8	.250	5	8	.625	2	2	4	2.9	4	0	0	3	0	0	11	9.9
MISSISS	IPPI ST.	02/15/	20 *	36	5	10	.500	2	4	.500	3	3	1.000	1	2	3	2.9	1	0	2	2	0	1	15	10.1
at Florid	da	02/18/	20 *	36	0	7	.000	0	4	.000	0	0	.000	1	2	3	2.9	2	0	0	1	0	0	0	9.7
MISSOU	RI	02/22/	20	33	6	8	.750	4	6	.667	1	1	1.000	0	3	3	2.9	3	0	1	0	0	1	17	10.0
TENNES	SEE	02/26/	20	31	5	9	.556	3	5	.600	0	0	.000	1	3	4	3.0	3	0	0	0	0	0	13	10.1
at Geor	qia	02/29/	20	33	8	13	.615	3	5	.600	2	5	.400	1	5	6	3.1	3	0	0	1	0	0	21	10.4
LSU		03/04/	20	34	4	8	.500	2	5	.400	3	8	.375	1	2	3	3.1	1	0	2	1	0	0	13	10.5
at Texas	s A&M	03/07/	20	24	0	4	.000	0	3	.000	4	4	1.000	1	1	2	3.0	5	1	3	3	0	0	4	10.3
vs Vand	erbilt	03/11/2	0	25	6	8	.750	5	6	.833	3	4	.750	1	0	1	3.0	3	0	1	0	1	0	20	10.6
Totals		3	2/24	997	117	275	.425	47	143	.329	59	91	.648	20	75	95	3.0	96	4	39	44	5	30	340	10.6
-												_			_							_			

DESI	SIL	LS	CAR	EER	S 1	AT	IST	ICS								Seas	NUTE son: 40:50 er: 40:50	vs Aubu			4		Auburn	(02/04/20 (02/04/2	
Year	GP	GS	Min	Avg	FG	FGA	Pct	3FG	3FGA	Pct	I FT	FTA	Pct	0ff	Def	Tot	Avg	PF	F0	Ast	T0	Blk	Stl	Pts	Avg
2018-19	34	8	576	16.9	55	125	.440	29	63	.460	40	57	.702	12	31	43	1.3	68	2	58	53	0	21	179	5.3
2019-20	32	24	997	31.2	117	275	.425	47	143	.329	59	91	.648	20	75	95	3.0	96	4	39	44	5	30	340	10.6
TOTAL	66	32	1573	23.8	172	400	.430	76	206	.369	99	148	.669	32	106	138	2.1	164	6	97	97	5	51	519	7.9



• PERSONAL BESTS •

Season: 15 (2x) last v Northern Ky (11/30/19) 14 at Tennessee (02/11/20) Career: 15 (2x) last v Northern Ky (11/30/19) 14 at Tennessee (02/11/20)

DOINTS

FG MADE

FT MADE

Season: 23 at Georgia (02/29/20)

Career: 23 at Georgia (02/29/20)

Season: 8 at Georgia (02/29/20) Career: 8 at Georgia (02/29/20)

FG ATTEMPTED

3-POINT FG MADE

3-PT FG ATTEMPTS

Career: 8 (2x) last at Tenn (02/11/20)

Season: 8 (2x) last at Tennessee (02/11/20)

Season: 5 (2x) last at Tennessee (02/11/20)

Career: 5 (3x) last at Tenn (02/11/20)

Season: 8 (3x) last vs LSU (03/041/20)

Season: 7 vs Vanderbilt (01/15/20)

Career: 7 vs Vanderbilt (01/15/20)

Season: 4 at Georgia Tech (11/25/19) Career: 6 vs. FIU (12/01/18)

Season: 4 vs Auburn (02/04/20)

Career: 4 vs Auburn (02/04/20)

BLOCKED SHOTS

Season: 1 (4x) last vs Valpo (12/21/19) Career: 1 (4x) last vs Valpo (12/21/19)

Career: 8 (4x) last vs LSU (03/041/20)

FT ATTEMPTED

REBOUNDS

ASSISTS

STEALS

Season: 5 vs Vanderbilt (03/11/20) Career: 5 vs Vanderbilt (03/11/20) SEC ONLY

SEC ONLY 8 at Georgia (02/29/20)

SEC ONLY

SEC ONLY

SEC ONLY

SEC ONLY 8 (3x) last vs LSU (03/04/20)

SEC ONLY

SEC ONLY

SEC ONLY

SEC ONLY

4 vs Auburn (02/04/20)

4 vs Auburn (02/04/20)

23 at Georgia (02/29/20) 23 at Georgia (02/29/20)

8 at Georgia (02/29/20)

4 (2x) last vs Mizzou (02/22/20

8 at Tennessee (02/11/20)

8 at Tennessee (02/11/20) SEC ONLY

4 (2x) last vs Mizzou (02/22/20)

5 (2x) last at Tennessee (02/11/20)

5 (3x) last at Tenn (02/11/20)

8 (4x) last vs LSU (03/04/20)

2 (3x) last vs Miss State (02/15/20) 5 vs. LSU (01/12/19)

7 vs Vanderbilt (01/15/20) 7 vs Vanderbilt (01/15/20)

18 ARKANSAS » 2	2019-20 RAZORBACK BASKETBALL
-----------------	------------------------------



LAST SEASON

sophomore.

JALEN

Opponent

MONTANA

NORTH TEXAS

TEXAS SOUTHERN

SOUTH DAKOTA

at Georgia Tech

NORTHERN KY

AUSTIN PEAY

vs Valparaiso

at Indiana

TEXAS A&M

at Ole Miss

KENTUCKY

at Alabama

at Missouri

at Florida

MISSOURI

TENNESSEE

<u>at Georgia</u>

at Texas A&M

vs Vanderbilt

LSU

at Tennessee

AUBURN

TCU

VANDERBILT

at LSU

TULSA

at Western Kentucky 12/07/19

RICE

2019-20 HIGHLIGHTS:

35 minutes off the bench vs NKU.

rebounds, two steals and 4-of-4 at the free throw line.

Date G/GS

11/05/19

11/12/19

11/16/19

11/19/19

11/22/19

11/25/19

11/30/19

12/03/19

02/26/20

02/29/20

03/04/20

03/07/20

03/11/20

11

28 1

> 5 0

25 32

with 2:45 left in the game to trim deficit to one (83-82) ... Added two steals.

Min | FG FGA

3

2

0

2 4

3

22 18

25 1

24

23

8

35 1

32

23

JALEN **HARRIS** G • Jr. • 6-2 • 166

• In 97 career games, has two with double-digit assists and 26 with at least 5 (21 at ARK, 1 at UNM) ... 53 of his 97 career games,

• DID NOT COMMIT A TURNOVER IN THE FIRST FOUR SEC GAMES (81:26 minutes) with 12 assists, including 5 vs Texas A&M

• Overall, did not commit a turnover in 6 of 18 SEC games and logged 430 minutes in SEC play with just 21 turnovers.

• His 189 assists ranked seventh on the school's single-season list ... The 189 assists are the most in a season by a Razorback

• Only made eight 3's in 2018-19, but was 2-of-2 from beyond the arc in the season-opening win versus Rice ... Added three steals.

· Led the team with five assists vs Texas Southern and Northern Kentucky ... Adding five rebounds vs TX SOU and played over

• Part of the 5-guard lineup over the last eight minutes vs Texas A&M ... For the game, had five assists, zero turnovers, four

• Got first start of the season versus TCU and responded with a season-high six assists with seven points and four rebounds.

• Scored a season-high 11 points at Alabama ... Of the 11, scored five straight as part of an 11-1 run that saw the Hogs go from

• After going down 14-0 at Georgia, Harris came off the bench to drain a 3-pointer to end the drought ... Added two free throws

2 1.000 2 .000

0 2.000

1.000

4 .500 0 0.000

4 .250

2

4 4 1.000 0

0

2

Pct | 3FG 3A Pct | FT FTA Pct | O D Tot Avg | PF FO, A TO Blk Stl | Pts Avg

4

1

0

0 0 4 4.0 0 2.0

1 2.2

4 2.4

1 2.2

40

4 0

20 0 0 0 4 5 5.7

30 5 3 0

10 2 0 0 0 8 5.4

1 0

10

3 0

3

6 0 6 4.8

4 .500 2 1.000

0 .000 0 0 0 1.8

3 .667 0

3 .333 0 0 0 2.3

2 1.000

0 .000 0 0 0 2.2

0 .000 2 1.000

0 4

0 0 0

0

1

2

0

0

down three to up seven with 1:20 left ... His personal 5-0 run consisted of two free throws for tie and go up one, then hit a

• In the four games of the Collegiate Hoops Roadshow, tied for the team lead with 12 assists and six steals.

3-pointer ... Also, clinging to a 3-point lead with 21 seconds left, drained two free throws for a 5-point cushion.

Started the SEC Tournament win over Vanderbilt ... Dished out five assists and scored seven points.

HARRIS 2019-20 GAME STAT

.750

1 1.000

5.400

.000

.250 1 2 .500 2 2 1.000 0 4 4 2.1 10 5 2 0 1 5 4.6

.500

2

1 1 1.000 2 2 1.000 1 0 1 1.7

0

2

1

4

2

4 .250 0 3.000 0 0.000 0 5 5 2.5

2

8 .375

Wilson, N.C. || Word of God Christian Academy

has 1 turnover or fewer (33 at ARK, 20 at UNM) including 21 with zero (14 at ARK, 7 at UNM)).

• 15th in NCAA • 2nd in the SEC in assist-to-turnover ratio (2.86) - 189 assists vs 67 turnovers

265 career assists as a Razorback ranks 18th-tied on the school's career list.

and 5 vs Vanderbilt ... Streak ended with two turnovers versus Kentucky.

DOUBLE-DOUBLES (2) 11/21/18 • MONTANA ST 11 pts 11 asst

11 pts 10 asst

12/15/18 • vs UTSA

PERSONAL BESTS

SEC ONLY

11 at Alabama (02/01/20) 17 at South Carolina (02/09/19)

Career: 17 at South Carolina (02/09/19) FG MADE Season: 3 (2x) last at Alabama (02/01/20)

SEC ONLY 3 at Alabama (02/01/20)) 5 (2x), last at USC (02/09/19)

FG ATTEMPTED Season: 6 vs Kentucky (01/18/20) Career: 16 at South Carolina (02/09/19)

Career: 6 vs Western Ky. (12/08/18)

Season: 11 at Alabama (02/01/20)

POINTS

6 vs Kentucky (01/18/20) 16 at South Carolina (02/09/19)

3-POINT FG MADE Season: 2 (3x) last vs Kentucky (01/18/20) Career: 2 (3x) last vs Kentucky (01/18/20) 2 vs Kentucky (01/18/20)

3-PT FG ATTEMPTS Season: 5 vs Auburn (02/04/20) Career: 5 (2x) last vs Auburn (02/04/20)

Season: 4 (3x) last at Alabama (02/01/20) Career: 8 vs. UTA (01/23/18)

4 (2x) last at Alabama (02/01/20) 7 at South Carolina (02/09/19)

Career: 11 (2x), last at TX A&M (01/05/19) REBOUNDS

SEC ONLY 4 (2x) last at Missouri (02/08/20)

6 at Ole Miss (01/19/19) SEC ONLY

5 vs Texas A&M (01/04/20)


10 at Missouri (02/12/19)

Season: 6 vs TCU (01/25/20)

Season: 4 vs Montana (11/12/19) Career: 4 (2x) last vs Montana (11/16/19)

Season: 1 (8x) last at Texas A&M (03/07/20) Career: 2 vs. Georgia (01/29/19) 2 vs. Georgia (01/29/19)

SEC ONLY 32:53 vs Auburn (02/04/20)



777 40 107 .374 17 61 .279 38 51 .745 10 58 68 2.1 81 3 76 47 32/5 Totals INI FN WADDIS CADEED STATISTICS

1 1.000

1 .000

.333 .667

5 .200

0.111																									
Year	GP	GS	Min	Avg	FG	FGA	Pct	3FG	3FGA	Pct	FT	FTA	Pct	0ff	Def	Tot	Avg	PF	F0	Ast	T0	Blk	Stl	Pts	Avg
2016-17 (UNW	n 31	18	639	20.6	47	107	.439	7	27	.259	38	51	.745	2	54	56	1.8	64	0	72	40	3	25	139	4.5
2017-18 - R		IIRTE	D AT A		ISAS																				
2018-19 (ARK) 34	34	1046	30.8	85	249	.341	8	69	.116	82	119	.689	18	80	98	2.9	75	1	189	66	6	38	260	7.6
2019-20 (ARI	0 32	5	777	24.3	40	107	.374	17	61	.279	38	51	.745	10	58	68	2.1	81	3	76	47	8	28	135	4.2
TOTAL	97	57	2462	25.4	172	463	.371	32	157	.204	158	221	.715	30	192	222	2.3	220	4	337	153	17	91	534	5.5

10

20

0 0

1 1

0

3

4 2.3

0 2.2

2019-20 ARKANSAS BASKETBALL » RAZORBACKS 19

SEC ONLY

SEC ONLY

2 vs Kentucky (01/18/20) SEC ONLY

5 vs Auburn (02/04/20) 5 vs Auburn (02/04/20) SEC ONLY

FT MADE

FT ATTEMPTED SEC ONLY 5 at Alabama (01/04/20)

Season: 5 at Alabama (01/04/20) 11 at Texas A&M (01/05/19) Season: 5 vs Texas Southern (11/19/19/)

Career: 9 (2x), last vs. FIU (12/01/18) ASSISTS

Career: 12 at Colorado State (12/05/18) STEALS

BLOCKED SHOTS

10 10.0

2 6.0

2 4.8

0 4.5

9 5.2

Δ 5.0

0

6

0 4.2

2 4.1

6

4

7

4 4.3

11

7 4.7

7 4.8

0

3 4.4

3 4.3

5

0 4.2

2

8 28 135 4.2

0 0

0 2

0

0 0

0

0 4.6

44

4.3 4

4.3

4.1

4.2

5.1

4.6

4.7

4.5

4.2

4.2

4.3

4.6

3

0

0

1 4

0

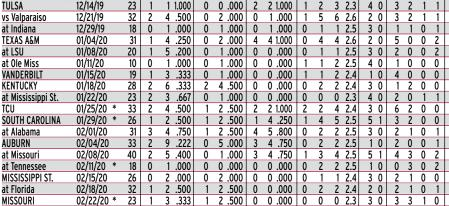
0

SEC ONLY 2 (3x) last at Georgia (02/29/20) 3 vs. Missouri (01/23/19)

SEC ONLY 1 (3x) last at Texas A&M (03/07/20)

MINUTES Season: 35:15 vs Northern Ky (11/30/19) Career: 39 vs. Texas (11/09/18)

36 at Texas A&M (01/05/19)



1 1.000

1 3

0 1.000

0

.333

2 .000

TY STEVENS G · Jr. • 6-2 • 180 Republic, Mo. || Republic HS

TY STEVENS 2019-20 GAME STATS

Opponent	Date G/GS	Min	FG	FGA	Pct	I 3FG	3A	Pct	i FT	FTA	Pct	0	D	Tot	Avq	PF	FO	A	T0	Blk	Stl	Pts	Avq
RICE	11/05/19	2	0	0	.000	0	0	.000	0	1	.000	0	0	0	0.0		0	0	0	0	0	0	0.0
NORTH TEXAS	11/12/19	DNP							-						0.0		Ū	•					
MONTANA	11/16/19	DNP																					
TEXAS SOUTHERN	11/19/19	1	0	1	.000	0	0	.000	0	0	.000.	0	0	0	0.0	0	0	0	0	0	0	0	0.0
SOUTH DAKOTA	11/22/19	DNP																					
at Georgia Tech	11/25/19	DNP																					
NORTHERN KY	11/30/19	DNP																					
AUSTIN PEAY	12/03/19	DNP																					
at Western Kentucky	12/07/19	DNP																					
TULSA	12/14/19	1	0	0	.000	0	0	.000	0	2	.000	0	0	0	0.0	0	0	0	0	0	0	0	0.0
vs Valparaiso	12/21/19	DNP																					
at Indiana	12/29/19	DNP																					
TEXAS A&M	01/04/20	DNP																					
at LSU	01/08/20	DNP																					
at Ole Miss	01/11/20	DNP																					
VANDERBILT	01/15/20	0+	0	0	.000	0	0	.000	0	0	.000	0	0	0	0.0	0	0	0	0	0	0	0	0.0
KENTUCKY	01/18/20	DNP																					
at Mississippi St.	01/22/20	DNP																					
TCU	01/25/20	DNP																					
SOUTH CAROLINA	01/29/20	DNP																					
at Alabama	02/01/20	DNP																					
AUBURN	02/04/20	DNP																					
at Missouri	02/08/20	0+	0	0	.000	0	0	.000	0		.000	0	0	0	0.0	0		0	0	0	0	0	0.0
at Tennessee	02/11/20	1	0	0	.000	0	0	.000	0	0	.000	0	0	0	0.0	0	0	0	0	0	0	0	0.0
MISSISSIPPI ST.	02/15/20	DNP																					
at Florida	02/18/20	DNP																					
MISSOURI	02/22/20	DNP																					
TENNESSEE	02/26/20	DNP																					
at Georgia	02/29/20	DNP																					
LSU	03/04/20	DNP																					
at Texas A&M	03/07/20	DNP																					
vs Vanderbilt	03/11/20	DNP																					
Totals	5/0	5	0	1	.000	0	0	.000	0	3	.000	0	0	0	0.0	0	0	0	0	0	0	0	0.0



EMEKA **OBUKWELU** F • RJr. • 6-8 • 222

Plano, Texas || Plano West HS

EMEKA OBUKWELU 2019-20 GAME STATS

Opponent	Date G/GS	Min	FG	FGA	Pct	3FG	3A	Pct	FT	FTA	Pct	0	D		Avg	PF	FO	A	T0	Blk	Stl	Pts	Avg
RICE	11/05/19	1	0	0	.000	0	0	.000	0	0	.000	1	2	3	3.0	0	0	0	0	0	0	0	0.0
NORTH TEXAS	11/12/19	DNP																					
MONTANA	11/16/19	DNP																					
TEXAS SOUTHERN	11/19/19	DNP																					
SOUTH DAKOTA	11/22/19	DNP																					
at Georgia Tech	11/25/19	DNP																					
NORTHERN KY	11/30/19	DNP																					
AUSTIN PEAY	12/03/19	DNP																					
at Western Kentucky	12/07/19	DNP																					
TULSA	12/14/19	1	0	1	.000	0	1	.000	0	0	.000	0	0	0	1.5	0	0	0	0	0	0	0	0.0
vs Valparaiso	12/21/19	DNP																					
at Indiana	12/29/19	DNP																					
TEXAS A&M	01/04/20	DNP																					
at LSU	01/08/20	DNP																					
at Ole Miss	01/11/20	DNP																					
VANDERBILT	01/15/20	1	0	0	.000	0	0	.000	0	0	.000	0	0	0	1.0	0	0	0	0	0	0	0	0.0
KENTUCKY	01/18/20	DNP																					
at Mississippi St.	01/22/20	DNP																					
TCU	01/25/20	DNP																					
SOUTH CAROLINA	01/29/20	DNP																					
at Alabama	02/01/20	DNP																					
AUBURN	02/04/20	DNP																					
at Missouri	02/08/20	DNP																					
at Tennessee	02/11/20	2	0	0	.000	0	0	.000	0	0	.000	1	1	2	1.3	0	0	0	0	0	0	0	0.0
MISSISSIPPI ST.	02/15/20	DNP																					
at Florida	02/18/20	0	0	0	.000	0	0	.000	0	0	.000	0	0	0	1.0	0	0	0	0	0	0	0	0.0
MISSOURI	02/22/20	DNP																					
TENNESSEE	02/26/20	1	0	1	.000	0	1	.000	0	0	.000	0	0	0	0.8	0	0	0	0	0	0	0	0.0
at Georgia	02/29/20	DNP																					
LSU	03/04/20	DNP																					
at Texas A&M	03/07/20	DNP																					
vs Vanderbilt	03/11/20	DNP																					
Totals	5/0	6	0	2	.000	0	2	.000	0	0	.000	2	3	5	0.8	0	0	0	0	0	0	0	0.0

#PACE&SPACE

PERSONAL	BESTS •
POINTS	SEC ONLY
Season: Career: 3 at Vanderbilt (03/06/19)	3 at Vanderbilt (03/06/19)
FG MADE	SEC ONLY
Season: Career: 1 at Vanderbilt (03/06/19)	1 at Vanderbilt (03/06/19)
FG ATTEMPTED	SEC ONLY
Season: 1 vs Texas Southern (11/19/19) Career: 1 (2x) last vs TX Southern (11/19/19)	1 at Vanderbilt (03/06/19)
3-POINT FG MADE	SEC ONLY
Season: Career:	
3-PT FG ATTEMPTS	SEC ONLY
Season: Career:	
FT MADE	SEC ONLY
Season: Career: 1 at Vanderbilt (03/06/19)	1 at Vanderbilt (03/06/19)
FT ATTEMPTED	SEC ONLY
Season: 1 vs Rice (11/05/19) Career: 2 vs Tulsa (12/14/19)	1 at Vanderbilt (03/06/19)
REBOUNDS	SEC ONLY
Season: Career:	
ASSISTS	SEC ONLY
Season: Career:	
STEALS	SEC ONLY
Season: Career:	_
BLOCKED SHOTS	SEC ONLY
Season:	_
Career: MINUTES	SEC ONLY
Season: 1:38 vs Rice (11/05/19)	0:35 at Tennesse (02/11/20)
Career: 1:38 vs Rice (11/05/19)	0:35 at Tennessee (02/11/20)

PERSONAL	BESTS •
POINTS	SEC ONLY
Season: Career: 43 vs Rhodes (12/03/17)	
FG MADE	SEC ONLY
Season: Career: 20 vs Rhodes (12/03/17)	
FG ATTEMPTED Season: 1 (2x) last vs Tennessee (2/26/20) Career: 26 at LeTourneau (02/01/18)	SEC ONLY 1 vs Tennessee (2/26/20) 1 vs Tennessee (2/26/20)
3-POINT FG MADE Season: Career:	SEC ONLY
3-PT FG ATTEMPTS Season: 1 vs Tennessee (2/26/20) Career: 1 (3x) last vs Tennessee (02/26/20)	SEC ONLY 1 vs Tennessee (2/26/20) 1 vs Tennessee (2/26/20)
FT MADE Season: Career: 6 (2x) last at Louisiana Coll. (02/17/18)	SEC ONLY
FT ATTEMPTED Season: Career: 10 at Willamette (11/18/16)	SEC ONLY
REBOUNDS Season: 3 vs Rice (11/05/19) Career: 20 vs Rhodes (12/03/17)	SEC ONLY 2 at Tennessee (02/11/20) 2 at Tennessee (02/11/20)
ASSISTS Season: Career: 4 at Rust (01/19/17)	SEC ONLY
STEALS Season:	SEC ONLY
Career: 2 (2x) last at Louisiana Coll. (02/17/18)	
BLOCKED SHOTS Season: Career: 4 vs Belhaven (01/13/18)	SEC ONLY
MINUTES Season: 1:05 vs Rice (11/05/19) Career: 42 vs Louisiana College (01/11/18)	SEC ONLY 1:50 at Tennessee (02/11/20) 1:50 at Tennessee (02/11/20)



After playing his final football game as a Razorback (at Little Rock versus Missouri on Nov. 29), joined the basketball team for the Northern Kentucky game (Nov. 30).
 Graduated Dec. 22, 2019 (Sport & Recreation Management).

2019-20 BASKETBALL HIGHLIGHTS:

- First game action came vs Tulsa and he blocked a shot.
- Grabbed a rebound in his 33 seconds of game action vs Vanderbilt.
- Played 5:21 at Tennessee ... Recorded two blocked shots and a rebound.

HIGH SCHOOL BASKETBALL BIO

 Not only was Bell a highly recruited football player, was a highly touted basketball player ... Named to the 2015 USA TODAY All-Arkansas second team with the likes of Malik Monk (Kentucky), KeVaughn Allen (Florida), Mitchell Smith (Missouri) and Javon Franklin (Auburn) making the 10-member team ... A two-time All-State selection, led Junction City to the 2A state championship game twice and was named to the 2015 2A All-State Tournament team ... Also helped the Dragons to the state semifinals as a sophomore ... His backboard-shattering dunk as a senior went viral on the internet (Also shattered a backboard in Arkansas' intramural gym) ... Played on the AAU circuit with the Arkansas Wings.

- Bell came to Arkansas as a wide receiver ... Moved from defensive end, to tight end, to linebacker and back to defensive
 end during his career ... Finished with 37 tackles in two seasons, including 6.5 TFL, and had 4.5 sacks all in 2019.
- 2019 (SR): Played in 10 games at defensive end and started the final game versus Missouri ... Finished with 17 tackles and ranked second on the team with 4.5 sacks.
- 2018 (JR): Played in 11 of 12 games during his junior season with the Razorbacks ... Recorded 20 tackles, 11 solo.
- 2017 (SO): Missed the first 10 weeks of the season due to a foot injury sustained during fall camp ... Saw action on special teams in the last two games.
- 2016 (RFR): Moved from tight end to linebacker during 2017 spring workouts ... Did not see any game action.
- 2015 (FR): Transitioned from defensive line to tight end during 2016 spring workouts ... Redshirted.
- HIGH SCHOOL FOOTBALL: A consensus four-star prospect ... Named to the Associated Press Arkansas Super Team at defensive end in 2014 ... Helped lead Junction City to the Arkansas class 2A state championship in 2014.
- OTHER: Won the 2015 2A state championships in the shot put and discus ... Placed third in both events as a junior.

JAMARIO BELL 2019-20 GAME STATS

Opponent	Date	G/GS	Min	FG	FGA	Pct	3FG	3A	Pct	i FT F	TA	Pct	0	D	Tot	Avg	PF	F0	A	to e	3lk :	StI	Pts	Avg
RICE	11/05/	/19																						
NORTH TEXAS	11/12/	19																						
MONTANA	11/16/	19																						
TEXAS SOUTHERN	11/19/1	19																						
SOUTH DAKOTA	11/22/	'19																						
at Georgia Tech	11/25/	'19																						
NORTHERN KY	11/30/		DNP																					
AUSTIN PEAY	12/03		DNP																					
at Western Kentucky			DNP																					
TULSA	12/14/		1	0	0	.000	0	0	.000.	0	0.	.000	0	0	0	0.0	1	0	0	0	1	0	0	0.0
vs Valparaiso	12/21/		DNP																					
at Indiana	12/29		DNP																					
TEXAS A&M	01/04		DNP																					
at LSU	01/08		DNP																					
at Ole Miss	01/11/	20	DNP																					
VANDERBILT	01/15/	/20	1	0	0	.000	0	0	.000.	0	0.	.000	0	1	1	0.5	0	0	0	0	0	0	0	0.0
KENTUCKY	01/18/	20	DNP																					
at Mississippi St.	01/22	/20	DNP																					
TCU	01/25	/20	DNP																					
SOUTH CAROLINA	01/29	/20	DNP																					
at Alabama	02/01	/20	DNP																					
AUBURN	02/04	1/20	DNP																					
at Missouri	02/08		DNP																					
at Tennessee	02/11/		5	0	0	.000	0		.000	0		.000	0	1	1	0.7	2		0	0	2	0	0	0.0
MISSISSIPPI ST.	02/15		1	0	0	.000	0	0	.000	0	0	.000	0	0	0	0.5	0	0	0	0	0	0	0	0.0
at Florida	02/18		DNP																					
MISSOURI	02/22	2/20	DNP																					
TENNESSEE	02/26		DNP																					
at Georgia	02/29	/20	DNP																					
LSU	03/04		DNP																					
at Texas A&M	03/07		DNP																					
vs Vanderbilt	03/11/		DNP																					
Totals		4/0	8	0	0	.000	0	0	.000	0	0.	.000	0	2	2	0.5	3	0	0	0	3	0	0	0.0

JAMARIO BELL CAREER STATISTICS

					_					_												
BASKETBALL	GP	GS	М	in Avg	FG	FGA Pct	3FG	3FGA	Pct	FT	FTA	Pct	Of	f D	ef To	t Avg	PF	FO	Ast	T0	Blk Stl	Pts Avg
2019-20	4	0		8 2.0	0	0 .000	0	0	.000	0	0	.000)	2 2	2 0.5	3	0	0	0	3 0	0 0.0
FOOTBALL	GP	GS		Solo	Ast	Total Tackle	s TF	Έ.	Yds	Sacks	Yds		Int '	Yds	PBU	PD	Qbh	FR	Yds	FF	Blkd Kic	k Saf
2016 (RFr.)				•											•	•						
2017 (So.)	2	0			•				•					•		•	•			•		
2018 (Jr.)	11	0		11	9	20		0	- 5					•	•		1			1		
2019 (Sr.)	10	1		10	7	17	5.	.5	- 27	4.5	- 23						2	•		1		
CAREER	22	1		21	16	37	6.	5	-32	4.5	-23			•			3	Ι.		2	Ι.	

FOOTBALL CAREER HIGHS Tackles:4 (2x) last at LSU (10/10/18)

Solo: 2 (7x) last vs Missouri (11/29/19) TFL: 2.0 (2x) last vs Texas A&M (9/28/19) Sacks: 2.0 vs Texas A&M (9/28/19) OBH: 1 (3x) last vs Western Ky (11/19/19) PBU: --FR: --

FF: 1 (2x) last vs San Jose State (9/21/19)

NOTE: 4.5 sacks in 2019 / 17th in SEC

- PLRSVNAL	
POINTS	SEC ONLY
Season:	
Career:	
FG MADE	SEC ONLY
Season:	
Career:	-
FG ATTEMPTED	SEC ONLY
Season:	
Career:	-
3-POINT FG MADE	SEC ONLY
Season:	
Career:	
3-PT FG ATTEMPTS	SEC ONLY
Season:	
Career:	
FT MADE	SEC ONLY
Season:	
Career:	•
FT ATTEMPTED	SEC ONLY
Season:	
Career:	-
	SEC ONLY
Season: 1 (2x) last at Tennessee (02/11/20)	1 (2x) last at Tennessee (02/11/20)
Career: 1 (2x) last a Tenn (02/11/20)	1 (2x) last at Tenn (02/11/20)
ASSISTS	SEC ONLY
Season: Career:	
STEALS	SEC ONLY
Season: Career:	
	SEC ONLY
Season: 2 at Tennessee (02/11/20) Career: 2 at Tennessee (02/11/20)	2 at Tennessee (02/11/20) 2 at Tennessee (02/11/20)
Career. L at rennessee (UL/ II/LU)	2 at leillessee (02/11/20)

PERSONAL BEST

MINUTES Season: 5:21 at Tennessee (02/11/20) Career: 5:21 at Tennessee (02/11/20) SEC ONLY 5:21 at Tennessee (02/11/20) 5:21 at Tennessee (02/11/20)





2019-20 ARKANSAS BASKETBALL » RAZORBACKS 21

				#PAC	E&SPACE
MASON JONE G • Jr. • 6-5 • 200 Desoto, Texas Triple A Acade		P	THE BASKE	TBALL HALL OF FAME	
 ASSOCIATED PRESS ALL-AMERICA HONORABLE SEC co-Player of the Year (AP) 1st Team I USBWA All-District VII NABC 	ALL-SEC (Consensus, Una	nimous AP) •	A	WARD	y,
1 of 5 FINALISTS for the 2020 Jerry West Award Was 1 of 30 players named to the midseason list for the 2020					
ONLY PLAYER IN SEC TO LEAD HIS THE ONLY PLAYER IN THE SEC to rank amor	TEAM in PPG (22.0)	, RPG (5.5), A	ssists (106)	& Steals (50)	RIZORBACKS
BRUCE PEARL - AUBURN HEAD COACH "How good is Mason Jones? Wow. What a story. He is just a great lesson for young people. It's not where you start. It's where you finish. Bettering yourself. He's as good as there is in the league."	this league. His ability to s	e most versatile sco score in transition, o fraw fouls, his offens	ff the catch, off ive motor. He is	BEN HOWLAND - MISSISSIPPI ST "One of the best players in all of is absolutely incredible. I just lo fort and work he has put into his ing and feel is incredible."	college basketball. (He) ve his story. All the ef-
FT Made 233 1st NCAA 1st SEC Points/Gm 22.0 8th NCAA 1st SEC Def Reb/Gm 4.7 9th SEC Minutes/Gm 33:45 189th NCAA 10th SEC 3PT Made/GM 2.19 168th NCAA 7th SEC 3PT FG Att. 194 130th NCAA 4th SEC	• FT Att 282 • FT Pct 82.6% • Steals/Gm 1.61 • Assists/Gm 3.4 • F6 Pct 45.3% • FG Made 191	1st NCAA 97th NCAA 119th NCAA 226th NCAA 157th NCAA 101st NCAA	1st SEC 7th SEC 6th SEC 10th SEC 11th SEC 5th SEC	RAZORBACKS TO LEAD LEA YEAR PLAYER 1947-48 George Kok 1972-73 Martin Terry 1982-83 Darrell Walker 1984-85 Joe Kleine 2019-20 MASON JONES	GUE IN SCORING PPG CONF 20.4 SWC 28.3 SWC 18.2 SWC 22.1 SWC 22.0 SEC
 Has 5+ rebounds in 22 of his 31 games Games in double figure pts: 47 for career ● 27 for 2 Lod team in accessing After career ● 21 for 21 		• Made 3		23 for career ● 11 for 2019-20	
 Led team in scoring: 31 for career ● 21 for 24 FOUR-TIME SEC PLAYER OF THE WEEK: just 3rd p SEC PLAYER OF THE WEEK (Nov. 11): 32 pts - 7 re SEC PLAYER OF THE WEEK (Dec. 16): 41 pts - 6 re SEC co-PLAYER OF THE WEEK (Feb. 3): Avg. 32.0 SEC co-PLAYER OF THE WEEK (Feb. 3): Avg. 32.0 SEC co-PLAYER OF THE WEEK (Mar. 2): Avg. 315. 1 Ist Razorback since Jannero Pargo (2002) to score at lea Also ended the season scoring 30-plus in back-to-back ga Scored his 1,000th career point with a free throw at 15:58 of t Was fifth-fastest Razorback to reach 1,000 career points (Only Razorback to make at least 10 FG and 10 FT in an SEC gal 	blayer in league history t bs - 5 steals in season-o bs - 4 steals - season-hi pts & 8.5 rebs - 34 pts & pts - 37 pts vs Tennesser st 30 pts in back-to-back gar mes (36 vs LSU and 30 at A& the first half versus Tennessee 61 games).	to win award 4x i pening win over gh 4 assists vers a 12 rebs vs USC e • 26 pts and 5 mes; ONLY HOG TO M) e 44th Razorback to	Rice. Sus Tulsa. 30 pts and 5 n assists at Geore <i>SCORE 30-PLUS</i> Declipse 1,000 care	rebs at Bama. gia. 5 <i>IN 3 STRAIGHT GAMES.</i> eer points – 8th to do so in his first tv	vo years with the program

• Mason Jones is the 3rd player in Arkansas history to make 300+ free throws and 125+ three-pointers in a career (has 348 FT and 144 3PT) ... The others were Todd Day and Jonathon Modica. It took Day 3 seasons to get there and Modica 4 seasons.

JONES IN SEC ELITE COMPANY

· Joins Jodie Meeks (UK in 2009) and Shan Foster (VU in 2008) as the only players in league history to earn SEC Player of the Week 4 times in a season.

· Joins Jodie Meeks (UK · 3) and Shaquille O'Neal (LSU · 2) as the only players in SEC over the last 30 years with at least two 40-point games in a season.

- The only SEC player over the last 20 seasons to have scored 30-plus points nine times in a season. (two players accomplished the feat seven times over the last 20 years)
- * THIS YEAR, ranks 4th in the NCAA for most 30-point games 15 by Markus Howard (Marquette) 12 by Jhivvan Jackson (UTSA) 10 by Jermaine Marrow (Hampton)

• In the last 20 seasons, an SEC player has scored 100-plus points in 3-straight games only five times, including Mason Jones' 104 this season.

^ Jodie Meeks 107 Pts (2009), Mason Jones 104 Pts (2020), Jodie Meeks 103 Pts (2009), Breein Tyree 101 Pts (2020), Marcus Thornton 101 Pts (2008)

2019-20 HIGHLIGHTS:

• Named SEC PLAYER OF THE WEEK I as he scored then career-high 32 in the season opener versus Rice - the 2nd-highest point production by a Razorback in a season opener ... Also had career highs in FG made (12), FG att (18) and steals (5) • Led the team in scoring (16), rebounds (6) and assists (2) in the win over North Texas • Led the team in scoring (19), assists (4), steals (4) and blocked shots (1) in the win over Montana • Made a game-winning 3-pointer with 0.1 seconds left in overtime (Arkansas' only points in OT) at Georgia Tech for a 62-61 win ... Scored 24 points with seven rebounds and five steals • Missed the Northern Kentucky game due to an injured shoulder ... Came back versus Austin Peay and scored 16 points while taking just six shots ... Made two 3's and was 6-of-6 at the free throw line • Named SEC PLAYER OF THE WEEK II as he scored career-high 41 points and added six rebounds vs Tulsa, while leading the team in assists (4) and steals (4) ... Tied career highs going 12-of-18 from the field (7-of-7 from 2-point range) ... 41 points ties for 7th-most in Arkansas history ... In the first half, scored 20 points, including a long 3-pointer at the buzzer for a 16-point halftime lead ... After Tulsa worked its 16-point deficit to nine (68-59 with 11:49 left), Jones scored 15 straight for the Razorbacks during an 18-5 run to give Arkansas a 22-point lead (86-64) • Missed his first 3 treys, but made two inside the final minute en route to 20 points in come-from-behind win vs Valpo ... Tied season-high with nine rebounds and had game-high four assists ... With Hogs' down 5 with 4:14, scored 8 - hit 3's at 1:24 to tie game and 0:53 left for 3-pt lead ... Sealed win with two free throws with 25 seconds left
Also hit back-to-back treys late at Indiana to give the Hogs a 5-pt lead (67-62 with 2:01 left) ... Finished with 21 points, making four triples, with six rebounds and six assists Tied Isaiah Joe with a team-best 17 points vs Texas A&M while leading the team in rebounds, (6) and steals (3) • At LSU, led team in points (24), assists (4) and steals (2) ... Added five rebounds • Had a career-high nine assists at Ole Miss ... Also led the team in rebounds (6) and steals (3) ... Scored 13, making 6-of-6 at the free throw line • Only scored one point versus Vanderbilt (2/15), but had eight assists (one shy of career high) with seven rebounds • Led the team in scoring (19), rebounds (6) and assists (2) versus Kentucky ... Scored nine points during a 20-6 run as the Hogs went from 11 down to up 3 with 8:19 to play • Had 18 of his 20 pts at Mississippi State in the second half ... Tied SEC career-best with seven rebounds to lead the team ... Also led the team with four assists • Scored 19 of his 20 pts in the TCU win in the second half, making 10-of-15 free throws ... Added five rebounds and four assists • Named SEC PLAYER OF THE WEEK III ... FIRST, posted second career double-double vs South Carolina with 34 points (then SEC career-high) and a career-high 12 rebounds ... Led the team with four assists ... Was 15-of-16 at the free throw line ... Had 26 and 9 in the second half, making 13-of-14 FT • SECOND, led Hogs to come-from-behind win at Alabama, scoring 30 points, grabbing five rebounds and getting two steals ... Had SEC career-high in FG (10) and a career-high FGA (20) • Dropped an SEC career-high 40 on Auburn with a team-best five assists, adding two steals ... Career-highs in FG made (12), FGA (24), FTA (16) and minutes (4:50) • Posted his sixth 30-point game of the year with 38 vs Miss State, adding a team-best six rebounds ... Was 18-of-21 at the free throw line ... The 18 FT made are an Arkansas single-game record in an SEC game, ranking third (tied) overall ... The 21 attempts are the second-most by a Razorback in an SEC game behind Corliss Williamson's 22 in 1995 and ties for fifth-most overall • Led the team with 21 points and five assists at Florida, playing all but 28 seconds • Named SEC PLAYER OF THE WEEK IV ... FIRST, turned in his seventh 30-point game of the season with 37 in win over Tennessee, breaking the 1,000-point barrier in the process ... He scored 11 of Arkansas' first 16 points ... In the second half after UT got to within nine (60-51), scored 12 points in an 18-8 run to put the game out of reach • SECOND, had 26 with five assists at Georgia ... In the second half and down 11 with 10:52 to play, Jones accounted for 12 points (scoring 8 and assisting on two baskets) to get the Razorbacks to within one (73-72) • Had eighth 30-point game, scoring 36 in a win over LSU, adding three assists and two steals • Made a career-high 8 3-pointers (11 att) at Texas A&M and scored 30, his ninth 30-point game • Led team with 22 points, six assists and three steals versus Vanderbilt in the SEC first round ... Added six rebounds to become the first Razorback to have at least 22 points, six rebounds and six assists in an SEC Tournament game.

22 ARKANSAS » 2019-20 RAZORBACK BASKETBALL



- NCAA LEADER IN FT MADE (223) & FT ATT (271) SEC SCORING LEADER: (22.0 ppg)
 8th in the NCAA
- (1st Hog to lead SEC, NOTE: 4 did so in SWC) SEC SCORING LEADER - LEAGUE GAMES: (23.6 ppg)
- 4x SEC PLAYER OF THE WEEK (league record)
- 18 FT Made vs Miss St.; 4th-most in NCAA in '19-20 (16 FT Made vs USC is 13th-most in NCAA '19-20)
- 44th Razorback with 1.000 (5th fastest w/ 61 gms) (8th Hog to accomplish feat in 1st two years)
- 28th on school list for career points (1,146)
- 7th on school list for points in a season (683)
- School season record for Points in SEC ams (424)
- School season record for FT Made (223)
- (5th most in SEC history, most since 1980)
- School season record for FT Made in SEC gms (146)

MASON **JONES 2019-20 GA**

Opponent	Date G/GS	Min	FG	FGA	Pct	3FG	3A	Pct	i FT	FTA	Pct	0	D	Tot	Avg	PF	F0	A	T0	Blk	Stl	Pts Avg
RICE	11/05/19 *	33	12	18	.667	4	8	.500	4	4	1.000	1	6	7	7.0	0	0	3	3	0	5	32 32.0
NORTH TEXAS	11/12/19 *	29	3	8	.375	1	5	.200	9	9	1.000	2	4	6	6.5	2	0	2	1	0	0	16 24.0
MONTANA	11/16/19 *	35	5	13	.385	1	5	.200	8	8	1.000	3	2	5	6.0	2	0	4	2	1	4	19 22.3
TEXAS SOUTHERN	11/19/19 *	20	2	4	.500	0	2	.000	2	2	1.000	0	2	2	5.0	2	0	1	4	2	1	6 18.3
SOUTH DAKOTA	11/22/19 *	33	5	12	.417	0	3	.000	4	4	1.000	1	6	7	5.4	4	0	0	3	0	1	14 17.4
at Georgia Tech	11/25/19 *	39	7	13	.538	3	8	.375	7	10	.700	0	7	7	5.7	4	0	3	6	0	5	24 18.5
NORTHERN KY	11/30/19	DNP	- Inj																			
AUSTIN PEAY	12/03/19 *	27	4	6	.667	2	4	.500	6	6	1.000	0	4	4	5.4	4	0	2	6	0	0	16 18.1
at Western Kentucky	12/07/19 *	36	1	9	.111	0	4	.000	6	6	1.000	1	8	9	5.9	3	0	1	3	0	0	8 16.9
TULSA	12/14/19 *	39	12	18	.667	5	11	.455	12	13	.923	1	5	6	5.9	2	0	4	1	1	4	41 19.6
vs Valparaiso	12/21/19 *	29	5	12	.417	2	5	.400	8	9	.889	1	8	9	6.2	4	0	4	7	0	0	20 19.6
at Indiana	12/29/19 *	31	8	17	.471	4	9	.444	1	1	1.000	0	6	6	6.2	4	0	6	4	0	0	21 19.7
TEXAS A&M	01/04/20 *	37	5	17	.294	4	11	.364	3	5	.600	3	3	6	6.2	2	0	3	1	0	3	17 19.5
at LSU	01/08/20 *	39	7	15	.467	4	7	.571	6	6	1.000	0	5	5	6.1	5	1	4	2	0	2	24 19.8
at Ole Miss	01/11/20 *	38	3	12	.250	1	4	.250	6	6	1.000	0	6	6	6.1	2	0	9	4	0	3	13 19.4
VANDERBILT	01/15/20 *	31	0	7	.000	0	5	.000	1	2	.500	1	6	7	6.1	4	0	8	2	0	1	1 18.1
KENTUCKY	01/18/20 *	35	5	15	.333	1	5	.200	8	12	.667	1	5	6	6.1	5	1	2	4	0	2	19 18.2
at Mississippi St.	01/22/20 *	30	7	16	.438	2	7	.286	4	4	1.000	1	6	7	6.2	3	0	4	3	1	1	20 18.3
TCU	01/25/20 *	29	4	11	.364	2	4	.500	10	15	.667	1	4	5	6.1	2	0	4	2	0	1	20 18.4
SOUTH CAROLINA	01/29/20 *	34	9	15	.600	1	6	.167	15	16	.938	1	11	12	6.4	4	0	4	7	0	1	34 19.2
<u>at Alabama</u>	02/01/20 *	38	10	20	.500	4	7	.571	6	13	.462	0	5	5	6.4	4	0	1	2	0	2	30 19.8
AUBURN	02/04/20 *	45	12	24	.500	5	12	.417	11	16	.688	1	2	3	6.2	2	0	5	4	0	2	40 20.7
at Missouri	02/08/20 *	36	3	14	.214	0	6	.000	11	14	.786	0	5	5	6.1	5	1	1	4	0	1	17 20.5
at Tennessee	02/11/20	24	1	10	.100	1	5	.200	6		1.000	0	2	2	6.0	3	0	2	3	0	0	9 20.0
MISSISSIPPI ST.	02/15/20 *	35	9	17	.529	2	7	.286	18	21	.857	0	6	6	6.0	4	0	2	2	0	1	38 20.8
at Florida	02/18/20 *	40	7	16	.438	0	4	.000	7	10	.700	1	2	3	5.8	4	0	5	4	0	0	21 20.8
MISSOURI	02/22/20 *	29	2	9	.222	1	4	.250	7	8	.875	1	7	8	5.9	3	0	4	1	0	1	12 20.5
TENNESSEE	02/26/20 *	37	11	19	.579	3	7	.429	12	15	.800	0	2	2	5.8	4	0	3	2	0	1	37 21.1
at Georgia	02/29/20 *	37	8	14	.571	1	5	.200	9	9	1.000	0	3	3	5.7	2	0	5	3	1	1	26 21.3
LSU	03/04/20 *	38	10	17	.588	4	6	.667	12	14	.857	0	2	2	5.6	2	0	3	1	0	2	36 21.8
at Texas A&M	03/07/20 *	31	9	13	.692	8	11	.727	4	7	.571	0	2	2	5.4	5	1	1	4	0	2	30 22.0
vs Vanderbilt	03/11/20 *	32	5	11	.455	2	7	.286	10	11	.909	1	5	6	5.5	5	1	6	4	0	3	22 22.0
Totals	31/30	1046	191	422	.453	68	194	.351	233	282	.826	22	147	169	5.5	101	5	106	99	6	50	683 22.0

IASON JONES CAREER STATISTICS

MASC				9 . II												Care	CI. 44.33	VS AUDUITI	02/04/20	y 4	H.JJ V3	Auburi		<u>J)</u>
Year	GP	GS	Min	Avg	FG	FGA	Pct	3FG	3FGA	Pct	FT	FTA	Pct	Off	Def	Tot	Avg	PF FO	Ast	T0	Blk	Stl	Pts	Avg
2018-19	34	26	996	29.3	136	337	.404	76	208	.365	115	143	.804	18	114	132	3.9	77 2	96	61	5	31	463	13.6
2019-20	31	30	1046	33.7	191	422	.453	68	194	.351	233	282	.826	22	147	169	5.5	101 5	106	99	6	50	683	22.0
TOTAL	65	56	2042	31.4	327	759	.431	144	402	.358	348	425	.819	40	261	301	4.6	178 7	202	160	11	81	1146	17.6

- · 1 of 5 FINALISTS for the Jerry West Award, the Basketball Hall of Fame announced (Mar 3) 2018-19 (1)
- SEC CO-PLAYER OF THE YEAR (Media) ... 4th time (3rd player) a Razorback has been SEC Player of the Year
- · CONSENSUS 1ST TEAM ALL-SEC (unanimous by media)
- USBWA All-District VII and NABC 1st Team All-District 20 01/29/20 • USC 34 pts 12 reb • Was 1 of 30 players named to the midseason list for the 2020 Citizen Naismith Trophy, the Atlanta Tipoff Club (announced Feb. 13, 2020).
- Led the SEC in scoring (22.03 ppg)
 Ranked 8th in the NCAA in scoring ^ scored 30-plus in 7 of his last 13 games
- Led the NCAA in free throws made (233) and attempts (282) * 5th most on SEC single-season FT made list; most since 1980
- The only player in the SEC to lead his team in scoring, rebounding, assists and steals. Also, the only player to lead his team in rebounding and assists and 1 of 2 SEC players to lead his team in scoring and rebounding.
- IN FACT, Jones is the ONLY PLAYER IN THE SEC to rank among the league's top 20 in scoring (1st), rebounding (20th), steals (6th) and assists (10th).
- · Additionally ranks among the SEC leaders in free throw percentage (7th; 82.6%), defensive rebounds (9th; 4.7 avg.), field goals made (5th; 191), 3-point field goals made per game (7th, 2.19 avg.) and field goal percentage (11th; 45.3%).
- Named SEC Player of the Week a record FOUR TIMES in 2019-20 one of three players in league history to be a 4x SEC Player of the Week in a season (UK's Jodie Meeks in 2009 and Vandy's Shan Foster in 2008).
- SCORED AT LEAST 30 POINTS NINE TIMES THIS SEASON, including 41 points versus Tulsa and 40 versus Alabama. Ranked 4th in the NCAA for most 30-point games: top 3 were Markus Howard, Marquette (15) • Jhivan Jackson UTSA (12) • Jermaine Marrow, Hampton (10).
- · He is just the third SEC player over the last 30 years to have multiple 40-point games. Others include Kentucky Jodie Meeks (3) and LSU's Shaquille O'Neal (2).
- · He is just the third SEC player over the last 20 years to have at least seven 30-point games in a season - the only player of the span with at least nine - others came in 2008-09 - Jodie Meeks (7) and Marcus Thornton (7).
- Scored 104 points over three straight games and is 1 of 5 such occurrences in SEC players over the last 20 seasons. (Note, just missed a 2nd run, scoring 99 vs UT, UGa and LSU) ^ THE LIST: Jodie Meeks 107 Pts (2009), Mason Jones 104 Pts (2020), Jodie Meeks 103 Pts (2009), Breein Tyree 101 Pts (2020), Marcus Thornton 101 Pts (2008)

POINTS

Season: 41 vs Tulsa (12/14/19) 40 vs Auburn (02/04/20) Career: 41 vs Tulsa (12/14/19) 40 vs Auburn (02/04/20) FG MADE SEC ONLY Season: 12 (3x) last vs Auburn (02/04/20) 12 vs Auburn (02/04/20) Career: 12 (3x) last vs Auburn (02/04/20) 12 vs Auburn (02/04/20) FG ATTEMPTED SEC ONLY Season: 24 vs Auburn (02/04/20) 24 vs Auburn (02/04/20) Career: 24 vs Auburn (02/04/20) 24 vs Auburn (02/04/20) **3-POINT FG MADE** SEC ONLY 8 at Texas A&M (03/07/20) Season: 8 at Texas A&M (03/07/20) Career: 8 at Texas A&M (03/07/20) 8 at Texas A&M (03/07/20) **3-PT FG ATTEMPTS** SEC ONLY Season: 12 vs Auburn (02/04/20) 12 vs Auburn (02/04/20) Career: 13 vs Georgia Tech (12/19/18) 12 vs Auburn (02/04/20) FT MADE SEC ONLY Season: 18 vs Mississippi St (02/15/20) 18 vs Mississippi St (02/15/20) 18 vs Mississippi St (02/15/20) Career: 18 vs Mississippi St (02/15/20) FT ATTEMPTED SEC ONLY 21 vs Mississippi St (02/15/20) Season: 21 vs Mississippi St (02/15/20) Career: 21 vs Mississippi St (02/15/20) 21 vs Mississippi St (02/15/20) REBOUNDS SEC ONLY Season: 12 vs South Carolina (01/29/20) 12 vs South Carolina (01/29/20) Career: 12 vs South Carolina (01/20/29) 12 vs South Carolina (01/20/29)

PERSONAL BESTS

SEC ONLY

ASSISTS Season: 9 at Ole Miss (01/11/20) Career: 9 at Ole Miss (01/11/20) STEALS

SEC ONLY Season: 5 (2x) last at Ga Tech (11/25/19) 3 (2x) last vs Vandy (01/15/20) Career: 5 (2x) last at Ga Tech (11/25/19) 3 (2x) last vs Vandy (01/15/20) BLOCKED SHOTS SEC ONLY

Season: 2 vs Texas Southern (11/19/19) Career: 2 vs Texas Southern (11/19/19) 1 (4x), last at USC (02/02/19) MINUTES

Season: 44:35 vs Auburn (02/04/20) 44.25 ...



SEC ONLY

9 at Ole Miss (01/11/20)

9 at Ole Miss (01/11/20)

11/05/19 • RICE 32 12/14/19 • TULSA 41 01/29/20 • SOUTH CAROLINA 34 02/01/20 • @ Alabama 30 02/04/20 • AUBURN 40 02/15/20 • MISSISSIPPI STATE 38 02/26/20 • TENNESSEE 37

03/04/20 · LSU 36 03/07/20 • @ Texas A&M 30

3	RAZORBACI	KS TO	SC.	ORF
5	1,000 PTS IN			
t	PLAYER	PTS	Gms	Yrs
	Martin Tery	1368	52	72-73
t	MASON JONES	1146	65	19-20
ı	Todd Day	1109	67	89-90
	Scotty Thurman	1079	65	93-94
5	Jaylen Barford	1087	77	17-18
	Daryl Macon	1070	71	17-18
3	Bobby Portis	1047	70	14-15
	Dusty Hannahs	1047	68	16-17



19 pts 10 reb

30

30

DOUBLE-DOUBLES (2)

30-PT GAMES (11)

2018-19 (2)

2019-20 (9)

02/16/19 • MISSISSIPPI STATE

12/01/18 · FIU

2018-19 (1)

01/12/19 · LSU



• Of his 46 rebounds for the season, 33 came in the last eight games

- ^ 4 at Tenn 3 vs Miss State 3 at Florida 9 vs Tenn. 6 vs LSU 5 at A&M 3 vs Vandy
- HENDERSON FIRST 25 CAREER GMS 5.0 min/gm 10-20 FG 2-6 FT 32 rebs (1.3 avg) 2 assists 7 blocks 22 pts
- HENDERSON LAST 7 GMS (6 starts) * 15.7 min/gm 7-11 FG 6-14 FT 26 rebs (3.7 avg) 3 assist 11 blocks 20 pts * Includes game he did not start vs Missouri (played 1 minute 0-1 FG // 0 rebs)
- Had then career game in first career start (at Florida Feb. 18)
- ^ Scored then career-high 7 points in just 10 minutes before fouling out.
- Had career game in win over Tennessee (Feb. 26)
- ^ Got his second career start and first at Bud Walton Arena.
- ^ Career-highs in minutes (29:53), rebounds (9) and deflections (9) and tied his career-high with three blocked shots.
- ^ Entering the game, had only pulled down 12 rebounds with two blocked shots in his previous 14 career SEC games.
- Had another career game in win over LSU (Mar. 4)
- ^ Scored a career-high 10 points, going 3-of-3 from the field with two dunks
- ^ Made (4) and attempted (9) career-highs in free throws ... Prior to LSU, Henderson was 3-of-9 at FT line for his career. ^ Dished out first career assist in an SEC game (three for his career)
- Blocked a career-high four shots at Texas A&M and added eight deflections.

2019-20 HIGHLIGHTS:

24

- Named team's Player of the Game as he provided a huge spark off the bench in the first half versus Austin Peay ... During a 9-0 run - putting the Hogs up 25-18 - he had a dunk, three blocked shots and three rebounds ... The three rejections were a career high and he finished with four rebounds in 7:26 played.
- Grabbed three rebounds in three minutes versus Tulsa.
- Played an SEC career-high 16:37 minutes at Tennessee, getting a SEC career-high four rebounds ... Has scored two points in SEC games in his carer, both at Tennessee.
- First career start came at Florida ... Scored then career-high seven points (entered the game with 11 points for the season) . Made a career-high three field goals, including two dunks ... Only played 10:31 before fouling out.
- Had career game in win over Tennessee (Feb. 26) ... Got his second career start and first at Bud Walton Arena ... Played a career-high 29:53, had a career-high nine rebounds and a career-high nine deflections ... Tied his career-high with three blocked shots ... Had four rebounds in the first seven minutes (tying his previous season high) and finished the half with six boards, which surpassed his previous career high.
- Blocked a career-high four shots at Texas A&M and added eight deflections.
- · Blocked three shots and had three rebounds in the win over Vanderbilt in the SEC Tournament.

ETHAN HENDERSON 2019-20 GAME STATS

Opponent	Date G/GS	Min	FG		: ₁ 3FG	3A	Pct	FT	FTA		0	D	Tot	Avg			A	T0	Blk	Stl	Pts	Avg
RICE	11/05/19	12	1	1 1.000	0	0	.000	0	0	.000	0	3	3	3.0	3	0	0	1	1	1	2	2.0
NORTH TEXAS	11/12/19	DNP																				
MONTANA	11/16/19	DNP																				
TEXAS SOUTHERN	11/19/19	8	1	1 1.000	0	0	.000	0	0	.000	0	2	2	2.5	0	0	0	1	1	0	2	2.0
SOUTH DAKOTA	11/22/19	DNP																				
at Georgia Tech	11/25/19	DNP																				
NORTHERN KY	11/30/19	DNP																				
AUSTIN PEAY	12/03/19	7	1	1 1.000	0	0	.000	0	0	.000	1	3	4	3.0	3	0	0	0	3	0	2	2.0
at Western Kentucky	12/07/19	1	0	0 .000	0	0	.000	0	0	.000	0	0	0	2.3	0	0	0	0	0	0	0	1.5
TULSA	12/14/19	3	0	1 .000	0	0	.000	0	0	.000	2	1	3	2.4	0	0	1	0	0	0	0	1.2
vs Valparaiso	12/21/19	DNP																				
at Indiana	12/29/19	DNP																				
TEXAS A&M	01/04/20	DNP																				
at LSU	01/08/20	2	0	0 .000	0	0	.000	0	0	.000	0	0	0	2.0	0	0	0	0	0	0	0	1.0
at Ole Miss	01/11/20	DNP																				
VANDERBILT	01/15/20	1	0	0 .000	0	0	.000	0	0	.000	0	0	0	1.7	0	0	0	0	0	0	0	0.9
KENTUCKY	01/18/20	DNP																				
at Mississippi St.	01/22/20	DNP																				
TCU	01/25/20	3	0	0 .000	0	0	.000	0	1	.000	0	0	0	1.5	1	0	0	0	0	0	0	0.8
SOUTH CAROLINA	01/29/20	1	0	0 .000	0	0	.000	0	0	.000	0	0	0	1.3	0	0	0	0	0	0	0	0.7
at Alabama	02/01/20	DNP																				
AUBURN	02/04/20	4	0	1 .000	0	0	.000	0	0	.000	1	0	1	1.3	2	0	0	0	0	0	0	0.6
at Missouri	02/08/20	6	0	0 .000	0	0	.000	1	2	.500	0	0	0	1.2	1	0	0	0	0	1	1	0.6
at Tennessee	02/11/20	17	1	2 .500	0	0	.000	0	0	.000	1	3	4	1.4	3	0	0	0	0	1	2	0.8
MISSISSIPPI ST.	02/15/20	9	1	3.333	0	0	.000	0	0	.000	2	1	3	1.5	1	0	0	0	0	0	2	0.8
at Florida	02/18/20 *	10	3	4 .750	0	0	.000	1	3	.333	2	1	3	1.6	5	1	0	0	1	0	7	1.3
MISSOURI	02/22/20	1	0	1 .000	0	0	.000	0	0	.000	0	0	0	1.5	0	0	0	0	0	0	0	1.2
TENNESSEE	02/26/20 *	30	1	2 .500	0	0	.000	0	0	.000	4	5	9	2.0	3	0	0	0	3	0	2	1.3
at Georgia	02/29/20 *	6	0	0 .000	0	0	.000	0	0	.000	0	0	0	1.9	4	0	0	0	0	0	0	1.2
LSU	03/04/20 *	27	3	3 1.000	0	0	.000	4	9	.444	2	4	6	2.1	3	0	1	0	0	0	10	1.7
at Texas A&M	03/07/20 *	20	0	0 .000	0	0	.000	1	2	.500	0	5	5	2.3	3	0	2	0	4	1	1	1.6
vs Vanderbilt	03/11/20 *	16	0	1 .000	0	0	.000	0	0	.000	1	2	3	2.3	0	0	0	0	3	0	0	1.6
Totals	6	184	12	21 .57	0	0	.000	7	17	.412	16	30	46	2.3	32	1	4	2	16	4	31	1.6

ETHAN HENDEDSON CADEED STATISTICS

																				1.1.1		1.12	01.81	111	1
Year	GP	GS	Min	Avg	FG	FGA	Pct	3FG	3FGA	Pct	FT	FTA	Pct	0ff	Def	Tot	Avg	PF F	0	Ast	T0	Blk	Stl	Pts	Avg
2018-19	12	0	51	4.3	5	10	.500	0	0	.000	1	3	.333	3	9	12	1.0	6	0	1	3	2	3	11	0.9
2019-20	20	6	184	9.2	12	21	.571	0	0	.000	7	17	.412	16	30	46	2.3	32	1	4	2	16	4	31	1.6
TOTAL	32	6	235	7.3	17	31	.548	0	0	.000	8	20	.400	19	39	58	1.8	38	1	5	5	18	7	42	1.3

FG MADE SEC ONLY Season: 3 (3x) last vs LSU (03/04/20) 3 (3x) last vs LSU (03/04/20) 3 (3x) last vs LSU (03/04/20) Career: 3 (3x) last vs LSU (003/04/20) 3 (2x) last vs LSU (003/04/20) 3 (2x) last vs LSU (003/04/20) FG ATTEMPTED SEC ONLY Season: 4 at Florida (02/18/20) 4 at Florida (02/18/20) A at Florida (02/18/20) 4 at Florida (02/18/20) A-POINT FG MADE SEC ONLY Season: Career: S-PT FG ATTEMPTS SEC ONLY Season: Career: Season: Career: FT MADE SEC ONLY Season: 4 vs LSU (03/04/20) 4 vs LSU (03/04/20) Career: FT ATTEMPTED SEC ONLY Season: 9 vs LSU (03/04/20) 9 vs LSU (03/04/20) Career: 9 vs S LSU (03/04/20) 9 vs Tennessee (02/26/20) Career: 9 vs Tennessee (02/26/20) 9 vs Tennessee (02/26/20) Season: 9 vs Tennessee (02/26/20) 9 vs Tennessee (02/26/20)	POINTS Season: 10 vs LSU (03/04/20) Career: 10 vs LSU (03/04/20)	SEC ONLY 10 vs LSU (03/04/20) 10 vs LSU (03/04/20)
Season: 4 at Florida (02/18/20) 4 at Florida (02/18/20) Career: 6 at Providence (03/19/19) 4 at Florida (02/18/20) 3-POINT FG MADE SEC ONLY Season: Career: - 3-PT FG ATTEMPTS SEC ONLY Season: Career: - FT MADE SEC ONLY Season: Career: - FT MADE SEC ONLY Season: 4 vs LSU (03/04/20) 4 vs LSU (03/04/20) Career: - FT MADE SEC ONLY Season: 4 vs LSU (03/04/20) 4 vs LSU (03/04/20) Career: 9 vs LSU (03/04/20) 9 vs LSU (03/04/20) Career: 9 vs LSU (03/04/20) 9 vs LSU (03/04/20) REBOUNDS SEC ONLY Season: 9 vs IEnnessee (02/26/20) 9 vs Tennessee (02/26/20) REBOUNDS SEC ONLY Season: 9 vs Tennessee (02/26/20) 9 vs Tennessee (02/26/20) Assists Season: 2 at Texas A&M (03/07/20) 2 at Texas A&M (03/07/20) Career: 2 at Texas A&M (03/07/20) 2 at Texas A&M (03/07/20) 2 at Texas A&M (03/07/20) Season: 2 at Texas A&M (03/07/20) 2 at Texas A&M (03/07	Season: 3 (3x) last vs LSU (03/04/20)	3 (3x) last vs LSU (03/04/20)
Season: Career: 3-PT FG ATTEMPTS Season: Career: SEC ONLY FT MADE Season: Career: 4 vs LSU (03/04/20) SEC ONLY FT ATTEMPTED Season: 9 vs LSU (03/04/20) SEC ONLY FT ATTEMPTED Season: 9 vs LSU (03/04/20) SEC ONLY Season: 9 vs LSU (03/04/20) 9 vs LSU (03/04/20) Career: 9 vs LSU (03/04/20) 9 vs LSU (03/04/20) Career: 9 vs LSU (03/04/20) 9 vs LSU (03/04/20) Career: 9 vs LSU (03/04/20) 9 vs LSU (03/04/20) Career: 9 vs LSU (03/04/20) 9 vs LSU (03/04/20) Career: 9 vs Tennessee (02/26/20) 9 vs Tennessee (02/26/20) REBOUNDS SEC ONLY Season: 2 at Texas A&M (03/07/20) 2 at Texas A&M (03/07/20) Career: 2 at Texas A&M (03/07/20) 2 at Texas A&M (03/07/20) StEALS Season: 1 (3x) last at Mizzou (02/08/20)	Season: 4 at Florida (02/18/20)	4 at Florida (02/18/20)
Season: Career: FT MADE Season: 4 vs LSU (03/04/20) SEC ONLY 4 vs LSU (03/04/20) Career: 4 vs LSU (03/04/20) 4 vs LSU (03/04/20) FT ATTEMPTED Season: 9 vs LSU (03/04/20) SEC ONLY 9 vs LSU (03/04/20) FT ATTEMPTED Season: 9 vs LSU (03/04/20) SEC ONLY 9 vs LSU (03/04/20) REBOUNDS Season: 9 vs Tennessee (02/26/20) SEC ONLY 9 vs Tennessee (02/26/20) ASSISTS Season: 2 at Texas A&M (03/07/20) SEC ONLY 2 at Texas A&M (03/07/20) Career: 2 at Texas A&M (03/07/20) SEC ONLY 2 at Texas A&M (03/07/20) STEALS Season: 1 (3x) last at Mizzou (02/08/20) SEC ONLY 1 (2x) last at Tennessee (02/11/20)	Season:	SEC ONLY
Season: 4 vs LSU (03/04/20) 4 vs LSU (03/04/20) Career: 4 vs LSU (03/04/20) 4 vs LSU (03/04/20) FT ATTEMPTED SEC ONLY Season: 9 vs LSU (03/04/20) 9 vs LSU (03/04/20) Career: 9 vs LSU (03/04/20) 9 vs LSU (03/04/20) Career: 9 vs LSU (03/04/20) 9 vs LSU (03/04/20) REBOUNDS Season: 9 vs Tennessee (02/26/20) Season: 9 vs Tennessee (02/26/20) 9 vs Tennessee (02/26/20) Gareer: 9 vs Tennessee (02/26/20) 9 vs Tennessee (02/26/20) Season: 9 vs Tennessee (02/26/20) 9 vs Tennessee (02/26/20) Season: 2 at Texas A&M (03/07/20) 2 at Texas A&M (03/07/20) Career: 2 at Texas A&M (03/07/20) 2 at Texas A&M (03/07/20) Career: 2 at Texas A&M (03/07/20) 2 at Texas A&M (03/07/20) Season: 1 (3x) last at Mizzou (02/08/20) 1 (2x) last at Tennessee (02/11/20)	Season:	SEC ONLY
Season: 9 vs LSU (03/04/20) 9 vs LSU (03/04/20) Career: 9 vs LSU (03/04/20) 9 vs LSU (03/04/20) REBOUNDS SEC ONLY Season: 9 vs Tennessee (02/26/20) 9 vs Tennessee (02/26/20) ASSISTS Season: 2 at Texas A&M (03/07/20) SEC ONLY Career: 2 at Texas A&M (03/07/20) SEC ONLY 2 at Texas A&M (03/07/20) Steason: 2 at Texas A&M (03/07/20) SEC ONLY 3 at M (03/07/20) Steason: 1 (3x) last at Mizzou (02/08/20) SEC ONLY 1 (2x) last at Tennessee (02/11/20)	Season: 4 vs LSU (03/04/20)	4 vs LSU (03/04/20)
Season: 9 vs Tennessee (02/26/20) 9 vs Tennessee (02/26/20) Career: 9 vs Tennessee (02/26/20) 9 vs Tennessee (02/26/20) ASSISTS Season: 2 at Texas A&M (03/07/20) 2 at Texas A&M (03/07/20) Career: 2 at Texas A&M (03/07/20) 2 at Texas A&M (03/07/20) SEC ONLY Steals Season: 1 (3x) last at Mizzou (02/08/20) 1 (2x) last at Tennessee (02/11/20)	Season: 9 vs LSU (03/04/20)	9 vs LSU (03/04/20)
Season: 2 at Texas A&M (03/07/20) 2 at Texas A&M (03/07/20) Career: 2 at Texas A&M (03/07/20) 2 at Texas A&M (03/07/20) STEALS Sec ONLY Season: 1 (3x) last at Mizzou (02/08/20) 1 (2x) last at Tennessee (02/11/20)	Season: 9 vs Tennessee (02/26/20)	9 vs Tennessee (02/26/20)
Season: 1 (3x) last at Mizzou (02/08/20) 1 (2x) last at Tennessee (02/11/20)	Season: 2 at Texas A&M (03/07/20)	2 at Texas A&M (03/07/20)
	Season: 1 (3x) last at Mizzou (02/08/20)	1 (2x) last at Tennessee (02/11/20)

PERSONAL BESTS

BLOCKED SHOTS Season: 4 at Texas A&M (03/07/20) Career: 4 at Texas A&M (03/07/20) SEC ONLY 4 at Texas A&M (03/07/20) 4 at Texas A&M (03/07/20)

MINUTES Season: 29:53 vs Tennessee (02/26/20) Career: 29:53 vs Tennessee (02/26/20) SEC ONLY 29:53 vs Tennessee (02/26/20) 29.53 vs Tennessee (02/26/20)



#PACE&SPACE WAS INVITED TO 2020	
JIMMY WHITT JR. G • Gr. Sr. • 6-3 • 175 Columbia, Mo. Hickman HS	TRIPLE-DOUBLES (1) Pts-Reb-Asst 11/29/18 • McNeese St. 12-10-10 DOUBLE-DOUBLES (8)
 Began career at Arkansas, transferred to SMU, returned to the Razorbacks as a graduate transfer B.S. in Sport Management from SMU in May 2019 Pursuing an M.Ed. in Adult and Lifelong Learning His brother, Marcus, was a GA on Coach Musselman's staff at Nevada. The only grad transfer to move to a power conference and average more 	11/20/18 • Bradley 12 pts 13 reb 11/29/18 • McNeese St.* 12 pts 10 reb 01/04/19 • at Tulane % 11 pts 11 reb
a state way wanted in 1 addites NOAA for interaction along discover dealer for any dealer for a	01/10/19 • at UConn % 20 pts 10 reb 01/12/19 • Tulsa % 10 pts 10 reb
- Scoring 14.0 ppg 15th SEC • FG% 48.7% 105th NCAA 7th SEC - Steals 1.38 11th SEC • FG Made 181 144th NCAA 7th SEC	11/19/19 • TX Southern 17 pts 10 reb 12/07/19 • at Western Ky 17 pts 12 reb
2019-20 HIGHLIGHTS: Was selected to participate in the prestigious Portsmouth Invitational Tournament (pre-NBA draft camp) Named MVP of the Collegiate	03/04/20 • LSU 26 pts 15 reb • - part of a triple-double % - consecutive games
Hoops Roadshow - Razorback Regional Averaged 19.8 points and 8.3 rebounds while career double-double – first as a Razorback – vs. Texas Southern with 17 points and 10 r	e shooting 63% from the field Had 14 points and seven rebounds versus Montana Record sixth rebounds Tied a then carer high with 24 points vs South Dakota Was 11-of-14 from the field SET
AN ARKANSAS RECORD for most points by a guard in the 3-point era without attempt	ing a 3-pointer (@HogStats.com) Tied his then career high a second time in three games with 24

points versus Northern Kentucky with nine rebounds ... Scored 1,000th career point on an old fashion 3-point play vs the Norse ● Only scored six points on 3-of-12 shooting at Georgia Tech, but played great defense versus Michael Devoe, getting two blocked shots and holding Devoe to 4-of-16 shooting • Scored 10 points and tied for team highs in both assists (4) and steals (3) vs. Valpo • Played all 40 minutes at LSU, the first Razorback to play all 40 minutes in a regulation game since 2009) ... Scored 22 points - his most versus SEC opponent ... Also had SEC highs in FG (9), FGA (13), FT (4) and FTA (4) • Made 7-of-8 from the free throw line, including two with eight seconds left, to seal come-from-behind win at Ole Miss ... Finished with 11 points and two steals • In the win over Vanderbilt, scored a career-high 30 points while leading the team in rebounds (8) and blocked shots (2) ... Was 14-of-24, including his first 3-point attempt of the year (a desperation shot as buzzer sounded for halftime) ... The 14 made field goals SET AN ARKANSAS RECORD for most by a Razorback guard in the 3-point era • Career-best 8-of-8 from the free throw line in scoring 14 vs Kentucky ... Added two blocked shots, two assists and a steal • Tied for team-high honors with 20 points at Mississippi State • Played all 40 minutes in the win over TCU ... Scored 20 📶 Locked down TCU leading scorer Desmond Bane to just 3-of-6 FG and 8 points ● Played key role in come from-behind win at Alabama 🛄 Scored 26 (11-of-19) and was 4-of-4 FT while adding 4 rebounds and SEC career-high four steals ... Had 18 of his 26 in the second half (7-of-10 FG; 4-4 FT) ... Had six points in an 11-1 run from 3:54-1:20 to turn 3-point deficit to a 7-point lead • Scored 15 in his return to his hometown Columbia • Led the team with 19 points at Tennessee, going a career-best 11-of-16 at the FT line • Grabbed a team-high six rebounds and handed out an SEC career-high three assists vs Mississippi State • In the Tennessee win, had his third game where he dominated on the defensive end ... While he scored six points, had six rebounds and dished out four assists, Whitt shutdown UT guard Santiago Vescovi and took Tennessee out of its offense ... In the first meeting at Tennessee, Vescovi scored 20 points, making 3-of-4 from 3-point range and 5-of-6 at the line, with eight assists ... In the return game, Whitt held Vescovi to six points (3-of-8 from the field and 0-of-4 from 3-point range) with zero assists and five turnovers • Shined bright on Senior Night, willing Arkansas to a win over LSU ... Had third double-double (8th career) with 26 points (2nd-best career effort) and a career-high 15 rebounds (14 defensive) ... Added five assists (tying season high and an SEC career high) and two steals • Led the team with five rebounds and four assists at Texas A&M, adding 10 points • In the SEC Tourney win over Vanderbilt, had 12 points and a team-high seven rebounds while adding three assists.

JIMMY	WHIT	T.	R	. 20	19	2	0	F			S			5								
Opponent	Date GS			FGA Po		3A	Pct	i FT		Pct	10	D	Tot	Avq	PF	FO	A	T0	Rik	StI	Pts	Avq
RICE	11/05/19 *		1	4 .25			000	0	0	.000	2	2	4	4.0	0	0	5	2	1	1	2	2.0
NORTH TEXAS	11/12/19 *		5	10 .50			000	3	4	.750	0	1	1	2.5	4	0	2	1	1	3	13	7.5
MONTANA	11/16/19 *		6	12 .50			000	2	3	.667	2	5	7	4.0	3	0	2	4	0	1	14	9.7
TEXAS SOUTHERN	11/19/19 *	· 34	8	13 .61	5 0	0.	000	1	2	.500	2	8	10	5.5	1	0	1	0	0	0	17	11.5
SOUTH DAKOTA	11/22/19 *	· 35	11	14 .78	60	0.	000	2	3	.667	1	6	7	5.8	1	0	1	0	1	3	24	14.0
at Georgia Tech	11/25/19 *	· 44	3	12 .25	0 0	0.0	000	0	2	.000	0	4	4	5.5	3	0	2	0	2	0	6	12.7
NORTHERN KY	11/30/19 *	· 38	9	15 .60	0 0	0.0	000	6	7	.857	3	6	9	6.0	4	0	2	1	0	1	24	14.3
AUSTIN PEAY	12/03/19 *	ʻ 37	7	13 .53	B 0	0.0	000	3	4	.750	1	1	2	5.5	0	0	1	2	0	1	17	14.6
at Western Kentucky			8	18.44	4 0	0.0	000	1	3	.333	3	9	12	6.2	5	1	4	1	0	1	17	14.9
TULSA	12/14/19 *	- 35	5	8.62			000	1		.500	0	5	5	6.1	3	0	4	1	0	1	11	14.5
vs Valparaiso	12/21/19 *	31	5	10.50			000	0		.000	2	1	3	5.8	2	0	4	3	0	3	10	14.1
at Indiana	12/29/19 *	52	3	5.60			000	1		.500	0	3	3	5.6	3	0	3	3	1	2	7	13.5
TEXAS A&M	01/04/20 *	51	6	11 .54			000	0	-	.000	1	3	4	5.5	2	0	1	3	1	0	12	13.4
at LSU	01/08/20 *	- 10	9	13 .69			000	4		1.000	0	3	3	5.3	3	0	0	1	0	0	22	14.0
at Ole Miss	01/11/20 *		2	9.22			000	7	8	.875	2	1	3	5.1	3	0	0	2	0	2	11	13.8
VANDERBILT	01/15/20 *	30	14	24 .58			000	2		.500	3	5	8	5.3	3	0	0	1	2	1	30	14.8
KENTUCKY	01/18/20 *		3	9.33			000	8		1.000	1	4	5	5.3	2	0	2	2	2	1	14	14.8
at Mississippi St.	01/22/20 *	57	9	15 .60			000	2		.400	1	3	4	5.2	2	0	0	0	1	1	20	15.1
TCU	01/25/20 *		8	15 .53			000	4		1.000	0	2	2	5.1	0	0	2	1	0	1	20	15.3
SOUTH CAROLINA	01/29/20 *	50	2	7.28			000	3		.500	2	1	3	5.0		0	0	0	0	1	7	14.9
at Alabama	02/01/20 *	57	11	19 .57			000	4		1.000	2	2	4	4.9	2	0	2	1	0	4	26	15.4
AUBURN	02/04/20 *	70	0	7 .00			000	0		.000	1	6	7	5.0	3	0	1	1	0	3	0	14.7
at Missouri	02/08/20 *	- 10	6	18 .33			000	3	4	.750	0	3	3	4.9	4	0	0	1	0	0	15	14.7
at Tennessee	02/11/20 *	40	4	13 .30			000	11		.688	0	2	2	4.8	1	0	1	1	0	3	19	14.9
MISSISSIPPI ST.	02/15/20 *	-10	4	8.50			000	0		.000	0	6	6	4.8	1	0	3	2	0	0	8	14.6
at Florida	02/18/20 *	31	4	9.44			000	2		.500	3	0	3	4.8	3	0	2	2	0	3	10	14.5
MISSOURI	02/22/20 *	57	6	12 .50			000	2		1.000	0	3	3	4.7	2	0	2	1	0	1	14	14.4
TENNESSEE	02/26/20 *	- 10	2	5.40			000	2	3	.667	2	4	6	4.8	1	0	4	+	0	2	6	14.1
at Georgia	02/29/20 *	- 35	2	6 .33			000			.500	3	14	4	4.7	4	0	6	1	0	0	5	13.8
LSU	03/04/20 *	- 30	9	17 .52			000	8	12	.667	1	14	15	5.1	3	0	5	1	1	2	26	14.2
at Texas A&M	03/07/20 *	31	5	11 .45			000	0		.000	2	3	5	5.1	2	0	4	2	0	1	10	14.1
vs Vanderbilt	03/11/20	- 35	4	10 .40			000	4		1.000	1	6	1	5.1	3	0	3	2	0		12	14.0
Totals	32	2 1184	181	372 .48	7 0	1.	000	87	123	.707	41	123	164	5.1	74	1	69	44	13	44	449	14.0

JIMMY WI		T J	R. (CAR		R S'		IS1	ICS						Seas		at Georg at Georg			9) 4		t LSU (01	/08/20) /08/20)	
Year GP (GS	Min	Avg	FG	FGA	Pct	3FG	3FGA	Pct	FT	FTA	Pct	Off	Def	Tot	Avg	PF		Ast	TO	Blk	Stl	Pts	Avg
2015-16 (ARK) 32	10	552	17.2	75	194	.387	6	16	.375	38	48	.792	11	42	53	1.7	66	0	35	31	6	20	194	6.1
2016-17 - REDSHIRT	TED A	T SMU																						
2017-18 (SMU) 33	33	1096	33.2	140	287	.488	6	21	.286	60	101	.594	50	121	171	5.2	76	1	114	54	16	60	346	10.5
2018-19 (SMU) 30 3	30	1053	35.1	162	332	.488	4	28	.143	42	74	.568	62	131	193	6.4	71	1	119	44	13	43	370	12.3
2019-20 (ARK) 32	32	1184	37.0	181	372	.487	0	1	.000	87	123	.707	41	123	164	5.1	74	1	69	44	13	44	449	14.0
TOTAL 127 10)5	3885	30.6	558	1185	.471	16	66	.242	227	346	.656	164	417	581	4.6	287	3	337	173	48	167	1359	10.7

• PERSONAL BESTS •

SEC ONLY

SEC ONLY 4 at Alabama (02/01/20)

SEC ONLY

15 vs LSU (03/04/20)

5 vs LSU (03/04/20)

5 vs LSU (03/04/20)

4 at Alabama (02/01/20)

2 (2x) last vs Kentucky (01/18/20)

2 (3x) last vs Kentucky (01/18/20)

15 vs LSU (03/04/20)

30 vs Vanderbilt (01/15/20)

30 vs Vanderbilt (01/15/20)

14 vs Vanderbilt (01/15/20)

14 vs Vanderbilt (01/15/20)

24 vs Vanderbilt (01/15/20)

24 vs Vanderbilt (01/15/20)

2 (2x), last vs LSU (02/23/16)

1 vs Vanderbilt (01/15/20) 3 vs LSU (02/23/16)

11 at Tennessee (02/11/20)

11 at Tennessee (02/11/20)

16 at Tennessee (02/11/20)

16 at Tennessee (02/11/20)

POINTS

FG MADE

Season: --

Season: 30 vs Vanderbilt (01/15/20)

Career: 30 vs Vanderbilt (01/15/20)

Season: 14 vs Vanderbilt (01/15/20)

FG ATTEMPTED

Career: 14 vs Vanderbilt (01/15/20)

Season: 24 vs Vanderbilt (01/15/20)

Career: 24 vs Vanderbilt (01/15/20)

3-POINT FG MADE

Career: 2 (3x) last at UCF (03/04/18) 3-PT FG ATTEMPTS

Season: 1 vs Vanderbilt (01/15/20)

Season: 11 at Tennessee (02/11/20)

FT ATTEMPTED

Season: 15 vs LSU (03/04/20)

Career: 15 vs LSU (03/04/20)

REBOUNDS

ASSISTS

STEALS

Career: 11 at Tennessee (02/11/20)

Season: 16 at Tennessee (02/11/20)

Career: 16 at Tennessee (02/11/20)

Season: 5 (2x) last vs LSU (03/04/20)

Career: 10 vs McNeese (11/29/18)

Season: 4 at Alabama (02/01/20)

Career: 5 (3x) vs Memphis (21/14/18) BLOCKED SHOTS

Career: 3 (2x) at Memphis (01/19/19)

Season: 2 (3x) last vs Kentucky (01/18/20)

Career: 6 at UCF (03/04/18) FT MADE



• PERSONAL BESTS •



DOUBLE-DOUBLES (1) 02/08/20 • Missouri 17 pts 11 re

11

11

DOUBLE-DIGIT REBS (3) 11/30/19 • NORTHERN KY

02/01/20 • Alabama 02/08/20 • Missouri

• Earlier this year, over four game span, posted SEC career-highs in rebounds three times ^ 7 vs South Carolina ... then 11 at Alabama ... then 11 again at Missouri

• Has a blocked shot in 34 of his 63 career games, including nine with at least 3 rejections (3 in 2019-20)

2019-20 HIGHLIGHTS:

- · Missed the first three games ... In his debut (vs Texas Southern) was very efficient in his 19 minutes played ... Tied a care high with four steals ... Was 3-of-4 from the field for six points with two rebounds and a blocked shot.
- Was 3-of-3 from the field all dunks versus South Dakota while adding three blocked shots.
- Posted career highs in rebounds (11) and assists (5) versus Northern Kentucky.
- Blocked three shots and had six rebounds in just 13 minutes at Western Kentucky.
- · Led the team with seven rebounds vs Tulsa.
- · Scored six with four rebounds at Indiana ... Helped hold Travce Jackson-Davis, who scored 20 in the game, to just four in t second had and no shot attempts over the final eight minutes.
- · After playing single-digit minutes with zero rebounds over his previous three games, played a near perfect game vers Vanderbilt ... Was 6-of-6 from the field (including two dunks) and 2-of-2 at the free throw line ... Tied a then career-high w 14 points - was his most in an SEC game ... Added three rebounds and two assists.
- Was 4-of-5 from the field at Mississippi State in scoring eight points with two rebounds, a blocked shot and a steal.
- Got first start of the season versus TCU ... Was 0-of-3 in the first half but was 3-of-3 in the second The three field goals we on consecutive trips as Arkansas went from a 3-point lead to a 9-point lead.
- Pulled down a then SEC career-high seven rebounds vs South Carolina only to get 11 boards, tying overall career-high, in t next game at Alabama ... Added two blocked shots at Bama and was a career-best 4-of-5 at the free throw line ... Scor four in a 6-0 as Hogs went from down one to up five ... Helped spur an 11-1 run inside the final four minutes, blocked a shot a got the rebound as the Hogs went from down one to up seven.
- · Had BEST CAREER GAME at Missouri ... Career-high 17 points (6-of-12 FG & 5-of-7 FT) while tying his career-high with rebounds ... Had a career-high six offensive boards ... Played a career-high 36 minutes ... Added two blocks, two steals a team-best six deflections.
- Was 4-of-4 from the field at Tennessee and made 2-of-3 at the line for 10 points ... Added six boards and two assists.
- Only played six minutes in the LSU win, but Coach Muss praised his contribution, getting one rebound and an assist.
- Very steady in the SEC Tournament win over Vanderbilt ... Was 2-of-2 from the field with five rebounds and three blocked sho

REGGIE CHANEY 2019-20 GAME STATS

Opponent	Date	GS	Minı	FG	FGA	Pct	3FG	3A	Pct	i FT I	FTA	Pct	0 ו	D	Tot	Ava	i PF	F0 ı	A	T0	Blk	Stl	Pts	Ava
RICE	11/05/19		DNP					•					ľ									•••		
NORTH TEXAS	11/12/19		DNP																					
MONTANA	11/16/19		DNP																					
TEXAS SOUTHERN	11/19/19		19	3	4	.750	0	0	.000.	0	1	.000.	1	1	2	2.0	0	0	0	0	1	4	6	6.0
SOUTH DAKOTA	11/22/19		15	3	3	1.000	0	0	.000	0	0	.000	1	1	2	2.0	4	0	2	0	3	1	6	6.0
at Georgia Tech	11/25/19		12	0	1	.000	0	0	.000	0	0	.000	1	1	2	2.0	2	0	0	1	1	1	0	4.0
NORTHERN KY	11/30/19		24	3	5	.600	0	0	.000	0	0	.000	2	9	11	4.3	5	1	5	1	0	0	6	4.5
AUSTIN PEAY	12/03/19)	14	0	0	.000	0	0	.000	0	1	.000	0	2	2	3.8	3	0	1	2	0	2	0	3.6
at Western Kentucky	12/07/19		13	0	0	.000	0	0	.000	0	0	.000	2	4	6	4.2	3	0	1	2	3	0	0	3.0
TULSA	12/14/19		18	2	2	1.000	0	0	.000	1	2	.500	0	7	7	4.6	3	0	2	1	0	1	5	3.3
vs Valparaiso	12/21/19		13	0	1	.000	0	0	.000	3	6	.500	0	2	2	4.3	2	0	2	2	0	0	3	3.3
at Indiana	12/29/19		17	3	4	.750	0	0	.000	0	0	.000	3	1	4	4.2	1	0	0	0	0	0	6	3.6
TEXAS A&M	01/04/2	0	7	1	1	1.000	0	0	.000	0	0	.000	0	0	0	3.8	2	0	0	3	0	0	2	3.4
at LSU	01/08/2	0	7	0	0	.000	0	0	.000	0	0	.000.	0	0	0	3.5	4	0	1	0	0	0	0	3.1
at Ole Miss	01/11/20		4	0	0	.000	0		.000	0	0	.000	0	0	0	3.2	1		0	1	0	0	0	2.8
VANDERBILT	01/15/20		21	6		1.000	0		.000	2		1.000	2	1	3	3.2			2	2	0	0	14	3.7
KENTUCKY	01/18/20		15	2		1.000	0	-	.000	0	-	.000	1	2	3	3.1	2		0	1	1	0	4	3.7
at Mississippi St.	01/22/2		17	4	5	.800	0		.000	0	-	.000	2	0	2	3.1	2		0	0	1	1	8	4.0
TCU	01/25/2		14	3	6	.500	0	-	.000	0	-	.000	1	0	1	2.9	1		0	2	0	0	6	4.1
SOUTH CAROLINA	01/29/20		22	1	2	.500	0	0	.000	1		.250	2	5	7	3.2	4	0	0	1	0	1	3	4.1
at Alabama	02/01/2		25	2	4	.500	0	0	.000	4	-	.800	5	6	11	3.6	5	1	0	1	2	1	8	4.3
AUBURN	02/04/2		26	2		1.000	0		.000	0	0	.000	2	4	6	3.7	4	0	0	2	1	1	4	4.3
at Missouri	02/08/2	-	36	6		.500	0	-	.000	5	7	.714	6	5	11	4.1	5	1	0	0	2	2	17	4.9
at Tennessee	02/11/20		20	4		1.000	0	-	.000	2	3	.667	4	2	6	4.2	4	0	2	2	0	1	10	5.1
MISSISSIPPI ST.	02/15/2) *	18	1	3	.333	0	-	.000	2		1.000	2	0	2	4.1	2	0	0	2	0	1	4	5.1
at Florida	02/18/2		5	0	1	.000	0	-	.000	0		.000	0	1	1	4.0	0	0	0	0	0	0	0	4.9
MISSOURI	02/22/2		5	0	0	.000	0		.000	0		.000	0	0	0	3.8	0	0	0	1	0	0	0	4.7
TENNESSEE	02/26/2	-	8	0	1	.000	0	0	.000	0		.000	0	0	0	3.6	2	0	0	1	0	1	0	4.5
at Georgia	02/29/2		2	0	1	.000	0	0	.000	0	-	.000	0	0	0	3.5	0	0	0	0	0	0	0	4.3
LSU	03/04/2		6	1	1	1.000	0		.000	0		.000	1	0	1	3.4	1	0	1	0	0	0	2	4.2
at Texas A&M	03/07/2	-	3	0	0	.000	0		.000	0		.000	0	0	0	3.3	2	0	0	0	0	0	0	4.1
vs Vanderbilt	03/11/20)	18	2		1.000	0		.000	0		.000	1	4	5	3.3	2	0	0	1	3	0	4	4.1
Totals		7	424	49	73	.671	0	0	.000	20	38	.526	39	58	97	3.3	68	3	19	29	18	19	118	4.1

REGGIE CHANEY CAREER STATISTICS

26

ARKANSAS » 2019-20 RAZORBACK BASKETBALL

Year	GP	GS	Min	Avg	FG	FGA	Pct	3FG	3FGA	Pct	FT	FTA	Pct	0ff	Def	Tot	Avg	PF	F0	Ast	T0	Blk	Stl	Pts	Avg
2018-19	34	2	555	16.3	83	150	.553	0	0	.000	17	33	.515	40	78	118	3.5	82	2	25	46	46	21	183	5.4
2019-20	29	7	424	14.6	49		.671	0	0	.000	20	38		39						19	29	18	19	118	4.1
TOTAL	63	9	979	15.5	132	223	.592	0	0	.000	37	71	.521	79	136	215	3.4	150	5	44	75	64	40	301	4.8

- PERSUNAL	DESIS
POINTS	SEC ONLY
Season: 17 at Missouri (02/08/20)	17 at Missouri (02/08/20)
Career: 17 at Missouri (02/08/20)	17 at Missouri (02/08/20)
FG MADE	SEC ONLY
Season: 6 (2x) last at Missouri (02/08/20)	6 (2x) last at Missouri (02/08/20)
Career: 7 at Providence (03/19/19)	6 (3x) last at Mizzou (02/08/20)
FG ATTEMPTED Season: 12 at Missouri (02/08/20) Career: 12 at Missouri (02/08/20)	12 at Missouri (02/08/20) 12 at Missouri (02/08/20)
3-POINT FG MADE Season: Career:	SEC ONLY
3-PT FG ATTEMPTS Season: Career:	SEC ONLY
FT MADE	SEC ONLY
Season: 4 at Alabama (02/01/20)	4 at Alabama (02/01/20)
Career: 4 at Alabama (02/01/20)	4 at Alabama (02/01/20)
FT ATTEMPTED	SEC ONLY
Season: 6 vs Valpo (12/21/19)	5 (2x) at Missouri (02/08/20)
Career: 6 vs Valpo (12/21/19)	5 (2x) last at Mizzou (02/08/2
REBOUNDS	SEC ONLY
Season: 11 (3x) last at Missouri (02/08/20)	11 (2x) at Missouri (02/08/20)
Career: 11 (3x) last at Mizzou (02/08/20)	11 (2x) last at Mizzou (02/08/2
ASSISTS	SEC ONLY
Season: 5 vs Northern Kentucky (11/30/19)	2 (2x) last at Tennessee (02/11/20
Career: 5 vs Northern Ky (11/30/19)	4 vs. Missouri (01/23/19)
STEALS	SEC ONLY
Season: 4 vs Texas Southern (11/19/19)	2 at Missouri (02/08/20)
Career: 4 (3x), last vs TX SOU (11/19/19)	4 vs. LSU (01/12/19)
BLOCKED SHOTS	SEC ONLY
Season: 3 (2x) last at Western Ky (12/07/19)	2 (2x) last at Mizzou (02/08/20)
Career: 7 at Providence (03/19/19)	5 vs. Georgia (01/29/19)
MINIITEE	SEC ONLY

MINUTES Season: 36 at Missouri (02/08/20) Career: 36 at Missouri (02/08/20) SEC ONLY 36 at Missouri (02/08/20) 36 at Missouri (02/08/20)





ARKANSAS RAZORBACKS 2019-20 COMBINED REPORT

				20		-4				JIK.			44											
	RECO							RALL			HOMI			AWAY	1		UTRA	L						
	ALL G)-12			14-4			4-8			2-0							
	CONFI			-				-11			5-4			2-7			0-0							
	NON-0	JUNFE	RENC	E				3-1			9-0		_	2-1			2-0							
				• T	OTA	L•		3-P	rs •				• R	EBO	UNE)S •								
## Player	GP GS	Min	Avg	FG	FGA	Pct	3FG	FGA	Pct	FT	FTA	Pct	Off	Def	Tot	Avg	PF	FO	A	T0	Blk	Stl	Pts	Avg
15 Mason Jones	31 30	1046	33.7	191	422	.453	68	194	.351	233	282	.826	22	147	169	5.5	101	5	106	99	6	50	683	22.0
1 Isaiah Joe	26 25	937	36.0	132	360	.367	94	275	.342	81	91	.890	14	93	107	4.1	48	1	45	45	7	36	439	16.9
33 Jimmy Whitt Jr.	32 32	1184	37.0	181	372	.487	0	1	.000	87	123	.707	41	123	164	5.1	74	1	69	44	13	44	449	14.0
3 Desi Sills	32 24	997	31.2	117	275	.425	47	143	.329	59	91	.648	20	75	95	3.0	96	4	39	44	5	30	340	10.6
2 Adrio Bailey	32 30	728	22.8	76	157	.484	15	39	.385	35	67	.522	35	106	141	4.4	105	6	19	37	45	39	202	6.3
5 Jalen Harris	32 5	777	24.3	40	107	.374	17	61	.279	38	51	.745	10	58	68	2.1	81	3	76	47	8	28	135	4.2
35 Reggie Chaney	29 7	424	14.6	49	73	.671	0	0	.000	20	38	.526	39	58	97	3.3	68	3	19	29	18	19	118	4.1
24 Ethan Henderson	20 6	184	9.2	12	21	.571	0	0	.000	7	17	.412	16	30	46	2.3	32	1	4	2	16	4	31	1.6
0 Jeantal Cylla	28 1	204	7.3	10	35	.286	2	13	.154	7	13	.538	8	31	39	1.4	30	0	4	12	4	3	29	1.0
14 Jamario Bell	4 0	8	2.0	0	0	.000	0	0	.000	0	0	.000	0	2	2	0.5	3	0	0	0	3	0	0	0.0
12 Ty Stevens	60	5	0.8	0	1	.000	0	0	.000	0	3	.000	0	0	0	0.0	0	0	0	0	0	0	0	0.0
13 Emeka Obukwelu	6 0	6	1.0	0	2	.000	0		.000	0	0	.000	2	3	5	0.8	0	0	0	0	0	0	0	0.0
TEAM		-					-						33	43	76	2.5	0	-		9			0	
Arkansas	32			808	1825	.443	243	728	.334	567	776	.731	240		1009	31.5	638	24	381	368	125	253	2426	75.8
Opponents	32				1808	.428		602	.272		739	.701	352		1227	38.3	687			512			2228	
							1						1											
Team Statistics					ARK		0	PP			Date	40	Орро	nent					Res			ore		end
SCORING				2	2426		22	28			1/05/ 1/12/		RICE NORT	и те	VAC				W			-43 -43		274
Points per game				-	75.8		6	9.6			1/16/		MON		лаз				W			-45		058
Scoring margin				-	+6.2			-			1/19/		TEXA		UTHE	RN			W			2-51		182
FIELD GOALS-ATT				808	8-182	25	773·	·180	8	+ 1	1/22/	/19	SOUT						W			-56		2581
Field goal pct					.443		.4	28			1/25/		at Ge						WO			2-61		547
3 POINT FG-ATT				24	3-72	8	164	-602	2		1/30/					ITUCK	Y		W			60		080
3-point FG pct					.334		.2	72			2/03 2/07		AUST			tucky			W LO			9-61 -86		995 862
3-pt FG made per	game				7.6		5	5.1			2/14		TULS		ii ken	lucky			W			3-79		589
FREE THROWS-AT				56	7-77	6	518	-739)		2/21/		vs Va		iso				W			-68		630
Free throw pct					.731		.7	'01			2/29		at Inc						W			-64		892
F-Throws made per	r game				17.7		16	5.2			01/04		TEXA		М				W			-59	192	
REBOUNDS	,				009			27			01/08 01/11/		at LS at Ole		c				L W			7-79 5-72		662 233
Rebounds per gam	e				31.5			8.3			01/15,		VAND						W			-55		321
Rebounding margi					-6.8			-			01/18		#10/1			KY			Ĺ			5-73		200
ASSISTS					381		3	24					at Mi	ssiss	ippi S	tate			L		70)-77		337
Assists per game					11.9			0.1			01/25		TCU		BA 111				W			8-67	192	
TURNOVERS					368			12					SOUT at Ala			٨٧			L W			2-79 2-78		085 2461
Turnovers per gam	1e				11.5			5.0					AUBU		d				LO			5-79		/196
Turnover margin					+4.5			-					at Mi		ri				LÖ			-83		439
Assist/turnover ra	tio				1.0		0	.6			02/11		at Te						L			-82		222
STEALS	10				253			6 0					MISS		PI ST.				L			-78	192	
					7.9			.0					at Flo						L			9-73		023
Steals per game BLOCKS					125			.0 95					MISS						W			-68 -69	192	200 4101
													at Ge						L			-99		017
Blocks per game				27	3.9	2		.0				4/20		sign	-				Ŵ			-90		5169
	Carra				15 40			768		* (03/07	/20	at Tex						L		69	9-77	84	443
Home games-Avg/				18-	·1548	0		0012			03/11/		vs Va						W			5-73		961
Neutral site-Avg/G	ame				-		2-12	2796		^ (03/12	/20	vs So	uth (Caroli	na				•	CAN	CELE	D•	
SCORE BY PERIODS:			1st		2nd		ОТ	Tr	otal	+ = C	ollegia	ate Hoo	ops Roa	dshov	v (Razo	orback I	Region	al)						
Arkansas			1094		1304		28		426	! = pl	ayed a	nt Simn	nons Ba	ink Ar	ena (N	orth Lit	tle Roo	:k, A			hort			
Opponents			1014		1173		41		228	= 2	EC gar	ne	70 = R	iy i2/3	DEU UN	allenge		- 2	EC Tou	maff	ient			



ARKANSAS RAZORBACKS 2019-20 SEASON RESULTS & LEADERS

RECORD: OVERALL ALL GAMES 20-12 CONFERENCE 7-11 NON-CONFERENCE 13-1	HOME AWAY NEUTR/ 14-4 4-8 2-0 5-4 2-7 0-0 9-0 2-1 2-0	<u>L</u>					
DATE TIME (CT) OPPONENT	TV	RESULT	ATTEND	RECORD ((SEC)	HIGH POINTS	HIGH REBOUNDS
11/05/19 7:00 pm RICE	SEC Network Plus		17274	1-0		(32)Mason Jones	(9)Adrio Bailey
11/12/19 7:00 pm NORTH TEXAS	SEC Network Plus	W 66-43	12001	2-0		(16)Mason Jones (16)Isaiah Joe	(6)Mason Jones (6)Desi Sills
11/16/19 4:00 pm + MONTANA	SEC Network Plus	5 W 64-46	13058	3-0		(19)Mason Jones	(11)Adrio Bailey
11/19/19 7:00 pm + TEXAS SOUTHER!	N SEC Network Plus	W 82-51	11182	4-0		(33)Isaiah Joe	(10)Jimmy Whitt Jr.
11/22/19 8:00 pm + SOUTH DAKOTA	SEC Network	W 77-56	12581	5-0		(24)Jimmy Whitt Jr.	(7)Jimmy Whitt Jr. (7)Mason Jones
11/25/19 6:00 pm at Georgia Tech	ACC Network	W (OT) 62-61	6547	6-0		(24)Mason Jones	(9)Isaiah Joe
11/30/19 4:00 pm + NORTHERN KENT	UCKY SEC Network Plus	W 66-60	14080	7-0		(24) Jimmy Whitt Jr.	(11)Reggie Chaney
12/03/19 7:00 pm AUSTIN PEAY	SEC Network Plus	s W 69-61	11995	8-0		(17) Jimmy Whitt Jr.	(6)Isaiah Joe
12/07/19 6:30 pm at Western Kentu	ucky CBS Sports Netw	ork 79-86 L (01) 6862	8-1		(20)Desi Sills	(12)Jimmy Whitt Jr.
12/14/19 12:30 pm TULSA	ESPNU	W 98-79	15589	9-1		(41)Mason Jones	(7)Reggie Chaney
12/21/19 7:00 pm ! vs Valparaiso		W 72-68	15630	10-1		(21)Isaiah Joe	(9)Mason Jones
12/29/19 5:00 pm at Indiana	Big Ten Network	W 71-64	14892	11-1		(24)Isaiah Joe	(8)Adrio Bailey
01/04/20 6:00 pm * TEXAS A&M	SEC Network	W 69-59	19200	12-1	1-0	(17)Isaiah Joe (17)Mason Jones	(6)Mason Jones
01/08/20 8:00 pm * at LSU	ESPNU	77-79 L	8662	12-2	1-1	(24)Mason Jones	(7)Adrio Bailey
01/11/20 5:00 pm * at Ole Miss	SEC Network	W 76-72	8233	13-2	2-1	(34)Isaiah Joe	(6)Mason Jones
01/15/20 7:30 pm * VANDERBILT	SEC Network	W 75-55	14321	14-2	3-1	(30)Jimmy Whitt Jr.	(8)Jimmy Whitt Jr.
01/18/20 3:00 pm * #10/12 KENTUCKY	ESPN	66-73 L	19200	14-3	3-2	(19)Mason Jones	(6)Mason Jones
01/22/20 6:00 pm * at Mississippi Sta	ate SEC Network	70-77 L	6337	14-4	3-3	(20)Jimmy Whitt Jr. (20)Mason Jones	(7)Mason Jones (7)Isaiah Joe
01/25/20 3:00 pm % TCU	ESPN2	W 78-67	19200	15-4		(20)Jimmy Whitt Jr. (20)Mason Jones	(6)Adrio Bailey
01/29/20 7:30 pm * SOUTH CAROLINA	A SEC Network	77-79 L	14085	15-5	3-4	(34)Mason Jones	(12)Mason Jones
02/01/20 5:00 pm * at Alabama	SEC Network	W 82-78	12461	16-5	4-4	(30)Mason Jones	(11)Reggie Chaney
02/04/20 6:00 pm * #10/11 AUBURN	SEC Network	76-79 L (01) 17196	16-6	4-5	(40)Mason Jones	(7)Jimmy Whitt Jr. (7)Adrio Bailey
02/08/20 2:30 pm * at Missouri	SEC Network	79-83 L (01) 11439	16-7	4-6	(17)Mason Jones (17)Reggie Chaney	(11)Reggie Chaney
02/11/20 6:00 pm * at Tennessee	SEC Network	61-82 L	17222		4-7	(19)Jimmy Whitt Jr.	(6)Reggie Chaney
02/15/20 Noon * MISSISSIPPI STAT		77-78 L	19200		4-8	(38)Mason Jones	(6)Mason Jones (6)Jimmy Whitt Jr.
02/18/20 6:00 pm * at Florida	ESPNU	59-73 L	9023	16-10	4-9	(21)Mason Jones	(8)Adrio Bailey
02/22/20 Noon * MISSOURI	SEC Network	W 78-68	19200	17-10	5-9	(21)Isaiah Joe	(8)Mason Jones
02/26/20 7:30 pm * TENNESSEE	SEC Network	W 86-69	14101	18-10	6-9	(37)Mason Jones	(9)Ethan Henderson
02/29/20 5:00 pm * at Georgia	SEC Network	89-99 L	10017	18-11	6-10	(26)Isaiah Joe (26)Mason Jones	(6)Desi Sills
03/04/20 6:00 pm * LSU	SEC Network	W 99-90	15169	19-11	7-10	(36)Mason Jones	(15)Jimmy Whitt Jr.
03/07/20 3:30 pm * at Texas A&M	SEC Network	69-77 L	8443	19-12	7-11	(30)Mason Jones	(5)Ethan Henderson (5)Adrio Bailey (5)Jimmy Whitt Jr.
03/11/20 8:23 pm ^ vs #14 Vanderbil	t SEC Network	W 86-73	9961	20-12		(22)Mason Jones	(7)Jimmy Whitt Jr.
03/12/20 ^ vs #6 South Card	olina SEC Network	CANCELED	•				

Home Games in CAPS | * - Southeastern Conference game | + = College Hoops Roadshow presented by AtmosAir - Razorback Regional ! - at Simmons Bank Arena (North Little Rock, Ark.) | % - Big 12/SEC Challenge | ^ - SEC Tournament (Nashville, Tenn. - Bridgestone Arena)

ATTENDANCE SUMMARY	GAMES	TOTALS	AVG/GAME
HOME	18	278632	15480
AWAY	12	120138	10012
NEUTRAL	2	25591	12796
TOTAL	32	424361	13261



ARKANSAS RAZORBACKS 2019-20 SEASON STATISTICS • ALL GAMES

RECORD: ALL GAMES CONFERENCE NON-CONFERENCE	OVERALL 20-12 7-11 13-1	HOME 14-4 5-4 9-0	AWAY 4-8 2-7 2-1	NEUTI 2-0 0-0 2-0)																			
				• T	OTAI	•	•	3 - P	TS •				• R	EBO	UND	S •								
## Player	GP GS	Min	Avg	FG	FGA	Pct	3FG	FGA	Pct	FT	FTA	Pct	0ff	Def	Tot	Avg	PF	F0	A	T0	Blk	St	Pts	Avg
15 Mason Jones	31 30	1046	33.7	191	422	.453	68	194	.351	233	282	.826	22	147	169	5.5	101	5	106	99	6	50	683	22.0
1 Isaiah Joe	26 25	937	36.0	132	360	.367	94	275	.342	81	91	.890	14	93	107	4.1	48	1	45	45	7	36	439	16.9
33 Jimmy Whitt Jr.	32 32	1184	37.0	181	372	.487	0	1	.000	87	123	.707	41	123	164	5.1	74	1	69	44	13	44	449	14.0
3 Desi Sills	32 24	997	31.2	117	275	.425	47	143	.329	59	91	.648	20	75	95	3.0	96	4	39	44	5	30	340	10.6
2 Adrio Bailey	32 30	728	22.8	76	157	.484	15	39	.385	35	67	.522	35	106	141	4.4	105	6	19	37	45	39	202	6.3
5 Jalen Harris	32 5	777	24.3	40	107	.374	17	61	.279	38	51	.745	10	58	68	2.1	81	3	76	47	8	28	135	4.2
35 Reggie Chaney	29 7	424	14.6	49	73	.671	0	0	.000	20	38	.526	39	58	97	3.3	68	3	19	29	18	19	118	4.1
24 Ethan Henderson	n 206	184	9.2	12	21	.571	0	0	.000	7	17	.412	16	30	46	2.3	32	1	4	2	16	4	31	1.6
0 Jeantal Cylla	28 1	204	7.3	10	35	.286	2	13	.154	7	13	.538	8	31	39	1.4	30	0	4	12	4	3	29	1.0
14 Jamario Bell	40	8	2.0	0	0	.000	0	0	.000	0	0	.000	0	2	2	0.5	3	0	0	0	3	0	0	0.0
12 Ty Stevens	60	5	0.8	0	1	.000	0	0	.000	0	3	.000	0	0	0	0.0	0	0	0	0	0	0	0	0.0
13 Emeka Obukweli	ı 60	6	1.0	0	2	.000	0	2	.000	0	0	.000	2	3	5	0.8	0	0	0	0	0	0	0	0.0
TEAM													33	43	76	2.5	0			9			0	
ARKANSAS	. 32			808	1825	.443	243	728	.334	567	776	.731	240	769	1009	31.5	638	24	381	368	125	253	2426	75.8
Opponents	32			773	1808	.428	164	602	.272	518	739	.701	352	875	1227	38.3	687	-	324	512	95	160	2228	69.6
SCORE BY PERIODS: Arkansas Opponents DEADBALL REBOUNDS: Arkansas Opponents	1st 1094 1014 0FF 92 108	2nd 1304 1173 DEF 26 18	0T 28 41 TOTAL 118 126	Tota 242 222	6																			

ARKANSAS RAZORBACKS

2019-20 STATISTICS • SEC GAMES ONLY

RECORD: SEC ONLY	OVERALL 7-11	HOME 5-4	AWAY 2-7																					
				• T	ΟΤΑΙ	•	•	3-P	TS •				• R	EBO	UND	S •								
## Player	GP GS	Min	Avg	FG	FGA	Pct	3FG	FGA	Pct	FT	FTA	Pct	0ff	Def	Tot	Avg	PF	F0	A	T0	Blk	St	Pts	Avg
15 Mason Jones	18 17	634	35.2	118	270	.437	42	119	.353	146	184	.793	10	80	90	5.0	63	4	66	53	2	26	424	23.6
1 Isaiah Joe	13 12	457	35.2	62	169	.367	45	131	.344	43	45	.956	4	42	46	3.5	25	0	17	18	3	16	212	16.3
33 Jimmy Whitt Jr.	18 18	684	38.0	98	213	.460	0	1	.000	59	82	.720	24	64	88	4.9	42	0	33	23	7	25	255	14.2
3 Desi Sills	18 12	577	32.1	60	148	.405	27	77	.351	38	59	.644	13	43	56	3.1	54	3	21	20	0	14	185	10.3
2 Adrio Bailey	18 17	394	21.9	42	88	.477	11	29	.379	15	34	.441	14	59	73	4.1	69	6	7	20	22	16	110	6.1
35 Reggie Chaney	18 6	247	' 13.7	30	45	.667	0	0	.000	16	26	.615	27	26	53	2.9	42	2	6	17	7	10	76	4.2
5 Jalen Harris	18 3	429	23.8	20	60	.333	8	33	.242	18	26	.692	4	29	33	1.8	48	3	38	21	3	14	66	3.7
24 Ethan Henderson	n 135	134	10.3	9	16	.563	0	0	.000	7	16	.438	12	19	31	2.4	25	1	3	0	8	3	25	1.9
0 Jeantal Cylla	15 0	81	5.4	3	10	.300	1	3	.333	5	9	.556	4	12	16	1.1	16	0	3	3	0	3	12	0.8
14 Jamario Bell	30	7	2.3	0	0	.000	0	0	.000	0	0	.000	0	2	2	0.7	2	0	0	0	2	0	0	0.0
12 Ty Stevens	30	2	0.7	0	0	.000	0	0	.000	0	0	.000	0	0	0	0.0	0	0	0	0	0	0	0	0.0
13 Emeka Obukwelu	J 40	4	1.0	0	1	.000	0	1	.000	0	0	.000	1	1	2	0.5	0	0	0	0	0	0	0	0.0
TEAM													19	21	40	2.4	0			7			0	
RAZORBACKS	18			442	1020	.433	134	394	.340	347	481	.721	132	398	530	29.4	386	19	194	182	54	127	1365	75.8
Opponents	18			459	1006	.456	104	340	.306	348	483	.720	201	509	710	39.4	403	-	191	259	63	78	1370	76.1
SCORE BY PERIODS: Arkansas Opponents	1st 606 631	2nd 740 713	0T 19 26	Tot 136 137	55																			
DEADBALL REBOUNDS: Arkansas Opponents	0FF 59 68	DEF 15 11	TOTAL 74 79																					



2019-20 RAZORBACK GAME-BY-GAME STATISTICS

				•	TOTAL	•	• 3	PTRS	•				•	REBC	UNDS	•							
Opponent	Date	Score	W/L	FG	FGA	Pct	3FG	FGA	Pct	FT	FTA	Pct	Off	Def	Tot	Avg	PF	A	TO	Blk	Stl	Pts	Avg
RICE	11/05/19	91-43	W	37	67	.552	10		.400	7	11	.636	10	35	45	45.0	16	19	21	5	14	91	91.0
NORTH TEXAS	11/12/19	66-43	W	20	45	.444	6	22	.273	20	24	.833	4	20	24	34.5	15	8	10	5	11	66	78.5
MONTANA	11/16/19	64-46	W	20	54	.370	4	20	.200	20	26	.769	14	23	37	35.3	18	9	13	2	11	64	73.7
TEXAS SOUTHERN	11/19/19	82-51	W	31	71	.437	6	26	.231	14	18	.778	11	25	36	35.5	14	13	10	10	13	82	75.8
SOUTH DAKOTA	11/22/19	77-56	W	31	66	.470	4	20	.200	11	12	.917	7	29	36	35.6	20	11	8	6	8	77	76.0
at Georgia Tech	11/25/19	62-61	Wot	22	59	.373	7	25	.280	11	16	.688	3	27	30	34.7	22	14	14	4	15	62	73.7
NORTHERN KY	11/30/19	66-60	W	23	55	.418	3	18	.167	17	22	.773	8	29	37	35.0	14	18	12	1	5	66	72.6
AUSTIN PEAY	12/03/19	69-61	W	22	46	.478	9	23	.391	16	18	.889	5	22	27	34.0	19	11	20	6	9	69	72.1
		79-86	Lot	28	67	.418	9	30	.300	14	20	.700	10	29	39	34.6	23	10	16	5	4	79	72.9
TULSA	12/14/19	98-79	W	34	60	.567	11	30	.367	19	29	.655	5	26	31	34.2	22	18	8	7	12	98	75.4
vs Valparaiso	12/21/19	72-68	W	21	52	.404	10	27	.370	20	31	.645	6	36	42	34.9	14	14	19	8	9	72	75.1
at Indiana	12/29/19	71-64	W	25	62	.403	12	31	.387	9	12	.750	9	26	35	34.9	18	11	11	3	5	71	74.8
TEXAS A&M	01/04/20	69-59	W	24	58	.414	10		.345	11	15	.733	8	19	27	34.3	17	12	9	2	9	69	74.3
at LSU	01/08/20	77-79	L	26	58	.448	8	25	.320	17	18	.944	3	21	24	33.6	22	9	7	4	8	77	74.5
at Ole Miss	01/11/20	76-72	W	23	56	.411	8	20	.400	22	27	.815	5	23	28	33.2	18	13	10	4	7	76	74.6
VANDERBILT	01/15/20	75-55	W	31	64	.484	5	20	.250	8	15	.533	9	29	38	33.5	19	19	7	3	5	75	74.6
KENTUCKY	01/18/20	66-73	L	19	57	.333	8		.308	20	30	.667	8	21	29	33.2	22	8	11	5	8	66	74.1
at Mississippi St.	01/22/20	70-77	L	30	63	.476	4	20	.200	6	11	.545	7	24	31	33.1	23	12	7	5	5	70	73.9
TCU	01/25/20	78-67	W	27	50	.540	6	9	.667	18	25	.720	8	18	26	32.7	16	14	12	2	5	78	74.1
SOUTH CAROLINA	01/29/20	77-79	L	22	54	.407	7	26	.269	26	40	.650	7	29	36	32.9	23	8	16	1	5	77	74.2
at Alabama	02/01/20	82-78	W	28	59	.475	6	16	.375	20	29	.690	11	23	34	33.0	19	7	10	2	11	82	74.6
AUBURN	02/04/20	76-79	Lot	25	59	.424	10	25	.400	16	26	.615	6	21	27	32.7	22	11	10	2	14	76	74.7
at Missouri	02/08/20	79-83	Lot	24	62	.387	3	14	.214	28	39	.718	11	24	35	32.8	32	8	14	3	8	79	74.9
at Tennessee		61-82	L	15	49	.306	5	16	.313	26	36	.722	11	18	29	32.6	26	6	14	2	9	61	74.3
MISSISSIPPI ST.	02/15/20	77-78	L	24	52	.462	6	16	.375	23	26	.885	7	19	26	32.4	18	10	13	1	4	77	74.4
at Florida	02/18/20		L	22	55	.400	3	16	.188	12	19	.632	11	15	26	32.1	22	9	12	1	6	59	73.8
MISSOURI	02/22/20	78-68	W	25	53	.472	12	25	.480	16	20	.800	2	21	23	31.8	17	13	8	2	6	78	74.0
TENNESSEE	02/26/20		W	25	52	.481	9	23	.391	27	33	.818	8	20	28	31.6	22	9	7	3	7	86	74.4
at Georgia	02/29/20	89-99	L	29	62	.468	9	24	.375	22	28	.786	7	22	29	31.6	21	13	6	3	5	89	74.9
LSU	03/04/20	99-90	W	28	56	.500	7	21	.333	36	54	.667	6	29	35	31.7	15	14	5	3	4	99	75.7
at Texas A&M		69-77	L	22	51	.431	14	32	.438	11	15	.733	5	20	25	31.5	28	13	16	8	6	69	75.5
vs Vanderbilt	03/11/20	86-73	W	25	51	.490	12	28	.429	24	31	.774	8	26	34	31.5	21	17	12	7	5	86	75.8
Arkansas		2426		808	1825	.443	243	728	.334	567	776	.731	240	769	1009	31.5	638	381	368		253	2426	75.8
Opponents		2228		773	1808	.428	164	602	.272	518	739	.701	352	875	1227	38.3	687	324	512	95	160	2228	69.6

Games played: 32 Points/game: 75.8 FG Pct: 44.3 3FG Pct: 33.4 FT Pct: 73.1

Rebounds/game: 31.5 Assists/game: 11.9 Turnovers/game: 11.5 Assist/turnover ratio: 1.0 Steals/game: 7.9 Blocks/game: 3.9



2019-20 OPPONENT GAME-BY-GAME STATISTICS

				•	TOTAL	•	• 3.	-PTRS	•				•	REBO	UNDS	•							
Opponent	Date	Score	W/L	FG	FGA	Pct	3FG	FGA	Pct	FT	FTA	Pct	Off	Def	Tot	Avg	PF	A	T0	Blk	Stl	Pts	Avg
RICE	11/05/19	91-43	W	16	56	.286	2	25	.080.	9	15	.600	6	21	27	27.0	16	7	27	2	9	43	43.0
NORTH TEXAS	11/12/19	66-43	W	17	51	.333	2	17	.118	7	12	.583	14	23	37	32.0	22	8	18	0	3	43	43.0
MONTANA	11/16/19	64-46	W	18	56	.321	2	16	.125	8	14	.571	15	24	39	34.3	22	10	23	5	5	46	44.0
TEXAS SOUTHERN	11/19/19	82-51	W	19	55	.345	2	11	.182	11	19	.579	12	27	39	35.5	20	8	24	6	4	51	45.8
SOUTH DAKOTA	11/22/19	77-56	W	22	55	.400	3	12	.250	9	14	.643	6	24	30	34.4	15	11	13	1	5	56	47.8
at Georgia Tech	11/25/19	62-61	Wot	22	53	.415	2	12	.167	15	22	.682	10	37	47	36.5	16	7	24	1	6	61	50.0
NORTHERN KY	11/30/19	66-60	W	20	51	.392	8	24	.333	12	15	.800	5	27	32	35.9	19	9	12	4	10	60	51.4
AUSTIN PEAY	12/03/19	69-61	W	22	53	.415	6	19	.316	11	13	.846	10	20	30	35.1	21	8	21	0	4	61	52.6
at Western Kentucky	12/07/19	79-86	Lot	31	67	.463	5	19	.263	19	28	.679	12	32	44	36.1	19	11	15	4	7	86	56.3
TULSA	12/14/19	98-79	W	28	64	.438	4	18	.222	19	27	.704	14	25	39	36.4	23	10	13	1	5	79	58.6
vs Valparaiso	12/21/19	72-68	W	27	72	.375	7	25	.280	7	11	.636	9	34	43	37.0	27	13	16	1	9	68	59.5
at Indiana	12/29/19	71-64	W	25	59	.424	5	21	.238	9	18	.500	12	29	41	37.3	17	12	14	3	4	64	59.8
TEXAS A&M	01/04/20	69-59	W	21	45	.467	4	14	.286	13	20	.650	8	26	34	37.1	15	8	17	1	6	59	59.8
at LSU	01/08/20	77-79	L	27	66	.409	4	15	.267	21	28	.750	23	30	53	38.2	16	8	13	5	1	79	61.1
at Ole Miss	01/11/20	76-72	W	22	54	.407	3	13	.231	25	26	.962	10	30	40	38.3	24	6	16	4	5	72	61.9
VANDERBILT	01/15/20	75-55	W	19	48	.396	5	20	.250	12	22	.545	4	26	30	37.8	17	12	16	1	0	55	61.4
KENTUCKY	01/18/20	66-73	L	24	54	.444	5	14	.357	20	27	.741	12	35	47	38.4	24	12	16	5	5	73	62.1
at Mississippi St.	01/22/20	70-77	L	22	57	.386	6	19	.316	27	31	.871	11	30	41	38.5	15	12	9	4	4	77	62.9
TCU	01/25/20	78-67	W	24	50	.480	6	19	.316	13	20	.650	13	21	34	38.3	23	11	19	3	3	67	63.2
SOUTH CAROLINA	01/29/20	77-79	L	28	55	.509	6	20	.300	17	33	.515	5	31	36	38.2	33	14	16	2	4	79	64.0
at Alabama	02/01/20	82-78	W	27	60	.450	8	31	.258	16	24	.667	15	26	41	38.3	25	11	17	6	7	78	64.6
AUBURN	02/04/20	76-79	Lot	25	57	.439	8	31	.258	21	30	.700	15	29	44	38.5	23	11	18	4	3	79	65.3
at Missouri	02/08/20	79-83	Lot	23	60	.383	3	16	.188	34	44	.773	16	36	52	39.1	27	6	17	2	8	83	66.0
at Tennessee	02/11/20	61-82	L	26	53	.491	6	16	.375	24	30	.800	11	29	40	39.2	26	17	11	6	7	82	66.7
MISSISSIPPI ST.	02/15/20	77-78	L	30	51	.588	3	7	.429	15	22	.682	4	24	28	38.7	23	9	16	6	5	78	67.2
at Florida	02/18/20	59-73	L	23	46	.500	6	16	.375	21	25	.840	8	28	36	38.6	18	7	15	5	5	73	67.4
MISSOURI	02/22/20	78-68	W	24	56	.429	4	21	.190	16	20	.800	10	26	36	38.5	20	13	13	3	4	68	67.4
TENNESSEE	02/26/20	86-69	W	24	54	.444	4	17	.235	17	27	.630	11	20	31	38.2	24	8	12	2	3	69	67.5
at Georgia	02/29/20	89-99	L	38	67	.567	10	23	.435	13	20	.650	13	27	40	38.3	23	12	10	2	2	99	68.6
LSU	03/04/20	99-90	W	31	70	.443	11	27	.407	17	23	.739	10	30	40	38.4	35	10	10	3	3	90	69.3
at Texas A&M	03/07/20	69-77	L	25	53	.472	8	20	.400	19	31	.613	15	26	41	38.5	15	15	17	2	6	77	69.5
vs Vanderbilt	03/11/20	86-73	W	23	60	.383	6	24	.250	21	28	.750	13	22	35	38.3	24	8	14	1	8	73	69.6
Opponents		2228		773	1808	.428	164	602	.272	518	739	.701	352	875	1227	38.3	687	324	512	95	160	2228	69.6
Arkansas		2426		808	1825	.443	243	728	.334	567	776	.731	240	769	1009	31.5	638	381	368	125	253	2426	75.8

Games played: 32 Points/game: 69.6 FG Pct: 42.8 3FG Pct: 27.2 FT Pct: 70.1

Rebounds/game: 38.3 Assists/game: 10.1 Turnovers/game: 16.0 Assist/turnover ratio: 0.6 Steals/game: 5.0 Blocks/game: 3.0



ARKANSAS RAZORBACKS 2019-20 GAME-BY-GAME POINTS-ASSISTS-REBOUNDS

				0	1	2	3	5	12	13	14	15	24	33	35
Opponent	Date Sco	ore	WL	CYLLA	JOE	BAILEY	SILLS	HARRIS	STEVENS	OBUKWELU	BELL	JONES	HENDERSON	WHITT	CHANEY
RICE	11/05/19 91-4	43	W	5-6-0	24-5-7	8-9-1	8-1-2	10-4-1	0-0-0	0-3-0		32-7-3	2-3-0	2-4-5	DNP
N TX	11/12/19 66-4	43	W	2-2-0	16-3-2	8-5-0	9-6-1	2-0-1	DNP	DNP		16-6-2	DNP	13-1-2	DNP
MONT	11/16/19 64-4	46	W	0-2-0	9-5-2	12-11-1	5-3-0	5-1-0	DNP	DNP		19-5-4	DNP	14-7-2	DNP
TX SOU	11/19/19 82-	-51	W	2-1-0	33-4-1	4-4-3	10-2-2	2-5-5	0-0-0	DNP		6-2-1	2-2-0	17-10-1	6-2-0
SD	11/22/19 77-5	56	W	7-4-0	5-5-5	7-3-0	6-4-1	8-1-2	DNP	DNP		14-7-0	DNP	24-7-1	6-2-2
at GA TECH	11/25/19 62-	-61	WOT	0-1-0	13-9-1	8-3-3	11-5-4	0-0-1	DNP	DNP		24-6-3	DNP	6-4-2	0-1-0
NKU	11/30/19 66-0	60	W	0-0-0	10-0-4	4-3-1	17-4-1	5-4-5	DNP	DNP	DNP	DNP-Inj	DNP	24-9-2	6-11-5
APSU	12/03/19 69-	-61	W	0-0-0	16-6-1	4-2-2	8-1-1	6-4-3	DNP	DNP	DNP	16-4-2	2-4-0	17-2-1	0-2-1
at WKU	12/07/19 79-8	86	LOT	0-0-0	18-4-2	7-4-0	20-1-0	9-1-2	DNP	DNP	DNP	8-9-1	0-0-0	17-12-4	0-6-1
TULSA	12/14/19 98-	79	W	0-0-0	20-3-1	8-3-0	9-0-3	4-3-3	0-0-0	0-0-0	0-0-0	41-6-4	0-3-1	11-5-4	5-7-2
vs VALPO	12/21/19 72-6	68	W	0-2-0	21-7-1	10-5-0	4-5-0	4-6-3	DNP	DNP	DNP	20-9-4	DNP	10-3-4	3-2-2
at IND	12/29/19 71-6	64	W	DNP	24-5-0	3-8-0	10-5-1	0-1-1	DNP	DNP	DNP	21-6-6	DNP	7-3-3	6-4-0
TX A&M	01/04/20 69-	59	W	0-1-0	17-5-2	2-1-0	13-4-1	6-4-5	DNP	DNP	DNP	17-6-3	DNP	12-4-1	2-0-0
at LSU	01/08/20 77-7	79	L	DNP	13-3-1	8-7-0	8-2-1	2-1-2	DNP	DNP	DNP	24-5-4	0-0-0	22-3-0	0-0-1
at OM	01/11/20 76-	72	W	1-5-0	34-4-2	8-5-1	9-3-0	0-2-1	DNP	DNP	DNP	13-6-9	DNP	11-3-0	0-0-0
VANDY	01/15/20 75-	55	W	0-0-0	12-4-3	3-5-0	13-7-2	2-2-4	0-0-0	0-0-0	0-1-0	1-7-8	0-0-0	30-8-0	14-3-2
UK	01/18/20 66-	-73	L	DNP	13-5-0	6-5-2	4-2-1	6-2-1	DNP	DNP	DNP	19-6-2	DNP	14-5-2	4-3-0
at MSU	01/22/20 70-	77	L	5-2-1	5-7-3	6-4-0	2-1-2	4-0-2	DNP	DNP	DNP	20-7-4	DNP	20-4-0	8-2-0
TCU	01/25/20 78-0	67	W	0-4-1	DNP-Inj	7-6-0	18-2-1	7-4-6	DNP	DNP	DNP	20-5-4	0-0-0	20-2-2	6-1-0
USC	01/29/20 77-7	79	L	0-0-0	16-1-0	4-2-0	9-3-1	4-5-3	DNP	DNP	DNP	34-12-4	0-0-0	7-3-0	3-7-0
at BAMA	02/01/20 82-	78	W	0-2-0	0-1-0	0-1-0	7-1-2	11-2-2	DNP	DNP	DNP	30-5-1	DNP	26-4-2	8-11-0
AUB	02/04/20 76-7	79	LOT	0-0-0	DNP-Inj	11-7-1	14-1-2	7-2-2	DNP	DNP	DNP	40-3-5	0-1-0	0-7-1	4-6-0
at MIZ	02/08/20 79-8	83	LOT	0-2-1	DNP-Inj	10-3-1	12-4-1	7-4-4	0-0-0	DNP	DNP	17-5-1	1-0-0	15-3-0	17-11-0
at UT	02/11/20 61-8	82	L	4-1-1	DNP-Inj	6-3-0	11-4-0	0-2-0	0-0-0	0-2-0	0-1-0	9-2-2	2-4-0	19-2-1	10-6-2
MSU	02/15/20 77-7	78	L	0-1-0	DNP-Inj	10-4-1	15-3-2	0-1-2	DNP	DNP	0-0-0	38-6-2	2-3-0	8-6-3	4-2-0
at UF	02/18/20 59-	73	L	2-2-0	DNP-Inj	16-8-0	0-3-0	3-2-2	DNP	0-0-0	DNP	21-3-5	7-3-0	10-3-2	0-1-0
MIZ	02/22/20 78-6	68	W	0-0-0	21-3-3	11-5-0	17-3-1	3-0-3	DNP	DNP	DNP	12-8-4	0-0-0	14-3-2	0-0-0
UT	02/26/20 86-	69	W	0-0-0	22-3-1	2-2-0	13-4-0	4-0-1	DNP	0-0-0	DNP	37-2-3	2-9-0	6-6-4	0-0-0
at UGA	02/29/20 89-9	99	L	DNP	26-3-1	6-4-0	21-6-0	5-4-1	DNP	DNP	DNP	26-3-5	0-0-0	5-4-6	0-0-0
LSU	03/04/20 99-9	90	W	0-0-0	11-3-1	1-2-1	13-3-2	0-0-0	DNP	DNP	DNP	36-2-3	10-6-1	26-15-5	2-1-1
at TX A&M	03/07/20 69-	77	L	0-0-0	22-4-0	0-5-0	4-2-3	2-0-3	DNP	DNP	DNP	30-2-1	1-5-2	10-5-4	0-0-0
vs VANDY	03/11/20 86-	73	W	1-1-0	18-5-1	2-3-1	20-1-1	7-1-5	DNP	DNP	DNP	22-6-6	0-3-0	12-7-3	4-5-0

ARKANSAS RAZORBACKS 2019-20 STARTING LINEUPS

Date	Opponent						1st SUB	Outcome							RECORD BY	1ST SUB
Nov. 05	Rice	Whitt		Joe	Jones	Bailey	Cylla	W, 91-43	RECORD B	Y LINEUP:					(including	ties)
Nov. 12	North Texas	Whitt		Joe	Jones	Bailey	Harris	W, 66-43	Whitt	Joe	Sills	Jones	Bailey	13-4	Harris	9-
Nov. 16	Montana	Whitt		Joe	Jones	Bailey	Cylla / Harris	W, 64-46	Whitt	Joe	Sills	Cylla	Bailey	1-0	Chaney	6.
Nov. 19	Texas Southern	Whitt		Joe	Jones	Bailey	Harris	W, 82-51	Whitt	Harris	Chaney	Jones	Bailey	1-1	Cylla	4-
Nov. 22	South Dakota	Whitt		Joe	Jones	Bailey	Cylla	W, 77-56	Whitt	Joe	Sills	Jones	Chaney	1-0	Sills	4-
Nov. 25	@ Ga Tech		Sills	Joe	Jones	Bailey	Chaney	W, 62-61 ot	Whitt	Chaney	Sills	Jones	Bailey	0-3	Joe	0
Nov. 30	Northern Ky	Whitt		Joe	Cylla	Bailey	Chaney / Harris	W, 66-60	Whitt	Chaney	Sills	Harris	Bailey	0-1	Jones	0
Dec. 03	Austin Peay	Whitt	Sills	Joe	Jones	Bailey	Chaney / Harris	W, 69-61	Whitt	Henderson	Sills	Jones	Bailey	0-1	Bailey	1-
Dec. 07	@ Western Ky	Whitt	Sills	Joe	Jones	Bailey	Chaney	L, 79-86 ot	Whitt	Joe	Harris	Jones	Bailey	1-0		
Dec. 14	Tulsa	Whitt	Sills	Joe	Jones	Bailey	Harris	W, 98-79	Whitt	Joe	Henderson	Jones	Bailey	2-2		
Dec. 22	vs Valpo	Whitt	Sills	Joe	Jones	Bailey	Harris	W, 72-68	Whitt	Joe	Henderson	Jones	Harris	1-0		
Dec. 29	at Indiana	Whitt	Sills	Joe	Jones	Bailey	Chaney	W, 71-64							RECORD BY	STARTER
Jan. 04	Texas A&M	Whitt	Sills	Joe	Jones	Bailey	Harris	W, 69-59							Whitt	(32) 20-1
Jan. 08	@ LSU	Whitt	Sills	Joe	Jones	Bailey	Chaney	L, 77-79							Bailey	(30) 18-2
Jan. 11	@ Ole Miss	Whitt	Sills	Joe	Jones	Bailey	Cylla	W, 76-72							Jones	(30) 19-
Jan. 15	Vanderbilt	Whitt	Sills	Joe	Jones	Bailey	Chaney	W, 75-55							Sills	(24) 15-
Jan. 18	Kentucky	Whitt	Sills	Joe	Jones	Bailey	Chaney/Harris	L, 66-73							Joe	(25) 19-
Jan. 22	@ Miss State	Whitt	Sills	Joe	Jones	Bailey	Harris	L, 70-77							Chaney	(7) 2-
Jan. 25	TCU	Whitt	Harris	Chaney	Jones	Bailey	Sills	W, 78-67							Harris	(5) 3.
Jan. 29	South Carolina	Whitt	Harris	Chaney	Jones	Bailey	Joe	L, 77-79							Henderson	(6) 3.
Feb. 1	@ Alabama	Whitt	Sills	Joe	Jones	Chaney	Harris	W, 82-78							Cylla	(1) 1-
Feb. 4	Auburn	Whitt	Sills	Chaney	Jones	Bailey	Harris	L, 76-79 ot							,	
Feb. 8	@ Missouri	Whitt	Sills	Chaney	Jones	Bailey	Harris	L, 79-83 ot								
Feb. 11	@ Tennessee	Whitt	Sills	Chaney	Harris	Bailey	Jones	L, 61-82								
Feb. 15	Mississippi State	Whitt	Sills	Chaney	Jones	Bailey	Cylla	L, 77-78								
Feb. 18	@ Florida	Whitt	Sills	Henderson	Jone	Bailey	Cylla	L, 59-73								
Feb. 21	Missouri	Whitt	Harris	Joe	Jones	Bailey	Sills/Chaney	W, 78-68								
Feb. 26	Tennessee	Whitt	Henderson	Joe	Jones	Bailey	Sills	W, 86-69								
Feb. 29	@ Georgia	Whitt	Henderson	Joe	Jones	Bailey	Sills	L, 89-99								
Mar. 04	LSU	Whitt	Henderson	Joe	Jones	Bailey	Sills	W, 99-90								
Mar. 07	@ Texas A&M	Whitt	Henderson	Joe	Jones	Bailey	Sills	L, 69-77								
Mar. 11	vs Vanderbilt	Whitt	Henderson	Joe	Jones	Harris	Bailey	W, 86-73								

32 ARKANSAS » 2019-20 RAZORBACK BASKETBALL



ARKANSAS RAZORBACKS 2019-20 SPECIALTY STATS (ARKANSAS/OPPONENT)

	Pts in	Pts Off	2nd	Fast			Lead				Best Ark			Best Opp	Ark	Орр	
Opponent	Paint	T0	Chance	Break	Bench	Ties	Chng	Ark La	rgest I	Lead	Run	Opp L	argest Lead		Led	Opp	Gm Tied
RIĆĖ	42 / 26	29 / 19	7/0	30 / 15	17 / 16	1	2	48	03:25	2nd	12 pts	Ź	16:57 1st	8 pts	37:35	0:45	1:40
NORTH TEXAS	20/28	22/7	7/12	14/9	4/7	0	0	23	0:03	2nd	9 pts (2x)	-		7 pts	38:41		1:19
MONTANA	26 / 28	23 / 12	16 / 11	14/6	5/10	1	0	20	1:35	2nd	8 pts	-		6 pts	38:30		1:30
TEXAS SOUTHERN	44 / 28	25/6	12/7	24 / 18	12 / 21	0	2	31	0:58	2nd	12 pts	1	17:44 1st	8 pts	38:13	0:18	1:29
SOUTH DAKOTA	44 / 32	12 / 12	16 / 11	11/9	21/7	0	0	23	3:04	2nd	13 pts (2x)	-		6 pts	39:42		0:18
@ Georgia Tech	20 / 34	18 / 11	0 / 12	19 / 12	0 / 10	5	9	9	16:07	2nd	11 pts	3	9:02 1st	7 pts	32:08	3:15	9:36
NORTHÉRN KY	38 / 18	19 / 11	7/5	15 / 7	11/0	1	2	12	8:49	2nd	10 pts	9	15:01 1st	8 pts	22:43	16:16	1:01
AUSTIN PEAY	24 / 24	21 / 18	9 / 17	14 / 7	8 / 11	5	5	13	2:42	2nd	9 pts	5	19:43 1st	6 pts	31:43	4:13	4:11
@ Western Ky	26 / 46	17 / 23	8 / 15	13 / 15	9 / 19	12	11	6	13:38	2nd	7 pts	7	19:34 2nd	9 pts	16:11	21:45	7:03
Tulsa	30 / 42	23 / 8	5 / 14	27 / 8	9 / 10	0	2	23	2:30	2nd	12 pts	1	17:40 1st	6 pts	38:48	0:15	0:57
vs Valpo	16 / 30	16 / 30	4 / 12	18 / 11	7 / 20	7	11	13	12:32	1st	8 pts	8	7:27 2nd	8 pts	22:10	14:53	2:57
at Indiana	20 / 34	9/6	12 / 9	15 / 4	6 / 14	5	12	7	0:27	2nd	9 pts	11	16:04 2nd	7 pts	7:09	28:26	4:25
TEXAS A&M	22 / 26	17/7	7/9	8/7	8/6	7	7	10	3x	2nd	6 pts	3	19:29 1st	4 pts	30:05	6:08	3:47
@ LSU	24 / 34	15 / 10	0 / 26	16 / 4	2/4	13	19	11	4:06	1st	12 pts	8	19:20 2nd	8 pts	18:46	16:28	4:57
@ Ole Miss	22 / 32	19/6	3/9	15/6	1/2	7	9	8	16:14	1st	10 pts	11	14:20 2nd	9 [ts	15:01	22:27	2:32
VANDERBILT	42 / 26	18 / 4	7/2	12 / 5	16 / 18	3	4	20	0:39	2nd	8 pts	3	11:02 1st	7 pts	34:41	3:39	1:40
KENTUCKY	22 / 32	11 / 8	9 / 14	10 / 12	10 / 18	4	4	4	16:23	1st	7 pts	12	1:57 2nd	15 pts	5:28	31:24	3:08
@ Miss State	46 / 24	9 / 10	8 / 11	17 / 15	17 / 18	3	6	5	9:37	1st	9 pts	11	2:21 2nd	9 pts	5:02	32:00	2:56
TCU	34 / 34	15 / 11	12 / 15	18 / 6	18 / 10	4	3	15	7:53	2nd	9 pts	4	18:51 1st	6 pts	33:11	4:02	2:47
SOUTH CAROLINA	28 / 36	11 / 8	9/7	5/17	25 / 37	1	0	-	•	-	9 pts	11	10:09 1st	6 pts		37:43	2:17
@ Alabama	28 / 36	27 / 13	11/17	16 / 6	11/5	3	11	7	8:35	2nd	9 pts	12	17:19 1st	12 pts	12:54	25:12	1:54
Auburn	28 / 34	20 / 14	6 / 16	15 / 16	7 / 16	11	12	11	5:59	2nd	10 pts	5	1:42 OT	11 pts	22:47	15:47	6:26
@ Mizzouri	32 / 38	24 / 14	11 / 16	8/4	19 / 8	7	8	3	4:44	2nd	9 pts	9	10:11 1st	9 pts	4:06	37:21	3:33
@ Tennessee	16 / 40	10 / 8	8 / 13	10 / 5	15 / 16	1	1	3	19:34	1st	8 pts	27	9:46 2nd	8 pts	0:23	37:55	1:42
MISSISSIPPI ST	28 / 36	18 / 13	7 / 12	15 / 26	2/34	5	7	5	18:45	1st	9 pts	17	14:37 2md	10 pts	8:58	28:37	2:25
@ Flordia	32 / 26	12 / 18	11/11	14 / 8	5 / 12	1	2	1	17:41	1st	10 pts	19	7:30 1st	10 pts	0:27	38:16	1:17
MISSOURI	24 / 30	19/7	2/5	10 / 6	17 / 11	1	1	10	12:59	2nd	10 pts	13	9:59 1st	8 pts	20:47	17:49	1:23
TENNESSEE	20 / 28	24 / 9	7 / 18	14 / 0	17 / 17	0	1	19	3:24	2nd	14 pts	1	19:17 1st	11 pts	37:57	1:20	0:43
@ Georgia	30 / 50	11/9	7 / 16	8 / 11	26 / 19	0	0	-	-	-	8 [ts	18	8:24 1st	14 pts		39:42	0:18
LSU	38 / 40	15/7	9/14	24/22	15 / 26	2	1	23	17:41	2nd	8 pts	2	17:48 1st	5 pts	35:55	2:24	1:41
@ Texas A&M	10 / 32	24 / 19	4 / 13	17/5	6/20	3	4	7	5:18	1st	6 pts	11	2:13 2nd	7 pts	9:48	25:56	4:16
vs Vandy	22 / 34	20 / 13	7/7	14/8	27 / 10	Ó	1	20	14:52	2nd	10 pts	3	19:10 1st	7 pts	36:42	2:28	0:50

DEFLECTIONS (Arkansas career Only)

Player	16-17	17-18	18-19	19-20	Career
Bailey	45	106	110	129	390
Bell	-	-	-	2	2
Chaney	•	-	115	67	182
Cylla	-	-	-	15	15
Harris	-	-	92	49	141
Henderson	-	-	7	30	37
Joe	-	-	110	61	171
Jones	-	-	84	100	184
Sills	•	-	60	82	142
Whitt	-	-	-	104	104

MOST IN A GAME 2019-20:

10 Jones (Montana)

- 9 Bailey (VAL AUB) || Henderson (UT)
- 8 Bailey (S DAK @LSU) || Henderson (@TAM)
- 7 Bailey (Rice TXSOU MIZ) || Jones (TAM1)
- 6 Chaney (TXSOU @MIZ @vVU) || Whitt (GT VAL @TAM) Bailey (WKU ● IND) || Jones (Tulsa) || Sills 6 (AUB)

CHARGES DRAWN (Arkansas career Only)

Player	16-17	17-18	18-19	19-20	Career
Bailey	4	4	3	4	33
Chaney	-	-	0	-	0
Cylla	-	-	-	-	0
Harris	-	-	4	5	9
Henderson	-	-	0	1	1
Joe	-	-	27*	18*	45
Jones	-	-	0	4	4
Sills	-	-	3	5	8
Whitt	-	-	-	6	6

* - led team

DUNKS (Arkansas career Only)

Player	16-17	17-18	18-19	19-20	Career
Bailey	6	16	18	22	62
Chaney	-	-	17	13	30
Cylla	-	-	-	2	2
Harris	-	-	12	4	16
Henderson	-	-	2	7	9
Joe	-	-	2	3	5
Jones	-	-	0	1	1
Sills	-	-	1	2	3
Whitt	-	-	-	13	13



ARKANSAS RAZORBACKS

2019-20 GAME HIGHS IN...

Opponent	DATE	SCORE	RESULT	POINTS	REBOUNDS	ASSISTS	STEALS	BLOCKED SHOTS
RICE	11/05/19	91-43	W	32-Mason Jones	9-Adrio Bailey	7-Isaiah Joe	5-Mason Jones	1-Whitt • Bailey Cylla • Harris Henderson
NORTH TEXAS	11/12/19	66-43	W	16-Isaiah Joe	6-Mason Jones	2-Mason Jones Isaiah Joe	4-Adrio Bailey	1-Joe • Whitt Jr. Harris • Bailey • Sills
MONTANA	11/16/19	64-46	W	19-Mason Jones	11-Adrio Bailey	4-Mason Jones	4-Jalen Harris Mason Jones	1-Mason Jones Adrio Bailey
TEXAS SOUTHERN	11/19/19	82-51	W	33-Isaiah Joe	10-Jimmy Whitt Jr.	5-Jalen Harris	5-Isaiah Joe	5-Adrio Bailey
SOUTH DAKOTA	11/22/19	77-56	W	24-Jimmy Whitt Jr.	7-Mason Jones Jimmy Whitt Jr.	5-Isaiah Joe	3-Jimmy Whitt Jr. Adrio Bailey	3-Reggie Chaney
at Georgia Tech	11/25/19	62-61	W ot	24-Mason Jones	9-Isaiah Joe	4-Desi Sills	6-Isaiah Joe	2-Jimmy Whitt Jr.
NORTHERN KENTUCKY		66-60	W	24-Jimmy Whitt Jr.	11-Reggie Chaney	5-Jalen Harris Reggie Chaney	2-Desi Sills	1-Desi Sills
AUSTIN PEAY	12/03/19	69-61	W	17-Jimmy Whitt Jr.	6-Isaiah Joe	3-Jalen Harris	2-Joe • Bailey Sills • Chaney	3-Ethan Henderson
at Western Kentucky	12/07/19	79-86	L ot	20-Desi Sills	12-Jimmy Whitt Jr.	4-Jimmy Whitt Jr.	2-Desi Sills	3-Reggie Chaney
TULSA	12/14/19	98-79	W	41-Mason Jones	7-Reggie Chaney	4-Jimmy Whitt Jr. Mason Jones	4-Mason Jones	2-Adrio Bailey
vs Valparaiso	12/21/19	72-68	W	21-Isaiah Joe	9-Mason Jones	4-Jimmy Whitt Jr. Mason Jones	3-Adrio Bailey Jimmy Whitt Jr.	5-Adrio Bailey
at Indiana	12/29/19	71-64	W	24-Isaiah Joe	8-Adrio Bailey	6-Mason Jones	2-Jimmy Whitt Jr.	2-Adrio Bailey
TEXAS A&M	01/04/20		W	17-Mason Jones Isaiah Joe	6-Mason Jones	5-Jalen Harris	3-Mason Jones	1-Jimmy Whitt Jr. Adrio Bailey
at LSU	01/08/20		L	24-Mason Jones	7-Adrio Bailey	4-Mason Jones	2-Jones •Harris Joe	4-Adrio Bailey
at Ole Miss	01/11/20	76-72	W	34-Isaiah Joe	6-Mason Jones	9-Mason Jones	3-Mason Jones	2-Isaiah Joe Adrio Bailey
VANDERBILT	01/15/20		W	30-Jimmy Whitt Jr.	8-Jimmy Whitt Jr.	8-Mason Jones	2-Desi Sills	2-Jimmy Whitt Jr.
KENTUCKY	01/18/20		L	19-Mason Jones	6-Mason Jones	2-Whitt Jr. Bailey * Jones	3-Adrio Bailey	2-Adrio Bailey Jimmy Whitt Jr.
at Mississippi St.	01/22/20	70-77	L	20-Mason Jones Jimmy Whitt Jr.	7-Isaiah Joe Mason Jones	4-Mason Jones	1- Joe ● Chaney Whitt ● Harris Jones	1-Chaney • Harris Whitt • Bailey Jones
TCU	01/25/20	78-67	W	20-Mason Jones Jimmy Whitt Jr.	6-Adrio Bailey	6-Jalen Harris	2-Desi Sills	1-Jeantal Cylla Adrio Bailey
SOUTH CAROLINA	01/29/20	77-79	L	34-Mason Jones	12-Mason Jones	4-Mason Jones	1-Cylla • Jones • Joe Whitt • Chaney	1-Adrio Bailey
at Alabama	02/01/20	82-78	W	30-Mason Jones	11-Reggie Chaney	2-Jalen Harris Desi Sills	4-Jimmy Whitt Jr.	2-Reggie Chaney
AUBURN	02/04/20	76-79	LOT	40-Mason Jones	7-Adrio Bailey Jimmy Whitt Jr.	5-Mason Jones	4-Desi Sills	1-Reggie Chaney Adrio Bailey
at Missouri	02/08/20	79-83	LOT	17-Reggie Chaney Mason Jones	11-Reggie Chaney	4-Jalen Harris	2- Bailey • Chaney Harris	2-Reggie Chaney
at Tennessee	02/11/20	61-82	L	19-Jimmy Whitt Jr.	6-Reggie Chaney	2-Reggie Chaney Mason Jones	3-Jimmy Whitt Jr.	2-Jamario Bell
MISSISSIPPI ST.	02/15/20	77-78	L	38-Mason Jones	6-Jimmy Whitt Jr. Mason Jones	3-Jimmy Whitt Jr.	1-Sills • Chaney Jones • Bailey	1-Adrio Bailey
at Florida	02/18/20		L	21-Mason Jones	8-Adrio Bailey	5-Mason Jones	3-Jimmy Whitt Jr.	1-Ethan Henderson
MISSOURI	02/22/20	78-68	W	21-Isaiah Joe	8-Mason Jones	4-Mason Jones	2-Adrio Bailey	1-Jalen Harris Adrio Bailey
TENNESSEE	02/26/20	86-69	W	37-Mason Jones	9-Ethan Henderson	4-Jimmy Whitt Jr.	2-Jimmy Whitt Jr. Isaiah Joe	3-Ethan Henderson
at Georgia	02/29/20	89-99	L	26-Mason Jones Isaiah Joe	6-Desi Sills	6-Jimmy Whitt Jr.	2-Isaiah Joe Jalen Harris	2-Adrio Bailey
LSU	03/04/20	99-90	W	36-Mason Jones	15-Jimmy Whitt Jr.	5-Jimmy Whitt Jr.	2-Mason Jones Jimmy Whitt Jr.	1-Jimmy Whitt Jr. Isaiah Joe • Adrio Bailey
at Texas A&M	03/07/20	69-77	L	30-Mason Jones	5-Whitt Jr. • Bailey Henderson	4-Jimmy Whitt Jr.	2-Mason Jones	4-Ethan Henderson
vs Vanderbilt	03/11/20	86-73	W	22-Mason Jones	7-Jimmy Whitt Jr.	6-Mason Jones	3-Mason Jones	3-Ethan Henderson Reggie Chaney

LED TEAM I (includir		<u>LED TEAM IN</u> (including		LED TEAM I (includi			IN STEALS ing ties)	LED TEAM IN (including	
Jones	21	Jones	10	Jones	16	Jones	13	Bailey	19
Joe	8	Whitt	9	Whitt	10	Whitt	10	Whitt	8
Whitt	7	Bailey	8	Harris	7	Bailey	8	Chaney	6
Sills	1	Chaney	5	Joe	3	Joe	8	Henderson	6
Chaney	1	Joe	3	Sills	2	Sills	7	Harris	4
		Sills	2	Chaney	2	Chaney	5	Joe	3
		Henderson	2	Bailey	2	Harris	5	Sills	2
						Cylla	1	Jones	2
						•		Cylla	2
								Bell	1



			Total	3-Ptr		Re	bound	ds							
**	Player		FG-FGA	FG-FGA	FT-FTA	Off	Def	Tot	PF	TP	А	то	Blk	Stl	Min
10	Robert Martin	f	1-7	0-2	3-4	1	2	3	3	5	0	4	0	0	29
02	Trey Murphy III	g	3-10	0-5	1-2	1	1	2	2	7	0	3	1	0	30
03	Ako Adams	g	4-10	2-7	3-3	0	1	1	3	13	1	6	0	1	19
23	Drew Peterson	g	0-5	0-3	0-0	0	8	8	0	0	2	4	0	0	23
24	Chris Mullins	g	1-7	0-2	0-2	1	2	3	1	2	1	1	1	2	24
00	Payton Moore		1-3	0-2	0-0	0	0	0	1	2	1	4	0	4	15
01	Josh Parrish		2-4	0-0	0-0	0	1	1	2	4	0	0	0	1	15
04	Quincy Olivari		2-6	0-4	2-4	0	2	2	3	6	1	0	0	1	14
05	Addison Owen		0-0	0-0	0-0	0	0	0	0	0	0	0	0	0	2
13	Tommy McCarthy		0-1	0-0	0-0	0	0	0	0	0	0	0	0	0	3
14	Reed Myers		0-0	0-0	0-0	0	0	0	0	0	0	0	0	0	2
15	Max Fiedler		2-3	0-0	0-0	0	2	2	0	4	0	0	0	0	7
20	Zach Crisler		0-0	0-0	0-0	0	0	0	1	0	1	2	0	0	12
35	Tim Harrison		0-0	0-0	0-0	1	1	2	0	0	0	0	0	0	5
	Team					2	1	3				3			
_	Totals		16-56	2-25	9-15	6	21	27	16	43	7	27	2	9	200
	FG % 1st Half: 8-25	32.0% 2	nd half: 8	-31 25.	.8% Ga	me:	16-56	2	8.6%						Deadball
	3FG % 1st Half: 2-13		nd half: 0			me:	2-25		8.0%					F	Rebounds
	FT % 1st Half: 1-4	25.0% 2	nd half: 8	-11 72.	.7% Ga	me:	9-15	6	0.0%						3,1
Ark	ansas 91 • 1-0														

			Total	3-Ptr		Re	boun	ds							
##	Player		FG-FGA	FG-FGA	FT-FTA	Off	Def	Tot	PF	TP	А	то	Blk	Stl	Min
02	Adrio Bailey	f	4-7	0-0	0-0	2	7	9	3	8	1	3	1	3	21
01	Isaiah Joe	g	10-18	4-11	0-0	0	5	5	1	24	7	5	0	0	32
03	Desi Sills	g	4-8	0-3	0-0	0	1	1	3	8	2	3	0	1	29
15	Mason Jones	g	12-18	4-8	4-4	1	6	7	0	32	3	3	0	5	33
33	Jimmy Whitt Jr.	g	1-4	0-0	0-0	2	2	4	0	2	5	2	1	1	28
00	Jeantal Cylla		2-7	0-1	1-2	1	5	6	2	5	0	2	1	0	21
05	Jalen Harris		3-4	2-2	2-4	0	4	4	4	10	1	2	1	3	22
12	Ty Stevens		0-0	0-0	0-1	0	0	0	0	0	0	0	0	0	1
13	Emeka Obukwelu		0-0	0-0	0-0	1	2	3	0	0	0	0	0	0	1
24	Ethan Henderson		1-1	0-0	0-0	0	3	3	3	2	0	1	1	1	12
	Team					3	0	3							
	Totals		37-67	10-25	7-11	10	35	45	16	91	19	21	5	14	200
	FG % 1st Half: 16-33 3FG % 1st Half: 4-12 FT % 1st Half: 3-4	33.3% 2	nd half: 6	-13 46	2% Ga		37-67 10-25 7-11	4	5.2% 0.0% 3.6%						Deadball Rebounds 2,1

Officials: Robert Felder, Gerald Williams, K.B. Burdett Jr. Technical fouls: Rice-None. Arkansas-None. Attendance: 17274

Score by periods	1st	2nd	Total		In	Off	2nd	Fast	
Rice	19	24	43	Points	Paint	T/O	Chance	Break	
Arkansas	39	52	91	RICE	26 42	19 29	0 5	15 30	
Last FG - RICE 2nd-00:36, ARK 2nd Largest lead - RICE by 2 1st-16:57						re tied - 1	L time. d - 2 times.		

Largest lead - RICE by 2 1st-16:57, ARK by 48 2nd-03:25. RICE led for 00:45. ARK led for 37:35. Game was tied for 01:40.

GAME 3	Ghiz	46	Montana ARKANSAS	18 31	28 33	46 64	64	
NEW HETWORK		Nov. 1	6, 2019 • Fayetteville,	Ark	. • Bud	Walton	Arena	

М	ontana 46 • 1-2															
				Total	3-Ptr		Re	boun	ds							
##	Player			FG-FGA	FG-FGA	FT-FTA	Off	Def	Tot	PF	TP	А	TO	Blk	Stl	Min
00	Kyle Owens		f	0-2	0-0	0-0	1	1	2	3	0	1	0	0	0	13
23	Mack Anderson		f	4-7	0-0	1-1	3	4	7	4	9	1	3	2	0	25
02	Kendal Manuel		g	5-16	2-7	0-0	0	5	5	2	12	0	1	0	1	32
03	Josh Vazquez		g	0-7	0-4	2-2	1	1	2	3	2	2	3	0	2	21
04	Sayeed Pridgett		g	5-12	0-1	3-5	3	4	7	3	13	2	7	1	1	38
01	Timmy Falls			1-4	0-2	0-2	0	2	2	4	2	3	5	1	1	31
10	Eddy Egun			0-3	0-2	0-0	0	2	2	1	0	1	2	0	0	14
35	Derrick Carter-Holli			3-5	0-0	2-4	2	3	5	2	8	0	1	1	0	26
	Team						5	2	7				1			
	Totals			18-56	2-16	8-14	15	24	39	22	46	10	23	5	5	200
	FG % 1st Half: 8-31	25.8%	2	nd half: 10)-25 40	0.0% Ga	ame:	18-56	3	32.1%						Deadball
	3FG % 1st Half: 0-6	0.0%					ame:	2-16		12.5%					F	Rebounds
	FT % 1st Half: 2-3	66.7%	21	nd half: 6	-11 54	1.5% Ga	ame:	8-14	5	57.1%						4

Arkansas 64 • 3-0 Total 3-Ptr Rebounds ## Player FG-FGA FG-FGA FT-FTA Off Def Tot PF TP A TO Blk Stl Min 02 Adrio Bailey 4-7 0-1 4-6 5 6 11 4 12 1 1 1 0 31 01 Isaiah Joe 2-13 2-9 3-5 0 5 5 1 9 2 0 0 0 37 0 3 0 2 4 2 1 4 03 Desi Sills 2-8 0-4 1-2 1 2 3 4 5 25 15 Mason Jones 5-13 1-5 8-8 3 2 5 2 19 35 7 2 4 0 28 33 Jimmy Whitt Jr. 6-12 0-0 2-3 2 5 3 14 1 Jeantal Cylla 0-0 0-0 2 0 0 3 0 0 19 0-0 1 1 2 00 05 Jalen Harris 2-2 0 2 0 0 0 25 1-1 1-1 1 1 4 5 Team 2 3 1 20-54 4-20 20-26 14 23 37 18 64 9 13 2 11 200 Totals 35.7% 2nd half: 10-26 38.5% FG % 1st Half: 10-28 Game: 20-54 37.0% Deadball 3FG % 1st Half 3-13 23.1% 2nd half 1-7 14 3% Game: 4-20 20.0% Rebounds FT % 1st Half: 8-11 72.7% 2nd half: 12-15 80.0% Game: 20-26 2,2 76.9% Officials: Trov Mathis.Randy Heimerman.Vladimir Vovard=Tadal Technical fouls: Montana-None. Arkansas-None. Attendance: 13058 2nd Chance 10 14 Score by periods In Paint 28 26 Off T/O 12 23 Fast Break 1st 2nd Total Points MONT ARK Bench Montana 18 28 **46** 10 6 14 Arkansas 31 33 64 5 Last FG - MONT 2nd-03:49 ARK 2nd-02:20 Score tied - 1 time

Lead changed - 0 times.

Largest lead - MONT None, ARK by 20 2nd-01:35. MONT led for 00:00. ARK led for 38:03. Game was tied for 01:30.







North Texas 43 • 1-2

				Total	3-Ptr		Re	eboun	ds							
##	Player			FG-FGA	FG-FGA	FT-FTA	Off	Def	Tot	PF	TP	А	TO	Blk	Stl	Min
23	Deng Geu		f	4-6	1-2	1-2	0	6	6	3	10	0	2	0	0	25
24	Zachary Simmons		f	3-7	0-0	0-1	4	5	9	4	6	1	0	0	0	17
00	James Reese		g	1-5	0-3	2-2	1	2	3	1	4	2	0	0	1	22
01	Umoja Gibson		g	3-11	1-5	0-2	0	2	2	1	7	1	0	0	0	32
03	Javion Hamlet		g	3-9	0-2	3-3	1	0	1	0	9	1	5	0	0	27
02	Roosevelt Smart			1-4	0-3	1-2	0	0	0	1	3	0	2	0	1	17
04	Jalen Jackson			0-2	0-0	0-0	1	1	2	3	0	2	2	0	1	8
10	Jahmiah Simmons			0-0	0-0	0-0	0	1	1	3	0	0	1	0	0	7
13	Thomas Bell			0-3	0-1	0-0	0	4	4	1	0	1	1	0	0	22
22	Larry Wise			2-4	0-1	0-0	2	1	3	0	4	0	2	0	0	11
55	DJ Draper			0-0	0-0	0-0	0	0	0	5	0	0	1	0	0	12
	Team						5	1	6				2			
	Totals			17-51	2-17	7-12	14	23	37	22	43	8	18	0	3	200
	FG % 1st Half: 7-26	26.9%	2r	nd half: 10	-25 4	0.0%	Same:	17-51	3	3.3%						Deadball
	3FG % 1st Half: 0-9	0.0%	21	nd half: 2	-8 2	5.0% (Same:	2-17	1	1.8%					F	tebound
	FT % 1st Half: 2-2	100.0%	21	nd half: 5	-10 5	0.0%	Same:	7-12	5	8.3%						2,1

28

Arkansas 66 • 2-0

					Total	3-Ptr		Re	boun	ds							
##	Player				FG-FGA	FG-FGA	FT-FTA	Off	Def	Tot	PF	TP	А	TO	Blk	Stl	Min
02	Adrio Bailey			f	3-4	1-2	1-2	2	3	5	1	8	0	1	1	4	28
01	Isaiah Joe			g	5-9	4-6	2-2	0	3	3	0	16	2	3	1	3	38
03	Desi Sills			g	3-8	0-4	3-5	0	6	6	2	9	1	2	1	1	34
15	Mason Jones	5		g	3-8	1-5	9-9	2	4	6	2	16	2	1	0	0	29
33	Jimmy Whitt	Jr.		g	5-10	0-0	3-4	0	1	1	4	13	2	1	1	3	35
00	Jeantal Cylla				1-4	0-3	0-0	0	2	2	2	2	0	1	0	0	18
05	Jalen Harris				0-2	0-2	2-2	0	0	0	4	2	1	1	1	0	18
	Team							0	1	1							
	Totals				20-45	6-22	20-24	4	20	24	15	66	8	10	5	11	200
	FG % 1st Half:	11-23	47.8%	2r	nd half: 9	-22 40	.9% Ga	me:	20-45	4	4.4%						Deadball
	3FG % 1st Half:	3-10	30.0%	2r	nd half: 3	-12 25	.0% Ga	me:	6-22	2	27.3%					F	Rebounds
	FT % 1st Half:	3-4	75.0%	2r	nd half: 17	7-20 85.	.0% Ga	me:	20-24	٤	33.3%						1,3

Officials: Wes;ley Ford, Josue Nieves, Steven Anderson Technical fouls: North Texas-None. Arkansas-Adrio Bailey.

Attendance: 12001

 1st
 2nd
 Total

 16
 27
 43

 28
 38
 66
 Score by periods North Texas

Arkansas

Last FG - UNT 2nd-01:32, ARK 2nd-00:03. Largest lead - UNT None, ARK by 23 2nd-00:03. UNT led for 00:00. ARK led for 38:41. Game was tied for 01:19.

GAME 4		L1	Texas Southern	24	27	51	02	
	GM	JI	ARKANSAS	37	45	82	02	17 E
NETWORK T	offo	Nov. 1	19, 2019 • Fayettevill	e, Ark	. • Bud	l Walton	Arena	

Off T/O 7 22 2nd Chance 12 5 Fast Break 9 14

Score tied - 0 times. Lead changed - 0 times

Bench 7

Paint 28 20

Points UNT ARK

Texas Southern 51 • 0-4

			Total	3-Ptr		Re	boun	ds							
**	Player		FG-FGA	FG-FGA	FT-FTA	Off	Def	Tot	PF	TP	А	то	Blk	Stl	Min
00	Yahuza Rasas	f	2-4	0-0	1-2	0	5	5	0	5	0	1	0	0	22
24	John Walker III	f	2-6	0-0	0-0	0	2	2	0	4	0	0	2	1	17
12	John Jones	g	2-4	1-2	0-0	0	1	1	2	5	2	3	0	0	23
15	Justin Hopkins	g	0-3	0-0	1-2	1	3	4	0	1	0	2	0	0	20
20	Tyrik Armstrong	g	6-12	1-2	2-3	0	3	3	2	15	5	3	0	1	28
02	Ja'Mare Redus		1-4	0-0	2-2	1	0	1	1	4	0	2	0	0	12
03	Eden Ewing		3-4	0-0	3-6	3	3	6	3	9	1	4	0	1	22
04	Bryson Etienne		1-7	0-3	1-2	1	4	5	0	3	0	2	0	0	16
13	Quinton Brigham		1-2	0-0	0-0	0	1	1	3	2	0	1	0	0	8
14	Chris Baldwin		1-5	0-2	1-2	3	2	5	1	3	0	2	0	0	9
23	Ashton McClelland		0-0	0-0	0-0	0	0	0	0	0	0	0	0	0	1
25	Jordan Andrews		0-2	0-2	0-0	0	0	0	4	0	0	2	0	1	9
30	Kevin Granger		0-2	0-0	0-0	0	0	0	0	0	0	0	0	0	3
32	Divonte Lumpkin		0-0	0-0	0-0	0	0	0	0	0	0	0	0	0	3
42	Jethro Tshisumpa		0-0	0-0	0-0	0	0	0	4	0	0	2	4	0	7
	Team					3	3	6							
	Totals		19-55	2-11	11-19	12	27	39	20	51	8	24	6	4	200
	FG % 1st Half: 9-30	30.0% 2	nd half: 10	0-25 40.	.0% Ga	me:	19-55	3	4.5%						Deadball
	3FG % 1st Half: 1-7					me:	2-11		8.2%					F	tebounds
	FT % 1st Half: 5-11	45.5% 2	nd half: 6	5-8 75.	.0% Ga	me:	11-19	5	7.9%						7,1

Arkansas 82 • 4-0

					Total	3-Ptr		Re	boun	ds							
**	Player				FG-FGA	FG-FGA	FT-FTA	Off	Def	Tot	PF	TP	А	то	Blk	Stl	Min
02	Adrio Bailey			f	2-6	0-1	0-0	1	3	4	3	4	3	0	5	1	17
01	Isaiah Joe			g	9-20	6-13	9-11	3	1	4	2	33	1	1	0	5	37
03	Desi Sills			g	4-15	0-5	2-2	2	0	2	2	10	2	1	0	1	30
15	Mason Jones			g	2-4	0-2	2-2	0	2	2	2	6	1	4	2	1	20
33	Jimmy Whitt J	r.		g	8-13	0-0	1-2	2	8	10	1	17	1	0	0	0	34
00	Jeantal Cylla				1-3	0-2	0-0	0	1	1	1	2	0	0	1	0	10
05	Jalen Harris				1-4	0-3	0-0	0	5	5	3	2	5	3	0	1	24
12	Ty Stevens				0-1	0-0	0-0	0	0	0	0	0	0	0	0	0	1
24	Ethan Hender	son			1-1	0-0	0-0	0	2	2	0	2	0	1	1	0	8
35	Reggie Chaney	y			3-4	0-0	0-1	1	1	2	0	6	0	0	1	4	19
	Team							2	2	4							
	Totals				31-71	6-26	14-18	11	25	36	14	82	13	10	10	13	200
	FG % 1st Half:	15-34	44.1%	2	nd half: 16	5-37 43.	2% Ga	me:	31-71	4	3.7%					1	Deadball
	3FG % 1st Half:	0-13	0.0%	2	nd half: 6	-13 46.	2% Ga	me:	6-26	2	23.1%					R	ebounds
	FT % 1st Half:	7-9	77.8%	2	nd half:	7-9 77.	.8% Ga	me:	14-18	7	7.8%						5
Offi	cials: Chris Ford,Jo	hn Hamp	ton,Anthon	y Jor	dan												

Technical fouls: Texas Southern-None. Arkansas-TEAM. Attendance: 11182

2019-20 ARKANSAS BASKETBALL » RAZORBACKS 35



Rebounds

3-Ptr

Total

			Total				bouin	us .							
##	Player		FG-FGA	FG-FGA	FT-FTA	Off	Def	Tot	PF	TP	Α	TO	Blk	Stl	Min
25	Tyler Hagedorn	f	5-12	0-2	5-6	2	5	7	2	15	3	2	0	0	32
00	Stanley Umude	E	5-14	1-1	2-2	1	7	8	0	13	0	1	1	0	32
03	Triston Simpson	E	3-6	0-1	0-0	0	1	1	0	6	3	3	0	1	39
10	Cody Kelley	E	4-9	2-6	0-2	0	3	3	4	10	2	3	0	1	34
22	Tyler Peterson	E	2-5	0-0	1-2	2	1	3	4	5	3	2	0	2	31
01	Ty Chisom		2-4	0-0	1-2	0	4	4	3	5	0	1	0	1	15
05	Kruz Perrott-Hunt		0-1	0-1	0-0	0	1	1	1	0	0	1	0	0	4
20	Brandon Armstrong		1-4	0-1	0-0	0	1	1	1	2	0	0	0	0	13
_	Team					1	1	2							
	Totals		22-55	3-12	9-14	6	24	30	15	56	11	13	1	5	200
	FG % 1st Half: 10-30 3FG % 1st Half: 1-6 FT % 1st Half: 3-7	16.7%	2nd half:	2-6 33.	3% Ga	me: me: me:	22-55 3-12 9-14	2	40.0% 25.0% 54.3%						Deadball Rebounds 2,2

Arkansas 77 • 5-0

AII	diisds / / • 5-0														
			Total	3-Ptr		Re	boun	ds							
##	Player		FG-FGA	FG-FGA	FT-FTA	Off	Def	Tot	PF	TP	Α	TO	Blk	Stl	Min
02	Adrio Bailey	f	3-7	1-1	0-0	0	3	3	4	7	0	1	1	3	21
01	Isaiah Joe	g	2-10	1-6	0-0	2	3	5	2	5	5	1	0	0	35
03	Desi Sills	g	2-8	1-6	1-1	0	4	4	2	6	1	3	0	0	24
15	Mason Jones	g	5-12	0-3	4-4	1	6	7	4	14	0	3	0	1	33
33	Jimmy Whitt Jr.	g	11-14	0-0	2-3	1	6	7	1	24	1	0	1	3	35
00	Jeantal Cylla		3-7	1-2	0-0	1	3	4	2	7	0	0	1	0	14
05	Jalen Harris		2-5	0-2	4-4	0	1	1	1	8	2	0	0	0	23
35	Reggie Chaney		3-3	0-0	0-0	1	1	2	4	6	2	0	3	1	15
	Team					1	2	3							
_	Totals		31-66	4-20	11-12	7	29	36	20	77	11	8	6	8	200
	FG % 1st Half: 15-35 3FG % 1st Half: 4-14 FT % 1st Half: 5-6	28.6% 2	nd half: 0		.0% Ga	me:	31-66 4-20 11-12	2	7.0% 0.0% 1.7%						Deadball ebounds 3,1

Officials: Nathan Bernis, R.B. Clyburn, Owen Shortt Technical fouls: South Dakota-None. Arkansas-None. Attendance: 12581

Score by periods	1st	2nd	Total		In	Off	2nd	Fast	
South Dakota	24	32	56	Points	Paint	T/O	Chance	Break	8
Arkansas	39	38	77	SD	32	12	4	9	
7 ii Kullisus	55	00		ARK	44	12	12	11	

Last FG - SD 2nd-02:11, ARK 2nd-01:14. Largest lead - SD None, ARK by 23 2nd-03:04. SD led for 00:00. ARK led for 39:42. Game was tied for 00:18.

GAME 7	奥	60 Nov. 3	Northern Kentucky ARKANSAS O, 2019 • Fayetteville	28 33 e, Ark	32 33 (. • Bu	60 <mark>66</mark> d Walton	66 Arena	
Northern Kentucky 60	5-3							

Score tied - 0 times. Lead changed - 0 times.

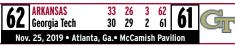
			Total	3-Ptr		Re	boun	ds							
##	Player		FG-FGA	FG-FGA	FT-FTA	Off	Def	Tot	PF	TP	Α	TO	Blk	Stl	Min
00	Silas Adheke	f	0-0	0-0	0-0	0	4	4	0	0	0	1	0	1	10
32	Dantez Walton	f	10-14	4-6	6-8	1	9	10	3	30	2	5	4	4	38
05	Bryson Langdon	g	2-7	1-3	1-1	1	2	3	4	6	0	2	0	1	36
12	Trevon Faulkner	g	4-13	1-4	5-6	0	2	2	2	14	4	1	0	2	39
15	Tyler Sharpe	g	4-11	2-6	0-0	0	3	3	5	10	2	2	0	1	37
01	Adham Eleeda		0-4	0-4	0-0	0	5	5	2	0	1	1	0	1	25
14	Karl Harris		0-1	0-0	0-0	0	0	0	3	0	0	0	0	0	7
30	Bryant Mocaby		0-1	0-1	0-0	0	0	0	0	0	0	0	0	0	8
	Team					3	2	5							
_	Totals		20-51	8-24	12-15	5	27	32	19	60	9	12	4	10	200
	FG % 1st Half: 10-26 3FG % 1st Half: 5-13	38.5% 2r	nd half: 3)-25 40. -11 27.	3% Ga	me:	20-51 8-24	3	9.2%						Deadball tebounds 0
	FT % 1st Half: 3-4	75.0% 2r	nd half: 9	-11 81.	8% Ga	me:	12-15	8	0.0%						0

Arkansas	66	• 7-0	

Ark	ansas 66 • 7-0														
			Total	3-Ptr		Re	boun	ds							
##	Player		FG-FGA	FG-FGA	FT-FTA	Off	Def	Tot	PF	TP	А	TO	Blk	Stl	Min
00	Jeantal Cylla	f	0-0	0-0	0-0	0	0	0	0	0	0	0	0	0	6
02	Adrio Bailey	f	1-5	0-1	2-3	1	2	3	0	4	1	3	0	1	19
01	Isaiah Joe	g	2-11	2-10	4-5	0	0	0	1	10	4	3	0	0	39
03	Desi Sills	g	7-15	0-5	3-5	0	4	4	3	17	1	2	1	2	39
33	Jimmy Whitt Jr.	g	9-15	0-0	6-7	3	6	9	4	24	2	1	0	1	38
05	Jalen Harris		1-4	1-2	2-2	0	4	4	1	5	5	2	0	1	35
35	Reggie Chaney		3-5	0-0	0-0	2	9	11	5	6	5	1	0	0	24
	Team					2	4	6							
	Totals		23-55	3-18	17-22	8	29	37	14	66	18	12	1	5	200
	FG % 1st Half: 14-31 45.2						23-55		1.8%						Deadball
	3FG % 1st Half: 2-10 20.0					me:	3-18		.6.7%					F	Rebounds 2
	FT % 1st Half: 3-6 50.0	% 21	nd half: 14	4-16 87	.5% Ga	me:	17-22	7	7.3%						2
Tech	ials: Wil Howard, Patrick Evans, Tor nical fouls: Northern Kentucky-Nor ndance: 14080														
Scor	e by periods	1st	2nd T	otal					In	Of		2nd	Fa		
Nort	hern Kentucky	28	32	60			Point NKU	S	Paint 18	T/ 1		Chance 3	Bre	eak 7	Bench 0
Arka	insas	33	33	66			ARK		38	19		7	1		11



#PACE&SPACE



Arka		1 L	•			Georgia			J	, L	/	L (bl			~	41
Arka	64000	U	<u></u>		Nov	. 25, 20	19 • Atla	inta,	Ga.	• Mo	Carr	iish P	avil	ion			_
	ansas 62 • 6-0																
				Tot	al	3-Ptr		Ret	boun	ds .							
##	Player			FG-F	GA	FG-FGA	FT-FTA	Off	Def	Tot	PF	TP	Α	TO	Blk	Stl	Mir
02	Adrio Bailey		f	3-	5	0-0	2-2	0	2	2	3	8	3	3	1	2	32
01	Isaiah Joe		g	4-1	15	3-11	2-2	0	9	9	3	13	1	1	0	6	43
03	Desi Sills		g	5-	9	1-3	0-0	2	2	4	4	11	4	2	0	1	39
15	Mason Jones		g	7-1	13	3-8	7-10	0	7	7	4	24	3	6	0	5	39
33	Jimmy Whitt Jr.		g	3-1	12	0-0	0-2	0	4	4	3	6	2	0	2	0	44
00	Jeantal Cylla			0-	2	0-2	0-0	0	1	1	2	0	0	0	0	0	8
05	Jalen Harris			0-	2	0-1	0-0	0	0	0	1	0	1	1	0	0	1
35	Reggie Chaney			0-	1	0-0	0-0	1	1	2	2	0	0	1	1	1	12
	Team							0	1	1							
	Totals			22-	59	7-25	11-16	3	27	30	22	62	14	14	4	15	225
	FG % 1st Half: 12-31	38.7%	2	nd half	9	-23 39.	1% OT:	1-5		20.09	6	Game:	22-	59	37.39	6	Deadba
3	3FG % 1st Half: 5-15	33.3%		nd half		-7 14	3% OT:	1-3		33.39		Game:			28.09		Reboun
	FT % 1st Half: 4-7	57.1%	2	nd half	: 7	-8 87	5% OT:	0-1		0.09	6	Game:	11-	16	68.89	6	2
6	raia Tach 61 - 3 3																
Geor	rgia Tech 61 • 2-2			Tet	-al	3-Ptr		Del		de							
	Discort			Tot	1		CT CT 4		boun	1	DE		,	то	DII.	-	
	Player			FG-F	_	FG-FGA	FT-FTA		Def		PF	TP	A	TO	Blk	Stl	Mir
	Moses Wright		f	3-		0-0	0-0	0	4	4	2	6	1	5	0	0	22
	Khalid Moore		f	1-		0-1	1-3	1	6	7	2	3	0	4	0	1	3
	James Banks III		с	6-1		0-0	8-10	4	10 5	14	4	20 12	1	4	1	1	38
	Michael Devoe Bubba Parham		g	4-1		0-2 2-4	4-6 2-2	1	2	6 4	5	12	3	1	0	2	43
			g	3-		2-4 0-1	2-2 0-0	2	2	4	1	10	2	0	0	0	
	Shembari Phillips									9						-	1 20
	Evan Cole Asanti Price			4-		0-1 0-3	0-1 0-0	1	8 1	2	2	8	0	4	0 0	1	24
	Team			1-	4	0-5	0-0	0	1	2	U	2	U	1	U	1	24
	Totals			22-	53	2-12	15-22	10	37	47	16	61	7	24	1	6	225
	10(0)3			22-				1 10	57			01	'	24	T	U	223
	FG % 1st Half: 10-21	47.6%		nd half		-27 40		1-5		20.09		Game:			41.59		Deadba
3	3FG % 1st Half: 2-9 FT % 1st Half: 8-11	22.2% 72.7%		nd half nd half		-2 0. -11 63.	0% OT: 6% OT:	0-1 0-0		0.0%		Game: Game:	2-1 15-1		16.79 68.29		Reboun 1
Fechni Attenc	als: Bill Covington, Jr.,Mich ical fouls: Arkansas-None. dance: 6547	Georgia	Fech-	FEAM.			_										
	e by periods		1st	2nd	OT	Total	_		Point	c .	In Paint	Of T/0		2nd Chance	Fa: Bre		Bench
Arkan			33	26	3	62	-		ARK	-	20	18		0	19		0
Georg	gia Tech		30	29	2	61			GATE	СН	34	13	3	12	12	2	10

			Total	3-Ptr		Re	boun	ds							
##	Player		FG-FGA	FG-FGA	FT-FTA	Off	Def	Tot	PF	ΤР	А	TO	Blk	Stl	Min
14	Eli Abaev	f	2-5	0-0	2-2	3	8	11	3	6	2	4	0	0	36
21	Terry Taylor	f	9-16	1-5	1-1	2	4	6	4	20	0	3	0	1	37
00	Evan Hinson	g	1-1	1-1	0-0	0	1	1	1	3	1	3	0	0	16
04	Antwuan Butler	g	2-5	1-2	6-8	1	4	5	4	11	1	3	0	1	38
05	Jordyn Adams	g	5-19	0-5	0-0	1	2	3	4	10	3	5	0	1	39
01	Carlos Paez		2-6	2-5	0-0	0	1	1	3	6	1	3	0	1	28
24	Matheus Silveira		0-0	0-0	0-0	0	0	0	1	0	0	0	0	0	1
41	Sam DeVault		1-1	1-1	2-2	1	0	1	1	5	0	0	0	0	5
	Team					2	0	2							
_	Totals		22-53	6-19	11-13	10	20	30	21	61	8	21	0	4	200
	FG % 1st Half: 10-25	40.0% 2	nd half: 12	2-28 42	.9% Ga	me:	22-53	4	1.5%						Deadball
	3FG % 1st Half: 2-8	25.0% 21	nd half: 4	-11 36.	4% Ga	me:	6-19	3	1.6%					F	Rebounds
	FT % 1st Half: 8-9	88.9% 2	nd half: 3	3-4 75.	0% Ga	me:	11-13	8	4.6%						0

Arkansas 69 • 8-0

			Total	3-Ptr		Re	boun	ds							
##	Player		FG-FGA	FG-FGA	FT-FTA	Off	Def	Tot	PF	TP	Α	TO	Blk	Stl	Min
02	Adrio Bailey	f	1-1	0-0	2-2	0	2	2	2	4	2	0	2	2	18
01	Isaiah Joe	g	4-14	3-10	5-5	2	4	6	1	16	1	3	0	2	39
03	Desi Sills	g	3-6	2-5	0-0	0	1	1	4	8	1	1	0	2	24
15	Mason Jones	g	4-6	2-4	6-6	0	4	4	4	16	2	6	0	0	27
33	Jimmy Whitt Jr.	g	7-13	0-0	3-4	1	1	2	0	17	1	2	0	1	37
00	Jeantal Cylla		0-1	0-0	0-0	0	0	0	1	0	0	0	0	0	2
05	Jalen Harris		2-4	2-4	0-0	1	3	4	1	6	3	6	1	0	32
24	Ethan Henderson		1-1	0-0	0-0	1	3	4	3	2	0	0	3	0	7
35	Reggie Chaney		0-0	0-0	0-1	0	2	2	3	0	1	2	0	2	14
	Team					0	2	2							
	Totals		22-46	9-23	16-18	5	22	27	19	69	11	20	6	9	200
	FG % 1st Half: 12-21	57.1% 2	nd half: 10	0-25 40.	.0% Ga	me:	22-46	4	7.8%						Deadball
	3FG % 1st Half: 6-11	54.5% 2	nd half: 3	-12 25	.0% Ga	me:	9-23	3	9.1%					F	Rebounds
	FT % 1st Half: 4-5	80.0% 2	nd half: 12	2-13 92	.3% Ga	me:	16-18	8	8.9%						1,1
Offic	ials: Stephhen Orkus Ir. Jerr	v Haatar Mika	Nance												

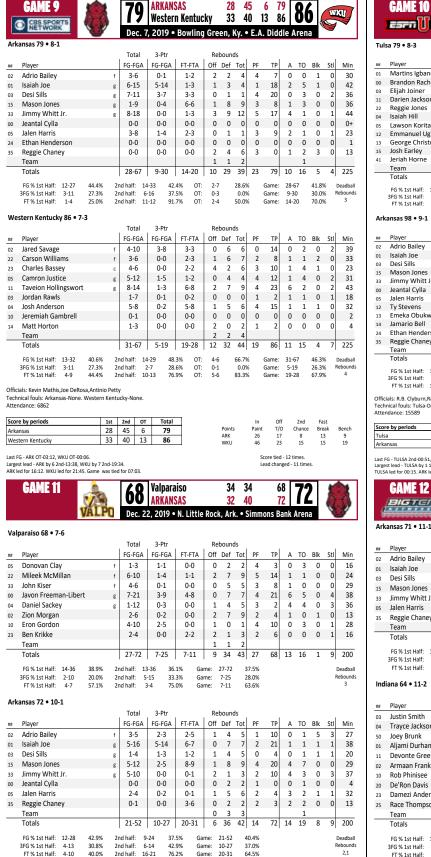
Officials: Stephhen Orkus Jr., Jerry Heater, Mike Nance Technical fouls: Austin Peay-None. Arkansas-None.

core by periods	1st	2nd	Total		In	Off	2nd	Fast
Austin Peay	30	31	61	Points	Paint	T/0	Chance	Break
Arkansas	34	35	69	APSU ARK	24 24	16 21	13 7	14
Last FG - APSU 2nd-00:28, ARK 2r Largest lead - APSU by 5 1st-18:4 APSU led for 04:13, ARK led for 3	3, ARK by 13 2nd-02					re tied - 5 d change	i times. d - 5 times.	

Last FG - NKU 2nd-00:24. ARK 2nd-02:45. Largest lead - NKU by 9 1st-15:01, ARK by 12 2nd-08:49. NKU led for 16:16. ARK led for 22:43. Game was tied for 01:01.

36

Score tied - 1 time. Lead changed - 2 times.



Officials: Chris Ford, John Hampton, Steven Anderson Technical fouls: Valparaiso-Eron Gordon. Arkansas-TEAM Attendance: 15630

ore by periods	1st	2nd	Total		In	Off	2nd	Fast	
/alparaiso	34	34	68	Points	Paint	T/O	Chance	Break	Ber
Arkansas	32	40	72	VALPO ARK	30 16	11 18	11 4	13 22	2
ast FG - VALPO 2nd-00:26, ARK	2nd-00:53.				Sco	re tied - 7	7 times.		
argest lead - VALPO by 8 2nd-07	7:27, ARK by 13 1st-:	12:32.			Lea	d change	d - 11 times		

Largest lead - VALPO by 8 2nd-07:27, ARK by 13 1st-12:32. VALPO led for 14:53. ARK led for 22:10. Game was tied for 02:57.

GAME 10 79 Tulsa 34 45 79 ARKANSAS ła 50 48 98 esen 🚺 Dec. 14, 2019 • Fayetteville, Ark. • Bud Walton Are Total 3-Ptr Rehounds FG-FGA FG-FGA FT-FTA Off Def Tot PF ΤР TO Blk Stl Min А 0 Martins Igbanu 6-10 0-1 6-9 2 3 18 0 3 29 0 2 2 Brandon Rachal 6-14 0-3 2-4 2 6 1 14 3 1 0 32 2 4 19 0 8-11 1 1 2 Darien Jackson 4-7 0-0 2-2 2 4 10 0 3 26 3-6 2-7 1-3 1-1 0 3 3 2 1 0 0 18 3 19 2-5 0-0 0 1 1 6 1 Lawson Korita Emmanuel Ugboh 24 5 1-8 0-1 0-4 0 1 0-0 0 2 2 2 0 0 0 0 0 1 1 0-0 0-0 0 1 George Christopoulos Josh Earley 0-0 0-0 0-0 0 0 0 1 2 0 0 0 0 0 0 0 1 1-3 0-0 0-0 2 0 0 0-1 0-0 0-0 0 0 0 0 0 0 0 0 0 5 200 28-64 19-27 39 23 79 10 4-18 25 13 14 1 5 FG % 1st Half: 12-29 3FG % 1st Half: 1-6 FT % 1st Half: 9-13 41.4% 16.7% 69.2% 2nd half: 2nd half: 2nd half: 16-35 3-12 10-14 Game: Game: Game: 28-64 4-18 19-27 43.8% 22.2% 70.4% Deadball Rebound: 4,1 25.0% 71.4% Total 3-Ptr Rebound FG-FGA FG-FGA FT-FTA Off Def Tot PF TP А TO Blk Stl Min 19 3-5 0-0 2-4 1 2 3 0 2 2 2 8-14 4-10 0-0 3 4 2 20 1 3 0 1 0 28 3-10 0 0 30 2-8 1-4 1 12-18 5-8 4 5-11 12-13 1 5 6 2 41 1 1 4 39 0 33 Jimmy Whitt Jr. 0-0 11 0 0-0 0-0 0-0 0 0 0 0 0 0 0 0 4 1-1 0-0 0-0 0-0 2-2 4 0 3 0 23 2 0 1 1 0 0-2 0 0 0 1 0-1 0-0 Emeka Obukwelu 0-0 0 0 0 1 0 0 0 1 0-1 0 0 0 0 0 0 0-0 0-0 1 Ethan Henderson 0-1 0-0 0-0 2 1 0 3 0 1 2 0 0 0 0 18 Reggie Chaney 2-2 0-0 1-2 1 0 0 34-60 11-30 19-29 26 22 98 18 8 200 FG % 1st Half: 17-31 2nd half: 17-29 58.6% Game: 34-60 56.7% 54.8% 6-15 40.0% 2nd half: 5-15 33.3% Game: 11-30 36.7% Rebounds FT % 1st Half: 10-16 62.5% 2nd half: 9-13 69.2% 19-29 65.5% Game Officials: R.B. Clyburn, Randy Heimermann, Chuck Jone Technical fouls: Tulsa-Darien Jackson. Arkansas-Adrio Bailey 1st 2nd Total Off T/O Paint 42 30 Chance 14 5 Break 8 27 Points TULSA ARK Bench 10 8 23 50 48 98 Last FG - TULSA 2nd-00:51, ARK 2nd-01:09. Largest lead - TULSA by 1 1st-17:40, ARK by 23 2nd-02:30. TULSA led for 00:15. ARK led for 38:48. Game was tied for Score tied - 0 times. Lead changed - 2 times. ARKANSAS GAME 12 33 38 71 64 BIGTER 11 Indiana 38 26 64 Dec. 29, 2019 • Bloomington, Ind. • Skjodt Assembly Hall Arkansas 71 • 11-1 Total 3-Ptr Rebounds FG-FGA FG-FGA FT-FTA Off Def Tot PF ΤР A TO Blk Stl Min 1-6 0-0 1-2 3 5 2 3 0 1 2 32 7-20 6-17 4-4 1 0 24 0 2 0 0 39 4 5 3-9 2-4 2-2 0 5 5 5 10 1 0 0 31 1 4 6 0 8-17 4-9 1-1 0 6 6 21 4 0 31 Jimmy Whitt Jr. 0-0 1-2 0 3 3 3 3 32 3-5 3 1 2 0-1 0-1 0-1 0 1 1 3 0 1 1 0 1 18 Reggie Chaney 3-4 0-0 0-0 3 1 Λ 1 6 0 0 0 0 17 35 18 25-62 12-31 9-12 9 26 71 11 11 3 5 200 FG % 1st Half: 12-35 2nd half: 13-27 48.1% 34.3% 25-62 Game: 40.3% Deadball 3FG % 1st Half: 4-14 28.6% 2nd half: 8-17 47.1% Game: 12-31 38.7% Rebounds 62.5% 2nd half: 4-4 9-12 2.1 5-8 100.0% Game 75.0%

ONE

Total тр FG-FGA FG-FGA FT-FTA Off Def Tot PF A TO Blk Stl Min 2-4 0-0 2-2 2 6 8 4 6 0 0 0 0 0 24 0 Trayce Jackson-Davis 8-11 0-0 4-9 4 2 6 20 1 2 34 9 27 0 4-8 0-0 0-0 2 11 2 8 2 1 0 Aljami Durham 1-2 2 2 0 0 0-0 0-0 0 1 1 5 Devonte Green 0-0 0 1 3 3 0 30 5-16 4-12 1 1 14 Armaan Franklin 2-8 0-4 1-3 0 2 1 1 2 0 1 22 2 5 1-3 1-2 2-4 0 2 2 2 5 1 3 0 0 23 0-1 0-0 0 2 0 1 0-0 0 0 0 0 2 1 2 21 Damezi Anderson 0-3 0-2 0-0 2 0 1 1 Race Thompson 2-3 0-1 0-0 0 3 3 1 4 1 1 0 1 12 25-59 5-21 9-18 41 17 64 12 14 200 12 29 3 4 2nd half: 10-27 FG % 1st Half: 15-32 46.9% 37.0% Game: 25-59 42.4% Deadball 3FG % 1st Half: 2-8 FT % 1st Half: 6-11 25.0% 54.5% 2nd half: 3-13 23.1% 5-21 9-18 23.8% Rebounds Game: 2nd half 3-7 50.0% 4 42.9% Game: Officials: Kelly Pfeifer, Bo Boroski, Terry Oglesby Technical fouls: Arkansas-Mason Jones, Indiana-None Attendance: 14892 Score by periods 1st 2nd Total Off 2nd Fast Paint 20 34 Chance 12 9 Points T/O 9 Break 15 4 33 38 **71** Bench Arkansas

3-Ptr

Rebounds

ARK

Score tied - 5 times. Lead changed - 12 times

2019-20 ARKANSAS BASKETBALL » RAZORBACKS 37

38 26

Last FG - ARK 2nd-02:04, IND 2nd-00:21. Largest lead - ARK by 7 2nd-00:27, IND by 11 2nd-16:04. ARK led for 07:09. IND led for 28:26. Game was tied for 04:25.

Indiana

64



			Total	3-Ptr		Re	bound	ds							
##	Player		FG-FGA	FG-FGA	FT-FTA	Off	Def	Tot	PF	ΤР	А	TO	Blk	Stl	Min
05	Emanuel Miller	f	2-4	0-0	2-4	1	2	3	2	6	0	2	0	0	28
32	Josh Nebo	f	3-4	0-0	4-7	3	10	13	1	10	1	3	0	0	31
01	Savion Flagg	g	4-7	1-2	0-0	1	3	4	1	9	1	3	0	1	31
11	Wendell Mitchell	g	3-10	1-6	6-6	1	4	5	4	13	2	2	0	1	25
20	Andre Gordon	g	7-12	1-2	0-1	0	2	2	0	15	3	2	0	2	28
00	Jay Jay Chandler		0-1	0-1	0-0	0	0	0	4	0	0	0	1	1	13
03	Quenton Jackson		1-3	1-2	1-2	0	1	1	1	4	0	3	0	1	24
12	Mark French		0-2	0-1	0-0	0	1	1	0	0	1	0	0	0	11
15	Jonathan Aku		1-1	0-0	0-0	1	0	1	0	2	0	0	0	0	2
35	Yavuz Gultekin		0-1	0-0	0-0	1	2	3	2	0	0	1	0	0	7
	Team					0	1	1				1			
	Totals		21-45	4-14	13-20	8	26	34	15	59	8	17	1	6	200
	FG % 1st Half: 11-26 42.35						21-45		6.7%						Deadball
	3FG % 1st Half: 3-11 27.35 FT % 1st Half: 8-11 72.75					me: me:	4-14 13-20		28.6% 55.0%					ŀ	Rebounds 4,1
	11/013(1101). 0-11 /2.//	0 21	iu nan	.5 55	.070 00	me.	13-20		5.070						

Arkansas 69 • 12-1. 1-0 SEC

			Total	3-Ptr		Re	boun	ds							
##	Player		FG-FGA	FG-FGA	FT-FTA	Off	Def	Tot	PF	ΤР	А	TO	Blk	Stl	Min
02	Adrio Bailey	f	1-2	0-0	0-0	0	1	1	4	2	0	1	1	0	18
01	Isaiah Joe	g	6-14	5-12	0-0	1	4	5	2	17	2	1	0	2	39
03	Desi Sills	g	4-9	1-4	4-6	1	3	4	3	13	1	0	0	2	30
15	Mason Jones	g	5-17	4-11	3-5	3	3	6	2	17	3	1	0	3	37
33	Jimmy Whitt Jr.	g	6-11	0-0	0-0	1	3	4	2	12	1	3	1	0	37
00	Jeantal Cylla		0-0	0-0	0-0	1	0	1	0	0	0	0	0	0	1
05	Jalen Harris		1-4	0-2	4-4	0	4	4	2	6	5	0	0	2	31
35	Reggie Chaney		1-1	0-0	0-0	0	0	0	2	2	0	3	0	0	7
	Team					1	1	2							
	Totals		24-58	10-29	11-15	8	19	27	17	69	12	9	2	9	200
	FG % 1st Half: 13-24	54.2%	2nd half: 11	L-34 32.	4% Ga	me:	24-58	4	1.4%						Deadball
	3FG % 1st Half: 6-15	40.0%	2nd half: 4	-14 28.	.6% Ga	me:	10-29	3	84.5%					F	Rebounds
	FT % 1st Half: 10-13	76.9%	2nd half: 1	L-2 50.	.0% Ga	me:	11-15	7	3.3%						3

Officials: Gerald Williams Garrick Shannon Chuck Jones Technical fouls: Texas A&M-None. Arkansas-None Attendance: 19200

y periods	1st	2nd	Total		In	Off	2nd	Fa
as A&M	33	26	59	Points TA&M	Paint	T/O	Chance	Brea
ansas	42	27	69	ARK	26 22	18	8	8

Score tied - 7 times. Lead changed - 7 times.

Last FG - TA&M 2nd-03:36, ARK 2nd-01:41. Largest lead - TA&M by 3 1st-19:29, ARK by 10 2nd-19:05. TA&M led for 06:08. ARK led for 30:05. Game was tied for 03:47.

	GAME 15		76	ARKANS Ole Mis Jan. 1, 2		ford	27 33 , Mi	3	9 9 The	7	<mark>'6</mark> '2 lion	77	2	Ole M	liss
Ark	ansas 76 • 13-2, 2-1	SEC													
			Total	3-Ptr		Re	boun	ds							
##	Player		FG-FGA	FG-FGA	FT-FTA	Off	Def	Tot	PF	TP	Α	TO	Blk	Stl	Min
02	Adrio Bailey	f	3-6	0-1	2-2	0	5	5	4	8	1	0	2	0	25
01	Isaiah Joe	g	11-18	7-13	5-5	0	4	4	0	34	2	2	2	2	39
03	Desi Sills	g	4-8	0-1	1-2	1	2	3	2	9	0	0	0	0	33
15	Mason Jones	g	3-12	1-4	6-6	0	6	6	2	13	9	4	0	3	38
33	Jimmy Whitt Jr.	g	2-9	0-0	7-8	2	1	3	3	11	0	2	0	2	40
00	Jeantal Cylla		0-2	0-0	1-4	1	4	5	2	1	0	1	0	0	11
05	Jalen Harris		0-1	0-1	0-0	1	1	2	4	0	1	0	0	0	10

00	Jeantareyna				02		00	± -		-	-	5	~	- 1	0	-	0	~	
05	Jalen Harris				0-1		0-1	0-0		1	1	2	4	0	1	0	0	0	10
35	Reggie Chane	ey			0-0		0-0	0-0		0	0	0	1	0	0	1	0	0	4
	Team									0	0	0							
	Totals				23-56		8-20	22-2	7	5	23	28	18	76	13	10	4	7	200
	FG % 1st Half:	8-30	26.7%	2n	d half: 1	5-26	57.	7%	Gar	ne:	23-56	4	1.1%						Deadball
	3FG % 1st Half:	3-12	25.0%	2n	d half:	5-8	62.	5%	Gar	ne:	8-20	4	40.0%					F	tebounds
	FT % 1st Half:	8-13	61.5%	2n	id half: 1	4-14	100.	0%	Gar	ne:	22-27	٤	31.5%						2

Ole Miss 72 • 9-6. 0-2 SEC

			Total	3-Ptr		Re	boun	ds							
##	Player		FG-FG	A FG-FGA	FT-FTA	Off	Def	Tot	PF	TP	Α	TO	Blk	Stl	Min
03	Khadim Sy	f	1-2	0-0	6-6	2	6	8	1	8	1	4	1	0	19
05	KJ Buffen	f	4-6	0-0	4-4	4	6	10	5	12	0	2	2	0	28
00	Blake Hinson	E	4-10	1-5	4-4	1	4	5	4	13	0	3	0	0	32
02	Devontae Shuler	E	4-11	0-4	2-2	2	9	11	3	10	2	2	1	2	35
04	Breein Tyree	E	8-20	2-3	9-10	0	3	3	3	27	1	1	0	2	40
01	Austin Crowley		0-1	0-0	0-0	0	1	1	2	0	2	0	0	1	14
11	Franco Miller		0-1	0-1	0-0	0	0	0	4	0	0	3	0	0	24
23	Sammy Hunter		1-3	0-0	0-0	0	0	0	2	2	0	0	0	0	8
	Team					1	1	2				1			
	Totals		22-54	3-13	25-26	10	30	40	24	72	6	16	4	5	200
	FG % 1st Half: 10-26 3	8.5%	2nd half:	12-28 42	.9% Ga	me:	22-54	4	40.7%						Deadball
	3FG % 1st Half: 3-8 3	7.5%	2nd half:	0-5 0	0.0% Ga	me:	3-13	2	23.1%					1	Rebounds
	FT % 1st Half: 10-11 9	0.9%	2nd half:	15-15 100	0.0% Ga	me:	25-26	9	96.2%						0,1
Tech	ials: Olandis Poole, Wll Howard nical fouls: Arkansas-None. Ole ndance: 8233														
Scor	e by periods	1st	2nd	Total					In	Of		2nd	Fa		
Arka	insas	27	49	76			Point ARK	S	Paint 22	T/ 19		Chance 3	Bre 1		Bench 1
Ole	Miss	33	39	72			OM		32	7		10	6	-	2

Last FG - ARK 2nd-02:15, OM 2nd-00:11. Largest lead - ARK by 8 1st-16:14, OM by 11 2nd-15:14. ARK led for 15:01. OM led for 22:27. Game was tied for 02:32.

38



#PACE&SPACE

Bench 2 4

Score tied - 13 times. Lead changed - 19 times.



Arkansas 77 • 12-2, 1-1 SEC

				Total	3-Ptr		Re	boun	ds							
##	Player			FG-FGA	FG-FGA	FT-FTA	Off	Def	Tot	PF	TP	А	то	Blk	Stl	Min
02	Adrio Bailey		f	3-5	1-2	1-1	1	6	7	4	8	0	1	4	1	29
01	Isaiah Joe		g	4-13	2-9	3-4	1	2	3	2	13	1	1	0	2	31
03	Desi Sills		g	2-7	1-6	3-3	1	1	2	1	8	1	1	0	1	32
15	Mason Jones		g	7-15	4-7	6-6	0	5	5	5	24	4	2	0	2	39
33	Jimmy Whitt Jr.		g	9-13	0-0	4-4	0	3	3	3	22	0	1	0	0	40
05	Jalen Harris			1-5	0-1	0-0	0	1	1	3	2	2	0	0	2	20
24	Ethan Henderson			0-0	0-0	0-0	0	0	0	0	0	0	0	0	0	2
35	Reggie Chaney			0-0	0-0	0-0	0	0	0	4	0	1	0	0	0	7
	Team						0	3	3				1			
	Totals			26-58	8-25	17-18	3	21	24	22	77	9	7	4	8	200
	FG % 1st Half: 16-31	51.6%	2	nd half: 10)-27 37.	.0% Ga	me:	26-58	4	14.8%						Deadball
	3FG % 1st Half: 5-13	38.5%	2	nd half: 3	-12 25.	.0% Ga	me:	8-25	3	32.0%					F	Rebound
	FT % 1st Half: 3-3	100.0%	2	nd half: 14	-15 93.	.3% Ga	me:	17-18	9	94.4%						0
LSU	79 • 10-4, 2-0 SEC															
				Total	3-Ptr		Re	boun	ds							
##	Player			FG-FGA	FG-FGA	FT-FTA	Off	Def	Tot	PF	TP	Α	TO	Blk	Stl	Min
00	Darius Davs		f	6-8	2-3	2-5	9	7	16	2	16	0	1	٥	0	28

			Total	3-Ptr		Re	boun	ds							
##	Player		FG-FGA	FG-FGA	FT-FTA	Off	Def	Tot	PF	TP	А	TO	Blk	Stl	Min
00	Darius Days	f	6-8	2-3	2-5	9	7	16	2	16	0	1	0	0	28
02	Trendon Watford	f	7-15	0-2	7-8	4	5	9	2	21	0	3	0	0	33
05	Emmitt Williams	f	2-5	0-0	5-6	2	2	4	3	9	3	3	2	0	24
01	Javonte Smart	g	4-14	0-4	2-2	1	4	5	2	10	1	2	0	0	32
04	Skylar Mays	g	6-15	2-3	5-5	1	3	4	3	19	1	1	0	1	36
11	Charles Manning, Jr.		1-2	0-1	0-2	1	5	6	1	2	3	0	2	0	25
14	Marlon Taylor		0-2	0-0	0-0	1	1	2	3	0	0	2	0	0	10
15	Aundre Hyatt		1-5	0-2	0-0	0	3	3	0	2	0	0	1	0	12
	Team					4	0	4				1			
	Totals		27-66	4-15	21-28	23	30	53	16	79	8	13	5	1	200
	FG % 1st Half: 13-33 3FG % 1st Half: 3-10 FT % 1st Half: 8-12	30.0% 2	nd half:	1-5 20	.0% Ga	me:	27-66 4-15 21-28	2	10.9% 26.7% 75.0%						Deadball Rebounds 2

Officials: Jason Baker, Vladimir Voyard-Tadal, Michael Stephens Technical fouls: Arkansas-Reggie Chaney. LSU-None.

Attendance: 8662

Score by periods	1st	2nd	Total
Arkansas	40	37	77
LSU	37	42	79

Last FG - ARK 2nd-00:21, LSU 2nd-00:08. Largest lead - ARK by 11 1st-04:06, LSU by 7 2nd-15:37. ARK led for 18:43. LSU led for 16:20. Game was tied for 04:57.

GAME 16	\bigstar	55 Jan. 1	Vanderbilt ARKANSAS 5, 2020 • Fayettevill	28 <mark>32</mark> le, Ark	27 <mark>41</mark> . • Bu	55 <mark>75</mark> d Walton	75 Arena	
Vanderbilt 55 • 8-8, 0-3	SEC							

			Total	3-Ptr		Re	bound	ds							
**	Player		FG-FGA	FG-FGA	FT-FTA	Off	Def	Tot	PF	TP	А	то	Blk	Stl	Min
01	Dylan Disu	f	2-4	1-2	0-0	1	9	10	2	5	0	1	1	0	34
50	Ejike Obinna	с	1-4	0-0	0-2	1	3	4	4	2	0	4	0	0	21
02	Scotty Pippen Jr.	g	3-7	0-0	5-8	1	5	6	1	11	5	3	0	0	35
03	Maxwell Evans	g	6-13	2-6	2-5	0	3	3	2	16	2	0	0	0	37
11	Braelee Albert	g	1-4	1-4	0-0	0	1	1	1	3	0	0	0	0	19
00	Saben Lee		6-11	1-3	4-5	0	1	1	4	17	5	5	0	0	32
04	Jordan Wright		0-4	0-4	1-2	0	2	2	2	1	0	2	0	0	15
13	Matthew Moyer		0-1	0-1	0-0	0	1	1	0	0	0	0	0	0	3
55	Oton Jankovic		0-0	0-0	0-0	0	0	0	1	0	0	1	0	0	4
	Team					1	1	2							
	Totals		19-48	5-20	12-22	4	26	30	17	55	12	16	1	0	200
	FG % 1st Half: 10-25	40.0% 2	nd half: 9	-23 39.	1% Ga	me:	19-48	3	9.6%					(Deadball
	3FG % 1st Half: 3-11	27.3% 2	nd half: 2	2-9 22.	2% Ga	me:	5-20	2	5.0%					R	ebounds
	FT % 1st Half: 5-9	55.6% 2	nd half: 7	-13 53.	8% Ga	me:	12-22	5	4.5%						4

Arkansas 75 • 14-2, 3-1 SEC

			Total	3-Ptr		Re	boun	ds							
	Player		FG-FGA	FG-FGA	FT-FTA	Off	Def	Tot	PF	TP	Α	то	Blk	Stl	Min
02	Adrio Bailey	f	0-3	0-0	3-7	1	4	5	5	3	0	1	1	0	18
01	Isaiah Joe	g	4-12	4-11	0-0	0	4	4	1	12	3	0	0	1	32
03	Desi Sills	g	6-9	1-2	0-0	0	7	7	3	13	2	0	0	2	36
15	Mason Jones	g	0-7	0-5	1-2	1	6	7	4	1	8	2	0	1	31
33	Jimmy Whitt Jr.	g	14-24	0-1	2-4	3	5	8	3	30	0	1	2	1	38
00	Jeantal Cylla		0-0	0-0	0-0	0	0	0	0	0	0	1	0	0	1
05	Jalen Harris		1-3	0-1	0-0	1	1	2	1	2	4	0	0	0	19
12	Ty Stevens		0-0	0-0	0-0	0	0	0	0	0	0	0	0	0	1
13	Emeka Obukwelu		0-0	0-0	0-0	0	0	0	0	0	0	0	0	0	1
14	Jamario Bell		0-0	0-0	0-0	0	1	1	0	0	0	0	0	0	1
24	Ethan Henderson		0-0	0-0	0-0	0	0	0	0	0	0	0	0	0	1
35	Reggie Chaney		6-6	0-0	2-2	2	1	3	2	14	2	2	0	0	21
	Team					1	0	1							
	Totals		31-64	5-20	8-15	9	29	38	19	75	19	7	3	5	200
	FG % 1st Half: 14-34	41.2% 2r	nd half: 17	-30 56.	.7% Ga	me:	31-64	4	8.4%						Deadball
	3FG % 1st Half: 1-11					me:	5-20		25.0%					F	tebounds
	FT % 1st Half: 5-7	71.4% 2r	nd half: 3	I-8 37.	.5% Ga	me:	8-15	5	53.3%						5,2
Offic	ials: Gerald Williams, Terry (alshy loe Lin	lcov												
Onic	iais. Geraid willianis, reny c	Seisby, soe cin	JSCY												

Technical fouls: Vanderbilt-None. Arkansas-None. Attendance: 14321

1st	2nd	Total		In	Off	2nd	Fast	
28	27	55				Chance		
34	41	75	ARK	42	18	6	12	
	28	28 27	28 27 55	28 27 55 Points VANDY	28 27 55 Points Paint VANDY 26	28 27 55 Points Paint T/O 24 41 75 VANDY 26 4	28 27 55 Points Paint T/O Chance 24 41 75 VANDY 26 4 2	28 27 55 Points Paint T/O Chance Break 24 41 75 VANDY 26 4 2 5

Score tied - 7 times. Lead changed - 9 times.



Kentucky 73 • 13-4, 4-1 SEC

			Total	3-Ptr		Re	boun	ds							
##	Player		FG-FGA	FG-FGA	FT-FTA	Off	Def	Tot	PF	TP	Α	TO	Blk	Stl	Min
04	Nick Richards	f	6-8	0-0	5-6	3	6	9	2	17	0	3	2	0	28
23	EJ Montgomery	f	0-1	0-0	1-2	0	2	2	5	1	1	3	1	0	17
00	Ashton Hagans	E	4-11	2-4	3-5	0	6	6	5	13	6	1	0	1	34
03	Tyrese Maxey	E	5-7	0-1	1-1	1	5	6	3	11	2	2	1	2	25
05	Immanuel Quickley	E	3-14	1-5	6-7	4	6	10	2	13	2	2	0	0	40
01	Nate Sestina		1-4	1-2	0-0	2	1	3	4	3	1	1	0	1	21
02	Kahlil Whitney		0-0	0-0	0-0	0	0	0	0	0	0	0	0	0	1
10	Johnny Juzang		2-5	1-2	0-0	0	1	1	1	5	0	0	0	0	17
12	Keion Brooks Jr.		3-4	0-0	4-6	1	6	7	2	10	0	3	1	1	17
	Team					1	2	3				1			
	Totals		24-54	5-14	20-27	12	35	47	24	73	12	16	5	5	200
						me: me:	24-54 5-14		14.4% 35.7%						Deadball tebounds
	FT % 1st Half: 4-7	57.1%	2nd half: 1	5-20 80	.0% Ga	me:	20-27	7	4.1%						4,1

Arkansas 66 • 14-3, 3-2 SEC

			Total	3-Ptr		Re	boun	ds							
##	Player		FG-FGA	FG-FGA	FT-FTA	Off	Def	Tot	PF	TP	Α	TO	Blk	Stl	Min
02	Adrio Bailey	f	2-5	1-3	1-6	1	4	5	3	6	2	0	2	3	24
01	Isaiah Joe	g	4-14	3-11	2-2	2	3	5	2	13	0	1	0	1	37
03	Desi Sills	g	1-6	1-3	1-2	1	1	2	5	4	1	1	0	0	26
15	Mason Jones	g	5-15	1-5	8-12	1	5	6	5	19	2	4	0	2	35
33	Jimmy Whitt Jr.	g	3-9	0-0	8-8	1	4	5	2	14	2	2	2	1	35
05	Jalen Harris		2-6	2-4	0-0	0	2	2	3	6	1	2	0	0	28
35	Reggie Chaney		2-2	0-0	0-0	1	2	3	2	4	0	1	1	1	15
	Team					1	0	1							
	Totals		19-57	8-26	20-30	8	21	29	22	66	8	11	5	8	200
	FG % 1st Half: 9-23 3FG % 1st Half: 6-10 FT % 1st Half: 3-8	60.0% 2	nd half: 2	-16 12	5% Ga	me:	19-57 8-26 20-30	3	3.3% 0.8% 66.7%						Deadball Rebounds 3

In Paint 32 22

Points UK ARK

Off T/O 8 15 2nd Chance 14 7 Fast Break 12 10

Score tied - 4 times. Lead changed - 4 times.

Score tied - 4 times. Lead changed - 3 times.

Bench 18 10

Officials: Brian Shey,Patrick Evans,Anthony Jordan Technical fouls: Kentucky-TEAN 2. Arkansas-None. Attendance: 19200 Kentucky Coach Calipari received 2 technical fouls at 8:19 in the 2nd half

Score by periods	1st	2nd	Total
Kentucky	36	37	73
Arkansas	27	39	66

Last FG - UK 2nd-01:57, ARK 2nd-00:14. Largest lead - UK by 12 2nd-02:42, ARK by 4 1st-16:23.

Last FG - TCU 2nd-00:17, ARK 2nd-03:51. Largest lead - TCU by 4 1st-18:51, ARK by 15 2nd-07:53. TCU led for 04:02. ARK led for 33:08. Game was tied for 02:47.

Ē	GAME 19	CU	67	TCU Arkans			29 33	4	18 15	1	67 18	78	}		3
тси	J 67 • 13-6		Jan. 2	5, 2020	 Fayett 	tevill	e, A	rk. •	Bud	Wal	ton	Arer	18	4	
			Total	3-Ptr		Re	bound	ds							
##	Player		FG-FGA	FG-FGA	FT-FTA	Off	Def	Tot	PF	ΤР	А	TO	Blk	Stl	Mir
10	Diante Smith	f	2-4	2-3	2-3	1	2	3	3	8	1	0	0	0	22
21	Kevin Samuel	с	9-12	0-0	6-9	7	11	18	1	24	0	3	2	0	34
01	Desmond Bane	g	3-6	2-3	0-0	1	1	2	4	8	5	1	0	0	37
02	Edric Dennis	g	3-11	0-4	0-0	0	0	0	3	6	2	2	0	0	24
22	RJ Nembhard	g	3-7	0-4	5-8	0	5	5	1	11	2	7	0	1	27
03	Francisco Farabello		1-3	1-2	0-0	0	0	0	3	3	0	2	0	0	15
04	PJ Fuller		0-2	0-0	0-0	0	0	0	4	0	1	1	1	1	19
05	Jaire Grayer		2-4	1-3	0-0	1	0	1	2	5	0	1	0	0	16
23	Jaedon LeDee		1-1	0-0	0-0	1	0	1	2	2	0	2	0	1	e
	Team					2	2	4							
	Totals		24-50	6-19	13-20	13	21	34	23	67	11	19	3	3	200

FG % 1st Half:	11-24	45.8%	2nd half:	13-26	50.0%	Game:	24-50	48.0%		Deadball
3FG % 1st Half:	2-8	25.0%	2nd half:	4-11	36.4%	Game:	6-19	31.6%		Rebounds
FT % 1st Half:	5-7	71.4%	2nd half:	8-13	61.5%	Game:	13-20	65.0%		2,1

			Total	3-Ptr		Re	boun	ds							
##	Player		FG-FGA	FG-FGA	FT-FTA	Off	Def	Tot	PF	ΤР	А	TO	Blk	Stl	Min
02	Adrio Bailey	f	3-5	0-0	1-1	2	4	6	4	7	0	1	1	1	34
35	Reggie Chaney	f	3-6	0-0	0-0	1	0	1	1	6	0	2	0	0	14
05	Jalen Harris	g	2-4	1-2	2-2	2	2	4	3	7	6	2	0	0	33
15	Mason Jones	g	4-11	2-4	10-15	1	4	5	2	20	4	2	0	1	29
33	Jimmy Whitt Jr.	g	8-15	0-0	4-4	0	2	2	0	20	2	1	0	1	40
00	Jeantal Cylla		0-1	0-0	0-0	1	3	4	1	0	1	2	1	0	13
03	Desi Sills		7-8	3-3	1-2	0	2	2	4	18	1	2	0	2	34
24	Ethan Henderson		0-0	0-0	0-1	0	0	0	1	0	0	0	0	0	3
	Team					1	1	2							
	Totals		27-50	6-9	18-25	8	18	26	16	78	14	12	2	5	200
	3FG % 1st Half: 3-4 7	75.0% 2	nd half:	3-5 60	.0% Ga	me:	27-50 6-9	6	4.0% 6.7%						Deadball Rebounds 0
Tech	FT % 1st Half: 4-7 5 ials: Mike Nance, Tony Greene, inical fouls: TCU-None. Arkansa ndance: 19200	Joe Linday	nd half: 14	4-18 77	8% Ga	me:	18-25	7	2.0%						U
Sco	re by periods	1st	2nd T	otal					In	0		2nd	Fa		
тси		29	38	67			Point TCU	s	Paint 34	T/ 1		Chance 15	Bre		Bench 10
Arka	ansas	33	45	78			ARK		34	10	-	11	1	-	10

GAME 18	
SE HETWER	



70

77

| | nsas 70 • 14-4, 3-3 SEC | | | |

 | | | | | | | | | | | | | | | | | | | | | | | | | | | | |
 | | | | | | | | | | | | | | | | | | | | | | | | | |
 | | | | | | | | | | | | | | | | | | | | | | | | | | | | |
 | | | | | | | | | | | | | | | | | | | | | | | | | | | |
 | | | | | | | | | | | | | | | | |
 | | | | | | | | | | | |
 | | | | | | | | | | | | | | | | | | |
 | | | | | |
|--|--|--|---|--
--
--
--
--
--
--
---|--|--|--|---|--|--|--|--|--|---|--|---|---
--|--|--|--|--|--|---|--|--|---|---|--|---|--|---|---|---|--|--|--|--|--|---|--|--|---
--|--|---|--|--|--|---|--|--|---|---|--|---|--|---|---|---|--|--|--|---|--|---|--|--|---|--
--|---|---|--|--|---|---------------------------|---|---|---|--|--|---|--|---|-------------------------|---|--|--|--|--|---|---|--|---|---|---|--|-------------------------
--|--|--|---|---|---|---|--|--|---|--|--|-------------------------|---|--|--|---|--
--|---|---
--|---|---|---|-------------------------|--|--|--|---|--|---------------------------------------|---|--|---
---|--|---|-------------------------|--|--|---|---|--|--|---|--|--|---|--|--|-------------------------|--|--|--|
| | | | Total | 3-Ptr | 1

 | Reboun | · · | | | | | | | | | | | | | | | | | | | | | | | | | | |
 | | | | | | | | | | | | | | | | | | | | | | | | | |
 | | | | | | | | | | | | | | | | | | | | | | | | | | | | |
 | | | | | | | | | | | | | | | | | | | | | | | | | | | |
 | | | | | | | | | | | | | | | | |
 | | | | | | | | | | | |
 | | | | | | | | | | | | | | | | | | |
 | | | | | |
| # | Player | | FG-FGA | FG-FGA | FT-FTA

 | Off Def | Tot PF | | A | TO | Blk | Stl | | | | | | | | | | | | | | | | | | | | | |
 | | | | | | | | | | | | | | | | | | | | | | | | | |
 | | | | | | | | | | | | | | | | | | | | | | | | | | | | |
 | | | | | | | | | | | | | | | | | | | | | | | | | | | |
 | | | | | | | | | | | | | | | | |
 | | | | | | | | | | | |
 | | | | | | | | | | | | | | | | | | |
 | | | | | |
|)2 | Adrio Bailey | f | 3-5 | 0-1 | 0-2

 | 1 3 | 4 4 | 6 | 0 | 1 | 1 | 0 | | | | | | | | | | | | | | | | | | | | | |
 | | | | | | | | | | | | | | | | | | | | | | | | | |
 | | | | | | | | | | | | | | | | | | | | | | | | | | | | |
 | | | | | | | | | | | | | | | | | | | | | | | | | | | |
 | | | | | | | | | | | | | | | | |
 | | | | | | | | | | | |
 | | | | | | | | | | | | | | | | | | |
 | | | | | |
| 1 | Isaiah Joe | g | 2-13 | 1-8 | 0-0

 | 0 7 | 7 4 | 5 | 3 | 3 | 0 | 1 | | | | | | | | | | | | | | | | | | | | | |
 | | | | | | | | | | | | | | | | | | | | | | | | | |
 | | | | | | | | | | | | | | | | | | | | | | | | | | | | |
 | | | | | | | | | | | | | | | | | | | | | | | | | | | |
 | | | | | | | | | | | | | | | | |
 | | | | | | | | | | | |
 | | | | | | | | | | | | | | | | | | |
 | | | | | |
| 3 | Desi Sills | g | 1-4 | 0-2 | 0-0

 | 0 1 | 1 2 | 2 | 2 | 0 | 0 | 0 | | | | | | | | | | | | | | | | | | | | | |
 | | | | | | | | | | | | | | | | | | | | | | | | | |
 | | | | | | | | | | | | | | | | | | | | | | | | | | | | |
 | | | | | | | | | | | | | | | | | | | | | | | | | | | |
 | | | | | | | | | | | | | | | | |
 | | | | | | | | | | | |
 | | | | | | | | | | | | | | | | | | |
 | | | | | |
| 5 | Mason Jones | g | 7-16 | 2-7 | 4-4

 | 1 6 | 7 3 | 20 | 4 | 3 | 1 | 1 | | | | | | | | | | | | | | | | | | | | | |
 | | | | | | | | | | | | | | | | | | | | | | | | | |
 | | | | | | | | | | | | | | | | | | | | | | | | | | | | |
 | | | | | | | | | | | | | | | | | | | | | | | | | | | |
 | | | | | | | | | | | | | | | | |
 | | | | | | | | | | | |
 | | | | | | | | | | | | | | | | | | |
 | | | | | |
| | Jimmy Whitt Jr. | | 9-15 | 0-0 | 2-5

 | 1 3 | 4 2 | | 0 | 0 | 1 | 1 | | | | | | | | | | | | | | | | | | | | | |
 | | | | | | | | | | | | | | | | | | | | | | | | | |
 | | | | | | | | | | | | | | | | | | | | | | | | | | | | |
 | | | | | | | | | | | | | | | | | | | | | | | | | | | |
 | | | | | | | | | | | | | | | | |
 | | | | | | | | | | | |
 | | | | | | | | | | | | | | | | | | |
 | | | | | |
| | | g | | |

 | 0 2 | 2 2 | | | 0 | | 0 | | | | | | | | | | | | | | | | | | | | | |
 | | | | | | | | | | | | | | | | | | | | | | | | | |
 | | | | | | | | | | | | | | | | | | | | | | | | | | | | |
 | | | | | | | | | | | | | | | | | | | | | | | | | | | |
 | | | | | | | | | | | | | | | | |
 | | | | | | | | | | | |
 | | | | | | | | | | | | | | | | | | |
 | | | | | |
| | Jeantal Cylla | | 2-2 | 1-1 | 0-0

 | | | | 1 | | 0 | | | | | | | | | | | | | | | | | | | | | | |
 | | | | | | | | | | | | | | | | | | | | | | | | | |
 | | | | | | | | | | | | | | | | | | | | | | | | | | | | |
 | | | | | | | | | | | | | | | | | | | | | | | | | | | |
 | | | | | | | | | | | | | | | | |
 | | | | | | | | | | | |
 | | | | | | | | | | | | | | | | | | |
 | | | | | |
| 5 | Jalen Harris | | 2-3 | 0-1 | 0-0

 | 0 0 | 0 4 | | 2 | 0 | 1 | 1 | | | | | | | | | | | | | | | | | | | | | |
 | | | | | | | | | | | | | | | | | | | | | | | | | |
 | | | | | | | | | | | | | | | | | | | | | | | | | | | | |
 | | | | | | | | | | | | | | | | | | | | | | | | | | | |
 | | | | | | | | | | | | | | | | |
 | | | | | | | | | | | |
 | | | | | | | | | | | | | | | | | | |
 | | | | | |
| 5 | Reggie Chaney | | 4-5 | 0-0 | 0-0

 | 2 0 | 2 2 | 8 | 0 | 0 | 1 | 1 | | | | | | | | | | | | | | | | | | | | | |
 | | | | | | | | | | | | | | | | | | | | | | | | | |
 | | | | | | | | | | | | | | | | | | | | | | | | | | | | |
 | | | | | | | | | | | | | | | | | | | | | | | | | | | |
 | | | | | | | | | | | | | | | | |
 | | | | | | | | | | | |
 | | | | | | | | | | | | | | | | | | |
 | | | | | |
| | Team | | | |

 | 2 2 | 4 | | | | | | | | | | | | | | | | | | | | | | | | | | |
 | | | | | | | | | | | | | | | | | | | | | | | | | |
 | | | | | | | | | | | | | | | | | | | | | | | | | | | | |
 | | | | | | | | | | | | | | | | | | | | | | | | | | | |
 | | | | | | | | | | | | | | | | |
 | | | | | | | | | | | |
 | | | | | | | | | | | | | | | | | | |
 | | | | | |
| | Totals | | 30-63 | 4-20 | 6-11

 | 7 24 | 31 23 | 70 | 12 | 7 | 5 | 5 | | | | | | | | | | | | | | | | | | | | | |
 | | | | | | | | | | | | | | | | | | | | | | | | | |
 | | | | | | | | | | | | | | | | | | | | | | | | | | | | |
 | | | | | | | | | | | | | | | | | | | | | | | | | | | |
 | | | | | | | | | | | | | | | | |
 | | | | | | | | | | | |
 | | | | | | | | | | | | | | | | | | |
 | | | | | |
| | Totalo | | 0000 | 4 20 | 011

 | / 24 | 51 25 | 101 | 12 | ' | 5 | 5 | | | | | | | | | | | | | | | | | | | | | |
 | | | | | | | | | | | | | | | | | | | | | | | | | |
 | | | | | | | | | | | | | | | | | | | | | | | | | | | | |
 | | | | | | | | | | | | | | | | | | | | | | | | | | | |
 | | | | | | | | | | | | | | | | |
 | | | | | | | | | | | |
 | | | | | | | | | | | | | | | | | | |
 | | | | | |
| | 3FG % 1st Half: 2-10 20. | 0% 2 | nd half: 2 | -10 20 | .0% Ga

 | me: 30-63
me: 4-20
me: 6-11 | 47.6%
20.0%
54.5% | | | | | De
Rei | | | | | | | | | | | | | | | | | | | | | |
 | | | | | | | | | | | | | | | | | | | | | | | | | |
 | | | | | | | | | | | | | | | | | | | | | | | | | | | | |
 | | | | | | | | | | | | | | | | | | | | | | | | | | | |
 | | | | | | | | | | | | | | | | |
 | | | | | | | | | | | |
 | | | | | | | | | | | | | | | | | | |
 | | | | | |
| Aiss | issippi St. 77 • 12-6, 3-3 S | | nu nan. u | -10 00. | .076 Ga

 | ine. 0-11 | 54.57 | | | | | | | | | | | | | | | | | | | | | | | | | | |
 | | | | | | | | | | | | | | | | | | | | | | | | | |
 | | | | | | | | | | | | | | | | | | | | | | | | | | | | |
 | | | | | | | | | | | | | | | | | | | | | | | | | | | |
 | | | | | | | | | | | | | | | | |
 | | | | | | | | | | | |
 | | | | | | | | | | | | | | | | | | |
 | | | | | |
| # | Player | | Total
FG-FGA | 3-Ptr
FG-FGA | FT-FTA

 | Reboun
Off Def | ds
Tot PF | тр | A | TO | Blk | Stl | | | | | | | | | | | | | | | | | | | | | |
 | | | | | | | | | | | | | | | | | | | | | | | | | |
 | | | | | | | | | | | | | | | | | | | | | | | | | | | | |
 | | | | | | | | | | | | | | | | | | | | | | | | | | | |
 | | | | | | | | | | | | | | | | |
 | | | | | | | | | | | |
 | | | | | | | | | | | | | | | | | | |
 | | | | | |
| | | | | |

 | | | | | | | _ | | | | | | | | | | | | | | | | | | | | | |
 | | | | | | | | | | | | | | | | | | | | | | | | | |
 | | | | | | | | | | | | | | | | | | | | | | | | | | | | |
 | | | | | | | | | | | | | | | | | | | | | | | | | | | |
 | | | | | | | | | | | | | | | | |
 | | | | | | | | | | | |
 | | | | | | | | | | | | | | | | | | |
 | | | | | |
| 1 | Reggie Perry | f | 6-13 | 0-1 | 14-15

 | 4 9 | 13 4 | | 3 | 2 | 2 | 0 | | | | | | | | | | | | | | | | | | | | | |
 | | | | | | | | | | | | | | | | | | | | | | | | | |
 | | | | | | | | | | | | | | | | | | | | | | | | | | | | |
 | | | | | | | | | | | | | | | | | | | | | | | | | | | |
 | | | | | | | | | | | | | | | | |
 | | | | | | | | | | | |
 | | | | | | | | | | | | | | | | | | |
 | | | | | |
| 4 | Abdul Ado | f | 1-2 | 0-0 | 0-0

 | 3 2 | 5 1 | | 0 | 2 | 0 | 0 | | | | | | | | | | | | | | | | | | | | | |
 | | | | | | | | | | | | | | | | | | | | | | | | | |
 | | | | | | | | | | | | | | | | | | | | | | | | | | | | |
 | | | | | | | | | | | | | | | | | | | | | | | | | | | |
 | | | | | | | | | | | | | | | | |
 | | | | | | | | | | | |
 | | | | | | | | | | | | | | | | | | |
 | | | | | |
| 0 | Nick Weatherspoon | g | 2-7 | 1-2 | 6-7

 | 1 5 | 6 2 | 11 | 6 | 0 | 0 | 1 | | | | | | | | | | | | | | | | | | | | | |
 | | | | | | | | | | | | | | | | | | | | | | | | | |
 | | | | | | | | | | | | | | | | | | | | | | | | | | | | |
 | | | | | | | | | | | | | | | | | | | | | | | | | | | |
 | | | | | | | | | | | | | | | | |
 | | | | | | | | | | | |
 | | | | | | | | | | | | | | | | | | |
 | | | | | |
| | D.J. Stewart Jr. | g | 4-11 | 1-5 | 5-6

 | 0 4 | 4 2 | | 0 | 2 | 2 | 1 | | | | | | | | | | | | | | | | | | | | | |
 | | | | | | | | | | | | | | | | | | | | | | | | | |
 | | | | | | | | | | | | | | | | | | | | | | | | | | | | |
 | | | | | | | | | | | | | | | | | | | | | | | | | | | |
 | | | | | | | | | | | | | | | | |
 | | | | | | | | | | | |
 | | | | | | | | | | | | | | | | | | |
 | | | | | |
| 2 | Robert Woodard II | | 3-7 | 0-2 | 0-1

 | 1 6 | 7 3 | | 1 | 1 | 0 | 1 | | | | | | | | | | | | | | | | | | | | | |
 | | | | | | | | | | | | | | | | | | | | | | | | | |
 | | | | | | | | | | | | | | | | | | | | | | | | | | | | |
 | | | | | | | | | | | | | | | | | | | | | | | | | | | |
 | | | | | | | | | | | | | | | | |
 | | | | | | | | | | | |
 | | | | | | | | | | | | | | | | | | |
 | | | | | |
| - | | g | | |

 | | | | | | | _ | | | | | | | | | | | | | | | | | | | | | |
 | | | | | | | | | | | | | | | | | | | | | | | | | |
 | | | | | | | | | | | | | | | | | | | | | | | | | | | | |
 | | | | | | | | | | | | | | | | | | | | | | | | | | | |
 | | | | | | | | | | | | | | | | |
 | | | | | | | | | | | |
 | | | | | | | | | | | | | | | | | | |
 | | | | | |
| | Iverson Molinar | | 3-5 | 2-3 | 0-0

 | 0 0 | 0 2 | | 0 | 1 | 0 | 0 | | | | | | | | | | | | | | | | | | | | | |
 | | | | | | | | | | | | | | | | | | | | | | | | | |
 | | | | | | | | | | | | | | | | | | | | | | | | | | | | |
 | | | | | | | | | | | | | | | | | | | | | | | | | | | |
 | | | | | | | | | | | | | | | | |
 | | | | | | | | | | | |
 | | | | | | | | | | | | | | | | | | |
 | | | | | |
| 3 | Tyson Carter | | 3-12 | 2-6 | 2-2

 | 0 4 | 4 1 | 10 | 2 | 0 | 0 | 1 | | | | | | | | | | | | | | | | | | | | | |
 | | | | | | | | | | | | | | | | | | | | | | | | | |
 | | | | | | | | | | | | | | | | | | | | | | | | | | | | |
 | | | | | | | | | | | | | | | | | | | | | | | | | | | |
 | | | | | | | | | | | | | | | | |
 | | | | | | | | | | | |
 | | | | | | | | | | | | | | | | | | |
 | | | | | |
| | Team | | | |

 | 2 0 | 2 | | | 1 | | | | | | | | | | | | | | | | | | | | | | | |
 | | | | | | | | | | | | | | | | | | | | | | | | | |
 | | | | | | | | | | | | | | | | | | | | | | | | | | | | |
 | | | | | | | | | | | | | | | | | | | | | | | | | | | |
 | | | | | | | | | | | | | | | | |
 | | | | | | | | | | | |
 | | | | | | | | | | | | | | | | | | |
 | | | | | |
| | Totals | | 22-57 | 6-19 | 27-31

 | 11 30 | 41 15 | 77 | 12 | 9 | 4 | 4 | | | | | | | | | | | | | | | | | | | | | |
 | | | | | | | | | | | | | | | | | | | | | | | | | |
 | | | | | | | | | | | | | | | | | | | | | | | | | | | | |
 | | | | | | | | | | | | | | | | | | | | | | | | | | | |
 | | | | | | | | | | | | | | | | |
 | | | | | | | | | | | |
 | | | | | | | | | | | | | | | | | | |
 | | | | | |
| | | | | |

 | | | | | 2 | · | | | | | | | | | | | | | | | | | | | | | | |
 | | | | | | | | | | | | | | | | | | | | | | | | | |
 | | | | | | | | | | | | | | | | | | | | | | | | | | | | |
 | | | | | | | | | | | | | | | | | | | | | | | | | | | |
 | | | | | | | | | | | | | | | | |
 | | | | | | | | | | | |
 | | | | | | | | | | | | | | | | | | |
 | | | | | |
| | | | | |

 | me: 22-57 | 38.6% | | | | | De | | | | | | | | | | | | | | | | | | | | | |
 | | | | | | | | | | | | | | | | | | | | | | | | | |
 | | | | | | | | | | | | | | | | | | | | | | | | | | | | |
 | | | | | | | | | | | | | | | | | | | | | | | | | | | |
 | | | | | | | | | | | | | | | | |
 | | | | | | | | | | | |
 | | | | | | | | | | | | | | | | | | |
 | | | | | |
| 3 | 3FG % 1st Half: 4-11 36. | 4% 2 | | |

 | me: 6-19 | 31.6% | | | | | Re | | | | | | | | | | | | | | | | | | | | | |
 | | | | | | | | | | | | | | | | | | | | | | | | | |
 | | | | | | | | | | | | | | | | | | | | | | | | | | | | |
 | | | | | | | | | | | | | | | | | | | | | | | | | | | |
 | | | | | | | | | | | | | | | | |
 | | | | | | | | | | | |
 | | | | | | | | | | | | | | | | | | |
 | | | | | |
| | FT % 1st Half: 6-7 85. | 7% 2 | nd half: 21 | -24 87 | .5% Ga

 | me: 27-31 | 87.1% | | | | | | | | | | | | | | | | | | | | | | | | | | |
 | | | | | | | | | | | | | | | | | | | | | | | | | |
 | | | | | | | | | | | | | | | | | | | | | | | | | | | | |
 | | | | | | | | | | | | | | | | | | | | | | | | | | | |
 | | | | | | | | | | | | | | | | |
 | | | | | | | | | | | |
 | | | | | | | | | | | | | | | | | | |
 | | | | | |
| | | | | |

 | | | | | | | | | | | | | | | | | | | | | | | | | | | | |
 | | | | | | | | | | | | | | | | | | | | | | | | | |
 | | | | | | | | | | | | | | | | | | | | | | | | | | | | |
 | | | | | | | | | | | | | | | | | | | | | | | | | | | |
 | | | | | | | | | | | | | | | | |
 | | | | | | | | | | | |
 | | | | | | | | | | | | | | | | | | |
 | | | | | |
| echn | Is: Olandis Poole,Pat Adams,Do
ical fouls: Arkansas-None. Miss | | | |

 | | | | | | | | | | | | | | | | | | | | | | | | | | | | |
 | | | | | | | | | | | | | | | | | | | | | | | | | |
 | | | | | | | | | | | | | | | | | | | | | | | | | | | | |
 | | | | | | | | | | | | | | | | | | | | | | | | | | | |
 | | | | | | | | | | | | | | | | |
 | | | | | | | | | | | |
 | | | | | | | | | | | | | | | | | | |
 | | | | | |
| | dance: 6337 | | | |

 | | | | | | | | | | | | | | | | | | | | | | | | | | | | |
 | | | | | | | | | | | | | | | | | | | | | | | | | |
 | | | | | | | | | | | | | | | | | | | | | | | | | | | | |
 | | | | | | | | | | | | | | | | | | | | | | | | | | | |
 | | | | | | | | | | | | | | | | |
 | | | | | | | | | | | |
 | | | | | | | | | | | | | | | | | | |
 | | | | | |
| | by periods | 1st | | otal |

 | Point | In
s Pai | | | 2nd
Chance | Fa
Bre | | | | | | | | | | | | | | | | | | | | | | |
 | | | | | | | | | | | | | | | | | | | | | | | | | |
 | | | | | | | | | | | | | | | | | | | | | | | | | | | | |
 | | | | | | | | | | | | | | | | | | | | | | | | | | | |
 | | | | | | | | | | | | | | | | |
 | | | | | | | | | | | |
 | | | | | | | | | | | | | | | | | | |
 | | | | | |
| rkan | sas | 26 | 44 | 70 |

 | ARK | | | | nance.
8 | | | | | | | | | | | | | | | | | | | | | | | |
 | | | | | | | | | | | | | | | | | | | | | | | | | |
 | | | | | | | | | | | | | | | | | | | | | | | | | | | | |
 | | | | | | | | | | | | | | | | | | | | | | | | | | | |
 | | | | | | | | | | | | | | | | |
 | | | | | | | | | | | |
 | | | | | | | | | | | | | | | | | | |
 | | | | | |
| Ale - ' | ssippi St. | 30 | 47 | 77 |

 | MSU | 46 | | | 8
11 | 1 | | | | | | | | | | | | | | | | | | | | | | |
 | | | | | | | | | | | | | | | | | | | | | | | | | |
 | | | | | | | | | | | | | | | | | | | | | | | | | | | | |
 | | | | | | | | | | | | | | | | | | | | | | | | | | | |
 | | | | | | | | | | | | | | | | |
 | | | | | | | | | | | |
 | | | | | | | | | | | | | | | | | | |
 | | | | | |
| ist FG | - ARK 2nd-00:06, MSU 2nd-02:21.
: lead - ARK by 5 1st-09:37, MSU by
d for 05:02. MSU led for 32:00. Gan
CAME 20 | | | South (| °arolina

 | | R 41 | Score tiec
Lead char | iged - (| | | - | | | | | | | | | | | | | | | | | | | | | |
 | | | | | | | | | | | | | | | | | | | | | | | | | |
 | | | | | | | | | | | | | | | | | | | | | | | | | | | | |
 | | | | | | | | | | | | | | | | | | | | | | | | | | | |
 | | | | | | | | | | | | | | | | |
 | | | | | | | | | | | |
 | | | | | | | | | | | | | | | | | | |
 | | | | | |
| ist FG
argest | lead - ARK by 5 1st-09:37, MSU by | | | | Carolina

 | 38 | | | iged - (| | 7 | | | | | | | | | | | | | | | | | | | | | | |
 | | | | | | | | | | | | | | | | | | | | | | | | | |
 | | | | | | | | | | | | | | | | | | | | | | | | | | | | |
 | | | | | | | | | | | | | | | | | | | | | | | | | | | |
 | | | | | | | | | | | | | | | | |
 | | | | | | | | | | | |
 | | | | | | | | | | | | | | | | | | |
 | | | | | |
| ast FG
argest | : lead - ARK by 5 1st-09:37, MSU by
1 for 05:02. MSU led for 32:00. Gan
GAME 20 | | 1 for 02:58. | ARKAN | SAS

 | 32 | 2 45 | Lead char
7
7 | 9
7 | 5 times | 7 | 6 | | | | | | | | | | | | | | | | | | | | | |
 | | | | | | | | | | | | | | | | | | | | | | | | | |
 | | | | | | | | | | | | | | | | | | | | | | | | | | | | |
 | | | | | | | | | | | | | | | | | | | | | | | | | | | |
 | | | | | | | | | | | | | | | | |
 | | | | | | | | | | | |
 | | | | | | | | | | | | | | | | | | |
 | | | | | |
| ist FG
argest | : lead - ARK by 5 1st-09:37, MSU by
d for 05:02. MSU led for 32:00. Gan | | | ARKAN | SAS

 | | 2 45 | Lead char
7
7 | 9
7 | 5 times | 7 | | | | | | | | | | | | | | | | | | | | | | |
 | | | | | | | | | | | | | | | | | | | | | | | | | |
 | | | | | | | | | | | | | | | | | | | | | | | | | | | | |
 | | | | | | | | | | | | | | | | | | | | | | | | | | | |
 | | | | | | | | | | | | | | | | |
 | | | | | | | | | | | |
 | | | | | | | | | | | | | | | | | | |
 | | | | | |
| ist FG
irgest
RK leo | : lead - ARK by 5 1st-09:37, MSU by
1 for 05:02. MSU led for 32:00. Gan
GAME 20 | e was tier | 1 for 02:58.
79
Jan. 2 | ARKAN
9, 2020 | SAS

 | 32
teville, A | 2 45
.rk. • Bu | Lead char
7
7 | 9
7 | 5 times | 7 | | | | | | | | | | | | | | | | | | | | | | |
 | | | | | | | | | | | | | | | | | | | | | | | | | |
 | | | | | | | | | | | | | | | | | | | | | | | | | | | | |
 | | | | | | | | | | | | | | | | | | | | | | | | | | | |
 | | | | | | | | | | | | | | | | |
 | | | | | | | | | | | |
 | | | | | | | | | | | | | | | | | | |
 | | | | | |
| ist FG
irgest
RK lee | Lead - ARK by 5 1st-09:37, MSU by
dro 05:02. MSU led for 32:00. Gan
GAME 20
()
()
()
()
()
()
()
()
()
()
()
()
() | e was tier | 1 for 02:58.
79
Jan. 2
Total | ARKAN
9, 2020
^{3-Ptr} | SAS
• Fayett

 | 32
teville, A | 2 45
rk. • Bu | Lead char
7
7
Id Wal1 | 9
7
:01 | aren | a | Stil | | | | | | | | | | | | | | | | | | | | | |
 | | | | | | | | | | | | | | | | | | | | | | | | | |
 | | | | | | | | | | | | | | | | | | | | | | | | | | | | |
 | | | | | | | | | | | | | | | | | | | | | | | | | | | |
 | | | | | | | | | | | | | | | | |
 | | | | | | | | | | | |
 | | | | | | | | | | | | | | | | | | |
 | | | | | |
| ast FG
argest
RK lea | Lead - ARK by 5 1st-09-37, MSU by
if or 05:02. MSU led for 32:00. Gan
GAME 20
()
h Carolina 79 • 12-8, 4-3
Player | e was tier | Total | ARKANS
9, 2020
3-Ptr
FG-FGA | SAS
• Fayett

 | Ceville, A
Reboun
Off Def | 2 45
rk. • Bu
ds
Tot PF | Lead char
7
1d Walf | 9
7
:on / | TO | a
Blk | Sti | | | | | | | | | | | | | | | | | | | | | |
 | | | | | | | | | | | | | | | | | | | | | | | | | |
 | | | | | | | | | | | | | | | | | | | | | | | | | | | | |
 | | | | | | | | | | | | | | | | | | | | | | | | | | | |
 | | | | | | | | | | | | | | | | |
 | | | | | | | | | | | |
 | | | | | | | | | | | | | | | | | | |
 | | | | | |
| ast FG
argest
RK lee
Gout | Lead - ARK by 5 154:09:37, MSU by
if or 05:02. MSU led for 32:00. Gan
CAME 20
b Carolina 79 • 12-8, 4-3
Player
Justin Minaya | sec was tien | Total
FG-FGA
1-4 | ARKAN:
9, 2020
3-Ptr
FG-FGA
1-3 | Fayett FT-FTA 1-2

 | Reboun
Off Def
0 2 | 2 45
rk. • Bu
ds
Tot PF
2 3 | Lead char
7
1d Walt
TP
4 | 9
7
0
A
0 | Aren
TO
0 | a
Blk
O | 0 | | | | | | | | | | | | | | | | | | | | | |
 | | | | | | | | | | | | | | | | | | | | | | | | | |
 | | | | | | | | | | | | | | | | | | | | | | | | | | | | |
 | | | | | | | | | | | | | | | | | | | | | | | | | | | |
 | | | | | | | | | | | | | | | | |
 | | | | | | | | | | | |
 | | | | | | | | | | | | | | | | | | |
 | | | | | |
| ast FG
argest
RK lec
Sout | Itead - ARK by 5 1st-09:37, MSU by
if or 05:02. MSU led for 32:00. Gan
GANE 20
()
()
()
()
()
()
()
()
()
()
()
()
() | e was tier | t for 02:58.
79
Jan. 2
Total
FG-FGA
1-4
5-9 | ARKANS
9, 2020
3-Ptr
FG-FGA
1-3
0-0 | Fayett FT-FTA 1-2 0-1

 | Reboun
Off Def
0 2
2 7 | 2 45
rk. • Bu
ds
Tot PF
2 3
9 5 | TP
4
10 | 9
7
001
A
0
1 | Aren
TO
2 | a
Blk
0
1 | 0
2 | | | | | | | | | | | | | | | | | | | | | |
 | | | | | | | | | | | | | | | | | | | | | | | | | |
 | | | | | | | | | | | | | | | | | | | | | | | | | | | | |
 | | | | | | | | | | | | | | | | | | | | | | | | | | | |
 | | | | | | | | | | | | | | | | |
 | | | | | | | | | | | |
 | | | | | | | | | | | | | | | | | | |
 | | | | | |
| ast FG
argest
RK lec
Sout | Lead - ARK by 5 154:09:37, MSU by
if or 05:02. MSU led for 32:00. Gan
CAME 20
b Carolina 79 • 12-8, 4-3
Player
Justin Minaya | sec was tien | Total
FG-FGA
1-4 | ARKAN:
9, 2020
3-Ptr
FG-FGA
1-3 | Fayett FT-FTA 1-2

 | Reboun
Off Def
0 2 | 2 45
rk. • Bu
ds
Tot PF
2 3
9 5
5 2 | TP
4
10 | 9
7
0
A
0 | Aren
TO
0 | a
Blk
O | 0 | | | | | | | | | | | | | | | | | | | | | |
 | | | | | | | | | | | | | | | | | | | | | | | | | |
 | | | | | | | | | | | | | | | | | | | | | | | | | | | | |
 | | | | | | | | | | | | | | | | | | | | | | | | | | | |
 | | | | | | | | | | | | | | | | |
 | | | | | | | | | | | |
 | | | | | | | | | | | | | | | | | | |
 | | | | | |
| ast FG
argest
RK lee
Gout | Itead - ARK by 5 1st-09:37, MSU by
if or 05:02. MSU led for 32:00. Gan
GANE 20
()
()
()
()
()
()
()
()
()
()
()
()
() | sec f | t for 02:58.
79
Jan. 2
Total
FG-FGA
1-4
5-9 | ARKANS
9, 2020
3-Ptr
FG-FGA
1-3
0-0 | Fayett FT-FTA 1-2 0-1

 | Reboun
Off Def
0 2
2 7 | 2 45
rk. • Bu
ds
Tot PF
2 3
9 5 | Lead char
7
1d Walt
TP
4
10
4 | 9
7
001
A
0
1 | Aren
TO
2 | a
Blk
0
1 | 0
2 | | | | | | | | | | | | | | | | | | | | | |
 | | | | | | | | | | | | | | | | | | | | | | | | | |
 | | | | | | | | | | | | | | | | | | | | | | | | | | | | |
 | | | | | | | | | | | | | | | | | | | | | | | | | | | |
 | | | | | | | | | | | | | | | | |
 | | | | | | | | | | | |
 | | | | | | | | | | | | | | | | | | |
 | | | | | |
| ast FG
argest
RK led
Gout
1
1
4
0 | Ited - ARK by 5 1st-09-37, MSU by
if or 05:02. MSU led for 32:00. Gan
GAME 20
() () () () () () () () () () () () () (| sec was tien | t for 02:58.
79
Jan. 2
Total
FG-FGA
1-4
5-9
1-3 | ARKAN
9, 2020
3-Ptr
FG-FGA
1-3
0-0
0-1 | FT-FTA
1-2
0-1
2-2

 | Reboun
Off Def
0 2
2 7
0 5 | 2 45
rk. • Bu
ds
Tot PF
2 3
9 5
5 2 | Lead char
7
1d Walt
TP
4
10
4 | 9
7
7
0
1
2 | Aren
TO
0
1 | a
Blk
0
1 | 0
2
0 | | | | | | | | | | | | | | | | | | | | | |
 | | | | | | | | | | | | | | | | | | | | | | | | | |
 | | | | | | | | | | | | | | | | | | | | | | | | | | | | |
 | | | | | | | | | | | | | | | | | | | | | | | | | | | |
 | | | | | | | | | | | | | | | | |
 | | | | | | | | | | | |
 | | | | | | | | | | | | | | | | | | |
 | | | | | |
| ast FG
argest
RK lea
Gout
1
1
4
0
5 | Ited - ARK by 5 1st-09-37, MSU by
if or 05:02. MSU led for 32:00. Gan
CAME 20
(1) (1) (1) (1) (1) (1) (1) (1) (1) (1) | sec was tien | for 02:58.
79
Jan. 2
Total
FG-FGA
1-4
5-9
1-3
8-13 | ARKAN
9, 2020
3-Ptr
FG-FGA
1-3
0-0
0-1
3-7 | FT-FTA
1-2
0-1
2-2
0-2

 | Reboun
Off Def
0 2
2 7
0 5
0 5 | 2 45
rk. • Bu
ds
Tot PF
2 3
9 5
5 2
5 2
5 2 | Lead char
7
1d Walt
TP
4
10
4
19
5 | 9
7
7
0
1
2
2 | TO 0 1 1 | a
Blk
0
1
1
0 | 0
2
0
1 | | | | | | | | | | | | | | | | | | | | | |
 | | | | | | | | | | | | | | | | | | | | | | | | | |
 | | | | | | | | | | | | | | | | | | | | | | | | | | | | |
 | | | | | | | | | | | | | | | | | | | | | | | | | | | |
 | | | | | | | | | | | | | | | | |
 | | | | | | | | | | | |
 | | | | | | | | | | | | | | | | | | |
 | | | | | |
| ast FG
argest
RK lee
Gout
1
4
0
1
1
4
1
5
1 | Ited - ARK by 5 1st-09-37, MSU by
if or 05:02. MSU led for 32:00. Gan
GAME 20
() () () () () () () () () () () () () (| sec was tien | for 02:58.
79
Jan. 2
Total
FG-FGA
1-4
5-9
1-3
8-13
1-6
0-0 | ARKAN:
9, 2020
3-Ptr
FG-FGA
1-3
0-0
0-1
3-7
0-4
0-0 | SAS
• Fayett
FT-FTA
1-2
0-1
2-2
0-2
3-4
0-2

 | 3i Reboun Off Def 0 2 2 7 0 5 0 5 0 1 0 0 | 45 rk. • BL ds Tot PF 2 3 9 5 5 2 5 2 1 4 0 0 | 2000 Char
2010 Char | 9
7
7
0
1
2
2
4
0 | TO 0 1 1 2 0 | Blk
0
1
1
0
0
0 | 0
2
0
1
0
0 | | | | | | | | | | | | | | | | | | | | | | |
 | | | | | | | | | | | | | | | | | | | | | | | | | | | | | |
 | | | | | | | | | | | | | | | | | | | | | | | | | | | |
 | | | | | | | | | | | | | | | | | | | | | | | | | |
 | | | | | | | | | | | | | |
 | | | | | | | | | | | | | |
 | | | | | | | | | | | | | | | | | | | |
| ast FG
argest
RK led
Sout | Ited - ARK by 5 1st-09-37, MSU by
if or 05:02. MSU led for 32:00. Gan
CAME 20
(1) (1) (1) (1) (1) (1) (1) (1) (1) (1) | sec was tien | ifor 02:58.
79
Jan. 2
Total
FG-FGA
1-4
5-9
1-3
8-13
1-6
0-0
2-3 | ARKANS
9, 2020
3-Ptr
FG-FGA
1-3
0-0
0-1
3-7
0-4
0-0
0-0
0-0 | SAS
• Fayett
1-2
0-1
2-2
0-2
3-4
0-2
2-3

 | 3i teville, A Off Def 0 2 2 7 0 5 0 0 1 2 | 45 rk. BL ds Tot PF 2 3 9 5 5 2 5 2 1 4 0 0 3 4 4 4 | 2000 Characteristics (Content of Content of | 9
7
7
1
2
2
4
0
0 | TO
0
2
1
1
2
0
2 | a
Blk
0
1
1
1
0
0
0
0
0 | 0
2
0
1
0
0
0 | | | | | | | | | | | | | | | | | | | | | | | | | |
 | | | | | | | | | | | | | | | | | | | | | | | | | | | | | | | | |
 | | | | | | | | | | | | | | | | | | | | | | | | | | |
 | | | | | | | | | | | | | | | | | | | | | | | | | | |
 | | | | | | | | | | | | | |
 | | | | | | | | | | | | | | |
 | | | | | | | | | | | | | | | | | | | |
| ast FG
argest
RK lee
Gout
0
1
4
0
1
5
1
1
4
2 | Ited - ARK by 5 13:09:37, MSU by
Ifor 05:02, MSU led for 32:00. Gan
GAME 20
()
()
h Carolina 79 • 12-8, 4-3
Player
Justin Minaya
Maik Kotsar
Keyshawn Bryant
AJ. Lawson
Jermaine Couisnard
T.J. Moss
Jalyn McCreary
Trae Hannibal | sec was tien | for 02:58.
79
Jan. 2
Total
FG-FGA
1-4
5-9
1-3
8-13
1-6
0-0
0-2-3
4-7 | ARKANS
9, 2020
3-Ptr
FG-FGA
1-3
0-0
0-1
3-7
0-4
0-0
0-0
0-0
0-0 | SAS
• Fayett
1-2
0-1
2-2
0-2
3-4
0-2
2-3
3-6

 | 3i Reboun Off Def 0 2 2 7 0 5 0 1 0 1 0 3 | 45 rk. BL ds 701 2 3 9 5 5 2 1 4 0 0 3 4 3 2 | TP
4
10
4
19
5
0
6
11 | 9
7
7
0
1
2
2
4
0
0
1 | то
0
2
1
1
2
0
2
4 | a
Blk
0
1
1
0
0
0
0
0
0
0 | 0
2
0
1
0
0
0
0
0 | | | | | | | | | | | | | | | | | | | | | |
 | | | | | | | | | | | | | | | | | | | | | | | | | |
 | | | | | | | | | | | | | | | | | | | | | | | | | | | | |
 | | | | | | | | | | | | | | | | | | | | | | | | | | | |
 | | | | | | | | | | | | | | | | |
 | | | | | | | | | | | |
 | | | | | | | | | | | | | | | | | | |
 | | | | | |
| ast FG
argest
RK lee
Gout
0
1
4
0
1
5
1
1
4
2
5 | Ited - ARK by 5 1st-09-37, MSU by
if or 05:02. MSU led for 32:00. Gan
GAME 20
() () () () () () () () () () () () () (| sec was tien | for 02:58.
79
Jan. 2
Total
FG-FGA
1-4
5-9
1-3
8-13
1-6
0-0
2-3
4-7
3-3 | ARKAN:
9, 2020
3-Ptr
FG-FGA
1-3
0-0
0-1
3-7
0-4
0-0
0-0
0-0
0-0
0-0
0-0 | SAS
• Fayett
FT-FTA
1-2
0-1
2-2
0-2
3-4
0-2
2-3
3-6
2-4

 | 3i Reboun Off Def 0 2 2 7 0 5 0 5 0 1 0 1 2 3 | 45 rk. • BL ds Tot PF 2 3 9 5 5 2 5 2 1 4 0 0 3 4 3 2 5 5 | TP
4
10
4
10
4
19
5
0
6
11
8 | 9
7
3
3
3
3
3
3
3
3
3
3
3
3
3
3
3
3
3
3 | TO
0
2
1
1
2
0
2
4
0 | a
Blk
0
1
1
1
0
0
0
0
0
0
0
0
0 | 0
2
0
1
0
0
0
0
0 | | | | | | | | | | | | | | | | | | | | | |
 | | | | | | | | | | | | | | | | | | | | | | | | | |
 | | | | | | | | | | | | | | | | | | | | | | | | | | | | |
 | | | | | | | | | | | | | | | | | | | | | | | | | | | |
 | | | | | | | | | | | | | | | | |
 | | | | | | | | | | | |
 | | | | | | | | | | | | | | | | | | |
 | | | | | |
| ast FG
argest
RK lea
Gout
0
1
1
4
0
15
1
1
4
2
5
0 | Ited - ARK by 5 1st-09-37, MSU by
if or 05:02. MSU led for 32:00. Gan
CAME 20
(1) (1) (1) (1) (1) (1) (1) (1) (1) (1) | sec was tien | for 02:58.
79
Jan. 2
Total
FG-FGA
1-4
5-9
1-3
8-13
8-13
1-6
0-0
2-3
4-7
3-3
0-0 | ARKAN:
9, 2020
3-Ptr
FG-FGA
1-3
0-0
0-1
3-7
0-4
0-0
0-0
0-0
0-0
0-0
0-0
0-0
0-0 | SAS
• Fayett
FT-FTA
1-2
0-1
2-2
0-2
3-4
0-2
2-3
3-6
2-4
0-2

 | 3i Reboun Off Def 0 2 7 0 5 0 1 0 1 0 1 2 3 2 3 3 0 0 3 2 3 0 0 | 2 45
rk. • Bt
ds
Tot PF
2 3
9 5
5 2
5 2
5 2
1 4
0 0
3 4
3 2
5 5
0 2 | Lead char
7
7
1d Walt
10
4
10
4
19
5
0
6
6
11
8
0 | 9
7
0
1
2
2
4
0
1
0
1
0
1
1
0
1 | TO
0
2
1
1
2
0
2
4
0
2
2
4
0
2 | a
Blk
0
1
1
1
0
0
0
0
0
0
0
0
0
0 | 0
2
0
1
0
0
0
0
0
0
0 | | | | | | | | | | | | | | | | | | | | | |
 | | | | | | | | | | | | | | | | | | | | | | | | | |
 | | | | | | | | | | | | | | | | | | | | | | | | | | | | |
 | | | | | | | | | | | | | | | | | | | | | | | | | | | |
 | | | | | | | | | | | | | | | | |
 | | | | | | | | | | | |
 | | | | | | | | | | | | | | | | | | |
 | | | | | |
| ast FG
rrgest
RK lee
Gout
7
0
1
4
4
0
5
1
1
4
2
5
5
0
2 | Ited - ARK by 5 1st-09-37, MSU by
Ifor 05:02, MSU led for 32:00. Gan
GAME 20
OFFINITION
CONTINUE OF 12:00
A Carolina 79 • 12-8, 4-3
Player
Justin Minaya
Maik Kotsar
Keyshawn Bryant
AJ. Lawson
Jermaine Couisnard
T.J. Moss
Jalyn McCreary
Trae Hannibal
Wildens Leveque
Alanzo Frink
Jair Bolden | sec was tien | for 02:58.
79
Jan. 2
Total
FG-FGA
1-4
5-9
1-3
8-13
1-6
0-0
2-3
4-7
3-3 | ARKAN:
9, 2020
3-Ptr
FG-FGA
1-3
0-0
0-1
3-7
0-4
0-0
0-0
0-0
0-0
0-0
0-0 | SAS
• Fayett
FT-FTA
1-2
0-1
2-2
0-2
3-4
0-2
2-3
3-6
2-4

 | 3i Reboun Off Def 0 2 2 7 0 5 0 1 0 0 1 2 0 3 0 0 0 3 | 45 rk. BL ds Tot PF 2 3 9 5 5 2 5 2 1 4 0 0 3 4 3 2 5 5 0 2 5 5 5 0 2 3 4 | Lead char
7
7
1d Walt
10
4
10
4
19
5
0
6
6
11
8
0 | 9
7
3
3
3
3
3
3
3
3
3
3
3
3
3
3
3
3
3
3 | TO
0
2
1
1
2
0
2
4
0 | a
Blk
0
1
1
1
0
0
0
0
0
0
0
0
0 | 0
2
0
1
0
0
0
0
0 | | | | | | | | | | | | | | | | | | | | | |
 | | | | | | | | | | | | | | | | | | | | | | | | | |
 | | | | | | | | | | | | | | | | | | | | | | | | | | | | |
 | | | | | | | | | | | | | | | | | | | | | | | | | | | |
 | | | | | | | | | | | | | | | | |
 | | | | | | | | | | | |
 | | | | | | | | | | | | | | | | | | |
 | | | | | |
| ast FG
argest
RK lee
Gout
#
0
1
1
4
4
0
5
5
1
1
4
2
5
5
0
2 | Ited - ARK by 5 1st-09-37, MSU by
if or 05:02. MSU led for 32:00. Gan
CAME 20
(1) (1) (1) (1) (1) (1) (1) (1) (1) (1) | sec was tien | Ifor 02:58.
79
Jan. 2
Total
FG-FGA
1-4
5-9
1-3
8-13
1-6
0-0
2-3
4-7
3-3
0-0
3-7 | ARKAN:
9, 2020
3-Ptr
FG-FGA
1-3
0-0
0-1
3-7
0-4
0-0
0-0
0-0
0-0
0-0
0-0
0-0
0-0 | SAS
• Fayett
FT-FTA
1-2
0-1
2-2
0-2
3-4
0-2
2-3
3-6
2-4
0-2

 | 3i Reboun Off Def 0 2 7 0 5 0 1 0 1 0 1 2 3 2 3 3 0 0 3 2 3 0 0 | 2 45
rk. • Bt
ds
Tot PF
2 3
9 5
5 2
5 2
5 2
1 4
0 0
3 4
3 2
5 5
0 2 | Lead char
7
7
1d Walt
10
4
10
4
19
5
0
6
6
11
8
0 | 9
7
0
1
2
2
4
0
1
0
1
0
1
1
0
1 | TO
0
2
1
1
2
0
2
4
0
2
2
4
0
2 | a
Blk
0
1
1
1
0
0
0
0
0
0
0
0
0
0 | 0
2
0
1
0
0
0
0
0
0
0 | | | | | | | | | | | | | | | | | | | | | |
 | | | | | | | | | | | | | | | | | | | | | | | | | |
 | | | | | | | | | | | | | | | | | | | | | | | | | | | | |
 | | | | | | | | | | | | | | | | | | | | | | | | | | | |
 | | | | | | | | | | | | | | | | |
 | | | | | | | | | | | |
 | | | | | | | | | | | | | | | | | | |
 | | | | | |
| ast FG
argest
RK led
Gout
#
0
1
4
4
0
5
5
1
1
4
4
2
2
2 | Ited - ARK by 5 1st-09-37, MSU by
if or 05:02. MSU led for 32:00. Gan
GAME 20
())
h Carolina 79 • 12-8, 4-3
Player
Justin Minaya
Maik Kotsar
Keyshawn Bryant
A.J. Lawson
Jermaine Couisnard
T.J. Moss
Jalyn McCreary
Trae Hannibal
Wildens Leveque
Alanzo Frink
Jair Bolden
Team | sec was tien | for 02:58.
79
Jan. 2
Total
FG-FGA
1-4
5-9
1-3
8-13
8-13
1-6
0-0
2-3
4-7
3-3
0-0 | ARKAN:
9, 2020
3-Ptr
FG-FGA
1-3
0-0
0-1
3-7
0-4
0-0
0-0
0-0
0-0
0-0
0-0
0-0
0-0
0-2-5 | SAS
• Fayett
FT-FTA
1-2
0-1
2-2
0-2
3-4
0-2
2-3
3-6
2-4
0-2

 | Reboun Off Def 0 2 2 7 0 5 0 1 0 0 1 2 0 3 2 3 0 0 0 0 1 2 3 0 0 0 0 0 0 0 0 0 | 45 rk. 6 Tot PF 2 3 9 5 5 2 1 4 0 0 3 4 3 2 5 5 2 3 4 0 3 4 0 2 3 4 0 0 3 4 0 0 | 7777
7770
10 Walt
10 Walt
10 4
4
19
5
0
6
6
11
1
8
0
0
12 | 9
7
7
7
7
7
7
7
7
7
7 | TO
0
2
1
1
2
0
2
4
0
2
2
4
0
2 | a
Blk
0
1
1
1
0
0
0
0
0
0
0
0
0
0 | 0
2
0
1
0
0
0
0
0
0
0
1 | | | | | | | | | | | | | | | | | | | | | |
 | | | | | | | | | | | | | | | | | | | | | | | | | |
 | | | | | | | | | | | | | | | | | | | | | | | | | | | | |
 | | | | | | | | | | | | | | | | | | | | | | | | | | | |
 | | | | | | | | | | | | | | | | |
 | | | | | | | | | | | |
 | | | | | | | | | | | | | | | | | | |
 | | | | | |
| ast FG
argest
RK lea
6001
1
4
0
1
1
4
4
0
5
5
1
1
4
2
5
0
2 | Itead - ARK by 5 1st-09-37, MSU by
if or 05:02. MSU led for 32:00. Gan
CAME 20
(1) (1) (1) (1) (1) (1) (1) (1) (1) (1) | SEC f f f f g g g g | Total
FG-FGA
1-4
5-9
1-3
8-13
1-6
0-0
2-3
4-7
3-3
0-0
3-7
28-55 | ARKAN:
9, 2020
3-Ptr
FG-FGA
1-3
0-0
0-1
3-7
0-4
0-0
0-0
0-0
0-0
0-0
0-0
0-0
0-0
2-5
6-20 | SAS
•
Fayett
FT-FTA
1-2
0-1
2-2
0-1
2-2
3-4
0-2
2-3
3-6
2-4
0-2
4-5
17-33

 | Reboun Off Def 0 2 2 7 0 5 0 1 0 3 2 3 0 0 3 0 0 3 0 0 0 3 0 0 0 3 0 0 0 5 | 45 r.k. • BL ds • Tot PF 2 3 9 5 5 2 1 4 0 0 3 4 5 5 0 2 3 4 0 0 3 4 0 0 36 33 | 7 7 7 7 7 7 7 7 7 7 7 7 7 7 7 7 7 7 7 | 9
7
0
1
2
2
4
0
1
0
1
0
1
1
0
1 | TO
0
2
1
1
2
2
4
0
2
2
4
0
2
2 | Blk
0
1
1
0
0
0
0
0
0
0
0
0
0 | 0
2
0
1
0
0
0
0
0
0
1
4 | | | | | | | | | | | | | | | | | | | | | |
 | | | | | | | | | | | | | | | | | | | | | | | | | |
 | | | | | | | | | | | | | | | | | | | | | | | | | | | | |
 | | | | | | | | | | | | | | | | | | | | | | | | | | |
 | | | | | | | | | | | | | | | | | |
 | | | | | | | | | | | |
 | | | | | | | | | | | | | | | | | | |
 | | | | | |
| ast FG
argest
RK led
Gout
1
1
4
0
5
5
1
1
4
4
2
5
0
2 | iead - ARK by 5 1st-09:37, MSU by
ifor 05:02. MSU led for 32:00. Gan
GAME 20
(1) (1) (1) (1) (1) (1) (1) (1) (1) (1) | SEC f f f g g g g | Total
FG-FGA
1-4
1-3
8-13
1-6
0-0
2-3
4-7
3-3
0-0
3-7
28-55
nd half: 12 | ARKAN:
9, 2020
3-Ptr
FG-FGA
1-3
0-0
0-1
3-7
0-4
0-0
0-0
0-0
0-0
0-0
0-0
0-0
0-0
0-0 | SAS • Fayett 1-2 0-1 2-2 3-4 0-2 3-6
 2-4 0-2 4-5 17-33 4%

 | Reboun Off Def 0 2 2 7 0 5 0 1 0 0 1 0 0 3 0 0 3 2 0 3 0 0 5 31 | 2 45
rk. • BL
ds
Tot PF
2 3
9 55
2 3
9 55
2 5
5 2
5 2
1 4
0 0
3 4
3 2
5 5
5 5
0 2
3 4
0
3 6
33
50.9% | 7 7 7 7 7 10 Walt
TP 4 10 4 10 4 19 5 0 0 6 111 8 0 12 12 79 79 | 9
7
7
7
7
7
7
7
7
7
7 | TO
0
2
1
1
2
2
4
0
2
2
4
0
2
2 | Blk
0
1
1
0
0
0
0
0
0
0
0
0
0 | 0
2
0
1
0
0
0
0
0
0
1
4 | | | | | | | | | | | | | | | | | | | | | |
 | | | | | | | | | | | | | | | | | | | | | | | | | |
 | | | | | | | | | | | | | | | | | | | | | | | | | | | | |
 | | | | | | | | | | | | | | | | | | | | | | | | | | | |
 | | | | | | | | | | | | | | | | |
 | | | | | | | | | | | |
 | | | | | | | | | | | | | | | | | | |
 | | | | | |
| ast FG
argest
RK led
Gout
1
1
4
0
5
5
1
1
4
4
2
5
0
2 | Itead - ARK by 5 1st-09-37, MSU by
if or 05:02. MSU led for 32:00. Gan
CAME 20
(1) (1) (1) (1) (1) (1) (1) (1) (1) (1) | f f f f g g l l l l l l l l | for 02:58.
79
Jan. 2
Total
FG-FGA
1-3
8-13
1-6
0-0
2-3
4-7
3-3
0-0
2-7
28-55
nd half: 12
nd half: 12 | ARKAN:
9, 2020
3-Ptr
FG-FGA
1-3
0-0
0-1
3-7
0-4
0-0
0-0
0-0
0-0
0-0
0-0
0-0
0-0
0-0 | SAS FT-FTA 1-2 0-1 2-2 0-2 3-4 0-2
 4-5 17-33 4% Ga

 | Reboun Off Def 0 2 2 7 0 5 0 5 0 1 2 3 0 0 1 2 0 3 0 0 0 3 0 0 5 31 me: 28-55 | 2 45
rk. • BL
ds
Tot PF
2 3
9 5
5 2
5 2
5 2
5 2
5 2
1 4
0 0
3 4
3 2
5 5
0 2
3 4
0
3 4
5
5 0
2 3
4
0 0
3 4
5
5 0
2 3
5 2
5 2
5 2
5 2
5 2
5 2
5 2
5 2 | 7
7
7
1
1
1
1
1
1
1
1
1
1
1
1
1
8
0
1
1
2
1
7
9 | 9
7
7
7
7
7
7
7
7
7
7 | TO
0
2
1
1
2
2
4
0
2
2
4
0
2
2 | Blk
0
1
1
0
0
0
0
0
0
0
0
0
0 | 0
2
0
1
0
0
0
0
0
0
0
1
4 | | | | | | | | | | | | | | | | | | | | | |
 | | | | | | | | | | | | | | | | | | | | | | | | | |
 | | | | | | | | | | | | | | | | | | | | | | | | | | | | |
 | | | | | | | | | | | | | | | | | | | | | | | | | | | |
 | | | | | | | | | | | | | | | | |
 | | | | | | | | | | | |
 | | | | | | | | | | | | | | | | | | |
 | | | | | |
| ast FG
argest
RK led
Gout
1
1
4
0
5
5
1
1
4
4
2
5
0
2 | iead - ARK by 5 1st-09:37, MSU by
ifor 05:02. MSU led for 32:00. Gan
GAME 20
(1) (1) (1) (1) (1) (1) (1) (1) (1) (1) | f f f f g g l l l l l l l l | Total
FG-FGA
1-4
1-3
8-13
1-6
0-0
2-3
4-7
3-3
0-0
3-7
28-55
nd half: 12 | ARKAN:
9, 2020
3-Ptr
FG-FGA
1-3
0-0
0-1
3-7
0-4
0-0
0-0
0-0
0-0
0-0
0-0
0-0
0-0
0-0 | SAS FT-FTA 1-2 0-1 2-2 0-2 3-4 0-2
 4-5 17-33 4% Ga

 | Reboun Off Def 0 2 2 7 0 5 0 1 0 0 1 0 0 3 0 0 3 2 0 3 0 0 5 31 | 2 45
rk. • BL
ds
Tot PF
2 3
9 5
5 2
5 2
5 2
5 2
5 2
1 4
0 0
3 4
3 2
5 5
0 2
3 4
0
3 4
5
5 0
2 3
4
0 0
3 4
5
5 0
2 3
5 2
5 2
5 2
5 2
5 2
5 2
5 2
5 2 | 7
7
7
1
1
1
1
1
1
1
1
1
1
1
1
1
8
0
1
1
2
1
7
9 | 9
7
7
7
7
7
7
7
7
7
7 | TO
0
2
1
1
2
2
4
0
2
2
4
0
2
2 | Blk
0
1
1
0
0
0
0
0
0
0
0
0
0 | 0
2
0
1
0
0
0
0
0
0
1
4 | | | | | | | | | | | | | | | | | | | | | |
 | | | | | | | | | | | | | | | | | | | | | | | | | |
 | | | | | | | | | | | | | | | | | | | | | | | | | | | | |
 | | | | | | | | | | | | | | | | | | | | | | | | | | | |
 | | | | | | | | | | | | | | | | |
 | | | | | | | | | | | |
 | | | | | | | | | | | | | | | | | | |
 | | | | | |
| ast FG
argest
RK lea
6001
1
1
4
4
5
5
0
2
2 | Itead - ARK by 5 1st-09-37, MSU by
ifor 05:02, MSU led for 32:00. Gan
CAME 20
(1)
(1)
(1)
(1)
(1)
(1)
(1)
(1) | f f f f g g l l l l l l l l | for 02:58.
79
Jan. 2
Total
FG-FGA
1-3
8-13
1-6
0-0
2-3
4-7
3-3
0-0
2-7
28-55
nd half: 12
nd half: 12 | ARKAN:
9, 2020
3-Ptr
FG-FGA
1-3
0-0
0-1
3-7
0-4
0-0
0-0
0-0
0-0
0-0
0-0
0-0
0-0
0-0 | SAS FT-FTA 1-2 0-1 2-2 0-2 3-4 0-2
 4-5 17-33 4% Ga

 | Reboun Off Def 0 2 2 7 0 5 0 5 0 1 2 3 0 0 1 2 0 3 0 0 0 3 0 0 5 31 me: 28-55 | 2 45
rk. • BL
ds
Tot PF
2 3
9 5
5 2
5 2
5 2
5 2
5 2
1 4
0 0
3 4
3 2
5 5
0 2
3 4
0
3 4
5
5 0
2 3
4
0 0
3 4
5
5 0
2 3
5 2
5 2
5 2
5 2
5 2
5 2
5 2
5 2 | 7
7
7
1
1
1
1
1
1
1
1
1
1
1
1
1
8
0
1
1
2
1
7
9 | 9
7
7
7
7
7
7
7
7
7
7 | TO
0
2
1
1
2
2
4
0
2
2
4
0
2
2 | Blk
0
1
1
0
0
0
0
0
0
0
0
0
0 | 0
2
0
1
0
0
0
0
0
0
0
1
4 | | | | | | | | | | | | | | | | | | | | | |
 | | | | | | | | | | | | | | | | | | | | | | | | | |
 | | | | | | | | | | | | | | | | | | | | | | | | | | | | |
 | | | | | | | | | | | | | | | | | | | | | | | | | | | |
 | | | | | | | | | | | | | | | | |
 | | | | | | | | | | | |
 | | | | | | | | | | | | | | | | | | |
 | | | | | |
| ast FG
argest
RK lea
6001
1
1
4
4
5
5
0
2
2 | Itead - ARK by 5 1st-09-37, MSU by
if or 05:02. MSU led for 32:00. Gan
CAME 20
(1) (1) (1) (1) (1) (1) (1) (1) (1) (1) | f f f f g g l l l l l l l l | toroz:58.
79
Jan. 2
Total
FG-FGA
1-4
5-9
1-3
8-13
1-6
0-0
2-3
4-7
3-3
0-0
3-7
28-55
nd half: 12
nd half: 12
14
15
15
15
15
15
15
15
15
15
15 | ARKAN:
9, 2020
3-Ptr
FG-FGA
1-3
0-0
0-1
3-7
0-4
0-0
0-0
0-0
0-0
0-0
0-0
0-0
0-0
2-5
6-20
2-27 44,
11 36
-24 54. | SAS FT-FTA 1-2 0-1 2-2 0-2 3-4 0-2
 4-5 17-33 4% Ga

 | Reboun Off Def 0 2 7 0 2 7 0 0 1 2 3 0 1 2 3 0 1 2 3 0 3 0 3 0 3 0 3 0 0 3 0 3 0 3 0 3 0 3 0 3 0 1 2 3 0 3 0 3 1 1 2 <t< td=""><td>2 45
rk. • BL
ds
Tot PF
2 3
9 5
5 2
5 2
5 2
5 2
1 4
0 0
3 4
3 2
5 5
0 2
3 4
0
3 6
3 3
\$ 50.9%
\$ 30.9%
\$ 51.5%</td><td>7
7
7
1
1
1
1
1
1
1
1
1
1
1
1
1
8
0
1
1
2
1
7
9</td><td>9
7
7
7
7
7
7
7
7
7
7</td><td>TO
0
2
1
1
2
2
4
0
2
2
4
0
2
2</td><td>Blk
0
1
1
0
0
0
0
0
0
0
0
0
0</td><td>0
2
0
1
0
0
0
0
0
0
0
1
4</td></t<> | 2 45
rk. • BL
ds
Tot PF
2 3
9 5
5 2
5 2
5 2
5 2
1 4
0 0
3 4
3 2
5 5
0 2
3 4
0
3 6
3 3
\$ 50.9%
\$ 30.9%
\$ 51.5% | 7
7
7
1
1
1
1
1
1
1
1
1
1
1
1
1
8
0
1
1
2
1
7
9 | 9
7
7
7
7
7
7
7
7
7
7 | TO
0
2
1
1
2
2
4
0
2
2
4
0
2
2 | Blk
0
1
1
0
0
0
0
0
0
0
0
0
0 | 0
2
0
1
0
0
0
0
0
0
0
1
4 | | | | | | | | | | | | | | | | | | | | | |
 | | | | | | | | | | | | | | | | | | | | | | | | | |
 | | | | | | | | | | | | | | | | | | | | | | | | | | | | |
 | | | | | | | | | | | | | | | | | | | | | | | | | | | |
 | | | | | | | | | | | | | | | | |
 | | | | | | | | | | | |
 | | | | | | | | | | | | | | | | | | |
 | | | | | |
| ast FG
argest
RK led
Gout
1
4
0
15
11
4
4
0
5
5
0
2
2
3
3
3
4
7
ka | Ited - ARK by 5 1st-09-37, MSU by
if or 05:02. MSU led for 32:00. Gan
CAME 20
(1)
(1)
(1)
(1)
(1)
(1)
(1)
(1) | f f f f g g l l l l l l l l | Total
FG-FGA
1-4
5-9
1-3
8-13
1-6
0-2-3
4-7
3-3
0-0
3-7
28-55
nd half: 12
0-0
3-7
28-55
nd half: 12
70
14
14
15
15
15
15
15
15
15
15
15
15
15
15
15 | ARKAN:
9, 2020
3-Ptr
FG-FGA
1-3
0-0
0-1
3-7
0-4
0-0
0-0
0-0
0-0
0-0
0-0
0-0
0-0
0-0 | SAS • Fayet 1-2 0-1 2-2 0-3 4 0-2
 3-6 2-4 0-2 4-5 17-33 4% Ga 2% Ga

 | Reboun Off Def 0 2 2 7 0 2 2 7 0 2 7 0 2 0 0 1 2 0 0 0 0 0 0 0 0 5 1 2 3 0 <t< td=""><td>2 45
rk. ● Bt
ds
Tot PF
2 3
9 5
5 2
5 2
1 4
0 0
3 4
3 2
5 5
2 3
3 4
3 2
5 5
2 3
3 4
0 3
3 4
3 3
2 5
5 2
2 1
5 2
5 2
2 1
4 0
0 0
3 4
3 4
3 4
5 5
2 5
2 5
2 1
5 2
2 5
5 2
2 5
5 2
2 5
5 2
2 5
5 2
2 5
5 2
2 5
5 2
5 2</td><td>7
7
7
1
1
1
1
1
1
1
1
1
1
1
1
1
1
1
1
1</td><td>9977 A 0 11 22 4 0 0 1 1 3 14</td><td>TO
0
2
1
1
2
0
2
2
4
0
2
2
4
0
2
2
1
6</td><td>Blk
0
1
1
0
0
0
0
0
0
0
0
0
2</td><td>0
2
0
1
0
0
0
0
0
0
0
0
1
2
0
0
0
0
0
0</td></t<> | 2 45
rk. ● Bt
ds
Tot PF
2 3
9 5
5 2
5 2
1 4
0 0
3 4
3 2
5 5
2 3
3 4
3 2
5 5
2 3
3 4
0 3
3 4
3 3
2 5
5 2
2 1
5 2
5 2
2 1
4 0
0 0
3 4
3 4
3 4
5 5
2 5
2 5
2 1
5 2
2 5
5 2
2 5
5 2
2 5
5 2
2 5
5 2
2 5
5 2
2 5
5 2
5 2 | 7
7
7
1
1
1
1
1
1
1
1
1
1
1
1
1
1
1
1
1 | 9977 A 0 11 22 4 0 0 1 1 3 14 | TO
0
2
1
1
2
0
2
2
4
0
2
2
4
0
2
2
1
6 | Blk
0
1
1
0
0
0
0
0
0
0
0
0
2 | 0
2
0
1
0
0
0
0
0
0
0
0
1
2
0
0
0
0
0
0 | | | | | | | | | | | | | | | | | | | | | |
 | | | | | | | | | | | | | | | | | | | | | | | | | |
 | | | | | | | | | | | | | | | | | | | | | | | | | | | | |
 | | | | | | | | | | | | | | | | | | | | | | | | | | | |
 | | | | | | | | | | | | | | | | |
 | | | | | | | | | | | |
 | | | | | | | | | | | | | | | | | | |
 | | | | | |
| ast FG
argest
RK led
Gout
1
4
0
15
11
4
4
0
15
11
4
4
2
5
0
2
2
3
3
4
rka
3
3
3
3
3
3
3
3
3
3
3
3
3
3
3
3
3
3
3 | Itead - ARK by 5 1st-09-37, MSU by
Ifor 05:02, MSU led for 32:00. Gan
GAME 20
(1)
b
b
b
c
b
c
c
c
c
c
c
c
c | f f f f g g | ifor 02:58.
79
Jan. 2
Total
FG-FGA
1-4
5-9
1-3
8-13
1-6
0-0
2-3
4-7
3-3
0-0
3-7
28-55
nd half: 12
nd half: 13
Total
FG-FGA | ARKAN:
9, 2020
3-Ptr
FG-FGA
1-3
0-0
0-1
3-7
0-4
0-0
0-0
0-0
0-0
0-0
0-0
0-0
0-0
0-0 | SAS
•
Fayett
FT-FTA
1-2
0-1
2-2
3-4
0-2
3-4
0-2
2-3
3-6
2-4
0-2
4-5
17-33
4% Ga
4% Ga
4% Ga
5
2% Ga
4% FT-FTA

 | 3: Reboun Off Def 0 0 2 2 7 0 5 0 1 2 7 0 2 3 0 0 1 2 3 0 0 0 0 3 0 0 3 0 0 3 0 0 3 1 7 33 3 3 0 0 3 3
 0 0 3 3 0 0 3 3 0 0 3 3 0 0 3 3 0 0 3 3 0 0 3 3 0 1 7 3 <t< td=""><td>2 45
rk. • Bt
ds
Tot PF
2 3
9 5
5 2
5 2
5 2
5 2
5 2
5 2
5 2
5</td><td>7
7
7
1
1
10
4
10
4
10
4
10
4
10
4
10
6
11
8
0
12
79
79</td><td>9
7
7
7
7
7
7
7
7</td><td>TO 0 2 1 1 2 0 2 1 1 2 2 4 0 2 2 4 0 2 2 1 6 1 6 1 6 1 6 1 6 1 6 1 6 1 6 1 6 1 6 1 6 1 6 1 6 1 6 1 6 1 6 1 6 1 7 0 1 <th1< th=""> 1 <th1< th=""> <th1< th=""></th1<></th1<></th1<></td><td>Blk
0
1
1
0
0
0
0
0
0
0
0
0
0
0
0
0
0
0
0</td><td>0
2
0
1
0
0
0
0
0
0
0
0
1
2
0
0
0
0
0
1
2
0
0
0
0</td></t<> | 2 45
rk. • Bt
ds
Tot PF
2 3
9 5
5 2
5 2
5 2
5 2
5 2
5 2
5 2
5 | 7
7
7
1
1
10
4
10
4
10
4
10
4
10
4
10
6
11
8
0
12
79
79 | 9
7
7
7
7
7
7
7
7 | TO 0 2 1 1 2 0 2 1 1 2 2 4 0 2 2 4 0 2 2 1 6 1 6 1 6 1 6 1 6 1 6 1 6 1 6 1 6 1 6 1 6 1 6 1 6 1 6 1 6 1 6 1 6 1 7 0 1 <th1< th=""> 1 <th1< th=""> <th1< th=""></th1<></th1<></th1<> | Blk
0
1
1
0
0
0
0
0
0
0
0
0
0
0
0
0
0
0
0 | 0
2
0
1
0
0
0
0
0
0
0
0
1
2
0
0
0
0
0
1
2
0
0
0
0 | | | | | | |
 | | | | | | | | | | | | | | | | | | | | | | | | | | | | | | | |
 | | | | | | | | | | | | | | | | | | | | | | | | | | | | | | | |
 | | | | | | | | | | | | | | | | | | | | | | | | | |
 | | | | | | | | | | | | | |
 | | | | | | | | | | | | | | |
 | | | | | | | | | | | | | | | | | | |
 | | |
| sist FG
ingest
RK led
0
1
4
0
5
1
4
4
2
5
0
2
3
3
3
4
4
2
5
1
4
2
5
1
4
2
2
3
4
7
8
4
2
2
3
4
7
8
4
8
7
8
7
8
7
8
7
8
7
8
7
8
7
8
7 | Itead - ARK by 5 1st-09-37, MSU by
for 05:02. MSU led for 32:00. Gan
GAME 20
(1) (1) (1) (1) (1) (1) (1) (1) (1) (1) | f f f g g g | tor 02:58.
79
Jan. 2
Total
FG-FGA
1-4
5-9
1-3
8-13
1-6
0-0
2-3
4-7
3-3
0-0
3-7
28-55
nd half: 12
nd half: 4
nd half: 4
FG-FGA
FG-FGA
2-4 | ARKAN: 9, 2020 3-Ptr FG-FGA 1-3 0-0 0-1 3-7 0-4 0-0 0-11 0-2 0-2 0-2 0-3 0-4 0-5 0-6 0-7 44,4/5 3-Ptr FG-FGA 0-0 | SAS
•
Fayeti
1-2
0-1
2-2
0-1
2-2
0-2
3-4
0-2
2-3
3-6
2-4
0-2
4-5
17-33
-4%
Ga
2%
Ga
2%
Ga
2%
Ga
2%
0
-1
-2
-2
-2
-2
-2
-2
-2
-2
-2
-2

 | Reboun Off Def 0 2 2 7 0 5 0 1 2 3 0 0 1 2 0 3 0 0 1 2 0 3 0 0 0 3 0 0 0 3 0 0 0 3 0 0 0 3 0 0 0 3 0 0 0 3 0 0 0 1 0 1 0 1 0 1 | 45 rk. Bu ds ds 2 3 9 5 5 2 5 2 3 4 0 0 3 2 3 4 0 36 33.0% \$1.5% ds 50.9% 7.5% 7.5% 65 7.2 4 2 | TP
10 Walt
10 Wal | A A 0 7 7 7 7 7 7 7 1 1 1 1 1 3 14 A 0 1 1 3 14 | TO 0 2 11 2 4 0 2 16 | a
Blk
0
1
1
0
0
0
0
0
0
0
0
0
0
0
0
0 | 0
2
0
1
0
0
0
0
0
0
0
1
2
5
1
0
0
0
0
0
0
0
0
0
0
0
0
0 | | | | | | | | | | | | | | | | | | | | | | | |
 | | | | | | | | | | | | | | | | | | | | | | | | | | | | | | |
 | | | | | | | | | | | | | | | | | | | | | | | | | | | |
 | | | | | | | | | | | | | | | | | | | | | | | | | |
 | | | | | | | | | | | | | |
 | | | | | | | | | | | | | |
 | | | | | | | | | | | | | | | | | | | |
| ast FG
argests
RK lee
Gout
1
1
4
0
0
5
5
0
2
2
3
3
4
4
2
2
3
3
4
4
2
2
3
3
4
4
2
2
3
3
4
4
2
2
3
3
4
4
2
2
3
4
4
4
2
2
3
5
5
5
5
5
5
5
5
5
5
5
5
5
5
5
5
5 | Itead - ARK by 5 1st-09-37, MSU by
Ifor 05:02, MSU led for 32:00. Gan
GAME 20
(1)
b
b
b
c
b
c
c
c
c
c
c
c
c | f f f f g g | ifor 02:58.
79
Jan. 2
Total
FG-FGA
1-4
5-9
1-3
8-13
1-6
0-0
2-3
4-7
3-3
0-0
3-7
28-55
nd half: 12
nd half: 13
Total
FG-FGA | ARKAN:
9, 2020
3-Ptr
FG-FGA
1-3
0-0
0-1
3-7
0-4
0-0
0-0
0-0
0-0
0-0
0-0
0-0
0-0
0-0 | SAS
•
Fayett
FT-FTA
1-2
0-1
2-2
3-4
0-2
3-4
0-2
2-3
3-6
2-4
0-2
4-5
17-33
4% Ga
4% Ga
4% Ga
5
2% Ga
4% Ga

 | 3: Reboun Off Def 0 0 2 2 7 0 5 0 1 2 7 0 2 3 0 0 1 2 3 0 0 0 0 3 0 0 3 0 0 5 31 me: 28-20 31 1 2 2 3 3 0 0 0 3 1 3 3 0 0 0 3 1 7 33 1 3 1 3 3 1 3 3 1 3 3 1 3
 | 2 45
rk. • Bt
ds
Tot PF
2 3
9 5
5 2
5 2
5 2
5 2
5 2
5 2
5 2
5 | TP
10 Walt
10 Wal | 9
7
7
7
7
7
7
7
7 | TO 0 2 1 1 2 0 2 1 1 2 2 4 0 2 2 4 0 2 2 1 6 1 6 1 6 1 6 1 6 1 6 1 6 1 6 1 6 1 6 1 6 1 6 1 6 1 6 1 7 0 1 <th1< th=""> 1 <th1< th=""> <th1< th=""></th1<></th1<></th1<> | Blk
0
1
1
0
0
0
0
0
0
0
0
0
0
0
0
0
0
0
0 | 0
2
0
1
0
0
0
0
0
0
0
0
1
2
0
0
0
0
0
1
2
0
0
0
0 | | | | | | | | | | | | | | | | | | | | | | |
 | | | | | | | | | | | | | | | | | | | | | | | | | | | | |
 | | | | | | | | | | | | | | | | | | | | | | | | | | | |
 | | | | | | | | | | | | | | | | | | | | | | | | | |
 | | | | | | | |
 | | | | | | | | | | | | | | | | | | | | |
 | | | | | | | | | | | | |
| sst FG
irrgests
RK lee
Gout
0
0
1
1
4
0
5
5
0
2
2
3
3
4
2
2
5
5
0
2
2
3
4
4
2
2
5
5
0
2
2
3
4
4
2
5
5
5
5
5
5
5
5
5
5
5
5
5
5
5
5
5 | Itead - ARK by 5 1st-09-37, MSU by
for 05:02. MSU led for 32:00. Gan
GAME 20
(1) (1) (1) (1) (1) (1) (1) (1) (1) (1) | f f f f g g | tor 02:58.
79
Jan. 2
Total
FG-FGA
1-4
5-9
1-3
8-13
1-6
0-0
2-3
4-7
3-3
0-0
3-7
28-55
nd half: 12
nd half: 4
nd half: 4
FG-FGA
FG-FGA
2-4 | ARKAN: 9, 2020 3-Ptr FG-FGA 1-3 0-0 0-1 3-7 0-4 0-0 0-11 0-2 0-2 0-2 0-3 0-4 0-5 0-6 0-7 44,4/5 3-Ptr FG-FGA 0-0 | SAS
•
Fayeti
1-2
0-1
2-2
0-1
2-2
0-2
3-4
0-2
2-3
3-6
2-4
0-2
4-5
17-33
-4%
Ga
2%
Ga
2%
Ga
2%
Ga
2%
0
-1
-2
-2
-2
-2
-2
-2
-2
-2
-2
-2

 | Reboun Off Def 0 2 2 7 0 5 0 1 2 3 0 0 1 2 0 3 0 0 1 2 0 3 0 0 0 3 0 0 0 3 0 0 0 3 0 0 0 3 0 0 0 3 0 0 0 3 0 0 0 1 0 1 0 1 0 1 | 45 rk. Bu ds ds 2 3 9 5 5 2 5 2 3 4 0 0 3 2 3 4 0 36 33.0% \$1.5% ds 50.9% 7.5% 7.5% 65 7.2 4 2 | 77777710
10 Walt
10 Walt
10
4
10
4
19
5
0
6
6
11
1
8
8
0
6
6
11
1
8
7
7
7
7
7
7
7
7
7
7
7
7
7
7
7
7 | A A 0 7 7 7 7 7 7 7 1 1 1 1 1 3 14 A 0 1 1 3 14 | TO 0 2 11 2 4 0 2 16 | a
Blk
0
1
1
0
0
0
0
0
0
0
0
0
0
0
0
0 | 0
2
0
1
0
0
0
0
0
0
0
1
2
5
1
0
0
0
0
0
0
0
0
0
0
0
0
0 | | | | | | | | | | | | | | | | | | | | | |
 | | | | | | | | | | | | | | | | | | | | | | | | | |
 | | | | | | | | | | | | | | | | | | | | | | | | | | | | |
 | | | | | | | | | | | | | | | | | | | | | | | | | | |
 | | | | | | | | | | | | | | | | | |
 | | | | | | | | | | | |
 | | | | | | | | | | | | | | | | | | |
 | | | | | |
| ast FG
argest
RK led
Gout
1
4
0
1
1
4
4
0
1
5
1
1
4
4
2
5
5
0
2
2
3
3
4
7
8
4
8
4
1
2
5
5
5
5
5
5 | Ited - ARK by 5 1st-09-37, MSU by
ifor 05.02, MSU led for 32:00. Gan
GAME 20
(a) (b) (c) (c) (c) (c) (c) (c) (c) (c) (c) (c | f f f f f 2% 2% 2 f f f g g g | Total
FG-FGA
1-4
5-9
1-3
8-13
1-6
0-0
2-3
4-7
3-3
0-0
3-7
28-55
nd half: 12
nd half: 12
70tal
FG-FGA
2-4
1-2
1-2 | ARKAN: 9, 2020 3-Ptr FG-FGA 1-3 0-0 0-1 3-7 0-4 0-0 0-0 0-0 0-0 0-0 0-0 0-0 0-0 0-0 0-0 0-0 0-0 0-0 0-0 0-0 0-0 0-0 2-5 6-20 -27 44 54 | SAS • Fayeti FT-FTA 1-2 0-1 2-2 3-4 0-2
 3-4 0-2 3-4 0-2 3-6 2-4 0-2 4% Ga 4% Ga 4% Ga FT-FTA 0-0 1-4

 | Reboun Off Def 0 2 2 7 0 5 0 1 2 0 3 0 0 3 0 0 5 31 me: 28-20 7.33 6-20 0 5 0 0 0 5 0 0 5 31 me: 28-50 0 0 0 0 0 0 0 0 0 0 0 0 0 0 0 0 0 2 0 2 0 2 0 2 1 4 | 45 Tot PF ds 701 7 74 9 5 5 2 1 4 0 0 3 4 0 0 36 33 300% 51.5% State 7 4 7 4 5 | 7777
777
4
4
100
4
4
19
5
0
6
111
8
0
6
111
79
79
79
79
79 | 9
7
7
7
7
7
7
7
7
7
7 | то
то
то
то
то
то
то
то
то
то | Blk
0
1
1
1
0
0
0
0
0
0
0
0
0
0
0
0
0
0
0 | 0
2
0
1
0
0
0
0
0
0
0
0
0
0
0
0
0 | | | | | | | | | | | | | | | | | | | | | |
 | | | | | | | | | | | | | | | | | | | | | | | | | |
 | | | | | | | | | | | | | | | | | | | | | | | | | | | | |
 | | | | | | | | | | | | | | | | | | | | | | | | | | | |
 | | | | | | | | | | | | | | | | |
 | | | | | | | | | | | |
 | | | | | | | | | | | | | | | | | | |
 | | | | | |
| st FG
rrgest
RK led
0
1
1
4
0
5
1
4
4
2
5
5
5
5
5
5
5
5 | Itead - ARK by 5 1st-09-37, MSU by
if or 05:02. MSU led for 32:00. Gan
CAME 20
(1) (1) (1) (1) (1) (1) (1) (1) (1) (1) | f f f g g g | toroz:58.
79
Jan. 2
Total
FG-FGA
1-4
5-9
1-3
8-13
1-6
0-0
2-3
4-7
3-3
0-0
3-7
28-55
nd half: 12
rotal
FG-FGA
FG-FGA
2-4
1-2
1-2
1-2
1-2
1-2
1-2
1-2
1-2 | ARKAN: 9, 2020 3-Ptr FG-FGA 1.3 0.0 0.1 3.7 0.4 0.0 0.12 1.6 | SAS • Fayeti 1-2 0-1 2-2 3-4 0-2 3-4
 0-2 3-4 0-2 3-4 0-2 2-4 0-2 44% 6a 2% 6a 4 <tr <="" td=""><td>Si Reboun Off Def 0 2 2 7 0 5 0 1 2 3 0 0 1 2 0 3 0 0 5 31 me: 28-55 me: 28-55 0 1 0 3 0 0 5 31 me: 28-55 0 1 7 0 6-20 2 7 0 7 0 7 0 8 6-20 2 5 1 4 1 11</td><td>45 Tot PF 2 3 3 4 0 3 3 4 0 3 3 4 0 3 3 4 0 3 3 4 0 3 3 4 0 36 33 300% 515% 5 4 7 4 7 4 5 12 4</td><td>7777
764 Walt
100
100
4
111
8
00
6
6
111
8
00
6
111
8
00
6
111
79
79
79
79</td><td>9
7
7
1
1
1
1
1
1
1
1
1
1</td><td>TO
0
2
1
1
2
0
2
2
4
0
2
2
1
6
1
6
7
7</td><td>Blk
0
1
1
1
0
0
0
0
0
0
0
0
0
0
0
0
0
0
0</td><td>0
2
0
1
0
0
0
0
0
0
0
0
0
0
0
0
0</td></tr> <tr><td>ast FG
argest
RK lea
60000
1
4
0
0
5
5
1
1
4
2
2
5
0
2
2
3
3</td><td>Iead - ARK by 5 1st-09-37, MSU by
if or 05:02. MSU led for 32:00. Gan
CAME 20
(a) (b) (c) (c) (c) (c) (c) (c) (c) (c) (c) (c</td><td>f f f f f 2% 2% 2 f f f g g g</td><td>If or 02:58.
79
Jan. 2
Total
FG-FGA
1-4
5-9
1-3
8-13
1-6
0-0
2-3
4-7
3-7
28-55
nd half: 12
0-0
3-7
28-55
nd half: 12
Total
FG-FGA
2-4
1-2
1-2
1-2
1-2
2-7</td><td>ARKAN: 9, 2020 3-Ptr FG-FGA 1-3 0-0 1-3 0-1 3-7 0-4 0-0 0-0 0-0 0-0 0-0 0-0 0-0 0-0 0-0 0-0 0-0 0-0 0-0 0-0 0-0 2-5 6-20 2-27 44 0-0 0-2-5 54-20 3-Ptr FG-FGA 0-0 1-2 1-6 0-0</td><td>SAS • Fayeti 1-2 0-1 2-2 3-4 0-2 3-4 0-2 3-6 2-4 17-33 4% Ga 4% Ga FT-FTA 0-0 1-4 1-4 1-4 3-6</td><td>Reboun Off Def 0 2 2 2 2 0 2 2 0 2 0 0 0 1 0 <t< td=""><td>45 rk. • BU ds 701 701 PF 2 3 3 4 3 2 3 4 3 2 3 4 0 0 36 33 5 5 6 3 4 3 0 0 36 33 5 5 7 4 5 5 12 4 3 1</td><td>TP
4
10
6
11
12
79
79
79
79
79
79
79
79
79
79</td><td>9
7
7
7
7
7
7
7
7
7
7</td><td>то
16
10
10
10
10
10
10
10
10
10
10</td><td>Blk
0
1
1
0
0
0
0
0
0
0
0
0
0
0
0
0
0
0
0</td><td>0
2
0
1
0
0
0
0
0
0
0
0
0
0
0
0
0</td></t<></td></tr> <tr><td>ast FG
argest
argest
RK lea
6001
10
10
10
10
10
10
10
10
10
10
10
10</td><td>Itead - ARK by 5 1st-09-37, MSU by
ifor 05:02, MSU led for 32:00. Gan
GAME 20
Solution 79 • 12-8, 4-3
Player
Justin Minaya
Maik Kotsar
Keyshawn Bryant
AJ. Lawson
Jermaine Couisnard
TJ. Moss
Jalyn McCreary
Trae Hannibal
Wildens Leveque
Alanzo Frink
Jair Bolden
Team
Totals
FG % 1st Half: 16-28
SF 57
SF 6% 1st Half: 2-9
ZF 7% 1st Half: 4-9
Hayer
Adrio Bailey
Reggie Chaney
Jalen Harris
Mason Jones
Jimmy Whitt Jr.
Jeantal Cylla</td><td>f f f g g g</td><td>ifor 02:58.
79
Jan. 2
Total
FG-FGA
1-4
5-9
1-3
8-13
1-6
0-0
2-3
4-7
3-3
0-0
3-7
28-55
nd half: 12
nd half: 12
Total
FG-FGA
2-4
1-2
9-15
2-7
0-2</td><td>ARKAN: 9, 2020 3-Ptr FG-FGA 1-3 0-0 0-1 3-7 0-4 0-0 0-0 0-0 0-0 0-0 0-0 0-0 0-0 0-0 0-0 0-0 0-0 0-0 0-0 0-0 0-0 0-12 1-6 0-0 0-1</td><td>SAS • Fayeti FT-FTA 1-2 0-1 2-2 3-4 0-2 2-3 3-6 2-4 0-2 4% 6a 4% 6a 2% 6a 1-4 15-16 3-6 0-0</td><td>Reboun Off Def 0 2 7 0 2 7 0 2 7 0 2 0 1 2 0 1 2 0</td><td>45 Tot PF ds 701 7 2 3 9 5 2 1 4 0 0 3 4 0 0 36 33 300% 51.5% ds 7 4 5 12 4 3 1 2 4 3 0</td><td>TP
4
4
10
4
10
4
10
4
10
4
10
10
4
11
8
0
0
6
11
8
7
7
7
7
7
7
7
7
7
7
7
7
7</td><td>A O 1 2 2 4 0 1 1 3 14 14</td><td>TO
0
2
1
1
2
0
2
2
4
0
2
2
1
1
1
2
0
2
2
1
1
1
2
0
2
2
1
1
1
2
0
2
2
1
1
1
2
0
2
0</td><td>Blk
0
1
1
1
0
0
0
0
0
0
0
0
0
0
0
0
0
0
0</td><td>0
2
0
1
0
0
0
0
0
0
0
1
2
5
1
0
1
1
1
1
1
1</td></tr> <tr><td>Arka
Arka
Arka
00
01
02
02
03
03
03
03
03
03
03
03
03
03</td><td>Itead - ARK by 5 1st-09-37, MSU by
if or 05:02. MSU led for 32:00. Gan
GAME 20
Solution 200 Solution 200
h Carolina 79 • 12-8, 4-3
Player
Justin Minaya
Maik Kotsar
Keyshawn Bryant
A.J.
Lawson
Jermaine Couisnard
T.J. Moss
Jalyn McCreary
Trae Hannibal
Wildens Leveque
Alanzo Frink
Jair Bolden
Team
Totals
FG % 1st Half: 16-28
SZ, FT % 1st Half: 4-9
Keyse
Keyse
Keyse
Adrio Bailey
Reggie Chaney
Jalen Harris
Mason Jones
Jimmy Whit Jr.
Jeantal Cylla
Isaiah Joe</td><td>f f f g g g</td><td>If or 02:58.
79
Jan. 2
Total
FG-FGA
1-4
5-9
1-3
8-13
1-6
0-0
2-3
4-7
3-7
28-55
nd half: 12
0-0
3-7
28-55
nd half: 12
Total
FG-FGA
2-4
1-2
1-2
1-2
1-2
2-7</td><td>ARKAN: 9, 2020 3-Ptr FG-FGA 1.3 0.0 0.1 3.7 0.4 0.0 0.1 5.14</td><td>SAS • Fayeti 1-2 0-1 2-2 3-4 0-2 3-4 0-2 3-4 0-2 3-4 0-2 3-4 0-2 3-4 0-2 4.5 17-33 4% 6a 2% 6a 6b</td><td>Reboun Off Def 0 2 2 7 0 5 0 1 2 3 0 0 1 2 0 3 0 0 1 2 0 3 0 0 0 3 0 0 0 3 0 0 0 3 0 0 0 3 0 0 0 3 0 0 0 1 0 1 0 0 1 1 2 1 0 0</td><td>45 Tot PF 2 3 3 4 0 3 3 4 0 3 3 4 0 3 3 4 0 3 3 4 0 3 0 36 33 300% 515% 5 2 4 7 4 5 5 12 4 3 1 0 1</td><td>TP
4
4
10
00
6
6
11
18
0
6
6
11
18
0
0
6
11
18
0
0
6
11
1
8
0
0
12
79
79
79
79
79
79
79
79
79
79
79
70
70
70
70
70
70
70
70
70
70
70
70
70</td><td>9
7
7
7
7
7
7
7
7
7
7</td><td>то
16
10
10
10
10
10
10
10
10
10
10</td><td>Blk
0
1
1
1
0
0
0
0
0
0
0
0
0
0
0
0
0
0
0</td><td>0
2
0
1
0
0
0
0
0
0
0
0
0
0
0
1
4
8
8
8
8
8
1
0
1
0
1
1
0
1
1
0
1
1
1
1
1</td></tr> <tr><td>Arka
Arka
Arka
00
01
02
02
03
03
03
03
03
03
03
03
03
03</td><td>Itead - ARK by 5 1st-09-37, MSU by
ifor 05:02, MSU led for 32:00. Gan
GAME 20
Solution 79 • 12-8, 4-3
Player
Justin Minaya
Maik Kotsar
Keyshawn Bryant
AJ. Lawson
Jermaine Couisnard
TJ. Moss
Jalyn McCreary
Trae Hannibal
Wildens Leveque
Alanzo Frink
Jair Bolden
Team
Totals
FG % 1st Half: 16-28
SF 57
SF 6% 1st Half: 2-9
ZF 7% 1st Half: 4-9
Hayer
Adrio Bailey
Reggie Chaney
Jalen Harris
Mason Jones
Jimmy Whitt Jr.
Jeantal Cylla</td><td>f f f g g g</td><td>ifor 02:58.
79
Jan. 2
Total
FG-FGA
1-4
5-9
1-3
8-13
1-6
0-0
2-3
4-7
3-3
0-0
3-7
28-55
nd half: 12
nd half: 12
Total
FG-FGA
2-4
1-2
9-15
2-7
0-2</td><td>ARKAN: 9, 2020 3-Ptr FG-FGA 1-3 0-0 0-1 3-7 0-4 0-0 0-0 0-0 0-0 0-0 0-0 0-0 0-0 0-0 0-0 0-0 0-0 0-0 0-0 0-0 0-0 0-12 1-6 0-0 0-1</td><td>SAS • Fayeti FT-FTA 1-2 0-1 2-2 3-4 0-2 2-3 3-6 2-4 0-2 4% 6a 4% 6a 2% 6a 1-4 15-16 3-6 0-0</td><td>Reboun Off Def 0 2 7 0 2 7 0 2 7 0 2 0 1 2 0 1 2 0</td><td>45 Tot PF ds 701 7 2 3 9 5 2 1 4 0 0 3 4 0 0 36 33 300% 51.5% ds 7 4 5 12 4 3 1 2 4 3 0</td><td>7777
76 Walt
1997
40
40
40
40
40
40
40
40
40
40
40
40
40</td><td>A O 1 2 2 4 0 1 1 3 14 14</td><td>TO
0
2
1
1
2
0
2
2
4
0
2
2
1
1
1
2
0
2
2
1
1
1
2
0
2
2
1
1
1
2
0
2
2
1
1
1
2
0
2
0</td><td>Blk
0
1
1
1
0
0
0
0
0
0
0
0
0
0
0
0
0
0
0</td><td>0
2
0
1
0
0
0
0
0
0
0
1
2
5
1
0
1
1
1
1
1
1</td></tr> <tr><td>ast FG
argest
RK lee
60000
11
12
14
10
10
11
12
14
10
10
11
12
14
12
15
15
15
15
15
15
15
15
15
15
15
15
15</td><td>Itead - ARK by 5 1st-09-37, MSU by
if or 05:02. MSU led for 32:00. Gan
GAME 20
Solution 200 Solution 200
h Carolina 79 • 12-8, 4-3
Player
Justin Minaya
Maik Kotsar
Keyshawn Bryant
A.J. Lawson
Jermaine Couisnard
T.J. Moss
Jalyn McCreary
Trae Hannibal
Wildens Leveque
Alanzo Frink
Jair Bolden
Team
Totals
FG % 1st Half: 16-28
SZ, FT % 1st Half: 4-9
Keyse
Keyse
Keyse
Adrio Bailey
Reggie Chaney
Jalen Harris
Mason Jones
Jimmy Whit Jr.
Jeantal Cylla
Isaiah Joe</td><td>f f f g g
 g g g g g g g g g g g g g g g g g g g g g</td><td>ifor 02:58.
79
Jan. 2
Total
FG-FGA
1-4
5-9
1-3
8-13
1-6
0-0
2-3
4-7
3-3
0-0
3-7
28-55
ad half: 12
rotal
FG-FGA
And half: 12
FG-FGA
FG-FGA
FG-FGA
2-4
1-2
1-2
1-2
5-16</td><td>ARKAN: 9, 2020 3-Ptr FG-FGA 1.3 0.0 0.1 3.7 0.4 0.0 0.1 5.14</td><td>SAS • Fayeti 1-2 0-1 2-2 3-4 0-2 3-4 0-2 3-4 0-2 3-4 0-2 3-4 0-2 3-4 0-2 4.5 17-33 4% 6a 2% 6a 6b</td><td>Reboun Off Def 0 2 2 7 0 5 0 1 2 3 0 0 1 2 0 3 0 0 1 2 0 3 0 0 0 3 0 0 0 3 0 0 0 3 0 0 0 3 0 0 0 3 0 0 0 1 0 1 0 0 1 1 2 1 0 0</td><td>45 Tot PF 2 3 3 4 0 3 3 4 0 3 3 4 0 3 3 4 0 3 3 4 0 3 0 36 33 300% 515% 5 2 4 7 4 5 5 12 4 3 1 0 1</td><td>TP
4
10
4
10
4
10
4
19
5
0
6
11
8
0
6
11
8
0
12
79
7
7
7
7
7
7
7
7
7
7
7
7
7</td><td>A O 1 2 2 4 0 1 1 3 14 14 A 0 0 3 4 0 0 3 4 0 0 0 3 0</td><td>то
0
2
1
1
2
0
2
2
4
0
2
2
4
0
2
2
4
0
2
2
1
1
1
2
0
2
2
4
0
2
2
3
1
1
2
0
2
2
4
0
2
2
3
1
1
0
2
2
1
1
0
2
2
1
1
0
0
2
2
1
1
0
0
2
2
1
1
0
0
2
2
0
0
2
0
2</td><td>Blk
0
1
1
1
0
0
0
0
0
0
0
0
0
0
0
0
0
0
0</td><td>0
2
0
1
0
0
0
0
0
0
0
0
0
0
0
1
4
8
8
8
8
8
1
0
1
0
1
1
0
1
1
0
1
1
1
1
1</td></tr> <tr><td>ast FG
argesta
Gout</td><td>Itead - ARK by 5 13:09:37, MSU by
Ifor 05:02, MSU led for 32:00. Gan
GAME 20
Solution 79 • 12-8, 4-3
Player
Justin Minaya
Maik Kotsar
Keyshawn Bryant
AJ. Lawson
Jermaine Couisnard
TJ. Moss
Jalyn McCreary
Trae Hannibal
Wildens Leveque
Alanzo Frink
Jair Bolden
Team
Totals
FG % 1st Half: 16-28
ST
FG % 1st Half: 2-9
ZE FT% 1st Half: 4-9
Hayer
Player
Player
Adrio Bailey
Reggie Chaney
Jalen Harris
Mason Jones
Jimmy Whitt Jr.
Jeantal Cylla
Isaiah Joe
Desi Sills
Ethan Henderson</td><td>f f f g g g</td><td>If or 02:58.
79
Jan. 2
Total
FG-FGA
1-4
5-9
1-3
8-13
1-6
0-0
2-3
4-7
3-7
0-0
3-7
28-55
nd half: 12
Total
FG-FGA
2-4
1-2
1-2
1-2
1-2
1-2
5-16
2-6</td><td>ARKAN: 9, 2020 3-Ptr FG-FGA 1-3 0-0 1-3 0-1 3-7 0-4 0-0 0-0 0-0 0-0 0-0 0-0 0-0 0-0 0-0 0-0 0-0 0-0 0-0 0-0 0-0 2-5 6-20 **27 44 0-0 0-2-5 6-20 **27 44 54 0-0 1-1 3-Ptr FG-FGA 0-0 1-2 1-6 0-7 1-7 1-8 0-1 1-1 5-14 0-3 </td><td>SAS • Fayeti 1-2 0-1 2-2 3-4 0-2 3-4 0-2 3-6 2-4 17-33 4% 6a 2% 6a 1-4 1-4 1-4 1-4 1-4 5-8</td><td>Reboun Off Def 0 2 2 7 0 5 0 1 2 7 0 5 0 1 0 0 1 2 0 3 0 0 0 3 0 0 0 3 0 0 5 31 me: 28-55 me: 6-20 me: 17-33 Reboun Off 0 2 5 1 4 1 1 1 2 1 4 1 0 0 1 2 1 1 0 1 0 3 0 0</td><td>ds Tot PF Z 3 9 5 5 2 1 4 0 0 36 33 40 0 36 33 40 0 36 33 40 0 36 33 300% 51.5% ds 7 4 7 4 10 12 4 0 0 0 10 13 4 0 0</td><td>TP
4
10
4
10
4
10
4
19
5
0
6
11
8
0
6
11
8
0
12
79
7
7
7
7
7
7
7
7
7
7
7
7
7</td><td>A O 7 </td><td>TO
0
2
1
1
2
0
0
2
4
0
2
2
4
0
2
2
4
0
2
2
1
1
6
1
7
0
0
3
1
1
2
7
7
0
0
0
2
1
1
1
1
2
0
1
1
1
1
1
1
1
1
1
1</td><td>Blk
0
0
0
0
0
0
0
0
0
0
0
0
0</td><td>0
2
0
0
0
0
0
0
0
0
0
0
1
4
4
8
8
8
8
8
8
8
1
0
1
1
0
1
1
0
1
1
0
0
0
0</td></tr> <tr><td>ast FG
argest
RK lee
Sout
10
10
10
11
10
10
11
10
10
11
10
10
10</td><td>Iead - ARK by 5 1st-09-37, MSU by
if or 05:02. MSU led for 32:00. Gan
CAME 20
(a) (b) (c) (c) (c) (c) (c) (c) (c) (c) (c) (c</td><td>f f f g g
g</td><td>Total
FG-FGA
J-4
5-9
1-3
8-13
1-6
0-0
2-3
4-7
3-3
0-0
3-7
28-55
ad half: 12
rotal
FG-FGA
1-2
28-55
ad half: 12
rotal
FG-FGA
1-2
1-2
1-2
2-7
0-2
5-16
2-6
0-0</td><td>ARKAN:
9, 2020
3-Ptr
FG-FGA
1-3
0-0
0-1
3-7
0-4
0-0
0-0
0-0
0-0
0-0
0-0
0-0
0-0
0-0</td><td>SAS • Fayeti 1-2 0-1 2-2 3-4 0-2 3-4 0-2 3-4 0-2 3-4 0-2 3-4 0-2 3-4 0-2 3-4 0-2 4.5 17-33 4% 6a 2% 6a 2% 6a 17-33 4% 6a 7 6a 7 7 6a 7 6a 7 7 8 7 8 7</td><td>Signal Reboun Off Def 0 2 7 0 2 7 0 2 7 0 2 0 3 0 1 2 3 0 3 0 0 3 0 0 5 0 1 2 3 0 0 0 0 0 0 0 1 0 0 1 0 0 1 0 0 1 0 0 0 0</td><td>45 Tot PF 2 3 3 4 0 3 4 0 3 4 0 3 3 4 0 3 3 4 0 3 3 4 0 3 3 4 0 3 0 3 3 4 0 3 0 3 4 1 1 3 4 3 1 3 4 3 1 3 0 0 1 3 0 0 1 3</td><td>TP
4
4
100
4
119
5
0
0
6
6
111
8
0
0
6
111
8
0
0
6
111
8
0
0
12
79
79
79
79
79
79
79
79
79
79
70
79
70
70
70
70
70
70
70
70
70
70
70
70
70</td><td>A O 7 </td><td>то
0
2
1
1
2
4
0
2
1
1
2
4
0
2
2
1
1
1
2
2
4
0
2
2
1
1
1
2
2
4
0
0
2
1
1
1
2
0
0
2
1
1
1
2
0
0
2
1
1
1
2
0
0
2
1
1
1
2
0
0
2
1
1
1
2
0
0
2
1
1
1
2
0
0
2
1
1
1
2
0
0
2
1
1
1
2
0
0
2
1
1
1
2
0
0
2
1
1
1
2
0
0
2
1
1
1
2
0
0
2
1
1
1
2
0
0
2
2
1
1
1
2
0
0
2
2
1
1
1
2
0
0
2
2
1
1
1
2
0
0
2
2
1
1
1
2
0
0
0
2
2
1
1
1
2
0
0
2
2
1
1
1
2
0
0
2
2
1
1
1
2
0
0
2
2
1
1
0
0
0
2
1
1
0
0
0
2
1
1
0
0
0
0
0
0
0
0
0
0
0
0
0</td><td>Blk
0
1
1
1
0
0
0
0
0
0
0
0
0
0
0
0
0
0
0</td><td>0
2
0
0
0
0
0
0
0
0
0
0
0
0
0
1
4
2
8
8
8
8
9
7
8
9
7
8
9
7
8
9
7
8
9
7
8
9
7
8
9
7
8
9
7
8
9
7
8
9
7
8
9
7
8
9
7
8
9
7
8
9
7
8
9
7
9
9
9
9</td></tr> <tr><td>ast FG
argest
RK led
Gout
#
0
1
1
4
0
5
5
0
2
2
3
3
4
4
2
5
5
5
3
0
0
1
1
3
4
4</td><td>Itead - ARK by 5 13:09:37, MSU by
Ifor 05:02, MSU led for 32:00. Gan
GAME 20
Solution 79 • 12-8, 4-3
Player
Justin Minaya
Maik Kotsar
Keyshawn Bryant
AJ. Lawson
Jermaine Couisnard
TJ. Moss
Jalyn McCreary
Trae Hannibal
Wildens Leveque
Alanzo Frink
Jair Bolden
Team
Totals
FG % 1st Half: 16-28
ST
FG % 1st Half: 2-9
ZE FT% 1st Half: 4-9
Hayer
Player
Player
Adrio Bailey
Reggie Chaney
Jalen Harris
Mason Jones
Jimmy Whitt Jr.
Jeantal Cylla
Isaiah Joe
Desi Sills
Ethan Henderson</td><td>f f f g g g</td><td>If or 02:58.
79
Jan. 2
Total
FG-FGA
1-4
5-9
1-3
8-13
1-6
0-0
2-3
4-7
3-7
0-0
3-7
28-55
nd half: 12
Total
FG-FGA
2-4
1-2
1-2
1-2
1-2
1-2
5-16
2-6</td><td>ARKAN: 9, 2020 3-Ptr FG-FGA 1-3 0-0 1-3 0-1 3-7 0-4 0-0 0-0 0-0 0-0 0-0 0-0 0-0 0-0 0-0 0-0 0-0 0-0 0-0 0-0 0-0 2-5 6-20 **27 44 0-0 0-2-5 6-20 **27 44 54 0-0 1-1 3-Ptr FG-FGA 0-0 1-2 1-6 0-7 1-7 1-8 0-1 1-1 5-14 0-3 </td><td>SAS • Fayeti 1-2 0-1 2-2 3-4 0-2 3-4 0-2 3-6 2-4 17-33 4% 6a 2% 6a 1-4 1-4 1-4 1-4 1-4 5-8</td><td>Reboun Off Def 0 2 2 7 0 5 0 1 2 7 0 2 0 5 0 1 2 0 3 0 0 3 0 0 5 31 me: 28-55 me: 6-20 me: 6-20 0 0 0 2 5 1 0 0 0 2 5 1 4 1 1 1 2 1 4 1 0 1 0 1 0 1 0 1 0 3 0 0</td><td>ds Tot PF Z 3 9 5 5 2 1 4 0 0 36 33 40 0 36 33 40 0 36 33 40 0 36 33 300% 51.5% ds 7 4 7 4 10 12 4 0 0 0 10 13 4 0 0</td><td>TP
4
4
100
4
119
5
0
0
6
6
111
8
0
0
6
111
8
0
0
6
111
8
0
0
12
79
79
79
79
79
79
79
79
79
79
70
79
70
70
70
70
70
70
70
70
70
70
70
70
70</td><td>A O 7 </td><td>TO
0
2
1
1
2
0
0
2
4
0
2
2
4
0
2
2
4
0
2
2
1
1
6
1
7
0
0
3
1
1
2
7
7
0
0
0
2
1
1
1
1
2
0
1
1
1
1
1
1
1
1
1
1</td><td>Blk
0
0
0
0
0
0
0
0
0
0
0
0
0</td><td>0
2
0
0
0
0
0
0
0
0
0
0
1
4
4
8
8
8
8
8
8
8
1
0
1
1
0
1
1
0
1
1
0
0
0
0</td></tr> <tr><td>ast FG
argest
RK led
Gout
#
0
1
1
4
0
5
5
0
2
2
3
3
4
4
2
5
5
5
3
0
0
1
1
3
4
4</td><td>Iead - ARK by 5 1st-09-37, MSU by
if or 05:02. MSU led for 32:00.
Gan
CAME 20
(a) (b) (c) (c) (c) (c) (c) (c) (c) (c) (c) (c</td><td>1% 2 1% 2 1% 2 1% 2 f f f f g g<td>Total
FG-FGA
J-4
5-9
1-3
8-13
1-6
0-0
2-3
4-7
3-3
0-0
3-7
28-55
ad half: 12
rotal
FG-FGA
1-2
28-55
ad half: 12
rotal
FG-FGA
1-2
1-2
1-2
2-7
0-2
5-16
2-6
0-0</td><td>ARKAN: 9, 2020 3-Ptr FG-FGA 1-3 0-0 0-1 3-7 0-0 0-0 0-0 0-0 0-0 0-0 0-0 0-0 0-0 0-0 0-0 0-0 0-0 2-27 46 0-0 2-27 46 0-0 0-1 2-24 54 0-0 0-1 1-2 1-6 0-0 0-1 5-14 0-3 0-0 7-26</td><td>SAS • Fayeti 1-2 0-1 2-2 3-4 0-2 3-4 0-2 3-4 0-2 3-4 0-2 4% 6a 2.4 17-33 4% 6a 2% 6a 2% 6a 2% 6a 7-733 4% 6a 6a 7 7 7 7 6a 6a 6a 6a 6a 6a 6a 6a 6a 7 7 7 8 9 9 9 1-4 15-16 3-6 <td>Signal Reboun Off Def 0 2 7 0 2 7 0 2 7 0 2 0 3 0 1 2 3 0 3 0 0 3 0 0 5 0 1 2 3 0 0 0 0 0 0 0 1 0 0 1 0 0 1 0 0 1 0 0 0 0</td><td>45 Tot PF 2 3 3 4 0 3 4 0 3 4 0 3 3 4 0 3 3 4 0 3 3 4 0 3 3 4 0 3 0 3 3 4 0 3 0 3 4 1 1 3 4 3 1 3 4 3 1 3 0 0 1 3 0 0 1 3</td><td>TP
4
4
10
0
4
4
19
5
5
0
0
6
6
11
1
8
0
0
6
11
1
8
0
0
12
7
9
7
9
7
9
7
7
7
7
7
7
7
7
7
7
7
7
7</td><td>A O 7 </td><td>то
0
2
1
1
2
4
0
2
1
1
2
4
0
2
2
1
1
1
2
2
4
0
2
2
1
1
1
2
2
4
0
0
2
1
1
1
2
0
0
2
1
1
1
2
0
0
2
1
1
1
2
0
0
2
1
1
1
2
0
0
2
1
1
1
2
0
0
2
1
1
1
2
0
0
2
1
1
1
2
0
0
2
1
1
1
2
0
0
2
1
1
1
2
0
0
2
1
1
1
2
0
0
2
1
1
1
2
0
0
2
1
1
1
2
0
0
2
2
1
1
1
2
0
0
2
2
1
1
1
2
0
0
2
2
1
1
1
2
0
0
2
2
1
1
1
2
0
0
0
2
2
1
1
1
2
0
0
2
2
1
1
1
2
0
0
2
2
1
1
1
2
0
0
2
2
1
1
0
0
2
2
1
1
0
0
2
1
1
0
0
0
2
1
1
2
0
0
0
0
0
0
0
0
0
0
0
0
0</td><td>Blk
0
1
1
1
0
0
0
0
0
0
0
0
0
0
0
0
0
0
0</td><td>0
2
0
0
0
0
0
0
0
0
0
0
0
0
0
1
4
2
8
8
8
8
9
7
8
9
7
8
9
7
8
9
7
8
9
7
8
9
7
8
9
7
8
9
7
8
9
7
8
9
7
8
9
7
8
9
7
8
9
7
8
9
7
8
9
7
9
9
9
9</td></td></td></tr> <tr><td>sist FG Gout
mrgessigned
0
1
1
4
0
0
1
1
4
2
5
5
0
0
1
1
4
2
5
5
5
3
0
1
1
3
4
-
-
-
-
-
-
-
-
-
-
-
-
-</td><td>Itead - ARK by 5 13:09:37, MSU by
for 05:02, MSU led for 32:00. Gan
GAME 20
Solution 20:00 Construction
h Carolina 79 • 12-8, 4-3
Player
Justin Minaya
Maik Kotsar
Keyshawn Bryant
AJ. Lawson
Jermaine Couisnard
T.J. Moss
Jalyn McCreary
Trae Hannibal
Wildens Leveque
Alanzo Frink
Jair Bolden
Team
Totals
FG % 1st Half: 16-28
SI
SG % 1st Half: 4-9
Keyshawn
Totals
FG % 1st Half: 4-9
Keyshawn
SI
SI
SI
SI
SI
SI
SI
SI
SI
SI</td><td>93% 2 33% 2</td><td>ifor 02:58.
79
Jan. 2
Total
FG-FGA
1-4
5-9
1-3
8-13
1-6
0-2-3
4-7
3-3
4-7
3-3
0-0
3-7
28-55
ad half: 12
FG-FGA
2-4
FG-FGA
2-4
1-2
1-2
1-2
1-2
1-2
1-2
1-2
1-2</td><td>ARKAN: 9, 2020 3-Ptr FG-FGA 1-3 0-0 0-1 3-7 0-4 0-0 0-0 0-0 0-0 0-0 0-0 0-0 0-0 0-0 0-0 0-0 0-0 0-0 0-0 0-0 0-1 5-24 54 0-0 0-1 1-2 3-Ptr FG-FGA 0-0 1-2 1-6 0-0 0-1 5-14 0-3 0-0 7-26</td><td>SAS • Fayeti FT-FTA 1-2 0-1 2-2 3-4 0-2 3-6 2-4 17-33 4% 6a 4% 6a 2% 6a 0-0 1-4 1-4 1-4 5-16 3-6 0-0 1-2 5-8 0-0 12 5-8 0-0 12 5-8 0-0 12 5-8 0-0 12 5-8 0-0 12 5-8 0-0 12 5-8 0-0 12 5-8 0-0 26-40</td><td>Signal Off Def 0 2 7 0 2 7 0 2 7 0 2 7 0 1 2 3 0 0 3 0 0 3 0 0 3 0 0 3 0 0 0 0 0 0 0 0 0 0 0 1 2 1 1 1 0 0 1 1 1 1 1 <trr> <</trr></td><td>45 Tot PF ds 7 3 9 5 2 3 4 0 0 3 4 0 0 3 4 0 0 3 4 0 0 3 4 0 0 3 4 0 0 3 4 0 0 3 4 5 5 12 4 3 1 1 3 4 0 0 0 1 1 3 0 3 0 3 0 3 0 3 0 3 0 3 0 3 0 3 1 <</td><td>TP
d Walt
TP
d
Walt
TP
d
4
4
10
4
4
10
4
10
4
10
4
10
12
79
7
7
7
7
7
7
7
7
7
7
7
7
7</td><td>A O 7 </td><td>то
0
2
1
1
2
4
0
2
1
1
2
4
0
2
2
1
1
1
2
2
4
0
2
2
1
1
1
2
2
4
0
0
2
1
1
1
2
0
0
2
1
1
1
2
0
0
2
1
1
1
2
0
0
2
1
1
1
2
0
0
2
1
1
1
2
0
0
2
1
1
1
2
0
0
2
1
1
1
2
0
0
2
1
1
1
2
0
0
2
1
1
1
2
0
0
2
1
1
1
2
0
0
2
1
1
1
2
0
0
2
1
1
1
2
0
0
2
2
1
1
1
2
0
0
2
2
1
1
1
2
0
0
2
2
1
1
1
2
0
0
2
2
1
1
1
2
0
0
0
2
2
1
1
1
2
0
0
2
2
1
1
1
2
0
0
2
2
1
1
1
2
0
0
2
2
1
1
0
0
2
2
1
1
0
0
2
1
1
0
0
0
2
1
1
2
0
0
0
0
0
0
0
0
0
0
0
0
0</td><td>Blk
0
1
1
1
0
0
0
0
0
0
0
0
0
0
0
0
0
0
0</td><td>0 2 0 1 0 0 0 0 0 0 0 0 1 0 0 0 0 0 0 0</td></tr> <tr><td>st FG Gott
rrgests/kler
0
0
1
1
4
0
0
1
1
4
0
0
5
1
1
4
2
2
2
2
2
2
2
2
2
2
2
2
2
2
2
2
2</td><td>Itead - ARK by 5 13:09:37, MSU by
Ifor 05:02, MSU led for 32:00. Gan
GAME 20
SAME /td><td>1% 2 1% 2 1% 2 1% 2 3% 2</td><td>ifor 02:58.
79
Jan. 2
Total
FG-FGA
1-4
5-9
1-3
8-13
1-6
0-2-3
4-7
3-3
4-7
3-3
0-0
3-7
28-55
ad half: 12
FG-FGA
2-4
FG-FGA
2-4
1-2
1-2
1-2
1-2
1-2
1-2
1-2
1-2</td><td>ARKAN: 9, 2020 3-Ptr FG-FGA 1-3 0-0 0-1 3-7 0-4 0-0 0-0 0-0 0-0 0-0 0-0 0-0 0-0 0-0 0-0 0-0 0-0 0-0 0-0 0-0 0-1 1-2 1-6 0-0 0-1 1-2 1-6 0-0 0-1 1-2 1-6 0-0 0-1 5-14 0-3 0-726</td><td>SAS • Fayeti 1-2 0-1 2-2 3-4 0-2 3-4 0-2 3-4 0-2 3-6 2-4 0-2 4.5 17-33 4% 6a 2% 6a 0-0 1-4 15-16 3-6 0-0 1-2 5-8 0-0 1-2 5-8 0-0 1-2 5-8 0-0 26-40 2% Ga</td><td>Reboun Off Def 0 2 2 7 0 2 2 7 0 2 2 0 2 0 1 0 0 1 0 1 0 0 1 2 1 0 1 2 <trr> <</trr></td><td>45 Tot PF Z 3 9 5 5 2 1 4 0 0 3 4 0 0 36 33 30.0% 5.15% 5 2 3 4 0 0 36 33.00% 51.5% 5 7 4 5 5 12 4 3 1 4 0 0 0 1 1 36 23 36 23 36 23 40.7% 26.9%</td><td>TP
4
4
4
10
4
4
19
5
0
0
6
6
11
8
0
0
6
11
8
0
0
11
8
0
12
7
9
7
7
7
7
7
7
7
7
7
7
7
7
7</td><td>A O 7 </td><td>то
0
2
1
1
2
4
0
2
1
1
2
4
0
2
2
1
1
1
2
2
4
0
2
2
1
1
1
2
2
4
0
0
2
1
1
1
2
0
0
2
1
1
1
2
0
0
2
1
1
1
2
0
0
2
1
1
1
2
0
0
2
1
1
1
2
0
0
2
1
1
1
2
0
0
2
1
1
1
2
0
0
2
1
1
1
2
0
0
2
1
1
1
2
0
0
2
1
1
1
2
0
0
2
1
1
1
2
0
0
2
1
1
1
2
0
0
2
2
1
1
1
2
0
0
2
2
1
1
1
2
0
0
2
2
1
1
1
2
0
0
2
2
1
1
1
2
0
0
0
2
2
1
1
1
2
0
0
2
2
1
1
1
2
0
0
2
2
1
1
1
2
0
0
2
2
1
1
0
0
2
2
1
1
0
0
2
1
1
0
0
0
2
1
1
2
0
0
0
0
0
0
0
0
0
0
0
0
0</td><td>Blk
0
1
1
1
0
0
0
0
0
0
0
0
0
0
0
0
0
0
0</td><td>0
2
0
1
0
0
0
0
0
0
0
0
0
0
0
0
0
0
1
4
8
8
8
8
9
1
0
0
1
1
0
0
0
0
0
0
0
0
0
0
0
0
0
0</td></tr> | Si Reboun Off Def 0 2 2 7 0 5 0 1 2 3 0 0 1 2 0 3 0 0 5 31 me: 28-55 me: 28-55 0 1 0 3 0 0 5 31 me: 28-55 0 1 7 0 6-20 2 7 0 7 0 7 0 8 6-20 2 5 1 4 1 11 | 45 Tot PF 2 3 3 4 0 3 3 4 0 3 3 4 0 3 3 4 0 3 3 4 0 3 3 4 0 36 33 300% 515% 5 4 7 4 7 4
5 12 4 | 7777
764 Walt
100
100
4
111
8
00
6
6
111
8
00
6
111
8
00
6
111
79
79
79
79 | 9
7
7
1
1
1
1
1
1
1
1
1
1 | TO
0
2
1
1
2
0
2
2
4
0
2
2
1
6
1
6
7
7 | Blk
0
1
1
1
0
0
0
0
0
0
0
0
0
0
0
0
0
0
0 | 0
2
0
1
0
0
0
0
0
0
0
0
0
0
0
0
0 | ast FG
argest
RK lea
60000
1
4
0
0
5
5
1
1
4
2
2
5
0
2
2
3
3 | Iead - ARK by 5 1st-09-37, MSU by
if or 05:02. MSU led for 32:00. Gan
CAME 20
(a) (b) (c) (c) (c) (c) (c) (c) (c) (c) (c) (c | f f f f f 2% 2% 2 f f f g g g | If or 02:58.
79
Jan. 2
Total
FG-FGA
1-4
5-9
1-3
8-13
1-6
0-0
2-3
4-7
3-7
28-55
nd half: 12
0-0
3-7
28-55
nd half: 12
Total
FG-FGA
2-4
1-2
1-2
1-2
1-2
2-7 | ARKAN: 9, 2020 3-Ptr FG-FGA 1-3 0-0 1-3 0-1 3-7 0-4 0-0 0-0 0-0 0-0 0-0 0-0 0-0 0-0 0-0 0-0 0-0 0-0 0-0 0-0 0-0 2-5 6-20 2-27 44 0-0 0-2-5 54-20 3-Ptr FG-FGA 0-0 1-2 1-6 0-0 | SAS • Fayeti 1-2 0-1 2-2 3-4 0-2 3-4 0-2 3-6 2-4 17-33 4% Ga 4% Ga FT-FTA 0-0 1-4 1-4 1-4 3-6 | Reboun Off Def 0 2 2 2 2 0 2 2 0 2 0 0 0 1 0 <t< td=""><td>45 rk. • BU ds 701 701 PF 2 3 3 4 3 2 3 4 3 2 3 4 0 0 36 33 5 5 6 3 4 3 0 0 36 33 5 5 7 4 5 5 12 4 3 1</td><td>TP
4
10
6
11
12
79
79
79
79
79
79
79
79
79
79</td><td>9
7
7
7
7
7
7
7
7
7
7</td><td>то
16
10
10
10
10
10
10
10
10
10
10</td><td>Blk
0
1
1
0
0
0
0
0
0
0
0
0
0
0
0
0
0
0
0</td><td>0
2
0
1
0
0
0
0
0
0
0
0
0
0
0
0
0</td></t<> | 45 rk. • BU ds 701 701 PF 2 3 3 4 3 2 3 4 3 2 3 4 0 0 36 33 5 5 6 3 4 3 0 0 36 33 5 5 7 4 5 5 12 4 3 1 | TP
4
10
6
11
12
79
79
79
79
79
79
79
79
79
79 | 9
7
7
7
7
7
7
7
7
7
7 | то
16
10
10
10
10
10
10
10
10
10
10 | Blk
0
1
1
0
0
0
0
0
0
0
0
0
0
0
0
0
0
0
0 | 0
2
0
1
0
0
0
0
0
0
0
0
0
0
0
0
0 | ast FG
argest
argest
RK lea
6001
10
10
10
10
10
10
10
10
10
10
10
10 | Itead - ARK by 5 1st-09-37, MSU by
ifor 05:02, MSU led for 32:00. Gan
GAME 20
Solution 79 • 12-8, 4-3
Player
Justin Minaya
Maik Kotsar
Keyshawn Bryant
AJ. Lawson
Jermaine Couisnard
TJ. Moss
Jalyn McCreary
Trae Hannibal
Wildens Leveque
Alanzo Frink
Jair Bolden
Team
Totals
FG % 1st Half: 16-28
SF 57
SF 6% 1st Half: 2-9
ZF 7% 1st Half: 4-9
Hayer
Adrio Bailey
Reggie Chaney
Jalen Harris
Mason Jones
Jimmy Whitt Jr.
Jeantal Cylla | f f f g g
 g g g g g g g g g g g g g g g g g g g g g g g g g g g g g | ifor 02:58.
79
Jan. 2
Total
FG-FGA
1-4
5-9
1-3
8-13
1-6
0-0
2-3
4-7
3-3
0-0
3-7
28-55
nd half: 12
nd half: 12
Total
FG-FGA
2-4
1-2
9-15
2-7
0-2 | ARKAN: 9, 2020 3-Ptr FG-FGA 1-3 0-0 0-1 3-7 0-4 0-0 0-0 0-0 0-0 0-0 0-0 0-0 0-0 0-0 0-0 0-0 0-0 0-0 0-0 0-0 0-0 0-12 1-6 0-0 0-1 | SAS • Fayeti FT-FTA 1-2 0-1 2-2 3-4 0-2 2-3 3-6 2-4 0-2 4% 6a 4% 6a 2% 6a 1-4 15-16 3-6 0-0 | Reboun Off Def 0 2 7 0 2 7 0 2 7 0 2 0 1 2 0 1 2 0 | 45 Tot PF ds 701 7 2 3 9 5 2 1 4 0 0 3 4 0 0 36 33 300% 51.5% ds 7 4 5 12 4 3 1 2 4 3 0 | TP
4
4
10
4
10
4
10
4
10
4
10
10
4
11
8
0
0
6
11
8
7
7
7
7
7
7
7
7
7
7
7
7
7 | A O 1 2 2 4 0 1 1 3 14 14 | TO
0
2
1
1
2
0
2
2
4
0
2
2
1
1
1
2
0
2
2
1
1
1
2
0
2
2
1
1
1
2
0
2
2
1
1
1
2
0
2
0 | Blk
0
1
1
1
0
0
0
0
0
0
0
0
0
0
0
0
0
0
0 | 0
2
0
1
0
0
0
0
0
0
0
1
2
5
1
0
1
1
1
1
1
1 | Arka
Arka
Arka
00
01
02
02
03
03
03
03
03
03
03
03
03
03 | Itead - ARK by 5 1st-09-37, MSU by
if or 05:02. MSU led for 32:00. Gan
GAME 20
Solution 200 Solution 200
h Carolina 79 • 12-8, 4-3
Player
Justin Minaya
Maik Kotsar
Keyshawn Bryant
A.J. Lawson
Jermaine Couisnard
T.J. Moss
Jalyn McCreary
Trae Hannibal
Wildens Leveque
Alanzo Frink
Jair Bolden
Team
Totals
FG % 1st Half: 16-28
SZ, FT % 1st Half: 4-9
Keyse
Keyse
Keyse
Adrio Bailey
Reggie Chaney
Jalen Harris
Mason Jones
Jimmy Whit Jr.
Jeantal Cylla
Isaiah Joe | f f f g g g | If or 02:58.
79
Jan. 2
Total
FG-FGA
1-4
5-9
1-3
8-13
1-6
0-0
2-3
4-7
3-7
28-55
nd half: 12
0-0
3-7
28-55
nd half: 12
Total
FG-FGA
2-4
1-2
1-2
1-2
1-2
2-7 | ARKAN: 9, 2020 3-Ptr FG-FGA 1.3 0.0 0.1 3.7 0.4 0.0 0.1 5.14 | SAS • Fayeti 1-2 0-1 2-2 3-4 0-2 3-4 0-2 3-4 0-2 3-4 0-2 3-4 0-2 3-4 0-2 4.5 17-33 4% 6a 2% 6a 6b | Reboun Off Def 0 2 2 7 0 5 0 1 2 3 0 0 1 2 0 3 0 0 1 2 0 3 0 0 0 3 0 0 0 3 0 0 0 3 0 0 0 3 0 0 0 3 0 0 0 1 0 1 0 0 1 1 2 1 0 0 | 45 Tot PF 2 3 3 4 0 3 3 4 0 3 3 4 0 3 3 4 0 3 3 4 0 3 0 36 33 300% 515% 5 2 4 7 4 5 5 12 4 3 1 0 1 | TP
4
4
10
00
6
6
11
18
0
6
6
11
18
0
0
6
11
18
0
0
6
11
1
8
0
0
12
79
79
79
79
79
79
79
79
79
79
79
70
70
70
70
70
70
70
70
70
70
70
70
70 | 9
7
7
7
7
7
7
7
7
7
7 | то
16
10
10
10
10
10
10
10
10
10
10 | Blk
0
1
1
1
0
0
0
0
0
0
0
0
0
0
0
0
0
0
0 | 0
2
0
1
0
0
0
0
0
0
0
0
0
0
0
1
4
8
8
8
8
8
1
0
1
0
1
1
0
1
1
0
1
1
1
1
1 | Arka
Arka
Arka
00
01
02
02
03
03
03
03
03
03
03
03
03
03 | Itead - ARK by 5 1st-09-37, MSU by
ifor 05:02, MSU led for 32:00. Gan
GAME 20
Solution 79 • 12-8, 4-3
Player
Justin Minaya
Maik Kotsar
Keyshawn Bryant
AJ. Lawson
Jermaine Couisnard
TJ. Moss
Jalyn McCreary
Trae Hannibal
Wildens Leveque
Alanzo Frink
Jair Bolden
Team
Totals
FG % 1st Half: 16-28
SF 57
SF 6% 1st Half: 2-9
ZF 7% 1st Half: 4-9
Hayer
Adrio Bailey
Reggie Chaney
Jalen Harris
Mason Jones
Jimmy Whitt Jr.
Jeantal Cylla | f f f g g g | ifor 02:58.
79
Jan. 2
Total
FG-FGA
1-4
5-9
1-3
8-13
1-6
0-0
2-3
4-7
3-3
0-0
3-7
28-55
nd half: 12
nd half: 12
Total
FG-FGA
2-4
1-2
9-15
2-7
0-2 | ARKAN: 9, 2020 3-Ptr FG-FGA 1-3 0-0 0-1 3-7 0-4 0-0 0-0 0-0 0-0 0-0 0-0 0-0 0-0 0-0 0-0 0-0 0-0 0-0 0-0 0-0 0-0 0-12 1-6 0-0 0-1 | SAS • Fayeti FT-FTA 1-2 0-1 2-2 3-4 0-2 2-3 3-6 2-4 0-2 4% 6a 4% 6a 2% 6a 1-4 15-16 3-6 0-0 | Reboun Off Def 0 2 7 0 2 7 0 2 7 0 2 0 1 2 0 1 2
 0 0 | 45 Tot PF ds 701 7 2 3 9 5 2 1 4 0 0 3 4 0 0 36 33 300% 51.5% ds 7 4 5 12 4 3 1 2 4 3 0 | 7777
76 Walt
1997
40
40
40
40
40
40
40
40
40
40
40
40
40 | A O 1 2 2 4 0 1 1 3 14 14 | TO
0
2
1
1
2
0
2
2
4
0
2
2
1
1
1
2
0
2
2
1
1
1
2
0
2
2
1
1
1
2
0
2
2
1
1
1
2
0
2
0 | Blk
0
1
1
1
0
0
0
0
0
0
0
0
0
0
0
0
0
0
0 | 0
2
0
1
0
0
0
0
0
0
0
1
2
5
1
0
1
1
1
1
1
1 | ast FG
argest
RK lee
60000
11
12
14
10
10
11
12
14
10
10
11
12
14
12
15
15
15
15
15
15
15
15
15
15
15
15
15 | Itead - ARK by 5 1st-09-37, MSU by
if or 05:02. MSU led for 32:00. Gan
GAME 20
Solution 200 Solution 200
h Carolina 79 • 12-8, 4-3
Player
Justin Minaya
Maik Kotsar
Keyshawn Bryant
A.J. Lawson
Jermaine Couisnard
T.J. Moss
Jalyn McCreary
Trae Hannibal
Wildens Leveque
Alanzo Frink
Jair Bolden
Team
Totals
FG % 1st Half: 16-28
SZ, FT % 1st Half: 4-9
Keyse
Keyse
Keyse
Adrio Bailey
Reggie Chaney
Jalen Harris
Mason Jones
Jimmy Whit Jr.
Jeantal Cylla
Isaiah Joe | f f f g g g | ifor 02:58.
79
Jan. 2
Total
FG-FGA
1-4
5-9
1-3
8-13
1-6
0-0
2-3
4-7
3-3
0-0
3-7
28-55
ad half: 12
rotal
FG-FGA
And half: 12
FG-FGA
FG-FGA
FG-FGA
2-4
1-2
1-2
1-2
5-16 | ARKAN: 9, 2020 3-Ptr FG-FGA 1.3 0.0 0.1 3.7 0.4 0.0 0.1 5.14 | SAS • Fayeti 1-2 0-1 2-2 3-4 0-2 3-4 0-2 3-4 0-2 3-4 0-2 3-4 0-2 3-4 0-2 4.5 17-33 4% 6a 2% 6a 6b | Reboun Off Def 0 2 2 7 0 5 0 1 2 3 0 0 1 2 0 3 0 0 1 2 0 3 0 0 0 3 0 0 0 3 0 0 0 3 0 0 0 3 0 0 0 3 0 0 0 1 0 1 0 0 1 1 2 1 0 0 | 45 Tot PF 2 3 3 4 0 3 3 4 0 3 3 4 0 3 3 4 0 3 3 4 0 3 0 36 33 300% 515% 5 2 4 7 4 5 5 12 4 3 1 0 1 | TP
4
10
4
10
4
10
4
19
5
0
6
11
8
0
6
11
8
0
12
79
7
7
7
7
7
7
7
7
7
7
7
7
7 | A O 1 2 2 4 0 1 1 3 14 14 A 0 0 3 4 0 0 3 4 0 0 0 3 0 | то
0
2
1
1
2
0
2
2
4
0
2
2
4
0
2
2
4
0
2
2
1
1
1
2
0
2
2
4
0
2
2
3
1
1
2
0
2
2
4
0
2
2
3
1
1
0
2
2
1
1
0
2
2
1
1
0
0
2
2
1
1
0
0
2
2
1
1
0
0
2
2
0
0
2
0
2 | Blk
0
1
1
1
0
0
0
0
0
0
0
0
0
0
0
0
0
0
0 | 0
2
0
1
0
0
0
0
0
0
0
0
0
0
0
1
4
8
8
8
8
8
1
0
1
0
1
1
0
1
1
0
1
1
1
1
1 | ast FG
argesta
Gout | Itead - ARK by 5 13:09:37, MSU by
Ifor 05:02, MSU led for 32:00. Gan
GAME 20
Solution 79 • 12-8, 4-3
Player
Justin Minaya
Maik Kotsar
Keyshawn Bryant
AJ. Lawson
Jermaine Couisnard
TJ. Moss
Jalyn McCreary
Trae Hannibal
Wildens Leveque
Alanzo Frink
Jair Bolden
Team
Totals
FG % 1st Half: 16-28
ST
FG % 1st Half: 2-9
ZE FT% 1st Half: 4-9
Hayer
Player
Player
Adrio Bailey
Reggie Chaney
Jalen Harris
Mason Jones
Jimmy Whitt Jr.
Jeantal Cylla
Isaiah Joe
Desi Sills
Ethan Henderson | f f f g g g | If or 02:58.
79
Jan. 2
Total
FG-FGA
1-4
5-9
1-3
8-13
1-6
0-0
2-3
4-7
3-7
0-0
3-7
28-55
nd half: 12
Total
FG-FGA
2-4
1-2
1-2
1-2
1-2
1-2
5-16
2-6 | ARKAN: 9, 2020 3-Ptr FG-FGA 1-3 0-0 1-3 0-1 3-7 0-4 0-0 0-0 0-0 0-0 0-0 0-0 0-0 0-0 0-0 0-0 0-0 0-0 0-0 0-0 0-0 2-5 6-20 **27 44 0-0 0-2-5 6-20 **27 44 54 0-0 1-1 3-Ptr FG-FGA 0-0 1-2 1-6 0-7 1-7 1-8 0-1 1-1 5-14 0-3 | SAS • Fayeti 1-2 0-1 2-2 3-4 0-2 3-4 0-2 3-6 2-4 17-33 4% 6a 2% 6a 1-4 1-4 1-4 1-4 1-4 5-8 | Reboun Off Def 0 2 2 7 0 5 0 1 2 7 0 5 0 1 0 0 1 2 0 3 0 0 0 3 0 0 0 3 0 0 5 31 me: 28-55 me: 6-20 me: 17-33 Reboun Off 0 2 5 1 4 1 1 1 2 1 4 1 0 0 1 2 1 1 0 1 0 3 0 0 | ds Tot PF Z 3 9 5 5 2 1 4 0 0 36 33 40 0 36 33 40 0 36 33 40 0 36 33
 300% 51.5% ds 7 4 7 4 10 12 4 0 0 0 10 13 4 0 0 | TP
4
10
4
10
4
10
4
19
5
0
6
11
8
0
6
11
8
0
12
79
7
7
7
7
7
7
7
7
7
7
7
7
7 | A O 7 | TO
0
2
1
1
2
0
0
2
4
0
2
2
4
0
2
2
4
0
2
2
1
1
6
1
7
0
0
3
1
1
2
7
7
0
0
0
2
1
1
1
1
2
0
1
1
1
1
1
1
1
1
1
1 | Blk
0
0
0
0
0
0
0
0
0
0
0
0
0 | 0
2
0
0
0
0
0
0
0
0
0
0
1
4
4
8
8
8
8
8
8
8
1
0
1
1
0
1
1
0
1
1
0
0
0
0 | ast FG
argest
RK lee
Sout
10
10
10
11
10
10
11
10
10
11
10
10
10 | Iead - ARK by 5 1st-09-37, MSU by
if or 05:02. MSU led for 32:00. Gan
CAME 20
(a) (b) (c) (c) (c) (c) (c) (c) (c) (c) (c) (c | f f f g g g | Total
FG-FGA
J-4
5-9
1-3
8-13
1-6
0-0
2-3
4-7
3-3
0-0
3-7
28-55
ad half: 12
rotal
FG-FGA
1-2
28-55
ad half: 12
rotal
FG-FGA
1-2
1-2
1-2
2-7
0-2
5-16
2-6
0-0 | ARKAN:
9, 2020
3-Ptr
FG-FGA
1-3
0-0
0-1
3-7
0-4
0-0
0-0
0-0
0-0
0-0
0-0
0-0
0-0
0-0 | SAS • Fayeti 1-2 0-1 2-2 3-4 0-2 3-4 0-2 3-4 0-2 3-4 0-2 3-4 0-2 3-4 0-2 3-4 0-2 4.5 17-33 4% 6a 2% 6a 2% 6a 17-33 4% 6a 7 6a 7 7 6a 7 6a 7 7 8 7 8 7 | Signal Reboun Off Def 0 2 7 0 2 7 0 2 7 0 2 0 3 0 1 2 3 0 3 0 0 3 0 0 5 0 1 2 3 0 0 0 0 0 0 0 1 0 0 1 0 0 1 0 0 1 0 0 0 0 | 45 Tot PF 2 3 3 4 0 3 4 0 3 4 0 3 3 4 0 3 3 4 0 3 3 4 0 3 3 4 0 3 0 3 3 4 0 3 0 3 4 1 1 3 4 3 1 3 4 3 1 3 0 0 1 3 0 0 1 3 | TP
4
4
100
4
119
5
0
0
6
6
111
8
0
0
6
111
8
0
0
6
111
8
0
0
12
79
79
79
79
79
79
79
79
79
79
70
79
70
70
70
70
70
70
70
70
70
70
70
70
70 | A O 7 | то
0
2
1
1
2
4
0
2
1
1
2
4
0
2
2
1
1
1
2
2
4
0
2
2
1
1
1
2
2
4
0
0
2
1
1
1
2
0
0
2
1
1
1
2
0
0
2
1
1
1
2
0
0
2
1
1
1
2
0
0
2
1
1
1
2
0
0
2
1
1
1
2
0
0
2
1
1
1
2
0
0
2
1
1
1
2
0
0
2
1
1
1
2
0
0
2
1
1
1
2
0
0
2
1
1
1
2
0
0
2
1
1
1
2
0
0
2
2
1
1
1
2
0
0
2
2
1
1
1
2
0
0
2
2
1
1
1
2
0
0
2
2
1
1
1
2
0
0
0
2
2
1
1
1
2
0
0
2
2
1
1
1
2
0
0
2
2
1
1
1
2
0
0
2
2
1
1
0
0
0
2
1
1
0
0
0
2
1
1
0
0
0
0
0
0
0
0
0
0
0
0
0 | Blk
0
1
1
1
0
0
0
0
0
0
0
0
0
0
0
0
0
0
0 | 0
2
0
0
0
0
0
0
0
0
0
0
0
0
0
1
4
2
8
8
8
8
9
7
8
9
7
8
9
7
8
9
7
8
9
7
8
9
7
8
9
7
8
9
7
8
9
7
8
9
7
8
9
7
8
9
7
8
9
7
8
9
7
8
9
7
9
9
9
9 | ast FG
argest
RK led
Gout
#
0
1
1
4
0
5
5
0
2
2
3
3
4
4
2
5
5
5
3
0
0
1
1
3
4
4 | Itead - ARK by 5 13:09:37, MSU by
Ifor 05:02, MSU led for 32:00. Gan
GAME 20
Solution 79 • 12-8, 4-3
Player
Justin Minaya
Maik Kotsar
Keyshawn Bryant
AJ. Lawson
Jermaine Couisnard
TJ. Moss
Jalyn McCreary
Trae Hannibal
Wildens Leveque
Alanzo Frink
Jair Bolden
Team
Totals
FG % 1st Half: 16-28
ST
FG % 1st Half: 2-9
ZE FT% 1st Half: 4-9
Hayer
Player
Player
Adrio Bailey
Reggie Chaney
Jalen Harris
Mason Jones
Jimmy Whitt Jr.
Jeantal Cylla
Isaiah Joe
Desi Sills
Ethan Henderson | f f f g g g | If or 02:58.
79
Jan. 2
Total
FG-FGA
1-4
5-9
1-3
8-13
1-6
0-0
2-3
4-7
3-7
0-0
3-7
28-55
nd half: 12
Total
FG-FGA
2-4
1-2
1-2
1-2
1-2
1-2
5-16
2-6 | ARKAN: 9, 2020 3-Ptr FG-FGA 1-3 0-0 1-3 0-1 3-7 0-4 0-0 0-0 0-0 0-0 0-0 0-0 0-0 0-0 0-0 0-0 0-0 0-0 0-0 0-0 0-0 2-5 6-20 **27 44 0-0 0-2-5 6-20 **27 44 54 0-0 1-1 3-Ptr FG-FGA 0-0 1-2 1-6 0-7 1-7 1-8 0-1 1-1 5-14 0-3 | SAS • Fayeti 1-2 0-1 2-2 3-4 0-2 3-4 0-2 3-6 2-4 17-33 4% 6a 2% 6a 1-4 1-4 1-4 1-4 1-4 5-8 | Reboun Off Def 0 2 2 7 0 5 0 1 2 7 0 2 0 5 0 1 2 0 3 0 0 3 0 0 5 31 me: 28-55 me: 6-20 me: 6-20 0 0 0 2 5 1 0 0 0 2 5 1 4 1 1 1 2 1 4 1 0 1 0 1 0 1 0 1 0 3 0 0 | ds Tot PF Z 3 9 5 5 2 1 4 0 0 36 33 40 0 36 33 40 0 36 33 40 0 36 33 300% 51.5% ds 7 4 7 4 10 12 4 0 0 0 10
13 4 0 0 | TP
4
4
100
4
119
5
0
0
6
6
111
8
0
0
6
111
8
0
0
6
111
8
0
0
12
79
79
79
79
79
79
79
79
79
79
70
79
70
70
70
70
70
70
70
70
70
70
70
70
70 | A O 7 | TO
0
2
1
1
2
0
0
2
4
0
2
2
4
0
2
2
4
0
2
2
1
1
6
1
7
0
0
3
1
1
2
7
7
0
0
0
2
1
1
1
1
2
0
1
1
1
1
1
1
1
1
1
1 | Blk
0
0
0
0
0
0
0
0
0
0
0
0
0 | 0
2
0
0
0
0
0
0
0
0
0
0
1
4
4
8
8
8
8
8
8
8
1
0
1
1
0
1
1
0
1
1
0
0
0
0 | ast FG
argest
RK led
Gout
#
0
1
1
4
0
5
5
0
2
2
3
3
4
4
2
5
5
5
3
0
0
1
1
3
4
4 | Iead - ARK by 5 1st-09-37, MSU by
if or 05:02. MSU led for 32:00. Gan
CAME 20
(a) (b) (c) (c) (c) (c) (c) (c) (c) (c) (c) (c | 1% 2 1% 2 1% 2 1% 2 f f f f g g <td>Total
FG-FGA
J-4
5-9
1-3
8-13
1-6
0-0
2-3
4-7
3-3
0-0
3-7
28-55
ad half: 12
rotal
FG-FGA
1-2
28-55
ad half: 12
rotal
FG-FGA
1-2
1-2
1-2
2-7
0-2
5-16
2-6
0-0</td> <td>ARKAN: 9, 2020 3-Ptr FG-FGA 1-3 0-0 0-1 3-7 0-0 0-0 0-0 0-0 0-0 0-0 0-0 0-0 0-0 0-0 0-0 0-0 0-0 2-27 46 0-0 2-27 46 0-0 0-1 2-24 54 0-0 0-1 1-2 1-6 0-0 0-1 5-14 0-3 0-0 7-26</td> <td>SAS • Fayeti 1-2 0-1 2-2 3-4 0-2 3-4 0-2 3-4 0-2 3-4 0-2 4% 6a 2.4 17-33 4% 6a 2% 6a 2% 6a 2% 6a 7-733 4% 6a 6a 7 7 7 7 6a 6a 6a 6a 6a 6a 6a 6a 6a 7 7 7 8 9 9 9 1-4 15-16 3-6 <td>Signal Reboun Off Def 0 2 7 0 2 7 0 2 7 0 2 0 3 0 1 2 3 0 3 0 0 3 0 0 5 0 1 2 3 0 0 0 0 0 0 0 1 0 0 1 0 0 1 0 0 1 0 0 0 0</td><td>45 Tot PF 2 3 3 4 0 3 4 0 3 4 0 3 3 4 0 3 3 4 0 3 3 4 0 3 3 4 0 3 0 3 3 4 0 3 0 3 4 1 1 3 4 3 1 3 4 3 1 3 0 0 1 3 0 0 1 3</td><td>TP
4
4
10
0
4
4
19
5
5
0
0
6
6
11
1
8
0
0
6
11
1
8
0
0
12
7
9
7
9
7
9
7
7
7
7
7
7
7
7
7
7
7
7
7</td><td>A O 7 </td><td>то
0
2
1
1
2
4
0
2
1
1
2
4
0
2
2
1
1
1
2
2
4
0
2
2
1
1
1
2
2
4
0
0
2
1
1
1
2
0
0
2
1
1
1
2
0
0
2
1
1
1
2
0
0
2
1
1
1
2
0
0
2
1
1
1
2
0
0
2
1
1
1
2
0
0
2
1
1
1
2
0
0
2
1
1
1
2
0
0
2
1
1
1
2
0
0
2
1
1
1
2
0
0
2
1
1
1
2
0
0
2
1
1
1
2
0
0
2
2
1
1
1
2
0
0
2
2
1
1
1
2
0
0
2
2
1
1
1
2
0
0
2
2
1
1
1
2
0
0
0
2
2
1
1
1
2
0
0
2
2
1
1
1
2
0
0
2
2
1
1
1
2
0
0
2
2
1
1
0
0
2
2
1
1
0
0
2
1
1
0
0
0
2
1
1
2
0
0
0
0
0
0
0
0
0
0
0
0
0</td><td>Blk
0
1
1
1
0
0
0
0
0
0
0
0
0
0
0
0
0
0
0</td><td>0
2
0
0
0
0
0
0
0
0
0
0
0
0
0
1
4
2
8
8
8
8
9
7
8
9
7
8
9
7
8
9
7
8
9
7
8
9
7
8
9
7
8
9
7
8
9
7
8
9
7
8
9
7
8
9
7
8
9
7
8
9
7
8
9
7
9
9
9
9</td></td> | Total
FG-FGA
J-4
5-9
1-3
8-13
1-6
0-0
2-3
4-7
3-3
0-0
3-7
28-55
ad half: 12
rotal
FG-FGA
1-2
28-55
ad half: 12
rotal
FG-FGA
1-2
1-2
1-2
2-7
0-2
5-16
2-6
0-0 | ARKAN: 9, 2020 3-Ptr FG-FGA 1-3 0-0 0-1 3-7 0-0 0-0 0-0 0-0 0-0 0-0 0-0 0-0 0-0 0-0 0-0 0-0 0-0 2-27 46 0-0 2-27 46 0-0 0-1 2-24 54 0-0 0-1 1-2 1-6 0-0 0-1 5-14 0-3 0-0 7-26 | SAS • Fayeti 1-2 0-1 2-2 3-4 0-2 3-4 0-2 3-4 0-2 3-4 0-2 4% 6a 2.4 17-33 4% 6a 2% 6a 2% 6a 2% 6a 7-733 4% 6a 6a 7 7 7 7 6a 6a 6a 6a 6a 6a 6a 6a 6a 7 7 7 8 9 9 9 1-4 15-16 3-6 <td>Signal Reboun Off Def 0 2 7 0 2 7 0 2 7 0 2 0 3 0 1 2 3 0 3 0 0 3 0 0 5 0 1 2 3 0 0 0 0 0 0 0 1 0 0 1 0 0 1 0 0 1 0 0 0 0</td> <td>45 Tot PF 2 3 3 4 0 3 4 0 3 4 0 3 3 4 0 3 3 4 0 3 3 4 0 3 3 4 0 3 0 3 3 4 0 3 0 3 4 1 1 3 4 3 1 3 4 3 1 3 0 0 1 3 0 0 1 3</td>
<td>TP
4
4
10
0
4
4
19
5
5
0
0
6
6
11
1
8
0
0
6
11
1
8
0
0
12
7
9
7
9
7
9
7
7
7
7
7
7
7
7
7
7
7
7
7</td> <td>A O 7 </td> <td>то
0
2
1
1
2
4
0
2
1
1
2
4
0
2
2
1
1
1
2
2
4
0
2
2
1
1
1
2
2
4
0
0
2
1
1
1
2
0
0
2
1
1
1
2
0
0
2
1
1
1
2
0
0
2
1
1
1
2
0
0
2
1
1
1
2
0
0
2
1
1
1
2
0
0
2
1
1
1
2
0
0
2
1
1
1
2
0
0
2
1
1
1
2
0
0
2
1
1
1
2
0
0
2
1
1
1
2
0
0
2
1
1
1
2
0
0
2
2
1
1
1
2
0
0
2
2
1
1
1
2
0
0
2
2
1
1
1
2
0
0
2
2
1
1
1
2
0
0
0
2
2
1
1
1
2
0
0
2
2
1
1
1
2
0
0
2
2
1
1
1
2
0
0
2
2
1
1
0
0
2
2
1
1
0
0
2
1
1
0
0
0
2
1
1
2
0
0
0
0
0
0
0
0
0
0
0
0
0</td> <td>Blk
0
1
1
1
0
0
0
0
0
0
0
0
0
0
0
0
0
0
0</td> <td>0
2
0
0
0
0
0
0
0
0
0
0
0
0
0
1
4
2
8
8
8
8
9
7
8
9
7
8
9
7
8
9
7
8
9
7
8
9
7
8
9
7
8
9
7
8
9
7
8
9
7
8
9
7
8
9
7
8
9
7
8
9
7
8
9
7
9
9
9
9</td> | Signal Reboun Off Def 0 2 7 0 2 7 0 2 7 0 2 0 3 0 1 2 3 0 3 0 0 3 0 0 5 0 1 2 3 0 0 0 0 0 0 0 1 0 0 1 0 0 1 0 0 1 0 0 0 0 | 45 Tot PF 2 3 3 4 0 3 4 0 3 4 0 3 3 4 0 3 3 4 0 3 3 4 0 3 3 4 0 3 0 3 3 4 0 3 0 3 4 1 1 3 4 3 1 3 4 3 1 3 0 0 1 3 0 0 1 3 | TP
4
4
10
0
4
4
19
5
5
0
0
6
6
11
1
8
0
0
6
11
1
8
0
0
12
7
9
7
9
7
9
7
7
7
7
7
7
7
7
7
7
7
7
7 | A O 7 | то
0
2
1
1
2
4
0
2
1
1
2
4
0
2
2
1
1
1
2
2
4
0
2
2
1
1
1
2
2
4
0
0
2
1
1
1
2
0
0
2
1
1
1
2
0
0
2
1
1
1
2
0
0
2
1
1
1
2
0
0
2
1
1
1
2
0
0
2
1
1
1
2
0
0
2
1
1
1
2
0
0
2
1
1
1
2
0
0
2
1
1
1
2
0
0
2
1
1
1
2
0
0
2
1
1
1
2
0
0
2
1
1
1
2
0
0
2
2
1
1
1
2
0
0
2
2
1
1
1
2
0
0
2
2
1
1
1
2
0
0
2
2
1
1
1
2
0
0
0
2
2
1
1
1
2
0
0
2
2
1
1
1
2
0
0
2
2
1
1
1
2
0
0
2
2
1
1
0
0
2
2
1
1
0
0
2
1
1
0
0
0
2
1
1
2
0
0
0
0
0
0
0
0
0
0
0
0
0 | Blk
0
1
1
1
0
0
0
0
0
0
0
0
0
0
0
0
0
0
0 | 0
2
0
0
0
0
0
0
0
0
0
0
0
0
0
1
4
2
8
8
8
8
9
7
8
9
7
8
9
7
8
9
7
8
9
7
8
9
7
8
9
7
8
9
7
8
9
7
8
9
7
8
9
7
8
9
7
8
9
7
8
9
7
8
9
7
9
9
9
9 | sist FG Gout
mrgessigned
0
1
1
4
0
0
1
1
4
2
5
5
0
0
1
1
4
2
5
5
5
3
0
1
1
3
4
-
-
-
-
-
-
-
-
-
-
-
-
- | Itead - ARK by 5 13:09:37, MSU by
for 05:02, MSU led for 32:00. Gan
GAME 20
Solution 20:00 Construction
h Carolina 79 • 12-8, 4-3
Player
Justin Minaya
Maik Kotsar
Keyshawn Bryant
AJ. Lawson
Jermaine Couisnard
T.J. Moss
Jalyn McCreary
Trae Hannibal
Wildens Leveque
Alanzo Frink
Jair Bolden
Team
Totals
FG % 1st Half: 16-28
SI
SG % 1st Half: 4-9
Keyshawn
Totals
FG % 1st Half: 4-9
Keyshawn
SI
SI
SI
SI
SI
SI
SI
SI
SI
SI | 93% 2 33% 2 | ifor 02:58.
79
Jan. 2
Total
FG-FGA
1-4
5-9
1-3
8-13
1-6
0-2-3
4-7
3-3
4-7
3-3
0-0
3-7
28-55
ad half: 12
FG-FGA
2-4
FG-FGA
2-4
1-2
1-2
1-2
1-2
1-2
1-2
1-2
1-2 | ARKAN: 9, 2020 3-Ptr FG-FGA 1-3 0-0 0-1 3-7 0-4 0-0 0-0 0-0 0-0 0-0 0-0 0-0 0-0 0-0 0-0 0-0 0-0 0-0 0-0 0-0 0-1 5-24 54 0-0 0-1 1-2 3-Ptr FG-FGA 0-0 1-2 1-6 0-0 0-1 5-14 0-3 0-0 7-26 | SAS • Fayeti FT-FTA 1-2 0-1 2-2 3-4 0-2 3-6 2-4 17-33 4% 6a 4% 6a 2% 6a 0-0 1-4 1-4 1-4 5-16 3-6 0-0 1-2 5-8 0-0 12 5-8 0-0 12 5-8 0-0 12 5-8 0-0 12 5-8 0-0 12 5-8 0-0 12 5-8 0-0 12 5-8 0-0 26-40 | Signal Off Def 0 2 7 0 2 7 0 2 7 0 2 7 0 1 2 3 0 0 3 0 0 3 0 0 3 0 0 3 0 0 0 0 0 0 0 0 0 0 0 1 2 1 1 1 0 0 1 1 1 1 1 <trr> <</trr> | 45 Tot PF ds 7 3 9 5 2 3 4 0 0 3 4 0 0 3 4 0 0 3 4 0 0 3 4 0 0 3 4 0 0 3 4 0 0 3 4 5 5 12 4 3 1 1 3 4 0 0 0 1 1 3 0 3 0 3 0 3 0 3 0 3 0 3 0 3 0 3 1 < | TP
d Walt
TP
d Walt
TP
d
4
4
10
4
4
10
4
10
4
10
4
10
12
79
7
7
7
7
7
7
7
7
7
7
7
7
7 | A O 7 |
то
0
2
1
1
2
4
0
2
1
1
2
4
0
2
2
1
1
1
2
2
4
0
2
2
1
1
1
2
2
4
0
0
2
1
1
1
2
0
0
2
1
1
1
2
0
0
2
1
1
1
2
0
0
2
1
1
1
2
0
0
2
1
1
1
2
0
0
2
1
1
1
2
0
0
2
1
1
1
2
0
0
2
1
1
1
2
0
0
2
1
1
1
2
0
0
2
1
1
1
2
0
0
2
1
1
1
2
0
0
2
1
1
1
2
0
0
2
2
1
1
1
2
0
0
2
2
1
1
1
2
0
0
2
2
1
1
1
2
0
0
2
2
1
1
1
2
0
0
0
2
2
1
1
1
2
0
0
2
2
1
1
1
2
0
0
2
2
1
1
1
2
0
0
2
2
1
1
0
0
2
2
1
1
0
0
2
1
1
0
0
0
2
1
1
2
0
0
0
0
0
0
0
0
0
0
0
0
0 | Blk
0
1
1
1
0
0
0
0
0
0
0
0
0
0
0
0
0
0
0 | 0 2 0 1 0 0 0 0 0 0 0 0 1 0 0 0 0 0 0 0 | st FG Gott
rrgests/kler
0
0
1
1
4
0
0
1
1
4
0
0
5
1
1
4
2
2
2
2
2
2
2
2
2
2
2
2
2
2
2
2
2 | Itead - ARK by 5 13:09:37, MSU by
Ifor 05:02, MSU led for 32:00. Gan
GAME 20
SAME | 1% 2 1% 2 1% 2 1% 2 3% 2 | ifor 02:58.
79
Jan. 2
Total
FG-FGA
1-4
5-9
1-3
8-13
1-6
0-2-3
4-7
3-3
4-7
3-3
0-0
3-7
28-55
ad half: 12
FG-FGA
2-4
FG-FGA
2-4
1-2
1-2
1-2
1-2
1-2
1-2
1-2
1-2 | ARKAN: 9, 2020 3-Ptr FG-FGA 1-3 0-0 0-1 3-7 0-4 0-0 0-0 0-0 0-0 0-0 0-0 0-0 0-0 0-0 0-0 0-0 0-0 0-0 0-0 0-0 0-1 1-2 1-6 0-0 0-1 1-2 1-6 0-0 0-1 1-2 1-6 0-0 0-1 5-14 0-3 0-726 | SAS • Fayeti 1-2 0-1 2-2 3-4 0-2 3-4 0-2 3-4 0-2 3-6 2-4 0-2 4.5 17-33 4% 6a 2% 6a 0-0 1-4 15-16 3-6 0-0 1-2 5-8 0-0 1-2 5-8 0-0 1-2 5-8 0-0 26-40 2% Ga | Reboun Off Def 0 2 2 7 0 2 2 7 0 2 2 0 2 0 1 0 0 1 0 1 0 0 1 2 1 0 1 2 <trr> <</trr> | 45 Tot PF Z 3 9 5 5 2 1 4 0 0 3 4 0 0 36 33 30.0% 5.15% 5 2 3 4 0 0 36 33.00% 51.5% 5 7 4 5 5 12 4 3 1 4 0 0 0 1 1 36 23 36 23 36 23 40.7% 26.9% | TP
4
4
4
10
4
4
19
5
0
0
6
6
11
8
0
0
6
11
8
0
0
11
8
0
12
7
9
7
7
7
7
7
7
7
7
7
7
7
7
7 | A O 7 | то
0
2
1
1
2
4
0
2
1
1
2
4
0
2
2
1
1
1
2
2
4
0
2
2
1
1
1
2
2
4
0
0
2
1
1
1
2
0
0
2
1
1
1
2
0
0
2
1
1
1
2
0
0
2
1
1
1
2
0
0
2
1
1
1
2
0
0
2
1
1
1
2
0
0
2
1
1
1
2
0
0
2
1
1
1
2
0
0
2
1
1
1
2
0
0
2
1
1
1
2
0
0
2
1
1
1
2
0
0
2
1
1
1
2
0
0
2
2
1
1
1
2
0
0
2
2
1
1
1
2
0
0
2
2
1
1
1
2
0
0
2
2
1
1
1
2
0
0
0
2
2
1
1
1
2
0
0
2
2
1
1
1
2
0
0
2
2
1
1
1
2
0
0
2
2
1
1
0
0
2
2
1
1
0
0
2
1
1
0
0
0
2
1
1
2
0
0
0
0
0
0
0
0
0
0
0
0
0 | Blk
0
1
1
1
0
0
0
0
0
0
0
0
0
0
0
0
0
0
0 | 0
2
0
1
0
0
0
0
0
0
0
0
0
0
0
0
0
0
1
4
8
8
8
8
9
1
0
0
1
1
0
0
0
0
0
0
0
0
0
0
0
0
0
0 |
| Si Reboun Off Def 0 2 2 7 0 5 0 1 2 3 0 0 1 2 0 3 0 0 5 31 me: 28-55 me: 28-55 0 1 0 3 0 0 5 31 me: 28-55 0 1 7 0 6-20 2 7 0 7 0 7 0 8 6-20 2 5 1 4 1 11 | 45 Tot PF 2 3 3 4 0 3 3 4 0 3 3 4 0 3 3 4 0 3 3 4 0 3 3 4 0 36 33 300% 515% 5 4 7 4 7 4 5 12 4 | 7777
764 Walt
100
100
4
111
8
00
6
6
111
8
00
6
111
8
00
6
111
79
79
79
79 | 9
7
7
1
1
1
1
1
1
1
1
1
1 | TO
0
2
1
1
2
0
2
2
4
0
2
2
1
6
1
6
7
7 | Blk
0
1
1
1
0
0
0
0
0
0
0
0
0
0
0
0
0
0
0

 | 0
2
0
1
0
0
0
0
0
0
0
0
0
0
0
0
0 | | | | | | | | | | | | | | | | | | | | | | | | | | | |
 | | | | | | | | | | | | | | | | | | | | | | | | | |
 | | | | | | | | | | | | | | | | | | | | | | | | | | | | |
 | | | | | | | | | | | | | | | | | | | | | | | | | | | |
 | | | | | | | | | | | | | | | | |
 | | | | | | | | | | | |
 | | | | | | | | | | | | | | | | | | |
 | | | | | |
| ast FG
argest
RK lea
60000
1
4
0
0
5
5
1
1
4
2
2
5
0
2
2
3
3 | Iead - ARK by 5 1st-09-37, MSU by
if or 05:02. MSU led for 32:00. Gan
CAME 20
(a) (b) (c) (c) (c) (c) (c) (c) (c) (c) (c) (c | f f f f f 2% 2% 2 f f f g g g | If or 02:58.
79
Jan. 2
Total
FG-FGA
1-4
5-9
1-3
8-13
1-6
0-0
2-3
4-7
3-7
28-55
nd half: 12
0-0
3-7
28-55
nd half: 12
Total
FG-FGA
2-4
1-2
1-2
1-2
1-2
2-7 | ARKAN: 9, 2020 3-Ptr FG-FGA 1-3 0-0 1-3 0-1 3-7 0-4 0-0 0-0 0-0 0-0 0-0 0-0 0-0 0-0 0-0 0-0 0-0 0-0 0-0 0-0 0-0 2-5 6-20 2-27 44 0-0 0-2-5 54-20 3-Ptr FG-FGA 0-0 1-2 1-6 0-0 | SAS • Fayeti 1-2 0-1 2-2 3-4 0-2 3-4
 0-2 3-6 2-4 17-33 4% Ga 4% Ga FT-FTA 0-0 1-4 1-4 1-4 3-6

 | Reboun Off Def 0 2 2 2 2 0 2 2 0 2 0 0 0 1 0 <t< td=""><td>45 rk. • BU ds 701 701 PF 2 3 3 4 3 2 3 4 3 2 3 4 0 0 36 33 5 5 6 3 4 3 0 0 36 33 5 5 7 4 5 5 12 4 3 1</td><td>TP
4
10
6
11
12
79
79
79
79
79
79
79
79
79
79</td><td>9
7
7
7
7
7
7
7
7
7
7</td><td>то
16
10
10
10
10
10
10
10
10
10
10</td><td>Blk
0
1
1
0
0
0
0
0
0
0
0
0
0
0
0
0
0
0
0</td><td>0
2
0
1
0
0
0
0
0
0
0
0
0
0
0
0
0</td></t<> | 45 rk. • BU ds 701 701 PF 2 3 3 4 3 2 3 4 3 2 3 4 0 0 36 33 5 5 6 3 4 3 0 0 36 33 5 5 7 4 5 5 12 4 3 1 | TP
4
10
6
11
12
79
79
79
79
79
79
79
79
79
79 | 9
7
7
7
7
7
7
7
7
7
7 | то
16
10
10
10
10
10
10
10
10
10
10 | Blk
0
1
1
0
0
0
0
0
0
0
0
0
0
0
0
0
0
0
0 | 0
2
0
1
0
0
0
0
0
0
0
0
0
0
0
0
0 | | | | | | | | | | | | | | | | | | | | | |
 | | | | | | | | | | | | | | | | | | | | | | | | | |
 | | | | | | | | | | | | | | | | | | | | | | | | | | | | |
 | | | | | | | | | | | | | | | | | | | | | | | | | | | |
 | | | | | | | | | | | | | | | | |
 | | | | | | | | | | | |
 | | | | | | | | | | | | | | | | | | |
 | | | | | |
| ast FG
argest
argest
RK lea
6001
10
10
10
10
10
10
10
10
10
10
10
10 | Itead - ARK by 5 1st-09-37, MSU by
ifor 05:02, MSU led for 32:00. Gan
GAME 20
Solution 79 • 12-8, 4-3
Player
Justin Minaya
Maik Kotsar
Keyshawn Bryant
AJ. Lawson
Jermaine Couisnard
TJ. Moss
Jalyn McCreary
Trae Hannibal
Wildens Leveque
Alanzo Frink
Jair Bolden
Team
Totals
FG % 1st Half: 16-28
SF 57
SF 6% 1st Half: 2-9
ZF 7% 1st Half: 4-9
Hayer
Adrio Bailey
Reggie Chaney
Jalen Harris
Mason Jones
Jimmy Whitt Jr.
Jeantal Cylla | f f f g g g | ifor 02:58.
79
Jan. 2
Total
FG-FGA
1-4
5-9
1-3
8-13
1-6
0-0
2-3
4-7
3-3
0-0
3-7
28-55
nd half: 12
nd half: 12
Total
FG-FGA
2-4
1-2
9-15
2-7
0-2 | ARKAN: 9, 2020 3-Ptr FG-FGA 1-3 0-0 0-1 3-7 0-4 0-0 0-0 0-0 0-0 0-0 0-0 0-0 0-0 0-0 0-0 0-0 0-0 0-0 0-0 0-0 0-0 0-12 1-6 0-0 0-1 | SAS • Fayeti FT-FTA 1-2 0-1 2-2 3-4 0-2
 2-3 3-6 2-4 0-2 4% 6a 4% 6a 2% 6a 1-4 15-16 3-6 0-0

 | Reboun Off Def 0 2 7 0 2 7 0 2 7 0 2 0 1 2 0 1 2 0 | 45 Tot PF ds 701 7 2 3 9 5 2 1 4 0 0 3 4 0 0 36 33 300% 51.5% ds 7 4 5 12 4 3 1 2 4 3 0 | TP
4
4
10
4
10
4
10
4
10
4
10
10
4
11
8
0
0
6
11
8
7
7
7
7
7
7
7
7
7
7
7
7
7 | A O 1 2 2 4 0 1 1 3 14 14 | TO
0
2
1
1
2
0
2
2
4
0
2
2
1
1
1
2
0
2
2
1
1
1
2
0
2
2
1
1
1
2
0
2
2
1
1
1
2
0
2
0 | Blk
0
1
1
1
0
0
0
0
0
0
0
0
0
0
0
0
0
0
0 | 0
2
0
1
0
0
0
0
0
0
0
1
2
5
1
0
1
1
1
1
1
1 | | | | | | | | | | | | | | | | | | | | | |
 | | | | | | | | | | | | | | | | | | | | | | | | | |
 | | | | | | | | | | | | | | | | | | | | | | | | | | | | |
 | | | | | | | | | | | | | | | | | | | | | | | | | | | |
 | | | | | | | | | | | | | | | | |
 | | | | | | | | | | | |
 | | | | | | | | | | | | | | | | | | |
 | | | | | |
| Arka
Arka
Arka
00
01
02
02
03
03
03
03
03
03
03
03
03
03 | Itead - ARK by 5 1st-09-37, MSU by
if or 05:02. MSU led for 32:00. Gan
GAME 20
Solution 200 Solution 200
h Carolina 79 • 12-8, 4-3
Player
Justin Minaya
Maik Kotsar
Keyshawn Bryant
A.J. Lawson
Jermaine Couisnard
T.J. Moss
Jalyn McCreary
Trae Hannibal
Wildens Leveque
Alanzo Frink
Jair Bolden
Team
Totals
FG % 1st Half: 16-28
SZ, FT % 1st Half: 4-9
Keyse
Keyse
Keyse
Adrio Bailey
Reggie Chaney
Jalen Harris
Mason Jones
Jimmy Whit Jr.
Jeantal Cylla
Isaiah Joe | f f f g g g | If or 02:58.
79
Jan. 2
Total
FG-FGA
1-4
5-9
1-3
8-13
1-6
0-0
2-3
4-7
3-7
28-55
nd half: 12
0-0
3-7
28-55
nd half: 12
Total
FG-FGA
2-4
1-2
1-2
1-2
1-2
2-7 | ARKAN: 9, 2020 3-Ptr FG-FGA 1.3 0.0 0.1 3.7 0.4 0.0 0.1 5.14 | SAS • Fayeti 1-2 0-1 2-2 3-4 0-2 3-4
 0-2 3-4 0-2 3-4 0-2 3-4 0-2 3-4 0-2 4.5 17-33 4% 6a 2% 6a 6b

 | Reboun Off Def 0 2 2 7 0 5 0 1 2 3 0 0 1 2 0 3 0 0 1 2 0 3 0 0 0 3 0 0 0 3 0 0 0 3 0 0 0 3 0 0 0 3 0 0 0 1 0 1 0 0 1 1 2 1 0 0 | 45 Tot PF 2 3 3 4 0 3 3 4 0 3 3 4 0 3 3 4 0 3 3 4 0 3 0 36 33 300% 515% 5 2 4 7 4 5 5 12 4 3 1 0 1 | TP
4
4
10
00
6
6
11
18
0
6
6
11
18
0
0
6
11
18
0
0
6
11
1
8
0
0
12
79
79
79
79
79
79
79
79
79
79
79
70
70
70
70
70
70
70
70
70
70
70
70
70 | 9
7
7
7
7
7
7
7
7
7
7 | то
16
10
10
10
10
10
10
10
10
10
10 | Blk
0
1
1
1
0
0
0
0
0
0
0
0
0
0
0
0
0
0
0 | 0
2
0
1
0
0
0
0
0
0
0
0
0
0
0
1
4
8
8
8
8
8
1
0
1
0
1
1
0
1
1
0
1
1
1
1
1 | | | | | | | | | | | | | | | | | | | | | |
 | | | | | | | | | | | | | | | | | | | | | | | | | | |
 | | | | | | | | | | | | | | | | | | | | | | | | | | | | |
 | | | | | | | | | | | | | | | | | | | | | | | | | | | |
 | | | | | | | | | | | | | | | |
 | | | | | | | | | | | | | |
 | | | | | | | | | | | | | | | | | | | |
 | | |
| Arka
Arka
Arka
00
01
02
02
03
03
03
03
03
03
03
03
03
03 | Itead - ARK by 5 1st-09-37, MSU by
ifor 05:02, MSU led for 32:00. Gan
GAME 20
Solution 79 • 12-8, 4-3
Player
Justin Minaya
Maik Kotsar
Keyshawn Bryant
AJ. Lawson
Jermaine Couisnard
TJ. Moss
Jalyn McCreary
Trae Hannibal
Wildens Leveque
Alanzo Frink
Jair Bolden
Team
Totals
FG % 1st Half: 16-28
SF 57
SF 6% 1st Half: 2-9
ZF 7% 1st Half: 4-9
Hayer
Adrio Bailey
Reggie Chaney
Jalen Harris
Mason Jones
Jimmy Whitt Jr.
Jeantal Cylla | f f f g g g | ifor 02:58.
79
Jan. 2
Total
FG-FGA
1-4
5-9
1-3
8-13
1-6
0-0
2-3
4-7
3-3
0-0
3-7
28-55
nd half: 12
nd half: 12
Total
FG-FGA
2-4
1-2
9-15
2-7
0-2 | ARKAN: 9, 2020 3-Ptr FG-FGA 1-3 0-0 0-1 3-7 0-4 0-0 0-0 0-0 0-0 0-0 0-0 0-0 0-0 0-0 0-0 0-0 0-0 0-0 0-0 0-0 0-0 0-12 1-6 0-0 0-1 | SAS • Fayeti FT-FTA 1-2 0-1 2-2 3-4 0-2
 2-3 3-6 2-4 0-2 4% 6a 4% 6a 2% 6a 1-4 15-16 3-6 0-0

 | Reboun Off Def 0 2 7 0 2 7 0 2 7 0 2 0 1 2 0 1 2 0 | 45 Tot PF ds 701 7 2 3 9 5 2 1 4 0 0 3 4 0 0 36 33 300% 51.5% ds 7 4 5 12 4 3 1 2 4 3 0 | 7777
76 Walt
1997
40
40
40
40
40
40
40
40
40
40
40
40
40 | A O 1 2 2 4 0 1 1 3 14 14 | TO
0
2
1
1
2
0
2
2
4
0
2
2
1
1
1
2
0
2
2
1
1
1
2
0
2
2
1
1
1
2
0
2
2
1
1
1
2
0
2
0 | Blk
0
1
1
1
0
0
0
0
0
0
0
0
0
0
0
0
0
0
0 | 0
2
0
1
0
0
0
0
0
0
0
1
2
5
1
0
1
1
1
1
1
1 | | | | | | | | | | | | | | | | | | | | | |
 | | | | | | | | | | | | | | | | | | | | | | | | | |
 | | | | | | | | | | | | | | | | | | | | | | | | | | | | |
 | | | | | | | | | | | | | | | | | | | | | | | | | | | |
 | | | | | | | | | | | | | | | | |
 | | | | | | | | | | | |
 | | | | | | | | | | | | | | | | | | |
 | | | | | |
| ast FG
argest
RK lee
60000
11
12
14
10
10
11
12
14
10
10
11
12
14
12
15
15
15
15
15
15
15
15
15
15
15
15
15 | Itead - ARK by 5 1st-09-37, MSU by
if or 05:02. MSU led for 32:00. Gan
GAME 20
Solution 200 Solution 200
h Carolina 79 • 12-8, 4-3
Player
Justin Minaya
Maik Kotsar
Keyshawn Bryant
A.J. Lawson
Jermaine Couisnard
T.J. Moss
Jalyn McCreary
Trae Hannibal
Wildens Leveque
Alanzo Frink
Jair Bolden
Team
Totals
FG % 1st Half: 16-28
SZ, FT % 1st Half: 4-9
Keyse
Keyse
Keyse
Adrio Bailey
Reggie Chaney
Jalen Harris
Mason Jones
Jimmy Whit Jr.
Jeantal Cylla
Isaiah Joe | f f f g g g | ifor 02:58.
79
Jan. 2
Total
FG-FGA
1-4
5-9
1-3
8-13
1-6
0-0
2-3
4-7
3-3
0-0
3-7
28-55
ad half: 12
rotal
FG-FGA
And half: 12
FG-FGA
FG-FGA
FG-FGA
2-4
1-2
1-2
1-2
5-16 | ARKAN: 9, 2020 3-Ptr FG-FGA 1.3 0.0 0.1 3.7 0.4 0.0 0.1 5.14 | SAS • Fayeti 1-2 0-1 2-2 3-4 0-2 3-4
 0-2 3-4 0-2 3-4 0-2 3-4 0-2 3-4 0-2 4.5 17-33 4% 6a 2% 6a 6b

 | Reboun Off Def 0 2 2 7 0 5 0 1 2 3 0 0 1 2 0 3 0 0 1 2 0 3 0 0 0 3 0 0 0 3 0 0 0 3 0 0 0 3 0 0 0 3 0 0 0 1 0 1 0 0 1 1 2 1 0 0 | 45 Tot PF 2 3 3 4 0 3 3 4 0 3 3 4 0 3 3 4 0 3 3 4 0 3 0 36 33 300% 515% 5 2 4 7 4 5 5 12 4 3 1 0 1 | TP
4
10
4
10
4
10
4
19
5
0
6
11
8
0
6
11
8
0
12
79
7
7
7
7
7
7
7
7
7
7
7
7
7 | A O 1 2 2 4 0 1 1 3 14 14 A 0 0 3 4 0 0 3 4 0 0 0 3 0 | то
0
2
1
1
2
0
2
2
4
0
2
2
4
0
2
2
4
0
2
2
1
1
1
2
0
2
2
4
0
2
2
3
1
1
2
0
2
2
4
0
2
2
3
1
1
0
2
2
1
1
0
2
2
1
1
0
0
2
2
1
1
0
0
2
2
1
1
0
0
2
2
0
0
2
0
2 | Blk
0
1
1
1
0
0
0
0
0
0
0
0
0
0
0
0
0
0
0 | 0
2
0
1
0
0
0
0
0
0
0
0
0
0
0
1
4
8
8
8
8
8
1
0
1
0
1
1
0
1
1
0
1
1
1
1
1 | | | | | | | | | | | | | | | | | | | | | |
 | | | | | | | | | | | | | | | | | | | | | | | | | | |
 | | | | | | | | | | | | | | | | | | | | | | | | | | | | |
 | | | | | | | | | | | | | | | | | | | | | | | | | | | |
 | | | | | | | | | | | | | | | |
 | | | | | | | | | | | | | |
 | | | | | | | | | | | | | | | | | | | |
 | | |
| ast FG
argesta
Gout | Itead - ARK by 5 13:09:37, MSU by
Ifor 05:02, MSU led for 32:00. Gan
GAME 20
Solution 79 • 12-8, 4-3
Player
Justin Minaya
Maik Kotsar
Keyshawn Bryant
AJ. Lawson
Jermaine Couisnard
TJ. Moss
Jalyn McCreary
Trae Hannibal
Wildens Leveque
Alanzo Frink
Jair Bolden
Team
Totals
FG % 1st Half: 16-28
ST
FG % 1st Half: 2-9
ZE FT% 1st Half: 4-9
Hayer
Player
Player
Adrio Bailey
Reggie Chaney
Jalen Harris
Mason Jones
Jimmy Whitt Jr.
Jeantal Cylla
Isaiah Joe
Desi Sills
Ethan Henderson | f f f g g g | If or 02:58.
79
Jan. 2
Total
FG-FGA
1-4
5-9
1-3
8-13
1-6
0-0
2-3
4-7
3-7
0-0
3-7
28-55
nd half: 12
Total
FG-FGA
2-4
1-2
1-2
1-2
1-2
1-2
5-16
2-6 | ARKAN: 9, 2020 3-Ptr FG-FGA 1-3 0-0 1-3 0-1 3-7 0-4 0-0 0-0 0-0 0-0 0-0 0-0 0-0 0-0 0-0 0-0 0-0 0-0 0-0 0-0 0-0 2-5 6-20 **27 44 0-0 0-2-5 6-20 **27 44 54 0-0 1-1 3-Ptr FG-FGA 0-0 1-2 1-6 0-7 1-7 1-8 0-1 1-1 5-14 0-3 | SAS • Fayeti 1-2 0-1 2-2 3-4 0-2 3-4
 0-2 3-6 2-4 17-33 4% 6a 2% 6a 1-4 1-4 1-4 1-4 1-4 5-8

 | Reboun Off Def 0 2 2 7 0 5 0 1 2 7 0 5 0 1 0 0 1 2 0 3 0 0 0 3 0 0 0 3 0 0 5 31 me: 28-55 me: 6-20 me: 17-33 Reboun Off 0 2 5 1 4 1 1 1 2 1 4 1 0 0 1 2 1 1 0 1 0 3 0 0 | ds Tot PF Z 3 9 5 5 2 1 4 0 0 36 33 40 0 36 33 40 0 36 33 40 0 36 33 300% 51.5% ds 7 4 7 4 10 12 4 0 0 0 10 13 4 0 0 | TP
4
10
4
10
4
10
4
19
5
0
6
11
8
0
6
11
8
0
12
79
7
7
7
7
7
7
7
7
7
7
7
7
7 | A O 7 | TO
0
2
1
1
2
0
0
2
4
0
2
2
4
0
2
2
4
0
2
2
1
1
6
1
7
0
0
3
1
1
2
7
7
0
0
0
2
1
1
1
1
2
0
1
1
1
1
1
1
1
1
1
1 | Blk
0
0
0
0
0
0
0
0
0
0
0
0
0 | 0
2
0
0
0
0
0
0
0
0
0
0
1
4
4
8
8
8
8
8
8
8
1
0
1
1
0
1
1
0
1
1
0
0
0
0 | | | | | | | | | | | | | | | | | | | | | |
 | | | | | | | | | | | | | | | | | | | | | | | | | |
 | | | | | | | | | | | | | | | | | | | | | | | | | | | | |
 | | | | | | | | | | | | | | | | | | | | | | | | | | | |
 | | | | | | | | | | | | | | | | |
 | | | | | | | | | | | |
 | | | | | | | | | | | | | | | | | | |
 | | | | | |
| ast FG
argest
RK lee
Sout
10
10
10
11
10
10
11
10
10
11
10
10
10 | Iead - ARK by 5 1st-09-37, MSU by
if or 05:02. MSU led for 32:00. Gan
CAME 20
(a) (b) (c) (c) (c) (c) (c) (c) (c) (c) (c) (c | f f f g g g | Total
FG-FGA
J-4
5-9
1-3
8-13
1-6
0-0
2-3
4-7
3-3
0-0
3-7
28-55
ad half: 12
rotal
FG-FGA
1-2
28-55
ad half: 12
rotal
FG-FGA
1-2
1-2
1-2
2-7
0-2
5-16
2-6
0-0 | ARKAN:
9, 2020
3-Ptr
FG-FGA
1-3
0-0
0-1
3-7
0-4
0-0
0-0
0-0
0-0
0-0
0-0
0-0
0-0
0-0 | SAS • Fayeti 1-2 0-1 2-2 3-4 0-2 3-4
 0-2 3-4 0-2 3-4 0-2 3-4 0-2 3-4 0-2 3-4 0-2 4.5 17-33 4% 6a 2% 6a 2% 6a 17-33 4% 6a 7 6a 7 7 6a 7 6a 7 7 8 7 8 7

 | Signal Reboun Off Def 0 2 7 0 2 7 0 2 7 0 2 0 3 0 1 2 3 0 3 0 0 3 0 0 5 0 1 2 3 0 0 0 0 0 0 0 1 0 0 1 0 0 1 0 0 1 0 0 0 0 | 45 Tot PF 2 3 3 4 0 3 4 0 3 4 0 3 3 4 0 3 3 4 0 3 3 4 0 3 3 4 0 3 0 3 3 4 0 3 0 3 4 1 1 3 4 3 1 3 4 3 1 3 0 0 1 3 0 0 1 3 | TP
4
4
100
4
119
5
0
0
6
6
111
8
0
0
6
111
8
0
0
6
111
8
0
0
12
79
79
79
79
79
79
79
79
79
79
70
79
70
70
70
70
70
70
70
70
70
70
70
70
70 | A O 7 | то
0
2
1
1
2
4
0
2
1
1
2
4
0
2
2
1
1
1
2
2
4
0
2
2
1
1
1
2
2
4
0
0
2
1
1
1
2
0
0
2
1
1
1
2
0
0
2
1
1
1
2
0
0
2
1
1
1
2
0
0
2
1
1
1
2
0
0
2
1
1
1
2
0
0
2
1
1
1
2
0
0
2
1
1
1
2
0
0
2
1
1
1
2
0
0
2
1
1
1
2
0
0
2
1
1
1
2
0
0
2
1
1
1
2
0
0
2
2
1
1
1
2
0
0
2
2
1
1
1
2
0
0
2
2
1
1
1
2
0
0
2
2
1
1
1
2
0
0
0
2
2
1
1
1
2
0
0
2
2
1
1
1
2
0
0
2
2
1
1
1
2
0
0
2
2
1
1
0
0
0
2
1
1
0
0
0
2
1
1
0
0
0
0
0
0
0
0
0
0
0
0
0 | Blk
0
1
1
1
0
0
0
0
0
0
0
0
0
0
0
0
0
0
0 | 0
2
0
0
0
0
0
0
0
0
0
0
0
0
0
1
4
2
8
8
8
8
9
7
8
9
7
8
9
7
8
9
7
8
9
7
8
9
7
8
9
7
8
9
7
8
9
7
8
9
7
8
9
7
8
9
7
8
9
7
8
9
7
8
9
7
9
9
9
9 | | | | | | | | | | | | | | | | | | | | | |
 | | | | | | | | | | | | | | | | | | | | | | | | | |
 | | | | | | | | | | | | | | | | | | | | | | | | | | | | |
 | | | | | | | | | | | | | | | | | | | | | | | | | | | |
 | | | | | | | | | | | | | | | | |
 | | | | | | | | | | | |
 | | | | | | | | | | | | | | | | | | |
 | | | | | |
| ast FG
argest
RK led
Gout
#
0
1
1
4
0
5
5
0
2
2
3
3
4
4
2
5
5
5
3
0
0
1
1
3
4
4 | Itead - ARK by 5 13:09:37, MSU by
Ifor 05:02, MSU led for 32:00. Gan
GAME 20
Solution 79 • 12-8, 4-3
Player
Justin Minaya
Maik Kotsar
Keyshawn Bryant
AJ. Lawson
Jermaine Couisnard
TJ. Moss
Jalyn McCreary
Trae Hannibal
Wildens Leveque
Alanzo Frink
Jair Bolden
Team
Totals
FG % 1st Half: 16-28
ST
FG % 1st Half: 2-9
ZE FT% 1st Half: 4-9
Hayer
Player
Player
Adrio Bailey
Reggie Chaney
Jalen Harris
Mason Jones
Jimmy Whitt Jr.
Jeantal Cylla
Isaiah Joe
Desi Sills
Ethan Henderson | f f f g g g | If or 02:58.
79
Jan. 2
Total
FG-FGA
1-4
5-9
1-3
8-13
1-6
0-0
2-3
4-7
3-7
0-0
3-7
28-55
nd half: 12
Total
FG-FGA
2-4
1-2
1-2
1-2
1-2
1-2
5-16
2-6 | ARKAN: 9, 2020 3-Ptr FG-FGA 1-3 0-0 1-3 0-1 3-7 0-4 0-0 0-0 0-0 0-0 0-0 0-0 0-0 0-0 0-0 0-0 0-0 0-0 0-0 0-0 0-0 2-5 6-20 **27 44 0-0 0-2-5 6-20 **27 44 54 0-0 1-1 3-Ptr FG-FGA 0-0 1-2 1-6 0-7 1-7 1-8 0-1 1-1 5-14 0-3 | SAS • Fayeti 1-2 0-1 2-2 3-4 0-2 3-4
 0-2 3-6 2-4 17-33 4% 6a 2% 6a 1-4 1-4 1-4 1-4 1-4 5-8

 | Reboun Off Def 0 2 2 7 0 5 0 1 2 7 0 2 0 5 0 1 2 0 3 0 0 3 0 0 5 31 me: 28-55 me: 6-20 me: 6-20 0 0 0 2 5 1 0 0 0 2 5 1 4 1 1 1 2 1 4 1 0 1 0 1 0 1 0 1 0 3 0 0 | ds Tot PF Z 3 9 5 5 2 1 4 0 0 36 33 40 0 36 33 40 0 36 33 40 0 36 33 300% 51.5% ds 7 4 7 4 10 12 4 0 0 0 10 13 4 0 0 | TP
4
4
100
4
119
5
0
0
6
6
111
8
0
0
6
111
8
0
0
6
111
8
0
0
12
79
79
79
79
79
79
79
79
79
79
70
79
70
70
70
70
70
70
70
70
70
70
70
70
70 | A O 7 | TO
0
2
1
1
2
0
0
2
4
0
2
2
4
0
2
2
4
0
2
2
1
1
6
1
7
0
0
3
1
1
2
7
7
0
0
0
2
1
1
1
1
2
0
1
1
1
1
1
1
1
1
1
1 | Blk
0
0
0
0
0
0
0
0
0
0
0
0
0 | 0
2
0
0
0
0
0
0
0
0
0
0
1
4
4
8
8
8
8
8
8
8
1
0
1
1
0
1
1
0
1
1
0
0
0
0 | | | | | | | | | | | | | | | | | | | | | |
 | | | | | | | | | | | | | | | | | | | | | | | | | |
 | | | | | | | | | | | | | | | | | | | | | | | | | | | | |
 | | | | | | | | | | | | | | | | | | | | | | | | | | | |
 | | | | | | | | | | | | | | | | |
 | | | | | | | | | | | |
 | | | | | | | | | | | | | | | | | | |
 | | | | | |
| ast FG
argest
RK led
Gout
#
0
1
1
4
0
5
5
0
2
2
3
3
4
4
2
5
5
5
3
0
0
1
1
3
4
4 | Iead - ARK by 5 1st-09-37, MSU by
if or 05:02. MSU led for 32:00. Gan
CAME 20
(a) (b) (c) (c) (c) (c) (c) (c) (c) (c) (c) (c | 1% 2 1% 2 1% 2 1% 2 f f f f g g <td>Total
FG-FGA
J-4
5-9
1-3
8-13
1-6
0-0
2-3
4-7
3-3
0-0
3-7
28-55
ad half: 12
rotal
FG-FGA
1-2
28-55
ad half: 12
rotal
FG-FGA
1-2
1-2
1-2
2-7
0-2
5-16
2-6
0-0</td> <td>ARKAN: 9, 2020 3-Ptr FG-FGA 1-3 0-0 0-1 3-7 0-0 0-0 0-0 0-0 0-0 0-0 0-0 0-0 0-0 0-0 0-0 0-0 0-0 2-27 46 0-0 2-27 46 0-0 0-1 2-24 54 0-0 0-1 1-2 1-6 0-0 0-1 5-14 0-3 0-0 7-26</td> <td>SAS • Fayeti 1-2 0-1 2-2 3-4 0-2 3-4 0-2 3-4 0-2 3-4 0-2 4% 6a 2.4 17-33 4% 6a 2% 6a 2% 6a 2% 6a 7-733 4% 6a 6a 7 7 7 7 6a 6a 6a 6a 6a 6a 6a 6a 6a 7 7 7 8 9 9 9 1-4 15-16 3-6 <td>Signal Reboun Off Def 0 2 7 0 2 7 0 2 7 0 2 0 3 0 1 2 3 0 3 0 0 3 0 0 5 0 1 2 3 0 0 0 0 0 0 0 1 0 0 1 0 0 1 0 0 1 0 0 0 0</td><td>45 Tot PF 2 3 3 4 0 3 4 0 3 4 0 3 3 4 0 3 3 4 0 3 3 4 0 3 3 4 0 3 0 3 3 4 0 3 0 3 4 1 1 3 4 3 1 3 4 3 1 3 0 0 1 3 0 0 1 3</td><td>TP
4
4
10
0
4
4
19
5
5
0
0
6
6
11
1
8
0
0
6
11
1
8
0
0
12
7
9
7
9
7
9
7
7
7
7
7
7
7
7
7
7
7
7
7</td><td>A O 7 </td><td>то
0
2
1
1
2
4
0
2
1
1
2
4
0
2
2
1
1
1
2
2
4
0
2
2
1
1
1
2
2
4
0
0
2
1
1
1
2
0
0
2
1
1
1
2
0
0
2
1
1
1
2
0
0
2
1
1
1
2
0
0
2
1
1
1
2
0
0
2
1
1
1
2
0
0
2
1
1
1
2
0
0
2
1
1
1
2
0
0
2
1
1
1
2
0
0
2
1
1
1
2
0
0
2
1
1
1
2
0
0
2
1
1
1
2
0
0
2
2
1
1
1
2
0
0
2
2
1
1
1
2
0
0
2
2
1
1
1
2
0
0
2
2
1
1
1
2
0
0
0
2
2
1
1
1
2
0
0
2
2
1
1
1
2
0
0
2
2
1
1
1
2
0
0
2
2
1
1
0
0
2
2
1
1
0
0
2
1
1
0
0
0
2
1
1
2
0
0
0
0
0
0
0
0
0
0
0
0
0</td><td>Blk
0
1
1
1
0
0
0
0
0
0
0
0
0
0
0
0
0
0
0</td><td>0
2
0
0
0
0
0
0
0
0
0
0
0
0
0
1
4
2
8
8
8
8
9
7
8
9
7
8
9
7
8
9
7
8
9
7
8
9
7
8
9
7
8
9
7
8
9
7
8
9
7
8
9
7
8
9
7
8
9
7
8
9
7
8
9
7
9
9
9
9</td></td> | Total
FG-FGA
J-4
5-9
1-3
8-13
1-6
0-0
2-3
4-7
3-3
0-0
3-7
28-55
ad half: 12
rotal
FG-FGA
1-2
28-55
ad half: 12
rotal
FG-FGA
1-2
1-2
1-2
2-7
0-2
5-16
2-6
0-0 | ARKAN: 9, 2020 3-Ptr FG-FGA 1-3 0-0 0-1 3-7 0-0 0-0 0-0 0-0 0-0 0-0 0-0 0-0 0-0 0-0 0-0 0-0 0-0 2-27 46 0-0 2-27 46 0-0 0-1 2-24 54 0-0 0-1 1-2 1-6 0-0 0-1 5-14 0-3 0-0 7-26 | SAS • Fayeti 1-2 0-1 2-2 3-4 0-2 3-4
 0-2 3-4 0-2 3-4 0-2 4% 6a 2.4 17-33 4% 6a 2% 6a 2% 6a 2% 6a 7-733 4% 6a 6a 7 7 7 7 6a 6a 6a 6a 6a 6a 6a 6a 6a 7 7 7 8 9 9 9 1-4 15-16 3-6 <td>Signal Reboun Off Def 0 2 7 0 2 7 0 2 7 0 2 0 3 0 1 2 3 0 3 0 0 3 0 0 5 0 1 2 3 0 0 0 0 0 0 0 1 0 0 1 0 0 1 0 0 1 0 0 0 0</td> <td>45 Tot PF 2 3 3 4 0 3 4 0 3 4 0 3 3 4 0 3 3 4 0 3 3 4 0 3 3 4 0 3 0 3 3 4 0 3 0 3 4 1 1 3 4 3 1 3 4 3 1 3 0 0 1 3 0 0 1 3</td> <td>TP
4
4
10
0
4
4
19
5
5
0
0
6
6
11
1
8
0
0
6
11
1
8
0
0
12
7
9
7
9
7
9
7
7
7
7
7
7
7
7
7
7
7
7
7</td> <td>A O 7 </td> <td>то
0
2
1
1
2
4
0
2
1
1
2
4
0
2
2
1
1
1
2
2
4
0
2
2
1
1
1
2
2
4
0
0
2
1
1
1
2
0
0
2
1
1
1
2
0
0
2
1
1
1
2
0
0
2
1
1
1
2
0
0
2
1
1
1
2
0
0
2
1
1
1
2
0
0
2
1
1
1
2
0
0
2
1
1
1
2
0
0
2
1
1
1
2
0
0
2
1
1
1
2
0
0
2
1
1
1
2
0
0
2
1
1
1
2
0
0
2
2
1
1
1
2
0
0
2
2
1
1
1
2
0
0
2
2
1
1
1
2
0
0
2
2
1
1
1
2
0
0
0
2
2
1
1
1
2
0
0
2
2
1
1
1
2
0
0
2
2
1
1
1
2
0
0
2
2
1
1
0
0
2
2
1
1
0
0
2
1
1
0
0
0
2
1
1
2
0
0
0
0
0
0
0
0
0
0
0
0
0</td> <td>Blk
0
1
1
1
0
0
0
0
0
0
0
0
0
0
0
0
0
0
0</td> <td>0
2
0
0
0
0
0
0
0
0
0
0
0
0
0
1
4
2
8
8
8
8
9
7
8
9
7
8
9
7
8
9
7
8
9
7
8
9
7
8
9
7
8
9
7
8
9
7
8
9
7
8
9
7
8
9
7
8
9
7
8
9
7
8
9
7
9
9
9
9</td>

 | Signal Reboun Off Def 0 2 7 0 2 7 0 2 7 0 2 0 3 0 1 2 3 0 3 0 0 3 0 0 5 0 1 2 3 0 0 0 0 0 0 0 1 0 0 1 0 0 1 0 0 1 0 0 0 0 | 45 Tot PF 2 3 3 4 0 3 4 0 3 4 0 3 3 4 0 3 3 4 0 3 3 4 0 3 3 4 0 3 0 3 3 4 0 3 0 3 4 1 1 3 4 3 1 3 4 3 1 3 0 0 1 3 0 0 1 3 | TP
4
4
10
0
4
4
19
5
5
0
0
6
6
11
1
8
0
0
6
11
1
8
0
0
12
7
9
7
9
7
9
7
7
7
7
7
7
7
7
7
7
7
7
7 | A O 7 | то
0
2
1
1
2
4
0
2
1
1
2
4
0
2
2
1
1
1
2
2
4
0
2
2
1
1
1
2
2
4
0
0
2
1
1
1
2
0
0
2
1
1
1
2
0
0
2
1
1
1
2
0
0
2
1
1
1
2
0
0
2
1
1
1
2
0
0
2
1
1
1
2
0
0
2
1
1
1
2
0
0
2
1
1
1
2
0
0
2
1
1
1
2
0
0
2
1
1
1
2
0
0
2
1
1
1
2
0
0
2
1
1
1
2
0
0
2
2
1
1
1
2
0
0
2
2
1
1
1
2
0
0
2
2
1
1
1
2
0
0
2
2
1
1
1
2
0
0
0
2
2
1
1
1
2
0
0
2
2
1
1
1
2
0
0
2
2
1
1
1
2
0
0
2
2
1
1
0
0
2
2
1
1
0
0
2
1
1
0
0
0
2
1
1
2
0
0
0
0
0
0
0
0
0
0
0
0
0 | Blk
0
1
1
1
0
0
0
0
0
0
0
0
0
0
0
0
0
0
0 | 0
2
0
0
0
0
0
0
0
0
0
0
0
0
0
1
4
2
8
8
8
8
9
7
8
9
7
8
9
7
8
9
7
8
9
7
8
9
7
8
9
7
8
9
7
8
9
7
8
9
7
8
9
7
8
9
7
8
9
7
8
9
7
8
9
7
9
9
9
9 | | | | | | | | | | | | | | | | | | | | | |
 | | | | | | | | | | | | | | | | | | | | | | | | | |
 | | | | | | | | | | | | | | | | | | | | | | | | | | | | |
 | | | | | | | | | | | | | | | | | | | | | | | | | | | |
 | | | | | | | | | | | | | | | | |
 | | | | | | | | | | | |
 | | | | | | | | | | | | | | | | | | |
 | | | | | |
| sist FG Gout
mrgessigned
0
1
1
4
0
0
1
1
4
2
5
5
0
0
1
1
4
2
5
5
5
3
0
1
1
3
4
-
-
-
-
-
-
-
-
-
-
-
-
- | Itead - ARK by 5 13:09:37, MSU by
for 05:02, MSU led for 32:00. Gan
GAME 20
Solution 20:00 Construction
h Carolina 79 • 12-8, 4-3
Player
Justin Minaya
Maik Kotsar
Keyshawn Bryant
AJ. Lawson
Jermaine Couisnard
T.J. Moss
Jalyn McCreary
Trae Hannibal
Wildens Leveque
Alanzo Frink
Jair Bolden
Team
Totals
FG % 1st Half: 16-28
SI
SG % 1st Half: 4-9
Keyshawn
Totals
FG % 1st Half: 4-9
Keyshawn
SI
SI
SI
SI
SI
SI
SI
SI
SI
SI | 93% 2 33% 2 | ifor 02:58.
79
Jan. 2
Total
FG-FGA
1-4
5-9
1-3
8-13
1-6
0-2-3
4-7
3-3
4-7
3-3
0-0
3-7
28-55
ad half: 12
FG-FGA
2-4
FG-FGA
2-4
1-2
1-2
1-2
1-2
1-2
1-2
1-2
1-2 | ARKAN: 9, 2020 3-Ptr FG-FGA 1-3 0-0 0-1 3-7 0-4 0-0 0-0 0-0 0-0 0-0 0-0 0-0 0-0 0-0 0-0 0-0 0-0 0-0 0-0 0-0 0-1 5-24 54 0-0 0-1 1-2 3-Ptr FG-FGA 0-0 1-2 1-6 0-0 0-1 5-14 0-3 0-0 7-26 | SAS • Fayeti FT-FTA 1-2 0-1 2-2 3-4 0-2 3-6 2-4 17-33 4% 6a 4% 6a 2% 6a 0-0 1-4 1-4
1-4 5-16 3-6 0-0 1-2 5-8 0-0 12 5-8 0-0 12 5-8 0-0 12 5-8 0-0 12 5-8 0-0 12 5-8 0-0 12 5-8 0-0 12 5-8 0-0 26-40

 | Signal Off Def 0 2 7 0 2 7 0 2 7 0 2 7 0 1 2 3 0 0 3 0 0 3 0 0 3 0 0 3 0 0 0 0 0 0 0 0 0 0 0 1 2 1 1 1 0 0 1 1 1 1 1 <trr> <</trr> | 45 Tot PF ds 7 3 9 5 2 3 4 0 0 3 4 0 0 3 4 0 0 3 4 0 0 3 4 0 0 3 4 0 0 3 4 0 0 3 4 5 5 12 4 3 1 1 3 4 0 0 0 1 1 3 0 3 0 3 0 3 0 3 0 3 0 3 0 3 0 3 1 < | TP
d Walt
TP
d Walt
TP
d
4
4
10
4
4
10
4
10
4
10
4
10
12
79
7
7
7
7
7
7
7
7
7
7
7
7
7 | A O 7 | то
0
2
1
1
2
4
0
2
1
1
2
4
0
2
2
1
1
1
2
2
4
0
2
2
1
1
1
2
2
4
0
0
2
1
1
1
2
0
0
2
1
1
1
2
0
0
2
1
1
1
2
0
0
2
1
1
1
2
0
0
2
1
1
1
2
0
0
2
1
1
1
2
0
0
2
1
1
1
2
0
0
2
1
1
1
2
0
0
2
1
1
1
2
0
0
2
1
1
1
2
0
0
2
1
1
1
2
0
0
2
1
1
1
2
0
0
2
2
1
1
1
2
0
0
2
2
1
1
1
2
0
0
2
2
1
1
1
2
0
0
2
2
1
1
1
2
0
0
0
2
2
1
1
1
2
0
0
2
2
1
1
1
2
0
0
2
2
1
1
1
2
0
0
2
2
1
1
0
0
2
2
1
1
0
0
2
1
1
0
0
0
2
1
1
2
0
0
0
0
0
0
0
0
0
0
0
0
0 | Blk
0
1
1
1
0
0
0
0
0
0
0
0
0
0
0
0
0
0
0 | 0 2 0 1 0 0 0 0 0 0 0 0 1 0 0 0 0 0 0 0 | | | | | | | | | | | | | | | | | | | | | | |
 | | | | | | | | | | | | | | | | | | | | | | | | | |
 | | | | | | | | | | | | | | | | | | | | | | | | | | | | | |
 | | | | | | | | | | | | | | | | | | | | | | | | | | | |
 | | | | | | | | | | | | | | | |
 | | | | | | | | | | | |
 | | | | | | | | | | | | | | | | | | | |
 | | | | |
| st FG Gott
rrgests/kler
0
0
1
1
4
0
0
1
1
4
0
0
5
1
1
4
2
2
2
2
2
2
2
2
2
2
2
2
2
2
2
2
2 | Itead - ARK by 5 13:09:37, MSU by
Ifor 05:02, MSU led for 32:00. Gan
GAME 20
SAME | 1% 2 1% 2 1% 2 1% 2 3% 2 | ifor 02:58.
79
Jan. 2
Total
FG-FGA
1-4
5-9
1-3
8-13
1-6
0-2-3
4-7
3-3
4-7
3-3
0-0
3-7
28-55
ad half: 12
FG-FGA
2-4
FG-FGA
2-4
1-2
1-2
1-2
1-2
1-2
1-2
1-2
1-2 | ARKAN: 9, 2020 3-Ptr FG-FGA 1-3 0-0 0-1 3-7 0-4 0-0 0-0 0-0 0-0 0-0 0-0 0-0 0-0 0-0 0-0 0-0 0-0 0-0 0-0 0-0 0-1 1-2 1-6 0-0 0-1 1-2 1-6 0-0 0-1 1-2 1-6 0-0 0-1 5-14 0-3 0-726 | SAS • Fayeti 1-2 0-1 2-2 3-4 0-2 3-4 0-2 3-4 0-2 3-6 2-4 0-2 4.5 17-33 4% 6a 2% 6a 0-0 1-4 15-16 3-6 0-0 1-2 5-8 0-0 1-2 5-8 0-0 1-2 5-8 0-0 26-40 2% Ga

 | Reboun Off Def 0 2 2 7 0 2 2 7 0 2 2 0 2 0 1 0 0 1 0 1 0 0 1 2 1 0 1 2 <trr> <</trr>
 | 45 Tot PF Z 3 9 5 5 2 1 4 0 0 3 4 0 0 36 33 30.0% 5.15% 5 2 3 4 0 0 36 33.00% 51.5% 5 7 4 5 5 12 4 3 1 4 0 0 0 1 1 36 23 36 23 36 23 40.7% 26.9% | TP
4
4
4
10
4
4
19
5
0
0
6
6
11
8
0
0
6
11
8
0
0
11
8
0
12
7
9
7
7
7
7
7
7
7
7
7
7
7
7
7 | A O 7 | то
0
2
1
1
2
4
0
2
1
1
2
4
0
2
2
1
1
1
2
2
4
0
2
2
1
1
1
2
2
4
0
0
2
1
1
1
2
0
0
2
1
1
1
2
0
0
2
1
1
1
2
0
0
2
1
1
1
2
0
0
2
1
1
1
2
0
0
2
1
1
1
2
0
0
2
1
1
1
2
0
0
2
1
1
1
2
0
0
2
1
1
1
2
0
0
2
1
1
1
2
0
0
2
1
1
1
2
0
0
2
1
1
1
2
0
0
2
2
1
1
1
2
0
0
2
2
1
1
1
2
0
0
2
2
1
1
1
2
0
0
2
2
1
1
1
2
0
0
0
2
2
1
1
1
2
0
0
2
2
1
1
1
2
0
0
2
2
1
1
1
2
0
0
2
2
1
1
0
0
2
2
1
1
0
0
2
1
1
0
0
0
2
1
1
2
0
0
0
0
0
0
0
0
0
0
0
0
0 | Blk
0
1
1
1
0
0
0
0
0
0
0
0
0
0
0
0
0
0
0 | 0
2
0
1
0
0
0
0
0
0
0
0
0
0
0
0
0
0
1
4
8
8
8
8
9
1
0
0
1
1
0
0
0
0
0
0
0
0
0
0
0
0
0
0 | | | | | | | | | | | | | | | | | | | | | | | |
 | | | | | | | | | | | | | | | | | | | | | | | | | | | | | |
 | | | | | | | | | | | | | | | | | | | | | | | | | | | |
 | | | | | | | | | | | | | | | | | | | | | | | | | |
 | | | | | | | | | | | | | |
 | | | | | | | | | | | | | |
 | | | | | | | | | | | | | | | | | | | |

ore by periods	1st	2nd	Total		In	Off	2nd	Fast	
outh Carolina	38	41	79	Points	Paint	T/O	Chance	Break	
Arkansas	32	45	77	USC ARK	36 28	11	9	17 5	
Last FG - USC 2nd-02:08, ARK 2nd Largest lead - USC by 11 1st-10:0 USC led for 37:43, ARK led for 00	9, ARK None.	for 02:1	17.			re tied - 1 d change	L time. d - 0 times.		



			Total	J-ru			us .								
##	Player		FG-FGA	FG-FGA	FT-FTA	Off	Def	Tot	PF	TP	Α	TO	Blk	Stl	Min
35	Reggie Chaney	f	2-4	0-0	4-5	5	6	11	5	8	0	1	2	1	25
01	Isaiah Joe	g	0-3	0-3	0-0	0	1	1	2	0	0	0	0	0	21
03	Desi Sills	g	2-6	1-4	2-2	0	1	1	3	7	2	3	0	3	39
15	Mason Jones	g	10-20	4-7	6-13	0	5	5	4	30	1	2	0	2	38
33	Jimmy Whitt Jr.	g	11-19	0-0	4-4	2	2	4	2	26	2	1	0	4	39
00	Jeantal Cylla		0-0	0-0	0-0	0	2	2	0	0	0	0	0	0	1
02	Adrio Bailey		0-3	0-0	0-0	1	0	1	0	0	0	1	0	0	6
05	Jalen Harris		3-4	1-2	4-5	0	2	2	3	11	2	1	0	1	31
	Team					3	4	7				1			
	Totals		28-59	6-16	20-29	11	23	34	19	82	7	10	2	11	200
	FG % 1st Half: 14-32 3FG % 1st Half: 3-11 FT % 1st Half: 5-9	27.3% 2	nd half: 3	3-5 60.	0% Ga	me:	28-59 6-16 20-29	3	17.5% 17.5% 59.0%						Deadball Rebounds 3

Alabama 78 • 12-9, 4-4 SEC

			Total 3-Ptr Rebounds												
##	Player		FG-FGA	FG-FGA	FT-FTA	Off	Def	Tot	PF	TP	Α	TO	Blk	Stl	Min
00	Javian Davis	f	3-3	0-0	5-8	0	2	2	3	11	1	0	3	0	20
03	Alex Reese	f	4-7	2-5	4-6	1	6	7	5	14	1	2	2	1	27
02	Kira Lewis Jr.	g	4-13	0-5	4-4	1	0	1	4	12	3	7	0	3	40
05	Jaden Shackelford	g	11-22	5-13	1-1	4	3	7	4	28	3	1	0	0	38
23	John Petty Jr.	g	3-8	1-5	1-2	2	7	9	2	8	3	4	0	3	37
12	Jaylen Forbes		1-5	0-3	1-2	4	5	9	4	3	0	0	0	0	18
30	Galin Smith		1-2	0-0	0-1	3	1	4	3	2	0	3	1	0	20
	Team					0	2	2							
	Totals		27-60	8-31	16-24	15	26	41	25	78	11	17	6	7	200
	FG % 1st Half: 14-30 3FG % 1st Half: 4-15 FT % 1st Half: 7-7	nd half: 4	-16 25	.0% Ga	me:	27-60 8-31 16-24	2	15.0% 25.8% 56.7%						Deadball Rebounds 3	

Officials: Josue Nieves Jason Baker. Tony Greene Technical fouls: Arkansas-None. Alabama-None. Attendance: 12461

Score by periods	1st	2nd	Total
Arkansas	36	46	82
	20	39	70
Alabama	39	39	78

Last FG - ARK 2nd-01:20, BAMA 2nd-00:00. Largest lead - ARK by 7 2nd-08:35, BAMA by 12 1st-17:19. ARK led for 12:54. BAMA led for 25:12. Game was tied for 01:54.


	GAME 23			79	ARKANS Missou 26. 8, 20			<mark>30</mark> 36 Jia,N	37 31 10. •	16	8	9 3	83	3		2
Ark	ansas 79 • 16-7, 4-6 S	EC														
				Total	3-Ptr	1	- i	boun			1					
##	Player			FG-FGA	FG-FGA	FT-FTA	Off	Def	Tot	PF	TP	Α	TO	Blk	Stl	Min
02	Adrio Bailey		*	3-3	1-1	3-5	1	2	3	5	10	1	4	1	2	29
03	Desi Sills		*	4-10	2-6	2-3	1	3	4	4	12	1	1	0	0	33
15	Mason Jones		*	3-14	0-6	11-14	0	5	5	5	17	1	4	0	1	36
33	Jimmy Whitt Jr.		*	6-18	0-0	3-4	0	3	3	4	15	0	1	0	0	40
35	Reggie Chaney		*	6-12	0-0	5-7	6	5	11	5	17	0	0	2	2	36
00	Jeantal Cylla			0-0	0-0	0-0	0	2	2	3	0	1	0	0	0	5
05	Jalen Harris			2-5	0-1	3-4	1	3	4	5	7	4	3	0	2	40-
12	Ty Stevens			0-0	0-0	0-0	0	0	0	0	0	0	0	0	0	0+
24	Ethan Henderson			0-0	0-0	1-2	0	0	0	1	1	0	0	0	1	6
	Team						2	1	3				1			
	Totals			24-62	3-14	28-39	11	24	35	32	79	8	14	3	8	225
	3FG % 1st Half: 2-8 25.0%			nd half: 0	-26 42. -4 0. -21 71.	0% OT:	5-1: 1-2 1-2	-	45.59 50.09 50.09	6	Game: Game: Game:	24-1 3-1 28-1	.4	38.79 21.49 71.89	6	Deadball Rebound: 2,2

Missouri 83 • 11-12, 3-7 SEC

			Total	3-Ptr	Rebounds										
##	Player		FG-FGA	FG-FGA	FT-FTA	Off	Def	Tot	PF	TP	А	то	Blk	Stl	Min
01	PINSON, Xavier	•	5-15	2-4	12-13	1	6	7	3	24	3	2	0	1	41
04	PICKETT, Javon	•	5-12	0-3	4-7	3	3	6	3	14	0	2	0	1	39
12	SMITH, Dru	•	3-10	0-3	5-6	0	4	4	5	11	2	3	0	4	39
14	NIKKO, Reed	•	3-7	0-0	5-6	7	4	11	5	11	0	3	0	0	20
24	BROWN, Kobe		1-3	1-1	1-2	1	4	5	3	4	0	3	1	1	18
00	WATSON, Torrence		0-2	0-2	0-0	0	1	1	2	0	1	1	0	0	15
02	JACKSON, Tray		4-5	0-1	1-3	1	3	4	1	9	0	1	1	0	15
05	SMITH, Mitchell		1-4	0-1	6-7	2	9	11	4	8	0	0	0	1	35
10	YERKES, Evan		0-1	0-1	0-0	0	0	0	0	0	0	0	0	0	1
42	BRAUN, Parker		1-1	0-0	0-0	1	0	1	1	2	0	0	0	0	2
	Team					0	2	2				2			
	Totals		23-60	3-16	34-44	16	36	52	27	83	6	17	2	8	225
	FG % 1st Half: 10-31	32.3%	nd half: 1	0-24 41	.7% OT:	3-5		60.05	6	Game:	23-6	50	38.39	6	Deadball
	3FG % 1st Half: 1-8	12.5%	nd half:	2-8 25	.0% OT:	0-0		0.05	6	Game:	3-1	6	18.89	6 F	Rebounds
	FT % 1st Half: 15-18	83.3%	nd half: 9	-13 69	.2% OT:	10-1	3	76.99	6	Game:	34-4	14	77.39	6	5
Tecł	ials: Terry Oglesby, Vladimin nnical fouls: Arkansas-None.			'n											
Atte	ndance: 11439														

Score by periods	1st	2nd	OT	Total		In	Off	2nd	Fast	
Arkansas	30	37	12	79	Points	Paint	T/O	Chance	Break	Bench
Missouri	36	31	16	83	ARK MIZ	32 38	24 14	11 16	8	8 19
Last FG - ARK OT-00:17, MIZ OT-00:22. Largest lead - ARK by 3 2nd-05:44, MIZ by	9 1st-10:1	1.					re tied - 7 d change	7 times. d - 8 times.		

40





	ALL HE MAKEN	-	Feb.	4, 2020	 Fayett 	evill	e, Ar	'k. •	Bud	Walt	on A	ren	a	Y	y
۱ut	ourn 79 • 20-2, 7-2 SEC														
			Total	3-Ptr		Re	boun	ds							
Ħ	Player		FG-FG/	A FG-FGA	FT-FTA	Off	Def	Tot	PF	TP	Α	TO	Blk	Stl	Mi
3	Danjel Purifoy	f	2-10	1-6	5-6	3	6	9	2	10	3	3	0	0	3
3	Isaac Okoro	f	6-10	2-5	0-1	4	3	7	3	14	2	1	1	2	3
0	Austin Wiley	с	0-0	0-0	0-2	0	2	2	3	0	0	4	1	0	1
)5	J'Von McCormick	g	4-10	2-5	6-9	1	5	6	3	16	3	2	0	0	3
0	Samir Doughty	g	8-13	3-7	4-4	2	1	3	2	23	2	2	0	0	3
)1	Jamal Johnson		0-2	0-2	2-3	0	0	0	2	2	0	0	0	0	1
2	Allen Flanigan		1-5	0-4	1-1	0	1	1	3	3	1	2	0	0	1
4	Anfernee McLemore		4-6	0-1	3-4	2	8	10	5	11	0	3	1	1	3
15	Devan Cambridge		0-1	0-1	0-0	1	0	1	0	0	0	1	1	0	
	Team					2	3	5							
	Totals		25-57	8-31	21-30	15	29	44	23	79	11	18	4	3	22
	FG % 1st Half: 11-28	39.3% 2	nd half:	13-24 54	.2% OT:	1-5		20.05	4	Game:	25-	57	43.9	9 <u>/</u>	Deadb
			nd half:		.2% OT:			0.05		Game:			25.8		Rebou
			nd half:		.0% OT:			88.99		Game:			70.0		4,2
rk	ansas 76 • 16-6, 4-5 SEC														
			Total	3-Ptr		Re	boun	ds							
Ħ	Player		FG-FG/	A FG-FGA	FT-FTA	Off	Def	Tot	PF	TP	Α	TO	Blk	Stl	M
2	Adrio Bailey	f	5-6	1-2	0-2	1	6	7	4	11	1	1	1	2	3
5	Reggie Chaney	f	2-2	0-0	0-0	2	4	6	4	4	0	2	1	1	2
3	Desi Sills	g	4-10	4-6	2-4	0	1	1	5	14	2	2	0	4	4
5	Mason Jones	g	12-24	5-12	11-16	1	2	3	2	40	5	4	0	2	4
3	Jimmy Whitt Jr.	g	0-7	0-0	0-0	1	6	7	3	0	1	1	0	3	4
0	Jeantal Cylla	0	0-0	0-0	0-0	0	0	0	1	0	0	0	0	1	
)5	Jalen Harris		2-9	0-5	3-4	0	2	2	1	7	2	0	0	1	3
4	Ethan Henderson		0-1	0-0	0-0	1	0	1	2	0	0	0	0	0	
	Team					0	0	0							
	Totals		25-59	10-25	16-26	6	21	27	22	76	11	10	2	14	22
	FC 0/ 4-+ 11-15 42 20							22.24		· · · · ·	25			~ '	
			nd half: nd half:		.8% OT: .0% OT:			33.39		Game: Game:	25- 10-		42.49		Deadb Rebou
					.8% OT:			60.05		Game:			61.5		7,1
ch	ials: Gerald Williams,Bart Len nical fouls: Auburn-None. Ark ndance: 17196		ver												
cor	e by periods	1st	2nd (OT Total					In	0		2nd	Fa		
lub	urn	34		LO 79			Point AUB	S	Pain 34	t T/		Chance 16	Bre 1		Benc 16
Arka	insas	32	37	7 76			AUB		34 28	2		16		.6	16 7
arge	G - AUB OT-02:29, ARK OT-00:12. st lead - AUB by 5 1st-12:04, ARK ed for 15:47. ARK led for 22:47. G GAME 24	by 11 2nd-07:	for 06:26.	ARKAN	SAS		23	3 3		Score tie Lead cha			<u>+s.</u>		_
	(I) ment	1 A		Tennes	See		4() /	2	\$	32	04			
	SEC HETVOR	1	Fab			Tar	-				<i>_</i>	Area			
		-	rep.	, 2020 •	AIIOXVIIIG	e, ier	n. •	TNO	mps	JN-B0	nng	Arei	G		
١rk	ansas 61 • 16-8, 4-7 SEC														
			Total	3-Ptr			boun								
#	Player		FG-FG/		FT-FTA	Off	Def	Tot	PF	TP	Α	TO	Blk	Stl	M
	Adria Bailou	,	24	2.2	0.0	<u>م</u>	2	2	E	c	0	1	0		-

**	Player		FG-FGA	FG-FGA	FT-FTA	Off	Def	Tot	PF	TP	Α	TO	Blk	Stl	Min
02	Adrio Bailey	f	2-4	2-3	0-0	0	3	3	5	6	0	1	0	2	20
35	Reggie Chaney	f	4-4	0-0	2-3	4	2	6	4	10	2	2	0	1	20
03	Desi Sills	g	2-14	2-8	5-8	2	2	4	4	11	0	3	0	0	34
05	Jalen Harris	g	0-1	0-0	0-0	0	2	2	1	0	0	3	0	2	18
33	Jimmy Whitt Jr.	g	4-13	0-0	11-16	0	2	2	1	19	1	1	0	3	40
00	Jeantal Cylla		1-1	0-0	2-3	1	0	1	3	4	1	0	0	0	19
12	Ty Stevens		0-0	0-0	0-0	0	0	0	0	0	0	0	0	0	1
13	Emeka Obukwelu		0-0	0-0	0-0	1	1	2	0	0	0	0	0	0	2
14	Jamario Bell		0-0	0-0	0-0	0	1	1	2	0	0	0	2	0	5
15	Mason Jones		1-10	1-5	6-6	0	2	2	3	9	2	3	0	0	24
24	Ethan Henderson		1-2	0-0	0-0	1	3	4	3	2	0	0	0	1	17
	Team					2	0	2				1			
	Totals		15-49	5-16	26-36	11	18	29	26	61	6	14	2	9	200
	FG % 1st Half: 7-25 3FG % 1st Half: 3-10 FT % 1st Half: 6-7	30.0% 2	nd half:	2-6 33.	3% Ga	me:	15-49 5-16 26-36	3	80.6% 81.3% 72.2%						Deadball Rebounds 4,1

Tennessee 82 • 14-10, 6-5 SEC

Bench 11 5

Score tied - 3 times. Lead changed - 11 times.

GAME 22

iei	inessee 82 • 14-10, i	-5 3EC														
				Total	3-Ptr		Re	boun	ds							
**	Player			FG-FGA	FG-FGA	FT-FTA	Off	Def	Tot	PF	TP	А	то	Blk	Stl	Min
10	John Fulkerson		f	4-6	0-1	6-8	2	6	8	4	14	0	1	1	1	28
13	Jalen Johnson		g	1-3	0-2	2-2	0	3	3	5	4	1	3	2	2	20
23	Jordan Bowden		g	7-16	2-7	0-0	0	6	6	1	16	3	2	0	0	38
25	Santiago Vescovi		g	6-10	3-4	5-6	0	1	1	5	20	8	3	0	1	30
35	Yves Pons		g	5-8	1-1	1-1	1	3	4	3	12	1	1	1	0	31
00	Davonte Gaines			1-5	0-1	4-5	2	5	7	3	6	1	0	1	3	26
03	Drew Pember			0-0	0-0	0-0	0	0	0	0	0	0	0	0	0	2
04	Jacob Fleschman			0-0	0-0	0-0	1	0	1	1	0	1	0	0	0	1
21	Olivier Nkamhoua			2-2	0-0	6-8	3	3	6	4	10	2	1	1	0	19
30	Brock Jancek			0-1	0-0	0-0	1	0	1	0	0	0	0	0	0	1
34	Uros Plavsic			0-2	0-0	0-0	0	1	1	0	0	0	0	0	0	4
	Team						1	1	2							
	Totals			26-53	6-16	24-30	11	29	40	26	82	17	11	6	7	200
	FG % 1st Half: 11-23	47.8%					me:	26-53		9.1%						Deadball
	3FG % 1st Half: 4-9	44.4%					me:	6-16		7.5%					F	Rebounds
	FT % 1st Half: 14-18	77.8%	2nd	half: 10	0-12 83	.3% Ga	me:	24-30	8	0.0%						3
Tech	ials: Wil Howard,Keith Ki nical fouls: Arkansas-Nor ndance: 17222															



78 Mississippi State 40 38 78 32 45 ARKANSAS 77 Feb. 15, 2020 • Fayetteville, Ark. • Bud Walton Arena

Mississippi St. 78 • 16-9, 7-5 SEC

			Total	3-Ptr		Re	boun	ds .							
##	Player		FG-FGA	FG-FGA	FT-FTA	Off	Def	Tot	PF	TP	А	TO	Blk	Stl	Min
01	Reggie Perry	f	6-9	0-0	5-7	1	7	8	4	17	1	5	0	0	36
24	Abdul Ado	f	1-2	0-0	0-0	3	4	7	3	2	0	0	2	0	24
00	Nick Weatherspoon	g	5-9	0-0	0-0	0	0	0	4	10	3	5	2	1	22
03	D.J. Stewart Jr.	g	4-5	1-1	1-1	0	3	3	4	10	0	1	0	2	37
12	Robert Woodard II	g	2-7	0-1	1-4	0	5	5	2	5	2	1	2	1	36
05	Iverson Molinar		4-4	0-0	0-0	0	1	1	2	8	1	0	0	0	11
22	KeyShawn Feazell		0-1	0-1	0-0	0	1	1	1	0	0	0	0	0	5
23	Tyson Carter		8-14	2-4	8-10	0	1	1	3	26	2	4	0	1	29
	Team					0	2	2							
	Totals		30-51	3-7	15-22	4	24	28	23	78	9	16	6	5	200
	FG % 1st Half: 18-29 3FG % 1st Half: 1-2 FT % 1st Half: 3-5	50.0% 2	nd half: 2	2-5 40.	.0% Ga	me:	30-51 3-7 15-22	4	8.8% 2.9% 8.2%						Deadball tebounds 5

Arkansas 77 • 16-9, 4-8 SEC

			Total	3-Ptr		Re	boun	ds							
##	Player		FG-FGA	FG-FGA	FT-FTA	Off	Def	Tot	PF	ΤР	А	TO	Blk	Stl	Min
02	Adrio Bailey	f	4-8	2-3	0-0	2	2	4	3	10	1	4	1	1	28
35	Reggie Chaney	f	1-3	0-0	2-2	2	0	2	2	4	0	2	0	1	18
03	Desi Sills	g	5-10	2-4	3-3	1	2	3	1	15	2	2	0	1	36
15	Mason Jones	g	9-17	2-7	18-21	0	6	6	4	38	2	2	0	1	35
33	Jimmy Whitt Jr.	g	4-8	0-0	0-0	0	6	6	1	8	3	2	0	0	40
00	Jeantal Cylla		0-1	0-0	0-0	0	1	1	3	0	0	0	0	0	7
05	Jalen Harris		0-2	0-2	0-0	0	1	1	3	0	2	1	0	0	26
14	Jamario Bell		0-0	0-0	0-0	0	0	0	0	0	0	0	0	0	1
24	Ethan Henderson		1-3	0-0	0-0	2	1	3	1	2	0	0	0	0	9
	Team					0	0	0							
	Totals		24-52	6-16	23-26	7	19	26	18	77	10	13	1	4	200
	FG % 1st Half: 11-27	40.7% 2	nd half: 13	-25 52	.0% Ga	me:	24-52	4	16.2%						Deadball
	3FG % 1st Half: 3-8					me:	6-16		87.5%					F	Rebounds
	FT % 1st Half: 7-7	100.0% 2	nd half: 16	5-19 84.	2% Ga	me:	23-26	٤	38.5%						0

Officials: Brian Shey, Jason Baker, Mike Nance Technical fouls: Mississippi St.-None. Arkansas-None. Attendance: 19200

Score by periods	1st	2nd	Total		In	Off	2nd	Fast	
Mississippi St.	40	38	78	Points MSU	Paint	T/O	Chance	Break	В
Arkansas	32	45	77	ARK	36 28	15 18	7	26 15	

Score tied - 5 times. Lead changed - 7 times.

Last FG - MSU 2nd-00:01, ARK 2nd-01:45. Largest lead - MSU by 17 2nd-14:37, ARK by 5 1st-18:45. MSU led for 28:38. ARK led for 08:57. Game was tied for 02:25.

	GAME 27		68	Missou Arkans			33 35		15 13		8 8	78	}	1	A
			Feb. 2	2, 2020	 Fayett 	evill	e, A	rk. •	Bud	Walt	ton /	Aren	а	1	y
IVIIS	ssouri 68 • 13-14, 5-9	SEC	Total	3-Ptr		Re	bound	ls							
##	Player		FG-FGA	FG-FGA	FT-FTA	i .	Def		PF	ΤР	А	TO	Blk	Stl	Min
14	Reed Nikko	f	3-4	0-0	0-0	0	0	0	2	6	0	1	1	0	19
24	Kobe Brown	f	5-10	2-6	5-6	2	8	10	2	17	0	1	0	1	28
01	Xavier Pinson	g	5-13	1-8	4-6	2	4	6	3	15	7	5	0	0	31
04	Javon Pickett	g	2-7	0-1	0-0	1	1	2	5	4	2	1	0	1	28
12	Dru Smith	g	6-14	0-2	3-4	1	7	8	3	15	2	3	0	1	38
00	Torrence Watson		2-6	1-3	2-2	1	1	2	2	7	0	2	1	0	21
02	Tray Jackson		1-2	0-1	0-0	0	1	1	0	2	0	0	0	0	4
05	Mitchell Smith		0-0	0-0	2-2	2	2	4	3	2	2	0	0	0	21
42	Parker Braun		0-0	0-0	0-0	0	1	1	0	0	0	0	1	1	10
	Team					1	1	2							
	Totals		24-56	4-21	16-20	10	26	36	20	68	13	13	3	4	200

33.3%

10.0% 87.5%

Game: 24-56

Game: 4-21 Game: 16-20

42.9%

19.0% 80.0%

Score tied - 1 time. Lead changed - 1 time.

2nd half: 10-30

2nd half: 1-10 2nd half: 14-16

53.8%

27.3% 50.0%

Last FG - MIZZOU 2nd-01:17, ARK 2nd-01:10. Largest lead - MIZZOU by 13 1st-09:59, ARK by 10 2nd-12:59. MIZZOU led for 17:49. ARK led for 20:48. Game was tied for 01:23.

3FG % 1st Half: 3-11 FT % 1st Half: 2-4 Arkansas 78 • 17-10, 5-9 SEC

FG % 1st Half: 14-26

~	unsus 70 - 17 10, 5 5 5LC														
			Total	3-Ptr		Re	boun	ds							
##	Player		FG-FGA	FG-FGA	FT-FTA	Off	Def	Tot	PF	TP	А	TO	Blk	Stl	Min
02	Adrio Bailey	f	4-8	1-3	2-3	1	4	5	5	11	0	0	1	2	31
01	Isaiah Joe	g	6-12	5-10	4-4	0	3	3	1	21	3	2	0	1	37
05	Jalen Harris	g	1-3	1-2	0-0	0	0	0	3	3	3	3	1	0	23
15	Mason Jones	g	2-9	1-4	7-8	1	7	8	3	12	4	1	0	1	29
33	Jimmy Whitt Jr.	g	6-12	0-0	2-2	0	3	3	2	14	2	1	0	1	39
00	Jeantal Cylla		0-0	0-0	0-0	0	0	0	0	0	0	0	0	0	2
03	Desi Sills		6-8	4-6	1-1	0	3	3	3	17	1	0	0	1	33
24	Ethan Henderson		0-1	0-0	0-0	0	0	0	0	0	0	0	0	0	1
35	Reggie Chaney		0-0	0-0	0-2	0	0	0	0	0	0	1	0	0	5
	Team					0	1	1							
	Totals		25-53	12-25	16-20	2	21	23	17	78	13	8	2	6	200
	FG % 1st Half: 12-24 50	.0% 2	nd half: 1	3-29 44	.8% Ga	me:	25-53	4	17.2%						Deadba
							12-25		18.0%						Rebound
	FT % 1st Half: 6-8 75	.0% 2	nd half: 1	0-12 83	.3% Ga	me:	16-20	8	30.0%						3,2
Tech	cials: Wil Howard,Steven Anders nnical fouls: Missouri-None. Arka ndance: 19200														
Sco	re by periods	1st		Total					In	0		2nd		st	
Mis	souri	33	35	68			Point MIZZ		Paint 30	T/		Chance 5	Bre f		Bench 11
Arka	ansas	35	43	78			ARK		24	1		2	1		17

59 **ARKANSAS GAME 26** Florida esen 🚺 Arkansas 59 • 16-10, 4-9 SEC

Feb. 18, 2020 • Gainesville, Fla. • Exactech Arena

	10 10, 10 10															
			Tot	al	3-Ptr		Re	boun	ds							
##	Player		FG-F	GA	FG-FGA	FT-FTA	Off	Def	Tot	PF	TP	А	TO	Blk	Stl	Min
02	Adrio Bailey		f 7-1	4	2-5	0-0	2	6	8	4	16	0	1	0	1	30
24	Ethan Henderson		f 3-4	1	0-0	1-3	2	1	3	5	7	0	0	1	0	10
03	Desi Sills		g 0-	7	0-4	0-0	1	2	3	2	0	0	1	0	0	36
15	Mason Jones		g 7-1	6	0-4	7-10	1	2	3	4	21	5	4	0	0	40
33	Jimmy Whitt Jr.		g 4-9	9	0-0	2-4	3	0	3	3	10	2	2	0	3	37
00	Jeantal Cylla		0-3	2	0-1	2-2	1	1	2	2	2	0	1	0	1	10
05	Jalen Harris		1-2	2	1-2	0-0	0	2	2	2	3	2	1	0	1	32
13	Emeka Obukwelu		0-0	ו	0-0	0-0	0	0	0	0	0	0	0	0	0	0+
35	Reggie Chaney		0-:	L	0-0	0-0	0	1	1	0	0	0	0	0	0	5
	Team						1	0	1				2			
	Totals		22-	55	3-16	12-19	11	15	26	22	59	9	12	1	6	200
	FG % 1st Half: 9-28	32.1%	2nd half:					22-55		10.0%						Deadball
	3FG % 1st Half: 1-9 FT % 1st Half: 7-10	11.1% 70.0%	2nd half: 2nd half:				ime: ime:	3-16 12-19		18.8% 53.2%					1	Rebounds 1

26 33

33 40

59

73

Florida 73 • 17-9, 9-4 SEC

			Total	3-Ptr		Re	boun	ds							
##	Player		FG-FGA	FG-FGA	FT-FTA	Off	Def	Tot	PF	TP	Α	TO	Blk	Stl	Min
11	Keyontae Johnson	f	4-7	1-3	15-17	2	8	10	4	24	0	1	0	1	30
24	Kerry Blackshear	f	1-3	0-0	0-0	2	3	5	4	2	0	6	0	0	12
02	Andrew Nembhard	g	7-10	0-1	3-4	0	7	7	0	17	4	5	1	0	36
10	Noah Locke	g	4-6	3-4	0-0	0	1	1	2	11	1	2	0	1	30
23	Scottie Lewis	g	3-5	1-3	0-0	2	5	7	2	7	1	1	1	2	38
00	Ques Glover		0-2	0-1	2-2	0	0	0	0	2	1	0	0	0	4
01	Tre Mann		3-7	1-4	0-0	0	1	1	2	7	0	0	0	0	22
05	Omar Payne		0-2	0-0	1-2	1	0	1	1	1	0	0	2	1	12
33	Jason Jitoboh		1-4	0-0	0-0	0	3	3	3	2	0	0	1	0	16
	Team					1	0	1							
	Totals		23-46	6-16	21-25	8	28	36	18	73	7	15	5	5	200
	FG % 1st Half: 11-27	40.7%	2nd half: 1	2-19 63	.2% Ga	me:	23-46	5	60.0%						Deadball
	3FG % 1st Half: 5-12	41.7%	2nd half:			me:	6-16	3	37.5%					F	Rebounds
	FT % 1st Half: 6-8	75.0%	2nd half: 1	5-17 88	.2% Ga	me:	21-25	٤	84.0%						4

Officials: K.B. Burdett Jr., Brian O'Connell, Doug Shows Technical fouls: Arkansas-None. Florida-Noah Locke. Attendance: 9023

Score by periods 1st 2nd Total Arkansas
 26
 33
 59

 33
 40
 73
 Florida

Last FG - ARK 2nd-02:57, UF 2nd-00:31. Largest lead - ARK by 1 1st-17:41, UF by 19 1st-07:30. ARK led for 00:27. UF led for 38:16. Game was tied for 01:17.

GAME 28	Т	69	Tennessee ARKANSAS	27 40	42 46	⁶⁹ 78	
NEP HE TAKEN	.	Feb. 2	6, 2020 • Fayett	eville, Ark	. • Bud	d Walton Arena	

In Paint 32 26

Points ARK UF

2nd Chance 11 11 Fast Break 14 8

Bench 5 12

Off T/O 12 18

Score tied - 1 time. Lead changed - 2 times.

Tennessee 69 • 15-13, 7-8 SEC

			Total	3-Ptr		Re	bound	ds							
##	Player		FG-FGA	FG-FGA	FT-FTA	Off	Def	Tot	PF	TP	А	TO	Blk	Stl	Min
10	John Fulkerson	f	5-12	0-0	5-7	1	4	5	3	15	0	1	1	0	30
05	Josiah-Jordan James	g	0-6	0-2	0-0	0	2	2	3	0	3	1	0	0	25
23	Jordan Bowden	g	7-16	4-10	1-2	1	1	2	5	19	2	2	0	0	34
25	Santiago Vescovi	g	3-8	0-4	0-0	0	1	1	4	6	0	5	0	0	37
35	Yves Pons	g	4-5	0-0	4-8	2	7	9	4	12	2	1	1	1	35
00	Davonte Gaines		3-4	0-0	1-4	2	3	5	2	7	1	1	0	1	20
13	Jalen Johnson		0-1	0-1	0-0	1	0	1	2	0	0	0	0	0	9
21	Olivier Nkamhoua		0-0	0-0	2-2	1	1	2	0	2	0	1	0	0	4
34	Uros Plavsic		2-2	0-0	4-4	1	0	1	1	8	0	0	0	1	6
	Team					2	1	3							
	Totals		24-54	4-17	17-27	11	20	31	24	69	8	12	2	3	200
	FG % 1st Half: 10-27	37.0% 2	nd half: 14	1-27 51	9% Ga	me:	24-54	4	4.4%						Deadball
	3FG % 1st Half: 3-11	27.3% 2	nd half: 1	L-6 16.	.7% Ga	me:	4-17	2	3.5%					F	tebounds
	FT % 1st Half: 4-7 5	57.1% 2	nd half: 13	3-20 65.	.0% Ga	me:	17-27	6	53.0%						7,2

Arkansas 86 • 18-10, 6-9 SEC

Deadball Rebounds 3,1

				Total	3-Ptr		Re	boun	ds							
##	Player			FG-FGA	FG-FGA	FT-FTA	Off	Def	Tot	PF	TP	А	TO	Blk	Stl	Min
02	Adrio Bailey		f	1-2	0-1	0-0	0	2	2	5	2	0	0	0	1	11
24	Ethan Henderson		f	1-2	0-0	0-0	4	5	9	3	2	0	0	3	0	30
01	Isaiah Joe		g	4-12	2-8	12-12	0	3	3	3	22	1	2	0	2	34
15	Mason Jones		g	11-19	3-7	12-15	0	2	2	4	37	3	2	0	1	37
33	Jimmy Whitt Jr.		g	2-5	0-0	2-3	2	4	6	1	6	4	1	0	2	36
00	Jeantal Cylla			0-0	0-0	0-0	0	0	0	0	0	0	0	0	0	1
03	Desi Sills			5-9	3-5	0-0	1	3	4	3	13	0	0	0	0	31
05	Jalen Harris			1-1	1-1	1-3	0	0	0	1	4	1	1	0	0	11
13	Emeka Obukwelu			0-1	0-1	0-0	0	0	0	0	0	0	0	0	0	1
35	Reggie Chaney			0-1	0-0	0-0	0	0	0	2	0	0	1	0	1	8
	Team						1	1	2							
	Totals			25-52	9-23	27-33	8	20	28	22	86	9	7	3	7	200
	FG % 1st Half: 12-26	46.2%	21	nd half: 13	-26 50	.0% Ga	me:	25-52	4	8.1%						Deadball
	3FG % 1st Half: 5-15	33.3%	21	nd half: 4	I-8 50.	.0% Ga	me:	9-23	3	39.1%					F	Rebounds
	FT % 1st Half: 11-16	68.8%	21	nd half: 16	5-17 94.	1% Ga	me:	27-33	٤	81.8%						3,2
Offic	ials: Patrick Evans, Gerry Poll	ard,Pat Ad	ams													
Tech	nical fouls: Tennessee-None	. Arkansas-	Nor	ne.												
Atte	ndance: 14101															

by periods	1st	2nd	Total		In	Off	2nd	Fast
nessee	27	42	69	Points	Paint	т/о	Chance	Break
Arkansas	40	46	86	UT ARK	28 20	9 23	15 10	0 14
ast FG - UT 2nd-02:07, ARK 2nd-04 argest lead - UT by 1 1st-19:17, AR						re tied - C) times. d - 1 time.	



QQ

90

99 7

34 56

55 44

In Paint 40 38

Points LSU ARK

Off 2nd T/O Chance 7 14 15 9

Score tied - 2 times. Lead changed - 1 time.

Fast Break 22 24

Bench

26 15

Mar. 4, 2020 • Fayetteville, Ark. • Bud Walton Arena

Rebounds FG-FGA FG-FGA FT-FTA Off Def Tot PF TP A TO Blk Stl Min



89 ARKANSA Georgia ⁸⁹ 99 **82 ARKANSAS** 39 50 47 52 Feb. 29, 2020 • Athens, Ga. • Stegeman Coliseum

			Total	3-Ptr		Re	boun	ds							
##	Player		FG-FGA	FG-FGA	FT-FTA	Off	Def	Tot	PF	ΤР	А	TO	Blk	Stl	Min
02	Adrio Bailey	f	2-5	0-1	2-4	1	3	4	5	6	0	0	2	0	21
24	Ethan Henderson	f	0-0	0-0	0-0	0	0	0	4	0	0	0	0	0	6
01	Isaiah Joe	g	8-18	4-10	6-6	0	3	3	1	26	1	0	0	2	40
15	Mason Jones	g	8-14	1-5	9-9	0	3	3	2	26	5	3	1	1	37
33	Jimmy Whitt Jr.	g	2-6	0-0	1-2	3	1	4	4	5	6	1	0	0	33
03	Desi Sills		8-13	3-5	2-5	1	5	6	3	21	0	1	0	0	33
05	Jalen Harris		1-5	1-3	2-2	0	4	4	2	5	1	1	0	2	28
35	Reggie Chaney		0-1	0-0	0-0	0	0	0	0	0	0	0	0	0	2
	Team					2	3	5							
	Totals		29-62	9-24	22-28	7	22	29	21	89	13	6	3	5	200
	FG % 1st Half: 11-30	36.7% 2	nd half: 18	8-32 56	3% Ga	me:	29-62	4	6.8%						Deadball
	3FG % 1st Half: 6-15						9-24		7.5%					F	tebounds
	FT % 1st Half: 11-15	73.3% 2	nd half: 11	-13 84	.6% Ga	me:	22-28	7	8.6%						4

Georgia 99 • 15-14, 5-11 SEC

			Total	3-Ptr		Re	bound	ds							
##	Player		FG-FGA	FG-FGA	FT-FTA	Off	Def	Tot	PF	TP	А	TO	Blk	Stl	Min
20	Rayshaun Hammonds	f	9-13	3-4	1-1	2	7	9	2	22	3	1	0	0	32
02	Jordan Harris	E	5-8	0-3	1-2	2	7	9	3	11	0	3	1	1	30
05	Anthony Edwards	•	8-14	3-6	7-8	0	7	7	2	26	2	2	0	1	37
10	Toumani Camara		4-8	0-1	2-5	5	2	7	3	10	0	1	0	0	33
15	Sahvir Wheeler	•	5-9	0-1	1-3	0	1	1	3	11	2	3	0	0	28
00	Donnell Gresham Jr.		1-4	0-2	1-1	0	0	0	3	3	3	0	0	0	10
03	Christian Brown		1-4	0-0	0-0	2	1	3	2	2	1	0	1	0	7
04	Tyree Crump		5-7	4-6	0-0	1	0	1	4	14	1	0	0	0	17
14	Tye Fagan		0-0	0-0	0-0	0	0	0	0	0	0	0	0	0	3
30	Mike Peake		0-0	0-0	0-0	0	1	1	1	0	0	0	0	0	3
	Team					1	1	2							
	Totals		38-67	10-23	13-20	13	27	40	23	99	12	10	2	2	200
	FG % 1st Half: 19-34	55.9%	2nd half: 1	9-33 57.	.6% Ga	me:	38-67	5	6.7%						Deadball
	3FG % 1st Half: 5-11	45.5%	2nd half: 5	-12 41	.7% Ga	me:	10-23	4	3.5%					F	Rebounds
	FT % 1st Half: 4-6	66.7%	2nd half: 9	-14 64.	.3% Ga	me:	13-20	6	5.0%						1,1
Offic	iale: Rob Rocko Brian Show Ioo	Lindcov													

Officials: Rob Rorke, Brian Shey, Joe Lindsey Technical fouls: Arkansas-None. Georgia-None.

Attendance: 10017

Score by periods	1st	2nd	Total		In	Off	2nd	Fast	
Arkansas	39	50	89	Points ARK	Paint 30	T/0	Chance	Break	
Georgia	47	52	99	UGA	30 50	9	16	8 11	

Score tied - 0 times. Lead changed - 0 times

Last FG - ARK 2nd-00:07, UGA 2nd-00:15. Largest lead - ARK None, UGA by 18 1st-08:24. ARK led for 00:00. UGA led for 39:42. Game was tied for 00:18.

	GAME 31			69	ARKANS Texas A			30 33		9 4	6	9	77			м
	NU SETVOR			Mar.	7, 2020		e St	_			Ree	d Ar	ena		7	
Ark	ansas 69 • 19-12, 7-	11 SEC														
				Total	3-Ptr		Re	bound	ds							
**	Player			FG-FGA	FG-FGA	FT-FTA	Off	Def	Tot	PF	TP	А	то	Blk	Stl	Min
02	Adrio Bailey		f	0-3	0-1	0-0	1	4	5	2	0	0	1	3	1	22
24	Ethan Henderson		f	0-0	0-0	1-2	0	5	5	3	1	2	0	4	1	20
01	Isaiah Joe		g	7-17	6-15	2-2	0	4	4	4	22	0	3	0	1	37
15	Mason Jones		g	9-13	8-11	4-7	0	2	2	5	30	1	4	0	2	31
33	Jimmy Whitt Jr.		g	5-11	0-0	0-0	2	3	5	2	10	4	2	0	1	37
00	Jeantal Cylla			0-0	0-0	0-0	0	0	0	0	0	0	0	0	0	1
03	Desi Sills			0-4	0-3	4-4	1	1	2	5	4	3	3	0	0	24
05	Jalen Harris			1-3	0-2	0-0	0	0	0	5	2	3	2	1	0	25
35	Reggie Chaney			0-0	0-0	0-0	0	0	0	2	0	0	0	0	0	3
	Team						1	1	2				1			
	Totals			22-51	14-32	11-15	5	20	25	28	69	13	16	8	6	200
	FG % 1st Half: 10-24	41.7%	2r	nd half: 12	27 44.	4% Ga	me:	22-51	4	3.1%					(Deadball
	3FG % 1st Half: 5-14	35.7%			-18 50.			14-32		13.8%					R	ebounds
	FT % 1st Half: 5-6	83.3%	2r	nd half: 6	i-9 66.	7% Ga	me:	11-15	7	3.3%						2

Texas A&M 77 • 16-14, 10-0 SEC

2 Josh 1 Savia 1 Wen 2 Mar 0 Jay J 3 Que 5 Jona	nuel Miller Nebo on Flagg dell Mitchell k French ay Chandler nton Jackson		f f g g	Total FG-FGA 1-7 9-15 2-5 8-13	3-Ptr FG-FGA 0-1 0-0 1-3 5-10	FT-FTA 5-8 2-7 0-2		Def 6 4		PF 3 1 2	TP 7 20 5	A 3 1	TO 3 4	Blk 0 2	Stl 2 3	Min 33 31
5 Ema 2 Josh 1 Savia 1 Wen 2 Mar 0 Jay J 3 Que 5 Jona	nuel Miller Nebo on Flagg dell Mitchell k French ay Chandler		f g g	1-7 9-15 2-5	0-1 0-0 1-3	5-8 2-7	4	6 4	10 7	3	7 20	3 1	3	0 2	2	33
2 Josh 1 Savia 1 Wen 2 Mar 0 Jay J 3 Que 5 Jona	Nebo on Flagg dell Mitchell k French ay Chandler		f g g	9-15 2-5	0-0 1-3	2-7	3	4	7	1	20	1	4	2	- 1	
1 Savia 1 Wen 2 Mar 3 Que 5 Jona	on Flagg dell Mitchell k French ay Chandler		g	2-5	1-3							-			3	31
1 Wen 2 Mar 3 Jay J 3 Que 5 Jona	dell Mitchell k French ay Chandler		g			0-2	0	4	4	2						
2 Mar Jay J 3 Que 5 Jona	k French ay Chandler		-	8-13	E 10				4	2	2	4	3	0	0	32
Jay J Que Jona	ay Chandler		g		1 2-10	4-4	1	4	5	3	25	3	2	0	0	34
3 Que 5 Jona				0-0	0-0	0-0	0	0	0	0	0	0	0	0	0	1
5 Jona	nton Jackson			2-2	2-2	0-0	0	1	1	4	6	1	1	0	0	11
				3-7	0-1	8-10	1	2	3	0	14	2	2	0	1	26
	than Aku			0-1	0-0	0-0	1	2	3	1	0	0	1	0	0	7
D And	e Gordon			0-2	0-2	0-0	0	1	1	1	0	1	1	0	0	22
1 Zach	Walker			0-1	0-1	0-0	0	0	0	0	0	0	0	0	0	2
1 Luke	McGhee			0-0	0-0	0-0	0	0	0	0	0	0	0	0	0	1
Tear	n						5	2	7							
Tota	ls			25-53	8-20	19-31	15	26	41	15	77	15	17	2	6	200
FG %	1st Half: 12-31	38.7%	2	nd half: 1	3-22 59	.1% Ga	me:	25-53	4	7.2%						Deadbal
3FG %	1st Half: 3-11	27.3%	2	nd half:	5-9 55	.6% Ga	me:	8-20	4	0.0%					F	Rebound
FT %	1st Half: 6-8	75.0%	2	nd half: 1	3-23 56	.5% Ga	me:	19-31	6	1.3%						5

Score by periods	1st	2nd	Total		In	Off	2nd	Fast	
Arkansas	30	39	69	Points	Paint	T/O	Chance	Break	Bench
Texas A&M	33	44	77	ARK TA&M	10 32	24 19	4 12	5	6 20
Last FG - ARK 2nd-00:24, TA&N						re tied - 3			
Largest lead - ARK by 7 1st-05:1	.8, TA&M by 11 2nd-0	02:13.			Lea	d change	d - 4 times.		

Last FG - ARK 2nd-00:24, TA&M 2nd-00:51. Largest lead - ARK by 7 1st-05:18, TA&M by 11 2nd-02:13. ARK led for 09:48. TA&M led for 25:56. Game was tied for 04:16.

00	Darius Days		f	2-3	0-1	0-0	0	3	3	5	4	0	1	0	0	12
02	Trendon Watford		f	4-8	2-3	4-6	1	5	6	4	14	2	3	0	1	33
01	Javonte Smart		g	6-16	2-6	0-0	0	7	7	5	14	1	0	1	1	29
04	Skylar Mays		g	7-17	4-7	10-11	0	5	5	2	28	6	3	0	0	38
14	Marlon Taylor		g	2-3	0-1	0-0	2	3	5	4	4	0	0	0	0	22
05	Emmitt Williams			6-9	1-1	3-6	3	3	6	4	16	0	1	1	0	21
10	James Bishop			3-9	1-5	0-0	0	1	1	3	7	1	1	0	1	15
12	Marshall Graves			1-2	1-2	0-0	1	0	1	4	3	0	0	0	0	20
15	Aundre Hyatt			0-2	0-1	0-0	0	0	0	0	0	0	0	0	0	2
21	Courtese Cooper			0-1	0-0	0-0	1	3	4	4	0	0	0	1	0	8
	Team						2	0	2				1			
	Totals			31-70	11-27	17-23	10	30	40	35	90	10	10	3	3	200
	FG % 1st Half: 11-31	35.5%	2.	nd half: 20)-39 51.	3% Ga	me: :	31-70		4.3%						Deadball
	3FG % 1st Half: 5-13	38.5%						11-27		10.7%						Rebounds
	FT % 1st Half: 7-11	63.6%						17-23		3.9%						4
Arl	ansas 99 • 19-11, 7-10	SEC .														
				Total	3-Ptr		Re	bound	ds							
##	Player			FG-FGA	FG-FGA	FT-FTA	Off	Def	Tot	PF	TP	Α	TO	Blk	Stl	Min
02	Adrio Bailey		f	0-2	0-2	1-2	0	2	2	3	1	1	0	1	0	14
24	Ethan Henderson		f	3-3	0-0	4-9	2	4	6	3	10	1	0	0	0	27
01	Isaiah Joe		g	1-7	1-7	8-8	0	3	3	2	11	1	1	1	0	38
15	Mason Jones		g	10-17	4-6	12-14	0	2	2	2	36	3	1	0	2	38
33	Jimmy Whitt Jr.		g	9-17	0-0	8-12	1	14	15	3	26	5	1	1	2	38
00	Jeantal Cylla			0-0	0-0	0-0	0	0	0	0	0	0	0	0	0	0+
03	Desi Sills			4-8	2-5	3-8	1	2	3	1	13	2	1	0	0	34
05	Jalen Harris			0-1	0-1	0-0	0	0	0	0	0	0	1	0	0	5
35	Reggie Chaney			1-1	0-0	0-1	1	0	1	1	2	1	0	0	0	6
	Team						1	2	3							
	Totals			28-56	7-21	36-54	6	29	35	15	99	14	5	3	4	200
	FG % 1st Half: 17-32	53.1%	2r	nd half: 11	L-24 45.	8% Ga	me: 3	28-56	,	50.0%					ſ	Deadball
	3FG % 1st Half: 5-14	35.7%						7-21		3.3%						Rebounds
	FT % 1st Half: 16-22	72.7%	2r	nd half: 20	0-32 62.	5% Ga	me: 3	36-54	6	6.7%						10,2
	ials: Todd Austin,Bart Leno: nical fouls: ISU-Trendon W			Nono												
recr	inical louis: LSU-Trendon W	atiord. Arka	insa	s-ivone.												

90 LSU

Total

ARKANSAS

3-Ptr

GAME 30

SFC -----

LSU 90 • 20-10, 11-6 SEC

Player

SU

ndon Watford. Arkansas-None Attendance: 15169

Score by periods
 1st
 2nd
 Total

 34
 56
 90

 55
 44
 99
 LSU Arkans

Last FG - LSU 2nd-00:05, ARK 2nd-02:18. Largest lead - LSU by 2 1st-19:04, ARK by 23 2nd-17:41. LSU led for 02:24. ARK led for 35:55. Game was tied for 01:41.

	GAME 32	\bigstar	73 Mar.	Vander ARKANS , 2020 •	SAS	lle, 1	26 38 Tenn	3 4	7 7 Frida	7 8 eston	6	8 (Ś	1	3
Vai	nderbilt 73 • 11-21														
			Total	3-Ptr		Re	bound	ds							
##	Player		FG-FGA	FG-FGA	FT-FTA	Off	Def	Tot	PF	TP	А	TO	Blk	Stl	Min
01	Dylan Disu	f	4-11	3-9	2-3	4	6	10	3	13	0	5	1	2	39
00	Saben Lee	g	9-16	1-2	11-13	1	4	5	5	30	2	1	0	0	38
02	Scotty Pippen Jr.	g	5-11	1-3	5-8	1	5	6	5	16	2	3	0	3	31
03	Maxwell Evans	g	1-6	1-5	1-2	1	1	2	2	4	4	2	0	0	29
11	Braelee Albert	g	0-0	0-0	0-0	2	0	2	3	0	0	1	0	0	17
04	Jordan Wright		4-8	0-2	2-2	3	1	4	3	10	0	1	0	1	22
14	Isaiah Rice		0-4	0-3	0-0	0	0	0	0	0	0	1	0	1	4
21	Jon Jossell		0-1	0-0	0-0	0	0	0	0	0	0	0	0	1	2
50	Ejike Obinna		0-3	0-0	0-0	0	2	2	2	0	0	0	0	0	12
55	Oton Jankovic		0-0	0-0	0-0	0	0	0	1	0	0	0	0	0	6
	Team					1	3	4							
	Totals		23-60	6-24	21-28	13	22	35	24	73	8	14	1	8	200
	FG % 1st Half: 6-25 3FG % 1st Half: 3-13 FT % 1st Half: 11-14	23.1% 2r	nd half: 3	-35 48. -11 27. -14 71.	3% Ga	me:	23-60 6-24 21-28	2	8.3% 5.0% 5.0%						Deadball tebounds 4

Arkansas 86 • 20-12

			Total	3-Ptr		Re	boun	ds							
##	Player		FG-FGA	FG-FGA	FT-FTA	Off	Def	Tot	PF	TP	А	то	Blk	Stl	Min
24	Ethan Henderson	f	0-1	0-0	0-0	1	2	3	0	0	0	0	3	0	16
01	Isaiah Joe	g	6-16	4-13	2-2	1	4	5	5	18	1	2	0	0	33
05	Jalen Harris	g	2-3	1-2	2-2	0	1	1	1	7	5	3	0	1	32
15	Mason Jones	g	5-11	2-7	10-11	1	5	6	5	22	6	4	0	3	32
33	Jimmy Whitt Jr.	g	4-10	0-0	4-4	1	6	7	3	12	3	2	0	1	35
00	Jeantal Cylla		0-0	0-0	1-2	0	1	1	0	1	0	0	0	0	4
02	Adrio Bailey		0-0	0-0	2-4	1	2	3	2	2	1	0	0	0	5
03	Desi Sills		6-8	5-6	3-4	1	0	1	3	20	1	0	1	0	25
35	Reggie Chaney		2-2	0-0	0-2	1	4	5	2	4	0	1	3	0	18
	Team					1	1	2							
	Totals		25-51	12-28	24-31	8	26	34	21	86	17	12	7	5	200
	FG % 1st Half: 13-31	41.9% 2	nd half: 12	-20 60.	.0% Ga	me:	25-51	4	9.0%						Deadball
	3FG % 1st Half: 6-16	37.5% 2	nd half: 6	-12 50.	.0% Ga	me:	12-28	4	2.9%					F	tebounds
	FT % 1st Half: 6-8	75.0% 2	nd half: 18	3-23 78.	.3% Ga	me:	24-31	7	7.4%						3,1

Officials: Todd Austin, Steven Anderson, Chuck Jones Technical fouls: Vanderbilt-None. Arkansas-Reggie Chaney; TEAM.

Attendance: 9961

Score by periods 1st 2nd Total In Paint 34 22 Off 2nd T/O Chance 13 6 20 7 Points VANDY ARK Vanderbilt
 26
 47
 73

 38
 48
 86
 Arkansas

Last FG - VANDY 2nd-00:23, ARK 2nd-02:06. Largest lead - VANDV by 3 1st-19:10, ARK by 20 2nd-14:52. VANDY led for 02:28. ARK led for 36:42. Game was tied for 00:50.

Fast Break 8 14 Score tied - 0 times. Lead changed - 1 time.

Bench 10 27

#PACE&SPACE LAST TIME AN ARKANSAS PLAYER...

• SCORING •

Scored 25 Points: 26 Mason Jones & Isaiah Joe at Georgia (02/29/29) Scored 30 Points: 30 Mason Jones at Texas A&M (03/07/20) Scored 40 Points: 40 Mason Jones vs Auburn (02/04/20) Scored 50 Points: 51 Rotnei Clarke vs. Alcorn State (11/13/09) RECORD: 51 Rotnei Clarke vs. Alcorn State (11/13/09)

• FIELD GOALS MADE •

Made 15 Field Goals: 15 (15-21) Rotnei Clarke vs. Alcorn State (11/13/09) Made 20 Field Goals: 20 (2-30) Dean Tolson vs. Texas A&M (03/02/74) RECORD: 20 (20-30) Dean Tolson vs. Texas A&M (03/02/74)

FIELD GOALS ATTEMPTED •

Attempted 20 Field Goals: 24 (12-24) Mason Jones vs Auburn (02/04/20) Attempted 25 Field Goals: 26 (9-26) Courtney Fortson at Mississippi State (01/14/10) RECORD: 30 (20-30) Dean Tolson vs. Texas A&M (03/02/74)

• FIELD GOAL PERCENTAGE •

Shot 100% FG (Min. 7 att): Daniel Gafford (7-7) at Texas Tech (01/26/19) RECORD (min 8 att): 100% 8x - Best: Daryll Saulsberry (10-10) 1975

• 3-POINTERS MADE •

Made 7 3-pointers: 8 (8-11) Mason JOnes at Texas A&M (03/07/20) Made 10 3-pointers: 10 (10-13) by Isaiah Joe vs. FIU (12/01/18) Made 11-Plus 3-pointers: 13 (13-17) by Rotnei Clarke vs. Alcorn State (11/13/09) RECORD: 13 (13-17) by Rotnei Clarke vs. Alcorn State (11/13/09) (SEC record)

3-POINTERS ATTEMPTED •

Attempted 15 3-Pointers: 15 (6-15) Isaiah Joe at Texas A&M (03/07/20) Attempted 20 3-Pointers: 24 (10-24) Pat Bradley vs. North Texas (12/30/98) RECORD: 24 (10-24) Pat Bradley vs. North Texas (12/30/98) (SEC record)

• FREE THROWS MADE •

Made 10 Free Throws: 12 Mason Jones (12-14) vs LSU (03/04/20) Made 15 Free Throws: 18 (18-21) Mason Jones vs Mississippi State (02/15/20) Made 20 Plus Free Throws: 22 (22-24) Martin Terry vs. Texas A&M (01/22/72) RECORD: 22 (22-24) by Martin Terry vs. Texas A&M (01/22/72)

• FREE THROWS ATTEMPTED •

Attempted 15 Free Throws: 15 (12-15) Mason Jones vs Tennessee (02/26/20) Attempted 20 Free Throws: 21 (18-21) Mason Jones vs Miss State (02/15/20) Attempted 24 Plus Free Throws: 24 (22-24) Martin Terry vs. Texas A&M (01/22/72) RECORD: 24 (22-24) Martin Terry vs. Texas A&M (01/22/72)

FREE THROW PERCENTAGE •

Shot 100% FT (min 10 att): 12-12 Isaiah Joe vs Tennessee (02/26/20) RECORD (min. 11 att): 9x - Best: Tommy Boyer (18-18) in 1963

REBOUNDS •

Grabbed 10-14 Rebounds: 11 Reggie Chaney at Missouri (02/08/20) Grabbed 15-20 Rebounds: 15 Jimmy Whitt Jr., vs LSU (03/04/20) Grabbed 20-Plus Rebounds: 23 Nick Davis vs. Jackson State (11/21/97) RECORD: 23 by Nick Davis vs. Jackson State (11/21/97) Grabbed 10 Offensive Rebounds: 10 Bobby Portis vs. LSU (03/07/15) • Grabbed 14 Defensive Rebounds: 14 Jimmy Whitt Jr., vs LSU (03/04/20)

• ASSISTS •

Had 10 Assists: 10 by Jalen Harris at Missouri (02/12/19) Had 15 Assists: 15 by Dontell Jefferson vs. Portland State (11/18/05) RECORD: 15 by Dontell Jefferson vs. Portland State (11/18/05)

• STEALS •

Had 5 Steals: 5 Isaiah Joe vs Texas Southern (11/19/19) Had 6-7 Steals: 6 Isaiah Joe at Georgia Tech (11/25/19) Had 8-9 Steals: 9 Robert Shepard at Arizona (12/06/92) RECORD: 9 by Robert Shepard at Arizona (12/06/92)

BLOCKED SHOTS •

Had 5 Blocks: 5 Adrio Bailey vs Valpo (12/21/19) Had 6-9 Blocks: 7 Reggie Chaney at Providence (03/19/19) Had 10 Blocks: 10 Steven Hill vs. Texas State (12/06/05) RECORD: 10 Steven Hill vs. Texas St. (12/06/05) & Oliver Miller vs. Texas (02/04/90)

• TURNOVERS •

Committed 5-9 Turnovers: 7 Mason Jones vs South Carolina (01/29/20) Committed 10 Plus Turnovers: 10 Courtney Fortson at South Carolina (02/21/09)

MINUTES PLAYED •

38 Minutes (Regulation): 38:00 Mason Jones at Alabama (02/01/20) 39 Minutes (Regulation): 39:31 Isaiah Joe at Georgia (02/29/20) 40 Minutes (Regulation): Jimmy Whitt Jr. at LSU (01/08/20) & vs TCU (01/25/20) 40 Minutes (OT): 40:00 Jimmy Whitt Jr., at Missouri (02/08/20) 45 Plus Minutes: 47 by BJ Young vs. Auburn (01/16/13)

MISCELLANEOUS •

2 Players Scored 20+ Pts In Same Game: Mason Jones (22) & Desi Sills (20) vs Vanderbilt (03/11/20)

3 Players Scored 20+ Pts in Same Game: at Georgia (02/29/20) Mason Jones (26), Isaiah Joe (26) & Desi Sills (21)

2 Players Scored 20+ Pts In Back-To-Back Gms: Jones (37/26) & Joe (22/26)

2 Players Scored 20+ Pts In Back-To-Back Gms: Jones (37/26) & Joe (22/26) vs. Tennessee (02/26/20) and at Georgia (02/29/20)
2 Players Scored 20+ Pts In 3 Straight: Jones (41/20/21) & Joe (20/21/24) vs Tulsa (12/14/19), Valpo (12/21/19) and Indiana (12/29/19)
Scored 20 or More Points in Five-Plus Consecutive Games: (5) by Mason Jones 37, 26, 36, 30, 22 (02/26/20 to 03/11/20)
Scored 20 or More Points in 10-Plus Consecutive Games: (1) by Todd Day 20, 23, 26, 26, 22, 31, 23, 21, 27, 21, 20 (12/01/90 to 01/12/91)
Scored 30 or More Points in 3 Straight Games: Mason Jones (only Razorback) 34 vs. S. Carolina (01/29/20), 30 at Alabama (02/01/20), 40 vs Auburn (02/04/20)
Most Points in Back-To-Back Games: 82 by Martin Terry 35 at TCU (02/20/73) and 47 vs. SMU (02/24/73)
Consecutive Free Throws Made: 48 by Ricky Medlock (20 gms; 12/21/74 to 03/04/75)

Consecutive Free Throws Made: 48 by Ricky Medlock (20 gms; 12/21/74 to 03/04/75) Double-Double: Pts/Rebs: Jimmy Whitt Jr. (26 & 15) vs LSU (03/04/20) Double-Double: Pts/Assists: Jalen Harris (11 & 10) vs. UTSA (12/15/18)

Two Players with Double-Double in Same Game: vs. UTSA (12/15/18) Daniel Gafford (13 pts, 14 rebs) and Jalen Harris (11 pts, 10 assists)

Had 5-Plus Assists in 5-Plus Consecutive Games: (6) by Jalen Harris 11, 6, 10, 12, 7, 10 (11/21/81 thru 12/15/18) Had 10 or More Assists in Back-to-Back Games: Jalen Harris

10 vs. FIU (12/01/18) and 12 at Colorado State (12/05/18)

Three-Plus Players with 5-Plus Assists in a Game: vs. Montana State (11/21/18) Jalen Harris (11), Isaiah Joe (5) and Desi Sills (5)

Had 5 or More Steals in Back-to-Back Games: Ronnie Brewer 5 vs. Western Illinois (01/01/06) and 5 vs. Mississippi State (01/07/06)

LAST TIME AN OPPONENT PLAYER...

• SCORING •

Scored 25 Points: 25 Wendell Mitchell at Texas A&M (03/07/20) Scored 30 Points: 30 Saben Lee vs Vanderbilt (03/11/20) Scored 40 Points: 45 Jodie Meeks vs. Kentucky (02/14/09) Scored 50 Points: 56 Oscar Robertson vs. Cincinnati (03/15/58) (on record)

• FIELD GOALS MADE •

Made 15 Field Goals: 17 (17-24) Jodie Meeks vs. Kentucky (02/14/09) Made 20 Field Goals: 21 Oscar Robertson vs. <u>Cincinnati (03/15/58)</u> (on record)

• FIELD GOALS ATTEMPTED •

Attempted 20 Field Goals: 22 (11-22) Braden Shackelford at Alabama (02/01/20) Attempted 25 Field Goals: 28 (11-28) Devan Downey vs. South Carolina (02/17/10)

• FIELD GOAL PERCENTAGE • Shot 100% FG (Min. 7 att): Adam Wing (8-8) vs. Evansville (12/08/15)

 3-POINTERS MADE Made 7 3-pointers: 7 (7-15) Tyler Hall vs. Montana State (11/21/18) Made 10 3-pointers: 10 (10-19) Lance Weems at Auburn (01/06/96)

3-POINTERS ATTEMPTED •

Attempted 15 3-pointers: 15 (7-15) Tyler Hall vs. Montana State (11/21/18) Attempted 20 3-pointers: 22 (5-22) Jeff Fryer vs. Loyola Marymount (03/16/89)

• FREE THROWS MADE •

Made 10 Free Throws: 11 (11-13) Saben Lee vs Vanderbilt (03/11/20) Made 15 Free Throws: 15 (15-17) Keyontae Johnson at Florida (02/18/20)

FREE THROWS ATTEMPTED •

Attempted 15 Free Throws: 17 (15-17) Keyontae Johnson at Florida (02/18/20) Attempted 20 Free Throws: 24 (18-24) Frank Williams vs. Illinois (12/08/01)

• FREE THROW PERCENTAGE •

Shot 100% FT (min 10 att): 14-14 Grant Williams at Tennessee (01/15/19)

• REBOUNDS •

Grabbed 15-19 Rebounds: 18 Kevin Samuel vs TCU (01/25/20)

Grabbed 20 Rebounds: 20 Antonio McDyess vs. Alabama (03/11/95) • Grabbed 10 Offensive Rebounds: 11 Tyler Davis at Texas A&M (01/30/18)

• Grabbed 10 Defensive Rebounds: 11 Kevin Samuel vs TCU (01/25/20)

ASSISTS

Had 10 Assists: 11 Tremont Waters vs. LSU (01/12/19) Had 13 Assists: 13 Chuck Evans at Mississippi State (01/27/93) (on record)

STEALS •

Had 5 Steals: 6 Alpha Diallo at Providence (03/19/19) Had 8 Steals: 8 Terry Conerway vs. Texas State (12/21/02)

BLOCKED SHOTS •

Had 6-9 Blocks: 7 Stefan Moody at Ole Miss (02/13/16) Had 10 Plus Blocks: 10 P.J. Roberson vs. Grambling State (11/26/11)

• TURNOVERS •

Committed 5-9 Turnovers: 5 Dylan Disu vs Vanderbilt (03/11/20) Committed 10 Plus Turnovers: 12 Devin Gibson vs. UTSA (12/12/07)

43

ONE/ RAZORBACK

SCORING

Scored 100 Points: 104 vs. Oral Roberts (12/19/17) Scored 120-Plus Points: 121 vs. FIU (12/01/18) Scored 50 Points in 1st Half: 55 vs LSU (03/04/20) Scored 50 Points in 2nd Half: 50 at Georgia (11/05/19) Scored 60 or More Points in a Half: 63 (2nd) vs. FIU (12/01/18) Scored 70 or More Points in a Half: 71 (1st) vs. Alcorn (11/13/09) Scored 80 or More Points in a Half: 88 (2nd) vs. U.S. International (12/09/89)

• FIELD GOALS MADE •

Made 30 Field Goals: 31 (31-54) vs Vanderbilt (01/15/20) Made 40 Field Goals: 42 (42-69) vs. FIU (12/01/18) Made 50 Field Goals: 57 (57-99) vs. Troy (12/10/96) RECORD: 68 (68-101) vs. U.S. International (12/09/89)

• FIELD GOALS ATTEMPTED •

Attempted 70 Field Goals: 71 (31-71) vs Texas Southern (11/19/19) Attempted 80 Field Goals: 83 (34-83) vs. Iona (11/30/14) Attempted 90 Field Goals: 99 (57-99) vs. Troy (12/10/96) Attempted 100 Field Goals: 101 (68-101) vs. US International (12/09/89) RECORD: 101 (68-101) vs. U.S. International (12/09/89)

• FIELD GOALS PERCENTAGE •

Shot 60% FG: 60.9 (42-69) vs. FIU (12/01/18) Shot 70% or Better FG: 72.7 (32-44) vs. Alabama State (12/21/83) **RECORD: 79.4 (27-34) vs. Texas Tech (1979)**

• 3-POINTERS MADE •

Made 15 3-pointers: 16 (16-24) vs. Mississippi State (01/09/16) Made 20 3-pointers: 21 (21-37) vs. Troy (12/10/96) **RECORD: 21 (21-37) vs. Troy (12/10/96)**

• 3-POINTERS ATTEMPTED •

Attempted 25 3-pointers: 28 (12-28) vs Vanderbilt (03/11/20) Attempted 30 3-pointers: 32 (14-32) at Texas A&M (03/07/20) Attempted 35 3-pointers: 35 (11-35) vs. Montana State (11/21/18) RECORD: 54 (19-54) vs. North Texas (12/30/98)

• 3-POINT PERCENTAGE •

Shot 50% 3PT FG (min. 15 att): 50.0 (9-18) vs. Ole Miss (03/02/19) Shot 60% or Better 3PT FG (min. 15 att): 61.1 (11-18) at Vanderbilt (03/06/19) RECORD (min. 15 att): 66.7 (16-24) vs. Mississippi State (01/09/16)

• FREE THROWS MADE •

Made 20 Free Throws: 24 (24-31) vs Vanderbilt (03/11/20) Made 30 Free Throws: 36 (36-54) vs LSU (03/04/20) Made 40 Free Throws: 41 (41-49) at Kentucky (01/25/92) RECORD: 48 (48-53) vs. Ole Miss (01/17/04)

• FREE THROW ATTEMPTS •

Attempted 40 Free Throws: 40 (26-40) vs South Carolina (01/29/20) Attempted 50 Free Throws: 54 (36-54) vs LSU (03/04/20) Attempted 60 Free Throws: 65 vs. TCU (1955) RECORD: 65 vs. TCU (1955)

• FREE THROW PERCENTAGE •

Shot 80% FT (min. 10 att): 81.8 (27-33) vs Tennessee (02/26/20) Shot 90% or Better FT (min. 10 att): 94.4 (17-18) at LSU (01/08/20) RECORD (min 10 att): 100 3x - Best 16-16 at Kentucky (02/27/14)

REBOUNDS •

Grabbed 40 Rebounds: 45 vs Rice (11/05/19) Grabbed 50 Rebounds: 50 vs. FIU (12/01/18) Grabbed 55-Plus Rebounds: 55 vs. Utah Valley (01/03/15) RECORD: 77 vs. Jackson State (01/22/02)

• ASSISTS •

Had 25 Assists: 29 vs. Montana State (11/21/18) Had 30 Assists: 32 vs. Jackson State (11/22/96) Had 40 Assists: 40 vs. Troy (12/10/96) RECORD: 47 vs. U.S. International (12/09/89)

• STEALS •

Had 15 Steals: 15 at Georgia Tech (11/25/19) Had 20 Steals: 24 vs. Maryland-Eastern Shore (01/02/01) Had 25 Steals: 26 vs. Louisiana-Monroe (11/25/00) RECORD: 26 vs. Louisiana-Monroe (11/25/00)

BLOCKED SHOTS •

Had 10 Blocks: 10 vs Texas Southern (11/19/19) Had 13 Blocks: 14 vs. Georgia (01/29/19) Had 15 Blocks: 15 vs. South Alabama (12/30/91) RECORD: 18 vs. Missouri (12/05/95)

44

MOST TURNOVERS

Had 20 Turnovers: 20 vs Austin Peay (12/03/19) Had 25 Turnovers: 25 at South Carolina (02/21/09) Had 30 Turnovers: 32 vs. Providence (11/16/07) RECORD: 32 vs. Providence (11/16/07)

• FOULS •

Committed 25 Fouls: 29 at Texas A&M (03/07/20) Committed 30 Fouls: 32 at Missouri (02/08/20) RECORD: 38 vs. Missouri (12/04/61)

LAST TIME ARKANSAS LOWS...

• SCORING •

Held to 40-45 Points: 43 at Florida (01/22/11) Held to 46-49 Points: 46 at Mississippi State (02/09/16) Held to 50-55 Points: 50 vs. Florida (03/14/19) Held to 56-59 Points: 59 at Florida (02/18/20) Held to 19 Points or Less in a Half: 18 (1st half) vs. Vanderbilt (02/07/17)

• FIELD GOALS •

Held to Below 20 Field Goals Made: 15 (15-49) at Tennessee (02/11/20)

FIELD GOAL PERCENTAGE
 Held to 20-29% FG: 27.9 (17-61) vs. South Carolina (02/03/15)
 Held to 30-35% FG: .333 (19-57) vs Kentucky (01/18/20)

• 3-POINTERS •

Did not Make a 3-pointer: 0 (0-2) at Texas (01/07/89) Held to 1-4 3-PT FG Made: 3 (3-16) at Florida (02/18/20) Held to 5-9 3-PT FG Made: 7 (7-21) vs LSU (03/04/20) Attempted Single-Digit 3-pointers: 9 (6-9) vs TCU (01//25/20)

• 3-POINT PERCENTAGE •

Shot 10% or Worse 3PT FG: 10.0 (1-10) at Mississippi State (02/09/16) Shot 11-19% 3PT FG: 16.7 (3-18) vs Northern Kentucky (11/29/19)

FREE THROWS •

Made Single Digit Free Throws: 6 (6-11) at Miss State (01/22/20) Attempted Single Digit Free Throws: 9 (7-9) vs. Georgia Tech (12/19/18)

• FREE THROW PERCENTAGE • Shot 40-49% FT: 40.0 (6-15) at Florida (01/17/18) Shot Below 40% FT: 26.7 (4-15) at Texas A&M (01/09/13)

REBOUNDING

Had 19 or Fewer Rebounds: 19 at Missouri (03/05/13) Had 20-25 Rebounds: 25 at Texas A&M (03/07/20)

ASSISTS •
 Held to 6 Assists or less: 6 at Tennessee (02/11/20)

• STEALS •

....

Had 1 Steal: 1 vs Florida (03/09/18) Had 2-4 Steals: 4 vs Mississippi State (02/15/20)

Had No Steals: None on record

BLOCKED SHOTS •

Had No Blocked Shots: 0 vs Missouri (1/23/19) • FEWEST TURNOVERS •

Had 1-4 Turnovers: 4 vs Georgia (01/29/19)

Had 5-9 Turnovers: 5 vs LSU (03/04/20)

• FOULS •

Had Single Digit Fouls: 9 vs LSU (02/17/07)

ARKANSAS MISCELLANEOUS...

Played in an OT game:	02/08/20 at Missouri	L, 79-83 (OT)
Played in a 20T game:	01/23/18 at Georgia	W, 80-77 (2 OT)
Played in a 30T game:	02/09/80 vs. Houston	L, 90-84 (3 OT)
Beat AP team ranked 21-25:	03/09/18 vs. #23 Florida (SEC)	W, 80-72
Beat AP team ranked 16-20:	02/02/19 at #19 LSU	W, 90-89
Beat AP team ranked 11-15:	02/27/18 vs. #14 Auburn	W, 91-82
Beat AP team ranked 6-9:	12/30/17 vs. #9 Tennessee	W, 95-93 (OT)
Beat AP team ranked 2-5:	01/27/16 vs. #5 Texas A&M	W, 74-71
Beat AP team ranked #1:	02/12/84 vs. #1 North Carolina (PB)	W, 65-64
Beat AP Top 25 team on road:	02/02/19 at #19 LSU	W, 90-89
Beat AP Top 10 team on road:	02/09/94 at #4 Kentucky	W, 90-82

#PACE&SPACE

#PACE&SPACE LAST TIME AN OPPONENT HIGHS...

• SCORING •

Scored 100 Points: 106 at Tennessee (01/15/19) Scored 110 Points: 117 at Ole Miss (12/10/73 Scored 50 Points in 1st Half: 55 at Tennessee (01/15/19) Scored 50 Points in 2nd Half: 56 vs LSU (03/04/20) Scored 60 or More Points in a Half: 60 (1st half) vs. Alabama (0228/96)

• FIELD GOALS MADE •

Made 30 Field Goals: 31 (31-70) vs LSU (03/04/20) Made 40 Field Goals: 40 (40-68) by Texas (01/05/10) Made 45 Field Goals: 45 (45-80) vs. Pittsburgh (12/29/86)

FIELD GOALS ATTEMPTED •
Attempted 70 Field Goals: 70 (31-70) vs LSU (03/04/20)

Attempted 80 Field Goals: 83 (31-83) by FIU (12/01/018)

FIELD GOAL PERCENTAGE Shot 60% FG: 61.1 (15-23) vs. Auburn (02/17/16) Shot 65% FG: 67.7 (4-65) vs. North Carolina (03/23/08)

Shot 69% FG: 67.7 (4-65) VS. North Carolina (03/23/08) Shot 69% FG: 69.8 (37-53) at Auburn (01/14/95)

• 3-POINTERS MADE •

Made 15 3-pointers: 15 (15-30) at LSU (02/03/18) Made 17 3-pointers: 17 (17-33) at Auburn (02/20/19)

• 3-POINTERS ATTEMPTED •

Attempted 25 3-pointers: 27 (11-27) vs LSU (03/04/20) Attempted 30 3-pointers: 31 (8-31) vs Auburn (02/04/20) Attempted 35 3-pointers: 37 (6-37) by FIU (12/01/18)

• 3-POINT PERCENTAGE •

Shot 50% 3PT FG (min 15 att): 51.5 (17-33) at Auburn (02/20/19) Shot 60% or Better 3PT FG (min 15 att): 62.7 (10-15) at South Carolina (02/09/19)

• FREE THROWS •

Made 20 Free Throws: 21 (21-28) vs Vanderbilt (03/11/20) Made 30 Free Throws: 34 (34-44) at Missouri (02/08/19) Made 40 Free Throws: 40 (40-50) vs. UMass (11/25/94)

• FREE THROW ATTEMPTS •

Attempted 35 Free Throws: 38 (32-38) at LSU (02/02/19) **Attempted 40 Free Throws: 44 (34-44) at Missouri (02/08/18)** Attempted 50 Free Throws: 50 (39-50) vs. South Carolina (03/11/04)

• FREE THROW PERCENTAGE •

Shot 80% FT (min. 10 att): .840 (21-25) at Florida (02/18/20) Shot 90% or Better FT (min. 10 att): .962 (25-26) at Ole Miss (01/11/20)

• **REBOUNDING** •

Grabbed 45 Rebounds: 47 vs Kentucky (01/218/19) Grabbed 50 Rebounds: 52 at Missouri (02/08/20) Grabbed 55-Plus Rebounds: 56 vs. Georgia (01/29/19) • Grabbed 20 Offensive Rebounds: 23 at LSU (01/08/20)

• ASSISTS •

Had 25 Assists: 25 vs. Louisville (11/17/09) Had 30 Assists: 30 at UAB (01/27/90)

• STEALS •

Had 15 Steals: 15 at LSU (02/24/10) Had 18 Steals: 18 vs. Alcorn State (12/02/95)

• BLOCKED SHOTS •

Had 10 Blocks: 10 at Tennessee (01/22/14) Had 13 Blocks: 13 at Mississippi State (01/14/10)

MOST TURNOVERS •

Had 20 Turnovers: 21 vs Austin Peay (12/03/19) Had 25 Turnovers: 27 vs Rice (11/05/19) Had 30 Turnovers: 30 vs. Louisiana-Monroe (12/31/04)

• FOULS •

Committed 30-plus Fouls: 35 vs LSU (03/04/20) RECORD: 36 vs. Centenary (12/04/82)

LAST TIME AN OPPONENT LOWS

• SCORING •

Held to 30-39 Points: 33 vs. Vanderbilt (01/12/13) Held to 40-45 Points: 43 vs North Texas (11/12/19) Held to 46-49 Points: 46 vs Montana (11/16/19) Held to 50-55 Points: 51 vs Texas Southern (11/19/19) Held to 56-59 Points: 55 vs Vanderbilt (01/15/20) Held to 19 Points or Less in a Half: 18 vs Montana (11/16/19)

• FIELD GOAL PERCENTAGE •

Held to 21% or Worse FG: 20.97 (13-62) vs. Jackson State (11/22/02) Held to 20-29% FG: 28.6 (16-56) vs Rice (11/05/19) Held to 30-35% FG: 34.5 (19-55) vs Texas Southern (11/19/19)

• 3-POINTERS •

Did not Make a 3-pointer: 0 (0-10) by Mississippi State (02/07/15) Held to 1-4 3-PT FG Made: 4 (4-17) vs Tennessee (02/26/20) Held to 5-9 3-PT FG Made: 6 (6-24) vs Vanderbilt (03/11/20)

• 3-POINT PERCENTAGE •

Shot 10% or Worse 3PT FG: 8.0 (2-25) vs Rice (11/05/19) Shot 11-19% 3PT FG: 19.0 (4-21) vs Missouri (02/22/20)

• FREE THROWS •

Made 1-5 Free Throws: 3 (3-7) vs. Oral Roberts (12/19/17) Made 6-9 Free Throws: 7 (7-11) vs Valpo (12/21/19)

• FREE THROW ATTEMPTS •

Attempted Single Digit Free Throws: 7 (3-7) vs. Oral Roberts (12/19/17)

FREE THROW PERCENTAGE •

Shot 40-49% FT: 47.4 (9-19) vs. Auburn (02/17/16) Shot Below 40% FT: 38.1 (8-21) vs. Texas State (12/22/18)

• **REBOUNDING** •

Had 19 or Fewer Rebounds: 19 vs, Missouri-Kansas City (12/02/06) Had 20-25 Rebounds: 25 at Texas Tech (01/26/19)

• ASSISTS •

Held to Single Digit Assists: 8 vs Vanderbilt (03/11/20)

• STEALS •

Had No Steals: 0 vs Vanderbilt (01/15/20) Had 1 Steal: 1 at Florida (01/17/18) Had 2-5 Steals: 3 vs LSU (03/04/20)

BLOCKED SHOTS •
Had No Blocked Shots: 0 vs Austin Peay (12/03/19)

• FEWEST TURNOVERS •

Had Single Digit Turnovers: 9 at Providence (03/19/19)

• FOULS •

Had Single Digit Fouls: 8 at Michigan (12/08/12) Committed 10-14 Fouls: 15 at Texas A&M (03/07/20)



ARKANSAS » 2019-20 RAZORBACK BASKETBALL

46