ARKANSAS MBB

Clark's

In 2022-23, the Razorbacks beat eventual NGAA runner-up San Diego State in Maui and reached the NCAA Sweet 16 for the third-straight year thanks to a win over #1 seed Kansas in the NCAA 2nd Round.

234

Return. Refresh. R

KENTUCKY 22



73

IN THIS SECTION

Season Notes	74-79
SEC Standings / National Polls	80
Razorbacks in the NCAA & SEC Stats	80
Results	81
Player Overall Season & SEC Statistics	82
Postseason Statistics	83
Arkansas Team Game-By-Game Stats	84
Opponent Game-By-Game Stats	85
Game-By-Game Pts-Rebs-Assists / Lineups	86
Game-By-Game Player Highs	87
2022-23 Box Scores	88-96

Clork's

RAZORBACK HONORS

CADE ARBOGAST

• SEC Winter Academic Honor Roll

ANTHONY BLACK

- Kyle Macy National Freshman of the Year Finalist
- Kyle Macy Freshman All-American
- NABC All-District 20 (2nd team)
- All-SEC Coaches (2nd team)
- SEC All-Freshman Team
- CBS Sports/USBWA National Freshman of the Week (11/22)
- Maui Invitational All-Tournament Team
- SEC co-Freshman of the Week (11/28)

LAWSON BLAKE

• SEC Winter Academic Honor Roll

RICKY COUNCIL IV

- USBWA All-District VII
- All-SEC Coaches (2nd team)
- All-SEC AP (2nd team)
- SEC Player of the Week (12/5)
- USBWA Midseason Oscar Robertson Player of the Year Watch List

DAVONTE DAVIS

- SEC All-Defensive Team
- SEC Winter Academic Honor Roll

BARRY DUNNING JR.

• First Year SEC Academic Honor Roll

DERRIAN FORD

- SEC Community Service Team
- First Year SEC Academic Honor Roll

NICK SMITH JR.

- CBS Sports/USBWA National Freshman of the Week (12/13)
- Dick Vitale Star of the Week Diaper Dandy (12/12)
- SEC co-Freshman of the Week (12/12)
- SEC Freshman of the Week (2/27)



ARKANSAS RAZORBACKS

2022-23 Highlights Was 24-14 overall

^ Won at least 20 games for 36th time in this the program's 100th season.

^ Won at least 20 games for fourth straight year (all under Eric Musselman). It is the first time since 1994-95 the program had at least 20 wins for four-straight seasons. NOTE: Arkansas had 9-straight, 20-win seasons from 1976-77 to 1984-85 (years 2-10 of Eddie Sutton era) and had 9-straight, 20-win seasons from 1987-88 to 1995-96 (years 2-10 of the Nolan Richardson era).

^ Arkansas' 95 wins over the last four seasons is most by any SEC program and 11th-most by any NCAA program over the span. The 75 wins over the last three years are the most since the Razorbacks won 83 from the 1993-94 season to the 1995-96 season.

^ 95 wins in the four-year Eric Musselman era is the best start to a Razorback coaching tenure. (Eddie Sutton won 94 games in his first four seasons.)

• Reached the Sweet 16 for the third straight year

- ^ Arkansas, Houston, Gonzaga and UCLA are the only four schools to reach the Sweet 16 in each of the last three years.
 ^ It was the Hogs 14th Sweet 16.
- ^ It was the first time Arkansas has made three straight Sweet 16 appearances since earning three straight in 1994 (national champion). 1995 (national runner-up) and 1996 (Sweet 16).

^ Arkansas' eight wins in the NCAA Tournament over the past three seasons were more NCAA wins than the program had experienced in the previous 25 seasons (7 dating back to 1996).

• Ranked 21st in the final coaches poll

^ It marked the third straight year the Razorbacks finished the year ranked among the coaches top 25. (NOTE: Arkansas was not in the final AP poll. The AP final poll occurs prior to the NCAA Tournament and the Coaches final poll occurs after the NCAA Tournament.)

- ^ LAST THREE YEARS IN FINAL COACHES POLL: 6th ('21) 8th ('22) 21st ('23)
- ^ The last time Arkansas finished in the coaches final top 25 was poll was 1994 (#1), 1995 (#2) and 1996 (18th).

At the NCAA Tournament; Beaten by Champion

- Arkansas earned its 36th NCAA bid and 3rd straight ... making its third straight Sweet 16.
- ^ It is the first time since 2006, '07, and '08 the Hogs have played in three consecutive NCAA Tournaments.
- ^ This is just the second time Arkansas has reached the NCAA Sweet 16 in at least three straight seasons. The other time was a four-year stretch in 1996 (Sweet 16), '95 (National Runner-up), '94 (National Champion) and '93 (Sweet 16).
- The Razorbacks own a 50-34 all-time record in NCAA action.
- In two of the last three years, Arkansas season lost to the eventual NCAA Champion. In 2021, Arkansas fell to Baylor in the Elite 8 and in 2023, Arkansas lost to UConn in the Sweet 16.

3rd Straight Year Versus #1

• For the third straight year, Arkansas faced a #1 seed in the NCAA Tourney.

- ^ 2021: Arkansas lost to #1 seed (#3 ranked) Baylor in the Elite 8.
- ^ 2022: Arkansas defeated #1 overall seed Gonzaga in the Sweet 16.
- ^ 2033: Arkansas defeated #1 seed (#4 ranked) Kansas in the 2nd round.
- The last program to beat #1 seeds in back to back years was Butler in 2010 and '11. Ironically, Butler, like Arkansas in 2023, was a #8 seed in 2011.
- Arkansas is the fourth team EVER to defeat the #1 seed in their region in back-to-back NCAA Tournaments (CBSSportsCBB), joining Duke (1988-90); UCLA (2006-07) and Butler (2010-11).

Most Wins Among SEC/NCAA Since Muss Arrival

• Since Eric Musselman's arrival, Arkansas leads the SEC in overall wins (95), overall home wins (60) and third SEC home wins (27) while ranking 11th in the NCAA in overall wins (95).

OVERALL	WINS	SEC ONL	Y WINS	OVERALL	HOME WINS	SEC HOM	E WINS		MOST WINS NCAA SING	E MUSS @ ARK			
ARK	95	BAMA	49	ARK	60	BAMA	29		Gonzaga	121			
BAMA	92	UK	49	TENN	54	AUB	28		Houston	116			
AUB	87	AUB	44	AUB	54	ARK	27		Kansas	111			
TENN	87	TENN	44	UK	53	UK	27		San Diego State	108			
UK	81	ARK	41	LSU	51	TENN	27		Baylor	104			
MS ST	77	FLA	38	BAMA	50	LSU	24		Liberty	102			
LSU	76	A&M	36	MS ST	49	MS ST	23		Arizona	99			
A&M	76	MS ST	35	A&M	48	FLA	23		UCLA	99			
FLA	70	LSU	34	MIZ	44	A&M	20		Belmont	98			
									Duke	97			
	Arka	nsas and	Arkansas and Houston are the only two teams to reach										

the NCAA Elite 8 in each of the last two seasons

Black, Council, Davis Earn SEC Honors

 Three Razorbacks were honored by the conference coaches as Anthony Black was voted second team All-SEC and to the SEC All-Freshman team; Ricky Council IV was tabbed second team All-SEC; and Davonte Davis was named to the SEC All-Defensive team.

Southern Cal

95

- Council was also named second team All-SEC by the Associated Press.
- This is the second straight year two Razorbacks were named to the coaches all-conference team and the 12th time multiple Razorbacks were honored in the same season. Davis gives Arkansas a member of the SEC All-Defensive team for the second-straight year and the seventh time since 2008.

Black, Council Add All-District Honors

- Anthony Black was voted NABC All-District 20 second team. The NABC All-District team has been around since 2004 and at least
 one Razorback has been represented in each of the 20 seasons.
- Ricky Council IV earned USBWA All-District Vii. A Razorback has been named the USBWA All-District team 55 times since 1960.

2021 (ELITE 8) • 2022 (ELITE 8) • 2023 (SWEET 16)

<u>ARKANSAS RAZORBACKS</u>

2022-23 YEAR IN REVIEW Black Named a Kyle Macy National Freshman of the Year Finalist; All-American

 Anthony Black was named 1 of 25 finalists for the 2023 Kyle Macy National Freshman of the Year, presented by CollegeInsider, com. By virtue, he was named to the Kyle Macy Freshman All-America team.

One & Done x3: Black, Smith, Walsh Top 40 NBA Picks; Council Signs WIth 76ers

- Anthony Black (#6 overall to the Orlando Magic) and teammate Nick Smith Jr. (#27 overall to the Charlotte Hornets) were the first Razorback teammates taken in the first round of the same NBA Draft since 1992. In the second round, Arkansas had Jordan Walsh go with the 38th overall pick by the Boston Celtics.
- Overall, Arkansas had three players selected in the 2023 NBA Draft, the most since 1992 (4), just the fourth time as many as three went in the same year with 1982 (3) and 1979 (2) and the 10th time more than one Razorback was picked in the same draft. Arkansas and UCLA were the only programs with three players drafted in 2023 but Arkansas was the only one to have three taken within the top 40 picks.
- The Philadelphia 76ers wasted little time after the draft concluded by picking up perhaps the best free agent available as the organization signed Arkansas' **Ricky Council IV** to a two-way contract.

RAZORBACK NBA DRAFT NOTES:

- Black is the 42nd Razorback to be drafted, 14th first rounder and ties for the second-highest Razorback drafted.
- Black is the first Razorback drafted by Orlando. In fact, he will be the first Razorback to ever play for the Magic.
- Black ties Joe Kleine (#6 overall to the Sacramento Kings in 1985) as the second-highest Razorback to be picked. Sidney Moncrief (#5 overall to the Milwaukee Bucks in 1979) is the highest Razorback to be drafted.
- Black is the seventh Razorback to be a Lottery Pick (instituted in 1985) and the second in the Eric Musselman era, joining Moses Moody (#14 overall by Golden State Warriors) in 2021.
- Smith is the 43rd Razorback to be drafted, 15th first rounder and 15th highest-ranked Razorback drafted.
- $\boldsymbol{\cdot}$ Smith is the first Razorback drafted by Charlotte.
- Black and Smith joined the 1992 trio of Todd Day (8th overall), Oliver Miller (22nd overall) and Lee Mayberry (23rd overall) as the only Razorback teammates to be drafted in the first round in the same year.
- Walsh is the 44th Razorback to be drafted and ties Daniel Gafford for the 20th-highest Razorback drafted. He is the 25th Razorback picked in the top two rounds.
- Walsh is the third Razorback selected by the Celtics, joining Joe Johnson and Marvin Delph.
- Black, Smith and Walsh are the second, third and fourth one-and-dones in Razorback history. All four Razorback one-anddones have come under head coach Eric Musselman as Moses Moody was the first one-and-done in 2021.
- This marks the fifth-straight year at least one Razorback has been taken in the NBA Draft, joining Daniel Gafford (2019), Isaiah Joe (2020), Moses Moody (2021) and Jaylin Williams (2022).
- This also marks the fifth-straight year Coach Musselman has had a player drafted joining Cody Martin (2019 at Nevada), Joe, Moody and Williams.

Hogs Experienced Sweet 16 Competition During Season; Maui was Mini NCAA

- Arkansas had one of the tougher schedules in the country, one that included playing four teams Alabama twice, San Diego State and Creighton in Maui, and at Tennessee – that reached the Sweet 16.
- Overall, Arkansas played 17 games against 11 NCAA teams in the regular season and SEC Tournament. In fact, each of the Razorbacks final eight games were versus NCAA teams (at Alabama, at Tennessee and vs Kentucky to close the regular season, then versus Auburn and Texas A&M in the SEC tournament, then the Razorbacks' three games in the NCAA Tournament vs Illinois, Kansas and UConn).

 ^ Oh, and for good measure, Arkansas played Texas in an exhibition game to officially open the Longhorns' new Moody Center.
 • Overall, of the six teams that played in the 2022 Maui Invitational, four made the NCAA Tournament, including national runnerup San Diego State, Elite 8 team Creighton, Sweet 16 team Arkansas and #2 seed national seed Arizona.

NET Gains

- In the nine games leading into the NCAA Tournament, Arkansas went 3-6 (with four losses by six points or less and five of the nine being on the road) but stayed inside the NCAA NET top 25.
- Arkansas finished #20 in the NCAA NET, which was one spot higher than it was last season when Arkansas was a #4 seed in the NCAA Tournament and reached the Elite 8.
- Arkansas was #28 in the NET prior to winning at Kentucky on Feb. 7. After the UK win, Arkansas climbed to #23 and stayed in the top 25 the rest of the season, getting to as high as #14 after an 86-83 loss at Alabama (Feb. 25).

WHY WAS ARKANSAS' NCAA NET SO GOOD?

- Arkansas faced nine teams in final AP and Coaches top 30 with wins over five (Texas A&M, Missouri, vs San Diego State, at Kentucky and vs Kansas).
- Arkansas had the #2 STRENGTH OF SCHEDULE in the nation (WarrenNolan.com) behind Alabama.
- Arkansas was 11-2 in regular-season, non-conference games and those 13 teams Arkansas faced had good seasons. In fact:
 Arkansas' NON-CONFERENCE RPI WAS #3 AND NON-CONFERENCE STRENGTH OF SCHEDULE WAS #4 (WarrenNolan.com)
 10 of the 13 non-conference, regular-season teams finished inside the NCAA NET 150
- 11 of the 13 were among their league's top 5 including
- 3 regular-season champions (UNC Asheville, Bradley and San Diego State)
- 2 that were runners-up (Fordham and South Dakota State)
- ⁴ 4 that finished 3rd (North Dakota St., Creighton, Baylor & UNC Greensboro) ... UNCG was just 1 game out of 1st behind co-champs - 9 of the 13 had at least 18 wins ... including SIX 20-game winners and TWO 19-game winners
- OF THE 26 TEAMS ARKANSAS PLAYED (non-conference and conference), 11 MADE IN THE NCAA TOURNAMENT and Arkansas had at least one win over 6 of those 11.
- Arkansas played perhaps the toughest SEC schedule as well
- Of the five teams it played twice, 4 were the top 4 seeds at the SEC Tourney (#1 Bama, #2 TX A&M, #3 UK and #4 Mizzou)
- Arkansas was the only SEC team to play four of its first six SEC games on the road.
- Arkansas' last three road games were at #17 Texas A&M, at #1 Alabama and at #20 Tennessee.
- 4 of Arkansas' last 6 regular-season were versus teams in the SEC top four (at TX A&M, at Bama, at UT and vs UK).

Musselman Gets Win #20 and #200; Muss in the NCAA Tourney/Postseason

- With the win over Auburn to open the SEC Tournament, Eric Musselman and the Razorbacks picked up win #20 this season.
- Musselman has won at least 20 games in each of his eight seasons as a collegiate head coach.
- On Feb. 7, 2023, at Kentucky, Eric Musselman picked up his 200th win as a collegiate head coach.

RECORD BREANDOWN Af Bud Wilson Arena 2022-23: 13-3 Muss Era: 16-24 Nutral Site 2022-23: 2-6 Muss Era: 16-9 White "Razorback" Uni 2022-23: 2-1 Muss Era: 19-9 White "Mazorback" Uni 2022-23: 2-1 Muss Era: 19-9 White "Mazorback" Uni 2022-23: 2-1 Muss Era: 16-4 White "Slobbering Hog" Uni 2022-23: 0-1 Muss Era: 16-4 White "Slobbering Hog" Uni 2022-23: 0-1 Muss Era: 10-15 Cardinal "Arkansas" Uni 2022-23: 0-1 Muss Era: 10-15 Cardinal "Arkansas" Uni 2022-23: 1-1 Muss Era: 1-3 Cardinal "Arkansas Razorback" Uni 2022-23: 1-1 Muss Era: 1-5 Cardinal "Arkansas Razorback" Uni 2022-23: 1-2 Muss Era: 1-2 Anthracite Uni 2022-23: 1-2 Muss Era: 1-2 Anthracite Uni 2022-23: 1-4 Muss Era: 1-2 Muss Era: 1-1 Cardinal "Arkansas" Uni 2022-23: 1-5 Muss Era: 1-2 Cardinal "Arkansas Razorback" Uni 2022-23: 1-6 Muss Era: 1-2 - Muss Era: 2-2 Muss Era: 2-2 Muss Era: 2-2 Muss	AF Bud Walton Arena 2022-23: 1-3 Muss Era: 16-24 Non The Road 2022-23: 7-3 Muss Era: 16-24 Neutral Site 2022-23: 3-1 Muss Era: 16-14 White "Razorback" Uni 2022-23: 3-1 Muss Era: 16-24 White "Arkansas" Uni 2022-23: 3-1 Muss Era: 23-11 White "Arkansas" Uni 2022-23: 1-1 Muss Era: 3-1 White "Arkansas" Uni 2022-23: 1-0 Muss Era: 10-15 Cardinal "Arkansas" Uni 2022-23: 1-1 Muss Era: 10-15 Cardinal "Arkansas Razorback" Uni 2022-23: 1-1 Muss Era: 1-1 Cardinal "Arkansas Razorback" Uni 2022-23: 1-1 Muss Era: 1-2 Cardinal "Arkansas Razorback" Uni 2022-23: 1-1 Muss Era: 1-2 Cardinal "Arkansas Razorback" Uni 2022-23: 1-4 Muss Era: 1-2 Cardinal "Arkansas" Uni 2022-23: 1-5 Muss Era: 1-2 Mine ARK controls tip 2022-23: 1-6 Muss Era: 1-2 Mine ARK cores first 202				AIJ			
On The Road 2022-23: 2-6 Muss Era: 19-9 Neutral Site 2022-23: 7-3 Muss Era: 19-1 White "Razorback" Uni 2022-23: 2-1 Muss Era: 19-1 White "94 "Razorback" Uni 2022-23: 2-1 Muss Era: 19-1 White "Arkansas" Uni 2022-23: 2-1 Muss Era: 16-4 White "Subbering Hog" Uni 2022-23: 0-1 Muss Era: 10-1 Cardinal "Arkansas" Uni 2022-23: 0-1 Muss Era: 10-0 Cardinal "Razorback" Uni 2022-23: 0-1 Muss Era: 10-0 Cardinal "Razorback" Uni 2022-23: 0-1 Muss Era: 10-0 Cardinal "Razorback" Uni 2022-23: 1-0 Muss Era: 10-0 Cardinal "Razorback" Uni 2022-23: 1-0 Muss Era: 1-1 Cardinal "Razorback" Uni 2022-23: 1-0 Muss Era: 1-1 Cardinal "Nazorback" Uni 2022-23: 1-2 Muss Era: 1-2 Anthracite Uni 2022-23: 1-2 Muss Era: 1-2 Anthracite Uni 2022-23: 1-2 Muss Era: 1-2 Muss Era: 1-2 2022-23: 1-2 Muss Era: 2-1 Muss Era: 1-2 2022-23: 1-2 Muss Era: 1-2 Muss Era: 10	On The Road 2022-23: 2-9 Muss Era: 19-9 Neutral Site 2022-23: 2-1 Muss Era: 19-1 White "Aaroback" Uni 2022-23: 3-1 Muss Era: 19-1 White "Macroback" Uni 2022-23: 3-1 Muss Era: 19-1 White "Slobbering Hog" Uni 2022-23: 3-1 Muss Era: 16-4 White "Slobbering Hog" Uni 2022-23: 0-1 Muss Era: 10-1 Cardinal "Arkansas" Uni 2022-23: 0-1 Muss Era: 10-0 Cardinal "Razoback" Uni 2022-23: 1-0 Muss Era: 10-0 Cardinal "Razoback" Uni 2022-23: 1-1 Muss Era: 1-0 Cardinal "Razoback" Uni 2022-23: 1-1 Muss Era: 1-1 Cardinal "Slobbering Hog" Uni 2022-23: 1-1 Muss Era: 1-2 Cardinal "Slobbering Hog" Uni 2022-23: 1-2 Muss Era: 1-2 Cardinal "Slobbering Hog" Uni 2022-23: 1-2 Muss Era: 1-2 Cardinal "Slobbering Hog" Uni 2022-23: 1-2 Muss Era: 1-2 Cardinal Slobering Hog" Uni 2022-23: 1-2 Muss Era: 1-2 Cardinal Slobering Hog" Uni 2022-23: 1-2 Muss Era: 1-2 Cardinal Slobering Hog" Uni 2022-23: 1-2			2022-23.	13-3	Мисс	Fra: 60-9	
White "Razorback" Uni 2022-23: 2-1 Muss Era: 10-1 White "Arkansas" Uni 2022-23: 3-1 Muss Era: 16-4 White "Slobbering Hog" Uni 2022-23: 3-1 Muss Era: 16-4 White "Slobbering Hog" Uni 2022-23: 3-1 Muss Era: 10-1 Pink "Arkansas" Uni 2022-23: 3-1 Muss Era: 10-1 Cardinal "Arkansas" Uni 2022-23: 1-0 Muss Era: 10-3 Cardinal "Arkansas" Uni 2022-23: 1-0 Muss Era: 1-3 Cardinal "Arkansas Razorback" Uni 2022-23: 1-0 Muss Era: 1-3 Cardinal "Arkansas Razorback" Uni 2022-23: 1-2 Muss Era: 1-2 Cardinal "Arkansas Razorback" Uni 2022-23: 1-2 Muss Era: 1-2 Cardinal "Arkansas Razorback" Uni 2022-23: 1-2 Muss Era: 1-2 Anthracite Uni 2022-23: 1-2 Muss Era: 2-3 Mben ARK controls tip 2022-23: 1-2 Muss Era: 2-3 When ARK scores First 2022-23: 1-5 Muss Era: 2-2-3 When ARK scores First 2022-23: 1-5 Muss Era: 2-1-2 Leading BA 1 2022-23: 1-5 Muss Era: 2-1-2 Carding at the half 2022-23: 1-5 <	White "Pazorback" Uni 2022-23: 2-1 Muss Era: 19-1 White "Mazorback" Uni 2022-23: 3-1 Muss Era: 23-71 White "Karkansas" Uni 2022-23: 3-1 Muss Era: 3-1 White "Slobbering Hog" Uni 2022-23: 3-1 Muss Era: 3-1 White "Slobbering Hog" Uni 2022-23: 3-1 Muss Era: 3-1 White "Slobbering Hog" Uni 2022-23: 0-1 Muss Era: 5-3 Cardinal "Arkansas" Uni 2022-23: 0-1 Muss Era: 5-3 Cardinal "Maxansa Razorback" Uni 2022-23: 2-2 Muss Era: 1-1 Cardinal "Maxansa Razorback" Uni 2022-23: 1-2 Muss Era: 1-2 Anthracite Uni 2022-23: 1-2 Muss Era: 1-2 Cardinal Slobbering Hog" Uni 2022-23: 1-2 Muss Era: 1-2 Anthracite Uni 2022-23: 1-2 Muss Era: 1-2 Cardinal Slobbering Hog" Uni 2022-23: 1-2 Muss Era: 1-2 Meno RP controls tip 2022-23: 1-2 Muss Era: 1-2 Meno RP controls tip 2022-23: 1-2 Muss Era: 2-1-2 Mome W's fordams 0.0e Miss Z2-3 Muss Era: 2-1-2 Meno RP controls tip 2022-23: 1-0 Muss Era: 20-29 </td <td></td> <td></td> <td></td> <td></td> <td></td> <td></td>							
White '94 ''Razorback'' Uni 2022-23: 3-1 Muss Er:: 23-71 White ''Arkansas'' Uni 2022-23: 2-1 Muss Er:: 16-4 White ''Nog A'' Uni 2022-23: 1-1 Muss Er:: 10-15 Cardinal ''Arkansas'' Uni 2022-23: 2-1 Muss Er:: 10-15 Cardinal ''Arkansas'' Uni 2022-23: 2-0 Muss Er:: 10-15 Cardinal ''Arkansas'' Uni 2022-23: 2-0 Muss Er:: 10-15 Cardinal ''Arkansas'' Uni 2022-23: 2-0 Muss Er:: 4-0 Cardinal ''Arkansas'' Uni 2022-23: 1-1 Muss Er:: 4-0 Cardinal ''Arkansa'' Uni 2022-23: 1-1 Muss Er:: 1-2 Cardinal ''Arkansa'' Uni 2022-23: 1-2 Muss Er:: 1-2 M'hen Ark scores first 2022-23: 1-5 Muss Er:: 2-2 Mhen Ark scores first 2022-23: 1-5 Muss Er:: 2-1-2 Cardinal a'the half 2022-23: 1-5 Muss Er:: 2-1-2 Cardinag at the half 2022-23: 1-5 <	White '94 ''Razorback'' Uni 2022-23: 31 Muss Era: 25-71 White ''Arkansas'' Uni 2022-23: 21 Muss Era: 6-4 White ''Stobbering Hog' Uni 2022-23: 2-1 Muss Era: 6-4 White ''Stobbering Hog' Uni 2022-23: 0-1 Muss Era: 1-0 Cardinal ''Rakansas'' Uni 2022-23: 0-1 Muss Era: 1-0 Cardinal ''Rakansas'' Uni 2022-23: 0-1 Muss Era: 1-0 Cardinal ''Rakansas'' Uni 2022-23: 0-7 Muss Era: 1-1 Cardinal ''Rakansas'' Uni 2022-23: 0-7 Muss Era: 1-2 Cardinal ''Rakansas'' Uni 2022-23: 0-7 Muss Era: 1-2 Cardinal ''Rakansas'' Uni 2022-23: 1-7 Muss Era: 1-2 Cardinal ''Arkansas'' Uni 2022-23: 1-7 Muss Era: 2-12 When Ark controls tip 2022-23: 1-7 Muss Era: 2-12 When Ark controls tip 2022-23: 1-7 <td></td> <td></td> <td></td> <td></td> <td></td> <td></td>							
White White <th< td=""><td>White "Hog" Uni 2022-23: 3-1 Muss Era: 8-1 White "Xisobbering Hog" Uni 2022-23: 3-1 Muss Era: 8-1 White "Slobbering Hog" Uni 2022-23: 0-1 Muss Era: 10-1 Eratinal "Arkansas" Uni 2022-23: 1-1 Muss Era: 2-3 Cardinal "Arkansas" Uni 2022-23: 1-0 Muss Era: 2-3 Cardinal "Arkansas" Uni 2022-23: 1-1 Muss Era: 1-3 Cardinal "Arkansas" Uni 2022-23: 1-2 Muss Era: 1-3 Cardinal "Arkansas" Uni 2022-23: 1-2 Muss Era: 1-2 Cardinal "Arkansas" Uni 2022-23: 1-1 Muss Era: 1-2 Anthracite Uni 2022-23: 1-2 Muss Era: 1-2 Anthracite Uni 2022-23: 1-2 Muss Era: 1-2 Mene Ws Fordama & De Miss Z2-3 + Muss Era: 2-2 Mene Ws Fordama & De Miss Z2-3 + Muss Era: 2-1 When OPP controls tip 2022-23: 1-5 Muss Era: 2-1 When APK controls tip 2022-23: 1-5 Muss Era: 2-1-2 Muss Era: 2-1 2022-23: 1-0 Muss Era: 2-1-3 When APK controls tip 2022-23: 1-5 Muss Era: 2-1-6 When APK controls tip <</td><td>White "Razorback" U</td><td>ni</td><td></td><td></td><td></td><td></td></th<>	White "Hog" Uni 2022-23: 3-1 Muss Era: 8-1 White "Xisobbering Hog" Uni 2022-23: 3-1 Muss Era: 8-1 White "Slobbering Hog" Uni 2022-23: 0-1 Muss Era: 10-1 Eratinal "Arkansas" Uni 2022-23: 1-1 Muss Era: 2-3 Cardinal "Arkansas" Uni 2022-23: 1-0 Muss Era: 2-3 Cardinal "Arkansas" Uni 2022-23: 1-1 Muss Era: 1-3 Cardinal "Arkansas" Uni 2022-23: 1-2 Muss Era: 1-3 Cardinal "Arkansas" Uni 2022-23: 1-2 Muss Era: 1-2 Cardinal "Arkansas" Uni 2022-23: 1-1 Muss Era: 1-2 Anthracite Uni 2022-23: 1-2 Muss Era: 1-2 Anthracite Uni 2022-23: 1-2 Muss Era: 1-2 Mene Ws Fordama & De Miss Z2-3 + Muss Era: 2-2 Mene Ws Fordama & De Miss Z2-3 + Muss Era: 2-1 When OPP controls tip 2022-23: 1-5 Muss Era: 2-1 When APK controls tip 2022-23: 1-5 Muss Era: 2-1-2 Muss Era: 2-1 2022-23: 1-0 Muss Era: 2-1-3 When APK controls tip 2022-23: 1-5 Muss Era: 2-1-6 When APK controls tip <	White "Razorback" U	ni					
White "Karkansas" Uni 2022-23: 2-1 Muss Era: 3-1 White "Slobbering Hog" Uni 2022-23: 0-1 Muss Era: 0-1 Pink "Arkansas" Uni 2022-23: 0-1 Muss Era: 10-15 Cardinal "Arkansas" Uni 2022-23: 0-1 Muss Era: 10-15 Cardinal "Markansas" Uni 2022-23: 0-1 Muss Era: 10-15 Cardinal "Markansas" Uni 2022-23: 1-0 Muss Era: 1-0 Cardinal "Karkansas" Uni 2022-23: 1-1 Muss Era: 1-1 Cardinal "Karkansas" Uni 2022-23: 1-2 Muss Era: 1-2 Cardinal "Karkansas" Uni 2022-23: 1-2 Muss Era: 1-2 Cardinal "Arkansas" Uni 2022-23: 1-2 Muss Era: 1-2 Anthracite Uni 2022-23: 1-2 Muss Era: 1-2 Muss Era: 52-3 Muss Era: 52-3 Muss Era: 2-2 When ARK controls tip 2022-23: 10-9 Muss Era: 2-10 When ARK controls tip 2022-23: 10-9 Muss Era: 2-11 Tailing at the half 2022-23: 10-9 Muss Era: 2-12 Muss Era: 2-13 2022 Muss Era: 2-13 Tailing at the half 2022-23: 10-9 Muss Era: 2-12	White "Arkansas" Uni 2022-23: 2-1 Muss Era: 3-1 White "Slobbering Hog" Uni 2022-23: 0-1 Muss Era: 0-1 Pink "Arkansas" Uni 2022-23: 0-1 Muss Era: 10-15 Cardinal "Machansas" Uni 2022-23: 0-1 Muss Era: 10-15 Cardinal "Machansas" Uni 2022-23: 0-1 Muss Era: 10-15 Cardinal "Machansas" Uni 2022-23: 2-2 Muss Era: 10-15 Cardinal "Arkansas" Uni 2022-23: 2-2 Muss Era: 1-1 Cardinal "Yakansas Razotack" Uni 2022-23: 1-1 Muss Era: 1-2 Cardinal "Yakansas Razotack" Uni 2022-23: 1-2 Muss Era: 1-2 Cardinal "Yakansas Razotack" Uni 2022-23: 1-2 Muss Era: 1-2 "It al Walor 23: 1-1 Muss Era: 1-2 Muss Era: 1-2 "It al Walor 23: 1-2 Muss Era: 1-2 Muss Era: 1-2 "It al Walor 23: 1-2 Muss Era: 1-2 Muss Era: 1-2 "Men ARK controls tip 2022-23: 10-9 Muss Era: 3-2 When ARK scores first 2022-23: 10-9 Muss Era: 20-29 2022-23: home: 3-1 Inautral 10-0 222-23: 10-9 Muss Era: 20-29 Wata the half	White '94 "Razorback	k" Uni					
White "Hog A" Uni 2022-23: 3-1 Muss Erra: 0-1 Pink "Arkansas" Uni 2022-23: 0-1 Muss Erra: 1-0 Cardinal "Arkansas" Uni 2022-23: 1-0 Muss Erra: 1-0 Cardinal "Arkansas" Uni 2022-23: 1-0 Muss Erra: 1-0 Cardinal "Arkansas" Uni 2022-23: 1-0 Muss Erra: 1-0 Cardinal "Arkansas" Uni 2022-23: 1-1 Muss Erra: 1-1 Cardinal "Arkansas Razorback" Uni 2022-23: 1-1 Muss Erra: 1-2 "Lardinal "Stobbering Hog" Uni 2022-23: 1-1 Muss Erra: 1-2 "Lat Vandy 2: 1Lat Baylor - home W vs Fara: 1-2 "Muss Erra: 1-2 "Lat Vandy 2: 1Lat Baylor - home W vs Fara: 2-2 Muss Erra: 3-1 When ARK controls tip 2022-23: 10-9 Muss Erra: 3-1 When OPP controls tip 2022-23: 10-9 Muss Erra: 20-29 Z022-23: 10-9 Muss Erra: 20-29 2022-23: 10-9 Muss Erra: 20-29 Carding at the half 2022-23: 10-9 Muss Erra: 20-29 Z022-23: home: 3-2 road: 0-3 neutral: 2-2 Trailing: 3-0.1 Trailing: 3-0.1 Trailing: 3-0.1 Tead at the half 2022-23: 10-5 <t< td=""><td>White White Wasser Usise Era: 3-1 Musser Wisser Control Pink "Arkansas" Uni 2022-23: 0-1 Musser Musser Control "Arkansas" Uni 2022-23: 0-1 Musser Musser Control "Arkansas" Uni 2022-23: 0-1 Musser Fra: 2-3 Control "Arkansas" Uni 2022-23: 0-2 Musser Fra: 2-3 Control Musser Fra: 2-3 Musser Fra: 2-3 Control Musser Fra: 2-3 Musser Fra: 2-3 Musser: 5-3 + Control Musser: 5-3 + Control Musser: 5-3 + Control Musser: 5-3 + Control Musser: 5-3 + Musser: 5-3 + Musser: 5-3 Musser: 5-16 Musser: 5-16</td><td></td><td>i</td><td></td><td></td><td></td><td></td></t<>	White White Wasser Usise Era: 3-1 Musser Wisser Control Pink "Arkansas" Uni 2022-23: 0-1 Musser Musser Control "Arkansas" Uni 2022-23: 0-1 Musser Musser Control "Arkansas" Uni 2022-23: 0-1 Musser Fra: 2-3 Control "Arkansas" Uni 2022-23: 0-2 Musser Fra: 2-3 Control Musser Fra: 2-3 Musser Fra: 2-3 Control Musser Fra: 2-3 Musser Fra: 2-3 Musser: 5-3 + Control Musser: 5-3 + Control Musser: 5-3 + Control Musser: 5-3 + Control Musser: 5-3 + Musser: 5-3 + Musser: 5-3 Musser: 5-16 Musser: 5-16		i					
White "Slobbering Hog" Uni 2022-23: 0-1 Muss Era: 0-1 Cardinal "Arkansas" Uni 2022-23: 1-0 Muss Era: 10-15 Cardinal "Markansas" Uni 2022-23: 2-0 Muss Era: 2-3 Cardinal "Mog" Uni 2022-23: 1-0 Muss Era: 2-3 Cardinal "Markansas" Uni 2022-23: 2-0 Muss Era: 5-3 + Cardinal "Markansas" Uni 2022-23: 1-1 Muss Era: 1-1 Cardinal "Markansas Raorback" Uni 2022-23: 1-2 Muss Era: 1-2 Cardinal "Markansas" Uni 2022-23: 1-2 Muss Era: 1-2 Anthracite Uni 2022-23: 1-2 Muss Era: 3-2 Mene Ws fordham & 0 Mesis 222 - 1 + home Ws form 22 CEHERAL When ARK controls tip 2022-23: 1-5 Muss Era: 3-2 When ARK controls tip 2022-23: 10-9 Muss Era: 20-29 2022-23: home: -1 1-2 Muss Era: 20-29 2022-23: home: -1 Muss Era: 20-29 Muss Era: 20-29 2022-23: home: -1 India: 5 India: 5 Leading at the half 2022-23: 10-9 Muss Era: 20-29 2022-23: home: -1 India: 5 India: 5 Muss Era: 20-	White "Slobbering Hog" Uni 2022-23: 0-1 Muss Era: 1-0 Cardinal "Mazorback" Uni 2022-23: 0-1 Muss Era: 2-3 Cardinal "Mazorback" Uni 2022-23: 2-2 Muss Era: 2-3 Cardinal "Mazorback" Uni 2022-23: 2-2 Muss Era: 4-0 Cardinal "Mog" Uni 2022-23: 2-2 Muss Era: 4-0 Cardinal "Mazorback" Uni 2022-23: 1-1 Muss Era: 1-1 Cardinal "Kansas" Uni 2022-23: 1-2 Muss Era: 1-2 Cardinal "Mazorback" Uni 2022-23: 1-2 Muss Era: 1-2 Anthracite Uni 2022-23: 1-2 Muss Era: 1-2 When ARK controls tip 2022-23: 1-4 Muss Era: 20-29 When ARK controls tip 2022-23: 1-5 Muss Era: 20-29 When ARK scores first 2022-23: 1-6 Muss Era: 20-29 2022-23: home: 3-1 Posto: 5-7 Muss Era: 20-20 <td< td=""><td>White "Hog A" Uni</td><td></td><td></td><td></td><td></td><td></td></td<>	White "Hog A" Uni						
Cardinal "Arkansas" Uni 2022-23: 0-1 Muss Era: 2-0 Cardinal "Razorback" Uni 2022-23: 2-0 Muss Era: 4-0 ^^ Muss Era: 4-0 ^^ Cardinal "Kansas Razorback" Uni 2022-23: 1-1 Muss Era: 1-1 Cardinal "Kansas Razorback" Uni 2022-23: 1-1 Muss Era: 1-1 Cardinal "Kansas Razorback" Uni 2022-23: 1-1 Muss Era: 1-1 Cardinal "Kansas Razorback" Uni 2022-23: 1-2 Muss Era: 1-2 * Lat Vand; 2-1 Lat Baylor - Nome W sF Razorback "hene W sF Gratham & Ole Miss 22: 2-3 · + home W sF Razorback" Uni 2022-23: 1-2 Muss Era: 1-2 * Lat Vand; 2-1 Lat Baylor - Nome W sF Razorback "hene W sF Gratham & Ole Miss 22: 2-3 · + home W sF Razorback" Uni 2022-23: 1-5 Muss Era: 3-2 "Mena RK controls tip 2022-23: 1-6 Muss Era: 3-2 When ARK controls tip 2022-23: 1-6 Muss Era: 2-7 2022-23: horme: 1-10 road: 1-5 neutral 4-1 Trailing at the half 2022-23: 1-6 Muss Era: 2-7 2022-23: horme: 3-12 road: 0-3 neutral: 2-2 2022-23: horme: 3-10 road: 1-5 neutral 4-1 Trailing at the half 2022-23: 5-7 Muss Era: 2-1 2022-23: horme: 3-10 road: 0-1 neutral: 2-2 * Uss Era 2022-23: horme: 3-10 road: 0-1 neutral: 2-2 * Leading: 28-6 Trailing: 3-30 Tied: 0-1 * Muss Era: 2-1 2022-23: 4-5 Muss Era: 3-10 Ore: 2-23 W / 5-00 left Leading: 28-5 Trailing: 3-31 Tied: 2-2 * Muss Era: 3-10 GNS decided by 11-0-5 pts 2022-23: 5-5 Muss Era: 3-13 GNS decided by 11-05 pts 2022-23: 5-9 Muss Era: 3-13 GNS decided by 11-05 pts 2022-23: 5-9 Muss Era: 3-13 GNS decided by 11-05 pts 2022-23: 5-9 Muss Era: 3-14 GNS decided by 11-05 pts 2022-23: 5-9 Muss Era: 3-13 GNS decided by 11-15 pts 2022-23: 5-9 Muss Era: 3-14 GNS decided by 11-15 pts 2022-23: 5-9 Muss Era: 3-13 GNS decided by 11-15 pts 2022-23: 5-9 Muss Era: 3-13 GNS decided by 11-15 pts 2022-23: 5-9 Muss Era: 3-10 Corring 10-0 points 2022-23: 5-9 Muss Era: 3-10 Corring 10-0 points 2022-23: 1-0 Muss Era: 3-10 Corring 10-0 points 2022-23: 1-0 Muss Era: 3-10 Corring 10-0 points 2022-23: 1-0 Muss Era: 3-10 Corring 10-0 points 2022-23: 1-1 Muss Era: 3-10 Corring 10-0 points 2022-23: 1-1 Muss Era: 3-10 Corring 10-0 points	Cardinal "Arkansas" Uni Cardinal Caroback" Uni Cardinal Tayo Uni Cardinal "Horp Uni 2022-23: C-2 Muss Era: C-3 Muss Era: C-4 Muss Era: C-4 Mus	White "Slobbering Hog	″ Uni	2022-23:	0-1	Muss	Era: 0-1	
Cardinal "Razorback" Uni Zardinal Zmor "Arkansas" Uni 2022-23: 2-0 Muss Erra: 4-0 Muss Erra: 4-1 Cardinal "Arkansas Razorbacks" Uni 2022-23: 1-1 Muss Erra: 1-1 Cardinal "Stobbering Hog" Uni 2022-23: 1-1 Muss Erra: 1-2 Anthracite Uni 2022-23: 1-1 Muss Erra: 1-2 Muss Erra: 1-2 Anthracite Uni 2022-23: 1-1 Muss Erra: 1-2 Muss Erra: 1-2 2022-23: 10-9 Muss Erra: 2-2 20 2022-23: home: 1-0 Muss Erra: 2-2 Muss Erra: 2-2 20 2022-23: home: 1-0 Muss Erra: 2-2 20 2022-23: home: 1-0 Muss Erra: 2-2 20 2022-23: home: 1-0 Muss Erra: 2-2 20 2022-23: home: 1-1 mailing: 9-3 Muss Erra: 2-1 2022-23: home: 1-1 mailing: 9-3 Muss Erra: 2-1 2022-23: M/ S:00 left Leading: 8-4 Muss Erra: 2-1 2022-23: 1-1 Muss Erra: 2-1 2022-23: 1-1 Muss Erra: 2-1 2022-23: 1-1 Muss Erra: 2-1 20 2022-23: 1-0 Muss Erra: 2-1 Muss Erra: 2-1 Muss Erra: 2-1 Muss Erra: 2-1 Muss Erra: 2-1 Muss Erra: 2-3 Muss Erra: 2-1 Muss Erra: 2-3 Muss Erra: 3-3 Muss Erra: 3-3 Methouble Figures Muss Erra: 3-3 Muss Erra: 3-4 Muss Erra: 3-1 Muss Erra: 3-1 Muss Erra:	Cardinal "Razorback" Uni 2022-23:1-0 Muss Era: -0.4 Cardinal "Hog" Uni 2022-23:2-0 Muss Era: -0.4 Cardinal "Akanasa Razorback" Uni 2022-23:1-1 Muss Era: -1 Cardinal '94 "Razorback" Uni 2022-23:1-1 Muss Era: -1 Cardinal '94 "Razorback" Uni 2022-23:1-1 Muss Era: -1 Cardinal '94 "Razorback" Uni 2022-23:0-1 Muss Era: -12 - Anthracite Uni 2022-23:0-1 Muss Era: -12 - 'Lat Wandy 23 - 1 Lat Baylor home W is Ten 23 *home W is fortham & Ole Miss '22:3 home W is Ten 33 When OPP controls tip 2022-23: 8-9 Muss Era: 32-23 When OPP controls tip 2022-23: 8-9 Muss Era: 32-23 When OPP controls tip 2022-23: 8-9 Muss Era: 30-26 UEADS AND DEFICITS Leading at the half 2022-23: 10-9 Muss Era: 20-29 2022-23: home: 11-0 (road: 1-5 neutral -2.2 Tied at the half 2022-23: 5-7 Muss Era: 20-29 2022-23: home: 0-1 (road: 0-0 neutral -0.0 '22-23 W/ 5:00 left Leading: 9-3 Trailing: 3-10 Tied: 0-1 + Muss Era Leading: 8-6 Trailing: 9-34 Tied: 2-2 '22-23 W/ 5:00 left Leading: 8-6 Trailing: 9-34 Tied: 2-2 '22-23 W/ 5:00 left Leading: 8-6 Trailing: 9-34 Tied: 2-2 '22-23 W/ 5:00 left Leading: 8-6 Trailing: 9-34 Tied: 2-2 '22-23 W/ 5:00 left Leading: 8-6 Trailing: 9-34 Tied: 2-2 '22-23 W/ 5:00 left Leading: 8-7 Muss Era: 2-313 GMS decided by 1-0-5 pts 2022-23: 5-9 Muss Era: 2-313 GMS decided by 1-0-5 pts 2022-23: 5-9 Muss Era: 3-313 GMS decided by 1-0-5 pts 2022-23: 5-9 Muss Era: 3-313 GMS decided by 1-0-5 pts 2022-23: 5-9 Muss Era: 5-3 Overtime games 2022-23: 1-0 Muss Era: 5-3 Overtime games 2022-23: 0-0 Muss Era: 5-3 Overt		11					
Cardinal Camo "Arkanasa" Uni 2022-23: 2-0 ^A Muss Era: 5-3 + Cardinal "Arkanas Razorbacks" Uni 2022-23: 1-1 Muss Era: 1-1 Cardinal "Stabbering Hog" Uni 2022-23: 1-1 Muss Era: 1-1 Cardinal "Stabbering Hog" Uni 2022-23: 1-2 Muss Era: 1-2 *Lat Vand; 2-1 Lat Baylor - Nome W s Far 23 *home W s Fordham & Ole Miss 22: 3 + home W vs Far 23 *home W s Fordham & Ole Miss 22: 3 + home W vs Far 3: *home W s Fordham & Ole Miss 22: 3 + home W vs Far 3: *home W s Fordham & Ole Miss 22: 3 + home W vs Far 3: *home W s Fordham & Ole Miss 22: 1-2 Muss Era: 55-16 When OPP scores first 2022-23: 12-5 Muss Era: 35-16 When OPP scores first 2022-23: 10-6 Muss Era: 72-9 2022-23: home: 11-0 road: 1-5 neutral: 4-1 Trailing at the half 2022-23: 16-6 Muss Era: 72-9 2022-23: home: 11-0 road: 1-5 neutral: 4-1 2022-23: home: 3-10 road: 1-5 neutral: 4-1 2022-23: home: 3-10 road: 1-6 meutral: 4-1 2022-23: home: 3-10 road: 1-6 meutral: 4-2 2022-23: home: 3-10 road: 1-6 meutral: 4-2 2022-23: home: 3-10 road: 1-7 meutral: 4-2 2022-23: home: 3-10 road: 1-7 meutral: 4-2 2022-23: home: 3-10 rrailing: 9-34 Tied: 2-2 222: 3W / 5:00 left Leading: 8-3 Trailing: 9-34 Tied: 2-2 222: 3W / 2:00 left Leading: 8-5 Trailing: 9-34 Tied: 2-2 22: 3W / 2:00 left Leading: 8-5 Trailing: 8-33 Tied: 1-4 GMS decided by 1+0-5 pts 2022-23: 5-4 Muss Era: 23-13 GMS decided by 1+0-5 pts 2022-23: 5-9 Muss Era: 3-16 Scoring 80-89 points 2022-23: 6-1 Muss Era: 3-10 Scoring 10-9 points 2022-23: 1-0 Muss Era: 3-13 GNS decided by 1+0 pts 2022-23: 1-0 Muss Era: 3-13 GNS decided by 1+0 pts 2022-23: 1-0 Muss Era: 3-20 4 Hogs in Double Figures 2022-23: 1-0 Muss Era: 3-20 4 Hogs in Double Figures 2022-23: 1-0 Muss Era: 3-20 4 Hogs in Double Figures 2022-23: 1-0 Muss Era: 3-20 4 Hogs in Double Figures 2022-23: 1-0 Muss Era: 3-21 4 Hogs in Double Figures 2022-23: 1-0 Muss Era: 3-21 4 Hogs in Double Figures 2022-23: 1-0 Muss Era: 3-21 4 Hogs in Double Figures 2022-23: 1-0 Muss Era: 3-21 4 Hogs in Double Figures 2022-23: 1-0 Muss Era: 3-2	Cardinal "Arkansas" Uni 2022-23: 2-0 ^A Muss Era: -0 ^A Cardinal "Arkansas Razorbacks" Uni 2022-23: 1-1 Muss Era: 1-1 Cardinal "Arkansas Razorbacks" Uni 2022-23: 1-2 Muss Era: 1-1 Cardinal "Arkansas Razorbacks" Uni 2022-23: 1-2 Muss Era: 1-2 * Lat Nayot 2-1 Lat Bayot> home W s Fara Sara *-> home W s Fara *-> Muss Era: 53-23 *-> home Sara *-> home W s Fara *-> Muss Era: 53-23 *-> home Sara *-> home W s Fara *-> Muss Era: 53-23 *-> Muss Era: 53-33 *-> Muss Era: 30-16 *> Muss Era: 30							
Cardinal "Hog" Uni 2022-23: 2-2 Muss Era: 5-3 + Cardinal "Slobbering Hog" Uni 2022-23: 1-1 Muss Era: 1-1 Cardinal '94 "Razorback" Uni 2022-23: 1-2 - Muss Era: 1-2 - Anthracite Uni 2022-23: 1-2 - Muss Era: 1-2 - <i>"Lat Vandy 23 + 1 Lat Boytor home W vs Teal</i> 23 "home W vs <i>Teal Marks</i> 2014 Muss Era: 5-2 - <i>"Lat Vandy 23 + 1 Lat Boytor home W vs Teal</i> 23 "home W vs <i>Teal Marks</i> 2022-23: 1-5 Muss Era: 6-2-19 When ARK controls tip 2022-23: 12-5 Muss Era: 6-2-19 When OPP controls tip 2022-23: 10-9 Muss Era: 5-5-16 When OPP controls tip 2022-23: 10-9 Muss Era: 2-20-29 2022-23: home: 1-0 I road: 10-9 I neutral 4-2 "2022-23: home: 0-10 I road: 10-9 I neutral 4-2 "22-23 W 5-00 Left Leading: 9-3 I ratiling: 3-10 I field: 0-1 "Auss Era Leading: 84-6 I rrailing: 9-34 Tied: 2-2 "22-23 W 5-00 Left Leading: 84-6 I rrailing: 9-34 Tied: 2-2 "22-23 W 5-00 Left Leading: 84-6 I rrailing: 9-34 Tied: 2-2 "22-23 W 5-00 Left Leading: 84-6 I rrailing: 9-34 Tied: 2-2 "22-23 W 5-00 Left Leading: 84-6 I rrailing: 9-34 Tied: 2-2 "22-23 W 5-00 Left Leading: 84-6 I rrailing: 9-34 Tied: 2-2 "22-23 W 5-00 Left Leading: 84-6 I rrailing: 9-34 Tied: 2-2 "22-23 W 5-00 Left Leading: 84-6 I rrailing: 9-34 Tied: 2-2 "22-23 W 5-00 Left Leading: 85-7 Muss Era: 2-16 GMS decided by 11+ pts 2022-23: 5-4 Muss Era: 2-3-13 GMS decided by 11+ pts 2022-23: 5-4 Muss Era: 3-3-13 GMS decided by 11+ pts 2022-23: 1-6 Muss Era: 3-3-13 GMS decided by 11+ pts 2022-23: 0-0 Muss Era: 3-3-13 GMS decided by 11+ pts 2022-23: 0-0 Muss Era: 3-3-13 GMS decided by 11+ pts 2022-23: 0-0 Muss Era: 3-3-13 GMS decided by 11+ pts 2022-23: 0-0 Muss Era: 3-3-13 GMS decided by 10-0-5 pts 2022-23: 0-0 Muss Era: 3-3-13 GMS decided by 10-0-5 pts 2022-23: 0-0 Muss Era: 3-3-13 GMS decided by 10-0-5 pts 2022-23: 0-0 Muss Era: 3-3-13 GMS decided by 10-0-5 pts 2022-23: 0-0 Muss Era: 3-3-13 GMS decided by 10-0-5 pts 2022-23: 0-0 Muss Era: 3-3-13 GMS decided by 10-0-5 pts 2022-23: 0-0 Muss Era: 3-10 T-2 Hogs in Double Figures 2022-23: 0-0 Muss Era: 3-10 T-2 Hogs in Double Figures 2022-23: 0	Cardinal "Hog" Uni 2022-23: 2-2 Muss Era: 1-1 Cardinal '94 mass Razoback'' Uni 2022-23: 1-1 Muss Era: 1-1 Cardinal '94 "Razorback'' Uni 2022-23: 1-2 Muss Era: 1-2 "Lat Yandy 23 + 1 Lat Baytor home Wiss Tea: 1-2 "Lat Yandy 23 + 1 Lat Baytor home Wiss Tea: 1-2 "Lat Yandy 23 + 1 Lat Baytor home Wiss Tea: 1-2 "Mome Wis fortham & 00e Miss 222: 3: 4-5 Muss Era: 1-2 "Muss Era: 1-2 "Mome Wis fortham & 00e Miss 222: 3: 4-5 Muss Era: 33-23 When ARK corres first 2022-23: 10-5 Muss Era: 20-29 Wuss Era: 40-26 LEADS AND DEFICITS Leading at the half 2022-23: 10-6 Muss Era: 21-29 2022-23: home: 1-0 road: 1-0 neutral 1-22 Tied at the half 2022-23: 10-7 Muss Era: 21-22 Tied at the half 2022-23: 10-7 Muss Era: 21-1 2022-23: home: 0-1 road: 0-0 neutral 0-0 '22-23 W/ 5:00 left Leading: 9-34 Tied: 2-2 '22-23 W/ 5:00 left Leading: 9-2 Muss Era: 3-3 (Ms decided by 1+ pts 2022-23: 1-5 Muss Era: 3-3 (Ms decided by 1+ pts 2022-23: 1-5 Muss Era: 3-3 (Ms decided by 1+ pts 2022-23: 1-5 Muss Era: 3-3 (Ms decided by 1+ pts 2022-23: 1-0 Muss Era: 3-3							
Cardinal "Slobbering Hog" Uni: 2022-23: 1-1 Cardinal "94 "Razorback" Uni: 2022-23: 0-1 Muss Era: 1-2 "Lat Vandy 22 + 1L at Bayor home W so Fara 33 *home W so fandam & 0 eW so: 223: 0-1 When ARK controls tip 2022-23: 14-5 When ARK controls tip 2022-23: 12-5 Muss Era: 62-19 When ARK scores first 2022-23: 10-9 Muss Era: 62-19 When ARK scores first 2022-23: 10-9 Muss Era: 72-9 2022-23: home: 11-0 road: 1-5 neutral 4-1 Trailing at the half 2022-23: home: 11-0 road: 1-5 neutral 4-1 Trailing at the half 2022-23: home: 11-0 road: 1-5 neutral 4-1 Trailing at the half 2022-23: home: 10-1 road: 0-0 neutral 4-0 222-23 W J 5:00 left Leading: 84-6 Trailing: 9-34 Tied: 2-2 22-23 W J 5:00 left Leading: 84-6 Trailing: 9-34 Tied: 2-2 22-23 W J 2:00 left Leading: 84-6 Trailing: 9-34 Tied: 2-2 22-23 W J 2:00 left Leading: 84-6 Trailing: 9-34 Tied: 2-2 22-23 W J 2:00 left Leading: 82-6 Trailing: 9-34 Tied: 2-2 22-23 W J 2:00 left Leading: 82-6 Trailing: 9-34 Tied: 2-2 22-23 W J 2:00 left Leading: 82-6 Trailing: 9-34 Tied: 2-2 22-23 W J 2:00 left Leading: 82-6 Trailing: 9-34 Tied: 2-2 22-23 W J 2:00 left Leading: 82-6 Trailing: 9-34 Tied: 2-2 22-23 W J 2:00 left Leading: 82-6 Muss Era: 2-16 GMS decided by 1+0-5 pts 2022-23: 5-9 Muss Era: 2-6 Scoring 70-79 points 2022-23: 5-9 Muss Era: 2-6 Scoring 90-99 points 2022-23: 0-5 Muss Era: 2-6 Scoring 100-points 2022-23: 0-5 Muss Era: 2-6 Scoring 100-points 2022-23: 0-5 Muss Era: 2-7 3 Hogs in Double Figures 2022-23: 0-5 Muss Era: 2-9 GW Muss Era) 100000 Figures 2022-23: 0-5 Muss Era: 2-9 Muss Era: 2-9	Cardinal "Slobbering Hog" Uni 2022-23: 1-1 Cardinal '94 "Razorback" Uni 2022-23: 0-1 Muss Era: 1-2 <i>* Lat Vandy</i> 23 + 1 Lat Bayor home Wrs Fla 23 *home Wrs fardham & 00e Miss 2223 + + home Wrs Ten 72 CENERAL When ARK controls tip 2022-23: 12-5 Muss Era: 32-23 When ARK scores first 2022-23: 12-5 Muss Era: 32-23 When ARK scores first 2022-23: 16-6 Muss Era: 72-9 2022-23: home: 1-0 road: 1-5] neutral 4-26 LEDS AND DEFICITS Leading at the half 2022-23: 16-6 Muss Era: 72-9 2022-23: home: 1-0 road: 1-5] neutral 4-26 LEDS AND DEFICITS Leading at the half 2022-23: 16-6 Muss Era: 72-9 2022-23: home: 1-0 road: 1-5] neutral 4-1 Trailing at the half 2022-23: 16-7 Muss Era: 20-29 2022-23: home: 1-0 road: 1-5] neutral 4-1 Concert 20 reating: 3-10 Trailing: 3-10 Tied: 0-9 * Muss Era Leading: 8-4 () Trailing: 9-34 Tied: 2-2 Tied at the half 2022-23: 4-5 Muss Era: 21-16 Miss Era: 21-20 Trailing: 2-12 Tied: 0-2 * Muss Era Leading: 8-4 () Trailing: 9-34 Tied: 2-2 * Muss Era Leading: 8-4 () Trailing: 9-34 Tied: 2-2 * Muss Era Leading: 8-5 -1 Muss Era: 21-16 GMS decided by 1+0-5 pts 2022-23: 5-9 Muss Era: 3-3 OFFENSE Scoring 100-9 points 2022-23: 1-0 Muss Era: 19-16 GMS decided by 1+0-5 pts 2022-23: 1-0 Muss Era: 5-3 OFFENSE Scoring 100-9 points 2022-23: 0-0 Muss Era: 12-0 Scoring 100-9 points 2022-23: 0-0 Muss Era: 2-3 Hogs in Double Figures 2022-23: 0-0 Muss Era: 3-0 CF1 Hogs in Double Figures 2022-23: 0-0 Muss Era: 3-0 CF2 Hogs in Double Figures 2022-23: 0-0 Muss Era: 3-0 CF2 Hogs in Double Figures 2022-23: 0-0 Muss Era: 3-0 CF2 Hogs in Double Figures 2022-23: 1-7 Muss Era: 3-0 CF4 Hogs in Double Figures 2022-23: 1-7 Muss Era: 3-0 CF2 Hogs in Double Figures 2022-23: 1-0 Muss Era: 3-0 CF4 Hogs in Double Figures 2022-23: 1-7 Muss Era: 3-0 T2 Hogs in Double Figures 2022-23: 1-7	Cardinal "Hog" Uni		2022-23:	2-2	Muss	Era: 5-3 +	
Cardinal '94 "Razoñback" Uni 2022-23: 1-2 - Muss Era: 1-2 'La Vandracite Uni 2022-23: 1-2 - Muss Era: 1-2 'La Vandrav 23 - 1 La Baylor - home W vs Fla '23 'home W vs fordhan & Ote Miss 2223 - + home W vs fean 22 GENERAL When ARK controls tip 2022-23: 14-5 Muss Era: 33-23 When ARK scores first 2022-23: 10-9 Muss Era: 33-23 When ARK scores first 2022-23: 10-9 Muss Era: 72-9 2022-23: home: 11-0 road: 1-5 neutral 4-1 Trailing at the half 2022-23: 5-7 Muss Era: 72-9 2022-23: home: 3-2 road: 0-3 neutral: 2-2 Tied at the half 2022-23: home: 3-2 road: 0-3 neutral: 2-2 Tied at the half 2022-23: home: 3-2 road: 0-3 neutral: 2-2 2022-23: home: 3-2 road: 0-3 neutral: 2-2 '22-23 W/ 5:00 left Leading: 29-0 Trailing: 3-10 Tied: 0-1 - Muss Era: 1-2 (2022-23: home: 3-2 road: 0-3 neutral: 2-2 '22-23 W/ 2:00 left Leading: 29-0 Trailing: 3-31 Tied: 0-1 - Muss Era: 20-202: 23: 5-4 Muss Era: 29-16 GMS decided by 1-to-5 pts 2022-23: 5-4 Muss Era: 3-13 GMS decided by 1-to-5 pts 2022-23: 5-9 Muss Era: 3-31 GMS decided by 1-to-5 pts 2022-23: 5-9 Muss Era: 3-31 GMS decided by 1-to-10 pts 2022-23: 5-9 Muss Era: 3-31 GVEENSE Scoring 10-8 points 2022-23: 5-9 Muss Era: 3-61 Scoring 80-89 points 2022-23: 5-9 Muss Era: 3-61 Scoring 10-9 points 2022-23: 0-0 Muss Era: 3-61 Scoring 10-9 figures 2022-23: 0-0 Muss Era: 3-61 March 2022-23: 0-1 Muss Era: 3-61 Muss	Cardinal '94 ''Razofback'' Uni 2022-23: 1-2 ~ Muss Era: 1-2 ~							
Anthracite Uni 2022-23: 0-1 Muss Erra: 1-2 * I at Way 52 / L at Baylor - Nome W vs Fara? CENERAL When ARK controls tip 2022-23: 14-5 Muss Erra: 33-23 When ARK corres first 2022-23: 12-5 Muss Erra: 33-23 When ARK scores first 2022-23: 10-9 Muss Erra: 72-9 Zouz-23: home: 11-0 Iroad: 15 Incutral 4-7 Paulos AND DEFICITS Leading at the half 2022-23: home: 1-10 Iroad: 1-5 Leading at the half 2022-23: home: 1-10 Iroad: 1-5 Incutral: 2-2 Tied at the half 2022-23: home: 1-10 Iroad: 1-3 Incutral: 2-2 Tied at the half 2022-23: home: 3-17 Muss Erra: 7-19 Zouz-23: home: 3-10 Muss Erra: 2-1 Zouz-23: home: 3-10 Iroad: 1-3 Ired: 1-4 Muss Erra: 2-1 Store (at the half 2022-23: home: 3-10 Muss Erra: 2-1 Store (at the half 2022-23: home: 3-10 Muss Erra: 3-3 Wester Leading: 8-5 Irrailing: 9-34 Tied: 2-2 Ze-23 W / 5:00 left Leading: 8-5 Muss Erra: 5-3 OffEnse Zouz-23: 1-5 Muss Erra: 5-3 Ori	Anthracite Uni 2022-23: 0-1 Muss Era: 1-2 *home W is forsham & 0 le Miss 22:3 · + home W is Fan 2 GENERAL When ARK controls tip 2022-23: 14-5 Muss Era: 62-19 When OPP controls tip 2022-23: 12-5 Muss Era: 52-16 When OPP controls tip 2022-23: 10-9 Muss Era: 52-16 When OPP controls tip 2022-23: 10-9 Muss Era: 72-9 2022-23: home: 11-0 road: 1-5 neutral 4-1 Trailing at the half 2022-23: 10-6 Muss Era: 72-9 2002-23: home: 32 road: 0-3 neutral 2-2 10-2 2002-23: home: 0-1 road: 0-0 neutral 0-0 2002-23: home: 32 road: 0-3 neutral 2-2 12-2 23 W 5:00 left Leading: 19-3 Trailing: 9-34 Tied: 2-2 '22-23 W 5:00 left Leading: 19-3 Trailing: 9-34 Tied: 2-2 '22-23 W 5:00 left Leading: 29-3 Trailing: 9-34 Tied: 2-2 '22-23 W 5:00 left Leading: 29-3 Trailing: 9-34 Tied: 2-2 '22-23 W 5:00 left Leading: 29-5 Trailing: 9-34 Tied: 2-2 '22-23 W 5:00 left Leading: 29-5 Trailing: 9-34 Tied: 2-2 '22-23 W 5:00 left Leading: 29-5 Trailing: 9-34 Tied: 2-2 '22-23 W 5:00 left Leading: 29-5 Muss Era: 29-16 GMS decided by 11- 9t 2022-23: 5-9 Muss Era: 29-16 GMS decided by 11- 9t 2022-23: 1-0 Muss Era: 5-3 OVEFLINE Scoring less than 70 points 2022-23: 5-9 Muss Era: 5-3 GFFLES Scoring 90-99 points 2022-23: 0-0 Muss Era: 19-20 Scoring 100-9 points 2022-23: 0-0 Muss Era: 20-3 Scoring 100-90 points 2022-23: 0-0 Muss Era: 20-3 Scoring 100-90 points 2022-23: 0-0 Muss Era: 20-3 Scoring 100-90 points 2022-23: 0-0 Muss Era: 20-3 Hogs in Double Figures 2022-23: 0-0 Muss Era: 20-3 Hogs in Double Figures 2022-23: 0-0 Muss Era: 32-20 Hogs in Double Figures 2022-23: 0-0 Muss Era: 50-21 Poyer 10-10 Poyers 2022-23: 10-1 Muss Era: 50-21 Poyer 10-10 Poyers 2022-23: 10-1 Muss Era: 50-21 Muss Era: 50-21 Muss Era: 50-21 Muss E							
*Lat Baylor home W vs Fia 23 *home W vs Fordham & Die Miss 2223 · + home W vs Fian 22 GENERAL When ARK controls tip 2022-23: 14-5 Muss Era: 25-16 When OPP controls tip 2022-23: 10-9 Muss Era: 40-26 Leading at the half 2022-23: 10-9 Muss Era: 20-29 2022-23: home: 11-0 [road: 1-5] neutral 4-1 Trailing at the half 2022-23: 10-9 Muss Era: 20-29 2022-23: home: 3-2 [road: 0-3] neutral: 2-2 Tied at the half 2022-23: home: 3-2 [road: 0-3] neutral: 2-2 2022-23: home: 3-2 [road: 0-3] neutral: 2-2 Ys 2022-23: home: 3-2 [road: 0-4] neutral: 0-0 22-23 W/ 5:00 left Leading: 9-3 [Trailing: 3-10] Tied: 0-1 Muss Era: 20-00 Ys 200 left Leading: 8-5 [Trailing: 8-33] Tied: 1-4 Colspan="2">Colspan="2">S Muss Era: 20-20 Vs 200 left Leading: 8-5 [Trailing: 8-31] Tied: 7-2 Colspan="2">S Colspan= 2" Ys 20 [St 202-23: 1-5 Muss Era: 23-13 Muss Era: 20-1 <td cols<="" td=""><td>* Lat Baylor home W is Fla 23 * home W is fla 23 When ARK controls tip 2022-23: 14-5 Muss Era: 32-29 When ARK controls tip 2022-23: 10-9 Muss Era: 72-9 2022-23: 10-1 Muss Era: 72-9 2022-23: home: 3-2 [road: 0-3] neutral: 2-2 Trailing at the half 2022-23: 0-1 Muss Era: 72-9 2022-23: 0-1 Muss Era: 72-9 2022-23: 0-1 Muss Era: 72-9 2022-23: 0-1 Muss Era: 73-10 Miss Era: 70 Colspan="2">2222-23: 4-5 Muss Era: 70 Colspan="2">Colspan="2">Colspan="2">Colspan="2">Colspan="2">Colspan="2">Colspan="2">Colspan="2">Colspan="2">Colspan="2">Colspan="2">Colspan="2">Muss Era: 70 Colspan="2">Colspan="2">Colspan="2">Colspan="2">Colspan="2" Muss Era: 70 Colspan="2"</td><td></td><td>ICK UIII</td><td></td><td></td><td></td><td></td></td>	<td>* Lat Baylor home W is Fla 23 * home W is fla 23 When ARK controls tip 2022-23: 14-5 Muss Era: 32-29 When ARK controls tip 2022-23: 10-9 Muss Era: 72-9 2022-23: 10-1 Muss Era: 72-9 2022-23: home: 3-2 [road: 0-3] neutral: 2-2 Trailing at the half 2022-23: 0-1 Muss Era: 72-9 2022-23: 0-1 Muss Era: 72-9 2022-23: 0-1 Muss Era: 72-9 2022-23: 0-1 Muss Era: 73-10 Miss Era: 70 Colspan="2">2222-23: 4-5 Muss Era: 70 Colspan="2">Colspan="2">Colspan="2">Colspan="2">Colspan="2">Colspan="2">Colspan="2">Colspan="2">Colspan="2">Colspan="2">Colspan="2">Colspan="2">Muss Era: 70 Colspan="2">Colspan="2">Colspan="2">Colspan="2">Colspan="2" Muss Era: 70 Colspan="2"</td> <td></td> <td>ICK UIII</td> <td></td> <td></td> <td></td> <td></td>	* Lat Baylor home W is Fla 23 * home W is fla 23 When ARK controls tip 2022-23: 14-5 Muss Era: 32-29 When ARK controls tip 2022-23: 10-9 Muss Era: 72-9 2022-23: 10-1 Muss Era: 72-9 2022-23: home: 3-2 [road: 0-3] neutral: 2-2 Trailing at the half 2022-23: 0-1 Muss Era: 72-9 2022-23: 0-1 Muss Era: 72-9 2022-23: 0-1 Muss Era: 72-9 2022-23: 0-1 Muss Era: 73-10 Miss Era: 70 Colspan="2">2222-23: 4-5 Muss Era: 70 Colspan="2">Colspan="2">Colspan="2">Colspan="2">Colspan="2">Colspan="2">Colspan="2">Colspan="2">Colspan="2">Colspan="2">Colspan="2">Colspan="2">Muss Era: 70 Colspan="2">Colspan="2">Colspan="2">Colspan="2">Colspan="2" Muss Era: 70 Colspan="2"		ICK UIII				
GENERAL When ARK controls tip 2022-23: 14-5 Muss Era: 62-19 When ARK scores first 2022-23: 10-9 Muss Era: 33-23 When ARK scores first 2022-23: 10-9 Muss Era: 40-26 LEADS AND DEFICITS Leading at the half 2022-23: 10-9 Muss Era: 20-29 2022-23: home: 11-0 [road: 0-3] neutral 2-2 2022-23: home: 0-1 [road: 0-0] neutral 0-0 ??? Zied at the half 2022-23: home: 0-1 [road: 0-0] neutral 0-0 ??? Zied at the half 2022-23: home: 0-1 [road: 0-0] neutral 0-0 ?? -Wuss Era Leading: 19-3 [Trailing: 3-10] Tied: 0-1 *Muss Era 1/? -Muss Era Leading: 8-5 [Trailing: 3-31] Tied: 0-2 *Muss Era: 23-13 GMS decided by 1-to: 5 pt 2022-23: 1-5 Muss Era: 23-13 GMS decided by 1-to: 5 pt 2022-23: 1-5 Muss Era: 3-13 Overtime games 2022-23: 1-5 Muss Era: 3-13 Overtime games 2022-23: 1-5 Muss Era: 20-20 Scoring 10:s than 70 points 2022-23: 0-0 Muss Era: 3-0 CrFFENSE Scoring 10:s than 70 points 2022-23: 0-0 Muss Era: 20-13	GENERAL When ARK controls tip 2022-23: 14-5 Muss Era: 52-19 When ARK scores first 2022-23: 10-9 Muss Era: 32-23 When OPP controls tip 2022-23: 10-9 Muss Era: 40-26 LEADS AND DEFICITS 2022-23: 10-9 Muss Era: 72-9 2022-23: home: 11-0 road: 0-3 Ineutral 2-2 Trailling at the half 2022-23: home: 0-1 Final States Trailing: 3-10 2022-23: home: 0-1 road: 0-3 Ineutral 2-2 2022-23: home: 0-1 frailing: 3-10 Tied: 0-1 + Muss Era: Leading: 20-0 Ineutral 0-0 2022-23: borne: 0-1 road: 0-4 Ineutral 0-2 * Muss Era: Leading: 20-0 Trailing: 3-31 Tied: 1-4 GMS decided by 16-0-10 pts 2022-23: 13-5 Muss Era: 57-6 GMS decided by 16-0-10 pts 2022-23: 10-0 Muss Era: 30-13 OPFENSE 2022-23: 10-0 Muss Era: 30-13 Scoring 10-7-9 points 2022-23: 10-0 Muss Era: 30-13 Scoring 80-89 points 2022-23: 10-0 Muss Era: 30-17 Scoring 10-99 points 2022-23: 10-0 </td <td></td> <td>1'23 • ! L</td> <td></td> <td></td> <td></td> <td></td>		1'23 • ! L					
When ARK controls tip 2022-23: 14-5 Muss Era: 62-19 When ARK scores first 2022-23: 12-5 Muss Era: 33-23 When ARK scores first 2022-23: 12-5 Muss Era: 40-26 LEADS AND DEFICITS 2022-23: 10-9 Muss Era: 72-9 2022-23: home: 11-0 road: 1-5 neutral 4-1 Trailing at the half 2022-23: 5-7 Trailing at the half 2022-23: 10-9 Muss Era: 20-29 2022-23: home: 12-0 road: 0-0 neutral 0-0 72-23 W/ 5:00 left Leading: 84-6 Trailing: 3-10 Tied: 0-1 • Muss Era Leading: 84-6 Trailing: 3-31 Tied: 1-4 CMS decided by 1-0-5 pts 2022-23: 5-4 GMS decided by 1-0-5 pts 2022-23: 5-4 Muss Era: 23-13 Overtime games 2022-23: 5-4 GMS decided by 1-0-5 pts 2022-23: 5-4 Muss Era: 23-13 Overtime games 2022-23: 5-4 GVFFENSE Scoring 10-79 points 2022-23: 5-5 Muss Era: 23-13 Overtime games 2022-23: 5-5 Scoring 10-8-9 points 2022-23: 0-5 Muss Era: 30-12 Coring 10-9 points 2022-23: 0-5 Vertime games 2022-23: 0-5 Muss Era: 30-12 Hogs in Double Figures 2022-23: 0	When ARK controls tip 2022-23: 14-5 Muss Era: 62-19 When ARK cores first 2022-23: 8-9 Muss Era: 33-23 When ARK cores first 2022-23: 10-9 Muss Era: 57-6 Leading at the half 2022-23: 10-9 Muss Era: 77-9 2022-23: home: 11-0 road: 1-5 neutral: 2-1 Zoure 22: 3: home: 3-1 Ireading: 10-1 muss Era: 72-9 2022-23: home: 3-2 Iread: 0-0 neutral: 2-0 2022-23: home: 3-2 Iread: 0-0 neutral: 2-0 2022-23: home: 3-2 Iread: 0-0 neutral: 2-0 222-23 W/ 5:00 left Leading: 8-6 Trailing: 3-10 Tied: 1-4 Muss Era Leading: 8-5 Trailing: 8-33 Tied: 1-4 Muss Era Leading: 8-5 Trailing: 8-33 Tied: 1-4 CMS decided by 1-0-5 pts 2022-23: 5-4 Muss Era: 5-3 Muss Era: 5-3 Overtime games 2022-23: 1-0 Muss Era: 5-3 Muss Era: 5-3 Coring 10-9 points 2022-23: 0-0 Muss Era: 5-3 Muss Era: 5-3 Overtime games 2022-23: 0-0 Muss Era: 2-0 Scoring 8-9 points		dham & Ole	Miss '22-23 •	+ home W	vs Tenn '2	22	
When OPP controls tip 2022-23: 8-9 Muss Era: 33-23 When ARK scores first 2022-23: 12-5 Muss Era: 55-6 Leading at the half 2022-23: 10-9 Muss Era: 72-9 2022-23: home: 31-0 James Era: 20-29 2022-23: home: 31-0 James Era: 20-29 2022-23: home: 31-0 James Era: 20-29 2022-23: home: 31-0 James Era: 20-29 2022-23: home: 31-0 James Era: 20-29 2022-23: home: 31-0 James Era: 21-20 22-23 W/ 5:00 left Leading: 84-6 Trailing: 310 Tied. 0-1 - Muss Era Leading: 84-6 Trailing: 2-12 Tied. 0-2 - Muss Era Leading: 84-6 Trailing: 2-12 Tied. 0-2 - Muss Era Leading: 85-5 Trailing: 2-12 Tied. 0-2 - Muss Era Leading: 85-5 Trailing: 8-33 Tied. 1-4 GMS decided by 1-to: 5pt 2022-23: 1-5 Muss Era: 23-13 GMs Becided by 1-bt: 5pt 2022-23: 1-0 Muss Era: 3-3 OFFENSE Scoring less than 70 points 2022-23: 0-0 Muss Era: 19-0 Scoring less than 70 points 2022-23: 0-0 Muss Era: 20-2	When OPP controls tip 2022-23: 8-9 Muss Era: 33-23 When OPP scores first 2022-23: 10-9 Muss Era: 40-26 Leading at the half 2022-23: 10-6 Muss Era: 72-9 Zouz-23: home: 11-0 Froat: 15 muss Era: 20-29 Zouz-23: home: 11-0 Froat: 15 neutral: 2-2 Tead at the half Zouz-23: home: 0-1 Froad: 0-0 I realing: 3-10 Tied at the half Zouz-23: home: 0-1 Froad: 0-0 I realing: 3-30 Tied: 0-0 'Z-23 W/ 5:00 left Leading: 8-6 Trailing: 3-10 Tied: 0-0 'Muss Era Leading: 8-5 Trailing: 3-13 Tied: 0-2 'Muss Era Leading: 8-5 Trailing: 8-13 Tied: 1-4 GMS decided by 11-05 pts Zouz-23: 1-5 Muss Era: 19-16 GMS decided by 01 +1pts Zouz-23: 1-0 Muss Era: 19-16 Coring 10-79 points Zouz-23: 0-0 Muss Era: 23-13 Overtime games Zouz-23: 0-0 Muss Era: 30-10 Coring 10-79 points Zouz-23: 0-0 Muss Era: 20-20 Scoring 10-79 points <thzouz-23: 0-0<="" th=""> Muss Era: 20-3 <</thzouz-23:>			2022 22.	14 5	Muss	Free (2.10	
When ARK scores first 2022-23: 12-5 Muss Era: 55-16 When OPP scores first 2022-23: 10-6 Muss Era: 40-26 LEADS AND DEFICITS 2022-23: home: 11-0 [road: 1-5] neutral 4-1 Trailing at the half 2022-23: 10-6 Muss Era: 72-9 2022-23: home: 3-2 [road: 0-3] neutral: 2-2 2022-23: home: 3-2 [road: 0-3] neutral: 2-2 Tied at the half 2022-23: none: 3-1 [Muss Era: 2-1 2022-23: home: 3-2 [road: 0-3] neutral: 2-2 Tied at the half 2022-23: none: 3-1 [road: 0-4] neutral: 0-0 *Wuss Era Leading: 9-3 [Trailing: 3-10] Tied: 0-1 *Muss Era Leading: 8-5 [Trailing: 8-33] Tied: 1-4 GMS decided by 1-to-5 pts 2022-23: 5-4 Muss Era: 23-13 Overtime games 2022-23: 1-5 Muss Era: 23-13 Overtime games 2022-23: 0-0 Muss Era: 5-3 Overtime games 2022-23: 0-0 Muss Era: 23-13 Overtime games 2022-23: 0-0 Muss Era: 3-0 T-2 Hogs in Double Figures 2022-23: 0-5 Muss Era: 3-0 T-2 Hogs in Double Figures 2022-23: 0-5 Muss Era: 3-0 T-2 Hogs in Double Figures 2022-23: 0-5 </td <td>When ARK scores first 2022-23: 12-5 Muss Era: 55-16 LEADS AND DEFICITS 2022-23: 10-6 Muss Era: 40-26 Leading at the half 2022-23: 10-6 Muss Era: 72-9 2022-23: home: 11-0 [road: 1-5] neutral 4-1 2022-23: home: 3-2 [road: 0-3] neutral: 2-2 Tied at the half 2022-23: home: 3-2 [road: 0-3] neutral: 2-2 2022-23: home: 3-2 [road: 0-3] neutral: 2-2 2022-23: home: 3-2 [road: 0-3] neutral: 0-0 * Muss Era Leading: 9-3 [Trailing: 3-10] Tied: 0-1 * Muss Era Leading: 8-5 [Trailing: 3-31] Tied: 1-4 GMS decided by 1-to-5 pts 2022-23: 5-4 Muss Era: 2-13 GMS decided by 1-to-5 pts 2022-23: 5-7 Muss Era: 2-313 GMS decided by 1-to-5 pts 2022-23: 1-0 Muss Era: 5-3 OFFENSE Scoring less than 70 points 2022-23: 0-0 Muss Era: 2-7 Scoring 90-99 points 2022-23: 0-0 Muss Era: 3-6 Scoring 90-99 points 2022-23: 0-0 Muss Era: 3-6 Scoring 90-99 points 2022-23: 0-0 Muss Era: 3-0 1-2 Hogs in Double Figures 2022-23: 0-0 Muss Era: 3-0 72 Hogs in Double Figures 2022-23: 0-0</td> <td></td> <td></td> <td></td> <td></td> <td></td> <td></td>	When ARK scores first 2022-23: 12-5 Muss Era: 55-16 LEADS AND DEFICITS 2022-23: 10-6 Muss Era: 40-26 Leading at the half 2022-23: 10-6 Muss Era: 72-9 2022-23: home: 11-0 [road: 1-5] neutral 4-1 2022-23: home: 3-2 [road: 0-3] neutral: 2-2 Tied at the half 2022-23: home: 3-2 [road: 0-3] neutral: 2-2 2022-23: home: 3-2 [road: 0-3] neutral: 2-2 2022-23: home: 3-2 [road: 0-3] neutral: 0-0 * Muss Era Leading: 9-3 [Trailing: 3-10] Tied: 0-1 * Muss Era Leading: 8-5 [Trailing: 3-31] Tied: 1-4 GMS decided by 1-to-5 pts 2022-23: 5-4 Muss Era: 2-13 GMS decided by 1-to-5 pts 2022-23: 5-7 Muss Era: 2-313 GMS decided by 1-to-5 pts 2022-23: 1-0 Muss Era: 5-3 OFFENSE Scoring less than 70 points 2022-23: 0-0 Muss Era: 2-7 Scoring 90-99 points 2022-23: 0-0 Muss Era: 3-6 Scoring 90-99 points 2022-23: 0-0 Muss Era: 3-6 Scoring 90-99 points 2022-23: 0-0 Muss Era: 3-0 1-2 Hogs in Double Figures 2022-23: 0-0 Muss Era: 3-0 72 Hogs in Double Figures 2022-23: 0-0							
When OPP scores first 2022-23: 10-9 Muss Era: 40-26 LEADS AND DEFICITS 2022-23: 16-6 Muss Era: 72-9 2022-23: home: 11-0 road: 1-5 neutral 4-1 Trailing at the half 2022-23: 57 Muss Era: 20-29 2022-23: home: 0-1 road: 0-0 neutral 0-0 Nuss Era: 20-29 2022-23: home: 0-1 road: 0-0 neutral 0-0 * Muss Era Leading: 80-6 Trailing: 9-34 Tied: 2-2 * 22-23 W/ 5:00 left Leading: 80-5 Trailing: 3-10 Tied: 0-2 * Muss Era Leading: 80-5 Trailing: 8-31 Tied: 0-2 * Muss Era: 19-16 GMS decided by 1+to-5 pts 2022-23: 10-5 Muss Era: 23-13 0 wertime games 2022-23: 13-5 Muss Era: 25-3 OFFENSE Scoring less than 70 points 2022-23: 10-9 Muss Era: 19-20 Scoring 00-9 points 2022-23: 10-9 Muss Era: 30-16 Scoring 100-9 points 2022-23: 10-9 Muss Era: 30-16 Scoring 100-9 points 2022-23: 10-9 Muss Era: 30-16 Scoring 100-9 points 2022-23: 0-0 Muss Era: 12-0 Scoring 100-9 points 2022-23: 0-0 Muss Era: 30-20 12 Hogs in Double Figures 2022-23: 0-0 Muss Era: 30-20 Huss Era: 30-20 Huss Era: 30-20 14 Hogs in Double Figures 2022-23: 0-0 Muss Era: 10-20 Huss Era: 10	When OPP scores first 2022-23: 10-9 Muss Era: 40-26 LEADS AND DEFICITS 2022-23: home: 31-01 rating at the half 2022-23: 57 Muss Era: 72-9 2022-23: home: 32-21 radi: 0-31 neutral 4-1 Trailing at the half 2022-23: 57 Muss Era: 20-29 2022-23: home: 0-1 road: 0-51 neutral 0-0 2022-23: home: 0-1 neutral 0-0 222-23 W 5:00 left Leading: 80-51 Trailing: 3-10 Tied: 0-1 • Muss Era Leading: 80-51 Trailing: 3-10 Tied: 0-1 • Muss Era Leading: 80-51 Trailing: 3-10 Tied: 0-1 • Muss Era Leading: 80-51 Trailing: 3-10 Tied: 0-1 • Muss Era Leading: 80-51 Trailing: 8-12 Tied: 0-2 * Muss Era Leading: 80-51 Trailing: 8-13 Tied: 1-4 GMS decided by 1-to-5 pts 2022-23: 13-5 Muss Era: 23-13 Overtime games 2022-23: 13-5 Muss Era: 53-30 Overtime games 2022-23: 10-0 Muss Era: 12-0 Scoring 100-9 points 2022-23: 10-0 Muss Era: 12-0 Scoring 10-9 points 2022-23: 1							
LEADS AND DEFICITS Leading at the half 2022-23: 16-6 Muss Era: 72-9 2022-23: home: 11-0 Iroat: 1-5 neutral: 2-2 Trailing at the half 2022-23: 5-7 Muss Era: 20-29 2022-23: home: 3-2 Iroat: 0-3 Ineutral: 2-2 Tied at the half 2022-23: none: 0-1 Iroat: 0-0 Ineutral: 2-2 22-23 W/ 5:00 left Leading: 84-6 Trailing: 3-10 Tied: 0-2 • Muss Era Leading: 85-5 Trailing: 8-31 Tied: 0-2 • Muss Era Leading: 85-5 Trailing: 8-31 Tied: 0-2 • Muss Era Leading: 00-0 Trailing: 8-31 Tied: 0-2 • Muss Era Leading: 85-5 Trailing: 8-31 Tied: 0-2 • Muss Era: 19-6 GMS decided by 1-to: 5 ts 2022-23: 1-0 Muss Era: 23-13 Overtime games 2022-23: 1-0 Muss Era: 23-13 Overtime games 2022-23: 0-0 Muss Era: 27-6 Scoring 10-90 points 2022-23: 0-0 Muss Era: 3-0 Tie: 4-22 3 Hogs in Double Figures 2022-23: 0-0 Muss Era: 3-0 72 Hogs in Double Figures 20	LEADS AND DEFICITS Leading at the half 2022-23: 16-6 Muss Era: 72-9 2022-23: home: 3-2 Forme: 11-0 Froat: 1-5 Incurral: 2-2 2022-23: home: 3-2 Forme: 3-2 Forad: 0-3 Incurral: 2-2 2022-23: home: 3-2 Forme: 3-1 Frailing: 3-10 Treat: 2-2 22-23 W/ 5:00 left Leading: 19-3 Trailing: 3-10 Tred: 0-2 - Muss Era Leading: 8-5 Trailing: 3-31 Tred: 0-2 - Muss Era Leading: 8-5 Trailing: 3-31 Tred: 0-2 - Muss Era Leading: 8-5 Trailing: 3-31 Tred: 0-2 - Muss Era Leading: 8-5 Trailing: 3-31 Tred: 0-2 - Muss Era: 19-60 Muss Era: 23-13 GMS decided by 1+0:5 2022-23: 1-5 Muss Era: 23-13 OFFENS 2022-23: 1-0 Muss Era: 5-3 OFFENS Scoring 100-st points 2022-23: 2-0 Muss Era: 3-0 C21 dog in Double Figures 2022-23: 0-0 Muss Era: 3-0 C22 dog in Double Figures 2022-23: 0-0 Muss Era: 3-0 C21 dogs in Double Figures 2022-23							
Leading at the half 2022-23: 16-6 Muss Erra: 72-9 Trailing at the half 2022-23: 57 Muss Era: 20-29 Trailing at the half 2022-23: 57 Muss Era: 20-29 2022-23: home: 3-2 Ireid at the half 2022-23: 0-1 Muss Era: 20-29 22-23 W/ 5:00 left Leading: 9-3 Trailing: 3-10 Treid: 0-0 • Muss Era Leading: 84-6 Trailing: 3-310 Treid: 0-2 • Muss Era Leading: 85-5 Trailing: 8-33 Treid: 0-2 • Muss Era Leading: 85-5 Trailing: 8-33 Treid: 0-2 • Muss Era Leading: 85-5 Trailing: 8-33 Treid: 2-2 • Muss Era Leading: 85-5 Trailing: 8-33 Treid: 7-2 • Muss Era: 19-10 Kos decided by (1-0-5 pts 2022-23: 1-5 Muss Era: 23-13 Overtime games 2022-23: 0-5 Muss Era: 23-13 Overtime games 2022-23: 0-5 Scoring 100: Stan 2002: 23: 0-5 Muss Era: 3-0 Scoring 100: Muss Era: 20-2 Muss Era: 3-0 Scoring 100: points 2022-23: 0-5 Muss Era: 3-0 Muss Era: 3-0 Scoring 10: point	Leading at the half 2022-23: 16-6 Muss Era: 72-9 2022-23: home: 31-0 road: 1-5 neutral 4-1 Trailing at the half 2022-23: 57 Muss Era: 20-29 2022-23: home: 3-2 road: 0-3 neutral 2-0 2022-23: home: 0-1 road: 0-0 neutral 0-0 ?22-23 W / 5:00 left Leading: 19-3 Trailing: 3-10 Tied: 0-1 • Muss Era Leading: 84-6 Trailing: 3-31 Tied: 0-2 ?22-23 W / 2:00 left Leading: 85-5 Trailing: 8-33 Tied: 1-4 GMS decided by 1-to-5 pt 2022-23: 5-5 Muss Era: 23-13 GMS decided by 1-to-5 pt 2022-23: 1-0 Muss Era: 5-3 Overtime games 2022-23: 5-9 Muss Era: 5-3 Overtime games 2022-23: 0-0 Muss Era: 5-3 Scoring 100: 89 points 2022-23: 0-0 Muss Era: 3-0 Scoring 00: 99 points 2022-23: 0-0 Muss Era: 3-0 Scoring 100: points 2022-23: 0-0 Muss Era: 3-0 27 Hogs in Double Figures 2022-23: 0-0 Muss Era: 3-0 12 Hogs in Double Figures 2022-23: 0-0 Muss Era: 3-0 12 Hogs in Double Figures 2022-23: 0-0 Muss Era: 3-0 12 Hogs in Double Figure							
Trailing at the half 2022-23: 5-7 Muss Era: 20-22-23: 2022-23: home: 0-3 neutral: 2-2 22-23: home: 0-3 neutral: 2-2 22-23: home: 0-1 road: 0-0 neutral: 2-2 22-23: Moss Era: Leading: 9-3 Tied: 2-2 22-23: Muss Era: Leading: 9-33 Tied: 2-2 * Muss Era Leading: 8-3 Tied: 2-2 1-2 Tied: 0-2 * Muss Era Leading: 8-5 Trailing: 8-33 Tied: 1-2 GMS decided by 1-to-5 pts 2022-23: 6-5 Muss Era: 2-10 Muss Era: 2-3-3 Overtime games 2022-23: 6-7 Muss Era: 2-3-3 0-7 Muss Era: 2-3-3 Coring 80-89 points 2022-23: 6-7 Muss Era: 2-6 Scoring 90-99 2022-23: 0-7 Muss Era: 2-0 Scoring 80-89 points 2022-23: 0-7 Muss Era: 3-10 1-2 H	Trailing at the half 2022-23: 57 Muss Era: 20:29 2022-23: home: 3-2 road: 0-3 neutral: 2-2 2022-23: W 5:00 left Leading: 19-3 Trailing: 3-10 Tied: 0-1 * Muss Era Leading: 80-5 Trailing: 3-10 Tied: 0-2 * Muss Era Leading: 80-5 Trailing: 3-30 Tied: 0-2 * Muss Era Leading: 80-5 Trailing: 3-31 Tied: 0-2 * Muss Era Leading: 80-5 Trailing: 3-31 Tied: 0-2 * Muss Era Leading: 80-5 Trailing: 3-31 Tied: 0-2 * Muss Era Leading: 80-5 Trailing: 3-31 Tied: 0-2 * Muss Era: Leading: 80-5 Trailing: 3-31 Tied: 0-2 * Muss Era: Develop: 00 points 2022-23: 1-0 Muss Era: 19-16 GMS decided by 1+0-5 points 2022-23: 1-0 Muss Era: 5-3 OFFENS 2022-23: 0-0 Muss Era: 25-6 Scoring 0-80 points 2022-23: 0-0 Muss Era: 3-0 Scoring 100+ points 2022-23: 0-0 Muss Era: 3-2 3 Hogs in Double Figures 2022-23: 0-0 Muss Era: 4-12 3 Hogs in Double Figures 2022-23: 0-0 Muss Era: 4-2 2 Hogs Score 20+ 2022-23: 0-0 Muss Era: 4-2 2 Hogs Score 20+ 2022-23: 0-0 <td>Leading at the half</td> <td></td> <td></td> <td></td> <td></td> <td></td>	Leading at the half						
2022-23: home: 3-2 [road: 0-3 neutral: 2-2 Tied at the half 2022-23: 0-1 Muss Era: 2-1 2022-23: home: 0-1 road: 0-0 neutral: 0-0 "22-23 W/ 5:00 left Leading: 19-3 Trailing: 3-10 Tied: 0-1 * Muss Era Leading: 84-6 Trailing: 9-34 Tied: 0-2 * Wass Era Leading: 85-5 Trailing: 8-33 Tied: 1-4 GMS decided by 1-to-5 pts 2022-23: 5-4 Muss Era: 23-13 GWS tecided by 1+ pts 2022-23: 5-9 Muss Era: 23-13 Overtime games 2022-23: 5-9 Muss Era: 23-13 Overtime games 2022-23: 6-0 Muss Era: 19-20 Scoring less than 70 points 2022-23: 0-0 Muss Era: 23-6 Scoring 80-89 points 2022-23: 0-0 Muss Era: 23-6 Scoring 100+ points 2022-23: 0-0 Muss Era: 12-0 Scoring 100+ points 2022-23: 0-0 Muss Era: 38-20 1-2 Hogs in Double Figures 2022-23: 0-0 Muss Era: 12-0 Scoring 100+ points 2022-23: 0-0 Muss Era: 12-0 3 Hogs in Double Figures 2022-23: 0-0 Muss Era: 12-0 Muss Era: 12-0 A Hogs in Double Figures 2022-23: 0-0 Muss Era: 10-	2022-23: home: 3-2 Toda: 0-3 Ineutral: 2-2 Tied at the half 2022-23: home: 0-1 Muss Era: 2-1 2022-23: home: 0-1 Irailing: 3-10 Tied: 0-1 • Muss Era Leading: 80-3 Trailing: 3-10 Tied: 0-1 • Muss Era Leading: 80-5 Trailing: 3-31 Tied: 0-2 • Muss Era Leading: 80-5 Trailing: 8-33 Tied: 0-2 • Muss Era Leading: 80-5 Trailing: 8-33 Tied: 0-2 • Muss Era Leading: 80-5 Trailing: 8-33 Tied: 0-2 • Muss Era Leading: 80-5 Trailing: 8-33 Tied: 0-2 • Muss Era 2022-23: 5-4 Muss Era: 53-13 Overtime games 2022-23: 5-9 Muss Era: 53-13 Overtime games 2022-23: 0-0 Muss Era: 61-6 Scoring 100-9 points 2022-23: 0-0 Muss Era: 10-20 Scoring 100-9 points 2022-23: 0-0 Muss Era: 38-20 17-2 Hogs in Double Figures 2022-23: 0-0 Muss Era: 38-20 4 Hogs in Double Figures 2022-23: 0-0 Muss Era: 10-22 At least 1 Hog Scores 20+<		2022-23:					
Tied at the half 2022-23: Colored to the second se	Tied at the half 2022-23: 0-1 Muss Era 2-1 222-23 W/ 5:00 left Leading: 19-3 Trailing: 3-10 Tied: 0-1 • Muss Era Leading: 20-0 Trailing: 3-10 Tied: 2-2 '22-23 W/ 2:00 left Leading: 20-0 Trailing: 9-34 Tied: 0-1 • Muss Era Leading: 20-0 Trailing: 9-34 Tied: 2-2 '22-23 W/ 2:00 left Leading: 20-0 Trailing: 9-34 Tied: 2-2 '22-23 W/ 2:00 left Leading: 20-0 Trailing: 9-34 Tied: 2-2 '22-23 W/ 2:00 left Leading: 20-0 Muss Era: 19-16 GMS decided by 1-to-5 pts 2022-23: 5-4 Muss Era: 23-13 Overtime games 2022-23: 1-0 Muss Era: 36-16 Scoring 10-79 points 2022-23: 0-0 Muss Era: 30-17 Scoring 10-9 points 2022-23: 0-0 Muss Era: 30-17 '2 Hogs in Double Figures 2022-23: 0-0 Muss Era: 30-17 '2 Hogs in Double Figures 2022-23: 0-0 Muss Era: 30-24 '2 Hogs in Double Figures 2022-23: 0-0 Muss Era: 10-0 At least 1 Hog Scores 20+ 2022-23: 10-1 Muss Era: 10-20 '2 Hogs Score 20+		122-22.					
2022-23: home: 0-1 road: 0-0 neutral 0-0 '22-23 W/ 5:00 left Leading: 19-3 Trailing: 9-34 Tried: 2-2 '22-23 W/ 2:00 left Leading: 85-5 Trailing: 9-34 Tried: 2-2 '22-23 W/ 2:00 left Leading: 85-5 Trailing: 8-33 Tried: 2-2 '22-23 W/ 2:00 left Leading: 85-5 Trailing: 8-33 Tried: 0-2 'Muss Era Leading: 85-5 Trailing: 8-33 Tried: 0-2 'GMS decided by 1-to-5 pts 2022-23: 1-0 Muss Era: 23-13 Owretime games 2022-23: 1-0 Muss Era: 23-63 Scoring 10-79 points 2022-23: 0-0 Muss Era: 25-6 Scoring 100+ points 2022-23: 0-0 Muss Era: 38-20 '2 Hogs in Double Figures 2022-23: 0-5 Muss Era: 38-20 '4 Hogs in Double Figures 2022-23: 0-0 Muss Era: 38-8 '5-7 Hogs in Double Figures 2022-23: 0-0 Muss Era: 4-12 3 Hogs in Double Figures 2022-23: 0-0 Muss Era: 4-20 '4 Hogs in Double Figures 2022-23: 0-0 Muss Era: 45-20 '4 Hogs in Double Figures 2022-23: 0-0 Muss Era: 10-	2022-23: home: 0-1 road: 0-0 neutral 0-0 '22-23 W/ 5:00 left Leading: 19-3 Trailing: 9-34 Traided: 2-2 '22-23 W/ 2:00 left Leading: 84-6 Trailing: 9-34 Traded: 2-2 '22-23 W/ 2:00 left Leading: 85-5 Trailing: 8-33 Trad: 1-4 GMS decided by 1-to-5 pts 2022-23: 4-5 Muss Era: 23-13 GMS decided by 11 + pts 2022-23: 1-0 Muss Era: 23-13 Overtime games 2022-23: 1-0 Muss Era: 23-13 Overtime games 2022-23: 1-0 Muss Era: 3-616 Scoring 10ess than 70 points 2022-23: 0-0 Muss Era: 25-6 Scoring 100+ points 2022-23: 0-0 Muss Era: 30-0 Scoring 100+ points 2022-23: 0-0 Muss Era: 38-20 4 Hogs in Double Figures 2022-23: 0-0 Muss Era: 38-20 4 Hogs in Double Figures 2022-23: 0-0 Muss Era: 10-0 At least 1-0 At least 1-0 At least 1-0 At least 1 Hog Scores 20+ 2022-23: 0-0 Muss Era: 10-20 4-0 Scoring 10-0 10-20 2+0 10-0 11-24-20 4-0 2-1 2-2 2-2 11-2 Muss Era: 10-		ULL LJ.					
22-23 W/ 5:00 left Leading: 19-3 Trailing: 3:10 Tied: 0-1 • Muss Era Leading: 84-6 Trailing: 9:34 Tied: 0-2 • Muss Era Leading: 85-5 Trailing: 8:33 Tied: 0-2 • Muss Era Leading: 85-5 Trailing: 8:33 Tied: 0-2 • Muss Era 2022-23: 4-5 Muss Era: 19-16 GMS decided by 1+ pts 2022-23: 5-4 Muss Era: 53-13 Overtime games 2022-23: 6-3 Muss Era: 19-20 Scoring 10-79 points 2022-23: 0-4 Muss Era: 19-20 Scoring 80-89 points 2022-23: 0-5 Muss Era: 30-16 Scoring 90-99 points 2022-23: 0-5 Muss Era: 30-17 Ti-2 Hogs in Double Figures 2022-23: 0-5 Muss Era: 38-8 5-7 Hogs in Double Figures 2022-23: 0-0 Muss Era: 38-8 5-7 Hogs in Double Figures 2022-23: 0-0 Muss Era: 19-9 FG% (Muss Era) 50%+:10-1(27-2) 499-40%: 10-7 (54-25) 40%: 25 (13-14) 3F6% (Muss Era) 50%+:10-1(27-2) 499-40%: 10-7 (54-25) 40%: 25 (13-14) 3F6% (Muss Era) 50%+:10-1(27-2) 499-40%: 10-7 (54-25) 40%: 25 (13-14) 3F6% (Muss Era) <td>* 22-23 W/ 5:00 left Leading: 19-3 Trailing: 3-10 Tied: 0-1 * Muss Era Leading: 84-6 Trailing: 9-34 Tied: 0-2 * Muss Era Leading: 85-5 Trailing: 8-33 Tied: 0-2 * Muss Era Leading: 85-5 Trailing: 8-33 Tied: 0-2 * Muss Era Leading: 85-5 Trailing: 8-33 Tied: 0-2 * Muss Era Leading: 85-5 Trailing: 8-33 Tied: 0-2 GMS decided by 6-to-10 pts 2022-23: 6-5 Muss Era: 53-13 Overtime games 2022-23: 6-0 Muss Era: 19-20 Scoring 10ess than 70 points 2022-23: 6-0 Muss Era: 25-6 Scoring 00-9 points 2022-23: 0-0 Muss Era: 20-0 Scoring 100-9 points 2022-23: 0-5 Muss Era: 30-0 7 Hogs in Double Figures 2022-23: 0-5 Muss Era: 38-8 5-7 Hogs in Double Figures 2022-23: 0-0 Muss Era: 42-20 2+ Hogs in Double Figures 2022-23: 0-0 Muss Era: 45-20 2+ Hogs in Double Figures 2022-23: 0-0 Muss Era: 45-20 2+ Hogs in Double Figures 2022-23: 0-1 Muss Era: 57-9 8- Hogs in Double Figures 2022-23: 10-1</td> <td></td> <td>022-23:</td> <td></td> <td></td> <td></td> <td></td>	* 22-23 W/ 5:00 left Leading: 19-3 Trailing: 3-10 Tied: 0-1 * Muss Era Leading: 84-6 Trailing: 9-34 Tied: 0-2 * Muss Era Leading: 85-5 Trailing: 8-33 Tied: 0-2 * Muss Era Leading: 85-5 Trailing: 8-33 Tied: 0-2 * Muss Era Leading: 85-5 Trailing: 8-33 Tied: 0-2 * Muss Era Leading: 85-5 Trailing: 8-33 Tied: 0-2 GMS decided by 6-to-10 pts 2022-23: 6-5 Muss Era: 53-13 Overtime games 2022-23: 6-0 Muss Era: 19-20 Scoring 10ess than 70 points 2022-23: 6-0 Muss Era: 25-6 Scoring 00-9 points 2022-23: 0-0 Muss Era: 20-0 Scoring 100-9 points 2022-23: 0-5 Muss Era: 30-0 7 Hogs in Double Figures 2022-23: 0-5 Muss Era: 38-8 5-7 Hogs in Double Figures 2022-23: 0-0 Muss Era: 42-20 2+ Hogs in Double Figures 2022-23: 0-0 Muss Era: 45-20 2+ Hogs in Double Figures 2022-23: 0-0 Muss Era: 45-20 2+ Hogs in Double Figures 2022-23: 0-1 Muss Era: 57-9 8- Hogs in Double Figures 2022-23: 10-1		022-23:					
• Muss Era Leading: 85-5 Trailing: 8-33 Tied: 1-4 GMS decided by 1-to-5 pts 2022-23: 4-5 Muss Era: 29-16 GMS decided by 6-to-10 pts 2022-23: 13-5 Muss Era: 23-13 Overtime games 2022-23: 1-0 Muss Era: 5-3 OFFENSE Scoring less than 70 points 2022-23: 5-9 Muss Era: 5-3 Scoring 1ess than 70 points 2022-23: 6-3 Muss Era: 25-6 Scoring 0-99 points 2022-23: 0-0 Muss Era: 36-16 Scoring 100+ points 2022-23: 0-0 Muss Era: 36-20 4 Hogs in Double Figures 2022-23: 1-4 Muss Era: 36-20 24 Hogs Score 20+ 2022-23: 1-7 Muss Era: 57-9 Fd% (Muss Era) 50%+10-1(27-2) 49-40%: 10-7(54-25) 40% 2-5 (13-14) 3FG% (Muss Era) 40%+5-3 (21-6) 39-30%: 7.3 (31-14) 30%: 10-7 (43-21) REBOUNDING/TURNOVERS 0 2022-23: 17-3 Muss Era: 57-9	• Muss Era Leading: 85-5 Trailing: 8-33 Tied: 1-4 GMS decided by 1-to-5 pts 2022-23: 5-5 Muss Era: 23-13 GMS decided by 6-to-10 pts 2022-23: 1-0 Muss Era: 23-13 GWS decided by 6-to-10 pts 2022-23: 1-0 Muss Era: 5-3 OVFFENSE Scoring 10-79 points 2022-23: 6-7 Muss Era: 5-3 Scoring 00-89 points 2022-23: 6-0 Muss Era: 12-0 Scoring 100+ points 2022-23: 0-0 Muss Era: 3-0 1-2 Hogs in Double Figures 2022-23: 0-0 Muss Era: 3-0 2-10 ps in Double Figures 2022-23: 0-0 Muss Era: 3-0 1-2 Hogs in Double Figures 2022-23: 0-0 Muss Era: 3-0 1-2 Hogs in Double Figures 2022-23: 0-0 Muss Era: 10-0 At least 1 Hog Scores 20+ 2022-23: 1-7 Muss Era: 10-9 FG% (Muss Era) 50%+:10-1(27-2) 499-40%:10-7(54-25) 40%:25 (13-14) 36 % (Muss Era) 50%+:53 (21-6) 399-30%:73 (31-14) 30%:10-7 (43-21) REBOUNDING/TURNOVERS 2022-23: 10-10 Muss Era: 50-24 Forcing 15+ 01-20 2022-23: 10-10 Muss Era: 20-21	'22-23 W/ 5:00 left	t Lea	ding: 19-3	Trailing	: 3-10	Tied: 0-1	
• Muss Era Leading: 85-5 Trailing: 8-33 Tied: 1-4 GMS decided by 1-to-5 pts 2022-23: 4-5 Muss Era: 29-16 GMS decided by 6-to-10 pts 2022-23: 13-5 Muss Era: 23-13 Overtime games 2022-23: 1-0 Muss Era: 5-3 OFFENSE Scoring less than 70 points 2022-23: 5-9 Muss Era: 5-3 Scoring 1ess than 70 points 2022-23: 6-3 Muss Era: 25-6 Scoring 0-99 points 2022-23: 0-0 Muss Era: 36-16 Scoring 100+ points 2022-23: 0-0 Muss Era: 36-20 4 Hogs in Double Figures 2022-23: 1-4 Muss Era: 36-20 24 Hogs Score 20+ 2022-23: 1-7 Muss Era: 57-9 Fd% (Muss Era) 50%+10-1(27-2) 49-40%: 10-7(54-25) 40% 2-5 (13-14) 3FG% (Muss Era) 40%+5-3 (21-6) 39-30%: 7.3 (31-14) 30%: 10-7 (43-21) REBOUNDING/TURNOVERS 0 2022-23: 17-3 Muss Era: 57-9	• Muss Era Leading: 85-5 Trailing: 8-33 Tied: 1-4 GMS decided by 1-to-5 pts 2022-23: 5-5 Muss Era: 23-13 GMS decided by 6-to-10 pts 2022-23: 1-0 Muss Era: 23-13 GWS decided by 6-to-10 pts 2022-23: 1-0 Muss Era: 5-3 OVFFENSE Scoring 10-79 points 2022-23: 6-7 Muss Era: 5-3 Scoring 00-89 points 2022-23: 6-0 Muss Era: 12-0 Scoring 100+ points 2022-23: 0-0 Muss Era: 3-0 1-2 Hogs in Double Figures 2022-23: 0-0 Muss Era: 3-0 2-10 ps in Double Figures 2022-23: 0-0 Muss Era: 3-0 1-2 Hogs in Double Figures 2022-23: 0-0 Muss Era: 3-0 1-2 Hogs in Double Figures 2022-23: 0-0 Muss Era: 10-0 At least 1 Hog Scores 20+ 2022-23: 1-7 Muss Era: 10-9 FG% (Muss Era) 50%+:10-1(27-2) 499-40%:10-7(54-25) 40%:25 (13-14) 36 % (Muss Era) 50%+:53 (21-6) 399-30%:73 (31-14) 30%:10-7 (43-21) REBOUNDING/TURNOVERS 2022-23: 10-10 Muss Era: 50-24 Forcing 15+ 01-20 2022-23: 10-10 Muss Era: 20-21		Lead	ing: 84-6	Trailing	9-34	Tied: 2-2	
GMS decided by 1-to-5 pts GMS decided by 6-to-10 pts 2022-23: 5-4 Muss Era: 19-16 GMS decided by 11 + pts OVertime games 2022-23: 5-4 Muss Era: 23-13 OFFENSE 2022-23: 13-5 Muss Era: 5-3 Scoring 10:85 than 70 points 2022-23: 5-9 Muss Era: 5-3 OFFENSE 2022-23: 9-2 Muss Era: 5-3 Scoring 00:89 points 2022-23: 9-2 Muss Era: 25-6 Scoring 10:4 points 2022-23: 0-0 Muss Era: 25-6 Scoring 10:4 points 2022-23: 0-0 Muss Era: 30-0 1-2 Hogs in Double Figures 2022-23: 0-0 Muss Era: 36-16 Scoring 10:4 points 2022-23: 0-0 Muss Era: 36-20 4 Hogs in Double Figures 2022-23: 0-0 Muss Era: 38-8 5-7 Hogs in Double Figures 2022-23: 0-0 Muss Era: 10-0 8+ Hogs in Double Figures 2022-23: 0-0 Muss Era: 10-2 8+ Hogs in Double Figures 2022-23: 0-0 Muss Era: 45-20 2+ Hogs Score 20+ 2022-23: 0-0 Muss Era: 57-9 66% (Muss Era) 50%+:10-1(27-2) 49-40%: 10-7 (54-25) 40% 25 (13-14) 3FG% (Muss Era) 40%+:53 (21-6) 39-30%: 73 (31-14) (30%: 10-7 (43-21) REBOUNDING/TURNOVERS	GMS decided by 1-to-5 pts 2022-23: 4-5 Muss Era: 19-16 GMS decided by 6-to-10 pts 2022-23: 5-4 Muss Era: 23-13 GMS decided by 11 + pts 2022-23: 1-5 Muss Era: 23-13 OFFENSE Scoring (Bess than 70 points 2022-23: 6-3 Muss Era: 3-13 Scoring 100:89 points 2022-23: 6-3 Muss Era: 3-66 Scoring 100+ points 2022-23: 0-0 Muss Era: 3-66 Scoring 100+ points 2022-23: 0-0 Muss Era: 3-66 Scoring 100+ points 2022-23: 0-0 Muss Era: 3-66 Storing 100-uble Figures 2022-23: 0-0 Muss Era: 3-60 4 Hogs in Double Figures 2022-23: 0-0 Muss Era: 1-2 4 Hogs in Double Figures 2022-23: 0-0 Muss Era: 1-2 4 Hogs in Double Figures 20		Lead	ing: 20-0	Irailing	: 2-12 · g_22	11ed: 0-2	
GMS decided bý 6-to-10 pts GMS decided by 11 + pts Overtime games2022-23: 13-5 2022-23: 1-0Muss Era: 53-13 Muss Era: 53-13Overtime games2022-23: 1-0Muss Era: 53-13 Muss Era: 53-13OrFENSEScoring 70-79 points Scoring 70-79 points Scoring 90-99 points Scoring 100+ points 1-2 Hogs in Double Figures 3 Hogs in Double Figures 2022-23: 0-0Muss Era: 25-6 Muss Era: 25-6Scoring 100+ points 2022-23: 0-0Muss Era: 43-10 Muss Era: 33-01-2 Hogs in Double Figures 2022-23: 0-0Muss Era: 38-8 Muss Era: 38-85-7 Hogs in Double Figures 2022-23: 0-0Muss Era: 43-20 Muss Era: 41-123 Hogs in Double Figures 2022-23: 0-0Muss Era: 45-20 Muss Era: 45-20 2022-23: 0-04 Hogs in Double Figures 2022-23: 0-0Muss Era: 45-20 Muss Era: 45-20 2022-23: 0-04 Hogs in Double Figures 2022-23: 0-0Muss Era: 45-20 Muss Era: 45-20 22+ Hogs Score 20+ 2022-23: 0-02022-23: 0-0Muss Era: 19-9 Muss Era: 19-9FG% (Muss Era) 0ut-rebounding opponent 104-rebounding opponent 2022-23: 0-10Muss Era: 57-9 Muss Era: 50-24 Muss Era: 50-24 Muss Era: 50-24Grabbing 10+ off reb Forcing 15+ turnovers 10 April2022-23: 0-1 2022-23: 0-1Muss Era: 20-11 Muss Era: 50-24In November 10 April 2022-23: 0-0Muss Era: 20-11 Muss Era: 50-24In March 10 April2022-23: 6-1 2022-23: 0-0Muss Era: 50-24 Muss Era: 50-24Forcing 15+ turnovers 10 April2022-23: 6-1 2022-23: 3-3Muss Era: 50-9In January 10 April2022-23: 6-1 2022-23: 3-3	GMS decided bý 6-to-10 pts 2022-23: 5-4 Muss Era: 23-13 GMS decided by 11 + pts 2022-23: 13-5 Muss Era: 53-13 Overtime games 2022-23: 10-0 Muss Era: 5-3 OFFENSE 2022-23: 6-3 Muss Era: 25-6 Scoring 100+ points 2022-23: 0-0 Muss Era: 25-6 Scoring 100+ points 2022-23: 0-0 Muss Era: 30-0 Scoring 100+ points 2022-23: 0-0 Muss Era: 38-20 Hogs in Double Figures 2022-23: 0-0 Muss Era: 38-20 Hogs in Double Figures 2022-23: 0-0 Muss Era: 38-20 Hogs in Double Figures 2022-23: 0-0 Muss Era: 38-20 Hogs in Double Figures 2022-23: 0-0 Muss Era: 412 At least 1 Hog Scores 20+ 2022-23: 0-0 Muss Era: 45-20 2+ Hogs in Double Figures 2022-23: 0-0 Muss Era: 57-9 GeV6 (Muss Era) 10%:10-1(27-2) 499-40%: 10-1(54-25) 40%: 25 (13-14) 366% (Muss Era) JFG% (Muss Era) 100%:10-1(27-2) 499-40%: 10-1(27-2) 499-40%: 10-1 (54-25) 40%: 25 (13-14) 376-9 Out-rebounding opponent 2022-23: 10-10 Muss Era: 50-24 Forcing 1							
GMS decided by 11 + pts Overtime games 2022-23: 13-5 2022-23: 1-0 Muss Era: 53-13 Muss Era: 5-3 OFFENSE 2022-23: 1-0 Muss Era: 5-3 Scoring less than 70 points 2022-23: 5-9 Muss Era: 36-16 Scoring 0-79 points 2022-23: 6-3 Muss Era: 25-6 Scoring 100+ points 2022-23: 0-0 Muss Era: 36-16 Scoring 100+ points 2022-23: 0-0 Muss Era: 36-20 4 Hogs in Double Figures 2022-23: 1-4 Muss Era: 38-8 5-7 Hogs in Double Figures 2022-23: 0-0 Muss Era: 57-9 At least 1 Hog Score 20+ 2022-23: 1-7 Muss Era: 57-9 Fd% (Muss Era) 50%+10-1(27-2) 49-40%: 10-7 (54-25) 40% 25 (13-14) 3FG% (Muss Era) 40%+53 (21-6) 39-30%: 73 (31-14) 30%: 10-7 (43-21) REBOUNDING/TURNOVERS 0 2022-23: 10-10 Muss Era: 57-9 Out-rebounded by opp. 2022-23: 10-10 Muss Era: 50-21	GMS decided bý 11 + pts 2022-23: 13-5 2022-23: 1-0 Muss Era: 53-13 Muss OFFENSE 2022-23: 1-0 Muss Era: 5-3 Scoring less than 70 points 2022-23: 9-2 Muss Era: 36-16 Scoring 00-89 points 2022-23: 6-3 Muss Era: 36-16 Scoring 100+ points 2022-23: 0-5 Muss Era: 3-0 1-2 Hogs in Double Figures 2022-23: 0-5 Muss Era: 38-20 4 Hogs in Double Figures 2022-23: 0-5 Muss Era: 38-20 4 Hogs in Double Figures 2022-23: 0-0 Muss Era: 38-20 4 Hogs in Double Figures 2022-23: 0-0 Muss Era: 14-20 At least 1 Hog Scores 20+ 2022-23: 1-7 Muss Era: 10-9 FG% (Muss Era) 50%+:10-1(27-2) 499-40%:10-7(54-25) 40%:25 (13-14) 36 % (Muss Era) 50%+:10-1(27-2) 499-40%:10-7 (54-25) 40%:25 (13-14) 36 % (Muss Era) 50%+:10-1 (27-2) 499-40%:10-7 (54-25) 40%:25 (13-14) 36 % (Muss Era) 50 2022-23: 17-3 Muss Era: 50-24 For							
OFFENSE Scoring less than 70 points 2022-23: 5-9 Muss Era: 19-20 Scoring 80-89 points 2022-23: 6-3 Muss Era: 25-6 Scoring 100-9 points 2022-23: 2-0 Muss Era: 25-6 Scoring 100-9 points 2022-23: 2-0 Muss Era: 25-6 Scoring 100-9 points 2022-23: 0-0 Muss Era: 30-0 1-2 Hogs in Double Figures 2022-23: 0-0 Muss Era: 38-20 4 Hogs in Double Figures 2022-23: 1-4 Muss Era: 38-20 3 Hogs in Double Figures 2022-23: 0-0 Muss Era: 32-20 8 Hogs in Double Figures 2022-23: 0-0 Muss Era: 32-20 8 Hogs in Double Figures 2022-23: 0-0 Muss Era: 45-20 2 Hogs Score 20+ 2022-23: 1-7 Muss Era: 45-20 2 Hogs Score 20+ 2022-23: 1-7 Muss Era: 57-9 6 (Muss Era) 50%+:10-1(27-2) 49-40%: 10-7 (54-25) 40%: 25 (13-14) 3 FG% (Muss Era) 40%: 53 (21-6) 399-30%: 73 (31-14) 30%: 10-7 (43-21) REBOUNDING/TURNOVERS 00-1 Muss Era: 50-24 Forcing 15+ turnovers 2022-23: 10-10 Muss Era: 50-24 Forcing 15+ turn	OFFENSE Scoring less than 70 points 2022-23: 5-9 Muss Era: 19-20 Scoring 06:89 points 2022-23: 6-3 Muss Era: 25-6 Scoring 100+ points 2022-23: 0-0 Muss Era: 25-6 Scoring 100+ points 2022-23: 0-0 Muss Era: 30-0 1-2 Hogs in Double Figures 2022-23: 0-5 Muss Era: 38-20 4 Hogs in Double Figures 2022-23: 0-5 Muss Era: 38-20 4 Hogs in Double Figures 2022-23: 0-5 Muss Era: 38-20 8+ Hogs in Double Figures 2022-23: 0-7 Muss Era: 38-20 8+ Hogs in Double Figures 2022-23: 0-7 Muss Era: 10-0 At least 1 Hog Scores 20+ 2022-23: 1-7 Muss Era: 10-2 2+ Hogs Score 20+ 2022-23: 1-7 Muss Era: 10-3 7 Hogs Score 20+ 2022-23: 1-7 Muss Era: 57-9 96% (Muss Era) 50%+:10:1(27-2) 49.940%: 10.7 (54-25) 40%: 25 (13-14) 376% (Muss Era) 50%+:10:1(27-2) 49.940%: 10.7 (54-25) 40%: 25 (13-14) 376% (Muss Era) 50%+:10:1(27-2) 49.940%: 10.7 (54-25) 40%: 25 (13-14) 376% (Muss Era) 50%+:10:1(27-2) 49							
Scoring less than 70 points 2022-23: 5-9 Muss Era: 19-20 Scoring 70-79 points 2022-23: 9-2 Muss Era: 25-6 Scoring 90-99 points 2022-23: 2-0 Muss Era: 25-6 Scoring 100+ points 2022-23: 0-0 Muss Era: 30-16 1-2 Hogs in Double Figures 2022-23: 0-0 Muss Era: 30-16 3 Hogs in Double Figures 2022-23: 0-0 Muss Era: 30-20 4 Hogs in Double Figures 2022-23: 0-0 Muss Era: 38-20 4 Hogs in Double Figures 2022-23: 0-0 Muss Era: 38-20 8+ Hogs in Double Figures 2022-23: 0-0 Muss Era: 45-20 2+ Hogs Score 20+ 2022-23: 0-0 Muss Era: 45-20 2+ Hogs Score 20+ 2022-23: 0-0 Muss Era: 45-20 2+ Hogs Score 20+ 2022-23: 0-0 Muss Era: 45-20 2+ Hogs Score 20+ 2022-23: 0-0 Muss Era: 57-9 0ut-rebounding opponent 2022-23: 0-10 Muss Era: 57-9 0ut-rebounding opponent 2022-23: 0-2 Muss Era: 50-24 Grabbing 10+ off reb 2022-23: 0-1 Muss Era: 50-24 Forcing 15+ turnovers 2022-23: 0-1 Muss Era: 50-2	Scoring Tess than 70 points 2022-23: 5-9 Muss Era: 19-20 Scoring 70-79 points 2022-23: 9-2 Muss Era: 36-16 Scoring 80-89 points 2022-23: 0-0 Muss Era: 12-0 Scoring 100+ points 2022-23: 0-0 Muss Era: 12-0 Scoring 100+ points 2022-23: 0-0 Muss Era: 30-1 1-2 Hogs in Double Figures 2022-23: 0-5 Muss Era: 38-20 4 Hogs in Double Figures 2022-23: 0-0 Muss Era: 38-20 4 Hogs in Double Figures 2022-23: 0-0 Muss Era: 38-20 8+ Hogs in Double Figures 2022-23: 0-0 Muss Era: 412 At least 1 Hog Scores 20+ 2022-23: 0-0 Muss Era: 45-20 2+ Hogs Score 20+ 2022-23: 0-0 Muss Era: 57-9 Charles Era 140%: 53 (21-6) [399-30%: 73 (31-14) [30%: 10-7 (43-21) REBOUNDING/TURNOVERS 0ut-rebounding opponent 2022-23: 10-10 Muss Era: 50-24 Put-rebounding opponent 2022-23: 10-10 Muss Era: 20-24 Muss Era: 20-24 Forcing 15+ turnovers 2022-23: 10-10 Muss Era: 20-24 Muss Era: 20-24 Forcing 15+ turnovers 2022-23: 14-5 Muss Era: 20-	Overtime games		2022-23:	1-0	Muss	Era: 5-3	
Scoring 70-79 points 2022-23: 9-2 Muss Era: 23-6-16 Scoring 90-99 points 2022-23: 6-3 Muss Era: 25-6 Scoring 100+ points 2022-23: 0-0 Muss Era: 25-6 Scoring 100+ points 2022-23: 0-0 Muss Era: 27-0 72 Hogs in Double Figures 2022-23: 0-5 Muss Era: 38-8 5-7 Hogs in Double Figures 2022-23: 0-5 Muss Era: 38-8 5-7 Hogs in Double Figures 2022-23: 0-0 Muss Era: 38-8 5-7 Hogs in Double Figures 2022-23: 0-0 Muss Era: 38-8 5-7 Hogs in Double Figures 2022-23: 0-0 Muss Era: 45-20 2+ Hogs Score 20+ 2022-23: 0-0 Muss Era: 19-9 FG% (Muss Era) 50%+10-1(27-2) 49.940%: 10-7 (54-25) 40%: 25 (13-14) 3FG% (Muss Era) 40%+53 (21-6) 39.30%: 73 (31-14) 30%: 10-7 (43-21) REBOUNDING/TURNOVERS 2022-23: 10-10 Muss Era: 57-9 Muss Era: 57-9 Out-rebounded by opp. 2022-23: 10-10 Muss Era: 57-9 Muss Era: 51-21 Committing less than 15 T0 2022-23: 10-10 Muss Era: 50-21 In January 2022-23: 10-10 Muss Era: 51-21 <td>Scoring 70-79 points 2022-23: 9-2 Muss Era: 36-16 Scoring 90-99 points 2022-23: 6-3 Muss Era: 12-0 Scoring 100+ points 2022-23: 0-0 Muss Era: 12-0 Scoring 100+ points 2022-23: 0-5 Muss Era: 3-0 1-2 Hogs in Double Figures 2022-23: 0-5 Muss Era: 38-20 4 Hogs in Double Figures 2022-23: 0-0 Muss Era: 38-20 4 Hogs in Double Figures 2022-23: 0-0 Muss Era: 38-20 4 Hogs in Double Figures 2022-23: 0-0 Muss Era: 38-20 4 Hogs in Double Figures 2022-23: 0-0 Muss Era: 10-9 At least 1 Hog Scores 20+ 2022-23: 0-0 Muss Era: 10-9 FG% (Muss Era) 50%+:10-1(27-2) 499-40%:10-7(54-25) 400% 25 (13-14) 36 % (Muss Era) 50%+:10-1(27-2) 499-40%:10-7(54-25) 400% 25 (13-14) 376 % (Muss Era) 50%+:53 (21-6) 399-30%:73 (31-14) 30%:10-7 (43-21) REBOUNDING/TURNOVERS 2022-23: 10-2 Muss Era: 50-24 Forcing 15+ turnovers 2022-23: 10-10 Muss Era: 50-24 Forcing 16+ off reb 2022-23: 10-10 Muss Era: 20-21 Muss Era: 20-</td> <td></td> <td></td> <td></td> <td></td> <td></td> <td></td>	Scoring 70-79 points 2022-23: 9-2 Muss Era: 36-16 Scoring 90-99 points 2022-23: 6-3 Muss Era: 12-0 Scoring 100+ points 2022-23: 0-0 Muss Era: 12-0 Scoring 100+ points 2022-23: 0-5 Muss Era: 3-0 1-2 Hogs in Double Figures 2022-23: 0-5 Muss Era: 38-20 4 Hogs in Double Figures 2022-23: 0-0 Muss Era: 38-20 4 Hogs in Double Figures 2022-23: 0-0 Muss Era: 38-20 4 Hogs in Double Figures 2022-23: 0-0 Muss Era: 38-20 4 Hogs in Double Figures 2022-23: 0-0 Muss Era: 10-9 At least 1 Hog Scores 20+ 2022-23: 0-0 Muss Era: 10-9 FG% (Muss Era) 50%+:10-1(27-2) 499-40%:10-7(54-25) 400% 25 (13-14) 36 % (Muss Era) 50%+:10-1(27-2) 499-40%:10-7(54-25) 400% 25 (13-14) 376 % (Muss Era) 50%+:53 (21-6) 399-30%:73 (31-14) 30%:10-7 (43-21) REBOUNDING/TURNOVERS 2022-23: 10-2 Muss Era: 50-24 Forcing 15+ turnovers 2022-23: 10-10 Muss Era: 50-24 Forcing 16+ off reb 2022-23: 10-10 Muss Era: 20-21 Muss Era: 20-							
Scoring 80-89 points 2022-23: 6-3 Muss Era: 25-6 Scoring 100+ points 2022-23: 0-0 Muss Era: 12-0 Scoring 100+ points 2022-23: 0-0 Muss Era: 3-0 1-2 Hogs in Double Figures 2022-23: 0-5 Muss Era: 38-20 4 Hogs in Double Figures 2022-23: 0-5 Muss Era: 38-8 5-7 Hogs in Double Figures 2022-23: 0-0 Muss Era: 38-8 5-7 Hogs in Double Figures 2022-23: 0-0 Muss Era: 38-8 5-7 Hogs in Double Figures 2022-23: 0-0 Muss Era: 57-9 At least 1 Hog Scores 20+ 2022-23: 10-7 Muss Era: 19-9 F6% (Muss Era) 50%+:10-1(27-2) 49-40%: 10-7 (54-25) 40% 2-5 (13-14) 3F6% (Muss Era) 50%+:10-1(27-2) 49-40%: 10-7 (54-25) 40% 2-5 (13-14) 3F6% (Muss Era) 40%+: 53 (21-6) 39-30%: 73 (31-14) 30%: 10-7 (43-21) REBOUNDING/TURNOVERS 2022-23: 10-10 Muss Era: 57-9 Muss Era: 57-9 Out-rebounded by opp. 2022-23: 10-10 Muss Era: 57-9 Muss Era: 57-9 Out-rebounded by opp. 2022-23: 10-10 Muss Era: 57-9 Muss Era: 57-9 In December 2022-23: 10-10 Muss Era: 50-21 <t< td=""><td>Scoring 80-89 points 2022-23: 6-3 Muss Era: 25-6 Scoring 100+ points 2022-23: 0-5 Muss Era: 3-0 1-2 Hogs in Double Figures 2022-23: 1-4 Muss Era: 3-0 1-2 Hogs in Double Figures 2022-23: 1-4 Muss Era: 3-8 5-7 Hogs in Double Figures 2022-23: 1-4 Muss Era: 3-8 5-7 Hogs in Double Figures 2022-23: 0-0 Muss Era: 38-8 5-7 Hogs in Double Figures 2022-23: 0-0 Muss Era: 23-2 8+ Hog Scores 20+ 2022-23: 1-7 Muss Era: 1-0 At least 1 Hog Scores 20+ 2022-23: 1-7 Muss Era: 45-20 2+ Hogs Score 20+ 2022-23: 1-7 Muss Era: 51-9 0ut-rebounding opponent 2022-23: 1-7 Muss Era: 51-9 0ut-rebounded by opp. 2022-23: 10-10 Muss Era: 50-24 Forcing 15+ turnovers 2022-23: 10-10 Muss Era: 50-24 Forcing 15+ turnovers 2022-23: 10-10 Muss Era: 21-1 In Recember 2022-23: 10-10 Muss Era: 20-2 In January 2022-23: 10-10 Muss Era: 20-2 In Petruary 2022-23: 10-10 Muss Era: 20-2 In January 2022-23: 4-5 Muss Era: 20-1</td><td></td><td></td><td></td><td></td><td></td><td></td></t<>	Scoring 80-89 points 2022-23: 6-3 Muss Era: 25-6 Scoring 100+ points 2022-23: 0-5 Muss Era: 3-0 1-2 Hogs in Double Figures 2022-23: 1-4 Muss Era: 3-0 1-2 Hogs in Double Figures 2022-23: 1-4 Muss Era: 3-8 5-7 Hogs in Double Figures 2022-23: 1-4 Muss Era: 3-8 5-7 Hogs in Double Figures 2022-23: 0-0 Muss Era: 38-8 5-7 Hogs in Double Figures 2022-23: 0-0 Muss Era: 23-2 8+ Hog Scores 20+ 2022-23: 1-7 Muss Era: 1-0 At least 1 Hog Scores 20+ 2022-23: 1-7 Muss Era: 45-20 2+ Hogs Score 20+ 2022-23: 1-7 Muss Era: 51-9 0ut-rebounding opponent 2022-23: 1-7 Muss Era: 51-9 0ut-rebounded by opp. 2022-23: 10-10 Muss Era: 50-24 Forcing 15+ turnovers 2022-23: 10-10 Muss Era: 50-24 Forcing 15+ turnovers 2022-23: 10-10 Muss Era: 21-1 In Recember 2022-23: 10-10 Muss Era: 20-2 In January 2022-23: 10-10 Muss Era: 20-2 In Petruary 2022-23: 10-10 Muss Era: 20-2 In January 2022-23: 4-5 Muss Era: 20-1							
Scoring 90-99 points 2022-23: 2-0 Muss Era: 12-0 Scoring 100+ points 2022-23: 0-0 Muss Era: 4-12 1-2 Hogs in Double Figures 2022-23: 0-0 Muss Era: 3-0 3 Hogs in Double Figures 2022-23: 0-0 Muss Era: 38-8 5-7 Hogs in Double Figures 2022-23: 1-4 Muss Era: 38-8 5-7 Hogs in Double Figures 2022-23: 2-0 Muss Era: 23-2 8+ Hogs in Double Figures 2022-23: 1-7 Muss Era: 10-9 At least 1 Hog Scores 20+ 2022-23: 4-2 Muss Era: 10-9 FG% (Muss Era) 50%+: 10-1 (27-2) 499-40%: 10-7 (54-25) 40% 25 (13-14) 3FG% (Muss Era) 40%+: 52 (1-6) 399-30%: 73 (31-14) 30%: 10-7 (43-21) REBOUNDING/TURNOVERS 0ut-rebounded by opp. 2022-23: 17-3 Muss Era: 57-9 Out-rebounding opponent 2022-23: 0-2 Muss Era: 50-24 Forcing 15+ turnovers 2022-23: 10-10 Muss Era: 50-24 Forcing 15+ turnovers 2022-23: 10-10 Muss Era: 50-24 Forcing 15+ turnovers 2022-23: 10-10 Muss Era: 20-5 In January 2022-23: 6-1 Muss Era: 20-5	Scoring 90-99 points 2022-23: 0 Muss Era: 3-0 Scoring 100+ points 2022-23: 0-0 Muss Era: 3-0 1-2 Hogs in Double Figures 2022-23: 0-5 Muss Era: 38-20 4 Hogs in Double Figures 2022-23: 0-5 Muss Era: 38-20 4 Hogs in Double Figures 2022-23: 0-5 Muss Era: 38-20 8+ Hogs in Double Figures 2022-23: 0-7 Muss Era: 38-20 8+ Hogs in Double Figures 2022-23: 0-7 Muss Era: 10-7 At least 1 Hog Scores 20+ 2022-23: 1-7 Muss Era: 10-7 2+ Hogs Score 20+ 2022-23: 4-2 Muss Era: 10-7 2+ Hogs Score 20+ 2022-23: 1-7 Muss Era: 50-20 2+ Hogs Score 20+ 2022-23: 10-1 Muss Era: 50-20 2+ Hogs Score 20+ 2022-23: 10-10 Muss Era: 50-24 FG% (Muss Era) 0yp. 2022-23: 10-10 Muss Era: 50-24 Forcing 15+ turnovers 2022-23: 10-10 Muss Era: 20-21 Rebounds are even 2022-23: 10-10 Muss Era: 20-21 In February 2022-23: 4-5 Muss Era: 20-21 In Fobruary 2022-23: 4-5 Muss Era: 20-11					MUSS	Era: 36-16	
Scoring 100+ points 2022-23: 0-0 Muss Era: 3-0 1-2 Hogs in Double Figures 2022-23: 0-5 Muss Era: 4-12 3 Hogs in Double Figures 2022-23: 1-4 Muss Era: 38-8 4 Hogs in Double Figures 2022-23: 1-4 Muss Era: 38-8 5-7 Hogs in Double Figures 2022-23: 0-0 Muss Era: 138-8 5-7 Hogs in Double Figures 2022-23: 0-0 Muss Era: 145-20 2+ Hogs Score 20+ 2022-23: 0-0 Muss Era: 45-20 2+ Hogs Score 20+ 2022-23: 0-0 Muss Era: 45-20 2+ Hogs Score 20+ 2022-23: 0-0 Muss Era: 45-20 2+ Hogs Score 20+ 2022-23: 0-10 Muss Era: 57-9 0ut-rebounding opponent 2022-23: 0-2 Muss Era: 50-24 Grabbing 10+ off reb 2022-23: 0-10 Muss Era: 50-24 Forcing 15+ turnovers 2022-23: 0-10 Muss Era: 50-24 Grabbing 10+ off reb 2022-23: 0-10 Muss Era: 20-1 In December 2022-23: 0-10 Muss Era: 50-24 Forcing 15+ turnovers 2022-23: 14-9 Muss Era: 50-21 In January 2022-23: 2-3 Muss Era: 10-1 <t< td=""><td>Scoring 100+ points 2022-23: 0-0 Muss Era: 3-0 1-2 Hogs in Double Figures 2022-23: 0-5 Muss Era: 4-12 3 Hogs in Double Figures 2022-23: 0-5 Muss Era: 38-20 4 Hogs in Double Figures 2022-23: 0-5 Muss Era: 38-8 5-7 Hogs in Double Figures 2022-23: 0-0 Muss Era: 38-8 8+ Hogs in Double Figures 2022-23: 0-0 Muss Era: 45-20 24 Hogs Score 20+ 2022-23: 11-7 Muss Era: 45-20 2+ Hogs Score 20+ 2022-23: 17-3 Muss Era: 45-20 2+ Hogs Score 20+ 2022-23: 17-3 Muss Era: 45-20 2+ Hogs Score 20+ 2022-23: 17-3 Muss Era: 57-9 Dut-rebounding opponent 2022-23: 10-10 Muss Era: 50-24 PG% (Muss Era) 40%+: 53 (21-6) [39.930%: 73 (31-4) [30%: 10-7 (43-21) Pdrichounded by opp. 2022-23: 10-10 Muss Era: 50-24 Forcing 15+ turnovers 2022-23: 10-10 Muss Era: 20-21 Forcing 15+ turnovers 2022-23: 14-9 Muss Era: 20-21 In November 2022-23: 4-5 Muss Era: 20-5 In Jonuary 2022-23: 3-3 Muss Era: 20-5 <td></td><td></td><td></td><td></td><td></td><td></td></td></t<>	Scoring 100+ points 2022-23: 0-0 Muss Era: 3-0 1-2 Hogs in Double Figures 2022-23: 0-5 Muss Era: 4-12 3 Hogs in Double Figures 2022-23: 0-5 Muss Era: 38-20 4 Hogs in Double Figures 2022-23: 0-5 Muss Era: 38-8 5-7 Hogs in Double Figures 2022-23: 0-0 Muss Era: 38-8 8+ Hogs in Double Figures 2022-23: 0-0 Muss Era: 45-20 24 Hogs Score 20+ 2022-23: 11-7 Muss Era: 45-20 2+ Hogs Score 20+ 2022-23: 17-3 Muss Era: 45-20 2+ Hogs Score 20+ 2022-23: 17-3 Muss Era: 45-20 2+ Hogs Score 20+ 2022-23: 17-3 Muss Era: 57-9 Dut-rebounding opponent 2022-23: 10-10 Muss Era: 50-24 PG% (Muss Era) 40%+: 53 (21-6) [39.930%: 73 (31-4) [30%: 10-7 (43-21) Pdrichounded by opp. 2022-23: 10-10 Muss Era: 50-24 Forcing 15+ turnovers 2022-23: 10-10 Muss Era: 20-21 Forcing 15+ turnovers 2022-23: 14-9 Muss Era: 20-21 In November 2022-23: 4-5 Muss Era: 20-5 In Jonuary 2022-23: 3-3 Muss Era: 20-5 <td></td> <td></td> <td></td> <td></td> <td></td> <td></td>							
3 Hogś in Double Figúres 2022-23: 11-4 Muss Era: 38-20 4 Hogs in Double Figures 2022-23: 9-5 Muss Era: 23-2 8+ Hogs in Double Figures 2022-23: 9-5 Muss Era: 23-2 8+ Hogs in Double Figures 2022-23: 0-0 Muss Era: 23-2 8+ Hogs in Double Figures 2022-23: 0-0 Muss Era: 23-2 8+ Hogs Score 20+ 2022-23: 4-2 Muss Era: 1-0 At least 1 Hog Scores 20+ 2022-23: 4-2 Muss Era: 19-0 PG% (Muss Era) 50%:10-1(27-2) 499-40%: 107 (54-25) 40% 25 (13-14) 3FG% (Muss Era) 40%: 5-3 (21-6) 399-30%: 7-3 (31-14) 430%: 10-7 (43-21) REBOUNDING/TURNOVERS 0ut-rebounded by opp. 2022-23: 17-3 Muss Era: 57-9 0ut-rebounded by opp. 2022-23: 10-0 Muss Era: 50-24 Forcing 15+ turnovers 2022-23: 13-5 Grabbing 10+ off reb 2022-23: 13-5 Muss Era: 69-21 BY MONTH In November 2022-23: 6-1 Muss Era: 20-5 In January 10 January 2022-23: 3-5 Muss Era: 20-5 In January 10 January 2022-23: 3-1 Muss Era: 20-5 In January 10 April 2022-23: 3-1 Muss Era: 15-9 In April </td <td>3 Hogš in Double Figures 2022-23: 11-4 Muss Era: 38-20 4 Hogs in Double Figures 2022-23: 9-5 Muss Era: 38-8 8+ Hogs in Double Figures 2022-23: 9-0 Muss Era: 38-8 8+ Hogs in Double Figures 2022-23: 9-0 Muss Era: 1-0 At least I Hog Scores 20+ 2022-23: 11-7 Muss Era: 45-20 2+ Hogs Score 20+ 2022-23: 11-7 Muss Era: 45-20 2+ Hogs Score 20+ 2022-23: 11-7 Muss Era: 45-20 3 How Muss Era: 50%+10+1(27-2) 499-40%-10+7(54-25) 40%-25 (13-4) 0 Ut-rebounding opponent 2022-23: 10-10 Muss Era: 57-9 Muss Era: 57-9 0 Ut-rebounding ree ven 2022-23: 10-10 Muss Era: 50-24 Forcing 15+ turnovers 2022-23: 10-10 Muss Era: 20-11 In November 2022-23: 4-5 Muss Era: 20-11 Muss Era: 20-11 <</td> <td></td> <td></td> <td></td> <td></td> <td></td> <td></td>	3 Hogš in Double Figures 2022-23: 11-4 Muss Era: 38-20 4 Hogs in Double Figures 2022-23: 9-5 Muss Era: 38-8 8+ Hogs in Double Figures 2022-23: 9-0 Muss Era: 38-8 8+ Hogs in Double Figures 2022-23: 9-0 Muss Era: 1-0 At least I Hog Scores 20+ 2022-23: 11-7 Muss Era: 45-20 2+ Hogs Score 20+ 2022-23: 11-7 Muss Era: 45-20 2+ Hogs Score 20+ 2022-23: 11-7 Muss Era: 45-20 3 How Muss Era: 50%+10+1(27-2) 499-40%-10+7(54-25) 40%-25 (13-4) 0 Ut-rebounding opponent 2022-23: 10-10 Muss Era: 57-9 Muss Era: 57-9 0 Ut-rebounding ree ven 2022-23: 10-10 Muss Era: 50-24 Forcing 15+ turnovers 2022-23: 10-10 Muss Era: 20-11 In November 2022-23: 4-5 Muss Era: 20-11 Muss Era: 20-11 <							
4 Hoģs in Double Figures 2022-23: 9-5 Muss Era: 38-8 5-7 Hogs in Double Figures 2022-23: 2-0 Muss Era: 13-2 8+ Hogs in Double Figures 2022-23: 0-0 Muss Era: 145-20 2+ Hogs Score 20+ 2022-23: 4-2 Muss Era: 45-20 2+ Hogs Score 20+ 2022-23: 4-2 Muss Era: 19-9 FG% (Muss Era) 50%:10-1(27-2) 499-40%: 10-7 (54-25) 40%: 25 (13-14) 3FG% (Muss Era) 40%: 53 (21-6) 399-30%: 73 (31-14) 30%: 10-7 (43-21) REBOUNDING/TURNOVERS Out-rebounding opponent 2022-23: 17-3 Muss Era: 57-9 Out-rebounding opponent 2022-23: 0-2 Muss Era: 50-24 Forcing 15+ turnovers 2022-23: 10-10 Muss Era: 50-24 Grabbing 10+ off reb 2022-23: 0-2 Muss Era: 50-24 Muss Era: 50-24 Forcing 15+ turnovers 2022-23: 14-9 Muss Era: 50-24 Committing less than 15 T0 2022-23: 6-1 Muss Era: 20-5 In January 2022-23: 4-4 Muss Era: 20-2 In November 2022-23: 4-5 Muss Era: 20-5 In January 2022-23: 4-4 Muss Era: 20-0 In April 2022-23: 0-0 Muss Era: 50-9 In April 2022-23: 4-4 Muss Era: 50-9 In April <td>4 Hogs in Double Figures 2022-23: 9-5 Muss Era: 38-8 5-7 Hogs in Double Figures 2022-23: 2-0 Muss Era: 23-2 At least 1 Hog Scores 20+ 2022-23: 4-2 Muss Era: 45-20 2+ Hogs in Double Figures 2022-23: 4-2 Muss Era: 45-20 2+ Hogs Score 20+ 2022-23: 4-2 Muss Era: 45-20 2+ Hogs Score 20+ 2022-23: 4-2 Muss Era: 57-9 FG% (Muss Era) 50%+:10-1 (27-2) 149.940%: 10-7 (54-25) 140%: 2-25 (13-14) 3FG% (Muss Era) 50%+:10-1 (27-2) 149.940%: 10-7 (54-25) 140%: 2-25 (13-14) 3FG% (Muss Era) 40%+:53 (12-16) 19.93.90%: 73 (31-14) 130%: 10-7 (43-21) REBOUNDINC/TURNOVERS 0ut-rebounded by opp. 2022-23: 10-10 Muss Era: 50-24 Out-rebounded by opp. 2022-23: 10-10 Muss Era: 50-24 Forcing 15+ turnovers 2022-23: 10-10 Muss Era: 50-24 FW MONTH 2022-23: 10-10 Muss Era: 20-21 In Secons Era: 50-24 Forcing 15+ turnovers 2022-23: 10-10 Muss Era: 20-21 In November 2022-23: 10-10 Muss Era: 20-21 In Secons Era: 10-22 In February 2022-23: 4-5 Muss Era: 20-5 In January 2022-23: 3-3</td> <td>1-2 Hogs in Double Fi</td> <td>gures</td> <td>2022-23:</td> <td>0-5</td> <td></td> <td></td>	4 Hogs in Double Figures 2022-23: 9-5 Muss Era: 38-8 5-7 Hogs in Double Figures 2022-23: 2-0 Muss Era: 23-2 At least 1 Hog Scores 20+ 2022-23: 4-2 Muss Era: 45-20 2+ Hogs in Double Figures 2022-23: 4-2 Muss Era: 45-20 2+ Hogs Score 20+ 2022-23: 4-2 Muss Era: 45-20 2+ Hogs Score 20+ 2022-23: 4-2 Muss Era: 57-9 FG% (Muss Era) 50%+:10-1 (27-2) 149.940%: 10-7 (54-25) 140%: 2-25 (13-14) 3FG% (Muss Era) 50%+:10-1 (27-2) 149.940%: 10-7 (54-25) 140%: 2-25 (13-14) 3FG% (Muss Era) 40%+:53 (12-16) 19.93.90%: 73 (31-14) 130%: 10-7 (43-21) REBOUNDINC/TURNOVERS 0ut-rebounded by opp. 2022-23: 10-10 Muss Era: 50-24 Out-rebounded by opp. 2022-23: 10-10 Muss Era: 50-24 Forcing 15+ turnovers 2022-23: 10-10 Muss Era: 50-24 FW MONTH 2022-23: 10-10 Muss Era: 20-21 In Secons Era: 50-24 Forcing 15+ turnovers 2022-23: 10-10 Muss Era: 20-21 In November 2022-23: 10-10 Muss Era: 20-21 In Secons Era: 10-22 In February 2022-23: 4-5 Muss Era: 20-5 In January 2022-23: 3-3	1-2 Hogs in Double Fi	gures	2022-23:	0-5			
5-7 Hogs in Double Figures 2022-23: 2-0 Muss Era: 23-2 8+ Hogs in Double Figures 2022-23: 0-0 Muss Era: 1-0 At least 1 Hog Score 20+ 2022-23: 0-0 Muss Era: 45-20 2+ Hogs Score 20+ 2022-23: 4-2 Muss Era: 19-9 F6% (Muss Era) 50%+10-1(27-2) 49.940%: 10-7 (54-25) 440%: 25 (13-14) 3FG% (Muss Era) 40%+53 (21-6) 39.930%: 73 (31-14) (30%: 10-7 (43-21) REBOUNDING/TURNOVERS 0ut-rebounded by opp. 2022-23: 10-10 Muss Era: 57-9 Out-rebounded by opp. 2022-23: 10-10 Muss Era: 50-24 Forcing 15+ turnovers 2022-23: 10-10 Muss Era: 50-24 Forcing 15+ turnovers 2022-23: 10-10 Muss Era: 50-24 In December 2022-23: 10-10 Muss Era: 20-11 In December 2022-23: 10-10 Muss Era: 20-21 In January 2022-23: 4-5 Muss Era: 20-21 In April 2022-23: 3-3 Muss Era: 20-11 In March 2022-23: 3-3 Muss Era: 20-11 In March 2022-23: 3-3 Muss Era: 20-11 In April 2022-23: 3-3 Muss Era: 20-11 In March 20	5-7 Hogs in Double Figures 2022-23: 0 Muss Era: 23-2 8+ Hogs in Double Figures 2022-23: 0-0 Muss Era: 1-0 At least 1 Hog Scores 20+ 2022-23: 1-7 Muss Era: 19-9 FG% (Muss Era) 50%+: 10-1 (27-2) 499-40%: 10-7 (54-25) 400%: 25 (13-14) 3F6% (Muss Era) 40%+: 5-3 (21-6) 399-30%: 7-3 (31-14) 30%: 10-7 (43-21) REBOUNDING/TURNOVERS 0utr-rebounding opponent 2022-23: 17-3 Muss Era: 57-9 Outr-rebounding opponent 2022-23: 10-10 Muss Era: 50-24 Forcing 15+ turnovers 2022-23: 10-10 Muss Era: 50-24 Forcing 15+ turnovers 2022-23: 6-1 Muss Era: 20-24 In December 2022-23: 6-1 Muss Era: 20-5 In January 2022-23: 4-5 Muss Era: 20-5 In April 2022-23: 4-4 Muss Era: 20-5 In April 2022-23: 4-4 Muss Era: 20-5 In April 2022-23: 4-5 Muss Era: 20-5 In April 2022-23: 3-5 Muss Era: 20-5 In April 2022-23: 4-5 Muss Era: 20-5 In April 2022-23: 3-5 Muss Era: 20-5 In April 2022-23: 3-5							
8+ Hogś in Double Figúres 2022-23: 0-0 Muss Era: 1-0 At least 1 Hog Scores 20+ 2022-23: 11-7 Muss Era: 16-20 2+ Hogs Score 20+ 2022-23: 4-2 Muss Era: 19-9 PG% (Muss Era) 50%:10-1(27-2) ////49-40%:107 (54-25) ////49%: 25 (13-14) 3FG% (Muss Era) 40%: 5-3 (21-6) ////39-30%: 7-3 (31-14) ///30%: 10-7 (43-21) REBOUNDING/TURNOVERS 0ut-rebounded by opp. 2022-23: 17-3 Muss Era: 57-9 Out-rebounded by opp. 2022-23: 10-0 Muss Era: 57-9 Muss Era: 57-9 Out-rebounded by opp. 2022-23: 10-0 Muss Era: 57-9 Muss Era: 57-9 Forcing 15+ turnovers 2022-23: 13-5 Muss Era: 57-24 Forcing 15+ turnovers 2022-23: 14-9 Muss Era: 20-21 In November 2022-23: 6-1 Muss Era: 20-5 In January 2022-23: 5-1 Muss Era: 20-5 In January 2022-23: 3-4 Muss Era: 20-5 In January 2022-23: 3-3 Muss Era: 20-5 In April 2022-23: 3-0 Muss Era: 57-9 Player 18-19 19-20 20-21	8+ Hog's in Double Figures 2022-23: 0-0 Muss Era: 1-0 At least 1 Hog Scores 20+ 2022-23: 1-7 Muss Era: 45-20 2+ Hogs Score 20+ 2022-23: 1-7 Muss Era: 45-20 2+ Hogs Score 20+ 2022-23: 1-7 Muss Era: 45-20 Cource 10+ 50%*:10+1(27-2) 499-40%: 107: (54-25) 140%: 25: (13-14) Sr6% (Muss Era) 40%::53 (21-6) 399-30%: 73 (31-14) 30%: 10-7 (43-21) REBOUNDINC/TURNOVERS Out-rebounding opponent 2022-23: 0-2 Muss Era: 57-9 Out-rebounded by opp. 2022-23: 10-10 Muss Era: 50-24 Forcing 15+ turnovers 2022-23: 10-10 Muss Era: 50-24 Forcing 15+ turnovers 2022-23: 13-5 Muss Era: 21-1 In December 2022-23: 14-9 Muss Era: 21-2 In Powember 2022-23: 4-5 Muss Era: 20-1 Muss Era: 20-1 In Betruary 2022-23: 4-5 Muss Era: 20-1 In Boromber 2022-23: 4-5 Muss Era: 10-0 Muss Era: 10-0 Muss Era: 10-0 Muss Era: 10-0 In April 2022-23: 3-3							
At least 1 Hog Scores 20+ 2022-23: 11-7 Muss Era: 19-9 FG% (Muss Era) 50%:10:1(27-2) 499-40%: 10:7 (54-25) 40%: 25 (13-14) FFG% (Muss Era) 50%:10:1(27-2) 499-40%: 10:7 (54-25) 40%: 25 (13-14) SFG% (Muss Era) 50%:10:1(27-2) 499-40%: 10:7 (54-25) 40%: 25 (13-14) SFG% (Muss Era) 40%: 53 (21-6) 399-30%: 73 (31-14) 30%: 10:7 (43-21) REBOUNDING/TURNOVERS 2022-23: 5:-9 Muss Era: 57:9 Out-rebounded by opp. 2022-23: 0:-2 Muss Era: 50:24 Forcing 15+ turnovers 2022-23: 10:10 Muss Era: 50:24 Forcing 15+ turnovers 2022-23: 13-5 Muss Era: 50:24 Committing less than 15 T0 2022-23: 14-9 Muss Era: 20:5 In November 2022-23: 5:-1 Muss Era: 20:5 In January 2022-23: 4:4 Muss Era: 20:5 In January 2022-23: 4:4 Muss Era: 15:9 In April 2022-23: -0 Muss Era: 20:0 In April 2022-23: -0 Muss Era: 10:0 In April 2022-23: -0 Muss Era: 10:0 LED HIS TEAM IN SCORING (INCLUDES TIES) Player Player	At least 1 Hog Scores 20+ 2022-23: 11-7 Muss Era: 45-20 2+ Hogs Score 20+ 2022-23: 4-2 Muss Era: 19-9 FG% (Muss Era) 50%+:10-! (27-2) 499-40%: 10-7 (54-25) 40%: 25 (13-14) 376% (Muss Era) 50%+: 53 (21-6) 199-30%: 73 (31-14) 30%: 10-7 (43-21) REBOUNDINC/TURNOVERS 0ut-rebounded by opp. 2022-23: 5-9 Muss Era: 57-9 Out-rebounded by opp. 2022-23: 5-9 Muss Era: 30-31 Rebounds are even 2022-23: 10-10 Muss Era: 50-24 Forcing 15+ turnovers 2022-23: 13-5 Muss Era: 50-24 Committing less than 15 TO 2022-23: 4-5 Muss Era: 20-21 In Petruary 2022-23: 4-5 Muss Era: 20-11 In Govember 2022-23: 4-5 Muss Era: 20-11 In April 2022-23: 4-5 Muss Era: 20-11 In April 2022-23: 3-3 Muss Era: 20-11 In April 2022-23: 3-3 Muss Era: 10-9 In April 2022-23: 3-0 Muss Era: 0-0 LED HIS TEAM IN SCORING (INCLUDES TIES) Player Player 18-19 19-20 20-21 Graham 0 3 4<							
F6% (Muss Era) 50%+:10-1 (27-2) 499-40%:10-7 (54-25) 40%:25 (13-14) 3FG% (Muss Era) 40%+:53 (21-6) 39-30%:73 (31-14) (30%: 10-7 (43-21) REBOUNDING/TURNOVERS 0ut-rebounding opponent 2022-23: 5-9 Muss Era: 57-9 Out-rebounded by opp. 2022-23: 0-2 Muss Era: 33-31 Rebounds are even 2022-23: 10-10 Muss Era: 50-24 Forcing 15+ turnovers 2022-23: 10-10 Muss Era: 50-24 Forcing 15+ turnovers 2022-23: 10-10 Muss Era: 50-24 In November 2022-23: 10-10 Muss Era: 69-21 BY MONTH In November 2022-23: 10-10 Muss Era: 10-21 In November 2022-23: 2-51 Muss Era: 10-21 In January 2022-23: 4-5 Muss Era: 10-1 In March 2022-23: 3-3 Muss Era: 10-9 Muss Era: 10-9 In April 2022-23: 3-3 Muss Era: 10-9 Player 18-19 19-20 20-21 21-22 22-23 Career Black 8 8 8 8 8 8 Marzile 0 2 <td>FG% (Muss Era) 50%::10-1 (27-2) 499-40%::10-7 (54-25) 440%: 2-5 (13-14) 3FG% (Muss Era) 40%::5-3 (21-6) 399-30%::7-3 (31-14) (30%::10-7 (43-21) REBOUNDING/TURNOVERS Out-rebounding opponent 2022-23: 7-3 Muss Era: 57-9 Out-rebounding opponent 2022-23: 0-2 Muss Era: 37-3 Rebounds are even 2022-23: 0-2 Muss Era: 50-24 Forcing 15+ turnovers 2022-23: 10-10 Muss Era: 50-24 Forcing 15+ turnovers 2022-23: 14-9 Muss Era: 50-24 Forcing 15+ turnovers 2022-23: 14-9 Muss Era: 51-21 Committing less than 15 T0 2022-23: 14-9 Muss Era: 20-21 In November 2022-23: 3-1 Muss Era: 20-5 In January 2022-23: 3-1 Muss Era: 20-11 In April 2022-23: 3-3 Muss Era: 10-11 In April 2022-23: 3-1 Muss Era: 10-11 In April 2022-23: 3-3 1 8 8</td> <td></td> <td></td> <td></td> <td></td> <td></td> <td></td>	FG% (Muss Era) 50%::10-1 (27-2) 499-40%::10-7 (54-25) 440%: 2-5 (13-14) 3FG% (Muss Era) 40%::5-3 (21-6) 399-30%::7-3 (31-14) (30%::10-7 (43-21) REBOUNDING/TURNOVERS Out-rebounding opponent 2022-23: 7-3 Muss Era: 57-9 Out-rebounding opponent 2022-23: 0-2 Muss Era: 37-3 Rebounds are even 2022-23: 0-2 Muss Era: 50-24 Forcing 15+ turnovers 2022-23: 10-10 Muss Era: 50-24 Forcing 15+ turnovers 2022-23: 14-9 Muss Era: 50-24 Forcing 15+ turnovers 2022-23: 14-9 Muss Era: 51-21 Committing less than 15 T0 2022-23: 14-9 Muss Era: 20-21 In November 2022-23: 3-1 Muss Era: 20-5 In January 2022-23: 3-1 Muss Era: 20-11 In April 2022-23: 3-3 Muss Era: 10-11 In April 2022-23: 3-1 Muss Era: 10-11 In April 2022-23: 3-3 1 8 8							
3FG% (Muss Era) 40%+: 53 (21-6) [399-30%: 73 (31-14)] (30%: 10-7 (43-21) REBOUNDING/TURNOVERS Out-rebounding opponent 2022-23: 17-3 Muss Era: 57-9 Out-rebounded by opp. 2022-23: 5-9 Muss Era: 33-31 Rebounds are even 2022-23: 10-0 Muss Era: 57-9 Forcing 15+ turnovers 2022-23: 10-0 Muss Era: 57-9 Forcing 15+ turnovers 2022-23: 13-5 Muss Era: 57-24 Forcing 15+ turnovers 2022-23: 13-5 Muss Era: 57-21 Committing less than 15 TO 2022-23: 6-1 Muss Era: 69-21 BY MONTH In November 2022-23: 4-5 Muss Era: 20-14 In Rebruary 2022-23: 3-4 Muss Era: 20-14 In February In April 2022-23: 3-4 Muss Era: 20-14 In February 2022-23: 3-3 Muss Era: 20-14 In February 2022-23: 3-3 Muss Era: 10-14 In February 2022-23: 3-3 Muss Era: 10-15 In April 2022-23: 3-3 Muss Era: 10-5 Muss Era: 10-14 In February 2022-23: 3-3 Player 18-19 19-20 20-21 21-22 22-23 Career Black 8	3FG% (Muss Era) 40%+:53 (21-6) 399-30%: 7-3 (31-14) (30%: 10-7 (43-21) REBOUNDING/TURNOVERS Out-rebounding opponent 2022-23: 15-9 Muss Era: 57-9 Out-rebounded by opp. 2022-23: 0-2 Muss Era: 33-31 Rebounds are even 2022-23: 0-2 Muss Era: 50-24 Forcing 15+ turnovers 2022-23: 10-10 Muss Era: 50-24 Forcing 15+ turnovers 2022-23: 14-9 Muss Era: 50-24 Committing less than 15 T0 2022-23: 14-9 Muss Era: 20-21 BY MONTH In November 2022-23: 6-1 Muss Era: 20-11 In November 2022-23: 4-5 Muss Era: 20-11 In Seconstera: 20-20 In January 2022-23: 3-5 Muss Era: 20-11 In March 2022-23: 3-3 In April 2022-23: 3-3 Muss Era: 0-0 LED HIS TEAM IN SCORING (INCLUSES TIES) Player 18-19 19-20 20-21 21-22 22-23 Council IV 3 10 11 24 Davis 3 1 8 12 Graham 0 0 3 4 7 Johnson 5 5	ALIEDSLI TOU SCOLES	; 20+	2022-23:	12			
REBOUNDING/TURNOVERS Out-rebounding opponent Out-rebounded by opp. 2022-23: 17-3 2022-23: 5-9 Muss Era: 57-9 Muss Era: 33-31 Grabbing 10+ off reb Forcing 15+ turnovers 2022-23: 10-10 Forcing 15+ turnovers Muss Era: 50-24 Muss Era: 50-24 BY MONTH Nuss Era: 50-24 Muss Era: 50-24 In November 2022-23: 10-10 Muss Era: 51-21 Muss Era: 50-24 Muss Era: 50-24 Muss Era: 50-24 BY MONTH Nuss Era: 50-24 Muss Era: 50-24 In November 2022-23: 14-9 Muss Era: 20-2 In December 2022-23: 6-1 Muss Era: 20-5 In January 2022-23: 4-4 Muss Era: 20-5 In April 2022-23: 4-4 Muss Era: 15-9 In April 2022-23: 0-0 Muss Era: 20-11 In April 2022-23: 0-0 Muss Era: 15-9 Player 18-19 19-20 20-21 21-22 22-23 Colspan="2">Colspan="2">Colspan="2" Colspan="2" <t< td=""><td>BY Nuss Fra: 57-9 Out-rebounded by opp. 2022-23: 7-3 Muss Era: 57-9 Gut-rebounded by opp. 2022-23: 5-9 Muss Era: 53-31 Grabbing 10+ off reb 2022-23: 5-9 Muss Era: 50-24 Grabbing 10+ off reb 2022-23: 13-5 Muss Era: 50-24 Forcing 15+ turnovers 2022-23: 13-5 Muss Era: 50-24 Committing less than 15 T0 2022-23: 14-9 Muss Era: 50-24 In Overmber 2022-23: 6-1 Muss Era: 20-21 In December 2022-23: 4-5 Muss Era: 20-11 In February 2022-23: 4-4 Muss Era: 20-11 In March 2022-23: 4-4 Muss Era: 20-11 In April 2022-23: 3-3 Muss Era: 20-1 In April 2022-23: 0-0 Muss<</td><td>2+ Hogs Score 20+</td><td></td><td>2022-23:</td><td></td><td></td><td></td></t<>	BY Nuss Fra: 57-9 Out-rebounded by opp. 2022-23: 7-3 Muss Era: 57-9 Gut-rebounded by opp. 2022-23: 5-9 Muss Era: 53-31 Grabbing 10+ off reb 2022-23: 5-9 Muss Era: 50-24 Grabbing 10+ off reb 2022-23: 13-5 Muss Era: 50-24 Forcing 15+ turnovers 2022-23: 13-5 Muss Era: 50-24 Committing less than 15 T0 2022-23: 14-9 Muss Era: 50-24 In Overmber 2022-23: 6-1 Muss Era: 20-21 In December 2022-23: 4-5 Muss Era: 20-11 In February 2022-23: 4-4 Muss Era: 20-11 In March 2022-23: 4-4 Muss Era: 20-11 In April 2022-23: 3-3 Muss Era: 20-1 In April 2022-23: 0-0 Muss<	2+ Hogs Score 20+		2022-23:				
Out-rebounding opponent Out-rebounded by opp. 2022-23: 17-3 2022-23: 5-9 Muss Era: 57-9 Muss Era: 33-31 Rebounds are even 2022-23: 0-2 Muss Era: 50-24 Grabbing 10+ off reb 2022-23: 13-5 Muss Era: 50-24 Forcing 15+ turnovers 2022-23: 13-5 Muss Era: 50-24 Muss Era: 50-24 Muss Era: 50-24 Muss Era: 50-24 BY MONTH 2022-23: 13-5 Muss Era: 50-24 In November 2022-23: 6-1 Muss Era: 50-24 In December 2022-23: 5-1 Muss Era: 20-5 In January 2022-23: 5-1 Muss Era: 20-5 In January 2022-23: 4-4 Muss Era: 20-11 In March 2022-23: 4-4 Muss Era: 15-9 In April 2022-23: 0-0 Muss Era: 0-0 LED HIS TEAM IN SCORING (INCLUDES TIES) Player Player 18-19 19-20 20-21 21-22 22-33 Council IV 3 10 11 24 Davis 3 1 11 1 Davis 3 1 1 1	Out-rebounding opponent Out-rebounded by opp. 2022-23: 17-3 2022-23: 5-9 Muss Era: 57-9 Muss Era: 33-31 Grabbing 10+ off reb Forcing 15+ turnovers 2022-23: 10-10 2022-23: 13-5 Muss Era: 50-24 Muss Era: 51-21 Muss Era: 51-21 Muss Era: 51-21 Committing less than 15 T0 2022-23: 14-9 Muss Era: 20-24 BY MONTH 2022-23: 4-5 Muss Era: 20-5 In Rovember 2022-23: 4-5 Muss Era: 20-5 In February 2022-23: 4-5 Muss Era: 20-11 In March 2022-23: 4-5 Muss Era: 20-11 In March 2022-23: 3-3 Muss Era: 20-11 In March 2022-23: 0-0 Muss Era: 20-11 In March 2022-23: 0-0 Muss Era: 20-11 In April 2022-23: 0-0 Muss Era: 20-11 In April 2022-23: 0-0 Muss Era: 10-9 In April 2022-23: 0-0 Muss Era: 20-11 In March 2022-23: 0-0 Muss Era: 0-0 LED HIS TEAM IN SCORING (INCLUDES TIES) Player Player 18-19 1-24 Davis 3 1 1	2+ Hogs Score 20+ FG% (Muss Era) 50%+	+: 10-1 (27- 1	2022-23: 2) 49.9-40%	10-7 (54-2	5) <40%	o: 2-5 (13-14)	
Out-rebounded by opp. 2022-23: 5-9 Muss Era: 33-31 Rebounds are even 2022-23: 0-2 Muss Era: 4-3 Grabbing 10+ off reb 2022-23: 10-10 Muss Era: 50-24 Forcing 15+ turnovers 2022-23: 13-5 Muss Era: 50-24 Committing less than 15 T0 2022-23: 13-5 Muss Era: 50-24 In November 2022-23: 14-9 Muss Era: 69-21 BY MONTH In November 2022-23: 4-5 Muss Era: 20-5 In January 2022-23: 4-5 Muss Era: 19-14 In March 2022-23: 3-4 Muss Era: 10-1 In March 2022-23: 0-0 Muss Era: 10-1 In April 2022-23: 0-0 Muss Era: 0-2 Player 18-19 19-20 20-21 21-22 22-23 Career Black 8 8 8 8 8 8 8 Graham 0 3 <t< td=""><td>Out-rebounded by opp. 2022-23: 5-9 Muss Era: 33-31 Rebounds are even 2022-23: 0-2 Muss Era: 4-3 Grabbing 10+ off reb 2022-23: 0-2 Muss Era: 50-24 Forcing 15+ turnovers 2022-23: 10-10 Muss Era: 50-24 Droring 15+ turnovers 2022-23: 13-5 Muss Era: 51-21 Committing less than 15 T0 2022-23: 4-9 Muss Era: 20-51 In November 2022-23: 4-5 Muss Era: 20-51 In December 2022-23: 4-5 Muss Era: 20-51 In Anuary 2022-23: 4-5 Muss Era: 20-51 In April 2022-23: 4-4 Muss Era: 20-51 In April 2022-23: 4-4 Muss Era: 20-51 In April 2022-23: 0-0 Muss Era: 15-9 In April 2022-23: 3-0 Muss Era: 15-9 Player 18-19 19-20 20-21 21-22 22-23 Black 8 8 8 8 8 8 Grabam 0 0 3 1 1 24 Davis 3 1 8<</td><td>2+ Hogs Score 20+ FG% (Muss Era) 50%+ 3FG% (Muss Era) 40%</td><td>+: 10-1 (27-7 6+: 5-3 (21-</td><td>2022-23: 2) 49.9-40%</td><td>10-7 (54-2</td><td>5) <40%</td><td>o: 2-5 (13-14)</td></t<>	Out-rebounded by opp. 2022-23: 5-9 Muss Era: 33-31 Rebounds are even 2022-23: 0-2 Muss Era: 4-3 Grabbing 10+ off reb 2022-23: 0-2 Muss Era: 50-24 Forcing 15+ turnovers 2022-23: 10-10 Muss Era: 50-24 Droring 15+ turnovers 2022-23: 13-5 Muss Era: 51-21 Committing less than 15 T0 2022-23: 4-9 Muss Era: 20-51 In November 2022-23: 4-5 Muss Era: 20-51 In December 2022-23: 4-5 Muss Era: 20-51 In Anuary 2022-23: 4-5 Muss Era: 20-51 In April 2022-23: 4-4 Muss Era: 20-51 In April 2022-23: 4-4 Muss Era: 20-51 In April 2022-23: 0-0 Muss Era: 15-9 In April 2022-23: 3-0 Muss Era: 15-9 Player 18-19 19-20 20-21 21-22 22-23 Black 8 8 8 8 8 8 Grabam 0 0 3 1 1 24 Davis 3 1 8<	2+ Hogs Score 20+ FG% (Muss Era) 50%+ 3FG% (Muss Era) 40%	+: 10-1 (27- 7 6+: 5-3 (21 -	2022-23: 2) 49.9-40%	10-7 (54-2	5) <40%	o: 2-5 (13-14)	
Rebounds are even 2022-23: 0-2 Muss Era: 4-3 Grabbing 10+ off reb 2022-23: 10-10 Muss Era: 50-24 Forcing 15+ turnovers 2022-23: 10-10 Muss Era: 50-24 Committing less than 15 T0 2022-23: 14-9 Muss Era: 50-24 BY MONTH In November 2022-23: 14-9 Muss Era: 20-11 In December 2022-23: 4-5 Muss Era: 20-12 In January In January 2022-23: 4-5 Muss Era: 19-14 In February 2022-23: 3-3 Muss Era: 0-0 In Agril 2022-23: 3-3 Muss Era: 0-0 LED HIS TEAM IN SCORING (INCLUDES TIES) Player 18-19 Player 18-19 19-20 20-21 21-22 22-23 Career Brazile 0 2 2 Council IV 3 10 11 24 Davis 3 1 8 12 Graham 0 5 5 Visis 3 1 8 12 1 13 In April 0 2 <td< td=""><td>Rebounds are even 2022-23: 0-2 Muss Era: 4-3 Grabbing 10+ off reb 2022-23: 10-10 Muss Era: 50-24 Forcing 15+ turnovers 2022-23: 13-5 Muss Era: 50-21 Committing less than 15 T0 2022-23: 13-5 Muss Era: 60-21 BY MONTH In November 2022-23: 5-1 Muss Era: 20-5 In December 2022-23: 5-1 Muss Era: 10-14 In February In Pebruary 2022-23: 5-1 Muss Era: 10-14 In February 2022-23: 4-4 Muss Era: 10-14 In February 2022-23: 3-3 Muss Era: 10-14 In April 2022-23: 3-3 Muss Era: 10-14 In March 2022-23: 3-0 Muss Era: 10-14 In March 2022-23: 3-3 Muss Era: 10-14 In April 2022-23: 0-0 Muss Era: 10-14 In April 2022-23: 3-3 Muss Era: 10-14 In April 2022-23: 0-0 Muss Era: 10-14 In April 2022-23: 0-0 Muss Era: 10-14 Davis 3 1 8 Graham 0 0 3</td><td>2+ Hogs Score 20+ FG% (Muss Era) 50%+ 3FG% (Muss Era) 40% REBOUNDING/TURNO</td><td>+: 10-1 (27-7 6+: 5-3 (21-)VERS</td><td>2022-23: 2) 49.9-40%: 6) 39.9-30%</td><td>10-7 (54-2) : 7-3 (31-14)</td><td>5) <40% <30%:</td><td>o: 2-5 (13-14) 10-7 (43-21)</td></td<>	Rebounds are even 2022-23: 0-2 Muss Era: 4-3 Grabbing 10+ off reb 2022-23: 10-10 Muss Era: 50-24 Forcing 15+ turnovers 2022-23: 13-5 Muss Era: 50-21 Committing less than 15 T0 2022-23: 13-5 Muss Era: 60-21 BY MONTH In November 2022-23: 5-1 Muss Era: 20-5 In December 2022-23: 5-1 Muss Era: 10-14 In February In Pebruary 2022-23: 5-1 Muss Era: 10-14 In February 2022-23: 4-4 Muss Era: 10-14 In February 2022-23: 3-3 Muss Era: 10-14 In April 2022-23: 3-3 Muss Era: 10-14 In March 2022-23: 3-0 Muss Era: 10-14 In March 2022-23: 3-3 Muss Era: 10-14 In April 2022-23: 0-0 Muss Era: 10-14 In April 2022-23: 3-3 Muss Era: 10-14 In April 2022-23: 0-0 Muss Era: 10-14 In April 2022-23: 0-0 Muss Era: 10-14 Davis 3 1 8 Graham 0 0 3	2+ Hogs Score 20+ FG% (Muss Era) 50%+ 3FG% (Muss Era) 40% REBOUNDING/TURNO	+: 10-1 (27- 7 6+: 5-3 (21 -)VERS	2022-23: 2) 49.9-40%: 6) 39.9-30%	10-7 (54-2) : 7-3 (31-14)	5) <40% <30%:	o: 2-5 (13-14) 10-7 (43-21)	
Grabbing 10+ off reb Forcing 15+ turnovers 2022-23: 10-10 2022-23: 13-5 Muss Era: 50-24 Muss Era: 51-21 Committing less than 15 T0 2022-23: 13-5 Muss Era: 51-21 In November 2022-23: 14-9 Muss Era: 69-21 BY MONTH 2022-23: 14-9 Muss Era: 20-5 In November 2022-23: 4-5 Muss Era: 20-5 In January 2022-23: 4-5 Muss Era: 20-5 In February 2022-23: 4-4 Muss Era: 20-5 In February 2022-23: 4-4 Muss Era: 20-5 In April 2022-23: 3-3 Muss Era: 20-5 In April 2022-23: 0-0 Muss Era: 15-9 In April 2022-23: 0-0 Muss Era: 10-0 LED HIS TEAM IN SCORING (INCLUDES TIES) Player Player 18-19 19-20 20-21 Black 8 8 Brazile 0 2 2 Council IV 3 1 8 12 Graham 0 3 4 7 Johnson 0 5 5 Walsh	Grabbing 10+ off reb Forcing 15+ turnovers 2022-23: 10-10 2022-23: 13-5 Muss Era: 50-24 Muss Era: 51-21 Committing less than 15 TO 2022-23: 14-9 Muss Era: 69-21 BY MONTH 2022-23: 6-1 Muss Era: 69-21 In November 2022-23: 5-1 Muss Era: 20-16 In January 2022-23: 4-5 Muss Era: 20-17 In February 2022-23: 4-5 Muss Era: 20-11 In Arril 2022-23: 4-5 Muss Era: 20-11 In April 2022-23: 4-5 Muss Era: 20-11 In April 2022-23: 0-0 Muss Era: 0-0 LED HIS TEAM IN SCORING (INCLUDES TIES) Player Black 8 8 Brazile 0 2 2 Council IV 3 1 8 1 Johnson 0 5 5 Walsh	2+ Hogs Score 20+ FG% (Muss Era) 50%+ 3FG% (Muss Era) 40% REBOUNDING/TURNO Out-rebounding oppo	10-1 (27-1 6+: 5-3 (21- 0 VERS onent	2022-23: 2) 49.9-40%: 6) 39.9-30% 2022-23:	10-7 (54-2) : 7-3 (31-14) 17-3	5) <40%) <30%: Muss	: 2-5 (13-14) 10-7 (43-21) Era: 57-9	
Forcing Í5+ turnovers 2022-23: 13-5 Muss Era: 51-21 Committing less than 15 T0 2022-23: 14-9 Muss Era: 69-21 BY MONTH In November 2022-23: 6-1 Muss Era: 20-5 In November 2022-23: 5-1 Muss Era: 20-5 In January 2022-23: 4-4 Muss Era: 20-11 In February 2022-23: 4-4 Muss Era: 19-14 In February 2022-23: 3-3 Muss Era: 10-0 In April 2022-23: 0-0 Muss Era: 10-0 LED HIS TEAM IN SCORING (INCLUDES TIES) Player Player 18-19 19-20 20-21 21-22 22-23 Career Black 8 8 8 8 8 8 12 Graham 0 2 2 Council IV 3 10 11 24 24 24/13 3 1 8 12 Graham 0 2 2 Council IV 3 10 11 24 24 24/14 3 1 1 1 1 1 <t< td=""><td>Forcing Î5+ turnovers 2022-23: 13-5 Muss Era: 51-21 Committing less than 15 TO 2022-23: 14-9 Muss Era: 69-21 BY MONTH Value Muss Era: 69-21 In November 2022-23: 6-1 Muss Era: 20-5 In January 2022-23: 4-5 Muss Era: 20-5 In January 2022-23: 4-5 Muss Era: 20-11 In March 2022-23: 4-5 Muss Era: 15-9 In April 2022-23: 3-3 Muss Era: 15-9 In April 2022-23: 0-0 Muss Era: 15-9 In April 2022-23: 0-0 Muss Era: 15-9 Player 18-19 19-20 20-21 21-22 22-23 Council IV 3 10 11 24 Davis 3 1 8 12 Graham 0 0 3 4 7 Johnson 0 5 S 5 5 Wash 1 1 1 1 LED HIS TEAM IN REBOUNDING (INCLUDES TIES) Flayer 1 1</td><td>2+ Hogs Score 20+ FG% (Muss Era) 50%+ 3FG% (Muss Era) 40% REBOUNDING/TURNO Out-rebounding oppo Out-rebounded by op</td><td>10-1 (27-1 6+: 5-3 (21- 0VERS onent</td><td>2022-23: 2) 49.9-40%: 6) 39.9-30% 2022-23: 2022-23:</td><td>10-7 (54-2) : 7-3 (31-14) 17-3 5-9</td><td>5) <40%) <30%: Muss Muss</td><td>2-5 (13-14) 10-7 (43-21) Era: 57-9 Era: 33-31</td></t<>	Forcing Î5+ turnovers 2022-23: 13-5 Muss Era: 51-21 Committing less than 15 TO 2022-23: 14-9 Muss Era: 69-21 BY MONTH Value Muss Era: 69-21 In November 2022-23: 6-1 Muss Era: 20-5 In January 2022-23: 4-5 Muss Era: 20-5 In January 2022-23: 4-5 Muss Era: 20-11 In March 2022-23: 4-5 Muss Era: 15-9 In April 2022-23: 3-3 Muss Era: 15-9 In April 2022-23: 0-0 Muss Era: 15-9 In April 2022-23: 0-0 Muss Era: 15-9 Player 18-19 19-20 20-21 21-22 22-23 Council IV 3 10 11 24 Davis 3 1 8 12 Graham 0 0 3 4 7 Johnson 0 5 S 5 5 Wash 1 1 1 1 LED HIS TEAM IN REBOUNDING (INCLUDES TIES) Flayer 1 1	2+ Hogs Score 20+ FG% (Muss Era) 50%+ 3FG% (Muss Era) 40% REBOUNDING/TURNO Out-rebounding oppo Out-rebounded by op	10-1 (27-1 6+: 5-3 (21- 0 VERS onent	2022-23: 2) 49.9-40%: 6) 39.9-30% 2022-23: 2022-23:	10-7 (54-2) : 7-3 (31-14) 17-3 5-9	5) <40%) <30%: Muss Muss	2-5 (13-14) 10-7 (43-21) Era: 57-9 Era: 33-31	
BY MONTH 2022-23: 6-1 Muss Era: 21-1 In December 2022-23: 5-1 Muss Era: 20-5 In January 2022-23: 4-5 Muss Era: 19-14 In February 2022-23: 4-4 Muss Era: 20-11 In March 2022-23: 3-3 Muss Era: 20-11 In April 2022-23: 3-3 Muss Era: 15-9 In April 2022-23: 0-0 Muss Era: 15-9 Player 18-19 19-20 20-21 21-22 22-23 Career Black 8 8 8 8 8 8 Council IV 3 10 11 24 Davis 3 4 7 Johnson 0 5 RS 0 0 5 5 Walsh 1 1 1 1 1 1 LED HIS TEAM IN REBOUNDING (INCLUDES TIES) 5 5 5 5 5 Walsh 1 1 1 1 1 LED HIS TEAM IN REBOUNDING (INCLUDES TIES) 2	BY MONTH November 2022-23: 6-1 Muss Era: 21-1 In November 2022-23: 5-1 Muss Era: 20-5 In January 2022-23: 5-1 Muss Era: 19-14 In February 2022-23: 4-4 Muss Era: 19-14 In February 2022-23: 3-3 Muss Era: 19-14 In April 2022-23: 0-0 Muss Era: 10-10 In April 2022-23: 0-0 Muss Era: 0-0 LED HIS TEAM IN SCORING (INCLUDES TICS) Player Player 18-19 19-20 2011 3 10 Davis 3 1 Graham 0 0 3 Johnson 5 5 Walsh 1 1 LED HIS TEAM IN REBOUNDING (INCLUDES TIES) Player Player 18-19 19-20 2 11 0 13 Khi Mitchell 0 2 11 Muss Hold 1 1 1 LED HIS TEAM IN REBOUNDING (INCLUDES TIES) Player Player <	2+ Hogs Score 20+ FG% (Muss Era) 50% 3FG% (Muss Era) 40% REBOUNDING/TURNO Out-rebounding oppo Out-rebounded by op Rebounds are even	10-1 (27-1 6+: 5-3 (21- 0 VERS onent	2022-23: 2) 49.9-40%: 6) 39.9-30% 2022-23: 2022-23: 2022-23:	10-7 (54-2) : 7-3 (31-14) 17-3 5-9 0-2	5) <40%) <30%: Muss Muss Muss	: 2-5 (13-14) 10-7 (43-21) Era: 57-9 Era: 33-31 Era: 4-3	
In November 2022-23: 6-1 Muss Era: 21-1 In December 2022-23: 5-1 Muss Era: 20-5 In January 2022-23: 4-5 Muss Era: 20-5 In February 2022-23: 4-4 Muss Era: 20-11 In March 2022-23: 4-4 Muss Era: 20-11 In March 2022-23: 3-3 Muss Era: 20-11 In March 2022-23: 0-0 Muss Era: 15-9 In April 2022-23: 0-0 Muss Era: 0-0 LED HIS TEAM IN SCORING (INCLUDES TIES) Player Player 18-19 19-20 20-21 21-22 22-23 Council IV 3 10 11 24 Davis 3 1 8 12 Graham 0 0 3 4 7 Johnson 0 5 RS 0 5 Walsh 1 1 1 1 Leb HIS TEAM IN REBOUNDING (INCLUDES TIES) Player 18-19 1 1 Leb HIS TEAM IN REBOUNDING (INCLUDES TIES) Player 2	In November 2022-23: 6-1 Muss Era: 21-1 In December 2022-23: 5-1 Muss Era: 20-5 In January 2022-23: 4-5 Muss Era: 20-11 In February 2022-23: 4-5 Muss Era: 20-11 In March 2022-23: 4-5 Muss Era: 20-11 In March 2022-23: 4-5 Muss Era: 20-11 In March 2022-23: 0-0 Muss Era: 20-11 In March 2022-23: 0-0 Muss Era: 15-9 In April 2022-23: 0-0 Muss Era: 10-0 LED HIS TEAM IN SCORING (INCLUDES TIES) Player Player 18-19 19-20 20-21 21-22 22-23 Council IV 3 10 11 24 Davis 3 1 8 12 Graham 0 0 3 4 7 Johnson 0 5 RS 0 0 5 Walsh 1 1 1 1 1 LED MIS TEAM IN REBOUNDING (INCLUDES TIES) Player 1 1 <td>2+ Hogs Score 20+ FG% (Muss Era) 50% 3FG% (Muss Era) 40% REBOUNDING/TURNO Out-rebounding opp Out-rebounded by op <u>Rebounds are even</u> Grabbing 10+ off reb Forcing 15+ turnover</td> <td>10-1 (27-1 6+: 5-3 (21- DVERS Donent Dop.</td> <td>2022-23: 2) 49.9-40%: 6) 39.9-30% 2022-23: 2022-23: 2022-23: 2022-23: 2022-23: 2022-23:</td> <td>10-7 (54-2) : 7-3 (31-14) 17-3 5-9 0-2 10-10 13-5</td> <td>5) <40%) <30%: Muss Muss Muss Muss Muss</td> <td>25 (13-14) 10-7 (43-21) Era: 57-9 Era: 33-31 Era: 4-3 Era: 50-24 Era: 50-24 Era: 51-21</td>	2+ Hogs Score 20+ FG% (Muss Era) 50% 3FG% (Muss Era) 40% REBOUNDING/TURNO Out-rebounding opp Out-rebounded by op <u>Rebounds are even</u> Grabbing 10+ off reb Forcing 15+ turnover	10-1 (27-1 6+: 5-3 (21- DVERS Donent Dop.	2022-23: 2) 49.9-40%: 6) 39.9-30% 2022-23: 2022-23: 2022-23: 2022-23: 2022-23: 2022-23:	10-7 (54-2) : 7-3 (31-14) 17-3 5-9 0-2 10-10 13-5	5) <40%) <30%: Muss Muss Muss Muss Muss	25 (13-14) 10-7 (43-21) Era: 57-9 Era: 33-31 Era: 4-3 Era: 50-24 Era: 50-24 Era: 51-21	
In December 2022-23: 5-1 Muss Era: 20-5 In January 2022-23: 4-5 Muss Era: 19-14 In February 2022-23: 4-4 Muss Era: 20-11 In March 2022-23: 3-3 Muss Era: 15-9 In April 2022-23: 0-0 Muss Era: 10-10 Player 18-19 19-20 20-21 Player 18-19 19-20 20-21 21-22 Black 8 8 Brazile 0 2 2 Council IV 3 10 11 24 Davis 3 1 8 12 Graham 0 0 3 4 7 Johnson 0 5 RS 0 0 5 Walsh 1 1 1 1 1 LeD HIS TEAM IN REBOUNDING (INCLUDES TIES) Fraunus 2 2 Walsh 1 1 1 1 LeD HIS TEAM IN REBOUNDING (INCLUDES TIES) 2 2 2 <	In December 2022-23: 5-1 Muss Era: 20-5 In January 2022-23: 4-5 Muss Era: 20-11 In February 2022-23: 4-5 Muss Era: 20-11 In March 2022-23: 4-5 Muss Era: 20-11 In March 2022-23: 0-0 Muss Era: 20-11 In April 2022-23: 0-0 Muss Era: 20-11 In April 2022-23: 0-0 Muss Era: 0-0 LED HIS TEAM IN SCORING (INCLUDES TIES) Player Player 18-19 19-20 20-21 21-22 22-23 Career Black 8 8 8 8 8 8 8 Graham 0 0 3 4 7 Johnson 5 5 Walsh 1 1 1 1 1 1 1 LED HIS TEAM IN REBOUNDING (INCLUDES TIES) Player 18-19 19-20 20-21 21-22 22-23 Career Black 7 5 1 1 1 1 1 LED HIS TEAM	2+ Hogs Score 20+ FG% (Muss Era) 50% 3FG% (Muss Era) 40% REBOUNDING/TURNO Out-rebounding oppo Out-rebounded by op Rebounds are even Grabbing 10+ off reb Forcing 15+ turnover Committing less than	10-1 (27-1 6+: 5-3 (21- DVERS Donent Dop.	2022-23: 2) 49.9-40%: 6) 39.9-30% 2022-23: 2022-23: 2022-23: 2022-23: 2022-23: 2022-23:	10-7 (54-2) : 7-3 (31-14) 17-3 5-9 0-2 10-10 13-5	5) <40%) <30%: Muss Muss Muss Muss Muss	25 (13-14) 10-7 (43-21) Era: 57-9 Era: 33-31 Era: 4-3 Era: 50-24 Era: 50-24 Era: 51-21	
In January 2022-23: 4-5 Muss Era: 19-14 In February 2022-23: 4-4 Muss Era: 10-11 In March 2022-23: 4-4 Muss Era: 15-9 In April 2022-23: 0-0 Muss Era: 15-9 Player 18-19 19-20 20-21 21-22 22-23 Player 18-19 19-20 20-21 21-22 22-23 Career Black 8 8 8 8 8 Brazile 0 2 2 Council IV 3 10 11 24 Davis 3 1 8 12 Graham 0 0 3 4 7 Johnson 0 5 RS 0 0 5 5 Walsh 1 1 1 1 1 1 LED HIS TEAM IN REBOUNDING (INCLUDES TIES) Fereinant 1 1 LED HIS TEAM IN REBOUNDING (INCLUDES TIES) Fereinant 2 2 Black	$\begin{array}{c c c c c c c c c c c c c c c c c c c $	2+ Hogs Score 20+ FG% (Muss Era) 50% 3FG% (Muss Era) 40% REBOUNDING/TURNO Out-rebounding oppo Out-rebounded by op Rebounds are even Grabbing 10+ off reb Forcing 15+ turnover Committing less than BY MONTH	10-1 (27-1 6+: 5-3 (21- DVERS Donent Dop.	2022-23: 2) 49.9-40%: 6) 39.9-30% 2022-23: 2022-23: 2022-23: 2022-23: 2022-23: 2022-23:	10-7 (54-2) : 7-3 (31-14) 17-3 5-9 0-2 10-10 13-5 14-9	5) <40% <30%: Muss Muss Muss Muss Muss Muss	: 2-5 (13-14) 10-7 (43-21) Era: 57-9 Era: 33-31 Era: 4-3 Era: 50-24 Era: 50-24 Era: 69-21	
In February 2022-23: 4-4 Muss Era: 20-11 In March 2022-23: 3-3 Muss Era: 15-9 In April 2022-23: 0-0 Muss Era: 15-9 ILED HIS TEAM IN SCORING (INCLUDES TIES) Player 18-19 Player 18-19 19-20 20-21 21-22 22-23 Career Black 8 8 8 8 8 8 8 8 8 Council IV 3 10 11 24 24 22 3 1 1	In February 2022-23: 4-4 Muss Era: 20-11 In March 2022-23: 3-3 Muss Era: 15-9 In April 2022-23: 0-0 Muss Era: 15-9 In April 2022-23: 0-0 Muss Era: 0-0 LED HIS TEAM IN SCORING (INCLUDES TIES) Flaver 8 Player 18-19 19-20 20-21 21-22 22-23 Council IV 3 10 11 24 Davis 3 1 8 12 Graham 0 0 3 4 7 Johnson 0 5 RS 0 0 5 Kei Mitchell 0 2 11 0 13 14 Smith 5 5 5 5 5 5 Walsh 1 1 1 1 1 1 1 LED HIS TEAM IN REBOUNDING (INCLUDES TIES) Flaver 2 2 2 2 Player 18-19 19-20 20-21 21-2	2+ Hogs Score 20+ FG% (Muss Era) 50% 3FG% (Muss Era) 40% REBOUNDING/TURNO Out-rebounded by op Out-rebounded by op Rebounds are even Grabbing 10+ off reb Forcing 15+ turnover. Committing less thar BY MONTH In November	10-1 (27-1 6+: 5-3 (21- DVERS Donent Dop.	2022-23: 2) 49.9-40%; 6) 39.9-30% 2022-23: 2022-23: 2022-23: 2022-23: 2022-23: 2022-23: 2022-23: 2022-23:	10-7 (54-2) : 7-3 (31-14) 17-3 5-9 0-2 10-10 13-5 14-9 6-1	5) <40% <30%: Muss Muss Muss Muss Muss Muss	2:25 (13-14) 10-7 (43-21) Era: 57-9 Era: 33-31 Era: 4-3 Era: 50-24 Era: 50-24 Era: 69-21 Era: 69-21	
In March 2022-23: 3-3 2022-23: 0-0 Muss Era: 15-9 Muss Era: 0-0 LED HIS TEAM IN SCORING (INCLUDES TIES) Player 18-19 19-20 20-21 21-22 22-23 Player 18-19 19-20 20-21 21-22 22-23 Career Black 8 8 8 8 8 Brazile 0 2 2 2 Council IV 3 10 11 24 Davis 3 1 8 12 6 7 5 12 Johnson 0 5 RS 0 0 5 5 Walsh 1 1 1 1 1 1 LED HIS TEAM IN REBOUNDING (INCLUDES TIES) 2 2 2 2 Walsh 1 1 1 1 1 LED HIS TEAM IN REBOUNDING (INCLUDES TIES) Player 18-19 19-20 20-21 21-22 22-23 Black 7 5 12 2 2 <td>In March h April 2022-23: 3-3 2022-23: 0-0 Muss Era: 15-9 Muss Era: 0-0 LED HIS TEAM IN SCORING (INCLUDES TIES) Muss Era: 0-0 Player 18-19 19-20 20-21 21-22 22-23 Career Black 8 8 8 8 8 Brazile 0 2 2 2 2 Correct Council IV 3 10 11 24<!--</td--><td>2+ Hogs Score 20+ FG% (Muss Era) 50% 3FG% (Muss Era) 40% REBOUNDING/TURNO Out-rebounding opp Out-rebounded by op Rebounds are even Grabbing 10+ off reb Forcing 15+ turnover Committing less thar BY MONTH In November In December</td><td>10-1 (27-1 6+: 5-3 (21- DVERS Donent Dop.</td><td>2022-23: 2) 49.9-40%: 6) 39.9-30% 2022-23: 2022-23: 2022-23: 2022-23: 2022-23: 2022-23: 2022-23: 2022-23: 2022-23:</td><td>10-7 (54-2) : 7-3 (31-14) 17-3 5-9 0-2 10-10 13-5 14-9 6-1 5-1</td><td>5) <40% <30%: Muss Muss Muss Muss Muss Muss Muss Mus</td><td>: 2-5 (13-14) 10-7 (43-21) Era: 57-9 Era: 33-31 Era: 4-3 Era: 50-24 Era: 50-24 Era: 69-21 Era: 69-21 Era: 21-1 Era: 20-5</td></td>	In March h April 2022-23: 3-3 2022-23: 0-0 Muss Era: 15-9 Muss Era: 0-0 LED HIS TEAM IN SCORING (INCLUDES TIES) Muss Era: 0-0 Player 18-19 19-20 20-21 21-22 22-23 Career Black 8 8 8 8 8 Brazile 0 2 2 2 2 Correct Council IV 3 10 11 24 </td <td>2+ Hogs Score 20+ FG% (Muss Era) 50% 3FG% (Muss Era) 40% REBOUNDING/TURNO Out-rebounding opp Out-rebounded by op Rebounds are even Grabbing 10+ off reb Forcing 15+ turnover Committing less thar BY MONTH In November In December</td> <td>10-1 (27-1 6+: 5-3 (21- DVERS Donent Dop.</td> <td>2022-23: 2) 49.9-40%: 6) 39.9-30% 2022-23: 2022-23: 2022-23: 2022-23: 2022-23: 2022-23: 2022-23: 2022-23: 2022-23:</td> <td>10-7 (54-2) : 7-3 (31-14) 17-3 5-9 0-2 10-10 13-5 14-9 6-1 5-1</td> <td>5) <40% <30%: Muss Muss Muss Muss Muss Muss Muss Mus</td> <td>: 2-5 (13-14) 10-7 (43-21) Era: 57-9 Era: 33-31 Era: 4-3 Era: 50-24 Era: 50-24 Era: 69-21 Era: 69-21 Era: 21-1 Era: 20-5</td>	2+ Hogs Score 20+ FG% (Muss Era) 50% 3FG% (Muss Era) 40% REBOUNDING/TURNO Out-rebounding opp Out-rebounded by op Rebounds are even Grabbing 10+ off reb Forcing 15+ turnover Committing less thar BY MONTH In November In December	10-1 (27-1 6+: 5-3 (21- DVERS Donent Dop.	2022-23: 2) 49.9-40%: 6) 39.9-30% 2022-23: 2022-23: 2022-23: 2022-23: 2022-23: 2022-23: 2022-23: 2022-23: 2022-23:	10-7 (54-2) : 7-3 (31-14) 17-3 5-9 0-2 10-10 13-5 14-9 6-1 5-1	5) <40% <30%: Muss Muss Muss Muss Muss Muss Muss Mus	: 2-5 (13-14) 10-7 (43-21) Era: 57-9 Era: 33-31 Era: 4-3 Era: 50-24 Era: 50-24 Era: 69-21 Era: 69-21 Era: 21-1 Era: 20-5	
LED HIS TEAM IN SCORING (INCLUDES TIES) Player 18-19 19-20 20-21 21-22 22-23 Career Black 8 8 8 8 8 8 Brazile 0 2 2 2 2 2 2 Council IV 3 10 11 24 24 2 2 Graham 0 0 3 4 7 5 3 1 8 12 3 10 13 3 1 8 12 3 10 13 3 1 8 12 3 10 13 3 1 10 13 3 1 10 13 3 1<	LED HIS TEAM IN SCORING (INCLUDES TIES) Player 18-19 19-20 20-21 21-22 22-23 Career Black 8 8 8 8 8 8 Brazile 0 2 2 2 2 2 2 Council IV 3 10 11 24 24 2 3 10 11 24 Davis 3 10 11 24 3 10 124 Davis 3 10 1 24 3 10 124 Davis 0 0 3 4 7 3 10 13 Khi Mitchell 0 2 11 0 13 1 1 LED HIS TEAM IN REBOUNDING (INCLUDES TIES) Player 18-19 19-20 20-21 21-22 22-23 Career Black 2 2 2 2 2 2 2 2 2 <td< td=""><td>2+ Hogs Score 20+ FG% (Muss Era) 50% 3FG% (Muss Era) 40% REBOUNDING/TURNO Out-rebounding opp Out-rebounded by op Rebounds are even Grabbing 10+ off reb Forcing 15+ turnover Committing less than BY MONTH In November In December In January</td><td>10-1 (27-1 6+: 5-3 (21- DVERS Donent Dop.</td><td>2022-23: 2) 499-40% 6) 399-30% 2022-23: 2022-23: 2022-23: 2022-23: 2022-23: 2022-23: 2022-23: 2022-23: 2022-23: 2022-23: 2022-23:</td><td>10-7 (54-2) 7-3 (31-14) 17-3 5-9 0-2 10-10 13-5 14-9 6-1 5-1 4-5</td><td>5) <40% <30%: Muss Muss Muss Muss Muss Muss Muss Mus</td><td>: 2-5 (13-14) 10-7 (43-21) Era: 57-9 Era: 33-31 Era: 4-3 Era: 50-24 Era: 50-24 Era: 50-24 Era: 69-21 Era: 20-5 Era: 20-5 Era: 19-14</td></td<>	2+ Hogs Score 20+ FG% (Muss Era) 50% 3FG% (Muss Era) 40% REBOUNDING/TURNO Out-rebounding opp Out-rebounded by op Rebounds are even Grabbing 10+ off reb Forcing 15+ turnover Committing less than BY MONTH In November In December In January	10-1 (27-1 6+: 5-3 (21- DVERS Donent Dop.	2022-23: 2) 499-40% 6) 399-30% 2022-23: 2022-23: 2022-23: 2022-23: 2022-23: 2022-23: 2022-23: 2022-23: 2022-23: 2022-23: 2022-23:	10-7 (54-2) 7-3 (31-14) 17-3 5-9 0-2 10-10 13-5 14-9 6-1 5-1 4-5	5) <40% <30%: Muss Muss Muss Muss Muss Muss Muss Mus	: 2-5 (13-14) 10-7 (43-21) Era: 57-9 Era: 33-31 Era: 4-3 Era: 50-24 Era: 50-24 Era: 50-24 Era: 69-21 Era: 20-5 Era: 20-5 Era: 19-14	
Player 18-19 19-20 20-21 21-22 22-23 Career Black 8 8 8 8 8 8 Brazile 0 2 2 2 2 2 2 Council IV 3 10 11 24 24 2 2 Graham 0 0 3 4 7 3 10 11 24 Johnson 0 5 RS 0 0 5 K 10 13 Khi Mitchell 0 2 11 0 13 K 1 1 1 LED HIS TEAM IN REBOUNDING (INCLUDES TIES) Flack 2 3 3 3 3 3 3 3 3 3 3 3	Player 18-19 19-20 20-21 21-22 22-23 Career Black 8 8 Brazile 0 2 2 Council IV 3 10 11 24 Davis 3 1 8 12 Graham 0 0 3 4 7 Johnson 0 5 RS 0 5 Kei Mitchell 0 2 11 0 13 Khi Mitchell 0 0 4 0 4 Smith 5 5 5 5 Valsh 1 1 1 1 LED HIS TEAM IN REBOUNDING (INCLUDES TIES) Player 18-19 19-20 20-21 21-22 22-23 Career Black 2 0 5 7 5 12 Council IV 4 3 2 9 2 2 5 7 Graham	2+ Hogs Score 20+ FG% (Muss Era) 50% 3FG% (Muss Era) 40% REBOUNDING/TURNO Out-rebounding opp Out-rebounded by or Rebounds are even Grabbing 10+ off reb Forcing 15+ turnover Committing less thar BY MONTH In November In December In January In February In Karch	10-1 (27-1 6+: 5-3 (21- DVERS Donent Dop.	2022-23: 2) 499-40% 6) 399-30% 2022-23: 2022-23: 2022-23: 2022-23: 2022-23: 2022-23: 2022-23: 2022-23: 2022-23: 2022-23: 2022-23: 2022-23:	10-7 (54-2): :7-3 (31-14) 17-3 5-9 0-2 10-10 13-5 14-9 6-1 5-1 4-5 4-5 4-4 3-3	5) <40% <30%: Muss Muss Muss Muss Muss Muss Muss Mus	: 2-5 (13-14) 10-7 (43-21) Era: 33-31 Era: 33-31 Era: 4-3 Era: 50-24 Era: 51-21 Era: 69-21 Era: 20-5 Era: 19-14 Era: 20-11 Era: 15-9	
Black 8 8 Brazile 0 2 2 Council IV 3 10 11 24 Davis 3 1 8 12 Graham 0 0 3 4 7 Johnson 0 5 RS 0 0 5 Kel Mitchell 0 2 11 0 13 Khi Mitchell 0 2 11 0 13 Khi Mitchell 0 2 11 0 13 Khi Mitchell 5 5 Walsh 1 1 1 1 1 1 1 LED HIS TEAM IN REBOUNDING (INCLUDES TIES) Player 18-19 19-20 20-21 21-22 22-23 Career Black 2 2 2 2 3 12 2 Brazile 7 5 12 2 3 9 3 2 9 Davi	Black 8 8 Brazile 0 2 2 Council IV 3 10 11 24 Davis 3 1 8 12 Graham 0 0 3 4 7 Johnson 0 5 RS 0 0 5 Kel Mitchell 0 2 11 0 13 Khi Mitchell 0 2 11 0 13 Khi Mitchell 0 2 11 1 1 LED HIS TEAM IN REBOUNDING (///CLUDES T/ES) Player 1 1 Player 18-19 19-20 20-21 21-22 22-23 Career Black 7 5 12 Council IV 4 3 2 9 Davis 2 0 5 7 6 7 5 7 Graham 0 6 8 2 16 Johnson	2+ Hogs Score 20+ FG% (Muss Era) 50% 3FG% (Muss Era) 40% REBOUNDING/TURNO Out-rebounding opp Out-rebounded by or Rebounds are even Grabbing 10+ off reb Forcing 15+ turnover Committing less thar BY MONTH In November In December In January In February In Karch	*: 10-1 (27-) 6+: 5-3 (21- IVERS ponent pp. s n 15 TO	2022-23: 2) 499-40% 6) 399-30% 2022-23: 2022-23: 2022-23: 2022-23: 2022-23: 2022-23: 2022-23: 2022-23: 2022-23: 2022-23: 2022-23: 2022-23: 2022-23: 2022-23:	10-7 (54-2): :7-3 (31-14) 17-3 5-9 0-2 10-10 13-5 14-9 6-1 5-1 4-5 4-4 3-3 0-0	5) <40% <30%: Muss Muss Muss Muss Muss Muss Muss Mus	: 2-5 (13-14) 10-7 (43-21) Era: 33-31 Era: 33-31 Era: 4-3 Era: 50-24 Era: 51-21 Era: 69-21 Era: 20-5 Era: 19-14 Era: 20-11 Era: 15-9	
Brazile 0 2 2 Council IV 3 10 11 24 Davis 3 1 8 12 Graham 0 0 3 4 7 Johnson 0 5 RS 0 0 5 Kei Mitchell 0 2 11 0 13 Khi Mitchell 0 4 0 4 Smith 5 5 5 Walsh 1 1 1 LED HIS TEAM IN REBOUNDING (INCLUDES TIES) Player 18-19 19-20 20-21 21-22 22-23 Career Black 2 2 2 Brazile 7 5 12 Council IV 4 3 2 9 Davis 2 0 5 7 6 7 5 12	Brazile 0 2 2 Council IV 3 10 11 24 Davis 3 1 8 12 Graham 0 0 3 4 7 Johnson 0 5 RS 0 0 5 Kel Mitchell 0 2 11 0 13 Khi Mitchell 0 0 4 0 4 Smith 5 5 5 5 Walsh 1 1 1 1 LED HIS TEAM IN REBOUNDING (INCLUDES TIES) Player 18-19 19-20 20-21 21-22 22 2 Brazile 7 5 12 2 2 3 1 Using 2 0 2 2 2 2 3 Brazile 7 5 12 2 2 2 2 3 2 9 3 2 9	2+ Hogs Score 20+ FG% (Muss Era) 50% 3FG% (Muss Era) 40% REBOUNDING/TURNO Out-rebounding opp Out-rebounded by op Rebounds are even Grabbing 10+ off reb Forcing 15+ turnover Committing less than BY MONTH In November In January In February In March In April LED HIS TEAM IN	:: 10-1 (27-5 6+: 5-3 (21- WERS onent op. s n 15 TO	2022-23: 2) 499-40% 6) 399-30% 2022-23: 2022-23: 2022-23: 2022-23: 2022-23: 2022-23: 2022-23: 2022-23: 2022-23: 2022-23: 2022-23: 2022-23: 2022-23:	10-7 (54-2! :7-3 (31-14) 17-3 5-9 0-2 10-10 13-5 14-9 6-1 5-1 4-5 4-5 4-4 3-3 0-0 CLUDES	5) <40% <30%: Muss Muss Muss Muss Muss Muss Muss Mus	255 (13-14) 10-7 (43-21) Era: 57-9 Era: 33-31 Era: 4-3 Era: 50-24 Era: 5	
Council IV 3 10 11 24 Davis 3 1 8 12 Graham 0 0 3 4 7 Johnson 0 5 RS 0 0 5 Kel Mitchell 0 2 11 0 13 Khi Mitchell 0 0 4 0 4 Smith 5 5 5 Walsh 1 1 LED HIS TEAM IN REBOUNDING (INCLUDES TIES) 1 1 1 1 LED HIS TEAM IN REBOUNDING (INCLUDES TIES) 2 2 2 Black 7 5 12 2 Brazile 7 5 12 2 Council IV 4 3 2 9 Davis 2 0 5 7 6	Council IV 3 10 11 24 Davis 3 1 8 12 Graham 0 0 3 4 7 Johnson 0 5 RS 0 0 5 Kei Mitchell 0 2 11 0 13 Khi Mitchell 0 0 4 0 4 Smith 5 5 5 5 Walsh 1 1 LED HIS TEAM IN REBOUNDING (INCLUDES TIES) Player 18-19 19-20 20-21 21-22 22-23 Career Black 2 0 2 7 5 12 Council IV 4 3 2 9 Davis 2 0 5 7 Graham 0 6 8 2 16 Johnson 2 8 RS 2 4 16	2+ Hogs Score 20+ FG% (Muss Era) 50% 3FG% (Muss Era) 40% REBOUNDING/TURNO Out-rebounding oppo Out-rebounded by op Rebounds are even Grabbing 10+ off reb Forcing 15+ turnover Committing less than BY MONTH In November In January In February In February In February In April LED HIS TEAM II Player 18-19	:: 10-1 (27-5 6+: 5-3 (21- WERS onent op. s n 15 TO	2022-23: 2) 499-40% 6) 399-30% 2022-23: 2022-23: 2022-23: 2022-23: 2022-23: 2022-23: 2022-23: 2022-23: 2022-23: 2022-23: 2022-23: 2022-23: 2022-23:	10-7 (54-2! :7-3 (31-14) 17-3 5-9 0-2 10-10 13-5 14-9 6-1 5-1 4-5 4-5 4-4 3-3 0-0 CLUDES	5) <40% <30%: Muss Muss Muss Muss Muss Muss Muss Mus	:25 (13-14) 10-7 (43-21) Era: 57-9 Era: 33-31 Era: 4-3 Era: 57-24 Era: 57-21 Era: 57-21 Era: 69-21 Era: 20-5 Era: 20-5 Era: 20-1 Era: 20-1 Era: 20-1 Era: 20-1 Era: 20-1 Era: 20-1 Era: 20-1 Era: 20-1 Banda (1) (1) (1) (1) (1) (1) (1) (1) (1) (1)	
Davis 3 1 8 12 Graham 0 0 3 4 7 Johnson 0 5 RS 0 0 5 Kel Mitchell 0 2 11 0 13 Khi Mitchell 0 0 4 0 4 Smith 5 5 5 Walsh 1 1 1 LED HIS TEAM IN REBOUNDING (INCLUDES TIES) Player 18-19 19-20 20-21 21-22 22-23 Career Black 2 2 2 Brazile 7 5 12 Council IV 4 3 2 9 Davis 2 0 5 7 Graham 0 6 8 2 16 16	Davis 3 1 8 12 Graham 0 0 3 4 7 Johnson 0 5 RS 0 0 5 Kel Mitchell 0 2 11 0 13 Khi Mitchell 0 0 4 0 4 Smith 5 5 5 5 Walsh 1 1 1 1 LED HIS TEAM IN REBOUNDING (///CLUDES T/ES) Player 18-19 19-20 20-21 21-22 22-23 Career Black 2 <t< td=""><td>2+ Hogs Score 20+ FG% (Muss Era) 50% 3FG% (Muss Era) 40% REBOUNDING/TURNO Out-rebounding oppo Out-rebounded by op Rebounds are even Grabbing 10+ off reb Forcing 15+ turnover: Committing less thar BY MONTH In November In January In February In March In April LED HIS TEAM IP Player 18-19 Black</td><td>:: 10-1 (27-5 6+: 5-3 (21- WERS onent op. s n 15 TO</td><td>2022-23: 2) 499-40% 6) 399-30% 2022-23: 2022-23: 2022-23: 2022-23: 2022-23: 2022-23: 2022-23: 2022-23: 2022-23: 2022-23: 2022-23: 2022-23: 2022-23:</td><td>10-7 (54-2) 7-3 (31-14) 17-3 5-9 0-2 10-10 13-5 14-9 6-1 5-1 4-5 4-4 3-3 0-0 CLUDES 21-22</td><td>5) <40% <30%: Muss Muss Muss Muss Muss Muss Muss Mus</td><td>255 (13-14) 10-7 (43-21) Era: 57-9 Era: 33-31 Era: 4-3 Era: 50-24 Era: 50-24 Era: 50-24 Era: 69-21 Era: 69-21 Era: 20-1 Era: 20-1 E</td></t<>	2+ Hogs Score 20+ FG% (Muss Era) 50% 3FG% (Muss Era) 40% REBOUNDING/TURNO Out-rebounding oppo Out-rebounded by op Rebounds are even Grabbing 10+ off reb Forcing 15+ turnover: Committing less thar BY MONTH In November In January In February In March In April LED HIS TEAM IP Player 18-19 Black	:: 10-1 (27-5 6+: 5-3 (21- WERS onent op. s n 15 TO	2022-23: 2) 499-40% 6) 399-30% 2022-23: 2022-23: 2022-23: 2022-23: 2022-23: 2022-23: 2022-23: 2022-23: 2022-23: 2022-23: 2022-23: 2022-23: 2022-23:	10-7 (54-2) 7-3 (31-14) 17-3 5-9 0-2 10-10 13-5 14-9 6-1 5-1 4-5 4-4 3-3 0-0 CLUDES 21-22	5) <40% <30%: Muss Muss Muss Muss Muss Muss Muss Mus	255 (13-14) 10-7 (43-21) Era: 57-9 Era: 33-31 Era: 4-3 Era: 50-24 Era: 50-24 Era: 50-24 Era: 69-21 Era: 69-21 Era: 20-1 Era: 20-1 E	
Johnson 0 5 RS 0 0 5 Kel Mitchell 0 2 11 0 13 Khi Mitchell 0 0 4 0 4 Smith 5 5 Walsh 1 1 LED HIS TEAM IN REBOUNDING (INCLUDES TIES) Player 18-19 19-20 20-21 21-22 22-23 Career Black 2 2 2 2 Brazile 7 5 12 2 2 Gouncil IV 4 3 2 9 9 3 2 9 3 2 16 Graham 0 6 8 2 16 16 16	Johnson 0 5 RS 0 0 5 Kel Mitchell 0 2 11 0 13 Khi Mitchell 0 0 4 0 4 Smith 5 5 5 5 Walsh 1 1 1 1 LED HIS TEAM IN REBOUNDING (INCLUDES TIES) Player 18-19 19-20 20-21 21-22 22-23 Career Black 2 2 2 2 3 Brazile 7 5 12 Council IV 4 3 2 9 3 2 9 Davis 2 0 5 7 6 Johnson 2 8 RS 2 16 Johnson 2 8 RS 2 16	2+ Hogs Score 20+ FG% (Muss Era) 50% 3FG% (Muss Era) 40% REBOUNDING/TURNO Out-rebounding opp Out-rebounded by op Rebounds are even Grabbing 10+ off reb Forcing 15+ turnover Committing less than BY MONTH In November In January In February In April LED HIS TEAM IN Player 18-19 Black Brazile	:: 10-1 (27-5 6+: 5-3 (21- WERS onent op. s n 15 TO	2022-23: 2) 499-40% 6) 399-30% 2022-23: 2022	10-7 (54-2! 7-3 (31-14) 17-3 5-9 0-2 10-10 13-5 14-9 6-1 5-1 4-5 4-4 3-3 0-0 CLUDES 21-22 0	5) (40%) Muss Muss Muss Muss Muss Muss Muss Mus	:25 (13-14) 10-7 (43-21) Era: 57-9 Era: 33-31 Era: 4-3 Era: 50-24 Era: 51-21 Era: 20-1 Era: 20-2 Era: 20-2	
Kel Mitchell 0 2 11 0 13 Khi Mitchell 0 0 4 0 4 Smith 5 5 Walsh 1 1 1 LED HIS TEAM IN REBOUNDING (INCLUDES TIES) Player 18-19 19-20 20-21 21-22 22-23 Career Black 2	Kel Mitchell 0 2 11 0 13 Khi Mitchell 0 0 4 0 4 Smith 5 5 Walsh 1 1 LED HIS TEAM IN REBOUNDING (INCLUDES TIES) Player 18-19 19-20 20-21 21-22 22-23 Career Black 2 2 2 Brazile 7 5 12 Council IV 4 3 2 9 Davis 2 0 5 7 Graham 0 6 8 2 16 Johnson 2 8 RS 2 4 16	2+ Hogs Score 20+ FG% (Muss Era) 50% 3FG% (Muss Era) 40% REBOUNDING/TURNO Out-rebounding oppo Out-rebounding oppo Out-rebounds are even Grabbing 10+ off reb Forcing 15+ turnover Committing less than BY MONTH In November In January In February In April LED HIS TEAM II Player 18-19 Black Brazile Council IV Davis	: 10-1 (27- b+: 5-3 (21- WERS onent op. s n 15 TO N SCO 19-2	2022-23: 2) 499-40% 6) 399-30% 2022-23:	10-7 (54-2): 7-3 (31-14) 17-3 5-9 0-2 10-10 13-5 14-9 6-1 5-1 4-5 4-4 4-5 4-5 4-4 3-3 0-0 21-22 0 10 1	5) 40% Muss Muss Muss Muss Muss Muss Muss Mus	:25 (13-14) 10-7 (43-21) Era: 57-9 Era: 33-31 Era: 4-3 Era: 50-24 Era: 51-21 Era: 69-21 Era: 69-21 Era: 20-11 Era: 20-11 Era: 15-9 Era: 0-0 Era: 0-0 Era: 0-0 Era: 21-1 Era: 21-1 Era: 15-9 Era: 0-0 Era: 21-1 Era: 21-1	
Khi Mitchell 0 0 4 0 4 Smith 5 5 Walsh 1 1 1 LED HIS TEAM IN REBOUNDING (INCLUDES TIES) Player 18-19 19-20 20-21 21-22 22-23 Career Black 2 2 2 2 2 2 3 2 9 2 3 2 9 Davis 2 0 5 7 Graham 0 6 8 2 16	Khi Mitchell 0 0 4 0 4 Smith 5 5 Walsh 1 1 LED HIS TEAM IN REBOUNDING (INCLUDES T/ES) Player 18-19 19-20 20-21 21-22 22-23 Career Black 7 5 12 Council IV 4 3 2 9 Davis 2 0 5 7 Graham 0 6 8 2 16 Johnson 2 8 RS 2 4 16 Khel Mitchell 0 5 8 4 17	2+ Hogs Score 20+ FG% (Muss Era) 50% 3FG% (Muss Era) 40% REBOUNDING/TURNO Out-rebounding opp Out-rebounded by op Rebounds are even Grabbing 10+ off reb Forcing 15+ turnover Committing less thar BY MONTH In November In January In February In April LED HIS TEAM ID Player 18-19 Black Brazile Council IV Davis Graham	: 10-1 (27-3 : 5-3 (21- WERS Donent Dp. S n 15 TO N SCOI 19-2 0	2022-23: 2) 499-40% 6) 399-30% 2022-23: 2022	10-7 (54-2): 7-3 (31-14) 17-3 5-9 0-2 10-10 13-5 14-9 6-1 5-1 4-5 4-4 3-3 0-0 21-22 0 10 1 3	5) (40%) Muss Muss Muss Muss Muss Muss Muss Mus	:25 (13-14) 10-7 (43-21) Era: 57-9 Era: 33-31 Era: 4-3 Era: 50-24 Era: 50-24 Era: 50-24 Era: 50-24 Era: 69-21 Era: 69-21 Era: 20-1 Era:	
Smith 5 5 Walsh 1 1 1 LED HIS TEAM IN REBOUNDING (INCLUDES TIES) Player 18-19 19-20 20-21 21-22 22-23 Career Black 2 2 2 2 2 2 3 12 2 2 3 12 2 3 3 2 9 3 2 9 3 2 9 3 2 9 3 2 9 3 3 2 9 3 3 2 9 3 3 7 5 12 2 3 3 1 3 <td< td=""><td>Smith 5 5 Walsh 1 1 LED HIS TEAM IN REBOUNDING (INCLUDES TIES) Player Player 18-19 19-20 20-21 21-22 22-23 Career Black 2 <</td><td>2+ Hogs Score 20+ FG% (Muss Era) 50% 3FG% (Muss Era) 40% REBOUNDING/TURNO Out-rebounding opp Out-rebounded by op Rebounds are even Grabbing 10+ off reb Forcing 15+ turnover Committing less than BY MONTH In November In January In Gecmber In January In April LED HIS TEAM IT Player 18-19 Black Brazile Council IV Davis Graham Johnson 0</td><td>: 10-1 (27-5): (27-5): (27-5): (27-5): (27-5): (27-5): (27-5): (27-5): (27-5): (27-5)</td><td>2022-23: 2) 499-40% 6) 399-30% 2022-23: 2022</td><td>10-7 (54-2): 7-3 (31-14) 17-3 5-9 0-2 10-10 13-5 14-9 6-1 5-1 4-5 4-4 3-3 0-0 21-22 0 10 1 3 0 0</td><td>5) (40%) Muss Muss Muss Muss Muss Muss Muss Mus</td><td>225 (13-14) 10-7 (43-21) Era: 57-9 Era: 33-31 Era: 4-3 Era: 50-24 Era: 50-21 Era: 50-21 Era: 50-21 Era: 50-21 Era: 50-21 Era: 50-21 Era: 20-11 Era: 50-25 Era: 20-15 Era: 20-11 Era: 50-25 Era: 50-25</td></td<>	Smith 5 5 Walsh 1 1 LED HIS TEAM IN REBOUNDING (INCLUDES TIES) Player Player 18-19 19-20 20-21 21-22 22-23 Career Black 2 <	2+ Hogs Score 20+ FG% (Muss Era) 50% 3FG% (Muss Era) 40% REBOUNDING/TURNO Out-rebounding opp Out-rebounded by op Rebounds are even Grabbing 10+ off reb Forcing 15+ turnover Committing less than BY MONTH In November In January In Gecmber In January In April LED HIS TEAM IT Player 18-19 Black Brazile Council IV Davis Graham Johnson 0	: 10-1 (27-5): (27-5): (27-5): (27-5): (27-5): (27-5): (27-5): (27-5): (27-5): (27-5)	2022-23: 2) 499-40% 6) 399-30% 2022-23: 2022	10-7 (54-2): 7-3 (31-14) 17-3 5-9 0-2 10-10 13-5 14-9 6-1 5-1 4-5 4-4 3-3 0-0 21-22 0 10 1 3 0 0	5) (40%) Muss Muss Muss Muss Muss Muss Muss Mus	225 (13-14) 10-7 (43-21) Era: 57-9 Era: 33-31 Era: 4-3 Era: 50-24 Era: 50-21 Era: 50-21 Era: 50-21 Era: 50-21 Era: 50-21 Era: 50-21 Era: 20-11 Era: 50-25 Era: 20-15 Era: 20-11 Era: 50-25 Era: 50-25	
Waish 1 1 LED HIS TEAM IN REBOUNDING (INCLUDES TIES) Player 18-19 19-20 20-21 21-22 22-23 Career Black 2 2 2 2 2 2 Brazile 7 5 12 2 9 9 Davis 2 0 5 7 Graham 0 6 8 2 16	Walsh 1 1 LED HIS TEAM IN REBOUNDING (INCLUDES TIES) Player 18-19 19-20 20-21 21-22 22-23 Career Black 2 3 2 9 2 3 2 9 2 3 2 9 2 3 2 3 2 9 2 3 2 16 3 2 3 <td>2+ Hogs Score 20+ FG% (Muss Era) 50% 3FG% (Muss Era) 40% REBOUNDING/TURNO Out-rebounding oppo Out-rebounding oppo Out-rebounds are even Grabbing 10+ off reb Forcing 15+ turnover Committing less than BY MONTH In November In January In February In February In April LED HIS TEAM II Player 18-19 Black Brazile Council IV Davis Graham Johnson 0 Kel Mitchell</td> <td>::10-1 (27-7 :*:53 (211 Sonent pp. \$ \$ 15 TO 19-2 0 5 0</td> <td>2022-23: 2) 499-40% 6) 399-30% 2022-23: 2022</td> <td>10-7 (54-2): 7-3 (31-14) 17-3 5-9 0-2 10-10 13-5 14-9 6-1 5-1 4-4 4-5 4-4 3-3 0-0 21-22 0 10 1 3 0 0 11 3 0 0 11 1 1 1 1 1 1 1 1 1 1 1 1</td> <td>5) (40%) Muss Muss Muss Muss Muss Muss Muss Mus</td> <td>255 (13-14) 10-7 (43-21) Era: 57-9 Era: 33-31 Era: 4-3 Era: 50-24 Era: 50-24 Era: 50-24 Era: 50-21 Era: 60-21 Era: 60-21 Era: 20-5 Era: 90-14 Era: 20-15 Era: 90-14 Era: 20-11 Era: 70-14 Era: 20-11 Era: 70-14 Era: 20-11 Era: 70-14 Era: 70-14 E</td>	2+ Hogs Score 20+ FG% (Muss Era) 50% 3FG% (Muss Era) 40% REBOUNDING/TURNO Out-rebounding oppo Out-rebounding oppo Out-rebounds are even Grabbing 10+ off reb Forcing 15+ turnover Committing less than BY MONTH In November In January In February In February In April LED HIS TEAM II Player 18-19 Black Brazile Council IV Davis Graham Johnson 0 Kel Mitchell	::10-1 (27-7 :*:53 (211 Sonent pp. \$ \$ 15 TO 19-2 0 5 0	2022-23: 2) 499-40% 6) 399-30% 2022-23: 2022	10-7 (54-2): 7-3 (31-14) 17-3 5-9 0-2 10-10 13-5 14-9 6-1 5-1 4-4 4-5 4-4 3-3 0-0 21-22 0 10 1 3 0 0 11 3 0 0 11 1 1 1 1 1 1 1 1 1 1 1 1	5) (40%) Muss Muss Muss Muss Muss Muss Muss Mus	255 (13-14) 10-7 (43-21) Era: 57-9 Era: 33-31 Era: 4-3 Era: 50-24 Era: 50-24 Era: 50-24 Era: 50-21 Era: 60-21 Era: 60-21 Era: 20-5 Era: 90-14 Era: 20-15 Era: 90-14 Era: 20-11 Era: 70-14 Era: 20-11 Era: 70-14 Era: 20-11 Era: 70-14 Era: 70-14 E	
Player 18-19 19-20 20-21 21-22 22-23 Career Black 2	Player 18-19 19-20 20-21 21-22 22-23 Career Black 2 2 2 2 2 2 2 2 2 2 2 2 2 2 2 3 2 9 2 0 10 4 3 2 9 Davis 2 0 5 7 Graham 0 6 8 2 16 Johnson 2 8 RS 2 4 16 Khel Mitchell 0 5 8 4 17	2+ Hogs Score 20+ FG% (Muss Era) 50% 3FG% (Muss Era) 40% REBOUNDING/TURNO Out-rebounding opp Out-rebounded by of Rebounds are even Grabbing 10+ off reb Forcing 15+ turnover Committing less thar BY MONTH In November In December In January In February In April LED HIS TEAM II Player Black Brazile Council IV Davis Graham Johnson 0 Kel Mitchell	::10-1 (27-7 :*:53 (211 Sonent pp. \$ \$ 15 TO 19-2 0 5 0	2022-23: 2) 499-40% 6) 399-30% 2022-23: 2022	10-7 (54-2): 7-3 (31-14) 17-3 5-9 0-2 10-10 13-5 14-9 6-1 5-1 4-4 4-5 4-4 3-3 0-0 21-22 0 10 1 3 0 0 11 3 0 0 11 1 1 1 1 1 1 1 1 1 1 1 1	5) (40%) Muss Muss Muss Muss Muss Muss Muss Mus	25 (13-14) 10-7 (43-21) Era: 57-9 Era: 33-31 Era: 4-3 Era: 50-24 Era: 50-24 Era: 50-24 Era: 50-24 Era: 50-24 Era: 69-21 Era: 69-21 Era: 69-21 Era: 0-14 Era: 20-11 Era: 15-9 Era: 0-0 Era: 0-0 Era: 0-0 Era: 0-0 Era: 0-1 Era: 15-9 Era: 0-0 Era: 0-1 Era: 15-9 Era: 15-	
Player 18-19 19-20 20-21 21-22 22-23 Career Black 2	Player 18-19 19-20 20-21 21-22 22-23 Career Black 2 2 2 2 2 2 2 2 2 2 2 2 2 2 2 3 2 9 2 0 10 4 3 2 9 Davis 2 0 5 7 Graham 0 6 8 2 16 Johnson 2 8 RS 2 4 16 Khel Mitchell 0 5 8 4 17	2+ Hogs Score 20+ FG% (Muss Era) 50% 3FG% (Muss Era) 40% REBOUNDING/TURNO Out-rebounding opp Out-rebounded by op Rebounds are even Grabbing 10+ off reb Forcing 15+ turnover Committing less than BY MONTH In November In January In Gecember In January In April LED HIS TEAM IT Player 18-19 Black Brazile Council IV Davis Graham Johnson 0 Kel Mitchell Smith	::10-1 (27-7 :*:53 (211 Sonent pp. \$ \$ 15 TO 19-2 0 5 0	2022-23: 2) 499-40% 6) 399-30% 2022-23: 2022	10-7 (54-2): 7-3 (31-14) 17-3 5-9 0-2 10-10 13-5 14-9 6-1 5-1 4-4 4-5 4-4 3-3 0-0 21-22 0 10 1 3 0 0 11 3 0 0 11 1 1 1 1 1 1 1 1 1 1 1 1	5) (40%) Muss Muss Muss Muss Muss Muss Muss Mus	225 (13-14) 10-7 (43-21) Era: 57-9 Era: 33-31 Era: 4-3 Era: 50-24 Era: 51-21 Era: 50-24 Era: 50-21 Era: 50-24 Era: 50-24 Era: 50-21 Era: 50-21 Era: 50-21 Era: 20-1 Era: 20-1 Era: 20-1 Era: 20-1 Era: 20-1 Era: 20-1 Era: 0-20 Era: 50-24 Era: 0-20 Era: 0-20 Era: 0-20 Era: 50-24 Era: 50-24 Era: 0-20 Era: 0-20 Era: 50-24 Era: 50-24 Era: 0-20 Era: 50-24 Era: 50-24 Era: 0-20 Era: 50-24 Era: 50-24 Er	
Black 2 2 Brazile 7 5 12 Council IV 4 3 2 9 Davis 2 0 5 7 Graham 0 6 8 2 16	Black 2 2 Brazile 7 5 12 Council IV 4 3 2 9 Davis 2 0 5 7 Graham 0 6 8 2 16 Johnson 2 8 RS 2 4 16 Khel Mitchell 0 5 8 4 17	2+ Hogs Score 20+ FG% (Muss Era) 50% 3FG% (Muss Era) 40% REBOUNDING/TURNO Out-rebounding opp Out-rebounded by op Rebounds are even Grabbing 10+ off reb Forcing 15+ turnover Committing less than BY MONTH In November In January In Gecember In January In February In March In March In April LED HIS TEAM IP Plack Brazile Council IV Davis Graham Johnson 0 Kel Mitchell Smith Walsh	*:10-1 (27-5 *: 5-3 (21- VERS onent op. \$ 1 5 TO 19-2 0 5 0 0 0	2022-23: 2) 499-40% 6) 399-30% 2022-23: 2022	10-7 (54-2): 7-3 (31-14) 17-3 5-9 0-2 10-10 13-5 14-9 6-1 5-1 4-5 4-4 4-5 4-4 3-3 0-0 21-22 0 10 1 3 0 11 4 4	5) (40%) Muss Muss Muss Muss Muss Muss Muss Mus	225 (13-14) 10-7 (43-21) Era: 57-9 Era: 33-31 Era: 4-3 Era: 50-24 Era: 51-21 Era: 51-21 Era: 51-21 Era: 51-21 Era: 20-5 Era: 10-1 Era: 20-5 Era: 20-7 Era: 2	
Council IV 4 3 2 9 Davis 2 0 5 7 Graham 0 6 8 2 16	Council IV 4 3 2 9 Davis 2 0 5 7 Graham 0 6 8 2 16 Johnson 2 8 RS 2 4 16 Khel Mitchell 0 5 8 4 17	2+ Hogs Score 20+ FG% (Muss Era) 50% 3FG% (Muss Era) 40% REBOUNDING/TURNO Out-rebounding opp Out-rebounded by op Rebounds are even Grabbing 10+ off reb Forcing 15+ turnover Committing less thar BY MONTH In November In December In January In February In February In April LED HIS TEAM II Player 18-19 Smith Walsh LED HIS TEAM II Player 18-19	: 10-1 (27-5 : (* 5-3 (21) VERS onent op. S n 15 TO 19-2 0 5 0 0 0 19-2 0 19-2 0 19-2 0 19-2 0 0 19-2 0 0 0 0 0 0 0 0 0 0 0 0 0	2022-23: 2) 499-40% 6) 399-30% 2022-23: 2022	10-7 (54-2): 7-3 (31-14) 17-3 5-9 0-2 10-10 13-5 14-9 6-1 5-1 4-4 3-3 0-0 21-22 0 10 1 3 0 11 4 (INCLU	5) (40%) Muss Muss Muss Muss Muss Muss Muss Mus	255 (13-14) 10-7 (43-21) Era: 57-9 Era: 33-31 Era: 4-3 Era: 4-3 Era: 50-24 Era: 51-21 Era: 69-21 Era: 69-21 Era: 69-21 Era: 69-21 Era: 70-14 Era: 50-9 Era: 10-14 Era: 50-9 Era: 10-14 Era: 50-14 Era: 50-24 Era: 10-24 Era: 10-24	
Davis 2 0 5 7 Graham 0 6 8 2 16	Davis 2 0 5 7 Graham 0 6 8 2 16 Johnson 2 8 RS 2 4 16 Khel Mitchell 0 5 8 4 17	2+ Hogs Score 20+ FG% (Muss Era) 50% 3FG% (Muss Era) 40% REBOUNDING/TURNO Out-rebounding opp Out-rebounded by or Rebounds are even Grabbing 10+ off reb Forcing 15+ turnover Committing less than BY MONTH In November In January In February In April LED HIS TEAM ID Player 18-19 Black Brazile Council IV Davis Graham Johnson 0 Kel Mitchell Khi Mitchell Smith Walsh LED HIS TEAM ID Player 18-19 Black	: 10-1 (27-5 : (* 5-3 (21) VERS onent op. S n 15 TO 19-2 0 5 0 0 0 19-2 0 19-2 0 19-2 0 19-2 0 0 19-2 0 0 0 0 0 0 0 0 0 0 0 0 0	2022-23: 2) 499-40% 6) 399-30% 2022-23: 2022	10-7 (54-2): 7-3 (31-14) 17-3 5-9 0-2 10-10 13-5 14-9 6-1 5-1 4-5 4-4 3-3 0-0 0-0 21-22 0 10 1 3 0 11 4 5 (<i>INCLU</i> 21-22	5) 40% Muss Muss Muss Muss Muss Muss Muss Mus	255 (13-14) 10-7 (43-21) Era: 57-9 Era: 33-31 Era: 4-3 Era: 4-3 Era: 50-24 Era: 51-21 Era: 69-21 Era: 69-21 Era: 69-21 Era: 69-21 Era: 70-14 Era: 50-9 Era: 10-14 Era: 50-9 Era: 10-14 Era: 50-14 Era: 50-24 Era: 10-24 Era: 10-24	
Graham 0 6 8 2 16	Graham 0 6 8 2 16 Johnson 2 8 RS 2 4 16 Khel Mitchell 0 5 8 4 17	2+ Hogs Score 20+ FG% (Muss Era) 50% 3FG% (Muss Era) 40% REBOUNDING/TURNO Out-rebounding opp Out-rebounded by op Rebounds are even Grabbing 10+ off reb Forcing 15+ turnover Committing less than BY MONTH In November In January In Gecember In January In February In March In April LED HIS TEAM IP Black Brazile Council IV Davis Graham Johnson 0 Kel Mitchell Khi Mitchell Smith Walsh LED HIS TEAM II Player 18-19 Black Brazile	: 10-1 (27-5 : (* 5-3 (21) VERS onent op. S n 15 TO 19-2 0 5 0 0 0 19-2 0 19-2 0 19-2 0 19-2 0 0 19-2 0 0 0 0 0 0 0 0 0 0 0 0 0	2022-23: 2) 499-40% 6) 399-30% 2022-23: 2022	10-7 (54-2): 7-3 (31-14) 17-3 5-9 0-2 10-10 13-5 14-9 6-1 5-1 4-5 4-4 3-3 0-0 21-22 0 10 1 3 0 11 4 (INCLU 21-22 7	5) (40%) Muss Muss Muss Muss Muss Muss Muss Mus	225 (13-14) 10-7 (43-21) Era: 57-9 Era: 33-31 Era: 33-31 Era: 4-3 Era: 50-24 Era: 50-24 Era: 50-21 Era: 50-21 Era: 69-21 Era: 20-5 Era: 20-5 Era: 20-5 Era: 20-5 Era: 20-1 Era: 20-1	
Johnson 2 0 DC 2 4 16	Khel Mitchell 0 5 8 4 17	2+ Hogs Score 20+ FG% (Muss Era) 50% 3FG% (Muss Era) 40% REBOUNDING/TURNO Out-rebounding opp Out-rebounding opp Out-rebounded by op Rebounds are even Grabbing 10+ off reb Forcing 15+ turnover committing less than BY MONTH In November In January In January In April LED HIS TEAM IT Player 18-19 Black Brazile Council IV Davis Graham Johnson 0 Kel Mitchell Smith Walsh LED HIS TEAM IT Player 18-19 Black Brazile Council IV Davis Graham Johnson 0 Kel Mitchell Smith Walsh LED HIS TEAM IT Player 18-19 Black Brazile Council IV	: 10-1 (27-5 : (* 5-3 (21) VERS onent op. S n 15 TO 19-2 0 5 0 0 0 19-2 0 19-2 0 19-2 0 19-2 0 0 19-2 0 0 0 0 0 0 0 0 0 0 0 0 0	2022-23: 2) 499-40% 6) 399-30% 2022-23: 2022	10-7 (54-2): 7-3 (31-14) 17-3 5-9 0-2 10-10 13-5 14-9 14-9 6-1 5-1 4-4 4-5 4-4 3-3 0-0 21-22 0 10 10 1 3 0 0 10 11 4 5 (<i>INCLU</i> 21-22 7 3	5) (40%) Muss Muss Muss Muss Muss Muss Muss Mus	:25 (13-14) 10-7 (43-21) Era: 57-9 Era: 33-31 Era: 4-3 Era: 50-24 Era: 50-24 Era: 60-21 Era: 70-8 Era: 70-9 Era:	
		2+ Hogs Score 20+ FG% (Muss Era) 50% 3FG% (Muss Era) 40% REBOUNDING/TURNO Out-rebounding opp Out-rebounded by op Rebounds are even Grabbing 10+ off reb Forcing 15+ turnover Committing less than BY MONTH In November In January In Gecember In January In February In March In April LED HIS TEAM IT Player 18-19 Black Brazile Council IV Davis Graham Johnson 0 Kel Mitchell Khi Mitchell Smith Walsh LED HIS TEAM IT Player 18-19 Black Brazile Council IV Davis Graham Johnson 10- Kel Mitchell Smith Black Brazile Council IV Davis Graham	*10-1 (27-* *10-1 (27-* *10-1 (27-* *10-1 (27-* *10-1 (27-* *10-1 (27-*) *10-1 (2	2022-23: 2) 499-40% 6) 399-30% 2022-23: 2022-21: 3 2022-23: 20	10-7 (54-2): 7-3 (31-14) 17-3 5-9 0-2 10-10 13-5 14-9 6-1 5-1 4-5 4-4 3-3 0-0 21-22 0 10 1 3 0 10 1 3 0 11 4 (INCLU 21-22 7 3 0 8	5) 40% Muss Muss Muss Muss Muss Muss Muss Mus	25 (13-14) 10-7 (43-21) Era: 57-9 Era: 33-31 Era: 4-3 Era: 50-24 Era: 51-21 Era: 69-21 Era: 69-21 Era: 69-21 Era: 69-21 Era: 70-14 Era: 20-11 Era: 70-14 Era: 70	
		2+ Hogs Score 20+ FG% (Muss Era) 50% 3FG% (Muss Era) 40% REBOUNDING/TURNO Out-rebounding opp Out-rebounded by op Rebounds are even Grabbing 10+ off reb Forcing 15+ turnover Committing less than BY MONTH In November In January In Gerember In January In April LED HIS TEAM IT Player 18-19 Black Brazile Council IV Davis Graham Johnson 0 Kel Mitchell Smith Walsh LED HIS TEAM IT Player 18-19 Black Brazile Council IV Davis Graham Johnson 2	: 10-1 (27-7 :: 10-1 (27-7 :: 10-1 (27-7 :: 10-1 (27-7) ::	2022-23: 2) 499-40% 6) 399-30% 2022-23: 2022-33: 2022-23: 2022	10-7 (54-2): 7-3 (31-14) 17-3 5-9 0-2 10-10 13-5 14-9 6-1 5-1 4-4 3-3 0-0 21-22 0 10 1 3 0 0 10 1 3 0 0 10 1 3 0 0 10 1 3 0 0 10 13-5 14-9 10 10 13-5 14-9 14-9 10 10 13-5 14-9 10 10 13-5 14-9 10 10 13-5 14-9 10 10 13-5 14-9 10 10 10 13-5 14-9 10 10 10 13-5 14-9 10 10 13-5 14-9 10 10 13-5 14-9 10 10 10 13-5 14-9 10 10 13 10 11 4 10 10 13 0 0 10 11 4 10 10 13 0 0 10 11 4 10 11 4 10 11 4 10 11 4 10 11 4 10 11 4 10 11 4 10 11 4 10 11 4 10 11 4 10 11 4 10 11 4 10 10 11 4 10 10 11 4 10 10 11 4 10 11 4 10 11 10 10 10 11 10 10 10 10	5) (40%) Muss Muss Muss Muss Muss Muss Muss Mus	225 (13-14) 10-7 (43-21) Era: 57-9 Era: 33-31 Era: 4-3 Era: 50-24 Era: 51-21 Era: 69-21 Era: 69-21 Era: 69-21 Era: 69-21 Era: 20-5 Era: 90-14 Era: 20-15 Era: 90-14 Era: 20-11 Era: 20-15 Era: 90-14 Era: 20-11 Era: 90-14 Era: 90-14 Career 8 2 2 4 12 7 5 13 4 5 1 2 2 4 12 7 7 16 6 16	

Khi Mitchell

Walsh



SEASON NOTES

2022-23 MISCELLANEOUS ST

2022-23 Y N REVIEW







ARKANSAS RAZORBACKS

- MUSSELMAN IS 8-3 AS ARKANSAS HEAD COACH IN THE NCAA TOURNAMENT.
- OVERALL, MUSSELMAN IS 10-6 IN THE NCAA TOURNAMENT & 25-13 IN THE POSTSEASON (conference, CBI and NCAA).
- Musselman has led his teams to each of the last six NCAA Tournaments held (three at Nevada and three at Arkansas).
- In the last five NCAA Tournaments held, Musselman's teams have now reached four Sweet 16's including two Elite 8's.

Notes From the Illinois Win

- Arkansas shot just 33.3% from the field in the second half, but was 15-of-17 at the line to seal the win.
- It was the first time Arkansas had ever beaten Illinois. The Illini won the previous five meetings (1949, 2001, 2002, 2003 and 2004). ^ However, Arkansas improved 6-1 all-time versus current Big 10 teams in the NCAA Tournament.
- Ricky Council IV recorded his first double-double as a Razorback and third of his career getting 18 points and 10 rebounds.
 - Jordan Walsh was an amazing +22 in the Illinois game.

Notes From the Kansas Win

- Devo Davis was spectacular in the second half and Ricky Council IV was clutch down the stretch. Davis poured in 25 points. including 21 in the second half, to help erase a 12-point deficit in the second half. While Davis fouled out late, Council sealed the victory by scoring 11 of the Hogs' final 15 points, including the final five from the line.
- Arkansas was down eight at halftime. Entering the game, the Kansas Jayhawks were 47-0 all time in the NCAA Tournament when leading by at least eight points at halftime. Kansas was also 26-0 this season when leading at the half.
- Despite all its success in the NCAA, Arkansas improved to just 12-10 in NCAA second round games and has won three straight. • This year, Arkansas improved to 3-9 when trailing with 5:00 left and 2-11 when trailing with 2:00 left.

Most Fortuitous Missed Free Throw of the Year Came at Kansas

- Ricky Council IV was 10-of-11 at the line in the Kansas win and his one miss proved to be one of the most pivotal plays in the game. ^ With the game tied at 67, Council was fouled with 23 seconds left. He made the first then missed the second.
- ^ Jordan Walsh, on the advise from Kamani Johnson, spun and was able to tip the miss, which hit the bottom of the backboard and went back toward Council. Council grabbed the ball, attacked the basket again and was fouled again.
- ^ Council then sank the two free throws to put the Hogs up three with 23 seconds left.

HONORABLE MENTION

At Baylor, Arkansas was down three with two seconds left. Arkansas missed a free throw and executed a played it practiced many times, getting the rebound and throwing the ball to the corner to a last second 3-pointer. Arkansas missed that time, but the execution was flawless.

AB Had A+ Season

- Anthony Black had the best overall season by a Razorback freshman in program history.
- HE WAS THE ONLY PLAYER IN THE SEC TOP 25 IN Scoring Rebounding Assists Steals Blocked Shots 3rd in steals (2.06) • 5th in assists (3.92) • 18th in scoring (12.78) • 23rd in blks (0.61) • 24th in rebs (5.06)
- LED the SEC IN MINUTES: (34:51) ... 4th-most total minutes (1,253) by a Hog in a season ... Played all 40 minutes in regulation 3x & all 20 minutes of a half 19x.
- Set Arkansas freshman season records in steals (74) steals/gm (2.06) Minutes (1,253) Min/gm (34:51) FT Att (190) • Games (36) • Starts (36)
- Was the only Razorback to start all 36 games
- Is THE ONLY only player in Razorback history to reach 450+ points, 180+ rebounds and 140+ assists in a season (460-182-141)
- IN THE UA SEASON RECORD BOOK: 38 SEC Assists (T-3rd); 82 SEC Assists (9th)

Mr. March

- Davonte Davis is better known as Devo. After the Kansas game, he may has cemented the name Mr. March in Arkansas lore.
- As a freshman, Davis played sporadically during the regular season, but saw his time increase as the postseason approached, namely for his incredible defense. He then started all four games in the Razorbacks' Elite 8 run, scoring double figures in all four games.

^ Vs Texas Tech, Coach Musselman said Davis had one of the best defensive games he had ever seen when he shut down sharp shooter Mac McClung to just 2-of-6 FG (1-2 3PT) in 35:03 played, including 0-of-2 in the second half.

- ^ Vs Oral Roberts, Davis drained a jumper with three seconds left to give Arkansas the 72-70 win in the Sweet 16.
- This year, Davis was been spectacular in the twp postseason wins.
- ^ He had 16 points, six rebounds and four steals in the Illinois game. A He had 25 points and eight rebounds in the Kansas win. MORE SPECIFICALLY, 10. Dwight Stewart he scored 21 in the second half.
- EVEN MORE SPECIFICALLY, with Arkansas down 11, Davis scored 14 of Arkansas' 18 points (including 10 straight) to get to within two (prior to Jordan Walsh's 3-pointer to a 52-51 lead).

IN THE 2023 NCAA TOURNEY: 14.7 ppg • 6.0 rpg • 36.4 3PT% • 85.7 FT%

High Council

- Ricky Council IV struggled in the SEC Tournament, scoring a combined 12 points on 3-of-14 shooting from the field and just 6-of-9 from the foul line.
- In the two NCAA wins, Council returned to his attacking ways, scoring 18 points versus Illinois (11-of-12 FT) and 21 versus Kansas (10-of-11 FT).
 - ^ Recorded a double-double versus Illinois grabbing 10 rebounds.
- ^ Added six rebounds and four assists in the Kansas win.
- IN THE 2023 NCAA TOURNEY: 18.7 ppg 6.3 rpg 90.6 FT% (29-of-32) 3 BLKS

MOST CAREER POINTS BY RAZORBACKS IN NCAA GAMES 1. Corliss Williamson 303 2. Todd Day 240 3. Scotty Thurman 224 4. Lee Mayberry 184 5. Oliver Miller 159 6. Sidney Moncrief 153 7. Clint McDaniel 151 8. Lenzie Howell 142 9. Davonte Davis 132

SEASON

126



2022-23 YEAR IN REVIEW

ARKANSAS RAZORBACKS

One Glorious Game

Arkansas played exactly one game this year with all 15 players available for the whole game. It was Game 8 on Dec. 3

- versus San Jose State. Ironically, all 15 Razorbacks played and, by no coincidence, it was Arkansas' best game of the season.
- ^ Nick Smith missed the first 6 games and played just 6 minutes in game seven versus Troy.
- ^ Davonte Davis missed game seven versus Troy.
- ^ Trevon Brazile suffered a season-ending injury in the first half of game 9 versus UNCG.
- Versus San Jose State, Arkansas won 99-58 ... its largest margin of victory this season. Also:
- ^ Arkansas shot 62.7% (37-of-59) from the field and 61.5% (8-of-13) from 3-point range.
- It was the best overall FG% shooting night by an Eric Musselman collegiate team. It was the best 3-point shooting percentage night by a Eric Musselman collegiate team (with at least 10 attempts).

Just a Minute ... or 20 ... or 40

• ARKANSAS HAD THE 3 TOP 6 PLAYERS AMONG THE SEC IN MINUTES PLAYED.

- 1st 34:51 ^ Anthony Black ^ Ricky Council IV 3rd - 34:08 ^ Devo Davis 6th - 33:07
- TIMES A RAZORBACK PLAYED ALL 40 MINUTES IN REGULATION
- ^ Ricky Council IV 6 Creighton; Oklahoma; at LSU; at Vandy; at South Carolina; vs Kansas
- ^ Anthony Black 3 Troy; at LSU; at South Carolina
- ^ Davonte Davis 2 LSU; at South Carolina
- ^ Jordan Walsh 1 Ole Miss

TIMES A RAZORBACK PLAYED ALL 20 MINUTES IN A HALF

- ^ Ricky Council IV 23 Fordham (1st) vs Louisville (1st) vs Creighton (1st & 2nd) vs San Diego St. (2nd, plus 5 in OT) Troy (2nd) UNCG (2nd) • Oklahoma (1st & 2nd) • UNCA (1st) • LSU (1st & 2nd) • Bama (2nd) • at Vandy (1st & 2nd) LSU (2nd) • at Baylor (2nd) • Texas A&M (2nd) • at S. Caro (1st & 2nd) • at UK (2nd) • vs Illinois (1st) vs Kansas (1st & 2nd) Anthony Black 19 vs Creighton (2nd) • vs San Diego St. (2nd, plus 5 in OT) • Troy (1st & 2nd) • UNCG (2nd) • at LSU (1st & 2nd) Mizzou (2nd) • at Auburn (2nd) • at Mizzou (2nd) • LSU (2nd) • Texas A&M (2nd) • at S. Caro (1st & 2nd) Miss State (2nd) • at Texas A&M (2nd) • vs Florida (1st) • vs Kentucky (2nd) • vs Auburn (2nd) 15 ND State (2nd) • UNCA (1st) • at LSU (2nd) • Mizzou (2nd) • Bama (2nd) • at Vandy (2nd) • LSU (1st & 2nd) ^ Devo Davis A&M (2nd) • at S. Caro (1st & 2nd) • at UK (2nd) • at A&M (2nd) • at Bama (2nd) • at Tenn (2nd) vs Auburn (2nd) • vs Illinois (1st) 4 vs Creighton (2nd) • vs San Diego St. (2nd, plus 5 in OT) • Ole Miss (1st & 2nd) ^ Jordan Walsh ^ Nick Smith Jr. 3 UNCG (1st) • at Bama (2nd) • vs Kentucky (2nd)
- ^ Trevon Brazile 1 vs San Diego St. (2nd, plus 5 in OT)

Hot-Shooting Hogs • Points in the Paint, Mostly at the Rim via Dunks

Arkansas ranked in the three hundreds in 3-pointers attempted and made.

• However, Arkansas had great success shooting the ball inside the arc, mostly in the paint ... specifically at the rim. * Despite its struggles from deep, Arkansas RANKED 2nd THE SEC (60th in NCAA) in field goal percentage (.466). ^ Arkansas shot over 50% from the field **11 times** in 2022-23.

- Arkansas shot 63.8% in the Georgia win.
- ^ The best FG% by a Razorback team in an SEC game and the best by any Eric Musselman-coached college team
- Arkansas shot a then season-best 62.7% twice this season
- 1. Versus San Jose State (37-of-59) ... scoring a season-high 99 points
- 2. At Kentucky (32-of-51) which was the program record for best FG% in an SEC game prior to the Georgia game
- ARKANSAS SHOT 52.5% INSIDE THE ARC (796-of-1,516)
- ^ Arkansas outscored its opponents in the paint 1,216-1,052 (+164).
- ^ Arkansas scored 40-plus points in the paint in 14 times including five games with 50-plus points:
- 58 vs Oklahoma 54 vs Fordham 52 vs San Jose State 52 vs Florida 50 vs UNCA
- Arkansas had 158 dunks in 36 games (4.39 per game)

- including 11 vs Louisville; 8 vs UNCA and vs Kentucky; 7 vs Oklahoma, at Kentucky, vs Florida and vs Auburn; and 6 5x.

Above The Rim; Most Dunks & Blocks in Muss Era

- Arkansas has SIX PLAYERS with wing spans over seven feet.
- ^ Team wing span average this year is 6-9
- Not only is the 2022-23 edition of Razorback basketball long ... they are athletic too.
- Arkansas teams under Coach Musselman have been described in many positive attributes. However, explosive has not been one of them. Yes, the Razorbacks have seen their share of explosive players, but not a team. That is a change in 2022-23.

DUNKS	5 IN M	USS	ERA		BLOCK	ED S	НОТ	SINN	IN MUSS ERA				
Year	Dunks	Gms	Avg.	Leader	Year	Blks	Gms	Avg.	Leader				
2019-20	67	32	2.09	22 by Adrio Bailey	2019-20	125	32	3.91	45 by Adrio Bailey				
2020-21	95	32	2.97	36 by Justin Smith	2020-21	158	32	4.94	51 by Connor Vanover				
2021-22	103	37	2.78	27 by Stanley Umude	2021-22	153	37	4.14	41 by JayIn Williams				
2022-23	158	36	4.39	32 by Ricky Council IV	2022-23	182	36	* 5.06	49 by Khi & 45 by Khel				
								* - 14tf	n in the NCAA				

Thanks to A&M; Razorbacks Were 14th in NCAA for Rejections

 Arkansas ranked 14th in the NCAA and 4th THE SEC by averaging 5.06 blocked shots per game. Arkansas was actually leading the SEC in bocked shots but only had three vs Kansas and one vs UConn to surrender the lead to Florida (5.18). ^ Arkansas blocked at least five shots 20 times, including 10 times over the last 16 games.

• Arkansas blocked 182 shots to tie for 5th on the school's single-season list.

^ In SEC games only, Arkansas blocked 96 shots, which ranked third for a season and three shy of the school record. • Two of Arkansas' most productive games blocking shots came against Texas A&M.

^ On Jan. 31 - the birthday for Makhi and Makhel Mitchell - Arkansas had 13 blocked shots.

- Makhel had seven and Makhi three.

- The seven blocks by Khel Mitchell were the most by any Musselman-coached, college player.









EASON NOTES

2023 SEC HONORS

FIRST TEAM ALL-SEC - COACHES

Brandon Miller, Alabama Colin Castleton, Florida Oscar Tshiebwe, Kentucky Tolu Smith, Mississippi State Kobe Brown, Missouri Santiago Vescovi, Tennessee Wade Taylor IV, Texas A&M Liam Robbins, Vanderbilt

SECOND TEAM ALL-SEC - COACHES Mark Sears, Alabama

ANTHONY BLACK, ARKANSAS RICKY COUNCIL IV, ARKANSAS

Johni Broome, Auburn Wendell Green Jr., Auburn KJ Williams, LSU Zakai Zeigler, Tennessee Tyrece Radford, Texas A&M

SEC ALL-FRESHMAN - COACHES

Jaden Bradley, Alabama Noah Clowney, Alabama Brandon Miller, Alabama **ANTHONY BLACK, ARKANSAS** Riley Kugel, Florida Chris Livingston, Kentucky

Cason Wallace, Kentucky Gregory "GG" Jackson II, South Carolina Julian Phillips, Tennessee

SEC ALL-DEFENSIVE - COACHES

Charles Bediako, Alabama DAVONTE DAVIS, ARKANSAS

Colin Castleton, Florida Zakai Zeigler, Tennessee Liam Robbins, Vanderbilt

"OF THE YEAR" HONORS - COACHES

Co-Coach of the Year: Buzz Williams, Texas A&M Jerry Stackhouse, Vanderbilt Player of the Year: Brandon Miller, Alabama Scholar-Athlete of the Year: Kobe Brown, Missouri

Scholar-Auflete of the Year: Robe Brown, Missouri Freshman of the Year: Brandon Miller, Alabama Co-Sixth Man of the Year: Jahvon Quinerly, Alabama Antonio Reeves, Kentucky Defensive Player of the Year: Liam Robbins, Vanderbilt

SEC COMMUNITY SERVICE TEAM

Noah Gurley, Alabama DERRIAN FORD, ARKANSAS

Jaylin Williams, Auburn Trey Bonham, Florida Jabri Abdur-Rahim, Georgia CJ Fredrick, Kentucky KJ Williams, LSU Jaemyn Brakefield, Ole Miss Isaac Stansbury, Mississippi State Ben Sternberg, Missouri Hayden Brown, South Carolina Josiah-Jordan James, Tennessee Henry Coleman III, Texas A&M Liam Robbins, Vanderbilt

FIRST TEAM ALL-SEC - AP

Kobe Brown, Missouri u-Wade Taylor IV, Texas A&M Brandon Miller, Alabama Tolu Smith, Mississippi St. u-Oscar Tshwiebe, Kentucky

SECOND TEAM ALL-SEC - AP

RICKY COUNCIL IV, ARKANSAS Zakai Zeigler, Tennessee Colin Castleton, Florida Liam Robbins, Vanderbilt KJ Williams, LSU

<u>"OF THE YEAR" HONORS - AP</u>

SEC Player of the Year: Brandon Miller, Alabama SEC Coach of the Year: Buzz Williams, Texas A&M SEC Newcomer of the Year: Brandon Miller, Alabama

u-Unanimous selection

ARKANSAS RAZORBACKS

The 13 blocked shots by the Razorbacks were the most by any Musselman-coached, college player.
 With that one game with 13 rejections, Arkansas moved from 34th to 18th in the NCAA in blocked shots.
 In the SEC Tournament versus Texas A&M, Arkansas had 11 blocked shots.

SEASON NOTES

- Makhi Mitchell and Anthony Black each had four.
- Arkansas set a pro+gram record in an SEC Tournament game with 11 blocked shots.

Council Cracks 1,000 for Career

- Ricky Council IV scored his 1,000th point for his career in the win over Auburn in the SEC Tournament.
- ^It was his first points of the game and, appropriately, was a dunk at the 12:43 mark.
- ^ He scored 581 points for the season and has 1,066 points for his career.

Black Sets Arkansas Frosh Records; Ranks 3rd Among NCAA Frosh in Steals

- Anthony Black had three steals vs Illinois, and five vs UConn to give him 74 for the season. He averaged 2.06 per game.
- ^ Black's 74 steals sets the program record for most by a Razorback freshman in a season.
- ^ Black's 74 steals were 13th-best in the NCAA and 3rd-best in the SEC.
- ^ Black's 2.06 steals per game ranked 3rd-best among NCAA freshman.
- ^ Black ranked 3rd in the SEC and 28th in the NCAA steals/gm (2.06).
- With 37:13 minutes played, Anthony Black set the program record for most minutes by a Razorback freshman with 1,216.
 The previous mark was 1,203 by Patrick Beverley in 2006-07.
- Also set Arkansas freshman season records in FT Att (190) Games (36 with Jordan Walsh) Starts (36)

Black was THE ONLY Player Among SEC Top 25 in 5 Major Categories

Anthony Black was THE ONLY player in the SEC to rank among the top 25 in five major categories (Pts • Rebs • Asts • Stl • Blk).
 3rd in STEALS (2.06) • 5th in ASSISTS (3.92) • 18th in POINTS (12.78)

23rd in BLOCKED SHOTS (0.61) • 24th in REBOUNDS (5.06)

- Black had at least two steals in a game 24 times, including 10 games with three or more.
- Black had at least five assists in a game 14 times, including nine games with six or more.
 Black scored in double digits 24 times, including five games with 20 or more points.
- Black had at least five rebounds in a game 22 times, including six games with seven or more.
- Black had at least five rebounds in a game 22 times, including six games with seven or more.
 Black had at least 1 blocked shot in a game 18 times, including four with two or more.
- FOR GOOD MEASURE, BLACKS LEDS THE SEC IN MINUTES (34:51).

Fourth's Freebies; Led SEC and Enters ARK Record Book

- Ricky Council IV LED THE SEC (11th NCAA) in free throws made (173) and was 2nd in the SEC (18th in the NCAA) free throw attempts (218). Many of those came in his last 13 games when he was 81-of-103 (.786).
- * 8-10 at UK 11-13 vs Miss State 10-14 at Bama 10-12 vs UK 11-12 vs Illinois 10-11 vs Kansas
- * 8-10 at UK 11-13 VS MISS State 10-14 at Bama 10-12 VS UK 11-12 VS IIIInolS 10-11 VS Kansas * Other big games include going 7-11 vs San Diego State, 11-13 in the win over Mizzou and 8-9 vs UConn.
- * Other big games include going 7-it vs San Diego State, it-is in the win over Mi22ou and 8-9 vs Oconn.
 * Made 16 straight early in the year including 2-2 vs Troy, 6-6 vs San Jose State and UNC Greensboro.
- * Was 35-of-41 (.854) in the postseason (SEC and NCAA).
- In the Arkansas record book:
- Council's 173 free throws made overall rank 8th of the school's single-season top 10.
- IN SEC GAMES ONLY, Council's 87 free throws made AND 115 free throw attempts rank 5th for both categories

Devo Had An All-SEC-type Season; Did Earn SEC All-Defensive Team Honors

- Davonte Davis scored at a career clip since SEC play began. He also continued to show he is one of the nation's best defensive players ... and doing so while playing nearly 40 minutes each game.
- In the win over Auburn in the SEC Tourney, he only scored seven points and had just one steal while tying his career high with 10 rebounds. However, that one steal came with 12 seconds left with Arkansas up one. He would be fouled and he made both free throws to put the Hogs up three. Then, on Auburn's final play, guarded Wendell Green's final shot, which missed to seal the Razorback win
- In the Illinois win, Davis had 16 points with six rebounds and four steals. Then, versus Kansas, he put Arkansas on his back to score a career-high 25 points - 21 in the second-half come-from-behind win - with eight rebounds.
- OTHER OFFENSIVE HIGHLIGHTS SINCE SEC PLAY BEGAN: Double-Digits 16x 3+ assists 11x

- Just missed a double-double with 18 points and 9 rebounds at Mizzou ... Had a team-best 18 points and tied for the team lead with nine rebounds

- Made three 3-pointers in both the Mizzou and Ole Miss games (just his 2nd and 3rd time to make at least three 3's) ... Including those two games, would made 3-plus 3's seven times in a 13-game span.
- Led Arkansas with 16 points vs LSU (7-of-8 FG and 2-of-2 3 PT) with seven rebounds.
- Added 16 points with a pair of 3-pointers and four assists at Baylor.
- Scored a then season-high 19 points vs Texas A&M while tying his career-high with 4 3-pointers made (4-of-8).
- Backed that up at South Carolina by scoring 15 and once again tied his career-high with 4 3-pointers made (4-of-10).
- Had 15 points at Kentucky but added a season-high and SEC career-high seven assists.
- Team high 14 points at Texas A&M and once again tied his career-high with 4 3-pointers made (4-of-10).
- After just 4 combined points in blowout wins over Florida and Georgia, scored 21 at Alabama, making 3-of-4 3PT
- For the first time in his career, he led the team in points (13), rebounds (6), assists (2) and steals (3) at Tennessee
- Led the team with four steals and scored 16 points with six rebounds.

Q: Is he a 3-Point Shooter? A: He is Devo

 Devo Davis has been one of the SEC top 3-point shooters over the last 21 games.
 Consider: His first 81 career games 29-of-126 (.230) 3PT 8.3 ppg (670 pts) His last 21 games 40-of-97 (.412) 3PT 12.9 ppg (271 pts) Times w/Multiple 3's: 12x Times w/Multiple 3's: 12x

Slick Rick

- Ricky Council IV scored in double figures in 31 of 36 games for the season and he ranked:.
 - ^ 1st IN THE SEC in free throws made (173) 11th in the NCAA
 - * 2nd IN THE SEC in free throws atts (218) 18th in the NCAA





e season and he ranked:.

<u>ARKANSAS RAZORBACKS</u>

2022-23 YEAR IN REVIEW

- **^ 3rd IN THE SEC** in minutes played (34:08)
- **^ 3rd IN THE SEC** in points (581)
- **5th IN THE SEC** in scoring (16.1 ppg)
- **^ 7th IN THE SEC** in field goals made (187)
- ^ 8th in the SEC in FG% (.433)

* 8th in the SEC in FT% (.794)
 Made 29-of-last-32; Season-long streak of 16 earlier this year
 • For the first time his career, saw action as the point guard

Played all 40 of regulation 6x; all 20 in a half 23x

- Third on the team with 81 assists ... HIS BEST SEASON TOTAL (had 45 in 2021-22 at WSU and 20 as a freshman)
 TWICE THIS SEASON HE SET CAREER HIGHS IN ASSISTS
- ^ Had a career-high seven assists in the Fordham win. Amazingly, his first six assists went to six different players
 ^ Tied his career-high seven assists in the LSU win. Five in the first half and two on alley-oops in the second half

Lucky 13

• #13 Jordan W	/alsh scored 12 points and led Arkansas with a +13 in 13 minutes played at Mizzou He backed that with a
13-point perfo	rmance in the win over Ole Miss and he had 13 at Kentucky
AT MIZZOU	Only played 13 minutes due to foul trouble, fouling out with 6:48 left and the Razorbacks up 10
	He did not miss a shot in scoring 12 points (4-4 FG • 2-2 3PT •2-2 FT)
VS OLE MISS	Played all 40 minutes for the first time this season (was the only Razorback to play all 40 vs Ole Miss)
	Scored 13 points on 5-of-9 shooting (2-of-4 from 3-point) Grabbed seven rebounds
VS TEXAS A&M	Scored 12 points off the bench as Arkansas out-scored A&M"s bench 17-0 Added seven rebounds
AT S CARO	Played 32:52 off the bench tied his career-high with 10 rebounds (career-best six offensive boards).
AT KENTUCKY	Scored 13 points and did not miss a shot (4-4 FG • 1-1 3PT • 4-4 FT)
VS GEORGIA	Scored 9 points (all in the second half) and led the team with seven rebounds (six in the second half)
AT ALABAMA	Had seven rebounds and an SEC-high three steals
VS AUBURN	Scored 11 points (4-5 FG; 3-4 FT)
VS ILLINOIS	Was an amazing +22 in the 10-point win with six points, four rebounds and three steals
VS KANSAS	Was +10 in the 1-point win with 10 points, including a dagger 3-pointer to cap an 11-0 run, and two steals
• FIRST 5 SEC G	AMES 27 pts (5.4 avg) 12-41 FG (25%) 1-17 3PT (5%)

LAST 19 GAMES 137 pts (7.2 avg) 49-112 FG (43.8%) 11-32 3PT (34.4%)

That's a Plus

- Jordan Walsh had OK stats, but has been praised by many for making "winning" plays or plays that "don't show up in the box score." To that point, Walsh was...

- +22 in the 10-point win over Illinois
- +12 in the 1-point win over Kansas
- For the season, Walsh led all the regulars with a +8.52 per 40 minutes.
- HOWEVER, Anthony Black led the Razorbacks at +6.99 per game.

Johnson Had Two of the Better Offensive Boards of the Season

Kamani Johnson is know for his offensive rebounding prowess and, appropriately, has the two best offensive boards this season.
 I. VS SAN DIEGO STATE IN MAUI

- Kamani Johnson did not play in the first half and played 19:07 in the second half and overtime combined.
- Tipped in a shot at the buzzer to force overtime ... Had three second-half rebounds ... two offensive
- Played all five minutes of overtime, had four points with four rebounds ... two offensive

- Drained two free throws with three seconds left in OT for the four-point lead then stole in the inbounds pass to seal the win. 2. VS KANSAS IN NCAA SECOND ROUND

With the game tied at 65, Johnson had an offensive rebound and put-back to give Arkansas a two-point lead with 47 ticks left.
 Overall, Johnson had 10 rebounds vs Kansas, his most as a Razorback. Six were offensive boards (compared to Kansas only having seven total offensive rebounds for the game).

Khi Five

 Makhi Mltchell had a slow start to the season. Specifically, he only scored a combined four points in 19 minutes versus Creighton and San Diego State in Maui. However, he HAD 46 BLOCKED SHOTS IN THE LAST 26 GAMES.
 BIG GAMES:

- Versus Troy: Arkansas trailed by two (33-31) at halftime thanks Khi Mitchell's 10 points (5-of-6 FG) and nine rebounds. ... In the second half, he scored four points and blocked three shots.
- Versus UNCG, Mitchell recorded his first double-double as a Razorback with 13 points and 14 rebounds (seven each half) ... added four blocked shots and two steals.
- Versus Oklahoma, Mitchell scored 10 points with a game-high six rebounds with two blocked shots and a steal ... added a season-best four assists.
- At LSU, scored eight points with 12 rebounds ... Added three blocked shots.
- · At Vanderbilt, had 11 points and 8 rebounds ... Hit his first 3-pointer of the season (and first attempt)
- Had a double-double (10 and 10) in the win over Florida but was an eye-popping +27 in just 20 minutes played.
- In the loss to Texas A&M in the SEC Tournament, Khi played well.
- ^ was 6-of-6 from the field with five dunks and 3-of-4 from the line to score 15 points
- ^ tied for the team lead with **six rebonds**
- ^ tied a season high and led the team with three steals
- ^ tied a season high and tied for the team led with four blocked shots
- In the Illinois win, came off the bench and had nine points (4-of-5 FG; 1-of-2 FT) with seven rebounds and two blocked shots.

Khi's Did You Knows?

- Shot .662 from the field (104-157) to rank 4th-best on the school's single-season list.
- Ranked 5th in the SEC and led the team with 49 blocked shots.
- Ranked 5th in the SEC in blocks per game (1.36).
- In the postseason (SEC/NCAA), Mitchell was 19-of-26 (73.1%) from the field.









ARKANSAS RAZORBACKS SEC STANDKINGS / FINAL POLLS / HOGS IN THE NCAA/SEC STATS



2022-23 YEAR IN REV

2022-23 SEC STANDINGS

	SEC	PCT.	HOME	AWAY	OVERALL	PCT.	HOME	ROAD	NEUTRAL	STRK
1. Alabama	16-2	.889	9-0	7-2	31-6	.838	15-0	9-3	7-3	L1
2. Texas A&M	15-3	.833	9-0	6-3	25-10	.714	15-1	7-4	3-5	L2
3. Kentucky	12-6	.667	6-3	6-3	22-12	.647	14-4	6-4	2-4	L1
4. Missouri	11-7	.611	7-2	4-5	25-10	.714	16-3	5-5	4-2	L1
Tennessee	11-7	.611	7-2	4-5	25-11	.694	14-2	4-6	7-3	L1
Vanderbilt	11-7	.611	7-2	4-5	22-15	.595	14-6	5-6	3-3	L1
7. Auburn	10-8	.556	7-2	3-6	21-13	.618	14-2	4-8	3-3	L1
8. Florida	9-9	.500	6-3	3-6	16-17	.485	10-6	4-7	2-4	L2
9. Mississippi State	8-10	.444	5-4	3-6	21-13	.618	12-4	4-6	5-3	L2
Arkansas	8-10	.444	6-3	2-7	22-14	.611	13-3	2-8	7-3	L1
11. Georgia	6-12	.333	5-4	1-8	16-16	.500	13-4	1-10	2-2	L6
12. South Carolina	4-14	.222	1-8	3-6	11-21	.344	7-8	4-8	0-5	L1
13. Ole Miss	3-15	.167	1-8	2-7	12-21	.364	7-10	2-9	3-2	L1
14. LSU	2-16	.111	2-7	0-9	14-19	.424	10-8	0-9	4-2	L1

	AP (FINA	L)			COACHES (F	INAL)	
1	ALABAMA (48)	29-5	1,508	1	Connecticut (32)	31-8	800
2	Houston (9)	31-3	1,404	2	SAN DIEGO ST.	32-7	688
3	Purdue (3)	29-5	1,367	3	Miami-Florida	29-8	665
4	KANSAS	27-7	1,303	4	ALABAMA	31-6	629
5	Texas	26-8	1,276	5	Florida Atlantic	35-4	615
6	Marquette	28-6	1,244	6	Houston	33-4	614
7	UCLA	29-5	1,209	7	Texas	29-9	587
8	Arizona	28-6	1,155	8	UCLA	31-6	532
9	Gonzaga	28-5	1,046	9	Kansas State	26-10	516
10	UCONN	25-8	854	10	Gonzaga	31-6	514
11	BAYLOR	22-10	779	11	KANSAS	28-8	434
12	Duke	26-8	763	12	CREIGHTON	24-13	426
13	Xavier	25-9	738	13	Purdue	29-6	424
14	Virginia	25-7	711	14	Marquette	29-7	422
15	Kansas State	23-9	709	15	Xavier	27-10	332
16	Miami (Fla.)	25-7	581	16	TENNESSEE	25-11	284
17	TEXAS A&M	25-9	562	17	Arizona	28-7	282
18	SAN DIEGO STATE	27-6	550	18	Duke	27-9	232
19	Saint Mary's	26-7	426	19	BAYLOR	23-11	216
20	TENNESSEE	23-10	381	20	Michigan St.	21-13	203
21	Indiana	22-11	332	21	ARKANSAS	22-14	174
22	TCU	21-12	254	22	Saint Mary's	27-8	149
23	MISSOURI	24-9	171	23	Virginia	25-8	112
24	Memphis	26-8	110	24	Indiana	23-12	97
25	Florida Atlantic	31-3	99	25	TEXAS A&M	25-10	88

RECEIVING VOTES: CREIGHTON 94, Oral Roberts 58, KENTUCKY 39, Iowa State 32, VCU 26, Utah State 15, Penn State 11, Charleston 10, West Virginia 2, Drake 2, Kent State 2, Northwestern 2

SEC IN THE NCAA NCAA FIRST FOUR SEC RES #11 Mississippi State vs #11 Pitt L, 6 NCAA FIRST ROUND SEC RES #1 Alabama vs #16 TX A&M CC W. #4 Tennessee vs #13 Louisiana W. #6 Kentucky vs #11 Providence W. #7 Missouri vs #10 Utah State W, 1 #7 Texas A&M vs #10 Penn State L. **#8 ARKANSAS** VS #9 ILLINOIS W, W, 1 #9 Auburn vs #8 lowa NCAA SECOND ROUND SEC RES #1 Alabama vs #8 Maryland W. #4 Tennessee vs #5 Duke W. 6 #6 Kentucky vs #3 Kansas State 1.7 #7 Missouri vs #15 Princeton L, 7 **#8 ARKANSAS** VS #1 KANSAS W #9 Auburn vs #1 Houston L, 8 NCAA SWEET 16 SEC RES **#1 Alabama** vs #5 San Diego St L. #4 Tennessee vs FAU 1 6 #8 Arkansas vs #4 UConn L. 8

HOGS RANKING BY WEEK

RECEIVING VOTES: TCU 82: Princeton

54; KENTUCKY 46; MISSOURI 42; Penn St.

31; North Texas 26; Maryland 25; North-

western 13; AUBURN 10; Southern Cal 9;

West Virginia 8; Memphis 8; Iowa State

5; Pittsburgh 2; UAB 1; Providence 1; Oral

Roberts 1; Fairleigh Dickinson 1.

	Πυ	UƏ RAMRIF	IU DI WE	EN .
SULT	WEEK	AP	COACH	NET
50-59	Preseason	10	10	No Poll
SULT	Nov. 14	9	10	No Poll
96-75	Nov. 21	9	9	No Poll
96-75	Nov. 28	<u>T11</u>	11	No Poll
61-53	Dec. 5	9	8	25
76-65	Dec. 12	10	10	24
76-59	Dec. 19	10	8	17
73-63	Dec. 26	9	7	10
76-65	Jan. 2	13	13	12
<u>SULT</u>	Jan. 9	15	16	16
73-51	Jan. 16	25	25	27
55-52	Jan. 23	T33 RV (9)		27
75-69 78-63	Jan. 30	T39 RV (9)		28
72-71	Feb. 6	34 RV (11)		29
81-64	Feb. 13	35 RV (4)		23
SULT	Feb. 20	32 RV (6)		19
71-64	Feb. 27	34 RV (7)		14
52-55	Mar 6	34 RV (2)		18
8-65	Mar 13			21
	Apr. 4	No Poll	21	20

ARKANSAS IN 2022-23 RANKINGS 🔬

FINAL			
TEAM IN THE NCAA/SEC	NCAA	SEC	NO.
Assist/Turnover Ratio (352 ranked)	208	11	1.01
Assists Per Game (352 ranked)	192	8	12.8
Bench Points per game (352 ranked)	141	9	19.81
Blocks Per Game (352 ranked)	14	4	5.1
Effective FG pct (352 ranked)	181	3	0.509
Fastbreak Points (352 ranked)	64	3	11.67
Field Goal Percentage (352 ranked)	60	2	46.6
Field Goal Percentage Defense (352 ranked)	94	7	42.4
Fouls Per Game (352 ranked)	326	14	19.3
Free Throw Attempts Per Game (352 ranked)	17	3	22.5
Free Throw Percentage (352 ranked)	247	10	69.8
Free Throws Made Per Game (352 ranked)	30	4	15.7
Rebound Margin (352 ranked)	110	6	2.3
Rebounds (Defensive) Per Game (352 ranked)	162	5	24.97
Rebounds (Offensive) Per Game (352 ranked)	149	12	10.36
Rebounds Per Game (352 ranked)	146	10	35.33
Scoring Defense (352 ranked)	113	6	67.9
Scoring Margin (352 ranked)	77	5	6.1
Scoring Offense (352 ranked)	119	4	74.1
Steals Per Game (352 ranked)	28	3	8.4
Three Point Attempts Per Game (352 ranked)	340	14	15.9
Three Point Percentage (352 ranked)	315	12	31.3
Three Point Percentage Defense (352 ranked)	40	5	31.1
Three Pointers Per Game (352 ranked)	342	14	5
Turnover Margin (352 ranked)	68	4	1.7
Turnovers Forced Per Game (352 ranked)	56	3	14.42
Turnovers Per Game (352 ranked)	212	10	12.7
Winning Percentage (351 ranked)	108	8	61.1

RAZORBACKS IN THE NCAA/SEC PLAYER NCAA SEC NO. Assist/Turnover Ratio (350 ranked) Anthony Black 310 13 1.29 Assists (343 ranked) Anthony Black 95 2 141 Assists Per Game (341 ranked) Anthony Black 150 5 3.9 Blocks (333 ranked) Makhi Mitchell 60 5 49 Makhel Mitchell 79 45 6 Blocks Per Game (346 ranked) Makhel Mitchell 59 4 1.5 Makhi Mitchell 82 5 1.36 Double Doubles (422 ranked) Makhi Mitchell 422 17 2 2 Davonte Davis 422 17 Trevon Brazile 422 17 2 Field Goal Attempts (348 ranked) **Ricky Council IV** 107 4 432 Field Goal Percentage (348 ranked) **Ricky Council IV** 237 8 43.3 Ricky Council IV Field Goals (350 ranked) 7 145 187 Free Throw Attempts (348 ranked) **Ricky Council IV** 18 2 218 Anthony Black 49 Δ 190 Free Throw Percentage (347 ranked) **Ricky Council IV** 210 8 79.4 Free Throws (340 ranked) **Ricky Council IV** 11 173 1 Anthony Black 82 8 134 Minutes Per Game (347 ranked) Anthony Black 89 1 34:51 **Ricky Council IV** 151 3 34:08 Davonte Davis 33:07 255 6 Points (347 ranked) **Ricky Council IV** 80 581 3 Anthony Black 324 16 460 Points Per Game (347 ranked) **Ricky Council IV** 161 5 16.1 Rebounds (341 ranked) Makhi Mitchell 16 192 321 Rebounds (Defensive) Per Game (350 ranked) Rebounds (Offensive) Per Game (350 ranked) ---Rebounds Per Game (350 ranked) Steals (341 ranked) Anthony Black 13 74 3 Davonte Davis 185 16 48 **Ricky Council IV** 341 20 40 Jordan Walsh 341 20 40 Steals Per Game (347 ranked) Anthony Black 28 3 2.06 Davonte Davis 257 17 1.37 Three Point Attempts (346 ranked) Three Point Percentage (98 ranked) ---Three Pointers Per Game (348 ranked) ---Total 3-point FGM (339 ranked) ---Triple Doubles (2 ranked)





ARKANSAS RAZORBACKS 2022-23 SEASON RESULTS & LEADERS

DATE TIME (CT) R. N. K. OPPONENT TV PESULI ATTEN PECORD SEC Network Plus W PA-56 19200 -10	<u>RECORD:</u> ALL GAME CONFEREN NON-CONF	NCE		<u>0VEF</u> 22- 8-1 14-	·14 10	HOME 13-3 6-3 7-0	AWAY 2-8 2-7 0-1	<u>NEUTRAL</u> 7-3 0-0 7-3							
IV/1/22 7:00 pm 10/10 -/- FORMAM SEC Network Plus W 74-48 19200 2-0 - (5)Ricero formazile IV/16/22 7:00 pm 9/10 -/- SOUH DAKNOTA STATE ES Network Plus W 70-54 2400 4-0 - (5)Ricero formazile (6)Nachn Mitchell (6)Nac	DATE	TIME (CT)	RA	NK	OPPON	NENT		TV		RESULT	ATTEND	RECORD	(SEC)	HIGH POINTS	HIGH REBOUNDS
IV/16/22 7:00 m 9:10 -/- SQL HANDAR STATE SEC Network Plus W 71:56 19:200 3:-0 (9)Ricip Council IV (10)Trecons Brazile 11/12/22 4:00 pm + 9/9 -/- vs Louisville ESPN2 8:00 54 2:400 4:0 (26)Anthony Black (6)Makhi Mitchell 11/12/22 7:00 pm + 9/9 10/8 vs Creighton ESPN2 (07)W 78:74 2:400 4:1 (26)Anthony Black (6)Anthony Black (6)Alexin Mitchell (23)Trevon Brazile (9)Nexin Brazile	11/07/22	7:00 pm	10/10	/	NORTH	I DAKOTA	STATE	SEC Network Plus	W	78-56	19200	1-0		(22)Ricky Council IV	(12)Trevon Brazile
11/22/22 4:00 pm + 9/9 -/- vs Louisville ESPN2 W 80-54 2400 4-0 (26)Aatthony Black (6)Makhi Mitchell 11/22/22 7:00 pm + 9/9 10/8 vs Creighton ESPN 87-90 L 2400 4-1 (26)Aatthony Black (6)Makhi Mitchell 11/23/22 9:00 pm + 9/9 10/8 vs Creighton ESPN2 (07) W 78-74 2400 5-1 (20)Trevon Brazile (9)Trevon Brazile (9)Trevo		7:00 pm	10/10					SEC Network Plus	W	74-48	19200			(15)Ricky Council IV	(8)Trevon Brazile
11/22/22 7:00 pm + 9/9 10/8 vs Creighton ESPN 67-90 L 2400 4-1 (26)Anthony Black (6)IAthony Black 11/23/22 9:00 pm + 9/9 10/9 vs San Diego State ESPN2 007 W 78-74 2400 5-1 - (26)Anthony Black (6)IAthony Black 11/23/22 7:00 pm 10/1 -/- TROY SEC Network W 74-61 19200 6-1 - (27)Ricky Council W (9)Makhi Mitchell 12/06/22 0:00 m 9/8 -/- UNC REERDBORD SEC Network W 55-58 19200 7-1 - (23)Ricky Sinth 1: (14)Makhi Mitchell 12/06/22 0:00 m 9/8 -/- UNC ASERDBORD SEC Network W 55-51 19201 (25)Ricky Council W (30)Anthi Mitchell 12/17/22 0:00 m 19/8 -//7 at SU (25)Ricky Council W (30)Anthi Mitchell 12/17/22 0:00 m 19/7 at SU SES NE SFR2 SFR2 10/							STATE		W						
11/23/22 P:OD pm + 9/9 17/19 vs: San Diego State ESPN2 (OT) W 78-74 2400 5-1 - (27) Ricky Courci IV (9) Mekhi Mitchell 11/23/22 7:00 pm 11/11 -//- TAROY SEC Network W 74-61 19200 6-1 - (27) Ricky Courci IV (9) Mekhi Mitchell 12/06/22 Coop m 9/8 -/-/- UNC GREENBOOD SEC Network W 95-58 19200 7-1 - (23) Ricky Counci IV (6) Makhi Mitchell 12/06/22 Noom @ 9/8 -//w Vs. Oklahoma ESPN2 W 88-78 14201 9-1 - (26) Ricky Counci IV (6) Makhi Mitchell 12/17/22 Sto0 pm 10/8 -/- UK Astelleu ESEN2 W 85-51 10-1 - (18) Jordan Walsh (7) Davonte Davis 12/21/22 8:00 pm 10/8 -/- UK Astelli 10/14/23 12/2 12/14 16/14 16/14 14/14 12/6 1-5 (18) Jordan Walsh (10) Jordan Walsh (0) Jordan Walsh (0) Jordan Walsh (0) Jordan Walsh (0) Jordan Wa		4:00 pm	-	-				ESPN2	W	80-54	2400			-	(6) Makhel Mitchell
11/28/22 7:00 pm 11/11 -/- TRY SEC Network W 74-61 19200 6-1 C23)Tirevon Brazile (6) Jalen Graham 12/06/22 0:00 pm 98 -/- UNC GREENSBORD SEC Network W 99-58 19200 8-1 C23)Tirevon Brazile (6) Jalen Graham 12/06/22 0:00 pm 98 -/- V. Dicker Kimber W 85-58 14201 9-1 C23)Tirkic Stimith Jr. (1/Makhi Mitcheli 12/17/22 3:00 pm 10/10 -/- v. S. Bradley W 76-57 16675 10-1 (16) Jalen Graham (7) Davonte Davis 12/21/22 8:00 pm 10/10 -/- v. UNC ASHEVULLE SEC Network W 85-51 19200 11-2 -1 (16) Javonte Davis (17) Makhi Mitcheli 12/28/22 8:00 pm *13/13 20/21 At LSU ESPN2 57-60 1 10428 11-2 0-1 (16) Javonte Davis (10) Javata Makh 01/1/23 7:30 pm *13/13 20/21 MitAbu Mitcheli					vs Cre	ighton					2400				(6)Trevon Brazile
12/03/22 3:00 pm 11/11 -/- SAN JOSE STATE SEC Network W 99-58 19200 7-1 (23)Trevon Brazile (6)Jalen Graham 12/06/22 6:00 pm 9/8 -/- UNC GREENSBORD SEC Network W 65-58 19200 8-1 (22)Tick Smith Jr. (14)Makhi Mitchell 12/17/22 3:00 pm 8 10/10 -/- vs. Stathanoma ESPN2 W 88-76 19200 1- - (16)Jalen Graham (7)Pavonte Davis 12/2/22 8:00 pm 10/10 -/- vs. Stathanoma ESPN2 57-60 L 10/428 1-2 0-1 (16)Jalen Graham (7)Mamai Johnson 01/07/23 7:30 pm * 13/13 20/21 MistoBulki Mitchell SEC Network 97-72 L 9120 12-2 1-1 (25)Ricky Council IV (8)Makhi Mitchell 01/07/23 7:30 pm * 13/13 20/21 MistoBulki Mitchell ESPN2 69-84 19200 12-4 1-3 (6)Jalen Graham (0)Davonte Davis (0)/Makhi Mitchell 0////////////////////////////////////						Diego St	ate	-							
12/06/22 6:00 pm 9/8 -/- UNC GREENSBORO SEC Network W 65-58 19200 8-1 (22)Nick Smith Jr. (14)Makhi Mitchell 12/022 Noon ● 9/8 -/r vs. Oklahoma ESPN2 W 88-76 14201 9-1 (26)Ricky Council IV (6)Makhi Mitchell 12/21/22 8:00 pm 10/8 -/- VLC ASHEVILLE SEC Network W 85-51 19200 11-1 (16)Jalen Graham (7)Mannai Johnson 12/28/22 8:00 pm 9/1 -/- at LSU ESPN2 57-60 L 10428 11-2 -1 (16)Davonte Davis (12)Makhi Mitchell 01/0/23 7:30 pm *13/13 22/20 at Juburn SEC Network 59-72 L 9121 12-3 12 (23)Anthony Black (10)Davonte Davis (10)Davonte Davis (10)Davonte Davis (10)Davonte Davis (10)Davonte Davis (10)Davonte Davis (9)Paovte Davis															
12/10/22 Non ● \$\fls fw vs. 0klahoma ESPN2 W 88-78 14201 9-1 (26)Ricky Council IV (6)Makhi Mitchell 12/17/22 3:00 pm 10/10 -/- vs. Bradley W 76-57 16675 10-1 (16)Jordan Walsh (7)Maonai Johnson 12/28/22 8:00 pm \$\frac{1}{7}\$ -/- us. Bradley SEC Network W 75-60 L 10428 11-2 0-1 (16)Boronte Davis (12)Makhi Mitchell 01/04/23 7:30 pm *1/13 20/21 MisSoURI SEC Network W 74-68 19200 12-4 1-3 (16)Johnson 10/30-dra Walsh 01/01/23 3:00 pm *1/3 20/21 Missouri SEC Network 59-72 L 12-2 1-4 (24)Ricky Council IV (8)Makhi Mitchell 01/14/23 6:00 pm *1/5/16 -/- at Vanderbilt ESPN2 69-57 19200 13-6 2-5 (17)Anthony Black (17)Jordan Walsh 01/24/23 6:00 pm % R/- -/- LSU ESPN2															••
12/17/22 3:00 pm \$ 10/10 /- vs. Bradley W 76-57 16675 10-1 (18) Jordan Walsh (7) Davonte Davis 12/21/22 8:00 pm 10/8 -/- UNC ASHEVILLE SEC Network W 85-51 19200 11-1 (16) Jalen Graham (7) Mamani Johnson 12/28/22 8:00 pm 13/13 20/21 MISSOURI SEC Network W 74-60 1 10428 1-2 1-1 (25) Ricky Council IV (8) Kamani Johnson 01/04/23 7:30 pm 13/13 22/21 MISSOURI SEC Network 59-72 L 9121 1-2 1-1 (25) Ricky Council IV (8) Makhi Mitchell 01/14/23 1:00 pm 15/16 4/4 ALABAMA ESPN2 69-84 L 9200 12-4 1-3 (6) Jalen Graham (10) Javonte Davis (9) Makhi Mitchell 01/14/23 1:00 pm 15/16 -/- 4 Vanderbilt ESPNU 84-97 1 9362 12-5 1+4 (24) Ricky Council IV (9) Makhi Mitchell (9) Valent Makhi (9) Makhi Mitchell<							RO								
12/21/22 8:00 pm 10/8 /- UNC ASHEVILLE SEC Network W 85-51 19200 11-1 (16)Jalen Graham (7)Kamani Johnson 12/28/22 8:00 pm 9/7 -/- at LSU ESPN2 57-60 L 10/42 11-2 0-1 (16)Davonte Davis (2)Makhi Mitchell 01/07/23 7:30 pm 13/13 22/20 at Auburn SEC Network 97-64 12 12 12 23)Ricky Council IV (9)Makhi Mitchell 01/07/23 7:30 pm 13/13 22/20 at Auburn SEC Network 59-72 19/20 12-4 1-3 (16)Jalen Graham (10)Davonte Davis 01/14/23 10.00 pm 15/16 -/- at Vanderbilt ESPNU 84-97 1 9362 12-5 1-4 (24)Ricky Council IV (8)Makhi Mitchell 01/14/23 10.00 pm \$\$V/- -/- LSU ESPN2 W 69-57 19200 13-6 2-5 (17)Anthony Black (7)Jordan Walsh 01/24/23 6:00 pm \$\$W/- -/- LSU ESPN2 W 60-67															
12/28/22 8:00 pm * 9/7 -/- at LSU ESPN2 57-60 L 10428 11-2 0-1 (16)Davonte Davis (12)Makhi Mitchell 01/0/223 7:30 pm * 13/13 20/21 MISSOURI SEC Network \$9-72 L 1921 12-3 1-2 (23)Anthony Black (10)Javana Walsh 01/0/23 7:30 pm * 13/13 22/20 at Auburn SEC Network 59-72 L 1921 12-3 1-2 (23)Anthony Black (10)Javana Walsh 01/1/23 6:00 pm * 15/16 4/4 ALABANA ESPN2 69-84 L 19200 12-4 1-3 (16)Javonte Davis (10)Davonte Davis 01/18/23 8:00 pm * 15/16 -/- at Vanderbilt ESPN2 W 69-57 19200 13-6 2-5 (17)Anthony Black (7)Jordan Walsh 01/21/23 11:00 am * 25/25 -/- 0LE MISS ESPN2 W 69-57 19200 14-6 3-5 (16)Davonte Davis (8)Makhi Mitchell 01/21/23 10:00 pm * RW <td></td> <td>,</td> <td></td> <td></td> <td></td> <td>-</td> <td></td> <td></td> <td></td> <td></td> <td></td> <td></td> <td></td> <td></td> <td></td>		,				-									
Ot/04/23 7:30 pm * 13/13 20/21 MISSOURI SEC Network W 74-68 19200 12-2 1-1 (25)Ricky Council IV (8)Kamani Johnson 01/07/23 7:30 pm * 13/13 22/20 at Auburn SEC Network 59-72 L 9121 12-3 1-2 (23)Anthony Black (10)Jordan Walsh 01/11/23 6:00 pm * 15/16 -/- at Vanderbilt ESPN2 69-84 L 19200 12-4 1-3 (16)Jalen Graham (10)Davonte Davis 01/14/23 10:00 pm * 15/16 -/- at Vanderbilt ESPN1 84-97 L 9362 12-5 1-4 (24)Ricky Council IV (8)Makhi Mitchell 01/14/23 10:00 am * 25/25 r/-r OLE MISS ESPN2 W 69-57 19200 13-6 2-5 (17)Anthony Black (7)Jordan Walsh 01/24/23 6:00 pm * R/r - LSPN2 W 69-61 10627 14-7 - (25)Ricky Council V (9)Jalen Graham <						-			W					(,	
0!/07/23 7:30 pm * 13/13 22/20 at Auburn SEC Network 59-72 L 9121 12-3 1-2 (23)Anthony Black (10)Jordan Walsh 0!/11/23 6:00 pm * 15/16 4/4 ALABAMA ESPN2 69-84 L 19200 12-4 1-3 (16)Jalen Graham (10)Jordan Walsh 0!/11/23 6:00 pm * 15/16 -/- at Vanderbilt ESPN2 69-84 L 19200 12-5 1-4 (24)Ricky Council IV (8)Makhi Mitchell 0!/18/23 8:00 pm * 25/25 r//r ol ESPN2 W 69-57 19200 13-6 2-5 (17)Anthony Black (7)Jordan Walsh 0!/24/23 6:00 pm * RV/- -//- LSU ESPN2 W 60-40 19200 14-6 3-5 (16)Javonte Davis (9)Makhi Mitchell 0!/31/23 6:00 pm * RV/- -//- LSU ESPN2 W 81-70 19200 15-7 4-5 (19)Ricky Council IV (9)Makhi Mitchell <		•••• • p							w				• •		
01/11/23 6:00 pm * 15/16 4/4 ALABAMA ESPN2 69-84 L 19200 12-4 1-3 (16)Jalen Graham (10)Davonte Davis 01/14/23 1:00 pm * 15/16 -/- at Vanderbilt ESPNU 84-97 L 9362 12-5 1-4 (24)Ricky Council IV (8)Makhi Mitchell 01/18/23 8:00 pm * 25/25 RV/RV at Missouri SEC Network 76-79 L 14448 12-6 1-5 (16)Davonte Davis (9)Makhi Mitchell 01/12/23 11:00 am * 25/25 r-/- OLE MISS ESPN2 W 69-57 19200 13-6 2-5 (17)Anthony Black (7)Jordan Walsh 01/28/23 3:00 pm * RV/- -/- ISU ESPN2 W 60-40 19200 14-6 3-5 (16)Davonte Davis (9)Makhi Mitchell 01/28/23 3:00 pm * RV/- -/- at South Carolina SEC Network W 65-63 11558 16-7 5-5 (16)Jalen Graham (10)Jordan Walsh 02/07/23 8:00 pm * RV/- -/- at South Carolina SEC Network W 65-62 11558 16-7									W						
O1/14/23 1:00 pm * 15/16 /- at Vanderbilt ESPNU 84-97 L 9362 12-5 1-4 (24)Ricky Council IV (8)Makhi Mitchell 01/18/23 8:00 pm * 25/25 RV/RV at Missouri SEC Network 76-79 L 14448 12-6 1-5 (18)Davonte Davis (9)Makhi Mitchell 01/21/23 11:00 am * 25/25 -/- OLE MISS ESPN2 W 69-97 19200 13-6 2-5 (17)Anthony Black (7)Jordan Walsh 01/28/23 3:00 pm R RV/ LSU ESPN2 W 60-40 19200 14-6 3-5 (16)Davonte Davis (8)Makhi Mitchell 01/28/23 3:00 pm R RV/ LSV ESPN2 W 81-70 19200 15-7 4-5 (19)Ricky Council IV (13)Makhel Mitchell 02/04/23 2:30 pm R RV/ at South Carolina SEC Network K 65-63 11558 16-7 (5)Ricky Council IV (13)Makhel Mitchell 02/07/23 8:00 pm R RV/															
01/18/23 8:00 pm * 25/25 RV/RV at Missouri SEC Network 76-79 L 14448 12-6 1-5 (18)Davonte Davis (9)Davonte Davis 01/21/23 11:00 am * 25/25 /- OLE MISS ESPN2 W 69-57 19200 13-6 2-5 (17)Anthony Black (7)Jordan Walsh 01/24/23 6:00 pm * RV/- /- LSU ESPN2 W 60-40 19200 14-6 3-5 (16)Davonte Davis (9)Makhi Mitchell 01/28/23 3:00 pm % RV/- 17/17 at Baylor ESPN2 W 81-70 19200 15-7 4-5 (19)Ricky Council IV (19)Makhi Mitchell 01/31/23 6:00 pm * RV/ r/ at South Carolina SEC Network W 65-63 11558 16-7 5-5 (16)Jalen Graham (10)Jordan Walsh 02/07/23 8:00 pm * RV/ R/W At Kentucky ESPN W 88-73 19855 17-7 6-5 (20)Ricky Council IV (9)Makhi Mitchell 02/07/23 8:00 pm R/W R/W- MISSISIPPI STATE														(16)Davonte Davis	
01/21/23 11:00 am * 25/25 -/- OLE MISS ESPN2 W 69-57 19200 13-6 2-5 (17)Anthony Black (7)Jordan Walsh 01/24/23 6:00 pm * RV/ -/- LSU ESPN2 W 60-40 19200 14-6 3-5 (16)Davonte Davis (8)Makhi Mitchell 01/28/23 6:00 pm * RV/ -/- LSU ESPN 64-67 L 10627 14-7 (25)Ricky Council IV (9)Jalen Graham 01/31/23 6:00 pm * RV/ r/- at South Carolina SEC Network W 65-63 11558 16-7 5-5 (16)Jalen Graham (10)Jordan Walsh 02/07/23 8:00 pm * RV/ -/- at South Carolina SEC Network W 65-63 11558 16-7 5-5 (20)Ricky Council IV (9)Makhi Mitchell 02/07/23 8:00 pm * RV/ r/- MISSISSIPIPI STATE ESPNU 64-70 L 19200 17-8 6-6 (23)Anthony Black (6)Ricky Council IV <td></td>															
01/24/23 6:00 pm * RV/ /- LSU ESPN2 W 60-40 19200 14-6 3-5 (16)Davonte Davis (8)Makhi Mitchell 01/28/23 3:00 pm % RV/ 17/17 at Baylor ESPN 64-67 L 10627 14-7 (25)Ricky Council IV (13)Makhel Mitchell 01/31/23 6:00 pm * RV/ RV/ at South Carolina SEC Network W 65-63 11558 16-7 5-5 (16)Jalen Graham (10)Jordan Walsh 02/04/23 2:30 pm * RV/ /- at South Carolina SEC Network W 65-63 11558 16-7 5-5 (16)Jalen Graham (10)Jordan Walsh 02/07/23 8:00 pm * RV/ /- at South Carolina SEC Network W 68-70 L 19200 17-8 6-6 (23)Anthony Black (6)Ricky Council IV (6)Makhel Mitchell 02/15/23 8:00 pm * RV/ r-/- HISSISSIPPI STATE ESPN2 56-62 L 11315 17-9 6-7 (14)Davonte Davis (9)Makhi Mitchell 02/			_		at Miss	souri		SEC Network		76-79 L	14448	12-6	1-5		
01/28/23 3:00 pm % RV/ 17/17 at Baylor ESPN 64-67 L 10627 14-7 (25)Ricky Council IV (13)Makhel Mitchell 01/31/23 6:00 pm * RV/ RV/ r-/ at South Carolina SEC Network W 81-70 19200 15-7 4-5 (19)Ricky Council IV (13)Makhel Mitchell 02/04/23 2:30 pm * RV/ / at South Carolina SEC Network W 65-63 11558 16-7 5-5 (16)Jalen Graham (10)Jordan Walsh 02/07/23 8:00 pm * RV/ / MISSISSIPPI STATE ESPNU 64-70 L 19200 17-8 6-6 (23)Anthony Black (6)Ricky Council IV (6)Makhel Mitchell (6)Davonte Davis (6)Davonte Davis (6)Davonte Davis (6)Davonte Davis (2)Zis/23 (2)Makh Mitchell (2)Zis/23 (2)Makh Mitchell (2)Zis/23 (2)Mick Smith Jr. (2)Makhi Mitchell						ISS		-							
01/31/23 6:00 pm * RV/ RV/RV TEXAS A&M ESPN2 W 81-70 19200 15-7 4-5 (19)Ricky Council IV (13)Makhel Mitchell 02/04/23 2:30 pm * RV/ / at South Carolina SEC Network W 65-63 11558 16-7 5-5 (16)Jalen Graham (10)Jordan Walsh 02/07/23 8:00 pm * RV/ RV/W at Kentucky ESPN W 88-73 19855 17-7 6-5 (20)Ricky Council IV (9)Makhi Mitchell 02/07/23 5:00 pm * RV/ mV/ MISSISSIPPI STATE ESPNU 64-70 L 19200 17-8 6-6 (23)Anthony Black (6)Ricky Council IV (6)Makhel Mitchell 02/15/23 8:00 pm * RV/ mV/ FLORIDA ESPN2 56-62 L 11315 17-9 6-7 (14)Davonte Davis (9)Makhi Mitchell 02/15/23 1:00 pm * RV/ r-/ FLORIDA ESPN2 S6-62 11315 17-9 6-7 (14)Davonte Davis (9)Makhi Mitchell 02/21/23 8:00 pm * RV/ r-/									W				3-5		(8)Makhi Mitchell
02/04/23 2:30 pm * RV/ -/ at South Carolina SEC Network W 65-63 11558 16-7 5-5 (16) Jalen Graham (10) Jordan Walsh 02/07/23 8:00 pm * RV/ RV/RV at Kentucky ESPN W 88-73 19855 17-7 6-5 (20) Ricky Council IV (9) Makhi Mitchell 02/01/23 5:00 pm * RV/ -/ MISSISSIPPI STATE ESPNU 64-70 L 19200 17-8 6-6 (23) Anthony Black (6) Ricky Council IV (6) Makhel Mitchell 02/15/23 8:00 pm * RV/ r-/ HISSISSIPPI STATE ESPN2 56-62 L 11315 17-9 67 (14) Davonte Davis (9) Makhi Mitchell 02/15/23 100 pm * RV/ FV/-2 at Expn2 V 84-65 19200 18-9 7-7 (26) Jalen Graham (10) Makhi Mitchell 02/15/23 8:00 pm * RV/ -/ GEORGIA SEC Network W 97-65 19200 18-9 7-7 (26) Jalen Graham (10) Makhi Mitchell 02/25/23 1:00 pm * RV/ 2/2															••
02/07/23 8:00 pm * RV/ RV/V at Kentucky ESPN W 88-73 19855 17-7 6-5 (20)Ricky Council IV (9)Makhi Mitchell 02/11/23 5:00 pm * RV/ / MISSISSIPPI STATE ESPNU 64-70 L 19200 17-8 6-6 (23)Anthony Black (6)Ricky Council IV (6)Makhel Mitchell 02/15/23 8:00 pm * RV/ RV/ FLORIDA ESPN2 56-62 L 11315 17-9 67 (14)Davonte Davis (9)Makhi Mitchell 02/15/23 8:00 pm * RV/ -/ FLORIDA ESPN2 W 84-65 19200 18-9 7-7 (26)Jalen Graham (10)Makhi Mitchell 02/12/23 8:00 pm * RV/ -/ GEORGIA SEC Network W 97-65 19200 19-9 8-7 (26)Nick Smith Jr. (7)Jordan Walsh 02/25/23 1:00 pm * RV/ 2/2 at Alabama ESPN2 57-75 L 18324 19-11 8-9 (13)Anthony Black (6)Davonte Davis 03/04/23 1:00 pm * RV/ 23/RV KENTUCKY CBS	01/31/23			RV/RV	TEXAS	A&M		ESPN2	W	81-70	19200	15-7	4-5		(13)Makhel Mitchell
02/11/23 5:00 pm * RV/ / MISSISSIPPI STATE ESPNU 64-70 L 19200 17-8 6-6 (23)Anthony Black (6)Ricky Council IV 02/11/23 5:00 pm * RV/ RV/25 at Texas A&M ESPN2 56-62 L 11315 17-9 67 (14)Davonte Davis (9)Makhi Mitchell 02/15/23 1:00 pm * RV/ / FLORIDA ESPN2 W 84-65 19200 18-9 7-7 (26)Jalen Graham (10)Makhi Mitchell 02/15/23 1:00 pm * RV/ / GEORGIA SEC Network W 97-65 19200 18-9 7-7 (26)Nick Smith Jr. (7)Jordan Walsh 02/25/23 1:00 pm * RV/ 2/2 at Alabama ESPN2 83-86 L 13474 19-10 8-8 (24)Nick Smith Jr. (8)Makhel Mitchell 02/28/23 8:00 pm * RV/ 12/14 at Tennessee ESPN2 57-75 L 18324 19-11 8-9 (13)Anthony Black (6)Davonte Davis 03/04/23 1:00 pm * RV/ 23/RV KENTUCKY CBS 79-88 L 19200 19-12							na		W						
02/15/23 8:00 pm * RV/ RV/25 at Texas A&M ESPN2 56-62 L 11315 17-9 67 (14)Davonte Davis (9)Makhi Mitchell 02/15/23 1:00 pm * RV/ / FLORIDA ESPN2 W 84-65 19200 18-9 7-7 (26)Jalen Graham (10)Makhi Mitchell 02/15/23 1:00 pm * RV/ / GEORGIA SEC Network W 97-65 19200 18-9 7-7 (26)Jalen Graham (10)Makhi Mitchell 02/25/23 1:00 pm * RV/ 2/2 at Alabama ESPN2 83-86 L 13474 19-10 8-8 (24)Nick Smith Jr. (7)Jordan Walsh 02/28/23 8:00 pm * RV/ 12/14 at Tennessee ESPN2 57-75 L 18324 19-11 8-9 (3)Anthony Black (6)Davonte Davis 03/04/23 1:00 pm * RV/ 23/RV KENTUCKY CBS 79-88 L 19200 19-12 8-10 (25)Nick Smith Jr. (8)Anthony Black (10)Davonte Davis 03/09/23 6:00 pm * RV/ 18/18 vs #2 seed Texas A&M SEC Network 61-67 L 17989									W						
02/18/23 1:00 pm * RV/ / FLORIDA ESPN2 W 84-65 19200 18-9 7-7 (26)Jalen Graham (10)Makhi Mitchell 02/21/23 8:00 pm * RV/ / GEORGIA SEC Network W 97-65 19200 19-9 8-7 (26)Nick Smith Jr. (7)Jordan Walsh 02/25/23 1:00 pm * RV/ 2/2 at Alabama ESPN2 83-86 13474 19-10 8-8 (24)Nick Smith Jr. (8)Makhel Mitchell 02/28/23 8:00 pm * RV/ 12/14 at Tennessee ESPN2 57-75 L 18324 19-11 8-9 (13)Anthony Black (6)Davonte Davis 03/04/23 1:00 pm * RV/ 23/RV KENTUCKY CBS 79-88 L 19200 19-12 8-10 (25)Nick Smith Jr. (8)Anthony Black 03/04/23 1:00 pm * RV/ 23/RV KENTUCKY CBS 79-88 L 19200 19-12 8-10 (25)Nick Smith Jr. (8)Anthony Black 03/09/23 6:00 pm * RV/ vs #7 seed Auburn SEC	02/11/23	5:00 pm	* RV/	/	MISSIS	SSIPPI STA	ΤE	ESPNU		64-70 L	19200	17-8	6-6	(23)Anthony Black	(6)Makhel Mitchell
02/21/23 8:00 pm * RV/ / GEORGIA SEC Network W 97-65 19200 19-9 8-7 (26)Nick Smith Jr. (7)Jordan Walsh 02/25/23 1:00 pm * RV/ 2/2 at Alabama ESPN2 83-86 L 13474 19-10 8-8 (24)Nick Smith Jr. (8)Makhel Mitchell 02/28/23 8:00 pm * RV/ 12/14 at Tennessee ESPN2 57-75 L 18324 19-11 8-9 (13)Anthony Black (6)Davonte Davis 03/04/23 1:00 pm * RV/ 23/RV KENTUCKY CBS 79-88 L 19200 19-12 8-10 (25)Nick Smith Jr. (8)Anthony Black (10)Davonte Davis 03/04/23 1:00 pm * RV/ 23/RV KENTUCKY CBS 79-88 L 19200 19-12 8-10 (25)Nick Smith Jr. (8)Anthony Black (10)Davonte Davis 03/09/23 6:00 pm * RV/ -/ vs #7 seed Auburn SEC Network W 76-73 14583 20-12 (19)Anthony Black (10)Davonte Davis 03/10/23 6:00 pm * RV/ 18/18 vs #2 seed Texas A&M SEC Network 61-67<	02/15/23	8:00 pm		RV/25	at Texa	as A&M				56-62 L	11315	17-9	67	(14)Davonte Davis	(9)Makhi Mitchell
02/25/23 1:00 pm * RV/ 2/2 at Alabama ESPN2 83-86 L 13474 19-10 8-8 (24)Nick Smith Jr. (8)Makhel Mitchell 02/28/23 8:00 pm * RV/ 12/14 at Tennessee ESPN2 57-75 L 18324 19-11 8-9 (13)Anthony Black (13)Davonte Davis 03/04/23 1:00 pm * RV/ 12/14 at Tennessee ESPN2 57-75 L 18324 19-11 8-9 (13)Anthony Black (13)Davonte Davis 03/04/23 1:00 pm * RV/ 23/RV KENTUCKY CBS 79-88 L 19200 19-12 8-10 (25)Nick Smith Jr. (8)Anthony Black (10)Davonte Davis 03/09/23 6:00 pm ^ RV/ / vs #7 seed Auburn SEC Network W 76-73 14583 20-12 (19)Anthony Black (10)Davonte Davis 03/10/23 6:00 pm ^ RV/ 18/18 vs #2 seed Texas A&M SEC Network 61-67 L 17989 20-13 (16)Nick Smith Jr. (6)Davonte Davis 03/16/23 3:30 pm !/ / vs #9 seed Illinois TBS W 73-63 16745 21-13 (18)Ricky Council IV <				/	FLORIE	DA			W	84-65	19200	18-9	7-7	(26)Jalen Graham	(10)Makhi Mitchell
02/28/23 8:00 pm * RV/ 12/14 at Tennessee ESPN2 57-75 L 18324 19-11 8-9 (13)Anthony Black (13)Davonte Davis 03/04/23 1:00 pm * RV/ 23/RV KENTUCKY CBS 79-88 L 19200 19-12 8-10 (25)Nick Smith Jr. (8)Anthony Black (10)Davonte Davis 03/09/23 6:00 pm ^ RV/ / vs #7 seed Auburn SEC Network W 76-73 14583 20-12 (19)Anthony Black (10)Davonte Davis 03/10/23 6:00 pm ^ RV/ 18/18 vs #2 seed Texas A&M SEC Network 61-67 L 17989 20-13 (16)Nick Smith Jr. (6)Davonte Davis 03/16/23 3:30 pm !/ -vs #9 seed Illinois TBS W 73-63 16745 21-13 (18)Ricky Council IV (10)Ricky Council IV	02/21/23			/	GEORG	SIA		SEC Network	W	97-65	19200	19-9	8-7	(26)Nick Smith Jr.	(7)Jordan Walsh
(13)Davonte Davis 03/04/23 1:00 pm * RV/ 23/RV KENTUCKY CBS 79-88 L 19200 19-12 8-10 (25)Nick Smith Jr. (8)Anthony Black 03/09/23 6:00 pm ^ RV/ / vs #7 seed Auburn SEC Network W 76-73 14583 20-12 (19)Anthony Black (10)Davonte Davis 03/10/23 6:00 pm ^ RV/ 18/18 vs #2 seed Texas A&M SEC Network 61-67 L 17989 20-13 (16)Nick Smith Jr. (6)Davonte Davis 03/10/23 3:30 pm ! / -vs #9 seed Illinois TBS W 73-63 16745 21-13 (18)Ricky Council IV (10)Ricky Council IV	02/25/23	1:00 pm	* RV/	2/2	at Alat	bama		ESPN2		83-86 L	13474	19-10	8-8	(24)Nick Smith Jr.	(8)Makhel Mitchell
O3/09/23 6:00 pm RV/ / vs #7 seed Auburn SEC Network W 76-73 14583 20-12 (19)Anthony Black (10)Davonte Davis 03/10/23 6:00 pm RV/ 18/18 vs #2 seed Texas A&M SEC Network 61-67 L 17989 20-13 (16)Nick Smith Jr. (6)Makhi Mitchell (6)Davonte Davis 03/16/23 3:30 pm ! / vs #9 seed Illinois TBS W 73-63 16745 21-13 (18)Ricky Council IV (10)Ricky Council IV	02/28/23	8:00 pm	* RV/	12/14	at Ten	nessee		ESPN2		57-75 L	18324	19-11	8-9		(6)Davonte Davis
03/10/23 6:00 pm RV/ 18/18 vs #2 seed Texas A&M SEC Network 61-67 L 17989 20-13 (16)Nick Smith Jr. (6)Davonte Davis 03/16/23 3:30 pm ! / vs #9 seed Illinois TBS W 73-63 16745 21-13 (18)Ricky Council IV (10)Ricky Council IV													8-10		(8)Anthony Black
(6)Makhi Mitchell 03/16/23 3:30 pm !/ vs #9 seed Illinois TBS W 73-63 16745 21-13 (18)Ricky Council IV (10)Ricky Council IV								SEC Network	W					(19)Anthony Black	(10)Davonte Davis
			^ RV/								17989				
	03/16/23	3:30 pm	!/	/	VS #9 se	eed Illinois		TBS	W	73-63	16745	21-13			(10)Ricky Council IV
					VS #1 se	ed Kansas		CBS	W	72-71	16745	22-13		(25)Davonte Davis	(10)Kamani Johnson
03/23/23 6:15 pm ~/ 10/12 vs #4 seed UConn CBS 65-88 L 18544 22-14 (20)Anthony Black (5)Kamani Johnson	03/23/23	6:15 pm	~/	10/12	VS #4 se	eed UConn		CBS		65-88 L	18544	22-14		(20)Anthony Black	(5)Kamani Johnson

Home Games in CAPS | * - Southeastern Conference game | + Maui Jim Maui Invitational (Lahaina, Hawaii (Lahaina Civic Center) | @ - played in Tulsa, Okla. (BOK Center) | & - played in North Little Rock (Simmons Bank Arena) | % - Big 12/SEC Challenge | ^ - SEC Tournament (Nashville, Tenn. - Bridgestone Arena) | ! - NCAA 1st & 2nd Rds (Des Moines, Iowa - Wells Fargo Arena) | ~ - NCAA West Regional (Las Vegas, Nev. - T-Mobile Arena)

ATTENDANCE SUMMARY	GAMES	TOTALS	AVG/GAME
HOME	16	307200	19200
AWAY	10	128512	12851
NEUTRAL	10	122733	12273
TOTAL	36	558445	15512



2022–23 YEAR IN REVIEW





ARKANSAS RAZORBACKS 2022-23 SEASON STATISTICS • ALL GAMES

																					0	0 6	\sim	ø	
RECORD: ALL GAMES CONFERENCE NON-CONFERENCE	0VERALL 22-14 8-10 14-4		HOME 13-3 6-3 7-0	AWAY 2-8 2-7 0-1	NEU1 7- 0- 7-	3 0																			
					• 1	OTA	•	• 3	3 - P T	S •				• R	EBO	UND	S •								
## Player	GP G	SS	Min	Avg	FG	FGA	Pct	3FG	FGA	Pct	FT	FTA	Pct	Off	Def	Tot	Avg	PF	FO	Α	то	Blk	St	Pts	Avg
1 Ricky Council IV	36 2	29	1227	34.1	187	432	.433	34	126	.270	173	218	.794	33	97	130	3.6	65	0	81	75	11	40	581	16.1
0 Anthony Black	36 3	36	1253	34.8	149	329	.453	28	93	.301	134	190	.705	45	137	182	5.1	93	2	141	109	22	74	460	12.8
3 Nick Smith Jr.	17 <i>°</i>	14	441	25.9	76	202	.376	24	71	.338	37	50	.740	4	24	28	1.6	26	0	29	27	2	14	213	12.5
4 Davonte Davis	35 3	31	1157	33.1	144	347	.415	47	136	.346	46	64	.719	24	129	153	4.4	91	4	87	72	4	48	381	10.9
13 Jordan Walsh	36 2	22	881	24.5	94	217	.433	20	72	.278	47	66	.712	43	98	141	3.9	105	8	33	37	17	40	255	7.1
15 Makhi Mitchell	36 3	31	727	20.2	104	157	.662	1	1	1.000	43	66	.652	58	134	192	5.3	97	7	39	33	49	31	252	7.0
11 Jalen Graham	31	0	290	9.4	74	113	.655	0	3	.000	13	35	.371	23	47	70	2.3	38	0	14	35	14	12	161	5.2
22 Makhel Mitchell	30	9	383	12.8	47	74	.635	0	0	.000	15	33	.455	26	70	96	3.2	60	2	10	17	45	11	109	3.6
2 Trevon Brazile	9	0	243	27.0	37	77	.481	11	29	.379	21	31	.677	9	45	54	6.0	23	1	9	20	11	9	106	11.8
5 Joseph Pinion	26	0	148	5.7	21	47	.447	13	34	.382	7	7	1.000	4	12	16	0.6	21	0	3	0	1	6	62	2.4
20 Kamani Johnson	1 27	7	319	11.8	20	42	.476	0	0	.000	20	37	.541	49	37	86	3.2	63	3	7	11	6	14	60	2.2
23 Derrian Ford	21	0	80	3.8	4	10	.400	0	1	.000	7	8	.875	2	8	10	0.5	6	0	8	4	0	1	15	0.7
45 Lawson Blake	9	0	13	1.4	1	4	.250	0	0	.000	1	3	.333	1	3	4	0.4	1	0	0	1	0	0	3	0.3
21 Cade Arbogast	9	0	13	1.4	1	4	.250	1	4	.250	0	0	.000	0	1	1	0.1	1	0	0	0	0	0	3	0.3
12 Barry Dunning J	r. 16	1	51	3.2	2	8	.250	0	2	.000	1	2	.500	1	2	3	0.2	4	0	1	2	0	2	5	0.3
TEAM														51	55	106	2.9	0			15			0	
Arkansas	36				961	2063	.466	179	572	.313	565	810	.698	373	899	1272	35.3	694	27	462	458	182	302	2666	74.1
Opponents	36				847	1996	.424	189	608	.311	563	788	.714	348	841	1189	33.0	681	-	382	519	103	241	2446	67.9
SCORE BY PERIODS: Arkansas Opponents	1st 1225 1107		2nd 1430 1332	0T 11 7	Tot 26 24	66																			
DEADBALL REBOUNDS: Arkansas Opponents	0FF 117 111		DEF 15 16	TOTAL 132 127																					

ARKANSAS RAZORBACKS 2022-23 STATISTICS • SEC GAMES ONLY

E

SEC ONLY	8-10	6-3 2·	7																			<u> </u>	
			•	TOTA	L•	• 3	3-P1	[S •				• R	EBO	UND	S •								
## Player	GP GS	Min Avg	j FG	FGA	Pct	3FG	FGA	Pct	FT	FTA	Pct	Off	Def	Tot	Avg	PFF	-0	Α	то	Blk	St	Pts	Avg
1 Ricky Council IV	18 12	602 33.4	l 82	207	.396	17	68	.250	87	115	.757	18	54	72	4.0	33	0	39	41	5	16	268	14.9
3 Nick Smith Jr.	75	185 26.4	l 37	93	.398	12	33	.364	16	22	.727	2	10	12	1.7	13	0	13	10	1	8	102	14.6
0 Anthony Black	18 18	638 35.4	l 77	177	.435	13	46	.283	71	104	.683	25	68	93	5.2	51	2	82	61	9	38	238	13.2
4 Davonte Davis	18 18	632 35.	88	196	.449	34	82	.415	17	26	.654	9	70	79	4.4	49	3	50	40	2	25	227	12.6
13 Jordan Walsh	18 10	461 25.	6 47	121	.388	10	43	.233	20	29	.690	29	63	92	5.1	55	3	14	19	8	16	124	6.9
15 Makhi Mitchell	18 17	377 20.9) 44	70	.629	1	1	1.000	25	36	.694	32	76	108	6.0	47	4	17	15	25	6	114	6.3
11 Jalen Graham	17 0	173 10.2	2 44	66	.667	0	2	.000	6	17	.353	9	23	32	1.9	21	0	6	21	11	5	94	5.5
22 Makhel Mitchell	15 8	262 17.	5 31	50	.620	0	0	.000	8	22	.364	20	45	65	4.3	42	2	3	10	31	6	70	4.7
5 Joseph Pinion	14 0	98 7.) 14	29	.483	10	23	.435	3	3	1.000	2	5	7	0.5	14	0	0	0	1	4	41	2.9
45 Lawson Blake	20	2 1.0) 1	2	.500	0	0	.000	1	3	.333	0	0	0	0.0	0	0	0	0	0	0	3	1.5
20 Kamani Johnson	12 2	126 10.	54	. 9	.444	0	0	.000	7	15	.467	15	13	28	2.3	31	2	1	2	3	4	15	1.3
23 Derrian Ford	11 0	35 3.2	2 1	2	.500	0	1	.000	4	4	1.000	0	2	2	0.2	4	0	2	2	0	0	6	0.5
21 Cade Arbogast	20	2 1.0) (0	.000	0	0	.000	0	0	.000	0	0	0	0.0	0	0	0	0	0	0	0	0.0
12 Barry Dunning Jr.	50	8 1.0	6 0	2	.000	0	1	.000	0	0	.000	0	0	0	0.0	0	0	0	0	0	0	0	0.0
TEAM												31	24	55	3.1	0			6			0	
Arkansas	18		470	1024	.459	97	300	.323	265	396	.669	192	453	645	35.8	360	16 :	227	227	96	128	1302	72.3
Opponents	18		437	1026	.426	95	294	.323	305	426	.716	195	421	616	34.2	345	- 2	200	215	60	124	1274	70.8

SCORE BY PERIODS:	1st	2nd	Total
Arkansas	606	696	1302
Opponents	553	721	1274
DEADBALL REBOUNDS:	0FF	DEF	TOTAL
Arkansas	62	5	67
Opponents	57	10	67

RECORD:

82

OVERALL HOME AWAY

2022–23 YEAR IN REVIEW

ARKANSAS RAZORBACKS 2023 SEC TOURNAMENT STATISTICS

POPSTSEASON STATS



RECORD: OVERALL SEC TOURNAMENT 1-1

				• T	OTAL •	• 3	-PTS •				• R	EBO	UND	S •								
##	Player	GP GS	Min Avg	FG	FGA Pct	3FG	FGA Pct	FT	FTA	Pct	Off	Def	Tot	Avg	PFI	= 0	Α	то	Blk	St	Pts	Avg
3	Nick Smith Jr.	22	66 33.0	12	32 .375	4	11 .364	2	5	.400	0	4	4	2.0	2	0	6	8	0	2	30	15.
0	Anthony Black	22	72 36.0	9	18 .500	1	6 .167	9	13	.692	4	6	10	5.0	8	0	8	7	4	4	28	14.0
15	Makhi Mitchell	21	55 27.5	11	13 .846	0	0 .000	5	6	.833	8	4	12	6.0	6	0	3	3	4	4	27	13.
13	Jordan Walsh	20	45 22.5	6	9.667	1	2 .500	5	6	.833	2	5	7	3.5	4	0	3	2	2	1	18	9.0
1	Ricky Council IV	21	51 25.5	3	14 .214	0	3 .000	6	9	.667	1	4	5	2.5	4	0	1	2	1	3	12	6.0
4	Davonte Davis	22	77 38.5	4	13 .308	2	9.222	2	3	.667	3	13	16	8.0	6	0	4	4	0	3	12	6.0
20	Kamani Johnson	1 1	8 8.0	2	2 1.000	0	0 .000	0	0	.000	2	1	3	3.0	3	0	0	2	0	0	4	4.(
22	Makhel Mitchell	21	23 11.5	2	2 1.000	0	0 .000	0	0	.000	0	3	3	1.5	5	0	1	1	2	0	4	2.0
11	Jalen Graham	1 0	3 3.0	1	1 1.000	0	0 .000	0	0	.000	0	0	0	0.0	1	0	0	1	0	0	2	2.0
	TEAM										1	2	3	1.5	0			1			0	
	Arkansas	2		50	104 .481	8	31 .258	29	42	.690	21	42	63	31.5	39	0	26	31	13	17	137	68.
	Opponents	2		49	108 .454	6	26 .231	36	51	.706	23	39	62	31.0	34	•	21	25	4	17	140	70.0

SCORE BY PERIODS:	1st	2nd	Total	
Arkansas	75	62	137	
Opponents	58	82	140	
DEADBALL REBOUNDS:	0FF	DEF	TOTAL	
Arkansas	7	1	8	
Opponents	8	0	8	

ARKANSAS RAZORBACKS 2023 NCAA TOURNAMENT STATISTICS



RECORD:	OVERALL
NCAA TOURNAMENT	2-1

			• T	OTAL	•	• 3	- P T	S •				• R	EBO	UND	S •								
## Player	GP GS	Min Avg	FG	FGA	Pct	3FG	FGA	Pct	FT	FTA	Pct	Off	Def	Tot	Avg	PF	FO	Α	то	Blk	St	Pts	Avg
1 Ricky Council IV	33	113 37.7	12	39	.308	3	12	.250	29	32	.906	5	14	19	6.3	3	0	6	5	3	1	56	18.7
4 Davonte Davis	33	89 29.7	17	39	.436	4	11	.364	6	7	.857	4	14	18	6.0	13	1	2	8	0	4	44	14.7
0 Anthony Black	33	108 36.0	10	30	.333	1	6	.167	15	19	.789	2	12	14	4.7	9	0	4	5	2	9	36	12.0
13 Jordan Walsh	30	81 27.0	6	19	.316	1	4	.250	5	8	.625	5	2	7	2.3	10	1	1	4	0	6	18	6.0
15 Makhi Mitchell	30	55 18.3	8	13	.615	0	0	.000	1	3	.333	2	7	9	3.0	8	1	1	3	3	3	17	5.7
3 Nick Smith Jr.	33	70 23.3	6	23	.261	2	7	.286	3	4	.750	0	3	3	1.0	5	0	1	3	0	1	17	5.7
12 Barry Dunning Jr.	1 0	3 3.0	2	3	.667	0	0	.000	0	0	.000	1	0	1	1.0	0	0	0	0	0	0	4	4.0
20 Kamani Johnson	33	48 16.0	4	11	.364	0	0	.000	1	2	.500	14	6	20	6.7	11	1	3	2	0	0	9	3.0
11 Jalen Graham	30	15 5.0	3	4	.750	0	0	.000	1	3	.333	2	3	5	1.7	2	0	0	0	1	1	7	2.3
23 Derrian Ford	20	5 2.5	0	1	.000	0	0	.000	1	2	.500	1	0	1	0.5	0	0	1	0	0	0	1	0.5
22 Makhel Mitchell	30	6 2.0	0	0	.000	0	0	.000	1	2	.500	0	0	0	0.0	1	0	0	0	0	0	1	0.3
5 Joseph Pinion	20	4 2.0	0	2	.000	0	2	.000	0	0	.000	0	1	1	0.5	1	0	0	0	0	0	0	0.0
45 Lawson Blake	1 0	1 1.0	0	0	.000	0	0	.000	0	0	.000	0	0	0	0.0	0	0	0	0	0	0	0	0.0
21 Cade Arbogast	10	2 2.0	0	0	.000	0	0	.000	0	0	.000	0	0	0	0.0	0	0	0	0	0	0	0	0.0
TEAM												6	6	12	4.0	0			2			0	
Arkansas	3		68	184	.370	11	42	.262	63	82	.768	42	68	110	36.7	63	4	19	32	9	25	210	70.0
Opponents	3		75	156	.481	20	55	.364	52	72	.722	21	85	106	35.3	61	-	41	46	12	22	222	74.0

SCORE BY PERIODS:	1st	2nd	Total
Arkansas	92	118	210
Opponents	107	115	222
DEADBALL REBOUNDS:	0FF	DEF	TOTAL
Arkansas	7	2	9
Opponents	10	1	11

AME-BY-GAME STATS

2022-23 RAZORBACK GAME-BY-GAME STATISTICS

				• T()TAL •		• 3-P	TRS •		1			•	REBC	OUNDS	•						1	
Opponent	Date	Score	W/L	FG	FGA	Pct	3FG	FGA	Pct	FT	FTA	Pct	Off	Def	Tot	Avg	PF	Α	T0	Blk	Stl	Pts	Avg
NORTH DAKOTA ST.	11/07/22	76-58	W	28	57	.491	4	10	.400	16	23	.696	6	34	40	40.Ŏ	19	10	11	4	11	76	76.Ŏ
FORDHAM	11/11/22	74-48	W	30	65	.462	2	16	.125	12	18	.667	16	22	38	39.0	19	17	13	4	13	74	75.0
SOUTH DAKOTA ST.	11/16/22	71-56	W	28	61	.459	7	22	.318	8	15	.533	9	33	42	40.0	19	17	20	4	14	71	73.7
vs Louisville	11/21/22	80-54	W	29	51	.569	8	22	.364	14	19	.737	6	22	28	37.0	23	20	16	3	10	80	75.2
vs Creighton	11/22/22	87-90	L	33	70	.471	8	20	.400	13	17	.765	10	21	31	35.8	21	15	9	5	8	87	77.6
vs San Diego St.	11/23/22	78-74	Wot	24	60	.400	3	17	.176	27	38	.711	10	30	40	36.5	20	8	16	3	9	78	77.7
TROY	11/28/22	74-61	W	27	51	.529	3	11	.273	17	23	.739	10	23	33	36.0	12	4	15	5	8	74	77.1
SAN JOSE ST.	12/03/22	99-58	W	37	59	.627	8	13	.615	17	21	.810	7	26	33	35.6	12	22	11	5	8	99	79.9
UNC GREENSBORO	12/06/22	65-58	W	18	54	.333	3	18	.167	26	33	.788	8	39	47	36.9	14	9	12	9	6	65	78.2
vs Oklahoma	12/10/22	88-78	W	35	59	.593	4	12	.333	14	19	.737	8	17	25	35.7	12	19	9	5	10	88	79.2
vs Bradley	12/17/22	76-57	W	25	51	.490	4	11	.364	22	31	.710	7	19	26	34.8	19	13	11	5	16	76	78.9
UNC ASHEVILLE	12/21/22	85-51	W	32	60	.533	5	13	.385	16	22	.727	11	25	36	34.9	19	20	10	6	15	85	79.4
at LSU	12/28/22	57-60	L	24	65	.369	4	25	.160	5	10	.500	13	31	44	35.6	14	7	10	5	8	57	77.7
MISSOURI	01/04/23	74-68	W	26	54	.481	6	21	.286	16	23	.696	15	25	40	35.9	19	13	17	4	7	74	77.4
at Auburn	01/07/23	59-72	L	19	56	.339	2	16	.125	19	32	.594	17	28	45	36.5	21	9	14	5	4	59	76.2
ALABAMA	01/11/23	69-84	L	26	61	.426	2	10	.200	15	23	.652	10	27	37	36.6	23	9	15	4	6	69	75.8
at Vanderbilt	01/14/23	84-97	L	31	63	.492	7	18	.389	15	24	.625	15	16	31	36.2	30	11	11	6	3	84	76.2
at Missouri	01/18/23	76-79	L	23	50	.460	7	17	.412	23	26	.885	13	29	42	36.6	33	12	21	2	6	76	76.2
OLE MISS	01/21/23	69-57	W	26	57	.456	8	20	.400	9	17	.529	8	23	31	36.3	16	14	11	4	12	69	75.8
LSU	01/24/23	60-40	W	23	51	.451	5	13	.385	9	12	.750	7	29	36	36.2	12	15	12	5	7	60	75.1
at Baylor	01/28/23	64-67	L	27	53	.509	4	14	.286	6	11	.545	10	25	35	36.2	23	16	15	6	4	64	74.5
TEXÁS A&M	01/31/23	81-70	W	28	56	.500	6	18	.333	19	28	.679	13	27	40	36.4	19	16	17	13	7	81	74.8
at South Carolina	02/04/23	65-63	W	26	55	.473	4	15	.267	9	13	.692	10	22	32	36.2	14	11	11	5	3	65	74.4
at Kentucky	02/07/23	88-73	W	32	51	.627	4	9	.444	20	24	.833	6	20	26	35.8	18	19	11	7	10	88	75.0
MISSISSIPPI ST.	02/11/23	64-70	L	21	48	.438	4	18	.222	18	26	.692	7	23	30	35.5	16	12	13	7	8	64	74.5
at Texas A&M	02/15/23	56-62	L	22	50	.440	5	16	.313	7	14	.500	5	28	33	35.5	23	17	13	6	4	56	73.8
Florida	02/18/23	84-65	W	34	59	.576	2	10	.200	14	17	.824	9	31	40	35.6	12	8	13	6	8	84	74.2
GEORGIA	02/21/23	97-65	W	37	58	.638	11	20	.550	12	22	.545	4	29	33	35.5	18	26	5	4	7	97	75.0
at Alabama	02/25/23	83-86	L	29	70	.414	5	10	.500	20	29	.690	13	24	37	35.6	25	6	11	6	12	83	75.3
at Tennessee	02/28/23	57-75	L	18	49	.367	8	22	.364	13	22	.591	9	23	32	35.5	21	8	16	4	7	57	74.7
KENTUCKY	03/04/23	79-88	L	25	70	.357	7	22	.318	22	34	.647	17	18	35	35.5	26	14	6	3	9	79	74.8
vs Auburn	03/09/23	76-73	W	28	50	.560	3	11	.273	17	23	.739	13	24	37	35.5	19	15	19	2	8	76	74.8
vs Texas A&M	03/10/23	61-67	L	22	54	.407	5	20	.250	12	19	.632	8	18	26	35.2	20	11	12	11	9	61	74.4
vs Illinois	03/16/23	73-63	W	24	63	.381	3	11	.273	22	29	.759	11	32	43	35.4	19	4	11	4	12	73	74.4
vs Kansas	03/18/23	72-71	W	24	58	.414	3	15	.200	21	26	.808.	15	21	36	35.5	25	8	11	3	5	72	74.3
vs UConn	03/23/23	65-88	L	20	63	.317	5	16	.313	20	27	.741	16	15	31	35.3	19	7	10	2	8	65	74.1
Arkansas		2666		961	2063	.466	179	572	.313	565	810	.698	373	899	1272	35.3	694	462	458	182	302	2666	74.1
Opponents		2446		847	1996	.424	189	608	.311	563	788	.714	348	841	1189	33.0	681	382	519	103	241	2446	67.9

Games played: 36 Points/game: 74.1 FG Pct: 46.6 3FG Pct: 31.3 FT Pct: 69.8

Rebounds/game: 35.3 Assists/game: 12.8 Turnovers/game: 12.7 Assist/turnover ratio: 1.0 Steals/game: 8.4 Blocks/game: 5.1





) TAL •		• 3-P	TRS	•	I			•	REBO	OUNDS	•	I	I					
Opponent	Date	Score		FG	FGA	Pct	3FG		Pct	FT	FTA	Pct	Off	Def	Tot	Avg	PF	A	<u>T0</u>	Blk	Stl	Pts	Avg
NORTH DAKOTA ST.	11/07/22	76-58	W	19	56	.339	5	21	.238	15	23	.652	7	28	35	35.Õ	16	7	14	2	5	58	58.Ŏ
FORDHAM	11/11/22	74-48	W	17	45	.378	4	17	.235	10	17	.588	9	20	29	32.0	17	7	30	0	4	48	53.0
SOUTH DAKOTA ST.	11/16/22	71-56	W	18	56	.321	3	16	.188	17	20	.850	6	26	32	32.0	14	9	20	2	8	56	54.0
vs Louisville	11/21/22	80-54	W	16	44	.364	4	12	.333	18	25	.720	7	17	24	30.0	16	4	22	1	4	54	54.0
vs Creighton	11/22/22	87-90	L	31	53	.585	7	14	.500	21	29	.724	5	30	35	31.0	16	17	17	3	5	90	61.2
vs San Diego St.	11/23/22	78-74	Wot	27	62	.435	2	18	.111	18	23	.783	7	27	34	31.5	23	8	15	2	9	74	63.3
TROY	11/28/22	74-61	W	24	56	.429	9	28	.321	4	8	.500	10	16	26	30.7	19	10	18	3	6	61	63.0
SAN JOSE ST.	12/03/22	99-58	W	23	57	.404	6	19	.316	6	11	.545	11	18	29	30.5	19	8	18	3	6	58	62.4
UNC GREENSBORO	12/06/22	65-58	W	21	67	.313	9	28	.321	7	11	.636	8	31	39	31.4	26	13	9	3	8	58	61.9
vs Oklahoma	12/10/22	88-78	W	32	56	.571	7	15	.467	7	9	.778	7	20	27	31.0	17	15	15	1	5	78	63.5
vs Bradley	12/17/22	76-57	W	18	45	.400	4	15	.267	17	21	.810	8	24	32	31.1	22	8	27	2	8	57	62.9
UNC ASHÉVILLE	12/21/22	85-51	W	20	50	.400	2	12	.167	9	18	.500	9	19	28	30.8	17	9	20	4	3	51	61.9
at LSU	12/28/22	57-60	L	25	62	.403	4	17	.235	6	12	.500	9	30	39	31.5	13	9	10	3	6	60	61.8
MISSOURI	01/04/23	74-68	W	24	54	.444	6	19	.316	14	21	.667	9	14	23	30.9	23	12	10	2	7	68	62.2
at Auburn	01/07/23	59-72	L	24	55	.436	7	21	.333	17	22	.773	7	25	32	30.9	20	13	8	7	8	72	62.9
ALABAMA	01/11/23	69-84	L	25	54	.463	9	20	.450	25	36	.694	8	29	37	31.3	22	11	13	5	8	84	64.2
at Vanderbilt	01/14/23	84-97	L	29	56	.518	10	18	.556	29	36	.806	15	23	38	31.7	20	10	9	5	5	97	66.1
at Missouri	01/18/23	76-79	L	22	49	.449	5	20	.250	30	40	.750	7	16	23	31.2	23	8	12	2	13	79	66.8
OLE MISS	01/21/23	69-57	W	23	52	.442	5	13	.385	6	13	.462	7	23	30	31.2	17	12	17	6	6	57	66.3
LSU	01/24/23	60-40	W	14	54	.259	1	9	.111	11	16	.688	14	21	35	31.4	15	6	15	3	5	40	65.0
at Baylor	01/28/23	64-67	L	20	59	.339	6	18	.333	21	24	.875	15	20	35	31.5	19	5	8	1	7	67	65.1
TEXAS A&M	01/31/23	81-70	W	26	76	.342	4	12	.333	14	24	.583	24	22	46	32.2	23	12	8	2	10	70	65.3
at South Carolina	02/04/23	65-63	W	24	58	.414	7	19	.368	8	14	.571	13	21	34	32.3	13	12	10	3	6	63	65.2
at Kentucky	02/07/23	88-73	W	29	62	.468	4	13	.308	11	18	.611	14	17	31	32.2	17	11	15	3	6	73	65.5
MISSISSIPPI ST.	02/11/23	64-70	L	27	57	.474	6	10	.600	10	16	.625	11	23	34	32.3	21	15	12	2	5	70	65.7
at Texas A&M	02/15/23	56-62	L	19	54	.352	6	12	.500	18	22	.818	9	27	36	32.4	20	9	9	4	5	62	65.6
FLORIDA	02/18/23	84-65	W	22	59	.373	4	21	.190	17	21	.810	8	17	25	32.1	16	9	12	2	9	65	65.6
GEORGIA	02/21/23	97-65	W	19	52	.365	6	18	.333	21	27	.778	7	22	29	32.0	19	6	13	1	3	65	65.5
at Alabama	02/25/23	83-86	L	29	64	.453	3	22	.136	25	30	.833	14	34	48	32.6	21	13	17	4	6	86	66.2
at Tennessee	02/28/23	57-75	L	27	54	.500	4	16	.250	17	25	.680	10	25	35	32.7	16	18	10	2	11	75	66.5
KENTUCKY	03/04/23	79-88	L	29	54	.537	4	14	.286	26	33	.788	10	31	41	32.9	26	14	15	4	5	88	67.2
vs Auburn	03/09/23	76-73	W	25	51	.490	5	16	.313	18	27	.667	6	13	19	32.5	18	13	10	2	12	73	67.4
vs Texas A&M	03/10/23	61-67	L	24	57	.421	1	10	.100	18	24	.750	17	26	43	32.8	16	8	15	2	5	67	67.4
vs Illinois	03/16/23	73-63	W	20	52	.385	6	22	.273	17	26	.654	3	31	34	32.9	19	10	17	5	10	63	67.3
vs Kansas	03/18/23	72-71	W	24	50	.480	5	13	.385	18	25	.720	7	22	29	32.7	23	9	12	4	5	71	67.4
vs UConn	03/23/23	65-88	L	31	54	.574	9	20	.450	17	21	.810	11	32	43	33.0	19	22	17	3	7	88	67.9
Opponents		2446		847	1996	.424	189	608	.311	563	788	.714	348	841	1189	33.0	681	382	519		241	2446	67.9
Arkansas		2666		961	2063	.466	179	572	.313	565	810	.698	373	899	1272	35.3	694	462	458	182	302	2666	74.1



Games played: 36 Points/game: 67.9 FG Pct: 42.4 3FG Pct: 31.1 FT Pct: 71.4

Rebounds/game: 33.0 Assists/game: 10.6 Turnovers/game: 14.4 Assist/turnover ratio: 0.7 Steals/game: 6.7 Blocks/game: 2.9

85

ARKANSAS RAZORBACKS GAME-BY-GAME PTS/REB/AST & LINEUPS

2022–23 YEAR IN REVIEW

ARKANSAS RAZORBACKS 2022-23 GAME-BY-GAME POINTS-ASSISTS-REBOUNDS

				0	1	2	3	4	5	11	12	13	15	20	21	22	23	45
Opponent	Date	Score	WL	Black	Council	Brazile	Smith	Davis	Pinion	Graham	Dunning	Walsh	Mitchell	Johnson	Arbogast	Mitchell	Ford	Blake
N. DAK ST	11/07/22	74-61	W	3-7-3	22-3-2	21-12-1	DNP-inj	18-6-0	0-0-0	DNP	0-0-0	4-2-3	8-4-1	0-0-0	DNP	DNP	0-1-0	DNP
FORD	11/11/22	74-48	W	10-6-0	15-4-7	8-8-1	DNP-Inj	7-3-5	2-0-0	10-4-1	0-0-0	12-4-1	8-4-2	0-1-0	0-0-0	0-0-0	2-0-0	0-1-0
S. DAK ST	11/16/22	71-56	W	5-5-5	19-2-2	13-10-2	DNP-Inj	13-2-3	2-0-0	2-6-0	0-0-0	10-1-1	5-4-3	2-4-0	0-0-0	0-3-1	0-3-0	0-1-0
vs LOU	11/21/22	80-54	W	26-3-6	15-3-3	1-2-0	DNP-Inj	2-0-5	2-2-0	8-1-0	0-0-0	7-2-2	5-6-1	DNP	0-0-0	12-6-3	2-0-0	0-0-0
vs CU	11/22/22	87-90	L	26-6-6	24-3-3	17-6-2	DNP-INj	9-3-2	0-0-0	DNP	DNP	5-3-2	2-1-0	DNP	DNP	4-3-0	DNP	DNP
vs S DIEGO ST	11/23/22	78-74	WOT	15-5-1	19-3-4	20-9-0	DNP-Inj	2-2-1	DNP	0-0-0	0-0-0	7-5-2	2-3-0	7-7-0	DNP	6-3-0	DNP	DNP
TROY	11/28/22	74-61	W	14-8-3	27-3-0	3-0-1	0-1-0	DNP	0-1-0	DNP	0-0-0	6-4-0	14-9-0	8-3-0	DNP	2-2-0	DNP	DNP
SJSU	12/03/22	99-58	W	8-4-6	17-3-1	23-5-2	16-1-5	0-1-3	5-2-0	11-6-1	0-1-1	6-3-0	8-4-0	0-0-0	3-0-0	0-1-0	2-0-3	0-0-0
UNCG	12/06/22	65-58	W	11-5-2	8-3-2	0-2-0	22-4-3	10-10-0	DNP	0-1-0	DNP	0-0-1	13-14-1	1-5-0	DNP	DNP	0-0-0	DNP
vs OU	12/10/22	88-78	W	8-4-5	26-2-5	DNP-Inj	21-2-1	5-2-2	DNP	1-1-0	DNP	12-3-1	10-6-4	5-5-1	DNP	DNP	DNP	DNP
vs BRAD	12/17/22	76-57	W	15-3-4	16-2-2	DNP-Inj	5-1-0	7-7-3	0-1-0	6-2-1	1-1-0	18-3-1	6-3-2	2-2-0	0-0-0	0-0-0	0-0-0	0-0-0
AVL	12/21/22	85-51	W	10-3-3	12-2-2	DNP-Inj	DNP-Inj	9-2-3	10-1-3	16-3-1	0-0-0	4-4-1	9-1-3	7-7-2	0-1-0	6-3-0	2-3-2	0-2-0
at LSU	12/28/22	57-60	L	7-8-4	13-6-0	DNP-Inj	DNP-Inj	16-6-2	0-0-0	0-1-0	DNP	13-9-0	8-12-1	0-0-0	DNP	DNP	DNP	DNP
MIZ	01/04/23	74-68	W	6-2-5	25-7-1	DNP-Inj	DNP-Inj	10-5-5	13-1-0	0-0-0	DNP	6-7-2	8-7-0	5-8-0	DNP	1-0-0	DNP	DNP
at AUB	01/07/23	59-72	L	23-7-4	14-2-1	DNP-Inj	DNP-Inj	2-2-2	0-1-0	5-6-0	0-0-0	6-10-2	6-7-0	1-5-0	DNP	2-2-0	0-0-0	DNP
BAMA	01/11/23	69-84	L	5-5-1	15-2-3	DNP-Inj	DNP-Inj	16-10-3	0-0-0	16-5-1	DNP	2-2-0	10-5-1	0-0-0	DNP	5-4-0	0-0-0	DNP
at VANDY	01/14/23	84-97	L	18-6-3	24-3-1	DNP-Inj	DNP-Inj	17-3-4	6-0-0	0-0-0	0-0-0	0-2-2	11-8-0	0-1-0	DNP	8-2-1	0-0-0	DNP
at MIZ	01/18/23	76-79	L	15-8-7	13-3-1	DNP-Inj	DNP-Inj	18-9-3	0-0-0	0-0-0	DNP	12-2-0	7-9-1	7-7-0	DNP	DNP	4-0-0	DNP
ОМ	01/21/23	69-57	W	17-3-8	2-1-0	DNP-Inj	DNP-Inj	16-5-4	13-5-0	DNP	0-0-0	13-7-0	4-2-1	0-0-0	DNP	4-5-1	0-0-0	DNP
LSU	01/24/23	60-40	W	14-7-3	10-6-7	DNP-Inj	DNP-Inj	16-7-3	0-0-0	6-3-0	DNP	4-1-0	10-8-1	0-1-1	DNP	DNP-Inj	DNP	DNP
at BAYLOR	01/28/23	64-67	L	7-6-3	25-1-2	DNP-Inj	DNP-Inj	16-2-4	0-1-0	4-9-4	0-0-0	4-1-0	4-4-1	0-1-0	DNP	4-7-2	DNP	DNP
TA&M	01/31/23	81-70	W	11-5-7	19-6-4	DNP-Inj	DNP-Inj	19-1-4	DNP	5-0-0	DNP	12-7-1	6-5-0	DNP	DNP	9-13-0	DNP	DNP
at USC	02/04/23	65-63	W	13-6-4	10-3-3	DNP-Inj	DNP-Inj	15-4-2	DNP	16-2-1	DNP	4-10-1	2-2-0	0-0-0	DNP	5-4-0	DNP	DNP
at UK	02/07/23	88-73	W	19-4-5	20-3-4	DNP-Inj	DNP-Inj	15-3-7	0-0-0	2-0-1	DNP	13-1-0	4-9-2	DNP	DNP	15-4-0	0-0-0	DNP
MSU	02/11/23	64-70	L	23-5-5	13-6-3	DNP-Inj	5-1-1	7-6-2	DNP	2-1-0	DNP	2-2-1	6-4-0	DNP	DNP	6-6-0	DNP	DNP
at TA&M	02/15/23	56-62	L	9-3-8	6-5-4	DNP-Inj	0-0-0	14-3-3	DNP	4-0-0	DNP	8-5-1	11-9-1	0-0-0	DNP	4-4-0	DNP	DNP
UF	02/18/23	84-65	W	14-5-3	15-7-1	DNP-Inj	10-1-1	0-1-1	0-0-0	26-7-1	0-0-0	5-2-0	10-10-1	DNP-Inj	0-0-0	4-4-0	0-0-0	0-0-0
UGA	02/21/23	97-65	W	10-4-8	22-3-4	DNP-Inj	26-1-2	4-1-3	6-0-0	8-5-2	0-0-0	9-7-0	7-5-4	DNP-Inj	0-0-0	2-4-1	0-2-2	3-0-0
at BAMA	02/25/23	83-86	L	7-2-2	20-1-0	DNP-Inj	24-6-1	21-5-0	0-0-0	2-2-0	DNP	4-7-1	0-2-2	DNP-Inj	DNP	5-8-0	0-0-0	DNP
at UT	02/28/23	57-75	L	13-5-1	11-4-1	DNP-Inj	12-0-2	13-6-2	3-0-0	0-0-0	DNP	1-4-1	2-3-1	0-3-0	DNP	0-0-0	2-0-0	DNP
UK	03/04/23	79-88	L	14-8-4	16-4-1	DNP-Inj	25-3-6	8-2-0	0-0-0	2-0-0	DNP	10-7-2	2-1-1	2-3-0	DNP	0-5-0	0-0-0	DNP
vs AUB	03/09/23	76-73	W	19-6-6	7-2-0	DNP-Inj	14-3-2	7-10-3	DNP	2-0-0	DNP	11-4-2	12-6-2	4-3-0	DNP	0-1-0	DNP	DNP
vs TA&M	03/10/23	61-67	L	9-4-2	5-3-1	DNP-Inj	16-1-4	5-6-1	DNP	DNP	DNP	7-3-1	15-6-1	DNP	DNP	4-2-1	DNP	DNP
vs ILLINI	03/16/23	73-63	W	12-6-1	18-10-0	DNP-Inj	6-0-0	16-6-1	DNP	0-1-0	DNP	6-4-1	9-7-1	5-5-0	DNP	1-0-0	DNP	DNP
vs KU	03/18/23	72-71	W	4-4-2	21-6-4	DNP-Inj	0-1-1	25-8-1	0-0-0	2-0-0	DNP	10-3-0	6-2-0	4-10-0	DNP	0-0-0	0-0-0	DNP
vs UCONN	03/23/23	65-88	L	20-4-1	17-3-2	DNP-Inj	11-2-0	3-4-0	0-1-0	5-4-0	4-1-0	2-0-0	2-0-0	0-5-3	0-0-0	0-0-0	1-1-1	0-0-0

ARKANSAS RAZORBACKS 2022-23 STARTING LINEUPS

											•						
Date	Opponent						1st SUB(S)	Outcome	RECORD	BY LINEUP:					RECORD BY S	TARTE	R
		Black	Davis	Council	Johnson	Khi Mitchell	Brazile	W, 76-58	Black	Davis	Council	Johnson	Khi Mitchell	1-1	Black	36	22-14
Nov. 11	FORDHAM	Black	Davis	Council	Walsh	Khi Mitchell	Brazile	W, 74-48	Black	Davis	Council	Walsh	Khi Mitchell	8-3	Khi Mitchell	31	18-13
Nov. 16	S, DAK ST	Black	Davis	Council	Walsh	Khi Mitchell	Brazile	W, 71-56	Black	Dunning	Council	Walsh	Khi Mitchell	1-0	Davis	31	17-14
Nov. 21	vs LOU	Black	Davis	Council	Walsh	Khi Mitchell	Brazile	W, 80-54	Black	Smith	Council	Walsh	Khi Mitchell	4-0	Council	29	20-9
Nov. 22	vs CU	Black	Davis	Council	Walsh	Khi Mitchell	Brazile	L, 87-90	Black	Davis	Walsh	Khel Mitchell	Khi Mitchell	0-1	Walsh	22	15-7
Nov. 23	vs S DIEGO ST	Black	Davis	Council	Walsh	Khi Mitchell	Brazile	(ot) W, 78-74	Black	Davis	Council	Khel Mitchel	Khi Mitchell	3-3	Smith	14	9-5
Nov. 28	TROY	Black	Dunning	Council	Walsh	Khi Mitchell	Brazile	W, 74-61	Black	Davis	Council	Walsh	Johnson	1-0	Khel Mitchell	9	3-6
Dec. 3	SJSU	Black	Smith	Council	Walsh	Khi Mitchell	Brazile	W, 99-58	Black	Smith	Davis	Walsh	Khi Mitchell	2-2	Johnson	7	5-2
Dec. 6	UNCG	Black	Smith	Council	Walsh	Khi Mitchell	Brazile	W, 65-58	Black	Smith	Davis	Khel Mitchel	Khi Mitchell	0-1	Dunning	1	1-0
Dec. 10	vs OU	Black	Smith	Council	Walsh	Khi Mitchell	Davis/Graham	W, 88-78	Black	Smith	Davis	Council	Johnson	3-1			
Dec. 17	vs BRAD	Black	Smith	Council	Walsh	Khi Mitchell	Johnson/Davis	W, 76-57	Black	Smith	Davis	Khel Mitchel	Khi Mitchell	0-1	RECORD BY 1S	T SUB	j
Dec. 21	vs UNCA	Black	Davis	Council	Walsh	Khi Mitchell	Johnson	W, 85-51							(including	ties)	
Dec. 28	at LSU	Black	Davis	Council	Walsh	Khi Mitchell	Johnson	L, 57-60							Brazile	9	8-1
Jan. 4	MIZZOU	Black	Davis	Council	Walsh	Khi Mitchell	Johnson	W, 74-68							Johnson	8	4-4
Jan. 7	at AUB	Black	Davis	Council	Walsh	Khi Mitchell	Johnson	L, 59-72							Walsh	7	3-4
Jan. 11	BAMA	Black	Davis	Walsh	Khel Mitchell	Khi Mitchell	Council	L, 69-84							Council	6	2-4
Jan. 14	at VANDY	Black	Davis	Council	Khel Mitchell	Khi Mitchell	Johnson	L, 84-97							Khi Mitchell	2	2-0
Jan. 18	at MIZZOU	Black	Davis	Council	Johnson	Khi Mltchell	Walsh	L, 76-79							Davis	2	2-0
Jan. 21	OLE MISS	Black	Davis	Council	Walsh	Johnson	Ford/Khel Mitchel	I W, 69-57							Graham	2	2-0
Jan. 24	LSU	Black	Davis	Council	Walsh	Khi Mitchell	Kamani	W, 60-40							Ford	1	1-0
Jan. 28	at BAYLOR	Black	Davis	Council	Walsh	Khi Mitchell	Kamani	L, 64-67							Khel Mitchell	1	1-0
Jan. 31	TX A&M	Black	Davis	Council	Khel Mitchell	Khi Mitchell	Graham	W, 81-70									
Feb. 4	at USC	Black	Davis	Council	Khel Mitchell	Khi Mitchell	Walsh	W, 65-63									
Feb. 7	at UK	Black	Davis	Council	Khel Mitchell	Khi Mitchell	Walsh	W, 88-73									
Feb. 11	MISS ST	Black	Davis	Council	Khel Mitchell	Khi Mitchell	Walsh	L, 64-70									
Feb. 15	at TX A&M	Black	Davis	Council	Khel Mitchell	Khi Mitchell	Walsh	L, 56-65									
Feb. 18	FLORIDA	Black	Smith	Davis	Walsh	Khi Mitchell	Council	W, 84-65									
Feb. 21	GEORGIA	Black	Smith	Davis	Walsh	Khi Mitchell	Council	W, 97-65									
Feb. 25	at BAMA	Black	Smith	Davis	Walsh	Khi Mitchell	Council	L, 83-86									
Feb. 28	at TENN	Black	Smith	Davis	Walsh	Khi Mitchell	Council	L, 57-75									
Mar. 4	KENTUCKY	Black	Smith	Davis	Khel Mitchell	Khi Mitchell	Walsh	L, 79-88									
Mar. 9	vs AUB	Black	Smith	Davis	Council	Johnson	Khi Mltchell	W, 76-73									
Mar. 10	vs TX A&M	Black	Smith	Davis	Khel Mitchell	Khi Mitchell	Council	L, 61-67									
Mar. 16	vs ILLINOIS	Black	Smith	Davis	Council	Johnson	Khi Mltchell	W, 73-63									
Mar. 18	vs KANSAS	Black	Smith	Davis	Council	Johnson	Walsh	W, 72-71									
Mar. 23	vs UCONN	Black	Smith	Davis	Council	Johnson	Walsh	L, 65-88									



2022-23 ARKANSAS RAZORBACKS GAME HIGHS AND LEADERS

Opponent	DATE		RESULT	POINTS	REBOUNDS	ASSISTS	STEALS	BLOCKED SHOTS
IORTH DAKOTA ST.	11/07/22	76-58	w	22-Ricky Council IV	12-Trevon Brazile	3-Jordan Walsh Anthony Black	3-Makhi Mitchell Anthony Black	1-Ricky Council IV Davonte Davis Trevon Brazile Anthony Black
ORDHAM	11/11/22	74-48	W	15-Ricky Council IV	8-Trevon Brazile	7-Ricky Council IV	3-Makhi Mitchell Davonte Davis	2-Makhi Mitchell
OUTH DAKOTA ST.	11/16/22	71-56	W	19-Ricky Council IV	10-Trevon Brazile	5-Anthony Black	4-Anthony Black	2-Trevon Brazile
s Louisville	11/21/22	80-54	W	26-Anthony Black	6-Makhi Mitchell Makhel Mitchell	6-Anthony Black	4-Ricky Council IV	2-Makhel Mitchell
/s Creighton	11/22/22	87-90	L	26-Anthony Black	6-Trevon Brazile Anthony Black	6-Anthony Black	2-Anthony Black Ricky Council IV	3-Trevon Brazile
vs San Diego St.	11/23/22	78-74	WOT	20-Trevon Brazile	9-Trevon Brazile	4-Ricky Council IV	2-Trevon Brazile Kamani Johnson Ricky Council IV	2-Makhel Mitchell
TROY	11/28/22	74-61	W	27-Ricky Council IV	9-Makhi Mitchell	3-Anthony Black	2-Anthony Black Jordan Walsh Trevon Brazile	3-Makhi Mitchell
SAN JOSE ST.	12/03/22	99-58	W	23-Trevon Brazile	6-Jalen Graham	6-Anthony Black	3-Ricky Council IV	2-Trevon Brazile
UNC GREENSBORO	12/06/22		W	22-Nick Smith Jr.	14-Makhi Mitchell	3-Nick Smith Jr.	3-Davonte Davis	4-Makhi Mitchell
/s Oklahoma	12/10/22	88-78	W	26-Ricky Council IV	6-Makhi Mitchell	5-Ricky Council IV Anthony Black	2-Anthony Black Jordan Walsh	2-Makhi Mitchell
/s Bradley	12/17/22	76-57	W	18-Jordan Walsh	7-Davonte Davis	4-Anthony Black	5-Davonte Davis	2-Anthony Black
UNC ASHEVILLE	12/21/22	85-51	w	16-Jalen Graham	7-Kamani Johnson	3-Anthony Black Makhi Mitchell Joseph Pinion Davonte Davis	3-Makhi Mitchell Kamani Johnson	3-Makhel Mitchell
at LSU	12/28/22		L	16-Davonte Davis	12-Makhi Mitchell	4-Anthony Black	3-Ricky Council IV	3-Makhi Mitchell
MISSOURI	01/04/23		W	25-Ricky Council IV	8-Kamani Johnson	5-Davonte Davis Anthony Black	3-Davonte Davis	2-Makhi Mitchell
at Auburn	01/07/23		L	23-Anthony Black	10-Jordan Walsh	4-Anthony Black	2-Kamani Johnson	2-Makhi Mitchell
LABAMA	01/11/23	69-84	L	16-Davonte Davis Jalen Graham	10-Davonte Davis	3-Ricky Council IV Davonte Davis	2-Davonte Davis	2-Makhel Mitchell
at Vanderbilt	01/14/23	84-97	L	24-Ricky Council IV	8-Makhi Mitchell	4-Davonte Davis	2-Ricky Council IV	2-Makhel Mitchell
t Missouri	01/18/23	76-79	L	18-Davonte Davis	9-Makhi Mitchell Davonte Davis	7-Anthony Black	3-Ricky Council IV	1-Makhi Mitchell Anthony Black
DLE MISS	01/21/23	69-57	W	17-Anthony Black	7-Jordan Walsh	8-Anthony Black	5-Anthony Black	2-Makhel Mitchell
SU	01/24/23		W	16-Davonte Davis	8-Makhi Mitchell	7-Ricky Council IV	3-Anthony Black	3-Makhi Mitchell
t Baylor	01/28/23		L	25-Ricky Council IV	9-Jalen Graham	4-Davonte Davis Jalen Graham	2-Jalen Graham	3-Makhel Mitchell
EXAS A&M	01/31/23	81-70	W	19-Davonte Davis Ricky Council IV	13-Makhel Mitchell	7-Anthony Black	2-Anthony Black	7-Makhel Mitchell
at South Carolina	02/04/23		W	16-Jalen Graham	10-Jordan Walsh	4-Anthony Black	2-Davonte Davis	2-Anthony Black
at Kentucky MISSISSIPPI ST.	02/07/23 02/11/23		W L	20-Ricky Council IV 23-Anthony Black	9-Makhi Mitchell 6-Davonte Davis Makhel Mitchell Ricky Council IV	7-Davonte Davis 5-Anthony Black	5-Anthony Black 3-Anthony Black	5-Makhel Mitchell 3-Makhel Mitchell
at Texas A&M	02/15/23	56-62	L	14-Davonte Davis	9-Makhi Mitchell	8-Anthony Black	2-Davonte Davis Anthony Black	4-Makhel Mitchell
FLORIDA	02/18/23	84-65	w	26-Jalen Graham	10-Makhi Mitchell	3-Anthony Black	3-Anthony Black	2-Jalen Graham Makhel Mitchell Makhi Mitchell
GEORGIA	02/21/23	97-65	W	26-Nick Smith Jr.	7-Jordan Walsh	8-Anthony Black	2-Ricky Council IV Jordan Walsh Anthony Black	2-Jalen Graham
at Alabama	02/25/23	8 83-86	L	24-Nick Smith Jr.	8-Makhel Mitchell	2-Anthony Black Makhi Mitchell	3-Anthony Black Jordan Walsh	3-Jalen Graham
at Tennessee	02/28/23	8 57-75	L	13-Davonte Davis Anthony Black	6-Davonte Davis	2-Davonte Davis Nick Smith Jr.	3-Davonte Davis	2-Makhel Mitchell
KENTUCKY	03/04/23	8 79-88	L	25-Nick Smith Jr.	8-Anthony Black	6-Nick Smith Jr.	4-Nick Smith Jr.	1-Nick Smith Jr. Jordan Walsh Anthony Black
vs Auburn	03/09/23	8 76-73	W	19-Anthony Black	10-Davonte Davis	6-Anthony Black	2-Ricky Council IV Anthony Black Nick Smith Jr.	1-Jordan Walsh Ricky Council IV
vs Texas A&M	03/10/23	61-67	L	16-Nick Smith Jr.	6-Makhi Mitchell Davonte Davis	4-Nick Smith Jr.	3-Makhi Mitchell	4-Makhi Mitchell Anthony Black
vs Illinois	03/16/23	73-63	w	18-Ricky Council IV	10-Ricky Council IV	1-Anthony Black Davonte Davis Makhi Mitchell Jordan Walsh	4-Davonte Davis	2-Makhi Mitchell
vs Kansas	03/18/23	72-71	W	25-Davonte Davis	10-Kamani Johnson	4-Ricky Council IV	2-Makhi Mitchell Jordan Walsh	1-Ricky Council IV Anthony Black Makhi Mitchell
vs UConn	03/23/23	65-88	L	20-Anthony Black	5-Kamani Johnson	3-Kamani Johnson	5-Anthony Black	1-Ricky Council IV Jalen Graham

LED TEAM IN POIL (including tie		LED TEAM IN (including 1		LED TEAM IN (including		LED TEAM IN (including		LED TEAM IN (including	
Council	11	Khi Mitchell	12	Black	23	Black	17	Khel Mitchell	13
Black	9	Davis	7	Davis	8	Council	9	Khi Mitchell	13
Davis	8	Brazile	5	Council	6	Davis	9	Black	7
Smith	5	Khel Mitchell	4	Smith	4	Walsh	5	Brazile	4
Graham	4	Walsh	4	Khi Mitchell	3	Khi Mitchell	5	Graham	4
Walsh	1	Johnson	4	Walsh	2	Johnson	3	Council	4
Brazile	1	Black	2	Pinion	1	Smith	2	Walsh	2
		Graham	2	Graham	1	Brazile	1	Davis	1
		Council	2	Johnson	1	Graham	1	Smith	1

2021 (ELITE 8) • 2022 (ELITE 8) • 2023 (SWEET 16)

87

MARCH

E STAT LEADERS

76

58

76

26 32

34

42

In Paint 24 44

Points NDSU ARK

 Off
 2nd
 Fast

 T/O
 Chance
 Break
 Bench

 11
 8
 10
 12

 22
 8
 9
 25

Score tied - 3 times. Lead changed - 0 times.



North Dakota St. 58 • 0-1

140															
			Total	3-Ptr		Reb	oun	ds							
##	Player		FG-FGA	FG-FGA	FT-FTA	Off	Def	Tot	PF	TP	А	то	Blk	Stl	Min
04	Grant Nelson	f	5-9	1-2	6-8	0	6	6	4	17	0	4	1	0	21
23	Andrew Morgan	f	3-8	0-1	1-4	3	4	7	2	7	0	3	1	2	25
05	Luke Yoder	g	1-3	0-1	0-0	0	4	4	0	2	4	2	0	0	30
12	Lance Waddles	g	1-9	1-7	0-0	0	4	4	1	3	2	0	0	0	22
14	Boden Skunberg	g	5-13	1-4	6-8	0	1	1	4	17	1	4	0	0	35
02	Tajavis Miller		1-6	1-3	0-0	0	3	3	2	3	0	1	0	1	19
11	Jacari White		2-6	0-1	2-3	1	1	2	0	6	0	0	0	2	15
22	Joshua Streit		0-0	0-0	0-0	3	1	4	3	0	0	0	0	0	15
33	Sam Hastreiter		1-2	1-2	0-0	0	1	1	0	3	0	0	0	0	18
	Team					0	3	3							
	Totals		19-56	5-21	15-23	7	28	35	16	58	7	14	2	5	200
3FG	6 % 1st Half: 2-12 16	.7% 2n		30 36.7 I-9 33.3 -11 63.6	% Gan	ne: 1 ne: 1 ne: 1	5-21	23	.8%						Deadball Rebounds 4

Arkansas 76 • 1-0

	Total 3-Ptr Rebounds														
##	Player		FG-FGA	FG-FGA	FT-FTA	Off	Def	Tot	PF	TP	Α	то	Blk	Stl	Min
15	Makhi Mitchell	f	4-5	0-0	0-0	1	3	4	4	8	1	0	0	3	20
20	Kamani Johnson	f	0-0	0-0	0-0	0	0	0	2	0	0	1	0	1	10
00	Anthony Black	g	1-7	0-0	1-2	0	7	7	3	3	3	2	1	3	30
01	Ricky Council IV	g	9-14	1-2	3-6	1	2	3	1	22	2	1	1	1	36
04	Davonte Davis	g	6-14	0-2	6-8	0	6	6	1	18	0	5	1	2	39
02	Trevon Brazile		7-14	3-6	4-5	1	11	12	2	21	1	2	1	0	32
05	Joseph Pinion		0-0	0-0	0-0	0	0	0	1	0	0	0	0	0	3
12	Barry Dunning Jr.		0-1	0-0	0-0	0	0	0	0	0	0	0	0	1	9
13	Jordan Walsh		1-1	0-0	2-2	0	2	2	5	4	3	0	0	0	18
23	Derrian Ford		0-1	0-0	0-0	1	0	1	0	0	0	0	0	0	3
	Team					2	3	5							
	Totals		28-57	4-10	16-23	6	34	40	19	76	10	11	4	11	200
3FC	6 % 1st Half: 12-30 40.0% 6 % 1st Half: 1-4 25.0% 7 % 1st Half: 9-14 64.3%	2nd	half: 3	-27 59.3 -6 50.0 -9 77.8	% Gan	ne: 2 ne: 1	4-10	40	.1% .0% .6%						Deadball ebounds 2

Officials: Hunter Allen, Josue Nieves, Steven Anderson Technical fouls: North Dakota St.-None. Arkansas-Kamani Johnson. Attendance: 19200

 1st
 2nd
 Total

 26
 32
 58

 34
 42
 76
 Score by periods North Dakota St.

Arkansas Last FG - NDSU 2nd-00:03, ARK 2nd-00:09. Largest lead - NDSU None, ARK by 21 2nd-11:35. NDSU led for 00:00. ARK led for 38:10. Game was tied for 01:50.

(GAME 3		56		akota Sta RKANSAS • Fayett		2 4 le, A	1 3	27 <mark>30</mark> • Bud		56 71 ton	7 Arei	1 1a		Ø
50	uth Dakota St.	56 • 2-2													
			Total	3-Ptr		Re	boun	ids .							
##	Player		FG-FGA	FG-FGA	FT-FTA	Off	Def	Tot	PF	TP	Α	то	Blk	Stl	Min
32	Matt Dentlinger	f	0-2	0-1	3-4	0	1	1	3	3	2	4	0	1	22
2	William Kyle III	f	3-5	0-0	2-2	1	1	2	4	8	0	3	1	0	16
2	Zeke Mayo	g	4-8	1-3	0-0	0	8	8	0	9	1	2	0	2	30
0	Charlie Easley	g	1-6	0-2	0-0	1	0	1	1	2	1	2	0	0	27
4	Alex Arians	g	1-3	0-1	1-2	0	7	7	1	3	2	2	0	0	20
1	Matt Mims		0-6	0-2	8-8	0	1	1	0	8	1	0	0	1	19
1	Matthew Mors		1-8	0-2	0-0	2	1	3	1	2	0	1	1	0	20
3	Luke Appel		4-7	0-0	1-1	1	2	3	2	9	1	1	0	1	11
5	Tanner Te Slaa		2-6	1-2	2-2	0	2	2	1	7	1	3	0	3	22
2	Aaron Fiegen		0-0	0-0	0-0	0	0	0	0	0	0	0	0	0	2
3	Broden Lien		2-5	1-3	0-1	1	2	3	1	5	0	1	0	0	11
	Team					0	1	1				1			
	Totals		18-56	3-16	17-20	6	26	32	14	56	9	20	2	8	200
FG % 1st Half: 11-28 39.3% 2nd half: 7-28 25.0% Game: 18-56 32.1% Deadball FG % 1st Half: 1-7 28.6% 2nd half: 1-9 11.1% Game: 3-16 18.8% Rebounds FT % 1st Half: 5-6 33.3% 2nd half: 1-9 11.7% Game: 3-16 18.8% Rebounds															

Arkansas 71 • 3-0

	Total 3-Ptr Rebounds														
##	Player		FG-FGA	FG-FGA	FT-FTA	Off	Def	Tot	PF	TP	Α	то	Blk	Stl	Min
13	Jordan Walsh	f	4-7	2-4	0-1	0	1	1	0	10	1	1	1	3	16
15	Makhi Mitchell	f	2-5	0-0	1-3	1	3	4	3	5	3	2	0	1	15
00	Anthony Black	g	2-3	1-2	0-0	1	4	5	1	5	5	2	0	4	30
01	Ricky Council IV	g	8-12	1-4	2-3	0	2	2	2	19	2	3	1	1	30
04	Davonte Davis	g	5-10	2-5	1-2	0	2	2	1	13	3	1	0	1	33
02	Trevon Brazile		5-9	1-1	2-2	2	8	10	3	13	2	4	2	1	29
05	Joseph Pinion		0-4	0-3	2-2	0	0	0	1	2	0	0	0	0	5
11	Jalen Graham		1-4	0-1	0-2	1	5	6	1	2	0	2	0	0	8
12	Barry Dunning Jr.		0-1	0-1	0-0	0	0	0	1	0	0	0	0	0	6
20	Kamani Johnson		1-3	0-0	0-0	3	1	4	3	2	0	3	0	1	9
21	Cade Arbogast		0-1	0-1	0-0	0	0	0	0	0	0	0	0	0	2
22	Makhel Mitchell		0-1	0-0	0-0	0	3	3	2	0	1	1	0	1	6
23	Derrian Ford		0-0	0-0	0-0	0	3	3	1	0	0	1	0	1	9 2
45	Lawson Blake		0-1	0-0	0-0	1	0	1	0	0	0	0	0	0	2
	Team					0	1	1							
	Totals		28-61	7-22	8-15	9	33	42	19	71	17	20	4	14	200
FG	6 % 1st Half: 18-33 5	54.5% 2n	d half: 10	-28 35.7	% Gan	ne: 2	8-61	45	.9%					[Deadball
3FG				12 25.0			7-22		.8%					R	ebounds.
FT	5 % 1st Half: 1-5 2	20.0% 2n	d half: 7	-10 70.0	1% Gan	ne: a	8-15	53	.3%						5,1

Officials: Jerry Heater, Marques Pettigrew, Jason Baker Technical fouls: South Dakota St.-Charlie Easley. Arkansas-Kamani Johnson. Attendance: 19200

2021 (ELITE 8) • 2022 (ELITE 8) • 2023 (SWEET 16)

 1st
 2nd
 Total

 29
 27
 56

 41
 30
 71
 Score by periods
 Off
 2nd
 Fast

 T/O
 Chance
 Break

 12
 4
 12

 23
 4
 12
 In Paint 30 32 Points SDSU ARK Bench 31 19 South Dakota St. Arkansas Score tied - 1 time. Lead changed - 2 times.

Last FG - SDSU 2nd-00:02, ARK 2nd-01:54. Largest lead - SDSU by 1 1st-16:08, ARK by 27 2nd-08:39. SDSU led for 00:17. ARK led for 37:54. Game was tied for 01:49.



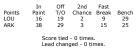
6	E anna	Str.	40	#10/10 A	RKANSAS	S	32	42	1	4	14	ŀ		-14
	Co statut 🔛		Nov. 1	1, 2022	 Fayette 	eville,	Ark.	Bud	Walt	on /	Aren	а	Ň	6
Fo	rdham 48 • 1-:	1	Total	3-Ptr		Rebou	inde							
#	Player		FG-FGA		FT-FTA	Off De		PF	TP	А	то і	Blk	Stl	Min
12	Khalid Moore	f	3-7	0-2	1-2		1 1	2	7	2	1	0	0	27
30 03	Abdou Tsimbila Darius Quisenbe	rry g	1-2 2-8	0-0	0-0 5-6		66 11	2	2 10	0	2	0	3	21 30
0	Kyle Rose	g	2-3	2-3	0-2		1 4	0	6	0	4	0	0	21
4 1	Antrell Charlton Will Richardson	g	3-10	0-2	0-0 0-0		1 1 2 2	3	6	2	9 1	0	0	30 17
1	Romad Dean		2-4	0-1	1-1	1	12	0	5	Ō	2	0	0	21
2	Elijah Gray Zach Riley		4-5 0-0	1-2	1-4 0-0		22 01	4	10 0	0	1	0	0	11 6
3 4	Albe Evans		0-0	0-0	0-0		0 0	0	0	0	0	0	0	0+
23	Rostyslav Novits	kyi	0-0	0-0	2-2		3 4	3	2	0	4	0	0	9 7
3	Patrick Kelly Team		0-4	0-3	0-0		02 23	1	0	0	0	0	0	/
	Totals		17-45	4-17	10-17	9 2	0 29	17	48	7	30	0	4	200
	% 1st Half: 8-21			-24 37.5		ne: 17-		.8%						eadbal
	6 % 1st Half: 2-9 7 % 1st Half: 3-6			-8 25.0 -11 63.6		ne: 4-1 ne: 10-		.5% .8%					R	4,2
۱ri	kansas 74 • 2-	0												
••••		•	Total	3-Ptr		Rebou	unds							
#	Player		FG-FGA			Off De		PF	TP	А	TO I	Blk	Stl	Min
3	Jordan Walsh	f	5-7 4-7	0-2	2-3		3 4	3	12	1	1	0	0	21
5 0	Makhi Mitchell Anthony Black	f	3-8	0-0	0-0 3-4		24 46	3 2	8 10	2 0	0 4	2 1	3	26 24
1	Ricky Council IV	g	5-12	1-3	4-4		3 4	2	15	7	2	0	2	37
4 2	Davonte Davis Trevon Brazile	g	3-12	0-3	1-2 2-3		33 48	1	7	5 1	1	0	3	29 32
5	Joseph Pinion		1-1	0-0	0-0	0	0 0	1	2	0	0	0	1	4
1 2	Jalen Graham Barry Dunning Ji	-	5-7 0-0	0-0	0-0 0-0		1 4 0 0	3 1	10 0	1	1	0	0	11 3
2	Kamani Johnson		0-0	0-0	0-0		0 1	0	0	0	0	0	0	3
1	Cade Arbogast		0-0	0-0	0-0	0	0 0	0	0	0	0	0	0	0+
2 3	Makhel Mitchell Derrian Ford		0-1	0-0	0-0 0-0		0 0 0 0	0	0	0	1	0	1	4
5	Lawson Blake		0-0	0-0	0-0		1 1	0	0	0	0	0	0	1
	Team		20.65	2.16	12.10		1 3	10	74	17	1 13	4	12	200
	Totals		30-65	2-16	12-18				741	17	15	4	13	200
	6 % 1st Half: 14-36 6 % 1st Half: 2-12			-29 55.2 -4 0.0				.2% .5%						eadbal ebound 3
	cials: Bharat Ramna													
	nical fouls: Fordha	m-None. Arka	nsas-Trevo	on Brazile										
	ndance: 19200													
	re by periods dham	1st 21		otal 18			ints	In Paint	Off T/C		2nd hance	Fa Bre		Bench
				+0										
<u>Ark</u>	ansas	32		74		FU	J	20 54	15 30		2 13	2		17 22
ast	FG - FU 2nd-00:36, A	RK 2nd-00:01.	42 7	74		FU	J	20 54	15		2 13	2		
ast arg	FG - FU 2nd-00:36, A est lead - FU by 5 1st	RK 2nd-00:01. -19:03, ARK by	42 7 26 2nd-04	74 :11.		FU	J	20 54 Se	15 30	ed - 1	2 13 1 time.	2		
ast arg	FG - FU 2nd-00:36, A est lead - FU by 5 1st d for 04:55. ARK led	RK 2nd-00:01. -19:03, ARK by	42 7 26 2nd-04	74 :11. for 01:22.		FU	J AK	20 54 Sc	15 30 core tie ead cha	ed - 1 angeo	2 13 1 time.	1		
ast arg	FG - FU 2nd-00:36, A est lead - FU by 5 1st	RK 2nd-00:01. -19:03, ARK by	42 7 26 2nd-04	:11. for 01:22.	le	FU	28	20 54 Se Le 26	15 30 core tie ad cha	ed - 1 anged	2 13 1 time.	1		
ast arg	FG - FU 2nd-00:36, A est lead - FU by 5 1st d for 04:55. ARK led	RK 2nd-00:01. -19:03, ARK by	42 7 26 2nd-04 e was tied	74 :11. for 01:22. Louisvil #9/9 AR	le Kansas	FU AF	28 36	20 54 Se Le 26 14	15 30 core tie ead cha	ed - 1 anged 54	2 13 1 time. d - 1 ti	2 1 me.		
ast arg U le	FG - FU 2nd-00:36, A est lead - FU by 5 1st ed for 04:55. ARK led GAME 4	RK 2nd-00:01. -19:03, ARK by for 33:43. Gam	42 7 26 2nd-04	74 :11. for 01:22. Louisvil #9/9 AR	le	FU AF	28 36	20 54 Se Le 26 14	15 30 core tie ead cha	ed - 1 anged 54	2 13 1 time. d - 1 ti	2 1 me.		
ast arg U le	FG - FU 2nd-00:36, A est lead - FU by 5 1st d for 04:55. ARK led	RK 2nd-00:01. -19:03, ARK by for 33:43. Gam	42 2 26 2nd-04. was tied 54 Nov. 21	74 for 01:22. Louisvil #9/9 AR	le Kansas	FU AR	28 36 aii • L	20 54 Se Le 26 14	15 30 core tie ead cha	ed - 1 anged 54	2 13 1 time. d - 1 ti	2 1 me.		
ast arg U le	FG - FU 2nd-00:36, A est lead - FU by 5 1st ed for 04:55. ARK led GAME 4	RK 2nd-00:01. -19:03, ARK by for 33:43. Gam	42 7 26 2nd-04 e was tied	74 for 01:22. Louisvil #9/9 AR 1, 2022 (3-Ptr	le <mark>KANSAS</mark> • Lahaina	FU AF	28 36 aii • L	20 54 Se Le 26 14	15 30 core tie ead cha	ed - 1 anged 54	2 13 1 time. d - 1 ti 8 Cent	2 1 me.		
ast arg U le	FG - FU 2nd-00:36, A est lead - FU by 5 1st ed for 04:55. ARK led GAME 4 USPHILE 54 • 0- Player Mike James	RK 2nd-00:01. -19:03, ARK by for 33:43. Gam	42 2 26 2nd-04 was tied 54 Nov. 21 Total FG-FGA 0-2	74 :11. for 01:22. Louisvil #9/9 AR J, 2022 0 3-Ptr FG-FGA 0-1	le KANSAS • Lahaina FT-FTA 3-4	A, Haw Rebou Off De 1	28 36 aii • L unds ef Tot 0 1	20 54 Se Le 26 14 .ahair PF 1	15 30 core tie ead cha 8 na Civ TP 3	ed - 1 angeo 54 0 vic (A 1	2 13 1 time. d - 1 ti 8 Cento TO 1 2	2 11 me. Blk 1	stl 1	22
ast arg J le .0	FG - FU 2nd-00:36, A est lead - FU by 5 1st id for 04:55. ARK led GAME 4 ESPF12 uisville 54 • 0- Player Mike James Brandon Huntley	RK 2nd-00:01. -19:03, ARK by for 33:43. Gam	42 7 26 2nd-04. was tied 54 Nov. 21 Total FG-FGA 0-2	74 for 01:22. Louisvil #9/9 AR J, 2022 0 3-Ptr FG-FGA 0-1 0-1	le KANSAS • Lahaina FT-FTA	AF AF Rebou Off De 1 0	28 36 aii • L unds ef Tot	20 54 Se Le 26 44 .ahair PF	15 30 core tie and cha 8 na Civ TP 3 1	ed - 1 anged 54 0 vic A 1 0	2 13 1 time. d - 1 ti 8 Cento TO 1	2 1 me.		22
ast arg J le .0 # 1 5 1	FG - FU 2nd-00:36, A est lead - FU by 5 1st dor 04:55. ARK led GAME 4 ESTIC 2 uisville 54 • 0- Player Mike James Brandon Huntley Sydney Curry Jae'Lyn Withers	IRK 2nd-00:01. -19:03, ARK by for 33:43. Gam -4 -4 r-Hatf f	42 2 26 2nd-04 was tied 54 Nov. 21 Total FG-FGA 0-2 0-2 1-2 1-4	 i11. for 01:22. Louisvil #9/9 AR , 2022 3-Ptr FG-FGA 0-1 0-1 0-0 0-2 	le KANSAS • Lahaina • T-FTA 3-4 1-2 1-2 5-6	A, Haw Rebou Off De 0 : 0 : 0 :	28 36 aii • L unds ef Tot 0 1 2 2 1 1 5 5	20 54 Se Le 26 44 .ahair PF 1 3 1 4	15 30 core tie ad cha 8 na Civ TP 3 1 3 7	ed - 1 angeo 54 10 0 1	2 13 1 time. d - 1 ti 8 Cent 2 3 1 3	2 11 me. Blk 1 0 0 0	Stl 1 1 1 1 1	22 Min 34 23 18 25
# 1 3 3	FG - FU 2nd-00:36, A est lead - FU by 5 1st ed for 04:55. ARK led GAME 4 ESPTT 2 uisville 54 • 0- Player Mike James Brandon Huntley Sydney Curry Jae'Lyn Withers El Ellis	RK 2nd-00:01. -19:03, ARK by for 33:43. Gam -4 -Hatf f	42 2 26 2nd-04 was tied 54 Nov. 21 Total FG-FGA 0-2 0-2 1-2 1-4 4-16	11. for 01:22. Louisvil #9/9 AR , 2022 4 3-Ptr FG-FGA 0-1 0-1 0-1 0-2 2-5	le KANSAS • Lahaina FT-FTA 3-4 1-2 1-2 5-6 1-2	Rebou Off De 0	28 36 aii • L unds ef Tot 0 1 2 2 1 1 5 5 3 3	20 54 Sc Le 26 44 .ahair 9F 1 3 1 4 0	is 30 core tie ead cha 8 na Civ TP 3 1 3 7 11	ed - 1 anged 54 0 vic (A 1 0 0 1 2	2 13 1 time. d - 1 ti d - 1 ti Cento 2 3 1 3 7	2 11 mme. Blk 1 0 0 0 0	1 Stl 1 1 1 1 1 0	22 Min 34 23 18 25 31
# 1 3 0	FG - FU 2nd-00:36, A est lead - FU by 5 1st do ro 04:55. ARK led GAME 4 Disville 54 • 0- Player Mike James Brandon Huntley Sydney curry Jae'Lyn Withers El Ellis Devin Ree	RK 2nd-00:01. -19:03, ARK by for 33:43. Gam -4 -4 r-Hatf f f g	42 2 26 2nd-04 was tied 54 Nov. 21 Total FG-FGA 0-2 0-2 1-2 1-4	 i11. for 01:22. Louisvil #9/9 AR , 2022 3-Ptr FG-FGA 0-1 0-1 0-0 0-2 	le KANSAS • Lahaina • T-FTA 3-4 1-2 1-2 5-6	Rebou Off De 0	28 36 aii • L unds ef Tot 0 1 2 2 1 1 5 5	20 54 Se Le 26 44 .ahair PF 1 3 1 4	15 30 core title ead cha 8 8 8 8 8 8 8 8 8 10 11 3 7 11 0	ed - 1 angeo 54 10 0 1	2 13 1 time. d - 1 ti d - 1 ti Cento 2 3 1 3 7 1	2 11 me. Blk 1 0 0 0 0 0	1 Stl 1 1 1 1 1 0 0	22 Min 34 23 18 25
# 1 5 1 4 3 0 4 1	FG - FU 2nd-00:36, A est lead - FU by 5 1st d for 04:55. ARK led GAME 4 Some 4 Some 4 Some 7 Hise James Brandon Huntley Sydney Curry Jae'Lyn Withers El Ellis Devin Ree Roosevelt Wheel Fabio Basili	RK 2nd-00:01. -19:03, ARK by for 33:43. Gam -4 -4 r-Hatf f f g	42 2 26 2nd-04 e was tied 54 Nov. 21 Total FG-FGA 0-2 0-2 1-2 1-4 4-16 0-0 1-2 1-4	11. for 01:22. Louisvil #9/9 AR 2022 4 3-Ptr FG-FGA 0-1 0-1 0-1 0-2 2-5 0-0 0-2 2-5 0-0 0-0	e KANSAS Lahaina FT-FTA 3-4 1-2 1-2 5-6 1-2 0-0 0-1 0-1 0-0	Rebou Off De 1 0 0 0 0 0 0 0 0 0 0 0	28 36 aii • L unds	20 54 Solution 26 44 A4 A4 A B B B B B B B B B B B B B B	is 30 core tie and cha 8 8 7 1 1 3 7 7 1 1 0 2 2	ed - 1 anged 0 4 0 0 1 2 0 0 0 0	2 13 1 time. d - 1 ti d - 1 ti d - 1 ti 2 3 1 2 3 7 1 1 0	2 11 mme. Blk 1 0 0 0 0 0 0 0	Stl 1 1 1 1 1 1 0 0 0 0	22 Min 34 23 18 25 31 3 3 13 3 3
st rg le # 1 5 1 4 3 0 4 1 2	FG - FU 2nd-00:36, A est lead - FU by 5 1st id for 04:55. ARK led GAME 4 ESTITI 2 UISVIILE 54 • 0- Player Mike James Brandon Huntley Sydney Curry Jae'Lyn Withers El Ellis Devin Ree Roosevelt Wheel Fabio Basili JJ Traynor	RK 2nd-00:01. -19:03, ARK by for 33:43. Gam -4 -4 r-Hatf f f g	42 2 26 2nd-04 e was tied 54 Nov. 2 Total FG-FGA 0-2 0-2 1-4 4-16 0-0 1-2 1-4 4-5	74 111. for 01:22. Louisvil #9/9 AR 3-Ptr FG-FGA 0-1 0-1 0-2 0-2 0-2 0-0 0-0 0-0 0-0 1-1	le KANSAS Lahaina FT-FTA 3-4 1-2 1-2 5-6 1-2 0-0 0-1 0-0 0-0 0-0	Rebou Off De 1 0 0 0 0 0 0 0 0 0 1 0 1 0 1 0	28 36 aii • L unds	20 54 SG Le 26 44 .ahair 1 3 1 4 0 1 1 1 3 3	15 30 core tiel 22 8 8 8 10 7 7 11 10 2 2 9	ed - 1 angeo 54 0 vic (A 1 0 0 1 2 0 0 0 0 0 0	2 13 1 time. d - 1 ti d - 1 ti Centr 2 3 1 3 7 1 1 0 3	2 1 me. Blk 1 0 0 0 0 0 0 0 0 0	Stl 1 1 1 1 1 1 0 0 0 0 0	22 Min 34 23 18 25 31 3 3 3 3 3 13 3 3 18
# 1 5 1 4 3 0 4 1 2 5	FG - FU 2nd-00:36, A est lead - FU by 5 1st d for 04:55. ARK led GAME 4 Some 4 Some 4 Some 7 Hise James Brandon Huntley Sydney Curry Jae'Lyn Withers El Ellis Devin Ree Roosevelt Wheel Fabio Basili	RK 2nd-00:01. -19:03, ARK by for 33:43. Gam -4 -4 r-Hatf f f g	42 2 26 2nd-04 e was tied 54 Nov. 21 Total FG-FGA 0-2 0-2 1-2 1-4 4-16 0-0 1-2 1-4	11. for 01:22. Louisvil #9/9 AR 2022 4 3-Ptr FG-FGA 0-1 0-1 0-1 0-2 2-5 0-0 0-2 2-5 0-0 0-0	e KANSAS Lahaina FT-FTA 3-4 1-2 1-2 5-6 1-2 0-0 0-1 0-1 0-0	Rebou Off De 1 0 0 0 0 0 2 0 0 0 0 0 0 0 0 0 0 0 0 0 0	28 36 aii • L unds	20 54 Solution 26 44 A4 A4 A B B B B B B B B B B B B B B	is 30 core tie and cha 8 8 7 1 1 3 7 7 1 1 0 2 2	ed - 1 anged 0 4 0 0 1 2 0 0 0 0	2 13 1 time. d - 1 ti d - 1 ti d - 1 ti 2 3 1 2 3 7 1 1 0	2 11 mme. Blk 1 0 0 0 0 0 0 0	Stl 1 1 1 1 1 1 0 0 0 0	22 Min 34 23 18 25 31 3 313 33
# 1 5 1 4 3 0 4 1 2 5 2 3	FG - FU 2nd-00:36, A est lead - FU by 5 1st d for 04:55. ARK led GAME 4 SFFF7 2 uisville 54 • 0- Player Mike James Brandon Huntley Sydney Curry Jae'Lyn Withers El Ellis Devin Ree Roosevelt Wheel Fabio Basili JJ Traynor Hercy Miller Kamari Lands Alexander Payne	RR 2nd-00:01. -19:03, ARK by for 33:43. Gam -4 r-Hatf f f f g er	42 7 26 2nd-04 was tied was tied 554 Nov. 21 FG-FGA 0-2 0-2 1-2 1-2 1-4 4-16 0-0 1-2 1-2 1-4 4-16 0-0 0-0	11. for 01:22. Louisvil #9/9 AR , 2022 3-Ptr FG-FGA 0-1 0-1 0-2 2-5 0-0 0-0 0-0 0-0 0-0 0-0 0-0 0-0 0-0 0	e KANSAS - Lahaina FT-FTA 3-4 1-2 1-2 1-2 0-0 0-1 0-0 0-0 1-2 6-6 0-0 0-0 1-2 6-6 0-0	FL AFF AFF AFF AFF AFF AFF AFF AFF AFF AFF	28 36 aii • L aii • L	20 54 Sd Le 26 44 4 0 1 1 1 3 1 4 0 1 1 1 3 0 0 0	is 30 core ticked char ad char a cha	ed - 1 anged 54 0 vic 0 1 2 0 0 0 0 0 0 0 0 0 0 0 0 0 0 0 0	2 13 1 time. d - 1 ti 8 Cento 2 3 1 3 7 7 1 1 0 3 0 0 1 0	2 11 mme. Blk 1 0 0 0 0 0 0 0 0 0 0 0 0 0 0 0 0 0 0	Stl 1 1 1 1 1 1 1 0 0 0 0 0 0 0 0 0 0 0 0	22 Min 34 23 18 25 31 3 313 313 318 6 21 3
# 1 5 1 4 3 0 4 1 2 5 2 3 0	FG - FU 2nd-00:36, A est lead - FU by 5 1 st d for 04:55. ARK led GAME 4 Disville 54 • 0- Player Mike James Brandon Huntley Sydney Curry Jac'Lyn Withers El Ellis Devin Ree Roosevelt Wheel Elabio Basili JJ Traynor Hercy Miller Kamari Lands Alexander Payne	RR 2nd-00:01. -19:03, ARK by for 33:43. Gam -4 r-Hatf f f f g er	42 7 26 2nd-04 was tied 54 Nov. 2 Total FG-FGA 0-2 0-2 1-2 1-4 4-16 0-0 1-2 1-4 4-16 0-0 1-2 1-4 4-5 1-2 3-5 0-0	11. for 01:22. Louisvil #9/9 AR 7 2022 4 3-Ptr FG-FGA 0-1 0-0 0-2 2-5 0-0 0-0 0-0 1-2 0-0 1-2 0-0 0-0	e KANSAS Lahaina FT-FTA 3-4 1-2 1-2 0-0 1-2 6-6 0-0 1-2 6-6 0-0 0-0	FL AFF AFF AFF AFF AFF AFF AFF AFF AFF AFF	28 aii • L aii 	20 54 Sc 26 44 ahair 1 3 1 4 0 1 1 1 3 1 1 0 0 0 0	is 30 core tie bad char ad cha	ed - 1 anged 54 0 vic (A 1 0 0 0 1 2 0 0 0 0 0 0 0 0 0 0 0 0 0 0	2 13 1 time. d - 1 ti 8 Centr 2 3 1 1 3 7 1 1 0 3 0 1 1 0 0 0	2 11 mme. Blk 1 0 0 0 0 0 0 0 0 0 0 0 0 0 0 0 0 0 0	Stl 1 1 1 1 1 1 1 1 1 1 1 1 1 1 1 1 1 1 0 0 0 0 0 0 0 0 0 0 0 0 0 0	22 Min 34 23 31 3 3 3 3 3 8 6 21 3 1
# 1 5 1 4 3 0 4 1 2 5 2 3 0	FG - FU 2nd-00:36, A est lead - FU by 5 1 st d for 04:55. ARK led GAME 4 Disville 54 • 0- Player Mike James Brandon Huntley Sydney Curry Jae'Lyn Withers El Ellis Devin Ree Roosevelt Wheel Fabio Basili JJ Traynor Hercy Miller Kamari Lands Alexander Payne Ashton Myles-De Aidan McCool Team	RR 2nd-00:01. -19:03, ARK by for 33:43. Gam -4 r-Hatf f f f g er	42 7 26 2nd-04 was tied 54 Nov. 21 FG-FGA 0-2 0-2 1-4 4-16 0-0 1-2 1-4 4-5 1-2 1-4 4-5 1-2 1-2 1-4 4-5 1-2 1-2 1-2 1-4 4-5 1-2 0-0 0-0 0-0	74 111. for 01:22. Louisvil #9/9 AR 1, 2022 3-Ptr FG-FGA 0-1 0-1 0-1 0-2 2-5 0-0 0-2 2-5 0-0 0-0 1-2 0-0 1-2 0-0 0-0 0-0 0-0	le KANSAS - Lahaina 3-4 1-2 5-6 1-2 5-6 1-2 0-0 0-1 0-0 0-1 0-0 0-1 1-2 6-6 0-0 0-0 0-0 0-0	FL AFF AFF AFF AFF AFF AFF AFF AFF AFF AFF	28 aii • L aii •	20 54 Sc Lee 26 44 ahair 1 3 1 4 0 1 1 1 3 1 0 0 0 0 0	15 30 core ticked char a core ti	ed - 1 angeo 54 0 vic 1 0 0 0 0 0 0 0 0 0 0 0 0 0 0 0 0 0 0	2 13 1 time. d - 1 ti 8 Cento 2 3 1 2 3 7 1 1 0 0 0 0 0	2 11 me. Blk 1 0 0 0 0 0 0 0 0 0 0 0 0 0 0 0 0 0 0	Stl 1 1 1 1 1 1 1 1 1 1 1 1 1 1 1 0 0 0 0	22 Min 34 23 18 25 31 13 3 13 3 13 3 13 13 13 13 13 11 1
# 1 5 1 4 3 0 4 1 2 5 2 3 0 3	FG - FU 2nd-00:36, A est lead - FU by 5 1 st do for 04:55. ARK led GAME 4 Devine 4 Devine 54 • 0- Player Mike James Brandon Huntley Sydney Curry Jae'Lyn Withers El Ellis Devin Ree Roosevelt Wheel Playin Ree Roosevelt Wheel JJ Traynor Hercy Miller Kamari Lands Alexander Payme Ashton Myles-De Aidan McCool Team Totals	RR 2nd-00:01. -19:03, ARK by for 33:43. Gam -4 r-Hatf f f g er	42 7 26 2nd-04 was tied 54 Nov. 21 Total FG-FGA 0-2 0-2 1-2 1-4 4-16 0-0 1-2 1-4 4-16 0-0 1-2 1-4 4-16 0-0 1-2 1-4 4-16 0-0 1-2 1-4 4-16 0-0 1-2 1-4 1-4 4-16 1-4	3-Ptr FG-FGA 0-1 0-2 2-5 0-0 0-1 0-2 2-5 0-0 0-1 0-2 2-5 0-0 0-1 0-2 2-5 0-0 0-1 0-0 1-1 0-0 1-2 0-0 0-0 1-2 0-0 0-1	le KANSAS - Lahaina -	Rebot Off De 1 0 0 0 0 0 1 0 0 1 0 0 1 0 0 1 0 0 1 0 0 1 0 0 1 0 0 1 0 0 1 0 0 1 0 0 1 0 1 0 1 0 1 0 1 0 1 0 1 0 1 0 1 0 1 0 1 0 1 0 1 0 1	28 aii • L aii •	20 54 54 26 44 ahain 1 3 1 1 4 4 0 1 1 1 3 1 1 0 0 0 0 16	is 30 core tie bad char ad cha	ed - 1 anged 54 0 vic (A 1 0 0 0 1 2 0 0 0 0 0 0 0 0 0 0 0 0 0 0	2 13 1 time. d - 1 ti 8 Centr 2 3 1 1 3 7 1 1 0 3 0 1 1 0 0 0	2 11 mme. Blk 1 0 0 0 0 0 0 0 0 0 0 0 0 0 0 0 0 0 0	Stl 1 1 1 1 1 1 1 1 1 1 1 1 1 1 1 1 1 1 1	22 Min 34 23 31 3 3 3 13 3 3 18 6 21 3 3 1 1 1 200
# 1 1 1 1 1 1 1 1 1 1 1 2 1 1 2 3 0 3 FC	FG - FU 2nd-00:36, A est lead - FU by 5 1st d for 04:55. ARK led GAME 4 SFFF7 2 uisville 54 • 0- Player Mike James Brandon Huntley Sydney Curry Jae'Lyn Withers El Ellis Devin Ree Fabio Basili JJ Traynor Hercy Miller Kamari Lands Alexander Payne Ashton Myles-De Aidan McCool Team Totals	RK 2nd-00:01. -19:03, AK by for 33:43. Gam -4 r-Hatf f f f g er 	42 7 26 2nd-04 e was tied 54 Nov. 21 Total FG-FGA 0-2 0-2 0-2 1-2 1-4 4-16 0-0 1-2 1-4 4-16 0-0 0-0 0-0 0-0 0-0 16-44 d half: 8-	74 :11. for 01:22. Louisvil #9/9 AR 3-Ptr FG-FGA 0-1 0-0 0-2 2-5 0-0 0-0 0-0 1-1 0-0 1-2 1-2 1-2 1-2 1-2 1-2 1-2 1-2	e KANSAS - Lahaina FT-FTA 3-4 1-2 1-2 5-6 1-2 0-0 0-1 0-0 0-1 0-0 0-0 1-2 6-6 0-0 0-0 0-0 18-25	FL AFF AFF AFF AFF AFF AFF AFF AFF AFF AFF	28 36 4 aii • L aii • L aii • L unds af Tot 1 1 2 2 1 1 15 5 5 3 3 0 2 4 0 0 0 1 1 2 2 0 1 1 1 2 2 0 1 1 1 2 2 0 1 1 1 2 2 0 0 0 0 0 0 0 0 0 0 0 1 4 4 36 4 36 3 <	20 54 Sc Le 26 44 8 1 1 3 1 4 0 1 1 1 1 3 1 1 0 0 0 0 16 .4%	15 30 core ticked char a core ti	ed - 1 angeo 54 0 vic 1 0 0 0 0 0 0 0 0 0 0 0 0 0 0 0 0 0 0	2 13 1 time. d - 1 ti 8 Cento 2 3 1 2 3 7 1 1 0 0 0 0 0	2 11 me. Blk 1 0 0 0 0 0 0 0 0 0 0 0 0 0 0 0 0 0 0	Stl 1 1 1 1 1 1 1 1 1 1 1 1 1 1 1 1 1 1 1	22 Min 34 23 18 5 31 3 3 18 6 6 21 3 3 1 1 1 200 0eadba
# 1 5 1 4 3 0 4 1 2 5 2 3 0 3 FC	FG - FU 2nd-00:36, A est lead - FU by 5 1 st do for 04:55. ARK led GAME 4 Devine 4 Devine 54 • 0- Player Mike James Brandon Huntley Sydney Curry Jae'Lyn Withers El Ellis Devin Ree Roosevelt Wheel Edabio Basili JJ Traynor Hercy Miller Kamari Lands Alexander Payme Ashton Myles-De Aidan McCool Team Totals	RK 2nd-00:01. -19:03, AK by for 33:43. Gam -4 r-Hatf f f g er -2.0% 2n 22.0% 2n 22.0% 2n	42 7 26 2nd-04 e was tied 54 FG-FGA 0-2 0-2 1-2 1-4 4-16 0-0 1-2 1-4 4-16 0-0 1-2 1-4 4-16 0-0 0-0 0-0 0-0 0-0 0-0 16-44 d half: 8	74 ::11. for 01:22. Louisvil #9/9 AR 7, 2022. 3-Ptr Go -0 0-1 1-2 0-3 4-12 1-19 4-12 50.0 <td>le KANSAS - Lahaina FT-FTA 3-4 1-2 1-2 1-2 1-2 0-0 0-1 0-1 0-1 0-1 0-1 0-1 0-1</td> <td>Rebot Off De 1 0 0 0 0 0 1 0 0 1 0 0 1 0 0 1 0 0 1 0 0 1 0 0 1 0 0 1 0 0 1 0 0 1 0 0 1 0 1 0 1 0 1 0 1 0 1 0 1 0 1 0 1 0 1 0 1 0 1 0 1 0 1</td> <td>28 aii • L aii </td> <td>20 54 54 26 44 ahain 1 3 1 1 4 4 0 1 1 1 3 1 1 0 0 0 0 16</td> <td>15 30 core ticked char a core ti</td> <td>ed - 1 angeo 54 0 vic 1 0 0 0 0 0 0 0 0 0 0 0 0 0 0 0 0 0 0</td> <td>2 13 1 time. d - 1 ti 8 Cento 2 3 1 2 3 7 1 1 0 0 0 0 0</td> <td>2 11 me. Blk 1 0 0 0 0 0 0 0 0 0 0 0 0 0 0 0 0 0 0</td> <td>Stl 1 1 1 1 1 1 1 1 1 1 1 1 1 1 1 1 1 1 1</td> <td>22 Min 34 23 18 231 3 13 3 18 6 21 3 11 1 200 Deadbal</td>	le KANSAS - Lahaina FT-FTA 3-4 1-2 1-2 1-2 1-2 0-0 0-1 0-1 0-1 0-1 0-1 0-1 0-1	Rebot Off De 1 0 0 0 0 0 1 0 0 1 0 0 1 0 0 1 0 0 1 0 0 1 0 0 1 0 0 1 0 0 1 0 0 1 0 0 1 0 1 0 1 0 1 0 1 0 1 0 1 0 1 0 1 0 1 0 1 0 1 0 1 0 1	28 aii • L aii 	20 54 54 26 44 ahain 1 3 1 1 4 4 0 1 1 1 3 1 1 0 0 0 0 16	15 30 core ticked char a core ti	ed - 1 angeo 54 0 vic 1 0 0 0 0 0 0 0 0 0 0 0 0 0 0 0 0 0 0	2 13 1 time. d - 1 ti 8 Cento 2 3 1 2 3 7 1 1 0 0 0 0 0	2 11 me. Blk 1 0 0 0 0 0 0 0 0 0 0 0 0 0 0 0 0 0 0	Stl 1 1 1 1 1 1 1 1 1 1 1 1 1 1 1 1 1 1 1	22 Min 34 23 18 231 3 13 3 18 6 21 3 11 1 200 Deadbal
ast arg arg a grad arg	FG - FU 2nd-00:36, A est lead - FU by 5 1 st do for 04:55. ARK led GAME 4 Disville 54 • 0- Player Mike James Brandon Huntley Sydney Curry Jae Lyn Withers El Ellis Devin Ree Roosevelt Wheel Elabio Basili JJ Traynor Hercy Miller Kamari Lands Alexander Payme Ashton Myles-De Aidan McCool Team Totals 9 % 1st Half: 8-255 % 1 st Half: 2-88 % 1 st Half: 2-88	RK 2nd-00:01. -19:03, AK by for 33:43. Gam -4 r-Hatf f f g er -2.0% 2n 5.0% 2n 5.0% 2n 5.0% 2n 5.0% 2n 5.0% 2n 5.0% 2n	42 7 26 2nd-04 e was tied 54 Nov. 21 Total FG-FGA 0-2 0-2 1-4 4-16 0-0 1-2 1-4 4-16 0-0 1-2 1-4 4-5 1-5 0-0 0-0 1-2 1-4 4-5 1-2 1-4 4-16 0-0 1-2 1-4 4-16 0-0 1-2 1-4 4-16 0-0 1-2 1-2 1-4 4-16 0-0 1-2 1-2 1-4 1-4 4-16 0-0 1-2 1-2 1-2 1-4 1-4 4-16 0-0 1-2 1-2 1-2 1-2 1-2 1-2 1-2 1-2 1-2 1-2	74 ::11. for 01:22. Louisvil #9/9 AR 7, 2022. 3-Ptr Go -0 0-1 1-2 0-3 4-12 1-19 4-12 50.0 <td>le KANSAS - Lahaina FT-FTA 3-4 1-2 1-2 1-2 1-2 0-0 0-1 0-1 0-1 0-1 0-1 0-1 0-1</td> <td>FL AF</td> <td>28 aii • L aii </td> <td>20 54 54 26 44 .ahain 1 3 1 4 0 0 0 0 0 16 .4% .3%</td> <td>15 30 core ticked char a core ti</td> <td>ed - 1 angeo 54 0 vic 1 0 0 0 0 0 0 0 0 0 0 0 0 0 0 0 0 0 0</td> <td>2 13 1 time. d - 1 ti 8 Cento 2 3 1 2 3 7 1 1 0 0 0 0 0</td> <td>2 11 me. Blk 1 0 0 0 0 0 0 0 0 0 0 0 0 0 0 0 0 0 0</td> <td>Stl 1 1 1 1 1 1 1 1 1 1 1 1 1 1 1 1 1 1 1</td> <td>22 Min 34 23 31 8 25 31 3 33 3 3 3 3 3 3 18 6 21 3 1 3 1 3 18 6 21 3 1 3 200 Deedba</td>	le KANSAS - Lahaina FT-FTA 3-4 1-2 1-2 1-2 1-2 0-0 0-1 0-1 0-1 0-1 0-1 0-1 0-1	FL AF	28 aii • L aii 	20 54 54 26 44 .ahain 1 3 1 4 0 0 0 0 0 16 .4% .3%	15 30 core ticked char a core ti	ed - 1 angeo 54 0 vic 1 0 0 0 0 0 0 0 0 0 0 0 0 0 0 0 0 0 0	2 13 1 time. d - 1 ti 8 Cento 2 3 1 2 3 7 1 1 0 0 0 0 0	2 11 me. Blk 1 0 0 0 0 0 0 0 0 0 0 0 0 0 0 0 0 0 0	Stl 1 1 1 1 1 1 1 1 1 1 1 1 1 1 1 1 1 1 1	22 Min 34 23 31 8 25 31 3 33 3 3 3 3 3 3 18 6 21 3 1 3 1 3 18 6 21 3 1 3 200 Deedba
4 3 4 3 4 3 4 4 3 6 5 5 4 3 6 7 6 7 6 7 7 7 7 7 7 7 7 7 7 7 7 7 7	FG - FU 2nd-00:36, A est lead - FU by 5 1 st do for 04:55. ARK led GAME 4 Devine 4 Devine 54 • 0- Player Mike James Brandon Huntley Sydney Curry Jae'Lyn Withers El Ellis Devin Ree Roosevelt Wheel Elabio Basili JJ Traynor Hercy Miller Kamari Lands Alexander Payne Ashton Myles-De Aidan McCool Team Totals 9 % 1st Half: 8-255 % 1st Half: 2-8	RK 2nd-00:01. -19:03, AK by for 33:43. Gam -4 r-Hatf f f g er -2.0% 2n 5.0% 2n 5.0% 2n 5.0% 2n 5.0% 2n 5.0% 2n 5.0% 2n	42 7 26 2nd-04 e was tied 54 Nov. 21 Total FG-FGA 0-2 0-2 1-4 4-16 0-0 1-2 1-4 4-16 0-0 1-2 1-4 4-5 1-5 0-0 0-0 1-2 1-4 4-5 1-2 1-4 4-16 0-0 1-2 1-4 4-16 0-0 1-2 1-4 4-16 0-0 1-2 1-2 1-4 4-16 0-0 1-2 1-2 1-4 1-4 4-16 0-0 1-2 1-2 1-2 1-4 1-4 4-16 0-0 1-2 1-2 1-2 1-2 1-2 1-2 1-2 1-2 1-2 1-2	74 ::11. for 01:22. Louisvil #9/9 AR 7, 2022. 3-Ptr Go -0 0-1 1-2 0-3 4-12 1-19 4-12 50.0 <td>le KANSAS - Lahaina FT-FTA 3-4 1-2 1-2 1-2 1-2 0-0 0-1 0-1 0-1 0-1 0-1 0-1 0-1</td> <td>FL AF</td> <td>28 aii • L aii •</td> <td>20 54 54 26 44 .ahain 1 3 1 4 0 0 0 0 0 16 .4% .3%</td> <td>15 30 core ticked char a core ti</td> <td>ed - 1 angeo 54 0 vic 1 0 0 0 0 0 0 0 0 0 0 0 0 0 0 0 0 0 0</td> <td>2 13 1 time. d - 1 ti 8 Cento 2 3 1 2 3 7 1 1 0 0 0 0 0</td> <td>2 11 me. Blk 1 0 0 0 0 0 0 0 0 0 0 0 0 0 0 0 0 0 0</td> <td>Stl 1 1 1 1 1 1 1 1 1 1 1 1 1 1 1 1 1 1 1</td> <td>22 Min 34 23 31 8 25 31 3 33 3 3 3 3 3 3 18 6 21 3 1 3 1 3 18 6 21 3 1 3 200 Deedba</td>	le KANSAS - Lahaina FT-FTA 3-4 1-2 1-2 1-2 1-2 0-0 0-1 0-1 0-1 0-1 0-1 0-1 0-1	FL AF	28 aii • L aii •	20 54 54 26 44 .ahain 1 3 1 4 0 0 0 0 0 16 .4% .3%	15 30 core ticked char a core ti	ed - 1 angeo 54 0 vic 1 0 0 0 0 0 0 0 0 0 0 0 0 0 0 0 0 0 0	2 13 1 time. d - 1 ti 8 Cento 2 3 1 2 3 7 1 1 0 0 0 0 0	2 11 me. Blk 1 0 0 0 0 0 0 0 0 0 0 0 0 0 0 0 0 0 0	Stl 1 1 1 1 1 1 1 1 1 1 1 1 1 1 1 1 1 1 1	22 Min 34 23 31 8 25 31 3 33 3 3 3 3 3 3 18 6 21 3 1 3 1 3 18 6 21 3 1 3 200 Deedba
ast arg	FG - FU 2nd-00:36, A est lead - FU by 5 1 st do for 04:55. ARK led GAME 4 Disville 54 • 0- Player Mike James Brandon Huntley Sydney Curry Jae'Lyn Withers El Ellis Devin Ree Roosevelt Wheel Fabio Basili JJ Traynor Hercy Miller Kamari Lands Alexander Payne Kamari Lands Alexander Payne Ashton Myles-De Aidan McCool Team Totals 5 % 1st Half: 8-255 % 1 st Half: 2-88 % 1 st Half: 10-15 kanasa 80 • 4- Player	RK 2nd-00:01. -19:03, AK by for 33:43. Gam -4 r-Hatf f f f g er -25.0% 2n 5 66.7% 2n 0	42 7 26 2nd-04 e was tied 54 FG-FGA 1-4 4-16 0-2 0-2 0-2 1-4 4-16 0-0 1-2 1-4 4-16 0-0 1-2 1-4 4-5 1-4 4-5 1-4 4-5 1-4 4-5 1-4 4-16 8-5 0-0 0-0 0-0 0-0 1-6-4 8 4 half: 2 d half: 2 d half: 2 fG-FGA	24 ::11. for 01:22. Louisvil #9/9 AR J. 2022 3-Ptr FG-FGA. 0-0 0-2 2-5 0-0 0-0 0-0 0-0 0-0 0-0 0-0 0-0 0-0 0-0 0-1 0-0 0-0 0-0 0-1 10 3-Ptr 10 3-Ptr 10 3-Ptr	e KANSAS - Lahaina FT-FTA 3-4 1-2 5-6 1-2 5-6 1-2 5-6 1-2 5-6 1-2 0-0 0-0 0-0 0-0 0-0 0-0 0-0 0-0 1-2 6-6 0-0 0-0 0-0 1-2 6-6 0-0 0-0 1-2 6-6 0-0 0-0 1-2 6-6 0-0 0-0 0-0 1-2 5-6 1-2 5-6 1-2 5-6 1-2 5-6 1-2 5-6 1-2 5-6 1-2 5-6 1-2 5-6 1-2 5-6 1-2 5-6 1-2 5-6 1-2 5-6 1-2 5-6 0-0 0-0 0-0 0-0 1-2 5-6 5-7 5-7 5 5-7 5 5-7 5 5 5 5 5 5 5 5 5 5	FL AF AF Rebou Off De 0 1 0 0 0 0 0 0 0 0 0 0 0 0 0 0 0 0 0	28 aii • L aii •	20 54 26 44 ahain 1 3 1 1 4 0 0 0 0 1 1 1 1 3 1 0 0 0 0 0 1 6 .4% .3% .0%	is 3000000000000000000000000000000000000	ed - 1 anged 54 0 vic 0 4 1 0 0 0 0 0 0 0 0 0 0 0 0 0 0 0 0 0	2 13 11 timee. d - 1 ti 80 Cento 2 3 1 2 3 7 7 1 1 0 0 3 7 7 1 1 0 0 2 2 2 2 2 2 2	2 1 mme. Blk 1 0 0 0 0 0 0 0 0 0 0 0 0 0 0 0 0 0 0	Stl 1 1 1 1 1 1 1 1 1 1 1 1 1 1 1 1 1 1 0	22 Min 34 23 31 3 3 3 3 3 3 3 3 3 3 3 3 3 3 3 3 3
ast arg and a start and a star	FG - FU 2nd-00:36, A est lead - FU by 5 1st d for 04:55. ARK led EGAME 4 EGAME 4 EGAME 4 EGAME 4 EGAME 4 EGAME 4 Disville 54 • 0- Player Mike James Brandon Huntley Sydney Curry Jae'Lyn Withers El Ellis Devosevet Meel Fabio Basili JJ Traynor Hercy Miller Kamari Lands Alexandre Payne Ashton Myles-De Aidan McCool Team (% 1st Half: 2-8 % 1st Half: 2-8 % 1st Half: 2-15 % 1st Half: 2	RK 2nd-00:01. -19:03, AK by for 33:43. Gam -4 r-Hatf f f f g er -25:0% 2n 5:66:7% 2n 0 f f	42 7 26 2nd-04 e was tied 54 Nov. 21 FG-FGA 0-2 0-2 0-2 0-2 1-2 1-4 4-16 0-0 1-2 1-2 1-4 4-16 0-0 0-2 0-2 0-2 0-2 0-2 0-2 0-2 0-2 1-2 1-2 1-2 1-2 1-2 1-2 1-2 1-2 1-2 1	74 :11. for 01:22. Louisvil #9/9 AR 7.2022 3-Ptr FG-FGA 0-1 0-0 0-2 2-5 0-0 0-0 0-1 0-0 0-0 0-0 0-0 0-0 0-0 0-0 0-0 0-0 0-0 0-1 0-0 0-1 0-0 0-0 0-1 0-0 0-1 0-0 0-1 0-0 0-0 0-0 0-1 0-1 0-2 1-12 1-12 1-12 1-12 1-12 1-12 1-12 1-12 1-12	le KANSAS Lahaina FT-FTA 3-4 1-2 5-6 1-2 5-6 1-2 0-0 0-0 0-0 1-2 6-6 0-0 0-0 1-2 6-6 0-0 0-0 1-2 6-6 0-0 0-0 1-2 6-6 0-0 0-0 1-2 5-6 0-0 0-0 1-2 5-7 8 6 6 6 9 6 6 8 7 8 7 8 7 8 7 8 7 8 7 8 7 8 7 8 7	FL AFF AFF AFF AFF AFF AFF AFF AFF AFF AFF	28 aii • L aii • L	20 54 Science 26 44 anhain 1 1 3 1 4 0 1 1 1 3 1 0 0 0 1 6 1 6 9 7 8 9 9 7 8 9 8 9	15 30 30 30 30 54 54 54	ed - 1 anged 54 0 vic 1 2 0 0 0 0 0 0 0 0 0 0 0 0 0 0 0 0 0 0	2 13 11 time. d - 1 ti 80 Centr 2 3 1 1 3 7 1 1 1 0 0 1 1 0 0 2 2 2 2 7 7	2 1 mme. Blk 1 0 0 0 0 0 0 0 0 0 0 0 0 0 0 0 0 0 0	Stl 1 1 1 1 1 1 1 1 1 1 0 0 0 0 0 0 0 0 0 0 0 0 0	22 Min 34 23 31 3 3 3 3 8 6 6 21 3 3 1 3 1 3 200 6,1
ast arg and a start and a star	FG - FU 2nd-00:36, A est lead - FU by 5 1 st do for 04:55. ARK led GAME 4 Disville 54 • 0- Player Mike James Brandon Huntley Sydney Curry Jae'Lyn Withers El Ellis Devin Ree Roosevelt Wheel Fabio Basili JJ Traynor Hercy Miller Kamari Lands Alexander Payne Kamari Lands Alexander Payne Ashton Myles-De Aidan McCool Team Totals 5 % 1st Half: 8-255 % 1 st Half: 2-88 % 1 st Half: 10-15 kanasa 80 • 4- Player	RK 2nd-00:01. -19:03, AK by for 33:43. Gam -4 r-Hatf f f f 22.0%, 2n 25.0%, 2n 25.0%, 2n 6 0 f	42 7 26 2nd-04 e was tied 54 FG-FGA 1-4 4-16 0-2 0-2 0-2 1-4 4-16 0-0 1-2 1-4 4-16 0-0 1-2 1-4 4-5 1-4 4-5 1-4 4-5 1-4 4-5 1-4 4-16 8-5 0-0 0-0 0-0 0-0 1-6-4 8 4 half: 2 d half: 2 d half: 2 fG-FGA	24 ::11. for 01:22. Louisvil #9/9 AR J. 2022 3-Ptr FG-FGA. 0-0 0-2 2-5 0-0 0-0 0-0 0-0 0-0 0-0 0-0 0-0 0-0 0-0 0-1 0-0 0-0 0-0 0-1 10 3-Ptr 10 3-Ptr 10 3-Ptr	e KANSAS - Lahaina FT-FTA 3-4 1-2 5-6 1-2 5-6 1-2 5-6 1-2 5-6 1-2 0-0 0-0 0-0 0-0 0-0 0-0 0-0 0-0 1-2 6-6 0-0 0-0 0-0 1-2 6-6 0-0 0-0 1-2 6-6 0-0 0-0 1-2 6-6 0-0 0-0 0-0 1-2 5-6 1-2 5-6 1-2 5-6 1-2 5-6 1-2 5-6 1-2 5-6 1-2 5-6 1-2 5-6 1-2 5-6 1-2 5-6 1-2 5-6 1-2 5-6 1-2 5-6 0-0 0-0 0-0 0-0 1-2 5-6 5-7 5-7 5 5-7 5 5-7 5 5 5 5 5 5 5 5 5 5	FL AF AF Rebou Off De 0 1 0 0 0 0 0 0 0 0 0 0 0 0 0 0 0 0 0	28 aii • L aii •	20 54 26 44 ahain 1 3 1 1 4 0 0 0 0 1 1 1 1 3 1 0 0 0 0 0 1 6 .4% .3% .0%	is 3000000000000000000000000000000000000	ed - 1 anged 54 0 vic 0 4 1 0 0 0 0 0 0 0 0 0 0 0 0 0 0 0 0 0	2 13 1 time. d - 1 ti 8 Cent C	2 1 mme. Blk 1 0 0 0 0 0 0 0 0 0 0 0 0 0 0 0 0 0 0	Stl 1 1 1 1 1 1 1 1 1 1 1 1 1 1 1 1 1 1 0	22 Min 34 23 31 3 3 3 3 3 3 3 3 3 3 3 3 3 3 3 3 3
ast arg arg and a star arg arg arg arg arg arg arg arg arg a	FG - FU 2nd-00:36, A est lead - FU by 5 1 st d for 04:55. ARK led GAME 4 Disville 54 • 0- Player Mike James Brandon Huntley Sydney Curry Jae'Lyn Withers El Ellis Devin Ree Roosevelt Wheels Fabio Basili JJ Traynor Hercy Miller Kamari Lands Alexandre Payne Aidan McCool Team Totals 5 %1 st Half: 8-25 5 %1 st Half: 2-8 7%1 st Half: 2-8 1 st Half: 2-8 1 st Half: 2-8 1 st Half: 2-8 1	RK 2nd-00:01. -19:03, AK by for 33:43. Gam -4 r-Hatf f f f 22:0% 2n 25:0% 2n 5 66.7% 2n 0 f f g g	42 7 26 2nd-04 e was tied 54 FG-FGA 0-2 0-2 1-2 1-4 4-16 0-0 1-2 1-4 1-4 4-5 0-0 0-0 0-1-2 1-4 1-4 4-5 0-0 0-0 0-0 0-0 0-0 0-1 6-14 d half: 8- d half: 8- d half: 8- Total FG-FGA C-2 0-2 0-2 1-2 1-4 1-4 4-15 0-2 0-2 0-2 1-2 1-4 1-4 1-2 1-2 1-4 1-2 1-2 1-4 1-2 1-2 1-2 1-4 1-2 1-2 1-2 1-2 1-4 1-2 1-2 1-2 1-2 1-2 1-2 1-2 1-2 1-2 1-2	24 ::11. for 01:22. Louisvil #9/9 AR J. 2022 3-Ptr FG-FGA 0-0 0-0 0-0 0-0 0-0 0-0 0-1 0-0 0-0 0-0 0-0 0-11 19 19 2-5 0-0 3-Ptr FG-FGA 0-0 0-0 3-Ptr FG-FGA 0-0 3-7	le KANSAS Lahaina FT-FTA 3-4 1-2 5-6 1-2 0-0 0-1 0-1 0-0 0-0 0-0 0-0 0-0	FL AF AF Rebou Off De 0 1 0 0 0 0 0 0 0 0 0 0 0 0 0 0 0 0 0	28 aii • L aii •	20 54 8 8 8 9 9 7 8 8 9 8 9 8 9 8 9 8 9 8 9 8	15 50 50 50 50 50 50 50 50 50 5	ed - 1 anged 4 0 vic (A 1 1 0 0 0 0 0 0 0 0 0 0 0 0 0 0 0 0 0	2 13 13 11 time.e. d - 1 ti 2 3 3 1 2 3 7 7 1 1 0 0 3 0 0 1 0 0 0 22 2 2 4 4	2 11 mme. Blk 1 0 0 0 0 0 0 0 0 0 0 0 0 0 0 0 0 0 0	Stl 1 1 1 1 1 1 1 1 1 1 1 1 1	22 Min 34 23 18 25 31 3 3 18 6 21 3 3 1 1 200 6,1 200 6,1 Min 8 8 8 35 35
ast arg	FG - FU 2nd-00:36, A est lead - FU by 5 1 st do for 04:55. ARK led GAME 4 Disville 54 • 0- Player Mike James Brandon Huntley Sydney Curry Jae'Lyn Withers El Ellis Devin Ree Roosevelt Wheel Fabio Basili JJ Traynor Hercy Miller Kamari Lands Alexander Payne Hercy Miller Kamari Lands Alexander Payne Ashton Myles-De Aidan McCool Team Totals 5 % 1st Haif: 8-25 5 % 1st Haif: 2-8 7 % 1st Haif: 2	RR 2nd-00:01. -19:03, ARK by for 33:43. Gam -4 -4 -4 -4 -4 -7 -4 -4 -7 -4 -4 -4 -4 -4 -4 -4 -4 -4 -4	42 7 26 2nd-04 was tied 54 Nov. 21 FG-FGA 0-2 0-2 1-2 1-4 4-16 0-0 1-2 1-2 1-4 4-16 0-0 1-2 1-2 1-4 4-16 0-0 1-2 1-2 1-4 4-16 0-0 1-2 1-2 1-2 1-4 4-16 0-0 0-0 0-0 16-44 d half: 2 d half: 2 d half: 2 5 	74 11. for 01:22. Louisvil #9/9 AR 7 C222 3-Ptr FG-FGA 0-1 0-1 0-1 0-2 2-5 0-0 0-0 0-2 2-5 0-0 0-0 0-1 1 0-0 0-2 2-5 0-0 0-1 1 0-1 0-2 2-5 0-0 0-1 1 0-2 2-5 0-0 0-1 1 0-1 0-2 2-5 0-0 0-1 0-2 0-2 0-1 0-1 0-2 0-2 0-2 0-1 0-2 0-2 0-2 0-2 0-2 0-2 0-2 0-2	le KANSAS - Lahaina FT-FTA 1-2 5-6 1-2 5-6 1-2 5-6 1-2 5-6 0-0 0-0 0-0 0-0 0-0 0-0 0-0 0-0 0-0 12 6-6 0-0 0-0 0-0 0-0 0-0 12 6-6 0-0 0-0 0-0 0-0 0-0 0-0 0-0 0-0 0-0	FL AF	28 aii • L unds <u>ef Toti</u> 12 2 2 11 2 2 2 11 2 2 2 2 1 15 5 5 3 3 3 0 0 0 0 1 1 15 5 5 3 3 3 0 0 0 0 0 0 1 1 12 2 2 0 0 0 0 0 0 0 1 1 2 2 2 1 2 2 2 1 2 2 2 1 2 2 2 1 2 2 2 1 2 2 2 2	20 54 54 26 44 26 44 44 44 44 44 1 1 1 1 1 1 1 1 1 1 1 1	15 15 15 15 15 15 15 16 16 16 17 11 10 10 22 29 9 3 13 0 0 0 0 54 15 26 15 2 15 2 15 15 2 15 15 15 15 15 15 15 15 15 15	A A A A A A A A A A A C C C C C C C C C	2 13 13 11 time.e. d - 1 ti 2 3 1 1 2 3 1 1 0 0 0 0 22 1 1 2 2 4 4 1 1 1 1 1 1 1 1 1 1 1 1 1	2 11 mme. Blk 1 0 0 0 0 0 0 0 0 0 0 0 0 0 0 0 0 0 0	Stl 1 1 1 1 1 1 1 1 1 1 1 1 1 1 1 0 0 0 0 0	22 Min 34 423 31 33 18 6 21 31 1 200 Deadba abbounc 6,1 Min 28 25 35 31 3 18 8 25 31 3 18 8 25 21 200 Deadba 200 De
ast arg	FG - FU 2nd-00:36, A est lead - FU by 5 1 st d for 04:55. ARK led GAME 4 Disville 54 • 0- Player Mike James Brandon Huntley Sydney Curry Jae'Lyn Withers El Ellis Devin Ree Roosevelt Wheels Fabio Basili JJ Traynor Hercy Miller Kamari Lands Alexandre Payne Aidan McCool Team Totals 5 %1 st Half: 8-25 5 %1 st Half: 2-8 7%1 st Half: 2-8 1 st Half: 2-8 1 st Half: 2-8 1 st Half: 2-8 1	RK 2nd-00:01. -19:03, AK by for 33:43. Gam -4 r-Hatf f f f 22:0% 2n 25:0% 2n 5 66.7% 2n 0 f f g g	42 7 26 2nd-04 was tied 54 Nov. 21 FG-FGA 0-2 0-2 1-2 1-4 4-16 0-0 1-2 1-4 4-16 0-0 1-2 1-4 4-16 0-0 1-2 1-4 4-16 0-0 1-2 1-4 4-16 0-0 1-2 1-4 4-16 0-0 1-2 1-4 4-16 0-0 0-0 0-0 0-0 16-44 d half: 2-3 9-11 6-13 1-4 0-2 0-2 0-1 0-1 0-1 0-1 0-1 0-1 0-1 0-1 0-1 0-0 0-0	24 ::11. for 01:22. Louisvil #9/9 AR J. 2022 3-Ptr FG-FGA 0-0 0-0 0-0 0-0 0-0 0-0 0-1 0-0 0-0 0-0 0-0 0-11 19 19 2-5 0-0 3-Ptr FG-FGA 0-0 0-0 3-Ptr FG-FGA 0-0 3-7	le KANSAS Lahaina FT-FTA 3-4 1-2 5-6 1-2 0-0 0-1 0-1 0-0 0-0 0-0 0-0 0-0	FL AF	28 aii • L aii •	20 54 8 8 8 9 9 7 8 8 9 8 9 8 9 8 9 8 9 8 9 8	15 50 50 50 50 50 50 50 50 50 5	ed - 1 anged 4 0 vic (A 1 1 0 0 0 0 0 0 0 0 0 0 0 0 0 0 0 0 0	2 13 13 11 time.e. d - 1 ti 2 3 3 1 2 3 7 7 1 1 0 0 3 0 0 1 0 0 0 22 2 2 4 4	2 11 mme. Blk 1 0 0 0 0 0 0 0 0 0 0 0 0 0 0 0 0 0 0	Stl 1 1 1 1 1 1 1 1 1 1 1 1 1	22 Min 34 23 18 25 31 3 3 18 6 21 3 3 1 1 200 6,1 200 6,1 Min 8 8 8 35 35
ast arg and a start and a star	FG - FU 2nd-00:36, A est lead - FU by 5 1 st d for 04:55. ARK led GAME 4 SCHORE 4 SC	BRK 2nd-00:01. -19:03, ARK by for 33:43. Gam -4 -4 -4 -4 -4 -7-Hatf f f f f g er -32.0% 2n 25.0% 2n 5 66.7% 2n 0 	42 7 26 2nd-04 e was tied 54 FG-FGA 0-2 0-2 0-2 1-2 1-4 4-16 0-0 1-2 1-2 1-4 4-16 0-0 0-0 0-0 0-0 0-0 0-0 0-0 0-0 0-0 0-	24 :11. for 01:22. Louisvil #9/9 AR 7. 2022 3-Ptr FG-FGA 0-1 0-1 0-1 0-1 0-1 0-1 0-1 0-1 0-1 0-1 0-1 0-1 0-1 0-1 0-0 0-0 0-0 0-1 10 3-Ptr FG-FGA 0-1 3-Ptr FG-FGA 0-1 3-Ptr FG-FGA 0-1 0-1 0-1 0-2 0-3 3-Ptr 0-3 0-3 3-7 0-3 3-7 0-3 0-0	le KANSAS Lahaina FT-FTA 3-4 1-2 5-6 0-0 0-1 0-0 0-0 0-0 118-25 10% Gam P% Gam FT-FTA 1-2 1-2 5-5 0-0 0-0 0-0 0-0 0-0 0-0 0-0	FL AF AF Rebou Off De 1 1 0 1 0 1 0 1 0 1 0 1 0 1 0 1	28 36 aii • L aii	20 54 54 26 44 44 ahain 1 1 1 1 1 4 0 0 1 1 1 1 1 1 1 1 1 1 0 0 0 0	15 30 30 30 30 30 4 5 4 5 4 5 4 5 4 5 4 5 4 5 4 5 5 5 5 5 5 5 5 5 5 5 5 5	A A A A A A A A A C C C C C C C C C C C C C	2 13 13 14 time.e. d - 1 til Centa Centa Centa 2 2 3 7 1 1 0 0 0 0 0 22 2 2 2 2 2 4 4 4 1 2 2 2 4 4 1 1 1 1 1 1 1 1 1 1 1 1 1	2 1 1 me. Blk 0 0 0 0 0 0 0 0 0 0 0 0 0 0 0 0 0 0 0	Stl 1 1 1 1 1 1 1 1 1 1 1 1 1 1	22 Min 34 23 18 23 11 3 3 13 3 3 13 3 3 13 3 3 13 3 3 13 3 3 13 3 3 13 3 3 13 3 3 13 3 3 13 3 3 13 3 3 11 1 3 3 11 1 1 2 3 11 1 1 2 3 11 1 3 3 11 1 2 3 11 1 1 2 3 11 1 1 2 3 11 1 1 2 3 11 1 1 2 3 11 1 1 2 3 11 1 1 2 3 11 1 1 2 3 1 1 1 1
astargargargargargargargargargargargargarga	FG - FU 2nd-00:36, A est lead - FU by 5 1st do for 04:55. ARK led GAME 4 Disville 54 • 0- Player Mike James Brandon Huntley Sydney Curry Jae'Lyn Withers El Ellis Devin Ree Roosevelt Wheel Fabio Basili JJ Traynor Hercy Miller Kamari Lands Alexander Payne Ashton Myles-De Aidan McCool Team Totals 5 % 1st Half: 8-255 % 1st Half: 2-8 7 % 1st Half: 8-25 % 1st Half: 2-8 7 % 1s	BRK 2nd-00:01. -19:03, ARK by for 33:43. Gam -4 -4 -4 -4 -4 -7-Hatf f f f f g er -32.0% 2n 25.0% 2n 5 66.7% 2n 0 	$\begin{array}{c ccccccccccccccccccccccccccccccccccc$	74 :11. for 01:22. Louisvil #9/9 AR , 2022 3-Ptr FG-FGA 0-1 0-1 0-1 0-1 0-1 0-2 2-5 0-0 0-0 0-1 0-0 0-0 0-1 0-0 0-0 0-1 0-0 0-1 0-0 0-1 0-0 0-1 0-1 0-2 2-5 0-0 0-1 0-2 0-3 3-Ptr FG-FGA 0-3 0-3 0-2 0-3 0-3 0-4	le KANSAS Lahaina FT-FTA 3-4 1-2 5-6 1-2 5-6 1-2 5-6 0-0 0-0 0-0 0-0 0-0 0-0 0-0 18-25 19% Gam 9% Gam 9% Gam 9% Gam	FLC AF AF Reboo Off De 0 1 0 0 0 0 0 0 0 0 0 0 0 0 0	28 ali • 1 ali • 1	20 54 54 26 26 44 26 44 1 1 1 1 1 1 1 1 1 1 1 1 1 1 1 1 1 1	is 5 30 2000 core tie aad cha 8 8 8 8 8 8 8 8 8 8 8 8 8 8 8 8 7 7 111 0 2 2 2 9 3 3 7 7 111 0 2 2 2 9 3 3 13 0 0 0 0 0 5 4 1 7 7 5 2 6 6 15 9 1 2 9 8 8 9 1 9 1 1 1 1 1 1 1 1 1 1 1 1 1 1	A 1 0 0 0 0 0 0 0 0 0 0 0 0 0 0 0 0 0 0	2 13 13 13 11 time.e. d - 1 ti 8 8 8 8 8 8 8 8 1 1 1 2 3 1 3 7 7 1 1 1 1 3 7 7 1 1 1 3 0 0 0 0 0 0 0 0 0 0 0 22 2 4 4 4 1 2 0 0 1 1 0 0 1 0 0 1 0 0 0 0 0 1 0	2 1 me. Blk 1 0 0 0 0 0 0 0 0 0 0 0 0 0 0 0 0 0 0	Stl 1 1 1 1 1 1 1 1 1 1 1 1 1 1 1 0 0 0 0 0	22 Min 34 23 31 3 18 6 21 33 13 3 3 18 6 6 11 200 Decadba 25 31 1 1 200 Decadba 25 31 1 1 200 Decadba 25 31 1 200 Decadba 25 31 1 200 Decadba 25 31 1 200 Decadba 25 200 200 200 200 200 200 200
ast arg	FG - FU 2nd-00:36, A est lead - FU by 5 1 st d for 04:55. ARK led GAME 4 SCHORE 4 SC	BRK 2nd-00:01. -19:03, ARK by for 33:43. Gam -4 -4 -4 -4 -4 -7-Hatf f f f f g er -32.0% 2n 25.0% 2n 5 66.7% 2n 0 	42 7 26 2nd-04 e was tied 54 FG-FGA 0-2 0-2 0-2 1-2 1-4 4-16 0-0 1-2 1-4 1-4 4-16 0-0 0-0 0-0 0-0 0-0 0-0 0-0 0-0 0-0 0-	24 :11. for 01:22. Louisvil #9/9 AR 7. 2022 3-Ptr FG-FGA 0-1 0-1 0-1 0-1 0-1 0-1 0-1 0-1 0-1 0-1 0-1 0-1 0-1 0-1 0-0 0-0 0-0 0-1 10 3-Ptr FG-FGA 0-1 3-Ptr FG-FGA 0-1 3-Ptr FG-FGA 0-1 0-1 0-1 0-2 0-3 3-Ptr 0-3 0-3 3-7 0-3 3-7 0-3 0-0	le KANSAS Lahaina FT-FTA 3-4 1-2 5-6 0-0 0-1 0-0 0-0 0-0 118-25 10% Gam 9% Gam FT-FTA 1-2 1-2 5-5 0-0 0-0 0-0 0-0 0-0 0-0 0-0	FL AF	28 36 aii • L aii	20 54 54 26 44 44 ahain 1 1 1 1 1 4 0 0 1 1 1 1 1 1 1 1 1 1 0 0 0 0	155 30 30 2000 core tie 30 30 30 4 30 4 30 4 30 4 30 4 30 4 30	A A A A A A A A A C C C C C C C C C C C C C	2 13 13 14 time.e. d - 1 til Centa Centa Centa 2 2 3 7 1 1 0 0 0 0 0 22 2 2 2 2 2 4 4 4 1 2 2 2 4 4 1 1 1 1 1 1 1 1 1 1 1 1 1	2 1 1 me. Blk 0 0 0 0 0 0 0 0 0 0 0 0 0 0 0 0 0 0 0	Stl 1 1 1 1 1 1 1 1 1 1 1 1 1 1	22 Min 34 23 31 33 13 31 86 21 3 11 200 beadbald 6,1 Min 28 18 18 19 200 beadbald 11 4 4 6 14 4 6 14 4 6 14 14 14 14 14 14 14 14 15 15 15 15 15 15 15 15 15 15
ast arg la	FG - FU 2nd-00:36, A est lead - FU by 5 1st d for 04:55. ARK led GAME 4 SFFT 2 Unisville 54 • 0 Player Mike James Brandon Huntley Sydney Curry Jae'Lyn Withers El Ellis Devin Ree Reosevet Nheel Fabio Basili JJ Traynor Hercy Miller Kamari Lands Alexandre Payne Ashton Myles-De Aidan McCool Team (5 % 1st Half: 2-8 9 % 1s	BRK 2nd-00:01. -19:03, ARK by for 33:43. Gam -4 -4 -4 -4 -4 -7-Hatf f f f f g er -32.0% 2n 25.0% 2n 5 66.7% 2n 0 	$\begin{array}{c ccccccccccccccccccccccccccccccccccc$		le KANSAS Lahaina FT-FTA 3-4 1-2 5-6 -6 -0 0-0 1-2 6-6 0-0 0-0 1-2 6-6 0-0 0-0 1-2 6-6 0-0 0-0 1-2 6-6 0-0 0-0 1-2 5-5 0-0 0-0 1-2 1-2 2-2 0-0 0-0 1-2 1-2 1-2 1-2 1-2 1-2 1-2 1-2 1-2 1-2	FL AF AF Rebou Off De 0 0 0 0 0 0 0 0 0 0 0 0 0	28 36 4 aii = L 1 1 1 2 2 1 1 1 1 1 15 5 3 3 0 0 0 1 1 1 15 5 3 3 0 0 0 0 0 0 0 1 12 2 2 3 2 3 14 36 2 2 2 3 15 7 7 4 7 4 44 36 0 0 0 0 12 2 2 3 2 3 2 3 2 2 2 0 0 0 0 0 2 2 2 3 2 3 2 3 0 0 2 2 2 3 0 0 0	20 54 54 26 44 1 1 1 1 1 1 1 1 1 1 1 1 1 1 1 1 1 1	155 30 30 30 30 30 31 3 3 11 3 3 11 3 3 11 3 3 11 0 0 0 0	A A A A A A A A A A A A A A C C C C C C	2 13 13 11 time.e d - 1 ti 8 Centa 1 1 1 2 3 3 1 1 1 0 0 0 0 2 2 2 2 2 2 2 2 2 2 2 2 2	2 1 1 1 1 1 0 0 0 0 0 0 0 0 0 0 0 0 0	Stl 1 1 1 1 1 1 1 1 1 1 1 1 1 1	22 Min 344 23 18 85 31 3 3 13 3 13 3 13 3 13 3 13 3 13 3 13 1
ast grad and a start of the sta	FG - FU 2nd-00:36, A est lead - FU by 5 1st d for 04:55. ARK led GAME 4 Devin 24 Wike James Brandon Huntley Sydney Curry Jae'Lyn Withers El Ellis Devin Ree Roosevelt Withers El Ellis Devin Ree Roosevelt Withers El Ellis Alexander Payne Aidan McCool Team Totals 3 % 1st Half: 8-25 3 % 1st Half: 2-8 % 1st Half: 10-15 kansas 80 • 4- Player Jordan Walsh Makhi Mitchell Anthony Black Ricky Council IV Davonte Davis Joardan Walsh Makhi Mitchell Oseph Pinion Jalen Graham Barry Dunning J Cade Arbogast Makhel Mitchell Derrian Ford Lawson Black	BRK 2nd-00:01. -19:03, ARK by for 33:43. Gam -4 -4 -4 -4 -4 -7-Hatf f f f f g er -32.0% 2n 25.0% 2n 5 66.7% 2n 0 	$\begin{array}{c c} 42 & 7\\ \hline & 26 \ 2nd -04 \\ e & was tied\\ \hline & \\ \hline \\ \hline$	24 ::11. for 01:22. Louisvil #9/9 AR J. 2022 3-Ptr FG-FGA 0-0 0-0 0-0 0-0 0-0 0-1 1-10 0-0 0-0 0-0 0-0 0-0 0-0 0-119 42.12 19 42.12 19 2-5 0-0 0-0 0-0 0-119 42.12 19 2-5 0-0 0-10 0-2 3-Ptr FG-FGA 0-2 0-3 3-7 0-3 0-10 0-10 0-10 0-10	le KANSAS - Lahaina FT-FTA 3-4 1-2 5-6 1-2 0-0 0-1 0-0 0-0 0-0 0-0 0-0 0-0 0-0 0-0	FL AF AF Rebou Off De 0 1 0 0 0 0 0 0 0 0 0 0 0 0 0	28 36 41 ● 1 36 41 ● 1 36 41 ● 1 5 5 5 3 6 Totl 2 2 1 1 5 5 3 0 0 0 0 1 1 1 1 2 2 2 1 1 5 5 3 0 0 0 0 0 0 0 0 1 1 1 1 2 2 2 1 1 1 5 5 3 3 0 0 0 0 0 0 0 1 1 1 1 2 2 2 1 1 1 5 5 3 3 0 0 0 0 0 0 0 0 0 0 0 0 0 0	20 54 54 26 44 44 athait 1 1 1 1 1 1 1 1 1 1 1 1 1 1 1 1 1 1 1	is is so core tick and char sead char TP 3 1 1 0 2 2 9 3 1 3 7 7 1 1 0 2 2 9 3 3 7 7 1 1 0 0 0 0 0 0 0 0 1 2 2 2 8 8 0 0 0 0 0 0 0 0 0 0 0 0 0	A A A A A A A A A A A A A A	2 13 13 11 time.e. d - 1 til Centa Centa 1 1 3 7 7 1 1 1 0 0 3 3 7 7 1 1 1 0 0 0 0 0 222 2 4 4 1 2 2 2 4 4 1 2 0 0 0 0 0	2 1 me. Blk 1 0 0 0 0 0 0 0 0 0 0 0 0 0	Stl 1 1 1 1 1 1 1 1 1 1 1 1 1 1	22 Min 34 34 25 31 3 3 3 3 3 3 3 3 3 3 3 3 3
ast ary least ar	FG - FU 2nd-00:36, A est lead - FU by 5 1st d for 04:55. ARK led GAME 4 SFFT 2 Unisville 54 • 0 Player Mike James Brandon Huntley Sydney Curry Jae'Lyn Withers El Ellis Devin Ree Reosevet Nheel Fabio Basili JJ Traynor Hercy Miller Kamari Lands Alexandre Payne Ashton Myles-De Aidan McCool Team (5 % 1st Half: 2-8 9 % 1s	BRK 2nd-00:01. -19:03, ARK by for 33:43. Gam -4 -4 -4 -4 -4 -7-Hatf f f f f g er -32.0% 2n 25.0% 2n 5 66.7% 2n 0 	$\begin{array}{c ccccccccccccccccccccccccccccccccccc$		le KANSAS Lahaina FT-FTA 3-4 1-2 5-6 -6 -0 0-0 1-2 6-6 0-0 0-0 1-2 6-6 0-0 0-0 1-2 6-6 0-0 0-0 1-2 6-6 0-0 0-0 1-2 5-5 0-0 0-0 1-2 1-2 2-2 0-0 0-0 1-2 1-2 1-2 1-2 1-2 1-2 1-2 1-2 1-2 1-2	FL AF AF Rebou Off De 0 1 0 0 0 0 0 0 0 0 0 0 0 0 0	28 36 aii • L 37 aii • L 38 39 31 31 31 31 31 31 31 31 32 33 34 35 35 36 37 34 35 32 33 34 36 37 38 38 39 30 31 31 31 31 31 31 31 31 31	20 54 54 26 44 4 adhain 1 1 1 1 1 1 1 1 1 1 1 1 1 1 1 1 1 1 1	155 30 30 30 30 30 31 3 3 11 3 3 11 3 3 11 3 3 11 0 0 0 0	ad - 1 anged Vic (A 1 0 0 0 0 0 0 0 0 0 0 0 0 0 0 0 0 0 0	2 13 13 11 time.e d - 1 ti 8 Centa 1 1 1 2 3 3 1 1 1 0 0 0 0 2 2 2 2 2 2 2 2 2 2 2 2 2	2 1 1 1 1 1 0 0 0 0 0 0 0 0 0 0 0 0 0	Stl 1 1 1 1 1 1 1 1 1 1 1 1 1 1	22 Min 34 23 31 31 31 31 31 31 31 31 31 3
	FG - FU 2nd-00:36, A est lead - FU by 5 1 st d for 04:55. AKK led GAME 4 Devin FA - Comparison Player Mike James Brandon Huntley Sydney Curry Jae'Lyn Withers El Ellis Devin Ree Roosevelt Wheel Fabio Basili JJ Traynor Hercy Miller Kamari Lands Alexander Payne Ashton Myles-De Aidan McCool Team Totals (% 1 st Half: 8-25 (% 1 st Half: 8-26 (% 1 st Half: 2-8 (% 1 st Half: 2-15) Kansas 80 • 4- Player Jordan Walsh Makhi Mitchell Anthony Black Ricky Council IV Davonte Davis Jalen Graham Barry Dunning JI Cade Arbogast Makhel Mitchell Derrian Ford Lawson Blake Team Totals (% 1 st Half: 12-26	Image: Right 2nd -00:01. -19:03, ARK by for 33:43. Gam -19:03, ARK by for 33:43. Gam -4 -4 -4 -r-Hatf f -f -f -source	42 7 26 2nd-04 e was tied FG-FGA 0-2 0-2 1-4 4-16 0-0 1-2 1-4 4-16 0-0 1-2 1-4 4-16 0-0 1-2 1-4 4-16 0-0 0-2 0-2 1-4 4-16 0-0 0-2 0-2 1-4 4-16 0-0 0-2 0-2 1-4 4-16 0-0 0-2 0-2 1-4 4-16 0-0 0-2 0-2 1-4 4-16 0-0 0-2 0-2 1-4 4-16 0-0 0-2 0-2 1-4 4-16 0-0 0-0 0-2 0-2 1-4 4-16 0-0 0-0 0-0 0-0 0-0 0-0 0-0 0-	24 ::11. for 01:22. Louisvil #9/9 AR 3-Ptr FG-FGA 0-0 0-0 0-0 0-0 0-1 1-10 0-1 0-0 0-0 0-0 0-11 19 42.12 19 2-5 0-0 0-0 0-0 0-11 9 2-5 0-10 0-2 0-2 0-10 0-2 0-11 9 2-5 0-10 0-2 0-2 0-3-7 0-3 0-10 0-2 0-2 0-3-7 0-3 0-10 0-2 0-3-7 0-3-7 0	FT-FTA 3-4 1-2 5-6 1-2 5-6 1-2 5-6 1-2 0-0 0-1 0-0 0-0 0-0 0-0 0-0 0-0 0-0 0-0 0-0 0-0 0-0 0-0 0-0 1-2 5-5 0-0 0-0 0-1 0-2 0-1 0-2 0-1 0-2 0-0 0-0 0-0 0-0 0-0 0-0 0-0 14-19 % 6am	FL AF AF Rebou Off De 0 1 0 0 0 0 0 0 0 0 0 0 0 0 0	28 36 4 aii • 1 1 1 aii • 1 1 1 1 inds ff Toti 0 1 1 12 2 2 1 1 15 5 3 3 0 0 0 0 </td <td>20 54 54 26 44 44 ahain 1 1 1 1 1 1 1 1 1 1 1 1 1 1 1 1 1 1 1</td> <td>is is 300 core tie and char 8 8 8 10 Ci 3 1 1 3 7 1 1 1 0 2 2 2 9 3 3 13 1 3 7 7 1 1 0 2 2 2 9 3 3 13 0 0 0 0 0 0 54 54</td> <td>ad - 1 anged Vic (A 1 0 0 0 0 0 0 0 0 0 0 0 0 0 0 0 0 0 0</td> <td>2 13 13 11 time.e d - 1 ti 8 Centa 1 1 1 2 3 3 7 7 1 1 1 0 0 0 0 0 0 2 2 2 2 2 2 2 2 2 2 2</td> <td>2 1 me. Blk 1 0 0 0 0 0 0 0 0 0 0 0 0 0</td> <td>Stil 1 1 1 1 1 1 1 1 1 1 1 1 1 1</td> <td>22 Minn 34 23 18 23 13 3 13 3 18 6 6 1 200 beadba 8 11 1 200 beadba 11 12 200 beadba 11 12 200 beadba 13 14 15 15 11 15 15 15 15 15 15 15</td>	20 54 54 26 44 44 ahain 1 1 1 1 1 1 1 1 1 1 1 1 1 1 1 1 1 1 1	is is 300 core tie and char 8 8 8 10 Ci 3 1 1 3 7 1 1 1 0 2 2 2 9 3 3 13 1 3 7 7 1 1 0 2 2 2 9 3 3 13 0 0 0 0 0 0 54 54	ad - 1 anged Vic (A 1 0 0 0 0 0 0 0 0 0 0 0 0 0 0 0 0 0 0	2 13 13 11 time.e d - 1 ti 8 Centa 1 1 1 2 3 3 7 7 1 1 1 0 0 0 0 0 0 2 2 2 2 2 2 2 2 2 2 2	2 1 me. Blk 1 0 0 0 0 0 0 0 0 0 0 0 0 0	Stil 1 1 1 1 1 1 1 1 1 1 1 1 1 1	22 Minn 34 23 18 23 13 3 13 3 18 6 6 1 200 beadba 8 11 1 200 beadba 11 12 200 beadba 11 12 200 beadba 13 14 15 15 11 15 15 15 15 15 15 15
**************************************	FG - FU 2nd-00:36, A est lead - FU by 5 1st d for 04:55. ARK led GAME 4 SFFFF 2 Mike James Brandon Huntley Sydney Curry Jae'Lyn Withers El Ellis Devin Ree Roosevel Wheel Fabio Basili JJ Traynor Hercy Miller Kamari Lands Alexandre Payne Ashton Myles-De Aidan McCool Team (% 1st Half: 8-25 % 1st Half: 2-8 % 1st Half: 2-8 % 1st Half: 10-15 kansas 80 • 4- Player Dordan Walsh Makhi Mitchell Jordan Walsh Makhi Mitchell Jordan Walsh Makhi Mitchell Joseph Pinion Jalen Graham Barry Dunning J Jalen Graham Barry Dunning J Cade Arbogast Makhel Mitchell Derrian Ford Lawson Blake Team Totals	BRK 2nd-00:01. -19:03, ARK by for 33:43. Gam -19:03, ARK by for 33:43. Gam	42 7 26 2nd-04 e was tied 54 FG-FGA 0-2 0-2 0-2 0-2 1-2 1-4 4-16 0-0 1-2 1-2 1-4 4-16 0-0 1-2 1-2 1-4 4-16 0-0 0-2 0-2 0-2 0-2 0-2 0-2 0-2	74 :11. for 01:22. Louisvil #9/9 AR 7.2022 3-Ptr FG-FGA 0-1 0-0 0-2 2-000 0-0 0-0 0-1 0-1 0-1 0-1 0-1 0-1 0-1 0-1 0-1 0-0 0-1 0-1 0-1 0-1 0-1 0-1 0-1 0-1 0-1 0-1 0-1 0-1 0-1 0-1 0-1 0-2 10 0-1 11 11 12 13-Ptr 14 15 16 17 18	Ice KANSAS Lahaina Lahaina FT-FTA 3-4 1-2 5-6 1-2 0-0 0-1 0-0 0-0 0-1 0-0 0-0 18-25 1% Gam FT-FTA 1-2 1-2 0-0 0-0 0-0 18-25 0% Gam FT-FTA 1-2 1-2 0-0 0-0 0-0 1-2 0-0 1-2 0-0 0-0 0-0 1-2 0-0 1-2 0-0 0-0 0-0 0-0 0-0 0-0 0-0 14-19 1% 3% Gam	FL AF AF Rebou Off De 0 1 0 0 0 0 0 0 0 0 0 0 0 0 0	28 36 4 aii • L 1 2 2 aii • L 2 2 1 i f Toti 2 2 4 0 0 0 0 1 1 2 2 i f Toti 2 2 3 i f Toti 2 2 3 i f Toti 2 2 2 i f Toti <	20 54 54 26 44 8 1 1 1 1 1 1 1 1 1 1 1 1 1 1 1 1 1	is is 300 core tie and char 8 8 8 10 Ci 3 1 1 3 7 1 1 1 0 2 2 2 9 3 3 13 1 3 7 7 1 1 0 2 2 2 9 3 3 13 0 0 0 0 0 0 54 54	ad - 1 anged Vic (A 1 0 0 0 0 0 0 0 0 0 0 0 0 0 0 0 0 0 0	2 13 13 11 time.e d - 1 ti 8 Centa 1 1 1 2 3 3 7 7 1 1 1 0 0 0 0 0 0 2 2 2 2 2 2 2 2 2 2 2	2 1 me. Blk 1 0 0 0 0 0 0 0 0 0 0 0 0 0	Stl 1 1 1 1 1 1 1 1 1 1 1 1 1 1	22 Min 34 23 18 23 13 31 11 200 badbas 6,1 200 badbas 31 11 200 badbas 31 11 200 badbas 31 12 200 200 200

Officials: Jeb Hartness,Rob Riley,Verne Harris Technical fouls: Louisville-None. Arkansas-None.

Attendance:	2400

28	26	
	20	54
36	44	80
3	36	36 44

Last FG - LOU 2nd-01:44, ARK 2nd-00:36. Largest lead - LOU None, ARK by 27 2nd-04:29. LOU led for 00:00. ARK led for 39:47. Game was tied for 00:13.





Creighton 90 ♦ 6-0															
			Total	3-Ptr		Reb	oun	ds							
##	Player		FG-FGA	FG-FGA	FT-FTA	Off	Def	Tot	PF	TP	Α	TO	Blk	Stl	Min
24	Arthur Kaluma	f	4-8	0-1	1-2	2	4	6	2	9	2	6	1	2	30
11	Ryan Kalkbrenner	с	9-12	0-0	3-6	3	4	7	4	21	1	2	2	1	38
02	Ryan Nembhard	g	6-12	3-4	10-12	0	6	6	1	25	5	2	0	0	36
23	Trey Alexander	g	4-6	0-0	4-5	0	5	5	3	12	6	2	0	2	32
55	Baylor Scheierman	g	7-10	3-5	3-4	0	7	7	4	20	3	2	0	0	39
04	Shereef Mitchell		0-1	0-1	0-0	0	1	1	1	0	0	1	0	0	4
05	Francisco Farabello		1-3	1-3	0-0	0	0	0	0	3	0	1	0	0	13
13	Mason Miller		0-0	0-0	0-0	0	0	0	0	0	0	0	0	0	6
33	Fredrick King		0-1	0-0	0-0	0	1	1	1	0	0	0	0	0	2
	Team					0	2	2				1			
Totals 31-53 7-14 21-29							30	35	16	90	17	17	3	5	200
FG % 1st Half: 17-31 54.8% 2nd half: 14-22 63.6% Game: 31-53 58.5% Deadball 3FG % 1st Half: 1510 50.0% 2nd half: 2-4 50.0% Game: 7-14 50.0% Rebounds FT % 1st Half: 1-1 100.0 2nd half: 20-28 71.4% Game: 21-29 72.4% 4									ebounds						

Arkansas 87 • 4-1

				Total	3-Ptr		Reb	oun	ds							
##	Player			FG-FGA	FG-FGA	FT-FTA	Off	Def	Tot	PF	TP	Α	TO	Blk	Stl	Min
13	Jordan Walsh		f	1-5	1-2	2-2	0	3	3	3	5	2	2	0	1	36
15	Makhi Mitchell		f	1-2	0-0	0-0	1	0	1	3	2	0	2	0	1	8
00	Anthony Black		g	10-18	1-3	5-7	3	3	6	3	26	6	3	0	2	38
01	Ricky Council IV		g	9-19	2-6	4-4	1	2	3	3	24	3	1	0	2	40
04	Davonte Davis		g	3-9	1-4	2-2	0	3	3	4	9	2	0	0	1	39
02	Trevon Brazile			7-14	3-5	0-1	1	5	6	5	17	2	1	3	1	32
05	Joseph Pinion			0-0	0-0	0-0	0	0	0	0	0	0	0	0	0	0+
22	Makhel Mitchell			2-3	0-0	0-1	1	2	3	0	4	0	0	2	0	7
	Team						3	3	6							
	Totals			33-70	8-20	13-17	10	21	31	21	87	15	9	5	8	200
3F0	G % 1st Half: 15-34 G % 1st Half: 0-5 F % 1st Half: 4-6	0.0% 2	nd		-36 50.0 -15 53.3 -11 81.8	3% Gan	ne: 3 ne: 1 ne: 1	8-20	40	.1% .0% .5%						Deadball ebounds 1

Officials: Randy Richardson,Lee Cassell,Paul Szelc Technical fouls: Creighton-None. Arkansas-TEAM.

2022-23 YEAR IN REVIEW

Attendance:	2400	

Score by periods	1st	2nd	Total		In	Off	2nd	Fast	
Creighton	40	50	90	Points	Paint	T/0	Chance	Break	Benc
Arkansas	34	53	87	ARK	42	21	15	13	21

Score tied - 10 times. Lead changed - 10 times.

Last FG - CU 2nd-01:12, ARK 2nd-00:03. Largest lead - CU by 12 1st-01:43, ARK by 2 2nd-14:25. CU led for 33:45. ARK led for 02:08. Game was tied for 04:07.

(GAME 7 🖓	r	61 Nov. 2		RKANSAS • Fayet		3: <mark>3</mark> le, A	1 4	28 <mark>43</mark> • Buo		61 74 ton	7 Arei	6 na		
Tro	oy 61 • 6-2		Total	3-Ptr		Po	boun	de							
##	Player				FT-FTA		Def		PF	TP	А	то	Blk	Stl	Min
10	Zay Williams	f	5-9	0-4	1-2	1	3	4	3	11	1	2	1	1	24
30	Christian Turner	f	1-3	0-2	0-0	1	0	1	2	2	0	3	0	2	24
00	Kieffer Punter	g	0-4	0-3	0-0	0	0	0	3	0	1	3	0	0	25
02	Aamer Muhammad	g	2-7	1-3	0-0	0	3	3	2	5	3	1	0	0	32
11	Nelson Phillips	g	7-17	6-12	2-2	1	6	7	2	22	3	3	2	1	35
05	Christyon Eugene		5-10	2-3	1-2	0	1	1	2	13	0	4	0	1	28

1	5 Jackson Fields		0-0	0-0	0-0	0	1	1	3	0	1	1	0	1	12
2	1 Nate Tshimanga		1-1	0-0	0-2	0	1	1	1	2	0	1	0	0	7
3	2 Lydell Geffrard		3-5	0-1	0-0	2	1	3	1	6	1	0	0	0	13
	Team					5	0	5							
	Totals		24-56	9-28	4-8	10	16	26	19	61	10	18	3	6	200
	FG % 1st Half: 13-26 5 FG % 1st Half: 6-14 4 FT % 1st Half: 1-4 2	2.9% 2nd	half: 3-	14 21.4	W Gan	ne: 2 ne: 9 ne:	9-28	32							Deadball ebounds 2

Rebounds

Total 3-Ptr

Arkansas 74 • 6-1

##	Player		FG-FGA	FG-FGA	FT-FTA	Off	Def	Tot	PF	TP	Α	TO	Blk	Stl	Min
13	Jordan Walsh	f	1-6	0-0	4-5	0	4	4	3	6	0	2	1	2	20
15	Makhi Mitchell	f	6-8	0-0	2-2	4	5	9	2	14	0	2	3	0	28
00	Anthony Black	g	5-8	2-4	2-4	1	7	8	1	14	3	3	1	2	40
01	Ricky Council IV	g	12-18	1-4	2-2	2	1	3	2	27	0	2	0	1	39
12	Barry Dunning Jr.	g	0-0	0-0	0-0	0	0	0	0	0	0	1	0	0	1
02	Trevon Brazile		1-5	0-2	1-2	0	0	0	2	3	1	5	0	2	25
03	Nick Smith Jr.		0-2	0-1	0-0	1	0	1	0	0	0	0	0	0	6
05	Joseph Pinion		0-0	0-0	0-0	0	1	1	0	0	0	0	0	0	2
20	Kamani Johnson		1-3	0-0	6-8	0	3	3	2	8	0	0	0	1	32
22	Makhel Mitchell		1-1	0-0	0-0	1	1	2	0	2	0	0	0	0	7
	Team					1	1	2							
	Totals		27-51	3-11	17-23	10	23	33	12	74	4	15	5	8	200
Totals 27-51 3-11 17-23 10 23 31 12 74 4 15 5 8 200 FG % 1st Half: 11-26 42.3% 2nd half: 16-25 64.0% Game: 27-51 52.9% Deadball Deadball FG % 1st Half: 1-6 16.7% 2nd half: 2-5 40.0% Game: 37-11 27.3% Deadball Rebounds FT % 1st Half: 8-10 80.0% 2nd half: 9-13 69.2% Game: 17-23 73.9% 4,1															
Tech	ials: Brian O'Connell,Owen Sho nical fouls: Troy-None. Arkans ndance: 19200			ay											

Points					
	Paint 26	T/O 15	Chance		
ARK	26 46	20	10	10	2
	TROY ARK	ARK 46	ARK 46 20	ARK 46 20 12	

Last FG - TROY 2nd-00:55, ARK 2nd-00:43. Largest lead - TROY by 7 1st-06:06, ARK by 14 2nd-01:03. TROY led for 20:22. ARK led for 15:32. Game was tied for 04:06.





E		t.	10	#17/19 S	an Diego	State	35	32	7	74	14	1	5	
_		1	Nov. 23	8, 2022	• Lahair	ia, Ha	waii •	Laha	ina C	ivic (Cente	r	_	
٩rl	kansas 78 • 5-1													
	-		Total	3-Ptr		1	ounds							
##	Player			FG-FGA			Def Tot		TP		TO B	-	tl M	
13	Jordan Walsh	f	3-7	0-2	1-2	3	2 5		7	2	1		0 3	
15	Makhi Mitchell	f	0-0	0-0	2-2	0	33		2	0	0		1 1	
00	Anthony Black	g	3-11	0-2	9-10	1	4 5		15	1	4	0	1 3	
)1	Ricky Council IV	g	6-19	0-3	7-11	1	23		19	4	3		2 4	
)4	Davonte Davis	g	1-4	0-2	0-0	1	1 2		2	1	1		0 1	
12	Trevon Brazile		6-14	3-8	5-8	0	99		20	0	1		2 4	
1	Jalen Graham		0-0	0-0	0-0	0	0 0	-	0	0	0	-	0	
2	Barry Dunning Jr.		0-0	0-0	0-0	0	0 0		0	0	1		1	
20	Kamani Johnson		2-2	0-0	3-5	4	37		7	0	1		2 1	
22	Makhel Mitchell		3-3	0-0	0-0	0	3 3		6	0	1	2	0 1	
	Team					0	3 3				3			
	Totals		24-60	3-17	27-38	10	30 40	20	78	8	16	3	9 22	
BFG FT	5 % 1st Half: 9-22 40.9% 6 % 1st Half: 0-8 0.0% 7 % 1st Half: 8-12 66.7% n Diego St. 74 • 4-2	6 2nc	i half: 11 i half: 3 i half: 16	-8 37.5	5% OT:	4-9 0-1 3-4	44.4 0.0 75.0	% (Game: Game: Game:	3-1	7 17	.0% .6% .1%	Dead Reboi 9,	
	.		Total	3-Ptr		Reb	ounds							
#	Player		FG-FGA	FG-FGA	FT-FTA	Off [Def Tot	PF	TP	Α	то в	lk S	itil M	
0	Keshad Johnson	f	4-6	0-1	2-3	1	6 7	5	10	1	1	1	0 3	
1	Nathan Mensah	f	1-2	0-0	0-0	1	3 4		2	1	2		1 1	
15	Lamont Butler	q	3-9	0-1	3-5	0	2 2		9	0	3	0	1 2	
2	Darrion Trammell	g	5-13	1-4	2-2	0	2 2		13	2	2		2 3	
2	Matt Bradley	g	9-20	1-7	4-5	0	7 7		23	1	1	0	3 3	
12	Adam Seiko	y	0-1	0-1	2-2	0	2 2		23	1	3		1 1	
13	Micah Parrish		0-4	0-4	2-2	0	1 1		2	1	2		1 2	
13	Jaedon LeDee		2-4	0-4	2-2	0	1 1		6	0	0		0 1	
33	Aguek Arop		3-3	0-0	1-2	1	2 3		7	1	Ő		0 2	
,,,,,,,,,,,,,,,,,,,,,,,,,,,,,,,,,,,,,,,	Team		55		12	4	1 5		í í	-	1	Ť	Ŭ -	
_	Totals		27-62	2-18	18-23				74	8	15	2	9 22	
Totals 27-62 2-18 18-23 7 27 34 23 74 8 15 2 9 225 FG % 1st Half: 14-29 48.3% 2nd half: 11-26 42.3% 0T: 2-7 24.6% Game: 27-62 43.5% Deadball GFG % 1st Half: 0-14 63.6% 2nd half: 9-10 60.0% OT: 1-3 33.3% Game: 2-18 11.1% Rebounds FT % 1st Half: 7-11 63.6% 2nd half: 9-10 0.0% OT: 2-2 100.0 Game: 2-18 11.1% Rebounds Officials: Jeb Hartness,Byron Jarrett,Terry Oglesby 2,1 100.0 Game: 18-23 78.3% 2,1 Officials: Sub Hartnesse, Z400 Strange Strange 2,0 10.0 Game: 18-23 78.3% 2,1														
ico	re by periods	1st	2nd OT	Total				In	0	ff	2nd	Fast		
	ansas	26	41 11		-		Points	Pain	t T/	0 CI	hance	Break		
	Diego St.	35	32 7	74			ARK SDIEGO	32 34	1		8 4	10 9	33 17	
arg	FG - ARK OT-01:53, SDIEGOS est lead - ARK by 4 OT-00:03, led for 08:52. SDIEGOST led f	SDIEG	OST by 13	was tied fo	r 02:15.			I	Score ti .ead ch	nanged				
(GAME 8		58 Dec. 6		se State RKANSAS • Fayett		35 <mark>40</mark> a, Ark.	23 59 • Buo		58 99 ton /	99 Arena			
Sa	n Jose St. 58 • 6-3		Total	3-Ptr		Dah	ounda							
¥#	Player				FT-FTA		ounds Def Tot	PF	TP	Α	то в	sik S	sti M	
12	Sage Tolbert	f	5-8	1-2	1-2	5	6 11	. 3	12 2	0	2	0	1 2	
15	Trey Anderson	f	1-5	0-2	0-0	0	2 2	1		0	1	0	1 2	
)5 L0	Ibrahima Diallo Omari Moore	c	5-9 8-14	0-0 3-6	0-1 2-2	2	2 4 0 0	4	10 21	0	1	2 0	0 1	
10 13	Alvaro Cardenas	g	3-7	2-3	1-2	0	1 1	2	21	2	3	0	0 3	
00	Myron Amey, Jr.	9	0-4	0-2	0-0	1	0 1	2	Ő	2	2	Ő	0 1	

05	Ibranima Dialio		с	5-9	0-0	0-1	2	2	4	4	101	U	1	2	01	1/
10	Omari Moore		g	8-14	3-6	2-2	0	0	0	2	21	4	4	0	4	28
13	Alvaro Cardenas		q	3-7	2-3	1-2	0	1	1	2	9	2	3	0	0	32
00	Myron Amey, Jr.			0-4	0-2	0-0	1	0	1	2	0	2	2	0	0	10
01	Garrett Anderson			0-1	0-1	0-0	0	0	0	0	0	0	0	0	0	5
04	Leo Torbor			0-0	0-0	0-0	0	0	0	0	0	0	0	0	0	3
11	JT Elder			0-2	0-1	2-2	0	1	1	1	2	0	0	0	0	6
20	Kellen King			0-1	0-0	0-0	0	0	0	0	0	0	0	0	0	4
22	Robert Vaihola			0-2	0-0	0-0	0	1	1	2	0	0	3	0	0	16
25	Ryen Perry			0-0	0-0	0-0	0	0	0	0	0	0	1	0	0	2 18
31	Tibet Gorener			1-4	0-2	0-2	1	3	4	2	2	0	0	0	0	18
33	Kevin Simeth			0-0	0-0	0-0	0	0	0	0	0	0	1	1	0	4
	Team						2	2	4							
	Totals			23-57	6-19	6-11	11	18	29	19	58	8	18	3	6	200
	6 % 1st Half: 14-31			half: 9			ne: 2			.4%						eadball
	5 % 1st Half: 4-8				-11 18.2		ne: 6			.6%					R	ebounds
FT	F % 1st Half: 3-6	50.0%	2nc	I half: 3	-5 60.0)% Gan	ne: 6	5-11	54	.5%						2

Arkansas 99 • 7-1

Arl	Arkansas 99 • 7-1 Total 3-Ptr Rebounds														
			Total	3-Ptr											
##	Player		FG-FGA	FG-FGA	FT-FTA	Off	Def	Tot	PF	TP	A	то	Blk	Stl	Min
13	Jordan Walsh	f	3-5	0-0	0-0	1	2	3	0	6	0	0	1	1	17
15	Makhi Mitchell	f	4-6	0-0	0-1	2	2	4	1	8 8	0	1	1	1	12
00	Anthony Black	g	3-5	1-1	1-1	1	3	4	2	8		2	0	0	32
01	Ricky Council IV	g	5-6	1-1	6-6	0	3	3	1	17	1	3 0	0	3	26
03	Nick Smith Jr.	g	6-14	3-5	1-2	0	1	1	1	16	5		0	0	24
02	Trevon Brazile		8-9	1-2	6-8	0	5	5	2	23 0	2	2	2	1	30
04	Davonte Davis		0-2	0-1	0-0	0	1	1	2			0	1	0	23
05	Joseph Pinion		2-3	1-1	0-0	1	1	2	1	5	0	0	0	0	5
11	Jalen Graham		4-5	0-0	3-3	1	5		0	11	1			1	12
12	Barry Dunning Jr.		0-0	0-0	0-0	0	1	1 0	1	0	1	0	0	0	4
20	Kamani Johnson		0-0	0-0	0-0	0	0	0	1	0	0	0	0	1	3
21	Cade Arbogast		1-2	1-2	0-0	0	0	0	0	3	0	0	0	0	2
22	Makhel Mitchell		0-1	0-0	0-0	1	0	1	0	0	0	0	0	0	1
23	Derrian Ford		1-1	0-0	0-0	0	0	0	0	2	3	0	0	0	/
45	Lawson Blake		0-0	0-0	0-0	0	0	0	0	0	0	1	0	0	2
_	Team		27.50	0.12	17.01	0	2	- 22	10	00	22				200
	Totals		37-59	8-13	17-21	/	26	33	12	99	22	11	5	8	200
FG	6 % 1st Half: 15-30 50.0%	2nd	d half: 22	-29 75.9	9% Gan	ne: 3	7-59	62	.7%					D	eadball
3FG	6 % 1st Half: 3-6 50.0%	2nd	d half: 5	-7 71.4	1% Gan	ne: 8	3-13	61	.5%					R	ebounds
FT	% 1st Half: 7-9 77.8%	2nd	d half: 10	-12 83.3	3% Gan	ne: 1	7-21	81	.0%						1

Officials: Vladimir Toyard-Tadal,Jason Baker,Bart Lennox Technical fouls: San Jose St.-None. Arkansas-None. Attendance: 19200

Score by periods	1st	2nd	Total
San Jose St.	35	23	58
Arkansas	40	59	99
	10		
ast FG - SJSU 2nd-05:05, A			
ast FG - SJSU 2nd-05:05, A argest lead - SJSU by 4 1st-			

Points SJSU	In Paint 30	Off T/O 12	2nd Chance 12	Fast Break 2	Bench 4
ARK	52	36	6	23	44
	Sco	re tied	- 4 times		
	Lea	d chan	ged - 12 f	imes.	

89

MARCH MADNES



			Total	3-Ptr		Re	boun	ıds							
##	Player		FG-FGA	FG-FGA	FT-FTA	Off	Def	Tot	PF	TP	Α	то	Blk	Stl	Min
)4	Mohammed Abdulsalam	f	2-6	0-0	1-1	3	7	10	4	5	0	0	2	1	25
33	Bas Leyte	f	2-8	0-2	1-2	1	2	3	2	5	1	0	0	0	25
00	Keyshaun Langley	g	3-11	1-7	2-3	1	1	2	2	9	3	1	0	3	31
)3	Kobe Langley	g	4-14	2-5	0-0	0	8	8	4	10	7	0	0	0	29
24	Dante Treacy	g	4-12	1-3	2-3	0	5	5	2	11	1	4	0	0	32
)2	Mikeal Brown-Jones		1-4	0-1	1-2	0	2	2	4	3	1	2	0	1	18
1	Keondre Kennedy		1-6	1-4	0-0	0	2	2	4	3	0	2	1	0	15
2	Donovan Atwell		4-6	4-6	0-0	0	0	0	3	12	0	0	0	3	13
15	Cortez Johnson		0-0	0-0	0-0	0	0	0	0	0	0	0	0	0	1
20	Joryam Saizonou		0-0	0-0	0-0	0	1	1	1	0	0	0	0	0	6
22	Jalen Breath		0-0	0-0	0-0	0	1	1	0	0	0	0	0	0	5
	Team					3	2	5							
	Totals		21-67	9-28	7-11	8	31	39	26	58	13	9	3	8	200
3FG	FG % 1st Half: 9-31 29.0% 2nd half: 12-36 33.3% Game: 21-67 31.3% Deadball FG % 1st Half: 4-15 26.7% 2nd half: 5-13 38.5% Game: 9-28 32.1% Rebounds Ff % 1st Half: 4-7 57.1% 2nd half: 3-4 75.0% Game: 9-28 32.1% Rebounds														

Off T/O 9 6

Score tied - 4 times. Lead changed - 11 times.

Off 2nd Fast T/O Chance Break 9 8 7 39 9 17

Score tied - 1 time. Lead changed - 3 times.

Bench

8 16

2nd Fast Chance Break 3 6 3 8

Bench 18 11

Arkansas 65 • 8-1

AL	Kalisas 05 • 0-1														
			Total	3-Ptr		Ret	ooun	ds							
##	Player		FG-FGA	FG-FGA	FT-FTA	Off	Def	Tot	PF	TP	Α	то	Blk	Stl	Min
13	Jordan Walsh	f	0-2	0-2	0-0	0	0	0	1	0	1	1	0	0	8
15	Makhi Mitchell	f	4-5	0-0	5-7	0	14	14	2	13	1	0	4	2	32
00	Anthony Black	g	4-8	2-4	1-3	1	4	5	3	11	2	1	1	0	33
01	Ricky Council IV	g	1-7	0-3	6-6	0	3	3	3	8	2	3	0	0	37
03	Nick Smith Jr.	g	6-14	1-5	9-11	0	4	4	1	22	3	2	1	1	39
02	Trevon Brazile		0-3	0-1	0-0	1	1	2	0	0	0	1	2	0	9
04	Davonte Davis		3-13	0-3	4-4	1	9	10	4	10	0	3	0	3	29
11	Jalen Graham		0-1	0-0	0-0	1	0	1	0	0	0	1	0	0	3
20	Kamani Johnson		0-1	0-0	1-2	1	4	5	0	1	0	0	1	0	9
23	Derrian Ford		0-0	0-0	0-0	0	0	0	0	0	0	0	0	0	1
	Team					3	0	3							
	Totals		18-54	3-18	26-33	8	39	47	14	65	9	12	9	6	200
3FC	5 % 1st Half: 9-30 5 % 1st Half: 0-8 7 % 1st Half: 3-6	0.0% 2n		-24 37.5 -10 30.0 -27 85.2	0% Gan	ne: 1 ne: ne: 2	3-18	16	.3% .7% .8%						Deadball ebounds 4,1

Officials: Robert Felder, Rob Rorke, Tony Greeene Technical fouls: UNC Greensboro-None. Arkansas-None.

2022-23 YEAR IN REVIEW

Attendance: 19200					
Score by periods	1st	2nd	Total]	In
UNC Greensboro	26	32	58	Points	Paint
Arkansas	21	44	65	UNCG ARK	24 28

Last FG - UNCG 2nd-00:21, ARK 2nd-01:29. Largest lead - UNCG by 12 1st-04:54, ARK by 7 2nd-01:29. UNCG led for 29:06. ARK led for 07:47. Game was tied for 03:07.

	GAME 11		Ì	57	Bradley	RKANSA	ç	2: 31	-	32 39		57 76	7	6		
		\square	ļ	Dec. 17,		N. Little							k Ar	ena	9	9
Bra	adley 57 • 7-4															
				Total	3-Ptr			oun								
##	Player			FG-FGA	FG-FGA	FT-FTA					TP	Α	TO	Blk	Stl	
14	Malevy Leons		f	2-4	0-1	7-8	6	2	8	4	11	0	4	1	4	24
51	Rienk Mast		f	5-9	0-2	7-9	0	6	6	3	17	0	6	0	1	27
03	Zek Montgome		g	2-5	0-0	0-0	1	3	4	1	4	0	3	0	0	24
10	Connor Hickma	an	g	2-6	2-5	0-0	0	4	4	4	6	0	4	0	0	30
21	Duke Deen		g	4-9	2-5	1-2	0	4	4	3	11	4	3	0	2	29
01	James "Pop" W	eathers		1-2	0-0	0-0	0	0	0	2	2	0	0	0	1	9
05	Christian Davis			0-2	0-1	0-0	0	0	0	0	0	0	0	0	0	3
22	Ja'Shon Henry			1-6	0-0	2-2	1	2	3	2	4	2	2	0	0	25
23	Ville Tahvanain	ien		0-1	0-1	0-0	0	2	2	1	0	0	0	0	0	14
35	Darius Hannah			1-1	0-0	0-0	0	1	1	2	2	2	2	1	0	15
	Team						0	0	0				3			
_	Totals			18-45	4-15	17-21	8	24	32	22	57	8	27	2	8	200
3FC	6 % 1st Half: 9-19 6 % 1st Half: 2-3 7 % 1st Half: 5-6	66.7% 2	2nd	half: 2-	-26 34.6 -12 16.7 -15 80.0	% Gan	ne:	8-45 4-15 7-21	26	.0% .7% .0%						Deadball ebounds 3,1

Arkansas 76 • 10-1

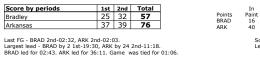
			, 1000	510			boun	u. 3							
##	Player		FG-FGA	FG-FGA	FT-FTA	Off	Def	Tot	PF	TP	Α	то	Blk	Stl	Min
13	Jordan Walsh	f	7-7	1-1	3-4	0	3	3	5	18	1	0	0	4	28
15	Makhi Mitchell	f	3-5	0-0	0-0	1	2	3	5	6	2	2	1	2	17
00	Anthony Black	g	4-7	0-1	7-11	1	2	3	1	15	4	2	2	2	38
01	Ricky Council IV	g	4-10	1-3	7-8	0	2	2	2	16	2	2	0	2	36
03	Nick Smith Jr.	g	1-8	1-4	2-2	1	0	1	1	5	0	2	0	1	21
04	Davonte Davis		3-9	1-2	0-0	3	4	7	0	7	3	1	0	5	30
05	Joseph Pinion		0-0	0-0	0-0	0	1	1	0	0	0	0	0	0	1
11	Jalen Graham		2-4	0-0	2-4	0	2	2	3	6	1	1	1	0	11
12	Barry Dunning Jr.		0-0	0-0	1-2	0	1	1	0	1	0	0	0	0	1
20	Kamani Johnson		1-1	0-0	0-0	1	1	2	2	2	0	0	1	0	12
21	Cade Arbogast		0-0	0-0	0-0	0	0	0	0	0	0	0	0	0	1
22	Makhel Mitchell		0-0	0-0	0-0	0	0	0	0	0	0	0	0	0	1
23	Derrian Ford		0-0	0-0	0-0	0	0	0	0	0	0	1	0	0	2
45	Lawson Blake		0-0	0-0	0-0	0	0	0	0	0	0	0	0	0	1
	Team					0	1	1							
	Totals		25-51	4-11	22-31	7	19	26	19	76	13	11	5	16	200
3FG	FG % 1st Half: 12-23 52.2% Game: 25-51 49.0% Deadball 3FG % 1st Half: 2-6 33.3% 2nd half: 12-23 48.4% Game: 25-51 49.0% Deadball FF % 1st Half: 2-6 33.3% 2nd half: 2-5 40.0% Game: 2-11 71.0% 3														

Rebounds

Total 3-Ptr

Officials: Keith Patterson, Josue Nieves, Rob Rorke Technical fouls: Bradley-TEAM. Arkansas-Jordan Walsh 2. Attendance: 16675





88 GAME 10 78 #--/RV Oklahoma 40 38 78 **#9/9 ARKANSAS** 88 43 45 FN 2 Dec. 10, 2022 • Tulsa, Okla. • BOK Center

BOX SCORES

Oklahoma 78 • 7-3

				Total	3-Ptr			oun								
##	Player				FG-FGA			Def		PF	TP	Α	TO			Min
01	Jalen Hill		f	4-6	0-1	3-4	2	3	5	1	11	1	2	0	0	28
85	Tanner Groves		f	2-5	2-4	0-0	1	3	4	5	6	1	2	0	1	21
2	Milos Uzan		g	7-11	1-2	0-1	0	2	2	4	15	5	1	0	0	34
25	Grant Sherfield		g	8-14	3-6	4-4	1	1	2	2	23	3	4	0	3	34
34	Jacob Groves		g	3-4	1-1	0-0	0	2	2	0	7	1	1	0	0	24
)4	Joe Bamisile			4-7	0-1	0-0	0	5	5	2	8	1	2	1	0	19
0	Sam Godwin			3-4	0-0	0-0	1	0	1	2	6	1	1	0	0	16
14	Bijan Cortes			1-5	0-0	0-0	0	1	1	1	2	2	2	0	1	22
22	CJ Noland			0-0	0-0	0-0	0	0	0	0	0	0	0	0	0	2
	Team						2	3	5							
	Totals			32-56	7-15	7-9	7	20	27	17	78	15	15	1	5	200
BFC FT	6 % 1st Half: 18-29 6 % 1st Half: 4-8 7 % 1st Half: 0-0	50.0% 0.0%	5 2nc		-27 51.9 -7 42.9 -9 77.8	9% Gan		2-56 7-15 7-9	46	.1% .7% .8%						Deadba eboun 1
٩r	kansas 88 • 9-:	1		Tabal	2.04-		Deb									
				Total	3-Ptr		1	oun								
##	Player			1	FG-FGA			Def	_	PF	TP	A	TO		Stl	Min
3	Jordan Walsh		f	5-9	2-5	0-0	2	1	3	0	12	1	0	1	2	31
15	Makhi Mitchell		f	5-8	0-0	0-0	0	6	6	2	10	4	0	2	1	22
00	Anthony Black		g	4-4	0-0	0-0	1	3	4	1	8	5	5	1	2	35
01	Ricky Council IV	/	g	10-15	1-2	5-7	0	2	2	1	26	5	1	0	1	40
03	Nick Smith Jr.		g	8-16	1-5	4-4	0	2	2	3	21	1	2	0	1	30
)4	Davonte Davis			1-4	0-0	3-5	1	1	2	3	5	2	0	0	1	24
11	Jalen Graham			0-0	0-0	1-2	1	0	1	0	1	0	1	0	1	3
20	Kamani Johnsor	n		2-3	0-0	1-1	3	2	5	2	5	1	0	1	1	15
	Team						0	0	0							
	Totals			35-59	4-12	14-19	8	17	25	12	88	19	9	5	10	200
	nnical fouls: Oklahon			,Doug Sirr ansas-Non												
Sco Dkl	nnical fouls: Oklahon Indance: 14201 Inte by periods ahoma ansas			2nd To 38 7				Point OU ARK	s	In Paint 44 58	0 T/ 8 1	0 (}	2nd Chanco 8 11	e Bri 1	ast eak .2 .4	Bench 16 11
Scc Okl Ark ast arg	ndance: 14201 ore by periods ahoma	RK 2nd-0	1st 40 43 00:04.	2nd To 38 7 45 8 16 2nd-09 e was tied	ie. 5tal 78 38 1 for 00:13.			OU ARK		Paint 44 58 S	T/	ied - ange	Chanco 8 11 1 time	e Bri 1 1	eak .2 .4	
Ark ast	ndance: 14201 pre by periods ahoma ansas FG - OU 2nd-00:03, A est lead - OU by 9 1st-	RK 2nd-0	1st 40 43 00:04.	2nd Tc 38 7 45 8 16 2nd-09 e e was tied	ne. otal 78 38 1 for 00:13. UNC Ast	neville		OU ARK	1	Paint 44 58 L 27	T/ 8 1 core t ead ch		Chanco 8 11 1 time d - 8	e Bri 1 1	eak .2 .4	16
Ark ast	ndance: 14201 ore by periods ahoma ansas FG - OU 2nd-00:03, A est lead - OU by 9 1st- ed for 16:12. ARK led GANE 12 Commentation	RK 2nd-0	1st 40 43 00:04.	2nd To 38 7 45 8 16 2nd-09 e was tied 58	e. btal 78 38 :19. for 00:13. UNC Asi #10/8 Al	neville RKANSAS		0U ARK 24 44	1	Paint 44 58 S L 27 41	T/ E 1 core t ead ch	0 0 37 ied - nange 51 85	Chanco 8 11 1 time d - 8	e Bri 1 1 times	eak .2 .4	16
tte kl vrk ast u l	ndance: 14201 ore by periods ahoma ansas FG - OU 2nd-00:03, A est lead - OU by 9 1st- ed for 16:12. ARK led I GAME 12 () () () () () () () () () ()	RK 2nd-C -11:47, A for 23:35	1st 40 43 00:04.	2nd To 38 7 45 8 16 2nd-09 e was tied 58	e. btal 78 38 :19. for 00:13. UNC Asi #10/8 Al	neville		0U ARK 24 44	1	Paint 44 58 S L 27 41	T/ E 1 core t ead ch	0 0 37 ied - nange 51 85	Chanco 8 11 1 time d - 8	e Bri 1 1 times	eak .2 .4	16
tte kl vrk ast u l	ndance: 14201 ore by periods ahoma ansas FG - OU 2nd-00:03, A est lead - OU by 9 1st- ed for 16:12. ARK led GANE 12 Commentation	RK 2nd-C -11:47, A for 23:35	1st 40 43 00:04.	2nd Tc 38 7 45 8 16 2nd-09 e was tied 58 Dec. 2	e. otal 78 38 :19. for 00:13. UNC Asi #10/8 Al 1, 2022	neville RKANSAS	tevill	0U ARK 24 44 e, A	rk.	Paint 44 58 S L 27 41	T/ E 1 core t ead ch	0 0 37 ied - nange 51 85	Chanco 8 11 1 time d - 8	e Bri 1 1 times	eak .2 .4	16
tte Okl Ark ast arg U I	Indance: 14201 Interpretation of the second	RK 2nd-C -11:47, A for 23:35	1st 40 43 00:04.	2nd Te 38 7 45 8 16 2nd-09 e was tied Dec. 2 Total	e. 5tal 78 38 1 for 00:13. UNC Asi #10/8 Ali 1, 2022 3-Ptr	neville RKANSAS • Fayett	Ret	24 44 e, A	rk.	Paint 44 58 S L 27 41 • Buc	T/ E 1 core t ead ch	51 85 100 51 51	Are	e Bri 1 1 2. times	eak 2 4	
tte Okl Ark ast arg U I	ndance: 14201 ore by periods ahoma ansas FG - OU 2nd-00:03, A est lead - OU by 9 1st- ed for 16:12. ARK led 1 GANE 12 Second 12 C Asheville 51 Player	RK 2nd-C -11:47, A for 23:35	1st 40 43 00:04. RK by 5. Gam	2nd To 38 7 45 8 16 2nd-09 e was tied Dec. 2 Total FG-FGA	e. btal 78 38 1 for 00:13. UNC Asi #10/8 Al 1, 2022 3-Ptr FG-FGA	neville RKANSAS • Fayett	Ret Off	24 24 24 24 24 26, A	rk. ds	Paint 44 58 27 41 • Buc PF	T/ E 1 core t ead ch	o c 7 ied - aange 51 85 ton	Arel	e Bri 1 1 2. 2. 5 5 1 1 1 1 1 1 1 1 1 1 1 1 1 1 1 1 1	eak 2 4 Stl	16 11
tte Scc Dkl Ark ast arg U I JN	Indance: 14201 Indanc	RK 2nd-C -11:47, A for 23:35	1st 40 43 00:04. RK by 5. Gam	2nd Tc 38 7 45 8 16 2nd-09 e was tied 58 Dec. 2 Total FG-FGA 1-7	e. btal 78 38 :19. for 00:13. UNC Asi #10/8 Ai 1, 2022 3-Ptr FG-FGA 1-4	eville RKANSAS • Fayett FT-FTA 2-2	Ret Off 2	24 24 44 e, A	rk. ds Tot 4	Paint 44 58 S L 27 41 • Buc PF 4	T/ E 1 core t ead ch	7 7 51 85 1 1 85	Chanco 8 11 1 time d - 8 0 0 0 0 0 0 0 0 0 0	e Bri 1 1 2. times 5 1 1 1 1 1 1 1 1 1 1 1 1 1 1 1 1 1 1	eak 2 4 Stl	16 11 Min 23
tte Scc Dkl Ark ast arg U I U I U I	Indance: 14201 ore by periods ahoma ansas FG - 0U 2nd-00:03, A est lead - 0U by 9 1st- de for 16:12, ARK led GANE 12 Second Second Second Second IC Asheville 51 Player Drew Pember Nick McMullen	RK 2nd-C -11:47, A for 23:35	1st 40 43 00:04. RRK by 5. Gam f	2nd Tc 38 2 45 8 16 2nd-09 e was tied 58 58 Dec. 2 Total FG-FGA 1-7 2-4 -4	e. btal 78 38 1 for 00:13. UNC Asi #10/8 Al 1, 2022 3-Ptr FG-FGA	neville RKANSAS • Fayett	Ret Off 2	OU ARK 24 44 e, A Def 2 1	ds Tot 4 2	Paint 44 58 27 41 • Buc PF	T/ E 1 core t t ead ch Wal	o c 7 ied - aange 51 85 ton	Chanco 8 11 1 time d - 8 Arei 70 3 3	e Bri 1 1 2. times 5 1 1 1 1 1 1 1 1 1 1 1 1 1 1 1 1 1 1 1	eak 2 4 Stl	16 11 Min 23 23
4tte Scc Okl Ark ast arg 00 1 UN ## 04 13 00	ndance: 14201 pre by periods ahoma ansas FG - OU 2nd-00:03, A est lead - OU by 9 1st- ed for 16:12. ARK led I CASHE 12 Sector 12 Player Prev Pember Nick McMullen Trent Stephney	RK 2nd-C -11:47, A for 23:35	1st 40 43 00:04. S. Gam	2nd Tc 38 7 45 8 16 2nd-09 e was tied 58 Dec. 2 Total FG-FGA 1-7 2-4 3-7	e. btal 78 38 :19. for 00:13. UNC Asi #10/8 Al 1, 2022 3-Ptr FG-FGA 1-4 0-0	FT-FTA 2-2 1-2	Ret Off 2	24 24 44 e, A	ds Tot 4 2 4	Paint 44 58 S L 27 41 • Buo PF 4 3	T/ E 1 core t ead ch	51 85 1 4 1 1	Chanco 8 11 1 time d - 8 0 0 0 0 0 0 0 0 0 0	e Bri 1 1 2. times 5 1 1 1 1 1 1 1 1 1 1 1 1 1 1 1 1 1 1	eak .2 .4 	16 11 Min 23 23 26
tte 0kl Ark ast arg 0 l 1 0 1 0 0 1 0 0 1	Indance: 14201 ore by periods ahoma ansas FG - 0U 2nd-00:03, A est lead - 0U by 9 1st- de for 16:12, ARK led GANE 12 Second Second Second Second IC Asheville 51 Player Drew Pember Nick McMullen	RK 2nd-C -11:47, A for 23:35	1st 40 43 00:04. RRK by 5. Gam f	2nd Tc 38 2 45 8 16 2nd-09 e was tied 58 58 Dec. 2 Total FG-FGA 1-7 2-4 -4	e. btal 78 38 :19. for 00:13. UNC Ast #10/8 AI 1, 2022 3-Ptr FG-FGA 1-4 0-0 0-2	FT-FTA 2-2 1-2 0-0	Ret Off 2 1 0	OU ARK 24 44 e, A Def 2 1 4	ds Tot 4 2	Paint 44 58 S L 27 41 • Buc PF 4 3 1	T/ E 1 core t ead ch Wal	o c 3 7 ied - hange 51 85 iton A 1 1 1	Chance 8 11 1 time d - 8 Arei 3 3 6	BIK BIK 1 1 1 1 1 1 1 1 1 1 1 1 1 1 1 1 1 1 1	eak .2 .4 	16 11 Min 23 26 32
4tte Scc Okl Ark ast arg 0U I UN ## 04 13 00 01 03 02	Indance: 14201 Interpretation of the second	RK 2nd-C -11:47, A for 23:35	1st 40 43 00:04. S. Gam	2nd T 38 7 45 8 16 2nd-09 e was tied 568 Dec. 2 Total FG-FGA 1-7 2-4 3-7 3-10 6-9 1-1	Unc Unc <thunc< th=""> <thunc< th=""> <thunc< th=""></thunc<></thunc<></thunc<>	eville RKANSAS • Fayett FT-FTA 2-2 1-2 0-0 4-8 1-1 0-0	Ret Off 2 1 0 2 0 0	00 ARK 44 e, A Def 2 1 4 1 2 1	ds Tot 4 2 4 3 2 1	Paint 44 58 27 41 • Buo PF 4 3 1 2 0 2	T/	o c 3 7 ied - aange 51 85 ton A 1 1 1 2 0 2	Chanco 8 11 1 time d - 8 Arel 7 0 3 3 6 3 0 4	Blk 1 0 0 0 0 0	eak 2 4 5 2 0 1 0 0 0 0 0	16 11 Min 23 26 32 35 22
ttte Scc Okl Ark ast arg U I JI JI JI JI JI JI JI JI JI J	ndance: 14201 pre by periods ahoma ansas FG - OU 2nd-00:03, A est lead - OU by 9 1st- ed for 16:12. ARK led I GANE 12 Sector 12 Player Drew Pember Nick McMullen Trent Stephney Jamon Battle Tajion Jones Caleb Burgess Silas Mason	RK 2nd-C -11:47, A for 23:35	1st 40 43 00:04. S. Gam	2nd T 38 7 45 8 16 2nd-09 e was tied 588 Dec. 2 Total FG-FGA 1-7 2-4 3-7 3-10 6-9 11 1-2	e. btal 78 38 for 00:13. UNC Asi #10/8 Af #10/8 Af 1, 2022 3-Ptr FG-FGA 1-4 0-0 0-2 0-1 1-2 0-0 0-0	Eville RKANSAS FT-FTA 2-2 1-2 0-0 4-8 1-1 0-0 0-3	Reb Off 2 1 0 2 0 0 0 0	00 ARK 24 44 e, A Def 2 1 4 1 2 1 1	ds Tot 4 2 4 3 2 1 1	Paint 44 58 27 41 • But 9 PF 4 3 1 2 0 2 1	T/	o c 3 7 ied - hange 51 85 iton A 1 1 1 1 2 0 2 1	Chanco 8 11 1 time d - 8 8 8 8 8 8 8 8 8 8 8 8 8 8 8 8 8 8 8	Blk 1 0 0 0 0 0 0 0	eak 2 4 5 2 0 1 2 0 1 0 0 0 0 0	16 11 Min 23 26 32 26 35 22 26
ttte Color Col	ndance: 14201 pre by periods ahoma ansas FG - OU 2nd-00:03, A est lead - OU by 9 1st- ed for 16:12. ARK led I GAME 12 Sector 12 Player Drew Pember Nick McMullen Trent Stephney Jamon Battle Tatjon Jones Caleb Burgess Silas Mason Alex Caldwell	RK 2nd-C -11:47, A for 23:35	1st 40 43 00:04. S. Gam	2nd Tc 38 7 45 8 16 2nd-09 e was tied 588 Dec. 2 Total FG-FGA 1-7 2-4	e. 2tal 78 38 38 38 UNC Ast #10/8 AI 1, 2022 3-Ptr FG-FGA 1-4 0-2 0-2 0-2 0-0 0-2 0-2	FT-FTA 2-2 1-2 0-0 4-8 1-1 0-3 1-2	Ret Off 2 1 0 2 0 0 0 0 0	00 ARK 24 44 e, A Def 2 1 4 1 2 1 1 0	ds Tot 4 2 4 3 2 1 1 0	Paint 44 58 S L 27 41 • But 41 • But 41 • But 21 1 2 0 2 1 1	T/	o c 3 7 ied - hange 51 85 iton A 1 1 1 2 0 2 1 0	TO 3 6 3 6 3 6 3 0 4 0	Blk 1 0 0 0 0 0 0 0 0 0 0 0 0 0 0	eak 2 4 Stl 2 0 1 0 0 0 0 0 0 0 0	16 11 Min 23 26 25 22 26 16
tte Coki Ark ast arg U I 4 13 10 11 13 10 11	ndance: 14201 pre by periods ahoma ansas FG - OU 2nd-00:03, A est lead - OU by 9 1st- ed for 16:12. ARK led CASHE 12 Sector 12 Player Drew Pember Nick McMullen Trent Stephney Jamon Battle Tajion Jones Caleb Burgess Silas Mason Alex Caldwell Zaharee Maddox	RK 2nd-C -11:47, A for 23:35	1st 40 43 00:04. S. Gam	2nd T 38 7 45 8 16 2nd-09 e was tied 568 Dec. 2 Total FG-FGA 1-7 2-4 3-7 3-10 6-9 1-1 1-2 2-4 0-0	e. btal 78 38 119. for 00:13. UNC Asi #10/8 AI #10/8 AI 1, 2022 3-Ptr FG-FGA 1-4 0-0 0-2 0-1 1-2 0-0 0-0	FT-FTA 2-2 1-2 0-0 4-8 1-1 0-0 1-2 0-3 1-2 0-0	Ret Off 2 1 0 2 0 0 0 0 0 0 0 0	24 44 e, A Def 2 1 1 4 1 2 1 1 1 0 0	ds Tot 4 2 4 3 2 1 1 0 0	Paint 44 58 27 41 • Buo • Buo • Buo • D • C • C • C • C • C • C • C • C • C • C	T/	O C 37 ied - ied - ange 51 85 1 1 1 1 2 0 2 1 0 0 0 0	TO 3 6 3 0 4 0	Blk 1 0 0 0 0 0 0 0 0	eak 2 4 <u>Stl</u> 2 0 1 0 0 0 0 0 0 0 0	16 11 Min 23 26 32 35 22 26 16 16
tte Coki Ark ast arg U I Ark 13 00 11 14	ndance: 14201 pre by periods ahoma ansas FG - OU 2nd-00:03, A est lead - OU by 9 1st- ed for 16:12. ARK led 1 CASHE 12 Sector 12 Player Prev Pember Nick McMullen Trent Stephney Jamon Battle Tajion Jones Caleb Burgess Silas Mason Alex Caldwell Zaharee Maddox Amadou Sylla	RK 2nd-C -11:47, A for 23:35	1st 40 43 00:04. S. Gam	2nd Tc 38 7 45 8 16 2nd-09 e was tied 588 Dec. 2 Total FG-FGA 1-7 2-4 3-10 6-9 1-1 1-2 2-4 0-6 0-1 0-1 0-1 0-1 0-1 0-1 0-1 0-1 0-1 0-1 0-1 0-1 0-1 0-1 0-1 0-1 0-1 0-1 0-1 0-1 0-1 0-1 0-1 0-1 0-1 0-1 0-1 0-1 0-1 0-1 0-1 0-1 0-1 0-1 0-1 0-1 0-1 0-1 0-1 0-1 0-1 0-1 0-1 0-1 0-1 0-1 0-1 0-1 0-1 0-1 0-1 0-1 0-1 0-1 0-1 0-1 0-1 0-1 0-1 0-1 0-1 0-1 0-1 0-1 0-1 0-1 0-1 0-1 0-1 0-1 0-1 0-1 0-1 0-1 0-1 0-1 0-1 0-1 0-1 0-1 0-1 0-1 0-1 0-1 0-1 0-1 0-1 0-1 0-1 0-1 0-1 0-1 0-1 0-1 0-1 0-1 0-1 0-1 0-1 0-1 0-1 0-1 0-1 0-1 0-1 0-1 0-1 0-1 0-1 0-1 0-1 0-1 0-1 0-1 0-1 0-1 0-1 0-1 0-1 0-1 0-1 0-1 0-1 0-1 0-1 0-1 0-1 0-1 0-1 0-1 0-1 0-1 0-1 0-1 0-1 0-1 0-1 0-1 0-1 0-1 0-1 0-1 0-1 0-1 0-1 0-1 0-1 0-1 0-1 0-1 0-1 0-1 0-1 0-1 0-1 0-1 0-1 0-1 0-1 0-1 0-1 0-1 0-1 0-1 0-1 0-1 0-1 0-1 0-1 0-1 0-1 0-1 0-1 0-1 0-1 0-1 0-1 0-1 0-1 0-1 0-1 0-1 0-1 0-1 0-1 0-1 0-1 0-1 0-1 0-1 0-1 0-1 0-1 0-1 0-1 0-1 0-1 0 0-1 0-1 0-1 0-1 0-1 0-1 0-1 0-1 0-1 0-1 0-1 0-1 0-1 0-1 0-1 0-1 0-1 0-1 0-1 0-1 0-1 0-1 0-1 0-1 0-1 0-1 0-1 0-1 0-1 0-1 0-1 0-1 0-1 0-1 0-1 0-1 0-1 0-1 0-1 0-1 0-1 0-1 0-1 0-1 0-1 0-1 0-1 0-1 0-1 0-1 0-1 0-1 0-1 0-1 0-1 0-1 0-1 0-1 0-1 0-1 0-1 0-1 0-1 0-1 0-1 0-1 0-1 0-1 0-1 0-1 0-1 0-1 0-1	e. btal 78 38 i 19. for 00:13. UNC Ast #10/8 Af 1.4 000 0-2 0-1 1-2 0-0 0-2 0-0 0-0	FT-FTA 2-2 1-2 0-0 4-8 1-1 0-3 1-2	Ret Off 2 1 0 2 0 0 0 0 0 0 0 0 2	00 ARK 24 44 e, A bound Def 2 1 1 4 1 2 1 1 0 0 0 6	ds Tot 4 2 4 3 2 1 1 0 0 8	Paint 44 58 27 41 • Buc • Buc • D • C • C • C • C • C • C • C • C • C • C	T/	o c 3 7 ied - hange 51 85 iton A 1 1 1 2 0 2 1 0	TO 3 6 3 0 4 0 0 1 <th1< th=""> 1 <th1< th=""> <th1< th=""></th1<></th1<></th1<>	Blk 1 0 0 0 0 0 0 0 0 0 0 0 0 0 0 0 0 0 0 0	Eak 2 .4	16
tte	ndance: 14201 pre by periods ahoma ansas FG - OU 2nd-00:03, A est lead - OU by 9 1st- ed for 16:12. ARK led CASHE 12 Sector 12 Player Drew Pember Nick McMullen Trent Stephney Jamon Battle Tajion Jones Caleb Burgess Silas Mason Alex Caldwell Zaharee Maddox	RK 2nd-C -11:47, A for 23:35	1st 40 43 00:04. S. Gam	2nd T 38 7 45 8 16 2nd-09 e was tied 568 Dec. 2 Total FG-FGA 1-7 2-4 3-10 6-9 1-1 1-2 2-4 0-0	e. btal 78 38 19. for 00:13. UNC Asi #10/8 AI #10/8 AI 1, 2022 3-Ptr FG-FGA 1-4 0-0 0-2 0-1 1-2 0-0 0-0	FT-FTA 2-2 1-2 0-0 4-8 1-1 0-0 0-3 1-2 0-0 0-0 0-0	Ret Off 2 1 0 2 0 0 0 0 0 0 0 0	24 44 e, A Def 2 1 1 2 1 1 1 0 0	ds Tot 4 2 4 3 2 1 1 0 0	Paint 44 58 27 41 • Buo • Buo • Buo • D • C • C • C • C • C • C • C • C • C • C	T/	o c 3 7 ied - 51 85 ton A 1 1 1 1 2 0 2 1 0 0 1	TO 3 6 3 0 4 0	Blk 1 0 0 0 0 0 0 0 0	eak 2 4 <u>Stl</u> 2 0 1 0 0 0 0 0 0 0 0	16 11 Min 23 26 32 35 22 26 6 16 11 23 3
Ark ast arg 00 1 4 4 4 13 00 10 10 10 10 10 10 10 10 10	ndance: 14201 pre by periods ahoma ansas FG - OU 2nd-00:03, A est lead - OU by 9 1st- ed for 16:12. ARK led 1 GAME 12 Sector 12 FC Asheville 51 Player Drew Pember Nick McMullen Trent Stephney Jamon Battle Tajion Jones Caleb Burgess Silas Mason Alex Caldwell Zaharee Maddox Amadou Sylla Dean Gabrelcik Justin Stephens Team	RK 2nd-C -11:47, A for 23:35	1st 40 43 00:04. S. Gam	Image: 2nd Tot 38 2 45 8 45 8 16 2nd-09e was tied 588 Dec. 2 Total FG-FGA FG-FGA 1-7 2-4 3-7 3-7 3-10 6-9 1-1 1-2 2-4 0-0 1-5 0-1 0-0	e. btal 78 38 : 19. for 00:13. UNC Asi #10/8 Aif 11, 2022 3-Ptr FG-FGA 1-4 0-0 0-2 0-1 1-2 0-1 1-2 0-1 1-2 0-1 1-2 0-1 1-2 0-1 1-2 0-1 0-2 0-0 0-2 0-0 0-1 0-2 0-1 0-2 0-1 0-2 0-1 0-2 0-1 0-2 0-1 0-2 0-1 0-2 0-1 0-2 0-1 0-2 0-1 0-2 0-1 0-2 0-1 0-2 0-1 0-2 0-1 0-2 0-1 0-2 0-1 0-2 0-1 0-2 0-1 0-2 0-1 0-2 0-2 0-1 0-2 0-1 0-2 0-1 0-2 0-1 0-2 0-2 0-1 0-2 0-1 0-2 0-1 0-2 0-2 0-2 0-2 0-1 0-2 0-2 0-2 0-2 0-1 0-2 0-2 0-2 0-1 0-2 0-2 0-2 0-1 0-2 0-2 0-2 0-1 0-2 0-2 0-2 0-2 0-5 0-5 0-5 0-5 0-5 0-5 0-5 0-5 0-5 0-5 0-5 0-5 0-5 0-5 0-5 0-5 0-5 0-5 0-5 0-5 0-5 0-5 0-5 0-5 0-5 0-5 0-5 0-5 0-5 0-5 0-5 0-5 0-5 0-5 0 0 0 0 0 0 0 0	FT-FTA 2-2 1-2 0-0 4-8 1-1 0-0 0-3 1-2 0-0 0-3 0-0 0-0 0-0 0-0 0-0 0-0 0-0	Ret Off 2 1 0 2 0 0 0 0 0 0 0 0 0 0 0 0 0 0 0 0	00 ARK 24 44 e, A 500 00 1 2 1 1 2 1 1 1 0 0 6 0 0 1	ds Tot 4 2 4 3 2 1 1 1 0 0 8 0 0 3	Paint 44 58 27 41 • But 9 PF 4 3 1 2 0 2 1 1 0 3 0 0 3 0 0	T/ 8 1 core t t ead ch 1 TP 5 5 6 10 14 2 2 5 0 2 0 0 0 0	A 1 1 1 2 1 0 2 1 0 2 1 0 0 1 0 0 0 1 0 0 0	Chance 8 11 1 time d - 8 8 8 8 8 8 8 8 8 8 8 8 8 8 8 8 8 8 8	Bik Bik 10 00 00 00 00 00 00 00 00 00 00 00 00	eak 2 4 Stl 2 0 0 0 0 0 0 0 0 0 0 0 0 0 0 0 0 0 0	16 11 Min 23 26 32 35 22 26 6 16 11 12 3 3 1
Ark ast arg 00 1 4 4 4 13 00 10 10 10 10 10 10 10 10 10	ndance: 14201 pre by periods ahoma ansas FG - OU 2nd-00:03, A est lead - OU by 9 1st- ed for 16:12. ARK led 1 CASHE 12 Sector 12 Player Drew Pember Drew Pember Drew Pember Nick McMullen Trent Stephney Jamon Battle Tajion Jones Caleb Burgess Silas Mason Alex Caldwell Zaharee Maddox Amadou Sylla Dean Gabrelcik Dustin Stephens	RK 2nd-C -11:47, A for 23:35	1st 40 43 00:04. S. Gam	2nd Tc 38 2 45 8 16 2nd-09e ewas tied ewas tied FG-FGA FG-FGA 1-7 2-4 3-7 3-10 6-9 1-1 1-2 2-4 3-7 0-0 1-5 0-1	e. btal 78 38 : 19. for 00:13. UNC Asi #10/8 Aif 11, 2022 3-Ptr FG-FGA 1-4 0-0 0-2 0-1 1-2 0-1 1-2 0-1 1-2 0-1 1-2 0-1 1-2 0-1 1-2 0-1 0-2 0-0 0-2 0-0 0-1 0-2 0-1 0-2 0-1 0-2 0-1 0-2 0-1 0-2 0-1 0-2 0-1 0-2 0-1 0-2 0-1 0-2 0-1 0-2 0-1 0-2 0-1 0-2 0-1 0-2 0-1 0-2 0-1 0-2 0-1 0-2 0-1 0-2 0-1 0-2 0-1 0-2 0-2 0-1 0-2 0-1 0-2 0-1 0-2 0-1 0-2 0-2 0-1 0-2 0-1 0-2 0-1 0-2 0-2 0-2 0-2 0-1 0-2 0-2 0-2 0-2 0-1 0-2 0-2 0-2 0-1 0-2 0-2 0-2 0-1 0-2 0-2 0-2 0-1 0-2 0-2 0-2 0-2 0-5 0-5 0-5 0-5 0-5 0-5 0-5 0-5 0-5 0-5 0-5 0-5 0-5 0-5 0-5 0-5 0-5 0-5 0-5 0-5 0-5 0-5 0-5 0-5 0-5 0-5 0-5 0-5 0-5 0-5 0-5 0-5 0-5 0-5 0 0 0 0 0 0 0 0	FT-FTA 2-2 1-2 0-0 4-8 1-1 0-0 0-3 1-2 0-0 0-0 0-0	Ret Off 2 1 0 2 0 0 0 0 0 0 0 0 0 0 0 0 0 0 0 0	24 44 e, A Def 2 1 4 1 2 1 1 2 1 1 0 0 6 0 0	ds Tot 4 2 4 3 2 1 1 1 0 0 0 8 0 0	Paint 44 58 27 41 • But 9 PF 4 3 1 2 0 2 1 1 0 3 0 0 3 0 0	T/	A 1 1 1 2 1 0 2 1 0 2 1 0 0 1 0 0 0 1 0 0 0	TO 3 6 3 0 4 0 0 1 <th1< th=""> 1 <th1< th=""> <th1< th=""></th1<></th1<></th1<>	Blk 1 0 0 0 0 0 0 0 0 0 0 0 0 0 0 0 0 0 0 0	eak 2 4 Stl 2 0 0 0 0 0 0 0 0 0 0 0 0 0 0 0 0 0 0	16 11 Min 23 26 32 35 22 26 6 16 11 12 3 3 1
	ndance: 14201 pre by periods ahoma ansas FG - OU 2nd-00:03, A est lead - OU by 9 1st- ed for 16:12. ARK led 1 GAME 12 Sector 12 FC Asheville 51 Player Drew Pember Nick McMullen Trent Stephney Jamon Battle Tajion Jones Caleb Burgess Silas Mason Alex Caldwell Zaharee Maddox Amadou Sylla Dean Gabrelcik Justin Stephens Team	RK 2nd-0 11:47, A 6 8-5	1st 40 40 43 00:04. 3 00:04. 3 00:04. 6 f f g g g g g g g g g g g g	Image: 2nd Tot 38 2 45 8 45 8 16 2nd-09e was tied 588 Dec. 2 Total FG-FGA FG-FGA 1-7 2-4 3-7 3-7 3-10 6-9 1-1 1-2 2-4 0-0 1-5 0-1 0-0	e. btal 78 38 39 39 39 39 39 39 39 39 30 30 30 30 41 30 30 41 30 30 41 41 41 41 41 41 41 41 41 41 41 41 41 41 41 41 41 41 41 41 41 41 41 41 41 41 41 41 41 41 41 41 41 41 41 41 41 41 41 41 41 41 41 41 41 41 41 41 41 41 41 41 41 41 41 41 41 41 41 41 41 41 41 41 41 41 41 41 41 41 41 41 41 41 41 41 41 41 41 41 41 41 41 41 41 41 41 41 41 41 41 41 41 41 41 41 41 41 41 41 41 41 41 41 41 41 41 41 41 41 41 41 41 41 41 41 41 41 41 41 41 41 41 41 41 41 41 41 41 41 41 41 41 41 41 41 41 41 41 41 41 41 41 41 41 41 41 41 41 41 41 41 41 41 41 41 41 41 41 41 41 41 41 41 41 41 41 41 41 41 41 41 41 41 41 41 41 41 41 41 41 41 41 41 41 41 41 41 41 41 41 41 41 41 41 41 41 41 41 41 41 41 41 41 41 41 41 41 41 41 41 41 41 41 41 41 41 41 41 41 41 41 41 41 41 41 41 41 41 41 41 41 41 41 41 41 41 41 41 41 41 41 41 41 41 41 41 41 41 41 41 41 41 41 41 41 41 41 41 41 41 41 41 41 41 41 41 41 41 41 41 41 41 41 41 41 41 41 41 41 41 41 41 41 41 41 41 41 41 41 41 41 41 41 41 41 41 41 41 41 41 41 41 41 41 41 41 41 41 41 41 41 41 41 41 41 41 41 41	FT-FTA 2-2 1-2 0-0 0-3 1-2 0-0 0-0 0-0 9-18 2% Gan 9% Gan	Ret Off 2 1 0 2 0 0 0 0 0 0 0 0 0 0 0 0 0 0 0 0	0U ARK 24 44 e, A Def 2 1 1 4 1 2 1 1 1 0 0 6 0 0 1 19 20-500 2-12	ds Tot 4 2 4 3 2 1 1 1 0 0 8 0 0 3 2 8 400 16	Paint 44 58 27 41 • But • But • D • C • C • C • C • C • C • C • C • C • C	T/ 8 1 core t t ead ch 1 TP 5 5 6 10 14 2 2 5 0 2 0 0 0 0	A 1 1 1 2 1 0 2 1 0 2 1 0 0 1 0 0 0 1 0 0 0	Chance 8 11 1 time d - 8 8 8 8 8 8 8 8 8 8 8 8 8 8 8 8 8 8 8	Bik Bik 10 00 00 00 00 00 00 00 00 00 00 00 00	eak 2 4 5 5 1 2 0 1 1 0 0 0 0 0 0 0 0 0 0 0 0 0 0 0	16 11 Min 23 23 23 22 6 6 12 35 22 6 6 11 12 3 1 1 200 Decadb
	ndance: 14201 pre by periods ahoma ansas FG - OU 2nd-00:03, A est lead - OU by 9 1st- ed for 16:12. ARK led 1 GAME 12 FGAME 12 FOR Asheville 51 Player Drew Pember Nick McMullen Trent Stephney Jamon Battle Tajion Jones Silas Mason Alex Caldwell Zaharee Maddox Amadou Sylla Dean Gabrelcik Justin Stephens Team Totals § % 1st Half: 8-24 % 1st Half: 8-24	RK 2nd-C 111:47, A 8-8-5 • 8-5	1st 40 40 43 00:04. 3 00:04. 3 00:04. 6 f f g g g g g g g g g g g g	Image: 2nd Tc 2nd Tc 38 7 45 8 45 8 16 2nd-09 e e was tied 58 Dec. 2 Total FG-FGA FG-FGA 1-7 2-4 3-7 3-10 6-9 1-1 1-2 2-4 0-0 1-5 0-1 0-0 1-5 0-1 0-0 20-50 1 haif: 12 1 haif: 2 1 haif: 3	e. btal 78 38 119. for 00:13. UNC Asi #10/8 Ar 1, 2022 3-Ptr FG-FGA 1-4 0-0 0-2 0-2 0-2 0-2 0-0 0-0 0-1 0-0 0-1 0-0 0-1 0-1	FT-FTA 2-2 1-2 0-0 0-3 1-2 0-0 0-0 0-0 9-18 2% Gan 9% Gan	Reb Off 2 1 0 2 0 1 0 0 0 0 0 0 0 0 0 0 1 0 1 0 1 1 1 1 1 <td>00 ARK 24 44 e, A 00 00 1 1 1 2 1 1 2 1 1 1 0 0 6 0 0 1 19 2 2-12 9-18</td> <td>ds Tot 4 2 4 3 2 1 1 1 0 0 8 0 0 0 3 8 0 0 0 3 8 40 16 50</td> <td>Paint 44 58 27 41 • But • But • D • C • C • C • C • C • C • C • C • C • C</td> <td>T/ 8 1 core t t ead ch 1 TP 5 5 6 10 14 2 2 5 0 2 0 0 0 0</td> <td>A 1 1 1 2 1 0 2 1 0 2 1 0 0 1 0 0 0 1 0 0 0</td> <td>Chance 8 11 1 time d - 8 8 8 8 8 8 8 8 8 8 8 8 8 8 8 8 8 8 8</td> <td>Bik Bik 10 00 00 00 00 00 00 00 00 00 00 00 00</td> <td>eak 2 4 5 5 1 2 0 1 1 0 0 0 0 0 0 0 0 0 0 0 0 0 0 0</td> <td>16 11 Min 23 26 32 26 32 26 16 12 12 200 Deadbb.</td>	00 ARK 24 44 e, A 00 00 1 1 1 2 1 1 2 1 1 1 0 0 6 0 0 1 19 2 2-12 9-18	ds Tot 4 2 4 3 2 1 1 1 0 0 8 0 0 0 3 8 0 0 0 3 8 40 16 50	Paint 44 58 27 41 • But • But • D • C • C • C • C • C • C • C • C • C • C	T/ 8 1 core t t ead ch 1 TP 5 5 6 10 14 2 2 5 0 2 0 0 0 0	A 1 1 1 2 1 0 2 1 0 2 1 0 0 1 0 0 0 1 0 0 0	Chance 8 11 1 time d - 8 8 8 8 8 8 8 8 8 8 8 8 8 8 8 8 8 8 8	Bik Bik 10 00 00 00 00 00 00 00 00 00 00 00 00	eak 2 4 5 5 1 2 0 1 1 0 0 0 0 0 0 0 0 0 0 0 0 0 0 0	16 11 Min 23 26 32 26 32 26 16 12 12 200 Deadbb.
Sector Sector<	ndance: 14201 pre by periods ahoma ansas FG - OU 2nd-00:03, A est lead - OU by 9 1st- ed for 16:12. ARK led 1 CARE 12 Source 12 Source 12 Player Drew Pember Drew Pember Nick McMullen Trent Stephney Jamon Battle Tajion Jones Caleb Burgess Silas Mason Alex Caldwell Zaharee Maddox Amadou Sylla Dean Gabrelcik Justin Stephens Team Totals S % 1st Half: 8-24 S % 1st Half: 8-24 S % 1st Half: 8-9 Kansas 85 • 11	RK 2nd-C 111:47, A 8-8-5 • 8-5	1st 40 40 43 00:04. 3 00:04. 3 00:04. 6 f f g g g g g g g g g g g g	Image: 2nd Tele 2nd Tele 38 38 45 8 16 2nd-09 e was tied 58 Dec. 2 Total FG-FGA 1-7 2-4 3-7 3-7 3-7 3-10 6-9 1-1 1-2 2-4 0-0 1-5 0-1 0-0 20-50 Inalf: 12 1 half: 2 3 Total Total	Image: bit all Image: bit all 19. for 00:13. Image: bit all for 00:13. <td>FT-FTA 2-2 0-0 4 1-1 0-0 4 1-1 0-3 1-2 0-0 9-18 2% 9-18 2% 6an 1% Gan</td> <td>Reb Off 2 1 0 2 0 0 0 0 0 0 0 0 0 0 0 0 0</td> <td>0U ARK 24 44 e, A Def 2 1 4 1 2 1 1 2 1 1 2 1 1 2 1 1 0 0 6 0 0 1 19 20-500 2-12 9-18</td> <td>rk. ds Tot 4 2 4 3 2 1 1 0 0 8 0 0 3 28 40 16 50 ds</td> <td>Paint 44 58 S L 227 41 • Buc • Buc • C 1 1 1 0 3 0 0 0 17 .0%</td> <td>T/P 5 5 6 10 14 22 5 0 0 0 5 1 4 1 4 2 5 0 0 0 5 1 1 1 1 1 1 1 1 1 1 1 1 1</td> <td>0 C 3 7 7 51 85 ton A 1 1 1 1 2 0 0 1 0 0 9</td> <td>TO 3 Area 0 10 0 10 0 10 0 10 0 10 0 10 0 10 0 10 0 10 0 10 0</td> <td>Blk 1 Blk 1 0 0 0 0 0 0 0 0 0 0 0 0 0</td> <td>Eak 2.4 </td> <td>16 11 Min 23 23 23 23 22 22 35 22 22 35 22 22 35 22 22 35 22 22 35 22 22 35 22 22 35 22 22 35 22 22 35 22 22 35 22 22 35 22 22 35 22 22 35 22 22 35 22 22 35 22 22 35 22 22 35 22 22 35 22 22 35 22 22 35 22 22 35 22 22 35 22 20 32 35 22 20 32 35 22 20 32 35 35 22 20 32 35 22 20 32 35 22 20 32 35 22 20 32 35 22 20 32 35 22 20 32 35 22 20 32 35 35 22 20 35 32 35 32 32 35 32 32 35 32 32 35 32 32 35 32 32 35 32 32 35 32 32 35 32 32 35 32 32 35 32 32 35 32 32 35 32 32 35 32 32 35 32 32 35 32 32 35 32 32 35 32 32 35 32 32 32 35 32 32 32 3 3 3 3</td>	FT-FTA 2-2 0-0 4 1-1 0-0 4 1-1 0-3 1-2 0-0 9-18 2% 9-18 2% 6an 1% Gan	Reb Off 2 1 0 2 0 0 0 0 0 0 0 0 0 0 0 0 0	0U ARK 24 44 e, A Def 2 1 4 1 2 1 1 2 1 1 2 1 1 2 1 1 0 0 6 0 0 1 19 20-500 2-12 9-18	rk. ds Tot 4 2 4 3 2 1 1 0 0 8 0 0 3 28 40 16 50 ds	Paint 44 58 S L 227 41 • Buc • Buc • C 1 1 1 0 3 0 0 0 17 .0%	T/P 5 5 6 10 14 22 5 0 0 0 5 1 4 1 4 2 5 0 0 0 5 1 1 1 1 1 1 1 1 1 1 1 1 1	0 C 3 7 7 51 85 ton A 1 1 1 1 2 0 0 1 0 0 9	TO 3 Area 0 10 0 10 0 10 0 10 0 10 0 10 0 10 0 10 0 10 0 10 0	Blk 1 Blk 1 0 0 0 0 0 0 0 0 0 0 0 0 0	Eak 2.4 	16 11 Min 23 23 23 23 22 22 35 22 22 35 22 22 35 22 22 35 22 22 35 22 22 35 22 22 35 22 22 35 22 22 35 22 22 35 22 22 35 22 22 35 22 22 35 22 22 35 22 22 35 22 22 35 22 22 35 22 22 35 22 22 35 22 22 35 22 22 35 22 22 35 22 20 32 35 22 20 32 35 22 20 32 35 35 22 20 32 35 22 20 32 35 22 20 32 35 22 20 32 35 22 20 32 35 22 20 32 35 22 20 32 35 35 22 20 35 32 35 32 32 35 32 32 35 32 32 35 32 32 35 32 32 35 32 32 35 32 32 35 32 32 35 32 32 35 32 32 35 32 32 35 32 32 35 32 32 35 32 32 35 32 32 35 32 32 35 32 32 35 32 32 32 35 32 32 32 3 3 3 3
Atte Sco Okl Ark astg OV 1	ndance: 14201 pre by periods ahoma ansas FG - OU 2nd-00:03, A est lead - OU by 9 1st- ed for 16:12. ARK led 1 GANE 12 OTEX PERIODE IC Asheville 51 Player Drew Pember Nick McMullen Trent Stephney Jamon Battle Taijon Jones Caleb Burgess Silas Mason Alex Caldwell Zaharee Maddox Amadou Sylla Dean Gabrelcik Justin Stephens Team Totals 5% 1st Half: 8-24 5% 1st Half: 8-24 5% 1st Half: 8-24 5% 1st Half: 6-9 kansas 85 • 11 Player	RK 2nd-C 111:47, A 8-8-5 • 8-5	e. Arka 1st 40 43 30:04. 43 30:04. 6 Gam f f f g g g g g 2nc 2nc	Image: 2nd Tot 2nd Tot 38 2 45 8 16 2nd-09 e was tied 588 Dec. 2 Total FG-FGA FG-FGA 1-7 2-4 -0 3-7 3-7 3-7 3-10 6-9 1-1 1-2 2-4 0-0 1-2 0-1 0-0 20-50 1 1 -161: 12 1 -17: 3-7 3-7 3-70 6-9 1-1 1-2 -2 0-1 0-0 1-12: -2 0-1 0-0 1-10: 0-0 1-11: 3 1-12: 3 1-13: 3 1-14: 3 1-15: 3 1-16: 3 1-17: 3 <	e. btal 78 38 : 19. for 00:13. UNC Asi #10/8 AI 1, 2022 3-Ptr FG-FGA 3-Ptr 74 0-0 0-1 0-2 0-1 0-2 0-1 0-2 0-1 0-2 0-1 0-2 0-1 0-2 0-1 0-2 0-1 0-2 0-2 0-1 0-2 0-1 0-2 0-2 0-1 0-2 0-2 0-2 0-2 0-2 0-2 0-2 0-2	FT-FTA F-7-FTA 2-2 1-2 0-0 4-8 1-1 0-0 0-3 1-2 0-0 0-0 0-0 9-18 2% 9-18 1% Garn 1% Garn 1% FT-FTA	Reb Off 2 1 0 2 0 0 0 0 0 0 0 0 0 0 0 0 0 0 0 0	0U ARK 24 44 e, A Def 2 1 4 1 2 1 1 2 1 1 2 1 1 2 1 1 2 1 1 2 1 1 2 1 1 2 1 1 2 1 1 2 1 1 2 1 2 4 4 0 0 0 0 0 0 0 0 0 0 0 0 0 0 0 0 0	rk. ds Tot 4 2 4 3 2 1 1 0 0 0 3 28 40 16 50 ds Tot	Paint 44 58 S L 27 41 • Buc • Buc • Buc • Buc • 11 0 2 1 1 0 0 0 0 17 .0% .0%	T/P 5 5 6 1 4 2 2 0 0 1 4 2 5 5 5 5 5 5 5 5 5 5 5 5 5	O C C C C C C C C C C C C C C C C C C C	TO 3 6 3 0 4 0 0 1 <th1< th=""> 1 <th1< th=""> <th1< th=""></th1<></th1<></th1<>	Bik Bik	Eak 2.4 3. 5tl 2 0 1 1 0 0 0 0 0 0 0 0 0 0 0 0 0 0 0 0	16 11 Min 23 26 32 22 66 11 12 31 200 Deadbar 3 Min
Atte Scc Okl Ark ast arg OU I UN ## 04 13 00 01 03 02 05 10 11 14 15 21 FC SFC Ark	ndance: 14201 Pre by periods ahoma ansas FG - OU 2nd-00:03, A est lead - OU by 9 1st- ed for 16:12. ARK led 1 Carlet 12 Player Drew Pember Nick McMullen Trent Stephney Damon Battle Tajion Jones Caleb Burgess Silas Mason Alex Caldwell Zaharee Maddox Amadou Sylla Dean Gabrelcik Justin Stephens Team Totals S % 1st Half: 8-24 %	RK 2nd-C 111:47, A 8-8-5 • 8-5	1st 40 40 43 00:04. 3 00:04. 3 00:04. 6 f f g g g g g g g g g g g g	Image: 2nd Tele 2nd Tele 38 38 45 8 16 2nd-09 e was tied 58 Dec. 2 Total FG-FGA 1-7 2-4 3-7 3-7 3-7 3-10 6-9 1-1 1-2 2-4 0-0 1-5 0-1 0-0 20-50 Inalf: 12 1 half: 2 3 Total Total	Image: bit all Image: bit all 19. for 00:13. Image: bit all for 00:13. <td>FT-FTA 2-2 0-0 4 1-1 0-0 4 1-1 0-3 1-2 0-0 9-18 2% 9-18 2% 6an 1% Gan</td> <td>Reb Off 2 1 0 2 0 0 0 0 0 0 0 0 0 0 0 0 0</td> <td>0U ARK 24 44 e, A Def 2 1 4 1 2 1 1 2 1 1 2 1 1 2 1 1 0 0 6 0 0 1 19 20-500 2-12 9-18</td> <td>rk. ds Tot 4 2 4 3 2 1 1 0 0 8 0 0 3 28 40 16 50 ds</td> <td>Paint 44 58 S L 27 41 • Buc • Buc • D • D • C 1 1 1 0 3 0 0 0 17 .0%</td> <td>T/P 5 5 6 10 14 22 5 0 0 0 5 1 4 1 4 2 5 0 0 0 5 1 1 1 1 1 1 1 1 1 1 1 1 1</td> <td>0 C 3 7 7 51 85 ton A 1 1 1 1 2 0 0 1 0 0 9</td> <td>TO 3 Area 0 10 0 10 0 10 0 10 0 10 0 10 0 10 0 10 0 10 0 10 0</td> <td>Blk 1 Blk 1 0 0 0 0 0 0 0 0 0 0 0 0 0</td> <td>Eak 2.4 </td> <td>16 11 Mir 23 23 23 23 23 22 24 16 11 12 23 11 200 Deedbur 3</td>	FT-FTA 2-2 0-0 4 1-1 0-0 4 1-1 0-3 1-2 0-0 9-18 2% 9-18 2% 6an 1% Gan	Reb Off 2 1 0 2 0 0 0 0 0 0 0 0 0 0 0 0 0	0U ARK 24 44 e, A Def 2 1 4 1 2 1 1 2 1 1 2 1 1 2 1 1 0 0 6 0 0 1 19 20-500 2-12 9-18	rk. ds Tot 4 2 4 3 2 1 1 0 0 8 0 0 3 28 40 16 50 ds	Paint 44 58 S L 27 41 • Buc • Buc • D • D • C 1 1 1 0 3 0 0 0 17 .0%	T/P 5 5 6 10 14 22 5 0 0 0 5 1 4 1 4 2 5 0 0 0 5 1 1 1 1 1 1 1 1 1 1 1 1 1	0 C 3 7 7 51 85 ton A 1 1 1 1 2 0 0 1 0 0 9	TO 3 Area 0 10 0 10 0 10 0 10 0 10 0 10 0 10 0 10 0 10 0 10 0	Blk 1 Blk 1 0 0 0 0 0 0 0 0 0 0 0 0 0	Eak 2.4 	16 11 Mir 23 23 23 23 23 22 24 16 11 12 23 11 200 Deedbur 3

15 00 01 Makhi Mitchel 15 25 28 19 19 5 22 3 8 9 3 0-0 2-5 0-1 1-2 1-4 4-6 2-2 2-2 Anthony Black Ricky Council IV 2-7 5-10 3-5 4-6 8-10 0-1 3-6 0-1 2-4 0-2 0-1 3 10 12 9 10 16 0 7 0 6 2 0 0 0 0 1 0 0 0 0 g 2 1 0 2 0 2 1 1 04 05 11 12 Davonte Davis g Joseph Pinion 2-4 0-0 0-0 0-0 0-1 0-0 0-0 0-0 1 2 0 3 0 0-0 0-0 1-2 0-0 Jalen Graham Barry Dunning Jr. 20 Kamani Johnson Cade Arbogast Makhel Mitchell 21 2-2 2-2 0-0 22 23 1 0 0 Derrian Ford 0 0-0 1 45 Lawson Blake 0 Team Totals 32-60 5-13 16-22 11 25 36 19 85 20 10 6 15 200
 FG % 1st Half:
 17-27
 63.0%
 2nd half:
 15-33
 45.5%

 3FG % 1st Half:
 3-7
 42.9%
 2nd half:
 2-6
 33.3%

 FT % 1st Half:
 7-12
 58.3%
 2nd half:
 9-10
 90.0%
 Game: 32-60 53.3% Game: 5-13 38.5% Game: 16-22 72.7% Deadball Rebounds 4,2 Officials: Hunter Allen,K.B. Burdett Jr.,Terry Oglesby Technical fouls: UNC Asheville-None. Arkansas-None. Attendance: 19200

 1st
 2nd
 Total

 24
 27
 51

 44
 41
 85
 Score by periods UNC Asheville Arkansas

Last FG - AVL 2nd-00:31, ARK 2nd-02:42. Largest lead - AVL by 2 1st-19:33, ARK by 35 2nd-02:42. AVL led for 01:07. ARK led for 38:14. Game was tied for was tied for 00:39

	In	Off	2nd	Fast	
Points	Paint	T/O	Chance	Break	Bench
AVL	26	5	9	5	11
ARK	50	32	6	19	41
			- 1 time. ged - 1 ti	me.	





Arkansas 57 • 11-2,0-1 SEC

2022-23 YEAR IN REVIEW

AII		2,0-1	JLC	•												
				Total	3-Ptr		Rel	bour	lds							
##	Player			FG-FGA	FG-FGA	FT-FTA	Off	Def	Tot	PF	TP	А	то	Blk	Stl	Min
13	Jordan Walsh		f	6-14	1-8	0-0	3	6	9	4	13	0	2	2	2	32
15	Makhi Mitchell		f	3-5	0-0	2-3	2	10	12	3	8	1	1	3	0	36
00	Anthony Black		g	3-8	0-3	1-2	4	4	8	1	7	4	2	0	1	40
01	Ricky Council IV		g	5-19	1-5	2-5	4	2	6	1	13	0	2	0	3	40
04	Davonte Davis		g	7-18	2-8	0-0	0	6	6	1	16	2	1	0	2	40
05	Joseph Pinion			0-1	0-1	0-0	0	0	0	0	0	0	0	0	0	2
11	Jalen Graham			0-0	0-0	0-0	0	1	1	2	0	0	2	0	0	3
20	Kamani Johnson			0-0	0-0	0-0	0	0	0	2	0	0	0	0	0	7
	Team						0	2	2							
	Totals			24-65	4-25	5-10	13	31	44	14	57	7	10	5	8	200
3FC	6 % 1st Half: 9-33 6 % 1st Half: 0-13 7 % 1st Half: 1-3	27.3% 0.0% 33.3%	2nd		-32 46.9 -12 33.3 -7 57.1	% Gan		24-65 4-25 5-10	16	.9% .0% .0%						Deadball ebounds 2

LSU 60 • 12-1,1-0 SEC

LS	U 60 • 12-1,1-0 SEC														
			Total	3-Ptr		Reb	oun	ds							
##	Player		FG-FGA	FG-FGA	FT-FTA	Off	Def	Tot	PF	TP	А	то	Blk	Stl	Min
12	KJ Williams	f	3-7	2-5	0-0	1	4	5	3	8	0	2	1	2	33
20	Derek Fountain	f	5-9	0-1	4-5	4	6	10	2	14	1	2	1	2	29
01	Cam Hayes	g	2-7	0-3	0-0	0	5	5	0	4	3	0	0	1	27
03	Justice Hill	g	1-5	0-3	0-3	0	2	2	1	2	1	1	0	0	19
44	Adam Miller	g	2-9	1-3	2-2	0	4	4	1	7	2	1	0	0	29
00	Trae Hannibal		9-14	1-2	0-2	1	5	6	0	19	2	1	0	0	22
04	Kendal Coleman		0-0	0-0	0-0	0	0	0	0	0	0	0	0	0	3
05	Mwani Wilkinson		1-1	0-0	0-0	0	0	0	2	2	0	1	1	0	11
11	Justice Williams		2-4	0-0	0-0	0	0	0	1	4	0	2	0	1	12
13	Jalen Reed		0-5	0-0	0-0	1	1	2	3	0	0	0	0	0	10
34	Shawn Phillips Jr.		0-1	0-0	0-0	1	0	1	0	0	0	0	0	0	5
	Team					1	3	4							
	Totals		25-62	4-17	6-12	9	30	39	13	60	9	10	3	6	200
3FC	FG % 1st Half: 10-34 29.4% 2nd half: 15-28 53.6% Game: 25-62 40.3% Deadball 3FG % 1st Half: 3-11 27.3% 2nd half: 16-7% Game: 4-17 23.5% Rebounds FT % 1st Half: 1-3 33.3% 2nd half: 5-9 55.6% Game: 6-12 50.0% 3,1														

Officials: Ron Groover, Patrick Evans, Joe Lindsay Technical fouls: Arkansas-None. LSU-None.

Attendance: 10428

re by periods	1st	2nd	Total		In	Off	2nd	Fast
ansas	19	38	57	Points	Paint	T/0	Chance	Break
5U	24	36	60	ARK LSU	36 40	4	11	8

Last FG - ARK 2nd-00:21, LSU 2nd-00:32. Largest lead - ARK by 6 2nd-10:21, LSU by 6 1st-00:17. ARK led for 14:18. LSU led for 18:51. Game was tied for 06:51.

GAME 15		J7	#13/13 ARKANSA #22/20 Auburn Jan. 7, 2023 • Au	36	34 36 • Nevi	<mark>59</mark> 72 Ile Aren	72	Ø
Arkansas 59 • 12	-3,1-2 SEC	Total	3-Ptr	Rebounds	;			

Score tied - 10 times. Lead changed - 7 times.

TP

A TO Blk Stl Min

##	Player	FG-FGA	FG-FGA	FT-FTA	Off	Def	Tot	PF
13	Jordan Walsh f	2-10	0-3	2-4	4	6	10	4
15	Makhi Mitchell f	3-4	0-0	0-3	1	6	7	2
00	Anthony Black g	5-11	0-3	13-16	3	4	7	4
01	Ricky Council IV g	5-15	2-6	2-2	1	1	2	1
04	Davonte Davis g	1-5	0-2	0-0	0	2	2	2

##	Player		FG-FGA	FG-FGA	FI-FIA	Uff	Der	IOU	PF	IP	A	10	BIK	Sti	MIN
13	Jordan Walsh	f	2-10	0-3	2-4	4	6	10	4	6	2	2	1	0	32
15	Makhi Mitchell	f	3-4	0-0	0-3	1	6	7	2	6	0	1	2	0	22
00	Anthony Black	g	5-11	0-3	13-16	3	4	7	4	23	4	4	1	1	30
01	Ricky Council IV	g	5-15	2-6	2-2	1	1	2	1	14	1	3	1	0	37
04	Davonte Davis	g	1-5	0-2	0-0	0	2	2	2	2	2	1	0	0	24
05	Joseph Pinion		0-1	0-1	0-0	0	1	1	2	0	0	0	0	1	14
11	Jalen Graham		2-6	0-0	1-5	3	3	6	2	5	0	1	0	0	12
12	Barry Dunning Jr.		0-1	0-1	0-0	0	0	0	0	0	0	0	0	0	1
20	Kamani Johnson		0-2	0-0	1-2	3	2	5	3	1	0	0	0	2	20
22	Makhel Mitchell		1-1	0-0	0-0	0	2	2	1	2	0	1	0	0	7
23	Derrian Ford		0-0	0-0	0-0	0	0	0	0	0	0	0	0	0	1
	Team					2	1	3				1			
	Totals		19-56	2-16	19-32	17	28	45	21	59	9	14	5	4	200
3FG	% 1st Half: 1-6 16.7%	2nc	i half: 11 i half: 1- i half: 11	10 10.0	% Gan	ne: 1 ne: 1 ne: 1	2-16	12	.9% .5% .4%						Deadball ebounds 8,1

 FG % 1st Half:
 8-24
 33.3%
 2nd half:
 11-32
 34.4%
 Game:
 19-56
 33.9%

 3FG % 1st Half:
 1-6
 16.7%
 2nd half:
 1-10
 10.0%
 Game:
 2-16
 12.5%

 FT % 1st Half:
 8-17
 47.1%
 2nd half:
 11-15
 73.3%
 Game:
 19-32
 59.4%

Auburn 72 • 12-3,2-1 SEC

Total 3-Ptr Rebounds															
##	Player		FG-FGA	FG-FGA	FT-FTA	Off	Def	Tot	PF	TP	Α	то	Blk	Stl	Min
02	Jaylin Williams	f	2-4	1-2	4-4	1	0	1	3	9	2	0	1	0	20
04	Johni Broome	f	5-12	0-1	0-1	1	9	10	3	10	2	2	6	1	29
05	Chris Moore	f	1-2	0-0	0-0	2	2	4	4	2	0	1	0	0	21
01	Wendell Green Jr.	g	5-8	2-4	7-9	0	3	3	1	19	5	3	0	3	29
12	Zep Jasper	g	2-5	0-2	1-2	0	1	1	4	5	1	0	0	1	20
00	K.D. Johnson		2-10	0-4	0-0	1	1	2	1	4	1	0	0	1	20
03	Tre Donaldson		1-3	1-1	0-0	0	0	0	1	3	0	0	0	0	11
21	Yohan Traore		0-1	0-1	0-0	0	0	0	1	0	0	1	0	0	6
22	Allen Flanigan		5-9	3-6	5-6	1	7	8	0	18	2	1	0	2	33
44	Dylan Cardwell		1-1	0-0	0-0	1	0	1	2	2	0	0	0	0	11
	Team					0	2	2							
	Totals		24-55	7-21	17-22	7	25	32	20	72	13	8	7	8	200
3F0 F Offi Tec	IOUdits 24-55 /-21 17-22 / 25 22 72 13 8 / 6 200 FG % 1st Half: 12-29 41.4% 2nd half: 12-26 46.2% Game: 24-55 43.6% Deadbail FG % 1st Half: 5-12 41.7% 2nd half: 2-9 22.8% Game: 7-21 33.3% Deadbail Rebounds FT % 1st Half: 7-9 77.8% 2nd half: 10-13 76.9% Game: 17-22 77.3% 0 0 Officials: Patrick Evans,Steven Anderson, Terry Oglesby Technical fouls: Arkansas-None. Auburn-Johni Broome. Attendance: 9121 912														

ore by periods	1st	2nd	Total		In	Off	2nd	Fast	
rkansas	25	34	59	Points	Paint	T/0	Chance	Break	В
Auburn	36	36	72	ARK AUB	32 32	25	8 11	5	
Last FG - ARK 2nd-01:27, / Largest lead - ARK None, A							l - 0 times Iged - 0 ti		

Last FG - ARK 2nd-01:27, AUB 2nd-02:11. Largest lead - ARK None, AUB by 15 2nd-17:26. ARK led for 00:00. AUB led for 39:31. Game was tied for 00:14.



Missouri 68 • 12-2.1-1 SEC

			Total	3-Ptr		Reb	oun	ds							
##	Player		FG-FGA	FG-FGA	FT-FTA	Off	Def	Tot	PF	ΤP	Α	TO	Blk	Stl	Min
13	Ronnie DeGray III	f	1-4	1-4	0-0	0	1	1	1	3	0	0	0	0	6
24	Kobe Brown	f	3-7	0-0	5-6	2	0	2	4	11	2	2	0	0	20
02	Tre Gomillion	g	3-7	1-2	0-0	0	1	1	2	7	1	1	0	0	25
05	D'Moi Hodge	g	2-4	0-2	2-4	1	2	3	3	6	1	1	0	3	28
10	Nick Honor	g	3-7	2-4	4-5	0	2	2	4	12	4	0	0	2	38
04	DeAndre Gholston		3-8	1-3	0-1	1	1	2	2	7	0	2	0	1	19
23	Aidan Shaw		1-3	0-1	0-0	2	2	4	2	2	0	0	0	0	13
35	Noah Carter		2-5	0-1	3-5	0	3	3	1	7	1	0	2	0	24
55	Sean East II		6-9	1-2	0-0	2	2	4	4	13	3	3	0	1	27
	Team					1	0	1				1			
	Totals		24-54	6-19	14-21	9	14	23	23	68	12	10	2	7	200
3FG	6 % 1st Half: 10-22 45.5% 6 % 1st Half: 4-9 44.4% 7 % 1st Half: 10-14 71.4%	2nd		-32 43.8 10 20.0 -7 57.1)% Gan	ne: 2 ne: 0 ne: 1	6-19	31	.6%						Deadball ebounds 3,2
Ar	kansas 74 • 12-2,1-1	SEC	:												
			Total	3-Ptr			oun								
	Discourse		FC FCA	FC FCA	ET ETA	044	D-4	T	DE	TD	•	то	DII.	CHI	A.C.

##	Player		FG-FGA	FG-FGA	FT-FTA	Off	Def	Tot	PF	TP	Α	TO	Blk	Stl	Min
13	Jordan Walsh	f	3-6	0-2	0-0	3	4	7	4	6	2	1	0	1	27
15	Makhi Mitchell	f	4-7	0-0	0-0	3	4	7	3	8	0	1	2	0	15
00	Anthony Black	g	2-7	1-4	1-2	0	2	2	1	6	5	4	1	1	40
01	Ricky Council IV	g	6-15	2-7	11-13	2	5	7	1	25	1	5	1	0	31
04	Davonte Davis	g	5-10	0-2	0-0	1	4	5	3	10	5	5	0	3	37
05	Joseph Pinion		4-7	3-6	2-2	1	0	1	4	13	0	0	0	1	27
11	Jalen Graham		0-0	0-0	0-0	0	0	0	0	0	0	0	0	0	2
20	Kamani Johnson		2-2	0-0	1-4	3	5	8	3	5	0	0	0	1	20
22	Makhel Mitchell		0-0	0-0	1-2	0	0	0	0	1	0	0	0	0	1
	Team					2	1	3				1			
	Totals		26-54	6-21	16-23	15	25	40	19	74	13	17	4	7	200
3F0	G % 1st Half: 2-12 16.7%	2nc	i half: 16 half: 4 half: 11	-9 44.4	I% Gan	ne: 2 ne: 1 ne: 1	6-21	28	.1% .6% .6%						Deadball ebounds 4

Officials: Todd Austin, Olandis Poole, Don Daily Technical fouls: Missouri-None. Arkansas-None. Attendance: 19200

 1st
 2nd
 Total

 34
 34
 68

 27
 47
 74
 Score by periods Missouri Arkansas

Points MIZ ARK	In Paint 28 26	Off T/O 21 8	2nd Chance 8 14	Fast Break 11 18	Bench 29 19
			- 1 time. ged - 1 tir	me.	

Last FG - MIZ 2nd-00:20, ARK 2nd-03:11. Largest lead - MIZ by 17 1st-09:31, ARK by 8 2nd-08:45. MIZ led for 25:13. ARK led for 14:04. Game was tied for 00:39.



. .

Alabama 84 • 14-2,4-0 SEC

			Total	3-Ptr		Ret	oun	ids _							
##	Player		FG-FGA	FG-FGA	FT-FTA	Off	Def	Tot	PF	TP	Α	TO	Blk	Stl	Min
15	Noah Clowney	f	5-6	3-4	2-5	0	5	5	4	15	2	1	1	1	25
24	Brandon Miller	f	3-4	2-2	6-7	1	3	4	3	14	2	2	2	0	37
14	Charles Bediako	с	4-7	0-1	0-0	2	4	6	4	8	0	0	0	2	24
00	Jaden Bradley	g	2-9	1-2	0-2	0	4	4	0	5	3	2	0	1	21
01	Mark Sears	g	7-16	2-4	10-10	1	3	4	2	26	3	2	0	3	38
03	Rylan Griffen		1-2	0-1	3-4	0	1	1	1	5	0	1	0	0	13
04	Noah Gurley		1-3	1-3	0-2	0	6	6	1	3	0	1	1	1	20
05	Jahvon Quinerly		1-4	0-1	2-2	0	0	0	4	4	1	3	0	0	11
10	Dom Welch		1-3	0-2	2-4	0	1	1	2	4	0	0	1	0	9
23	Nick Pringle		0-0	0-0	0-0	1	1	2	1	0	0	1	0	0	2
	Team					3	1	4							
	Totals		25-54	9-20	25-36	8	29	37	22	84	11	13	5	8	200
3FG	i % 1st Half: 10-26 38.5% i % 1st Half: 2-10 20.0% i % 1st Half: 11-19 57.9%	2no		-28 53.6 10 70.0 -17 82.4	% Gan	ne: 2 ne: 2 ne: 2	9-20	45	.0%						Deadball ebounds 5

Arkansas 69 • 12-4,1-3 SEC

			Total	3-Ptr		Rel	boun	ids							
##	Player		FG-FGA	FG-FGA	FT-FTA	Off	Def	Tot	PF	TP	Α	TO	Blk	Stl	Min
13	Jordan Walsh		f 1-5	0-1	0-0	0	2	2	2	2	0	0	0	0	17
15	Makhi Mitchell		f 3-5	0-0	4-6	3	2	5	5	10	1	3	0	1	27
22	Makhel Mitchell		f 2-2	0-0	1-1	2	2	4	3	5	0	1	2	1	22
00	Anthony Black		g 2-12	0-3	1-5	2	3	5	5	5	1	4	0	1	33
04	Davonte Davis		g 6-17	2-3	2-2	0	10	10	2	16	3	0	1	2	39
01	Ricky Council IV		4-10	0-2	7-9	0	2	2	1	15	3	5	0	1	36
05	Joseph Pinion		0-0	0-0	0-0	0	0	0	1	0	0	0	0	0	1
11	Jalen Graham		8-10	0-1	0-0	1	4	5	2	16	1	1	1	0	19
20	Kamani Johnson		0-0	0-0	0-0	0	0	0	2	0	0	0	0	0	6
23	Derrian Ford		0-0	0-0	0-0	0	0	0	0	0	0	0	0	0	0+
	Team					2	2	4				1			
	Totals		26-61	2-10	15-23	10	27	37	23	69	9	15	4	6	200
3FC	5 % 1st Half: 11-28 39. 5 % 1st Half: 0-3 0. 7 % 1st Half: 11-18 61.	0% 2		-33 45.5 -7 28.6 -5 80.0	5% Gan	ne: 2 ne: ne: 1	2-10	20	.6% .0% .2%						Deadball ebounds 4

Officials: Keith Kimble, Chuck Jones, Tony Greene Technical fouls: Alabama-Jahvon Quinerly. Arkansas-Anthony Black.

Attendance: 19200

Score by periods	1st	2nd	Total
Alabama	33	51	84
Arkansas	33	36	69

nts MA K	In Paint 32 40	Off T/O 26 7	2nd Chance 8 8	Fast Break 24 4	Bench 16 31
			- 5 times aed - 5 ti		

Last FG - BAMA 2nd-00:52, ARK 2nd-00:27. Largest lead - BAMA by 15 2nd-01:27, ARK by 3 1st-01:18. BAMA led for 32:34. ARK led for 04:46. Game was tied for 02:40.



2021 (ELITE 8) • 2022 (ELITE 8) • 2023 (SWEET 16)

MARCH MADNES

- 14

68

74



Arkansas 84 • 12-5,1-4 SEC

2022-23 YEAR IN REVIE

			Total	3-Ptr		Ret	oun	ds							
##	Player		FG-FGA	FG-FGA	FT-FTA	Off	Def	Tot	PF	TP	Α	то	Blk	Stl	Min
15	Makhi Mitchell	f	4-7	1-1	2-4	3	5	8	5	11	0	0	1	0	22
22	Makhel Mitchell	f	4-5	0-0	0-3	1	1	2	3	8	1	1	2	0	17
00	Anthony Black	g	7-15	2-4	2-4	2	4	6	3	18	3	4	1	0	39
01	Ricky Council IV	g	8-12	3-6	5-7	3	0	3	4	24	1	1	0	2	40
04	Davonte Davis	g	6-14	0-3	5-5	1	2	3	4	17	4	2	0	0	39
05	Joseph Pinion		2-2	1-1	1-1	0	0	0	1	6	0	0	0	0	9 5
11	Jalen Graham		0-2	0-0	0-0	0	0	0	1	0	0	1	0	1	
12	Barry Dunning Jr.		0-0	0-0	0-0	0	0	0	0	0	0	0	0	0	1
13	Jordan Walsh		0-6	0-3	0-0	0	2	2	3	0	2	1	1	0	17
20	Kamani Johnson		0-0	0-0	0-0	1	0	1	5	0	0	0	1	0	8
23	Derrian Ford		0-0	0-0	0-0	0	0	0	1	0	0	1	0	0	3
	Team					4	2	6							
	Totals		31-63	7-18	15-24	15	16	31	30	84	11	11	6	3	200
3FC	G % 1st Half: 16-29 55.2% G % 1st Half: 2-6 33.3% Γ % 1st Half: 8-14 57.1%	2nc		-34 44.1 -12 41.7 -10 70.0	% Gan	ne: 3 ne: 3 ne: 1	7-18	38	.2% .9% .5%						Deadball Bebounds 3

Vanderbilt 97 • 9-8,2-2 SEC

			Total	3-Ptr		Ret	oun	ds							
##	Player		FG-FGA	FG-FGA	FT-FTA	Off	Def	Tot	PF	TP	Α	TO	Blk	Stl	Min
01	Colin Smith	f	2-3	2-2	0-1	1	0	1	1	6	0	1	0	0	17
10	Myles Stute	f	3-8	1-4	8-8	2	5	7	2	15	3	1	1	2	32
42	Quentin Millora-Brow	f	0-2	0-0	1-2	2	3	5	2	1	0	0	0	0	12
00	Tyrin Lawrence	g	7-14	2-2	6-8	2	3	5	1	22	2	1	0	1	30
12	Trey Thomas	g	4-7	3-4	2-2	0	2	2	3	13	1	2	0	1	33
02	Noah Shelby		1-3	0-2	0-0	0	0	0	1	2	0	0	0	0	14
04	Jordan Wright		5-9	1-2	6-7	0	2	2	2	17	1	1	0	1	24
05	Ezra Manjon		1-3	0-0	1-2	1	0	1	2	3	2	1	0	0	11
21	Liam Robbins		4-5	1-2	5-5	1	2	3	5	14	1	1	3	0	19
34	Lee Dort		2-2	0-0	0-1	3	2	5	1	4	0	0	1	0	8
	Team					3	4	7				1			
	Totals		29-56	10-18	29-36	15	23	38	20	97	10	9	5	5	200
3FG	5 % 1st Half: 11-30 36.7% 5 % 1st Half: 4-9 44.4% Γ % 1st Half: 8-13 61.5%	2nd		-26 69.2 -9 66.7 -23 91.3	% Gan	ne: 2 ne: 1 ne: 2	0-18	55							Deadball Bebounds 3

Officials: Jason Baker,K.B. Burdett,Doug Shows Technical fouls: Arkansas-Kamani Johnson. Vanderbilt-Ezra Manjon 2. Attendance: 9362

Score by periods	1st	2nd	Total		In	Off	2nd	F
Arkansas	42	42	84	Points	Paint	T/0	Chance	Bi
Vanderbilt	34	63	97	ARK VANDY	42 32	15 12	16 14	

Largest lead - ARK by 10 1st-00:49, VANDY by 14 2nd-07:43. ARK led for 14:25. VANDY led for 20:27. Game was tied for 05:08.

GAME 19 ESPTI 2	Ole Miss	57 Jan. 2		; \ <mark>RKANSA</mark> • Fayett		29 <mark>32</mark> Ark.	28 37 • Bud	57 <mark>69</mark> Walto	6 on Are	9 na		
Ole Miss 57 • 9-1	0,1-6 SEC											
		Total	3-Ptr		Rebo	unds						
## Player		FG-FGA	FG-FGA	FT-FTA	Off De	ef Tot	PF	TP	Α ΤΟ	Blk	Stl	Min
								10			0	20

00	Jayveous McKinni	5 f	5-6	0-0	0-2	1	- 5	6	1	10	1	1	1	0	28
04	Jaemyn Brakefield	f f	3-4	2-2	0-0	1	0	1	1	8	1	1	0	0	29
01	Amaree Abram	g	2-8	0-3	0-0	0	4	4	3	4	3	4	1	2	23
05	James White	g	2-6	0-1	0-0	0	3	3	1	4	3	4	0	1	22
11	Matthew Murrell	g	1-5	0-1	1-2	0	0	0	2	3	0	4	0	1	24
03	Myles Burns		3-8	0-1	2-2	2	5	7	1	8	1	0	0	2	23
10	Theo Akwuba		0-0	0-0	0-0	0	0	0	1	0	0	0	1	0	3
14	Tye Fagan		2-4	1-2	0-0	0	2	2	2	5	0	0	1	0	10
21	Robert Allen		2-2	0-0	1-2	0	1	1	2	5	1	1	1	0	12
24	Daeshun Ruffin		3-9	2-3	2-5	0	1	1	1	10	2	1	0	0	20
33	Josh Mballa		0-0	0-0	0-0	0	0	0	2	0	0	1	1	0	6
	Team					3	2	5							
	Totals		23-52	5-13	6-13	7	23	30	17	57	12	17	6	6	200
3FG	6 % 1st Half: 1-2 5	0.0% 2nd		-29 37.9 11 36.4 -7 28.6	I% Gan		3-52 5-13 5-13	38	.2% .5% .2%						Deadball ebounds 6,3

Arkansas 69 • 13-6,2-5 SEC

			Total	3-Ptr		Ret	oun	ds .							
##	Player		FG-FGA	FG-FGA	FT-FTA	Off	Def	Tot	PF	TP	Α	то	Blk	Stl	Min
13	Jordan Walsh	f	5-9	2-4	1-3	1	6	7	1	13	0	3	0	1	40
20	Kamani Johnson	f	0-1	0-0	0-0	0	0	0	2	0	0	0	0	0	3
00	Anthony Black	g	7-17	0-1	3-6	1	2	3	3	17	8	2	0	5	37
01	Ricky Council IV	g	1-6	0-3	0-0	0	1	1	0	2	0	3	0	1	19
04	Davonte Davis	g	6-11	3-5	1-2	1	4	5	4	16	4	3	0	1	34
05	Joseph Pinion		5-10	3-6	0-0	1	4	5	0	13	0	0	1	1	21
12	Barry Dunning Jr.		0-0	0-0	0-0	0	0	0	0	0	0	0	0	0	2
15	Makhi Mitchell		1-1	0-0	2-2	0	2	2	2	4	1	0	1	1	16
22	Makhel Mitchell		1-1	0-0	2-4	2	3	5	3	4	1	0	2	2	21
23	Derrian Ford		0-1	0-1	0-0	0	0	0	1	0	0	0	0	0	7
	Team					2	1	3							
	Totals		26-57	8-20	9-17	8	23	31	16	69	14	11	4	12	200
3FG	Totals 26-57 8-20 9-17 8 23 31 16 69 14 11 4 12 200 FG % 1st Half: 3-30 43.3% 2nd half: 13-27 48.1% Game: 26-57 45.6% Deadball Deadball FG % 1st Half: 3-18 2nd half: 5-9 5-56 Game: 26-57 45.6% Deadball Rebounds FT % 1st Half: 3-8 37.5% 2nd half: 6-9 66.7% Game: 9-17 52.9% 5														
Offic	cials: Patrick Evans, Mike Nanc	e,Do	on Daily												

Daharmala

Technical fouls: Ole Miss-None. Arkansas-None. Attendance: 19200

Score by periods	1st	2nd	Total		In	Off	2nd	Fast	
Ole Miss	29	28	57	Points	Paint	T/0	Chance	Break	
Arkansas	32	37	69	OM ARK	28 36	6 15	6	7	28 21

Largest lead - OM by 5 1st-13:37, ARK by 21 2nd-06:16. OM led for 12:42. ARK led for 24:39. Game was tied for 02:39.





BOX SCORES

Arkansas 76 • 12-6,1-5 SEC

AU	ansas 70 • 12-0,1-5	SEC	-												
			Total	3-Ptr		Reb	oun	ds							
##	Player		FG-FGA	FG-FGA	FT-FTA	Off	Def	Tot	PF	TP	A	то	Blk	Stl	Min
15	Makhi Mitchell	f	1-3	0-0	5-6	1	8	9	5	7	1	2	1	0	36
20	Kamani Johnson	f	2-4	0-0	3-4	3	4	7	5	7	0	1	0	0	31
00	Anthony Black	g	4-9	1-3	6-6	2	6	8	3	15	7	5	1	2	39
01	Ricky Council IV	g	4-11	1-4	4-4	3	0	3	4	13	1	3	0	3	29
04	Davonte Davis	g	7-17	3-7	1-2	2	7	9	5	18	3	6	0	1	38
05	Joseph Pinion		0-1	0-1	0-0	0	0	0	3	0	0	0	0	0	2
11	Jalen Graham		0-0	0-0	0-0	0	0	0	2	0	0	2	0	0	4
13	Jordan Walsh		4-4	2-2	2-2	0	2	2	5	12	0	1	0	0	13
23	Derrian Ford		1-1	0-0	2-2	0	0	0	1	4	0	1	0	0	9
	Team					2	2	4							
	Totals		23-50	7-17	23-26	13	29	42	33	76	12	21	2	6	201
3FG	Totals 23-50 7-17 23-26 13 29 24 33 76 12 21 2 6 201 FG % 1st Half: 10-17 58.8% 2nd half: 13-33 39.4% Game: 23-50 46.0% Deadball Deadball FG % 1st Half: 4-8 50.0% 2nd half: 39.4% Game: 7-17 41.2% 21 2 6 201 FG % 1st Half: 4-8 50.0% 2nd half: 39.4% Game: 7-17 41.1% No Deadball Rebound Rebound Rebound 1														
Mis	ssouri 79 • 14-4,3-3 S	SEC													

			Total	3-Ptr		Reb	oun	ds							
##	Player		FG-FGA	FG-FGA	FT-FTA	Off	Def	Tot	PF	TP	А	то	Blk	Stl	Min
13	Ronnie DeGray III	f	0-0	0-0	0-0	0	0	0	0	0	0	0	0	0	4
24	Kobe Brown	f	6-10	0-2	5-8	3	3	6	1	17	2	3	0	2	37
02	Tre Gomillion	g	1-3	0-0	0-0	1	0	1	2	2	0	0	0	0	11
05	D'Moi Hodge	g	1-7	0-5	5-6	1	1	2	3	7	1	2	2	2	27
10	Nick Honor	g	1-2	1-1	2-2	0	1	1	0	5	1	1	0	1	27
00	Mohamed Diarra		1-1	1-1	2-4	0	1	1	4	5	0	1	0	2	9
04	DeAndre Gholston		5-11	1-2	5-8	0	2	2	4	16	3	1	0	1	30
11	Isiaih Mosley		2-7	0-4	4-4	1	0	1	3	8	1	2	0	2	19
23	Aidan Shaw		2-2	2-2	1-2	1	1	2	3	7	0	0	0	1	11
55	Sean East II		3-6	0-3	6-6	0	2	2	3	12	0	1	0	2	25
	Team					0	5	5				1			
	Totals		22-49	5-20	30-40	7	16	23	23	79	8	12	2	13	200
3FC	6 % 1st Half: 11-30 36.7% 6 % 1st Half: 3-14 21.4% Γ % 1st Half: 9-12 75.0%	2nd	half: 11 half: 2 half: 21	-6 33.3	% Gan		2-49 5-20 0-40	25	.9% .0%						Deadball ebounds 1

Officials: Brian Dorsey,Owen Shortt,Tony Greene Technical fouls: Arkansas-None. Missouri-D'Moi Hodge. Attendance: 14448

Score by periods Arkansas Missouri

Score by periods	1st	2nd	Total		In	Off	2nd	Fast	
Arkansas	35	41	76	Points	Paint	T/0	Chance	Break	Bench
Missouri	34	45	79	ARK MIZ	26 26	11 31	8	4 9	16 48
Last FG - ARK 2nd-00:02, MIZ 2 Largest lead - ARK by 10 2nd-0			nd-16:39				- 11 time ged - 17		
ARK led for 26:40. MIZ led for 0					20		geo 17	cimeor	

GAME 20	LSU		LSU RV/ ARKANSAS	14 36	26 22	⁴⁰ 60	
		Jan. 2	4, 2023 • Fayettevi	lle, Ark	. • Bu	d Walton Arena	V

LSU 40 • 12-8,1-7 SEC

Bench

6 40

			Total	3-Ptr		Reb	oun	ds							
##	Player		FG-FGA	FG-FGA	FT-FTA	Off I	Def	Tot	PF	TP	А	то	Blk	Stl	Min
12	KJ Williams		2-10	0-1	5-7	4	7	11	1	9	1	2	2	2	38
13	Jalen Reed		1-5	0-0	0-0	0	3	3	3	2	1	3	1	0	28
20	Derek Fountain		1-3	0-0	3-4	3	3	6	4	5	1	2	0	2	24
11	Justice Williams		3-9	0-1	1-2	0	2	2	3	7	2	1	0	0	32
44	Adam Miller		3-12	1-6	2-3	0	0	0	2	9	1	1	0	1	34
00	Trae Hannibal		4-10	0-0	0-0	3	2	5	0	8	0	1	0	0	20
01	Cam Hayes		0-4	0-1	0-0	0	4	4	0	0	0	1	0	0	16
04	Kendal Coleman		0-1	0-0	0-0	1	0	1	2	0	0	2	0	0	6
15	Tyrell Ward		0-0	0-0	0-0	0	0	0	0	0	0	1	0	0	2
	Team					3	0	3				1			
	Totals		14-54	1-9	11-16	14	21	35	15	40	6	15	3	5	200
FG % 1st Half: 3-25 12.0% 2nd half: 11-29 37.9% Game: 14-54 25.9%										Deadball ebounds 2,1					

Arkansas 60 • 14-6,3-5 SEC

			Total	3-Ptr		Rel	ooun	ds							
##	Player		FG-FGA	FG-FGA	FT-FTA	Off	Def	Tot	PF	TP	Α	TO	Blk	Stl	Min
13	Jordan Walsh	f	2-6	0-1	0-0	0	1	1	2	4	0	1	0	0	25
15	Makhi Mitchell	f	4-6	0-0	2-2	3	5	8	2	10	1	3	3	0	28
00	Anthony Black	g	3-9	3-5	5-6	2	5	7	3	14	3	3	0	3	37
01	Ricky Council IV	g	4-13	0-3	2-3	0	6	6	0	10	7	1	0	1	40
04	Davonte Davis	g	7-8	2-2	0-0	0	7	7	0	16	3	2	0	2	40
05	Joseph Pinion		0-2	0-2	0-0	0	0	0	1	0	0	0	0	0	6
11	Jalen Graham		3-7	0-0	0-1	0	3	3	1	6	0	1	1	1	17
20	Kamani Johnson		0-0	0-0	0-0	1	0	1	3	0	1	1	1	0	7
	Team					1	2	3							
	Totals		23-51	5-13	9-12	7	29	36	12	60	15	12	5	7	200
3FC	6 % 1st Half: 15-26 57.7% 6 % 1st Half: 4-7 57.1% 7 % 1st Half: 4-4 100.0	2nc	half: 1	-25 32.0 -6 16.7 -8 62.5	'% Gan		23-51 5-13 9-12	38	.1% .5% .0%						Deadball Lebounds 2

Officials: Jason Baker, Chuck Jones, Terry Oglesby Technical fouls: LSU-None. Arkansas-None. Attendance: 19200

Score by periods	1st	2nd	Total
LSU	14	26	40
Arkansas	38	22	60
Arkansas	38	20	60

 Off
 2nd
 Fast

 T/O
 Chance
 Break
 Bench

 4
 8
 7
 8

 18
 5
 15
 6
 Points LSU ARK In Paint 22 28 Score tied - 1 time. Lead changed - 0 times.

Last FG - LSU 2nd-03:23, ARK 2nd-03:47. Largest lead - LSU None, ARK by 25 1st-03:36. LSU led for 00:00. ARK led for 38:09. Game was tied for 01:51.





RV/-- ARKANSAS 33 31 64 64 #17/17 Baylor b 27 40 67 SEC/Big 12 Challenge • Jan. 28, 2023 • Waco, Texas • Farrell Center

Ar	Arkansas 64 • 14-7 Total 3-Ptr Rebounds														
			Total	3-Ptr		Ret	ooun	ds							
##	Player		FG-FGA	FG-FGA	FT-FTA	Off	Def	Tot	PF	TP	Α	TO	Blk	Stl	Min
13	Jordan Walsh	f	2-4	0-0	0-0	0	1	1	5	4	0	1	2	1	18
15	Makhi Mitchell	f	2-2	0-0	0-0	1	3	4	5	4	1	1	1	0	16
00	Anthony Black	g	3-7	0-2	1-1	1	5	6	0	7	3	2	0	1	36
01	Ricky Council IV	g	10-17	2-4	3-3	1	0	1	2	25	2	1	0	0	39
04	Davonte Davis	g	6-13	2-7	2-3	1	1	2	2	16	4	5	0	0	37
05	Joseph Pinion		0-1	0-1	0-0	1	0	1	0	0	0	0	0	0	3
11	Jalen Graham		2-6	0-0	0-4	3	6	9	4	4	4	3	0	2	24
12	Barry Dunning Jr.		0-0	0-0	0-0	0	0	0	0	0	0	0	0	0	0+
20	Kamani Johnson		0-0	0-0	0-0	0	1	1	1	0	0	0	0	0	3
22	Makhel Mitchell		2-3	0-0	0-0	2	5	7	4	4	2	1	3	0	24
	Team					0	3	3				1			
	Totals		27-53	4-14	6-11	10	25	35	23	64	16	15	6	4	200
FG % 1st Half: 14-23 60.9% 2nd half: 13-30 43.3% Game: 27-53 50.9% Deadbal													Deadball ebounds 1		

Baylor 67 • 16-5

			Total	3-Ptr		Reb	oun	ds							
##	Player		FG-FGA	FG-FGA	FT-FTA	Off [Def	Tot	PF	TP	Α	TO	Blk	Stl	Min
00	Flo Thamba	f	0-0	0-0	3-4	2	4	6	2	3	0	0	1	1	26
11	Jalen Bridges	f	3-5	1-1	3-4	5	2	7	3	10	0	0	0	2	26
01	Keyonte George	g	8-20	2-5	6-6	0	3	3	3	24	3	3	0	1	33
04	LJ Cryer	g	6-13	2-4	6-6	1	1	2	2	20	1	2	0	0	36
10	Adam Flagler	g	1-11	0-3	3-4	0	3	3	2	5	0	1	0	1	34
03	Dale Bonner		0-1	0-1	0-0	0	0	0	1	0	0	0	0	0	1
13	Langston Love		1-6	1-3	0-0	1	0	1	3	3	0	0	0	0	19
15	Josh Ojianwuna		0-0	0-0	0-0	0	3	3	1	0	1	2	0	2	15
33	Caleb Lohner		1-3	0-1	0-0	2	2	4	2	2	0	0	0	0	10
	Team					4	2	6							
	Totals		20-59	6-18	21-24	15	20	35	19	67	5	8	1	7	200
FG % 1st Half: 8-33 24.2% 2nd half: 12-26 46.2% Game: 20-59 33.9% De										Deadball Lebounds 2					

Officials: Darron George, Keith Kimble, Kipp Kissinger Technical fouls: Arkansas-TEAM. Baylor-None. Attendance: 10627

Score by periods	1st	2nd	Total		In	Off	2nd	Fast	
Arkansas	33	31	64	Points	Paint	T/0	Chance	Break	E
Bavlor	27	40	67	ARK BAYLOR	34 22	8 13	12	10	

Last FG - ARK 2nd-00:04, BAYLOR 2nd-01:21. Largest lead - ARK by 8 2nd-19:33, BAYLOR by 11 1st-10:36. ARK led for 14:57. BAYLOR led for 22:23. Game was tied for 02:40.

GAME 23	65	RV/ ARKANSAS South Carolina	<mark>36</mark> 27	29 36	<mark>65</mark> 63	63	
NEW STREET	Feb.	4, 2023 • Columbia	, S.C. •	Colon	ial Life /	Arena	J

Arkansas 65 • 16-7,5-5 SEC

Arl	kansas 65 • 16-7,5-5	SEC	2												
			Total	3-Ptr		Reb	oun	ıds							
##	Player		FG-FGA	FG-FGA	FT-FTA	Off	Def	Tot	PF	TP	Α	TO	Blk	Stl	Min
15	Makhi Mitchell	f	1-2	0-0	0-0	1	1	2	0	2	0	0	0	0	5
22	Makhel Mitchell	f	2-5	0-0	1-2	1	3	4	2	5	0	0	1	0	19
00	Anthony Black	g	4-10	0-1	5-7	1	5	6	3	13	4	2	2	1	40
01	Ricky Council IV	g	4-10	0-3	2-2	0	3	3	2	10	3	2	0	0	40
04	Davonte Davis	g	5-12	4-10	1-2	0	4	4	3	15	2	3	0	2	40
11	Jalen Graham		8-10	0-0	0-0	1	1	2	2	16	1	3	0	0	22
13	Jordan Walsh		2-6	0-1	0-0	6	4	10	2	4	1	1	1	0	33
20	Kamani Johnson		0-0	0-0	0-0	0	0	0	0	0	0	0	1	0	1
	Team					0	1	1							
	Totals		26-55	4-15	9-13	10	22	32	14	65	11	11	5	3	200
3FG	i % 1st Half: 15-26 57.7% i % 1st Half: 2-5 40.0% % 1st Half: 4-5 80.0%	2nc		-29 37.9 10 20.0	% Gan		6-55 4-15 9-13	26	.3% .7% .2%						Deadball ebounds 1

South Carolina 63 • 8-15,1-9 SEC

	Total	3-Ptr		Reb	oun	ds							
## Player	FG-FGA	FG-FGA	FT-FTA	Off [Def	Tot	PF	TP	Α	то	Blk	Stl	Min
10 Hayden Brown	4-13	0-3	2-4	3	1	4	3	10	1	2	0	4	34
23 Gregory "GG" Jackson	3-8	2-3	1-2	0	7	7	2	9	0	3	1	0	33
33 Josh Gray	9-14	0-1	2-4	7	7	14	2	20	1	0	1	0	27
02 Chico Carter, Jr.	0-3	0-1	0-0	0	0	0	0	0	4	3	0	0	18
05 Meechie Johnson	6-13	5-8	3-4	0	3	3	3	20	4	0	0	1	33
01 Jacobi Wright	2-5	0-1	0-0	0	1	1	2	4	0	0	0	0	27
12 Zachary Davis	0-2	0-2	0-0	0	0	0	1	0	2	1	0	1	13
30 Daniel Hankins-Sanfo	0-0	0-0	0-0	0	0	0	0	0	0	0	0	0	2
31 Benjamin Bosmans-Ver	0-0	0-0	0-0	2	2	4	0	0	0	1	1	0	13
Team				1	0	1							
Totals	24-58	7-19	8-14	13	21	34	13	63	12	10	3	6	200
3FG % 1st Half: 2-8 25.0% 2r	id half: 3	-11 45.5 -6 50.0	5% Gan		4-58 -19 -14	36	.4% .8% .1%						Deadball ebounds 5,1

as-wone. South Car Attendance: 11558

periods	1st	2nd	Total		In	Off	2nd	Fast	
is	36	29	65	Points	Paint	T/0	Chance	Break	
rolina	27	36	63	ARK USC	38 34	14	10 12	8	
FG - ARK 2nd-01:21, US	27		03	USC	-		12 - 3 times	8	

Last FG - ARK 2nd-01:21, USC 2nd-01:40. Largest lead - ARK by 13 2nd-17:42, USC by 1 1st-16:55. ARK led for 34:10. USC led for 04:02. Game was tied for 01:48.



Rebounds

Total 3-Ptr

Texas A&M 70 • 15-7,7-2 SEC

			Total	3-Ptr		кес	oun	ias .							
## Player			FG-FGA	FG-FGA	FT-FTA	Off	Def	Tot	PF	TP	Α	TO	Blk	Stl	Min
15 Henry Colema	n III	f	7-17	0-0	4-5	7	8	15	4	18	1	2	0	4	35
34 Julius Marble		f	3-9	0-0	2-6	4	3	7	4	8	1	0	2	1	22
00 Dexter Dennis		g	4-7	0-0	1-3	1	4	5	2	9	1	0	0	2	31
04 Wade Taylor I	V	g	6-19	2-7	4-4	0	1	1	4	18	2	2	0	1	34
23 Tyrece Radfor	d	g	6-19	2-4	3-6	6	1	7	3	17	6	1	0	0	36
02 Hayden Hefne	r		0-0	0-0	0-0	0	0	0	0	0	1	0	0	0	7
11 Andersson Ga	rcia		0-1	0-0	0-0	2	0	2	5	0	0	2	0	2	16
13 Solomon Was	nington		0-3	0-1	0-0	0	0	0	0	0	0	0	0	0	4
20 Andre Gordon			0-1	0-0	0-0	0	2	2	1	0	0	1	0	0	15
Team						4	3	7							
Totals			26-76	4-12	14-24	24	22	46	23	70	12	8	2	10	200
FG % 1st Half: 13-3 3FG % 1st Half: 1-4 FT % 1st Half: 7-1	25.0%	2nd		-38 34.2 -8 37.5 12 58.3	6% Gan	ne: 2 ne: 4 ne: 1	4-12	33	.3%						Deadball ebounds 8
Arkansas 81 • 1	5-7,4-5 S	EC	Total	3-Ptr		Reb	oun	ds							
## Player			FG-FGA	FG-FGA	FT-FTA	Off	Def	Tot	PF	TP	Α	TO	Blk	Stl	Min
15 Makhi Mitchell		f	3-5	0-0	0-0	1	4	5	3	6	0	0	3	1	15
22 Makhel Mitche	11	f	4-8	0-0	1-3	5	8	13	4	9	0	0	7	1	32
00 Anthony Black		g	2-4	0-1	7-9	1	4	5	3	11	7	4	0	2	38
01 Ricky Council	IV	g	6-16	1-7	6-8	1	5	6	3	19	4	4	1	1	39
04 Davonte Davis	5	g	7-13	4-8	1-2	0	1	1	1	19	4	4	0	1	37
11 Jalen Graham			2-2	0-0	1-2	0	0	0	2	5	0	2	2	0	12
13 Jordan Walsh			4-8	1-2	3-4	3	4	7	3	12	1	2	0	1	27
Team						2	1	3				1			
Totals			28-56	6-18	19-28	13	27	40	19	81	16	17	13	7	200
FG % 1st Half: 15-7 3FG % 1st Half: 3-9 FT % 1st Half: 9-1 Officials: Doug Sirmon Technical fouls: Texas Attendance: 19200	33.3% 1 81.8% s,Bart Lenox	2nd 2nd	half: 10	-9 33.3 -17 58.8	% Gan	ne: 2 ne: 6 ne: 1	5-18	33	.3%						Deadball ebounds 2,1

 1st
 2nd
 Total

 34
 36
 70

 42
 39
 81
 Arkansas Last FG - TA&M 2nd-00:21, ARK 2nd-00:00. Lar TA

Score by periods

Texas A&M

rgest lead - TA&M None, ARK by 13 2nd-07:52.	
&M led for 00:00. ARK led for 37:03. Game was tied for 02:5	57.

GAME 24	I XX	RV/ ARKANSAS RV/ Kentucky	41 40	47 33	88 73	73	IJ
	F	eb. 7, 2023 • Lexin	gton, K	iy. • R	upp Aren	а	5

In Off 2nd Fast

Paint 38 38

Points TA&M ARK

 T/O
 Chance
 Break
 Bench

 16
 19
 10
 0

 8
 15
 21
 17

Score tied - 4 times. Lead changed - 0 times.

Arkansas 88 • 17-7,6-5 SEC

			Total	3-Ptr		Reb	oun	ds							
##	Player		FG-FGA	FG-FGA	FT-FTA	Off	Def	Tot	PF	TP	Α	TO	Blk	Stl	Min
15	Makhi Mitchell	f	1-1	0-0	2-2	3	6	9	2	4	2	0	0	1	26
22	Makhel Mitchell	f	7-9	0-0	1-1	0	4	4	4	15	0	0	5	0	29
00	Anthony Black	g	8-15	0-3	3-4	0	4	4	3	19	5	6	1	5	38
01	Ricky Council IV	g	5-9	2-3	8-10	0	3	3	2	20	4	1	0	0	35
04	Davonte Davis	g	6-11	1-2	2-3	0	3	3	2	15	7	3	0	2	39
05	Joseph Pinion		0-0	0-0	0-0	0	0	0	0	0	0	0	0	0	4
11	Jalen Graham		1-2	0-0	0-0	0	0	0	1	2	1	1	0	2	7
13	Jordan Walsh		4-4	1-1	4-4	1	0	1	4	13	0	0	1	0	22
23	Derrian Ford		0-0	0-0	0-0	0	0	0	0	0	0	0	0	0	0+
	Team					2	0	2							
	Totals		32-51	4-9	20-24	6	20	26	18	88	19	11	7	10	200
3FC	G % 1st Half: 3-6 50	.0% 2nd		I-25 72.0 3 33.3 I-14 71.4	% Gan	ne: 3 ne: ne: 2	4-9	44	.7% .4% .3%						Deadball ebounds 0

Kentucky 73 • 16-8,7-4 SEC

				Total	3-Ptr		Rel	boun	ds							
##	Player			FG-FGA	FG-FGA	FT-FTA	Off	Def	Tot	PF	TP	Α	TO	Blk	Stl	Min
00	Jacob Toppin		f	4-9	0-1	3-8	2	6	8	3	11	2	2	0	0	37
24	Chris Livingston		f	5-10	2-3	1-2	1	4	5	2	13	0	2	0	0	33
34	Oscar Tshiebwe		f	3-6	0-0	1-1	3	4	7	3	7	2	1	1	3	32
01	CJ Fredrick		g	0-4	0-2	0-0	0	0	0	1	0	1	0	0	0	21
22	Cason Wallace		g	10-17	1-3	3-3	1	2	3	3	24	5	5	2	3	39
04	Daimion Collins			3-4	0-0	1-2	2	0	2	2	7	0	1	0	0	8
12	Antonio Reeves			4-12	1-4	2-2	0	0	0	3	11	1	2	0	0	30
	Team						5	1	6				2			
	Totals			29-62	4-13	11-18	14	17	31	17	73	11	15	3	6	200
3FC FT	6 % 1st Half: 17-32 6 % 1st Half: 1-6 7 % 1st Half: 5-7	16.7% 2 71.4% 2	nd	half: 6-	-7 42.9 -11 54.5	1% Gan 1% Gan	ne: 2 ne: 1 ne: 1	4-13	30	.8% .8% .1%						Deadball Lebounds 6

Officials: Courtney Green, Steven Anderson, Terry Oglesby Technical fouls: Arkansas-None. Kentucky-TEAM. Attendance: 19855

by periods	1st	2nd	Total		In	Off	2nd	Fast	
ansas	41	47	88	Points	Paint	T/0	Chance		1
ntucky	40	33	73	ARK UK	46 28	25 10	11	20 10	

Last FG - ARK 2nd-02:33, UK 2nd-01:21. Largest lead - ARK by 16 2nd-04:02, UK by 2 1st-16:05. ARK led for 33:05. UK led for 03:33. Game was tied for 03:22.

20	10	11	10	
Sco	ore tied	- 6 time	s.	
Lea	d chang	ed - 11	times.	





Mississippi St. 70 • 17-8,5-7 SEC

			Total	3-Ptr		Dob	oun	dc							
			1					· · ·							
##	Player		FG-FGA	FG-FGA	FT-FTA	Off I	Def	Tot	PF	TP	Α	TO	Blk	Stl	Min
00	D.J. Jeffries	f	2-6	0-1	0-0	0	4	4	0	4	2	1	0	0	34
01	Tolu Smith	f	4-11	0-0	3-8	4	4	8	3	11	3	2	0	1	28
04	Cameron Matthews	f	3-6	0-1	4-5	4	2	6	4	10	0	1	0	2	25
03	Shakeel Moore	g	5-11	2-2	0-0	0	5	5	1	12	5	5	1	0	35
10	Dashawn Davis	g	6-11	2-3	3-3	0	0	0	2	17	2	0	0	0	26
11	Eric Reed, Jr.		1-1	1-1	0-0	1	0	1	3	3	1	0	0	0	13
13	Will McNair Jr.		3-5	0-0	0-0	1	3	4	3	6	1	0	0	0	12
14	Tyler Stevenson		1-2	0-0	0-0	0	0	0	2	2	0	0	0	1	11
30	Shawn Jones, Jr.		2-4	1-2	0-0	0	3	3	3	5	1	1	1	1	16
	Team					1	2	3				2			
	Totals		27-57	6-10	10-16	11	23	34	21	70	15	12	2	5	200
3FC	6 % 1st Half: 14-27 51.9% 6 % 1st Half: 4-7 57.1% 7 % 1st Half: 2-3 66.7%	2nc		-30 43.3 -3 66.7 -13 61.5	% Gan	ne: 2 ne: 6 ne: 1	5-10	60	.4% .0% .5%						Deadball ebounds 1,1

34 36

25

39

70

64

Off T/O 16 9

Score tied - 4 times. Lead changed - 5 times.

In Paint 36 28

Points MSU ARK

2nd Fast Chance Break 11 13 8 18

Bench 16 9

Deadball Rebounds 1

64

Arkansas 64 • 17-8,6-6 SEC

		-	Total	3-Ptr		Reb	oun	ds							
##	Player		FG-FGA	FG-FGA	FT-FTA	Off I	Def	Tot	PF	TP	Α	TO	Blk	Stl	Min
15	Makhi Mitchell	f	3-3	0-0	0-1	1	3	4	5	6	0	0	1	0	11
22	Makhel Mitchell	f	3-3	0-0	0-2	0	6	6	2	6	0	2	3	1	30
00	Anthony Black	g	8-13	2-5	5-6	1	4	5	3	23	5	4	1	3	39
01	Ricky Council IV	g	1-6	0-2	11-13	2	4	6	2	13	3	1	1	0	37
04	Davonte Davis	g	2-12	1-5	2-2	2	4	6	4	7	2	3	0	2	37
03	Nick Smith Jr.		2-7	1-4	0-1	0	1	1	0	5	1	0	0	0	17
11	Jalen Graham		1-1	0-0	0-1	0	1	1	0	2	0	2	0	0	6
13	Jordan Walsh		1-3	0-2	0-0	1	0	1	0	2	1	0	1	2	23
	Team					0	0	0				1			
	Totals		21-48	4-18	18-26	7	23	30	16	64	12	13	7	8	200
3FC	6 % 1st Half: 2-11 1	8.2% 2n		-22 54.5 -7 28.6 -18 72.2	% Gan	ne: 2 ne: 4 ne: 1	1-18	22	.8% .2% .2%						Deadball ebounds 3,2

Officials: Anthony Jordan, Todd Austin, Don Daily Technical fouls: Mississippi St.-Dashawn Davis. Arkansas-None. Attendance: 19200

Score by periods

 1st
 2nd
 Total

 34
 36
 70

 25
 39
 64
 Mississippi St. Arkansas

Last FG - MSU 2nd-00:26, ARK 2nd-00:13. Largest lead - MSU by 16 2nd-15:56, ARK by 5 1st-19:05. MSU led for 35:05. ARK led for 03:18. Game was tied for 01:37.

_	GAME 27	(agent)	65	Florida #RV/ A	RKANSA	s	3 3	-	34 47		65 34	8	4	1	
_	SFILE	\sim	Feb. 18	3, 2023	 Fayett 	evill	e, A	rk.	• Bud	Walt	ton	Are	na	1	1
Fic	orida 65 • 14-1	3,7-7 SEC													
			Total	3-Ptr		Ret	ooun	ds							
##	Player		FG-FGA	FG-FGA	FT-FTA	Off	Def	Tot	PF	TP	Α	то	Blk	Stl	Min
33	Jason Jitoboh	c	2-5	0-0	0-0	1	1	2	2	4	0	2	0	0	24
00	Myreon Jones	q	0-3	0-1	2-3	1	1	2	3	2	2	2	0	0	23
05	Will Richard	g	3-5	0-1	4-4	1	2		4	10	0	0	0	2	25
11	Kyle Lofton	g	3-12	1-5	0-0	0	2	2	1	7	4	0	0	1	33
24	Riley Kugel	g	5-12	1-6	6-7	1	1	2	3	17	1	2	0	0	30
01	CJ Felder		0-0	0-0	0-0	0	0	0		0	0	0	0	0	3
02	Trey Bonham		0-0	0-0	0-0	0	0	0	0	0	1	2	0	1	2
03	Alex Fudge		3-4	0-1	0-2	0	1	1	0	6	0	0	1	1	17
04	Niels Lane		1-3	0-0	0-0	1	2	3	1	2	0	0	0	0	4
10	Denzel Aberdeen		0-1	0-1	0-0	0	0	0	0	0	0	0	0	0	2
13	Aleks Szymczyk		3-7	2-5	0-0	1	5	6	0	8	1	2	1	4	20
14	Kowacie Reeves		2-7	0-1	5-5	0	1	1	1	9	0	1	0	0	17
	Team					2	1	3				1			
	Totals		22-59	4-21	17-21	8	17	25	16	65	9	12	2	9	200

 FG % 1st Half:
 9-30
 30.0%
 2nd half:
 13-29
 44.8%
 Game:
 22-59
 37.3%

 3FG % 1st Half:
 1-11
 9.1%
 2nd half:
 3-10
 30.0%
 Game:
 4-21
 19.0%

 FT % 1st Half:
 12-16
 75.0%
 2nd half:
 5-5
 100.0
 Game:
 17-21
 18.0%

Arkansas 84 • 18-9,7-7 SEC

~		,,,,,,,,,,,,,,,,,,,,,,,,,,,,,,,,,,,,,,,													
			Total	3-Ptr		Reb	oun	ds							
##	Player		FG-FGA	FG-FGA	FT-FTA	Off I	Def	Tot	PF	TP	Α	то	Blk	Stl	Min
13	Jordan Walsh	f	2-4	1-1	0-0	1	1	2	1	5	0	1	0	0	13
15	Makhi Mitchell	f	5-7	0-0	0-0	2	8	10	1	10	1	1	2	1	20
00	Anthony Black	g	3-6	1-1	7-8	0	5	5	1	14	3	4	0	3	35
03	Nick Smith Jr.	g	4-12	0-4	2-2	0	1	1	1	10	1	2	0	2	32
04	Davonte Davis	g	0-1	0-1	0-0	0	1	1	3	0	1	1	0	2	22
01	Ricky Council IV		6-10	0-1	3-4	0	7	7	1	15	1	2	0	0	32
05	Joseph Pinion		0-1	0-1	0-0	0	0	0	0	0	0	0	0	0	1
11	Jalen Graham		12-15	0-1	2-3	3	4	7	2	26	1	2	2	0	27
12	Barry Dunning Jr.		0-0	0-0	0-0	0	0	0	0	0	0	0	0	0	1
21	Cade Arbogast		0-0	0-0	0-0	0	0	0	0	0	0	0	0	0	1
22	Makhel Mitchell		2-2	0-0	0-0	2	2	4	2	4	0	0	2	0	13
23	Derrian Ford		0-0	0-0	0-0	0	0	0	0	0	0	0	0	0	2
45	Lawson Blake		0-1	0-0	0-0	0	0	0	0	0	0	0	0	0	1
	Team					1	2	3							
	Totals		34-59	2-10	14-17	9	31	40	12	84	8	13	6	8	200
3FC	6 % 1st Half: 0-5	0.0% 2nd		-32 59.4 -5 40.0 -9 77.8	% Gan		4-59 2-10 4-17	20	.6% .0% .4%						Deadball ebounds 2,1

Officials: Wil Howard, Mike Nance, Doug Shows Technical fouls: Florida-None. Arkansas-None.

Attendance:	19200	

				Fast	
Points	Paint	T/0	Chance	Break	Bend
ARK	36 52	12	15	8 14	25 45
	UF	UF 36	UF 36 12	UF 36 12 6	UF 36 12 6 8

Last FG - UF 2nd-00:12, ARK 2nd-02:29. Largest lead - UF by 5 1st-13:00, ARK by 25 2nd-11:18. UF led for 06:48. ARK led for 28:22. Game was tied for 04:50.





BOX SCORE

56

62

Arkansas 56 • 17-9,6-7	SEC	:											
		Total	3-Ptr		Rebo	ounds							
## Player			FG-FGA				PF	TP	Α		Blk	Stl	Min
15 Makhi Mitchell	f	4-4	0-0	3-4	3	69	3	11	1	0	2	0	26
22 Makhel Mitchell	f	2-4 3-8	0-0	0-1 2-3	0	4 4 3 3	5 4	4	0	2	4	0	19 38
00 Anthony Black 01 Ricky Council IV	g	3-12	1-2 0-3	0-1	0	55	4	6	4	2	0	2	36
04 Davonte Davis	g g	5-12	4-10	0-3	0	3 3	2	14	3	2	0	2	39
03 Nick Smith Jr.	y	0-1	0-0	0-0	0	0 0	0	0	0	2	0	0	4
11 Jalen Graham		2-2	0-0	0-0	0	0 0	1	4	0	0	0	0	5
20 Kamani Johnson		0-0	0-0	0-0	0	0 0	2	0	0	0	0	0	3
55 Jordan Walsh		3-6	0-1	2-2	1	4 5	5	8	1	1	0	0	30
Team					1					1			
Totals		22-50	5-16	7-14	5 2	28 33	23	56	17	13	6	4	200
3FG % 1st Half: 4-6 66.7%	6 2nc	half: 1-	10 10.0	% Gan	ne: 5-	-16 31	.3%						
Texas A&M 62 • 19-7,1	1-2	SEC											
		Total	1										
## Player													
15 Henry Coleman III													
	ani Johnson 0-0 0-0 0-0 0												
23 Tyrece Radford													
02 Hayden Hefner	Iaif: 13-25 52.0% 2nd haif: 9-25 36.0% Game: 22-50 44.0% The initial ison in the initial ison in the initial ison initialison initini initial ison initini initial ison initini												
11 Andersson Garcia				0-1	4	6 10	5		0	1	1	0	22
13 Solomon Washington			0-0	0-0									9
20 Andre Gordon	Haif: 4-6 66.7% 2nd haif: 1-10 10.0% Game: 5-16 31.3% Rebounds standard Total 3-Ptr Rebounds T A TO Bik Sti Min y Coleman III f 2-5 0-0 3-3 1 4 5 2 7 1 2 0 0 2 1 1 0 0 2 1 3 0 0 0 2 1 3 0 0 0 2 1 3 0 0 0 2 1 3 1 4 5 2 7 1 2 0 0 2 1 3 0 0 0 2 1 3 10 0 0 0 1 1 1 0 0 0 0 0 1 1 0 0 0 0 0 0 1 1 0 0 0 0 0 1 1 0 0 0 0 1		11										
Team		10 51	6.10	10.00								-	
Totals		19-54	6-12	18-22	92	27 36	20	62	9	9	4	5	200
3FG % 1st Half: 2-7 28.6%	6 2nc	half: 4	-5 80.0	% Gan	ne: 6	-12 50	.0%						ebounds
3FG % 1st Half: 2-7 28.6% FT % 1st Half: 6-8 75.0% Officials: Keith Kimble, Joe Linds	5 2nd 5 2nd ay,Tei	l half: 4 l half: 12 rry Oglest	-5 80.0 -14 85.7	1% Gan 1% Gan	ne: 6 ne: 18	-12 50	.0%						ebounds
3FG % 1st Half: 2-7 28.6% FT % 1st Half: 6-8 75.0% Officials: Keith Kimble, Joe Linds Technical fouls: Arkansas-Makh Attendance: 11315	ay,Tei Mitc	l half: 4 l half: 12 rry Oglest hell. Texa	-5 80.0 -14 85.7 Dy Is A&M-Ju	1% Gan 1% Gan	ne: 6 ne: 18	-12 50	.0% .8%	0	ff	2nd	Fa	R	ebounds
3FG % 1st Half: 2-7 28.6% FT % 1st Half: 6-8 75.0% Officials: Keith Kimble,Joe Linds Technical fouls: Arkansas-Makh	ay,Ter Mitc	I half: 4 I half: 12 Try Oglest hell. Texa	-5 80.0 -14 85.7 Dy Is A&M-Ju D tal	1% Gan 1% Gan	ne: 6. ne: 18 e.	-12 50 3-22 81	.0% .8% In Paint	T/	 0 (hanc	e Bre	R ast eak	ebounds 2 Bench
3FG % 1st Half: 2-7 28.6% FT % 1st Half: 6-8 75.0% Officials: Keith Kimble,Joe Linds Technical fouls: Arkansas-Makh Attendance: 11315	ay,Ter Mitce Mitce	I half: 4 I half: 12 rry Oglest hell. Texa 2nd To 23 5	H-5 80.C H-14 85.7 Py Is A&M-Ju Dtal 56	1% Gan 1% Gan	ne: 6 ne: 18 e. <i>F</i>	-12 50 3-22 81 Points ARK	In Paint 30	T/ 7	, 0 (hanc 5	e Bre	R ast eak 6	ebounds 2 Bench 12
3FG % 1st Half: 2-7 28.6% FT % 1st Half: 6-8 75.0% Officials: Kinble, Joe Linds Technical fouls: Technical fouls: Arkansas-Makh Atkansas Texas A&M Last FG - ARK 2nd-00:12, TA&M 2nd Largest lead - ARK by 12 1st-00:26 1st-00:27	6 2nd 6 2nd ay,Ter el Mitc 1st 33 24 d-00:3 , TA&M	I half: 4 I half: 12 rry Oglest 12 hell. Texa 2nd Texa 23 5 38 6 4. by 8 2nd-	-5 80.0 -14 85.7 Dy ss A&M-Ju btal 56 52	1% Gan 1% Gan	ne: 6 ne: 18 e. <i>F</i>	-12 50 3-22 81 Points ARK	In Paint 30 24	T/ 7 1 core ti	0 0 1 ied -	hanco 5 6 5 time	e Bre 1 es.	ast eak 6	ebounds 2 Bench 12
3FG % 1st Half: 2-7 28.6% FT % 1st Half: 6-8 75.0% Officials: Keith Kimble, Joe Linds Technical fouls: Arkansas-Makh Attendance: 11315 Score by periods Arkansas Texas A&M Largest Read - ARK 2nd-00:12, TA&M 2n Largest lead - ARK by 12 1st-00:22 ARK led for 31:34. TA&M led for 04	6 2nd 6 2nd ay,Ter el Mitc 1st 33 24 d-00:3 , TA&M	I half: 4 I half: 12 rry Oglest 12 hell. Texa 2nd Texa 23 5 38 6 4. by 8 2nd-	I-5 80.0 I-14 85.7 Dy Is A&M-Ju Dtal 56 52 00:20. ied for 03:	1% Gan 1% Gan	ne: 6 ne: 18 e. <i>F</i>	-12 50 3-22 81 Points ARK TA&M	In Paint 24 S	T/ 7 1 core ti ead ch	0 (1 ied - iange	hanco 5 6 5 time	e Bre 1 es.	ast eak 6	ebounds 2 Bench 12
3FG % 1st Half: 2-7 28.6% FT % 1st Half: 6-8 75.0% Officials: Keith Kimble, Joe Linds Technical fouls: Arkansas-Makh Attendance: 11315 Score by periods Arkansas Texas A&M Largest Read - ARK 2nd-00:12, TA&M 2n Largest lead - ARK by 12 1st-00:22 ARK led for 31:34. TA&M led for 04	6 2nd 6 2nd ay,Ter el Mitc 1st 33 24 d-00:3 , TA&M	I half: 4 I half: 12 rry Oglest 12 hell. Texa 2nd Texa 23 5 38 6 4. by 8 2nd-	I-5 80.C I-14 85.7 Py Is A&M-Ju Dtal 56 52 00:20. ied for 03: Georgia	% Gan % Gan lius Marbl 42.	ne: 6 ne: 18 e. F / 1	-12 50 3-22 81 Points ARK FA&M	In Paint 30 24 S L	T/ 7 1 core ti ead ch	0 0 1 ied - 1 iange	hanco 5 6 5 time	e Bre 1 es.	ast eak 6	ebounds 2 Bench 12
3FG % 1st Half: 2-7 28.6% FT % 1st Half: 6-8 75.0% Officials: Keith Kimble, Joe Linds Technical fouls: Arkansas-Makh Attendance: 11315 Score by periods Arkansas Texas A&M Largest Read - ARK 2nd-00:12, TA&M 2n Largest lead - ARK by 12 1st-00:22 ARK led for 31:34. TA&M led for 04	6 2nd 6 2nd ay,Ter el Mitc 1st 33 24 d-00:3 , TA&M	I half: 4 half: 12 rry Oglestihell. 12 hell. Texa 2nd To 23 5 38 0 4. by 8 2nd-ame was t 655	I-5 80.0 I-14 85.7 Py IIS A&M-Ju IIS A&M-JU	% Gan % Gan lius Marbl 42. RKANSA	ne: 6 ne: 18 e. F / J	-12 50 3-22 81 Points ARK TA&M	In Paint 30 24 S L	T/ 7 1 core ti ead ch	0 0 1 ied - 1 iange 65 97	Chanco 5 6 5 time d - 6	e Bre 1 es. times	ast eak 6	ebounds 2 Bench 12
3FG % 1st Half: 2-7 28.6% FT % 1st Half: 6-8 75.0% Officials: Keith Kimble, Joe Linds Technical fouls: Arkansas-Makh Attendance: 11315 Score by periods Arkansas Texas A&M Largest Read - ARK 2nd-00:12, TA&M 2n Largest lead - ARK 2nd-00:12, TA&M 2n Largest lead - ARK 2nd-00:12, TA&M 2n	6 2nc 2nc aay,Ter el Mitc 1st 33 24 d-00:3 , TA&M :44. Ga	I half: 4 I half: 12 rry Oglesb hell. rev Oglesb hell. 23 5 38 6 4. by 8 2nd-me was t 655 Feb. 2	I-5 80.0 I-14 85.7 Dy Is A&M-Ju Dtal 56 52 00:20. Ied for 03: Georgia #RV/ A 1, 2023	% Gan % Gan lius Marbl 42. RKANSA	ne: 6- ne: 18 e. F 7 1 S S ceville	-12 50 3-22 81 Points ARK TA&M 23 43 5, Ark. 6	In Paint 30 24 S L	T/ 7 1 core ti ead ch	0 0 1 ied - 1 iange 65 97	Chanco 5 6 5 time d - 6	e Bre 1 es. times	ast eak 6	ebounds 2 Bench 12
3FG % Ist Half: 2-7 28.69 FT % Ist Half: 6-8 75.09 Officials: Keith Kimble,Joe Linds Technical fouls: Arkansas-Makh Attendance: 11315 Score by periods Arkansas Texas A&M Last FG - A&K 2nd-00:12, TA&M 2n Largest lead - ARK py 12 1st-00:26 ARK led for 31:34. TA&M led for 04 CAME 28 Core of the content of th	6 2nc 2nc aay,Ter el Mitc 1st 33 24 d-00:3 , TA&M :44. Ga	thalf: 4 half: 12 rry Oglesb hell. Texa 2nd Tr 2.3 5 38 C 4. by 8 2nd- me was t 655 Feb. 2 Total	I-5 80.0 I-14 85.7 Dy Is A&M-Ju Dtal 56 52 00:20. Ied for 03: Georgia #RV/ A 1, 2023	% Gan % Gan lius Marbl 42. RKANSA • Fayett	ne: 6- ne: 18 e. F Z S S Ceville	-12 50 3-22 81 Points ARK TA&M	In Paint 30 24 S L 42 54 • Bud	T/ 7 1 core ti ead ch	65 97 1000	5 time d - 6 Arei	e Bre es. times	R ast eak 6 .0	ebounds 2 Bench 12 7
3FG % 1st Half: 2-7 28.69 FT % 1st Half: 6-8 75.09 Officials: Keith Kimble,Joe Linds Tchnical fouls: Arkansas-Makh Attendance: 11315 Score by periods Arkansas Texas A&M Last FG - ARK 2nd-00:12, TA&M 2nd Largest lead - ARK by 12 1st-00:26 ARK led for 31:34, TA&M led for 04 Georgia 65 • 16-12,6-5 ## Player	6 2nc 6 2nc 1ay,Ter el Mitc 1st 33 24 d-00:33 , TA&M 4. Gz	I half: 4 I half: 12 Try Oglesb 12 Try Oglesb 12 Try Oglesb 12 Try Oglesb 12 38 0 4. by 8 2nd-ame was t 165 15 y 8 2nd-ame was t Feb. 2 1 Total FG-FGA	-5 80.0 -14 85.7 py sis A&M-Ju btal 56 52 00:20. ied for 03: Georgia #RV/ A 1, 2023 3-Ptr FG-FGA	9% Gan % Gan lius Marbl 42. RKANSA • Fayett FT-FTA	ne: 6- ne: 18 e. e. F <i>H</i> 1 1 S S S S S S S S S S S S S S S S S	-12 50 -22 81 Points ARK TA&M 23 43 2, Ark. Dunds Def Tot	In Paint 30 24 54 54 PF	T/ 7 1 core ti ead ch	0 0 1 ied iange 65 97 ton	5 time d - 6 Arei	e Bra 1 es. times 7 na Blk	ast eak 6 .0 Stl	Bench 12 7
3FG % Ist Half: 2-7 28.6% FT % Ist Half: 6-8 75.0% Officials: Keith Kimble, Joe Linds Technical fouls: Arkansas-Makh Attendance: 11315 Score by periods Arkansas Texas A&M Last FG - ARK 2nd-00:12, TA&M 2n Largest lead - ARK by 12 1st-00:24 ARK led for 31:34. TA&M led for de Georgia 65 • 16-12,6-5 ** Player 12 Matthew-Alexander M	6 2ncc ay,Tee el Mitc 1st 33 24 d-00:33 , TA&M ;44. Ga	i half: 4 half: 12 rry Oglest hell. Texa 23 2 38 4 4. by 8 2nd- ame was t 65 Feb. 2 Total FG-FGA 1-3	-5 80.0 -14 85.7 -14 85.7 -15 -14 85.7 -15 -15 -15 -15 -15 -15 -15 -15 -15 -15	1% Gan % Gan lius Marbl 42. • Fayett 1-3	ne: 6-7 ne: 18 e. F / / N S S Ceville Rebo Off D 1	-12 50 3-22 81 Points ARK TA&M 23 43 43 50 50 50 51 51 51 51 51 51 51 51 51 51	In Paint 30 24 54 54 PF 2	T/ 7 1 core ti ead ch Wal	65 65 67 000 000 000 000 000 000 000 000 000	Chanco 5 6 5 time 5 time d - 6 9 Arei 70 3	e Bre 1 1 es. times Blk 0	R east eak 6 .0 	ebounds 2 Bench 12 7 Min 18
3FG % Ist Half: 2-7 28.69 FT % Ist Half: 6-8 75.09 Officials: Keink Kimble, Joe Linds Technical fouls: Technical fouls: Arkansas-Makh Attendance: 11315 Score by periods Arkansas Texas A&M Last FG - ARK 2nd-00:12, TA&M 2n Largest lead - ARK by 12 1st-00:24 ARK led for 31:34, TA&M led for 04 Georgia 65 • 16-12,6-52	6 2nc ay,Tet ay,Tet 1st 33 24 d-00:3 , TA&M y SEC 0 f c	i half: 4 i half: 12 rry Oglest hell. Texa 23 5 38 6 4. by 8 2nd-me was t 655 Feb. 2 Total FG-FGA 1-3 2-7 2-9 -9	I-5 80.0 I-14 85.7 IV IV IV IV IV IV IV IV IV IV	9% Gan % Gan lius Marbl 42. • Fayett 1-3 4-4	ne: 6- ne: 18 e. F K eville Rebc Off D 1 2 0	23 4 23 4 23 4 23 4 23 4 23 4 23 4 23 4 23 4 23 4 24 5 6 8 8 1 1	In Paint 30 24 SL 54 • Bud PF 2 2 2	T/ 7 1 core ti ti ead ch Wal	65 65 7 1 65 97 1 1 2	Chanco 5 5 time d - 6 Arei 7 3 0 2	Bilk Bilk Bilk Bilk Bilk Bilk Bilk Bilk	R east eak 6 .0 	2 Bench 12 7 Min 18 24 28
3FG % Ist Half: 2-7 28.69 FT % Ist Half: 6-8 75.09 Officials: Keith Kimble, Joe Linds Technical fouls: Technical fouls: Arkansas-Makh Attendance: 11315 Score by periods Texas A&M Larget lead - ARK 2nd-00:12, TA&M 2n Largets lead - ARK by 12 1st-00:24 ARK led for 31:34. TA&M led for 04 Georgia 65 • 16-12,6-55 # 12 Matthew-Alexander M 23 Braelen Bridges 00 Terry Roberts 03 Kario Qquendo	6 2ncc ay,Ter ay,Ter lat 33 24 d-00:33 24 d-00:35 C SEC 0 f c g	i half: 4 i half: 12 rry Oglest hell. Texa 23 5 38 6 4. b 8 2nd-ame was t 655 Feb. 2 Total FG-FGA FG-FGA 1-3 2-7 2-9 7-18 7-18		% Gan % Gan lius Marbl 42. RKANSA : Fayett FT-FTA 1-3 4-4 0-0 0-5 4-5	ne: 6- ne: 18 e. F F F F F F F T T S S S S S S S S S S S	23 Points ARK 7A&M 23 Points ARK 43 43 43 43 43 43 43 43 44 5 6 8 1 1 2 2 2	In Paint 30 24 54 54 9 Bud PF 2 2 2 2 2	T/ 77 1 core ti ead ch Wal TP 3 8 4 20	65 65 67 67 67 67 67 1 1 2 1	Chance 5 6 5 time d - 6 9 Aret 70 3 0 2 2	e Breining Birthersen Breining Birthersen Breining Birthersen Breining Birthersen Breining Birthersen Birthers	ast eak 6 .0 	2 Bench 12 7 Min 18 24 28 34
3FG % Ist Half: 2-7 28.69 FT % Ist Half: 6-8 75.09 Officials: Keith Kimble, Joe Linds Technical fouls: Arkansas-Makh Attendance: 11315 Score by periods Arkansas Texas A&M Last FG - ARK 2nd-00:12, TA&M 2n Last FG - ARK 2nd-00:12, TA&M 2n Campes Lad - ARK by 12 1st-00:26 ARK led for 31:34. TA&M led for 04 Campes Lad - ARK by 12 1st-00:26 ARK led for 31:34. TA&M led for 04 Campes Lad - ARK by 12 1st-00:26 ARK led for 31:34. TA&M led for 04 Campes Lad - ARK by 12 1st-00:26 ARK led for 31:34. TA&M led for 04 Campes Lad - ARK by 12 1st-00:26 ARK led for 31:34. TA&M led for 04 Campes Lad - ARK by 12 1st-00:26 ARK led for 31:34. TA&M led for 04 Campes Lad - ARK by 12 1st-00:26 ARK led for 31:34. TA&M led for 04 Campes Lad - ARK by 12 1st-00:26 ARK led for 31:34. TA&M led for 04 Campes Lad - ARK by 12 1st-00:26 ARK led for 31:34. TA&M led for 04 Campes Lad - ARK by 12 1st-00:26 ARK led for 31:34. TA&M led for 04 Campes Lad - ARK by 12 1st-00:26 ARK led for 31:34. TA&M led for 04 Campes Lad - ARK by 12 1st-00:26 ARK led for 31:34. TA&M led for 04 Campes Lad - ARK by 12 1st-00:26 ARK led for 31:34. TA&M led for 04 Campes Lad - ARK by 12 1st-00:26 ARK led for 31:34. TA&M led for 04 Campes Lad - ARK by 12 1st-00:26 ARK led for 31:34. TA&M led for 04 Campes Lad - ARK by 12 1st-00:26 ARK led for 31:34. TA&M led for 04 Campes Lad - ARK by 12 1st-00:26 ARK led for 31:34. TA&M led for 04 Campes Lad - ARK by 12 1st-00:26 ARK led for 31:34. TA&M led for 04 Campes Lad - ARK by 12 1st-00:26 ARK led for 31:34. TA&M led for 04 Campes Lad - ARK by 12 1st-00:26 ARK led for 31:34. TA&M led for 04 Campes Lad - ARK by 12 1st-00:26 ARK led for 31:34. TA&M led for 04 Campes Lad - ARK by 12 1st-00:26 ARK led for 31:34. TA&M led for 04 Campes Lad - ARK by 12 1st-00:26 ARK led for 31:34. TA&M led for 04 Campes Lad - ARK by 12 1st-00:26 ARK led for 31:34. TA&M led for 04 Campes Lad - ARK by 12 1st-00:26 ARK led for	6 2ncc ay,Ter ay,Ter 1st 33 24 	I half: 4 half: 12 Try Oglest hell. Texa 23 2 38 4 by 8 2nd-me was t 655 Feb. 2 Total FG-FGA 1-3 2-7 2-9 7-18 3-7		% Gan % Gan lius Marbl 42. Fayett FT-FTA 1-3 4-4 0-0 4-3 3-4	ne: 6- ne: 18 e. F A S eville Rebo Off D 1 2 0 0 0 0	23 23 23 23 23 23 23 24 23 24 24 24 24 24 24 24 24 24 24	In Paint 30 24 54 54 9 But 24 9 But 24 9 But 22 2 2 2 2 2 2 2 2 2	T/ 77 1 core ti ead ch Wal Wal Wal 20 10	A A A C A	Chance 5 6 5 time d - 6 9 Aret 70 3 0 2 2 1	e Breining Bres. times Blk 0 0 0 0 0 0 0 0 0	ast eak 6 .0 Stl 0 0 0 0 0 0	ebounds 2 Bench 12 7 7 <u>Min</u> 18 24 28 24 24 24 24
3FG % Ist Half: 2-7 28.69 FT % Ist Half: 6-8 75.09 Officials: Keith Kimble, Joe Linds Technical fouls: Technical fouls: Arkansas-Makh Attendance: 11315 Score by periods Texas A&M Larget lead - ARK 2nd-00:12, TA&M 2n Largets lead - ARK by 12 1st-00:24 ARK led for 31:34. TA&M led for 04 Georgia 65 • 16-12,6-55 # 12 Matthew-Alexander M 23 Braelen Bridges 00 Terry Roberts 03 Kario Qquendo	6 2ncc ay,Ter ay,Ter 1st 33 24 	i half: 4 i half: 12 rry Oglest hell. Texa 38 4. b b 8 2nd- me was t 655 Feb. 2 Total FG-FGA 1-3 2-7 2-9 7-18 3-6		% Gan % Gan lius Marbl 42. FT-FTA 1-3 4-4 0-0 4-5 3-4	ne: 6: ne: 18 e. F F Kebco Off D 1 2 0 0 1 1 2 0 0 1	23 Points RRK ARK ARK ARK ARK ARK ARK ARK	In Paint 30 24 54 54 9 But 24 54 9 But 22 2 2 2 2 2 2 2 2 4	T/ 7/ 1 core ti eead ch Wal TP 3 8 4 20 10 12	65 65 7 7 65 7 7 1 1 2 1 1 0	Chanco 5 6 5 time d - 6 9 Are 3 0 2 2 1 0	e Bre 1 es. times B lk 0 0 0 0 0 0 0 0 0 0 0 0 0	ast eak 6 .0 .1 0 0 0 0 0 0 0 0 0	Bench 12 7 7 Min 8 18 24 28 34 24 24 27 27
3FG % Ist Half: 2-7 28.69 FT % Ist Half: 6-8 75.09 Officials: Keink Kimble, Joe Linds Technical fouls: Arkansas Texas A&M Last FG - ARK 2nd-00:12, TA&M 2n Largest lead - ARK by 12 1st-00:24 ARK led for 31:34, TA&M led for 04 Georgia 65 • 16-12,6-52 #* Player 12 Matthew-Alexander M 38 Traelen Bridges 00 To Terry Roberts 03 Kario Oquendo 11 Justin Hill 13 Abdur-Rahim	6 2ncc ay,Ter ay,Ter 1st 33 24 	I half: 4 half: 12 rry Ogleschell. Texa 23 38 4 by 8 2nd- me was t 65 Feb. 2 Total FG-FGA 1-3 2-7 2-9 7-18 3-7 3-6 0-0		% Gan % Gan lius Marbl 42. 42. FT-FTA F3 4.4 0-0 4-5 3-4 4-5 4-5 0-0	ne: 6. e. sec reville Rebo Off D 1 2 0 0 0 1 0 0 1 0 0 1 0 0 1 0 0 1 0 0 1 0 0 1 0 0 0 0 0 0 0 0 0 0 0 0 0	23 -12 SC 81 Points Rak	In Paint 30 24 5 L L 42 5 4 5 4 5 2 2 2 2 2 2 4 0	T/ 77 1 core ti ead ch Wal Wal Wal Wal 0 10 12 0 5	0 C 1 1 1 1 1 1 1 5 5 7 7 1 1 1 2 1 1 0 0 0	Chanco 5 6 5 time d - 6 5 time d - 6 7 7 7 8 7 8 7 8 7 8 7 8 7 8 7 8 7 8 7	e Bre 1 es. times B lk 0 0 0 0 0 0 0 0 0 0 0 0 0	R eak 6 0 0 1 0 0 0 0 0 0 0 0 0 0 0 0 0 0 0 0	Bench 12 7 Min 18 24 28 34 24 24 24 24 24 27 13
3FG % Ist Half: 2-7 28.69 FT % Ist Half: 6-8 75.09 Officials: Keith Kimble, Joe Linds Technical fouls: Arkansas-Makh Attendance: 11315 Score by periods Arkansas Arkansas Texas A&M Texas A&M Last FG - ARK 2nd-00:12, TA&M 2n Largest lead - ARK by 1 st-00:26 ARK leid of 31:34. TA&M leid for 0 Georgia 65 • 16-12,6-5 Georgia 65 • 16-12,6-5 # Player 12 Matthew-Alexander M 12 Matthew-Alexander M 3 Braelen Bridges 00 Terry Roberts 3 Kario Oquendo 11 Justin Hill 13 babdur-Rahim 13 saun Holt 03 Sarao Oxon Etter 5 Frank Anselem	6 2ncc ay,Ter ay,Ter 1st 33 24 	Ihafi: 4 Ihafi: 12 23 23 23 4 4 1by 8 2nd- 4 4 by 8 2nd- 4 4 by 8 2nd- 6 5 5 6 5 7 6 5 7 - 13 2-7 7 - 18 3-7 2-9 7-18 3-7 2-9 7-18 3-7 2-9 0-0 0 0-0	-5 80.0 -14 85.7 -35 A&M-Ju 	% Gan % Gan lius Marbl 42.	ne: 6-6- e. 18 e. S S Ceville Rebco Off D 1 2 0 0 1 2 0 0 1 0 0 3 0	23	In Paint 30 24 S L L L L L L L L L L L L L L L L L L	T/ 77 1 core ti ead ch Wal Wal Wal Wal Wal 0 10 10 12 0 5 0	A A A A C A A C A C C C C C C C C C C C C C	Chance 5 5 time d - 6 5 time d - 6 7 7 7 8	e Bre es. ttimes Blk 0 0 0 0 0 0 0 0 0 0 0 0 0 0 0 0 0 0	R eak 6 .0 .0 	Ebounds 2 Bench 12 7 Min 18 24 24 27 2 2 13 9
3FG % Ist Half: 2-7 28.69 FT % Ist Half: 6-8 75.09 Officials: Keith Kimble,Joe Linds Technical fouls: Arkansas-Makh Attendance: 11315 Score by periods Arkansas Texas A&M Largest lead - ARK pri 20:12, TA&M 20 Largest lead - ARK pri 20:12, TA&M 20 Largest lead - ARK pri 20:12, TA&M 20 Largest lead - ARK pri 20:12, TA&M 20 ARK leid for 31:34. TA&M leid for 04 CGAME 28 E Player 12 Matthew-Alexander M 3 Bradelen Bridges 0 Terry Roberts 3 Saf Kairo Oquendo 1 Justin Hill Jabri Abdur-Rahim Maxon Etter 13 Jaxon Etter 13 Jaxon Etter 13	6 2ncc ay,Ter ay,Ter 1st 33 24 	Ih haif: 4 I haif: 12 23 2 38 0 4, y 38 4, y 38 6 5 7 7 6 5 7 7 7 7 3-7 3-7 3-7 3-6 0-0 0-0 0-0 0-0	-5 80.0 -14 85.7 -14 85.7 -15 -15 -15 -15 -15 -15 -15 -15 -15 -15	% Gan % Gan lius Marbl 42. FT-FTA 1-3 4-4 0-0 5-6 0-0 5-6 0-0	ne: 6. e. 18 e. S eville Off D 1 2 0 0 0 0 1 0 0 0 0 1 0 0 0 0 0 0 0	23 44 5 6 6 8 1 1 1 2 1 <th1< th=""> <th1< th=""> <th1< th=""></th1<></th1<></th1<>	In Paint 30 24 54 54 9 Bud PF 2 2 2 2 2 2 2 2 2 2 2 2 2 2 2 2 2 2	T/ 77 1 core ti ead ch Wal TP 3 8 4 20 10 12 0 5 0 0 0	A 0 0 0 0 0 0 0 0 0 0 0 0 0 0 0 0 0	Chance 5 time d - 6 5 time d - 6 7 7 8 7 8 7 8 7 8 7 8 7 8 7 8 7 8 7 8	e Bre es. ttimes Blk 0 0 0 0 0 0 0 0 0 0 0 0 0 0 0 0 0 0 0	east eask 6 .0 Stl 0 0 0 0 0 0 0 0 0 0 0 0 0 0 0 0 0 0 0	ebounds 2 Bench 12 7 Min 18 24 24 34 24 24 34 24 27 2 13 39 4
3FG % Ist Half: 2-7 28.69 FT % Ist Half: 6-8 75.09 Officials: Keink Kimble, Joe Linds Technical fouls: Arkansas Texas A&M Score by periods Arkansas Texas A&M Last FG - ARK 2nd-00:12, TA&M 2n Largest lead - ARK by 12 Ist-00:24, TA&M 2n Largest lead - ARK by 12 Ist-00:26 ARK led for 31:34, TA&M led for 64 AKK led for 31:34, TA&M led for 64 Georgia 65 • 16-12,6-59 # Player 12 Matthew-Alexander M 3 30 Terry Roberts 3 31 Justin Hill 3 Justin Holt 32 Frank Anselem Jaxon Etter 13 33 Mardrez McBride 5 Jaxin Jingram	6 2ncc ay,Ter ay,Ter 1st 33 24 	Ih haif: 4 I haif: 12 23 2 38 0 4, y 38 4, y 38 6 5 7 7 6 5 7 7 7 7 3-7 3-7 3-7 3-6 0-0 0-0 0-0 0-0	-5 80.0 -14 85.7 -14 85.7 -15 -15 -15 -15 -15 -15 -15 -15 -15 -15	% Gan % Gan lius Marbl 42. FT-FTA 1-3 4-4 0-0 5-6 0-0 5-6 0-0	ne: 6- ne: 18 e. S seville Rebo Off D 1 2 0 0 0 1 0 0 0 1 0 0 0 0 0 0 0 0 0 0 0 0 0	23 - 22 81 Points RRK FA&M 243 4 2 4 3 4 4 5 2 1 1 2 2 1 1 2 3 1 1 2 3 1 1 2 3 1 1 2 5 1 1 1 0 0 0	In Paint 30 24 54 54 9 Bud PF 2 2 2 2 2 2 2 2 2 2 2 2 2 2 2 2 2 2	T/ 77 1 core ti ead ch Wal TP 3 8 4 20 10 12 0 5 0 0 0	A 0 0 0 0 0 0 0 0 0 0 0 0 0 0 0 0 0	Chance 5 6 5 time d - 6 9 7 8 7 8 7 8 7 8 7 8 7 8 7 8 7 8 7 8 7	e Bre es. ttimes Blk 0 0 0 0 0 0 0 0 0 0 0 0 0 0 0 0 0 0 0	east eask 6 .0 Stl 0 0 0 0 0 0 0 0 0 0 0 0 0 0 0 0 0 0 0	ebounds 2 Bench 12 7 Min 18 24 24 34 24 24 34 24 27 2 13 39 4
3FG % Ist Half: 2-7 28.69 FT % Ist Half: 6-8 75.09 Officials: Keith Kimble,Joe Linds Technical fouls: Arkansas-Makh Attendance: 11315 Score by periods Arkansas Texas A&M Largest lead - ARK pri 20:12, TA&M 20 Largest lead - ARK pri 20:12, TA&M 20 Largest lead - ARK pri 20:12, TA&M 20 Largest lead - ARK pri 20:12, TA&M 20 ARK leid for 31:34. TA&M leid for 04 CGAME 28 E Player 12 Matthew-Alexander M 3 Bradelen Bridges 0 Terry Roberts 3 Saf Kairo Oquendo 1 Justin Hill Jabri Abdur-Rahim Maxon Etter 13 Jaxon Etter 13 Jaxon Etter 13	6 2ncc ay,Ter ay,Ter 1st 33 24 	Ihafi: 4 Ihafi: 12 2ad Tr 23 E 38 C 4 by 8 2nd- taby 8	-5 80.0 -14 85.7 -14 85.7 -15 85.7 -14 85.7 -15 -15 -15 -15 -15 -15 -15 -15 -15 -15	% Gan % Gan lius Marbl 42. ■ Fayett ■ F-FTA 4-4 0-0 - Fayett ■ 4-5 3-4 4-5 3-4 4-5 3-4 0-0 5-6 0-0 0-0 0-0 0-0	Rebo Off D 1 2 0 0 1 0 0 0 0 0 0 0 0 0 0 0 0 0 0 0	12 50 23 - 43 - 43 - - - <td>In Paint 30 24 54 54 9 Bud PF 2 2 2 2 2 2 2 2 2 4 0 0 1 2 2 2</td> <td>T/ 77 1 core ti ead ch Wal Wal Wal Wal Wal Va 10 10 12 0 5 0 0 0 3 3</td> <td>A 0 0 0 0 0 0 0 0 0 0 0 0 0 0 0 0 0 0 0</td> <td>Chance 5 6 5 time d - 6 5 time d - 6 7 7 7 8 7 7 7 7 7 7 7 7 7 7 7 7 7</td> <td>e Broom Broo</td> <td>ast eak 6 .0 0 0 0 0 0 0 0 0 0 0 0 0 0 0 0 0 0</td> <td>Min 18 2 3 3 3 4 2 17 3</td>	In Paint 30 24 54 54 9 Bud PF 2 2 2 2 2 2 2 2 2 4 0 0 1 2 2 2	T/ 77 1 core ti ead ch Wal Wal Wal Wal Wal Va 10 10 12 0 5 0 0 0 3 3	A 0 0 0 0 0 0 0 0 0 0 0 0 0 0 0 0 0 0 0	Chance 5 6 5 time d - 6 5 time d - 6 7 7 7 8 7 7 7 7 7 7 7 7 7 7 7 7 7	e Broom Broo	ast eak 6 .0 0 0 0 0 0 0 0 0 0 0 0 0 0 0 0 0 0	Min 18 2 3 3 3 4 2 17 3

 FG % 1st Half:
 8-22
 36.4%
 2nd half:
 11-30
 36.7%
 Game:
 19-52
 36.5%

 3FG % 1st Half:
 2-5
 40.0%
 2nd half:
 4-13
 30.8%
 Game:
 6-18
 33.3%

 FT % 1st Half:
 5-7
 71.4%
 2nd half:
 16-20
 80.0%
 Game:
 21-27
 77.8%

Arkansas 97 • 19-9,8-7 SEC

Arl	kansas 97 • 19-9,8-7 SE	С												
		Total	3-Ptr		Reb	oun	ds							
##	Player	FG-FGA	FG-FGA	FT-FTA	Off	Def	Tot	PF	TP	Α	то	Blk	Stl	Min
13	Jordan Walsh f	2-6	1-3	4-5	0	7	7	3	9	0	0	0	2	21
15	Makhi Mitchell f	3-4	0-0	1-1	1	4	5	2	7	4	0	1	1	24
00	Anthony Black	5-7	0-1	0-2	0	4	4	2	10	8	0	0	2	31
03	Nick Smith Jr.	9-14	5-8	3-4	0	1	1	3	26	2	1	0	0	28
04	Davonte Davis	2-2	0-0	0-0	0	1	1	2	4	3	2	0	0	29
01	Ricky Council IV	9-16	3-6	1-2	1	2	3	1	22	4	0	1	2	28
05	Joseph Pinion	2-2	2-2	0-0	0	0	0	1	6	0	0	0	0	4
11	Jalen Graham	3-4	0-0	2-5	0	5	5	1	8	2	2	2	0	18
12	Barry Dunning Jr.	0-1	0-0	0-0	0	0	0	0	0	0	0	0	0	3
21	Cade Arbogast	0-0	0-0	0-0	0	0	0	0	0	0	0	0	0	1
22	Makhel Mitchell	1-1	0-0	0-0	1	3	4	3	2	1	0	0	0	8
23	Derrian Ford	0-0	0-0	0-0	0	2	2	0	0	2	0	0	0	4
45	Lawson Blake	1-1	0-0	1-3	0	0	0	0	3	0	0	0	0	1
	Team				1	0	1							
	Totals	37-58	11-20	12-22	4	29	33	18	97	26	5	4	7	200
3FG	6 % 1st Half: 3-9 33.3% 2r	d half: 18 d half: 8 d half: 10	11 72.7	% Gan	ne: 3 ne: 1 ne: 1	1-20	55	.0%						Deadball ebounds 5
	tials: Rob Rorke,K.B. Burdett Jr,E													

Technical fouls: Georgia-None. Arkansas-None. Attendance: 19200

Score by periods
 1st
 2nd
 Total

 23
 42
 65

 43
 54
 97
 Georgia Arkansas

 Off
 2nd
 Fast

 T/O
 Chance
 Break

 6
 8
 15

 20
 7
 10
 Points Paint UGA 24 ARK 40 Score tied - 1 time. Lead changed - 2 times.

Bench 20 41

Last FG - UGA 2nd-00:02, ARK 2nd-00:27. Largest lead - UGA by 1 1st-18:39, ARK by 35 2nd-00:27. UGA led for 00:20. ARK led for 39:23. Game was tied for 00:17.



<u>RKANSAS RAZORBACKS</u> A

A

Fast Break Bench 11 27 6 33



Arkansas 83 • 19-10,8-8 SEC

2022-23 YEAR IN REVI

				Total	3-Ptr		Ret	ooun	ds							
##	Player			FG-FGA	FG-FGA	FT-FTA	Off	Def	Tot	PF	TP	Α	то	Blk	Stl	Min
13	Jordan Walsh		f	2-7	0-1	0-0	1	6	7	5	4	1	1	0	3	34
15	Makhi Mitchell		f	0-2	0-0	0-0	2	0	2	2	0	2	3	2	0	13
00	Anthony Black		g	2-7	0-1	3-4	1	1	2	5	7	2	3	0	3	16
03	Nick Smith Jr.		g	9-23	2-3	4-5	1	5	6	4	24	1	0	0	2	40
04	Davonte Davis		g	8-15	3-4	2-3	1	4	5	3	21	0	0	0	0	39
01	Ricky Council IV			5-9	0-1	10-14	0	1	1	2	20	0	2	0	2	30
05	Joseph Pinion			0-0	0-0	0-0	0	0	0	0	0	0	0	0	0	1
11	Jalen Graham			1-3	0-0	0-0	1	1	2	2	2	0	1	3	1	9
22	Makhel Mitchell			2-4	0-0	1-3	2	6	8	2	5	0	1	1	1	18
23	Derrian Ford			0-0	0-0	0-0	0	0	0	0	0	0	0	0	0	0+
	Team						4	0	4							
	Totals			29-70	5-10	20-29	13	24	37	25	83	6	11	6	12	200
3FC	5 % 1st Half: 14-35 5 % 1st Half: 1-3 7 % 1st Half: 8-9	33.3%	2nc		-35 42.9 -7 57.1 -20 60.0	% Gan		29-70 5-10 20-29	50	.4% .0% .0%						Deadball Bebounds 3

FT % 1st Half: 8-9 88.9% 2nd half: 12-20 60.0% Game: 20-29 69.0%

Alabama 86 • 25-4,15-1 SEC

				Total	3-Ptr		Rel	ooun	ds							
##	Player			FG-FGA	FG-FGA	FT-FTA	Off	Def	Tot	PF	TP	Α	то	Blk	Stl	Min
15	Noah Clowney		f	3-8	0-2	4-5	2	11	13	3	10	2	3	1	2	30
24	Brandon Miller		f	8-15	1-6	7-7	0	6	6	3	24	0	3	1	0	38
14	Charles Bediako		с	3-4	0-0	0-0	4	6	10	5	6	0	0	1	0	19
00	Jaden Bradley		g	0-3	0-0	0-0	0	0	0	0	0	0	0	0	1	7
01	Mark Sears		g	2-7	0-4	9-10	2	0	2	3	13	2	2	0	1	34
03	Rylan Griffen			1-3	0-2	1-2	1	0	1	1	3	1	2	0	1	17
05	Jahvon Quinerly			7-14	1-4	1-1	1	2	3	1	16	7	3	0	0	28
10	Dom Welch			2-2	1-1	2-2	0	2	2	3	7	0	1	1	0	7
23	Nick Pringle			3-3	0-0	1-3	0	4	4	2	7	0	1	0	0	7
25	Nimari Burnett			0-5	0-3	0-0	1	2	3	0	0	1	1	0	1	13
	Team						3	1	4				1			
	Totals			29-64	3-22	25-30	14	34	48	21	86	13	17	4	6	200
3FG	6 % 1st Half: 10-30 6 % 1st Half: 1-10 7 % 1st Half: 7-9	10.0% 2	nd		-34 55.9 12 16.7 -21 85.7	'% Gan	ne: 2 ne: ne: 2	3-22	13	.3% .6% .3%						Deadball ebounds 2

Officials: Owen Shortt, Steven Anderson, Terry Oglesby Technical fouls: Arkansas-None. Alabama-None. Attendance: 13474

Score by periods	1st	2nd	Total		In	Off	2nd	Fa
Arkansas	37	46	83	Points	Paint	T/0	Chance	
Alabama	28	58	86	ARK BAMA	38 52	15 7	15 15	1

Largest lead - ARK by 11 1st-03:18, BAMA by 12 2nd-05:53. ARK led for 22:03. BAMA led for 15:05. Game was tied for 02:52.

GAM	E 31	ų	VV	#23/RV Kentucky #RV/ ARKANSAS	40 36		88 79	70	
	.03	- 113.	Mar. 4	, 2023 • Fayetteville,	Ark.	• Bud V	Valton	Arena	

Kentucky 88 • 21-10,12-6 SEC

ntucky 00 • 21-	10,12-	0 3	LC												
			Total	3-Ptr		Ret	ooun	lds .							
Player			FG-FGA	FG-FGA	FT-FTA	Off	Def	Tot	PF	TP	Α	TO	Blk	Stl	Min
Jacob Toppin		f	6-9	2-3	7-8	0	4	4	3	21	3	4	1	1	38
Chris Livingston		f	0-5	0-3	1-4	0	9	9	4	1	1	4	1	1	34
Oscar Tshiebwe		f	5-11	0-0	2-2	4	9	13	5	12	1	1	0	1	27
CJ Fredrick		g	0-2	0-2	2-2	0	0	0	0	2	4	0	0	1	15
Antonio Reeves		g	12-17	2-4	11-11	0	1	1	4	37	2	1	0	0	40
Adou Thiero			2-6	0-2	3-6	3	2	5	2	7	2	2	0	1	24
Daimion Collins			2-2	0-0	0-0	1	1	2	5	4	1	0	1	0	5
Lance Ware			2-2	0-0	0-0	1	4	5	3	4	0	2	1	0	17
Team						1	1	2				1			
Totals			29-54	4-14	26-33	10	31	41	26	88	14	15	4	5	200
6 % 1st Half: 15-29 6 % 1st Half: 1-6 7 % 1st Half: 9-9	16.7%	2nd	half: 3	-8 37.5	% Gan	ne:	4-14	28	.6%						Deadball ebounds 4
	Player Jacob Toppin Chris Livingston Oscar Tshiebwe CJ Fredrick Antonio Reeves Adou Thiero Daimion Collins Lance Ware Team Totals % 1st Half: 15-29 % 1st Half: 1-6	Player Jacob Toppin Chris Livingston Oscar Tshiebwe CJ Fredrick Antonio Reeves Adou Thiero Daimion Collins Lance Ware Team Totals % 1st Half: 15-29 51.7% % 1st Half: 1-6 16.7%	Player Jacob Toppin r Chris Livingston f Oscar Tshiebwe f CJ Fredrick g Antonio Reeves g Adou Thiero Daimion Collins Lance Ware Team Totals '% 1st Half: 15-29 51.7% 2nc '% 1st Half: 1-6 16.7% 2nc	Player FG-FGA Jacob Toppin f 6-9 Chris Livingston f 0-5 Oscar Tshiebwe f 5-11 CJ Fredrick g 0-2 Antonio Reeves g 12-17 Adou Thiero 2-6 Daimion Collins 2-2 Lance Ware 2-2 Team	Total 3-Ptr Player FG-FGA FG-FGA Jacob Toppin f 6-9 2-3 Chris Livingston f 0-5 0-3 Oscar Tshiebwe f 5-11 0-0 CJ Fredrick g 0-2 0-2 Antonio Reeves g 12-17 2-4 Adou Thiero 2-6 0-2 Daimion Collins 2-2 0-0 Lance Ware 2-2 0-0 Totals 29-54 4-14 % 1st Half: 15-29 51.7% 2nd half: 14-25 56.0	Total 3-Ptr Player FG-FGA FG-FGA FT-FTA Jacob Toppin f 6-9 2-3 7-8 Chris Livingston f 0-5 0-3 1-4 Oscar Tshiebwe f 5-11 0-0 2-2 CJ Fredrick g 0-2 0-2 2-2 Antonio Reeves g 12-17 2-4 11-11 Adou Thiero 2-6 0-2 3-6 Daimion Collins 2-2 0-0 0-0 Lance Ware 2-2 0-0 0-0 Totals 29-54 4-14 26-33 % 1st Half: 15-29 51.7% 2nd half: 14-25 56.0% Gan % 1st Half: 1-6 16.7% 2nd half: 3-8 3.75% Gan	Total 3-Ptr Ret Player FG-FGA FG-FGA	Total 3-Ptr Rebour Player FG-FGA FG-FGA FT-FTA Off Def Jacob Toppin f 6-9 2-3 7-8 0 4 Chris Livingston f 0-5 0-3 1-4 0 9 Oscar Tshiebwe f 5-11 0-0 2-2 4 9 CJ Fredrick g 0-2 0-2 0 0 2-2 4 9 Antonio Reeves g 12-17 2-4 11-11 0 1 Adou Thiero 2-6 0-2 3-6 3 2 Daimion Collins 2-2 0-0 0-0 1 4 Team 29-54 4-14 26-33 10 31 *0 Ist Half: 15-29 51.7% 2nd half: 14-25 56.0% Game: 29-54 *0 Ist Half: 1-6 16.7% 2nd half: 3-8 3.75% Game: 4-14	Total 3-Ptr Rebounds Player FG-FGA FG-FGA FT-FTA Off Def Tot Jacob Toppin f 6-9 2-3 7-8 0 4 4 Chris Livingston f 0-5 0-3 1-4 0 9 9 Oscar Tshiebwe f 5-11 0-0 2-2 4 9 13 CJ Fredrick g 0-2 0-2 0 0 0 1 1 Antonio Reeves g 12-17 2-4 11-11 0 1 1 Adou Thiero 2-6 0-2 3-6 3 2 5 Daimion Collins 2-2 0-0 0-0 1 1 2 Totals 29-54 4-14 26-33 10 31 41 '% 1st Half: 15-29 51.7% 2nd half: 14-25 56.0% Game: 29-54 53 '% 1st Half: 1-6 16.7% <td< td=""><td>Total 3-Ptr Rebounds Player FG-FGA FG-FGA</td><td>$\begin{array}{c c c c c c c c c c c c c c c c c c c$</td><td>$\begin{array}{c c c c c c c c c c c c c c c c c c c$</td><td>$\begin{array}{c c c c c c c c c c c c c c c c c c c$</td><td>$\begin{array}{c c c c c c c c c c c c c c c c c c c$</td><td>$\begin{array}{c c c c c c c c c c c c c c c c c c c$</td></td<>	Total 3-Ptr Rebounds Player FG-FGA FG-FGA	$\begin{array}{c c c c c c c c c c c c c c c c c c c $	$\begin{array}{c c c c c c c c c c c c c c c c c c c $	$\begin{array}{c c c c c c c c c c c c c c c c c c c $	$\begin{array}{c c c c c c c c c c c c c c c c c c c $	$\begin{array}{c c c c c c c c c c c c c c c c c c c $

Arkansas 79 • 19-12,8-10 SEC

			Total	3-Ptr		Reb	ooun	ds							
##	Player		FG-FGA	FG-FGA	FT-FTA	Off	Def	Tot	PF	TP	Α	TO	Blk	Stl	Min
15	Makhi Mitchell	f	1-2	0-0	0-0	1	0	1	2	2	1	0	0	0	18
22	Makhel Mitchell	f	0-5	0-0	0-0	4	1	5	3	0	0	1	0	0	15
00	Anthony Black	g	3-10	1-3	7-12	2	6	8	3	14	4	1	1	1	34
03	Nick Smith Jr.	g	10-23	3-8	2-4	1	2	3	3	25	6	3	1	4	35
04	Davonte Davis	g	3-5	2-3	0-0	0	2	2	5	8	0	0	0	0	20
01	Ricky Council IV		3-11	0-2	10-12	1	3	4	4	16	1	1	0	0	34
05	Joseph Pinion		0-0	0-0	0-0	0	0	0	1	0	0	0	0	1	3
11	Jalen Graham		1-2	0-0	0-0	0	0	0	0	2	0	0	0	0	2
13	Jordan Walsh		4-12	1-6	1-3	3	4	7	3	10	2	0	1	2	31
20	Kamani Johnson		0-0	0-0	2-3	3	0	3	2	2	0	0	0	1	8
23	Derrian Ford		0-0	0-0	0-0	0	0	0	0	0	0	0	0	0	0+
	Team					2	0	2							
	Totals		25-70	7-22	22-34	17	18	35	26	79	14	6	3	9	200
3FG FT	% 1st Half: 2-8 25.0%	2nd 2nd	i half: 11 i half: 5- i half: 16	14 35.7	% Gan	ne: 2 ne: 2 ne: 2	7-22	31	.8%						Deadball ebounds 9

Officials: Rob Rorke,K.B. Burdett Jr.,Don Daily Technical fouls: Kentucky-Lance Ware. Arkansas-Davonte Davis 2.

 1st
 2nd
 Total

 40
 48
 88

 36
 43
 79
 Score by periods
 Off
 2nd
 Fast

 T/O
 Chance
 Break
 Bench

 7
 17
 6
 15

 15
 7
 13
 30
 In Points UK ARK Paint 36 26 Kentucky Arkansas Score tied - 2 times. Lead changed - 3 times.

Last FG - UK 2nd-00:52, ARK 2nd-00:21. Largest lead - UK by 14 2nd-01:41, ARK by 3 1st-19:14. UK led for 35:37. ARK led for 01:15. Game was tied for 03:08.



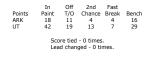
Arkansas 57 • 19-11,8-9 SEC

			Total	3-Ptr		Rel	boun	ds							
##	Player		FG-FGA	FG-FGA	FT-FTA	Off	Def	Tot	PF	TP	Α	то	Blk	Stl	Min
13	Jordan Walsh	f	0-4	0-1	1-2	0	4	4	4	1	1	2	0	2	24
15	Makhi Mitchell	f	0-2	0-0	2-2	1	2	3	0	2	1	0	1	0	17
00	Anthony Black	g	6-9	1-2	0-2	3	2	5	1	13	1	6	0	2	34
03	Nick Smith Jr.	g	3-13	1-6	5-6	0	0	0	2	12	2	2	0	0	29
04	Davonte Davis	g	5-12	3-7	0-0	1	5	6	3	13	2	2	1	3	39
01	Ricky Council IV		3-7	2-4	3-6	0	4	4	3	11	1	3	0	0	19
05	Joseph Pinion		1-2	1-2	0-0	0	0	0	0	3	0	0	0	0	3
11	Jalen Graham		0-0	0-0	0-0	0	0	0	0	0	0	0	0	0	3
20	Kamani Johnson		0-0	0-0	0-2	1	2	3	2	0	0	0	0	0	12
22	Makhel Mitchell		0-0	0-0	0-0	0	0	0	5	0	0	1	2	0	11
23	Derrian Ford		0-0	0-0	2-2	0	0	0	1	2	0	0	0	0	9
	Team					3	4	7							
	Totals		18-49	8-22	13-22	9	23	32	21	57	8	16	4	7	200
F			half: 4- half: 10	12 33.3 -18 55.6		ne: ne: 1			.4% .1%					K	ebounds 5
Те	nnessee 75 • 22-8,11-6	5 5		2 Dtr		Dol		de							
		; s	Total	3-Ptr			boun		DE	то	٨	то	DIL	c+1	Min
##	Player		Total FG-FGA	FG-FGA		Off	Def	Tot		TP	<u>A</u>		Blk		Min
##	Player Jonas Aidoo	f	Total FG-FGA 4-6	FG-FGA 0-0	0-0	Off 1	Def 2	Tot 3	2	8	2	0	0	1	30
## 00 13	Player Jonas Aidoo Olivier Nkamhoua	f f	Total FG-FGA 4-6 7-12	FG-FGA 0-0 0-3	0-0 2-2	Off 1 2	Def 2 5	Tot 3 7	2 0	8 16	2 1	0	0 1	1 0	30 29
## 00 13 05	Player Jonas Aidoo Olivier Nkamhoua Zakai Zeigler	f f g	Total FG-FGA 4-6 7-12 1-1	FG-FGA 0-0 0-3 0-0	0-0 2-2 0-0	Off 1 2 0	Def 2 5 0	Tot 3 7 0	2 0 0	8 16 2	2 1 1	0 0 1	0 1 0	1 0 0	30 29 3
## 00 13 05 15	Player Jonas Aidoo Olivier Nkamhoua Zakai Zeigler Jahmai Mashack	f f g	Total FG-FGA 4-6 7-12 1-1 1-6	FG-FGA 0-0 0-3 0-0 0-1	0-0 2-2 0-0 4-6	Off 1 2 0 0	Def 2 5 0 1	Tot 3 7 0 1	2 0 0 3	8 16 2 6	2 1 1 5	0 0 1	0 1 0 0	1 0 0 4	30 29 3 23
## 00 13 05 15 25	Player Jonas Aidoo Olivier Nkamhoua Zakai Zeigler Jahmai Mashack Santiago Vescovi	f f g	Total FG-FGA 4-6 7-12 1-1 1-6 5-11	FG-FGA 0-0 0-3 0-0 0-1 3-7	0-0 2-2 0-0 4-6 1-2	Off 1 2 0 0 0	Def 2 5 0 1 6	Tot 3 7 0 1 6	2 0 0 3 3	8 16 2 6 14	2 1 1 5 5	0 0 1 1 3	0 1 0 0	1 0 0 4 2	30 29 3 23 39
## 00 13 05 15 25 02	Player Jonas Aidoo Olivier Nkamhoua Zakai Zeigler Jahmai Mashack Santiago Vescovi Julian Phillips	f f g	Total FG-FGA 4-6 7-12 1-1 1-6 5-11 1-3	FG-FGA 0-0 0-3 0-0 0-1 3-7 0-2	0-0 2-2 0-0 4-6 1-2 5-7	Off 1 2 0 0 0 0 1	Def 2 5 0 1 6 4	Tot 3 7 0 1 6 5	2 0 3 3 1	8 16 2 6 14 7	2 1 5 5 3	0 0 1 1 3 2	0 1 0 0 0	1 0 4 2 0	30 29 3 23 39 26
## 00 13 05 15 25 02 11	Player Jonas Aidoo Olivier Nkamhoua Zakai Zeigler Jahmai Mashack Santiago Vescovi Julian Phillips Tobe Awaka	f f g	Total FG-FGA 4-6 7-12 1-1 1-6 5-11 1-3 3-5	FG-FGA 0-0 0-3 0-0 0-1 3-7 0-2 0-0	0-0 2-2 0-0 4-6 1-2 5-7 1-3	Off 1 2 0 0 0 0 1 5	Def 2 5 0 1 6 4 3	Tot 3 7 0 1 6 5 8	2 0 3 3 1	8 16 2 6 14 7 7	2 1 5 3 0	0 0 1 1 3 2 0	0 1 0 0 0 0 0	1 0 4 2 0 0	30 29 3 23 39 26 15
## 00 13 05 15 25 02 11 21	Player Jonas Aidoo Olivier Nkamhoua Zakai Zeigler Jahmai Mashack Santiago Vescovi Julian Phillips Tobe Awaka Kent Gilbert	f f g	Total FG-FGA 4-6 7-12 1-1 1-6 5-11 1-3 3-5 0-0	FG-FGA 0-0 0-3 0-0 0-1 3-7 0-2 0-0 0-0 0-0	0-0 2-2 0-0 4-6 1-2 5-7 1-3 0-0	Off 1 2 0 0 0 1 5 0	Def 2 5 0 1 6 4 3 0	Tot 3 7 0 1 6 5 8 0	2 0 3 3 1 1 0	8 16 2 6 14 7 7 0	2 1 5 5 3 0 0	0 0 1 1 3 2 0 0	0 1 0 0 0 0 0 0	1 0 4 2 0 0 0	30 29 3 23 39 26 15 0+
## 00 13 05 15 25 02 11 21 30	Player Jonas Aidoo Olivier Nkamhoua Zakai Zeigler Jahmai Mashack Santiago Vescovi Julian Phillips Tobe Awaka Kent Gilbert Josiah-Jordan James	f f g	Total FG-FGA 4-6 7-12 1-1 1-6 5-11 1-3 3-5 0-0 3-8	FG-FGA 0-0 0-3 0-0 0-1 3-7 0-2 0-0 0-0 0-0 1-3	0-0 2-2 0-0 4-6 1-2 5-7 1-3 0-0 4-5	Off 1 2 0 0 0 1 5 0 0	Def 2 5 0 1 6 4 3 0 3	Tot 3 7 0 1 6 5 8 0 3	2 0 3 3 1 1 0 4	8 16 2 6 14 7 7 0 11	2 1 5 3 0	0 0 1 1 3 2 0 0 0	0 1 0 0 0 0 0 0 0 0	1 0 4 2 0 0 0 3	30 29 3 23 39 26 15 0+ 29
## 00 13 05 15 25 02 11 21	Player Jonas Aidoo Olivier Nkamhoua Zakai Zeigler Jahmai Mashack Santiago Vescovi Julian Phillips Tobe Awaka Kent Gilbert Josiah-Jordan James Uros Plavsic	f f g	Total FG-FGA 4-6 7-12 1-1 1-6 5-11 1-3 3-5 0-0	FG-FGA 0-0 0-3 0-0 0-1 3-7 0-2 0-0 0-0 0-0	0-0 2-2 0-0 4-6 1-2 5-7 1-3 0-0	Off 1 2 0 0 0 1 5 0	Def 2 5 0 1 6 4 3 0 3 0 3 0	Tot 3 7 0 1 6 5 8 0 3 0 3 0	2 0 3 3 1 1 0	8 16 2 6 14 7 7 0	2 1 5 5 3 0 0 1	0 0 1 1 3 2 0 0	0 1 0 0 0 0 0 0	1 0 4 2 0 0 0	30 29 3 23 39 26 15 0+
## 00 13 05 15 25 02 11 21 30	Player Jonas Aidoo Olivier Nkamhoua Zakai Zeigler Jahmai Mashack Santiago Vescovi Julian Phillips Tobe Awaka Kent Gilbert Josiah-Jordan James	f f g	Total FG-FGA 4-6 7-12 1-1 1-6 5-11 1-3 3-5 0-0 3-8	FG-FGA 0-0 0-3 0-0 0-1 3-7 0-2 0-0 0-0 0-0 1-3	0-0 2-2 0-0 4-6 1-2 5-7 1-3 0-0 4-5	Off 1 2 0 0 1 5 0 0 0 0 0 1	Def 2 5 0 1 6 4 3 0 3	Tot 3 7 0 1 6 5 8 0 3 0 3 0 2	2 0 3 3 1 1 0 4	8 16 2 6 14 7 7 0 11 4	2 1 5 5 3 0 0 1	0 0 1 1 3 2 0 0 0	0 1 0 0 0 0 0 0 0 0	1 0 4 2 0 0 0 3	30 29 3 23 39 26 15 0+ 29 6

Officials: Patrick Evans, Doug Shows, Bart Lenox Technical fouls: Arkansas-None. Tennessee-None. Attendance: 18324

Score by periods 1st 2nd Total
 25
 32
 57

 34
 41
 75
 Arkansas Tennessee



BOX SCORES

[]

57

75

25 22

41

34

Last FG - ARK 2nd-00:18, UT 2nd-00:47. Largest lead - ARK None, UT by 24 2nd-03:30. ARK led for 00:00. UT led for 38:55. Game was tied for 01:05.

	GAME 32			76	RV/ AR Auburn	KANSAS		3 7 33		19 10		76 73	7.	3	7/	Δ.
	SEC NUMBER	V		Mar. 9		Nashvi	lle,	_					\ren	a	-	2
Arl	kansas 76 • 20-12															
				Total	3-Ptr		Re	boun	ds							
¢#	Player			FG-FGA	FG-FGA	FT-FTA	Off	Def	Tot	PF	TP	Α	то	Blk	Stl	Min
20	Kamani Johnson		f	2-2	0-0	0-0	2	1	3	3	4	0	2	0	0	8
00	Anthony Black		g	6-10	0-2	7-9	3	3	6	4	19	6	5	0	2	37
)1	Ricky Council IV		g	2-7	0-0	3-5	1	1	2	1	7	0	1	1	2	32
03	Nick Smith Jr.		g	6-12	2-5	0-1	0	3	3	1	14	2	3	0	2	27
04	Davonte Davis		g	2-6	1-4	2-2	1	9	10	3	7	3	3	0	1	40
11	Jalen Graham			1-1	0-0	0-0	0	0	0	1	2	0	1	0	0	3
13	Jordan Walsh			4-5	0-0	3-4	2	2	4	2	11	2	1	1	0	21
15	Makhi Mitchell			5-7	0-0	2-2	4	2	6	3	12	2	1	0	1	24
22	Makhel Mitchell			0-0	0-0	0-0	0	1	1	1	0	0	1	0	0	8
	Team						0	2	2				1			
	Totals			28-50	3-11	17-23	13	24	37	19	76	15	19	2	8	200
	FG % 1st Half: 13-24	54.2%	2n	d half: 15	-26 57	7% Gar	me:	28-50	5	6.0%						Deadba
3	FG % 1st Half: 1-7	14.3%	2n	d half: 2	-4 50.	0% Gar	me:	3-11	2	7.3%					F	Rebound
	FT % 1st Half: 10-12	83.3%	2n	id half: 7	-11 63.	6% Gar	me:	17-23	7	3.9%						2,1
Au	burn 73 • 20-12															
				Total	3-Ptr		Re	boun	ds							
ŧ#	Player			FG-FGA	FG-FGA	FT-FTA	Off	Def	Tot	PF	TP	Α	то	Blk	Stl	Min
02	Jaylin Williams		f	1-6	0-2	4-4	0	1	1	0	6	1	1	0	2	30
04	Johni Broome		f	6-9	0-1	1-6	2	5	7	3	13	0	0	1	2	26
	Wandall Croop Ir			0.0	0.5		0	0	0	0	4.4	4	2	0	2	- 00

04	JOHIH PLOOTIE	T I	0-9	0-1	1-0	2	5		3	10	0	0		~	20
01	Wendell Green Jr.	g	2-8	2-5	5-5	0	0	0	2	11	4	3	0	2	33
12	Zep Jasper	g	0-1	0-1	0-0	0	0	0	4	0	0	1	0	0	11
22	Allen Flanigan	g	6-11	2-5	1-3	1	2	3	2	15	1	2	0	2	35
00	K.D. Johnson		7-10	1-2	5-6	1	1	2	2	20	3	2	0	2	29
03	Tre Donaldson		0-2	0-0	0-0	0	1	1	1	0	2	0	0	0	7
21	Yohan Traore		0-0	0-0	0-0	0	0	0	1	0	0	0	0	0	1
24	Lior Berman		0-0	0-0	0-0	0	2	2	2	0	0	1	0	1	5
41	Chris Moore		0-1	0-0	1-2	1	0	1	0	1	1	0	0	1	9
44	Dylan Cardwell		3-3	0-0	1-1	1	0	1	1	7	1	0	1	0	14
	Team					0	1	1							
	Totals		25-51	5-16	18-27	6	13	19	18	73	13	10	2	12	200
3	FG % 1st Half: 10-23 FG % 1st Half: 2-8 FT % 1st Half: 11-14	25.0% 2r	nd half: 3	i-28 53.0 i-8 37.9 -13 53.0	5% Gai	me:	25-51 5-16 18-27	3	9.0% 1.3% 6.7%						Deadball Rebounds 4

Officials: Vladimir Voyard-Tadal,Don Daily,Terry Oglesby Technical fouls: Arkansas-Kamani Johnson. Auburn-None Attendance: 14583

Score by periods	1st	2nd	Total

37 39 76 Arkansas Auburn 33 40 73

 Off
 2nd
 +'asi

 T/O
 Chance
 Break

 15
 18
 12

 21
 4
 12
 Paint 48 40 Points ARK AUB Bench 25 28 Score tied - 1 time. Lead changed - 3 times.

Last FG - ARK 2nd-00:16, AUB 2nd-00:41. Largest lead - ARK by 15 2nd-14:04, AUB by 2 1st-18:20. ARK led for 36:36. AUB led for 00:42. Game was tied for 02:42.

2021 (ELITE 8) • 2022 (ELITE 8) • 2023 (SWEET 16)



Π'n

BOX SCORES

|73

63

73



2022-23 YEAR IN REVIEW

Ar	kansas 61 • 20-13			T	0 Di		_									
				Total	3-Ptr			boun								
##	Player			FG-FGA	FG-FGA	FT-FTA	Off	Def	Tot	PF	TP	A	TO	Blk	Stl	Min
15	Makhi Mitchell		f	6-6	0-0	3-4	4	2	6	3	15	1	2	4	3	31
22	Makhel Mitchell		f	2-2	0-0	0-0	0	2	2	4	4	1	0	2	0	15
00	Anthony Black		g	3-8	1-4	2-4	1	3	4	4	9	2	2	4	2	35
03	Nick Smith Jr.		g	6-20	2-6	2-4	0	1	1	1	16	4	5	0	0	39
04	Davonte Davis		g	2-7	1-5	0-1	2	4	6	3	5	1	1	0	2	37
01	Ricky Council IV			1-7	0-3	3-4	0	3	3	3	5	1	1	0	1	19
13	Jordan Walsh			2-4	1-2	2-2	0	3	3	2	7	1	1	1	1	24
	Team						1	0	1							
	Totals			22-54	5-20	12-19	8	18	26	20	61	11	12	11	9	200
	FG % 1st Half: 13-24	54.2%	2n	d half: 9-	-30 30.0	0% Gar	ne:	22-54	4	0.7%						Deadball
3	FG % 1st Half: 5-12	41.7%	2n	d half: 0		0% Gar		5-20		5.0%					F	Rebounds
	FT % 1st Half: 7-10	70.0%	2n	d half: 5	i-9 55.6	5% Gar	ne:	12-19	6	3.2%						5

RV/-- ARKANSAS

#18/18 Texas A&M

38 23

25 42 61

67

Score tied - 1 time. Lead changed - 6 times.

61

Texas A&M 67 · 24-8

			Total	3-Ptr		Re	boun	ds							
##	Player		FG-FGA	FG-FGA	FT-FTA	Off	Def	Tot	PF	TP	Α	то	Blk	Stl	Min
15	Henry Coleman III	f	5-9	0-0	6-9	4	7	11	2	16	0	4	0	0	33
34	Julius Marble	f	1-5	0-0	1-1	2	4	6	1	3	1	0	0	1	20
00	Dexter Dennis	g	5-10	1-3	0-2	1	4	5	1	11	0	2	2	0	35
04	Wade Taylor IV	g	6-17	0-4	6-6	1	2	3	2	18	3	3	0	2	29
23	Tyrece Radford	g	3-8	0-1	5-6	4	4	8	2	11	2	4	0	0	35
02	Hayden Hefner		0-0	0-0	0-0	0	0	0	0	0	0	0	0	0	2
11	Andersson Garcia		1-2	0-1	0-0	0	2	2	5	2	0	0	0	0	12
13	Solomon Washington		2-3	0-0	0-0	1	0	1	3	4	1	0	0	2	15
20	Andre Gordon		1-2	0-1	0-0	0	1	1	0	2	1	0	0	0	15
35	Manny Obaseki		0-1	0-0	0-0	0	1	1	0	0	0	0	0	0	4
	Team					4	1	5				2			
	Totals		24-57	1-10	18-24	17	26	43	16	67	8	15	2	5	200
3	FG % 1st Half: 11-30 36.7% FG % 1st Half: 1-5 20.0% FT % 1st Half: 2-2 100.0%	2r	nd half: 0	-27 48. -5 0.0 -22 72.	0% Gai	me:	24-57 1-10 18-24	1	2.1% 0.0% 5.0%						Deadball Rebounds 4

Officials: Owen Shortt, Bart Lenox, Doug Shows Technical fouls: Arkansas-None. Texas A&M-None. Attendance: 14000

periods	1st	2nd	Total		In	Off	2nd	Fast	
insas	38	23	61	Points	Paint	T/O	Chance	Break	E
s A&M	25	42	67	ARK TA&M	28 36	19 13	15	15 5	

Last FG - ARK 2nd-00:27, TA&M 2nd-00:46. Largest lead - ARK by 13 1st-00:00, TA&M by 8 2nd-00:46. ARK led for 26:54. TA&M led for 10:31. Game was tied for 02:35.

	GAME 35		72		ARKANS/ 4/5 Kans		27 35		15 36	1	72 71	7	1		
C	CBS	V	Mar. 18	, 2023 ·	Des Mo	oines			Wel	ls Fa	rgo	Arei	na	2	?
Arl	ansas 72 • 22-13														
			Total	3-Ptr		Re	boun	ds							
##	Player		FG-FGA	FG-FGA	FT-FTA	Off	Def	Tot	PF	TP	Α	TO	Blk	Stl	Min
20	Kamani Johnson	f	2-3	0-0	0-1	6	4	10	4	4	0	2	0	0	18
00	Anthony Black	g	1-6	0-2	2-2	0	4	4	4	4	2	1	1	1	37
01	Ricky Council IV	g	5-18	1-6	10-11	2	4	6	0	21	4	1	1	0	40
03	Nick Smith Jr.	g	0-4	0-2	0-0	0	1	1	2	0	1	0	0	0	17
04	Davonte Davis	g	9-15	1-4	6-7	2	6	8	5	25	1	1	0	0	30
05	Joseph Pinion		0-0	0-0	0-0	0	0	0	0	0	0	0	0	0	0+
11	Jalen Graham		1-2	0-0	0-0	0	0	0	0	2	0	0	0	0	4
13	Jordan Walsh		3-6	1-1	3-4	3	0	3	5	10	0	2	0	2	34
15	Makhi Mitchell		3-4	0-0	0-1	1	1	2	5	6	0	2	1	2	20
22	Makhel Mitchell		0-0	0-0	0-0	0	0	0	0	0	0	0	0	0	0+
23	Derrian Ford		0-0	0-0	0-0	0	0	0	0	0	0	0	0	0	0+
	Team					1	1	2				2			
	Totals		24-58	3-15	21-26	15	21	36	25	72	8	11	3	5	200
	FG % 1st Half: 10-28	35.7% 2	nd half: 14	1-30 46.	7% Ga	me:	24-58	4	1.4%					1	Deadball
3	FG % 1st Half: 1-9	11.1% 2	nd half: 2	2-6 33.	3% Ga	me:	3-15	2	0.0%					F	Rebounds
	FT % 1st Half: 6-8	75.0% 2	nd half: 15	5-18 83.	3% Ga	me:	21-26	8	0.8%						2,2
Ka	nsas 71 • 28-8														
			Total	3-Ptr		Re	boun	ds							
	Discourse				CT CTA		D.(I	-	TO		то		0.41	

				Total	3-Ptr		не	DOULI	us							
##	Player			FG-FGA	FG-FGA	FT-FTA	Off	Def	Tot	PF	TP	Α	то	Blk	Stl	Min
10	Jalen Wilson		f	5-9	1-3	9-11	0	4	4	3	20	1	2	0	0	37
24	KJ Adams, Jr.		f	4-8	0-0	6-7	1	2	3	4	14	1	0	0	1	27
03	Dajuan Harris		g	5-9	1-2	1-3	1	3	4	2	12	5	3	0	2	36
04	Gradey Dick		g	3-9	1-3	0-0	3	4	7	1	7	1	1	0	0	25
15	Kevin McCullar		g	5-8	1-3	2-4	0	5	5	5	13	1	1	2	1	37
00	Bobby Pettiford			1-2	0-0	0-0	0	0	0	0	2	0	0	0	1	7
01	Joseph Yesufu			1-2	1-1	0-0	0	1	1	1	3	0	0	0	0	12
21	Zach Clemence			0-1	0-1	0-0	0	0	0	2	0	0	0	0	0	4
23	Ernest Udeh Jr.			0-2	0-0	0-0	1	0	1	4	0	0	2	1	0	7
35	Zuby Ejiofor			0-0	0-0	0-0	0	2	2	1	0	0	0	1	0	8
	Team						1	1	2				3			
	Totals			24-50	5-13	18-25	7	22	29	23	71	9	12	4	5	200
	FG % 1st Half: 14-28	50.0%	2n	d half: 10	-22 45.	5% Gai	me: 3	24-50	4	8.0%						Deadball
3	FG % 1st Half: 1-7	14.3%	2n	d half: 4	-6 66.	7% Ga	me:	5-13	3	8.5%					F	Rebounds
	FT % 1st Half: 6-8	75.0%	2n	id half: 12	2-17 70.6	6% Gai	me:	18-25	7	2.0%						3
Offic	ials: Marques Pettigrew,	Courtney G	ree	n .loe l ind	sav											
	nical fouls: Arkansas-A															
	ndance: 16745															

core by periods	1st	2nd	Total		In	Off	2nd	Fast	
Arkansas	27	45	72	Points	Paint	T/O	Chance	Break	
Kansas	35	36	71	ARK KU	30 34	13 14	15	4	

Last FG - ARK 2nd-00:47, KU 2nd-03:48. Largest lead - ARK by 3 2nd-00:20, KU by 12 2nd-15:20. ARK led for 01:42. KU led for 34:10. Game was tied for 04:08.



2021 (ELITE	8)•	2022	(ELITE	8)	•	2023	(S

GAME 34 G 5 3



Illiı	nois 63 · 20-13														
			Total	3-Ptr		Re	boun	ds							
##	Player		FG-FGA	FG-FGA	FT-FTA	Off	Def	Tot	PF	TP	А	то	Blk	Stl	Mir
24	Matthew Mayer	f	0-6	0-5	2-3	0	1	1	2	2	0	3	1	0	22
33	Coleman Hawkins	f	3-9	2-6	2-2	1	3	4	1	10	3	6	1	3	34
42	Dain Dainja	f	1-2	0-0	3-6	0	6	6	1	5	0	2	2	0	23
00	Terrence Shannon Jr.	g	5-10	0-3	10-13	0	2	2	2	20	0	2	0	1	31
15	RJ Melendez	g	4-8	2-4	0-0	0	6	6	4	10	3	0	0	1	26
01	Sencire Harris		1-3	0-0	0-2	0	2	2	1	2	2	1	0	0	12
03	Jayden Epps		1-5	0-1	0-0	0	1	1	1	2	0	1	0	0	6
10	Luke Goode		2-4	2-3	0-0	1	3	4	5	6	1	0	0	1	23
20	Ty Rodgers		3-5	0-0	0-0	0	3	3	2	6	1	1	1	4	23
	Team					1	4	5				1			
	Totals		20-52	6-22	17-26	3	31	34	19	63	10	17	5	10	200
	FG % 1st Half: 8-29 27.6% FG % 1st Half: 3-11 27.3% FT % 1st Half: 7-9 77.8%	2n	id half: 3	2-23 52.3 -11 27.3 0-17 58.8	3% Ga	me: 2 me: me:	6-22	2	8.5% 7.3% 5.4%						Deadba Rebourn 6,1
Arl	kansas 73 · 21-13														
			Total	3-Ptr			boun								
##	Player		FG-FGA	FG-FGA	FT-FTA	Off	Def	Tot	PF	TP	Α	TO	Blk	Stl	Min
20	Kamani Johnson	f	2-5	0-0	1-1	4	1	5	2	5	0	0	0	0	13
00	Anthony Black	g	4-12	0-1	4-6	0	6	6	3	12	1	2	1	3	34
01	Ricky Council IV	g	3-9	1-3	11-12	2	8	10	1	18	0	2	1	1	39
03	Nick Smith Jr.	a	2-10	0-2	2-3	0	0	0	2	6	0	2	0	1	28

#9 seed Illinois

#8 seed ARKANSAS

26 37

36 37

03	Nick Smith Jr.	g	2-10	0-2	2-3	0	0	0	2	6	0	2	0	1	28
04	Davonte Davis	g	7-14	2-4	0-0	1	5	6	4	16	1	4	0	4	30
11	Jalen Graham		0-0	0-0	0-0	0	1	1	0	0	0	0	0	0	2
13	Jordan Walsh		2-8	0-1	2-3	2	2	4	4	6	1	1	0	3	27
15	Makhi Mitchell		4-5	0-0	1-2	1	6	7	3	9	1	0	2	0	24
22	Makhel Mitchell		0-0	0-0	1-2	0	0	0	0	1	0	0	0	0	3
	Team					1	3	4							
	Totals		24-63	3-11	22-29	11	32	43	19	73	4	11	4	12	200
	FG % 1st Half: 14-33 3FG % 1st Half: 1-5 FT % 1st Half: 7-12	20.0% 2n	d half: 2)-30 33.3 2-6 33.3 5-17 88.3	3% Ga	me: 2 me: 2 me: 2	3-11	27	8.1% 7.3% 5.9%						Deadball Rebounds 3

Officials: Sean Hull, Brooks Wells, Bert Smith Technical fouls: Illinois-None. Arkansas-None.

Attendance: 16745

Score by periods
 1st
 2nd
 Total

 26
 37
 63

 36
 37
 73
 Illinois Arkansas

Last FG - ILLINI 2nd-00:45, ARK 2nd-01:36. Largest lead - ILLINI by 2 1st-19:03, ARK by 17 2nd-10:45. ILLINI led for 01:20. ARK led for 37:15. Game was tied for 01:25.

In Paint 26 32
 Off
 2nd
 Fast

 T/O
 Chance
 Break
 Bench

 11
 5
 14
 16

 19
 6
 13
 16
 Points ILLINI ARK Score tied - 1 time. Lead changed - 1 time.

	SAME 36			#8 seed # #4 seed #			29 46	-	-	6 8	-	8	B	R	
C	CBS		Mar.	23, 202	3 • Las	Vega		_	_	lobile	Ar	ena		N	¥/
Ark	ansas 65 • 22-14														
			Total	3-Ptr			boun								
##	Player		FG-FGA	FG-FGA	FT-FTA	Off	Def	Tot	PF	TP	Α	TO	Blk	Stl	Min
20	Kamani Johnson	f	0-3	0-0	0-0	4	1	5	5	0	3	0	0	0	17
00	Anthony Black	g	5-12	1-3	9-11	2	2	4	2	20	1	2	0	5 0	37
01	Ricky Council IV	g	4-12	1-3	8-9	1	2	3	2	17	2	2	1	0	34
03	Nick Smith Jr.	g	4-9	2-3	1-1	0	2	2	1	11	0	1	0	0	25
04	Davonte Davis	g	1-10	1-3	0-0	1	3	4	4	3	0	3	0	0	29
05	Joseph Pinion		0-2	0-2	0-0	0	1	1	1	0	0	0	0	0	4
11	Jalen Graham		2-2	0-0	1-3	2	2	4	2	5	0	0	1	1	9 3
12	Barry Dunning Jr.		2-3	0-0	0-0	1	0	1	0	4	0	0	0	0	3
13	Jordan Walsh		1-5	0-2	0-1	0	0	0	1	2	0	1	0	1	20
15	Makhi Mitchell		1-4	0-0	0-0	0	0	0	0	2 2 0	0	1	0	1	11
21	Cade Arbogast		0-0	0-0	0-0	0	0	0	0		0	0	0	0	2
22	Makhel Mitchell		0-0	0-0	0-0	0	0	0	1	0	0	0	0	0	2 3 5
23	Derrian Ford		0-1	0-0	1-2	1	0	1	0	1	1	0	0	0	
45	Lawson Blake		0-0	0-0	0-0	0	0	0	0	0	0	0	0	0	1
	Team					4	2	6							
	Totals		20-63	5-16	20-27	16	15	31	19	65	7	10	2	8	200
1	G % 1st Half: 10-30	33.3% 21	nd half: 10	-33 30.3	3% Gai	no [.]	20-63	31	.7%						Deadball
	G % 1st Half: 3-7			-9 22			5-16		.3%						ebounds
	FT % 1st Half: 6-6			-21 66			20-27		1.3%						2

	John 00 20-0		Total	3-Ptr		Re	boun	ds							
##	Player		FG-FGA	FG-FGA	FT-FTA	Off	Def	Tot	PF	TP	Α	TO	Blk	Stl	Min
11	Alex Karaban	f	5-5	0-0	1-1	3	4	7	4	11	1	1	0	2	28
21	Adama Sanogo	f	9-11	0-0	0-2	2	6	8	2	18	1	3	2	0	24
02	Tristen Newton	g	2-6	2-3	0-0	1	5	6	4	6	7	4	0	0	31
24	Jordan Hawkins	g	6-13	3-9	9-9	0	2	2	2	24	3	1	0	1	28
44	Andre Jackson Jr.	g	3-5	1-1	0-0	2	6	8	3	7	7	3	0	3	33
03	Joey Calcaterra		1-6	1-3	2-2	0	1	1	0	5	0	0	0	0	12
04	Nahiem Alleyne		2-4	2-3	4-4	0	1	1	1	10	2	0	0	1	19
05	Hassan Diarra		0-0	0-0	0-0	0	1	1	0	0	1	0	0	0	4
13	Richie Springs		1-1	0-0	0-0	0	0	0	0	2	0	0	0	0	1
20	Andrew Hurley		0-0	0-0	0-0	0	1	1	0	0	0	0	0	0	1
30	Yarin Hasson		0-0	0-0	0-0	0	0	0	0	0	0	0	0	0	1
32	Donovan Clingan		2-2	0-0	1-3	0	4	4	2	5	0	3	1	0	13
33	Apostolos Roumoglou		0-1	0-1	0-0	0	0	0	0	0	0	0	0	0	2
35	Samson Johnson		0-0	0-0	0-0	0	0	0	1	0	0	0	0	0	2
40	Andre Johnson Jr.		0-0	0-0	0-0	0	0	0	0	0	0	0	0	0	1
	Team					3	1	4				2			
	Totals		31-54	9-20	17-21	11	32	43	19	88	22	17	3	7	200
	FG % 1st Half: 17-28 60.7%	2n	d half: 14	-26 53.8	3% Gai	me:	31-54	5	7.4%					[Deadball
3	FG % 1st Half: 4-9 44.4%	2n	id half: 5-	11 45.	5% Gai	me:	9-20	4	5.0%					B	ebounds
	FT % 1st Half: 8-8 100.0%	2n	id half: 9-	13 69.3	2% Gai	me:	17-21	8	1.0%						1

Officials: Lamar Simpson, Ray Natili, Terry Oglesby Technical fouls: Arkansas-None. UConn-Andre Jackson Jr..

Last FG - ARK 2nd-00:50. UCONN 2nd-00:41.

Attendance: 18000			
Score by periods	1st	2nd	Total
Arkansas	29	36	65
UConn	46	42	88

Largest lead - ARK None, UCONN by 29 2nd-15:44. ARK led for 00:00. UCONN led for 38:53. Game was tied for 01:07.

Points	In Paint	Off T/O	2nd Chance	Fast Break	Bench								
ARK	24	12	18	13	14								
UCONN	42	14	14	10	22								
Score tied - 0 times. Lead changed - 0 times.													

UConn 88 · 28-8 Total 3-Ptr

SWEET 16)