

# 2024-25 BASKETBALL PROSPECTUS (as of Oct. 10, 2024)

| OFNEDAL INFORMA                              | TIAN   | DACKETDALL CTAFF   |
|--|--|--|
| • GENERAL INFORMA                            | ATION  | BASKETBALL STAFF   |
|  | University of Arkansas   | Head Coach   |
|  | Fayetteville, Ark.   | • at Arkansas  |
|  |  | Career Collegiate Head Coaching Record   |
|  |  | • SEC Record   |
|  | Cardinal (PMS 201) and White   | • In Bud Walton Arena  |
|  | Razorbacks   | Associate Head Coach   |
| Conference                                   |  | Associate Head Coach   |
| System President                             |  | Assistant Coach/Recruiting Coordinator   |
| Chancellor                                   | Dr. Charles F. Robinson (Houston, 1987)  | Asst .Coach/Dir. of On-Court Player Devel  |
| Vice Chancellor / Director of                | AthleticsHunter Yurachek (Guilford, 1990)  | Special Asst. to the Head Coach  |
| Faculty Representative                       | Paul Adams (LSU, 1992)   | Basketball Assistant   |
| Deputy AD/MBB Administrate                   | orMatt Trantham (Centenary, 1990)  | MBB General Manager  |
| Arena (Capacity)                             | Bud Walton Arena (19,200)  | Director of Basketball Operations  |
|  | ArkansasRazorbacks.com   | Dir. of Student-Athlete Devel./Mid-South Recruiti  |
|  | 479-575-5151   | Video Coordinator  |
| , and load from the first                    |  | MBB Chief of Staff   |
| - 2022 24 IN DEVIE                           | N .  | Strength & ConditioningDave Ric  |
| • 2023-24 IN REVIE                           |  | Athletic Trainer   |
| 2023-24 Overall Record                       |  | Graduate Assistant   |
|  | ı)6-12 (T-11th) Home: 4-5 • Away: 2-7  | Graduate Assistant Darin Mi  |
| 2023-24 Postseason:                          |  | Graduate Assistant   |
| 2023-24 Final Ranking                        |  | Graduate Assistant   |
|  |  |  |
| <ul><li>HISTORY</li></ul>                    |  | LETTERMEN RETURNING: 2   |
|  |  | Player   |
|  | 102nd  | • Trevon Brazile (6-10, F)   |
|  | 1,799-1,014 (.640)   |  |
| All-Time Conference Reco                     | rd   | Lawson Blake (6-10, F)   |
|  |  | LETTERMEN LOST: 14   |
|  | Record   | <u>Player</u>  |
|  | SEC Record   | Tramon Mark (6-6, G)   |
| Overall Conference Champio                   | onships  | Khalif Batte (6-5, G)  |
| SEC Overall Championships                    | 24 (2 3LO, 22 3WO)   | Makhi Mitchell (6-10, F)   |
| • CEC Division Championsh                    | ips  | Keyon Menifield Jr. (6-1, G)   |
| CEC Tournament Champions                     | 1/2000)  | Jalen Graham (6-10, F)   |
| SEC Tournament Champions                     | ships1 (2000)  | • El Ellis (6-3, G)  |
| NCAA Tournament Bids                         |  | <ul> <li>Davonte Davis (6-4, G)</li> </ul>   |
| • NCAA Tournament Record                     |  | Jeremiah Davenport (6-6. G)  |
| Appearances (35)                             |  | Layden Blocker (6-2. G)  |
|  | 1980, 1981, 1982, 1983, 1984, 1985, 1988, 1989   | <ul> <li>Chandler Lawson (6-8, F)</li> </ul>   |
|  | 1990, 1991, 1992, 1993, 1994, 1995, 1996, 1988, 1999   | Joseph Pinion (6-5, G)   |
|  | 2000, 2001, 2006, 2007, 2008, 2015, 2017, 2018   | Baye Fall (6-11, F)  |
|  | 2021, 2022, 2033   | Denijay Harris (6-7, F)  |
| * - Arkansas received an N                   | CAA bid in 1944 but was unable to participate due to a car accident. ber of actual NCAA Tournament appearances is 35.) | Cade Arbogast (6-3, G)   |
|  | · · · · · · · · · · · · · · · · · · ·  | NEWCOMERS: 13  |
|  | 1  | TRANSFERS (7)  |
| National Runner-Up                           |  |  |
|  |  | Player Jonas Aidoo (6-11, F, Tennessee)  |
| NCAA Elite Eight                             | 11   |  |
|  | 1991, 1994, 1995, 2021, 2022   | Johnell Davis (6-4, G, FAU)  |
| NCAA Sweet 16                                | 141958, 1978, 1979, 1981, 1983, 1990, 1991   | Zvonimir Ivišić (7-2, F, Kentucky)   |
|  | 1993, 1994, 1995, 1996, 2021, 2022, 2023   | Melo Sanchez (6-4, G, Hawai'i Pacific)   |
| NIT Bids (Record)                            | 4 (6-5)  | Adou Thiero (6-8, F, Kentucky)   |
| Appearances                                  |  | D.J. Wagner (6-4, G, Kentucky)   |
|  |  | Kareem Watkins (5-8, G, Kentucky)  |
| <ul> <li>ATHLETICS COMMU</li> </ul>          | INICATIONS   | FRESHMEN (6)   |
|  | Director/MBB ContactMike Cawood  | Boogie Fland (6-2, G, Bronx, N.Y.)   |
|  | tmcawood@uark.edu  | 1.01   |
|  |  |  |
|  |  | Karter Knox (6-6 F Tampa Fla )   |
| SID Mailing Address                          | 479-236-2090   | Karter Knox (6-6, F, Tampa, Fla.)  |
| SID Overnight Address                        |  | , , , , , ,  |
| SID Mailing Address<br>SID Overnight Address | 479-236-2090   | Karter Knox (6-6, F, Tampa, Fla.)  Billy Richmond III (6-5, F, Memphis, Tenn.)           |
| SID Mailing Address<br>SID Overnight Address |  | Billy Richmond III (6-5, F, Memphis, Tenn.)  |
| SID Mailing Address<br>SID Overnight Address |  | Billy Richmond III (6-5, F, Memphis, Tenn.)  Jaden Karuletwa (6-5, G, Sun Valley Calif.) |
| SID Mailing Address<br>SID Overnight Address |  | Billy Richmond III (6-5, F, Memphis, Tenn.)  |

| - DACKETDALL STAFF  |                 |                                      |                       |                         |          |                     |        |
|---|-----------------|--------------------------------------|-----------------------|-------------------------|----------|---------------------|--------|
| BASKETBALL STAFF Head Coach   |                 |                                      | Labor                 | 0-11                    | . (OI-   |                     | 000    |
| Head Coach  |                 |                                      | Jonn                  | Calipai                 | ı (Cla   | rion, 1             | 982)   |
| at Arkansas     Career Collegiate Head Coaching Record                            |                 |                                      |                       |                         | U-       | 0 (151)             | year)  |
| SEC Record  |                 |                                      | 0                     | 00202<br>MDM            | (./00    | - JZ yı<br>122 ∩    | ears)  |
| • SEC Record  |                 |                                      | 0-0 8                 | O O ot                  | 141Z-    | 6 5 0               | /erall |
| In Bud Walton Arena   |                 | Van                                  |                       | 0-0 at/                 | AKN *    | 10 G-0<br>1 - 100   | verall |
| Associate Head Coach  |                 | ren                                  | ily Payli             | e (Loui                 | Sville   | UO) • 1             | SULL   |
| Associate Head Coach  |                 | U                                    | IIII COIE             | man (L                  | amar     | 97) • 1<br>(02) • 4 | SULL   |
| Assistant Coach/Recruiting Coordinator  |                 | Chuck                                | ( Martin              | (IVIOITIII)             | ioutri   | 93) • I             | SUY    |
| Asst .Coach/Dir. of On-Court Player Devel   |                 | Bra                                  |                       | in (Nen                 | ucky     | 19) • 1<br>107) - 1 | SUY    |
| Special Asst. to the Head Coach   | BI              | uiseri                               | Fiint (Sa             | int Jose                | epn s    | 0/)• I              | SUY    |
| Basketball Assistant  | •••••           |                                      |                       |                         | I yler i | UIIS • 1            | St Yr  |
| MBB General Manager   | •••••           | بال                                  | nris vvo              | olard (L                | JULA     | 97) • 1             | St Yr  |
| Director of Basketball Operations   |                 | !                                    | Kiley Ha              | III (Arka               | nsas į   | 16) • 9             | tn Yr  |
| Dir. of Student-Athlete Devel./Mid-South Recruit                                  | ıng             | Konni                                | e Brewe               | er (Arka                | nsas '   | 15) • 4             | tn Yr  |
| Video Coordinator   | Ke              | /in Bu                               | tty (San              | Diego                   | State '  | 20) • 1             | St Yr  |
| MBB Chief of Staff  |                 | /1                                   |                       | Lune                    | tna Pr   | ryor • 1            | St Yr  |
| Strength & Conditioning Dave Ric  | cnard           | son (L                               | ouisian:              | a-Monr                  | oe, 19   | 89) • /             | tn Yr  |
| Athletic Trainer  |                 | . Matt                               | Iownse                | na (laal                | 10, 20   | 17) • 5             | tn Yr  |
| Graduate Assistant  | إ               | ony H                                | ali (Arka             | ansas i                 | ecn 2    | (1) • ZI            | na yr  |
| Graduate Assistant Darin Mi   | nniet           | ieia (c                              | ur Lady               | of the                  | Lake '   | 22) • 1             | st Yr  |
| Graduate Assistant  | I im            | ajh Pa                               | arker-Riv             | era (Ic                 | wson     | 16) •1              | st Yr  |
| Graduate Assistant  |                 | R                                    | ay Surra              | tt (Ken                 | ucky     | 24) • 1             | st Yr  |
|   |                 |                                      |                       |                         |          |                     | -      |
| LETTERMEN RETURNING: 2  | •               | STAF                                 | RTERS                 | RETU                    | JRNI     | NG:                 | 1      |
| Player  | G               | GS                                   | PPG                   |                         |          | BLK                 | S      |
| Trevon Brazile (6-10, F)  | 26              | 23                                   | 8.6                   | 5.9                     | 12       | 32                  | 17     |
| Lawson Blake (6-10, F)  | 4               | 0                                    | 0.3                   | 0.3                     | 0        | 0                   | 0      |
| LETTERMEN LOST: 14  | •               | STAF                                 | RTERS                 | LOST                    | •        |                     | 4      |
| Player  | G               |                                      | PPG                   |                         | Α        | BLK                 | S      |
| Tramon Mark (6-6, G)  | 31              | 28                                   | 16.2                  | 4.3                     | 57       | 24                  | 36     |
| Khalif Batte (6-5, G)   | 32              | 13                                   | 14.8                  | 3.3                     | 42       | 8                   | 26     |
| Makhi Mitchèll (6-10, F)  | 33              | 5                                    | 8.6                   | 4.6                     | 37       | 46                  | 14     |
| Keyon Menifield Jr. (6-1, G)  | 14              | 4                                    | 7.9                   | 2.1                     | 21       | 4                   | 5      |
| Jalen Graham (6-10, F)  | 21              | 5                                    | 7.6                   | 3.0                     | 17       | 23                  | 11     |
| • El Ellis (6-3, G)   | 31              | 22                                   | 6.5                   | 2.0                     | 57       | 4                   | 18     |
| <ul> <li>Davonte Davis (6-4, G)</li> </ul>  | 30              | 23                                   | 5.9                   | 3.4                     | 61       | 1                   | 22     |
| Jeremiah Davenport (6-6. G)   | 31              | 8                                    | 5.0                   | 1.8                     | 27       | 10                  | 8      |
| Layden Blocker (6-2. G)   | 27              | 5                                    | 3.7                   | 1.6                     | 27       | 7                   | 21     |
| Chandler Lawson (6-8, F)  | 33              | 27                                   | 3.7                   | 3.1                     | 22       | 29                  | 13     |
| Joseph Pinion (6-5, G)  | 19              | 1                                    | 2.4                   | 0.6                     | 3        | 6                   | 4      |
| Baye Fall (6-11, F)   | 9               | 0                                    | 8.0                   | 1.3                     | 0        | 6                   | 3      |
| Denijay Harris (6-7, F)   | 11              | 1                                    | 0.6                   | 0.8                     | 3        | 1                   | 0      |
| Cade Arbogast (6-3, G)  | 6               | 0                                    | 0.0                   | 0.0                     | 0        | 0                   | 0      |
| NEWCOMERS: 13   |                 |                                      |                       |                         |          |                     |        |
| TRANSFERS (7)   | —Sta            | ts from                              | previous              | school fo               | r 2023-  | 24 seas             | on —   |
| <u>Player</u>   | G               | GS                                   | PPG                   | RPG                     | Α        | BLK                 | _      |
| Jonas Aidoo (6-11, F, Tennessee)  | 36              | 36                                   | 11.4                  | 5.3                     | 35       | 66                  | 26     |
| Johnell Davis (6-4, G, FAU)   | 34              | 34                                   | 18.2                  | 6.3                     | 100      | 7                   | 49     |
| Zvonimir Ivišić (7-2, F, Kentucky)  | 15              | 0                                    | 5.5                   | 3.3                     | 9        | 20                  | 5      |
| Melo Sanchez (6-4, G, Hawai'i Pacific)  | 29              | 29                                   | 14.6                  | 4.8                     | 49       | 9                   | 26     |
| Adou Thiero (6-8, F, Kentucky)  | 25              | 19                                   | 7.2                   | 3.6                     | 28       | 27                  | 17     |
| D.J. Wagner (6-4, G, Kentucky)  | 29              | 28                                   | 9.9                   | 1.7                     | 96       | 5                   | 24     |
| Kareem Watkins (5-8, G, Kentucky)   | 6               | 1                                    | 0.0                   | 0.2                     | 1        | Ö                   | 0      |
| random tradimo (d d, d, riomadity)  |                 |                                      | 0.0                   | ٠                       | •        | ·                   | ·      |
|   |                 |                                      |                       |                         |          |                     |        |
| FRESHMEN (6)  | ŇO.             |                                      |                       |                         | a a      | e .                 |        |
| FRESHMEN (6)<br>Boogie Fland (6-2, G, Bronx, N.Y.)                                | Co              | nsensi                               | us Top 2              |                         |          | ation               |        |
| Boogie Fland (6-2, G, Bronx, N.Y.)  | Co<br>Mc        | nsensi<br>Donal                      | d's All-A             | merica                  |          | ation               |        |
| FRESHMEN (6) Boogie Fland (6-2, G, Bronx, N.Y.) Karter Knox (6-6, F, Tampa, Fla.) | Co<br>Mc<br>Co  | nsensi<br>Donali<br>ncensi           | d's Alİ-A<br>us top 3 | mericaı<br>0            | 1        | ation               |        |
| Boogie Fland (6-2, G, Bronx, N.Y.)  | Mc<br>Cor<br>Mc | nsensi<br>Donali<br>ncensi<br>Donali | d's All-A             | mericai<br>0<br>mericai | 1        | ation               |        |

Jordan Brand Classic/Iverson Classic
14.1 ppg and shot 49% from 3PT
Averaged 15 points and 4 assists
PrepHoops.com AAAA Player of the Year



#### 2024-25 BASKETBALL ROSTER

# NUMERICAL

| No. | Name               | Pos. | Yr.       | Ht.  | Wt. | Hometown           | High School/Previous School                    |
|-----|--------------------|------|-----------|------|-----|--------------------|--|
| 0   | Jaden Karuletwa    | G    | Fr.       | 6-5  | 180 | Sun Valley, Calif. | Village Christian HS                           |
| 1   | Johnell Davis      | G    | Grad. Sr. | 6-4  | 210 | Gary, Ind.         | 21st Century Charter HS / Florida Atlantic     |
| 2   | Boogie Fland       | G    | Fr.       | 6-2  | 180 | Bronx, N.Y.        | Archbishop Stepinac HS                         |
| 3   | Adou Thiero        | F    | Jr.       | 6-8  | 220 | Pittsburgh, Pa.    | Quaker Valley HS / Kentucky                    |
| 4   | Trevon Brazile     | F    | Jr.       | 6-10 | 230 | Springfield, Mo.   | Kickapoo HS / Missouri                         |
| 5   | Casmir Chavis      | G    | Fr.       | 6-0  | 180 | Minneapolis, Minn. | Park Center Senior HS                          |
| 8   | Melo Sanchez       | G    | Jr.       | 6-4  | 185 | San Diego, Calif.  | Veritas Prep / Hawai'i Pacific                 |
| 9   | Jonas Aidoo        | F    | Grad. Sr. | 6-11 | 240 | Durham, N.C.       | Liberty Heights Athletic Institute / Tennessee |
| 11  | Karter Knox        | F    | Fr.       | 6-6  | 220 | Tampa, Fla.        | Overtime Elite – RWE                           |
| 14  | Ayden Kelley       | G    | Fr.       | 5-10 | 170 | Southaven, Miss.   | Northpoint Christian School                    |
| 21  | D.J. Wagner        | G    | So.       | 6-4  | 195 | Camden, N.J.       | Camden HS / Kentucky                           |
| 24  | Billy Richmond III | F    | Fr.       | 6-5  | 205 | Memphis, Tenn.     | Camden (N.J.) HS                               |
| 25  | Kareem Watkins     | G    | Grad. Sr. | 5-8  | 175 | Camden, N.J.       | Kingsway Regional HS / Kentucky                |
| 44  | Zvonimir Ivišić    | F    | So.       | 7-2  | 245 | Vodice, Croatia    | Kentucky                                       |
| 45  | Lawson Blake       | F    | Sr.       | 6-10 | 245 | Fayetteville, Ark. | Fayetteville HS / Link Year (Mo.) Prep         |

#### Head Coach: John Calipari (Clarion, 1982)

Associate Head Coach: Kenny Payne (Louisville '03) Associate Head Coach: Chin Coleman (Lamar '97)

Asst Coach/Recruiting Coord.: Chuck Martin (Mommouth '93)

Asst Coach/Dir. of On-Court Player Development.: Brad Calipari (Kentucky '19)

Basketball Assistant: Tyler Ulis (Kentucky '24)

Special Asst. to the Head Coach: Bruiser Flint (Saint Joseph's '87)

MBB General Manager: Chris Woolard (UCLA '97) Director of Basketball Operations: Riley Hall (Arkansas '16)

Dir. of Student-Athlete Development/Mid-South Recruiting: Ronnie Brewer (Arkansas '15)

Video Coordinator: Kevin Butty (San Diego State '20)

MBB Chief of Staff: Lunetha Pryor

Strength & Conditioning Head Coach: Dave Richardson (UL Monroe '89)

Head Athletic Trainer: Matt Townsend (Washington State '15) Sports Dietitian: Charlotte McIntyre (Carroll College '16)

Graduate Assistants: Tony Hall (Arkansas Tech '21) • Darin Minniefield (Our Lady of the Lake '22)

Timajh Parker-Rivera (Towson '16) • Ray Surratt (Kentucky '24)

#### PRONUNCIATION GUIDE

| Jonas Aido      | AY-doo                     |
|-----------------|----------------------------|
| Trevon Brazile  | Trev-In "Brazil"           |
| Casmir Chavis   | CASH-mere CHAY-vis         |
| Johnell Davis   | john-ELL                   |
| Zvonimir Ivišić | ZVON-uh-meer EE-vee-sitch  |
|                 | Car-RUE-leh-twah           |
| Adou Thiero     | uh-DEW thEErow (like Hero) |

# **ALPHABETICAL**

| No. | Name               | Pos. | Yr.       | Ht.  | Wt. | Hometown           | High School/Previous School                    |
|-----|--------------------|------|-----------|------|-----|--------------------|--|
| 9   | Jonas Aidoo        | F    | Grad. Sr. | 6-11 | 240 | Durham, N.C.       | Liberty Heights Athletic Institute / Tennessee |
| 45  | Lawson Blake       | F    | Sr.       | 6-10 | 245 | Fayetteville, Ark. | Fayetteville HS / Link Year (Mo.) Prep         |
| 4   | Trevon Brazile     | F    | Jr.       | 6-10 | 230 | Springfield, Mo.   | Kickapoo HS / Missouri                         |
| 5   | Casmir Chavis      | G    | Fr.       | 6-0  | 180 | Minneapolis, Minn. | Park Center Senior HS                          |
| 1   | Johnell Davis      | G    | Grad. Sr. | 6-4  | 210 | Gary, Ind.         | 21st Century Charter HS / Florida Atlantic     |
| 2   | Boogie Fland       | G    | Fr.       | 6-2  | 180 | Bronx, N.Y.        | Archbishop Stepinac HS                         |
| 44  | Zvonimir Ivišić    | F    | So.       | 7-2  | 245 | Vodice, Croatia    | Kentucky                                       |
| 14  | Ayden Kelley       | G    | Fr.       | 5-10 | 170 | Southaven, Miss.   | Northpoint Christian School                    |
| 11  | Karter Knox        | F    | Fr.       | 6-6  | 220 | Tampa, Fla.        | Overtime Elite – RWE                           |
| 0   | Jaden Karuletwa    | G    | Fr.       | 6-5  | 180 | Sun Valley, Calif. | Village Christian HS                           |
| 24  | Billy Richmond III | F    | Fr.       | 6-5  | 205 | Memphis, Tenn.     | Camden (N.J.) HS                               |
| 8   | Melo Sanchez       | G    | Jr.       | 6-4  | 185 | San Diego, Calif.  | Veritas Prep / Hawai'i Pacific                 |
| 3   | Adou Thiero        | F    | Jr.       | 6-8  | 220 | Pittsburgh, Pa.    | Quaker Valley HS / Kentucky                    |
| 21  | D.J. Wagner        | G    | So.       | 6-4  | 195 | Camden, N.J.       | Camden HS / Kentucky                           |
| 25  | Kareem Watkins     | G    | Grad. Sr. | 5-8  | 175 | Camden, N.J.       | Kingsway Regional HS / Kentucky                |



# ARKANSAS RAZORBACKS 2024-25 BASKETBALL SCHEDULE

As of Oct. 10, 2024 - TIMES AND/OR DATES ARE SUBJECT TO CHANGE

| DATE         | DAY       | OPPONENT                     | SITE                                       | TV Network  | TIME (CT)    |
|--------------|-----------|------------------------------|--|-------------|--------------|
| Oct. 12      | Saturday  | Tip-Off Tour                 | Hot Springs, Ark.                          |             | 4:00 pm      |
| Oct. 13      | Sunday    | Tip-Off Tour                 | Pine Bluff, Ark.                           |             | 5:00 pm      |
| Oct. 25      | Friday    | Kansas (Charity Exhibition)  | Bud Walton Arena                           | SEC Network | 8:00 pm      |
| Nov. 1       | Friday    | vs. TCU (Charity Exhibition) | Fort Worth, Texas (Dickies Arena)          |             | 7:00 pm      |
| Nov. 6       | Wednesday | Lipscomb                     | Bud Walton Arena                           | SEC+        | 7:00 pm      |
| Nov. 9       | Saturday  | vs. Baylor ^                 | Dallas, Texas (American Airlines Center)   | ESPNU       | 6:30 pm      |
| Nov. 13      | Wednesday | Troy                         | Bud Walton Arena                           | SEC+        | 7:00 pm      |
| Nov. 18      | Monday    | Pacific                      | Bud Walton Arena                           | SEC+        | 7:00 pm      |
| Nov. 22      | Friday    | Little Rock                  | Bud Walton Arena                           | SEC Network | 8:00 pm      |
| Nov. 25      | Monday    | Maryland-Eastern Shore       | Bud Walton Arena                           | SEC+        | 7:00 pm      |
|              |           | CBS                          | THANKSGIVING GAME                          |             |              |
| Nov. 28      | Thursday  | vs. Illinois +               | Kansas City, Mo. (T-Mobile Center)         | CBS         | 3:00 pm      |
|              |           |                              | EC/ACC CHALLENGE                           |             |              |
| Dec. 3       | Tuesday   | at Miami (Fla.) %            | Coral Gables, Fla.                         | ESPN/2      | 6 or 6:30 pm |
| Dec. 7       | Saturday  | UT San Antonio               | Bud Walton Arena                           | SEC+        | TBD          |
|              |           |                              | JIMMY V CLASSIC                            |             |              |
| Dec. 10      | Tuesday   | vs. Michigan #               | New York, N.Y. (Madison Square Garden)     | ESPN        | 8:00 pm      |
| Dec. 14      | Saturday  | vs. Central Arkansas         | North Little Rock (Simmons Bank Arena)     | SEC+        | 3:00 pm      |
| Dec. 21      | Saturday  | North Carolina A&T           | Bud Walton Arena                           | SEC Network | 1:30 pm      |
| Dec. 30      | Monday    | Oakland                      | Bud Walton Arena                           | SEC+        | 7:00 pm      |
| Jan. 4       | Saturday  | at Tennessee *               | Knoxville, Tenn.                           | ESPN        | Noon         |
| Jan. 8       | Wednesday | Ole Miss *                   | Bud Walton Arena                           | ESPN2/U     | 6:00 pm      |
| Jan. 11      | Saturday  | Florida *                    | Bud Walton Arena                           | ESPN/2      | 3:00 pm      |
| Jan. 14      | Tuesday   | at LSU *                     | Baton Rouge, La.                           | SEC Network | 8:00 pm      |
| Jan. 18      | Saturday  | at Missouri *                | Columbia, Mo.                              | SEC Network | 5:00 pm      |
| Jan. 22      | Wednesday | Georgia *                    | Bud Walton Arena                           | SEC Network | 8:00 pm      |
| Jan. 25      | Saturday  | Oklahoma *                   | Bud Walton Arena                           | ESPN/2/U    | 7:30 pm      |
| Feb. 1       | Saturday  | at Kentucky *                | Lexington, Ky.                             | ESPN        | 8:00 pm      |
| Feb. 5       | Wednesday | at Texas *                   | Austin, Texas                              | ESPN2       | 8:00 pm      |
| Feb. 8       | Saturday  | Alabama *                    | Bud Walton Arena                           | ESPN        | 7:00 pm      |
| Feb. 12      | Wednesday | LSU *                        | Bud Walton Arena                           | ESPN2/U     | 8:00 pm      |
| Feb. 15      | Saturday  | at Texas A&M *               | Bryan-College Station, Texas               | ESPN/2      | 11:00 am     |
| Feb. 19      | Wednesday | at Auburn *                  | Auburn, Ala.                               | ESPN/2      | 8:00 pm      |
| Feb. 22      | Saturday  | Missouri *                   | Bud Walton Arena                           | ESPN/2      | 7:00 pm      |
| Feb. 26      | Wednesday | Texas *                      | Bud Walton Arena                           | ESPN2/U     | 8:00 pm      |
| Mar. 1       | Saturday  | at South Carolina *          | Columbia, S.C.                             | SEC Network | Noon         |
| Mar. 4       | Tuesday   | at Vanderbilt *              | Nashville, Tenn.                           | SEC Network | 9:00 pm      |
| Mar. 8       | Saturday  | Mississippi State *          | Bud Walton Arena                           | ESPN/SECN   | 11:00 am     |
| Mar. 12-16   |           | SEC Tournament               | Nashville, Tenn. (Bridgestone Arena)       | SEC/ESPN    |              |
| Mar. 20 & 22 |           | NCAA 1st/2nd Rounds          | Lexington • Providence • Seattle • Wichita |             |              |
| Mar. 21 & 23 |           |                              | Cleveland • Denver • Milwaukee • Raleigh   |             |              |
| Mar. 28 & 30 |           | NCAA Regionals               | EAST: Newark • WEST: San Francisco         |             |              |
| Mar. 29 & 31 |           |                              | SOUTH: Atlanta • MIDWEST: Indianapolis     |             |              |
| April 5 & 7  |           | NCAA Final Four              | San Antonio, Texas (Alamodome)             |             |              |

<sup>\* -</sup> SEC Game **BOLD - Home Game** 

<sup>^ -</sup> at Dallas (American Airlines Center) || + - CBS Thanksgiving Game (Kansas City, Mo. • T-Mobile Center) || % - SEC/ACC Challenge || # - Jimmy V Classic (New York City • Madison Square Garden)



#### JOHN CALIPARI ARKANSAS HEAD COACH Clarion, 1982

#### 2015 NAISMITH BASKETBALL HALL OF FAME INDUCTEE

- 5x NCAA NATIONAL COACH OF THE YEAR ('96, '08, '09, '10, '15)
  - ^ 3x Naismith (1996, 2008, 2015)
  - ^ 3x NABC (1996, 2009, 2015)
  - ^ 2x Basketball Times (1996, 2015)
  - ^ 2x Adolph Rupp Cup (2010, 2015)
  - ^ AP (2015)
- ^ Jim Phelan (2009)
- ^ Sports Illustated (2009)
- 4x SEC Coach of the Year (2010, 2012, 2015, 2020)
- 3x C-USA Coach of the Year (2006, 2008, 2009)
- 3x A10 Coach of the Year (1993, 1994, 1996)

#### **ON-COURT SUCCESS**

A "players-first" coach whose biggest goal is helping people reach their dreams, John Calipari, a Naismith Memorial Basketball Hall of Famer, has guided six teams to the Final Four, led one to a national championship and helped 58 players earn selection in the NBA Draft during his 32-year college coaching career.

Calipari took UMass to the Final Four in 1996, guided Memphis to the National Championship game in 2008 and led Kentucky to four Final Fours - including the 2012 National Championship, to become only the second coach in NCAA history to lead three different schools to the Final Four. He has racked up more than 850 on-court victories, 23 NCAA Tournament appearances, six Final Fours and numerous National Coach of the Year honors.

At every collegiate stop, Calipari's career has been successful throughout, but his 10-year stretch at Kentucky (2009-19) was among the best decades in NCAA history, reaching four Final Fours (with a 2012 championship and 2014 national runner-up), seven Elite 8 berths and nine trips to the Sweet 16

The 2015 campaign was highlighted by Coach Cal directing the first ever college basketball team to own a 38-0 record (before falling in the Final Four) and became one of just three coaches to make four Final Fours in a five-year span. At the end of that 2015 season, Calipari became the 96th coach to join the Naismith Memorial Basketball Hall of Fame.

Coach Cal has led three teams to an NCAA-record 38 wins on the court in a season (once at Memphis and twice at Kentucky), led the NCAA in wins six times (at least once at UMass, Memphis and Kentucky) and tallied 29, 20-win seasons (including 11 30-win campaigns). With his sustained success, Coach Cal received the John R. Wooden Award Legends of Coaching honor in 2024.

While building a program out of obscurity at UMass and returning Memphis and Kentucky to national contenders, he has totaled the second-most wins in NCAA history in the first 20 years of a college coaching career.

#### **PLAYER SUCCESS**

Quite honestly, though, Calipari's on-court success overshadows a much more significant picture.

In his goal to lead a players-first program, he has helped 61 young men realize their dreams by earning NBA Draft selections. He has had four No. 1 overall picks, which are more than any other coach, and a total of 43 first-round picks. In 2010, he had a record five first-round draft picks. Two years later, six of his players heard their names called at the 2012 draft, the most in the two-round draft era. Them in 2015, Cal would have six picks again, including a record-tying four lottery selections.

Calipari's players have entered the league NBA-ready. His players have garnered 39 All-Star selections, including a record-breaking seven in 2024, with Anthony Davis winning the game's MVP honor in 2017. Derrick Rose was named NBA MVP in 2011. Nine of his players have been tabbed All-NBA (16 times), three have been named NBA Rookie of the Year and 18 players have made the NBA All-Rookie teams. He is the only coach in history to have a player win each of the NBA's major honors: MVP, Rookie of the Year, Most Improved Player, Sixth Man of the Year and Clutch Player of the Year.

While producing top-noth talent, Calipari has stressed academics at each of his stops. At UMass, nearly 80% of his players graduated. Seventeen of his last 20 seniors at Memphis earned their bachelor's degrees. All 33 players at UK who were eligible to graduate by the end of their senior years walked away with a diploma in hand, including five players who earned their degree in just three years. Calipari's teams routinely have posted a combined team grade-point average of 3.0 or better.

#### **COMMUNITY SUCCESS**

Calipari has raised millions of dollars to help the lives of those in need. He has had a particular passion to assist those impacted by natural disasters. For instance, in 2010, he used a telethon to raise more than \$1 million for victims of the devastating earthquake in Haiti. He followed that up with telethons in 2012, raising \$1 million for victims of Superstorm Sandy, in 2017 for victims of Hurricane Harvey, played a leading role in the "Kentucky United" efforts that generated more than \$5 million for victims of devastating tornadoes in Western Kentucky in 2021, and raised nearly \$4 million with the Kentucky Flood Relief Telethon and open practice at Rupp Arena in 2022.

Calipari launched his **THE CALIPARI FOUNDATION** in 2012 and has worked with several key partners to donate more than \$1.5 million, a figure that does not include matching funds that have been contributed from individuals and corporations. In 2013, Calipari initiated hosting an annual alumni weekend around his basketball fantasy experience with the intent to raise money for charity. After generating \$350,000 for selected organizations and charities during the inaugural game, the weekend has generated millions of dollars for charity since its inception.

In 2019, when federal workers were without pay due to a government shutdown, he, his wife and his foundation assisted workers with financial help and grocery gift cards. He and his wife, Ellen, teamed up with Fayette County Public Schools to help families in need during the COVID-19 pandemic.

Additional efforts include spearheading the creation of the **JOHN MCLENDON MINORITY LEADERSHIP INITIATIVE**, a nationwide coach-driven initiative to provide minorities a jump-start to their careers through practical experiences, opportunities to build their network and instilling the values of John McLendon: integrity, education, leadership and mentorship. Participants in the initiative will be known as MLI Future Leaders

He was awarded the Jefferson Award for Outstanding Public Service in Sports by Multiplying Good in 2022. For more than 50 years, Multiplying Good has honored those who put others first. Those receiving the Jefferson Award are empowered to do more, while their stories of extraordinary public service inspire others to action. It is an award that underscores impact. He earned the Race Amity Medal of Honor in 2023.

#### OTHER SUCCES

In 2017, Coach Cal was named the head coach of the 2017 USA Basketball Men's U19 World Cup Team, which finished third at the 2017 FIBA U19 World Cup in Cairo. Also, he won gold as head coach of the 2012Dominican Republic team at the Centrobasket Championship.

Author of five books, including the New York Times Best Seller "Players First: Coaching from the Inside Out," Calipari is a master of communication and maximizing talent. He lives by the motto that "it's never a matter of how far you have fallen, but instead it's about how high you bounce back."

| CALIPARI C         | OMPOSIT    | E COACH  | <b>ING REC</b>     | ORD              |
|--------------------|------------|----------|--------------------|------------------|
| COLLEGIATE         |            | 32 Years | Overall<br>855-262 | Conf.<br>406-131 |
| UMass              | 1988-96    | 8 years  | 193-71             | 91-41            |
| Memphis            | 2000-09    | 9 years  | 252-69             | 117-25           |
| Kentucky           | 2009-24    | 15 years | 410-122            | 196-65           |
| ARKANSAS           | 2024-pres. | 1st year |                    |                  |
| PROFESSIONAL       |            | 3 Years  | 72-112             |                  |
| New Jersey         | 1996-99    | 3 years  | 72-112             |                  |
| INTERNATIONAL      |            | 3 Years  | 20-8               |                  |
| Dominican Republic | 2011-12    | 2 years  | 15-7               |                  |
| USA U-19           | 2017       | 1 year   | 5-1                |                  |

#### **CALIPARI FILE**

#### **QUICK FACTS**

Born: February 10, 1959

Hometown: Moon Township, Pa. (Moon Area HS, 1978) Collegiate Career: UNC Wilmington (1978-80); Clarion (1980-82) Alma Mater: Clarion State, 1982 (Business Marketing) Family: Wife: Ellen. Children: Erin, Megan, Brad

#### COACHING CAREER

1982-95 Kansas (Associate Assistant Coach)
1985-88 Pittsburgh (Assistant Coach)
1988-96 UMass (Head Coach)
1986-99 New Jersey Nets (Head Coach & Exec. VP of BB Ops)

1999-00 Philadelphia 76ers (Assistant Coach) 2000-09 Memphis (Head Coach) 2000-24 Kentucky (Head Coach)

2000-24 Kentucky (Head Coach)
2024-pres. Arkansas (Head Coach)

## COACHING AWARDS

2024 John R. Wooden Award "Legends of Coaching" honor President of the NABC Board of Directors (2024-25)

2023 Race Amity Medal of Honor

2022 Jefferson Award for Outstanding Public Service in Sports 2022 Conference USA Hall of Fame

2021 NABC Guardians of the Game Pillar Award - Inclusion NABC District 20 Coach of the Year

USBWA District IV Coach of the Year 2020 SEC Coach of the Year (Coaches)

2019 The Sporting News Coach of the Decade

2018 Naismith Hall of Fame 'Service Above Self' Honoree NABC Metropolitan Award

2015 Naismith Memorial Basketball Hall of Fame Inductee AP National Coach of the Year Naismith National Coach of the Year NABC National Coach of the Year The Sporting News National Coach of the Year Adolph Rupp National Coach of the Year SEC Coach of the Year (AP/Coaches) USBWA District IV Coach of the Year

2012 Nell & John Wooden Coach of the Year Leadership Award Naismith National Coach of the Year Finalist SEC Coach of the Year (AP/Coaches)

2010 Adolph Rupp National Coach of the Year Naismith National Coach of the Year Finalist SEC Coach of the Year (AP) Sporting News SEC Coach of the Year Yahoo! Sports SEC Coach of the Year USBWA District IV Coach of the Year

2009 NABC National Co-Coach of the Year Sports Illustrated National Coach of the Year Phelan National Coach of the Year Iba National Coach of the Year Finalist C-USA Coach of the Year

2008 Naismith National Coach of the Year C-USA Coach of the Year Iba National Coach of the Year Finalist Phelan National Coach of the Year Finalist

2007 Phelan National Coach of the Year Finalist USBWA District IV Coach of the Year Basketball Times South Region Coach of the Year

2006 C-USA Coach of the Year

2004 NABC District 7 Coach of the Year 1996 Naismith National Coach of the Year

NABC National Coach of the Year The Sporting News National Coach of the Year Atlantic 10 Coach of the Year

1995 Naismith National Coach of the Year Finalist

1994 Naismith National Coach of the Year Finalist Atlantic 10 Coach of the Year

1993 USBWA District I Coach of the Year Atlantic 10 Coach of the Year

1992 Eastern Basketball Coach of the Year



# **CALIPARI BY YEAR**

|         |          | Final Rank     |         |                       |          |
|---------|----------|----------------|---------|-----------------------|----------|
| Year    | School   |                | Tourney | Postseason            | AP/Coach |
| 1988-89 | UMass    | 8th            |         |                       |          |
| 1989-90 | UMass    | 6th            | Won     | NIT 1st Rd            |          |
| 1990-91 | UMass    | T-3rd          |         | NIT Final Four (4th)  |          |
| 1991-92 | UMass    | 1st            | Won     | NCAA Sweet 16         | 17 / 21  |
| 1992-93 | UMass    | 1st            | Won     | NCAA Rd of 32         | 14 / 22  |
| 1993-94 | UMass    | 1st            | Won     | NCAA Rd of 32         | 8 / 15   |
| 1994-95 | UMass    | 1st            | Won     | NCAA Elite 8          | 7/7      |
| 1995-96 | UMass    | 1st            | Won     | NCAA Final Four       | 1/1      |
| 2000-01 | Memphis  | 2nd (National) |         | NIT Final Four (3rd)  | )        |
| 2001-02 | Memphis  | 1st (National) |         | NIT Champion          |          |
| 2002-03 | Memphis  | 1st (National) |         | NCAA Rd of 64         | 19 /     |
| 2003-04 | Memphis  | T-1st          |         | NCAA Rd of 32         | 24 /     |
| 2004-05 | Memphis  | T-6th          |         | NIT Final Four        |          |
| 2005-06 | Memphis  | 1st            | Won     | NCAA Elite 8          | 4/6      |
| 2006-07 | Memphis  | 1st            | Won     | NCAA Elite 8          | 5/7      |
| 2007-08 | Memphis  | 1st            | Won     | NCAA Runner-Up        | 2/2      |
| 2008-09 | Memphis  | 1st            | Won     | NCAA Sweet 16         | 3/9      |
| 2009-10 | Kentucky | 1st (East)     | Won     | NCAA Elite 8          | 2/5      |
| 2010-11 | Kentucky | 2nd (East)     | Won     | NCAA Final Four       | 11 / 3   |
| 2011-12 | Kentucky | 1st            |         | NCAA CHAMPION         | 1/1      |
| 2012-13 | Kentucky | T-2nd          |         | NIT First Rd          |          |
| 2013-14 | Kentucky | T-2nd          |         | NCAA Runner-Up        | /2       |
| 2014-15 | Kentucky | 1st            | Won     | NCAA Final Four       | 1/3      |
| 2015-16 | Kentucky | T-1st          | Won     | NCAA Rd of 32         | 10 / 16  |
| 2016-17 | Kentucky | 1st            | Won     | NCAA Elite 8          | 6/5      |
| 2017-18 | Kentucky | T-4th          | Won     | NCAA Sweet 16         | 18 / 17  |
| 2018-19 | Kentucky | T-2nd          |         | NCAA Elite 8          | 7/7      |
| 2019-20 | Kentucky | 1st · SEC &    | NCAA    | Postseason Canceled • | 8/7      |
| 2020-21 | Kentucky | 8th            |         |                       |          |
| 2021-22 | Kentucký | T-2nd          |         | NCAA Rd of 64         | 7 / 16   |
| 2022-23 | Kentucky | 3rd            |         | NCAA Rd of 32         | RV / RV  |
| 2023-24 | Kentucky | T-2nd          |         | NCAA Rd of 64         | 20 / 19  |
| 2024-25 | Arkancac |                |         |                       |          |

#### 2024-25 Arkansas

- 1 NCAA National Championship
- 1 NIT Championship (4 total NIT Final Fours)
- 3 NCAA National Title Games
- 6 Final Fours
- 12 NCAA Elite 8's
- 15 NCAA Sweet 16's
- 15 Conference Tournaments Titles Won
- 18 Regular Season Conference Titles Won or Shared
- 23 NCAA Tournament Berths
- 29 Combined NCAA and NIT Berths
- 72.2 winning percentage (57-22) in NCAA Tourney
- 78.4 winning percentage (58-16) in Conference Tourneys
- 130 Total Postseason Wins (130-42 75.6%)
  - ^ Including Conference Tourneys, NIT and NCAA


|                           |        | OVERALL | H      | A       | N      | CONF.   | Н      | A      |  |
|---------------------------|--------|---------|--------|---------|--------|---------|--------|--------|--|
| CAREER                    | 33 YRS | 855-262 | 473-58 | 215-131 | 167-73 | 406-131 | 232-35 | 174-96 |  |
| <ul> <li>UMASS</li> </ul> | 8 YRS  | 193-71  | 86-14  | 54-42   | 53-15  | 91-41   | 54-11  | 37-30  |  |
| • UM                      | 9 YRS  | 252-69  | 153-19 | 69-28   | 30-22  | 117-25  | 63-8   | 54-17  |  |
| • UK                      | 15 YRS | 410-122 | 234-25 | 92-61   | 84-36  | 198-65  | 115-16 | 83-49  |  |
| • ARK                     | 1 YR   | 0-0     | 0-0    | 0-0     | 0-0    | 0-0     | 0-0    | 0-0    |  |

# **DID YOU KNOW...**

| Calipari Record in Conference Games: | 406-131 (.756) |
|--------------------------------------|----------------|
| Calipari's April Record:             | 172-59 (.745)  |
| Calipari's NCAA Tournament Record:   | 57-22 (.731)   |
| Record in Conference Tournaments:    | 58-16 (.784)   |

- · Calipari's players have earned:
- ^ 4 National Players of the Year (3 UK, 1 UMass)
- ^ 2 National Freshmen of the Year (1 UK, 1 MEM)
- ^ 12 Conference Players of the Year (6 UK, 3 MEM, 3 UMass)
- ^ 20 Conference Frosh/Newcomers of the Year (12 UK, 6 MEM, 2 UMass)
- ^ 25 All-American Honors (14 UK, 8 MEM, 3 UMass)
- ^ 80 All-Conference Selections (36 UK, 22 MEM, 22 UMass)
- Calipari has won an NCAA, single-season record 38 games three times in his career ... Memphis in '08, UK in '12 and UK in 2015. Also, his 35 wins at UMass in '96 led the NCAA and are a UMass record.
- Calipari's teams have led the NCAA in wins six times.
- ^ 38 '08 (MEM) '12 (UK) '15 (UK) ^ 35 - '10 tied (UK) • '96 (UMass)
- ^ 33 '06 tied (Memphis)
- · Calipari is the winningest coach in NCAA Division I history for a fiveyear span with 173 victories from 2008-12.
- Calipari is the first coach in NCAA Division I history to record five straight 30-win seasons.
- Calipari is one of only two coaches (Rick Pitino) to lead three different schools to a Final Four.
- Calipari is one of only three coaches (John Wooden, Mike Kzryzewski) to go to four Final Fours in a five-season span.
- Calipari has advanced to the Sweet 16 in 12 of the last 18 NCAA Tournaments played and the Elite Eight 10 times.
- Calipari has helped 61 players earn selection in the NBA Draft, including 43 first-round picks, and has had at least two players selected in 18 straight years (since 2007) with 11 times having three players drafted including five times with at least four.
- Calipari had seven players make the 2024 NBA All-Star game rosters. The next closest was Duke with two. Also, Calipari had a nation's best 22 players on 2024 NBA Playoff rosters (on 13 of the 22 teams).
- Calipari had seven players on the Olympic rosters in 2024, the most of any coach.
- ^ USA: Bam Adebayo, Anthony Davis and Devin Booker
- ^ CANADA: Shai Gilgeous-Alexander, Jamal Murray and Trey Lyles
- ^ SOUTH SUDAN: Wenyen Gabriel
- In his career, his players have won each of the six NBA major awards:
- ^ 1 NBA Player of the Year
- ^ 1 NBA Defensive Player of the Year
- ^ 1 NBA Sixth Man of the Year
- ^ 2 NBA Most Improved ILayers ^ 3 NBA Rookies of the Year
- Calipari had more wins in a 10-year period than any other coach in college basketball history with 327 from 2006-15.
- Calipari was the fourth-fastest coach to 800 on-court wins, behind Adolph Rupp, Roy Williams and Dean Smith.
- Calipari was the eighth-fastest NCAA Division I men's basketball coach to reach 400 victories at a single school (516 games at UK).
- Calipari's 31 combined regular season and tournament league titles trail only Mark Few (41) of Gonzaga for most among active coaches.
- Calipari's 57 NCAA Tournament wins ties for the most by any active

| All-Time Calipar                               | i                    | <u>Draf</u> f        | Picks                                 |
|--|----------------------|----------------------|---------------------------------------|
| 61 PLAYERS (43 1st R                           | d                    | 18 2nd               |                                       |
| \$ - 29 NBA Lott<br>Player (School)            | ery                  | Year                 | Rd (Overall)                          |
| Lou Roe (UMass)                                |                      | 1995                 | Second (30)                           |
| Marcus Camby (UMASS)                           | \$                   | 1996                 | First (2)                             |
|  | PI                   | ayers                | 1 1st Rd • 1 2nd Rd                   |
| Dajuan Wagner (MEM)                            | \$                   | 2002                 | First (6)                             |
| Antonio Burks (MEM)                            |                      | 2004                 | Second (36)                           |
| Rodney Carney (MEM)                            |                      | 2006                 | First (16)                            |
| Shawne Williams (MEM)                          |                      | 2006                 | First (17                             |
| DERRICK ROSE (MEM)                             | \$                   | 2008                 | FIRST (1)                             |
| Joey Dorsey (MEM)                              |                      | 2008                 | Second (33)                           |
| Chris Douglas-Roberts (MEM)                    | \$                   | 2008                 | Second (40)                           |
| Tyreke Evans (MEM)<br>Robert Dozier (MEM)      | þ                    | 2009<br>2009         | First (4)<br>Second (60)              |
|  | ) Pl                 |                      | 5 1st Rd • 4 2nd Rd                   |
| JOHN WALL (UK)                                 | \$                   | 2010                 | FIRST (1)                             |
| DeMarcus Cousins (UK)                          | \$                   | 2010                 | First (5)                             |
| Patrick Patterson (UK)                         | \$                   | 2010                 | First (14)                            |
| Eric Bledsoe (UK)                              |                      | 2010                 | First (18)                            |
| Daniel Orton (UK)                              |                      | 2010                 | First (29)                            |
| Enes Kanter (UK)                               | \$                   | 2011                 | First (3)                             |
| Brandon Knight (UK)                            | \$                   | 2011                 | First (8)                             |
| Josh Harrellson (UK)                           |                      | 2011                 | Second (45)                           |
| DeAndre Liggins (UK)                           | ć                    | 2011                 | Second (53)                           |
| ANTHONY DAVIS (UK) Michael Kidd-Gilchrist (UK) | <b>\$</b><br>\$      | <b>2012</b> 2012     | FIRST (1)<br>First (2)                |
| Terrence Jones (UK)                            | Ą                    | 2012                 | First (18)                            |
| Marguis Teague (UK)                            |                      | 2012                 | First (29)                            |
| Doron Lamb (UK)                                |                      | 2012                 | Second (42)                           |
| Darius Miller (UK)                             |                      | 2012                 | Second (46                            |
| Nerlens Noel (UK)                              | \$                   | 2013                 | First (6)                             |
| Archie Goodwin (UK)                            |                      | 2013                 | First (29)                            |
| Julius Randle (UK)                             | \$                   | 2014                 | First (7)                             |
| James Young (UK)                               |                      | 2014                 | First (17)                            |
| KARL-ANTHONY TOWNS (UK)                        | \$                   | 2015                 | FIRST (1)                             |
| Willie Cauley-Stein (UK)                       | \$                   | 2015                 | First (6)                             |
| Trey Lyles (UK)<br>Devin Booker (UK)           | \$<br>\$             | 2015<br>2015         | First (12)<br>First (13)              |
| Andrew Harrison (UK)                           | Ą                    | 2015                 | Second (44)                           |
| Dakari Johnson (UK)                            |                      | 2015                 | Second (48)                           |
| Jamal Murray (UK)                              | \$                   | 2016                 | First (7)                             |
| Skal Labissière (UK)                           |                      | 2016                 | First (28)                            |
| Tyler Ulis (UK)                                |                      | 2016                 | Second (34)                           |
| De'Aaron Fox (UK)                              | \$                   | 2017                 | First (5)                             |
| Malik Monk (UK)                                | \$                   | 2017                 | First (11)                            |
| Bam Adebayo (UK)                               | \$                   | 2017                 | First (14)                            |
| Kevin Knox (UK)                                | \$<br>\$<br>\$<br>\$ | 2018                 | First (9)                             |
| Shai Gilgeous-Alexander (UK)                   | \$                   | 2018                 | First (11)                            |
| Jarred Vanderbilt (UK)<br>Hamidou Diallo (UK)  |                      | 2018<br>2018         | Second (41)<br>Second (45)            |
| PJ Washington (UK)                             | \$                   | 2019                 | First (12)                            |
| Tyler Herro (UK)                               | \$                   | 2019                 | First (12)                            |
| Keldon Johnson (UK)                            | ~                    | 2019                 | First (29                             |
| Tyrese Maxey (UK)                              |                      | 2020                 | First (21)                            |
| Immanuel Quickley (UK)                         |                      | 2020                 | First (25)                            |
| Nick Richards (UK)                             |                      | 2020                 | Second (42)                           |
| Isaiah Jackson (UK)                            |                      | 2021                 | First (22)                            |
| Brandon Boston Jr. (UK)                        |                      | 2021                 | Second (51)                           |
| Shaedon Sharpe (UK)                            | \$                   | 2022                 | First (7)                             |
| TyTy Washington Jr. (UK)                       |                      | 2022                 | First (29)                            |
| Cason Wallace (UK)                             | \$                   | 2023                 | First (10)                            |
| Obata Distance COM                             |                      | 2023                 | Second (58)                           |
| Chris Livingston (UK)                          | ٨                    | 2021                 |                                       |
| Reed Sheppard (UK)                             | \$                   | 2024                 | First (3)                             |
|  | \$<br>\$             | 2024<br>2024<br>2024 | First (3)<br>First (8)<br>Second (47) |



KENNY PAYNE Associate Head Coach

Louisville, 2003 • 1st season at Arkansas COACHING EXPERIENCE

2004-09 Oregon (Assistant Coach)
2010-14 Kentucky (Assistant Coach)
2014-20 Kentucky (Associate Head Coach)
2020-22 New York Knicks (Assistant Coach)
2022-24 Louisville (Head Coach)
2024-pres: Arkansas (Associate Head Coach)



CHIN COLEMAN Associate Head Coach

Lamar, 1997 • 1st season at Arkansas COACHING EXPERIENCE

2011-12 Colorado State (Assistant Coach)
2012 Nebraska (Dir. of Player Development)
2012-15 Bradley (Assistant Coach)
2015-17 UIC (Assistant Coach)
2017-21 Illinois (Assistant Coach)
2021-24 Kentucky (Assistant Coach)
2024-pres.: Arkansas (Associate Head Coach)




CHUCK MARTIN
Assistant Coach/Recruiting Coordinator

Monmouth, 1993 • 1st season at Arkansas COACHING EXPERIENCE

1999-00 Manhattan College (Assistant Coach) 2000-01 UMass (Assistant Coach) 2001-04 Drexel (Assistant Coach) St. John's (Assistant Coach) 2004-06 2006-08 Memphis (Assistant Coach) 2008-13 Marist (Head Coach) 2013-14 Oklahoma City Thunder (Scout) 2014-17 Indiana (Assistant Coach) 2017-21 South Carolina (Assistant Coach) South Carolina (Associate Head Coach) 2021-22 2022-23 Oregon (Assistant Coach) 2023-24 Kentucky (Assistant Coach)

2024-pres.: Arkansas (Asst. Coach/Recruiting Coord.)



BRAD CALIPARI
Assistant Coach / Director
of On-Court Player Development

Kentucky, 2019 • 1st season at Arkansas

COACHING EXPERIENCE

 2021-22
 Kentucky (Graduate Assistant)

 2022-23
 LIU (Director of Player Development)

 2023-24
 Vanderbilt (Dir. of On-Court Player Devel.)

 2024-pres.:
 Arkansas (Assistant Coach / Dir. of On-Court Player Development)



BRUISER FLINT Special Assistant to the Head Coach



TYLER ULIS
Basketball Assistant



CHRIS WOOLARD General Manager



RILEY HALL
Director of Operations



Ronnie Brewer
Dir. of Student-Athlete Development/Mid-South Recruiting



**KEVIN BUTTY** Video Coordinator

#### Razorbacks Start Calipari Era

- Naismith Hall of Fame coach John Calipari, who has led six teams to the Final Four, was named the 14th Razorback head men's basketball coach on April 10,
- · Calipari is one of the most successful and decorated coaches in college basketball history having been inducted into the Naismith Memorial Basketball Hall of Fame in 2015. However, he takes the greatest pride in the success his players experience in college, in professional basketball and life after their playing davs are over.
- Calipari has coached 58 players to be selected in the NBA Draft - 41 first-round picks including 27 among the top 15 and four as the overall first pick - during his 32-year coaching career and had 28 players on NBA rosters this past season. His players have
- 4 National Players of the Year.
- 2 National Freshmen of the Year.
- 15 Conference Players of the Year.
- 20 Conference Freshman/Newcomers of the Year.
- 24 All-American Honors.
- 81 All-Conference Selections.
- · He is the winningest active coach in men's college basketball with a record of 855-262 (.765), including a 410-122 mark in 15 seasons at Kentucky (2009-24). 214-69 in nine seasons at Memphis (2000-09) and 189-71 in eight seasons at UMass (1988-96). In fact, Calipari became the fourth-fastest coach to 800 oncourt wins ever at 1,037 games. Only Adolph Rupp (972 games), Roy Williams (1,012 games) and Dean Smith (1,029 games) did it faster.
- Calipari has been named both the Naismith (1996. 2008, 2015) and NABC (1996, 2009, 2015) National Coach of the Year three times - once at each collegiate stop - and AP College Coach of the Year (2015). He has added SEC Coach of the Year honors four times (2010, 2012, 2015, 2020), C-USA Coach of the Year three times (2006, 2008, 2009) and Atlantic 10 Coach of the Year three times (1993, 1994, 1996).
- · Of the 31 NCAA Tournaments held during his collegiate coaching career, he has led 23 teams to the NCAA Tournament, including 15 trips to the Sweet 16, 12 appearances to the Elite 8, six Final Four births, three national title games and a national championship. (Note, in 2019-20, Kentucky was 25-6 and won the SEC with a 15-3 record but the NCAA cancelled the tournament due to COVID-19.)
- Calipari is one of two coaches in NCAA history to take three different programs to the Final Four and one of iust three coaches all-time to make four Final Fours in a five-year span. His teams have won an NCAA record 38 games three times - twice at UK (2012 and 2015) and once at Memphis (2008).

#### **Bud Walton Sold Out ... AGAIN**

 For the fourth consecutive year, season tickets for Arkansas men's basketball sold out prior to a game being played. In fact, the 2024-25 season was officially sold out in July for the third straight year.

#### **Hogs To Play Two Charity Exhibitions**

- · For the first time in program history, Arkansas will play two charity exhibition games - as well as two NCAA Division I programs - in the same preseason.
- First, Arkansas will host Kansas on Oct. 25.
- · Later, Arkansas will play TCU in Fort Worth's Dickies Arena on Oct. 4.

#### For Openers

- Arkansas is scheduled to open the 102nd year of basketbal - and first season of the John Calipari era - by hosting Lipscomb on Nov. 6.
- The Razorbacks have won 47 straight home openers,

- including a 29-0 record in openers inside Bud Walton Arena. Overall, the Razorbacks have won 48 of the last 51 seasons openers.
- Arkansas is 3-0 all-time versus the Lipscomb Bisons. Arkansas defeated Lipscomb, 69-66, last year in North Little Rock. Arkansas also defeated the Bisons twice in Bud Walton Arena, including 86-50 on Dec. 5, 2020 and 83-54 on Dec. 20, 2004.
- In SEASON OPENERS, John Calipari is: . ^ НОМЕ: 19-2 ^ ROAD: 1-2 ^ NEUTRAL: 5-3 29-3
- In HOME OPENERS, John Calipari is:

#### **CALIPARI IN SEASON & HOME OPENERS** CEACON

|                    | SEASON                      | 25-7 | HOME                  | 29-3  |
|--------------------|-----------------------------|------|-----------------------|-------|
| 1988-89            | Boston U                    | L    | Boston U              | L     |
| 1989-90            | @ Boston U                  | W    | Yale                  | W     |
| 1990-91            | @ Purdue                    | L    | Geo Wash              | W     |
| 1991-92            | Siena                       | W    | Siena                 | W     |
| 1992-93            | @ Florida St                | L    | Central Conn          | W     |
| 1993-94            | Cleveland St                | W    | Cleveland St          | W     |
| 1994-95            | vs ARKANSAS                 | W    | Pitt                  | W     |
| 1995-96            | vs Kentucky                 | W    | Wake Forest           | W     |
| UMASS              | (2-1 • 1-2 • 2-0)           | 5-3  |                       | 7-1   |
| 2000-01            | Temple                      | L    | Temple                | L     |
| 2001-02            | Wofford                     | W    | Wofford               | W     |
| 2002-03            | vs Syracuse                 | W    | Austin Peay           | L     |
| 2003-04            | vs Wake Fores               | t L  | Fordhman <sup>'</sup> | W     |
| 2004-05            | Savannah St                 | W    | Savannah St           | W     |
| 2005-06            | Milwaukee                   | W    | Milwaukee             | W     |
| 2006-07            | Jacksonville S              | t W  | Jacksonville St       | W     |
| 2007-08            | UT Martin                   | W    | UT Martin             | W     |
| 2008-09            | Fairfield                   | W    | Fairfield             | W     |
| MEM                | $(6-1 \cdot 0-0 \cdot 1-1)$ | 7-2  |                       | 7-2   |
| 2009-10            | Morehead                    | W    | Morehead              | W     |
| 2010-11            | ETSU                        | W    | ETSU                  | W     |
| 2011-12            | Marist                      | W    | Marist                | W     |
| 2012-13            | vs Maryland                 | W    | Lafayette             | W     |
| 2013-14            | UNCA                        | W    | UNCA                  | W     |
| 2014-15            | <b>Grand Canyon</b>         | W    | Grand Canyon          | W     |
| 2015-16            | Albany                      | W    | Albany                | W     |
| 2016-17            | SFA                         | W    | SFA                   | W     |
| 2017-18            | Utah Valley                 | W    | Utah Valley           | W     |
| 2018-19            | vs Duke                     | L    | Southern III.         | W     |
| 2019-20            | vs Mich St                  | W    | Eastern Ky            | W     |
|                    | Morehead                    | W    | Morehead              | W     |
| 2020-21            |                             | - 1  | Robert Morris         | W     |
| 2020-21<br>2021-22 | vs Duke                     | L    | MODELL MOLLIS         | • • • |
|                    | vs Duke<br>Howard           | W    | Howard                | W     |
| 2021-22            |                             |      |                       |       |

#### **Razorbacks in Dallas**

- In addition to the charity exhibition games versus Power 5 opponents, Arkansas will get another major test on Nov. 9 when the Razorbacks face Baylor in Dallas' American Airlines Center.
- · Arkansas leads the series with Baylor, 96-49, but Baylor has won three straight in the series.
- This will be the sixth time the Razorbacks and Bears have met in Dallas and Arkansas owns a 4-1 advantage in the previous five matchups. The last time the programs met was Jan. 28, 2023, for the SEC-Big 12 Challenge in Waco, a game then #17 Baylor won 67-64. Prior to that, then #3 Baylor defeated then #10 Arkansas in the 2021 NCAA Elite 8.
- This will be just the fifth time Arkansas and Baylor have met since the Razorbacks left the Southwest Conference after the 1990-91 season.
- Arkansas is 24-13 all-time in Dallas thanks, in part, to winning four SWC Tournament titles in Reunion Arena (1982, '89, '90 and '91).
- Specifically, Arkansas is 2-2 in American **Airlines Center**
- beat Texas Tech, 78-65, on Dec. 21, 2005.
- lost to Bucknell in the 2006 NCAA 1st Round.

- beat Baylor, 85-78, Jan. 5, 2008.
- lost to Texas A&M, 71-62 ()T), on Dec. 18, 2010.

#### Brother vs Brother: Hogs vs Illini

- Arkansas will face Illinois on Nov. 28 in Kansas City's T-Mobile Center in what will be CBS Sports' first college basketball telecast on Thanksgiving Day.
- Arkansas and Illinois will be very familiar with each
- · First, the game will pit the Ivisic twin brothers against one another. Arkansas' 7-2 Zvonimir Ivisic is in his second year as a collegian and Illinois' 7-1 Tomisiav Ivisic will be playing in his inaugural collegiate season.
- Also, the Razorbacks have assistant coach Chin Coleman, who worked on Illinois head coach Brad Underwood's staff from 2017-21, while the Fighting Illini has assistant coach Orlando Antigua, a longtime staffer under Razorback head coach John Calipari at both Memphis and Kentucky.
- The Razorbacks and Fighting Illini last played in the first round of the 2023 NCAA Tournament in Des Moines. Arkansas won, 73-63, thanks to Ricky Council IV recording a doube-double (18 points and 10 rebounds).
- The win was the first by Arkansas in the series with Illinois. The Illini won the first five meetings - two in Chicago, two in North Little Rock and one in
- · Both Arkansas and Illinois last played in Kansas City's T-Mobile Center in the 2021 Hall of Fame Classic. The two squads did not meet. Arkansas won the Classic, beating Kansas Satte and Cincinnati.

#### **Arkansas in Kansas City**

- · With its two wins to claim the 2021 Hall of Fame Classic, Arkansas is 8-6 all-time when playing in Kansas Citv.
- ^ 1-1 in the 1941 Final Four
- ^ 1-1 in the 1945 Final Four
- ^ 1-2 in the 1946 Big Six Tournament
- ^ 1-1 in the 1948 NCAA Western Regional Sweet 16
- ^ 0-1. lost 47-46 in OT in 1980 vs K-State
- ^ 2-0 in the 1995 NCAA Midwest Regional
- ^ 2-0 in the 2021 Hall of Fame Classic

#### Hogs to Play in Jimmy V Classic

- · For the first time since its inception (1995-96). Arkansas will play in the Jimmy V Classic.
- · Arkansas wll face Michigan on Dec. 10 in historic Madison Square Garden.
- A Calipari-coached team has played in the Jimmy V Classic three previous times (once at Umass and twice at Memphis).
- ^ His teams are 2-1 in the Classic.
- 12/22/95 #2 UMass vs #21 Ga Tech (Meadowlands) W, 75-67 12/07/04 Memphis vs #11 Pittsburgh (MSG) L,70-51 12/04/07 #2 Memphis vs #24 Southern Cal (MSG) W, 62-58
- Ironically, one of the times was the 1994-95 season opener when #1 Arkansas played #3 UMass coached by John Calinari - in the Tinoff Classic

| Couciic  | a by John Cumpun     | iii tiic ripoii c | Jussic.       |
|----------|----------------------|-------------------|---------------|
| 12/30/36 | Sugar Bowl Classic   | vs Tennessee      | W, 42-34      |
| 12/28/38 | Sugar Bowl Classic   | vs Purdue         | L, 51-57      |
| 11/25/94 | Tipoff Classic       | vs UMass          | L, 80-104     |
| 11/09/18 | Armed Forces Classic | vs Texas          | L, 71-73 (OT) |
|          |                      |                   |               |

#### In the Garden

Arkansas has made two previous trips to the World's Most Famous Arena - Madison Square Garden - and is 1-3 all-time.

| ^ 1990 Preseason NIT  | 1- |
|-----------------------|----|
| ^ 1997 NIT Final Four | 0- |

However, Coach Calipari has made 27 previous apperances in Madison Squar Garden and is 15-12 all-

#### 2024-25 ARKANSAS BASKETBALL PROSPECTUS

#### PRESEASON NOTES

| п |              |                                 |     |
|---|--------------|---------------------------------|-----|
|   | time in the  | venue.                          |     |
|   | ^ 1991       | NIT Final 4                     | 0-2 |
|   | ^ 1993       | Preseason NIT                   | 1-1 |
|   | ^ 2001       | NIT Final 4                     | 1-1 |
|   | ^ 2002       | NT Final 4                      | 2-0 |
|   | ^ 2002-04    | Coaches vs Cancer Classic       | 2-2 |
|   | ^ 2004       | Jimmy V Classic                 | 0-1 |
|   | ^ 2005       | NIT Final 4                     | 0-1 |
|   | ^ 2005       | NIT Season Tipoff               | 1-1 |
|   | ^ 2007       | 2K Sports College Hoops Classic | 2-0 |
|   | ^ 2007       | Jimmy V Classic                 | 1-0 |
|   | ^ 2009       | Big East/SEC Invitational       | 1-0 |
|   | ^ 2011 & '16 | Champions Classic               | 2-0 |
|   | ^ 2017-18    | Citi Hoops Classic              | 1-1 |
|   | ^ 2019 & '21 | Champions Classic               | 1-1 |
|   | ^ 2022       | CBS SPorts Classic              | 0-1 |
|   |              |                                 |     |

#### Hogs vs Miami SEC/ACC Challenge

- · For the scond consecutive year, Arkansas will participate in the SEC/ACC Challenge. The Razorbacks will travel to Miami to face the Hurricanes.
- · Arkansas is 0-1 all-time versus Miami. The Hurricanes defeated Arkansas, 75-71, in the first round of the 2000 NCAA Tournament in Nashville.
- · Last year, Arkansas defeated #7 Duke, 80-75, in Bud Walton Arena for the inagural SEC/ACC Challenge.

#### **Davis and Aidoo Nearing Milestones**

- · Graduate transfer Johnell Davis has already scored 1,000 career points (1,431 to be exact in four years). ^ He is 45 steals from 200 and 81 assists from 300.
- · Jonas Aidoo, who has played three collegiate seasons, scored 411 points last year. If he matches that total in 2024-25, he will eclipse 1,000 career points. He currently needs 371 points for 1,000.
- ^ He is 24 rebounds shy of 500 for his career.

#### Making An Impact

- · Johnell Davis and Jonas Aidoo were listed as two of the top 25 Field of 68 "Impact Transfers" for the 2024-25 season.
- ^ Davis was listed as the #1 Impact Transfer.
- ^ Aidoo was listed at the #23 Impcat Transfer.
- · Boogie Fland and Karter Knox were listed as two of the top 25 Field of 68 "Impact Freshmen" for the 2024-25 season.
- ^ Fland was listed as the #8 Impact Freshman.
- ^ Knox was listed as the #9 Impact Freshman.

#### **Brazile (and Blake) Back**

- Arkansas returns two lettermen from last year junior Trevon Brazile and senior Lawson Blake.
- · Brazile tested the NBA waters and participated the NBA Draft Combine before deciding to return to college on May 27. Then, on June 4. Brazile announced he would be returning to Arkansas. At the Combine, Brazile:
- ^ Standing Vertical 33" 5th-best ^ Max Vertical 41" 5th-best 10.25" ^ Hand Width T-3rd-best
- · Blake will be serving as a walkon for the fourth consecutive year. He has played in 18 games in his career with 4 points scored and 5 rebounds.

#### Stats Lost.

- · Arkansas lost 14 of its 16 letterwinners from last season. Returning is:
- ^ **Trevon Brazile** (26 gms/23 starts): 8.6 ppg / 5.9 rpg
- led the team with 5.9 rebs/gm
- led team with 153 rebs despite missing 7+ gms
- ^ Lawson Blake (4 gms/0 starts): 1 pt / 1 reb
- Arkansas:
- ^ Lost 2,566 pts Returns 224 pts 0.09% ^ Lost 985 rebs Returns 154 rebs 0.16%

^ Lost 375 assists Returns 12 assists 0.03% ^ Lost 169 blocks Returns 32 blocks 5.28% ^ Lost 181 steals Returns 17 steals 0.09% ^ Lost 175 3s made Returns 24 3s made 0.14% ^ Lost 607 FT made Returns 42 FT made 0.07%

#### HOWEVER, if you combine the SIX TRANSFERS Adou Thiero, D.J. Wagner, Johnell Davis, Jonas Aidoo, Zvonimir Ivisic - they combine to bring the following totals from last year....

| ^ "Return" | 1,580 Points      |
|------------|-------------------|
|            | 703 Rebounds      |
| ^ "Return" | 268 Assists       |
| ^ "Return" | 125 Blocked Shots |
| ^ "Return" | 121 Steals        |

#### Hogs in the 2025 NBA Mock Drafts

- NBA Draft Room ^ Zvonimir Ivisic ^ Boogie Fland #23 ^ Karter Knox #29 · Bleacher Report ^ Karter Knox #21 The Athletic
- ^ Boogie Fland #21 ^ Adou Thiero #32 Draft Net ^ Boogie Fland #17
- ^ DJ Wagner #37 ^ Trevon Brazile #40 ^ Zvonimir Ivisic #58 ESPN
- ^ Adou Thiero #32 ^ Zvonimir Ivisic #41

#### SEC Tourney Returns to Nashville

- · The SEC Basketball Tournament returns Nashville's Bridgestone Arena for 2025. In fact, the SEC Tournament will remain in Nashville through 2030.
- · Arkansas is 10-11 all-time at Bridgestone Arena.
- Arkansas is 31-31 all-time in the SEC Tournament. ^ Won the 2000 SEC Tournament Championship,
- ^ Reached seven finals (1995, 1999, 2000, 2007, 2008, 2015 and 2017) and 16 semifinals (1992, 1993, 1994, 1995, 1006, 1998, 2000, 2001, 2007, 2008, 2015, 2017, 2018, 2021 and 2022.).

#### Razorback Plaver Quick Hits

#### #0 Jaden Karuletwa

G | Fr. | 6-5

· Scored over 1,000 points in his HS career

#### #1 Johnell Davis

- G | Gr. Sr. | 6-4
- Averaged 18.2 ppg, 6.3 rpg with 100 assists in '23-24
- Career: 11.2 ppg, 4.9 rpg, 219 assists, 155 steals
- 2024 NABC All-District 24 first team
- · 2024 AAC co-Player of the Year
- 2024 All-AAC first team (unanimous)
- 2023 NABC All-District 17 first team
- · 2023 Conference USA Sixth Player of the Year
- · 2022-23 All-C-USA first team
- 2023 C-USA All-Tournament Team

#### #2 Boogie Fland

G | Fr. | 6-2

- Rated 1 of the top 2 point/combo guards in the nation Concensus top 26 prospect ... Rivals & ESPN 5-star • 2024 McDonald's All-American
- 2024 Jordan Brand Classic
- 2024 USA Basketball Nike Hoop Summit selection
- 2024 USA Basketball Men's Jr National Select Team
- · 2024 Jersey Mike's/Naismith HS All-America HM
- 2024 Mr. New York Basketball by NY coaches assoc.
- 2024 MaxPreps NY Basketball Player of the Year
- 2024 NY Sports Writers Assoc. AAA Player of the Year

#### #3 Adou Thiero

F | Jr. | 6-8

- On several NBA Mock Draft Board for 2025
- Played 2 years at Kentucky
- Averaged 7.2 pts and 5.0 rebs with 27 blks in '23-24 ^ Led UK with 1.08 blks/gm in '23-24
- ^ Had 16 games with at least 5 rebs. in '23-24

#### #4 Trevon Brazile

- Inivted to the 2024 NBA Draft Combine
- Career 35.2% 3-point shooter (45-128) with 89 blocks in 59 games played
- · Missed 8-plus games in '23-24 and only played 8-plus games in '22-23 due to knee injury
- Was SEC Player of the Week (12/4/23) for his doubledouble (19 & 11) in a win vs Duke
- 9th in the SEC in blks/gm (1.23) in '23-24
- Of his 79 FG's in '23-24, 28 were dunks & 24 were 3's

#### **#5 Casmir Chavis**

G | Fr. | 6-0

- Originally signed with Washington before joining the Razorbacks in the summer of 2024
- 1 of 5 finalists for Minnesota Mr. Basketball
- Named PrepHoops.com AAAA Player of the Year

#### #8 Melo Sanchez

G | Jr. | 6-4

- Played 2 years at Hawai'i Pacific
- Ranked 7th in NCAA Division II in 3-point percentage (.461) as a freshman (2022-23) while ranking second in the conference in 3-pointers made per game both as a freshman (2.57) and a sophomore (2.52).
- Made at least one 3-pointer in 55 of his 57 career games with the Sharks.

#### #9 Jonas Aidoo F | Gr. Sr. | 6-11

- Played 3 years at Tennessee (7.0 ppg / 5.3 rpg / 120 blks)
- in '23-24, averaged 11.4 pts and 7.3 rebs w/ 66 blks
- 2024 NABC Second Team All-District
- 20241st Team All-SEC (AP) / 2nd Team All-SEC (Coaches)
- 2024 SEC All-Defensive Team
- in '23-24, 3rd in the SEC in blocked shots (1.83 avg) ... 4th in the SEC in rebounds per game (7.3), offensive rebounds per game (2.78) and double-doubles (8)

#### #11 Karter Knox

F | Fr. | 6-6

- 2024 McDonald's All-American
- 2024 Jersey Mike's/Naismith HS All-America HM
- Consensus top 26 porspect, ranking 19th to 26th

G | Fr. | 5-10

- 1 of 2 walk-ons for the 204-25 season
- · Averaged 19 pts, four rebs and four assists as a senior

#### #21 DJ Wagner

G | So. | 6-4

- · Played his freshman season at Kentucky
- SEC All-Freshman Team (3x SEC Frosh of the Week)
- 7th in the SEC in assists/turnover ratio (2.23) and 12th in assists per game (3.3)

#### #24 Billy Richmond

F | Fr. | 6-5

- Consensus top 40 prospect, 5 star by 247 Composite
- · 2024 Jordan Brand Classic National Team
- · 2024 Iverson Classic

#### #25 Kareem Watkins

G | Gr Sr. | 5-8

• Played in 20 games over 4 seasons at Kentucky

#### #44 Zvonimir Ivišić

F | So. | 7-2

- Played his freshman season at Kentucky
- · Missed the first 16 games before becoming eligible on Jan. 20, 2024 ... For the season, he appeared in 15 games ... Averaged 5.5 points, 3.3 rebounds and 1.3 blocks per game.

## #45 Lawson Blake

F | Sr. | 6-10

- 4-year walk-on
- Played in 18 games with 4 points and 5 rebounds

# **VETERAN PLAYERS CAREER STATS**

|               |     |    |      |      |     |      |      | #1 • . | JOHN | IELL D | AVIS ( | CARE | ER STA | <b>ITIST</b> | ICS |     |     |     |    |     |     |     |     |      |      |
|---------------|-----|----|------|------|-----|------|------|--------|------|--------|--------|------|--------|--------------|-----|-----|-----|-----|----|-----|-----|-----|-----|------|------|
| Year          | GP  | GS | Min  | Avg  | FG  | FGA  | Pct  | 3FG    | 3FGA | Pct    | FT     | FTA  | Pct    | 0ff          | Def | Tot | Avg | PF  | FO | Ast | TO  | Blk | Stl | Pts  | Avg  |
| 2020-21 (FAU) | 23  | 0  | 224  | 9.7  | 29  | 61   | .475 | 6      | 26   | .231   | 10     | 13   | .769   | 25           | 39  | 64  | 2.8 | 27  | 0  | 24  | 17  | 4   | 13  | 74   | 3.2  |
| 2021-22 (FAU) | 34  | 3  | 646  | 19.0 | 81  | 175  | .463 | 23     | 69   | .333   | 45     | 56   | .804   | 37           | 106 | 143 | 4.2 | 70  | 0  | 34  | 44  | 7   | 37  | 230  | 6.8  |
| 2022-23 (FAU) | 37  | 16 | 962  | 26.0 | 176 | 362  | .486 | 45     | 126  | .357   | 112    | 131  | .855   | 43           | 158 | 201 | 5.4 | 66  | 1  | 61  | 68  | 5   | 56  | 509  | 13.8 |
| 2023-24 (FAU) | 34  | 34 | 1098 | 32.3 | 214 | 443  | .483 | 58     | 140  | .414   | 132    | 154  | .857   | 47           | 166 | 213 | 6.3 | 96  | 1  | 100 | 97  | 7   | 49  | 618  | 18.2 |
| Totals        | 128 | 53 | 2930 | 22.9 | 500 | 1041 | .480 | 132    | 361  | .366   | 299    | 354  | .845   | 152          | 469 | 621 | 4.9 | 259 | 2  | 219 | 226 | 23  | 155 | 1431 | 11.2 |

|              |    |    |     |      |    |     |      | #3 • | ADO  | U THII | ERO C | AREE | R STA | TISTI | CS  |     |     |       |     |    |     |     |     |     |
|--------------|----|----|-----|------|----|-----|------|------|------|--------|-------|------|-------|-------|-----|-----|-----|-------|-----|----|-----|-----|-----|-----|
| Year         | GP | GS | Min | Avg  | FG | FGA | Pct  | 3FG  | 3FGA | Pct    | FT    | FTA  | Pct   | 0ff   | Def | Tot | Avg | PF F0 | Ast | T0 | Blk | Stl | Pts | Avg |
| 2022-23 (UK) | 20 | 0  | 190 | 9.5  | 10 | 29  | .345 | 3    | 9    | .333   | 23    | 33   | .697  | 16    | 21  | 37  | 1.9 | 26 0  | 8   | 13 | 6   | 9   | 46  | 2.3 |
| 2023-24 (UK) | 25 | 19 | 536 | 21.4 | 65 | 132 | .492 | 7    | 22   | .318   | 44    | 55   | .800  | 38    | 86  | 124 | 5.0 | 52 0  | 28  | 17 | 27  | 17  | 181 | 7.2 |
| Totals       | 45 | 19 | 726 | 16.1 | 75 | 161 | .466 | 10   | 31   | .323   | 67    | 88   | .761  | 54    | 107 | 161 | 3.6 | 78 0  | 36  | 30 | 33  | 26  | 227 | 5.0 |

|                 |       |    |      |      |     |     |      | 4 ● 1 | REVO | ON BR | AZILE | CAR | EER ST | ATIST | rics |     |     |      |     |     |    |     |     |     |      |
|-----------------|-------|----|------|------|-----|-----|------|-------|------|-------|-------|-----|--------|-------|------|-----|-----|------|-----|-----|----|-----|-----|-----|------|
| Year            | GP    | GS | Min  | Avg  | FG  | FGA | Pct  | 3FG   | 3FGA | Pct   | FT    | FTA | Pct    | 0ff   | Def  | Tot | Avg | PF F | ) [ | Ast | TO | Blk | Stl | Pts | Avg  |
| 2021-22 (MIZZOU | J) 24 | 22 | 507  | 21.1 | 57  | 105 | .543 | 10    | 31   | .323  | 27    | 46  | .587   | 28    | 92   | 120 | 5.0 | 30   | דכ  | 18  | 27 | 46  | 10  | 151 | 6.3  |
| 2022-23 (ARK)   | * 9   | 0  | 243  | 27.0 | 37  | 77  | .481 | 11    | 29   | .379  | 21    | 31  | .677   | 9     | 45   | 54  | 6.0 | 23   | 1   | 9   | 20 | 11  | 9   | 106 | 11.8 |
| 2023-24 (ARK)   | 26    | 23 | 665  | 25.6 | 79  | 162 | .488 | 24    | 68   | .353  | 41    | 59  | .695   | 44    | 109  | 153 | 5.9 | 61   | 3   | 12  | 39 | 32  | 17  | 223 | 8.6  |
| TOTAL           | 59    | 45 | 1415 | 24.0 | 173 | 344 | .503 | 45    | 128  | .352  | 89    | 136 | .654   | 81    | 246  | 327 | 5.5 | 114  | 4   | 39  | 86 | 89  | 27  | 480 | 8.1  |

<sup>\* -</sup> Received a medical redshirt

|               |    |    |      |      |     |     |      | #8 • | MELO | SAN  | HEZ | CARE | ER STA | TIST | ICS |     |     |     |      |     |    |     |     |     |      |
|---------------|----|----|------|------|-----|-----|------|------|------|------|-----|------|--------|------|-----|-----|-----|-----|------|-----|----|-----|-----|-----|------|
| Year          | GP | GS | Min  | Ava  | FG  | FGA | Pct  | 3FG  | 3FGA | Pct  | FT  | FTA  | Pct    | Off  | Def | Tot | Ava | PF  | FO I | Ast | TO | Blk | StI | Pts | Avg  |
| 2022-23 (HPU) | 28 | 28 | 1964 | 34.4 | 144 | 293 | .491 | 74   | 158  | .468 | 42  | 55   | .764   | 21   | 90  | 111 | 4.0 | 60  | 0    | 40  | 49 | 17  | 29  | 404 | 14.4 |
| 2023-24 (HPU) | 29 | 29 | 996  | 34.3 | 130 | 361 | .360 | 73   | 211  | .346 | 91  | 114  | .798   | 14   | 126 | 140 | 4.8 | 60  | 0    | 49  | 46 | 9   | 26  | 424 | 14.6 |
| Total         | 57 | 57 | 1960 | 34.4 | 274 | 654 | .419 | 147  | 369  | .398 | 133 | 169  | .787   | 35   | 216 | 251 | 4.4 | 120 | 0    | 89  | 95 | 26  | 55  | 828 | 14.5 |

|                |    |    |      |      |     |     |      | 9 • | JONA | S AID | 00 C/ | REE | R STAT | ISTIC | S   |     |     |      |   |     |    |     |     |     |      |
|----------------|----|----|------|------|-----|-----|------|-----|------|-------|-------|-----|--------|-------|-----|-----|-----|------|---|-----|----|-----|-----|-----|------|
| Year           | GP | GS | Min  | Avg  | FG  | FGA | Pct  | 3FG | 3FGA | Pct   | FT    | FTA | Pct    | 0ff   | Def | Tot | Avg | PF F | 0 | Ast | TO | Blk | Stl | Pts | Avg  |
| 2021-22 (TENN) | 19 | 0  | 148  | 7.8  | 13  | 40  | .325 | 0   | 0    | .000  | 14    | 17  | .824   | 19    | 23  | 42  | 2.2 | 19   | 0 | 3   | 5  | 10  | 4   | 40  | 2.1  |
| 2022-23 (TENN) | 25 | 9  | 637  | 18.2 | 76  | 150 | .507 | 5   | 18   | .278  | 21    | 28  | .750   | 63    | 108 | 171 | 4.9 | 69   | 1 | 33  | 28 | 44  | 17  | 178 | 5.1  |
| 2023-24 (TENN) | 36 | 36 | 895  | 24.9 | 173 | 336 | .515 | 3   | 15   | .20   | 62    | 99  | .626   | 100   | 163 | 263 | 7.3 | 78   | 4 | 35  | 36 | 66  | 26  | 411 | 11.4 |
| Totals         | 90 | 45 | 1680 | 18.7 | 262 | 526 | .498 | 8   | 33   | .524  | 97    | 144 | .974   | 182   | 294 | 476 | 5.3 | 166  | 5 | 71  | 69 | 120 | 47  | 629 | 7.0  |

|  |  |  |  |  |  |  |  | #21 | D.J. | . WAG | NER C | AREE | R STA | TISTI | CS |  |  |  |  |  |
|--|--|--|--|--|--|--|--|-----|------|-------|-------|------|-------|-------|----|--|--|--|--|--|
| Year GP GS Min Avg   FG FGA Pct   3FG 3FGA Pct   FT FTA Pct   Off Def Tot Avg   PF FO   Ast TO BIk Stl   Pts Avg |  |  |  |  |  |  |  |     |      |       |       |      |       |       |    |  |  |  |  |  |
| 2023-24 (UK)   |  |  |  |  |  |  |  |     |      |       |       |      |       |       |    |  |  |  |  |  |

|              |    |    |      |      |    |     | #    | <b>44</b> • | ZVON | IMIR | IVISIC | CAR | EER ST | <b>TATIS</b> | TICS |     |     |    |    |     |    |     |     |     |     |
|--------------|----|----|------|------|----|-----|------|-------------|------|------|--------|-----|--------|--------------|------|-----|-----|----|----|-----|----|-----|-----|-----|-----|
| Year         | GP | GS | Min  | Avg  | FG | FGA | Pct  | 3FG         | 3FGA | Pct  | FT     | FTA | Pct    | 0ff          | Def  | Tot | Avg | PF | F0 | Ast | T0 | Blk | Stl | Pts | Avg |
| 2023-24 (UK) | 15 | 0  | 1476 | 11.7 | 30 | 52  | .577 | 6           | 16   | .375 | 17     | 22  | .723   | 16           | 33   | 49  | 3.3 | 23 | 1  | 9   | 15 | 20  | 5   | 83  | 5.5 |

#### 2023-24 SEASON RESULTS & LEADERS

NEUTRAL

| KECOKD:          |                               | UVER                   |        | HUME         | AWAY       | NEU I KAL      |       |        |                   |              |                 |   |  |
|------------------|-------------------------------|------------------------|--------|--------------|------------|----------------|-------|--------|-------------------|--------------|-----------------|---|--|
| ALL GAMES        |                               | 16-                    |        | 11-6         | 2-7        | 3-4            |       |        |                   |              |                 |   |  |
| CONFERENCE       | -                             | 6- <sup>-</sup><br>10- |        | 4-5<br>7-1   | 2-7<br>0-0 | 0-0<br>3-4     |       |        |                   |              |                 |   |  |
| NON-CONFERENC    | -                             | 10                     | -5     | 1-1          | 0-0        | 3-4            |       |        |                   |              |                 |   |  |
| DATE TIME (      | CT) RA                        | NK                     | OPPO   | NENT         | TV         |                |       | RESULT | ATTEN             | D RECORD     | (SEC)           | HIGH POINTS                             | HIGH REBOUNDS                                      |
| 11/06/23 7:00 p  | m 14/14                       | /                      | ALCOR  | RN           | SE         | C Network Plus | s W   | 93-59  | 1920              | 0 1-0        |                 | (21)Khalif Battle                       | (8)Jalen Graham                                    |
| 11/10/23 7:00 p  | m 14/14                       | /                      | GARDI  | NER-WEBB     | SE         | C Network Plus | s W   | 86-68  | 1920              | 0 2-0        |                 | (21)Khalif Battle                       | (7)Trevon Brazile                                  |
| 11/13/23 7:00 p  | m 14/14                       | /                      | OLD D  | OMINION      | SE         | C Network Plus | s W   | 86-77  | 1920              | 0 3-0        |                 | (17)El Ellis                            | (10)Makhi Mitchell                                 |
| 11/17/23 7:00 p  | m 14/14                       | /                      | UNC G  | REENSBORO    | SE         | C Network Plus | ;     | 72-78  | _ 1920            | 0 3-1        |                 | (21)Tramon Mark                         | (9)Trevon Brazile                                  |
| 11/22/23 7:30 p  | m + 20/R\                     | /                      | vs Sta | nford        | ESI        | PNU            | 20T W | 77-74  | 82                | 0 4-1        |                 | (25)Tramon Mark                         | (17)Trevon Brazile                                 |
| 11/23/23 5:00 p  | m + 20/R\                     | RV/RV                  | vs Mei | mphis        | ESI        | PN             |       | 79-84  | _ 98              | 2 4-2        |                 | (21)Khalif Battle                       | (10)Trevon Brazile                                 |
| 11/24/23 1:00 p  | n + 20/R\                     | 14/14                  | vs Nor | rth Carolina | ESI        | PN2            |       | 72-87  | _ 145             | 6 4-3        |                 | (34)Tramon Mark                         | (5)Tramon Mark                                     |
| 11/29/23 8:25 p  | m % RV/RV                     | 7/7                    | DUKE   |              | ESI        | PN             | W     | 80-75  | √ 2034            | <b>4</b> 5-3 |                 | (21)Khalif Battle                       | (11)Trevon Brazile                                 |
| 12/04/23 7:00 p  | m RV/                         | /                      | FURM   | AN           | SE         | C Network Plus | s W   | 97-83  | 1920              | 0 6-3        |                 | (25)Khalif Battle                       | (10)Davonte Davis                                  |
| 12/09/23 3:00 p  | m @ RV/                       | 19/22                  | vs Okl | ahoma        | ESI        | PN2            |       | 70-79  | _ 1748            | 5 6-4        |                 | (13)Khalif Battle                       | (6)Makhi Mitchell                                  |
| 12/16/23 5:15 p  | n &/                          | /                      | vs Lip | scomb        | SE         | C Network Plus | s W   | 69-66  | 163               | 51 7-4       |                 | (17)Tramon Mark                         | (6)Trevon Brazile                                  |
| 12/21/23 6:00 p  | m/                            | /                      | ABILE  | NE CHRISTIAN | SE         | C Network      | W     | 83-73  | 1920              | 0 8-4        |                 | (25)Tramon Mark                         | (11)Tramon Mark                                    |
| 12/30/23 4:00 p  | m/                            | /                      | UNCW   |              | SE         | C Network      | W     | 106-90 | 1920              | 0 9-4        |                 | (32)Keyon Menifield Jr.                 | (8)Trevon Brazile                                  |
| 01/06/24 1:00 p  | n */                          | 25/24                  | AUBUI  | RN           | ESI        | PN2            |       | 51-83  | _ 1920            | 0 9-5        | 0-1             | (14)Keyon Menifield Jr.                 | (7)Trevon Brazile                                  |
| 01/10/24 9:00 p  | m */                          | /                      | at Geo | orgia        | ESI        | PNU            |       | 66-76  | _ 782             | 0 9-6        | 0-2             | (24)Tramon Mark                         | (7)Tramon Mark                                     |
| 01/13/24 4:00 p  | m */                          |                        |        | rida         | ESI        | PN             |       | 68-90  | _ 1044            | 5 9-7        | 0-3             | (14)Layden Blocker                      | (7)Trevon Brazile                                  |
| 01/16/24 8:00 p  | m */                          | /                      | TEXAS  | A&M          | SE         | C Network      | W     | 78-77  | 1920              | 0 10-7       | 1-3             | (35)Tramon Mark                         | (6)Davonte Davis<br>(6)El Ellis                    |
| 01/20/24 12:00   | om */                         | RV/                    | SOUTH  | 1 CAROLINA   | SE         | C Network      |       | 64-77  | _ 1920            | 0 10-8       | 1-4             | (18)Tramon Mark                         | (7)Chandler Lawson                                 |
| 01/24/24 8:00 p  | m */                          | RV/RV                  | at Ole | Miss         | ESI        | PNU            |       | 51-77  | _ 820             | 7 10-9       | 1-5             | (11)Khalif Battle                       | (4)Trevon Brazile<br>(4)Khalif Battle              |
| 01/27/24 5:00 p  | m */                          |                        | KENTU  | JCKY         | ESI        | PN             |       | 57-63  | 1920              | 0 10-10      | 1-6             | (12)Makhi Mitchell                      | (13)Makhi Mitchell                                 |
| 01/31/24 7:30 p  | m */                          | /                      | at Mis | souri        | SE         | C network      | W     | 91-84  | 1102              | 0 11-10      | 2-6             | (22)Tramon Mark                         | (14)Makhi Mitchell                                 |
| 02/03/24 11:00 8 |                               |                        | at LSU | J            | ESI        | PN2            |       | 74-95  | _ 788             | 0 11-11      | 2-7             | (20)Tramon Mark                         | (6)Tramon Mark                                     |
| 02/10/24 5:00 p  | m */                          | /                      | GEORG  | GIA          | SE         | C Network      | W     | 78-75  | 1920              | 0 12-11      | 3-7             | (15)Keyon Menifield Jr.<br>(15)El Ellis | (5)Tramon Mark<br>(5)El Ellis<br>(5)Makhi Mitchell |
| 02/14/24 8:00 p  | 4/24 8:00 pm */ 8/9 TENNESSEE |                        | ESSEE  | ESI          | PN2        |                | 63-92 | _ 1920 | 0 12-12           | 3-8          | (12)Tramon Mark | (7)Jalen Graham                         |  |
| 02/17/24 1:00 p  | n */                          | /                      | at Mis | sissippi St. | ESI        | PNU            |       | 67-71  | _ 92 <sup>-</sup> | 9 12-13      | 3-9             | (21)Makhi Mitchell                      | (9)Makhi Mitchell                                  |
| 02/20/24 6:00 p  | m */                          | /                      | at Tex | as A&M       | ESI        | PN             | W     | 78-71  | 878               | 9 13-13      | 4-9             | (26)Tramon Mark                         | (13)Makhi Mitchell                                 |
| 02/24/24 11:00 8 | m */                          | /                      | MISSO  | URI          | ESI        | PN2            | W     | 88-73  | 1920              | 0 14-13      | 5-9             | (42)Khalif Battle                       | (9)Davonte Davis                                   |
| 02/27/24 8:00 p  | m */                          | /                      | VANDE  | ERBILT       | SE         | C Network      |       | 82-85  | _ 1920            | 0 14-14      | 5-10            | (36)Khalif Battle                       | (6)Tramon Mark<br>(6)Trevon Brazile                |
|                  |                               |                        |        |              |            |                |       |        |                   |              |                 |   | (6)Khalif Battle                                   |

#### √ - Bud Walton Arena Record

RECORD:

**OVERALL** 

Home Games in CAPS | \* - Southeastern Conference game | + Bad Boy Mowers Battle 4 Atlantis (Paradise Island, Bahamas - Imperial Arena) | % - SEC/ACC Challenge | @ - played in Tulsa, Okla. (BOK Center) | & - played in North Little Rock (Simmons Bank Arena) | ^ - SEC Tournament (Nashville, Tenn. - Bridgestone Arena) |

102-111 L

88-92 L OT

66-80 L

W 94-83

OT W 90-85

20322

19200

11031

16539

11638

14-15

15-15

15-16

16-16

16-17

5-11

6-11

6-12

(34)Khalif Battle

(29)Khalif Battle

(22)Khalif Battle

(24)Khalif Battle

(20)Khalif Battle

(8)Khalif Battle

(7)Khalif Battle

(7)Khalif Battle

(12)Trevon Brazile

(8)Makhi Mitchell (8)Tramon Mark

CBS

ESPN

SEC Network

**SEC Network** 

**SEC Network** 

| ATTENDANCE SUMMARY | GAMES | TOTALS | AVG/GAME |
|--------------------|-------|--------|----------|
| HOME               | 17    | 327544 | 19267    |
| AWAY               | 9     | 94733  | 10526    |
| NEUTRAL            | 7     | 65281  | 9326     |
| TOTAL              | 33    | 487558 | 14774    |

03/02/24 1:30 pm \* --/-- 16/15 at Kentucky

03/09/24 11:00 am \* --/-- 16/17 at Alabama

03/13/24 6:00 pm ^ --/-- vs #13 seed Vanderbilt

03/14/24 2:30 pm ^ --/-- 15/16 vs #5 seed South Carolina

03/06/24 6:00 pm \* --/-- LSU

# 2023-24 COMBINED REPORT

| RECORD:        | OVERALL | HOME | AWAY | NEUTRAL |
|----------------|---------|------|------|---------|
| ALL GAMES      | 16-17   | 11-6 | 2-7  | 3-4     |
| CONFERENCE     | 6-12    | 4-5  | 2-7  | 0-0     |
| NON-CONFERENCE | 10-5    | 7-1  | 0-0  | 3-4     |

|                       |       |      |      | • T | OTAI | _ •  | •   | 3-P. | TS • |     |     |      | • R | EB0 | UND  | S •  |     |    |     |     |     |     |      |      |
|-----------------------|-------|------|------|-----|------|------|-----|------|------|-----|-----|------|-----|-----|------|------|-----|----|-----|-----|-----|-----|------|------|
| ## Player             | GP GS | Min  | Avg  | FG  | FGA  | Pct  | 3FG | FGA  | Pct  | FT  | FTA | Pct  | Off | Def | Tot  | Avg  | PF  | F0 | Α   | TO  | Blk | Stl | Pts  | Avg  |
| 12 Tramon Mark        | 31 28 | 1008 | 32.5 | 168 | 350  | .480 | 36  | 99   | .364 | 131 | 163 | .804 | 15  | 117 | 132  | 4.3  | 89  | 3  | 57  | 54  | 24  | 36  | 503  | 16.2 |
| 0 Khalif Battle       | 32 13 | 792  | 24.8 | 119 | 293  | .406 | 48  | 136  | .353 | 186 | 213 | .873 | 8   | 97  | 105  | 3.3  | 73  | 3  | 42  | 48  | 8   | 26  | 472  | 14.8 |
| 15 Makhi Mitchell     | 33 5  | 624  | 18.9 | 106 | 167  | .635 | 0   | 1    | .000 | 73  | 93  | .785 | 43  | 108 | 151  | 4.6  | 81  | 3  | 37  | 43  | 46  | 14  | 285  | 8.6  |
| 2 Trevon Brazile      | 26 23 | 665  | 25.6 | 79  | 162  | .488 | 24  | 68   | .353 | 41  | 59  | .695 | 44  | 109 | 153  | 5.9  | 61  | 3  | 12  | 39  | 32  | 17  | 223  | 8.6  |
| 1 Keyon Menifield Jr. | 14 4  | 271  | 19.4 | 36  | 96   | .375 | 13  | 41   | .317 | 26  | 35  | .743 | 4   | 25  | 29   | 2.1  | 17  | 0  | 22  | 21  | 4   | 5   | 111  | 7.9  |
| 11 Jalen Graham       | 21 5  | 316  | 15.0 | 71  | 122  | .582 | 0   | 1    | .000 | 17  | 39  | .436 | 26  | 37  | 63   | 3.0  | 44  | 1  | 17  | 17  | 23  | 11  | 159  | 7.6  |
| 3 El Ellis            | 31 22 | 652  | 21.0 | 71  | 178  | .399 | 20  | 62   | .323 | 39  | 51  | .765 | 8   | 55  | 63   | 2.0  | 31  | 1  | 57  | 47  | 4   | 18  | 201  | 6.5  |
| 4 Davonte Davis       | 30 23 | 826  | 27.5 | 62  | 171  | .363 | 16  | 66   | .242 | 37  | 48  | .771 | 21  | 82  | 103  | 3.4  | 74  | 1  | 61  | 34  | 1   | 22  | 177  | 5.9  |
| 24 Jeremiah Davenport | 31 8  | 491  | 15.8 | 50  | 144  | .347 | 29  | 101  | .287 | 25  | 32  | .781 | 17  | 40  | 57   | 1.8  | 49  | 0  | 27  | 18  | 10  | 8   | 154  | 5.0  |
| 6 Layden Blocker      | 27 5  | 361  | 13.4 | 31  | 77   | .403 | 2   | 17   | .118 | 36  | 58  | .621 | 21  | 21  | 42   | 1.6  | 46  | 1  | 27  | 20  | 7   | 21  | 100  | 3.7  |
| 8 Chandler Lawson     | 33 27 | 492  | 14.9 | 51  | 100  | .510 | 6   | 15   | .400 | 13  | 25  | .520 | 22  | 81  | 103  | 3.1  | 63  | 2  | 22  | 14  | 29  | 13  | 121  | 3.7  |
| 5 Joseph Pinion       | 19 1  | 102  | 5.4  | 12  | 30   | .400 | 5   | 18   | .278 | 16  | 18  | .889 | 1   | 10  | 11   | 0.6  | 12  | 0  | 3   | 6   | 6   | 4   | 45   | 2.4  |
| 10 Baye Fall          | 9 0   | 45   | 5.0  | 1   | 2    | .500 | 0   | 0    | .000 | 5   | 15  | .333 | 5   | 7   | 12   | 1.3  | 10  | 1  | 0   | 6   | 6   | 3   | 7    | 0.8  |
| 7 Denijay Harris      | 11 1  | 48   | 4.4  | 2   | 4    | .500 | 0   | 0    | .000 | 3   | 8   | .375 | 4   | 5   | 9    | 0.8  | 4   | 0  | 3   | 3   | 1   | 0   | 7    | 0.6  |
| 45 Lawson Blake       | 4 0   | 2    | 0.5  | 0   | 0    | .000 | 0   | 0    | .000 | 1   | 2   | .500 | 0   | 1   | 1    | 0.3  | 0   | 0  | 0   | 0   | 0   | 0   | 1    | 0.3  |
| 21 Cade Arbogast      | 6 0   | 5    | 0.8  | 0   | 2    | .000 | 0   | 0    | .000 | 0   | 0   | .000 | 0   | 0   | 0    | 0.0  | 1   | 0  | 0   | 0   | 0   | 0   | 0    | 0.0  |
| TEAM                  |       |      |      |     |      |      |     |      |      |     |     |      | 42  | 63  | 105  | 3.2  | 0   |    |     | 25  |     |     | 0    |      |
| The Hogs              | 33    |      |      | 859 | 1898 | .453 | 199 | 625  | .318 | 649 | 859 | .756 | 281 | 858 | 1139 | 34.5 | 655 | 19 | 387 | 395 | 201 | 198 | 2566 | 77.8 |
| Opponents             | 33    |      |      | 909 | 2039 | .446 | 236 | 696  | .339 | 579 | 796 | .727 | 365 | 834 | 1199 | 36.3 | 685 |    | 427 | 365 | 96  | 213 | 2633 | 79.8 |

Ark.

| Team Statistics        |      | ARK     |    | OP    | <u>P</u>   |
|------------------------|------|---------|----|-------|------------|
| SCORING                |      | 2566    |    | 263   | 3          |
| Points per game        |      | 77.8    |    | 79.   | 8          |
| Scoring margin         |      | -2.0    |    | -     |            |
| FIELD GOALS-ATT        |      | 859-189 | 8  | 909-2 | 039        |
| Field goal pct         |      | .453    |    | .44   | 6          |
| 3 POINT FG-ATT         |      | 199-62  | 5  | 236-6 | 696        |
| 3-point FG pct         |      | .318    |    | .33   | 9          |
| 3-pt FG made per game  |      | 6.0     |    | 7.2   | <u> </u>   |
| FREE THROWS-ATT        |      | 649-85  | 9  | 579-7 | <b>'96</b> |
| Free throw pct         |      | .756    |    | .72   | 7          |
| F-Throws made per game |      | 19.7    |    | 17.   | 5          |
| REBOUNDS               |      | 1139    |    | 119   | 9          |
| Rebounds per game      |      | 34.5    |    | 36.   | 3          |
| Rebounding margin      |      | -1.8    |    | -     |            |
| ASSISTS                |      | 387     |    | 42    | 7          |
| Assists per game       |      | 11.7    |    | 12.   | 9          |
| TURNOVERS              |      | 395     |    | 36    | 5          |
| Turnovers per game     |      | 12.0    |    | 11.   | 1          |
| Turnover margin        |      | -0.9    |    | -     |            |
| Assist/turnover ratio  |      | 1.0     |    | 1.2   | <u> </u>   |
| STEALS                 |      | 198     |    | 213   | 3          |
| Steals per game        |      | 6.0     |    | 6.5   | 5          |
| BLOCKS                 |      | 201     |    | 96    | i          |
| Blocks per game        |      | 6.1     |    | 2.9   | )          |
| ATTENDANCE             |      | 327544  | 1  | 1600  | 14         |
| Home games-Avg/Game    |      | 17-1926 | 67 | 9-105 | 526        |
| Neutral site-Avg/Game  |      | -       |    | 7-93  | 26         |
| SCORE BY PERIODS:      | 1st  | 2nd     | ОТ | OT2   | Total      |
| Arkansas               | 1155 | 1367    | 33 | 11    | 2566       |

**Opponents** 

1173 1420

32

8

2633

|     | Date     | Rank  | Opponent                 | Result         | Score   | Attend         |
|-----|----------|-------|--------------------------|----------------|---------|----------------|
| _   | 11/06/23 | 14/14 | ALCORN                   | W              | 93-59   | 19200          |
|     | 11/10/23 | 14/14 | GARDNER-WEBB             | w              | 86-68   | 19200          |
|     | 11/13/23 | 14/14 | OLD DOMINION             | w              | 86-77   | 19200          |
|     | 11/17/23 | 14/14 | UNC GREENSBORO           | ,, r           | 72-78   | 19200          |
| +   | 11/22/23 | 20/RV | vs Stanford              | 20T W          | 77-74   | 820            |
| +   | 11/23/23 | 20/RV | vs Memphis               |                | 79-84   | 982            |
| +   | 11/24/23 | 20/RV | vs #14/14 North Carolina | Ī              | 72-87   | 1456           |
| %   | 11/29/23 | RV/RV | #7/7 DUKE                | w <sup>-</sup> | 80-75   | <b>√</b> 20344 |
| , • | 12/04/23 | RV/   | FURMAN                   | w              | 97-83   | 19200          |
| @   | 12/09/23 | RV/   | vs #19/22 Oklahoma       | L              | 70-79   | 17485          |
| 8   | 12/16/23 | /     | vs Lipscomb              | w _            | 69-66   | 16361          |
|     | 12/21/23 | /     | ABILENE CHRISTIAN        | W              | 83-73   | 19200          |
|     | 12/30/23 | /     | UNCW                     | W              | 106-90  | 19200          |
| *   | 01/06/24 | /     | #25/24 AUBURN            | L              | 51-83   | 19200          |
| *   | 01/10/24 | /     | at Georgia               | L              | 66-76   | 7820           |
| *   | 01/13/24 | /     | at Florida               | L              | 68-90   | 10445          |
| *   | 01/16/24 | /     | TEXAS A&M                | W              | 78-77   | 19200          |
| *   | 01/20/24 | /     | RV/ SOUTH CAROLINA       | L              | 64-77   | 19200          |
| *   | 01/24/24 | /     | at #RV/RV Ole Miss       | L              | 51-77   | 8207           |
| *   | 01/27/24 | /     | #6/6 KENTUCKY            | L              | 57-63   | 19200          |
| *   | 01/31/24 | /     | at Missouri              | W              | 91-84   | 11020          |
| *   | 02/03/24 | /     | at LSU                   | L              | 74-95   | 7880           |
| *   | 02/10/24 | /     | GEORGIA                  | W              | 78-75   | 19200          |
| *   | 02/14/24 | /     | #8/9 TENNESSEE           | L              | 63-92   | 19200          |
| *   | 02/17/24 | /     | at Mississippi St.       | L              | 67-71   | 9219           |
| *   | 02/20/24 | /     | at Texas A&M             | W              | 78-71   | 8789           |
| *   | 02/24/24 | /     | MISSOURI                 | W              | 88-73   | 19200          |
| *   | 02/27/24 | /     | VANDERBILT               | L              | 82-85   | 19200          |
| *   | 03/02/24 | /     | at #16/15 Kentucky       | L              | 102-111 | 20322          |
| *   | 03/06/24 | /     | LSU                      | W              | 94-83   | 19200          |
| *   | 03/09/24 | /     | at #16/17 at Alabama     | L OT           | 88-92   | 11031          |
| ٨   | 03/13/24 | /     | vs Vanderbilt            | OT W           | 90-85   | 16539          |
| ۸   | 03/14/24 | /     | vs #15/16 South Carolina | L              | 66-80   | 11638          |

▼ - BUD WALTON ARENA RECORD

\* = SEC game || + Bad Boy Mowers Battle 4 Atlantis (Paradise Island, Bahamas (Imperial Arena) || % - Big 12/SEC Challenge
@ - played in Tulsa, Okla. (BOK Center) || & - played in North Little Rock (Simmons Bank Arena)

^ - SEC Tournament (Nashville, Tenn. - Bridgestone Arena)

# ARKANSAS RAZORBACKS 2023-24 SEASON STATISTICS • ALL GAMES



| RECORD:        | OVERALL | HOME | AWAY | NEUTRAL |
|----------------|---------|------|------|---------|
| ALL GAMES      | 16-17   | 11-6 | 2-7  | 3-4     |
| CONFERENCE     | 6-12    | 4-5  | 2-7  | 0-0     |
| NON-CONFERENCE | 10-5    | 7-1  | 0-0  | 3-4     |

**DEADBALL REBOUNDS:** 

Arkansas

**Opponents** 

0FF

120

111

DEF

13

13

TOTAL

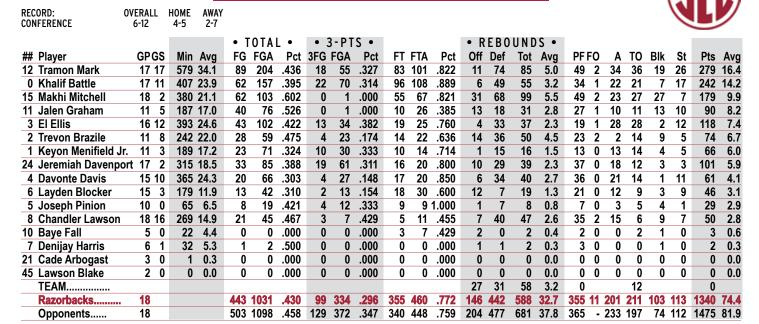
133

124

|                     |  |  |  | • T0  | TAI   | •   | • ;   | 3 - P T   | S •  |  |  |   | • R  | EB0  | UND  | S •  |  |  |   |  |  |  |  |   |
|---------------------|--|--|--|---|---|---|---|---|--|--|--|---|--|--|--|--|--|--|---|--|--|--|--|---|
| Player              | <b>GPGS</b>  | Min  | Avg  | FG F  | GA  | Pct   | 3FG   | FGA   | Pct  | FT   | FTA  | Pct   | Off  | Def  | Tot  | Avg  | PFI  | FO   | Α   | TO   | Blk  | St   | Pts  | Avg   |
| Framon Mark         | 31 28  | 1008   | 32.5   | 168 3   | 350   | .480  | 36  | 99  | .364   | 131  | 163  | .804  | 15   | 117  | 132  | 4.3  | 89   | 3  | 57  | 54   | 24   | 36   | 503  | 16.2  |
| Khalif Battle       | 32 13  | 792  | 24.8   | 119 2   | 293   | .406  | 48  | 136   | .353   | 186  | 213  | .873  | 8  | 97   | 105  | 3.3  | 73   | 3  | 42  | 48   | 8  | 26   | 472  | 14.8  |
| Makhi Mitchell      | 33 5   | 624  | 18.9   | 106 1   | 167   | .635  | 0   | 1   | .000   | 73   | 93   | .785  | 43   | 108  | 151  | 4.6  | 81   | 3  | 37  | 43   | 46   | 14   | 285  | 8.6   |
| Trevon Brazile      | 26 23  | 665  | 25.6   | 79 <i>1</i>   | 162   | .488  | 24  | 68  | .353   | 41   | 59   | .695  | 44   | 109  | 153  | 5.9  | 61   | 3  | 12  | 39   | 32   | 17   | 223  | 8.6   |
| Keyon Menifield Jr. | 14 4   | 271  | 19.4   | 36  | 96  | .375  | 13  | 41  | .317   | 26   | 35   | .743  | 4  | 25   | 29   | 2.1  | 17   | 0  | 22  | 21   | 4  | 5  | 111  | 7.9   |
| Jalen Graham        | 21 5   | 316  | 15.0   | 71 1  | 122   | .582  | 0   | 1   | .000   | 17   | 39   | .436  | 26   | 37   | 63   | 3.0  | 44   | 1  | 17  | 17   | 23   | 11   | 159  | 7.6   |
| El Ellis            | 31 22  |  |  |   | _   | .399  | 20  | 62  | .323   | 39   | 51   | .765  | 8  | 55   | 63   | 2.0  | 31   | 1  | 57  | 47   | 4  | 18   | 201  | 6.5   |
| Davonte Davis       | 30 23  | 826  | 27.5   | 62 1  | 171   | .363  | 16  | 66  | .242   | 37   | 48   | .771  | 21   | 82   | 103  | 3.4  | 74   | 1  | 61  | 34   | 1  | 22   | 177  | 5.9   |
| Jeremiah Davenport  | 31 8   | 491  | 15.8   | 50 1  | 144   | .347  | 29  | 101   | .287   | 25   | 32   | .781  | 17   | 40   | 57   | 1.8  | 49   | 0  | 27  | 18   | 10   | 8  | 154  | 5.0   |
| ∟ayden Blocker      | 27 5   | 361  | 13.4   | 31  | 77  | .403  | 2   | 17  | .118   | 36   | 58   | .621  | 21   | 21   | 42   | 1.6  | 46   | 1  | 27  | 20   | 7  | 21   | 100  | 3.7   |
| Chandler Lawson     | 33 27  | 492  | 14.9   | 51 1  | 100   | .510  | 6   | 15  | .400   | 13   | 25   | .520  | 22   | 81   | 103  | 3.1  | 63   | 2  | 22  | 14   | 29   | 13   | 121  | 3.7   |
| Joseph Pinion       | 19 1   | 102  | 5.4  | 12  | 30  | .400  | 5   | 18  | .278   | 16   | 18   | .889  | 1  | 10   | 11   | 0.6  | 12   | 0  | 3   | 6  | 6  | 4  | 45   | 2.4   |
| Baye Fall           | 9 0  | 45   | 5.0  | 1   | 2   | .500  | 0   | 0   | .000   | 5  | 15   | .333  | 5  | 7  | 12   | 1.3  | 10   | 1  | 0   | 6  | 6  | 3  | 7  | 0.8   |
| Denijay Harris      | 11 1   | 48   | 4.4  | 2   | 4   | .500  | 0   | 0   | .000   | 3  | 8  | .375  | 4  | 5  | 9  | 0.8  | 4  | 0  | 3   | 3  | 1  | 0  | 7  | 0.6   |
| ∟awson Blake        | 4 0  | 2  | 0.5  | 0   | 0   | .000  | 0   | 0   | .000   | 1  | 2  | .500  | 0  | 1  | 1  | 0.3  | 0  | 0  | 0   | 0  | 0  | 0  | 1  | 0.3   |
| Cade Arbogast       | 6 0  | 5  | 0.8  | 0   | 2   | .000  | 0   | 0   | .000   | 0  | 0  | .000  | 0  | 0  | 0  | 0.0  | 1  | 0  | 0   | 0  | 0  | 0  | 0  | 0.0   |
| ГЕАМ                |  |  |  |   |   |   |   |   |  |  |  |   | 42   | 63   | 105  | 3.2  | 0  |  |   | 25   |  |  | 0  |   |
| Arkansas            | 33   |  |  | 859 18  | 398   | .453  | 199   | 625   | .318   | 649  | 859  | .756  | 281  | 858  | 1139   | 34.5   | 655  | 19 :   | 387   | 395  | 201  | 198  | 2566   | 77.8  |
| Opponents           | 33   |  |  | 909 20  | )39   | .446  | 236   | 696   | .339   | 579  | 796  | .727  | 365  | 834  | 1199   | 36.3   | 685  | - 4  | 427   | 365  | 96   | 213  | 2633   | 79.8  |
| E BY PERIODS:       | 1st  | 2nd  | OT   | 0T2   | 1   | Total .   |   |   |  |  |  |   |  |  |  |  |  |  |   |  |  |  |  |   |
|                     | 1155   | 1367   | 33   | 11  |   |   |   |   |  |  |  |   |  |  |  |  |  |  |   |  |  |  |  |   |
| nents               | 1173   | 1420   | 32   | 8   | 2   | 2633  |   |   |  |  |  |   |  |  |  |  |  |  |   |  |  |  |  |   |
|                     | Tramon Mark Khalif Battle Makhi Mitchell Trevon Brazile Keyon Menifield Jr. Jalen Graham El Ellis Davonte Davis Jeremiah Davenport Layden Blocker Chandler Lawson Joseph Pinion Baye Fall Denijay Harris Lawson Blake Cade Arbogast TEAM | Tramon Mark     31 28       Khalif Battle     32 13       Makhi Mitchell     33 5       Trevon Brazile     26 23       Keyon Menifield Jr.     14 4       Jalen Graham     21 5       El Ellis     31 22       Davonte Davis     30 23       Jeremiah Davenport     31 8       Layden Blocker     27 5       Chandler Lawson     33 27       Joseph Pinion     19 1       Baye Fall     9 0       Denijay Harris     11 1       Lawson Blake     4 0       Cade Arbogast     6 0       TEAM     33       Dpponents     33       E BY PERIODS:     1st       Ist     1155 | Tramon Mark     31 28 1008       Khalif Battle     32 13 792       Makhi Mitchell     33 5 624       Trevon Brazile     26 23 665       Keyon Menifield Jr.     14 4 271       Jalen Graham     21 5 316       El Ellis     31 22 652       Davonte Davis     30 23 826       Jeremiah Davenport     31 8 491       Layden Blocker     27 5 361       Chandler Lawson     33 27 492       Joseph Pinion     19 1 102       Baye Fall     9 0 45       Denijay Harris     11 1 48       Lawson Blake     4 0 2       Cade Arbogast     6 0 5       TEAM | Gramon Mark     31 28 1008 32.5       Khalif Battle     32 13 792 24.8       Makhi Mitchell     33 5 624 18.9       Grevon Brazile     26 23 665 25.6       Keyon Menifield Jr.     14 4 271 19.4       Jalen Graham     21 5 316 15.0       El Ellis     31 22 652 21.0       Davonte Davis     30 23 826 27.5       Jeremiah Davenport     31 8 491 15.8       Layden Blocker     27 5 361 13.4       Chandler Lawson     33 27 492 14.9       Joseph Pinion     19 1 102 5.4       Baye Fall     9 0 45 5.0       Denijay Harris     11 1 48 4.4       Lawson Blake     4 0 2 0.5       Cade Arbogast     6 0 5 0.8       TEAM | Player         GPGS         Min         Avg         FG         FG           Framon Mark         31 28 1008 32.5 168 3         168 3         168 3         168 3         168 3         168 3         168 3         168 3         168 3         168 3         168 3         168 3         168 3         168 3         168 3         168 3         168 3         168 3         168 3         169 4         169 3         169 4         169 3 | Player         GPGS         Min         Avg         FG         FGA           Gramon Mark         31 28 1008 32.5 168 350         168 350           Khalif Battle         32 13 792 24.8 119 293         119 293           Makhi Mitchell         33 5 624 18.9 106 167         106 167           Grevon Brazile         26 23 665 25.6 79 162         79 162           Geyon Menifield Jr.         14 4 271 19.4 36 96         96           Jalen Graham         21 5 316 15.0 71 122         11 122           El Ellis         31 22 652 21.0 71 178           Davonte Davis         30 23 826 27.5 62 171           Jeremiah Davenport         31 8 491 15.8 50 144           Layden Blocker         27 5 361 13.4 31 77           Chandler Lawson         33 27 492 14.9 51 100           Joseph Pinion         19 1 102 5.4 12 30           Baye Fall         9 0 45 5.0 1 2           Denijay Harris         11 1 48 4.4 2 4           Lawson Blake         4 0 2 0.5 0 0           Cade Arbogast         6 0 5 0.8 0 2           TEAM | Tramon Mark         31 28 1008 32.5         168 350 .480           Khalif Battle         32 13 792 24.8         119 293 .406           Makhi Mitchell         33 5 624 18.9         106 167 .635           Trevon Brazile         26 23 665 25.6         79 162 .488           Keyon Menifield Jr.         14 4 271 19.4         36 96 .375           Jalen Graham         21 5 316 15.0         71 122 .582           El Ellis         31 22 652 21.0         71 178 .399           Davonte Davis         30 23 826 27.5         62 171 .363           Jeremiah Davenport         31 8 491 15.8         50 144 .347           Layden Blocker         27 5 361 13.4         31 77 .403           Chandler Lawson         33 27 492 14.9         51 100 .510           Joseph Pinion         19 1 102 5.4         12 30 .400           Baye Fall         9 0 45 5.0         1 2 .500           Denijay Harris         11 1 48 4.4         2 4 .500           Lawson Blake         4 0 2 0.5         0 0 .000           Cade Arbogast         6 0 5 0.8         0 2 .000           TEAM | Player GPGS Min Avg FG FGA Pct 3FG Framon Mark 31 28 1008 32.5 168 350 .480 36 Makhi Mitchell 32 13 792 24.8 119 293 .406 48 Makhi Mitchell 33 5 624 18.9 106 167 .635 0 16 | Player GPGS Min Avg FG FGA Pct 3FG FGA Framon Mark 31 28 1008 32.5 168 350 .480 36 99 Min Akhi Mitchell 32 13 792 24.8 119 293 .406 48 136 Makhi Mitchell 33 5 624 18.9 106 167 .635 0 1 1 1 1 1 1 1 1 1 1 1 1 1 1 1 1 1 1 | Player GPGS Min Avg FG FGA Pct 3FG FGA Pct Tramon Mark 31 28 1008 32.5 168 350 .480 36 99 .364 (Ahalif Battle 32 13 792 24.8 119 293 .406 48 136 .353 Makhi Mitchell 33 5 624 18.9 106 167 .635 0 1 .000 (Trevon Brazile 26 23 665 25.6 79 162 .488 24 68 .353 (Aeyon Menifield Jr. 14 4 271 19.4 36 96 .375 13 41 .317 (Jalen Graham 21 5 316 15.0 71 122 .582 0 1 .000 (El Ellis 31 22 652 21.0 71 178 .399 20 62 .323 (Davonte Davis 30 23 826 27.5 62 171 .363 16 66 .242 (Jeremiah Davenport 31 8 491 15.8 50 144 .347 29 101 .287 (Layden Blocker 27 5 361 13.4 31 77 .403 2 17 .118 (Chandler Lawson 33 27 492 14.9 51 100 .510 6 15 .400 (Joseph Pinion 19 1 102 5.4 12 30 .400 5 18 .278 (Baye Fall 9 0 45 5.0 1 2 .500 0 0 .000 (Denijay Harris 11 1 48 4.4 2 4 .500 0 0 .000 (Denijay Harris 11 1 48 4.4 2 4 .500 0 0 .000 (Dawson Blake 4 0 2 0.5 0 0 .000 0 0 .000 (Dawson Blake 4 0 2 0.5 0 0 .000 0 0 .000 (Dawson Blake 4 0 2 0.5 0 0 .000 0 0 .000 (Dade Arbogast 6 0 5 0.8 0 2 .000 0 0 .000 (Dade Arbogast 6 0 5 0.8 0 2 .000 0 0 .000 (Dade Arbogast 6 0 5 0.8 0 2 .000 0 0 .000 (Dade Arbogast 6 0 5 0.8 0 2 .000 0 0 .000 (Dade Arbogast 155 1367 33 11 2566 (Dade Arbogast 155 1567 33 11 2566 (Dade Arbogast 155 1367 33 11 2566 (Dade Arbogast 155 1367 33 11 2566 (Dade Arbogast 155 1567 33 11 25 | Player GPGS Min Avg FG FGA Pct 3FG FGA Pct FT Framon Mark 31 28 1008 32.5 168 350 .480 36 99 .364 131 (Ahalif Battle 32 13 792 24.8 119 293 .406 48 136 .353 186 (Makhi Mitchell 33 5 624 18.9 106 167 .635 0 1 .000 73 (Trevon Brazile 26 23 665 25.6 79 162 .488 24 68 .353 41 (Aleyon Menifield Jr. 14 4 271 19.4 36 96 .375 13 41 .317 26 (Jalen Graham 21 5 316 15.0 71 122 .582 0 1 .000 17 (El Ellis 31 22 652 21.0 71 178 .399 20 62 .323 39 (Javonte Davis 30 23 826 27.5 62 171 .363 16 66 .242 37 (Javonte Davis 30 23 826 27.5 62 171 .363 | Player GPGS Min Avg FG FGA Pct 3FG FGA Pct FT FTA FTA FTA FTA FTA FTA FTA FTA FTA | Player GPGS Min Avg FG FGA Pct 3FG FGA Pct FT FTA Pct framon Mark 31 28 1008 32.5 168 350 .480 36 99 .364 131 163 .804 (halif Battle 32 13 792 24.8 119 293 .406 48 136 .353 186 213 .873 Makhi Mitchell 33 5 624 18.9 106 167 .635 0 1 .000 73 93 .785 (revon Brazile 26 23 665 25.6 79 162 .488 24 68 .353 41 59 .695 (Reyon Menifield Jr. 14 4 271 19.4 36 96 .375 13 41 .317 26 35 .743 (lalen Graham 21 5 316 15.0 71 122 .582 0 1 .000 17 39 .436 (El Ellis 31 22 652 21.0 71 178 .399 20 62 .323 39 51 .765 (Davonte Davis 30 23 826 27.5 62 171 .363 16 66 .242 37 48 .771 (leremiah Davenport 31 8 491 15.8 50 144 .347 29 101 .287 25 32 .781 .ayden Blocker 27 5 361 13.4 31 77 .403 2 17 .118 36 58 .621 (Chandler Lawson 33 27 492 14.9 51 100 .510 6 15 .400 13 25 .520 (loseph Pinion 19 1 102 5.4 12 30 .400 5 18 .278 16 18 .889 (Baye Fall 9 0 45 5.0 1 2 .500 0 0 0 .000 5 15 .333 (Denijay Harris 11 1 48 4.4 2 4 .500 0 0 .000 1 2 .500 (Cade Arbogast 6 0 5 0.8 0 2 .000 0 0 .000 0 0 .000 1 2 .500 (Cade Arbogast 6 0 5 0.8 0 2 .000 0 0 .000 0 0 .000 0 0 .000 (TEAM | Player GPGS Min Avg FG FGA Pct 3FG FGA Pct FT FTA Pct Off Iramon Mark 31 28 1008 32.5 168 350 .480 36 99 .364 131 163 .804 15 (Ahalif Battle 32 13 792 24.8 119 293 .406 48 136 .353 186 213 .873 8 Makhi Mitchell 33 5 624 18.9 106 167 .635 0 1 .000 73 93 .785 43 (Alalif Battle 26 23 665 25.6 79 162 .488 24 68 .353 41 59 .695 44 (Alalen Graham 21 5 316 15.0 71 122 .582 0 1 .000 17 39 .436 26 (El Ellis 31 22 652 21.0 71 178 .399 20 62 .323 39 51 .765 8 (Davonte Davis 30 23 826 27.5 62 171 .363 16 66 .242 37 48 .771 21 (Alalen Graham Davenport 31 8 491 15.8 50 144 .347 29 101 .287 25 32 .781 17 .249den Blocker 27 5 361 13.4 31 77 .403 2 17 .118 36 58 .621 21 (Chandler Lawson 33 27 492 14.9 51 100 .510 6 15 .400 13 25 .520 22 (Alalif Chandler Lawson 19 1 102 5.4 12 30 .400 5 18 .278 16 18 .889 1 (Alalif Chandler Lawson 19 1 102 5.4 12 30 .400 5 18 .278 16 18 .889 1 (Alalif Chandler Chandler Chandler Chandler Shall Sh | Player GPGS Min Avg FG FGA Pct 3FG FGA Pct FT FTA Pct Off Def Tramon Mark 31 28 1008 32.5 168 350 .480 36 99 .364 131 163 .804 15 117 (halif Battle 32 13 792 24.8 119 293 .406 48 136 .353 186 213 .873 8 97 Makhi Mitchell 33 5 624 18.9 106 167 .635 0 1 .000 73 93 .785 43 108 (revon Brazile 26 23 665 25.6 79 162 .488 24 68 .353 41 59 .695 44 109 (keyon Menifield Jr. 14 4 271 19.4 36 96 .375 13 41 .317 26 35 .743 4 25 (lalen Graham 21 5 316 15.0 71 122 .582 0 1 .000 17 39 .436 26 37 (lalen Graham 21 5 316 15.0 71 122 .582 0 1 .000 17 39 .436 26 37 (lalen Graham 21 5 316 15.0 71 178 .399 20 62 .323 39 51 .765 8 55 (lalen Graham 21 5 316 15.0 71 178 .399 20 62 .323 39 51 .765 8 55 (lalen Graham 21 5 316 15.0 71 178 .399 20 62 .323 39 51 .765 8 55 (lalen Graham 27 5 361 13.4 31 77 .403 2 17 .118 36 58 .621 21 21 (lalen Graham 27 5 361 13.4 31 77 .403 2 17 .118 36 58 .621 21 21 (lalen Graham 27 5 361 13.4 31 77 .403 2 17 .118 36 58 .621 21 21 (lalen Graham 27 5 361 13.4 31 77 .403 2 17 .118 36 58 .621 21 21 (lalen Graham 28 14.9 51 100 .510 6 15 .400 13 25 .520 22 81 (lalen Graham 29 0 45 5.0 1 2 .500 0 0 .000 5 18 .278 16 18 .889 1 10 (lalen Graham 29 0 45 5.0 1 2 .500 0 0 .000 5 15 .333 5 7 (lalen Graham 29 0 45 5.0 1 2 .500 0 0 .000 1 2 .500 0 0 .000 1 2 .500 0 0 .000 1 2 .500 0 0 .000 1 2 .500 0 0 .000 1 2 .500 0 0 .000 1 2 .500 0 0 .000 1 2 .500 0 0 .000 | Player GPGS Min Avg FG FGA Pct 3FG FGA Pct TT FTA Pct Off Def Tot Tramon Mark 31 28 1008 32.5 168 350 .480 36 99 .364 131 163 .804 15 117 132 (halif Battle 32 13 792 24.8 119 293 .406 48 136 .353 186 213 .873 8 97 105 Makhi Mitchell 33 5 624 18.9 106 167 .635 0 1 .000 73 93 .785 43 108 151 (revon Brazile 26 23 665 25.6 79 162 .488 24 68 .353 41 59 .695 44 109 153 (keyon Menifield Jr. 14 4 271 19.4 36 96 .375 13 41 .317 26 35 .743 4 25 29 (lalen Graham 21 5 316 15.0 71 122 .582 0 1 .000 17 39 .436 26 37 63 (lalen Graham 21 5 316 15.0 71 122 .582 0 1 .000 17 39 .436 26 37 63 (lalen Graham 21 5 316 15.0 71 178 .399 20 62 .323 39 51 .765 8 55 63 (lalen Graham Davenport 31 8 491 15.8 50 144 .347 29 101 .287 25 32 .781 17 40 57 (lalend Blocker 27 5 361 13.4 31 77 .403 2 17 .118 36 58 .621 21 21 42 (lalend Blocker 27 5 361 13.4 31 77 .403 2 17 .118 36 58 .621 21 21 42 (lalend Blocker 27 5 361 13.4 31 77 .403 2 17 .118 36 58 .621 21 21 42 (lalend Blocker 27 5 361 13.4 31 77 .403 2 17 .118 36 58 .621 21 21 42 (lalend Blocker 27 5 361 13.4 31 77 .403 2 17 .118 36 58 .621 21 21 42 (lalend Blocker 27 5 361 13.4 31 77 .403 2 17 .118 36 58 .621 21 21 42 (lalend Blocker 27 5 361 13.4 31 77 .403 2 17 .118 36 58 .621 21 21 42 (lalend Blocker 27 5 361 13.4 31 77 .403 2 17 .118 36 58 .621 21 21 42 (lalend Blocker 27 5 361 13.4 31 77 .403 2 17 .118 36 58 .621 21 21 42 (lalend Blocker 27 5 361 13.4 31 77 .403 2 17 .118 36 58 .621 21 21 42 (lalend Blocker 27 5 361 13.4 31 77 .403 2 17 .118 36 58 .621 21 21 42 (lalend Blocker 27 5 361 13.4 31 77 .403 2 17 .118 36 58 .621 21 21 42 (lalend Blocker 27 5 361 13.4 31 77 .403 2 17 .118 36 58 .621 21 21 42 (lalend Blocker 27 5 361 13.4 31 77 .403 2 17 .118 36 58 .621 21 21 42 (lalend Blocker 27 5 361 13.4 31 77 .403 2 17 .118 36 58 .621 21 21 42 42 .000 0 0 .00 | Player GPGS Min Avg FG FGA Pct 3FG FGA Pct FT FTA Pct Off Def Tot Avg framon Mark 31 28 1008 32.5 168 350 .480 36 99 .364 131 163 .804 15 117 132 4.3 (halif Battle 32 13 792 24.8 119 293 .406 48 136 .353 186 213 .873 8 97 105 3.3 Makhi Mitchell 33 5 624 18.9 106 167 .635 0 1 .000 73 93 .785 43 108 151 4.6 (revon Brazile 26 23 665 25.6 79 162 .488 24 68 .353 41 59 .695 44 109 153 5.9 (Gyon Menifield Jr. 14 4 271 19.4 36 96 .375 13 41 .317 26 35 .743 4 25 29 2.1 Jalen Graham 21 5 316 15.0 71 122 .582 0 1 .000 17 39 .436 26 37 63 3.0 (Elellis 31 22 652 21.0 71 178 .399 20 62 .323 39 51 .765 8 55 63 2.0 (Davonte Davis 30 23 826 27.5 62 171 .363 16 66 .242 37 48 .771 21 82 103 3.4 (Jeremiah Davenport 31 8 491 15.8 50 144 .347 29 101 .287 25 32 .781 17 40 57 1.8 (Layden Blocker 27 5 361 13.4 31 77 .403 2 17 .118 36 58 .621 21 21 42 1.6 (Chandler Lawson 33 27 492 14.9 51 100 .510 6 15 .400 13 25 .520 22 81 103 3.1 (Doseph Pinion 19 1 102 5.4 12 30 .400 5 18 .278 16 18 .889 1 10 11 0.6 (Saye Fall 9 0 45 5.0 1 2 .500 0 0 .000 5 15 .333 5 7 12 1.3 (Denijay Harris 11 1 48 4.4 2 4 .500 0 0 .000 5 15 .333 5 7 12 1.3 (Denijay Harris 11 1 48 4.4 2 4 .500 0 0 .000 1 2 .500 0 1 1 0 .000 0 0 0 0 0 0 0 0 0 0 0 0 | Player GPGS Min Avg FG FGA Pct 3FG FGA Pct FT FTA Pct Off Def Tot Avg PFI FTAMON Mark 31 28 1008 32.5 168 350 .480 36 99 .364 131 163 .804 15 117 132 4.3 89 (halif Battle 32 13 792 24.8 119 293 .406 48 136 .353 186 213 .873 8 97 105 3.3 73 Makhi Mitchell 33 5 624 18.9 106 167 .635 0 1 .000 73 93 .785 43 108 151 4.6 81 (Trevon Brazile 26 23 665 25.6 79 162 .488 24 68 .353 41 59 .695 44 109 153 5.9 61 (Gyon Menifield Jr. 14 4 271 19.4 36 96 .375 13 41 .317 26 35 .743 4 25 29 2.1 17 (Jalen Graham 21 5 316 15.0 71 122 .582 0 1 .000 17 39 .436 26 37 63 3.0 44 (Elllis 31 22 652 21.0 71 178 .399 20 62 .323 39 51 .765 8 55 63 2.0 31 (Davonte Davis 30 23 826 27.5 62 171 .363 16 66 .242 37 48 .771 21 82 103 3.4 74 (Jeremiah Davenport 31 8 491 15.8 50 144 .347 29 101 .287 25 32 .781 17 40 57 1.8 49 .ayden Blocker 27 5 361 13.4 31 77 .403 2 17 .118 36 58 .621 21 21 42 1.6 46 (Chandler Lawson 33 27 492 14.9 51 100 .510 6 15 .400 13 25 .520 22 81 103 3.1 63 (Joseph Pinion 19 1 102 5.4 12 30 .400 5 18 .278 16 18 .889 1 10 11 0.6 12 (Jayer Fall) | Player GPGS Min Avg FG FGA Pct 3FG FGA Pct FT FTA Pct Off Def Tot Avg PFFO Framon Mark 31 28 1008 32.5 168 350 .480 36 99 .364 131 163 .804 15 117 132 4.3 89 3 (halif Battle 32 13 792 24.8 119 293 .406 48 136 .353 186 213 .873 8 97 105 3.3 73 3 Makhi Mitchell 33 5 624 18.9 106 167 .635 0 1 .000 73 93 .785 43 108 151 4.6 81 3 (revon Brazile 26 23 665 25.6 79 162 .488 24 68 .353 41 59 .695 44 109 153 5.9 61 3 (reyon Menifield Jr. 14 4 271 19.4 36 96 .375 13 41 .317 26 35 .743 4 25 29 2.1 17 0 lalen Graham 21 5 316 15.0 71 122 .582 0 1 .000 17 39 .436 26 37 63 3.0 44 1 Davonte Davis 31 22 652 21.0 71 178 .399 20 62 .323 39 51 .765 8 55 63 2.0 31 1 Davonte Davis 30 23 826 27.5 62 171 .363 16 66 .242 37 48 .771 21 82 103 3.4 74 1 Davonte Davis 30 23 826 27.5 62 171 .363 16 66 .242 37 48 .771 21 82 103 3.4 74 1 Davonte Davis 30 23 826 27.5 62 171 .363 16 66 .242 37 48 .771 21 82 103 3.4 74 1 Davonte Davis 30 23 826 27.5 62 171 .363 16 66 .242 37 48 .771 21 82 103 3.4 74 1 Davonte Davis 30 23 826 27.5 62 171 .363 16 66 .242 37 48 .771 21 82 103 3.4 74 1 Davonte Davis 30 23 826 27.5 62 171 .363 16 66 .242 37 48 .771 21 82 103 3.4 74 1 Davonte Davis 30 23 826 27.5 62 171 .363 16 66 .242 37 48 .771 21 82 103 3.4 74 1 Davonte Davis 30 23 826 27.5 62 171 .363 16 66 .242 37 48 .771 21 82 103 3.4 74 1 Davonte Davis 30 23 826 27.5 62 171 .363 16 66 .242 37 48 .771 21 82 103 3.4 74 1 Davonte Davis 30 23 826 27.5 62 171 .363 16 66 .242 37 48 .771 21 82 103 3.4 74 1 Davonte Davis 30 23 826 27.5 62 171 .363 16 66 .242 37 48 .771 21 82 103 3.4 74 1 Davonte Davis 30 23 826 27.5 62 171 .363 16 66 .242 37 48 .771 21 82 103 3.4 74 1 Davonte Davis 30 23 826 27.5 62 171 .363 16 66 .242 37 48 .771 21 82 103 3.4 74 1 Davonte Davis 30 27 492 14.9 51 100 .510 6 15 .400 13 25 .520 22 81 103 3.1 63 2 Davonte Davis 30 27 492 14.9 51 100 .510 6 15 .400 13 25 .520 22 81 103 3.1 63 2 Davonte Davis 30 27 492 14.9 51 100 .510 6 15 .400 13 25 .520 22 81 103 3.1 63 2 Davonte Davis 30 28 28 28 28 28 28 28 28 28 28 28 28 28 | Player GPGS Min Avg FG FGA Pct 3FG FGA Pct FT FTA Pct Off Def Tot Avg PFFO A Framon Mark 31 28 1008 32.5 168 350 .480 36 99 .364 131 163 .804 15 117 132 4.3 89 3 57 (halif Battle 32 13 792 24.8 119 293 .406 48 136 .353 186 213 .873 8 97 105 3.3 73 3 42 (Makhi Mitchell 33 5 624 18.9 106 167 .635 0 1 .000 73 93 .785 43 108 151 4.6 81 3 37 (revon Brazile 26 23 665 25.6 79 162 .488 24 68 .353 41 59 .695 44 109 153 5.9 61 3 12 (keyon Menifield Jr. 14 4 271 19.4 36 96 .375 13 41 .317 26 35 .743 4 25 29 2.1 177 0 22 (lalen Graham 21 5 316 15.0 71 122 .582 0 1 .000 17 39 .436 26 37 63 3.0 44 1 17 El Ellis 31 22 652 21.0 71 178 .399 20 62 .323 39 51 .765 8 55 63 2.0 31 1 57 (Davonte Davis 30 23 826 27.5 62 171 .363 16 66 .242 37 48 .771 21 82 103 3.4 74 1 61 (leremiah Davenport 31 8 491 15.8 50 144 .347 29 101 .287 25 32 .781 17 40 57 1.8 49 0 27 .24 (laren Blocker 27 5 361 13.4 31 77 .403 2 17 .118 36 58 .621 21 21 42 1.6 46 1 27 (larend Blocker 27 5 361 13.4 31 77 .400 .510 6 15 .400 13 25 .520 22 81 103 3.1 63 2 2 (loseph Pinion 19 1 102 5.4 12 30 .400 5 18 .278 16 18 .889 1 10 11 0.6 12 0 3 (larend Blocker 27 5 361 13.4 31 77 .400 .510 6 15 .400 13 25 .520 22 81 103 3.1 63 2 2 (loseph Pinion 19 1 102 5.4 12 30 .400 5 18 .278 16 18 .889 1 10 11 0.6 12 0 3 (larend Blocker 27 5 361 13.4 31 77 .400 .510 6 15 .400 13 25 .520 22 81 103 3.1 63 2 27 (loseph Pinion 19 1 1 48 4.4 2 4 .500 0 0 0.000 5 15 .333 5 7 12 1.3 10 1 0 0 0 0 0 0 0 0 0 0 0 0 0 0 0 0 0 | Palayer GPGS Min Avg FG FGA Pct 3FG FGA Pct FT FTA Pct Off Def Tot Avg PFFO A TO FT FTA Number of Transport Mark | Player GPGS Min Avg FG FGA Pct SFG FGA Pct SFG FGA Pct FT FTA Pct Off Def Tot Avg PFFO A TO Blk Iramon Mark 31 28 1008 32.5 168 350 .480 36 99 .364 131 163 .804 15 117 132 4.3 89 3 57 54 24 (halif Battle 32 13 792 24.8 119 293 .406 48 136 .353 186 213 .873 8 97 105 3.3 73 3 42 48 8 Makhi Mitchell 33 5 624 18.9 106 167 .635 0 1 .000 73 93 .785 43 108 151 4.6 81 3 37 43 46 Trevon Brazile 26 23 665 25.6 79 162 .488 24 68 .353 41 59 .695 44 109 153 5.9 61 3 12 39 32 Geyon Menifield Jr. 14 4 271 19.4 36 96 .375 13 41 .317 26 35 .743 4 25 29 2.1 17 0 22 21 4 lalen Graham 21 5 316 15.0 71 122 .582 0 1 .000 17 39 .436 26 37 63 3.0 44 1 17 17 23 Geyon Menifield Jr. 14 4 271 19.4 36 96 .375 13 41 .317 26 35 .743 4 25 29 2.1 17 0 22 21 4 lalen Graham 21 5 316 15.0 71 122 .582 0 1 .000 17 39 .436 26 37 63 3.0 44 1 17 17 23 Geyon Menifield Jr. 14 4 271 19.4 36 96 .375 13 41 .317 .66 35 .743 4 25 29 2.1 17 0 22 21 4 20 Davonte Davis 30 23 826 27.5 62 171 .363 16 66 2.42 37 48 .771 21 82 103 3.4 74 1 61 34 1 leremiah Davenport 31 8 491 15.8 50 144 .347 29 101 .287 25 32 .781 17 40 57 1.8 49 0 27 18 10 .2ayden Blocker 27 5 361 13.4 31 77 .403 2 17 .118 36 58 .621 21 21 42 103 3.4 74 1 61 34 1 .2ayden Blocker 27 5 361 13.4 31 77 .403 2 17 .118 36 58 .621 21 21 42 10.6 46 12 7 20 7 Chandler Lawson 33 27 492 14.9 51 100 .510 6 15 .400 13 25 .520 22 81 103 3.1 63 2 22 14 29 loseph Pinion 19 1 102 5.4 12 30 .400 5 18 .278 16 18 .889 1 10 11 0.6 12 0 3 6 6 6 .242 37 83 .375 4 5 9 0.8 4 0 3 3 3 1 .2awson Blake 4 0 2 0.5 0 0 0.000 0 0.000 1 2 .500 0 1 1 0.00 0 0 0 0 0 0 0 0 0 0 0 0 0 | Player GPGS Min Avg FG FGA Pct 3FG FGA Pct FT FTA Pct Off Del Tot Avg PFFO A TO Blk St Tramon Mark 31 28 1008 32.5 168 350 .480 36 99 .364 131 163 .804 15 117 132 4.3 89 3 57 54 24 36 (halif Battle 32 13 792 24.8 119 293 .406 48 136 .353 186 213 .873 8 97 105 3.3 73 3 42 48 8 26 Makhi Mitchell 33 5 624 18.9 106 167 .635 0 1 .000 73 93 .785 43 108 151 4.6 81 3 37 43 46 14 Freyon Brazile 26 23 665 25.6 79 162 .488 24 68 .353 41 59 .695 44 109 153 5.9 61 3 12 39 32 17 Geyon Menifield Jr. 14 4 271 19.4 36 96 .375 13 41 .317 26 35 .743 4 25 29 2.1 17 0 22 21 4 5 lalen Graham 21 5 316 15.0 71 122 .582 0 1 .000 17 39 .436 26 37 63 3.0 44 1 17 17 23 11 EI EIIIs 31 22 652 21.0 71 178 .399 20 62 .323 39 51 .765 8 55 63 2.0 31 1 57 47 4 18 Dayonte Davis 30 23 826 27.5 62 171 .363 16 66 .242 37 48 .771 21 82 103 3.4 74 1 61 34 1 22 leremiah Davenport 31 8 491 15.8 50 144 .347 29 101 .287 25 32 .781 17 40 57 1.8 49 0 27 18 10 8 .24 | Player GPGS Min Avg FG FGA Pct 3FG FGA Pct FT FTA Pct Off Def Tot Avg PFFO A TO Blk St Pts Framon Mark 31 28 1008 32.5 168 350 .480 36 99 .364 131 163 .804 15 117 132 4.3 89 3 57 54 24 36 503 (halif Battle 32 13 792 24.8 119 293 .406 48 136 .353 186 213 .873 8 97 105 3.3 73 3 42 48 8 26 472 (halif Battle 33 5 624 18.9 106 167 .635 0 1 .000 73 93 .785 43 108 151 4.6 81 3 37 43 46 14 285 (revon Brazile 26 23 665 25.6 79 162 .488 24 68 .353 41 59 .695 44 109 153 5.9 61 3 12 39 32 17 223 (halif Battle Graham 21 5 316 15.0 71 122 .582 0 1 .000 17 39 .436 26 37 63 3.0 44 1 17 17 23 11 159 (halif Battle Graham 21 5 316 15.0 71 122 .582 0 1 .000 17 39 .436 26 37 63 3.0 44 1 17 17 23 11 159 (halif Battle Graham 21 5 316 15.0 71 178 .399 20 62 .323 39 51 .765 8 55 63 2.0 31 1 57 47 4 18 201 20 (halif Battle Davenport 31 8 491 15.8 50 144 .347 29 101 .287 25 32 .781 17 40 57 1.8 49 0 27 18 10 8 154 (halif Battle Lawson 33 27 492 14.9 51 100 .510 6 15 .400 13 25 .520 22 81 103 3.1 63 2 22 14 29 13 121 (hoseph Pinion 19 1 102 5.4 12 30 .400 5 18 .278 16 18 .899 1 10 11 0.6 12 0 3 6 6 4 45 (hoseph Pinion 19 1 102 5.4 12 30 .400 5 18 .278 16 18 .899 1 10 11 0.6 12 0 3 6 6 4 45 (hoseph Pinion 19 1 102 5.4 12 30 .400 5 18 .278 16 18 .899 1 10 11 0.6 12 0 3 6 6 6 4 45 (hoseph Pinion 19 1 102 5.4 12 .500 0 0 0.000 5 15 .333 57 12 1.3 10 1 0 6 6 3 7 (hoseph Pinion 19 1 1 48 4.4 2 4 .500 0 0 0.000 1 12 .500 0 1 1 1 0.3 0 0 0 0 0 0 0 0 0 0 0 0 0 0 0 0 0 0 |

# **ARKANSAS RAZORBACKS**

2023-24 STATISTICS • SEC GAMES ONLY



 SCORE BY PERIODS:
 1st
 2nd
 OT
 Total

 Arkansas
 626
 700
 14
 1340

 Opponents
 656
 801
 18
 1475

DEADBALL REBOUNDS: OFF DEF TOTAL Arkansas 62 5 67 Opponents 52 7 59

# **2023-24 RAZORBACK GAME-BY-GAME STATISTICS**

|                    |          |         |     | • T( | OTAL • |      | • 3-P | TRS •      | )    |     |     |      | •   | REBO | UNDS | •    |     |     |     |     |     |      |      |
|--------------------|----------|---------|-----|------|--------|------|-------|------------|------|-----|-----|------|-----|------|------|------|-----|-----|-----|-----|-----|------|------|
| Opponent           | Date     | Score   | W/L | FG   | FGA    | Pct  | 3FG   | <b>FGA</b> | Pct  | FT  | FTA | Pct  | Off | Def  | Tot  | Avg  | PF  | Α   | TO  | Blk | Stl | Pts  | Avg  |
| ALCORN             | 11/06/23 | 93-59   | W   | 28   | 54     | .519 | 12    | 30         | .400 | 25  | 37  | .676 | 14  | 30   | 44   | 44.0 | 22  | 20  | 15  | 4   | 10  | 93   | 93.0 |
| GARDNER-WEBB       | 11/10/23 | 86-68   | W   | 30   | 60     | .500 | 7     | 18         | .389 | 19  | 31  | .613 | 7   | 39   | 46   | 45.0 | 20  | 11  | 10  | 15  | 4   | 86   | 89.5 |
| OLD DOMINION       | 11/13/23 | 86-77   | W   | 30   | 59     | .508 | 8     | 19         | .421 | 18  | 29  | .621 | 8   | 27   | 35   | 41.7 | 12  | 15  | 4   | 6   | 3   | 86   | 88.3 |
| UNC GREENSBORO     | 11/17/23 | 72-78   | L   | 24   | 55     | .436 | 4     | 23         | .174 | 20  | 25  | .800 | 6   | 24   | 30   | 38.8 | 22  | 7   | 13  | 6   | 4   | 72   | 84.2 |
| vs Stanford        | 11/22/23 | 77-74   | Wot | 23   | 76     | .303 | 5     | 19         | .263 | 26  | 33  | .788 | 21  | 31   | 52   | 41.4 | 23  | 6   | 13  | 5   | 9   | 77   | 82.8 |
| vs Memphis         | 11/23/23 | 79-84   | L   | 26   | 55     | .473 | 7     | 18         | .389 | 20  | 27  | .741 | 13  | 20   | 33   | 40.0 | 25  | 7   | 18  | 2   | 4   | 79   | 82.2 |
| vs North Carolina  | 11/24/23 | 72-87   | L   | 26   | 55     | .473 | 5     | 17         | .294 | 15  | 20  | .750 | 6   | 21   | 27   | 38.1 | 27  | 6   | 12  | 6   | 4   | 72   | 80.7 |
| DUKE               | 11/29/23 | 80-75   | W   | 26   | 53     | .491 | 9     | 22         | .409 | 19  | 30  | .633 | 5   | 35   | 40   | 38.4 | 21  | 17  | 12  | 10  | 6   | 80   | 80.6 |
| FURMAN             | 12/04/23 | 97-83   | W   | 37   | 61     | .607 | 8     | 19         | .421 | 15  | 21  | .714 | 6   | 32   | 38   | 38.3 | 19  | 21  | 11  | 10  | 7   | 97   | 82.4 |
| vs Oklahoma        | 12/09/23 | 70-79   | L   | 20   | 50     | .400 | 4     | 18         | .222 | 26  | 31  | .839 | 6   | 19   | 25   | 37.0 | 18  | 8   | 13  | 6   | 10  | 70   | 81.2 |
| vs Lipscomb        | 12/16/23 | 69-66   | W   | 30   | 57     | .526 | 5     | 15         | .333 | 4   | 8   | .500 | 8   | 27   | 35   | 36.8 | 14  | 17  | 14  | 5   | 4   | 69   | 80.1 |
| ABILENE CHRISTIAN  | 12/21/23 | 83-73   | W   | 27   | 52     | .519 | 7     | 15         | .467 | 22  | 28  | .786 | 7   | 38   | 45   | 37.5 | 17  | 9   | 17  | 6   | 2   | 83   | 80.3 |
| UNCW               | 12/30/23 | 106-90  | W   | 33   | 63     | .524 | 7     | 20         | .350 | 33  | 43  | .767 | 15  | 25   | 40   | 37.7 | 27  | 16  | 8   | 5   | 5   | 106  | 82.3 |
| AUBURN             | 01/06/24 | 51-83   | L   | 18   | 58     | .310 | 7     | 24         | .292 | 8   | 15  | .533 | 7   | 25   | 32   | 37.3 | 11  | 8   | 13  | 4   | 4   | 51   | 80.1 |
| at Georgia         | 01/10/24 | 66-76   | L   | 24   | 60     | .400 | 3     | 21         | .143 | 15  | 22  | .682 | 10  | 29   | 39   | 37.4 | 22  | 11  | 15  | 7   | 6   | 66   | 79.1 |
| at Florida         | 01/13/24 | 68-90   | L   | 23   | 61     | .377 | 5     | 15         | .333 | 17  | 25  | .680 | 9   | 22   | 31   | 37.0 | 16  | 8   | 9   | 8   | 8   | 68   | 78.4 |
| TEXAS A&M          | 01/16/24 | 78-77   | W   | 20   | 51     | .392 | 7     | 19         | .368 | 31  | 40  | .775 | 3   | 32   | 35   | 36.9 | 24  | 10  | 8   | 9   | 1   | 78   | 78.4 |
| SOUTH CAROLINA     | 01/20/24 | 64-77   | L   | 23   | 62     | .371 | 5     | 18         | .278 | 13  | 16  | .813 | 8   | 19   | 27   | 36.3 | 17  | 9   | 5   | 3   | 4   | 64   | 77.6 |
| at Ole Miss        | 01/24/24 | 51-77   | L   | 17   | 51     | .333 | 5     | 22         | .227 | 12  | 18  | .667 | 9   | 19   | 28   | 35.9 | 13  | 13  | 14  | 8   | 3   | 51   | 76.2 |
| KENTUCKY           | 01/27/24 | 57-63   | L   | 20   | 60     | .333 | 4     | 19         | .211 | 13  | 18  | .722 | 11  | 33   | 44   | 36.3 | 15  | 9   | 13  | 9   | 5   | 57   | 75.2 |
| at Missouri        | 01/31/24 | 91-84   | W   | 33   | 61     | .541 | 4     | 6          | .667 | 21  | 26  | .808 | 12  | 23   | 35   | 36.2 | 21  | 14  | 15  | 6   | 10  | 91   | 76.0 |
| at LSU             | 02/03/24 | 74-95   | L   | 24   | 55     | .436 | 3     | 13         | .231 | 23  | 33  | .697 | 9   | 21   | 30   | 36.0 | 20  | 10  | 12  | 3   | 8   | 74   | 75.9 |
| GEORGIA            | 02/10/24 | 78-75   | W   | 28   | 49     | .571 | 5     | 14         | .357 | 17  | 26  | .654 | 5   | 23   | 28   | 35.6 | 15  | 10  | 12  | 6   | 9   | 78   | 76.0 |
| TENNESSEE          | 02/14/24 | 63-92   | L   | 22   | 58     | .379 | 8     | 23         | .348 | 11  | 15  | .733 | 9   | 16   | 25   | 35.2 | 20  | 9   | 15  | 3   | 12  | 63   | 75.5 |
| at Mississippi St. | 02/17/24 | 67-71   | L   | 25   | 55     | .455 | 3     | 17         | .176 | 14  | 19  | .737 | 8   | 19   | 27   | 34.8 | 25  | 10  | 8   | 6   | 4   | 67   | 75.1 |
| at Texas A&M       | 02/20/24 | 78-71   | W   | 23   | 59     | .390 | 4     | 15         | .267 | 28  | 34  | .824 | 11  | 29   | 40   | 35.0 | 27  | 12  | 11  | 8   | 7   | 78   | 75.2 |
| MISSOURI           | 02/24/24 | 88-73   | W   | 25   | 52     | .481 | 10    | 25         | .400 | 28  | 34  | .824 | 7   | 26   | 33   | 35.0 | 22  | 16  | 5   | 2   | 4   | 88   | 75.7 |
| VANDERBILT         | 02/27/24 | 82-85   | L   | 23   | 57     | .404 | 10    | 30         | .333 | 26  | 31  | .839 | 11  | 23   | 34   | 34.9 | 23  | 12  | 13  | 1   | 4   | 82   | 75.9 |
| at Kentucky        | 03/02/24 | 102-111 | L   | 34   | 64     | .531 | 7     | 17         | .412 | 27  | 28  | .964 | 4   | 23   | 27   | 34.7 | 25  | 13  | 12  | 1   | 10  | 102  | 76.8 |
| LSU                | 03/06/24 | 94-83   | W   | 31   | 51     | .608 | 5     | 16         | .313 | 27  | 33  | .818 | 4   | 30   | 34   | 34.6 | 19  | 18  | 15  | 10  | 8   | 94   | 77.4 |
| at Alabama         | 03/09/24 | 88-92   | Lot | 30   | 67     | .448 | 4     | 20         | .200 | 24  | 27  | .889 | 9   | 30   | 39   | 34.8 | 20  | 9   | 16  | 9   | 6   | 88   | 77.7 |
| vs Vanderbilt      | 03/13/24 | 90-85   | Wot | 29   | 65     | .446 | 9     | 25         | .360 | 23  | 26  | .885 | 9   | 26   | 35   | 34.8 | 17  | 14  | 10  | 7   | 8   | 90   | 78.1 |
| vs South Carolina  | 03/14/24 | 66-80   | L   | 27   | 52     | .519 | 3     | 13         | .231 | 9   | 10  | .900 | 4   | 22   | 26   | 34.5 | 16  | 12  | 14  | 5   | 5   | 66   | 77.8 |
| Arkansas           |          | 2566    |     | 859  | 1898   | .453 | 199   | 625        | .318 | 649 | 859 | .756 | 281 | 858  | 1139 | 34.5 | 655 | 387 | 395 | 201 |     | 2566 | 77.8 |
| Opponents          |          | 2633    |     | 909  | 2039   | .446 | 236   | 696        | .339 | 579 | 796 | .727 | 365 | 834  | 1199 | 36.3 | 685 | 427 | 365 | 96  | 213 | 2633 | 79.8 |

Games played: 33 Points/game: 77.8 FG Pct: 45.3 3FG Pct: 31.8 FT Pct: 75.6

Rebounds/game: 34.5 Assists/game: 11.7 Turnovers/game: 12.0 Assist/turnover ratio: 1.0 Steals/game: 6.0 Blocks/game: 6.1

# **2023-24 OPPONENT GAME-BY-GAME STATISTICS**

|                    |          |         |     | • T( | OTAL • |      | • 3-P | TRS | •    | ı   |     |      | •   | REBO | OUNDS | •    | ı   | ı   |     |     |     | ı    |             |
|--------------------|----------|---------|-----|------|--------|------|-------|-----|------|-----|-----|------|-----|------|-------|------|-----|-----|-----|-----|-----|------|-------------|
| Opponent           | Date     | Score   |     | FG   | FGA    | Pct  | 3FG   | FGA | Pct  |     | FTA | Pct  | Off | Def  | Tot   | Avg  | PF  | Α   | TO  | Blk | Stl | Pts  | Avg         |
| ALCORN             | 11/06/23 | 93-59   | W   | 20   | 51     | .392 | 3     | 9   | .333 | 16  | 26  | .615 | 7   | 19   | 26    | 26.Ŏ | 27  | 7   | 16  | 3   | 7   | 59   | 59.Ŏ        |
| GARDNER-WEBB       | 11/10/23 | 86-68   | W   | 25   | 72     | .347 | 6     | 23  | .261 | 12  | 21  | .571 | 11  | 29   | 40    | 33.0 | 19  | 14  | 10  | 0   | 9   | 68   | 63.5        |
| OLD DOMINION       | 11/13/23 | 86-77   | W   | 31   | 71     | .437 | 11    | 24  | .458 | 4   | 5   | .800 | 12  | 27   | 39    | 35.0 | 22  | 14  | 10  | 1   | 3   | 77   | 68.0        |
| UNC GREENSBORO     | 11/17/23 | 72-78   | L   | 26   | 54     | .481 | 9     | 24  | .375 | 17  | 23  | .739 | 5   | 27   | 32    | 34.2 | 22  | 15  | 10  | 1   | 8   | 78   | 70.5        |
| vs Stanford        | 11/22/23 | 77-74   | Wot | 26   | 65     | .400 | 9     | 30  | .300 | 13  | 24  | .542 | 12  | 34   | 46    | 36.6 | 23  | 16  | 19  | 0   | 4   | 74   | 71.2        |
| vs Memphis         | 11/23/23 | 79-84   | L   | 26   | 53     | .491 | 8     | 24  | .333 | 24  | 30  | .800 | 9   | 15   | 24    | 34.5 | 20  | 14  | 13  | 7   | 10  | 84   | 73.3        |
| vs North Carolina  | 11/24/23 | 72-87   | L   | 28   | 57     | .491 | 6     | 14  | .429 | 25  | 35  | .714 | 13  | 25   | 38    | 35.0 | 24  | 11  | 10  | 0   | 3   | 87   | 75.3        |
| DUKE               | 11/29/23 | 80-75   | W   | 24   | 67     | .358 | 6     | 22  | .273 | 21  | 31  | .677 | 11  | 23   | 34    | 34.9 | 24  | 10  | 8   | 3   | 7   | 75   | 75.2        |
| FURMAN             | 12/04/23 | 97-83   | W   | 28   | 73     | .384 | 12    | 32  | .375 | 15  | 20  | .750 | 15  | 20   | 35    | 34.9 | 20  | 15  | 11  | 1   | 7   | 83   | 76.1        |
| vs Oklahoma        | 12/09/23 | 70-79   | L   | 25   | 49     | .510 | 7     | 18  | .389 | 22  | 28  | .786 | 8   | 25   | 33    | 34.7 | 22  | 11  | 15  | 0   | 6   | 79   | 76.4        |
| vs Lipscomb        | 12/16/23 | 69-66   | W   | 26   | 67     | .388 | 7     | 30  | .233 | 7   | 9   | .778 | 12  | 22   | 34    | 34.6 | 13  | 10  | 9   | 1   | 8   | 66   | 75.5        |
| ABILENE CHRISTIAN  | 12/21/23 | 83-73   | W   | 28   | 72     | .389 | 4     | 16  | .250 | 13  | 20  | .650 | 11  | 23   | 34    | 34.6 | 21  | 15  | 8   | 1   | 10  | 73   | 75.2        |
| UNCW               | 12/30/23 | 106-90  | W   | 28   | 66     | .424 | 10    | 28  | .357 | 24  | 34  | .706 | 15  | 20   | 35    | 34.6 | 29  | 13  | 8   | 2   | 3   | 90   | 76.4        |
| AUBURN             | 01/06/24 | 51-83   | L   | 34   | 70     | .486 | 7     | 18  | .389 | 8   | 11  | .727 | 11  | 35   | 46    | 35.4 | 14  | 16  | 7   | 5   | 5   | 83   | 76.9        |
| at Georgia         | 01/10/24 | 66-76   | L   | 25   | 60     | .417 | 9     | 27  | .333 | 17  | 22  | .773 | 9   | 31   | 40    | 35.7 | 21  | 13  | 13  | 5   | 7   | 76   | 76.8        |
| at Florida         | 01/13/24 | 68-90   | L   | 33   | 67     | .493 | 9     | 25  | .360 | 15  | 20  | .750 | 15  | 33   | 48    | 36.5 | 15  | 12  | 12  | 7   | 8   | 90   | 77.6        |
| TEXAS A&M          | 01/16/24 | 78-77   | W   | 24   | 74     | .324 | 6     | 29  | .207 | 23  | 33  | .697 | 19  | 28   | 47    | 37.1 | 26  | 5   | 2   | 3   | 5   | 77   | 77.6        |
| SOUTH CAROLINA     | 01/20/24 | 64-77   | L   | 28   | 54     | .519 | 9     | 18  | .500 | 12  | 17  | .706 | 8   | 31   | 39    | 37.2 | 16  | 20  | 10  | 1   | 1   | 77   | 77.6        |
| at Ole Miss        | 01/24/24 | 51-77   | L   | 31   | 66     | .470 | 7     | 19  | .368 | 8   | 10  | .800 | 16  | 27   | 43    | 37.5 | 17  | 17  | 9   | 6   | 8   | 77   | 77.5        |
| KENTUCKY           | 01/27/24 | 57-63   | L   | 23   | 63     | .365 | 9     | 20  | .450 | 8   | 12  | .667 | 8   | 31   | 39    | 37.6 | 19  | 13  | 9   | 6   | 8   | 63   | 76.8        |
| at Missouri        | 01/31/24 | 91-84   | W   | 27   | 59     | .458 | 10    | 20  | .500 | 20  | 22  | .909 | 11  | 15   | 26    | 37.0 | 23  | 13  | 18  | 4   | 9   | 84   | 77.1        |
| at LSU             | 02/03/24 | 74-95   | L   | 29   | 53     | .547 | 12    | 23  | .522 | 25  | 28  | .893 | 5   | 26   | 31    | 36.8 | 25  | 17  | 11  | 6   | 5   | 95   | 78.0        |
| GEORGIA            | 02/10/24 | 78-75   | W   | 26   | 54     | .481 | 4     | 18  | .222 | 19  | 23  | .826 | 8   | 19   | 27    | 36.3 | 17  | 10  | 14  | 2   | 5   | 75   | 77.8        |
| TENNESSEE          | 02/14/24 | 63-92   | L   | 33   | 58     | .569 | 5     | 17  | .294 | 21  | 24  | .875 | 8   | 28   | 36    | 36.3 | 17  | 14  | 12  | 4   | 9   | 92   | 78.4        |
| at Mississippi St. | 02/17/24 | 67-71   | L   | 24   | 50     | .480 | 4     | 15  | .267 | 19  | 32  | .594 | 17  | 25   | 42    | 36.6 | 20  | 10  | 14  | 3   | 3   | 71   | 78.1        |
| at Texas A&M       | 02/20/24 | 78-71   | W   | 20   | 60     | .333 | 6     | 20  | .300 | 25  | 39  | .641 | 20  | 27   | 47    | 37.0 | 26  | 13  | 12  | 4   | 5   | 71   | 77.8        |
| MISSOURI           | 02/24/24 | 88-73   | W   | 20   | 51     | .392 | 5     | 19  | .263 | 28  | 30  | .933 | 6   | 21   | 27    | 36.6 | 28  | 6   | 8   | 4   | 3   | 73   | 77.7        |
| VANDERBILT         | 02/27/24 | 82-85   | L   | 29   | 57     | .509 | 4     | 16  | .250 | 23  | 32  | .719 | 9   | 26   | 35    | 36.5 | 23  | 7   | 10  | 3   | 6   | 85   | 77.9        |
| at Kentucky        | 03/02/24 | 102-111 | L   | 34   | 60     | .567 | 9     | 20  | .450 | 34  | 42  | .810 | 8   | 26   | 34    | 36.4 | 18  | 19  | 15  | 3   | 7   | 111  | 79.1        |
| LSU                | 03/06/24 | 94-83   | W   | 30   | 67     | .448 | 5     | 18  | .278 | 18  | 26  | .692 | 12  | 18   | 30    | 36.2 | 21  | 9   | 10  | 0   | 9   | 83   | 79.2        |
| at Alabama         | 03/09/24 | 88-92   | Lot | 33   | 75     | .440 | 9     | 30  | .300 | 17  | 25  | .680 | 14  | 30   | 44    | 36.5 | 19  | 19  | 11  | 8   | 9   | 92   | 79.6        |
| vs Vanderbilt      | 03/13/24 | 90-85   | Wot | 33   | 63     | .524 | 6     | 15  | .400 | 13  | 21  | .619 | 8   | 27   | 35    | 36.4 | 19  | 11  | 13  | 2   | 9   | 85   | 79.8        |
| vs South Carolina  | 03/14/24 | 66-80   | _L_ | 32   | 61     | .525 | 3     | 15  | .200 | 13  | 21  | .619 | 12  | 21   | 33    | 36.3 | 15  | 18  | 8   | 0   |     | 80   | <u>79.8</u> |
| Opponents          |          | 2633    |     | 909  | 2039   | .446 | 236   | 696 | .339 | 579 | 796 | .727 | 365 | 834  | 1199  | 36.3 | 685 | 427 | 365 |     | 213 | 2633 | 79.8        |
| Arkansas           |          | 2566    |     | 859  | 1898   | .453 | 199   | 625 | .318 | 649 | 859 | .756 | 281 | 858  | 1139  | 34.5 | 655 | 387 | 395 | 201 | 198 | 2566 | 77.8        |

Games played: 33 Points/game: 79.8 FG Pct: 44.6 3FG Pct: 33.9 FT Pct: 72.7

Rebounds/game: 36.3 Assists/game: 12.9 Turnovers/game: 11.1 Assist/turnover ratio: 1.2 Steals/game: 6.5 Blocks/game: 2.9

# **2023-24 GAME-BY-GAME POINTS-ASSISTS-REBOUNDS**

|          |          |         |     | 0      | 1         | 2       | 3      | 4      | 5      | 6       | 7      | 8      | 10    | 11      | 12      | 15       | 21       | 24        | 45    |
|----------|----------|---------|-----|--------|-----------|---------|--------|--------|--------|---------|--------|--------|-------|---------|---------|----------|----------|-----------|-------|
| Opponent | Date     | Score   | WL  | Battle | Menifield | Brazile | Ellis  | Davis  | Pinion | Blocker | Harris | Lawson | Fall  | Graham  | Mark    | Mitchell | Arbogast | Davenport | Blake |
| ALCORN   | 11/06/23 | 93-59   | W   | 21-3-2 | -         | 13-6-0  | 8-0-4  | 5-5-5  | 7-1-0  | 0-0-1   | 5-7-2  | 2-2-0  | 4-4-0 | 8-8-0   | 16-1-3  | 0-0-0    | 0-0-0    | 3-3-3     | 1-1-0 |
| GW       | 11/10/23 | 86-68   | W   | 21-4-1 | -         | 10-7-0  | 13-6-3 | 4-5-2  | 5-0-0  | DNP     | 0-0-1  | 5-3-0  | 0-4-0 | 4-3-0   | 14-3-2  | 5-5-2    | 0-0-0    | 5-3-0     | 0-0-0 |
| ODU      | 11/13/23 | 86-77   | W   | 13-2-1 | -         | 11-4-2  | 17-3-8 | 16-5-2 | DNP    | 0-0-0   | DNP    | 2-2-0  | DNP   | 2-0-0   | 7-6-1   | 15-10-1  | DNP      | 3-1-0     | DNP   |
| UNCG     | 11/17/23 | 72-78   | L   | 11-6-2 | -         | 9-9-0   | 19-4-0 | 10-6-3 | 0-0-0  | 0-0-0   | DNP    | 0-1-0  | DNP   | DNP-Inj | 21-2-1  | 2-0-1    | DNP      | 0-0-0     | DNP   |
| vs STAN  | 11/22/23 | 77-74   | WOT | 9-1-0  | -         | 14-17-2 | 0-0-0  | 10-6-3 | 0-1-0  | 4-2-0   | DNP    | 9-13-0 | DNP   | DNP-Inj | 25-1-1  | 6-3-0    | DNP      | 0-0-0     | DNP   |
| vs MEM   | 11/23/23 | 79-84   | L   | 21-2-0 | -         | 13-10-1 | 0-1-3  | 15-3-1 | 0-0-0  | 9-3-1   | DNP    | 5-3-0  | DNP   | DNP-Inj | 12-1-0  | 4-2-1    | DNP      | DNP-Inj   | DNP   |
| vs UNC   | 11/24/23 | 72-87   | L   | 9-4-1  | -         | 0-2-1   | 0-2-0  | 0-1-0  | 0-0-0  | 11-2-1  | 0-0-0  | 4-3-2  | 0-1-0 | DNP-Inj | 34-5-0  | 5-1-0    | DNP      | 9-1-1     | DNP   |
| DUKE     | 11/29/23 | 80-75   | W   | 21-5-5 | -         | 19-11-0 | 9-3-6  | 3-3-2  | DNP    | 9-3-1   | DNP    | 7-8-1  | 0-1-0 | 0-0-0   | DNP-Inj | 6-3-1    | DNP      | 6-0-1     | DNP   |
| FURMAN   | 12/04/23 | 97-83   | W   | 25-1-1 | -         | 13-4-0  | 3-3-2  | 7-10-8 | DNP    | 9-5-5   | DNP    | 19-3-1 | DNP   | 2-3-0   | 7-3-2   | 8-2-1    | DNP      | 4-0-1     | DNP   |
| vs OU    | 12/09/23 | 70-79   | L   | 13-2-1 | -         | 0-1-1   | 5-0-0  | 4-4-0  | 4-1-0  | 7-2-0   | DNP    | 0-0-0  | DNP   | 8-5-2   | 8-2-2   | 9-6-2    | DNP      | 12-1-0    | DNP   |
| vs LIP   | 12/16/23 | 69-66   | W   | 2-2-0  | 2-3-2     | 6-6-1   | 0-0-0  | 4-3-3  | 0-0-0  | 2-4-4   | 0-0-0  | 4-1-0  | DNP   | 11-1-1  | 17-3-3  | 12-5-0   | DNP      | 9-4-3     | DNP   |
| ACU      | 12/21/23 | 83-73   | W   | 18-4-0 | 11-6-2    | 8-4-0   | 0-0-0  | 4-3-2  | DNP    | 0-0-1   | DNP    | 9-10-1 | DNP   | 7-3-0   | 25-11-2 | 1-3-1    | DNP      | 0-1-0     | DNP   |
| UNCW     | 12/30/23 | 106-90  | W   | 2-1-1  | 32-4-5    | 12-8-1  | 4-2-0  | 14-6-6 | 0-0-0  | 3-2-1   | 0-0-0  | 3-5-1  | DNP   | 16-6-0  | 18-2-1  | 0-1-0    | 0-0-0    | 2-1-0     | DNP   |
| AUB      | 01/06/24 | 51-83   | L   | 4-2-0  | 14-3-4    | 11-7-0  | 0-1-0  | 2-1-1  | 0-2-0  | 0-0-0   | 0-0-0  | 3-0-0  | 1-0-0 | 4-6-0   | 10-5-2  | 2-3-1    | DNP      | DNP       | DNP   |
| at UGA   | 01/10/24 | 66-76   | L   | 3-1-3  | 0-0-1     | 9-6-0   | 0-0-0  | 7-6-0  | DNP    | 0-0-0   | DNP    | 0-0-0  | DNP   | 9-1-0   | 24-7-3  | 7-6-3    | DNP      | 7-4-1     | DNP   |
| at UF    | 01/13/24 | 68-90   | L   | 0-1-0  | 0-0-0     | 7-7-1   | 0-0-0  | 0-0-0  | 12-2-1 | 14-4-1  | 0-0-0  | 0-0-0  | 0-0-0 | 10-5-0  | 12-4-2  | 0-4-0    | 0-0-0    | 13-0-3    | DNP   |
| TA&M     | 01/16/24 | 78-77   | W   | DNP    | 3-1-2     | 8-5-0   | 15-6-2 | 7-6-1  | DNP    | 0-0-0   | DNP    | 2-5-4  | DNP   | 0-0-0   | 35-5-0  | 0-0-1    | DNP-Inj  | 8-1-0     | DNP   |
| USC      | 01/20/24 | 64-77   | L   | 3-0-0  | 2-0-0     | 3-6-0   | 9-2-2  | 8-3-1  | 2-1-0  | 0-1-1   | 0-0-0  | 4-7-1  | DNP   | 3-0-1   | 18-2-1  | 4-1-1    | DNP-Inj  | 8-1-1     | DNP   |
| at OM    | 01/24/24 | 51-77   | L   | 11-4-2 | 7-1-1     | 3-4-0   | 2-3-1  | 0-0-0  | 10-1-2 | 0-2-3   | 2-1-0  | 2-0-0  | 1-1-0 | 6-2-2   | DNP-III | 4-1-0    | DNP-Inj  | 3-3-2     | DNP   |
| UK       | 01/27/24 | 57-63   | L   | 11-5-2 | DNP       | DNP-Inj | 7-3-1  | -      | 0-0-0  | 2-0-0   | DNP    | 5-7-2  | DNP   | 8-2-0   | 11-8-3  | 12-13-1  | DNP      | 1-0-0     | DNP   |
| at MIZ   | 01/31/24 | 91-84   | W   | 6-3-2  | 16-2-3    | DNP-Inj | DNP    | -      | DNP    | 9-3-2   | 0-0-0  | 6-3-0  | DNP   | 13-1-4  | 22-4-1  | 19-14-2  | 0-0-0    | 0-3-0     | 0-0-0 |
| at LSU   | 02/03/24 | 74-95   | L   | 0-1-0  | 4-1-1     | DNP-Inj | DNP    | -      | 2-2-0  | 9-3-3   | 0-1-0  | 6-2-0  | DNP   | 18-4-1  | 20-6-0  | 10-3-4   | 0-0-0    | 5-3-1     | 0-0-0 |
| UGA      | 02/10/24 | 78-75   | W   | 0-0-0  | 15-4-1    | DNP-Inj | 15-5-3 | 4-4-3  | DNP    | 2-1-0   | DNP    | 4-0-0  | DNP   | 11-3-0  | 13-5-2  | 14-5-1   | DNP      | 0-0-0     | DNP   |
| UT       | 02/14/24 | 63-92   | L   | 8-1-1  | 5-4-0     | DNP-Inj | 6-2-1  | 8-3-4  | 3-0-0  | 1-0-0   | DNP    | 2-2-0  | 1-1-0 | 8-7-2   | 12-2-1  | 1-1-0    | DNP      | 8-0-0     | DNP   |
| at MSU   | 02/17/24 | 67-71   | L   | 18-2-2 | 0-0-0     | DNP-Inj | 8-1-4  | 8-0-0  | 0-0-0  | 0-0-0   | DNP    | 2-6-2  | 0-0-0 | DNP-Inj | 6-3-0   | 21-9-1   | DNP      | 4-5-1     | DNP   |
| at TA&M  | 02/20/24 | 78-71   | W   | 15-4-2 | DNP-Inj   | DNP-Inj | 1-1-1  | 0-0-0  | DNP    | 5-3-2   | DNP    | 0-5-2  | DNP   | DNP-Inj | 26-6-5  | 22-13-0  | DNP      | 9-3-0     | DNP   |
| MIZ      | 02/24/24 | 88-73   | W   | 42-6-1 | DNP-Inj   | 0-0-0   | 5-0-1  | 8-9-6  | DNP    | 4-1-0   | DNP    | 1-1-1  | DNP   | DNP-Inj | 10-7-3  | 13-6-3   | DNP      | 5-3-1     | DNP   |
| VANDY    | 02/27/24 | 82-85   | L   | 36-6-3 | DNP       | 7-6-0   | 19-3-3 | 0-2-1  | 0-0-0  | 0-1-0   | DNP    | 2-0-0  | DNP   | DNP     | 15-6-2  | 0-5-1    | DNP      | 3-1-2     | DNP   |
| at UK    | 03/02/24 | 102-111 | L   | 34-8-1 | DNP       | 8-2-0   | 4-0-2  | 4-2-2  | DNP    | DNP     | DNP    | 2-2-2  | DNP   | DNP     | 23-4-3  | 13-2-2   | DNP      | 14-5-1    | DNP   |
| LSU      | 03/06/24 | 94-83   | W   | 29-4-2 | DNP       | 6-1-1   | 16-6-4 | 3-1-0  | 0-0-0  | DNP     | DNP    | 7-1-1  | DNP   | DNP     | 9-8-5   | 19-8-1   | DNP      | 5-5-4     | DNP   |
| at BAMA  | 03/09/24 | 88-92   | LOT | 22-7-1 | DNP       | 12-6-0  | 11-4-3 | 2-3-2  | DNP    | DNP     | DNP    | 2-6-0  | DNP   | DNP     | 13-3-1  | 18-5-1   | DNP      | 8-2-1     | DNP   |
|          |          |         |     |        |           |         |        |        |        |         |        |        |       |         |         |          |          |           |       |

# **ARKANSAS RAZORBACKS**

# **2023-24 STARTING LINEUPS**

| Date    | Opponent |           |        |           |           |           | 1st SUB(S)                           | Outcome         |
|---------|----------|-----------|--------|-----------|-----------|-----------|--------------------------------------|-----------------|
| Nov. 6  | Alcorn   | Ellis     | Davis  | Mark      | Brazile   | Lawson    | Mitchell                             | W, 93-59        |
| Nov 10  | GWU      | Ellis     | Davis  | Mark      | Brazile   | Lawson    | Battle/Mitchell                      | W, 86-68        |
| Nov 13  | ODU      | Ellis     | Davis  | Mark      | Brazile   | Lawson    | Mitchell/Battle                      | W, 86-77        |
| Nov 17  |          | Ellis     | Davis  | Mark      | Brazile   | Davenport | Battle                               | L, 72-78        |
| Nov 22  | Stanford | Davis     | Mark   | Davenport | Brazile   | Mitchell  | Lawson 2                             | OT W, 77-74     |
| Nov 23  | Memphis  | Blocker   | Davis  | Mark      | Brazile   | Mitchell  | Battle/Ellis                         | L, 79-84        |
| Nov 24  | UNC      | Blocker   | Davis  | Mark      | Brazile   | Mitchell  | Ellis/Battle                         | L, 72-87        |
| Nov 29  | DUKE     | Ellis     | Davis  | Davenport | Brazile   | Lawson    | Battle                               | W, 80-75        |
| Dec. 4  | FUR      | Ellis     | Davis  | Davenport | Brazile   | Lawson    | Battle                               | W, 97-83        |
| Dec. 9  | vs Okla  | Ellis     | Davis  | Mark      | Brazile   | Lawson    | Battle                               | L, 70-79        |
| Dec. 16 | vs Lip   | Davis     | Pinion | Davenport | Brazile   | Lawson    | Mitchell/Mark                        | W, 69-66        |
| Dec. 21 | ACU      | Ellis     | Davis  | Davenport | Brazile   | Lawson    | Mark                                 | W, 83-73        |
| Dec. 30 | UNCW     | Menifield | Davis  | Mark      | Brazile   | Lawson    | Battle/Graham/<br>Pinion/Harris/Elli | W, 106-90<br>is |
| Jan 6   | AUB      | Menifield | Mark   | Brazile   | Graham    | Lawson    | Davis                                | L, 51-83        |
| Jan 10  | @ UGA    | Menifield | Davis  | Mark      | Brazile   | Mitchell  | Graham                               | L, 66-76        |
| Jan 13  | @ FLA    | Mark      | Davis  | Davenport | Brazile   | Mitchell  | Graham                               | L, 68-90        |
| Jan 16  | TX A&M   | Ellis     | Davis  | Mark      | Brazile   | Lawson    | Menifield                            | W, 78-77        |
| Jan. 20 |          | Ellis     | Davis  | Mark      | Brazile   | Lawson    | Davenport/Grahar                     |                 |
| Jan. 24 |          | Menifield | Davis  | Battle    | Harris    | Lawson    | Mitchell                             | L, 51-77        |
| Jan. 27 | UK       | Ellis     | Battle | Mark      | Graham    | Lawson    | Mitchell                             | L, 57-63        |
| Jan. 31 |          | Blocker   | Battle | Mark      | Graham    | Lawson    | Mitchell                             | W, 91-84        |
| Feb. 3  | @ LSU    | Blocker   | Battle | Mark      | Graham    | Lawson    | Mitchell                             | L, 74-95        |
| Feb. 10 |          | Blocker   | Ellis  | Mark      | Davenport | Lawson    | Davis                                | W, 78-75        |
|         | TENN     | Ellis     | Davis  | Mark      | Graham    | Lawson    | Menifield                            | L, 63-92        |
| Feb. 17 | @ MSU    | Ellis     | Battle | Mark      | Davis     | Lawson    | Menifield                            | L, 67-71        |
|         | @ TX A&M | Ellis     | Battle | Mark      | Davis     | Lawson    | Davenport                            | W, 78-71        |
| Feb. 24 |          | Ellis     | Battle | Mark      | Davis     | Lawson    | Mitchell                             | W, 88-73        |
| Feb. 27 |          | Ellis     | Battle | Mark      | Davis     | Lawson    | Mitchell/Davenpor                    |                 |
| Mar. 2  | @ UK     | Ellis     | Battle | Mark      | Brazile   | Lawson    | Mitchell                             | L, 102-111      |
| Mar. 6  | LSU      | Ellis     | Battle | Mark      | Brazile   | Lawson    | Davis                                | W, 94-83        |
| Mar. 9  | @ Bama   | Ellis     | Battle | Mark      | Brazile   | Lawson    |                                      | OT L, 88-92     |
| Mar. 13 | vs VANDY | Ellis     | Battle | Mark      | Brazile   | Lawson    |                                      | OT W, 90-85     |
| Mar. 14 | @ S CAR  | Ellis     | Battle | Mark      | Brazile   | Lawson    | Mitchell                             | L, 66-80        |

| RECORD BY | LINEUP (17 | Combinations a | mong 13 Play | ers):    |     | RECORD BY | STAF   | RTER  |
|-----------|------------|----------------|--------------|----------|-----|-----------|--------|-------|
| Ellis     | Davis      | Mark           | Brazile      | Lawson   | 4-2 | Mark      | 28     | 12-16 |
| Ellis     | Davis      | Mark           | Davenport    | Brazile  | 0-1 | Lawson    | 27     | 15-12 |
| Davis     | Mark       | Davenport      | Brazile      | Mitchell | 1-0 | Davis     | 23     | 12-11 |
| Blocker   | Davis      | Mark           | Brazile      | Mitchell | 0-2 | Brazile   | 23     | 12-11 |
| Ellis     | Davis      | Davenport      | Brazile      | Lawson   | 3-0 | Ellis     | 22     | 12-1  |
| Davis     | Pinion     | Davenport      | Brazile      | Lawson   | 1-0 | Battle    | 13     | 5-8   |
| Menifield | Davis      | Mark           | Brazile      | Lawson   | 1-0 | Davenport | 8      | 6-2   |
| Menifield | Mark       | Brazile        | Graham       | Lawson   | 0-1 | Mitchell  | 5      | 1-4   |
| Menifield | Davis      | Mark           | Brazile      | Mitchell | 0-1 | Graham    | 5<br>5 | 1-3   |
| Mark      | Davis      | Davenport      | Brazile      | Mitchell | 0-1 | Blocker   |        | 2-3   |
| Menifield | Davis      | Battle         | Harris       | Lawson   | 0-1 | Menifield | 4      | 1-3   |
| Ellis     | Battle     | Mark           | Graham       | Lawson   | 0-1 | Pinion    | 1      | 1-0   |
| Blocker   | Battle     | Mark           | Graham       | Lawson   | 1-1 | Harris    | 1      | 0-1   |
| Blocker   | Ellis      | Mark           | Davenport    | Lawson   | 1-0 |           |        |       |
| Ellis     | Davis      | Mark           | Graham       | Lawson   | 0-1 | RECORD BY |        |       |
| Ellis     | Battle     | Mark           | Davis        | Lawson   | 2-2 | (includi  |        |       |
| Ellis     | Battle     | Mark           | Brazile      | Lawson   | 2-3 | Mitchell  | 13     | 8-5   |
|           |            |                |              |          |     | Battle    | 9      | 6-3   |
|           |            |                |              |          |     | Graham    | 4      | 1-3   |
|           |            |                |              |          |     | Davenport | 4      | 1-3   |
|           |            |                |              |          |     | Davis     | 4      | 3-1   |
|           |            |                |              |          |     | Menifield | 3      | 1-2   |
|           |            |                |              |          |     | Ellis     | 3      | 1-2   |
|           |            |                |              |          |     | Mark      | 2      | 2-0   |
|           |            |                |              |          |     | Lawson    | 1      | 1-0   |
|           |            |                |              |          |     | Pinion    | 1      | 1-0   |
|           |            |                |              |          |     | Harris    | 1      | 1-0   |