

BUD WALTON ARENA

THE BASKETBALL PALACE OF MID-AMERICA

Arkansas has played in Bud Walton Arena - The Basketball Palace of Mid-America - for 31 years and has drawn more than eight million fans. In that time, it has ranked among national attendance leaders every season and the Hogs have won 81 percent of their home games.

When Arkansas joined the Southeastern Conference in August of 1990, then-Razorback Athletic Director Frank Broyles knew the athletic facilities had to be upgraded to contend in America's most nationally competitive league.

His attention turned immediately to basketball. The Hogs were very successful, coming off a Final Four trip earlier that year, but had just a 9,000-seat home, Barnhill Arena.

One day, Bud Walton, co-founder of Walmart, visited Broyles and asked him what Arkansas needed most to be competitive in the SEC. Broyles mentioned the need for additional basketball seats and was asked by Walton what a new arena would cost. The figure \$30 million was discussed and Walton offered to pay half. From that visit, Bud Walton Arena was born.

Groundbreaking to grand opening was accomplished in a remarkable 18 months. The Razorbacks' first official game in Bud Walton came on Nov. 29, 1993, a 93-67 win over Murray State. A few days later (Dec. 2), the facility was officially dedicated in a 120-68 win over Missouri. Everything went perfectly during the first full year. Not only did Arkansas sell out the arena, the Razorbacks were unbeaten in their new home (16-0) and won the 1994 National Championship.

Through 31 seasons in Bud Walton Arena, the Hogs carry a 430-100 (.817) record and over 8.4 million have come through the doors. Arkansas has ranked in the top 30 nationally in attendance every year in BWA.

Arkansas led the NCAA in total attendance in 2020-21 and 2021-22. The 2021-22, 2022-23 and 2023-24 seasons were sellouts before the first game was played all three years. On Feb. 8, 2022, a then record crowd of 20,327 saw the Razorbacks upset top-ranked Auburn. Then, on Nov. 29, 2023, that number was bettered when 20,344 saw Arkansas beat #7 Duke as part of the SEC/ACC Challenge.

Entering the 2023-24 campaign, Arkansas has a combined mark of 734-194 in its last two home arenas for an outstanding home winning percentage of .791 over the last 67 years.

Bud Walton Arena houses the **TOMMY BOYER HALL OF CHAMPIONS** that includes a tribute to Arkansas' 1994
NCAA Championship and multiple Final Four appearances



as well as the history of Razorback basketball.

Enhancements prior to the 2009 season included the addition of courtside seating, electronic signage at the scorer's table, new retractable seats in the lower level, electronic ribbon boards along the bottom of the upper deck, replacing the Razorback on the court with the classic Razorback logo and opening up the student section by converting it from chairback seats to benches.

Eight suites were added prior to the 2008 season, raising the total to 47.

The Razorbacks received an expanded locker room in 2005, which was redesigned in 2012 and includes a lounge with a spacious meeting area.

In the summer of 2015, a \$4 million investment was made to the arena to maximize fan experience. Fans will immediately notice a new center hung video board with four LED displays that will give Bud Walton Arena the largest video display of any basketball facility in the

country. To go along with the visual enhancements, a brand new sound system was also installed to enhance volume and clarity for every seat in the arena.

As captivating as the displays, museum and championship banners are, the aspect of the facility demanding the most attention is spirit. Every game still produces an NCAA Tournament-type atmosphere with the exception of the crowd, which is anything but neutral.

According to Rosser International in Atlanta, when the arena was built, there were more seats in less space than in any such facility in the world. It's no wonder the noise level can be absolutely ear-splitting.

From pre-game to post-game, Bud Walton Arena is perfectly choreographed with the band, the spirit groups, the lighting system, the public address, the scoreboard and the team. Each game at Bud Walton Arena is a rich experience, leaving Razorback fans hungry for more.

NOLAN RICHARDSON COURT


The University unveiled Nolan Richardson Court at Bud Walton Arena on October 20, 2019, prior to a season-opening exhibition game with Arkansas-Little Rock. Arkansas won the game 79-64 on the newly-named court.

Leading up to that win, on March 28, 2019 the University of Arkansas System Board of Trustees unanimously approved a resolution to name the court at Bud Walton Arena for Hall of Fame and legendary University of Arkansas head men's basketball coach Nolan Richardson.

Richardson was 389-169 in 17 seasons as Arkansas head coach and set a school record for wins. Among his many honors are NABC and Naismith Coach of the Year (1994), USBWA Most Courageous Award (1995), University of Arkansas Sports Hall of Honor (1996), Arkansas Sports Hall of Fame (1998), College Basketball Hall of Fame (2008), the Naismith Memorial Basketball Hall of Fame (2014) and NAIA Hall of Fame (2023). He was honored with a banner in the rafters of Bud Walton Arena on Feb. 24, 2015.

He led the Razorbacks to 13 NCAA Tournament appearances including six Sweet 16's (1990, 1991, 1993, 1994, 1995, 1996), four Elite Eights (1990, 1991, 1994, 1995), three Final Fours (1990, 1994, 1995) a national runner-up finish (1995) and the 1994 NCAA Championship.

In Richardson's 22 combined years as a head coach at the collegiate level – at Western Texas Junior College, the University of Tulsa and the University of Arkansas – he compiled a record of 508-206 (.711) and became the only head coach in college basketball history to win a National Junior College Championship, NIT Championship and NCAA Championship.







ARKANSAS' ALL-TIME RECORD AT BWA

Year Record SEC Record Attendance Average Natl Rk (Avg.) 1993-94 16-0 (1.000) 8-0 (1.000) 322,146 20,134 4th 1994-95 14-1 (.933) 7-1 (.875) 301,212 20,081 4th 1995-96 14-4 (.778) 6-2 (.750) 346,698 19,261 5th 1996-97 15-3 (.833) 6-2 (.750) 329,540 18,308 5th * 1997-98 15-0 (1.000) 8-0 (1.000) 291,089 19,406 4th 1998-99 14-2 (.875) 6-2 (.750) 292,704 18,294 5th 1999-00 9-5 (.643) 5-3 (.625) 249,300 17,807 6th 2000-01 16-2 (.889) 7-1 (.875) 292,057 16,225 9th 2001-02 11-5 (.688) 5-3 (.625) 241,033 15,065 13th 2002-03 8-8 (.563) 3-5 (.375) 236,638 14,790 14th 2004-05 13-3 (.813) 5-3 (.625) 25,608 15,788 <td< th=""><th></th><th>ANSAS</th><th></th><th>IL KLOS</th><th></th><th>DIIA</th></td<>		ANSAS		IL KLOS		DIIA
1994-95 14-1 (.933) 7-1 (.875) 301,212 20,081 4th 1995-96 14-4 (.778) 6-2 (.750) 346,698 19,261 5th 1996-97 15-3 (.833) 6-2 (.750) 329,540 18,308 5th * 1997-98 15-0 (1.000) 8-0 (1.000) 291,089 19,406 4th 1998-99 14-2 (.875) 6-2 (.750) 292,704 18,294 5th 1999-00 9-5 (.643) 5-3 (.625) 249,300 17,807 6th 2000-01 16-2 (.889) 7-1 (.875) 292,057 16,225 9th 2001-02 11-5 (.688) 5-3 (.625) 241,033 15,065 13th 2002-03 8-8 (.563) 3-5 (.375) 236,638 14,790 14th 2003-04 10-6 (.625) 4-4 (.500) 236,676 14,792 13th 2004-05 13-3 (.813) 5-3 (.625) 252,608 15,788 9th 2005-06 15-1 (.938) 7-1 (.875) 239,336 14,958 12th 2006-07 13-3 (.813) 5-3 (.625) 267,520 16,720 9th 2007-08 15-1 (.938) 7-1 (.875) 274,360 17,148 8th 200-09 12-6 (.667) 2-6 (.250) 288,781 16,043 11th 2009-10 12-9 (.571) 5-3 (.625) 276,821 13,182 25th 2011-12 17-3 (.850) 5-3 (.625) 262,329 13,116 23rd 2012-13 17-1 (.944) 9-0 (1.000) 251,968 13,998 20th 2013-14 17-2 (.894) 7-2 (.778) 269,838 14,202 21st 2014-15 16-2 (.889) 7-2 (.778) 283,485 15,750 11th 2015-16 13-4 (.764) 6-3 (.667) 274,446 15,247 12th 2016-17 15-3 (.833) 6-3 (.667) 274,446 15,247 12th 2016-17 15-3 (.833) 6-3 (.667) 274,446 15,247 12th 2016-17 15-3 (.833) 6-3 (.667) 274,446 15,247 12th 2017-18 15-2 (.882) 7-2 (.778) 283,485 15,750 11th 2018-19 12-6 (.667) 5-4 (.556) 275,084 16,181 9th 2018-19 12-6 (.667) 5-4 (.556) 275,084 16,181 9th 2018-19 12-6 (.667) 5-4 (.556) 278,632 15,480 12th 2016-17 15-3 (.833) 6-3 (.667) 274,446 15,247 12th 2017-18 15-2 (.882) 7-2 (.778) 274,632 15,480 12th 2018-19 12-6 (.667) 5-4 (.556) 275,012 15,278 11th 2016-17 15-3 (.833) 6-3 (.667) 274,446 15,247 12th 2017-18 15-2 (.882) 7-2 (.778) 274,632 15,480 12th 2018-19 12-6 (.667) 5-4 (.556) 278,632 15,480 12th 2018-19 12-6 (.6	Year	Record	SEC Record	Attendance	Average	Natl Rk (Avg.)
1995-96	1993-94	16-0 (1.000)	8-0 (1.000)	322,146	20,134	4th
1996-97 15-3 (.833) 6-2 (.750) 329,540 18,308 5th * 1997-98 15-0 (1.000) 8-0 (1.000) 291,089 19,406 4th 1998-99 14-2 (.875) 6-2 (.750) 292,704 18,294 5th 1999-00 9-5 (.643) 5-3 (.625) 249,300 17,807 6th 2000-01 16-2 (.889) 7-1 (.875) 292,057 16,225 9th 2001-02 11-5 (.688) 5-3 (.625) 241,033 15,065 13th 2002-03 8-8 (.563) 3-5 (.375) 236,638 14,790 14th 2003-04 10-6 (.625) 4-4 (.500) 236,676 14,792 13th 2004-05 13-3 (.813) 5-3 (.625) 252,608 15,788 9th 2005-06 15-1 (.938) 7-1 (.875) 239,336 14,958 12th 2006-07 13-3 (.813) 5-3 (.625) 267,520 16,720 9th 2007-08 15-1 (.938) 7-1 (.875) 274,360 17,148 8th 200-09 12-6 (.667) 2-6 (.250) 288,781 16,043 11th 2009-10 12-9 (.571) 5-3 (.625) 276,821 13,182 25th 2010-11 15-3 (.833) 5-3 (.625) 262,329 13,116 23rd 2012-13 17-1 (.944) 9-0 (1.000) 251,968 13,998 20th 2013-14 17-2 (.894) 7-2 (.778) 263,838 14,202 21st 2014-15 16-2 (.889) 7-2 (.778) 283,485 15,750 11th 2015-16 13-4 (.764) 6-3 (.667) 274,446 15,247 12th 2016-17 15-3 (.833) 6-3 (.667) 274,446 15,247 12th 2017-18 15-2 (.882) 7-2 (.778) 275,084 16,181 9th 2019-20 14-4 (.778) 5-4 (.556) 275,012 15,278 11th 2019-20 14-4 (.778) 5-4 (.556) 275,012 15,278 11th 2019-20 14-4 (.778) 5-4 (.556) 275,012 15,278 11th 2020-21 16-1 (.941) 8-1 (.889) 72,822 ^ # 4,284 ^ 1st # 2021-22 17-1 (.944) 8-1 (.889) 72,822 ^ # 4,284 ^ 1st # 2022-23 13-3 (.813) 6-3 (.667) 307,200 # 19,200 3rd # 2023-24 11-6 (.647) 4-5 (.444) 327,544 # 19,267 3rd #	1994-95	14-1 (.933)	7-1 (.875)	301,212	20,081	4th
1997-98 15-0 (1.000) 8-0 (1.000) 291,089 19,406 4th 1998-99 14-2 (.875) 6-2 (.750) 292,704 18,294 5th 1999-00 9-5 (.643) 5-3 (.625) 249,300 17,807 6th 2000-01 16-2 (.889) 7-1 (.875) 292,057 16,225 9th 2001-02 11-5 (.688) 5-3 (.625) 241,033 15,065 13th 2002-03 8-8 (.563) 3-5 (.375) 236,638 14,790 14th 2003-04 10-6 (.625) 4-4 (.500) 236,676 14,792 13th 2004-05 13-3 (.813) 5-3 (.625) 252,608 15,788 9th 2005-06 15-1 (.938) 7-1 (.875) 239,336 14,958 12th 2006-07 13-3 (.813) 5-3 (.625) 267,520 16,720 9th 2007-08 15-1 (.938) 7-1 (.875) 274,360 17,148 8th 2009-10 12-9 (.571) 5-3 (.625) 276,821 13,182 25th 2010-11 15-3 (.833) 5-3 (.625) 216,398 12,022 29th 2011-12 17-3 (.850) 5-3 (.625) 262,329 13,116 23rd 2012-13 17-1 (.944) 9-0 (1.000) 251,968 13,998 20th 2013-14 17-2 (.894) 7-2 (.778) 269,838 14,202 21st 2014-15 16-2 (.889) 7-2 (.778) 283,485 15,750 11th 2016-17 15-3 (.833) 6-3 (.667) 274,446 15,247 12th 2016-17 15-3 (.833) 6-3 (.667) 275,012 15,278 11th 2019-20 14-4 (.778) 5-4 (.556) 275,012 15,278 11th 2019-20 14-4 (.778) 5-4 (.556) 275,012 15,278 11th 2019-20 14-4 (.778) 5-4 (.556) 276,632 15,480 12th 2020-2-23 13-3 (.813) 6-3 (.667) 307,200 # 19,200 3rd # 2022-23 13-3 (.813) 6-3 (.667) 307,200 # 19,200 3rd # 2023-24 11-6 (.647) 4-5 (.444) 327,544 # 19,267 3rd #	1995-96	14-4 (.778)	6-2 (.750)	346,698	19,261	5th
1998-99 14-2 (.875) 6-2 (.750) 292,704 18,294 5th 1999-00 9-5 (.643) 5-3 (.625) 249,300 17,807 6th 2000-01 16-2 (.889) 7-1 (.875) 292,057 16,225 9th 2001-02 11-5 (.688) 5-3 (.625) 241,033 15,065 13th 2002-03 8-8 (.563) 3-5 (.375) 236,638 14,790 14th 2003-04 10-6 (.625) 4-4 (.500) 236,676 14,792 13th 2004-05 13-3 (.813) 5-3 (.625) 252,608 15,788 9th 2005-06 15-1 (.938) 7-1 (.875) 239,336 14,958 12th 2006-07 13-3 (.813) 5-3 (.625) 267,520 16,720 9th 2007-08 15-1 (.938) 7-1 (.875) 274,360 17,148 8th 200-09 12-6 (.667) 2-6 (.250) 288,781 16,043 11th 2009-10 12-9 (.571) 5-3 (.625) 276,821 13,182 25th 2010-11 15-3 (.833) 5-3 (.625) 262,329 13,116 23rd 2012-13 17-1 (.944) 9-0 (1.000) 251,968 13,998 20th 2013-14 17-2 (.894) 7-2 (.778) 269,838 14,202 21st 2014-15 16-2 (.889) 7-2 (.778) 283,485 15,750 11th 2016-17 15-3 (.833) 6-3 (.667) 274,446 15,247 12th 2017-18 15-2 (.882) 7-2 (.778) 275,084 16,181 9th 2018-19 12-6 (.667) 5-4 (.556) 275,012 15,278 11th 2019-20 14-4 (.778) 5-4 (.556) 276,632 15,480 12th 2020-21 16-1 (.941) 8-1 (.889) 346,727 % # 19,263 3rd # 2022-23 13-3 (.813) 6-3 (.667) 307,200 # 19,200 3rd # 2023-24 11-6 (.647) 4-5 (.444) 327,544 # 19,267 3rd #	1996-97	15-3 (.833)	6-2 (.750)	329,540	18,308	5th *
1999-00 9-5 (.643) 5-3 (.625) 249,300 17,807 6th 2000-01 16-2 (.889) 7-1 (.875) 292,057 16,225 9th 2001-02 11-5 (.688) 5-3 (.625) 241,033 15,065 13th 2002-03 8-8 (.563) 3-5 (.375) 236,638 14,790 14th 2003-04 10-6 (.625) 4-4 (.500) 236,676 14,792 13th 2004-05 13-3 (.813) 5-3 (.625) 252,608 15,788 9th 2005-06 15-1 (.938) 7-1 (.875) 239,336 14,958 12th 2006-07 13-3 (.813) 5-3 (.625) 267,520 16,720 9th 2007-08 15-1 (.938) 7-1 (.875) 274,360 17,148 8th 200-09 12-6 (.667) 2-6 (.250) 288,781 16,043 11th 2009-10 12-9 (.571) 5-3 (.625) 216,398 12,022 29th 2011-12 17-3 (.850) 5-3 (.625) 262,329 13,116 23rd 2012-13 17-1 (.944) 9-0 (1.000) 251,968 13,998 20th 2013-14 17-2 (.894) 7-2 (.778) 269,838 14,202 21st 2014-15 16-2 (.889) 7-2 (.778) 283,485 15,750 11th 2015-16 13-4 (.764) 6-3 (.667) 258,705 15,218 12th 2016-17 15-3 (.833) 6-3 (.667) 274,446 15,247 12th 2016-17 15-3 (.833) 6-3 (.667) 274,446 15,247 12th 2016-19 12-6 (.667) 5-4 (.556) 275,012 15,278 11th 2019-20 14-4 (.778) 5-4 (.556) 275,012 15,278 11th 2020-21 16-1 (.941) 8-1 (.889) 72,822 ^ # 4,284 ^ 1st # 2021-22 17-1 (.944) 8-1 (.889) 72,822 ^ # 4,284 ^ 1st # 2021-22 17-1 (.944) 8-1 (.889) 346,727 % # 19,263 3rd # 2022-23 13-3 (.813) 6-3 (.667) 307,200 # 19,200 3rd # 2023-24 11-6 (.647) 4-5 (.444) 327,544 # 19,267 3rd #	1997-98	15-0 (1.000)	8-0 (1.000)	291,089	19,406	4th
2000-01 16-2 (.889) 7-1 (.875) 292,057 16,225 9th 2001-02 11-5 (.688) 5-3 (.625) 241,033 15,065 13th 2002-03 8-8 (.563) 3-5 (.375) 236,638 14,790 14th 2003-04 10-6 (.625) 4-4 (.500) 236,676 14,792 13th 2004-05 13-3 (.813) 5-3 (.625) 252,608 15,788 9th 2005-06 15-1 (.938) 7-1 (.875) 239,336 14,958 12th 2006-07 13-3 (.813) 5-3 (.625) 267,520 16,720 9th 2007-08 15-1 (.938) 7-1 (.875) 274,360 17,148 8th 200-09 12-6 (.667) 2-6 (.250) 288,781 16,043 11th 2009-10 12-9 (.571) 5-3 (.625) 276,821 13,182 25th 2010-11 15-3 (.833) 5-3 (.625) 216,398 12,022 29th 2011-12 17-3 (.850) 5-3 (.625) 262,329 13,116 23rd </td <td>1998-99</td> <td>14-2 (.875)</td> <td>6-2 (.750)</td> <td>292,704</td> <td>18,294</td> <td>5th</td>	1998-99	14-2 (.875)	6-2 (.750)	292,704	18,294	5th
2001-02 11-5 (.688) 5-3 (.625) 241,033 15,065 13th 2002-03 8-8 (.563) 3-5 (.375) 236,638 14,790 14th 2003-04 10-6 (.625) 4-4 (.500) 236,676 14,792 13th 2004-05 13-3 (.813) 5-3 (.625) 252,608 15,788 9th 2005-06 15-1 (.938) 7-1 (.875) 239,336 14,958 12th 2006-07 13-3 (.813) 5-3 (.625) 267,520 16,720 9th 2007-08 15-1 (.938) 7-1 (.875) 274,360 17,148 8th 200-09 12-6 (.667) 2-6 (.250) 288,781 16,043 11th 2009-10 12-9 (.571) 5-3 (.625) 276,821 13,182 25th 2010-11 15-3 (.833) 5-3 (.625) 262,329 13,116 23rd 2012-13 17-1 (.944) 9-0 (1.000) 251,968 13,998 20th 2013-14 17-2 (.894) 7-2 (.778) 269,838 14,202 21st 2014-15 16-2 (.889) 7-2 (.778) 283,485 15,750 11th 2015-16 13-4 (.764) 6-3 (.667) 274,446 15,247 12th 2016-17 15-3 (.833) 6-3 (.667) 274,446 15,247 12th 2016-17 15-3 (.833) 6-3 (.667) 274,446 15,247 12th 2017-18 15-2 (.882) 7-2 (.778) 275,084 16,181 9th 2018-19 12-6 (.667) 5-4 (.556) 275,012 15,278 11th 2019-20 14-4 (.778) 5-4 (.556) 275,012 15,278 11th 2019-20 14-	1999-00	9-5 (.643)	5-3 (.625)	249,300	17,807	6th
2002-03 8-8 (.563) 3-5 (.375) 236,638 14,790 14th 2003-04 10-6 (.625) 4-4 (.500) 236,676 14,792 13th 2004-05 13-3 (.813) 5-3 (.625) 252,608 15,788 9th 2005-06 15-1 (.938) 7-1 (.875) 239,336 14,958 12th 2006-07 13-3 (.813) 5-3 (.625) 267,520 16,720 9th 2007-08 15-1 (.938) 7-1 (.875) 274,360 17,148 8th 200-09 12-6 (.667) 2-6 (.250) 288,781 16,043 11th 2009-10 12-9 (.571) 5-3 (.625) 276,821 13,182 25th 2010-11 15-3 (.833) 5-3 (.625) 216,398 12,022 29th 2011-12 17-3 (.850) 5-3 (.625) 262,329 13,116 23rd 2012-13 17-1 (.944) 9-0 (1.000) 251,968 13,998 20th 2013-14 17-2 (.894) 7-2 (.778) 269,838 14,202 21st	2000-01	16-2 (.889)	7-1 (.875)	292,057	16,225	9th
2003-04 10-6 (.625) 4-4 (.500) 236,676 14,792 13th 2004-05 13-3 (.813) 5-3 (.625) 252,608 15,788 9th 2005-06 15-1 (.938) 7-1 (.875) 239,336 14,958 12th 2006-07 13-3 (.813) 5-3 (.625) 267,520 16,720 9th 2007-08 15-1 (.938) 7-1 (.875) 274,360 17,148 8th 200-09 12-6 (.667) 2-6 (.250) 288,781 16,043 11th 2009-10 12-9 (.571) 5-3 (.625) 276,821 13,182 25th 2010-11 15-3 (.833) 5-3 (.625) 216,398 12,022 29th 2011-12 17-3 (.850) 5-3 (.625) 262,329 13,116 23rd 2012-13 17-1 (.944) 9-0 (1.000) 251,968 13,998 20th 2013-14 17-2 (.894) 7-2 (.778) 269,838 14,202 21st 2014-15 16-2 (.889) 7-2 (.778) 283,485 15,750 11th 2015-16 13-4 (.764) 6-3 (.667) 258,705 <td< td=""><td>2001-02</td><td>11-5 (.688)</td><td>5-3 (.625)</td><td>241,033</td><td>15,065</td><td>13th</td></td<>	2001-02	11-5 (.688)	5-3 (.625)	241,033	15,065	13th
2004-05 13-3 (.813) 5-3 (.625) 252,608 15,788 9th 2005-06 15-1 (.938) 7-1 (.875) 239,336 14,958 12th 2006-07 13-3 (.813) 5-3 (.625) 267,520 16,720 9th 2007-08 15-1 (.938) 7-1 (.875) 274,360 17,148 8th 200-09 12-6 (.667) 2-6 (.250) 288,781 16,043 11th 2009-10 12-9 (.571) 5-3 (.625) 276,821 13,182 25th 2010-11 15-3 (.833) 5-3 (.625) 216,398 12,022 29th 2011-12 17-3 (.850) 5-3 (.625) 262,329 13,116 23rd 2012-13 17-1 (.944) 9-0 (1.000) 251,968 13,998 20th 2013-14 17-2 (.894) 7-2 (.778) 269,838 14,202 21st 2014-15 16-2 (.889) 7-2 (.778) 283,485 15,750 11th 2015-16 13-4 (.764) 6-3 (.667) 258,705 15,218 12t	2002-03	8-8 (.563)	3-5 (.375)	236,638	14,790	14th
2005-06 15-1 (.938) 7-1 (.875) 239,336 14,958 12th 2006-07 13-3 (.813) 5-3 (.625) 267,520 16,720 9th 2007-08 15-1 (.938) 7-1 (.875) 274,360 17,148 8th 200-09 12-6 (.667) 2-6 (.250) 288,781 16,043 11th 2009-10 12-9 (.571) 5-3 (.625) 276,821 13,182 25th 2010-11 15-3 (.833) 5-3 (.625) 216,398 12,022 29th 2011-12 17-3 (.850) 5-3 (.625) 262,329 13,116 23rd 2012-13 17-1 (.944) 9-0 (1.000) 251,968 13,998 20th 2013-14 17-2 (.894) 7-2 (.778) 269,838 14,202 21st 2014-15 16-2 (.889) 7-2 (.778) 283,485 15,750 11th 2015-16 13-4 (.764) 6-3 (.667) 258,705 15,218 12th 2016-17 15-3 (.833) 6-3 (.667) 274,446 15,247 12th 2017-18 15-2 (.882) 7-2 (.778) 275,084 <t< td=""><td>2003-04</td><td>10-6 (.625)</td><td>4-4 (.500)</td><td>236,676</td><td>14,792</td><td>13th</td></t<>	2003-04	10-6 (.625)	4-4 (.500)	236,676	14,792	13th
2006-07 13-3 (.813) 5-3 (.625) 267,520 16,720 9th 2007-08 15-1 (.938) 7-1 (.875) 274,360 17,148 8th 200-09 12-6 (.667) 2-6 (.250) 288,781 16,043 11th 2009-10 12-9 (.571) 5-3 (.625) 276,821 13,182 25th 2010-11 15-3 (.833) 5-3 (.625) 216,398 12,022 29th 2011-12 17-3 (.850) 5-3 (.625) 262,329 13,116 23rd 2012-13 17-1 (.944) 9-0 (1.000) 251,968 13,998 20th 2013-14 17-2 (.894) 7-2 (.778) 269,838 14,202 21st 2014-15 16-2 (.889) 7-2 (.778) 283,485 15,750 11th 2015-16 13-4 (.764) 6-3 (.667) 258,705 15,218 12th 2016-17 15-3 (.833) 6-3 (.667) 274,446 15,247 12th 2017-18 15-2 (.882) 7-2 (.778) 275,084 16,181 9t	2004-05	13-3 (.813)	5-3 (.625)	252,608	15,788	9th
2007-08 15-1 (.938) 7-1 (.875) 274,360 17,148 8th 200-09 12-6 (.667) 2-6 (.250) 288,781 16,043 11th 2009-10 12-9 (.571) 5-3 (.625) 276,821 13,182 25th 2010-11 15-3 (.833) 5-3 (.625) 216,398 12,022 29th 2011-12 17-3 (.850) 5-3 (.625) 262,329 13,116 23rd 2012-13 17-1 (.944) 9-0 (1.000) 251,968 13,998 20th 2013-14 17-2 (.894) 7-2 (.778) 269,838 14,202 21st 2014-15 16-2 (.889) 7-2 (.778) 283,485 15,750 11th 2015-16 13-4 (.764) 6-3 (.667) 258,705 15,218 12th 2016-17 15-3 (.833) 6-3 (.667) 274,446 15,247 12th 2017-18 15-2 (.882) 7-2 (.778) 275,084 16,181 9th 2018-19 12-6 (.667) 5-4 (.556) 275,012 15,278 11	2005-06	15-1 (.938)	7-1 (.875)	239,336	14,958	12th
200-09 12-6 (.667) 2-6 (.250) 288,781 16,043 11th 2009-10 12-9 (.571) 5-3 (.625) 276,821 13,182 25th 2010-11 15-3 (.833) 5-3 (.625) 216,398 12,022 29th 2011-12 17-3 (.850) 5-3 (.625) 262,329 13,116 23rd 2012-13 17-1 (.944) 9-0 (1.000) 251,968 13,998 20th 2013-14 17-2 (.894) 7-2 (.778) 269,838 14,202 21st 2014-15 16-2 (.889) 7-2 (.778) 283,485 15,750 11th 2015-16 13-4 (.764) 6-3 (.667) 258,705 15,218 12th 2016-17 15-3 (.833) 6-3 (.667) 274,446 15,247 12th 2017-18 15-2 (.882) 7-2 (.778) 275,084 16,181 9th 2018-19 12-6 (.667) 5-4 (.556) 275,012 15,278 11th 2019-20 14-4 (.778) 5-4 (.556) 278,632 15,480 12th 2020-21 16-1 (.941) 8-1 (.889) 72,822 ^ #	2006-07	13-3 (.813)	5-3 (.625)	267,520	16,720	9th
2009-10 12-9 (.571) 5-3 (.625) 276,821 13,182 25th 2010-11 15-3 (.833) 5-3 (.625) 216,398 12,022 29th 2011-12 17-3 (.850) 5-3 (.625) 262,329 13,116 23rd 2012-13 17-1 (.944) 9-0 (1.000) 251,968 13,998 20th 2013-14 17-2 (.894) 7-2 (.778) 269,838 14,202 21st 2014-15 16-2 (.889) 7-2 (.778) 283,485 15,750 11th 2015-16 13-4 (.764) 6-3 (.667) 258,705 15,218 12th 2016-17 15-3 (.833) 6-3 (.667) 274,446 15,247 12th 2017-18 15-2 (.882) 7-2 (.778) 275,084 16,181 9th 2018-19 12-6 (.667) 5-4 (.556) 275,012 15,278 11th 2019-20 14-4 (.778) 5-4 (.556) 278,632 15,480 12th 2020-21 16-1 (.941) 8-1 (.889) 72,822 ^ # 4,284 ^ 1st # 2021-22 17-1 (.944) 8-1 (.889) 346,727 % # <td>2007-08</td> <td>15-1 (.938)</td> <td>7-1 (.875)</td> <td>274,360</td> <td>17,148</td> <td>8th</td>	2007-08	15-1 (.938)	7-1 (.875)	274,360	17,148	8th
2010-11 15-3 (.833) 5-3 (.625) 216,398 12,022 29th 2011-12 17-3 (.850) 5-3 (.625) 262,329 13,116 23rd 2012-13 17-1 (.944) 9-0 (1.000) 251,968 13,998 20th 2013-14 17-2 (.894) 7-2 (.778) 269,838 14,202 21st 2014-15 16-2 (.889) 7-2 (.778) 283,485 15,750 11th 2015-16 13-4 (.764) 6-3 (.667) 258,705 15,218 12th 2016-17 15-3 (.833) 6-3 (.667) 274,446 15,247 12th 2017-18 15-2 (.882) 7-2 (.778) 275,084 16,181 9th 2018-19 12-6 (.667) 5-4 (.556) 275,012 15,278 11th 2019-20 14-4 (.778) 5-4 (.556) 278,632 15,480 12th 2020-21 16-1 (.941) 8-1 (.889) 72,822 ^# 4,284 ^* 1st # 2021-22 17-1 (.944) 8-1 (.889) 346,727 % # 19,263 3rd # 2022-23 13-3 (.813) 6-3 (.667) 307,200 #	200-09	12-6 (.667)	2-6 (.250)	288,781	16,043	11th
2011-12 17-3 (.850) 5-3 (.625) 262,329 13,116 23rd 2012-13 17-1 (.944) 9-0 (1.000) 251,968 13,998 20th 2013-14 17-2 (.894) 7-2 (.778) 269,838 14,202 21st 2014-15 16-2 (.889) 7-2 (.778) 283,485 15,750 11th 2015-16 13-4 (.764) 6-3 (.667) 258,705 15,218 12th 2016-17 15-3 (.833) 6-3 (.667) 274,446 15,247 12th 2017-18 15-2 (.882) 7-2 (.778) 275,084 16,181 9th 2018-19 12-6 (.667) 5-4 (.556) 275,012 15,278 11th 2019-20 14-4 (.778) 5-4 (.556) 278,632 15,480 12th 2020-21 16-1 (.941) 8-1 (.889) 72,822 ^ # 4,284 ^ 1st # 2021-22 17-1 (.944) 8-1 (.889) 346,727 % # 19,263 3rd # 2022-23 13-3 (.813) 6-3 (.667) 307,200 # 19,200 3rd # 2023-24 11-6 (.647) 4-5 (.444) 327,544 # 19,267 3rd #	2009-10	12-9 (.571)	5-3 (.625)	276,821	13,182	25th
2012-13 17-1 (944) 9-0 (1.000) 251,968 13,998 20th 2013-14 17-2 (.894) 7-2 (.778) 269,838 14,202 21st 2014-15 16-2 (.889) 7-2 (.778) 283,485 15,750 11th 2015-16 13-4 (.764) 6-3 (.667) 258,705 15,218 12th 2016-17 15-3 (.833) 6-3 (.667) 274,446 15,247 12th 2017-18 15-2 (.882) 7-2 (.778) 275,084 16,181 9th 2018-19 12-6 (.667) 5-4 (.556) 275,012 15,278 11th 2019-20 14-4 (.778) 5-4 (.556) 278,632 15,480 12th 2020-21 16-1 (.941) 8-1 (.889) 72,822 ^ # 4,284 ^ 1st # 2021-22 17-1 (.944) 8-1 (.889) 346,727 % # 19,263 3rd # 2022-23 13-3 (.813) 6-3 (.667) 307,200 # 19,200 3rd # 2023-24 11-6 (.647) 4-5 (.444) 327,544 # 19,267 3rd #	2010-11	15-3 (.833)	5-3 (.625)	216,398	12,022	29th
2013-14 17-2 (.894) 7-2 (.778) 269,838 14,202 21st 2014-15 16-2 (.889) 7-2 (.778) 283,485 15,750 11th 2015-16 13-4 (.764) 6-3 (.667) 258,705 15,218 12th 2016-17 15-3 (.833) 6-3 (.667) 274,446 15,247 12th 2017-18 15-2 (.882) 7-2 (.778) 275,084 16,181 9th 2018-19 12-6 (.667) 5-4 (.556) 275,012 15,278 11th 2019-20 14-4 (.778) 5-4 (.556) 278,632 15,480 12th 2020-21 16-1 (.941) 8-1 (.889) 72,822 ^ # 4,284 ^ 1st # 2021-22 17-1 (.944) 8-1 (.889) 346,727 % # 19,263 3rd # 2022-23 13-3 (.813) 6-3 (.667) 307,200 # 19,200 3rd # 2023-24 11-6 (.647) 4-5 (.444) 327,544 # 19,267 3rd #	2011-12	17-3 (.850)	5-3 (.625)	262,329	13,116	23rd
2014-15 16-2 (.889) 7-2 (.778) 283,485 15,750 11th 2015-16 13-4 (.764) 6-3 (.667) 258,705 15,218 12th 2016-17 15-3 (.833) 6-3 (.667) 274,446 15,247 12th 2017-18 15-2 (.882) 7-2 (.778) 275,084 16,181 9th 2018-19 12-6 (.667) 5-4 (.556) 275,012 15,278 11th 2019-20 14-4 (.778) 5-4 (.556) 278,632 15,480 12th 2020-21 16-1 (.941) 8-1 (.889) 72,822 ^ # 4,284 ^ 1st # 2021-22 17-1 (.944) 8-1 (.889) 346,727 % # 19,263 3rd # 2022-23 13-3 (.813) 6-3 (.667) 307,200 # 19,200 3rd # 2023-24 11-6 (.647) 4-5 (.444) 327,544 # 19,267 3rd #	2012-13	17-1 (.944)	9-0 (1.000)	251,968	13,998	20th
2015-16 13-4 (.764) 6-3 (.667) 258,705 15,218 12th 2016-17 15-3 (.833) 6-3 (.667) 274,446 15,247 12th 2017-18 15-2 (.882) 7-2 (.778) 275,084 16,181 9th 2018-19 12-6 (.667) 5-4 (.556) 275,012 15,278 11th 2019-20 14-4 (.778) 5-4 (.556) 278,632 15,480 12th 2020-21 16-1 (.941) 8-1 (.889) 72,822 ^ # 4,284 ^ 1st # 2021-22 17-1 (.944) 8-1 (.889) 346,727 % # 19,263 3rd # 2022-23 13-3 (.813) 6-3 (.667) 307,200 # 19,200 3rd # 2023-24 11-6 (.647) 4-5 (.444) 327,544 # 19,267 3rd #	2013-14	17-2 (.894)	7-2 (.778)	269,838	14,202	21st
2016-17 15-3 (.833) 6-3 (.667) 274,446 15,247 12th 2017-18 15-2 (.882) 7-2 (.778) 275,084 16,181 9th 2018-19 12-6 (.667) 5-4 (.556) 275,012 15,278 11th 2019-20 14-4 (.778) 5-4 (.556) 278,632 15,480 12th 2020-21 16-1 (.941) 8-1 (.889) 72,822 ^ # 4,284 ^ 1st # 2021-22 17-1 (.944) 8-1 (.889) 346,727 % # 19,263 3rd # 2022-23 13-3 (.813) 6-3 (.667) 307,200 # 19,200 3rd # 2023-24 11-6 (.647) 4-5 (.444) 327,544 # 19,267 3rd #	2014-15	16-2 (.889)	7-2 (.778)	283,485	15,750	11th
2017-18 15-2 (.882) 7-2 (.778) 275,084 16,181 9th 2018-19 12-6 (.667) 5-4 (.556) 275,012 15,278 11th 2019-20 14-4 (.778) 5-4 (.556) 278,632 15,480 12th 2020-21 16-1 (.941) 8-1 (.889) 72,822 ^ # 4,284 ^ 1st # 2021-22 17-1 (.944) 8-1 (.889) 346,727 % # 19,263 3rd # 2022-23 13-3 (.813) 6-3 (.667) 307,200 # 19,200 3rd # 2023-24 11-6 (.647) 4-5 (.444) 327,544 # 19,267 3rd #	2015-16	13-4 (.764)	6-3 (.667)	258,705	15,218	12th
2018-19 12-6 (.667) 5-4 (.556) 275,012 15,278 11th 2019-20 14-4 (.778) 5-4 (.556) 278,632 15,480 12th 2020-21 16-1 (.941) 8-1 (.889) 72,822 ^ # 4,284 ^ 1st # 2021-22 17-1 (.944) 8-1 (.889) 346,727 % # 19,263 3rd # 2022-23 13-3 (.813) 6-3 (.667) 307,200 # 19,200 3rd # 2023-24 11-6 (.647) 4-5 (.444) 327,544 # 19,267 3rd #	2016-17	15-3 (.833)	6-3 (.667)	274,446	15,247	12th
2019-20 14-4 (.778) 5-4 (.556) 278,632 15,480 12th 2020-21 16-1 (.941) 8-1 (.889) 72,822 ^ # 4,284 ^ 1st # 2021-22 17-1 (.944) 8-1 (.889) 346,727 % # 19,263 3rd # 2022-23 13-3 (.813) 6-3 (.667) 307,200 # 19,200 3rd # 2023-24 11-6 (.647) 4-5 (.444) 327,544 # 19,267 3rd #	2017-18	15-2 (.882)	7-2 (.778)	275,084	16,181	9th
2020-21 16-1 (.941) 8-1 (.889) 72,822 ^ # 4,284 ^ 1st # 2021-22 17-1 (.944) 8-1 (.889) 346,727 % # 19,263 3rd # 2022-23 13-3 (.813) 6-3 (.667) 307,200 # 19,200 3rd # 2023-24 11-6 (.647) 4-5 (.444) 327,544 # 19,267 3rd #	2018-19	12-6 (.667)	5-4 (.556)	275,012	15,278	11th
2021-22 17-1 (.944) 8-1 (.889) 346,727 % # 19,263 3rd # 2022-23 13-3 (.813) 6-3 (.667) 307,200 # 19,200 3rd # 2023-24 11-6 (.647) 4-5 (.444) 327,544 # 19,267 3rd #	2019-20	14-4 (.778)	5-4 (.556)	278,632	15,480	12th
2022-23 13-3 (.813) 6-3 (.667) 307,200 # 19,200 3rd # 2023-24 11-6 (.647) 4-5 (.444) 327,544 # 19,267 3rd #	2020-21	16-1 (.941)	8-1 (.889)	72,822 ^ #	4,284 ^	1st #
2023-24 11-6 (.647) 4-5 (.444) 327,544 # 19,267 3rd #	2021-22	17-1 (.944)	8-1 (.889)	346,727 % #	19,263	3rd #
· · · · · · · · · · · · · · · · · · ·	2022-23	13-3 (.813)	6-3 (.667)	307,200 #	19,200	3rd #
Totals 430-100 (.811) 178-73 (.709) 8,438,330 15,921	2023-24	11-6 (.647)	4-5 (.444)	327,544 #	19,267	3rd #
	Totals	430-100 (.811)	178-73 (.709)	8,438,330	15,921	

^{% -} led NCAA In total attendance

^{# -} based on games played in Bud Walton Arena only



BUD WALTON, a co-founder of Walmart, was the key contributor to Arkansas' world-class facility.




BWA LARGEST CROWDS / COMBINED HOME ARENA RECORDS

LARGEST CROWDS

	IIIOEOI	UNUNDO	
Rk	Attendance	Opponent	Date
1.	20,344	Duke	11/29/23
2.	20,237	Auburn	02/08/22
3.	20,320	Kentucky	01/26/97
4.	20,298	Auburn	02/24/99
٦.	20,298	Kentucky	01/29/95
6	20,275	,	01/24/98
6. 7.	20,273	Alabama	03/03/01
8.		Georgia	
9.	20,272	Auburn Cincinnati	03/04/95 12/09/95
	20,270		01/29/05
10.	20,268	Kentucky	
12	20,268	Alabama	01/24/95
12.	20,266	Kentucky	02/25/01
13.	20,264	LSU	01/31/95
14.	20,262	Alabama	02/16/94
15.	20,260	Memphis	02/09/95
16.	20,258	Missouri	12/06/97
10	20,258	Ole Miss	02/18/95
18.	20,256	Missouri	12/05/95
19.	20,248	Ole Miss	02/05/98
21	20,248	Alabama	02/28/96
21.	20,246	Vanderbilt	02/01/94
22.	20,242	Mississippi State	01/11/95
	20,242	Auburn	02/21/98
	20,242	Tulsa	12/23/94
25.	20,230	Florida	02/12/94
26.	20,224	Mississippi State	03/05/94
27.	20,214	Tennessee	01/07/95
28.	20,212	Missouri	12/2/93
29.	20,208	Louisville	12/21/96
	20,208	Auburn	02/26/94
	20,208	LSU	01/11/94
32.	20,202	South Carolina	02/18/98
33.	20,198	Kentucky	02/20/99
34.	20,190	Georgia	02/15/97
35.	20,186	Providence	01/23/99
36.	20,184	Mississippi State	02/13/99
	20,184	Delaware State	12/11/93
38.	20,168	Georgia	01/16/99
	20,168	Montevallo	02/25/95
40.	20,164	Vanderbilt	02/07/98
41.	20,162	Mississippi State	01/20/96
42.	20,158	LSU	01/30/96
43.	20,118	South Carolina	01/22/94
44.	20,114	LSU	01/27/99
45.	20,104	Ole Miss	01/09/98
	20,104	LSU	01/11/97
	20,104	Arizona	11/17/95
48.	20,102	Murray State	12/10/94
49.	20,098	Texas Southern	12/28/93
50.	20,096	Ole Miss	01/05/94
51.	20,084	Jackson State	12/18/93
52.	20,068	Tennessee	02/02/99
53.	20,048	Murray State	11/29/93
54.	20,034	Montevallo	02/05/94
55.	20,018	Florida A&M	12/21/94
56.	20,014	Centenary	12/06/94
57.	20,008	SMU	01/03/94
58.	20,006	Memphis	02/01/97
59.	20,002	UL Monroe	11/15/95
_			, .





CORLISS WILLIAMSON led Arkansas in scoring in the final game at Barnhill Arena (19 pts) and the first game at Bud Walton Arena (13 pts).

HOME GAME RECORDS

BOTH BARNHILL ARENA AND BUD WALTON ARENA

POINTS: Individual: 51, Rotnei Clarke vs. Alcorn State, 11/13/10 Team: 51, Rotnei Clarke vs. Alcorn State, 11/13/10 166, vs. U.S. International, 12/09/89

Combined Teams: 267 (UA 166, U.S. International 101), 12/09/89

FG MADE: Individual: 20, Dean Tolson vs. Texas A&M, 03/02/74
Team: 68 vs. U.S. International 12/09/89

Team: 68, vs. U.S. International, 12/09/89 **Combined Teams:** 108 (UA 68, U.S. International 40), 12/09/89

FG ATTS.: Individual: 36, Dean Tolson vs. Texas A&M, 03/02/74

Team: 101, vs. U.S. International, 12/09/89

Combined Teams: 201 (UA 97, Western Kentucky 104), 12/03/74

FT MADE: Individual: 22, Martin Terry vs. Texas A&M, 01/22/72

Team: 55, vs. Rice, 02/05/72 **Combined Teams:** 96 (UA 55, Rice 41), 02/05/72

REBOUNDS: Individual: 23, Nick Davis vs. Jackson State, 11/21/97

Team: 77, vs. Jackson State, 11/22/02

Combined Teams: 114 (UA 50, Western Kentucky 64), 02/03/74

ARKANSAS TEAM

Points: 142 vs. Mississippi Valley State, 111/25/20

· Points First Half: 71 vs. Alcorn State, 11/13/09

• Points Second Half: 81 vs. Mississippi Valley State, 11/25/20

Field Goals Made: 57 vs. Troy State (57-99), 12/10/96

Field Goals Att.: 99 vs. Troy State (57-99), 12/10/96

Field-Goal Pct.: .659 vs. Delaware State (27-41), 12/07/09

3-Pointers Made: 21 vs. Troy State (21-37), 12/10/96 *

3-Pointers Att.: 54 vs. North Texas (19-54), 12/30/98 *

3-Point Pct. (Min. 15 att.): .667, 2x,

vs. Miss State (16-24) 1/9/16 AND vs. Western Carolina (14-21), 12/7/98

Free Throws Made: 48 vs. Ole Miss (48-53), 1/17/04

Free Throws Att.: 54. vs. LSU (36-54), 03-04-20

Free-Throw Pct. (Min. 15 att.): .950 vs. Ole Miss (19-20) 03/05/14

Total Rebounds: 77 vs. Jackson State, 11/22/02

·Offensive Rebounds: 30, 2x,

vs. Northeastern III., 11/16/97 AND vs. Alcorn State, 12/3/95

• Defensive Rebounds: 48 vs. Jackson State, 11/22/02

Personal Fouls: 35 vs. Cincinnati, 12/9/95

Assists: 40 vs. Troy State, 12/10/96

Turnovers: 31 vs. Alcorn State, 12/3/95

Blocked Shots: 18 vs. Missouri, 12/5/95 *

Steals: 26 vs. La-Monroe, 11/25/00 *

OPPONENT TEAM

Points: 98, 3x,

Florida, 2/18/12 **AND** Ole Miss, 2/4/09 **AND** Alabama, 2/28/96

Points First Half: 60, Alabama, 2/28/96

· Points Second Half: 56, Jackson State, 11/30/94

Field Goals Made: 36, Northwestern State (36-70), 12/28/14

Field Goals Att.: 93, Centenary (34-93), 12/6/94

Field-Goal Pct.: .652, Auburn (33-54), 2/17/16

3-Pointers Made: 17, Florida (17-31), 1/14/98

3-Pointers Att.: 40, Jackson State (13-40), 11/21/97

3-Point Pct. (Min. 15 att.): .652, Auburn (15-23), 2/17/16

Free Throws Made: 38, Missouri (38-47), 12/15/95

Free Throw Att.: 52, Ole Miss (32-52), 1/9/99

Free-Throw Pct. (Min. 10 att.): 1.000, Florida (14-14), 2/16/21

Total Rebounds: 56, Georgia, 1/29/19

• Offensive Rebounds: 28, LSU, 1/11/97

· Defensive Rebounds: 41, Missouri, 1/2/21

Personal Fouls: 38, Northeastern Illinois, 11/16/97

Assists: 23, Vanderbilt, 2/7/98

Turnovers: 42, 2x,

Bethune-Cookman, 12/2/97 AND Grambling, 12/31/00

Blocked Shots: 12, Ole Miss, 2/5/11

Steals: 18, Alcorn State, 12/3/95

ARKANSAS INDIVIDUAL

Points: 51. Rotnei Clarke vs. Alcorn State. 11/13/09 Field Goals Made: 15, Rotnei Clarke (15-21) vs. Alcorn State, 11/13/09 Field Goals Att.: 28, Pat Bradley (11-28) vs. North Texas, 12/30/9896 Field-Goal Pct. (Min. 8 att.): 1.000, 3x, *

Daniel Gafford (8-8) vs. Montana State 11/21/18

Moses Kingsley (8-8) vs. Southern University, 11/13/15

Lee Wilson (9-9) vs. Montevallo, 2/25/95

3-Pointers Made: 13, Rotnei Clarke (13-21) vs. Alcorn St., 11/13/09 * #

3-Pointers Att.: 24, Pat Bradley (10-24) vs. North Texas, 12/30/98 * #

3-Point Pct. (Min. 6 att.): 1.000, Patrick Beverley (6-6) vs. Auburn, 3/8/08

Free Throw Made: 18, Mason Jones (18-21) vs. Missisippi State, 2/15/20

Free Throw Att.: 22, Corliss Williamson (17-22) vs. Ole Miss, 2/18/95

Free-Throw Pct. (Min. 10 att.): 1.000, 5x, *

Isaiah Joe (12-12) vs. Tennessee, 2/26/20

Dusty Hannahs (10-10) vs. Evansville, 12/8/15

Alandise Harris (11-11) vs. SMU, 11/18/13

Julysses Nobles (10-10) vs. Auburn, 1/25/11

Kareem Reid (14-14) vs. Memphis, 12/19/98

Total Rebounds: 23, Nick Davis vs. Jackson State, 11/21/97 *

Offensive Rebounds: 12, Dionisio Gomez vs. Georgia, 1/18/03 (17 total)

Defensive Rebounds: 15, Nick Davis vs. Jackson State, 11/21/97

Dontell Jefferson vs. Portland St., 11/18/05 Kareem Reid vs. Jackson State, 11/22/96

Turnovers: 8. 3x.

Sonny Weems vs. Missouri, 11/28/07

Darian Townes vs. Tennessee, 2/24/07

Sunday Adebayo vs. Cincinnati, 12/9/95

Blocked Shots: 10, Steven Hill vs. Texas State, 12/6/05 Steals: 8, Clint McDaniel vs. Florida A&M, 12/21/94

ARKANSAS RAZORBACKS

BUD WALTON ARENA RECORDS



MASON JONES, the first Razorback to lead the SEC in scoring, scored 30-plus points seven times in Bud Walton Arena in 2020 including two games in the 40's. He scored 38 points versus Mississippi State, making a BWA-best 18 free throws as he led the NCAA in free throws made that year.

OPPONENT INDIVIDUAL

Points: 45, Jodie Meeks, Kentucky, 2/14/09

Field Goals Made: 17, Jodie Meeks (17-24), Kentucky, 2/24/09

Field Goals Att.: 29, Nate Driggers (13-29), Montevallo, 2/25/95

Field-Goal Pct. (Min. 8 att.): 1.000, Adam Wing (8-8), Evansville, 12/08/15

3-Pointers Made: 9, Bryce Brown (9-14), Auburn, 02/17/16

3-Pointers Att.: 14, 4x,

Bryce Brown, Auburn, 02/17/16

Travis Bader, Oakland, 11/16/11

Joe Ervin, North Texas, 12/30/98

Aijay Foreman, Centenary, 12/6/94

3-Point Pct. (Min. 6 att.): .714, Dan Cross (5-7), Florida, 2/12/94

Free Throw Made: 18, Jason Sutherland (18-20), Missouri, 12/5/95

Free Throw Att.: 20. 2x.

Jason Sutherland (18-20), Missouri, 12/5/95

Ansu Sesay (14-20), Ole Miss, 2/18/95;

Free-Throw Pct. (Min. 10 att.): 1.000, 2x,

Jared Harper (11-11), Auburn, 02/27/18

Deshon Taylor, Fresno State, 11/17/17

Total Rebounds: 18, 2x,

Kevin Samuel, TCU, 1/25/20

Korvotney Barber, Auburn, 1/24/09

Offensive Rebounds: 11, Sunday Adebayo, Memphis, 2/1/97

Defensive Rebounds: 14, Jaime Lloreda, LSU, 1/6/04

Assists: 12, Pertha Robinson, Georgia, 1/18/95

Turnovers: 12, Devin Gibson, Texas-San Antonio, 12/12/07

Blocked Shots: 10, PJ Roberson, Grambling St., 11/26/11

Steals: 8, Terry Conerway, Southwest Texas State, 12/21/02

MISCELLANEOUS

Overall Record: 430-100 (.811)

SEC Record: 178-73 (.709)

Most Combined Points: 215 vs. Centenary (Arkansas 121, Centenary 94)

Arkansas 100-Point Games: 46

Arkansas 90-Point Games: 115

Opponent 100-Point Games: 0

Biggest Victory Margin: 80 vs. Mississippi Valley State (142-62), 11/25/20

Biggest Defeat Margin: 32 vs. Auburn (83-51), 01/06/24

Longest Winning Streak: 30 games (Memphis 2/1/97-North Texas 12/30/98

Longest Losing Streak: 3 (6x, last from 1/29/20-2/15/20)

Record vs. Ranked Teams: 45-33

Record vs. Top 10 Teams: 18-11

Record vs. Top Five Teams: 8-5

Highest Ranked Team at BWA No. 1, Auburn 02/08/22


Highest Attendance: 20,334 vs. Duke, 11/29/23

Lowest Attendance: 7,096 vs. Indiana State, 3/18/14

^ 4,110 vs Abilene Christian, 12/22/20

NOTE: In 2020-21, Arena capacity was limited due to COVID-19 protocols

* UA Record | # SEC Record



THE RAZORBACKS were 322-105 in 36 seasons in Barnhill Arena, winning the final 26 Southwest Conference (SWC) games played there.

BARNHILL ARENA (First season 1954-55 • Final season 1992-93)

Year	Record	Conference	Avg. Att
1955	7-2 (.778)	5-1 (.833)	NA
1956	5-5 (.500)	5-1 (.833)	NA
1957	6-4 (.600)	5-1 (.833)	NA
1958	9-2 (.818)	6-1 (.857)	NA
1959	5-4 (.556)	4-3 (.571)	NA
1960	7-4 (.636)	4-3 (.571)	NA
1961	8-2 (.800)	5-2 (.714)	NA
1962	7-3 (.700)	4-3 (.571)	NA
1963	6-3 (.667)	5-2 (.714)	NA
1964	6-5 (.545)	4-3 (.571)	NA
1965	5-5 (.500)	3-3 (.500)	NA
1966	9-1 (.900)	6-1 (.857)	NA
1967	3-5 (.375)	3-3 (.500)	NA
1968	5-4 (.556)	5-2 (.714)	NA
1969	5-5 (.500)	3-3 (.500)	NA
1970	3-4 (.429)	3-3 (.500)	NA
1971	3-11 (.214)	0-7 (.000)	NA
1972	7-4 (.636)	4-3 (.571)	NA
1973	9-5 (.643)	5-2 (.714)	NA
1974	8-4 (.667)	5-2 (.714)	NA
1975	12-2 (.857)	7-0 (1.000)	NA
1976	11-1 (.917)	6-1 (.857)	NA
1977	11-0 (1.000)	7-0 (1.000)	NA

Year	Record	Conference	Avg. Att.
1978	12-0 (1.000)	7-0 (1.000)	6,305
1979	10-2 (.833)	6-2 (.750)	9,125
1980	12-0 (1.000)	8-0 (1.000)	9,129
1981	10-1 (.909)	7-1 (.875)	9,182
1982	11-0 (1.000)	8-0 (1.000)	9,198
1983	11-1 (.917)	7-1 (.875)	9,147
1984	11-0 (1.000)	8-0 (1.000)	8,840
1985	10-1 (.909)	7-1 (.875)	8,925
1986	4-7 (.364)	2-6 (.250)	8,641
1987	10-2 (.833)	6-2 (.750)	8,978
1988	11-1 (.917)	7-1 (.875)	8,725
1989	11-0 (1.000)	8-0 (1.000)	9,083
1990	10-1 (.909)	8-0 (1.000)	9,117
1991	13-1 (.929)	8-0 (1.000)	9,405
1992	10-1 (.909)	8-0 (1.000)	9,423
1993	9-2 (.818)	6-2 (.750)	9,435
Totals	322-105 (.754)	215-66 (.765)	8,916

Note: Arkansas was a member of the Southwest Conference from 1924-91 and has been a member of the Southeastern Conference since 1992.

Note: Barnhill Arena's capacity was expanded from 5,000 to 6,200 in 1977 and to 9,000 in 1978.



Championships were a tradition at Arkansas long before the Razorbacks earned the national title in 1994. The '94 championship was the grandest of them all, but the NCAA trophy isn't exactly the only one on the shelf in the fabulous Bud Walton Arena museum.

In fact, Arkansas has made six trips to the NCAA Final Four and earned 31 bids to the NCAA Tournament.

In conference play, Arkansas has won 24 league championships with 22 coming in the Southwest Conference between 1926 and 1991. The Hogs won the Southeastern Conference crown in 1992, their first year in the league, after winning three straight SWC titles. The Hogs have also won seven league tournament crowns.

Since joining the SEC, Arkansas continues to be an upper-echelon program. The Razorbacks won overall titles in 1992 and 1994, Western Division titles in 1992, '93, '94 and '95, and won the tournament crown in 2000.

Arkansas has a long-standing tradition of winning in basketball. It started in the 1920s and has carried through to this time. Even though Arkansas didn't begin playing basketball until 1924, the Hogs won more SWC championships than any other school.

It didn't take long for the Hogs to have an impact on the SWC. Two years after starting the program, Arkansas won its first league championship. It was the first of five in a row. **Francis Schmidt**, Arkansas' first basketball coach, guided the Hogs to the 1926, '27, '28 and '29 titles. **Chuck Bassett** was the coach of the 1930 championship squad.

Wear Schoonover, Arkansas' first football All-American, captained the 1930 club. He earned All-SWC honors three times. In fact, the Razorbacks dominated the all-conference squads of the late 1920s. In 1928, Arkansas had four of the five All-SWC selections when Glen Rose, Tom Pickell, Gene Lambert Sr. and Schoonover were named all-league. Rose was also the first Razorback to earn All-America honors (1928), followed a year later by Pickell and Lambert.

The Hogs were loaded with all-conference talent during that time. Rose was a threetime All-SWC pick, as was Pickell. Lambert and Rolla Adams made it twice as did Milan Creighton.

From 1926 through 1929, Arkansas was a combined 60-5.

ARKANSAS RAZORBACKS

FROM THE START TO THE PRESENT

When Schmidt left Arkansas as coach, he went to league rival TCU and was tough to beat until the Razorbacks hired Rose as head coach.

Rose began another glorious run with a co-championship in 1935. The Hogs won SWC titles in '36, '38, '41 and '42. The 1936 Razorbacks almost represented the United States in the Olympics, winning four games in an Olympic playoff before losing to a team of all-stars from California in the semifinals of the tournament.

Jim Lee Howell, Ike Poole, Taft Moody, Don Lockard, Jack Robbins, Howard Hickey and Johnny Adams were the stars of their day. Adams was an All-American in 1941. He was Arkansas' fifth All-American, but the last one until Martin Terry made it in 1973.

From 1945-1950, Arkansas had four second-place finishes and shared the 1949 title. The Razorbacks then went through a mild recession before claiming a co-championship in 1958. By winning a playoff game against SMU, Arkansas qualified for the NCAA Tournament. It wasn't a pleasant experience. Oklahoma State, which featured Eddie Sutton as a player, downed the Hogs by 25, 65-40, and Oscar Robertson exploded for 58 points as the Hogs were drilled by Cincinnati, 97-62, in a consolation game.

As unpleasant as the tournament experience was, Arkansas would have loved to have gone back, but it didn't happen for 19 years. Not even Rose, who led the Hogs to the '58 title in his second stint as coach, could return Arkansas to glory. He retired following the 1966 season, but neither of his two successors, **Duddy Waller** or **Lanny Van Eman**, put a contender on the floor.

Van Eman did, however, bringing excitement to the game. His teams regularly scored in the 80s and 90s at a time when the traditional powers played games in the 60s. Van Eman recruited **Martin Terry** from junior college and Terry set school single-season scoring records that still stand. He averaged 28.3 points per game as a senior. Even though he played only two seasons, Terry still ranks among Arkansas' top 20 all-time scorers.

Unfortunately, Van Eman's teams usually gave up more points than they scored. Twice in 1971, Arkansas scored 100 or more points and lost.

Van Eman's second club managed to win 16 games, but only five came in SWC play. Arkansas and Baylor, which paired for a thrilling 111-110 Baylor victory the year before,



SCOTTY THURMAN'S clutch three-pointer with the shot clock winding down and 51 seconds left to play gave Arkansas a 73-70 lead in the 76-72 victory over Duke in the 1994 NCAA Championship game.

put on another wild show with the Razorbacks winning, 131-109, in Fayetteville, setting a league record for points scored by two teams in a conference game.

After the 1974 Hogs won just 10 games, **Frank Broyles**, newly appointed athletic director as well as an already established football coach, decided it was time to make a commitment to basketball. He turned things around by hiring **Eddie Sutton**.

Sutton caught the state's attention in his first season when the Razorbacks finished 17-9 and second in the SWC. By the time his second team finished its 19-9 campaign, construction workers were already renovating Barnhill Arena, a facility constructed in 1957.

The 1976 Hogs also featured the nucleus of what was to become one of the greatest teams in history. Ron Brewer and Marvin Delph were sophomores. Sidney Moncrief was a freshman and he quietly led the nation in field goal percentage (.665, 149-224), and Sutton knew he had something special.

With half of Barnhill's facelift completed before the 1977 season, a new wave of excitement swept through the entire state of Arkansas.

The Razorbacks blitzed through the SWC unbeaten, winning their first league title in 19 years. Brewer, Moncrief and Delph were the toast of the Ozarks. Arkansas finished 26-2, but lost in the first round of the NCAA Tournament when Moncrief fouled out, allowing Wake Forest to come from behind for a victory.

Expectations were high in 1978 and the Hogs didn't disappoint. For a week, the Razorbacks were even ranked No. 1 in the Associated Press poll. A loss at Houston after two victories earlier in the week dropped the Hogs from their position at the top.

Arkansas shared the SWC title with Texas, but was upset by Houston, again on a last-second shot at the SWC Tournament. Stunned, the Razorbacks returned home unsure of whether or not they would receive an at-large bid to the NCAA Tournament.

The Hogs got in and victories over Weber State and No. 2 UCLA thrust Arkansas into the regional finals. Brewer hit a long jumper with less than a minute to play and **Jim Counce** scored on a layup at the end to seal a 61-58 victory over Cal-Fullerton, sending the Hogs to the Final Four.

No. 1-ranked Kentucky ended Arkansas' dreams of a national title with a semifinal victory, but Brewer hit another of his patented buzzer shots in the third-place game, giving Arkansas a thrilling 71-69 victory over Notre Dame.


With All-American Brewer and the sleek-shooting Delph gone, Moncrief and **Steve**Schall were left to lead the 1979 Hogs. It was almost a repeat performance of 1978.

Moncrief was brilliant. He simply refused to allow his team to lose. After a brief midseason slump, Arkansas won 14 straight games, including two at the SWC Tournament and two in the NCAA Tournament. A victory over Louisville sent Arkansas into the Midwest Regional finals against No. 1-ranked Indiana State and superstar Larry Bird.

Arkansas could not stop Bird, but ISU could not contain Moncrief. In one of the greatest games in UA history, the Hogs suffered a 73-71 setback, when a last-second Sycamore shot bounced twice and fell in. Arkansas finished 25-5 and the Moncrief era was history.

Sutton won three more SWC titles and left behind a legacy, when his teams won 20 or more games nine years in a row. Arkansas played in the NCAA Tournament in each of those nine seasons, but never came close to returning to the Final Four. The Razorbacks even featured a team that had three future first-round NBA draft choices when **Scott Hastings, Darrell Walker** and **Alvin Robertson** played together. **Joe Kleine**, another future first-round NBA pick and member of the 1984 Olympic team, redshirted that year (1982).

When Sutton left for Kentucky after the 1985 season, Broyles turned a completely different direction when he hired **Nolan Richardson**. Richardson's teams were noted for defense, just as Sutton's were, but it was a different style of defense. Richardson's defense usually turned quickly to offense and his teams at Tulsa had led the nation in scoring.



The 1944 Razorback men's basketball team.

Inheriting a group of players recruited to play at a slower pace, Richardson had to bite the bullet as his first season resulted in a 12-16 finish. Then he started recruiting. His second team won 19 games and his third was 21-9. His 1989 squad won Arkansas' first SWC title since 1982 and breezed through the league tournament. Arkansas set school scoring records and downed Loyola-Marymount in the first round of the NCAA Tournament before bowing out to Louisville.

By then, Richardson's style and players had converted Razorback fans. Barnhill Arena was hopping every time the Hogs played. It wouldn't have taken a Final Four appearance for the state to go nuts, but when the Razorbacks reached the 1990 Final Four, the state went crazy.

The Hogs were SWC champs again and dominated the SWC Tournament for the second consecutive year. Triumphs over Princeton, Dayton, North Carolina and Texas sent the Razorbacks into the Final Four. A loss to Duke in the semifinals ended the season at 30-5.

It nearly happened again in 1991. Arkansas won a school-record 34 games before falling to Kansas in the Southeast Regional finals. Arkansas ended its history in the Southwest Conference by winning the final three regular season and tournament championships.

A new era was launched in 1991-92 and the Razorbacks didn't miss a beat. Arkansas won the Southeastern Conference title with a 13-3 record. Included were two victories over Shaquille O'Neal-led LSU and a big win at Kentucky. The **Todd Day-Lee Mayberry-Oliver Miller** era ended with a 26-8 season and another trip to the NCAAs.

Day finished his career as the program's all-time leading scorer (2,395 pts) and second in steals (271) while Mayberry was third on the all-time scoing list (1,940 pts) and first in steals (291). Miller finished seventh on the career scoring list (now ninth with 1,674 pts), is the school's all-time leader in field goal percentage (.636) and is third in career rebounds (886).

After winning the SEC's Western Division in '93 and pushing North Carolina to the limit in a Sweet 16 loss to the eventual national champions, the Razorbacks enjoyed its best season ever in 1994. Arkansas won nearly everything possible. The Razorbacks were SEC champs, again sweeping LSU and winning at Kentucky, they made the school's fifth trip to the Final Four and completed their dream season by beating Arizona and Duke to win the national title.

A year later, Arkansas was No. 1 in all the preseason polls, but the Hogs stumbled early before making a late-season run. Arkansas repeated as Western Division champion, then downed Texas Southern, Syracuse, Memphis and Virginia to earn its sixth Final Four appearance.

A win over North Carolina in the semifinals allowed the Hogs to advance to the finals, but it was UCLA's year as the Bruins beat Arkansas for the 1995 crown.

With every starter gone from the back-to-back Final Four clubs, Arkansas was expected to struggle in 1996. Richardson, however, molded together a young team and the Hogs peaked late. Seeded 12th in the NCAA East Regional, Arkansas beat Penn State and Marquette to advance to the Sweet 16 before falling to top-ranked Massachusetts.

In 1997, Arkansas was forced to endure an NCAA inquiry, which proved fruitless, but it damaged the Hogs' recruiting. The streak of nine straight NCAA Tournament appearances ended but the Bud Walton Arena crowds were rejuvenated by three NIT games. Fans who never before had the opportunity to buy Razorback basketball tickets were able to attend and helped Arkansas advance to the NIT semifinals in New York.

It was back to the NCAAs in 1998 as the Razorbacks, who got 10.4 points and an SEC-leading 9.8 rebounds per game from **Nick Davis**, won 24 games and reached the second round with a win over Nebraska.

Arkansas won its 10th straight NCAA Tournament first-round game in 1999 as **Pat Bradley** set school records for career three-point shooting (366-915, .400). **Derek Hood** recorded more double-doubles than anyone in Arkansas history (18) and also led the league in rebounding (10.3), and **Kareem Reid** broke Lee Mayberry's career record for assists (748).

The Razorbacks also had one of the most unique weeks in its basketball history. The final two home games came over a five-day span against No. 5 Kentucky and No. 2 Auburn. Never before had Arkansas played two top 10 teams at home in the same week. Arkansas beat UK, 74-70, and topped Auburn, 104-88.

Following an up-and-down season in 2000, Arkansas won four games in four days, including wins over No. 16 Kentucky, No. 10 LSU and No. 23 Auburn to win the school's first SEC Tournament title. **Brandon Dean** was the MVP after averaging 15.2 points in the title run. **Joe Johnson** was the 2000 SEC Newcomer of the Year and went on to be a 2001 honorable mention All-America and an NBA first-round draft pick.

The 2001 club rebounded from an 0-3 league start with a six-game winning streak late in the year to earn Arkansas' 13th NCAA Tournament appearance in 14 years and its 15th straight post-season tournament berth.

The Nolan Richardson era came to an end in 2002 when he was released from his contract. The Razorbacks dropped to 14-15, including a 13-14 mark under Richardson. Mike Anderson was 1-1 as interim head coach for the last two games of the season.

Stan Heath rebuilt the roster with recruiting classes ranked as high as No. 13 by Rivals.com in 2004 and No. 7 by Hoop Scoop in 2003. In 2005, the Razorbacks won the Paradise Jam tournament title and went 18-12.

In 2006, Heath had Arkansas back in the NCAA Tournament, going 22-10 behind honorable mention All-American Ronnie Brewer (18.4 ppg), All-SEC guard Jonathon Modica (16.1 ppg) and SEC Sixth Man of the Year Eric Ferguson (8.1 ppg).

Arkansas earned another NCAA bid in 2007. The Razorbacks won the Old Spice Classic, reached the finals of the SEC Tournament and recorded the 27th 20-win season in school history by finishing 21-14. **Patrick Beverley** (13.9 ppg, 4.5 rpg) was the SEC Newcomer and Freshman of the year, and **Steven Hill** (6.2 ppg, 2.8 blocks) the SEC Defensive Player of the Year.

John Pelphrey, an honorable mention All-American as a player at Kentucky, became head coach for the 2008 season. His background included playing for Eddie Sutton and Rick Pitino at Kentucky, and working as an assistant coach for Sutton at Oklahoma State, and Billy Donovan at Marshall and Florida.

Pelphrey's first Razorback team went 23-12, was 6-2 against ranked teams, reached the finals of the SEC Tournament and advanced to the second round of the NCAA Tournament with a win over No. 24 Indiana. **Sonny Weems** (15.0 ppg, 4.5 rpg) was first-team All-SEC and won the College Slam Dunk championship.

The Razorbacks ushered in a new (old) style of basketball with the hiring of longtime Razorback assistant Mike Anderson for the 2011-12 campaign. Anderson left the program in 2002 when Richardson departed and went on to highly successful head coaching stints at UAB and Missouri before returning to Arkansas.

ARKANSAS RAZORBACKS

FROMT THE START TO THE PRESENT

The Razorbacks were 169-102 in Anderson's eight seasons and made five postseason tournament berths – three in the NCAA (2015, 2017 and 2018) and two in the NIT (2014 and 2019). Anderson, who did not a losing record in his tenure, also produced NBA draft picks **Bobby Portis** and **Daniel Gafford**.


Eric Musselman was named Arkansas' 13th head men's basketball coach on April 7, 2019 and introduced to the fans on April 8. In his first season, the Razorbacks won 20 games before the season was cut short during the SEC Tournament due to CO-VID 19 pandemic. Under his guidance, Arkansas led the NCAA in 3-point field goal percentage defense (.272) and Mason Jones led the NCAA in free throws made (232) and attempted (282) – both school records. Jones was also voted honorable mention All-America and 2020 AP SEC co-Player of the Year as he was the first Razorback to lead the SEC in scoring (22.0 ppg). Isaiah Joe was drafted by the 76er and Jones played with both the Rockets and 76ers.

Year two and three under Musselman saw the program reach heights it had not attained since mid 90's. The Razorbacks won 25 and 28 games, respectively, reached back-to-back NCAA Elite 8's and finished ranked among the nation's top 10 each year.

Moses Moody was voted honorable mention All-America, the SEC Freshman of the Year, first team All-SEC and became the program's first ever "one-and-done." The following year JD Notae was consensus third team All-America and Jaylin Williams was drafted by the Oklahoma City Thunder.

In 2022-23, Arkansas reached its third straight Sweet 16, beating top-seed Kansas in the second round, and saw three "one-and-dones" in **Anthony Black** (#6 overall pick), **Nick Smith Jr.** (#27 pick), and **Jordan Walsh** (#38 pick), while All-SEC pick **Ricky Council IV** signed a two-way, free agent deal.

The program moved to uncharted territory on April 10, 2024 when Hall of Fame coach **John Calipari** was named head coach.



John Calipari was named the Razorbacks' 14th head coach on April 10, 2024.

MEMORABLE GAMES

The history of Razorback basketball is filled with thrilling and even heart-stopping moments. The Final Four, conference championships and last-second, game-winning jumpers shape the memories of the "greatest" moments in Arkansas history. These are a few selected memorable games:

No. 2 ARKANSAS 76, No. 6 DUKE 72

NCAA Championship Game April 4, 1994, at Charlotte, N.C.

Despite Arkansas' incredible basketball success through the years, the Razorbacks had never played for the national championship until their battle with Duke at the Charlotte Coliseum. The Hogs had been ranked No. 1 much of the year, but Duke had won two national titles in the three previous seasons and had defeated Arkansas in the 1990 Final Four at Denver.

Duke controlled the tempo in the first half and Corliss Williamson, who had been nearly unstoppable in the entire tournament, missed his first five shots for the Razorbacks. The Blue Devils led by as many as five points in the opening period, but Scotty Thurman drilled a late three-pointer to give Arkansas a 34-33 halftime advantage.

Corey Beck hit a short jumper early in the second half to give the Hogs a 38-35 lead, but Duke scored 13 unanswered points and suddenly led 48-38 with 17:09 left. While the surge left Duke fans roaring their approval, it also sped up the tempo of the game. The Razorbacks trailed but actually had the Blue Devils right where they wanted them.

Playing at a quicker pace, Arkansas caught up in less than five minutes. When Al Dillard drilled a three with 8:08 remaining to give Arkansas a five-point lead, it looked like momentum had swung to the Hogs for good. Duke fought back and tied the game at 65-65 and finally 70-all with 1:29 remaining. The Razorbacks took a timeout.

When Dwight Stewart fumbled a pass, he quickly passed it out to Thurman with the shot clock winding down. Thurman had no choice but to shoot. As his shot was narrowly clearing the outstretched hand of Antonio Lang, the shot clock hit zero. The shot, though, was true. It was a dagger to the hearts of the Blue Devils and surpassed U.S. Reed's halfcourt jumper against Louisville as the most famous shot in Arkansas history.

Duke never recovered. Three free throws in the final seconds clinched the 76-72 victory that gave Arkansas the 1994 national championship.

Arkansas 76, Duke 72 Final Four • National Championship Game • April 4, 1994 Charlotte Coliseum • Charlotte, N.C. • Att.: 23,674

Duk	e																	
			Tot	-FG	3-	·Pt				bou	nds							
#	Player		FG	FGA	FG	FGA	FT	FTA	0F	DE	Tot	PF	TP	Α	T0	BLK	S	MIN
21	Antonio Lan	ıg *	6	9	0	0	3	3	3	2	5	5	15	3	5	1	0	34
33	Grant Hill *		4	11	1	4	3	5	1	13	14	3	12	6	9	3	3	38
44	Cherokee Pa		7	10	0	0	0	1	3	4	7	3	14	0	0	2	0	30
5	Jeff Capel *		6	16	2	6	0	0	1	4	5	3	14	4	6	0	1	35
20	Chris Collin		4	11	4	8	0	0	0	0	0	1	12	1	1	1	1	34
3	Marty Clark		1	6	0	2	1	2	1	0	1	2	3	3	2	0	0	15
52	Erik Meek		1	2	0	0	0	0	3	4	7	1	2	0	0	0	0	14
	TEAM								2	3	5							
	Totals		29	65	7	20	7	11	14	30	44	18	72	17	23	7	5	200
FG%		1st Half:				2nd Ha					Game: .	446			DBALL			
	FG%	1st Half:				2nd Ha					Game: .				OUNDS			
F Thr	ow%	1st Half:	1-3 .333			2nd Ha	lf: 6-8	.750			Game: .	636		1				
Ark	ansas																	
			Tot	-FG	3-	-Pt			Re	bou	nds							
#	Player		FG	FGA	FG	FGA	FT	FTA	0F	DE	Tot	PF	TP	Α	T0	BLK	S	MIN
23	Ken Biley *		0	0	0	0	0	0	0	0	0	1	0	0	0	0	0	3
34	Corliss Willi		10	24	0	0	3	5	7	1	8	3	23	3	5	2	2	35
15	Dwight Stev		3	11	0	5	0	0	4	5	9	3	6	4	1	0	4	29
14	Corey Beck		5	11	0	1	5	8	2	8	10	3	15	4	3	0	1	35
30	Scotty Thur		6	13	3	5	0	0	1	4	5	2	15	1	0	0	1	36
12	Clint McDan		2	5	1	3	2	4	0	2	2	2	7	3	1	0	3	32
44	Darnell Rob	inson	1	5	0	0	0	0	1	1	2	1	2	0	1	0	0	12
3	Al Dillard		1	5	1	4	1	2	1	0	1	1	4	0	0	0	0	8
22	Davor Rima	С	0	1	0	0	0	0	0	0	0	0	0	0	0	1	0	5
33	Lee Wilson		2	2	0	0	0	0	1	3	4	1	4	0	1	0	0	5
	TEAM								2	1	3							
	Totals		30	77	5	18	11	19	19	25	44	17	76	15	12	3	11	200
FG%		1st Half:	16-38 .4	21		2nd Ha	lf: 14-3	9 .359			Game: .	390		DEA	DBALL			
3-Pt.	FG%	1st Half:	2-5 .400)		2nd Ha	If: 3-13	.231			Game: .	278		REB	OUNDS			
F Thr	ow%	1st Half:	0-0 .000)		2nd Ha	lf: 11-19	.579			Game: .	579		6				
Toch	nical fouls: No	00																







Corey Beck had 15 points, a team-high 10 rebounds and four assists in the championship game victory over Duke.

MEMORABLE GAMES

1994 NATIONAL CHAMPIONSHIP

Without a senior in the starting lineup, playing in the most palatial arena in college basketball with the President of the United States attending four games and led by a coach with a system that could not be drawn up on a blackboard, Arkansas vaulted into the elite of the elite when the Razorbacks won the 1994 NCAA Championship.

Construction workers built Bud Walton Arena in record time and the 19,200-seat show-case dazzled fans and opponents as much as the Razorbacks did. Sellout crowds each time the doors were opened watched the Hogs go 16-0 at home. Only one game, the 84-83 victory over LSU, was decided by fewer than 10 points. Arkansas won those 16 games by an average of 30 points.

Arkansas blitzed Murray State, 93-67, in the Bud Walton Arena opener on Nov. 29, but the building was dedicated a few nights later when Missouri came to Fayetteville for an ESPN showcase game. The Dec. 2 game was decided in the first few minutes as Arkansas roared to a 120-68 victory over a Missouri club that went unbeaten in the Big Eight and came within one victory of reaching the Final Four.

Ranked No. 1 nationally for 10 weeks during the regular season, the Hogs lost only twice during the regular campaign. Alabama beat Arkansas, 66-64, in Tuscaloosa, and Mississippi State edged the Hogs, 72-71, in Starkville.

Sophomores Corliss Williamson and Scotty Thurman carried much of the load, while junior Corey Beck was the blue collar leader. When the Hogs had to score, they went inside to Williamson, who averaged 20.4 points per game. He shot 62.6 from the field and 70 percent at the free throw line.

Thurman, though, was the last-minute hero. His three-pointer with seven seconds left gave Arkansas a one-point victory at Tennessee. He hit another three in the last 30 seconds to lift the Hogs past LSU at Baton Rouge in overtime.

Beck did much of the dirty work, defending with tenacity and leading the team in assists. He and junior Clint McDaniel were probably the best defensive guards in college basketball. Head coach Nolan Richardson certainly thought so. McDaniel also provided perimeter firepower, as did junior Dwight Stewart, Arkansas' fifth starter who was more a forward than a center.

Richardson used a deep bench to guide the Hogs to a 24-2 regular season finish. Al Dillard brought instant offense into any contest with his incredible three-point shooting range. He was Arkansas' third-leading scorer behind Williamson and Thurman (15.9 ppg) with an 8.9 average even though he played just more than 12 minutes a game. Roger Crawford, one of only two seniors on the squad, also brought instant firepower off the bench, but he was injured early in the NCAA Tournament run and was not available for the Final Four.

In his honor, UA players wore a No. 31 patch on their jerseys.

Freshmen Darnell Robinson and Lee Wilson, a pair of 6-11 centers, gave the Hogs size they didn't have in 1993 when they won 22 games and reached the Sweet 16 before falling to eventual national champion North Carolina. Senior Ken Biley and junior Elmer Martin also made significant contributions.

When President Bill Clinton visited Bud Walton Arena for a Dec. 28 blowout of Texas Southern, no one realized it would be a preview of later visits to the NCAA Tournament. The nation's most recognizable Razorback fan later appeared on the cover of Sports Illustrated wearing sweats presented by Richardson.

A 13-game winning streak was snapped by Kentucky in the SEC Tournament, but the Razorbacks were still seeded first in the Midwest Regional at Oklahoma City. Williamson scored 24 points and had seven rebounds in a 94-79 first-round victory over North Carolina A&T. He followed with 21 points and Robinson, making a surprise start, added 13 in the 85-73 second-round win over Georgetown.

Earlier in the year, Tulsa gave Arkansas a scare before the Hogs won in overtime, 93-91, in Tulsa. The Golden Hurricane surprised UCLA and Oklahoma State to reach the Sweet 16 with Arkansas in Dallas. This one was no contest as Williamson and Thurman scored 21 each, and McDaniel 19 in a 103-84 victory.

Michigan was Arkansas' regional final foe and the Hogs could not contain Juwan Howard, but neither could the Wolverines handle Thurman. With Williamson smothered by Michigan's inside defense and held to 12 points, Thurman tossed in 20 as Arkansas reached the Final Four with a 76-68 win attended by President Clinton.

By the time the Hogs arrived at Charlotte, N.C., they were a confident bunch. They also had been somehow convinced by Richardson that they were not nationally respected, even though they had been ranked No. 1. Arizona was the semifinal opponent and the Wildcat guards, Damon Stoudamire and Khalid Reeves, were billed as the top offensive quards in the nation.

Beck and McDaniel were motivated to the hilt and smothered them. They combined to hit just 11 of their 43 shots, including just two of 22 three-point attempts. Williamson scored 29 points and grabbed 13 rebounds, and the Hogs advanced to the champion-ship game with a 91-82 victory.

An entire state stood still on April 4, 1994. Arkansas fans who could not be there (more than 3,000 made the trip to Charlotte) watched and listened in every corner of the state. President Clinton was there again, and so was Duke, the 1991 and '92 national champion.

After an airtight first half that ended with Arkansas holding a 34-33 lead, Duke jumped out to a 10-point advantage in the first three minutes of the second half. However, the pace of the game picked up during the run and it never slowed down. The Razorbacks took advantage and were even with the Devils less than five minutes later.

When Arkansas built a 70-65 lead late in the contest it looked safe, but Grant Hill's three tied the game with 1:29 remaining.

Although Williamson finished with 23 points, there was no doubt who would take the next shot for Arkansas. Thurman launched a high-arching three-point attempt with only seconds left on the shot clock. The shot fell with 51 seconds left and when it settled through the net, the outcome had been determined. A pair of free throws by McDaniel and another by Dillard sealed Duke's fate, 76-72.

Once the national championship belonged to the Hogs, an entire state celebrated. President Clinton embraced Richardson on the court and later officially honored the Razorbacks at the White House.

The 1994 NCAA championship trophy is on display at Bud Walton Arena.



CORLISS WILLIAMSON was named the Most Outstanding Player of the 1994 Final Four after averaging 26.0 points and 10.5 rebounds in Arkansas' two wins.

MEMORABLE GAMES

ARKANSAS IN THE FINAL FOUR

• 1941 - 3RD-T

• 1978 - 3RD

• 1945 - 3RD-T

• 1990 - 3RD-T

I - NATIONAL CHAMPION • 1995 - RUNNER-UP



During Arkansas' long, illustrious history, the Razorbacks have been to the NCAA Final Four six times.

The Hogs have earned 30 bids to the NCAA Tournament and made 29 appearances, missing the 1944 event due to a car accident prior to the first-round games.

Only eight schools in the entire country have been to the Final Four more than Arkansas, and only eight schools have earned more than UA's 30 NCAA Tournament bids. Among SEC schools,

only Kentucky has been to the NCAA Tournament more often. In fact, Arkansas, Kentucky, LSU, Georgia, Mississippi State and Florida are the only league schools to reach the Final Four.

It was tougher to get in the tournament in the early days, but it also took fewer games to win the title.

In the 1940s, only eight teams participated in the NCAA Tournament, which first became an event in 1939. Up to that point, the NIT was the top national post-season tournament. Twice in the '40s, the Razorbacks advanced to the Final Four.

The 1941 Hogs roared through the Southwest Conference with a 12-0 mark and carried a 19-2 record into the tournament. Arkansas downed Wyoming, 65-40, to reach the Final Four at Kansas City. Washington State handed the Razorbacks a 64-53 setback, meaning Arkansas and Pittsburgh tied for third since there was no third-place game.

Arkansas returned in 1945, again to Kansas City. Arkansas was 16-8 entering the tournament but edged Oregon, 79-76, to reach the Final Four. Eventual national champion Oklahoma State, which Arkansas had defeated once earlier in the season, downed the Hogs and UA tied Ohio State for third place.

It took 33 years for Arkansas to return. In 1978, the Hogs were SWC champs and beat Weber State, second-ranked UCLA and California-Fullerton to advance to the Final Four at St. Louis. Top-ranked Kentucky led by just one with two minutes to play and posted a 64-59 victory.


There was a third-place game and Ron Brewer hit a buzzer shot from the top of the circle to send the Razorbacks past Notre Dame, 71-69. Brewer had 20 points and Marvin Delph 21 in their final game as Razorbacks.


Nolan Richardson guided the Hogs to the Final Four in 1990, 1994 and 1995.

In 1990, wins over Princeton, Dayton, North Carolina and Texas earned Arkansas a trip to Denver. The Razorbacks were 30-4 heading into a semifinal showdown with Duke.

Richardson took his club to Denver a day early to adjust to the altitude, but the Hogs fell behind early in both halves and used plenty of adrenaline to catch up. Arkansas led 69-62 with 10:38 remaining, but ran out of gas. Duke came back and won, 97-83, but also








used most of its energy. The Blue Devils were beaten by Nevada-Las Vegas in the title game while Arkansas tied Georgia Tech for third.

The ultimate came in 1994. The Hogs downed North Carolina A&T, Georgetown, Tulsa and Michigan to advance to the Final Four at Charlotte, N.C. The win over Arizona was Arkansas' first ever in the national semifinals and set up a clash with Duke.

With the score tied with less than a minute to play, a well-defended Scotty Thurman hit a three-pointer to lead the Razorbacks to a 76-72 victory and the national title.

With every starter from the championship squad returning, the Hogs were favored to return to the Final Four in 1995, and they did. Texas Southern, Syracuse, Memphis and Virginia were knocked off along the way to the Final Four at Seattle, but none of the wins came by more than six points.

Arkansas fell behind early but rallied to get by North Carolina in the semifinals. Playing in the NCAA championship game for the second straight year, Arkansas came up short in an 89-78 loss to UCLA.



COREY BECK averaged 12.0 points, 7.0 rebounds and 4.0 assists in earning Final Four All-Tournament honors in 1994.



No. 5 ARKANSAS 74, No. 2 UCLA 70

NCAA Tournament Regional Semifinal March 16, 1978, at Albuquerque, N.M.

It had been an incredible year for Arkansas. The Razorbacks repeated as Southwest Conference champs but had to nervously await an NCAA at-large bid when they were eliminated from the league tournament by Houston in the semifinals. The "Triplets," Ron Brewer, Sidney Moncrief and Marvin Delph, were the ringleaders.

Still, the Hogs were underdogs and a new kid on the NCAA block when they faced second-ranked UCLA in the third round at Albuquerque. David Greenwood was the leader of the Bruins, who weren't far removed from their incredible string of NCAA championships.

UCLA was stunned as Arkansas roared to a 40-22 lead that was cut to 42-29 by halftime. The Bruins didn't panic. They pressed the Hogs and took a 60-58 lead.

Brewer tied the game with two free throws, Steve Schall hit a short turnaround and Delph drilled a jump shot to put the Hogs back in front.

Delph sizzled by hitting 11 of his 14 shots, finishing with 23 points. Moncrief had 21 and Brewer 18. Greenwood finished with 17 for UCLA.

The victory moved the Razorbacks a step closer to their eventual trip to the Final Four.

Arkansas 74, UCLA 70 West Regional • Sweet 16 • March 16, 1978 University Arena • Albuquerque, N.M. • Att.: 17,750

UCL	-A												
		Tot			R	eboun	ds						
#	Player	FG	FGA	FT	FTA	Tot	PF	TP	Α	TO	BLK	S	MIN
24	David Greenwood *	8	13	1	4	4	5	17	2	2	2	1	39
35	James Wilkes *	3	5	0	0	0	5	6	1	1	0	1	21
31	Gig Sims *	0	1	0	0	4	2	0	1	1	1	0	13
22	Raymond Townsend *	1	11	0	0	2	2	2	2	2	0	0	26
24	Roy Hamilton *	9	16	1	2	1	4	19	6	3	0	4	36
14	Brad Holland	5	8	0	0	0	2	8	2	1	0	0	20
32	Darrel Allums	6	7	0	2	10	4	12	0	2	0	1	27
50	Marvin Thomas	1	1	0	0	2	0	2	0	0	0	0	1
55	Kiki Vandeweghe	2	4	0	0	4	0	4	0	1	1	0	17
	TEAM					3							
	Totals	34	67	2	8	30	24	70	14	13	4	7	200
FG	1st Half:	4-28 .5	00		2nd Ha	lf: 20-3	9 .512			Game:	.507		DEADBALL
F Thr	row 1st Half:	-5 .200			2nd Ha	lf: 1-3 .3	333		(Game:	250		REBOUNDS
													2
Arkan	cac												
	•••	Tot	-FG		F	ebour	nds						
#	Plaver	FG	FGA	FT	FTA	Tot	PF	TP	Α	TO	BLK	S	MIN
42	Jim Counce *	0	1	2	2	3	0	2	3	5	0	2	39
44	Marvin Delph *	11	14	1	1	10	2	23	0	3	0	1	40
30	Steve Schall *	4	7	Ó	Ò	2	4	8	1	2	i	2	20
10	Ron Brewer *	5	14	8	10	5	Ó	18	5	4	Ó	0	40
32	Sidney Moncrief *	7	13	7	13	11	2	21	ī	1	i	Ō	39
20	Alan Zahn	1	Ĩ.	Ò	0	2	3	2	1	1	Ó	ō	21
24	U.S. Reed	Ó	Ó	Ō	2	ō	Ō	ō	Ó	Ó	Ō	Ō	ī
- '	TEAM	-	-	-	_	3	-	-	-	-	-		
	Totals	28	50	18	28	36	12	74	11	16	2	5	200
FG	1st Half:	9-30 .6	33		2nd Ha	lf: 9-20	.450			Game:	560		DEADBALL
F Thr						lf: 14-23				Game:			REBOUNDS 3
Score	e by Periods	1st	2no	1	Tota	ı							
UCI A		29	41			-							
			32		74								
UCLA Arka	1		41		70	!							

ARKANSAS RAZORBACKS

MEMORABLE GAMES



No. 1 INDIANA STATE 73, No. 5 ARKANSAS 71

NCAA Regional Final March 17, 1979, at Cincinnati, Ohio

A Final Four team in 1978, Arkansas was not expected to return in 1979 with the loss of Ron Brewer and Marvin Delph, two of the famed "Triplets." Sidney Moncrief, however, almost single-handedly pushed his team to greater heights than anyone expected.

Moncrief, senior Steve Schall and a cast of sophomores and freshmen put together a 14-game winning streak late in the year and arrived at the Midwest Regional finals ready to challenge No. 1-ranked and unbeaten Indiana State, and superstar Larry Bird. The stakes were a spot in the Final Four.

Bird was awesome. The Hogs simply could not stop him. With 9:22 left, he already had 27 points. Razorback Coach Eddie Sutton then made the ultimate gamble. He put the 6-4 Moncrief on the 6-9 Bird for the final seven minutes.

Bird scored just four more points. Meanwhile, Moncrief was almost as unstoppable as Bird had been. He finished with 24 points and eight rebounds, and had his team in a position to win late. Arkansas had the ball with 1:31 left and holding for the last shot with the score tied 71-71. With 1:02 remaining, U.S. Reed tripped and was called for walking, giving the Sycamores the ball.

ISU held for the last shot, but could not get the ball to Bird, who was smothered by Moncrief. It was Bob Heaton who launched the shot with two seconds left and the Hogs watched helplessly as it hit both sides of the rim before dropping through, depriving the Hogs of a second straight trip to the Final Four.

Indiana State 73, Arkansas 71 Midwest Regional • Elite Eight • March 17, 1979 Riverfront Coliseum • Cincinnati, Ohio • Att.: 17,166

Indi	ana State		Tot	-EC											
#	Player		FG	FGA	FT	FTA	Tot	PF	TP	Α	TO	BLK	S	MIN	
42	Alex Gilbert *		6	9	0	0	2	3	12	0	0	2	Ŏ	22	
40	Brad Miley *		3	3	0	0	4	2	6	3	1	0	0	35	
33	Larry Bird *		12	22	7	8	10	3	31	3	2	0	1	40	
23	Steve Reed *		0	1	0	0	0	3	0	5	0	0	0	32	
22	Carl Nicks *		5	11	3	4	0	4	13	3	3	0	0	33	
30 44	Bob Heaton		4	5 4	0	0	1	0	8	0	0	0	0	16 22	
44	Leroy Staley TEAM		1	4	ı	3	3	1	3	U	ı	U	1	22	
	Totals		31	55	11	15	20	16	73	14	7	2	2	200	
FG		1st Half:	15-30 .5	00		2nd Ha	lf: 16-25	5.640			Game:	.564			DEADBALL
F Thr	OW	1st Half:	7-11 .636			2nd Ha	lf: 4-4 1	.000			Game:	.733			REBOUNDS 2
Ark	ansas Player		Tot: FG	-FG FGA	FT	FTA	Tot	PF	TP	A	TO	BLK	S	MIN	
" 20	Alan Zahn *		5	7	0	0	3	3	10	3	1	0	0	30	
44	Scott Hasting	s *	3	ż	4	4	3	2	10	3	3	Ö	Õ	40	
30	Steve Schall		6	7	Ó	2	4	4	12	2	1	Ö	Ō	40	
24	U.S. Reed *		4	8	3	3	4	5	11	2	1	0	0	34	
32	Sidney Moncr	ief *	10	16	4	4	8	2	24	2	3	0	0	40	
40	Tony Brown		0	0	0	0	0	0	0	1	0	0	0	4	
34	Mike Young		2	2	0	0	1	1	4	1	0	0	0	12	
	TEAM Totals		30	47	11	13	25	17	71	14	10	0	0	200	
FG		1st Half:		40			lf: 14-22				Game:				DBALL
F Thr	OW	1st Half:	7-9 .778			2nd Ha	lf: 4-41	.000			Game:	.846		REB 0	OUNDS
	by Periods		1st		nd	Tota	Į.								
	na St.		37		6	73									
Arkar	1585		39	3	۷	71									

MEMORABLE GAMES



No. 20 ARKANSAS 74, No. 12 LOUISVILLE 73

NCAA Tournament Second Round March 14, 1981, at Austin, Texas

Defending NCAA champion Louisville and Southwest Conference champion Arkansas clawed at each other for 39 minutes and 55 seconds in the second round of the NCAA Tournament and the scoreboard read Louisville 73, Arkansas 72 after Derek Smith's short jumper for the Cardinals.

The Razorbacks, who had led by six points with 2:13 left, called timeout. U.S. Reed took the inbounds pass and coolly dribbled to midcourt near the sideline. With a second left on the clock, he launched a desperation 49-footer. The only thing desperate after the shot was the look on the faces of the Louisville players as they watched the ball hit nothing but net.

Reed shook hands with everyone on the press table after hitting a shot that will live forever in the minds of Razorback fans. He finished with 19 points. Darrell Walker had 23 and the Hogs were still alive in the NCAA Tournament.

Arkansas 74, Louisville 73 Midwest Regional • Second Round • March 14, 1981 Frank Erwin Center • Austin, Texas • Att.: 8,523

Arka	ansas				_								
ш	Di	Tot				lebour		TD		TO	DI I/		MIN
# 40	Player Tony Brown*	FG1	FGA 3	FT0	FTA 0	Tot 2	PF 5	TP	A 0	T0	BLK O	<u> </u>	MIN 3
40 42	Keith Peterson *	2	3 4	4	6	6	3	8	0	2	0	i	39
42 44	Scott Hastings *	2	8	8	8	8	4	12	0	2	0	Ó	32
20	Darrell Walker *	9	15	5	7	4	3	23	3	1	0	2	32 40
24	U.S. Reed*	7	14	5	6	6	3	19	6	5	1	3	40
43	Grea Skulman	Ó	0	0	0	0	0	0	1	2	0	0	40
43 34	Mike Young	4	7	2	2	0	2	10	i	5	0	0	25
3 4 45	Carey Kelly	0	ί	0	1	1	3	0	0	1	0	0	13
45 12	Brad Friess	0	0	0	0	Ó	0	0	0	0	0	0	4
14	TEAM	U	U	U	U	7	U	U	U	U	U	U	4
	Totals	25	52	24	30	34	23	74	11	20	1	7	200
	IULdis	23	32	24	30	34	23	14		20	'	1	200
FG		: 15-34 .4			2nd Ha					Game:			DEADBALL
F Thro	ow 1st Half:	7-8 .875			2nd Ha	lf: 17-22	2 .727			Game:	.800		REBOUNDS 0
													-
Loui	sville	Tot	-FG		R	eboun	ds						
#	Plaver	FG	FGA	FT	FTA	Tot	PF	TP	Α	TO	BLK	S	MIN
43	Derek Smith *	5	9	0	0	7	4	10	5	6	1	1	35
22	Rodney McCray *	4	4	3	5	5	5	11	2	1	0	3	25
33	Charles Jones *	4	4	2	4	3	3	10	0	1	4	0	31
4	Lancaster Gordon *	3	6	2	3	4	2	8	1	2	1	1	30
5	Jerry Eaves *	3	11	3	5	4	2	9	3	8	0	1	35
21	Scooter McCray	5	9	1	4	4	4	11	0	0	2	2	23
34	Roger Burkman	0	0	4	4	1	5	4	0	0	0	0	8
44	Poncho Wright	2	5	6	6	0	1	10	1	1	0	2	10
14	Greg Deuser	0	1	0	0	0	0	0	1	1	0	0	3
	TEAM					- 1							
	Totals	26	49	21	31	29	26	73	13	20	8	10	200
FG%		: 12-18 .66			2nd Ha					Game:	.531		DEADBALL
F Thro	ow% 1st Half:	9-15 .60	0		2nd Ha	lf: 12-15	.800			Game:	.677		REBOUNDS 2
Techn	ical fouls: None												
Score	by Periods	1st	2n	d	Tota	I							
Arkan	sas	37	37	7	74								
	ville	33	40	١.	73								



ARKANSAS 65, No. 1 NORTH CAROLINA 64 Feb. 12, 1984, at Pine Bluff, Ark.

North Carolina was 19-0 and ranked No. 1 nationally when the Tar Heels visited Pine Bluff. Arkansas was on its way to a second-place finish in the Southwest Conference and had defeated SMU in Dallas the day before.

Violent weather kept the Hogs from flying to Pine Bluff until the morning of the game, and the Razorbacks arrived in town two hours before the nationally televised contest.

North Carolina had plenty of weapons. Michael Jordan, Sam Perkins and Brad Daugherty, all future NBA stars, were in the starting lineup along with Steve Hale, a guard from Tulsa whose second choice of schools was Arkansas.

The Hogs were armed with Joe Kleine and Alvin Robertson, but the unsung heroes were Darryl Bedford and Charles Balentine. Bedford, a freshman who had been a little used reserve, hit all six of his shots and scored 12 points. Balentine, of course, was the hero at the end.

A crowd of 7,529 was in a frenzy from the opening tipoff to the final buzzer. They watched Jordan score 21 points and Kleine answer with 20. Perkins had 17 and Hale 15. Leroy Sutton scored 11 points, Balentine 10 and Robertson nine for the Hogs.

The second half was a nailbiter and the Tar Heels led by one with only seconds to play. Balentine drove the baseline and hit an eight-footer to give Arkansas the lead before UNC missed a buzzer shot.

Arkansas 65, North Carolina 64 Pine Bluff Convention Center • Pine Bluff, Ark. • Att.: 7,529

Nor	th Carolina												
#	Plaver	Tot: FG	-FG FGA	FT	FTA	Tot	PF	TP	Α	TO	BLK	S	MIN
44	Matt Doherty *	2	9	1	1	4	2	5	4	3	0	1	36
41	Sam Perkins *	5	10	7	8	11	3	17	Ö	1	ŏ	ò	34
42	Brad Daugherty *	ō	3	2	2	3	5	2	1	1	i	1	22
25	Steve Hale *	5	9	5	5	Ō	4	15	6	2	Ó	4	37
23	Michael Jordan *	9	15	3	5	1	2	21	1	4	0	0	35
24	Joe Wolf	0	1	2	2	1	2	2	0	0	0	0	21
22	Buzz Peterson	1	2	0	0	0	1	2	0	2	0	1	13
35	Dave Popson TEAM	0	0	0	0	0	1	0	0	0	0	0	2
	Totals	22	49	20	23	22	20	64	12	13	1	7	200
FG F Thi		: 11-22 .50 : 12-13 .92			2nd Ha 2nd Ha					Game: Game:			DEADBALL Rebounds 2
Ark	ansas	Tot-	FC										-
#	Player	FG	FGA	FT	FTA	Tot	PF	TP	Α	T0	BLK	S	MIN
# 24	Charles Balentine *	4	8 8	2	2	3	2	10	2	0	O DLN	1	39
33	Leroy Sutton *	5	6	1	2	3	5	11	Ó	2	0	ò	16
35	Joe Kleine *	5	12	10	10	10	2	20	Õ	3	ĭ	1	39
14	Ricky Norton *	1	3	0	0	5	2	2	5	3	ò	ż	33
21	Alvin Robertson *	3	7	3	6	2	4	9	10	3	ŏ	2	34
12	Scott Rose	Ō	Ò	Ō	Ö	ō	Ó	Ö	0	Ō	ō	ō	1
22	Robert Kitchen	0	0	0	0	0	1	0	0	1	0	0	5
54	Darryl Bedford	6	6	0	0	2	3	12	0	3	0	0	25
30	Mike Ratliff	0	0	1	2	0	0	1	0	1	0	0	4
52	Eric Poerscke	0	1	0	0	0	1	0	0	0	0	0	3
42	Robert Brannon TEAM	0	0	0	0	0	0	0	0	0	0	0	1
	Totals	24	43	17	22	26	20	65	17	16	1	6	200
FG		13-26 .50			2nd Ha					Game:			DEADBALL
F Thr	row 1st Half:	12-14 .85	17		2nd Ha	lf: 5-8 .	635		(Game:	.773		REBOUNDS 4
Tech	nical fouls: Arkansas - Ec	ddie Sutto	n										•
	e by Periods	1st	2nd		Tota	Į.							
	h Carolina	34	30		64								
Arka	Sesu	38	27		65								



No. 12 ARKANSAS 73, No. 2 HOUSTON 68

March 4, 1984, at Fayetteville

Hakeem Olajuwon and Houston were on their way to their third consecutive Final Four, they were ranked second nationally and hadn't lost a Southwest Conference game in two years. The Cougars had gone 16-0 in 1983 and were 15-0 going into the regular season finale at Barnhill Arena.

Arkansas was outstanding as well. The Hogs already had upset top-ranked North Carolina at Pine Bluff, but at 13-2 couldn't catch Houston in the SWC standings. No one in the overflow crowd of 9,438 cared as they watched a terrific contest showcased by national television.

Olajuwon was held to 10 points before fouling out, but Michael Young picked up the slack with 22 and Alvin Franklin earned 21. They weren't as hot as the Hogs, though. Joe Kleine, whose inside power put Olajuwon in foul trouble, scored 22 points, hitting all 10 of his free throws. Charles Balentine added 16, Ricky Norton 14 and Alvin Robertson 13 points and nine assists.

Houston led at the half but saw its hopes dim when Olajuwon drew his fourth and fifth fouls in a 38-second span six minutes from the end while trying to stop Kleine inside. Kleine hit all four free throws and the Hogs had a huge victory.


Arkansas 73, Houston 68 Barnhill Arena • Fayetteville, Ark. • Att.: 9,438

lou	ston	Tot	-EC			ebour!	nde						
1	Player	FG	FGA	FT	FTA	Tot	PF	TP	Α	TO.	BLK	S	MIN
3	Michael Young *	7	16	8	9	4	2	22	2	0	0	0	40
1	Rickie Winslow *	4	8	3	5	5	5	11	1	3	0	1	31
5	Hakeem Olaiuwon *	5	6	0	0	6	5	10	0	1	5	0	33
1	Alvin Franklin *	7	13	7	7	3	2	21	3	4	0	0	36
5	Reid Gettys *	1	3	0	0	1	4	2	3	2	0	0	23
3	Benny Anders	0	1	0	1	0	0	0	0	1	0	2	9
	Derek Giles	0	1	0	0	1	2	0	2	0	1	2	11
5	Grea Anderson	1	2	0	0	3	1	2	0	1	0	0	13
	Eric Dickens	Ò	Ō	Ō	Ō	1	i	ō	Ō	Ó	Ō	Ō	4
	TEAM					2							
	Totals	25	50	18	22	26	22	68	11	12	6	5	200
%	1st Half:	16-23 .6	96		2nd Ha	lf: 9-27	.333			Game:	.500		DEADBALI
Thr	ow% 1st Half:	4-7 .571			2nd Ha	lf: 14-15	.933			Game:	.818		REBOUND
rk	ensas												2
• • • •		Tot				ebour							
_	Player	FG	FGA	FT	FTA	Tot	PF	TP	A	TO_	BLK	S	MIN
3	Leroy Sutton *	4	6	0	0	4	4	8	0	0	0	0	36
ŀ	Charles Balentine *	8	13	0	0	8	1	16	1	2	0	0	37
5	Joe Kleine *	6	10	10	10	5	4	22	1	3	0	0	39
	Ricky Norton *	6	10	2	3	3	4	14	3	1	0	2	36
	Alvin Robertson *	3	9	7	9	4	4	13	9	4	0	1	38
	Darryl Bedford	0	2	0	0	0	1	0	0	0	0	0	4
	Mike Ratliff	0	0	0	0	0	2	0	0	1	0	0	2
	Robert Kitchen	0	1	0	0	0	0	0	1	0	0	0	2
	Scott Rose	0	0	0	0	0	0	0	0	1	0	0	2
	Jimmy Dykes	0	0	0	0	0	0	0	0	0	0	0	1
	Kennan DeBose	0	0	0	0	0	0	0	0	0	0	0	1
!	Eric Poerschke	0	0	0	0	0	0	0	0	0	0	0	1
	TEAM			40	••	1	••		4-	40			200
	Totals	27	51	19	22	25	20	73	15	12	0	3	200
3%	1st Half:				2nd Ha					Game:			DEADBALI
Thr	ow% 1st Half:	0-0.000)		2nd Ha	lf: 19-22	2 .864		-	Game: .	.864		REBOUND 3

Technical fouls: Houston - Olajuwon

Score by Periods	1st	2nd	Total
Houston	36	32	68
Arkansas	34	39	73

ARKANSAS RAZORBACKS



No. 3 ARKANSAS 103, TEXAS 96

Feb. 4, 1990, at Austin, Texas

Known as the "Strollin' with Nolan" game, Arkansas already had a two-game lead over Texas in the Southwest Conference when the Razorbacks invaded Austin for a nationally televised game.

The Hogs owned a four-game winning streak over the Longhorns, and it was a must-win situation for Texas. The Razorbacks led for most of the first half but Texas gained a five-point advantage midway through the second half. It was 77-72 'Horns when Todd Day fouled out for Arkansas 3:31 from the end.

Texas still led, 86-83, and had Travis Mays at the free throw line with 12 seconds left, but Mays missed the free throw and Lee Mayberry stunned the Texas crowd of more than 16,000 with a long three-pointer four seconds from the buzzer to send the game into overtime.

Arkansas made sure Texas never recovered. A three-pointer by Ernie Murry got the Hogs started and Mayberry's jumper at 3:20 put the Hogs in front to stay. Mayberry and Lenzie Howell each scored 23 points to offset 24 by Joey Wright, 23 by Mays and 22 by Lance Blanks. The victory gave Arkansas a three-game lead it never surrendered on its way to the SWC title.

Arkansas 103, Texas 96 (0T) Erwin Center • Austin, Texas • Att.: 16,231

Ark	ansas																
		Tot-	-FG	3	-Pt			-	Rebou	nds							
#	Player	FG	FGA	FG	FGA	FT	FTA	0F	DE	Tot	PF	TP	Α	T0	BLK	S	MIN
10	Todd Day *	7	16	0	0	3	4	3	2	5	5	17	1	3	2	3	33
24	Lenzie Howell *	10	19	0	0	3	5	1	3	4	2	23	2	3	1	3	31
55	Mario Credit *	0	2	0	0	0	0	1	1	2	2	0	0	0	1	2	10
11	Lee Mayberry *	9	16	2	4	3	3	1	6	7	4	23	3	5	0	0	43
20	Arlyn Bowers *	0	4	0	1	2	2	0	1	1	3	2	0	0	0	0	11
14	Ernie Murry	3	6	2	3	1	1	1	3	4	2	9	2	0	0	2	18
21	Darrell Hawkins	1	2	0	0	0	0	0	1	1	0	2	0	2	0	0	6
22	Cannon Whitby	0	0	0	0	0	0	0	0	0	0	0	0	0	0	0	1
25	Oliver Miller	3	11	0	0	2	2	5	8	13	4	8	0	4	10	4	32
31	Ron Huery	4	7	0	0	7	9	0	3	3	4	15	4	1	2	0	32
42	Larry Marks	2	3	0	0	0	0	0	0	0	0	4	0	0	0	0	8
	TEAM							1	4	5							
	Totals	39	86	4	8	21	26	13	32	45	26	103	12	18	16	14	225
FG%	1st Ha	f: 18-38 .47	73		2nd Hal	lf: 21-4	8 .437		(Game: .	.453		DEA	DBALL			
3-Pt.	. FG% 1st Ha	f: 1-4 .250			2nd Hal	f: 3-4.	750		(Game: .	500		REB	OUNDS			
F Thr	row% 1st Ha	f: 7-9 .777			2nd Ha	lf: 14-17	.823		(Game: .	.807		1				
Texa	20																
lexe	as	Tot-	-FG	3	-Pt				Rebou	nds							
#	Plaver	Tot- FG	-FG FGA	3 FG	-Pt FGA	FT	FTA	OF	Rebou DE	nds Tot	PF	TP	A	T0	BLK	S	MIN
						FT 13	FTA 14				PF 3	TP 22	A 5	T0 2	BLK 0	S 4	MIN 45
#	Player Lance Blanks *	FG	FGA	FG	FGA			0F	DE	Tot		TP 22 15					
# 32	Player	FG 4	FGA 15	FG 1	FGA 4	13	14	0F 1	DE 4	Tot 5	3	22	5	2	0	4	45
# 32 42	Player Lance Blanks * Locksley Collie *	FG 4 4	FGA 15 14	FG 1 0	FGA 4 0	13 7	14 12	0F 1 9 6 2	DE 4 7	Tot 5 16	3 5	22 15	5 1	2 4	0	4 0	45 38
# 32 42 44	Player Lance Blanks * Locksley Collie * Guillermo Myers *	FG 4 4 5	FGA 15 14 8	FG 1 0 0	FGA 4 0 0	13 7 0	14 12 1	0F 1 9 6	DE 4 7 7	Tot 5 16 13	3 5 4	22 15 10	5 1 0	2 4 2	0 0 3	4 0 1	45 38 36
# 32 42 44 12	Player Lance Blanks * Locksley Collie * Guillermo Myers * Joey Wright *	FG 4 4 5 7	FGA 15 14 8 15	FG 1 0 0 3	FGA 4 0 0 6	13 7 0 7	14 12 1 7	0F 1 9 6 2 2 3	DE 4 7 7 4	5 16 13 6	3 5 4 3	22 15 10 24	5 1 0 4	2 4 2 9	0 0 3 0	4 0 1 1	45 38 36 44
# 32 42 44 12 14 3	Player Lance Blanks * Locksley Collie * Guillermo Myers * Joey Wright * Travis Mays *	FG 4 4 5 7 9	FGA 15 14 8 15 23	FG 1 0 0 3 3 3	FGA 4 0 0 6 9 0 0 0	13 7 0 7 2	14 12 1 7 3	0F 1 9 6 2 2	DE 4 7 7 4 8	5 16 13 6 10	3 5 4 3 4	22 15 10 24 23	5 1 0 4 1	2 4 2 9 6	0 0 3 0 1	4 0 1 1 2	45 38 36 44 45 13 2
# 32 42 44 12 14 3	Player Lance Blanks * Locksley Collie * Guillermo Myers * Joey Wright * Travis Mays * Benford Williams Courtney Jeans George Muller	FG 4 4 5 7 9 1	FGA 15 14 8 15 23 5	FG 1 0 0 3 3 0 0	FGA 4 0 0 6 9 0	13 7 0 7 2 0	14 12 1 7 3 0	0F 1 9 6 2 2 2 3 0	DE 4 7 7 4 8 3 1 1	Tot 5 16 13 6 10 6 1	3 5 4 3 4	22 15 10 24 23 2	5 1 0 4 1	2 4 2 9 6 1	0 0 3 0 1 1	4 0 1 1 2 0	45 38 36 44 45 13
# 32 42 44 12 14 3 11 55	Player Lance Blanks * Locksley Collie * Guillermo Myers * Joey Wright * Travis Mays * Benford Williams Courtney Jeans George Muller TEAM	FG 4 4 5 7 9 1 0 0	FGA 15 14 8 15 23 5 0	FG 1 0 0 3 3 0 0 0 0	FGA 4 0 0 6 9 0 0 0 0 0	13 7 0 7 2 0 0	14 12 1 7 3 0 0	0F 1 9 6 2 2 2 3 0 0	DE 4 7 7 4 8 3 1 1 2	Tot 5 16 13 6 10 6 1 1 2	3 4 3 4 4 0 0	22 15 10 24 23 2 0	5 1 0 4 1 0 0	2 4 2 9 6 1 1 0	0 0 3 0 1 1 0 0	4 0 1 1 2 0 0	45 38 36 44 45 13 2
# 32 42 44 12 14 3 11 55	Player Lance Blanks * Locksley Collie * Guillermo Myers * Joey Wright * Travis Mays * Benford Williams Courtney Jeans George Muller	FG 4 4 5 7 9 1 0	FGA 15 14 8 15 23 5	FG 1 0 0 3 3 3 0 0 0	FGA 4 0 0 6 9 0 0 0	13 7 0 7 2 0 0	14 12 1 7 3 0	0F 1 9 6 2 2 2 3 0	DE 4 7 7 4 8 3 1 1	Tot 5 16 13 6 10 6 1	3 5 4 3 4 4 0	22 15 10 24 23 2 0	5 1 0 4 1 0	2 4 2 9 6 1	0 0 3 0 1 1	4 0 1 1 2 0 0	45 38 36 44 45 13 2
# 32 42 44 12 14 3 11 55	Player Lance Blanks * Locksley Collie * Guillermo Myers * Joey Wright * Travis Mays * Benford Williams Courtney Jeans George Muller TEAM otals	FG 4 4 5 7 9 1 0 0 0 30	FGA 15 14 8 15 23 5 0 0	FG 1 0 0 3 3 0 0 0 0	FGA 4 0 0 0 6 9 0 0 0 0 19	13 7 0 7 2 0 0 0	14 12 1 7 3 0 0 0	0F 1 9 6 2 2 2 3 0 0	DE 4 7 7 4 8 3 1 1 2 37	Tot 5 16 13 6 10 6 1 1 2 60	3 5 4 3 4 4 0 0	22 15 10 24 23 2 0	5 1 0 4 1 0 0 0	2 4 2 9 6 1 1	0 0 3 0 1 1 0 0	4 0 1 1 2 0 0	45 38 36 44 45 13 2
# 32 42 44 12 14 3 11 55	Player Lance Blanks * Locksley Collie * Guillermo Myers * Joey Wright * Travis Mays * Benford Williams Courtney Jeans George Muller TEAM otals	FG 4 4 5 7 9 1 0 0	FGA 15 14 8 15 23 5 0 0	FG 1 0 0 3 3 0 0 0 0	FGA 4 0 0 6 9 0 0 0 0 0	13 7 0 7 2 0 0 0 29	14 12 1 7 3 0 0 0 0	0F 1 9 6 2 2 2 3 0 0	DE 4 7 7 7 4 8 3 1 1 2 37	Tot 5 16 13 6 10 6 1 1 2	3 5 4 3 4 4 0 0	22 15 10 24 23 2 0	5 1 0 4 1 0 0 0	2 4 2 9 6 1 1 0	0 0 3 0 1 1 0 0	4 0 1 1 2 0 0	45 38 36 44 45 13 2
# 32 42 44 12 14 3 11 55	Player Lance Blanks * Locksley Collie * Guillermo Myers * Travis Mays * Benford Williams Courtney Jeans George Muller TEAM otals 15 Hal	FG 4 4 5 7 9 1 0 0 30 f: 13-35 .37	FGA 15 14 8 15 23 5 0 0	FG 1 0 0 3 3 0 0 0 0	FGA 4 0 0 0 6 9 0 0 0 0 19 2nd Hal	13 7 0 7 2 0 0 0 29 If: 17-4! f: 5-13	14 12 1 7 3 0 0 0 0 37 5.378 .385	0F 1 9 6 2 2 2 3 0 0	DE 4 7 7 4 8 3 1 1 2 37	Tot 5 16 13 6 10 6 1 1 2 60	3 5 4 3 4 4 0 0 23 3.75 3.68	22 15 10 24 23 2 0	5 1 0 4 1 0 0 0	2 4 2 9 6 1 1 0 25	0 0 3 0 1 1 0 0	4 0 1 1 2 0 0	45 38 36 44 45 13 2
# 32 42 44 12 14 3 11 55 To FG% 3-Pt. F Thr	Player Lance Blanks * Locksley Collie * Colliermo Myers * Joey Wright * Travis Mays * Benford Williams Courtney Jeans George Muller TEAM otals 1 st Hal F696	FG 4 4 4 5 7 9 1 0 0 30 f: 13-35 .31 f: 2-6 .333 f: 12-14 .85	FGA 15 14 8 15 23 5 0 0 80	FG 1 0 0 3 3 3 0 0 0 7	FGA 4 0 0 6 9 0 0 19 2nd Hal 2nd Hal	13 7 0 7 2 0 0 0 29 If: 17-4! f: 5-13	14 12 1 7 3 0 0 0 0 37 5.378 .385 3.739	0F 1 9 6 2 2 2 3 0 0	DE 4 7 7 4 8 3 1 1 2 37	Tot 5 16 13 6 10 6 1 1 2 60 Game:	3 5 4 3 4 4 0 0 23 3.75 3.68	22 15 10 24 23 2 0	5 1 0 4 1 0 0 0 11 DEA REB	2 4 2 9 6 1 1 0 25	0 0 3 0 1 1 0 0	4 0 1 1 2 0 0	45 38 36 44 45 13 2
# 32 42 44 12 14 3 11 55 To FG% 3-Pt. F Thr	Player Lance Blanks * Locksley Collie * Locksley Collie * Locksley Collie * Joey Wright * Travis Mays * Benford Williams Courtney Jeans George Muller TEAM otals 15 thal FG% 1st Hal e by Periods	FG 4 4 5 7 9 1 0 0 30 f: 13-35 .33 f: 2-6 .333	FGA 15 14 8 15 23 5 0 0	FG 1 0 0 3 3 0 0 0 7 7	FGA 4 0 0 6 9 0 0 0 0 19 2nd Hal 2nd H	13 7 0 7 2 0 0 0 29 If: 17-4! f: 5-13	14 12 1 7 3 0 0 0 0 37 5.378 .385	0F 1 9 6 2 2 2 3 0 0	DE 4 7 7 4 8 3 1 1 2 37	Tot 5 16 13 6 10 6 1 1 2 60 Game:	3 5 4 3 4 4 0 0 23 3.75 3.68	22 15 10 24 23 2 0	5 1 0 4 1 0 0 0 11 DEA REB	2 4 2 9 6 1 1 0 25	0 0 3 0 1 1 0 0	4 0 1 1 2 0 0	45 38 36 44 45 13 2
# 32 42 44 12 14 3 11 55 To FG% 3-Pt. F Thr	Player Lance Blanks * Locksley Collie * Colliermo Myers * Joey Wright * Travis Mays * Benford Williams Courtney Jeans George Muller TEAM 15 Hal F6% 1st Hal F0% 1st Hal F00% 1st Hal F00% 1st Hal F00% 1st Hal F00% 1st Hal	FG 4 4 5 7 9 1 0 0 30 f: 13-35.33 f: 2-6.333 f: 12-14.85	FGA 15 14 8 15 23 5 0 0 80	FG 1 0 0 3 3 3 0 0 0 7 7	FGA 4 0 0 6 9 0 0 0 19 2nd Hal 2nd Hal	13 7 0 7 2 0 0 0 29 If: 17-4! f: 5-13	14 12 1 7 3 0 0 0 0 37 5.378 .385 3.739	0F 1 9 6 2 2 2 3 0 0	DE 4 7 7 4 8 3 1 1 2 37	Tot 5 16 13 6 10 6 1 1 2 60 Game:	3 5 4 3 4 4 0 0 23 3.75 3.68	22 15 10 24 23 2 0	5 1 0 4 1 0 0 0 11 DEA REB	2 4 2 9 6 1 1 0 25	0 0 3 0 1 1 0 0	4 0 1 1 2 0 0	45 38 36 44 45 13 2



No. 7 ARKANSAS 106, No. 23 LSU 92 (OT) March 3, 1992, at Fayetteville

It was Arkansas' first year as a member of the Southeastern Conference (SEC). Earlier in the season, Todd Day had exploded for a career-high 43 points as the Razorbacks defeated LSU, 101-90, at Baton Rouge. The Tigers recovered from the defeat, though, and by the time they arrived at Barnhill Arena, they had tied the Hogs for the SEC lead.

LSU's first ever visit to Fayetteville would determine the SEC championship.

The Tigers started strong. Shaquille O'Neal did his best to quiet an overflow crowd of 9,518 with 11 points in the opening half as LSU roared to a 51-36 advantage. O'Neal, however, scored his last points with 11:37 remaining to give the Tigers a 69-58 lead before the Razorbacks charged back.

Lee Mayberry, who hit a then-school record nine three-point field goals and finished with 35 points, teamed with Day, who finished with 27, to bring the Hogs from behind. Mayberry's last three-pointer tied the game at 87-all and Oliver Miller blocked O'Neal's shot at the buzzer to force overtime.

Arkansas blitzed the Tigers, 19-5, in the extra period. Day scored nine points and Mayberry had four during that time. The victory sent Barnhill Arena into a frenzy and the Razorbacks on the way to their first SEC title.

Arkansas 106, LSU 92 (OT) Barnhill Arena • Fayetteville, Ark. • Att.: 9,518

LSU																
# Plaver	IO1 FG	t-FG FGA	FG FG	Pt FGA	FT	FTA	0F	Rebou	nds Tot	PF	TP	Α	TO.	BLK	S	MIN
22 Clarence Ce		15	3	8 8	0	0	2	6	8	5	15	6	2	1	3	37
24 Vernel Sing		8	1	1	10	11	5	2	7	5	23	1	2	Ó	0	37
33 Shaquille 0		17	ò	ò	3	5	5	9	14	3	21	ò	2	2	Ö	42
4 Jamie Bran		10	2	4	Õ	Õ	2	í	3	3	12	8	3	ō	Õ	44
10 Maurice Wil		11	4	5	1	2	ō	ò	Õ	3	17	4	2	Õ	2	34
43 Geert Hamr		0	Ö	ő	ò	ō	Ô	1	1	Õ	0	i	ī	Õ	ō	3
25 Paul Marsha		2	ŏ	2	Õ	Õ	Õ	ò	Ö	1	Õ	i	ò	Õ	1	11
5 Justin Ande	erson 1	5	i	4	1	2	1	Ō	i	2	4	2	i	Ō	Ó	15
32 Harold Bou	dreaux 0	0	0	0	0	0	0	0	0	0	0	0	0	0	0	1
11 Mike Hanse	en O	0	0	0	0	0	0	0	0	0	0	0	1	0	0	1
TEAM							2	0	2							
Totals	33	68	11	24	15	20	17	19	36	22	92	23	14	3	6	225
FG%	1st Half: 21-35 .5			2nd Hal					Game: .				DBALL			
3-Pt. FG%	1st Half: 7-14 .50			2nd Hal					Game: .				OUNDS			
F Throw%	1st Half: 2-5 .40	0		2nd Hal	f: 13-15	.867		(Game: .	750		3				
A-4																
Arkansas	To	t-FG	2.	Pt				Reboi	ınde							
# Plaver	FG	FGA	FG FG	FGA	FT	FTA	0F	DF	Tot	PF	TP	Α	TO.	BLK	S	MIN
34 Roosevelt V		7	0	0	0	2	2	4	6	0	8	2	2	0	0	15
3 Warren Linn		9	3	6	Õ	Õ	Ō	ī	1	1	13	3	Õ	ő	Ö	34
25 Oliver Mille		6	ő						10	4	10	2	2	3	3	41
10 Todd Day *				- 1	,		3	- /								43
				1	2 12	4 15	3	7 5								
	7	13	1	4	12	15	3	5	8	3	27	3	3	Ō	3	
11 Lee Mayber 35 Isaiah Morr	7 rry* 12															43 42 9
11 Lee Mayber 35 Isaiah Morr	7 rry* 12 is 1	13 18	1 9	4	12	15 2	3	5	8	3	27 35	3 7	3	0	3	42 9
11 Lee Mayber	7 rry* 12 is 1	13 18 4	1 9 0	4 12 0	12 2 0	15 2 0	3 1 0	5 1 0	8 2 0	3 0 1	27 35 2	3 7 0	3 2 0	0 0	3 3 0	42
11 Lee Mayber 35 Isaiah Morr 21 Darrell Haw	7 rry * 12 ris 1 vkins 4	13 18 4 7	1 9 0 0	4 12 0 0	12 2 0 3	15 2 0 3	3 1 0 0	5 1 0 0	8 2 0 0	3 0 1 3	27 35 2 11	3 7 0 0	3 2 0 1	0 0 0	3 3 0 0	42 9 28
11 Lee Mayber 35 Isaiah Morr 21 Darrell Haw 23 Ken Biley	7 rry * 12 ris 1 vkins 4 0 pherd 0	13 18 4 7 0	1 9 0 0	4 12 0 0 0	12 2 0 3 0	15 2 0 3 0	3 1 0 0 0	5 1 0 0	8 2 0 0	3 0 1 3 0	27 35 2 11 0	3 7 0 0 1	3 2 0 1	0 0 0 0	3 3 0 0	42 9 28 3
11 Lee Mayber 35 Isaiah Morr 21 Darrell Haw 23 Ken Biley 20 Robert She 12 Clint McDar TEAM	77 rry * 12 ris 1 vkins 4 0 pherd 0 niel 0	13 18 4 7 0 0	1 9 0 0 0 0	4 12 0 0 0 0	12 2 0 3 0 0	15 2 0 3 0 0	3 1 0 0 0 0 0	5 1 0 0 0 0 0	8 2 0 0 0 0 0 0	3 0 1 3 0 0	27 35 2 11 0 0	3 7 0 0 1 1	3 2 0 1 0 0	0 0 0 0 0 0	3 3 0 0 0 0	42 9 28 3 8 2
11 Lee Mayber 35 Isaiah Morr 21 Darrell Haw 23 Ken Biley 20 Robert She 12 Clint McDar	7 rry * 12 ris 1 vkins 4 0 pherd 0	13 18 4 7 0	1 9 0 0 0	4 12 0 0 0	12 2 0 3 0	15 2 0 3 0	3 1 0 0 0 0	5 1 0 0 0 0	8 2 0 0 0 0	3 0 1 3 0 0	27 35 2 11 0	3 7 0 0 1 1	3 2 0 1 0	0 0 0 0 0 0	3 3 0 0 0	42 9 28 3 8
11 Lee Mayber 35 Isaiah Morr 21 Darrell Haw 23 Ken Biley 20 Robert She 12 Clint McDar TEAM Totals	7 rry * 12 is 1 vkins 4 0 pherd 0 niel 0	13 18 4 7 0 0 0	1 9 0 0 0 0	4 12 0 0 0 0 0 0	12 2 0 3 0 0 0	15 2 0 3 0 0 0	3 1 0 0 0 0 0	5 1 0 0 0 0 0 1 19	8 2 0 0 0 0 0 0 3 30	3 0 1 3 0 0 0	27 35 2 11 0 0	3 7 0 0 1 1 0	3 2 0 1 0 0 1	0 0 0 0 0 0	3 3 0 0 0 0	42 9 28 3 8 2
11 Lee Mayber 35 Isaiah Morr 21 Darrell Haw 23 Ken Biley 20 Robert She 12 Clint McDar TEAM Totals	7 7 7 7 7 12 is 1 vkins 4 0 0 0 0 0 1 1 1 1 1 1 1 1 1 1 1 1 1	13 18 4 7 0 0 0 64	1 9 0 0 0 0	4 12 0 0 0 0 0 0 23	12 2 0 3 0 0 0 0	15 2 0 3 0 0 0 0	3 1 0 0 0 0 0	5 1 0 0 0 0 0 1 19	8 2 0 0 0 0 0 3 30	3 0 1 3 0 0 0	27 35 2 11 0 0	3 7 0 0 1 1 0 19 DEA	3 2 0 1 0 0 1 1 11	0 0 0 0 0 0	3 3 0 0 0 0	42 9 28 3 8 2
11 Lee Mayber 35 Isaiah Morr 21 Darrell Haw 23 Ken Biley 20 Robert She 12 Clint McDar TEAM Totals FG% 3-Pt. FG%	7 rry * 12 ris 1 rkins 4 0 pherd 0 niel 0 37 1st Half: 14-29.4 1st Half: 6-10.66	13 18 4 7 0 0 0 64	1 9 0 0 0 0	4 12 0 0 0 0 0 0 23 2nd Hal 2nd Hal	12 2 0 3 0 0 0 19 If: 23-3	15 2 0 3 0 0 0 0 26 5.657 5.38	3 1 0 0 0 0 0	5 1 0 0 0 0 0 1 19	8 2 0 0 0 0 3 30 Game: .	3 0 1 3 0 0 0 12 578 565	27 35 2 11 0 0	3 7 0 0 1 1 0 19 DEA REB	3 2 0 1 0 0 1	0 0 0 0 0 0	3 3 0 0 0 0	42 9 28 3 8 2
11 Lee Mayber 35 Isaiah Morr 21 Darrell Haw 23 Ken Biley 20 Robert She 12 Clint McDar TEAM Totals	7 7 7 7 7 12 is 1 vkins 4 0 0 0 0 0 1 1 1 1 1 1 1 1 1 1 1 1 1	13 18 4 7 0 0 0 64	1 9 0 0 0 0	4 12 0 0 0 0 0 0 23	12 2 0 3 0 0 0 19 If: 23-3	15 2 0 3 0 0 0 0 26 5.657 5.38	3 1 0 0 0 0 0	5 1 0 0 0 0 0 1 19	8 2 0 0 0 0 0 3 30	3 0 1 3 0 0 0 12 578 565	27 35 2 11 0 0	3 7 0 0 1 1 0 19 DEA	3 2 0 1 0 0 1 1 11	0 0 0 0 0 0	3 3 0 0 0 0	42 9 28 3 8 2
11 Lee Mayber 35 Isaiah Morr 21 Darrell Haw 23 Ken Biley 20 Robert She 12 Clint McDar TEAM Totals FG% 3-Pt. F6% F Throw%	7 Try * 12 is 1 ikkins 4 0 pherd 0 niel 0 1st Half: 14-29 .4 1st Half: 6-10 .6(1st Half: 2-7 .28(13 18 4 7 0 0 0 64	1 9 0 0 0 0 0 0	4 12 0 0 0 0 0 0 23 2nd Hal 2nd Hal	12 2 0 3 0 0 0 19 If: 23-3	15 2 0 3 0 0 0 0 26 5.657 538 .895	3 1 0 0 0 0 0	5 1 0 0 0 0 0 1 19	8 2 0 0 0 0 3 30 Game: .	3 0 1 3 0 0 0 12 578 565	27 35 2 11 0 0	3 7 0 0 1 1 0 19 DEA REB	3 2 0 1 0 0 1 1 11	0 0 0 0 0 0	3 3 0 0 0 0	42 9 28 3 8 2
11 Lee Mayber 35 Isaiah Morr 21 Darrell Haw 23 Ken Biley 20 Robert She 12 Clint McDar TEAM Totals FG% 3-Pt. FG%	7 rry * 12 ris 1 rkins 4 0 pherd 0 niel 0 37 1st Half: 14-29.4 1st Half: 6-10.66	13 18 4 7 0 0 0 64	1 9 0 0 0 0 0 0	4 12 0 0 0 0 0 0 23 2nd Hal 2nd Hal	12 2 0 3 0 0 0 19 If: 23-3	15 2 0 3 0 0 0 0 26 5.657 5.38	3 1 0 0 0 0 0	5 1 0 0 0 0 0 1 19	8 2 0 0 0 0 3 30 Game: .	3 0 1 3 0 0 0 12 578 565	27 35 2 11 0 0	3 7 0 0 1 1 0 19 DEA REB	3 2 0 1 0 0 1 1 11	0 0 0 0 0 0	3 3 0 0 0 0	42 9 28 3 8 2



No. 9 ARKANSAS 94, No. 5 KENTUCKY 92

Jan. 29, 1995, at Fayetteville

Kentucky's second-ever trip to Fayetteville was a highly-anticipated event. CBS moved the game to Super Bowl Sunday to ensure a large audience for the nationally televised event.

By halftime it was obvious another special event was taking place, just as every Arkansas-Kentucky game had been. The Wildcats led by one when Reggie Garrett stunned the visitors with a halfcourt buzzer shot to give Arkansas a 49-47 halftime lead.

Arkansas was tied or led the entire second half until Walter McCarty's short jumper gave Kentucky an 82-80 lead with 5:19 left. From that point on, neither team led by more than four, and there were three ties and three lead changes.

Scotty Thurman, Arkansas' greatest last-second shot maker ever, made sure the crowd went home happy. He drove past UK defenders, pulled up and hit an 18-footer with eight seconds to go to put the Razorbacks in front for good. McDaniel made a baseline steal in the final second and hit a free throw for the final margin.

Thurman and Corliss Williamson combined for 50 points as the Hogs won their fourth straight regular season game over the Wildcats.

Arkansas 94, Kentucky 92 Bud Walton Arena • Fayetteville, Ark. • Att.: 20,298

Kent	ucky																
	DI.	Tot			Pt				Rebou		25			70	D1.1/	•	
# 12	Player	FG	FGA	FG	FGA	FT	FTA	0F 0	DE 3	Tot	PF	TP 11	A 7	T0 4	BLK 0	S	MIN 35
12 40	Rodrick Rhodes Walter McCarty		13 9	1	6	2	2	2	5	3 7	2	11 16	2	0	0	2	35 24
40 10	Andre Riddick *	1	6	0	0	0	1	3	5	8	4	2	1	1	3	0	24
00	Tony Delk *	9	15	6	9	7	8	1	2	3	3	31	2	3	0	1	35
00 15	Jeff Sheppard *	5	9	2	5	2	2	i	2	3	ა 5	31 14	2	3	0	0	35 26
32	Jared Prickett	1	2	0	0	0	0	0	1	1	2	2	0	1	0	0	9
32 25	Anthony Epps	2	3	2	3	2	2	0	0	0	0	8	4	i	0	1	15
24	Antoine Walker	1	3	1	1	0	0	0	1	1	1	3	1	2	1	Ó	12
41	Mark Pope	i	2	Ó	Ó	3	4	1	i	2	4	5	Ó	0	ó	0	16
3	Chris Harrison	Ó	1	0	1	0	Ö	Ó	ó	0	1	0	0	0	0	0	1
34	Scott Padgett	0	Ó	0	Ó	0	0	0	0	0	Ó	0	0	0	0	0	i
22	Allen Edwards	0	1	0	1	0	0	0	0	0	0	0	0	0	0	0	2
	TEAM	v	'	U		U	U	2	2	4	٠	٠	٠	٠	U	U	_
	Totals	31	64	14	29	16	19	10	22	32	26	92	19	15	4	4	200
G	1.1	Half: 15-30 .5	••		2nd Ha	15.16.2	4 471			•	40.4			0510			
ru 3-Pt. I		Half: 9-16 .56			2nd Ha					Game: . Game: .				DEAD REBO			
5-PL. 1 F Thro		Half: 8-11 .727			2nd Ha					Game:				2	מחאח		
rilliu	JW 151	NdII. 0-11 .121			ZIIU Na	11. 0-0	1.000		,	ballie.	.042			۷.			
Arka	insas																
		Tot	-FG	3-	Pt				Rebou	ınds							
#	Player	FG	FGA	FG	FGA	FT	FTA	0F	DE	Tot	PF	TP	Α	TO	BLK	S	MIN
34	Corliss Williams		15	0	0	10	13	2	7	9	1	28	3	2	3	2	33
30	Scotty Thurman		6	4	5	8	8	0	4	4	2	22	2	2	0	1	37
15	Dwight Stewart		7	2	5	0	0	0	3	3	5	6	2	3	2	0	19
12	Clint McDaniel *	2	5	1	4	4	6	1	0	1	2	9	4	2	0	2	30
14	Corey Beck *	2	5	0	1	4	5	2	4	6	4	8	8	4	0	1	36
23	Reggie Garrett	3	6	1	2	1	1	0	0	0	4	8	0	1	0	0	17
44	Darnell Robinson		8	0	2	0	0	2	2	4	1	8	1	3	1	1	16
3	Al Dillard	2	4	1	2	0	0	0	0	0	1	5	0	1	0	0	8
33	Lee Wilson	0	1	0	0	0	0	1	1	2	0	0	0	0	1	0	3
21	Landis Williams TEAM	0	0	0	0	0	0	0	0	0 4	0	0	0	0	0	0	1
To	tals	29	57	9	21	27	33	ģ	24	33	20	94	20	18	7	7	200
FG	1et	Half: 14-28 .5	nn		2nd Ha	If: 15-2	9 517			Game:	509		DFA	DBALL			
3-Pt. I		Half: 7-12 .583			2nd Ha					Game:				DUNDS			
F Thro		Half: 14-16 .87			2nd Ha					Game:			3	001100			
Score	by Periods	1st	2r	nd	Tota	ı											
Kentu		47	4		92	<u>.</u>											

NCAA LEADERS

NCAA INDIVIDUAL STATISTICAL LEADERS

2020 Mason Jones, 232 free throws made2020 Mason Jones, 282 free throw attempts

1991 Oliver Miller, 70.4 field goal percentage (254-361)
1976 Sidney Moncrief, 66.5 field goal percentage (149-224) *
1974 Rickey Medlock, 91.6 free throw percentage (87-95)
1961-63 Tommy Boyer, 89.2 career free throw pct. (315-353) **
1963 Tommy Boyer, 44 consecutive free throws **
1963 Tommy Boyer, 91.3 free throw percentage (147-161)
1962 Tommy Boyer, 93.3 free throw percentage (125-134) **

NCAA TEAM STATISTICAL LEADERS

2020 .272 three-point field goal percentage defense

2000 6.65 turnover margin

1999 292 three-point field goals made 1995 361 three-point field goals made #

1995 721 assists

1995 3,416 points scored 1995 445 steals

1995 39 games played

1994 91.2 winning percentage (31-3)

1994 301 three-point field goals made

1994 687 assists

1994 20.2 assists per game

1994 91.2 winning percentage (31-3)

1994 17.9-point margin of victory (93.4-75.6)

1992 674 assists


1991 3,783 points scored

1991 467 steals

1989 11.6 steals (372 in 32 games)


1978 54.6 field goal percentage (1,060-1,943)
 1977 54.5 field goal percentage (849-1,558)
 1962 77.6 free throw percentage (502-647)

Set NCAA record; has since been broken



ARKANSAS RAZORBACKS

MEMORABLE GAMES



ARKANSAS 104, No. 2 AUBURN 88

Feb. 24, 1999, at Fayetteville

Auburn hadn't won a SEC championship in 39 years but had already clinched the title and was ranked second nationally with a 25-1 record when the Tigers came to Bud Walton Arena for Arkansas' regular season home finale.

The Razorbacks had stunned fifth-ranked Kentucky four days earlier and believed a win over Auburn would clinch a spot in the NCAA Tournament. It was an emotional evening before the game started. Seniors Derek Hood, Pat Bradley and Kareem Reid, record-setters who persevered through four sometimes-difficult seasons, were introduced to the Bud Walton Arena fans for the final time.

Arkansas' fans created the noisiest environment Coach Nolan Richardson, his players and long-time followers of the program could ever remember. An overflow crowd of 20,298 nearly shook the building with an incredible level of exhortation. Not a player or coach on either side completed an interview without mentioning the crowd.

It was a one-point game with 16:26 left but a rebound basket by Hood spurred the Razorbacks to a 30-10 run that left Auburn in shock. Both teams were quick, but the Tigers must have thought there were more than five Hogs on the floor as the noise pushed Arkansas beyond its highest previous performance level of the campaign.

Arkansas 104, Auburn 88 Bud Walton Arena • Fayetteville, Ark. • Att.: 20,298

					•		٠,٠		• • • • • •	,	•••			,	-			
Aub	urn			F0		D 1												
#	Plaver		Tot:	-FGA	FG 3	-Pt FGA	FT	FTA	0F	Rebou DF	inds Tot	PF	TP	Α	T0	BLK	S	MIN
4	Chris Porter *		7	15	1	2	9	10	3	8	11	3	24	1	4	1	1	32
13	Bryant Smith *	k	3	8	ò	ī	ź	7	6	1	ï	2	11	ò	i	ò	ò	27
34	Mamadou N'dia		4	6	Ô	ò	Ô	ò	4	4	8	3	8	1	i	1	Ô	26
0	Scott Pohlman		5	15	4	8	Õ	Õ	4	i	5	3	14	ż	Ö	ò	1	32
50	Doc Robinson	*	2	12	1	3	2	3	2	2	4	3	7	3	2	Ō	1	29
42	Adrian Chillies	t	2	3	Ó	i	ō	1	Ō	ō	Ó	1	4	2	Ō	Ō	Ó	13
3	Reggie Sharp		0	5	0	2	0	0	1	3	4	1	0	2	2	0	0	11
23	Daymeon Fishl	back	5	6	3	3	0	0	2	2	4	2	13	1	1	0	0	16
2	Jay Heard		1	6	1	4	0	0	1	0	1	3	3	0	2	0	1	6
31	Mack McGadne	ey	2	5	0	3	0	0	0	0	0	5	4	0	0	0	0	5
45	Adrian Person		0	2	0	2	0	0	0	1	1	0	0	0	0	0	0	2
	TEAM								4	1	5							
	Totals		31	83	10	29	16	21	27	23	50	26	88	13	13	2	4	200
G%	1	st Half: 13	3-37 35	51		2nd Ha	If: 18-4	6 391			Game:	373		DEA	DBALL			
		st Half: 6				2nd Ha					Game:				OUNDS			
		st Half: 8				2nd Ha					Game:			1				
Ark	ansas																	
			Tot-			-Pt				Rebou								
<u>#</u>	Player		FG	FGA	FG	FGA	FT	FTA	OF.	DE	Tot	PF	TP	A	TO_	BLK	S	MIN
5	Chris Jefferies	s *	4	7	0	1	1	2	1	2	3	3	9	1	0	2	0	20
41	Chris Walker *		6	11	5	7	4	6	3	4	7	1	21	2	3	0	0	32
55	Derek Hood *		9	11 11	0	0	0 6	1	6	7	13	3	18	6 10	1	2	0	26
2	Kareem Reid * Pat Bradlev *		2	11	0 5	6 7	4	6	2	1	3	3	10 23	10	1	0	0	29 26
5	T.J. Cleveland		1	4	0	3	1	2	1	5	6	2	3	2	2	0	1	22
) 3	Brandon Dean		4	7	1	1	0	0	i	2	3	2	9	0	1	0	3	13
23	Teddy Gipson		1	5	Ó	2	2	2	i	1	2	0	4	4	i	0	1	15
52	Jason Jenning		Ó	0	0	0	2	4	ó	3	3	2	2	0	Ó	0	0	5
54	Joe Dean Dave		0	0	0	Ö	2	2	1	0	1	0	2	0	0	2	0	8
24	Lance Keeling	.iipoi t	Õ	1	ŏ	1	ō	Õ	i	Õ	i	Õ	Õ	1	1	ō	0	2
4	Jason Gilbert		1	ż	1	ż	0	Ô	ò	Õ	ò	Ô	3	ò	ò	ő	Ô	2
•	TEAM			-		-	٠	٠	Õ	2	2	٠	•	٠	٠	٠	٠	-
	Totals		35	70	12	30	22	31	17	29	46	19	104	27	12	6	8	200
-G%	1	st Half: 14	4-33 42	24		2nd Ha	lf· 21-3	7 568			Game:	500		DFA	DBALL			
		st Half: 7				2nd Ha					Game:				OUNDS			
		st Half: 9				2nd Ha					Game:			4	201103			
Score	e by Periods	1	st	2n	d	Tota	ı											
Aubu			10	48		88	-											
Arka	nsas	4	14	60)	104												

^{*} Set the NCAA record for a freshman; record has since been broken

^{**} Set the NCAA record which has since been broken

MEMORABLE GAMES



ARKANSAS 80, No. 1 AUBURN 76 (OT)

February 8, 2022 at Fayetteville

Bud Walton Arena had never hosted the No.1 team in the nation and had never had a bigger crowd until the Razorbacks beat top-ranked Auburn 80-76 in overtime in front of an arena record 20,327.

Down one with 2:39 left in overtime, Jaylin Williams and JD Notae made seven straight free throws to give the Razorbacks a lead it would not relinquish.

The game featured 15 ties and 17 lead changes.

The last lead change came when Auburn led, 70-69, with 2:39 left in overtime. From that point, Williams made two free throws, Notae made two free throws and Williams finished the 7-0 run with three free throws to put the Hogs up six, 76-70.

Auburn battled back as Jabari Smith sank a 3-pointer with 36 ticks left to cut the Tiger deficit to three (76-73). After two free throws by Chris Lykes, Smith drilled another 3-pointer to get the Tigers to within two with 19 seconds remaining. Au'Diese Toney went 1-of-2 at the line but Williams grabbed an offensive rebound on the miss. Notae was fouled with 12 seconds to go for a 4-point Razorback lead. Auburn missed a jumper on the ensuing possession and Williams grabbed the defensive rebound to seal the win.

Arkansas 80, Auburn 76 (OT) Bud Walton Arena • Fayetteville, Ark. • Att.: 20,327

Aud	ourn																
			ot-FG		Pt				Rebou								
#	Player	FG		FG	FGA	FT	FTA	0F	DE	Tot	PF	TP	A	TO	BLK	S	MIN
10	Jabari Smith *	6	16	3	8	5	5	0	9	9	4	20	0	2	0	1	32:26
13	Walker Kessler		11	2	5	2	6	8	11	19	5	16	0	2	7	0	33:17
0	K.D. Johnson *		7	0	1	0	2	0	2	2	4	2	1	3	0		33:06
1	Wendell Green		21	1	7	0	1	1	3	4	4	19	5	7	0	2	38:21
22	Allen Flanigan		5	1	3	1	2	1	3	4	4	6	0	3	0	0	28:08
35	Devan Cambrid		8	1	5	0	1	5	4	9	3	5	0	1	1	0	26:58
44	Dylan Cardwell		4	0	1	0	0	3	1	4	1	6	0	0	1	0	10:40
2	Jaylin Williams		7	0	2	0	0	1	1	2	1	2	1	0	0	0	13:37
5	Chris Moore	0	1	0	0	0	0	2	0	2	2	0	1	1	0	0	8:27
	TEAM							3	2	5							
	Totals	30	80	8	32	8	17	26	36	60	28	76	8	19	9	5	225
FG%	. 1	st Half: 9-34 .	265	2nd	Half: 17-	36 472		OT:	4-10 .40	00		Game: .3	375	Г	EADBAI	1	
		st Half: 2-12 .1			Half: 4-1				2-4.50			Game: .2			EBOUN		
		st Half: 5-7 .7			Half: 3-7				0-3 .00			Game: .4			, 0		
A -1.	ansas																
AIK	diisas	Te	ot-FG	3-	Pt				Reboi	ınds							
#	Plaver	FG		FG	FGA	FT	FTA	0F	DE	Tot	PF	TP	Α	TO	BLK	S	MIN
3	Trev Wade *	0	2	0	0	0	0	0	1	1	1	0	0	0	0	0	6:14
10	Javlin Williams	* 3	9	i	3	6	7	1	10	11	4	13	2	2	Ō	2	36:39
0	Stanley Umude	* 3	9	2	7	1	2	1	3	4	2	9	2	2	0	1	39:19
1	JD Notae *	7	20	3	9	11	14	2	3	5	2	28	3	1	4	3	41:24
5	Au'Diese Toney	* 5	11	0	2	4	5	5	5	10	3	14	0	3	0	0	40:38
11	Chris Lykes	1	7	0	3	4	4	0	4	4	1	6	2	0	0	0	16:46
20	Kamani Johnso	on 0	1	0	0	0	0	0	2	2	1	0	1	1	1	0	12:22
4	Davonte Davis	4	8	2	3	0	0	1	3	4	3	10	0	2	0	5	31:38
	TEAM							1	0	1							
T	otals	23	67	8	27	26	32	11	31	42	17	80	10	11	5	11	225
FG%	. 1	st Half: 9-29 .	310	2nd	Half: 13-	34 382		OT-	1-4 .250)		Game: .3	343		EADBAI	1	
		st Half: 4-13 .			Half: 3-1				1-3 .333			Game: .2			EBOUN		
F Thr		st Half: 6-7 .8			Half: 9-1				11-14 .78			Game: .8		3	, 0		
Score	e by Periods	1st	2r	nd	OT		Total										
Aubu		25	4		10		76										
Arka		28	3		14		80										
Ku	11000	LU	,	•			00										



No. 17 ARKANSAS 74, No. 1 GONZAGA 68 Mar. 24, 2022, at San Francisco, Calif.

The Arkansas Razorbacks reached the Elite 8 for the second straight year with a 74-68 win over top-ranked and NCAA overall #1 seed Gonzaga in the Sweet 16 of the West Regional, played at Chase Center, home of the Golden State Warriors.

Arkansas, thanks to a win over AP #1 Auburn earlier in the season, became the first men's college basketball team to beat two different No. 1 teams from the AP poll in the same season since 1992-93..

Arkansas' defensive effort was the difference against the Bulldogs, holding the nation's best scoring offense (87.8 ppg) and best shooting offense (52.6%) to just 68 points on 37.5% shooting. After enduring a four-minute scoring drought midway through the first half, the Razorbacks responded with a 9-0 run to take the lead and finished the half on a 13-2 run to take a 32-29 lead into the locker rooms. The late half run was fueled by forcing four Gonzaga turnovers and holding the Zags to just 1-of-7 from the field over the final 6:29.

Gonzaga quickly he drew even to open the second half but again the Razorbacks answered with a run again fueled by defense. Arkansas held the Bulldogs without a field goal for nearly five minutes to help build an eight-point lead.

Nursing a five-point lead with just eight seconds left, Au'Diese Toney's block of a Drew Timme shot was the final momentum swing the Hogs needed. Toney put an exclamation point on the victory with a dunk with one second remaining to keep the Hogs dancing.

Arkansas 74, Gonzaga 68 Chase Center • San Francisco, Calif. • Att.: 17,514

Ark	ansas																	
			Tot	-FG	3	-Pt				Rebou	ınds							
#	Player		FG	FGA	FG	FGA	FT	FTA	0F	DE	Tot	PF	TP	Α	TO	BLK	S	MIN
3	Trey Wade *		6	10	3	4	0	0	0	7	7	3	15	1	0	1	1	33:51
10	Jaylin Willia		5	12	2	5	3	5	1	11	12	4	15	3	0	1	0	36:06
0	Stanley Umu	ıde *	3	5	0	1	0	0	0	2	2	4	6	1	2	0	0	20:23
1	JD Notae *		9	29	2	12	1	2	2	4	6	2	21	6	5	2	3	37:38
5	Au'Diese Tor		4	8	0	1	1	3	4	3	7	2	9	0	0	0	1	39:27
20	Kamani Johr		0	1	0	0	0	0	0	0	0	2	0	0	0	0	0	3:11
4	Davonte Dav	IS	2	7	0	2	2	2	0	3	3	2	6	2	1	0	1	25:11
11	Chris Lykes		0	0	0	0	2	2	0	0	0	1	2	0	0	0	0	4:13
	TEAM				-				3	2	5				•			
I	otals		29	72	7	25	9	14	10	32	42	20	74	13	8	6	6	200
FG		1st Half	15-40 .3	75		2nd Ha	lf: 14-3	2 438			Game:	403		DEA	DBALL			
3-Pt.	FG		2-12 .167			2nd Ha					Game:				OUNDS			
F Thr			0-2.000			2nd Ha					Game:			3.0				
Gon	ızaga																	
			Tot			-Pt				Rebou								
#	Player		FG	FGA	FG	FGA	FT	FTA	0F	DE	Tot	PF	TP	A	TO	BLK	S	MIN
2	Drew Timme		9	19	0	1	7	8	3	4	7	2	25	3	5	0	0	37:13
34	Chet Holmgr		5	9	- 1	3	0	2	3	11	14	5	11	1	1	2	0	23:24
0	Julian Straw		3	9	- 1	5	5	6	1	2	3	1	12	0	0	0	0	33:10
3	Andrew Nem		2	11	- 1	3	2	2	0	7	7	1	7	3	5	0	3	40:00
45	Rasir Bolton		3	10	2	7	0	0	0	2	2	4	8	1	1	0	0	29:06
22	Anton Watso		0	2	0	0	1	2	1	7	8	1	1	0	1	1	0	17:05
10	Hunter Sallis	i	1	1	0	0	0	0	0	0	0	0	2	0	0	0	1	7:00
	TEAM								2	1	3							
	Totals		31	64	14	29	16	19	10	22	32	26	92	19	15	4	4	200
FG		1ct Half	12-34 .3!	53		2nd Ha	lf: 12-3	100			Game:	375			DEAD	RAII		
3-Pt.	FG		3-13 .23			2nd Ha					Game:				REBO			
F Thr			2-3 .667			2nd Ha					Game:				2,1	ONDS		
	•		1001												-, .			
	e by Periods		1st	2n		Tota	<u>Į</u>											
	nsas		32	42		74												
Gonz	aga .		29	39	9	68												

ARKANSAS TAKES DOWN A #1 3x in Two Years

2022:

Arkansas defeated #1 Auburn and #1 Gonzaga

- Arkansas became the first team to ever beat an AP #1 team in the regular season (vs Auburn on Feb 8) and defeat the AP #1 (overall #1 NCAA Tournament seed Gonzaga) in the NCAA Tournament (ESPN Stats).
- Also, no men's college basketball team had beaten two different No. 1 teams from the AP poll in the same season since 1992-93 when Georgia Tech beat Duke and North Carolina in the same season, until the Razorbacks added No. 1 Gonzaga to the win column alongside a victory over No. 1 Auburn from the regular season.
- With the two wins over AP #1 in 2021-22, Arkansas improved to 3-11 versus AP #1 in program history. The Hogs other victory was versus #1 North Carolina in Pine Bluff in 1984.

AUBURN GAME:

- Bud Walton Arena had never hosted the #1 team in the nation. NOTE: Barnhill Arena hosted two #1 teams, including:
- #1 Houston beat #5 Arkansas, 74-66, on Mar. 3, 1983.
- #1 UNLV beat #2 Arkansas, 112-105, on Feb. 10, 1991.
- The crowd of 20,327 was a Bud Walton Arena record at the time.

GONZAGA GAME:

- Arkansas got its first win over AP #1 in the NCAA Tournament. Previous losses to #1 came to North Carolina (2008 2nd Rd), UMass (1996 Sweet 16), UCLA (1995 NCAA Championship Game), Indiana State (1979 Elite 8) and Kentucky (1978 Final Four).
- Arkansas became the 16th #4 seed to defeat a #1 seed in the Sweet 16 and the first since Michigan State beat Virginia in 2014.

2023:

Arkansas defeated #1 seed Kansas

KANSAS GAME:

- For the second straight year, Arkansas beat a #1 seed in the NCAA Tournament. It
 was also just the Razorbacks' second win over a #1 seed (with Gonzaga the previous year).
- The last program to beat #1 seeds in back to back years was Butler in 2010 and '11.
- Arkansas was the fourth team EVER to defeat the #1 seed in their region in backto-back NCAA Tournaments, joining Duke (1988-90); UCLA (2006-07) and Butler (2010-11).
- Davonte Davis poured in 25 points, including 21 in the second half, to help erase a 12-point deficit in the second half. While Davis fouled out late, Council sealed the victory by scoring 11 of the Hogs' final 15 points, including the final five from the line.
- Arkansas was down eight at halftime. Entering the game, the Kansas Jayhawks were 47-0 all time in the NCAA Tournament when leading by at least eight points at halftime. Kansas was also 26-0 in the 2022-23 season when leading at the half.





ARKANSAS RAZORBACKS

MEMORABLE GAMES



ARKANSAS 80, No. 7 Duke 75

Nov. 29, 2023, at Fayetteville

Before the largest crown in Bud Walton Arena history (20,344) and on the 30th anniversary of the first game played in the facility, Arkansas got 21 points from Khalif Battle and a double-double from Trevon Brazile to defeat #7 Duke, 80-75, in the SEC-ACC Challenge.

Arkansas played without its leading scorer Tramon Mark, who was injured versus North Carolina in the Razorbacks' final game at the Battle 4 Atlantis. However, Battle picked up the slack by adding five rebounds and five assists. Brazile made a career-high four 3-pointers, including a key triple with 2:16 left to put the Hogs up 12, and finished with 19 points and 11 rebounds.

Duke entered the game 21st in the NCAA in field goal percentage (50.7%) but the Razorbacks held the Blue Devils to just 35.8% shooting thanks to 10 blocked shots – a career-high six from Chandler Lawson. Duke was also eighth in the NCAA in assist-to-turnover ratio, but only had 10 helpers with eight turnovers against the Hogs On the other side, Arkansas dished out 17 assists – on 26 made baskets – in the win.

The first half featured eight ties and 16 lead changes. The last lead change came on a Jeremiah Davenport 3-pointer with 24 seconds left before the break to give the Razorbacks a 33-32 halftime lead. Arkansas opened the second half with a pair of field goals and held the lead the rest of the game.


Arkansas 80, Duke 75 Bud Walton Arena • Fayetteville, Ark. • Att.: 20,344

		Tot	-FG	3.	Pt				Rebou	nds							
#	Plaver	FG	FGA	FG	FGA	FT	FTA	OF	DE	Tot	PF	TP	Α	TO	BLK	S	М
25	Mark Mitchell *	2	8	0	3	2	2	2	1	3	2	6	Ô	1	0	ŏ	18:
30	Kvle Filipowski *	9	20	ī	5	7	8	4	6	10	3	26	1	3	1	2	31:
0	Jared McCain *	1	7	1	3	2	4	3	7	10	2	5	2	0	0	2	31:
3	Jeremy Roach *	7	13	1	1	7	9	0	2	2	5	22	2	0	0	1	37:
5	Tyrese Proctor *	3	12	1	6	0	0	1	2	3	4	7	4	1	0	2	32
15	Ryan Young	0	0	0	0	1	12	0	1	1	4	1	0	1	2	0	9:
1	Caleb Foster	0	5	0	2	2	4	0	0	0	3	2	1	1	0	0	18
13	Sean Stewart	0	0	0	0	0	2	0	0	0	0	0	0	0	0	0	2:
2	Jaylen Blakes	0	0	0	0	0	0	0	0	0	0	0	0	0	0	0	2:
21	Christian Reeves	0	0	0	0	0	0	0	0	0	0	0	0	0	0	0	0:
12	TJ Power	2	2	2	2	0	0	0	1	1	1	6	0	0	0	0	13
To	TEAM otals	24	67	6	22	21	31	1	3 23	4 34	24	75	10	8	3	7	2
				Ü				"				13		٠	,	'	_
FG	1st Half: 1				2nd Hal 2nd Hal					Game: . Game: .				DBALL OUNDS			
3-Pt. F Thro					2nd Hai					Jame: . Game: .			7, 3	OUND2			
11111	ow ischiali.	13.01	'		Ziiu iia	1. 13 10	.144			Jaille	011		1, 3				
Arka	ansas																
		Tot		3-	Pt			-	Rebou								
#	Player	FG	FGA	FG	FGA	FT	FTA	0F	DE	Tot	PF	TP	A	TO	BLK	S	M
2				4	7	3	6	0		11	3				2		37
	Trevon Brazile *	6	9						11			19	0	2		0	
В	Chandler Lawson *	3	8	Ó	Ö	1	2	3	5	8	4	7	1	ī	6	1	29
8	Chandler Lawson * El Ellis *	3	8	0	0 2	1	2	3	5	8	4	7	1	1	6	1	30
8 3 4	Chandler Lawson * El Ellis * Davonte Davis *	3 3 1	8 9 3	0	0 2 1	1 3 1	2 4 2	3 0 1	5 3 2	8 3 3	4 1 0	7 9 3	1 6 2	0 2	6 1 0	1 0	30
B B	Chandler Lawson * El Ellis * Davonte Davis * Jeremiah Davenport *	3 3 1 2	8 9 3 4	0 0 0 2	0 2 1 4	1 3 1 0	2 4 2 0	3 0 1 0	5 3 2 0	8 3 3 0	4 1 0 0	7 9 3 6	1 6 2 1	1 0 2 0	6 1 0	1 0 1 0	29 30 22 15
B B	Chandler Lawson * El Ellis * Davonte Davis * Jeremiah Davenport * Khalif Battle	3 3 1 2 5	8 9 3 4 13	0 0 0 2 3	0 2 1 4 8	1 3 1 0 8	2 4 2 0 11	3 0 1 0 0	5 3 2 0 5	8 3 0 5	4 1 0 0 4	7 9 3 6 21	1 6 2 1 5	1 0 2 0 2	6 1 0 1	1 0 1 0 0	29 30 22 15 30
8 3 4	Chandler Lawson * El Ellis * Davonte Davis * Jeremiah Davenport * Khalif Battle Layden Blocker	3 3 1 2 5 3	8 9 3 4 13 3	0 0 0 2 3 0	0 2 1 4 8	1 3 1 0 8 3	2 4 2 0 11 5	3 0 1 0 0	5 3 2 0 5 3	8 3 0 5 3	4 1 0 0 4 3	7 9 3 6 21 9	1 6 2 1 5	1 0 2 0 2 4	6 1 0 1 0	1 0 1 0 0 2	29 30 22 15 30 21
8 3 4	Chandler Lawson * El Ellis * Davonte Davis * Jeremiah Davenport * Khalif Battle Layden Blocker Makhi Mitchell	3 1 2 5 3	8 9 3 4 13 3	0 0 0 2 3 0	0 2 1 4 8 0	1 3 1 0 8 3 0	2 4 2 0 11 5	3 0 1 0 0 0	5 3 2 0 5 3	8 3 0 5 3	4 1 0 0 4 3 4	7 9 3 6 21 9	1 6 2 1 5 1	1 0 2 0 2 4 0	6 1 0 1 0 0	1 0 1 0 0 2	29 30 22 15 30 21 9:
8 3 4	Chandler Lawson * El Ellis * Davonte Davis * Jeremiah Davenport * Khalif Battle Layden Blocker Makhi Mitchell Jalen Graham	3 3 1 2 5 3 0	8 9 3 4 13 3 3	0 0 0 2 3 0 0	0 2 1 4 8 0 0	1 3 1 0 8 3 0	2 4 2 0 11 5 0	3 0 1 0 0 0 0	5 3 2 0 5 3 3	8 3 0 5 3 0	4 1 0 0 4 3 4 2	7 9 3 6 21 9 6 0	1 6 2 1 5 1 1	1 0 2 0 2 4 0	6 1 0 1 0 0 0	1 0 1 0 0 2 1 1	29 30 22 15 30 21 9:
8 3 4	Chandler Lawson * El Ellis * Davonte Davis * Jeremiah Davenport * Khalif Battle Layden Blocker Makhi Mitchell Jalen Graham Baye Fall	3 1 2 5 3	8 9 3 4 13 3	0 0 0 2 3 0	0 2 1 4 8 0	1 3 1 0 8 3 0	2 4 2 0 11 5	3 0 1 0 0 0 0	5 3 2 0 5 3 3 0	8 3 0 5 3 0 1	4 1 0 0 4 3 4	7 9 3 6 21 9	1 6 2 1 5 1	1 0 2 0 2 4 0	6 1 0 1 0 0	1 0 1 0 0 2	29 30 22 15 30 21 9:
B B	Chandler Lawson * El Ellis * Davonte Davis * Jeremiah Davenport * Khalif Battle Layden Blocker Makhi Mitchell Jalen Graham	3 3 1 2 5 3 0	8 9 3 4 13 3 3	0 0 0 2 3 0 0	0 2 1 4 8 0 0	1 3 1 0 8 3 0	2 4 2 0 11 5 0	3 0 1 0 0 0 0	5 3 2 0 5 3 3	8 3 0 5 3 0	4 1 0 0 4 3 4 2	7 9 3 6 21 9 6 0	1 6 2 1 5 1 1	1 0 2 0 2 4 0	6 1 0 1 0 0 0	1 0 1 0 0 2 1 1	30 22 15 30 21 9: 2
8 3 4 24	Chandler Lawson * EI Ellis * EI Ellis * Jeremiah Davenport * Khalif Battle Layden Blocker Makhi Mitchell Jalen Graham Baye Fall TEAM Totals	3 3 1 2 5 3 0 0	8 9 3 4 13 3 3 1 0	0 0 0 2 3 0 0	0 2 1 4 8 0 0 0	1 3 1 0 8 3 0 0 0	2 4 2 0 11 5 0 0 0	3 0 1 0 0 0 0 0	5 3 2 0 5 3 3 0 0 3 35	8 3 0 5 3 0 1 3 40	4 1 0 0 4 3 4 2 0	7 9 3 6 21 9 6 0	1 6 2 1 5 1 1 0	1 0 2 0 2 4 0 0 0	6 1 0 1 0 0 0 0 0	1 0 1 0 0 2 1 1 0	29 30 22 15 30 21 9: 2
8 3 4	Chandler Lawson * El Ellis * El Ellis * El Ellis * Jeremiah Davenport * Khalif Battle Layden Blocker Makhi Mitchell Jalen Graham Baye Fall TEAM Totals 1st Half: 1	3 3 1 2 5 3 0 0 0 26 2-30 .4	8 9 3 4 13 3 1 0	0 0 0 2 3 0 0	0 2 1 4 8 0 0 0	1 3 1 0 8 3 0 0 0	2 4 2 0 11 5 0 0 0 0 30	3 0 1 0 0 0 0 0	5 3 2 0 5 3 3 0 0 3 35	8 3 0 5 3 0 1 3	4 1 0 0 4 3 4 2 0	7 9 3 6 21 9 6 0	1 6 2 1 5 1 1 0	1 0 2 0 2 4 0 0	6 1 0 1 0 0 0 0 0	1 0 1 0 0 2 1 1 0	29 30 22 15 30 21 9: 2

ARKANSAS RAZORBACKS



JOHN ADAMS 1941 - Helms - 1st CON - 2nd




TOMMY BOYER 1963 - UPI, CON - HM



RON BREWER 1977 - Helms 1978 - CON, USBWA, WA, Helms - 1st AP - 2nd BW - 3rd



RONNIE BREWER 2006 - BT - 3rd AP, Cl.com - HM



JERRY CARLTON 1961 - CON - HM 1962- CON - HM




TODD DAY 1990 - BT - 3rd 1991 - WA - 1st AP - 2nd BT, NABC, BW - 3rd 1992 - WA - 1st NABC, TSN, BW - 2nd

AP & UPI - 3rd



MARVIN DELPH 1977 - AP, TSN - HM 1978 - CON - 2nd



BILL FLYNT 1946 - Helms - 2nd



DANIEL GAFFORD 2019 - AP - HM



FRED GRIM 1958 - AP - HM



SCOTT HASTINGS 1981 - Helms - 1st 1982 - Helms - 1st



JOE JOHNSON 2001 - AP - HM



MASON JONES 2020 - AP - HM



GEORGE KOK 1946 - SN - 2nd 1948 - AP - 3rd



GENE LAMBERT 1929 - Helms - 1st



LEE MAYBERRY 1992 - AP, BT, NABC 3rd



SIDNEY MONCRIEF 1977 - AP, TSN - HM 1978 - WA - 1st UPI 2nd AP. NABC - 3rd 1979 - AP, CON, NABC, USBWA, WA, Helms - 1st TSN, UPI - 2nd



MOSES MOODY 2021 - NCAA - 2nd AP - HM



JD NOTAE 2022 - AP, TSN, NCAA, 68 - 3rd 1929 - CHM USBWA, CH - HM



TOM PICKELL



IKE POOLE 1936 - Helms - 1st CON - 2nd

ARKANSAS RAZORBACKS



BOBBY PORTIS 2015 - AP, USBWA - 2nd TSN - 3rd



CLYDE RHODEN 1960 - CON - HM




JACK ROBBINS 1938 - NEA - 3rd



ALVIN ROBERTSON 1984 - UPI- 2nd AP - 3rd



GLEN ROSE 1928 - Helms - 1st 1978 NABC **GOLDEN ANNIVERSARY AWARD**



WEAR SCHOONOVER 1930 - CHM - 2nd



1932 - CHM - 3rd 1931 - CHM - 3rd



JAMES "DOC" SEXTON MARTIN TERRY 1973 - Helms Foundation



SCOTTY THURMAN 1994 - AP - HM 1995 - BT - 3rd AP - HM



DARRELL WALKER 1983 - Helms - 1st AP, CON, UPI - 2nd



CORLISS WILLIAMSON 1994 - WA 1st AP, NABC, UPI, USBWA, BW - 2nd BT 3rd 1995 - TSN, WA, BW - 1st AP. NABC. UPI. USBWA - 2nd




CLAYTON WYNNE 1943 - Pic - 3rd

FRESHMEN ALL-AMERICANS



PATRICK BEVERLEY Cl.com - 1st BT - 2nd Rivals, CH.net - 3rd



ANTHONY BLACK



RONNIE BREWER Rivals.com - 2nd CBN - 3rd



COURTNEY FORTSON 2009 CH.net - 3rd



JOE JOHNSON



MOSES MOODY



AP - Associated Press BT - Basketball Times CON - Converse Yearbook CH.net - CollegeHoops.net Cl.com - CollegeInsider.com/Kyle Macy NEA - Newspaper Enterprises Association TSN - The Sporting News

USBWA - United States Basketball Writers Association

NABC selected only a first team until 1948;

68 - Fieldof68 com Helms - Helms Foundation


NCAA - Andy Katz/NCAA.org BW - Basketball Weekly CBN - College Basketball News CHM - College Humor Magazine NABC - National Association of Basketball Coaches Pic - Pic Magazine UPI - United Press International WA - Wooden Award CH - College Hoops Today

Note: AP (1948-Present) and UPI (1949-96) selected only a first team until 1951; Helms Foundation (1905-83) selected only a first team;


USBWA (United States Basketball Writers Association) selected a 10-player first team from 1957-83, five-player first and second teams from 1984-97 and added a third team in 1998



MARSHAWN POWELL Rivals - 3rd




SCOTTY THURMAN TSN - 1st



CORLISS WILLIAMSON TSN - 1st



SOUTHEASTERN CONFERENCE HONORS



SCOTTY THURMAN is the only player in program history to earn first team All-SEC honors three times.

ALL-S	EC	Coach	AP
2023	Ricky Council IV	2nd	2nd
	Anthony Black	2nd	-
2022	JD Notae	1st	1st
	Jaylin Williams	1st	2nd
2021	Moses Moody	1st	1st
2020	Mason Jones	1st	1st
2019	Daniel Gafford	1st	1st
2018	Jaylen Barford	1st	2nd
	Daryl Macon	2nd	1st
2017	Moses Kingsley	2nd	2nd
2016	Moses Kingsley	2nd	2nd
2015	Bobby Portis	1st	1st
	Michael Qualls	2nd	2nd
2014	Bobby Portis	2nd	-
2013	BJ Young	2nd	НМ
	Marshawn Powell	2nd	НМ
2012	BJ Young	2nd	НМ
2011	Rotnei Clarke	2nd	НМ
2010	Courtney Fortson	2nd	НМ
2009	Mike Washington	2nd	2nd
2008	Sonny Weems	1st	2nd
2007	Patrick Beverley	2nd	-
2006	Ronnie Brewer	1st	1st
	Jonathon Modica	2nd	НМ
2005	Ronnie Brewer	1st	2nd
2004	Jonathon Modica	2nd	-
2002	Jannero Pargo	3rd	3rd
2001	Joe Johnson	2nd	3rd
	Jannero Pargo	3rd	3rd
2000	Joe Johnson	3rd	2nd
1999	Derek Hood	2nd	2nd
1998	Nick Davis	2nd	1st
	Pat Bradley	2nd	2nd
1997	Pat Bradley	3rd	3rd
	Derek Hood	3rd	3rd
1995	Scotty Thurman	1st	1st
	Corliss Williamson	1st	1st
	Corey Beck	-	3rd
	Clint McDaniel	-	3rd
1994	Scotty Thurman	1st	1st

Corliss Williamson

1st

1st

1993	Scotty Thurman	1st	2nd
	Darrell Hawkins	2nd	3rd
	Corliss Williamson	2nd	-
1992	Todd Day	1st *	1st
	Lee Mayberry	1st *	1st
	Oliver Miller	-	3rd

^{*} One , 11-man team for 1992 season.

SEC ALL-FRESHMAN SELECTIONS

OLU A	LE I KLUIIMAN U
2023	Anthony Black
2021	Moses Moody
2019	Isaiah Joe
2018	Daniel Gafford
2015	Anton Beard
2014	Bobby Portis
2012	BJ Young
2010	Marshawn Powell
2009	Courtney Fortson
2007	Patrick Beverley
2005	Darian Townes [']
2004	Ronnie Brewer
	Olu Famutimi
2003	Jonathon Modica
2000	Joe Johnson
1997	Glendon Alexander
1996	Kareem Reid
1994	Darnell Robinson
1993	Scotty Thurman
	Corliss Williamson

SEC PLAYER OF THE YEAR (Coaches)

2015	Bobby Portis
1995	Corliss Williamson
1994	Corliss Williamson

SEC PLAYER OF THE YEAR (AP)

2020	Mason Jones (co)
2015	Bobby Portis
1995	Corliss Williamson
1994	Corliss Williamson

SEC NEWCOMER PLAYER OF THE YEAR (AP)

2021	Moses Moody
2007	Patrick Beverle
2000	Joe Johnson

SEC FRESHMAN OF THE YEAR (Coaches)

2021	Moses Moddy
2007	Patrick Reverley



MOSES KINGSLEY is the only Razorback to be named All-SEC twice and to the SEC All-Defensive team twice.

RAZORBACK HISTORY



MOSES MOODY, the 2021 SEC Freshman and Newcomer of the Year, is the only Razorback to earn concensus first team All-SEC honors in his rookie season.

SEC DEFENSIVE PLAYER OF THE YEAR

2007 Steven Hill

SEC ALL-DEFENSIVE TEAM

(Selectea	'in '91 and '92; and started again in '08)
2023	Davonte Davis
2022	Jaylin Williams
2019	Daniel Gafford
2017	Moses Kingsley
2016	Moses Kingsley
2011	Delvon Johnson
2008	Steven Hill
1992	Lee Mayberry

SEC SIXTH MAN OF THE YEAR

2021 JD Notae2006 Eric Ferguson

SEC PRESEASON PLAYER OF THE YEAR

2016	Moses Kingsle
2005	Ronnie Brewer
2001	Joe Johnson

SEC PLAYERS OF THE WEEK

JEG PL	ATERS OF THE WEEK	
2023-24	Trevon Brazile	Dec. 4
	Keyon Menifield Jr.	Jan. 1
	Khalif Battle	Feb. 26
2022-23	Ricky Council IV	Dec. 5
2021-22	Jaylin Williams	Jan. 24
	Jaylin Williams	Feb. 21
	Jd Notae ^	Feb.28
2019-20	Mason Jones #	Nov. 11
	Mason Jones #	Dec. 16
	Isaiah Joe	Dec. 30
	Mason Jones #	Feb. 3
	Mason Jones #	Mar. 2
2018-19	Daniel Gafford	Nov. 19
	Isaiah Joe *	Dec. 3
	Daniel Gafford	Mar. 11
2014718	Daryl Macon	Dec. 18
	Daryl Macon	Jan. 1
	Daryl Macon	Jan. 29
2016-17	Daryl Macon	Feb. 20

ARKANSAS RAZORBACKS

SOUTHEASTERN CONFERENCE HONORS



BOBBY PORTIS became the first player in program history with 1,000 points and 500 rebounds as a sophomore. He was consensus SEC Playeyr of the Year and USBWA District Player of the Year in 2015.

2015-16	Anthion Bell	Jan. 11
	Moses Kingsley	Feb. 1
2014-15	Michael Qualls	Dec. 1
	Bobby Portis	Jan. 12
	Bobby Portis	Feb. 16
2012-13	BJ Young	Dec. 31
	Marshawn Powell	Feb. 18
2010-11	Rotnei Clarke	Jan. 31
	Rotnei Clarke	Feb. 28
2009-10	Rotnei Clarke	Nov. 16
	Courtney Fortson	Feb. 8
2008-09	Michael Washington	Nov. 17
	Courtney Fortson *	Dec. 15
	Michael Washington	Jan. 5
2007-08	Sonny Weems	Feb. 4
2006-07	Gary Ervin	Jan. 8
	Gary Erwin	Mar. 5
2005-06	Jonathon Modica	Feb. 6
2004-05	Jonathon Modica	Feb. 14
2001-02	Jannero Pargo	Dec. 23
	Jannero Pargo	Jan. 28
2000-01	Jannero Pargo	Jan. 22
1997-98	Kareem Reid	Dec. 15
1994-95	Corliss Williamson	Feb. 13
	Scotty Thurman	Feb. 20
1993-94	Scotty Thurman	Feb. 7
	Scotty Thurman	Feb. 21
	Corliss Williamson	Feb. 28
1991-92	Todd Day	Jan. 13
	Todd Day	Mar. 2

^{* -} won Player of the Week as a Freshman

SEC FRESHMAN POW (Beginning in 2007)

SEC FRES	SHMAN POW (Beginning in 2	(100
2022-23	Anthony Black ^ 11/22	Nov. 28
	Nick Smith Jr. ^	Dec. 12
	Nick Smith Jr.	Feb. 27
2020-21	Moses Moody	Dec. 7
	Moses Moody	Mar. 1
	Moses Moody	Mar. 8
2017-18	Daniel Gafford	Dec. 11
	Daniel Gafford	Jan. 22
	Daniel Gafford	Feb. 19
2014-15	Anton Beard	Feb. 23
2012-13	Bobby Portis	Dec. 9
	Bobby Portis	Jan. 6
	Bobby Portis	Feb. 10

2011-12	BJ Young	Jan. 9
2009-10	Marshawn Powell	Feb. 1
2008-09	Courtney Fortson	Dec. 22
2006-07	Patrick Beverley	Nov. 13
	Patrick Beverley	Nov. 27
	Patrick Beverley	Feb. 19
^ - Also named National Freshman of the Week		

SEC COMMUNITY SERVICE TEAM

Lawson Blake

Derrian Ford JD Notae

2023

2022

ob motac
Moses Moody
Adrio Bailey
Adrio Bailey
Trey Thompson
Moses Kingsley
Keaton Miles
Moses Kingsley
Kikko Haydar
Kikko Haydar
Michael Sanchez
Marcus Britt
Rotnei Clarke
Michael Sanchez
Darian Townes
Sean McCurdy
Dontell Jefferson
Steven Hill
Billy Pharis
Blake Eddins
Blake Eddins
Brandon Davis
Brandon Davis
Pat Bradley

SEC WINTER ACADEMIC HONOR ROLL

JLU	MINIEN ACADEMIC HONON NOLE
	(1st = First-Year SEC Academic Honor Roll)
2023	Cade Arbogast • Lawson Blake
2023	Cade Arbogast • Lawson Blake
	Davonte Davis • Barry Dunning (1st)
	Derrian Ford (1st)
2022	Davonte Davis • Jaylin Williams
	Lawson Blake (1st) • Chance Moore (1st)



JAYLIN WILLIAMS was named All-SEC and selected to the SEC All-Defensive team. He led the NCAA by taking 54 charges in 2021-22 while grabbing 16 double-doubles and ranking second in the SEC in rebounding.



MASON JONES led the SEC in scoring in 2019-20 and was named consensus first team All-SEC, the AP SEC co-Player of the Year. He also earned SEC Player of the Week honors four times that season, being just 1 of 3 SEC players to ever do so.

tillies ti	iat season, being just 1 of 3 SEC players to ever ut
2021	Abayomi Iyiola • Emeka Obukwelu Desi Sills • Connor Vanover
	Davonte Davis (1st) • Bryson Morehead (1st)
	Khalen Robinson (1st) • Jaylin Williams (1st)
2020	Ty Stevens
	Abayomi Iyiola (1st) • Jimmy Whitt Jr. (1st)
	Connor Vanover (1st)
2019	Jonathan Holmes • Gabe Osabuohien
2018	Trey Thompson
2017	Robert Glasper (1st) • Jonathan Holmes (1st)
	Moses Kingsley • Manuale Watkins
2016	Anthlon Bell • Moses Kingsley
	Trey Thompson, • Manuale Watkins
	Lorenzo Jenkins (1st) • Dustin Thomas (1st)
	Jimmy Whitt Jr. (1st)
2015	Nick Babb • Dusty Hannahs,
	Moses Kingsley • Bobby Portis
	Trey Thompson • Manuale Watkins
2014	Kikko Haydar • Moses Kingsley (1st)
	Bobby Portis (1st) • Manuale Watkins (1st)
2013	Kikko Haydar • Charlie Henderson (1st)
2012	Kikko Haydar • Rickey Scott
2011	Kikko Haydar (1st) • Jeff Peterson (1st)
	Rickey Scott (1st)
2010	Stephen Cox
2009	Stephen Cox • John Paul Noland (1st)
	Michael Sanchez (1st)
2008	Stephen Cox (1st) • Steven Hill
2007	Sean McCurdy
2006	Preston Cranford • Steven Hill
	Sean McCurdy (1st)
2005	Preston Cranford • Steven Hill (1st)
2004	Preston Cranford (1st) • Billy Pharis (1st)
2003	Eric Ferguson (1st)
2001	Dionisio Gomez
1999	Lance Keeling
1995	Scotty Thurman
1994	John Engskov (1st) • Dwight Stewart
	C 11 T1

Scotty Thurman

^{# - 1} of 3 SEC to be 4-time honoree in a season

^{^ -} Also named National Player of the Week

ARKANSAS RAZORBACKS SOUTHWEST CONFERENCE HONORS



The honors below are from available records

PLAYER OF THE YEAR

1991	Todd Day (AP)
	Oliver Miller (Coaches)
1990	Lee Mayberry (co)
1979	Sidney Moncrief
1978	Ron Brewer
1973	Martin Terry
	•

DEFENSIVE PLAYER OF THE YEAR

1989 Keith Wilson

NEWCOMER OF THE YEAR

1989 Todd Day

ALL-NEWCOMER TEAM

1989 Todd Day, Lenzie Howell Lee Mayberry

TOURNAMENT MVP

1991	Oliver Miller
1990	Todd Day
1989	Lenzie Howell
1985	Joe Kleine
1982	Alvin Robertson
1979	Sidney Moncrief
1977	Ron Brewer

ALL DECADE TEAM


Joe Kleine (1980's) Alvin Robertson (1980's)

A11-SWC (Note: Only 1st Team Honors Were Awarded)

1991	Todd Day Lee Mayberry Oliver Miller	1961	Jerry Carlton Clyde Rhoden Pat Foster	1936	Elwin Gilliland Jim Lee Howell Ike Poole
1990	Todd Day	1960	Clyde Rhoden	1935	Taft Moody
1770	Lee Mayberry	1958	Fred Grim	1755	Ike Poole
1989	Keith Wilson	1956	Jerald Barnett	1934	Taft Moody
1988	Ron Huery	., .,	Manuel Whitley	1933	Tom Murphy
1985	Joe Kleine	1951	D.L. Miller	1932	Tom Murphy
1984	Joe Kleine	1950	Jim Cathcart		James "Doc" Sexton
	Alvin Robertson	1949	Kenneth Kearns	1931	Milan Creighton
1983	Darrell Walker	1948	George Kok	1930	Wear Schoonover
1982	Scott Hastings	1947	Alvin Williams		Milan Creighton
1981	Scott Hastings	1946	George Kok		Roy Prewitt
1980	Scott Hastings	1945	George Kok	1929	Tom Pickell
1979	Sidney Moncrief	1944	Deno Nichols		Gene Lambert Sr.
1978	Ron Brewer		Billy Flynt		Wear Schoonover
	Marvin Delph	1943	Gordon Carpenter	1928	Glen Rose
	Sidney Moncrief		Clayton Wynne		Tom Pickell
1977	Ron Brewer	1942	R.C. Pitts		Gene Lambert Sr.
	Marvin Delph	1941	Johnny Adams		Wear Schoonover
	Sidney Moncrief		John Frieberger	1927	Glen Rose
1975	Kent Allison		Howard Hickey		Harold Steele
	Robert Birden	1940	Howard Hickey		Tom Pickell
1974	Dean Tolson	1939	Johnny Adams	1926	Rolla Adams
1973	Martin Terry	1938	Don Lockard		Elbert Pickell
1972	Martin Terry		Jack Robbins		Glen Rose
1963	Tommy Boyer	1937	Don Lockard		Curtis Parker
1962	Jerry Carlton		Jack Robbins	1925	Rolla Adams
	Tommy Boyer				







JOE KLEINE, 1984 and 1985 All-SWC.



NATIONAL ASSOCIATION OF BASKETBALL COACHES

	NAL ASSOCIATION	OF BAS
	C) ALL-DISTRICT	
2023	Anthony Black	2nd
2022	JD Notae	2nd
	Jaylin Williams	2nd
2021	Moses Moody	1st
2020	Mason Jones	1st
2019	Daniel Gafford	2nd
2018	Jaylen Barford	1st
	Daryl Macon	2nd
2017	Moses Kingsley	2nd
2015	Bobby Portis	1st
	Michael Qualls	2nd
2013	Marshawn Powell	2nd
2009	Michael Washington	2nd
2008	Sonny Weems	2nd
2007	Patrick Beverley	2nd
2006	Ronnie Brewer	1st
2005	Ronnie Brewer	1st
2002	Jannero Pargo	1st
2001	Joe Johnson	1st
1999	Derek Hood	2nd
	Kareem Reid	2nd
1998	Kareem Reid	2nd
1997	Kareem Reid	2nd
1995	Corliss Williamson	1st
	Scotty Thurman	2nd
1994	Scotty Thurman	1st
	Corliss Williamson	1st
1993	Scotty Thurman	2nd
1992	Todd Day	1st
	Lee Mayberry	2nd
	Oliver Miller	2nd
1991	Todd Day	1st
	Lee Mayberry	1st
	Oliver Miller	1st
1990	Todd Day	1st
	Lenzie Howell	1st
	Lee Mayberry	1st
	Oliver Miller	1st
1988	Andrew Lang	1st
1985	Charles Ballentine	1st
	Joe Kleine	1st
1984	Alvin Robertson	1st
1000	Joe Kleine	2nd
1983	Darrell Walker	1st
1982	Scott Hastings	1st
1981	Scott Hastings	1st
1000	U.S. Reed	1st
1980	U.S. Reed	1st
1070	Scott Hastings	2nd
1979	Sidney Moncrief	1st
1978	Ron Brewer	1st
	Marvin Delph	1st
1077	Sidney Moncrief	1st
1977	Ron Brewer	1st
	Marvin Delph	1st
1077	Sidney Moncrief	1st
1976	Marvin Delph	3rd
1075	Daryll Saulsberry	3rd
1975	Kent Allison	1st
1071	Rickey Medlock	3rd
1974	Dean Tolson	2nd
1973	Martin Terry	1st
1070	Dean Tolson	3rd
1972	Martin Terry	3rd
1968	James Eldridge	3rd
1967	Tommy Rowland	2nd
1966	Ricky Sugg	2nd
1965	Ricky Sugg	3rd
1964	Jim Magness	2nd
1963	Tommy Boyer	2nd
1962	Jerry Carlton	1st
1070	Tommy Boyer	2nd
1960	Clyde Rhoden	1st

ARKANSAS RAZORBACKS

DISTRICT/REGION HONORS

958	Fred Grim	1st
957	Terry Day	
956	Jerald Bárnett	
955	Buddy Smith	
954	Jerald Barnett	
953	Gene Lambert	
950	Robert Ambler	
	James Cathcart	

UNITED STATES BASKETBALL WRITERS ASSOCIATION (USBWA) ALL-DISTRICT VII

2023	Ricky Council IV
2022	JD Notae
2021	Jaylin Williams
2021 2020	Moses Moody Isaiah Joe
2020	Mason Jones
2019	Daniel Gafford
2019	Isaiah Joe
2018	Jaylen Barford
2010	Daryl Macon
2017	Moses Kingsley
2016	Moses Kingsley
2015	Bobby Portis
2010	Michael Qualls
2014	Bobby Portis
2013	Marshawn Powell
	BJ Young
2012	BJ Young
2011	Rotnei Cĺarke
2010	Rotnei Clarke
2009	Michael Washington
2008	Sonny Weems
2007	Patrick Beverley
2006	Ronnie Brewer
2005	Ronnie Brewer
2004	Jonathon Modica

USBWA DISTRICT PLAYER OF THE YEAR

2022 JD Notae 2015 Bobby Portis



JD NOTAE was a third team All-America and joined Bobby Portis as the school's only USBWA District Players of the Year.



TOURNEY HONORS / SEC LEGENDS / TEAM USA

NCAA ALL-TOURNEY

FINAL FOUR ALL-TOURNAMENT TEAM


Final Four All-Tournament teams started in 1952 Clint McDaniel Corliss Williamson 1994 Corliss Williamson - MVP

Corey Beck Scotty Thurman

1978 Ron Brewer

NOAA TOUDNAMENT ALL DECIONAL

NCAA	I TOURNAMENT ALL-REGIO	NAL
2022	JD Notae	West
	Jaylin Williams	West
2021	Jalen Tate	South
1995	Corliss Williamson - MVP	Midwest
	Scotty Thurman	Midwest
1994	Clint McDaniel	Midwest
	Scotty Thurman	Midwest
	Corliss Williamson	Midwest
1990	Lenzie Howell - MVP	Midwest
	Lee Mayberry	Midwest
	Oliver Miller	Midwest
1991	Todd Day	Midwest
	Oliver Miller	Midwest
1983	Darrell Walker	Mideast
1979	Sidney Moncrief	Midwest
	Steve Schall	Midwest
1978	Ron Brewer - MVP	West
	Marvin Delph	West
	Sidney Moncrief	West



LENZIE HOWELL scored 25 points in the Sweet 16 win over North Carolina and 21 points in the Elite 8 win over Texas to earn MVP honors of the 1990 Midwest Regional.

SEC ALL-TOURNEY

SEC TOURNAMENT

Daryl Macon 2017 2015 Michael Qualls 2008 Charles Thomas **Darian Townes** 2007 Sonny Weems Joe Johnson 2001 Brandon Dean - MVP 2000 Joe Johnson 1999 Derek Hood Kareem Reid 1995 Scotty Thurman Corliss Williamson 1994 Corliss Williamson

Todd Day

1992

SEC LEGENDS

2023	Nick Davis
2020	Derek Hood (honored in 2024)
2019	Corey Beck
2018	Jonathan Modica
2017	Oliver Miller
2016	Pat Bradley
2015	Darrell Walker
2014	Clint McDaniel
2013	Jerry Carlton
2012	Nolan Richardson
2011	George Kok
2010	Jim Counce
2009	Scotty Thurman
2008	Corliss Williamson
2007	U.S. Reed
2006	Marvin Delph
2005	Scott Hastings
2004	Todd Day

Lee Mayberry

Tommy Boyer

Ron Brewer

Joe Kleine

2003

2002

2001

2000

1999



BRANDON DEAN was the 2000 SEC Tournament MVP. He scored 20 in the semifinals and 22 in the championship.

RAZORBACK HISTORY

TEAM USA

OLYMPIANS

1984 Joe Kleine (Gold) Alvin Robertson (Gold) 1948 R.C. Pitts (Gold)

TEAM USA

Corey Beck 1997 Tournament of Americas (Gold) 1994 Goodwill Games (Bronze)

2007 U19 (Silver) Patrick Beverley

2022 U18 (Gold) Anthony Black

2022 Nike Hoop Summit (1-0) Ronnie Brewer 2009 Men's National Team (Exhib.)

1990 World Cup (Bronze) Todd Day 1990 Goodwill Games (Silver)

Marvin Delph 1978 World Cup (5th)

2024 Nike Hoop Summit (1-0) Boogie Fland 2023 Jr. National Team-OMC (N/A) 2023 Jr. National Team-AMC (N/A)

2022 U17 (Gold) 2021 JNT-AMC (N/A)

2024-25 AmeriCup Qualifying W1 (1-1) **Dusty Hannahs**

2021-23 World Cup Qualifying (1-1)

Scott Hastings 1979 U19 (Gold)

1979 US Olympic Festival-South (Gold)

1987 U19 (Silver) Ron Huery

2021-23 World Cup Qqualifying W2 (2-0) Joe Johnson

2020-21 FiBA AmeriCup Qualifying W3 (2-0) 2006 World Cup C (Bronze) 2006 Senior National Team (5-0) 2006-08 Senior National Team (N/A)

2000 U20 (Silver)

1999 Hike Hoop Summit (1-0)

1984 Olympics (Gold) 1982 World Cup (Silver)

2023 Jr. National Team-AMC (N/A) Karter Knox

2022 U17 (Gold)

2022 Jr. National Team-AMC (N/A) Lee Mayberry 1990 World Cup (Bronze) 1990 Goodwill Games (Silver)

1978 World Invitational Tourney (Gold) Sidney Moncrief 1977 World University Games (Gold)

R.C. Pitts 1948 Olympics (Gold) 2023 World Cup (4th)

Bobby Portis 2023 Men's National Team (5-0)

1979 World Univesity Games (Gold) U.S. Reed

1984 Olympics (Gold) Alvin Robertson

Nick Smith Jr. 2022 Nike Hoops Summit (1-0) 1994 Goodwill Games (Bronze) Scotty Thurman 1993 US Olympic Festival-South (Bronze)

Connor Vanover 2015 U16 (Gold) Corliss Williamson 1993 U21 (Gold)

1993 U20 (Silver)

* - qualifying team

Joe Kleine



ALL-DISTRICT/REGION / COACH HONORS / HALL OF FAME

NABC ALL-STARS

NABC ALL-STAR GAME PARTICIPANTS

2022 Stanley Umude 2017 Moses Kingsley 1993 Darrell Hawkins 1992 Lee Mayberry 1991 Ron Huery 1988 Andrew Lang 1984 Alvin Robertson 1983 Darrell Walker 1982 Scott Hastings Sidney Moncrief 1979



NAISMITH MEMORIAL BASKETBALL HALL OF FAME

2014 Nolan Richardson 2015 John Calipari 2019 Sidney Moncrief 2020 Eddie Sutton



NATIONAL COLLEGIATE BASKETBALL HALL OF FAME

2008 Nolan Richardson 2011 Eddie Sutton 2018 Sidney Moncrief



NATIONAL

1995 Nolan Richardson - USBWA Most Courageous Award

1994 Nolan Richardson - NABC, Naismith, Chevrolet/CBS, Atlanta Tipoff Club,

1990 Nolan Richardson - Association of Black Coaches

1978 Eddie Sutton - AP, UPI

1977 Eddie Sutton - USBWA Henry Iba Award

NABC DISTRICT 9

1994 Nolan Richardson
1991 Nolan Richardson
1990 Nolan Richardson
1978 Eddie Sutton
1977 Eddie Sutton

CONFERENCE

1998 (SEC) Nolan Richardson - Coaches &

Birmingham Tipoff Club

1991 (SWC) Nolan Richardson 1990 (SWC) Nolan Richardson 1989 (SWC) Nolan Richardson 1981 (SWC) Eddie Sutton 1979 (SWC) Eddie Sutton 1977 (SWC) Eddie Sutton 1975 (SWC) Eddie Sutton









	A	
Abron, Devonta	2012	Seagoville, Texas
Adams, Elmo	1950	Beebe, Ark.
Adams, Johnny	1939, 40, 41	Beebe, Ark.
Adams, Marvin	1952, 53, 54	Caddo, Okla.
Adams, O'Neal	1940, 41, 42	Beebe, Ark.
Adams, Robert	1948, 1950	Mulberry, Ark.
Adams, Rolla	1924, 25, 26	
Adebayo, Sunday	1998	Benin City, Nigeria
Alexander, Glendon	1997	Carrolton, Texas
Allison, Kent	1975	South Bend, Ind.
Ambler, Robert	1949, 50 ,51	Texarkana, Ark.
Anderson, Bobby	1961, 62	Pine Bluff, Ark.
Arbogast, Cade	2022, 23, 24	Concord, Calif.
Ayers, James	1926	Dierks, Ark

Ayers, James	1926	DIEFKS, AFK
	В	
Babb, Nick	2015	Arlington, Texas
Bailey, Adrio	2017, 18, 19, 20	Clarence, La
Bailey, Alvin	1979	West Helena, Ark
Baker, Carl	2000, 01, 02, 03	Palestine, Ark
Baker, Shawn	1987, 88	Tulsa, Okla
Balentine, Charles	1982, 83, 84, 85	Newport, Ark
Bane, Jim	1963, 64	Branson, Mo
Barford, Jaylen	2017, 18	Jackson, Tenn
Barnes, Alton	1970	Pine Bluff, Ark
Barnett, Jerald	1954, 55, 56	Harrison, Ark
Bass, Jody	1972, 73	Denton, Texas
Bates, Steve	1978	Fort Wayne, Ind
Battle, Khalif	2024	Hillside, N.J.
Beall, Elstner	1933	
Beard, Anton	2015, 16, 17, 18	N. Little Rock, Ark
Beck, Corey	1993, 94, 95	Memphis, Tenn
Bedford, Darryl	1983, 84	Smyrna, Ga
Bell, Anthlon	2013, 14, 15, 16	Memphis, Tenn
Bell, Jamario	2020	Junction City, Ark
Bennett, Chris	1976, 78	Little Rock, Ark
Benton, James	1937, 38	Fordyce, Ark
Beverley, Patrick	2007, 08	Chicago, III
Biggers, Ray	1992, 93, 94	Houston, Texas
Biley, Ken	1991, 92, 93, 94	Pine Bluff, Ark
Birden, Robert	1974, 75, 76	Pine Bluff, Ark
Blackburn, Clifford	1924	Danville, Ark
Black, Anthony	2023	Duncanville, Texas
Blackmon, Jamar	2003, 04	Little Rock, Ark
Blake, Lawson	2022, 23, 24	Fayetteville, Ark
Blasingame, John	1960, 61	Monette, Ark
Blocker, Layden	2024	Little Rock, Ark
Borgsmiller, John	1950	·
Boss, Ora Lee	1958, 59	Green Forest, Ark
Bowers, Arlyn	1989, 90, 91	Menphis, Tenn
Box, Larry	1972	Leachville, Ark
Boyer, Tommy	1961, 62, 63	Fort Smith, Ark
Bradley, A.B.	1942, 43	Clinton, Ark
Bradley, Pat	1996, 97, 98, 99	Everett, Mass
Brady, Harold	1937, 38	Everett, mass
Brannon, Robert	1983	Columbia, S.C
Brasfield, Travis	1932, 33, 34	columbia, s.c
Brazile, Trevon	2023, 24	Springfield, Mo

Brewer, Ron	1976, 77, 78	Fort Smith, Ark.
Brewer, Ronnie	2004, 05, 06	Fayetteville, Ark.
Briggs, E.J.	1940	
Britt, Marcus	2008, 09, 10, 11	Madison, Ark.
Britt, Maurice	1939	Lonoke, Ark.
Brodie, Frank	1936, 37	
Brown, Mike	1972	White Hall, Ark.
Brown, Tony	1979, 80, 81, 82	Chicago, III.
Bryant, Gerald	1951	Many, La.
Bryant, Glenn	2010, 11	Detroit, Mich.
Buckner, Ray	1975, 76, 77	Pine Bluff, Ark.
Burk, Houston	1925, 26, 27	
Butler, Walter "Pete"	1955, 56	Jefferson City, Mo.
Byles, Tony	1946, 47	Robeline, La.

	C	
Campbell, Doug	1972, 73	Lyons, Kan.
Campbell, Johnny	1947, 48	Harrison, Ark.
Carlton, Jerry	1960, 61, 62	Sheridan, Ark.
Carpenter, Gordon	1941,42, 43	
Carpenter, Jay	1957, 58, 59	Jefferson City, Mo.
Carpenter, Mike	1986	Knoxville, Tenn.
Carter, Alan	1943	
Cathcart, James	1948, 49, 50	
Chambers, Lendon	1939	
Chaney, Reggie	2019, 20	Tulsa, Okla.
Clark, Andre	2009	N. Little Rock, Ark.
Clark, Carter	2001	Springfield, Mo.
Clarke, Coty	2013, 14	Birmingham, Ala.
Clarke, Rotnei	2009, 10, 11	Verdigris, Okla.
Cleveland, T.J.	1999, 2000, 01, 02	2 Birmingham, Ala.
Clifton, Gus	1932	
Coffman, M.B. "Skippy"	1962, 63	Little Rock, Ark.
Coleman, Paul	1948, 49	
Cone, Benton	1967, 68, 69	Wilmot, Ark.
Cook, Arlando	2017, 18	St. Louis, Mo.
Cook, Orval	1964, 65, 66	Cleveland, Okla.
Copeland, Jody	1945	
Corzine, Corky	1976	Florissant, Mo.
Counce, Jim	1975, 76, 77, 78	Memphis, Tenn.
Cox, Stephen	2008, 09, 10	Jonesboro, Ark.
Craft, Rege	1979	Garden City, Kan.
Crane, Jay	1984, 85, 86	Ft. Worth, Texas
Cranford, Preston	2004, 06, 07	Heber Springs, Ark.
Crawford, Roger	1993, 94	Birmingham, Ala.
Credit, Mario	1987, 88, 89, 90	Kansas City, Kan.
Creighton, Milan	1929, 30, 31	Gothenberg, Neb.
Crockett, James	1978, 79	West Helena, Ark.
Council IV, Ricky	2023	Durham, N.C.
Cutts, Willie	1983	Fort Worth, Texas
Cylla, Jeantal	2020	Lake Worth, Fla.

	D	
Davenport, Jeremiah	2024	Cincinnati, Ohio
Davis, Brandon	1998, 99, 2000, 01	Camden, Ark.
Davis, Davonte	2021, 22, 23, 24	Jacksonville, Ark.
Davis, Kendrick	2003, 04	Houston, Texas
Davis, Nick	1996, 97, 98	Columbia, S.C.
Davis, Shawn	1989, 90, 91, 92	Maud, Texas

RAZORBACK HISTORY

Day, Terry	1955, 56, 57	Magnolia, Ark
Day, Todd	1989, 90, 91, 92	Memphis, Tenn.
Dean, Brandon	1999, 2000, 01, 02	Monroe, La.
DeBose, Keenan	1983, 84	Killeen, Texas
Delph, Marvin	1975, 76, 77, 78	Conway, Ark.
Dickson, Joe	1955, 56, 57	Little Rock, Ark.
Dillard, Alex	1994, 95	Bassemer, Ala.
Donaldson, John	1938	
Dunn, Wayne	1956, 57, 58	Hampton, Ark.
Dunning Jr., Barry	2023	Mobile, Ala.
Durham, Jabril	2015, 16	
Dykes, Jimmy	1982, 83, 84	Fayetteville, Ark.

	Ξ	
Eddins, Blake	2000, 01, 02, 03	Montgomery, Ala
Eidson, Harold	1929	Centerville, Ark
Eldridge, James	1968, 69, 70	Green Forest, Ark
Elkins, Orval	1952, 53, 54	Minden, La
Ellis, El	2024	Durham, N.C
Embery-Simpson, Keyshawn	2019	Midwest City, Okla
Engskov, John	1994, 95, 96	Berryville, Ark
Ervin, Gary	2007, 08	Brooklyn, N.Y

	F	
Fall, Baye	2024	Dakar, Senegal
Famutimi, Olu	2004, 05	Flint, Mich.
Farmer, Jemal	2010, 11	Chicago, III.
Ferguson, Eric	2003, 04, 05, 06	Long Island, N.Y.
Fletcher, Clyde	1991, 92	Memphis, Tenn.
Flynt, Bill	1944, 45, 46	Lonoke, Ark.
Ford, Derrian	2023	Magnolia, Ark
Fortson, Courtney	2009, 10	Montgomery, Ala.
Foster, Pat	1959, 60, 61	Emerson, Ark.
Freeman, Allie	1985, 86, 87, 88	Little Rock, Ark.
Freeman, Wally	1966, 67	Sheridan, Ark.
Frieberger, John	1939, 40, 41	Point, Texas
Friess, Brad	1979, 80, 81, 82	Austin, Texas
Fulton, John	1935	Malvern, Ark

	G	
Gafford, Daniel	2018, 2019	El Dorado, Ark.
Gammill, Gerald	1939, 40	
Garner, Ronnie	1959, 60, 61	Hot Springs, Ark.
Gehring, Ken	1977	Akron, Ohio
Gibson, Ray	1931, 32, 33	Prairie Grove, Ark.
Gilbert, Jason	1999	Mountain View, Ark.
Gilliland, Elwin	1935, 36, 37	Beebe, Ark.
Gipson, Teddy	1999, 2000, 01, 02	Farmerville, La.
Gomez, Dionisio	2000, 01, 02, 03	Fayetteville, Ark.
Graham, Jalen	2023.24	Phoenix, Ariz.
Green, Steve	1997	Monticello, Ark.
Grim, Fred	1956, 57, 58	Green Forest, Ark.
Grindle, LaVerne	1959, 60	Overton, Texas
Grisham, Larry	1957, 58	Jonesboro, Ark.
Grisham, Larry	1969	White Hall, Ark.
Guess, Charles	1965, 66	
Gulley III, Fred	2013, 14	Fayetteville, Ark.

ARKANSAS RAZORBACKS

	Н	
Hagood, Leslie	1938	
Haizlip, Ralph	1927, 28	Hot Springs, Ark
Hale, Arthur	1927, 28, 29	Fayetteville, Ark
Hale, Harrison, Jr.	1930	Fayetteville, Ark
Hall, Antwon	1996	Chicago, III
Hall, Darious	2018	Little Rock, Ark
Hamilton, Ray	1936, 37, 38	Lonoke, Ark
Hankins, Justin	1999	Elkins. Ark
Hankins, Zane	1958, 59	Newport, Ark
Hannahs, Dusty	2016, 17	Little Rock, Ark
Harris, Alandise	•	Little Rock, Ark
•	2014, 15	•
Harris, Denijay	2024	Columbus, Miss
Harris, Jalen	2019, 20	Wilson, N.C
Hastings, Scott	1979, 80, 81, 82	Independence, Kan
Hawkins, Darrell	1989, 90, 92, 93	Prairie View, Texas
Haydar, Kikko	2011, 12, 13, 14	Fayetteville, Ark
Hays, Dennie	1936	
Hazen, Brachen	2017	Columbia City, Ind
Heider, Joel	1971, 72	Kansas City, Kan
Henderson, Charlie	2013	Columbia, Mo
Henderson, Ethan	2019, 20, 21	Little Rock, Ark
Henderson, Jethro	1930	Hot Springs, Ark
Henry, Jason	2009	West Memphis, Ark
Hess, Jack	1950, 51	Verden, Okla
Hester, Bill (Toar)	1951	Hall Summitt, La
Hickey, Howard	1939, 40, 41	Clarksville, Ark
Hill, Steven	2005, 06, 07, 08	Branson, Mo
Hilliard, Keith	1980	Memphis, Tenn
Hogue, Larry	1962, 63, 64 No	orth Little Rock, Ark
Holmes, Jonathan	2017, 18, 19	Columbia, III
Holt, Ken	1929, 30, 31	
Honea, Robert	1942	
Honea, Elmer	1935	Fayetteville, Ark
Hood, Derek	1996, 97, 98, 99	Kansas City, Mo
Horrell, Scott	1980	Marmaduke, Ark
Horsell, J.L.	1934, 35, 36	
Horst, Howard	1928	
Horton, Clifford	1947, 48	Marshall, Ark
Howell, Jim Lee	1934, 35, 36	Lonoke, Ark
Howell, Lenzie	1989, 90	Dallas, Texas
Hudspeth, Gerald	1949, 50	St. Joe, Ark
Huery, Ron	1987, 88, 90, 91	Memphis, Tenn
Hunter, Vincent	2004, 06, 07, 08	Little Rock, Ark
Hurd, Anthony	1987	Kansas City, Mo
Hutchison, Kenny	1985, 86, 87	New York, N.Y
Hutchison, Renny	1705, 00, 01	New TOTK, N.I
Irvin, Byron	1985, 86	Chicago, III
lyiola, Abayomi	2021	Atlanta, Ga
	J_	
Jackson, Vance	2021	Pasadena, Calif
Jay, Jim	1963, 64	Lincoln, Ark
Jefferies, Chris	1999	Fresno, Calif

	J	
Jackson, Vance	2021	Pasadena, Calif.
Jay, Jim	1963, 64	Lincoln, Ark.
Jefferies, Chris	1999	Fresno, Calif.
Jefferson, Dontell	2005, 06	Lithonia, Ga.
Jelks, J.L.	1931 32, 33	Jonesboro, Ark.
Jenkins, Lorenzo	2016	Naples, Fla.
Jennings, Jason	1998, 99	Bald Knob, Ark.

Joe, Isaiah	2019, 20	Fort Smith, Ark.
Johnson, Delvon	2010, 11	Chicago, III.
Johnson, Joe	2000, 01	Little Rock, Ark.
Johnson, Kamani	2022, 23	Brooklyn, N.Y.
Joliff, Charles	1944, 45, 46	Manila, Ark.
Jones, Ben	1943, 44	Watlenson, Ark.
Jones, C.J.	2017, 18	Birmingham, Ala.
Jones, Loyd	1960	Lincoln, Ark.
Jones, Mason	2019, 20	Desoto, Texas
Jones, Matt	2002, 04	Fort Smith, Ark.
Jones, Michael	2002, 03, 04, 05	Little Rock, Ark.
Jordan, Berry	2002	Jacksonville, Fla.

	K	
Kays, Paul	1928	Fayetteville, Ark
Kearns, Kenneth	1945, 46, 48	
Kearns, Walter	1951, 52, 53	Denton, Texas
Keeling, Lance	1997, 99	St. Joe, Ark
Keeter, Danny	1969, 70	Mountain Home, Ark
Kelly, Carey	1980, 81, 82, 83	Canton, Miss
Kendall, Bruce	1931, 32, 33	Berryville, Ark
Kimbrell, Jacky	1967, 68, 69	Turrell, Ark
King, Cyrus	1924, 25	Stuttgart, Ark
Kingsley, Moses	2014, 15, 16, 17	Abuja, Nigeria
Kissee, Jim	1964, 65	Marshfield, Mo
Kitchen, Robert	1983, 84 Mus	kegon Heights, Mich
Kleine, Joe	1983, 84, 85	Slater, Mo
Kok, George	1945, 46, 47, 48	Grand Rapids, Mich.
Kouassi, Willy	2016	Abidjan, Ivory Coast
Kretschmar, Joe	1956	Jefferson City, Mo.

Lambert, Eugene, Jr.	1951, 52, 53	Fayetteville, Ark.
Lambert, Eugene, Sr.	1928, 29	Augusta, Ark.
Lane, Alonzo	2000, 01, 02, 03	Canton, Miss.
Lang, Andrew	1985, 86, 87, 88	Pine Bluff, Ark.
Lawson, Chandler	2024	Memphis, Tenn.
Lee, Almer	1970, 71	Fort Smith, Ark.
Lewis, Tryon	1952	Fayetteville, Ark.
Linn, Warren	1990, 92, 93	Tulsa, Okla.
Lively, Charles	1943	Des Arc, Ark.
Lockard, Don	1936, 37, 38	
Logue, Donald	1950	Fayetteville, Ark.
Lucas, Mike	1985	Dallas, Texas
Lucke, Joel	1951, 52, 53	Pine Bluff, Ark.
Lunday, Kenneth	1935, 36	Miami, Okla.
Lykes, Chris	2022	Mitchellville, Md.

	M	
Macon, Daryl	2017, 18	Little Rock, Ark.
Madden, Rashad	2012, 13, 14, 15	Lepanto, Ark.
Magness, Jim	1963, 64	Hot Springs, Ark.
Mann, Marvin	1961	Hickory, Va.
Mark, Tramon	2024	Dickinson, Texas
Marks, Larry	1988, 89, 90	Columbia, Tenn.
Martin, Elmer	1992, 93, 94, 95	Memphis, Tenn.
Martin, Neal	1938, 39	Texarkana, Ark.
Martin, Robert	1936, 37	
Mayberry, Lee	1989, 90, 91, 92	Tulsa, Okla.

	LE	. I I ER WINNERS
McAlister, Leslie (Mack)		Jonesboro, Ark
McClary, Cam	1977	Marshfield, Wis
McCurdy, Sean	2006, 07	Westport, Conn
McConnell, J.D.	1964, 65, 66	Fayetteville, Mo
McDaniel, Clint	1992, 93, 94, 9	5 Tulsa, Okla
McDonald, Leo	1954, 55	Many, La
McGaha, Melvin	1944, 45, 46, 4	7 Oak Grove, La
McGowan, Cyrus	2006, 07	Meridian, Miss
McGuire, J.C.	1924	
McKellar, Philip	1987	North Little Rock, Ark
McKenzie, Robert	1968, 69, 70	White Hall, Ark
Medlock, Rickey	1973, 74, 75	Cave City, Ark
Menifield Jr., Keyon	2024	Flint, Mich
Merritt, Reggie	1993, 94, 95, 9	6 Little Rock, Ark
Mickelson, Hunter	2012, 13	Jonesboro, Ark
Miles, Keaton	2015, 16	Dallas, Texas
Miller, Oliver	1989, 90, 91, 92	
Miller, D. L.	1950, 51	Van Buren, Ark
Mills, William	1985, 86	Perkins, Ga
Mitchell, A.E.	1930	, , ,
Mitchell, Brandon	2012	Amite, La
Mitchell, Makhel	2023	Washington, D.C
Mitchell, Makhi	2023, 24	Washington, D.C
Modica, Jonathon	2003, 04, 05, 0	
Moncrief, Sidney	1976, 77, 78, 79	
Monk, Marcus	2005	Lepanto, Ark
Moody, Moses	2021	Little Rock, Ark
Moody, Taft	1933, 34	Erecto Rock, 7416
Mooney, Fred	1970, 71	Jonesboro, Ark
Moore, Brandon	2009	New Orleans, La
Moore, Chance	2022	Brookhaven, Ga
Moore, Stephan	1985, 86, 87, 8	
Morehead, Bryson	2021	Katy, Texas
Morris, Isaiah	1991, 92	Richmond, Va
Morrison, Alan	1960, 61	Texarkana, Ark
Mosiman, Jake	2016	Lawrence, Kan
Mukubu, Wen	2003, 04	Miami, Fla
Munsey, Sammy	2005, 04	Little Rock, Ark
Murphy, Tom	1931, 32, 33	Batesville, Ark
Murphy, Vernon	1931, 32, 33 1971, 72	Texarkana, Texa
Murry, Ernie	1990, 91	Wabbeska, Ark
muliy, Lille	1770, 71	wanneska, Alk

	N. Indiana	
Nash, Eugene	1979, 80, 81, 82	Tyronza, Ark.
Newby, Jack	1934	Little Rock, Ark.
Nichols, Deno	1944	
Nobles, Julysses	2010, 11, 12	Jackson, Miss.
Noland, John Paul	2009	Southlake, Texas
Norton, Ricky	1981, 82, 83, 84	Okolona, Ark.
Notae, JD	2021, 22	Covington, Ga.
Nutt, Houston	1977	Little Rock, Ark.

Obukwelu, Emeka	2020, 21	Plano, Texas
Oliver, Tom	1930	Jacksonville, Ark.
Oshabuohien, Gabe	2018, 19	Toronto, Canada

ARKANSAS RAZORBACKS LETTERWINNERS

	P	
Pargo, Jannero	2001, 02	Chicago, III.
Parker, Curtis	1924, 26	Winthrop, Ark.
Pauley, Dan	1974	Kansas City, Mo.
Peterson, Jeff	2011	Springfield, Mo.
Peterson, Keith	1979, 80, 81, 82	Little Rock, Ark.
Pharis, Billy	2004	Van Buren, Ark.
Pickell, Elbert	1924, 25, 26	
Pickell, Tom	1927, 28, 29	
Pickren, Jim	1929, 30, 31	Salem, Ark.
Pilgrim, Lawson	1977	Conway, Ark.
Pinion, Joseph	2023, 24	Morrilton, Ark.
Pitts, R.C.	1940, 41, 42	Oxford, Miss.
Plummer, JT	2018	San Antonio, Texas
Poerschke, Eric	1984, 85, 86, 87	Houston, Texas
Poole, H.L.Ike	1934, 35, 36	McGehee, Ark.
Portis, Bobby	2014, 15	Little Rock, Ark.
Powell, Marshawn	2010, 11, 13	Newport News, Va.
Prewitt, Roy	1928, 29, 30	Grady, Ark.
Price, Norman	1949, 50, 51	Mansfield, Ark.
Price, Steve	1973,74, 75	Delray Beach, Fla.

Qualls, Michael 2013, 14, 15 Shreveport, La.

	R	
Rankin, Tommy	1958, 59, 60	Jonesboro, Ark.
Rankin, Roxie	1944, 47	Fayetteville, Ark.
Ratliff, Mike	1984, 85, 86, 87	Brooklyn, N.Y.
Ray, Herman	1935	Little Rock, Ark.
Reed, U.S.	1978, 79, 80, 81	Pine Bluff, Ark.
Rehl, Kevin	1985, 86	Verma-Alma, Okla.
Reid, Kareem	1996, 97, 98, 99	Bronx, N.Y.
Renfro, Elza	1924	Fayetteville, Ark.
Rhoden, Clyde	1959, 60, 61	Hot Springs, Ark.
Richie, Ocie	1945	
Rimac, Davor	1992, 93, 94, 95	Zagreb, Croatia
Rittman, Richard	1957, 58	Stuttgart, Ark.
Robbins, Jack	1936, 37, 38	Little Rock, Ark.
Robbins, Nobel	1941	
Robertson, Alvin	1982, 83, 84	Barberton, Ohio
Robinson, Darnell	1994, 95, 96	Oakland, Calif.
Robinson, Jaxson	2022	Ada, Okla.
Robinson, Khalen	2021, 22	Little Rock, Ark.
Rogers, Jerry	1961, 62 No	orth Little Rock, Ark.
Rose, Glen	1926, 27, 28 No	orth Little Rock, Ark.
Rose, Scott	1983, 84, 85, 86	Memphis, Tenn.
Rousseau, Steve	1964, 65, 66	Dewitt, Ark.
Rowland, Tommy	1965, 66, 67	Little Rock, Ark.
Rucker, Paul	1934, 35	Bauxite, Ark.
Ruckman, Charles	1925, 26	

	S	
Sagely, Floyd	1952, 53, 54	Van Buren, Ark.
Sailer, Bill	1952, 53	Branson, Mo.
Sanchez, Michael	2009, 10, 11, 12	Springdale, Ark.
Satchell, Larry	2000, 01, 02, 03	Waco, Texas
Saulsberry, Daryll	1975, 76	Albequerque, N.M.
Schall, Steve	1976, 77, 78, 79	Ravtown, Mo.

Schoonover, Wear	1928, 29, 30	Pocahontas, Ark.
Schulte, Jack	1974, 75, 76	Ellisville. Mo.
Schumchyk, Frank	1944, 45, 46	Long Island, N.Y.
Schumchyk, Mike	1944, 45, 46	Long Island, N.Y.
Scott, Darryl	1985, 86	Wynne, Ark.
Scott, David	1979	South Bend, Ind.
Scott Jr., Rickey	2011, 12, 13, 14	Irving, Texas
Scott, Tim	1987, 88	Little Rock, Ark.
Scroggins, Carroll	1953, 54, 55	Center Ridge, Ark.
Searles, John	1971	Pine Bluff, Ark.
Self, David	1966, 67, 68	El Dorado, Ark.
Self, Jewell	1959	Little Rock, Ark.
Sexton, Doc	1931, 32, 33	Little Rock, Alk.
Shaw, Raymond	1952, 53, 54	Lafayette, La.
Shepherd, Robert	1992, 93	Chicago, III.
Sills, Desi	2019, 20, 21	Jonesboro, Ark.
Simmons, Tristan	2016	El Dorado, Ark.
Sims. Keith	1944	Li Dorddo, Ark.
Skulman, Greg	1980, 81, 82	Ozark, Ark.
Smith, Buddy	1954, 55, 56	DeQueen, Ark.
Smith, Glenn	1939	beddeen, Ark.
Smith, Justin	2021	Buffalo Grove, III.
Smith Jr., Nick	2023	Jacksonville, Ark.
Smith, Norman	1953, 54, 55	Bucyrus, Ohio
Smith, Norman Smith, Sammie	1950, 51, 52	Little Rock, Ark.
Sneed, Brice	1959	Green Forest, Ark.
Snively, John	1982, 83	Pawhuska, Okla.
Southerland, Billy	1940	Pendleton, Texas
Spears, Roger	1972, 73, 74	Tulsa, Okla.
Spivey, Davion	2013	Ruston, La.
Steele, Harold	1925, 26, 27	Nuston, La.
Stephens, Gary	1967, 68, 69	N. Little Rock, Ark.
Stevens, Ty	2019, 20	Republic, Mo.
Stewart, Dwight	1993, 94, 95	Memphis, Tenn.
Stolzer, Lawrence	1957, 58	Little Rock, Ark.
Stroud, Steve	1976, 77	Batesville, Ark.
Sugg, Ricky	1964, 65, 66	Berryville, Ark.
Sullinger, J.J.	2002	Columbus, Ohio
Sullivan, Rashard	2002 2003, 04, 05	Ft. Lauderdale, Fla.
·		South Bend, Ind.
Sutton, Leroy	1980, 82, 83, 84	South Denu, IIIu.

	T	
Talkington, John	1964, 65, 67	Midwest City, Okla.
Tanneberger, Ricky	1968, 69, 70	Little Rock, Ark.
Tate, Jalen	2021	Pickerington, Ohio
Tatum, Charles	2000, 01, 02, 04	Midland, Texas
Terry, Charles	1975, 76	Emporia, Kan.
Terry, Martin	1972, 73	Emporia, Kan.
Thomas, Charles	2005, 06, 07, 08	Jackson, Miss.
Thomas, Dustin	2017, 18	Texarkana, Texas
Thompson, Ali	1996, 97, 98	Jonesboro, Ark.
Thompson, Harry	1957, 58, 59 N	lount Pleasant, Ark.
Thompson, Matt	2012	Plano, Texas
Thompson, Trey	2015, 16, 17, 18	Madison, Ark.
Thurman, Scotty	1993, 94, 95	Ruston, La.
Tolson, Dean	1972, 73, 74	Kansas City, Mo.
Toney, Au'Diese	2022	Hunstville, Ala.
Townes, Darian	2005, 06, 07, 08	Alexandria, Va.
Towns, Marlon	1996	Memphis, Tenn.
Trapp, Charles	1930	Little Rock, Ark.

RAZOR	BACK HIS	TORY
Trumbo, Donald	1956	Fayetteville, Ar
Trumbo, Trey	1976, 77	Fayetteville, Ar
Tuck, Henry	1937	,
,	.,,	
Umude, Stamley	2022	San Antonio, Texa
onliude, Stainley	2022	Sali Alitulio, lexo
	V	1:111 B (A
Vanover, Connor	2021, 22	Little Rock, Ar
Vint, Bobby		orth Little Rock, Ar
Vogel, Warren	1963, 64	Marion, Ka
	W	
Wade, Mardracus	2011, 12, 13, 14	Memphis, Ten
Wade, Trey	2022	Marietta, G
Wagner, DeQuavious	2013, 14	Alexandria, L
Waithe, Marvell	2011, 12	Toronto, Canad
Walker, Chris	1997, 98, 99, 00	Pine Bluff, Ar
Walker, Darrell	1981, 82, 83	Chicago, I
Walker, J.W.	1952	Russellville, Ar
Wallace, Roosevelt	1991, 92	Cleveland, Ohi
Wallace, Tarik	1997, 98	Richmond, V
Waller, P.T. "Duddy"	1951	Emerson, Ar
Walsh, Jordan	2023	Desoto, Texa
Washington, Mike	2007, 08, 09, 10	McGehee, Ar
Watkins, Manuale	2014, 15, 16, 17	Fayetteville, Ar
Watts, Donnie	1969, 71	Hot Springs, Ar
Weems, Sonny	2007, 08	West Memphis, Ar
Welsh, Stef	2007, 08, 09, 10	Newport News, V
West, James	1950, 51	Van Buren, Ar
Wheeler, Paul	1944, 45, 46	
Whitby, Cannon		Obion County, Ten
White, Dennis	1972, 73, 74	Independence, M
Whitley, Manuel	1950, 53	Bismarck, Ar
Whitney, Guy	1996, 97, 98	Bentonville, Ar
Whitt, Jimmy	2016; 20	Columbia, M
Williams, Alvin	1946, 47, 48	
Williams, Jacorey	2013, 14, 15	Birmingham, Al
Williams, Jaylin	2021, 22	Fort Smith, Ar
Williams, Landis	1995, 96, 97, 98	Tulsa, Okl
Williams, Robert	1949, 50, 51	Billings, M
Williamson, Corliss	1993, 94, 95	Russellville, Ar
Wilson, Jessie	1942, 43	
Wilson, Jim	1962, 63	Cherry Valley, Ar
Wilson, Lee	1994, 95, 96, 97	Waco, Texa
Wilson, Keith	1987, 88, 89	Fort Smith, Ar
Windle, James	1959	Miami, Okl
Wofford, Larry	1961, 62, 63	Fort Smith, Ar
Wynne, Clayton	1941, 42, 43	Hulbert, Ar
	Y	
Young, BJ	2012, 13	St. Louis, M

Young, BJ	2012, 13	St. Louis, Mo.
Young, Mike	1978, 79, 80, 81	Wolflake, Ind.
Young, Ott	1942	

7.1.41	1077 70 70 00	A11 N. N.
Zahn, Alan	1977, 78, 79, 80	Albequerque, N.M



ARKANSAS RAZORBACKS

RAZORBACKS BY THE NUMBERS

Note: Based on available records with help from Hogstats.com and based on the number the player wore in his final season at Arkasnas. Numbers in parenthesis indicate other number worn.

#00

Rashad Madden

Mike Washington (#15)

#0

Jaylen Barford

Khalif Battle

Anthony Black

Ray Canode

Jeantal Cylla

Gary Ervin

Justin Smith

J.J. Sullinger

Stanley Umude

#1

Ricky Council IV

Jason Henry

Isaiah Joe

Michael Jones (#22)

Cyrus McGowan

Keyon Menifield Jr.

J.D. Notae

Trey Thompson

Mardracus Wade

#2

Adrio Bailey Trevon Brazile

Jemal Farmer

Alandise Harris

Vance Jackson

Jake Mosiman

Wen Mukubu

Sammy Munsey

Khalen Robinson (#12)

Wear Schoonover

Harold Steele

#3

John Campbell (#2)

Alex Dillard El Ellis

Khalil Garland

Dusty Hannahs

Justice Hill

Andrew Lang (#50) Warren Linn

Rickey Scott Desi Sills (#0)

Nick Smith Jr.

Charles Tatum

Charles Thomas (#21)

Trey Wade

#4

Devonta Abron

Glendon Alexander

Darrell Anderson

Carl Baker (#43)

Joe Blair

Coty Clarke

Elbert Cunningham

Davonte Davis

Jabril Durham

Courtney Fortson

Jason Gilbert

Kenny Hutchinson

Dontell Jefferson

Daryl Macon Jesse Pate

Craig Tyson

#5

Anthlon Bell

Travis Brasfield

Frank Brodie

Glenn Bryant T.J. Cleveland

Arlando Cook

Jalen Harris

Matt Jones (#2)

Bruce Kendall

Montrell McDonald

William Mills

Moses Moody

Curtis Parker

Joseph Pinion

Ali Thompson

Au'Diese Toney

Darian Townes

Alvin Williams

#6

Layden Blocker

Garland Wheeler

#7

Frank Bruce

Denijay Harris

Paul Rucker

#8

Chandler Lawson

Jack Newby

Jack Holt

#9

#10

Ron Brewer

Ronnie Brewer

Mike Brown

Willie Cutts

Todd Dav

Bave Fall

Steve Fowler

Daniel Gafford

LaVerne Grindle

Johnson Gunn

Tryon Lewis

Mike Lucas

Marvin Mann

Robert McKenzie

Marcus Monk (#3)

Taft Moody

Eugene Nash

Bobby Portis

Dick Rittman (#17)

John Talkington

Jaylin Williams

#11

Bob Ambler

Kenny Bailey

Joe Dickson

Jimmy Dykes Keyshawn Embery-Simpson

Allie Freeman

R.J. Glasper

Jalen Graham

Colin Hardaway

Chris Lykes

Nick Mason (#2, #3)

Lee Mayberry Brandon Moore

Tommy Rankin

Jerry Rogers

Steve Rousseau

Joel Tabor Ricky Tanneberger

Jalen Tate Michael Watley

B.J. Young

#12

Luke Allen

Elstner Beall Andrew Boyd

Marcus Britt

Kendrick Davis

Barry Dunning Jr. Pat Foster

Brad Friess

Fred Grim Fred Gulley III

Brachen Hazen

Jim Magness

Tramon Mark

Cam McClary

Clint McDaniel

Fred Mooney

Jannero Pargo

Kareem Reid

Scott Rose

Tommy Rowland DaShaun Stark

Ty Stevens

Ted Thompson

Ron Van Eman

Keith Wilson

#13

Chris Brunt Steven Conley

Brandon Dean

John Engskov

Vernie Harris Charlie Henderson

Chance Moore Emeka Obukwelu

Dustin Thomas

Bobby Vint

Jordan Walsh Sonny Weems

#14

Nick Babb

Corev Beck

Jamario Bell Chris Bennett

John Blasingame

Charlie Brown

Jim Cathcart

Orval Cook Curtis Drake

Billy Hester (#55)

Sherman Jones Brandon Kimble

Sean McCurdy

Tom Murphy Vernon Murphy

Ernie Murry

Ricky Norton Billy Pharis

J.T. Plummer Jaxson Robinson

Tristan Simmons

Davion Spivey Matt Thompson

Stef Welsh (#2)

RAZORBACKS BY THE NUMBERS

Guy Bariola Jr. Carter Clark

Rotnei Clarke

Edgar Dozier

Eric Ferguson (#11)

Ronnie Garner

Charles Guess

Jonathan Holmes

Brandan Hudspeth

Chris Jefferies

Lorenzo Jenkins

Mason Jones (#13)

Lonnie Jordan

Makhi Mitchell

Shawn Perceful

Mike Schumchyk (#10)

Dwight Stewart

Marlon Towns

Alfred Warren

Charles Wilson

Jim Windle

#17

Jim Gattis

Joe Kretschmar

#18

Bob Johnson George Meyer

#19

James Benton

#20

Arlyn Bowers Martin Brown

Doug Campbell

Brandon Davis

Terry Day Jay Dickey

Steve Green Darious Hall

Kikko Haydar

Kamani Johnson

Eddie Jones Donald Osborn

Mike Puccio

Robert Reed

Kevin Rehl

Raymond Shaw Robert Shepherd

Rashard Sullivan

Charles Terry

Darrell Walker

Alan Zahn

#21

Cade Arbogast

Patrick Beverley

Jim Black

Mike Buckrop

Wayne Dunn

Blake Eddins

Willis Edmiston

Byron Freeland John Fulton

Darrell Hawkins

Keith Hilliard

Cliff Horton

Byron Irvin

Delvon Johnson

Jim Kissee

Mack McAlister

Philip McKellar

Hunter Mickelson John Paul Noland

Houston Nutt

Jack Robbins

Alvin Robertson

Brice Sneed

Manuale Watkins Landis Williams

Larry Wofford

#22

Jody Bass

Pat Bradley

Ray Buckner

Jerry Carlton

Paul Coleman

Benton Cone

Rege Craft

Preston Cranford

Abayomi lyiola

Berry Jordan Robert Kitchen

Almer Lee

Makhel Mitchell Craig Olson

Gabe Osabuohien

Nate Rakestraw

Davor Rimac **David Scott**

Buddy Smith

Lawrence Stolzer

Marvell Waithe

Cannon Whitby

Jacorey Williams

Billy Ray Wood

#23

Ibrahim Ali Jim Bane

Ken Bilev

Keenan DeBose

Olu Famutimi

Derrian Ford

Craig Frantz

Reggie Garrett Teddy Gipson

Antwon Hall

Michael Hogue

Ronnie Jackson

Mike Johnson

Bruce Jones

C.J. Jones Matt Mitchell

Jim Mote

Julysses Nobles

Levan Patsatsia

Ike Poole

Connor Vanover

DeQuavious Wagner

Tarik Wallace

#24

Charles Balentine

Ray Biggers

Robert Birden

Tony Byles (#39)

Jeremiah Davenport

Joel Garland

Larry E. Grisham

Ethan Henderson

Elmer Honea

Lenzie Howell

Joe Johnson

Lance Keeling (#13)

J.D. McConnell

Jonathon Modica

Lawson Pilgrim

Michael Qualls U.S. Reed

Clyde Rhoden

John Searles

Gary Stephens

Guy Whitney (#20)

#25 Jay Carpenter (#19)

Stephen Cox

James Eldridge (#15)

Wally Freeman

Dale Lemon Don Loque

Oliver Miller

Brandon Mitchell (#1)

Alan Morrison

Jordan Phillips

Darryl Scott Tim Scott

John Snively

Joe Telford Warren Vogel #26

Herman Ray

#28

Jim Lee Howell George Kok (#42, #10)

#29

Kenneth Lunday

#30

Robert Adams (#17)

Bobby Anderson

Ora Lee Boss

Larry Box

Harold Brady

Maurice Chevalier Scott Horrell

Don Lockard

Dan Pauley

Jeff Peterson

Mike Ratliff Steve Schall

Scotty Thurman

Manuel Whitley (#19) John Wood

#31

Kent Allison

Anton Beard

Ronald Cooper

Roger Crawford

Nick Davis

Gerald Hudspeth (#19)

Ron Huery

Jim Jay

Alonzo Lane Michael Sanchez

David Self

Jewell Self

Josh Smith (#44) Henry Tuck (#4, #27)

Larry Vest **Donnie Watts**

#32 Retired in honor of Sidney Moncrief

Skippy Coffman

Zane Hankins Joel Heider

Jacky Kimbrell

Bobbie Martin Sidney Moncrief

Norman Price

Steve Price Ricky Sugg

ARKANSAS RAZORBACKS

RAZORBACKS BY THE NUMBES

David Carver

Clyde Fletcher

Dionisio Gomez

Larry Hogue

Vincent Hunter

Loyd Jones

Moses Kingsley

Stephan Moore

Bryson Morehead

Marshawn Powell

Fred Rice

Leroy Sutton

Jimmy Whitt (#24)

Lee Wilson

#34

• Retired in honor of Corliss Williamson •

Tommy Boyer

Gene Bradley

Terry Dake

Anthony Hurd

Rickey Medlock

Billy Reyenga

Harry Thompson

Burns Tilton

Trey Trumbo

Roosevelt Wallace

Leigh Walpole

Corliss Williamson

Mike Young

#35

Elmo Adams

Marvin Adams

Reggie Chaney

Elwin Gilliland

Joe Kleine

Reggie Merritt

A.E. Mitchell

Isaiah Morris

#36

Dennie Hayes

David Hickey

Leo McDonald

#37

Bill Flynt

John Freiburger

Freemont Goza

Ken McCormick

#38

Jerald Barnett (#23)

Jessie Wilson

#39

John Donaldson

Deno Nichols

#40

Sunday Adebayo Tony Brown

Bob Hall

Kenneth Kearns

Cody Lav

Elmer Martin

Carroll Scroggin

Sammy Smith

Steve Stroud (#10)

Dennis White

#41

Johnny Adams

Flovd Sagely

Chris Walker

Bob Williams

#42

Robert Brannon

Maurice Britt

Alan Carter

Jim Counce

Ray Hamilton

Larry Marks

D.L. Miller

Keith Peterson

Bill Sailer

Mary Seablom

Bill Southerland

#43

Jamar Blackmon (#20)

Jack Hess

Greg Skulman

Joe Tibbitts

Don Trumbo

J.W. Walker

#44

John Borgsmiller

Andre Clark

Jay Crane

Shawn Davis

Marvin Delph

Justin Hankins

Scott Hastings

Eugene Lambert Jr.

Darnell Robinson

Martin Terry

#45

Lawson Blake

A.B. Bradlev

Walter Kearns Carey Kelly Norman Smith

#50

Shawn Baker

Guy Cable

Corky Corzine

James Crockett

Leslie Hagood

Willy Kouassi

Joel Lucke

Chris Roberts

Larry Satchell

Glenn Smith (#52)

Roger Spears

Pat Summerall

#51

Lendon Chambers

Steven Hill

Carl McAdoo

#52

Alvin Bailey

Jason Jennings

Fric Poerschke

David Richardson

Gary Rymer Jack Schulte

#53

Shaheed Ali

Gerald Gammill Paul Givens

#54

Darryl Bedford

Mike Carpenter

Joe Dean Davenport

Orval Elkins

Ken Gehring

Daryll Saulsberry Dean Tolson

Duddy Waller

#55

Jady Copeland

Mario Credit

Alvin Freiburger

Derek Hood

Charles Lively

Neal Martin

Keaton Miles Roxie Rankin (#29, #33)

Clyde Tracy

#56

E.J. Briggs Robert Honea

Ben Jones

#58

Wilfred Thorpe

#70

Keith Sims

Clayton Wynne

#71

O'Neal Adams (#31)

Bill Muncy

Earl Wheeler

#72

Howard Hickey

Melvin McGaha

#74

R.C. Pitts

#75

Gordon Carpenter Charles Jolliff

#76

Noble Robbins

#78

John Nance

Frank Schumchyk Ott Young

RAZORBACK HISTORY

ARK	N	5 A S	וויי	V T	ijΕ	DI	וור	5				_	_	١.	9,5																				
1948-49																	1968-69	PS	D3	D10	D17 I	D24 [)31 J7	J14	J21	J28	F4 I	F11 F	F18 F25	M4	M11				
AP Coaches				-	-	-	20	-									AP Coaches				•	-		-	•	-	-	-		-	NP -				
1949-50	J5	J10	J17	J24	J31	F7	F14	F21	F28	M7							1969-70	PS	D9	D16	D23 I	030	J6 J13	J20	J27	F3 I	10 F	17 F	F24 M3	M10					
,		- No Do		-	-	-	-	-	-	-							AP	-	-	-	-	-		-	-	-	-	-		-					
Coaches	• 1	NO PO	III •														Coaches	-	•		•			-	•	•	•	•		•					
1950-51 Ap									J30 -			F20	F27 1	16			1970-71 Ap	PS	D8	D15	D22 I	D29 .	J5 J12	J19	J26	F2	F9 F -	16 F	F23 M2	M9	M16				
Coaches										-	-	-	-	-			Coaches	-	-	-	-	-		-	-	-	-	-		-	-				
1951-52	D6	D10	D17	D25	.11	.18	.115	.122	.129	F5	F12	F19	F26 1	14 1	/11		1971-72	PS	D7	D14	D21 I	D28	.14 .111	.118	.125	F1	FR F	15 F	F22 F29	М7	M14				
AP	NP	-	-	-	-	-	-	-	-	-	-	-					AP	-	-	-	-	-		-	-	-	-	-		-	-				
Coaches	-	-	-	-	18	-	-	-	•	-	-	-	-	-	-		Coachces	-	-	-	-	-		-	-	-	-	-		-	•				
1952-53									J27 -			F17	F24 1	13 N	110	M24	1972-73 Ap	PS	D5	D12	D19 I	D26	J2 J9	J16	J23	J30	F6 F	13 F	F20 F27	M6	M13				
AP Coaches												-		- -	VP	NP	Coaches	-	-	-				-		-	-	-			•				
1953-54	D8	D15	D22	N29	15	112	119	126	F2	F9	F16	F23	M2 N	19 N	123		1973-74	29	DΔ	D11	D18 I	n25	12 18	115	122	129	FS F	12 F	F19 F26	M5	M12	M19	M27		
AP	-	-	-	-	-	-	-	-	-	-	-	-	-	-	-		AP	-	-	-	-	-		-	-	-	-	-		-	-	-	-		
Coaches	-	-	-	-	-	-	-	-	•	-	-	-	•	•	NP		Coaches	NP	NP	-	-	-		-	-	-	-	-		-	NP	NP	•		
1954-55 Ap	D7	D14 -	D21	D28	J4 -	J11 .	J18 -	J25 -	F1	F8	F15	F22	M1 N	18			1974-75 Ap	PS	D3	D10	D17 I	D24 [)31 J7	J14 -	J21 -	J28 -	F4 F	F11 F -	F18 F25	M4	M11	M18	M25	A2	
Coaches	-	-	-	-	-	-	-	-	-	-	-	-	-	-			Coaches	NP	NP	-	-	-		-	-	-	-	-		-	-	NP	NP	NP	
1955-56	PS	D6	D13	D20	D27	J3 .	J10	J17	J24	J31	F7	F14	F21 F	28 I	16		1975-76	PS	D2	D9	D16 I	D23 D	30 J6	J13	J20	J27	F3 F	10 F	F17 F24	M2	М9	M16			
AP	NP	-	-	-	-	-	-	-	•	-	-	-	-	•	-		AP	-	-	-	-	-		-	-	-	-	-		-	-	-			
Coaches	•	•	•	•	-	•	-	•	•	•	-	•	•	•	•		Coaches	NP	NP	-	-	-		•	•	•	-	-		•	NP	•			
1956-57 AP					J2 -					F5 -	F12 -	F19 -	F26 1	15 N -	112		1976-77 Ap)28 J4 17 18												
Coaches						-		-	-	-	-	-	-	-	-		Coaches																		
1957-58	D10	D17	D24	D31	J7	J14 .	J21	J28	F4	F11	F18	F25	M4 N	111			1977-78	PS	N29	D6	D13 I	D20 [)27 J3	J10	17J	J24 .	J31 I	F7 F	F14 F21	F28	M6	M13			
AP Coaches									18				-	-			AP Coaches						3 3								7 ND	-			
COUCIIES								10	10																										
1958-59 AP					D30 -					F3 -	F10 -	F17 -	F24 N	12 I -	19 -		1978-79 Ap)26 J3 20 14												
Coaches								-	-	-	-	-	-	-	-		Coaches																		
1959-60	D8	D14	D22	D29	J5	J12 .	J19	J26	F2	F9	F16	F23	M1 N	18			1979-80	PS	D4	D11	D18 I	D26 .	J2 J8	J15	J22	J29	F5 F	12 F	F19 F26	M4					
AP Coaches					-					-	-	-	-	-			AP Coaches											-	: :						
													F20 I	17															F17 F9/	เมว	M10				
1960-61 Ap					-					-	Г 1 4 -	-	-	-			1980-81 Ap																		
Coaches	-	-	-	-	-	-	-	-	-	-	-	-	-	-			Coaches	-	NP	-	-	20		-	•	-	-	-	17 16	15	-				
1961-62												F20	F27 N	16 N	113		1981-82																		
AP Coaches									-					-	-		AP Coaches						5 11 6 11												
1962-63	29	D.A	D11	N18	N25	11	IR	115	122	129	F5	F12	F19 F	26 1	15	M12	1982-83	29	N3U	N7	D14	П <i>2</i> 1 Г	128 14	111	112	125	F1 I	FR F	F15 F22	М1	MR	M15	M22		
AP	-	-	-	-	-	-	-	-	-	-	-		-	-	-	-	AP	17	16	16	15	13	12 11	10	7	4	12	9	8 7	6	5	6	9		
Coaches	•	-	-	•	-	-	-	-	-	-	•	•	•	-	-	-	Coaches	20	NP	16	13	14	14 12	7	5	11	9	9	7 5	4	5	9	NP		
1963-64 Ap	PS	D10	D17	D24	D31	J7 .	J14	J21	J28	F4	F11	F18	F25 N	13 N -	110		1983-84 AP)27 J3 												
Coaches	-	-	-	-	-	-	-	-	-	-	-	-	-	-	-		Coaches																		
1964-65	PS	D8	D15	D22	D29	J5 .	J12	J19	J26	F2	F9	F16	F23 1	12 1	19		1984-85	PS	N27	D4	D11	D18 D)25 J1	J8	J15	J22 J	129 1	F5 F	F12 F19	F26	M5	M12			
AP	-	-	-	-	-	-	-	-	-	-	-	•	•	•	-		AP	16	17	-	-	-		-	-	-	-	-		-	-	-			
Coaches	-	-	-	•	•	-	-	-	•	-	-	•	•	•	•		Coaches	NP	Iğ	-	20	16	15 -	•	•	•	-	-		•	•	-			
1965-66 Ap	PS -	D7 -	D14 -	D21	D28 -	J4 -	J11 -	J18 -	J25 -	F1	F8 -	F15 -	F2 1	/1 I -	18 -		1985-86 AP	PS -	N26	D3	D10 I	D17 [)24 D31 	J7 -	J14 -	J21 J	128 I -	F4 I -	F11 F18	F25 -	M4 -	M11 -			
Coaches	-	-	-	-	-	-	-	-	-	-	-	-	-	-	-		Coaches	-	-	-	-	-		-	-	-	-	-		-	-	-			
1966-67	PS	D6	D13	D20	D27	J3	J10	J17	J24	J31	F7	F14	F21 F	28 I	17		1986-87	PS	D2	D9	D16 I	D23 D	30 J6	J13	J20	J27	F3 F	10 F	187 F24	M3	M10				
AP Coaches	-	-	-	-	-		-	-	:	-	-	-	-	-	-		AP Coaches										-	-							
								14.	100	10		F10	F00 -			1440																			
1967-68 Ap	-	-	-	-	-	-	-	-	-	-	-	-	-	-	-	MIZ -	1987-88 AP	- -)1 -	D8	ν15 I -	VZZ [-	129 J5 	J12 -	- JI9	J26 -	rZ -	וי לי -	+16 F23 	M1 -	M8 -	M 15 -			
Coaches	-	-	-	-	-	-	-	-	-	-	-	-	-	-	-	-	Coaches	-	-	-	-	-		-	-	-	-	-		-	-	-			

ARKANSAS RAZORBACK

,	_ \	\ \	Л.	$\overline{}$	- /	•	-,	\sim	,	. \	_
		RA	ZC	RI	BAC	CKS	i IN	IT	ΗE	PO.	LLS
J12	J19	J26	F2	F9	F16	F23	M2	M9	M16	A7	

																																		RA	ZC
1988-89 AP Coaches	-	-	-	-	-	-	-	-	-	-	-	-	-	-	-	-	-	-				2008-09 AP Coaches	-	-	-	-	-	-	-	-	-	-	J19 -	J26 -	F2 -
1989-90 AP Coaches	9	11	10	7	10	11	14	12	12	6	3	3	8	13	12	9	7					2009-10 AP Coaches	-	-	-	-	-	-	-	D28 - -	-	-	-	-	-
1990-91 AP Coaches	2	3	3	2	2	2	2	2	2	2	2	2	3	F19 3 3	3	M5 5 6	M12 2 2					2010-11 AP Coaches	-	-	-	-	-	-	-	-	-	-	-	-	-
1991-92 AP Coaches	3	2	11	19	19	15	16	13	12	9	7	5	11	10	9			M16 9 8				2011-12 AP Coaches	-	-	-	-	-	-	-	D26 -	-	-	-	-	-
1992-93	PS -	N23 -	N30 -	D7 16	D14 12	D21 10	D28 9	J4 13	J1 9	J18 8	J25 16	F1 17	F8 14	F15 13	F22 15	M1 13	M8 14	M15	NP			2012-13 AP Coaches	PS -	N12 -	N19 -	N28 -	D3 -	-	-	D24 - -	-	-	-	-	-
1993-94 Ap	PS 3	N22 3	N29 2	D6 1	D13	D20 1	D27 1	J3 1	J10 4	J17 3	J24 5	J31 6	F7 3	F14 1	F21 1		М7	M14 2	A5 NP			2013-14 AP Coaches	PS -	N11 -	N18 -	N25 -	D2 -	D9 -	D16 -		D30 -	J6 -	J13 -	J20 -	J27 -
Coaches 1994-95 AP	PS 1	N21 1	N28 4	D5 3	D12 4	D19 3	D28 3	3	J10 5	9	J24 9	J31 8	12	F13 10	8	7	5	M13	NP			2014-15 AP	PS -	N17 -	N24 25	D1 18	D8 -	D15 -	D22 -	D29 -	J5 -	J12 19	J19 -	J26 -	F2 -
Coaches 1995-96 AP	PS 16	N20 -	N27 25	D4 -	D11 -	D18	D25 -	J2 -	-	J16 -	J22 -	J29 -	F5 -	F12 -	F19	-	-	M12 -	NP			2015-16 AP	PS -	N16 -	N23 -	N30 -	D7 -	D14 -	D21 -	D28 -	J4 -	J11 -	J18 -	J25 -	F1 -
Coaches 1996-97 AP	PS	N19	N26	D3	D10	D17	D24	D31	J7	J14	J21	J28	F4	F11	F18		M4	M11	A1			2016-17 AP								D26					
Coaches 1997-98 AP	PS	N18	N25	D2	D9	D16	D23	D30	J6	J13	J20	J27	F3	F10	F17	F24 12	М3					2017-18 AP	PS	N13	N20	N27	D4	D11	D18		J1	J8	J15		J29
Coaches 1998-99	- PS	NP N17	- N24	21 D1	16 D8	14 D15	14 D22	24 D29	24 J5	22 J12	19 J19	15 J26	14 F2	12 F9	16 F16	14 F23	16 M2	17 M9	22 A4			Coaches 2018-19	-	-	-	-	-	-	-	- D24	23 D31	- J7	- J14	- J21	- J28
AP Coaches 1999-2000	19	NP	19	17	23	23	20	19	18	22	21	22	23	-	-		-	19	25	A4		AP Coaches 2019-20								-	-	-	-		-
AP Coaches										-	-	-	-	-	-		-	-	-			AP Coaches					-	-	-		-	-	-	-	-
2000-01 AP Coaches	15	15	24	25	21		25	D26 - -	J2 - -	J9 - -	J16 - -	J23 - -	J30 - -	+6 - -	F13 - -	F20 - -	F2/ - -	M6 - -	M13 - -	A3 NP -		2020-21 AP Coaches	- -	DI - NP	D7 - -	D14 - -	D21 - -	D28 - -	J4 - -	J11 - -	J18 - -	J25 - -	+1 -	- -	24 -
2001-02 AP Coaches	PS - -	N20 - NP	N27 - -	D4 - -	D11 - -	D18 - -	D25 - -	J1 - -	J8 - -	J15 - -	J22 - -	J29 - -	F5 - -	F12 - -	F19 - -	F25 - -	M5 - -	M12 - -	A1 NP -			2021-22 AP Coaches	16	16	13	10	12		D20 - -	D27 - -	J3 - -	J10 - -	J17 - -	J24 - -	J31 - -
2002-03 AP Coaches	PS - -	N19 - NP	N26 - -	D3 - -	D10 - -	D17 - -	D24 - -	D31 - -	J7 - -	J14 - -	J21 - -	J28 - -	F4 - -	F11 - -	F18 - -	F25 - -	M4 - -	M11 - -	M18 - -	A8 NP -		2022-23 AP Coaches	10	9	9	11	0	D12 10 10	10	D26 9 7	J2 13 13	J9 15 16	25	J23 - -	-
2003-04 AP Coaches	PS - -	NP	N25 - -	D2 - -	D9 - -	D16 - -	D23 - -	D31 - -	J6 - -	J13 - -	J20 - -	J27 - -	F3 - -	F10 - -	F17 - -	F24 - -	M2 - -	M9 - -	M16 - -	A6 NP -		2023-34 AP Coaches	14	14	N20 20 -	N27 - -	D4 - -	D11 - -	D18 - -	D25 - -	J1 - -	J8 - -	J15 - -	J22 - -	J29 - -
2004-05 AP Coaches	-	N16 - NP	N23 - -	N30 - -	D7 - -	D14 - -	D21 - -	D28 - -	J4 - -	J11 - -	J18 - -	J25 - -	F1 - -	F8 - -	F15 - -	F22 - -	M1 -	M8 - -	M15 - -	A5 NP -		NP = no ¡ Note: Ap				1992	-93 t	o 202	2-23	seaso	ns ca	ıme a	fter	the co	onfe
2005-06 AP Coaches	PS - -	N15 - NP	N22 - -	N29 - -	D6 -	D13 - -	D20 - -	D27 - -	J3 - -	J10 - -	J17 - -	J24 - -	J31 - -	F7 -	F14 - -	F21 - -	F28 - -	M7 - -	M14 -	A4 NP -															
2006-07 AP Coaches	PS - -	N14 -	N21 - -	N28 - -	D5 -	D12 - -	D19 - -	D26 - -	J1 - -	J9 - -	J16 - -	J23 - -	J30 - -	F6 -	F13 -	F20 -	F27 -	M6 -	M13 - -	A3 NP															
2007-08 AP Coaches	19	18	N20 - -	N27 - -	D4 - -	D11 - -	D18 - -	D25 - -	J1 - -	J8 - -	J15 - -	J22 - -	J29 - -	F5 -	F12 - -	F19 - -	F26 - -	M4 - -	M11 - -	M18 - -	A8 NP														

AP Coaches	-	-	-	-	-	-	-	-	•	-	-	-	-	-	-	-	-	-	-	NP -	
2009-10 AP Coaches	PS - -	N16 - -	N23 - -	N30 - -	D7 - -	D14 - -	D21 - -	D28 - -	J4 - -	J11 - -		J25 - -	F1 - -	F8 - -	F15 - -	F22 - -	M1 - -	M8 - -	M15 - -	A6 NP -	
2010-11 AP Coaches	P\$ - -	N15 - -	N22 - -	N29 - -	D6 - -	D13 - -	D20 - -	D27 - -	J3 - -	J10 - -	J17 - -	J24 - -	J31 - -	F7 - -	F14 - -	F21 - -	F28 - -	M7 - -	M14 - -	A5 NP -	
2011-12 AP Coaches	PS - -	N14 - -	N21 - -	N28 - -	D5 - -	D12 - -	D19 - -	D26 - -	J2 - -	J9 - -		J23 - -	J30 - -	F6 - -	F13 - -	F20 - -	F27 - -	M6 - -	M13 - -	A3 NP -	
2012-13 AP Coaches	PS - -	N12 - -	N19 - -	N28 - -	D3 - -	D10 - -	D17 - -	D24 - -	D31 - -	J7 - -	J14 - -	J21 - -	J28 - -	F4 - -	F11 - -	F18 - -	F25 - -	M4 - -	M11 - -	M18 - -	A8 NP -
2013-14 AP Coaches	PS - -	N11 - -	N18 - -	N25 - -	D2 - -	D9 - -	D16 - -	D23 - -	D30 - -	J6 - -	J13 - -	J20 - -	J27 - -	F3 - -	F10 - -	F17 - -	F24 - -	M3 - -	M10 - -	M17 - -	A7 NP -
2014-15 AP Coaches	PS - -	N17 - -	N24 25 -	D1 18 21	D8 - -	D15 - -	D22 - -	D29 - -	J5 - 25	19	J19 - -	J26 - 25	F2 - -	F9 24 23	F16 18 17	F23 18 16	M2 18 18	M9 21 20	M16 21 20	A7 NP 20	
2015-16 AP Coaches	P\$ - -	N16 - -	N23 - -	N30 - -	D7 - -	D14 - -	D21 - -	D28 - -	J4 - -	J11 - -		J25 - -	F1 - -	F8 - -	F15 - -	F22 - -	F29 - -	M7 - -	M14 - -	A5 NP -	
2016-17 AP Coaches	PS - -	N14 - -	N21 - -	N28 - -	D5 - -	D12 - -	D19 - -	D26 - -	J2 - -	J9 - -	J16 - -	J23 - -	J30 - -	F6 -	F13 - -	F20 - -	F27 - -	M6 - -	M13 - -	A4 NP -	
2017-18 AP Coaches	PS - -	N13 - -	N20 - -	N27 - -	D4 - -	D11 - -	D18 - -	D25 - -	J1 22 23	J8 - -		J22 - -	J29 - -	F5 - -	F12 - -	F19 - -	F26 - -	M5 - -	M12 - -	A3 NP -	
2018-19 AP Coaches	PS -	N12 - -	N19 - -	N26 - -	D3 - -	D10 - -	D17 - -	D24 - -	D31 - -	J7 - -	J14 - -	J21 - -	J28 - -	F4 -	F11 -	F18 -	F25 - -	M4 - -	M11 - -	M18 - -	A9 NP -
2019-20 AP Coaches	PS - -	N11 - NP	N18 - -	N25 - -	D2 - -	D9 - -	D16 - -	D23 - -	D30 -	J6 - -	J13 - -	J20 - -	J27 - -	F3 - -	F10 -	F17 -	F24 -	M2 -	M9 - -	M16 -	
2020-21 AP Coaches	PS - -	D1 - NP							J18 - -				F15 24 -	F22 20 20		M8 8 8	M15 10 10	A6 NP 6			
2021-22 AP Coaches	PS 16 15		N22 13 12	N29 10 9	D6 12 10	D13 24 19	D20 - -	D27 - -	J3 - -	J10 - -	J17 - -	J24 - -	J31 - -			F21 18 18		M7 15 16	M14 17 18	A5 NP 8	
2022-23 AP Coaches	PS 10 10	N14 9 10	N21 9 9	N28 11 11	D5 0 8	D12 10 10	D19 10 8	D26 9 7	J2 13 13	J9 15 16	J16 25 25	J23 - -	J30 - -	F6 - -	F13 - -	F20 - -	F27 -	M6 - -	M13 - -	A4 NP 21	
2023-34 Ap	PS 14 14	N13 14 14	N20 20 -	N27 - -	D4 -	D11 - -	D18 - -	D25 - -	J1 - -	J8 - -	J15 - -	J22 - -	J29 - -	F5 - -	F12 - -	F19 - -	F26 - -	M4 - -	M11 - -	M18 -	A8 - -



ALL-TIME NBA DRAFT PICKS BY YEAR (48)

ALL-IIME NDA	DRAF	I PIONS DI IEA	IN ITO	
Player	Year	Team	Round	Overall
Anthony Black	2023	Orlando Magic	1st	6
Nick Smith Jr.	2023	Charlotte Hornets	1st	27
Jordan Walsh	2023	Boston Celtics	2nd	38
Jaylin Williams	2022	Oklahoma City Thunder	2nd	34
Moses Moody	2021	Golden State Warriors	1st	14
Isaiah Joe	2020	Philadelphia 76ers	2nd	49
Daniel Gafford	2019	Chicago Bulls	2nd	38
Bobby Portis	2015	Chicago Bulls	1st	22
Patrick Beverley	2009	Los Angeles Lakers	2nd	42
Sonny Weems	2008	Chicago Bulls	2nd	39
Ronnie Brewer	2006	Utah Jazz	1st	14
Joe Johnson	2001	Boston Celtics	1st	10
Darnell Robinson	1996	Dallas Mavericks	2nd	58
Corliss Williamson	1995	Sacramento Kings	1st	13
Todd Day	1992	Milwaukee Bucks	1st	8
Oliver Miller	1992	Phoenix Suns	1st	22
Lee Mayberry	1992	Milwaukee Bucks	1st	23
Isaiah Morris	1992	Miami Heat	2nd	37
Andrew Lang	1988	Phoenix Suns	2nd	28
Joe Kleine	1985	Sacramento Kings	1st	6
Charles Balentine	1985	Sacramento Kings	6th	120
Alvin Robertson	1984	San Antonio Spurs	1st	7
Leroy Sutton	1984	Dallas Mavericks	8th	176
Darrell Walker	1983	New York Knicks	1st	12
Scott Hastings	1982	New York Knicks	2nd	29
Tony Brown	1982	New Jersey Nets	4th	82
Keith Peterson	1982	Dallas Mavericks	8th	165
U.S. Reed	1981	Kansas City Kings	5th	104
Allan Zahn	1980	San Antonio Spurs	7th	153
Steve Schall	1980	San Antonio Spurs	10th	209
Sidney Moncrief	1979	Milwaukee Bucks	1st	5
Steve Schall	1979	San Antonio Spurs	5th	106
Marvin Delph	1979	Boston Celtics	6th	110
Ron Brewer	1978	Portland Trailblazers	1st	7
Marvin Delph	1978	Buffalo Braves	3rd	65
Dean Tolson	1974	Seattle Supersonics	5th	80
Dennis White	1974	Kansas City Kings	10th	167
Martin Terry	1973	Chicago Bulls	3rd	39
Jerry Carltón	1962	St. Louis Hawks	13th	96
Fred Grim	1958	Syracuse Nationals	5th	38
Walt Kearns	1953	Minneapolis Lakers	10th	87
Gene Lambert Jr.	1953	Rochester Royals	18th	117
Bob Ambler	1951	Tri-Cities Blackhawks	7th	62
Jim Cathcart	1950	Washington Capitols	7th	77
Kenneth Kearns	1949	New York Knicks	8th	60
George Kok	1948	Indianapolis Jets	1st	2
Melvin McGaha	1948	New York Knicks	3rd	31
Alvin Williams	1948	Washington Capitols	9th	101
		,		



Corliss Williamson was the No. 13 pick by the Sacramento Kings in 1995. He would win an NBA Championship with the 2004 Detroit Pistons.



Ronnie Brewer Jr. joined his dad, Ron, as Razorback first round picks. Ronnie went 14th overall in 2006 and Ron went seventh overall in 1978.

BY OVERALL SELECTION

* The NBA Lottery picks (began in 1985)

	Player	Year	Team	Round	Overall
l	George Kok	1948	Indianapolis Jets	1st	2
l	Sidney Moncrief	1979	Milwaukee Bucks	1st	5
l	Anthony Black *	2023	Orlando Magic	1st	6
l	Joe Kleine *	1985	Sacramento Kings	1st	6
l	Ron Brewer	1978	Portland Trailblazers	1st	7
l	Alvin Robertson	1984	San Antonio Spurs	1st	7
l	Todd Day *	1992	Milwaukee Bucks	1st	8
l	Joe Johnson *	2001	Boston Celtics	1st	10
l	Darrell Walker	1983	New York Knicks	1st	12
l	Corliss Williamson *	1995	Sacramento Kings	1st	13
l	Moses Moody *	2021	Golden State Warriors	1st	14
l	Ronnie Brewer *	2006	Utah Jazz	1st	14
l	Oliver Miller	1992	Phoenix Suns	1st	22
l	Bobby Portis	2015	Chicago Bulls	1st	22
l	Lee Mayberry	1992	Milwaukee Bucks	1st	23
l	Nick Smith Jr.	2023	Charlotte Hornets	1st	27
l	Andrew Lang	1988	Phoenix Suns	2nd	28
l	Scott Hastings	1982	New York Knicks	2nd	29
l	Melvin McGaha	1948	New York Knicks	3rd	31
l	Jaylin Williams	2022	Oklahoma City Thunder	2nd	34
l	Isaiah Morris	1992	Miami Heat	2nd	37
l	Jordan Walsh	2023	Boston Celtics	2nd	38
l	Daniel Gafford	2019	Chicago Bulls	2nd	38
l	Fred Grim	1958	Syracuse Nationals	5th	38
l	Martin Terry	1973	Chicago Bulls	3rd	39
l	Sonny Weems	2008	Chicago Bulls	2nd	39
l	Patrick Beverley	2009	Los Angeles Lakers	2nd	42
l	Isaiah Joe	2020	Philadelphia 76ers	2nd	49
l	Darnell Robinson	1996	Dallas Mavericks	2nd	58
l	Kenneth Kearns	1949	New York Knicks	8th	60
l	Bob Ambler	1951	Tri-Cities Blackhawks	7th	62
l	Marvin Delph	1978	Buffalo Braves	3rd	65
l	Jim Cathcart	1950	Washington Capitols	7th	77
l	Dean Tolson	1974	Seattle Suersonics	5th	80
l	Tony Brown	1982	New Jersey Nets	4th	82
l	Walt Kearns	1953	Minneapolis Lakers	10th	87
l	Jerry Carlton	1962	St. Louis Hawks	13th	96
l	Alvin Williams	1948	Washington Capitols	9th	101
l	U.S. Reed	1981	Kansas City Kings	5th	104
l	Steve Schall	1979	San Antonio Spurs	5th	106
l	Marvin Delph	1979	Boston Celtics	6th	110
l	Gene Lambert Jr.	1953	Rochester Royals	18th	117
l	Charles Balentine	1985	Sacramento Kings	6th	120
١	Allan Zahn	1980	San Antonio Spurs	7th	153
١	Keith Peterson	1982	Dallas Mavericks	8th	165
١	Dennis White	1974	Kansas City Kings	10th	167
١	Leroy Sutton Steve Schall	1984	Dallas Mavericks	8th	176 209
ĺ	Sieve Stildii	1980	San Antonio Spurs	10th	207



Moses Moody was the first "one-and-done" in Arkansas history, He went 14th overall in the 2021 Draft to the Golden State Warriors.



Anthony Black ties Joe Kleine as the second-highest Razorback to be picked, going sixth overall to the Orlando Magic in the 2023 Draft.



Nick Smith Jr., gave Arkansas two first-round picks in the same draft when he was taken 27th overall by the Charlotte Hornets in 2023.

BY TEAM

Team	Picks
Atlanta *	2
Boston	3
Brooklyn &	1
Charlotte	1
Chicago	4
Dallas	4 3
Golden State	1
Indianapolis +	1
Los Angeles Clippers @	1
Los Angeles Lakers #	2
Miami	1
Milwaukee	3
New York	4
Oklahoma City ^	1 3 4 2 1 2
Orlando	1
Phoenix	2
Philadelphia!	1
Portland	1
Sacramento %	6
San Antonio	4
Utah	i
Washington	i
	•

Team Guide

* −1 as Tri-Cities Blackhawks; 1 as St. Louis Hawks

% −2 as Kansas City Kings; 1 as Rochester Royals

- 1 as New Jersey Nets

−1 as Minneapolis Lakers

! −1 as Syracuse Nationals

* + −1 as Ir @ - 1 as Buffalo Braves ^ - 1 as Seattle Supersonics + – 1 as Indianapolis Jets

BY ROUND

*The NBA Draft was reduced to two rounds in 1989

Rd			Picks
1st			15
2nd			10
3rd			3
4th			1
5th			4
6th			2
7th			3
8th			3
9th			1
10th			3
11th			0
12th			0
13th			1
18th			1
	 	_	



LOTTERY PICKS

NOTE: The NBA Lottery began in 1985

Year	Player	Team	Pick (*)
1985	Joe Kleine	Kings	6th (7)
1992	Todd Day	Bucks	8th (11)
1995	Corliss Williamson	Kings	13th (13)
2001	Joe Johnson	Celtics	10th (13)
2006	Ronnie Brewer	Jazz	14th (14)
2021	Moses Moody	Warriors	14th (14)
2023	Anthony Black	Magic	6th (14)
* - the	number in parenthesis wei	re the total nu	mber of

lottery picks that season





Joe Johnson was a 2001 NBA Lottery Pick, going 10th overall by the Boston Celtics. He went on to be a seven-time All-Star.



2021 NBA Champion Bobby Portis was the No. 22 overall pick by the Chicago Bulls in the 2015 NBA Draft and the 12th first rounder in program history.

RAZORBACK HISTORY

#PROHOGS - NBA HONORS Basketball Hall of Fame (1)

2019 - Sidney Moncrief

All-NBA Teams (7)

2010 - Joe Johnson, 3rd Team, Atlanta

1986 - Sidney Moncrief, 2nd Team, Milwaukee

1986 - Alvin Robertson, 2nd Team, San Antonio

1985 - Sidney Moncrief, 2nd Team, Milwaukee

1984 - Sidney Moncrief, 2nd Team, Milwaukee

1983 - Sidney Moncrief, 1st Team, Milwaukee

1982 - Sidney Moncrief, 2nd Team, Milwaukee

All-Defensive Teams (14)

2020 - Patrick Beverley, 2nd Team, Los Angeles Clippers

2017 - Patrick Beverley, 1st Team, Houston

2014 - Patrick Beverley, 2nd Team, Houston

1991 - Alvin Robertson, 1st Team, Milwaukee

1990 - Alvin Robertson, 2nd Team, Milwaukee

1989 - Alvin Robertson, 2nd Team, San Antonio

1988 - Alvin Robertson, 2nd Team, San Antonio

1987 - Alvin Robertson, 1st Team, San Antonio

1986 - Sidney Moncrief, 1st Team, Milwaukee Alvin Robertson, 2nd Team, San Antonio

1985 - Sidney Moncrief, 1st Team, Milwaukee

1984 - Sidney Moncrief, 1st Team, Milwaukee

1983 - Sidney Moncrief, 1st Team, Milwaukee

1982 - Sidney Moncrief, 2nd Team, Milwaukee

NBA Titles (7)

Scott Hastings 1990, Detroit
Darrell Walker 1993, Chicago
Joe Kleine 1998, Chicago
Corliss Williamson 2004, Detroit
Bobby Portis 2021, Milwaukee
Moses Moody 2022, Golden State
Jordan Walsh 2024, Boston

All-Star Appearances (16)

Joe Johnson 7 2007, '08, '09, '10, '11, '12, '14 Sidney Moncrief 5 1982, '83, '84, '85, '86 Alvin Robertson 4 1986, '87, '88, '91

NBA Defensive Player of the Year (2)

Sidney Moncrief, 1982-83 & 1983-84 Alvin Robertson, 1985-86

NBA Most Improved Player (1)

Alvin Robertson, 1985-86. San Antonio

NBA Sixth Man of the Year (1)

Corliss Williamson, 2001-02

NBA Player of the Month (3)

Joe Johnson (East) March '08
Sidney Moncrief December '81
Alvin Robertson December '85

NBA All-Rookie Team (1)

Ron Brewer, 1978-79. First Team




Sidney Moncrief won the first two NBA Defensive player of the Year Awards (1983 & '84), was a five-time All-Star, was inducted into the Basketball Hall of Fame in 2019 and has his #4 retired by the Bucks.



Joe Johnson reached a historic milestone in 2016-17, becoming the 42nd player in NBA history to score 20,000 career points. The seven-time All-Star finished with 20,405




Alvin Robertson was a six-time All-Defensive Team selection, four-time All-Star. In 1985-86, he was both NBA Most Improved Player and NBA Defensive Player of the Year.



Corliss Williamson was the 2001-02 NBA Sixth Man of the Year. In 2004, he helped the Detroit Pistons win an NBA Championship.



Ron Brewer, the seventh pick in the 1978 Draft, lived up to the billing as he made the 1978-79 NBA All-Rookie Team.



Patrick Beverley has been named to the NBA All-Defensive team three times, twice with the Rockets and once with the Clippers.



Dusty Hannahs

2018-19 - Memphis Grizzlies; 2019-20 - Memphis Grizzlies

Scott Hastings

11 seasons

2 seasons

NBA CHAMPION (1990 Detroit Pistons)

1982-83 - New York Knicks and Atlanta Hawks; 1983-88 - Atlanta Hawks; 1998-99 -Miami Heat; 1989-91 - Detroit Pistons; 1991-93 - Denver Nuggets

Steven Hill 1 season

2008-09 - Oklahoma City Thunder

Derek Hood 1 season

1999-00 - Charlotte Hornets

Dontell Jefferson 1 season

2008-09 - Charlotte Bobcats

Isaiah Joe 4 seasons

2020-22 - Philadelphia 76ers; 2022-24 - Oklahoma City Thunder

Joe Johnson 17 seasons

2001-02 - Boston Celtics and Phoenix Suns; 2002-05 - Phoenix Suns; 2005-12 - Atlanta Hawks; 2012-15 - Brooklyn Nets - 2015-16 - Brooklyn Nets and Miami Heat; 2016-17 - Utah Jazz; 2017-18 - Utah Jazz and Houston Rockets

Mason Jones 3 seasons

2020-21 - Houston Rockets, Philadelphia 76ers; 2021-22 - Los Angeles Lakers; 2023-24 - Sacramento Kings

15 seasons Joe Kleine

• NBA CHAMPION (1998 Chicago Bulls) • 1985-88 - Sacramento Kings; 1988-89 - Sacramento Kings and Boston Celtics; 1989-

93 - Boston Celtics; 1993-96 - Phoenix Suns; 1996-97 - Phoenix Suns, Los Angeles Lakers and New Jersey Nets; 1997-98 - Chicago Bulls; 1998-99 - Phoenix Suns; 1999-00 - Portland Trailblazers

Andrew Land 12 seasons

1988-92 - Phoenix Suns; 1992-93 - Philadelphia 76ers; 1993-95 - Atlanta Hawks; 1995-96 - Atlanta Hawks and Minnesota Timberwolves; 1996-98 - Milwaukee Bucks; 1998-99 - Chicago Bulls; 1999-00 - New York Knicks

Daryl Macon 2 seasons

2018-19 - Dallas Mavericks; 2019-20 - Miami Heat

Lee Mayberry 7 seasons

1992-96 - Milwaukee Bucks: 1996-99 - Vancouver Grizzlies



As a rookie in 2021-22, Moses Moody helped the Golden State Warriors win an NBA Championship.



Scott Hastings was the 29th overall pick in 1982 and he won an NBA title with the 1990 Detroit Pistons.

Corey Beck 3 seasons

1995-96 - Charlotte Hornets; 1997-98 - Charlotte Hornets; 1998-99 - Detroit Pistons and Charlotte Hornets

Patrick Beverley 12 seasons

2012-17 - Houston Rockets, 2017-21 - Los Angeles Clippers; 2021-22 - Minnesota Timberwolves; 2022 - Utah Jazz; 2022-23 - Los Angeles Lakers and Chicago Bulls; 2023-24 - Philadelphia 76ers and Milwaukee Bucks

Anthony Black

1 season 2023-24 - Orlando Magic

14 seasons Ron Brewer

1978-80 - Portland Trailblazers; 1980-81 - Portland Trailblazers and San Antonio Spurs; 1981-82 - San Antonio Spurs and Cleveland Cavaliers; 1982-83 - Cleveland Cavaliers and Golden State Warriors; 1983-84 - Golden State Warriors and San Antonio Spurs; 1984-85 - San Antonio Spurs and New Jersey Nets; 1985-86 - Chicago Bulls and Cleveland Cavaliers

Ronnie Brewer 11 seasons

2006-09 - Utah Jazz; 2009-10 - Utah Jazz and Memphis Grizzlies; 2010-12 - Chicago Bulls; 2012-13 - New York Knicks and Oklahoma City Thunder; 2013-14 - Houston Rockets and Chicago Bulls

Tony Brown 6 seasons

1984-85 - Indiana Pacers: 1985-86 - Chicago Bulls: 1986-87 - New Jersev Nets: 1988-89 - Houston Rockets and Milwaukee Bucks: 1989-90 - Milwaukee Bucks: 1990-91 - Los Angeles Lakers and Utah Jazz; 1991-92 - Los Angeles Clippers and Seattle Super-Sonics

Coty Clarke 1 season

2015-16 - Boston Celtics

Ricky Council IV 1 season 2023-24 - Philadephia 76ers

Todd Dav 8 seasons

1992-95 - Milwaukee Bucks; 1995-96 - Milwaukee Bucks and Boston Celtics; 1996-97 - Boston Celtics; 1997-98 - Miami Heat; 1999-00 - Phoenix Suns; 2000-01 - Minnesota **Timberwolves**

Courtney Fortson 1 season

2011-12 - Los Angeles Clippers and Houston Rockets

Daniel Gafford 6 seasons

2019-21 - Chicago Bulls; 2021-pres. - Washington Wizards



Jannero Pargo played 11 seasons in the NBA and is now an assistant coach with the Indiana Pacers. He is also co-captain with Joe Johnson on The Triplets in the BIG3.

Clint McDaniel

1995-96 - Sacramento Kings

Melvin McGaha

1948-49 - New York Knicks

Oliver Miller

1992-94 - Phoenix Suns; 1994-95 - Detroit Pistons; 1995-96 - Toronto Raptors; 1996-97: Dallas Mavericks and Toronto Raptors; 1997-98 - Toronto Raptors; 1998-99 - Sacramento Kings; 1999-00 - Phoenix Suns; 2003-04 - Minnesota Timberwolves (2004)

Sidney Moncrief

1979-89 - Milwaukee Bucks; 1990-91 - Atlanta Hawks

Moses Moody

3 seasons

NBA CHAMPION (2022 Golden State Warriors)

2021-pres. - Golden State Warriors

Isaiah Morris

1 season

1992-93 - Detroit Pistons

Jannero Pargo 11 seasons

2002-03 - Los Angeles Lakers; 2003-04 - Los Angeles Lakers, Toronto Raptors and Chicago Bulls; 2004-06 - Chicago Bulls; 2006-08 - New Orleans Hornets; 2009-10 -Chicago Bulls; 2011-12 - Atlanta Hawks; 2012-13 - Washington Wizards. Atlanta Hawks and Charlotte Bobcats; 2013-15 Charlotte Bobcats/Hornets



Bobby Portis played a key role in the Milwaukee Bucks winning the 2021 NBA title.

RAZORBACK HISTORY

9 seasons

Bobby Portis

• NBA CHAMPION (2021 Milwaukee Bucks) •

2015-18 - Chicago Bulls; 2019 - Bulls and Washington Wizards; 2019-20 - New York Knicks; 2020-24 Milwaukee Bucks

Alvin Robertson 12 seasons

1984-89 - San Antonio Spurs; 1989-92 - Milwaukee Bucks; 1992-93 - Milwaukee Bucks and Detroit Pistons; 1995-96 - Toronto Raptors

Nick Smith Jr. 1 season

2023-24 - Charlotte Hornets

Dean Tolson 3 seasons

1974-75 - Seattle Supersonics; 1976-78 - Seattle Supersonics

Stanley Umude 2 seasons

2022-24 - Detroit Pistons

Darrell Walker 10 seasons

NBA CHAMPION (1993 Chicago Bulls)

1983-86 - New York Knicks; 1986-87 - Denver Nuggets; 1987-91 - Washington Bullets; 1991-92 - Detroit Pistons; 1992-93 - Detroit Pistons and Chicago Bulls

Jordan Walsh 1 season

• NBA CHAMPION (2024 Boston Celtics) •

2023-24 - Boston Celtics

1 season

1 season

9 seasons

11 seasons

Sonny Weems 4 seasons

2008-09 - Denver Nuggets; 2009-11 - Toronto Raptors; 2015-16 - Phoenix Suns and Philadelphia 76ers

Jaylin Williams 2 seasons

2022-24 - Oklahoma City Thunder

Corliss Williamson 12 seasons

NBA CHAMPION (2004 Detroit Pistons)

1995-00 - Sacramento Kings; 2000-01 - Toronto Raptors and Detroit Pistons; 2001-04 - Detroit Pistons; 2004-05 - Philadelphia 76ers and Sacramento Kings; 2005-07 - Sacramento Kings



Jordan Walsh was part of the 2024 Boston Celtics NBA Championship team.

RAZORBACKS IN THE ARKANSAS SPORTS HALL OF FAME

Established in January, 1959, to honor individuals who have made a special contribution to athletics in Arkansas. Only inductees that coached, played or were closely affiliated with University of Arkansas athletics are listed.

- 1959 Jim Lee Howell, FB; Wear Schoonover, FB/MBB
- 1960 Jim Benton, FB; John Barnhill, FB, College Athletics; Steve Creekmore, FB, MGolf
- 1961 Hugo Bezdek, FB, BASE
- 1962 None
- 1963 Clyde Scott, FB, T&F; George Cole, FB, College Athletics; Russell May, FB
- 1964 Glen Rose, MBB, FB; Dan Estes, FB
- 1965 **Gordon Carpenter, MBB; Tom Murphy, MBB, FB**; J.L. Carter, football
- 1966 Francis Schmidt, FB
- 1967 Frank Broyles, FB, College Athletics
- 1968 Howard "Red" Hickey, FB; Gene "Sodie" Davidson, FB
- 1970 **Melvin McGaha, MBB,** BASE, FB; Fred Thomsen, FR
- 1971 Wilson Matthews, FB; Pat Summerall, FB
- 1972 Maurice "Footsie" Britt, FB; Dave Hanner, FB; Boyd Cypert, College Athletics
- 1973 Ray Hamilton, FB; Sam Coleman, HS Athletics
- 1974 Jack Robbins, FB
- 1975 Miller Barber, MGolf; Lamar McHan, FB
- 1976 Billy Ray Smith, Sr., FB
- 1977 Leon "Muscles" Campbell, FB; Tom Pickell, MBB
- 1978 Fred Williams, FB
- 1979 Lance Alworth, FB; Johnny Adams, MBB
- 1980 Barry Switzer, FB
- 1981 Clifford Shaw, Officiating; Jim Mooty, FB; Wayne Harris. FB
- 1982 Aubrey "Cobb" Fowler, FB, T&F; Milan Creighton, FR
- 1983 Lou Holtz, FB; Eddie Sutton, MBB
- 1984 Fred Akers, FB; Kay Eakin, FB
- 1985 Eugene Lambert, MBB; Floyd Sagely, FB

ARKANSAS RAZORBACKS

HALLS OF FAME

- 86 Loyd Phillips, FB; W. Howard Pearce, FB, Stadium 2010 Management
- 1987 John McDonnell, T&F; Jim Lindsey, FB; Alton Baldwin, FB
- 1988 **George Kok, MBB**; Dwight Sloan, FB; Lewis Carpenter, FB
- 1989 Ken Hatfield, FB; Harold Horton, FB; Brad Scott, FB; R.H. Sikes, MGolf
- 1990 Henry Moore, FB
- 1991 Norm DeBriyn, BASE; Pat Foster, MBB; Gerald Nesbitt, FB
- 1992 Preston Carpenter, FB; Dan Hampton, FB
- 1993 **Sidney Moncrief, MBB**; Buddy Bob Benson, FB 1994 Joe Ferguson, FB; **Ron Brewer, MBB**; **Ike Poole**
 - 94 Joe Ferguson, FB; Ron Brewer, MBB; Ike Poole, MBB, FB
- 1995 Billy Ray Smith, Jr., FB; Chuck Dicus, FB
- 1996 Bill Burnett, FB; Kevin McReynolds, BASE; Raymond Peters, FB
- 1997 Bill Montgomery, FB; Billy Moore, FB; Mike Conley, T&F
- 1998 Nolan Richardson, MBB; Marvin Delph, MBB; Jimmy Johnson. FB; Firmon Bynum. FB
- 1999 Ronnie Caveness, FB; Jerry Jones, FB
- 2000 Tommy Boyer, MBB; Bobby Burnett, FB
- 2001 Orville Henry, Journalism; Jerry Lamb, FBI; Ken Turner, FB
- 2002 Steve Atwater, FB; Brandon Burlsworth, FB; **Joe Kleine, MBB**; Cliff Powell, FB
- 2003 O'Neale Adams, FB; Louis Schaufele, FB, BASE; **Darrell Walker, MBB**
- 2004 Jesse Branch, FB; Bud Campbell, Journalism; Bud Canada, FB; Steve Cox, FB; Wayne Martin, FB
- 2005 William "Bud" Brooks, FB; Scott Hastings, MBB
- 2006 Gary Anderson, FB; John Daly, MGolf; Paul Eells, TV and Radio Play-by-Play; **Fred Grim, MBB**; Bettye Fiscus Dickey, WBB
- 2007 Bobby Crockett, FB; Tom Pagnozzi, BASE; George Walker, FB; Jim Elder, Journalism
- 2008 Todd Day, MBB; Bruce James, FB; Jon Richardson, FB
- 2009 Martine Bercher, FB; R.C. Thielemann, FB; Corliss Williamson, MBB; Jarrell Williams, FB

- 2010 Bill Ferrell, Trainer & Baseball Coach; Leotis Harris, FB; **Scotty Thurman, MBB;** 1964 National Championship Football Team
- 2011 Dick Bumpas, FB; Jerry Carlton, MBB; Ben Cowins, FB; Quinn Grovey, FB; Cliff Horton, FB; Cliff Lee, BASE
- 2012 Harry Jones, FB; Lee Mayberry, MBB; U.S. Reed, MBB; Bob Ford, football; 1994 National Championship Basketball Team
- 2013 Stacy Lewis, WGolf; Frank O'Mara, T&F
- 2014 David Bazzel, FB; Gary Blair, WBB; Dennis "Dirt" Winston, FB
- 2015 **Pat Bradley, MBB**; Ron Calcagni, FB; Stephen Jones, FB; Bowden Wyatt, FB; Christy Smith, WBB
- 2016 **Almer Lee, MBB**; Greg Koch, FB, Fred Marshall, FB, Niall O'Shaughnessy, XC/T&F
- 2017 Darren McFadden, FB; Larry Jackson, FB
- 2018 Kevin Scanlon, FB; Brison Manor, FB; Dean Weber, Training; Jerry Eckwood, FB; Shawn Andrews, FB
- 2019 Gary Adams, FB; Madre Hill, FB; Houston Nutt, FB
- 2020 Lucas Anthony, FB; Jim Counce, MBB; Ike Forte, FB
- 2021 Lisa Cornwell, WGolf; Lance Harter, XC/T&F; Tim Horton, FB; Joe Johnson, MBB; Johnny Ray, BASE
- 2022 Tommy Brasher, FB; Barry Foster, FB; Matt Jones, FB; Brad Taylor, FB; Corey Beck, MBB; Tyson Gay, T&F
- 2023 Jeff King, BASE; Glen Ray Hines Sr., FB; Jimmy Walker, FB
- 2024 Peyton Hillis, FB; Jason Peters, FB; Ryan Mallett, FR



RAZORBACKS IN THE SOUTHWEST CONFERENCE HALL OF FAME

Established in 1993 andoriginally called the SWC Hall of Honor, the SWC Hall of Fame is supported by the Texas Sports Hall of Fame in conjunction with the Arkansas Sports Hall of Fame and the Little Rock Touchdown Club. Only inductees that coached, played or were closely affiliated with University of Arkansas athletics are listed.

- 2006 Jerry Jones, FB
- 2013 Frank Broyles, FB/Admin; Jimmie Johnson, FB
- 2014 Lance Alworth, FB; Mike Conley, MT&F; Leotis Harris FB; John McDonnell, MT&F; **Sidney Moncrief, MBB;** Billy Moore, FB; Loyd Phillips, FB; **Nolan Richardson, MBB;** Cyde Scott, FB; **Eddie Sutton, MBB;** Melody Sye, WT&F
- 2015 Bill Burnett, FB; Todd Day, MBB; Norm DeBriyn, BASE; Chuck Dicuss, FB; Bettye Fiscus, WBB; Wayne Harris FB; Ken Hatfield, FB; Wayne Martin FB; Bill Montgomery, FB; Niall O'Shaughnessy, MT&F; Billy Ray Smith Jr., FB

- 2016 Joe Falcon, MT&F; Quinn Grovey, FB; Dan Hampton, FB; Joe Kleine, MBB, Bev Lewis, WT&F/Admin; Lee Mayberry, MBB; Kevin McReynolds, BASE; Frank O'Mara, MT&F; Cliff Powell, FB; R.H. Sikes, MGolf
- 2017 Jim Benton, FB; Ron Brewer, MBB; Dick Bumpas, FB; Ronnie Caveness, FB; Joe Ferguson, FB; Eldrick Floreal, MT&F; Orville Henry, Journalist; Steve Little, FB; Fred Marshall, FB; Cynthia Moore, WT&F; Amber Nicholas Shirey, WBB; Wear Schoonover, MBB/FB; Billy Ray Smith Sr., FB; Darrell Walker, MBB; Dennis Winston, FB
- 2018 Gary Anderson, FB; Steve Atwater, FB; Bobby Crockett, FB; **Marvin Delph, MBB**; Peter Doohan, MTen; Glen Ray Hines, FB; Tim Lollar, BASE; Rueben Reina, MT&F; Jimmy Walker, FB; Tracy Webb, WBB
- 2019 John Barnhill, FB; Delmonica DeHorney-Hawkins, WBB; Paul Donovan, MT&F; Scott Hastings, MBB; Bruce James, FB; Jeff King, BASE; Johnny Ray, BASE; John Richardson, FB; Glen Rose, MBB/FB; Lisa Sparks Walker, WT&F

- 2022 Ben Cowins, FB
- 2023 Kevin Scanlon, FB
- 2024 Oliver Miller, MBB



HALLS OF FAME UNIVERSITY OF ARKANSAS SPORTS HALL OF HONOR

The University of Arkansas Sports Hall of Honor was established in 1988 as a means of honoring the all-time great athletes and coaches that have done so much in establishing a tradition of excellence in University of Arkansas athletics. Only former Razorback lettermen are allowed to vote.

- 1988 Lance Alworth, John Barnhill, Frank Broyles, Sidney Moncrief, Glen Rose, Clyde Scott
- 1989 Jim Benton, George Cole, Wayne Harris, Wilson Matthews, Kevin McReynolds, Wear Schoonover
- 1990 Miller Barber, Mel McGaha, John McDonnell, Loyd Phillips, Jack Robbins, Jim Lee Howell
- 1991 Leon Campbell, Mike Conley, Norm DeBriyn, Dan Hampton, Dave Hanner, Fred Williams
- 1993 Ron Brewer, Chuck Dicus, Joe Ferguson, Lamar McHan, Pat Summerall
- 1994 George Kok, Maurice Britt, Bill Ferrell, Steve Little, Bettye Fiscus, Billy Ray Smith Sr., Niall O'Shaughnessy, John Daly
- 1995 Bill Burnett, Ken Hatfield, Eddie Sutton, R.H. Sikes, Tim Lollar, J. William Fulbright, Bud Brooks
- 1996 Preston Carpenter, Bob Cheyne, Joe Falcon, Eugene Lambert, Bill Montgomery, Billy Moore, Nolan Richardson, Barry Switzer, Melody Sye
- 1997 Harold Horton, Jim Mooty, Lon Farrell, Billy Ray Smith, Jr., Johnny Ray, Frank O'Mara, Jim Lindsey, Henry Moore, Floyd Sagely
- 1998 Steve Atwater, Marvin Delph, Paul Donovan, Bev Lewis, Eddie Bradford, Ike Poole, Steve Creekmore, Sr.
- 1999 Fred Akers, Tommy Boyer, Ronnie Caveness, Jimmy Johnson, Gordon Long, Gerald Nesbitt, Tom Pagnozzi, Stanley Redwine, George Walker
- 2000 Jesse Branch, Bobby Burnett, Lew Carpenter, Delmonica DeHorney, Howard "Red" Hickey, Jeff King, **Joe Kleine**, Tom Murphy, Dean Weber
- 2001 Alton Baldwin, Jim Bone, Deena Drossin, Pat Foster, Quinn Grovey, Glen Ray Hines, Cliff Powell, Reuben Reina, Jarrell Williams
- 2002 Todd Day, Bobby Crockett, Martine Bercher, Rick Schaeffer, Deane Pappas, Amber Nicholas Shirey, Harold E. "Sonney" Henson, Ronnie Underwood, Ray Hamilton
- 2003 Johnny Adams, Gary Anderson, Bud Canada, Chip Hooper, Fred Marshall, Jerry Mazzanti, Cynthia Moore, Scott Tabor, Corliss Williamson

- Brandon Burlsworth, Jerry Carlton, Peter Doohan, Harry Jones, Jerry Jones, Seneca Lassiter, Wayne Martin, Lee Mayberry, Tracy Webb Rice
 Dick Booth, Bill Gray, Leotis Harris, Scott Hastings, Steve Krueger, Jerry Lamb, Jon Richardson, Christy Smith, R.C. Thielemann
- 2006 Scott Bull, Dick Bumpas, Jay Donathan, Ron Hightower, Bobby Proctor, Louis Schaufele,
- Martin Terry, Amy Yoder Begley, Lance Harter
 2007 Jim Barnes, Jackie Brasuell, Ben Cowins, Megan
 Flowers, Dean Garrett, Brenden Pappas, Randy
 Stewart, Phillip Stidham, Scotty Thurman
- 2008 Rodney Brand, Tommy Brasher, Bruce James, Daniel Lincoln, Ryan Lundquist, George McKinney, Gi-Gi Miller, Darrell Walker, Steed White
- 2009 Shawn Andrews, Richard Bell, Ron Calcagni, Veronica Campbell-Brown, Jim Counce, Alistair Cragg, Billy Joe Moody, Tom Pucci
- 2010 Bubba Carpenter, Milan Creighton, Ike Forte, Karen Gorham, Greg Koch, Kevin Scanlon, U.S. Reed, Tracy Robertson, Terry Don Phillips, Erick Walder, Jim Williams
- 2011 Gary Adams, Steve Cox, Jessica Koch Dailey, Fred Grim, Almer Lee, Brison Manor Jr., Jessica Field Phelan, Godfrey Siamusiye, Pat Serret, Jimmy Walker
- 2012 Edrick Floreal, Andrew Lang, Bill McClard, Bruce Maxwell, Ronn Reynolds, Clyde Rhoden, Jody Rittenhouse, Lisa Sparks, Terry Stewart, Dennis Winston
- 2013 Barry Foster, Dickey Morton, Charles Balentine, Calvin Davis, Greg D'Alexander, Cheryl McArton Ward, Edel Hackett, Don Christian, Buddy Sutton
- 2014 **Pat Bradley**, Freddie Childress, Shemeka Christon, Robert Cox, Graham Hood, Kenoy Kennedy, Stacy Lewis, Pat Morrison, Louis Ramsay
- 2015 Niall Bruton, Deedee Brown-Campbell, Robin Ford, Lynn Garner, **Derek Hood**, Steve Korte, Mike Loggins, Ron Meyer, Kendall Trainor
- 2016 Gregory Lasker, **Oliver Miller**, Lou Holtz, Kendrick Moore, Roddie Haley, Christie Wurth-Thomas, Tammy Kincaid-Dustin, **Tom Pickell**, Danny Rhodes
- 2017 Ken Hamlin, Madre Hill, Troy Eklund, Jack O'Keefe, Melvin Lister, Amy Wright, Chin Bee Khoo, Louis Campbell, Bo Busby
- 2018 April Steiner Bennett, Ron Faurot, Greg Horne, Ivan Jordan, Bruce Lahay, Ewell Lee. Steve Loy, Dana McQuillin, Rickey Medlock, Sytia Messer, Jonathon Modica, Nick Schmidt, Jerry Spencer, Randy Stephens, Kim Storey Chronister



- 2019 Mike Bender, Tony Cherico, Bill Dorothy, Greg Kolenda, Jim Mabry, Ruthie Miller, Krystal Osborne, Maria Pavlidou, Dean Pryor, Tag Ridings, James "Doc" Sexton, Tim Siegel, Gerald Skinner, Shelly Wallace, Kevin Campbell, James Cathcart, Dick Cunningham David Dickey, Joe Johnson, David Lingmerth, Anthony Lucas, Hal McAfee, Aurelija Miseviciute, LaShaunte'a Moore, Tiffany Woolley Moyer, Wallace Spearmon Jr., Martin Smith, Tommy Trantham, Lee Yoder
- 2020 Corey Beck, Ralph Kruas, Amanda McCurdy, Darren McFaden, Ken Turner
- 2021 Brian Wellman, Clint McDaniel, George Stewart, Robert Farrell, Tiffany Wooley Moyer, Sandi Morris
- 2022 Joe Adams, Bill Bakewell, Gary Blair, Ruth Cohoon, Ray Doakes, Katherine Grable, Ron Huery, Andy Skeels, Dale White
- 2023 Marc Brumble, Taylor Ellis-Watson, Lenzie Howell, Kimberly Wilson Jenkins, Oskar Johansson, Felix Jones, Honey Marsh, Houston Nutt, David Swain
- 2024 Ravin Caldwell, Alex Collins, Matt Hemingway, Matt Jones, **Kareem Reid**, Dave Van Horn, Devon Wallace, David Walling and Wendi Willits

