

#### RAZORB NSA 5

One Final Four Appearance >> 22 Postseason Appearances >> 27th Season In The SEC >> More Than 400 Home Wins >> More Than 700 Program Victorie:

/// THE SERI	ES ///
Series Record	First Meeting
Fayetteville	0-0
Lincoln	0-0
Neutral	0-0
Last Meeting	NA
Neighbors versus this opponent	First Meeting

### /// MEDIA ///

**Bia Ten Network** Talent: Lisa Byington and Brenda VanLengen

#### **Razorback Sports Network**

Phil Elson Listen: Little Rock - KABZ-FM-103.7 \*Only if there are Favetteville - KQSM-FM-92.1 conflicts with the Fayetteville - KYNG-AM - 1590\* FM station Fort Smith - KFPW-AM-1230 Fort Smith - KHGG-AM-1580\* Rogers - KURM-AM-790/FM-100.3

#### /// SCHEDIILE & DESULTS ///

	/// SCHED	JLE & RESULIS /	11	
NO\	/EMBER (2-0)	MEDIA	W/L	SCORE
2	Northeastern St (Exh)	-	W	82-74
10	Sam Houston State	SECN+	W	65-54
12	Samford	SECN+	W	84-63
16	at RV Nebraska	BTN	-	8 p.m.
20	at Oral Roberts	Cox Sports	-	7 p.m.
24	UTEP!	-	-	3:30 p.m.
25	New Mexico State!	-	-	1 p.m.
29	Abilene Christian	SECN+	-	-
DEC	EMBER (0-0)	MEDIA	W/L	SCORE
3	at Kansas^	JTV/ESPN3	-	2 p.m.
7	Charlotte	SECN+	-	7 p.m.
10	Tulsa	SECN+	-	7 p.m.
17	RV UT Arlington	SECN+	-	2 p.m.
21	at RV/RV Arizona St.	Tempe, Arizona	-	1 p.m.
28	Grambling State	SECN+	-	7 p.m.
31	Ole Miss*	SECN+	-	2 p.m.
JAN	IUARY (0-0)	MEDIA	W/L	SCORE
4	at No. 7/4 Miss State*	SEC Network	-	8 p.m.
7	Alabama*	SEC Network	-	3 p.m.
11	at Georgia*	SECN+	-	6 p.m.
14	at Auburn*	SEC Network	-	4 p.m.
18	RV Florida*	SEC Network	-	6 p.m.
21	at No. 16 Missouri*+	SEC Network	-	4 p.m.
25	at No. 4/2 S Carolina*+	-SEC Network	-	5:30 p.m.
29	RV Kentucky*	SEC Network	-	6 p.m.
FEB	RUARY (0-0)	MEDIA	W/L	SCORE
4	at RV Alabama*	SEC Network	-	1 p.m.
8	No. 14/18 Tennessee*	SECN+	-	7 p.m.
11	No. 16/16 Missouri*	SEC Network	-	4 p.m.
15	at RV/RV Kentucky*	SECN+	-	6 p.m.
18	RV LSU*>	SECN+	-	2 p.m.
22	No. 20/RV Texas A&M*	SECN+	-	7 p.m.
25	at Vanderbilt*	SECN+	-	2 p.m.
28	SEC Tournament	SECN/ESPN/2	-	Nashville
MA	RCH (0-0)	MEDIA	W/L	SCORE

MARCH (0-0) SECN/ESPN/2 1-4 SEC Tournament Nashville


Southeastern Conference Game ! - UTEP Thanksgiving Tournament (El Paso, Texas)
 ^ - SEC/Big 12 Challenge

+ - We Back Pat

Play4Kay
 All home games played in Bud Walton Arena (19,200) Rankings: AP/Coaches Poll

### Sign up for Mike Neighbors' newsletter and listen to his podcasts at

CoachNeighbors.com



#### **PREVIOUS GAME**

» Malica Monk had her second consecutive game in double figures with a career-best 21 points.

» Malica Monk also had a career-best nine rebounds in the win.

» Taylah Thomas and Kiara Williams had career-best scoring nights against Samford.

» Devin Cosper had her second consecutive game in double figures. She had eight games in double digits in 2016-17.

» Monk and Williams both missed a double-double by one rebound.

» Mike Neighbors reached his 100th career win as a head coach after starting 2-0 in his first year with the Razorbacks.

» Five Razorbacks scored in double figures against Samford (Monk, Cosper, Thomas, Mason, Williams).

#### **ABOUT ARKANSAS**

» The Razorbacks are the only SEC team that does not return a double-figure scorer.

» Junior Malica Monkearned CollegeSportsMadness SEC Player of the Week (11/13/17).

» There are 20 teams on our schedule that Mike Neighbors has not faced as a head coach.

» Arkansas ranks first in the SEC and 11th in the country with a 2.13 Assist/TO ratio.

» Arkansas is first in the SEC in 3-pointers made and attempted and ranks 11th and 8th in the nation, respectively.

#### **UP NEXT**

» Arkansas travels to Nebraska.

» The Huskers received five votes in the USA Today Coaches Poll.

» This is the first meeting with the Huskers for the Razorbacks and for Mike Neighbors as a head coach.

» Arkansas opened the year with back-to-back home games and faces its next four opponents away from Bud Walton Arena.

#### /// STATISTICAL COMPARISONS /// \*among returners

		NEBRASKA OVERALL	BIG TEN
	PTS / GAME	71.0	63.1
	PTS ALLOWED / GAME	56.5	80.4
	FG %	46.0%	38.3%
	FG DEFENSE %	30.8%	47.1%
	3-PT FG %	35.6%	29.9%
	3-PT FG DEFENSE %	31.8%	36.0%
	REB / GAME	43.0	34.9
	<b>REB ALLOWED / GAME</b>	39.0	40.6
	LEADING SCORER	Cain, 12.5	Whitish, 11.1*
*	LEADING REBOUNDER	Simon, 8.0	Cincore, 3.9

#### <u>ARKANSAS' PREVIOUS GAME STARTERS</u>

----- ARKANSAS OVERALL----- SEC PTS / GAME ------56 9 PTS ALLOWED / GAME -- 58.5 -----64.4 FG DEFENSE % ------ 35.2% ------

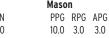
3-PT FG % ------ 31.7% ------ .299 3-PT FG DEFENSE %---- 26.5% -----.350 REB / GAME------ 37.0----- 35.9 REB ALLOWED / GAME-- 42.5 ------ 39.3 LEADING SCORER ------ Monk, 19.5 ----- Monk, 8.5\* LEADING REBOUNDER -- Cosper, 8.5 ------ Swenson, 3.9'





19.5 5.5 5.0

Kiara Williams



---- 400

#### Devin Cosper PPG RPG MIN

Tavlor

Kissinger

11.5 3.0

PPG RPG 3PT





Bailev Zimmerman PPG RPG SPG 1.0 1.5 1.0

17.5	8.5	30.0	

4

Jasmine

Cinco	<b>Cincore</b> PPG RPG STL									
PPG	RPG	STL								
6.0	2.0	6								



#### PPG RPG MIN 8.5 3.5 18.0

7.5 8.0 22.5

#### NEBRASKA'S PREVIOUS TARTERS

Hann Whiti			
PPG	RPG	APG	
8.0	6.0	7.0	

1003	GA GA	MŁ	51
Madd Simo			
PPG	RPG	MIN	

Jailyn Mason

Kate

Cain

PPG RPG BLK

5

13.0 5.5

#### NUMERICAL ROSTER

No.	Name	Pos	Ht	CI	Hometown/HS/Previous School	No	.Name
0	A'Tyanna Gaulden*	G	5-7	RSo	Ocilla, Ga./Americus Sumter HS/Florida State	21	Devin Co
1	Raven Northcross-Baker	G	5-7	Fr	Malvern, Ark./Malvern HS/Chipola College	33	Chelsea
3	Malica Monk	G	5-5	Jr	N. Little Rock, Ark./NLR HS	0	A'Tyanna
4	Keiryn Swenson	G/F	6-1	Jr	Wichita, Kan. /Maize HS	14	Jailyn M
10	Kiara Williams	F/C	6-1	So	Little Rock, Ark./LR Central HS	3	Malica M
13	Grayce Spangler	G	5-10	Fr	Fayetteville, Ark. Fayetteville HS	1	Raven No
14	Jailyn Mason	PG	5-9	So	Mason, Ohio/William Mason HS	13	Grayce S
20	Sydney Stout	F	6-0	So	Bixby, Okla./Bixby HS	20	Sydney S
21	Devin Cosper	G	5-10	SGr	Coffeyville, Kan./Field Kindley HS/Coffeyville CC	4	Keiryn S
22	Bailey Zimmerman	G/F	6-0	Jr	St. Vincent, Ark. /Wonderview HS	24	Taylah T
24	Taylah Thomas	F	6-1	Fr	Arlington, Texas/Mansfield Timberview HS	30	Macy We
30	Macy Weaver	F	6-3	Fr	Davis Junction, III./Stillman Valley HS	10	Kiara Wil
33	Chelsea Dungee*	G	5-11	RSo	Sapulpa, Okla./Sapulpa HS/Oklahoma	22	Bailey Zi
21 22 24 30 33	Devin Cosper Bailey Zimmerman Taylah Thomas Macy Weaver	G G/F F F G	5-10 6-0 6-1 6-3 5-11	SGr Jr Fr Fr RSo	Coffeyville, Kan./Field Kindley HS/Coffeyville CC St. Vincent, Ark. /Wonderview HS Arlington, Texas/Mansfield Timberview HS Davis Junction, III./Stillman Valley HS	4 24 30 10	Keiryr Taylah Macy Kiara

\*Will not play the 2017-18 season due to NCAA transfer rules

#### **COACHING STAFF**

CUACHING STAFF			
Title	Name	Year	Alma Mater
Head Coach	Mike Neighbors	First Season	Arkansas, 1993
Assistant Coach	Todd Schaefer	First Season	Thomas More College, 1995
Assistant Coach	Lacey Goldwire	First Season	Oklahoma State, 2010
Assistant Coach	Pauline Love	First Season	Southern Miss, 2010
Director of Operations	Amber Shirey	30th Season	Arkansas, 1992
Director of Video and Scou	ting Jeff Brazil	11th Season	Arkansas, 2010

#### ALPHABETICAL ROSTER

No	.Name	Twitter
21	Devin Cosper	@devidevv_
33	Chelsea Dungee*	@ChelseaDungee22
0	A'Tyanna Gaulden*	@AtyannaGaulden
14	Jailyn Mason	@jaimason14
3	Malica Monk	@TheRealMalica
1	Raven Northcross-B	aker @ravenbaker_4
13	Grayce Spangler	@grayce_1313
20	Sydney Stout	<pre>@sydeny_stout_</pre>
4	Keiryn Swenson	@KiKi_Sweezyy
24	Taylah Thomas	@hailtaylahh
30	Macy Weaver	@macyweaver528
10	Kiara Williams	@kiara_will22
22	Bailey Zimmerman	@Bailey_Ann22

#### FA-NETIK PRONUNCIATIONS

-	No	.Name	Pronunciation
	0	A'Tyanna	AH-tee-ah-nuh
	3	Malica	mal-ick-cuh
	4	Keiryn	KY-rynn
	10	Kiara	Key-R-uh
	13	Grayce	GRAY-se
	14	Jailyn	JAY-lyn
	24	Taylah	TAY-luh

MARGIN O	F VICT	ORY/D	EFEAT	•										RECORD FACTS	
	1 2	3	4	5	6	7	8	9 1	10	11-15	16-19	20+	Record	At Home (Bud Walton Arena)	2-0
Wins		-	-	-	-	-	-	-	-	1	-	1	2	On The Road   Neutral	
Losses		-	-	-	-	-	-	-	-	-	-	-	-	White   Cardinal   Anthracite Uniforms	2-0   0-0   0-0
Most First Per	iod Points						Most Thi	rd Period P	<u>oints</u>					HALFTIME/LEADS/OVERTIME	
2017-18	27	Samfo	rd (11-12-	-17)			2017-18		23	SHSU	(11-10-17)			Leading at the half, home/road/neutral	1-0 (1-0/0-0/0-0)
All-Time	29	at Ala	bama (1-	15-17)			All-Time		34	HBU (1	2-28-16)*			Tied at the half, home/road/neutral	-
Opponent	25	SDSU	(11-18-15)				Opponen	t	30	at Ole	Miss (1-1-1	7)		Trailing at the half, home/road/neutral	1-0 (1-0/0-0/0-0)
														Games decided by 5 points or fewer	-
Fewest First P	eriod Poin	its					Fewest T	hird Period	d Poin	ts				Games decided by 10 points or fewer	-
2017-18	5	SHSU	(11-10-17)	)			2017-18		23	SHSU	(11-10-17)			Leading at the start of the 4Q	2-0
All-Time	3	#5/6 1	exas (12	-20-15)			All-Time		7	Vande	rbilt (1-19-	17)*		Overtime games	-
Opponent	6	SHSU	(11-11-16)				Opponen	t	4	LSU (1	-21-16)	-		AFFENCE	
			,								.,			OFFENSE	
Most Second F	Period Poi	nts					Most Fou	rth Period	Point	s				Scoring less than 50 points Scoring 51-60 points	-
2017-18	18		(11-10-17)	)			2017-18		26		ord (11-12-17	')		Scoring 51-60 points Scoring 61-70 points	1-0
All-Time	31		2-28-16)				All-Time		32		(11-23-15)	,		Scoring 70+ points	1-0
Opponent	35	-	S. Caroli		6)		Opponen	t	27		ia (2-25-16	)		2 Players Or Less in Double Figures	1-0
opponent		41.112	0. 00. 01.		,		opponen			00019		/		3 Players in Double Figures	
Fewest Second	d Period P	oints					Fewest F	ourth Perio	od Poi	ints				4 Players in Double Figures	
2017-18	15		ord (11-12 <sup>-</sup>	-17)			2017-18		19		(11-10-17)			5 Players in Double Figures	1-0
All-Time	4		ntucky (				All-Time		5		e. St. (11-28	-15)		When shooting 50 percent or higher	-
Opponent	3		bama (1-				Opponen	t	10		issouri (1-1			When shooting less than 50 percent	2-0
														REBOUNDING/TURNOVERS	
Most First Hall			0.00.44					Margin of V			1 /// 10 /-			When outrebounding opponent	1-0
2016-17	54		2-28-16)				2017-18	21 (84			ord (11-12-17	,		When outrebounded	1-0
All-Time	65		State (11-	27-88)			All-Time	79 (108			leyan (2-18			When rebounds are even	-
Opponent	63	Texas	(1-9-89)				Opponen	t 54 (28	3-82)	La Tec	:h (11-30-78	3)		When grabbing 10+ offensive reb	1-0
														When forcing 15+ turnovers	1-0
<u>Fewest First H</u>							*Most Re	cent						When committing less than 10 turnovers	2-0
2017-18	23		(11-10-17)											When committing 15+ turnovers	-
All-Time	11		souri (3·												
Opponent	8	Monta	na State	e (1-5-03	)									Months	
														In November	2-0
						EA	CEBOO	K COM	/D/	700	DACK			In December	-
			Yo		3		GEDUU	THE UM	7 M			MDD_		In January	-
														In February	_



PACEBOOK.COM/RAZORBACKWBB @RAZORBACKWBB (T&I) HTTP://BIT.LY/YOUTUBEKICKIN \_COACHNEIGHBORS.COM

In February In March

#### **GRAD STUDENT DEVIN COSPER**

» Only "senior" on the team » Missed the opening game last season after a death in the family

» Averaged 6.4 ppg and 2.2 rpg last season and 7.7 ppg and 2.8 rpg for her career

» Graduated in May 2017 with a degree

- in broadcast journalism
- » Interned at RSN, Arkansas' broadcast studio
- » Wears the SEC graduate patch on her jersey
- » Named "Comback Student-Athlete of the Year at annual HOGSPY awards after rebounding from an injury and a death in the family

#### **FUNCTIONALLY FAST**

You will hear Mike Neighbors say this a lot. He wants his teams to play as fast as possible and still function at a high level. That may look different from possession to possession depending on what Arkansas is running.

#### **TRUST, TALENT AND TIME**

My program will be built on three things. It's very simple.

**TRUST** - The highest form of loyalty that has to be earned, managed and sometimes re-earned. If we don't have this, nothing will work and the stool's legs will fall off and everything will collapse.

TALENT - It doesn't mean you can dribble, shoot, pass and rebound. It's a lot of other things like the ability to engage with the fan base and willingness to sign autographs for a 10-year-old child you might be inspiring.

TIME - It's just not being on time or making time. It's how you utilize your time and who you invest your time with and be around. Trust, talent and time. Those will be our pillars.

#### **FUN FEATURES**

Both Mike Neighbors and Jailyn Mason have shoe collections. Mason's collection was featured in a story last year. It can be seen here: http://bit. ly/2ebtLdb

Neighbors got settled into his Fayetteville home in mid August. One of the first things he set up were his shoes.



# NEIGHBORS' PHILOSOPHY

#### **BESIDE US**

One of the things Mike Neighbors stressed when he was hired was his desire to take care of the players, the staff and the fans who have been loyal to the Razorback program. He has told our fans that he wants them to stand "Beside Us". Don't be behind us, stand next to us and go through the process of building our program.

#### SHOTS AND POSSESSIONS

Mike Neighbors wants a lot of shots and a lot of possessions. Here's a look at the Razorbacks shots this year. SHSU - 78 (W)

Samford - 81 (W)

#### **30 AND COUNTING**

This year, Arkansas director of operations Amber Shirey enters her 30th season as a Razorback. The former Amber Nicholas was a two-time All-Southwest Conference selection during her four-year playing career from 1989-92. She spent one season (1992-93) as a student coach helping Arkansas transition to the Southeastern Conference. She moved on to a graduate assistant and assistant coach from 1993-94 through the 2006-07 season. In 2007-08 Shirey transitioned to the director of operations position holding that spot until she returned to the sidelines as an assistant coach for the 2013 and 2014 seasons. She moved into her current position as the Executive Director of Operations in 2014-15. She has been a part of seven different head coach's staffs during her tenure.

# PPONENT

#### ABOUT NEBRASKA

» Kate Cain was named co-Big Ten Freshman of the Week (11.13.17 after an 18-point, nine-rebound performance in the Huskers' opener against SIU-E.

» Three Huskers were in double figures in a win over UMKC paced by freshman Taylor Kissinger with 18 points.

» Three Huskers average double figures paced by Kate Cain at 13.0 ppg. Bria Stallworth added 12.5 ppg and Taylor Kissinger averages 11.5 ppg.

» Instant impact - Bria Stallworth transfered to Nebraska from UMass where she was a member of the Atlantic-10 All-Rookie Team and led the league's freshman in scoring and assists.

#### **ABOUT THE SERIES**

Series Record: First Meeting In Fayetteville: 0-0 In Lincoln: 0-0 Neutral: 0-0 Last 5: NA Mike Neighbors vs.: First meeting

#### Results

II/IO/ZUII AR IDA NED IDA LIIICUI	11/16/2017	AR	TBA NEB	TBA	Lincoln
-----------------------------------	------------	----	---------	-----	---------

#### Overview

Nebraska is the only Big Ten school on the Razorbacks' schedule this A-SEC/Big 12 Challenge season. Arkansas can expect a full house at Pinnacle Bank Arena as the Huskers were 17th in the nation in attendance last year.

#### The Coaches

Both coaches are leading their alma mater and both have season 2-0 in 2017-18.

#### Important Stats

Shots Taken: Arkansas likes to get shots up. The Razorback game with a 159-147 shots taken advantage over the Husker has taken 15 more shots than Nebraska from beyond the point of the season.

Hit That Line: Arkansas has been solid from the free thro season. The Razorbacks are 22-for-33 shooting 66.7% from stripe. Nebraska is just 12-for-23 (52.2%) and has allowed op reach the free throw line 36 times in two games.

That's A Foul: Nebraska has committed 42 fouls - 11 more that nent - in two games and has had three players foul out. Han and Maddie Simon have seven fouls each and Taylor Kissinge this year. Arkansas has committed just 27 fouls in two gam Razorbacks have yet to have a player foul out of a game.

#### An Arkansas Win Would ...

A win would make Arkansas:

- » 1-0 all-time against Nebraska
- » 3-0 on the season

		/EMBER (2-0)	MEDIA	W/L	SCORE	SERIES	NEIGHBORS
1	2	Northeastern St. (Exh)	-	W	82-74	2-0	1-0
1	10	Sam Houston State	SECN+	W	65-54	7-0	1-0
	12	Samford	SECN+	W	84-63	1-0	1-0
- 1	16	at Nebraska	BTN	-	-	First Meeting	First Meeting
	20	at Oral Roberts	Cox Sports	-	-	19-9	First Meeting
1	24	UTEP!	-	-	-	2-0	0-1
_	25	New Mexico State!	-	-	-	First Meeting	First Meeting
۲۱ <sup>'</sup>	29	Abilene Christian	SECN+	-	-	First Meeting	First Meeting
"							
sĽ		EMBER (0-0)	MEDIA	W/L	SCORE	SERIES	NEIGHBORS
÷	3	at Kansas^	JTV/ESPN3	-	-	4-3	First Meeting
	7	Charlotte	SECN+	-	-	First Meeting	First Meeting
)Y'	10	Tulsa	SECN+	-	-	20-3	First Meeting
	17	UT Arlington	SECN+	-	-	6-0	First Meeting
_	21	at Arizona State	-	-	-	1-0	2-4
.0¦	28	Grambling State	SECN+	-	-	7-0	1-0
.5	31	Ole Miss*	SECN+	-	-	16-26	First Meeting
÷		UARY (0-0)	MEDIA	W/L	SCORE	SERIES	NEIGHBORS
ss	4	at Mississippi State*	SEC Network	-	-	18-18	0-1
- 1	7	Alabama*	SEC Network	-	-	21-14	First Meeting
d	11	at Georgia*	SECN+	-	-	5-31	First Meeting
- 1	14	at Auburn*	SEC Network	-	-	14-22	First Meeting
	18	Florida*	SEC Network	-	-	9-27	First Meeting
	21	at Missouri*	SEC Network	-	-	11-8	1-0
1	25	at South Carolina*	SEC Network	-	-	17-16	First Meeting
	29	Kentucky*	SEC Network	-	-	13-21	1-0
÷							
÷		RUARY (0-0)	MEDIA	W/L	SCORE	SERIES	NEIGHBORS
÷	4	at Alabama*	SEC Network	-	-	21-14	First Meeting
÷	8	Tennessee*	SECN+	-	-	3-30	First Meeting
÷	11	Missouri*	SEC Network	-	-	11-8	1-0
÷	15	at Kentucky*	SECN+	-	-	13-21	1-0
÷	18	LSU*	SECN+	-	-	16-31	First Meeting
- 1	22	Texas A&M*	SECN+	-	-	21-8	1-1
	25	at Vanderbilt*	SECN+	-	-	8-24	First Meeting
1	28	SEC Tournament	SECN/ESPN	-	-		
÷				w/1	COODE	CEDIEC	NEIGUDODO
÷		RCH (0-0)	MEDIA	W/L	SCORE	SERIES	NEIGHBORS
÷	1-4	SEC Tournament	SECN/ESPN				

\* - Southeastern Conference Game

!-UTEP Thanksgiving Tournament (El Paso, Texas)

All home games played in Bud Walton Arena (19,200)

CEC COMPOSITE COUEDIILE

	SEC COMPOSITE S	SCHEDULE		
e started the	December 31 (Sunday) Missouri at Alabama Ole Miss at Arkansas Florida at Auburn Miss State at Georgia Tennessee at Kentucky Texas A&M at S Carolina	January 14 (Sunday) Arkansas at Auburn LSU at Florida Alabama at Miss State Tennessee at S Carolina Georgia at Texas A&M Kentucky at Vanderbilt	January 29 (Monday) Kentucky at Arkansas February 1 (Thursday) Auburn at Kentucky Georgia at LSU Vanderbilt at Ole Miss Miss State at Missouri	February 12 (Monday) Vanderbilt at Auburn February 15 (Thursday) Missouri at Auburn S Carolina at Georgia Arkansas at Kentucky Ole Miss at LSU Alahama at Tennessee
cks enter the ers. Arkansas e arc at this row line this m the bonus opponents to han its oppo- nnah Whitish ger has eight mes and the	January 1 (Monday) Vanderbilt at LSU January 4 (Thursday) Alabama at Florida S Carolina at Ole Miss Arkansas at Miss State LSU at Missouri Auburn at Tennessee Kentucky at Texas A&M Georgia at Vanderbilt January 7 (Sunday) Alabama at Arkansas Texas A&M at Auburn Georgia at Kentucky Miss State at LSU Florida at Ole Miss S Carolina at Missouri Vanderbilt at Tennessee January 11 (Thursday)	January 18 (Thursday) Texas A&M at Alabama Florida at Arkansas Auburn at LSU Missouri at Ole Miss S Carolina at Vanderbilt January 21 (Sunday) Vanderbilt at Alabama Ole Miss at Florida Auburn at Georgia S Carolina at Kentucky Arkansas at Missouri Miss State at Tennessee January 22 (Monday) LSU at Texas A&M January 25 (Thursday) Missouri at Georgia Alabama at Kentucky Florida at Miss State	Kins State at Missouri Texas A&M at Tennessee February 4 (Sunday) Arkansas at Alabama Miss at Georgia LSU at Kentucky Auburn at Texas A&M Tennessee at Vanderbilt February 5 (Monday) S Carolina at Miss State Florida at Missouri February 8 (Thursday) S Carolina at Alabama Tennessee at Arkansas LSU at Auburn Miss State at Florida Vanderbilt at Georgia Kentucky at Missouri Ole Miss at Texas A&M	Alabama at Tennessee Florida at Texas A&M Miss State at Vanderbilt February 18 (Sunday) Auburn at Alabama LSU at Arkansas Vanderbilt at Florida Texas A&M at Miss State Tennessee at Missouri Kentucky at S Carolina February 19 (Monday) Georgia at Ole Miss February 22 (Thursday) Georgia at Alabama Texas A&M at Arkansas Tennessee at Florida Kentucky at Ole Miss Auburn at Miss State Vanderbilt at Missouri LSU at S Carolina
	LSU at Álabama Kentucky at Florida Arkansas at Georgia Ole Miss at Miss State Auburn at S Carolina Tennessee at Texas A&M Missouri at Vanderbilt	Arkansas at S Carolina Ole Miss at Tennessee January 28 (Sunday) Alabama at Auburn Georgia at Florida Tennessee at LSU Miss State at Ole Miss Missouri at S Carolina Texas A&M at Vanderbilt	February 11 (Sunday) Missouri at Arkansas Texas A&M at LSU Alabama at Ole Miss Kentucky at Miss State Florida at S Carolina Georgia at Tennessee	February 25 (Sunday) Ole Miss at Auburn Florida at Georgia Miss State at Kentucky Alabama at LSU S Carolina at Tennessee Missouri at Texas A&M Arkansas at Vanderbilt

#### SEC STANDINGS

Coi	nferen	ce			Overall					
	W-L	Pct.	н	Α	W-L	Pct.	н	Α	Ν	Strk
Alabama	0-0	.000	0-0	0-0	2-0	1.000	2-0	0-0	0-0	W2
Arkansas	0-0	.000	0-0	0-0	2-0	1.000	2-0	0-0	0-0	W2
Kentucky	0-0	.000	0-0	0-0	2-0	1.000	2-0	0-0	0-0	W2
Ole Miss	0-0	.000	0-0	0-0	2-0	1.000	2-0	0-0	0-0	W2
S Carolina	0-0	.000	0-0	0-0	2-0	1.000	1-0	1-0	0-0	W2
Texas A&M	0-0	.000	0-0	0-0	2-0	1.000	2-0	0-0	0-0	W2
Georgia	0-0	.000	0-0	0-0	1-0	1.000	1-0	0-0	0-0	W1
Miss State	0-0	.000	0-0	0-0	1-0	1.000	1-0	0-0	0-0	W1
Tennessee	0-0	.000	0-0	0-0	1-0	1.000	1-0	0-0	0-0	W1
Florida	0-0	.000	0-0	0-0	1-1	.500	1-1	0-0	0-0	L1
LSU	0-0	.000	0-0	0-0	1-1	.500	1-0	0-1	0-0	W1
Missouri	0-0	.000	0-0	0-0	1-1	.500	0-0	0-0	1-1	W1
Auburn	0-0	.000	0-0	0-0	0-1	.000	0-0	0-1	0-0	L1
Vanderbilt	0-0	.000	0-0	0-0	0-2	.000	0-1	0-1	0-0	L2

#### STATISTICAL LEADERS

Here is a look at the Razorbacks who rank in the top five in the SEC or top 10 in the NCAA this week (11.13.17):

#### Malica Monk

» SEC || First in assists/turnover ratio (5.0) ... second in assists (10.0) ... third in field goal attempts (27) and makes (13) ... second in points (39) ... fifth in PPG (19.5) ... first in steals (6) ... fifth in steals per game (3.0). <u>Raven Northcross-Baker</u>

» SEC || Second in assist/turnover ratio (4.0) ... fourth in assists (8). Jailyn Mason

SEC || Fourth in blocked shots (3) ... fourth in 3-pointers made (4) <u>Kiara Williams</u>

» SEC || Third in blocks per game (2.0)

Devin Cosper

» SEC || Third in double-doubles (1) ... fifth in rebounds (17) ... first in steals per game (6.0) ...first in 3-pointers attempted (21.0) ... first in 3-pointers made (7) ... third in 3-pointers per game (3.50)

» NCAA || Eighth in 3-point field goals attempted (21.0)

#### LEADING THE SEC

 » As a team, Arkansas leads the SEC in assist/turnover ratio, 3-pointers made and attempted, turnovers per game and win-loss percentage.
 » Arkansas ranks in the top-3 in assist (2), blocks (2) and 3-point field goals per game.

#### THE SCHEDULE

Arkansas' non-conference schedule features four teams who went to the post season a year ago. Arizona State played in the first round of the NCAA Tournament while Abilene Christian, UT-Arlington and Grambling were all WNIT teams a year ago. UTA was eliminated in the first round while Abilene Christian and Grambling both reached round two.

The always-tough SEC schedule features eight NCAA Tournament teams including the NCAA Champion South Carolina and the runner up, Mississippi State. Auburn and LSU were eliminated in the first round while Kentucky, Missouri, Tennessee and Texas A&M all bowed out in round two.

In addition, Alabama and Ole Miss advanced to the WNIT Tournament. That means Arkansas faces 14 teams who played in the postseason a year ago.

The SEC | What can you say? It's tough so get ready. Arkansas opens SEC play in December hosting Ole Miss on the 31st.

» The last time Arkansas opened SEC play was in the 2004-05 season at No. 16 Georgia. That was a 78-57 loss on Dec. 30.

LEADS AND DEFICITS	5+ASSISTS/10+ ASSISTS
Biggest Halftime Lead -	ТВА
Biggest Halftime Lead Lost -	
Biggest Halftime Deficit 5, SHSU	
	FIRST OFF THE BENCH
<ul> <li>Biggest Overall Lead</li> <li>Biggest Win Margin</li> <li>SUSU</li> </ul>	
Biggest Win Margin 11, SHSU Biggest Loss Margin -	Swenson 1 Northcross-Baker 1
Biggest Deficit Overcome 13, SHSU	
	CHARGES DRAWN
JUMP BALLS	Monk 1
Arkansas 2-0	
Opponents -	FORCED 10 SECOND VIOLATION
I I	2017-18 TBA
RECORD WINNING JUMP BALLS	
2017-18 2-0	FORCED SHOT CLOCK VIOLATION
FIRST POINTS	2017-18 TBA
Mason 1	FORCED INBOUND VIOLATION
Williams 1	2017-18 TBA
I	
BENCH POINTS	AND 1
Arkansas 36	
Opponent 43	Devin Cosper 1
1	Kiara Williams 1
DOUBLE FIGURE POINTS	
Malica Monk 2	AND 1 CONVERSIONS
Devin Cosper 2	Malica Monk 2
Jailyn Mason 1 Kiara Williams 1	Williams 1 Cosper 1
Taylah Thomas 1	
I layian momas	
LEADING SCORER	
Monk 2	
1	
DOUBLE FIGURES FIRST HALF	
Monk 1	
Mason 1	
DOUBLE FIGURES/QUARTER	
Playor	
Player	
Player	
· , I	
20/30-PLUS POINTS	
Monk 1 (21)	
l	
DOUBLE FIGURE REBOUNDS	
Devin Cosper 1	
LEADING REBOUNDER	
Cosper 1	
Thomas 1	
Monk 1	
1 ·····	
DOUBLE DOUBLES	
Devin Cosper SHSU	
1	
1	
I	

» Arkansas has opened SEC play three times. The 2004-05 game mentioned above, 1996-97 in a 77-75 win over No. 6 Tennessee and in 1991-92, with a 79-62 loss to Georgia.

» Arkansas plays Ole Miss on Dec. 31. The Razorbacks have also played December SEC games on the 19 (Georgia), 29 (Tennessee) and 30 (at Georgia)

#### **SEC OPENERS**

The Ole Miss conference opener snaps a three-game streak of road league openers and it is only the 10th time since joining the SEC that Arkansas has played its first SEC game at home.

- » Arkansas is 3-6 in SEC home openers
- » Ole Miss is a popular first-game foe with this season marking the sixth time the Razorbacks and Rebels have met in game one.

#### WHAT WE HAVE COMING BACK

Although Arkansas loses its best scorer in Jessica Jackson to graduation, the Razorbacks return its next four leading scorers from a year ago. Jackson accounted for 23% of the Razorback points last year but Malica Monk, Keiryn Swenson, Jailyn Mason and Devin Cosper combined for 48% of the scoring in 2016-17.

#### THE MONTH OF NOVEMBER

Arkansas has four games away from Bud Walton Arena in November. The Razorbacks travel to Nebraska and Oral Roberts before a two-game tournament at UTEP. There are three true road games and one neutral site. This is the most games away from home since 2012-13 when Arkansas opened at home, played two road games and three games in a tournament in Hawai'i.

#### PRETTY GOOD D

The Razorbacks were solid defensively in 2016-17. Arkansas ranked as the fourth-best team in the SEC in Scoring Defense allowing just 60.4 points per game. Malica Monk ranked third in the SEC for steals per game (2.30) and fourth in total steals (62) a year ago.

Arkansas finished 2016-17 ranked in the top-5 of the SEC for: Fewest Fouls (3rd/514); Fewest Turnovers (3rd/434), Field Goal Percentage Defense (4th/38.2), Scoring Defense (4th/60.4), Three-Point Field Goals Made Per Game (3rd/5.9).

#### **AGAINST THE POLL**

This year's preseason USA Today poll features seven SEC teams and three non-conference opponents who are mentioned. Arkansas' schedule is headlined by No. 2 South Carolina with No. 4 Mississippi State right on the Gamecocks' heels. Missouri opens at No. 16, followed by No. 18 Tennessee. Texas A&M, Kentucky and LSU are all receiving votes, as are non-conference opponents Arizona State, Nebraska and Texas-Arlington.

#### **HOME SWEET HOME**

» Arkansas is 416-139 (2-0 in '17-18) in home games including a 257-104 record in Bud Walton Arena. Arkansas was 159-35 in Barnhill Arena.

#### WHAT'S MY NUMBER

Transfer Chelsea Dungee has a unique background to her jersey number selection. Here is the story in her own words:

I have always played in #22. Every competitive team and school ball team I have always worn #22. #22 was the number my mom played basketball in throughout her high school career. So, I wore #22. A year ago I changed my jersey number to #33. My cousin (more like brother), Reuben, suffered a trau-



matic brain injury while playing in a high school football game last season and he wore jersey #33. I play in jersey #33 for Reuben. Playing with #33 on back is a reminder that 'Reub' has my back, and I have his.

Ov.2         M. State (exh)         W. 82-74         Z0         N/S         B/S         Z3         Z4         Z4        Z4         Z4 <thz3<< th=""><th>QUARTER BY QUARTE</th><th></th><th></th><th></th><th></th><th></th><th></th><th></th><th></th><th></th><th>MISCELLA</th><th></th><th></th><th>IISTIC</th><th>:5</th></thz3<<>	QUARTER BY QUARTE										MISCELLA			IISTIC	:5
or. 10         StSU         W. 66 554         S         18         2.3         2.3         19         4.1         -         6.5         H. Loc.         30         10         1         7         20         100         1         100         10         10         10         10         10         10         10         10         100         1         11         10         100         1         11         100         10         11         100         10         10         100         10         11         11         100         10         11         10         100         100         10         11         100         100         100         10         11         100	Date Opponent	W/L					20	2nd Half	OT	Total					
or. 12         Samond         W, 84-63         17         15         32         16         26         4.2         -         84         Minus         1 <th1< th="">         1         1         <th1< th=""><th></th><th></th><th></th><th></th><th></th><th></th><th></th><th></th><th></th><th></th><th>1</th><th></th><th></th><th></th><th></th></th1<></th1<>											1				
ov.16       Nebroska       1       Nebroska       1       Nebroska         ov.20       ORU       1       Nebroska       1       Nebroska       2       Z5         ov.25       New Mexico State       1       Nebroska       1       Nebroska       2       Z5         ov.25       New Mexico State       1       Nebroska       1 <td< td=""><td></td><td></td><td></td><td></td><td></td><td></td><td></td><td></td><td></td><td></td><td></td><td>3</td><td></td><td>2</td><td></td></td<>												3		2	
0x 20       0RU		W, 04-03	1/ 1	) J	<u> </u>	0	20	42		04	- N. SWEIISOII		11		11
00.23       MUTEP       0.058er       0.558er       0.2       25         00.25       Mediato State       1.100005       2       2         00.26       Mediato State       1.100005       2       1.100005         ec. 7       UthC C       1.100005       1.1       1.1         cc. 7       UthC C       1.100005       1.1       1.1         cc. 7       UthC C       1.100005       2.2       1.1       1.1         cc. 7       UthC C       1.1       1.0       1.6       2.2       1.0         cc. 7       UthC C       1.1       1.0       1.6       2.2       1.6       1.4       1.1       1.1       1.1       1.1       1.1       1.0       1.0       1.6       2.2       2.6       4.1       -7       4.2       1.1       1.0       1.0       1.6       1.1       1.1       1.1       1.0											- I Mason		10	1	11
00: 25       Mon Mecho State       2       2       2       1       1         e: 3       Mansas       -       1       1       1       1       1         e: 7       UNC-C       -       1       1       1       1       1       1         e: 0       UNC-C       -       1												15		2	
00.29       Abilene Christian       I. Thomas       -       -       1       1         ec. 7       MuRC2       WCC       TriAl       18       6.4       7       69         ec. 70       UIA       18       22       33       55       39       45       83       -       149       20-Point Soring Cames       20-Point Soring Cames       20-Point Soring Cames       1<											•	10		-	
e.g. 3       Anabas       K. Williams       N. Williams												_		1	
e.7       UNCC       000000       000000       000000       000000       000000       000000												-	-		
La 10 Music 22 Arizona State craft 104 Arizona											N. WIIIIdillS	-	-	I	I
cc. 17       101A       io											i i				
c. 2. a       Arizona State       20-Point Scoring Games       Player       15/6       16/7       17.48       Career         onConf Averages       11.0       16.5       27.5       19.5       22.6       4.5       -       74.5       1       1       -       1       1         onConf Averages       11.0       16.5       27.5       19.5       22.6       4.2       -       84       Monk       -       -       1       1       1       3         onConf Lows       5       15       23       16       19       41       -       65       Monk       -       -       1       1       1       3       3       3       3       3       1       1       1       3       3       3       3       3       3       1       1       1       3       3       3       3       3       3       3       3       3       -       1       1       1       3       3       -       3       1       1       1       3       3       -       1       1       1       1       3       3       -       1       1       1       1       1       1       1											TOTAL	18	44	7	69
cc. 28       Grambling       20 - 20 - 20 - 20 - 20 - 20 - 20 - 20 -											1				
Calib of Minuting         Piper         15-16         16-17         17-18         Career           on Conf Totals         22         33         55         39         45         83         -         149         Nomk         1 <td></td> <td>20-Point Scoring</td> <td>Games</td> <td></td> <td></td> <td></td>											20-Point Scoring	Games			
onconf fytals       22       33       55       39       45       83       -       149       K.Švecson       1       1       1         onconf Verages       11.0       16.5       27.5       195       22.5       41.5       -       74.5       Monk       -       1       1       1       1       1       1       0.000       1       -       1	Dec. 20 Grambing												16-17	17-18	Career
onConf Averages         11.0         16.5         27.5         19.5         22.5         41.5         -         74.5         M. Mark         -         1         1           onConf Huns         17         18         32         23         26         42         -         84         M. Mark         -         -         1         1         1         1         1         1         1         3           onConf Lows         5         15         23         16         19         41         -         65         101.4         1         1         1         3           onConf Lows         5         15         23         16         19         41         -         65         101.4         1         1         1         3         3         6         101.4         1         1         1         3         3         1         1         3         1         1         3         1	NonConf Totals		<u>,,,</u> ,,,,,,,,,,,,,,,,,,,,,,,,,,,,,,,,,	о Б		0	15	00	_	140		10 10		11 10	
OncOnf Highs         17         18         32         23         26         42         -         84           Monix         5         15         23         16         19         41         -         65           Not included in averages         5         15         23         16         19         41         -         65           and         Mississippi State         -         1         1         3         3           and         Mississippi State         -         -         1         1         1         3           and         Georgia         -         -         -         1         1         1         1         1         1         3           and         Georgia         -         -         -         1         1         1         1         1         1         1         1         1         3         1												1			
onConflowis         5         15         23         16         19         41         65         minimize         Total         1         1         3           volo included in averages         ac. 31         0 le Miss an. 4         Mississippi State         Total         1         1         1         3         3         0													-		
Not included in averages       TOTAL       1       1       1       3         ec. 31       0 le Miss an. 44       Mississippi State       Pulayer       15-16       16-17       17-18       Career         an. 7       Alabama       TOTAL       1       1       1       1       1       1       1       1       3         an. 7       Alabama       Sissippi State       Player       15-16       16-17       17-18       Career         an. 18       Florida       TOTAL       2												-	-	1	1
c.31       Ole Miss         an, 4       Mississippi State         an, 7       Alabama         an, 11       Georgia         an, 14       Auburn         an, 16       Foliofia         an, 18       Foliofia         an, 25       Subtic Carolina         b, 4       Alabama         b, 5       Kentucky         b, 6       Tennessee         b, 10       ISsouri         b, 15       Kentucky         b, 16       ISU         b, 16       ISU         b, 17       IT/18         Career       Jubana         b, 20       Texas A&M         b, 21       Texas A&M         b, 22       Texas A&M         b, 23       Vanderbilt         b, 24       Texas A&M         b, 25       Vanderbilt         b, 26       Vanderbilt         b, 27       Vanderbilt			5 1	) <u> </u>	) 1	0	19	41		00					
an. 4. Mississippi State       Mississippi State       Player IS-16       16-17       17.18       Career         an. 11       Georgia       D. Cosper       -       -       1       1         an. 14       Auburn       D. Cosper       -       -       1       1         an. 14       Auburn       D. Cosper       -       -       1       1         an. 14       Auburn       TOTAL       X       X       1       1         an. 25       ContCarolina       -       -       1       1       0 <td>Not included in averages</td> <td></td> <td></td> <td></td> <td></td> <td></td> <td></td> <td></td> <td></td> <td></td> <td>IUIAL</td> <td>1</td> <td>1</td> <td>1</td> <td>3</td>	Not included in averages										IUIAL	1	1	1	3
an and any production       Player       15-16       16-17       17-18       Carreer         an. 11       Georgia       TOTAL       X       X       1       1         an. 14       Auburn       TOTAL       X       X       1       1         an. 14       Auburn       TOTAL       X       X       1       1         an. 29       Missouri       TOTAL       X       X       1       1         an. 29       Missouri       TotAL       X       X       1       1         an. 29       Kentucky       TotAL       X       X       1       1         an. 29       Kentucky       TotAL       X       X       1       1         bt. 8       Tennessee       TotAL       X       X       1       1         bt. 10       Missouri       TotAL       -       2       2       2         bt. 10       Kentucky       TotAL       -       3       -       3       -       3       -       3       -       3       -       3       -       2       2       2       2       2       2       2       2       2       2       2											Double-Figure Re	houndin	n Games		
an. 11       Georgia       D. Cosper       -       -       1       1         an. 14       Auburn       Auburn       1       1       1       1       1         an. 14       Auburn       Auburn       1       1       1       1       1       1         an. 14       Auburn       Auburn       1											• •		•	17-10	Caroor
an. 14 Auburn an. 18 Florida an. 29 Kentucky 20. South Carolina an. 29 Kentucky 20. South Carolina an. 29 Kentucky 20. Soger (pts/reb) 20. Cosper												10 10			
an. 18       Florida         an. 21       Missouri         an. 25       Subt Carolina         an. 29       Kentucky         b. 4       Alabama         b. 6       Tennessee         b. 7       Missouri         b. 8       Tennessee         b. 14       Missouri         b. 15       Kentucky         b. 15       Kentucky         b. 16       Torial         b. 17       Missouri         b. 18       State         b. 18       State         b. 18       State         b. 18       State         b. 19       Kentucky         b. 20       Torial         b. 20       Torial         c. 2											D. Cospei	-	-	I	I
an. 20       Missouri       10/AL       x       x       1       1         an. 25       South Carolina       an. 25       South Carolina       11       Missouri       11.06       16.17       17.18       Career         b.4       Alabama       2 <td></td>															
an 25 South Carolina an 29 Kentucky b). 4 Alabama b). 8 Tennessee b). 1 Missouri b). 5 Kentucky b). 15 Kentucky b). 15 Kentucky b). 18 LSU b). 8 LSU c). 7 STBA b). 8 LSU b). 8 LSU b). 8 LSU b). 8 LSU b). 8 LSU b). 8 LSU c). 7 STBA b). 8 LSU b). 8 LSU b). 8 LSU c). 7 STBA b). 8 LSU b). 8 LSU c). 7 STBA b). 8 LSU b). 8 LSU c). 7 STBA b). 8 LSU c). 7 STBA b). 8 LSU c). 7 STBA b). 8 LSU c). 7 STBA b). 7 STBA											TOTAL	Х	Х	1	1
an. 29       Kentucky       Player       15-16       16-17       17-18       Career         b.8       Tennessee       J. Mason (pts/ast)       -       2       2         b.10       Missouri       -       3       -       3       -       3         b.12       Total       -       3       -       2       3       2       3       2       3											1				
eb. 4       Alabama       Halver       Init init Career         ab. 8       Tennessee       J. Missouri       J. Cosper (trs/reb)       -       1       1         ab. 8       Tennessee       J. Missouri       D. Cosper (trs/reb)       -       1       1         ab. 18       LSU       D. Cosper (trs/reb)       -       1       1       101A       -       3       -	Jan 20 Kontucky										I Double-Doubles				
bb. 8       Tennessee       J. Mason (fg/sd)       -       2       2         bb. 11       Missouri       D. Cosper (fg/seb)       -       1       1         bb. 15       Kentucky       D. Cosper (fg/seb)       -       -       1       1         bb. 18       LSU       D. Cosper (fg/seb)       -       -       1       1       1         bb. 22       Texas A&M       Steals       Steals       -       3       -       2 <td></td> <td>Player</td> <td>15-16</td> <td>16-17</td> <td>17-18</td> <td>Career</td>											Player	15-16	16-17	17-18	Career
b. 11       Missouri       D. Cosper (pts/reb)       -       -       1       1         b. 15       Kentucky       -       3       3       -       3											J Mason (nts/ast)	-	2		2
be. 15 Kentucky be. 15 Kentucky be. 18 LSU be. 22 Texas A&M be. 22 Texas A&M be. 25 Vanderbilt FC Totals FC Averages EC Highs EC Lows FC Lows FC State (exh) Monk Williams Mason Cosper Cosper Zimmerman V. 25 Stafe Monk Williams Mason Cosper Zimmerman J. Mason G. Sper J. Mason J. Sper J. Mason J. Spec J. J. Mason J. Spec J. J. Mason J. Spec J. Mason J. Spec J. J. Mason J. Spec J. J. Mason J. J. Mason J. Spec J. J. Mason J. J. Mason J. Spec J. J. Mason J. J. Mason J. J. Mason J. Spec J. J														1	
eb. 18 LSU bb. 22 Texas A&M eb. 25 Vanderbilt EC Totals EC Averages EC Highs EC Lows eason Totals eason Averages eason Averages eason Averages eason Lows EY STARTERS ate Opponent ov. 10 SHSU Monk Williams Mason Cosper Zimmerman ov. 10 SHSU Monk Williams Mason Cosper Zimmerman I. Jason 6 6 D. Cosper 2 2 Zimmerman D. Jason 2 2															
22. Texas A&M       5+ Steals         2b. 25       Vanderbilt         EC Totals       Player         EC Averages       TOTAL         EC Highs       TOTAL         EC Lows       5+ Blocks         eason Totals       5+ Blocks         eason Averages       5+ Blocks         eason Averages       5+ Blocks         eason Averages       Flayer         eason Averages       5+ Asists         Player       15-16         1G-17       17-18         Career       TBA         VS       TEXTERTERS         ate       Opponent         ov. 2       Nonk       Williams         Mason       Cosper       Zimmerman         M. Monk       Williams       Mason         ov. 2       ORpuer       15-16         Nonk       Williams       Mason         ov. 10       Nebraska       0. Cosper         ov. 20       ORU       ORU         ov. 20       ORU       ORU         ov. 25       TBA       TOTAL													J		J
eb. 25 Vanderbilt EC Totals EC Averages EC Highs EC Lows eason Totals eason Averages eason Averages eason Averages eason Averages eason Averages eason Averages eason Averages eason Averages eason Averages eason Lows Y STARTERS Ate Opponent ov. 2 NE State (exh) Monk Williams Mason Cosper Zimmerman ov. 10 SHSU Monk Williams Mason Cosper Zimmerman ov. 12 Samford Monk Williams Mason Cosper Zimmerman ov. 13 SHSU Monk Williams Mason Cosper Zimmerman ov. 14 Nonk 3 4 7 J. Mason 6 6 0. Cosper 2 Zimmerman J. Mason 6 0. Cosper 2 J. J. J											-				
EC Totals EC Averages EC Highs Ec Lows Ec Lo											3. 310413				
EC Totals EC Averages EC Highs EC Lows eason Totals eason Averages eason Averages eason Averages eason Averages eason Lows FY STARTERS ate Opponent ov. 2 NE State (exh) Monk Williams Mason Cosper Zimmerman ov. 10 SHSU Monk Williams Mason Cosper Zimmerman ov. 10 Nebraska ov. 20 ORU ov. 25 TBA											Player	15-16		17-18	
EC Averages EC Highs EC Lows       TOTAL       x       2       x       2       x       2         eason Totals eason Averages eason Averages eason Lows       S+ Blocks       Player       15-16       16-17       17-18       Career         YY STARTERS ate       TOTAL       -       x </td <td>SEC Totals</td> <td></td> <td></td> <td></td> <td></td> <td></td> <td></td> <td></td> <td></td> <td></td> <td>M. Monk</td> <td>-</td> <td>2</td> <td></td> <td>2</td>	SEC Totals										M. Monk	-	2		2
EC Highs EC Lows EC Lows EC Lows Eason Totals eason Averages eason Averages eason Averages eason Highs eason Lows CY STARTERS ate Opponent ov. 2 NE State (exh) Monk Williams Mason Cosper Zimmerman ov. 10 SHSU Monk J 4 7 J. Mason 6 6 6 D. Cosper 2 2 2 Conductor Cosper Zimmerman J. Mason 6 1 D. Cosper 2 2 2 Conductor Cosper 2 2 Cosper 2 2 Conductor Cosper 2 2 Cosper 2 2 Conductor Cosper 2 2 Conductor Cosper 2 2 Cosper 2											i i				
EC Lows       5+ Blocks         eason Totals       Player       15-16       16-17       17-18       Career         eason Averages       eason Highs       -       TOTAL       -       x       x         eason Highs       eason Lows       TOTAL       -       x       x       x         VY STARTERS       ate       Opponent       -       TOTAL       -       x       x       x         ov. 2       NE State (exh)       Monk       Williams       Mason       Cosper       Zimmerman       Player       15-16       16-17       17-18       Career         ov. 10       SHSU       Monk       Williams       Mason       Cosper       Zimmerman       Monk       3       4       7         ov. 12       Samford       Monk       Williams       Mason       Cosper       Zimmerman       J. Mason       6       6       0       0. Cosper       2											TOTAL	Х	2	Х	2
eason Averages eason Averages eason Highs eason Lows TOTAL - X X X TOTAL - X X X SY STARTERS ate Opponent ov. 2 NE State (exh) Monk Williams Mason Cosper Zimmerman ov. 10 SHSU Monk Williams Mason Cosper Zimmerman ov. 20 ORU ov. 25 TBA 1 0 0 0 0 0 0 0 0 0 0 0 0 0 0 0 0 0 0															
eason Totals eason Averages eason Highs eason Lows Player 15-16 16-17 17-18 Career TBA - TOTAL - X X X FAssists Player 15-16 16-17 17-18 Career TBA - TOTAL - X X X F+ Assists Player 15-16 16-17 17-18 Career TBA - TOTAL - X X X F+ Assists Player 15-16 16-17 17-18 Career M. Monk 3 4 7 J. Mason 6 6 6 D. Cosper 2 immerman OV. 10 SHSU Monk Williams Mason Cosper Zimmerman OV. 12 Samford Monk Williams Mason Cosper Zimmerman OV. 16 Nebraska OV. 20 ORU OV. 25 TBA 12 X 15	920 20HJ										5+ Blocks				
eason Averages eason Highs eason Lows TBA - TBA - TBA - TBA - TBA - TBA - TBA - TOTAL - X X X SF4 Ssists Player 15-16 16-17 17-18 Career M. Monk 3 4 7 J. Mason 6 6 6 D. Cosper 2 immerman V. 10 SHSU Monk Williams Mason Cosper 2 immerman Ov. 12 Samford Monk Williams Mason Cosper 2 immerman Ov. 16 Nebraska Ov. 20 ORU Ov. 25 TBA 12 X 15	Season Totals											15,14	16-17	17-10	Caroor
eason Highs eason Lows YY STARTERS <u>ate Opponent</u> ov. 2 NE State (exh) Monk Williams Mason Cosper Zimmerman ov. 10 SHSU Monk Williams Mason Cosper Zimmerman ov. 12 Samford Monk Williams Mason Cosper Zimmerman ov. 16 Nebraska ov. 20 ORU ov. 25 TBA I I I I I I I I I I I I I I I I I I I													10-17	1/-10	Cdleel
eason Lows XY STARTERS ate Opponent ov. 2 NE State (exh) Monk Williams Mason Cosper Zimmerman ov. 10 SHSU Monk Williams Mason Cosper Zimmerman ov. 12 Samford Monk Williams Mason Cosper Zimmerman ov. 16 Nebraska ov. 20 ORU ov. 25 TBA TOTAL - x x x Flaver 15-16 16-17 17-18 Career M. Monk 3 4 7 J. Mason 6 6 D. Cosper 2 2 TOTAL 3 12 x 15											•	-			
NonconstantState Opponentov. 2NE State (exh)MonkWilliamsMasonCosperZimmermanF4 AssistsPlayer15-1616-1717-18Careerov. 10SHSUMonkWilliamsMasonCosperZimmermanM. Monk347ov. 12SamfordMonkWilliamsMasonCosperZimmermanJ. Mason66ov. 16NebraskaORUORUORUTOTAL312x15	Season Lows														
ateOpponentOpponentPlayer15-1616-1717-18Careerov. 2NE State (exh)MonkWilliamsMasonCosperZimmermanPlayer15-1616-1717-18Careerov. 10SHSUMonkWilliamsMasonCosperZimmermanM. Monk347ov. 12SamfordMonkWilliamsMasonCosperZimmermanJ. Mason66ov. 16NebraskaORUORUCosper222ov. 25TBATOTAL312x15											IVIAL	-	Х	Х	Х
ov. 2 NE State (exh) Monk Williams Mason Cosper Zimmerman <sup>Player</sup> 15-16 16-17 17-18 Career ov. 10 SHSU Monk Williams Mason Cosper Zimmerman M. Monk 3 4 7 ov. 12 Samford Monk Williams Mason Cosper Zimmerman J. Mason 6 6 ov. 16 Nebraska ov. 20 ORU ov. 25 TBA 12 x 15											5+ Assists				
ov. 10 SHSU Monk Williams Mason Cosper Zimmerman J. M. Monk 3 4 7 ov. 12 Samford Monk Williams Mason Cosper Zimmerman J. Mason 6 6 ov. 16 Nebraska ov. 20 ORU ov. 25 TBA TOTAL 3 12 x 15		Monk	W:11;	ame	Ма	con		Cospor		7immorman	Player	15-16	16-17	17-18	Career
ov. 12 Samford Monk Williams Mason Cosper Zimmerman J. Mason 6 6 ov. 16 Nebraska ov. 20 ORU ov. 25 TBA TOTAL 3 12 x 15											• •	3	4		7
ov. 16 Nebraska ov. 20 ORU ov. 25 TBA												-			
ov. 20 ORU ov. 25 TBA TOTAL 3 12 x 15		WOTIK	VV IIII	a1115	Md	2011		cospei		Ziiiiiiei iiidi)					
ov. 25 TBA TOTAL 3 12 x 15											D. COSPET		L		L
											TOTAL	~	10		
	Nov. 25 TBA										IUIAL	3	IZ	Х	15

Nov. 25	TBA
Nov. 26	TBA
Nov. 29	Abilene Christian
Dec. 3	Kansas
Dec.7	UNC-C
Dec. 10	Tulsa
Dec. 17	UTA
Dec. 21	Arizona State
Dec. 28	Grambling
Dec. 31	Ole Miss
Jan. 4	Mississippi State
Jan. 7	Alabama
Jan. 11	Georgia
Jan. 14	Auburn
Jan. 18	Florida
Jan. 21	Missouri
Jan. 25	South Carolina
Jan. 29	Kentucky
Feb. 4	Alabama
Feb. 8	Tennessee
Feb. 11	Missouri
Feb. 15	Kentucky
Feb. 18	LSU
Feb. 22	Texas A&M
Feb. 25	Vanderbilt

#### @RazorbackWBB STATISTICS Arkansas Combined Team Statistics (as of Nov 12, 2017) All games



	RECO	RD:			٥١	/ERAI	LL	н	ОМЕ		A۱	NAY		I	NEUT	TRA	L	_				
	ALL GA	AMES				2-0			2-0		(	0-0			0-	-0		-				
	CONFE		_			0-0			0-0			0-0			0-	-						
	NON-C	CONFE	RENC	E		2-0			2-0		(	0-0			0-	-0						
					Tota	I	3-Poi	nt	F-Thr	ow	F	Rebou	nds									
##	Player	gp-gs	min	avg	fg-fga	fg%	3fg-fga	3fg%	ft-fta	ft%	off	def	tot	avg	pf	dq	а	to	blk	stl	pts	avg
03	MONK, Malica	2-2	70	35.0	13-27	.481	3-7	.429	10-11	.909	1	10	11	5.5	4	0	10	2	0	6	39	19.5
21	COSPER, Devin	2-2	60	30.0	11-25	.440	7-21	.333	6-7	.857	2	15	17	8.5	5	0	4	5	1	2	35	17.5
14	MASON, Jailyn	2-2	60	30.0	8-21	.381	4-9	.444	0-2	.000	0	6	6	3.0	2	0	6	2	3	3	20	10.0
24	THOMAS, Taylah	2-0	38	19.0	7-8	.875	0-1	.000	3-6	.500	3	10	13	6.5	1	0	0	2	1	0	17	8.5
10	WILLIAMS, Kiara	2-2	36	18.0	8-11	.727	0-0	.000	1-1	1.000	1	6	7	3.5	2	0	1	0	4	2	17	8.5
04	SWENSON, Keiryn	2-0	31	15.5	5-13	.385	4-8	.500	0-0	.000	0	1	1	0.5	4	0	1	0	2	0	14	7.0
01	NORTHCROSS-BAKE	2-0	42	21.0	1-10	.100	1-8	.125	0-0	.000	2	1	3	1.5	4	0	8	2	0	0	3	1.5
22	ZIMMERMAN, Bailey	2-2	46	23.0	1-8	.125	0-5	.000	0-0	.000	0	3	3	1.5	4	0	2	1	0	2	2	1.0
20	STOUT, Sydney	2-0	8	4.0	0-1	.000	0-0	.000	2-4	.500	1	1	2	1.0	1	0	0	1	0	0	2	1.0
30	WEAVER, Macy	2-0	3	1.5	0-0	.000	0-0	.000	0-0	.000	0	0	0	0.0	0	0	0	0	0	0	0	0.0
13	SPANGLER, Grayce	2-0	6	3.0	0-2	.000	0-1	.000	0-2	.000	0	1	1	0.5	0	0	0	0	0	0	0	0.0
	Team										5	5	10									
	Total	2	400		54-126	.429	19-60	.317	22-33	.667	15	59	74	37.0	27	0	32	15	11	15	149	74.5
	Opponents	2	400		43-122	.352	13-49	.265	18-25	.720	23	62	85	42.5	37	0	27	28	6	6	117	58.5

TEAM STATISTICS			A	R	OPP
SCORING			14	9	117
Points per game			74.	5	58.5
Scoring margin			+16.	0	-
FIELD GOALS-ATT			54-12	6	43-122
Field goal pct			.42	9	.352
3 POINT FG-ATT			19-6	0	13-49
3-point FG pct			.31	7	.265
3-pt FG made per game			9.	5	6.5
FREE THROWS-ATT			22-3	3	18-25
Free throw pct			.66	7	.720
F-Throws made per gam	е		11.	0	9.0
REBOUNDS			7	4	85
Rebounds per game			37.	0	42.5
Rebounding margin			-5.	5	-
ASSISTS			3	2	27
Assists per game			16.	0	13.5
TURNOVERS			1	5	28
Turnovers per game			7.	5	14.0
Turnover margin			+6.	5	-
Assist/turnover ratio			2.	1	1.0
STEALS			1	5	6
Steals per game			7.	5	3.0
BLOCKS			1	1	6
Blocks per game			5.	5	3.0
ATTENDANCE			645	8	0
Home games-Avg/Game			2-322	9	0-0
Neutral site-Avg/Game				-	0-0
Score by Periods	1st	2nd	3rd	4th	Totals
Arkansas	32	33	39	45	149
Opponents	31	30	22	34	117

Date	Opponent		Score	Att.
11/10/17	SHSU SAMFORD	W	65-54 84-63	4719 1739
11/12/11		vv	04-00	1700

\* - Conference game

#### **@RazorbackWBB STATISTICS** ARKANSAS Combined Team Statistics (as of Jun 03, 2017) Conference games

	RECO	RD:			ov	ERAI	L	н	ΟΜΕ		A	WAY	r)		NEU	TRÆ	۱L					
	ALL G	AMES				2-14		100	1-7		1	1-7			0	-0		_				
	CONF	ERENC	E			2-14			1-7			1-7			0	-0						
	NON-0	CONFE	RENC	E		0-0			0-0			0-0			0	-0						
					1421 - M. A		202015-00-00		25.0 (2000) - 5			< 125.035	20									
					Total		3-Poi	nt	F-Thro	W		Rebou	Inds									
##	Player	gp-gs	min	avg	fg-fga	fg%	3fg-fga	3fg%	ft-fta	ft%	off	def	tot	avg	pf	dq	а	to	blk	stl	pts	avg
00	JACKSON, Jessica	15-12	457	30.5	62-189	.328	21-74	.284	36-54	.667	37	56	93	6.2	46	2	19	42	9	15	181	12.1
03	MONK, Malica	15-14	490	32.7	49-131	.374	5-18	.278	24-40	.600	18	31	49	3.3	52	1	41	38	6	38	127	8.5
14	MASON, Jailyn	16-15	486	30.4	54-147	.367	12-36	.333	3-4	.750	7	47	54	3.4	48	2	43	36	6	18	123	7.7
04	SWENSON, Keiryn	16-9	389	24.3	43-96	.448	15-43	.349	12-17	.706	29	33	62	3.9	34	0	7	20	5	8	113	7.1
21	COSPER, Devin	16-6	321	20.1	40-107	.374	15-47	.319	9-10	.900	6	31	37	2.3	30	1	16	26	2	12	104	6.5
02	WILSON, Aaliyah	16-0	254	15.9	32-109	.294	15-50	.300	5-8	.625	12	30	42	2.6	22	0	20	34	7	6	84	5.3
35	COOLEY, Alecia	16-5	332	20.8	30-65	.462	0-0	.000	23-36	.639	27	50	77	4.8	20	0	6	16	11	3	83	5.2
22	ZIMMERMAN, Bailey	16-9	292	18.3	19-73	.260	10-41	.244	10-18	.556	18	33	51	3.2	25	0	9	20	6	5	58	3.6
10	WILLIAMS, Kiara	11-5	137	12.5	13-25	.520	0-0	.000	7-15	.467	14	14	28	2.5	20	1	2	10	3	6	33	3.0
20	STOUT, Sydney	10-0	42	4.2	1-6	.167	1-5	.200	2-4	.500	2	2	4	0.4	11	0	1	0	0	0	5	0.5
	Team										36	41	77					9				
	Total	16	3200		343-948	.362	94-314	.299	131-206	.636	206	368	574	35.9	308	7	164	251	55	111	911	56.9
	Opponents	16	3200		366-915	.400	91-260	.350	207-308	.672	211	418	629	39.3	244	4	233	228	55	130	1030	64.4

#### x-Inactive player

BLOCKS

TEAM STATISTICS	AR	OPP		Date	Opponent		Score	Att.
SCORING	911	1030	*	01/01/17	at Ole Miss		64-73	1280
Points per game	56.9	64.4	×	01/05/17	#4 MISSISSIPPI STATE	Ĺ	51-59	1233
Scoring margin	-7.4	-	*	01/08/17	LSU	E .	52-53	2005
FIELD GOALS-ATT	343-948	366-915	*		at Texas A&M	Ĩ	65-90	3796
Field goal pct	.362	.400	*	01/15/17	at Alabama	W	68-50	2667
3 POINT FG-ATT	94-314	91-260	*	01/19/17	VANDERBILT	W	59-56	1302
3-point FG pct	.299	.350	*	01/23/17	MISSOURI	Li I	46-60	1250
3-pt FG made per game	5.9	5.7	*	01/29/17	at LSU		46-53	2182
FREE THROWS-ATT	131-206	207-308	*	02/02/17	UGA	Ē	66-69	1603
Free throw pct	.636	.672	*	02/05/17	#4 SOUTH CAROLINA	5	49-79	1650
F-Throws made per game	8.2	12.9	*	02/09/17	at Florida	ñ	53-57	1441
REBOUNDS	574	629	*	02/12/17	at Missouri	Ē.	56-67	5163
Rebounds per game	35.9	39.3	*	02/16/17	KENTUCKY	1	62-69	1142
Rebounding margin	-3.4	<u></u>	*	02/19/17	at Tennessee	Ē	46-59	10613
ASSISTS	164	233	*	02/23/17	at Vanderbilt	5	64-66	2450
Assists per game	10.3	14.6	*		AUBURN	ñ	64-70	1685
TURNOVERŠ	251	228		02/2011	Neberin	5	0110	1000
Turnovers per game	15.7	14.3	L	= Nugget Cla	ssic (Reno, Nev.)			
Turnover margin	-1.4	-			2 Challenge (Fayetteville, Ark.)			
Assist/turnover ratio	0.7	1.0		= Conference				
STEALS	111	130			nament (Greenville, SC)			
Steals per game	6.9	8.1	Ψ	020 T001				
DLOCKE	E E	E.E.						

DLUUNJ				J.J.	00
Blocks per game		3	3.4		
ATTENDANCE		1187	0	29592	
Home games-Avg/G		8-148	8-3699 0-0		
Neutral site-Avg/Gar					
Score by Periods	1st	2nd	3rd	4th	Totals
ARKANSAS	226	206	212	267	911
Opponents	273	218	273	266	1030

55

55

# **MORE NUMBERS**

#### MISCELLANEOUS

<u>MISCELLAN</u>	IEOUS								
Opponent T/O	2ndCh	Paint	FastB	Bench	Ties	Leads	WL	Score	Leads overcome
SHSU 15	5	28	14	13	1	1	W	65-54	trailed by 13/2Q-07:26
Samford 18	5	30	3	23	0	0	W	84-63	
Totals 33	10	58	17	36	1	1			
Per Game 16.5	5.0	29.0	8.5	18.0	0.5	0.5			
Opponent 17	9	48	4	43	2	1			
Per Game 8.5	4.5	24.0	2.0	21.5	1.0	0.5			

#### GAME BY GAME LEADERS

GAME	BY GAM	E LEADEI	RS			
Date	Opponent	Points	Rebounds	Assists	Steals	Blocks
Nov. 10	SHSU	Monk (18)	Cosper (10)	2 Players (4)	Monk (4)	Mason (3)
Nov. 12	Samford	Monk (21)	2 Players (9)	Monk (6)	3 Players (3)	Williams (4)
Nov. 16	Nebraska					
Nov. 20	Oral Robert	S				
Nov. 24	UTEP					
Nov. 25	NMSU					
No. 29	Ab. Christia	n				
Dec. 3	Kansas					
Dec. 7	Charlotte					
No. 10	Tulsa					
No. 17	UTA					
Dec. 21	Az State					
Dec. 28	Grambling					
Dec. 31	Ole Miss					
Jan. 4	Miss State					
Jan. 7	Alabama					
Jan. 11	Georgia					
Jan. 14	Auburn					
Jan. 18	Florida					
Jan. 21	Missouri					
Jan. 25	S Carolina					
Jan. 29	Kentucky					
Feb. 4	Alabama					
Feb. 8	Tennessee					
Feb. 11	Missouri					
Feb. 15	Kentucky					
Feb. 18	LSU					
Feb. 22	Texas A&M					
Feb. 25	Vanderbilt					

#### **POINTS, REBOUNDS, ASSISTS**

				01	03	04	10	13	14	20	21	22	24	30
Opponent	Date	Score	WL	NORTHCROS	MONK	SWENSON	WILLIAMS	SPANGLER	MASON	STOUT	COSPER	ZIMMERMAN	THOMAS	WEAVER
SHSU	11/10/17	65-54	W	3-2-2	18-2-4	5-1-0	7-2-1	0-0-0	8-5-4	1-1-0	17-12-2	2-3-2	4-4-0	0-0-0
SAMFORD	11/12/17	84-63	W	0-1-6	21-9-6	9-0-1	10-5-0	0-1-0	12-1-2	1-1-0	18-5-2	0-0-0	13-9-0	0-0-0

## THE LAST TIME A RAZORBACK TEAM ... OFFENSE

OFFENSE	
Scored 110+	110, vs. Providence (11/16/98)
Scored 100+ points at home	101, Houston Baptist, 12-28-16
Scored 100+ points on the road	108, Baylor (3-6-91; SWC Tourn., Dallas, Texas)
Scored 90-99 points	
Scored 90+ points at home	
Scored 90+ points on the road	
Scored 80-89 points	84, Samford (11-12-17)
Scored 80-89 points at home	86, Mississippi Valley State (12-28-15)
Scored 80-89 points on the road	88, Southeast Missouri (NM) (11-29-13)
Scored 70-79 points	70 vs. Navy (Reno), 11-26-16
Scored 70-79 points at home	
Scored 70-79 points on the road	
Scored 60-69 points	
Was held to 50-59	56 at Missouri, 2-12-17
Was held to 49-40	49 v6 at Tennessee, 2-19-17
Was held to 39-20	
Was held to 20 or less	
Made 30-39 field goals	38, Houston Baptist, 12-28-16
Made 20-29 field goals	
Made 10-19 field goals	
Made 10 three-point field goals	
Did not make a three point basket (began in 1986)	
Made 30 free throws	
Made 15+ Free Throws	15, Houston Baptist, 12-28-16
Shot 40-49 or better from the field	49.2 (29-59) vs Samford, 11-12-17
Shot 50-59 or better from the field	
Shot 60 percent or better from the field	
Held to less than 40 percent from the field	
Held to less than 30 percent from the field	
Held to less than 20 percent from the field	
Allowed opponent to shoot over 50% from the field	
Held opponent to less than 40% from the field	
Held opponent to less than 30% from the field	
Held opponent to less than 20% from the field in a half:	136 (3-22), First Half, Binghamton, 11-30-13
	200 (5-25), First Half, Grambling State, 12-29-14
Had 20 or more assists in a game	27, Houston Baptist, 12-28-16

#### DEFENSE

Allowed 100 points	
Allowed 80+ points	
Allowed 70-79 points	
Allowed 69-60 points	
Held opponent to 59-50 points	54 vs. Sam Houston State, 11-10-17
Held opponent to 40-49 points	40, Houston Baptist, 12-28-16
Held opponent to 39-30	36, Northwestern State, 12-18-16
Held opponent under 45 points three cons. games	45, SHSU (11-8-13, W 81-45);
	33 ORU (11-13-13, W 91-33); 45, Furman (11-16-13, W, 74-45)
Held an SEC opponent under 50 points in 3 cons. games-	47, Auburn (1-29-15, W, 52-47); 42,
	Alahama (2-1-15 W 53-42) <sup>.</sup>
	#24/21 Georgia (2-9-15, W, 54-48)
Held opponent to 29 points or less	23, Binghamton, 11-30-13
Held an opponent under 15 points in a half	13, Northwestern State, 12-18-16
Held opponent under 15 field goals	
Held opponent under 15% from three-point distance	143 (2-14) at Tulsa, 11-30-16
Had 70+ rebounds	74, Mississippi Valley State (11-24-89)
Had 60-69 rebounds	65, Grambling State, 12-29-14
Had 50-59 rebounds	51, Houston Baptist, 12-28-16
Had five or more blocked shots in a game	
Had 20 or more steals in a game	20, ORU (11-13-13)
Had 15 or more steals in a game	16, at Florida, 2-9-17
Had 20 or more turnovers in a game	22, at LSU, 1-29-17
Forced 20-25 or more Turnovers in a game	25, at Florida, 2-9-17

#### **OTHER**

VIIIEN	
Won an overtime game	91-80 Win in 30T, 2-10-13, at Alabama
Lost an overtime game	Florida (71-66), 1-28-16
Won a double overtime game	73-72, vs. Florida (1-29-12)
Lost a double overtime game	N/A
Won a triple overtime game	91-80 Win in 30T, 2-10-13, at Alabama
Played consecutive overtime games	1-24-16 at Auburn (lost); 1-28-16 vs Florida (lost)
Won a regular season tournament	Nugget Classic (Reno, Nev., Nov. 25-26, 2016)
Defeated a ranked team	67-61, No. 13 Texas A&M, 1-7-16; 64-59, No. 13 Tenn., 1-14-16
	64-52, No. 24 Missouri, 1-17-16
Defeated a ranked team on the road	57-53, at #19/18 LSU, 2-23-14; 77-76,
	#17/16 Iowa (Las Vegas), 12-18-14
All-time SEC win streak	8 games (1-15-12: Auburn through 2-15-12: at Auburn)
All-time SEC home win streak	5 games (1-15-12: Auburn through 2-9-12: S. Carolina)

#### THE LAST TIME A RAZORBACK PLAYER ...

Scored 20-24 points	21. Malica Monk. Samford. 11-12-17
Scored 25-29 points	26. Jessica Jackson vs. Georgia. 2-2-17
Scored 30+ points	34 Jessica Jackson Houston Baptist 12-28-16
Scored 20+ points seven times in a season	Jessica Jackson, 2013-14 (22 vs. MTSU, 22 at Missouri,
Scored 20+ noints eight times in a season	Jessica Jackson, 2015-16 (20 vs. SHSU; 24 at SDSU; 29 vs. Tulsa, 22 vs. La: 22 vs. No. 5 Texas: 20 at No. 5 MSU
Double figures in 15 consecutive games (Season)	23 VS. #13 TellileSSEE, 23, VS. Aldudilid, 20)
Scored 23+ points in three consecutive games (season)	lessica Jackson (24 at Georgia 1-16-14
Scored 23+ points in three consecutive games	
Three players scored double figures in 1 game	at Vanderhilt 2-23-17 (Jackson Swenson Wilson)
Four players scored double figures in 1 game	at Missouri, 2-12-17 (Jackson, Monk, Mason, Zimmerman)
Four players scored doubles figures for 4 cons. games	
Five players scored double figures in 1 game	vs Samford 11-12-17
	(Monk Cosper Mason Williams Thomas)
Made 10+ field goals in a game	10 Jessica Jackson Kentucky 2-16-17
Attempted 15-19 field goals in a game	15 Jailyn Mason at Missouri 2-12-17
Attempted 20+ field goals in a game	20 Jessica Jackson vs. Auburn. 2-26-17
Attempted 10 free throws in a game	16 Jessica Jackson vs. Georgia 2-2-17
Made 5 or more three-pointers in a game	5 .lessica .lackson at #19/18   SU 2-23-14
Attempted 10+ three-pointers in a game	10 Devin Cosper Samford 11-12-17
Had 10-14 rebounds	10 Devin Cosper, Sam Houston State 11-10-17
Had 15+ rebounds	20 Melissa Wolff New Orleans 1-30-15
Had 10 offensive rebounds - Records go back to 05-06	
Had 10 defensive rebounds - Records go back to 05-06	11, Jessica Jackson, LSU (2/22/15)
Had 10+ assists	10. Jailyn Mason, at Ole Miss. 1-1-2017
Had 10+ assists in consecutive games	Jailyn Mason (11 vs. HBU, 12-28-16 and 10 at Ole Miss, 1-1-17
Had 5+ blocks in a game	(3x) 5. Jessica Jackson (vs. ORU, 11-13-13):
	(No. 25 Vanderbilt. 2-20-14); (at Tulsa. 12-14-14)
Had 10 or more blocks in a game	9. Robyn Irwin vs. SMSU. 12-19-88 (school record)
Had 5 or more steals in a name	6 Malica Monk at Florida 2-9-17
Had a double-double	12/10, Devin Cosper, Sam Houston State, 11-10-17
Had a double-double in two straight games	2016-17 Jessica Jackson 43/10 vs. HBU 12-28-16 &
	11/10 at Ole Miss 1-1-17 <sup>,</sup> 2016-17 Jailyn Mason 10/11 vs HBL
	12-28-16 and 10/10 at Ole Miss 1-1-17: 2015-16 Jessica
	Jackson 13/10 vs. SE Louisiana, 11-13-15: 20/13 vs. SHSU
	11-15-15
Had two players record a double-double	11-15-15 12 Jassica Jackson vs. Auburn, 2-26-17
Had two players record a double-double	11-15-15 12, Jessica Jackson vs. Auburn, 2-26-17 11, Alecia Cooley, vs Auburn, 2-26-17
Had two players record a double-double	11-15-15 12, Jessica Jackson vs. Auburn, 2-26-17 11, Alecia Cooley, vs Auburn, 2-26-17 Melissa Wolff 2014-15 (Nicholls, Savannah State
Had two players record a double-double	11-15-15 12, Jessica Jackson vs. Auburn, 2-26-17 11, Alecia Cooley, vs Auburn, 2-26-17 Melissa Wolff, 2014-15 (Nicholls, Savannah State, Richmond. Grambling State. Tennessee. Northwestern)
Had two players record a double-double	11-15-15 12, Jessica Jackson vs. Auburn, 2-26-17 11, Alecia Cooley, vs Auburn, 2-26-17 Melissa Wolff, 2014-15 (Nicholls, Savannah State, Richmond, Grambling State, Tennessee, Northwestern) 2006-07. Lauren Ervin (14)



MINE NEIGHDURG TEAR-DI-TEAR							
Year	School	Overall	Pct.	Conf.	Pct.	Conf. Finish	
2013-14	Washington	20-14	.588	10-8	.556	6/Pac-12	
2014-15	Washington	23-10	.697	11-7	.611	5/Pac-12	
2015-16	Washington	26-11	.703	11-7	.611	5/Pac-12	
2016-17	Washington	29-6	.829	15-3	.833	T2/Pac-12	
2017-18	Arkansas	2-0	1.000	TBA	TBA	TBA	
Totals	5 Years	100-41	.709	47-25	.653		



#### NEIGHBORS 3-1 IN BWA BEFORE THIS YEAR

As the head coach of Bentonville (Ark.) HS, Mike Neighbors went 3-0 in Bud Walton Arena in the high school play-offs. In 1997, his Tiger team defeated Bryant, Mount St. Mary's and Jonesboro to reach the state finals in Pine Bluff, Ark.

The lone loss occurred when Neighbors was an assistant coach at Tulsa. The 13th-ranked Razorbacks defeated Tulsa, 66-49, that season.

#### **OPEN MIKE**

Want to get to know Mike Neighbors in his own words? Check out the links below for stories about Mike, his hire and his dream job at Arkansas.

Mike's First 30 Days Mike's Dream Job Mike's Press Conference http://bit.ly/First30 http://bit.ly/MNDreamJob http://bit.ly/PressConfVideo

#### FROM ROOKIE NOD TO NAISMITH NOMINEE

In four short years Mike Neighbors went from a Spalding Maggie Dixon Division I Rookie Coach of the Year nominee in 2014, to a Naismith Women's College Coach of the Year national semifinalist in 2017.

Neighbors guided UW to an historic campaign in 2016-17 leading the Huskies to 27 wins, it's second most in program history, and he was just one shy of the all-time a school record set in 1990 (28).

Picked to place third in the Pac-12 in the preseason poll, UW tied for second in the league with a 15-3 record, it's best conference finish since 2003. The Huskies' 15 conference wins tied for third most in program history. Washington, who entered conference play with the program-best 12 non-conference wins, clinched its first-ever bye in the first round of the Pac-12 Tournament. Washington put together an 11-game win streak and a six-game win streak in Pac-12 play in 2016-17.

#### **COACHES COACHING AT ALMA MATER**

Mike Neighbors	Arkansas, 1993
Holly Warlick	Tennessee, 1981

A couple of other coaches have SEC ties. Joni Taylor is the head coach at Georgia and a 2002 graduate of Alabama. Matthew Mitchell is a 1995 graduate of Mississippi State and is the head coach at Kentucky. Nikki Fargas graduated from Tennessee in 1994 and is the head coach at LSU. Vic Schaefer is the head coach at Mississippi State and a 1984 graduate of Texas A&M.



## **NEIGHBORS BY THE NUMBERS**

#### TOP 10 MOVIES

- 1. A Few Good Men
- 2. The Hunt For Red October
- 3. The Silence Of The Lambs
- 4. Hoosiers
- 5. Pretty Woman
- 6. Moneyball
- 7. Top Gun
- 8. JFK
- 9. The Lion King
- 10. Purple Rain

See the entire list here: http://www.imdb.com/list/ Is004320428/

He has 160 movies that are classified as 'thriller". "Romance" is next with 152 followed by 69 "sport", 58 "mystery", and 32 "sci-fi".

#### TOP 10 SONGS

- 1. Sweet Child O' Mine (Guns N' Roses)
- 2. You Shook Me All Night Long (AC/DC)
- 3. Man In The Mirror (Michael Jackson)
- 4. Amarillo By Morning (George Strait)
- 5. Jessie's Girl (Rick Springfield)
- 6. Hysteria (Def Leppard)
- 7. Fishin' In The Dark (Nitty Gritty Dirt Band)
- 8. The Ballard of Curtis Loew (Lynyrd Skynyrd)
- 9. Wanted Dead Or Alive (Bon Jovi)
- 10. Let's Go Crazy (Prince)

#### TOP 10 TV SHOWS

- 1. West Wing (first three seasons)
- 2. The Wire
- 3. Breaking Bad
- 4. Seinfeld
- 5. The Newsroom
- 6. Prison Break
- 7. Arrested Development
- 8. Game of Thrones
- 9. The Sopranos
- 10. The Goldbergs

See the entire list here: http://www.imdb.com/list/ Is009377912/

Neighbors has 16 comedies, 15 dramas and seven crime shows on the list.

Sign up for Mike Neighbors' newsletter and listen to his podcasts at



#### MIKE NEIGHBORS DEVELOPS PLAYERS FOR

#### THE NEXT LEVEL

Mike Neighbors has worked with 11 WNBA Draft Picks

YEAR	UNIVERSITY	PLAYER	ROUND	OVERA	LL TEAM NOTE
2017	Washington	Kelsey Plum	1	1	San Antonio Spurs ! @
	Washington	Chantel Osahor	2	21	Chicago Sky ! @
2016	Washington	Talia Walton	3	29	Los Angeles Sparks ! @
2011	Xavier	Amber Harris	1	4	Minnesota Lynx #
	Xavier	Ta'Shia Phillips	1	8	Atlanta Dream #
	TAMU/UAFS	Tanisha Smith	2	22	Seattle Storm #
	Colorado	Brittany Spears	2	19	Phoenix Mercury *
2009	Arkansas	Shameka Christor	n 1	5	New York Liberty #
2008	Arkansas	Lauren Ervin	3	37	Connecticut Sun #
2006	Tulsa	Megan Moody	-	-	Houston Comets
					Free Agent #
2003	Tulsa	Allison Curtin	1	12	Houston Comets ! #
					Traded to Detroit Shock
	Arkansas	Dana Cherry	2	23	Charlotte Sting

\*-Recruited but did not coach I-At the school when player was drafted @-Worked with player as a head coach #-Worked with player as an assistant coach

\$-Worked with player as other (GA, etc)

#### FAST RISE TO ELITE RANKS

Mike Neighbors had a meteoric rise to the top as a head coach at Washington. In four seasons, he amassed 96 wins, had three NCAA Tournament appearances and reached the Final Four. Those accomplishments put him in some rare air.

#### FIRST FOUR YEARS AS A POWER FIVE HEAD COACH

			NCAA	NCAA
Coach	School	Wins	Apps.	Best
Holly Warlick	Tennessee	108	4	Sweet 16
Mike Neighbors	Washington	96	3 1	Final Four
Jeff Walz	Louisville	96	3	1 Final Four
Nikki Fargas	UCLA	95	3	2nd Rnd
Vic Schaefer	Mississippi State	90	2	Sweet 16
Karen Aston	Texas	89	3	1 Elite 8
Matthew Mitchell	Kentucky	86	2	1 Elite 8
Kevin McGuff	Xavier	80	1	1 Elite 8
Dawn Staley	South Carolina	77	1	-
Brenda Frese	Minn./Maryland	72	2	-

#### **BUILDING A FAN BASE**

Mike Neighbors saw a 62.9% increase in attendance in his four seasons at Washington. Look for fan engagement to be a big part of future Razorback programs as well.

#### **COACHING TREE**

Coach	w/Nabes	Now
Fred Castro	'14, '15, '16	HC Eastern Michigan
Adia Barnes	'14, '15	HC Arizona
Adam Call	'14	AC Eastern Michigan
Morgan Valley	'16	AC Arizona
Todd Schaefer	'16	AC Arkansas
Jasmine Lister	'16	AC DePaul



### WANT TO ASK SOME GOOD QUESTIONS?

1. He has had two heart attacks

- 2. He keeps a lot of lists
- 3. His lowest moment was he eureka moment
- 4. He plays guitar and has a band
- 5. He reads really fast
- 6. He is an analytics nerd
- 7. He is a bar-game prodigy

CoachNeighbors.com

## ismine Lister '16



## **RAVEN NORTHCROSS-BAKER** JUNIOR /// 5-7 /// GUARD **MALVERN, ARKANSAS CHIPOLA JC/HS**

	Points	3	SHSU	11-10-12
	FG Made	1	SHSU	11-10-17
	FG Att.	8	SHSU	11-10-17
	3P Made	1	SHSU	11-10-17
	3P Att.	6	SHSU	11-10-17
	FT Made	-		
	FT Att.	-		
	Off. Rebounds	2	SHSU	11-10-17
	Def. Rebounds	1	Samford	11-12-17
	Rebounds	2	SHSU	11-10-17
	Assists	6	Samford	11-12-17
	Blocks	-		
-	Steals	-		
	Minutes	22	Samford	11-12-17
	*Most Recent			

#### **CAREER STATS**

					Total			3-Poin	t		F-Thro	N		Rebo	unds									
Year	GP-GS	Min	Avg	FG	FGA	Pct	FG	FGA	Pct	FT	FTA	Pct	Off	Def	Tot	Avg	PF	F0	Ast	T0	Blk	Stl	Pts	Avg
15-16*	26-14	69	2.7	97	229	.424	58	149	.389	21	33	.636	47	39	86	3.3	6	-	46	32	-	58	273	10.5
16-17*	33-33	210	6.4	171	433	.395	77	247	.312	54	83	.651	74	77	151	4.6	9	-	77	44	3	56	473	14.3
Totals*	59-47	279	4.7	268	662	.405	135	396	.341	75	116	.647	121	116	237	4.0	15	-	123	76	3	114	746	12.6
*At Chipo	la Junior (	College																						
17-18#	2-0	42	21.0	1	10	.100	1	8	.125	0	0	.000	2	1	3	1.5	4	0	8	2	0	0	3	1.5
Totals#	2-0	42	21.0	1	10	.100	1	8	.125	0	0	.000	2	1	3	1.5	4	0	8	2	0	0	3	1.5
#At Arkaı	nsas																							

#### 2017-18 GAME-BY-GAME STATS

					TOTAL			3-PTS						REBO	UNDS									
Opponent	Date	GS	Min	FG	FGA	Pct	3FG	FGA	Pct	FT	FTA	Pct	Off	Def	Tot	Avg	PF	FO	Α	T0	Blk	Stl	Pts	Avg
SHSU	11/10/17		20	1	8	.125	1	6	.167	0	0	.000	2	0	2	2.0	3	0	2	1	0	0	3	3.0
SAMFORD	11/12/17		22	0	2	.000	0	2	.000	0	0	.000	0	1	1	1.5	1	0	6	1	0	0	0	1.5
Totals		0	42	1	10	.100	1	8	.125	0	0	.000	2	1	3	1.5	4	0	8	2	0	0	3	1.5

Games played: 2 Minutes/game: 21.0

Points/game: 1.5 FG Pct: 10.0

Rebounds/game: 1.5

3FG Pct: 12.5

Assists/game: 4.0 Turnovers/game: 1.0

Assist/turnover ratio: 4.0

CAREER HIGHS

NOTES

17 points in exhibition including 12 points in the first quarter



## MALICA MONK JUNIOR /// 5-5 /// GUARD LITTLE ROCK, ARKANSAS/HS

	Points	21	Samford	11-12-17
	FG Made	7	SHSU	11-10-17
	FG Att.	16	Missouri State	12-11-16
	3P Made	2	Samford	11-12-17*
	3P Att.	4	SHSU	11-10-17
	FT Made	8	#4 Miss State	1-5-17
	FT Att.	9	#4 Miss State	1-5-17
	Off. Rebounds	3	Tennessee	2-19-17*
	Def. Rebounds	8	Samford	11-12-17
	Rebounds	9	Samford	11-12-17
	Assists	7	Memphis	11-25-16
	Blocks	3	LSU	1-8-17
	Steals	6	Kentucky	2-16-17*
	Minutes	38	#4 Miss State	1-5-17
1	*Most Recent			

#### CAREER HIGHS

### CAREER STATS

					Total			3-Poin	t		F-Throv	v		Rebo	unds									
Year	GP-GS	Min	Avg	FG	FGA	Pct	FG	FGA	Pct	FT	FTA	Pct	0ff	Def	Tot	Avg	PF	FO	Ast	T0	Blk	Stl	Pts	Avg
15-16	27-5	461	17.1	48	136	.353	2	10	.200	12	19	.632	6	23	29	1.1	60	2	47	44	5	23	110	4.1
16-17	27-27	842	31.2	96	230	.417	7	25	.280	48	71	.676	29	52	81	3.0	79	2	83	59	7	62	247	9.1
17-18	2-2	70	35.0	13	27	.481	3	7	.429	10	11	.909	1	10	11	5.5	4	0	10	2	0	6	39	19.5
TOTAL	56-34	1373	24.5	157	393	.399	12	42	.286	70	101	.693	36	85	121	2.2	143	4	140	105	12	91	396	7.1

#### 2017-18 GAME-BY-GAME STATS

					TOTAL			3-PTS						REBO	UNDS									
Opponent	Date	GS	Min	FG	FGA	Pct	3FG	FGA	Pct	FT	FTA	Pct	0ff	Def	Tot	Avg	PF	F0	Α	T0	Blk	Stl	Pts	Avg
SHSU	11/10/17	*	33	7	13	.538	1	4	.250	3	4	.750	0	2	2	2.0	2	0	4	1	0	4	18	18.0
SAMFORD	11/12/17	*	37	6	14	.429	2	3	.667	7	7	1.000	1	8	9	5.5	2	0	6	1	0	2	21	19.5
Totals		2	70	13	27	.481	3	7	.429	10	11	.909	1	10	11	5.5	4	0	10	2	0	6	39	19.5

Games played: 2 Minutes/game: 35.0 
 Points/game: 19.5
 3FG Pct: 42.9

 FG Pct: 48.1
 FT Pct: 90.9

Rebounds/game: 5.5 Assists/game: 5.0 Turnovers/game: 1.0 Assist/turnover ratio: 5.0 Steals/game: 3.0

#### NOTES

Eleven consecutive games with at least one steal ... 14 points, seven assists and just one turnover in exhibition game ... Posted career-bests with 21 points and nine rebounds against Samford ... Named CollegeSportsMadness.com's SEC Player of the Week (11.13.17)



## **KEIRYN SWENSON** JUNIOR /// 6-1 /// GUARD WICHITA, KANSAS/MAIZE HS

Points	23	vs. HBU	12-28-16
FGM	7	vs. Navy	11-26-16
FGA	13	at Ole Miss	1-1-17
3PM	4	at Ole Miss	1-1-17
3PA	9	at Ole Miss	1-1-17
FTM	8	vs. HBU	12-28-16
FTA	9	vs. HBU	12-28-16
OREB	5	at Alabama	1-15-17*
DREB	6	vs. NSU	12-18-15*
REB	9	at Alabama	1-15-17*
AST	2	vs. NSU	12-18-15*
BLK	2	vs. SHSU	11-10-17*
STL	2	at Vanderbilt	2-23-17*
MIN	37	at Ole Miss	1-1-17
*Most Recent			

#### **CAREER HIGHS**

'Most R

### CAREER STATS

					Total			3-Poin	t	I	F-Throw	v		Rebo	unds									
Year	GP-GS	Min	Avg	FG	FGA	Pct	FG	FGA	Pct	FT	FTA	Pct	Off	Def	Tot	Avg	PF	FO	Ast	T0	Blk	Stl	Pts	Avg
15-16	29-1	373	12.9	27	84	.321	5	21	.238	19	27	.704	34	34	68	2.3	26	0	7	15	4	10	78	2.7
16-17	30-11	709	23.6	89	179	.497	31	71	.437	30	39	.769	53	71	124	4.1	56	0	15	28	17	16	239	8.0
17-18	2-0	31	15.5	5	13	.385	4	8	.500	0	0	.000	0	1	1	0.5	4	0	1	0	2	0	14	7.0
TOTAL	61-12	1113	18.2	121	276	.438	40	100	.400	49	66	.742	87	106	193	3.2	86	0	23	43	23	26	331	5.4

#### 2017-18 GAME-BY-GAME STATS

					TOTAL			3-PTS						REBO	UNDS									
Opponent	Date	GS	Min	FG	FGA	Pct	3FG	FGA	Pct	FT	FTA	Pct	0ff	Def	Tot	Avg	PF	FO	Α	T0	Blk	Stl	Pts	Avg
SHSU	11/10/17		18	2	8	.250	1	4	.250	0	0	.000	0	1	1	1.0	1	0	0	0	2	0	5	5.0
SAMFORD	11/12/17		13	3	5	.600	3	4	.750	0	0	.000	0	0	0	0.5	3	0	1	0	0	0	9	7.0
Totals		0	31	5	13	.385	4	8	.500	0	0	.000	0	1	1	0.5	4	0	1	0	2	0	14	7.0

Games played: 2 Minutes/game: 15.5 Points/game: 7.0 FG Pct: 38.5

3FG Pct: 50.0 Rebounds/game: 0.5 Assists/game: 0.5 Blocks/game: 1.0 Assist/turnover ratio: 99.9

NOTES

Saw a 206.4% increase in scoring between freshman and sophomore seasons (78 vs. 239 points) ... SEC Winter Academic Honor Roll (2016-17) ... SEC First-Year Academic Honor Roll (2015-16)



Points	10	Samford	11-12-17
FGM	5	Samford	11-12-17
FGA	7	Samford	11-12-17
3PM	0		
3PA	0		
FTM	2	vs. Missouri	1-23-17
FTA	5	vs. Missouri	1-23-17
OREB	5	vs. Georgia	2-2-17
DREB	4	Samford	11-12-17*
REB	7	vs. Georgia	2-2-17
AST	2	vs. Georgia	2-2-17
BLK	4	Samford	11-12-17
STL	2	Samford	11-12-17*
MIN	26	vs. South Car	olina2-5-17
*Most Recent			

					Total			3-Poin	ıt		F-Thro	N		Rebo	unds									
Year	GP-GS	Min	Avg	FG	FGA	Pct	FG	FGA	Pct	FT	FTA	Pct	Off	Def	Tot	Avg	PF	F0	Ast	Т0	Blk	Stl	Pts	Avg
16-17	20-5	227	11.4	26	48	.542	0	0	.000	10	26	.385	24	31	55	2.8	34	1	3	15	5	9	62	3.1
17-18	2-2	36	18.0	8	11	.727	0	0	.000	1	1	1.000	1	6	7	3.5	2	0	1	0	4	2	17	8.5
TOTAL	22-7	263	12.0	34	59	.576	0	0	.000	11	27	.407	25	37	62	2.8	36	1	4	15	9	11	79	3.6

#### 2017-18 GAME-BY-GAME STATS

					TOTAL			3-PTS						REBO	UNDS									
Opponent	Date	GS	Min	FG	FGA	Pct	3FG	FGA	Pct	FT	FTA	Pct	0ff	Def	Tot	Avg	PF	FO	Α	T0	Blk	Stl	Pts	Avg
SHSU	11/10/17	*	17	3	4	.750	0	0	.000	1	1	1.000	0	2	2	2.0	1	0	1	0	0	0	7	7.0
SAMFORD	11/12/17	*	19	5	7	.714	0	0	.000	0	0	.000	1	4	5	3.5	1	0	0	0	4	2	10	8.5
Totals		2	36	8	11	.727	0	0	.000	1	1	1.000	1	6	7	3.5	2	0	1	0	4	2	17	8.5

Games played: 2 Minutes/game: 18.0 Points/game: 8.5 FG Pct: 72.7 FT Pct: 100.0 Rebounds/game: 3.5 Assists/game: 0.5 St Assist/turnover ratio: 99.9 Bl

Steals/game: 1.0 Blocks/game: 2.0

NOTES

Enjoys Marvel movies



## **GRAYCE SPANGLER** FRESHMAN /// 5-10 /// GUARD FAYETTEVILLE, ARKANSAS/HS

Points	-		
FG Made	-		
FG Att.	1	Samford	11-12-17*
3P Made	-		
3P Att.	1	Samford	11-12-17
FT Made	-		
FT Att.	2	SHSU	11-10-17
Off. Rebounds	-		
Def. Rebounds	1	Samford	11-12-17
Rebounds	1	Samford	11-12-17
Assists	-		
Blocks	-		
Steals	-		
Minutes	-		
*Most Recent			

CAREER HIGHS

#### **CAREER STATS**

					Total			3-Poin	t		F-Throv	v		Rebo	unds									
Year	GP-GS	Min	Avg	FG	FGA	Pct	FG	FGA	Pct	FT	FTA	Pct	Off	Def	Tot	Avg	PF	FO	Ast	Т0	Blk	Stl	Pts	Avg
17-18	2-0	6	3.0	0	2	.000	0	1	.000	0	2	.000	0	1	1	0.5	0	0	0	0	0	0	0	0.0
TOTAL	2-0	6	3.0	0	2	.000	0	1	.000	0	2	.000	0	1	1	0.5	0	0	0	0	0	0	0	0.0

#### 2017-18 GAME-BY-GAME STATS

					TOTAL			3-PTS						REBO	UNDS									
Opponent	Date	GS	Min	FG	FGA	Pct	3FG	FGA	Pct	FT	FTA	Pct	Off	Def	Tot	Avg	PF	F0	Α	T0	Blk	Stl	Pts	Avg
SHSU	11/10/17		4	0	1	.000	0	0	.000	0	2	.000	0	0	0	0.0	0	0	0	0	0	0	0	0.0
SAMFORD	11/12/17		2	0	1	.000	0	1	.000	0	0	.000	0	1	1	0.5	0	0	0	0	0	0	0	0.0
Totals		0	6	0	2	.000	0	1	.000	0	2	.000	0	1	1	0.5	0	0	0	0	0	0	0	0.0

Games played: 2 Minutes/game: 3.0 FG Pct: 0.0

3FG Pct: 0.0

FT Pct: 0.0 Rebounds/game: 0.5

#### NOTES

Father Shannon lettered as a linebacker (1989) and mother, Stacy, was a member of the Pom Squad at Arkansas.



					Total		:	3-Poin	t		F-Throv	N		Rebo	unds									
Year	GP-GS	Min	Avg	FG	FGA	Pct	FG	FGA	Pct	FT	FTA	Pct	Off	Def	Tot	Avg	PF	F0	Ast	TO	Blk	Stl	Pts	Avg
16-17	30-30	894	29.8	100	256	.391	19	53	.358	7	11	.636	21	96	117	3.9	72	2	93	56	8	31	226	7.5
17-18	2-2	60	30.0	8	21	.381	4	9	.444	0	2	.000	0	6	6	3.0	2	0	6	2	3	3	20	10.0
TOTAL	32-32	954	29.8	108	277	.390	23	62	.371	7	13	.538	21	102	123	3.8	74	2	99	58	11	34	246	7.7

#### 2017-18 GAME-BY-GAME STATS

					TOTAL			3-PTS						REBO	UNDS									
Opponent	Date	GS	Min	FG	FGA	Pct	3FG	FGA	Pct	FT	FTA	Pct	0ff	Def	Tot	Avg	PF	FO	Α	T0	Blk	Stl	Pts	Avg
SHSU	11/10/17	*	25	3	10	.300	2	4	.500	0	0	.000	0	5	5	5.0	0	0	4	1	3	1	8	8.0
SAMFORD	11/12/17	*	35	5	11	.455	2	5	.400	0	2	.000	0	1	1	3.0	2	0	2	1	0	2	12	10.0
Totals		2	60	8	21	.381	4	9	.444	0	2	.000	0	6	6	3.0	2	0	6	2	3	3	20	10.0

Games played: 2 Minutes/game: 30.0 Points/game: 10.0 FG Pct: 38.1

3FG Pct: 44.4

FT Pct: 0.0

Rebounds/game: 3.0 Assists/game: 3.0

Turnovers/game: 1.0 Assist/turnover ratio: 3.0 Steals/game: 1.5 Blocks/game: 1.5 12-21-16

12-21-16 2-12-17\*

1-19-17

1-19-17

12-28-16

11-10-17 2-9-17\*

12-21-16

#### NOTES

Has a large Jordan shoe collection ... Would like to be a sports photographer



## SYDNEY STOUT SOPHOMORE /// 6-0 /// FORWARD BIXBY, OKLAHOMA/BIXBY HS

Detate	0		10 00 17
Points	8	vs. HBU	12-28-16
FGM	3	vs. HBU	12-28-16
FGA	5	vs. HBU	12-28-16
3PM	2	vs. HBU	12-28-16
3PA	4	vs. HBU	12-28-16
FTM	2	at Texas A&M	1-12-17
FTA	4	at Texas A&M	1-12-17
OREB	1	SHSU	11-10-17*
DREB	6	vs. HBU	12-28-16
REB	6	vs. HBU	12-28-16
AST	1	vs. Missouri	1-23-17
BLK	1	vs. ULM	11-13-16
STL	0		
MIN	15	vs. HBU	12-28-16
*Most Recent			

#### CAREER HIGHS

#### **CAREER STATS**

					Total			3-Poin	t	I	F-Throv	N		Rebo	unds									
Year	GP-GS	Min	Avg	FG	FGA	Pct	FG	FGA	Pct	FT	FTA	Pct	Off	Def	Tot	Avg	PF	F0	Ast	TO	Blk	Stl	Pts	Avg
16-17	15-0	72	4.8	5	14	.357	4	12	.333	2	4	.500	2	9	11	0.7	15	0	1	2	1	0	16	1.1
2017-18	2-0	8	4.0	0	1	.000	0	0	.000	2	4	.500	1	1	2	1.0	1	0	0	1	0	0	2	1.0
TOTAL	17-0	80	4.7	5	15	.333	4	12	.333	4	8	.500	3	10	13	0.8	16	0	1	3	1	0	18	1.1

#### 2017-18 GAME-BY-GAME STATS

					TOTAL			3-PTS						REBO	UNDS									
Opponent	Date	GS	Min	FG	FGA	Pct	3FG	FGA	Pct	FT	FTA	Pct	0ff	Def	Tot	Avg	PF	FO	Α	T0	Blk	Stl	Pts	Avg
SHSU	11/10/17		6	0	1	.000	0	0	.000	1	2	.500	1	0	1	1.0	1	0	0	1	0	0	1	1.0
SAMFORD	11/12/17		2	0	0	.000	0	0	.000	1	2	.500	0	1	1	1.0	0	0	0	0	0	0	1	1.0
Totals		0	8	0	1	.000	0	0	.000	2	4	.500	1	1	2	1.0	1	0	0	1	0	0	2	1.0

Games played: 2 Minutes/game: 4.0 Points/game: 1.0 FG Pct: 0.0

1.0 FT Pct: 50.0 Rebounds/game: 1.0 Turnovers/game: 0.5

#### NOTES

SEC First-Year Academic Honor Roll (2016-17) ... Eleven consecutive games without a turnover



					Total			3-Poin	t		F-Throw	V		Rebo	unds									
Year	GP-GS	Min	Avg	FG	FGA	Pct	FG	FGA	Pct	FT	FTA	Pct	Off	Def	Tot	Avg	PF	FO	Ast	TO	Blk	Stl	Pts	Avg
15-16	30-25	792	26.4	97	293	.331	25	104	.240	50	72	.694	16	83	99	3.3	57	0	42	74	5	34	269	9.0
16-17	29-9	563	19.4	72	195	.369	23	75	.307	20	27	.741	7	58	65	2.2	43	2	45	40	6	28	187	6.4
TOTAL	59-34	1355	23.0	169	488	.346	48	179	.268	70	99	.707	23	141	164	2.8	100	2	87	114	11	62	456	7.7

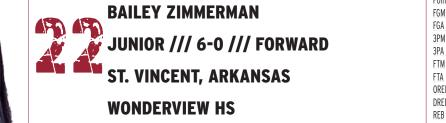
#### 2017-18 GAME-BY-GAME STATS

					TOTAL			3-PTS						REBO	UNDS									
Opponent	Date	GS	Min	FG	FGA	Pct	3FG	FGA	Pct	FT	FTA	Pct	0ff	Def	Tot	Avg	PF	F0	Α	T0	Blk	Stl	Pts	Avg
SHSU	11/10/17	*	31	6	13	.462	4	11	.364	1	2	.500	2	10	12	12.0	3	0	2	4	1	1	17	17.0
SAMFORD	11/12/17	*	29	5	12	.417	3	10	.300	5	5	1.000	0	5	5	8.5	2	0	2	1	0	1	18	17.5
Totals		2	60	11	25	.440	7	21	.333	6	7	.857	2	15	17	8.5	5	0	4	5	1	2	35	17.5

Games played: 2 Points/game: 17.5	3FG Pct: 33.3	Rebounds/game: 8.5	Turnovers/game: 2.5	Steals/game: 1.0
Minutes/game: 30.0 FG Pct: 44.0	FT Pct: 85.7	Assists/game: 2.0	Assist/turnover ratio: 0.8	Blocks/game: 0.5

#### NOTES

SEC First-Year Academic Honor Roll (2016) ... SEC Academic Honor Roll (2016-17) ... Graduated in May 2017 with degree in journalism ... Currently pursuing her master's degree in sport administration ... 29 consecutive games played ... Four consecutive games with a made 3-pointer ... 31 points with six 3-pointers in exhibition game



Points	14	at Missouri	2-12-17
FGM	4	at Missouri	2-12-17*
FGA	11	at Missouri	2-12-17
3PM	3	vs. Kentucky	2-16-17*
3PA	7	at Butler	12-13-15
FTM	4	vs. S. Carolina	2-5-17*
FTA	6	at Missouri	2-12-17
OREB	4	at Missouri	2-12-17
DREB	6	at Alabama	1-15-17
REB	7	at Alabama	1-15-17*
AST	3	vs. Kentucky	2-16-17*
BLK	3	vs. LSU	1-8-17*
STL	2	SHSU	11-12-17*
MIN	34	vs. Kentucky	2-16-17
*Most Recent			

					Total			3-Poin	t		F-Throv	v		Rebo	unds									
Year	GP-GS	Min	Avg	FG	FGA	Pct	FG	FGA	Pct	FT	FTA	Pct	0ff	Def	Tot	Avg	PF	F0	Ast	TO	Blk	Stl	Pts	Avg
15-16	20-1	174	8.7	6	48	.125	4	33	.121	7	12	.583	12	9	21	1.1	9	0	4	15	2	4	23	1.2
16-17	30-23	627	20.9	45	144	.313	24	84	.286	20	39	.513	35	80	115	3.8	46	0	28	37	10	19	134	4.5
17-18	2-2	46	23.0	1	8	.125	0	5	.000	0	0	.000	0	3	3	1.5	4	0	2	1	0	2	2	1.0
TOTAL	52-26	847	16.3	52	200	.260	28	122	.230	27	51	.529	47	92	139	2.7	59	0	34	53	12	25	159	3.1

CAREER HIGHS

#### 2017-18 GAME-BY-GAME STATS

					TOTAL			3-PTS						REBO	UNDS									
Opponent	Date	GS	Min	FG	FGA	Pct	3FG	FGA	Pct	FT	FTA	Pct	0ff	Def	Tot	Avg	PF	FO	Α	T0	Blk	Stl	Pts	Avg
SHSU	11/10/17	*	27	1	7	.143	0	4	.000	0	0	.000	0	3	3	3.0	1	0	2	1	0	2	2	2.0
SAMFORD	11/12/17	*	19	0	1	.000	0	1	.000	0	0	.000	0	0	0	1.5	3	0	0	0	0	0	0	1.0
Totals		2	46	1	8	.125	0	5	.000	0	0	.000	0	3	3	1.5	4	0	2	1	0	2	2	1.0

Games played: 2 Minutes/game: 23.0 Points/game: 1.0 FG Pct: 12.5

3FG Pct: 0.0 Rebounds/game: 1.5 Assists/game: 1.0 Turnovers/game: 0.5 Assist/turnover ratio: 2.0 Steals/game: 1.0

NOTES SEC Academic Honor Roll (2016-17)



## TAYLAH THOMAS FRESHMAN /// 6-1 /// FORWARD ARLINGTON, TEXAS MANSFIELD TIMBERVIEW HS

Points	13	Samford	11-12-17
FG Made	5	Samford	11-12-17
FG Att.	6	Samford	11-12-17
3P Made	-		
3P Att.	1	Samford	11-12-17
FT Made	3	Samford	11-12-17
FT Att.	6	Samford	11-12-17
Off. Rebounds	2	Samford	11-12-17
Def. Rebounds	7	Samford	11-12-17
Rebounds	9	Samford	11-12-17
Assists	-		
Blocks	1	SHSU	11-10-17
Steals	-		
Minutes	21	Samford	11-12-17
*Most Recent			

#### CAREER HIGHS

#### Total 3-Point F-Throw Rebounds GP-GS 0ff Min FG FGA Pct FG FGA Pct FT FTA Pct Def Tot PF FO **TO** Blk Stl Pts Year Avg Avg Ast Avg 17-18 2-0 38 19.0 7 8 .875 0 .000 3 .500 3 10 13 6.5 0 0 2 0 17 8.5 1 6 1 1 2 TOTAL 2-0 38 19.0 7 8 .875 0 1 .000 3 6 .500 3 10 13 6.5 1 0 0 1 0 17 8.5

#### 2017-18 GAME-BY-GAME STATS

					TOTAL			3-PTS						REBO	UNDS									
Opponent	Date	GS	Min	FG	FGA	Pct	3FG	FGA	Pct	FT	FTA	Pct	0ff	Def	Tot	Avg	PF	FO	Α	T0	Blk	Stl	Pts	Avg
SHSU	11/10/17		17	2	2	1.000	0	0	.000	0	0	.000	1	3	4	4.0	0	0	0	0	1	0	4	4.0
SAMFORD	11/12/17		21	5	6	.833	0	1	.000	3	6	.500	2	7	9	6.5	1	0	0	2	0	0	13	8.5
Totals		0	38	7	8	.875	0	1	.000	3	6	.500	3	10	13	6.5	1	0	0	2	1	0	17	8.5

Games played: 2 Minutes/game: 19.0 Points/game: 8.5 FG Pct: 87.5 3FG Pct: 0.0

FT Pct: 50.0

NOTES TBA



## MACY WEAVER FRESHMAN /// 6-3 /// FORWARD DAVIS JUNCTION, ILLINOIS STILLMAN VALLEY HS

#### Points FG Made FG Att. 3P Made 3P Att. FT Made FT Att. Off. Rebounds Def. Rebounds Rebounds Assists Blocks Steals Minutes 2 SHSU 11-12-17 \*Most Recent

CAREER HIGHS

#### **CAREER STATS**

Very CD-CC Min Aver EC ECA Det EC ECA Det ET ETA Det Off Def Tet Aver DE							
Year GP-GS Min Avg FG FGA Pct FG FGA Pct FT FTA Pct Off Def Tot Avg PF	PF FO	Ast	Т0	Blk	Stl	Pts	Avg
17-18 2-0 3 1.5 0 0 .000 0 0 .000 0 0 .000 0 0 0 0 0	0 0	0	0	0	0	0	0.0
TOTAL 2-0 3 1.5 0 0 .000 0 0 .000 0 0 .000 0 0 0 0 0	0 0	0	0	0	0	0	0.0

#### 2017-18 GAME-BY-GAME STATS

					TOTAL			3-PTS						REBO	UNDS									
Opponent	Date	GS	Min	FG	FGA	Pct	3FG	FGA	Pct	FT	FTA	Pct	Off	Def	Tot	Avg	PF	FO	Α	T0	Blk	Stl	Pts	Avg
SHSU	11/10/17		2	0	0	.000	0	0	.000	0	0	.000	0	0	0	0.0	0	0	0	0	0	0	0	0.0
SAMFORD	11/12/17		1	0	0	.000	0	0	.000	0	0	.000	0	0	0	0.0	0	0	0	0	0	0	0	0.0
Totals		0	3	0	0	.000	0	0	.000	0	0	.000	0	0	0	0.0	0	0	0	0	0	0	0	0.0

Games played: 2 Minutes/game: 1.5

NOTES TBA



**O-A'Tyanna Gaulden** RSo | G | 5-7



**1-Raven Northcross-Baker** Jr | G | 5-7



**3-Malica Monk** Jr | G | 5-5



**4-Keiryn Swenson** Jr | G/F | 6-1



**10-Kiara Williams** So | F/C | 6-1



**13-Grayce Spangler** Fr | G | 5-11



**14-Jailyn Mason** So | G | 5-9



**20-Sydney Stout** So | F | 6-0



**21-Devin Cosper** Gr. | G | 5-10



**22-Bailey Zimmerman** Jr | G/F | 6-0



**24-Taylah Thomas** Fr | F | 6-1



**30-Macy Weaver** Fr | F | 6-3



**33-Chelsea Dungee** RSo | G | 5-11



**Mike Neighbors** Arkansas, 1993 First Season



**Lacey Goldwire** Oklahoma State, 2010 First Season



**Todd Schaefer** Thomas More College, 1995 First Season



**Pauline Love** Southern Miss, 2010 First Season



#### NOVEMBER 2, 2017 NORTHEASTERN STATE

74 82

Bud Walton Arena Fayetteville, Arkansas

ARKANSAS

Devin Cosper dropped in 31 points leading four players in double figures in ex-hibition action. It was the 14th-consecutive exhibition game win for Arkansas and the first under head coach Mike Neighbors.

			Total	3-Ptr		Ret	ooun	ds							
i ii	Player		FG-FGA	FG-FGA	FT-FTA	Off	Def	Tot	PF	TP	Α	то	Blk	Stl	Min
4	Strange, Destiny	f	3-10	0-4	0-0	1	3	4	3	6	3	1	0	0	29
12	Griffin, Miranda	a	6-11	5-9	0-2	1	4	5	2	17	3	ō	Ō	õ	27
4	Hayes, Cenia	g	2-6	2-6	2-2	1	4	5	Ō	8	ō	1	Ō	1	18
21	Brooks, Tree	a	2-7	1-3	3-4	Ō	1	1	3	8	1	2	Ō	ō	20
23	Eldred, Bailee	g	2-7	1-1	2-2	2	6	8	3	7	3	2	Ő	2	20
04	Hill, Alexis	9	1-2	1-2	0-2	Õ	Ő	Õ	3	3	1	1	Ő	õ	19
15	Cunningham, Cailey		0-2	0-1	0-0	2	ŏ	2	õ	ŏ	1	ô	ŏ	ŏ	7
0	Long, Caitlyn		3-6	1-3	2-2	3	4	7	1	9	1	Ő	0	1	24
2	Blevins, Lauryn		4-10	1-3	2-2	2	4	6	4	11	ō	2	3	2	17
33	Bertrand, Joi		0-4	0-0	2-2	1	1	2	2	2	ŏ	4	1	1	12
34	Hellyer, Morgan		1-3	1-3	0-0	1	0	1	1	3	0	1	0	Ó	7
54	Team		1-3	1-3	0-0	1	4	5	-	3	0	+	0	0	
	Totals		24-68	13-35	13-18	15	31	46	22	74	13	14	4	7	200
	Totals		24=00	13-35	12-10	115	21	40	22	/4	12	14	4	1	200
1st		8-17 5-11	47.1%	3rd: 4-14 1-6	28.6%	4th:	7-19		6.8%	Game	: 24-	68	35.3%		Deadba
		2=2	100.0%	4-6	66.7%		4-10		2.5%		13		72.2%	R	eboun 3,3
															5,5
Ari	kansas 82														
			Total	3-Ptr			ooun								
r ar	Player		FG-FGA	FG-FGA	FT-FTA	Off	Def	Tot	PF	TP	Α	TO	Blk	Stl	Min
0	WILLIAMS, Kiara	f	2-3	0-0	1-2	4	2	6	3	5	0	0	1	0	13
2	ZIMMERMAN, Bailey	f	0-7	0-4	0-0	2	2	4	2	0	1	2	0	1	30
3	MONK, Malica	g	4-14	0-2	6-8	2	3	5	3	14	7	1	0	3	34
4	MASON, Jailyn	g	4-12	1-3	0-0	0	7	7	1	9	3	2	1	2	31
21	COSPER, Devin	a	11-23	6-9	3-4	1	4	5	1	31	1	2	1	2	29
1	NORTHCROSS-BAKER.		4-8	3-6	6-10	1	2	3	1	17	2	1	0	4	23
94	SWENSON, Keiryn		0-2	0-0	0-0	1	2	3	2	0	2	0	0	0	9
3	SPANGLER, Grayce		0-1	0-0	0-0	0	0	0	0	0	0	0	0	0	2
0	STOUT, Sydney		0-0	0-0	0-0	0	0	0	0	0	Ō	Ō	0	0	2
24	THOMAS, Taylah		3-4	0-1	0-1	3	5	8	1	6	0	0	0	0	24
30	WEAVER, Macy		0-0	0-0	0-0	2	ō	2	ō	õ	ō	1	ō	õ	3
	Team					0	3	3	-	-	-				-
	Totals		28-74	10-25	16-25	16	30	46	14	82	16	9	3	12	200
													_		
1st		4-18	22.2%	3rd: 7-18 1-4	38.9%	4th:	12-2		7.1%	Game	: 28	74	37.8% 40.0%		Deadba
		6-8	75.0%	3-5	60.0%		0-2		0.0%		16	25	54.0%	к	eboun 5,1
VEE	ials: Brian Hall, Luis Gonzale;	. K-	tio Lukan	ich											-/-
	nical fouls: Northeastern Stat				s-None										
tte	ndance: 1200														
	IBITION GAME														
stir	nated Actual Attendance: 816	5													
Sco	re by periods	lst	2nd 3rd	4th	Total				In	of	f	2nd	Fa	et	
		14	24 13		74		Point		Paint	T/		hanc			Bench
		20	15 18		82		NESU	J	14	6		13			28
							AR		30	14		9	1		23
<u>ark</u>							AN		50	**				~	2.0

Largest lead - NESU by 5 3rd-09:05, AR by 13 1st-03:09. NESU led for 09:13. AR led for 24:08. Game was tied for 06:39.

	~														
	X CD			NOVEMB	ER 12, 201	7									
r			S	SAMF	ORD										63
- /1			~												
-R				(ANS/	AS										84
				alton Arer											• •
LA															
			rayette	eville, Ark	dIISdS										
			Career	best poir	nts and re	boun	nds fo	or Ma	alica M	lonk. (	Caree	er be	st po	ints f	or Tay-
			lah Thi	omas and	Kiara Wil	liams									,
	YTTY		iun ini	onnas ana	niuru mii	iums									
Sa	mford 63 • 0-2														
			Total	3-Ptr			bour							I	
##	Player	_		FG-FGA			Def			TP			Blk		Min
32	Olivia Crozier	f	5-8	0-0	0-0	2	5	7	2	10	1	1	0	0	22
35		f	2-9	0-1	2-2	2	5	7	4	6 17	1	1	0	1	31
02		9	6-13	3-7	2-2	1	5	6			3	1	1	0	32
12		9	2-6	1-3	2-4	1	5	6	4	7	4	2	0	1	28
31		9	3-9	1-5	0-0	0	1	1	1		1	1	0	0	24
03	Shauntai Battle		2-2	0-0	1-2	1	1	2	4	5	1	2	0	1	16
03	Daigo Comun		2-2	0-0	2.2			2	4	5	0	2	0	1	10

31	Cassidy Williams	g	3-9	1-5	0-0	0	1	1	1	7	1	1	0	0	24
03	Shauntai Battle		2-2	0-0	1-2	1	1	2	4	5	1	2	0	1	16
ι1	Paige Serup		1-3	0-2	2-2	0	2	2	2	4	0	0	0	0	18
22	Raven Omar		0-1	0-1	0-0	0	0	0	2	0	3	1	0	0	6
33	Makaila Woolard		2-8	1-3	2-2	0	0	0	2	7	2	2	0	0	18
45	Natalie Armstrong		0-0	0-0	0-0	0	0	0	0	0	1	2	0	0	5
	Team					1	2	3							
	Totals		23-59	6-22	11-14	8	26	34	23	63	17	13	1	3	200
1st		7-17	41.2%	3rd: 5-13		4th:			7.5%	Game	: 23-		9.0%	(	Deadball
	3FG %: 2-6 33.3% FT %: 6-6 100.0%	0-3	0.0%	1-4	25.0% 50.0%		3-9 2-2		3.3% 0.0%		6-3		7.3%	R	ebounds
		1-2	30.0%	2-4	30.070		£-£	10	0.070			14 /	0.070		1,1
Ar	kansas 84 • 2-0		Total	3-Ptr		Bak	oun	de							
**	Player			FG-FGA	ET-ETA		Def		PF	тр	А	то	BIL	Sti	Min
10	WILLIAMS, Kiara	f	5-7	0-0	0-0	1	4	5	1	10	ô	0	4	2	19
22	ZIMMERMAN, Bailey	f	0-1	0-1	0-0	Ó	0	0	3	0	0	0	0	Ó	19
22	MONK, Malica	a	6-14	2-3	7-7	1	8	9	2	21	6	1	0	2	37
14	MASON, Jailyn	g	5-11	2-5	0-2	0	1	1	2	12	2	1	0	2	35
21	COSPER, Devin	g	5-12	3-10	5-5	0	5	5	2	18	2	1	0	1	29
21	NORTHCROSS-BAKER		0-2	0-2	0-0	ŏ	1	1	1	0	6	1	0	ō	22
04	SWENSON, Keiryn	·/	3-5	3-4	0-0	ŏ	ō	ō	3	9	1	ô	ŏ	ŏ	13
13	SPANGLER, Grayce		0-1	0-1	0-0	ŏ	1	1	ŏ	ó	Ô	Ő	0	ŏ	2
20	STOUT, Sydney		0-0	0-0	1-2	ŏ	1	1	ŏ	1	ŏ	ŏ	ŏ	ŏ	2
24	THOMAS, Taylah		5-6	0-1	3-6	2	7	9	1	13	Ő	2	Ő	ŏ	21
30	WEAVER, Macy		0-0	0-0	0-0	õ	ó	õ	ô	0	õ	õ	õ	ŏ	1
	Team		00	00	00	1	2	3	Ŭ	Ŭ	Ŭ	Ŭ	Ŭ	Ŭ	-
	Totals		29-59	10-27	16-22	5		35	15	84	17	6	4	7	200
	- FG %: 9-13 69.2% 2nd:	6-18	33.3%	3rd: 7-16	43,8%		7-12		8.3%		: 29-		9.2%		Deadball
150	3FG %: 4-6 66.7%	2-9	22.2%	2-6	33.3%	4th:	2-6	3	3.3%	Game	10-	27 3	7.0%		ebounds
	FT %: 5+6 83.3%	1-1	100.0%	0-0	0.0%		10-1	5 6	6.7%		16-	22 7	2.7%		4
	cials: Scott Yarbrough, Laura				4										
	nnical fouls: Samford-None.	Arkar	isas-None												
	ndance: 1739	107													
:stii	mated Actual Attendance: 1	,107													
	ore by periods	1st	2nd 3re		Total				In	01		2nd	Fa		
C	a f a u d	10	15 13	17	62		Point	s	Paint	T/		hance	<ul> <li>Bré</li> </ul>		Bench

Score by periods	1st	2nd	3rd	4th	Total		In	Off	2nd	Fast	
Samford	18	15	13	17	63	Points	Paint	T/O	Chance	Break	Ben
Arkansas	27	15	16	26	84	SAM AR	24 30	11 18	25	23	16 23
ast FG - SAM 4th-01:03, AR 4th- argest lead - SAM None, AR by 2	4 4th-0			or 00:					- 1 time. ged - 0 ti		



#### NOVEMBER 10, 2017 SAM HOUSTON STATE ARKANSAS

Bud Walton Arena Fayetteville, Arkansas Elementary Day

Devin Cosper had her first Razorback double-double with 17 points and 12 rebounds in the come-from-behind win. Malica Monk's game-high 18 points ties the junior's career-best.

$ \begin{array}{c c c c c c c c c c c c c c c c c c c $	layer TcKinney, Kiera cooper, Ashleigh Torama, Jenniffer Jorgan, Akarian Jarrell, Rachel Martin, Rachel Martin, Rachel Jawe, Jada Taxwell, Dominique Jarston, Tia Jickens, Anastacia eam otals	FG-F f 1 c 0 g 4-1 g 2 g 2 g 2 1 4-1 0 3- 1	GA         FG-F           4         0-1           3         0-1           .2         1-1           B         2-1           5         2-1           B         0-4           0         0-4           0         0-7           0         0-1           7         0-1	GA FT-FI 0 2-4 0 0-0 5 2-2 6 0-0 6 0-0 4 0-0 2 0-0 4 0-2 0 0-0	A Off 2 1 0 1 0 1 0 3	Def 3 6 5 1 2 1	Tot 5 4 6 1 3	1 4 1 3 0	4 0 11 6 6 4	2 1 4 2 0	1 2 3 2	2 1 0 0	0 0 0 1 0	Min 29 14 34 31 20
$\begin{array}{c c c c c c c c c c c c c c c c c c c $	Ickinney, Kiera čooper, Ashleigh bramas, Jenniffer Iorgan, Akarian Iarrell, Rachel erritera, Revyn iallew, Jada Taxwell, Dominique Iarston, Tia axter, Lydia tickens, Anastacia <u>eam</u> otals	FG-F f 1 c 0 g 4-1 g 2 g 2 g 2 1 4-1 0 3- 1	GA         FG-F           4         0-1           3         0-1           .2         1-1           B         2-1           5         2-1           B         0-4           0         0-4           0         0-7           0         0-1           7         0-1	GA FT-FI 0 2-4 0 0-0 5 2-2 6 0-0 6 0-0 4 0-0 2 0-0 4 0-2 0 0-0	A Off 2 1 0 1 0 1 0 3	Def 3 6 5 1 2 1	Tot 5 4 6 1 3	1 4 1 3 0	4 0 11 6 6 4	2 1 4 2 0	1 2 3 2	2 1 0 0	0 0 0 1 0	29 14 34 31
$ \begin{array}{c c c c c c c c c c c c c c c c c c c $	Ickinney, Kiera čooper, Ashleigh bramas, Jenniffer Iorgan, Akarian Iarrell, Rachel erritera, Revyn iallew, Jada Taxwell, Dominique Iarston, Tia axter, Lydia tickens, Anastacia <u>eam</u> otals	f 1 c 0: g 4-1 g 2-: g 2-: 1 4-1 0-: 3 1-:	4 0-1 3 0-1 2 1-1 8 2-1 5 2-1 8 0-4 4 0-1 0 2-2 0 0-1 7 0-1	0 2-4 0 0-0 5 2-2 6 0-0 6 0-0 4 0-0 2 0-0 4 0-2 0 0-0	2 1 0 1 0 1 0 3	3 6 5 1 2	546613	1 4 1 3 0	4 0 11 6 6 4	2 1 4 2 0	1 2 3 2	2 1 0 0	0 0 0 1 0	29 14 34 31
$\begin{array}{c ccccccccccccccccccccccccccccccccccc$	icoper, Ashleigh oramas, Jenniffer forgan, Akarian larrell, Rachel erritera, Kevyn Jallew, Jada Taxwell, Dominique laxwell, Dominique laxter, Lydia tickens, Anastacia eam otals	c 0-: 9 4-1 9 2-: 9 2-: 1 4-1 0-: 3- 1-:	3 0 2 1 8 2 6 2 8 0 4 0 .0 2 0 0 7 0	0 0-0 5 2-2 6 0-0 6 0-0 4 0-0 2 0-0 4 0-2 0 0-0	1 0 1 0 1 0 3	3 6 5 1 2	4 6 1 3	4 1 3 0	0 11 6 6 4	1 4 2 0	2 3 2 1	1 0 0	0010	14 34 31
$ \begin{array}{c c c c c c c c c c c c c c c c c c c $	oramas, Jenniffer lorgan, Akarian larrell, Rachel erriera, Kevyn iallew, Jada laxwell, Dominique larston, Tia iaxter, Lydia lickens, Anastacia eam otals	9 4-1 9 2-: 9 2-: 1 4-1 0-: 3-: 1-:	.2 1- B 2- 6 2- 8 0- 4 0- 0 2- 0 0- 7 0-	5 2-2 6 0-0 6 0-0 4 0-0 2 0-0 4 0-2 0 0-0	0 1 0 1 0 3	6 5 1 2 1	6 6 1 3	1 3 0	11 6 6 4	4 2 0	3 2 1	0	010	34 31
$ \begin{array}{c c c c c c c c c c c c c c c c c c c $	lorgan, Akarian larrell, Rachel erriera, Kevyn iallew, Jada faxwell, Dominique larston, Tia iaxter, Lydia dickens, Anastacia eam otals	9 2 9 2 1 4-1 0 3 1	B 2-0 5 2-0 8 0-4 4 0-1 0 2-4 0 0-1 7 0-1	6 0-0 6 0-0 4 0-0 2 0-0 4 0-2 0 0-0	1 0 1 0 3	5 1 2 1	6 1 3	3	6 6 4	2	2	0	1	31
$ \begin{array}{c c c c c c c c c c c c c c c c c c c $	larrell, Rachel erriera, Kevyn allew, Jada faxwell, Dominique larston, Tia exter, Lydia dickens, Anastacia eam otals	g 2-0 2-3 1-4 4-1 0-0 3-1	6 2-0 8 0-4 4 0-3 0 2-4 0 0-1 7 0-1	6 0-0 4 0-0 2 0-0 4 0-2 0 0-0	0 1 0 3	1 2 1	1	0	6 4	0	1	0	0	
$ \begin{array}{c c c c c c c c c c c c c c c c c c c $	larrell, Rachel erriera, Kevyn allew, Jada faxwell, Dominique larston, Tia exter, Lydia dickens, Anastacia eam otals	9 2 2 1 4-1 0- 3- 1-	B 0-4 4 0-2 0 2-4 7 0-1	4 0-0 2 0-0 4 0-2 0 0-0	1 0 3	2	3		4					20
$\begin{array}{c c c c c c c c c c c c c c c c c c c $	erriera, Kevyn iallew, Jada laxwell, Dominique larston, Tia iaxter, Lydia lickens, Anastacia eam otals	2 1 4-1 0 3 1	4 0-: 0 2 0 0-1 7 0-1	2 0-0 4 0-2 0 0-0	0	1		0		0	2	-		
$ \begin{array}{c c c c c c c c c c c c c c c c c c c $	iallew, Jada Iaxwell, Dominique Iarston, Tia iaxter, Lydia Iickens, Anastacia eam otals	1-4 4-1 0-0 3- 1-	4 0-: 0 2 0 0-1 7 0-1	4 0-2 0 0-0	0	1						0	0	15
$ \begin{array}{c c c c c c c c c c c c c c c c c c c $	1axwell, Dominique Iarston, Tia iaxter, Lydia Iickens, Anastacia ieam otals	0- 3- 1-	0 0-1	0 0-0				0	2	0				6
$\begin{array}{c c c c c c c c c c c c c c c c c c c $	larston, Tia axter, Lydia lickens, Anastacia eam otals	3-	7 0-1			4		2	10	1	1	Ō	Ō	20
a         Batter, Lydia         3-7         0-0         3-3         5         3         8         1         9         0         1         1         2           Team         1-1         0-0         0-0         0         6         6         2         2         0         1         1         2         1         0           Total         20-63         7-27         7-11         15         35         1         14         54         10         15         5         3         2         2         4         10         15         5         3         2         33%         Game: 30-3         31%	axter, Lydia lickens, Anastacia eam otals	3-	7 0-1		0	Ó	0	0	0	0	0	0	ō	1
2         Dickeris, Anastacia         1-1         0-0         0-0         0         0         6         6         2         0         2         0         2         0         2         2         0         2         2         0         2         2         0         2         2         0         2         2         0         2         2         0         2         2         0         2         2         0         2         2         0         2         2         4         10         15         5         3         2         3         2         3         2         2         0         7         7         11         15         36         51         14         53         3         2         3         2         3         17         3         3         1         1         1         3         3         1         1         3         1         3         1         1         1         0         0         0         0         0         0         0         0         0         0         0         0         1         1         0         0         0         0         0         1	lickens, Anastacia eam otals	1-												20
Team         20         2         2         4         1         5         3         7           Totals         20-63         7-27         7-11         15         36         14         54         15         53         14         54         15         53         14         54         15         53         14         54         15         53         14         54         15         53         14         54         15         53         16         54         32%         25%         25%         25%         26%         25%         26%         25%         26%         25%         26%         26%         25%         26	eam otals													10
$ \begin{array}{ c c c c c c c c c c c c c c c c c c c$	otals	20-							~			-	Ŭ	10
$ \begin{array}{c ccccccccccccccccccccccccccccccccccc$			63 7-3	7 7-1				14	54	10	15	5	3	200
Index     1-4     330%     1-9     11%     2-4     27.5%     7.27     35.9%     Reb       Irkanasa 65 • 1-0     Total     3-Ptr     Rebounds     2-4     92.5%     7.17     35.9%     Reb       Player     Total     3-Ptr     Rebounds     1-9     1-10.0%     1-0     1-10.0%	G %: 4-12 33.3% 2nd: 6-:		0517-2	.,   ,-1.	115	50	DI	14	541	10	15	5	5	200
PT%1 46 667%         1-1 10.0%         0-0         0.0%         2-4 500%         7-11 634%         0-0           Virkansas 65 • 10         Total         3-Ptr         Rebounds         Rebounds         7-11 634%         Norman           *         Player         Total         3-Ptr         Rebounds         Rebounds         Norman         Norma         Norman         Norman <td< td=""><td></td><td></td><td></td><td></td><td></td><td></td><td></td><td></td><td>Game</td><td>e: 20-</td><td></td><td></td><td></td><td>Deadba</td></td<>									Game	e: 20-				Deadba
Total         Rebounds         Rebounds         Player         Total         - Rebounds         Player         Rebounds         Player         Off Def Tot         O	G %: 1-4 25.0% 2- T %: 4-6 66.7% 1-			1-9 11.19	0	3-8	3	0.0%		7-	27	25.9%	R	eboun. 3
Total         3-Ptr         Rebounds         Rebounds           9 Player         [FG-FGA FG-FGA FF-FA]         Of Def Tot 1         0         2         2         1         7         1         0         0         0           2 WILLIAMS, Kiara         r         3-4         0-0         1-1         0         2         2         1         7         1         0         0         0           2 WIMERMAN, Bailey         r         1-7         0-4         0-0         0         3         1         2         2         1         7         1         0         4           MASON, Jaiyn         0         3-10         2         2         1.8         4         1         0         4           MASON, Jaiyn         0         3-10         2         2         3         1         0         4         1														5
Player         FGGA FGCA FGCA FFC-FGA         Off Def Tot         PF         PA         TO         Biks Stl         1           VILLLANS, Klara         1         3-4         0-0         1-1         0         2         1         7         1         0         0         0         2         1         7         1         0         0         0         2         1         7         1         0         0         0         2         1         7         1         0         0         0         2         1         7         1         0         0         0         3         1         2         1         0         0         0         3         3         1         2         1         0         0         0         3         3         1         0         0         0         0         0         3         3         1         0         4         1         1         0         0         1         1         0         0         0         0         0         0         0         0         0         0         0         0         0         0         0         0         0         0         0	nsas 65 • 1-0													
WILLIAMS, Kiara         f         3-4         0-0         1-1         0         2         2         1         7         1         0         0         0           ZIMMERMAN, Balley         1         7         -4         0-0         3         3         2         2         1         7         1         0         0         0           MONK, Malica         0         7.13         1-4         3-4         0         2         2         2         1.8         4         1         0         4           MASON, Jaivyn         3         3-10         2-4         0-0         0         5         5         8         4         1         3         1         0         2         2         3         1         0         4         1														
2         ZIMMERMAN, Bailey         r         1-7         0-4         0-0         0         3         3         1         2         2         1         0         2           MOMS, Malica         0         7-13         1-4         3-4         0         0         2         2         18         4         1         0         2           MASS, Malica         0         7-13         1-4         3-4         0-0         0         5         0         8         4         1         3         1           COSPER, Devin         0         6-13         4-11         1-2         10         12         3         17         2         4         1         1         5         0         2         1         1         5         0         2         1         1         5         0         2         1         1         5         0         2         1         1         5         0         2         0         1         1         1         0         0         0         0         0         0         0         0         0         0         0         0         0         0         0         0         0														Min
MONK, Malica         0         7.13         1-4         3-4         0         2         2         18         4         1         0         4           MASON, Jailyn         3-10         2-4         0.0         0         5         5         8         4         1         0         4           L OSPER, Devin         3         1-4         1-2         2         10         12         3         1	VILLIAMS, Kiara	f 3-4	4 0-1	0 1-1	0			1	7	1	0	0	0	17
$ \begin{array}{c c c c c c c c c c c c c c c c c c c $	IMMERMAN, Bailey	f 1-1	7 0-4	4 0-0	0	3	3	1	2	2	1	0	2	27
$ \begin{array}{c c c c c c c c c c c c c c c c c c c $	10NK, Malica	a 7-1	3 1-4	4 3-4	0	2	2	2	18	4	1	0	4	33
1         COSPER, Devin         0         6-13         4-11         1-2         2         10         12         3         17         2         4         1         1           NORTHCROSS-BAKER,         1-8         1-6         0-0         2         0         2         3         3         1         0         0           SWINSON, Keiryn         2-8         1-4         0-0         0         1         1         1         5         0			0 2-4	4 0-0	0	5	5	0	8	4	1	3	1	25
NORTHCROSS-BAKER, SWENSON, Keiryn         1-8         1-6         0-0         2         0         2         3         3         2         1         0         0           SWENSON, Keiryn         2-8         1-4         0-0         0         1         1         5         0         0         2         0         0         1         1         0			3 4-1	1 1-2	2	10		3		2			1	31
4         SWEINSON, Keiryn         2-8         1-4         0-0         0         1         1         1         5         0         0         2         0           SPANGLEK, Grayce         0-1         0-0         0-2         0 <td></td> <td></td> <td>B 1-0</td> <td>6 0-0</td> <td></td> <td>0</td> <td></td> <td>3</td> <td>3</td> <td></td> <td>1</td> <td></td> <td></td> <td>20</td>			B 1-0	6 0-0		0		3	3		1			20
3         SPANGLER, Gravee         0-1         0-0         0-2         0														18
$\begin{array}{cccccccccccccccccccccccccccccccccccc$		0-	1 0-1	0 0-2	l õ					- Ō	0		ō	4
THOMAS, Taylah         2-2         0-0         0-0         1         3         4         0         4         0         0         1         0           WEAVER, Macy         0-0         0-0         0-0         0														6
WEAVER, Macy         0-0         0-0         0-0         0														17
Team 4 3 7														2
								0	Ŭ		~	0	×	
		25-	67 0-3	23 6-1				12	65	15	0	7	0	200
	otais	120	0, 1 5 5		110	~~	55		001	10				200
	G %: 2-18 11.1% 2nd: 8-								Game	e: 25-	-67	37.3%		Deadba
	G %: 1-11 9.1% 1- T %: 0-0 0.0% 1-			2-2 100.09		2-8	4						R	
	VEAVER, Macy eam otals G %: 2-18 11.1% 2nd: 8- G %: 1-11 9.1% -	0-1 25-1 7 47.19 6 16.79	0 0-1 67 9-3	0 0-0 33 6-1: 8-16 50.0° 5-8 62.5°	0 4 L 10	0 3 29 : 7-10 2-8	0 7 39	0 12	0 65	0 15 e: 25- 9-	9 -67 33	0		8
	G %: 2-18 11.1% 2nd: 8-:								Game	e: 25-	-67			
3FG %: 1-11 9.1% 1-6 16.7% 5-8 62.5% 2-8 25.0% 9-33 27.3% Reh	T %: 0-0 0.0% 1-			2-2 100.09		3-7	4							1
3FG %: 1-11 9.1% 1-6 16.7% 5-8 62.5% 2-8 25.0% 9-33 27.3% Reb														
PFG %:         1-11         9.1%         1-6         16.7%         5-8         62.5%         2-8         25.0%         9-33         27.3%         Reb           PT %:         0-0         0.0%         1-2         50.0%         3-7         42.9%         6-11         54.5%           Yicials:         Eric Brewton, Kelly Johnson, Eric Baker         54.5%         54.5%         54.5%         54.5%         56.5%		sas-None	b.											
JPG %:         1-11         9.1%         1-6         16.7%         5-8         62.5%         2-8         25.0%         9-33         27.3%         Reb           PT %:         0-0.0%         1-2         50.0%         2-2         100.0%         3-7         42.9%         6-11         54.3%           Ficials:         Eric Brewton, Kelly Johnson, Eric Baker         54.3%         6-11         54.3%														
3 #0 %1, 1:11 9.1% 1-4 16.7% 5-8 62.5% 2-8 25.0% 9-33 27.3% Reb 17 %1:0 0.0 %1 2-2 0.00% 5-2 100.0% 5-4 2.5% 6-11 34.5% Ticalate: Elfic Brewton, Kelly Johnson, File Baker tendance: 47.9 %1.0% Mone. Arkansas-None.	ted Actual Attendance: 4,41	3												
JPG %:         1-11         9.1%         1-6         16.7%         5-8         62.5%         2-8         25.0%         9-33         27.3%         Reb           PT %:         0-0.0%         1-2         50.0%         2-2         100.0%         3-7         42.9%         6-11         54.3%           Ficials:         Eric Brewton, Kelly Johnson, Eric Baker         54.3%         6-11         54.3%	by periods 1s	t 2nd	3rd 4th	Total	1			In	0	ff	2nd	E,	st	
3PC%+i:1:11 9.1% i-0 16.7% 5-0 62.5% 2-0 25.0% 9-33 27.3% Reb 17% i-0-0 25.0% 5-1 24.2% 6-11 34.3% Reb Ticalas: Eric Brewton, Kelly Johnson, Eric Baker chrinal folds: StSU-Mone. Atmass-None. tendance: 4719 timated Actual Attendance: 4,418					1			Paint	T/	0 0	Chanc	ce Bri	eak	Bench
3/6 mi         1.11         0.1%         1.4         0.67%         5.6         62.5%         2.4         5.7         62.5%         5.7         62.5%         5.7         62.5%         5.7         62.5%         5.7         62.5%         5.7         62.5%         5.7         62.5%         62.5%         5.7         62.5%         5.7         62.5%         5.7         5.7         5.7         5.7         5.7         5.7         5.7         5.7         5.7         5.7					-		U	24			7		2	27
JPC %::         1-11         9.1%         1-4         16.7%         5-8         62.5%         2-6         25.0%         6-31         27.3%         Reb           Trails:         Eric Brewton, Kelly Johnson, Eric Baker chrinal fulds:         Stribustics         5-11         34.3%         Reb           thrinal fulds:         Stribustics         Stribustics         Stribustics         5-11         34.3%         Reb           thrinal fulds:         Stribustics         Stribustics </td <td>sas 5</td> <td>118</td> <td>23 19</td> <td>65</td> <td>_</td> <td>AR</td> <td></td> <td>28</td> <td>15</td> <td>5</td> <td>5</td> <td>1</td> <td>4</td> <td>13</td>	sas 5	118	23 19	65	_	AR		28	15	5	5	1	4	13
JPC %::         1-11         9.1%         1-4         16.7%         5-8         62.5%         2-6         25.0%         6-31         27.3%         Reb           Trails:         Eric Brewton, Kelly Johnson, Eric Baker chrinal fulds:         Stribustics         5-11         34.3%         Reb           thrinal fulds:         Stribustics         Stribustics         Stribustics         5-11         34.3%         Reb           thrinal fulds:         Stribustics         Stribustics </td <td></td>														
Income         1-11         9.1%         1-4         16.7%         5-0         62.5%         3-0         25.2%         6-11         34.3%         Reb           Ticalas: Eric Brewton, Kelly Johnson, Eric Baker chrinalf olds: Stol-Wine, Arkansas-None.         5-0         42.9%         6-11         34.3%         84.9%           Tendance: 47.19         100         141         3rd         4th         Total         70.0%         70.	- SHSU 4th-00:38, AR 4th-02:0 lead - SHSU by 13 2nd-07:26,													
		ayer //LLIAMS, Kiara //LLIAMS, Kiara //LLIAMS, Kalas //LIAMS, Kalas //LIAMS, Kalas //LIAMS, Kalas //LIAMS, Jalyn //LIAMS, Jalyn //LIAMS, Taylah //LAVER, Macy earn //LAVER, Macy earn //LAVER, Macy earn //LAVER, Macy earn //LAVER, Macy //LAVER,	Tot         Tot           ayer         FG-F           //LLIAMS, Kiara         f           MAREMAN, Balley         f           //LLIAMS, Kiara         f           //ASON, Jailyn         g           0SPER, Davin         g           0/DENCON, KeinAvER, L         f           //DENCON, CERCART, L         f<	Total 3-P           ayer         FG-FGA FG-FG           T/LLIAMS, Kiara         r         3-4           DIMMERMAN, Bailey         1-7         0-           OONK, Malica         0         7-13         1-           ASON, Jailyn         0         3-10         2-           OSPER, Devin         6         6-13         4-1           ORTHCROSS-BAKER,         1-8         1-           ANDI SC, Grayce         0-1         0         1-           PANIT SC, Grayce         0-0         0-0         1-           DEAVIT SC, Grayce         0-0         0-0         0-           CEAVER, Macy         0-0         0-0         0-0           Ceaver         1-2         50.0%         1-2         50.0%           Still 11.5%         241         1-7         50.0%         1-	Total         3-Ptr           ayer         FG-FGA FC-FGA FC-FGA FT-FT           T/LLIAMS, Kiara         r         3-4         0-0         1-1           T/LLIAMS, Kiara         r         3-4         0-0         1-1           T/LLIAMS, Kiara         r         7-3         1-4         0-0           ASON, Jailyn         o         3-10         2-4         0-0           OSPER, Devin         o         6-13         4-11         1-2           ORTHCROSS-BAKER,         1-8         1-6         0-0         0-2           DATT EC (Grayce         0-1         0-0         0-2           DATT ES (Grayce         0-1         0-0         0-2           HOMAS, Taylah         2-1         0-0         0-0           CEAVER, Macy         0-0         0-0         0-0           Ceam         25-67         9-33         6-11           Still 118         25-67         9-33         6-12           Still 118         25-67         9-33         6-12           Still 12         1-2         50.0%         2-2         100.0%           Still 13         1-2         50.0%         2-2         100.0%           Still 14 <td>Total         3-Ptr         Re           ayer         [G-FGA] FG-FGA [G-FGA]         FT-FA [O-0]         1-1         0           //LLLANS, Kiara         i         3-4         0-0         1-1         0           //LLANS, Kiara         i         3-4         0-0         1-1         0           //MERMAN, Baliay         i         1-7         0-4         0-0         0         0           //ASON, Jaliyn         0         3-10         2-4         0-0         0         0         0SPER, Devin         6         13         4-11         1-2         2         0         0         SPER, Devin         6         6-13         4-11         1-2         2         0         0         CPC, FGA [G-GR 26         0         0-2         1         0         0         2         2         0         0         1         0         0         2         2         0         0         1         1         0         0         2         1         1         0         0         0         1         1         0         0         0         0         1         1         0         0         0         1         1         0         0         0&lt;</td> <td>Total 3-Ptr         Rebound           ayer         FG-FGA FG-FGA FF-FA OT Def         Tot OT Def           //LLIANS, Kiara         r         3-4         0-0         1-1         0         0           //LLIANS, Kiara         r         3-4         0-0         1-1         0         0         3           //LLIANS, Kiara         r         1-7         0-4         0-0         0         3           //LONE, Malica         0         7-13         1-4         3-4         0         0         3           //SON, Jailyn         0         5-13         1-4         0-0         0         5           //ORTHCROSS-BAKER,         -8         1-6         0-0         2         0           //ORTHCROSS-BAKER,         -1         -0         0         1-2         0         0           //ONTHORE, Grayce         0-1         0-0         0-2         0         0         0         0           //OWENSON, Keiryn         2-8         1-4         0-0         1-1         0-0         1-1         0-0         1-1         0-0         1-1         0-0         0         0         0         0         0         0         0</td> <td>Total 3-Ptr         Rebounds           ayer         Total 3-Ptr         Rebounds           Allor S, Kiara         r         Allor         First Orber Tot           JILLIANS, Kiara         r         3-4         0-0         1-1         0         2           JILLIANS, Kiara         r         1-7         0-4         0-0         1-1         0         2           JULIANS, Kiara         r         1-7         0-4         0-0         1-1         0         2           JONK, Malica         0         7-13         1-4         3-4         0-2         2         0         2           ASON, Jailyn         0         6-13         4-11         1-2         2         10         2           ORTHCROSS-BAKER,         -8         1-6         0-0         0         1         0         0         1         0         0         1         0         0         1         0         0         1         0         0         1         0         0         1         0         0         1         1         0         1         1         0         1         1         0         1         1         0         1<!--</td--><td>Total 3-Ptr         Rebounds           ayer         ForGA FG-FGA FF-FA PTA TO Per Tot Pt         Pt           //LLIANS, Kiara         1         3-4         0-0         1-1         0         2         1           //LLIANS, Kiara         1         3-4         0-0         1-1         0         2         1           //LLIANS, Kiara         1         7-0         0-4         0-0         3         1           //LLIANS, Kiara         0         7-13         1-4         3-4         0         2         2           //ASON, Jaliyn         0         10         2-4         0-0         0         5         5           OSPER, Devin         0         6-13         4-11         1-2         2         12         3           DSHEGON, KeiraKER,         0         6-13         4-11         1-2         10         1         3           PANGLER, Grayce         0-1         0-0         0-2         1         1         1         1         1         2         2         1         1         1         1         1         1         1         1         1         1         1         1         1         1</td><td>Total 3-Ptr         Rebounds           ayer         FOFGA FG-FGA FF-FA PTD Pet Tot PT TP         PF         TP           //LLIAMS, Kiara         1         3-4         0-0         1-1         0         2         1         7           //LLIAMS, Kiara         1         3-4         0-0         1-1         0         2         1         7           //LLIAMS, Kiara         0         3-1         1-7         0-4         0-0         0         3         3         1         2           (DNK, Malica         0         7-13         1-4         3-4         0-2         2         2         1         8           ASON, Jaliyn         0         10         2-4         0-0         0         5         5         8           OSPER, Devin         0         6-13         4-11         1-2         2         1         3         5           PANGLER, Grayce         0-1         0<td>Total 3-Ptr         Rebounds           ayer         ForEGA FG-FGA FF-TA OP Det Tot Pet Tot PF         PF         PA           /ILLIAMS, Kiara         1         3-4         0-0         1-1         0         2         1         7         1           /ILLIAMS, Kiara         1         3-4         0-0         1-1         0         2         2         1         7         1         2         2         1         7         1         2         2         1         7         1         4         4         0         2         2         2         1         7         1         4         4         0         2         2         1         7         1         4         4         0         2         2         1         1         2         2         1         1         2         2         1         1         2         2         1         1         2         2         1         1         2         2         1         1         2         2         1         1         2         2         1         1         2         2         1         1         1         1         2         2         &lt;</td><td>Total 3-Ptr         Rebounds           ayer         ForEAR FERTER OF Det Tot P tot Tot P         PT         A           //LLLAMS, Kiara         /         3-4         0-0         1-1         0         2         1         7         1         0           //LLLAMS, Kiara         /         3-4         0-0         1-1         0         2         2         1         7         1         0           //MLLAMS, Kiara         0         7-13         1-4         3-4         0         2         2         1         7         1         0           ASON, Jailyn         0         3-10         2-4         0-0         0         5         5         6         4         1           OSPER, Devin         6         13         4-11         1-2         2         10         12         3         2         4           OSPER, Devin         6         6-13         4-11         1-2         2         10         1</td><td><math display="block"> \begin{array}{c c c c c c c c c c c c c c c c c c c </math></td><td>Total         Rebounds           ayer         FG-FGA FG-FGA FT-FGA OPE Tot PF Tot PF Tot PK         T         PT         PT</td></td></td>	Total         3-Ptr         Re           ayer         [G-FGA] FG-FGA [G-FGA]         FT-FA [O-0]         1-1         0           //LLLANS, Kiara         i         3-4         0-0         1-1         0           //LLANS, Kiara         i         3-4         0-0         1-1         0           //MERMAN, Baliay         i         1-7         0-4         0-0         0         0           //ASON, Jaliyn         0         3-10         2-4         0-0         0         0         0SPER, Devin         6         13         4-11         1-2         2         0         0         SPER, Devin         6         6-13         4-11         1-2         2         0         0         CPC, FGA [G-GR 26         0         0-2         1         0         0         2         2         0         0         1         0         0         2         2         0         0         1         1         0         0         2         1         1         0         0         0         1         1         0         0         0         0         1         1         0         0         0         1         1         0         0         0<	Total 3-Ptr         Rebound           ayer         FG-FGA FG-FGA FF-FA OT Def         Tot OT Def           //LLIANS, Kiara         r         3-4         0-0         1-1         0         0           //LLIANS, Kiara         r         3-4         0-0         1-1         0         0         3           //LLIANS, Kiara         r         1-7         0-4         0-0         0         3           //LONE, Malica         0         7-13         1-4         3-4         0         0         3           //SON, Jailyn         0         5-13         1-4         0-0         0         5           //ORTHCROSS-BAKER,         -8         1-6         0-0         2         0           //ORTHCROSS-BAKER,         -1         -0         0         1-2         0         0           //ONTHORE, Grayce         0-1         0-0         0-2         0         0         0         0           //OWENSON, Keiryn         2-8         1-4         0-0         1-1         0-0         1-1         0-0         1-1         0-0         1-1         0-0         0         0         0         0         0         0         0	Total 3-Ptr         Rebounds           ayer         Total 3-Ptr         Rebounds           Allor S, Kiara         r         Allor         First Orber Tot           JILLIANS, Kiara         r         3-4         0-0         1-1         0         2           JILLIANS, Kiara         r         1-7         0-4         0-0         1-1         0         2           JULIANS, Kiara         r         1-7         0-4         0-0         1-1         0         2           JONK, Malica         0         7-13         1-4         3-4         0-2         2         0         2           ASON, Jailyn         0         6-13         4-11         1-2         2         10         2           ORTHCROSS-BAKER,         -8         1-6         0-0         0         1         0         0         1         0         0         1         0         0         1         0         0         1         0         0         1         0         0         1         0         0         1         1         0         1         1         0         1         1         0         1         1         0         1 </td <td>Total 3-Ptr         Rebounds           ayer         ForGA FG-FGA FF-FA PTA TO Per Tot Pt         Pt           //LLIANS, Kiara         1         3-4         0-0         1-1         0         2         1           //LLIANS, Kiara         1         3-4         0-0         1-1         0         2         1           //LLIANS, Kiara         1         7-0         0-4         0-0         3         1           //LLIANS, Kiara         0         7-13         1-4         3-4         0         2         2           //ASON, Jaliyn         0         10         2-4         0-0         0         5         5           OSPER, Devin         0         6-13         4-11         1-2         2         12         3           DSHEGON, KeiraKER,         0         6-13         4-11         1-2         10         1         3           PANGLER, Grayce         0-1         0-0         0-2         1         1         1         1         1         2         2         1         1         1         1         1         1         1         1         1         1         1         1         1         1</td> <td>Total 3-Ptr         Rebounds           ayer         FOFGA FG-FGA FF-FA PTD Pet Tot PT TP         PF         TP           //LLIAMS, Kiara         1         3-4         0-0         1-1         0         2         1         7           //LLIAMS, Kiara         1         3-4         0-0         1-1         0         2         1         7           //LLIAMS, Kiara         0         3-1         1-7         0-4         0-0         0         3         3         1         2           (DNK, Malica         0         7-13         1-4         3-4         0-2         2         2         1         8           ASON, Jaliyn         0         10         2-4         0-0         0         5         5         8           OSPER, Devin         0         6-13         4-11         1-2         2         1         3         5           PANGLER, Grayce         0-1         0<td>Total 3-Ptr         Rebounds           ayer         ForEGA FG-FGA FF-TA OP Det Tot Pet Tot PF         PF         PA           /ILLIAMS, Kiara         1         3-4         0-0         1-1         0         2         1         7         1           /ILLIAMS, Kiara         1         3-4         0-0         1-1         0         2         2         1         7         1         2         2         1         7         1         2         2         1         7         1         4         4         0         2         2         2         1         7         1         4         4         0         2         2         1         7         1         4         4         0         2         2         1         1         2         2         1         1         2         2         1         1         2         2         1         1         2         2         1         1         2         2         1         1         2         2         1         1         2         2         1         1         2         2         1         1         1         1         2         2         &lt;</td><td>Total 3-Ptr         Rebounds           ayer         ForEAR FERTER OF Det Tot P tot Tot P         PT         A           //LLLAMS, Kiara         /         3-4         0-0         1-1         0         2         1         7         1         0           //LLLAMS, Kiara         /         3-4         0-0         1-1         0         2         2         1         7         1         0           //MLLAMS, Kiara         0         7-13         1-4         3-4         0         2         2         1         7         1         0           ASON, Jailyn         0         3-10         2-4         0-0         0         5         5         6         4         1           OSPER, Devin         6         13         4-11         1-2         2         10         12         3         2         4           OSPER, Devin         6         6-13         4-11         1-2         2         10         1</td><td><math display="block"> \begin{array}{c c c c c c c c c c c c c c c c c c c </math></td><td>Total         Rebounds           ayer         FG-FGA FG-FGA FT-FGA OPE Tot PF Tot PF Tot PK         T         PT         PT</td></td>	Total 3-Ptr         Rebounds           ayer         ForGA FG-FGA FF-FA PTA TO Per Tot Pt         Pt           //LLIANS, Kiara         1         3-4         0-0         1-1         0         2         1           //LLIANS, Kiara         1         3-4         0-0         1-1         0         2         1           //LLIANS, Kiara         1         7-0         0-4         0-0         3         1           //LLIANS, Kiara         0         7-13         1-4         3-4         0         2         2           //ASON, Jaliyn         0         10         2-4         0-0         0         5         5           OSPER, Devin         0         6-13         4-11         1-2         2         12         3           DSHEGON, KeiraKER,         0         6-13         4-11         1-2         10         1         3           PANGLER, Grayce         0-1         0-0         0-2         1         1         1         1         1         2         2         1         1         1         1         1         1         1         1         1         1         1         1         1         1	Total 3-Ptr         Rebounds           ayer         FOFGA FG-FGA FF-FA PTD Pet Tot PT TP         PF         TP           //LLIAMS, Kiara         1         3-4         0-0         1-1         0         2         1         7           //LLIAMS, Kiara         1         3-4         0-0         1-1         0         2         1         7           //LLIAMS, Kiara         0         3-1         1-7         0-4         0-0         0         3         3         1         2           (DNK, Malica         0         7-13         1-4         3-4         0-2         2         2         1         8           ASON, Jaliyn         0         10         2-4         0-0         0         5         5         8           OSPER, Devin         0         6-13         4-11         1-2         2         1         3         5           PANGLER, Grayce         0-1         0 <td>Total 3-Ptr         Rebounds           ayer         ForEGA FG-FGA FF-TA OP Det Tot Pet Tot PF         PF         PA           /ILLIAMS, Kiara         1         3-4         0-0         1-1         0         2         1         7         1           /ILLIAMS, Kiara         1         3-4         0-0         1-1         0         2         2         1         7         1         2         2         1         7         1         2         2         1         7         1         4         4         0         2         2         2         1         7         1         4         4         0         2         2         1         7         1         4         4         0         2         2         1         1         2         2         1         1         2         2         1         1         2         2         1         1         2         2         1         1         2         2         1         1         2         2         1         1         2         2         1         1         2         2         1         1         1         1         2         2         &lt;</td> <td>Total 3-Ptr         Rebounds           ayer         ForEAR FERTER OF Det Tot P tot Tot P         PT         A           //LLLAMS, Kiara         /         3-4         0-0         1-1         0         2         1         7         1         0           //LLLAMS, Kiara         /         3-4         0-0         1-1         0         2         2         1         7         1         0           //MLLAMS, Kiara         0         7-13         1-4         3-4         0         2         2         1         7         1         0           ASON, Jailyn         0         3-10         2-4         0-0         0         5         5         6         4         1           OSPER, Devin         6         13         4-11         1-2         2         10         12         3         2         4           OSPER, Devin         6         6-13         4-11         1-2         2         10         1</td> <td><math display="block"> \begin{array}{c c c c c c c c c c c c c c c c c c c </math></td> <td>Total         Rebounds           ayer         FG-FGA FG-FGA FT-FGA OPE Tot PF Tot PF Tot PK         T         PT         PT</td>	Total 3-Ptr         Rebounds           ayer         ForEGA FG-FGA FF-TA OP Det Tot Pet Tot PF         PF         PA           /ILLIAMS, Kiara         1         3-4         0-0         1-1         0         2         1         7         1           /ILLIAMS, Kiara         1         3-4         0-0         1-1         0         2         2         1         7         1         2         2         1         7         1         2         2         1         7         1         4         4         0         2         2         2         1         7         1         4         4         0         2         2         1         7         1         4         4         0         2         2         1         1         2         2         1         1         2         2         1         1         2         2         1         1         2         2         1         1         2         2         1         1         2         2         1         1         2         2         1         1         2         2         1         1         1         1         2         2         <	Total 3-Ptr         Rebounds           ayer         ForEAR FERTER OF Det Tot P tot Tot P         PT         A           //LLLAMS, Kiara         /         3-4         0-0         1-1         0         2         1         7         1         0           //LLLAMS, Kiara         /         3-4         0-0         1-1         0         2         2         1         7         1         0           //MLLAMS, Kiara         0         7-13         1-4         3-4         0         2         2         1         7         1         0           ASON, Jailyn         0         3-10         2-4         0-0         0         5         5         6         4         1           OSPER, Devin         6         13         4-11         1-2         2         10         12         3         2         4           OSPER, Devin         6         6-13         4-11         1-2         2         10         1	$ \begin{array}{c c c c c c c c c c c c c c c c c c c $	Total         Rebounds           ayer         FG-FGA FG-FGA FT-FGA OPE Tot PF Tot PF Tot PK         T         PT         PT



TBA TBA

54

65

#### NOVEMBER 16, 2017 ARKANSAS **NEBRASKA** Pinnacle Bank Arena Lincoln, Nebraska