

S RAZORB

One Final Four Appearance >> 22 Postseason Appearances >> 27th Season In The SEC >> More Than 400 Home Wins >> More Than 700 Program Victories

/// THE SERIES ///

5-31 Series Record Favetteville 3-15 2-15 Away Neutral 0-1Last Meeting Ark. L, 69-66 Neighbors versus this opponent First Meeting

/// MEDIA ///



SEC Network Plus

Talent: Matt Stewart and Angel Gray



Razorback Sports Network Phil Elson & Erin Portman

Listen: Little Rock - KABZ-FM-103.7 Favetteville - KOSM-FM-921 Fayetteville - KYNG-AM - 1590* Fort Smith - KFPW-AM-1230

*Only if there are conflicts with the FM station

Fort Smith - KHGG-AM-1580* Rogers - KURM-AM-790/FM-100.3

	/// SCHEDULE & RESULTS ///								
NO	VEMBER (5-2)	MEDIA	W/L	SCORE					
2	Northeastern St (Exh)	-	W	82-74					
10	Sam Houston State	SECN+	W	65-54					
12	Samford	SECN+	W	84-63					
16	at RV Nebraska	BTN	L	80-69					
20	at Oral Roberts	Cox Sports	W	77-66					
24	UTEP!	-	L	64-61					
25	New Mexico State!	-	W	69-60					
29	Abilene Christian	SECN+	W	79-65					
DE	CEMBER (5-2)	MEDIA	W/L	SCORE					
3	at Kansas^	JTV/ESPN3	Ĺ	71-60					
7	Charlotte	SECN+	W	73-72					
10	Tulsa	SECN+	W	67-41					
17	UT Arlington	SECN+	W	91-57					
21	at RV/RV Arizona St.		L	89-43					
28		SECN+	W	79-62					
31	Ole Miss*	SECN+	W	73-72					
JAI	NUARY (0-2)	MEDIA	W/L	SCORE					
4	at #5/3 Miss State*	SEC Network	Ĺ	111-69					
7	-/rv Alabama*	SEC Network	L	83-76					
11	at Georgia*	SECN+	-	6 p.m.					
14	at Auburn*	SEC Network	-	4 p.m.					
18	RV Florida*	SEC Network	-	6 p.m.					
21	at Missouri*+	SEC Network	-	4 p.m.					
25	at S Carolina*+	SEC Network	-	5:30 p.m.					
29	RV Kentucky*	SEC Network	-	6 p.m.					
FEE	BRUARY (0-0)	MEDIA	W/L	SCORE					
4	at Alabama*	SEC Network	-	1 p.m.					
8	Tennessee*	SECN+	-	7 p.m.					
11	Missouri*	SEC Network	-	4 p.m.					
15	at Kentucky*	SECN+	-	6 p.m.					
18	LSU*>	SECN+	-	2 p.m.					
22	Texas A&M*	SECN+	-	7 p.m.					
25	at Vanderbilt*	SECN+	-	2 p.m.					
28	SEC Tournament	SECN/ESPN/2	-	Nashville					
MA	RCH (0-0)	MEDIA	W/L	SCORE					


- Southeastern Conference Game
- ! UTEP Classic (El Paso, Texas) ^ SEC/Big 12 Challenge

1-4 SEC Tournament

- + We Back Pat
- > Play4Kay
 All home games played in Bud Walton Arena (19,200) Rankings: AP/Coaches Poll

SECN/ESPN/2

Sign up for Mike Neighbors' newsletter and listen to his podcasts at





Nashville

ARKANSAS RAZORBACKS 10-6, 1-2 SEC

Head Coach: Mike Neighbors Alma Mater: Arkansas, 1993 Record: 108-47 (5) Arkansas Record: 10-6 (1)



GEORGIA BULLDOGS 14-2, 2-1 SEC

Head Coach: Kristy Curry Alma Mater: Alabama, 2002 Record: 51-27 (3) GA Record: 51-27 (3))





Athens, Georgia











Razorback Radio Network

»Arkansas has outscored opponents 319-309 in



http://bit.lv/2CE-VDCt

PREVIOUS GAME

- »Devin Cosper was in double figures in the first half with 10 points in the first 20 minutes.
- »Devin Cosper scored 24 points ... her sixth career 20+ point game.
- »Devin Cosper had a career-best 12-for-12 night from the line.
- »Malica Monk finished with 21 points ... her 15th game in double figures this year and her seventh game with 20+ points.
- »Jailyn Mason scored 12 points ... her ninth double figure scoring game of the year and her third consecutive.

ABOUT ARKANSAS

- »The Razorbacks are the only SEC team that does not return a double-figure scorer.
- »Arkansas is 8-1 at home this season including an SEC win over Ole Miss. Arkansas has won double-digit home games 16 times and the single-season best is a 15-4 home record in 1998-99. »Arkansas plays four of its next five games on the road. The Razorbacks have back-to-back SEC road contests at Georgia (Jan. 11) and at Auburn (Jan. 14). They host Florida (Jan. 18) and again go backto-back with games at Missouri (Jan. 21) and at South Carolina (Jan 25).
- »Arkansas is third in the SEC and ranks 36th in the country for fewest turnovers with just 196 this year.
- »Arkansas ranks third the SEC and is 15th in **the country** with just 12.4 turnovers per game.
- »Arkansas ranks second in the SEC and is 14th in the country with 434 3-point field goals attempted.
- »Arkansas ranks second in the SEC with 7.9 3-point field goals made per game and **third** for 3-pointers made with 127.

The Fourth Quarter Is Ours

- »Arkansas has taken the same number or more shots than its opponent and more 3-pointers in 13 of 16 games.
- »Arkansas has outrebounded or had the same number of rebounds in eight games including six in a row prior to the ASU game.
- »Arkansas has had the same or fewer turnovers in the fourth quarter in nine games.

the final 10 minutes. **Better Numbers**

- »Devin Cosper has 41 3-pointers made 16 better than her single season best. She has scored more points (267) through 16 games than she did all of last season (187 pts/29 g).
- »Cosper scored 104 points in SEC games last year
- she has 55 points in three games this season.
- »Jailyn Mason has made 24 3-pointers through 16 games. She made 19 in 30 games last year.
- »Malica Monk has scored 265 points in 16 games. Her single season best was 247 points set in 27 games last year.
- »Malica Monk has made 67 free throws more makes than all of last year.

/// STATISTICAL COMPARISONS /// ARKANSAS **GEORGIA** PTS / GAME 709 722 PTS ALLOWED / GAME 694 56.8 .378 FG % .447 398 .348 FG DEFENSE % 3-PT FG % .300 .354 3-PT FG DEFENSE % .320 .335 REB / GAME 41.6 41/4 REB ALLOWED / GAME 42.8 35.1 LEADING SCORER Cosper, 16.7 Robinson, 12.3 LEADING REBOUNDER Williams, 7.8 Robinson, 6.9

LAST GAME STARTERS



3 MALICA MONK

PPG FG% **RPG** APG 385 42 3.6



10 KIARA WILLIAMS

PPG FG% RPG BPG .485 7.8 13



14 JAILYN MASON

PPG	FG%	RPG	APG
10.0	.399	4.2	3.1



21 DEVIN COSPER

3PFG FG% .369 2.6



22 BAILEY ZIMMERMAN

PPG	FG%	RPG	MIN
2.4	.210	2.8	21.1

NU	MERICAL ROSTER							_ Al	PHABETICAL ROSTI	ER
No.	Name	Pos	Ht	CI		Hometown/HS/Prev			o.Name	Twitter
0	A'Tyanna Gaulden*	G	5-7	RSo		Americus Sumter HS/			Devin Cosper	@devidevv
1	Raven Northcross-Baker	G	5-7	Jr	Malvern	ı, Ark./Malvern HS/Ch			•	@ChelseaDungee22
3	Malica Monk	G	5-5	Jr		N. Little Rock			A'Tyanna Gaulden*	@AtyannaGaulden
4	Keiryn Swenson	G/F	6-1	Jr			an./Maize H			@mcclurebrenna
10	Kiara Williams	F/C	6-1	So		Little Rock, Ark./L				@jaimason14
13	Grayce Spangler	G	5-10	Fr		Fayetteville, Ark. Fa			Malica Monk	@TheRealMalica
14	Jailyn Mason	PG	5-9	So		Mason, Ohio/Willia			Raven Northcross-Ba	_
20	Sydney Stout	F	6-0	So		1.	kla./Bixby F		, , ,	@grayce_1313
21	Devin Cosper	G	5-10	SGr	Coffeyville, Ka	an./Field Kindley HS/C			Sydney Stout	@sydeny_stout_
22	Bailey Zimmerman	G/F	6-0	Jr		St. Vincent, Ark. /Wo			Keiryn Swenson	@KiKi_Sweezyy
24	Taylah Thomas	F	6-1	Fr		n, Texas/Mansfield Ti			,	@hailtaylahh
30	Macy Weaver	F	6-3	Fr		is Junction, III./Stillm	•		Macy Weaver	@macyweaver528
33	Chelsea Dungee*	G	5-11	RSo	,	oulpa, Okla./Sapulpa I				@kiara_will22
51	Brenna McClure	G	5-6	RSo		Lyons, Kansas/Lyons	HS/Hutch (C 22	Bailey Zimmerman	@Bailey_Ann22
~WIII	not play the 2017-18 season due	to NCAA	transter	ruies				_	NETW PROMINGIA	TIONS
co	ACHING STAFF								A-NETIK PRONUNCIA	
Titl		Nam	Δ		Year		Alma Mate		o.Name	Pronunciation
	d Coach		Neighbo	arc	First Season	Λι	rkansas, 199	_ 0	A'Tyanna Maliaa	AH-tee-ah-nuh
	istant Coach		Schaefe		First Season	Thomas More			Malica	mal-ick-cuh
	istant Coach		y Goldw		First Season		ia State, 201	•	Keiryn	KEER-runn
	istant Coach		ne Love		First Season		rn Miss, 201	10		Key-AIR-uh
	ector of Operations		er Shire		30th Season		rkansas, 199		,	GRACE
	ector of Video and Scoutin			у	11th Season		kansas, 201		Jailyn	JAY-lyn
	of Student-Athlete Devel.	-	a Ricket	te	1st Season		rkansas, 20		Taylah	TAY-luh
			ı Nicket	ıs	131 3643011	Al	Kullsus, ZU	IJ		
MA	RGIN OF VICTORY/DEFI	LAI 4 5	5 6	7	8 9 10	11-15 16-19 20+			D FACTS	
Wins				-	- 1 -	3 1 3	10	Overall	(Bud Walton Arena)	10-6 8-1
Loss	es 1		-	1		2 - 2	6		oad Neutral	1-5 1-0
	First Period Points				Most Third Period Points				ardinal Anthracite Uniform	s 8-1 2-5 0-0
2017	·		`		2017-18 26	Alabama (1/7/18)*		UAI ETIN	IE/LEADS/OVERTIME	
All-Ti	ime 29 at Alabam onent 26 at Arizona				All-Time 34 Opponent 30	HBU (12-28-16)* at Miss State (1-4-18)*			at the half, home/road/neutr	ral 7-0 (5-0/1-0/0-0)
oppo	20 40711120110	otate (il	/		орронени	at miss state (1 1 16)			ne half, home/road/neutral	-
	est First Period Points				Fewest Third Period Poin				it the half, home/road/neutr ecided by 5 points or fewer	al 3-6 (2-1/0-5/1-0) 2-1
2017- AII-Ti	·	-			2017-18 11 All-Time 7	at Arizona State (12-21-17 Vanderbilt (1-19-17)*	,	Games d	ecided by 10 points or fewer	2-2
	onent 6 SHSU (11-1				Opponent 4	LSU (1-21-16)			at the start of the 4Q	9-1
		-,						Overtime	games	-
	Second Period Points	. 01 - 1 - /10	. 27 17)		Most Fourth Period Point	-		OFFENS		
2017- AII-Ti	-		2-21-11)		2017-18 28 All-Time 32	UT-Arlington (12-17-17) Tulsa (11-23-15)			ess than 50 points 51-60 points	0-1 0-1
	onent 35 at #2 S. Ca	-	-3-16)		Opponent 30	at Miss State (1-4-18)			61-70 points	3-3
								Scoring 7	'0+ points	7-1
	est Second Period Points	Ctata /1	0 21 17\		Fewest Fourth Period Poi 2017-18 11				Or Less in Double Figures in Double Figures	3-4 3-2
2017- AII-Ti					2017-18 11 All-Time 5	Ole Miss (12-31-17) #7 Ore. St. (11-28-15)			in Double Figures	2-0
	onent 3 at Alabam				Opponent 10	#24 Missouri (1-17-16)*		5 Players	in Double Figures	2-0
									poting 50 percent or higher poting less than 50 percent	10-6
Most 2017	<u>: First Half Points</u> -18	11_12_17\			Largest Margin of Victory 2017-18 34 (91-57)	=		WIICH 3III	Journal less than 30 percent	10 0
All-Ti			3)		All-Time 79 (108-29)	UT-Arlington (12-17-17) B Wesleyan (2-18-77)			DING/TURNOVERS	
	onent 63 Texas (1-9-		,		Opponent 54 (28-82)	La Tech (11-30-78)			trebounding opponent trebounded	7-0 2-6
_									ounds are even	1-0
Fewe 2017	<u>est First Half Points</u> 18 14 at Arizona	s Stato (13	0_21_17\		*Most Recent				abbing 10+ offensive reb	8-4
All-Ti								When for	cing 15+ turnovers mmitting 10 or fewer turnov	6-3 ers 5-1
	onent 8 Montana S								nmitting 15+ turnovers	2-4
				ΕΛC	EBOOK.COM/RA	70PRACKWRR		Months		
		You	3					montns In Noven	nber	5-2
		ube			AZORBACKWBB			n Decem	ber	5-2
		ANG		HT	[P://BIT.LY/YOU	TUBEKICKIN		n Janua		0-2
				CO	ACHNEIGHBORS	.COM		n Februa In March	и у	-

NEIGHBORS' PHILOSOPHY

GRAD STUDENT DEVIN COSPER

- »Only "senior" on the team
- »Missed the opening game last season after a death in the family
- »Averaged 6.4 ppg and 2.2 rpg last season and 7.7 ppg and 2.8 rpg for her career
- »Graduated in May 2017 with a degree in broadcast journalism
- »Interned at RSN, Arkansas' broadcast studio
- »Wears the SEC graduate patch on her jersey
- »Named "Comback Student-Athlete of the Year at annual HOGSPY awards after rebounding from an injury and a death in the family

FUNCTIONALLY FAST

You will hear Mike Neighbors say this a lot. He wants his teams to play as fast as possible and still function at a high level. That may look different from possession to possession depending on what Arkansas is running.

TRUST, TALENT AND TIME

My program will be built on three things. It's very simple.

TRUST - The highest form of loyalty that has to be earned, managed and sometimes re-earned. If we don't have this, nothing will work and the stool's legs will fall off and everything will collapse.

TALENT - It doesn't mean you can dribble, shoot, pass and rebound. It's a lot of other things like the ability to engage with the fan base and willingness to sign autographs for a 10-year-old child you might be inspiring.

TIME - It's just not being on time or making time. It's how you utilize your time and who you invest your time with and be around. Trust, talent and time. Those will be our pillars.

FUN FEATURES

Both Mike Neighbors and Jailyn Mason have shoe collections. Mason's collection was featured in a story last year. It can be seen here: http://bit.ly/2ebtLdb

Neighbors got settled into his Fayetteville home in mid August. One of the first things he set up were his shoes.



BESIDE US

One of the things Mike Neighbors stressed when he was hired was his desire to take care of the players, the staff and the fans who have been loyal to the Razorback program. He has told our fans that he wants them to stand "Beside Us". Don't be behind us, stand next to us and go through the process of building our program.

SHOTS AND POSSESSIONS

Mike Neighbors wants a lot of shots and a lot of possessions. Here's a look at the Razorbacks shots this year. The number is often determined by pace of play and Arkansas will push the tempo.

30 AND COUNTING

This year, Arkansas director of operations Amber Shirey enters her 30th season as a Razorback. The former Amber Nicholas was a two-time All-Southwest Conference selection during her four-year playing career from 1989-92. She spent one season (1992-93) as a student coach helping Arkansas transition to the Southeastern Conference. She moved on to a graduate assistant and assistant coach from 1993-94 through the 2006-07 season. In 2007-08 Shirey transitioned to the director of operations position holding that spot until she returned to the sidelines as an assistant coach for the 2013 and 2014 seasons. She moved into her current position as the Executive Director of Operations in 2014-15. She has been a part of seven different head coach's staffs during her tenure.

GAMEDAY CARDS

Coach Neighbors hands out a Gameday Card for each home and away game. One side of the card is branded with a Razorback logo and women's basketball. The other side is a quote that is relevant to something the team has talked about or worked on that week. Check out this week's card here:



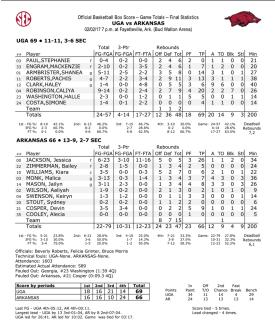


OPPONENT

ABOUT GEORGIA

- »The Bulldogs are 14-2 overall and 2-1 in the SEC, their best start since 2014-15.
- »Georgia is 6-0 on the road and 8-2 at home this year.
- »The Bulldogs have two players who average double figures led by Caliya Robinson at 12.3 ppg. She is also the team's leading rebounder with 6.9 rpg.
- »Mackenzie Engram also averages double figures with 11.9 ppg.
- »As a team, Georgia ranks sixth in the SEC in scoring averaging 72.2 ppg this season.
- »They are No. 4 in rebounding at 56.8 rpg.
- »Georgia is second in the SEC in blocked shots and rank first in SEC only games with 9.3 blocks per game -- three more per game than the No. 2 team.

THE LAST MEETING



ABOUT THE SERIES

Series Record: 5-31 In Fayetteville: 3-15 In Away: 2-15 Neutral: 0-1 Last 5: 1-4

Mike Neighbors vs.: First Meeting

Results

12/10/1980	AR	49	GA	61	Fayetteville	2/23/2003	#15 AR	60	#13 GA	69	Athens
3/18/1990	#22 AR	81	#7 GA	70	Athens	2/8/2004	AR	71	#16 GA	63	Fayetteville
12/19/1991	#20 AR	62	GA	79	Fayetteville	12/30/04	AR	57	#16 GA	78	Athens
1/13/1993	AR	71	GA	91	Athens	2/23/2006	AR	80	#13 GA	86	Fayetteville
3/5/1993	#25 AR	73	GA	84	Fayetteville	2/25/2007	AR	51	#11 GA	69	Athens
1/8/1994	AR	64	GA	73	Fayetteville		AR	58	#24 GA	72	Fayetteville
3/4/1994	AR	62	GA	84	Fayetteville	2/8/2009	AR	77	GA	64	Athens
1/8 1995	#24 AR	67	#11 GA	72	Athens	1/17/2010	AR	63	#6 GA	73	Fayetteville
2/24/1996		54	#2 GA	87	Fayetteville	2/28/2010	AR	48	#24 GA	79	Athens
2/23/1997	#20 AR	63	#5 GA	79	Athens	1/13/2011	#20 AR	56	GA	59	Fayetteville
1/21/1998	AR	51	#18 GA	81	Athens	2/3/2011	AR	54	#24 GA	57 (OT) Athens
2/20/1998		81	GA	86 (OT) Fville	1/1/2012	AR	57	#17/15 GA	67	Athens
1/21/1999	AR	59	#5 GA	68	Fayetteville	1/17/2013	AR	53	#13/12 GA	57	Fayetteville
2/21/1999	AR	82	#14 GA	98	Athens	2/21/2013	AR	34	#13/12 GA	66	Athens
2/20/2000		69	GA	72	Fayetteville	1/16/2014	AR	58	GA	60	Athens
2/18/2001	AR	60	#5 GA	81	Athens	2/9/2015	AR	54	#24/21 GA	48	Fayetteville
3/3/2001	AR	44	#6 GA	63	Memphis	2/25/2016	AR	57	Georgia	72	Athens
2/24/2002	AR	66	#23 GA	45	Fayetteville	2/2/2017	AR	66	Georgia	69	Fayetteville

NO	VEMBER (5-2)	MEDIA	W/L	SCORE	SERIES	NEIGHBORS
2	Northeastern St. (Exh)	-	W	82-74	2-0	1-0
10	Sam Houston State	SECN+	W	65-54	7-0	1-0
12	Samford	SECN+	W	84-63	1-0	1-0
16	at Nebraska	BTN	W	80-69	0-1	0-1
20	at Oral Roberts	Cox Sports	W	77-66	20-9	1-0
24	UTEP!	- '	L	64-61	2-1	0-2
25	New Mexico State!	-	W	69-60	1-0	1-0
29	Abilene Christian	SECN+	W	79-65	1-0	1-0
DE	CEMBER (5-2)	MEDIA	W/L	SCORE	SERIES	NEIGHBORS
:3	at Kansas^	JTV/ESPN3	Ĺ	71-60	4-4	0-1
17	Charlotte	SECN+	W	73-72	1-0	1-0
10	Tulsa	SECN+	W	67-41	21-3	1-0
17	UT Arlington	SECN+	W	91-57	7-0	1-0
21	at Arizona State	Pac-12N	L	89-43	1-1	2-5
28	Grambling State	SECN+	W	79-62	8-0	2-0
31	Ole Miss*	SECN+	W	73-72	17-26	1-0
İΙΔ	NUARY (0-2)	MEDIA	W/L	SCORE	SERIES	NEIGHBORS
4	at #5/3 Mississippi State*			111-69	18-19	0-2
7	Alabama*	SEC Network	Ĺ	83-76	21-15	0-1
11	at Georgia*	SECN+	-	-	5-31	First Meeting
14	at Auburn*	SEC Network	-	_	14-22	First Meeting
18	Florida*	SEC Network	_	-	9-27	First Meeting
21	at Missouri*	SEC Network	-	_	11-8	1-0
25	at South Carolina*	SEC Network	-	_	17-16	First Meeting
29	Kentucky*	SEC Network	_	-	13-21	1-0
	nemacky	SEC NCEWOIK			13 21	10
	BRUARY (0-0)	MEDIA	W/L	SCORE	SERIES	NEIGHBORS
4	at Alabama*	SEC Network	-	-	21-15	0-1
8	Tennessee*	SECN+	-	-	3-30	First Meeting
† 11	Missouri*	SEC Network	-	-	11-8	1-0
15	at Kentucky*	SECN+	-	-	13-21	1-0
18	LSU*	SECN+	-	-	16-31	First Meeting
22	Texas A&M*	SECN+	-	-	21-8	1-1
25	at Vanderbilt*	SECN+	-	-	8-24	First Meeting
28	SEC Tournament	SECN/ESPN	-	-		
MA	RCH (0-0)	MEDIA	W/L	SCORE	SERIES	NEIGHBORS
11.4	SEC Tournament	SECN/ESPN				

^{* -} Southeastern Conference Game

IMPORTANT STATS

Turnovers Hurt: Arkansas has been good with the ball for much of the season but is struggling a bit in SEC play with 48 miscues in three games. Georgia has 143 steals and Arkansas will have to handle the ball better against the Bulldogs.

Shoot it Quick: Arkansas is going to have to get rid of the ball fast. The Bulldogs lead the SEC with 102 blocked shots - that ranks fifth in the country.

In the SEC Top-10: Georgia ranks in the top-5 in the SEC for blocks (1), assists (2), assist turnover ratio (4), assists per game (4), field goal percentage defense (4), scoring defense (4), scoring margin (4), and turnovers forced (4).

An Arkansas Win Would ...

A win would make Arkansas:

- »12-6 on the year
- »give Arkansas a road win
- »snap a two-game losing streak

^{!-}UTEP Thanksgiving Tournament (EI Paso, Texas)

^{^-}SEC/Big 12 Challenge

All home games played in Bud Walton Arena (19,200)

SEC STANDINGS 1/8/18

Conference			-		Overall					
	W-L	Pct.	Н	Α	W-L	Pct.	Н	Α	N	Strk
Miss State	3-0	1.000	1-0	2-0	17-0	1.000	9-0	3-0	5-0	W17
Tennessee	3-0	1.000	2-0	1-0	15-0	1.000	9-0	3-0	3-0	W15
Georgia	2-1	.667	0-1	2-0	14-2	.875	8-2	6-0	0-0	W2
Missouri	2-1	.667	1-1	1-0	14-2	.875	8-1	3-0	3-1	W1
S Carolina	2-1	.667	1-0	1-1	13-2	.867	7-0	4-1	2-1	L1
Texas A&M	2-1	.667	1-0	1-1	13-4	.765	9-2	3-1	1-1	W2
Alabama	2-1	.667	0-1	2-0	12-4	.750	8-1	4-1	0-2	W2
LSU	2-1	.667	1-1	1-0	10-4	.714	5-1	4-2	1-1	L1
Ole Miss	1-2	.333	1-1	0-1	11-5	.688	9-1	1-3	1-1	W1
Auburn	1-2	.333	1-1	0-1	10-5	.667	7-1	2-2	1-2	L2
Arkansas	1-2	.333	1-1	0-1	10-6	.625	8-1	1-5	1-0	L2
Florida	0-3	.000	0-1	0-2	8-8	.500	5-5	2-2	1-1	L3
Kentucky	0-3	.000	0-2	0-1	8-9	.471	6-4	2-5	0-0	L8
Vanderbilt	0-3	.000	0-1	0-2	4-13	.236	2-6	2-5	0-2	L3

MAKING A RUN ON CAREER NUMBERS

- »Devin Cosper has 723 career points ranking 42nd in program history.
- »Devin Cosper has 315 career 3-point field goal attempts ranking 13th in program history.
- »Malica Monk has 622 career points ranking 51st in program history.
- »Devin Cosper has already reached her single-season highs for 3-point field goals, 3-point field goals attempted, defensive rebounds, total rebounds and blocks.
- »Jailyn Mason has reached her single-season bests for 3-point field goals made and attempted and blocks.
- »Malica Monk has reached her single-season highs for field goals attempted, 3-point field goals made and attempted, free throws made and attempted and points.
- »Kiara Williams has reached her single-season career-bests for field goals made and attempted, 3-pointers made and attempted, free throws made and attempted, offensive, defensive and total rebounds, assists, blocks, steals and points.

MONK CONTINUES TO LEAD

- »Fourteen consecutive games in double figure scoring (snapped at Miss State). Scored in double figures in 15-of-16 games this year.
- »Ranks fourth in the SEC for field goal attempts (239), 12th for field goals made (92), **fifth** for minutes played (534.0), **11th** for free throw percent (.770), **12th** for points per game (16.6).
- »Seven games with 20+ points with a career-best 24 at Oral Roberts.
- »Monk currently has 196 assists (1.9.18). She is approaching the career top-20 (228 assists).
- »At least one 3-pointer in each of the first 10 games with a season-best two 3-pointers three times. A made 3-pointer in 11 games.
- »Thirty-two or more minutes played in 11 games.
- »Seven consecutive games with at least one steal to start the season with a season-best four steals twice (SHSU, NMSU).
- »Has been perfect from the free throw line in seven games (Samford (7-7), Nebraska (3-3), UTEP (3-3), Kansas (4-4), Tulsa (4-4), UTA (12-12), ASU (2-2).
- »Double-figure scoring in a single quarter four times (10 | 30 | Nebraska || 13 | 4Q | ORU) || 10 | 4Q | Kansas || 11 | 4Q | Alabama).
- »Has 14 3-point field goals made this year. She had nine 3-pointers in her freshman and sophomore years combined.

COSPER POSTING BIG NUMBERS

- »Ten consecutive games in double figure scoring. The streak was snapped versus UTA. Thirteen of 15 games in double figures.
- »One of six active SEC players with 7+ season double-doubles.
- »Second in the SEC with 2.56 made 3-pointers per game. She has 41 made 3-pointers.

			CI.	

Biggest Halftime Lead	17, GSU
Biggest Halftime Lead Lost	-
Biggest Halftime Deficit	38, GSU
Biggest HT Deficit Erased	7, Char.
Biggest Overall Lead 30,	Tulsa,4Q
Biggest Win Margin	26, Tulsa
Biggest Loss Margin	46, ASU
Biggest Deficit Overcome	13, SHSU

JUMP BALLS

Arkansas	6 (5-1)
Opponents	10 (5-5)

FIRST POINTS

Williams	8
Mason	4
Monk	í
Cosper	í
Monk	1 (FT
Zimmerman	1 (FT

RENCH POINTS

Arkansas	287
Opponent	299

DOUBLE FIGURE POINTS

Malica Monk	15
Devin Cosper	15
Jailyn Mason	8
Kiara Williams	6
Raven Northcross-Baker	3
Taylah Thomas	1
Keiryn Swenson	1

LEADING SCORER

DOUBLE FIGURES FIRST HALF

Cosper	4
Monk	2
Williams	2
Mason	1
Northcross-Baker	1

DOUBLE FIGURES/QUARTER

Monk
Cosper
Mason
Northcross-Baker

20/30-PLUS POINTS

Monk	6 (21, 22, 24, 22, 20, 21)
Cosper	5 (21, 21, 22, 25, 24)
Northcross-B	aker 1 (22)

DOUBLE FIGURE REBOUNDS

Cosper		
Williams		
Thomas		

LEADING REBOUNDER

Cosper	7
Williams	6
Thomas	2
Monk	1
Zimmerman	1
Mason	1

DOUBLE DOUBLES

Devin Cosper	
SHSU, ORU	, NMSU, Char., Tulsa, OM, AL
Williams	NMSU, GSU
Monk	GSU

5+ASSISTS/10+ ASSISTS

Monk	6/1
Mason	3/-
Northcross-Baker	1/-

FIRST OFF THE BENCH

Thomas	12
Northcross-Baker	9
Swenson	6
Williams	1

CHARGES DRAWN

Monk	4
Cosper	í
Northcross-Baker	
Thomas	

3 FORCED 10 SECOND VIOLATION

1	2017-18	TBA

FORCED SHOT CLOCK VIOLATION

2017-18

FORCED INBOUND VIOLATION TBA

2017-18

AND 1

Malica Monk	ç
Kiara Williams	6
Devin Cosper	6
Bailey Zimmerman	3
Jailyn Mason	1
Raven Northcross-Baker	1
Macy Weaver	1
Keiryn Swenson	1

AND 1 CONVERSIONS

7
5
3
3
1
1

BUZZER BEATERS

Mason	I (ACU)
http://bit.ly/2BBy8ua	
Swenson	1 (Kansas)
Mason	1 (MSU)

- **»First in the SEC and 14th in the NCAA** in 3-point field goals attempted (136).
- »SEC rankings include **sixth** for double-doubles (6), **second** in field goal attempts (255), **10th** in field goals made (94), and **eighth** in minutes played (32.8 mpg).
- »Cosper's 315 3-point field goal attempts ranks 13th in the Arkansas career records. She is approaching the top-20 for 3-point field goals made and is in the top-50 for career points.
- »Five games with 20+ points this season.
- »Seven career double-doubles all set this season (SHSU, Oral Roberts, NMSU, Charlotte, Tulsa, Ole Miss, Alabama).
- »Nineteen consecutive games (last four games of 2016-17) with at least one 3-pointer. (snapped vs Alabama)
- »Double-figure scoring in a single quarter three times this year (10 | 1Q | Nebraska || 12 | 1Q | ORU || 11 | 4Q | UTEP).
- »Has scored 267 points this year more than all of last season (187).

JAILYN MASON QUIETLY SHINNING

- »Overshadowed by the gaudy numbers tallied by Devin Cosper and Malica Monk, sophomore Jailyn Mason is also putting together a solid season.
- »She has nine games in double figure scoring including a streak of five in a row (ACU-UTA). She is currently on a three-game streak.
- »She has three games with 5+ assists.
- »Has played multiple positions on the floor.
- » While Malica Monk is the spark plug that gets the team going, Jailyn Mason is the captain who takes control and steers the ship.
- »Made more 3-pointers through 16 games (24) than all of last year (19)

KIARA WILLIAMS STEPPING UP

- »First career double-double with 11 points and 11 rebounds versus New Mexico State. Second one against GSU with 12 points and 16 boards.
- »Five career games (all this season) with 10+ rebounds.
- »Posted a career-best 16 rebounds at Kansas, tying it versus GSU.
- »Tallied a career-best 12 points in a win over ACU and was in double figures in the first half for the first time in her career.
- »Six games in double figure scoring including tying her season-best with 13 versus No. 5/3 Mississippi State.

TAKING CARE OF THE BALL

- »Arkansas has forced its opponents to turnover the ball more times than they have in 12 games and tied the opponent in TO's once (NMSU).
- »Arkansas has forced double digit turnovers in 13 games while committing single digit miscues in five games.
- »Arkansas has collected double digit steals in six games.
- »Arkansas **is third in the SEC** and ranks **15th in the country** averaging 12.4 turnovers per game.
- »According to HerHoopStats.com, Arkansas has a three-point rate of 39.% which ranks 46th of 349 teams. This is the percentage 3-point shots taken by the Razorbacks. That is the best rank for the Razorbacks in the past five seasons. Second-best is 151st.
- »HerHoopStats.com also ranks Arkansas 57th with a 28.2 defensive rebounds per game average.

FROM DISTANCE

- »Arkansas ranks **second in the SEC** with 7.9 made 3-pointers per game and is **third** in 3-point field goals made with 127.
- »Arkansas is **second in the SEC** with 3-pointers attempted with 424. That mark is also **14th in the NCAA**.

Devin Cosper Communication (undergrad & Masters)

Chelsea Dungee Rec. & Sport Management A'Tyanna Gaulden Journalism: Broadcast

Brenna McClure Social Work

Jailyn Mason Journalism: News/Editorial Malica Monk Rec. & Sport Management

Raven Northcross-Baker Criminal Justice
Grayce Spangler Communication
Sydney Stout Management
Keiryn Swenson Accounting
Taylah Thomas Nursing
Macy Weaver Kinesiology

Kiara Williams Childhood Development
Bailey Zimmerman Apparel Merch./Product Dev.

RALLY RAZORBACKS

- »The Razorbacks have had to come from behind to win in four games this year.
- »Arkansas trailed by 13 points in the second quarter against SHSU and rallied for the 11-point win at home.
- » Arkansas trailed at Oral Roberts by six points in the first quarter and came back to win by 11 points on the road.
- »The Razorbacks trailed by seven points against New Mexico State on a neutral court and rallied late to win by nine.
- »Arkansas trailed Charlotte, 37-30, at the half and the teams were tied at the end of the third quarter before the Razorbacks escaped with a one-point win.

HOW CLOSE ARE THOSE LOSSES?

- »Arkansas trailed Nebraska by three, 72-69, with 2:36 remaining in the game. Nebraska finished with a 7-0 run to win the game.
- »After going 0-for-15 in the first quarter at UTEP, the Razorbacks rallied. Arkansas trailed the Miners by one, 62-61, with :38 seconds remaining in the game. UTEP hit a jumper with :08 seconds to seal the win.
- »Arkansas trimmed the Kansas lead to four points, 57-53, at the 5:44 mark of the fourth quarter and trailed by two possessions, 66-60, with :39 seconds to go.

LINEUPS

- »Arkansas' most common lineup has been Monk, Williams, Mason, Cosper and Zimmerman. This lineup has started 15 of 16 games.
- »This group has played 163:13 minutes together, scored 298 points and allowed 255 points for a +43 rating and a +10.54 points per 40 minutes
- »The second most common lineup is Monk, Cosper, Thomas, Northcross-Baker and Swenson.
- »This group has played 54:09 minutes together scoring 99 points and allowing 91. This is +8 and +5.91 per 40 minutes.

SHARING THE BALL

Twelve of 13 Razorbacks have scored in games this year. All have played and all have attempted a shot. Six of 12 players have recorded double figure points for the season.

BLOCKING WELL

Kiara Williams leads the team with 21 blocked shots through the first 16 games. Williams had only five blocks for the entire season a year ago. The sophomore record is 58 set by Sarah Watkins in 2010-11.

DID YOU KNOW

That Arkansas head coach Mike Neighbors was cut from the Razorback baseball team? He walked on and legendary head coach Norm DiBryan nudged him in the coaching direction saying "You always seem to be in the right place but you don't always make the play."

THE SCHEDULE

Arkansas' non-conference schedule features four teams who went to the post season a year ago. Arizona State played in the first round of the NCAA Tournament while Abilene Christian, UT-Arlington and Grambling were all WNIT teams a year ago. UTA was eliminated in the first round while Abilene Christian and Grambling both reached round two.

The always-tough SEC schedule features eight NCAA Tournament teams including the NCAA Champion South Carolina and the runner up, Mississippi State. Auburn and LSU were eliminated in the first round while Kentucky, Missouri, Tennessee and Texas A&M all bowed out in round two. In addition, Alabama and Ole Miss advanced to the WNIT Tournament. That means Arkansas faces 14 teams who played in the postseason a year ago.

DOUBLE FIGURES IN A QUARTER

Cosper

1Q, 10, at Nebraska

12, 1Q, at ORU

11, 4Q, at UTEP

Monk

10, 3Q, at Nebraska

13, 4Q, at ORU

10, 4Q, at Kansas

11, 4Q, Alabama

Mason

11, 3Q, UTA

Northcross-Baker

12, 4Q, UTA

AGAINST THE POLL

This week's (Jan. 8) Associated Press poll features five SEC teams. Arkansas' schedule is headlined by No. 4 Mississippi State, followed by No. 6 Tennessee both of whom are undefeated. South Carolina is No. 9, followed by No. 12 Missouri, and No. 17 Texas A&M. Arizona State is No. 18 this week and Georgia (10) and LSU (4) are both getting votes.

This week's USA Today Coaches Poll has Mississippi State at No. 3, followed by No. 6 Tennessee, No. 8 South Carolina, No. 13 Missouri, and No. 16 Texas A&M. Arizona State is No. 23 and Georgia is getting votes.

HOME SWEET HOME

»Arkansas has had just one losing home season in 41 years (prior to 2017-18)

»Arkansas is 422-139 (8-0 in '17-18) in home games including a 263-104 record in Bud Walton Arena. Arkansas was 159-35 in Barnhill Arena.

AP TOP 25 (1/8/2018)

	IOI FO (IIOI FOIO)		
RK	TEAM	RECORD	PTS
1	Connecticut (32)	13-0	800
2	Notre Dame	15-1	747
3	Louisville	18-0	741
4	Mississippi State	17-0	702
5	Baylor	14-1	661
6	Tennessee	15-0	641
7	Texas	13-1	617
8	Oregon	15-2	559
9	South Carolina	13-2	557
10	Ohio State	15-2	520
11	Maryland	15-2	476
12	Missouri	14-2	426
13	Florida State	14-2	373
14	UCLA	11-4	367
15	West Virginia	14-2	320
16	Duke	12-4	280
17	Texas A&M	13-4	275
18	Arizona State	13-3	227
18	lowa	15-2	227
20	Oklahoma State	12-3	224
21	Rutgers	16-2	139
22	Oregon State	11-4	136
23	Michigan	13-4	115
24	California	11-4	67
25	Green Bay	12-2	51
011		1000	01 (

Others receiving votes: Villanova 49, Stanford 30, South Florida 24, Syracuse 22, Georgia 10, Marquette 5, LSU 4, Utah 3, Brown 2, Ball State 1, Belmont 1, Mercer 1

Dropped from rankings: Villanova 21, Stanford 24

USA TODAY TOP 25 COACHES POLL - 1/2/2018

Rank	School	RECORD	PTS
1	Connecticut (32)	13-0	800
2	Notre Dame	15-1	748
3	Mississippi State	17-0	731
4	Louisville	18-0	721
5	Baylor	14-1	658
6	Tennessee	15-0	626
7	Texas	13-1	601
8	South Carolina	13-2	564
9	Oregon	15-2	559
10	Ohio State	15-2	522
11	Maryland	15-2	473
12	Florida State	14-2	399
13	Missouri	14-2	382
14	UCLA	11-4	368
15	West Virginia	14-2	363
16	Texas A&M	13-4	282
17	lowa	15-2	265
18	Duke	12-4	260
19	Rutgers	16-2	164
20	Michigan	13-4	154
21	Oregon State	11-4	148
22	Oklahoma State	12-3	143
23	Arizona State	13-3	123
24	Green Bay	12-2	102
25	South Florida	12-4	79
Otho	rs receiving votes.	Syracuse 62	Villanova

Others receiving votes: Syracuse 62, Villanova 40, Virginia 13, Georgia Tech 10, California 8, Marquette 8, DePaul 7, Florida Gulf Coast 4, Miami 4, Georgia 3, Stanford 2, Ball State 2, USC 1, Virginia Tech 1

WHAT'S MY NUMBER

Transfer Chelsea Dungee has a unique background to her jersey number selection. Here is the story in her own words:

I have always played in #22. Every competitive team and school ball team I have always worn #22. #22 was the number my mom played basketball in throughout her high school career. So, I wore #22. A year ago I changed my jersey number to #33. My cousin (more like brother), Reuben, suffered a traumatic brain injury while playing in a high school football game last season and he wore jersey #33. I play in jersey #33 for Reuben. Playing with #33 on back is a reminder that 'Reub' has my back, and I have his.

QUART	ER BY QUARTER	SCORIN	G								MISCELLA	NEOU	S STA	TISTIC	:S
Date	Opponent	W/L	1st	2nd	1st Half	3rd	4th	2nd Half	OT.	Total	Double-Figure Sc				
Nov. 2	NE State (exh)	W, 82-74	20	15	35	18	29	47	-	82*	Player	15-16	16-17	17-18	Career
Nov. 10	SHSU	W, 65-54	5	18	23	23	19	41	-	65	■ M. Monk	3	13	15	31
Nov. 12	Samford	W, 84-63	17	15	32	16	26	42	-	84	K. Swenson		11	1	12
Nov. 16 Nov. 20	Nebraska ORU	L, 80-69 W. 77-66	19 25	11 15	30 40	22 16	17 21	49 37	-	69 77	J. Mason		10	9	19
Nov. 20 Nov. 24	UTEP	u, 11-66 L, 64-61	3	17	20	16	25	31 41	_	61	D. Cosper	15	8	15	37
Nov. 24 Nov. 25	New Mexico State	W, 69-60	3 11	12	23	24	22	46	_	69	B. Zimmerman		2		2
Nov. 29	Abilene Christian	W, 79-65	20	14	34	20	25	45	-	79	T. Thomas		-	1	1
Dec. 3	Kansas	L, 71-60	12	10	22	21	17	38	-	60	K. Williams	_	-	6	6
Dec. 7	UNC-C	W, 73-72	13	16	30	19	24	43	-	73	R. Northcross-Bake	r -	_	3	3
Dec. 10	Tulsa	W, 67-41	21	14	35	13	19	32	-	67	II. NOI LIICIOSS DANG	1		J	J
Dec. 17	UTA	W, 91-57	14	23	37	26	28	54	-	91	I - TOTAL	10	44	40	111
Dec. 21	Arizona State	L, 89-43	8	6	14	11	18	29	-	43	I TOTAL	18	44	49	111
Dec. 28	Grambling State	W, 79-62	15	25	40	25	14	39	-	79	20-Point Scoring	Gamos			
NonConf	Totals		183	196	380	252	270	583	_	917	Player	15-16	16-17	17-18	Career
	Averages		14.1	15.01	29.2	19.4	20.8	44.8	_	70.5	K. Swenson	13 10	1	11 10	1
NonConf	•		25	25	40 (2x)	26	28	54	_	91	D. Cosper	1	-	5	6
NonConf	•		3	6	14	11	17	29	-	43	M. Monk	1	-	5 7	
	ided in averages		J	Ü						10			-	1	7
											R. Northcross-Bake	r		ı	1
Dec. 31	Ole Miss	W, 73-72	19	18	37	25	11	36	-	73	I TOTAL			44	10
Jan. 4	Mississippi State	L, 111-69	20	19	39	18	12	30	-	69	TOTAL	1	1	11	13
Jan. 7	Alabama	L, 83-76	13	16	29	26	21	47	-	76	1		_		
Jan. 11	Georgia										! Double-Figure Re				
Jan. 14	Auburn										Player	15-16	16-17	17-18	Career
Jan. 18	Florida										D. Cosper	-	-	7	7
Jan. 21 Jan. 25	Missouri South Carolina										T. Thomas	-	-	1	1
Jan. 29	Kentucky										K. Williams	-	-	5	5
Feb. 4	Alabama										1				
Feb. 8	Tennessee										TOTAL	χ	Х	13	13
Feb. 11	Missouri										1				
Feb. 15	Kentucky										Double-Doubles				
Feb. 18	LSU										Player	15-16	16-17	17-18	Career
Feb. 22	Texas A&M										J. Mason (pts/ast)		2		2
Feb. 25	Vanderbilt										D. Cosper (pts/reb)		-	7	7
											K. Williams (pts/ret			2	2
SEC Total			52	53	105	69	44	113	-	218	M. Monk (pts/ast)	' -		1	1
SEC Aver			17.3	17.7	35.0	23.0	14.7	37.7	-	72.7	I TOTAL	_	2	10	12
SEC High: SEC Lows			20 13	19 16	39 29	25 18	21 11	47 30		76 76	I		۷.	10	14
SEC LOWS)		13	10	29	10	- 11	30		10	5+ Steals				
Season To	otals		233	249	485	321	314	696	-	1135	Player	15-16	16-17	17-18	Career
Season A			14.6	16.1	30.3	20.1	19.7	43.5	-	70.9	M. Monk	13 10	2	-	2
Season H			25	25	40 (2x)	26	28	54	-	91			۷		۷
Season L	ows		3	6	14	11	11	29	-	43	I TOTAL	Х	2		2
											I	٨	۷		2
BY STA	RTERS										! 5+ Blocks				
Date	Opponent										Player	15-16	16-17	17-18	Career
Nov. 2	NE State (exh) - W	Monk		Williams		Mason		Cosper		Zimmerman		13 10	10 11	11 10	Career
Nov. 10	SHSU - W	Monk		Williams		Mason		Cosper		Zimmerman	ı TBA	•			
Nov. 12	Samford - W	Monk		Williams		Mason		Cosper		Zimmerman					
Nov. 16	Nebraska - L	Monk		Williams		Mason		Cosper		Zimmerman	TOTAL	-	Х	Х	Х
Nov. 20	ORU - W UTEP - W	Monk Monk		Williams Williams		Mason		Cosper		Zimmerman Zimmerman	1				
Nov. 25 Nov. 26	New Mexico State - W	Monk		Williams		Mason Mason		Cosper Cosper		Zimmerman	ı 5+ Assists			47.40	
Nov. 29	Abilene Christian - W	Monk		Williams		Mason		Cosper		Zimmerman	Player	15-16	16-17	17-18	Career
Dec. 3	Kansas - L	Monk		Williams		Mason		Cosper		Zimmerman	M. Monk	3	4	6	13
Dec. 7	UNC-C - W	Monk		Williams		Mason		Cosper		Zimmerman	J. Mason		6	3	9
Dec. 10	Tulsa - W	Monk		Williams		Mason		Cosper		Zimmerman	D. Cosper		2		2
Dec. 17	UTA - W	Monk		Thomas		Mason		Cosper		Zimmerman					
Dec. 21	Arizona State - L	Monk		Williams		Mason		Cosper		Zimmerman	TOTAL	3	12	9	24
Dec. 28	Grambling - W	Monk		Williams		Mason		Cosper		Zimmerman					
Dec. 31	Ole Miss - W	Monk		Williams		Mason		Cosper		Zimmerman					
Jan. 4	Mississippi State - L	Monk		Williams		Mason		Cosper		Zimmerman					
Jan. 7	Alabama - L	Monk		Williams		Mason		Cosper		Zimmerman					
Jan. 11	Georgia														
Jan. 14	Auburn														
Jan. 18 Jan. 21	Florida Missouri														
Jan. 25	South Carolina														
Jan. 29	Kentucky														
Feb. 4	Alabama														
Feb. 8	Tennessee														
Feb. 11	Missouri														
Feb. 15	Kentucky														
Feb. 18	LSU														
Feb. 22	Texas A&M														
Feb. 25	Vanderbilt														



@RazorbackWBB STATISTICS Arkansas Combined Team Statistics (as of Jan 07, 2018) All games



RECORD:	OVERALL	HOME	AWAY	NEUTRAL
ALL GAMES	10-6	8-1	1-5	1-0
CONFERENCE	1-2	1-1	0-1	0-0
NON-CONFERENCE	9-4	7-0	1-4	1-0

					Total		3-Poir	nt	F-Thro	W		Rebou	ınds									
##	Player	gp-gs	min	avg	fg-fga	fg%	3fg-fga	3fg%	ft-fta	ft%	off	def	tot	avg	pf	dq	а	to	blk	stl	pts	avg
21	COSPER, Devin	16-16	524	32.8	94-255	.369	41-136	.301	38-50	.760	14	101	115	7.2	43	1	25	41	9	24	267	16.7
03	MONK, Malica	16-16	534	33.4	92-239	.385	14-52	.269	67-87	.770	14	43	57	3.6	35	1	66	41	3	30	265	16.6
14	MASON, Jailyn	16-16	497	31.1	67-168	.399	24-64	.375	2-5	.400	8	59	67	4.2	28	1	49	30	11	23	160	10.0
10	WILLIAMS, Kiara	16-15	324	20.3	49-101	.485	1-1	1.000	25-47	.532	51	73	124	7.8	36	1	5	17	21	20	124	7.8
01	NORTHCROSS-BAKE	16-0	327	20.4	37-104	.356	21-70	.300	17-25	.680	17	25	42	2.6	23	0	23	16	2	10	112	7.0
04	SWENSON, Keiryn	16-0	257	16.1	30-77	.390	21-57	.368	7-11	.636	14	28	42	2.6	20	0	6	16	7	4	88	5.5
24	THOMAS,Taylah	16-1	258	16.1	19-43	.442	3-7	.429	20-30	.667	31	49	80	5.0	31	1	2	11	4	5	61	3.8
22	ZIMMERMAN, Bailey	16-16	337	21.1	13-62	.210	1-29	.034	12-19	.632	19	25	44	2.8	30	1	15	17	8	5	39	2.4
20	STOUT, Sydney	9-0	40	4.4	1-6	.167	1-3	.333	3-6	.500	3	4	7	8.0	1	0	1	1	0	0	6	0.7
13	SPANGLER, Grayce	11-0	36	3.3	2-11	.182	0-5	.000	3-6	.500	1	4	5	0.5	6	0	0	4	0	0	7	0.6
30	WEAVER, Macy	11-0	63	5.7	2-6	.333	0-0	.000	2-5	.400	7	9	16	1.5	13	0	1	2	7	1	6	0.5
51	MCCLURE, Brenna	1-0	3	3.0	0-1	.000	0-0	.000	0-0	.000	0	0	0	0.0	1	0	0	0	0	0	0	0.0
	Team										35	31	66		2			2				
	Total	16	3200		406-1073	.378	127-424	.300	196-291	.674	214	451	665	41.6	269	6	193	198	72	122	1135	70.9
	Opponents	16	3200		412-1035	.398	102-319	.320	184-263	.700	200	484	684	42.8	283	2	230	237	56	98	1110	69.4

TEAM STATISTICS	AR	<u>OPP</u>
SCORING	1135	1110
Points per game	70.9	69.4
Scoring margin	+1.6	-
FIELD GOALS-ATT	406-1073	412-1035
Field goal pct	.378	.398
3 POINT FG-ATT	127-424	102-319
3-point FG pct	.300	.320
3-pt FG made per game	7.9	6.4
FREE THROWS-ATT	196-291	184-263
Free throw pct	.674	.700
F-Throws made per game	12.3	11.5
REBOUNDS	665	684
Rebounds per game	41.6	42.8
Rebounding margin	-1.2	-
ASSISTS	193	230
Assists per game	12.1	14.4
TURNOVERS	198	237
Turnovers per game	12.4	14.8
Turnover margin	+2.4	-
Assist/turnover ratio	1.0	1.0
STEALS	122	98
Steals per game	7.6	6.1
BLOCKS	72	56
Blocks per game	4.5	3.5
ATTENDANCE	17151	16026
Home games-Avg/Game	9-1906	6-2629
Neutral site-Avg/Game	-	1-250

Score by Periods	1st	2nd	3rd	4th	Totals
Arkansas	246	249	321	319	1135
Opponents	267	261	273	309	1110

_	Date	Opponent		Score	Att.
	11/10/17	SHSU	W	65-54	4719
	11/12/17	SAMFORD	W	84-63	1739
	11/16/17	at Nebraska	L	69-80	3459
	11/20/17	at Oral Roberts	W	77-66	2503
	11/24/17	at UTEP	L	61-64	633
	11/25/17	vs NM State	W	69-60	250
	11/29/17	ACU	W	79-65	1132
	12/03/17	at Kansas	L	60-71	1795
	12/07/17	CHARLOTTE	W	73-72	1169
	12/10/17	TULSA	W	67-41	1821
	12/17/17	UT-ARLINGTON	W	91-57	1481
	12/21/17	at Arizona State	L	43-89	1988
	12/28/17	GRAMBLING	W	79-62	1388
×	12/31/17	OLE MISS	W	73-72	1701
*	01/04/18	at #5/3 Mississippi State	L	69-111	5398
*	01/07/18	ALABAMA	L	76-83	2001

^{* -} Conference game



@RazorbackWBB STATISTICSArkansas Combined Team Statistics (as of Jan 07, 2018)Conference games only



RECORD:	OVERALL	HOME	AWAY	NEUTRAL
ALL GAMES	1-2	1-1	0-1	0-0
CONFERENCE	1-2	1-1	0-1	0-0
NON-CONFERENCE	0-0	0-0	0-0	0-0

					Tota		3-Poi	nt	F-Throw		w Rebounds											
##	Player	gp-gs	min	avg	fg-fga	fg%	3fg-fga	3fg%	ft-fta	ft%	off	def	tot	avg	pf	dq	а	to	blk	stl	pts	avg
21	COSPER, Devin	3-3	110	36.7	18-44	.409	4-17	.235	15-17	.882	2	29	31	10.3	11	1	8	12	1	6	55	18.3
03	MONK, Malica	3-3	101	33.7	15-46	.326	1-6	.167	10-19	.526	4	5	9	3.0	8	0	9	10	1	3	41	13.7
14	MASON, Jailyn	3-3	105	35.0	17-37	.459	6-12	.500	0-0	.000	3	8	11	3.7	7	0	8	7	4	4	40	13.3
10	WILLIAMS, Kiara	3-3	64	21.3	9-20	.450	1-1	1.000	5-6	.833	3	15	18	6.0	7	1	1	5	5	3	24	8.0
01	NORTHCROSS-BAKE	3-0	74	24.7	7-19	.368	3-11	.273	2-2	1.000	2	2	4	1.3	3	0	3	2	1	2	19	6.3
04	SWENSON, Keiryn	3-0	39	13.0	6-12	.500	4-10	.400	1-1	1.000	4	2	6	2.0	5	0	0	3	2	0	17	5.7
24	THOMAS, Taylah	3-0	52	17.3	4-7	.571	1-1	1.000	3-4	.750	6	7	13	4.3	7	0	0	2	0	0	12	4.0
13	SPANGLER, Grayce	2-0	3	1.5	2-3	.667	0-1	.000	0-1	.000	1	0	1	0.5	1	0	0	2	0	0	4	2.0
22	ZIMMERMAN, Bailey	3-3	42	14.0	2-4	.500	0-1	.000	2-3	.667	3	3	6	2.0	10	1	3	4	1	0	6	2.0
51	MCCLURE, Brenna	1-0	3	3.0	0-1	.000	0-0	.000	0-0	.000	0	0	0	0.0	1	0	0	0	0	0	0	0.0
20	STOUT, Sydney	1-0	4	4.0	0-0	.000	0-0	.000	0-0	.000	0	0	0	0.0	0	0	0	0	0	0	0	0.0
30	WEAVER, Macy	1-0	3	3.0	0-0	.000	0-0	.000	0-0	.000	0	0	0	0.0	0	0	0	0	0	0	0	0.0
	Team										6	5	11		1			1				
	Total	3	600		80-193	.415	20-60	.333	38-53	.717	34	76	110	36.7	61	3	32	48	15	18	218	72.7
	Opponents	3	600		93-196	.474	23-56	.411	57-76	.750	34	84	118	39.3	51	1	51	35	13	22	266	88.7

TEAM STATISTICS	AR	OPP
SCORING	218	266
Points per game	72.7	88.7
Scoring margin	-16.0	-
FIELD GOALS-ATT	80-193	93-196
Field goal pct	.415	.474
3 POINT FG-ATT	20-60	23-56
3-point FG pct	.333	.411
3-pt FG made per game	6.7	7.7
FREE THROWS-ATT	38-53	57-76
Free throw pct	.717	.750
F-Throws made per game	12.7	19.0
REBOUNDS	110	118
Rebounds per game	36.7	39.3
Rebounding margin	-2.7	-
ASSISTS	32	51
Assists per game	10.7	17.0
TURNOVERS	48	35
Turnovers per game	16.0	11.7
Turnover margin	-4.3	-
Assist/turnover ratio	0.7	1.5
STEALS	18	22
Steals per game	6.0	7.3
BLOCKS	15	13
Blocks per game	5.0	4.3
ATTENDANCE	3702	5398
Home games-Avg/Game	2-1851	1-5398
Neutral site-Avg/Game	-	0-0

Score by Periods	1st	2nd	3rd	4th	<u>Totals</u>
Arkansas	52	53	69	44	218
Opponents	50	63	66	87	266

	Date	Opponent		Score	Att.
*	12/31/17	OLE MISS	W	73-72	1701
*	01/04/18	at #5/3 Mississippi State	L	69-111	5398
*	01/07/18	ALABAMA	L	76-83	2001

^{* -} Conference game

MORE NUMBERS

141		^					B.II		•	п	п	•
MI	2	L	Ŀ	L	L	А	N	ы	u	ı	J	3

Opponent T/O	2ndCh	Paint	FastB	Bench	Ties	Leads	WL	Score Leads overcome
SHSU 15	5	28	14	13	1	1	W	65-54 trailed by 13/2Q-07:26
Samford 18	5	30	3	23	0	0	W	84-63
Nebraska 12	14	32	10	11	3	1	L	69-80 lost 2 4th-0:6:21
ORU 15	6	32	18	16	1	1	W	77-66 trailed by 6 1st-04:58
UTEP 22	18	18	14	16	0	0	L	61-64
NM State 17	16	34	13	15	2	4	W	69-60 trailed by 7 1st-01:06
ACU 28	9	20	0	25	0	1	W	79-65 trailed by 11st-09:21
Kansas 10	8	28	6	6	1	1	L	60-71 lost 2 1st-08:40
Charlotte 15	17	32	8	6	1	8	W	73-72 trailed by 9 3rd-9:40
Tulsa 7	13	30	6	12	0	1	W	67-41 trailed by 2 1st-09:14
UTA 23	13	26	17	42	3	2	W	91-57 trailed by 6 1st-4:54
Arizona St. 3	8	22	6	12	0	0	L	43-89 lost 2 1st-09:43
Grambling 18	11	22	3	33	0	0	W	79-62
Ole Miss 13	10	26	10	23	0	1	W	73-72 trailed by 1 2nd-04:33
#5/3 MSU 3	4	20	11	16	1	1	L	69-111 lost 5 1st-08:28
Alabama 7	7	26	6	13	3	3	L	76-83 lost 7 3rd-02:23
Totals 226	164	426	145	282	16	25		
Ave/Game 14.1	10.2	26.6	9.1	17.6	10	1.6		
Opponent 230	165	532	84	339	19	25		
Ave/Game 14.4	10.3	33.2	52	21.2	1.2	1.6		

GAME BY GAME LEADERS

Feb. 22 Texas A&M Feb. 25 Vanderbilt

Date	Opponent	Points	Rebounds	Assists	Steals	Blocks
Nov. 10	SHSU	Monk (18)	Cosper (10)	2 Players (4)	Monk (4)	Mason (3)
Nov. 12	Samford	Monk (21)	2 Players (9)	2 Players (6)	3 Players (3)	Williams (4)
Nov. 16	Nebraska	Monk (22)	2 Players (11)	Monk (6)	Mason (4)	4 Players (2)
Nov. 20	ORU	Monk (24)	Cosper (10)	Monk (4)	Cosper (2)	2 Players (1)
Nov. 24	UTEP	Cosper (22)	Cosper (5)	Monk (5)	Cosper (4)	Weaver (4)
Nov. 25	NMSU	Monk (22)	2 Players (11)	Cosper (4)	Monk (4)	2 Players (1)
No. 29	A. Christian	2 Players (15)	Williams (8)	Mason (8)	Williams (3)	2 Players (1)
Dec. 3	Kansas	Monk (22)	Williams (16)	Monk (5)	Mason (2)	Williams (2)
Dec. 7	Charlotte	Cosper (25)	Cosper (14)	Mason (4)	Williams (4)	Williams (3)
No. 10	Tulsa	Monk (14)	Cosper (11)	Mason (6)	2 Players (1)	2 Players (2)
No. 17	UTA	RNB (22)	Williams (8)	Mason (7)	2 Players (3)	2 Players (1)
Dec. 21	Az State	Monk (12)	3 Players (4)	Monk (2)	Monk (1)	4 Players (1)
Dec. 28	Grambling	Cosper (16)	Williams (16)	Monk (10)	Monk (3)	Monk (1)
Dec. 31	Ole Miss	Cosper (18)	Cosper (11)	2 Players (4)	Cosper (4)	Williams (4)
Jan. 4	Miss State	Mason (15)	Cosper (7)	2 Players (4)	Monk (2)	3 Players (1)
Jan. 7	Alabama	Cosper (24)	Cosper (13)	Cosper (4)	Mason (3)	Mason (2)
Jan. 11	Georgia					
Jan. 14	Auburn					
Jan. 18	Florida					
Jan. 21	Missouri					
Jan. 25	S Carolina					
Jan. 29	Kentucky					
Feb. 4	Alabama					
Feb. 8	Tennessee					
Feb. 11	Missouri					
Feb. 15	Kentucky					
Feb. 18	LSU					

SPECIALTY STATS

Opponent	Paint	OFF TO	2ND CHANCE	FAST BREAK	BENCH
SHSU	28	15	5	14	13
Samford	30	18	5	3	23
Nebraska	32	12	14	10	11
ORU	32	15	6	18	16
UTEP	18	22	18	14	16
NMSU	34	17	16	13	15
Ab. Christian	20	28	9	0	25
Kansas	28	10	8	6	6
Charlotte	32	15	17	8	6
Tulsa	30	7	13	6	12
UTA	26	23	13	17	42
Arizona State	22	3	8	6	12
Grambling State	22	18	11	3	33
Ole Miss	26	13	10	10	23
Miss State	20	3	4	11	16
Alabama	26	7	7	6	13

Auburn
Florida
Missouri
S. Carolina
Kentucky
Alabama
Tennessee
Missouri
Kentucky
LSU
Texas A&M
Vanderbilt

<u>Georgia</u>

COMPARISON



@RazorbackWBB STATISTICS

Arkansas Team Game-by-Game Comparison (as of Jan 07, 2018) **All games**



Opponent	1st	2nd	Score	Mar	Total FG	FG Pct	3-Pointers	3FG Pct	Free Throws	FT Pct	Rebou	ınds	Assist	T/Over	Block	Steal	Fouls
SHSU	23/28	42/26	65-54	+11	25-67/20-63	.373/.317	9-33/7-27	.273/.259	6-11/7-11	.545/.636	39/51	(12)	15/10	9/15	7/5	8/3	12/14
SAMFORD	42/33	42/30	84-63	+21	29-59/23-59	.492/.390	10-27/6-22	.370/.273	16-22/11-14	.727/.786	35/34	+1	17/17	6/13	4/1	7/3	15/23
Nebraska	30/41	39/39	69-80	(11)	27-77/28-72	.351/.389	8-32/7-21	.250/.333	7-10/17-25	.700/.680	45/55	(10)	10/17	15/16	8/6	12/7	23/12
Oral Roberts	40/36	37/30	77-66	+11	29-70/22-58	.414/.379	6-23/7-22	.261/.318	13-18/15-19	.722/.789	41/41	-	8/12	4/14	2/0	5/2	18/20
UTEP	20/38	41/26	61-64	(3)	21-70/27-53	.300/.509	11-41/5-13	.268/.385	8-14/5-7	.571/.714	27/51	(24)	13/19	4/23	4/0	14/1	15/13
NM State	23/25	46/35	69-60	+9	25-70/23-67	.357/.343	6-26/4-18	.231/.222	13-24/10-14	.542/.714	55/41	+14	10/9	18/18	3/2	12/10	15/21
ACU	34/24	45/41	79-65	+14	25-68/24-69	.368/.348	10-25/11-34	.400/.324	19-27/6-11	.704/.545	44/43	+1	13/17	12/20	4/6	13/8	13/21
Kansas	22/30	38/41	60-71	(11)	22-69/25-62	.319/.403	5-27/3-15	.185/.200	11-15/18-25	.733/.720	40/50	(10)	7/9	13/15	6/5	3/8	24/17
CHARLOTTE	30/37	43/35	73-72	+1	26-75/27-74	.347/.365	9-31/5-13	.290/.385	12-24/13-20	.500/.650	45/58	(13)	11/15	10/17	5/3	10/7	19/20
TULSA	35/24	32/17	67-41	+26	25-67/16-69	.373/.232	6-29/2-16	.207/.125	11-19/7-10	.579/.700	61/39	+22	13/5	9/7	7/3	2/4	10/16
UT-ARLINGTON	37/24	54/33	91-57	+34	30-65/22-54	.462/.407	12-28/3-15	.429/.200	19-21/10-16	.905/.625	40/27	+13	19/10	14/22	2/2	11/6	21/21
Arizona State	14/52	29/37	43-89	(46)	17-57/37-73	.298/.507	4-18/12-20	.222/.600	5-6/3-6	.833/.500	35/41	(6)	7/27	23/8	4/4	1/11	12/13
GRAMBLING	40/23	39/39	79-62	+17	25-66/25-66	.379/.379	11-24/7-27	.458/.259	18-27/5-9	.667/.556	48/35	+13	18/12	13/14	1/6	6/6	11/21
OLE MISS	37/32	36/40	73-72	+1	26-61/23-55	.426/.418	8-21/7-18	.381/.389	13-20/19-26	.650/.731	38/34	+4	11/14	15/17	7/4	7/6	18/17
#5/3 Mississippi State	39/49	30/62	69-111	(42)	28-62/44-76	.452/.579	6-18/10-20	.333/.500	7-12/13-14	.583/.929	29/40	(11)	12/25	16/4	3/2	3/7	17/15
ALABAMA	29/32	47/51	76-83	(7)	26-70/26-65	.371/.400	6-21/6-18	.286/.333	18-21/25-36	.857/.694	43/44	(1)	9/12	17/14	5/7	8/9	26/19

Note: Game totals are displayed in the format TEAM/OPPONENT for each category



@RazorbackWBB STATISTICS Arkansas Points-Rebounds-Assists (as of Jan 07, 2018) All games

				01	03	04	10	13	14	20	21	22	24	30
Opponent	Date	Score		NORTHCROS	MONK,MALIC		WILLIAMS,K	SPANGLER,	MASON,JAIL	STOUT,SYDN	COSPER,DE		THOMAS,TA	WEAVER,MA M
SHSU	11/10/17	65-54	W	3-2-2	18-2-4	5-1-0	7-2-1	0-0-0	8-5-4	1-1-0	17-12-2	2-3-2	4-4-0	0-0-0
SAM	11/12/17	84-63	W	0-1-6	21-9-6	9-0-1	10-5-0	0-1-0	12-1-2	1-1-0	18-5-2	0-0-0	13-9-0	0-0-0
at NEB	11/16/17	69-80	L	3-4-0	22-3-6	3-3-0	6-11-1	DNP	8-5-2	DNP	21-4-0	1-0-0	5-11-1	DNP
at ORU	11/20/17	77-66	W	8-1-1	24-3-4	6-2-0	8-5-0	DNP	6-2-1	DNP	21-10-1	2-4-1	2-9-0	DNP
at UTEPW	11/24/17	61-64	L	7-2-3	10-2-5	6-2-0	1-1-0	0-0-0	8-4-2	0-0-0	22-5-0	4-3-2	1-4-0	2-3-1
vs NMSU	11/25/17	69-60	W	7-2-0	22-7-2	5-6-0	11-11-0	DNP	3-6-2	DNP	17-11-4	1-3-2	3-7-0	DNP
ACU	11/29/17	79-65	W	15-3-1	15-2-1	3-2-0	12-8-0	0-0-0	13-7-8	0-1-0	11-3-1	3-6-2	7-7-0	0-1-0
at KU	12/03/17	60-71	L	2-2-1	21-7-5	4-2-0	6-16-0	0-0-0	10-2-1	DNP	17-3-0	0-2-0	0-0-0	0-0-0
CHA	12/07/17	73-72	W	3-3-1	15-4-3	3-2-0	9-12-0	DNP	12-4-4	DNP	25-14-2	6-3-1	0-0-0	0-2-0
TLS	12/10/17	67-41	W	1-9-1	14-4-3	7-6-0	13-7-2	0-1-0	11-5-6	0-1-0	11-11-0	6-7-1	4-7-0	0-1-0
UTA	12/17/17	91-57	W	22-4-3	20-1-6	10-5-2	2-8-0	3-1-0	15-4-7	4-2-0	8-1-1	6-3-0	0-4-0	1-5-0
at ASU	12/21/17	43-89	L	8-1-1	12-2-2	2-3-1	3-4-0	0-1-0	6-4-1	0-0-0	8-1-1	2-4-1	2-3-0	0-1-0
GRAMWBB	12/28/17	79-62	W	14-4-0	10-2-10	8-2-2	12-16-0	0-0-0	8-7-1	0-1-1	16-4-3	0-0-0	8-2-1	3-3-0
OM	12/31/17	73-72	W	9-3-0	12-2-4	8-4-0	5-9-1	DNP	13-2-4	DNP	18-11-1	2-1-1	6-3-0	DNP
at MS	01/04/18	69-111	L	8-1-1	8-3-4	0-2-0	13-2-0	4-1-0	15-3-4	0-0-0	13-7-3	4-3-0	4-6-0	0-0-0
UA	01/07/18	76-83	- 1	2-0-2	21-4-1	9-0-0	6-7-0	0-0-0	12-6-0	DNP	24-13-4	0-2-2	2-4-0	DNP

THE LAST TIME A RAZORBACK TEAM ...

OFFENSE	
Scored 110+	110, vs. Providence (11/16/98)
Scored 100+ points at home	101, Houston Baptist, 12-28-16
Scored 100+ points on the road	108, Baylor (3-6-91; SWC Tourn., Dallas, Texas)
Scored 90-99 points	91 vs. UTA, 12-17-17
Scored 90+ points at home	101, Houston Baptist, 12-28-16
Scored 90+ points on the road	91, (91-80 Win in 30T, 2-10-13, at Alabama)

Scored 80-89 points----84, Samford (11-12-17) Scored 80-89 points at home -------86, Mississippi Valley State (12-28-15) Scored 80-89 points on the road------88, Southeast Missouri (NM) (11-29-13)

Scored 70-79 points --77, Alabama, 1-7-18 Scored 70-79 points at home-------73, Ole Miss, 12-31-17 Scored 70-79 points on the road -------77 at Ole Miss, 1-31-13

Scored 60-69 points----69 at #5/3 Mississippi State (1-4-18) -----56 at Missouri, 2-12-17 Was held to 50-59 ---Was held to 49-40---43 at Arizona State, 12-21-17

Was held to 39-20 -32, at No. 2 South Carolina (1-3-16) Was held to 20 or less-------N/A Made 30-39 field goals----30 vs. UTA, 12-17-17

Made 20-29 field goals -----26, Alabama, 1-7-18 Made 10-19 field goals --17 at Arizona State, 12-21-17 Made 10 three-point field goals----------11, Grambling State, 12-28-17

Did not make a three point basket (began in 1986)-------0-10, at Mississippi State (L 44-47), 2-3-13 -38 at Florida (38-54); (2-22-04) Made 30 free throws Made 15+ Free Throws -----18, Grambling State, 12-28-17

Shot 40-49 or better from the field ------45.2 (28-62) at #5/3 Mississippi State (1-4-18) -52.1 (38-73), Houston Baptist, 12-28-16 Shot 50-59 or better from the field ---

Shot 60 percent or better from the field--------.600 (36-60) vs. Ole Miss (W, 93-52; 3-3-13) Held to less than 40 percent from the field ---37.1% (26-70), Alabama, 1-7-18

Held to less than 30 percent from the field --29.8 (17-57) at Arizona State, 12-21-17 Held to less than 20 percent from the field -.182 (10-55) vs. No. 6/7 Tennessee (1-8-12; L, 38-69) Allowed opponent to shoot over 50% from the field --------57.9% (44-76) at #5/3 Mississippi State (1-4-18)

Held opponent to less than 40% from the field----37.9% (25-66), Grambling State, 12-28-17 -23.2% (16-69), Tulsa, 12-10-17 Held opponent to less than 30% from the field--

Held opponent to less than 20% from the field in a half:----.136 (3-22), First Half, Binghamton, 11-30-13 -.200 (5-25), First Half, MVSU, 12-28-13 -.200 (5-25), First Half, Grambling State, 12-29-14

Had 20 or more assists in a game ------27, Houston Baptist, 12-28-16

DEFENSE

Allowed 100 points------111 at #5/3 Mississippi State (1-4-18) Allowed 80+ points ----83, Alabama, 1-7-18 Allowed 70-79 points --72, Ole Miss, 12-31-17 Allowed 69-60 points--------62, Grambling State, 12-28-17 Held opponent to 59-50 points -------57 vs. UTA, 12-17-17 Held opponent to 40-49 points ----41, Tulsa, 12-10-17 Held opponent to 39-30 --36, Northwestern State, 12-18-16 -45, SHSU (11-8-13, W 81-45); Held opponent under 45 points three cons. games -----33 ORU (11-13-13, W 91-33); 45, Furman (11-16-13, W, 74-45) Held an SEC opponent under 50 points in 3 cons. games-----47, Auburn (1-29-15, W, 52-47); 42, -Alabama (2-1-15, W, 53-42); -#24/21 Georgia (2-9-15, W, 54-48) -23, Binghamton, 11-30-13 Held opponent to 29 points or less----Held an opponent under 15 points in a half ------13, Northwestern State, 12-18-16 Held opponent under 15 field goals------14. Houston Baptist, 12-28-16 Held opponent under 15% from three-point distance -------.12.5% (2-16), Tulsa, 12-10-17 Had 70+ rebounds---74, Mississippi Valley State (11-24-89) Had 60-69 rebounds---61, Tulsa, 12-10-17

Had 50-59 rebounds---55, vs. NMSU, 11-25-17 Had five or more blocked shots in a game ----7, Ole Miss, 12-31-17 Had 20 or more steals in a game---------20, ORU (11-13-13) Had 15 or more steals in a game ---16, at Florida, 2-9-17 Had 20 or more turnovers in a game ------23 at Arizona State, 12-21-17

Forced 20-25 or more Turnovers in a game------22 vs. UTA, 12-17-17

OTHER

Won an overtime game	91-80 Win in 30T, 2-10-13, at Alabama
Lost an overtime game	Florida (71-66), 1-28-16
Won a double overtime game	73-72, vs. Florida (1-29-12)
Lost a double overtime game	N/A
Won a triple overtime game	91-80 Win in 30T, 2-10-13, at Alabama
Played consecutive overtime games	1-24-16 at Auburn (lost); 1-28-16 vs Florida (lost)
Won a regular season tournament	Nugget Classic (Reno, Nev., Nov. 25-26, 2016)
Defeated a ranked team	67-61, No. 13 Texas A&M, 1-7-16; 64-59, No. 13 Tenn., 1-14-16
	64-52, No. 24 Missouri, 1-17-16
Defeated a ranked team on the road	57-53, at #19/18 LSU, 2-23-14; 77-76,
	#17/16 Iowa (Las Vegas), 12-18-14
All-time SEC win streak	8 games (1-15-12: Auburn through 2-15-12: at Auburn)
All-time SEC home win streak	5 games (1-15-12: Auburn through 2-9-12: S. Carolina)

THE LAST TIME A RAZORBACK PLAYER ...

Scored 20-24 points	
Scored 20-24 points	24, vevili COSPEI, Aldudilld, I-7-18
Scored 25-29 points	ZE, Malica MUTIK, AldDattid, 1-1-10
Scored 30+ points	24 Jacobs Jackson Houston Pontist 12 20 14
Scorea 30+ points	34, Jessica Jackson, Housion Baptist, 12-28-16
Scored 20+ points seven times in a season	Jessica Jackson, 2013-14 (22 vs. MTSU, 22 at Missouri,
	23 at Fla., 24 at Georgia, 31 vs. Ole Miss, 23 at Kentucky,
C	Z5 dT L5U)
Scored 20+ points eight times in a season	Jessica Jackson, 2015-16 (20 vs. 5450; 24 at 5050; 29 vs. Tulsa, 22 vs. La; 22 vs. No. 5 Texas; 20 at No. 5 MSU
	29 VS. TUISA, ZZ VS. LA, ZZ VS. NO. 5 TEXAS, ZU AL NO. 5 MSU
D. I. (Z5 VS. #13 1ennessee; Z5, VS. Aladama; ZU)
Double figures in 15 consecutive games (Season)	
Scored 23+ points in three consecutive games	Jessica Jackson (24 at Georgia I-16-14,
	31 vs. Ule Miss 1-19-14, 23 at Kentucky 1-26-14)
Three players scored double figures in 1 game	
Four players scored double figures in 1 game	
Four players scored doubles figures for 4 cons. games	
Five players scored double figures in 1 game	Abilene Christian (11-29-17)
	(Monk, Cosper, Mason, Williams, Northcross-Baker)
Made 10+ field goals in a game	10, Jessica Jackson, Kentucky, 2-16-17
Attempted 15-19 field goals in a game	Monk (1/), Cosper (16), Mason (15), Alabama, 1-/-18
Attempted 20+ field goals in a game	23, Devin Cosper, Charlotte (12-6-17)
Attempted 10 free throws in a game	12, Malica Monk vs. UTA, 12-17-17
Made 5 or more three-pointers in a game	6, Raven Northcross-Baker vs. UTA, 12-17-17
Attempted 10+ three-pointers in a game	11, Devin Cosper at Kansas, 12-3-17
Had 10-14 rebounds	13, Devin Cosper, Alabama, 1-7-18
Had 15+ rebounds	
Had 10 offensive rebounds - Records go back to 05-06	
Had 10 defensive rebounds - Records go back to 05-06	
Had 10+ assists	10, Malica Monk, Grambling State, 12-28-17
Had 10+ assists in consecutive games	Jailyn Mason (11 vs. HBU, 12-28-16 and 10 at Ole Miss, 1-1-17
	Calli Berna (11 vs. No. 10/8 KY 2/7/13 and 11 at UA 2/10/13)
Had 5+ blocks in a game	(3x) 5, Jessica Jackson (vs. ORU, 11-13-13);
	(No. 25 Vanderbilt, 2-20-14); (at Tulsa, 12-14-14)
Had 10 or more blocks in a game	9, Robyn Irwin vs. SMSU, 12-19-88 (school record)
Had 5 or more steals in a game	5, Malica Monk vs. NMSU, 11-25-17
Had a double-double	Devin Cosper (18 pts/11 reb), Ole Miss, 12-31-17
Had a double-double in two straight games	2017-18: Devin Cosper (25/14) Charlotte and (11/11) Tulsa
Had two players record a double-double	Kiara Williams (12 pts/16 reb) &
	Malica Monk (10 pts/10 reb)., Grambling State, 12-28-17
	D
Had seven double-doubles in a season	Devin Cosper, 2017-18
Had seven double-doubles in a season	(SHSU, ORU, NMSU, Char., Tulsa, OM, AL)
Had seven double-doubles in a season	(SHSU, ORU, NMSU, Char., Tulsa, OM, AL)



MIKE NE	EIGHBORS YEAI	R-BY-YEAR				
Year	School	Overall	Pct.	Conf.	Pct.	Conf. Finish
2013-14	Washington	20-14	.588	10-8	.556	6/Pac-12
2014-15	Washington	23-10	.697	11-7	.611	5/Pac-12
2015-16	Washington	26-11	.703	11-7	.611	5/Pac-12
2016-17	Washington	29-6	.829	15-3	.833	T2/Pac-12
2017-18	Arkansas	10-6	.625	1-2	.333	TBA
Totals	5 Years	108-47	.697	48-27	.640	

BENTONVILLE HS (HC)	• 94
	95
	• 96
	• 97
CABOT HS (HC)	• 98
RKANSAS (DIR OF OPS)	• 99
	• 00
TULSA (ASST)	• 01
	• 02
	• 03
	• 04
COLORADO (ASST)	• 05 🙊
ARKANSAS (ASST)	• 06
XAVIER (ASST)	• 07 X
	• 08
	• 09
	• 10
WASHINGTON (ASST)	• 11 🍿
	• 12
WASHINGTON (HC)	• 13 🍿
	• 14
	• 15
	• 16
ARKANSAS (HC)	• 17

NEIGHBORS 3-1 IN BWA BEFORE THIS YEAR

As the head coach of Bentonville (Ark.) HS, Mike Neighbors went 3-0 in Bud Walton Arena in the high school play-offs. In 1997, his Tiger team defeated Bryant, Mount St. Mary's and Jonesboro to reach the state finals in Pine Bluff, Ark.

The lone loss occurred when Neighbors was an assistant coach at Tulsa. The 13th-ranked Razorbacks defeated Tulsa, 66-49, that season.

OPEN MIKE

Want to get to know Mike Neighbors in his own words? Check out the links below for stories about Mike, his hire and his dream job at Arkansas.

Mike's First 30 Days http://bit.ly/First30
Mike's Dream Job http://bit.ly/MNDreamJob
Mike's Press Conference http://bit.ly/PressConfVideo

FROM ROOKIE NOD TO NAISMITH NOMINEE

In four short years Mike Neighbors went from a Spalding Maggie Dixon Division I Rookie Coach of the Year nominee in 2014, to a Naismith Women's College Coach of the Year national semifinalist in 2017.

Neighbors guided UW to an historic campaign in 2016-17 leading the Huskies to 27 wins, it's second most in program history, and he was just one shy of the all-time a school record set in 1990 (28).

Picked to place third in the Pac-12 in the preseason poll, UW tied for second in the league with a 15-3 record, it's best conference finish since 2003. The Huskies' 15 conference wins tied for third most in program history. Washington, who entered conference play with the program-best 12 non-conference wins, clinched its first-ever bye in the first round of the Pac-12 Tournament. Washington put together an 11-game win streak and a six-game win streak in Pac-12 play in 2016-17.

COACHES COACHING AT ALMA MATER

Mike Neighbors Arkansas, 1993 Holly Warlick Tennessee, 1981

A couple of other coaches have SEC ties. Joni Taylor is the head coach at Georgia and a 2002 graduate of Alabama. Matthew Mitchell is a 1995 graduate of Mississippi State and is the head coach at Kentucky. Nikki Fargas graduated from Tennessee in 1994 and is the head coach at LSU. Vic Schaefer is the head coach at Mississippi State and a 1984 graduate of Texas A&M.



NEIGHBORS BY THE NUMBERS

TOP 10 MOVIES

- A Few Good Men
- The Hunt For Red October 2.
- 3. The Silence Of The Lambs
- 4. Hoosiers
- 5. Pretty Woman
- Moneyball 6.
- 7. Top Gun
- 8. JFK
- 9. The Lion King
- 10. Purple Rain

See the entire list here: http://www.imdb.com/list/ Is004320428/

He has 160 movies that are classified as 'thriller". "Romance" is next with 152 followed by 69 "sport", 58 "mystery", and 32 "sci-fi".

TOP 10 SONGS

- 1. Sweet Child O' Mine (Guns N' Roses)
- 2. You Shook Me All Night Long (AC/DC)
- Man In The Mirror (Michael Jackson)
- 4. Amarillo By Morning (George Strait)
- Jessie's Girl (Rick Springfield)
- 6. Hysteria (Def Leppard)
- Fishin' In The Dark (Nitty Gritty Dirt Band)
- 8. The Ballard of Curtis Loew (Lynyrd Skynyrd)
- 9. Wanted Dead Or Alive (Bon Jovi)
- 10. Let's Go Crazy (Prince)

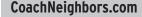
TOP 10 TV SHOWS

- West Wing (first three seasons) 1.
- 2. The Wire
- 3. Breaking Bad
- 4. Seinfeld
- 5. The Newsroom
- 6. Prison Break
- 7. Arrested Development
- 8. Game of Thrones
- 9. The Sopranos
- 10. The Goldbergs

See the entire list here: http://www.imdb.com/list/ Is009377912/

Neighbors has 16 comedies, 15 dramas and seven crime shows on the list.

Sign up for Mike Neighbors' newsletter and listen to his podcasts at





MIKE NEIGHBORS DEVELOPS PLAYERS FOR THE NEXT LEVEL

Mike Neighbors has worked with 11 WNBA Draft

YEAR	UNIVERSITY	PLAYER	ROUND	OVERA	LL TEAM NOTE
2017	Washington	Kelsey Plum	1	1	San Antonio Spurs!@
	Washington	Chantel Osahor	2	21	Chicago Sky!@
2016	Washington	Talia Walton	3	29	Los Angeles Sparks!@
2011	Xavier	Amber Harris	1	4	Minnesota Lynx #
	Xavier	Ta'Shia Phillips	1	8	Atlanta Dream #
	TAMU/UAFS	Tanisha Smith	2	22	Seattle Storm #
	Colorado	Brittany Spears	2	19	Phoenix Mercury *
2009	Arkansas	Shameka Christor	n 1	5	New York Liberty #
2008	Arkansas	Lauren Ervin	3	37	Connecticut Sun #
2006	Tulsa	Megan Moody	-	-	Houston Comets
					Free Agent #
2003	Tulsa	Allison Curtin	1	12	Houston Comets!#
					Traded to Detroit Shock
	Arkansas	Dana Cherry	2	23	Charlotte Sting

- *-Recruited but did not coach
- !-At the school when player was drafted
- @-Worked with player as a head coach
- #-Worked with player as an assistant coach S-Worked with player as other (GA, etc)

FAST RISE TO ELITE RANKS

Mike Neighbors had a meteoric rise to the top as a head coach at Washington. In four seasons, he amassed 96 wins, had three NCAA Tournament appearances and reached the Final Four. Those accomplishments put him in some rare air.

FIRST FOUR YEARS AS A POWER FIVE HEAD COACH

			NCAA	NCAA
Coach	School	Wins	Apps.	. Best
Holly Warlick	Tennessee	108	4	Sweet 16
Mike Neighbors	Washington	98	3 1	Final Four
Jeff Walz	Louisville	96	3	1 Final Four
Nikki Fargas	UCLA	95	3	2nd Rnd
Vic Schaefer	Mississippi State	90	2	Sweet 16
Karen Aston	Texas	89	3	1 Elite 8
Matthew Mitchell	Kentucky	86	2	1 Elite 8
Kevin McGuff	Xavier	80	1	1 Elite 8
Dawn Staley	South Carolina	77	1	-
Brenda Frese	Minn./Maryland	72	2	-

BUILDING A FAN BASE

Mike Neighbors saw a 62.9% increase in attendance in his four seasons at Washington. Look for fan engagement to be a big part of future Razorback programs as well.

COACHING TREE

Coach	w/Nabes	Now
Fred Castro	'14, '15, '16	HC Eastern Michigan
Adia Barnes	'14, '15	HC Arizona
Adam Call	'14	AC Eastern Michigan
Morgan Valley	'16	AC Arizona
Todd Schaefer	'16	AC Arkansas
Jasmine Lister	'16	AC DePaul



WANT TO ASK SOME GOOD QUESTIONS?

- 1. He has had two heart attacks
- 2. He keeps a lot of lists
- 3. His lowest moment was he eureka moment
- 4. He plays guitar and has a band
- 5. He reads really fast
- 6. He is an analytics nerd
- 7. He is a bar-game prodigy



1

RAVEN NORTHCROSS-BAKER Junior | 5-7 | Guard | Malvern, Arkansas Chipola JC | Malvern HS

CAREER H	IIGH	S	
Points	22	UTA	12-17-17
FG Made	8	UTA	12-17-17
FG Att.	12	UTEP	11-24-17
3P Made	6	UTA	12-17-17
3P Att.	8	UTA	12-17-17
FT Made	7	ACU	11-29-17
FT Att.	8	ACU	11-29-17
Off. Rebounds	3	Grambling	12-18-17
Def. Rebounds	7	Tulsa	12-10-17
Rebounds	9	Tulsa	12-10-17
Assists	6	Samford	11-12-17
Blocks	1	Tulsa	12-10-17
Steals	3	UTA	12-17-17
Minutes	28	Ole Miss	12-31-17

SEASON H	IIGH	S	
Points	22	UTA	12-17-17
FG Made	8	UTA	12-17-17
FG Att.	12	UTEP	11-24-17
3P Made	6	UTA	12-17-17
3P Att.	8	UTA	12-17-17
FT Made	7	ACU	11-29-17
FT Att.	8	ACU	11-29-17
Off. Rebounds	3	Grambling	12-18-17
Def. Rebounds	7	Tulsa	12-10-17
Rebounds	9	Tulsa	12-10-17
Assists	6	Samford	11-12-17
Blocks	1	Tulsa	12-10-17
Steals	3	UTA	12-17-17
Minutes	28	Ole Miss	12-31-17
*Most Recent			

2017-18 GAME-BY-GAME STATS

				Total		3-Point	ers	Free th	e throws		Rebounds									
Opponent	Date	gs	min	fg-fga	pct	3fg-fga	pct	ft-fta	pct	off	def	tot	avg	pf	а	t/o	blk	stl	pts	avg
SHSU	11/10/17		20	1-8	.125	1-6	.167	0-0	.000	2	0	2	2.0	3	2	1	0	0	3	3.0
SAMFORD	11/12/17		22	0-2	.000	0-2	.000	0-0	.000	0	1	1	1.5	1	6	1	0	0	0	1.5
at Nebraska	11/16/17		18	1-4	.250	1-3	.333	0-0	.000	1	3	4	2.3	1	0	1	0	2	3	2.0
at Oral Roberts	11/20/17		22	3-6	.500	1-4	.250	1-2	.500	0	1	1	2.0	3	1	0	0	0	8	3.5
at UTEP	11/24/17		16	3-12	.250	0-6	.000	1-1	1.000	2	0	2	2.0	1	3	0	0	0	7	4.2
vs NM State	11/25/17		18	2-7	.286	1-4	.250	2-4	.500	1	1	2	2.0	4	0	2	0	2	7	4.7
ACU	11/29/17		22	3-6	.500	2-4	.500	7-8	.875	1	2	3	2.1	2	1	0	0	1	15	6.1
at Kansas	12/03/17		14	1-6	.167	0-4	.000	0-0	.000	0	2	2	2.1	4	1	0	0	0	2	5.6
CHARLOTTE	12/07/17		11	1-2	.500	1-2	.500	0-0	.000	0	3	3	2.2	0	1	1	0	0	3	5.3
TULSA	12/10/17		23	0-4	.000	0-3	.000	1-4	.250	2	7	9	2.9	1	1	2	1	0	1	4.9
UT-ARLINGTON	12/17/17		27	8-11	.727	6-8	.750	0-0	.000	2	2	4	3.0	0	3	0	0	3	22	6.5
at Arizona State	12/21/17		19	3-8	.375	2-6	.333	0-0	.000	1	0	1	2.8	0	1	4	0	0	8	6.6
GRAMBLING	12/28/17		21	4-9	.444	3-7	.429	3-4	.750	3	1	4	2.9	0	0	2	0	0	14	7.2
OLE MISS	12/31/17		28	3-5	.600	1-2	.500	2-2	1.000	2	1	3	2.9	0	0	1	0	0	9	7.3
at #5/3 Mississippi State	01/04/18		19	3-9	.333	2-6	.333	0-0	.000	0	1	1	2.8	2	1	1	0	1	8	7.3
ALABAMA	01/07/18		27	1-5	.200	0-3	.000	0-0	.000	0	0	0	2.6	1	2	0	1	1	2	7.0
Totals		0	327	37-104	.356	21-70	.300	17-25	.680	17	25	42	2.6	23	23	16	2	10	112	7.0

Games played: 16 Minutes/game: 20.4 Points/game: 7.0 FG Pct: 35.6 3FG Pct: 30.0 FT Pct: 68.0 Rebounds/game: 2.6 Assists/game: 1.4 Turnovers/game: 1.0 Assist/turnover ratio: 1.4 Steals/game: 0.6 Blocks/game: 0.1

NOTES

- » 17 points in exhibition including 12 points in the first quarter.
- » Went 7-for-8 from line versus ACU.
- » Had her first 20+ point game as a Razorback with 22 points against UTA.
- » Season/career-best six 3-pointers versus UTA.
- » Assuming role of "Sixth Woman" and has been among the first off the bench in eight games.
- » University of Arkansas Athletic Department Academic Honor Roll: Fall, 2017

					Total		;	3-Poin	t		F-Thro	N		Rebo	unds									
Year	GP-GS	Min	Avg	FG	FGA	Pct	FG	FGA	Pct	FT	FTA	Pct	Off	Def	Tot	Avg	PF	F0	Ast	TO	Blk	Stl	Pts	Avg
2015-16*	26-14	69	2.7	97	229	.424	58	149	.389	21	33	.636	47	39	86	3.3	6	-	46	32	-	58	273	10.5
2016-17*	33-33	210	6.4	171	433	.395	77	247	.312	54	83	.651	74	77	151	4.6	9	-	77	44	3	56	473	14.3
Totals*	59-47	279	4.7	268	662	.405	135	396	.341	75	116	.647	121	116	237	4.0	15	-	123	76	3	114	746	12.6
*At Chipo	la Junior (College																						
2017-18#	16-0	327	20.4	37	104	.356	21	70	.300	17	25	.680	17	25	42	2.6	23	0	23	16	2	10	112	7.0
TOTAL#	16-0	327	20.4	37	104	.356	21	70	.300	17	25	.680	17	25	42	2.6	23	0	23	16	2	10	112	
7.0#Arkar	nsas																							



MALICA MONK Junior | 5-5 | Guard | NLR, Arkansas N. Little Rock HS

CAREER H	IIGHS		
Points	24	ORU	11-20-17
FG Made	9	NMSU	11-15-17*
FG Att.	19	Nebraska	11-16-17
3P Made	2	Tulsa	12-10-17*
3P Att.	6	Charlotte	12-6-17
FT Made	12	UTA	12-17-17
FT Att.	12	UTA	12-17-17
Off. Rebounds	3	NMSU	11-15-17*
Def. Rebounds	8	Samford	11-12-17
Rebounds	9	Samford	11-12-17
Assists	10	Grambling	12-18-17
Blocks	3	LSU	1-8-17
Steals	6	Kentucky	2-16-17*
Minutes	39	Ole Miss	12-31-17

SEASON H	IIGHS	;	
Points	24	ORU	11-20-17
FG Made	9	NMSU	11-25-17*
FG Att.	20	at Kansas	12-3-17
3P Made	2	Tulsa	12-10-17*
3P Att.	6	Charlotte	12-6-17
FT Made	12	UTA	12-17-17
FT Att.	12	UTA	12-17-17
Off. Rebounds	3	Alabama	1-7-18*
Def. Rebounds	8	Samford	11-12-17
Rebounds	9	Samford	11-12-17
Assists	10	Grambling	12-18-17
Blocks	1	NMSU	11-25-17
Steals	4	NMSU	11-15-17*
Minutes	39	Ole Miss	12-31-17
*Most Recent			

2017-18 GAME-BY-GAME STATS

				Total		3-Point	ers	Free th	rows		Rebou	nds								
Opponent	Date	gs	min	fg-fga	pct	3fg-fga	pct	ft-fta	pct	off	def	tot	avg	pf	а	t/o	blk	stl	pts	avg
SHSU	11/10/17	*	33	7-13	.538	1-4	.250	3-4	.750	0	2	2	2.0	2	4	1	0	4	18	18.0
SAMFORD	11/12/17	*	37	6-14	.429	2-3	.667	7-7	1.000	1	8	9	5.5	2	6	1	0	2	21	19.5
at Nebraska	11/16/17	*	37	9-19	.474	1-4	.250	3-3	1.000	0	3	3	4.7	5	6	2	0	3	22	20.3
at Oral Roberts	11/20/17	*	32	9-16	.563	1-3	.333	5-6	.833	0	3	3	4.3	1	4	1	0	1	24	21.3
at UTEP	11/24/17	*	36	3-15	.200	1-6	.167	3-3	1.000	0	2	2	3.8	2	5	1	0	3	10	19.0
vs NM State	11/25/17	*	38	9-17	.529	1-4	.250	3-7	.429	3	4	7	4.3	0	2	5	1	4	22	19.5
ACU	11/29/17	*	29	5-14	.357	1-2	.500	4-6	.667	0	2	2	4.0	2	1	2	0	1	15	18.9
at Kansas	12/03/17	*	32	8-20	.400	1-3	.333	4-4	1.000	3	4	7	4.4	4	5	3	0	0	21	19.1
CHARLOTTE	12/07/17	*	38	6-18	.333	2-6	.333	1-2	.500	1	3	4	4.3	4	3	1	0	3	15	18.7
TULSA	12/10/17	*	25	4-10	.400	2-4	.500	4-4	1.000	1	3	4	4.3	2	3	3	0	1	14	18.2
UT-ARLINGTON	12/17/17	*	31	4-11	.364	0-2	.000	12-12	1.000	0	1	1	4.0	1	6	3	0	1	20	18.4
at Arizona State	12/21/17	*	30	5-19	.263	0-4	.000	2-2	1.000	0	2	2	3.8	1	2	2	0	1	12	17.8
GRAMBLING	12/28/17	*	35	2-7	.286	0-1	.000	6-8	.750	1	1	2	3.7	1	10	6	1	3	10	17.2
OLE MISS	12/31/17	*	39	4-13	.308	0-3	.000	4-8	.500	1	1	2	3.6	1	4	3	0	1	12	16.9
at #5/3 Mississippi State	01/04/18	*	29	3-16	.188	0-1	.000	2-4	.500	0	3	3	3.5	3	4	1	1	2	8	16.3
ALABAMA	01/07/18	*	33	8-17	.471	1-2	.500	4-7	.571	3	1	4	3.6	4	1	6	0	0	21	16.6
Totals		16	534	92-239	.385	14-52	.269	67-87	.770	14	43	57	3.6	35	66	41	3	30	265	16.6

Games played: 16 Minutes/game: 33.4 Points/game: 16.6 FG Pct: 38.5 3FG Pct: 26.9 FT Pct: 77.0 Rebounds/game: 3.6 Assists/game: 4.1 Turnovers/game: 2.6 Assist/turnover ratio: 1.6 Steals/game: 1.9 Blocks/game: 0.2

NOTES

- » University of Arkansas Athletic Department Academic Honor Roll: Fall, 2017
- » 14 points, seven assists and just one turnover in exhibition game
- $\!$ » Fourteen consecutive games with double figure scoring snapped at No. 5/3 Mississippi State.
- » Fifteen games in double figure scoring this season.
- » Seven games with 20+ points.
- » Named CollegeSportsMadness.com's SEC Player of the Week (11.13.17).
- » Improved career-best with 24 points in 32 minutes at ORU
- $\mbox{\ensuremath{\text{\textbf{y}}}}\mbox{\ensuremath{\text{Had}}}\mbox{\ensuremath{\text{13}}}\mbox{\ensuremath{\text{points}}}\mbox{\ensuremath{\text{in}}}\mbox{\ensuremath{\text{the}}}\mbox{\ensuremath{\text{fourth}}}\mbox{\ensuremath{\text{quarter}}}\mbox{\ensuremath{\text{at}}}\mbox{\ensuremath{\text{ORU}}}.$
- » Led team in scoring nine games.
- » Six games with 5+ assists this year. Had four all of last year.
- » Career-best 10 assists and her first career double-double with 10 points and 10 assists versus Grambling State.

					Total			3-Poin	t	I	F-Throv	V		Rebo	unds									
Year	GP-GS	Min	Avg	FG	FGA	Pct	FG	FGA	Pct	FT	FTA	Pct	Off	Def	Tot	Avg	PF	F0	Ast	TO	Blk	Stl	Pts	Avg
2015-16	27-5	461	17.1	48	136	.353	2	10	.200	12	19	.632	6	23	29	1.1	60	2	47	44	5	23	110	4.1
2016-17	27-27	842	31.2	96	230	.417	7	25	.280	48	71	.676	29	52	81	3.0	79	2	83	59	7	62	247	9.1
2017-18	16-16	534	33.4	92	239	.385	14	52	.269	67	87	.770	14	43	57	3.6	35	1	66	41	3	30	265	16.6
TOTAL	70-48	1837	26.2	236	605	.390	23	87	.264	127	177	.718	49	118	167	2.4	174	5	196	144	15	115	622	8.9



KEIRYN SWENSON Junior | 6-1 | Forward | Wichita, Kansas Maize HS

CAREER	HIGHS		
Points	23	vs. HBU	12-28-16
FGM	7	vs. Navy	11-26-16
FGA	13	at Ole Miss	1-1-17
3PM	4	at Ole Miss	1-1-17
3PA	9	at Ole Miss	1-1-17
FTM	8	vs. HBU	12-28-16
FTA	9	vs. HBU	12-28-16
OREB	5	at Alabama	1-15-17*
DREB	6	vs. NSU	12-18-15*
REB	9	at Alabama	1-15-17*
AST	2	Grambling	12-18-17*
BLK	2	vs. SHSU	11-10-17*
STL	2	UTEP	11-24-17*
MIN	37	at Ole Miss	1-1-17

SEASON H	IIGHS		
Points	10	UTA	12-17-17
FG Made	4	UTA	12-17-17
FG Att.	8	Ole Miss	12-31-17*
3P Made	3	Alabama	1-7-18*
3P Att.	6	Ole Miss	12-31-17*
FT Made	2	Grambling	12-18-17*
FT Att.	2	Grambling	12-18-17*
Off. Rebounds	3	Ole Miss	12-31-17
Def. Rebounds	4	UTA	12-17-17*
Rebounds	6	Tulsa	12-10-17*
Assists	2	Grambling	12-18-17*
Blocks	2	SHSU	11-10-17
Steals	2	UTEP	11-24-17
Minutes	24	Grambling	12-18-17
*Most Recent			

2017-18 GAME-BY-GAME STATS

				Total		3-Point	ers	Free th	rows		Rebou	nds								
Opponent	Date	gs	min	fg-fga	pct	3fg-fga	pct	ft-fta	pct	off	def	tot	avg	pf	а	t/o	blk	stl	pts	avg
SHSU	11/10/17		18	2-8	.250	1-4	.250	0-0	.000	0	1	1	1.0	1	0	0	2	0	5	5.0
SAMFORD	11/12/17		13	3-5	.600	3-4	.750	0-0	.000	0	0	0	0.5	3	1	0	0	0	9	7.0
at Nebraska	11/16/17		17	1-5	.200	1-5	.200	0-0	.000	1	2	3	1.3	2	0	0	0	0	3	5.7
at Oral Roberts	11/20/17		15	2-3	.667	1-2	.500	1-2	.500	0	2	2	1.5	2	0	1	0	1	6	5.8
at UTEP	11/24/17		16	2-7	.286	2-6	.333	0-2	.000	1	1	2	1.6	0	0	1	0	2	6	5.8
vs NM State	11/25/17		14	2-5	.400	1-4	.250	0-0	.000	2	4	6	2.3	1	0	4	0	0	5	5.7
ACU	11/29/17		17	1-3	.333	1-2	.500	0-0	.000	1	1	2	2.3	0	0	1	0	1	3	5.3
at Kansas	12/03/17		18	1-3	.333	1-3	.333	1-2	.500	0	2	2	2.3	1	0	1	1	0	4	5.1
CHARLOTTE	12/07/17		13	1-5	.200	1-4	.250	0-0	.000	0	2	2	2.2	2	0	0	0	0	3	4.9
TULSA	12/10/17		21	2-7	.286	1-5	.200	2-2	1.000	2	4	6	2.6	0	0	0	1	0	7	5.1
UT-ARLINGTON	12/17/17		17	4-8	.500	2-4	.500	0-0	.000	1	4	5	2.8	1	2	2	0	0	10	5.5
at Arizona State	12/21/17		15	1-3	.333	0-1	.000	0-0	.000	2	1	3	2.8	0	1	3	1	0	2	5.3
GRAMBLING	12/28/17		24	2-3	.667	2-3	.667	2-2	1.000	0	2	2	2.8	2	2	0	0	0	8	5.5
OLE MISS	12/31/17		12	3-8	.375	1-6	.167	1-1	1.000	3	1	4	2.9	1	0	2	1	0	8	5.6
at #5/3 Mississippi State	01/04/18		15	0-0	.000	0-0	.000	0-0	.000	1	1	2	2.8	1	0	1	0	0	0	5.3
ALABAMA	01/07/18		12	3-4	.750	3-4	.750	0-0	.000	0	0	0	2.6	3	0	0	1	0	9	5.5
Totals		0	257	30-77	.390	21-57	.368	7-11	.636	14	28	42	2.6	20	6	16	7	4	88	5.5

Games played: 16 Minutes/game: 16.1 Points/game: 5.5 FG Pct: 39.0 3FG Pct: 36.8 FT Pct: 63.6 Rebounds/game: 2.6 Assists/game: 0.4 Turnovers/game: 1.0 Assist/turnover ratio: 0.4 Steals/game: 0.3 Blocks/game: 0.4

NOTES

- » Saw a 206.4% increase in scoring between freshman and sophomore seasons (78 vs. 239 points).
- » SEC Winter Academic Honor Roll (2016-17).
- » SEC First-Year Academic Honor Roll (2015-16).
- » University of Arkansas Athletic Department Academic Champion (4.0): Fall, 2017
- » At least one 3-pointer in her first 11 games this year and in 14 of 16 games.
- » Season-best 10 points on 4-for-8 shooting against UTA.

								3-Poin	t		F-Throv	ı		Rebo	unds									
Year	GP-GS	Min	Avg	FG	FGA	Pct	FG	FGA	Pct	FT	FTA	Pct	Off	Def	Tot	Avg	PF	F0	Ast	TO	Blk	Stl	Pts	Avg
2015-16	29-1	373	12.9	27	84	.321	5	21	.238	19	27	.704	34	34	68	2.3	26	0	7	15	4	10	78	2.7
2016-17	30-11	709	23.6	89	179	.497	31	71	.437	30	39	.769	53	71	124	4.1	56	0	15	28	17	16	239	8.0
2017-18	16-0	257	16.1	30	77	.390	21	57	.368	7	11	.636	14	28	42	2.6	20	0	6	16	7	4	88	5.5
TOTAL	75-12	1339	17.9	146	340	.429	57	149	.383	56	77	.727	101	133	234	3.1	102	0	28	59	28	30	405	5.4



KIARA WILLIAMS Sophomore | 6-1 | Forward | LR, Arkansas Little Rock HS

CAREER	RHIGHS		
Points	13	#5 Miss St.	1-4-18*
FGM	6	Tulsa	12-10-17
FGA	11	NMSU	11-25-17
3PM	1	#5 Miss St.	1-4-18
3PA	1	#5 Miss St.	1-4-18
FTM	4	Grambling	12-18-17*
FTA	11	Charlotte	12-6-17
OREB	8	Grambling	12-18-17*
DREB	11	at Kansas	12-3-17
REB	16	Grambling	12-18-17*
AST	2	Tulsa	12-10-17*
BLK	4	Ole Miss	12-31-17*
STL	4	Charlotte	12-6-17
MIN	29	Charlotte	12-6-17

SEASON H	IIGHS		
Points	13	#5 Miss St.	1-4-18*
FG Made	6	Tulsa	12-10-17
FG Att.	11	NMSU	11-25-17
3P Made	1	#5 Miss St.	1-4-18
3P Att.	1	#5 Miss St.	1-4-18
FT Made	4	Grambling	12-18-17*
FT Att.	11	Charlotte	12-6-17
Off. Rebounds	8	Grambling	12-18-17*
Def. Rebounds	11	at Kansas	12-3-17
Rebounds	16	Grambling	12-18-17*
Assists	2	Tulsa	12-10-17
Blocks	4	Ole Miss	12-31-17*
Steals	4	Charlotte	12-6-17
Minutes	29	Charlotte	12-6-17
*Most Recent			

2017-18 GAME-BY-GAME STATS

				Tota	al	3-Poin	ters	Free th	rows		Rebou	nds	- 1							
Opponent	Date	gs	min	fg-fga	pct	3fg-fga	pct	ft-fta	pct	off	def	tot	avg	pf	а	t/o	blk	stl	pts	avg
SHSU	11/10/17	*	17	3-4	.750	0-0	.000	1-1	1.000	0	2	2	2.0	1	1	0	0	0	7	7.0
SAMFORD	11/12/17	*	19	5-7	.714	0-0	.000	0-0	.000	1	4	5	3.5	1	0	0	4	2	10	8.5
at Nebraska	11/16/17	*	20	3-6	.500	0-0	.000	0-0	.000	6	5	11	6.0	4	1	2	2	1	6	7.7
at Oral Roberts	11/20/17	*	17	3-7	.429	0-0	.000	2-2	1.000	3	2	5	5.8	4	0	1	0	1	8	7.8
at UTEP	11/24/17	*	8	0-2	.000	0-0	.000	1-2	.500	1	0	1	4.8	3	0	1	0	1	1	6.4
vs NM State	11/25/17	*	25	5-11	.455	0-0	.000	1-3	.333	4	7	11	5.8	2	0	3	0	2	11	7.2
ACU	11/29/17	*	20	4-6	.667	0-0	.000	4-5	.800	5	3	8	6.1	0	0	0	1	3	12	7.9
at Kansas	12/03/17	*	28	3-6	.500	0-0	.000	0-1	.000	5	11	16	7.4	3	0	4	2	0	6	7.6
CHARLOTTE	12/07/17	*	29	3-8	.375	0-0	.000	3-11	.273	8	4	12	7.9	3	0	0	3	4	9	7.8
TULSA	12/10/17	*	17	6-9	.667	0-0	.000	1-4	.250	4	3	7	7.8	2	2	0	2	0	13	8.3
UT-ARLINGTON	12/17/17		22	1-3	.333	0-0	.000	0-0	.000	3	5	8	7.8	4	0	0	1	2	2	7.7
at Arizona State	12/21/17	*	16	0-2	.000	0-0	.000	3-4	.750	0	4	4	7.5	1	0	1	1	0	3	7.3
GRAMBLING	12/28/17	*	22	4-10	.400	0-0	.000	4-8	.500	8	8	16	8.2	1	0	0	0	1	12	7.7
OLE MISS	12/31/17	*	23	1-5	.200	0-0	.000	3-4	.750	2	7	9	8.2	5	1	0	4	1	5	7.5
at #5/3 Mississippi State	01/04/18	*	20	5-5	1.000	1-1	1.000	2-2	1.000	0	2	2	7.8	1	0	3	1	0	13	7.9
ALABAMA	01/07/18	*	21	3-10	.300	0-0	.000	0-0	.000	1	6	7	7.8	1	0	2	0	2	6	7.8
Totals		15	324	49-101	.485	1-1	1.000	25-47	.532	51	73	124	7.8	36	5	17	21	20	124	7.8

Games played: 16 Minutes/game: 20.3 Points/game: 7.8 FG Pct: 48.5 3FG Pct: 100.0 FT Pct: 53.2

Rebounds/game: 7.8 Assists/game: 0.3 Turnovers/game: 1.1 Assist/turnover ratio: 0.3 Steals/game: 1.3 Blocks/game: 1.3

NOTES

- » Enjoys Marvel movies.
- » Career-best four blocks against Samford. Tied that against Ole Miss in the SEC opener.
- » Posted first double-figure rebound total with 11 boards on the road at Nebraska.
- » First career double-double with 11 points and 11 rebounds against New Mexico State.
- » Has scored in every game.
- » First time in her career to have double figures in the first half against ACU.
- » Career-best 16 rebounds, including 11 defensive rebounds, at Kansas.
- » Second career double-double with 12 points and tied her career-best with 16 rebounds versus Grambling State.
- » Career-high 13 points against Tulsa. Tied that at No. 5/3 Mississippi State.
- » Six games in double figures.
- » Made her first career 3-point basket in the opening shot of the No. 5/3 Mississippi State game.

					Total			3-Poir	nt		F-Throv	V		Rebo	unds									
Year	GP-GS	Min	Avg	FG	FGA	Pct	FG	FGA	Pct	FT	FTA	Pct	Off	Def	Tot	Avg	PF	F0	Ast	TO	Blk	StI	Pts	Avg
2016-17	20-5	227	11.4	26	48	.542	0	0	.000	10	26	.385	24	31	55	2.8	34	1	3	15	5	9	62	3.1
2017-18	16-15	324	20.3	49	101	.485	1	1	1.000	25	47	.532	51	73	124	7.8	36	1	5	17	21	20	124	7.8
TOTAL	36-20	551	15.3	75	149	.503	1	1	1.000	35	73	.479	75	104	179	5.0	70	2	8	32	26	29	186	5.2



12

BRENNA MCCLURE R-Sophomore | 5-6 | Guard | Lyons, Kansas Lyons HS | Hutchinson CC

CAREER HIGHS Points FG Made FG Att. 1 #5 Miss St. 1-4-18 3P Made 3P Att. FT Made FT Att. Off. Rebounds Def. Rebounds -Rebounds Assists Blocks Steals Minutes #5 Miss St. 1-4-18

SEASON HIGHS Points FG Made FG Att. 1 #5 Miss St. 1-4-18 3P Made 3P Att. FT Made FT Att. Off. Rebounds Def. Rebounds -Rebounds Assists Blocks Steals Minutes #5 Miss St. 1-4-18 *Most Recent

2017-18 GAME-BY-GAME STATS

				Total	- 1	3-Point	ers	Free th	rows		Rebou	nds								
Opponent	Date	gs	min	fg-fga	pct	3fg-fga	pct	ft-fta	pct	off	def	tot	avg	pf	а	t/o	blk	stl	pts	avg
GRAMBLING	12/28/17		dnp	-	-	-	-	-	-	-	-	-	-	-	-	-	-	-	-	-
OLE MISS	12/31/17		dnp	-	-	-	-	-	-	-	-	-	-	-	-	-	-	-	-	-
at #5/3 Mississippi State	01/04/18		3	0-1	.000	0-0	.000	0-0	.000	0	0	0	0.0	1	0	0	0	0	0	0.0
ALABAMA	01/07/18		dnp	-	-	-	-	-	-	-	-	-	-	-	-	-	-	-	-	-
Totals		0	3	0-1	.000	0-0	.000	0-0	.000	0	0	0	0.0	1	0	0	0	0	0	0.0

Games played: 1 Minutes/game: 3.0 FG Pct: 0.0

NOTES

- » University of Arkansas Athletic Department Academic Champion (4.0): Fall, 2017
- » Joined the team as a walk-on for the spring semester.
- » Pace the Blue Dragons went 35-2, shared the Jayhawk Conference championship and won the Region VI championship to qualify for the NJCAA Tournament

					Total			3-Poin	t		F-Throv	٧		Rebo	unds									
Year	GP-GS	Min	Avg	FG	FGA	Pct	FG	FGA	Pct	FT	FTA	Pct	Off	Def	Tot	Avg	PF	F0	Ast	T0	Blk	StI	Pts	Avg
22017-18	1-0	3	3.0	0	1	.000	0	0	.000	0	0	.000	0	0	0	0.0	1	0	0	0	0	0	0	0.0
TOTAL	1-0	3	3.0	0	1	.000	0	0	.000	0	0	.000	0	0	0	0.0	1	0	0	0	0	0	0	0.0



GRAYCE SPANGLER Freshman | 5-11 | Guard | Fayetteville, Ark. Fayetteville HS

CAREER H	IGHS		
Points	4	#5 Miss St.	1-4-18
FG Made	2	#5 Miss St.	1-4-18
FG Att.	3	#5 Miss St.	1-4-18
3P Made	-		
3P Att.	2	ACU	11-29-17
FT Made	3	UTA	12-17-17
FT Att.	3	UTA	12-17-17
Off. Rebounds	1	#5 Miss St.	1-4-18
Def. Rebounds	1	at ASU	12-21-17*
Rebounds	1	UTA	12-17-17
Assists	-		
Blocks	-		
Steals	-		
Minutes	7	at ASU	12-21-17

SEASON H	IGHS		
Points	4	#5 Miss St.	1-4-18
FG Made	2	#5 Miss St.	1-4-18
FG Att.	3	#5 Miss St.	1-4-18
3P Made	-		
3P Att.	2	ACU	11-29-17
FT Made	3	UTA	12-17-17
FT Att.	3	UTA	12-17-17
Off. Rebounds	1	#5 Miss St.	1-4-18
Def. Rebounds	1	at ASU	12-21-17*
Rebounds	1	UTA	12-17-17
Assists	-		
Blocks	-		
Steals	-		
Minutes	7	at ASU	12-21-17
*Most Recent			

2017-18 GAME-BY-GAME STATS

				Total		3-Point	ers	Free th	rows		Rebou	nds								
Opponent	Date	gs	min	fg-fga	pct	3fg-fga	pct	ft-fta	pct	off	def	tot	avg	pf	а	t/o	blk	stl	pts	avg
SHSU	11/10/17		4	0-1	.000	0-0	.000	0-2	.000	0	0	0	0.0	0	0	0	0	0	0	0.0
SAMFORD	11/12/17		2	0-1	.000	0-1	.000	0-0	.000	0	1	1	0.5	0	0	0	0	0	0	0.0
at Nebraska	11/16/17		dnp	-	-	-	-	-	-	-		-	-	-	-	-	-	-	-	-
at Oral Roberts	11/20/17		dnp	-	-	-	-	-	-	-	-	-	-	-	-	-	-	-	-	-
at UTEP	11/24/17		5	0-0	.000	0-0	.000	0-0	.000	0	0	0	0.3	2	0	0	0	0	0	0.0
vs NM State	11/25/17		dnp	-	-	-	-	-	-	-	-	-	-	-	-	-	-	-	-	-
ACU	11/29/17		6	0-2	.000	0-2	.000	0-0	.000	0	0	0	0.3	0	0	1	0	0	0	0.0
at Kansas	12/03/17		1	0-0	.000	0-0	.000	0-0	.000	0	0	0	0.2	0	0	0	0	0	0	0.0
CHARLOTTE	12/07/17		dnp	-	-	-	-	-	-	-	-	-	-	-	-	-	-	-	-	-
TULSA	12/10/17		2	0-0	.000	0-0	.000	0-0	.000	0	1	1	0.3	0	0	0	0	0	0	0.0
UT-ARLINGTON	12/17/17		3	0-1	.000	0-0	.000	3-3	1.000	0	1	1	0.4	1	0	1	0	0	3	0.4
at Arizona State	12/21/17		7	0-1	.000	0-0	.000	0-0	.000	0	1	1	0.5	2	0	0	0	0	0	0.4
GRAMBLING	12/28/17		3	0-2	.000	0-1	.000	0-0	.000	0	0	0	0.4	0	0	0	0	0	0	0.3
OLE MISS	12/31/17		dnp	-	-	-	-	-	-	-	-	-	-	-	-	-	-	-	-	-
at #5/3 Mississippi State	01/04/18		3	2-3	.667	0-1	.000	0-1	.000	1	0	1	0.5	1	0	2	0	0	4	0.7
ALABAMA	01/07/18		0	0-0	.000	0-0	.000	0-0	.000	0	0	0	0.5	0	0	0	0	0	0	0.6
Totals		0	36	2-11	.182	0-5	.000	3-6	.500	1	4	5	0.5	6	0	4	0	0	7	0.6

Games played: 11 Minutes/game: 3.3 Points/game: 0.6 FG Pct: 18.2 3FG Pct: 0.0 FT Pct: 50.0 Rebounds/game: 0.5 Turnovers/game: 0.4

NOTES

- » Father Shannon lettered as a linebacker (1989) and mother, Stacy, was a member of the Pom Squad at Arkansas.
- » Scored her first points as a Razorback going 3-for-3 from the line in a win over UTA.
- » Season/career-best seven minutes at Arizona State.
- » University of Arkansas Athletic Department Academic Athletic Director's List: Fall, 2017

					Total			3-Poin	t		F-Throv	1		Rebo	unds									
Year	GP-GS	Min	Avg	FG	FGA	Pct	FG	FGA	Pct	FT	FTA	Pct	Off	Def	Tot	Avg	PF	F0	Ast	TO	Blk	StI	Pts	Avg
2017-18	11-0	36	3.3	2	11	.182	0	5	.000	3	6	.500	1	4	5	0.5	6	0	0	4	0	0	7	0.6
TOTAL	11-0	36	3.3	2	11	.182	0	5	.000	3	6	.500	1	4	5	0.5	6	0	0	4	0	0	7	0.6





JAILYN MASON Sophomore | 5-9 | Guard | Mason, Ohio William Mason HS

CAREER	HIGHS		
Points	19	ORU	12-21-16
FGM	9	ORU	12-21-16
FGA	15	Alabama	1-7-18*
3PM	3	Ole Miss	12-31-17*
3PA	7	Alabama	1-7-18*
FTM	3	NMSU	11-25-17*
FTA	7	NMSU	11-25-17
OREB	4	Texas Tech	12-3-16
DREB	7	Grambling	12-18-17*
REB	9	Texas Tech	12-3-16
AST	11	HBU	12-28-16
BLK	3	SHSU	11-10-17
STL	4	Nebraska	11-16-17*
MIN	40	ORU	12-21-16

SEASON F	IIGHS		
Points	15	#5 Miss St.	1-4-18*
FG Made	7	#5 Miss St.	1-4-18*
FG Att.	15	Alabama	1-7-18
3P Made	3	Ole Miss	12-31-17*
3P Att.	7	Alabama	1-7-18*
FT Made	2	Charlotte	12-6-17
FT Att.	2	Charlotte	12-6-17*
Off. Rebounds	3	NMSU	11-25-17
Def. Rebounds	7	Grambling	12-18-17*
Rebounds	7	Grambling	12-18-17*
Assists	8	ACU	11-29-17
Blocks	3	SHSU	11-10-17
Steals	4	Nebraska	11-16-17
Minutes	38	ORU	11-20-17
*Most Recent			

2017-18 GAME-BY-GAME STATS

				Total	- 1	3-Poin	iters	Free th	rows		Rebou	nds								
Opponent	Date	gs	min	fg-fga	pct	3fg-fga	pct	ft-fta	pct	off	def	tot	avg	pf	а	t/o	blk	stl	pts	avg
SHSU	11/10/17	*	25	3-10	.300	2-4	.500	0-0	.000	0	5	5	5.0	0	4	1	3	1	8	8.0
SAMFORD	11/12/17	*	35	5-11	.455	2-5	.400	0-2	.000	0	1	1	3.0	2	2	1	0	2	12	10.0
at Nebraska	11/16/17	*	30	4-12	.333	0-2	.000	0-1	.000	0	5	5	3.7	3	2	4	0	4	8	9.3
at Oral Roberts	11/20/17	*	32	3-9	.333	0-0	.000	0-0	.000	1	1	2	3.3	1	1	1	0	0	6	8.5
at UTEP	11/24/17	*	24	3-9	.333	2-6	.333	0-0	.000	1	3	4	3.4	1	2	0	0	1	8	8.4
vs NM State	11/25/17	*	28	1-8	.125	1-4	.250	0-0	.000	3	3	6	3.8	3	2	1	1	2	3	7.5
ACU	11/29/17	*	34	5-13	.385	3-7	.429	0-0	.000	0	7	7	4.3	1	8	3	1	2	13	8.3
at Kansas	12/03/17	*	33	4-9	.444	2-5	.400	0-0	.000	0	2	2	4.0	5	1	2	0	2	10	8.5
CHARLOTTE	12/07/17	*	30	4-10	.400	2-6	.333	2-2	1.000	0	4	4	4.0	2	4	1	1	1	12	8.9
TULSA	12/10/17	*	30	5-11	.455	1-4	.250	0-0	.000	0	5	5	4.1	0	6	0	0	0	11	9.1
UT-ARLINGTON	12/17/17	*	33	7-11	.636	1-4	.250	0-0	.000	0	4	4	4.1	1	7	3	0	3	15	9.6
at Arizona State	12/21/17	*	31	3-7	.429	0-1	.000	0-0	.000	0	4	4	4.1	0	1	5	1	0	6	9.3
GRAMBLING	12/28/17	*	27	3-11	.273	2-4	.500	0-0	.000	0	7	7	4.3	2	1	1	0	1	8	9.2
OLE MISS	12/31/17	*	33	5-11	.455	3-4	.750	0-0	.000	0	2	2	4.1	3	4	1	1	1	13	9.5
at #5/3 Mississippi State	01/04/18	*	35	7-11	.636	1-1	1.000	0-0	.000	1	2	3	4.1	0	4	2	1	0	15	9.9
ALABAMA	01/07/18	*	37	5-15	.333	2-7	.286	0-0	.000	2	4	6	4.2	4	0	4	2	3	12	10.0
Totals		16	497	67-168	.399	24-64	.375	2-5	.400	8	59	67	4.2	28	49	30	11	23	160	10.0

Games played: 16 Minutes/game: 31.1 Points/game: 10.0 FG Pct: 39.9 3FG Pct: 37.5 FT Pct: 40.0 Rebounds/game: 4.2 Assists/game: 3.1 Turnovers/game: 1.9 Assist/turnover ratio: 1.6 Steals/game: 1.4 Blocks/game: 0.7

NOTES

- » Has a large Jordan shoe collection.
- » Would like to be a sports photographer.
- » At least one defensive rebound in each game this season.
- » Set season-best marks for field goals, field goals attempted, 3-point field goals and 3-point field goals attempted as well as for rebounds and assists against Abilene Christian.
- » Nine games this year and five consecutive games with double-figure scoring through UTA.
- » Season-best 15 points with seven made baskets against UTA. Tied that against No. 5/3 Mississippi State.

					Total			3-Poin	ıt		F-Throv	V		Rebo	unds									
Year	GP-GS	Min	Avg	FG	FGA	Pct	FG	FGA	Pct	FT	FTA	Pct	Off	Def	Tot	Avg	PF	F0	Ast	TO	Blk	Stl	Pts	Avg
2016-17	30-30	894	29.8	100	256	.391	19	53	.358	7	11	.636	21	96	117	3.9	72	2	93	56	8	31	226	7.5
2017-18	16-16	497	31.1	67	168	.399	24	64	.375	2	5	.400	8	59	67	4.2	28	1	49	30	11	23	160	10.0
TOTAL	46-46	1391	30.2	167	424	.394	43	117	.368	9	16	.563	29	155	184	4.0	100	3	142	86	19	54	386	8.4



20

SYDNEY STOUT
Sophomore | 6-0 | Forward | Bixby, Okla.
Bixby HS

CAREER	HIGHS		
Points	8	HBU	12-28-16
FGM	3	HBU	12-28-16
FGA	5	HBU	12-28-16
3PM	2	HBU	12-28-16
3PA	4	HBU	12-28-16
FTM	2	Texas A&M	1-12-17
FTA	4	Texas A&M	1-12-17
OREB	1	SHSU	11-10-17*
DREB	6	HBU	12-28-16
REB	6	HBU	12-28-16
AST	1	Grambling	12-18-17*
BLK	1	ULM	11-13-16
STL	-		
MIN	15	HBU	12-28-16

SEASON H	IGH	S	
Points	4	UTA	12-17-17
FG Made	1	UTA	12-17-17
FG Att.	2	ACU	11-29-17
3P Made	1	UTA	12-17-17
3P Att.	1	UTA	12-17-17*
FT Made	1	UTA	12-17-17*
FT Att.	2	UTA	12-17-17
Off. Rebounds	1	UTA	12-17-17*
Def. Rebounds	1	Grambling	12-18-17*
Rebounds	2	UTA	12-17-17
Assists	1	Grambling	12-18-17
Blocks	-		
Steals	-		
Minutes	6	UTA	12-17-17
*Most Recent			

2017-18 GAME-BY-GAME STATS

				Tota	ı	3-Poin	ters	Free th	rows		Rebou	nds	- 1							
Opponent	Date	gs	min	fg-fga	pct	3fg-fga	pct	ft-fta	pct	off	def	tot	avg	pf	а	t/o	blk	stl	pts	avg
SHSU	11/10/17		6	0-1	.000	0-0	.000	1-2	.500	1	0	1	1.0	1	0	1	0	0	1	1.0
SAMFORD	11/12/17		2	0-0	.000	0-0	.000	1-2	.500	0	1	1	1.0	0	0	0	0	0	1	1.0
at Nebraska	11/16/17		dnp	-	-	-	-	-	-	-	-	-	-	-	-	-	-	-	-	-
at Oral Roberts	11/20/17		dnp	-	-	-	-	-	-	-	-	-	-	-	-	-	-	-	-	-
at UTEP	11/24/17		6	0-0	.000	0-0	.000	0-0	.000	0	0	0	0.7	0	0	0	0	0	0	0.7
vs NM State	11/25/17		dnp	-	-	-	-	-	-	-	-	-	-	-	-	-	-	-	-	-
ACU	11/29/17		3	0-2	.000	0-1	.000	0-0	.000	1	0	1	0.8	0	0	0	0	0	0	0.5
at Kansas	12/03/17		dnp	-	-	-	-	-	-	-	-	-	-	-	-	-	-	-	-	-
CHARLOTTE	12/07/17		dnp	-	-	-	-	-	-	-	-	-	-	-	-	-	-	-	-	-
TULSA	12/10/17		3	0-0	.000	0-0	.000	0-0	.000	0	1	1	0.8	0	0	0	0	0	0	0.4
UT-ARLINGTON	12/17/17		6	1-1	1.000	1-1	1.000	1-2	.500	1	1	2	1.0	0	0	0	0	0	4	1.0
at Arizona State	12/21/17		5	0-0	.000	0-0	.000	0-0	.000	0	0	0	0.9	0	0	0	0	0	0	0.9
GRAMBLING	12/28/17		5	0-2	.000	0-1	.000	0-0	.000	0	1	1	0.9	0	1	0	0	0	0	0.8
OLE MISS	12/31/17		dnp	-	-	-	-	-	-	-	-	-	-	-	-	-	-	-	-	-
at #5/3 Mississippi State	01/04/18		4	0-0	.000	0-0	.000	0-0	.000	0	0	0	0.8	0	0	0	0	0	0	0.7
ALABAMA	01/07/18		dnp	-		-	-	-	-	-	-	-	-	-	-	-	-	-	-	-
Totals		0	40	1-6	.167	1-3	.333	3-6	.500	3	4	7	0.8	1	1	1	0	0	6	0.7

Games played: 9 Minutes/game: 4.4 Points/game: 0.7 FG Pct: 16.7 3FG Pct: 33.3 FT Pct: 50.0 Rebounds/game: 0.8 Assists/game: 0.1 Turnovers/game: 0.1 Assist/turnover ratio: 1.0

NOTES

- » SEC First-Year Academic Honor Roll (2016-17).
- $\ensuremath{\text{\textbf{w}}}$ University of Arkansas Athletic Department Academic Champion (4.0): Fall, 2017

					Total			3-Poir	ıt		F-Thro	N		Rebo	unds									
Year	GP-GS	Min	Avg	FG	FGA	Pct	FG	FGA	Pct	FT	FTA	Pct	Off	Def	Tot	Avg	PF	F0	Ast	T0	Blk	StI	Pts	Avg
2016-17	15-0	72	4.8	5	14	.357	4	12	.333	2	4	.500	2	9	11	0.7	15	0	1	2	1	0	16	1.1
2017-18	9-0	40	4.4	1	6	.167	1	3	.333	3	6	.500	3	4	7	0.8	1	0	1	1	0	0	6	0.7
TOTAL	24-0	112	4.7	6	20	.300	5	15	.333	5	10	.500	5	13	18	0.8	16	0	2	3	1	0	22	0.9



DEV Grad

DEVIN COSPER Grad | 5-10 | Guard | Coffeyville, Kansas Coffeyville CC | Field Kindley HS

CAREER	HIGHS		
Points	25	Charlotte	12-6-17
FG Made	9	Charlotte	12-6-17
FGA	25	Nebraska	11-16-17
3PM	6	UTEP	11-24-17
3PA	16	Nebraska	11-16-17
FTM	12	Alabama	1-7-18
FTA	12	Alabama	1-7-18
OREB	3	Charlotte	12-6-17
DREB	13	Alabama	1-7-18
REB	14	Charlotte	12-6-17*
AST	6	ORU	12-21-16
BLK	3	MVSU	12-28-15
STL	4	Ole Miss	12-31-17*
MIN	40	Charlotte	12-6-17
	42	Auburn	1-24-16 OT

SEASON H	IIGHS		
Points	25	Charlotte	12-6-17
FG Made	9	Charlotte	12-6-17
FG Att.	25	Nebraska	11-16-17
3P Made	6	UTEP	11-24-17
3P Att.	16	Nebraska	11-16-17
FT Made	12	Alabama	1-7-18
FT Att.	12	Alabama	1-7-18
Off. Rebounds	3	Charlotte	12-6-17
Def. Rebounds	13	Alabama	1-7-18
Rebounds	14	Charlotte	12-6-17
Assists	4	Alabama	1-7-18*
Blocks	2	Tulsa	12-10-17*
Steals	4	Ole Miss	12-31-17
Minutes	40	Charlotte	12-6-17
*Most Recent			

2017-18 GAME-BY-GAME STATS

				Total		3-Point	ers	Free th	rows		Rebou	nds								
Opponent	Date	gs	min	fg-fga	pct	3fg-fga	pct	ft-fta	pct	off	def	tot	avg	pf	а	t/o	blk	stl	pts	avg
SHSU	11/10/17	*	31	6-13	.462	4-11	.364	1-2	.500	2	10	12	12.0	3	2	4	1	1	17	17.0
SAMFORD	11/12/17	*	29	5-12	.417	3-10	.300	5-5	1.000	0	5	5	8.5	2	2	1	0	1	18	17.5
at Nebraska	11/16/17	*	34	8-25	.320	5-16	.313	0-0	.000	1	3	4	7.0	2	0	4	2	2	21	18.7
at Oral Roberts	11/20/17	*	38	8-19	.421	3-10	.300	2-2	1.000	0	10	10	7.8	2	1	0	0	2	21	19.3
at UTEP	11/24/17	*	31	8-17	.471	6-13	.462	0-2	.000	1	4	5	7.2	2	0	1	0	4	22	19.8
vs NM State	11/25/17	*	39	6-17	.353	2-9	.222	3-4	.750	2	9	11	7.8	2	4	2	1	2	17	19.3
ACU	11/29/17	*	21	4-10	.400	2-5	.400	1-2	.500	0	3	3	7.1	4	1	3	1	2	11	18.1
at Kansas	12/03/17	*	39	5-23	.217	1-11	.091	6-8	.750	1	2	3	6.6	3	0	2	1	1	17	18.0
CHARLOTTE	12/07/17	*	40	9-23	.391	2-7	.286	5-6	.833	3	11	14	7.4	2	2	3	0	1	25	18.8
TULSA	12/10/17	*	29	5-16	.313	1-9	.111	0-0	.000	2	9	11	7.8	3	0	3	2	0	11	18.0
UT-ARLINGTON	12/17/17	*	22	3-8	.375	2-6	.333	0-0	.000	0	1	1	7.2	3	1	2	0	2	8	17.1
at Arizona State	12/21/17	*	27	3-13	.231	2-5	.400	0-0	.000	0	1	1	6.7	2	1	2	0	0	8	16.3
GRAMBLING	12/28/17	*	34	6-15	.400	4-7	.571	0-2	.000	0	4	4	6.5	2	3	2	0	0	16	16.3
OLE MISS	12/31/17	*	39	7-15	.467	2-5	.400	2-3	.667	1	10	11	6.8	3	1	6	1	4	18	16.4
at #5/3 Mississippi State	01/04/18	*	32	5-13	.385	2-7	.286	1-2	.500	1	6	7	6.8	3	3	4	0	0	13	16.2
ALABAMA	01/07/18	*	39	6-16	.375	0-5	.000	12-12	1.000	0	13	13	7.2	5	4	2	0	2	24	16.7
Totals		16	524	94-255	.369	41-136	.301	38-50	.760	14	101	115	7.2	43	25	41	9	24	267	16.7

Games played: 16 Minutes/game: 32.8 Points/game: 16.7 FG Pct: 36.9 3FG Pct: 30.1 FT Pct: 76.0 Rebounds/game: 7.2 Assists/game: 1.6 Turnovers/game: 2.6 Assist/turnover ratio: 0.6 Steals/game: 1.5 Blocks/game: 0.6

NOTES

- » SEC First-Year Academic Honor Roll (2016).
- » SEC Academic Honor Roll (2016-17).
- » Graduated in May 2017 with degree in journalism. Currently pursuing her master's degree in sport administration.
- » Forty-five consecutive games played.
- » Nineteen consecutive games with a made 3-pointer. (snapped versus Alabama)
- » Thirty-one points with six 3-pointers in exhibition game.
- » Ten consecutive games in double figure scoring (snapped versus UTA).
- » Seven career double-doubles all this season.
- » At least one steal in 12-of-16 games this year.
- » Career-bests to 25 points and 14 rebounds against Charlotte.

					Total		:	3-Poin	t		F-Throv	٧		Rebo	unds									
Year	GP-GS	Min	Avg	FG	FGA	Pct	FG	FGA	Pct	FT	FTA	Pct	Off	Def	Tot	Avg	PF	F0	Ast	TO	Blk	StI	Pts	Avg
2015-16	30-25	792	26.4	97	293	.331	25	104	.240	50	72	.694	16	83	99	3.3	57	0	42	74	5	34	269	9.0
2016-17	29-9	563	19.4	72	195	.369	23	75	.307	20	27	.741	7	58	65	2.2	43	2	45	40	6	28	187	6.4
2017-18	16-16	524	32.8	94	255	.369	41	136	.301	38	50	.760	14	101	115	7.2	43	1	25	41	9	24	267	16.7
TOTAL	75-50	1879	25.1	263	743	.354	89	315	.283	108	149	.725	37	242	279	3.7	143	3	112	155	20	86	723	9.6



BAILEY ZIMMERMAN Junior | 6-0 | Forward | St. Vincent, Arkansas Wonderview HS

CAREER	RHIGHS		
Points	14	Missouri	2-12-17
FGM	4	Missouri	2-12-17*
FGA	11	Missouri	2-12-17
3PM	3	Kentucky	2-16-17*
3PA	7	Butler	12-13-15
FTM	4	S. Carolina	2-5-17*
FTA	6	Missouri	2-12-17
OREB	4	ACU	11-29-17*
DREB	6	Alabama	1-15-17
REB	7	Tulsa	12-10-17*
AST	3	Kentucky	2-16-17*
BLK	3	LSU	1-8-17*
STL	2	UTEP	11-24-17*
MIN	34	Kentucky	2-16-17

SEASON H	IIGHS		
Points	6	UTA	12-17-17*
FG Made	2	UTA	12-17-17*
FG Att.	10	UTA	12-17-17
3P Made	1	Charlotte	12-6-17
3P Att.	6	Charlotte	12-6-17
FT Made	2	#5 Miss St.	1-4-18*
FT Att.	3	#5 Miss St.	1-4-18*
Off. Rebounds	4	ACU	11-29-17*
Def. Rebounds	5	Tulsa	12-10-17
Rebounds	7	Tulsa	12-10-17
Assists	2	Alabama	1-7-18*
Blocks	2	Nebraska	11-16-17
Steals	2	UTEP	11-24-17*
Minutes	28	Charlotte	12-6-17
*Most Recent			

2017-18 GAME-BY-GAME STATS

				Tota	al	3-Point	ers	Free th	rows		Rebou	nds								
Opponent	Date	gs	min	fg-fga	pct	3fg-fga	pct	ft-fta	pct	off	def	tot	avg	pf	а	t/o	blk	stl	pts	avg
SHSU	11/10/17	*	27	1-7	.143	0-4	.000	0-0	.000	0	3	3	3.0	1	2	1	0	2	2	2.0
SAMFORD	11/12/17	*	19	0-1	.000	0-1	.000	0-0	.000	0	0	0	1.5	3	0	0	0	0	0	1.0
at Nebraska	11/16/17	*	24	0-2	.000	0-2	.000	1-2	.500	0	0	0	1.0	3	0	2	2	0	1	1.0
at Oral Roberts	11/20/17	*	21	1-7	.143	0-3	.000	0-2	.000	1	3	4	1.8	3	1	0	1	0	2	1.3
at UTEP	11/24/17	*	23	1-5	.200	0-3	.000	2-2	1.000	2	1	3	2.0	0	2	0	0	2	4	1.8
vs NM State	11/25/17	*	24	0-1	.000	0-1	.000	1-2	.500	2	1	3	2.2	2	2	0	0	0	1	1.7
ACU	11/29/17	*	25	1-4	.250	0-1	.000	1-2	.500	4	2	6	2.7	1	2	2	1	1	3	1.9
at Kansas	12/03/17	*	24	0-1	.000	0-0	.000	0-0	.000	0	2	2	2.6	4	0	1	1	0	0	1.6
CHARLOTTE	12/07/17	*	28	2-9	.222	1-6	.167	1-1	1.000	1	2	3	2.7	0	1	3	1	0	6	2.1
TULSA	12/10/17	*	25	2-6	.333	0-3	.000	2-3	.667	2	5	7	3.1	0	1	0	0	0	6	2.5
UT-ARLINGTON	12/17/17	*	20	2-10	.200	0-3	.000	2-2	1.000	2	1	3	3.1	2	0	1	0	0	6	2.8
at Arizona State	12/21/17	*	24	1-3	.333	0-1	.000	0-0	.000	2	2	4	3.2	1	1	3	1	0	2	2.8
GRAMBLING	12/28/17	*	11	0-2	.000	0-0	.000	0-0	.000	0	0	0	2.9	0	0	0	0	0	0	2.5
OLE MISS	12/31/17	*	9	1-1	1.000	0-0	.000	0-0	.000	1	0	1	2.8	2	1	1	0	0	2	2.5
at #5/3 Mississippi State	01/04/18	*	20	1-2	.500	0-1	.000	2-3	.667	0	3	3	2.8	3	0	1	0	0	4	2.6
ALABAMA	01/07/18	*	13	0-1	.000	0-0	.000	0-0	.000	2	0	2	2.8	5	2	2	1	0	0	2.4
Totals		16	337	13-62	.210	1-29	.034	12-19	.632	19	25	44	2.8	30	15	17	8	5	39	2.4

Games played: 16 Minutes/game: 21.1 Points/game: 2.4 FG Pct: 21.0 3FG Pct: 3.4 FT Pct: 63.2 Rebounds/game: 2.8 Assists/game: 0.9 Turnovers/game: 1.1 Assist/turnover ratio: 0.9 Steals/game: 0.3 Blocks/game: 0.5

NOTES

- » SEC Academic Honor Roll (2016-17).
- » University of Arkansas Athletic Department Academic Athletic Director's List: Fall, 2017
- » Twelve games with 20+ minutes.
- » Started 16 consecutive games this year and 17 in a row dating back to last season.

					Total		;	3-Poin	t	ı	F-Throv	٧		Rebo	unds									
Year	GP-GS	Min	Avg	FG	FGA	Pct	FG	FGA	Pct	FT	FTA	Pct	Off	Def	Tot	Avg	PF	F0	Ast	TO	Blk	StI	Pts	Avg
2015-16	20-1	174	8.7	6	48	.125	4	33	.121	7	12	.583	12	9	21	1.1	9	0	4	15	2	4	23	1.2
2016-17	30-23	627	20.9	45	144	.313	24	84	.286	20	39	.513	35	80	115	3.8	46	0	28	37	10	19	134	4.5
2017-18	16-16	337	21.1	13	62	.210	1	29	.034	12	19	.632	19	25	44	2.8	30	1	15	17	8	5	39	2.4
TOTAL	66-40	1138	17.2	64	254	.252	29	146	.199	39	70	.557	66	114	180	2.7	85	1	47	69	20	28	196	3.0



TAYLAH THOMAS Freshman | 6-1 | Forward | Arlington, Texas Mansfield Timberview HS

CAREER H	IIGHS	5	
Points	13	Samford	11-12-17
FG Made	5	Samford	11-12-17
FG Att.	6	Samford	11-12-17
3P Made	1	Ole Miss	12-31-17*
3P Att.	1	Ole Miss	12-31-17*
FT Made	3	NMSU	11-25-17*
FT Att.	6	Samford	11-12-17
Off. Rebounds	6	Nebraska	11-16-17
Def. Rebounds	7	ORU	11-20-17 7
Rebounds	11	Nebraska	11-16-17
Assists	1	Grambling	12-18-17*
Blocks	2	Nebraska	11-16-17
Steals	2	ACU	11-29-17
Minutes	23	ORU	11-20-17

SEASON H	IIGHS		
Points	13	Samford	11-12-17
FG Made	5	Samford	11-12-17
FG Att.	6	Samford	11-12-17
3P Made	1	Ole Miss	12-31-17*
3P Att.	1	Ole Miss	12-31-17*
FT Made	3	NMSU	11-25-17*
FT Att.	6	Samford	11-12-17
Off. Rebounds	6	Nebraska	11-16-17
Def. Rebounds	7	ORU	11-20-17 7
Rebounds	11	Nebraska	11-16-17
Assists	1	Grambling	12-18-17*
Blocks	2	Nebraska	11-16-17
Steals	2	ACU	11-29-17
Minutes	23	ORU	11-20-17
*Most Recent			

2017-18 GAME-BY-GAME STATS

				Tota	al	3-Poin	ters	Free th	rows		Rebou	nds								
Opponent	Date	gs	min	fg-fga	pct	3fg-fga	pct	ft-fta	pct	off	def	tot	avg	pf	а	t/o	blk	stl	pts	avg
SHSU	11/10/17		17	2-2	1.000	0-0	.000	0-0	.000	1	3	4	4.0	0	0	0	1	0	4	4.0
SAMFORD	11/12/17		21	5-6	.833	0-1	.000	3-6	.500	2	7	9	6.5	1	0	2	0	0	13	8.5
at Nebraska	11/16/17		20	1-4	.250	0-0	.000	3-4	.750	6	5	11	8.0	3	1	0	2	0	5	7.3
at Oral Roberts	11/20/17		23	0-3	.000	0-1	.000	2-2	1.000	2	7	9	8.3	2	0	0	1	0	2	6.0
at UTEP	11/24/17		16	0-2	.000	0-1	.000	1-2	.500	2	2	4	7.4	1	0	0	0	0	1	5.0
vs NM State	11/25/17		14	0-4	.000	0-0	.000	3-4	.750	3	4	7	7.3	1	0	1	0	0	3	4.7
ACU	11/29/17		20	2-7	.286	1-1	1.000	2-4	.500	3	4	7	7.3	2	0	0	0	2	7	5.0
at Kansas	12/03/17		9	0-1	.000	0-1	.000	0-0	.000	0	0	0	6.4	0	0	0	0	0	0	4.4
CHARLOTTE	12/07/17		4	0-0	.000	0-0	.000	0-0	.000	0	0	0	5.7	3	0	0	0	1	0	3.9
TULSA	12/10/17		19	1-3	.333	1-1	1.000	1-2	.500	4	3	7	5.8	1	0	0	0	1	4	3.9
UT-ARLINGTON	12/17/17	*	11	0-0	.000	0-0	.000	0-0	.000	2	2	4	5.6	5	0	1	0	0	0	3.5
at Arizona State	12/21/17		19	1-1	1.000	0-0	.000	0-0	.000	0	3	3	5.4	3	0	3	0	0	2	3.4
GRAMBLING	12/28/17		13	3-3	1.000	0-0	.000	2-2	1.000	0	2	2	5.2	2	1	2	0	1	8	3.8
OLE MISS	12/31/17		17	2-3	.667	1-1	1.000	1-2	.500	3	0	3	5.0	2	0	1	0	0	6	3.9
at #5/3 Mississippi State	01/04/18		17	2-2	1.000	0-0	.000	0-0	.000	1	5	6	5.1	2	0	0	0	0	4	3.9
ALABAMA	01/07/18		18	0-2	.000	0-0	.000	2-2	1.000	2	2	4	5.0	3	0	1	0	0	2	3.8
Totals		1	258	19-43	.442	3-7	.429	20-30	.667	31	49	80	5.0	31	2	11	4	5	61	3.8

Games played: 16 Minutes/game: 16.1 Points/game: 3.8 FG Pct: 44.2 3FG Pct: 42.9 FT Pct: 66.7

Rebounds/game: 5.0 Assists/game: 0.1 Turnovers/game: 0.7 Assist/turnover ratio: 0.2 Steals/game: 0.3 Blocks/game: 0.3

NOTES

- » University of Arkansas Athletic Department Academic Athletic Director's List: Fall, 2017
- » Played high school ball for former Razorback assistant coach Kit Kyle Martin.
 » Career-best 13 points against Samford her first double figure scoring game as a Razorback.

					Total			3-Poin	t		F-Throv	٧		Rebo	unds									
Year	GP-GS	Min	Avg	FG	FGA	Pct	FG	FGA	Pct	FT	FTA	Pct	Off	Def	Tot	Avg	PF	F0	Ast	TO	Blk	Stl	Pts	Avg
2017-18	16-1	258	16.1	19	43	.442	3	7	.429	20	30	.667	31	49	80	5.0	31	1	2	11	4	5	61	3.8
TOTAL	16-1	258	16.1	19	43	.442	3	7	.429	20	30	.667	31	49	80	5.0	31	1	2	11	4	5	61	3.8



MACY WEAVER Freshman | 6-3 | F | Davis Junction, Illinois Stillman Valley HS

CAREER H	IIGHS		
Points	3	Grambling	12-18-17
FG Made	1	Grambling	12-18-17*
FG Att.	2	Grambling	12-18-17
3P Made	-		
3P Att.	-		
FT Made	1	Grambling	12-18-17*
FT Att.	2	UTA	12-17-17
Off. Rebounds	2	Grambling	12-18-17*
Def. Rebounds	4	UTA	12-17-17
Rebounds	5	UTA	12-17-17
Assists	1	UTEP	11-24-17
Blocks	4	UTEP	11-24-17
Steals	1	UTEP	11-24-17
Minutes	19	UTEP	11-24-17

SEASON H	IIGHS		
Points	3	Grambling	12-18-17
FG Made	1	Grambling	12-18-17*
FG Att.	2	Grambling	12-18-17
3P Made	-		
3P Att.	-		
FT Made	1	Grambling	12-18-17*
FT Att.	2	UTA	12-17-17
Off. Rebounds	2	Grambling	12-18-17*
Def. Rebounds	4	UTA	12-17-17
Rebounds	5	UTA	12-17-17
Assists	1	UTEP	11-24-17
Blocks	4	UTEP	11-24-17
Steals	1	UTEP	11-24-17
Minutes	19	UTEP	11-24-17
*Most Recent			

2017-18 GAME-BY-GAME STATS

				Tota	ı	3-Point	ers	Free th	rows		Rebou	nds								
Opponent	Date	gs	min	fg-fga	pct	3fg-fga	pct	ft-fta	pct	off	def	tot	avg	pf	а	t/o	blk	stl	pts	avg
SHSU	11/10/17		2	0-0	.000	0-0	.000	0-0	.000	0	0	0	0.0	0	0	0	0	0	0	0.0
SAMFORD	11/12/17		1	0-0	.000	0-0	.000	0-0	.000	0	0	0	0.0	0	0	0	0	0	0	0.0
at Nebraska	11/16/17		dnp	-	-	-	-	-	-	-		-	-	-	-	-	-	-	-	-
at Oral Roberts	11/20/17		dnp	-	-	-	-	-	-	-	-	-	-	-	-	-	-	-	-	-
at UTEP	11/24/17		19	1-1	1.000	0-0	.000	0-0	.000	2	1	3	1.0	3	1	0	4	1	2	0.7
vs NM State	11/25/17		dnp	-	-	-	-	-	-	-	-	-	-	-	-	-	-	-	-	-
ACU	11/29/17		3	0-1	.000	0-0	.000	0-0	.000	0	1	1	1.0	0	0	0	0	0	0	0.5
at Kansas	12/03/17		2	0-0	.000	0-0	.000	0-0	.000	0	0	0	0.8	0	0	0	1	0	0	0.4
CHARLOTTE	12/07/17		7	0-0	.000	0-0	.000	0-2	.000	2	0	2	1.0	3	0	1	0	0	0	0.3
TULSA	12/10/17		6	0-1	.000	0-0	.000	0-0	.000	0	1	1	1.0	1	0	0	1	0	0	0.3
UT-ARLINGTON	12/17/17		8	0-1	.000	0-0	.000	1-2	.500	1	4	5	1.5	3	0	1	1	0	1	0.4
at Arizona State	12/21/17		7	0-0	.000	0-0	.000	0-0	.000	0	1	1	1.4	2	0	0	0	0	0	0.3
GRAMBLING	12/28/17		5	1-2	.500	0-0	.000	1-1	1.000	2	1	3	1.6	1	0	0	0	0	3	0.6
OLE MISS	12/31/17		dnp	-	-	-	-	-	-	-	-	-	-	-	-	-	-	-	-	-
at #5/3 Mississippi State	01/04/18		3	0-0	.000	0-0	.000	0-0	.000	0	0	0	1.5	0	0	0	0	0	0	0.5
ALABAMA	01/07/18		dnp	-	-	-	-	-	-	-	-	-	-	-	-	-	-	-	-	-
Totals		0	63	2-6	.333	0-0	.000	2-5	.400	7	9	16	1.5	13	1	2	7	1	6	0.5

Games played: 11 Minutes/game: 5.7 Points/game: 0.5 FG Pct: 33.3 FT Pct: 40.0 Rebounds/game: 1.5 Assists/game: 0.1 Turnovers/game: 0.2 Assist/turnover ratio: 0.5 Steals/game: 0.1 Blocks/game: 0.6

NOTES

- » University of Arkansas Athletic Department Academic Athletic Director's List: Fall, 2017
- » First career game as a Razorback came against Sam Houston State in the opener.
- » Played 19 minutes with four blocks and solid defense at UTEP.

					Total		;	3-Poir	ıt		F-Throv	V		Rebo	unds									
Year	GP-GS	Min	Avg	FG	FGA	Pct	FG	FGA	Pct	FT	FTA	Pct	Off	Def	Tot	Avg	PF	F0	Ast	TO	Blk	StI	Pts	Avg
2017-18	11-0	63	5.7	2	6	.333	0	0	.000	2	5	.400	7	9	16	1.5	13	0	1	2	7	1	6	0.5
TOTAL	11-0	63	5.7	2	6	.333	0	0	.000	2				9										



O-A'Tyanna Gaulden RSo | G | 5-7



1-Raven Northcross-Baker Jr | G | 5-7



3-Malica Monk Jr | G | 5-5



4-Keiryn Swenson Jr | G/F | 6-1



10-Kiara Williams So | F/C | 6-1



13-Grayce Spangler Fr | G | 5-11



14-Jailyn Mason So | G | 5-9



20-Sydney Stout So | F | 6-0



21-Devin Cosper Gr. | G | 5-10



22-Bailey ZimmermanJr | G/F | 6-0



24-Taylah Thomas Fr | F | 6-1



30-Macy Weaver Fr | F | 6-3



33-Chelsea Dungee RSo | G | 5-11



51-Brenna McClure RSo | G | 5-6



Mike Neighbors Arkansas, 1993 First Season



Lacey Goldwire Oklahoma State, 2010 First Season



Todd Schaefer Thomas More College, 1995 First Season



Pauline Love Southern Miss, 2010 First Season



NOVEMBER 2, 2017

NORTHEASTERN STATE

ARKANSAS Bud Walton Arena

Fayetteville, Arkansas

Devin Cosper dropped in 31 points leading four players in double figures in exhibition action. It was the 14th-consecutive exhibition game win for Arkansas and the first under head coach Mike Neighbors.

74

82

Northeastern State Univ. 74

NO	rtheastern State Univ. 7	-													
		Т	Total	3-Ptr			ooun			1					
i ii	Player	_		FG-FGA			Def		PF	TP	Α	TO			Mir
4		f	3-10	0-4	0-0	1	3	4	3	6	3	1	0	0	29
2	Griffin, Miranda	,	6-11	5-9	0-2	1	4	5	2	17	3	0	0	0	27
4	Hayes, Cenia	1	2-6	2-6	2-2	1	4	5	0	8	0	1	0	1	18
1	Brooks, Tree	3	2-7	1-3	3-4	0	1	1	3	8	1	2	0	0	20
3		3	2-7	1-1	2-2	2	6	8	3	7	3	2	0	2	20
4	Hill, Alexis		1-2	1-2	0-2	0	0	0	3	3	1	1	0	0	19
5	Cunningham, Cailey		0-2	0-1	0-0	2	0	2	0	0	1	0	0	0	-
0	Long, Caitlyn		3-6	1-3	2-2	3	4	7	1	9	1	0	0	1	24
2	Blevins, Lauryn		4-10	1-3	2-2	2	4	6	4	11	0	2	3	2	1
3	Bertrand, Joi		0-4	0-0	2-2	1	1	2	2	2	0	4	1	1	12
4	Hellyer, Morgan		1-3	1-3	0-0	1	0	1	1	3	0	1	0	0	
	Team					1	4	5							
	Totals	Т	24-68	13-35	13-18	15	31	46	22	74	13	14	4	7	200
	-FG %: 5-18 27.8% 2nd: 8-17 3FG %: 2-8 25.0% 6-11 FT %: 2-2 100.0% 2-2	i,	47.1% 54.5% 100.0%	3rd: 4-14 1-6 4-6	28.6% 16.7% 66.7%	4th:	7-1: 4-1: 5-8	9 4	5.8% 5.0% 2.5%	Gam		-35	35.3% 37.1% 72.2%		ebou
	3FG %: 2-8 25.0% 6-11	i,	54.5% 100.0%	1-6 4-6	16.7%		4-1 5-8	6	0.0%	Gam	13	-35	37.1%		ebou
۸rI	3FG %: 2-8 25.0% 6-11 FT %: 2-2 100.0% 2-2 (ansas 82		54.5% 100.0% Total	1-6 4-6 3-Ptr	16.7% 66.7%	Rel	4-10 5-8	ds 4	0.0% 2.5%		13-	35 18	37.1% 72.2%	R	ebou 3,3
Arl	3FG %: 2-8 25.0% 6-11 FT %: 2-2 100.0% 2-2 (ansas 82 Player		54.5% 100.0% Total	1-6 4-6	16.7% 66.7%	Rel Off	4-10 5-8 Doun	ds Tot	0.0% 2.5% PF	тр	13	35 18	37.1%		ebou 3,3 Mi
arl	3FG %: 2-8 25.0% 6-11 FT %: 2-2 100.0% 2-2 cansas 82 Player WILLIAMS, Kiara	1	54.5% 100.0% Total FG-FGA 2-3	3-Ptr FG-FGA	16.7% 66.7% FT-FTA 1-2	Rel Off	ooun Def	ds Tot	PF 3	TP 5	13- 13- 13-	TO 0	37.1% 72.2% Blk	StI 0	ebou 3,3 Mi
# 0 2	3FG %: 2-8 25.0% 6-11 FT %: 2-2 100.0% 2-2 cansas 82 Player WILLIAMS, Kiara ZIMMERMAN, Bailey	f	Total FG-FGA	3-Ptr FG-FGA 0-0	16.7% 66.7%	Rel Off	4-10 5-8 Doun	ds Tot 6	0.0% 2.5% PF	тр	13- 13-	35 18	37.1% 72.2% Blk	StI	Mi
# 0 2	3FG %: 2-8 25.0% 6-11 FT %: 2-2 100.0% 2-2 Kansas 82 Player WILLIAMS, Kiara 1 ZIMMERMAN, Bailey MONK, Malica	f	Total FG-FGA 2-3 0-7 4-14	3-Ptr FG-FGA 0-0 0-4	16.7% 66.7% FT-FTA 1-2 0-0	Rel Off 4 2 2	ooun Def 2	ds Tot 6 4	PF 3	TP 5 0	A 0 1 7	TO 0 2 1	Blk 1 0	Stl 0 1 3	Mi
# 0 2 3 4	9FG %: 2-8 25.0% 6-11 FT %: 2-2 100.0% 2-2 Cansas 82 Player WILLIAMS, Kiara ZIMMERMAN, Bailey MONK, Malica MASON, Jailyn	f f	54.5% 100.0% Total FG-FGA 2-3 0-7	3-Ptr FG-FGA 0-0 0-4 0-2	16.7% 66.7% FT-FTA 1-2 0-0 6-8	Rel Off 4	2 2 3 7	ds Tot 6 4 5 7	PF 3 2 3	TP 5 0 14	A 0	TO 0 2	37.1% 72.2% Blk 1	Stl 0	Mi 1 3,3
# 0 2 3 4 1	### 250% 6-11 ##	f f	Total FG-FGA 2-3 0-7 4-14 4-12	3-Ptr FG-FGA 0-0 0-4 0-2 1-3	FT-FTA 1-2 0-0 6-8 0-0	Rel Off 4 2 2	Def 2 2 3	ds Tot 6 4	PF 3 2 3 1	TP 5 0 14 9	A 0 1 7 3	TO 0 2 1 2	BIK 1 0 0	Stl 0 1 3 2	Mi 1 3,3 3 3 3
# 0 2 3 4 1 1 1	### 2-86 25.0% 6-11 ### 2-20 25.0% 2-2 ### 2-20 25.	f f	Total FG-FGA 2-3 0-7 4-14 4-12 11-23	3-Ptr FG-FGA 0-0 0-4 0-2 1-3 6-9	FT-FTA 1-2 0-0 6-8 0-0 3-4	Rel Off 4 2 2 0	2 2 3 7 4	ds Tot 6 4 5 7	PF 3 2 3 1 1 1 1	TP 5 0 14 9 31	A 0 1 7 3	TO 0 2 1 2 2 2	BIK 1 0 0 1	Stl 0 1 3 2 2 2	Mi 1 3,3 3,3 3,3 3,3 2,2
0 2 3 4 1 1 4	376 %: 2-8 25.0% 6-11 Fff%: 2-2 10.0% 2-2 (ansas 82 Player WILLIAMS, Kiara ZIMMERMAN, Bailey MONK, Malica MASON, Jailyn COSPER, Devin NORTHCROSS-BAKER, SWENSON, Keiryn	f f	Total FG-FGA 2-3 0-7 4-14 4-12 11-23 4-8	3-Ptr FG-FGA 0-0 0-4 0-2 1-3 6-9 3-6	FT-FTA 1-2 0-0 6-8 0-0 3-4 6-10	Rel Off 4 2 2 0 1 1	2 2 3 7 4 2 2	ds Tot 6 4 5 7 5 3	PF 3 2 3 1 1	TP 5 0 14 9 31 17 0	A 0 1 7 3 1 2 2	TO 0 2 1 2 2 1	BIK 1 0 0 1 1 0	Stl 0 1 3 2 2 4	Mi 1: 3: 3: 3: 2: 2:
0 2 3 4 1 1 4 3	arsas 82 Player WILLIAMS, Kiara ZIMMERMAN, Bailey MONK, Malica MASON, Jailyn COSPER, Devin NORTHCROSS-BAKER, SWENSON, Keiryn SPANGLER, Grayce	f f	Total FG-FGA 2-3 0-7 4-14 4-12 11-23 4-8 0-2	3-Ptr FG-FGA 0-0 0-4 0-2 1-3 6-9 3-6 0-0	FT-FTA 1-2 0-0 6-8 0-0 3-4 6-10 0-0	Rel Off 4 2 2 0 1 1 1	2 2 3 7 4	ds Tot 6 4 5 7 5	PF 3 2 3 1 1 1 2	TP 5 0 14 9 31 17	A 0 1 7 3 1 2	TO 0 2 1 2 2 1 0	BIk 1 0 0 1 1	Stl 0 1 3 2 2 4 0	Mi 1: 3: 3: 3: 2: 2:
0 2 3 4 1 1 4 3 0	376 %: 2-8 25.0% 6-11 Fff%: 2-2 10.00% 2-2 Cansass 82 Player WILLIAMS, Kiara ZIMMERMAN, Bailey MONK, Malica MASON, Jailyn COSPER, Devin NORTHCROSS-BAKER, SWENSON, Keiryn SPANGLER, Grayce STOUT, Sydney	f f	Total FG-FGA 2-3 0-7 4-14 4-12 11-23 4-8 0-2 0-1	3-Ptr FG-FGA 0-0 0-4 0-2 1-3 6-9 3-6 0-0 0-0	FT-FTA 1-2 0-0 6-8 0-0 3-4 6-10 0-0 0-0	Rel Off 4 2 2 0 1 1 1 0 0	Def 2 2 3 7 4 2 2 0	ds Tot 6 4 5 7 5 3 0 0	PF 3 2 3 1 1 1 2 0 0	TP 5 0 14 9 31 17 0 0	A 0 1 7 3 1 2 2 0 0	TO 0 2 1 2 2 1 0 0 0	BIK 1 0 0 1 1 0 0	Stl 0 1 3 2 2 4 0 0 0	Mi 1: 3: 3: 3: 2: 2:
0 2 3 4 1 1 4 3 0 4	arca see 2.86 2.80 6.11 7.19 8.22 2.20 6.11 7.19 8.22 2.20 6.11 7.19 8.20 6.11 7.	f f	Total FG-FGA 2-3 0-7 4-14 4-12 11-23 4-8 0-2 0-1 0-0	3-Ptr FG-FGA 0-0 0-4 0-2 1-3 6-9 3-6 0-0 0-0	16.7% 66.7% 1-2 0-0 6-8 0-0 3-4 6-10 0-0 0-0	Rel Off 4 2 2 0 1 1 1 0 0 3	Def 2 2 3 7 4 2 2	ds Tot 6 4 5 7 5 3 0 0 8	PF 3 2 3 1 1 1 2 0	TP 5 0 14 9 31 17 0	A 0 1 7 3 1 2 2	TO 0 2 1 2 2 1 0 0	BIK 1 0 0 1 1 0 0	Stl 0 1 3 2 2 4 0 0	Mi 1: 36 3: 3: 2: 2:
0 2 3 4 1 1 4 3	376 %: 2-8 25.0% 6-11 Fff%: 2-2 10.00% 2-2 Cansass 82 Player WILLIAMS, Kiara ZIMMERMAN, Bailey MONK, Malica MASON, Jailyn COSPER, Devin NORTHCROSS-BAKER, SWENSON, Keiryn SPANGLER, Grayce STOUT, Sydney	f f	Total FG-FGA 2-3 0-7 4-14 4-12 11-23 4-8 0-2 0-1 0-0 3-4	3-Ptr FG-FGA 0-0 0-4 0-2 1-3 6-9 3-6 0-0 0-0 0-0	FT-FTA 1-2 0-0 6-8 0-0 3-4 6-10 0-0 0-0 0-1	Rel Off 4 2 2 0 1 1 1 0 0	2 2 3 7 4 2 2 0 0 5	ds Tot 6 4 5 7 5 3 0 0	PF 3 2 3 1 1 1 2 0 0 1	TP 5 0 14 9 31 17 0 0 0 6	A 0 1 7 3 1 2 2 0 0	TO 0 2 1 2 2 1 0 0 0 0 0	BIK 1 0 0 1 1 0 0 0	Stl 0 1 3 2 2 4 0 0 0 0 0	Mi 1: 3: 3: 3: 2: 2:

1st - FG %: 5-17 29.4% 2nd: 4-18 22.2% 3rd: 7-18 38.9% 4th: 12-21 57.1% Game: 28-74 37.8% Deadball FF %: 7-10 70.0% 6-8 75.0% 5-6 60.0% 0-2 0.0% 16-25 60.0% 5.1. Officials: Brian Hall, Luis Gonzalez, Katie Lukanich Technical fouls: Northeastern State Univ.-None. Arkansas-None. Attendance: 1200 EXHIBITION GAME Estimated Actual Attendance: 816

 Score by periods
 1st
 2nd
 3rd
 4th
 Total

 Northeastern State Univ.
 14
 24
 13
 23
 74

 Arkansas
 20
 15
 18
 29
 82
 Last FG - NESU 4th-00:35, AR 4th-01:01. Largest lead - NESU by 5 3rd-09:05, AR by 13 1st-03:09. NESU led for 09:13. AR led for 24:08. Game was tied for 06:39.

63

84



NOVEMBER 10, 2017

SAM HOUSTON STATE

54 65 **ARKANSAS**

Bud Walton Arena Fayetteville, Arkansas Elementary Day

Devin Cosper had her first Razorback double-double with 17 points and 12 rebounds in the come-from-behind win. Malica Monk's game-high 18 points ties the junior's career-best.

			Total	3-Ptr		Rel	oun	ds							
0.0	Player		FG-FGA	FG-FGA	FT-FTA	Off	Def	Tot	PF	TP	A	то	Blk	Stl	Min
42	McKinney, Kiera	f	1-4	0-0	2-4	2	3	5	1	4	2	1	2	0	29
35	Cooper, Ashleigh	c	0-3	0-0	0-0	1	3	4	4	0	1	2	1	0	14
01	Oramas, Jenniffer	q	4-12	1-5	2-2	0	6	6	1	11	4	3	0	0	34
20	Morgan, Akarian	g	2-8	2-6	0-0	1	5	6	3	6	2	2	0	1	31
34	Harrell, Rachel	g	2-6	2-6	0-0	0	1	1	0	6	0	1	0	0	20
00	Ferriera, Kevyn		2-8	0-4	0-0	1	2	3	0	4	0	2	0	0	15
04	Ballew, Jada		1-4	0-2	0-0	0	1	1	0	2	0	0	0	0	6
05	Maxwell, Dominique		4-10	2-4	0-2	3	4	7	2	10	1	1	0	0	20
15	Harston, Tia		0-0	0-0	0-0	0	0	0	0	0	0	0	0	0	1
21	Baxter, Lydia		3-7	0-0	3-3	5	3	8	1	9	0	1	1	2	20
22	Mickens, Anastacia		1-1	0-0	0-0	0	6	6	2	2	0	2	1	0	10
	Team					2	2	4							
	Totals		20-63	7-27	7-11	15	36	51	14	54	10	15	5	3	200
	FT %: 4-6 66.7%	1-1	100.0%	0-0	0.0%		2-4		0.0%				53.6%		3
Ar	kansas 65 • 1-0		Total	2 Dtr		Pol	oun	de			7-:				
			Total	3-Ptr	FT-FTA		oun		DE	тр			BIL	SH	Min
a n	Player		FG-FGA	FG-FGA		Off	Def	Tot	PF 1	TP	А	то	Blk	StI	Min 17
## 10	Player WILLIAMS, Kiara	f	FG-FGA 3-4	FG-FGA 0-0	1-1	Off 0	Def 2	Tot 2	1	7	A 1	TO 0	0	0	17
## 10 22	Player WILLIAMS, Kiara ZIMMERMAN, Bailey	f	FG-FGA 3-4 1-7	FG-FGA 0-0 0-4	1-1 0-0	Off O	Def 2 3	Tot 2 3	1	7	A 1 2	TO 0 1	0	0	17 27
10	Player WILLIAMS, Kiara ZIMMERMAN, Bailey MONK, Malica	f g	FG-FGA 3-4 1-7 7-13	FG-FGA 0-0 0-4 1-4	1-1 0-0 3-4	Off 0 0	Def 2 3 2	Tot 2 3 2	1 1 2	7 2 18	A 1 2 4	TO 0 1	0	0 2 4	17 27 33
10 22 03	Player WILLIAMS, Kiara ZIMMERMAN, Bailey MONK, Malica MASON, Jailyn	f g	7-13 3-10	FG-FGA 0-0 0-4 1-4 2-4	1-1 0-0 3-4 0-0	Off 0 0 0	Def 2 3 2 5	Tot 2 3 2 5	1 1 2 0	7 2 18 8	A 1 2 4 4	TO 0 1	0 0 3	0 2 4 1	17 27 33 25
10 22 03 14	Player WILLIAMS, Kiara ZIMMERMAN, Bailey MONK, Malica MASON, Jailyn COSPER, Devin	f g	7-13 3-10 6-13	FG-FGA 0-0 0-4 1-4 2-4 4-11	1-1 0-0 3-4 0-0 1-2	Off 0 0 0 0	Def 2 3 2 5 10	Tot 2 3 2 5 12	1 1 2 0 3	7 2 18 8 17	A 1 2 4 4 2	TO 0 1 1 1 4	0 0 0 3 1	0 2 4 1	17 27 33 25 31
10 22 03 14 21	Player WILLIAMS, Kiara ZIMMERMAN, Bailey MONK, Malica MASON, Jailyn COSPER, Devin NORTHCOSS-BAKER,	f g	7-13 3-10	FG-FGA 0-0 0-4 1-4 2-4	1-1 0-0 3-4 0-0	Off 0 0 0	Def 2 3 2 5	Tot 2 3 2 5 12 2	1 1 2 0 3 3	7 2 18 8 17 3	A 1 2 4 4	TO 0 1 1 1 1 1	0 0 0 3 1	0 2 4 1	17 27 33 25 31 20
10 22 03 14 21 01	Player WILLIAMS, Kiara ZIMMERMAN, Bailey MONK, Malica MASON, Jailyn COSPER, Devin	f g	FG-FGA 3-4 1-7 7-13 3-10 6-13 1-8	FG-FGA 0-0 0-4 1-4 2-4 4-11 1-6	1-1 0-0 3-4 0-0 1-2 0-0	Off 0 0 0 0 2 2	Def 2 3 2 5 10	Tot 2 3 2 5 12	1 1 2 0 3	7 2 18 8 17	A 1 2 4 4 2 2	TO 0 1 1 4 1	0 0 0 3 1	0 2 4 1 1	17 27 33 25 31
10 22 03 14 21 01 04	Player WILLIAMS, Kiara ZIMMERMAN, Bailey MONK, Malica MASON, Jailyn COSPER, Devin NORTHCROSS-BAKER, SWENSON, Keiryn SPANGLER, Grayce	f g	FG-FGA 3-4 1-7 7-13 3-10 6-13 1-8 2-8	FG-FGA 0-0 0-4 1-4 2-4 4-11 1-6 1-4	1-1 0-0 3-4 0-0 1-2 0-0 0-0	Off 0 0 0 2 2	Def 2 3 2 5 10 0	Tot 2 3 2 5 12 2	1 1 2 0 3 3	7 2 18 8 17 3 5	A 1 2 4 4 2 2 0	TO 0 1 1 1 4 1 0	0 0 0 3 1 0 2	0 2 4 1 1 0 0	17 27 33 25 31 20 18
## 10 22 03 14 21 00 13 20 24	Player WILLIAMS, Kiara ZIMMERMAN, Bailey MONK, Malica MASON, Jailyn COSPER, Devin NORTHCROSS-BAKER, SWENSON, Keiryn	f g	FG-FGA 3-4 1-7 7-13 3-10 6-13 1-8 2-8 0-1	FG-FGA 0-0 0-4 1-4 2-4 4-11 1-6 1-4 0-0	1-1 0-0 3-4 0-0 1-2 0-0 0-0	Off 0 0 0 2 2 0 0	Def 2 3 2 5 10 0 1	Tot 2 3 2 5 12 2 1 0	1 2 0 3 3 1	7 2 18 8 17 3 5	A 1 2 4 4 2 2 0 0	TO 0 1 1 1 4 1 0	0 0 0 3 1 0 2	0 2 4 1 1 0 0	17 27 33 25 31 20 18 4
10 22 03 14 21 01 04 13 20	Player WILLIAMS, Kiara ZIMMERMAN, Bailey MONK, Malica MASON, Jailyn COSPER, Devin NORTHCROSS-BAKER, SWENSON, Keiryn SPANGLER, Grayce STOUT, Sydney	f g	FG-FGA 3-4 1-7 7-13 3-10 6-13 1-8 2-8 0-1 0-1	FG-FGA 0-0 0-4 1-4 2-4 4-11 1-6 1-4 0-0 0-0	1-1 0-0 3-4 0-0 1-2 0-0 0-0 0-2 1-2	Off 0 0 0 2 2 0 0	Def 2 3 2 5 10 0 1	Tot 2 3 2 5 12 2 1 0	1 1 2 0 3 3 1 0	7 2 18 8 17 3 5 0	A 1 2 4 4 2 2 0 0	TO 0 1 1 1 4 1 0 0	0 0 0 3 1 0 2 0	0 2 4 1 1 0 0	17 27 33 25 31 20 18 4 6
10 22 03 114 21 01 04 113 20 24	Player WILLIAMS, Kiara ZIMMERMAN, Bailey MONK, Malica MASON, Jailyn COSPER, Devin NORTH-CROSS-BAKER, SWENSON, Keiryn SPANGLER, Grayce STOUT, Sydney THOMAS, Taylah	f g	FG-FGA 3-4 1-7 7-13 3-10 6-13 1-8 2-8 0-1 0-1 2-2	FG-FGA 0-0 0-4 1-4 2-4 4-11 1-6 1-4 0-0 0-0 0-0	1-1 0-0 3-4 0-0 1-2 0-0 0-0 0-2 1-2 0-0	Off 0 0 0 2 2 0 0 1 1 0 4	Def 2 3 2 5 10 0 1 0 3	Tot 2 3 2 5 12 2 1 0 1 4 0 7	1 1 2 0 3 3 1 0 1	7 2 18 8 17 3 5 0 1 4	A 1 2 4 4 2 2 0 0 0	TO 0 1 1 1 4 1 0 0	0 0 0 3 1 0 2 0 0	0 2 4 1 1 0 0 0	17 27 33 25 31 20 18 4 6
10 22 03 114 21 01 04 113 20 24	Player WILLIAMS, Kiara ZIMMERMAN, Bailey MONK, Malica MASON, Jailyn COSPER, Devin NORTHCROSS-BAKER, SWENSON, Keiryn SPANGLER, Grayce STOUT, Sydney THOMAS, Taylah WEAVER, Macy	f g	FG-FGA 3-4 1-7 7-13 3-10 6-13 1-8 2-8 0-1 0-1 2-2	FG-FGA 0-0 0-4 1-4 2-4 4-11 1-6 1-4 0-0 0-0 0-0	1-1 0-0 3-4 0-0 1-2 0-0 0-0 0-2 1-2 0-0	Off 0 0 0 2 2 0 0 1 1	Def 2 3 2 5 10 0 1 0 0 3 0	Tot 2 3 2 5 12 2 1 0 1 4 0	1 1 2 0 3 3 1 0 1	7 2 18 8 17 3 5 0 1 4	A 1 2 4 4 2 2 0 0 0	TO 0 1 1 1 4 1 0 0	0 0 0 3 1 0 2 0 0	0 2 4 1 1 0 0 0	17 27 33 25 31 20 18 4 6 17 2
110 222 203 114 221 201 204 113 220 224 330	Player WILLIAMS, Kiara ZIMMERMAN, Bailey MONK, Malica MASON, Jailyn COSPER, Devin NORTHCROSS-BAKER, SWENSON, Keiryn SPANGLER, Grayce STOUT, Sydney THOMAS, Taylah WEAVER, Macy Team Totals	f g g	FG-FGA 3-4 1-7 7-13 3-10 6-13 1-8 2-8 0-1 0-1 2-2 0-0	FG-FGA 0-0 0-4 1-4 2-4 4-11 1-6 1-4 0-0 0-0 0-0 0-0	1-1 0-0 3-4 0-0 1-2 0-0 0-0 0-2 1-2 0-0 0-0	Off 0 0 0 2 2 0 0 1 1 0 4	Def 2 3 2 5 10 0 1 0 3 0 3 2	Tot 2 3 2 5 12 2 1 0 1 4 0 7 39	1 1 2 0 3 3 1 0 1 0	7 2 18 8 17 3 5 0 1 4 0	A 1 2 4 4 2 2 0 0 0 0 0 0	TO 0 1 1 1 1 4 1 1 0 0 0 0 0 0 0 9	0 0 0 3 1 0 2 0 0	0 2 4 1 1 0 0 0 0 0	17 27 33 25 31 20 18 4 6 17 2

Score by periods	1st	2nd	3rd	4th	Total
SHSU	13	15	9	17	54
Arkansas	5	18	23	19	65

Last FG - SHSU 4th-00:38, AR 4th-02:09. Largest lead - SHSU by 13 2nd-07:26, AR by 23 4th-06:19. SHSU led for 19:51. AR led for 17:54. Game was tied for 01:44.



NOVEMBER 12, 2017

SAMFORD ARKANSAS Bud Walton Arena Favetteville, Arkansas

Career best points and rebounds for Malica Monk. Career best points for Taylah Thomas and Kiara Williams.

Samford 63 • 0-2

		Total	3-Ptr		Reb	oun	ds							
**	Player	FG-FGA	FG-FGA	FT-FTA	Off	Def	Tot	PF	TP	Α	то	Blk	Stl	Min
32	Olivia Crozier f	5-8	0-0	0-0	2	5	7	2	10	1	1	0	0	22
35	Samantha Fitzgerald f	2-9	0-1	2-2	2	5	7	4	6	1	1	0	1	31
02	Hannah Nichols g	6-13	3-7	2-2	1	5	6	2	17	3	1	1	0	32
12	Charity Brown g	2-6	1-3	2-4	1	5	6	4	7	4	2	0	1	28
31	Cassidy Williams g	3-9	1-5	0-0	0	1	1	1	7	1	1	0	0	24
03	Shauntai Battle	2-2	0-0	1-2	1	1	2	4	5	1	2	0	1	16
11	Paige Serup	1-3	0-2	2-2	0	2	2	2	4	0	0	0	0	18
22	Raven Omar	0-1	0-1	0-0	0	0	0	2	0	3	1	0	0	6
33	Makaila Woolard	2-8	1-3	2-2	0	0	0	2	7	2	2	0	0	18
45	Natalie Armstrong	0-0	0-0	0-0	0	0	0	0	0	1	2	0	0	5
	Team				1	2	3							
	Totals	23-59	6-22	11-14	8	26	34	23	63	17	13	1	3	200
1st	- FG %: 5-13 38.5% 2nd: 7-17	41.2%	3rd: 5-13	38.5%	4th:	6-16	5 3	7.5%	Gam	e: 23-	59	39.0%		Deadball
	3FG %: 2-6 33.3% 0-3 FT %: 6-6 100.0% 1-2	0.0%	1-4 2-4	25.0% 50.0%		3-9		3.3%		6-2		27.3%	R	ebounds
		50.0%	2-4	50.0%		2-2	10	3.0%		11.	14	70.0%		1,1
Arl	kansas 84 • 2-0													
		Total	3-Ptr		Reb	oun	ds .							
**	Player		FG-FGA		Off			PF	TP	Α		Blk		Min
10	WILLIAMS, Kiara f	5-7	0-0	0-0	1	4	5	1	10	0	0	4	2	19
22	ZIMMERMAN, Bailey f	0-1	0-1	0-0	0	0	0	3	0	0	0	0	0	19
03	MONK, Malica g	6-14	2-3	7-7	1	8	9	2	21	6	1	0	2	37
14	MASON, Jailyn g	5-11	2-5	0-2	0	1	1	2	12	2	1	0	2	35
21	COSPER, Devin g	5-12	3-10	5-5	0	5	5	2	18	2	1	0	1	29
01	NORTHCROSS-BAKER,	0-2	0-2	0-0	0	1	1	1	0	6	1	0	0	22
04	SWENSON, Keiryn	3-5	3-4	0-0	0	0	0	3	9	1	0	0	0	13
13	SPANGLER, Grayce	0-1	0-1	0-0	0	1	1	0	0	0	0	0	0	2
20	STOUT, Sydney	0-0	0-0	1-2	0	1	1	0	1	0	0	0	0	2
24	THOMAS, Taylah	5-6	0-1	3-6	2	7	9	1	13	0	2	0	0	21
30	WEAVER, Macy	0-0	0-0	0-0	0	0	0	0	0	0	0	0	0	1
					1	2	3							
	Team													
		29-59	10-27	16-22	5	30	35	15	84	17	6	4	7	200
1st	Team Totals				5	30	35		-		-			
1st	Team Totals -FG %: 9-13 69.2% 2nd: 6-18 3FG %: 4-6 66.7% 2-9	33.3% 22.2%	3rd: 7-16 2-6	43.8% 33.3%	5	7-12 2-6	35	8.3% 3.3%	-	e: 29-	59 27	49.2% 37.0%	I	Deadball ebounds
	Team Totals -FG %: 9-13 69.2% 2nd: 6-18	33.3% 22.2% 100.0%	3rd: 7-16 2-6 0-0	43.8% 33.3% 0.0%	5	30 7-12	35	8.3%	-	e: 29-	59 27	49.2%	I	Deadball

Officials: Scott Yarbrough, Laura Morris, Pualani Spurlock Technical fouls: Samford-None. Arkansas-None. Attendance: 1739 Estimated Actual Attendance: 1,107

 Score by periods
 1st
 2nd
 3rd
 4th
 Total

 Samford
 18
 15
 13
 17
 63

 Arkansas
 27
 15
 16
 26
 84

Score tied - 1 time. Lead changed - 0 times



NOVEMBER 16, 2017

ARKANSAS 69 **NEBRASKA** 80 Pinnacle Bank Arena Lincoln, Nebraska

Career best 22 points for Malica Monk and 21 points for Devin Cosper. Career best 11 rebounds for both Taylah Thomas and Kiara Williams. Cosper had 10 points in the first quarter and Monk had 10 in the third quarter.

Arkansas Razorbacks 69 • 2-1

Arı	kansas kazorbacks 6	•	Z-1												
			Total	3-Ptr		Reb	oun	ds							
##	Player		FG-FGA	FG-FGA	FT-FTA	Off	Def	Tot	PF	TP	Α	TO	Blk	Stl	Min
03	Malica Monk	160	9-19	1-4	3-3	0	3	3	5	22	6	2	0	3	37
10	Kiara Williams	160	3-6	0-0	0-0	6	5	11	4	6	1	2	2	1	20
14	Jailyn Mason	161	4-12	0-2	0-1	0	5	5	3	8	2	4	0	4	30
21	Devin Cosper	*	8-25	5-16	0-0	1	3	4	2	21	0	4	2	2	34
22	Bailey Zimmerman	161	0-2	0-2	1-2	0	0	0	3	1	0	2	2	0	24
01	Ra Northcross-Baker		1-4	1-3	0-0	1	3	4	1	3	0	1	0	2	18
04	Keiryn Swenson		1-5	1-5	0-0	1	2	3	2	3	0	0	0	0	17
24	Taylah Thomas		1-4	0-0	3-4	6	5	11	3	5	1	0	2	0	20
	Team					3	1	4							
	Totals		27-77	8-32	7-10	18	27	45	23	69	10	15	8	12	200
1st	- FG %: 8-19 42.1% 2nd:	4-17	23.5%	3rd: 8-18		4th:			0.4%	Gam			35.1%		Deadbal
	3FG %: 3-7 42.9% FT %: 0-0 0.0%	1-7 2-3	14.3% 66.7%	1-5 5-7	20.0% 71.4%		3-1 0-0		3.1%		8- 7-		25.0% 70.0%	В	ebound 2
Ne	braska 80 ● 3-0														
			Total	3-Ptr		Reb	oun	ds							

Ne	braska 80 • 3-0														
			Total	3-Ptr		Ret	oun	ds							
##	Player		FG-FGA	FG-FGA	FT-FTA	Off	Def	Tot	PF	TP	Α	TO	Blk	StI	Min
03	Hannah Whitish	*	1-11	0-4	0-0	2	3	5	0	2	4	3	0	1	26
24	Maddie Simon	*	2-9	0-1	1-2	5	7	12	2	5	3	5	0	0	29
31	Kate Cain	*	4-8	0-0	4-7	4	6	10	0	12	2	0	4	0	25
33	Taylor Kissinger	*	9-15	4-7	3-4	2	6	8	3	25	4	2	0	1	30
34	Jasmine Cincore	*	4-7	1-1	5-6	2	3	5	4	14	3	0	1	3	31
12	Emily Wood		1-2	1-2	0-0	0	0	0	1	3	0	0	0	1	10
14	Grace Mitchell		2-5	0-0	0-0	4	2	6	0	4	0	2	0	1	11
15	Bria Stallworth		2-10	1-6	4-4	0	1	1	0	9	1	1	0	0	23
43	Rachel Blackburn		3-5	0-0	0-2	1	3	4	1	6	0	2	0	0	10
50	Darrien Washington		0-0	0-0	0-0	0	1	1	1	0	0	0	1	0	5
	Team					2	1	3				1			
	Totals		28-72	7-21	17-25	22	33	55	12	80	17	16	6	7	200
1st		-18	38.9% 25.0%	3rd: 5-20 1-4	25.0%	4th:	6-1-		2.9%	Game	e: 28- 7-		38.9%		Deadball ebounds
		2-7	28.6%	6-7	85.7%		9-1		1.8%		17-		58.0%		ebbuilds

Off 2nd Fast T/O Chance Break Bench 12 14 10 11 16 16 6 22

Score tied - 4 times. Lead changed - 2 times.

Last FG - AR 4th-03:56, NEB 4th-01:18. Largest lead - AR by 2 4th-06:21, NEB by 14 2nd-06:05. AR led for 00:43. NEB led for 36:27. Game was tied for 02:49.

Last FG - SAM 4th-01:03, AR 4th-01:19. Largest lead - SAM None, AR by 24 4th-04:43. SAM led for 00:00. AR led for 39:37. Game was tied for 00:23.



NOVEMBER 20, 2017

ARKANSAS 77 ORU 66

Mabee Arena Tulsa, Oklahoma

Career-best 24 points for Malica Monk and career-best tving night with 21 points for Devin Cosper. Arkansas forced 14 ORU turnovers while only turning it over four times.

Ark:	ans:	as 7	7 + 3	3-1

			Total	3-Ptr		Re	boun	ds							
	Player		FG-FGA	FG-FGA	FT-FTA	Off	Def	Tot	PF	TP	Α	TO	Blk	Stl	Min
10	WILLIAMS, Klara	f	3-7	0-0	2-2	3	2	5	4	8	0	1	0	1	17
22	ZIMMERMAN, Bailey	f	1-7	0-3	0-2	1	3	4	3	2	1	0	1	0	21
03	MONK, Malica	g	9-16	1-3	5-6	0	3	3	1	24	4	1	0	1	32
14	MASON, Jailyn	9	3-9	0-0	0-0	1	1	2	1	6	1	1	0	0	32
21	COSPER, Devin	9	8-19	3-10	2-2	0	10	10	2	21	1	0	0	2	38
01	NORTHCROSS-BAKER,		3-6	1-4	1-2	0	1	. 1	3	8	1	0	0	0	22
04	SWENSON, Keiryn		2-3	1-2	1-2	0	2	2	2	6	0	- 1	0	1	15
24	THOMAS, Taylah		0-3	0-1	2-2	2	7	9	2	2	0	0	1	0	23
	Team					2	3	- 5							
	Totals		29-70	6-23	13-18	9	32	41	18	77	8	4	2	5	200
1	3FG %: 3-7 42.9% 1	-18 -6	38.9% 20.0%	3rd: 7-19 2-8 0-0	36.8 % 25.0 %	4th	6-14 0-3 0-17		12.9% 0.0%	Game	29-1 6-2	13	41.4% 26.1% 72.2%		Deadbal

Oral Roberts 66 • 1-3

			Total	3-Ptr		Rel	ooun	ds							
##	Player		FG-FGA	FG-FGA	FT-FTA	Off	Def	Tot	PF	TP	A	TO	Blk	Stl	Min
15	Ihim, Faith	f	5-9	0-1	3-6	4	7	11	2	13	2	4	0	0	28
44	Martianez, Maria	1	3-8	0-1	5-6	1	8	9	3	11	4	2	0	0	32
13	Skalnik, Rachel	g	1-3	1-3	0-0	0	0	0	4	3	0	- 1	0	0	21
32	Garvie, Sarah	9	4-12	4-12	0-0	0	5	5	1	12	3	2	0	0	33
33	Lippe, Keni Jo	g	1-7	0-2	4-4	0	1	1	3	6	0	- 1	0	1	20
02	Doyle, Jordan		0-0	0-0	0-0	0	0	0	1	0	0	1	0	0	1
10	Mayberry, Maya		2-5	2-3	2-2	0	1	1	. 1	8	1	1	0	1	22
20	Schumacher, Regan		0-1	0-0	0-0	0	- 1	1	0	0	0	0	0	0	2
22	Gilbert, Jordan		1-4	0-0	0-0	1	4	- 5	4	2	1	2	0	0	20
24	Brotons, Montserrat		5-9	0-0	1-1	1	3	4	1	11	1	0	0	0	21
	Team					0	4	4							
	Totals		22-58	7-22	15-19	7	34	41	20	66	12	14	0	2	200
1:	st - FG %: 8-15 53.3% 2nd: 3FG %: 2-4 60.0% FT %: 3-5 60.0%	6-14 3-6 0-0	42.9% 50.0% 0.0%	3rd: 5-16 1-7 2-4	31.3 % 14.3 % 50.0 %	4th	3-13 1-5 10-1	- 2	23.1% 20.0% 20.0%	Game	7-2 15-	22	37.9% 31.8% 78.9%		Deadball Rebounds 1

Officials: Greg Small, Nick Marshall, Michelle Kramer Technical fouls: Arkansas-None. Oral Roberts-None. Attendance: 2503

Score by periods	1st	2nd	3rd	4th	Total
Arkansas	25	15	16	21	77
Oral Roberts	21	15	13	17	66

Last F O - AR 4th-01:52, ORU 4th-0029. Largest lead - AR by 14 4th-07:23, ORU by 6 1st-04:58. AR led for 30:59. ORU led for 08:32, Game was tied for 00:29.

Score tied - 1 time. Lead changed - 1 time.



NOVEMBER 24, 2017

ARKANSAS UTEP 64

61

Don Haskins Center El Paso, Texas

Arkansas started the game 0-for-15 in the first quarter and made a valiant comeback that fell short. Devin Cosper reached double figures in the third quarter and she and Malica Monk were in double figures for the fifth time.

MI 1	Calisas of a 2-5														
			Total	3-Ptr		Rel	oour	ıds							
##	Player		FG-FGA	FG-FGA	FT-FTA	Off	Def	Tot	PF	TP	A	то	Blk	StI	Min
10	WILLIAMS, Kiara	f	0-2	0-0	1-2	1	0	1	3	1	0	1	0	1	8
03	MONK, Malica	g	3-15	1-6	3-3	0	2	2	2	10	5	1	0	3	36
14	MASON, Jailyn	g	3-9	2-6	0-0	1	3	4	1	8	2	0	0	1	24
21	COSPER, Devin	g	8-17	6-13	0-2	1	4	5	2	22	0	1	0	4	31
22	ZIMMERMAN, Bailey	g	1-5	0-3	2-2	2	1	3	0	4	2	0	0	2	23
01	NORTHCROSS-BAKER,		3-12	0-6	1-1	2	0	2	1	7	3	0	0	0	16
04	SWENSON, Keiryn		2-7	2-6	0-2	1	1	2	0	6	0	1	0	2	16
13	SPANGLER, Grayce		0-0	0-0	0-0	0	0	0	2	0	0	0	0	0	5
20	STOUT, Sydney		0-0	0-0	0-0	0	0	0	0	0	0	0	0	0	6
24	THOMAS, Taylah		0-2	0-1	1-2	2	2	4	1	1	0	0	0	0	16
30	WEAVER, Macy		1-1	0-0	0-0	2	1	3	3	2	1	0	4	1	19
	Team					0	1	1							
	Totals		21-70	11-41	8-14	12	15	27	15	61	13	4	4	14	200
1st	- FG %: 0-15 0.0% 2nd: 7-3FG %: 0-9 0.0% 2-1FT %: 3-6 50.0% 1-	10	36.8% 20.0% 100.0%	3rd: 5-17 3-9 3-6	29.4% 33.3% 50.0%	4th:	9-1 6-1 1-1	3 4	7.4% 6.2% 0.0%	Gam	e: 21- 11- 8-	41	30.0% 26.8% 57.1%		Deadball ebound: 3
UΤ	EP 64 • 3-0														
			Total	3-Ptr			oour								
##	Player		FG-FGA	FG-FGA	FT-FTA	Off	Def	Tot	PF	TP	Α	то	Blk	Stl	Min
03	ALEXANDER Jordan	6	1-3	0-0	1-2	3	- 6	٥	2	3	0	- 1	0	1	23

٠.	LF 04 4 3 0														
			Total	3-Ptr		Rel	ooun	ds							
##	Player		FG-FGA	FG-FGA	FT-FTA	Off	Def	Tot	PF	TP	Α	то	Blk	Stl	Min
03	ALEXANDER, Jordan	f	1-3	0-0	1-2	3	6	9	2	3	0	1	0	1	23
42	SEDA, Tamara	f	9-20	0-0	2-3	2	8	10	3	20	0	3	0	0	31
00	JENKINS, Jordan	g	1-4	1-3	0-0	1	3	4	1	3	7	5	0	0	22
14	HOWELL, Najala	g	6-7	3-4	0-0	0	8	8	0	15	4	3	0	0	33
44	ZEC, Katarina	g	4-6	0-2	2-2	2	4	6	3	10	2	5	0	0	39
01	PATTERSON, Roeshond		0-2	0-2	0-0	0	1	1	0	0	0	0	0	0	7
05	PUC, Zuzanna		4-7	0-0	0-0	1	3	4	2	8	1	3	0	0	14
10	COOK, Faith		2-4	1-2	0-0	0	2	2	1	5	4	3	0	0	20
23	FORD, Jakeira		0-0	0-0	0-0	0	2	2	1	0	1	0	0	0	9
24	TAPPS, Rachel		0-0	0-0	0-0	0	1	1	0	0	0	0	0	0	2
	Team					2	2	4							
	Totals		27-53	5-13	5-7	11	40	51	13	64	19	23	0	1	200
1st	3FG %: 0-2 0.0% 3	13 -5 -2	69.2% 60.0% 100.0%	3rd: 6-14 1-4 1-2	42.9% 25.0% 50.0%	4th:	5-10 1-2 1-2	5	0.0% 0.0% 0.0%	Game	e: 27- 5- 5-	13	50.9% 38.5% 71.4%	R	Deadball ebounds 2

Officials: Michelle Kramer, Jeremy Hohn, Rick Thorne Technical fouls: Arkansas-None. UTEP-None. Attendance: 633

Score by periods	1st	2nd	3rd	4th	Total
Arkansas	3	17	16	25	61
UTEP	15	23	14	12	64
Last FG - AR 4th-00:38, UTEPW 4th	-00:0	8.			
Largest lead - AR None, UTEPW by			5.		

Score tied - 0 times. Lead changed - 0 times



NOVEMBER 25, 2017

ARKANSAS NEW MEXICO STATE Don Haskins Center

FI Paso, Texas

Total 3-Ptr

69

60

Devin Cosper with her third double-double with 17 points and 11 rebounds. Malica Monk led all scorers with 22 points. Williams posted her first career double-double with 11 points and 11 rebounds.

Rebounds

Arkansas 69 • 4-2

#	# Player		FG-FGA	FG-FGA	FT-FTA	Off	Def	Tot	PF	TP	Α	TO	Blk	Stl	Min
1	o WILLIAMS, Kiara	f	5-11	0-0	1-3	4	7	11	2	11	0	3	0	2	25
0	3 MONK, Malica	g	9-17	1-4	3-7	3	4	7	0	22	2	5	1	4	38
1	4 MASON, Jailyn	g	1-8	1-4	0-0	3	3	6	3	3	2	1	1	2	28
2	1 COSPER, Devin	g	6-17	2-9	3-4	2	9	11	2	17	4	2	1	2	39
2	2 ZIMMERMAN, Bailey	g	0-1	0-1	1-2	2	1	3	2	1	2	0	0	0	24
0	1 NORTHCROSS-BAKER,		2-7	1-4	2-4	1	1	2	4	7	0	2	0	2	18
0	4 SWENSON, Keiryn		2-5	1-4	0-0	2	4	6	1	5	0	4	0	0	14
2	4 THOMAS, Taylah		0-4	0-0	3-4	3	4	7	1	3	0	1	0	0	14
	Team					2	0	2							
	Totals		25-70	6-26	13-24	22	33	55	15	69	10	18	3	12	200
	1st - FG %: 4-19 21.1% 2nd: 4-1 3FG %: 1-7 14.3% 1- FT %: 2-4 50.0% 3-	6	28.6% 16.7% 100.0%	3rd: 9-18 3-7 3-3	50.0% 42.9% 100.0%	4th:	8-1 1-6 5-1	5 1	2.1% 5.7% 5.7%	Gam	e: 25- 6- 13-	26	35.7% 23.1% 54.2%		Deadball ebounds 7

N	M State 60 • 2-4														
			Total	3-Ptr		Ret	ooun	ds							
##	Player		FG-FGA	FG-FGA	FT-FTA	Off	Def	Tot	PF	TP	Α	TO	Blk	Stl	Min
01	Cooper, Jasmine	f	1-8	0-0	2-2	2	3	5	2	4	2	2	0	1	21
30	Pack, Gia	f	7-15	0-4	3-5	4	2	6	4	17	1	3	0	0	26
02	Salas, Brooke	g	5-17	2-8	3-5	6	4	10	4	15	1	4	1	1	30
12	Williams, Zaire	9	2-5	1-3	2-2	0	2	2	4	7	2	6	1	1	38
21	Mills, Monique	g	2-6	1-2	0-0	0	2	2	1	5	2	0	0	5	33
00	Wilmore, Pam		0-1	0-0	0-0	0	0	0	0	0	0	0	0	0	3
03	Childress, Tonishia		0-2	0-1	0-0	0	3	3	1	0	1	1	0	1	14
20	Mills, Dominique		2-4	0-0	0-0	1	3	4	2	4	0	1	0	1	16
22	Atkinson, Kalei		0-0	0-0	0-0	0	0	0	0	0	0	0	0	0	0+
33	Toilolo, Jeneva		4-9	0-0	0-0	0	6	6	3	8	0	1	0	0	19
	Team					1	2	3							
	Totals		23-67	4-18	10-14	14	27	41	21	60	9	18	2	10	200
15	t - FG %: 8-21 38.1% 2 3FG %: 1-6 16.7% FT %: 0-2 0.0%	nd: 4-15 0-2 0-0	26.7% 0.0% 0.0%	3rd: 6-16 2-4 1-2	37.5% 50.0% 50.0%	4th:	5-15 1-6 9-10	1	3.3% 6.7% 0.0%	Game:	23- 4- 10-	18	34.3% 22.2% 71.4%		Deadball ebounds 1

Officials: Lisa Mattingly, Beverly Roberts, Tina Napier Technical fouls: Arkansas-None. NM State-None. Attendance: 250

Score by periods	1st	2nd	3rd	4th	Total		In	Off	2nd	Fast	
Arkansas	11	12	24	22	69	Points	Paint	T/O	Chance	Break	Bench
NM State	17	8	15	20	60	AR NMSU	34 30	20	16 17	8	12

Last FG - AR 4th-00:16, NMSU 4th-00:51. Largest lead - AR by 11 3rd-03:45, NMSU by 7 1st-01:06. AR led for 19:50. NMSU led for 19:16. Game was tied for 00:54.

Score tied - 2 times. Lead changed - 8 times.

NOVEMBER 29, 2017

ABILENE CHRISTIAN 65 **ARKANSAS** 79 Bud Walton Arena

Favetteville, Arkansas

Five players in double figures with Devin Cosper and Malica Monk recording their seventh consecutive games in double digits ... Forced a season-best 20 turnovers ... 20-0 run in fourth quarter.

ACU 65 • 3-2

ACU 65 ● 3-2													
	Total	3-Ptr		Reb	oun	ds							
## Player	FG-FGA	FG-FGA	FT-FTA	Off I	Def	Tot	PF	TP	Α	TO	Blk	Stl	Min
22 ALLEN, SIERRA f	1-2	0-0	0-2	2	1	3	4	2	2	3	0	1	16
13 OLUOCH, TAUDENCIAH c	4-7	1-2	0-0	1	0	1	0	9	0	1	0	0	12
03 GOLIGHTLY, DOMINIQ g	8-20	7-15	1-2	1	7	8	2	24	1	1	2	1	35
10 WRIGHT, BREANNA g	0-5	0-5	2-2	3	1	4	3	2	4	3	0	2	31
11 WILLIAMSON, SARA g	2-11	1-1	0-2	2	3	5	2	5	4	1	0	2	27
12 LARSON, JOSIE	1-6	1-6	0-0	0	3	3	1	3	1	0	0	1	17
14 HERRERA, PAM	0-0	0-0	0-0	0	0	0	0	0	0	1	0	0	1
21 GALINDO, KAYLA	1-4	1-3	0-0	1	1	2	2	3	3	2	0	0	14
25 KIRGAN, LEXI	3-6	0-0	0-0	2	2	4	2	6	1	2	2	0	16
30 ROWE, LAURA	0-1	0-1	0-0	0	0	0	0	0	0	0	0	0	2
32 MABRY, MAKAYLA	4-6	0-1	3-3	2	5	7	1	11	1	2	1	0	19
33 ADAMS, ALYSSA	0-1	0-0	0-0	2	0	2	4	0	0	2	1	1	10
Team				2	2	4				2			
Totals	24-69	11-34	6-11	18	25	43	21	65	17	20	6	8	200
1st - FG %: 5-16 31.3% 2nd: 4-14 3FG %: 4-13 30.8% 0-5 FT %: 0-0 0.0% 2-6	28.6% 0.0% 33.3%	3rd: 9-21 3-8 2-3	42.9% 37.5% 66.7%	4th:	6-18 4-8 2-2	51	3.3% 0.0% 0.0%	Gam	e: 24- 11- 6-	34	34.8% 32.4% 54.5%		Deadball ebounds 3,2
Arkansas 79 ● 5-2													
	Total	3-Ptr		Reb	oun	ds .							
## Player	FG-FGA	FG-FGA	FT-FTA	Off I	Def	Tot	PF	TP	Α	TO	Blk	Stl	Min
10 WILLIAMS, Kiara f	4-6	0-0	4-5	5	3	8	0	12	0	0	1	3	20
22 ZIMMERMAN, Bailey f	1-4	0-1	1-2	4	2	6	1	3	2	2	1	1	25
03 MONK, Malica g	5-14	1-2	4-6	0	2	2	2	15	1	2	0	1	29

""	Player		FG-FGA	FG-FGA	FT-FTA	Off	Def	Tot	PF	TP	Α	TO	Blk	Stl	Min
10	WILLIAMS, Kiara	f	4-6	0-0	4-5	5	3	8	0	12	0	0	1	3	20
22	ZIMMERMAN, Bailey	f	1-4	0-1	1-2	4	2	6	1	3	2	2	1	1	25
03	MONK, Malica	g	5-14	1-2	4-6	0	2	2	2	15	1	2	0	1	29
14	MASON, Jailyn	g	5-13	3-7	0-0	0	7	7	1	13	8	3	1	2	34
21	COSPER, Devin	g	4-10	2-5	1-2	0	3	3	4	11	1	3	1	2	21
01	NORTHCROSS-BAKER,		3-6	2-4	7-8	1	2	3	2	15	1	0	0	1	22
04	SWENSON, Keiryn		1-3	1-2	0-0	1	1	2	0	3	0	1	0	1	17
13	SPANGLER, Grayce		0-2	0-2	0-0	0	0	0	0	0	0	1	0	0	6
20	STOUT, Sydney		0-2	0-1	0-0	1	0	1	0	0	0	0	0	0	3
24	THOMAS, Taylah		2-7	1-1	2-4	3	4	7	2	7	0	0	0	2	20
30	WEAVER, Macy		0-1	0-0	0-0	0	1	1	0	0	0	0	0	0	3
	Team					2	2	4	1						
	Totals		25-68	10-25	19-27	17	27	44	13	79	13	12	4	13	200
1 e1	: - FG %: 7-17 41.2% 2nd: 3	-16	18.8%	3rd: 7-18	38.9%	4th:	8-1	7 4	7.1%	Game	e: 25-	68	36.8%		Deadball
13	3FG %: 1-4 25.0% ()-5	0.0%	4-7	57.1%		5-9	5	5.6%	Cum	10-	25	40.0%	R	ebounds
	FT %: 5-8 62.5% 8	3-9	88.9%	2-6	33.3%		4-4	10	0.0%		19-	27 :	70.4%		7 2

Officials: Mark Zentz, Bruce Morris, Pualani Spurlock Technical fouls: ACU-None. Arkansas-COSPER, Devin; TEAM. Attendance: 1132 Estimated Actual Attendance: 706

Score by periods	1st	2nd	3rd	4th	Total]	In	Off	2nd	Fast	
ACU	14	10	23	18	65	Points	Paint	T/O	Chance	Break	Bench
Arkansas	20	14	20	25	79	ACU AR	18 20	28	9	ö	23 25

Last FG - ACU 4th-00:34, AR 4th-02:21. Largest lead - ACU by 1 st-09:21, AR by 24 4th-05:36. ACU led for 00:21. AR led for 38:59. Game was tied for 00:40.

Score tied - 1 time. Lead changed - 2 times



DECEMBER 3, 2017

ARKANSAS KANSAS

Allen Fieldhouse Lawrence, Kansas

Devin Cosper and Malica Monk made it eight games in a row with double-figure scoring. Kiara Williams posted a career-best 16 rebounds. Second consecutive game in double-figures for Jailyn Mason.

60

71

41

67

Arka	nsas	60	5-3

~1	Kalisas ou • 5-5														
			Total	3-Ptr		Re	bour	nds							
##	Player		FG-FGA	FG-FGA	FT-FTA	Off	Def	Tot	PF	TP	Α	TO	Blk	Stl	Min
01	NORTHCROSS-BAKER,		1-6	0-4	0-0	0	2	2	4	2	1	0	0	0	14
03	MONK, Malica	g	8-20	1-3	4-4	3	4	7	4	21	5	3	0	0	32
04	SWENSON, Keiryn		1-3	1-3	1-2	0	2	2	1	4	0	1	1	0	18
10	WILLIAMS, Kiara	С	3-6	0-0	0-1	5	11	16	3	6	0	4	2	0	28
13	SPANGLER, Grayce		0-0	0-0	0-0	0	0	0	0	0	0	0	0	0	1
14	MASON, Jailyn	g	4-9	2-5	0-0	0	2	2	5	10	1	2	0	2	33
21	COSPER, Devin	g	5-23	1-11	6-8	1	2	3	3	17	0	2	1	1	39
22	ZIMMERMAN, Bailey	f	0-1	0-0	0-0	0	2	2	4	0	0	1	1	0	24
24	THOMAS, Taylah		0-1	0-1	0-0	0	0	0	0	0	0	0	0	0	9
30	WEAVER, Macy		0-0	0-0	0-0	0	0	0	0	0	0	0	1	0	2
	Team					4	2	6							
	Totals		22-69	5-27	11-15	13	27	40	24	60	7	13	6	3	200
1st	t - FG %: 4-17 23.5% 2nd: 3FG %: 1-8 12.5%	5-16	31.3%	3rd: 8-15	53.3%	4th	5-2		3.8%	Game	: 22-		31.9% 18.5%		Deadbal
	FT %: 3-5 60.0%	0-0	0.0%	2-4	50.0%		6-6		0.0%		11-		73.3%	R	ebound

Kansas 71 • 7-0

			Total	3-Ptr		Rel	ooun	ds							
##	Player		FG-FGA	FG-FGA	FT-FTA	Off	Def	Tot	PF	TP	Α	TO	Blk	Stl	Min
00	Lyons, Christalah	g	6-17	0-3	3-6	0	4	4	3	15	3	2	1	5	28
02	Osorio, Brianna	g	2-6	0-2	4-4	0	8	8	2	8	2	7	1	1	33
12	Wilson, Micaela		0-2	0-1	0-0	0	3	3	0	0	1	2	0	0	8
14	Richardson, Austin	f	1-7	0-2	0-2	1	5	6	2	2	0	1	1	0	22
22	Cheadle, Chayla		2-5	1-2	1-2	3	2	5	2	6	2	0	0	0	28
23	Watts, Eboni		0-1	0-0	0-0	0	1	1	0	0	0	0	0	0	3
33	Kopatich, Kylee	g	7-14	2-5	10-11	2	2	4	3	26	1	2	1	2	38
35	Helgren, Bailey	c	2-3	0-0	0-0	2	1	3	1	4	0	0	0	0	17
50	Boric, Sara		0-0	0-0	0-0	0	1	1	1	0	0	0	0	0	3
55	Johnson, Tyler		5-7	0-0	0-0	3	2	5	3	10	0	1	1	0	20
	Team					3	7	10							
	Totals		25-62	3-15	18-25	14	36	50	17	71	9	15	5	8	200
15	- FG %: 6-17 35.3% 2n 3FG %: 1-4 25.0% FT %: 3-5 60.0%	d: 6-13 0-3 2-2	46.2% 0.0% 100.0%	3rd: 8-20 2-5 3-3	40.0% 40.0% 100.0%	4th:	5-1: 0-3 10-1		1.7% 0.0% 6.7%	Game:	25- 3-: 18-	1.5	40.3% 20.0% 72.0%		Deadball ebounds 3

Officials: Scott Yarbrough, Jesse Dickerson, Michael McConnell Technical fouls: Arkansas-None. Kansas-None. Attendance: 1395
FO: Arkansas #14 (0:20.8)

Score by periods	1st	2nd	3rd	4th	Total
Arkansas	12	10	21	17	60
Kansas	16	14	21	20	71

Last FG - AR 4th-01:10, KU 4th-03:10. Largest lead - AR by 2 1st-08:40, KU by 13 3rd-08:05. AR led for 01:17. KU led for 35:31. Game was tied for 03:03.

Off 2nd Fast T/O Chance Break Bench 10 8 6 6 17 11 14 16



DECEMBER 7, 2017

CHARLOTTE ARKANSAS

Bud Walton Arena Fayetteville, Arkansas

Devin Cosper had a career-best 25 points and 14 rebounds in comeback win. Arkansas trailed by seven at the half and was tied at the 3Q before winning.

72

73

Charlotte 72 ● 3-6

CII	ariotte /2 • 3-6														
			Total	3-Ptr		Rel	ooun	ds							
##	Player		FG-FGA	FG-FGA	FT-FTA	Off	Def	Tot	PF	TP	Α	TO	Blk	Stl	Min
15	JAMISON-MYERS, Ny	/ila f	3-9	0-0	2-3	3	1	4	5	8	1	1	0	0	13
34	PEARSON, Dara	f	3-10	0-0	0-2	9	10	19	2	6	0	0	2	0	35
03	LINNEY, Mariah	g	0-3	0-0	0-0	1	1	2	2	0	2	0	0	0	9
04	RAVENTÓS, Laia	g	6-18	2-3	3-4	0	6	6	2	17	6	6	1	6	35
44	RANSOM, Amaya	g	6-19	2-7	0-1	0	5	5	1	14	2	5	0	0	37
10	MARTIN, Jada		0-0	0-0	0-0	0	0	0	0	0	0	0	0	0	3
13	WILSON, Octavia		2-6	0-2	1-2	1	2	3	2	5	4	1	0	1	27
22	HARLEY, Lauren		2-3	0-0	3-4	0	6	6	2	7	0	1	0	0	18
30	ROBINSON, Jaida		5-6	1-1	4-4	1	5	6	4	15	0	3	0	0	23
	Team					3	4	7							
	Totals		27-74	5-13	13-20	18	40	58	20	72	15	17	3	7	200
1st	- FG %: 8-21 38.1% 2: 3FG %: 2-4 50.0% FT %: 0-1 0.0%	nd: 8-16 1-2 2-2	50.0% 50.0% 100.0%	3rd: 3-17 0-2 6-10	0.0%	4th:	8-20 2-5 5-7	40	0.0% 0.0% 1.4%	Game	5- 13-	13 :	36.5% 38.5% 65.0%	R	Deadball ebounds 2

Arkansas 73 ● 6-3

					Total	3-Ptr		Rel	bour	ıds							
##	Player				FG-FGA	FG-FGA	FT-FTA	Off	Def	Tot	PF	TP	Α	TO	Blk	Stl	Min
22	ZIMMERN	1AN, Bai	iley	f	2-9	1-6	1-1	1	2	3	0	6	1	3	1	0	28
10	WILLIAM	S, Kiara		С	3-8	0-0	3-11	8	4	12	3	9	0	0	3	4	29
03	MONK, M	alica		g	6-18	2-6	1-2	1	3	4	4	15	3	1	0	3	38
14	MASON,	lailyn		g	4-10	2-6	2-2	0	4	4	2	12	4	1	1	1	30
21	COSPER,	Devin		g	9-23	2-7	5-6	3	11	14	2	25	2	3	0	1	40
01	NORTHCE	ROSS-BA	AKER,		1-2	1-2	0-0	0	3	3	0	3	1	1	0	0	11
04	SWENSO		n		1-5	1-4	0-0	0	2	2	2	3	0	0	0	0	13
24	THOMAS,				0-0	0-0	0-0	0	0	0	3	0	0	0	0	1	4
30	WEAVER,	Macy			0-0	0-0	0-2	2	0	2	3	0	0	1	0	0	7
	Team							0	1	1							
	Totals				26-75	9-31	12-24	15	30	45	19	73	11	10	5	10	200
1st	- FG %: 5-16 3FG %: 3-9 FT %: 1-3	31.3% 33.3% 33.3%	2nd:	6-22 2-9 2-5	27.3% 22.2% 40.0%	3rd: 7-19 1-4 4-8	36.8% 25.0% 50.0%	4th	8-1 3-9 5-8	3	4.4% 3.3% 2.5%	Gam	e: 26- 9- 12-	31	34.7% 29.0% 50.0%		Deadball ebounds 6.4

Officials: Bob Trammell, Felicia Grinter, Jesse Dickerson Technical Touls: Charlotte-None. Arkansas-None. Attendance: 1169 Estimated Actual Attendance: 733 Fouled out: Charlotte #15,Jamison-Myers (1:50, 4Q)

Last FG - CHA 4th-00:01, AR 4th-00:53. Largest lead - CHA by 9 3rd-09:40, AR by 6 4th-00:53. CHA led for 24:48. AR led for 10:50. Game was tied for 04:22.

Score by periods	1st	2nd	3rd	4th	Total]	In
Charlotte	18	19	12	23	72	Points CHA	Paint 40
Arkansas	14	16	19	24	73	AR	32

Score tied - 3 times. Lead changed - 15 times.

DECEMBER 10, 2017

TULSA ARKANSAS Bud Walton Arena

Favetteville, Arkansas

Arkansas' 61 rebounds is the most since the 2014-15 season. Devin Cosper and Malica Monk have scored in double figures in all 10 games and Cosper posted back-to-back double-doubles.

Tulsa 41 • 4-6

Tu	lsa 41 ● 4-6														
			Total	3-Ptr		Rel	oour	ids							
##	Player		FG-FGA	FG-FGA	FT-FTA	Off	Def	Tot	PF	TP	Α	TO	Blk	Stl	Min
33	POLK, Crystal	f	4-11	0-0	0-1	4	4	8	1	8	0	2	2	0	19
02	PEREZ, Tatyana	g	1-8	0-3	0-0	0	1	1	0	2	2	0	0	1	23
03	WAKEFIELD, Erika	g	3-8	0-1	0-0	0	4	4	3	6	0	0	0	1	27
12	DICKSON, Shug	g	3-10	0-1	1-1	0	3	3	2	7	0	0	0	1	19
21	LESCAY, Rebecca	g	0-5	0-0	0-0	1	2	3	2	0	0	0	0	1	21
00	ELLIOTT, Kendrian		1-5	0-0	4-6	3	3	6	3	6	0	1	1	0	18
04	RICHARDS, Addison		0-1	0-1	0-0	1	1	2	0	0	0	0	0	0	6
05	BUTLER, Jasmine		2-3	0-0	0-0	1	1	2	0	4	0	0	0	0	5
10	GAULDEN, Alexis		0-3	0-2	0-0	0	2	2	3	0	2	2	0	0	15
11	PARKER, Ebony		2-7	2-6	0-0	1	1	2	1	6	1	0	0	0	20
22	BRADY, Morgan		0-6	0-2	2-2	0	1	1	1	2	0	1	0	0	15
25	SCALES, Tyjae'		0-2	0-0	0-0	1	3	4	0	0	0	0	0	0	12
	Team					1	0	1				1			
	Totals		16-69	2-16	7-10	13	26	39	16	41	5	7	3	4	200
1st	- FG %: 5-15 33.3% 2nd: 3FG %: 0-3 0.0%	4-19 2-8	21.1%	3rd: 3-17 0-2	17.6%	4th:	4-1		2.2%	Game	16-		23.2%		Deadball
	FT %: 2-3 66.7%	2-8	100.0%	1-3	33.3%		2-2		0.0%		7-		70.0%	R	ebounds 0,2
Arl	kansas 67 ● 7-3														
			Total	3-Ptr			oour								

			Total	3-Ptr		Ret	oun	ds							
0.0	Player		FG-FGA	FG-FGA	FT-FTA	Off	Def	Tot	PF	TP	Α	TO	Blk	StI	Min
22	ZIMMERMAN, Bailey	f	2-6	0-3	2-3	2	5	7	0	6	1	0	0	0	25
10	WILLIAMS, Kiara	c	6-9	0-0	1-4	4	3	7	2	13	2	0	2	0	17
03	MONK, Malica	g	4-10	2-4	4-4	1	3	4	2	14	3	3	0	1	25
14	MASON, Jailyn	g	5-11	1-4	0-0	0	5	5	0	11	6	0	0	0	30
21	COSPER, Devin	g	5-16	1-9	0-0	2	9	11	3	11	0	3	2	0	29
01	NORTHCROSS-BAKER,		0-4	0-3	1-4	2	7	9	1	1	1	2	1	0	23
04	SWENSON, Keiryn		2-7	1-5	2-2	2	4	6	0	7	0	0	1	0	21
13	SPANGLER, Grayce		0-0	0-0	0-0	0	1	1	0	0	0	0	0	0	2
20	STOUT, Sydney		0-0	0-0	0-0	0	1	1	0	0	0	0	0	0	3
24	THOMAS, Taylah		1-3	1-1	1-2	4	3	7	1	4	0	0	0	1	19
30	WEAVER, Macy		0-1	0-0	0-0	0	1	1	1	0	0	0	1	0	6
	Team					2	0	2				1			
	Totals		25-67	6-29	11-19	19	42	61	10	67	13	9	7	2	200
1st		-19	31.6%	3rd: 5-18	27.8%	4th:	7-1		5.7%	Gam			37.3%		Deadball
		1-9 1-4	11.1% 25.0%	1-10 2-2	10.0%		2-7		3.6% 5.0%		6-2		20.7%	R	ebounds 3.1

Officials: Susan Blauch, Ed Sidlasky, Darren McClure Technical fouls: Tulsa-None. Arkansas-None. Attendance: 1821 Estimated Actual Attendance: 1,453

Last FG - TLS 4th-01:07, AR 4th-03:31. Largest lead - TLS by 2 1st-09:14, AR by 30 4th-01:53. TLS led for 01:11. AR led for 38:03. Game was tied for 00:46.

1st 2nd 3rd 4th Total 12 12 7 10 41 21 14 13 19 67

Score tied - 0 times. Lead changed - 1 time.



DECEMBER 17, 2017

UT-ARLINGTON 57 **ARKANSAS** 91 Bud Walton Arena

Favetteville, Arkansas

Raven Northcross-Baker had a career-best 22 points with 6 3-pointers leading four Razorbacks in double figures in the win over UTA.

UT-Arlington 57 ● 5-5

UT	-Arlington 57 ● 5-5														
			Total	3-Ptr		Reb	ound	ds .							
##	Player		FG-FGA	FG-FGA	FT-FTA	Off D	Def '	Tot	PF	TP	Α	TO	Blk	Stl	Min
22	Parker,Jennifer	f	3-4	0-0	1-1	0	3	3	3	7	0	3	0	0	17
44	VanDijk,Rebekah	с	3-11	0-0	8-10	3	5	8	3	14	1	4	2	0	28
01	McGowen,Laurynn	g	4-8	1-2	1-2	0	3	3	1	10	3	4	0	2	34
02	Billie,Lauren	g	2-4	0-1	0-0	2	1	3	3	4	2	0	0	0	15
11	Richards, Shelby	g	5-11	2-6	0-2	1	3	4	1	12	2	1	0	2	34
05	LeJune,Miranda		0-4	0-3	0-0	0	1	1	2	0	1	3	0	0	12
12	Alexander, Brooke		1-2	0-1	0-0	0	0	0	1	2	1	3	0	1	12
13	Machado, Daiane		2-3	0-0	0-1	0	0	0	3	4	0	2	0	0	19
24	Evans,Aysia		1-4	0-2	0-0	0	0	0	4	2	0	2	0	0	16
33	Johnson, Kelsey		1-2	0-0	0-0	0	1	1	0	2	0	0	0	1	9
40	Wright,Michaela		0-1	0-0	0-0	0	0	0	0	0	0	0	0	0	4
	Team					0	4	4							
	Totals		22-54	3-15	10-16	6 :	21	27	21	57	10	22	2	6	200
1st	- FG %: 4-12 33.3% 2nd		44.4%	3rd: 9-16	56.3%	4th:	5-17		9.4%	Game			10.7%		Deadball
	3FG %: 0-3 0.0% FT %: 4-4 100.0%	1-2 3-4	50.0% 75.0%	2-6 2-7	33.3% 28.6%		0-4 1-1		0.0% 0.0%		3-: 10-		20.0% 52.5%	R	ebounds 3

Arkansas 91 • 8-3

			Total	3-Ptr		Rel	ooun	ds							
##	Player		FG-FGA	FG-FGA	FT-FTA	Off	Def	Tot	PF	TP	Α	то	Blk	Stl	Min
22	ZIMMERMAN, Bailey	f	2-10	0-3	2-2	2	1	3	2	6	0	1	0	0	20
24	THOMAS, Taylah	f	0-0	0-0	0-0	2	2	4	5	0	0	1	0	0	11
03	MONK, Malica	g	4-11	0-2	12-12	0	1	1	1	20	6	3	0	1	31
14	MASON, Jailyn	g	7-11	1-4	0-0	0	4	4	1	15	7	3	0	3	33
21	COSPER, Devin	g	3-8	2-6	0-0	0	1	1	3	8	1	2	0	2	22
01	NORTHCROSS-BAKER,		8-11	6-8	0-0	2	2	4	0	22	3	0	0	3	27
04	SWENSON, Keiryn		4-8	2-4	0-0	1	4	5	1	10	2	2	0	0	17
10	WILLIAMS, Kiara		1-3	0-0	0-0	3	5	8	4	2	0	0	1	2	22
13	SPANGLER, Grayce		0-1	0-0	3-3	0	1	1	1	3	0	1	0	0	3
20	STOUT, Sydney		1-1	1-1	1-2	1	1	2	0	4	0	0	0	0	6
30	WEAVER, Macy		0-1	0-0	1-2	1	4	5	3	1	0	1	1	0	8
	Team					1	1	2							
	Totals		30-65	12-28	19-21	13	27	40	21	91	19	14	2	11	200
1st	3FG %: 0-7 0.0%	-16 4-5 3-4	50.0% 80.0% 75.0%	3rd: 8-17 2-7 8-8	47.1% 28.6% 100.0%	4th:	9-1 6-9 4-5	6	6.3% 6.7% 0.0%	Gam	e: 30- 12- 19-	28 4	\$6.2% \$2.9% 90.5%		Deadball ebounds 3,2

Officials: Tina Napier, Brian Garland, Eric Koch Technical fouls: UT-Arlington-None. Arkansas-None. Attendance: 1481 Estimated Actual Attendance: 1,102 Fouled out: Arkansas #24 Thomas @ 59.8 4Q

Score by periods	1st	2nd	3rd	4th	Total	1	In	Off	2nd	Fast	
UT-Arlington	12	12	22	11	57	Points UTA	Paint 36	T/O	Chance	Break	Bench
Arkansas	14	23	26	28	91	AR AR	26	23	13	17	42

Last FG - UTA 4th-00:36, AR 4th-00:46. Largest lead - UTA by 6 1st-04:54, AR by 34 4th-03:50. UTA led for 04:18. AR led for 31:25. Game was tied for 04:17.

Score tied - 5 times. Lead changed - 3 times.



DECEMBER 21, 2017

ARKANSAS ARIZONA STATE

Wells Fargo Arena

Malica Monk scored in double figures for the 12th consecutive game.

Arkansas 43 • 8-4

			Total	3-Ptr		Re	bour	ds							
n n	Player		FG-FGA	FG-FGA	FT-FTA	Off	Def	Tot	PF	TP	Α	TO	Blk	Stl	Min
10	WILLIAMS, Kiara	f	0-2	0-0	3-4	0	4	4	1	3	0	1	1	0	16
22	ZIMMERMAN, Bailey	f	1-3	0-1	0-0	2	2	4	1	2	1	3	1	0	24
03	MONK, Malica	g	5-19	0-4	2-2	0	2	2	1	12	2	2	0	1	30
14	MASON, Jailyn	g	3-7	0-1	0-0	0	4	4	0	6	1	5	1	0	31
21	COSPER, Devin	g	3-13	2-5	0-0	0	1	1	2	8	1	2	0	0	27
01	NORTHCROSS-BAKER,		3-8	2-6	0-0	1	0	1	0	8	1	4	0	0	19
04	SWENSON, Keiryn		1-3	0-1	0-0	2	1	3	0	2	1	3	1	0	15
13	SPANGLER, Grayce		0-1	0-0	0-0	0	1	1	2	0	0	0	0	0	7
20	STOUT, Sydney		0-0	0-0	0-0	0	0	0	0	0	0	0	0	0	5
24	THOMAS, Taylah		1-1	0-0	0-0	0	3	3	3	2	0	3	0	0	19
30	WEAVER, Macy		0-0	0-0	0-0	0	1	1	2	0	0	0	0	0	7
	Team					4	7	11							
	Totals		17-57	4-18	5-6	9	26	35	12	43	7	23	4	1	200
1st		18	16.7%	3rd: 4-15 2-5	26.7%	4th	6-1		0.0%	Game:	17-		29.8%		Deadbal ebound
	FT %: 0-0 0.0% 0		0.0%	1-2	50.0%		4-4		0.0%		5		33.3%		1

Arizona State 89 • 9-3

						ooun								
Player		FG-FGA	FG-FGA	FT-FTA	Off	Def	Tot	PF	TP	Α	TO	Blk	Stl	Min
Ekmark, Courtney	f	8-13	7-10	0-0	1	2	3	2	23	0	0	1	1	28
Ibis, Kianna	f	6-10	0-0	1-2	0	1	1	0	13	3	1	1	0	20
Johnson-Chapman, Cha	c	6-8	0-0	1-2	2	4	6	1	13	0	2	1	1	22
Richardson, Reili	g	1-6	0-2	0-0	0	4	4	0	2	9	0	0	2	26
	g	2-8	0-0	0-0	1	1	2	2	4		2	0	2	24
Russell, Kiara		4-6	0-0	1-2	0	4	4	3	9		0	0	1	24
Elenga, Sophia		1-3	0-1	0-0	4	5	9	3	2	3	2	0	2	20
Sanders, Bre'yanna		3-5	1-3	0-0	0	2	2	1	7	0	0	0	1	18
Rubin, Eva		1-2	0-0	0-0	0	1	1	0	2	0	1	0	0	4
Ruden, Jamie		5-12	4-4	0-0	1	2	3	1	14	1	0	1	1	14
Team					1	5	6							
Totals		37-73	12-20	3-6	10	31	41	13	89	27	8	4	11	200
3FG %: 6-7 85.7% 3	6	68.8% 50.0% 50.0%	3rd: 9-17 2-4 1-2	52.9% 50.0% 50.0%	4th:	1-3	3	3.3%	Gam	12-	20 6	50.0%		Deadball ebounds
	Ekmark, Courtney Ibis, Kianna Johnson-Chapman, Cha Richardson, Reili Ryan, Robbi Russell, Klara Elenga, Sophia Sanders, Bre'yanna Rubin, Eva Ruden, Jamie Team Totals 16 % 10-23 45 5% 2nd: 11 376 % 67 68 28.7% 28.7%	Ekmark, Courtney r Ibis, Kiannam , Cha c Johnson-Chapman, Cha c Richardson, Reili a Ryan, Robbi a Ryan, Robbi s Russell, Kiara Elenga, Sophia Sanders, Brei yanna Rubin, Eva Ruden, Jamie Team Totals 16.58.16.23 23.5%. 2865. 2865. 13.16.	Ekmark, Courtney	Ekmark, Courtney	Ekmark, Courtney r 8-13 7-10 0-0-1 lbis, Kianna r 6-10 0-0 1-2 Johnson-Chapman, Cha c Richardson, Reili a 1-6 0-2 0-0 1-2 Ryan, Robbi a 2-8 0-0 0-0 Ryan, Robbi a 1-3 0-1 0-0 2 Sanders, Bre'yanna 3-5 1-3 0-0 Rubin, Eva 1-2 0-0 0-0 Rubin, Eva 1-2 0-0 0-0 0-0 Rubin, Eva 1-2 0-0 0-0 0-0 Rubin, Eva 1-2 0-0 0-0 0-0 0-0 0-0 0-0 0-0 0-0 0-0 0	Ekmark, Courtney	Ekmark, Courtney	Ekmark, Courtney f 8-13 7-10 0-0 1 2 3 Ibis, Kianna f 6-10 0-0 1-2 0 1 3 1 6 0-0 1-2 0 1 3 1 6 0-0 1-2 0 4 4 0-2 0-0 0 4 4 6 0-0 1-2 0 4 4 6 0-0 1-2 0 4 4 6 0-0 1-2 0 4 4 0-0 1-2 0 4 4 0-0 1-2 0 4 4 0 0 0 1 1 2 2 4 6 0 0 0 0 1 1 2 0 0 0 0 0 2 2 2 0 0 0 0 2 2 2 0 0 0 0 0 2 2 2	Ekmark, Courtney	Ekmark, Courtney	Ekmark, Courtney 8 1.3 7-10 0-0 1 2 3 2 23 0 Ibis, Kianna 6-10 0-0 1-2 0 1 0 13 3 Johnson-Chapman, Cha 6 8 0-0 1-2 2 4 6 1 3 0 Richardson, Reili 9 1-6 0-2 0-0 0 0 4 0 2 9 8 Ryan, Robbi 9 2-8 0-0 0-0 1 1 2 2 4 3 9 5 Elenga, Sophia 1-3 0-1 0-0 0 4 5 9 3 2 3 Sanders, Bre'yanna 3-5 1-3 0-0 0 0 0 2 1 7 0 0 2 1 7 0 0 0 2 1 7 0 0 0 0 1 <	Ekmark, Courtney 8-1.3 7-1.0 0-0 1 2 3 2 23 0 0 Ibis, Kianna (6-10 0-0 1-2 0 1 1 0 13 3 1 Johnson-Chapman, Cha (6-8 0-0 1-2 0 1 1 0 13 3 1 Johnson-Chapman, Cha (1-8 0-8 0-10 1-2 0 4 0 2 9 0 Ryan, Robbi 0 2-8 0-0 0-0 1 1 2 2 4 5 2 9 0 Ryan, Robbi 0 2-8 0-0 0-0 1 1 2 2 4 5 2 9 0 Ryan, Robbi 0 2-8 0-0 0-0 1 1 2 2 4 5 2 9 0 Russell, Kiara 4-6 0-0 1-2 0 4 4 3 9 6 0 Elenga, Sophia 1-3 0-1 0-0 4 5 9 3 2 3 2 3 2 Sanders, Bre'yanna 3-5 1-3 0-0 0 0 2 1 7 0 0 Rubin, Eva 1-2 0-0 0-0 0 1 1 0 2 0 1 1 0 Ruden, Jamie 5-12 4-4 0-0 1 2 3 1 14 1 1 Team 37-73 12-20 3-6 10 31 41 13 89 27 8 F6 %1 10-3 25 % 3 3 3 3 3 3 3 3 3	Ekmark, Courtney	Ekmark, Courtney

Officials: Michol Murray, Clarke Stevens, Benny Luna Technical fouls: Arkansas-None. Arizona State-None. Attendance: 1988

Score by periods	1st	2nd	3rd	4th	Total
Arkansas	8	6	11	18	43
Arizona State	26	26	21	16	89

Last FG - AR 4th-01:11, ASU 4th-00:14. Largest lead - AR by 2 1st-09:43, ASU by 50 4th-09:39. AR led for 02:20. ASU led for 36:56, Game was tied for 00:44.

72

73

DECEMBER 31, 2017

OLE MISS ARKANSAS Bud Walton Arena Favetteville, Arkansas

Total 3-Ptr

Devin Cosper had her sixth double-double with 18 points and 11 rebounds. Malica Monk and Jailyn Mason also scored in double figures.

Rebounds

Ole Miss 72 • 10-4, 0-1 SEC

##	Player		FG-FGA	FG-FGA	FT-FTA	Off	Def	Tot	PF	TP	Α	TO	Blk	Stl	Min
01	GLOVER, BREE	f	0-0	0-0	0-0	0	7	7	3	0	3	3	1	2	26
42	GIBSON, SHELBY	с	9-13	0-0	3-3	3	1	4	5	21	2	3	2	0	25
00	NIXON, CHYNA	g	0-2	0-1	0-0	1	3	4	1	0	0	0	0	0	6
20	MUHAMMAD, MADINAH	g	6-14	2-5	3-4	0	1	1	0	17	0	1	0	1	40
25	ALSTON, ALISSA	g	5-15	3-5	5-7	0	5	5	3	18	7	2	0	1	40-
10	MUHATE, CECILIA		0-0	0-0	2-2	2	1	3	0	2	1	0	0	0	6
12	JOHNSON, BARBARA		1-3	1-2	4-8	1	0	1	0	7	0	4	0	0	15
32	RODGERS, KATE		0-2	0-2	2-2	1	2	3	0	2	0	1	0	0	11
44	LEWIS, TORRI		1-3	1-3	0-0	1	0	1	4	3	1	1	0	1	22
55	TAYLOR, PROMISE		1-3	0-0	0-0	0	3	3	1	2	0	2	1	1	9
	Team					1	1	2							
	Totals		23-55	7-18	19-26	10	24	34	17	72	14	17	4	6	200
1st	- FG %: 4-13 30.8% 2nd: 6-		37.5%	3rd: 6-17	35.3%	4th			7.8%	Gam	e: 23-		41.8%		Deadball
	3FG %: 2-7 28.6% 3	-6	50.0%	1-4	25.0%		1-1	10	0.0%		7-	18	38.9%	R	ebounds

Arkansas 73 • 10-4, 1-0 SEC

			Total	3-Ptr		Rel	ooun	ds							
##	Player		FG-FGA	FG-FGA	FT-FTA	Off	Def	Tot	PF	TP	Α	то	Blk	StI	Min
10	WILLIAMS, Kiara	f	1-5	0-0	3-4	2	7	9	5	5	1	0	4	1	23
22	ZIMMERMAN, Bailey	f	1-1	0-0	0-0	1	0	1	2	2	1	1	0	0	9
03	MONK, Malica	g	4-13	0-3	4-8	1	1	2	1	12	4	3	0	1	39
14	MASON, Jailyn	g	5-11	3-4	0-0	0	2	2	3	13	4	1	1	1	33
21	COSPER, Devin	g	7-15	2-5	2-3	1	10	11	3	18	1	6	1	4	39
01	NORTHCROSS-BAKER,		3-5	1-2	2-2	2	1	3	0	9	0	1	0	0	28
04	SWENSON, Keiryn		3-8	1-6	1-1	3	1	4	1	8	0	2	1	0	12
24	THOMAS, Taylah		2-3	1-1	1-2	3	0	3	2	6	0	1	0	0	17
	Team					1	2	3	1						
	Totals		26-61	8-21	13-20	14	24	38	18	73	11	15	7	7	200
1st		-19 1-6	31.6% 16.7%	3rd: 10-17	58.8% 16.7%	4th:	3-1		5.0%	Gam			\$2.6% \$8.1%		Deadball
		1-6	16.7%	1-6	16.7%		2-3		5.7%		8-		38.1%	R	ebound:

Officials: Susan Blauch, Angelica Suffren, Scott Klomfas Technical fouls: Ole Miss-None. Arkansas-TEAM. Attendance: 1701 Estimated Actual Attendance: 1,261 Fouled out: Ole Miss #42, Gibson (3:22 4Q) Arkansas #10, Williams (2:48 4Q)

Score by periods	1st	2nd	3rd	4th	Total
Ole Miss	14	18	18	22	72
Arkansas	19	18	25	11	73

Last FG - OM 4th-00:54, AR 4th-01:17. Largest lead - OM by 1 2nd-04:33, AR by 15 3rd-01:42. OM led for 01:11. AR led for 35:22. Game was tied for 03:25.

Score tied - 3 times. Lead changed - 2 times.



43

89

DECEMBER 28, 2017

GRAMBLING STATE ARKANSAS

Rebounds

Bud Walton Arena Fayetteville, Arkansas

Total 3-Ptr

Four players in double figures with Kiara Williams (12 pts/16 rebounds) and Malica Monk (10 pts/10 assists) posting double-doubles.

62

79

Grambling 62 ● 3-8

		· IOCai	. 5-1-0			Journ								
##	Player	FG-FGA	FG-FGA	FT-FTA	Off	Def	Tot	PF	TP	Α	то	Blk	Stl	Min
33	GIDEON, Kailyn f	0-0	0-0	0-0	1	1	2	2	0	1	1	3	0	9
04	NEAL, Monisha	3-13	1-6	2-4	0	7	7	1	9	2	0	0	0	35
05	HILL, Shakyla	1-5	0-1	0-0	2	2	4	3	2	2	6	1	2	33
10	JEANS, Laneisha	1-4	1-4	0-0	0	4	4	2	3	0	0	0	1	14
12	COLEMAN, Justice	2-4	0-1	0-0	1	1	2	0	4	2	1	0	0	13
03	PARSONS, Takerra	2-2	0-0	0-0	0	2	2	1	4	1	1	0	0	7
11	WILLIAMS, Ariel	6-12	2-5	2-3	2	1	3	2	16	3	1	0	0	24
22	MCKINNEY, Deja	3-12	1-7	1-2	2	3	5	2	8	1	2	1	2	20
23	TAYLOR, Darae	0-2	0-0	0-0	0	1	1	0	0	0	1	0	0	6
24	JONES, Jekalen	1-1	0-0	0-0	0	0	0	0	2	0	0	0	0	5
25	TORIAN, Jazmine	2-6	2-3	0-0	1	1	2	4	6	0	1	0	1	20
30	WILLIAMS, Alexus	4-5	0-0	0-0	1	1	2	4	8	0	0	1	0	14
	Team				0	1	1							
	Totals	25-66	7-27	5-9	10	25	35	21	62	12	14	6	6	200
1st	- FG %: 4-13 30.8% 2nd: 5-18	27.8%	3rd: 8-19	42.1%	4th:			0.0%		e: 25-		37.9%		Deadball
	-FG %: 4-13 30.8% 2nd: 5-18 3FG %: 3-8 37.5% 1-5 FT %: 0-0 0.0% 1-4 (ansas 79 ● 9-4	20.0% 25.0%	2-9 2-2	22.2% 100.0%		1-5 2-3	5 21 3 61	0.0% 5.7%		7-:	27 :	25.9% 55.6%		ebounds 2,2
Arl	3FG %: 3-8 37.5% 1-5 FT %: 0-0 0.0% 1-4 (ansas 79 ● 9-4	20.0% 25.0%	2-9 2-2 3-Ptr	22.2% 100.0%	Rel	1-5 2-3	ds	0.0% 5.7%		7-: 5-	9	25.9% 55.6%	R	ebounds 2,2
Arl	3FG %: 3-8 37.5% 1-5 FT %: 0-0 0.0% 1-4 (cansas 79 ● 9-4	20.0% 25.0% Total FG-FGA	3-Ptr FG-FGA	22.2% 100.0%	Rel Off	ooun Def	ds Tot	0.0% 5.7% PF	тр	7-: 5-	27 9 TO	25.9% 55.6% Blk	Stl	ebounds 2,2 Min
## 10	3FG %: 3-8 37.5% 1-5 FT %: 0-0 0.0% 1-4 kansas 79 ● 9-4 Player WILLIAMS, Kiara	20.0% 25.0% Total FG-FGA 4-10	3-Ptr FG-FGA 0-0	22.2% 100.0% FT-FTA 4-8	Rel Off	ooun Def	ds Tot	PF 1	TP 12	7-: 5- A	TO 0	25.9% 55.6% Blk 0	Stl	Min 22
## 10 22	3FG %: 3-8 37.5% 1-5 FT %: 0-0 0.0% 1-4 xansas 79 ◆ 9-4 Player WILLIAMS, Kiara ZIMMERMAN, Bailey	20.0% 25.0% Total FG-FGA 4-10 0-2	3-Ptr FG-FGA 0-0 0-0	22.2% 100.0% FT-FTA 4-8 0-0	Rel Off 8	poun Def 8	ds Tot 16	PF 1 0	TP 12 0	A 0	TO 0	Blk 0	Stl 1	Min 22 11
## 10 22 03	3/6 %: 3-8 37.5% 1-5 FT %: 0-0 0.0% 1-5 Kansas 79 ● 9-4 Player WILLIAMS, Kiara ZIMMERMAN, Bailey MONK, Malica	20.0% 25.0% Total FG-FGA 4-10 0-2 2-7	3-Ptr FG-FGA 0-0 0-0 0-1	22.2% 100.0% FT-FTA 4-8 0-0 6-8	Rel Off 8 0	Def 8 0	16 0	PF 1 0	TP 12 0 10	A 0 0 10	TO 0 6	Blk 0 0	Sti 1 0 3	Min 22 11 35
## 10 22 03 14	3FG %: 3-8 37.5% 1-5 FT %: 0-0 0.0% 1-5 cansas 79 ● 9-4 Player WILLIAMS, Kiara ZIMMERMAN, Bailey MONK, Malica MASON, Jailyn	Total FG-FGA 4-10 0-2 2-7 3-11	3-Ptr FG-FGA 0-0 0-0 0-1 2-4	22.2% 100.0% FT-FTA 4-8 0-0 6-8 0-0	Rel Off 8 0 1	Def 8 0 1	16 0 2	PF 1 0 1 2	TP 12 0 10	A 0 0 10	TO 0 6 1	BIK 0 0 1	Stl 1 0 3 1	Min 22 11 35 27
## 10 22 03 14 21	3/6 %: 3-8 37.5% 1-5 (***T*********************************	Total FG-FGA 4-10 0-2 2-7 3-11 6-15	3-Ptr FG-FGA 0-0 0-0 0-1 2-4 4-7	FT-FTA 4-8 0-0 6-8 0-0 0-2	Rel Off 8 0 1 0	Def 8 0 1 7	16 0 2 7	PF 1 0 1 2 2	TP 12 0 10 8 16	A 0 0 10 1 3	TO 0 0 6 1 2	BIK 0 0 1 0	Stl 1 0 3 1 0	Min 22 11 35 27 34
## 10 22 03 14 21 01	376 %: 3-8 37.5% 1-5 (cansas 79 ● 9-4 Player WILLIAMS, Klara ZIMMERMAN, Bailey MONK, Malica MASON, Jailyn COSPER, Devin NORTHCROSS-BAKER,	20.0% 25.0% Total FG-FGA 4-10 0-2 2-7 3-11 6-15 4-9	3-Ptr FG-FGA 0-0 0-0 0-1 2-4 4-7 3-7	FT-FTA 4-8 0-0 6-8 0-0 0-2 3-4	Rel Off 8 0 1 0 0 3	Def 8 0 1 7 4	16 0 2 7 4	PF 1 0 1 2 2	TP 12 0 10 8 16 14	A 0 0 10 1 3	TO 0 0 6 1 2 2	BIk 0 0 1 0 0	Stl 1 0 3 1 0 0 0	Min 22 11 35 27 34 21
## 10 22 03 14 21 01 04	37G %: 3-8 37.5% 1-5 (cansas 79 ● 9-4 Player VILLIAMS, Kiara ZIMMERMAN, Bailey MONK, Malica MASON, Jailyn COSPER, Devin NORTHCROSS-BAKER, SWENSON, Keiryn	20.0% 25.0% Total FG-FGA 4-10 0-2 2-7 3-11 6-15 4-9 2-3	3-Ptr FG-FGA 0-0 0-1 2-4 4-7 3-7 2-3	FT-FTA 4-8 0-0 6-8 0-0 0-2 3-4 2-2	Rel Off 8 0 1 0 0 3	Def 8 0 1 7 4 1 2	16 0 2 7 4 4 2	PF 1 0 1 2 2 0 2	TP 12 0 10 8 16 14 8	A 0 0 10 1 3 0 2	TO 0 0 6 1 2 2 0	BIK 0 0 1 0 0 0	Stl 1 0 3 1 0 0 0 0	Min 22 11 35 27 34 21 24
## 10 22 03 14 21 01 04	376 %: 3-8 37.5% 1-5 (cansas 79 ● 9-4 Player WILLIAMS, Kiara ZIMMERMAN, Bailey MONK, Malica MASON, Jailyn COSPER, Devin NORTH-CROSS-BAKER, SWENSON, Keiryn SPANGLER, Grayce	20.0% 25.0% Total FG-FGA 4-10 0-2 2-7 3-11 6-15 4-9 2-3 0-2	3-Ptr FG-FGA 0-0 0-1 2-4 4-7 3-7 2-3 0-1	ET-FTA 4-8 0-0 6-8 0-0 0-2 3-4 2-2 0-0	Rel Off 8 0 1 0 0 3 0	Def 8 0 1 7 4 1 2	16 0 2 7 4 4 2	PF 1 0 1 2 2 0 2	TP 12 0 10 8 16 14 8	A 0 0 10 1 3 0 2	TO 0 0 6 1 2 2 0 0	BIK 0 0 1 0 0 0 0	Stl 1 0 3 1 0 0 0 0 0 0	Min 22 11 35 27 34 21 24 3
## 10 22 03 14 21 01 04 13 20	37G %: 3-8 37.5% 1-5 (ansas 79 ● 9-4 WILLIAMS, Kiara ZIMMERMAN, Bailey MONK, Malica MASON, Jailyn COSPER, Devin NORTHCROSS-BAKER, SWENSON, Keiryn SPANGLER, Grayce STOUT, Sydney	20.0% 25.0% Total FG-FGA 4-10 0-2 2-7 3-11 6-15 4-9 2-3 0-2 0-2	3-Ptr FG-FGA 0-0 0-1 2-4 4-7 3-7 2-3 0-1 0-1	22.2% 100.0% FT-FTA 4-8 0-0 6-8 0-0 0-2 3-4 2-2 0-0 0-0	Rel Off 8 0 1 0 0 3 0 0	Def 8 0 1 7 4 1 2 0	16 0 2 7 4 4 2 0	PF 1 0 1 2 2 0 2	TP 12 0 10 8 16 14 8 0	A 0 0 10 1 3 0 2 0	TO 0 0 6 1 2 2 0 0 0	BIK 0 0 1 0 0 0 0	Stl 1 0 3 1 0 0 0 0 0 0 0	Min 22 11 35 27 34 21 24 3 5
## 10 22 03 14 21 01 04 13 20 24	376 % 3-8 37.5% 1-5 (cansas 79 ● 9-4 Player	20.0% 25.0% Total FG-FGA 4-10 0-2 2-7 3-11 6-15 4-9 2-3 0-2 0-2 3-3	3-Ptr FG-FGA 0-0 0-1 2-4 4-7 3-7 2-3 0-1 0-0	FT-FTA 4-8 0-0 6-8 0-0 0-2 3-4 2-2 0-0 0-0 2-2	Rel Off 8 0 1 0 0 3 0 0 0	8 0 1 7 4 1 2 0	16 0 2 7 4 4 2 0 1	PF 1 0 1 2 2 0 2 0 2	TP 12 0 10 8 16 14 8 0 0	A 0 0 10 1 3 0 2 0 1	TO 0 0 6 1 2 2 0 0 0 2	BIk 0 0 1 0 0 0 0 0	Stl 1 0 3 1 0 0 0 0 0 0 1	Min 22 11 35 27 34 21 24 3 5 13
## 10 22 03 14 21 01 04 13 20	37G % 3-8 37.5% 1-5 (cansas 79 ● 9-4 VILLIAMS, Kiara ZIMMERMAN, Bailey MONK, Malica MASON, Jailyn COSPER, Devin NORTHCROSS-BAKER, SWENSON, Keiryn SPANGLER, Grayce STOUT, Sydney THOMAS, Taylah WEAVER, Macy	20.0% 25.0% Total FG-FGA 4-10 0-2 2-7 3-11 6-15 4-9 2-3 0-2 0-2	3-Ptr FG-FGA 0-0 0-1 2-4 4-7 3-7 2-3 0-1 0-1	22.2% 100.0% FT-FTA 4-8 0-0 6-8 0-0 0-2 3-4 2-2 0-0 0-0	Rel Off 8 0 1 0 0 3 0 0 0	00un Def 8 0 1 7 4 1 2 0 1 2	16 0 2 7 4 4 2 0 1 2 3	PF 1 0 1 2 2 0 2	TP 12 0 10 8 16 14 8 0	A 0 0 10 1 3 0 2 0	TO 0 0 6 1 2 2 0 0 0	BIK 0 0 1 0 0 0 0	Stl 1 0 3 1 0 0 0 0 0 0 0	Min 22 11 35 27 34 21 24 3 5
## 10 22 03 14 21 01 04 13 20 24	376 % 3-8 37.5% 1-5 (cansas 79 ● 9-4 Player	20.0% 25.0% Total FG-FGA 4-10 0-2 2-7 3-11 6-15 4-9 2-3 0-2 0-2 3-3	3-Ptr FG-FGA 0-0 0-1 2-4 4-7 3-7 2-3 0-1 0-0	FT-FTA 4-8 0-0 6-8 0-0 0-2 3-4 2-2 0-0 0-0 2-2	Rel Off 8 0 1 0 0 3 0 0 0	8 0 1 7 4 1 2 0	16 0 2 7 4 4 2 0 1	PF 1 0 1 2 2 0 2 0 2	TP 12 0 10 8 16 14 8 0 0	A 0 0 10 1 3 0 2 0 1	TO 0 0 6 1 2 2 0 0 0 2	BIk 0 0 1 0 0 0 0 0	Stl 1 0 3 1 0 0 0 0 0 0 1	Min 22 11 35 27 34 21 24 3 5 13

Officials: Missy Brooks, Marc Merritt, Kimberly Thebo Technical fouls: Grambling-None. Arkansas-None. Attendance: 1388 Estimated Actual Attendance: 1,005

Score by periods	1st	2nd	3rd	4th	Total]	In	Off	2nd	Fast	
Grambling	11	12	20	19	62	Points	Paint 26	T/O	Chance	Break	Bench
Arkansas	15	25	25	14	79	AR GRAMW	22	18	10 11	3	44 33

1st - FG %: 5-13 38.5% 2nd: 8-24 33.3% 3rd: 8-16 50.0% 4th: 4-13 30.8% Game: 25-66 37.9% Deadball 3FG %: 4-9 44.4% 4-7 57.6% 3-4 75.0% 0-4 0.0% 11-24 45.8% Rebounds FT %: 1-4 25.0% 5-9 55.6% 6-8 75.0% 6-6 100.0% 18-24 65.% 5_3

Last FG - GRAMWBB 4th-01:12, AR 4th-00:44. Largest lead - GRAMWBB None, AR by 24 4th-09:52. GRAMWBB led for 00:00. AR led for 39:38. Game was tied for 00:22.

Score tied - 0 times. Lead changed - 0 times.

69

111



JANUARY 4, 2018

ARKANSAS MISSISSIPPI STATE The HIIMP

Starkville, Mississippi

Three players were in double figures paced by Devin Cosper with 15 points. Kiara Williams hit her first career 3-pointer to open the game and it was a 2-point, 22-20, game after the first quarter.

Pehounde

Arkansas 69 • 10-5 (1-1 SEC)

Total 3-Ptr

			Total	3-PU		Ker	Jour	ius .							
0.0	Player		FG-FGA	FG-FGA	FT-FTA	Off	Def	Tot	PF	TP	Α	TO	BIK	Stl	Min
10	Kiara Williams	f	5-5	1-1	2-2	0	2	2	1	13	0	3	1	0	20
03	Malica Monk	g	3-16	0-1	2-4	0	3	3	3	8	4	1	1	2	29
14	Jailyn Mason	g	7-11	1-1	0-0	1	2	3	0	15	4	2	1	0	35
21	Devin Cosper	g	5-13	2-7	1-2	1	6	7	3	13	3	4	0	0	32
22	Bailey Zimmerman	g	1-2	0-1	2-3	0	3	3	3	4	0	1	0	0	20
01	Ra Northcross-Baker		3-9	2-6	0-0	0	1	1	2	8	1	1	0	1	19
04	Keiryn Swenson		0-0	0-0	0-0	1	1	2	1	0	0	1	0	0	15
13	Grayce Spangler		2-3	0-1	0-1	1	0	1	1	4	0	2	0	0	3
20	Sydney Stout		0-0	0-0	0-0	0	0	0	0	0	0	0	0	0	4
24	Taylah Thomas		2-2	0-0	0-0	1	5	6	2	4	0	0	0	0	17
30	Macy Weaver		0-0	0-0	0-0	0	0	0	0	0	0	0	0	0	3
51	Brenna Mcclure		0-1	0-0	0-0	0	0	0	1	0	0	0	0	0	3
	Team					1	0	1				1			
	Totals		28-62	6-18	7-12	6	23	29	17	69	12	16	3	3	200
1st	3FG %: 2-4 50.0%	3-17 2-7 1-1	47.1% 28.6% 100.0%	3rd: 7-13 0-1 4-8	53.8% 0.0% 50.0%	4th:	5-1 2-6 0-1	3	5.7% 3.3% 0.0%	Gam	e: 28- 6- 7-	18	45.2% 33.3% 58.3%		Deadball ebounds
		Ξ.													

Mi	ssissippi State 11:	L • 16-	0 (2-0 5	SEC)											
			Total	3-Ptr		Ret	ound	ds							
##	Player		FG-FGA	FG-FGA	FT-FTA	Off	Def ⁻	Tot	PF	TP	Α	TO	Blk	Stl	Min
15	Teaira McCowan	c	5-11	0-0	8-9	2	6	8	1	18	1	1	1	0	27
01	Blair Schaefer	g	5-7	4-6	0-0	0	1	1	4	14	0	0	0	0	26
02	Morgan William	g	8-14	1-2	1-1	0	1	1	0	18	3	1	0	0	28
11	Roshunda Johnson	g		1-4	0-0	0	3	3	2	13	10	0	0	3	29
35	Victoria Vivians	g		3-7	0-0	3	6	9	2	29	2	0	0	2	33
10	Jazzmun Holmes		1-2	0-0	2-2	0	2	2	2	4	3	1	0	1	12
20	Nyah Tate		1-1	0-0	0-0	0	0	0	0	2	0	0	0	0	2
23	Bre'Amber Scott		1-1	0-0	2-2	0	1	1	0	4	1	0	0	1	5
24	Jordan Danberry		2-4	0-0	0-0	1	2	3	1	4	3	0	0	0	15
25	Zion Campbell		1-3	0-0	0-0	1	2	3	2	2	0	0	1	0	13
55	Chloe Bibby		1-1	1-1	0-0	0	1	1	1	3	2	1	0	0	10
	Team					3	5	8							
	Totals		44-76	10-20	13-14	10	30	40	15	111	25	4	2	7	200
1st	3FG %: 2-8 25.0%	2nd: 10-20 4-5	80.0%	3rd: 12-17 2-3	66.7%	4th:	12-17 2-4	50	0.6%	Gam	10-	20 !	57.9% 50.0%		Deadball ebounds
	FT %: 0-0 0.0%	3-3	100.0%	4-5	80.0%		6-6	100	0.0%		13-	14 9	92.9%		0

Officials: Gina Cross, Eric Koch, Greg Small Technical fouls: Arkansas-None. Mississippi State-None. Attendance: 5398

 1st
 2nd
 3rd
 4th
 Total

 20
 19
 18
 12
 69

 22
 27
 30
 32
 111
 Arkansas Mississippi State

Last FG - AR 4th-00:14, MS 4th-00:29. Largest lead - AR by 5 1st-08:28, MS by 44 4th-00:29. AR led for 04:59, MS led for 32:47. Game was tied for 02:14.

Score tied - 5 times. Lead changed - 3 times.



JANUARY 7, 2018 **ALABAMA** ARKANSAS

83 76

Bud Walton Arena Fayetteville, Arkansas

Devin Cosper recorded her seventh double-double with 24 points and 13 rebounds. Three players were in double figures with Malica Monk adding 21 points and Jailyn Mason scoring 12 points.

Alabama 83 • 12-4, 2-1 SEC

			Total	3-Ptr		Rel	ooun	ıds į							
##	Player		FG-FGA	FG-FGA	FT-FTA	Off	Def	Tot	PF	TP	Α	TO	Blk	Stl	Min
01	BOLTON, QUANETRIA	f	2-9	0-2	0-0	1	4	5	1	4	1	0	2	0	20
20	WILLIAMS, ASHLEY	f	3-10	0-0	11-13	4	3	7	2	17	1	1	2	3	25
03	LEWIS, JORDAN	g	5-9	2-4	6-9	0	1	1	2	18	5	2	0	0	30
11	COOK, HANNAH	g	3-12	1-6	1-2	0	5	5	1	8	0	2	0	1	24
23	WADE, SHAQUERA	g	4-5	1-1	6-8	0	4	4	3	15	1	5	1	5	33
02	RICHARDSON, AMBER		0-0	0-0	0-2	0	2	2	2	0	1	0	0	0	6
05	DA SILVA,ALANA		0-1	0-1	0-0	0	1	1	0	0	1	1	0	0	9
13	KNIGHT,COCO		0-0	0-0	0-0	0	0	0	0	0	0	0	0	0	3
15	KNIGHT, MEOSHONTI		1-2	1-1	1-2	0	0	0	3	4	1	0	0	0	13
25	KNIGHT, ASHLEY		5-10	0-0	0-0	3	1	4	3	10	1	2	2	0	16
40	WALKER, JASMINE		3-7	1-3	0-0	2	6	8	2	7	0	1	0	0	21
	Team					4	3	7							
	Totals		26-65	6-18	25-36	14	30	44	19	83	12	14	7	9	200
15		7-13	53.8%	3rd: 7-17	41.2%	4th:			2.9%	Gam			40.0%		Deadball
	3FG %: 2-7 28.6% FT %: 0-1 0.0%	2-4	50.0%	1-2	50.0%		20-2		0.0%		25		33.3%	R	ebounds

FT %: 0-1 0.0% 2-2 100 Arkansas 76 • 10-6, 1-2 SEC

			Total	3-Ptr		Rel	oour	ids							
##	Player		FG-FGA	FG-FGA	FT-FTA	Off	Def	Tot	PF	TP	Α	TO	Blk	Stl	Min
10	WILLIAMS, Kiara	f	3-10	0-0	0-0	1	6	7	1	6	0	2	0	2	21
22	ZIMMERMAN, Bailey	f	0-1	0-0	0-0	2	0	2	5	0	2	2	1	0	13
03	MONK, Malica	g	8-17	1-2	4-7	3	1	4	4	21	1	6	0	0	33
14	MASON, Jailyn	g	5-15	2-7	0-0	2	4	6	4	12	0	4	2	3	37
21	COSPER, Devin	g	6-16	0-5	12-12	0	13	13	5	24	4	2	0	2	39
01	NORTHCROSS-BAKER,		1-5	0-3	0-0	0	0	0	1	2	2	0	1	1	27
04	SWENSON, Keiryn		3-4	3-4	0-0	0	0	0	3	9	0	0	1	0	12
13	SPANGLER, Grayce		0-0	0-0	0-0	0	0	0	0	0	0	0	0	0	0+
24	THOMAS, Taylah		0-2	0-0	2-2	2	2	4	3	2	0	1	0	0	18
	Team					4	3	7							
	Totals		26-70	6-21	18-21	14	29	43	26	76	9	17	5	8	200
1st	3FG %: 1-8 12.5% 0	18 -3	33.3% 0.0%	3rd: 8-14 3-4 7-8	57.1% 75.0%	4th:	7-1 2-6	3	1.2%	Game:	26- 6-:	21	37.1% 28.6%		Deadball ebounds

FT%: 2-2 10.00m FT%: 2-2 10.00

Score by periods	1st	2nd	3rd	4th	Total	1	In	Off	2nd	Fast	
Alabama	14	18	18	33	83	Points	Paint	T/O	Chance	Break	Bench
Arkansas	13	16	26	21	76	UA AR	38 26	7	7	6	13

Last FG - UA 4th-00:41, AR 4th-00:23. Largest lead - UA by 9 4th-00:28, AR by 7 3rd-02:23. UA led for 20:01. AR led for 15:20. Game was tied for 04:39.

Score tied - 5 times. Lead changed - 7 times.

JANUARY 11, 2018 **ARKANSAS GEORGIA**

Stegeman Coliseum Athens, Georgia

TBA

TBA TBA