

WOMEN'S BASKETBALL

35 COMBINED SEC REGULAR SEASON & TOURNAMENT CHAMPIONSHIPS » 18 NCAA FINAL FOURS » 21 WBCA ALL-AMERICANS » 16 WNBA 1ST-ROUND PICKS

#11/11 TENNESSEE LADY VOLS (19-4/7-3 SEC) vs. ARKANSAS RAZORBACKS (6-17/2-7 SEC)

FEB. 8, 2018 » BUD WALTON ARENA » FAYETTEVILLE, ARK. » 7:00 P.M. CT (8:00 ET)

GAME 24

TENNESSEE LADY VOLS



ARKANSAS RAZORBACKS



	QUICK COMPARISON	
80.6 ppg	Points Per Game	67.6 ppg
65.0 ppg	Points Allowed Per Game	70.9 ppg
45.0 rpg	Rebounding Per Game	40.0 rpg
36.4 rpg	Rebounding Defense	43.4 rpg
.468	Field Goal Pct.	.369
.369	Field Goal Pct. Defense	.404



ARKANSASRAZORBACKS.COM

TENNESSEE QUICK FACTS

Head Coach: Holly Warlick Record at Tennessee: 147-50 / 6th year Overall Record: 147-50 / 6th year Points Leader: Jaime Nared (17.5 ppg) Rebounds Leader: Mercedes Russell (8.7 rpg)

Assists Leader: Evina Westbrook (5.0 apg)

ARKANSAS QUICK FACTS

Head Coach: Mike Neighbors Record at School: 12-11 / 1st year Overall Record: 110-52 / 5th year Points Leader: Malica Monk (16.0 ppg) Rebounds Leader: Kiara Williams (7.3 rpg) Assists Leader: Malica Monk (3.7 apg)

QUICK NOTES

WORTH NOTING

Holly Warlick is closing in on her 150th career win.

Mercedes Russell is No. 4 nationally in FG% (63.9).

Jaime Nared ranks No. 8 for career free throws made at Tennessee with 392.

With 115 assists, Evina Westbrook passed Holly Warlick (112) to card the sixth-most ever by a UT freshman.

UT is 9-0 when Jaime Nared produces a double-double.

A WIN WOULD...

Improve Holly Warlick's overall record in six seasons as the Lady Vols' head coach to 148-50.

Raise UT's all-time SEC record to 385-67, including 68-23 under Holly Warlick.

Give Tennessee 20 victories in a season for the 42nd consecutive season and match last year's "W" total.

Lift UT's all-time record to 1,339-316 since 1902-03.

INSIDE THE SERIES

Overall: Tenn., 29-3

Home: Tenn., 14-1 Away: Tenn., 13-2

Neutral: Tenn., 2-0

Postseason: Tenn., 2-0 Overtime: Tenn., 1-0

Streak: Tenn., 3

Last Meeting: On Feb. 19, 2017. Tennessee defeated Arkansas, 59-46, in Knoxville.

2017-18 » SCHEDULE & RECORD

۵	OVERALL RECORD:	19-4
ORD	SEC	7-3
REC	NON-CONFERENCE	12-1
~	HOME	11-1
#	AWAY	5-3
暑	NEUTRAL	3-0

DATE OPPONENT (TV/ONLINE) TIME/RESULT

THE SCHEDULE

DATE		I IME/ KESULI
N7	Carson-Newman [Exhib.] (SECN+)	W, 121-76
N12	ETSU (SECN+)	W, 87-49
N15	James Madison (SECN+)	W, 89-60
N20	Wichita State (SECN+)	W, 68-56
N23	vs. #20/20 Marguette% (CBS College Sports	Live) W, 101-99 O
N24	vs. Oklahoma State% (CBS College Sports	Live) W, 79-69
N25	vs. South Dakota% (CBS College Sports Liv	e) W, 69-49
N30	Central Arkansas (SECN+)	W, 77-34
D3	Alabama State (SECN+)	W, 104-5
D6	Troy (SECN+)	W, 131-69
D10	#2/4 Texas (ESPN2)	W, 82-75
D17	at Long Beach State (Beach Vision)	W. 90-6
D21	at #18/24 Stanford (Pac-12 Networks)	W, 83-7
D31	at Kentucky* @ Rupp Arena (SEC Network)	W, 63-49
J4	Auburn* (SECN+)	W, 70-59
J7	Vanderbilt* (SEC Network)	W, 86-73
JII	at #17/16 Texas A&M* (SEC Network)	L, 76-79 O1
J14	at #9/8 South Carolina* (ESPN2)	W, 86-70
J18	at #5/5 Notre Dame (ESPN)	L, 70-84
J21	#3/3 Mississippi State* (ESPN2)	L, 52-7
J25	Ole Miss* (SECN+)	W, 75-66
J28	at LSU* (SEC Network)	L, 59-70
F1	#14/12 Texas A&M* (SEC Network)	W, 82-67
F4	at Vanderbilt* (ESPNU)	W, 74-64
F8	at Arkansas* (SECN+)	8:00 p.m
F11	#18/18Georgia* (SEC Network)	3:00 p.m
F15	Alabama* (SEC Network)	6:30 p.m
F18	at Missouri* (ESPNU)	2:00 p.m
F22	at Florida* (SECN+)	7:00 p.m
F25	South Carolina* (ESPNU/ESPN2)	Noon/4:00 p.m
F28-M4	SEC Tournament (SEC Network/ESPNU/	ESPN2) TBC
M16-19	NCAA First/Second Rounds (TBD)	TBC
M23-26	NCAA Regionals (TBD)	TBC
M30-A1	NCAA Final Four (TBD)	TBC

- SECN+ games are online broadcasts and are available only on WatchESPN via computers, smartphones and

To Denotes all of the games included in the ESPN package (ESPN, ESPN2, ESPNU) and the SEC Network will be available through WatchESPN, accessible online at WatchESPN.com, on smartphones and tablets via the

% Cancun Challenge

* Southeastern Conference Game # SEC Tournament at Nashville, Tenn.

! NCAA Tournament

All Times Eastern



Are you viewing these game notes on a wifi-enabled mobile device? If so, click on any game's opponent above to view the video highlights from that contest.

LAST GAME'S STARTERS

Tennessee			Ht.	Yr.	Hometown	PPG	RPG	Other
F	31	Jaime Nared	6-2	Sr.	Portland, Ore.	17.5	8.2	84% FT
F	0	Rennia Davis	6-2	Fr.	Jacksonville, Fla.	10.9	7.2	50% FG
C	21	Mercedes Russell	6-6	R-Sr.	Springfield, Ore.	16.8	8.7	64% FG
G	2	Evina Westbrook	6-0	Fr.	Salem, Ore.	9.2	3.0	5.0 APG
G	10	Meme Jackson	5-11	Jr.	Murfreesboro, Tenn.	7.7	4.3	34 3FGs
Ark	ansas	;	Ht.	Yr.	Hometown	PPG	RPG	Other
Arka F	ansas 10	Kiara Williams	Ht. 6-1	Yr. So.	Hometown Little Rock, Ark.	PPG 7.8	RPG 7.3	Other 51% FG
Arka F F								
F	10	Kiara Williams	6-1	So.	Little Rock, Ark.	7.8	7.3	51% FG
F F	10 22	Kiara Williams Bailey Zimmerman	6-1 6-0	So. Jr.	Little Rock, Ark. St. Vincent, Ark.	7.8 3.7	7.3 3.1	51% FG 1.2 APG
F F G	10 22 3	Kiara Williams Bailey Zimmerman Malica Monk	6-1 6-0 5-5	So. Jr. Jr.	Little Rock, Ark. St. Vincent, Ark. N. Little Rock, Ark.	7.8 3.7 16.0	7.3 3.1 3.8	51% FG 1.2 APG 23 3FGs

EXPERIENCE THE ACTION

ONLINE BROADCAST

■ SECN+ Brett Dolan (PxP) Kikko Haydar (Analyst) Haley Maxwell (Reporter)



RADIO

Lady Vol Network Mickey Dearstone (PxP)



ONLINE/MOBILE

UTsports.com ■ Free audio stream only

WatchESPN.com

■ Free video stream to registered cable subscribers



TICKETS/FAN **EXPERIENCE**

ALLVOLS.com1-800-332-VOLS (8657)

QUICK FACTS

THE BASICS

Location: Knoxville, Tenn. Founded: 1794 Conference: Southeastern

Enrollment: 28,321 Colors: Orange & White Nickname: Lady Volunteers

Mascot: Smokey

Hascot: Simoley

Band: Pride of the Southland

University President: Dr. Joe DiPietro

Knoxville Chancellor: Dr. Beverly J. Davenport

Faculty Representative: Dr. Donald Bruce

Vice Chancellor/Director of Athletics: John Currie

Senior Woman Administrator: Donna Thomas

Athletic Department Phone: 865-974-1220

Ticket Office Phone: 1-800-332-VOLS (8657)

COURT FACTS

Thompson-Boling Arena / The Summitt Capacity: 21,678 Record in Arena: 439-36 (.924), 31st season Largest Crowd: 24,653 vs. Connecticut (1/7/06)

► MEDIA INFORMATION

CREDENTIALS

Outlets interested in obtaining credentials to cover Tennessee basketball home games must apply for credentials via Sports Systems.

Link: www.sportssystems.com/clients/seccredentials/

Applications for single-game credentials should be submitted at least one week in advance of the game(s) one plans to cover.

COVERING PRACTICE

Only select Tennessee women's basketball practices are open to the media. Contact women's basketball SID Eric Trainer (etrainer@utk.edu) for dates and times. If you would like to cover an upcoming open practice session, please contact Trainer to learn the date of the next availability.

WEEKLY PRESS CONFERENCES

During SEC play, Holly Warlick will host weekly media press conferences in either the Ray and Lucy Hand Digital Studio or at the practice venue. Call the Media Relations Office (865-974-8173) for information.

PHOTOGRAPHER CREDENTIALS

Credentials will be issued only to accredited photographers or those individuals on special assignment. During regular season games, work area includes the floor area at both ends of the court and alongside the corners of the playing floor opposite the team benches. Special arrangements for strobes or catwalk access must be made through the UT Media Relations and Arena Management Offices no later than one week in advance of the game. UT's arena security policy requires that all photographers placing strobes will go through a screening process and must be accompanied by a UT police officer or representative when placing strobes.

MEDIA RELATIONS INFORMATION

Location: Anderson Training Center, Ground Level

Phone: (865) 974-1212 **Fax:** (865) 974-9496

Mailing Address: P.O. Box 15016 Knoxville, TN 37901 Shipping Address: 1551 Lake Loudoun Blvd., Anderson

Training Center, Knoxville, TN 37996-3110 **Thompson-Boling Arena Press Row:** (865) 974-0110

Arena Ticket Office: (865) 656-HOOP

INSIDE TENNESSEE



Front Row (L-R): Anastasia Hayes, Kortney Dunbar, Jaime Nared, Meme Jackson.

Back Row(L-R): Evina Westbrook, Rennia Davis, Cheridene Green, Mercedes Russell, Kasiyahna Kushkituah, Kamera Harris.

2017-18 ROSTER & CLASSROOM NOTES

No.	Name	Ht.	Pos.	Yr.	Hometown Previous School(s)
0	Rennia Davis	6-2	G/F	FR	Jacksonville, Fla. Ribault H.S.
Note	: Majoring in business admin	istrationInt	erested in	owning a rest	aurant some dayEarned associate's degree while in H.S.
1	Anastasia Hayes	5-7	G	FR	Murfreesboro, Tenn. Riverdale H.S.
Note	: Majoring in pre-dentistryIr	nterested in I	pecoming a	an orthodont	st.
2	Evina Westbrook	6-0	G	FR	Salem, Ore. South Salem H.S.
Note	: Majoring in communication	studiesInte	rested in a	career in spo	rts broadcasting or with a major sports apparel/shoe company.
5	Kamera Harris	6-3	С	SO	Hampton, Ga. Dutchtown H.S.
Note	: Majoring in recreation and s	port manage	ementNa	med to 2016-	17 SEC First-Year Academic Honor Roll.
10	Meme Jackson	5-11	G/F	JR	Murfreesboro, Tenn. Blackman H.S.
Note	: Majoring in communication	studies.			
11	Kasiyahna Kushkituah	6-4	С	FR	Atlanta, Ga. St. Francis H.S.
Note	: Majoring in business admin	istration.			
13	Kortney Dunbar	6-2	F	SR	Edwardsville, III. Edwardsville H.S.
Note	: Majoring in recreation and s	sport manag	ementMe	ember of SEC	Academic Honor Roll in 2014-15, 2015-16 and 2016-17.
15	Cheridene Green	6-3	F	R-JR	London, Eng. Beckenham Acad. 6th Form ASA College
Note	: Majoring in communication	studies			
21	Mercedes Russell	6-6	С	R-SR	Springfield, Ore. Springfield H.S.
Note	: Earned degree in communi	cation studie	es in May 2	017Is contin	uing undergraduate studiesMade SEC First-Year Academic
Hono	or Roll in 2013-14.				
31	Jaime Nared	6-2	G/F	SR	Portland, Ore. Westview H.S.
Note	: Earned degree in communi	cation studie	s in Aug. 2	2017Is pursu	ing graduate studies in Agricultural Leadership, Education and

Note: Earned degree in communication studies in Aug. 2017...Is pursuing graduate studies in Agricultural Leadership, Education and Communications...Named to SEC Academic Honor Roll in 2014-15 and 2015-16.

GRADUATES OR GRADUATES IN THE NEAR FUTURE: Mercedes Russell graduated in May 2017 and Jaime Nared in Aug. 2017. You'll see those two wearing SEC Graduate patches on their uniforms. Kortney Dunbar is slated to graduate in May 2018, while Cheridene Green and Meme Jackson are eyeing graduation in August 2018.

STAFF

Head Coach: Holly Warlick

Record at Tennessee: 147-50 (6th Year) Overall Record: 147-50 (6th Year)

Assistant Coach: Dean Lockwood Assistant Coach: Sharrona Reaves Assistant Coach: Bridgette Gordon

Director of Basketball Operations: Michael Beaumont

Assistant to the Head Coach: Janet McGee

Director of Recruiting Ops./Player Personnel: Heather Ervin **Video Coordinator**: Alex Varlan

Assoc. Strength & Conditioning Coach: Lee Taylor Assoc. Director of Sports Medicine: Jenna Kennedy

PRONUNCIATION GUIDE

Anastasia Hayes -- anna-STAY-zhuh
Cheridene Green -- SHARE-ih-dean
Evina Westbrook -- ee-VEE-na
Jaime Nared -- JAY-mee NARD
Kamera Harris -- CAM-er-ruh

Kasiyahna "Kasi" Kushkituah -- CASS-ee-YAW-nuh kush-KITTA-wah

Meme Jackson -- ME-ME Sharrona Reaves -- sha-RON-uh Rennia Davis -- reh-NYE-uh

2017-18 LADY VOLS BASKETBALL MEDIA RELATIONS CONTACTS

Eric Trainer Kimberly Hood Associate Media Relations Director Assistant Media Relations Director Cell: 865-603-2916 Cell: 423-552-5617 Email: etrainer@utk.edu Email: khood3@utk.edu Twitter: <u>@UTSpaceWrangler</u> Twitter: @allinhoodtime

BY THE NUMBERS

» Mercedes Russell is only 18 rebounds away from becoming the sixth Lady Vol to record 1,000 during her career. She enters the game with 982.

TEAM NOTES

TENNESSEE VS. ARKANSAS

- No. 11/11 Tennessee (19-4, 7-3 SEC) is back on the road Thursday night, traveling to Fayetteville to take on the Arkansas Razorbacks (12-11, 3-7 SEC) at Bud Walton Arena.
- This will mark the Lady Vols' first visit to UA since Jan. 14, 2016, when they dropped a 64-59 decision to the home team.
- Points have been hard to come by for the visiting teams in this series of late, with UT scoring 60. 60 and 59 in its last three trips to Bud Walton and UA tallying 60, 57 and 46 in its last three treks to Thompson-Boling Arena.
- Tennessee has won two straight and three of its last four recently after dropping three of four vs. a quartet of ranked foes.
- The Lady Vols are coming off a road win on Sunday, scoring 31 points in the fourth quarter to gain a season sweep and extend a series win streak vs. Vanderbilt to nine games, 74-64.
- Arkansas, meanwhile, has won only twice in its last nine games, but it halted a four-game losing skid on Sunday with a breakthrough road win at Alabama.
- The Razorbacks also own a road win against Auburn this season.

42ND STRAIGHT 20-WIN SEASON IN SIGHT

- UT takes aim at victory number 20 this season, and it will have to go through Arkansas to get it.
- The Lady Vols are seeking to hit 20 for the 42nd consecutive season.
- When UT reaches 20 wins, it will have matched its victory total from last season's 20-12 campaign.

BROADCAST INFORMATION

- Brett Dolan (play-by-play) Kikko Haydar (analyst) and Haley Maxwell (reporter) will describe the action for the UT-Arkansas online broadcast on SECN+.
- Mickey Dearstone is handling the call for IMG College/Lady Vol Network radio/online broadcasts for the 19th season. A link to the live audio stream can be found on each game's Hoops Central page or the Lady Vol schedule on UTSports.com.
- Air time for games on the Lady Vol Radio Network generally occurs 30 minutes prior to tip-off.

UT'S UPCOMING SCHEDULE

- Tennessee is in a stretch where it is playing three out of four games on the road, with the Arkansas contest serving as the final date.
- UT began at LSU, hosted A&M and visited Vandy on Sunday.
- ■The Lady Vols are back home this Sunday, as Georgia comes to Rocky Top for the annual "Live Pink, Bleed Orange" game at 3 p.m. ET on the SEC
- ■UT will play two in a row at home, hosting Alabama next Thursday (6:30 ET, SEC Network).
- In another scheduling note, UT's Feb. 18 game at Missouri has been set for 1 p.m. CT (2 ET) on ESPNU.

TENNESSEE IN SEC PLAY

■ UT is 384-67 in SEC regular-season games through the Vanderbilt match-up, winning 18 championships and capturing 17 SEC tourney titles through the years.

» When Tennessee and Arkansas face off Thursday night, the Lady Vols will be trying to reach the 20-win plateau in a season for the 42nd-consecutive year.

- During the Holly Warlick era, Tennessee is 67-23 in league games, making Warlick the top-ranked active SEC coach in terms of winning percentage in league play at .744 among coaches with at least one season at a school.
- South Carolina's Dawn Stalev is the next coach behind Warlick at .684 (104-48), followed by UK's Matthew Mitchell at .639 (106-60).
- In only her sixth year as a head coach, Warlick already ranks fourth in total league wins among active SEC coaches and has won regular season titles in 2013 and 2015, and a tourney crown in 2014.
- Warlick is 80-27 in non-conference games.

RPI WATCH / STRENGTH OF SKED.

- Tennessee ranks No. 11 in the NCAA Women's Basketball RPI, as of the Feb. 5 report.
- Below are 15 teams (17 games when UT meets South Carolina for the second time) on UT's schedule this season that are ranked in the top 100. The teams the Lady Vols already have played are underlined.
- 2. Notre Dame (L), 3. Mississippi State (L), 10. Texas (W), 12. Stanford (W), 15. Texas A&M (L & W), 16. Missouri, 20. Georgia, 21. South Carolina (W), 25. LSU (L), 31. Marquette (W), 55. Oklahoma State (W), 71. South Dakota (W), 82. James Madison (W), 87. Arkansas, 99. Alabama.
- Based on cumulative opposition (past and future opponents, Tennessee is No. 13 this week in the NCAA Toughest Schedule Report.

BRACKETOLOGY SAYS...

- ESPN's Charlie Creme has UT projected for a No. 3 seed in the NCAA Tournament and slotted in the Spokane Regional in his Feb. 5 edition of Bracketology.
- Creme has the Lady Vols hosting a first round game vs. No. 14 Drake and meeting either No. 6 Duke or No. 11 Quinnipiac in the second round.

UT VS. RANKED/UNRANKED FOES

- Tennessee is 5-3 this season vs. ranked opponents, including 2-2 vs. top-10 foes and 1-2 vs. top-five teams.
- The Lady Vols were 5-4, 4-2 and 2-2 last year vs. ranked, top-10 and top-five squads.
- Over the past two years, UT is 10-7 vs. ranked, 6-4 vs. top-10 and 3-4 vs. top-five opponents.
- UT is 14-1 vs. unranked teams this season and had won 14 in a row vs. squads outside the top 25, including last year's NCAA First Round win over Dayton, until LSU knocked off the Lady Vols in Baton Rouge on Jan. 28.

BASKETBALL ROLLING AT ROCKY TOP

- ■Both of Tennessee's basketball teams are ranked among the top 15 in their respective AP Polls, with the Lady Vols standing 11th and the Vols ranked No. 15 in the men's AP Poll.
- ■The women are 19-4 and the guys are 18-5, combining for a 37-9 overall mark, including 21-3 at home this season.
- Ohio State, Duke and Michigan also have both the men's and women's program's ranked this week.

THE LATEST ON TENNESSEE

■ Jaime Nared (26.5 ppg., 10.0 rpg., 52% FG, 84% FT) was named the SEC Player of the Week on

» No. 21 for the Lady Vols needs only 21 points to reach the 1,500 mark for her career. She is close to becoming the sixth Lady Vol ever to score 1,500 points and grab 1.000 rebounds.

2017-18 LADY VOL STORY LINES

- * Seniors Nared, Russell Step Up To Lead
- * No. 1-Ranked 2017 Freshman Class
- * UT follows by signing No. 3/5 2018 Class
- * Two Freshmen Starting
- * Replacing What We Lost
- UT Legend Bridgette Gordon Joins Staff
- * Players Committed To Working On Their Game On Their Own Time
- Consistent Effort and Intensity
- Defensive Focus During Preseason
- * Emphasis On More Movement Offensively
- Commitment To Rebounding
- * Great Team Chemistry * Outstanding Passing Team

Tuesday, while Anastasia Hayes (13.0 ppg., 4.5 rpg., 50% FG, 50% 3FG) was named the SEC Freshman of the Week.

- Hayes, Rennia Davis and Evina Westbrook make Tennessee the only school to have three SEC Freshman of the Week honorees.
- Mercedes Russell is 18 rebounds shy of 1,000 and 21 points short of 1,500 for her career.
- She is on track to become only the sixth Lady Vol to reach 1.500 points and 1.000 rebounds. The others in that club are Chamique Holdsclaw, Glory Johnson, Bashaara Graves, Sheila Frost and Tamika Catchings.
- Holly Warlick is three wins shy of her 150th career victory.
- Evina Westbrook's 5.0 assists-per-game average ranks No. 1 all-time by a UT freshman.
- Only five players in Lady Vol history have averaged 5.0 assists for a season, including Dawn Marsh (three times), Holly Warlick (twice), Ariel Massengale, Michelle Marciniak and Lea Henry.
- UT has led every game this season at the half except for two. UT trailed Mississippi State by 13 and was tied vs. Auburn.
- UT's roster features seven players 6-2 or taller, tying the 2004-05 team as the second tallest in Lady Vol history behind the 2014-15 unit that boasted eight.
- Tennessee is 17-1 when it outrebounds its opponents and 1-3 when it doesn't.
- UT is 17-0 when leading with 5:00 left in the game and 1-4 when trailing at that point.
- The Lady Vols have allowed only five opponents to score more than 71 points (Marquette - 99, Texas - 75, Vandy - 73, A&M - 79, Notre Dame - 84) and have allowed only six teams to shoot better than 41 percent from the field (Vanderbilt in Knoxville. .491; Texas A&M, .484 in Knoxville; Notre Dame, .478; Vanderbilt, .469; Marquette, .437; and Miss. State. 418).
- After turning the ball over 28 times vs. Notre Dame, UT has averaged 13.4 turnovers in its last five contests.
- Holly Warlick has started the same five players every game thus far. That quintet includes Jaime Nared and Rennia Davis at the forward positions, Mercedes Russell at center and Evina Westbrook and Meme Jackson at guard.
- It's the longest Tennessee has opened a season with the same starting five since at least the 1977-**78 season.** Box scores that season and prior do not indicate who started.
- In Lady Vol history, the most recent long streak for the same starting five reached 11 games in 2007-

08, when Pat Summitt chose the same lineup of Candace Parker, Angie Bjorklund, Nicky Anosike, Shannon Bobbitt and Alexis Hornbuckle to report for the opening tip. UT went 10-1 in that span and won the NCAA title with a 34-3 record and the SEC title with a 14-0 mark. In game 12, in the team's visit to Chicago, Parker missed curfew and didn't get the starting nod vs. DePaul on Jan. 2, 2008.

- UT has three players who've logged 40+ minute games, including Jaime Nared (7), Mercedes Russell (2) and Evina Westbrook (1).
- Tennessee is averaging 79.0 points and giving up 77.0 vs. ranked teams, and those numbers are 81.4 to 58.6 vs. unranked foes.
- On the boards, the Lady Vols have 46.9 to 34.6 advantage vs. unranked teams but only a 41.2 to 39.8 edge vs. ranked programs.
- UT is averaging 83.6 and allowing 60.8 in home games. On the road, it's 75.1 to 68.5.
- Tennessee has owned a double-digit advantage at the intermission in 11 contests.
- UT has three starters averaging double figures in scoring, including seniors Jaime Nared (17.5) and Mercedes Russell (16.8), and freshman Rennia Davis (10.9). Freshmen Anastasia Hayes (9.9) and Evina Westbrook (9.2) are on the brink of double digits.
- Tennessee has outscored its opponents in the points-in-the-paint category in 16 of 23 games, averaging a 41.1 to 32.3 difference.
- The Lady Vols bested their foes in second chance points 14 times and tied on three occasions.
- Tennessee has won the points on fast break war in 17 games, averaging 13.2 per contest. In losses, that number is 9.8.

NATIONALLY-NOTABLE STATS

- UT is No. 1 nationally in free throw attempts (561) and No. 2 in free throws made (398).
- UT is No. 4 in defensive rebs. per game (31.0).

- Mercedes Russell is No. 4 in field goal pct. (63.9), while UT is 18th as a team (46.8).
- The Lady Vols are No. 6 in rebounds per game (44.96) and No. 10 in total rebounds (1,034).
- Jaime Nared is No. 8 in free throws made (132).
- Tennessee scored the highest point total in the NCAA this season, hitting 133 vs. Troy on Dec. 6. Interestingly enough, Troy ranks No. 2, tallying 130 points vs. Montevallo three days later on Dec. 9.

SEC STATISTICAL LEADERS

- Mercedes is No. 1 overall in the league in field goal percentage (63.9) and Rennia Davis is No. 2 among freshmen (49.5).
- Evina Westbrook is No. 2 overall in assists (5.0), standing No. 1 among freshmen while Anastasia Hayes in No. 3 (3.3) among rookies.
- Rennia Davis is No. 2 among freshmen in rebounds per contest at 7.2.

1,500/1,000 WATCH FOR RUSSELL

- Mercedes Russell is on track to become only the sixth player in Lady Vol history to reach the 1,500-mark in both scoring and rebounding.
- Russell currently has 1,479 points and 982 rebounds through 23 games, needing 21 points and 18 boards to reach the 1,500/1,000 club.
- She stands 24th on the school's all-time scoring list, with Dena Head (23rd, 1,483), Daedra Charles (22nd, 1,495), Michelle Snow (21st, 1,497) and Gwen Jackson (20th, 1,508) just ahead of her.
- Russell is seventh in career rebounds, just behind Mary Ostrowski (6th, 994) and Tamika Catchings (5th, 1,004).
- The other five 1,500/1,000 players:
 - > Chamigue Holdsclaw (3,025/1,295)
 - > Tamika Catchings (2,113/1,004)
 - > Sheila Frost (1,790/1,043)
 - > Glory Johnson (1,643/1,218)
 - > Bashaara Graves (1,509/1,044)

SEC PRESEASON POLLS

MEDIA

1. South Carolina 2. Mississippi State

3. Missouri

4. Tennessee

5. Texas A&M 6. Kentucky

7. LSU

8. Georgia

9. Alabama 10. Auburn

11. Vanderbilt

12. Florida

13. Ole Miss

14. Arkansas

SEC COACHES

1. South Carolina

2. Mississippi State 3. Missouri

4. Texas A&M

5. Tennessee

6. Kentucky

7. LSU

8. Georgia

9. Alabama 10. Vanderbilt

11. Auburn

12. Ole Miss

13. Florida

14. Arkansas



CEDES AMONG UT GREATS AT CENTER

- With double-doubles in four of her last seven games. Mercedes Russell has increased her season. total to 11 and her career total to 41.
- She ranks third at UT in career double-doubles behind Chamique Holdsclaw (57) and Candace Parker (45).
- Russell set a UT record for double-doubles by a junior with 19 last year and her total of 11 this season already places her sixth among all-time Lady
- Russell has scored in double figures in all 23 games this season and in 53 of her last 54 starts.
- At 16.8 ppg., Russell ranks behind Jill Rankin (19.2), Cindy Noble (17.8) and Daedra Charles (17.3) for highest season average by a true center at UT.
 - Russell also averaged 16.1 ppg. as a junior (5th).

NATIONAL POLLS

ASSOCIATED PRESS POLL

Updated: Feb. 5

CO. 5		
School	Record	Points
Connecticut (32)	22-0	800
Mississippi State	23-0	764
Baylor	21-1	732
Louisville	24-1	701
Notre Dame	22-2	683
Texas	18-4	610
South Carolina	18-4	579
UCLA	18-4	558
Oregon	21-4	555
Maryland	20-3	535
Tennessee	19-4	483
Florida State	19-4	445
Ohio State	19-5	360
Texas A&M	18-6	348
Missouri	17-5	332
Oregon State	17-6	298
Stanford	16-8	283
Georgia	20-3	267
Duke	18-6	219
Green Bay	21-2	218
Michigan	19-6	175
Oklahoma State	16-6	92
NC State	19-5	78
TCU	16-6	72
Arizona State	17-7	52
	School Connecticut (32) Mississippi State Baylor Louisville Notre Dame Texas South Carolina UCLA Oregon Maryland Tennessee Florida State Ohio State Texas A&M Missouri Oregon State Stanford Georgia Duke Green Bay Michigan Oklahoma State NC State TCU	School Record Connecticut (32) 22-0 Mississippi State 23-0 Baylor 21-1 Louisville 24-1 Notre Dame 22-2 Texas 18-4 South Carolina 18-4 UCLA 18-4 Mergon 21-4 Maryland 20-3 Tennessee 19-4 Florida State 19-4 Ohio State 19-5 Texas A&M 18-6 Missouri 17-5 Oregon State 17-6 Stanford 16-8 Georgia 20-3 Duke 18-6 Green Bay 21-2 Michigan 19-6 Oklahoma State 16-6 NC State 19-5 TCU 16-6

Others receiving votes: West Virginia 46, Belmont 28, South Florida 28, LSU 21, Nebraska 12, Mercer 8, Dayton 7, Gonzaga 2, Iowa 2, California 2, Central Michigan 2, DePaul 1, Rutgers 1, Purdue 1

USA TODAY COACHES' POLL

Updated: Feb. 6

Rank	School	Record	Points
1	Connecticut (32)	22-0	800
2	Mississippi State	24-0	766
3	Baylor	22-1	733
4	Louisville	24-1	696
5	Notre Dame	22-2	676
6	Texas	19-4	628
7	UCLA	19-4	582
8	South Carolina	18-5	576
9	Maryland	20-3	546
10	Oregon	21-4	535
11	Tennessee	19-4	445
12	Florida State	19-4	425
13	Ohio State	19-5	391
14	Texas A&M	18-6	373
<u>15</u>	Missouri	18-5	349
16	Oregon State	17-6	297
<u>17</u>	Green Bay	21-2	253
18	Georgia	20-3	241
19	Duke	18-6	235
20	Michigan	19-6	212
21	Stanford	16-8	130
22	South Florida	18-5	113
23	NC State	19-5	92
24	TCU	16-6	76
25	Oklahoma State	16-6	66

West Virginia 52, DePaul 33, Mercer 12, Arizona State 11, Central Michigan 10, Virginia 9, Florida Gulf Coast 9, Rutgers 6, Miami 5, Marquette 4, Quinnipiac 3, LSU 3, Syracuse 3, Buffalo 2, California

TRACKING TENNESSEE IN THE POLLS

Wk AP/Coach	Games	Record
Pre: #14/18	W-ETSU	1-0
11/13: #13/18	W-JMU	1-0
11/20: #12/18	W-WSU	1-0
11/21: #12/14	W-#20/20 MAR, W-OSU, W-USD	3-0
11/27-28: #12/13	W-UCA, W-ASU	2-0
12/4-5: #11/13	W-TU, W-#2/4 UT	2-0
12/11-12: #7/7	W-LBSU	1-0
12/18-19: #7/7	W-#18/24 Stanford	1-0
12/26-27: #7/7	W-Kentucky	1-0
1/1-2: #7/7	W-Auburn, W-Vanderbilt	2-0
1/8-9: #6/6	L-#17/16 Texas A&M, W-#9/8 South Carolina	1-1
1/15-16: #6/7	L-#5/5 Notre Dame, L-#3/3 Miss. State	0-2
1/22-23: #10/10	W-Ole Miss, L-LSU	1-1
1/29-30: #12/13	W-#14/12 Texas A&M, W-Vanderbilt	2-0
2/5-6: #11/11	at Arkansas, vs. #18/18 Georgia	

LADY VOL GAME-	BY-GAME	STARTERS			
OPPONENT	1	2	3	4	5
ETSU	F-Davis	F-Nared	C-Russell	G-Jackson	G-Westbrook
JAMES MADISON	F-Davis	F-Nared	C-Russell	G-Jackson	G-Westbrook
WICHITA STATE	F-Davis	F-Nared	C-Russell	G-Jackson	G-Westbrook
vs. Marquette	F-Davis	F-Nared	C-Russell	G-Jackson	G-Westbrook
vs. Oklahoma State	F-Davis	F-Nared	C-Russell	G-Jackson	G-Westbrook
vs. South Dakota	F-Davis	F-Nared	C-Russell	G-Jackson	G-Westbrook
CENTRAL ARKANSAS	F-Davis	F-Nared	C-Russell	G-Jackson	G-Westbrook
ALABAMA STATE	F-Davis	F-Nared	C-Russell	G-Jackson	G-Westbrook
TROY	F-Davis	F-Nared	C-Russell	G-Jackson	G-Westbrook
TEXAS	F-Davis	F-Nared	C-Russell	G-Jackson	G-Westbrook
Long Beach State	F-Davis	F-Nared	C-Russell	G-Jackson	G-Westbrook
Stanford	F-Davis	F-Nared	C-Russell	G-Jackson	G-Westbrook
Kentucky	F-Davis	F-Nared	C-Russell	G-Jackson	G-Westbrook
AUBURŇ	F-Davis	F-Nared	C-Russell	G-Jackson	G-Westbrook
VANDERBILT	F-Davis	F-Nared	C-Russell	G-Jackson	G-Westbrook
Texas A&M	F-Davis	F-Nared	C-Russell	G-Jackson	G-Westbrook
South Carolina	F-Davis	F-Nared	C-Russell	G-Jackson	G-Westbrook
Notre Dame	F-Davis	F-Nared	C-Russell	G-Jackson	G-Westbrook
MISSISSIPPI STATE	F-Davis	F-Nared	C-Russell	G-Jackson	G-Westbrook
OLE MISS	F-Davis	F-Nared	C-Russell	G-Jackson	G-Westbrook
LSU	F-Davis	F-Nared	C-Russell	G-Jackson	G-Westbrook
TEXAS A&M	F-Davis	F-Nared	C-Russell	G-Jackson	G-Westbrook
Vanderbilt	F-Davis	F-Nared	C-Russell	G-Jackson	G-Westbrook

1005 00

CAREER DOUBLE-DOUBLES

υ.	-טס א	iayer Number
1	57	Chamique Holdsclaw

<u>l.</u>	5/	Chamique Holdsclaw	1995-99
2.	45	Candace Parker	2005-08
3.	41	Mercedes Russell	2013-18
4.	36	Glory Johnson	2008-12
5.	35	Mary Ostrowski	1980-84
6.	32	Tamika Catchings	1997-2001
7.	31	Isabelle Harrison	2011-15
8.	30	Daedra Charles	1988-91
	30	Sheila Frost	1985-89
10.	29	Bashaara Graves	2012-16

CAREER REBOUNDS

	Rebs.	Player	Years
1.	1295	Chamique Holdsclaw	1995-99
2.	1218	Glory Johnson	2008-12
3.	1044	Bashaara Graves	2012-16
4.	1043	Sheila Frost	1985-89
5.	1004	Tamika Catchings	1997-2001
6.	994	Mary Ostrowski	1980-84
7.	982	Mercedes Russell	2013-18
8.	972	Candace Parker	2005-08
9.	957	Debbie Groover	1977-81
10.	940	Shyra Ely	2001-05
11.	915	Bridgette Gordon	1985-89

BLOCKED SHOTS

Blocks		Player	Years
1.	275	Candace Parker	2005-08
2.	249	Sheila Frost	1985-89
3.	228	Kelley Cain	2008-11
4.	200	Ashley Robinson	2000-04
5.	194	Michelle Snow	1998-2002
6.	186	Mercedes Russell	2013-18
7.	161	Nicky Anosike	2004-08
8.	136	Tamika Catchings	1997-2001
9.	135	Teresa Geter	1997-99
10.	131	Isabelle Harrison	2011-15

FRESHMEN NUMBERS ARE NOTABLE

- Evina Westbrook has a season assist average that ranks among the best in UT annals. She is tied with her coach at No. 8 for players in all classes.
- Freshmen Evina Westbrook, Anastasia Hayes and Rennia Davis are posting numbers among the best among all freshmen in the rich history of the Lady Vols.

SEASON ASSIST AVERAGE (ALL CLASSES)

APG		Player	Year	•
1	7.1	Dawn Marsh		1987-88
2.	6.0	Dawn Marsh		1986-87
3.	5.9	Holly Warlick		1979-80
4.	5.8	Ariel Massengale		2013-14
5.	5.7	Michelle Marciniak		1994-95
6.	5.6	Dawn Marsh		1985-86
7.	5.3	Lea Henry		1980-81
8.	5.0	Holly Warlick		1977-78
	5.0	Evina Wesbrook		2017-18
9.	4.9	Ariel Massengale		2011-12
	4.9	Lea Henry		1981-82

FRESHMEN SEASON ASSIST AVERAGE

	Name	Games	Assts.	Avg.	
1	Evina Westbrook	23	115	5.0	
2.	Ariel Massengale	33	162	4.91	
3.	Dawn Marsh	32	127	3.97	
4.	Loree Moore	34	133	3.91	
5.	Holly Warlick	33	112	3.42	
6.	Anastasia Hayes	23	77	3.3	
7.	Kristen "Ace" Clement	33	107	3.24	
8.	Dena Head	37	118	3.19	
9.	Lea Henry	38	119	3.1	
	Alexis Hornbuckle	35	110	3.1	

FRESHMEN SEASON REBOUND AVERAGES

	Name	Games	Rebs.	Avg.	
1	Sheila Frost	33	309	9.4	
2.	Chamique Holdsclaw	36	326	9.1	
3.	Candace Parker	36	298	8.3	
4.	Bashaara Graves	35	281	8.0	
	Tamika Catchings	39	313	8.0	
6.	Rennia Davis	23	166	7.2	
	Karla Horton	32	229	7.2	
_	Glory Johnson	33	236	7.2	
9.	Mary Ostrowski	29	203	7.0	
10.	Lisa McGill	27	184	6.8	
11.	Tiffani Johnson	37	241	6.5	

WHAT HAVE YOU DONE FOR ME LATELY?

- In SEC play, Mercedes Russell leads the team at 17.7 ppg. and 8.7 rpg. while shooting 64.2 percent (77-120).
- Jaime Nared has hit 67 of 76 free throw attempts in SEC games for 88.2 percent.
- Nared averaged 26.6 ppg. and 10.0 rpg. last week while shooting 52 percent from the floor and 84 percent (21-25) from the free throw line.
- Mercedes Russell shot 67.9 percent from the field last week.
- In league games, Evina Westbrook has 54 assists vs. 38 turnovers while averaging 8.9 ppg.
- UT is shooting 72.9 percent on free throws in SEC action, with Russell hitting 69.7 percent (23-33) as a career 61 percent shooter.
- Jaime Nared has averaged 20.6 ppg. vs. ranked opponents and 15.8 vs. unranked.
- Mercedes Russell averages 10.4 rebounds vs. ranked opponents and 7.8 against unranked teams.

BEST SEASON STARTS BY UT

- Tennessee recorded its best start since 2005-06 and had the fourth-best opening effort in school history with its 15-0 record before losing to Texas A&M on Jan. 11.
- The 16-1 mark was UT's best record through 17 games since 2009-10. Just like this year's Lady Vols, that unit went 16-1 before dropping its second contest to fall to 16-2.
- 1997-98: 39-0 (NCAA Champs/SEC Champs)
- 2005-06: 18-0 (Elite Eight/SEC Runner-up)
- 1994-95: 16-0 (NCAA Runner-up/SEC Champs)
- 2017-18: 15-0 (TBD)
- 1993-94: 14-0 (Sweet 16/SEC Champs)

THE OPPONENT

UT-ARKANSAS SERIES NOTES

- Tennessee holds a 29-3 all-time record vs. Arkansas, dating back to Feb. 29, 1992, when UT prevailed, 105-59, in the initial meeting.
- The Lady Vols are 14-1 in Knoxville, 13-2 in Fayetteville and 2-0 at neutral sites.
- Tennessee is 1-0 in overtime and 2-0 in the postseason vs. UA, meeting for the first time in SEC Tournament play in 2016. UT prevailed, 68-51, in the second round in Jacksonville, Fla., on March 3 of that year.
- UT is 6-1 vs. the Razorbacks during the Holly Warlick era, including 3-0 at home, 2-1 on the road and 1-0 in SEC Tournament play.
- All three road games in the series under Warlick have been close, with UT winning by six in 2013 (60-54) and by nine in 2015 (60-51), while losing by five (59-64) in 2016.
- Since then, however, UT has won by 18 at home, by 17 in the SEC Tournament and by 13 at home vs. Arkansas.
- UT's only setback to the Razorbacks in Knoxville came at Thompson-Boling Arena on Feb. 23, 2012, when Arkansas walked away with a 72-71 overtime victory and ended an 18-game Lady Vol winning streak in the series.
- A 75-57 triumph over Arkansas in Knoxville on Feb. 4, 2016, gave Holly Warlick the 100th win of her head coaching career in year number four at Tennessee.
- Despite the series disparity, Tennessee has overcome some significant deficits to claim some recent wins vs. UA.
- UT overcame a nine-point second-half gap in Fayetteville on Jan. 11, 2015, to win, 60-51; an eightpoint first-half deficit to win 70-60 in Knoxville on Jan. 30, 2014; and an 11-point second-half gap on Feb. 24, 2013, in Fayetteville to win, 60-54.
- The last time the two teams faced each other as ranked squads was in 2003 when #4-ranked Tennessee won, 92-79, over #12-ranked Arkansas in Fayetteville.
- No. 1/1 Tennessee and unranked Arkansas met in an NCAA Final Four semifinal game in Kansas City, Mo., on March 27, 1998, and the Lady Vols cruised past the Razorbacks, 86-58, en route to their perfect 39-0 season.

Dee -- Fense

BREAKING IT DOWN

2017-18 Tennessee Lineup Combinations

Line-up (F-F-C-G-G) Gms. Davis-Nared-Russell-Jackson-Westbrook

Offensive Opportunities

Tennessee shooting from the field (all games): **20%FG:** None

20%FG: None 30%FG: VU2 (.397), LSU (.379), MSU (.358) 40%FG: TAMU2 (.492), VU (.486), USD (.480), UM (.474), ETSU (.462), AUB (.447), LBSU (.443), MU (.432), STAN (.431), TAMUI (.425), WSU (.404), UK (.404), TEX (.403) 50%FG: TU (.593), ND (.569), USC (.564), JMU (.550), MU (.526), ASU (.513), UCA (.500)

60%FG: None

20%FG: UCA (.237), ETSU (.247), TU (.290) **30%FG:** UK (.303), USD (.304), AUB (.316), ASU (.321), LBSU (.333), WSU (.359), TAMUI (.365), JMU & TEX (.368), UM (.373), OSU (.382), STAN (.397) 40%FG: USC1 & LSU (.406), MSU (.418), MU (.437), VU2 (.469), ND (.478), TAMU2 (.484), VU1 (.491)

Leading at the Break (21): ASU (+35), TU (+31), USD (+23), ETSU (+21), JMU (+20), UCA (+19), LBSU (+17), UK & STAN (+16), ND (+12), OSU (+10), USC (+8), VUI & LSU (+5), TAMU2 & VU2 (+4), MU (+3), TAMUI, TEX & UM (+2), WSU (+1)

Tied at the Break (1): AU Trailing at the Break (1): MSU (-13)

Opponents shooting from the field (all games): 10%FG: None

■ Tennessee has had one player from the state of Arkansas in its history. Standout Shekinna Stricklen (2008-12) hailed from Morrilton, Ark.

LAST MEETING BETWEEN UT AND UA

- Led by Mercedes Russell's 15th double-double of the season, Tennessee took care of business over Arkansas, 59-46, in Thompson-Boling Arena on Feb. 19. 2017.
- After a 2:52 scoring drought by UT to start the first quarter, Russell got things going for the Lady Vols (17-10, 8-6 SEC) by scoring the first five points. She finished the day with 13 points and 10 rebounds. passing Candace Parker for the third most doubledoubles by a junior in Tennessee history.
- Jaime Nared broke out of her recent shooting slump to account for a game-high 19 points behind 3-of-5 shooting from beyond the arc. She added nine rebounds and two steals in the contest despite early foul trouble.
- All-SEC forward Jessica Jackson shouldered much of the scoring burden for the Razorbacks (13-14, 2-12 SEC), accounting for 18 points on 7-of-11 shooting, including 4-of-5 from behind the arc. However, Tennessee's defense kept the remaining Razorbacks in check, with Jackson's teammates shooting just 33 percent from the field. Malica Monk was the only other Razorback who scored in double figures with 11.
- Alexa Middleton started slow in the game but picked up momentum in the second quarter, connecting on her first 3-pointer with 2:36 remaining in the period. She continued to serve as a spark for Tennessee's offense in the second half, finishing the contest with 15. Sunday marked the third consecutive game Middleton has recorded double-digit scoring and the ninth time this year.

LAST TIME IN FAYETTEVILLE

- Second-half turnovers proved troublesome for No. 13/15 Tennessee on Jan. 14, 2016, and the Lady Vols' late rally fell short in a 64-59 loss to Arkansas at Rud Walton Arena
- Diamond DeShields paced Tennessee (11-5, 2-2 SEC) with 14 points on 6-of-16 shooting, but the Lady Vols committed 15 of their season-high 24 turnovers in the second half as Arkansas (7-10, 1-3 SEC) seized control of the game.
- Mercedes Russell posted a double-double with 10 points and a game-high 11 rebounds.
- After trailing by 11 points at halftime, Arkansas opened the third quarter red hot with a 17-2 run, capitalizing on five-straight Tennessee turnovers early on to take a 38-34 lead. Jackson scored 10 points in the third guarter as the Razorbacks played with renewed confidence and headed to the fourth up 43-40.
- Arkansas' Jessica Jackson made all four of her free throws in the final 20 seconds to hold off UT's late comeback attempt. Jackson led all scorers with 25 points on 7-of-18 shooting and went 3-of-7 from 3-point range.

ABOUT ARKANSAS

- Arkansas, picked to finish 14th in the SEC by both the coaches and media, stands in 10th place entering this game at 12-11 overall and 3-7 in the SEC.
- The Razorbacks returned three starters and seven total letterwinners from last season's squad. which finished 13-17 overall and 2-14 in the SEC in 14th place
- UA replaced Jimmy Dykes with Arkansas native and graduate (1993) Mike Neighbors as head coach.
- Neighbors was 98-41 at Washington from 2014-17, guiding the Huskies to the 2016 NCAA Final Four and a pair of NCAA Sweet 16 appearances.
- Arkansas is led by a trio of guards in Malica Monk (16.0 ppg.), Devin Cosper (15.0) and Jailyn

Mason (10.3), who have combined to connect on 105 of 330 three-point attempts (.318)

■ Including other sizeable long-range contributions from Raven Northcross-Baker (28-100) and Keiryn Swenson (24-78), the Razorbacks are 171 of 591 (.289) from three-point land this season.

ARKANSAS LAST TIME OUT (ARK 74, BAMA 66)

- Senior Devin Cosper led four Razorback women's basketball players in double-figure scoring in a 74-66 Southeastern Conference win over Alabama in Tuscaloosa on Sunday.
- It was the sixth time that Cosper scored 20 or more points this season. Junior Malica Monk added 17 points, followed by junior Bailey Zimmerman with 11 and 10 points for sophomore Kiara Williams. The win by Arkansas (12-11, 3-7 SEC) avenged an earlier season loss to the Crimson Tide (14-9, 4-6 SEC).

HOME SWEET HOME

- This is the 31st season that the Tennessee women's and men's basketball teams have called Thompson-Boling Arena home, and the Lady Vols own a 439-36 mark (.924) in the venue.
- UT is 86-13 (.869) at T-BA during Holly Warlick's sixth season at the helm.
- The Lady Vols have a 592-60 (.908) home record in contests played at Thompson-Boling Arena, Stokely Athletics Center and Alumni Gym.
 - UT finished 13-3 at home in 2016-17.
- Capacity at Thompson-Boling Arena is 21,678.
- UT has led the nation in attendance 19 times in the past 26 years, finishing second the past three years after an 11-season run at No. 1.
- Tennessee ranked second in the nation in home attendance last season with an average of 9,184 through 12 dates and currently ranks fourth at 8,864 per contest behind South Carolina (13.402), UConn (10,190) and Iowa State (9,730).

LADY VOL DOUBLE-DOUBLES/TRIPLE-DOUBLES

■ FRESHMEN (2 OR MORE) Holdsclaw, Chamique 16 Frost, Sheila 11 Graves, Bashaara 10 Parker, Candace 10 Catchings, Tamika 9 Horton, Karla 7 Johnson, Tiffani 6 Johnson, Glory 5 Davis, Rennia 4 Gordon, Bridgette 4 Morton, Karen 4 Anosike, Nicky 3 Ostrowski, Mary 3 Snow, Michelle 3 Cain, Kelley 2 Brewer, Alyssia 2
Frost, Sheila 11 Graves, Bashaara 10 Parker, Candace 10 Catchings, Tamika 9 Horton, Karla 7 Johnson, Tiffani 6 Johnson, Glory 5 Davis, Rennia 4 Gordon, Bridgette 4 Morton, Karen 4 Anosike, Nicky 3 Ostrowski, Mary 3 Snow, Michelle 3 Cain, Kelley 2 Brewer, Alyssia 2
Graves, Bashaara 10 Parker, Candace 10 Catchings, Tamika 9 Horton, Karla 7 Johnson, Tiffani 6 Johnson, Glory 5 Davis, Rennia 4 Morton, Karen 4 Anosike, Nicky 3 Ostrowski, Mary 3 Snow, Michelle 3 Cain, Kelley 2 Brewer, Alyssia 2
Parker, Candace 10 Catchings, Tamika 9 Horton, Karla 7 Johnson, Tiffani 6 Johnson, Glory 5 Davis, Rennia 4 Gordon, Bridgette 4 Morton, Karen 4 Anosike, Nicky 3 Ostrowski, Mary 3 Snow, Michelle 3 Cain, Kelley 2 Brewer, Alyssia 2
Catchings, Tamika 9 Horton, Karla 7 Johnson, Tiffani 6 Johnson, Glory 5 Davis, Rennia 4 Gordon, Bridgette 4 Morton, Karen 4 Anosike, Nicky 3 Ostrowski, Mary 3 Snow, Michelle 3 Cain, Kelley 2 Brewer, Alyssia 2
Horton, Karla 7 Johnson, Tiffani 6 Johnson, Glory 5 Davis, Rennia 4 Gordon, Bridgette 4 Morton, Karen 4 Anosike, Nicky 3 Ostrowski, Mary 3 Snow, Michelle 3 Cain, Kelley 2 Brewer, Alyssia 2
Johnson, Tiffani 6 Johnson, Glory 5 Davis, Rennia 4 Gordon, Bridgette 4 Morton, Karen 4 Anosike, Nicky 3 Ostrowski, Mary 3 Snow, Michelle 3 Cain, Kelley 2 Brewer, Alyssia 2
Johnson, Glory 5 Davis, Rennia 4 Gordon, Bridgette 4 Morton, Karen 4 Anosike, Nicky 3 Ostrowski, Mary 3 Snow, Michelle 3 Cain, Kelley 2 Brewer, Alyssia 2
Davis, Rennia 4 Gordon, Bridgette 4 Morton, Karen 4 Anosike, Nicky 3 Ostrowski, Mary 3 Snow, Michelle 3 Cain, Kelley 2 Brewer, Alyssia 2
Gordon, Bridgette 4 Morton, Karen 4 Anosike, Nicky 3 Ostrowski, Mary 3 Snow, Michelle 3 Cain, Kelley 2 Brewer, Alyssia 2
Morton, Karen 4 Anosike, Nicky 3 Ostrowski, Mary 3 Sow, Michelle 3 Cain, Kelley 2 Brewer, Alyssia 2
Anosike, Nicky 3 Ostrowski, Mary 3 Snow, Michelle 3 Cain, Kelley 2 Brewer, Alyssia 2
Ostrowski, Mary 3 Snow, Michelle 3 Cain, Kelley 2 Brewer, Alyssia 2
Snow, Michelle 3 Cain, Kelley 2 Brewer, Alyssia 2
Cain, Kelley 2 Brewer, Alyssia 2
Brewer, Alyssia 2
Stricklen, Shekinna 2
Ely, Shyra 2
Evans, Peggy 2
Groover, Debbie 2
Thompson, Pashen 2

■ SOPHOMORES (2 OR MORE) Parker, Candace 2 Holdsclaw Chamique Russell, Mercedes 11 Ostrowski, Mary 11 Groover, Debbie 10 Horton, Karla 10 Gordon, Bridgette 9 Catchings, Tamika 8

Ward, Vonda 8 Harrison, Isabelle 6 Towns, Paula 6 Burdick, Cierra Johnson, Glory 5 Ely, Shyra 5 Evans, Peggy 5 Haave, Tanya 5 Jackson, Gwen 5 Cain, Kelley 4 Charles, Daedra 4 Ely, Cindy 4 Johnson, Dana 4 Shekinna, Stricklen 4 Baugh, Vicki 3 Freeman, Valerie 3 Frost, Sheila 3 Manning, Alicia 3 Noble, Cindy 3 Randall, Semeka 3 Snow, Michelle 3 Graves, Bashaara 3 DeShields, Diamond 2

■ JUNIORS (2 OR MORE) Russell, Mercedes 19 Harrison, Isabelle 18 Holdsclaw, Chamique 16 Parker, Candace 14 Charles, Daedra 13 Johnson, Glory 12

Noble, Cindy 11 Stricklen Stricklen 1 Nared, Jaime 9 Johnson, Tiffani 9 Ostrowski, Mary 9 Graves, Bashaara 8 Catchings, Tamika 8 Ely, Shyra 8 Frost, Sheila 8 Haave, Tanya 8 McCray, Nikki 8 Thompson, Pashen 8 Burdick, Cierra 6 Jackson, Gwen 6 Johnson, Dana 6 DeShields, Diamond 5 Groover, Debbie 5 Horton Karla 5 Snow, Michelle 5 Ward, Vonda 5 Brogdon, Cindy 5 Fluker, Tye'sha 3 Towns, Paula 3 Butts, Tasha 3 Moore, Nia 2 Massengale, Ariel 2 Gordon, Bridgette 2 Cain, Kelley 2

SENIORS (2 OR MORE) Harrison, Lisa 14

Johnson, Glory 14 Charles, Daedra 13 Ostrowski, Mary Russell, Mercedes 11 Burdick, Cierra 9 Holdsclaw, Chamique 9 Johnson, Dana 9 Wehh Lisa 9 Nared, Jaime 8 Frost, Sheila 8 Graves, Bashaara 8 Rankin, Jill 8 Harrison, Isabelle 7 Catchings, Tamika 7 Ely, Shyra Anosike, Nicky 6 Gordon, Bridgette 6 Jackson, Gwen 6 Noble, Cindy 6 Stricklen, Shekinna ! Baugh, Vicki 4 Thompson, Pashen 4 Butts, Tasha 3 Fuller, Alex 3 Groover, Debbie Nunn, Schaquilla 2 Revnolds, Jordan 2 Robinson, Ashley 2 Snow, Michelle Williams, Kamiko 2

▲ MOST IN CAREER (5 OR MORE) Holdsclaw, Chamique 57 Parker, Candace 45 Russell, Mercedes 41 Johnson, Glory 36 Ostrowski, Mary 35 Catchings, Tamika 3: Harrison, Isabelle 31 Charles, Daedra 30 Tamika 32 Frost, Sheila 30 Graves, Bashaara 29 Ely, Shyra 22 Horton, Karla 22 Stricklen, Shekinna 22 Burdick, Cierra 21 Gordon, Bridgette 21 Johnson, Dana 20 Groover, Debbie 20 Noble, Cindy 20 Nared, Jaime 18 Jackson, Gwen 18 Harrison, Lisa 17 Johnson, Tiffani 17 Collins. Shelia 15 Thompson, Pashen 15 Ward, Vonda 15 Haave, Snow, Michelle 13 Anosike, Nicky 11

Webb, Lisa 11

McCray, Nikki 10

Towns, Paula 10

Nared, Jaime 10 Evans, Peggy 9 Rankin, Jill 8 Cain, Kelley 8
DeShields, Diamond 7
Randall, Semeka 7 Brogdon, Cindy 5

▲ POINTS AND ASSISTS DD Massengale, Ariel 3 Reynolds, Jordan 2 Clower, Susan 1 Henry, Lea 1 Hornbuckle, Alexis 1 Marciniak, Michelle 1 Marsh, Dawn 1 McGhee Carla 1 Middleton, Alexa Simmons, Meighan 1 Stricklen, Shekinna 1 Warlick, Holly 1 Zolman, Shanna 1

▲ TRIPLE-DOUBLES eynolds, Jordan 1 (16-17) ricklen, Shekinna 1 (09-10) Collins, Shelia 1 (84-85)

LAST GAME RECAP/NOTES

TENN. LAST TIME OUT (UT 74, VU 64)

- Seniors Mercedes Russell and Jaime Nared combined for 50 points to lead #12/13 Tennessee (19-4, 7-3 SEC) to a hard-fought 74-64 victory on the road at Vanderbilt (6-18, 2-8 SEC) on Sunday.
- Russell logged her 41st career double-double and 11th this season, scoring 20 points while reeling in 11 rebounds. Additionally, she recorded a careerhigh four steals.
- Nared tallied her ninth double-double of the season and 18th of her career, pouring in 16 points and grabbing five rebounds in the final five minutes of the game. She tied her career high of 30 points and grabbed a team-high 14 rebounds on the day. She connected on 15 of 17 free throw attempts, tying for the fourth-most ever by a Lady Vol.
- Vanderbilt was led in scoring by freshman Chelsie Hall who had 19 points, six rebounds and five assists.

CRUNCH TIME JAIME NARED

- With Tennessee holding just a one-point lead with 4:43 to play, Jaime Nared poured in 16 points and grabbed five rebounds in the closing minutes of the game for Tennessee. She was 10 of 10 from the free throw line in the fourth quarter alone.
- Her 30 points and 14 rebounds moved her to nine double-doubles on the year and nine 20+ performances. Five of her nine 20+ point games came against ranked opponents.

DOMINATING THE PAINT

■ Tennessee outscored Vanderbilt 36-28 in the paint and pulled down 41 rebounds to the Commodores' 29. The Lady Vols have out-rebounded their opponents in 17 of 23 games.

RUSSELL DOUBLES UP AGAIN

■ In moving her season total to 11 and her career tally to 41 double-doubles, Mercedes Russell carded double-figure points and rebounds for the third straight game. It marked the second time this season she has posted double-doubles in three consecutive games.

HAYES RE-EMERGES

■ After going through a stretch of seven games with only one double-figure point total, Anastasia Hayes has hit double figures in three of the past four contests. Her seven points in the third quarter, including a three-pointer, helped the Lady Vols separate from the Commodores. She finished with 10 vs. Vandy.

TENNESSEE IN THE NAT'L. RANKINGS

- UT stands No. 11 in the AP Poll and No. 11 in the USA Today Coaches Poll, released on Feb. 5 and Feb. 6, respectively.
- The Lady Vols' highest ranking this season was No. 6 in both polls during the Jan. 8-9 period.
- That No. 6 AP ranking was the highest for the Lady Vols since they were No. 4 in the Nov. 23, 2015 poll.
- Tennessee began the season at No. 14 in the AP poll and No. 18 in the USA Today Coaches Poll after finishing 2016-17 receiving votes in both.
- The Lady Vols opened last year ranked No. 13 and 14, respectively.
- The Lady Vols have been ranked in every AP preseason poll since 1977-78, when they started out No. 1 and finished No. 1 in the poll.
- UT was unranked in the very first AP preseason poll in 1976-77, but debuted at No. 17 in the second poll and went on to finish fifth.
- In other preseason polls, UT was rated No. 12 by College Sports Madness and No. 13 by espnW.

LADY VOLS AND ALUMS IN THE NEWS

- UT was selected as the No. 5 overall seed in the NCAA's first of three regular season top-16 ranking announcements on Jan. 17 and fell to No. 11 when the second announcement came out on Feb. 1.
- If the season ended today, those top 16 seeds would host NCAA First and Second Round games on March 16-19.
- Seniors Jaime Nared and Mercedes Russell, who were on the John R. Wooden Award preseason watch list, have advanced to the midseason list.
- They were recently named finalists (top 10) for the Cheryl Miller Award (Nared) and Lisa Leslie Award (Russell), respectively.
- Signees Amira "Mimi" Collins, Zarielle "Zay" Green and Jazmine Massengill were chosen to play in the McDonald's All American Game. UT's fourth signee, Rae Burrell was nominated from the state of Nevada but was not chosen.
- \blacksquare Collins, Green and Massengill are all on the Naismith midseason watch list.
- Lady Vol alum Chamique Holdsclaw and former UT assistant coach Mickie DeMoss were recently named as finalists vying for spots in the Women's Basketball Hall of Fame Induction Class of 2018
- Cindy Brogdon (1977-79) was named as Tennessee's 2018 SEC Basketball Legend. The threetime All-American and 1976 U.S. Olympian will be honored at the SEC Tournament in Nashville.

WARLICK 39-32 VS. TOP 25 TEAMS

- During the Holly Warlick era, Tennessee is 39-32 vs. ranked teams.
- The Lady Vols were 5-4 vs. top-25 teams in 2016-17 and are 5-3 this season after winning vs. #20/20 Marguette, vs. #2/4 Texas, at #18/24 Stanford, at #9/8 South Carolina and vs. #14/12 Texas A&M, while falling at #17/16 Texas A&M, at #5/5 Notre Dame and vs. #3/3 Mississippi State.
- AP Top 25: 39-32 (.549)
- AP Ranked 1: 0-1 (.000)
- AP Ranked 2: 1-3 (.250)
- AP Ranked 3: 1-5 (.167)
- AP Ranked 1-5: 4-13 (.235)
- AP Ranked 1-10: 15-18 (.455)
- AP Ranked 11-25: 24-14 (.632)
- USA TODAY Top 25: 37-32 (.536)
- USA TODAY Ranked 1: 0-1 (.000)
 USA TODAY Ranked 2: 1-3 (.250)
 USA TODAY Ranked 3: 0-5 (.000)
- USA TODAY Ranked 1-5: 4-14 (.222) USA TODAY Ranked 1-10: 13-20 (.394)
- USA TODAY Ranked 11-25: 24-12 (.667)

■ Overall: 480-199 (.707) ■ AP Ranked 1-10 : 191-142 (.574)

- AP Ranked 11-25: 260-52 (.833)
- USA TODAY Ranked 1-10: 147-101 (.593)
- USA TODAY Ranked 11-25: 228-39 (.854)

WARLICK CAREER SNAPSHOT

- Holly Warlick picked up the 1,000th cumulative win of her coaching career with a huge victory over #10/10 Stanford on Dec. 18, 2016.
- She improved her overall coaching record to 1,000-214 with that victory, including her stints as an assistant, associate head coach and head coach.
- She now stands at 1,033-226 in her 37th season, including 147-50 as a head coach and 886-176 as an assistant coach at UT, Virginia Tech and Nebraska.
- She picked up her 100th career win as a head coach on Feb. 4, 2016, defeating Arkansas in Knoxville, 75-57.
- Warlick is 67-23 in SEC play, 8-4 during the SEC Tournament and 80-27 vs. non-conference foes.
- Her NCAA Tournament record is 12-5.
- She is 35-10 in games following losses during a season.

AN ELISSE PROGRAM

- 100 Percent Graduation Rate
- All-Time Winningest Program In NCAA History
- Eight NCAA National Championships
- 36 NCAA Tournament Appearances
- 18 NCAA Final Fours
- 34 NCAA Elite Eight Appearances
- 34 NCAA Sweet 16 Appearances
- 18 SEC Regular-Season Championships
- 17 SEC Tournament Championships
- 21 WBCA/Kodak All-Americans
- 14 U.S. Olympians
- 10 WBB Hall Of Fame Inductees
- 44 WNBA Players
- 39 WNBA Draft Picks
- 16 WNBA First-Round Picks
- 3 WNBA No. 1 Picks

WARLICK'S SIX YEARS (2012-PRESENT)

- 100 Percent Graduation Rate
- 5 NCAA Tournament Appearances
- 3 NCAA Elite Eight Appearances
- 4 NCAA Sweet 16 Appearances
- 2 SEC Regular-Season Championships
- 1 SEC Tournament Championship
- 8 WNBA Plavers
- 8 WNBA Draft Picks
- 1 WNBA First-Round Pick

HOME SWEET HOME

- This is the 31st season that the Tennessee women's and men's basketball teams have called Thompson-Boling Arena home, and the Lady Vols own a 439-36 mark (.924) in the venue.
- UT is 86-13 (.869) at T-BA during Holly Warlick's sixth season at the helm.
- The Lady Vols have a 592-60 (.908) home record in contests played at Thompson-Boling Arena, Stokely Athletics Center and Alumni Gym.
- UT finished 13-3 at home in 2016-17.
- Capacity at Thompson-Boling Arena is 21,678.
- UT has led the nation in attendance 19 times in the past 26 years, finishing second the past three years after an 11-season run at No. 1.
- Tennessee ranked second in the nation in home attendance last season with an average of 9,184 through 12 dates and currently ranks fourth at 8,864 per contest behind South Carolina (13,402), UConn (10,190) and Iowa State (9,730).

OVERTIME GAMES UPDATE

- With the extra-frame loss at Texas A&M on Jan. 11, 2018, Tennessee fell to 31-20 in overtime games, including a 1-1 record this season.
- UT beat Marguette in OT at the Cancun Challenge, 101-99, on Nov. 23, 2017.
- Tennessee fell for the second straight trip to College Station. The Aggies claimed a 76-71 decision the last time these teams met at Reed Arena on Feb. 7, 2016.
- UT is now 25-18 during the regular season in OT, including 13-11 on the road.
- The Lady Vols are 4-4 in overtime games during the Holly Warlick era, including 1-3 on the road.

NARED ADDING ON TO 1,000/500

- Jaime Nared became the 45th Lady Vol to eclipse the 1,000-point mark, netting 21 vs. Oklahoma State and moving her total to 1,004 in her 100th career game. She now stands 29th at 1,312, sitting behind Alexis Hornbuckle (28th, 1,333) and Shelia Collins (27th, 1,423).
- Nared also surpassed 500 rebounds this season, currently standing at 666.

"BIG GAME" JAIME NARED

- Jaime Nared leads the Lady Vols with 17 games of 20 or more points during her career and nine this season.
- Nared also has a knack for making big plays and playing big in big games.
- Last season vs. Notre Dame she hit a jumper with 10.3 seconds remaining to lift the Lady Vols to a 71-69 upset of No. 6/6 Notre Dame.
- She had 27 points and hit the game-winning free throws in the closing seconds of last season's win over No. 4 South Carolina.
- She scored 30 last season in an upset of #3/2 Mississippi State and tossed in 28 vs. Louisville in the NCAA Tournament Second Round.
- This season, she was critical in the victory over No. 2/4 Texas, posting a double-double of 15 points and 12 rebounds. She also had 28 points vs. Stanford, 21 vs. South Carolina and 23 vs. Texas A&M at home.
- She matched that 30-point MSU effort this season at Vanderbilt, hitting seven of 14 field goals and 15 of 17 free throws to help the Lady Vols sweep the season series vs. the Commodores.

KEY IMPACTS FROM NEWCOMERS

- UT features three SEC All-Freshman candidates on its 2017-18 roster and a junior college transfer who have made key impacts to this team.
- Tennessee's trio of forward Rennia Davis (10.9 ppg., 7.2 rpg.), guard Anastasia Hayes (9.9 ppg, 2.7 rpg., 3.3 apg.) guard Evina Westbrook (9.2 ppg., 3.0 rpg., 5.0 apg.) have helped fuel UT's 19-4 start, with Davis and Westbrook starting every game and Hayes serving as Holly Warlick's usual first choice off the bench.
- A total of 14 true freshmen (adding redshirt freshman Candace Parker makes it 15) have scored in double figures in their first seasons as Lady Vols. UT has three chasing that goal this year in Davis, Westbrook and Hayes.
- Only three times before have two freshmen on the same team at UT scored in double figures for a season, but three players on the same squad have never accomplished that feat.
- Those doing it on the same team were Shekinna Stricklen (13.3) and Glory Johnson (10.2) in 2008-09, Tamika Catchings (18.2) and Semeka Randall (15.9) in 1997-98 and Bridgette Gordon (14.2) and Sheila Frost (12.2) in 1985-86.
- Davis is averaging 7.2 rebounds per game, which ranks sixth among all-time Lady Vol freshmen for a season average behind Sheila Frost (9.4), Chamique Holdsclaw (9.1), Candace Parker (8.3), Bashaara Graves (8.3) and Tamika Catchings (8.0).
- Hayes has hit double figures 14 times, followed by Davis (13) and Westbrook (10).
- Davis has four double-doubles to her credit, pulling down double-digit rebound totals seven times.
- Two-time JUCO All-American Cheridene Green averages 4.8 points and 4.0 rebounds while shooting 57% from the field. She has scored in double figures four times and has pulled down double-digits in rebounds twice.

GETTING OFF TO GREAT STARTS

- Tennessee has made a habit of getting off to great starts. A 508-322 first quarter tally over opponents backs that up.
- UT has led at the end of the first quarter in 19 of 23 games, and it has led in seven SEC games while trailing in two (at A&M, MSU) and tying in one (vs. Vandy).
- Tennessee scored 30 points in the first quarter to Ole Miss' 20, tying the most points the Lady Vols have ever scored in any quarter against an SEC opponent.
- The Lady Vols began the game vs. Vandy, 8-0.
- UT shot out to a 10-0 lead on Kentucky and ended the first period up, 26-7.

- Holly Warlick's squad surged to a 21-9 first quarter lead over Stanford en route to a 23-14 edge after the opening 10 minutes.
- The Big Orange led Notre Dame 23-6 en route to a 27-10 first stanza.
- UT burst ahead 22-7 en route to a 27-16 first quarter advantage over Long Beach State.
- The Lady Vols got out to 6-0 and 12-2 leads early against Texas.
- The Lady Vols bolted to a 12-0 advantage against Troy, leading to a 34-15 first quarter score vs. the Trojans.
- UT started the previous game 12-0 vs. Alabama State en route to a 30-12 first quarter, followed by a 31-14 second stanza on Dec. 3. The 31 was (then) the fourth-highest point total in a quarter in school history.
- The Big Orange posted a 22-8 first period vs. UCA.
 UT went up 10-0 to open the Marquette game.
- The Lady Vols were up 6-0 on Oklahoma State en route to a 24-10 first quarter lead.
- The Big Orange burst out to a 7-0 advantage over South Dakota en route to a 24-9 first guarter.

LADY VOLS SCORING 20+ POINTS

- Four different Lady Vols on the 2017-18 roster have scored 20 points or more in a game during their careers, including two players this season.
- UT has 15 total 20-point-plus scoring games this season, with Jaime Nared leading the way with nine and Mercedes Russell carding six. One of Russell's was a 33-point effort at home vs. Vandy, while Nared went for 30 at Vanderbilt.
- Current roster members have combined for 33 career 20-point-plus games, with Jaime Nared tallying 17 during her career to lead the way.

■ Jaime Nared (17 Career/9 This Yr.)

20 vs. St. Francis (12/3/14) 22 vs. Texas (12/11/16) 21 vs. Troy (12/21/16) 21 vs. UNCW (12/29/16) 23 vs. Ole Miss (1/12/17)

27 vs. South Carolina (1/30/17) 26 vs. LSU (2/2/17)

30 vs. Mississippi State (2/26/17) 28 vs. Louisville (3/20/17)

25 vs. James Madison (11/15/17) 26 vs. Marquette (11/23/17)

26 vs. Marquette (11/23/17) 21 vs. Oklahoma State (11/24/17)

27 vs. Troy (12/6/17) 23 vs. Texas (12/10/17) 28 vs. Stanford (12/21/17)

21 vs. South Carolina (1/14/18) 23 vs. Texas A&M (2/1/18) 30 vs. Vanderbilt (2/4/18)

■ Mercedes Russell (13 Career/6 This Yr.)

20 vs. Central Arkansas (11/15/15)

25 vs. Ohio State (3/25/16) 22 vs. Baylor (12/4/16)

22 vs. Kentucky (1/1/17) 20 vs. UNCW (12/29/16)

26 vs. Auburn (1/19/17)

24 vs. Georgia (2/5/17) 20 vs. ETSU (11/12/17)

25 vs. Okla St. (11/24/17) 22 vs. Alabama St. (12/3/17) 33 vs. Vanderbilt (1/7/18)

21 vs. Texas A&M (1/11/18) 20 vs. Vanderbilt (2/4/18)

- Meme Jackson (1 Career/None This Yr.) 20 vs. UNCW (12/29/16)
- Kortney Dunbar (1 Career/None This Yr.) 24 vs. Central Arkansas (11/15/15)

BIG RUNS BY THE LADY VOLS

- Tennessee has put together some impressive scoring runs this season, including a season-best 17-0 run in the fourth quarter vs. Central Arkansas that left the Sugar Bears scoreless in the final period.
- The Lady Vols have nine runs of at least 12-0 this season and 21 of at least 11-0.
- UT strung together 17-straight points spanning

STATS RANKINGS (UT/PLAYERS)

STAT CATEGORY	ΝζΔΑ	SEC	VALUE
Asst./TO Ratio	77	7	1.01
> E.Westbrook	200	9	1.39
Assists	32	2	386
> E.Westbrook	50	2	115
Asst. Per Game	28	2	16.8
> E.Westbrook	57	2	5.0
Blocked Shots	43	4	107
> M.Russell	91	7	35
Blocks Per Game	43	4	4.7
> M.Russell	105	8	1.52
Def. Reb. Per Game	4	1	31
Double-Doubles			
> M.Russell	22	3	11
Fewest Fouls	64	2	350
Fewest Turnovers	231	13	382
FG Att.			
> J.Nared	109	7	319
FG Made			
> M.Russell	42	5	163
FG Pct.	18	3	46.8
> M.Russell	4	1	63.9
FG Pct. Defense	41	4	36.9
Free Throw Att.	1	1	561
> J.Nared	14	2	158
> A.Hayes	68	5	122
Free Throws Made	2	2	398
> J. Nared	8	1	132
> A.Hayes	91	8	87
Free Throw Pct.	129	7	70.9
> J. Nared	58	5	83.5
Fouls Per Game	43	3	15.2
Off. Reb. Per Game			
Points Per Game > J.Nared	90	7	17.5
> M.Russell	122	9	16.8
Rebounds	10		10.8
> M.Russell	72	6	200
> J.Nared	100	7	189
Reb. Margin	18	3	8.6
Reb. Per Game	6	1	44.96
> M.Russell	91	7	8.7
> J.Nared	119	8	8.2
> R.Davis	229	16	7.2
Scoring Defense	177	9	65.0
Scoring Margin	19	3	15.6
Scoring Offense	20	2	80.6
Steals	125	6	191
> J.Nared	131	6	47
Steals Per Game	135	6	8.3
> J.Nared	159	8	2.04
3-Pt. FG Defense	16	1	27.5
3-Pt. FG Att.			
3-Pt. FG Made	245	10	113
3-Pt. Made/Game	258	10	4.9
3-Pt. FG Pct.	197	10	31.2
Turnover Margin	237	11	-1.22
Turnovers Forced	217	8	15.39
Turnovers/Game	220	12	15.39
Won-Lost Pct.	17	3	82.6

NATION'S NO. 1 RECRUITING CLASS IS MAKING AN IMPACT



LADY VOLS LAND ANOTHER TOP-FIVE CLASS (2018)



the first and second quarters vs. East Tennessee State in the opener.

- Against Troy, Tennessee had a 16-0 spree spanning the third and fourth quarters. UT also had a 16-0 first-quarter spurt vs. Long Beach State.
- A 15-0 run in the first quarter vs. UCA flipped a 6-5 Sugar Bears lead into a 20-6 Lady Vols advantage.
- Against Marquette, UT opened the game on a 10-0 spurt and later used a 14-0 blitz to come from seven down.
- UT had 12-0 runs vs. Alabama State and Troy (1Q, opened those games) as well as Wichita State (spanning 1Q-2Q).
- The Big Orange used an 11-0 burst to push ahead of Notre Dame, 27-10 in the first quarter and an 11-0 fourth-quarter spurt to blow past Texas A&M in Knoxville.
- Tennessee used an 11-0 run vs. Oklahoma State, bridging the first and second quarters, to extend its lead to 25-10 over the Cowgirls. UT also had 11-0 sprees vs. Wichita State (3Q), South Dakota (spanning 2Q-3Q) and LBSU (3Q).
- UT had a 10-0 second-quarter run vs. Stanford to push the lead to 36-20 at the half.
- Tennessee burst out to a 10-0 lead on Kentucky at Rupp Arena en route to a 26-7 first quarter.
- UT used a 10-0 fourth quarter run vs. Vandy to turn a five-point edge into a 15-point lead and eventual 13-point victory over the Commodores.
- UT used a 10-0 fourth quarter run to spur a 13-2

surge in the final 2:00 to close out a win vs. Auburn.

Conversely, the biggest runs UT has given up in 2017-18 have been a 14-0 fourth quarter run by Notre Dame, a 14-0 run by Ole Miss to close out the first half, a 12-0 run by Marquette spanning the second and third quarters and a 12-0 Notre Dame run in the fourth period.

STREAK BUSTERS

- Tennessee has put an end to some negative streaks this season and last, as the Lady Vols climb back into the national conversation.
- Last season, UT ended a six-game losing streak in the Notre Dame series, defeating the #6/6 Fighting Irish in Knoxville.
- The Lady Vols ended a three-game skid vs. Texas this season with a home victory over the No. 2/4 ranked Longhorns.
- UT ended a five-game venue losing skid at Stanford's Maples Pavilion, winning there for the first time since Dec. 4, 2005, with an 83-71 defeat of the No. 18/24 Cardinal on Dec. 21.
- UT ended a two-game losing streak at Rupp Arena (the Kentucky women usually play in Memorial Coliseum) and beat UK in Lexington for only the third time in the last seven visits.
- The Lady Vols brought an end to two more bad jags a year ago, ending three-game dry spells vs. #3/2 Mississippi State and #4/4 South Carolina, both on the road.

FIRST NO. 1 SIGNING CLASS SINCE '08

- Tennessee's 2017 women's basketball signing class was ranked No. 1 in the nation by several recruiting services, including espnW HoopGurlz and Prospectsnation.com.
- The class is the highest rated of the Holly Warlick era, which was preceded by the No. 3 group from 2013 and a No. 6-rated class in 2014.
- UT last signed a No. 1 class in 2008, when Glory Johnson (No. 3), Amber Gray (No. 4), Shekinna Stricklen (No. 8), Alicia Manning (No. 15), Alyssia Brewer (No. 20) and Briana Bass (No. 33) joined a program led by Pat Summitt with Warlick and current assistant Dean Lockwood as assistants.
- UT signed four players, with each one ranked among the top 11 players in the country by Prospectsnation.com. Three of the four were rated in the top 12 by espnW HoopGurlz, with the other player ranked at No. 57.
- New to the program are 6-0 guard Evina Westbrook of Salem, Ore./South Salem H.S. (No. 1 by All-Star Girls Report/No. 2 by Prospectsnation. com and espnW HoopGurlz), 5-7 guard Anastasia Hayes of Murfreesboro, Tenn./Riverdale H.S. (No. 6 by Prospectsnation.com/No. 9 by espnW HoopGurlz), 6-2 wing Rennia Davis of Jacksonville, Fla./Ribault H.S. (ranked No. 9 overall by Prospectsnation.com and No. 12 by espnW HoopGurlz) and 6-4 post player Kasiyahna Kushkituah of Atlanta, Ga./St. Francis H.S. (No. 9 by All-Star Girls Report/No. 11 by Prospectsnation.com/No. 57 by espnW HoopGurlz).
- Westbrook was picked by Sports Illustrated as the preseason 2018 Freshman of the Year.
- Under Holly Warlick, the Lady Vols were No. 3 in 2013, No. 6 in 2014, No. 13 in 2015 (signed #12 & #49 players), not ranked in 2016 (three late signees, including JUCO All-American Cheridene Green), and No. 1 in 2017.
- The 2013 class included No. 1 Mercedes Russell, while the 2014 group had No. 6 Jaime Nared.

UT FOLLOWS WITH NO. 3 2018 CLASS

- After landing the nation's number one class in 2017, Tennessee followed that up with a class ranked as high as No. 3 by recruiting experts.
- These are the best back-to-back signing classes for UT since a No. 5-rated unit in Pat Summitt's final season (2012 signing class) and a No. 3 collection in Warlick's first year as head coach (2013 signing class/Mercedes Russell No. 1).
- Zarielle "Zay" Green, a 6-0 guard from Duncanville, Texas (Duncanville H.S.); Jazmine Massengill, a 6-0 point guard from Chattanooga (Hamilton Heights Christian Academy); and Amira "Mimi" Collins, a 6-3 forward from Waldorf, Md. (Paul VI Catholic H.S. [Fairfax, Va.]) signed Nov. 8. Rae Burrell, a 6-1 wing from Henderson, Nev. (Liberty H.S.) made it official on Nov. 10.
- Green is the highest ranked player, standing 9th by Blue Star, No. 13 by espnW HoopGurlz and No. 23 by ProspectsNation.com. She committed on Oct. 23 after making Knoxville her final visit.
- Massengill is next, coming in 11th by ProspectsNation.com, No. 22 by Blue Star and No. 26 by espnW HoopGurlz. She made her intention to attend UT known on Jan. 15, 2017.
- Collins, UT's first commitment of the group back on Dec. 7, 2016, is ranked No. 9 by ProspectsNation.com, while Blue Star and espnW HoopGurlz slot her at No. 50 and No. 69, respectively.
- Burrell closed out UT's four-player class, committing on Nov. 6 following a visit to campus Nov. 3-5. A player whose stock is on the rise after an impressive summer tournament showing, she is rated No. 44 by espnW HoopGurlz and No. 119 by ProspectsNation.com.

- UT had a chance to end a three-game road losing skid at Notre Dame, but it will have to wait until next time to halt what is now a four-game slide at Purcell Pavilion.
- Tennessee ended a two-game skid vs. Texas A&M.

COMEBACKS/LEADS/DEFICITS

- UT has seven wire-to-wire wins this season, coming against James Madison, Oklahoma State, South Dakota, Alabama State, Troy, Texas and Kentucky.
- Tennessee has trailed in 16 games this season and came back to win in all but four of them (A&Mroad, N.D., MSU, LSU).
- UT has led at the half in 21 games, posting an 18-3 record in those games. The losses were at A&M, at Notre Dame and at LSU.
- UT trailed MSU at the half (-13) and lost and was tied at the half vs. Auburn and won.
- The largest first-half deficit was 13 (MSU), while the largest second-half deficit was 16 (ND).
- The largest deficit overcome to win this season was seven in the third period vs. Marquette.
- UT came from eight down vs. Texas A&M in the second quarter, went to overtime and lost by three.
- UT relinquished leads of 23 (2Q, N.D.), 10 (2Q, LSU), 5 (3Q, TAMU) and 2 (1Q, MSU) in losing games.
- Tennessee has overcome three fourth-quarter deficits: Marquette (-5/8:07); Auburn (-4/4:26); Vanderbilt2 (-1, 5:24); and one in overtime: Marquette (-1/1:11) to win this year.
- The biggest deficit (23) and halftime deficit (20) ever overcome for a victory by UT were vs. Rutgers (55-51) on Jan. 3, 2009.
- The largest deficit overcome for a win with Warlick as coach was vs. Gonzaga in Spokane, Wash., on March 28, 2015, with UT trailing by 17, 57-40, with 6:34 remaining in the NCAA Sweet 16.
- UT also rallied from 17-down for a 52-46 win over Virginia in the 1996 Elite Eight to reach the Final Four and win the Lady Vols' fourth NCAA title.
- The biggest first-half deficits overcome for wins in the Warlick era were 15 in the first half at Alabama (Feb. 2, 2014) and vs. LSU (March 7, 2014) in the SEC Tournament.
- The largest home halftime deficit overcome (13) during Warlick era was vs. Notre Dame on Jan. 16, 2017, while the biggest road halftime deficit overcome (12) was at Middle Tenn. on Nov. 8, 2013.
- The largest positive turnaround (25 points) of the Warlick era occured when Alabama led Tennessee by 15 in the first half and then trailed UT by as many as 16 in the second half (31) en route to a 10-point UT win (25-point final overall turnaround).

- The largest negative turnaround game under Warlick came on Jan. 18, 2018, when #6/7 UT led #5/5 Notre Dame by 23 with 7:03 left in the second quarter, trailed by 16 with 15 seconds left (39) and wound up losing by 14 for a final 37-point reversal.
- In SEC play, the largest negative turnaround came on Jan. 19, 2017, when UT led by 17 in the first quarter and trailed by 23 in the fourth (40) before losing by 16 at Auburn for a 33-point turnaround.
- Other negative turnaround games under Warlick occurred vs. #2/2 Notre Dame on Jan. 20, 2014 (28), when UT led by 12 in the first half and trailed by as many as 17 in the second half on its way to a 16-point loss. On Jan. 18, 2016, UT led N.D. by four and trailed by 25 (29) before losing by 13 (17). On Jan. 28, UT led LSU by 10 in the second quarter, trailed by 14 in the fourth and lost by 11.
- UT's largest margin of victory under Holly Warlick was 68 (110-42) vs. Lipscomb on Dec. 29, 2013
- Tennessee's highest point total scored under Warlick was 131 vs. Troy on Dec. 6, 2017 (131-69).
- The largest margin of defeat during the Warlick era was 23 at #3/3 Baylor (53-76) on Dec. 18, 2012. That game also produced the worst halftime deficit in school history (25).
- The largest margin of defeat at home was 22 vs. Baylor (88-66, Dec. 4, 2016).
- The lowest point total in UT's modern day history came at home vs. Virginia Tech (43) on Dec. 6, 2015.
- The lowest point total by a foe during the Holly Warlick era was 34 by Central Arkansas on Nov. 30, 2017.

WARLICK VS. THE LADY VOL FAMILY

- Against teams with former Lady Vol players and/or staffers, Holly Warlick is 33-12, including 0-2 vs. Alabama (Brian Johnson), 1-0 vs. Alcorn State (Tonya Edwards), 1-0 vs. Appalachian State (Angel Elderkin), 6-3 vs. Kentucky (Matthew Mitchell, Shalon Pillow, Kyra Elzy, Niya Butts, Amber Smith), 2-0 vs. Lipscomb (Greg Brown), 5-3 vs. LSU (Nikki [Caldwell] Fargas, Tasha Butts, Mickie DeMoss), 1-0 vs. Middle Tennessee (Alex Fuller), 2-0 vs. North Carolina (Sylvia Hatchell), 5-1 vs. Ole Miss (Dustin Edwards, Alex Fuller Simmons), 4-3 vs. South Carolina (Jolette Law, Nikki McCray-Penson), 4-0 vs. Vanderbilt (Carolyn Peck) and 2-0 vs. Wichita State (Jody Adams, Bridgette Gordon).
- Against teams with former Lady Vols on staff, Warlick is 20-9, including 5-2 vs. LSU (Nikki [Caldwell] Fargas, Tasha Butts), 3-3 vs. South Carolina (Nikki McCray-Penson), 1-0 vs. Middle Tennessee (Alex Fuller), 5-1 vs. Ole Miss (Alex Fuller Simmons), 1-0 vs. Alcorn State (Tonya Edwards),

- 2-0 vs. Wichita State (Jody Adams, Bridgette Gordon) and 3-2 vs. Ky. (Shalon Pillow, Kyra Elzy, Niya Rutts)
- Against teams with former Tennessee staff members coaching, Warlick is 21-8, including 0-2 vs. Alabama (Brian Johnson), 1-0 vs. Appalachian State (Angel Elderkin), 6-3 vs. Ky. (Matthew Mitchell, Kyra Elzy, Amber Smith), 2-0 vs. Lipscomb (Greg Brown), 5-2 vs. LSU (Nikki [Caldwell] Fargas, Tasha Butts, Mickie DeMoss), 2-0 vs. North Carolina (Sylvia Hatchell), 1-0 vs. South Carolina (Jolette Law) and 4-0 Vanderbilt (Carolyn Peck).
- Against former Lady Vols as head coaches, Warlick is 9-3, including 5-3 vs. Nikki [Caldwell] Fargas (LSU), 1-0 vs. Tonya Edwards (Alcorn St.) and 2-0 vs. Jody Adams (Wichita State).

DEFENSIVELY SPEAKING

- On the season, Holly Warlick's squad has held opponents to an average of 65.0 points per game, with nine foes failing to score more than 61 and only five scoring above 71 (Marquette, 99, in OT; Texas, 75; Vanderbilt, 73; Texas A&M, 79 (OT); and Notre Dame, 84).
- UT has held 17 opponents to 41 percent or lower field goal percentage this season.
- The Lady Vols held Texas A&M to only eight points in the final stanza on Feb. 1, scoring 25 of their own to blast open a tight game and win, 82-67.
- Tennessee faced foes who entered scoring 91.8 (Troy) and 93.0 (Texas) points per game and held those squads to 69 and 75, respectively.
- The Lady Vols held S.C., which was averaging 82.1 ppg. to 70 and 40.6 percent shooting. Star A'ja Wilson missed that game, however, due to injury.
- UT held Texas A&M to 36.5 percent from the field in College Station.
- Troy hit only 29 percent from the field vs. UT, while Texas shot 36.8 percent.
- UT held Stanford to 39.7 on its home floor.
- Tennessee set a school record for fewest points allowed in a second half, giving up only 10 to Central Arkansas on Nov. 30.
- All 10 of those points came in the third quarter, as the Lady Vols shut out the Sugar Bears in the final stanza, marking the first time UT had "pitched a shutout" in a quarter.
- UCA finished with 34 points for the game, marking the 10th-lowest total ever scored by a Tennessee foe.
- UT forced Central Arkansas and Alabama State into 24 and 23 turnovers, respectively. Those totals are the highest this season.

LADY VOLS IN THE WNBA (DURING 2017 SEASON)

CIERRA BURDICK

2017 San Antonio Stars 2017 New York Liberty 2015-2016 Atlanta Dream 2015 (Drafted) Los Angeles Sparks

BASHAARA GRAVES

2017-present Chicago Sky 2016 Minnesota Lynx 2016 (Drafted) Minnesota Lynx

ISABELLE HARRISON

2017-present San Antonio Stars 2015-16 Phoenix Mercury

GLORY JOHNSON

2016-present Dallas Wings 2012-15 Tulsa Shock 2-time WNBA All-Star 2012 WNBA All-Rookie Team

CANDACE PARKER

2008-present Los Angeles Sparks 2016 WNBA Champion 2016 WNBA Finals MVP 2008 & 2013 WNBA MVP 2013 WNBA All-Star Game MVP 4-time WNBA All-Star 5-time All-WNBA First Team 2-time All-WNBA Second Team 2-time All-Defensive Second Team 2008 WNBA Rookie of the Year WNBA Top 20 @ 20

MEIGHAN SIMMONS

2016-17 Atlanta Dream 2014 (Drafted) New York Liberty

SHEKINNA STRICKLEN

2015-present Connecticut Sun 2012-14 Seattle Storm

BY THE NUMBERS...

OVERALL

- * 44 WNBA Players
- * 39 WNBA Draft Picks
- * 16 First-Round Selections
- * 3 No. 1 Picks

WARLICK ERA

* 8 WNBA Draft Picks * 1 First-Round Selection





FRESHMEN STARTERS

- Tennessee has started freshmen Evina Westbrook and Rennia Davis the first 23 games this season.
- Only four times in history have the Lady Vols started two freshmen in the season opener, with that occurring this season as well as in 2008-09 (Glory Johnson, Shekinna Stricklen), 1985-86 (Sheila Frost, Bridgette Gordon) and 1980-81 (Pat Hatmaker, Mary Ostrowski).
- Head coach Holly Warlick now has started five freshmen in season openers during her first six seasons, including Andraya Carter (2012-13 vs. Chattanooga), Alexa Middleton (2013-14 vs. Penn), Te'a Cooper (2015-16 vs. Central Arkansas) and Rennia Davis and Evina Westbrook (2017-18 vs. ETSU).
- Freshman guard Anastasia Hayes is one of the team's leading scorers and is second in assists, providing Tennessee with a starting-caliber guard coming off the bench.
- There have been five previous years where multiple freshmen have been listed among the team's primary starters for the season, one of which included three newcomers (1984-85) in the starting lineup of record for the year.
- Those years included 2008-09 (Glory Johnson, Shekinna Stricklen), 2004-05 (Nicky Anosike, Alexis Hornbuckle), 1997-98 (Tamika Catchings, Semeka Randall), 1985-86 (Sheila Frost, Bridgette Gordon) and 1984-85 (Karla Horton, Dawn Marsh, Kathy Spinks). The 2004-05 season would most likely have had a third rookie starter if Candace Parker hadn't sat out due to injury.

STATS BACK/STATS LOST

- Tennessee returns five players who contributed to last season's statistics and lost four. Below is a breakdown of those numbers
- Pts. (2,346): Back (52%, 1,219) Lost (48%, 1,127)
- Reb. (1,317): Back (49%, 646) Lost (43%, 564), Team (8%, 107)
- Ast. (468): Back (32%, 149) Lost (68%, 319)
- Stl. (197): Back (41%, 81) Lost (59%, 117)
- Blk. (127): Back (52%, 66) Lost (48%, 61)

A CLOSER LOOK AT THE LADY VOLS

- Tennessee returns two starters (Mercedes Russell, Jaime Nared) and another part-time starter (Meme Jackson) from last year's squad, which wound up 20-12 after falling in the NCAA Second Round. The Big Orange women were 10-6 in league play a year ago and finished fifth in the SEC standings.
- Also back are 6-2 senior forward Kortney Dunbar and 6-3 sophomore center Kamera Harris.
- This year's newcomers include the nation's No. 1 ranked recruiting class as well as a two-time JUCO All-American forward who redshirted last season due to a knee injury.
- UT's consensus No. 1-ranked freshman class includes the No. 2 (6-0 guard Evina Westbrook), No. 7 (5-7 guard Anastasia Hayes), No. 12 (6-2 wing Rennia Davis) and No. 57 (6-4 center Kasiyahna Kushkituah) players in the nation, as ranked in the HoopGurlz espnW 100. All four players were McDonald's All-Americans and are expected to see extensive playing time in their first collegiate season. Davis and Westbrook, as a matter of fact, earned starts in the Carson-Newman exhibition game.
- Redshirt junior Cheridene Green was a twotime All-American at ASA College in Brooklyn, N.Y., averaging 20.5 points and 16.5 rebounds per contest as a sophomore before redshirting at Tennessee last season. The power forward should offer immediate help inside.
- The 2016-17 Lady Vols defeated three of the four teams in last year's NCAA Final Four (Stanford, South Carolina, Mississippi State) and also toppled Elite Eight squad Notre Dame as well.

- The Big Orange women were 10-6 in league play a year ago and finished fifth in the SEC standings
- UT lost starting guards Jordan Reynolds (WNBA 2nd Round) and Diamond DeShields (signed pro contract in June) as well as reserve forward Schaquilla Nunn (WNBA 3rd Round) to the professional ranks. Guard Alexa Middleton, a part-time starter, and redshirt sophomore guard Te'a Cooper are no longer with the program. Cooper missed all of last season with a knee injury.

BREAKING DOWN THE RETURNEES

- Senior Mercedes Russell, a 6-foot-6 center from Springfield Ore., and classmate Jaime Nared, a 6-2 wing from Portland, Ore., are Tennessee's top returning players and should be in the conversation for All-SEC and All-America honors.
- Russell and Nared are preseason first-team All-SEC picks by the coaches this season.
- Additionally, Russell was a member of the fiveplayer All-SEC First Team, as chosen by the media, and was a third-team preseason All-America pick by College Sports Madness.
- Russell was named to the Preseason Lisa Leslie Award and Wade Trophy Watch Lists, while Nared was picked for the Preseason Cheryl Miller Award Watch List. Both players were on the John R. Wooden Award Preseason & Midseason Lists and the Citizen Naismith Trophy Watch List.
- Russell was second on the team in scoring (16.1 ppg.) and led the squad in rebounding (9.7) a year ago while setting a Tennessee record for a junior with 19 double-doubles. She was named an honorable mention All-American by AP and the WBCA as well as earning second-team All-SEC.
- Russell now ranks third at UT with 41 career double-doubles, a total that ranks her second among active SEC players behind South Carolina's A'ja Wilson (46).
- Nared, meanwhile, was third in scoring and second in rebounding for UT last season with 15.6 points and 6.9 rebounds per contest. She was second on the squad with 37 three-pointers and had eight double-doubles as a junior.
- A second-team All-SEC pick by the coaches last season, Nared hit the game-winning shot vs. #6/6 Notre Dame and game-clinching free throws vs. #4/4 South Carolina and #17/23 Kentucky in 2016-17. She also had a career-high 30 points in UT's upset of #3/2 Mississippi State in Starkville and 28 vs. #13/12 Louisville in the NCAA Second Round.
- Junior guard/forward Meme Jackson started 19 games a year ago and averaged 4.7 points and 1.8 rebounds while ranking fourth on the team with 24 three-pointers. Jackson is one of the team's quickest defenders and should help set the tone on that end this season.
- Also back are 6-2 senior forward Kortney Dunbar, who has hit 50 three-pointers over the past three seasons, and 6-3 sophomore center Kamera Harris, who saw limited action a year ago but hopes to add depth in the paint in 2017-18.

GREEN READY AFTER REDSHIRT YEAR

- Redshirt junior forward Cheridene Green is ready to play after sitting out last season rehabbing a knee injury suffered in 2015-16.
- The 6-3 Green was a two-time All-American at ASA College in Brooklyn, N.Y., averaging 20.5 points and 16.5 rebounds per contest as a sophomore before having her season ended prematurely. She redshirted at Tennessee last season, and the power forward should offer immediate help inside for the Lady Vols.
- Green was a first-team All-America selection in 2015-16 and second team in 2014-15.

LADY VOL OLYMPIANS

COACHING STAFF Pat Summitt

1976 Montreal Player (Silver) (UT Martin graduate)

1980 Moscow Assistant Coach (Boycott)

1984 Los Angeles Head Coach (Gold)

Nancy Darsch

1984 Los Angeles Assistant Coach (Gold)

1996 Atlanta Assistant Coach (Gold)

ATHLETES Cindy Brogdon

1976 Montreal (Silver)

Tamika Catchings

2004 Athens (Gold) 2008 Beijing (Gold) 2012 London (Gold)

2016 Rio de Janeiro (Gold)



Daedra Charles 1992 Barcelona (Bronze)

Bridgette Gordon 1988 Seoul (Gold)

Lea Henry 1984 Los Angeles (Gold)

Chamique Holdsclaw 2000 Sydney (Gold)

Kara Lawson 2008 Beijing (Gold)

Nikki McCray 1996 Atlanta (Gold) 2000 Sydney (Gold)

Carla McGhee 1996 Atlanta (Gold)

Cindy Noble 1980 Moscow (Boycott)

1984 Los Angeles (Gold)

Candace Parker 2008 Beijing (Gold) 2012 London (Gold)

Jill Rankin 1980 Moscow (Boycott)

Patricia Roberts 1976 Montreal (Silver)

Holly Warlick 1980 Moscow (Boycott)

EVERY U.S. OLYMPIC TEAM HAS HAD A LADY VOL ON IT

VOL SCHOLAR PATCHES

- Five of 10 players on this year's team are eligible to wear the Vol Scholar patch, which is an insignia on the back of the uniform that recognizes a student-athlete's academic success.
- The patch is awarded to sophomore-andabove student-athletes who have earned either a cumulative 3.0 or a semester 3.0 in either of the previous two terms.
- Kortney Dunbar, Kamera Harris, Meme Jackson, Jaime Nared and Mercedes Russell currently wear the patch on their uniforms.
- She ranked first in the NJCAA in rebounds, third in blocks and eighth in scoring in 2015-16.
- Green, from London, England, is the first international player in Lady Vol history and the fifth junior college transfer for the program, joining Zandra Montgomery (1977), Shannon Bobbitt (2006), Alberta Auguste (2006) and Jasmine Phillips (2012).

NARED, RUSSELL REPRESENT USA

- Seniors Jaime Nared and Mercedes Russell were members of the USA U23 National Team that won the U24 Four Nations Tournament over the summer in Tokyo. Japan.
- The Lady Vol duo started all three games and helped the USA defeat Australia on Aug. 12, 78-60; Canada on Aug. 13, 107-61; and host country Japan, 103-71, on Aug. 15.
- Russell (6.3 rpg.) and Nared (5.0) were the team's top two rebounders on a 12-player roster with minutes distributed evenly.
- Nared averaged 7.3 points per game, shooting 44 percent from the field, 33 percent on threes and 75 percent from the free throw line.
- Russell tossed in 5.3 points per contest, shooting a team-leading 64 percent from the field.
- It marked Russell's fourth appearance internationally with USA Basketball, while Nared enjoyed her first experience.

SENIORS DEVELOP LEADERSHIP SKILLS

- Seniors Mercedes Russell and Jaime Nared had opportunities during the offseason to develop their leadership skills.
- Nared capped a year of membership in the VOLeaders Academy with a leadership trip to Vietnam this summer, where UT student-athletes worked with children in orphanages, volunteered at sport skill camps and visited with university students.
- The VOLeaders Academy, a first-of-its-kind program, is a dynamic partnership between the UT Center for Leadership and Service, the Center for Sport, Peace and Society and the Tennessee Athletics Department.
- Now in its second year, the program aims to inspire student-athletes to find ways to use their passion of sport and their influence to enact positive change that transcends their athletic success.
- Russell, meanwhile, was one of 68 SEC studentathletes participating in a joint meeting of the SEC Student-Athlete Leadership Councils and the Student-Athlete Advisory Committee (SAAC) in July.
- This marked the first joint meeting of these groups since they were introduced by Commissioner Greg Sankey in 2016. Leadership councils for the sports of football and men's and women's basketball were created to provide student-athletes with additional opportunities to engage with campus leaders and conference office staff.

ALWAYS A CHALLENGING SCHEDULE

- Tennessee's 2017-18 regular-season schedule will include 21 of 29 games vs. teams that saw postseason action a year ago.
- Sixteen of those games are vs. 2017 NCAA

- Tournament teams, including NCAA national champion South Carolina (home and away), NCAA runner-up Mississippi State (home) and a third Final Four team in Stanford (away).
- UT will play three defending regular-season league champions in South Carolina (SEC), Notre Dame (ACC) and Central Arkansas (Southland) during the 2016-17.
- The Lady Vols must face seven defending conference tourney champs in South Carolina (SEC), Notre Dame (ACC), Central Arkansas (Southland), Stanford (Pac-12), Marquette (BIG EAST), Long Beach State (Big West) and Troy (Sun Belt).
- Tennessee opens the season with seven of its first 10 games at home and the other three taking place in the Riviera Division at the Cancun Challenge in Mexico Nov. 23-25.
- UT made its second in-season trip outside the U.S. during the Holly Warlick era and third overall, winning the Cancun Challenge Riviera Tournament with a 3-0 record. UT went 2-0 to win the Lucaya Division championship at the Junkanoo Jam at Freeport, Bahamas, during the 2013-14 season and went 3-0 during a tour of Italy during the summer of 2015.
- UT will have 15 televised games, including seven on ESPN networks, seven on the SEC Network and another on the Pac-12 Networks. The other 14 games will be streamed live by various entities, including 11 of them on SECN+.

SIX MCDONALD'S A-As ON ROSTER

- Tennessee has six McDonald's All-Americans on its 2017-18 roster.
- Those players are seniors Jaime Nared and Mercedes Russell as well as freshmen Rennia Davis, Anastasia Hayes, Kasiyahna Kushkituah and Evina Westbrook.
- This is the first time an entire Lady Vol signing class consisted only of McDonald's All-Americans.
- The total of four McDonald's honorees ranks behind only the five in the 2004 and 2008 classes.
- Russell was the 2013 McDonald's Game MVP, leading the West to victory with 16 points.
- Nared led the West to a win in 2014 with 15 points but came up just short in MVP voting.
- Davis, Hayes and Kushkituah helped the East defeat Westbrook's West squad, 80-74, in Chicago on March 29, 2017.
- Tennessee now has had 31 McDonald's All-Americans on its rosters through the years.
- Holly Warlick has signed nine McDonald's All-Americans as head coach and added another via transfer for 10 in her sixth season as head coach.

LADY VOL LEGEND JOINS STAFF

- Women's Basketball Hall of Famer Bridgette Gordon, who helped Tennessee capture the first two of its eight NCAA titles as a student-athlete, returned to her alma mater as an assistant on July 20, 2017.
- Gordon, a 1988 U.S. Olympic gold medalist with 15 years of experience in the coaching ranks, came to Rocky Top from Wichita State, where she spent seven seasons, including the last three as the recruiting coordinator.
- Gordon, who served as associate head coach a year ago, helped WSU land the highest-ranked recruiting class in program history when Blue Star Basketball rated the 2012-13 signing group at No. 47 in the nation.
- In addition to her work as a gifted recruiter, Gordon helped the Shockers make their first three appearances ever in the NCAA Tournament while capturing the program's first three regular- and post-season conference championships. The Shockers advanced to postseason play five times during her stint in Wichita.
- Prior to her role at WSU (2010-17), Gordon was

an assistant and recruiting coordinator at Georgia State (2007-10) and at Stetson (2001-06) as well as serving as a WNBA scout in 2006-07.

UT CONTINUES WNBA PIPELINE

- Jordan Reynolds and Schaquilla Nunn became the 43rd and 44th Tennessee Lady Volunteers to become WNBA players.
- Reynolds was taken with the 19th pick of the second round by the Atlanta Dream, while Nunn was chosen 25th overall in the third round by the San Antonio Stars during the April 2017 draft.
- They became the 38th and 39th players in UT history and the seventh and eighth coached by Holly Warlick to be drafted by a WNBA team.
- Warlick's draftees include Reynolds and Nunn (2017), Bashaara Graves (2016), Cierra Burdick, Isabelle Harrison and Ariel Massengale (2015), Meighan Simmons (2014) and Kamiko Williams (2013).
- Diamond DeShields, a 2017 graduate, signed with a professional team in Turkey, while 2016 graduate Nia Moore signed with a team in Poland.

LADY VOLS HAVE WON 35 SEC TITLES

- Tennessee has won a combined total of 35 SEC Championships, claiming its 18th all-time SEC regular-season title in 2014-15.
- That regular season co-championship came on the heels of Tennessee's SEC Tournament title during the 2013-14 campaign.
- The Lady Vols have won SEC regular-season championships in four of the past eight seasons.
- UT has 17 league tournament titles to its credit, including three straight from 2010 to 2012 and four of the last eight.
- Since 1985, there have been only seven seasons where Tennessee didn't win at least a regular season or tournament title. Those came in 1986, 1987, 1991, 1997. 2009, 2016 and 2017.
- The Lady Vols have swept SEC regular-season and tournament championships on eight occasions. Those years included 1980, 1985, 1994, 1998, 1999, 2000, 2010 and 2011.
- Tennessee stands first in regular season and tournament titles in conference history with Georgia ranking second with seven regular season trophies and Vanderbilt standing sixth in tourney hardware with six pieces.

UT HAS MADE ALL 36 NCAA BRACKETS

- UT is the only team to have played in all 36 NCAA Division I women's basketball tournaments.
- The Lady Vols are 124-28 all-time in NCAA play, making the Elite Eight in three of the past five seasons.
- UT has been to 34 Sweet 16s, 28 Elite Eights and 18 NCAA Final Fours in 36 seasons of NCAA play.
- The Big Orange program ranks second in NCAA Division I women's basketball with eight national championships (1987, 1989, 1991, 1996, 1997, 1998, 2007, 2008).

▶ THE LAST TIME

LAST TIME A TENNESSEE PLAYER... Scored 30 pointsFeb. 4, 2018 vs. Vanderbilt, Jaime Nared, 30, (UT 74, VU 64) Scored 40 pointsMar. 3, 1985 vs. Ole Miss, Shelia Collins, 40, (UT 79, UM 71) Had 25 rebounds Had 10 blocks — Feb. 22, 2010 vs. LSU, Kelley Cain, 12, (UT 70, LSU 61) Had 7 steals — Dec. 21, 2017 vs. Stanford Jaime Nared, 7, (UT 83, STAN 71) Had 10 stealsJan. 14, 1996 at Kentucky, Michelle Marciniak, 11, (UT 60, UK 45) Made 5+ three-pointersDec. 17, 2017 vs. Long Beach St., Meme Jackson, 5, (UT 90, LBSU 61) Made 8 three-pointersMar. 1, 2015 vs. Vanderbilt, Ariel Massengale, 8, (UT 79, VU 49) Made 10 three-pointers..... Five Lady Vols in double-figure scoring Jan. 18, 2018 vs. Notre Dame (N.D. 84, UT 70) Had a triple-double...Dec. 29, 2016 vs. UNC Wilm., Jordan Reynolds, 11 pts, 14 rebs, 10 asts (UT 90, UNCW 54)

LAST TIME TENNESSEE...

Scored 90 points Dec. 17, 2017 vs. Long Beach St. (UT 90, LBSÚ 61)	Scored 100 points	
Scored 60 points or less	Scored 90 points	Dec. 17, 2017 vs. Long Beach St. (UT 90, LBSU 61)
Scored 50 points or less	Scored 60 points or less	Jan. 28, 2018 vs. LSU (LSU 70, UT 59)
Shot 60 percent FG Jan. 30, 2014 vs. Arkansas, .622 (28-45), (UT 70, ÅRK 60) Shot 55 percent FG Jan. 18, 2018 vs. Notre Dame, .569 (29-51), (N.D. 86, UT 70) Shot 40 percent FG or lower Feb. 4, 2018 vs. Vanderbilt, .397 (25-63), (UT 74, VU 64) Shot 30 percent FG or lower March 5, 2016 vs. Mississippi State, .281 (18-64), (MSU 58, UT 48) Shot 25 percent FG or lower Dec. 14, 2010 at Baylor, .250 (18-72), (BU 65, UT 54) Won 20 games in a row Dec. 19, 2010-Mar. 28, 2011 25-game streak Won 15 games in a row Nov. 12, 2017-Jan. 11, 2018, 15-game streak Won 10 games in a row Nov. 12, 2017-Jan. 11, 2018, 15-game streak Lost 3 games in a row Feb. 5, 1986-Feb. 10, 1986, 3-game streak Lost 5 games in a row Feb. 5, 1986-Feb. 10, 1986, 69-game streak Won 60 home games in a row Feb. 2, 1991-Jan. 6, 1996, 69-game streak Won 50 home games in a row Feb. 2, 1991-Jan. 6, 1996, 69-game streak Won 10 road games in a row Feb. 22, 2009-Feb. 2, 2012, 45-game streak Won 10 road games in a row Jan. 23, 2000-Jan. 27, 2002, 26-game streak Won 20 road games in a row Jan. 23, 2000-Jan. 27, 2002, 26-game streak Won 25 road games in a row Jan. 23, 2000-Jan. 27, 2002, 26-game streak Won 25 r	Scored 50 points or less	
Shot 55 percent FG	Scored 40 points or less	Feb. 19, 1972 at UNC Greensboro (UNCG 51, UT 36)
Shot 40 percent FG or lower Feb. 4, 2018 vs. Vanderbilt, .397 (25-63), (UT 74, VU 64) Shot 30 percent FG or lower March 5, 2016 vs. Mississippi State, .281 (18-64), (MSU 58, UT 48) Shot 25 percent FG or lower Dec. 14, 2010 at Baylor, .250 (18-72), (BU 65, UT 54) Won 20 games in a row Dec. 19, 2010-Mar. 28, 2011 25-game streak Won 15 games in a row Nov. 12, 2017-Jan. 11, 2018, 15-game streak Won 10 games in a row Nov. 12, 2017-Jan. 11, 2018, 15-game streak Lost 3 games in a row Feb. 5, 1986-Feb. 10, 1986, 3-game streak Lost 5 games in a row Jan. 28, 1970-Jan. 22, 1971, 5-game streak Won 60 home games in a row Feb. 2, 1991-Jan. 6, 1996, 69-game streak Won 50 home games in a row Feb. 2, 1991-Jan. 6, 1996, 69-game streak Won 10 road games in a row Feb. 22, 2009-Feb. 2, 2012, 45-game streak Won 10 road games in a row Jan. 23, 2000-Jan. 27, 2002, 26-game streak Won 15 road games in a row Jan. 23, 2000-Jan. 27, 2002, 26-game streak Won 20 road games in a row Jan. 23, 2000-Jan. 27, 2002, 26-game streak Won 25 road games in a row Jan. 23, 2000-Jan. 27, 2002, 26-game streak Won 25 road games in a row Jan. 23, 2000-Jan. 27, 2002, 26-game streak Lost 3 road games in a row Jan. 24, 2016-Feb. 7, 2016, 5-game st	Shot 60 percent FG	Jan. 30, 2014 vs. Arkansas, .622 (28-45), (UT 70, ARK 60)
Shot 30 percent FG or lower	Shot 55 percent FG	Jan. 18, 2018 vs. Notre Dame, .569 (29-51), (N.D. 86, UT 70)
Shot 25 percent FG or lower. .Dec. 14, 2010 at Baylor, .250 (18-72), (BU 65, UT 54) Won 20 games in a row. .Dec. 19, 2010-Mar. 28, 2011 25-game streak Won 15 games in a row. .Nov. 12, 2017-Jan. 11, 2018, 15-game streak Won 10 games in a row. .Nov. 12, 2017-Jan. 11, 2018, 15-game streak Lost 3 games in a row. .Feb. 5, 1986-Feb. 10, 1986, 3-game streak Lost 5 games in a row. .Feb. 2, 1991-Jan. 6, 1996, 69-game streak Won 60 home games in a row. .Feb. 2, 1991-Jan. 6, 1996, 69-game streak Won 50 home games in a row. .Feb. 2, 1991-Jan. 6, 1996, 69-game streak Won 10 road games in a row. .Feb. 22, 2009-Feb. 2, 2012, 45-game streak Won 10 road games in a row. .Jan. 23, 2000-Jan. 27, 2002, 26-game streak Won 20 road games in a row. .Jan. 23, 2000-Jan. 27, 2002, 26-game streak Won 25 road games in a row. .Jan. 23, 2000-Jan. 27, 2002, 26-game streak Lost 3 road games in a row. .Jan. 23, 2000-Jan. 27, 2002, 26-game streak Lost 5 road games in a row. .Jan. 23, 2000-Jan. 27, 2002, 26-game streak Lost 5 road games in a row. .Jan. 23, 2000-Jan. 27, 2002, 26-game streak Lost 5 road games in a row. .Jan. 23, 2007-Jan. 27, 2002, 26-game streak Lost 5 road games in a row. <td></td> <td></td>		
Shot 25 percent FG or lower. .Dec. 14, 2010 at Baylor, .250 (18-72), (BU 65, UT 54) Won 20 games in a row. .Dec. 19, 2010-Mar. 28, 2011 25-game streak Won 15 games in a row. .Nov. 12, 2017-Jan. 11, 2018, 15-game streak Won 10 games in a row. .Nov. 12, 2017-Jan. 11, 2018, 15-game streak Lost 3 games in a row. .Feb. 5, 1986-Feb. 10, 1986, 3-game streak Lost 5 games in a row. .Feb. 2, 1991-Jan. 6, 1996, 69-game streak Won 60 home games in a row. .Feb. 2, 1991-Jan. 6, 1996, 69-game streak Won 50 home games in a row. .Feb. 2, 1991-Jan. 6, 1996, 69-game streak Won 10 road games in a row. .Feb. 22, 2009-Feb. 2, 2012, 45-game streak Won 10 road games in a row. .Jan. 23, 2000-Jan. 27, 2002, 26-game streak Won 20 road games in a row. .Jan. 23, 2000-Jan. 27, 2002, 26-game streak Won 25 road games in a row. .Jan. 23, 2000-Jan. 27, 2002, 26-game streak Lost 3 road games in a row. .Jan. 23, 2000-Jan. 27, 2002, 26-game streak Lost 5 road games in a row. .Jan. 23, 2000-Jan. 27, 2002, 26-game streak Lost 5 road games in a row. .Jan. 23, 2000-Jan. 27, 2002, 26-game streak Lost 5 road games in a row. .Jan. 23, 2007-Jan. 27, 2002, 26-game streak Lost 5 road games in a row. <td>Shot 30 percent FG or lowerMa</td> <td>arch 5, 2016 vs. Mississippi State, .281 (18-64), (MSU 58, UT 48)</td>	Shot 30 percent FG or lowerMa	arch 5, 2016 vs. Mississippi State, .281 (18-64), (MSU 58, UT 48)
Won 15 games in a row Nov. 12, 2017-Jan. 11, 2018, 15-game streak Won 10 games in a row Nov. 12, 2017-Jan. 11, 2018, 15-game streak Lost 3 games in a row Feb. 5, 1986-Feb. 10, 1986, 3-game streak Lost 5 games in a row Jan. 28, 1970-Jan. 22, 1971, 5-game streak Won 60 home games in a row Feb. 2, 1991-Jan. 6, 1996, 69-game streak Won 50 home games in a row Feb. 2, 1991-Jan. 6, 1996, 69-game streak Won 40 home games in a row Feb. 22, 2009-Feb. 2, 2012, 45-game streak Won 10 road games in a row Jan. 23, 2000-Jan. 27, 2002, 26-game streak Won 15 road games in a row Jan. 23, 2000-Jan. 27, 2002, 26-game streak Won 25 road games in a row Jan. 23, 2000-Jan. 27, 2002, 26-game streak Won 25 road games in a row Jan. 23, 2000-Jan. 27, 2002, 26-game streak Lost 3 road games in a row Jan. 23, 2000-Jan. 27, 2002, 26-game streak Lost 5 road games in a row Jan. 23, 2000-Jan. 27, 2002, 26-game streak Lost 5 road games in a row Jan. 23, 2000-Jan. 27, 2002, 26-game streak Lost 5 road games in a row Jan. 23, 2000-Jan. 27, 2002, 26-game streak Lost 5 road games in a row Jan. 23, 2000-Jan. 27, 2002, 26-game streak Lost 5 road games in a row Jan. 23, 2000-Jan. 27,	Shot 25 percent FG or lower	Dec. 14, 2010 at Baylor, .250 (18-72), (BU 65, UT 54)
Won 10 games in a row	Won 20 games in a row	Dec. 19, 2010-Mar. 28, 2011 25-game streak
Lost 3 games in a row		
Lost 5 games in a row		
Won 60 home games in a row		
Won 50 home games in a row		
Won 40 home games in a row Feb. 22, 2009-Feb. 2, 2012, 45-game streak Won 10 road games in a row Jan. 2, 2008-Dec. 14, 2008, 19-game streak Won 15 road games in a row Jan. 23, 2000-Jan. 27, 2002, 26-game streak Won 20 road games in a row Jan. 23, 2000-Jan. 27, 2002, 26-game streak Won 25 road games in a row Jan. 23, 2000-Jan. 27, 2002, 26-game streak Lost 3 road games in a row Nov. 20, 2016-Dec. 11. 2016, 3-game streak Lost 5 road games in a row Mar. 6, 1987 vs. Auburn (AU 102, UT 96) Gave up 100 points Mar. 6, 1987 vs. Auburn (AU 102, UT 96) Gave up 90 points or less Jan. 4, 2018 vs. Auburn (UT 70, AU 59) Gave up 50 points or less Dec. 31, 2017 vs. Kentucky (UT 63, UK 49) Gave up 40 points or less Dec. 31, 2017 vs. Kentucky (UT 63, UK 49) Gave up 40 points or less Dec. 10, 2017 vs. #3/2 Texas (UT 82, TEX 75) Defeated Top 5 Team At Home Dec. 10, 2017 vs. #3/2 Texas (UT 82, TEX 75) Defeated Top 10 Team At Home Dec. 10, 2017 vs. #2/4 Texas (UT 82, TEX 75) Defeated Top 10 Team On The Road Jan. 14, 2018, at #9/8 South Carolina (UT 86, USC 70)		
Won 10 road games in a row		
Won 15 road games in a row		
Won 20 road games in a row		
Won 25 road games in a row		
Lost 3 road games in a row	Won 20 road games in a row	Jan. 23, 2000-Jan. 27, 2002, 26-game streak
Lost 5 road games in a row		
Gave up 100 points		
Gave up 90 points		
Gave up 60 points or less		
Gave up 50 points or less		
Gave up 40 points or less	Gave up 60 points or less	Jan. 4, 2018 vs. Auburn (UT 70, AU 59)
Defeated Top 5 Team At Home	Gave up 50 points or less	Dec. 31, 2017 vs. Kentucky (UT 63, UK 49)
Defeated Top 5 Team On The Road		
Defeated Top 10 Team At Home		
Defeated Top 10 Team On The Road Jan. 14, 2018, at #9/8 South Carolina (UT 86, USC 70)		
Lost To An Unranked Team		
LOSE TO ATT UTITATIKEU TEATTJan. 28, 2018 VS. LSU, (LSU 70, UT 59)	Dereated Top IV Team On The Road	
	LOST TO All Uliraliked Team	JdII. 28, 2018 VS. LSU, (LSU 70, UT 59)

LAST TIME AN OPPOSING PLAYER...

Scored 30 points	Jan. 25, 2018, Madinah Muhammad, Ole MIss, 31 (UT 75, UM 66)
Scored 40 points	Dec. 20, 2011, Nneka Ogwumike, Stanford, 42, (SU 97, UT 80)
Scored 50 points	Never
Had 20 rebounds	
Had 25 rebounds	Never
Had 10 assists	Feb. 12, 2017, Curtyce Knox, Texas A&M, 10 (TAMU 61, UT 59)
Had 15 assists	Never
Made 5+ three-pointers	Jan. 25, 2018, Madinah Muhammad, Ole Mlss, 7 (UT 75, UM 66)
	Dec. 21, 1992, Molly Goodenbour, Stanford, 9, (UT 84, SU 79)
Made 10 three-pointers	Never
	ole figuresNov. 30, 2016 vs. Tennessee State (UT 86, TSU 36)

LAST TIME AN OPPONENT...

▶ 2017-18 PLAYER HONORS

RENNIA DAVIS

•SEC Freshman of the Week (11/28/17)

JAIME NARED

- •Coll. Sports Madness SEC Player of the Wk. (12/26/17)
- •USBWA National Player of the Week (12/12/17)
- •SEC Player of the Week (12/12/17)
- •Coll. Sports Madness Nat'l. & SEC Pl. of the Wk. (12/11/17) •Cancun Challenge MVP
- •Preseason Coaches All-SEC First Team
- John R. Wooden Award Preseason & Midseason Lists
- •Citizen Naismith Trophy Watch List
- •Cheryl Miller Award Preseason Watch List & Top 10

MERCEDES RUSSELL

- •Coll. Sports Madness SEC Pl. of the Wk. (11/27/17)
- Preseason Coll. Sports Madness All-America Third Team •espnW Preseason Top 25 Players (No. 21)
- John R. Wooden Award Preseason & Midseason Lists
- •Wade Trophy Watch List
- •Citizen Naismith Trophy Watch List
- •Lisa Leslie Award Preseason Watch List & Top 10
- •Preseason Coaches All-SEC First Team
- •Preseason Media All-SEC First Team

EVINA WESTBROOK

•SEC Freshman of the Week (12/26/17) Sports Illustrated Preseason Nat'l, Fresh, of the Yr.





► 2017-18 SUPERLATIVES

ATTEND	ANCE SUN	1MARY		Margin o
Home	Games	Totals 106,372	Average 8,864	Wins Losses
Away Neutral Total	8 3 23	51,180 2,348 159,900	6,398 783 6.952	Most First Tennesses Opponent
		.00,000	0,002	Fewest F
■ UT	's RECO	RD WHEN		Tennessee Opponent
				Largest I
Trailing a	after one guar	terter	1-2	Tennessee
				Most Sec Tennessee
Trailing a	at halftime		0-1	Opponent
lied at h	alftime		1-0	Fewest S
		arters		Tennessee
		arters rs		Opponent
ried arte	i tillee quarte		1-0	Most Fire
		aining		Tennessee
		aining ng		Opponent
In Overti	ma		1.1	Fewest F
iii Overti	me			Tennessee Opponent
		ds opponent		Орропен
		unded unds		Largest I
				Tennessee Opponent
		ore turnovers ore turnovers		
		vers		Jump Bal Tennesse
Tennesse	ee shoots 50 r	ercent or bett	er 6-1	Opponen
		ercent or bette		Scored U
Tannassa	aa shoots 10 r	ercent or less.	17_7	Mercedes
		ercent or less		Jaime Na Rennia Da
T			1C 2	Meme Jac Evina We
		er than oppon er than Tennes		Evilla vve
		tage		How Scor Layup
Tennesse	e has more fr	ee-throw atter	mnts 18-2	3-Pointer
Opponer	nt has more fr	ee-throw atten	npts1-2	Jumper Free Thro
Same an	ount of free-t	throw attempts	30-0	
Tennesse	e bench outso	ores opponent	bench9-2	First Off Anastasia
		ores Tennessee		Cheridene Kortney D
Benches	score the san	ne	U-1	Kasiyahna
		than 50		^ includes i
		veen 50-59 veen 60-69		Points Le
Tennesse	ee scores betv	veen 70-79	5-2	Jaime Na Mercedes
		veen 80-89		Rennia Da
		veen 90-99 or more		Anastasia Meme Jac
				Evina We
Opponer	nt scores less t nt scores betw	than 50 reen 50-59	4-0 3-0	3-Points
Opponer	nt scores betw	reen 60-69	7-0	Meme Jac Jaime Na
Onnonor	at coores hate	100n 70 70	17	J 33.1110 110

Opponent scores between 90-991-0 Opponent scores 100 or more.....0-0

In November7-0

In December......6-0 In January 4-4

In February2-0

On Thursday......6-2 On Friday1-0

On Saturday1-0

On Sunday8-2

On Monday...

Margin Wins	of Vi	ctory/1 2	Defea 3 -	at 4 -	5	6	7	8	9	10 2	11-15 6	10	6-19	20-24	2	25+ 6
Losses	-	-	1	-	-	-	-	-	-	-	2		1	-		-
Most Fi Tennesse Oppone	ee	uarter 34 25	VS.	ts TU (12 MAR (Te	ost Thir ennessee pponen	e 44	V:	s. TU ((12/6/17) (1/7/18)		
Fewest Tennesse Oppone	ee	Quart 13 6	VS.)/17) & 2/17)	VU 2/	/4/18)	Te	ewest Tl ennesse pponen	e 9	VS	s. LSU	i (1/28/18) J (11/20/1	7)	
Largest Tennesse Oppone	ee	Quart 19 7	VS.		2/6/17 (1/21/	7), UK 18)	(12/31	/17)	Te	argest T ennesse pponen	e 66	V	s. TU ((12/6/17) J (1/21/18))	
Most Se Tennesse Oppone	ee	d Quar 31 22	VS.	oints ASU (MAR					Te	ost Fou innessee oponents	34	VS	s. TEX (1	12/10/17) 1/18/18)		
Fewest Tennesse Opponer	ee	nd Qu 10 9	UK		1/17)	& UM (/17)	(1/25/1	18)	Te	ewest For ennessee oponents	8	VS	s. MSU	ts (1/21/18) (11/30/17)		
Most Fi Tennesse Oppone	ee	alf Poi 61 47	VS.	ASU (MAR	12/3/ (11/23	17) & T 3/17)	TU (12/	(6/17)	Te	ost Seconnessee	70	VS	s. TU (1	2/6/17) (1/18/18)		
Fewest Tennesse Oppone	ee	Half P 26 16	VS.	i MSU (1 _, ETSU					Te O _I	ewest Se nnessee oponents	26 s 10	VS	s. MSU s. UCA	(1/21/18) (11/30/17)		
Largest Tennesse Oppone	ee	time L 35 13	VS.	ASU (MSU (Te	argest M nnessee oponents	62	VS	s. TŪ (1	2/6/17) (1/21/18)		
Jump Ba Tenness Oppone	ee	ontrolle	ed	17 8		Mer Evin	cedes na Wes	Hayes Russell stbrook Green		4 4 3 2		Mem	e Nare e Jack ia Dav	son		4 2 1
Scored Mercede Jaime N Rennia I	es Rus ared		ints	9 5 3 3		Men Bloc	ne Jac cks Le	kson		2 14			t eals e Nare tasia H			2
Meme Ja Evina W How Sco	estbr	ook	ints	3		Che Jain				6 5 5 4		Mem Jaim	Pointe e Jack e Nare a West	son d		5 3 3
Layup 3-Pointe Jumper Free Thr				9 7 5 2		Men Kasi	ne Jac	kson Kushk	ituał	2		Doub Merce	ole-Do edes R e Nare	ubles ussell		11
First Off Anastas Cheride	FUT B	yes		18		Mer Jain Ana	cedes ne Nar	Russell ed Hayes		23 20 14 13		Renn Cheri	ia Dav idene (e Jack	is Green		9 4 1 1
Kortney Kasiyahı ^ includes	na Ku multi	shkitua ple subs	h	2 1		Men Che	ne Jac ridene	stbrook kson Green Junbar		10 7 4 1		Final Jaime Anas	e Nare tasia H	Minutes^ d layes	19-	-37 -33
Points L Jaime N Mercede Rennia I Anastas Meme Ja	ared es Rus Davis ia Hay	ssell		9 9 2 2 2		Mer Jain Ren	ne Nar nia Da	Russell ed		14 13 5 5		Evina Renn Cheri Kortr	ia Dav	brook is Green nbar	10	1-12 1-17 6-8 3-11 2-2 6-8
3-Points Meme Ja	estbr Leac	ook der*		1 13		Men Evin Che	ne Jac na Wes ridene			4 4 2 1		Char N/A	ges Dr	awn		
Jaime N Evina W	ared			7 6			Point			,		10 Se	cond V	iolations C	aused	1 3
Rennia (Kortney Anastas	Davis Dunk	oar		4 4 3		Jain Mer	ne Nar cedes	ed Russell		9 6		Tech	nical F			7
Reb. Lea Jaime N Mercede	ared			10 9		Mer	Point cedes	Russel		1		Evina	e Jack: a Westi ides all 1	brook		1
Rennia I Cheride Meme Ja	Davis ne Gre ackso	een n		4 2 1		Mer Jain Ren	cedes ne Nar nia Da	Russell ed		11 9 7 2				es all of OT		
Assists I Evina W Anastas Jaime N Rennia I	estbr ia Hay ared	ook		16 6 3 1		Men 15+ Jain	ne Jac Rebo u ne Nar	kson unds		1 1 1						
												1				

11

5+ Assists

Evina Westbrook Anastasia Hayes

13

Steals Leader*

Jaime Nared Rennia Davis

► HEAD COACH HOLLY WARLICK



THE WARLICK FILE

Born: June 11, 1958

Education:

Bearden High School (Knoxville, Tenn.),'76 B.S., Tennessee, '81 M.S., Virginia Tech, '83

Playing Career:

University of Tennessee (1976-80): three-time All-American, Women's Basketball Hall of Fame inductee, 1980 Olympic Team, first player at UT to have her jersey (#22) retired

In year six at the helm of Tennessee women's basketball, Holly Warlick has built a very impressive résumé in her young head coaching career. Her worksheet contains accomplishments few coaches have achieved in their entire careers, much less as first-time head coaches.

Those successes verify that Warlick was the right choice to take the reins at Tennessee and that she and her staff have the acumen to run a championship program. A disciple of the legendary Pat Summitt, Warlick has maintained the core values of her former coach, co-worker and friend while at the same time employing her own personality, style and competitive energy to coach today's players.

Whether as an All-America player from 1976-80, an assistant and associate head coach for 27 seasons from 1985 to 2012, or head coach from 2012 to present, Warlick has thrived during her more than three decades in the spotlight at Rocky Top. She enters her sixth year as head coach and 37th season of overall affiliation with the program hoping to build upon last season's NCAA Second Round finish.

Warlick was announced as head coach of the Lady Vols on April 18, 2012, as women's hoops legend Pat Summitt stepped into the role of head coach emeritus. In a touching and symbolic gesture the following day at a press conference announcing the changes, Summitt presented her coaching whistle to her long-time aide and former floor general.

Since that day, Warlick and her staff have worked tirelessly to maintain the program's lofty expectations. Despite being picked to finish as low as fifth in the SEC and 20th nationally, her first squad won the 2013 SEC regular season title and made the NCAA Elite Eight, finishing 27-8/14-2 despite injuries that forced players to miss a combined 53 games. Her 2014 edition went 29-6/13-3, winning an SEC Tournament title and making it to the NCAA Swoot 16

In 2015, her third team reached the 30-win plateau at 30-6/15-1, claiming a share of the regular-season SEC crown and charting the second NCAA Elite Eight appearance in her three seasons. Her last two units have finished 22-14 and 20-12, advancing to the NCAA Elite Eight and Second Round, respectively.

During Warlick's first five seasons, eight Lady Vols have been taken in the WNBA Draft. Jordan Reynolds (2nd Rd.) and Schaquilla Nunn (2nd Rd.) were selected in 2017; Bashaara Graves (2nd Rd.)

went in 2016; Isabelle Harrison (1st Rd.), Cierra Burdick (2nd Rd.) and Ariel Massengale (3rd Rd.) were chosen in 2015; Meighan Simmons (3rd Rd.) was taken in 2014 and Kamiko Williams (2nd Rd.) was selected in 2013. Simmons was twice named SEC Player of the Year (2013, 2014) during her UT career.

On the international scene, Warlick is a gold medal coach, and two of her players joined her in earning that hardware. Warlick served as an assistant, while Mercedes Russell and Diamond DeShields played on the undefeated (6-0) 2015 USA World University Games Team in South Korea.

From 2012-17, Tennessee also has produced in the classroom, with 15 players earning a total of 32 spots on the SEC Academic Honor Roll. In 2015, Cierra Burdick became Warlick's first CoSIDA Academic All-American, garnering second-team honors and also being named a UT Torchbearer, the most prestigious accolade a student at Tennessee can receive.

Warlick has been recognized personally for her performance. In 2013, members of the Women's Basketball Coaches Association named her the Spalding Maggie Dixon Division I Rookie Coach of the Year. She was selected by the AP and league coaches as the 2013 SEC Women's Basketball Coach of the Year, and members of the Tennessee Sports Writers Association also chose her as TSWA Women's Basketball Coach of the Year that season.

In May 2017, Warlick was recognized for her years of distinguished leadership, volunteer activities, philanthropic work and professional accomplishments that have contributed to improving the quality of life in Tennessee. She was named the 2017 Tennessee Woman of Distinction at the 32nd annual Chattanooga Women of Distinction Awards luncheon.

Warlick and her staff also continue to build for the future on the recruiting trail. They have welcomed 10 McDonald's All-Americans in five signing classes (through spring 2017) and feature two of the top players in the 2013 (Mercedes Russell, No. 1) and 2014 (Jaime Nared, No. 6) signing classes. All four members of the No. 1-ranked 2017 signing class were McDonald's All-Americans, including the No. 2 player in Evina Westbrook and the No. 7 rated standout in Anastasia Haves.

After Warlick helped shape the direction of Lady Vol basketball as an assistant on Summitt's staff for more than a quarter of a century, the pupil took on greater responsibility and oversaw daily supervision of the basketball office during the 2011-12 season. She also handled a large measure of the media obligations after Summitt's Aug. 23, 2011, announcement regarding the diagnosis of early onset dementia, "Alzheimer's type."

Providing an excellent example of how people rally around each other, the Tennessee staff members pulled together remarkably in the face of that adversity. The end result was a 27-9 overall record, an SEC Tournament Championship and advancement to the NCAA Regional Final.

It's worth noting that Warlick was by Summitt's side, either as a player or an assistant, for 949 of the coach's NCAA-record 1,098 wins and all eight NCAA National Championships. Her value to the program has been evident for some time, as she had held the role of associate head coach since the 2005-06 campaign.

The WBCA also recognized Warlick's contributions to Tennessee's success through the years, naming Warlick the nation's top assistant coach after she helped lead UT to its seventh national title in 2007. The NCAA Division I women's basketball coaches also recognized Warlick as one of the nation's top assistants in 1998, ranking her prominently in The Women's Basketball Journal poll.

In addition to the NCAA title and coaching honor in 2007, Warlick also teamed up for the first

time with former fellow Lady Vol player and assistant Nikki (Caldwell) Fargas, the current head coach at LSU, to pursue her other passion. That pursuit is riding a motorcycle and raising money for the fight against breast cancer.

Warlick and Fargas created the Champions For A Cause Foundation, a long haul motorcycle ride dedicated to raising funds and awareness for a cure for breast cancer. The charitable organization has raised and donated more than \$150,000. Past trips include the inaugural ride from San Francisco to Knoxville as well as trips from the Badlands to Las Vegas and from Knoxville to Key West, Fla., New Orleans, Niagara Falls and, most recently in 2013 and 2014, Panama City, Fla.

On Feb. 10, 2008, Warlick and Fargas presented a \$10,000 check to the late N.C. State Head Coach Kay Yow and the Kay Yow/WBCA Cancer Fund. At Tennessee's "Live Pink, Bleed Orange" game vs. Vanderbilt on Feb. 17, 2013, three checks worth \$15,000 were presented by Champions for a Cause to the UT Breast Health Outreach Program, Kay Yow Cancer Foundation and the Brady James Foundation to help raise money for breast cancer research. Those presentations to organizations have become an annual event, thanks to fundraising efforts and the generosity of many.

Warlick also presented a special pink basketball to her sister, Marion Ferrill, prior to the start of that game in 2013. Ferrill was diagnosed with breast cancer in the fall of 2012 and was pronounced cancer free on Sept. 30 after undergoing surgery shortly after her diagnosis.

With all of her accomplishments in coaching and in her charitable endeavors, it might be easy to overlook the fact that Warlick left just as powerful a mark on women's hoops as a player at UT.

It doesn't seem that long ago that the charismatic Knoxville native was flying up and down the court as an All-America Lady Vol point guard.

For more than three decades, Warlick has been considered the finest point guard ever to play for the Lady Vols. In addition to being selected to the CONVERSE/Lady Vol Team of the Decade for the 1980s in January of 1994, five different halls of fame opened their doors to her.

WARLICK RANKS AMONG THE NATION'S TOP COACHES

- Eight Lady Vols have been taken in the WNBA Draft in Warlick's five seasons.
- Warlick has continued the Lady Vols' 100-percent graduation rate for players who have completed their collegiate careers at Tennessee, with all 13 players who've completed their eligibility under her watch earning degrees. That brings the UT total to 135
- Tennessee is one of only five schools to have reached the NCAA Elite Eight three times in the past five seasons, doing so in 2013, 2015 and 2016.
- Warlick and Leon Barmore (formerly of Louisiana Tech) are the only skippers to direct their programs to three NCAA Elite Eight appearances in their first four seasons as head coaches.
- Holly Warlick's 128-46 record over the past five years ranks her 10th among among Power Five women's coaches.
- She is the only coach in that group who has fewer than 10 seasons as a head coach.
- UT ranks eighth among Power Five schools with a 12-5 NCAA Tournament record during the past five seasons.
- Warlick's career SEC (.750, 60-20) winning percentage ranks her first among all SEC women's head coaches.
- Tennessee has claimed three SEC trophies in Warlick's first five seasons, winning regular-season crowns in 2013 and 2015 and claiming the tournament title in 2014.

On Feb. 27, 2004, she was inducted into the Tennessee Sports Hall of Fame. In October 2002, she became a member of the University of Tennessee Lady Vol Hall of Fame in the second class of inductees. In June 2001, the Women's Basketball Hall of Fame selected Warlick as oneof 10 inductees enshrined into the Hall for the Class of 2001. For the hometown girl, who grew up in the Rocky Hill section of Knoxville and graduated from Bearden High School, it was a dream-come-true.

In the summer of 1994, Warlick gained admission to her first hall of fame. She was honored as one of the City of Knoxville's finest all-time athletes with her inclusion in the Greater Knoxville Sports Hall of Fame.

Including the 2016-17 season, Warlick has invested 36 years in the program, having helped shape UT into a national powerhouse with tenure as both a player and a coach. Warlick's expertise and major contributions to the team as an assistant came from her work with the guards. Simmons, Ariel Massengale, Shekinna Stricklen, KaraLawson, Angie Bjorklund and Shanna Zolman are just a few of the successful players Warlick helped recruit and coach as an assistant coach.

Warlick's association with the Lady Vols started in 1976 when she joined the program as a scholarship 400-meter track athlete who ended up walking on to the basketball team. Soon, she would become the most prolific player in the history of Tennessee Lady Vol basketball.

Warlick was the first player in Tennessee athletics (men or women) to have her jersey retired (number 22) at the end of her career in 1980. Bearden, her prep alma mater in Knoxville, retired Warlick's high school jersey (also No. 22) prior to a home football game on Oct. 26, 2012.

Known as a play-making wiz during her four years as UT's point guard, Warlick was once tabbed the "best player in the South." As a rookie, Warlick helped lead the Lady Vols to their first Final Four appearance in school history in 1977. She had no trouble adjusting her enthusiasm and knowledge of the game into the coaching role.

In 19 of the past 36 years Warlick has been affiliated with UT, she has found herself at the Final Four as a player (1977, 1979, 1980) or as a coach (1986, 1987, 1988, 1989, 1991, 1995, 1996, 1997, 1998, 2000, 2002, 2003, 2004, 2005, 2007 and 2008). Her best Final Four showing as a player was national championship runner-up in her senior sea-

son. As a coach, she has helped the Lady Vols grab the brass ring all eight times (1987, 1989, 1991, 1996, 1997, 1998, 2007 and 2008).

A three-time All-American while playing for Summitt from 1976-80, Warlick previously held UT records for most assists in a game (14), most steals in a contest (nine), most assists in a season (225) and most games in a career (142). She continues to hold the Lady Vol single-season steals record with 141 in 1978-79

Warlick possesses vast international playing experience as well. In addition to being a member of the 1980 U.S. Olympic Team, which did not compete in the Moscow Olympics, Warlick and the 1980 U.S. team won gold at the 1980 FIBA Olympic Qualifying Tournament.

She also captured a gold medal playing for the USA at the 1979 FIBA World Championship, marking the first gold medal for the USA at the FIBA World Championships since 1957 and breaking a streak of five-straight golds by the USSR, a silver medal at the 1979 Pan American Games and gold at the 1979 R. William Jones Cup. Additionally, she served as a player representative on the USA BASKETBALL council and was a member of the USOC Advisory Council for Basketball.

In recognition of being a former Olympian, Warlick earned the distinct honor of running the Olympic torch through Knoxville as it made its way to the 1996 Olympic Games in Atlanta, Ga.

Post-collegiately, she was a WPBL All-Star, leading the Nebraska Wranglers to the championship of the Women's Professional Basketball League in 1981.

Prior to joining the Tennessee staff for the 1985-86 season, Warlick gained experience at two other stops on the coaching circuit. She was an assistant coach at Virginia Tech from 1981-83 and an assistant from 1983-85 at Nebraska.

A native of Knoxville, Warlick earned her B.S. in marketing from Tennessee in 1981 and her master's degree in athletic administration from Virginia Tech in 1983. Warlick added "biker" to her vitae in 2001. To commemorate her induction into the Women's Basketball Hall of Fame, a number of Warlick's friends got together and presented her with a Harley-Davidson "Sportster" motorcycle. Just six years later, Warlick already was using her love of the bike towards a greater cause, establishing the Champions For A Cause Foundation with Fargas.



WARLICK YEAR-BY-YEAR

SCHOOL	YEARS	RECORD
at Tennessee	1976-77	28-5
(player)	1977-78	27-4
	1978-79	30-9
	1979-80	33-5
Totals	4 years	118-23
at Virginia Tech	1981-82	16-12
(assistant)	1982-83	13-12
Totals	2 years	29-24
at Nebraska	1983-84	16-12
(assistant)	1984-85	10-18
Totals	2 years	26-30
at Tennessee	1985-86	24-10
(assistant)	1986-87	28-6
(doorstart)	1980-87	31-3
	1988-89	35-2
	1989-90	27-6
	1990-91	30-5
	1991-92	28-3
	1992-93	29-3
	1993-94	31-2
	1994-95	34-3
	1994-95	32-4
	1996-97	29-10
	1990-97	39-0
	1998-99	31-3
	1999-00	33-4
	2000-01	31-3
	2000-01	29-5
	2001-02	33-5
	2002-03	31-4
	2003-04	30-5
(associate head)	2004-05	30-5 31-5
(associate rieau)	2005-06	31-3 34-3
	2006-07	34-3 36-2
	2007-08	22-11
		32-3
	2009-10	32-3 34-3
	2010-11	
(h h)	2011-12	27-9
(head coach)	2012-13	27-8
	2013-14	29-6
	2014-15	30-6
	2015-16	22-14
	2016-17 2017-18	20-12 19-4
Totals	33rd year	978-172

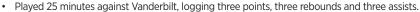
As Head Coach At UT: 147-50 (.746) - 6th year As Asst./Assoc. HC At UT: 831-122 (.872) - 27 years As Coach At UT: 978-172 (.850) - 33rd year As Player At UT: 118-23 (.837) - 4 years Overall At UT: 1,096-195 (.849) - 37th year As Assistant Elsewhere: 55-54 (.505) - 4 years Overall As A Coach: 1,033-226 (.820) - 37th year Combined As Player/Coach: 1,150-249 (.822) - 41st yr.



O RENNIA DAVIS

Name Pronounced: reh-NYE-uh

FR Forward | 6-2 | Business Administration Jacksonville, Fla. | Ribault H.S.



- · Hit double figures for the third straight game, scoring 11 points and grabbing three rebounds against TAMU.
- Netted 11 points while grabbing five rebounds and blocking a shot against LSU.
- Netted it points while grapping five rebounds and blocking a shot against LSO.
 Tied her career-high of 18 points and logged eight rebounds in home win over Ole Miss.
- Led UT in rebounding against Mississippi State, pulling down 10 boards while scoring seven points.
- Logged 12 points, five rebounds, two assists and two steals against Notre Dame.
- · Scored 11 points while adding five rebounds, two assists and a steal in 27 minutes against South Carolina.
- Tallied 12 points, two rebounds, two assists and a steal in 25 minutes against Texas A&M.
- Added seven points, seven rebounds, one steal and one assist to UT's 86-73 win over Vandy.
- Tallied five points and nine rebounds against Auburn.
- Led the team in rebounding against Kentucky, pulling down 11 boards while adding nine points.
- Contributed nine points, six rebounds, one steal and an assist to Tennessee's 83-71 win at Stanford.
- Scored seven points and pulled down 10 rebounds against LBSU.
- Played 27 minutes against Texas, contributing nine points and seven rebounds to the 82-75 win.
- Logged her fourth career double-double against Troy with 16 points, 10 rebounds and four assists.
- · Notched 18 points, nine rebounds, five assists and two blocked shots against Alabama State.
- Tallied nine points, five rebounds and three assists against the Sugar Bears.
- Named SEC Freshman of the Week (11/28) after averaging 12.7 points and 8.3 rebounds as Tennessee went 3-0 at the Cancun Challenge.
- Went 5-of-8 from the field and hit her only free throw to lead the team in scoring with 12 points against South Dakota
- Recorded her third straight double-double against OSU, logging 12 points and 10 rebounds.
- Put up 14 points and 10 rebounds against No. 20 Marguette for her second straight double-double.
- Notched her first career double-double against Wichita State with 15 points and 10 rebounds.
- Tallied 17 points, eight rebounds and three steals in 22 minutes against James Madison.
- Scored six points and added eight rebounds, three steals and two assists in her Lady Vols debut against ETSU.
- Posted a double-double in her first game action as a Lady Vol, netting 27 points and 13 rebounds while snagging three steals in Tennessee's exhibition win over Carson-Newman.

PLAYER HIGHS

EASON HIGHS

Points:	18 // Ole Miss, 1/25/18*
Rebounds:	11 // Kentucky, 12/31/17
Assists:	5 // Ala. St., 12/3/17
Steals:	3 // J. Madison, 11/15/17*
Blocks:	2 // Ala. St., 12/3/17
Field Goals:	8 // Ala. St., 12/3/17
3-Pointers:	2 // Long Beach St., 12/17/17
Free Throws:	6 // Ole Miss, 1/25/18
Minutes:	36 // Okla. St., 11/24/17*

*Indicates most recent high

AREER HIGH

Points:	18 // Ole Miss, 1/25/18*
Rebounds:	11 // Kentucky, 12/31/17
Assists:	5 // Ala. St., 12/3/17
Steals:	3 // J. Madison, 11/15/17*
Blocks:	2 // Ala. St., 12/3/17
Field Goals:	8 // Ala. St., 12/3/17
3-Pointers:	2 // Long Beach St., 12/17/17
Free Throws:	6 // Ole Miss, 1/25/18
Minutes:	36 // Okla. St., 11/24/17*

HIGHS

Points:	18 // Ole Miss, 1/25/18
Rebounds:	11 // Kentucky, 12/31/17
Assists:	3 // Vanderbilt, 2/4/18
Steals:	2 // Ole Miss, 1/26/18
Blocks:	1 // Vanderbilt, 2/4/18*
Field Goals:	6 // Ole Miss, 1/26/18
3-Pointers:	1 // Vanderbilt, 2/4/18*
Free Throws:	6 // Ole Miss, 1/25/18
Minutes:	32 //Mississippi State 1/21/18

ON TRACKER

	2017-18	Career
Had a Double-Double	4	4
Scored 10+ Points	13	13
Scored 20+ Points		
Led UT in Scoring	2	2
Led UT in Rebounding	4	4
Had 10+ Rebounds	7	7
Led UT in Blocks	4	4
Led UT in Steals	4	4
Had 3+ Assists	5	5

2017-18 GAME-BY-GAME STATS

OPPONENT	DATE	MIN	FG-FGA	PCT	3FG-FGA	PCT	FT-FTA	PCT	OR	DR	TR	PF-FO	Α	TO	BLK	STL	PTS
*ETSU	11/12	24	3-11	.273	0-2	.000	0-0	.000	2	6	8	4-0	2	3	1	3	6
*James Madison	11/15	22	7-13	.538	1-4	.250	2-2	1.000	2	6	8	4-0	0	2	0	3	17
*Wichita State	11/20	36	5-12	.417	1-2	.500	4-6	.667	4	6	10	1-0	1	5	0	2	15
*vs. Marquette	11/23	36	7-13	.538	0-3	.000	0-0	.000	5	5	10	5-1	1	2	0	0	14
*vs. Oklahoma St	. 11/24	36	5-10	.500	0-2	.000	2-4	.500	4	6	10	2-0	0	1	0	0	12
*vs. South Dakota	a 11/25	21	5-8	.625	1-1	1.000	1-1	1.000	0	5	5	2-0	3	0	1	1	12
*Central Arkansas	s 11/30	24	2-2	1.000	0-0	.000	5-6	.833	3	2	5	2-0	3	3	0	1	9
*Alabama State	12/3	27	8-11	.727	0-1	.000	2-3	.667	5	4	9	1-0	5	1	2	0	18
*Troy	12/6	24	7-12	.583	0-3	.000	2-2	1.000	4	6	10	2-0	4	0	0	0	16
*Texas	12/10	27	2-9	.222	0-3	.000	5-6	.833	2	5	7	3-0	0	3	0	2	9
*at LBSU	12/17	22	2-7	.286	2-3	.667	1-2	.500	5	5	10	1-0	2	2	0	0	7
*at Stanford	12/21	30	4-11	.364	1-4	.250	0-0	.000	0	6	6	4-0	1	1	0	1	9
*at Kentucky	12/31	26	4-7	.571	0-1	.000	1-1	1.000	4	7	11	2-0	0	4	0	1	9
*Auburn	1/4	25	2-7	.286	1-2	.500	0-0	.000	2	7	9	2-0	0	2	0	0	5
*Vanderbilt	1/7	19	3-5	.600	1-1	1.000	0-0	.000	2	5	7	2-0	1	1	0	1	7
*at Texas A&M	1/11	25	5-10	.500	0-1	.000	2-2	1.000	1	1	2	3-0	2	5	0	1	12
*at South Carolin	a1/14	27	5-8	.625	0-1	.000	1-2	.500	2	3	5	4-0	2	0	0	1	11
*at Notre Dame	11/18	27	5-8	.625	1-2	.500	1-2	.500	0	5	5	3-0	2	4	1	2	12
*Miss. State	1/21	32	3-10	.300	0-1	.000	1-1	1.000	1	9	10	2-0	1	2	1	0	7
*Ole Miss	1/25	30	6-8	.750	0-0	.000	6-8	.750	4	4	8	3-0	2	1	1	2	18
*at LSU	1/28	31	5-10	.500	1-3	.333	0-2	.000	1	4	5	4-0	2	3	1	1	11
*Texas A&M	2/1	31	5-6	.833	1-2	.500	0-0	.000	1	2	3	0-0	1	1	0	1	11
*at Vanderbilt	2/4	25	1-6	.167	1-2	.500	0-0	.000	1	2	3	3-0	3	1	1	0	3
at Arkancac																	

at Arkansas Georgia

Alabama

at Missouri

South Carolina

* indicates game started

Season	GP-GS	MIN/MPG	FGs	FG Pct	3FGs	3FG Pct	FTs	FT Pct	O-R-Reb	RPG	PF-FO	Asst	TO	Blk	Stl	Pts	PPG
17-18	23-23	627/27.3	101-204	.495	12-44	.273	36-50	.720	55-111-166	7.2	59-1	38	47	9	23	250	10.9

13 KORTNEY DUNBAR

SR Forward | 6-2 | Recreation & Sport Management Edwardsville, III. | Edwardsville H.S.



PLAYER HIGHS

_	
_	
eT .	

Points:	17 // Troy, 12/6/17
Rebounds:	8 // Troy, 12/6/17
Assists:	4 // Troy, 12/6/17
Steals:	1 // Vanderbilt, 1/7/18*
Blocks:	1 // Central Ark., 11/30/17*
Field Goals:	7 // Troy, 12/6/17
3-Pointers:	2 //South Carolina 1/14/18*
Free Throws:	2 // Troy, 12/6/17*
Minutes:	24 // Troy, 12/6/17

*Indicates most recent high

CAREER HIGHS

Points:	24 // Central Ark., 11/15/15		
Rebounds:	13 // Central Ark., 11/15/15		
Assists:	4 // Troy, 12/6/17		
Steals:	2 // Central Ark., 11/15/15		
Blocks:	2 // Penn, 11/14/14		
Field Goals:	10 // Central Ark., 11/15/15		
3-Pointers:	4 // Central Ark., 11/15/15		
Free Throws:	2 // Troy, 12/6/17*		
Minutes:	34 // Central Ark., 11/15/15		

SEC HIGHS

Points:	9 // Texas A&M, 2/7/16
Rebounds:	5 // Arkansas, 2/19/17
Assists:	1 //Vanderbilt, 2/4/18*
Steals:	1 // Vanderbilt, 1/7/18*
Blocks:	1 // Auburn, 1/10/16*
Field Goals:	2 // Arkansas, 1/14/16*
3-Pointers:	3 // Texas A&M, 2/7/16*
Free Throws:	1 // Auburn, 1/10/16*
Minutes:	15 // Georgia, 2/28/16

ODUCTION TRACKER

	2017-18	Career
Had a Double-Double		1
Scored 10+ Points	1	5
Scored 20+ Points		1
Led UT in Scoring		1
Led UT in 3-pt Made	4	19
Led UT in Rebounding		1
Led UT in Steals		
Made 3+ 3-pt		4
Had 3+ Steals		

- Logged two points, one rebound and one assist against Vanderbilt.
- Netted six points on 3-of-5 shooting in 12 minutes against Ole Miss.
- Came off the bench to score six quick points at South Carolina, knocking down back-to-back threes to close
 out the first half.
- Went 1-of-1 from behind the arc to score three points against Texas A&M.
- Gave Tennessee a boost off the bench against Auburn, recording one assist and one steal in three minutes.
- Saw six minutes of action against Kentucky, grabbing two rebounds.
- Pulled down four rebounds in nine minutes of action against Stanford.
- Played 21 minutes against LBSU, scoring six points and grabbing three rebounds.
- Dished out a career-high four assists against Troy while adding 17 points and eight rebounds.
- Knocked down a three-pointer, pulled down four boards and dished out three assists against Alabama State.
- Went 2-of-2 from the free-throw line, blocked a shot and collected two rebounds against Central Arkansas.
- Sank a three, pulled down four rebounds and made one steal in Tennessee's win over South Dakota.
- Went two-of-three from behind the arc for six points and one rebound against Oklahoma State.
- Knocked down two treys and tallied one block and a steal in 20 minutes of action against Marquette.
- Saw four minutes of action against Wichita State, scoring two points.
- Knocked down two threes and collected two rebounds against James Madison.
- Sank a three-pointer and added two rebounds and a steal in 15 minutes of action against ETSU.
- SEC Academic Honor Roll 2014-15, 2015-16, 2016-17.
- Inducted into Omicron Delta Kappa Leadership Society.
- Led the team in 3-pointers made on four occasions during the 2016-17 season.
- Scored a season-high 13 points and grabbed nine rebounds, hitting three three-pointers vs. Tennessee State (11/30/16).
- Dropped six points on a pair of three-pointers and grabbed four rebounds in 10 minutes of play vs. Vanderbilt (1/22/17).
- Scored six points on two three-pointers and added five rebounds and two assists vs. Appalachian State (12/14/16).
- Scored five points and added a block, a steal and an assist vs. Navy (11/13/16).

2017-18 GAME-BY-GAME STATS

OPPONENT	DATE	MIN	FG-FG	A PCT	3FG-FG	A PCT	FT-FTA	PCT	OR	DR	TR	PF-FO	Α	то	BLK	STL	PTS
ETSU	11/12	15	1-3	.333	1-3	.333	0-0	.000	0	2	2	1-0	0	0	0	1	3
James Madison	11/15	15	2-2	1.000	2-2	1.000	0-0	.000	0	2	2	1-0	0	0	0	1	6
Wichita State	11/20	4	1-1	1.000	0-0	.000	0-0	.000	0	0	0	0-0	0	2	0	0	2
vs. Marquette	11/23	20	2-6	.333	2-6	.333	0-0	.000	0	0	0	0-0	0	0	1	1	6
vs. Oklahoma St.	. 11/24	17	2-3	.667	2-3	.667	0-0	.000	0	1	1	0-0	0	1	0	0	6
vs. South Dakota	a 11/25	21	1-8	.125	1-6	.167	0-0	.000	1	3	4	0-0	0	0	0	1	3
Central Arkansas	,	15	0-2	.000	0-2	.000	2-2	1.000	1	1	2	0-0	0	0	1	0	2
Alabama State	12/3	19	1-4	.250	1-4	.250	0-0	.000	0	4	4	2-0	3	0	0	0	3
Troy	12/6	24	7-10	.700	1-3	.333	2-4	.500	3	5	8	0-0	4	0	0	0	17
Texas	12/10	DNP															
at LBSU	12/17	21	2-5	.400	2-4	.500	0-0	.000	2	1	3	0-0	0	0	0	0	6
at Stanford	12/21	9	0-1	.000	0-1	.000	0-0	.000	0	4	4	0-0	0	0	0	0	0
at Kentucky	12/31	6	0-4	.000	0-2	.000	0-0	.000	1	1	2	0-0	0	0	0	0	0
Auburn	1/4	3	0-1	.000	0-1	.000	0-0	.000	0	0	0	0-0	1	0	0	1	0
Vanderbilt	1/7	4	0-0	.000	0-0	.000	0-0	.000	0	0	0	0-0	0	1	0	1	0
at Texas A&M	1/11	3	1-2	.500	1-1	1.000	0-0	.000	0	0	0	0-0	0	0	0	0	3
at South Carolina	,	4	2-2	1.000	2-2	1.000	0-0	.000	0	0	0	0-0	0	0	0	0	6
at Notre Dame	1/18	4	0-0	.000	0-0	.000	0-0	.000	0	0	0	0-0	0	0	0	0	0
Miss. State	1/21	DNP															
Ole Miss	1/25	12	3-5	.600	0-2	.000	0-0	.000	0	2	2	0-0	0	0	0	0	6
at LSU	1/28	9	0-1	.000	0-1	.000	0-0	.000	0	0	0	0-0	0	0	0	0	0
Texas A&M	2/1	1	0-1	.000	0-1	.000	0-0	.000	0	0	0	0-0	0	0	0	0	0
at Vanderbilt	2/4	6	1-2	.500	0-1	.000	0-0	.000	0	1	1	1-0	1	0	0	0	2
at Arkansas																	
Georgia																	
Alabama																	
at Missouri																	
at Florida																	
South Carolina																	

* indicates game started

Season	GP-GS	MIN/MPG	FGs	FG Pct	3FGs	3FG Pct	FTs	FT Pct	O-R-Reb	RPG	PF-FO	Asst	TO	Blk	Stl	Pts	PPG
14-15	20-0	131/6.6	23-52	.442	14-37	.378	1-3	.333	4-23-27	1.4	11-0	2	3	6	5	61	3.1
15-16	27-4	222/8.2	34-88	.386	25-75	.333	1-3	.333	10-28-38	1.4	13-0	2	6	4	8	94	3.5
16-17	24-0	214/8.9	18-62	.290	11-52	.212	1-2	.500	6-45-51	2.1	16-0	7	10	4	4	48	2.0
17-18	21-0	232/11.0	26-63	.413	15-45	.333	4-6	.667	8-27-35	1.7	5-0	9	4	2	6	71	3.4
Totals	92-4	799/8.7	101-265	.381	65-209	.311	7-14	.500	28-123-151	1.6	45-0	20	23	16	23	274	3.0

15 CHERIDENE GREEN

Name Pronounced: SHARE-ih-dean

RS-JR Forward | 6-3 | Communication Studies London, Eng. | ASA College | Harris Acad. Beckenham 6th Form



- Scored two points, blocked a shot and pulled down three boards in 11 minutes against Ole Miss.
- Grabbed three boards in 11 minutes of action at Notre Dame.
- Logged 12 points, five rebounds, and one asssist in 25 minutes against Texas A&M.
- Notched a career-high 17 points against Vanderbilt while adding five rebounds, two assists and two steals.
- Had a team-high four steals against Auburn while logging four points, five rebounds and two assists.
- Grabbed four rebounds and dished out one assist during nine minutes of action against Kentucky.
- Tallied four points and one rebound in Tennessee's 83-71 win over Stanford.
- Scored eight points and grabbed seven boards in 15 minutes of playing time against LBSU.
- Played 12 minutes against Texas, notching eight points and five rebounds.
- Recorded her first career double-double against Troy, logging 16 points, 13 rebounds, three assists and two steals in 20 minutes of action.
- Pulled down 10 boards in 21 minutes of action against Alabama State to lead the team in rebounding.
- Scored eight points and pulled down seven boards in 15 minutes against the Sugar Bears.
- Saw 18 minutes of action against South Dakota, tallying four points, five rebounds and two steals.
- Went 2-of-2 from the free-throw line and pulled down one rebound in Tennessee's win over OSU.
- Scored four points and pulled down two rebounds in overtime to help Tennessee secure a win over No. 20 Marquette.
- Pulled down one rebound in four minutes of playing time against Wichita State.
- Scored 10 points and pulled down four rebounds in 17 minutes against James Madison.
- Blocked three shots while scoring seven points and grabbing seven rebounds against ETSU in her first game as a Lady Vol.
- First international player to sign with the Lady Vol program.
- Sat out the 2016-17 season to rehab a right knee injury suffered in 2015-16 at ASA College.
- Played with Great Britain U20 team.
- Member of England National U16 and U18 Teams.
- Two-time National Junior College Athletic Association All-American at ASA College in Brooklyn, N.Y.

DATE MINEGLEGA DOT SEGLEGA DOT ETLETA DOT OD DD TD DELEG A TO RIK

First-team All-America selection in 2015-16 and second team in 2014-15.

PLAYER HIGHS

SEASON HIGHS

Points: 17 // Vanderbilt, 1/7/18 Rebounds: 13 // Troy, 12/6/17 3 // Troy, 12/6/17 Assists: Steals: 4 // Auburn, 1/4/18 3 // ETSU, 11/12/17 Blocks: Field Goals: 7 // Vanderbilt, 1/7/18* 3-Pointers: 4 // Central Ark., 11/30/17 Free Throws: Minutes: 25 // Texas A&M, 1/11/18 *Indicates most recent high

CAREER HIGHS

Points:	17 // Vanderbilt, 1/7/18
Politis.	
Rebounds:	13 // Troy, 12/6/17
Assists:	3 // Troy, 12/6/17
Steals:	4 // Auburn, 1/4/18
Blocks:	3 // ETSU, 11/12/17
Field Goals:	7 // Vanderbilt, 1/7/18*
3-Pointers:	
Free Throws:	4 // Central Ark., 11/30/17
Minutes:	25 // Texas A&M, 1/11/18

SEC FIGHS

Points:	17 // Vanderbilt, 1/7/18
Rebounds:	5 // Texas A&M, 1/11/18*
Assists:	2 // Vanderbilt, 1/7/18*
Steals:	4 // Auburn, 1/4/18
Blocks:	1 // Vanderbilt, 2/4/18*
Field Goals:	7 // Vanderbilt, 1/7/18
3-Pointers:	
Free Throws:	3 // Vanderbilt, 1/7/18
Minutes:	25 // Texas A&M, 1/11/18

ODUCTION TRACKER

	2017-18	Career
Had a Double-Double	1	1
Scored 10+ Points	4	4
Scored 20+ Points		
Led UT in Scoring		
Led UT in Rebounding	2	2
Led UT in Blocks	3	3
Led UT in Steals	1	1
Had 3+ Blocks	1	1
Had 3+ Steals		

2017-18 GAME-BY-GAME STATS

OPPONENT	DATE	MIN	FG-FGA	PCT	3FG-FGA	PCT	FT-FTA	PCT	OR	DR	TR	PF-FO	Α	TO	BLK	STL	PTS
ETSU	11/12	17	3-6	.500	0-0	.000	1-3	.333	3	4	7	2-0	1	3	3	1	7
James Madison	11/15	17	4-5	.800	0-0	.000	2-4	.500	2	2	4	2-0	0	2	0	1	10
Wichita State	11/20	4	0-0	.000	0-0	.000	0-0	.000	0	1	1	2-0	0	0	0	0	0
vs. Marquette	11/23	7	2-3	.667	0-0	.000	0-0	.000	1	1	2	0-0	0	2	0	0	4
vs. Oklahoma St.	11/24	7	0-0	.000	0-0	.000	2-2	1.000	0	1	1	2-0	0	0	0	0	2
vs. South Dakota	11/25	18	1-2	.500	0-1	.000	2-2	1.000	2	3	5	1-0	0	3	0	2	4
Central Arkansas	11/30	15	2-4	.500	0-0	.000	4-4	1.000	4	3	7	1-0	1	2	2	1	8
Alabama State	12/3	21	1-7	.143	0-0	.000	0-2	.000	6	4	10	0-0	0	0	1	1	2
Troy	12/6	20	7-9	.778	0-0	.000	2-2	1.000	3	10	13	1-0	3	1	1	2	16
Texas	12/10	12	3-5	.600	0-0	.000	2-3	.667	3	2	5	0-0	0	0	0	0	8
at LBSU	12/17	15	3-6	.500	0-0	.000	2-3	.667	4	3	7	1-0	0	0	0	1	8
at Stanford	12/21	11	2-4	.500	0-0	.000	0-0	.000	0	1	1	0-0	0	0	0	0	4
at Kentucky	12/31	9	0-2	.000	0-0	.000	0-0	.000	2	2	4	2-0	1	0	0	0	0
Auburn	1/4	20	1-2	.500	0-0	.000	2-4	.500	3	2	5	2-0	2	5	0	4	4
Vanderbilt	1/7	21	7-8	.875	0-0	.000	3-4	.750	4	1	5	2-0	2	3	0	2	17
at Texas A&M	1/11	25	6-8	.750	0-1	.000	0-0	.000	3	2	5	1-0	1	0	0	0	12
at South Carolina	1/14	7	0-0	.000	0-0	.000	1-2	.500	0	1	1	1-0	0	0	0	1	1
at Notre Dame	1/18	11	0-0	.000	0-0	.000	0-2	.000	0	3	3	0-0	0	2	0	0	0
Miss. State	1/21	8	0-0	.000	0-0	.000	0-0	.000	0	1	1	2-0	0	0	0	0	0
Ole Miss	1/25	11	1-3	.333	0-0	.000	0-0	.000	2	1	3	1-0	0	1	1	0	2
at LSU	1/28	8	0-1	.000	0-0	.000	2-2	1.000	1	0	1	0-0	0	0	0	0	2
Texas A&M	2/1	4	0-1	.000	0-0	.000	0-0	.000	0	0	0	0-0	0	1	1	0	0
at Vanderbilt	2/4	4	0-0	.000	0-0	.000	0-0	.000	0	0	0	1-0	1	0	1	0	0
at Arkansas																	
<u> </u>																	

Georgia

Alabama at Missouri

South Carolina

* indicates game started

Season	GP-GS	MIN/MPG	FGs	FG Pct	3FGs	3FG Pct	FTs	FT Pct	O-R-Reb	RPG	PF-FO	Asst	TO	Blk	Stl	Pts	PPG
17-18	23-0	292/12.7	43-76	.566	0-2	.000	25-39	.641	43-48-91	4.0	24-0	12	25	10	16	111	4.8

5 KAMERA HARRIS

SO Center | 6-3 | Recreation and Sport Management Hampton, Ga. | Dutchtown H.S.

- Grabbed one rebound in four minutes of action against LBSU.
- Played 12 minutes against Alabama State, scoring two points and blocking a shot.
- Pulled down two rebounds in Tennessee's 77-34 win over Central Arkansas.
- Collected two rebounds in 13 minutes of action against South Dakota.
- Tallied two points, a block and two rebounds in four minutes against ETSU.
- Made her SEC debut against Vanderbilt (1/22/17), grabbing two boards in three minutes of action.
- Notched three points and a rebound while going 1-of-1 from the field against Appalachian State (12/14/16)
- Scored four points and grabbed three rebounds in 19 minutes of action against Tennessee State (11/30/16).
- Converted her first career field goal with 5:10 left in the game vs. Tennessee State.
- Scored her first career point, as she made a free throw with 1:58 remaining in contest vs. ETSU (11/15/16).
- Made her Lady Vol debut with a blocked shot in three minutes in the win over Navy (11/13/16).
- Scored four points and added one board, one assist and one block in 13 minutes during her first game action as a Lady Vol, as the team claimed a 95-56 exhibition win vs. Carson-Newman (11/7/16).
- In high school she averaged 12.4 points, 9.9 rebounds and 8.6 blocks per game as a senior.
- Two-time team captain who earned Georgia All-State accolades as a high school senior.
- Tallied averages of 9.4 points, 9.3 rebounds and 7.7 blocks as a junior in high school.
- Set a national single-game prep record for blocked shots in 2014 with 28 vs. Veterans High School in the first round of the state tournament.
- Eclipsed the previous record of 25 held by Brittney Griner.
- Featured in Sports Illustrated Faces in the Crowd for that achievement.
- Had a triple-double of 22 blocks, 10 points and 14 rebounds in another game, vs. Mays, which had a trio of six-footers, including one player standing 6-5.
- Finished her career with school-record 759 blocked shots and a 2015-16 season mark of 267.
- Dutchtown made the state final four in 2015, the Elite Eight in 2014 and the Sweet 16 in 2016.
- First name is pronounced like camera.
- Siblings include James and Jordan Harris.

PLAYER HIGHS

SEASON HIGHS

Points:	2 // Ala. St., 12/3/17*
Rebounds:	2 // Central Ark., 11/30/17*
Assists:	
Steals:	
Blocks:	1 // Ala. St., 12/3/17*
Field Goals:	1 // Ala. St., 12/3/17*
3-Pointers:	
Free Throws:	
Minutes:	13 // So. Dakota, 11/25/17*

*Indicates most recent high

CAREER HIGHS

Points:	4 // Tenn. St., 11/30/16
Rebounds:	3 // Tenn. St., 11/30/16
Assists:	
Steals:	
Blocks:	1 // ETSU, 11/12/17*
Field Goals:	2 // Tenn. St., 11/30/16
3-Pointers:	
Free Throws:	1 // App. St., 12/14/16*
Minutes:	19 // Tenn. St., 11/30/16

Points:	
Rebounds:	2 // Vanderbilt, 1/22/17
Assists:	
Steals:	
Blocks:	
Field Goals:	
3-Pointers:	
Free Throws:	
Minutes:	3 // Vanderbilt, 1/22/17

PRODUCTION TRACKER

2017-18	Career
	1

2017-18 GAME-BY-GAME STATS

OPPONENT	DATE	MIN	FG-FGA	PCT	3FG-FGA	PCT	FT-FTA	PCT	OR	DR	TR	PF-FO	Α	то	BLK	STL	PTS
ETSU	11/12	4	1-3	.333	0-0	.000	0-0	.000	2	0	2	1-0	0	0	1	0	2
James Madison	11/15	4	0-0	.000	0-0	.000	0-0	.000	0	1	1	0-0	0	1	0	0	0
Wichita State	DNP																
vs. Marquette	DNP																
vs. Oklahoma St	. DNP																
vs. South Dakota	a 11/25	13	0-1	.000	0-0	.000	0-0	.000	1	1	2	2-0	0	2	0	0	0
Central Arkansas	,	7	0-1	.000	0-0	.000	0-0	.000	1	1	2	1-0	0	1	0	0	0
Alabama State	12/3	12	1-4	.250	0-0	.000	0-0	.000	0	0	0	2-0	0	0	1	0	2
Troy	12/6	DNP															
Texas	12/10	DNP															
at LBSU	12/17	4	0-1	.000	0-0	.000	0-0	.000	0	1	1	0-0	0	0	0	0	0
at Stanford	12/21	DNP															
at Kentucky	12/31	DNP															
Auburn	1/4	DNP															
Vanderbilt	1/7	DNP															
at Texas A&M	1/11	DNP															
at South Carolin	a1/14	DNP															
at Notre Dame	1/18	DNP															
Miss. State	1/21	DNP															
Ole Miss	1/25	DNP															
at LSU	1/28	DNP															
Texas A&M	2/1	DNP															
at Vanderbilt	2/4	DNP															
at Arkansas																	
Georgia																	
Alabama																	
at Missouri																	
at Florida																	
South Carolina																	
* indicates gam	ne starte	pd															


indicates game started

Season	GP-GS	MIN/MPG	FGs	FG Pct	3FGs	3FG Pct	FTs	FT Pct	O-R-Reb	RPG	PF-FO	Asst	TO	Blk	Stl	Pts	PPG
16-17	7-0	42/6.0	3-7	.429	0-0	.000	2-4	.500	5-4-9	1.3	10-1	0	0	1	0	8	1.1
<u>17-18</u>	6-0	44/7.3	2-10	.200	0-0	.000	0-0	.000	4-4-8	1.3	6-0	0	4	2	0	4	0.7
Totals	13-0	86/6.6	5-17	.294	0-0	.000	2-4	.500	9-8-17	1.3	16-1	0	4	3	0	12	0.9

1 ANASTASIA HAYES

Name Pronounced: anna-STAY-zhuh

FR Guard | 5-7 | Pre-Dentistry Murfreesboro, Tenn. | Riverdale H.S.



PLAYER HIGHS

<u>v)</u>	
-	í
U	I
=	I
	I
Z	I
O	I
S	I
⋖.	I
<u> </u>	I
U)	П

Points:	17 // ETSU, 11/12/17				
Rebounds:	7 // Troy, 12/6/17				
Assists:	9 // Troy, 12/6/17				
Steals:	5 // Texas A&M 2/1/18				
Blocks:	1// Auburn, 1/4/18*				
Field Goals:	6 // Texas A&M 2/1/18*				
3-Pointers:	2 // Texas A&M 2/1/18*				
Free Throws:	12 // ETSU, 11/12/17				
Minutes:	30 // Vanderbilt 2/14/18				
*Indicates most recent high					

CAREER HIGHS

Points:	17 // ETSU, 11/12/17
Rebounds:	7 // Troy, 12/6/17
Assists:	9 // Troy, 12/6/17
Steals:	5 // Texas A&M 2/1/18
Blocks:	1// Auburn, 1/4/18*
Field Goals:	6 // Texas A&M 2/1/18*
3-Pointers:	2 // Texas A&M 2/1/18*
Free Throws:	12 // ETSU, 11/12/17
Minutes:	30 // Vanderbilt 2/14/18

SEC HIGHS

Points:	16 // Texas A&M 2/1/18*
Rebounds:	6// Vanderbilt, 2/4/18
Assists:	7// Vanderbilt, 1/7/18
Steals:	5 // Texas A&M 2/1/18
Blocks:	1// Auburn, 1/4/18
Field Goals:	6 // Texas A&M 2/1/18*
3-Pointers:	2 // Texas A&M 2/1/18*
Free Throws:	5 // Auburn, 1/4/18
Minutes:	30 // Vanderbilt 2/14/18

ODUCTION TRACKER

	2017-18	Career
Had a Double-Double		
Scored 10+ Points	14	14
Scored 20+ Points		
Led UT in Scoring	2	2
Led UT in Rebounding		
Led UT in Assists	6	6
Led UT in Steals	4	4
Had 3+ Assists	15	15
Had 3+ Steals	3	3

SEC Freshman of the Week (2/6)

- Played a career-high 30 minutes against Vanderbilt, notching 10 points, six rebounds and four assists.
- Provided a spark off the bench against Texas A&M, logging 16 points and a career-high five steals.
- Recorded 16 points, including two 3-pointers, in 24 minutes againt Ole Miss.
- Posted seven points, one steal and one rebound against Mississippi State.
- Notched two points and three assists in 21 minutes of action at Notre Dame.
- Scored 11 points while dishing out four assists and grabbing three rebounds at South Carolina.
- Recorded four assists and hit one free throw against Texas A&M.
- · Dished out a team-high seven assists against Vanderbilt while adding three points and two steals.
- Played 22 minutes against Auburn, logging nine points, five rebounds, three assists and a steal.
- Tallied six points and four rebounds in the decisive final 10 minutes in that Auburn game.
- Went 3-of-4 from the field and 6-of-6 from the free throw line to score 12 points in 25 minutes against Stanford.
- Came off the bench against LBSU to score in double figures for the ninth time this season, logging 15 points, six rebounds and four assists.
- Tallied eight points, four assists, one steal and one blocked shot in 26 minutes against Texas.
- Logged 12 points, nine assists and seven rebounds in Tennessee's 131-69 win over Troy.
- Played 27 minutes against Alabama State, scoring 13 points and snagging three steals.
- · Scored 14 points against Central Arkansas and led the team in steals and assists with four of each.
- Gets to the free throw line an average of 10 times per game, hitting nearly eight of them.
- Added 12 points, four rebounds and three assists to Tennessee's 69-49 win over South Dakota.
- Notched 10 points, five assists and two steals in 28 minutes off the bench against Oklahoma State.
- Scored 16 points and dished out two assists in Tennessee's overtime win over No. 20 Marquette.
- Tallied 12 points, four assists and one steal in 27 minutes against Wichita State.
- Contributed seven points, eight assists and a steal in Tennessee's 89-60 win over James Madison.
- Went 12-of-13 from the free-throw line and tallied 17 points, three assists and two steals in her first game as a Lady Vol, playing 29 minutes against ETSU.
- Saw her first game action as a Lady Vol against Carson-Newman, notching 19 points, three steals

2017-18 GAME-BY-GAME STATS

OPPONENT	DATE	MIN	FG-FGA	\ PCT	3FG-FGA	PCT	FT-FTA	PCT	OR	DR	TR	PF-FO	Α	то	BLK	STL	PTS
ETSU	11/12	29	2-7	.286	1-3	.333	12-13	.923	1	4	5	2-0	3	8	0	2	17
James Madison	11/15	24	1-3	.333	0-0	.000	5-8	.625	0	1	1	2-0	8	3	0	1	7
Wichita State	11/20	27	2-5	.400	0-0	.000	8-11	.727	0	2	2	1-0	4	2	0	1	12
vs. Marquette	11/23	26	3-9	.333	1-1	1.000	9-13	.692	0	3	3	3-0	2	8	0	0	16
vs. Oklahoma St	. 11/24	28	3-10	.300	0-4	.000	4-7	.571	0	1	1	3-0	5	4	0	2	10
vs. South Dakota	a 11/25	21	2-3	.667	0-1	.000	8-8	1.000	1	3	4	3-0	3	3	0	1	12
Central Arkansas	11/30	27	4-8	.500	0-1	.000	6-8	.750	0	3	3	0-0	4	2	0	4	14
Alabama State	12/3	21	5-7	.714	1-1	1.000	2-3	.667	0	1	1	1-0	1	0	0	3	13
Troy	12/6	22	6-15	.400	0-0	.000	0-3	.000	4	3	7	3-0	9	6	0	1	12
Texas	12/10	26	3-6	.500	0-0	.000	2-5	.400	0	1	1	4-0	4	2	1	1	8
at LBSU	12/17	24	6-10	.600	0-2	.000	3-4	.750	2	4	6	1-0	4	5	0	1	15
at Stanford	12/21	25	3-4	.750	0-0	.000	6-6	1.000	0	4	4	2-0	1	4	0	0	12
at Kentucky	12/31	25	1-4	.250	0-1	.000	2-2	1.000	1	3	4	4-0	0	4	0	0	4
Auburn	1/4	22	2-4	.500	0-0	.000	5-7	.714	1	4	5	0-0	3	5	1	1	9
Vanderbilt	1/7	29	1-4	.250	0-2	.000	1-2	.500	1	0	1	3-0	7	2	0	2	3
at Texas A&M	1/11	14	0-1	.000	0-0	.000	1-2	.500	0	0	0	2-0	4	2	0	0	1
at South Carolin	a1/14	29	4-7	.571	0-0	.000	3-4	.750	2	1	3	2-0	4	4	0	0	11
at Notre Dame	1/18	21	1-1	1.000	0-0	.000	0-0	.000	0	0	0	1-0	3	4	0	0	2
Miss. State	1/21	22	2-3	.667	0-0	.000	3-4	.750	0	1	1	1-0	0	2	0	1	7
Ole Miss	1/25	24	6-8	.750	2-3	.667	2-2	1.000	1	1	2	3-0	2	2	0	1	16
at LSU	1/28	20	0-4	.000	0-3	.000	0-0	.000	0	0	0	3-0	1	4	0	0	0
Texas A&M	2/1	26	6-9	.667	2-3	.667	2-2	1.000	0	3	3	2-0	1	6	0	5	16
at Vanderbilt	2/4	30	3-9	.333	1-3	.333	3-8	.375	2	4	6	3-0	4	2	0	0	10
at Arkansas																	

Georgia Alabama

at Missouri

at Florida

South Carolina

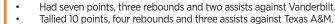
* indicates game started

Season	GP-GS	MIN/MPG	FGs	FG Pct	3FGs	3FG Pct	FTs	FT Pct	O-R-Reb	RPG	PF-FO	Asst	TO	Blk	Stl	Pts	PPG
17-18	23-0	562/24.4	66-141	.468	8-28	.286	87-122	.713	16-47-63	2.7	49-0	77	84	2	27	227	9.9

10 MEME JACKSON

Name Pronounced: ME-ME

JR Guard/Forward | 5-11 | Communication Studies Murfreesboro, Tenn. | Blackman H.S.



- Hit three treys in the second half to set a new SEC high of 13 points against LSU.
- Tied her career-high of two blocks against Mississippi State and pulled down six rebounds.
- Scored a team-high 18 points against Notre Dame while grabbing three rebounds and dishing out two
- Hit two treys against South Carolina, finishing the day with six points, six rebounds and three assists.
- Dished out four assists and grabbed four rebounds at Texas A&M.
- Recorded nine points, eight rebounds, five assists and one block against Vandy.
- Tallied five points, three rebounds, one steal and one assist in 20 minutes against Auburn.
- Hit two treys for six points, grabbed six rebounds and dished out a career-high seven assists against UK.
- Scored two points and came up with two steals and an assist against Stanford.
- Hit a career-high five treys against LBSU, finishing the day with 15 points, six rebounds and four assists.
- Played 27 minutes against Texas, logging four points, six rebounds and two assists.
- Recorded her first career double-double against Troy with 16 points and a career-high 10 rebounds.
- Logged a season-high 19 points, three steals and four rebounds against Alabama State.
- Scored 11 points against Central Arkansas and led the team in steals with four.
- Racked up six points, five rebounds and two assists against South Dakota.
- Notched eight points, four rebounds and four assists against No. 20 Marquette.
- Snagged a career-high four steals and contributed four points and five rebounds in Tennessee's win over Wichita State.
- Tallied eight points, three assists and two steals in her 21st career start against James Madison.
- Logged nine points, a rebound and a steal in 25 minutes against ETSU.
- Played in all 32 games as a sophomore, starting in 19 of the contests, and averaging 4.7 points and 1.8 rebounds per game.
- Connected on 32.9 percent of her shots from behind the arc and led the team in threes made six times during the 2016-17 season.
- Stepped up her play in her second season, scoring at least five points in 14 games after not scoring more than four points in any game during her freshman year.

PLAYER HIGHS

SEASON HIGHS

Points:	19 // Ala. St., 12/3/17
Rebounds:	10 // Troy, 12/6/17
Assists:	7 // Kentucky, 12/31/17
Steals:	4 // Central Ark., 11/30/17*
Blocks:	2 // Mississippi State, 1/21/18
Field Goals:	7 // Troy, 12/6/17*
3-Pointers:	5 // Long Beach St., 12/17/17
Free Throws:	3 // Ala. St., 12/3/17
Minutes:	39 //LSU 1/28/18

*Indicates most recent high

Points:	20 // UNCW, 12/29/16
Rebounds:	10 // Troy, 12/6/17
Assists:	7 // Kentucky, 12/31/17
Steals:	4 // Central Ark., 11/30/17*
Blocks:	2 // Mississippi State, 1/21/18*
Field Goals:	9 // UNCW, 12/29/16
3-Pointers:	5 // Long Beach St., 12/17/17
Free Throws:	3 // Ala. St., 12/3/17*
Minutes:	42 // Georgia, 2/6/17

S	١
Ŧ.	
<u>ত</u>	ľ
囨	
U	
Ш	

Points:	13 // LSU, 1/28/18
Rebounds:	6 // LSU, 1/28/18*
Assists:	7 // Kentucky, 12/31/17
Steals:	4 // LSU, 1/28/18
Blocks:	2 // Mississippi State, 1/21/18
Field Goals:	3 // Vanderbilt, 1/5/17
3-Pointers:	2 // Texas A&M 2/1/18*
Free Throws:	3 // Vanderbilt, 1/5/17
Minutes:	42 // Georgia, 2/6/17

얦	
ш.	
ā.	ľ
ă	
₽.	
-	
Z	
<u></u>	
Ĕ.	
ច	
)	
\sim	

	2017-18	Career
Had a Double-Double	1	1
Scored 10+ Points	7	10
Scored 20+ Points		1
Led UT in Scoring	2	2
Led UT in Steals	3	6
Led UT in Rebounding	1	1
Led UT in 3 pt. Made	13	20
Had 3+ Steals	3	4
Had 3+ 3 pt.	3	4

2017-18 GAME-BY-GAME STATS

OPPONENT	DATE	MIN	FG-FGA	PCT	3FG-FGA	PCT	FT-FTA	PCT	OR	DR	TR	PF-FO	Α	то	BLK	STL	PTS
*ETSU	11/12	25	3-6	.500	3-6	.500	0-0	.000	0	1	1	2-0	0	2	0	1	9
*James Madison	11/15	23	3-8	.375	2-4	.500	0-2	.000	0	3	3	0-0	3	3	0	2	8
*Wichita State	11/20	14	1-5	.200	1-5	.200	1-2	.500	2	3	5	2-0	1	2	0	4	4
*vs. Marquette	11/23	30	3-6	.500	2-4	.500	0-2	.000	0	4	4	3-0	4	0	0	1	8
*vs. Oklahoma St	. 11/24	17	0-0	.000	0-0	.000	0-0	.000	0	1	1	3-0	0	2	0	0	0
*vs. South Dakota	a 11/25	19	2-5	.400	1-3	.333	1-1	1.000	1	4	5	1-0	2	2	0	0	6
*Central Arkansas	11/30	30	4-11	.364	1-2	.500	2-2	1.000	0	4	4	2-0	1	2	0	4	11
*Alabama State	12/3	31	7-13	.538	2-5	.400	3-4	.750	0	4	4	1-0	3	2	0	3	19
*Troy	12/6	25	7-12	.583	2-5	.400	0-0	.000	2	8	10	3-0	3	1	0	0	16
*Texas	12/10	27	1-3	.333	0-1	.000	2-2	1.000	0	6	6	3-0	2	1	0	1	4
*at LBSU	12/17	22	5-10	.500	5-9	.556	0-0	.000	1	6	7	0-0	4	1	0	0	15
*at Stanford	12/21	22	0-0	.000	0-0	.000	2-2	1.000	0	0	0	3-0	1	0	0	2	2
*at Kentucky	12/31	31	2-8	.250	2-5	.400	0-0	.000	1	5	6	2-0	7	2	0	0	6
*Auburn	1/4	20	2-5	.400	1-3	.333	0-0	.000	0	3	3	3-0	1	1	0	1	5
*Vanderbilt	1/7	32	3-7	.429	2-6	.333	1-2	.500	1	7	8	3-0	5	4	1	0	9
*at Texas A&M	1/11	30	0-6	.000	0-4	.000	0-0	.000	0	4	4	3-0	4	2	0	0	0
*at South Carolina	a1/14	29	2-5	.400	2-5	.400	0-2	.000	3	3	6	3-0	3	2	0	0	6
*at Notre Dame	1/18	26	8-9	.889	2-3	.667	0-0	.000	1	2	3	1-0	2	3	0	1	18
*Miss. State	1/21	34	1-10	.100	0-3	.000	0-0	.000	1	5	6	3-0	0	0	2	0	2
*Ole Miss	1/25	19	0-6	.000	0-3	.000	0-0	.000	0	1	1	2-0	0	1	0	0	0
*at LSU	1/28	39	4-9	.444	3-6	.500	2-2	1.000	1	5	6	3-0	1	1	0	1	13
*Texas A&M	2/1	27	3-11	.273	2-5	.400	2-2	1.000	2	2	4	3-0	3	1	0	0	10
*at Vanderbilt	2/4	34	2-10	.200	1-6	.167	2-2	1.000	1	2	3	2-0	2	4	1	1	7
at Arkansas																	

Georgia Alabama at Missouri

at Florida

South Carolina

* indicates game started

Season	GP-GS	MIN/MPG	FGs	FG Pct	3FGs	3FG Pct	FTs	FT Pct	O-R-Reb	RPG	PF-FO	Asst	TO	Blk	Stl	Pts	PPG
15-16	21-0	137/6.5	9-35	.257	1-16	.063	3-6	.500	5-8-13	0.6	16-0	8	8	0	5	22	1.0
16-17	32-19	751/23.5	58-168	.345	24-73	.329	9-21	.429	23-34-57	1.8	65-3	51	38	5	16	149	4.7
17-18	23-23	606/26.3	63-165	.382	34-93	.366	18-27	.667	17-83-100	4.3	51-0	52	39	4	22	178	7.7
Totals	76-42	1494/19.7	130-368	.353	59-182	.324	30-54	.556	45-125-170	2.2	132-3	111	85	9	43	349	4.6

11 KASIYAHNA KUSHKITUAH | FR Center | 6-4 | Business Administration

Atlanta, Ga. | St. Francis H.S.





PLAYER HIGHS

T'/	
	۲.
7 10	
-	
_	
-	
•	
G.	
77	

Points:	6 // Troy, 12/6/17					
Rebounds:	5 // Troy, 12/6/17					
Assists:	1 // Troy, 12/6/17*					
Steals:	1 // JMU, 11/15/17					
Blocks:	3 // ETSU, 11/12/17					
Field Goals:	2 // Troy, 12/6/17*					
3-Pointers:						
Free Throws:	2 // Troy, 12/6/17					
Minutes:	18 // Troy, 12/6/17					
*Indicates most recent high						

Points:	6 // Troy, 12/6/17
Rebounds:	5 // Troy, 12/6/17
Assists:	1 // Troy, 12/6/17*
Steals:	1 // J. Madison, 11/15/17
Blocks:	3 // ETSU, 11/12/17
Field Goals:	2 // Troy, 12/6/17*
3-Pointers:	
Free Throws:	2 // Troy, 12/6/17
Minutes:	18 // Troy, 12/6/17

Points:	
Rebounds:	1 // Ole Miss, 1/25/18
Assists:	1 // Ole Miss, 1/25/18
Steals:	
Blocks:	
Field Goals:	
3-Pointers:	
Free Throws:	
Minutes:	3 // Ole Miss, 1/25/18

	2017-18	Career
Had a Double-Double		
Scored 10+ Points		
Scored 20+ Points		
Led UT in Scoring		
Led UT in Rebounding		
Led UT in Blocks	2	2
Led UT in Steals		
Had 3+ Blocks	1	1
Had 3+ Steals		

- Saw three minutes of action against Ole Miss, notching one rebound and one assist.
 - Played 18 minutes against Troy, logging six points, five rebounds and two blocked shots.
- Scored two points, pulled down three rebounds and blocked a shot against South Dakota.
- Tallied two rebounds, an assist and a steal in 14 minutes of action against James Madison.
- Blocked three shots, scored four points and pulled down four rebounds during her Lady Vols' debut against ETSU.
- Posted a double-double during her first game action as a Lady Vol, collecting 10 rebounds and 13 points against Carson-Newman.
- Participated in 2016 USA Women's U18 National Team Trials.
 - Participated in 2016 USA Women's U17 World Championship Team Trials.
- Participated in 2015 USA Women's U16 National Team Trials.
- Played AAU ball for Finest Basketball Club Southeast Elite.
- Ranked No. 11 overall and the No. 1 post in the 2017 Prospectsnation.com Elite 150.
- Ranked No. 57 overall and the No. 6 post in the 2017 HoopGurlz espnW Top 100.
- McDonald's All-American (2017).
- Played in Jordan Brand Classic (2017).
- WBCA Honorable Mention All-American (2017).
- Naismith Honorable Mention All-American (2017).
- Atlanta Journal Constitution Class A All-State First Team (2015, 2016, 2017).
- Senior year stats included 12.5 ppg., 7.7 rpg. and 2.0 bpg., as St. Francis finished 26-5 and lost in the
- As a junior in 2015-16, she averaged 10.6 ppg. and 8.2 rpg. to help her team to a 31-2 record and a state title.
- As a sophomore in 2014-15, she averaged 11.5 ppg. and 8.6 rpg. to help her team to a 28-3 record and a state championship.
- As a freshman in 2013-14, Kushkituah averaged 11.8 ppg. and 5.6 rpg. to help her team to a 25-4 record and the state championship game.
- Played volleyball (four years) and soccer (11/2 years) in high school.
- Uncle Quennon Echols played basketball at Murray State; and God-uncle Shareef Abdur-Rahim is a retired NBA player who was a 2000 U.S. Olympic gold medalist and 2002 NBA All-Star.

2017-18 GAME-BY-GAME STATS

OPPONENT	DATE	MINI	FG-FGA	PCT	3FG-FGA	PCT	FT-FTA	PCT	OR	DR	TR	PF-FO	Α	то	BLK	STL	PTS					
ETSU	11/12	15	2-2	1.000	0-0	.000	0-2	.000	1	3	4	2-0	0	2	3	0	4					
James Madison	11/15	14	0-1	.000	0-0	.000	0-0	.000	0	2	2	2-0	1	0	0	1	0					
Wichita State	11/20	DNP																				
vs. Marquette	11/23	DNP																				
vs. Oklahoma St	vs. Oklahoma St. 11/24 DNP																					
vs. South Dakota	a 11/25	16	1-3	.333	0-0	.000	0-4	.000	1	2	3	3-0	0	2	1	0	2					
Central Arkansas	s 11/30	DNP																				
Alabama State	12/3	DNP																				
Troy	12/6	18	2-2	1.000	0-0	.000	2-3	.667	0	5	5	2-0	1	0	2	0	6					
Texas	12/10	DNP																				
at LBSU	12/17	9	0-0	.000	0-0	.000	0-0	.000	0	0	0	0-0	0	0	0	0	0					
at Stanford	12/21	DNP																				
at Kentucky	12/31	2	0-0	.000	0-0	.000	0-0	.000	0	0	0	1-0	0	0	0	0	0					
Auburn	1/4	DNP																				
Vanderbilt	1/7	DNP																				
at Texas A&M	1/11	DNP																				
at South Carolin	a1/14	DNP																				
at Notre Dame	1/18	DNP																				
Miss. State	1/21	DNP																				
Ole Miss	1/25	3	0-1	.000	0-0	.000	0-0	.000	0	1	1	1-0	1	1	0	0	0					
at LSU	1/28	2	0-1	.000	0-0	.000	0-0	.000	0	1	1	0-0	0	1	0	0	0					
Texas A&M	2/1	1	0-0	.000	0-0	.000	0-0	.000	0	0	0	1-0	0	0	0	0	0					
at Vanderbilt	2/4	DNP																				
at Arkansas																						
Georgia																						
Alabama																						
at Missouri																						
at Florida																						
South Carolina	South Carolina																					
* indicates gan	ne starte	ed										* indicates game started										

Season	GP-GS	MIN/MPG	FGs	FG Pct	3FGs	3FG Pct	FTs	FT Pct	O-R-Reb	RPG	PF-FO	Asst	TO	Blk	Stl	Pts	PPG
17-18	9-0	80/8.9	5-10	.500	0-0	.000	2-9	.222	2- 14-16	1.8	12-0	3	6	6	1	12	1.3


mances against Texas A&M and Vanderbilt (2/6)

31 JAIME NARED Name Pronounced: JAY-mee NARD

SR Guard/Forward | 6-2 | Agricultural Leadership, Education & Communications (Masters) | Portland, Ore. | Westview H.S.

Named SEC Player of the Week and College Sports Madness National & SEC Player of the Week following perfor-

Went 15-of-17 from the free throw line en route to a double-double with a career-high tying 30 points and 14



- rebounds against Vanderbilt.Named a Cheryl Miller Award Finalist.
- Led UT in scoring against Texas A&M with 23 points while adding four assists and six rebounds.
- Tallied nine points, four rebounds, two assists and two steals against LSU.
- Recorded her 17th career double-double with 15 points and 10 rebounds in win over Ole Miss.
- Logged 12 points, four rebounds, one assist and two steals against Mississippi State.
- Finished the game at Notre Dame with 14 points, six rebounds and three steals.
- Led the team in scoring against South Carolina, logging 21 points, five rebounds and two assists.
 Hit a career-high four treys to finish with 18 points, seven rebounds, one block and one steal against Texas A&M.
- Tallied 15 points, five rebounds, four assists and six steals against Vanderbilt.
- Led the team in rebounding, scoring and blocked shots against Auburn, posting a double-double with 19 points, 11
 rebounds, two steals and a career-high four blocks. It was her fifth 40-minute game of the season.
- Logged her sixth double-double of the season at Kentucky with 11 points, 10 rebounds, six assists and two steals.
- Named College Sports Madness SEC Player of the Week for the second time this season (12/26)
- Racked up 28 points, five assists and a career-high seven steals in Tennessee's win over Stanford.
- Recorded her fifth double-double of the season against LBSU, notching 11 points, 11 rebounds, four assists and two steals.
- Named SEC Player of the Week and U.S.B.W.A. Ann Meyers Drysdale Player of the Week following performances against Troy and Texas (12/12).
- Led the team in scoring, rebounding and steals against Texas with 23 points, 13 rebounds and four steals.
- Scored a season-high 27 points against Troy while adding six rebounds, three steals and two blocked shots.
- Logged 14 points, five rebounds and two steals in 24 minutes against Alabama State.
- Had seven points, four rebounds, two steals and a block against Central Arkansas.
- Was named MVP of the Cancun Challenge, averaging 19.3 points, 11.3 rebounds and 4.0 assists as Tennessee went 3-0.
- Tallied 11 points, nine rebounds, two blocks and three assists in 25 minutes against South Dakota.
- Recorded her second straight double-double against OSU, logging 21 points and 10 rebounds.

PLAYER HIGHS

EASON HIGHS

Points: 30 // Vanderbilt, 2/4/18 Rebounds: 15 // Marquette, 11/23/17 6 // Kentucky, 12/31/17* Assists: Steals: 7 // Stanford, 12/21/17 4 // Auburn, 1/4/18 Blocks: 10 // Troy, 12/6/17 **Field Goals:** 3-Pointers: 4 // Texas A&M, 1/11/18 15 // Vanderbilt, 2/4/18 Free Throws: Minutes: 42 // Texas A&M, 1/11/18

*Indicates most recent high

CAREER HIGHS

Points:	30 // Vanderbilt, 2/4/18*
Rebounds:	15 // Marquette, 11/23/17*
Assists:	6 // Kentucky, 12/31/17*
Steals:	7 // Stanford, 12/21/17
Blocks:	4 // Auburn, 1/4/17
Field Goals:	10 // Troy, 12/6/17*
3-Pointers:	4 // Texas A&M, 1/11/18
Free Throws:	15 // Vanderbilt, 2/4/18
Minutes:	42 // Texas A&M, 1/11/18

EC HIGHS

Points:	30 // Vanderbilt, 2/4/18*
Rebounds:	14 //Vanderbilt, 2/4/18
Assists:	6 // Kentucky, 12/31/17
Steals:	6 // Vanderbilt, 1/7/18
Blocks:	4 // Auburn, 1/4/17
Field Goals:	9 // LSU, 2/2/17*
3-Pointers:	4 // Texas A&M, 1/11/18
Free Throws:	15 // Vanderbilt, 2/4/18
Minutes:	42 // Texas A&M, 1/11/18

	0 2	
	П	
	¥	
	௶	
	\$.	
ł	-	
	5	
	É	
ı	≅ .	
ı	Η.	
	≅ .	
1	_	
	≓	
ı	\approx	
	_	

	2017-18	Career
Had a Double-Double	9	18
Scored 10+ Points	20	68
Scored 20+ Points	9	18
Led UT in Scoring	9	24
Led UT in 3-pt Made	7	24
Led UT in Rebounding	10	13
Led UT in Steals	11	26
Made 3+ 3-pt	5	10
Had 3+ Steals	6	13

2017-18 GAME-BY-GAME STATS

OPPONENT	DATE	MIN	FG-FGA	PCT	3FG-FGA	PCT	FT-FTA	PCT	OR	DR	TR	PF-FO	Α	TO	BLK	STL	PTS
*ETSU	11/12	22	5-11	.455	1-5	.200	2-4	.500	2	11	13	1-0	3	1	1	2	13
*James Madison	11/15	31	9-17	.529	3-5	.600	4-6	.667	3	6	9	1-0	5	0	0	1	25
*Wichita State	11/20	40	3-16	.188	0-3	.000	3-4	.750	3	6	9	0-0	1	0	0	0	9
*vs. Marquette	11/23	40	7-21	.333	1-4	.250	11-12	.917	7	8	15	5-1	6	3	2	3	26
*vs. Oklahoma St.	. 11/24	36	8-13	.615	2-2	1.000	3-4	.750	3	7	10	1-0	3	3	2	2	21
*vs. South Dakota	a 11/25	25	4-8	.500	1-2	.500	2-2	1.000	1	8	9	1-0	3	2	2	0	11
*Central Arkansas	11/30	29	3-8	.375	1-2	.500	0-2	.000	0	4	4	0-0	1	2	1	2	7
*Alabama State	12/3	24	4-11	.364	0-2	.000	6-6	1.000	1	4	5	1-0	1	0	0	2	14
*Troy	12/6	24	10-14	.714	3-4	.750	4-5	.800	0	6	6	2-0	2	1	2	3	27
*Texas	12/10	40	6-20	.300	0-4	.000	11-14	.786	4	9	13	2-0	1	4	1	4	23
*at LBSU	12/17	25	4-11	.364	0-4	.000	3-4	.750	3	8	11	0-0	4	1	0	2	11
*at Stanford	12/21	40	7-19	.368	1-5	.200	13-14	.929	0	3	3	3-0	5	1	2	7	28
*at Kentucky	12/31	34	2-11	.182	0-2	.000	7-8	.875	3	7	10	0-0	6	2	0	2	11
*Auburn	1/4	40	6-14	.429	0-3	.000	7-7	1.000	1	10	11	1-0	3	4	4	2	19
*Vanderbilt	1/7	38	5-16	.313	0-4	.000	5-6	.833	1	4	5	2-0	4	1	0	6	15
*at Texas A&M	1/11	42	6-18	.333	4-8	.500	2-2	1.000	1	6	7	4-0	0	2	1	1	18
*at South Carolina	a1/14	37	5-13	.385	0-2	.000	11-12	.917	1	4	5	3-0	2	6	0	0	21
*at Notre Dame	11/18	37	5-14	.357	1-4	.250	3-5	.600	2	4	6	2-0	1	7	0	3	14
*Miss. State	1/21	33	3-14	.214	0-3	.000	6-6	1.000	1	3	4	3-0	1	2	0	2	12
*Ole Miss	1/25	36	4-11	.364	0-2	.000	7-8	.875	1	9	10	2-0	4	4	0	1	15
*at LSU	1/28	22	4-10	.400	0-2	.000	1-2	.500	2	2	4	4-0	2	0	0	2	9
*Texas A&M	2/1	40	8-15	.533	1-5	.200	6-8	.750	1	5	6	1-0	4	2	0	0	23
*at Vanderbilt	2/4	38	7-14	.500	1-4	.250	15-17	.882	7	7	14	0-0	1	0	0	0	30
at Arkansas																	

at Arkansas
Georgia
Alabama
at Missouri
at Florida
South Carolina

* indicates game started

Season	GP-GS	MIN/MPG	FGs	FG Pct	3FGs	3FG Pct	FTs	FT Pct	O-R-Reb	RPG	PF-FO	Asst	TO	Blk	Stl	Pts	PPG
14-15	36-3	566/15.7	60-159	.377	8-36	.222	59-71	.831	55-72-127	3.5	45-0	38	32	12	24	187	5.2
15-16	27-26	676/25.0	75-219	.342	13-49	.265	60-81	.741	60-70-130	4.8	55-2	44	47	8	22	223	8.3
16-17	32-32	1092/34.1	161-381	.423	37-98	.378	141-161	.876	77-143-220	6.9	89-6	53	61	11	37	500	15.6
17-18	23-23	773/33.6	125-319	.392	20-81	.247	132-158	.835	48-141-189	8.2	39-1	63	48	18	47	402	17.5
Totals	118-84	3107/26.3	421-1078	.391	78-264	.295	392-471	.832	240-426-666	5.6	228-9	198	188	49	130	1312	11.1

21 MERCEDES RUSSELL

R-SR Center | 6-6 | Communication Studies Springfield, Ore. | Springfield H.S.



PLAYER HIGHS

SEASON HIGHS

Points:	33 // Vanderbilt, 1/7/18
Rebounds:	15 // Marquette, 11/23/17
Assists:	2 // Ole Miss, 1/25/18*
Steals:	4 // Vanderbilt, 2/4/18
Blocks:	4 // Auburn, 1/4/18*
Field Goals:	14 // Vanderbilt, 1/7/18
3-Pointers:	
Free Throws:	6 // Ala. St., 12/3/17
Minutes:	44 // Texas A&M, 1/11/18

*Indicates most recent high

CAREER HIGHS

Points:	33 // Vanderbilt, 1/7/18
Rebounds:	17 // Georgia, 2/5/17
Assists:	3 // Louisville, 3/20/17*
Steals:	4 // Vanderbilt, 2/4/18*
Blocks:	6 // Vanderbilt, 1/5/17*
Field Goals:	14 // Vanderbilt, 1/7/18
3-Pointers:	
Free Throws:	9 // J. Madison, 11/11/16
Minutes:	49 // Georgia, 2/5/17

Points:	33 // Vanderbilt, 1/7/18
Rebounds:	17 // Georgia, 2/5/17
Assists:	3 // Missouri, 2/9/17*
Steals:	4 // Vanderbilt, 2/4/18*
Blocks:	6 // Vanderbilt, 1/5/17
Field Goals:	14 // Vanderbilt, 1/7/18
3-Pointers:	
Free Throws:	7 // Vanderbilt, 1/5/17
Minutes:	49 // Georgia, 2/5/17

	2017-18	Career
Had a Double-Double	11	41
Scored 10+ Points	23	83
Scored 20+ Points	6	13
Led UT in Scoring	9	22
Led UT in Blocks	11	71
Led UT in Rebounding	9	44
Led UT in Steals	4	11
Had 3+ Blocks	4	25
Had 10+ Rebounds	11	46

- Recorded her 41st double-double with 20 points and 11 rebounds against Vanderbilt while snagging a career-high four steals.
- Joined Candace Parker and Chamique Holdsclaw as one of only three Lady Vols to ever record 40 or more double-doubles after posting 18 points and 13 rebounds against Texas A&M.
- Named a Lisa Leslie Award Finalist.
- Posted her ninth double-double of the season at LSU with 14 points and 10 rebounds.
- Scored 13 points on 6-of-11 shooting and added six rebounds against Ole Miss.
- Went 7-of-9 from the floor to lead Tennessee in scoring against Mississippi State with 16 points.
- Notched 12 points, seven rebounds and a steal against Notre Dame.
- Logged a double-double at South Carolina with 16 points, 12 rebounds and three blocked shots.
- Recorded her 37th career double-double with 21 points and 10 rebounds against Texas A&M.
- Scored a career-high 33 points against Vanderbilt while adding eight rebounds, two blocks and a steal.
- Played 37 minutes against Auburn, notching 10 points, six rebounds, two steals and four blocked shots.
- Tallied 16 points, seven rebounds and four blocked shots against Kentucky.
- Notched her third straight double-double against Stanford with 11 points, 10 rebounds and three blocked shots.
- Posted a double-double against LBSU with 14 points, 10 rebounds, two blocks and three steals.
- Recorded her 34th career double-double against Texas with 15 points and 12 rebounds.
- Played 21 minutes against Troy, scoring 13 points, pulling down 6 rebounds and blocking two shots.
- Led Tennessee in scoring for the second straight game, logging 22 points, six rebounds and three steals against Alabama State.
- Led Tennessee in scoring with 19 points and posted her third double-double of the year with 10 rebounds against Central Arkansas.
- Named College Sports Madness SEC Player of the Week (11/28) after averaging 17.3 ppg, 8.3 rpg and 61% FG in three games at the Cancun Challenge.
- Put up 10 points, grabbed two rebounds and blocked one shot in 24 minutes against South Dakota.
- Led the team in scoring with 25 points while adding eight rebounds, a steal and an assist against

2017-18 GAME-BY-GAME STATS

OPPONENT	DATE	MIN	FG-FGA	PCT	3FG-FGA	PCT	FT-FTA	PCT	OR	DR	TR	PF-FO	Α	TO	BLK	STL	PTS
*ETSU	11/12	22	8-10	.800	0-0	.000	4-4	1.000	5	5	10	1-0	1	2	1	0	20
*James Madison	11/15	26	7-8	.875	0-0	.000	0-2	.000	2	6	8	1-0	0	0	1	1	14
*Wichita State	11/20	36	8-12	.667	0-0	.000	1-5	.200	4	5	9	3-0	0	2	1	2	17
vs. Marquette	11/23	36	7-13	.538	0-0	.000	3-5	.600	6	9	15	4-0	0	1	2	2	17
*vs. Oklahoma St.	. 11/24	37	11-16	.688	0-0	.000	3-4	.750	0	8	8	4-0	2	3	1	1	25
*vs. South Dakota	11/25	24	4-7	.571	0-0	.000	2-2	1.000	1	1	2	1-0	0	2	1	0	10
*Central Arkansas	s 11/30	27	8-12	.667	0-0	.000	3-4	.750	3	7	10	1-0	1	0	2	0	19
*Alabama State	12/3	21	8-10	.800	0-0	.000	6-8	.750	2	4	6	2-0	2	0	0	3	22
*Troy	12/6	21	5-8	.625	0-0	.000	3-3	1.000	2	4	6	1-0	0	1	2	0	13
*Texas	12/10	31	7-13	.538	0-0	.000	1-3	.333	4	8	12	0-0	1	1	1	1	15
*at LBSU	12/17	28	5-9	.556	0-0	.000	4-6	.667	4	6	10	0-0	1	3	2	3	14
*at Stanford	12/21	35	3-10	.300	0-0	.000	5-8	.625	2	8	10	4-0	0	2	3	0	11
*at Kentucky	12/31	32	7-10	.700	0-0	.000	2-3	.667	1	6	7	1-0	1	1	4	2	16
*Auburn	1/4	37	3-7	.429	0-0	.000	4-6	.667	2	4	6	1-0	2	2	4	2	10
*Vanderbilt	1/7	38	14-20	.700	0-0	.000	5-6	.833	3	5	8	2-0	0	0	2	1	33
*at Texas A&M	1/11	44	9-16	.563	0-0	.000	3-3	1.000	2	8	10	2-0	2	0	2	0	21
*at South Carolina	a1/14	34	7-9	.778	0-0	.000	2-2	1.000	2	10	12	3-0	0	2	3	1	16
*at Notre Dame	1/18	36	5-7	.714	0-0	.000	2-4	.500	3	4	7	4-0	1	2	0	1	12
*Miss. State	1/21	40	7-9	.778	0-0	.000	2-4	.500	2	2	4	0-0	0	3	0	0	16
*Ole Miss	1/25	37	6-11	.545	0-0	.000	1-2	.500	1	5	6	3-0	2	3	1	0	13
*at LSU	1/28	38	5-10	.500	0-0	.000	4-6	.667	5	5	10	3-0	0	4	1	1	14
*Texas A&M	2/1	39	9-12	.750	0-0	.000	0-0	.000	4	9	13	1-0	1	1	0	1	18
*at Vanderbilt	2/4	37	10-16	.625	0-0	.000	0-1	.000	7	4	11	3-0	0	0	1	4	20
at Arkansas																	
Georgia																	
Alabama																	
at Missouri																	

CAREER STATS

Season	GP-GS	MIN/MPG	FGs	FG Pct	3FGs	3FG Pct	FTs	FT Pct	O-R-Reb	RPG	PF-FO	Asst	TO	Blk	Stl	Pts	PPG
13-14	35-5	647/18.5	93-156	.596	0-0	.000	36-70	.514	67-107-174	5.0	53-0	18	45	40	14	222	6.3
14-15	Redshirt																
15-16	36-31	1054/29.3	148-270	.548	0-0	.000	61-112	.545	104-195-299	8.3	75-1	28	61	66	16	357	9.9
16-17	32-32	1108/34.6	199-354	.562	0-0	.000	116-173	.671	77-232-309	9.7	75-1	38	64	45	23	514	16.1
17-18	23-23	756/32.9	163-255	.639	0-0	.000	60-91	.659	67-133-200	8.7	45-0	17	35	35	26	386	16.8
Totals	126-91	3565/28.3	603-1035	.583	0-0	.000	273-446	.612	315-667-982	7.8	248-2	101	205	186	79	1479	11.7

at Florida South Carolina * indicates game started

2 EVINA WESTBROOK

Name Pronounced: ee-VEE-na

FR Guard | 6-0 | Communications Studies Salem, Ore. | South Salem H.S.

- Dished out four assists at Vanderbilt while scoring two points and pulling down one rebound.
- Tallied six assists, four points, one blocked shot and a steal against Texas A&M.
- Scored 10 points and dished out seven assists at LSU.
- Added five points and three boards to go along with five assists in win over Ole Miss.
- Dished out six assists and logged eight points and four rebounds against Mississippi State.
- Played 38 minutes at Notre Dame, logging 12 points, four rebounds, four assists and three blocked shots.
- Racked up 14 points, five assists and two steals against South Carolina.
- Played 42 minutes against Texas A&M, logging nine points, seven assists, five rebounds and a steal.
- Dished out five assists, grabbed five boards and scored two points against Vanderbilt.
- Led UT in three-pointers against Auburn, going 4-of-5 from behind the arc and finishing the day with a career-high 18 points, six assists and two rebounds.
- Went 4-of-4 from the field (3-of-3 on 3FGs) for 11 points in the fourth quarter in the Auburn game.
- Went 7-of-11 from the field and 3-of-6 from behind the arc to lead UT in scoring against UK with 17 points.
- Named SEC Freshman of the Week (12/26)
- Tallied a career-high 17 points, four rebounds, an assist and a steal against Stanford.
- Had 14 points, seven assists and three rebounds in 30 minutes against LBSU.
- Scored 15 points and notched two assists and a steal against Texas.
- Recorded 12 assists against Troy, placing her at seventh in the record book for most assists made in a single game by a Lady Vol. That total also tied the UT freshman record.
- Played 24 minutes against Alabama State, logging 11 points, two steals and three assists.
- Added nine points, three assists and a steal to Tennessee's win over South Dakota.
- Scored three points and dished out a team-high six assists against OSU.
- Notched 10 points, four rebounds and three assists in 30 minutes of action against Marquette.
- · Had a team-high six assists against Wichita State while notching nine points, two steals and two blocks.
- Added two points, four assists and one rebound in 24 minutes of action against James Madison.
- · Racked up six points and five rebounds while dishing out six assists in her first collegiate start against ETSU.
- Tallied 17 points, six assists, two steals and six rebounds in her first game action as a Lady Vol during Tennessee's exhibition win over Carson-Newman.
- Sports Illustrated Preseason National Freshman of the Year (2017-18)

PLAYER HIGHS

EASON HIGHS

Points: 18 // Auburn, 1/4/18 5 // Texas A&M, 1/11/18* Rebounds: 12 // Troy, 12/6/17 Assists: Steals: 2 // Ole Miss, 1/25/18* 3 // Notre Dame, 1/18/18* Blocks: Field Goals: 7 // Kentucky, 12/31/17 3-Pointers: 4 // Auburn, 1/4/18 Free Throws: 5 // Stanford, 12/21/17 42 // Texas A&M, 1/11/18 *Indicates most recent high

CAREER HIGHS

Points:	18 // Auburn, 1/4/18
Rebounds:	5 // Texas A&M, 1/11/18*
Assists:	12 // Troy, 12/6/17
Steals:	2 // Ole Miss, 1/25/18*
Blocks:	3 // Notre Dame, 1/18/18*
Field Goals:	7 // Kentucky, 12/31/17
3-Pointers:	4 // Auburn, 1/4/18
Free Throws:	5 // Stanford, 12/21/17
Minutes:	42 // Texas A&M, 1/11/18

SEC HIGHS

Points:	18 // Auburn, 1/4/18
Rebounds:	5 // LSU, 1/28/18*
Assists:	7 // LSU, 1/28/18*
Steals:	2 // Ole Miss, 1/25/18*
Blocks:	3 // Kentucky, 12/31/17
Field Goals:	7 // Kentucky, 12/31/17
3-Pointers:	4 // Auburn, 1/4/18
Free Throws:	4 // Auburn, 1/4/18
Minutes:	42 // Texas A&M, 1/11/18

ODUCTION TRACKER

	2017-18	Career
Had a Double-Double		
Scored 10+ Points	10	10
Scored 20+ Points		
Led UT in Scoring	1	1
Led UT in Rebounding		
Led UT in Assists	16	16
Led UT in Steals	1	1
Had 3+ Assists	21	21
Had 3+ 3-pt	3	3

2017-18 GAME-BY-GAME STATS

OPPONENT	DATE	MIN F	FG-FGA	PCT :	3FG-FGA	PCT	FT-FTA	PCT	OR	DR	TR	PF-FO	Α	то	BLK	STL	PTS
*ETSU	11/12	27	2-6	.333	0-4	.000	2-5	.400	2	3	5	2-0	6	3	2	2	6
*James Madison	11/15	24	0-3	.000	0-0	.000	2-2	1.000	0	1	1	3-0	4	2	0	0	2
*Wichita State	11/20	39	3-6	.500	0-2	.000	3-6	.500	1	3	4	1-0	6	2	2	2	9
*vs. Marquette	11/23	30	4-10	.400	2-5	.400	0-0	.000	1	3	4	5-1	3	4	0	0	10
*vs. Oklahoma St.	11/24	22	1-5	.200	1-3	.333	0-0	.000	0	2	2	3-0	6	3	0	0	3
*vs. South Dakota	11/25	22	4-5	.800	1-1	1.000	0-1	.000	0	2	2	1-0	3	4	0	1	9
*Central Arkansas	11/30	26	2-2	1.000	1-1	1.000	2-2	1.000	1	1	2	2-0	4	4	1	1	7
*Alabama State	12/3	24	5-11	.455	1-4	.250	0-0	.000	0	2	2	1-0	3	1	0	2	11
*Troy	12/6	22	3-9	.333	2-4	.500	0-0	.000	0	3	3	2-0	12	3	0	1	8
*Texas	12/10	37	5-11	.455	2-5	.400	3-4	.750	0	2	2	4-0	2	7	2	1	15
*at LBSU	12/17	30	4-11	.364	3-7	.429	3-4	.750	0	3	3	3-0	7	5	0	2	14
*at Stanford	12/21	28	6-9	.667	0-0	.000	5-6	.833	0	4	4	3-0	1	2	0	1	17
*at Kentucky	12/31	35	7-11	.636	3-6	.500	0-1	.000	0	4	4	3-0	3	7	3	0	17
*Auburn	1/4	33	5-7	.714	4-5	.800	4-4	1.000	0	2	2	2-0	6	9	0	0	18
*Vanderbilt	1/7	19	1-10	.100	0-3	.000	0-0	.000	2	3	5	4-0	5	2	0	1	2
*at Texas A&M	1/11	42	4-12	.333	0-4	.000	1-2	.500	2	3	5	3-0	7	5	2	1	9
*at South Carolina	1/14	33	6-11	.545	2-2	1.000	0-4	.000	0	3	3	1-0	5	3	2	2	14
*at Notre Dame	1/18	38	5-12	.417	1-5	.200	1-2	.500	0	4	4	1-0	4	5	3	0	12
*Miss. State	1/21	31	3-7	.429	0-1	.000	2-4	.500	2	2	4	2-0	6	4	0	1	8
*Ole Miss	1/25	28	1-4	.250	0-1	.000	3-6	.500	0	3	3	2-0	5	1	1	2	5
*at LSU	1/28	31	4-12	.333	0-3	.000	2-2	1.000	2	0	2	5-1	7	1	0	1	10
*Texas A&M	2/1	31	1-10	.100	1-2	.500	1-4	.250	0	1	1	3-0	6	1	1	1	4
*at Vanderbilt	2/4	26	1-6	.167	0-1	.000	0-0	.000	0	1	1	4-0	4	5	0	1	2
at Arkansas																	

Georgia Alabama

at Missouri

at Florida

South Carolina

* indicates game started

Season	GP-GS	MIN/MPG	FGs	FG Pct	3FGs	3FG Pct	FTs	FT Pct	O-R-Reb	RPG	PF-FO	Asst	TO	Blk	Stl	Pts	PPG
17-18	23-23	678/29.5	77-190	.405	24-69	.348	34-59	.576	13-55-68	3.0	60-2	115	83	19	23	212	9.2

■ CAREER GAME-BY-GAME STATS

RENNIA DAVIS								
2017-18 Opp.	Pts.	Reb.	Asts.	Blk	Stl.			
*ETSU	6	8	3	1	3			
*JMU	17	8	0	0	3			
*Wichita State	15	10	1	0	2			
*vs. Marquette	14	10	1	0	0			
*vs. Oklahoma S	t. 12	10	0	0	0			
*vs. South Dakot	:a12	5	3	1	1			
*Central Arkansa:	s 9	5	3	0	1			
*Alabama State	18	9	5	2	0			
*Troy	16	10	4	0	0			
*Texas	9	7	0	0	2			
*LBSU	7	10	2	0	0			
*Stanford	9	6	1	0	1			
*Kentucky	9	11	0	0	1			
*Auburn	5	9	0	0	0			
*Vanderbilt	7	7	1	0	1			
*Texas A&M	12	2	2	0	1			
*South Carolina	11	5	2	0	1			
*Notre Dame	12	5	2	1	2			
*Mississippi St.	7	10	1	1	0			
*Ole Miss	18	8	2	1	2			
*LSU	11	5	2	1	1			
*Texas A&M	11	3	1	0	1			
*Vanderbilt	3	3	3	1	0			

KORTNEY DUNBAR

2014-15 Opp.	Pts.	Reb.	Asts.	Blk	Stl.
Penn	15	1	0	2	1
Oral Roberts	10	6	1	0	1
Winthrop	3	1	0	1	1
Tennessee St.	8	0	0	1	1
Saint Francis	6	5	0	1	0
at Lipscomb	3	1	0	1	0
Stanford	0	0	0	0	0
Missouri	0	2	1	0	0
at Vanderbilt	0	1	0	0	0
Texas A&M	0	1	0	0	0
at Arkansas	0	0	0	0	0
at Auburn	0	2	0	0	0
LSU	0	1	0	0	0
Georgia	3	0	0	0	0
at Florida	0	0	0	0	0
at Ole Miss	5	1	0	0	0
Kentucky	2	1	0	0	0
Vanderbilt	3	3	0	0	1
Georgia	3	1	0	0	0
Kentucky	0	0	0	0	0
Ole Miss	6	2	0	0	0

2015-16 Opp.	Pts.	Reb.	Asts.	Blk	Stl.
*Central Ark.	24	13	0	0	2
*Penn State	3	0	1	0	0
Syracuse	0	0	0	0	0
Chattanooga	0	2	0	0	0
UAlbany	3	0	0	0	0
at Wichita State	0	1	0	0	1
at Stanford	3	0	0	1	0
*at Oregon State	0	2	0	0	1
*Stetson	5	7	1	1	1
Missouri	3	2	0	1	1
Florida	0	0	0	0	0
Auburn	6	0	0	1	0
Arkansas	6	1	0	0	0
Notre Dame	3	0	0	0	0
Alabama	6	0	0	0	1
Texas A&M	9	2	0	0	0
South Carolina	0	0	0	0	0
Ole Miss	5	1	0	0	0
LSU	6	1	0	0	0
Alabama	0	0	0	0	1
Georgia	6	0	0	0	0
vs. Arkansas	0	3	0	0	0
vs. Texas A&M	0	1	0	0	0
vs. Green Bay	3	1	0	0	0
at Arizona St.	0	0	0	0	0
vs. Ohio State	0	0	0	0	0
vs. Syracuse	3	1	0	0	0

2016-17 Opp.	Pts.	Reb.	Asts.	Blk	Stl
at JMU	2	2	0	0	1
Navy	5	2	1	1	1
at ETSU	3	2	1	1	0
at Penn St.	5	3	1	0	0
at Va. Tech	0	0	0	1	0
Tenn. State	13	9	0	0	1
Baylor	4	3	1	0	0
App. State	6	5	2	0	1
Troy	2	5	0	0	0
UNCW	0	4	1	1	0
Kentucky	0	2	0	0	0
Vanderbilt	0	0	0	0	0
Notre Dame	0	1	0	0	0
Auburn	0	0	0	0	0
Vanderbilt	6	4	0	0	0
Georgia	0	1	0	0	0
Missouri	0	0	0	0	0
Texas A&M	0	0	0	0	0
Alabama	0	0	0	0	0
Arkansas	2	5	0	0	0
Florida	0	2	0	0	0
Dayton	0	0	0	0	0
Louisville	0	0	0	0	0
Texas A&M	0	0	0	0	0

2017-18 Opp.	Pts.	Reb.	Asts.	Blk	Stl.
ETSU	3	2	0	0	1
JMU	6	2	0	0	1
Wichita State	2	0	0	0	0
vs. Marquette	6	0	0	1	1
vs. Oklahoma St.	6	1	0	0	0
vs. South Dakota	3	4	0	0	1
Central Arkansas	2	2	0	1	0
Alabama State	3	4	3	0	0
Troy	17	8	4	0	0
LBSU	6	3	0	0	0
Stanford	9	4	0	0	0
Kentucky	0	2	1	0	0
Auburn	0	0	1	0	1
Vanderbilt	0	0	0	0	1
Texas A&M	3	0	0	0	0
South Carolina	6	0	0	0	0
Notre Dame	0	0	0	0	0
Ole Miss	6	2	0	0	0
Vanderbilt	2	1	1	0	0

CHERIDENE GREEN

	•				
2017-18 Opp.	Pts.	Reb.	Asts.	Blk	Stl.
ETSU	7	7	1	3	1
JMU	10	4	0	0	1
Wichita State	0	0	0	0	0
vs. Marquette	4	2	0	0	0
vs. Oklahoma St.	2	1	0	0	0
vs. South Dakota	4	5	0	0	2
Central Arkansas	8	7	1	2	5
Alabama State	2	10	0	1	1
Troy	16	13	3	1	2
Texas	8	5	0	0	0
LBSU	8	7	0	0	1
Kentucky	0	4	1	0	0
Auburn	4	5	2	0	4
Vanderbilt	17	5	2	0	2
Texas A&M	12	5	1	0	0
South Carolina	1	1	0	0	1
Notre Dame	0	3	0	0	0
Mississippi St.	0	1	0	0	0
Ole Miss	2	3	0	1	0
LSU	2	1	0	0	0
Texas A&M	0	0	0	1	0
Vanderbilt	0	1	1	1	0

KAMERA HARRIS

	~!!!!!	_			
2016-17 Opp.	Pts.	Reb.	Asts.	Blk	Stl.
Navy	0	0	0	1	0
at ETSU	1	2	0	0	0
Tenn. State	4	3	0	0	0
App. State	3	1	0	0	0

Troy	0	1	0	0	0
UNCW	0	0	0	0	0
Vanderbilt	0	2	0	0	0
Stanford	4	2	0	0	0

2017-18 Opp.	Pts.	Reb.	Asts.	Blk	Stl.
ETSU	2	2	0	1	0
JMU	0	1	0	0	0
vs. South Dakota	0	2	0	0	0
Central Arkansas	Ω	2	Ω	Ω	Ω

ANASTASIA HAYES

2017-18 Opp.	Pts.	Reb.	Asts.	Blk	Stl.
ETSU	17	5	3	0	2
JMU	7	1	8	0	1
Wichita State	12	2	4	0	1
vs. Marquette	16	3	2	0	0
vs. Oklahoma St.	10	1	5	0	2
vs. South Dakota	12	4	3	0	1
Central Arkansas	14	3	4	0	4
Alabama State	13	1	1	0	3
Troy	12	7	9	0	1
Texas	8	1	4	1	1
LBSU	15	6	4	0	1
Stanford	12	4	1	0	0
Kentucky	4	4	0	0	0
Auburn	9	5	3	1	1
Vanderbilt	3	1	7	0	2
Texas A&M	1	0	4	0	0
South Carolina	11	3	4	0	0
Notre Dame	2	0	3	0	0
Mississippi St.	7	1	0	0	1
Ole Miss	16	2	2	0	1
LSU	0	0	1	0	0
Texas A&M	16	3	1	0	5
Vanderbilt	10	6	4	0	0

MEME JACKSON

2015-16 Opp.	Pts.	Reb.	Asts.	Blk	Stl
Syracuse	0	0	0	0	1
Chattanooga	4	2	0	0	1
UAlbany	0	1	1	0	0
Texas	2	1	0	0	0
ETSU	2	1	1	0	1
Virginia Tech	0	0	2	0	0
at Wichita State	2	1	0	0	1
at Stanford	2	0	0	0	0
at Oregon State	0	3	0	0	0
Stetson	2	1	0	0	0
Missouri	0	0	0	0	0
Auburn	0	0	0	0	0
Mississippi St.	2	0	0	0	0
Alabama	0	0	0	0	0
Ole Miss	4	1	1	0	1
Alabama	0	0	0	0	0
Georgia	0	2	2	0	0
vs. Arkansas	0	0	0	0	0
vs. Green Bay	0	0	0	0	0
at Arizona St.	0	0	0	0	0
vs. Syracuse	2	0	1	0	0

2016-17 Opp.	Pts.	Reb.	Asts.	Blk	Stl.
at JMU	8	0	2	0	2
Navy	5	2	0	0	0
at ETSU	7	0	1	0	0
at Penn St.	3	3	3	0	0
at Va. Tech	5	2	1	1	1
*Tenn. State	5	2	2	1	2
*Baylor	4	2	1	0	0
*at Texas	8	5	0	0	0
*App. State	3	0	3	0	1
*Stanford	3	2	0	0	1
*Troy	18	7	5	0	1
*UNCW	20	2	1	0	0
*Kentucky	5	3	4	0	0
*Vanderbilt	10	3	3	0	1
*Miss. State	0	6	1	1	0
*Ole Miss	2	1	0	0	0

*Notre Dame 6 0 3 0 1 Kentucky 10 4 0 2 1

*Auburn	0	0	1	0	0
*Vanderbilt	5	2	3	0	3
*Florida	2	2	2	0	0
*South Carolina	2	1	0	0	0
*LSU	3	0	4	0	0
*Georgia	1	3	1	0	0
Missouri	5	0	0	0	1
Texas A&M	6	1	2	0	0
Alabama	0	1	1	0	0
*Arkansas	0	1	3	0	0
Florida	2	0	0	0	0
Miss. State	4	2	2	0	1
Alabama	2	1	0	0	0
Dayton	2	1	0	2	1
Louisville	3	2	0	0	0

2017-18 Opp.	Pts.	Reb.	Asts.	Blk	Stl.
*ETSU	9	1	0	0	1
*JMU	8	3	3	0	0
*Wichita State	4	5	1	0	4
*vs. Marquette	8	4	4	0	1
*vs. Oklahoma S	t. 0	1	0	0	0
*vs. South Dakot	a 6	5	2	0	0
*Central Arkansas	s 11	4	1	0	4
*Alabama State	19	4	3	0	3
*Troy	16	10	3	0	0
*Texas	4	6	2	1	1
*LBSU	15	7	4	0	0
*Stanford	2	0	1	0	2
*Kentucky	6	6	7	0	0
*Auburn	5	3	1	0	1
*Vanderbilt	9	8	5	1	0
*Texas A&M	0	4	4	0	0
*South Carolina	6	6	3	0	0
*Notre Dame	18	3	2	0	1
*Mississippi St.	2	6	0	2	0
*Ole Miss	0	1	0	0	0
*LSU	13	6	1	0	1
*Texas A&M	10	4	3	0	0
*Vanderbilt	7	3	2	1	1

KASIYAHNA KUSHKITUAH

2017-18 Opp.	Pts.	Reb.	Asts.	Blk	Stl.
ETSU	4	4	0	3	0
JMU	0	2	1	0	1
vs. South Dakota	2	3	0	1	0
Troy	6	5	1	2	0
LBSU	0	0	0	0	0
Kentucky	0	0	0	0	0
Ole Miss	0	1	1	0	0
LSU	0	1	0	0	0

JAIME NARED

JAIME NAKE	ע				
2014-15 Opp.	Pts.	Reb.	Asts.	Blk	Stl.
Penn	10	5	4	1	0
*Oral Roberts	9	6	4	0	1
*Winthrop	10	2	1	0	2
Tennessee St.	11	6	2	1	3
at Chattanooga	3	1	0	0	0
at Texas	0	2	0	2	1
Saint Francis	20	6	1	0	4
at Lipscomb	2	2	1	1	1
at Rutgers	2	6	2	0	0
Wichita State	2	1	0	0	1
Stanford	3	3	0	0	1
Oregon State	0	0	0	0	0
Missouri	5	4	0	0	0
at Vanderbilt	0	1	1	0	1
Texas A&M	2	2	1	0	0
at Arkansas	0	0	0	0	1
at Auburn	0	2	0	0	0
at Notre Dame	0	0	0	0	0
LSU	4	3	1	0	1
Georgia	7	1	0	2	1
at Kentucky	4	2	1	0	3
Mississippi St.	6	0	0	0	0
at Florida	10	7	0	0	0
at Ole Miss	0	5	2	1	0

CAREER GAME-BY-GAME STATS

CAREER GAM	F-R	Y-G	AME	SIA	AIS.	
*Alabama	4	3	5	0	0	
at S. Carolina	2	5	1	1	0	
at Georgia	0	4	1	0	0	
Vanderbilt	13	5	2	0	1	
Georgia	10	6	4	0	0	
Kentucky	9	7	0	0	0	
S. Carolina	6	3	1	0	1	
Boise St.	6	10	1	0	0	
Pitt	3	3	2	0	0	
Gonzaga	12	6	0	1	0	
Maryland	2	4	0	0	0	
2015-16 Opp.	Pts.	Reb.	Asts	. Blk	Stl.	
*at Stanford	12	3	0	0	2	
*at Oregon State		6	2	0	0	
Stetson	12	2	3	0	2	
*Missouri	13	3	0	0	3	
*Florida	10	6	2	0	1	
*Auburn	4	5	2	1	0	
*Arkansas	4	6	1	0	0	
*Notre Dame	11	3	0	0	0	
*Vanderbilt	7	4	0	0	2	
*Kentucky	5	6	1	0	0	
*Mississippi St.	0	2	0	0	0	
*Alabama	17	10	3	1	2	
*Arkansas	7	8	4	0	0	
*Texas A&M	9	5	0	0	0	
*Vanderbilt	18	5	4	0	1	
*South Carolina	2	1	0	0	0	
*Ole Miss	10	8	0	0	1	
*LSU	2	1	0	0	1	
*Alabama	13	7	1	3	1	
*Georgia	2	4	3	0	3	
*vs. Arkansas	11	3	3	1	1	
*vs. Texas A&M	4	3	2	1	0	
*vs. Miss. St.	12	2	0	0	1	
*vs. Green Bay	4	1	0	0	0	
*at Arizona St.	11	6	2	0	0	
*vs. Ohio State	9	11	5	0	1	
		_				
*vs. Syracuse	14	9	6	1	0	
-						
2016-17 Opp.	Pts.	Reb.	Asts	. Blk	Stl.	
2016-17 Opp. *at JMU	Pts. 19					
2016-17 Opp.	Pts.	Reb.	Asts O	. Blk	Stl.	
2016-17 Opp. *at JMU *Navy	Pts. 19 6	Reb. 8 7	Asts 0 4	0 0	Stl. 0 1	
2016-17 Opp. *at JMU *Navy *at ETSU	Pts. 19 6 4	Reb. 8 7 4	0 4 2	0 0 0	Stl. 0 1 1	
2016-17 Opp. *at JMU *Navy *at ETSU *at Penn St.	Pts. 19 6 4 18	8 7 4 11	0 4 2 2	0 0 0 0	Stl. 0 1 1 1	
2016-17 Opp. *at JMU *Navy *at ETSU *at Penn St. *at Va. Tech *Tenn. State	Pts. 19 6 4 18 11 16	8 7 4 11 10	0 4 2 2 0 2	0 0 0 0 0 1	Stl. 0 1 1 1 2	
2016-17 Opp. *at JMU *Navy *at ETSU *at Penn St. *at Va. Tech *Tenn. State *Baylor	Pts. 19 6 4 18 11	8 7 4 11 10 10	0 4 2 2 0	0 0 0 0 0	0 1 1 1 2 3	
2016-17 Opp. *at JMU *Navy *at ETSU *at Penn St. *at Va. Tech *Tenn. State	Pts. 19 6 4 18 11 16 19	8 7 4 11 10 10 11	Asts 0 4 2 2 0 2 2	0 0 0 0 0 1 0 2	Stl. 0 1 1 1 2 3 1	
2016-17 Opp. *at JMU *Navy *at ETSU *at Penn St. *at Va. Tech *Tenn. State *Baylor *at Texas	Pts. 19 6 4 18 11 16 19 22	8 7 4 11 10 10 11 5	Asts 0 4 2 2 0 2 0 2 0	0 0 0 0 1 0 2 2	Stl. 0 1 1 2 3 1 2	
2016-17 Opp. *at JMU *Navy *at ETSU *at Penn St. *at Va. Tech *Tenn. State *Baylor *at Texas *App. State	Pts. 19 6 4 18 11 16 19 22 15	8 7 4 11 10 10 11 5 10	Asts 0 4 2 2 0 2 0 2 0 3	0 0 0 0 1 0 2 2	Stl. 0 1 1 2 3 1 2 0	
2016-17 Opp. *at JMU *Navy *at ETSU *at Penn St. *at Va. Tech *Tenn. State *Baylor *at Texas *App. State *Stanford	Pts. 19 6 4 18 11 16 19 22 15 10	8 7 4 11 10 10 11 5 10 6	Asts 0 4 2 2 0 2 0 3 0	. Blk 0 0 0 0 1 0 2 2 0 0	Stl. 0 1 1 1 2 3 1 2 0 0 0	
2016-17 Opp. *at JMU *Navy *at ETSU *at Penn St. *at Va. Tech *Tenn. State *Baylor *at Texas *App. State *Stanford *Troy	Pts. 19 6 4 18 11 16 19 22 15 10 21	8 7 4 11 10 10 11 5 10 6 14	Asts 0 4 2 2 0 2 0 3 0 4	0 0 0 0 1 0 2 2 0 0	Stl. 0 1 1 1 2 3 1 2 0 0 1 1	
2016-17 Opp. *at JMU *Navy *at ETSU *at Penn St. *at Va. Tech *Tenn. State *Baylor *at Texas *App. State *Stanford *Troy *UNCW	19 6 4 18 11 16 19 22 15 10 21	8 7 4 11 10 10 11 5 10 6 14 2	Asts 0 4 2 2 0 2 2 0 3 0 4 4	0 0 0 0 1 0 2 2 0 0 0	Stl. 0 1 1 2 3 1 2 0 0 1 2	
2016-17 Opp. *at JMU *Navy *at ETSU *at Penn St. *at Va. Tech *Tenn. State *Baylor *at Texas *App. State *Stanford *Troy *UNCW *Kentucky	19 6 4 18 11 16 19 22 15 10 21 18	8 7 4 11 10 10 11 5 10 6 14 2 5	Asts 0 4 2 2 0 2 2 0 3 0 4 4 2	. Blk 0 0 0 0 1 0 2 2 0 0 1 0 0 1 0 0	Stl. 0 1 1 2 3 1 2 0 0 1 2 1	
2016-17 Opp. *at JMU *Navy *at ETSU *at Penn St. *at Va. Tech *Tenn. State *Baylor *at Texas *App. State *Stanford *Troy *UNCW *Kentucky *Vanderbilt	Pts. 19 6 4 18 11 16 19 22 15 10 21 18 12	Reb. 8 7 4 11 10 10 11 5 10 6 14 2 5 6	Asts 0 4 2 2 0 2 2 0 3 0 4 4 4 2 2 2	. Blk 0 0 0 1 0 2 2 0 0 1 0 1 1 1 1	Stl. 0 1 1 2 3 1 2 0 0 1 2 1 2 1 2	
2016-17 Opp. *at JMU *Navy *at ETSU *at Penn St. *at Va. Tech *Tenn. State *Baylor *at Texas *App. State *Stanford *Troy *UNCW *Kentucky *Vanderbilt *Miss. State	Pts. 19 6 4 18 11 16 19 22 15 10 21 18 12 12	Reb. 8 7 4 11 10 10 11 5 10 6 14 2 5 6 7	Asts 0 4 2 2 0 2 2 0 3 0 4 4 4 2 2 1 1	. Blk 0 0 0 1 0 2 2 0 0 1 0 1 2 2 2 0 2 0 2 0	Stl. 0 1 1 2 3 1 2 0 0 1 2 1 2 1	
2016-17 Opp. *at JMU *Navy *at ETSU *at Penn St. *at Va. Tech *Tenn. State *Baylor *at Texas *App. State *Stanford *Troy *UNCW *Kentucky *Vanderbilt *Miss. State *Ole Miss	Pts. 19 6 4 18 11 16 19 22 15 10 21 18 12 12 23	Reb. 8 7 4 11 10 10 11 5 10 6 14 2 5 6 7 7	Asts 0 4 2 2 0 2 2 0 3 0 4 4 4 2 2 1 2	. Blk 0 0 0 0 1 0 2 2 0 0 1 0 1 0 1 0 0 0 0 0	Stl. 0 1 1 2 3 1 2 0 0 1 2 1 2 1 0	
2016-17 Opp. *at JMU *Navy *at ETSU *at Penn St. *at Va. Tech *Tenn. State *Baylor *at Texas *App. State *Stanford *Troy *UNCW *Kentucky *Vanderbilt *Miss. State *Ole Miss *Notre Dame	Pts. 19 6 4 18 11 16 19 22 15 10 21 18 12 12 23 12	Reb. 8 7 4 11 10 10 10 11 5 10 6 14 2 5 6 7 7 5	Asts 0 4 2 0 2 0 2 2 0 3 0 4 4 2 2 1 2 2 2	. Blk 0 0 0 0 1 0 2 2 0 0 1 0 1 2 0 0 0 0 0 0	Stl. 0 1 1 2 3 1 2 0 0 1 2 1 2 1 0 1 1	
2016-17 Opp. *at JMU *Navy *at ETSU *at Penn St. *at Va. Tech *Tenn. State *Baylor *at Texas *App. State *Stanford *Troy *UNCW *Kentucky *Vanderbilt *Miss. State *Ole Miss *Notre Dame *Auburn	Pts. 19 6 4 18 11 16 19 22 15 10 21 18 12 12 23 12 12	Reb. 8 7 4 11 10 10 11 5 10 6 14 2 5 6 7 7 5 2	Asts 0 4 2 0 2 0 2 2 0 3 0 4 4 2 1 2 2 3	. Blk 0 0 0 0 1 0 2 2 0 0 1 0 1 2 0 0 0 0 0 0	Stl. 0 1 1 2 3 1 2 0 0 1 2 1 2 1 0 1 2 2 1 2 1 2 2 2 1 2 2 2 1 2 2 2 1 2 2 2 1 2 2 2 1 2	
2016-17 Opp. *at JMU *Navy *at ETSU *at Penn St. *at Va. Tech *Tenn. State *Baylor *at Texas *App. State *Stanford *Troy *UNCW *Kentucky *Vanderbilt *Miss. State *Ole Miss *Notre Dame *Auburn *Vanderbilt	Pts. 19 6 4 18 11 16 19 22 15 10 21 18 12 12 12 12 17	Reb. 8 7 4 11 10 10 11 5 10 6 14 2 5 6 7 7 5 2 2	Asts 0 4 2 0 2 0 2 2 0 3 0 4 4 2 2 1 2 2 3 3	- Blk 0 0 0 0 1 0 2 2 0 0 1 0 1 2 0 0 0 0 0 0	Stl. 0 1 1 2 3 1 2 0 0 1 2 1 2 1 0 0 1 2 2 2	
2016-17 Opp. *at JMU *Navy *at ETSU *at Penn St. *at Va. Tech *Tenn. State *Baylor *at Texas *App. State *Stanford *Troy *UNCW *Kentucky *Vanderbilt *Miss. State *Ole Miss *Notre Dame *Auburn *Vanderbilt *Florida	Pts. 19 6 4 18 11 16 19 22 15 10 21 18 12 12 23 12 12 17 16	Reb. 8 7 4 11 10 10 11 5 10 6 14 2 5 6 7 7 5 2 2 7	Asts 0 4 2 0 2 0 3 0 4 4 2 2 1 2 2 3 3 1	- Blk 0 0 0 0 1 0 2 2 0 0 1 0 1 2 0 0 0 0 0 0	Stl. 0 1 1 2 3 1 2 0 0 1 2 1 0 1 2 2 1 1 2 1 1	
2016-17 Opp. *at JMU *Navy *at ETSU *at Penn St. *at Va. Tech *Tenn. State *Baylor *at Texas *App. State *Stanford *Troy *UNCW *Kentucky *Vanderbilt *Miss. State *Ole Miss *Notre Dame *Auburn *Vanderbilt *Florida *South Carolina *LSU *Georgia	Pts. 19 6 4 18 11 16 19 22 15 10 21 18 12 12 12 12 17 16 27	Reb. 8 7 4 11 10 10 11 5 10 6 14 2 5 6 7 7 5 2 2 7 5 10 2	Asts 0 4 2 0 2 0 3 0 4 4 2 2 1 2 2 3 3 1 3	. Blk 0 0 0 1 0 2 2 0 0 1 1 0 1 2 0 0 0 0 0 0	Stl. 0 1 1 2 3 1 2 0 0 1 2 1 0 1 2 2 1 3 0 0 0	
2016-17 Opp. *at JMU *Navy *at ETSU *at Penn St. *at Va. Tech *Tenn. State *Baylor *at Texas *App. State *Stanford *Troy *UNCW *Kentucky *Vanderbilt *Miss. State *Ole Miss *Notre Dame *Auburn *Vanderbilt *Florida *South Carolina *LSU *Georgia *Missouri	Pts. 19 6 4 18 11 16 19 22 15 10 21 18 12 12 12 12 17 16 27 26 5 18	Reb. 8 7 4 11 10 10 11 5 10 6 14 2 5 6 7 7 5 2 2 7 5 10 2 5	Asts 0 4 2 2 0 2 2 0 3 0 4 4 2 2 1 2 2 3 3 1 3 0 1 0	. Blk 0 0 0 0 1 0 2 2 0 0 1 1 2 0 0 0 0 0 0 0	Stl. 0 1 1 2 3 1 2 0 0 1 2 1 2 1 0 1 2 2 1 0 0 0 0 0	
2016-17 Opp. *at JMU *Navy *at ETSU *at Penn St. *at Va. Tech *Tenn. State *Baylor *at Texas *App. State *Stanford *Troy *UNCW *Kentucky *Vanderbilt *Miss. State *Ole Miss *Notre Dame *Auburn *Vanderbilt *Florida *South Carolina *LSU *Georgia *Missouri *Texas A&M	Pts. 19 6 4 18 11 16 19 22 15 10 21 18 12 12 12 12 17 16 27 26 5 18 9	Reb. 8 7 4 11 10 10 11 5 10 6 14 2 5 6 7 7 5 2 2 7 5 10 2 5 7	Asts 0 4 2 2 0 2 2 0 3 0 4 4 2 2 1 2 2 3 3 1 3 0 1 0 2	. Bik 0 0 0 0 1 0 2 2 0 0 1 0 1 2 0 0 0 0 1 0 1	Stl. 0 1 1 2 3 1 2 0 0 1 1 2 1 3 0 0 0 0 1	
2016-17 Opp. *at JMU *Navy *at ETSU *at Penn St. *at Va. Tech *Tenn. State *Baylor *at Texas *App. State *Stanford *Troy *UNCW *Kentucky *Vanderbilt *Miss. State *Ole Miss *Notre Dame *Auburn *Vanderbilt *Florida *South Carolina *LSU *Georgia *Missouri *Texas A&M *Alabama	Pts. 19 6 4 18 11 16 19 22 15 10 21 21 18 12 23 12 17 16 27 26 5 18 9 4	Reb. 8 7 4 11 10 10 11 5 10 6 14 2 5 6 7 7 5 2 2 7 5 10 2 5 7 3	Asts 0 4 2 2 0 2 2 0 3 0 4 4 2 2 1 2 2 3 3 1 3 0 1 0 2 0	. Bik 0 0 0 0 1 0 2 2 0 0 1 1 0 1 2 0 0 0 0 1 0 1	Stl. 0 1 1 2 3 1 2 0 0 1 1 2 1 3 0 0 0 0 1 1 1	
2016-17 Opp. *at JMU *Navy *at ETSU *at Penn St. *at Va. Tech *Tenn. State *Baylor *at Texas *App. State *Stanford *Troy *UNCW *Kentucky *Vanderbilt *Miss. State *Ole Miss *Notre Dame *Auburn *Vanderbilt *Florida *South Carolina *LSU *Georgia *Missouri *Texas A&M *Alabama *Arkansas	Pts. 19 6 4 18 11 16 19 22 15 10 21 18 12 12 12 12 12 17 16 27 26 5 18 9 4 19	Reb. 8 7 4 11 10 10 11 5 10 6 14 2 5 6 7 7 5 2 2 7 5 10 2 5 7 3 9	Asts 0 4 2 2 0 2 2 0 3 0 4 4 2 2 1 2 2 3 3 1 3 0 1 0 2 0 0 0	. Blk 0 0 0 1 0 2 2 0 0 1 0 1 2 0 0 0 1 0 1 2 0 0 0 1 0 0 0 0	Stl. 0 1 1 2 3 1 2 0 0 1 2 1 0 1 2 1 3 0 0 1 1 2 1 3 0 0 1 1 2 2 1 3 0 0 0 1 1 2 2 1 3 0 0 0 1 1 2 1 3 0 0 0 1 1 2 1 3 0 0 0 1 1 2 1 2 1 3 0 0 0 1 1 2 1 2 1 3 0 0 0 1 1 2 2 1 3 0 0 0 1 1 2 2 1 1 3 0 0 0 1 1 2 2 1 1 3 0 0 0 1 1 2 2 1 1 3 0 0 0 1 1 2 2 1 1 3 0 0 0 1 1 2 2 1 1 3 0 0 0 1 1 2 2 1 1 3 0 0 0 1 1 2 2 1 1 3 0 0 0 1 1 1 2 2 1 1 3 0 0 0 1 1 1 2 2 1 1 3 0 0 0 1 1 1 2 2 1 1 3 0 0 0 0 1 1 1 2 2 1 1 3 0 0 0 0 1 1 1 2 2 1 1 3 0 0 0 0 1 1 1 2 2 1 1 3 0 0 0 0 1 1 1 2 2 1 1 3 0 0 0 0 1 1 1 2 2 1 1 3 0 0 0 0 1 1 1 2 2 1 1 3 0 0 0 0 1 1 1 2 2 1 1 3 0 0 0 0 1 1 1 2 2 1 1 2 1 2 1 2 1 2 1 2	
2016-17 Opp. *at JMU *Navy *at ETSU *at Penn St. *at Va. Tech *Tenn. State *Baylor *at Texas *App. State *Stanford *Troy *UNCW *Kentucky *Vanderbilt *Miss. State *Ole Miss *Notre Dame *Auburn *Vanderbilt *Florida *South Carolina *LSU *Georgia *Missouri *Texas A&M *Alabama *Arkansas *Florida	Pts. 19 6 4 18 11 16 19 22 15 10 21 18 12 12 12 17 16 27 26 5 18 9 4 19 11	Reb. 8 7 4 11 10 10 11 5 10 6 14 2 5 6 7 7 5 2 2 7 5 10 2 5 7 3 9 6	Asts 0 4 2 2 0 2 2 0 3 0 4 4 2 2 1 2 2 3 3 1 3 0 1 0 2 0 0 2 2	. Blk 0 0 0 0 1 0 2 2 0 0 1 0 1 0 1 2 0 0 0 1 0 0 0 0	Stl. 0 1 1 2 3 1 2 0 0 1 2 1 2 1 0 1 2 1 3 0 0 1 1 2 2 1 3 0 0 1 1 2 4	
2016-17 Opp. *at JMU *Navy *at ETSU *at Penn St. *at Va. Tech *Tenn. State *Baylor *at Texas *App. State *Stanford *Troy *UNCW *Kentucky *Vanderbilt *Miss. State *Ole Miss *Notre Dame *Auburn *Vanderbilt *Florida *South Carolina *LSU *Georgia *Missouri *Texas A&M *Alabama *Arkansas *Florida *Miss. State	Pts. 19 6 4 18 11 16 19 22 15 10 21 18 12 12 12 17 16 27 26 5 18 9 4 19 11 30	Reb. 8 7 4 11 10 10 11 5 10 6 14 2 5 6 7 7 5 2 2 7 5 10 2 5 7 3 9 6 9	Asts 0 4 2 2 0 2 2 0 3 0 4 4 2 2 1 2 2 3 3 1 3 0 1 0 2 0 0 2 3	- Blk 0 0 0 0 0 1 0 0 0 0 0 0 0 0 0 0 0 0 0	Stl. 0 1 1 2 3 1 2 0 0 1 2 1 3 0 0 0 1 1 2 2 4 1 1	
2016-17 Opp. *at JMU *Navy *at ETSU *at Penn St. *at Va. Tech *Tenn. State *Baylor *at Texas *App. State *Stanford *Troy *UNCW *Kentucky *Vanderbilt *Miss. State *Ole Miss *Notre Dame *Auburn *Vanderbilt *Florida *South Carolina *LSU *Georgia *Missouri *Texas A&M *Alabama *Arkansas *Florida *Miss. State *Alabama	Pts. 19 6 4 18 11 16 19 22 15 10 21 18 12 12 12 17 16 27 26 5 18 9 4 19 11 30 11	Reb. 8 7 4 11 10 10 11 5 10 6 14 2 5 6 7 7 5 2 2 7 5 10 2 5 7 3 9 6 9 7	Asts 0 4 2 2 0 2 2 0 3 0 4 4 2 2 1 2 2 3 3 1 3 0 1 0 2 0 0 2 3 3 3 1	- Bik 0 0 0 0 1 0 2 2 0 0 1 1 0 1 2 0 0 0 0 1 1 0 0 0 0	Stl. 0 1 1 2 3 1 2 0 0 1 1 2 2 1 3 0 0 0 1 1 2 2 4 1 0 0	
2016-17 Opp. *at JMU *Navy *at ETSU *at Penn St. *at Va. Tech *Tenn. State *Baylor *at Texas *App. State *Stanford *Troy *UNCW *Kentucky *Vanderbilt *Miss. State *Ole Miss *Notre Dame *Auburn *Vanderbilt *Florida *South Carolina *LSU *Georgia *Missouri *Texas A&M *Alabama *Arkansas *Florida *Miss. State *Alabama *Dayton	Pts. 19 6 4 18 11 16 19 22 15 10 21 21 18 12 23 12 17 16 27 26 5 18 9 4 19 11 30 11 8	Reb. 8 7 4 11 10 10 11 5 10 6 14 2 5 6 7 7 5 2 2 7 5 10 2 5 7 3 9 6 9 7 7	Asts 0 4 2 2 0 2 2 0 3 0 4 4 2 2 1 2 2 3 3 1 3 0 1 0 2 0 0 2 3 3 0 1 0 0 2 3 3 0 0	-Blk 0 0 0 0 1 0 2 2 0 0 1 0 1 2 0 0 0 1 0 0 0 0	Stl. 0 1 1 1 2 3 1 2 0 0 1 2 1 2 1 3 0 0 0 1 1 2 2 1 3 0 0 0 1 1 2 2 4 1 0 0 0 0 1 1 1 2 2 4 1 0 0 0 0 1 1 1 2 2 1 1 1 1 1 1 1 1 1 1	
2016-17 Opp. *at JMU *Navy *at ETSU *at Penn St. *at Va. Tech *Tenn. State *Baylor *at Texas *App. State *Stanford *Troy *UNCW *Kentucky *Vanderbilt *Miss. State *Ole Miss *Notre Dame *Auburn *Vanderbilt *Florida *South Carolina *LSU *Georgia *Missouri *Texas A&M *Alabama *Arkansas *Florida *Miss. State *Alabama	Pts. 19 6 4 18 11 16 19 22 15 10 21 18 12 12 12 17 16 27 26 5 18 9 4 19 11 30 11	Reb. 8 7 4 11 10 10 11 5 10 6 14 2 5 6 7 7 5 2 2 7 5 10 2 5 7 3 9 6 9 7	Asts 0 4 2 2 0 2 2 0 3 0 4 4 2 2 1 2 2 3 3 1 3 0 1 0 2 0 0 2 3 3 3 1	- Bik 0 0 0 0 1 0 2 2 0 0 1 1 0 1 2 0 0 0 0 1 1 0 0 0 0	Stl. 0 1 1 2 3 1 2 0 0 1 1 2 2 1 3 0 0 0 1 1 2 2 4 1 0 0	
2016-17 Opp. *at JMU *Navy *at ETSU *at Penn St. *at Va. Tech *Tenn. State *Baylor *at Texas *App. State *Stanford *Troy *UNCW *Kentucky *Vanderbilt *Miss. State *Ole Miss *Notre Dame *Auburn *Vanderbilt *Florida *South Carolina *LSU *Georgia *Missouri *Texas A&M *Alabama *Arkansas *Florida *Miss. State *Alabama *Dayton *Louisville	Pts. 19 6 4 18 11 16 19 22 15 10 21 12 12 12 12 12 17 16 5 18 9 4 19 11 30 11 8 28	Reb. 8 7 4 11 10 10 11 5 10 6 14 2 5 6 7 7 5 2 2 7 5 10 2 5 7 3 9 6 9 7 7 11	Asts 0 4 2 2 0 3 0 4 4 2 2 1 2 2 3 3 1 3 0 1 0 2 0 0 2 3 3 0 0 0	- Blk	Stl. 0 1 1 2 3 1 2 0 0 0 1 2 1 2 2 1 3 0 0 0 1 1 2 2 4 1 0 0 0 1 1 1 2 2 4 1 1 0 0 0 1	
2016-17 Opp. *at JMU *Navy *at ETSU *at Penn St. *at Va. Tech *Tenn. State *Baylor *at Texas *App. State *Stanford *Troy *UNCW *Kentucky *Vanderbilt *Miss. State *Ole Miss *Notre Dame *Auburn *Vanderbilt *Florida *South Carolina *LSU *Georgia *Missouri *Texas A&M *Alabama *Arkansas *Florida *Miss. State *Alabama *Dayton *Louisville *Douts App.	Pts. 19 6 4 18 11 16 19 22 15 10 21 12 12 12 12 17 16 27 16 5 18 9 4 19 11 30 11 8 28 Pts.	Reb. 8 7 4 11 10 10 11 5 10 6 14 2 5 6 7 7 5 2 2 7 5 10 2 5 7 3 9 6 9 7 7 11 Reb.	Asts 0 4 2 2 0 3 0 4 4 2 2 1 2 2 3 3 1 3 0 1 0 2 0 0 2 3 3 0 0 Asts	- BIK 0 0 0 0 1 0 2 2 0 0 0 1 0 1 2 0 0 0 1 0 0 0 1 0 0 0 0	Stl. 0 1 1 2 3 1 2 0 0 1 2 1 3 0 0 0 1 1 2 2 4 1 1 0 0 0 1 1 2 2 4 5 1 0 0 0 1 1 1 2 2 5 1 1 0 0 0 1 1 1 2 1 1 1 1 1 1 1 1 1 1 1	
2016-17 Opp. *at JMU *Navy *at ETSU *at Penn St. *at Va. Tech *Tenn. State *Baylor *at Texas *App. State *Stanford *Troy *UNCW *Kentucky *Vanderbilt *Miss. State *Ole Miss *Notre Dame *Auburn *Vanderbilt *Florida *South Carolina *LSU *Georgia *Missouri *Texas A&M *Alabama *Arkansas *Florida *Miss. State *Alabama *Arkansas *Florida *Miss. State *Alabama *Layton *Louisville *Dayton *Louisville *Dayton *Louisville *Dayton *ETSU	Pts. 19 6 4 18 11 16 19 22 15 10 21 12 12 12 12 12 17 16 27 26 5 18 9 4 19 11 30 11 8 28 Pts.	Reb. 8 7 4 11 10 10 11 5 10 6 14 2 5 6 7 7 5 2 2 7 5 10 2 5 7 7 11 Reb. 13	Asts 0 4 2 2 0 0 2 2 0 0 3 0 0 4 4 4 2 2 1 1 2 2 2 3 3 3 1 1 3 0 0 1 1 0 0 2 2 3 3 3 0 0 0 0 Asts 3	-BIK 0 0 0 0 1 0 2 2 0 0 0 1 1 0 0 0 1 0 0 0 1 0 0 0 0	Stl. 0 1 1 2 3 1 2 0 0 0 1 2 1 2 1 3 0 0 0 1 1 2 2 4 1 0 0 0 1 1 2 2 4 1 1 0 0 0 1 1 2 2 4 1 1 0 0 1 1 2 2 1 1 1 1 1 1 1 1 1 1 1 1	
2016-17 Opp. *at JMU *Navy *at ETSU *at Penn St. *at Va. Tech *Tenn. State *Baylor *at Texas *App. State *Stanford *Troy *UNCW *Kentucky *Vanderbilt *Miss. State *Ole Miss *Notre Dame *Auburn *Vanderbilt *Florida *South Carolina *LSU *Georgia *Missouri *Texas A&M *Alabama *Arkansas *Florida *Miss. State *Alabama *Dayton *Louisville *Douts App.	Pts. 19 6 4 18 11 16 19 22 15 10 21 12 12 12 12 17 16 27 16 5 18 9 4 19 11 30 11 8 28 Pts.	Reb. 8 7 4 11 10 10 11 5 10 6 14 2 5 6 7 7 5 2 2 7 5 10 2 5 7 3 9 6 9 7 7 11 Reb.	Asts 0 4 2 2 0 3 0 4 4 2 2 1 2 2 3 3 1 3 0 1 0 2 0 0 2 3 3 0 0 Asts	- BIK 0 0 0 0 1 0 2 2 0 0 0 1 0 1 2 0 0 0 1 0 0 0 1 0 0 0 0	Stl. 0 1 1 2 3 1 2 0 0 1 2 1 3 0 0 0 1 1 2 2 4 1 1 0 0 0 1 1 2 2 4 5 1 0 0 0 1 1 1 2 2 5 1 1 0 0 0 1 1 1 2 1 1 1 1 1 1 1 1 1 1 1	

vs. Marquette	26	15	6	2	3
vs. Oklahoma S	t. 21	10	3	2	2
vs. South Dakot	a 11	9	3	2	0
*Central Arkansas	s 7	4	1	1	2
*Alabama State	14	5	1	0	2
*Troy	27	6	2	2	3
*Texas	23	13	1	1	4
*LBSU	11	11	4	0	2
*Stanford	28	3	5	2	7
*Kentucky	11	10	6	0	2
*Auburn	19	11	3	4	2
*Vanderbilt	15	5	4	0	6
*Texas A&M	18	7	0	1	1
*South Carolina	21	5	2	0	0
*Notre Dame	14	6	1	0	3
*Mississippi St.	12	4	1	0	2
*Ole Miss	15	10	4	0	1
*LSU	9	4	2	0	2
*Texas A&M	23	6	4	0	0
*Vanderbilt	30	14	1	0	0
MERCEDES E	PLIS	SEL			

MERCEDES RUSSELL

MERCEDES R	US	SEL	L		
2013-14 Opp.	Pts.	Reb.	Asts.	Blk	Stl.
at MTSU	11	7	1	3	1
at UNC	2	4	0	1	1
Chattanooga	15	4	0	1	0
Georgia Tech	14	5	0	0	0
Oakland	10	5	0	0	0
Virginia	4	3	0	1	1
SMU	9	7	0	0	1
*Texas	2	4	0	0	0
Troy	10	8	1	2	2
Tennessee State	12	7	0	6	0
at Stanford	2	2	1	1	0
Lipscomb	12	7	2	5	0
LSU	9	4	0	1	0
*Georgia	7	5	1	1	0
*Ole Miss	2	7	0	3	1
*Vanderbilt	2	5	1	0	0
*Mississippi State	6	5	0	1	0
Notre Dame	7	4	1	1	0
Florida	6	8	1	0	0
Texas A&M	8	11	1	1	1
Arkansas	7	0	1	1	0
Alabama	2	2	1	1	0
Ole Miss	6	7	1	0	0
Vanderbilt	7	2	0	2	0
Kentucky	2	3	0	0	0
Auburn	7	5	0	1	1
Missouri	6	11	0	2	0
LSU	2	4	0	0	2
South Carolina	2	4	0	0	0
LSU	2	1	0	1	1
Texas A&M	11	6	1	0	0
Kentucky	2	1	0	0	0
Northwestern St.	12	5	1	0	0
St. John's	2	9	3	1	2
Maryland	2	2	0	3	0

2015-16 Opp.	Pts.	Reb.	Asts.	Blk	Stl.
*Central Ark.	20	13	2	3	0
*Penn State	14	13	1	2	0
*Syracuse	13	8	1	4	2
*Chattanooga	13	4	0	0	1
*UAlbany	12	5	1	5	1
*Texas	6	7	0	3	1
*ETSU	13	10	1	1	1
*Virginia Tech	14	15	1	2	0
*at Wichita State	4	8	1	0	0
*at Stanford	7	8	0	0	0
*at Oregon State	12	2	0	2	1
*Stetson	11	8	0	2	0
*Missouri	11	7	0	3	0
*Florida	8	7	0	3	2
*Auburn	10	13	1	3	1
*Arkansas	10	11	1	1	0
*Notre Dame	6	6	1	1	0
*Vanderbilt	8	5	1	1	0
*Kentucky	12	10	0	1	0

*Mississippi St.	8	10	1	1	0
*Alabama	12	13	3	2	0
*Arkansas	15	11	3	3	0
*Texas A&M	11	9	2	3	0
*Vanderbilt	11	8	0	2	1
*South Carolina	5	8	0	2	1
*Ole Miss	0	0	0	0	0
LSU	7	7	0	2	2
*Alabama	10	11	1	1	1
Georgia	4	5	0	1	0
vs. Arkansas	6	4	0	1	0
vs. Texas A&M	8	5	0	3	0
vs. Miss. St.	4	7	0	4	0
*vs. Green Bay	8	13	1	2	0
*vs. Arizona St.	12	6	3	2	1
*vs. Ohio State	25	15	1	0	0
*vs. Syracuse	7	7	0	0	0
2016 17 Onn	Dto	Dala	Acto	DIL	CHI

2016-17 Opp.	Pts.	Reb.	Asts.	Blk	Stl.
*at JMU	17	11	1	1	0
*Navy	18	10	2	1	3
*at ETSU	15	3	1	0	1
*at Penn St.	19	11	1	1	1
*at Va. Tech	17	14	1	3	0
*Tenn. State	16	4	1	4	1
*Baylor	22	12	0	4	0
*at Texas	8	4	1	2	0
*App. State	15	8	0	0	0
*Stanford	11	13	1	1	1
*Troy	18	11	3	2	0
*UNCW	20	11	3	0	0
*Kentucky	22	9	3	0	0
*Vanderbilt	15	13	0	6	0
*Miss. State	17	14	0	2	0
*Ole Miss	12	6	1	0	4
*Notre Dame	13	4	1	2	1
*Auburn	26	11	0	2	1
*Vanderbilt	15	9	0	1	0
*Florida	14	5	1	1	1
*South Carolina	16	10	1	0	1
*LSU	18	8	0	2	0
*Georgia	24	17	1	3	2
*Missouri	12	6	3	1	0
*Texas A&M	17	11	2	0	0
*Alabama	17	9	2	0	0
*Arkansas	13	10	2	2	3
*Florida	17	10	2	1	1
*Miss. State	9	10	0	0	1
*Alabama	16	12	0	0	0
*Dayton	14	10	1	1	1
*Louisville	11	13	3	2	0
2017-18 Opp.	Pts.	Reb.	Asts.	Blk	Stl.

2017-18 Opp.	Pts.	Reb.	Asts.	Blk	Stl.
*ETSU	20	10	1	1	0
*JMU	14	8	0	1	1
*Wichita State	17	9	0	1	2
*vs. Marquette	17	15	0	2	2
*vs. Oklahoma S	t.25	8	2	1	1
*vs. South Dako	ta10	2	0	1	0
*Central Arkansa	s 19	10	1	2	0
*Alabama State	22	6	2	0	3
*Troy	13	6	0	2	0
*Texas	15	12	1	1	1
*LBSU	10	14	1	2	3
*Stanford	11	10	0	3	0
*Kentucky	16	7	1	4	2
*Auburn	10	6	2	4	2
*Vanderbilt	33	8	0	2	1
*Texas A&M	21	10	2	2	0
*South Carolina	16	12	0	3	1
*Notre Dame	12	7	1	0	1
*Mississippi St.	16	4	0	0	0
*Ole Miss	13	6	2	1	0
*LSU	14	10	0	1	1
*Texas A&M	18	13	1	0	1
*Vanderbilt	20	11	0	0	4

EVINA WESTBROOK

2017-18 Opp.	Pts.	Reb.	Asts.	Blk	Stl.
*ETSU	6	5	6	2	2
*JMU	2	1	4	0	0
*Wichita State	9	4	6	2	2
*vs. Marquette	10	4	3	0	0
*vs. Oklahoma S	t. 3	2	6	0	0
*vs. South Dakot	a 9	2	3	0	1
*Central Arkansas	s 7	2	4	1	1
*Alabama State	11	2	3	0	2
*Troy	8	3	12	0	1
*Texas	15	2	2	2	1
*LBSU	14	3	7	0	2
*Stanford	17	4	1	0	1
*Kentucky	17	4	3	3	0
*Auburn	18	2	6	0	0
*Vanderbilt	2	5	5	0	1
*Texas A&M	9	5	7	2	1
*South Carolina	14	3	5	2	2
*Notre Dame	12	4	4	3	0
*Mississippi St.	8	4	6	0	1
*Ole Miss	5	3	5	1	2
*LSU	10	2	7	0	1
*Texas A&M	4	1	6	1	1
*Vanderbilt	2	1	1	0	0

^{*} Denotes games started

2017-18 Tennessee Lady Vols Tennessee Combined Team Statistics (as of Feb 04, 2018) All games

RECORD:	OVERALL	HOME	AWAY	NEUTRAL
ALL GAMES	19-4	11-1	5-3	3-0
CONFERENCE	7-3	4-1	3-2	0-0
NON-CONFERENCE	12-1	7-0	2-1	3-0

					Total		3-Poir	nt	F-Thro	W		Rebou	ınds									
##	Player	gp-gs	min	avg	fg-fga	fg%	3fg-fga	3fg%	ft-fta	ft%	off	def	tot	avg	pf	dq	а	to	blk	stl	pts	avg
31	Nared, Jaime	23-23	773	33.6	125-319	.392	20-81	.247	132-158	.835	48	141	189	8.2	39	1	63	48	18	47	402	17.5
21	Russell, Mercedes	23-23	756	32.9	163-255	.639	0-0	.000	60-91	.659	67	133	200	8.7	45	0	17	35	35	26	386	16.8
00	Davis, Rennia	23-23	627	27.3	101-204	.495	12-44	.273	36-50	.720	55	111	166	7.2	59	1	38	47	9	23	250	10.9
01	Hayes, Anastasia	23-0	562	24.4	66-141	.468	8-28	.286	87-122	.713	16	47	63	2.7	49	0	77	84	2	27	227	9.9
02	Westbrook, Evina	23-23	678	29.5	77-190	.405	24-69	.348	34-59	.576	13	55	68	3.0	60	2	115	83	19	23	212	9.2
10	Jackson, Meme	23-23	606	26.3	63-165	.382	34-93	.366	18-27	.667	17	83	100	4.3	51	0	52	39	4	22	178	7.7
15	Green, Cheridene	23-0	292	12.7	43-76	.566	0-2	.000	25-39	.641	43	48	91	4.0	24	0	12	25	10	16	111	4.8
13	Dunbar, Kortney	21-0	232	11.0	26-63	.413	15-45	.333	4-6	.667	8	27	35	1.7	5	0	9	4	2	6	71	3.4
11	Kushkituah,Kasiyahna	9-0	80	8.9	5-10	.500	0-0	.000	2-9	.222	2	14	16	1.8	12	0	3	6	6	1	12	1.3
05	Harris, Kamera	6-0	44	7.3	2-10	.200	0-0	.000	0-0	.000	4	4	8	1.3	6	0	0	4	2	0	4	0.7
	Team										47	51	98					7				
	Total	23	4650		671-1433	.468	113-362	.312	398-561	.709	320	714	1034	45.0	350	4	386	382	107	191	1853	80.6
	Opponents	23	4651		580-1572	.369	122-443	.275	213-318	.670	318	519	837	36.4	458	10	256	354	56	192	1495	65.0

TEAM STATISTICS	UT	OPP
SCORING	1853	1495
Points per game	80.6	65.0
Scoring margin	+15.6	-
FIELD GOALS-ATT	671-1433	580-1572
Field goal pct	.468	.369
3 POINT FG-ATT	113-362	122-443
3-point FG pct	.312	.275
3-pt FG made per game	4.9	5.3
FREE THROWS-ATT	398-561	213-318
Free throw pct	.709	.670
F-Throws made per game	17.3	9.3
REBOUNDS	1034	837
Rebounds per game	45.0	36.4
Rebounding margin	+8.6	-
ASSISTS	386	256
Assists per game	16.8	11.1
TURNOVERS	382	354
Turnovers per game	16.6	15.4
Turnover margin	-1.2	-
Assist/turnover ratio	1.0	0.7
STEALS	191	192
Steals per game	8.3	8.3
BLOCKS	107	56
Blocks per game	4.7	2.4
ATTENDANCE	106372	53528
Home games-Avg/Game	12-8864	8-6398
Neutral site-Avg/Game	=	3-783

Score by Periods	1st	2nd	3rd	4th	OT	Totals
Tennessee	508	420	452	455	18	1853
Opponents	322	363	381	410	19	1495

	Date	Opponent		Score	Att.
	11/12/17	ETSU	W	87-49	8869
	11/15/17	JAMES MADISON	W	89-60	7553
	11/20/17	WICHITA STATE	W	68-56	7818
	11/23/17	vs Marquette	Wot	101-99	982
	11/24/17	vs Oklahoma State	W	79-69	384
	11/25/17	vs South Dakota	W	69-49	982
	11/30/17	CENTRAL ARKANSAS	W	77-34	7311
	12/03/17	ALABAMA STATE	W	104-51	8004
	12/06/17	TROY	W	131-69	7187
	12/10/17	TEXAS	W	82-75	9651
	12/17/17	at Long Beach State	W	90-61	1532
	12/21/17	at Stanford	W	83-71	3084
*	12/31/17	at Kentucky	W	63-49	8921
*	01/04/18	AUBURN	W	70-59	8663
*	01/07/18	VANDERBILT	W	86-73	10023
*	01/11/18	at Texas A&M	Lot	76-79	5043
*	01/14/18	at #9/8 South Carolina	W	86-70	14763
	1/18/18	at Notre Dame	L	70-84	8733
*	01/21/18	MISSISSIPPI ST.	L	52-71	13436
*	01/25/18	OLE MISS	W	75-66	9016
*	01/28/18	at LSU	L	59-70	4333
*	02/01/18	TEXAS A&M	W	82-67	8841
*	2/4/18	at Vanderbilt	W	74-64	4771

^{* =} Conference game

2017-18 Tennessee Lady Vols Tennessee Combined Team Statistics (as of Feb 04, 2018) Conference games only

RECORD:	OVERALL	HOME	AWAY	NEUTRAL
ALL GAMES	7-3	4-1	3-2	0-0
CONFERENCE	7-3	4-1	3-2	0-0
NON-CONFERENCE	0-0	0-0	0-0	0-0

					Total		3-Poi	nt	F-Thro	w		Rebou	ınds									
##	Player	gp-gs	min	avg	fg-fga	fg%	3fg-fga	3fg%	ft-fta	ft%	off	def	tot	avg	pf	dq	а	to	blk	stl	pts	avg
21	Russell, Mercedes	10-10	376	37.6	77-120	.642	0-0	.000	23-33	.697	29	58	87	8.7	19	0	8	16	18	12	177	17.7
31	Nared, Jaime	10-10	360	36.0	50-136	.368	6-35	.171	67-76	.882	19	57	76	7.6	20	0	27	23	5	16	173	17.3
00	Davis, Rennia	10-10	271	27.1	39-77	.506	5-14	.357	11-16	.688	19	44	63	6.3	25	0	14	20	4	8	94	9.4
02	Westbrook, Evina	10-10	309	30.9	33-90	.367	10-28	.357	13-27	.481	8	22	30	3.0	29	1	54	38	9	10	89	8.9
01	Hayes, Anastasia	10-0	241	24.1	25-53	.472	5-15	.333	22-33	.667	8	17	25	2.5	23	0	26	33	1	10	77	7.7
10	Jackson, Meme	10-10	295	29.5	19-77	.247	13-46	.283	7-10	.700	10	37	47	4.7	27	0	26	18	4	3	58	5.8
15	Green, Cheridene	10-0	117	11.7	15-25	.600	0-1	.000	8-12	.667	15	10	25	2.5	12	0	7	10	3	7	38	3.8
13	Dunbar, Kortney	9-0	48	5.3	7-18	.389	3-11	.273	0-0	.000	1	4	5	0.6	1	0	2	1	0	2	17	1.9
11	Kushkituah,Kasiyahna	4-0	8	2.0	0-2	.000	0-0	.000	0-0	.000	0	2	2	0.5	3	0	1	2	0	0	0	0.0
	Team										21	20	41					3				
	Total	10	2025		265-598	.443	42-150	.280	151-207	.729	130	271	401	40.1	159	1	165	164	44	68	723	72.3
	Opponents	10	2025		257-647	.397	54-165	.327	100-147	.680	130	227	357	35.7	181	4	110	143	30	87	668	66.8

TEAM STATISTICS	UT	OPP
SCORING	723	668
Points per game	72.3	66.8
Scoring margin	+5.5	-
FIELD GOALS-ATT	265-598	257-647
Field goal pct	.443	.397
3 POINT FG-ATT	42-150	54-165
3-point FG pct	.280	.327
3-pt FG made per game	4.2	5.4
FREE THROWS-ATT	151-207	100-147
Free throw pct	.729	.680
F-Throws made per game	15.1	10.0
REBOUNDS	401	357
Rebounds per game	40.1	35.7
Rebounding margin	+4.4	-
ASSISTS	165	110
Assists per game	16.5	11.0
TURNOVERS	164	143
Turnovers per game	16.4	14.3
Turnover margin	-2.1	-
Assist/turnover ratio	1.0	0.8
STEALS	68	87
Steals per game	6.8	8.7
BLOCKS	44	30
Blocks per game	4.4	3.0
ATTENDANČE	49979	37831
Home games-Avg/Game	5-9996	5-7566
Neutral site-Avg/Game	-	0-0

Score by Periods	1st	2nd	3rd	4th	OT	Totals
Tennessee	199	155	168	195	6	723
Opponents	157	164	180	158	9	668

	Date	Opponent		Score	Att.
*	12/31/17	at Kentucky	W	63-49	8921
*	01/04/18	AUBURN	W	70-59	8663
*	01/07/18	VANDERBILT	W	86-73	10023
*	01/11/18	at Texas A&M	Lot	76-79	5043
*	01/14/18	at #9/8 South Carolina	W	86-70	14763
*	01/21/18	MISSISSIPPI ST.	L	52-71	13436
*	01/25/18	OLE MISS	W	75-66	9016
*	01/28/18	at LSU	L	59-70	4333
*	02/01/18	TEXAS A&M	W	82-67	8841
*	2/4/18	at Vanderbilt	W	74-64	4771

^{* =} Conference game

2017-18 COMPARISON REPORT

2017-18 Tennessee Lady Vols Tennessee Team Game-by-Game Comparison (as of Feb 04, 2018) All games

Opponent	1st	2nd	Score	Mar	Total FG	FG Pct	3-Pointers	3FG Pct	Free Throws	FT Pct	Rebo	unds	Assist	T/Over	Block	Steal	Fouls
ETSU	37/16	50/33	87-49	+38	30-65/19-77	.462/.247	6-23/4-22	.261/.182	21-31/7-12	.677/.583	59/39	+20	16/12	24/21	12/1	12/12	18/25
JAMES MADISON	48/28	41/32	89-60	+29	33-60/25-68	.550/.368	8-15/5-21	.533/.238	15-26/5-9	.577/.556	43/35	+8	21/10	13/17	1/2	11/5	16/20
WICHITA STATE	29/28	39/28	68-56	+12	23-57/23-64	.404/.359	2-12/5-16	.167/.313	20-34/5-6	.588/.833	45/41	+4	13/14	15/19	3/1	11/9	10/21
Marquette	50/47	39/42	101-99	+2	35-81/38-87	.432/.437	8-23/4-18	.348/.222	23-32/19-27	.719/.704	57/44	+13	16/12	20/15	5/1	7/10	25/24
Oklahoma State	41/31	38/38	79-69	+10	30-57/26-68	.526/.382	5-14/5-21	.357/.238	14-21/12-22	.667/.545	41/33	+8	16/10	19/11	3/2	5/7	18/23
South Dakota	41/18	28/31	69-49	+20	24-50/21-69	.480/.304	5-15/6-33	.333/.182	16-21/1-2	.762/.500	43/32	+11	14/9	20/15	5/1	6/9	15/18
CENTRAL ARKANSAS	43/24	34/10	77-34	+43	25-50/14-59	.500/.237	3-8/4-17	.375/.235	24-30/2-4	.800/.500	43/32	+11	15/4	16/24	7/2	13/6	9/22
ALABAMA STATE	61/26	43/25	104-51	+53	40-78/17-53	.513/.321	5-17/6-18	.294/.333	19-26/11-14	.731/.786	47/32	+15	18/9	4/23	4/4	14/2	11/21
TROY	61/30	70/39	131-69	+62	54-91/27-93	.593/.290	8-19/7-38	.421/.184	15-22/8-16	.682/.500	73/40	+33	38/13	14/11	7/1	7/8	16/22
TEXAS	29/27	53/48	82-75	+7	27-67/28-76	.403/.368	2-13/3-18	.154/.167	26-37/16-19	.703/.842	51/47	+4	10/9	18/16	5/0	10/10	16/29
Long Beach State	49/32	41/29	90-61	+29	31-70/23-69	.443/.333	12-29/11-30	.414/.367	16-23/4-6	.696/.667	62/30	+32	22/13	17/12	2/3	9/6	6/17
Stanford	46/30	37/41	83-71	+12	25-58/29-73	.431/.397	2-10/2-15	.200/.133	31-36/11-22	.861/.500	35/48	(13)	9/13	10/15	5/7	11/6	19/25
Kentucky	36/20	27/29	63-49	+14	23-57/20-66	.404/.303	5-17/5-25	.294/.200	12-15/4-6	.800/.667	50/31	+19	18/9	21/12	7/2	5/10	15/13
AUBURN	30/30	40/29	70-59	+11	21-47/25-79	.447/.316	6-14/6-22	.429/.273	22-28/3-4	.786/.750	44/37	+7	18/11	28/18	9/2	11/16	11/23
VANDERBILT	37/32	49/41	86-73	+13	34-70/27-55	.486/.491	3-16/10-20	.188/.500	15-20/9-16	.750/.563	42/28	+14	24/16	14/21	3/1	14/8	18/20
Texas A&M	36/34	34/36	76-79	(3)	31-73/27-74	.425/.365	5-19/4-14	.263/.286	9-11/21-26	.818/.808	44/45	(1)	20/10	16/10	5/6	3/7	18/13
#9/8 South Carolina	43/35	43/35	86-70	+16	31-55/26-64	.564/.406	6-12/4-15	.500/.267	18-28/14-23	.643/.609	41/28	+13	16/4	18/10	5/3	5/11	17/20
Notre Dame	39/27	31/57	70-84	(14)	29-51/33-69	.569/.478	5-14/6-11	.357/.545	7-15/12-12	.467/1000	34/27	+7	13/18	28/12	4/1	7/15	12/10
MISSISSIPPI ST.	26/39	26/32	52-71	(19)	19-53/28-67	.358/.418	0-8/7-18	.000/.389	14-19/8-10	.737/.800	33/44	(11)	8/11	13/10	3/2	4/10	13/16
OLE MISS	40/38	35/28	75-66	+9	27-57/25-67	.474/.373	2-11/8-20	.182/.400	19-26/8-8	.731/1000	39/36	+3	16/10	14/15	4/5	6/2	17/22
LSU	31/26	28/44	59-70	(11)	22-58/26-64	.379/.406	4-18/4-11	.222/.364	11-16/14-27	.688/.519	32/44	(12)	13/11	14/11	2/3	6/6	22/17
TEXAS A&M	45/41	37/26	82-67	+15	32-65/30-62	.492/.484	7-18/2-7	.389/.286	11-16/5-7	.688/.714	35/35	-	16/13	13/19	2/3	8/9	11/15
Vanderbilt	30/26	44/38	74-64	+10	25-63/23-49	.397/.469	4-17/4-13	.235/.308	20-28/14-20	.714/.700	41/29	+12	16/15	13/17	4/3	6/8	17/22

Note: Game totals are displayed in the format TEAM/OPPONENT for each category

2017-18 Tennessee Lady Vols Tennessee Points-Rebounds-Assists (as of Feb 04, 2018) All games

				00	01	02	05	10	11	13
Opponent	Date	Score		DAVIS,RENN	HAYES,ANAS	WESTBROOK,	HARRIS,KAM	JACKSON,ME	KUSHKITUAH	DUNBAR,KOR
ETSU	11/12/17	87-49	W	6-8-2	17-5-3	6-5-6	2-2-0	9-1-0	4-4-0	3-2-0
JAMES MADISON	11/15/17	89-60	W	17-8-0	7-1-8	2-1-4	0-1-0	8-3-3	0-2-1	6-2-0
WICHITA STATE	11/20/17	68-56	W	15-10-1	12-2-4	9-4-6	DNP	4-5-1	DNP	2-0-0
vs Marquette	11/23/17	101-99	W	14-10-1	16-3-2	10-4-3	DNP	8-4-4	DNP	6-0-0
vs Oklahoma State	11/24/17	79-69	W	12-10-0	10-1-5	3-2-6	DNP	0-1-0	DNP	6-1-0
vs South Dakota	11/25/17	69-49	W	12-5-3	12-4-3	9-2-3	0-2-0	6-5-2	2-3-0	3-4-0
CENTRAL ARKANSAS	11/30/17	77-34	W	9-5-3	14-3-4	7-2-4	0-2-0	11-4-1	DNP	2-2-0
ALABAMA STATE	12/03/17	104-51	W	18-9-5	13-1-1	11-2-3	2-0-0	19-4-3	DNP	3-4-3
TROY	12/06/17	131-69	W	16-10-4	12-7-9	8-3-12	DNP	16-10-3	6-5-1	17-8-4
TEXAS	12/10/17	82-75	W	9-7-0	8-1-4	15-2-2	DNP	4-6-2	DNP	DNP
at Long Beach State	12/17/17	90-61	W	7-10-2	15-6-4	14-3-7	0-1-0	15-7-4	0-0-0	6-3-0
at Stanford	12/21/17	83-71	W	9-6-1	12-4-1	17-4-1	DNP	2-0-1	DNP	0-4-0
at Kentucky	12/31/17	63-49	W	9-11-0	4-4-0	17-4-3	DNP	6-6-7	0-0-0	0-2-0
AUBURN	01/04/18	70-59	W	5-9-0	9-5-3	18-2-6	DNP	5-3-1	DNP	0-0-1
VANDERBILT	01/07/18	86-73	W	7-7-1	3-1-7	2-5-5	DNP	9-8-5	DNP	0-0-0
at Texas A&M	01/11/18	76-79	L	12-2-2	1-0-4	9-5-7	DNP	0-4-4	DNP	3-0-0
at #9/8 South Carolina	01/14/18	86-70	W	11-5-2	11-3-4	14-3-5	DNP	6-6-3	DNP	6-0-0
at Notre Dame	1/18/18	70-84	L	12-5-2	2-0-3	12-4-4	DNP	18-3-2	DNP	0-0-0
MISSISSIPPI ST.	01/21/18	52-71	L	7-10-1	7-1-0	8-4-6	DNP	2-6-0	DNP	DNP
OLE MISS	01/25/18	75-66	W	18-8-2	16-2-2	5-3-5	DNP	0-1-0	0-1-1	6-2-0
at LSU	01/28/18	59-70	L	11-5-2	0-0-1	10-2-7	DNP	13-6-1	0-1-0	0-0-0
TEXAS A&M	02/01/18	82-67	W	11-3-1	16-3-1	4-1-6	DNP	10-4-3	0-0-0	0-0-0
at Vanderbilt	2/4/18	74-64	W	3-3-3	10-6-4	2-1-4	DNP	7-3-2	DNP	2-1-1

				15	21	31
Opponent	Date	Score		GREEN,CHER	RUSSELL,ME	NARED, JAIM
ETSU	11/12/17	87-49	W	7-7-1	20-10-1	13-13-3
JAMES MADISON	11/15/17	89-60	W	10-4-0	14-8-0	25-9-5
WICHITA STATE	11/20/17	68-56	W	0-1-0	17-9-0	9-9-1
vs Marquette	11/23/17	101-99	W	4-2-0	17-15-0	26-15-6
vs Oklahoma State	11/24/17	79-69	W	2-1-0	25-8-2	21-10-3
vs South Dakota	11/25/17	69-49	W	4-5-0	10-2-0	11-9-3
CENTRAL ARKANSAS	11/30/17	77-34	W	8-7-1	19-10-1	7-4-1
ALABAMA STATE	12/03/17	104-51	W	2-10-0	22-6-2	14-5-1
TROY	12/06/17	131-69	W	16-13-3	13-6-0	27-6-2
TEXAS	12/10/17	82-75	W	8-5-0	15-12-1	23-13-1
at Long Beach State	12/17/17	90-61	W	8-7-0	14-10-1	11-11-4
at Stanford	12/21/17	83-71	W	4-1-0	11-10-0	28-3-5
at Kentucky	12/31/17	63-49	W	0-4-1	16-7-1	11-10-6
AUBURN	01/04/18	70-59	W	4-5-2	10-6-2	19-11-3
VANDERBILT	01/07/18	86-73	W	17-5-2	33-8-0	15-5-4
at Texas A&M	01/11/18	76-79	L	12-5-1	21-10-2	18-7-0
at #9/8 South Carolina	01/14/18	86-70	W	1-1-0	16-12-0	21-5-2
at Notre Dame	1/18/18	70-84	L	0-3-0	12-7-1	14-6-1
MISSISSIPPI ST.	01/21/18	52-71	L	0-1-0	16-4-0	12-4-1
OLE MISS	01/25/18	75-66	W	2-3-0	13-6-2	15-10-4
at LSU	01/28/18	59-70	L	2-1-0	14-10-0	9-4-2
TEXAS A&M	02/01/18	82-67	W	0-0-0	18-13-1	23-6-4
at Vanderbilt	2/4/18	74-64	W	0-0-1	20-11-0	30-14-1

2017-18 CATEGORY LEADERS

Points	G	Pts	Pts/G	Scoring Average	G	Pts	Avg/G
Nared, Jaime	23	402	17.5	Nared, Jaime	23	402	17.5
Russell, Mercedes	23	386	16.8	Russell, Mercedes	23	386	16.8
Davis, Rennia	23	250	10.9	Davis, Rennia	23	250	10.9
Hayes, Anastasia	23	227	9.9	Hayes, Anastasia	23	227	9.9
Westbrook, Evina	23	212	9.2	Westbrook, Evina	23	212	9.2
Jackson, Meme	23	178	7.7	Jackson, Meme	23	178	7.7
Green, Cheridene	23	111	4.8	Green, Cheridene	23	111	4.8
Dunbar, Kortney	21	71	3.4	Dunbar, Kortney	21	71	3.4
Kushkituah,Kasiyahna	9	12	1.3	Kushkituah,Kasiyahna	9	12	1.3
Harris, Kamera	6	4	0.7	Harris, Kamera	6	4	0.7
•				,			
FG Percentage	FG	Att	<u>Pct</u>	Field Goal Attempts	G	Att	Att/G
Russell, Mercedes	163	255	.639	Nared, Jaime	23	319	13.9
Green, Cheridene	43	76	.566	Russell, Mercedes	23	255	11.1
Kushkituah,Kasiyahna	5	10	.500	Davis, Rennia	23	204	8.9
Davis, Rennia	101	204	.495	Westbrook, Evina	23	190	8.3
Hayes, Anastasia	66	141	.468	Jackson, Meme	23	165	7.2
Dunbar, Kortney	26	63	.413				
Westbrook, Evina	77	190	.405	Field Goals Made	G	Made	Made/G
Nared, Jaime	125	319	.392	Russell, Mercedes	23	163	7.1
Jackson, Meme	63	165	.382	Nared, Jaime	23	125	5.4
Harris, Kamera	2	10	.200	Davis, Rennia	23	101	4.4
,				Westbrook, Evina	23	77	3.3
				Hayes, Anastasia	23	66	2.9
				.,,			
3-Point Percentage	3FG	Att	Pct	3-Point FG Attempts	G	Att	Att/G
Jackson, Meme	34	93	.366	Jackson, Meme	23	93	4.0
Westbrook, Evina	24	69	.348	Nared, Jaime	23	81	3.5
Dunbar, Kortney	15	45	.333	Westbrook, Evina	23	69	3.0
Hayes, Anastasia	8	28	.286	Dunbar, Kortney	21	45	2.1
Davis, Rennia	12	44	.273	Davis, Rennia	23	44	1.9
Nared, Jaime	20	81	.247				
Green, Cheridene	0	2	.000	3-Point FG Made	G	Made	Made/G
				Jackson, Meme	23	34	1.5
				Westbrook, Evina	23	24	1.0
				Nared, Jaime	23	20	0.9
				Dunbar, Kortney	21	15	0.7
				Davis, Rennia	23	12	0.5
Free Throw Percent	FG	Att	Pct	Free Throw Attempts	G	Att	Att/G
Nared, Jaime	132	158	.835	Nared, Jaime	23	158	6.9
Davis, Rennia	36	50	.720	Hayes, Anastasia	23	122	5.3
Hayes, Anastasia	87	122	.713	Russell, Mercedes	23	91	4.0
Dunbar, Kortney	4	6	.667	Westbrook, Evina	23	59	2.6
Jackson, Meme	18	27	.667	Davis, Rennia	23	50	2.2
Russell, Mercedes	60	91	.659				
Green, Cheridene	25	39	.641	Free Throws Made	G	Made	Made/G
Westbrook, Evina	34	59	.576	Nared, Jaime	23	132	5.7
Kushkituah,Kasiyahna	2	9	.222	Hayes, Anastasia	23	87	3.8
· · · · · ·				Russell, Mercedes	23	60	2.6
				Davis, Rennia	23	36	1.6
				Westbrook, Evina	23	34	1.5
				,			

2017-18 CATEGORY LEADERS

Rebounds	G	Reb	Reb/G	Assists	G	No.	Ast/G
Russell, Mercedes	23	200	8.7	Westbrook, Evina	23	115	5.0
Nared, Jaime	23	189	8.2	Hayes, Anastasia	23	77	3.3
Davis, Rennia	23	166	7.2	Nared, Jaime	23	63	2.7
Jackson, Meme	23	100	4.3	Jackson, Meme	23	52	2.3
Green, Cheridene	23	91	4.0	Davis, Rennia	23	38	1.7
Rebound Average	G	Reb	Avg/G	Steals	G	No.	StI/G
Russell, Mercedes	23	200	8.7	Nared, Jaime	23	47	2.0
Nared, Jaime	23	189	8.2	Hayes, Anastasia	23	27	1.2
Davis, Rennia	23	166	7.2	Russell, Mercedes	23	26	1.1
Jackson, Meme	23	100	4.3	Davis, Rennia	23	23	1.0
Green, Cheridene	23	91	4.0	Westbrook, Evina	23	23	1.0
Offensive Rebounds	G	No.	Avg/G	Blocked Shots	G	No.	Blk/G
Russell, Mercedes	23	67	2.9	Russell, Mercedes	23	35	1.5
Davis, Rennia	23	55	2.4	Westbrook, Evina	23	19	0.8
Nared, Jaime	23	48	2.1	Nared, Jaime	23	18	0.8
Green, Cheridene	23	43	1.9	Green, Cheridene	23	10	0.4
Jackson, Meme	23	17	0.7	Davis, Rennia	23	9	0.4
Defensive Rebounds	G	No.	Avg/G	Minutes	G	No.	Min/G
Nared, Jaime	23	141	6.1	Nared, Jaime	23	773	33.6
Russell, Mercedes	23	133	5.8	Russell, Mercedes	23	756	32.9
Davis, Rennia	23	111	4.8	Westbrook, Evina	23	678	29.5
Jackson, Meme	23	83	3.6	Davis, Rennia	23	627	27.3
Westbrook, Evina	23	55	2.4	Jackson, Meme	23	606	26.3
Fouls	G	No.	Per/G	Turnovers	G	No.	TO/G
Westbrook, Evina	23	60	2.6	Hayes, Anastasia	23	84	3.7
Davis, Rennia	23	59	2.6	Westbrook, Evina	23	83	3.6
Jackson, Meme	23	51	2.2	Nared, Jaime	23	48	2.1
Hayes, Anastasia	23	49	2.1	Davis, Rennia	23	47	2.0
Russell, Mercedes	23	45	2.0	Jackson, Meme	23	39	1.7
Foulouts	G	No.					
Westbrook, Evina	23	2					
Davis, Rennia	23	1					
Nared, Jaime	23	1					

2017-18 HIGHS & LOWS

TENNESSEE INDIVIDUAL GAME HIGHS

POINTS 33 FIELD GOALS MADE 14 FIELD GOAL ATT. 21 FG PCT (MIN 5 MADE) .889 (8-9) 3-POINT FG MADE 5 3-POINT FG ATT. 9 3-PT FG PCT (MIN 2 MADE)1.000 (2-2) 1.000 (2-2) 1.000 (2-2)	RUSSELL, MERCEDES VS VANDERBILT (01/07/18) RUSSELL, MERCEDES VS VANDERBILT (01/07/18) NARED, JAIME VS MARQUETTE (11/23/17) JACKSON, MEME AT NOTRE DAME (1/18/18) JACKSON, MEME AT LONG BEACH STATE (12/17/17) JACKSON, MEME AT LONG BEACH STATE (12/17/17) 2)WESTBROOK, EVINA AT S. CAROLINA (01/14/18) DUNBAR, KORTNEY AT S. CAROLINA (01/14/18) NARED, JAIME VS OKLAHOMA STATE (11/24/17) DUNBAR, KORTNEY VS JAMES MADISON (11/5/17)
FREE THROWS MADE 15	NARED, JAIME AT VANDERBILT (2/4/18)
FREE THROW ATT. 17	NARED, JAIME AT VANDERBILT (2/4/18)
FT PCT (MIN 3 MADE) 1.000 (8-8)	HAYES, ANASTASIA VS SOUTH DAKOTA
(11/25/17)	NAPED JAIME VC AUDUDNI (01/04/10)
1.000 (7-7)	NARED, JAIME VS AUBURN (01/04/18) HAYES. ANASTASIA AT STANFORD (12/21/17)
1.000 (6-6) 1.000 (6-6)	NARED, JAIME VS ALABAMA STATE (12/03/17)
1.000 (6-6)	WESTBROOK, EVINA VS AUBURN (01/04/18)
1.000 (4-4)	GREEN. CHERIDENE VS CENTRAL ARK.(11/30/17)
1.000 (4-4)	RUSSELL, MERCEDES VS ETSU (11/12/17)
1.000 (4-4)	RUSSELL, MERCEDES AT TEXAS A&M (01/11/18)
1.000 (3-3)	RUSSELL, MERCEDES VS TROY (12/06/17)
REBOUNDS 15	RUSSELL, MERCEDES VS MARQUETTE (11/23/17)
15	NARED, JAIME VS MARQUETTE (11/23/17)
ASSISTS 12	WESTBROOK, EVINA VS TROY (12/06/17)
STEALS 7	NARED, JAIME AT STANFORD (12/21/17)
BLOCKED SHOTS 4	NARED, JAIME VS AUBURN (01/04/18)
4	RUSSELL, MERCEDES VS AUBURN (01/04/18)
4	RUSSELL, MERCEDES AT KENTUCKY (12/31/17)
TURNOVERS 9	WESTBROOK, EVINA VS AUBURN (01/04/18)
FOULS 5	EVINA WESTBROOK AT LSU (01/28/18)
5	WESTBROOK, EVINA VS MARQUETTE (11/23/17)
5 5	DAVIS, RENNIA VS MARQUETTE (11/23/17)
	NARED, JAIME VS MARQUETTE (11/23/17)
MINUTES 44	RUSSELL, MERCEDES AT TEXAS A&M (01/11/18)

TENNESSEE TEAM GAME HIGHS

POINTS FIELD GOALS MADE FIELD GOAL ATTEMPTS FIELD GOAL PERCENTAGE. 3 PT FIELD GOALS MADE 3 PT FG ATTEMPTS	54 91 593 (54 12	TROY (12/06/17) TROY (12/06/17) TROY (12/06/17) -91) TROY (12/06/17) AT LONG BEACH STATE (12/17/17) AT LONG BEACH STATE (12/17/17)
3 PT FG PERCENTAGE .533	(8-15) 31	AT STANFORD (12/21/17) AT STANFORD (12/21/17) TEXAS (12/10/17)
		TEXAS (12/10/17) -36) AT STANFORD (12/21/17) TROY (12/06/17) TROY (12/06/17)
STEALS	14 14	VANDÈRBILT (01/07/18) ALABAMA STATE (12/03/17)
BLOCKED SHOTS TURNOVERS FOULS	12 28 25	ETSU (11/12/17) AT NOTRE DAME (1/18/18) VS MARQUETTE (11/23/17)

TENNESSEE TEAM GAME LOWS

FIELD GOAL ATTEMPTS FIELD GOAL PERCENTAGE .3		MISSISSIPPI ST. (01/21/18) MISSISSIPPI ST. (01/21/18) AUBURN (01/04/18) -53) MISSISSIPPI ST. (01/21/18)
3 PT FIELD GOALS MADE	0	MISSISSIPPI ST. (01/21/18)
3 PT FG ATTEMPTS	8	CENTRAL ARKANSAS (11/30/17)
3 PT FG PERCENTAGE .000 (
FREE THROWS MADE	` Ź	AT NOTRE DAME (1/18/18)
FREE THROW ATTEMPTS	11	AT TEXAS A&M (01/11/18)
FREE THROW PERCENTAGE.	467 (7	-15) AT NOTRE DAME (1/18/18)
REBOUNDS	32	AT LSU (01/28/18)
ASSISTS	8	MISSISSIPPI ST. (01/21/18)
STEALS	3	AT TEXAS A&M (01/11/18)
BLOCKED SHOTS	1	JAMES MADISON (11/15/17)
TURNOVERS	4	ALABAMA STATE (12/03/17)
FOULS	6	AT LONG BEACH STATE (12/17/17)

OPPONENT INDIVIDUAL GAME HIGHS

POINTS FIELD GOALS MADE	31 11 11 11	MUHAMMAD, MADINAH VS OLE MISS (1/25/18) CARTER, CHENNEDY VS TEXAS A&M (02/01/18) VIVIANS, VICTORIA VS MISSISSIPPI ST. (01/21/18) MCPHEE, BRITTANY AT STANFORD (12/21/17)
FIELD GOAL ATT. FG PCT (MIN 5 MADE) 3-POINT FG MADE 3-POINT FG ATT.	.889 (8-9) 7 10	GOODWÍN, LORYN VS OKLAHOMA ŠTÁTÉ (1/24/17) CARTER, CHENNEDY AT TEXAS A&M (01/11/18) HILLSMAN, KHAALIA AT TEXAS A&M (01/11/18) MUHAMMAD, MADINAH VS OLE MISS (1/25/18) MUHAMMAD, MADINAH VS OLE MISS (1/25/18) MENDOZA, AMANDA VS TROY (12/06/17)
3-PT FG PCT (MIN 2 MA FREE THROWS MADE FREE THROW ATT. FT PCT (MIN 3 MADE)	10 DE)1.000 (3-3) 11 14 1.000 (8-8) 1.000 (7-7) 1.000 (6-6) 1.000 (6-6)	HIEDEMAN, NATISHA VS MARQUETTE (11/23/17) KOSHUTA, KELLY VS JAMES MADISON (11/15/17) BLOCKTON, ALLAZIA VS MARQUETTE (11/23/17) HALL, CHELSIE VS VANDERBILT (01/07/18) ATKINS, ARIEL VS TEXAS (12/10/17) WILLIAMS, DANNI AT TEXAS A&M (01/11/18) CHLOE JACKSON AT LSU (01/28/18) ARIKE OGUNBOWALE AT NOTRE DAME (1/18/18)
	1.000 (6-6) 1.000 (4-4) 1.000 (4-4) 1.000 (3-3) 1.000 (3-3)	HILLSMAN, KHAALIA AT TEXAS A&M (01/11/18) HOWARD, ANRIEL AT TEXAS A&M (01/11/18) MCCARTY, BROOKE VS TEXAS (12/10/17) ALSTON, ALISSA VS OLE MISS (01/25/18) MORRIS, MACI AT KENTUCKY (12/31/17)
REBOUNDS ASSISTS	18 9 9	MCCOWAN, TEAIRA VS MISSISSIPPI ST. (01/21/18) SNIEZEK, MARTA AT STANFORD (12/21/17) BERRY. MA'QHI AT LONG BEACH STATE (12/17/17)
STEALS BLOCKED SHOTS TURNOVERS	6 5 7	CARTÉR, CHENNEDY VS TEXAS A&M (Ó2/O1/18) SMITH, ALANNA AT STANFORD (12/21/17) CARTER, CHENNEDY VS TEXAS A&M (02/01/18))
FOULS	7 5 5 5 5 5 5 5 5 5 5 5 5 5 5 5 5 5 5 5	HALL, CHELSIE VS VANDERBILT (01/07/18) NEWBY, AUTUMN AT VANDERBILT (2/4/18) REED, CHRISTA AT VANDERBILT (2/4/18) EMARI JONES VS AUBURN (01/04/18) DODSON, MAYA AT STANFORD (12/21/17) CARON-GOUDREAU, A. VS TEXAS (12/10/17) MCCARTY, BROOKE VS TEXAS (12/10/17) WHITE, JATARIE VS TEXAS (12/10/17) HICKS, MEKAYLAN VS CENTRAL ARKANSAS (11/30/17) HAYNES-OVERTON, ERICA VS ETSU (11/12/17)
ODDONENT TEAM CA	ME HICHS	

OPPONENT TEAM GAME HIGHS

POINTS FIELD GOALS MADE FIELD GOAL ATTEMPTS FIELD GOAL PERCENTAGE.49 3 PT FIELD GOALS MADE 3 PT FG ATTEMPTS 3 PT FG PERCENTAGE .545 (FREE THROWS MADE FREE THROW ATTEMPTS	38 (6-11) 21	AT LONG BEACH STATE (12/17/17) TROY (12/06/17) AT NOTRE DAME (1/18/18)
FREE THROW PERCENTAGE1		(12-12) AT NOTRE DAME (1/18/18)
REBOUNDS ASSISTS STEALS BLOCKED SHOTS TURNOVERS FOULS	48 18 16 7 24 29	AT NOTRE DAME (1/18/18)

OPPONENT TEAM GAME LOWS

POINTS	34	CENTRAL ARKANSAS (11/30/17)
FIELD GOALS MADE	14	CENTRAL ARKANSAS (11/30/17)
FIELD GOAL ATTEMPTS	49	AT VANDERBILT (2/4/18)
FIELD GOAL PERCENTAGE.	237 (14-	59) CENTRAL ARKANSAS (11/30/17)
3 PT FIELD GOALS MADE	2	AT STANFORD (12/21/17)
		TEXAS A&M (02/01/18)
3 PT FG PERCENTAGE .133	(2-15)	AT STANFORD (12/21/17)
FREE THROWS MADE	1	VS SOUTH DAKOTA (11/25/17)
		VS SOUTH DAKOTA (11/25/17)
FREE THROW PERCENTAG	E.500 (1	-2) VS SOUTH DAKOTA (11/25/17)
REBOUNDS	27	AT NOTRE DAME (1/18/18)
	28	
ASSISTS	4	CENTRAL ARKANSAS (11/30/17)
	4	AT #9/8 SOUTH CAROLINA (01/14/18)
STEALS	2	ALABAMA STATE (12/03/17)
BLOCKED SHOTS	0	TEXAS (12/10/17)
TURNOVERS	10	AT TEXAS A&M (01/11/18)
	10	AT #9/8 SOUTH CAROLINA (01/14/18)
FOULS	10	AT NOTRE DAME (1/18/18)

Official Basketball Box Score -- Game Totals -- Final Statistics ETSU vs Tennessee 11/12/17 2:01 p.m. at Knoxville, Tenn. (Thompson-Boling Arena)

FTSU 49 • 1-1

			Total	3-Ptr		Reb	oun	ds							
##	Player		FG-FGA	FG-FGA	FT-FTA	Off	Def	Tot	PF	TP	Α	TO	Blk	Stl	Min
05	Dean, Raven	f	1-14	0-4	0-0	2	3	5	0	2	1	1	0	3	28
23	Snowden, Britney	f	3-9	0-1	2-2	3	2	5	2	8	0	3	0	2	29
15	Tarter, Tianna	g	0-2	0-0	0-0	1	0	1	1	0	0	0	0	0	6
20	Haynes-Overton, Erica	g	1-8	1-1	1-2	1	2	3	5	4	4	5	0	1	22
25	Sherer, Alayjah	g	5-14	1-3	2-2	3	2	5	1	13	1	5	0	1	18
10	Craig, Jada		3-7	0-1	0-2	2	1	3	4	6	5	1	0	2	26
22	Schurr, Malloree		1-4	0-2	1-2	1	0	1	4	3	0	0	0	0	14
24	Stephney, Anajae		2-6	0-1	0-0	2	0	2	4	4	0	1	0	0	17
30	Tipps, Sadasia		1-4	0-0	0-0	2	2	4	1	2	1	0	1	1	22
44	Copney, Shy		2-9	2-9	1-2	0	4	4	3	7	0	5	0	2	18
	Team					4	2	6							
	Totals		19-77	4-22	7-12	21	18	39	25	49	12	21	1	12	200
1st		3-22 1-7 3-4	13.6% 14.3% 75.0%	3rd: 9-19 2-3 1-2	47.4% 66.7% 50.0%	4th:	4-19 1-9 3-4	1	1.1% 1.1% 5.0%	Game	e: 19- 4- 7-	22	24.7% 18.2% 58.3%		Deadball ebounds 3

Tennessee 87 ● 1-0

			lotal	3-Ptr		. Rei	ooun	ids .							
##	Player		FG-FGA	FG-FGA	FT-FTA	Off	Def	Tot	PF	TP	Α	TO	Blk	Stl	Min
00	Davis, Rennia	f	3-11	0-2	0-0	2	6	8	4	6	2	3	1	3	24
31	Nared, Jaime	f	5-11	1-5	2-4	2	11	13	1	13	3	1	1	2	22
21	Russell, Mercedes	c	8-10	0-0	4-4	5	5	10	1	20	1	2	1	0	22
02	Westbrook, Evina	g	2-6	0-4	2-5	2	3	5	2	6	6	3	2	2	27
10	Jackson, Meme	g	3-6	3-6	0-0	0	1	1	2	9	0	2	0	1	25
01	Hayes, Anastasia		2-7	1-3	12-13	1	4	5	2	17	3	8	0	2	29
05	Harris, Kamera		1-3	0-0	0-0	2	0	2	1	2	0	0	1	0	4
11	Kushkituah,Kasiyahna		2-2	0-0	0-2	1	3	4	2	4	0	2	3	0	15
13	Dunbar, Kortney		1-3	1-3	0-0	0	2	2	1	3	0	0	0	1	15
15	Green, Cheridene		3-6	0-0	1-3	3	4	7	2	7	1	3	3	1	17
	Team					2	0	2							
	Totals		30-65	6-23	21-31	20	39	59	18	87	16	24	12	12	200
1st	- FG %: 6-15 40.0% 2nd: 6-	-14	42.9%	3rd: 12-21	57.1%	4th	6-1	5 40	0.0%	Game	e: 30-	65 -	16.2%		Deadball
		-6	50.0%	1-7	14.3%		0-2		0.0%		6-2		26.1%	R	ebounds

Officials: Beverly Roberts, Cameron Inouye, Angel Stanton Technical fouls: ETSU-None. Tennessee-None. Attendance: 8869

Score by periods	1st	2nd	3rd	4th	Total
ETSU	6	10	21	12	49
Tennessee	19	18	30	20	87

Last FG - ETSU 4th-00:22, UT 4th-01:23. Largest lead - ETSU by 2 1st-09:46, UT by 43 4th-01:23. ETSU led for 03:06. UT led for 36:31. Game was tied for 00:14.

2nd Fast Chance Break Bench 10 6 22 28 6 33 Off T/O 8 25

Score tied - 0 times. Lead changed - 3 times.

Official Basketball Box Score -- Game Totals -- Final Statistics James Madison vs Tennessee 11/15/17 7:02 p.m. at Knoxville, Tenn. (Thompson-Boling Arena)

James Madison 60 ● 1-2

Jai	mes madison 60 • 1-2														
			Total	3-Ptr		Reb	oun	ds							
##	Player		FG-FGA	FG-FGA	FT-FTA	Off	Def	Tot	PF	TP	Α	TO	Blk	Stl	Min
04	Butler, Tasia	f	2-3	0-1	0-0	0	4	4	2	4	1	2	0	0	18
31	CooperWilliams,Kayla	С	2-3	0-0	2-4	1	1	2	4	6	0	0	1	1	19
03	Smalls, Kamiah	g	5-11	0-3	0-1	1	2	3	0	10	1	4	1	0	32
14	Barron, Hailee	g	0-2	0-2	0-0	0	3	3	4	0	2	1	0	0	16
15	Barrier, Lexie	g	6-18	2-7	0-0	1	3	4	2	14	1	4	0	1	32
01	Harris, Tori		0-2	0-2	0-0	0	1	1	1	0	0	0	0	0	1 2
05	Bellerand, Breyenne		0-0	0-0	0-0	1	0	1	0	0	0	0	0	0	2
10	Young, Aneah		0-8	0-1	0-0	1	0	1	1	0	1	0	0	0	18
13	Reynolds, Logan		3-8	0-2	0-0	0	3	3	4	6	2	4	0	0	23
33	Koshuta, Kelly		5-9	3-3	0-0	0	0	0	1	13	1	0	0	2	19
42	Merritt, Devon		2-4	0-0	3-4	7	3	10	1	7	1	2	0	1	20
	Team					1	2	3							
	Totals		25-68	5-21	5-9	13	22	35	20	60	10	17	2	5	200
1st	3FG %: 0-4 0.0%	-20 1-6	35.0% 16.7%	3rd: 7-16 2-4	50.0%	4th:	6-18 2-7	21	3.3% 8.6%	Game	e: 25- 5-2	21 2	36.8% 23.8%		Deadball
	FT %: 2-2 100.0%	1-2	50.0%	0-1	0.0%		2-4	- 50	0.0%		5-	9 5	55.6%		1

Tennessee 89 • 2-0

			Total	3-Ptr		Rel	oour	ds							
##	Player		FG-FGA	FG-FGA	FT-FTA	Off	Def	Tot	PF	TP	Α	TO	Blk	Stl	Min
00	Davis, Rennia	f	7-13	1-4	2-2	2	6	8	4	17	0	2	0	3	22
31	Nared, Jaime	f	9-17	3-5	4-6	3	6	9	1	25	5	0	0	1	31
21	Russell, Mercedes	С	7-8	0-0	0-2	2	6	8	1	14	0	0	1	1	26
02	Westbrook, Evina	g	0-3	0-0	2-2	0	1	1	3	2	4	2	0	0	24
10	Jackson, Meme	g	3-8	2-4	0-2	0	3	3	0	8	3	3	0	2	23
01	Hayes, Anastasia		1-3	0-0	5-8	0	1	1	2	7	8	3	0	1	24
05	Harris, Kamera		0-0	0-0	0-0	0	1	1	0	0	0	1	0	0	4
11	Kushkituah, Kasiyahna	3	0-1	0-0	0-0	0	2	2	2	0	1	0	0	1	14
13	Dunbar, Kortney		2-2	2-2	0-0	0	2	2	1	6	0	0	0	1	15
15	Green, Cheridene		4-5	0-0	2-4	2	2	4	2	10	0	2	0	1	17
	Team					1	3	4							
	Totals		33-60	8-15	15-26	10	33	43	16	89	21	13	1	11	200
1st	- FG %: 9-17 52.9% 2nd: 3FG %: 3-6 50.0%	8-14 2-4	57.1% 50.0%	3rd: 9-17 1-2	52.9% 50.0%	4th:	7-1 2-3		8.3% 6.7%	Gam	e: 33-	15 !	55.0% 53.3%		Deadball ebounds

Officials: Michael McConnell, Laura Morris, Roy Gulbeyan Technical fouls: James Madison-None. Tennessee-None. Attendance: 7553

Score by periods	1st	2nd	3rd	4th	Total
James Madison	12	16	16	16	60
Tennessee	23	25	23	18	89

Last FG - JMU 4th-03:00, UT 4th-02:23. Largest lead - JMU None, UT by 31 3rd-01:12. JMU led for 00:00. UT led for 39:08. Game was tied for 00:37.

2nd Fast Chance Break Bench 10 9 26 10 30 23 Points JMU UT

Score tied - 0 times. Lead changed - 0 times.

Official Basketball Box Score -- Game Totals -- Final Statistics Wichita State vs Tennessee 11/20/17 7:03 p.m. at Knoxville, Tenn. (Thompson-Boling Arena)

Wichita State 56 ● 0-4

			Total	3-Ptr		Rel	ooun	ds .							
##	Player		FG-FGA	FG-FGA	FT-FTA	Off	Def	Tot	PF	TP	Α	TO	Blk	Stl	Min
35	Bessard, Rangie	f	4-14	0-2	1-1	1	11	12	3	9	3	6	1	0	28
40	Tompkins, Angiee	f	5-9	1-2	1-1	2	7	9	3	12	1	3	0	0	34
01	Thompson, Keke	g	2-5	0-0	0-0	0	0	0	1	4	4	4	0	2	24
04	Lockhart, Diamond	g	6-14	1-3	0-0	1	5	6	4	13	3	2	0	4	37
05	Preston, Jeliah	g	4-10	3-8	1-2	2	0	2	3	12	1	0	0	2	27
03	Stovall, Aundra		1-4	0-0	0-0	0	0	0	2	2	1	0	0	0	15
11	Lzada-Cabbge,Sabrina		1-6	0-1	2-2	1	3	4	3	4	1	2	0	1	14
22	Faye, Alyssia		0-1	0-0	0-0	0	0	0	0	0	0	0	0	0	4
25	Chapel, Jaleesa		0-0	0-0	0-0	0	0	0	0	0	0	1	0	0	3
30	Ambrosio, Cesaria		0-1	0-0	0-0	1	0	1	2	0	0	0	0	0	14
	Team					4	3	7				1			
	Totals		23-64	5-16	5-6	12	29	41	21	56	14	19	1	9	200
15	t - FG %: 8-16 50.0% 2nd: 3	-15	20.0%	3rd: 3-13	23.1%	4th:	9-2	0 4	5.0%	Game	e: 23-	64	35.9%	r	Deadball
	3FG %: 1-6 16.7% 1	-3	33.3%	2-3	66.7%		1-4	2	5.0%		5-:	16	31.3%		ebounds

Tennessee 68 • 3-0

				Total	3-Ptr		Reb	ooun	ds .							
	##	Player		FG-FGA	FG-FGA	FT-FTA	Off	Def	Tot	PF	TP	Α	ТО	Blk	Stl	Min
	10	Jackson, Meme	f	1-5	1-5	1-2	2	3	5	2	4	1	2	0	4	14
	31	Nared, Jaime	f	3-16	0-3	3-4	3	6	9	0	9	1	0	0	0	40
	21	Russell, Mercedes	c	8-12	0-0	1-5	4	5	9	3	17	0	2	1	2	36
	00	Davis, Rennia	g	5-12	1-2	4-6	4	6	10	1	15	1	5	0	2	36
	02	Westbrook, Evina	g	3-6	0-2	3-6	1	3	4	1	9	6	2	2	2	39
	01	Hayes, Anastasia		2-5	0-0	8-11	0	2	2	1	12	4	2	0	1	27
	13	Dunbar, Kortney		1-1	0-0	0-0	0	0	0	0	2	0	2	0	0	4
	15	Green, Cheridene		0-0	0-0	0-0	0	1	1	2	0	0	0	0	0	4
		Team					1	4	5							
_		Totals		23-57	2-12	20-34	15	30	45	10	68	13	15	3	11	200
	1st	- FG %: 5-18 27.8% 3FG %: 0-4 0.0% FT %: 3-4 75.0%	2nd: 7-11 0-1 2-2	63.6% 0.0% 100.0%	3rd: 5-18 2-6 7-11	33.3%	4th:	6-10 0-1 8-1		0.0% 0.0% 7.1%	Game	23- 2- 20-	12	40.4% 16.7% 58.8%		Deadball ebounds 4

Officials: Mark Zentz, Mark Resch, Missy Brooks Technical fouls: Wichita State-None. Tennessee-None. Attendance: 7818

Score by periods	1st	2nd	3rd	4th	Total
Wichita State	17	11	8	20	56
Tennessee	13	16	19	20	68

Last FG - WICH 4th-00:27, UT 4th-02:05. Largest lead - WICH by 4 1st-05:28, UT by 14 4th-00:39. WICH led for 09:47. UT led for 24:57. Game was tied for 05:16.

Points WICH UT	In Paint 20 38	Off T/O 13 18	2nd Chance 12 15	Fast Break 11 6	Bench 6 14
----------------------	-------------------------	------------------------	---------------------------	--------------------------	------------------

Official Basketball Box Score -- Game Totals -- Final Statistics Tennessee vs Marquette 11/23/17 6:30pm at Hard Rock Hotel Riviera Maya

Tennessee 101 • 4-0

			Total	3-Ptr		Reb	oun	ds							
##	Player		FG-FGA	FG-FGA	FT-FTA	Off [Def	Tot	PF	TP	Α	TO	Blk	Stl	Min
00	Davis, Rennia	f	7-13	0-3	0-0	5	5	10	5	14	1	2	0	0	36
31	Nared, Jaime	f	7-21	1-4	11-12	7	8	15	5	26	6	3	2	3	40-
21	Russell, Mercedes	c	7-13	0-0	3-5	6	9	15	4	17	0	1	2	2	36
02	Westbrook, Evina	g	4-10	2-5	0-0	1	3	4	5	10	3	4	0	0	30
10	Jackson, Meme	g	3-6	2-4	0-2	0	4	4	3	8	4	0	0	1	30
01	Hayes, Anastasia		3-9	1-1	9-13	0	3	3	3	16	2	8	0	0	26
13	Dunbar, Kortney		2-6	2-6	0-0	0	0	0	0	6	0	0	1	1	20
15	Green, Cheridene		2-3	0-0	0-0	1	1	2	0	4	0	2	0	0	7
	Team					2	2	4							
	Totals		35-81	8-23	23-32	22	35	57	25	101	16	20	5	7	225
1st	- FG %: 9-15 60.0% 3FG %: 3-7 42.9% FT %: 6-7 85.7%	2nd: 7-16 4-7 5-6	43.8% 57.1% 83.3%	3rd: 6-23 0-3 5-5	26.1% 0.0% 100.0%	4th:	8-18 1-6 5-9	16	1.4% 5.7% 5.6%	Game	8-2 23-	23 :	43.2% 34.8% 71.9%		Deadball ebounds 7

Marquette 99 ● 1-2

			Total	3-Ptr		Reb	oun	ds							
##	Player		FG-FGA	FG-FGA	FT-FTA	Off	Def	Tot	PF	TP	Α	TO	Blk	Stl	Min
12	DAVENPORT, Erika	f	5-12	0-0	0-0	4	8	12	4	10	1	3	0	4	39
01	KING, Danielle	g	4-11	1-3	0-0	0	1	1	4	9	2	2	0	0	27
05	HIEDEMAN, Natisha	g	9-21	1-10	4-9	0	2	2	3	23	3	2	0	2	43
11	BLOCKTON, Allazia	g	8-17	1-1	11-12	5	6	11	4	28	2	4	0	0	34
42	VAN KLEUNEN, Lauren	g	6-10	1-2	1-2	1	2	3	1	14	0	1	0	3	24
15	WILBORN, Amani		6-15	0-2	3-4	2	0	2	4	15	3	2	1	1	34
24	LOTT, Selena		0-1	0-0	0-0	2	3	5	3	0	1	1	0	0	23
30	SPINGOLA, Isabelle		0-0	0-0	0-0	0	0	0	1	0	0	0	0	0	1
	Team					4	4	8							
	Totals		38-87	4-18	19-27	18	26	44	24	99	12	15	1	10	225
1st		21 -4 -5	42.9% 25.0% 60.0%	3rd: 9-22 0-4 4-7	40.9% 0.0% 57.1%	4th:	6-1 0-4 8-1		7.5% 0.0% 0.0%	Game	2: 38- 4-: 19-	18	43.7% 22.2% 70.4%		Deadball ebounds 4

Officials: Bill Larance, Talisa Green, Darren McClure Technical fouls: Tennessee-None. Marquette-None. Attendance: 982 2017 Cancun Challenge

Score by periods	1st	2nd	3rd	4th	ОТ	Total]	In	Off	2nd	Fast	
Tennessee	27	23	17	22	12	101	Points UT	Paint	T/O	Chance	Break	Bench
Marquette	25	22	22	20	10	99	MU	46 66	27	25 17	15 25	26 15

Last FG - UT OT-00:32, MU OT-00:21. Largest lead - UT by 12 1st-05:48, MU by 7 3rd-05:19. UT led for 33:26. MU led for 09:36. Game was tied for 01:58.

Official Basketball Box Score -- Game Totals -- Final Statistics Oklahoma State vs Tennessee 11/24/17 4:00pm at Hard Rock Hotel Riviera Maya

Oklahoma State 69 • 5-1

			Tot	al 3-Ptr	٠.	Re	bour	nds							
##	Player		FG-F	GA FG-FG	A FT-FTA	Off	Def	Tot	PF	TP	Α	TO	Blk	Stl	Min
03	Coleman, Mandy		f 5-1	0 0-2	2-2	1	4	5	3	12	0	3	0	0	27
54	Jensen, Kaylee		c 4-1	4 0-1	3-4	3	8	11	3	11	0	1	2	3	33
11	Combs, Areanna		g 1-4	4 0-0	0-0	1	0	1	1	2	1	1	0	1	15
14	Miller, Braxtin		g 3-8	3 3-6	1-2	1	1	2	4	10	2	1	0	0	39
32	Goodwin, Loryn		g 11-2	20 1-5	6-10	1	2	3	3	29	5	2	0	1	40-
13	Holt, Jentry		0-2	2 0-0	0-0	1	0	1	3	0	0	1	0	2	7
20	Jones, LaTashia		0-:	1 0-1	0-2	1	1	2	2	0	0	1	0	0	5
23	Hobbs, Jaden		0-2	2 0-2	0-2	0	2	2	0	0	0	1	0	0	13
24	Wheeler, Karli		1-	5 0-2	0-0	0	1	1	4	2	1	0	0	0	13
30	Castro, Maria		1-2	2 1-2	0-0	0	1	1	0	3	1	0	0	0	8
	Team					4	0	4							
	Totals		26-0	58 5-21	12-22	13	20	33	23	69	10	11	2	7	200
1s	t - FG %: 3-16 18.8% 3FG %: 2-7 28.6% FT %: 2-4 50.0%	2nd: 8-1 2- 3-	33.39	. 0	16 43.8% -2 0.0% -6 66.7%	4th	: 8-1 1-6 3-6	5 1	2.1% 6.7% 0.0%	Gam	e: 26- 5-: 12-	21	38.2% 23.8% 54.5%		Deadball ebounds 7

Tennessee 79 • 5-0

			Total	3-Ptr		Rebo	ounds	5							
#	# Player		FG-FGA	FG-FGA	FT-FTA	Off D	ef To	ot	PF -	ГΡ	Α	TO	Blk	Stl	Min
3	Nared, Jaime	f	8-13	2-2	3-4	3	7 1	.0	1 2	1	3	3	2	2	36
2	Russell, Mercedes	с	11-16	0-0	3-4	0	8	8	4 2	25	2	3	1	1	37
0	Davis, Rennia	g	5-10	0-2	2-4	4		.0	2 1	.2	0	1	0	0	36
0	2 Westbrook, Evina	g	1-5	1-3	0-0	0	2	2	3	3	6	3	0	0	22
1	Jackson, Meme	g	0-0	0-0	0-0	0	1	1	3	0	0	2	0	0	17
0	1 Hayes, Anastasia		3-10	0-4	4-7	0	1	1	3 1	.0	5	4	0	2	28
1	3 Dunbar, Kortney		2-3	2-3	0-0	0	1	1	0	6	0	1	0	0	17
1	Green, Cheridene		0-0	0-0	2-2	0	1	1	2	2	0	0	0	0	7
	Team					2	5	7				2			
	Totals		30-57	5-14	14-21	9 3	32 4	1 1	18 7	'9	16	19	3	5	200
	1st - FG %: 11-20 55.0% 3FG %: 2-4 50.0% FT %: 0-0 0.0%	2nd: 6-11 2-4 3-4	54.5% 50.0% 75.0%	3rd: 6-14 0-3 4-7	42.9% 0.0% 57.1%		7-12 1-3 7-10	58.3 33.3 70.0	3%	ame	e: 30- 5- 14-	14	52.6% 35.7% 66.7%		Deadball ebounds 5

Officials: Bill Larance, Erick Koch, Talisa Green Technical fouls: Oklahoma State-None. Tennessee-None Attendance: 384

2017 Cancun Challenge - Riviera Division

Score by periods	1st	2nd	3rd	4th	Total
Oklahoma State	10	21	18	20	69
Tennessee	24	17	16	22	79

Last FG - OSU 4th-00:11, UT 4th-02:29. Largest lead - OSU None, UT by 15 2nd-09:36. OSU led for 00:00. UT led for 39:15. Game was tied for 00:45.

2nd Fast Chance Break 11 9 8 11 Off T/O 21 9

Score tied - 0 times. Lead changed - 0 times

Official Basketball Box Score -- Game Totals -- Final Statistics Tennessee vs South Dakota 11/25/17 4:00pm at Hard Rock Hotel Riviera Maya

Tennessee 69 ● 6-0

			Total	3-Ptr		Rel	ooun	ds							
##	Player		FG-FGA	FG-FGA	FT-FTA	Off	Def	Tot	PF	TP	Α	TO	Blk	Stl	Min
10	Jackson, Meme	f	2-5	1-3	1-1	1	4	5	1	6	2	2	0	0	19
31	Nared, Jaime	f	4-8	1-2	2-2	1	8	9	1	11	3	2	2	0	25
21	Russell, Mercedes	С	4-7	0-0	2-2	1	1	2	1	10	0	2	1	0	24
00	Davis, Rennia	g	5-8	1-1	1-1	0	5	5	2	12	3	0	1	1	21
02	Westbrook, Evina	g	4-5	1-1	0-1	0	2	2	1	9	3	4	0	1	22
01	Hayes, Anastasia		2-3	0-1	8-8	1	3	4	3	12	3	3	0	1	21
05	Harris, Kamera		0-1	0-0	0-0	1	1	2	2	0	0	2	0	0	13
11	Kushkituah, Kasiyahna		1-3	0-0	0-4	1	2	3	3	2	0	2	1	0	16
13	Dunbar, Kortney		1-8	1-6	0-0	1	3	4	0	3	0	0	0	1	21
15	Green, Cheridene		1-2	0-1	2-2	2	3	5	1	4	0	3	0	2	18
	Team					1	1	2							
	Totals		24-50	5-15	16-21	10	33	43	15	69	14	20	5	6	200
1st	- FG %: 9-13 69.2% 2nd: 3FG %: 3-4 75.0% FT %: 3-3 100.0%	5-12 1-2 6-7	41.7% 50.0% 85.7%	3rd: 6-15 0-3 5-7	40.0% 0.0% 71.4%	4th:	4-1 1-6 2-4	1	0.0% 6.7% 0.0%	Gam	e: 24- 5- 16-	15	48.0% 33.3% 76.2%		Deadball ebounds 2.1

South Dakota 49 • 3-3

			Total	3-Ptr		Rel	boun	ds							
##	Player		FG-FGA	FG-FGA	FT-FTA	Off	Def	Tot	PF	TP	Α	TO	Blk	Stl	Min
34	Kate Liveringhouse	С	3-7	0-2	0-0	1	0	1	1	6	0	1	0	2	21
10	Allison Arens	g	3-11	1-5	0-0	0	0	0	1	7	2	3	0	0	19
12	Jaycee Bradley	g	1-4	1-4	0-0	1	0	1	1	3	1	3	0	0	23
23	Madison McKeever	g	0-2	0-1	0-0	1	0	1	1	0	2	1	0	1	11
24	Ciara Duffy	g	2-8	2-5	0-0	0	4	4	4	6	0	1	0	0	23
01	Claudia Kunzer		1-6	0-4	0-1	1	1	2	1	2	2	0	0	0	14
02	Liv Korngable		1-4	0-3	0-0	0	0	0	2	2	1	2	0	2	14
05	Jasmine Trimboli		3-7	0-3	0-0	3	8	11	2	6	0	3	0	2	25
11	Monica Arens		4-5	2-3	0-0	4	1	5	2	10	0	0	0	1	16
15	Taylor Frederick		3-11	0-2	1-1	2	0	2	1	7	1	1	0	1	20
20	Megan Bonar		0-2	0-0	0-0	0	1	1	0	0	0	0	1	0	6
22	Chloe Lamb		0-2	0-1	0-0	0	0	0	2	0	0	0	0	0	8
	Team					2	2	4							
	Totals		21-69	6-33	1-2	15	17	32	18	49	9	15	1	9	200
1st	- FG %: 4-14 28.6% 2 3FG %: 1-7 14.3% FT %: 0-0 0.0%	nd: 4-17 1-9 0-0	23.5% 11.1% 0.0%	3rd: 6-19 2-7 0-1	31.6% 28.6% 0.0%	4th:	7-1 2-1 1-1	0 2	6.8% 0.0% 0.0%	Game	21- 6-: 1-	33	30.4% 18.2% 50.0%		Deadball ebounds 0.2

Officials: Tim Daley, Eric Koch, Teresa Turner Technical fouls: Tennessee-None. South Dakota-None. Attendance: 982 2017 Cancun Challenge

Score by periods	1st	2nd	3rd	4th	Total
Tennessee	24	17	17	11	69
South Dakota	9	9	14	17	49

Points UT USD

Last FG - UT 4th-02:57, USD 4th-01:21. Largest lead - UT by 31 3rd-04:48, USD None. LIT lad for 39:34 USD led for 00:00. Game, was tied for 00:26

Official Basketball Box Score -- Game Totals -- Final Statistics Central Arkansas vs Tennessee 11/30/17 7:02 p.m. at Knoxville, Tenn. (Thompson-Boling Arena)

Central Arkansas 34 ● 3-2

			Total	3-Ptr		. Ret	oun	ids .							
##	Player		FG-FGA	FG-FGA	FT-FTA	Off	Def	Tot	PF	TP	Α	TO	Blk	Stl	Min
23	Baudoin, Taylor	f	5-8	1-2	0-0	2	5	7	2	11	0	3	0	0	24
20	Jordan, Kierra	С	0-4	0-1	1-2	1	1	2	2	1	0	1	1	0	10
02	Orr, Kamry	g	2-9	1-3	1-2	0	1	1	2	6	2	2	0	1	20
04	Sells, Taylor	g	4-12	0-1	0-0	1	1	2	3	8	1	4	1	3	40
21	Williams, Angel	g	2-9	2-5	0-0	0	2	2	1	6	0	3	0	2	37
05	Goodner, Maddie		0-2	0-1	0-0	0	0	0	1	0	0	0	0	0	5
10	Bozic, Antonija		0-4	0-4	0-0	0	1	1	0	0	0	1	0	0	9
11	Hicks, Mekaylan		1-5	0-0	0-0	4	0	4	5	2	1	2	0	0	17
13	Lowe, Savannah		0-1	0-0	0-0	0	0	0	0	0	0	2	0	0	9
15	Paylor, Tieraney		0-1	0-0	0-0	0	0	0	2	0	0	0	0	0	7
42	Langhi, Hannah		0-4	0-0	0-0	5	1	6	4	0	0	2	0	0	22
	Team					6	1	7				4			
	Totals		14-59	4-17	2-4	19	13	32	22	34	4	24	2	6	200
1st	- FG %: 3-16 18.8% 3FG %: 1-4 25.0% FT %: 1-2 50.0%	5-13 3-5 1-2	46.2% 60.0% 50.0%	3rd: 5-15 0-4 0-0	33.3% 0.0% 0.0%	4th:	0-1 0-4 0-0		0.0% 0.0% 0.0%	Game:	14- 4- 2-	17	23.7% 23.5% 50.0%	R	Deadball ebounds 1

Tennessee 77 • 7-0

			lotai	3-Ptr		. Ket	ooun	as .							
##	Player		FG-FGA	FG-FGA	FT-FTA	Off	Def	Tot	PF	TP	Α	TO	Blk	Stl	Min
00	Davis, Rennia	f	2-2	0-0	5-6	3	2	5	2	9	3	3	0	1	24
31	Nared, Jaime	f	3-8	1-2	0-2	0	4	4	0	7	1	2	1	2	29
21	Russell, Mercedes	С	8-12	0-0	3-4	3	7	10	1	19	1	0	2	0	27
02	Westbrook, Evina	g	2-2	1-1	2-2	1	1	2	2	7	4	4	1	1	26
10	Jackson, Meme	g	4-11	1-2	2-2	0	4	4	2	11	1	2	0	4	30
01	Hayes, Anastasia		4-8	0-1	6-8	0	3	3	0	14	4	2	0	4	27
05	Harris, Kamera		0-1	0-0	0-0	1	1	2	1	0	0	1	0	0	7
13	Dunbar, Kortney		0-2	0-2	2-2	1	1	2	0	2	0	0	1	0	15
15	Green, Cheridene		2-4	0-0	4-4	4	3	7	1	8	1	2	2	1	15
	Team					3	1	4							
	Totals		25-50	3-8	24-30	16	27	43	9	77	15	16	7	13	200
1st	r - FG %: 8-14 57.1% 3FG %: 0-2 0.0% FT %: 6-8 75.0%	2nd: 6-15 2-4 7-8	40.0% 50.0% 87.5%	3rd: 7-13 1-1 2-4	53.8% 100.0% 50.0%	4th:	4-8 0-1 9-1	. (0.0% 0.0% 0.0%	Game	e: 25- 3- 24-	8	50.0% 37.5% 80.0%		Deadball ebounds 2

Officials: Scott Yarbrough, Ed Sidlasky, Angel Stanton Technical fouls: Central Arkansas-None. Tennessee-None Attendance: 7311

Score by periods	1st	2nd	3rd	4th	Total
Central Arkansas	8	16	10	0	34
Tennessee	22	21	17	17	77

Last FG - UCA 3rd-01:04, UT 4th-01:02. Largest lead - UCA by 1 1st-09:07, UT by 43 4th-01:02. UCA led for 03:00. UT led for 36:24. Game was tied for 00:35.

Off 2nd Fast T/O Chance Break Bench 4 8 0 2 22 21 14 24

Score tied - 2 times. Lead changed - 4 times.

Official Basketball Box Score -- Game Totals -- Final Statistics Alabama State vs Tennessee 12/03/17 2:03 p.m. at Knoxville, Tenn. (Thompson-Boling Arena)

Alabama State 51 • 1-7

			Total	3-Ptr		Rel	boun	ıds							
##	Player		FG-FGA	FG-FGA	FT-FTA	Off	Def	Tot	PF	TP	Α	TO	Blk	Stl	Min
22	Stephens, Kayla	f	1-8	0-0	2-2	1	3	4	2	4	1	4	1	0	29
54	Calhoun, Tatyana	c	0-2	0-0	2-2	1	3	4	4	2	0	1	1	1	21
01	Holmes, Jordyn	g	0-0	0-0	0-0	0	0	0	0	0	0	1	0	0	2
02	Pye, Kenya	g	0-2	0-2	0-0	0	2	2	1	0	0	2	0	0	7
11	Smith, Shamyiah	g	1-4	0-1	3-5	0	3	3	3	5	3	4	1	0	26
05	Nelson, Aliyah		0-1	0-0	0-0	0	2	2	1	0	0	1	0	0	10
10	Lee, Courtney		5-10	4-8	1-1	0	2	2	2	15	2	3	0	0	27
12	Milner, Mya		7-15	1-5	2-2	1	4	5	3	17	0	1	0	0	30
23	Gipson, Arleatha		1-5	1-2	1-2	0	1	1	1	4	3	3	0	1	20
34	Harvey, Victoria		2-6	0-0	0-0	4	2	6	4	4	0	0	1	0	28
	Team					0	3	3				3			
	Totals		17-53	6-18	11-14	7	25	32	21	51	9	23	4	2	200
1st	t - FG %: 4-11 36.4% 3FG %: 2-4 50.0% FT %: 2-2 100.0%	2nd: 4-12 1-3 5-6	33.3% 33.3% 83.3%	3rd: 5-16 2-4 2-2	31.3% 50.0% 100.0%	4th	4-1-7 1-7 2-4	1	8.6% 4.3% 0.0%	Game	2: 17- 6-: 11-	18	32.1% 33.3% 78.6%	R	Deadba Lebound

Tennessee 104 • 8-0

	11163366 104 • 0-0													
		Total	3-Ptr		Rel	boun	ıds							
##	Player	FG-FGA	FG-FGA	FT-FTA	Off	Def	Tot	PF	TP	Α	TO	Blk	Stl	Min
00	Davis, Rennia f	8-11	0-1	2-3	5	4	9	1	18	5	1	2	0	27
31	Nared, Jaime f	4-11	0-2	6-6	1	4	5	1	14	1	0	0	2	24
21	Russell, Mercedes c	8-10	0-0	6-8	2	4	6	2	22	2	0	0	3	21
02	Westbrook, Evina g	5-11	1-4	0-0	0	2	2	1	11	3	1	0	2	24
10	Jackson, Meme g	7-13	2-5	3-4	0	4	4	1	19	3	2	0	3	31
01	Hayes, Anastasia	5-7	1-1	2-3	0	1	1	1	13	1	0	0	3	21
05	Harris, Kamera	1-4	0-0	0-0	0	0	0	2	2	0	0	1	0	12
13	Dunbar, Kortney	1-4	1-4	0-0	0	4	4	2	3	3	0	0	0	19
15	Green, Cheridene	1-7	0-0	0-2	6	4	10	0	2	0	0	1	1	21
	Team				3	3	6							
	Totals	40-78	5-17	19-26	17	30	47	11	104	18	4	4	14	200

Officials: Felicia Grinter, Troy Winders, D'Lynn Schertz Technical fouls: Alabama State-None. Tennessee-None. Attendance: 8004

Score by periods	1st	2nd	3rd	4th	Total
Alabama State	12	14	14	11	51
Tennessee	30	31	24	19	104

Last FG - ALST 4th-00:25, UT 4th-00:52. Largest lead - ALST None, UT by 56 4th-03:00. ALST led for 00:00. UT led for 39:37. Game was tied for 00:23.

Off T/O 1 33 2nd Fast Chance Break 4 4 19 18

Official Basketball Box Score -- Game Totals -- Final Statistics Troy vs Tennessee 12/06/17 7:02 p.m. at Knoxville, Tenn. (Thompson-Boling Arena)

Trov 69 • 4-2

	•		Total	3-Ptr		Reb	oun	ds							
##	Player		FG-FGA	FG-FGA	FT-FTA	Off I	Def	Tot	PF	TP	Α	то	Blk	Stl	Min
24	Holmes, Sky'Lynn	f	0-3	0-0	0-2	2	2	4	2	0	2	1	0	0	18
32	Williams, Dajia	С	0-4	0-1	0-0	2	3	5	3	0	0	0	0	0	14
01	Robinson, Kayla	g	1-11	1-5	2-2	2	1	3	2	5	1	1	0	0	15
03	Mendoza, Amanda	g	3-10	3-10	1-2	0	1	1	2	10	2	3	0	2	23
10	Sandifer, Janiah	g	1-6	0-5	0-0	1	1	2	0	2	2	2	0	0	21
04	Robinson, Jasmine		3-14	3-9	0-0	0	1	1	3	9	2	0	0	4	18
12	Winchester, Harriet		1-5	0-3	0-0	0	1	1	0	2	0	0	0	0	11
14	Ford, Queen		0-2	0-0	0-0	2	1	3	3	0	0	0	0	0	9
21	Sanders, Jasmine		1-3	0-1	0-0	0	1	1	1	2	0	2	0	0	10
22	Upshaw, Amahni		1-2	0-0	2-2	2	3	5	0	4	2	0	0	0	14
23	O'Neal, Shaterrika		6-15	0-2	3-8	2	3	5	0	15	2	1	0	1	24
33	Gibson, Chelsey		3-5	0-0	0-0	1	2	3	2	6	0	0	0	0	12
40	Rivers, Amber		7-13	0-2	0-0	2	1	3	4	14	0	1	1	1	11
	Team					2	1	3							
	Totals		27-93	7-38	8-16	18	22	40	22	69	13	11	1	8	200
1st	3FG %: 1-9 11.1%	6-21 2-8 1-4	28.6% 25.0% 25.0%	3rd: 2-19 0-10 5-8		4th:	13-3 4-13 0-0	36	0.6% 5.4% 0.0%	Game	27- 7-3 8-1	38 :	29.0% 18.4% 50.0%		Deadball ebounds 2

Tennessee 131 ● 9-0

			Total	3-Ptr		Ret	ooun	ds .							
##	Player		FG-FGA	FG-FGA	FT-FTA	Off	Def	Tot	PF	TP	Α	TO	Blk	StI	Min
10	Jackson, Meme	f	7-12	2-5	0-0	2	8	10	3	16	3	1	0	0	25
31	Nared, Jaime	f	10-14	3-4	4-5	0	6	6	2	27	2	1	2	3	24
21	Russell, Mercedes	С	5-8	0-0	3-3	2	4	6	1	13	0	1	2	0	21
00	Davis, Rennia	g	7-12	0-3	2-2	4	6	10	2	16	4	0	0	0	24
02	Westbrook, Evina	g	3-9	2-4	0-0	0	3	3	2	8	12	3	0	1	22
01	Hayes, Anastasia		6-15	0-0	0-3	4	3	7	3	12	9	6	0	1	22
11	Kushkituah,Kasiyahna		2-2	0-0	2-3	0	5	5	2	6	1	0	2	0	18
13	Dunbar, Kortney		7-10	1-3	2-4	3	5	8	0	17	4	0	0	0	24
15	Green, Cheridene		7-9	0-0	2-2	3	10	13	1	16	3	1	1	2	20
	Team					1	4	5				1			
	Totals		54-91	8-19	15-22	19	54	73	16	131	38	14	7	7	200
1s	t - FG %: 12-22 54.5% 2nd: 1		57.1%	3rd: 18-28		4th:	12-2		0.0%	Gam	e: 54-		59.3%		Deadball
		1-4 2-5	25.0% 40.0%	4-7 4-5	57.1% 80.0%		0-1 2-4		0.0%		8-: 15-		\$2.1% 58.2%	R	ebounds 3

Officials: Lisa Mattingly, Carla Fountain, Bill Larance Technical fouls: Troy-None. Tennessee-None. Attendance: 7187

Score by periods	1st	2nd	3rd	4th	Total
Troy	15	15	9	30	69
Tennessee	34	27	44	26	131

Last FG - TROY 4th-00:21, UT 4th-00:51. Largest lead - TROY None, UT by 73 4th-06:19. TROY led for 00:00. UT led for 39:26. Game was tied for 00:32.

Score tied - 0 times. Lead changed - 0 times

2nd Fast Chance Break Bench 16 15 52 23 31 51

Official Basketball Box Score -- Game Totals -- Final Statistics Texas vs Tennessee 12/10/17 3:03 p.m. at Knoxville, Tenn. (Thompson-Boling Arena)

Texas 75 • 7-1

	Aug / 5 v / I														
			Total	3-Ptr		Ret	ooun	ds .							
##	Player		FG-FGA	FG-FGA	FT-FTA	Off	Def	Tot	PF	TP	Α	TO	Blk	Stl	Min
31	Caron-Goudreau, A.	f	1-5	0-1	0-0	0	4	4	5	2	1	1	0	1	21
40	White, Jatarie	С	5-9	0-0	1-2	1	6	7	5	11	0	1	0	0	25
10	Higgs, Lashann	g	7-15	1-4	0-0	2	3	5	3	15	2	5	0	2	27
11	McCarty, Brooke	g	2-15	0-6	4-4	1	4	5	5	8	2	2	0	2	38
23	Atkins, Ariel	g	6-14	1-4	8-8	2	2	4	3	21	0	3	0	3	27
01	Sutton, Alecia		3-10	1-3	1-2	0	3	3	3	8	3	2	0	2	30
05	Hosey, Jordan		1-2	0-0	0-0	0	3	3	1	2	0	0	0	0	12
12	Underwood, Jada		1-2	0-0	2-3	1	0	1	2	4	0	1	0	0	8
14	Aborowa, Olamide		2-4	0-0	0-0	3	4	7	2	4	1	1	0	0	12
	Team					5	3	8							
	Totals		28-76	3-18	16-19	15	32	47	29	75	9	16	0	10	200
1st	- FG %: 4-17 23.5% 2r 3FG %: 0-5 0.0% FT %: 3-4 75.0%	nd: 7-19 0-4 2-3	36.8% 0.0% 66.7%	3rd: 6-21 1-4 4-4	28.6% 25.0% 100.0%	4th:	2-5 7-8	41	7.9% 0.0% 7.5%	Game	: 28- 3- 16-	18	36.8% 16.7% 84.2%	R	Deadball ebound:

Tennessee 82 • 10-0

		Total	3-Ptr		Re	bour	ıds ˌ							
##	Player	FG-FGA	FG-FGA	FT-FTA	Off	Def	Tot	PF	TP	Α	TO	Blk	Stl	Min
00	Davis, Rennia f	2-9	0-3	5-6	2	5	7	3	9	0	3	0	2	27
31	Nared, Jaime f	6-20	0-4	11-14	4	9	13	2	23	1	4	1	4	40
21	Russell, Mercedes c	7-13	0-0	1-3	4	8	12	0	15	1	1	1	1	31
02	Westbrook, Evina g	5-11	2-5	3-4	0	2	2	4	15	2	7	2	1	37
10	Jackson, Meme g	1-3	0-1	2-2	0	6	6	3	4	2	1	0	1	27
01	Hayes, Anastasia	3-6	0-0	2-5	0	1	1	4	8	4	2	1	1	26
15	Green, Cheridene	3-5	0-0	2-3	3	2	5	0	8	0	0	0	0	12
	Team				3	2	5							
	Totals	27-67	2-13	26-37	16	35	51	16	82	10	18	5	10	200

1st -FG %: 6+19 31.6% 2nd: 5-18 27.8% 3rd: 7-17 41.2% 4th: 9+13 69.2% Game: 27-67 40.3% Deadball 3FG %: 0-4 0.0% 0-4 0.0% 2-4 50.0% 0-1 0.0% 2-13 15.4% Rebounds FT %: 4-5 80.0% 3-4 75.0% 3-4 75.0% 16-24 66.7% 26-37 70.3% 2

Officials: Tina Napier, Roy Gulbeyan, Eric Koch Technical fouls: Texas-Hosey, Jordan. Tennessee-Westbrook, Evina; Jackson,

Attendance: 9651

Score by periods	1st	2nd	3rd	4th	Total
Texas	11	16	17	31	75
Tennessee	16	13	19	34	82

Off 2nd Fast T/O Chance Break Bench 21 14 4 18 15 18 12 16

Last FG - UTEX 4th-00:05, UT 4th-02:24. Largest lead - UTEX None, UT by 10 1st-02:52. UTEX led for 00:00. UT led for 37:44. Game was tied for 02:15. Score tied - 1 time. Lead changed - 0 times.

Official Basketball Box Score -- Game Totals -- Final Statistics Tennessee vs Long Beach State 12/17/17 2 p.m. at Walter Pyramid (Long Beach, Calif.)

Tennessee 90 ● 11-0

			Total	. 3-Ptr		Ret	oun	ds .							
##	Player		FG-FGA	FG-FGA	FT-FTA	Off	Def	Tot	PF	TP	Α	TO	Blk	Stl	Min
00	Davis, Rennia	f	2-7	2-3	1-2	5	5	10	1	7	2	2	0	0	22
31	Nared, Jaime	f	4-11	0-4	3-4	3	8	11	0	11	4	1	0	2	25
21	Russell, Mercedes	С	5-9	0-0	4-6	4	6	10	0	14	1	3	2	3	28
02	Westbrook, Evina	g	4-11	3-7	3-4	0	3	3	3	14	7	5	0	2	30
10	Jackson, Meme	g	5-10	5-9	0-0	1	6	7	0	15	4	1	0	0	22
01	Hayes, Anastasia		6-10	0-2	3-4	2	4	6	1	15	4	5	0	1	24
05	Harris, Kamera		0-1	0-0	0-0	0	1	1	0	0	0	0	0	0	4
11	Kushkituah,Kasiyahna		0-0	0-0	0-0	0	0	0	0	0	0	0	0	0	9
13	Dunbar, Kortney		2-5	2-4	0-0	2	1	3	0	6	0	0	0	0	21
15	Green, Cheridene		3-6	0-0	2-3	4	3	7	1	8	0	0	0	1	15
	Team					2	2	4							
	Totals		31-70	12-29	16-23	23	39	62	6	90	22	17	2	9	200
1st		1-19 2-3 4-5	42.1% 66.7% 80.0%	3rd: 7-20 2-11 5-8		4th:	7-12 2-4 4-6	- 51	8.3% 0.0% 6.7%	Game	2: 31- 12- 16-	29 4	44.3% 41.4% 59.6%		Deadball ebounds 1

Long Beach State 61 • 2-9

			Total	3-PLF		Ret	oun	us .							
##	Player		FG-FGA	FG-FGA	FT-FTA	Off	Def	Tot	PF	TP	Α	TO	Blk	StI	Min
54	Merriweather, Emma	f	1-4	0-0	0-0	0	3	3	4	2	0	0	2	0	18
00	Berry, Ma'Qhi	g	7-17	1-3	4-6	2	5	7	1	19	9	5	0	1	40
01	Gertz, Jessica	g	3-10	3-8	0-0	0	1	1	1	9	1	1	0	3	33
21	Davison, Shanaijah	g	0-12	0-6	0-0	0	1	1	1	0	1	3	0	0	25
23	Wilson, Cecily	g	4-9	2-3	0-0	1	3	4	3	10	0	0	1	1	26
05	VanHouten, Mason		2-4	2-4	0-0	1	0	1	0	6	1	0	0	0	7
25	Henry, Alzena		1-4	0-0	0-0	2	3	5	2	2	0	2	0	0	20
32	Green, Aaryon		0-0	0-0	0-0	1	3	4	1	0	0	1	0	1	12
42	Hunt, Naomi		5-9	3-6	0-0	0	2	2	4	13	1	0	0	0	19
	Team					1	1	2							
	Totals		23-69	11-30	4-6	8	22	30	17	61	13	12	3	6	200
1s	- FG %: 7-20 35.0% 2nd: 3FG %: 2-5 40.0% FT %: 0-0 0.0%	6-18 4-9 0-0	33.3% 44.4% 0.0%	3rd: 5-15 2-6 0-0	33.3% 33.3% 0.0%	4th:	5-16 3-10 4-6	30	1.3% 0.0% 5.7%	Game	: 23- 11- 4-	30 3	33.3% 36.7% 56.7%		Deadball ebounds 1

Doboundo

Total 3-Dtr

Officials: Charles Gonzalez, Kyle Bacon, Kent Johnson Technical fouls: Tennessee-None. Long Beach State-None. Attendance: 1532

Last FG - UT 4th-02:08, LBSU 4th-01:14. Largest lead - UT by 30 4th-06:48, LBSU by 2 1st-09:38. UT led for 39:03. LBSU led for 00:33. Game was tied for 00:22.

Score by periods	1st	2nd	3rd	4th	Total
Tennessee	27	22	21	20	90
Long Beach State	16	16	12	17	61

	٠.				18	Bench 29
--	----	--	--	--	----	-------------

Score tied - 0 times. Lead changed - 3 times.

Official Basketball Box Score -- Game Totals -- Final Statistics Tennessee vs Stanford 12/21/17 6:00 PM at Stanford, Calif. (Maples Pavilion)

Total 3-Ptr

Tennessee 83 • 12-0

			Total	3-Ptr		Reb	oun	ds							
##	Player		FG-FGA	FG-FGA	FT-FTA	Off D	Def	Tot	PF	TP	Α	TO	Blk	Stl	Min
10	Jackson, Meme	f	0-0	0-0	2-2	0	0	0	3	2	1	0	0	2	22
31	Nared, Jaime	f	7-19	1-5	13-14	0	3	3	3	28	5	1	2	7	40
21	Russell, Mercedes	С	3-10	0-0	5-8	2	8	10	4	11	0	2	3	0	35
00	Davis, Rennia	g	4-11	1-4	0-0	0	6	6	4	9	1	1	0	1	30
02	Westbrook, Evina	g	6-9	0-0	5-6	0	4	4	3	17	1	2	0	1	28
01	Hayes, Anastasia		3-4	0-0	6-6	0	4	4	2	12	1	4	0	0	25
13	Dunbar, Kortney		0-1	0-1	0-0	0	4	4	0	0	0	0	0	0	9
15	Green, Cheridene		2-4	0-0	0-0	0	1	1	0	4	0	0	0	0	11
	Team					3	0	3							
	Totals		25-58	2-10	31-36	5	30	35	19	83	9	10	5	11	200
1st	- FG %: 9-15 60.0% 3FG %: 2-2 100.0% FT %: 3-4 75.0%	2nd: 10-18 0-2 3-4	55.6% 0.0% 75.0%	3rd: 5-16 0-3 6-8	31.3% 0.0% 75.0%	4th:	1-9 0-3 19-2		1.1% 0.0% 5.0%	Game:	25- 2- 31-	10	43.1% 20.0% 86.1%		Deadball ebound: 4

Rehounds

Stanford 71 • 6-6

		· IULai	J-F U		Ker	Journ	us .							
Player		FG-FGA	FG-FGA	FT-FTA	Off	Def	Tot	PF	TP	Α	TO	Blk	Stl	Min
Johnson, Kaylee	f	2-4	0-0	0-2	3	4	7	1	4	0	2	1	0	20
Smith, Alanna	f	3-6	0-1	0-2	3	4	7	1	6	1	2	5	1	24
Dodson, Maya	f	3-7	0-0	2-4	3	2	5	5	8	0	1	1	0	22
McPhee, Brittany	g	11-23	1-5	4-6	1	2	3	4	27	0	2	0	2	28
Williams, Kiana	g	0-3	0-2	0-0	0	1	1	1	0	1	1	0	0	16
Coffee, Shannon		0-0	0-0	0-0	0	0	0	0	0	0	2	0	0	2
Wilson, Anna		0-0	0-0	0-0	0	3	3	2	0	0	1	0	0	7
Fingall, Nadia		4-9	0-0	0-0	2	5	7	2	8	1	0	0	1	21
Jerome, Alyssa		1-4	0-1	0-0	0	1	1	2	2	0	2	0	0	17
Sniezek, Marta		3-9	0-1	3-6	0	3	3	3	9	9	1	0	1	24
Brewer, Mikaela		0-0	0-0	0-0	0	0	0	0	0	0	0	0	0	0+
Moschkau, Estella		1-1	0-0	0-0	0	0	0	3	2	0	0	0	0	1
Romano, Alexa		1-7	1-5	2-2	1	0	1	1	5	1	1	0	1	19
Team					6	4	10							
Totals		29-73	2-15	11-22	19	29	48	25	71	13	15	7	6	201
r - FG %: 5-14 35.7% 3FG %: 1-4 25.0% FT %: 3-8 37.5%	2nd: 8-21 0-6 0-0	38.1% 0.0% 0.0%	3rd: 6-16 1-4 4-8	37.5% 25.0% 50.0%	4th:	0-1	- (0.0%	Game	2-:	15	13.3%		Deadball ebounds 6
	Johnson, Kaylee Smith, Alanna Dodson, Maya McPhee, Brittany Williams, Kiana Coffee, Shannon Wilson, Anna Fingall, Nadia Jerome, Alyssa Sniezek, Marta Brewer, Mikaela Moschkau, Estella Romano, Alexa Team Totals 165 %: 5-14 35.7% 35.8%	Johnson, Kaylee f Smith, Alanna f Dodson, Maya f McPhee, Brittany g Williams, Kiana g Coffee, Shannon Wilson, Anna Fingall, Nadia Jerome, Alyssa Sniezek, Marta Brewer, Mikaela Moschkau, Estella Romano, Alexa Team Totals - F6 %: 5-14 35.7% 2nd: 8-21 - 8-6%: 5-14 25.0% 2nd: 8-21	Player	Player	Player	Player	Player	Player	Player	Player	Player	Player	Player	Player

Officials: Brenda Pantoja, Charles Gonzalez, Cheryl Flores Technical fouls: Tennessee-None. Stanford-None. Attendance: 3084

Score by periods	1st	2nd	3rd	4th	Total
Tennessee	23	23	16	21	83
Stanford	14	16	17	24	71

Last FG - UT 4th-06:11, STAN 4th-00:13. Largest lead - UT by 17 3rd-07:18, STAN by 3 1st-07:13. UT led for 35:54. STAN led for 03:29. Game was tied for 00:31.

Off 2nd Fast T/O Chance Break 19 3 12 11 17 4 Points UT STAN

Score tied - 1 time. Lead changed - 1 time.

Official Basketball Box Score -- Game Totals -- Final Statistics Tennessee vs Kentucky 12/31/17 12:02pm at Rupp Arena, Lexington, Ky.

Tennessee 63 • 13-0

			Total	3-Ptr											
##	Player		FG-FGA	FG-FGA	FT-FTA	Off	Def	Tot	PF	TP	Α	TO	Blk	Stl	Min
10	Jackson, Meme	f	2-8	2-5	0-0	1	5	6	2	6	7	2	0	0	31
31	Nared, Jaime	f	2-11	0-2	7-8	3	7	10	0	11	6	2	0	2	34
21	Russell, Mercedes	С	7-10	0-0	2-3	1	6	7	1	16	1	1	4	2	32
00	Davis, Rennia	g	4-7	0-1	1-1	4	7	11	2	9	0	4	0	1	26
02	Westbrook, Evina	g	7-11	3-6	0-1	0	4	4	3	17	3	7	3	0	35
01	Hayes, Anastasia		1-4	0-1	2-2	1	3	4	4	4	0	4	0	0	25
11	Kushkituah, Kasiyahna		0-0	0-0	0-0	0	0	0	1	0	0	0	0	0	2
13	Dunbar, Kortney		0-4	0-2	0-0	1	1	2	0	0	0	0	0	0	6
15	Green, Cheridene		0-2	0-0	0-0	2	2	4	2	0	1	0	0	0	9
	Team					1	1	2				1			
	Totals		23-57	5-17	12-15	14	36	50	15	63	18	21	7	5	200
1st		-14 0-4 2-2	28.6% 0.0% 100.0%	3rd: 5-11 0-0 3-4	45.5% 0.0% 75.0%	4th:	6-1 0-5 2-3		0.0% 0.0% 5.7%	Game	e: 23- 5- 12-	17	40.4% 29.4% 80.0%		Deadball ebounds 0,2

Kentucky 49 • 8-7

			Total	3-Ptr		Ret	ooun	ds .							
##	Player		FG-FGA	FG-FGA	FT-FTA	Off	Def	Tot	PF	TP	Α	TO	Blk	Stl	Min
03	McKinney, KeKe	f	0-5	0-2	0-0	0	0	0	0	0	1	3	1	1	16
22	Cann, Makenzie	f	1-8	1-7	0-0	0	1	1	0	3	2	2	0	0	24
45	Rice, Alyssa	С	3-6	0-0	0-2	4	4	8	3	6	1	0	0	0	27
04	Morris, Maci	g	6-14	3-8	3-3	0	2	2	4	18	0	1	0	3	29
24	Murray, Taylor	g	2-12	0-3	0-0	1	3	4	2	4	3	2	0	4	37
14	Wyatt, Tatyana		2-5	0-1	0-0	1	5	6	0	4	0	0	0	1	18
20	Harrison, Dorie		4-9	0-0	1-1	0	1	1	0	9	0	1	1	0	17
32	Roper, Jaida		2-7	1-4	0-0	0	4	4	4	5	2	2	0	1	32
	Team					3	2	5				1			
	Totals		20-66	5-25	4-6	9	22	31	13	49	9	12	2	10	200
1st	FG %: 3-16 18.8% 3FG %: 1-7 14.3% FT %: 0-0 0.0%	2nd: 5-19 2-7 1-1	26.3% 28.6% 100.0%	3rd: 5-15 1-5 0-0	33.3% 20.0% 0.0%	4th:	7-1 1-6 3-5	16	3.8% 5.7% 0.0%	Game	: 20- 5-: 4-	25	30.3% 20.0% 56.7%	R	Deadball ebound: 1,1

Officials: Dee Kantner, Laura Morris, Douglas Knight Technical fouls: Tennessee-None. Kentucky-None. Attendance: 8921

Score by periods	1st	2nd	3rd	4th	Total
Tennessee	26	10	13	14	63
Kentucky	7	13	11	18	49

Last FG - UT 4th-01:20, UK 4th-00:48. Largest lead - UT by 23 3rd-05:32, UK None. UT led for 38:45. UK led for 00:00. Game was tied for 00:50.

	In	Off	2nd	Fast	
Points	Paint	T/O	Chance	Break	Bench
UT	30	12	13	4	4
UK	24	8	6	0	18

Score tied - 0 times. Lead changed - 0 times.

Official Basketball Box Score -- Game Totals -- Final Statistics 01/04/18 7:02 p.m. at Knoxville, Tenn. (Thompson-Boling Arena)

Auburn 59 • 10-4, 1-1 SEC

			Total	3-Ptr	Rebounds										
##	Player		FG-FGA	FG-FGA	FT-FTA	Off	Def	Tot	PF	TP	Α	TO	Blk	Stl	Min
15	Jazmine Jones	f	3-7	0-0	2-3	4	1	5	3	8	1	4	0	2	27
20	Unique Thompson	f	3-11	0-0	1-1	2	6	8	4	7	3	4	0	1	32
05	Emari Jones	g	3-6	2-5	0-0	1	2	3	5	8	3	2	0	1	26
14	Tiffany Lewis	g	4-9	2-4	0-0	2	0	2	2	10	0	0	0	2	25
33	Janiah McKay	g	5-20	0-2	0-0	1	3	4	2	10	2	3	0	2	33
00	Daisa Alexander		7-23	2-9	0-0	1	2	3	3	16	2	3	0	4	27
04	Abigayle Jackson		0-1	0-1	0-0	0	0	0	0	0	0	1	0	0	2
12	Justice Wright		0-0	0-0	0-0	0	0	0	0	0	0	0	0	0	1
23	Jessica Jones		0-0	0-0	0-0	3	0	3	3	0	0	0	2	4	19
32	Sira Toure		0-2	0-1	0-0	1	1	2	1	0	0	0	0	0	8
	Team					5	2	7				1			
	Totals		25-79	6-22	3-4	20	17	37	23	59	11	18	2	16	200
1st	t - FG %: 5-24 20.8% 3FG %: 3-9 33.3% FT %: 0-0 0.0%	2nd: 7-20 2-8 1-2	35.0% 25.0% 50.0%	3rd: 6-17 1-2 1-1	35.3% 50.0% 100.0%	4th:	7-18 0-3 1-1		3.9% 0.0% 0.0%	Gam	e: 25 6- 3-	22 2	31.6% 27.3% 75.0%		Deadball ebounds 2

Tennessee 70 • 14-0, 2-0 SEC

Attendance: 8663

161	IIIESSEE / U ■ 14-	u, z-u s	EC												
			Total	3-Ptr		Rel	ooun	ids .							
##	Player		FG-FGA	FG-FGA	FT-FTA	Off	Def	Tot	PF	TP	Α	TO	Blk	Stl	Min
00	Davis, Rennia	f	2-7	1-2	0-0	2	7	9	2	5	0	2	0	0	25
31	Nared, Jaime	f	6-14	0-3	7-7	1	10	11	1	19	3	4	4	2	40
21	Russell, Mercedes	c	3-7	0-0	4-6	2	4	6	1	10	2	2	4	2	37
02	Westbrook, Evina	g	5-7	4-5	4-4	0	2	2	2	18	6	9	0	0	33
10	Jackson, Meme	g	2-5	1-3	0-0	0	3	3	3	5	1	1	0	1	20
01	Hayes, Anastasia		2-4	0-0	5-7	1	4	5	0	9	3	5	1	1	22
13	Dunbar, Kortney		0-1	0-1	0-0	0	0	0	0	0	1	0	0	1	3
15	Green, Cheridene		1-2	0-0	2-4	3	2	5	2	4	2	5	0	4	20
	Team					2	1	3							
	Totals		21-47	6-14	22-28	11	33	44	11	70	18	28	9	11	200
1st	- FG %: 7-11 63.6% 3FG %: 1-3 33.3% FT %: 3-3 100.0%	2nd: 5-14 1-4 1-2	35.7% 25.0% 50.0%	3rd: 3-9 1-2 7-10	33.3% 50.0% 70.0%	4th:	6-1 3-5 11-1	60	5.2%).0% I.6%	Game	e: 21- 6- 22-	14	44.7% 42.9% 78.6%	R	Deadball Lebounds 4

1-4 25.0% 1-2 50.0% 1-2 50.0% 7-10 70.0% 3-5 60.0% 11-13 84.6% FT %: 3-3 100.0% Officials: Susan Blauch, Metta Roberts, Kelly Johnson Technical fouls: Auburn-None. Tennessee-None

Score by periods	1st	2nd	3rd	4th	Total
Auburn	13	17	14	15	59
Tennessee	18	12	14	26	70

Last FG - AU 4th-00:14, UT 4th-00:07. Largest lead - AU by 5 2nd-06:47, UT by 11 4th-00:07. AU led for 14:50. UT led for 17:05. Game was tied for 08:05.

In Paint 30 30 Off 2nd Fast T/O Chance Break Bench 26 5 11 16 16 8 16 13 Points AU UT

Score tied - 12 times. Lead changed - 16 times.

Official Basketball Box Score -- Game Totals -- Final Statistics Vanderbilt vs Tennessee 01/07/18 12:02 p.m. at Knoxville, Tenn. (Thompson-Boling Arena)

Vanderbilt 73 • 4-13, 0-3 SEC

			Total	3-Ptr		Reb	oun	ds .							
##	Player		FG-FGA	FG-FGA	FT-FTA	Off I	Def	Tot	PF	TP	Α	TO	Blk	Stl	Min
24	Newby, Autumn	f	4-8	0-0	0-2	2	5	7	4	8	0	0	1	0	32
02	Hall, Chelsie	g	3-10	0-1	9-14	2	6	8	3	15	2	7	0	0	27
03	Bell, Rachel	g	1-9	0-3	0-0	0	1	1	0	2	1	4	0	2	19
10	Walker, Cierra	g	7-9	6-8	0-0	0	1	1	2	20	6	2	0	2	40
33	Reed, Christa	g	7-10	2-4	0-0	0	6	6	3	16	4	1	0	2	35
12	Dancy, Myka		0-0	0-0	0-0	0	0	0	0	0	0	0	0	0	0+
21	Whalen, Erin		4-7	2-4	0-0	0	2	2	3	10	0	2	0	1	24
22	Horrocks, Bree		1-1	0-0	0-0	0	0	0	1	2	0	0	0	0	6
31	Ejiofor, Blessing		0-0	0-0	0-0	0	0	0	2	0	0	0	0	0	7
35	Clemons-Green, K.		0-1	0-0	0-0	0	0	0	2	0	3	3	0	1	10
	Team					2	1	3				2			
	Totals		27-55	10-20	9-16	6	22	28	20	73	16	21	1	8	200
15	3FG %: 2-4 50.0% 4	-15 -8 -0	40.0% 50.0% 0.0%	3rd: 10-14 3-4 7-11	71.4% 75.0% 63.6%	4th:	4-12 1-4 2-3	- 25	3.3% 5.0% 5.7%	Game	27- 10- 9-:	20 !	\$9.1% 50.0% 56.3%		Deadball ebounds 4

Tennessee 86 • 15-0, 3-0 SEC

			Total	3-PLF		Rei	Douri	ius							
##	Player		FG-FGA	FG-FGA	FT-FTA	Off	Def	Tot	PF	TP	Α	TO	Blk	Stl	Min
00	Davis, Rennia	f	3-5	1-1	0-0	2	5	7	2	7	1	1	0	1	19
10	Jackson, Meme	f	3-7	2-6	1-2	1	7	8	3	9	5	4	1	0	32
31	Nared, Jaime	f	5-16	0-4	5-6	1	4	5	2	15	4	1	0	6	38
21	Russell, Mercedes	C	14-20	0-0	5-6	3	5	8	2	33	0	0	2	1	38
02	Westbrook, Evina	g	1-10	0-3	0-0	2	3	5	4	2	5	2	0	1	19
01	Hayes, Anastasia		1-4	0-2	1-2	1	0	1	3	3	7	2	0	2	29
13	Dunbar, Kortney		0-0	0-0	0-0	0	0	0	0	0	0	1	0	1	4
15	Green, Cheridene		7-8	0-0	3-4	4	1	5	2	17	2	3	0	2	21
	Team					3	0	3							
	Totals		34-70	3-16	15-20	17	25	42	18	86	24	14	3	14	200
1st	:- FG %: 7-18 38.9% 3FG %: 0-4 0.0% FT %: 2-2 100.0%	2nd: 8-19 1-5 4-8	42.1% 20.0% 50.0%	3rd: 9-19 1-5 9-10	20.0%	4th:	10-1 1-2 0-0	5	1.4% 0.0% 0.0%	Gam	e: 34- 3-: 15-	16	48.6% 18.8% 75.0%	R	Deadbal ebound

Officials: Lisa Mattingly, Eric Koch, Greg Small Technical fouls: Vanderbilt-None. Tennessee-None. Attendance: 10023

Score by periods	1st	2nd	3rd	4th	Total
Vanderbilt	16	16	30	11	73
Tennessee	16	21	28	21	86

Last FG - VANDY 4th-00:28, UT 4th-00:49. Largest lead - VANDY by 4 2nd-09:06, UT by 15 4th-01:52. VANDY led for 07:21. UT led for 30:02. Game was tied for 02:37.

Points	In Paint	Off T/O	2nd Chance	Fast Break	Bench
VANDY	26	11	6	7	12
UT	56	21	23	8	20

Score tied - 6 times. Lead changed - 6 times.

Official Basketball Box Score -- Game Totals -- Final Statistics Tennessee vs Texas A&M 01/11/18 6 p.m. at College Station, Texas (Reed Arena)

Tennessee 76 • 15-1, 3-1 SEC

			Total	3-Ptr		Reb	oun	ds							
##	Player		FG-FGA	FG-FGA	FT-FTA	Off I	Def	Tot	PF	TP	Α	TO	Blk	Stl	Min
00	Davis, Rennia	*	5-10	0-1	2-2	1	1	2	3	12	2	5	0	1	25
02	Westbrook, Evina	*	4-12	0-4	1-2	2	3	5	3	9	7	5	2	1	42
10	Jackson, Meme	*	0-6	0-4	0-0	0	4	4	3	0	4	2	0	0	30
21	Russell, Mercedes	*	9-16	0-0	3-3	2	8	10	2	21	2	0	2	0	44
31	Nared, Jaime	*	6-18	4-8	2-2	1	6	7	4	18	0	2	1	1	42
01	Hayes, Anastasia		0-1	0-0	1-2	0	0	0	2	1	4	2	0	0	14
13	Dunbar, Kortney		1-2	1-1	0-0	0	0	0	0	3	0	0	0	0	3
15	Green, Cheridene		6-8	0-1	0-0	3	2	5	1	12	1	0	0	0	25
	Team					3	8	11							
	Totals		31-73	5-19	9-11	12	32	44	18	76	20	16	5	3	225
1	st - FG %: 9-18 50.0% 3FG %: 1-5 20.0% FT %: 1-1 100.0%	2nd: 7-20 1-6 1-2	35.0% 16.7% 50.0%	3rd: 7-16 3-5 2-2	43.8% 60.0% 100.0%	4th:	7-10 0-2 1-2	. (3.8% 0.0% 0.0%	Gam	2: 31- 5- 9-:	19 :	\$2.5% 26.3% 31.8%	R	eadball ebounds 2,2

Texas A&M 79 • 14-4, 3-1 SEC

			Total	3-Ptr		Rel	oour	ıds							
##	Player		FG-FGA	FG-FGA	FT-FTA	Off	Def	Tot	PF	TP	Α	то	Blk	Stl	Min
00	Hillsman, Khaalia	*	8-9	0-0	6-6	6	5	11	2	22	0	2	4	1	45
03	Carter, Chennedy	*	9-31	0-5	3-7	2	4	6	2	21	4	5	1	2	44
05	Howard, Anriel	*	2-7	1-2	4-4	2	8	10	3	9	2	1	0	0	40-
12	Williams, Danni	*	6-17	3-7	7-7	1	3	4	3	22	2	1	0	3	45
21	Lumpkin, Jasmine	*	2-9	0-0	1-2	2	6	8	3	5	2	1	1	1	44
04	McKinney, Lulu		0-0	0-0	0-0	0	1	1	0	0	0	0	0	0	2
11	Wells, Kayla		0-0	0-0	0-0	0	0	0	0	0	0	0	0	0	3
31	Jones, N'dea		0-1	0-0	0-0	0	0	0	0	0	0	0	0	0	2
	Team					2	3	5							
	Totals		27-74	4-14	21-26	15	30	45	13	79	10	10	6	7	225
1st	- FG %: 10-20 50.0% 3FG %: 1-3 33.3% FT %: 0-0 0.0%	2nd: 4-15 1-3 4-6	26.7% 33.3% 66.7%	3rd: 8-14 1-4 7-8	57.1% 25.0% 87.5%	4th:	4-1 1-2 3-5	51	1.1% 0.0% 0.0%	Gam	e: 27- 4- 21-	14	36.5% 28.6% 80.8%	R	Deadball ebounds

Officials: Mark Zentz, Jesse Dickerson, Denise Brooks Technical fouls: Tennessee-None. Texas A&M-None. Attendance: 5043

Score by periods	1st	2nd	3rd	4th	ОТ	Total	
Tennessee	20	16	19	15	6	76	Points
Texas A&M	21	13	24	12	9	79	TAMU

Last FG - UT OT-00:19, TAMU OT-00:47. Largest lead - UT by 5 3rd-09:49, TAMU by 8 2nd-04:45. UT led for 16:21. TAMU led for 23:17. Game was tied for 05:22.

Off 2nd Fast T/O Chance Break 15 14 13 18 18 14 Score tied - 10 times. Lead changed - 17 times.

Official Basketball Box Score -- Game Totals -- Final Statistics Tennessee vs #9/8 South Carolina 01/14/18 1 p.m. at Columbia, S.C. / Colonial Life Arena

Tennessee 86 • 16-1, 4-1 SEC

				Total	3-Ptr		Rel	ooun	ds							
##	Player			FG-FGA	FG-FGA	FT-FTA	Off	Def	Tot	PF	TP	Α	TO	Blk	Stl	Min
00	Davis, Rennia		f	5-8	0-1	1-2	2	3	5	4	11	2	0	0	1	27
31	Nared, Jaime		f	5-13	0-2	11-12	1	4	5	3	21	2	6	0	0	37
21	Russell, Mercedes		С	7-9	0-0	2-2	2	10	12	3	16	0	2	3	1	34
02	Westbrook, Evina		g	6-11	2-2	0-4	0	3	3	1	14	5	3	2	2	33
10	Jackson, Meme		g	2-5	2-5	0-2	3	3	6	3	6	3	2	0	0	29
01	Hayes, Anastasia			4-7	0-0	3-4	2	1	3	2	11	4	4	0	0	29
13	Dunbar, Kortney			2-2	2-2	0-0	0	0	0	0	6	0	0	0	0	4
15	Green, Cheridene			0-0	0-0	1-2	0	1	1	1	1	0	0	0	1	7
	Team						4	2	6				1			
	Totals			31-55	6-12	18-28	14	27	41	17	86	16	18	5	5	200
15	t - FG %: 6-16 37.5% 3FG %: 2-6 33.3% FT %: 7-9 77.8%	2nd:	8-11 2-3 4-5	72.7% 66.7% 80.0%	3rd: 9-14 1-2 6-11	50.0%	4th:	8-1- 1-1 1-3	100	7.1% 0.0% 3.3%	Game	2: 31- 6- 18-	12	56.4% 50.0% 64.3%		Deadball ebounds 4.1

#9/8 South Carolina 70 • 14-2, 3-2 SEC

			Total	3-PLF		Ket	ouri	us .							
##	Player		FG-FGA	FG-FGA	FT-FTA	Off	Def	Tot	PF	TP	Α	TO	Blk	Stl	Min
21	HERBERT HARRIGAN,	f	3-9	0-0	0-2	1	1	2	4	6	0	3	1	1	17
35	JENNINGS, Alexis	f	5-7	0-0	2-3	3	4	7	4	12	0	2	1	2	25
04	CLINEY, Doniyah	g	4-13	0-1	1-2	0	1	1	2	9	0	3	0	0	40
11	SPANN, Lindsey	g	1-4	1-4	0-0	0	0	0	2	3	0	1	0	1	16
52	HARRIS, Tyasha	g	9-21	3-8	7-10	1	2	3	3	28	4	1	0	4	39
00	PATRICK, Victoria		0-1	0-1	0-0	0	0	0	0	0	0	0	0	0	11
10	JACKSON, Bianca		0-4	0-1	2-2	1	1	2	2	2	0	0	1	2	22
23	WILLIAMS, LaDazhia		0-0	0-0	0-0	0	0	0	0	0	0	0	0	0	1
24	GRISSETT, LeLe		4-5	0-0	2-4	5	3	8	3	10	0	0	0	1	29
	Team					3	2	5							
	Totals		26-64	4-15	14-23	14	14	28	20	70	4	10	3	11	200
	50.00 7.45 40.000 0.4.7		46 704		40.40/						2.0				

Dobounde

FF %: 0-0 0.0% 6-10 60.0% 3-6 50.0% 5-7 71.4% 14-23

Officials: Tina Napier, Felicia Grinter, Frank Steratore

Score by periods	1st	2nd	3rd	4th	Total
Tennessee	21	22	25	18	86
#9/8 South Carolina	14	21	22	13	70

Last FG - UT 4th-01:19, SC 4th-03:18. Largest lead - UT by 18 3rd-03:55, SC by 3 1st-05:17. UT led for 36:10. SC led for 03:01. Game was tied for 00:49.

Points	In Paint	Off T/O	2nd Chance		Bench
UT	44	17	15	12	18
SC	36	19	15	10	12

Score tied - 1 time. Lead changed - 4 times.

Official Basketball Box Score -- Game Totals -- Final Statistics Tennessee vs Notre Dame 1/18/18 7 pm ET at Notre Dame, Ind. (Purcell Pavilion)

Tennessee 70 • 16-2

ıe	uuessee /u • 16-	2													
			Total	3-Ptr		Rel	bour	ıds							
##	Player		FG-FGA	FG-FGA	FT-FTA	Off	Def	Tot	PF	TP	Α	TO	Blk	Stl	Min
21	Russell, Mercedes	С	5-7	0-0	2-4	3	4	7	4	12	1	2	0	1	36
00	Rennia Davis	g	5-8	1-2	1-2	0	5	5	3	12	2	4	1	2	27
02	Evina Westbrook	g	5-12	1-5	1-2	0	4	4	1	12	4	5	3	0	38
10	Jackson, Meme	g	8-9	2-3	0-0	1	2	3	1	18	2	3	0	1	26
31	Nared, Jaime	g	5-14	1-4	3-5	2	4	6	2	14	1	7	0	3	37
01	Anastasia Hayes		1-1	0-0	0-0	0	0	0	1	2	3	4	0	0	21
13	Dunbar, Kortney		0-0	0-0	0-0	0	0	0	0	0	0	0	0	0	4
15	Green, Cheridene		0-0	0-0	0-2	0	3	3	0	0	0	2	0	0	11
	Team					2	4	6				1			
	Totals		29-51	5-14	7-15	8	26	34	12	70	13	28	4	7	200
1st	- FG %: 13-19 68.4% 3FG %: 1-3 33.3%	2nd: 5-12 1-4	41.7% 25.0%	3rd: 7-10 3-3		4th	: 4-1 0-4		0.0%	Gam	e: 29- 5-		56.9% 35.7%		Deadball

Notre Dame 84 • 17-2

			TOLAI	3-PLF		Ret	oun	us .								
##	Player		FG-FGA	FG-FGA	FT-FTA	Off	Def	Tot	PF	TP	Α	TO	Blk	Stl	Min	
23	Jessica Shepard	f	6-9	0-0	0-0	1	3	4	0	12	4	0	1	1	33	
33	Kathryn Westbeld	f	2-6	0-0	1-1	0	3	3	2	5	0	2	0	3	34	
03	Marina Mabrey	g	7-12	3-5	3-3	2	2	4	2	20	7	4	0	4	40	
05	Jackie Young	g	8-21	0-1	2-2	3	2	5	2	18	3	4	0	3	37	
24	Arike Ogunbowale	g	9-20	3-5	6-6	2	6	8	2	27	4	2	0	2	39	
21	Kristina Nelson		1-1	0-0	0-0	0	0	0	2	2	0	0	0	2	13	
32	Danielle Patterson		0-0	0-0	0-0	0	0	0	0	0	0	0	0	0	4	
	Team					2	1	3								
	Totals		33-69	6-11	12-12	10	17	27	10	84	18	12	1	15	200	
1	st - FG %: 4-17 23.5% 3FG %: 0-2 0.0% FT %: 2-2 100.0%	2nd: 6-14 2-3 3-3	42.9% 66.7% 100.0%	3rd: 11-18 1-3 0-0	8 61.1% 33.3% 0.0%	4th:	12-2 3-3 7-7	10	0.0% 0.0% 0.0%	Game	2: 33- 6-: 12-	11 !	47.8% 54.5% 00.0%		Deadball ebounds 0	

Officials: Joseph Vaszily, Eric Brewton, Karen Preato Technical fouls: Tennessee-None. Notre Dame-None. Attendance: 8733

Score by periods	1st	2nd	3rd	4th	Total
Tennessee	27	12	21	10	70
Notre Dame	10	17	23	34	84

Last FG - UT 4th-00:08, ND 4th-00:15. Largest lead - UT by 23 2nd-07:03, ND by 16 4th-00:15. UT led for 31:37. ND led for 05:49. Game was tied for 02:34. In Off 2nd Fast

Points Paint T/O Chance Break Bench

JT 34 15 9 10 2

JD 46 28 19 6 2

Score tied - 3 times. Lead changed - 2 times.

Official Basketball Box Score -- Game Totals -- Final Statistics Mississippi St. vs Tennessee 01/21/18 3:02 p.m. at Knoxville, Tenn. (Thompson-Boling Arena)

Mississippi St. 71 • 20-0, 6-0 SEC

			TOLAI	. 3-PLF		Rei	Jouri	us .							
##	Player		FG-FGA	FG-FGA	FT-FTA	Off	Def	Tot	PF	TP	Α	TO	Blk	Stl	Min
15	McCowan, Teaira	С	5-11	0-0	2-2	10	8	18	3	12	0	4	2	0	36
01	Schaefer, Blair	g	4-9	4-8	0-0	0	4	4	1	12	2	1	0	2	36
02	William, Morgan	g	1-6	0-2	3-5	1	1	2	3	5	5	1	0	0	29
11	Johnson, Roshunda	g	7-13	2-3	0-0	1	2	3	4	16	1	0	0	3	37
35	Vivians, Victoria	g	11-25	1-5	1-1	2	7	9	3	24	1	1	0	3	35
10	Holmes, Jazzmun		0-2	0-0	2-2	0	2	2	1	2	2	2	0	1	11
24	Danberry, Jordan		0-0	0-0	0-0	0	0	0	0	0	0	1	0	1	4
25	Campbell, Zion		0-0	0-0	0-0	0	0	0	0	0	0	0	0	0	4
55	Bibby, Chloe		0-1	0-0	0-0	0	1	1	1	0	0	0	0	0	8
	Team					3	2	5							
	Totals		28-67	7-18	8-10	17	27	44	16	71	11	10	2	10	200
1st	- FG %: 8-17 47.1% 2 3FG %: 3-6 50.0% FT %: 2-2 100.0%	nd: 7-18 1-3 3-3	38.9% 33.3% 100.0%	3rd: 5-15 1-4 3-5	33.3% 25.0% 60.0%	4th:	8-17 2-5 0-0	4	7.1% 0.0% 0.0%	Gam	e: 28- 7- 8-	18	41.8% 38.9% 80.0%	R	Deadball ebounds

Tennessee 52 • 16-3, 4-2 SEC

				Total	3-Ptr		Rel	oun	ıds							
##	Player			FG-FGA	FG-FGA	FT-FTA	Off	Def	Tot	PF	TP	Α	TO	Blk	Stl	Min
00	Davis, Rennia		f	3-10	0-1	1-1	1	9	10	2	7	1	2	1	0	32
31	Nared, Jaime		f	3-14	0-3	6-6	1	3	4	3	12	1	2	0	2	33
21	Russell, Mercedes		С	7-9	0-0	2-4	2	2	4	0	16	0	3	0	0	40
02	Westbrook, Evina		g	3-7	0-1	2-4	2	2	4	2	8	6	4	0	1	31
10	Jackson, Meme		g	1-10	0-3	0-0	1	5	6	3	2	0	0	2	0	34
01	Hayes, Anastasia			2-3	0-0	3-4	0	1	1	1	7	0	2	0	1	22
15	Green, Cheridene			0-0	0-0	0-0	0	1	1	2	0	0	0	0	0	8
	Team						3	0	3							
	Totals			19-53	0-8	14-19	10	23	33	13	52	8	13	3	4	200
1st	- FG %: 5-11 45.5% 3FG %: 0-4 0.0% FT %: 4-4 100.0%	2nd:	6-14 0-1 0-0	42.9% 0.0% 0.0%	3rd: 6-14 0-1 6-7	42.9% 0.0% 85.7%	4th:	2-14 0-2 4-8		4.3% 0.0% 0.0%	Game	: 19- 0- 14-	8	35.8% 0.0% 73.7%		Deadball ebounds 2

Officials: Lisa Mattingly, Roy Gulbeyan, Laura Morris Technical fouls: Mississippi St.-None. Tennessee-None. Attendance: 13436

Score by periods	1st	2nd	3rd	4th	Total
Mississippi St.	21	18	14	18	71
Tennessee	14	12	18	8	52

Last FG - MS 4th-00:37, UT 4th-07:54. Largest lead - MS by 19 4th-00:37, UT by 2 1st-09:55. MS led for 35:09. UT led for 03:48. Game was tied for 01:03.

Points MS UT	In Paint 36 30	Off T/O 11 11	2nd Chance 20 11	Fast Break 10 8	Bench 2 7
UI	30	11	11	8	/

Score tied - 3 times. Lead changed - 5 times. Official Basketball Box Score -- Game Totals -- Final Statistics Ole Miss vs Tennessee 01/25/18 7:02 p.m. at Knoxville, Tenn. (Thompson-Boling Arena)

Ole Miss 66 • 11-9, 1-6 SEC

			Total	3-Ptr		Rel	oun	ds							
##	Player		FG-FGA	FG-FGA	FT-FTA	Off	Def	Tot	PF	TP	Α	TO	Blk	Stl	Min
42	Gibson, Shelby	f	1-3	1-2	0-0	0	0	0	4	3	0	1	0	0	17
00	Nixon, Chyna	g	0-4	0-1	0-0	2	1	3	2	0	1	1	1	0	15
01	Glover, Bree	g	1-3	0-0	1-1	3	3	6	2	3	3	0	0	0	25
20	Muhammad, Madinah	g	10-22	7-10	4-4	1	7	8	4	31	0	4	0	0	39
25	Alston, Alissa	g	8-21	0-3	3-3	2	2	4	2	19	4	6	0	0	39
10	Muhate, Cecilia		0-1	0-0	0-0	0	1	1	1	0	0	0	0	0	5
12	Johnson, Barbara		1-2	0-1	0-0	0	0	0	1	2	1	1	0	0	5
32	Rodgers, Kate		0-0	0-0	0-0	0	2	2	1	0	0	1	0	1	8
44	Lewis, Torri		0-6	0-3	0-0	0	3	3	1	0	1	0	0	1	21
55	Taylor, Promise		4-5	0-0	0-0	2	3	5	4	8	0	0	4	0	26
	Team					2	2	4				1			
	Totals		25-67	8-20	8-8	12	24	36	22	66	10	15	5	2	200
1st	- FG %: 8-19 42.1% 2nd: 3FG %: 2-3 66.7% FT %: 2-2 100.0%	6-16 4-6 2-2	37.5% 66.7% 100.0%	3rd: 4-11 1-3 4-4	36.4% 33.3% 100.0%	4th:	7-2 1-8 0-0	1	3.3% 2.5% 0.0%	Gam	e: 25- 8- 8-	20 4	37.3% 40.0% 00.0%		Deadball ebounds 0

Tennessee 75 • 17-3, 5-2 SEC

		Total	3-Ptr		Ret	oun	ds							
Player		FG-FGA	FG-FGA	FT-FTA	Off	Def	Tot	PF	TP	Α	то	Blk	StI	Min
Davis, Rennia	f	6-8	0-0	6-8	4	4	8	3	18	2	1	1	2	30
Nared, Jaime	f	4-11	0-2	7-8	1	9	10	2	15	4	4	0	1	36
Russell, Mercedes	С	6-11	0-0	1-2	1	5	6	3	13	2	3	1	0	37
Westbrook, Evina	g	1-4	0-1	3-6	0	3	3	2	5	5	1	1	2	28
Jackson, Meme	g	0-6	0-3	0-0	0	1	1	2	0	0	1	0	0	19
Hayes, Anastasia		6-8	2-3	2-2	1	1	2	3	16	2	2	0	1	24
Kushkituah, Kasiyahna		0-1	0-0	0-0	0	1	1	1	0	1	1	0	0	3
Dunbar, Kortney		3-5	0-2	0-0	0	2	2	0	6	0	0	0	0	12
Green, Cheridene		1-3	0-0	0-0	2	1	3	1	2	0	1	1	0	11
Team					0	3	3							
Totals		27-57	2-11	19-26	9	30	39	17	75	16	14	4	6	200
3FG %: 0-0 0.0% 0	-5	33.3% 0.0% 0.0%	0-4	0.0%	4th:	2-2	100	0.0%	Game	2-	1 1	8.2%		Deadball ebounds 4
	Davis, Rennia Nared, Jaime Russell, Mercedes Westbrook, Evina Jackson, Meme Hayes, Anastasia Kushkituah, Kasiyahna Dunbar, Kortney Green, Cheridene Team Totals	Davis, Rennia f	Player	Player	Player	Player	Player	p Player	Player	Player	Player	Player	Player	Player

Officials: Tina Napier, Denise Brooks, Brian Garland Technical fouls: Ole Miss-Muhammad, Madinah. Tennessee-None. Attendance: 9016

Score by periods	1st	2nd	3rd	4th	Total
Ole Miss	20	18	13	15	66
Tennessee	30	10	17	18	75

Last FG - OM 4th-00:10, UT 4th-03:22. Largest lead - OM by 2 1st-08:51, UT by 19 4th-02:32. OM led for 00:49. UT led for 36:17. Game was tied for 02:54. | In Off 2nd Fast | Points Paint T/O Chance Break Bench OM 34 19 8 4 10 | UT 42 16 8 20 24

Score tied - 3 times. Lead changed - 1 time.

Official Basketball Box Score -- Game Totals -- Final Statistics Tennessee vs LSU 01/28/18 12 p.m. at Maravich Center (Baton Rouge, La.)

Tennessee 59 • 17-4, 5-3 SEC

			Total	3-Ptr		Ret	ooun	ds .							
##	Player		FG-FGA	FG-FGA	FT-FTA	Off	Def	Tot	PF	TP	Α	TO	Blk	Stl	Min
21	Russell, Mercedes	С	5-10	0-0	4-6	5	5	10	3	14	0	4	1	1	38
00	Rennia Davis	g	5-10	1-3	0-2	1	4	5	4	11	2	3	1	1	31
02	Evina Westbrook	g	4-12	0-3	2-2	2	0	2	5	10	7	1	0	1	31
10	Jackson, Meme	g	4-9	3-6	2-2	1	5	6	3	13	1	1	0	1	39
31	Nared, Jaime	g	4-10	0-2	1-2	2	2	4	4	9	2	0	0	2	22
01	Anastasia Hayes		0-4	0-3	0-0	0	0	0	3	0	1	4	0	0	20
11	Kushkituah, Kasiyahna		0-1	0-0	0-0	0	1	1	0	0	0	1	0	0	2
13	Dunbar, Kortney		0-1	0-1	0-0	0	0	0	0	0	0	0	0	0	9
15	Green, Cheridene		0-1	0-0	2-2	1	0	1	0	2	0	0	0	0	8
	Team					2	1	3							
	Totals		22-58	4-18	11-16	14	18	32	22	59	13	14	2	6	200
1		5-13 1-5 2-2	38.5% 20.0% 100.0%	3rd: 4-16 0-3 1-4	25.0% 0.0% 25.0%	4th:	5-1- 3-8 6-8	3	5.7% 7.5% 5.0%	Gam	e: 22- 4- 11-	18	37.9% 22.2% 68.8%		Deadball ebound: 5,1

LSU 70 • 13-6, 5-3 SEC

					Total	3-Ptr		Ret	our	ıds							
	##	Player			FG-FGA	FG-FGA	FT-FTA	Off	Def	Tot	PF	TP	Α	TO	Blk	Stl	Min
-	05	Ayana Mitchell		f	3-7	0-0	2-10	9	7	16	3	8	1	2	0	3	40-
	24	Faustine Aifuwa		С	2-4	0-0	0-0	1	1	2	4	4	0	0	1	0	14
	00	Chloe Jackson		g	7-14	1-4	6-6	5	4	9	3	21	4	2	0	2	40
	11	Raigyne Louis		g	6-22	1-3	5-9	4	4	8	3	18	1	2	0	0	39
	13	J. Richard-Harris		g	3-6	1-1	1-2	0	0	0	0	8	2	1	0	1	29
	03	Khayla Pointer			0-5	0-1	0-0	1	1	2	0	0	3	2	0	0	11
	04	Raven Farley			3-3	0-0	0-0	2	2	4	3	6	0	1	1	0	21
	10	Dekeriya Pattersor	1		1-2	1-2	0-0	0	0	0	0	3	0	0	0	0	2
	15	Y. Bidikuindila			1-1	0-0	0-0	0	1	1	1	2	0	1	1	0	4
		Team						1	1	2							
		Totals			26-64	4-11	14-27	23	21	44	17	70	11	11	3	6	200
	1st	- FG %: 6-16 37.5% 3FG %: 1-1 100.0% FT %: 0-4 0.0%	2nd:	5-17 1-5 2-2	29.4% 20.0% 100.0%	3rd: 6-14 1-2 6-12	50.0%	4th:	9-1 1-3 6-9	3	2.9% 3.3% 5.7%	Gam	e: 26- 4- 14-	11	40.6% 36.4% 51.9%		Deadball ebounds 9,1

Officials: Michael McConnell, Luis Gonzalez, Pualani Spurlock Technical fouls: Tennessee-None. LSU-None. Attendance: 4333 We Back Pat Game

Score by periods	1st	2nd	3rd	4th	Total
Tennessee	18	13	9	19	59
LSU	13	13	19	25	70

Last FG - UT 4th-00:33, LSU 4th-01:27. Largest lead - UT by 10 2nd-05:21, LSU by 14 4th-01:27. UT led for 21:30. LSU led for 16:21. Game was tied for 02:07.

Points	In Paint	Off T/O	2nd Chance	Fast Break	Bench
UT	22	11	10	8	2
LSU	34	14	20	6	11

Score tied - 3 times. Lead changed - 2 times.

Official Basketball Box Score -- Game Totals -- Final Statistics Texas A&M vs Tennessee 02/01/18 6:32 p.m. at Knoxville, Tenn. (Thompson-Boling Arena)

Texas A&M 67 • 17-6, 6-3 SEC Total 3-Ptr

			i Ocui	5 1 6		110	Jour	us							
##	Player		FG-FGA	FG-FGA	FT-FTA	Off	Def	Tot	PF	TP	Α	TO	Blk	Stl	Min
05	Howard, Anriel	f	4-10	0-0	0-0	2	5	7	5	8	5	3	0	1	37
21	Lumpkin, Jasmine	f	10-12	0-0	2-2	4	3	7	2	22	2	5	1	1	40
00	Hillsman, Khaalia	С	4-7	0-0	0-0	0	4	4	1	8	0	0	1	0	40
03	Carter, Chennedy	g	11-27	2-6	1-3	0	6	6	4	25	2	7	0	6	38
12	Williams, Danni	g	1-4	0-1	0-0	0	2	2	3	2	4	1	0	1	33
04	McKinney, Lulu		0-0	0-0	0-0	0	0	0	0	0	0	0	0	0	2
11	Wells, Kayla		0-2	0-0	2-2	2	2	4	0	2	0	3	0	0	10
	Team					1	4	5							
	Totals		30-62	2-7	5-7	9	26	35	15	67	13	19	2	9	200
1st	t - FG %: 10-19 52.6% 3FG %: 1-1 100.0% FT %: 0-0 0.0%	2nd: 9-17 0-1 2-3	52.9% 0.0% 66.7%	3rd: 8-16 1-3 1-2	50.0% 33.3% 50.0%	4th	3-1 0-2 2-2		0.0% 0.0% 0.0%	Gam	e: 30- 2- 5-	7	48.4% 28.6% 71.4%	B	Deadbal Lebound 0

Rebounds

Tennessee 82 • 18-4, 6-3 SEC

			Total	3-Ptr		Rel	boun	ids į							
##	Player		FG-FGA	FG-FGA	FT-FTA	Off	Def	Tot	PF	TP	Α	TO	Blk	Stl	Min
00	Davis, Rennia	f	5-6	1-2	0-0	1	2	3	0	11	1	1	0	1	31
31	Nared, Jaime	f	8-15	1-5	6-8	1	5	6	1	23	4	2	0	0	40-
21	Russell, Mercedes	С	9-12	0-0	0-0	4	9	13	1	18	1	1	0	1	39
02	Westbrook, Evina	g	1-10	1-2	1-4	0	1	1	3	4	6	1	1	1	31
10	Jackson, Meme	g	3-11	2-5	2-2	2	2	4	3	10	3	1	0	0	27
01	Hayes, Anastasia		6-9	2-3	2-2	0	3	3	2	16	1	6	0	5	26
11	Kushkituah, Kasiyah	na	0-0	0-0	0-0	0	0	0	1	0	0	0	0	0	1
13	Dunbar, Kortney		0-1	0-1	0-0	0	0	0	0	0	0	0	0	0	1
15	Green, Cheridene		0-1	0-0	0-0	0	0	0	0	0	0	1	1	0	4
	Team					2	3	5							
	Totals		32-65	7-18	11-16	10	25	35	11	82	16	13	2	8	200
1st	- FG %: 9-17 52.9% 2 3FG %: 3-6 50.0% FT %: 2-2 100.0%	nd: 10-15 2-4 0-0	66.7% 50.0% 0.0%	3rd: 5-21 0-4 2-6	23.8% 0.0% 33.3%	4th	8-1 2-4 7-8	50	5.7% 0.0% 7.5%	Gam	e: 32- 7-: 11-	18	49.2% 38.9% 68.8%		Deadball ebounds 2

Officials: Brian Hall, Cameron Inouye, Douglas Knight Technical fouls: Texas A&M-None. Tennessee-None. Attendance: 8841

Score by periods	1st	2nd	3rd	4th	Total
Texas A&M	21	20	18	8	67
Tennessee	23	22	12	25	82

Last FG - TAMU 4th-03:21, UT 4th-01:00. Largest lead - TAMU by 3 2nd-04:59, UT by 17 4th-00:45. TAMU led for 08:42. UT led for 27:36. Game was tied for 03:33.

Official Basketball Box Score -- Game Totals -- Final Statistics Tennessee vs Vanderbilt 2/4/18 1PM at Nashville, Tenn. (Memorial Gym)

Tennessee 74 ● 19-4,7-3 SEC

			Total	3-Ptr		Reb	oun	ds .							
##	Player		FG-FGA	FG-FGA	FT-FTA	Off I	Def	Tot	PF	TP	Α	TO	Blk	Stl	Min
31	Nared, Jaime	f	7-14	1-4	15-17	7	7	14	0	30	1	0	0	0	38
21	Russell, Mercedes	С	10-16	0-0	0-1	7	4	11	3	20	0	0	1	4	37
00	Davis, Rennia	g	1-6	1-2	0-0	1	2	3	3	3	3	1	1	0	25
02	Westbrook, Evina	g	1-6	0-1	0-0	0	1	1	4	2	4	5	0	1	26
10	Jackson, Meme	g	2-10	1-6	2-2	1	2	3	2	7	2	4	1	1	34
01	Hayes, Anastasia		3-9	1-3	3-8	2	4	6	3	10	4	2	0	0	30
13	Dunbar, Kortney		1-2	0-1	0-0	0	1	1	1	2	1	0	0	0	6
15	Green, Cheridene		0-0	0-0	0-0	0	0	0	1	0	1	0	1	0	4
	Team					1	1	2				1			
	Totals		25-63	4-17	20-28	19	22	41	17	74	16	13	4	6	200
15	t - FG %: 6-13 46.2% 3FG %: 1-2 50.0% FT %: 0-0 0.0%	2nd: 5-13 1-6 6-9	38.5% 16.7% 66.7%	3rd: 6-16 1-4 0-2	37.5% 25.0% 0.0%	4th:	8-2 1-5 14-1	20	8.1% 0.0% 2.4%	Game	e: 25- 4- 20-	17	39.7% 23.5% 71.4%		Deadball ebounds 3

Vanderbilt 64 • 6-18, 2-8 SEC

			Total	3-Ptr		Rel	oour	ıds							
##	Player		FG-FGA	FG-FGA	FT-FTA	Off	Def	Tot	PF	TP	Α	TO	Blk	Stl	Min
24	Newby, Autumn	f	1-4	0-0	0-2	1	2	3	5	2	3	2	0	2	19
00	Overbeck, Kayla	g	5-6	0-0	3-4	0	3	3	4	13	1	1	3	1	29
02	Hall, Chelsie	g	6-10	2-2	5-8	0	6	6	4	19	5	5	0	1	38
10	Walker, Cierra	g	0-6	0-5	2-2	0	3	3	0	2	4	1	0	1	35
33	Reed, Christa	g	5-12	0-2	2-2	0	2	2	5	12	0	2	0	1	37
03	Bell, Rachel		4-5	2-3	2-2	0	4	4	2	12	1	3	0	0	15
21	Whalen, Erin		0-1	0-0	0-0	0	1	1	1	0	0	0	0	0	5
31	Ejiofor, Blessing		1-2	0-0	0-0	0	3	3	1	2	0	1	0	1	9
35	Clemons-Green, K.		1-3	0-1	0-0	2	0	2	0	2	1	1	0	1	13
	Team					2	0	2				1			
	Totals		23-49	4-13	14-20	5	24	29	22	64	15	17	3	8	200
1st	3FG %: 0-2 0.0% 1	-14 -5 -6	35.7% 20.0% 66.7%	3rd: 7-11 1-2 0-0	63.6% 50.0% 0.0%	4th	7-1 2-4 7-1	5	0.0% 0.0% 0.0%	Gam	e: 23- 4- 14-	13	46.9% 30.8% 70.0%	R	Deadball ebounds

Officials: R:Mark Zentz, R1:Bryan Enterline, R2:Dee Kantner Technical fouls: Tennessee-Jackson, Meme. Vanderbilt-None. Attendance: 4771

Score by periods	1st	2nd	3rd	4th	Total
Tennessee	13	17	13	31	74
Vanderbilt	11	15	15	23	64

Last FG - UT 4th-01:22, VANDY 4th-00:50. Largest lead - UT by 11 4th-01:22, VANDY by 3 3rd-03:24. UT led for 30:47. VANDY led for 05:38. Game was tied for 02:46.

	In	Off	2nd	Fast	
Points	Paint	T/O	Chance	Break	Bencl
UT	36	13	13	6	12
VANDY	28	4	4	0	16

BROADCAST MEDIA SHEET (Previous game's starters noted with orange numbers)

Fr. • F • 6-2 • Jacksonville, Fla./Ribault H.S. •Netted 11 points while grabbing six rebounds and a steal against Texas A&M.



RENNIA DAVIS

	GP/GS	PPG	RPG	APG	SPG	FG%	FT%
17-18	23/23	10.9	7.2	1.7	1.0	.495	.720
Career	23/23	10.9	7.2	1.7	1.0	.495	.720

Career Highs Pts: 18 Reb: 11 Asst: 5 Stl: 3 Min: 36

Name Pronounced: reh-NYE-uh

ANASTASIA HAYES

	GP/GS	PPG	RPG	APG	SPG	FG%	FT%
17-18	23/0	9.9	2.7	3.3	1.2	.468	.713
Career	23/0	9.9	2.7	3.3	1.2	.468	.713

Career Highs Pts: 17 Reb: 7 Asst: 9 Stl: 5 Min: 29

Name Pronounced: anna-STAY-zhuh

Fr. • G • 5-7 • Murfreesboro, Tenn./Riverdale H.S.

•Named SEC Freshman of the Week (2/6)

Played a career-high 30 minutes against Vanderbilt, notching 10 points, six rebounds and four assists.

Has been UT's first player off the bench on 18 occasions and has scored in double figures 14 times.

Provided a spark off the bench against Texas A&M, logging 16 points and a career-high five steals.

Reached double figures in points during six of her past seven games.

Reached double figures in points during six of her past seven games.

Has recorded four double-doubles and posted double-figures rebounds seven times.

Named the SEC Freshman of the Week after averaging 12.7 points and 8.3 rebounds at the Cancun Challenge.

Simultaneously enrolled at Florida State College while in high school and earned an associate's degree.

Majoring in business administration, enjoys cooking and hopes to own a restaurant some day.

•McDonald's All-American, MaxPreps First-Team All-American and rated as high as the No. 9 recruit in the nation.

- Recorded 16 points, including two 3-pointers, in 24 minutes againt Ole Miss.
 WBCA, MaxPreps, McDonald's and Naismith All-American who was rated as high as No. 6 recruit nationally.
 Has four siblings, including three sisters who play basketball.
- ·Majoring in pre-dentistry and interested in becoming an orthodontist.

EVINA WESTBROOK

	GP/GS	PPG	RPG	APG	SPG	FG%	FT%
17-18	23/23	9.2	3.0	5.0	1.0	.405	.576
Career	23/23	9.2	3.0	5.0	1.0	.405	.576
Career	Highs	Pts: 18	Reb: 5	Asst	: 12 S 1	:I: 2	Min: 42

Name Pronounced: ee-VEE-na

Fr. • G • 6-0 • Salem, Ore./South Salem H.S.

- •Is averaging 5.0 assists per game on the season. That average ranks No. 1 all-time by a UT freshman.
 •Named SEC Frosh of the Week (12/26) after tallying 17 points, four rebounds, one assist and a steal vs. Stanford.
 •Tied a UT freshman record with 12 assists against Troy, placing her at seventh in the record book for most
- assists made in a single game by any Lady Vol.
 •2017-18 Sports Illustrated Preseason National Freshman of the Year.
- •Morgan Wootten National Player of the Year and USA Today National Player of the Year at South Salem H.S. •WBCA, Naismith, McDonald's, MaxPreps All-American who was No. 2 ranked recruit in the nation.



KAMERA HARRIS

(GP/GS	PPG	RPG	SPG	BPG	FG%	FT%
17-18	6/0	0.7	1.3	0.0	0.3	.200	.000
Career	13/0	0.9	1.3	0.0	0.3	.294	.500

Career Highs Pts: 4 Reb: 3 Blk: 1 Stl: --Min: 19

Name Pronounced: CAM-er-ruh

So. • C • 6-3 • Hampton, Ga./Dutchtown H.S.

- •Has seen action in six games this season, scoring in two of them and grabbing a carom in five contests.
 •Tallied two points and a pair of rebounds in four minutes vs. East Tennessee State.
 •Played 12 minutes against Alabama State, scoring two points and blocking a shot.
 •Collected two rebounds in 13 minutes of action against South Dakota.
 •Majoring in recreation and sport management.
 •Set a national single-game prep record for blocked shots in 2014 with 28 vs. Veterans High School in the first round of the state tournament, eclipsing the previous record of 25 held by Brittney Griner.



MEME JACKSON

	GP/GS	PPG	RPG	APG	SPG	FG%	FT%
17-18	23/23	7.7	4.3	2.3	1.0	.382	.667
Career	76/42	4.6	2.2	1.5	0.6	.353	.556

Career Highs Pts: 20 Reb: 10 Asst: 7 Stl: 4 Min: 42

Name Pronounced: ME-ME

Jr. • G/F • 5-11 • Murfreesboro, Tenn./Blackman H.S.

- •Has scored in double figures seven times this season and has been UT's leading three-point shooter 13 times.
 •Hit three treys in the second half to set a new SEC-high of 13 points against LSU.
 •Scored a team-high 18 points against Notre Dame while grabbing three rebounds and dishing out two assists.
 •Recorded her first career double-double against Troy with 16 points and a career-high 10 rebounds.
 •Logged a season-high 19 points, three steals and four rebounds against Alabama State.
 •Played in all 32 games last season, starting 19, and averaged 4.7 points and 1.8 rebounds per contest.



BPG

Career Highs Pts: 6 Reb: 5

Name Pronounced: CASS-ee-YAW-nuh kush-KITTA-wah

KASIYAHNA KUSHKITUAH Fr. • C • 6-4 • Atlanta, Ga./St. Francis H.S.

- •Saw three minutes of action against Ole Miss, notching one rebound and one assist.
 •Played 18 minutes against Troy, logging six points, five rebounds and two blocked shots.
 •Tallied two rebounds, an assist and a steal in 14 minutes of action against James Madison.
- •Blocked three shots, scored four points and pulled down four rebounds during her Tennessee debut against ETSU.
- •McDonald's All-American and WBCA and Naismith Honorable Mention All-American in high school.
 God-uncle Shareef Abdur-Rahim is a retired NBA player who was a 2000 U.S. Olympic gold medalist and 2002
- •Big fan of entertainer Beyoncé and earned the nickname Keyoncé for her love of the music star.



KORTNEY DUNBAR

	GP/GS	PPG	RPG	SPG	BPG	FG%	FT%
17-18	21/0	3.4	1.7	0.3	0.1	.413	.667
Career	92/4	3.0	1.6	0.3	0.2	.381	.500

Career Highs Pts: 24 Reb: 13 Blk: 2 Stl: 2 Min: 34

Sr. • F • 6-2 • Edwardsville, Ill./Edwardsville H.S.

- Provides Tennessee a long-range threat coming off the bench, and has five games with two or more threes.
 Netted six points on 3-of-5 shooting in 12 minutes against Ole Miss.
- •Entered and scored six quick points at South Carolina, knocking down back-to-back threes to close out the
- first half and give Tennessee momentum going into the locker room.

 •Dished out a career-high four assists against Troy while adding 17 points and eight rebounds.

 •Three-year member of the SEC Academic Honor Roll.



CHERIDENE GREEN

	GP/GS	PPG	RPG	BPG	SPG	FG%	FT%
17-18	23/0	4.8	4.0	0.4	0.7	.566	.64
Career	23/0	4.8	4.0	0.4	0.7	.566	.64

Career Highs Pts: 17 Reb: 13 Asst: 3 Blk: 3 Min: 25

Name Pronounced: SHARE-ih-dean

Jr. • F • 6-3 • London, England/Harris Academy Beckenham/ASA College

- •Has scored in double figures four times and pulled down double-digit rebounds twice coming off the bench.
- ·Logged 12 points, five rebounds, and one assist in 25 minutes against Texas A&M
- •Notched a career-high 17 points against Vanderbilt while adding five rebounds, two assists and two steals.
- •Played 12 minutes against Texas, notching eight points and five rebounds.
 •Recorded her first career double-double against Troy, logging 16 points, 13 rebounds, three assists and two steals.
- •Sat out last season to rehab a right knee injury suffered in 2015-16 at ASA College in Brooklyn, N.Y.
 •Two-time National Junior College Athletic Association All-American at ASA & UT's first international player.



MERCEDES RUSSELL

Career Highs Pts: 33 Reb: 17 Blk: 6 Asst: 3 Min: 49

- R-Sr. C 6-6 Springfield, Ore./Springfield H.S.
 •Recorded a double-double with 20 points and 11 rebounds against Vandy while snagging a career-high four steals.
 •Posted 18 points and 13 rebounds against TAMU to become just the third Lady Vol in history to reach 40 double-doubles.
- •Named a Lisa Leslie Award Finalist.
 •On Wooden, Wade, Naismith and Lisa Leslie Award Watch Lists and first-team All-SEC preseason pick.
- •AP & WBCA Honorable Mention and All-SEC Second Team honoree as a junior.
- •Needs 18 rebounds to become the sixth Lady Vol ever to join the 1,000 points and 1,000 rebounds club.
 •Ranked fourth nationally in field goal percentage at 63.9 percent overall.



JAIME NARED

	GP/GS	PPG	RPG	APG	SPG	FG%	FT%
7-18	23/23	17.5	8.2	2.7	2.0	.392	.835
aree	r 118/84	11.1	5.6	1.7	1.1	.391	.832

Career Highs Pts: 30 Reb: 15 Asst: 6 Stl: 7 Min: 42

Name Pronounced: JAY-mee NARD

Sr. • G/F • 6-2 • Portland, Ore./Westview H.S.

- •SEC Player of the Week & College Sports Madness National & SEC Player of the Week after logging 23 points and six rebounds against Texas A&M followed by a career-high 30 points and 14 rebounds at Vandy.
- Named a Cheryl Miller Award Finalist. On Wooden, Naismith and Cheryl Miller Award Watch Lists and a preseason All-SEC First Team pick.
 Has posted nine 20+ point efforts and nine double-doubles this season.
- •One of UT's all-time leaders in free throw percentage, she is eighth nationally this season in FTs made (132).
- Racked up 28 points, five assists and a career-high seven steals in Tennessee's win over Stanford.
 SEC Pl. of the Week and U.S.B.W.A. Ann Meyers Drysdale Player of the Week after a 23/13 effort vs. Texas and 27 points vs. Troy. •Was named MVP of Cancun Challenge, averaging 19.3 points, 11.3 rebounds and 4.0 assists in three games.

2017-18 LADY VOLS BASKETBALL | UTSPORTS.COM | @LADYVOL_HOOPS