

ARKANSAS Baseball Game Notes

9 College World Series Appearances • 7 NCAA Super Regional Appearances 30 NCAA Tournament Appearances • 2 SEC Regular Season Titles • 5 SEC Western Division Titles

2018 RESULTS

JUNE 16-27 AT COLLEGE WORLD SERIES | OMAHA, NEB.

FEBRUAR	Y (6-2)	
16	BUCKNELL	W, 14-2 W, 32-4
17 18	BUCKNELL BUCKNELL	w, 32-4 W, 3-1
21	vs. Arizona (San Diego, Calif.)	Ŵ, 1-0
23 24	vs. Cal Poly (San Diego, Calif.)	L, 4-3 W 5-2
24 25	at San Diego State at San Diego	W, 5-2 L, 7-6
28	DAYTON	W, 18-1
MARCH (1	<u>3-7)</u> Dayton	W. 11-0
1 2	SOUTHERN CAL	W, 11-0 W, 4-0
3	SOUTHERN CAL	Ĺ, 3-1
4 9	SOUTHERN CAL KENT STATE (DH)	W, 7-6 (8 inn.) W, 7-2
,	KENT STATE (DH)	L, 10-4
11	KENT STATE	W. 11-4
13 14	TEXAS TEXAS	W, 13-4 W, 7-5
16	#4 KENTUCKY*	W. 9-4
17	#4 KENTUCKY* (DH)	W, 14-2
20	#4 KENTUCKY* (DH) vs. Charlotte (BB&T Park)	W, 16-9 Cancelled
21	at Charlotte	L, 6-3
23	at #2 Florida*	W. 6-3
24 25	at #2 Florida* at #2 Florida*	L, 17-2 L, 5-4
27	vs. Memphis (AutoZone Park)	W, 8-7
29	at #4 Ole Miss*	W, 6-4
30 31	at #4 Ole Miss* at #4 Ole Miss*	L, 5-4 L, 11-10
ÄPRIL (13		
3	ULM	W, 10-9 (10 inn.)
4 6	ULM #13 AUBURN*	W, 4-0 W, 2-1
7	#13 AUBURN*	W, 13-2
8	#13 AUBURN*	Ŵ, 5-4
10 12	GRAMBLING ST. (NLR, Ark.) SOUTH CAROLINA*	Ŵ, 7-6 L, 3-2
14	SOUTH CAROLINA* (DH)	W, 2-0 (7 inn.)
17	SOUTH CAROLINA* (DH) MISSOURI STATE	W, 3-0(7 inn.)
20	at Mississippi St.*	W, 11-7 L, 6-5
21	at Mississippi St.* (DH)	L, 5-3
24	at Mississippi St.* (DH) #4 TEXAS TECH	L, 7-5 W, 5-1
25	#4 TEXAS TECH	Cancelled
27	ALABAMA*	W, 7-3
28 29	ALABAMA* Alabama*	W, 7-4 W, 9-7
MAY (7-5)		
4 5	at LSU*	W, 5-4
6	at LSU* at LSU*	L, 6-4 L, 7-5
11	#20 TEXAS A&M*	W, 9-3
12 13	#20 TEXAS A&M* #20 TEXAS A&M*	Ŵ, 3-1 W, 6-3
1 3 17	at #16 Georgia*	W, 8-6
18	at #16 Georģia*	L, 8-7 (10 inn.)
19 23	at #16 Georgia* vs. South Carolina@	L, 3-2 W, 13-8
25	vs. Florida@	W, 8-2
26	vs. LSU@	Ľ, 2-1
<u>JUNE (5-</u> 1	I) ORAL ROBERTS^	W, 10-2
23	SOUTHERN MISS [^]	W, 10-2
3 9		W, 4-3 W 9-3
9 10	SOUTH CAROLINA+ South Carolina+	W, 9-3 L, 8-5
11	SOUTH CAROLINA+	W, 14-4
17 19	vs. Texas (College World Series)	
17	vs. Texas Tech (College World Se	eries) 6 p.m.

All times Central; Home game in BOLD; * - SEC Game; @ - SEC Tournament Game (Hoover, Ala.); ^ - NCAA Regional (Fayetteville, Ark.) + - NCAA Super Regional (Fayetteville, Ark.)






#5 ARKANSAS RAZORBACKS

Record	45-19 (18-12 SEC)
Last Season	45-19 (18-11 SEC)
Head Coach	Dave Van Horn
Career Record	1,224-602 (30th season)
Record at Arkansas	639-402 (16th Season)

POTENTIAL STARTING LINEUP

POS	#	NAME	AVG	AB	R	Н	2B	3B	HR	RBI	SB-SBA	BB
С	33	Grant Koch	.251	199	35	50	6	0	7	34	4-5	36
1B	3	Jared Gates	.225	115	21	29	6	0	5	22	2-2	17
2B	20	Carson Shaddy	.344	224	43	77	12	0	13	46	8-9	26
3B	15	Casey Martin	.346	228	44	79	12	0	13	47	8-9	27
SS	9	Jax Biggers	.283	191	34	54	9	0	4	25	7-7	36
LF	18	Heston Kjerstad	.346	243	63	84	15	0	14	57	3-3	23
CF	24	Dominic Fletcher	.285	246	41	70	14	1	8	43	1-4	20
RF	8	Eric Cole	.328	262	63	86	14	1	14	51	4-6	38
DH	17	Luke Bonfield	.306	193	39	59	9	1	9	41	1-1	41



Arkansas will play in its ninth College World Series in school history and fifth under head coach Dave Van Horn. Including his years at Nebraska, Van Horn has appeared in seven College World Series, tying for the second-most of any active head coach in the nation.

PRE HOGS

MLB (8)

Name	Years at Arkansa	s Club
Brian Anderson	2012-14	Miami
Andrew Benintendi	2014-15	Boston
Logan Forsythe	2006-08	Los Angeles Dodgers
Craig Gentry	2005-06	Baltimore Orioles
Dallas Keuchel	2007-09	Houston
James McCann	2009-11	Detroit
Blake Parker	2004-06	Los Angeles Angels
Drew Smyly	2009-10	Chicago Cubs

AAA (6)

AA (4)

Dominic Ficociello

A-Advanced (4)

Zach Jackson

Bobby Wernes

Andy Wilkins

Name

Name

A (2)

Name

Name

Clark Eagan

Chad Spanberger

Dominic Taccolini

Rookie (2)

Doug Willey

Trey Killian

Jacob Morris

Trevor Stephan

James Teague

Name	Years at Arkansas	Club
Barrett Astin	2011-13	Louisville (CIN)
D.J. Baxendale	2010-12	Rochester (MIN)
Jalen Beeks	2013-14	Pawtucket (BOS)
Brett Eibner	2008-10	Round Rock (TEX)
Matt Reynolds	2010-12	Syracuse (WAS)
Ryne Stanek	2011-13	Durham (TB)

Years at Arkansas

Years at Arkansas

Years at Arkansas

Years at Arkansas

2011-13

2014-16

2014-15

2008-10

2013-15

2011-13

2014-16

2014-16

2015-17

2014-17

2016

2017

Club

Club

Club

Club

Erie (DET)

Hartford (COL)

Lancaster (COL)

Tampa (NYY)

Frederick (BAL)

West Virginia (PIT)

Asheville (COL)

AZL Padres (SD)

Winston-Salem (CWS)

New Hampshire (TOR)

Chattanooga (MIN)



Arkansas' Friday night starter and All-SEC second teamer Blaine Knight enters the College World Series as the only starting pitcher in the SEC to have not registered a loss this year and have an ERA under 3.00. He's also the only pitcher in the nation with a 13-0 record.

RAZORBACK PRIME NINE

>> Arkansas has played in the NCAA Tournament in 15 of the last 16 years, reaching the College World Series five times during that span (2004, 2009, 2012, 2015, 2018).

>> This year marks the ninth time Arkansas has advanced to the College World Series in program history and fifth time under head coach Dave Van Horn. Arkansas has made CWS appearances in 1979, 1985, 1987, 1989, 2004, 2009, 2012, 2015, and now 2018.

>> The Razorbacks look to top the program-best National Runner-up finish in 1979. Since the title game appearance, Arkansas has never won more than two games during a trip to Omaha.

>> Arkansas is slated to face Texas Tech (45-18) in its second contest. The Razorbacks beat the Texas Longhorns in their World Series-opener on Sunday, 11-5.

>> Arkansas is 80-64 (.556) all-time in the NCAA Tournament, including 16 tournament wins in the last five years.

>> The Hogs are 8-2 in postseason play this year, going 2-1 in the SEC Tournament, 3-0 in the Fayetteville Regional and 2-1 in the Fayetteville Super Regional.

>> Arkansas is 12-16 all-time in the College World Series and 5-4 in CWS openers. In world series games after a victory, the Hogs are 3-8 all-time.

>> Arkansas has never faced Texas Tech in the College World Series. The Razorbacks and Red Raiders did meet up earlier this year with the Hogs winning 5-1 on April 24.

>> The Razorbacks won their College World Series opener this year by utilizing an eight-run sixth inning to cruise to an 11-5 win over Texas. It was the most runs scored by an Arkansa's team in the CWS.



All year, the Razorbacks have honored the late great Razorback football coach and athletic director Frank Broyles with a special "JFB" decal on the back of their helmets all season.

Orem (LAA) **2018 SEC STANDINGS**

					•••					
			Con	ference			Over	all		
		W	L	Win%	GB	W	L	Win%	Last 10	Streak
Ζ	Florida	20	10	.667		47	20	.708	5-5	L1
2	Georgia	18	12	.600	2.0	39	21	.650	5-5	W3
ш	South Carolina	17	13	.567	3.0	37	26	.597	7-3	W1
E.	Vanderbilt	16	14	.533	4.0	35	27	.565	7-3	L1
S.	Kentucky	13	17	.433	7.0	34	22	.607	4-6	L4
4	Missouri	12	18	.400	8.0	34	22	.607	4-6	L1
ШÌ	Tennessee	12	18	.400	8.0	29	27	.518	4-6	L1
_										
Ζ	Ole Miss	18	12	.600		48	17	.738	7-3	L2
2	Arkansas	18	12	.600		45	19	.694	6-4	W2
ш	Auburn	15	15	.500	3.0	43	23	.662	7-3	W1
H	LSU	15	15	.500	3.0	39	27	.591	6-4	L1
Е S	Mississippi St.	15	15	.500	3.0	38	27	.578	7-3	W2
Ξ.	Texas A&M	13	17	.433	5.0	40	22	.645	5-5	L2
\geq	Alabama	8	22	.267	10.0	27	29	.482	4-6	L1

DVH BY THE NUMBERS

For the seventh time in his coaching career and fifth time in his Arkansas tenure, head coach Dave Van Horn is headed to Omaha. The Razorbacks are 5-8 in the College World Series under DVH. Arkansas' 14-4 win over South Carolina clinched the Fayetteville Super Regional, the seventh Super Regional in school history. The skipper picked up his 600th win at Arkansas in a 5-2 win over San Diego State on Feb. 25 and currently has 1,225 career wins in his 30-year career. Over his 16 seasons at Arkansas, DVH has led the Razorbacks to five College World Series appearances, six Super Regionals, 15 NCAA Tournament berths, one SEC overall title, four SEC Western Division championships and a total of 640 wins.

NOT OUR FIRST RODEO

Arkansas is 80-64 (.556) all-time in the NCAA Tournament, including a 9-6 (.600) record in NCAA Super Regionals. The Razorbacks have advanced to the College World Series eight times, previously, in its history, most recently in 2015, and appeared in seven Super Regionals.

HOGS BEAT SEC-FOE SOUTH CAROLINA FOR COLLEGE WORLD SERIES SPOT

Arkansas and South Carolina faced off for the seventh time this year when the two teams played game three of the Fayetteville Super Regional on Monday. It was the most times Arkansas has faced a team in one season in program history. The Razorbacks slugged their way to Omaha, beating the Gamecocks, 14-4, for its second-largest victory ever in a Super Regional game. Senior Carson Shaddy hit his third home run of the NCAA Tournament as part of a five-run first inning and was one of 11 hits in the game.

RAZORBACKS SWEEP THROUGH FAYETTEVILLE REGIONAL

Arkansas made easy work in its regional defeating four-seed Oral Roberts and two-seed Southern Miss each by a score of 10-2. It was able to finish the perfect week with a 4-3 win over Dallas Baptist after Jake Reindl threw seven stellar innings out of the bullpen, followed by Matt Cronin, who saved his third game in as many appearances.

ARKANSAS TIES SCHOOL RECORD WITH 11 MLB DRAFT PICKS

The Razorback baseball program tied its record for number of draft picks in a single year when 11 of its current players heard their name called tying the record set in 2013 and was the second-most from any school in the nation.

Name	Team	Round	No.
Blaine Knight	Baltimore	3rd	87
Eric Cole	Kansas City	4th	122
Grant Koch	Pittsburgh	5th	144
Jax Biggers	Texas	8th	239
Carson Shaddy	Washington	10th	311
Kacey Murphy	Detroit	11th	315
Evan Lee	Washington	15th	461
Barrett Loseke	New York Yankees	17th	517
Jake Reindl	Chicago Cubs	17th	518
Isaiah Campbell	LA Angels	24th	721
Zack Plunkett	Arizona	37th	1,119

BLAINE KNIGHT NAMED ALL-AMERICAN

Junior Blaine Knight earned All-America status earlier this month as Collegiate Baseball (3rd Team), D1 Baseball (1st Team), the NCBWA (1st Team), and (Baseball America (2nd Team) gave him the distinctive honor. He is the first All-American pitcher since Keaton McKinney in 2015 and 42nd All-American overall in Arkansas history. Knight has been the Arkansas ace all season racking up a perfect 12-0 record as the Hogs' Friday night starter with six wins coming in conference play. That 13-0 record is good for the most wins in the Southeastern Conference and he's the only pitcher in Division I with a 13-0 record this year. His 13 wins currently tie the school record for wins in a season.

KJERSTAD BLASTING WAY THROUGH FRESHMAN RECORD BOOK

Freshman outfielder Heston Kjerstad went off at the NCAA Regional, including a two-homer day against Oral Roberts in the opener. Kjerstad added three more hits in the Super Regional, including a home run, and three hits in the College World Series opener against Texas. He now has 84 hits and 14 home runs, while hitting .346, tying for the highest average on the team. His 84 hits are a new Arkansas freshman record recently set by Dominic Ficociello (2011) and Jeff King (1984). He's also broken the single-season Arkansas freshman record for home runs set by Zack Cox (13) in 2009.

ARKANSAS FRESHMAN RECORDS

Batting Average

Datting A	/el aye			
.383	Jeff King (1984)			
.346	Casey Martin (2018)			
.346	Heston Kjerstad (2018)			
	-			
Hits				
84	Heston Kjerstad (2018)			
79	Casey Martin (2018)			
75	Dominic Ficociello (2011)			
	Jeff King (1984)			
Home Runs				
14	Heston Kjerstad (2018)			
13	Casev Martin (2018)			

14	Casey Martin (2018)
10	Zack Cox (2009)
12	Dominic Fletcher (2017)

Total Bases

141	Heston Kjerstad (2018)
130	Casey Martin (2018)

122	Danny Hambli	n (2004)

HELLO, OLD FRIEND

Going into the College World Series, Arkansas has faced the eight-team field 10 times in the regular season, seven coming in its own bracket alone. The Razorbacks swept a midweek series against Texas in March by a combined score of 20-9 and hitting a combined .359. Against Florida, split its four regular-season games with one game occurring in the SEC Tournament. Finally, against Texas Tech, Arkansas had its two-game midweek series cut down to one game due to weather. but the Hogs struck out the Red Raiders 17 times in the 5-1 victory on April 24.



Baum Stadium hosted nine games during the NCAA Regionals and Super Regionals over the past two weeks, welcoming more fans than any other ballpark in the nation with 89,852 packing the stadium during the two rounds that saw Arkansas advance to the program's ninth College World Series. This year, the Hogs are 35-4 at home, good for the best home record in the SEC.

MARTIN, KJERSTAD NAMED FRESHMAN ALL-AMERICANS

Continuing to rack up award after award, the freshman duo of infielder Casey Martin and outfielder Heston Kjerstad added another high distinction to their growing collection as Collegiate Baseball and the NCBWA both named them Freshman All-Americans. It's the second-straight year Arkansas has had a Freshman All-American (Dominic Fletcher) and the 43rd and 44th All-American in school history. Kjerstad has broken the Arkansas record for hits (84), home runs (14) and total bases (141) in a season by a freshman and was named the SEC Freshman of the Year. Martin and Kjerstad are currently tied for the team lead in hitting with a .346 average each.

MR. JUNE - JARED GATES

For the second-consecutive year, infielder Jared Gates has come up clutch in the postseason. Gates, a junior college transfer from Iowa Western Community College, is hitting a combined .351 (20-for-57) over the last two years in the SEC Tournament and NCAA Tournament. He has six extra-base hits and nine RBIs over 20 postseason games in his career. In the NCAA Tournament, Gates is hitting .313 with three home runs this year.

KJERSTAD NAMED SEC FRESHMAN OF YEAR; SEVEN NAMED ALL-SEC

Arkansas outfielder Heston Kjerstad was named the SEC's Freshman of the Year, leading six other Razorbacks that were named to the All-SEC, All-Freshman and All-Defense Teams. Kjerstad is the first player to be named the SEC Freshman of the Year in school history. The seven All-SEC players for the 2018 season is the most in one year in the Dave Van Horn era.

OF Heston Kjerstad - SEC Freshman of the Year; All-SEC Second Team; All-Freshman Team

INF Carson Shaddy - All-SEC First Team

OF Eric Cole - All-SEC Second Team

INF Casey Martin - All-SEC Second Team; All-Freshman Team

RHP Blaine Knight - All-SEC Second Team

C Grant Koch - All-Defense

OF Dominic Fletcher - All-Defense

HOW THE WEST WAS WON

Arkansas claimed its fifth division title in school history earning a share of SEC Western Division title for the first time since 2011. Four of Arkansas' five SEC Western Division crowns have come under current head coach Dave Van Horn (2004, 2007, 2011). The first SEC division title came in 1999 under longtime head coach Norm DeBriyn, a year the Hogs also won the overall title.

Western Division Titles In School History

YEAR	HEAD COACH	RECORD (CONFERENCE)
1999*	Norm DeBriyn	42-23 (22-8 SEC)
2004*	Dave Van Hórn	45-24 (19-11 SEC)
2007	Dave Van Horn	43-21 (18-12 SEC)
2011	Dave Van Horn	40-22 (15-15 SEC)
2018	Dave Van Horn	42-18 (18-12 SEC)

* - denotes won SEC overall title

LEADING OFF...

Junior Eric Cole has become one of Arkansas' most reliable hitters in the 2018 season. With a .328 batting average entering game two of the CWS, Cole is in the middle of the pack among the team leaders and is in the midst of the best year of his career. Cole took over the lead-off spot on April 24 against Texas Tech and since then, the Hogs are 17-6 and Cole is hitting .330 with five homers and 20 RBIs.

Eric Cole	<u>Year-to-Year</u> 2016 (Fr.)	2017 (So.)	2018 (Jr.)
Avg.	.265	.282	.328
Runs	14	31	63
Hits	27	58	86
RBIs	7	25	51
2B	2	12	14
HR	0	5	14
BB	13	19	38

A GOOD MONTH GONE BY

April was a good month for the Razorbacks. The Hogs went 13-4 and hit a combined .306, while scoring 100 runs (5.9/game). Dominic Fletcher capped off his hot month with a go-ahead home run against Alabama in game three, his second of the month and sixth of the year, to help the Hogs finish another conference series sweep. Fletcher enters Omaha hitting .325 in conference games, good for fourth on the team and hit an astounding .448 in April.

LOSEKE GARNERS NATIONAL PITCHER OF THE WEEK

After an 8.1 scoreless inning showing across three separate appearances out of the bullpen, junior Barrett Loseke was named the SEC and NCBWA National Pitcher of the Week following Arkansas' win over Texas Tech and series win over Alabama in April, the first for an Arkansas player since 2015.

Over that week, Loseke gave up only two hits and walked four, while striking out 17 batters, corralling two saves and a win. Ten of his 17 strikeouts came against No. 4 Texas Tech, a feat he accomplished in just 4.2 perfect innings. It was the fifth time this year an Arkansas player won a weekly award. Loseke has only given up three earned runs in his last 13 appearances (27.2 innings) and struck out 33 batters.

Barrett Loseke (Last 13 Appearances)

Date	Opp.	IP	H	ER	R	BB	K
4/24	Texas Tech	4.2	0	0	0	0	10
4/28	Alabama	1.1	1	0	0	1	2
4/29	Alabama	2.1	1	0	0	3	5
5/4	at LSU	2.1	1	0	0	3	2
5/12	Texas A&M	1.2	2	1	1	1	2
5/13	Texas A&M	0.2	1	0	0	0	0
5/18	at Georgia	4.1	4	1	1	2	2
5/23	vs. SC.	0.2	1	0	0	0	0
5/25	vs. Florida	1.0	1	1	1	1	2
6/9	S.C.	3.0	0	0	0	1	4
6/11	S.C.	2.1	1	1	1	2	2
6/17	vs. Texas	1.2	2	0	0	1	2
Totals		27.2	15	4	4	14	33

KNIGHT SURPASSES 200 STRIKEOUTS IN CAREER

With a strikeout of the first batter he faced against Alabama, junior pitcher Blaine Knight reached the 200 career strikeout plateau, becoming just the 13th Razorback to ever record 200 strikeouts or more in a career. With now 238 strikeouts over 52 appearances, Knight sits alone at fifth all-time in school history.

Arkansas Career Strikeout Leaders

7111104	o career etrinee		
Place	Strikeouts	Player	Years
1.	345	Nick Schmidt	2005-07
2.	301	Matt Carnes	1995-97
3.	283	David Walling	1998-99
4.	261	Scott Tabor	1979-82
5.	238	Blaine Knight	2016-present
6.	229	Charley Boyce	2003-06
7.	225	Gerald Hannahs	1971-74



Freshman Heston Kjerstad was named the SEC Freshman of the Year prior to this year's SEC Tournament. He's the first Razorback to be given the honor and the third to win a major conference award. Recently, Kjerstad broke the Arkansas freshman single-season home run record, hitting his 14th of the year last Monday.

LOSEKE, PITCHING STAFF SHUT DOWN RED RAIDERS

With a 5-0 lead to work with, Arkansas' pitching staff shut down the hot Texas Tech offense in Baum Stadium. Junior Barrett Loseke was lights out in earning his first victory of the year after throwing 4.2 perfect innings and striking out a career-high 10 batters. It's the second time this year that Loseke has struck out eight or more and the 17 strikeouts as a staff is the most since fanning a school-record tying 18 against Grand Canyon last year.

SLAMMING THE DOOR

Sophomore Matt Cronin is closing in on the Arkansas single-season record for saves in 2018. After closing out the final two innings in Arkansas' 4-3 win over Dallas Baptist, Cronin now has 12 saves on the year, good for third most in the SEC. With one more save, he'll tie current volunteer coach Colby Suggs, who is the current Razorback single-season saves record holder at 13. Cronin has earned saves in four of his last five appearances. He also earned two saves in the same day as part of the doubleheader against South Carolina earlier this year.

SEC Saves Leaders

Rank	Player	Games	Saves
1.	M. Byrne (UF)	34	15
2.	N. Hoffman (TAMU)	33	14
3.	Matt Cronin (ARK)	21	12
4.	C. Machamer (UK)	23	10
	P. Caracci (OM)	27	10

Arkansas Single-Season Saves Record

Rank	Player	Saves
1.	Colby Suggs (2013)	13
l. 2.	Matt Cronin (2018)	12
3.	Phillip Stidham (1989)	12
	Tim Deitz (1985)	12
5.	Barrett Astin (2012)	11
	Phillip Stidham (1990)	11
7.	Phillip Stidham (1991)	10
8.	Zach Jackson (2015)	9
	Stephen Richards (2009)	9
	Devin Collis (2006)	9
	Jason Stephens (1996)	9

PITCHING STAFF NEARLY PERFECT

For the first time since 1984, Arkansas shutout a conference opponent twice in the same day when it earned a series win over South Carolina in its doubleheader on April 14, winning 2-0 and 3-0 with each going seven innings. Kacey Murphy and Isaiah Campbell combined for 11 shutout innings, while Matt Cronin closed out both games to up his season saves total to nine for the year. Murphy almost became the first Razorback to ever record a perfect game after he retired 18 batters in a row before giving up a lead-off single in the seventh. It was the first time in the history between the two teams that Arkansas shutout South Carolina twice in the same series.

HOW SWEEP IT IS

With its 6-3 win over Texas A&M, Arkansas secured its fourth conference series sweep of the year. This season marked the first time since 1999 that the Razorbacks swept four or more conference series in the same year. All four sweeps occurred inside Baum Stadium and Arkansas did not lose a single series, including non-conference, at home. In those four regular-season sweeps, Arkansas averaged over eight runs per game and hit 22 homers.

ARKANSAS CONSISTENTLY PLAYS CLOSE GAMES

Arkansas has played in 19 one-run games this year and come away winners in nine of those games. In two-run games, the Razorbacks are 7-5 this year and 10 of their last 14 games have been decided by two runs or less. In their five conference series losses, the Hogs have played in seven one-run games and six two-run games. All but one of those games was decided by more than three runs (17-2 loss at Florida - March 24).

IT'S BLAINE KNIGHT AND EVERYONE ELSE

Junior Blaine Knight has clearly shown why he is the ace of the Arkansas pitching staff this year. Knight is currently best among Razorback hurlers with a 2.88 ERA over 18 starts, good for fifth-lowest in the SEC. He had a sub-1.00 ERA through his first four starts and has struck out four or more batters in 16 of his 18 appearances. Against Florida, Knight out-dueled Brady Singer, going 6.2 innings and holding the Gator offense to just three runs with 10 strikeouts. It was Knight's first 10-strikeout performance of the season and he was just the second pitcher to notch 10 K's against the defending national champions this year. In his 10 conference starts, Knight earned wins against preseason All-Americans Sean Hjelle, Brady Singer, Ryan Rolison, and Casey Mize and is the only pitcher in the nation with a 13-0 record.



With the win over San Diego State in the second week of the season, head coach Dave Van Horn became the third coach in the SEC to win his 600th game at his current school. Earlier this year, Van Horn also won his 1,200th game as a head coach combined over his years in junior college, Division II, and Division I.

REINDL FINDS HIS GROOVE

Junior Jake Reindl earned the win after handcuffing Auburn for seven innings out of the bullpen and striking out a career-high nine batters. Reindl gave up an RBI single to the second batter he faced in the third inning and went on to retire the final 18 batters he faced in what was the longest outing by an Arkansas reliever this year. Reindl had a 5.62 ERA in nine appearances before that game, but lowered his ERA a full run to 4.30 after helping Arkansas to its second SEC series sweep of 2018. Since that Auburn game, Reindl has only allowed six runs and struck out 26. His 2.96 ERA is the lowest among Arkansas relievers with 10 or more appearances.

Jake Reindl (Last 15 Appearances)

Jake K	cillui (Last	i J API	Jeai	ance	3)			
Date	Орр.	IP	Η	ER	R	BB	K	
4/8	Auburn	7.0	1	1	1	2	9	
4/17	Mo. St.	4.0	1	0	0	1	7	
4/20	Miss. St.	0.1	1	0	0	0	0	
4/21	Miss. St.	2.1	3	1	1	0	2	
4/27	Alabama	3.0	3	0	0	0	4	
4/29	Alabama	1.2	1	0	0	1	4 3 2 2 4	
5/4	LSU	0,2	0	0	0	0	2	
5/5	LSU	1.2	2	2	0	3	2	
5/11	Texas A&M	2.0	1	0	0	0	4	
5/13	Texas A&M	1.0	0	0	0	2	1	
5/17	Georgia	0.1	2	1	1	0	1	
5/26	vs. LŚU	4.0	1	0	0	0	3	
6/3	DBU	7.0	5	1	1	0	4	
6/10	S.C.	0.0	2	3	3	1	0	
6/11	S.C.	0.2	0	0	0	2	2	
Totals		35.2	23	9	7	12	44	

TAPE MEASURE SHOT

In game two of the midweek series with ULM, Heston Kjerstad hit Arkansas' longest home run of the year when he deposited a second inning moonshot over the Baum Stadium scoreboard in right field. The homer was measured at 430 feet and had an exit speed of 113 mph. Kjerstad is currently tied for first on the team with 14 home runs and is ninth in the league, best among freshmen.

NO PLACE LIKE HOME

The Razorbacks were stellar at home this season, building up a 35-4 record in series wins over Bucknell, Dayton, USC, Kent State, Texas, No. 4 Kentucky, No. 13 Auburn, South Carolina, Texas Tech, Alabama, and Texas A&M. As a team, Arkansas is hitting .329, while the pitching staff has garnered a 2.84 ERA in games played at Baum Stadium. The starting pitchers have picked up 24 of the victories, while the staff as a whole is holding batters to a .216 average. At the plate, the Hogs have smashed 61 of the season's 94 homers at Baum Stadium and are slugging a combined .533.

CALL IN THE BAUM SQUAD

In 2017, Arkansas crushed an SEC-best 83 home runs. It was the most home runs by a Razorback team since 2010. The Hogs have picked up where they left off with 95 home runs after 64 games, 12 more than they had all last year. Eric Cole and Heston Kjerstad lead all Razorbacks with 14 home runs on the year. Arkansas has had 13 different players hit at least one home run this year, which ties for the fourth-most in the nation.

169 of Arkansas' 463 runs in 2018 have come from the home run ball, making 37 percent of the team's total run production.

Most Home Runs Hit (NCAA)

Rank	Team	Home Runs
1.	Tennessee Tech	135
2.	Clemson	98
3.	Florida	96
4.	Arkansas	95
5.	NC State	87

DANGEROUS WITH TWO OUTS

The Razorbacks have made a habit of the two-out rally this year. Over 64 games, the Hogs have hit .278 as a team with two outs and have driven in 161 of their runs with two away. Carson Shaddy leads all Razorbacks with a .379 average (22-for-58) with two outs. Right behind him is Casey Martin (.366) and Heston Kjerstad (.360).

CASEY MARTIN EARNS SEC ALL-TOURNAMENT TEAM HONORS

For the second-straight year, Arkansas placed at least one player on the SEC All-Tournament Team when Casey Martin earned the third base spot, becoming the second third baseman in school history (Zack Cox, 2009) to earn the distinction. Martin finished the week 4-for-12 (.333) with three of his hits being homers. He led all players with three home runs on the week, including two coming in the second round game against South Carolina. It was Martin's second multi-home run game this year.

RACK 'EM UP

The Razorback defense has turned 58 twin killings this year, tying for the most in the SEC and tied for seventh in the nation. The four double plays turned against Ole Miss back in March was one less than the school record for double plays turned in a single game.

HARD TO STOP AFTER SIX

Arkansas is 38-2 this year when leading after six innings. Of the 463 runs scored combined by the Razorbacks, 341 have been scored in the first six innings. Arkansas' largest run output comes in the second (72) and seventh innings (62).

RAZORBACKS BLAST LONGHORNS AND WILDCATS

The Razorbacks blew past the competition during opening week of conference play in mid March, sweeping a midweek series against old Southwest Conference rival Texas and then sweeping No. 4 Kentucky to open SEC play. The sweep over the Wildcats was Arkansas' first over a Kentucky team since 2004. Arkansas brought the offensive firepower all week to hit .398 as a team, while scoring 59 runs over the five-game stretch, 39 in the series against Kentucky. The 39 runs scored against the Wildcats ended up being the most runs scored by an Arkansas team in an SEC series since 1997. The Hogs also clubbed 15 homers over the five games, 13 against Kentucky.

BIGGERS AND MARTIN TAKE HOME WEEKLY AWARDS

Following the offensive explosion against Texas and Kentucky, junior Jax Biggers was named the SEC's Player of the Week, while freshman Casey Martin took the league's Freshman of the Week honors. Biggers had a breakout week, hitting .588 with two doubles, two home runs, and seven RBIs out of the lead-off spot in five games against Texas and No. 4 Kentucky. In the Kentucky series alone, Biggers totaled three multi-hit games, including one three-hit game and one four-hit performance. Martin continued his stellar start to his freshman campaign, hitting .350 with three home runs and seven RBIs combined against Texas and Kentucky.

BONFIELD AND SHADDY REACH 150 STARTS IN CAREERS

Luke Bonfield and Carson Shaddy both reached the 150-start plateau this season. For Bonfield, he made his milestone start at DH in game two against Florida (March 24), while Shaddy earned his at Memphis (March 27). They both are the first Razorbacks to reach that mark since Michael Bernal finished his career with 167 starts after the 2016 season. Danny Hamblin still holds the record for 245 starts in his career. Entering their second game of the College World Series, Bonfield sits at 184 starts, while Shaddy is at 180 for his career.

DVH WINS 600TH GAME AS RAZORBACK HEAD COACH

By defeating San Diego State, 5-2, on Feb. 24, head coach Dave Van Horn claimed his 600th win as the Razorback skipper. Van Horn is now one of only three head coaches in the SEC with 600 or more wins at their current school. Earlier this year against ULM, Van Horn won his 1,200th game as a head coach combined over his years in junior college, Division II, and Division I.

KNIGHT MAKES THIRD-STRAIGHT OPENING WEEKEND START

For the third-straight season, Bryant, Arkansas native Blaine Knight was part of Arkansas' starting rotation for the first series of the year. Knight held Bucknell hitless over five innings in a 14-2 victory. Combined in his three opening weekend starts, Knight has struck out 12 batters in 14 innings, while allowing just two runs and walking two batters.

HOGS PLATE 49 RUNS ON BUCKNELL

Arkansas cruised to a sweep over Bucknell on opening weekend. While the the three wins were impressive enough, it was the amount of runs that was astounding. Forty-nine Razorback runs crossed the plate combined over the three games including 32 in Saturday's game two. The 49 runs is the most in the first three games of a season since 1997. The sweep was the team's fifth-straight to open a season dating back to 2014, while the 32 runs in game two was just one less than the school record for runs scored in a single-game (1984).

EARLY RECOGNITION FOR BLAINE KNIGHT

Razorback junior right-hander Blaine Knight was named a Louisville Slugger Preseason Third-Team All-American by Collegiate Baseball Magazine back in December. Knight was one of Arkansas' top arms in 2017, making 16 starts and compiling a 3.28 ERA in 90.2 innings pitched, the second-lowest ERA among Arkansas starting pitchers. His eight wins were good for tops on the team and were the most by an Arkansas pitcher since Chris Oliver had eight in 2014.

KOCH NAMED PRESEASON ALL-AMERICAN

Razorback junior catcher Grant Koch was named a Preseason Third-Team All-American by D1Baseball.com in January. The Hog backstop was a constant in the lineup last year as he started in nearly every game (63 games), and hit .264 with a career-best 13 home runs and 42 RBIs. His home run total was the seventh most in the conference, most among catcher, and most by a Razorback catcher in the Dave Van Horn era.

HIGH MARKS IN PRESEASON SEC POLL

The Razorbacks were picked by the league's head coaches to win the Western Division and finish second overall. In the 27th annual preseason SEC poll, the Hogs picked up 12 of the 14 votes to win the division and one vote to take the league overall.

FOUR HOGS EARN PRESEASON ALL-SEC MARKS

Arkansas was one of two schools (Florida) to have four or more players earn a spot on either Preseason All-SEC team. Catcher Grant Koch led all Razorbacks as the lone first-team player, followed by Blaine Knight, Jax Biggers, and Dominic Fletcher, who make up the second team.

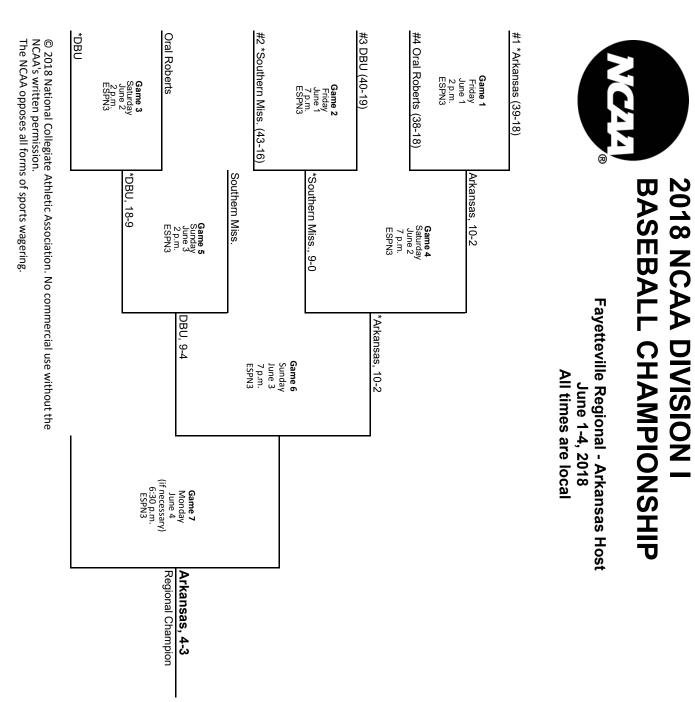
COMPARING TO THE 2010 TEAM

This year's Razorback offense is one of the best, statistically, in program history. All of the major offensive categories are the highest since the 2010 Super Regional team and continuing to rise. Five different players are hitting .300 or higher with Casey Martin leading the way with a .344 average going into the CWS. In 2010, only four players (Zack Cox, Collin Kuhn, Brett Eibner, Bo Bigham) were hitting .300 or higher.

Offensive Categories Comparison (As A Team)

	2018 (45-19)	2010 (43-21)
Avg.	.302	.306
Runs	463	481
Hits	658	697
RBIs	434	449
2B	108	130
HR	95	92
BB	309	261
SLG%	.488	.494
TB	1,061	1,125

Regional Bracket



College World Series Bracket



2018 NCAA Men's College World Series

TD Ameritrade Park Omaha - Omaha, Nebraska June 16-26/27



*Bracket 1 will be necessary if the winner of Game 9 also wins Game 11. If it is the only game scheduled for that day, the game will tentatively start at 7 p.m. If there are two games for that day, the game will tentatively start at 2 p.m.

**Bracket 2 will be necessary if the winner of Game 10 also wins Game 12. If it is the only game scheduled for that day, the game will tentatively start at 7 p.m. If there are two games for that day, the game will tentatively start at 7 p.m.

egional Record:		556) 57-41 (.582)
uper Regional Recor	d:	11-7 (.611)
WS Record:		12-16 (.429)
018 Fayetteville Re	gional (3-0)
aum Stadium • Fayet		
ral Roberts	W	10-2
outhern Miss	W	10-2
allas Baptist	W	4-3
018 Fayetteville Su	iper Rea	ional (2-1)
aum Stadium • Fayet		
outh Carolina	W	9-3
outh Carolina	L	8-5
outh Carolina	W	14-4
018 College World	Series (1	-0)
D Ameritrade Park •	Omaha, I	Veb.
exas	W	11-5
017 Fayetteville Re	gional (3-2)
aum Stadium • Fayet	tteville, A	rk.
ral Roberts	W	3-0
lissouri State	L	5-4
Iral Roberts Iissouri State	W	4-3
lissouri State lissouri State	W L	11-10 3-2
015 Stillwater Regi Ilie P. Reynolds Stadi		
ral Roberts	W W	8-6
klahoma State	W	7-5
t. John's	W	4-3
015 Fayetteville Su	per Reg	ional (2-1)
aum Stadium • Fayet		
lissouri State	W	18-4
lissouri State	L	3-1
lissouri State	W	3-2
015 College World	Series (()-2)
D Ameritrade Park •		
irginia	L	5-3
liami (Fla.)	L	4-3
014 Charlottesville	Regiona	al (2-2)
avenport Field • Cha	rlottesvi	lle, Va.
iberty	W	3-2
irginia	L	3-0
ucknell	W	10-0
irginia	L	9-2
013 Manhattan Reg		
ointon Stadium • Mai		
ryant Vehita State	L	4-1
/ichita State ryant	W	3-1 12-3
ansas State	L	4-3
שהשנש שומול	L	40
012 Houston Regio		
eckling Park • Houst		
am Houston Ctata	W	5-4 1-0
am Houston State		
am Houston State ice am Houston State	W	5-1
ice am Houston State	W	
ice am Houston State 2 012 Waco Super Re	W gional (2	
ice am Houston State	W gional (X o, Texas L	
ice am Houston State 1 012 Waco Super Re aylor Ballpark • Waco	W gional (2 o, Texas	2-1)

Tournament History

	wuu	uivei
2012 College World Se	eries (2-2)	
T.D. Ameritrade Park • C		
Kent State	W	8-1
South Carolina	W	2-1
South Carolina	Ľ	2-0
South Carolina	l	3-2
South carolina	L	52
2011 Tempe Destand	2 21	
2011 Tempe Regional (
Packard Stadium • Temp		
Charlotte	L	3-2
New Mexico	W	3-0
Charlotte	W	11-3
Arizona State	L	13-4
2010 Fayetteville Regi	ional (3-1)	
Baum Stadium • Fayette		
Grambling State	W	19-7
Washington State	W	6-4
,		
Washington State	L	10-7
Washington State	W	7-2
2010 Tempe Super Rec	gional (0-2)	
Packard Stadium • Temp		
Arizona State	L	7-6 (12)
Arizona State	Ĺ	7-5 (12)
	-	(.=/
2009 Norman Regiona	1 (3-0)	
Mitchell Park • Norman,		10.0
Washington State	W	10-3
Oklahoma	W	17-6
Oklahoma	W	11-0
2009 Tallahassee Sup	er Regional	(2-0)
Howser Stadium • Tallal		
Florida State	W	7-2
Florida State	W	9-8
FIUI IUd State	vv	9-0
2009 College World S		
Rosenblatt Stadium • O	maha, Neb.	
Cal State Fullerton	W	10-6
LSU	L	9-1
Virginia	W	4-3 (12)
LSU	L	14-5
200	-	
2008 Stanford Region	al (0-2)	
Klein Field • Palo Alto, C		4.2
Pepperdine	L	4-3
Stanford	L	5-1
2007 Fayetteville Reg		
Baum Stadium • Fayette	eville, Ark.	
Albany	W	9-0
Oklahoma State	Ľ	14-3
Creighton	W	6-0
· ·		
Oklahoma State	L	7-6
2006 Fayetteville Reg		
Baum Stadium • Fayette	eville, Ark.	
Oral Roberts	L	4-3 (11)
Princeton	W	6-2
Oklahoma State	L	6-5
2005 Austin Regional	(2-2)	
Disch-Falk Field • Austir		
		0 -
Miami (Ohio)	W	9-5
Texas	W	9-2
Texas	L	19-8
Texas	L	5-2
2004 Fayetteville Reg		
Baum Stadium • Fayette		
Le Moyne	W	4-1
Wichita State	L	4-3
Missouri	Ŵ	10-7
Missouri Wichita State	W W	10-7 11-9
Missouri	Ŵ	10-7

2004 Fayetteville Su		al (2-0)
Baum Stadium • Fayet	teville, Ark.	
Florida State	W	7-5
Florida State	W	4-2
2004 College World	Series (0-2)
Rosenblatt Stadium • (
Texas	L	13-2
Arizona	L	7-2
2003 Austin Regiona		
Disch-Falk Field • Aust		2.2
Lamar	L	3-2
Bucknell	W	10-7 7-6
Lamar	L	1-0
2002 Wichita Region	al (3-0)	
Eck Stadium • Wichita,	Kan	
Oklahoma	W	8-5
Oral Roberts	W	7-6
Oral Roberts	W	11-6
		110
2002 Clemson Super	Regional (1-2)
Kingsmore Stadium • (
Clemson	W	9-6
Clemson	L	8-7
Clemson	L	7-4
1999 Fayetteville Rec)
Baum Stadium • Fayet	teville, Ark.	
Delaware	W	10-6
SMS	L	9-8 (10)
Clemson	L	12-4
1998 Midwest Region		
Eck Stadium • Wichita,		
Arizona State	L	8-4
Wichita State	W	3-2 (11)
Georgia Tech	L	2-0
1006 Control II Pogio	nal (0-2)	
1996 Central II Regio		
Dan Law Field • Lubbo	ck, Texas	6-5
Dan Law Field • Lubbo Oklahoma State	ck, Texas L	6-5 15-5
Dan Law Field • Lubbo	ck, Texas	6-5 15-5
Dan Law Field • Lubbo Oklahoma State Southern California	ck, Texas L L	
Dan Law Field • Lubbo Oklahoma State Southern California 1995 Midwest I Regio	ck, Texas L L onal (0-2)	
Dan Law Field • Lubbo Oklahoma State Southern California 1995 Midwest I Regic Eck Stadium • Wichita,	ck, Texas L L onal (0-2)	15-5
Dan Law Field • Lubbo Oklahoma State Southern California 1995 Midwest I Regio	ck, Texas L L onal (0-2) Kan.	
Dan Law Field • Lubbo Oklahoma State Southern California 1995 Midwest I Regic Eck Stadium • Wichita, Stanford	ck, Texas L L Mal (O-2) Kan. L	15-5
Dan Law Field • Lubbo Oklahoma State Southern California 1995 Midwest I Regic Eck Stadium • Wichita, Stanford	ck, Texas L D onal (0-2) Kan. L L	15-5
Dan Law Field • Lubbo Oklahoma State Southern California 1995 Midwest I Regic Eck Stadium • Wichita, Stanford Texas Tech	ck, Texas L L Mal (0-2) Kan. L L Nal (0-2)	15-5
Dan Law Field • Lubbo Oklahoma State Southern California 1995 Midwest I Regic Eck Stadium • Wichita, Stanford Texas Tech 1990 Midwest Regior Eck Stadium • Wichita, Fordham	ck, Texas L L Maal (0-2) Kan. L L Maal (0-2) Kan. L	15-5 10-3 14-10 8-5
Dan Law Field • Lubbo Oklahoma State Southern California 1995 Midwest I Regic Eck Stadium • Wichita, Stanford Texas Tech 1990 Midwest Regior Eck Stadium • Wichita,	ck, Texas L L M nal (0-2) Kan. L L Mal (0-2) Kan.	15-5 10-3 14-10
Dan Law Field • Lubbo Oklahoma State Southern California 1995 Midwest I Regic Eck Stadium • Wichita, Stanford Texas Tech 1990 Midwest Regior Eck Stadium • Wichita, Fordham Wichita State	ck, Texas L L Maal (0-2) Kan. L Maal (0-2) Kan. L L	15-5 10-3 14-10 8-5
Dan Law Field • Lubbo Oklahoma State Southern California 1995 Midwest I Regic Eck Stadium • Wichita, Stanford Texas Tech 1990 Midwest Regior Eck Stadium • Wichita, Fordham Wichita State 1989 Northeast Regi	ck, Texas L L Mal (0-2) Kan. L Mal (0-2) Kan. L L Man. L	15-5 10-3 14-10 8-5 7-6
Dan Law Field • Lubbo Oklahoma State Southern California 1995 Midwest I Regic Eck Stadium • Wichita, Stanford Texas Tech 1990 Midwest Regior Eck Stadium • Wichita, Fordham Wichita State 1989 Northeast Regi Municipal Stadium • W	ck, Texas L L Maal (0-2) Kan. L Maal (0-2) Kan. L L Onal (4-1) aterbury, Co	15-5 10-3 14-10 8-5 7-6
Dan Law Field • Lubbo Oklahoma State Southern California 1995 Midwest I Regic Eck Stadium • Wichita, Stanford Texas Tech 1990 Midwest Regior Eck Stadium • Wichita, Fordham Wichita State 1989 Northeast Regi Municipal Stadium • W Le Moyne	ck, Texas L L Mal (0-2) Kan. L Mal (0-2) Kan. L Onal (4-1) aterbury, Co L	15-5 10-3 14-10 8-5 7-6 onn. 7-5
Dan Law Field • Lubbo Oklahoma State Southern California 1995 Midwest I Regic Eck Stadium • Wichita, Stanford Texas Tech 1990 Midwest Regior Eck Stadium • Wichita, Fordham Wichita State 1989 Northeast Regi Municipal Stadium • W Le Moyne George Washington	ck, Texas L L Kan. L L Mal (0-2) Kan. L L onal (4-1) aterbury, Co L W	15-5 10-3 14-10 8-5 7-6 onn. 7-5 8-2
Dan Law Field - Lubbo Oklahoma State Southern California 1995 Midwest I Regic Eck Stadium - Wichita, Stanford Texas Tech 1990 Midwest Regior Eck Stadium - Wichita, Fordham Wichita State 1989 Northeast Regi Municipal Stadium - W Le Moyne George Washington Illinois	ck, Texas L L Kan. L Kan. L Kan. L Kan. L M onal (4-1) aterbury, Co L W W	15-5 10-3 14-10 8-5 7-6 onn. 7-5 8-2 9-2
Dan Law Field - Lubbo Oklahoma State Southern California 1995 Midwest I Regic Eck Stadium - Wichita, Stanford Texas Tech 1990 Midwest Regior Eck Stadium - Wichita, Fordham Wichita State 1989 Northeast Regi Municipal Stadium - W Le Moyne George Washington Illinois Arizona State	ck, Texas L L Kan. L Kan. L Kan. L Kan. L M aterbury, Co L W W W	15-5 10-3 14-10 8-5 7-6 0nn. 7-5 8-2 9-2 1-0
Dan Law Field - Lubbo Oklahoma State Southern California 1995 Midwest I Regic Eck Stadium - Wichita, Stanford Texas Tech 1990 Midwest Regior Eck Stadium - Wichita, Fordham Wichita State 1989 Northeast Regi Municipal Stadium - W Le Moyne George Washington Illinois	ck, Texas L L Kan. L Kan. L Kan. L Kan. L M onal (4-1) aterbury, Co L W W	15-5 10-3 14-10 8-5 7-6 onn. 7-5 8-2 9-2
Dan Law Field - Lubbo Oklahoma State Southern California 1995 Midwest I Regic Eck Stadium - Wichita, Stanford Texas Tech 1990 Midwest Regior Eck Stadium - Wichita, Fordham Wichita State 1989 Northeast Regi Municipal Stadium - W Le Moyne George Washington Illinois Arizona State Le Moyne	ck, Texas L L Kan. L Mal (0-2) Kan. L Kan. L Kan. L W aterbury, Co L W W W W W W	15-5 10-3 14-10 8-5 7-6 0nn. 7-5 8-2 9-2 1-0 6-5
Dan Law Field - Lubbo Oklahoma State Southern California 1995 Midwest I Regic Eck Stadium - Wichita, Stanford Texas Tech 1990 Midwest Regior Eck Stadium - Wichita, Fordham Wichita State 1989 Northeast Regi Municipal Stadium - W Le Moyne George Washington Illinois Arizona State Le Moyne 1989 College World S	ck, Texas L L Kan. L Mal (0-2) Kan. L Kan. L M M terbury, Co L W W W W W W W W W W	15-5 10-3 14-10 8-5 7-6 9-2 9-2 1-0 6-5
Dan Law Field - Lubbo Oklahoma State Southern California 1995 Midwest I Regic Eck Stadium - Wichita, Stanford Texas Tech 1990 Midwest Regior Eck Stadium - Wichita, Fordham Wichita State 1989 Northeast Regi Municipal Stadium - W Le Moyne George Washington Illinois Arizona State Le Moyne 1989 College World S Rosenblatt Stadium - 0	ck, Texas L L Kan. L L Mal (0-2) Kan. L Kan. L L M M M W W W W W W W W W W W W W W W	15-5 10-3 14-10 8-5 7-6 0nn. 7-5 8-2 9-2 1-0 6-5
Dan Law Field - Lubboo Oklahoma State Southern California 1995 Midwest I Regic Eck Stadium - Wichita, Stanford Texas Tech 1990 Midwest Regior Eck Stadium - Wichita, Fordham Wichita State 1989 Northeast Regi Municipal Stadium - W Le Moyne George Washington Illinois Arizona State Le Moyne 1989 College World S Rosenblatt Stadium - O	ck, Texas L L Mal (0-2) Kan. L tal (0-2) Kan. L M M M M W W W W Series (1-2) Dmaha, Neb L	15-5 10-3 14-10 8-5 7-6 0nn. 7-5 8-2 9-2 1-0 6-5 3-2
Dan Law Field - Lubboo Oklahoma State Southern California 1995 Midwest I Regic Eck Stadium - Wichita, Stanford Texas Tech 1990 Midwest Region Eck Stadium - Wichita, Fordham Wichita State 1989 Northeast Regi Municipal Stadium - W Le Moyne George Washington Illinois Arizona State Le Moyne 1989 College World S Rosenblatt Stadium - O Wichita State	ck, Texas L L Kan. L L Mal (0-2) Kan. L L Materbury, Co L W W W W W Series (1-2) Dmaha, Neb L W	15-5 10-3 14-10 8-5 7-6 0nn. 7-5 8-2 9-2 1-0 6-5 3-2 7-3
Dan Law Field - Lubboo Oklahoma State Southern California 1995 Midwest I Regic Eck Stadium - Wichita, Stanford Texas Tech 1990 Midwest Regior Eck Stadium - Wichita, Fordham Wichita State 1989 Northeast Regi Municipal Stadium - W Le Moyne George Washington Illinois Arizona State Le Moyne 1989 College World S Rosenblatt Stadium - O	ck, Texas L L Mal (0-2) Kan. L tal (0-2) Kan. L M M M M W W W W Series (1-2) Dmaha, Neb L	15-5 10-3 14-10 8-5 7-6 0nn. 7-5 8-2 9-2 1-0 6-5 3-2
Dan Law Field - Lubbo Oklahoma State Southern California 1995 Midwest I Regic Eck Stadium - Wichita, Stanford Texas Tech 1990 Midwest Regior Eck Stadium - Wichita, Fordham Wichita State 1989 Northeast Regi Municipal Stadium - W Le Moyne George Washington Illinois Arizona State Le Moyne 1989 College World S Rosenblatt Stadium - O Wichita State	ck, Texas L L Kan. L L Mal (0-2) Kan. L Kan. L M M M W W W W W W W W W W W W W W W W	15-5 10-3 14-10 8-5 7-6 0nn. 7-5 8-2 9-2 1-0 6-5 3-2 7-3
Dan Law Field - Lubbo Oklahoma State Southern California 1995 Midwest I Regic Eck Stadium - Wichita, Stanford Texas Tech 1990 Midwest Regior Eck Stadium - Wichita, Fordham Wichita State 1989 Northeast Regi Municipal Stadium - W Le Moyne George Washington Illinois Arizona State Le Moyne 1989 College World S Rosenblatt Stadium - O Wichita State North Carolina Wichita State 1988 Midwest Regior	ck, Texas L L Kan. L L Mal (0-2) Kan. L Kan. L Kan. L M W W W W W W W W W W W W W W W W W W	15-5 10-3 14-10 8-5 7-6 0nn. 7-5 8-2 9-2 1-0 6-5 3-2 7-3 8-4
Dan Law Field - Lubbo Oklahoma State Southern California 1995 Midwest I Regic Eck Stadium - Wichita, Stanford Texas Tech 1990 Midwest Regior Eck Stadium - Wichita, Fordham Wichita State 1989 Northeast Regi Municipal Stadium - W Le Moyne George Washington Illinois Arizona State Le Moyne 1989 College World S Rosenblatt Stadium - O Wichita State North Carolina Wichita State 1988 Midwest Regior Allie P. Reynolds Stadiu	ck, Texas L L Man. L L Mal (0-2) Kan. L Kan. L Kan. L M Kan. C M Kan. C M Kan. C M Kan. L M M W W W W W W W W W W W M M M M M M M M M M M M M	15-5 10-3 14-10 8-5 7-6 0nn. 7-5 8-2 9-2 1-0 6-5 3-2 7-3 8-4 er, Okla.
Dan Law Field - Lubbo Oklahoma State Southern California 1995 Midwest I Regic Eck Stadium - Wichita, Stanford Texas Tech 1990 Midwest Regior Eck Stadium - Wichita, Fordham Wichita State 1989 Northeast Regi Municipal Stadium - W Le Moyne George Washington Illinois Arizona State Le Moyne 1989 College World S Rosenblatt Stadium - O Wichita State North Carolina Wichita State 1988 Midwest Regior Allie P. Reynolds Stadiu Loyola-Marymount	ck, Texas L L Kan. L L Mal (0-2) Kan. L Kan. L Kan. L M W W W W W W W W W W W W W W W W W W	15-5 10-3 14-10 8-5 7-6 0nn. 7-5 8-2 9-2 1-0 6-5 3-2 7-3 8-4
Dan Law Field - Lubbo Oklahoma State Southern California 1995 Midwest I Regic Eck Stadium - Wichita, Stanford Texas Tech 1990 Midwest Regior Eck Stadium - Wichita, Fordham Wichita State 1989 Northeast Regi Municipal Stadium - W Le Moyne George Washington Illinois Arizona State Le Moyne 1989 College World S Rosenblatt Stadium - O Wichita State North Carolina Wichita State 1988 Midwest Regior Allie P. Reynolds Stadiu	ck, Texas L L Man. L tal (0-2) Kan. L tal (0-2) Kan. L M Kan. L M W W W W W W W W W W W W W	15-5 10-3 14-10 8-5 7-6 0nn. 7-5 8-2 9-2 1-0 6-5 3-2 7-3 8-4 er, Okla.

1987 NCAA South I R Joe W. Davies Stadium	• Huntsvi	
Middle Tenn. State	W	10-7
West Virginia	W	7-2
Clemson	W	6-5 (10)
Clemson	W	4-2
1987 College World S Rosenblatt Stadium •		
Texas	L	iu. 13-6
Georgia	W	5-4
LSU	L	5-2
1986 NCAA Midwest	Regional	(1-2)
Allie P. Reynolds Stadiu	ım • Stillwa	
Oregon State	W	4-3
Stanford	L	2-0
Oregon State	L	1-0
1985 South II Region		
Seminole Stadium • Ta		
Eastern Kentucky	W	20-13
George Mason	W	13-9
Florida State	W	7-6 7-5
Georgia Tech	W	7-5
1985 College World S		
Rosenblatt Stadium •		
South Carolina	W	1-0
Mississippi State	L	5-4
Stanford	W	10-4
Тохас	1	0 7
Texas	L	8-7
1983 Midwest Region	nal (0-2)	
1983 Midwest Regio Allie P. Reynolds Stadi	nal (0-2) um ∙ Stillv	vater, Okla.
1983 Midwest Regio Allie P. Reynolds Stadi Oral Roberts	nal (0-2)	
Texas 1983 Midwest Regio Allie P. Reynolds Stadi Oral Roberts Wichita State 1980 Midwest Regio	nal (0-2) um ∙ Stillv L L	vater, Okla. 7-6
1983 Midwest Region Allie P. Reynolds Stadi Oral Roberts Wichita State 1980 Midwest Region	nal (0-2) um • Stillv L L nal (1-2)	vater, Okla. 7-6 6-3
1983 Midwest Region Allie P. Reynolds Stadi Oral Roberts Wichita State 1980 Midwest Region J.L. Johnson Stadium	nal (0-2) um • Stillv L L nal (1-2)	vater, Okla. 7-6 6-3
1983 Midwest Region Allie P. Reynolds Stadi Oral Roberts Wichita State 1980 Midwest Region J.L. Johnson Stadium Oral Roberts Missouri	nal (0-2) um • Stillv L L nal (1-2) • Tulsa, Ok	vater, Okla. 7-6 6-3
1983 Midwest Region Allie P. Reynolds Stadi Oral Roberts Wichita State 1980 Midwest Region J.L. Johnson Stadium Oral Roberts Missouri	nal (0-2) um • Stillv L L nal (1-2) • Tulsa, Ok W	vater, Okla. 7-6 6-3 Ila. 3-2
1983 Midwest Region Allie P. Reynolds Stadi Oral Roberts Wichita State 1980 Midwest Region J.L. Johnson Stadium Oral Roberts Missouri California 1979 East Regional (nal (0-2) um • Stillv L L • Tulsa, Ok W L L 4-0)	vater, Okla. 7-6 6-3 Ila. 3-2 6-0 7-1
1983 Midwest Region Allie P. Reynolds Stadi Oral Roberts Wichita State 1980 Midwest Region J.L. Johnson Stadium Oral Roberts Missouri California 1979 East Regional (Seminole Stadium • Ta	nal (0-2) um • Stillv L L • Tulsa, Ok W L L 4-0)	vater, Okla. 7-6 6-3 ila. 3-2 6-0 7-1 Fla.
1983 Midwest Region Allie P. Reynolds Stadi Oral Roberts Wichita State 1980 Midwest Region J.L. Johnson Stadium Oral Roberts Missouri California 1979 East Regional (Seminole Stadium • Ta George Washington	nal (0-2) um • Stillv L L • Tulsa, OK W L L L 4-0) illahassee W	vater, Okla. 7-6 6-3 ila. 3-2 6-0 7-1 , Fla. 12-11
1983 Midwest Region Allie P. Reynolds Stadi Oral Roberts Wichita State 1980 Midwest Region J.L. Johnson Stadium Oral Roberts Missouri California 1979 East Regional (Seminole Stadium • Ta George Washington Florida	nal (0-2) um • Stillv L t • Tulsa, Ok W L L L 4-0) ullahassee W W	vater, Okla. 7-6 6-3 ila. 3-2 6-0 7-1 , Fla. 12-11 9-1
1983 Midwest Region Allie P. Reynolds Stadi Oral Roberts Wichita State 1980 Midwest Region J.L. Johnson Stadium Oral Roberts Missouri California 1979 East Regional (Seminole Stadium • Ta George Washington Florida Delaware	nal (0-2) um • Stillv L t • Tulsa, Ok W L L L 4-0) ullahassee W W W	vater, Okla. 7-6 6-3 ila. 3-2 6-0 7-1 7-1 , Fla. 12-11 9-1 8-6
1983 Midwest Region Allie P. Reynolds Stadi Oral Roberts Wichita State 1980 Midwest Region J.L. Johnson Stadium Oral Roberts Missouri California 1979 East Regional (Seminole Stadium • Ta George Washington Florida Delaware	nal (0-2) um • Stillv L t • Tulsa, Ok W L L L 4-0) ullahassee W W	vater, Okla. 7-6 6-3 ila. 3-2 6-0 7-1 , Fla. 12-11 9-1
1983 Midwest Region Allie P. Reynolds Stadi Oral Roberts Wichita State 1980 Midwest Region J.L. Johnson Stadium Oral Roberts Missouri California 1979 East Regional (Seminole Stadium • Te George Washington Florida Delaware Delaware 1979 College World S	nal (0-2) um • Stillv L t • Tulsa, Ok W L L L Hahassee W W W W W Series (3-	vater, Okla. 7-6 6-3 (la. 3-2 6-0 7-1 7-1 8-6 4-3 2)
1983 Midwest Region Allie P. Reynolds Stadi Oral Roberts Wichita State 1980 Midwest Region J.L. Johnson Stadium Oral Roberts Missouri California 1979 East Regional (Seminole Stadium • Ta George Washington Florida Delaware Delaware 1979 College World S Rosenblatt Stadium •	nal (0-2) um • Stillv L L • Tulsa, Ok W L L L Hahassee W W W W W Series (3- Omaha, Ne	vater, Okla. 7-6 6-3 ila. 3-2 6-0 7-1 7-1 9-1 8-6 4-3 2) 2)
1983 Midwest Region Allie P. Reynolds Stadi Oral Roberts Wichita State 1980 Midwest Region J.L. Johnson Stadium Oral Roberts Missouri California 1979 East Regional (Seminole Stadium • Ta George Washington Florida Delaware Delaware Delaware 1979 College World S Rosenblatt Stadium • Pepperdine	nal (0-2) um • Stillv L L • Tulsa, Oł W L L L ullahassee W W W W W Series (3- Omaha, Ne W	vater, Okla. 7-6 6-3 ila. 3-2 6-0 7-1 7-1 8-6 4-3 2) 2) 2) 2) 5-4
1983 Midwest Region Allie P. Reynolds Stadi Oral Roberts Wichita State 1980 Midwest Region J.L. Johnson Stadium Oral Roberts Missouri California 1979 East Regional (Seminole Stadium • Ta George Washington Florida Delaware Delaware Delaware 1979 College World S Rosenblatt Stadium • Pepperdine Arizona	nal (0-2) um • Stillv L L • Tulsa, Oł W L L L ullahassee W W W W Series (3- Omaha, Ne W W W	vater, Okla. 7-6 6-3 ila. 3-2 6-0 7-1 , Fla. 12-11 9-1 8-6 4-3 2) 2) 2) 2) 20 21 20 3-4 10-3
1983 Midwest Region Allie P. Reynolds Stadi Oral Roberts Wichita State 1980 Midwest Region J.L. Johnson Stadium Oral Roberts Missouri California 1979 East Regional (Seminole Stadium • Ta George Washington Florida Delaware Delaware Delaware I979 College World S Rosenblatt Stadium • Pepperdine Arizona Texas	nal (0-2) um • Stillv L t • Tulsa, OK W L L L ullahassee W W W W W W W W W W W W W W W W W W	vater, Okla. 7-6 6-3 ila. 3-2 6-0 7-1 7-1 8-6 4-3 2) 2) 2) 2) 2) 20 2) 20 2) 20 20 20 20 20 20 20 20 20 20 20 20 20
1983 Midwest Region Allie P. Reynolds Stadi Oral Roberts Wichita State 1980 Midwest Region J.L. Johnson Stadium Oral Roberts Missouri California 1979 East Regional (Seminole Stadium • Te George Washington Florida Delaware Delaware 1979 College World S	nal (0-2) um • Stillv L L • Tulsa, Oł W L L L ullahassee W W W W Series (3- Omaha, Ne W W W	vater, Okla. 7-6 6-3 ila. 3-2 6-0 7-1 , Fla. 12-11 9-1 8-6 4-3 2) 2) 2) 2) 20 21 20 3-4 10-3
1983 Midwest Region Allie P. Reynolds Stadi Oral Roberts Wichita State 1980 Midwest Region J.L. Johnson Stadium Oral Roberts Missouri California 1979 East Regional (Seminole Stadium • Ta George Washington Florida Delaware Delaware Delaware 1979 College World S Rosenblatt Stadium • Pepperdine Arizona Texas Cal State Fullerton Cal State Fullerton	nal (0-2) um • Stillv L • Tulsa, Ok W L L • Tulsa, Ok W U L • Tulsa, Ok W W W W W W W W W W W W W W W W W W W	vater, Okla. 7-6 6-3 ila. 3-2 6-0 7-1 , Fla. 12-11 9-1 8-6 4-3 2) 2) 2) 2) 2) 2) 2) 21 20 21 21 3-2 4 3 3-2 4 10-3 9-4 13-10
1983 Midwest Region Allie P. Reynolds Stadi Oral Roberts Wichita State 1980 Midwest Region J.L. Johnson Stadium Oral Roberts Missouri California 1979 East Regional (Seminole Stadium • Ta George Washington Florida Delaware Delaware Delaware 1979 College World S Rosenblatt Stadium • Te Pepperdine Arizona Texas Cal State Fullerton	nal (0-2) um • Stillv L t • Tulsa, Ok W L L t 4-0) ullahassee W W W W W W W W W W W W W W W U C Ceries (3- 0 0maha, Ne W W U L L L	vater, Okla. 7-6 6-3 ila. 3-2 6-0 7-1 , Fla. 12-11 9-1 8-6 4-3 2) 2) 2) 2) 2) 2) 2) 21 21 21 21 21 21 21 21 21 21 21 21 21
1983 Midwest Region Allie P. Reynolds Stadi Oral Roberts Wichita State 1980 Midwest Region J.L. Johnson Stadium Oral Roberts Missouri California 1979 East Regional (Seminole Stadium • Ta George Washington Florida Delaware Delaware Delaware 1979 College World S Rosenblatt Stadium • Pepperdine Arizona Texas Cal State Fullerton Cal State Fullerton 1973 NCAA District N	nal (0-2) um • Stillv L t • Tulsa, Ok W L L t 4-0) ullahassee W W W W W W W W W W W W W W W U C Ceries (3- 0 0maha, Ne W W U L L L	vater, Okla. 7-6 6-3 ila. 3-2 6-0 7-1 , Fla. 12-11 9-1 8-6 4-3 2) 2) 2) 2) 2) 2) 2) 21 21 21 21 21 21 21 21 21 21 21 21 21







STRAIGHT YEARS Top 5 NATIONAL ATTENDANCE



Mational Polls

Baseball America Week 15 (May 28)		D1Baseball Week 15 (May 28)		Perfect Game Week 15 (May 28)		USA Today/ESPN Week 15 (May 28)	
1. Florida	42-17	1. Oregon State	44-10-1	1. Florida	42-17	1. Florida	42-17
2. Oregon State	44-10-1	2. Florida	42-17	2. Oregon State	44-10-1	2. Oregon State	44-10-1
3. Stanford	44-10	3. Ole Miss	46-15	3. Ole Miss	46-15	3. Stanford	44-10
4. Ole Miss	46-15	4. Arkansas	39-18	4. Stanford	44-10	4. Ole Miss	46-15
5. Florida State	43-17	5. Stanford	44-10	5. Arkansas	39-18	5. Florida State	43-17
6. North Carolina	38-18	6. Florida State	43-17	6. Florida State	43-17	6. Arkansas	39-18
7. Clemson	45-14	7. Clemson	45-14	7. Clemson	45-14	7. Clemson	45-14
8. Arkansas	39-18	8. North Carolina	38-18	8. Minnesota	41-13	8. North Carolina	38-18
9. Minnesota	41-13	9. Georgia	37-19	9. North Carolina	38-18	9. Georgia	37-19
10. Texas Tech	39-17	10. Minnesota	41-13	10. Southern Miss	43-16	10. Minnesota	41-13
11. Georgia	37-19	11. Stetson	45-11	11. Texas Tech	39-17	11. Texas Tech	39-17
12. ECU	43-16	12. ECU	43-16	12. Georgia	37-19	12. Stetson	45-11
13. Coastal Carolina	42-17	13. Southern Miss	43-16	13. NC State	40-16	ECU	43-16
14. Texas	37-20	14. Texas	37-20	14. ECU	43-16	14. NC State	40-16
15. NC State	40-16	15. Texas Tech	39-17	15. Stetson	45-11	15. Coastal Carolina	42-17
16. Duke	40-16	16. NC State	40-16	16. Texas	37-20	16. Texas	37-20
17. Southern Miss	43-16	17. Coastal Carolina	42-17	17. UConn	35-20-1	17. Southern Miss	43-16
18. Stetson	45-11	18. Duke	40-15	18. Duke	40-15	18. Duke	40-15
19. Houston	36-23	19. UCLA	36-19	19. Auburn	39-21	19. Auburn	39-21
20. UCLA	36-19	20. Tennessee Tech	48-9	20. Coastal Carolina	42-17	UCLA	36-19
21. UConn	35-20	21. Houston	36-23	21. Louisville	43-17	21. UConn	35-20-1
22. Auburn	39-21	22. UConn	35-20-1	22. Missouri State	39-15	22. Louisville	43-17
23. Missouri State	39-15	23. Auburn	39-21	23. Tennessee Tech	48-9	23. Tennessee Tech	48-9
24. Louisville	43-16	24. Louisville	43-17	24. USF	35-20-1	24. Houston	36-23
25. Tennessee Tech	48-9	25. South Carolina	33-24	25. UCLA	36-19	25. Texas A&M	39-20

44-10-1 46-15 44-10 42-17 45-14 43-17 38-18 39-18 40-13 43-16 40-16 43-16 39-17 45-11 42-17 37-19 40-15 37-20 36-19 48-9 39-21

43-17

35-20-1 36-23

39-20

39-15

40-17-1

33-24 36-19 32-23

Collegiate Baseball

	NC	B	W	A
Nool	۲Ľ	5 (М	ລາ

	Week 15 (May 28)	•	Week 15 (May 28)
1.	Oregon State	44-10-1	1. Oregon State
2.	Clemson	45-14	2. Ole Miss
3.	Stanford	44-10	3. Stanford
4.	Florida	42-17	4. Florida
5.	North Carolina	38-18	5. Clemson
6.	Ole Miss	46-15	6. Florida State
7.	Georgia	37-19	7. North Carolina
8.	Southern Miss	43-16	8. Arkansas
9.	NC State	40-16	9. Minnesota
10.	Arkansas	39-18	10. ECU
11.	Duke	40-15	11. NC State
12.	Texas	37-20	12. Southern Miss
13.	Texas Tech	39-17	13. Texas Tech
14.	Minnesota	41-13	14. Stetson
15.	Florida State	43-17	15. Coastal Carolina
16.	Stetson	45-11	16. Georgia
	Coastal Carolina	42-17	17. Duke
	ECU	43-16	18. Texas
	South Carolina	33-24	19. UCLA
	St. John's	39-15	20. Tennessee Tech
	Louisville	43-17	21. Auburn
	Tennessee Tech	48-9	22. Louisville
	UCLA	36-19	23. UConn
	Houston	36-23	Houston
	Baylor	36-19	25. Texas A&M
	UConn	35-20-1	26. Missouri State
	Purdue	37-19	27. FAU
	Cal State Fullerton	32-23	28. South Carolina
	Missouri State	39-15	29. Baylor
30.	Washington	30-23	30. Cal State Fullerton

			-			
	BA	D1	PG	USA TODAY	CB	NCBWA
Preseason	4	4	6	6	3	6
Week 1	4	4	6	6	3	4
Week 2	6	5	9	6	15	9
Week 3	6	5	9	7	15	10
Week 4	7	5	9	10	18	NA
Week 5	4	4	3	4	7	4
Week 6	6	5	5	6	14	6
Week 7	9	5	8	8	14	8
Week 8	4	3	6	3	7	2
Week 9	4	3	5	3	6	3
Week 10	8	7	9	7	10	7
Week 11	4	5	7	4	6	4
Week 12	6	7	8	6	6	6
Week 13	5	6	7	6	5	5
Week 14	9	8	10	8	9	8
Week 15	8	4	5	6	10	8
Final						

Arkansas Week-By-Week in the Polls

BA - Baseball America

ESPN - USA Today/ESPN

CB - Collegiate Baseball

NCBWA - National Collegiate Baseball Writers Assocation

PG - Perfect Game

D1 - D1Baseball.com

Head Coach Dave Van Horn



Over the last 16 years as head coach of the Razorback Baseball program, Dave Van Horn has continued to elevate Arkansas into one of the nation's premier teams year in and year out. In 16 seasons as head Hog, Van Horn has led Arkansas to four College World Series appearances, 15 NCAA Tournament berths, one Southeastern Conference overall title, four SEC Western Division championships and a total of 639 wins, averaging nearly 40 wins a season.

Ever since returning to his alma mater in 2003 to take over for retiring SEC legend Norm DeBriyn, Van Horn has continued to successfully field nationally competitive teams, while also grooming numerous All-Americans, all-conference and future Major League players.

Under his guidance, 23 Razorbacks have been named All-Americans, 33 as All-SEC players, and 101 have been picked in the MLB Draft. Those draft picks are the third-most among all active head coaches in the SEC.

Van Horn is the second winningest coach in Arkansas history with 639 wins going into the 2018 College World Series. He is the second active SEC head coach with 600 or more victories at their current school.

Including his years at Nebraska, Northwestern State and Central Missouri State, Van Horn has racked up 1,010 wins at four-year institutions, which is 18th-most among all active coaches. Entering the CWS, he is one of 12 active coaches with 1,000 or more wins at four-year schools.

DVH AGAI	NST 2018	B OPP	ONEN	TS
	W/L	Home	Away	Neutral
Alabama	30-23	17-7	11-13	2-3
Arizona	1-2			1-2
Auburn	28-20	15-9	13-11	1-0
Bucknell	5-0	3-0-		2-0
Florida	24-20	10-3	9-15	5-3
Georgia	21-15	12-6	9-8	0-1
Grambling State	6-0	6-0		
Kent State	3-1	2-1		1-0
Kentucky	22-11	13-5	9-6	
LSU	18-40	9-5	8-17	1-9
Memphis	8-1	2-0	4-0	2-1
Mississippi State	25-27	13-11	10-14	2-2
Missouri State	18-9	11-7	7-2	
Ole Miss	22-34	9-15	9-15	4-4
San Diego State	8-1	4-0	4-1	
South Carolina	25-20	12-9	9-8	4-3
Texas	5-3	2-0	1-2	2-1
Texas A&M	14-9	8-4	5-5	1-0
Texas Tech	3-0	1-0		2-0
ULM	6-1	6-1		

PERSONAL

Born: Sept. 17, 1960	
Hometown: Kansas City, Mo.	
Alma Mater: Arkansas (1988)	
Masters of Science: East Texas State Univ. (1992)	
Wife: Karen	
Children: Hollan, Mariel	
Named Head Coach at Arkansas: June 21, 2002	

PLAYING HISTORY

1

Atlanta Braves Organization
MLB Draft: 10th Rd (Braves)
Arkansas
McLennan (Texas) CC

COACHING HONORS

2004	SEC Coach of the Year
2001	Baseball America National Coach of the Year
2001	BIG 12 Coach of the Year
2001	ABCA Midwest Region Coach of the Year
2000	ABCA Midwest Region Coach of the Year
1997	Southland Coach of the Year
1995	Southland Coach of the Year
1994	NCAA Division II Coach of the Year
1994	ABCA Central Region Coach of the Year

HALL OF FAME

2013	Inducted into	Winnetonka HS HOF
2012	Inducted into	Ban Johnson League HOF
2001	Inducted into	Central Missouri State HOF

VAN HORN'S CAREER NUMBERS

				AKEEKIN	UNIDERS		
Year	School	Record	Pct.	Conf.	Place	Tourn.	NCAA
1989	Texarkana CC	39-18	.684	NA	NA	NA	
1990	Texarkana CC	44-14	.759	NA	NA	NA	
1991	Texarkana CC	45-12	.789	NA	NA	NA	
1992	Texarkana CC	48-10	.827	NA	1st	NA	
1993	Texarkana CC	38-18	.678	NA	NA	NA	
	Totals	214-72	.748				
1994	Central Missouri State	51-11	.823	15-1	1st (Div.)	1st (4-1) NC	AA DII Champs
	Totals	51-11	.823	15-1		1 (4-1)	
1995	Northwestern State	37-15	.711	19-5	1st	DNP (0-2)	
1996	Northwestern State	34-27	.557	14-16	2nd (Div.)	2nd (3-2)	
1997	Northwestern State	35-23	.603	19-9	1st	DNP (0-2)	
	Totals	106-65	.620	52-30		3 (3-6)	
1998	Nebraska	24-20	.545	10-13	7th	DNQ	DNQ
1999	Nebraska	42-18	.700	16-9	5th	1st (4-0)	NCAA (1-2)
2000	Nebraska	51-17	.750	21-9	2nd	1st (5-1)	NCAA (4-2)
2001	Nebraska	50-16	.758	20-8	1st	1st (4-0)	CWS (5-2)
2002	Nebraska	47-21	.691	16-11	2nd	2nd (3-1)	CWS (5-3)
	Totals	214-92	.699	67-39		4 (16-2)	4 (15-9)
2003	Arkansas	35-22	.612	14-16	6th West	T-7th (0-2)	NCAA (1-2)
2004	Arkansas	45-24	.652	19-11	T-1st Overall	4th (2-2)	CWS (6-3)
2005	Arkansas	39-22	.636	13-17	T-5th West	T-7th (0-2)	NCAA (2-2)
2006	Arkansas	39-21	.650	18-12	2nd West	T-7th (0-2)	NCAA (1-2)
2007	Arkansas	43-21	.672	18-12	1st West	2nd (3-1)	NCAA (2-2)
2008	Arkansas	34-24	.586	14-15	4th West	DNQ	NCAA (0-2)
2009	Arkansas	41-24	.631	14-15	4th West	4th (2-2)	CWS (7-2)
2010	Arkansas	43-21	.672	18-12	2nd West	T-7th (0-2)	NCAA (3-3)
2011	Arkansas	40-22	.645	15-15	1st West	T-3rd (2-2)	NCAA (2-2)
2012	Arkansas	46-22	.676	16-14	T-2nd West	T-9th (0-2)	CWS (7-3)
2013	Arkansas	39-22	.639	18-11	2nd West	T-3rd (2-1)	NCAA (2-2)
2014	Arkansas	40-25	.615	16-14	4th West	T-3rd (3-2)	NCAA (2-2)
2015	Arkansas	40-25	.615	17-12	3rd West	T-5th (2-2)	CWS (5-3)
2016	Arkansas	26-29	.473	7-23	7th West	DNQ	DNQ
2017	Arkansas	45-19	.703	18-11	2nd West	2nd (3-2)	NCAA (3-2)
2018	Arkansas	45-19	.698	18-12	T-1st West	T-3rd (2-1)	CWS (5-1)
••••••	Totals	640-362	.638	253-222		14 (21-25)	15 (49-33)
Career	Totals	1225-602	.670	387-292		44-33 (.571)	64-42 (.600)

Numerical Roster

			-	(001000			
No.	Player	Pos.	B/T	Yr.	Ht.	Wt.	Hometown/Previous School
3	Jared Gates	INF	L/R	Sr	6-0	190	Wichita, Kan./Iowa Western CC/Wichita Northwest HS
4	Bryce Bonnin	RHP/INF	R/R	Fr	6-1	190	Mont Belvieu, Texas/Barbers Hill HS
6	Hunter Wilson	INF	L/R	R-Jr	5-10	170	Spiro, Okla./Eastern OK St. JC/Stephen F. Austin/Spiro HS
7	Jack Kenley	INF	L/R	So	6-0	180	Germantown, Tenn./Houston HS
8	Eric Cole	OF	S/R	Jr	5-11	195	Southlake, Texas/Southlake Carroll HS
9	Jax Biggers	INF	L/R	Jr	5-11	185	Missouri City, Texas/Cisco JC/Ridge Point HS
12	Casey Opitz	C/INF	S/R	Fr	5-11	175	Centennial, Co./Heritage HS
13	Jordan McFarland	INF/OF	R/R	So	6-3	220	Waterloo, III./Waterloo HS
15	Casey Martin	INF	R/R	Fr	5-11	175	Lonoke, Ark./Lonoke HS
16	Blaine Knight	RHP	R/R	Jr	6-3	165	Bryant, Ark./Bryant HS
17	Luke Bonfield	OF	R/R	Sr	6-3	215	Skillman, N.J./IMG Academy
18	Heston Kjerstad	OF	L/R	Fr	6-3	190	Amarillo, Texas/Randall HS
20	Carson Shaddy	INF	R/R	R-Sr	5-11	185	Fayetteville, Ark./Fayetteville HS
21	Kacey Murphy	LHP	L/L	Jr	6-0	190	Rogers, Ark./Rogers Heritage HS
24	Dominic Fletcher	OF	L/L	So	5-9	185	Cypress, Calif./Cypress HS
27	Evan Lee	LHP/OF	L/L	So	6-2	190	Bryant, Ark./Bryant HS
28	Kole Ramage	RHP	R/R	Fr	6-1	185	Southlake, Texas/Southlake Carroll HS
31	Caleb Bolden	RHP	R/R	Fr	6-2	170	Texarkana, Texas/Pleasant Grove HS
32	Matt Cronin	LHP	L/L	So	6-2	190	Navarre, Fla./Navarre HS
33	Grant Koch	С	R/R	Jr	6-0	195	Fayetteville, Ark./Fayetteville HS
34	Jake Reindl	RHP	R/R	Jr	6-1	200	Fayetteville, Ark./Shiloh Christian HS
35	Jacob Kostyshock	RHP	R/R	So	6-4	175	O'Fallon, Mo./Francis Howell HS
46	Barrett Loseke	RHP	R/R	Jr	6-0	180	Tulsa, Okla./Jenks HS
48	Zack Plunkett	С	R/R	R-Jr	6-2	205	Hurst, Texas/TCU/L.D. Bell HS
55	Isaiah Campbell	RHP	R/R	R-So	6-4	235	Olathe, Kan./Olathe South HS
57	Cody Scroggins	RHP	R/R	R-So	6-0	185	Bentonville, Ark./Bentonville HS
88	Zebulon Vermillion	RHP	L/R	Fr	6-4	185	Prairie Village, Kan./Shawnee Mission East HS

Coaches and Support Staff

Head Coach: Assistant Coach: Assistant Coach: Volunteer Assistant Coach: Student Asst. Coach: Volunteer: Director of Operations: Athletic Trainer: Strength & Conditioning Managers:

2 Dave Van Horn, 16th Season (Arkansas, 1988) 40 Wes Johnson, 2nd Season (Arkansas-Monticello, 1994) 30 Nate Thompson, 1st Season (Dallas-Baptist, 2006) 25 Craig Parry, 1st Season (South Dakota State, 2008) 26 Jake Arledge, 1st Season Colby Suggs, 1st Season Clay Goodwin, 11th Season (Arkansas, 2005) Corey Wood (East Carolina, 2008) Blaine Kinsley (Lenoir-Rhyne, 2010) Sean O'Neil, Cale Petrie, Hayden Sutton, Chandler Tolbert

Pronunciation Guide

Bryce Bonnin Heston Kjerstad Carson Shaddy Kole Ramage Grant Koch Jake Reindl Jacob Kostyshock Barrett Loseke BON-in KERR-stad SHAD-eee RAM-midge COOK RINE-dull Cost-EE-shock LOW-ski

Primary Starter

#16 BLAINE KNIGHT RHP • 6-3 • 170 • JUNIOR **BRYANT, ARKANSAS**

BRYANT HS



CAREER HIGHS

Category	High	Opponent (Last)	Date
Innings	8.0	2x (Oral Roberts)	6/1/18
Longest Start	8.0	2x (Oral Roberts)	6/1/18
Shortest Start	2.0	2x (at Ok. St.)	3/29/16
Longest Relief	4.1	W. Illinois	3/12/16
Hits	8	2x (at LSU)	5/4/18
Runs	8	at Auburn	4/21/17
Earned Runs	8	at Auburn	4/21/17
Walks	4	2x (at No. 2 Florida)	3/23/18
Strikeouts	11	2x (No. 20 Texas A&M)	5/11/18

2018 HIGHLIGHTS

D1 Baseball First Team All-American NCBWA First Team All-American Collegiate Baseball Third Team All-American Baseball America Second Team All-American All-SEC Second Team 3rd Round MLB Draft Pick (Baltimore)

- Has been part of the Opening Weekend rotation for three-straight years dating back to 2016
- Currently sporting the fifth-lowest ERA in the SEC at 2.88.
- Threw a scoreless five innings on Opening Day against Bucknell and a scoreless six innings against USC. Currently has four outings of five or more innings with no runs allowed.
- After giving up a home run in the first inning against Kent State (March 9), he retired 12 of the next 13 batters and had his third-straight quality start.
- Out-dueled Brady Singer and the Florida Gators, going 6.2 innings
- with just three earned runs allowed on March 23.
- Struck out 10 Gator batters, just one shy of his career-high, but was the first Razorback pitcher with 10 or more strikeouts in an outing this year.
- Pitched six or more innings for the fifth time in his previous six starts after going 6.0 against Ole Miss, picking up his second-consecutive victory.
- Outlasted Casey Mize and the Auburn Tigers on April 6, allowing just one run over 6.1 innings, his third-straight quality start.
- Pitched his second-longest outing of the year against No. 20 Texas A&M (May 11), going seven innings and tying a career high with 11 strikeouts on 105 pitches.
- Is the only pitcher in the SEC with an undefeated record and an ERA under 3.00. Arkansas is 14-3 in games that Knight has started.
- His 12 wins are tied for most among SEC pitchers and ties for third-most in the nation
- Currently sits alone in third on the Arkansas all-time records with 12 wins in a single season.
- Currently has 238 career strikeouts ranking fifth in school history.
- At 13-0, he is the only Division I pitcher with that record this year.
- Allowed just one run to Florida in the SEC Tournament, a home run to Jonathan India, over six innings and allowed four hits coupled with four strikeouts on 99 pitches.
- In the Fayetteville Regional against Oral Roberts, he worked a career-high eight innings with just two runs allowed and walked only one.
- In the Fayetteville Super Regional, he went six innings against South Carolina with only three runs allowed and four strikeouts.
- Has allowed three or more walks in only three games this year (at Florida -March 23; Alabama - April 27; vs. Florida - May 25).

KNIGHT'S CAREER APPEARANCES

	Blaine	e Knight 20)18 Game	e-By-Game (Jur	nior)		
		(18 Appe	earances	s, 18 Starts)			
Date	Opponent	IP	H	R-ER	BB	K	Result
2/16/18	Bucknell*	5.0	0	0-0	2	4	W, 14-2
2/23/18	vs. Cal Poly*	6.0	5	1-1	1	7	L, 4-3
3/2/18	USC*	6.0	6	0-0	1	4	W, 4-0
3/9/18	Kent State*	6.0	4	1-1	0	6	W, 7-2
3/16/18	#4 Kentucky*	4.2	6	2-2	1	4	W, 9-4
3/23/18	at #2 Florida*	6.2	5	3-3	4	10	W, 6-3
3/29/18	at #4 Ole Miss*	6.0	7	4-2	1	7	W, 6-4
4/6/18	#13 Auburn*	6.1	6	1-1	1	6	W, 2-1
4/12/18	South Carolina*	4.0	6	1-1	0	4	L, 3-2
4/20/18	at Mississippi St.*	5.2	5	3-3	1	5	L, 6-5
4/27/18	Alabama*	6.0	3	3-3	3	6	W, 7-3
5/4/18	at LSU*	6.0	8	4-4	2	3	W, 5-4
5/11/18	#20 Texas A&M*	7.0	5	3-3	0	11	W, 9-3
5/17/18	at #13 Georgia*	6.0	6	4-2	1	5	W, 8-6
5/25/18	vs. Florida*	6.0	4	1-1	3	4	W, 8-2
6/1/18	Oral Roberts*	8.0	3	2-2	1	2	W, 10-2
6/9/18	South Carolina*	6.0	6	3-3	1	4	W, 9-3
<u>6/17/18</u>	vs. Texas*	5.0	4	2-2	1	4	W, 11-5
TOTALS	18 G, 18 GS	106.1	89	38-34	24	96	13-0

Blaine Knight 2017 Game-By-Game (Sophomore)

		(17 App	earances	, 16 Starts)			
Date	Opponent	IP	Н	R-ER	BB	K	Result
2/17/17	Miami (Ohio)*	4.0	3	0-0	0	5	W, 7-0
2/24/17	Bryant*	5.0	4	3-3	1	4	W, 11-8
3/3/17	vs. #5 Arizona*	6.0	5	2-1	0	10	L, 3-0
3/10/17	Rhode Island*	4.1	6	2-2	0	4	W, 5-2
3/17/17	Mississippi St.*	7.0	3	1-1	0	11	W, 5-4
3/24/17	at #18 Missouri*	6.0	5	2-2	1	7	W, 9-2
3/31/17	at Alabama*	8.0	3	1-1	0	7	W, 7-1
4/7/17	#13 LSU*	6.0	3	0-0	3	6	W, 9-3
4/13/17	Georgia*	6.0	5	1-1	1	5	W, 14-4
4/21/17	at #10 Auburn*	2.1	8	8-8	4	1	L, 15-2
4/27/17	Ole Miss*	7.1	7	5-5	2	10	L, 9-1
5/4/17	at Tennessee*	5.0	5	3-3	1	2	L, 5-4
5/13/17	#25 Vanderbilt*	5.0	6	1-1	3	5	L, 6-2
5/20/17	at #22 Texas A&M*	6.0	3	0-0	0	2	W, 8-0
5/26/17	vs. Mississippi St.*	6.2	5	2-1	1	9	W, 4-3
6/3/17	#21 Missouri State*	5.1	4	4-4	2	8	L, 5-4
6/5/17	#21 Missouri State	0.2	0	0-0	1	0	L, 3-2
TOTALS	17 G, 16 GS	90.2	75	35-33	20	96	8-4

Blaine Knight 2016 Game-By-Game (Freshman)

		(18 Ap	pearances	, 7 Starts)			
Date	Opponent	IP	Н	R-ER	BB	K	Result
2/20/16	Central Michigan*	5.0	4	2-2	0	3	W, 4-3
2/27/16	vs. #9 Houston*	2.0	4	1-1	1	3	W, 12-3
3/5/16	Eastern Illinois*	3.1	7	5-5	1	4	L, 10-8
3/12/16	Western Illinois	4.1	3	0-0	2	5	W, 9-3
3/16/16	Grambling St.	2.0	3	0-0	0	0	W, 3-2
3/29/16	at #16 Oklahoma St.*	2.0	4	3-3	1	1	L, 5-4
4/2/16	Missouri	3.1	4	1-1	1	2	L, 8-5
4/8/16	at #14 Ole Miss	4.0	3	0-0	1	6	L, 7-3
4/12/16	ULM*	3.0	1	0-0	1	3	W, 3-1
4/16/16	#2 Florida	1.0	2	1-0	1	1	L, 8-2
4/19/16	#25 Creighton	1.0	1	0-0	0	2	W, 6-2
4/23/16	at #12 Kentucky	2.1	3	0-0	1	2	W, 2-0
4/26/16	#18 Oklahoma St.	0.1	0	0-0	0	0	W, 7-6
4/30/16	#2 Texas A&M	1.0	1	0-0	0	0	W, 9-5
4/30/16	#2 Texas A&M	1.1	2	2-1	0	1	L, 11-8
5/7/16	at #13 LSU	3.2	6	5-0	2	8	L, 10-9
5/15/16	Alabama*	4.2	4	2-2	1	4	L, 7-4
5/21/16	at #4 Mississippi St.*	4.0	5	2-1	1	1	L, 9-4
TOTALS	18 G, 7 GS	48.1	57	24-16	14	46	2-1

Primary Starter

#21 KACEY MURPHY LHP • 6-0 • 200 • JUNIOR **ROGERS, ARKANSAS ROGERS HERITAGE HS**



CAREER HIGHS

Category	High	Opponent (Last)	Date
Innings	8.0	Southern Miss	6/2/18
Longest Start	8.0	Southern Miss	6/2/18
Shortest Start	3.0	Alcorn State	3/15/17
Longest Relief	5.1	No. 4 Kentucky	3/17/18
Hits	8	at Mississippi St.	4/21/18
Runs	6	vs. South Carolina	5/23/18
Earned Runs	5	2x (vs. South Carolina)	5/23/18
Walks	4	2x (South Carolina)	6/10/18
Strikeouts	11	Alabama	4/28/18

2018 HIGHLIGHTS

11th Round MLB Draft Pick (Detroit)

- Earned his first win of the year in a midweek start against Arizona, allowing one hit in six innings in a 1-0 win over the Wildcats.
- Worked five or more innings in four of his first five outings this year.
- Threw 5.1 innings of relief against No. 4 Kentucky, earning his third win of the year and first out of the bullpen in 2018.
- Earned the weekend start against Ole Miss by allowing just three earned runs over 6.1 innings against No. 2 Florida, his third appearance with five or more strikeouts.
- Pitched a perfect game into the seventh inning of a seven-inning game vs. South Carolina (April 14), striking out six in the process.
- Struck out a career-high 11 batters against Alabama (April 28) over just five innings.
- Worked a career-long outing against No. 20 Texas A&M (May 12) with no runs allowed, four hits, five strikeouts, and only two walks.
- Threw a career-high eight innings against Southern Miss (June 2) to send Arkansas to the final of the NCAA Fayetteville Regional.
- Has gone five or more innings in eight of his last 10 appearances. .

MURPHY'S CAREER APPEARANCES

Kacey Murphy 2018 Game-By-Game (Junior)

		(16 Ap	pearances	s, 15 Starts)			
Date	Opponent	IP	Н	R-ER	BB	KR	<u>esult (Score)</u>
2/21/18	vs. Arizona*	6.0	1	0-0	1	6	W, 1-0
3/4/18	USC*	4.0	5	1-0	2	2	W, 7-6
3/13/18	Texas*	6.0	5	2-2	0	3	W, 13-4
3/17/18	#4 Kentucky	5.1	7	2-2	0	5	W, 16-9
3/25/18	at #2 Florida*	6.1	4	4-3	3	6	L, 5-4
3/31/18	at #4 Ole Miss*	4.1	5	4-1	0	4	L, 11-10
4/7/18	#13 Auburn*	7.0	5	2-2	0	7	W, 13-2
4/14/18	South Carolina*	6.0	1	0-0	0	6	W, 2-0
4/21/18	at Mississippi St.*	6.2	8	3-3	0	3	L, 5-3
4/28/18	Alabama*	5.0	6	3-3	2	11	W, 7-4
5/5/18	at LSU*	6.1	7	4-2	2	5	L, 6-4
5/12/18	#20 Texas A&M*	7.1	4	0-0	2	5	W, 3-1
5/18/18	at #13 Georgia*	4.0	6	5-5	1	4	L, 8-7
5/23/18	vs. South Carolina*	5.2	5	6-5	2	2	W, 13-8
6/2/18	Southern Miss*	8.0	2	0-0	1	5	W, 10-2
6/10/18	South Carolina*	4.1	6	4-4	4	0	L, 8-5
TOTALS	16 G, 15 GS	92.1	77	40-32	20	74	8-5

Kacey Murphy 2017 Game-By-Game (Sophomore)

		(19 Apj	pearances	s, 10 Starts)			
Date	Opponent	IP	Н	R-ER	BB	K	Result
2/19/17	Miami (Ohio)	1.0	0	0-0	0	1	W, 11-1
2/24/17	Bryant	0.1	1	0-0	1	1	W, 11-8
3/3/17	vs. #5 Arizona	1.1	2	1-1	1	0	L, 3-0
3/8/17	ULM*	5.0	3	2-2	1	9	W, 11-2
3/15/17	Alcorn State*	3.0	6	1-1	1	6	W, 11-3
3/19/17	Mississippi St.	0.1	0	0-0	0	0	W, 6-1
3/22/17	New Orleans*	2.2	2	0-0	4	3	W, 5-2
3/25/17	at #18 Missouri	0.0	3	3-3	1	0	L, 7-2
4/5/17	Grand Canyon*	4.0	5	0-0	0	10	W, 11-2
4/11/17	at Missouri State*	1.2	3	1-1	0	2	W, 12-4
4/15/17	Georgia	0.1	1	0-0	1	0	W, 11-3
4/19/17	Memphis*	7.0	1	0-0	1	7	W, 2-0
4/23/17	at #10 Auburn	3.1	2	1-1	0	2	L, 11-6
4/28/17	Ole Miss*	1.2	3	3-3	2	2	W, 7-4
5/13/17	#25 Vanderbilt	1.0	3	3-3	2	2	L, 6-2
5/25/17	vs. Mississippi St.	1.0	0	0-0	0	1	L, 4-3
5/27/17	vs. Florida*	7.0	2	0-0	3	8	W, 16-0 (7)
6/4/17	Oral Roberts*	3.2	4	3-3	1	6	W, 3-0
<u>6/5/17</u>	Missouri State*	5.0	2	2-2	2	8	L, 3-2
TOTALS	19 G, 10 GS	49.1	43	20-20	21	68	5-1

Kacey Murphy 2016 Game-By-Game (Freshman) (14 Appearances, 0 Starts) Date Opponent IP Н R-ER BB Κ Result 2/19/16 Central Michigan 0.1 0 0-0 W. 6-1 1 1 2/21/16 Central Michigan 0.2 0 0-0 1 0 W, 9-4 2/23/16 Mississippi Valley St. 1.0 1 1-1 1 1 W, 21-4 3/4/16 Eastern Illinois 1.0 0-0 0 0 W, 5-2 1 3/9/16 Gonzaga L, 15-10 0.1 0 1-1 0 0 3/13/16 Western Illinois 1.2 0 0-0 0 2 W. 3-0 3/18/16 at #12 South Carolina 0.2 3 1-1 0 L. 10-6 1 3/26/16 Auburn 2.0 4 2-2 0 3 W, 14-7 4/3/16 Missouri 0.0 2-2 0 L, 10-1 2 1 4/19/16 #25 Creighton 0.2 0-0 0 W, 6-2 1 1 4/26/16 #18 Oklahoma St. 0.1 0 0-0 0 1 W, 7-6 4/30/16 #2 Texas A&M 00 0-0 0 1 1 L. 11-8 5/3/16 at Missouri St. 0.2 1-0 0 2 0 L, 14-6 5/17/16 Missouri St. 2.1 3 5-4 5 L, 8-2 TOTALS 14 G, 0 GS 11.2 13-11 9

16


14

0-0

Primary Starter

#55 ISAIAH CAMPBELL

RHP • 6-4 • 225 • R-SOPHOMORE OLATHE, KAN. **OLATHE SOUTH HS**



CAREER HIGHS

Category	High	Opponent (Last)	Date
Innings	8.0	No. 4 Kentucky	3/17/18
Longest Start	8.0	No. 4 Kentucky	3/17/18
Shortest Start	0.0	Dallas Baptist	6/3/18
Longest Relief	5.0	Alabama	5/13/16
Hits	8	2x (at LSU)	5/6/18
Runs	6	2x (at Mississippi St.)	4/21/18
Earned Runs	5	3x (at LSU)	5/6/18
Walks	4	2x (at No. 2 Florida)	3/24/18
Strikeouts	8	No. 4 Kentucky	3/17/18

2016 HIGHLIGHTS

- Made six starts in 13 appearances.
- . Recorded 23 strikeouts in 31.2 innings of work, while going 3-1 with a 3.69 ERA.
- His 31.2 innings were the fifth-most on the team and he tied for second in wins. Recorded first career start, strikeout and win against Mississippi Valley State. (Feb. 23), going 2.0 innings in a 21-4 victory.
- Earned wins against Grambling State (March 15) and No. 25 Creighton (April 19). Made seven appearances in SEC play with one start.
- Was one of three freshmen to have at least one start in conference play.
- Compiled a 3.86 ERA against SEC teams, striking out 10 batters in 16.1 innings.

Longest outing and first guality start was against Alabama (May 13), allowing one run in 5.0 innings pitched with two strikeouts.

- Had a then career-high four strikeouts against Grambling State (March 15).
- Turned in scoreless outings against Gonzaga (March 9), at Memphis (April 6), No. 25 Creighton (April 19) and Alabama (May 13).
- Played for the Conejo Oaks in the California Collegiate Summer Baseball League where he was named to the South All-Star Team.
- Named to the 2015-16 First-Year SEC Academic Honor Roll.

2018 HIGHLIGHTS

24th Round MLB Draft Pick (Anaheim)

- Made first appearance since being shutdown for the 2017 season for bone spurs on Feb. 17 vs. Bucknell.
- Struck out a career-high seven batters over four innings on 78 pitches against Bucknell.
- Matched his career-high in strikeouts the next week by fanning seven San Diego State batters.
- Had a career outing against No. 4 Kentucky, throwing a career-high eight strikeouts over 8.0 innings, which was also a career-long.
- Won his first game in three weeks after throwing five shutout innings against South Carolina (April 14).
- Hasn't given up a run in his last eight innings, striking out a combined 10, including seven against No. 20 Texas A&M.
- Came out of the bullpen against No. 13 Georgia and held the Bulldogs hitless over the final three innings with no walks.
- Made the start in the semifinals of the SEC Tournament against LSU, going five scoreless before running into trouble in the sixth.
- Campbell retired 10 in a row before giving up a lead-off single in the sixth and then a two-run home run to LSU's Zach Watson.
- He struck out seven over five innings and allowed just one hit against LSU (May 26) before the sixth inning.
- Bounced back after a 13-pitch outing in the regional to work 4.0 strong innings in the super regional against South Carolina, giving up just two earned runs and striking out five on 78 pitches.

CAMPBELL'S CAREER APPEARANCES

Isaiah Campbell 2018 Game-By-Game (R-Sophomore) (11 Annon

TOTALS	16 G, 15 GS	62.1	63	36-29	28	65	4-6
6/11/18	South Carolina*	4.0	4	2-2	2	5	W, 14-4
6/3/18	Dallas Baptist*	0.0	1	1-1	2	0	W, 4-3
5/26/18	vs. LSU*	5.0	4	2-2	1	7	L, 2-1
5/19/18	at #13 Georgia	3.0	1	0-0	0	3	L, 3-2
5/13/18	#20 Texas A&M*	5.0	5	0-0	0	7	W, 6-3
5/6/18	at LSU*	4.1	8	5-5	0	3	L, 7-5
4/29/18	Alabama*	1.1	1	1-1	3	0	W, 9-7
4/21/18	at Mississippi St.*	5.2	8	6-5	3	6	L, 7-5
4/14/18	South Carolina*	5.0	2	0-0	1	1	W, 3-0
4/8/18	#13 Auburn*	2.0	6	3-3	0	4	W, 5-4
3/24/18	at #2 Florida*	1.0	4	6-5	4	2	L, 17-2
3/17/18	#4 Kentucky*	8.0	3	1-1	4	8	W, 14-2
3/9/18	Kent State*	3.2	5	5-1	2	3	L, 10-4
3/3/18	USC*	5.1	3	1-1	3	2	L, 3-1
2/24/18	at San Diego State*	5.0	5	2-1	1	7	W, 5-2
2/17/18	Bucknell*	4.0	3	1-1	2	7	W, 32-4
Date	Opponent	IP	Н	R-ER	BB	Κ	Result
		(16 App	earances,	15 Starts)			

Isaiah Campbell 2017 Game-By-Game (Sophomore)

		(17 App	earances	, 16 Starts)			
Date	Opponent	IP	Н	R-ER	BB	K	Result
2/25/17	Bryant	0.2	3	3-3	1	1	W, 13-7
TOTALS	1 G, 0 GS	0.2	3	3-3	1	1	0-0

	Isaiah Ca			-By-Game (Fre 5, 6 Starts)	shman)		
Date	Opponent	IP	Н	R-ER	BB	Κ	Result
2/23/16	Miss. Valley State*	2.0	2	1-1	0	1	W, 21-4
3/9/16	Gonzaga	0.1	1	0-0	0	1	L, 15-10
3/15/16	Grambling State*	4.0	4	3-3	1	4	W, 14-4
3/18/16	at South Carolina	1.0	1	1-1	0	0	L, 10-6
4/6/16	at Memphis*	2.2	2	0-0	1	2	W, 12-4
4/9/16	at Ole Miss	0.2	3	2-1	0	1	L, 14-9
4/14/16	Florida	2.1	3	2-0	0	3	L, 12-8
4/19/16	Creighton*	3.0	2	0-0	0	2	W, 6-2
4/26/16	Oklahoma State*	3.1	3	3-2	2	2	W, 7-6
4/30/16	Texas A&M	3.1	3	1-1	1	1	L, 11-8
5/7/16	at LSU	1.0	3	3-3	2	2	L, 10-9 (10)
5/13/16	Alabama	5.0	1	0-0	1	2	L, 8-6
5/20/16	at Mississippi St.*	3.0	3	3-1	3	1	L, 5-1
TOTALS	13 G, 6 GS	31.2	31	19-13	11	23	3-1

By The Mumbers MULTIPLE-HIT GAMES

RECORD RUNDOWN

Overall	
vs. Top-5 Teams	
vs. Top-10 Teams7-4	
vs. Top-25 Teams	
vs. Unranked Teams	
At home	
On the road	
At neutral sites4-2	
In day games25-14	
In night games20-5	
In extra innings1-1	1
vs. teams .500 or better	
vs. teams .500 or worse 6-1	
vs. left-handed starter9-6	
vs. right-handed starter36-13	3
When starter receives decision	
When reliever receives decision	
When starter goes 5+ innings27-8	
When starter goes less than 5 innings17-11	
When scoring first	
When opponent scores first15-11	
When leading after 6 innings	
When trailing after 6 innings	1
When tied after 6 innings3-3	
When leading after 8 innings	
When trailing after 8 innings0-17	
When tied after 8 innings3-2	2
In one-run games9-10)
In two-run games7-5	5
Series W-L-T)
Series sweeps/times swept	1
When scoring 0-2 runs	
When scoring 3-5 runs10-11	1
When scoring 3-5 runs	
When scoring 6-9 runs 16-2 When scoring 10+ runs 16-1	2
When scoring 6-9 runs 16-2 When scoring 10+ runs 16-1	2
When scoring 6-9 runs	2
When scoring 6-9 runs 16-2 When scoring 10+ runs 16-1 Shutouts vs. times shut out 6/0 When opponent scores 5 runs or less 36-8	2 1) 3
When scoring 6-9 runs 16-2 When scoring 10+ runs 16-1 Shutouts vs. times shut out 6/0	2 1) 3
When scoring 6-9 runs 16-2 When scoring 10+ runs 16-1 Shutouts vs. times shut out 6/0 When opponent scores 5 runs or less 36-8 When opponent scores 6 runs or more 9-11 When collecting 0-3 hits 1-1	2 1) 3 1
When scoring 6-9 runs 16-2 When scoring 10+ runs 16-1 Shutouts vs. times shut out 6/0 When opponent scores 5 runs or less 36-8 When opponent scores 6 runs or more 9-11 When collecting 0-3 hits 1-1 When collecting 4-6 hits 3-1	2 1 2 3 1 1 1
When scoring 6-9 runs 16-2 When scoring 10+ runs 16-1 Shutouts vs. times shut out 6/0 When opponent scores 5 runs or less 36-8 When opponent scores 6 runs or more 9-11 When collecting 0-3 hits 1-1 When collecting 4-6 hits 3-1 When collecting 7-9 hits 10-9	2 1 2 3 1 1 1 2
When scoring 6-9 runs 16-2 When scoring 10+ runs 16-7 Shutouts vs. times shut out 6/0 When opponent scores 5 runs or less 36-8 When opponent scores 6 runs or more 9-11 When collecting 0-3 hits 1-7 When collecting 4-6 hits 3-1 When collecting 7-9 hits 10-9 When collecting 10-12 hits 20-6	2 1 3 1 1 2 3
When scoring 6-9 runs16-2When scoring 10+ runs16-7Shutouts vs. times shut out6/0When opponent scores 5 runs or less36-8When opponent scores 6 runs or more9-11When collecting 0-3 hits1-1When collecting 4-6 hits3-7When collecting 7-9 hits10-9When collecting 10-12 hits20-6When collecting 13+ hits11-2	$\frac{2}{1}$
When scoring 6-9 runs16-2When scoring 10+ runs16-1Shutouts vs. times shut out6/0When opponent scores 5 runs or less36-8When opponent scores 6 runs or more9-11When collecting 0-3 hits1-1When collecting 4-6 hits3-1When collecting 7-9 hits10-9When collecting 10-12 hits20-6When collecting 13+ hits11-2When out-hitting opponent37-8	
When scoring 6-9 runs16-2When scoring 10+ runs16-1Shutouts vs. times shut out6/0When opponent scores 5 runs or less36-8When opponent scores 6 runs or more9-11When collecting 0-3 hits1-1When collecting 0-3 hits1-1When collecting 7-9 hits10-9When collecting 10-12 hits20-6When collecting 13+ hits11-2When out-hitting opponent37-8When out-hit by opponent4-9	
When scoring 6-9 runs16-2When scoring 10+ runs16-1Shutouts vs. times shut out6/0When opponent scores 5 runs or less36-8When opponent scores 6 runs or more9-11When collecting 0-3 hits1-1When collecting 0-3 hits1-1When collecting 7-9 hits10-9When collecting 10-12 hits20-6When collecting 13+ hits11-2When out-hitting opponent37-8When out-hit by opponent4-9When hits are equal4-2	2103111952392
When scoring 6-9 runs16-2When scoring 10+ runs16-7Shutouts vs. times shut out6/0When opponent scores 5 runs or less36-8When opponent scores 6 runs or more9-11When collecting 0-3 hits1-1When collecting 0-3 hits1-1When collecting 10-9 hits10-9When collecting 10-12 hits20-6When collecting 13+ hits11-2When out-hitting opponent37-8When out-hit by opponent4-9When hits are equal4-2When hitting a home run37-13	
When scoring 6-9 runs16-2When scoring 10+ runs16-7Shutouts vs. times shut out6/0When opponent scores 5 runs or less36-8When opponent scores 6 runs or more9-11When collecting 0-3 hits1-1When collecting 0-3 hits1-1When collecting 10-9 hits10-9When collecting 10-12 hits20-6When collecting 13+ hits11-2When out-hitting opponent37-8When out-hit by opponent4-9When hits are equal4-2When hitting a home run37-13When opponent hits a home run23-12	2 1 1 1 1 2 3 7 2 3 7 2 3 7 2 3 7 2 3 7 2 3 7 2 3 7 2 3 7 2 3 7 2 3 7 3 7
When scoring 6-9 runs16-2When scoring 10+ runs16-7Shutouts vs. times shut out6/0When opponent scores 5 runs or less36-8When opponent scores 6 runs or more9-11When collecting 0-3 hits1-1When collecting 0-3 hits1-1When collecting 10-3 hits10-9When collecting 10-12 hits20-6When collecting 13+ hits11-2When out-hitting opponent37-8When out-hit by opponent4-9When hits are equal4-2When hitting a home run37-13When opponent hits a home run23-12When errorless23-5	
When scoring 6-9 runs16-2When scoring 10+ runs16-7Shutouts vs. times shut out6/0When opponent scores 5 runs or less36-8When opponent scores 6 runs or more9-11When collecting 0-3 hits1-1When collecting 7-9 hits10-9When collecting 10-12 hits20-6When out-hitting opponent37-8When out-hit by opponent4-9When hits are equal4-2When opponent hits a home run23-12When committing one error13-5	
When scoring 6-9 runs16-2When scoring 10+ runs16-7Shutouts vs. times shut out6/0When opponent scores 5 runs or less36-8When opponent scores 6 runs or more9-11When collecting 0-3 hits1-1When collecting 7-9 hits10-9When collecting 10-12 hits20-6When out-hitting opponent37-8When out-hitting opponent4-9When hits are equal4-2When opponent hits a home run23-12When committing one error13-5When committing 2+ errors9-9	
When scoring 6-9 runs16-2When scoring 10+ runs16-7Shutouts vs. times shut out6/0When opponent scores 5 runs or less36-8When opponent scores 6 runs or more9-11When collecting 0-3 hits1-1When collecting 7-9 hits10-9When collecting 10-12 hits20-6When out-hitting opponent37-8When out-hit by opponent4-9When hits are equal4-2When opponent hits a home run37-13When committing one error13-5When committing 2+ errors9-9When opponent is errorless16-10	
When scoring 6-9 runs16-2When scoring 10+ runs16-7Shutouts vs. times shut out6/0When opponent scores 5 runs or less36-8When opponent scores 6 runs or more9-11When collecting 0-3 hits1-1When collecting 7-9 hits10-9When collecting 10-12 hits20-6When out-hitting opponent37-8When out-hitting opponent4-9When hits are equal4-2When opponent hits a home run23-12When committing one error13-5When committing 2+ errors9-9	
When scoring 6-9 runs16-2When scoring 10+ runs16-7Shutouts vs. times shut out6/0When opponent scores 5 runs or less36-8When opponent scores 6 runs or more9-11When collecting 0-3 hits1-1When collecting 7-9 hits10-9When collecting 10-12 hits20-6When out-hitting opponent37-8When out-hitting opponent37-8When out-hitting opponent37-13When opponent hits a home run37-13When opponent hits a home run37-13When committing one error13-5When committing 2+ errors9-9When opponent is errorless22-14Vs. SEC22-14Vs. SEC East11-6	
When scoring 6-9 runs16-2When scoring 10+ runs16-7Shutouts vs. times shut out6/0When opponent scores 5 runs or less36-8When opponent scores 6 runs or more9-11When collecting 0-3 hits1-1When collecting 7-9 hits10-9When collecting 10-12 hits20-6When out-hitting opponent37-8When out-hitting opponent37-8When out-hitting opponent37-13When opponent hits a home run37-13When opponent hits a home run37-13When committing 0-113-5When committing 0-113-5When scores23-5When committing 0-113-5When committing 0-113-5When committing 2+ errors9-9When opponent is errorless22-14Vs. SEC22-14Vs. SEC West11-8	
When scoring 6-9 runs16-2When scoring 10+ runs16-7Shutouts vs. times shut out6/0When opponent scores 5 runs or less36-8When opponent scores 6 runs or more9-11When collecting 0-3 hits1-7When collecting 7-9 hits10-9When collecting 10-12 hits20-6When out-hitting opponent37-8When out-hitting opponent37-8When out-hitting opponent37-13When opponent hits a home run37-13When opponent hits a home run37-13When committing 0-113-5When committing 0-113-5When opponent hits a home run23-12When opponent hits a home run23-12When committing 0-113-5When committing 0-113-5When committing 2+ errors9-9When opponent is errorless22-14Vs. SEC22-14Vs. SEC West11-8Vs. non-conference22-5	
When scoring 6-9 runs16-2When scoring 10+ runs16-7Shutouts vs. times shut out6/0When opponent scores 5 runs or less36-8When opponent scores 6 runs or more9-11When collecting 0-3 hits1-7When collecting 10-3 hits10-9When collecting 10-12 hits20-6When collecting 10-12 hits11-2When collecting 10-12 hits11-2When out-hitting opponent37-8When out-hitting opponent4-9When hits are equal4-2When opponent hits a home run37-13When committing one error13-5When committing 2+ errors9-9When opponent is errorless16-10Vs. SEC22-14Vs. SEC Kest11-8Vs. non-conference22-5Game 1 of weekend series12-2	
When scoring 6-9 runs16-2When scoring 10+ runs16-7Shutouts vs. times shut out6/0When opponent scores 5 runs or less36-8When opponent scores 6 runs or more9-11When collecting 0-3 hits1-7When collecting 10-3 hits10-9When collecting 10-12 hits20-6When collecting 10-12 hits11-2When collecting 10-12 hits11-2When out-hitting opponent37-8When out-hitting opponent4-9When hits are equal4-2When opponent hits a home run37-13When opponent hits a home run23-12When committing one error13-5When committing 2+ errors9-9When opponent is errorless11-6-10Vs. SEC22-14Vs. SEC Kest11-8Vs. non-conference22-5Game 1 of weekend series12-2Game 2 of weekend series6-8	
When scoring 6-9 runs16-2When scoring 10+ runs16-1Shutouts vs. times shut out6/0When opponent scores 5 runs or less36-8When opponent scores 6 runs or more9-11When collecting 0-3 hits1-1When collecting 4-6 hits3-1When collecting 10-12 hits20-6When collecting 10-12 hits11-2When collecting 10-12 hits21-6When out-hitting opponent37-8When out-hitting opponent37-13When out-hit by opponent4-9When hits are equal4-2When opponent hits a home run23-12When committing one error13-5When committing 2+ errors9-9When opponent is errorless16-10Vs. SEC22-14Vs. SEC West11-8Vs. Non-conference22-5Game 1 of weekend series12-2Game 2 of weekend series6-8Game 3 of weekend series10-4	
When scoring 6-9 runs16-2When scoring 10+ runs16-1Shutouts vs. times shut out6/0When opponent scores 5 runs or less36-8When opponent scores 6 runs or more9-11When collecting 0-3 hits1-1When collecting 10-3 hits10-9When collecting 10-12 hits20-6When collecting 13+ hits11-2When out-hitting opponent37-8When out-hitting opponent37-13When out-hit by opponent37-13When opponent hits a home run37-13When opponent hits a home run37-13When opponent hits a home run23-12When committing 0-e error13-5When committing 2+ errors9-9When opponent is errorless16-10Vs. SEC22-14Vs. SEC West11-8Vs. SEC West11-8Vs. SEC West12-2Game 1 of weekend series6-8Game 2 of weekend series6-8Game 3 of weekend series10-4In February6-2	
When scoring 6-9 runs16-2When scoring 10+ runs16-1Shutouts vs. times shut out6/0When opponent scores 5 runs or less36-8When opponent scores 6 runs or more9-11When collecting 0-3 hits1-1When collecting 10-3 hits10-9When collecting 10-12 hits20-6When collecting 13+ hits11-2When out-hitting opponent37-8When out-hitting opponent37-13When out-hit by opponent4-9When hits are equal4-2When opponent hits a home run23-12When committing one error13-5When committing 2+ errors9-9When opponent is errorless16-10Vs. SEC22-14Vs. SEC West11-8Vs. SEC West11-8Vs. Non-conference22-5Game 1 of weekend series6-8Game 2 of weekend series6-8Game 3 of weekend series10-4In February6-2In March13-7	
When scoring 6-9 runs16-2When scoring 10+ runs16-1Shutouts vs. times shut out6/0When opponent scores 5 runs or less36-8When opponent scores 6 runs or more9-11When collecting 0-3 hits1-1When collecting 10-3 hits10-9When collecting 10-12 hits20-6When collecting 10-12 hits11-2When collecting 10-12 hits11-2When out-hitting opponent37-8When out-hitting opponent4-9When hits are equal4-2When opponent hits a home run23-12When opponent hits a home run23-12When committing one error13-5When committing 2+ errors9-9When opponent is errorless16-10Vs. SEC22-14Vs. SEC West11-8Vs. SEC West11-8Vs. Non-conference22-5Game 1 of weekend series10-4In February6-2In March13-7In April13-4	
When scoring 6-9 runs16-2When scoring 10+ runs16-1Shutouts vs. times shut out6/0When opponent scores 5 runs or less36-8When opponent scores 6 runs or more9-11When collecting 0-3 hits1-1When collecting 10-3 hits10-9When collecting 10-12 hits20-6When collecting 13+ hits11-2When out-hitting opponent37-8When out-hitting opponent37-13When out-hit by opponent4-9When hits are equal4-2When opponent hits a home run23-12When committing one error13-5When committing 2+ errors9-9When opponent is errorless16-10Vs. SEC22-14Vs. SEC West11-8Vs. SEC West11-8Vs. Non-conference22-5Game 1 of weekend series6-8Game 2 of weekend series6-8Game 3 of weekend series10-4In February6-2In March13-7	2103111962392559046352342745

Name	2	3	4	5+	Total
Casey Martin	22	3	2		27
Heston Kjerstad	16	8			24
Eric Cole	10	10	2		22
Dominic Fletcher	16	5			21
Carson Shaddy	12	5			17
Jax Biggers	12	2	1		15
Grant Koch	11				11
Luke Bonfield	7	4			11
Jordan McFarland	8	1			9

CAREER MULTIPLE-HIT GAMES

Name	2015	2016	2017	2018	Total
Jax Biggers			23	15	38
Luke Bonfield		14	24	11	49
Eric Cole		8	15	22	45
Dominic Fletcher			18	21	39
Jared Gates			5	8	13
Heston Kjerstad				24	24
Grant Koch		7	15	11	33
Carson Shaddy	5	21	15	17	58
Casey Martin				27	27

MULTIPLE-RBI GAMES

Name	2	3	4	5+	Total
Carson Shaddy	5	7	3		15
Eric Cole	10	3	1		14
Casey Martin	6	3	1	2	12
Heston Kjerstad	5	5	3		13
Grant Koch	7	2	1		10
Luke Bonfield	5	2	3		10
Dominic Fletcher	6		1	2	9
Jax Biggers	4	1	1		6
Jared Gates	5		1		6

HITTING STREAKS

Name	CURRENT	2018	CAREER
Jax Biggers		8	9
Luke Bonfield	5	8	8
Eric Cole	3	12	12
Dominic Fletcher	1	7	8
Grant Koch	5	8	8
Heston Kjerstad	1	14	14
Carson Shaddy	4	8	11
Casey Martin	4	13	13
Jordan McFarland		10	10

REACHED BASE

Name	CURRENT	2018	CAREER
Jax Biggers	4	15	15
Luke Bonfield	23	23	23
Eric Cole	16	16	16
Dominic Fletcher	1	13	13
Grant Koch	7	18	18
Jared Gates	12	12	17
Carson Shaddy	5	9	19
Heston Kjerstad	7	16	16
Evan Lee		4	7
Casey Martin	4	25	25
Jordan McFarland		10	10
Casey Opitz		4	4

H	OME R	UNS			
Career Home Runs	SOLO	2R	3R	GS	Total
Jax Biggers	5	2	1	-	8
Luke Bonfield	10	11	5	-	26
Eric Cole	13	3	2	1	19
Dominic Fletcher	11	5	4	-	20
Grant Koch	9	8	6	1	24
Jared Gates	7	4	-	-	11
Carson Shaddy	13	12	3	-	28
Casey Martin	5	4	4	-	13
Heston Kjerstad	9	3	2	-	14
Jordan McFarland	2	-	-	1	3
Zack Plunkett	1	-	-	-	1
Evan Lee	2	-	1	-	3
Hunter Wilson	-	-	-	1	1

BREAKDOWN

Total	95
At Baum Stadium	61
On The Road	25
At Neutral Site	9
Vs. RHP	
Vs. LHP	
w/ 0 Outs	
w/ 1 Out	
w/ 2 Outs	
Solo	
Two-Run	
Three-Run	
Grand Slam	
Back-To-Back	
Pinch-Hit	
Walk-Off	
Before the 7th Inning	
7th Inning and Beyond	
Opponent Total	55
Last HR Given UpOlson (S	
Longest Stretch Without HR Allowed	
Current Streak of No HR Allowed	
Current Streak of No The Anowed	ı yıııs

Soooieville Slugger Chart

ы.	Discourse	0	Data	poorte		3300		0t.	01	C	El cont
<u>No.</u> 1.	Player C. Shaddy	<u>Gm#</u> 1	Date Feb. 16	Opponent Bucknell				<u>Outs</u> 2	Count 0-0	Score 7-0	<u>Final</u> W. 14-2
2.	L. Bonfield	2	Feb. 17	Bucknell	Grabek	2.		1	2-0	0-1	W, 32-4
3. 4.	C. Shaddy D. Fletcher	2	Feb. 17 Feb. 17	Bucknell Bucknell	Grabek Grabek	0 2.	2	1 1	3-1 1-0	3-1 5-1	W,32-4 W,32-4
4 . 5.	G. Koch	2	Feb. 17	Bucknell		0		2	0-0	8-1	W, 32-4
6.	C. Martin	2	Feb. 17	Bucknell	Strahm	2.	6	0	1-1	22-2	W, 32-4
7. 8.	J. Gates E. Cole	2 2 2 2 2 2 3	Feb. 17 Feb. 18	Bucknell Bucknell	Korchak Gottesman	.1 0		0 1	2-2 1-0	25-2 2-1	W,32-4 W.3-1
9.	H. Kjerstad	4	Feb. 18 Feb. 21	vs. Arizona		0	5	1	0-0	0-0	W, 1-0
10.	D. Fletcher E. Cole	5 6 8 8	Feb. 23 Feb. 24	vs. Cal Poly	Dollard		7 6	2	0-0 0-0	1-3 1-1	L, 3-4 W, 5-2
11. 12.	C. Martin	8	Feb. 28	at San Diego STate Dayton	Pyatt Wagner, R.		2	0 2 2	0-0	0-0	W, 5-2 W, 18-1
13.	C. Martin	8	Feb. 28 Feb. 28	Dayton	Wagner, R. Kutruff.M.				1-1	14-0	W, 18-1
14. 15.	J. Gates H. Kjerstad	9 9	March 1 March 1	Dayton Dayton	Cline, A. Jones, T.			1 1	- 1-2	2-0 3-0	W,11-0 W,11-0
16.	L. Bonfield	10	March 2	USĊ	Clark. C.	.1	1	2	0-1	0-0	W, 4–0
17.	E. Cole	11 13	March 3 March 9	USC Kont State	Longrie, Q.	*0		0 0	2-1 1-1	0-2	L, 3-1
18. 19.	G. Koch E. Cole	13	March 9	Kent State Kent State	Kraus Kraus			1	2-2	0-2 3-1	W, 7-2 W, 7-2
20.	C. Shaddy	13	March 9	Kent State	Schreiber	0	4 5 7	2	2-0	6-1	W, 7-2
21. 22.	C. Martin J. McFarland	15 15	March 11 March 11	Kent State Kent State	Schultz Schultz			0 0	3-2 3-2	4-4 5-4	W,11-4 W.11-4
23.	C. Shaddy	15	March 11	Kent State	Schultz	0	7	1	1-1	6-4	W,11-4
24. 25.	J. McFarland C. Martin	15 16	March 11 March 13	Kent State Texas	Parks Whelan	3 2.	8	1 1	1-1 0-2	7-4 8-2	W,11-4 W,13-4
26.	C. Martin	17	March 14	Texas		0		2	1-1	0-2	W, 13-4 W, 7-5
27.	E. Cole	18	March 16	Kentucky	S. Hjelle	0	1	1	1-2	0-0	W, 9-4
28. 29.	G. Koch G. Koch	18 18	March 16 March 16	Kentucky Kentucky	M. Hazelwood T. Lockhart	.1 0		1 2	1-0 0-1	4-2 6-2	W,9-4 W,9-4
30.	E. Cole	18	March	Kentucky	J. Lewis	0	1	1	1-1	0-0	W, 14-2
31. 32.	L. Bonfield	19 19	March 17 March 17	Kentucky				2	0-1 1-1	1-0 4-0	W, 14-2
32. 33.	H. Kjerstad J. Biggers	19	March 17	Kentucký Kentucky	J. Lewis J. Lewis	2.		1	2-1	8-1	W,14-2 W,14-2
34.	Z. Plunkett	19	March 17	Kentucky	A. McGeorge	*0		0	2-2	13-1	W, 14-2
35. 36.	C. Shaddy L. Bonfield	20 20	March 17 March 17	Kentucký Kentucky	Z. Haake Z. Haake			2 1	1-2 3-0	5-0 7-4	W,16-9 W.16-9
37.	L. Bonfield	20	March 17	Kentucky	Z. Haake	0	4	ī	3-0	7-4	W,16-9
38. 39.	C. Shaddy	20 20	March 17 March 17	Kentucky	A. Maley			0 0	2-0	11-6 13-6	W,16-9 W,16-9
39. 40.	C. Martin H. Kjerstad	21	March 21	Kentucky at Charlotte	C. Goodina	.1		2	0-0	0-0	W, 10-9 L. 6-3
41.	H. Kjerstad	21	March 21	at Charlotte	C. Bruce	*0	9	0	2-1	2-6	L, 6-3
42. 43.	D Fletcher H. Kjerstad	22 22	March 23 March 23	at Florida at Florida	B. Singer B. Singer		4 6	0 2	0-1 1-1	3-0 5-2	W,6−3 W,6−3
44.	G. Koch	23	March 24	at Florida	J. Kowar	.1	4	2	3-1	0-12	L, 17-2
45. 46.	J. Gates E. Lee	24	March 25 March 25	at Florida at Florida	Dyson Dyson	•		0 0	2-2 0-1	0-1 1-1	L, 5-4 L, 5-4
40. 47.	J. Biggers	24 25 25	March 27	at Memphis	D. Denz	0	3	2	0-1	0-1	U, 3-4 W, 8-7
48.	J. Biggers	25	March 27	at Memphis	D. Denz	0	3	2	0-1	0-1	W, 8-7
48. 49.	C. Shaddy J. McFarland	26 26	March 29 March 29	at Ole Miss at Ole Miss	R. Rolison R. Rolison			0 1	0-0 1-0	2-0 4-4	W,6−4 W,6−4
50.	H. Kjerstad	28	March 31	at Ole Miss	J. McArthur	0	6	2	0-0	1-5 I	L, 11-10
51. 52.	D. Fletcher G. Koch	28 28	March 31 March 31	at Ole Miss at Ole Miss	J. McArthur W. Ethridge	*0 .1		0 0	0-0 0-0		L, 11-10 L, 11-10
53.	E. Cole	28	March 31	at Ole Miss	W. Stokes	2.		1	0-0		L, 11-10
54.	E. Lee	29 30	April 3	ULM	C. Gray	2.		1 0	0-0	3-4	W, 10-9
55. 56.	H. Kjerstad L. Bonfield	30 31	Ápril 4 April 6	ULM Auburn	R. Hebert C. Mize		4	1	2-0 0-2	0-0 0-1	W, 4-0 W, 2-1
57.	C. Shaddy	36	April 14	South Carolina	Hill		2	1	2-0	0-0	W. 2-0
58. 59.	C. Shaddy H. Kjerstad	37 38	April 14 April 17	South Carolina Missouri St.	Demurias Russell	.1 *0		1	2-0 2-2	1-0 4-7	W, 3-0 W 11-7
60.	C. Martin	38	April 17 April 17	Missouri St.	J. Fromson	2.	5	0 2 2 0 2 2 2 0	0-1	6-7	W,11-7 W,11-7
	E. Cole E. Lee	39 40	Ápril 20 April 21	at Mississippi State at Mississippi State	K. Pilkington K. James	3 *0	2	2	0-1 0-2	0-0 1-3	L, 5–6 L, 3–5
	E. Cole	40	April 21	at Mississippi State		0	9	2	1-0	2-5	L, 3-5
64.	D. Fletcher	43	April 27	Alabama	Finnerty	0	9 3 5 6 7	2	3-1	3-2	W, 7-3
	C. Martin E. Cole	43 43	Ápril 27 April 27	Alabama Alabama	Finnerty Finnerty	*0 .1	5	1	1-1 0-0	4-3 5-3	₩, 7-3 ₩, 7-3
67.	L. Bonfield	44	April 28	Alabama	Gardner			0	3-1	6-3	W, 7-4
	C. Martin D. Fletcher	45 45	April 29 April 29	Alabama Alabama	Cameron Duarte	*0 2.		0 1	0-1 0-2	3-6 5-7	W,9-7 W,9-7
70.	E. Cole	46	Mav 4	at LSU	Hess			0	3-2	0-0	W, 5-4
71.	G. Koch	46	May 4	at LSU	Hess	*0		0 0	0-0	1-1	W,5−4 W,5−4
	E. Cole D. Fletcher	46 47	May 4 May 5	at LSU at LSU	Hess Hilliard	*0 .1	р 3	1	0-1 2-1	2-4 0-2	w, 5-4 L, 4-6
74.	H. Kjerstad	48	May 6	at LSU	Labas	0	5	1	0-0	0-1	L, 5-7
	C. Shaddy L. Bonfield	49 51	May 11 May 13	Texas A&M Texas A&M	Kilkenny Kolek	2. 2.	1	2 0	1-0 3-1	1-0 1-0	W,9−3 W,6−3
	L. Bonfield		May 17	at Georgia	Locey	.1	3 7	Ő	-	3-4	W, 8-6
78.	H. Kjerstad	52 53 55 55 55 56	Mav 18	at Georgia	Hancock	.1	1	1	-	0-0	L, 7-8
79. 80.	D. Fletcher C. Martin	55 55	May 23 May 23	vs. South Carolina vs. South Carolina	L. Chapman Lomas		1 4	2 1	3-1 1-2	0-0 8-1	W,13-8 W.13-8
81.	C. Martin	55	May 23	vs. South Carolina	Coyne	0	6	1 2 1 2	2-1	10-6	W, 13-8 W, 13-8
82. 83.	C. Martin H. Wilson	56 56	May 25 May 25	vs. Florida vs. Florida	Kowar Baker	.1 3	2	1	1-0 1-0	0-0 4-2	₩, 8-2 ₩, 8-2
84.	J. Gates	57	May 26	vs. LSU	Hess	0	3	1	2-0	0-0	L, 1-2
	H. Kjerstad	58 58 58	June 1	Oral Roberts		.1	4 2 9 3 3 6	1 2 1	2-0	0-0	W, 10-2
86. 87.	C. Shaddy Jared Gates	50 58	June 1 June 1	Oral Roberts Oral Roberts	J. McGregor B. Womacks			1	2-2 0-1	2-1 4-1	W, 10-2 W, 10-2
88.	H. Kjerstad	58	June 1	Oral Roberts	G. Townsend	.1	B	1	1-2	7-2	W, 10-2
89. 90.	E. Cole J. Gates	59 59	June 2 June 2	Southern Miss Southern Miss		.1 .1		1 1	1-1 3-2	0-0 2-0	W,10-2 W,10-2
91.	C. Shaddy	62	June 10	South Carolina	Lawson		6	1	3-2	1-7	L, 5–8
	H Kjerstad C. Shaddy	62 63	June 10 June 11	South Carolina South Carolina	Bridges Mlodzinski			1 1	3-2 2-0	3-8 2-0	L, 5-8 W, 14-4
	E. Cole	63	June 11 June 11	South Carolina			7	1	2-0 0-0	2-0 13-3	W, 14-4
95.	L. Bonfield	64	June 17	vs. Texas			5	2	1-1	1-2	W, 11-5

By The Mumbers BULLPEN GAME-BY-GAME

2 7

K

STARTERS GAME-BY-GAME

SIA	(IEK)	5 GA	NIC.	-DI	-GAI	VIE		DUL	LPEN	GAI	WIE.	-DI-	GAN
Opponent	W-L	IP	Н	R	ER	BB	K	Opponent	W-L-S	IP	H	R	ER
Bucknell	W	5.0	0	0	0	2	4	Bucknell		4.0	2	2	0
Bucknell	W	4.0	3	1	1	2	7	Bucknell		5.0	4	3	3
Bucknell		2.0	1	1	1	2	2	Bucknell	W-S	7.0	5	0	0
vs. Arizona	W	6.0	1	0	0	1	6	vs. Arizona	S	3.0	1	0	0
vs. Cal Poly		6.0	5	1	1	1	7	vs. Cal Poly	L	3.0	2	3	1
@ SDSU		5.0	5	2	1	1	7	@ SDSU	W	4.0	0	0	0
@ San Diego		2.2	4	2	2	0	2	@ San Diego	L	5.1	8	5	4
Dayton	W	6.0	7	0	0	0	6	Dayton	S	3.0	3	1	0
Dayton		2.0	2	0	0	1	4	Dayton	W	7.0	2	0	0
USC	W	6.0	6	0	0	1	4	USC	S	3.0	1	0	0
USC	L	5.1	3	1	1	3	2	USC		3.2	2	2	2
USC		4.0	5	1	0	2	2	USC	W	4.0	5	5	4
Kent State	W	6.0	4	1	1	0	6	Kent State		3.0	3	1	1
Kent State	L	3.2	5	5	1	2	3	Kent State		5.1	4	5	5
Kent State		4.2	3	3	3	3	3	Kent State	W	4.1	3	1	0
Texas	W	6.0	5	2	2	0	3	Texas	S	3.0	4	2	2
Texas		1.0	0	2	2	2	0	Texas	W-S	8.0	9	5	5
Kentucky		4.2	6	2	2	1	4	Kentucky	W-S	4.1	6	2	2
Kentucky	W	8.0	3	1	1	4	8	Kentucky		1.0	2	1	1
Kentucky		1.2	2	4	1	1	2	Kentucky	W	7.1	12	5	4
@ Charlotte		3.0	0	0	0	1	8	@ Charlotte	L	5.0	9	6	3
@ Florida @ Florida	W	6.2	5	3	3	4	10	@ Florida	S 	2.1	2	0	0
@ Florida @ Florida	L	1.0	4 4	6 4	5 3	4 3	2	@ Florida		7.0	11	11	9
@ Florida	L	6.1	•	-			6	@ Florida		1.2	1	1	1
vs. Memphis	W	2.2	6	5	4	1	5	vs. Memphis	W	6.1	5	2	2
@ Ole Miss	W	6.0	7 4	4 3	2 2	1 1	7 0	@ Ole Miss	S 	3.0	1	0	0
@ Ole Miss @ Ole Miss	L	1.0 4.1	4 5	3 4	2	0	4	@ Ole Miss		7.0 3.2	5 5	2 7	2
ULM	L 	4.1 3.0	2	4	3	2	4	@ Ole Miss ULM	W	3.2 7.0	э 5	ו 5	6 1
ULM	W	3.0 7.0	2	4	0	0	5			2.0	0	0	0
Auburn	W	6.1	6	1	1	1	6	Auburn	S	2.0	0	0	0
Auburn	W	7.0	5	2	2	0	7	Auburn	з 	2.0	1	0	0
Auburn		2.0	6	3	2	0	4	Auburn	W	2.0 7.0	1	1	1
Grambling St.		2.0 5.0	4	2	2	2	6	Grambling St.	W	4.0	4	4	4
S. Carolina		4.0	6	1	1	0	4	S. Carolina	L	4.0 5.0	4 6	2	2
S. Carolina	W	4.0 6.0	1	0	0	0	6	S. Carolina	S	1.0	0	0	0
S. Carolina	Ŵ	5.0	2	0	0	1	1	S. Carolina	S	2.0	1	0	0
Missouri St.		1.0	4	3	3	1	2	Missouri St.	W-S	4.0	1	0	0
@ Miss. St.		5.2	5	3	3	1	5	@ Miss. St.	L	2.1	2	3	3
@ Miss. St.	L	6.2	8	3	3	0	3	@ Miss. St.		1.1	2	2	2
@ Miss. St.	Ĺ	5.2	8	6	5	3	6	@ Miss. St.		2.1	3	1	1
Texas Tech		2.2	4	1	1	1	3	Texas Tech	W-S	6.1	0	0	0
Alabama	W	6.0	3	3	3	3	6	Alabama	S	3.0	3	Õ	Õ
Alabama		5.0	6	3	3	2	11	Alabama	W-S	4.0	2	1	1
Alabama		1.1	1	1	1	3	0	Alabama	W-S	7.2	5	6	5
@ LSU		6.0	8	4	4	2	3	@ LSU	W-S	3.0	1	0	0
@ LSU	L	6.1	7	4	2	2	5	@ LSU		1.2	2	2	0
@ LSU	L	4.1	8	5	5	0	3	@ LSU		3.2	5	2	2
Texas A&M	W	7.0	5	3	3	0	11	Texas A&M		2.0	1	0	0
Texas A&M	W	7.1	4	0	0	2	5	Texas A&M	S	1.2	2	1	1
Texas A&M	W	5.0	5	0	0	0	7	Texas A&M		4.0	3	3	3
@ Georgia	W	6.0	6	4	2	1	5	@ Georgia	S	3.0	3	1	1
@ Georgia		4.0	6	5	5	1	4	@ Georgia	Ľ	5.1	6	3	3
@ Georgia		4.2	6	2	2	1	5	@ Georgia	Ĺ	3.1	2	1	1
vs. S. Carolina	W	5.2	5	6	5	2	2	vs. S. Carolina		3.1	6	2	2
vs. Florida	W	6.0	4	1	1	3	4	vs. Florida	S	3.0	1	1	1
vs. LSU	Ĺ	5.0	4	2	2	1	7	vs. LSU		4.0	1	0	0
Oral Roberts	W	8.0	3	2	2	1	2	Oral Roberts		1.0	2	Ő	0
So. Miss	W	8.0	2	0	0	1	5	So. Miss		1.0	3	2	2
D. Baptist			1	1	1	2	0	D. Baptist	W-S	9.0	8	2	2
S. Carolina	W	6.0	6	3	3	1	4	S. Carolina	S	3.0	0	0	0
S. Carolina	Ľ	4.1	6	4	4	4	0	S. Carolina		3.2	4	4	4
S. Carolina		4.0	4	2	2	2	5	S. Carolina	W	5.0	2	2	2
vs. Texas	W	5.0	4	2	2	1	4	vs. Texas		4.0	5	3	3
				-	-		•				-	2	-

RECORD PER STARTER		
Pitcher (Total Starts)		Record
Blaine Knight (18)		15-3
Isaiah Campbell (15)		9-6
Keaton McKinney (1)		1-0
Kacey Murphy (15)		9-6
Barrett Loseke (2)		0-2
Caleb Bolden (4)		4-0
Hunter Milligan (2)		2-0
Bryce Bonnin (1)		1-0
Kole Ramage (2)		1-1
Jake Reindl (1)		1-0
Evan Lee (1)		0-1
Jackson Rutledge (2)		1-0
QUALITY STARTS		
Pitcher (Total Starts)	QS	Record
Kacey Murphy (15)	9	6-3
Isaiah Campbell (15)	1	1-0
Blaine Knight (18)	12	11-1
Caleb Bolden (4)	2	2-0
RUN SUPPORT		
Pitcher (Total Starts)	Runs	Per Start
Blaine Knight (18)	125	6.9
Isaiah Campbell (15)	110	7.3
Keaton McKinney (1)	3	3.0
Kacey Murphy (15)	102	6.8
Barrett Loseke (2)	9	4.5
Caleb Bolden (4)	40	10.0
Hunter Milligan (2)	18	9.0
Bryce Bonnin (1)	11	11.0
Kole Ramage (2)	18	9.0
Jake Reindl (1)	8	8.0
Evan Lee (1)	4	4.0
Jackson Rutledge (2)	15	7.5

Game-By-Game Batting Order

2018 RECORD: 45-19 • HOME: 35-4 • AWAY: 6-13 • NEUTRAL: 4-2 • SEC: 18-12 • NCAA TOURNAMENT: 6-1

Date	Opposing team	1	2	3	4	5	6	7	8	9
Feb. 16, 2018	BUCKNELL	Biggers	Fletcher	Cole	Bonfield	Kjerstad	Lee	Koch	Gates	Shaddy
Feb. 17, 2018	BUCKNELL	Biggers	Cole	Fletcher	Bonfield	Koch	Kjerstad	McFarland	Shaddy	Martin
Feb. 18, 2018	BUCKNELL	Biggers	Fletcher	Cole	Bonfield	Kjerstad	Lee	Koch	Gates	Shaddy
eb. 21, 2018	vs. Arizona@	Biggers	Fletcher	Cole	Bonfield	Kjerstad	Koch	Gates	Shaddy	Wilson
Feb. 23, 2018	vs. Cal Poly^	Biggers	Fletcher	Cole	Bonfield	Kjerstad	Gates	Koch	Lee	Shaddy
Feb. 24, 2018	at San Diego State^	Biggers	Cole	Fletcher	Bonfield	Kjerstad	Shaddy	Gates	Koch	Martin
Feb. 25, 2018	at San Diego^	Biggers	Cole	Fletcher	Bonfield	Kjerstad	Shaddy	Gates	Opitz	Martin
Feb. 28, 2018	DAYTON	Biggers	Cole	Kjerstad	Gates	Fletcher	Lee	Koch	Wilson	Martin
March 1, 2018	DAYTON	Martin	Cole	Kjerstad	Bonfield	Fletcher	Gates	Shaddy	Opitz	Kenley
March 2, 2018	USC	Biggers	Cole	Kjerstad	Bonfield	Fletcher	Koch	Gates	Shaddy	Martin
March 3, 2018	USC	Biggers	Cole	Kjerstad	Bonfield	Koch	McFarland	Fletcher	Shaddy	Martin
March 4, 2018	USC	Biggers	Cole	Kjerstad	Bonfield	Lee	Martin	Gates	Koch	Wilson
March 9, 2018	KENT STATE	Biggers	Cole	Martin	Bonfield	Kjerstad	Koch	Fletcher	Gates	Shaddy
March 9, 2018	KENT STATE	Biggers	Cole	Martin	Bonfield	Kjerstad	Shaddy	Fletcher	McFarland	Opitz
March 11, 2018	KENT STATE	Biggers	Cole	Kjerstad	Bonfield	Fletcher	Martin	Gates	Koch	Shaddy
March 13, 2018	TEXAS	Martin	Cole	Kjerstad	Bonfield	Fletcher	Koch	Biggers	McFarland	Shaddy
March 14, 2018	TEXAS	Biggers	Cole	Kjerstad	McFarland	Fletcher	Martin	Lee	Koch	Wilson
March 16, 2018	KENTUCKY*	Biggers	Cole	Martin	Bonfield	Fletcher	McFarland	Kjerstad	Koch	Shaddy
March 17, 2018	KENTUCKY*-1	Biggers	Cole	Martin	Bonfield	Fletcher	McFarland	Kjerstad	Koch	Shaddy
March 17, 2018	KENTUCKY*-2	Biggers	Cole	Martin	Bonfield	Fletcher	McFarland	Kjerstad	Koch	Shaddy
March 21, 2018	at Charlotte	Biggers	Cole	Martin	Bonfield	Fletcher	McFarland	Kjerstad	Koch	Kenley
March 23, 2018	at Florida*	Biggers	Cole	Martin	Bonfield	Fletcher	McFarland	Kjerstad	Koch	Shaddy
March 24, 2018	at Florida*	Biggers	Cole	Martin	Bonfield	Fletcher	McFarland	Kjerstad	Koch	Shaddy
March 26, 2018	at Florida*		Cole		Fletcher	Gates	Lee	Koch	Wilson	
		Biggers		Kjerstad						Shaddy
March 28, 2018 March 29, 2018	at Memphis	Biggers	Cole	Martin	Bonfield	McFarland	Fletcher	Koch	Kjerstad McEarland	Shaddy
	at Ole Miss*	Biggers	Cole	Martin	Bonfield	Kjerstad	Koch	Fletcher	McFarland McFarland	Shaddy
March 30, 2018	at Ole Miss*	Biggers	Cole	Martin	Bonfield	Kjerstad	Koch	Fletcher	McFarland	Shaddy
March 31, 2018	at Ole Miss*	Biggers	Cole	Martin	Kjerstad	Bonfield	Fletcher	McFarland	Koch	Shaddy
April 3, 2018	ULM	Lee	Cole	Martin	Kjerstad	Bonfield	Gates	Shaddy	Opitz	Kenley
April 4, 2018	ULM	Biggers	Cole	Martin	Kjerstad	Fletcher	McFarland	Lee	Koch	Wilson
April 6, 2018	AUBURN*	Biggers	Cole	Martin	Kjerstad	Bonfield	Fletcher	Koch	McFarland	Shaddy
April 7, 2018	AUBURN*	Biggers	Cole	Martin	Bonfield	Kjerstad	Koch	Fletcher	McFarland	Shaddy
April 8, 2018	AUBURN*	Biggers	Cole	Martin	Kjerstad	Bonfield	Fletcher	Koch	Gates	Shaddy
April 10, 2018	GRAMBLING STATE%	Biggers	Cole	Lee	Kjerstad	Fletcher	Gates	Kenley	Opitz	Wilson
April 12, 2018	SOUTH CAROLINA*	Biggers	Cole	Martin	Kjerstad	Bonfield	Fletcher	Koch	McFarland	Shaddy
April 14, 2018	SOUTH CAROLINA*-1	Martin	Cole	Bonfield	Kjerstad	Shaddy	Fletcher	Koch	McFarland	Biggers
April 14, 2018	SOUTH CAROLINA*-2	Martin	Cole	Bonfield	Kjerstad	Shaddy	Fletcher	Koch	McFarland	Biggers
April 17, 2018	MISSOURI STATE	Martin	Cole	Bonfield	Kjerstad	Shaddy	Fletcher	Koch	McFarland	Kenley
April 20, 2018	at Mississippi State*	Martin	Cole	Bonfield	Kjerstad	Shaddy	Koch	Fletcher	McFarland	Biggers
April 21, 2018	at Mississippi State*-1	Biggers	Cole	Martin	Kjerstad	Shaddy	Koch	Bonfield	Fletcher	McFarland
April 21, 2018	at Mississippi State*-2	Lee	Cole	Martin	Kjerstad	Gates	Fletcher	Biggers	Opitz	Wilson
April 24, 2018	TEXAS TECH	Cole	Kjerstad	Bonfield	Fletcher	Gates	McFarland	Biggers	Koch	Wilson
April 27, 2018	ALABAMA*	Cole	Kjerstad	Martin	Lee	Fletcher	Gates	Koch	Biggers	Kenley
April 28, 2018	ALABAMA*	Cole	Martin	Kjerstad	Bonfield	Fletcher	McFarland	Biggers	Koch	Kenley
April 29, 2018	ALABAMA*	Cole	Biggers	Martin	Bonfield	Kjerstad	Koch	Fletcher	McFarland	Kenley
May 4, 2018	at LSU*	Cole	Fletcher	Martin	Kjerstad	Lee	Gates	Biggers	Koch	Kenley
May 5, 2018	at LSU*	Cole	Fletcher	Martin	Kjerstad	Lee	Gates	Biggers	Koch	Kenley
May 6, 2018	at LSU*	Cole	Martin	Fletcher	Bonfield	Shaddy	Kjerstad	Koch	McFarland	Biggers
May 11, 2018	TEXAS A&M*	Cole	Martin	Kjerstad	Bonfield	Fletcher	Shaddy	Koch	Biggers	Wilson
May 12, 2018	TEXAS A&M*	Cole	Martin	Kjerstad	Bonfield	Shaddy	Fletcher	Koch	Gates	Kenley
May 13, 2018	TEXAS A&M*	Cole	Martin	Kjerstad	Bonfield	Fletcher	Shaddy	Koch	Wilson	Kenley
May 17, 2018	at Georgia*	Cole	Martin	Kjerstad	Bonfield	Fletcher	Shaddy	Wilson	Opitz	Kenley
May 18, 2018	at Georgia*	Cole	Martin	Kjerstad	Bonfield	Fletcher	Shaddy	Koch	Gates	Kenley
May 19, 2018	at Georgia*	Cole	Martin	Bonfield	Kjerstad	Shaddy	Koch	Fletcher	McFarland	Kenley
May 23, 2018	vs. South Carolina#	Cole	Shaddy	Kjerstad	Bonfield	Fletcher	Martin	Koch	Gates	Kenley
May 25, 2018	vs. Florida#	Cole	Shaddy	Kjerstad	Bonfield	Fletcher	Martin	Koch	Gates	Biggers
May 26, 2018	vs. LSU#	Cole	Shaddy	Kjerstad	Bonfield	Fletcher	Martin	Koch	Gates	Biggers
June 1, 2018	ORAL ROBERTS!	Cole	Martin	Kjerstad	Bonfield	Fletcher	Shaddy	Gates	Koch	Biggers
June 2, 2018	SOUTHERN MISS!	Cole	Martin	Kjerstad	Bonfield	Fletcher	Shaddy	Koch	Gates	Biggers
June 3, 2018	DALLAS BAPTIST!	Cole	Martin	Kjerstad	Bonfield	Fletcher	Shaddy	Koch	Gates	Biggers
June 9, 2018	SOUTH CAROLINA\$	Cole	Martin	Kjerstad	Bonfield	Fletcher	Shaddy	Koch	Gates	Biggers
June 10, 2018	SOUTH CAROLINA\$	Cole	Martin	Kjerstad	Bonfield	Fletcher	Shaddy	Koch	Gates	Biggers
June 11, 2018 June 17, 2018	SOUTH CAROLINA\$	Cole	Martin	Kjerstad	Bonfield	Fletcher	Shaddy	Gates	Koch	Biggers
	vs. Texas&	Cole	Martin	Kjerstad	Bonfield	Fletcher	Shaddy	Gates	Koch	Biggers

^ - Game played at Tony Gwynn Legacy (San Diego, Calif.); @ - Game played at Tony Gwynn Stadium (San Diego, Calif.);

% - Game played at Dickey-Stephens Park (North Little Rock, Ark.); # - SEC Tournament game (Hoover, Ala.); ! - NCAA Regional (Fayetteville, Ark.) \$ - NCAA Super Regional (Fayetteville, Ark.); & - College World Series (Omaha, Neb.)

Defensive Starting Lineups

2018 RECORD: 45-19 • HOME: 35-4 • AWAY: 6-13 • NEUTRAL: 4-2 • SEC: 18-12 • NCAA TOURNAMENT: 6-1

Date	Opposing team	C	1B	2B	3B	SS	LF	CF	RF	DH
Feb. 16, 2018	BUCKNELL	Koch	Lee	Shaddy	Gates	Biggers	Kjerstad	Fletcher	Cole	Bonfield
Feb. 17, 2018	BUCKNELL	Koch	McFarland	Shaddy	Martin	Biggers	Kjerstad	Fletcher	Cole	Bonfield
Feb. 18, 2018	BUCKNELL	Koch	Lee	Shaddy	Gates	Biggers	Kjerstad	Fletcher	Cole	Bonfield
Feb. 21, 2018	vs. Arizona	Koch	Gates	Shaddy	Wilson	Biggers	Kjerstad	Fletcher	Cole	Bonfield
Feb. 23, 2018	vs. Cal Poly^	Koch	Lee	Shaddy	Gates	Biggers	Kjerstad	Fletcher	Cole	Bonfield
Feb. 24, 2018	at San Diego State^	Koch	Gates	Shaddy	Martin	Biggers	Kjerstad	Fletcher	Cole	Bonfield
Feb. 25, 2018	at San Diego^	Opitz	Gates	Shaddy	Martin	Biggers	Kjerstad	Fletcher	Cole	Bonfield
Feb. 28, 2018	DAYTON	Koch	Gates	Martin	Wilson	Biggers	Kjerstad	Fletcher	Cole	Lee
March 1, 2018	DAYTON	Opitz	Gates	Shaddy	Martin	Kenley	Kjerstad	Fletcher	Cole	Bonfield
March 2, 2018	USC	Koch	Gates	Shaddy	Martin	Biggers	Kjerstad	Fletcher	Cole	Bonfield
March 3, 2018	USC	Koch	McFarland	Shaddy	Martin	Biggers	Kjerstad	Fletcher	Cole	Bonfield
March 4, 2018	USC	Koch	Gates	Wilson	Martin	Biggers	Bonfield	Cole	Kjerstad	Lee
March 9, 2018	KENT STATE	Koch	Gates	Shaddy	Martin	Biggers	Kjerstad	Fletcher	Cole	Bonfield
March 9, 2018	KENT STATE	Opitz	McFarland	Shaddy	Martin	Biggers	Kjerstad	Fletcher	Cole	Bonfield
March 11, 2018	KENT STATE	Koch	Gates	Shaddy	Martin	Biggers	Kjerstad	Fletcher	Cole	Bonfield
March 13, 2018	TEXAS	Koch	McFarland	Shaddy	Martin	Biggers	Kjerstad	Fletcher	Cole	Bonfield
March 14, 2018	TEXAS	Koch	McFarland	Wilson	Martin	Biggers	Kjerstad	Fletcher	Cole	Lee
March 16, 2018	KENTUCKY*	Koch	McFarland	Shaddy	Martin	Biggers	Kjerstad	Fletcher	Cole	Bonfield
March 17, 2018	KENTUCKY*-1	Koch	McFarland	Shaddy	Martin	Biggers	Kjerstad	Fletcher	Cole	Bonfield
March 17, 2018	KENTUCKY*-2	Koch	McFarland	Shaddy	Martin	Biggers	Kjerstad	Fletcher	Cole	Bonfield
March 21, 2018	at Charlotte	Koch	McFarland	Martin	Kenley	Biggers	Kjerstad	Fletcher	Cole	Bonfield
March 24, 2018	at Florida*	Koch	McFarland	Shaddy	Martin	Biggers	Kjerstad	Fletcher	Cole	Bonfield
March 25, 2018	at Florida*	Koch	McFarland	Shaddy	Martin	Biggers	Kjerstad	Fletcher	Cole	Bonfield
March 26, 2018	at Florida*	Koch	Gates	Shaddy	Wilson	Biggers	Kjerstad	Fletcher	Cole	Lee
March 28, 2018	at Memphis	Koch	McFarland	Shaddy	Martin	Biggers	Kjerstad	Fletcher	Cole	Bonfield
March 29, 2018	at Ole Miss*	Koch	McFarland	Shaddy	Martin	Biggers	Kjerstad	Fletcher	Cole	Bonfield
March 30, 2018	at Ole Miss*	Koch	McFarland	Shaddy	Martin	Biggers	Kjerstad	Fletcher	Cole	Bonfield
March 31, 2018	at Ole Miss*	Koch	McFarland	Shaddy	Martin	Biggers	Kjerstad	Fletcher	Cole	Bonfield
April 3, 2018	ULM	Opitz	Gates	Shaddy	Martin	Kenley	Bonfield	Cole	Kjerstad	Lee
April 4, 2018	ULM	Koch	McFarland	Shaddy	Martin	Biggers	Kjerstad	Fletcher	Cole	Lee
April 4, 2018 April 6, 2018	AUBURN*	Koch	McFarland	Shaddy	Martin	Biggers	Kjerstad	Fletcher	Cole	Bonfield
	AUBURN*	Koch	McFarland		Martin			Fletcher	Cole	Bonfield
April 7, 2018				Shaddy		Biggers	Kjerstad			
April 8, 2018	AUBURN*	Koch	Gates	Shaddy	Martin	Biggers	Kjerstad	Fletcher	Cole	Bonfield
April 10, 2018	GRAMBLING STATE%	Opitz	Gates	Wilson	Kenley	Biggers	Kjerstad	Fletcher	Cole	Lee
April 12, 2018	SOUTH CAROLINA*	Koch	McFarland	Shaddy	Martin	Biggers	Kjerstad	Fletcher	Cole	Bonfield
April 14, 2018	SOUTH CAROLINA*-1	Koch	McFarland	Shaddy	Martin	Biggers	Kjerstad	Fletcher	Cole	Bonfield
April 14, 2018	SOUTH CAROLINA*-2	Koch	McFarland	Shaddy	Martin	Biggers	Kjerstad	Fletcher	Cole	Bonfield
April 17, 2018	MISSOURI STATE	Koch	McFarland	Shaddy	Martin	Kenley	Kjerstad	Fletcher	Cole	Bonfield
April 20, 2018	at Mississippi State*	Koch	McFarland	Shaddy	Martin	Biggers	Kjerstad	Fletcher	Cole	Bonfield
April 21, 2018	at Mississippi State*-1	Koch	McFarland	Shaddy	Martin	Biggers	Kjerstad	Fletcher	Cole	Bonfield
April 21, 2018	at Mississippi State*-2	Opitz	Gates	Wilson	Martin	Biggers	Kjerstad	Fletcher	Cole	Lee
April 24, 2018	TEXAS TECH	Koch	McFarland	Wilson	Gates	Biggers	Kjerstad	Fletcher	Cole	Bonfield
April 27, 2018	ALABAMA*	Koch	Gates	Martin	Kenley	Biggers	Kjerstad	Fletcher	Cole	Lee
April 28, 2018	ALABAMA*	Koch	McFarland	Martin	Kenley	Biggers	Kjerstad	Fletcher	Cole	Bonfield
April 29, 2018	ALABAMA*	Koch	McFarland	Martin	Kenley	Biggers	Kjerstad	Fletcher	Cole	Bonfield
May 4, 2018	at LSU*	Koch	Gates	Martin	Kenley	Biggers	Kjerstad	Fletcher	Cole	Lee
May 5, 2018	at LSU*	Koch	Gates	Martin	Kenley	Biggers	Kjerstad	Fletcher	Cole	Lee
May 6, 2018	at LSU*	Koch	McFarland	Shaddy	Martin	Biggers	Kjerstad	Fletcher	Cole	Bonfield
May 11, 2018	TEXAS A&M*	Koch	Wilson	Shaddy	Martin	Biggers	Kjerstad	Fletcher	Cole	Bonfield
May 12, 2018	TEXAS A&M*	Koch	Gates	Shaddy	Martin	Kenley	Kjerstad	Fletcher	Cole	Bonfield
May 13, 2018	TEXAS A&M*	Koch	Wilson	Shaddy	Martin	Kenley	Kjerstad	Fletcher	Cole	Bonfield
May 17, 2018	at Georgia*	Opitz	Wilson	Shaddy	Martin	Kenley	Kjerstad	Fletcher	Cole	Bonfield
May 18, 2018	at Georgia*	Koch	Gates	Shaddy	Martin	Kenley	Kjerstad	Fletcher	Cole	Bonfield
May 19, 2018	at Georgia*	Koch	McFarland	Shaddy	Martin	Kenley	Kjerstad	Fletcher	Cole	Bonfield
May 23, 2018	vs. South Carolina#	Koch	Gates	Shaddy	Martin	Kenley	Kjerstad	Fletcher	Cole	Bonfield
May 25, 2018	vs. Florida#	Koch	Gates	Shaddy	Martin	Biggers	Kjerstad	Fletcher	Cole	Bonfield
May 26, 2018	vs. LSU#	Koch	Gates	Shaddy	Martin	Biggers	Kjerstad	Fletcher	Cole	Bonfield
June 1, 2018	ORU!	Koch	Gates	Shaddy	Martin	Biggers	Kjerstad	Fletcher	Cole	Bonfield
June 2, 2018	SOUTHERN MISS!	Koch	Gates	Shaddy	Martin	Biggers	Kjerstad	Fletcher	Cole	Bonfield
June 3, 2018	DBU!	Koch	Gates	Shaddy	Martin	Biggers	Kjerstad	Fletcher	Cole	Bonfield
June 9, 2018	SOUTH CAROLINA\$	Koch	Gates	Shaddy	Martin	Biggers	Kjerstad	Fletcher	Cole	Bonfield
June 10, 2018	SOUTH CAROLINAS	Koch	Gates	Shaddy	Martin	Biggers	Kjerstad	Fletcher	Cole	Bonfield
June 11, 2018	SOUTH CAROLINAS	Koch	Gates	Shaddy	Martin	Biggers	Kjerstad	Fletcher	Cole	Bonfield
							,			
June 17, 2018	vs. Texas&	Koch	Gates	Shaddy	Martin	Biggers	Kjerstad	Fletcher	Cole	Bonfield

^ - Game played at Tony Gwynn Legacy (San Diego, Calif.); @ - Game played at Tony Gwynn Stadium (San Diego, Calif.);

% - Game played at Dickey-Stephens Park (North Little Rock, Ark.); # - SEC Tournament game (Hoover, Ala.); ! - NCAA Regional (Fayetteville, Ark.)

\$ - NCAA Super Regional (Fayetteville, Ark.); & - College World Series (Omaha, Neb.)

The Last Time AN ARKANSAS PLAYER... TH

INE LAJI TIME AN ARKANJAJ PLATER	
4 Hits in a gameCasey Martin at No. 13 Georgia, May 17, 2018	Sco
5 Hits in a game Andy Wilkins at No. 9 Oklahoma (Norman Regional), May 31, 2009	Sco
6 Hits in a gameOkla.), April 16, 1997	Sco
	Sco
2 Hits in an inningCarson Shaddy vs. Texas (College World Series), June 17, 2018	Sco Sco
2 Doubles in a same	Sco
2 Doubles in a game	Sco
3 Doubles in a gameCarson Shaddy vs. Nebraska, March 4, 2017 4 Doubles in a gameRodney Nye vs. La. Tech, March 31, 1998	Sco
2 Triples in a game	Sco
	Sco
Led off a game with a HREric Cole at LSU, May 4, 2018	Sco
2 Home runs in a game	Sco Sco
3 Home runs in a game Chad Spanberger vs. Auburn (SEC Tournament), May 26, 2017	Sco
Grand Slam Hunter Wilson vs. Florida (SEC Tournament), March 25, 2018	Sco
HR in consecutive ABCasey Martin vs. South Carolina (SEC Tournament) , May 23, 2018	Sco
HR in 4 straight games Aaron Murphree vs. OSU, So. Dakota St. & Siena, March 2-8, 2008	Sco
HR in 5 straight games Aaron Murphree vs. OSU, So. Dakota St. & Siena, March 2-8, 2008	Sco
HR in 6 straight gamesAaron Murphree vs. OSU, So. Dakota St. & Siena, March 2-9, 2008 Pinch-hit home runEvan Lee at Mississippi State, April 21, 2018	Sco
Inside the park home run	Sco Sco
Back-to-Back Home RunsJared Gates & Evan Lee at #2 Florida, March 25, 2018	Sco
4 Runs in a game Luke Bonfield vs. Nebraska, March 4, 2017	На
5 Runs in a gameEric Cole vs South Carolina (NCAA Super), June 11, 2018	На
6 Runs in a gameOrenewy Jackson vs. Northeastern (Okla.), April 16, 1997	Ha
	Ha Ha
4 RBI in a gameLuke Bonfield vs South Carolina (NCAA Super), June 11, 2018	Ha
5 RBI in a gameDominic Fletcher vs. South Carolina (SEC Tournament), May 23, 2018	На
6 RBI in a gameCasey Martin vs. Dayton, Feb. 28, 2018	На
7 RBI in a gameChad Spanberger vs. Auburn (SEC Tournament), May 25, 2017 8 RBI in a gameRodney Nye vs. ORU, April 14, 1999	На
9 RBI in a game	Ha
	Ha
2 Stolen bases in a game Jax Biggers vs. USC, March 2, 2018	Ha Ha
3 Stolen bases in a gameAndrew Benintendi vs Stephen F. Austin, April 15, 2015	Ha
4 Stolen bases in a gameLogan Forsythe vs. Ole Miss, May 19, 2007	На
Stole home Bobby Wernes vs. Ole Miss, March 28, 2015	
	Hit
2 Errors in a game Casey Martin vs. South Carolina (SEC Tournament), May 23, 2018	Cai
3 Errors in a game	
4 Errors in a gameChris Shaddy vs. TCU, April 27, 1980	
9-Inning no-hitter Scott Roehl vs. Kansas St., March 20, 2001	
9-Inning combined no-hitterNick Schmidt (6.0), Brian McLelland (1.0) & Devin Collis (2.0)	
vs. Oklahoma State, February 12, 2006	4 E
7-inning combined no-hitterD. Taccolini (2.0), M. Cronin (3.0), & J. Alberius (2)	5 E
vs. Auburn (SEC Tournament), May 25, 2017	6 E 7 E
1-HitterTrevor Stephan (7.0) at Tennessee, May 6, 2017	'`
1-Hitter combined Kacey Murphy (6.0 IP, 1 H) and Matt Cronin (1.0 IP, 0 H) vs. South Carolina, Apri 114, 2018	Wa
2-Hitter	Wa
2-Hitter combined.Loseke (4.0 IP, 1 H), Murphy (1.2 IP, 0 H), Alberius (1.2 IP, 0 H), Harris (0.2 IP, 0	He
H), Willey (0.2 IP, 1 H), Rodriguez (0.1 IP, 0 H) vs. Western Illinois, March 13, 2016) 3-HitterRyne Stanek (9.0 IP), at No. 6 South Carolina, March 23, 2013	He
3-Hitter combinedIsaiah Campbell (5.0 IP, 2 H) and Matt Cronin (2.0 IP, 1 H) vs. S. Carolina, April 14, 2018	He
Complete game	Sw
Complete-game shutout	Sw
10-inning or more startDominic Taccolini at #12 Kentucky (10 innings), April 22, 2016	Wa
Had 10 strikeouts Barrett Loseke vs No. 4 Texas Tech, April 24, 2018	Wa
Had 11 strikeoutsBlaine Knight vs. No. 20 Texas A&M, May 11, 2018	Sw
Had 12 strikeouts Trevor Stephan vs. Oral Roberts (NCAA Regional), June 2, 2017	Sw
Had 13 strikeoutsTrevor Stephan vs. Rhode Island, March 10, 2017	Wa Wa
Had 14 strikeouts	Wa Wo
Had 15 strikeouts	Los
Had 16 strikeoutsDavid Walling vs. Eastern Illinois, Feb. 20, 1998 Had 17 strikeoutsJess Todd vs. South Carolina (SEC Tournament), May 24, 2007	Los
1100 11 Strikesuts	Ba

THE LAST TIME AN ARKANSAS TEAM...

	vs. Southern Miss (NCAA Regional), June, 2, 2018
Scored 11 runs	vs. Texas (College World Series), June 17, 2018
Scored 12 runs	vs. Auburn (SEC Tournament), May 25, 2017
	vs. South Carolina (SEC Tournament), May 23, 2018
Scored 14 runs	vs. South Carolina (NCAA Super), June 11, 2018
	vs. Nebraska, March 4, 2017
	vs. Villanova, February 19, 2012
	vs. Dayton, Feb. 28, 2018
	ambling State (Fayetteville Regional), June 4, 2010
	vs. Mississippi Valley State, Feb. 24, 2016
	vs. Mississippi Valley State, Feb. 23, 2016
Scored 22 runs	vs. Louisiana Tech, Feb. 14, 2004
	Never
Scored 24 runs	Missouri Southern, Feb. 11, 1998
	Missouri Southern, Feb. 4, 2001
	vs. Iowa (in Arlington, Texas), Feb. 14, 1997
	Never
	vs. Wisconsin-Milwaukee (2), Feb. 18, 2007
	Morningside, April 6, 1968
	at South Carolina, March 30, 1997
Scored 33 + runs	
	vs. Oral Roberts (NCAA Regional), June 1, 2018
Had 15 hits	vs. Texas (College World Series), June 17, 2018
Had 16 hits	vs. ULM, March 7, 2017
	vs. No. 13 Auburn, April 7, 2018
	at No. 28 Missouri State, April 11, 2017
	vs. No. 4 Kentucky, March 17, 2018
	vs. No. 4 Kentacky, March 17, 2010
	Kentucky, April 28, 2001
	vs. Bucknell, Feb. 17, 2018
Had 23 hits	Centenary, March 31, 1999
Had 24 hits	Georgia, March 17, 2001
Had 25 hits	at Centenary, March 23, 2005
Had 26-29 hits	
Had 30 hits	
Had 31+ hits	
Had 31+ hits Hit four or more home runs in a game	
Had 31+ hits Hit four or more home runs in a game Carson Shaddy, Dominic Fletcher, Grant. Koc	
Had 31+ hits Hit four or more home runs in a game Carson Shaddy, Dominic Fletcher, Grant. Koc 	
Had 31+ hits Hit four or more home runs in a game Carson Shaddy, Dominic Fletcher, Grant. Koc 	
Had 31+ hits Hit four or more home runs in a game Carson Shaddy, Dominic Fletcher, Grant. Koc 	
Had 31+ hits Hit four or more home runs in a game Carson Shaddy, Dominic Fletcher, Grant. Koc 	
Had 31+ hits Hit four or more home runs in a game Carson Shaddy, Dominic Fletcher, Grant. Koc 	
Had 31+ hits Hit four or more home runs in a game Carson Shaddy, Dominic Fletcher, Grant. Koc 	
Had 31+ hits Hit four or more home runs in a game Carson Shaddy, Dominic Fletcher, Grant. Koc 5 - Biggers, Martin, Born 	
Had 31+ hits Hit four or more home runs in a game Carson Shaddy, Dominic Fletcher, Grant. Koc 5 - Biggers, Martin, Born 	
Had 31+ hits Hit four or more home runs in a game Carson Shaddy, Dominic Fletcher, Grant. Koc 5 - Biggers, Martin, Boni 4 - Kjerstad (2), Shaddy, Bigg 4 - Casey Martin, Jordan McFarlan 4 - E. Cole, H. Kjerstad, 4 Errors in a game	
Had 31+ hits Hit four or more home runs in a game Carson Shaddy, Dominic Fletcher, Grant. Koc 5 - Biggers, Martin, Boni 4 - Kjerstad (2), Shaddy, Bigg 4 - Casey Martin, Jordan McFarlan 4 - E. Cole, H. Kjerstad, 4 Errors in a game	
Had 31+ hits Hit four or more home runs in a game Carson Shaddy, Dominic Fletcher, Grant. Koc 5 - Biggers, Martin, Bon 4 - Kjerstad (2), Shaddy, Bigg 4 - Casey Martin, Jordan McFarlan 4 - E. Cole, H. Kjerstad, 4 Errors in a game 5 Errors in a game 7 Errors in a game	
Had 31+ hits Hit four or more home runs in a game Carson Shaddy, Dominic Fletcher, Grant. Koc 5 - Biggers, Martin, Boni 4 - Kjerstad (2), Shaddy, Bigg 4 - Casey Martin, Jordan McFarlan 4 - E. Cole, H. Kjerstad, 4 Errors in a game 5 Errors in a game 7 Errors in a game 7 Errors in a game Was Shutout	
Had 31+ hits Hit four or more home runs in a game Carson Shaddy, Dominic Fletcher, Grant. Koc 5 - Biggers, Martin, Bonl 4 - Kjerstad (2), Shaddy, Bigg 4 - Casey Martin, Jordan McFarlan 4 - E. Cole, H. Kjerstad, 4 Errors in a game 5 Errors in a game 7 Errors in a game Was Shutout Was Shutout Back-to-Back	
Had 31+ hits Hit four or more home runs in a game Carson Shaddy, Dominic Fletcher, Grant. Koc 5 - Biggers, Martin, Bont 4 - Kjerstad (2), Shaddy, Bigg 4 - Casey Martin, Jordan McFarlan 4 - E. Cole, H. Kjerstad, 4 Errors in a game 5 Errors in a game 7 Errors in a game Was Shutout Was Shutout Was Shutout Back-to-Back Held to 1 hit	
Had 31+ hits Hit four or more home runs in a game Carson Shaddy, Dominic Fletcher, Grant. Koc 5 - Biggers, Martin, Bont 4 - Kjerstad (2), Shaddy, Bigg 4 - Casey Martin, Jordan McFarlan 4 - Casey Martin, Jordan McFarlan 4 - E. Cole, H. Kjerstad, 5 Errors in a game 5 Errors in a game 7 Errors in a game 7 Errors in a game Was Shutout Was Shutout Held to 1 hit Held to 2 hits	
Had 31+ hits Hit four or more home runs in a game Carson Shaddy, Dominic Fletcher, Grant. Koc 5 - Biggers, Martin, Bont 4 - Kjerstad (2), Shaddy, Bigg 4 - Casey Martin, Jordan McFarlan 4 - Casey Martin, Jordan McFarlan 4 - E. Cole, H. Kjerstad, 5 Errors in a game 5 Errors in a game 7 Errors in a game 7 Errors in a game Was Shutout Was Shutout Held to 1 hit Held to 2 hits	
Had 31+ hits Hit four or more home runs in a game Carson Shaddy, Dominic Fletcher, Grant. Koc 	
Had 31+ hits Hit four or more home runs in a game Carson Shaddy, Dominic Fletcher, Grant. Koc 	
Had 31+ hits Hit four or more home runs in a game Carson Shaddy, Dominic Fletcher, Grant. Koc 	
Had 31+ hits Hit four or more home runs in a game Carson Shaddy, Dominic Fletcher, Grant. Koc 	
Had 31+ hits Hit four or more home runs in a game Carson Shaddy, Dominic Fletcher, Grant. Koc 	
Had 31+ hits Hit four or more home runs in a game Carson Shaddy, Dominic Fletcher, Grant. Koc 5 - Biggers, Martin, Boni 4 - Kjerstad (2), Shaddy, Bigg 4 - Casey Martin, Jordan McFarlan 4 - E. Cole, H. Kjerstad, 4 Errors in a game 5 Errors in a game 7 Errors in a game 7 Errors in a game 7 Errors in a game 8 Shutout. Was Shutout. Was Shutout Back-to-Back. Held to 1 hit Held to 2 hits Held to 3 hits Swept an SEC Home Series (three games) Swept an SEC Home Series Was Swept in SEC Home Series	
Had 31+ hits Hit four or more home runs in a game Carson Shaddy, Dominic Fletcher, Grant. Koc 5 - Biggers, Martin, Boni 4 - Kjerstad (2), Shaddy, Bigg 4 - Casey Martin, Jordan McFarlan 4 - Casey Martin, Jordan McFarlan 4 - E. Cole, H. Kjerstad, 5 Errors in a game 5 Errors in a game 7 Errors in a game 7 Errors in a game 7 Errors in a game 8 Shutout. Was Shutout. Was Shutout Back-to-Back. Held to 1 hit Held to 2 hits Held to 3 hits Swept an SEC Home Series (three games) Swept an SEC Home Series Was Swept in SEC Home Series Was Swept in SEC Road Series Swept a Non-conference Home Series	
Had 31+ hits	

Game-By-Game Hitting

2018 RECORD: 45-19 • HOME: 35-4 • AWAY: 6-13 • NEUTRAL: 4-2 • SEC: 18-12 • NCAA TOURNAMENT: 6-1

reh (s. Zur) BUCNAFEI 35 I 1 0 0 0 0 1 0 0 0	Date	Opponent	AB	R	Н	RBI	2B	3B	HR	BB	IBB	SB	CS	HBP	SAC	SF	GDP	К	PO	A	Е	Avg
rbeils BUCKNELL 30 9 30 9 30 1 40 10 10 20 0 1 30 10 0 10 10 10 20 10 10 10 20 10 10 10 20 10 20 10 10 20 10 20 10 20 10 20 10 20 10 20 10 20 10 20 10 20 10 20 10 20 10 20 10 20 10 20 10 10 10 1								-			-	0	-		-		-	8		-		
rebr rebr <th< td=""><td></td><td></td><td></td><td></td><td></td><td></td><td></td><td></td><td>6</td><td></td><td></td><td>1</td><td></td><td></td><td></td><td></td><td></td><td>7</td><td></td><td></td><td>0</td><td></td></th<>									6			1						7			0	
cbc 2 y cbc 1 Poly 3 8 3 2 0 1 0 0 0 0 <									1													
b b 1 0 1 0 1 2 1 2 1 0 7 2 2 2 2 2 2 0									-						•		-					
relp 5. 200 rel 5.		,													0							
beb DATTOM 46 16 20 16 0 0 3 0 0 1 1 0 5 27 9 0 33 11 0 0 1 1 0 0 1 2 1 1 1 0 0 1 2 1 1 1 0 0 1 2 1									•		-				1							
Mar NG 20 DATTOM 3 1 1 9 9 1 2 1 2 1 2 1 2 0 3 0 0 <																						
Mar C2, 2018 USC 31 4 8 4 9 1 2 0 1 0 0 1 2 2 13 1 30.0 Mar C4, 2018 USC 31 1 0 0 0 0 0 0 0 0 1 7 2 1 0 0 0 1 0 0 1 0 0 1 0 0 1 0 1 0 0 1 0 1 0 1 0 1 0 1 0 1 0 1 0 1 0 1 1 0 1 0 0 1 1 1 1 1 3 1 0 1 0 1 1 1 1 0 1 1 1 1 0 1 1 1 1 1 1 1 <th1< th=""> 1 1 <</th1<>																						
Mar G2 (2) USC 31 1 9 1 6 2 0 1 0 0 0 0 0 2 8 2 1 0 0 0 0 0 0 1 0 0 1 0 1 0 0 1 1 0 0 0 0 1 1 0 1 1 0 0 0 1 0 0 1 0 0 1 0 0 0 1 0 0 0 1 0 0 0 1 0 0 0 1 0 1 <								•									•					
Mar Ge, 2018 USC 31 7 11 6 2 1 0 0 2 0 0 1 7 24 7 2 33 6 0 0 0 0 0 1 0 1									-													
Mar (B) KENT SINE S2 7 10 7 2 0 3 6 0 0 1 1								1										8				
Mar 02 KENT STATE 32 4 7 4 1 0 0 0 1 0 1 1 11 11 12 11 23 32 332 Mer1 12018 TEXAS 39 13 13 12 4 0 1 0 0 1 0 0 1								0									•	7				
Mart 12,001 KENT STATE 34 11 0 0 0 0 1 0 0 1 0 <td></td>																						
Mari B, 2018 TEXAS 39 13 13 12 4 0 1 0 2 0 1 0 2 10 1 10 6 306 Mari A, 2018 KENUCKY 44 9 11 9 4 0 0 0 0 1 0 0 1 0 0 1 0 0 0 1 0 0 0 1 0 <td></td> <td>-</td> <td></td> <td></td> <td></td> <td></td> <td></td>																	-					
Mari A; 2018 TEXAS 29 7 10 6 3 0 1 7 0 0 2 0 1 5 7 10 0 2 0 1 5 7 10 0 2 0 1 0 1 0																						
Mari Agolis KKNUCKY 43 9 1 9 4 0 3 7 0 0 0 1 0 8 7 6 1 309 Mari 72,018 KKNUCKY 40 16 4 0 5 7 0 0 1 1 0 6 27 7 2 327 Mari 72,2018 at Florida 36 6 10 0 2 3 0 1 0 1 0 0 0 1 0 0 1 0 0 1 0 0 1 0 0 1 0 0 1 0 0									-													
Mari Z. 2018 KKNUCKY 43 14 19 13 1 0 5 4 0 0 0 1 1 0 0 9 27 7 2 33 7 0 0 0 1 1 0 6 2 33 2 3 3 7 0<																	•					
Mart P2 Mart P1																						
March 21 at Tharidet 35 3 7 3 0 0 0 0 0 1 1 0 0 8 21 13 33 Mar 23, 2018 at Florida 35 2 8 2 0 1 0 <td></td>																						
Mar: 22,018 al Florida 36 6 10 0 2 3 0 1 0 1 0 1 0 1 0 1 0 1 0 1 0 1 0 1 0 0 1 0 0 1 0 1 0 0 1 0 1 0 0 1 0 0 1 0 0 1 0 1 0 0 1 0 0 1 0 0 0 1 0 0 1 0 0 1 0 <td></td> <td>•</td> <td></td> <td></td> <td></td> <td></td> <td></td> <td></td> <td></td>															•							
Mar 24, 2018 alt Florida 35 2 8 2 0 0 1 5 0 <td></td> <td></td> <td></td> <td></td> <td></td> <td></td> <td>1</td> <td></td> <td></td> <td></td> <td></td> <td>1</td> <td></td> <td></td> <td></td> <td></td> <td>1</td> <td></td> <td></td> <td></td> <td></td> <td></td>							1					1					1					
Mar 25, 2018 at Hornphis 35 4 10 4 3 0 2 5 0 0 1 0 2 0 7 24 8 1 314 Mar 27, 2018 at Mermphis 35 8 9 8 1 0 2 1 0 0 1 0 1 0 1 0 1 0 1 0 1 0 1 0 1 0 1 0 1 0 1 0 1 0 1 0 1 0 1 0 1 0 0 1 0 0 1 0 0 1 0 0 1 0 0 1 0 0 1 0 0 1 0 0 1 1 0 0 0 1 0 0 1 0 0 0 0 0 0 0 0 0 1 0 0 1 0 0 1 0 0 0							0					0					0					
Mar 27,2018 at Nemphis 35 8 9 8 1 0 1 1 0 0 1 6 27 10 0 311 Mar 29,2018 at Ole Miss 36 4 1 4 3 0 0 2 1 0 0 1 0 12 27 13 34 35.3 Mar 30,2018 at Ole Miss 39 10 12 10 3 2 1 0 1 0 0 1 0 1 0 1 0 1 0 1 0 1 0 1 0 1 0 1 0 1 0 1 0 1 0 1 0 1 0 1 0 1 0 1 0 0 1 0 1 1 0 0 1 0 0 1 0 0 1 0 1 0 1 0 0 1 0 0 1 1 0 1 <									2													
Mar 29,2018 at 01e Miss 40 6 1 0 0 0 0 0 0 1 0 11 27 10 1 33 34 35 36 4 11 30 0 0 0 0 0 1 0 1 0 1 0 1 0 1 1 0 1 0 0 1 0 1 0 0 1 0 0 1 0 0 1 0 0 1 0 0 1 0 0 1 0 0 1 0																		-				
Mar 30,2018 at 01e Miss 36 4 1 4 3 0 0 5 0 0 1 0 1 0 1 0 1 0 1 0 1 0 1 0 1 0 1 0 1 0 1 0 0 1 0 1 0 0 1 0 0 1 0 0 1 0 <td></td>																						
Mar 31, 2018 at 01 Miss 39 10 12 10 2 0 0 2 0 1 0 3 24 7 2 313 Apr 03, 2018 ULM 32 4 8 3 1 0 1 1 0 0 0 1 3 30 4 35 Apr 04, 2018 ULM 32 2 7 2 3 0 1 0 <t< td=""><td></td><td></td><td></td><td></td><td></td><td></td><td></td><td></td><td></td><td>5</td><td></td><td>0</td><td></td><td></td><td></td><td></td><td></td><td></td><td></td><td></td><td></td><td></td></t<>										5		0										
Apr 3, 2018 ULM 37 10 12 9 1 0 1 7 0 1 0 3 2 2 1 3 30 13 4 355 Apr 0, 2018 AUBURN 31 2 7 2 3 0 1 1 0								0	4		0		0	2	0	1	0					
Apr 6, 2018 AUBUN 31 2 7 2 3 0 1 1 0 1 0 0 1 0 0 1 0 0 0 0 1 0 0 1 0 0 1 0 0 1 1 0 0 1 1 0 0 1 1 0 0 1 1 0 0 1 1 0 0 1 1 0 0 1 1 0 1 1 0 1 1 0 1 1 1 1 1 1 1 1 1 0 1 1 0 1 1 0 1 1 1 1 1 1			37	10	12	9	1	0	1	7	0	1		3	2	2	1	3	30	13	4	
Apr 6, 2018 AUBUN 31 2 7 2 3 0 1 1 0 1 0 0 1 0 0 1 0 0 0 0 1 0 0 1 0 0 1 0 0 1 1 0 0 1 1 0 0 1 1 0 0 1 1 0 0 1 1 0 0 1 1 0 0 1 1 0 1 1 0 1 1 0 1 1 1 1 1 1 1 1 1 0 1 1 0 1 1 0 1 1 1 1 1 1		ULM	32	4	8	3	1	0	1	1	0	0	0	1	0	0	0	5	27	11	0	.351
Apr 08, 2018 AUBURN 32 5 7 4 2 0 0 7 0 1 0 1 0 1 0 1 0 1 0 1 0 1 0 1 0 1 0 1 0 1 0 1 0 1 0 1 0 1 0 1 0 1 0 1 0 1 0 0 1 0 0 1 0 0 1 1 0 0 1 1 0 0 1 1 0 0 1 1 0 1 1 0 1 1 0 1 1 0 1 0 1 0 1 0 1 0 1 0 1 0 1 0 1 0 1 0 1 0 1 0 1 1 0 1 0 1 0 1 1 0 1 1 0 1 1 0	Apr 06, 2018	AUBURN	31			2	3	0	1	1	0	0	0	0	0	0	0		27		0	
Apr 10, 2018 GRAMBLING STATE 33 7 10 5 2 0 0 5 0 0 0 1 0 7 27 10 1 311 Apr 12, 2018 SOUTH CAROLINA 36 2 13 1 2 0	Apr 07, 2018	AUBURN	37	13	17	12	4	0	0	7	0	0	1	0	1	3	0	4	27	7	0	.314
April 2,2018 SOUTH CARQLINA 36 2 13 1 2 0	Apr 08, 2018	AUBURN	32	5	7	4	2	0	0	7	0	1	0	0	1	0	1	10	27	6	0	.311
Aprit A2018 SOUTH CAROLINA 22 2 4 1 0 0 1 1 0 0 6 21 3 0 300 Aprit A2018 SOUTH CAROLINA 21 3 4 3 0 0 1 3 0 0 0 0 0 4 21 5 0 303 Aprit A2018 SOUTH CAROLINA 21 3 4 5 9 5 0 0 1 0 0 1 1 0 4 21 1 3 0 1 0 0 1 1 0 4 21 3 0 1 0 1 0 1 1 0 4 21 3 3 0 1 0 0 1 1 0 1 1 0 2 1 308 308 3 3 3 1 0 2 0 1 1 0 1 1 0 1 1 0 1 1 308<	Apr 10, 2018	GRAMBLING STATE	33	7	10	5	2	0	0	5	0	0	0	0	0	1	0	7	27	10	1	.311
Apr 14, 2018 SOUTH CAROLINA 21 3 4 3 0 0 1 4 0 0 0 1 0 0 4 21 5 0 .308 Apr 17, 2018 MISSOURI STATE 35 11 12 11 2 1 2 7 0 1 0 1 0 1 1 6 27 10 0 309 Apr 2, 2018 at Mississippi State 38 3 13 3 1 0 2 3 0 1 1 0 1 1 0 1 0 0 1 7 24 13 1 .309 Apr 2, 2018 ALABAMA 35 7 11 7 2 0 3 2 0 0 1 0 1 0 1 1 2 1 33 2 0 1 0 0 1 1 3 1 33 1 0 1 0 1 0 1 1 1 1	Apr 12, 2018	SOUTH CAROLINA	36	2	13	1	2	0	0	3	0	0	0	0	0	1	2	6	27	9	0	.312
Apr 17, 2018 MISSOURI STATE 35 11 12 11 2 1 2 7 0 1 0 2 0 1 1 6 27 10 0 309 Apr 20, 2018 at Mississippi State 38 3 13 3 1 0 2 0 1 0 1 1 12 24 5 1 .309 Apr 21, 2018 at Mississippi State 36 5 10 5 3 0 0 1 0 0 1 7 24 15 1 .308 Apr 24, 2018 ALABAMA 25 7 11 7 2 0 3 2 0 0 0 1 0 3 27 6 0 .309 Apr 24, 2018 ALABAMA 29 7 9 7 0 0 1 6 0 1 0 1 0 1 8 27 11 3 3 3 3 3 2 0 0 <td>Apr 14, 2018</td> <td>SOUTH CAROLINA</td> <td>22</td> <td>2</td> <td>4</td> <td>1</td> <td>0</td> <td>0</td> <td>1</td> <td>3</td> <td>0</td> <td>0</td> <td>0</td> <td>1</td> <td>1</td> <td>0</td> <td>0</td> <td>6</td> <td>21</td> <td>3</td> <td>0</td> <td>.310</td>	Apr 14, 2018	SOUTH CAROLINA	22	2	4	1	0	0	1	3	0	0	0	1	1	0	0	6	21	3	0	.310
Apr 20,2018 at Mississippi State 34 5 9 5 0 0 1 3 0 1 0 1 0 1 1 12 24 5 1 .308 Apr 21, 2018 at Mississippi State 38 3 13 3 1 0 2 0 1 0 0 1 7 24 13 1 .308 Apr 21, 2018 at Mississippi State 36 5 10 4 2 0 0 1 0 0 1 7 24 15 1 .308 Apr 24, 2018 TEXAS TECH 35 5 10 4 2 0 0 0 0 1 1 7 27 6 0 .308 Apr 24, 2018 ALABAMA 29 7 9 7 0 0 1 6 0 0 1 0 0 1 1 1 8 3 .308 Apr 24, 2018 at LSU 35 5 10	Apr 14, 2018	SOUTH CAROLINA			4	3		0				0	0			0	0	4			0	
Apr 21, 2018 at Mississippi State 38 3 13 3 1 0 2 3 0 2 0 1 0 0 1 7 24 13 1 309 Apr 21, 2018 at Mississippi State 36 5 10 5 3 0 0 1 1 0 0 1 0 0 10 24 15 1 .309 Apr 24, 2018 TEXAS TECH 35 5 10 4 2 0 0 0 0 1 0 3 27 6 0 .308 Apr 24, 2018 ALABAMA 29 7 9 7 0 0 1 6 0 1 1 0 3 27 6 0 .308 Apr 29, 2018 ALABAMA 33 9 14 9 1 0 2 0 0 0 1 8 24 8 3 .308 May 04, 2018 at LSU 35 4 9 4			35					1	2			1	0	2		1	1		27		0	
Apr 21, 2018 at Mississippi State 36 5 10 5 3 0 0 1 1 0 1 0 10 24 15 1 .308 Apr 24, 2018 IEXAS TECH 35 5 10 4 2 0 0 1 0 3 0 1 0 1 7 27 6 0 .307 Apr 24, 2018 ALABAMA 35 7 11 7 2 0 0 1 0 0 1 1 7 27 4 0 .308 Apr 28, 2018 ALABAMA 33 9 14 9 1 0 2 0 1 0 1 2 0 5 27 11 3 .308 May 04, 2018 at LSU 35 5 7 3 1 0 1 2 0 0 0 0 0 1 8 27 10 .308 May 06, 2018 at LSU 34 5 7 3 1 <td></td> <td>•</td> <td></td> <td></td> <td></td> <td></td> <td>•</td> <td></td> <td></td> <td></td> <td></td> <td></td>												•					•					
Apr 24.2018 TEXAS TECH 35 5 10 4 2 0 0 1 0 3 0 0 1 7 27 6 0 .307 Apr 27, 2018 ALABAMA 35 7 11 7 2 0 3 2 0 0 0 0 1 0 3 27 6 0 .308 Apr 28, 2018 ALABAMA 33 9 14 9 1 0 2 6 0 1 1 0 3 27 7 0 .0308 Apr 29, 2018 ALABAMA 33 9 14 9 1 0 2 0 1 0 0 1 8 27 10 0 .301 May 04, 2018 at LSU 34 5 7 3 1 0 1 0 0 1 8 24 8 3 .308 May 10, 2018 at LSU 34 5 7 3 3 0 0 1																	•					
Apr 27, 2018 ALABAMA 35 7 11 7 2 0 3 2 0 0 0 1 0 3 27 6 0 .308 Apr 28, 2018 ALABAMA 29 7 9 7 0 0 1 6 0 1 0 0 1 1 7 27 4 0 .308 Apr 29, 2018 ALABAMA 33 9 14 9 1 0 2 0 1 0 1 2 0 5 10 .310 May 04, 2018 at LSU 35 4 9 4 3 0 1 4 0 0 0 1 8 24 8 3 .308 May 05, 2018 at LSU 34 5 7 3 1 0 1 0 1 0 0 0 1 0 1 0 1 0 0 0 1 1 .0 0 1 1 0 1	1 1											1						10				
Apr 28, 2018 ALABAMA 29 7 9 7 0 0 1 6 0 1 0 0 1 1 7 27 4 0 .308 Apr 29, 2018 ALABAMA 33 9 14 9 1 0 2 6 0 1 1 0 1 2 0 5 277 11 3 .310 May 04, 2018 at LSU 35 5 10 5 1 0 3 2 0 2 0 1 0 0 1 8 277 10 0 .310 May 05, 2018 at LSU 34 5 7 3 1 0 1 2 0 0 0 0 6 277 5 1 .306 May 12, 2018 TEXAS A&M 30 3 7 3 3 0 1 7 0 1 0 0 7 77 1 3 .306 May 12, 2018 at Georgia <t< td=""><td></td><td></td><td></td><td></td><td></td><td></td><td></td><td></td><td></td><td></td><td></td><td>1</td><td></td><td></td><td></td><td></td><td></td><td>7</td><td></td><td></td><td></td><td></td></t<>												1						7				
Apr 29, 2018 ALABAMA 33 9 14 9 1 0 2 6 0 1 1 0 1 2 0 5 27 11 3 .310 May 04, 2018 at LSU 35 5 10 5 1 0 3 2 0 2 0 1 0 0 1 8 27 10 0 310 May 05, 2018 at LSU 35 4 9 4 3 0 1 4 0 0 0 1 8 27 10 0 310 May 06, 2018 at LSU 34 5 7 3 1 0 1 5 1 10 1 0 6 24 9 1 .306 May 10, 2018 TEXAS A&M 30 3 7 3 3 0 1 3 0 0 1 0 0 0 2 3 27 13 1 .306 May 12, 2018 at Georgia													0									
May 04, 2018 at LSU 35 5 10 5 1 0 3 2 0 2 0 1 0 0 1 8 27 10 0 .310 May 05, 2018 at LSU 35 4 9 4 3 0 1 4 0 0 0 1 8 27 10 0 .310 May 06, 2018 at LSU 34 5 7 3 1 0 1 2 0 0 0 0 6 24 9 1 .306 May 12, 2018 TEXAS A&M 30 3 7 3 3 0 4 0 0 0 1 0 6 27 10 1 .306 May 12, 2018 TEXAS A&M 30 3 7 3 3 0 1 1 0 1 0 0 0 0 7 13 1.304 May 13, 2018 at Georgia 31 2 6 2 3 <t< td=""><td></td><td></td><td></td><td>-</td><td></td><td>•</td><td>0</td><td></td><td>•</td><td></td><td></td><td>0</td><td>1</td><td></td><td>0</td><td></td><td></td><td>-</td><td></td><td></td><td></td><td></td></t<>				-		•	0		•			0	1		0			-				
May 05, 2018 at LSU 35 4 9 4 3 0 1 4 0 0 0 1 0 1 8 24 8 3 .308 May 06, 2018 at LSU 34 5 7 3 1 0 1 2 0 0 0 0 0 6 24 9 1 .306 May 10, 2018 TEXAS A&M 30 3 7 3 3 0 0 4 0 0 0 1 0 6 24 9 1 .306 May 12, 2018 TEXAS A&M 30 3 7 3 3 0 0 4 0 0 3 1 0 7 1 3 .306 May 13, 2018 TEXAS A&M 29 6 8 1 6 0 1 1 0 1 0 0 1 2 3 27 11 3 .304 May 17, 2018 at Georgia 31 2						,	1	v	-	-	-	1	0	-	0	_	v	-				
May 06, 2018 at LSU 34 5 7 3 1 0 1 2 0 0 0 0 0 6 24 9 1 .306 May 11, 2018 TEXAS A&M 33 9 10 9 0 0 1 5 0 1 0 1 0 6 24 9 1 .306 May 12, 2018 TEXAS A&M 30 3 7 3 3 0 0 4 0 0 3 1 0 0 7 27 10 1 .306 May 13, 2018 TEXAS A&M 29 6 8 6 1 0 1 3 0 0 1 2 1 2 3 277 13 1 .304 May 18, 2018 at Georgia 39 7 10 7 3 0 1 7 0 1 0 0 2 2 2 0 11 3 .304 May 19, 2018 at Georgia																						
May 11, 2018 TEXAS A&M 33 9 10 9 0 0 1 5 0 1 0 1 0 6 27 5 1 .306 May 12, 2018 TEXAS A&M 30 3 7 3 3 0 0 4 0 0 0 3 1 0 0 7 27 10 1 .305 May 13, 2018 TEXAS A&M 29 6 8 6 1 0 1 3 0 0 0 1 2 1 2 3 27 13 1 .304 May 17, 2018 at Georgia 38 8 11 6 0 1 7 0 1 0 0 0 8 27 11 3 .304 May 18, 2018 at Georgia 31 2 6 2 3 0 0 3 1 0 0 0 1 12 2 0 .302 May 25, 2018 vs South Carolina <t< td=""><td></td><td></td><td></td><td></td><td></td><td></td><td></td><td></td><td></td><td></td><td></td><td></td><td></td><td></td><td></td><td></td><td>•</td><td></td><td></td><td></td><td></td><td></td></t<>																	•					
May 12, 2018 TEXAS A&M 30 3 7 3 3 0 0 4 0 0 0 3 1 0 0 7 27 10 1 .305 May 13, 2018 TEXAS A&M 29 6 8 6 1 0 1 3 0 0 0 1 2 1 2 3 27 13 1 .304 May 17, 2018 at Georgia 38 8 11 6 0 1 1 5 1 1 0 1 0 0 0 8 27 11 3 .304 May 18, 2018 at Georgia 31 2 6 2 3 0 0 3 1 0 0 0 2 9 28 11 2 3 0 0 3 1 0 0 0 1 1 1 1 2 0 0 1 1 1 1 2 3 13 1 0 0 <td></td> <td></td> <td></td> <td></td> <td></td> <td></td> <td></td> <td></td> <td>•</td> <td></td>									•													
May 13, 2018 TEXAS A&M 29 6 8 6 1 0 1 3 0 0 1 2 1 2 3 27 13 1 .304 May 17, 2018 at Georgia 38 8 11 6 0 1 1 5 1 1 0 1 0 0 8 27 11 3 .304 May 18, 2018 at Georgia 39 7 10 7 3 0 1 7 0 1 0 0 2 9 28 11 2 .303 May 19, 2018 at Georgia 31 2 6 2 3 0 0 3 1 0 0 0 1 12 24 12 0 .301 May 23, 2018 vs South Carolina 32 13 11 13 0 0 3 8 0 1 0 0 0 0 1 12 10 0 2 7 7 9 <t< td=""><td></td><td></td><td></td><td></td><td></td><td></td><td></td><td></td><td></td><td></td><td></td><td></td><td></td><td></td><td>1</td><td></td><td></td><td></td><td></td><td></td><td></td><td></td></t<>															1							
May 17, 2018at Georgia38811601151101000827113.304May 18, 2018at Georgia39710730170101002928112.303May 19, 2018at Georgia31262300310000011224120.301May 23, 2018vs South Carolina32131113003801022201127125.302May 25, 2018vs Florida3481081026010100272790.302May 26, 2018vs LSU3013100120000000827100.299Jun 01, 2018ORAL ROBERTS371013102125000101252771.301Jun 03, 2018DALLAS BAPTIST314740022010101252732 <td></td> <td>2</td> <td></td> <td></td> <td></td> <td></td> <td></td> <td></td> <td></td>															2							
May 18, 2018at Georgia39710730170101002928112.303May 19, 2018at Georgia31262300310000011224120.301May 23, 2018vs South Carolina32131113003801022201127125.302May 25, 2018vs Florida3481081026010100272790.302May 26, 2018vs LSU301310012000000827100.299Jun 01, 2018ORAL ROBERTS37101310212500000022760.300Jun 03, 2018DALLAS BAPTIST31474003010101252771.301Jun 09, 2018SOUTH CAROLINA289109202010101092470.300Jun 10, 20								1														
May 19, 2018at Georgia3126230031000011224120.301May 23, 2018vs South Carolina32131113003801022201127125.302May 25, 2018vs Florida3481081026010100272790.302May 26, 2018vs LSU3013100120000000827100.299Jun 01, 2018ORAL ROBERTS37101492044011210022760.300Jun 02, 2018SOUTHERN MISS371013102125000101252771.301Jun 03, 2018DALLAS BAPTIST31474003010100042761.300Jun 09, 2018SOUTH CAROLINA289109202010101092.301Jun 10, 2018<								0				-										
May 23, 2018vs South Carolina32131113003801022201127125.302May 25, 2018vs Florida3481081026010100272790.302May 26, 2018vs LSU3013100120000000827100.299Jun 01, 2018ORAL ROBERTS37101492044011210022760.300Jun 02, 2018SOUTHERN MISS371013102125000101252771.301Jun 03, 2018DALLAS BAPTIST3147400301000042761.300Jun 09, 2018SOUTH CAROLINA28910920202010101092.301Jun 10, 2018SOUTH CAROLINA3751040022010101092470.301 <tr< td=""><td></td><td></td><td></td><td></td><td></td><td></td><td></td><td></td><td></td><td></td><td></td><td></td><td></td><td></td><td></td><td></td><td></td><td></td><td></td><td></td><td></td><td></td></tr<>																						
May 25, 2018vs Florida3481081026010100272790.302May 26, 2018vs LSU30131001200000000827100.299Jun 01, 2018ORAL ROBERTS37101492044011210022760.300Jun 02, 2018SOUTHERN MISS371013102125000101252771.301Jun 03, 2018DALLAS BAPTIST3147400301000042761.300Jun 09, 2018SOUTH CAROLINA2891092008101203082732.301Jun 10, 2018SOUTH CAROLINA37510400220101092470.300Jun 11, 2018SOUTH CAROLINA32141113202600010052731.302Jun 17, 2	, ·	,																				
May 26, 2018vs LSU3013100120000000827100.299Jun 01, 2018ORAL ROBERTS37101492044011210022760.300Jun 02, 2018SOUTHERN MISS371013102125000101252771.301Jun 03, 2018DALLAS BAPTIST3147400301000042761.300Jun 09, 2018SOUTH CAROLINA2891092008101203082732.301Jun 10, 2018SOUTH CAROLINA37510400220101092470.300Jun 11, 2018SOUTH CAROLINA321411132026000203172770.301Jun 17, 2018vs Texas3911151120150010052731.302																						
Jun 01, 2018ORAL ROBERTS37101492044011210022760.300Jun 02, 2018SOUTHERN MISS371013102125000101252771.301Jun 03, 2018DALLAS BAPTIST31474000301000042761.300Jun 09, 2018SOUTH CAROLINA2891092008101203082732.301Jun 10, 2018SOUTH CAROLINA3751040022020101092470.300Jun 11, 2018SOUTH CAROLINA321411132026000203172770.301Jun 17, 2018vs Texas3911151120150010052731.302																						
Jun 02, 2018SOUTHERN MISS371013102125000101252771.301Jun 03, 2018DALLAS BAPTIST31474000301000042761.300Jun 09, 2018SOUTH CAROLINA2891092008101203082732.301Jun 10, 2018SOUTH CAROLINA37510400220101092470.300Jun 11, 2018SOUTH CAROLINA321411132026000203172770.301Jun 17, 2018vs Texas3911151120150010052731.302																						
Jun 03, 2018DALLAS BAPTIST31474000301000042761.300Jun 09, 2018SOUTH CAROLINA2891092008101203082732.301Jun 10, 2018SOUTH CAROLINA3751040022020101092470.300Jun 11, 2018SOUTH CAROLINA321411132026000203172770.301Jun 17, 2018vs Texas3911151120150010052731.302																						
Jun 09, 2018SOUTH CAROLINA2891092008101203082732.301Jun 10, 2018SOUTH CAROLINA3751040022020101092470.300Jun 11, 2018SOUTH CAROLINA321411132026000203172770.301Jun 17, 2018vs Texas39111511201500010052731.302																						
Jun 10, 2018SOUTH CAROLINA37510400220201092470.300Jun 11, 2018SOUTH CAROLINA321411132026000203172770.301Jun 17, 2018vs Texas3911151120150010052731.302																						
Jun 11, 2018SOUTH CAROLINA321411132026000203172770.301Jun 17, 2018vs Texas3911151120150010052731.302																						
Jun 17, 2018 vs Texas 39 11 15 11 2 0 1 5 0 0 0 1 0 0 0 5 27 3 1 .302																						
				11	15		2	0		5	0	0	0	1	0	0	0	5		3	1	
			2176	463		434	108		95	309		39		66	21		34	457	1678		64	

Game-By-Game Pitching

2018 RECORD: 45-19 • HOME: 35-4 • AWAY: 6-13 • NEUTRAL: 4-2 • SEC: 18-12 • NCAA TOURNAMENT: 6-1

Date Feb 16, 2018	Opponent BUCKNELL	IP 9.0	<u>н</u> 2	R 2	ER 0	BB	SO	2B	3B 0	HR 0	WP	BK	HBP 0	DP	IBB 0	Score 14-2	W	L	SV	ERA 0.00
	BUCKNELL							1									•	-	-	
Feb 17, 2018		9.0 9.0	7	4	4	4	12 8	2	0	0	2 0	0	0	0 2	0	32-4	2 3	0	0	2.00 1.67
Feb 18, 2018	BUCKNELL vs Arizona	9.0	6 2	0	0	4	0 11	0	0	0	0	0	0	1	0	3-1 1-0	4	0	2	1.07
Feb 21, 2018 Feb 23, 2018	vs Cal Poly	9.0	7	4	2	3	9	1	0		1	1	0	1	0	3-4		1	2	1.25
Feb 23, 2018 Feb 24, 2018	at San Diego State	9.0	5	2	1	1	12	2	1	0	0	0	0	0	0	5-2	4 5	1	2	1.40
Feb 25, 2018	at San Diego	9.0 8.0		7	6	2	7	2	0	1	2	0	0	0	0	6-7	5	2	2	2.03
Feb 23, 2018 Feb 28, 2018	DAYTON	9.0	12 10	1	0	0	9	0	0	0	0	0	1	2	0	18-1	6	2	3	1.77
Mar 01, 2018	DAYTON	9.0	4	0	0	2	13	0	0	0	0	0	2	0	0	11-0	7	2	3	1.58
Mar 02, 2018	USC	9.0	4	0	0				0		0	1	1	1		4-0	8		4	1.50
Mar 02, 2018 Mar 03, 2018	USC	9.0 9.0	5	3	3	2 5	6	0 2	0	0 0	2	0	0	1	0	4-0 1-3	0 8	2	4	1.42
	USC					4	4	2			1		1	1	0					
Mar 04, 2018		8.0 9.0	10 7	6 2	4	4	6	2	0	0	3	0	0	1	0	7-6 7-2	9	3 3	4	1.78 1.80
Mar 09, 2018	KENT STATE					•	11	•	0					•	0		10			
Mar 09, 2018	KENT STATE	9.0	9	10	6	7	9	2	0	0	2	0	1	0	0	4-10	10	4	4	2.10
Mar 11, 2018	KENT STATE	9.0	6	4	3	4	4	0	0	0	1	0	0	3	0	11-4	11	4	4	2.17
Mar 13, 2018	TEXAS	9.0	9	4	4	2	4	1	0	3	0	0	0	3	0	13-4	12	4	5	2.28
Mar 14, 2018	TEXAS	9.0	9	5	5	7	9	3	0	0	1	2	1	2	0	7-5	13	4	6	2.44
Mar 16, 2018	KENTUCKY	9.0	12	4	4	4	10	1	0	1	0	0	1	1	0	9-4	14	4	7	2.53
Mar 17, 2018	KENTUCKY	9.0	5	2	2	4	10	0	0	1	0	0	1	0	0	14-2	15	4	7	2.50
Mar 17, 2018	KENTUCKY	9.0	14	9	5	1	11	2	0	1	1	0	1	0	0	16-9	16	4	7	2.63
March 21	at Charlotte	8.0	9	6	3	3	11	1	0	0	1	1	1	1	0	3-6	16	5	7	2.66
Mar 23, 2018	at Florida	9.0	7	3	3	4	14	1	0	2	0	0	0	0	0	6-3	17	5	8	2.68
Mar 24, 2018	at Florida	8.0	15	17	14	8	8	3	0	1	2	0	1	2	0	2-17	17	6	8	3.19
Mar 25, 2018	at Florida	8.0	5	5	4	3	6	1	1	2	2	0	0	0	0	4-5	17	7	8	3.24
Mar 27, 2018	at Memphis	9.0	11	7	6	5	11	2	0	1	2	0	0	0	0	8-7	18	7	8	3.35
Mar 29, 2018	at Ole Miss	9.0	8	4	2	2	12		0		0	0	0	2	0	6-4	19	7	9	3.30
Mar 30, 2018	at Ole Miss	8.0	9	5	4	3	6	2	0	1	2	0	1	4	0	4-5	19	8	9	3.34
Mar 31, 2018	at Ole Miss	8.0	10	11	7	5	6		0	2	0	0	0		0	10-11	19	9	9	3.49
Apr 03, 2018	ULM	10.0	7	9	4	6	12	0	0	3	2	0	1	0	0	10-9	20	9	9	3.49
Apr 04, 2018	ULM	9.0	7	0	0	1	7	1	0	0	1	0	1	2	0	4-0	21	9	9	3.38
Apr 06, 2018	AUBURN	9.0	6	1	1	1	7	0	0	1	0	0	0	0	0	2-1	22	9	10	3.30
Apr 07, 2018	AUBURN	9.0	6	2	2	2	8	0	0	2	0	0	0	1	0	13-2	23	9	10	3.26
Apr 08, 2018	AUBURN	9.0	7	4	4	2	13	2	0	0	0	0	0	0	0	5-4	24	9	10	3.28
Apr 10, 2018	GRAMBLING STATE	9.0	7	6	2	3	13	1	0	0	2	0	2	0	0	7-6	25	9	11	3.24
Apr 12, 2018	SOUTH CAROLINA	9.0	12	3	3	1	9	2	0	1	1	0	0	0	0	2-3	25	10	11	3.23
Apr 14, 2018	SOUTH CAROLINA	7.0	1	0	0	0	7	0	0	0	0	0	0	0	0	2-0	26	10	12	3.16
Apr 14, 2018	SOUTH CAROLINA	7.0	3	0	0	1	2	0	0	0	0	0	0	0	0	3-0	27	10	13	3.09
Apr 17, 2018	MISSOURI STATE	9.0	10	7	7	5	12	3	0	0	0	0	2	3	0	11-7	28	10	14	3.20
Apr 20, 2018	at Mississippi State	8.0	7	6	6	4	10	1	0	1	2	0	0	0	0	5-6	28	11	14	3.28
Apr 21, 2018	at Mississippi State	8.0	10	5	5	1	4	2	0	1	4	0	1	1	0	3-5	28	12	14	3.34
Apr 21, 2018	at Mississippi State	8.0	11	7	6	3	8	4	0	0	2	0	0	0	0	5-7	28	13	14	3.41
Apr 24, 2018	TEXAS TECH	9.0	4	1	1	3	17	0	0	0	2	0	0	1	0	5-1	29	13	15	3.35
Apr 27, 2018	ALABAMA	9.0	6	3	3	3	10	1	0	1	0	0	0	1	0	7-3	30	13	16	3.34
Apr 28, 2018	ALABAMA	9.0	8	4	4	4	16	0	0	3	0	0	0	1	0	7-4	31	13	17	3.36
Apr 29, 2018	ALABAMA	9.0	6	7	6	15	13	0	0	2	7	0	0	1	0	9-7	32	13	18	3.42
May 04, 2018	at LSU	9.0	9	4	4	5	7	1	0	1	1	0	0	2	0	5-4	33	13	19	3.43
May 05, 2018	at LSU	8.0	9	6	2	5	7	1	0	0	1	0	0	1	0	4-6	33	14	19	3.41
May 06, 2018	at LSU	8.0	13	7	7	0	5	5	0	0	0	0	0	0	0	5-7	33	15	19	3.50
May 11, 2018	TEXAS A&M	9.0	6	3	3	0	15	0	0	2	0	0	2	0	0	9-3	34	15	19	3.49
May 12, 2018	TEXAS A&M	9.0	6	1	1	3	7	1	0	0	1	0	1	0	0	3-1	35	15	20	3.43
May 13, 2018	TEXAS A&M	9.0	8	3	3	4	11	1	0	0	2	0	1	3	0	6-3	36	15	20	3.43
May 17, 2018	at Georgia	9.0	11	6	4	1	9	1	0	2	0	0	2	1	0	8-6	37	15	21	3.44
May 18, 2018	at Georgia	9.1	12	8	8	3	7	2	0	2	1	1	0	1	2	7-8	37	16	21	3.52
May 19, 2018	at Georgia	8.0	8	3	3	2	8	1	0	2	1	0	0	2	0	2-3	37	17	21	3.52
May 23, 2018	vs South Carolina	9.0	11	8	7	4	5	1	0	1	1	0	0	2	0	13-8	38	17	21	3.59
May 25, 2018	vs Florida	9.0	5	2	2	5	11	1	0	1	1	1	1	2	0	8-2	39	17	22	3.56
May 26, 2018	vs LSU	9.0	5	2	2	1	10	0	0	1	0	0	1	0	0	1-2	39	18	22	3.53
Jun 01, 2018	ORAL ROBERTS	9.0	5	2	2	2	3	1	0	2	0	0	1	0	0	10-2	40	18	22	3.50
Jun 02, 2018	SOUTHERN MISS	9.0	5	2	2	2	6	1	0	1	0	0	0	1	0	10-2	41	18	22	3.48
Jun 03, 2018	DALLAS BAPTIST	9.0	9	3	3	2	8	1	0	0	1	0	2	0	0	4-3	42	18	23	3.47
Jun 09, 2018	SOUTH CAROLINA	9.0	6	3	3	2	8	1	0	2	0	0	0	1	0	9-3	43	18	24	3.46
Jun 10, 2018	SOUTH CAROLINA	8.0	10	8	8	10	2	0	0	3	1	0	0	1	0	5-8	43	19	24	3.54
Jun 11, 2018	SOUTH CAROLINA	9.0	6	4	4	7	12	2	0	2	1	0	0	0	0	14-4	44	19	24	3.55
Jun 17, 2018	vs Texas	9.0	9	5	5 222	7 216	10 569	2	1	0	0	0	0	0	0	11-5 463-273	45	19	24	3.57



TEAM GAME HIGHS (2018)

INDIVIDUAL GAME HIGHS (2018)

Batting			Batting		
At bats:	46	vs Dayton (Feb 28, 2018)	At bats:	6	(7 games)
Runs scored:	32	vs Bucknell (Feb 17, 2018)	Runs scored:	5	Jordan McFarland vs Bucknell (Feb 17, 2018)
Hits:	22	vs Bucknell (Feb 17, 2018)		5	Eric Cole vs South Carolina (Jun 11, 2018)
RBIs:	30	vs Bucknell (Feb 17, 2018)	Hits:	4	(5 games)
Doubles:	5	vs Bucknell (Feb 16, 2018)	RBIs:	6	Casey Martin vs Dayton (Feb 28, 2018)
Triples:	1	(5 games)	Doubles:	2	Eric Cole vs Texas (Mar 13, 2018)
Home runs:	6	vs Bucknell (Feb 17, 2018)		2	Jax Biggers vs Kentucky (Mar 16, 2018)
Total bases:	44	vs Bucknell (Feb 17, 2018)		2	Heston Kjerstad at Florida (Mar 25, 2018)
Walks:	15	vs Bucknell (Feb 16, 2018)	Triples:	1	(5 games)
	15	vs Bucknell (Feb 17, 2018)	Home runs:	2	(8 games)
Strikeouts:	12	at Ole Miss (Mar 30, 2018)	Total bases:	10	Carson Shaddy vs Kentucky (Mar 17, 2018)
	12	at Mississippi State (Apr 20, 2018)		10	Eric Cole at LSU (May 04, 2018)
	12	at Georgia (May 19, 2018)	Walks:	3	(12 games)
Sac hits:	2	(4 games)	Strikeouts:	5	Heston Kjerstad at LSU (May 05, 2018)
Sac flies:	3	(4 games)	Sac hits:	1	(21 games)
Stolen bases:	3	vs Dayton (Mar 01, 2018)	Sac flies:	2	Jax Biggers vs Auburn (Apr 07, 2018)
	3	vs USC (Mar 02, 2018)	Stolen bases:	2	Casey Martin vs Dayton (Mar 01, 2018)
Hit by pitch:	3	(6 games)		2	Jax Biggers vs USC (Mar 02, 2018)
Caught stealing:	2	vs Kent State (Mar 09, 2018)	Hit by pitch:	2	Heston Kjerstad vs Bucknell (Feb 17, 2018)
Runners LOB:	16	vs Bucknell (Feb 16, 2018)		2	Luke Bonfield at San Diego State (Feb 24, 2018)
Hit into DP:	3	vs Bucknell (Feb 18, 2018)		2	Carson Shaddy vs ULM (Apr 03, 2018)
	3	vs South Carolina (Apr 12, 2018)	Caught stealing:	1	(11 games)
			Runners LOB:	7	Carson Shaddy at San Diego State (Feb 24, 2018)
Fielding					
Putouts:	30	vs ULM (Apr 03, 2018)	<u>Fielding</u>		
Assists:	16	vs USC (Mar 03, 2018)	Putouts:	16	Grant Koch vs Texas Tech (Apr 24, 2018)
Errors:	5	vs South Carolina (May 23, 2018 at Hoover, Ala.)		16	Grant Koch vs Alabama (Apr 28, 2018)
Passed balls:	1	(12 games)	Assists:	7	Carson Shaddy vs USC (Mar 03, 2018)
DPs turned:	4	at Ole Miss (Mar 30, 2018)		7	Casey Opitz at Mississippi State (Apr 21, 2018)
			Errors:	2	(4 games)
Pitching			Passed balls:	1	(12 games)
Innings pitched:	10.0	vs ULM (Apr 03, 2018)			
Runs allowed:	17	at Florida (Mar 24, 2018)	Pitching		
Earned runs:	14	at Florida (Mar 24, 2018)	Innings pitched:	8.0	Isaiah Campbell vs Kentucky (Mar 17, 2018)
Walks allowed:	15	vs Alabama (Apr 29, 2018)		8.0	Blaine Knight vs Oral Roberts (Jun 01, 2018)
Strikeouts:	17	vs Texas Tech (Apr 24, 2018)		8.0	Kacey Murphy vs Southern Miss (Jun 02, 2018)
Hits allowed:	15	at Florida (Mar 24, 2018)	Runs allowed:	7	Jacob Kostyshock at Florida (Mar 24, 2018)
Doubles allowed:	5	at LSU (May 06, 2018)	Earned runs:	5	(6 games)
Triples allowed:	1	at San Diego State (Feb 24, 2018)	Walks allowed:	4	(4 games)
	1	at Florida (Mar 25, 2018)	Strikeouts:	11	Kacey Murphy vs Alabama (Apr 28, 2018)
	1	vs Texas (Jun 17, 2018 at Omaha, Neb.)		11	Blaine Knight vs Texas A&M (May 11, 2018)
Homers allowed:	3	(4 games)	Hits allowed:	8	(4 games)
Wild pitches:	7	vs Alabama (Apr 29, 2018)	Doubles allowed:	4	Isaiah Campbell at Mississippi State (Apr 21, 2018)
Hit batters:	2	(6 games)		4	Isaiah Campbell at LSU (May 06, 2018)
			Triples allowed:	1	Isaiah Campbell at San Diego State (Feb 24, 2018)
				1	Kacey Murphy at Florida (Mar 25, 2018)
				1	Blaine Knight vs Texas (Jun 17, 2018 at Omaha, Neb.)
			Homers allowed:	3	Kacey Murphy vs Alabama (Apr 28, 2018)
			Wild pitches:	3	Jackson Rutledge vs Alabama (Apr 29, 2018)
			Hit batters:	2	Blaine Knight at Georgia (May 17, 2018)
				2	Jake Reindl vs Dallas Baptist (Jun 03, 2018)





#31 CALEB BOLDEN • FR • RHP • 6-2 • 188 SEASON HIGHS

	JLAJU	мпопз	
Category	High	Opponent (Last)	Date
Innings	7.0	ULM	4/4/18
Longest Start	7.0	ULM	4/4/18
Shortest Start	1.0	Missouri State	4/17/18
Longest Relief	3.0	2x (Texas)	3/14/18
Hits	7	2x (ULM)	4/4/18
Runs	3	3x (Missouri State)	4/17/18
Earned Runs	3	3x (Missouri State)	4/17/18
Walks	3	Kent State	3/9/18
Strikeouts	6	2x (Grambling St.)	4/10/18

BOLDEN'S CAREER APPEARANCES

Caleb Bolden Game-By-Game (Freshman)

		(10 App	earances,	4 Starts)			
Date	Opponent	IP	Н	R-ER	BB	K	Result
2/18/18	Bucknell	3.0	2	0-0	1	0	ND
2/28/18	Dayton*	6.0	7	0-0	0	6	W, 1-0
3/9/18	Kent State	0.2	1	3-3	3	1	ND
3/14/18	Texas	3.0	1	0-0	2	3	W, 2-0
3/24/18	at No. 2 Florida	1.0	1	3-3	2	0	ND
4/3/18	ULM*	7.0	7	0-0	0	5	W, 3-0
4/10/18	Grambling St.*	5.0	4	2-2	2	6	ND
4/17/18	Missouri St.*	1.0	4	3-3	1	2	ND
4/29/18	Alabama	2.0	3	1-1	2	2	ND
6/2/18	Southern Miss	0.0	3	2-2	0	0	ND
TOTALS	10 G, 4 GS	28.2	33	14-14	13	25	3-0

2018 HIGHLIGHTS

- Made his collegiate debut against Bucknell (Feb. 18), having the longest outing of any Razorback pitcher in the game (3.0 innings).
- Picked up his first collegiate victory against Dayton (Feb. 28), throwing six scoreless innings with no walks.
- Struck out six batters in his start against Dayton, the second-most in an outing by a Hog pitcher this year.
- Earned his second victory in three appearances, working the second, third, and fourth innings against Texas (March 14).
- Was solid in his second start of the year, going a career-high 7.0 scoreless innings against ULM and striking out five.
- Tied his season high with six strikeouts in his start against Grambling State.

#4 BRYCE BONNIN • FR • RHP • 6-1 • 190

CAREER HIGHS									
Category	High	Opponent (Last)	Date						
Innings	5.0	Dayton	3/1/18						
Longest Start	4.2	Kent State	3/11/18						
Shortest Start	4.2	Kent State	3/11/18						
Longest Relief	5.0	Dayton	3/1/18						
Hits	5	at No. 4 Ole Miss	3/30/18						
Runs	3	Kent State	3/11/18						
Earned Runs	3	Kent State	3/11/18						
Walks	3	Kent State	3/11/18						
Strikeouts	6	Dayton	3/1/18						

BONNIN'S CAREER APPEARANCES

Bryce Bonnin Game-By-Game (Freshman)

		(11 Ap	pearances	s, 1 Start)			
Date	Opponent	IP	Н	R-ER	BB	K	Result
2/16/18	Bucknell	1.0	1	2-0	0	1	ND
2/23/18	vs. Cal Poly	0.1	0	0-0	0	1	ND
3/1/18	Dayton	5.0	0	0-0	1	6	W, 1-0
3/11/18	Kent State*	4.2	3	3-3	3	3	ND
3/2/18	at Charlotte	1.0	3	1-1	0	1	ND
3/27/18	at Memphis	0.2	2	1-1	2	2	ND
3/30/18	at No. 4 Ole Miss	3.1	5	2-2	2	1	ND
5/6/18	at LSU	0.1	2	1-1	0	0	ND
6/2/18	Southern Miss	1.0	0	0-0	1	1	ND
6/10/18	#25 South Carolina	1.1	1	1-1	2	0	ND
6/17/18	vs. Texas	0.1	0	0-0	1	0	ND
TOTALS	11 G, 1 GS	19.0	17	11-9	12	16	1-0

2018 HIGHLIGHTS

.

•

•

- Made his collegiate debut against Bucknell (Feb. 16), throwing one inning and striking out one.
- Earned the victory over Dayton with five innings of relief and a season-high six strikeouts on 60 pitches.
- Started game three against Kent State (March 11), going 4.2 innings with three runs allowed and three strikeouts.
- Pitched one inning against Southern Miss in the NCAA Regional, finishing the ninth inning with no hits allowed, one walk, and one strikeout.



•

•

•

.

•

•

.

.

.

.

#32 MATT CRONIN • SO • LHP • 6-2 • 190

CAREER HIGHS										
Category	High	Opponent (Last)	Date							
Innings	4.0	at San Diego State	2/24/18							
Longest Start										
Shortest Start										
Longest Relief	4.0	at San Diego State	2/24/18							
Hits	4	No. 4 Kentucky	3/16/18							
Runs	3	at Mississippi State	4/20/18							
Earned Runs	3	at Mississippi State	4/20/18							
Walks	3	vs. Auburn	5/25/17							
Strikeouts	6	vs. Auburn	5/25/17							

CRONIN'S CAREER APPEARANCES

Matt Cronin 2018 Game-By-Game (Sophomore)

	(21 Appearances, O Starts)											
Date	Opponent	IP	Н	R-ER	BB	К	Result					
2/18/18	Bucknell	1.0	1	0-0	0	1	W, 1-0					
2/21/18	vs. Arizona	2.1	0	0-0	1	3	S, 1					
2/24/18	at San Diego St.	4.0	0	0-0	0	5	W, 2-0					
3/3/18	USC	2.2	2	2-2	2	2	ND					
3/9/18	Kent State	1.0	0	0-0	0	1	ND					
3/14/18	Texas	1.2	1	0-0	0	2	S, 2					
3/16/18	#4 Kentucky	2.2	4	2-2	0	4	S, 3					
3/23/18	at # 2 Florida	2.0	1	0-0	0	4	S, 4					
3/25/18	at # 2 Florida	1.2	1	1-1	0	0	ND					
3/29/18	at #4 Ole Miss	3.0	1	0-0	1	5	S, 5					
3/31/18	at #4 Ole Miss	2.0	1	2-2	1	1	ND					
4/6/18	#13 Auburn	2.2	0	0-0	0	1	S, 6					
4/10/18	Grambling St.	1.0	0	0-0	0	1	S, 7					
4/14/18	South Carolina	1.0	0	0-0	0	1	S, 8					
4/14/18	South Carolina	2.0	1	0-0	0	1	S, 9					
4/20/18	at Mississippi St.	2.0	1	3-3	3	5	L, 2-1					
5/13/18	#20 Texas A&M	2.0	0	2-2	2	2	ND					
5/17/18	at #13 Georgia	2.2	3	1-1	0	3	S, 10					
5/25/18	vs. Florida	2.0	0	0-0	1	5	S, 11					
6/3/18	Dallas Baptist	2.0	3	1-1	0	4	S, 12					
(/11 /10	#25 South Carolina	1.0	0	0-0	1	1	ND					
<u>6/11/18</u>		1.0	0	0.0		1	ND					
TOTALS	21 G, O GS	42.1	20	14-14	12		-1 (12 SV)					
	21 G, 0 GS	42.1	20	14-14	12							
	21 G, 0 GS	42.1	20		12							
	21 G, O GS Matt C	42.1 ronin 2017 (15 App	20	14-14 -Game (Fresh	12 man)		-1 (12 SV)					
TOTALS	21 G, O GS Matt C Opponent	42.1 ronin 2017 (15 App IP	20 7 Game-By bearances, H	14-14 -Game (Fresh 0 Starts) R-ER	12 man) BB	52 2 K						
TOTALS <u>Date</u> 3/4/17	21 G, O GS Matt C <u>Opponent</u> vs. Nebraska	42.1 ronin 2017 (15 App IP 1.0	20 7 Game-By bearances, <u>H</u> 0	14-14 -Game (Fresh 0 Starts) <u>R-ER</u> 0-0	12 man) <u>BB</u> 0	52 2 <u>K</u> 2	-1 (12 SV) Result ND					
TOTALS	21 G, O GS Matt C Opponent vs. Nebraska ULM	42.1 ronin 2017 (15 App IP 1.0 2.0	20 7 Game-By bearances, <u>H</u> 0 0	14-14 -Game (Fresh 0 Starts) R-ER	12 man) BB 0 2	52 2 К 2 3	-1 (12 SV) Result					
Date 3/4/17 3/8/17 3/15/17	21 G, O GS Matt C Opponent vs. Nebraska ULM Alcorn State	42.1 ronin 2017 (15 App IP 1.0	20 7 Game-By bearances, <u>H</u> 0 0 2	14-14 -Game (Fresh 0 Starts) <u>R-ER</u> 0-0 0-0 1-1	12 man) BB 0 2 0	52 2 <u>K</u> 2 3 4	-1 (12 SV) Result ND					
Date 3/4/17 3/8/17 3/15/17 3/22/17	21 G, O GS Matt C Opponent vs. Nebraska ULM	42.1 ronin 2017 (15 App IP 1.0 2.0	20 7 Game-By bearances, <u>H</u> 0 0 2 0 2 0	14-14 -Game (Fresh 0 Starts) <u>R-ER</u> 0-0 0-0 1-1 1-1	12 man) BB 0 2 0 1	52 2 K 2 3 4 0	-1 (12 SV) Result ND ND ND ND ND					
Date 3/4/17 3/8/17 3/15/17 3/22/17 4/1/17	21 G, O GS Matt C Opponent vs. Nebraska ULM Alcorn State New Orleans at Alabama	42.1 ronin 2017 (15 App IP 1.0 2.0 2.0 0.0 1.0	20 7 Game-By bearances, H 0 0 2 0 1	14-14 -Game (Fresh 0 Starts) <u>R-ER</u> 0-0 0-0 1-1 1-1 1-1 0-0	12 man) BB 0 2 0 1 1	52 2 <u>K</u> 2 3 4 0 1	-1 (12 SV) Result ND ND ND ND ND					
Date 3/4/17 3/8/17 3/15/17 3/22/17 4/1/17 4/5/17	21 G, O GS Matt C Opponent vs. Nebraska ULM Alcorn State New Orleans	42.1 ronin 2017 (15 App IP 1.0 2.0 2.0 0.0	20 7 Game-By bearances, <u>H</u> 0 0 2 0 2 0	14-14 -Game (Fresh 0 Starts) <u>R-ER</u> 0-0 0-0 1-1 1-1	12 man) BB 0 2 0 1	52 2 <u>K</u> 2 3 4 0 1 2	-1 (12 SV) Result ND ND ND ND ND					
Date 3/4/17 3/8/17 3/15/17 3/22/17 4/1/17	21 G, O GS Matt C Opponent vs. Nebraska ULM Alcorn State New Orleans at Alabama	42.1 ronin 2017 (15 App IP 1.0 2.0 2.0 0.0 1.0 1.0 1.0 1.2	20 7 Game-By pearances, H 0 0 2 0 1 0 1 0 1	14-14 -Game (Fresh 0 Starts) <u>R-ER</u> 0-0 0-0 1-1 1-1 1-1 0-0	12 man) BB 0 2 0 1 1	K K C K C K C C C C C C C C	-1 (12 SV) Result ND ND ND ND ND					
Date 3/4/17 3/8/17 3/15/17 3/22/17 4/1/17 4/5/17	21 G, O GS Matt C Opponent vs. Nebraska ULM Alcorn State New Orleans at Alabama Grand Canyon	42.1 ronin 2017 (15 App IP 1.0 2.0 2.0 0.0 1.0 1.0	20 7 Game-By pearances, H 0 2 0 1 0 1 2 0 1 2	14-14 -Game (Fresh 0 Starts) <u>R-ER</u> 0-0 0-0 1-1 1-1 1-1 0-0 0-0	12 man) BB 0 2 0 1 1 1 0	K 2 3 4 0 1 2 2 2 2	Result ND ND ND ND ND ND ND ND					
Date 3/4/17 3/8/17 3/15/17 3/22/17 4/1/17 4/5/17 4/11/17	21 G, O GS Matt C Opponent vs. Nebraska ULM Alcorn State New Orleans at Alabama Grand Canyon at Missouri State	42.1 ronin 2017 (15 App IP 1.0 2.0 2.0 0.0 1.0 1.0 1.0 1.2	20 7 Game-By pearances, H 0 0 2 0 1 0 1 0 1	14-14 -Game (Fresh 0 Starts) <u>R-ER</u> 0-0 0-0 1-1 1-1 0-0 0-0 0-0 0-0	12 man) 0 2 0 1 1 0 1 0 1	K K C K C K C C C C C C C C	-1 (12 SV) Result ND ND ND ND ND ND W, 1-0					
Date 3/4/17 3/8/17 3/15/17 3/22/17 4/1/17 4/5/17 4/11/17 4/18/17 4/18/17 4/12/17 3/22/17	21 G, O GS Matt C Opponent vs. Nebraska ULM Alcorn State New Orleans at Alabama Grand Canyon at Missouri State Memphis vs. Kansas State at #22 Texas A&M	42.1 ronin 2017 (15 App IP 1.0 2.0 2.0 0.0 1.0 1.0 1.0 1.2 1.1 3.0 0.1	20 7 Game-By pearances, H 0 2 0 1 0 1 0 1 2 2 0	14-14 -Game (Fresh 0 Starts) <u>R-ER</u> 0-0 0-0 1-1 1-1 1-1 0-0 0-0 0-0	12 man) BB 0 2 0 1 1 0 1 0 1 0 1 0	<mark>К</mark> 2 3 4 0 1 2 2 2 5 0	-1 (12 SV) Result ND ND ND ND ND ND W, 1-0 W, 2-0 ND ND ND					
Date 3/4/17 3/8/17 3/15/17 3/22/17 4/1/17 4/5/17 4/11/17 4/18/17 4/18/17 5/19/17 5/19/17	21 G, O GS Matt C Opponent vs. Nebraska ULM Alcorn State New Orleans at Alabama Grand Canyon at Missouri State Memphis vs. Kansas State	42.1 ronin 2017 (15 App IP 1.0 2.0 2.0 0.0 1.0 1.0 1.0 1.2 1.1 3.0	20 7 Game-By pearances, H 0 2 0 1 0 1 2 2 2	14-14 -Game (Fresh 0 Starts) <u>R-ER</u> 0-0 0-0 1-1 1-1 0-0 0-0 0-0 0-0	12 man) BB 0 2 0 1 1 0 1 0 1 0 3	<mark>К</mark> 2 3 4 0 1 2 2 2 5 0 6	-1 (12 SV) Result ND ND ND ND ND W, 1-0 W, 2-0 ND					
Date 3/4/17 3/8/17 3/15/17 3/22/17 4/1/17 4/5/17 4/11/17 4/18/17 4/18/17 4/12/17 3/15/17	21 G, O GS Matt C Opponent vs. Nebraska ULM Alcorn State New Orleans at Alabama Grand Canyon at Missouri State Memphis vs. Kansas State at #22 Texas A&M vs. Auburn vs. LSU	42.1 ronin 2017 (15 App IP 1.0 2.0 2.0 0.0 1.0 1.0 1.0 1.2 1.1 3.0 0.1	20 7 Game-By pearances, H 0 2 0 1 0 1 2 2 0 0 0 0 0 0 0 0	14-14 -Game (Fresh 0 Starts) <u>R-ER</u> 0-0 0-0 1-1 1-1 1-1 0-0 0-0 0-0	12 man) BB 0 2 0 1 1 0 1 0 1 0 1 0	52 2 <u>K</u> 2 3 4 0 1 2 2 2 5 0 6 1	-1 (12 SV) Result ND ND ND ND ND ND W, 1-0 W, 2-0 ND ND ND					
Date 3/4/17 3/8/17 3/15/17 3/22/17 4/1/17 4/5/17 4/5/17 4/11/17 4/25/17 5/19/17 5/25/17 5/28/17 6/2/17	21 G, O GS Matt C Opponent vs. Nebraska ULM Alcorn State New Orleans at Alabama Grand Canyon at Missouri State Memphis vs. Kansas State at #22 Texas A&M vs. Auburn vs. LSU Oral Roberts	42.1 ronin 2017 (15 App <u>IP</u> 1.0 2.0 2.0 0.0 1.0 1.0 1.0 1.2 1.1 3.0 0.1 3.0 0.1 0.1	20 7 Game-By pearances, H 0 2 0 1 0 1 2 0 1 2 2 0 0 0 0 0 0 0 0	14-14 -Game (Fresh 0 Starts) <u>R-ER</u> 0-0 0-0 1-1 1-1 1-1 0-0 0-0 0-0	12 man) BB 0 2 0 1 1 0 1 0 1 0 3	<mark>К</mark> 2 3 4 0 1 2 2 5 0 6	-1 (12 SV) Result ND ND ND ND ND W, 1-0 W, 2-0 ND ND W, 3-0 ND ND ND ND ND ND ND ND ND ND					
Date 3/4/17 3/8/17 3/15/17 3/22/17 4/1/17 4/5/17 4/11/17 4/8/17 5/19/17 5/19/17 5/25/17 5/28/17	21 G, O GS Matt C Opponent vs. Nebraska ULM Alcorn State New Orleans at Alabama Grand Canyon at Missouri State Memphis vs. Kansas State at #22 Texas A&M vs. Auburn vs. LSU	42.1 ronin 2017 (15 App <u>IP</u> 1.0 2.0 0.0 1.0 1.0 1.0 1.2 1.1 3.0 0.1 3.0 0.1	20 7 Game-By pearances, H 0 2 0 1 0 1 2 2 0 0 0 0 0 0 0 0	14-14 -Game (Fresh 0 Starts) <u>R-ER</u> 0-0 0-0 1-1 1-1 1-1 0-0 0-0 0-0	12 man) BB 0 2 0 1 0 1 0 3 0 1 0	52 2 K 2 3 4 0 1 2 2 5 0 6 1 1 0	Result ND W, 1-0 ND ND					
Date 3/4/17 3/8/17 3/15/17 3/22/17 4/1/17 4/5/17 4/5/17 4/11/17 4/25/17 5/19/17 5/25/17 5/28/17 6/2/17	21 G, O GS Matt C Opponent vs. Nebraska ULM Alcorn State New Orleans at Alabama Grand Canyon at Missouri State Memphis vs. Kansas State at #22 Texas A&M vs. Auburn vs. LSU Oral Roberts	42.1 ronin 2017 (15 App <u>IP</u> 1.0 2.0 2.0 0.0 1.0 1.0 1.0 1.2 1.1 3.0 0.1 3.0 0.1 0.1	20 7 Game-By pearances, H 0 2 0 1 0 1 2 0 1 2 2 0 0 0 0 0 0 0 0	14-14 -Game (Fresh 0 Starts) <u>R-ER</u> 0-0 0-0 1-1 1-1 1-1 0-0 0-0 0-0	12 man) BB 0 2 0 1 1 1 0 1 0 1 0 1 0 3 0 0 0	52 2 <u>K</u> 2 3 4 0 1 2 2 5 0 6 1 1	-1 (12 SV) Result ND ND ND ND ND W, 1-0 W, 2-0 ND ND W, 3-0 ND ND ND ND ND ND ND ND ND ND					

2018 HIGHLIGHTS

- Picked up the win in game three against Bucknell after pitching a scoreless inning with one strikeout. Earned the save against Arizona, pitching the final 2.1 innings and retiring seven of the final eight batters. Won his second game in three appearances after throwing a career-high four innings at San Diego State and striking out five. Earned his second save against Texas, throwing the final 1.2 innings, while also getting out of bases loaded jam with the tying run on third. The 12 saves tops his total of one from 2017. Is one of five Razorbacks with at least one save in 2018. Came back from a mild case of mono, missing the previous two weeks, throwing two innings in game three against Texas A&M. Earned saves in three-consecutive appearances after coming back from mono, including in the SEC Tournament (Florida) and NCAA Regional (Dallas Baptist). Threw the final two innings against Dallas Baptist to win the NCAA Fayetteville Regional, striking out four. Pitched the final inning of Arkansas' Super Regional Game 3 win over South Carolina.
 - Needs one more save to match the school record for saves in a single-season (Colby Suggs, 2013).



#35 JACOB KOSTYSHOCK • SO • RHP • 6-4 • 172

	CAREER HIGHS											
Category	High	Opponent (Last)	Date									
Innings	3.2	at No. 2 Florida	3/24/18									
Longest Start												
Shortest Start												
Longest Relief	3.2	at No. 2 Florida	3/24/18									
Hits	7	at No. 2 Florida	3/24/18									
Runs	7	at No. 2 Florida	3/24/18									
Earned Runs	5	at No. 2 Florida	3/24/18									
Walks	3	vs. Nebraska	3/4/17									
Strikeouts	3	at San Diego	2/25/18									

KOSTYSHOCK'S CAREER APPEARANCES

Jacob Kostyshock 2018 Game-By-Game (Sophomore) (9 Appearances, 0 Starts)

Date	Opponent	IP	Н	R-ER	BB	K	Result
2/17/18	Bucknell	1.0	0	0-0	0	2	ND
2/25/18	at San Diego	3.0	3	0-0	0	3	ND
3/9/18	Kent State - 1	1.0	1	0-0	1	1	ND
3/9/18	Kent State - 2	0.1	1	0-0	0	0	ND
3/13/18	Texas	3.0	4	2-2	2	1	S, 1
3/21/18	at Charlotte	1.0	2	1-1	0	0	ND
3/24/18	at No. 2 Florida	3.2	7	7-5	2	2	ND
3/31/18	at No. 4 Ole Miss	0.1	1	2-2	1	0	ND
4/29/18	Alabama	0.2	0	0-0	2	1	ND
TOTALS	9 G, 0 GS	14.0	19	12-10	8	10 0	-0 (1 SV)

Jacob Kostyshock 2017 Game-By-Game (Freshman) (6 Appearances, 0 Starts)

Opponent	IP	Н	R-ER	BB	К	Result
vs. Nebraska	0.2	2	3-3	3	2	ND
ULM	2.0	0	0-0	0	2	ND
Alcorn State	1.0	0	0-0	0	0	ND
Grand Canyon	0.2	3	1-1	0	1	ND
Georgia	0.0	0	0-0	2	0	ND
vs. Kansas State	1.0	1	0-0	1	1	W, 1-0
6 G, 0 GS	5.2	6	4-4	6	6	1-0
	vs. Nebraska ULM Alcorn State Grand Canyon Georgia vs. Kansas State	VS. Nebraska 0.2 ULM 2.0 Alcorn State 1.0 Grand Canyon 0.2 Georgia 0.0 vs. Kansas State 1.0	vs. Nebraska 0.2 2 ULM 2.0 0 Alcorn State 1.0 0 Grand Canyon 0.2 3 Georgia 0.0 0 vs. Kansas State 1.0 1	vs. Nebraska 0.2 2 3-3 ULM 2.0 0 0-0 Alcorn State 1.0 0 0-0 Georgia 0.2 3 1-1 Georgia 0.0 0 0-0 vs. Kansas State 1.0 1 0-0	vs. Nebraska 0.2 2 3-3 3 ULM 2.0 0 0-0 0 Alcorn State 1.0 0 0-0 0 Grand Canyon 0.2 3 1-1 0 Georgia 0.0 0 0-0 2 vs. Kansas State 1.0 1 0-0 1	vs. Nebraska 0.2 2 3-3 3 2 ULM 2.0 0 0-0 0 2 Alcorn State 1.0 0 0-0 0 0 Grand Canyon 0.2 3 1-1 0 1 Georgia 0.0 0 0-0 2 0 vs. Kansas State 1.0 1 0-0 1 1

2018 HIGHLIGHTS

- Threw a career-high three scoreless innings at San Diego, while striking out three batters, also a career-high.
- Has come out of the bullpen in three of the last four games, allowing just two earned runs in 4.1 innings.
- Picked up his first save of the year against Texas (March 13), throwing the last three innings in a 13-4 victory.
- Equaled his appearance total from 2017 by throwing one inning at Charlotte (March 21).

#57 CODY SCROGGINS • R-SO • RHP • 6-0 • 190

CAREER HIGHS					
Category	High	Opponent (Last)	Date		
Innings	2.1	South Carolina	6/10/18		
Longest Start					
Shortest Start					
Longest Relief	2.1	South Carolina	6/10/18		
Hits	2	3x (Oral Roberts)	6/1/18		
Runs	2	at No. 13 Georgia	5/18/18		
Earned Runs	2	at No. 13 Georgia	5/18/18		
Walks	2	3x (vs. Texas)	6/17/18		
Strikeouts	2	4x (South Carolina)	6/10/18		

SCROGGINS' CAREER APPEARANCES

Cody Scroggins 2018 Game-By-Game (R-Sophomore)

Date	Opponent	IP	pearances, H	R-ER	BB	К	Result
2/17/18	Bucknell	1.0	0	0-0	0	2	ND
			0		-	-	
2/21/18	vs. Arizona	0.2	I	0-0	2	2	ND
3/3/18	USC	1.0	0	0-0	0	0	ND
3/9/18	Kent State	0.0	0	1-1	1	0	ND
3/21/18	at Charlotte	0.1	0	1-0	1	1	ND
4/4/18	ULM	2.0	0	0-0	1	2	ND
4/12/18	South Carolina	1.0	0	0-0	0	1	ND
4/21/18	at Mississippi St.	0.2	0	1-1	1	0	ND
4/28/18	Alabama	0.2	1	1-1	1	2	ND
5/6/18	at LSU	1.0	2	1-1	0	1	ND
5/13/18	#20 Texas A&M	0.1	1	1-1	0	1	ND
5/18/18	at #13 Georgia	1.0	2	2-2	2	2	ND
6/1/18	Oral Roberts	1.0	2	0-0	1	1	ND
6/10/18	#25 South Carolina	2.1	1	0-0	2	2	ND
6/17/18	vs. Texas	1.0	1	1-1	2	1	ND
TOTALS	15 G, 0 GS	11.2	10	9-8	12	16	0-0

Cody Scroggins 2017 Game-By-Game (Sophomore)

(3 Appearances, 0 Starts)								
Date	Opponent	IP	Н	R-ER	BB	K	Result	
2/18/17	Miami (Ohio)	1.0	1	0-0	0	1	ND	
2/24/17	Bryant	0.0	1	1-1	1	0	ND	
3/1/17	at Louisiana Tech	1.1	1	0-0	0	0	ND	
TOTALS	3 G, 0 GS	2.1	3	1-1	1	1	0-0	

Cody Scroggins 2016 Game-By-Game (Freshman)

		(4 App	earances,	0 Starts)			
Date	Opponent	IP	Н	R-ER	BB	K	Result
4/3/16	Missouri	1.0	0	0-0	0	0	ND
4/8/16	at #14 Ole Miss	1.0	0	0-0	1	1	ND
4/15/16	#2 Florida	1.0	1	1-1	1	0	ND
5/8/16	at #13 LSU	0.1	2	1-1	0	0	ND
TOTALS	4 G, 0 GS	3.1	3	2-2	2	1	0-0

2018 HIGHLIGHTS

•

•

•

.

- Came back from Tommy John surgery in 2017 to full health in 2018.
- Set career-high with two strikeouts against Bucknell (Feb. 17) and Arizona (Feb. 21).
- Career-high 2.1 innings against South Carolina in Game 2 of the NCAA Fayetteville Super Regional.
- Transitioned from infielder to pitcher at tail end of freshman year.



.

•

.

.

#27 EVAN LEE • SO • LHP • 6-2 • 190

CAREER HIGHS					
Category	High	Opponent (Last)	Date		
Innings	4.1	Kent State	3/11/18		
Longest Start	1.0	at Louisiana Tech	3/1/17		
Shortest Start	1.0	2x (at No. 4 Ole Miss)	3/30/18		
Longest Relief	4.1	Kent State	3/11/18		
Hits	5	No. 4 Kentucky	3/17/18		
Runs	3	3x (at No. 4 Ole Miss)	3/30/18		
Earned Runs	3	at Louisiana Tech	3/1/17		
Walks	2	3x (No. 4 Texas Tech)	4/24/18		
Strikeouts	4	2x (No. 4 Texas Tech)	4/24/18		

LEE'S CAREER APPEARANCES

Evan Lee 2018 Game-By-Game (Sophomore)

		(15 Apj	pearances	s, 1 Start)			
Date	Opponent	IP	Н	R-ER	BB	K	Result
2/17/18	Bucknell	1.0	1	1-1	2	0	ND
2/25/18	at San Diego	1.1	2	2-2	1	2	L, 0-1
3/11/18	Kent State	4.1	2	0-0	0	1	W, 1-1
3/17/18	#4 Kentucky	2.0	5	3-2	0	4	ND
3/30/18	at #4 Ole Miss*	1.0	4	3-2	1	0	L, 1-2
4/3/18	ULM	0.2	1	0-0	0	1	W, 2-2
4/12/18	South Carolina	1.2	3	0-0	0	1	ND
4/17/18	Missouri St.	1.0	3	2-2	2	0	ND
4/24/18	#4 Texas Tech	1.2	0	0-0	2	4	W, 3-2
4/28/18	Alabama	2.0	0	0-0	0	1	W, 4-2
4/29/18	Alabama	0.1	0	0-0	0	0	ND
5/6/18	at LSU	0.2	1	0-0	0	3	ND
5/13/18	#20 Texas A&M	0.0	1	0-0	0	0	ND
5/19/18	at #13 Georgia	0.1	1	1-1	1	0	L, 4-3
6/10/18	#25 South Carolina	0.0	0	0-0	1	0	ND
TOTALS	15 G, 1 GS	18.0	24	12-10	10	14	4-3

Evan Lee 2017 Game-By-Game (Freshman)

			opearances				
Date	Opponent	IP	H	R-ER	BB	K	Result
2/26/17	Bryant	1.0	0	0-0	0	1	ND
3/1/17	at Louisiana Tech*	1.0	2	3-3	0	0	ND
3/5/17	vs. #30 Oklahoma St.	2.1	1	1-0	1	2	ND
3/15/17	Alcorn State	1.0	0	0-0	1	2	ND
3/17/17	Mississippi St.	0.1	0	0-0	0	0	ND
4/5/17	Grand Canyon	2.0	3	1-1	1	2	ND
4/11/17	at Missouri State	1.0	2	0-0	0	2	ND
4/18/17	Memphis	2.0	0	0-0	1	2	ND
4/22/17	at #10 Auburn	0.1	0	0-0	1	1	ND
4/23/17	at #10 Auburn	1.2	3	2-2	0	2	ND
4/28/17	Ole Miss	1.0	0	0-0	0	0	S, 1
5/18/17	at No. 22 Texas A&M	0.1	0	0-0	0	0	ND
5/25/17	vs. Mississippi St.	0.0	0	0-0	1	0	ND
6/4/17	Missouri State	0.1	0	0-0	0	1	S, 2
6/5/17	Missouri State	0.2	0	0-0	0	2	ND
TOTALS	13 G, 1 GS	15.0	12	7-6	6	17 0	-0 (2 SV)

2018 HIGHLIGHTS

15th Round MLB Draft Pick (Washington)

- Earned his first victory of the year, throwing a career-long 4.1 innings against Kent State (March 11) and not giving up a run.
- Got the win and hit a home run in the 10-9 win in 10 innings over ULM (April 3), a feat that hadn't been accomplished since Brett Eibner in 2010.
- Earned his third win of the year with 1.2 hitless innings against No. 4 Texas Tech (April 24) and tied his career-high with four strikeouts.
- Picked up win in game two vs. Alabama (April 28), his second in as many outings.

#28 KOLE RAMAGE • FR • RHP • 6-1 • 201

CAREER HIGHS					
Category	High	Opponent (Last)	Date		
Innings	4.2	at No. 13 Georgia	5/19/18		
Longest Start	4.2	at No. 13 Georgia	5/19/18		
Shortest Start	1.2	No. 4 Kentucky	3/17/18		
Longest Relief	3.2	at No. 4 Ole Miss	3/30/18		
Hits	6	at No. 13 Georgia	5/19/18		
Runs	5	ULM	4/3/18		
Earned Runs	2	3x (Alabama)	4/29/18		
Walks	2	5x (vs. Texas)	6/17/18		
Strikeouts	5	3x (at No. 13 Georgia)	5/19/18		

RAMAGE'S CAREER APPEARANCES

Kole Ramage	2018	Game-By-Game	(Freshman)	
(40	A		-)	

	(19 Appearances, 2 Starts)								
Date	Opponent	IP	Н	R-ER	BB	K	Result		
2/16/18	Bucknell	2.0	1	0-0	0	4	ND		
2/25/18	at San Diego	1.0	3	3-2	1	0	ND		
3/1/18	Dayton	2.0	2	0-0	0	3	ND		
3/9/18	Kent State	2.0	2	1-1	0	4	ND		
3/11/18	Kent State	0.0	1	1-0	1	0	ND		
3/14/18	Texas	2.2	2	0-0	2	3	ND		
3/17/18	No. 4 Kentucky*	1.2	2	4-1	1	2	ND		
3/21/18	at Charlotte	1.0	2	1-1	0	1	L, 0-1		
3/30/18	at No. 4 Ole Miss	3.2	0	0-0	0	5	ND		
4/3/18	ULM	1.1	1	5-1	2	1	ND		
4/10/18	Grambling St.	2.2	3	4-0	1	5	ND		
4/12/18	South Carolina	0.1	1	0-0	0	1	ND		
4/17/18	Missouri St.	1.2	0	0-0	0	2	W, 1-1		
4/21/18	at Mississippi St.	0.1	1	0-0	0	1	ND		
4/29/18	Alabama	0.2	0	3-2	2	2	ND		
5/19/18	at #13 Georgia*	4.2	6	2-2	1	5	ND		
5/23/18	vs. South Carolina	2.2	5	2-2	2	3	ND		
6/10/18	#25 South Carolina	1.0	1	1-1	0	2	ND		
6/17/18	vs. Texas	1.0	2	2-2	2	3	ND		
TOTALS	19 G, 2 GS	29.2	31	23-13	13	43	1-1		
2018	2018 HIGHLIGHTS								

Made his collegiate debut on Feb. 16 against Bucknell, throwing two innings with only one hit allowed and four strikeouts.

- Made first collegiate start on March 17 vs. Kentucky, giving up only one earned run over 1.2 innings with two strikeouts.
- Picked up his first collegiate win on April 17 against Missouri State, throwing 1.2 scoreless innings with two strikeouts.
 - Threw a season-high 4.2 innings against Georgia (May 19) with five strikeouts, also a career-high.



#46 BARRETT LOSEKE • JR • RHP • 6-0 • 180

CAREER HIGHS						
Category	High	Opponent (Last)	Date			
Innings	4.2	2x (No. 4 Texas Tech)	4/24/18			
Longest Start	4.0	2x (at S. Carolina)	3/19/16			
Shortest Start	1.0	at Ole Miss	4/10/16			
Longest Relief	4.2	2x (No. 4 Texas Tech)	4/24/18			
Hits	4	4x (at No. 13 Georgia)	5/18/18			
Runs	3	5x (Missouri State)	6/4/17			
Earned Runs	3	4x (Memphis)	4/18/17			
Walks	3	6x (at LSU)	5/4/18			
Strikeouts	10	No. 4 Texas Tech	4/24/18			

LOSEKE'S CAREER APPEARANCES

Barrett Loseke 2018 Game-By-Game (Junior)

	(24 Appearances, 2 Starts)							
Date	Opponent	IP	Н	R-ER	BB	K	Result	
2/16/18	Bucknell	1.0	0	0-0	0	2	ND	
2/25/18	at San Diego*	2.2	4	2-2	0	2	ND	
3/4/18	USC	0.0	1	2-2	1	0	ND	
3/14/18	Texas	0.1	2	1-1	1	1	ND	
3/21/18	at Charlotte*	3.0	0	0-0	1	8	ND	
3/27/18	at Memphis	4.1	2	1-1	1	2	ND	
3/31/18	at #4 Ole Miss	1.0	2	2-2	2	1	ND	
4/3/18	ULM	2.0	0	0-0	2	5	ND	
4/7/18	No. 13 Auburn	2.0	1	0-0	2	1	ND	
4/12/18	South Carolina	2.0	2	2-2	1	2	L, 0-1	
4/24/18	#4 Texas Tech	4.2	0	0-0	0	10	S, 1	
4/28/18	Alabama	1.1	1	0-0	1	2	S, 2	
4/29/18	Alabama	2.1	1	0-0	3	5	W, 1-1	
5/4/18	at LSU	2.1	1	0-0	3	2	W, 2-1	
5/6/18	at LSU	1.2	0	0-0	0	1	ND	
5/12/18	#20 Texas A&M	1.2	2	1-1	1	2	S, 3	
5/13/18	#20 Texas A&M	0.2	1	0-0	0	0	ND	
5/18/18	at #13 Georgia	4.1	4	1-1	2	2	L, 2-2	
5/23/18	vs. S. Carolina	0.2	1	0-0	0	0	ND	
5/25/18	vs. Florida	1.0	1	1-1	1	2	ND	
6/9/18	#25 South Carolina	3.0	0	0-0	1	4	S, 4	
6/11/18	#25 South Carolina	2.1	1	1-1	2	2	W, 3-2	
6/17/18	vs. Texas	1.2	2	0-0	1	2	ND	
TOTALS	24 G, 2 GS	47.1	31	16-16	27	59 3	3-2 (4 SV)	

Barrett Loseke 2017 Game-By-Game (Sophomore) (15 Appearances 2 Starts)

Date	Opponent	(IS App	earances, H	R-ER	BB	К	Result
2/19/17	Miami (Ohio)	1.0	0	0-0	2	2	ND
2/26/17	Bryant	2.1	4	3-3	2	3	ND
3/1/17	at Louisiana Tech	4.0	1	0-0	1	7	W, 1-0
3/10/17	Rhode Island	4.2	3	0-0	0	3	W, 2-0
3/18/17	Mississippi St.	0.0	0	0-0	1	0	ND
3/22/17	New Orleans	3.1	1	0-0	1	4	W, 3-0
3/26/17	at #18 Missouri	0.1	3	2-2	1	0	ND
4/5/17	Grand Canyon*	2.0	0	0-0	2	2	ND
4/7/17	#13 LSU	1.0	3	0-0	0	1	ND
4/11/17	at Missouri State	1.0	1	2-2	1	1	ND
4/13/17	Georgia	1.2	0	0-0	1	2	ND
4/18/17	Memphis*	3.0	3	3-3	3	2	ND
4/23/17	at #10 Auburn	0.1	1	0-0	0	0	ND
4/25/17	vs. Kansas State	0.1	1	2-2	1	0	ND
6/4/17	Missouri State	0.2	2	3-0	1	1	ND
TOTALS	15 G, 2 GS	25.2	23	15-12	17	28	3-0

Barrett Loseke 2016 Game-By-Game (Freshman) (17 Appearances 6 Starts)

			pearances,				
Date	Opponent	IP	Н	R-ER	BB	K	Result
2/20/16	Central Michigan	0.1	1	0-0	0	0	ND
2/23/16	Mississippi Valley St.	2.0	1	0-0	0	3	ND
2/28/16	vs. #23 Texas Tech	1.1	2	0-0	3	3	ND
3/9/16	Gonzaga	3.0	1	0-0	1	1	ND
3/13/16	Western Illinois*	4.0	1	0-0	1	4	W, 1-0
3/19/16	at #12 South Carolina*	* 4.0	3	2-2	3	3	ND
3/27/16	Auburn*	2.2	4	1-1	1	2	ND
4/3/16	Missouri*	3.1	2	3-3	1	4	L, 1-1
4/10/16	at #14 Ole Miss*	1.0	2	3-3	2	3	L, 1-2
4/12/16	ULM	1.0	1	0-0	0	1	ND
4/16/16	#2 Florida	0.2	0	0-0	3	2	ND
4/26/16	#18 Oklahoma St.	1.0	0	0-0	1	0	ND
4/30/16	#2 Texas A&M-2	3.2	2	0-0	0	4	ND
5/6/16	at #13 LSU	0.0	0	0-0	2	0	ND
5/8/16	at #13 LSU	1.2	1	0-0	1	2	ND
5/17	Missouri St.*	2.0	2	2-2	1	1	L, 1-3
5/20/16	at #4 Mississippi St.	1.0	1	0-0	0	2	ND
TOTALS	17 G, 6 GS	32.2	24	11-11	20	35	1-3

2018 HIGHLIGHTS

17th Round MLB Draft Pick (NY Yankees)

SEC Pitcher of the Week (April 30)

•

.

•

•

.

.

•

•

•

NCBWA National Pitcher of the Week (April 30)

- Made his first start of the year at San Diego, throwing 2.2 innings and allowing two runs on four hits with two strikeouts. Has started at least one game every year since 2016.
- . Struck out eight batters at Charlotte (March 21) out of a possible nine batters faced.
 - Recorded his second-straight outing of three innings or more by
 - throwing 4.1 innings out of the bullpen against Memphis (March 27).
 - Threw 4.2 perfect innings against No. 4 Texas Tech (April 24), striking out a career-high 10 batters.
 - Picked up second save in as many appearances with a scoreless 1.1 innings against Alabama (April 28), striking out two.
 - Since his 10-strikeout performance against No. 4 Texas Tech, he has saved three games and recorded three wins.
 - Picked up his third save of the year by finishing off a 3-1 victory over No. 20 Texas A&M with 1.2 innings pitched and two hits allowed against eight batters.
 - Pitched 1.2 innings in the SEC Tournament, allowing just one earned run and striking out two.
 - Picked up a save and relief win in Arkansas' Super Regional win over South Carolina
 - Has only given up four runs over his last 27.2 innings and has struck out 34 during that span with only 15 walks.



.

#34 JAKE REINDL • JR • RHP • 6-1 • 200

CAREER HIGHS

High	Opponent (Last)	Date
7.0	2x (Dallas Baptist)	6/3/18
2.2	at Memphis	3/27/18
2.2	at Memphis	3/27/18
7.0	2x (Dallas Baptist)	6/3/18
6	2x (at Memphis)	3/27/18
5	at Memphis	3/27/18
4	at Memphis	3/27/18
3	3x (at LSU)	5/5/18
9	No. 13 Auburn	4/8/18
	7.0 2.2 2.2 7.0 6 5 4 3	7.02x (Dallas Baptist)2.2at Memphis2.2at Memphis7.02x (Dallas Baptist)62x (at Memphis)5at Memphis4at Memphis33x (at LSU)

REINDL'S CAREER APPEARANCES

Jake Reindl 2018 Game-By-Game (Junior)

	(24 Appearances, 1 Start)								
Date	Opponent	IP	Н	R-ER	BB	K	Result		
2/18/18	Bucknell	1.0	1	0-0	0	1	S, 1		
2/23/18	vs. Cal Poly	2.0	2	1-1	1	1	L, 0-1		
3/4/18	USC	3.0	4	3-2	0	4	ND		
3/9/18	Kent State	2.1	2	1-1	1	3	ND		
3/14/18	Texas	0.1	3	2-2	0	0	ND		
3/16/18	No. 4 Kentucky	1.2	2	0-0	3	2	W, 1-1		
3/21/18	at Charlotte	0.0	1	2-0	0	0	ND		
3/27/18	at Memphis*	2.2	6	5-4	1	5	ND		
4/3/18	ULM	3.0	3	0-0	0	3	ND		
4/8/18	#13 Auburn	7.0	1	1-1	2	9	W, 2-1		
4/17/18	Missouri St.	4.0	1	0-0	1	7	ND		
4/20/18	at Mississippi St.	0.1	1	0-0	0	0	ND		
4/21/18	at Mississippi St.	2.1	3	1-1	0	2	ND		
4/27/18	Alabama	3.0	3	0-0	0	4	S, 3		
4/29/18	Alabama	1.2	1	0-0	1	3	S, 4		
5/4/18	at LSU	0.2	0	0-0	0	2	S, 5		
5/5/18	at LSU	1.2	2	2-0	3	2	ND		
5/11/18	#20 Texas A&M	2.0	1	0-0	0	4	ND		
5/13/18	#20 Texas A&M	1.0	0	0-0	2	1	ND		
5/17/18	at #13 Georgia	0.1	2	1-1	0	1	ND		
5/26/18	vs. LSU	4.0	1	0-0	0	3	ND		
6/3/18	Dallas Baptist	7.0	5	1-1	0	4	W, 3-1		
6/10/18	#25 South Carolina	0.0	2	3-3	1	0	ND		
6/11/18	#25 South Carolina	0.2	0	0-0	2	2	ND		
TOTALS	24 G, 1 GS	52.0	45	19-14	15	55 3	3-1 (5 SV)		

Jake Reindl 2017 Game-By-Game (Sophomore)

	(24 Appearances, O Starts)						
Date	Opponent	IP	Н	R-ER	BB	K	Result
2/17/17	Miami (Ohio)	3.0	2	0-0	0	3	ND
2/24/17	Bryant	0.1	1	2-2	1	0	ND
3/1/17	at Louisiana Tech	2.0	3	0-0	0	2	ND
3/5/17	vs. #14 Oklahoma St.	0.0	0	0-0	1	0	ND
3/14/17	Alcorn State	2.1	4	1-1	1	1	ND
3/22/17	New Orleans	0.2	2	1-1	1	1	ND
3/25/17	at #18 Missouri	2.2	2	0-0	0	4	ND
4/1/17	at Alabama	2.2	0	0-0	0	5	ND
4/4/17	Grand Canyon	2.1	0	0-0	0	1	ND
4/9/17	#13 LSU	5.2	2	1-1	0	5	ND
4/14/17	Georgia	2.0	1	0-0	2	1	W, 1-0
4/18/17	Memphis	1.2	3	4-4	0	0	ND
4/22/17	at #10 Auburn	3.0	2	0-0	1	6	S, 1
4/25/17	vs. Kansas State	1.1	1	0-0	1	1	ND
4/28/17	Ole Miss	6.1	6	1-1	3	5	W, 2-0
5/4/17	at Tennessee	0.1	2	2-0	1	0	L, 2-1
5/12/17	#25 Vanderbilt	0.0	0	0-0	1	0	ND
5/14/17	#25 Vanderbilt	4.1	3	0-0	0	6	S, 2
5/18/17	at No. 22 Texas A&M	2.0	1	1-1	1	2	W, 3-1
5/25/17	vs. Mississippi St.	1.0	1	1-0	1	1	ND
5/26/17	vs. Mississippi St.	2.1	0	0-0	0	1	ND
6/3/17	Missouri State	1.0	0	0-0	1	0	ND
6/4/17	Oral Roberts	2.1	0	0-0	0	3	S, 3
6/4/17	Missouri State	1.1	3	2-2	0	1	W, 4-1
TOTALS	24 G, 0 GS	50.2	39	16-13	16	49 4	l-1 (3 SV)

Jake Reindl 2016 Game-By-Game (Freshman)

(6 Appearances, 0 Starts)							
Opponent	IP	Н	R-ER	BB	K	Result	
Mississippi Valley St.	1.0	0	0-0	0	2	ND	
Gonzaga	0.1	2	2-2	0	0	ND	
Grambling St.	1.0	1	0-0	0	0	ND	
Missouri St.	1.0	1	0-0	0	1	ND	
at #4 Mississippi St.	0.2	0	0-0	0	1	ND	
6 G, 0 GS	5.0	6	3-3	0	5	0-0	
	Mississippi Valley St. Gonzaga Grambling St. Missouri St. at #4 Mississippi St.	OpponentIPMississippi Valley St.1.0Gonzaga0.1Grambling St.1.0Missouri St.1.0at #4 Mississippi St.0.2	Opponent IP H Mississippi Valley St. 1.0 0 Gonzaga 0.1 2 Grambling St. 1.0 1 Missouri St. 1.0 1 at #4 Mississippi St. 0.2 0	Opponent IP H R-ER Mississippi Valley St. 1.0 0 0-0 Gonzaga 0.1 2 2-2 Grambling St. 1.0 1 0-0 Missouri St. 1.0 1 0-0 at #4 Mississippi St. 0.2 0 0-0	Opponent IP H R-ER BB Mississippi Valley St. 1.0 0 0-0 0 Gonzaga 0.1 2 2-2 0 Grambling St. 1.0 1 0-0 0 Missouri St. 1.0 1 0-0 0 at #4 Mississippi St. 0.2 0 0-0 0	Opponent IP H R-ER BB K Mississippi Valley St. 1.0 0 0-0 0 2 Gonzaga 0.1 2 2-2 0 0 Grambling St. 1.0 1 0-0 0 0 Missouri St. 1.0 1 0-0 0 1 at #4 Mississippi St. 0.2 0 0-0 0 1	

2018 HIGHLIGHTS

17th Round MLB Draft Pick (Chicago Cubs)

- Picked up the save in his first appearance of the year, going the final inning against Bucknell (Feb. 18) to help Arkansas to the season-opening sweep.
 - Earned the win in his first SEC appearance of the year, going a scoreless 1.2 innings against Kentucky (March 16) with just two hits allowed.
 - Pitched the final seven innings against Auburn (April 8), giving up only one run on one hit and striking out a career-high nine, retiring the final 15 batters.
 - Came into the series opener against LSU (May 4) with runners on the corners and no outs in the ninth inning, but was able to strike out two and induce a pop up to earn the save in the one-run game.
 - Made two appearances against No. 20 Texas A&M, giving up just one hit over three innings with five strikeouts.
 - Threw four scoreless innings in the SEC Tournament semifinal against LSU, after coming in to pitch in the 6th inning in relief of Isaiah Campbell.
 - His four innings out of the bullpen against LSU tied for his second-longest outing of the year.
 - Matched his career-long with seven innings of relief against Dallas Baptist to clinch the NCAA Fayetteville Regional.
 - Now has two appearances of seven innings this year (Auburn & Dallas Baptist) and has won both decisions.



#88 ZEBULON VERMILLION • FR • RHP • 6-4 • 208

SEASON HIGHS						
Category	High	Opponent (Last)	Date			
Innings	3.0	USC	3/2/18			
Longest Start						
Shortest Start						
Longest Relief	3.0	USC	3/2/18			
Hits	1	4x (at Miss. St.)	4/21/18			
Runs	2	Bucknell	2/18/18			
Earned Runs	1	3x (at Miss. St.)	4/21/18			
Walks	1	4x (USC)	3/4/18			
Strikeouts	4	Bucknell	2/18/18			

VERMILLION'S CAREER APPEARANCES

Zebulon Vermillion 2018 Game-By-Game (Freshman)

(7 Appearances, 0 Starts)									
Date	Opponent	IP	Н	R-ER	BB	K	Result		
2/17/18	Bucknell	1.0	3	2-2	0	1	ND		
2/28/18	Dayton	3.0	3	1-0	0	3	S, 1		
3/9/18	Kent State-2	1.0	0	0-0	0	1	ND		
3/17/18	Kentucky-1	1.0	2	1-1	0	2	ND		
3/21/18	at Charlotte	0.2	0	0-0	0	0	ND		
3/24/18	at No. 2 Florida	2.1	3	1-1	0	4	ND		
4/21/18	at Mississippi St.	0.1	1	1-1	0	0	ND		
TOTALS	7 G, 0 GS	9.1	12	6-5	0	11	0-0 (1 SV)		

2018 HIGHLIGHTS

- Made his collegiate debut against Bucknell (Feb. 17) throwing one inning and striking out one in the 32-4 victory.
- Earned first collegiate save, closing out the final three innings against Dayton (Feb. 28) with one unearned run allowed.
- Has only given up three earned runs in his last five outings (5.1 innings).





#9 JAX BIGGERS • JR • INF • 5-11 • 180

CAREER HIGHS						
Category	High	Opponent (Last)	Date			
Hits	4	2x (No. 4 Kentucky)	3/17/18			
Runs	3	3x (No. 4 Kentucky)	3/17/18			
Doubles	2	2x (No. 4 Kentucky)	3/16/18			
Triples	2	vs. Auburn	5/25/17			
Home Runs	1	6x (No. 4 Kentucky)	3/17/18			
RBIs	4	No. 4 Kentucky	3/17/18			
Walks	3	Texas	3/14/18			
Stolen Bases	2	USC	3/2/18			

SEASON HIGHS

Category	High	Opponent (Last)	Date
lits	4	No. 4 Kentucky	3/17/18
Runs	3	2x (No. 4 Kentucky)	3/17/18
)oubles	2	No. 4 Kentucky	3/16/18
riples			
lome Runs	1	No. 4 Kentucky	3/17/18
RBIs	4	No. 4 Kentucky	3/17/18
Valks	3	Texas	3/14/18
itolen Bases	2	USC	3/2/18
Doubles Triples Home Runs RBIs Valks	2 1 4 3	No. 4 Kentucky No. 4 Kentucky No. 4 Kentucky Texas	3/ 3/ 3/ 3/

2018 HIGHLIGHTS

8th Round MLB Draft Pick (Texas)

- Went 1-for-3 in the season opener against Bucknell (Feb. 16) with a run scored and a walk.
- Drove in two of the three runs in the second inning against San Diego (Feb. 25) on a double to left-center.
- Got the lead-off hit in the bottom of the eighth against USC (March 4) before being driven in on Eric Cole's triple to tie the game.
- Stole two bases in a game for the first time in his Division I career against USC (March 2).
- Walked a career-high three times against Texas (March 14).
- Hit .558 against Texas and No. 4 Kentucky with two doubles, two home runs, and seven RBIs out of the lead-off spot to be named the SEC Player of the Week.
- Against Kentucky, he totaled three multi-hit games, including one three-hit game and one four-hit game.
- Went 7-for-9 in the DH with Kentucky with two home runs and six RBIs.
- Went 4-for-14 (.286) in the Ole Miss series, with two RBIs, two runs
- scored, and one double. • Totaled three RBIs in game two of the series with Auburn (April 7)
- without recording a hit, drawing a walk with the bases-loaded and two sacrifice flies.
- Suffered a fractured index finger on his left hand after attempting to bunt against Texas A&M on May 11, missing five games.
- Came back in the SEC Tournament for the third round and semifinal games, including a 2-for-3 day at the plate in his first game back against Florida.
- Hitting .360 (9-for-25) with five RBI and five runs scored since returning to starting lineup against Florida in the SEC Tournament.

#17 LUKE BONFIELD • SR • OF • 6-3 • 205

CAREER HIGHS			
Category	High	Opponent (Last)	Date
Hits	3	3x (No. 25 South Carolin	a) 6/11/18
Runs	4	2x (vs. Nebraska)	3/4/17
Doubles	2	3x (at #10 Auburn)	4/22/17
Triples	1	2x (Missouri State)	4/17/18
Home Runs	1	26x (vs. Texas)	6/17/18
RBIs	5	Miss. Valley St.	2/23/16
Walks	4	at LSU	5/7/16
Stolen Bases	1	at #22 Texas A&M	5/18/17

SEASON HIGHS

Category	High	Opponent (Last) Date
Hits	3	3x (No. 25 South Carolina) 6/11/18
Runs	3	2x (No. 4 Kentucky) 3/17/18
Doubles	1	9x (vs. Florida) 5/25/18
Triples	1	Missouri State 4/17/18
Home Runs	1	9x (vs. Texas) 6/17/18
RBIs	4	3x (No. 25 South Carolina) 6/11/18
Walks	3	USC 3/4/18
Stolen Bases	1	at No. 13 Georgia 5/18/18

2018 HIGHLIGHTS

.

•

•

•

.

.

.

.

.

.

.

.

.

- Hit a three-run home run against Bucknell (Feb. 17) and also scored three runs after reaching via walk twice.
- Tied a career-high with three hits against USC (March 3), part of a 3-for-3 day with one double and one walk.
- Went 3-for-4 with a season-high four RBIs and one home run on the back end of the DH with Kentucky, his first three-hit game of the year.
- Finished the Auburn series 3-for-11 (.273), including a two-hit game in game two with two RBIs and a double.
- Hit his first home run since March 17 when he went deep off Casey Mize against Auburn (April 6), just the fifth home run he allowed this year. Legged out his first triple of the season against Missouri State (April 17), second of his career.
- Matched his career-high going 3-for-4 at the plate in game two against Alabama (April 28) with two RBIs and a home run.
- Notched his second four-RBI game of the year, going 2-for-4 in the final game of the Texas A&M series (May 13) with a three-run home run, his seventh of the year.
- Hit his eighth homer of the year and second in as many games in the series opener against No. 13 Georgia.
- Reached base in all three games of the SEC Tournament, including six walks.
- Notched three walks in four plate appearances against Florida (May 25). Also hit a double in the same game and scored twice in the 8-2 win.
- Hit .417 (5-for-12) during the NCAA Super Regional against South Carolina.
- Was 3-for-4 with a season-high four RBIs in game three of the Super Regional
 - Has reached base safely in 22 consecutive games with at least one hit in 13 of the last 15 games.



#8 ERIC COLE • JR • OF • 5-11 • 195

CAREER HIGHS			
Category	High	Opponent (Last)	Date
Hits	4	3x (No. 4 Kentucky)	3/17/18
Runs	5	No. 25 South Carolina	6/11/18
Doubles	2	2x (Texas)	3/13/18
Triples	1	2x (USC)	3/4/18
Home Runs	2	at LSU	5/4/18
RBIs	4	at Mississippi St.	4/20/18
Walks	3	2x (Kent State)	3/9/18
Stolen Bases	1	9x (USC)	3/3/18

SEASON HIGHS

Category	High	Opponent (Last)	Date
Hits	4	2x (No. 4 Kentucky)	3/17/18
Runs	5	No. 25 South Carolina	6/11/18
Doubles	2	Texas	3/13/18
Triples	1	USC	3/4/18
Home Runs	2	at LSU	5/4/18
RBIs	4	at Mississippi St.	4/20/18
Walks	3	2x (Kent State)	3/9/18
Stolen Bases	1	4x (USC)	3/4/18

2018 HIGHLIGHTS

4th Round MLB Draft Pick (Kansas City) All-SEC Second Team

- Went 2-for-5 on Opening Day against Bucknell (Feb. 16) with an RBI and a walk.
- Was a perfect 3-for-3 at the plate in the series finale against Bucknell (Feb. 18), including hitting his first homer of the year.
- Hit the go-ahead home run against San Diego State (Feb. 24) in the sixth inning that eventually led to a 5-2 win over the Aztecs.
- Hit the game-tying RBI-triple against USC (March 4) in the eighth inning, his second triple of his career.
- Tied a career-high with four hits against USC (March 4) with one triple, two RBIs and two runs scored.
- Hit his fourth home run of the year against Kent State (March 9), matching his entire total from 2017.
- Hit two doubles in the same game vs. Texas (March 13) for the second time in his career. Finished the game 3-for-5 with a career-high three RBIs.
- Hit .438 in the series with Kentucky. Three of his seven hits were for extra-bases including two home runs.
- Was one of five Razorbacks with two or more homers in the series.
- Tied a career-best with four hits in the final game of the Kentucky series with a double and three runs scored.
- Drove in the tying and game-winning runs against Grambling State (April 10) on a single down the right field line.
- Went 3-for-5 in the series opener against South Carolina (April 12), his seventh game of three hits or more this year.
- Hit his first career grand slam in game one against Mississippi St. (April 20), capping a career-high four-RBI day.
- Went 5-for-13 (.384) at the plate against Alabama, including hitting his 10th home run of the year in game one.
- Recorded his first multi-home run game of his career in game one against LSU (May 4), part of a 3-for-4 day including a double and a walk.
- Finished the LSU series 5-for-12 (.417) with four extra-base hits and four runs scored.
- Went 5-for-13 (.385) in the NCAA Fayetteville Regional, including a three-hit game against Southern Miss (June 2) with a home run.
- Was 3-for-3 with a home run, two RBI, two walks and a career-high five runs scored in game three of the NCAA Super Regional against South Carolina.
 - Has at least one hit in 20 of the past 25 games including eight multi-hit outings.

#24 DOMINIC FLETCHER • SO • CF • 5-9 • 188

CAREER HIGHS

Category	High	Opponent (Last)	Date
Hits	3	10x (at LSU)	5/5/18
Runs	3	2x (vs. Florida)	5/27/17
Doubles	1	19x (Southern Miss)	6/2/18
Triples	1	2x (at No. 13 Georgia)	5/17/18
Home Runs	1	22x (vs. South Carolina)	5/23/18
RBIs	5	2x (vs. South Carolina)	5/23/18
Walks	3	at San Diego State	2/24/18
Stolen Bases	1	2x (at San Diego State)	2/24/18

SEASON HIGHS

High	Opponent (Last)	Date
3	5x (at LSU)	5/5/18
2	8x (Southern Miss)	6/2/18
1	14x (Southern Miss)	6/2/18
1	at No. 13 Georgia	5/17/18
1	8x (vs. South Carolina)	5/23/18
5	2x (vs. South Carolina)	5/23/18
3	at San Diego State	2/24/18
1	at San Diego State	2/24/18
	3 2 1 1 1 5	35x (at LSU)28x (Southern Miss)114x (Southern Miss)1at No. 13 Georgia18x (vs. South Carolina)52x (vs. South Carolina)3at San Diego State

2018 HIGHLIGHTS

SEC All-Defense Team

.

.

.

•

•

.

.

.

.

- Has started 61 of 63 games this season, all in center field.
- Went 2-for-4 with a career-high five RBIs, one home run, and one double against Bucknell (Feb. 17).
- Hit the game-tying home run against Cal Poly (Feb. 23) in the bottom of the seventh inning for his second home run of the year.
- Hit the pinch-hit walk-off single against USC (March 4) to help Arkansas claim the series over the Trojans.
- Was one of just two players with two or more hits against Charlotte on March 21.
- Was the only player against Grambling State (April 10) to record a multi-hit game, going 3-for-4 with a run scored and an RBI.
- Currently has third-best average on the team in conference games, going .346 at the plate in 27 games with 13 extra-base hits.
- Had the go-ahead home run in the fifth inning against Alabama to complete a three-run comeback, his second home run of the weekend. Finished the series with Alabama 5-for-12 (.417) with two home runs and five RBIs.
- Nearly matched his career-high RBI total after driving in four in game three against Alabama (April 29) to help with the series sweep.
- Tied a career-high with three hits in game two against LSU (May 5), falling just a triple short of the cycle. Went 3-for-5 in that game with two RBIs and a run scored and recorded multi-hit games in six of the next nine.
- Tied a career-high with five RBIs against South Carolina in the second round of the SEC Tournament, three coming off a homer, his eighth of the year.
 - Has at least one hit in five of his last six games, including multi-hit games vs. South Carolina (May 23), Oral Roberts (June 1), and Southern Miss (June 2).



#3 JARED GATES • SR • INF • 6-0 • 190

CAREER HIGHS			
Category	High	Opponent (Last)	Date
Hits	3	3x (vs. Texas)	6/17/18
Runs	2	7x (Dallas Baptist)	6/3/18
Doubles	1	9x (Oral Roberts)	6/1/18
Triples			
Home Runs	1	11x (Southern Miss)	6/2/18
RBIs	4	Bucknell	2/17/18
Walks	3	Bucknell	2/16/18
Stolen Bases	1	2x (Dallas Baptist)	6/3/18

SEASON HIGHS

Category	High	Opponent (Last)	Date
Hits	3	vs. Texas	6/17/18
Runs	2	5x (Dallas Baptist)	6/3/18
Doubles	1	6x (Oral Roberts)	6/1/18
Triples			
Home Runs	1	5x (Southern Miss)	6/2/18
RBIs	4	Bucknell	2/17/18
Walks	3	Bucknell	2/16/18
Stolen Bases	1	2x (Dallas Baptist)	6/3/18

2018 HIGHLIGHTS

- Went a perfect 2-for-2 at the plate with a career-high four RBIs against Bucknell (Feb. 17), hitting a double and a home run.
- Had one hit on Opening Day against Bucknell (Feb. 16), but walked a team-high three times.
- Went 3-for-6 (.500) in Dayton series with multi-RBI performances in both games, while also hitting his second home run of the year.
- Teamed with Evan Lee to hit back-to-back home runs against Florida (March 25), his third homer of the year.
- Hit the go-ahead RBI single in the eighth inning of game one of the LSU series (May 4) after going hitless in the previous three at-bats.
- Totaled four hits in nine at-bats in the SEC Tournament, including a two-hit game in the semifinals against LSU (May 26).
- Had two of Arkansas' three hits in the 2-1 loss to LSU in the semifinals, including a solo home run in the third inning after an hour and a half rain delay.
- Extended his hitting streak to six games after going 5-for-11 (.455) with two-hit games against Southern Miss (June 2) and Dallas Baptist (Jun 3) last week.
- Knocked in two runs with a home run against Southern Miss (June 2), part of a two-hit day to help send Arkansas to the regional final.
- Hitting .345 (10-for-29) since the start of the SEC Tournament, including three multi-hit performances.
- Has scored at least one run in seven of the past nine games, crossing the plate 10 times in that span.

#33 GRANT KOCH • JR • C • 6-0 • 205

CAREER HIGHS

Category	High	Opponent (Last)	Date
Hits	4	Bryant	2/26/17
Runs	3	2x (vs. Nebraska)	3/4/17
Doubles	2	3x (Alcorn State)	3/15/17
Triples	1	2x (Bryant)	2/24/17
Home Runs	2	No. 4 Kentucky)	3/16/18
RBIs	4	4x (No. 4 Kentucky)	3/16/18
Walks	3	2x (Kent State)	3/11/18
Stolen Bases	1	5x (Oral Roberts)	6/1/18

SEASON HIGHS

Category	High	Opponent (Last)	Date
Hits	2	11x (at No. 13 Georgia)	5/19/18
Runs	2	7x (at No. 13 Georgia)	5/18/18
Doubles	1	6x (at No. 13 Georgia)	5/18/18
Triples			
Home Runs	2	No. 4 Kentucky	3/16/18
RBIs	4	No. 4 Kentucky	3/16/18
Walks	3	2x (Kent State)	3/11/18
Stolen Bases	1	5x (Oral Roberts)	6/1/18

2018 HIGHLIGHTS

5th Round MLB Draft Pick (Pittsburgh) SEC All-Defense

•

.

.

.

.

.

•

•

.

- Posted a three-RBI game against Bucknell (Feb. 17), including his first home run of the season.
- One of seven Razorbacks with a three or more-RBI game under his belt this season.
- Notched his first multi-hit game of the season against USC (March 4).
- Had an eight-game hitting streak snapped on Wednesday against Texas (March 14). It was the third-longest streak on the team.
- Hit .385 during his hitting streak with three multi-hit games, two against USC, and two extra-base hits.
- Hit his second home run of the year in game one of a doubleheader with Kent State (March 9).
- Posted his first multi-home run game of his career on March 16 vs. Kentucky, part of a 2-for-4 game with a career-high tying four RBIs.
- Hit his sixth home run of the year on March 31 against Ole Miss, a three-run shot.
- Hit his first home run in nearly a month in the opening game of the LSU series (May 4), a towering shot over the top of the left field foul pole. It was his only hit of the game, but one of three home runs in the game by Arkansas.
- Drove in both of Arkansas' runs in the final game of the Georgia series (May 19), going 2-for-3 with a double.
- Had a hit in each game of the NCAA Super Regional against South Carolina and scored a run in each of the last two games



.

.

.

.

•

•

.

.

.

.

.

.

.

#18 HESTON KJERSTAD • FR • LF • 6-3 • 203

SEASON HIGHS			
Category	High	Opponent (Last)	Date
Hits	3	8x (vs. Texas)	6/17/18
Runs	3	3x (at No. 2 Florida)	3/23/18
Doubles	2	at No. 2 Florida)	3/25/18
Triples			
Home Runs	2	2x (Oral Roberts)	6/1/18
RBIs	4	3x (Oral Roberts)	6/1/18
Walks	2	4x (No. 25 South Carolina)	6/11/18
Stolen Bases	1	3x (vs. South Carolina)	5/23/18

2018 HIGHLIGHTS

SEC Freshman of the Year All-SEC Second Team SEC All-Freshman Team NCBWA First Team Freshman All-American Collegiate Baseball Freshman All-American

- Started all three games in LF against Bucknell and led all Razorback hitters with a .667 average.
- Tallied his first collegiate three-hit game on Opening Day.
- Followed it up with a multi-RBI game on Saturday, part of a 2-for-2 day.
- Hit his first collegiate home run against Arizona in the fifth inning of a 1-0 victory.
- Tallied a season-high four RBIs against Dayton (March 1) as part of a 1-for-4 day with a home run and a sacrifice fly.
- Notched at least one hit in every game of the USC series.
- Hit the game-tying two-RBI two out double in the sixth inning to help Arkansas complete a three-run comeback over Kent State (March 11).
- Notched outfield assists against Bucknell (Feb. 18) and USC (March 3).
 Was responsible for all three of Arkansas' runs in the 6-3 loss to
- Charlotte (March 21), hitting two home runs.
- Went 9-for-16 (.563) leading all Razorbacks against Charlotte and Florida with six extra-base hits, including three home runs. He slugged a staggering 1.313 and struck out just two times.
- Had the walk-off single to defeat Auburn (April 8), finishing off the sweep of the Tigers and was just his second hit of the series.
- Tied a season-high four RBIs in a 3-for-4 game against Missouri State (April 17), including hitting his ninth home run to lead off the 5th inning.
- Went 5-for-12 (.417) in the Alabama series, including five runs scored.
- Bounced back from a five-strikeout game the day before to go 2-for-4 at the plate in the series finale against LSU (May 6), including hitting his 10th home run of the year.
- Finished the final two games of the Texas A&M series going 3-for-7 (.429) with two runs scored and one double.
- Got at least one hit in all three games against Georgia including a tworun home run in game two.
- Notched his second multi-home run game of the year, going 3-for-5 with four RBIs against Oral Roberts in the regional opener.
- Finished the NCAA Regional 5-for-10 (.500), leading the Razorbacks with five RBIs and three walks.
- Established Arkansas' freshman-class home run record (14) with solo shot in game two of Super Regional.
- Has gotten on base in 15 of his last 16 games and has a hit in 11 of the last 14 games.

#15 CASEY MARTIN • FR • INF • 5-11 • 179

SEASON HIGHS

Category	High	Opponent (Last)	Date
Hits	4	2x (at No. 13 Georgia)	5/17/18
Runs	3	2x (Texas)	3/14/18
Doubles	1	12x (No. 25 South Carolina)	6/11/18
Triples			
Home Runs	2	2x (vs. South Carolina)	5/23/18
RBIs	6	Dayton	2/28/18
Walks	3	ULM	4/3/18
Stolen Bases	2	Dayton	3/1/18

2018 HIGHLIGHTS

All-SEC Second Team SEC All-Freshman Team NCBWA First Team Freshman All-American Collegiate Baseball Freshman All-American

- Notched a five-RBI game in his second appearance of the year, going 4-for-6 against Bucknell with a home run, a double, and three runs scored.
- Topped that with a six-RBI game against Dayton (Feb. 28), hitting two home runs in the process.
- Named SEC Freshman of the Week after hitting .444 against Dayton and USC, leading all Razorback hitters.
- Hit .417 in the series against Kent State, notching five hits with two doubles, one home run, and three RBIs.
- Hit .350 on the week against Texas and Kentucky with three home runs and seven RBIs.
- Going into the second week of conference play, Martin led the team with a .393 average with seven home runs and 22 RBIs.
- Had his 13-game hitting streak snapped at Charlotte. Was hitting .367 during the streak dating back to March 1 and had driven in 11 RBIs during that same span.
- Went 2-for-3 with four runs driven in against Missouri State (April 17), three from a home run to help Arkansas complete a four-run comeback.
- Two of his four hits in the Alabama series were home runs. Currently is tied for second on the team with 10 home runs for the year.
- Notched his third game of three or more hits in game two against LSU (May 5), going 3-for-5 with a double.
- Kicked off the Texas A&M series with a three hit game, his second in three starts. He has five games with three or more hits this year.
- Notched his second four-hit game of the year in the series opener against Georgia (May 17), going 4-for-5, all singles.
- Earned SEC All-Tournament Team honors going 4-for-12 (.333) at the plate with three homers.
- Led Arkansas with six hits and scored five runs during the NCAA Super Regional against South Carolina
- Had two hits and scored at least one run in each game of the NCAA Super Regional



#20 CARSON SHADDY • R-SR • 2B • 5-11 • 185

CAREER HIGHS			
Category	High	Opponent (Last)	Date
Hits	3	15x (Southern Miss)	6/2/18
Runs	3	3x (No. 4 Kentucky)	3/17/18
Doubles	3	vs. Nebraska	3/4/17
Triples	1	6x (Southern Miss)	6/2/18
Home Runs	2	2x (No. 4 Kentucky)	3/17/18
RBIs	6	Grambling St.	3/15/16
Walks	2	13x (at No. 13 Georgia)	5/17/18
Stolen Bases	2	at Ole Miss	4/8/16

SEASON HIGHS

			·
Category	High	Opponent (Last)	Date
Hits	3	5x (Southern Miss)	6/2/18
Runs	3	No. 4 Kentucky	3/17/18
Doubles	1	12x (No. 25 South Carolina)	6/9/18
Triples	1	2x (Southern Miss)	6/2/18
Home Runs	2	No. 4 Kentucky)	3/17/18
RBIs	4	3x (No. 25 South Carolina)	6/9/18
Walks	2	4x (at No. 13 Georgia)	5/17/18
Stolen Bases	1	4x (at No. 25 South Carolina)	6/10/18

2018 HIGHLIGHTS

10th Round MLB Draft Pick (Washington) All-SEC First Team

- Opened the season with two-straight four-RBI games against Bucknell (Feb. 16-17), including a two-hit game in game two of the series along with a home run and two walks.
- Went 2-for-4 against Cal Poly (Feb. 23), his second multi-hit game of the year.
- Earned SEC Player of the Week honors after plating nine RBIs in 12 plate appearances during opening weekend.
- Went 7-for-13 (.538) against Kentucky including two games with three hits or more.
- Tallied his second multi-home run game of his career on the backend of the doubleheader with Kentucky. Finished the game 3-for-4 with three runs scored and one double.
- Hit a home run in back-to-back games for the second time this year after going deep in both games of the DH vs. South Carolina (April 14).
- Came back after a seven-game layoff (hand injury) to go 2-for-4 in the series finale against LSU (May 6) with a double and run scored.
- Went on a eight-game hitting streak after returning from a hand injury at LSU (May 6).
- Hit .367 (11-for-30) over the eight-game stretch with two three-RBI games and three-multi-hit games.
- Led the team with a .395 batting average in conference play with a .716 slugging percentage and a .474 on-base percentage.
- Finished just a home run short of the cycle in the second game of the NCAA Regional, going 3-for-4 against Southern Miss with three runs driven in and two runs scored.
- Hit .500 (5-for-10) with two home runs and nine RBIs during threegame NCAA Super Regional win over South Carolina.
- Had at least one hit, one run scored and one RBI in each game of the NCAA Super Regional.

#13 JORDAN MCFARLAND • SO • INF • 6-3 • 225

CAREER HIGHS

High	Opponent (Last)	Date
3	2x (Alabama)	4/29/18
5	Bucknell	2/17/18
1	3x (at No. 4 Ole Miss)	3/30/18
2	Kent State	3/11/18
5	Kent State	3/11/18
3	No. 13 Auburn	4/7/18
1	2x (Alabama)	4/28/18
	3 5 1 2 5	32x (Alabama)5Bucknell13x (at No. 4 Ole Miss)2Kent State5Kent State3No. 13 Auburn

SEASON HIGHS

Category	High	Opponent (Last)	Date
Hits	3	Alabama	4/29/18
Runs	5	Bucknell	2/17/18
Doubles	1	3x (at No. 4 Ole Miss)	3/30/18
Triples			
Home Runs	2	Kent State	3/11/18
RBIs	5	Kent State	3/11/18
Walks	3	No. 13 Auburn	4/7/18
Stolen Bases	1	Alabama	4/28/18

2018 HIGHLIGHTS

.

•

.

- Came off the bench in the fifth inning for an injured Jared Gates and went on to go 2-for-3 with two home runs, including a grand slam against Kent State (March 11).
- Went on a hot streak for the next week, hitting .414 with 11 RBIs and eight runs scored over an eight-game span.
- Tallied two multi-hit games against Texas (March 13-14), including a four-RBI day on March 14 in the 7-5 win.
- Notched a career-high three hits in the final game of the Alabama series (April 29), all singles.

QUICK FACTS

GENERAL INFORMATION

Location	Fayetteville, Arkansas
Founded	
Enrollment	
Nickname	Razorbacks
School Colors	Cardinal (PMS 201) and White
ConferenceSc	outheastern (Western Division)
System President Dr. Don	
ChancellorDr. Joseph E. Stei	nmetz (Central Michigan, 1977)
Athletic DirectorHunter Yu	rachek (Guilford College, 1990)
Faculty Athletic Rep	Gerald Jordan (Arkansas, 1970)
Athletics Website	ArkansasRazorbacks.com
Ticket Office Phone	1-800-982-HOGS
Athletic Department Phone	
,	

COACHING STAFF

Head Coach	Dave Van Horn (Arkansas, 1988)
Record at Arkansas	
Overall Division I Record	
Overall as a Head Coach	
Van Horn's DI Postseason Ap	p. (Total/at UA) 18/14
Van Horn's College World Ser	ies Appearances 6

(Neb: 2001, 2002; Ark: 2004, 2009, 2012, 2015) Hitting Coach/Percuiting Coardinator

Nate Thompson (Dallas Baptist, 2006)
Pitching Coach Wes Johnson (Arkansas-Monticello, 1994)
Volunteer Assistant CoachCraig Parry (South Dakota State, 2008)
Student Asst. Coach Jake Arledge
Harrison Heffley
Volunteer Colby Suggs
Dir. of Baseball Operations Clay Goodwin (Arkansas, 2005)
Athletic Trainer Corey Wood (East Carolina, 2008)
Strength & Conditioning Blaine Kinsley (Lenoir-Rhyne, 2010)
Director of Video and ScoutingZach Barr
ManagersSean O'Neil
Cale Petrie
Hayden Sutton
Chandler Tolbert

HISTORY

IIISTORT
Years of Varsity Baseball at Arkansas95
, (1897, 1901-03, 05, 08-16, 19-20, 22-29, 47-17)
All-Time Drogram Decord 2140-1262-6 (611)
All-Time Program Record
SWC: 264-205 (.563)/24
Combined: 643-576 (.527)/50
Conference Titles/Years SEC Overall: 2/1999, 2004
SEC Western Division: 4/1000, 2004, 2007, 2011
SEC Western Division: 4/1999, 2004, 2007, 2011
SWC: 2/1989, 1990
Conference Tournament Record/YearsSEC: 31-39 (.443)/22
SWC: 18-25 (.419)/14
Combined: 49-64 (.434)/36
Conference Tournament Titles/Years
SWC: 1/1985
NCAA Postseason Appearances
(1973, 79-80, 83, 85-90, 95-96, 98-99, 2002-15, 2017)
NCAA Postseason Record74-63 (.540)
College World Series Appearances
(1070 1005 1007 1000 2004 2000 2012 2015)
(1979, 1985, 1987, 1989, 2004, 2009, 2012, 2015)
College World Series Record 11-16 (.407)
NCAA Super Regional Appearances6
NCAA Super Regional Record
NCAA Regional Appearances
NCAA Regional Record
Overall NCAA Regional Hosts 6 (1999, 2004, 2006, 2007, 2010,
2017)
Best NCAA Finish1979 National Runner-up

Media Information

GAME CREDENTIALS

Members of the media should contact John Thomas to request individual game credentials for Razorback home games. Credential requests should be made no later than noon (CT) the day before the scheduled contest and should be directed by e-mail to John Thomas. Credential requests for away games should be made to the communications contact of the home team. Only fully accredited personnel directly involved in the coverage of the game will be admitted. Credentials are non-transferable.

INTERVIEW POLICIES

Please direct all requests for interviews with coaches and players to John Thomas. For home SEC weekends, Coach Dave Van Horn will hold his weekly press conference on Thursday with players and assistant coaches available following Thursday's practice. On road SEC weekends, Coach Van Horn will hold his weekly press conference on Wednesday with players and assistant coaches available following Wednesday's practice. Players are not available for interviews on gamedays, except for post-game interviews. Post-game press conferences are held in the indoor Pitching Development Center located down the third base line. Coach Van Horn and two or three most requested Razorback players will address the media. In the event of a doubleheader, the only Arkansas player available between games for interviews is the starting pitcher of game one. The Arkansas clubhouse is off limits to the media at all times.

E-MAIL UPDATES

Members of the media may request to be added to the Arkansas communications baseball e-mail group. Subscribers will receive game notes, game stories and other information. To subscribe, send a request to John Thomas. Please identify yourself and your organization in your request as this service is only available to members of the media.

GAMEDAY MEDIA SERVICES

The Arkansas communications staff provides scorecards, rosters, updated statistics and results for each team in the Baum Stadium press box prior to home games. Box scores, play-by-play and any postgame notes are disseminated approximately 10 minutes after the conclusion of the game. An Associated Press-style game story is also produced by the communications office. Members of the media may request these stories be sent to their organization via e-mail by contacting a member of the communications office.

WIRELESS INTERNET

The Baum Stadium press box is equipped with wireless internet for use by the media. Media members should log on to the "UARK Media" network by using a password that will be provided at the stadium.

GAMEDAY LIVE STATS

Live in-game stats will be provided at http://arkansas.statbroadcast.com.

FACILITIES/PARKING

The Arkansas baseball team conducts all games at Baum Stadium at George Cole Field. Baum Stadium is located just off Razorback Road south of Martin Luther King, Jr., Boulevard. There is space for media parking on game day. Only cars with a parking credential will be allowed access to the parking lot.

PHOTOGRAPHERS

No cameras are allowed on the Baum Stadium playing surface during games. Photographers are encouraged to use the photo wells at the end of each dugout and behind home plate.

ARKANSAS ATHLETIC COMMUNICATIONS

The University of Arkansas athletic communications office is located on the main floor of Bud Walton Arena behind the Hog Heaven Store with office hours from 8 a.m. to 5 p.m., Monday through Friday. You can often reach us at Bud Walton after hours, but if not, please leave a message on our voice mail system.

Office: 479-575-2751 | Cell: 479-313-2564 Fax: 479-575-7481 | Press Row: 479-575-6622

Mailing Address Razorbacks Communications P.O. Box 7777 Fayetteville, AR 72702-7777

TV/Radio Roster



JARED GATES Sr. • 6-0 • 190 • L/R INF • Wichita, Kan.



HUNTER WILSON R-Jr. • 5-10 • 170 • L/R RHP/INF • Mont Belvieu, Texas INF • Spiro, Okla.



JACK KENLEY So. • 6-0 • 180 • L/R INF • Germantown, Tenn.



ERIC COLE Jr. • 5-11 • 195 • S/R OF • Southlake, Texas



JAX BIGGERS Jr. • 5-11 • 185 • L/R INF • Missouri City, Texas



CASEY OPITZ Fr. • 5-11 • 175 • S/R C/INF · Centennial, Co.



BRYCE BONNIN

Fr. • 6-1 • 190 • R/R

CASEY MARTIN Fr. • 5-11 • 175 • R/R INF/OF • Waterloo, III. INF · Lonoke, Ark.



Jr. • 6-3 • 165 • R/R RHP • Bryant, Ark.



LUKE BONFIELD Sr. • 6-3 • 215 • R/R OF/DH · Skillman, N.J.



HESTON KJERSTAD Fr. • 6-3 • 190 • L/R OF • Amarillo, Texas



CARSON SHADDY R-Sr. • 5-11 • 185 • R/R INF · Fayetteville, Ark.



DOMINIC FLETCHER So. • 5-9 • 185 • L/L OF • Cypress, Calif.



EVAN LEE So. • 6-2 • 190 • R/L LHP/OF • Bryant, Ark.



KOLE RAMAGE Fr. • 6-1 • 185 • R/R



CALEB BOLDEN Fr. • 6-2 • 170 • R/R RHP • Southlake, Texas RHP • Texarkana, Texas



MATT CRONIN So. • 6-2 • 190 • L/L LHP • Navarre, Fla.



Jr. • 6-0 • 190 • L/L

LHP · Rogers, Ark.

JAKE REINDL Jr. • 6-0 • 195 • R/R Jr. • 6-1 • 200 • R/R C • Fayetteville, Ark. RHP • Fayetteville, Ark.

55



JACOB KOSTYSHOCK So. • 6-4 • 175 • R/R RHP • O'Fallon, Mo.

ZEBULON VERMILLION

Fr. • 6-4 • 185 • L/R

RHP • Prairie Village, Kan.



BARRETT LOSEKE Jr. • 6-0 • 180 • R/R RHP • Tulsa, Okla.




ZACK PLUNKETT R-Jr. • 6-2 • 205 • R/R C • Hurst, Texas



DAVE VAN HORN Head Coach 16th Season



Assistant Coach 2nd Season



Assistant Coach

1st Season

ISAIAH CAMPBELL

R-So. • 6-4 • 235 • R/R

RHP • Olathe, Kan.

CRAIG PARRY Volunteer Assistant 1st Season



57

CODY SCROGGINS

R-So. • 6-0 • 185 • R/R

RHP • Bentonville, Ark.

CLAY GOODWIN Dir. of Operations 11th Season



88

Student Assistant 1st Season



Volunteer

1st Season



HARRISON HEFFLEY Student Assistant 1st Season





15

24

34



STATISTICS

2018 Results



2018 Arkansas Baseball Game Results for Arkansas (as of Jun 18, 2018) (All games)



Date	Opponent		Score	Inns	Overall	SEC	Pitcher of record	Attend	Time
Feb 16, 2018	BUCKNELL	W	14-2	9	1-0-0	0-0-0	B. Knight (W 1-0)	7389	3:40
Feb 17, 2018	BUCKNELL	W	32-4	9	2-0-0	0-0-0	I. Campbell (W 1-0)	7862	3:58
Feb 18, 2018	BUCKNELL	W	3-1	9	3-0-0	0-0-0	M. Cronin (W 1-0)	7954	2:59
@ Feb 21, 2018	vs Arizona	W	1-0	9	4-0-0	0-0-0	K. Murphy (W 1-0)	315	3:13
^ Feb 23, 2018	vs Cal Poly	L	3-4	9	4-1-0	0-0-0	J. Reindl (L 0-1)	450	3:06
^ Feb 24, 2018	at San Diego State	W	5-2	9	5-1-0	0-0-0	M. Cronin (W 2-0)	1532	3:33
^ Feb 25, 2018	at San Diego	L	6-7	9	5-2-0	0-0-0	E. Lee (L 0-1)	675	2:45
Feb 28, 2018	DAYTON	W	18-1	9	6-2-0	0-0-0	C. Bolden (W 1-0)	6897	3:37
Mar 01, 2018	DAYTON	W	11-0	9	7-2-0	0-0-0	B. Bonnin (W 1-0)	6836	2:47
Mar 02, 2018	USC	W	4-0	9	8-2-0	0-0-0	B. Knight (W 2-0)	8142	2:54
Mar 03, 2018	USC	L	1-3	9	8-3-0	0-0-0	I. Campbell (L 1-1)	13472	3:07
Mar 04, 2018	USC	W	7-6	8	9-3-0	0-0-0	J. Rutledge (W 1-0)	7388	3:43
Mar 09, 2018	KENT STATE-1	W	7-2	9	10-3-0	0-0-0	B. Knight (W 3-0)	-	2:47
Mar 09, 2018	KENT STATE-2	L	4-10	9	10-4-0	0-0-0	I. Campbell (L 1-2)	8924	3:14
Mar 11, 2018	KENT STATE	W	11-4	9	11-4-0	0-0-0	E. Lee (W 1-1)	3049	3:15
Mar 13, 2018	TEXAS	W	13-4	9	12-4-0	0-0-0	K. Murphy (W 2-0)	8051	2:55
Mar 14, 2018	TEXAS	W	7-5	9	13-4-0	0-0-0	C. Bolden (W 2-0)	8007	3:22
* Mar 16, 2018	#4 KENTUCKY	W	9-4	9	14-4-0	1-0-0	J. Reindl (W 1-1)	8751	4:09
* Mar 17, 2018	#4 KENTUCKY-1	W	14-2	9	15-4-0	2-0-0	I. Campbell (W 2-2)	-	3:05
* Mar 17, 2018	#4 KENTUCKY-2	W	16-9	9	16-4-0	3-0-0	K. Murphy (W 3-0)	10418	3:50
Mar 21, 2018	at Charlotte	L	3-6	9	16-5-0	3-0-0	K. Ramage (L 0-1)	815	3:16
* Mar 23, 2018	at #2 Florida	W	6-3	9	17-5-0	4-0-0	B. Knight (W 4-0)	5025	3:05
* Mar 24, 2018	at #2 Florida	L	2-17	9	17-6-0	4-1-0	I. Campbell (L 2-3)	4815	3:08
* Mar 25, 2018	at #2 Florida	L	4-5	9	17-7-0	4-2-0	K. Murphy (L 3-1)	4510	3:00
# Mar 27, 2018	at Memphis	W	8-7	9	18-7-0	4-2-0	J. Rutledge (W 2-0)	2995	3:55
* Mar 29, 2018	at #4 Ole Miss	W	6-4	9	19-7-0	5-2-0	B. Knight (W 5-0)	9619	3:27
* Mar 30, 2018	at #4 Ole Miss	L	4-5	9	19-8-0	5-3-0	E. Lee (L 1-2)	10648	3:17
* Mar 31, 2018	at #4 Ole Miss	L	10-11	9	19-9-0	5-4-0	K. Murphy (L 3-2)	11146	3:26
Apr 03, 2018	ULM	W	10-9	(10)	20-9-0	5-4-0	E. Lee (W 2-2)	6682	4:14
Apr 04, 2018	ULM	W	4-0	9	21-9-0	5-4-0	C. Bolden (W 3-0)	6963	2:36
* Apr 06, 2018	#13 AUBURN	W	2-1	9	22-9-0	6-4-0	B. Knight (W 6-0)	8609	2:44
* Apr 07, 2018	#13 AUBURN	W	13-2	9	23-9-0	7-4-0	K. Murphy (W 4-2)	9817	3:16
* Apr 08, 2018	#13 AUBURN	W	5-4	9	24-9-0	8-4-0	J. Reindl (W 2-1)	7530	3:03
&Apr 10, 2018	GRAMBLING STATE	W	7-6	9	25-9-0	8-4-0	J. Rutledge (W 3-0)	8719	3:19
* Apr 12, 2018	SOUTH CAROLINA	L	2-3	9	25-10-0	8-5-0	B. Loseke (L 0-1)	8416	3:32
* Apr 14, 2018	SOUTH CAROLINA-1	W	2-0	7	26-10-0	9-5-0	K. Murphy (W 5-2)	-	2:14
* Apr 14, 2018	SOUTH CAROLINA-2	W	3-0	7	27-10-0	10-5-0	I. Campbell (W 3-3)	9680	2:03
Apr 17, 2018	MISSOURI STATE	W	11-7	9	28-10-0	10-5-0	K. Ramage (W 1-1)	7983	3:50
* Apr 20, 2018	at Mississippi State	L	5-6	9	28-11-0	10-6-0	M. Cronin (L 2-1)	7303	3:13
* Apr 21, 2018	at Mississippi State-1	L	3-5	9	28-12-0	10-7-0	K. Murphy (L 5-3)	-	3:34
* Apr 21, 2018	at Mississippi State-2	L	5-7	9	28-13-0	10-8-0	I. Campbell (L 3-4)	10147	2:50
Apr 24, 2018	#4 TEXAS TECH	W	5-1	9	29-13-0	10-8-0	E. Lee (W 3-2)	8455	3:11
* Apr 27, 2018	ALABAMA	W	7-3	9	30-13-0	11-8-0	B. Knight (W 7-0)	10835	3:02
* Apr 28, 2018	ALABAMA	W	7-4	9	31-13-0	12-8-0	E. Lee (W 4-2)	10846	3:37
* Apr 29, 2018	ALABAMA	W	9-7	9	32-13-0	13-8-0	B. Loseke (W 1-1)	9265	4:27
* May 04, 2018	at LSU	W	5-4	9	33-13-0	14-8-0	B. Loseke (W 2-1)	10776	3:25
* May 05, 2018	at LSU	L	4-6	9	33-14-0	14-9-0	K. Murphy (L 5-4)	10948	3:30
* May 06, 2018	at LSU	L	5-7	9	33-15-0	14-10-0	I. Campbell (L 3-5)	10932	2:56
* May 11, 2018	#21 TEXAS A&M	W	9-3	9	34-15-0	15-10-0	B. Knight (W 8-0)	9826	3:27
* May 12, 2018	#21 TEXAS A&M	W	3-1	~	35-15-0	16-10-0	K. Murphy (W 6-4)	9989	3:33
* May 13, 2018	#21 TEXAS A&M	W	6-3	9	36-15-0		I. Campbell (W 4-5)	8538	3:14
* May 17, 2018 * May 18, 2018	at #13 Georgia	w	8-6 7-8		37-15-0 37-16-0	18-10-0	B. Knight (W 9-0)	2222 2331	3:27 3:43
* May 19, 2018	at #13 Georgia at #13 Georgia	L	2-3	(10) 9	37-17-0		B. Loseke (L 2-2) E. Lee (L 4-3)	2337	2:34
\$ May 23, 2018	vs South Carolina	L W	13-8	9	38-17-0		K. Murphy (W 7-4)	6710	3:46
\$ May 25, 2018	vs Florida	W	8-2	9	39-17-0	18-12-0		1384	3:16
\$ May 26, 2018	vs LSU	L	1-2	9	39-18-0		I. Campbell (L 4-6)	10381	2:36
! Jun 01, 2018	ORAL ROBERTS	W	10-2	9	40-18-0	18-12-0	,	9215	3:12
Jun 02, 2018	SOUTHERN MISS	W	10-2	9	41-18-0		K. Murphy (W 8-4)	10213	2:53
! Jun 03, 2018	DALLAS BAPTIST	W	4-3	9	42-18-0	18-12-0		9715	2:46
Jun 09, 2018	SOUTH CAROLINA	W	9-3	9	43-18-0		B. Knight (W 12-0)	11722	3:41
Jun 10, 2018	SOUTH CAROLINA	L	5-8	9	43-19-0	18-12-0		11481	3:53
Jun 11, 2018	SOUTH CAROLINA	w	14-4	9	44-19-0		B. Loseke (W 3-2)	11217	4:01
Jun 17, 2018	vs Texas	w	11-5	9	45-19-0		B. Knight (W 13-0)	23034	3:55
,			-			-	5 ()		

* = Conference game
@ = Played at Tony Gwynn Stadium (San Diego, Calif.)
^ = Tony Gwynn Legacy Tournament (San Diego, Calif.)
= Played at AutoZone Park (Memphis, Tenn.)
& = Played at Dickey-Stephens Park (North Little Rock, Ark.)
\$ = SEC Tournament (Hoover, Ala.)
! = NCAA Regional (Fayetteville, Ark.)

() extra inning game

2018 Overall Statistics



2018 Arkansas Baseball Overall Statistics for Arkansas (as of Jun 18, 2018) (All games Sorted by Batting avg)



Record: 45-19 Home: 35-4 Away: 6-13 Neutral: 4-2 SEC: 18-12

Player	avg	gp-gs	ab	r	h	2b	3b	hr	rbi	tb	slg%	bb	hp	so	adp	ob%	sf	sh	sb-att	po	а	е	fld%
15 Casey Martin		62-57	228	44	79	12	0	13	47	130	.570	27	6	55	1	.426	2	3	8-9	50	90	12	.921
18 Heston Kjerstad	.346	64-64	243	63	84	15	0	14	57	141	.580	23	18	49	3	.430	7	0	3-3	107	3	7	.940
20 Carson Shaddy	.343	54-51	181	43	62	12	2	13	53	117	.646	24	9	55	4	.436	4	4	4-6	83	129	8	.964
8 Eric Cole	.328	64-64	262	63	86	14	1	14	51	144	.550	38	3	44	4	.416	2	2	4-6	108	4	0	1.000
17 Luke Bonfield	.306	59-55	193	39	59	9	1	9	41	97	.503	41	8	39	6	.443	2	0	1-1	4	0	0	1.000
24 Dominic Fletcher	.285	64-62	246	41	70	14	1	8	43	110	.447	20	3	46	3	.338	6	1	1-4	146	4	4	.974
9 Jax Biggers	.283	57-55	191	34	54	9	0	4	25	75	.393	36	2	26	2	.390	7	3	7-7	75	96	9	.950
33 Grant Koch	.251	61-57	199	35	50	6	0	7	34	77	.387	36	2	42	3	.365	4	0	4-5	465	31	1	.998
28 Kole Ramage	1.000	1-0	1	0	1	0	0	0	1	1	1.000	0	0	0	0	1.000	0	0	0-0	3	6	0	1.000
27 Evan Lee	.300	18-14	50	11	15	2	0	3	15	26	.520	8	0	13	0	.383	2	2	1-1	20	5	2	.926
13 Jordan McFarland	.299	45-29	117	34	35	3	0	3	15	47	.402	13	2	24	3	.379	0	0	0-2	203	15	3	.986
6 Hunter Wilson	.289	29-12	45	10	13	2	0	1	12	18	.400	4	2	8	2	.373	0	1	2-2	42	22	4	.941
3 Jared Gates	.252	41-33	115	21	29	6	0	5	22	50	.435	17	5	24	2	.367	2	1	2-2	226	15	1	.996
7 Jack Kenley	.222	40-16	54	13	12	2	0	0	10	14	.259	13	3	15	0	.389	2	3	1-1	22	45	3	.957
12 Casey Opitz	.222	19-7	27	6	6	2	0	0	5	8	.296	3	1	8	0	.303	2	1	0-0	80	19	2	.980
48 Zack Plunkett	.222	7-0	9	1	2	0	0	1	2	5	.556	1	0	1	0	.300	0	0	0-0	11	0	0	1.000
10 Easton Murrell	.125	7-0	8	4	1	0	0	0	1	1	.125	3	2	2	1	.462	0	0	0-0	3	5	1	.889
14 Cole Turney	.000	4-0	7	1	0	0	0	0	0	0	.000	2	0	6	0	.222	0	0	1-1	0	0	0	.000
Totals	.302	64	2176	463	658	108	5	95	434	1061	.488	309	66	457	34	.398	42	21	39-50	1678	554	64	.972
Opponents	.237	64	2077	273	493	74	3	55	243	738	.355	216	32	569	48	.316	18	34	22-36	1613	522	64	.971

LOB - Team (542), Opp (426). DPs turned - Team (58), Opp (41). CI - Team (0), Opp (4). IBB - Team (7), C. Shaddy 2, H.
Kjerstad 2, L. Bonfield 1, D. Fletcher 1, G. Koch 1, Opp (2). Picked off - J. Biggers 1, H. Kjerstad 1, J. McFarland 1.

(All games Sorted by Earned run avg)

Player	era	w-l	app gs	cg	sho	sv	ip	h	r	er	bb	so	2b	3b	hr	b/avg	wp	hp	bk s	sfa s	sha
16 Blaine Knight	2.88	13-0	18 18	0	0/1	0	106.1	89	38	34	24	96	10	1	18	.226	1	7	3	3	4
21 Kacey Murphy	3.12	8-5	16 15	0	0/2	0	92.1	77	40	32	20	74	9	1	14	.226	6	3	0	3	8
37 Weston Rogers	0.00	0-0	1 0	0	0/0	0	0.0	0	0	0	1	0	0	0	0		0	0	0	0	0
34 Jake Reindl	2.96	3-1	24 1	0	0/0	5	51.2	47	23	17	18	63	5	0	3	.237	8	7	0	0	3
32 Matt Cronin	2.98	2-1	21 0	0	0/3	12	42.1	20	14	14	12	52	5	0	2	.143	5	1	0	4	1
46 Barrett Loseke	3.04	3-2	24 2	0	0/0	4	47.1	31	16	16	27	59	5	0	3	.191	2	1	3	2	3
99 Jackson Rutledge	3.45	3-0	12 2	0	0/1	1	15.2	13	10	6	11	14	1	0	2	.210	5	0	0	1	1
28 Kole Ramage	4.18	1-1	19 2	0	0/1	0	32.1	34	29	15	15	47	5	0	3	.270	8	2	0	2	5
55 Isaiah Campbell	4.19	4-6	16 15	0	0/1	0	62.1	63	36	29	28	65	19	1	4	.261	7	2	0	1	2
4 Bryce Bonnin	4.26	1-0	11 1	0	0/1	0	19.0	17	11	9	12	16	2	0	1	.254	3	1	0	1	1
31 Caleb Bolden	4.40	3-0	10 4	0	0/1	0	28.2	33	14	14	13	25	3	0	2	.306	5	2	0	0	2
47 Hunter Milligan	4.50	0-0	32	0	0/1	0	4.0	2	2	2	3	4	0	0	0	.154	1	1	1	0	1
11 Keaton McKinney	4.50	0-0	1 1	0	0/0	0	2.0	1	1	1	2	2	0	0	0	.167	0	0	0	0	0
88 Zebulon Vermillion	4.82	0-0	70	0	0/0	1	9.1	12	6	5	0	11	1	0	0	.308	2	1	0	0	0
27 Evan Lee	5.00	4-3	15 1	0	0/0	0	18.0	24	12	10	10	14	4	0	1	.329	2	1	0	1	1
57 Cody Scroggins	5.14	0-0	15 0	0	0/2	0	14.0	11	9	8	12	17	2	0	1	.212	3	2	0	0	2
35 Jacob Kostyshock	6.43	0-0	90	0	0/0	1	14.0	19	12	10	8	10	3	0	1	.333	2	1	0	0	0
Totals	3.57	45-19	64 64	0	6/6	24	559.1	493	273	222	216	569	74	3	55	.237	60	32	7	18	34
Opponents	7.10	19-45	64 64	0	0/0	13	537.2	658	463	424	309	457	108	5	95	.302	63	66	6	42	21

PB - Team (12), G. Koch 8, C. Opitz 4, Opp (10). Pickoffs - Team (6), C. Opitz 2, C. Bolden 1, B. Knight 1, E. Lee 1, K. Murphy 1, Opp (3). SBA/ATT - G. Koch (16-23), C. Opitz (6-13), I. Campbell (4-8), J. Reindl (5-7), B. Knight (2-5), C. Bolden (2-3), J. Rutledge (2-3), M. Cronin (1-2), B. Loseke (1-2), K. Murphy (1-1), E. Lee (1-1), B. Bonnin (1-1), C. Scroggins (1-1), K. Ramage (0-1), H. Milligan (1-1).



2018 Conference Statistics

2018 Arkansas Baseball Conference statistics for Arkansas (as of Jun 18, 2018) (SEC games only Sorted by Batting avg)



Record: 18-12 Home: 14-1 Away: 4-11 SEC: 18-12

Player	avg	gp-gs	ab	r	h	2b	Зb	hr	rbi	tb	slg%	bb	hp	so	gdp	ob%	sf	sh	sb-att	ро	а	e f	ld%
20 Carson Shaddy	.395	24-24	81	18	32	8	0	6	22	58	.716	11	3	25	0	.474	2	2	2-3	39	60	4	.961
8 Eric Cole	.346	30-30	130	26	45	7	0	8	28	76	.585	13	1	21	2	.407	1	1	0-1	51	3	0	1.000
15 Casey Martin	.333	30-29	117	14	39	4	0	3	11	52	.444	15	0	29	1	.406	1	1	3-3	29	43	6	.923
24 Dominic Fletcher	.325	30-30	120	21	39	8	1	5	15	64	.533	5	0	21	1	.346	2	0	0-1	79	1	3	.964
18 Heston Kjerstad	.322	30-30	121	28	39	9	0	5	21	63	.521	7	5	30	1	.375	3	0	1-1	47	1	3	.941
17 Luke Bonfield	.272	28-25	92	18	25	3	0	6	19	46	.500	17	4	20	4	.407	0	0	1-1	0	0	0	.000
9 Jax Biggers	.264	26-25	87	11	23	4	0	2	12	33	.379	14	1	12	1	.362	3	3	1-1	30	44	2	.974
33 Grant Koch	.255	30-28	98	19	25	4	0	5	20	44	.449	17	1	16	2	.361	3	0	1-2	237	17	0	1.000
48 Zack Plunkett	.500	3-0	2	1	1	0	0	1	1	4	2.000	0	0	0	0	.500	0	0	0-0	1	0	0	1.000
13 Jordan McFarland	.277	26-19	65	15	18	1	0	1	4	22	.338	10	1	16	0	.382	0	0	0-1	121	10	3	.978
6 Hunter Wilson	.250	10-5	16	2	4	1	0	0	2	5	.313	1	1	3	1	.333	0	0	2-2	21	8	3	.906
27 Evan Lee	.238	8-5	21	4	5	1	0	2	6	12	.571	2	0	9	0	.292	1	1	1-1	0	2	0	1.000
3 Jared Gates	.212	13-8	33	2	7	1	0	1	6	11	.333	4	1	9	1	.308	1	0	0-0	63	3	0	1.000
7 Jack Kenley	.194	21-10	36	4	7	1	0	0	5	8	.222	5	1	8	0	.302	1	2	1-1	16	26	1	.977
12 Casey Opitz	.143	6-2	7	0	1	0	0	0	2	1	.143	1	0	3	0	.222	1	0	0-0	19	8	1	.964
Totals	.302	30	1026	183	310	52	1	45	174	499	.486	122	19	222	14	.380	19	10	13-18	769	261	29	.973
Opponents	.258	30	970	143	250	37	1	33	129	388	.400	94	12	266	22	.328	11	17	9-16	761	240	29	.972

LOB - Team (254), Opp (192). DPs turned - Team (25), Opp (18). CI - Team (0), Opp (2). IBB - Team (2), C. Shaddy 1, G. Koch 1, Opp (2). Picked off - J. McFarland 1.

Player	era	w-l	app gs	cg	sho	sv	ip	h	r	er	bb	so	2b	3b	hr	b/avg	wp	hp	bk s	sfa s	<u>sha</u>
21 Kacey Murphy	3.24	4-4	10 9	0	0/1	0	58.1	53	27	21	10	56	7	1	10	.243	5	2	0	3	7
16 Blaine Knight	3.70	6-0	10 10	0	0/0	0	58.1	57	28	24	14	61	6	0	12	.253	0	4	0	2	2
55 Isaiah Campbell	5.09	3-3	98	0	0/1	0	35.1	38	22	20	15	34	11	0	3	.281	4	1	0	1	2
34 Jake Reindl	1.25	2-0	11 0	0	0/0	3	21.2	16	5	3	11	30	0	0	0	.205	3	2	0	0	0
46 Barrett Loseke	2.79	2-2	10 0	0	0/0	2	19.1	15	6	6	15	18	1	0	1	.234	1	0	1	2	3
28 Kole Ramage	3.97	0-0	62	0	0/0	0	11.1	10	9	5	4	16	3	0	1	.227	4	1	0	1	1
32 Matt Cronin	4.18	0-1	11 0	0	0/2	7	23.2	13	11	11	7	27	2	0	2	.157	2	0	0	0	1
27 Evan Lee	5.62	1-2	8 1	0	0/0	0	8.0	15	7	5	2	6	2	0	1	.417	0	0	0	1	0
4 Bryce Bonnin	7.36	0-0	2 0	0	0/0	0	3.2	7	3	3	2	1	2	0	1	.467	2	0	0	0	0
88 Zebulon Vermillion	7.36	0-0	3 0	0	0/0	0	3.2	6	3	3	0	6	1	0	0	.375	1	0	0	0	0
57 Cody Scroggins	11.57	0-0	60	0	0/0	0	4.2	6	6	6	2	6	0	0	1	.300	2	1	0	0	1
31 Caleb Bolden	12.00	0-0	2 0	0	0/0	0	3.0	4	4	4	4	2	0	0	1	.364	2	0	0	0	0
35 Jacob Kostyshock	13.50	0-0	30	0	0/0	0	4.2	8	9	7	5	3	2	0	0	.381	1	1	0	0	0
99 Jackson Rutledge	27.00	0-0	3 0	0	0/0	0	0.2	2	3	2	3	0	0	0	0	.500	3	0	0	1	0
Totals	4.21	18-12	30 30	0	2/2	12	256.1	250	143	120	94	266	37	1	33	.258	30	12	1	11	17
Opponents	5.96	12-18	30 30	0	0/0	8	253.2	310	183	168	122	222	52	1	45	.302	27	19	1	19	10

(SEC games only Sorted by Earned run avg)

PB - Team (4), G. Koch 3, C. Opitz 1, Opp (4). Pickoffs - Team (4), C. Opitz 1, B. Knight 1, K. Murphy 1, E. Lee 1, Opp (1). SBA/ATT - G. Koch (9-13), I. Campbell (2-5), B. Knight (2-4), C. Opitz (0-3), B. Loseke (1-2), M. Cronin (1-1), E. Lee (1-1), C. Scroggins (1-1), K. Murphy (1-1), J. Reindl (0-1).

2018 Games Summary



2018 Arkansas Baseball Games Summary for Arkansas (as of Jun 18, 2018) (All games)



Score Arkans Oppon		ngs	1 60 30		3 50 37	4 46 21	5 57 47	6 56 34	7 62 23	8 44 34	9 14 18	EX 2 2		otal 463 273
	F	Ca Non-Ca Hon Awa Ne Da Nig vs Le	when Over onferen onferen ne gam ay gam eutral si ay gam ht gam bt start	all ce ce es es te es es es	45-1 18-1 27- 35- 6-1 4- 25-1 20- 9-	2 7 4 3 2 4 5 6				After	t t t t t	eadin railin tie eadin railin tie eadin railin tie	a d d d d d d d d d d d d	38-2 4-14 3-3 39-1 2-17 2-1 39-0 0-17 3-2
		1-Ří 2-Ri 5+Ri	ht start un gam un gam un gam ra innin	es es es gs	36-1 9-1 7- 19- 1-	0 5 2 1		0		2+	hon hom	ne ru e run	n IS	8-6 18-8 19-5
	:		Shutou 0-2 ru 3-5 ru	ns ns	6- 3- 10-1	5 1		Ор			hon 2	ne ru + HR	n Is	22-7 12-7 11-5
	On		. 6-9 ru 10+ ru : 0-2 ru	ns	16- 16- 19-	1					1	error error error	or	23-5 13-5 9-9
	- F	· · · · · · · · · · · · · · · · · · ·	3-5 ru 6-9 ru 10+ ru	ns ns	17- 9- 0-	7 8				o. mao	1	erro	or	16-10 17-3 12-6
	O	pp. sco So	1st innii red in 1 cores fir cores fir	.st rst	22- 12- 30- 15-1	6 8)ut-hit ∙hit by Hi	opp		nt	37-8 4-9 4-2
Recor Runs W-L	d when 0 0-0	team 1 1-2	2 2 2-3	3 3-3		4 -4	5 4-4		5 -1	7 6-1		3 -0	9 4-0	10+ 16-1
Recor Runs W-L	d when 0 6-0	oppor 1 5-0	2 8-1	ores: 3 6-3	4	4 -1	5 2-3	(3-	5 -3	7 3-3		8 -2	9 2-0	10+ 0-3
Recor Inn. W-L	d when 1 19-1	2	ig afte i 3 27-8	4	8 35	5 i-5	6 38-2		7 -1	8 39-0				
Recor Inn. W-L	d when 1 7-6	trailin 2 8-8	g afte r 3 9-7	יי 4 7-6		5 10	6 4-14		7 17	8 0-17				
Recor Inn. W-L	d when 1 19-12	2	fter: 3 9-4	4 8-5	2·	5 -4	6 3-3		7 -1	8 3-2				
Longes	nt winnin st winnir st losing	ig strea	ak: 6											
Away a	attendar attendar attendan	ice:15	51050 (24 d	ates	avg	= 62	293)						

2018 Miscellaneous Stats



2018 Arkansas Baseball Miscellaneous Stats for Arkansas (as of Jun 18, 2018) (All games)



Multiple Hit Games	2	3	4	5+	Total
15 Casey Martin	22	3	2	-	27
18 Heston Kjerstad	16	8	-	-	24
8 Eric Cole	10	10	2	-	22
24 Dominic Fletcher	16	5	-	-	21
20 Carson Shaddy	12	5	-	-	17
9 Jax Biggers	12	2	1	-	15
33 Grant Koch	11	-	-	-	11
17 Luke Bonfield	7	4	-	-	11
13 Jordan McFarland	8	1	-	-	9
3 Jared Gates	7	1	-	-	8
27 Evan Lee	4	1	-	-	5
12 Casey Opitz	2	-	-	-	2
6 Hunter Wilson	2	-	-	-	2
7 Jack Kenley	2	-	-	-	2
TEAM	131	40	5	0	176

Hitting Streaks	Longest	Current
18 Heston Kjerstad	14	1
15 Casey Martin	13	4
8 Eric Cole	12	3
13 Jordan McFarland	10	-
17 Luke Bonfield	8	5
33 Grant Koch	8	5
20 Carson Shaddy	8	4
9 Jax Biggers	8	-
3 Jared Gates	7	1
24 Dominic Fletcher	7	1
7 Jack Kenley	4	1
27 Evan Lee	3	-
6 Hunter Wilson	2	2
48 Zack Plunkett	1	-
10 Easton Murrell	1	-
12 Casey Opitz	1	-
28 Kole Ramage	1	1

Multiple RBI Games	2	3	4	5+	Total
20 Carson Shaddy	5	7	3	-	15
8 Eric Cole	10	3	1	-	14
18 Heston Kjerstad	5	5	3	-	13
15 Casey Martin	6	3	1	2	12
17 Luke Bonfield	5	2	3	-	10
33 Grant Koch	7	2	1	-	10
24 Dominic Fletcher	6	-	1	2	9
3 Jared Gates	5	-	1	-	6
9 Jax Biggers	4	1	1	-	6
27 Evan Lee	3	1	-	-	4
13 Jordan McFarland	1	-	1	1	3
7 Jack Kenley	2	-	-	-	2
6 Hunter Wilson	1	-	1	-	2
TEAM	60	24	17	5	106

Reached Base Streaks	Longest	Current
15 Casey Martin	25	4
17 Luke Bonfield	23	23
33 Grant Koch	18	7
8 Eric Cole	16	16
18 Heston Kjerstad	16	7
9 Jax Biggers	15	4
24 Dominic Fletcher	13	1
3 Jared Gates	12	12
13 Jordan McFarland	10	-
20 Carson Shaddy	9	4
7 Jack Kenley	7	1
27 Evan Lee	4	-
12 Casey Opitz	4	-
6 Hunter Wilson	3	2
10 Easton Murrell	3	1
14 Cole Turney	2	2
48 Zack Plunkett	2	-
28 Kole Ramage	1	1

2018 Miscellaneous Stats



2018 Arkansas Baseball Miscellaneous Stats for Arkansas (as of Jun 18, 2018) (All games)



Starting Lineup By Position (Team W-L record when starter)

PITCHER: 16 Blaine Knight 21 Kacey Murphy 55 Isaiah Campbell 31 Caleb Bolden 46 Barrett Loseke 28 Kole Ramage 99 Jackson Rutledge 47 Hunter Milligan 27 Evan Lee 4 Bryce Bonnin 11 Keaton McKinney 34 Jake Reindl CATCHER:	18 15 15 2 2 2 1 1 1	$\begin{array}{c} (15-3) \\ (9-6) \\ (4-0) \\ (0-2) \\ (1-1) \\ (2-0) \\ (2-0) \\ (0-1) \\ (1-0) \\ (1-0) \\ (1-0) \end{array}$
33 Grant Koch 12 Casey Opitz FIRST BASE:	57 7	(41-16) (4-3)
13 Jordan McFarland 3 Jared Gates 6 Hunter Wilson 27 Evan Lee SECOND BASE:	29 29 3 3	(18-11) (22-7) (3-0) (2-1)
20 Carson Shaddy 15 Casey Martin 6 Hunter Wilson THIRD BASE:	51 7 6	(35-16) (5-2) (5-1)
15 Casey Martin 7 Jack Kenley 3 Jared Gates 6 Hunter Wilson SHORTSTOP:	50 7 4 3	(35-15) (5-2) (3-1) (2-1)
9 Jax Biggers 7 Jack Kenley	55 9	(38-17) (7-2)
LEFT FIELD: 18 Heston Kjerstad 17 Luke Bonfield	62 2	(43-19) (2-0)
CENTER FIELD: 24 Dominic Fletcher 8 Eric Cole	62 2	(43-19) (2-0)
RIGHT FIELD: 8 Eric Cole 18 Heston Kjerstad DESIGNATED HITTER:	62 2	(43-19) (2-0)
DESIGNATED HITTER: 17 Luke Bonfield 27 Evan Lee	53 11	(37-16) (8-3)

Starting Lineup By Lineup Spot (Team W-L record when starter)

LEADOFF:		
9 Jax Biggers	33	(22-11)
8 Eric Cole	23	(22-11) (17-6)
15 Casey Martin 27 Evan Lee	6 2	(5-1) (1-1)
2ND SPOT:		(1 1)
8 Eric Cole	37 15	(25-12)
15 Casey Martin 24 Dominic Fletcher	15	(11-4) (4-2)
20 Carson Shaddy	6 3	(2-1)
18 Heston Kjerstad	2 1	(2-0)
9 Jax Biggers 3RD SPOT:	1	(1-0)
18 Heston Kjerstad	25 24	(20-5)
15 Casey Martin		(15-9)
17 Luke Bonfield 24 Dominic Fletcher	6 4	(4-2) (2-2)
8 Eric Cole	4	(3-1)
27 Evan Lee	1	(1-0)
CLEANUP: 17 Luke Bonfield	43	(32-11)
18 Heston Kjerstad	16	(9-7)
24 Dominic Fletcher	2	(1-1)
27 Evan Lee 13 Jordan McFarland	1 1	(1-0) (1-0)
3 Jared Gates	1	(1-0)
5TH SPOT:	~ ~	
24 Dominic Fletcher 18 Heston Kjerstad	30 12	(25-5) (8-4)
20 Carson Shaddy		(4-4)
17 Luke Bonfield	5	(3-2)
3 Jared Gates 27 Evan Lee	ך ק ג	(1-2) (2-1)
33 Grant Koch	8 5 3 2 1	(1-1)
13 Jordan McFarland	1	(1-0)
6TH SPOT: 20 Carson Shaddy	14	(10-4)
33 Grant Koch	11	(7-4)
24 Dominic Fletcher	10	(7-3)
13 Jordan McFarland 3 Jared Gates	10 7	(7-3) (5-2)
15 Casey Martin	6	(5-1)
27 Evan Lee	4	(3-1)
18 Heston Kjerstad 7TH SPOT:	2	(1-1)
33 Grant Koch	25	(18-7)
24 Dominic Fletcher	9	(4-5)
3 Jared Gates 18 Heston Kjerstad	9 9 6 2 2 2 1	(8-1) (4-2)
9 Jax Biggers	6	(4-2)
27 Evan Lee	2	(2-0)
20 Carson Shaddy 13 Jordan McFarland	2	(2-0) (1-1)
6 Hunter Wilson	1	(1-0)
7 Jack Kenley	1 1	(1-0)
17 Luke Bonfield 8TH SPOT:	T	(0-1)
33 Grant Koch	19	(15-4)
13 Jordan McFarland	14	(8-6)
3 Jared Gates 12 Casey Opitz	13 6	(10-3) (4-2)
20 Carson Shaddy	4	(3-1)
6 Hunter Wilson 9 Jax Biggers	4 3 2	(2-1) (2-0)
	4	

2018 Miscellaneous Stats



2018 Arkansas Baseball Miscellaneous Stats for Arkansas (as of Jun 18, 2018) (All games)



STARTERS SUMMARY

	I					Po	sitio	n					1			Batti	na 0	rdor			
Player	GS	D	с	1b	2b		SS	'' If	cf	rf	of	dh	1st	2nd				6th	7th	8th	9th
8 Eric Cole	64	F							2	62			23	37	4						
18 Heston Kjersta	64							62		2				2	25	16	12	2	6	1	
24 Dominic Fletch	62								62					6	4	2	30	10	9	1	
15 Casey Martin	57				7	50							6	15	24			6			6
33 Grant Koch	57		57														2	11	25	19	
17 Luke Bonfield	55							2				53	.		6	43	5		1		
9 Jax Biggers	55						55						33	1					6	2	13
20 Carson Shaddy	51				51								.	3			8	14	2	4	20
3 Jared Gates	33			29		4										1	3	7	9	13	
13 Jordan McFarla	29			29									.			1	1	10	2	14	1
16 Blaine Knight	18	18																			
7 Jack Kenley	16					7	9												1		15
21 Kacey Murphy	15	15																			
55 Isaiah Campbe	15	15																			
27 Evan Lee	15	1		3								11	2		1	1	3	4	2	1	
6 Hunter Wilson	12			3	6	3													1	3	8
12 Casey Opitz	7		7																	6	1
31 Caleb Bolden	4	4																			
46 Barrett Loseke	2	2																			
47 Hunter Milligan	2	2																			
99 Jackson Rutled	2	2																			
28 Kole Ramage	2	2																			
4 Bryce Bonnin	1	1																			
34 Jake Reindl	1	1																			
11 Keaton McKinn	1	1	•			•		•	•		•		.							•	

2018 Tournament Statistics



2018 Arkansas Baseball Overall Statistics for Arkansas (as of Jun 18, 2018) (NCAA Tournament Sorted by Batting avg)



Record: 6-1 Home: 5-1 Away: 0-0 Neutral: 1-0 SEC: 0-0

Player	avg	gp-gs	ab	r	h	2b	3b	hr	rbi	tb	slg%	bb	hp	so g	jdp	ob%	sf	sh	sb-att	ро	а	e fld%
20 Carson Shaddy	.440	7-7	25	8	11	2	1	3	15	24	.960	4	1	8	0	.516	1	1	1-1	12	10	0 1.000
18 Heston Kjerstad	.423	7-7	26	10	11	1	0	3	10	21	.808	5	2	1	0	.529	1	0	0-0	27	0	2 .931
15 Casey Martin	.367	7-7	30	6	11	3	0	0	4	14	.467	1	3	6	0	.441	0	0	1-1	6	16	1 .957
3 Jared Gates	.360	7-7	25	8	9	1	0	1	3	13	.520	4	1	4	0	.452	1	0	1-1	43	3	0 1.000
8 Eric Cole	.357	7-7	28	9	10	2	0	2	7	18	.643	5	0	3	0	.441	1	0	0-0	14	0	0 1.000
17 Luke Bonfield	.286	7-7	28	6	8	0	0	1	7	11	.393	3	1	6	2	.364	1	0	0-0	0	0	0 .000
9 Jax Biggers	.273	7-7	22	5	6	0	0	1	6	9	.409	4	0	1	0	.357	2	0	0-0	9	6	2.882
24 Dominic Fletcher	.250	7-7	28	5	7	1	0	0	5	8	.286	4	1	5	1	.353	1	0	0-2	19	0	0 1.000
33 Grant Koch	.214	7-7	28	4	6	0	0	0	3	6	.214	3	0	6	0	.290	0	0	1-1	49	0	0 1.000
6 Hunter Wilson	1.000	3-0	1	2	1	0	0	0	0	1	1.000	0	0	0	0	1.000	0	0	0-0	0	0	0 .000
12 Casey Opitz	.000	2-0	0	0	0	0	0	0	0	0	.000	0	0	0	0	.000	0	0	0-0	2	0	0 1.000
Totals	.332	7	241	63	80	10	1	11	60	125	.519	33	9	40	3	.419	8	1	4-6	186	39	5.978
Opponents	.215	7	233	27	50	8	1	10	24	90	.386	32	3	49	1	.315	2	2	0-0	174	57	7 .971

LOB - Team (55), Opp (59). DPs turned - Team (3), Opp (4). IBB - Team (1), D. Fletcher 1.

(NCAA Tournament Sorted by Earned run avg)

Player	era	w-I	app gs		cq	sho	sv	ip	h	r	er	bb	so	2b	3b	hr	b/avg	wp	hp	bk s	sfa s	sha
46 Barrett Loseke	1.29	1-0	3 (0	0/0	1	7.0	3	1	1	4	8	0	0	1	.120	0	0	0	0	0
21 Kacey Murphy	2.92	1-1	2 2		0	0/0	0	12.1	8	4	4	5	5	0	0	1	.178	0	0	0	0	0
16 Blaine Knight	3.32	3-0	3 3		0	0/0	0	19.0	13	7	7	3	10	1	1	4	.191	0	1	0	1	1
34 Jake Reindl	4.70	1-0	3 (0	0/0	0	7.2	7	4	4	3	6	0	0	2	.233	1	2	0	0	1
27 Evan Lee	0.00	0-0	1 (0	0/0	0	0.0	0	0	0	1	0	0	0	0		1	0	0	0	0
57 Cody Scroggins	2.08	0-0	3 (0	0/0	0	4.1	4	1	1	5	4	2	0	0	.235	0	0	0	0	0
32 Matt Cronin	3.00	0-0	2 0		0	0/0	1	3.0	3	1	1	1	5	1	0	0	.273	0	0	0	1	0
4 Bryce Bonnin	3.38	0-0	3 (0	0/0	0	2.2	1	1	1	4	1	0	0	0	.125	0	0	0	0	0
55 Isaiah Campbell	6.75	0-0	2 2		0	0/0	0	4.0	5	3	3	4	5	2	0	0	.294	1	0	0	0	0
28 Kole Ramage	13.50	0-0	2 0		0	0/0	0	2.0	3	3	3	2	5	1	0	1	.333	0	0	0	0	0
31 Caleb Bolden	99.00	0-0	1 (0	0/0	0	0.0	3	2	2	0	0	1	0	1	1.000	0	0	0	0	0
Totals	3.92	6-1	7 7	,	0	0/0	2	62.0	50	27	27	32	49	8	1	10	.215	3	3	0	2	2
Opponents	9.16	1-6	7 7	,	0	0/0	1	58.0	80	63	59	33	40	10	1	11	.332	7	9	1	8	1

PB - Team (0), Opp (1).



2018 Regional Statistics

2018 Arkansas Baseball Overall Statistics for Arkansas (as of Jun 18, 2018) (NCAA Regional Sorted by Batting avg)



Record: 3-0 Home: 3-0 Away: 0-0 SEC: 0-0

	I		I								1											
Player	avg	gp-gs	ab	r	h	2b	3b	hr	rbi	tb	slg%	bb	hp	so g	Jdp	ob%	sf	sh	sb-att	ро	а	e fld%
18 Heston Kjerstad	.500	3-3	10	3	5	0	0	2	5	11	1.100	3	1	0	0	.643	0	0	0-0	15	0	1 .938
3 Jared Gates	.455	3-3	11	5	5	1	0	1	2	9	.818	2	0	3	0	.538	0	0	1-1	22	1	0 1.000
20 Carson Shaddy	.400	3-3	10	3	4	1	1	1	5	10	1.000	2	1	4	0	.538	0	1	0-0	2	6	0 1.000
8 Eric Cole	.385	3-3	13	2	5	0	0	1	3	8	.615	1	0	0	0	.429	0	0	0-0	5	0	0 1.000
24 Dominic Fletcher	.385	3-3	13	3	5	1	0	0	1	6	.462	1	0	1	0	.429	0	0	0-1	11	0	0 1.000
15 Casey Martin	.231	3-3	13	0	3	1	0	0	1	4	.308	0	1	1	0	.286	0	0	0-0	1	6	0 1.000
9 Jax Biggers	.222	3-3	9	3	2	0	0	1	3	5	.556	1	0	0	0	.273	1	0	0-0	4	3	1 .875
17 Luke Bonfield	.167	3-3	12	2	2	0	0	0	0	2	.167	1	0	2	2	.231	0	0	0-0	0	0	0 .000
33 Grant Koch	.154	3-3	13	1	2	0	0	0	3	2	.154	1	0	0	0	.214	0	0	1-1	17	0	0 1.000
6 Hunter Wilson	1.000	1-0	1	2	1	0	0	0	0	1	1.000	0	0	0	0	1.000	0	0	0-0	0	0	0 .000
12 Casey Opitz	.000	2-0	0	0	0	0	0	0	0	0	.000	0	0	0	0	.000	0	0	0-0	2	0	0 1.000
Totals	.324	3	105	24	34	4	1	6	23	58	.552	12	3	11	2	.405	1	1	2-3	81	19	2 .980
Opponents	.192	3	99	7	19	3	0	3	7	31	.313	6	3	17	0	.257	1	1	0-0	75	30	2 .981

LOB - Team (23), Opp (22). DPs turned - Team (1), Opp (2).

(NCAA Regional Sorted by Earned run avg)

Player	era	w-l	app gs	cg	sho	sv	ip	h	r	er	bb	so	2b	3b	hr b/avg	w	hp	bk	sfa s	sha
21 Kacey Murphy	0.00	1-0	1 1	0	0/0	0	8.0	2	0	0	1	5	0	0	0 .074	. (0	0	0	0
34 Jake Reindl	1.29	1-0	1 0	0	0/0	0	7.0	5	1	1	0	4	0	0	0.192	1	. 2	0	0	1
16 Blaine Knight	2.25	1-0	1 1	0	0/0	0	8.0	3	2	2	1	2	0	0	2 .111	. () 1	0	0	0
4 Bryce Bonnin	0.00	0-0	1 0	0	0/0	0	1.0	0	0	0	1	1	0	0	0.000		0 (0	0	0
57 Cody Scroggins	0.00	0-0	1 0	0	0/0	0	1.0	2	0	0	1	1	1	0	0.400		0 (0	0	0
32 Matt Cronin	4.50	0-0	1 0	0	0/0	1	2.0	3	1	1	0	4	1	0	0.375		0	0	1	0
55 Isaiah Campbell	99.00	0-0	1 1	0	0/0	0	0.0	1	1	1	2	0	0	0	0 1.000		0 (0	0	0
31 Caleb Bolden	99.00	0-0	1 0	0	0/0	0	0.0	3	2	2	0	0	1	0	1 1.000		0	0	0	0
Totals	2.33	3-0	3 3	0	0/0	1	27.0	19	7	7	6	17	3	0	3.192	: :	. 3	0	1	1
Opponents	8.28	0-3	3 3	0	0/0	0	25.0	34	24	23	12	11	4	1	6 .32	4 3	3 3	0	1	1

2018 Super Regional Statistics



2018 Arkansas Baseball Overall Statistics for Arkansas (as of Jun 18, 2018) (NCAA Super Regional Sorted by Batting avg)



Record: 2-1 Home: 2-1 Away: 0-0 SEC: 0-0

Player	avg	gp-gs	ab	r	h	2b	3b	hr	rbi	tb	slg%	bb	hp	so g	jdp	ob%	sf	sh	sb-att	ро	а	e fld%
20 Carson Shaddy	.500	3-3	10	4	5	1	0	2	9	12	1.200	2	0	4	0	.538	1	0	1-1	9	3	0 1.000
15 Casey Martin	.462	3-3	13	5	6	2	0	0	2	8	.615	0	2	4	0	.533	0	0	1-1	4	8	1 .923
17 Luke Bonfield	.417	3-3	12	2	5	0	0	0	5	5	.417	2	0	3	0	.467	1	0	0-0	0	0	0 .000
9 Jax Biggers	.400	3-3	10	1	4	0	0	0	2	4	.400	1	0	0	0	.417	1	0	0-0	2	3	0 1.000
8 Eric Cole	.364	3-3	11	5	4	1	0	1	3	8	.727	3	0	2	0	.467	1	0	0-0	6	0	0 1.000
18 Heston Kjerstad	.273	3-3	11	5	3	0	0	1	2	6	.545	2	1	0	0	.400	1	0	0-0	7	0	1 .875
33 Grant Koch	.273	3-3	11	2	3	0	0	0	0	3	.273	1	0	6	0	.333	0	0	0-0	22	0	0 1.000
3 Jared Gates	.111	3-3	9	2	1	0	0	0	1	1	.111	2	1	1	0	.308	1	0	0-0	19	2	0 1.000
24 Dominic Fletcher	.000	3-3	10	2	0	0	0	0	2	0	.000	3	1	4	1	.267	1	0	0-1	7	0	0 1.000
6 Hunter Wilson	.000	2-0	0	0	0	0	0	0	0	0	.000	0	0	0	0	.000	0	0	0-0	0	0	0 .000
Totals	.320	3	97	28	31	4	0	4	26	47	.485	16	5	24	1	.416	7	0	2-3	78	17	2 .979
Opponents	.220	3	100	15	22	3	0	7	12	46	.460	19	0	22	1	.345	0	0	0-0	75	22	5 .951

LOB - Team (22), Opp (26). DPs turned - Team (2), Opp (2). IBB - Team (1), D. Fletcher 1.

(NCAA Super Regional Sorted by Earned run avg)

Player	era	w-l	app ge	с	g sh) sv	ip	h	r	er	bb	so	2b	Зb	hr	b/avg	wp	hp	bk s	sfa s	ha
46 Barrett Loseke	1.69	1-0	2 0) 0/) 1	5.1	1	1	1	3	6	0	0	1	.056	0	0	0	0	0
16 Blaine Knight	4.50	1-0	1 1		0/0) (6.0	6	3	3	1	4	1	0	2	.250	0	0	0	0	0
55 Isaiah Campbell	4.50	0-0	1 1		0/0) (4.0	4	2	2	2	5	2	0	0	.250	1	0	0	0	0
21 Kacey Murphy	8.31	0-1	1 1		0/0) (4.1	6	4	4	4	0	0	0	1	.333	0	0	0	0	0
57 Cody Scroggins	0.00	0-0	1 (0/) (2.1	1	0	0	2	2	0	0	0	.125	0	0	0	0	0
32 Matt Cronin	0.00	0-0	1 (0/0) (1.0	0	0	0	1	1	0	0	0	.000	0	0	0	0	0
27 Evan Lee	0.00	0-0	1 () 0/) (0.0	0	0	0	1	0	0	0	0		1	0	0	0	0
4 Bryce Bonnin	6.75	0-0	1 () 0/) (1.1	1	1	1	2	0	0	0	0	.200	0	0	0	0	0
28 Kole Ramage	9.00	0-0	1 (0/0) (1.0	1	1	1	0	2	0	0	1	.250	0	0	0	0	0
34 Jake Reindl	40.50	0-0	2 () 0/) (0.2	2	3	3	3	2	0	0	2	.500	0	0	0	0	0
Totals	5.19	2-1	3 3		0 0/	0 1	26.0	22	15	15	19	22	3	0	7	.220	2	0	0	0	0
Opponents	9.00	1-2	3 3		0 0/	0 1	25.0	31	28	25	16	24	4	0	4	.320	4	5	0	7	0

PB - Team (0), Opp (1).

2018 Arkansas Baseball Individual Game-by-Game for Arkansas (as of Jun 18, 2018)

#4 Bryce Bonnin - 3 games (All games)

Date	Opponent	Pos	AB	R	Н	RBI	2B	3B	HR	BB	SB	CS		SAC	SF	GDP	К	PO	А	E	Avg
Mar 01	DAYTON	р	0	0	0	0	0	0	0	0	0	0	0	0	0	0	0	1	0	0	.00Ŏ
Mar 11	KENT STATE	*p	0	0	0	0	0	0	0	0	0	0	0	0	0	0	0	0	2	0	.000
Jun 10	SOUTH CAROLINA	p	0	0	0	0	0	0	0	0	0	0	0	0	0	0	0	1	0	0	.000
Totals		1gs	0	0	0	0	0	0	0	0	0	0	0	0	0	0	0	2	2	0	.000

On base pct. .000 • Slugging pct. .000

#4 Bryce Bonnin - 11 appearances (All games)

Date Feb 16	Opponent BUCKNELL	GS	IP 1.0	H 1	R 2	ER 0	BB 0	SO 1	2B 0	3B 0	HR 0	WP Q	BK 0	HBP 0	IBB 0	Score 14-2	₩-L 0-0	Sv O	ERA 0.00	NP 15
Feb 23	vs Cal Poly		0.1	0	0	0	0	1	0	0	0	1	0	0	0	3-4	0-0	0	0.00	4
Mar 01	DAYTON		5.0	0	0	0	1	6	0	0	0	0	0	1	0	11-0	1-0	0	0.00	60
Mar 11	KENT STATE	*	4.2	3	3	3	3	3	0	0	0	0	0	0	0	11-4	1-0	0	2.45	74
Mar 21	at Charlotte		1.0	3	1	1	0	1	0	0	0	0	0	0	0	3-6	1-0	0	3.00	23
Mar 27	at Memphis		0.2	2	1	1	2	2	0	0	0	0	0	0	0	8-7	1-0	0	3.55	36
Mar 30	at Ole Miss		3.1	5	2	2	2	1	1	0	1	2	0	0	0	4-5	1-0	0	3.94	42
May 06	at LSU		0.1	2	1	1	0	0	1	0	0	0	0	0	0	5-7	1-0	0	4.41	5
Jun 02	SOUTHERN MISS		1.0	0	0	0	1	1	0	0	0	0	0	0	0	10-2	1-0	0	4.15	15
Jun 10	SOUTH CAROLINA		1.1	1	1	1	2	0	0	0	0	0	0	0	0	5-8	1-0	0	4.34	29
Jun 17	vs Texas		0.1	0	0	0	1	0	0	0	0	0	0	0	0	11-5	1-0	0	4.26	14
Totals		1	19.0	17	11	9	12	16	2	0	1	3	0	1	0	85-50	1-0	0	4.26	-

#16 Blaine Knight - 14 games (All games)

Date Feb 16	Opponent BUCKNELL	Pos *p	AB 0	R 0	H 0	rbi 0	2B 0	3B 0	HR 0	BB 0	SB 0	CS 0	HBP S	SAC Q	SF (GDP 0	K O	PO 1	A O	E O	Avg .000
Feb 23	vs Cal Poly	*p	0	0	0	0	0	0	0	0	0	0	0	0	0	0	0	0	1	0	.000
Mar 02	USC	ĵр	Q	Ũ	Ŭ	Ŭ	Ŭ	Ŭ	Ŭ	Ŭ	Ŭ	Ŭ	Q	Q	Ŭ	Q	Ŭ	Q	Ŭ	1	.000
Mar 29	at Ole Miss	*р	0	0	0	0	0	0	0	0	0	0	0	0	0	0	0	0	0	1	.000
Apr 06	AUBURN	*р	0	0	0	0	0	0	0	0	0	0	0	0	0	0	0	0	2	0	.000
Apr 12	SOUTH CAROLINA	*p	0	0	0	0	0	0	0	0	0	0	0	0	0	0	0	1	0	0	.000
Apr 20	at Mississippi State	*p	0	0	0	0	0	0	0	0	0	0	0	0	0	0	0	2	0	0	.000
Apr 27	ALABAMA	*p	0	0	0	0	0	0	0	0	0	0	0	0	0	0	0	0	1	0	.000
May 04	at LSU	*p	0	0	0	0	0	0	0	0	0	0	0	0	0	0	0	0	1	0	.000
May 11	TEXAS A&M	*p	0	0	0	0	0	0	0	0	0	0	0	0	0	0	0	0	1	0	.000
May 17	at Georgia	*p	0	0	0	0	0	0	0	0	0	0	0	0	0	0	0	1	1	0	.000
May 25	vs Florida	*p	0	0	0	0	0	0	0	0	0	0	0	0	0	0	0	0	2	0	.000
Jun 01	ORAL ROBERTS	*p	0	0	0	0	0	0	0	0	0	0	0	0	0	0	0	0	1	0	.000
Jun 17	vs Texas	*p	0	0	0	0	0	0	0	0	0	0	0	0	0	0	0	1	0	0	.000
Totals		14gs	0	Ő	0	0	0	0	0	0	0	0	0	0	0	0	0	6	10	2	.000

On base pct. .000 • Slugging pct. .000

2018 Arkansas Baseball Individual Game-by-Game for Arkansas (as of Jun 18, 2018)

#16 Blaine Knight - 18 appearances (All games)

Date Feb 16	Opponent BUCKNELL	GS	1₽ 5.0	H	R	ER	BB	SO	2B	3B	HR	WP	BK	HBP	IBB	Score 14-2	₩-L 1-0	Sv	ERA 0.00	NP 67
		*		P F	1	1	4	4	1	0	0	0	1	0	0			0		
Feb 23	vs Cal Poly	*	6.0	Š				1		Ŭ	Ŭ,	Ŭ		U	Ŭ	3-4	1-0	Ŭ,	0.82	88
Mar 02	USC	 	6.0	b,	Ų	Ų	1	4	Ų	Ŭ	Ų	Ų	1	1	Ŭ	4-0	2-0	Ŭ	0.53	98
Mar 09	KENT STATE-1		6.0	4	1	1	Q	6	1	Q	1	1	0	Q	Q	7-2	3-0	0	0.78	90
Mar 16	KENTUCKY	*	4.2	6	2	2	1	4	0	0	1	0	0	1	0	9-4	3-0	0	1.30	90
Mar 23	at Florida	*	6.2	5	3	3	4	10	0	0	2	0	0	0	0	6-3	4-0	0	1.83	107
Mar 29	at Ole Miss	*	6.0	7	4	2	1	7	1	0	1	0	0	0	0	6-4	5-0	0	2.01	97
Apr 06	AUBURN	*	6.1	6	1	1	1	6	0	Ó	1	Ó	Ó	Ó	Ó	2-1	6-0	Ó	1.93	113
Apr 12	SOUTH CAROLINA	*	4.0	Ğ	1	1	Ò	Ă	Ĭ	Ŏ	Ò	Ŏ	Ŏ	Ŏ	Ŏ	2-3	Ğ-Ŏ	Ŏ	1.95	70
Apr 20	at Mississippi State	*	5.2	5	3	3	1	5	1	0	1	0	0	0	0	5-6	6-0	0	2.24	85
Apr 27	ALABAMA	*	6.0	3	3	3	3	6	1	Ó	1	Ó	Ó	Ó	Ó	7-3	7-0	Ó	2.45	101
May 04	at LSU	*	6.0	8	4	- Ă	Ž	- Š	1	Õ	1	Õ	Õ	Õ	Õ	5-4	7-0	Ő	2.77	104
Maý 11	TEXAS A&M	*	7.0	5	3	3	0	11	0	0	2	0	0	1	0	9-3	8-0	0	2.87	105
May 17	at Georgia	*	6.0	6	4	2	1	5	1	0	2	0	0	2	0	8-6	9-0	0	2.88	-
May 25	vs Florida	*	6.0	4	1	1	3	4	1	0	1	0	1	1	0	8-2	10-0	0	2.78	99
Jun 01	ORAL ROBERTS	*	8.0	3	2	2	1	2	0	0	2	0	0	1	0	10-2	11-0	0	2.74	104
Jun 09	SOUTH CAROLINA	*	6.0	Ğ.	3	3	1	4	1	Õ	2	Õ	Õ	Ó	Õ	9-3	12-0	Õ	2.84	95
Jun 17	vs Texas	*	5.0	Ă	Ž	Ž	1	4	Ó	1	ō	Ŏ	Ŏ	Ŏ	Ŏ	11-5	13-0	Ŏ	2.88	81
Totals		18	106.1	89	38	34	24	96	10	1	18	1	3	7	Ŏ	125-57	13-0	Ŏ	2.88	-

#46 Barrett Loseke - 6 games (All games)

Date	Opponent	Pos	AB	R	Н	RBI	2B	3B	HR	BB	SB	CS	HBP SA	AC	SF (GDP	К	PO	А	E	Avg
Feb 25	at San Diego	*р	0	0	0	0	0	0	0	0	0	0	0	0	0	0	0	0	1	0	.00Ŭ
Mar 27	at Memphis	þ	0	0	0	0	0	0	0	0	0	0	0	0	0	0	0	0	1	0	.000
Apr 17	MISSOURI STATE	q	0	0	0	0	0	0	0	0	0	0	0	0	0	0	0	0	1	0	.000
May 04	at LSU	þ	0	0	0	0	0	0	0	0	0	0	0	0	0	0	0	0	1	0	.000
Maý 06	at LSU	q	0	0	0	0	0	0	0	0	0	0	0	0	0	0	0	0	2	0	.000
May 18	at Georgia	þ	0	0	0	0	0	0	0	0	0	0	0	0	0	0	0	1	2	0	.000
Totals		1ġs	0	0	0	0	0	0	0	0	0	0	0	0	0	0	0	1	8	0	.000

On base pct. .000 • Slugging pct. .000

#46 Barrett Loseke - 24 appearances (All games)

Date Feb 16	Opponent BUCKNELL	GS	∣P 1.0	Н	R 0	er 0	BB	SO 2	2B 0	3B 0	HR	WP	вк 0	HBP 0	IBB	Score 14-2	₩-L 0-0	Sv 0	ERA 0.00	NP 10
Feb 25	at San Diego	*	2.2	1	2	2	ň	2	1	ň	1	Ő	ň	Ň	Ő	6-7	0-0	ŏ	4.91	46
Mar 04	USC		0.0	1	2	2	1	Ő	0	ŏ	0	ŏ	ŏ	ŏ	ŏ	7-6	0-0	ŏ	9.82	10
Mar 14	TEXAS		0.1	2	1	1	1	ĭ	ĭ	ŏ	ŏ	ŏ	Ĭ	ŏ	ŏ	7-5	0-0	ŏ	11.25	16
Mar 21	at Charlotte	*	3.0	ō	ò	ò	1	8	ò	ŏ	ŏ	ŏ	1	ŏ	ŏ	3-6	Ŏ-Ŏ	ŏ	6.43	50
Mar 27	at Memphis		4.1	Ž	Ĭ	Ĭ	1	Ž	ŏ	ŏ	Ŏ	ŏ	Ó	Ŏ	ŏ	8-7	Ŏ-Ŏ	Ŏ	4.76	50 63
Mar 31	at Ole Miss		1.0	2	2	2	2	1	Ŏ	Õ	Õ	Ŏ	Õ	Ő	Ō	10-11	0-0	Õ	5.84	30
Apr 03	ULM		2.0	0	0	0	2	5	0	0	Ó	1	0	1	Ó	10-9	0-0	Ó	5.02	42 33
Apr 07	AUBURN		2.0	1	0	0	2	1	0	0	0	0	0	0	0	13-2	0-0	0	4.41	33
Apr 12	SOUTH CAROLINA		2.0	2	2	2	1	2	0	0	1	0	0	0	0	2-3	0-1	0	4.91	28
Apr 17	MISSOURI STATE		1.1	2	2	2	1	1	2	0	0	0	0	0	0	11-7	0-1	0	5.49	31
Apr 24	TEXAS TECH		4.2	Q	Q	Q	Q	10	0	Q	Q	0	Q	Q	0	<u>5</u> -1	0-1	1	4.44	52
Apr 28 Apr 29	ALABAMA		1.1	1	0	0	1	2	0	0	0	0	0	0	0	7-4	0-1	2	4.21	21
Apr 29	ALABAMA		2.1	1	0	0	3	5	0	0	0	0	0	0	0	9-7	1-1	2	3.86	48
May 04	at LSU		2.1	1	Q	Q	3	2	0	Q	Q	0	0	Q	0	5-4	2-1	2	3.56	41
May 06	at LSU		1.2	0	0	0	0	1	Ŭ	0	Ŭ	0	0	0	Ŭ	5-7	2-1	2	3.38	14
May 12	TEXAS A&M		1.2	2	1	1	1	2	0	0	0	1	0	0	0	3-1	2-1	3	3.48	28
May 13	TEXAS A&M		0.2 4.1	1	1	1	U Q	U 0	0	0	0	Ŭ	1	0	U S	6-3 7-8	2-1 2-2	3	3.41 3.26	5
May 18 May 23	at Georgia vs South Carolina		0.2	4			2	2		0	0	0		0	2	13-8	2-2	3	3.20	11
May 25	vs Florida		1.0	1	1	1	1	2	0	0	0	0	0	0	0	8-2	2-2	3	3.35	27
Jun 09	SOUTH CAROLINA		3.0	0	6	6	1	4	ň	ň	ň	ň	ň	ň	ŏ	9-3	2-2	4	3.12	49
Jun 11	SOUTH CAROLINA		2.1	1	1	1	2	2	ŏ	ŏ	1	ŏ	ŏ	ŏ	ŏ	14-4	3-2	4	3.15	43
Jun 17	vs Texas		1.2	2	Ó	Ó	1	2	ŏ	ŏ	Ó	ŏ	ŏ	ŏ	ŏ	11-5	3-2	4	3.04	36
Totals		2	47.1	31	16	16	27	59	5	Ŏ	3	Ž	3	Ĭ	Ž 1	93-122	3-2	4	3.04	-

2018 Arkansas Baseball Individual Game-by-Game for Arkansas (as of Jun 18, 2018)

#31 Caleb Bolden - 5 games (All games)

Date Feb 18	Opponent BUCKNELL	Pos D	AB 0	R 0	H 0	RBI 0	2B 0	3B 0	HR 0	BB 0	SB 0	CS I O	HBP S 0	AC 0	SF (GDP 0	К 0	PO 1	A 0	E 0	Avg .000
Feb 28	DAYTON	*p	Ő	Õ	Ő	Õ	Õ	Õ	Õ	Ő	Ő	Õ	Õ	Õ	Ő	Õ	Ő	1	Ž	Õ	.000
Mar 09	KENT STATE-2	p	0	0	0	0	0	0	0	0	0	0	0	0	0	0	0	0	1	0	.000
Mar 14	TEXAS	p	0	0	0	0	0	0	0	0	0	0	0	0	0	0	0	Q	1	0	.000
<u>Apr 04</u>	ULM	<u>*p</u>	0	0	0	0	0	0	0	0	0	0	0	0	0	0	0	1	1	0	.000
Totals		2gs	0	0	0	0	0	0	0	0	0	0	0	0	0	0	0	3	5	0	.000

On base pct. .000 • Slugging pct. .000

#31 Caleb Bolden - 10 appearances (All games)

Date Feb 18	Opponent BUCKNELL	GS	∣P 3.0	∺ 2	R 0	ER 0	BB 1	SO 0	2B 0	3B 0	HR 0	WP 0	BK 0	HBP 0	IBB 0	Score 3-1	₩-L 0-0	Sv O	ERA 0.00	NP 39
Feb 28	DAYTON	*	6.0	7	Ő	Ő	Ó	6	Ő	Ő	Õ	Õ	Ő	Ő	Õ	18-1	1-0	Ő	0.00	81
Mar 09	KENT STATE-2		0.2	1	3	3	3	1	0	0	0	0	0	0	0	4-10	1-0	0	2.79	27
Mar 14	TEXAS		3.0	1	0	0	2	3	1	0	0	0	0	0	0	7-5	2-0	0	2.13	39
Mar 24	at Florida		1.0	1	3	3	2	0	0	0	0	0	0	0	0	2-17	2-0	0	3.95	15
Apr 04	ULM	*	7.0	7	0	0	0	5	1	0	0	1	0	1	0	4-0	3-0	0	2.61	94
Apr 10	GRAMBLING STATE	*	5.0	4	2	2	2	6	0	0	0	2	0	1	0	7-6	3-0	0	2.81	80
Apr 17	MISSOURI STATE	*	1.0	4	3	3	1	2	0	0	0	0	0	0	0	11-7	3-0	0	3.71	24
Apr 29	ALABAMA		2.0	3	1	1	2	2	0	0	1	2	0	0	0	9-7	3-0	0	3.77	35
<u>Jun 02</u>	SOUTHERN MISS		0.0	3	2	2	0	0	1	0	1	0	0	0	0	10-2	3-0	0	4.40	11
Totals		4	28.2	33	14	14	13	25	3	0	2	5	0	2	0	75-56	3-0	0	4.40	-

2018 Arkansas Baseball Individual Game-by-Game for Arkansas (as of Jun 18, 2018)

#15 Casey Martin - 62 games (All games)

Date	Opponent	Pos	AB	R	Н	RBI	2B	3B	HR	BB	SB		HBP SAG		GDP	К	PO	A	E	Avg
Feb 16 Feb 17	BÜCKNELL BUCKNELL	2b *3b/of	1 6	0 3	0 4	0 5	0	0	0	0	0	0 0	1 (0	0	1	1 0	1 0	.000 .571
Feb 17 Feb 21	vs Arizona	pr	0	0	0	0	Ö	Ő	Ó	1	0	0	0 0		0	0	2 0	0	Ő	.571
Feb 23	vs Cal Polv		ŏ	ŏ	ŏ	ŏ	ŏ	ŏ	ŏ	Ó	ŏ	ŏ	ŏ		ŏ	ŏ	ŏ	ŏ	ŏ	.571
Feb 24	at San Diego State	pr *3b	2	1	Ó	Õ	0	Ó	Ó	1	Ŏ	0	Ŏ,	Ō	Õ	1	1	Ó	Ó	.444
Feb 25	at San Diego	*3b	2	0	0	0	0	0	0	1	0	0	0		0	1	0	Q	0	.364
Feb 28	DAYTON	*2b/3b	5	2	2	6	0	0	2	0	0	0	0 (0	0	0	1	0	.375
Mar 01 Mar 02	DAYTON USC	*3b *3b	3	0	2	0	0	0	0	0	2 0	0 0	0 (0	1	1	0	0 0	.421 .409
Mar 03	USC	*3b	3	ŏ	1	ŏ	ŏ	ŏ	ŏ	1	ŏ	Ŏ	0 0		ŏ	1	2	Ó	ŏ	.409
Mar 04	USC	*3Ď	4	ž	ż	ŏ	ľ	ŏ	ŏ	Ò	ŏ	ŏ	ŏ		ŏ	Ò	ō	ŏ	Ŏ	.414
Mar 09	KENT STATE-1	*3b	5	0	2	0	1	Ó	Ó	0	Ó	1	0 (0	2	0	1	Ó	.412
Mar 09	KENT STATE-2	*3b	3	1	1	1	Q	0	Q	1	0	0	0 (0	1	1	4	Q	.405
Mar 11	KENT STATE	*3b	4	2	2	2	1	0	1	1	0	0	0 (0	2	0	1	1	.415
Mar 13 Mar 14	TEXAS TEXAS	*3b *3b	4	2	2	3 2	0	0	1	0	0	0 0	0 (0	0	0	1	0 0	.400 .417
Mar 16	KENTUCKY	*3b	4	2	1	Ő	ŏ	ŏ	Ó	1	ŏ	ŏ	0 0		Ő	ŏ	ŏ	1	ŏ	.404
Mar 17	KENTUCKY-1	*3Ď	5	1	Ż	Õ	Ŏ	Ŏ	Ŏ	Ó	Ŏ	Ŏ	Ŏ		Ŏ	3	Ĭ	Ó	Ŏ	.404
Mar 17	KENTUCKY-2	*3b	4	1	1	2	0	0	1	1	0	0	0 '	0	0	2	0	3	0	.393
Mar 21	at Charlotte	*2b/3b	4	0	0	0	0	0	0	0	0	0	0 (0	2	1	2	0	.369
Mar 23	at Florida	*3b	3	0	0	0	0	0	0	1	0	0 0	0 (0	2 0	0	0	0	.353
Mar 24 Mar 25	at Florida at Florida	*3b ph/3b	2	0	1	0	0	0	0	0	0	0	0 0		0	0	0 2	2 2	0	.338 .342
Mar 27	at Memphis	*3b	5	ŏ	2	3	ŏ	ŏ	ŏ	ŏ	ŏ	ŏ	Ŭ Ŭ		ŏ	1	2	2	ŏ	.346
Mar 29	at Ole Miss	*3b	4	Ŏ	22	1	Ŏ	Ŏ	Ŏ	1	Ŏ	Ŏ	0 () ()	Ŏ	1	ō	2 2	Ŏ	.354
Mar 30	at Ole Miss	*3b	5	1		0	0	0	0	0	0	0	0 (0	1	1	4	1	.356
Mar 31	at Ole Miss	*3b	5	0	1	0	0	0	0	0	0	0	0 (0	0	3	1	0	.348
Apr 03 Apr 04	ULM ULM	*3b *3b	3	2 0	0	0 0	0 0	0	0	3	0	0 0	0 (0	0 2	0	0	1	.337 .327
Apr 04 Apr 06	AUBURN	*3b	3	ŏ	1	Ő	ŏ	Ő	Ő	Ő	Ő	Ő	0 0		Ő	2	1	1	Ő	.324
Apr 07	AUBURN	*3b	3	ŏ	1	ĭ	ŏ	ŏ	ŏ	1	ŏ	ŏ	ŏ		ŏ	Ō	ò	ò	ŏ	.324
Apr 08	AUBURN	*3b	3	1	1	1	Ĩ	Ŏ	Ŏ	1	Ŏ	Ŏ	0 () ()	Õ	1	1	Ŏ	Ŏ	.324
Apr 10	GRAMBLING STATE	ph/3b	3	1	1	Q	Q	0	0	0	0	Q	0 (Q	Q	0	1	Q	.324
Apr 12	SOUTH CAROLINA	*3b	5	0	2	0	1	0	0	0	0	0	0 (1	1	0	1	0	.328
Apr 14 Apr 14	SOUTH CAROLINA-1 SOUTH CAROLINA-2	*3b *3b	2	0	1 0	0	0	0	0	0	0 0	0 0	0 (0	0	0	1	0 0	.328 .322
Apr 14 Apr 17	MISSOURI STATE	*3b	2	2	2	4	1	Ő	1	1	Ő	Ő	1 (Ő	Ó	Ő	1	Ő	.322
Apr 20	at Mississippi State	*3Ď	4	1	1	Ó	Ó	ŏ	Ó	1	ŏ	ŏ	Ó Ò		ŏ	Ž	ŏ	3	ŏ	.328
Apr 21	at Mississippi State-1	*3b	5	0	3	0	0	0	0	0	1	0	0 (0	1	1	1	1	.338
Apr 21	at Mississippi State-2	*3b/2b	5	1	1	1	0	0	0	0	0	0	0 (0	2	1	0	0	.333
Apr 27 Apr 28	ALABAMA ALABAMA	*2b *2b	4	1	2 0	2	0	0	1	0 2	0	0 0	0 () ()) ()	0	1	2 2	3 1	0	.338 .333
Apr 20 Apr 29	ALABAMA	*2b	25	1	2	1	Ő	Ő	1	0	0	0	0 0		0	1	2	2	1	.336
May 04	at LSU	*2b	4	Ó	2	Ó	ŏ	ŏ	Ó	ŏ	ĭ	ŏ	ŏ		ŏ	2	5	3	Ó	.340
May 05	at LSU	*2b	5	Õ	3	Õ	1	Ó	Ō	Ō	Ó	Ó	0 () ()	Õ	1	3	1	Ó	.348
May 06	at LSU	*3b	4	0	0	Q	0	0	0	0	Q	0	0 (0	0	0	1	0	.340
May 11	TEXAS A&M	*3b	4	0	3	1	0	0	0	0	1	0	0 (0	0	0	0	0	.349
May 12 May 13	TEXAS A&M TEXAS A&M	*3b *3b	4	1	0	0	0	0	0	1	0	0	0 (0	2	0	4 0	0 0	.341 .335
May 17	at Georgia	*3b	5	2	4	ŏ	ŏ	ŏ	ŏ	Ó	ŏ	ŏ	Ŭ Ŭ		ŏ	1	ŏ	2	2	.348
May 18	at Georgia	*3Ď	4	Ō	1	Ŏ	1	Ŏ	Ŏ	Ž	Ŏ	Ŏ	Ŏ (Ŏ	Ó	3	2 3	1	.346
May 19	at Georgia	*3b	4	0	1	0	0	0	0	0	0	0	0 () ()	0	2	0	0	0	.344
May 23	vs South Carolina	*3b *3b	5	2	2 2 0	3	0	0	2	Q	0	Q	0 (0	0	1	0	2 5	2 0	.346
May 25 May 26	vs Florida vs LSU	*3b *3b	4 3	0	2	2	0 0	0	0	0	0	0 0) Ö) Ö	0	2	0	5	0	.349 .343
Jun 01	ORAL ROBERTS	*3b	4	Ő	1	Ő	1	0	0	Ő	Ő	Ő			Ő	Ó	Ő	4	Ő	.343
Jun 02	SOUTHERN MISS	*3b	4 5	ŏ		1	ò	ŏ	0	ŏ	ŏ	Ő	0 () ()	ŏ	1	ŏ	Ő	ŏ	.343
Jun 03	DALLAS BAPTIST	*3b	4	Õ	2 0	Ó	Ó	Ó	0	Ő	Ő	Ó	0 () ()	0	Ó	1	4	Ó	.336
Jun 09	SOUTH CAROLINA	*3b	5	2	2	0	1	0	0	0	0	0		0	0	1	0	2 3	1	.338
Jun 10	SOUTH CAROLINA	*3b *3b	4	1	2 2 2	0	0	0	0	0	1	0) 0	0	2	3	3	0	.341 .344
Jun 11 Jun 17	SOUTH CAROLINA vs Texas	*3b *3b	4	1	2	2	0	0	0	1	0	0) 0	0	1	1	2	0	.344
Totals	10100	57gs	228	44	79	47	12	ŏ	13	27	8	1		3 2	1	55	50	90	12	<u>.346</u> .346
		- 30		•••	. •			•			·	•		_	•		- •		. –	

On base pct. .426 • Slugging pct. .570

2018 Arkansas Baseball Individual Game-by-Game for Arkansas (as of Jun 18, 2018)

#12 Casey Opitz - 19 games (All games)

Date Feb 16 Feb 17 Feb 25 Feb 28 Mar 01 Mar 04 Mar 09 Mar 17 Mar 24 Mar 27 Apr 03 Apr 07 Apr 10 Apr 21 May 13	Opponent BUCKNELL BUCKNELL at San Diego DAYTON USC KENT STATE-2 KENT STATE-2 KENTUCKY-1 at Florida at Memphis ULM AUBURN GRAMBLING STATE at Mississippi State-2 TEXAS A&M	Pos c/of *c pr/of *c c *c c c c c *c c *c c *c c *c c *	AB 1 3 2 4 0 3 0 1 0 2 0 2 3 0	R 0 2 1 2 0 0 0 0 0 0 0 0 0 0 0 0 0 0 0 0	H002020000010010	RBI 0 1 0 1 0 0 0 0 0 0 1 0 0 1	2B 0 1 0 0 0 0 0 0 0 0 0 0 0 0 0 0 0 0	3B 00 00 00 00 00 00 00 00 00 00 00		BB 1 0 0 0 0 0 0 0 0 0 0 0 0 0 0 0 0 0 0	SB 000000000000000000000000000000000000		HBP 5 0 0 0 0 0 0 0 0 0 0 0 0 0 0 0 0 0 0 0	GAC 000000000000000000000000000000000000	SF 000000000000000000000000000000000000	GDP 0 0 0 0 0 0 0 0 0 0 0 0 0 0 0 0 0 0 0	K0111101000000000000000000000000000000	PO 5560 1109262 111932	A 000020200040370		Avg .000 .286 .222 .308 .250 .250 .235 .235 .263 .263 .263 .238 .250 .250
			0	0	0	0	0	0	0	0	0	0	0	0	0	0	0	1 9	0	0	
Apr 21	at Mississippi State-2	*c	3	0 0	1 0	1	0 0	0	0	0	0 0	Ö	Ő	0 0	0 1	0 0	0 0	32	7 0	1 0	.250
May 17	at Georgia	*c	3	0	0	0	0	0	0	0	0	0	0	0	0	0	2	5	1	0	.222
Maý 23 Jun 01 Jun 02	vs South Carolina ORAL ROBERTS SOUTHERN MISS	C C C	0 0 0	0 0 0	0 0 0	0 0 0	0 0 0	0 0 0	0 0 0	0 0 0	0 0 0	0 0 0	0 0 0	0 0 0	0 0 0	0 0 0	0 0 0	1 1 1	0 0 0	0 0 0	.222 .222 .222
Totals		7gs	27	6	6	5	2	0	0	3	0	0	1	1	2	0	8	80	19	2	.222

On base pct. .303 • Slugging pct. .296

#57 Cody Scroggins - 4 games (All games)

Date	Opponent	Pos	AB	R	Н	RBI	2B	3B	HR	BB	SB	CS	нкр ч	SAC	SF	GDP	К	PO	А	E	Avg
Mar 03	USC	p	0	0	0	0	0	0	0	0	0	0	0	0	0	0	0	0	1	0	.00Ŭ
Apr 04	ULM	p	0	0	0	0	0	0	0	0	0	0	0	0	0	0	0	0	1	0	.000
Apr 21	at Mississippi State-1	þ	0	0	0	0	0	0	0	0	0	0	0	0	0	0	0	0	1	0	.000
Jun 10	SOUTH CAROLINA	p	Ó	Ó	Ó	Ó	Ó	Ó	Ó	Ó	Ó	Ó	Ó	Ó	Ó	Ó	Ó	Ó	1	Ó	.000
Totals		0gs	0	0	0	0	0	0	0	0	0	0	0	0	0	0	0	0	4	0	.000

On base pct. .000 • Slugging pct. .000

#57 Cody Scroggins - 15 appearances (All games)

Date Feb 17	Opponent BUCKNELL	GS	∣P 1.0	H 0	R 0	ER 0	BB 0	SO 2	2B 0	3B 0	HR 0	WP 0	BK 0	HBP 0	IBB 0	Score 32-4	W-L 0-0	Sv 0	ERA 0.00	NP 11
Feb 21	vs Arizona		0.2	1	Õ	Õ	Ž	2	Ő	Õ	Ő	Ő	Õ	Õ	Õ	1-0	0-0	Õ	0.00	20
Mar 03	USC		1.0	0	0	0	0	0	0	0	0	0	0	0	0	1-3	0-0	0	0.00	10
Mar 09	KENT STATE-2		0.0	0	1	1	1	0	0	0	0	1	0	0	0	4-10	0-0	0	3.38	5
Mar 21	at Charlotte		0.1	0	1	0	1	1	0	0	0	0	0	1	0	3-6	0-0	0	3.00	10
Apr 04	ULM		2.0	0	0	0	1	2	0	0	0	0	0	0	0	4-0	0-0	0	1.80	28
Apr 12	SOUTH CAROLINA		1.0	0	0	0	0	1	0	0	0	0	0	0	0	2-3	0-0	0	1.50	12
Apr 21	at Mississippi State-1		0.2	Q	1	1	1	0	0	0	0	0	0	1	0	3-5	0-0	0	2.70	13
Apr 28	ALABAMA		0.2	1	1	1	1	2	0	0	0	0	0	0	0	7-4	0-0	0	3.68	15
May 06	at LSU		1.0	2	1	1	0	1	0	0	0	0	0	0	0	5-7	0-0	0	4.32	15
May 13	TEXAS A&M		0.1	1	1	1	Q	1	Q	Q	Q	2	Q	Q	Q	6-3	0-0	0	5.19	14
May 18	at Georgia		1.0	2	2	2	Q	1	Q	0	1	0	0	0	0	7-8	0-0	0	6.52	-
Jun 01	ORAL ROBERTS		1.0	2	0	0	1	1	1	0	0	0	0	0	0	10-2	0-0	0	5.91	21
Jun 10	SOUTH CAROLINA		2.1	1	Q	Q	2	2	Q	0	0	0	0	0	0	5-8_	0-0	0	4.85	36
<u>Jun 17</u>	vs Texas		1.0	_1_	1	1	2			0	0	0	0	0	0	11-5	0-0	0	5.14	22
Totals		0	14.0	11	9	8	12	17	2	0	1	3	0	2	0	101-68	0-0	0	5.14	-

2018 Arkansas Baseball Individual Game-by-Game for Arkansas (as of Jun 18, 2018)

#20 Carson Shaddy - 54 games (All games)

Date 40	Opponent	Pos	AB	R	H	RBI	2B	3B	HR	BB	SB			SAC		GDP	K	PO	A	E	Avg
Feb 16	BUCKNELL	*2b	2	1	1	4	0 1	0	1	2	0	0	0	0	0	0	1	0	1	0	.500
Feb 17	BUCKNELL	*2b *2b	2	2 0	2	4	0	0	1	2 0	0	0 0	0	0	0 0	0	0	0	0 2	0	.750 .571
Feb 18 Feb 21	BUCKNELL vs Arizona	*2b	2	0	Ó	0	Ő	0	0	1	Ő	0	0	0	Ő	Ő	1		2	0	.444
Feb 21 Feb 23	vs Cal Poly	*2b	4	1	2	0	0	0	0	0	0	0	0	0	0	0	2	2	3 5 2	0	.444
Feb 23 Feb 24	at San Diego State	*2b	5	Ó	Ő	0	Ő	Ő	Ő	Ő	Ő	Ő	ŏ	ŏ	Ő	Ő	Ő	1	2	Ő	.333
Feb 25	at San Diego State	*2b	1	2	1	Ő	Ő	Ő	Ő	Ő	Ő	Ő	ŏ	ŏ	Ő	ŏ	1	Ó	1	Ő	.318
Feb 28	DAYTON	of	2	Ó	Ó	Ő	Ő	Ő	Ő	Ő	Ő	Ő	ŏ	ŏ	ŏ	ŏ	2	1	Ó	ŏ	.292
Mar 01	DAYTON	*2b	4	1	1	ŏ	ŏ	1	ŏ	ŏ	ŏ	ŏ	ŏ	ŏ	ŏ	ŏ	1	1	5	ŏ	.286
Mar 02	USC	*2b	2	Ó	Ó	ŏ	ŏ	Ó	ŏ	ŏ	ŏ	ŏ	1	ŏ	ŏ	ŏ	Ó	1	4	ŏ	.267
Mar 02	USC	*2b	4	ŏ	ŏ	ŏ	ŏ	ŏ	ŏ	ŏ	ŏ	ŏ	Ó	ŏ	ŏ	ŏ	2	1	7	ŏ	.235
Mar 09	KENT STATE-1	*2b	4		3	ž	ŏ	ŏ	Ĭ	ŏ	Ĭ	ŏ	ŏ	ŏ	ŏ	ŏ	1	Ó	3	ŏ	.289
Mar 09	KENT STATE-2	*2b	4	2	ŏ	Ō	ŏ	ŏ	ò	ŏ	ò	ŏ	ŏ	ŏ	ŏ	1	1		ŏ	1	.262
Mar 11	KENT STATE	*2b	4	ž	ĭ	ĭ	ŏ	ŏ	ĭ	ŏ	ŏ	ŏ	ĭ	ŏ	ŏ	1	Ó	3	4	Ó	.261
Mar 13	TEXAS	*2Ď	4	2	ż	Ó	ŏ	ŏ	ò	ŏ	ŏ	ŏ	Ò	ŏ	ŏ	Ò	ž	3 3 2	4	ŏ	.280
Mar 16	KENTÜCKY	*2Ď	4	1	1	ŏ	Ĭ	Ŏ	ŏ	Ŏ	Ŏ	Ŏ	ŏ	ŏ	ŏ	ŏ	1	1	2	ŏ	.278
Mar 17	KENTUCKY-1	*2Ď	5	ż	ż	Ĭ	1	ŏ	ŏ	ŏ	ŏ	ŏ	ŏ	ŏ	ŏ	ŏ	_ i	- i	2 5	ŏ	.305
Mar 17	KENTÜČKÝ-2	*2Ď	Ă	2 3	- Š	ġ.	1	Ŏ	Ž	1	Ŏ	Ŏ	Ŏ	Ŏ	Ŏ	Ŏ	Ó	2	Ĭ	1	.333
Mar 21	at Charlotte	ph/2b	1	Õ	Õ	Õ	Ó	Ŏ	Ō	Ó	Õ	Õ	Õ	1	Õ	Õ	1	1	Ó	Ó	.328
Mar 23	at Florida	*2b	3	Õ	1	3	Õ	Ő	Õ	Õ	1	Õ	Õ	Ó	1	Õ	2	2	1	Õ	.328
Mar 24	at Florida	*2b	3	Ó	1	Ó	Ó	Ó	Ó	1	0	Ó	Ó	Ó	0	Ó	2 2 0	2 2 0	3	Ó	.329
Mar 25	at Florida	*2b	2	Ó	1	Ó	Ó	Ó	0	1	Ó	Ó	1	Ó	Ó	Ó	0	0	1	Ó	.333
Mar 27	at Memphis	*2b	5	1	2	3	0	0	0	0	0	1	0	0	0	1	1	2	3	0	.338
Mar 29	at Ole Miss	*2b	4	2	3	2	0	0	1	0	1	0	0	0	0	0	0	2	2	0	.358
Mar 30	at Ole Miss	*2b	2	0	1	1	0	0	0	2	0	1	0	0	0	0	0	2 2 2	25	1	.361
Mar 31	at Ole Miss	*2b	4	0	0	0	0	0	0	0	0	0	0	0	0	0	1	2	3	1	.345
Apr 03	ULM	*2b	3	0	2	0	0	0	0	0	0	0	2	0	0	0	0	3	4	1	.356
Apr 06	AUBURN	*2b	3	Q	1	Q	1	0	0	0	0	0	Ō	0	Q	0	2	0	1	0	.355
Apr 07	AUBURN	*2b	3	1	2	1	1	Q	Q	Q	Q	Q	Q	1	1	Q	1	2	3	Q	.365
Apr 08	AUBURN	*2b	3	1	1	0	0	0	0	1	0	0	0	0	0	0	1	0	2	Q	.364
Apr 10	GRAMBLING STATE	ph/2b	0	2	Q	0	0	0	0	2	0	0	0	0	0	0	Q	0	1	1	.364
Apr 12	SOUTH CAROLINA	*2b	3	0	1	0	0	0	0	1	0	0	0	0	0	0	1	0	3	0	.363
Apr 14	SOUTH CAROLINA-1	*2b	2	2	1	1	Q	Q	1	0	Q	Q	1	Q	Q	Q	1	2 6	0	Q	.365
Apr 14	SOUTH CAROLINA-2	*2b	2	1	1	2	0	0	1	1	0	0	0	0	0	0	1	6	1	0	.368
Apr 17	MISSOURI STATE	*2b	4			0	1	0	0		0	0	0	0	0	0	1			0	.364
Apr 20	at Mississippi State	*2b	4	0	0	0 0	0	0	0	0	0	0 0	0	0	0	0	2 0	0	Ļ	0	.351
Apr 21 May 06	at Mississippi State-1	*2b *2b	4	1	2	0	0	Ő	Ő	0	0	0	0	Ő	Ő	0	1	1	5 2	0	.356 .361
May 11	at LSU TEXAS A&M	*2b	4	2	1	3	0	0	1	1	Ő	0	0	Ő	Ő	Ő	2	1	23	0	.360
May 12	TEXAS A&M	*2b	1	Ó	2	3	1	Ő	Ó	Ó	Ő	Ő	ŏ	ŏ	ŏ	ŏ	Ó	Ó		1	.364
May 12	TEXAS A&M	*2b	3	ŏ	1	3 0	Ó	ŏ	ŏ	ŏ	ŏ	ŏ	ŏ	1	ŏ	ŏ	ŏ	3	2 5 3	Ó	.364
May 17	at Georgia	*2b	Š	1	1	2	ŏ	ŏ	ŏ	2	ŏ	ŏ	ŏ	Ó	ŏ	ŏ	1	ĩ	ĩ	ŏ	.363
May 18	at Georgia	*2b	5	Ó	1	Ō	ŏ	ŏ	ŏ	Ō	ŏ	ŏ	ŏ	ŏ	ŏ	ŏ	2	3 3 2	1	ŏ	.357
May 19	at Georgia	*2b	4	ĭ	1	ŏ	ĭ	ŏ	ŏ	ŏ	ŏ	ŏ	ŏ	ŏ	ŏ	ŏ	3	3	5	ŏ	.354
May 23	vs South Carolina	*2b	3	Ö	ò	1	ò	ŏ	ŏ	1	ŏ	ŏ	ŏ	ŏ	1	ŏ	3 2 2 0	4	ĕ	ĭ	.347
May 25	vs Florida	*2Ď	5	Ŏ	Ŏ	Ó	Ŏ	Ŏ	Ŏ	Ó	Ŏ	Ŏ	Ŏ	Ŏ	Ó	Ĭ	2	2	Ĭ	Ó	.336
May 26	vs LSU	*2Ď	4	Ŏ	Ŏ	Ŏ	Ŏ	Ŏ	Õ	Ŏ	Ŏ	Ŏ	Õ	Ŏ	Ŏ	Ó	ō	1	Ż	Õ	.327
Jun 01	ORAL ROBERTS	*2b	2	1	1	1	Õ	Ő	1	1	Õ	Õ	1	1	Õ	Õ	1	1	1	Õ	.329
Jun 02	SOUTHERN MISS	*2b	4	Ż	ż	ġ.	1	1	Ò	1	Ŏ	Ŏ	Ò	Ò	Ŏ	Ŏ	1	1	4	Ŏ	.340
Jun 03	DALLAS BAPTIST	*2b	4	0	Õ	1	Ó	Ó	Õ	Ó	Õ	Õ	Õ	Ő	Ő	Ő	2	Ó	1	Õ	.331
Jun 09	SOUTH CAROLINA	*2b	2	2	1	4	1	Ó	Ó	1	Ó	Ó	0	Ó	1	Ó	1	6	1	0	.333
Jun 10	SOUTH CAROLINA	*2b	3	1	2	2	0	0	1	1	1	0	0	0	0	0	1	2	2	0	.339
Jun 1 <u>1</u>	SO <u>U</u> TH CAROLINA	*2b	5	1	2	3	0	Q	1	Q	0	Q	0	0	Q	0	2	1	Q	Q	.341
<u>Jun 17</u>	vs Texas	<u>*2b</u>	5	1	2	1	0	0	0	0	0	0	0	<u> </u>	0	0	0	1	1	0	.343
Totals		51gs	181	43	62	53	12	2	13	24	4	2	9	4	4	4	55	83	129	8	.343

On base pct. .436 • Slugging pct. .646

#14 Cole Turney - 4 games (All games)

Date	Opponent	Pos	AB	R	Н	RBI	2B	3B	HR	BB	SB	CS	HBP S	SAC	SF	GDP	Κ	PO	А	Е	Avq
Feb 16	BÜCKNELL	ph/dh	2	0	0	0	0	0	0	0	0	0	0	0	0	0	2	0	0	0	.00Ŭ
Feb 17	BUCKNELL	dh	3	0	0	0	0	0	0	0	0	0	0	0	0	0	3	0	0	0	.000
Feb 28	DAYTON	ph/dh	1	1	0	0	0	0	0	1	0	0	0	0	0	0	0	0	0	0	.000
Mar 13	TEXAS	ph/dh	1	0	0	0	0	0	0	1	1	0	0	0	0	0	1	0	0	0	.000
Totals		0as	7	1	0	0	0	0	0	2	1	0	0	0	0	0	6	0	0	0	.000

On base pct. .222 • Slugging pct. .000

2018 Arkansas Baseball Individual Game-by-Game for Arkansas (as of Jun 18, 2018)

#24 Dominic Fletcher - 64 games (All games)

Date	Opponent	Pos	AB	R H	RBI	2B	3B	HR	BB	SB		HBP SAG		GDP	K	PO	A	E	Avg
Feb 16 Feb 17	BUCKNELL BUCKNELL	*of *of	5 4	1 1 2 2	0 5	1	0 0	0	1	0	0 0	0 (0	1	4 3	0 0	0 0	.200 .333
Feb 18	BUCKNELL	*of	4	1 1	0	ò	0	Ò	ŏ	0	Ó	0 0) ()	ŏ	Ö	ĭ	Ó	Ó	.308
Feb 21	vs Arizona	*of	4	0 0	0	0	0	0	0	0	0	0 (0	2	1	0	0	.235
Feb 23 Feb 24	vs Cal Poly at San Diego State	*of *of	5	0 0	2	0	0	0	0	0	0	0 (0	1	0	0	0	.227 .217
Feb 25	at San Diego	*of	5	ŏŏ	Ó	ŏ	ŏ	ŏ	ŏ	Ó	ŏ	0 C		ŏ	3	3	ŏ	1	.179
Feb 28	DAYTON	*of	4	2 2	2	1	Ŏ	Ő	Ŏ	Ŏ	Ő	0 0) 0	Ŏ	Õ	Ĩ	Ő	Ó	.219
Mar 01	DAYTON	*of	4	0 0	0	0	0	0	0	0	0	0 (0	1	1	0	0	.194
Mar 02 Mar 03	USC USC	*of *of	4	0 1 0 0	0	0 0	0 0	0	0	0 0	0 0	0 (0	0	0 4	1	0 0	.200 .186
Mar 04	USC	ph	1	0 1	Ĭ	ŏ	ŏ	ŏ	Ó	ŏ	ŏ	ŏ	-	ŏ	Ō	Ó	Ó	ŏ	.205
Mar 09	KENT STATE-1	*of	4	1 1	0	1	Ő	Ó	Ő	Ő	Ő	0 (Ő	1	2	Ó	Ő	.208
Mar 09	KENT STATE-2	*of	4	0 0	0	0	0	0	0	0	0	0 (0	3	3	0	0	.192
Mar 11 Mar 13	KENT STATE TEXAS	*of *of	4	$ \begin{array}{c} 1 & 0 \\ 0 & 1 \end{array} $	0	0 0	0	0	1	0	0 0	0 (0	0	2 4	0	0 0	.179 .186
Mar 14	TEXAS	*of	4	ĭi	Ó	ŏ	ŏ	ŏ	Ó	ŏ	ŏ	ŏ		ŏ	ŏ	2	ŏ	ŏ	.190
Mar 16	KENTUCKY	*of	5	1 1	1	1	Ó	Ó	Ó	Ó	Ó	0 (Ó	3	3	Ó	1	.191
Mar 17	KENTUCKY-1	*of *of	5	1 2 0 1	2 0	0 1	0 0	0	0	0 0	0 0	0 (0	0	1	0	0	.205 .203
Mar 17 Mar 21	KENTUCKY-2 at Charlotte	*of	6		0	0	0	0	0	0	0	1 (0	0	5 1	0	0	.203
Mar 23	at Florida	*of	4	Ž Ž	Ĭ	Ő	ŏ	Ĭ	ŏ	ŏ	ŏ	ÓÒ		ŏ	ŏ	1	ŏ	ŏ	.233
Mar 24	at Florida	*of	4	0 0	Q	0	0	0	0	0	0	0 (0	1	1	0	1	.222
Mar 25 Mar 27	at Florida at Memphis	*of *of	4	0 1 1 0	1 0	1	0 0	0	0	0 0	0 0	0 (0	1	3 0	0 0	0 0	.223 .214
Mar 29	at Ole Miss	*of	4	0 1	ŏ	ŏ	ŏ	ŏ	Ó	ŏ	ŏ	0 0		ŏ	1	2	ŏ	ŏ	.216
Mar 30	at Ole Miss	*of	3	1 2	Õ	Ó	Õ	Õ	1	Õ	Ŏ	0 0) ()	Õ	1	4	Õ	Ŏ	.229
Mar 31	at Ole Miss	*of	4	1 1	1	0	0	1	1	0	0	0 (0	0	4	0	0	.229
Apr 03 Apr 04	ULM ULM	of *of	3	0 0 2 1	0	0	0	0	0	0	0	1 (0	0	0 3	0	0	.229 .232
Apr 06	AUBURN	*of	3	<u>1</u>	ŏ	ĭ	ŏ	ŏ	ò	ŏ	ŏ	ŏČ		ŏ	ĭ	5	ŏ	ŏ	.235
Apr 07	AUBURN	*of	5	2 3	0	1	0	0	0	0	1	0 (0	0	6	0	0	.250
Apr 08	AUBURN GRAMBLING STATE	*of	4	0 1	0	0	0	0	0	0	0	0 (1	0	0	0	0	.250 .266
Apr 10 Apr 12	SOUTH CAROLINA	*of *of	4	1 3 0 3	0	0	0	0	0	0 0	0 0	0 (0	0	23	0 0	0	.200
Apr 14	SOUTH CAROLINA-1	*of	ž	ŏ ĭ	ŏ	ŏ	ŏ	ŏ	Ĭ	ŏ	ŏ	ŏČ		ŏ	ĭ	4	ŏ	ŏ	.286
Apr 14	SOUTH CAROLINA-2	*of	3	0 0	Q	0	0	0	Q	0	0	0 (0	0	4	0	0	.279
Apr 17 Apr 20	MISSOURI STATE at Mississippi State	*of *of	4	0 1	1	0	0 0	0	1	0	0	0 (0	0	1	0	0	.279 .280
Apr 20	at Mississippi State-1	*of	3	0 2	Ó	Ő	ŏ	Ő	1	ŏ	Ő	0 0		ŏ	Ó	3	Ő	Ő	.288
Apr 21	at Mississippi State-2	*of	4	1 2	Ō	1	Õ	Ó	Ò	Õ	Ŏ	Õ Ö) 0	Õ	Õ	2	Ó	Ō	.293
Apr 24	TEXAS TECH ALABAMA	*of	5	0 2	2	0	0	0	0	0	0	0 (0	0	Ō	0	0	.297
Apr 27 Apr 28	ALABAMA	*of *of	4	1 3 0 0	0	0	0 0	0	0	0	0 0	0 (0	0	3	0	0	.308 .301
Apr 29	ALABAMA	*of	4	ž ž	4	ŏ	ŏ	ĭ	ŏ	ŏ	ŏ	ŏČ		ŏ	1	1	ŏ	ŏ	.305
May 04	at LSU	*of	5	1 1	0	Q	0	Q	0	0	0	0 (0	0	2	0	0	.302
May 05 May 06	at LSU at LSU	*of *of	5	1 3 0 0	2 0	1	0	1	0	0	0 0	0 (0	0 2	4	0	0	.311 .304
May 11	TEXAS A&M	*of	4	2 2	1	Ő	0	0	0	0	0	0 0		0	0	2	0	Ő	.304
May 12	TEXAS A&M	*of	4	ōō	Ó	Ő	Õ	Ŏ	Ŏ	Ŏ	Ő	Õ Ö) Õ	Ŏ	Ž	3	Ő	Ő	.302
May 13	TEXAS A&M	*of	4	1 1	0	0	0	0	0	0	0	0 (0	1	1	0	0	.301
May 17 May 18	at Georgia at Georgia	*of *of	5 4	1 2 1 0	0	0	0	0	0	0	0	0 (0	0 2	4 3	0	0	.303
May 19	at Georgia	*of	4	0 0	ŏ	0	ŏ	ŏ	Ó	ŏ	ŏ	ŏč) Õ	ŏ	Ō	1	Ó	ŏ	.297 .291
May 23	at Georgia vs South Carolina	*of	3	1 2	5	0	0	1	1	0	0	0 1	0	Ő	1	3	0	0	.297
May 25	vs Florida	*of	5 4	0 1	1	0	0	0	0	0	0	0 (1	0	3 3 3	1	0	.294
May 26 Jun 01	vs LSU ORAL ROBERTS	*of *of	4	0 0 0 2	0	0 0	0 0	0	0	0	0 1	0 () ()) ()	0	0	6	0 0	0	.289 .293
Jun 02	SOUTHERN MISS	*of	5	0 2 2 2	1	1	0	0	ò	0	0	0 () ()	0	ŏ	ĭ	0	Ō	.295
Jun 03	DALLAS BAPTIST	*of	4	1 1	0	0	0	0	0	0	0	0 (0	0	1	4	0	0	.294
Jun 09 Jun 10	SOUTH CAROLINA SOUTH CAROLINA	*of *of	2 4	1 0 1 0	1	0	0	0	2	0	1	1 (0	2	4 2 3	0 0	0	.292 .287
Jun 11	SOUTH CAROLINA	*of	4	0 0	1	ŏ	Ő	Ő	Ó	ŏ	Ő	0 (1	1	2	0	ŏ	.282
Jun 17	vs Texas	*of	5	0 2	2	Ó	Ŏ	Ő	Õ	Ŏ	Ő	0 () ()	Ó	Ó	1	0	Ó	.285 .285
Totals		62gs	246 4	1 70	43	14	1	8	20	1	3	3 ´	6	3	46	146	4	4	.285

On base pct. .338 • Slugging pct. .447

2018 Arkansas Baseball Individual Game-by-Game for Arkansas (as of Jun 18, 2018)

#8 Eric Cole - 64 games (All games)

Date	Opponent	Pos	AB	R	Н	RBI	2B	3B	HR	BB	SB			SAC		GDP	K	PO	A	E	Avg
Feb 16 Feb 17	BUCKNELL BUCKNELL	*of *of/of	5 2	2 3	2	1	0	0	0	1	0 0	0	0	0 0	0	0	1	4	0	0	.400 .429
Feb 18	BUCKNELL	*of	3	1	3	1	Ó	Ó	1	1	1	Ó	Ó	0	0	Ó	0	2	Ŏ	Ō	.600
Feb 21	vs Arizona	*of	4	0	0	0	0	0	0	0	0	0	0	0	0	0	0	3	1	0	.429
Feb 23 Feb 24	vs Cal Poly at San Diego State	*of *of	4	1	1	0	0	0	0	0	0	0 0	0	0	0	0	1	4	0	0	.389 .364
Feb 25	at San Diego	*of	4	ò	2	1	ŏ	ŏ	ò	1	ŏ	ŏ	ŏ	ŏ	ŏ	ŏ	1	2	ŏ	ŏ	.385
Feb 28	DAYTON	*of	2	1	0	0	Ó	Ó	Ó	1	Ó	Ó	Ó	0	0	Ó	0	1	Ó	Ő	.357
Mar 01	DAYTON USC	*of/dh	3	2	1	0	0	0	0	1	1	0	0	0	0	0	1	2 3	0	0	.355 .353
Mar 02 Mar 03	USC	*of *of	3	1	1	1	0	0	1	0	1	0	0	0	0	1	0	0	0 0	0	.353
Mar 04	ŬŜĊ	*of	5	Ż	4	2	Õ	1	Ó	Ő	Ó	Ŏ	Ŏ	Ŏ	Ŏ	Ó	1	4	Õ	Ŏ	.395
Mar 09	KENT STATE-1	*of	2	1	1	3	0	0	1	3	0	1	0	0	Q	0	0	1	Q	0	.400
Mar 09 Mar 11	KENT STATE-2 KENT STATE	*of *of	4	1	1	0	0 1	0 0	0	0	0 0	0	0 0	0	0	0	2	1	0 0	0 0	.388 .370
Mar 13	TEXAS	*of	5	1	3	3	2	ŏ	ŏ	ŏ	ŏ	Ő	ŏ	ŏ	ŏ	ŏ	1	1	ŏ	Ő	.390
Mar 14	TEXAS	*of	5	1	1	Õ	1	Ó	Ŏ	0	Ó	Ó	Ó	Ó	0	Ō	2	Ò	Ó	Ó	.375
Mar 16	KENTUCKY	*of	5	1	1	1	0	0	1	0	0	0	0	0	0	0	2	2	0	0	.362
Mar 17 Mar 17	KENTUCKY-1 KENTUCKY-2	*of *of	5 6	2	2	1	0	0	0	0	0	0	0 0	0	0	0	0	0	0	0	.365 .387
Mar 21	at Charlotte	*of	5	ŏ	Ō	Ó	ò	ŏ	ŏ	ŏ	ŏ	ŏ	ŏ	ŏ	ŏ	ŏ	2	Ó	ŏ	ŏ	.365
Mar 23	at Florida	*of	5	Ó	1	Ó	Ó	Ó	Ó	Ó	Ó	Ó	Ó	Ó	Ó	Ó	2	1	Ó	Ó	.356
Mar 24	at Florida	*of	4	0	1	0	0 0	0	0	1	0 0	0 0	0	0 0	0	0	1	1	0 0	0	.351
Mar 25 Mar 27	at Florida at Memphis	*of *of	3	1	0	0	0	0	0	2	0	0	1	0	0	0	1		0	0	.340 .330
Mar 29	at Ole Miss	*of	5	1	2	Ŏ	Ŏ	Õ	Ŏ	Ó	Ó	Ó	Ó	Ő	Ŏ	Ŏ	Ż	2 3	Ó	Ő	.333
Mar 30	at Ole Miss	*of	5	0	3	1	1	0	0	0	0	0	0	0	0	0	1	0	0	0	.345
Mar 31 Apr 03	at Ole Miss ULM	*of *of/of	5	2	2	3 0	0	0	0	0	0 0	0 0	0 0	0	0	0	0	1	0	0	.348 .342
Apr 04	ŬĹM	*of	4	Ō	2	ŏ	Ĭ	ŏ	ŏ	Ó	ŏ	ŏ	ŏ	ŏ	ŏ	Ó	ŏ	1	ŏ	ŏ	.347
Apr 06	AUBURN	*of	4	Ó	0	Ő	0	Ő	Ő	Ő	Ő	Ó	Ő	Ó	Ő	Ő	1	5	Ő	Ő	.336
Apr 07	AUBURN	*of	6	1	3	2	0	0	0	0	0 0	0 0	0 0	0	0	0	1 0	1	0	0 0	.343
Apr 08 Apr 10	AUBURN GRAMBLING STATE	*of *of	4	Ó	2	2 2	Ó	ŏ	ŏ	1	Ő	Ő	Ő	Ő	0	Ő	Ő	3 0	0	Ő	.348 .345
Apr 12	SOUTH CAROLINA	*of	5	Ĭ	ż	ō	Ŏ	Ŏ	Ŏ	Ò	ŏ	Ŏ	ŏ	ŏ	ŏ	ŏ	Ŏ	0	1	ŏ	.354
Apr 14	SOUTH CAROLINA-1	*of	2	0	0	0	0	0	0	0	0	0	0	1	0	0	1	2	0	0	.349
Apr 14 Apr 17	SOUTH CAROLINA-2 MISSOURI STATE	*of *of	3	0	0	0	0	0	0	0 2	0 0	0 0	0	0	0	0	0	2	0	0	.342 .335
Apr 20	at Mississippi State	*of	4	1	1	4	ŏ	ŏ	1	1	ŏ	ŏ	ŏ	ŏ	ŏ	ŏ	1	2	ŏ	ŏ	.333
Apr 21	at Mississippi State-1	*of	5	1	1	1	Ő	Ő	1	0	0	Ó	Ő	Ó	0	Ó	2	2	1	0	.329
Apr 21 Apr 24	at Mississippi State-2 TEXAS TECH	*of *of	4	1	1	0	0	0	0	1	0	1	0	0	0	0	1	2 0	0	0 0	.327 .326
Apr 24 Apr 27	ALABAMA	*of	5	2	2	2	Ő	0	1	0	Ő	0	0	0	0	Ő	0	2	0	0	.320
Apr 28	ALABAMA	*of	3	Ō	0	1	Ŏ	Õ	Ó	Ĭ	Ő	Õ	Ŏ	Ő	Ĭ	Ĭ	Ŏ	1	Õ	Ŏ	.322
Apr 29	ALABAMA	*of	5	1	Š	1	1	0	0	0	0	0	0	0	0	0	1	0	0	0	.330
May 04 May 05	at LSU at LSU	*of *of	4	2	3 2	2	1	0 0	2	0	0 0	0 0	0	0 0	0	0	0	4 0	0	0	.339 .342
May 06	at LSU	*of	4	Ō	Ō	Ó	Ó	ŏ	ŏ	ŏ	ŏ	ŏ	Ó	ŏ	ŏ	ŏ	ŏ	Ğ	Ó	ŏ	.335
May 11	TEXAS A&M	*of	4	Q	1	2	0	0	0	1	0	0	0	0	0	0	0	1	0	0	.333
May 12 May 13	TEXAS A&M TEXAS A&M	*of *of	5 4	1	2	0 0	1	0	0	0	0	0	0	0	0	0	2 0	2 0	0	0	.335 .333
May 17	at Georgia	*of	5	Ó	1	1	Ő	Ő	Ő	Ő	Ő	Ő	Ő	Ő	ŏ	Ő	Ő	2	Ő	Ő	.330
May 18	at Georgia	*of	4 3	2 0	3 0	2 0	Ŭ 0	0	0	2	0	0	0	0	Ó	1	Ŏ	1	0	0	.338 .333
May 19	at Georgia	*of	3	0	0	0	0	Ŏ	0	1	0	0	0	0	0	0	1	1	0	0	.333
May 23 May 25	vs South Carolina vs Florida	*of *of	5 4	1	1	0	0 0	0 0	0	0	0 0	0 0	0 0	0	0	0	4 0	2	0 0	0 0	.330 .329
May 26	vs LSU	*of	3	ò	ò	0	0	0	ŏ	1	ŏ	0	Ó	Ó	ŏ	ŏ	0	ō	0	ŏ	.325
Jun 01	ORAL ROBERTS	*of	4	1	1	0	0	0	Ó	1	Ó	0	Ő	Ó	Ó	Ó	Ő	0 2 2	0	Ő	.325 .324
Jun 02 Jun 03	SOUTHERN MISS DALLAS BAPTIST	*of *of	5 4	1	3	2	0 0	0 0	1	0	0 0	0 0	0 0	0 0	0	0	0	2	0 0	0 0	.329
Jun 09	SOUTH CAROLINA	*of	3	0	Ó	1	Ő	Ő	Ő	1	Ő	0	0	0	1	0	1	1	0	0	.328 .324
Jun 10	SOUTH CAROLINA	*of	5	Ó	1	Ó	Ŏ	0	Ŏ	Ó	Ő	0	0	Ő	Ó	Ő	1	2 3	0	Ő	.322
Jun 11 Jun 17	SOUTH CAROLINA	*of *of	3 4	5	3	2	1	0	1	2	0 0	0	0	0	0	0	0	3	0 0	0	.329
Totals	vs Texas	64gs	262	63	86	51	14	1	<u>0</u> 14	38	4	0	0	0	2	4	44	108	4	0	<u>.328</u> .328
												-	-	-	_					-	

On base pct. .416 • Slugging pct. .550

2018 Arkansas Baseball Individual Game-by-Game for Arkansas (as of Jun 18, 2018)

#27 Evan Lee - 20 games (All games)

Date Feb 16 Feb 18	Opponent BUCKNELL BUCKNELL	Pos *1b *1b	AB 1	R 1	H 0	RBI 1	2B 0	3B 0	HR 0	BB 2	SB 0	CS 0	HBP S	SAC 0	SF 1	GDP 0	K O	PO 3	A 1	E 0	Avg .000 .000
Feb 23	vs Cal Poly	*1b	2	ŏ	ŏ	Ő	ŏ	ŏ	ŏ	1	ŏ	ŏ	ŏ	ŏ	ŏ	ŏ	1	8	1	1	.000
Feb 28	DAYTON	*dh	3	3	3	2	Ó	0	0	1	0	Ó	Ó	0	Ó	Ó	0	0	0	0	.375
Mar 04	USC	*dh	2	Q	0	Q	Q	Q	0	0	Q	0	0	Q	0	0	1	Q	Q	0	.300
Mar 14	TEXAS	*dh	3	1	2	2	1	0	0	0	0	0	0	1	0	0	1	0	0	0	.385
Mar 25 Mar 27	at Florida at Memphis	*dh	5 1		2		0	0		0	0	0	0	0	0	0	2	0	0	0	.389 .368
Mar 30	at Ole Miss	ph *p	0	ŏ	Ő	ő	ŏ	ő	Ő	Ő	Ő	ŏ	Ő	ŏ	ŏ	ő	0	Ő	1	Ő	.368
Apr 03	ULM	*dh/p	Ğ	Ĭ	ž	3	ŏ	ŏ	Ĭ	ŏ	ŏ	ŏ	ŏ	ŏ	ŏ	ŏ	Ĭ	ŏ	Ó	ŏ	.360
Apr 04	ULM	*dh	4	0	2	1	Ó	Ó	0	Ó	Ó	Ó	Ó	Ó	Ó	Ó	0	Ó	Ó	Ó	.379
Apr 08	AUBURN	ph	1	Q	Q	0	0	0	0	0	0	0	0	0	0	0	1	0	0	0	.367
Apr 10	GRAMBLING STATE	*ḋh	5	1	1	0	0	0	0	0	0	0	0	0	0	0	0	0	0	0	.343
Apr 21 Apr 21	at Mississippi State-1 at Mississippi State-2	ph *dh	3	1	1	1	0	0	1	1	0	0	0	0	0	0	0	0	0	0	.361 .359
Apr 27	ALABAMA	*dh	3	0	0	2	0	Ő	Ő	Ő	Ő	Ő	Ő	0	1	Ő	0	Ő	0	Ő	.333
Apr 29	ALABAMA	p	ŏ	ŏ	ŏ	ō	ŏ	ŏ	ŏ	ŏ	ŏ	ŏ	ŏ	ŏ	ò	ŏ	ŏ	ŏ	ĭ	ŏ	.333
May 04	at LSU	*dh	4	1	1	1	Ó	Ó	0	Ó	1	Ó	Ó	Ó	Ó	Ó	1	Ó	0	Ó	.326
May 05	at LSU	*dh	3	0	0	1	0	0	0	1	0	0	0	0	0	0	2	0	0	0	.306
<u>May 17</u>	at Georgia	ph		- 0	15	15	<u> 0 </u>	0	<u> <u>0</u> </u>	<u> </u>		0	0	<u> 0 </u>	<u> 0 </u>	0	1		0	0	.300
Totals		15gs	50	11	15	15	2	0	3	0	I	U	0	2	2	0	13	20	5	2	.300

On base pct. .383 • Slugging pct. .520

#27 Evan Lee - 15 appearances (All games)

Date Feb 17	Opponent BUCKNELL	GS	IP 1.0	H 1	R 1	ER 1	вв 2	SO 0	2B 0	3B 0	HR 0	WP 0	BK 0	HBP 0	IBB 0	Score 32-4	₩-L 0-0	Sv 0	ERA 9.00	NP 28
Feb 25	at San Diego KENT STATE		1.1	2	2	2	1	2	1	0	0	1	0	0	0	6-7 11-4	0-1	0	11.57 4.05	25 47
Mar 11 Mar 17	KENTUCKY-2		2.0	5	3	2	0	4	0	0	0	0	0	0	0	16-9	1-1 1-1	0	4.05 5.19	32
Mar 30	at Ole Miss	*	1.0	4	3	2	Ĭ	Ò	1	ŏ	Ŏ	ŏ	Ŏ	ŏ	Ŏ	4-5	1-2	Ŏ	6.52	26
Apr 03	ULM		0.2	1	0	0	0	1	0	0	0	0	0	0	0	10-9	2-2	0	6.10	10
Apr 12	SOUTH CAROLINA		1.2	3	0	0	0	1	1	0	0	0	0	0	0	2-3	2-2	0	5.25	30
Apr 17	MISSOURI STATE		1.0	3	2	2	2	0	1	0	0	0	0	1	0	11-7	2-2	0	6.23	27
Apr 24	TEXAS TECH		1.2	0	0	0	2	4	0	0	0	0	0	0	0	5-1	3-2	0	5.52	35
Apr 24 Apr 28	ALABAMA		2.0	0	0	0	0	1	0	0	0	0	0	0	0	7-4	4-2	0	4.86	26
Apr 29	ALABAMA		0.1	0	0	0	0	0	0	0	0	0	0	0	0	9-7	4-2	0	4.76	-
May 06	at LSU		0.2	1	0	0	0	0	0	0	0	0	0	0	0	5-7	4-2	0	4.58	14
May 13	TEXAS A&M		0.0	1	0	0	0	0	0	0	0	0	0	0	0	6-3	4-2	0	4.58	5
May 19	at Georgia		0.1	1	1	1	1	0	0	0	1	0	0	0	0	2-3	4-3	0	5.00	-
Jun 10	SOUTH CAROLINA		0.0	0	0	0	1	0	0	0	0	1	0	0	0	5-8	4-3	0	5.00	5
Totals		1	18.0	24	12	10	10	14	4	0	1	2	0	1	0	131-81	4-3	0	5.00	-

#10 Easton Murrell - 7 games (All games)

Date Feb 16	Opponent BUCKNELL	Pos ph/3b	AB 1	R 1	H 0	RBI 1	2B 0	3B 0	HR 0	BB 0	SB 0	CS 0	HBP S	AC 0	SF (GDP 0	K O	PO O	A 0	E 1	Avg .000
Feb 17	BUCKNELL	pr/3b	0	2	0	0	0	0	0	3	0	0	0	0	0	0	0	1	0	0	.000
Feb 28 Mar 01	DAYTON DAYTON	pr/2b ph/3b	3	0	1	0	0	0	0	0	0	0	0	0	0	0	0	2	3	0	.250 .167
Mar 04	USC	ph/dh	2	0	0	0	0	Ő	0	0	0	0	0	0	ŏ	0	1	0	0	Ő	.107
Mar 13	TEXAS	ph/3b	Ō	1	Ŏ	Ŏ	Ŏ	Ŏ	Ŏ	Ŏ	Ŏ	Ŏ	1	Õ	Ŏ	Ŏ	Ó	Ŏ	Ž	Ŏ	.125
Apr 24	TEXAS TECH	pr	0	0	0	0	0	0	0	0	0	0	0	0	0	0	0	0	0	0	.125
Totals		0gs	8	4	1	1	0	0	0	3	0	0	2	0	0	1	2	3	5	1	.125

On base pct. .462 • Slugging pct. .125

2018 Arkansas Baseball Individual Game-by-Game for Arkansas (as of Jun 18, 2018)

#33 Grant Koch - 61 games (All games)

Date	Opponent	Pos	AB	R	Н	RBI	2B	3B	HR	BB	SB			SAC		GDP	К	PO	A	E	Avg
Feb 16	BUCKNELL	*C	1	1	0	0	0	0	0	3	0	0	0	0	0	0	0	4	0	0	.000
Feb 17 Feb 18	BUCKNELL BUCKNELL	*c *c	2	2	1	3 0	0 0	0	0	0	0	0 0	0	0 0	0	0	1	7 9	0	0	.333 .286
Feb 21	vs Arizona	*c	3	Ó	1	ŏ	ŏ	ŏ	ŏ	1	ŏ	ŏ	ŏ	ŏ	ŏ	Ó	1	11	ŏ	ŏ	.300
Feb 23	vs Cal Poly	*c	4	ŏ	Ò	Ŏ	ŏ	ŏ	ŏ	Ò	ŏ	ŏ	Ŏ	ŏ	ŏ	ŏ	ż	9	ŏ	ŏ	.214
Feb 24	at San Diego State	*C	3	1	Ó	Ó	0	Ó	Ó	1	Ó	Ó	Ó	Ó	Ó	Ó	1	11	1	Ó	.176
Feb 25	at San Diego	_ph/c	1	0	1	2	0	0	0	0	0	0	0	0	0	0	0	1	0	0	.222
Feb 28	DAYTON	*C	3	0	1	0	0	0	0	0	0	0	0	0	0	0	0	4	0	0	.238
Mar 02 Mar 03	USC USC	*c *c	4	0	2	0	0	0	0	0	0	0	0	0 0	0	0	0	6 4	2	0	.280 .276
Mar 04	USC	*c	4	1	2	1	1	Ő	ŏ	Ő	Ő	Ő	Ő	ŏ	Ő	ŏ	1	6	Ó	ŏ	.303
Mar 09	KENT STATE-1	*c	4	1	1	2	Ó	ŏ	Ĭ	ŏ	ŏ	ŏ	ŏ	ŏ	ŏ	ŏ	1	8	3	ŏ	.297
Mar 11	KENT STATE	*c	2	1	1	ō	Ŏ	Ŏ	Ò	3	Ĩ	Ŏ	Õ	Ŏ	Ŏ	Ŏ	Ò	3	Ĩ	Ŏ	.308
Mar 13	TEXAS	*c	3	2	2	0	0	0	0	1	0	0	0	0	0	0	1	3	0	0	.333
Mar 14	TEXAS	*c	2	0	0	0	0	0	0	2	0	0	0	0	0	0	Q	9	1	0	.318
Mar 16	KENTUCKY	*C	4	2	2	4	0 0	0	2	1	0	0	0	0	0	0	1	9 7	1	0	.333
Mar 17 Mar 17	KENTUCKY-1 KENTUCKY-2	*c *c	45	1	2	0 2	Ö	0	0	0	0	0	0	0 0	0	0	0	10	2	0	.346 .333
Mar 21	at Charlotte	*c	3	ó	Ó	ō	ŏ	ŏ	ŏ	1	ŏ	ŏ	ŏ	ŏ	ŏ	ŏ	ŏ	11	1	1	.317
Mar 23	at Florida	*c	4	ŏ	Ĭ	ŏ	ŏ	ŏ	ŏ	Ó	ŏ	ŏ	ŏ	ŏ	ŏ	ŏ	Ĭ	14	Ó	Ó	.312
Mar 24	at Florida	*с	2	1	1	2	Ó	Ŏ	1	Ō	Õ	Ó	Õ	Ó	Õ	Ō	Ó	3	Ō	0	.318
Mar 25	at Florida	*C	4	0	Q	0	0	0	0	1	0	0	0	0	0	0	1	5	1	0	.300
Mar 27	at Memphis	*c	4	0	1	0	0	0	0	1	0	0	0	0	0	0	1	7	2	0	.297
Mar 29 Mar 30	at Ole Miss	*c *c	4	0	0	1	0	0	0	0	0	0	0	0 0	1	0	2	11	2	0	.282
Mar 30 Mar 31	at Ole Miss at Ole Miss	*C	4	2	1	3	Ó	Ő	1	1	Ő	0	Ő	Ő	0	ŏ	Ö	5 7	2	Ő	.280 .282
Apr 04	ULM	*c	3	ō	ò	1	ŏ	ŏ	Ó	Ó	ŏ	ŏ	ŏ	ŏ	Ó	ŏ	1	8	ŏ	ŏ	.273
Apr 06	AUBURN	*c	ž	Ŏ	Ĭ	1	Ŏ	Ŏ	Ŏ	Ĭ	Ŏ	Ŏ	Ŏ	Ŏ	Ŏ	Ŏ	Ó	7	Ŏ	Ŏ	.278
Apr 07	AUBURN	*C	4	2	2	1	1	0	0	1	0	0	0	0	0	0	0	7	0	0	.287
Apr 08	AUBURN	*с	4	1	0	0	0	0	0	0	0	0	0	0	0	0	1	12	1	0	.276
Apr 10	GRAMBLING STATE	C *o	1	0	0	0	0	0	0	0	0	0	0	0	0	0	1	3	0	0	.273
Apr 12 Apr 14	SOUTH CAROLINA SOUTH CAROLINA-1	*c *c	3	0	0	0	0 0	0	0	0	0	0 0	0	0 0	0	0	0	10	2 0	0	.275 .269
Apr 14 Apr 14	SOUTH CAROLINA-1	*C	2	ŏ	ŏ	Ő	ŏ	ŏ	ŏ	1	Ő	ŏ	Ő	Ő	ŏ	Ő	1	2	ŏ	ŏ	.209
Apr 17	MISSOURI STATE	*c	3	ĭ	Ĭ	ž	ŏ	ŏ	ŏ	1	Ĭ	ŏ	Ĭ	ŏ	ŏ	ŏ	ò	12	ŏ	ŏ	.266
Apr 20	at Mississippi State	*c	3	Ó	2	Ō	Õ	Ő	Ő	Ó	1	Ő	1	Õ	Ő	Õ	Ő	10	Ő	Õ	.277
Apr 21	at Mississippi State-1	*c.	5	0	1	Q	0	0	0	0	0	Q	0	0	Q	1	1	4	0	0	.274
Apr 21	at Mississippi State-2	dh	1	0	0	0	0	0	0	0	0	0	0	0	0	0	0	0	0	0	.271
Apr 24 Apr 27	TEXAS TECH ALABAMA	*c *c	4	0	2 0	0	1 0	0	0	0	0	0	0 0	0 0	0	0	2 0	16 10	1	0	.279 .272
Apr 28	ALABAMA	*C	3	1	Ő	0	0	0	Ő	1	Ő	0	0	0	0	Ő	2	16	Ő	Ő	.266
Apr 29	ALABAMA	*c	3	2	2	ĭ	ŏ	ŏ	ŏ	2	ŏ	1	ŏ	ŏ	ŏ	ŏ	Ō	13	1	ŏ	.275
May 04	at LSU	*c	4	1	1	1	Ŏ	Ŏ	Ĭ	ō	Ŏ	Ò	Ŏ	Ŏ	Ŏ	Ŏ	1	7	1	Ŏ	.274
May 05	at LSU	*c	4	0	0	0	0	0	0	0	0	0	0	0	0	0	0	8	0	0	.266
May 06	at LSU	*c	4	1	2	0	0	0	0	0	0	0	0	0	0	0	0	5	0	0	.273
May 11 May 12	TEXAS A&M TEXAS A&M	*c *c	3	0	0 0	0 0	0 0	0	0	1	0 0	0	0 0	0 0	0	0	0	15 9	0	0	.267 .262
May 12 May 13	TEXAS A&M	*C	3	ő	1	0	Ő	Ő	Ő	0	Ő	Ő	0	0	Ő	1	1	9	1	Ő	.263
May 17	at Georgia	ph/c	2	ŏ	ò	ŏ	ŏ	ŏ	ŏ	ŏ	ŏ	ŏ	ŏ	ŏ	ŏ	Ó	Ó	4	ò	ŏ	.260
May 18	at Georgia	*C	3	Ž	Ĭ	Ŏ	Ĭ	Ŏ	Ŏ	Ž	Ŏ	Ŏ	Ŏ	Ŏ	Ŏ	Ŏ	Ŏ	Ż	Ó	Ŏ	.261
May 19	at Georgia	*c	3	Q	2	2	1	0	0	1	0	0	0	0	0	0	1	6	2	0	.269
May 23	vs South Carolina	*c	4	1	1	0	0	0	0	1	0	0	0	0	0	0	0	5	0	0	.268
May 25 May 26	vs Florida	*c *c	4	0	0	0	0	0	0	0	0	0	0	0 0	0	0	1	12 10	0	0	.262 .257
Jun 01	vs LSU ORAL ROBERTS	*C	3 5	1	1	0 2	0 0	0	0	0	1	0 0	0 0	0	0 0	0	3 0	3	0	0	.257
Jun 02	SOUTHERN MISS	*c	4	Ó	Ó	Ō	ŏ	ŏ	ŏ	1	Ó	ŏ	ŏ	ŏ	ŏ	ŏ	ŏ	5	ŏ	ŏ	.250
Jun 03	DALLAS BAPTIST	*c	4	Ŏ	1	1	0	Ŏ	Ó	Ò	Ŏ	Ó	Ó	Ó	0	Ó	0	9	Ó	Õ	.250
Jun 09	SOUTH CAROLINA	*c	4	0	1	0	Ő	0	0	0	0	0	0	0	0	0	3	9 8 2	0	0	.250
Jun 10	SOUTH CAROLINA	*C	4	1	1	0	0	0	0	0	0	0	0	0	0	0	1		0	0	.250
Jun 11 Jun 17	SOUTH CAROLINA vs Texas	*c *c	3	1	1	0	0 0	0	0	1	0	0	0	0 0	0	0	2	12 10	0	0	.251
Totals	V3 10AQ3	57gs	199	35	50	34	6	Ŏ	7	36	4	1	2	0	4	3		465	31	1	. <u>251</u> .251
1 otulo		0,90		00	00	0.	v	v		00			-			v			U 1		01

On base pct. .365 • Slugging pct. .387

2018 Arkansas Baseball Individual Game-by-Game for Arkansas (as of Jun 18, 2018)

#18 Heston Kjerstad - 64 games (All games)

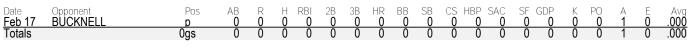
Date		Pos	AB	R 3	H	RBI	2B	3B	HR	BB	SB			SAC		GDP	К	PO 2	A	E 0	Avg . 750
Feb 16 Feb 17	BUCKNELL BUCKNELL	*of *of/of	4 2	2	3 2	1 2	1	0	0	0	0	0 0	1 2	0	0	0	0	Ő	0	0	.750
Feb 18	BUCKNELL	*of	3	Ō	1	Ō	1	0	Õ	0	0	Ó	1	0	0	Õ	Ő	2	1	Ó	.667
Feb 21	vs Arizona	*of *of	3	1	1	1	0	0	1	0	0	0	1	0	0	1	1	2	0	0	.583
Feb 23 Feb 24	vs Cal Poly at San Diego State	*of	4	Ő	Ö	1	0	0	Ő	0 2	0	0	0	0	0	0	0	0	0	0	.500 .421
Feb 25	at San Diego	*of	3	ĭ	ĭ	ò	ŏ	ŏ	ŏ	ō	ŏ	ŏ	ĭ	ŏ	ŏ	ŏ	ŏ	ž	ŏ	ò	.409
Feb 28	DAYTON	*of/of	3	1	3	1	0	0	0	0	0	0	1	0	0	0	0	1	0	0	.480
Mar 01 Mar 02	DAYTON USC	*of/of *of	4	1	1	4	0	0	1	0	0	0	0	0	1	0	1	0 2	0	0	.448 .424
Mar 02	USC	*of	4	Ő	1	Ó	1	Ő	Ő	Ő	Ő	Ő	Ő	Ő	Ő	ŏ	1	2	1	ŏ	.424
Mar 04	USC	*of	3	Ŏ	1	Ĭ	Ó	Ŏ	Ŏ	1	Ŏ	Ó	Ĭ	Ŏ	Ŏ	1	1	1	Ó	Ŏ	.400
Mar 09	KENT STATE-1	*of	3	1	1	Q	0	0	0	1	0	0	0	0	0	0	1	2	0	0	.395
Mar 09 Mar 11	KENT STATE-2 KENT STATE	*of *of	4	0	0	1	0	0	0	0	0	0 0	0	0	0	0	2 0	0 2	0 0	0	.362 .380
Mar 13	TEXAS	*of	3	1	0	Ó	Ó	Ő	ŏ	1	Ő	Ő	1	ŏ	ŏ	ŏ		Ő	Ő	Ő	.358
Mar 14	TEXAS	*of	4	Ò	1	Ŏ	0	Ó	Õ	Ò	Ó	Ó	Ò	Õ	Õ	Õ	2	2	Ó	Õ	.351
Mar 16	KENTUCKY	*of	3	1	1	1	0	0	0	0	0	0	1	0	1	0	0	4	0	0	.350
Mar 17 Mar 17	KENTUCKY-1 KENTUCKY-2	*of *of	4	3	2	3 2	0	0	0	0	0	0 0	0	0	0	0	1	3	0	0	.359 .358
Mar 21	at Charlotte	*of	4	2		- 3	ŏ	ŏ	2	Ó	ŏ	ŏ	ŏ	ŏ	Ó	ŏ	Ó	1	ŏ	ŏ	.366
Mar 23	at Florida	*of	3	3	2 3 2	2	1	Ő	1	1	Ő	Ó	Ő	Ő	Ő	Õ	Õ	4	Ő	Õ	.392
Mar 24	at Florida	*of	4	1		0	0	0	0	0	0	0	0	0	0	0	1	0	0	1	.397
Mar 25 Mar 27	at Florida at Memphis	*of *of	2	2	2	0	2	0	0	0	0	0	0	0	0	0	1 0	1	0	0	.398 .395
Mar 29	at Ole Miss	*of	5	Ō	1	ŏ	Ó	ŏ	ŏ	Ō	Ó	ŏ	ŏ	ŏ	ŏ	ŏ	22	Ó	ŏ	ŏ	.385
Mar 30	at Ole Miss	*of	4	0	1	0	Q	0	Q	1	0	0	0	0	0	0		1	0	0	.379
Mar 31 Apr 03	at Ole Miss ULM	*of *of/of	5	2	3 3	2	1 0	0	1	0	0	0 0	0 0	0	0	0	0	1 2	0	0	.390 .396
Apr 03 Apr 04	ULM	*of	4	1	2	1	ŏ	ŏ	1	ŏ	Ŏ	Ő	Ő	ŏ	ŏ	ŏ	1	4	Ő	Ó	.400
Apr 06	AUBURN	*of	4	Ò	ō	Ò	0	Ó	Ò	Ŏ	Ó	Ó	Ō	ŏ	Ŏ	Õ	1	1	Ó	Ŏ	.386
Apr 07	AUBURN	*of	4	2	1	0	0	0	0	1	0	0	0	0	0	0	1	2	0	0	.381
Apr 08 Apr 10	AUBURN GRAMBLING STATE	*of *of	5	0	1	1	0	0	0	0	0	0	0 0	0	0	0	3	2	0	0	.374 .370
Apr 12	SOUTH CAROLINA	*of	5	ŏ	2	ŏ	1	ŏ	ŏ	ŏ	ŏ	ŏ	ŏ	ŏ	ŏ	ŏ	1	4	ŏ	ŏ	.371
Apr 14	SOUTH CAROLINA-1	*of	3	Ő	Ō	Õ	Ó	Ő	Õ	Ő	Ő	Ó	Ő	Ő	Ő	Õ	Ó	2	0	Õ	.363
Apr 14	SOUTH CAROLINA-2	*of	3	0	1	1	0	0	0	0	0	0	0	0	0	0	0	1	0	0	.362
Apr 17 Apr 20	MISSOURI STATE at Mississippi State	*of *of	4	2	3 2	4	0	0	0	0	0	0 0	0	0	0	0	1	0	0	0	.373 .377
Apr 21	at Mississippi State-1	*of	4	1	2	ŏ	Ĭ	ŏ	ŏ	Ĭ	Ĭ	ŏ	ŏ	ŏ	ŏ	ŏ	Ó	ŏ	ŏ	Ó	.380
Apr 21	at Mississippi State-2	*of	5	0	Q	0	0	0	0	Q	0	0	0	0	0	0	3	0	0	0	.368
Apr 24 Apr 27	TEXAS TECH ALABAMA	*of *of	4	2	1	0	0	0	0	1 0	0	0 0	0 0	0 0	0 0	0	0	0 5	0 0	0	.365 .366
Apr 28	ALABAMA	*of	3	1	1	1	Ó	Ő	Ő	1	Ő	Ő	Ő	ŏ	Ő	ŏ	1	1	Ő	ŏ	.365
Apr 29	ALABAMA	*of	4	2	2	1	Õ	Ŏ	Õ	Ó	Ŏ	Ó	Õ	0	1	Õ	Ó	1	Ó	Õ	.368
May 04	at LSU	*of	2	0	0	0	0	0	0	1	0	0	1	0	0	1	0	1	0 0	0	.364
May 05 May 06	at LSU at LSU	*of *of	5 4	2	0 2	3	0	0	1	0	0	0	0	0	0	Ő	5 0	0	0	0	.354 .357
May 11	TEXAS A&M	*of	5	1	Ō	ŏ	ŏ	ŏ	ò	ŏ	ŏ	ŏ	ŏ	ŏ	ŏ	ŏ	ž	1	ŏ	ĭ	.348
May 12	TEXAS A&M	*of	4	1	2	0	1	0	0	0	0	0	0	0	0	0	0	3 2	0	0	.351
May 13	TEXAS A&M	*of *of	3	1	1	0	0	0	0	0	0	0	1	0	0	0	1	•	1	0	.351
May 17 May 18	at Georgia at Georgia	*of *of	5 4	1	2	3	0 0	0	0	0	0	0 0	0	0	0	0	0	0	0	0	.352 350
May 19	at Georgia	*of	4 4	Ó	1	Ŏ	1	Ó	Ó	Ŏ	Ŏ	0	Ò	Ó	Ŏ	0	1	1	Ó	Ő	.350 .348
May 23	vs South Carolina	*of	2	2 2 0	0	1	0	0	0	1	1	0	1	0	1	0	1	2	0	0	.344
May 25 May 26	vs Florida vs LSU	*of *of	4	2	1 0	0 0	0 0	0	0	0	0 0	0 0	0	0 0	0	0	1	1 0	0 0	0	.343 .336
Jun 01	ORAL ROBERTS	*of	5	2	3	4	0	ŏ	2	ŏ	ŏ	0	ŏ	ŏ	ŏ	ŏ	Ó	4	ŏ	Ŏ	.342
Jun 02	SOUTHERN MISS	*of	3	1	1	Ó	0	Ó	0	1	Ó	0	1	Ó	0	0	Ó	5	0	Õ	.342
Jun 03	DALLAS BAPTIST	*of *of	2 4	0	1	1 0	0	0	0	2 0	0	0 0	0 1	0 0	0	0	0 0	6 2 5	0	1	.344 .346
Jun 09 Jun 10	SOUTH CAROLINA SOUTH CAROLINA	*of	4 5	2	2 1	1	Ő	Ő	1	0	0	0	Ó	0	Ő	Ő	Ő	5	0	0	.340
Jun 11	SOUTH CAROLINA	*of	2	2	Ó	1	ŏ	Ő	ò	2	Ó	0	Ó	Õ	ĭ	Õ	ŏ	0	0	ŏ	.340
<u>Jun 17</u>	vs Texas	*of	5	<u>2</u> 63	3	<u>3</u> 57	1	0	0	0	0	0	0	0	<u>0</u>	0	1	5	0	0	<u>.346</u> .346
Totals		64gs	243	63	84	5/	15	0	14	23	3	0	18	0	1	3	49	107	3	1	.340

On base pct. .430 • Slugging pct. .580

Individual Game-By-Game

2018 Arkansas Baseball Individual Game-by-Game for Arkansas (as of Jun 18, 2018)

#47 Hunter Milligan - 1 game (All games)



On base pct. .000 • Slugging pct. .000

#47 Hunter Milligan - 3 appearances (All games)

Date	Opponent	GS	IP	Н	R	ER	BB	SO	2B	3B	HR	WP	ΒK	HBP	IBB	Score	W-L	Sv	ERA	NP
Feb 17	BUCKNELL		1.0	0	0	0	0	0	0	0	0	0	0	0	0	32-4	0-0	0	0.00	9
Mar 01	DAYTON	*	2.0	2	0	0	1	4	0	0	0	0	0	1	0	11-0	0-0	0	0.00	37
Mar 14	TEXAS	*	1.0	0	2	2	2	0	0	0	0	1	1	0	0	7-5	0-0	0	4.50	20
Totals		2	4.0	2	2	2	3	4	0	0	0	1	1	1	0	50-9	0-0	0	4.50	-

#6 Hunter Wilson - 29 games (All games)

Date	Opponent	Pos	AB	R	Н	RBI	2B	3B	HR	BB	SB	CS	HBP S	SAC	SFC	GDP	К	PO	A	E	Avg
Feb 16	BUCKNELL	3b/1b	2	Q	1	1	1	Q	Q	Q	0	Q	Q	Q	Q	Q	Q	1	0	Q	.500
Feb 17	BUCKNELL	pr/2b	3	1	2	1	0	0	0	0	0	0	0	0	0	0	0	2	1	0	.600
Feb 18	BUCKNELL	3b/1b	0	0	0	0	0	0	0	0	0	0	0	0	0	0	Q	1	0	0	.600
Feb 21	vs Arizona	*3b	3	0	Q	0	0	Q	0	Q	0	0	0	0	0	0	1	3	0	0	.375
Feb 23	vs Cal Poly	3b	0	0	0	0	0	0	0	0	0	0	0	0	0	0	0	0	0	0	.375
Feb 24	at San Diego State	1b	0	0	0	0	0	0	0	0	0	0	0	0	0	0	0	0	0	0	.375
Feb 28	DAYTON	*3b/ss	4	3	2	2	0	0	0	1	0	0	1	0	0	0	1	3	2	1	.417
Mar 03	USC	pr	0	0	0	0	0	0	0	0	0	0	0	0	0	0	0	0	0	0	.417
Mar 04	USC	pr *2b	2	0	0	1	0	0	0	2	0	0	0	0	0	0	0	1	3	0	.357
Mar 14	TEXAS	*2b	3	0	1	1	0	0	0	0	0	0	0	1	0	1	0	2	2	0	.353
Mar 17	KENTUCKY-1	ph/1b	1	0	0	0	0	0	0	0	0	0	0	0	0	0	0	1	1	0	.333
Mar 21	at Charlotte	pr	0	0	0	0	0	0	0	0	0	0	0	0	0	0	0	0	0	0	.333
Mar 24	at Florida	Зb	1	0	1	0	0	0	0	0	0	0	0	0	0	0	0	0	0	0	.368
Mar 25	at Florida	*3b	2	0	0	0	0	0	0	0	0	0	0	0	0	0	0	1	2	1	.333
Apr 04	ULM	*2b	3	0	0	0	0	0	0	0	0	0	0	0	0	0	1	2	3	0	.292
Apr 08	AUBURN	pr	0	0	0	0	0	0	0	0	1	0	0	0	0	0	0	0	0	0	.292
Apr 10	GRAMBLING STATE	pr *2b	3	1	1	0	0	0	0	0	0	0	0	0	0	0	1	0	3	0	.296
Apr 14	SOUTH CAROLINA-2	pr	0	1	0	0	0	0	0	0	0	0	0	0	0	0	0	0	0	0	.296
Apr 21 Apr 24	at Mississippi State-2	pr *2b	3	0	1	0	0	0	0	0	1	0	0	0	0	0	1	3	3	0	.300
Apr 24	TEXAS TECH	*2b	4	0	0	0	0	0	0	0	0	0	0	0	0	0	1	4	0	0	.265
May 11	TEXAS A&M	*1b	3	1	1	1	0	0	0	0	0	0	1	0	0	0	0	4	0	0	.270
May 13	TEXAS A&M	*1b	3	0	1	1	1	0	0	1	0	0	0	0	0	1	0	10	1	1	.275
May 17	at Georgia	*1b	2	0	0	0	0	0	0	0	0	0	0	0	0	0	1	2	1	1	.262
May 18	at Georgia	SS	1	0	0	0	0	0	0	0	0	0	0	0	0	0	1	0	0	0	.256
May 25	vs Florida	pr/dh	1	1	1	4	0	0	1	0	0	0	0	0	0	0	0	0	0	0	.273
May 26	vs LSU	pr/1b	0	0	0	0	0	0	0	0	0	0	0	0	0	0	0	2	0	0	.273
Jun 01	ORAL ROBERTS	pr/dh	1	2	1	0	0	0	0	0	0	0	0	0	0	0	0	0	0	0	.289
Jun 09	SOUTH CAROLINA	pr	0	0	0	0	0	0	0	0	0	0	0	0	0	0	0	0	0	0	.289
<u>Jun 10</u>	SOUTH CAROLINA	pr	0	0	0	0	0	0	0	0	0	0	0	0	0	0	0	0	0	0	.289
Totals		12gs	45	10	13	12	2	0	1	4	2	0	2	1	0	2	8	42	22	4	.289

On base pct. .373 • Slugging pct. .400

#55 Isaiah Campbell - 9 games (All games)

Date	Opponent	Pos	AB	R	Н	RBI	2B	3B	HR	BB	SB	CS	HBP S	SAC	SF (GDP	Κ	PO	А	Е	Avg
Feb 24	at San Diego State	*р	0	0	0	0	0	0	0	0	0	0	0	0	0	0	0	0	1	0	.00Ŏ
Mar 03	USC	*p	0	0	0	0	0	0	0	0	0	0	0	0	0	0	0	3	0	0	.000
Mar 17	KENTUCKY-1	*p	0	0	0	0	0	0	0	0	0	0	0	0	0	0	0	1	1	0	.000
Apr 08	AUBURN	*p	0	0	0	0	0	0	0	0	0	0	0	0	0	0	0	0	1	0	.000
Apr 14	SOUTH CAROLINA-2	*p	0	0	0	0	0	0	0	0	0	0	0	0	0	0	0	1	1	0	.000
Apr 21	at Mississippi State-2	*p	0	0	0	0	0	0	0	0	0	0	0	0	0	0	0	1	1	0	.000
Apr 29	ALABAMA	*p	0	0	0	0	0	0	0	0	0	0	0	0	0	0	0	0	1	0	.000
May 06	at LSU	*p	0	0	0	0	0	0	0	0	0	0	0	0	0	0	0	1	1	0	.000
<u>Jun 11</u>	SOUTH CAROLINA	*p	0	0	0	0	0	0	0	0	0	0	0	0	0	0	0	1	0	0	.000
Totals		9gs	0	0	0	0	0	0	0	0	0	0	0	0	0	0	0	8	7	0	.000

On base pct. .000 • Slugging pct. .000

2018 Arkansas Baseball Individual Game-by-Game for Arkansas (as of Jun 18, 2018)

#55 Isaiah Campbell - 16 appearances (All games)

Date	Opponent	GŞ	IP	Н	R	EŖ	BB	SO	2B	3B	HR	WP	ΒK	HBP	IBB	Score	W-L	Sv	ERA	NP
Feb 17	BÜCKNELL	*	4.0	3	1	1	2	7	1	0	0	1	0	0	0	32-4	1-0	0	2.25	78
Feb 24	at San Diego State	*	5.0	5	2	1	1	7	2	1	0	0	0	0	0	5-2	1-0	0	2.00	90
Mar 03	USC	*	5.1	3	1	1	3	2	1	0	0	0	0	0	0	1-3	1-1	0	1.88	73
Mar 09	KENT STATE-2	*	3.2	5	5	1	2	3	2	0	0	1	0	1	0	4-10	1-2	0	2.00	73
Mar 17	KENTUCKY-1	*	8.0	3	1	1	4	8	0	0	1	0	0	1	0	14-2	2-2	0	1.73	108
Mar 24	at Florida	*	1.0	4	6	5	4	2	0	0	1	0	0	0	0	2-17	2-3	0	3.33	44
Apr 08	AUBURN	*	2.0	6	3	3	0	4	2	0	0	0	0	0	0	5-4	2-3	0	4.03	44
Apr 14	SOUTH CAROLINA-2	*	5.0	2	0	0	1	1	0	0	0	0	0	0	0	3-0	3-3	0	3.44	66
Apr 21	at Mississippi State-2	*	5.2	8	6	5	3	6	4	0	0	2	0	0	0	5-7	3-4	0	4.08	85
Apr 29	ALABAMA	*	1.1	1	1	1	3	0	0	0	1	1	0	0	0	9-7	3-4	0	4.17	41
May 06	at LSU	*	4.1	8	5	5	0	3	4	0	0	0	0	0	0	5-7	3-5	0	4.76	74
May 13	TEXAS A&M	*	5.0	5	0	0	0	7	1	0	0	0	0	0	0	6-3	4-5	0	4.29	72
May 19	at Georgia		3.0	1	0	0	0	3	0	0	0	1	0	0	0	2-3	4-5	0	4.05	-
May 26	vs LSU	*	5.0	4	2	2	1	7	0	0	1	0	0	0	0	1-2	4-6	0	4.01	86
Juní 03	DALLAS BAPTIST	*	0.0	1	1	1	2	0	0	0	0	0	0	0	0	4-3	4-6	0	4.17	13
Jun 11	SOUTH CAROLINA	*	4.0	4	2	2	2	5	2	0	0	1	0	0	0	14-4	4-6	0	4.19	78
Totals		15	62.1	63	36	29	28	65	19	1	4	7	0	2	0	112-78	4-6	0	4.19	-

#35 Jacob Kostyshock - 2 games (All games)

Date	Opponent	Pos	AB	R	Н	RBI	2B	3B	HR	BB	SB	CS	HBP SAC	SF	GDP	Κ	PO	А	Е	Avg
Feb 25	at San Diego	р	0	0	0	0	0	0	0	0	0	0	0 0	0	0	0	1	0	0	.00Ŏ
Mar 24	at Florida	p	0	0	0	0	0	0	0	0	0	0	0 0	0	0	0	1	2	0	.000
Totals		0ġs	0	0	0	0	0	0	0	0	0	0	0 0	0	0	0	2	2	0	.000

On base pct. .000 • Slugging pct. .000

#35 Jacob Kostyshock - 9 appearances (All games)

Date	Opponent	GS	IP	Н	R	ER	BB	SO	2B	3B	HR	WP	ΒK	HBP	IBB	Score	W-L	Sv	ERA	NP
Feb 17	BUCKNELL		1.0	0	0	0	0	2	0	0	0	0	0	0	0	32-4	0-0	0	0.00	10
Feb 25	at San Diego		3.0	3	0	0	0	3	0	0	0	1	0	0	0	6-7	0-0	0	0.00	39
Mar 09	KENT STATE-1		1.0	1	0	0	1	1	0	0	0	0	0	0	0	7-2	0-0	0	0.00	-11
Mar 09	KENT STATE-2		0.1	1	0	0	0	0	0	0	0	0	0	0	0	4-10	0-0	0	0.00	3
Mar 13	TEXAS		3.0	4	2	2	2	1	0	0	1	0	0	0	0	13-4	0-0	1	2.16	41
Mar 21	at Charlotte		1.0	2	1	1	0	0	1	0	0	0	0	0	0	3-6	0-0	1	2.89	16
Mar 24	at Florida		3.2	7	7	5	2	2	2	0	0	1	0	1	0	2-17	0-0	1	5.54	70
Mar 31	at Ole Miss		0.1	1	2	2	1	0	0	0	0	0	0	0	0	10-11	0-0	1	6.75	12
Apr 29	ALABAMA		0.2	0	0	0	2	1	0	0	0	0	0	0	0	9-7	0-0	1	6.43	21
Totals		0	14.0	19	12	10	8	10	3	0	1	2	0	1	0	86-68	0-0	1	6.43	-

2018 Arkansas Baseball Individual Game-by-Game for Arkansas (as of Jun 18, 2018)

#9 Jax Biggers - 57 games (All games)

Date	Opponent	Pos	٨R	R	Н	RBI	2B	3B	HR	BB	SB	CS	HBP S	SAC	SE (GDP	K	PO	А	F	Ava
Feb 16	BUCKNELL	*SS	AB 3	1	1	0	0	0	0	1	Ő	Ŭ	0	Ŏ	0	0	Ò	Ŭ	1	D	.333
			2	3	2	1	ŏ			2		ŏ	Ő			ŏ	ŏ	ŏ	Ó	ŏ	
Feb 17	BUCKNELL	*SS		-				0	0		0			0	0	U		Ŭ,	U U		.600
Feb 18	BUCKNELL	*ss	4	0	1	0	0	0	0	0	0	0	0	0	0	1	0	2	3	0	.444
Feb 21	vs Arizona	*ss	4	0	0	0	0	0	0	0	0	0	0	0	0	0	2	0	1	0	.308
Feb 23	vs Cal Polv	*ss	5	0	0	0	0	0	0	0	0	0	0	0	0	0	1	1	0	0	.222 .273
Feb 24	at San Diego State	*ss	Ă	1	Ž	1	1	Õ	Õ	Õ	1	Ő	Õ	Õ	1	Õ	Ó	2	1	1	273
Feb 25	at San Diego	*ss	5	ò	1	2	- i	ŏ	ŏ	ŏ	ò	ŏ	ŏ	ŏ	ò	ŏ	ž	ō	ö	ò	.259
				1			4		v.	1											
Feb 28	DAYTON	*ss	3		2	0	0	0	0		0	0	0	0	0	0	0	1	Õ	0	.300
Mar 02	USC USC	*ss	3	2	1	0	0	0	0	1	2	0	0	0	0	0	Q	3 2 3	5	0	.303
Mar 03	USC	*ss	5	0	2	0	0	0	0	0	0	0	0	0	0	0	1	2	2	0	.316
Mar 04	USC	*ss	3	2	1	0	0	0	0	2	0	0	0	0	0	0	1	3	2 3	1	.317
Mar 09	KENT STATE-1	*ss	Š	1	1	Õ	Õ	Õ	Õ	1	1	Ő	1	Õ	Õ	Õ	Ó	2	4	Ó	.318
Mar 09	KENT STATE-2	*ss	ž	2	1	ŏ	ĭ	ŏ	ŏ	i	ò	ŏ	ò	ŏ	ŏ	ŏ	ŏ	2 0	4	ĭ	.319
	KENT STATE		1	0	4		Ó	ŏ	ě	-	ŏ	ŏ	ŏ	ŏ	-	ŏ	1	2		Ó	.294
Mar 11		*ss	4		0	0			0						0	ų.	1	3	3		.294
Mar 13	TEXAS	*ss	3	2	1	0	0	0	0	1	0	0	0	0	0	0	0	3	3	0	.296
Mar 14	TEXAS	*SS	2	0	0	0	0	0	0	3	0	0	0	0	0	0	0	3	3	0	.286
Mar 16	KENTUCKY	*ss	3	0	2	1	2	0	0	2	0	0	0	0	0	0	0	1	1	0	.305
Mar 17	KENTÜCKY-1	*ss	Ă.	1	2 3	4	Ō	Õ	1	2	Õ	Ő	Õ	Õ	Õ	Õ	Ő	1	4	Ő	.333
Mar 17	KENTUCKY-2	*ss	5	ż	ŭ	2	ŏ	ŏ	i	ō	ŏ	ŏ	ĭ	ŏ	ŏ	ŏ	ĭ	ò	1	ŏ	.368
				Ő	7					ŏ			Ó		•	ŏ	4				.500
Mar 21	at Charlotte	*ss	5		1	0	0	0	0	•	0	0		0	0	•	0	2	2	2	.356
Mar 23	at <u>Florida</u>	*ss	5	0	Q	0	0	0	0	0	0	0	0	0	0	0	2	1	- 2	0	.333
Mar 24	at Florida	*ss	4	0	1	0	0	0	0	0	0	0	0	0	0	0	0	3	2 2 3 0	0	.329
Mar 25	at Florida	*ss	3	0	1	0	0	0	0	1	0	0	0	0	0	0	0	0	0	0	.329
Mar 27	at Memphis	*ss	3	2	2	Ž	Õ	Õ	1	2	1	Ő	Õ	Õ	Õ	Õ	Ő	1	Ž	Ō	.341
Mar 29	at Ole Miss	*SS	Ĕ	1	2	Ō	ŏ	ŏ	ó	Ō	ò	ŏ	ŏ	ŏ	ŏ	ŏ	1	2	4	ŏ	.344
Mar 30			1	Ó	Ő	1	ŏ	ŏ	Ŷ	ŏ	ŏ		ŏ	ŏ	1	ŏ	4	4	7	ŏ	.044
	at Ole Miss	*ss	4					•	0	•		0				ų.	2		ļ	Ų	.330
Mar 31	at Ole Miss	*ss	5	2	2	1	1	0	0	0	0	0	0	0	0	0	1	1	3	1	.333
Apr 03	ULM	ph/ss	1	0	0	0	0	0	0	0	0	0	0	0	0	0	0	0	0	0	.330
Apr 04	ULM	*ss	4	0	0	0	0	0	0	0	0	0	0	0	0	0	0	2	3	0	.318
Apr 06	AUBURN	*ss	4	Õ	1	Õ	1	Õ	Ő	Õ	Õ	Ŏ	Õ	Õ	Õ	Õ	Ő	Ō	3 2 2	Ő	.315
Apr 07	AUBURN	*ss	ં	Ĭ	i	3	Ò	ŏ	ŏ	ĭ	ŏ	ŏ	ŏ	ŏ	ž	ŏ	ŏ	1	2	ŏ	.316
Apr 00	AUBURN		3	Ó	Ó	ŏ	ŏ	ŏ	ŏ	<u>.</u>	ŏ	ŏ	ŏ	1	Ō	ŏ	ŏ	1	6	ŏ	
Apr 08		*SS	4		U	U	U U			2	•				U I				0		.310
Apr 10	GRAMBLING STATE	*ss	4	0	1	1	1	0	0	0	0	0	0	0	1	Q	3	2	2	0	.308
Apr 12	SOUTH CAROLINA	*SS	5	0	0	0	0	0	0	0	0	0	0	0	0	1	1	4	1	0	.296
Apr 14	SOUTH CAROLINA-1	*ss	3	0	0	0	0	0	0	0	0	0	0	0	0	0	0	1	1	0	.289
Apr 14	SOUTH CAROLINA-2	*ss	1	0	0	0	0	0	0	0	0	0	0	1	0	0	0	1	1	0	.287
Apr 20	at Mississippi State	*ss	Á	1	2	Õ	Õ	Õ	Õ	Õ	Õ	Ŏ	Õ	Ó	Ŏ	Õ	1	Ó	Ó	Õ	.293
Apr 21	at Mississippi State-1	*SS	5	Ó	Ō	ŏ	ŏ	ŏ	ŏ	ŏ	ŏ	ŏ	ŏ	ŏ	ŏ	ŏ	1	3		ŏ	.283
Apr 21			2	ŏ	ŏ	ŏ	ŏ	ŏ	ŏ	2	ŏ	ŏ	ŏ	ŏ	ŏ	ŏ	4	1	2	Ő	.205
Apr 21	at Mississippi State-2	*ss								4						•			2	•	
Apr 24	TEXAS TECH	*ss	3	Q	2	0	1	0	0	1	1	0	0	0	0	0	0	1	3	0	.287
Apr 27	ALABAMA	*ss	3	1	1	0	0	0	0	1	0	0	0	0	0	0	0	0	2 2 3 2 3	0	.288
Apr 28	ALABAMA	*ss	3	1	1	0	0	0	0	1	0	0	0	0	0	0	1	1	3	0	.289
Apr 29	ALABAMA	*ss	2	0	0	Ó	Ó	Ó	Ó	2	1	Ó	Ó	1	Ó	Ó	0	3	0	1	.285
May 04	at LSU	*ss	4	ŏ	Ĭ	ŏ	ŏ	ŏ	ŏ	Ō	Ó	ŏ	ŏ	Ó	ŏ	ŏ	ŏ	Ĭ	Ž	Ó	.284
May 04	at LSU		7	Ő	Ó	ŏ	ŏ	Ő	Ő	0	Ő	Ő	0	Ő	Ő	Ő	Ő	1	4	Ő	.204
May 05		*SS	4	-	1																
May 06	at LSU	*ss	4	0	1	0	0	0	0	0	0	0	0	0	0	0	0	2	3	0	.276
May 11	TEXAS A&M	*ss	0	0	0	0	0	0	0	0	0	0	0	0	0	0	0	0	0	0	.276
May 19	at Georgia	pr	0	0	0	0	0	0	0	0	0	0	0	0	0	0	0	0	0	0	.276
May 25	vs Florida	*ˈss	3	1	2	0	0	0	0	1	0	0	0	0	0	0	1	0	0	0	.283
May 26	vs LSU	*ss	ž	Ó	1	ŏ	Ŏ	Ŏ	Ŏ	Ó	Ŏ	Ŏ	Ŏ	Ŏ	Ŏ	ŏ	1		ĭ	Ŏ	.284
Jun 01	ORAL ROBERTS	*SS	1	Š	2	2	ŏ	ŏ	1	ŏ	ŏ	ŏ	ŏ	ŏ	ŏ	ŏ	Ó	3 2	2	ŏ	.289
			4	4		4				4											
Jun 02	SOUTHERN MISS	*ss	2	Ĭ	0	ļ	0	0	0	ļ	0	0	0	0	1	0	0	2	1	1	.286
Jun 03	DALLAS BAPTIST	*ss	3	0	0	Q	0	0	0	0	0	0	0	0	0	0	0	0	0	0	.281
Jun 09	SOUTH CAROLINA	*ss	4	0	3	1	0	0	0	0	0	0	0	0	0	0	0	0	0	0	.291
Jun 10	SOUTH CAROLINA	*ss	3	0	1	1	Ó	Ó	Ó	Ó	Ó	Ó	Ó	Ó	1	Ó	Ó	1	Ó	Ó	.292
Jun 11	SOUTH CAROLINA	*ss	3	Ĭ	Ó	Ó	Ŏ	ŏ	ŏ	Ĭ	ŏ	ŏ	Ŏ	ŏ	Ó	ŏ	ŏ	1	3	ŏ	.287
Jun 17	vs Texas	*SS	3	1	ŏ	1	ŏ	ŏ	ŏ	2	ŏ	ŏ	ŏ	ŏ	ŏ	ŏ	1	à	ŏ	1	283
	V3 10X03		191	34	<u> </u>	25	9	0	4	36	<u> </u>	<u> </u>	2	3	<u> </u>	2	26	75	96	9	. <u>283</u> .283
Totals		55gs	191	54	54	20	9	0	4	30	1	0	2	3	1	2	26	75	90	Э	.203

On base pct. .390 • Slugging pct. .393

2018 Arkansas Baseball Individual Game-by-Game for Arkansas (as of Jun 18, 2018)

#3 Jared Gates - 41 games (All games)

Date Feb 16 Feb 17 Feb 28 Feb 23 Feb 23 Feb 24 Feb 25 Feb 28 Mar 01 Mar 02 Mar 03 Mar 03 Mar 04 Mar 09 Mar 11 Mar 25 Mar 27 Mar 30 Apr 03 Apr 03 Apr 03 Apr 03 Apr 04 Apr 21 Apr 21 Apr 21 Apr 22 May 04 May 05 May 05 May 19 May 23 May 26 Jun 01 Jun 02 Jun 03 Jun 09	Opponent BUCKNELL BUCKNELL BUCKNELL VS Arizona vs Cal Poly at San Diego State at San Diego DAYTON DAYTON USC USC USC USC USC KENT STATE-1 KENT STATE-1 KENT STATE at Florida at Memphis at Ole Miss ULM AUBURN GRAMBLING STATE at Mississippi State-1 at Mississippi State-1 at Mississippi State-2 TEXAS TECH ALABAMA at LSU at LSU at LSU at LSU TEXAS A&M at Georgia at Georgia vs South Carolina vs Florida vs LSU ORAL ROBERTS SOUTHERN MISS DALLAS BAPTIST SOUTH CAROLINA	Pos *3b/1b *1b *3b/1b *1b *1b *1b *1b *1b *1b *1b *1b *1b *	AB 2334333340442411332224333421225033334521	R22000011110000010010001000000000002011221	$\begin{array}{c} \exists 1 \\ 2 \\ 0 \\ 1 \\ 1 \\ 0 \\ 0 \\ 1 \\ 2 \\ 0 \\ 0 \\ 0 \\ 0 \\ 0 \\ 0 \\ 0 \\ 0 \\ 0$	RBI 4 0 0 0 0 0 2 2 0 0 0 0 0 2 2 0 0 0 0 0	2B 1 0 0 1 0 0 0 0 0 0 0 0 0 0 0 0 0 0 0	3B 000000000000000000000000000000000000	HR0100000110000000000000000000000000000	BB3011000100000000000000000000000000000	SB 000000000000000000000000000000000000	000000000000000000000000000000000000000			GDP 000000000000000000000000000000000000	K000111120000010110010100020201012010112000	PO 3043794711462278609572002560848576888958	$\begin{array}{c} A \\ 0 \\ 0 \\ 1 \\ 0 \\ 3 \\ 0 \\ 1 \\ 1 \\ 1 \\ 0 \\ 0 \\ 0 \\ 0 \\ 0 \\ 0$		Avg 1.000 1.000 .444 .350 .263 .273 .320 .276 .276 .242 .216 .205 .233 .227 .222 .235 .226 .218 .237 .226 .215 .217 .211 .208 .203 .215 .217 .211 .208 .203 .207 .215 .217 .211 .208 .203 .207 .225 .226 .215 .217 .215 .217 .215 .217 .215 .217 .215 .217 .215 .217 .215 .217 .226 .215 .217 .226 .215 .217 .226 .215 .227 .226 .215 .227 .226 .215 .226 .215 .227 .226 .215 .227 .227 .227 .227 .227 .227 .227 .22
Jun 02 Jun 03	SOUTHERN MISS DALLAS BAPTIST	*1b *1b	4 5 2 1 4 4 5 115	1 2 1 0 1 1 21	2	Ž	Ŏ	Ŭ 0	Ŷ	1	0 1	0	0 0	Ŭ 0	 0 0	0	9 5	0 1	Ŏ	.232

On base pct. .367 • Slugging pct. .435

2018 Arkansas Baseball Individual Game-by-Game for Arkansas (as of Jun 18, 2018)

#7 Jack Kenley - 40 games (All games)

Date Feb 16 Feb 17 Feb 18 Feb 24 Mar 01 Mar 02 Mar 04 Mar 11 Mar 13 Mar 16 Mar 17 Mar 21 Mar 23 Mar 24 Mar 25 Mar 27 Mar 31 Apr 03 Apr 04 Apr 06 Apr 07 Apr 10 Apr 14 Apr 17 Apr 21 Apr 24	Opponent BUCKNELL BUCKNELL BUCKNELL at San Diego State DAYTON USC USC KENT STATE TEXAS KENTUCKY KENTUCKY-1 at Charlotte at Florida at Florida at Florida at Florida at Florida at Florida at Gle Miss ULM ULM AUBURN AUBURN AUBURN AUBURN GRAMBLING STATE SOUTH CAROLINA-2 MISSOURI STATE at Mississippi State-2 TEXAS TECH	Pos ss pr/ss 3b pr ph/3b *ss 3b pr pr ss pr 3b *3b 3b 3b yh/ss ss pr pr *ss 3b 3b 3b 3b 3b 3b *ss pr/ss ss pr pr ss pr pr ss pr pr ss pr ss pr pr ss pr ss pr pr ss ss pr ss pr ss ss pr ss ss pr ss ss pr ss ss pr ss ss pr ss ss pr ss ss pr ss ss pr ss ss pr ss ss pr ss ss pr ss ss pr ss ss pr ss ss pr ss ss pr ss ss pr ss ss pr ss ss ss ss ss ss ss ss ss ss ss ss ss	AB 1200012000101211100001100020004000	\mathbb{R} 0 2 0 0 0 1 0 0 1 0 0 0 0 0 0 1 0 1 0 0 0 0 0 1 0 1 0 0 0 0 0 0 0 0 1 0 1 0	$\begin{array}{c} \exists 1 \\ 1 \\ 0 \\ 0 \\ 0 \\ 0 \\ 0 \\ 0 \\ 0 \\ 0 \\$	RBI 12000000000000000000000000000000000000	2B 1 0 0 0 0 0 0 0 0 0 0 0 0 0 0 0 0 0 0	3B 000000000000000000000000000000000000		BB 00000000000000000000000000000000000	SB 000000000000000000000000000000000000					GDP 000000000000000000000000000000000000	K01001110000002010000000000000000000000	PO 000000000000000000000000000000000000	A101100010010004100004011		Avg 1.000 .667 .667 .333 .333 .333 .333 .286 .260 .200 .273 .250 .250 .250 .250 .250 .250 .250 .250
Mar 22		"3D 2h	4	0	1				0	•					ų.	<u> </u>		1			.200
		3D	1	0		•		•	0				•			0	0		•	•	.213
			1	Ŭ		•		•	0	•	•	•	•	•	ų,	Ŭ	1	•	U	•	.250
			Ŭ 0	0				•	0				•		•	•			1		.250
Mar 27			0 0	1					0							•					.250
Mar 31			0	0		0			Ŭ				•	0	Ŭ	•				0	.250
Apr 03		°SS Oh	1	1	•	Î	•	•	Ŭ		•	•	•	1	0	•		ų.	4	1	.231
Apr 04		3D 25	0	Ű				•	Ŭ				•			Ŭ				•	.231
Apr 06		3D 26	y y	Ŭ	0				Ŭ						ž	Ŭ					.231
Apr 07		3D *2b	2	0					0	1			•		0					•	
Apr 10		30	Ŭ	0	•	•	•	•	0		•	•	•	•	0	•		•		•	
Apr 14			0	1	1			•	0	1			•		0	•	1				.207
Apr 17	MISSUURI STATE	SS pr/2b	4						ě						0						.203
Apr 21			0										1		0				1		.203
Apr 24 Apr 27	ALABAMA	*3b	4	0	1	0	Ő	0	0	0	0	0	0	Ő	0	0	1	0	0	Ő	.203
Apr 28	ALABAMA	*3b	4	1	2	2	0	0	0	0	0	0	0	0	0	0	0	1	0	0	.201
Apr 20 Apr 29	ALABAMA	*3b	3	0	ő	1	ŏ	ŏ	Ő	Ő	Ő	Ő	Ő	Ő	1	Ő	Ő	Ó	5	Ő	.306
May 04	at LSU	*3b	1	0	0	0	0	0	0	ő	0	0	Ő	0		0	2	0	2	0	.242
May 04 May 05	at LSU	*3b	4	0	1	Ő	Ő	Ő	0	0	Ő	Ő	0	Ő	Ő	0	Ó	2	1	Ő	.242
May 11	TEXAS A&M	SS	3	1	0	1	0	ŏ	0	1	0	0	0	0	0	0	1	3	1	0	.230
May 12	TEXAS A&M	\$5 *SS	1	Ö	ŏ	Ó	ŏ	ŏ	Ő	1	Ő	ŏ	1	1	Ő	Ő	1	1	2	ŏ	.231
May 12 May 13	TEXAS A&M	*SS	2	0	ŏ	Ő	Ő	ŏ	Ő	1	Ő	0	0	1	ň	0	0	2	2	Ő	.223
May 17	at Georgia	*SS	2	1	ŏ	Ő	Ő	ŏ	Ő	2	1	ŏ	ŏ	Ó	Ő	Ő	Ő	2	2	ŏ	.205
May 18	at Georgia	*SS	2	1	1	1	1	ŏ	Ő	0	0	0	Ő	Ő	0	0	1	2	3	1	.203
May 19	at Georgia	*SS	3	Ó	Ó	Ó	Ó	ŏ	Ő	Ŏ	ŏ	ŏ	ŏ	ŏ	ŏ	ŏ	1	2	4	Ó	.200
May 23	vs South Carolina	*SS	1	2	2	1	ŏ	ŏ	ŏ	1	ŏ	ŏ	ŏ	ŏ	ň	ň	1	2	3	1	.200
May 25	vs Florida	pr	Ō	0	6	0	ň	ň	ň	6	Ő	Ő	Ő	Ő	ň	Ő	6	0	Ő	6	222
Totals	v3 i 1011ua	16gs	54	13	12	10	2	0	0	13	1	0	3	3	$\frac{1}{2}$	0	15	22	45	3	.222
10(013		1093	57	10	14	10	2	U	0	10		0	0	0	2	U	10	~~	-0	0	

On base pct. .389 • Slugging pct. .259

2018 Arkansas Baseball Individual Game-by-Game for Arkansas (as of Jun 18, 2018)

#13 Jordan McFarland - 45 games (All games)

Date	Opponent	Pos	AB	R	Н	RBI	2B	3B	HR	BB	SB	CS	HBP SA	C SF	GDP	К	PO	А	F	Avg
Feb 17	BUCKNELL	*1b/of	6	R 5	2	0	Õ	Ő	0	1	Ő	Ŏ		Ŭ Ŭ		Ô	Ŏ	0	Ō	.333
Feb 23	vs Cal Poly	ph	Ĩ	Õ	ō	Ŏ	Ŏ	Ŏ	Õ	Ó	Ŏ	Ŏ		ŏč		Õ	Ŏ	Ŏ	Õ	.286
Feb 24	at San Diego State	pr	ò	ĭ	ŏ	ŏ	ŏ	ŏ	ŏ	ŏ	ŏ	ŏ		õ č		ŏ	ŏ	ŏ	ŏ	.286
Feb 28	DAYTON	ph/1b	2	2	1	ŏ	ŏ	ŏ	ŏ	ŏ	ŏ	ŏ		ŏč		ŏ	2	ŏ	ŏ	.333
		pii/10	4	0	4	Ő	ŏ	ŏ	Ő	ŏ	ŏ				•	1	2		Ő	200
Mar 01	DAYTON	ph/1b	1		0							0					3	0		.300
Mar 03	USC	*1b	3	0	0	0	0	0	0	0	0	0		0 0		0	5	3	0	.231
Mar 04	USC	pr *1b	Q	0	0	0	0	0	0	0	0	0		0 C		0	0	0	0	.231
Mar 09	KENT STATE-2	*1b	4	0	2 2 2	0	0	0	0	0	0	0		0 C) ()	1	10	0	0	.294
Mar 11	KENT STATE	ph/1b	3	2	2	5	0	0	2	0	0	0	0	0 C) ()	1	5	0	0	.350
Mar 13	TEXAS	*1b	4	2	2	4	1	Ó	0	1	Ó	Ó	Ó	0 C) Ó	1	10	Ó	Ó	.375
Mar 14	TEXAS	*1b	3	1	2	1	1	Õ	Õ	1	Ŏ	1	Õ	ÕČ) Õ	Ó	9	Ŏ	Õ	.407
Mar 16	KENTÜCKY	*1b	Ă	ò	1	1	Ó	ŏ	ŏ	1	ŏ	Ó	•	ŏč		ŏ	7	ŏ	ŏ	.387
Mar 17	KENTUCKY-1	*1b	1	1	1	Ó	ŏ	ŏ	ŏ	Ó	ŏ	ŏ				2	10	1	ŏ	.371
		*1b	2	1	1	ŏ	ŏ	ŏ	ŏ	2	ŏ	ŏ				4	10	-	ŏ	.368
Mar 17	KENTUCKY-2		3													ļ	5			
Mar 21	at Charlotte	*1b	4	1	1	0	0	0	0	Q	0	0	•	0 0	•	0	7	0	0	.357
Mar 23	at Florida	*1b	3	1	1	0	0	0	0	1	0	0		0 0		0	3	0	0	.356
Mar 24	at Florida	*1b	4	0	1	0	0	0	0	0	0	0		0 C		1	7	1	0	.347
Mar 27	at Memphis	*1b	3	0	0	0	0	0	0	0	0	0	0	0 C) ()	1	4	0	0	.327
Mar 29	at Ole Miss	*1b	4	2	2	1	0	0	1	0	0	0	0	00) ()	0	7	Ó	0	.339
Mar 30	at Ole Miss	*1b	4	1	1	Ó	1	Õ	Ó	Õ	Õ	Õ	Õ	ÕČ) Õ	1	8	2	Õ	.333
Mar 31	at Ole Miss	*1Ď	Å	ż	1	ŏ	ò	ŏ	ŏ	ŏ	ŏ	ŏ	•	ŏč		- i	5	ō	ŏ	.328
Apr 03	ULM	1b	3	1	1	ŏ	ŏ	ŏ	ŏ	ŏ	ŏ	ŏ		ŏč		1	3	ŏ	ŏ	.328
Apr 03	ULM	*1b	1	1	1	Ő	ŏ	ŏ	Ő	ŏ	ŏ	Ő			•	Ó	6	1	Ő	.320
Apr 04			4			•			•						•					
Apr 06	AUBURN	*1b	3	0	1	0	0	0	0	0	0	0	•	0 0		0	8	Q	0	.324
Apr 07	AUBURN	*1b	2	3	1	2	0	0	0	3	0	0		0 C		0	6	1	0	.329
Apr 08	AUBURN	pr/1b	1	1	0	0	0	0	0	0	0	0		0 C) ()	0	3	0	0	.325
Apr 10	GRAMBLING STATE	pr/1b	1	1	1	1	0	0	0	0	0	0	0	0 C) ()	0	3	0	0	.333
Apr 12	SOUTH CAROLINA	*'1b	3	0	0	0	0	0	0	1	0	0	0	0 0) ()	1	5	1	0	.321
Apr 14	SOUTH CAROLINA-1	*1Ď	ž	ŏ	ľ.	ŏ	Õ	Õ	ŏ	1	ŏ	Õ		õ õ		1	3	Ò	Õ	.325
Apr 14	SOUTH CAROLINA-2	*1Ď	3	ŏ	1	ŏ	ŏ	ŏ	ŏ	Ó	ŏ	ŏ		ŏč		1	5	ĭ	ŏ	.326
Apr 17	MISSOURI STATE	*1b	5	ž	2	ŏ	ŏ	ŏ	ŏ	ŏ	ŏ	ŏ		ŏč		ò	8	i	ŏ	.330
Apr 20		*1b	2	Ő	Ő	Ő	ŏ	ŏ	Ő	1	ŏ	Ő			•	2	4	1	Ő	.319
Apr 20	at Mississippi State		2													4				.319
Apr 21	at Mississippi State-1	*1þ	2	0	Q	Q	0	0	0	Q	0	0		0 0	, <u> </u>	1	8	0	0	.312
Apr 21	at Mississippi State-2	ph *1b	1	0	0	0	0	0	0	0	0	0		0 0	•	0	0	0	0	.309
Apr 24	TEXAS TECH	*1b	5	0	0	0	0	0	0	0	0	0		0 C	•	2	6	0	0	.294
Apr 27	ALABAMA	pr/1b *1b	1	0	0	0	0	0	0	0	0	0	0	0 C) ()	0	3	0	0	.291
Apr 28	ALABAMA	*1b	4	2	2	0	0	0	0	0	0	1	0	0 C) ()	0	4	0	0	.299
Apr 29	ALABAMA	*1Ď	4	Ō	3	Õ	Õ	Õ	Ő	Ő	Ő	Ó	Õ	ÕČ) Õ	Õ	7	1	1	.315
May 04	at LSU	pr/1b	ò	ŏ	ŏ	ŏ	ŏ	ŏ	ŏ	ŏ	ŏ	ŏ		ÕČ		ŏ	2	Ó	Ò	.315
May 05	at LSU	pr/1b	ň	ŏ	ŏ	ŏ	ŏ	ŏ	ŏ	ŏ	ŏ	ŏ		ŏč	•	ŏ	Ō	ŏ	ĭ	.315
	at LSU	*1b	2	0	0	0	ŏ	0	0	0	Ő	Ő					6	Ő	1	.315
May 06			3	1			Ő		•							2				.307
May 13	TEXAS A&M	pr	U		0	0		0	0	0	0	0	•	0 0		0	0	0	0	.307
May 18	at Georgia	ph	1	0	0	0	0	0	0	0	0	0	•	0 0	•	0	Õ	0	0	.304
May 19	at Georgia	*1b	2	0	0	0	0	0	0	0	0	0	•	0 0) ()	2	5	0	0	.299
<u>May 23</u>	vs South Carolina	pr/1b	0	0	0	0	0	0	0	0	0	0	0	<u>0 (</u>) ()	0	1	0	0	.299 .299
Totals		29gs	117	34	35	15	3	0	3	13	0	2	2	0 0) 3	24	203	15	3	.299
		•																		

On base pct. .379 • Slugging pct. .402

#34 Jake Reindl - 8 games (All games)

Date	Opponent	Pos	AB	R	Н	RBI	2B	3B	HR	BB	SB	CS	HBP S	SAC	SF	GDP	К	PO	A	E	Avg
Feb 23	vs Cal Poly	р	0	Ŭ	Ŭ	Ŭ	0	Ŭ O	0	0	Ŭ	Ŭ	Ŭ 0	Ŭ 0	0	Ŭ O	Ŭ 0	0	1	0	.000
Apr 08		p	U U	Ŭ	Ŭ	0	Ŭ	Ŭ	U U	Ŭ	Ŭ	Ŭ,	0	Ŭ	0	Ŭ	Ŭ	Ŭ	4	U U	.000
Apr 17	MISSOURI STATE	р	Ŭ 0	Ŭ	Ŭ	Ŭ	Ŭ	Ŭ	Ŭ	Ŭ	Ŭ	Ŭ,	Ŭ 0	Ŭ	Ŭ	Ŭ	Ŭ	U I		Ŭ 0	.000
Apr 20	at Mississippi State	р	Ŭ	Ŭ	Ŭ	0	Û	Ŭ	Ŭ	Ŭ	Ŭ	0	Û	Ŭ,	Ŭ	0	Ŭ	1	Ŭ	Ų	.000
May 05	at LSU	р	Q	Q	Q	Q	Q	Q	Q	Q	Q	0	Q	Q	Q	Q	Q	Q	Q	1	.000
May 13	TEXAS A&M	р	0	0	0	0	0	0	0	0	0	0	0	0	0	0	0	0	1	0	.000
May 26	vs LSU	р	0	0	0	0	0	0	0	0	0	0	0	0	0	0	0	0	2	0	.000
<u>Jun 03</u>	DALLAS BAPTIST	р	0	0	0	0	0	0	0	0	0	0	0	0	0	0	0	1	0	0	.000
Totals		0gs	0	0	0	0	0	0	0	0	0	0	0	0	0	0	0	2	7	1	.000

On base pct. .000 • Slugging pct. .000

2018 Arkansas Baseball Individual Game-by-Game for Arkansas (as of Jun 18, 2018)

#34 Jake Reindl - 24 appearances (All games)

Date Feb 18 Feb 23 Mar 04 Mar 09 Mar 14 Mar 14 Mar 21 Mar 27 Apr 03 Apr 03 Apr 03 Apr 08 Apr 17 Apr 20 Apr 21 Apr 27 Apr 29 May 05 May 11 May 13 May 17 May 26 Jun 03 Jun 10 Jun 11 Totals	Opponent BUCKNELL vs Cal Poly USC KENT STATE-2 TEXAS KENTUCKY at Charlotte at Memphis ULM AUBURN MISSOURI STATE at Mississippi State at Mississippi State-2 ALABAMA ALABAMA ALABAMA at LSU TEXAS A&M TEXAS A&M TEXAS A&M at Georgia vs LSU DALLAS BAPTIST SOUTH CAROLINA	6S *	$\begin{array}{c} P\\ 1.0\\ 2.0\\ 3.0\\ 2.1\\ 0.1\\ 1.2\\ 0.0\\ 2.2\\ 3.0\\ 7.0\\ 4.0\\ 0.1\\ 2.1\\ 3.0\\ 1.2\\ 0.2\\ 1.0\\ 0.1\\ 2.1\\ 3.0\\ 1.2\\ 2.0\\ 1.0\\ 0.1\\ 51.2\end{array}$	$\begin{array}{c} 1 \\ 2 \\ 4 \\ 2 \\ 3 \\ 2 \\ 1 \\ 6 \\ 3 \\ 1 \\ 1 \\ 3 \\ 3 \\ 1 \\ 0 \\ 2 \\ 1 \\ 0 \\ 2 \\ 1 \\ 0 \\ 2 \\ 1 \\ 0 \\ 2 \\ 1 \\ 0 \\ 2 \\ 1 \\ 0 \\ 2 \\ 1 \\ 0 \\ 2 \\ 1 \\ 0 \\ 2 \\ 1 \\ 0 \\ 2 \\ 1 \\ 0 \\ 2 \\ 1 \\ 0 \\ 2 \\ 1 \\ 0 \\ 2 \\ 1 \\ 0 \\ 2 \\ 1 \\ 0 \\ 2 \\ 1 \\ 0 \\ 2 \\ 1 \\ 0 \\ 2 \\ 1 \\ 0 \\ 2 \\ 1 \\ 0 \\ 0$	2 1 2 2 0 4 0 0 1 0 0 1 0 0 1 0 0 1 0 0 1 0 0 1 0 0 1 0 0 0 0 0 1 0 0 0 0 0 0 0 0 0 0 0 0 0 0 0 0 0 0 0 0 0 0 0 0	BB 0 1 0 3 0 1 0 2 1 0 0 0 1 0 0 0 1 0 2 0 0 0 1 2 0 0 0 1 1 0 2 1 0 1 0	SO 1 4 3 0 2 0 5 3 9 7 0 2 4 3 2 2 4 3 2 2 4 1 1 3 4 0 2 0 5 3 9 7 0 2 4 3 2 2 6 3 9 7 0 2 6 3 9 7 0 2 6 6 8 9 7 0 2 6 9 7 0 2 6 9 7 0 2 6 9 7 0 2 6 9 7 0 2 6 9 7 0 2 6 9 7 0 2 6 9 7 0 2 6 9 7 0 2 6 9 7 0 2 6 9 7 0 2 6 9 7 0 2 6 9 7 0 2 6 9 7 0 2 6 9 7 0 2 6 9 7 0 2 6 9 7 7 0 2 6 9 7 7 0 2 9 7 7 0 2 9 7 0 2 2 9 7 0 2 9 7 0 2 2 9 7 0 2 9 7 0 2 9 7 0 2 9 7 0 2 9 7 0 2 9 7 7 0 2 9 7 0 2 9 7 0 2 9 7 0 2 9 7 0 2 9 7 0 2 9 7 0 2 2 9 7 0 2 9 7 0 2 9 7 0 2 9 9 7 0 2 9 9 7 0 2 9 9 7 0 2 9 9 7 0 2 9 9 7 0 2 9 9 7 9 9 7 0 2 9 9 9 7 0 2 9 9 9 9 9 9 9 9 9 9 9 9 9 9 9 9 9 9	28 1 0 1 0 0 0 0 0 0 0 0 0 0 0 0 0 0 0 0	3B 0 0 0 0 0 0 0 0 0 0 0 0 0 0 0 0 0 0 0	HR 0 0 0 0 0 0 0 0 0 0 0 0 0 0 0 0 0 0 0	WP 0 1 0 0 0 1 2 0 0 0 0 0 0 0 0 0 0 0 0 0		HBP 0 1 0 0 0 0 0 0 0 0 0 0 0 0 0 0 0 0 0		Score 3-1 3-4 7-6 4-10 7-5 9-6 8-7 9-4 10-9 5-4 10-9 5-4 10-9 5-4 5-7 7-3 9-7 5-6 5-7 7-3 9-7 5-6 1-2 5-7 5-3 8-6 1-2 5-7 5-4 5-3 8-6 1-2 5-3 8-6 1-2 5-2 5-2 1-2 5-2 1-2 5-2 1-2 5-2 5-2 1-2 5-2 1-2 5-2 5-2 1-2 5-2 5-2 1-2 5-2 5-2 1-2 5-2 5-2 1-2 5-2 1-2 5-2 5-2 1-2 5-2 5-2 5-2 5-2 5-2 5-2 5-2 5	W-L 0-0 0-1 0-1 1-1 1-1 1-1 2-1 2-1 2-1 2-1 2-1 2-1 2	Sv 1 1 1 1 1 1 1 2 2 2 3 4 5 5 5 5 5 5 5 5 5 5 5 5 5 5 5 5 5 5	ERA 0.00 3.00 4.50 4.32 6.23 5.23 6.92 5.62 4.30 3.67 3.662 3.64 3.315 3.095 2.79 2.72 2.667 2.92 2.667 2.92 2.647 2.92 2.647 2.92 2.647 2.92 2.966 2.96	NP 11 33 61 41 45 967 47 91 52 39 45 30 64 41 18 - 587 10 18
Date Feb 23	Opponent vs Cal Poly	Pos D	AB 0	R		BI 2	B 3B 0 0	HR	BB 0	SB 0	CS I	HBP 0	SAC 0	SF 0	GDP 0	K PO 0 1	A 1	E 2	Avg
Totals		0gs	Ő	Ŏ	Ŏ		<u>ŏ</u> ŏ		Ŏ	ŏ	Ŏ	Ŏ	Ŏ	Ŏ	Ŏ	0 1	1	2	<u>.000</u> .000
On base	pct000 • Slugging pct.	.000																	
			#99	Jacks	on Rut	ledge	e - 12 a	ppear	rance	s (All	game	es)							
Date Feb 18 Feb 23 Mar 02	Opponent BUCKNELL vs Cal Poly USC	GS	₽ 2.0 0.2 3.0	H F 1 (0 2 1 (R ER 0 0 2 0 0 0	BB 1 1	SO 4 0 2	2B 0 0	3B 0 0 0	HR 0 0	WP 0 0	BK 0 0	HBP 0 0 0	IBB 0 0 0	Score 3-1 3-4 4-0	₩-L 0-0 0-0 0-0	Sv 0 0	ERA 0.00 0.00 0.00	NP 33 12 43
Mar 04 Mar 21 Mar 23	USC at Charlotte at Florida		1.0 1.0 0.1	0 () 0) 0) 0	1 0 0	2 0 0	0 0 0	Ŭ O O	0 0 0	0 0 0	0 0 0	0 0 0	0 0 0	7-6 3-6 6-3	1-0 1-0 1-0	1	0.00 0.00 0.00	17 12 6
Mar 27 Mar 31	at Memphis at Ole Miss		1.1 0.1	1 () () 1 ()	1	0 2 0	0	0 0	0 0	0	0 0	0	0	8-7 10-11	2-0 2-0	1	0.00	20 11
Apr 03 Apr 10 Apr 24	ULM GRAMBLING STATE TEXAS TECH	*	3.0 0.1 2.2	2 4 1 (4		2 0 1	2 1 3	0 1 0	0 0 0	2 0 0	0 0 2	0 0 0	0 0 0	0 0 0	10-9 7-6 5-1	2-0 3-0 3-0	1 1 1	2.13 2.08 2.30	59 14 48
<u>Apr 29</u> Totals	ALABAMA	2	<u>0.0</u> 15.2	<u>0 2</u> 13 10	<u>2</u> 0 6	<u>2</u> 11	0 14	0 1	<u>0</u> 0	0 2	2 3 5	<u>0</u> 0	0 0	<u>0</u>	<u>9-7</u> 75-61	<u>3-0</u> 3-0	1	<u>3.45</u> 3.45	<u>11</u> -
			#1	1 Keat	on McI	<inne< td=""><td>y - 1 a</td><td>ppear</td><td>ance</td><td>(All ç</td><td>games</td><td>5)</td><td></td><td></td><td></td><td></td><td></td><td></td><td></td></inne<>	y - 1 a	ppear	ance	(All ç	games	5)							

Date	Opponent	GS	IP	Н	R	ER	BB	SO	2B	3B	HR	WP	BK H	ΒP	IBB	Score	W-L	Sv	ERA	NP
Feb 18	BÜCKNELL	*	2.0	1	1	1	2	2	0	0	0	0	0	0	0	3-1	0-0	0	4.50	44
Totals		1	2.0	1	1	1	2	2	0	0	0	0	0	0	0	3-1	0-0	0	4.50	-

2018 Arkansas Baseball Individual Game-by-Game for Arkansas (as of Jun 18, 2018)

#21 Kacey Murphy - 11 games (All games)

Date Feb 21 Mar 13 Mar 25 Apr 07 Apr 14 Apr 21 May 05 May 12 May 18 May 23 Jun 02	Opponent vs Arizona TEXAS at Florida AUBURN SOUTH CAROLINA-1 at Mississippi State-1 at LSU TEXAS A&M at Georgia vs South Carolina SOUTHERN MISS	Pos *p *p *p *p *p *p *p *p	AB 0 0 0 0 0 0 0 0 0 0 0 0 0			RBI 0 0 0 0 0 0 0 0 0 0 0 0 0 0	2B 0 0 0 0 0 0 0 0 0 0 0 0 0	3B 000000000000000000000000000000000000		BB 0 0 0 0 0 0 0 0 0 0 0 0	SB 000000000000000000000000000000000000		HBP S 0 0 0 0 0 0 0 0 0 0 0 0 0 0	GAC 0 0 0 0 0 0 0 0 0 0 0 0 0	SF (0 0 0 0 0 0 0 0 0 0 0 0 0 0 0	GDP 0 0 0 0 0 0 0 0 0 0 0	×0000000000000000000000000000000000000	PO 1 0 1 0 0 0 0 0 0	A 0 1 1 1 2 0 2 1 1 2		Avg .000 .000 .000 .000 .000 .000 .000 .0
Jun 02 Totals	SOUTHERN MISS	*p 11gs	<u>0</u> 0	<u>0</u> 0	<u>0</u> 0	<u>0</u> 0	<u>0</u> 0	<u>0</u> 0	<u>0</u> 0	<u>0</u> 0	<u>0</u> 0	<u>0</u> 0	<u>0</u> 0	<u>0</u> 0	<u>0</u> 0	0	<u>0</u> 0	1	<u>2</u> 12	0 2	.000

On base pct. .000 • Slugging pct. .000

#21 Kacey Murphy - 16 appearances (All games)

On base pct. 1.000 • Slugging pct. 1.000

2018 Arkansas Baseball Individual Game-by-Game for Arkansas (as of Jun 18, 2018)

#28 Kole Ramage - 19 appearances (All games)

Date Feb 16	Opponent BUCKNELL	GS	l₽ 2.0	H 1	R 0	ER 0	BB 0	SO 4	2B 0	3B 0	HR 0	WP 0	BK 0	HBP 0	IBB 0	Score 14-2	W-L 0-0	Sv 0	ERA 0.00	NP 29
Feb 25	at San Diego		1.0	3	3	Ž	Ĭ	Ó	Ŏ	Ŏ	Ŏ	Ŏ	Ŏ	Ŏ	Ŏ	6-7	0-0	Ŏ	6.00	21
Mar 01	DAYTON Č		2.0	2	0	0	0	3	0	0	0	0	0	0	0	11-0	0-0	0	3.60	33
Mar 09	KENT STATE-1		2.0	2	1	1	0	4	0	0	0	2	0	0	0	7-2	0-0	0	3.86	34
Mar 11	KENT STATE		0.0	1	1	0	1	0	0	0	0	1	0	0	0	11-4	0-0	0	3.86	15
Mar 14	TEXAS		2.2	2	0	0	2	3	0	0	0	0	0	0	0	7-5	0-0	0	2.79	38
Mar 17	KENTUCKY-2	*	1.2	2	4	1	1	2	1	0	0	1	0	0	0	16-9	0-0	0	3.18	30
Mar 21	at Charlotte		1.0	2	1	1	0	1	0	0	0	0	0	0	0	3-6	0-1	0	3.65	23
Mar 30	at Ole Miss		3.2	0	0	0	0	5	0	0	0	0	0	1	0	4-5	0-1	0	2.81	42
Apr 03	ULM		1.1	1	5	1	2	1	0	0	1	1	0	0	0	10-9	0-1	0	3.12	30
Apr 10	GRAMBLING STATE		2.2	2	4	0	1	5	0	0	0	Q	0	1	0	7-6	0-1	0	2.70	44
Apr 12	SOUTH CAROLINA		0.1	1	0	0	0	1	0	0	0	1	0	0	0	2-3	0-1	0	2.66	11
Apr 17	MISSOURI STATE		1.2	0	0	0	0	2	0	0	0	0	0	0	0	11-7	1-1	0	2.45	23
Apr 21	at Mississippi State-1		0.1	1	0	0	0	1	1	0	0	2	0	0	0	3-5	1-1	0	2.42	9
Apr 29	ALABAMA		0.2	0	3	2	2	2	0	0	0	0	0	0	0	9-7	1-1	0	3.13	29
May 19	at Georgia	*	4.2	6	2	2	1	5	1	0	1	0	0	0	0	2-3	1-1	0	3.25	-
May 23	vs South Carolina		2.2	5	2	2	2	3	1	Q	Q	0	0	0	0	13-8	1-1	Q	3.56	50
Jun 11	SOUTH CAROLINA		1.0	1	1	1	0	2	Q	0	1	0	0	0	0	14-4	1-1	0	3.73	24
<u>Jun 17</u>	vs Texas		1.0	2	2		2	3	1	0	0	0	0	0	0	11-5	1-1	0	4.18	27
Totals		2	32.1	34	29	15	15	47	5	0	3	8	0	2	0	161-97	1-1	0	4.18	-

2018 Arkansas Baseball Individual Game-by-Game for Arkansas (as of Jun 18, 2018)

#17 Luke Bonfield - 59 games (All games)

Date	Opponent	Pos	AB	R	Н	RBI	2B	3B	HR	BB	SB	CS H	HBP S	SAC	SF (GDP	К	PO	А	F	Avg
Feb 16	BUCKNELL	*dh	4	1	1	1	Ō	Õ	0	Ō	Ő	Õ	0	Ő	0	0	K 2	Ŏ	0	Ō	.250
Feb 17	BUCKNELL	*dh	2	3	1	3	0	0	1	2	0	0	0	0	0	0	0	0	0	0	.333
Feb 18	BUCKNELL	*dh	4	0	1	1	0	0	0	0	0	0	0	0	0	0	0	0	0	0	.300
Feb 21	vs Arizona	*dh	3	0	1	0	0	0	0	0	0	0	0	0	0	0	1	0	0	0	.308
Feb 23	vs Cal Poly	*dh	3	0	2	0	1	0	0	0	0	0	0	0	0	0	0	0	0	0	.375
Feb 24	at San Diego State	*dh	3	0	0	0	0	0	0	0	0	0	Ž	0	0	0	2	0	0	0	.316
Feb 25	at San Diego	*dh	4	0	1	0	0	0	0	0	0	0	0	0	0	0	0	0	0	0	.304
Feb 28	DAYTON	of	2	0	1	0	0	0	0	1	0	0	0	0	0	0	0	1	0	0	.320
Mar 01	DAYTON	*dh/of	2	2	1	0	1	0	0	1	0	0	0	0	0	0	1	0	0	0	.333
Mar 02	USC	*dh	4	1	1	3	0	0	1	0	0	0	0	0	0	0	0	0	0	0	.323
Mar 03	USC	*dh	3	0	3	0	1	0	0	1	0	0	0	0	0	0	0	0	0	0	.382
Mar 04	ŬŜĊ	*of	1	Ó	Ó	Ó	0	Ó	Ó	3	Ó	Ó	1	Ó	Ó	Ó	Ó	3	Ó	Ó	.371
Mar 09	KENT STATE-1	*dh	3	Ó	Ó	Ó	Ó	Ó	Ó	1	Ó	Ó	0	Ó	Ó	Ó	1	Ó	Ó	Ó	.342
Mar 09	KENT STATE-2	*dh	3	Ő	2	Ž	Õ	Õ	Ő	Ó	Õ	Ő	Õ	Õ	1	Õ	Ó	Õ	Ő	Ő	.366
Mar 11	KENT STATE	*dh	3	Ó	1	1	Ó	Ó	Ó	2	Ó	Ó	Ó	Ó	0	Ó	Ó	Ó	Ó	Ó	.364
Mar 13	TEXAS	*dh	3	1	1	1	1	Ó	Ó	0	Ó	Ó	Ó	Ó	Ó	Ó	2	Ó	Ó	Ó	.362
Mar 16	KENTÜCKY	*dh	2	1	1	Ó	Ó	Õ	Õ	2	Õ	Ŏ	1	Õ	Ŏ	Õ	1	Õ	Ŏ	Õ	.367
Mar 17	KENTÜCKY-1	*dh	4	1	1	1	Õ	Õ	1	1	Õ	Ő	Ó	Õ	Ő	Õ	1	Õ	Ő	Ő	.358
Mar 17	KENTÜCKY-2	*dh	4	3	3	4	1	Õ	1	2	Õ	Ŏ	Õ	Õ	Ŏ	Õ	Ó	Õ	Ō	Õ	.386
Mar 21	at Charlotte	*dh	4	Ŏ	Ĭ	Ó	Ó	Õ	Ó	Ō	Ŏ	Ŏ	Õ	Ŏ	Ŏ	Ŏ	Ĭ	Ŏ	Ŏ	Ŏ	.377
Mar 23	at Florida	*dh	5	Ŏ	Ó	Ŏ	Ŏ	Õ	Õ	Ŏ	Ŏ	Ŏ	Õ	Õ	Ŏ	Ť	Ò	Ŏ	Ŏ	Ŏ	.348
Mar 24	at Florida	*dh		Ŏ	Ŏ	Ŏ	Ŏ	Ŏ	Ŏ	Ĭ	Ŏ	Ŏ	Ŏ	Ŏ	Ŏ	Ó	Ĭ	Ŏ	Ŏ	Ŏ	.333
Mar 25	at Florida	ph	Ĩ	Ŏ	Ŏ	Ŏ	Õ	Õ	Ŏ	Ó	Ŏ	Ŏ	Õ	Ŏ	Ŏ	Ŏ	Ò	Ŏ	Ŏ	Ŏ	.329
Mar 27	at Memphis	*dh	3	Ŏ	Ĭ	Ŏ	Ŏ	Õ	Ŏ	Ž	Ŏ	Ŏ	Õ	Ŏ	Ŏ	Ŏ	Ŏ	Ŏ	Ŏ	Ŏ	.329
Mar 29	at Ole Miss	*dh	5	ŏ	1	ĭ	ŏ	ŏ	ŏ	ō	ŏ	ŏ	ŏ	ŏ	ŏ	ŏ	ž	ŏ	ŏ	ŏ	.321
Mar 30	at Ole Miss	*dh	4	Ŏ	Ó	Ó	Ŏ	Ŏ	Ŏ	Ŏ	Ŏ	Ŏ	Ŏ	Ŏ	Ŏ	Ŏ	2 2	Ŏ	Ŏ	Ŏ	.305
Mar 31	at Ole Miss	*dh	4	ŏ	Ĭ	ŏ	Ĭ	ŏ	ŏ	ŏ	ŏ	ŏ	Ĭ	ŏ	ŏ	ŏ	ō	ŏ	ŏ	ŏ	.302
Apr 03	ULM	*of	4	Ĭ	1	Ĭ	1	Ŏ	ŏ	Ŏ	Ŏ	Ŏ	Ó	ŏ	Ŏ	Ŏ	Ĭ	Ŏ	Ŏ	Ŏ	.300
Apr 06	AUBURN	*dh	4	1	- i	1	Ò	ŏ	Ĭ	ŏ	ŏ	ŏ	ŏ	ŏ	ŏ	ŏ	Ò	ŏ	ŏ	ŏ	.298
Apr 07	AUBURN	*dh	5	1	Ż	Ż	Ĭ	Ŏ	Ó	Ŏ	Ŏ	Ŏ	Ŏ	Ŏ	Ŏ	Ŏ	Ĭ	Ŏ	Ŏ	Ŏ	.303
Apr 08	AUBURN	*dh	Ž	Ó	ō	ō	Ò	Õ	Ŏ	Ž	Ŏ	Ŏ	Õ	Ŏ	Ŏ	Ŏ	Ż	Ŏ	Ŏ	Õ	.297
Apr 12	SOUTH CAROLINA	*dh	4	Ĭ	Ĭ	Ŏ	ŏ	ŏ	ŏ	1	ŏ	Ŏ	Ŏ	ŏ	Ŏ	ŏ	1	Ŏ	Ŏ	ŏ	.295
Apr 14	SOUTH CAROLINA-1	*dh	3	Ó	Ò	Ŏ	ŏ	ŏ	ŏ	Ò	ŏ	ŏ	ŏ	ŏ	ŏ	ŏ	1	ŏ	ŏ	ŏ	.287
Apr 14	SOUTH CAROLINA-2	*dh	Ž	Ĭ	Ĭ	ŏ	Ŏ	Ŏ	Ŏ	Ĭ	Ŏ	Ŏ	Ŏ	Ŏ	Ŏ	Ŏ	Ó	Ŏ	Ŏ	Ŏ	.291
Apr 17	MISSOURI STATE	*dh	5	1	1	ŏ	ŏ	1	ŏ	Ò	ŏ	ŏ	ŏ	ŏ	ŏ	ŏ	Ž	ŏ	ŏ	ŏ	.287
Apr 20	at Mississippi State	*dh	5	Ó	Ó	Ŏ	Ŏ	Ó	ŏ	Ŏ	Ŏ	Ŏ	Ŏ	ŏ	Ŏ	Ĭ	2	Ŏ	Ŏ	Ŏ	.275
Apr 21	at Mississippi State-1	*dh	ž	ŏ	Ĭ	ĭ	ŏ	ŏ	ŏ	ŏ	ŏ	ŏ	ŏ	ŏ	ŏ	Ò	1	ŏ	ŏ	ŏ	.279
Apr 21	at Mississippi State-2	ph	1	ŏ	1	1	ŏ	ŏ	ŏ	ŏ	ŏ	ŏ	ŏ	ŏ	ŏ	ŏ	Ó	ŏ	ŏ	ŏ	.285
Apr 24	TEXAS TECH	*dh	3	Ĭ	ż	1	ŏ	ŏ	ŏ	Ž	ŏ	ŏ	ŏ	ŏ	ŏ	ŏ	ŏ	ŏ	ŏ	ŏ	.294
Apr 28	ALABAMA	*dh	4	1	3	Ż	Ŏ	Ŏ	Ĭ	ō	Ŏ	Ŏ	Ŏ	ŏ	Ŏ	Ŏ	Ĭ	Ŏ	Ŏ	Ŏ	.308
Apr 29	ALABAMA	*dh	3	1	ŏ	ō	ŏ	ŏ	ò	Ž	ŏ	ŏ	ŏ	ŏ	ŏ	ŏ	Ż	ŏ	ŏ	ŏ	.301
May 05	at LSU	ph	Ŏ	1	Ŏ	Ŏ	Ŏ	Ŏ	Ŏ	1	Ŏ	Ŏ	Ŏ	Ŏ	Ŏ	Ŏ	Ō	Ŏ	Ŏ	Ŏ	.301
May 06	at LSU	*dh	Ž	1	Õ	Õ	Õ	Õ	Õ	2	Õ	Ŏ	Õ	Õ	Ŏ	Õ	Ŏ	Ō	Ō	Ŏ	.296
May 11	TEXAS A&M	*dh	4	1	2	Õ	Õ	Õ	Õ	1	Õ	Ő	Õ	Õ	Õ	Õ	Ő	Õ	Ō	Õ	.302
May 12	TEXAS A&M	*dh	3	Ó	1	Ŏ	Õ	Õ	Õ	Ó	Õ	Ŏ	1	Ŏ	Ŏ	Ŏ	Ŏ	Ŏ	Ŏ	Õ	.303
May 13	TEXAS A&M	*ďh	Ă	1	2	Ă	Ŏ	Ŏ	Ĭ	Ŏ	Ŏ	Ŏ	Ó	Ŏ	Ŏ	Ŏ	Ŏ	Ŏ	Ŏ	Ŏ	.308
May 17	at Georgia	*dh	3	2	1	2	Õ	Õ	1	1	Õ	Ŏ	1	Õ	Ŏ	Õ	1	Õ	Ō	Ŏ	.309
May 18	at Georgia	*dh	5	Ō	1	ō	Ŏ	Õ	Ó	Ó	Ĭ	Ŏ	Ó	Ŏ	Ŏ	1	Ó	Ŏ	Ŏ	Ŏ	.305
May 19	at Georgia	*dh	4	Ĭ.	1	ŏ	Õ	Õ	Õ	Ŏ	Ò	Ŏ	Õ	Ŏ	Ŏ	1	Ĭ	Ŏ	Ŏ	Ŏ	.304
May 23	vs South Carolina	*ďh	3	2	2	Ĩ	Ŏ	Ŏ	Ŏ	Ž	Ŏ	Ŏ	Ŏ	Ŏ	Ŏ	Ó	Ó	Ŏ	Ŏ	Ŏ	.311
May 25	vs Florida	*dh	Ĩ	2	1	Ò	Ĩ	Õ	Õ	3	Õ	ŏ	Õ	Õ	Õ	Õ	Ŏ	Ŏ	Õ	Õ	.315
May 26	vs LSU	*dh	3	Ō	Ó	Õ	Ó	Ŏ	Ŏ	1	Ŏ	Ŏ	Ŏ	Ŏ	Ŏ	Ŏ	Ŏ	Ŏ	Ŏ	Ŏ	.309
Jun 01	ORAL ROBERTS	*dh	4	ŏ	ĭ	ŏ	ŏ	ŏ	ŏ	ò	ŏ	ŏ	ŏ	ŏ	ŏ	ŏ	ŏ	ŏ	ŏ	ŏ	308
Jun 02	SOUTHERN MISS	*dh	4	Ĭ	Ó	ŏ	ŏ	ŏ	ŏ	Ĭ	ŏ	ŏ	ŏ	ŏ	ŏ	Ž	Ĭ	ŏ	ŏ	ŏ	.301
Jun 03	DALLAS BAPTIST	*dh	4	1	1	Ŏ	ŏ	ŏ	ŏ	Ò	ŏ	ŏ	ŏ	ŏ	ŏ	ō	1	ŏ	ŏ	ŏ	.299
Jun 09	SOUTH CAROLINA	*dh	3	1	1	1	Ŏ	Ŏ	Ŏ	Ž	Ŏ	Ŏ	Ŏ	ŏ	Ŏ	Ŏ	Ó	Ŏ	Ŏ	Ŏ	.300
Jun 10	SOUTH CAROLINA	*dh	5	Ò	1	Ò	ŏ	ŏ	ŏ	ō	ŏ	ŏ	ŏ	ŏ	ŏ	ŏ	3	ŏ	ŏ	ŏ	.297
Jun 11	SOUTH CAROLINA	*dh	4	Ĭ	ż	4	Ŏ	Ŏ	Ŏ	Ŏ	Ŏ	Ŏ	Ŏ	Ŏ	Ĭ	Ŏ	Ŏ	Ŏ	Ŏ	Ŏ	.307
Jun 17	vs Texas	*dh	4	2	1	2	Õ	Ŏ	1	Ő	Ŏ	Ő	1	Õ	Ó	Õ	1	Ō	Ō	Ŏ	.306
Totals		55gs	193	39	59	41	<u>9</u>	1	9	41	1	Ő	8	Ő	2	6	39	4	Ő	Ő	.306
		0																			

On base pct. .443 • Slugging pct. .503

2018 Arkansas Baseball Individual Game-by-Game for Arkansas (as of Jun 18, 2018)

#32 Matt Cronin - 4 games (All games)

Date Feb 18 Feb 21 Mar 16 <u>Apr 06</u> Totals	Opponent BUCKNELL vs Arizona KENTUCKY AUBURN	Pos p p p Ogs			000000000000000000000000000000000000000	0 0 0	2B 0 0 0 0 0	3B 0 0 0 0 0	HR 0 0 0 0	BB 0 0 0 0	SB 0 0 0 0	CS 0 0 0 0	HBP 0 0 0 0	SAC 0 0 0 0	SF 0 0 0 0	GDP 0 0 0 0	K PO 0 0 0 0 0 0 0 0 0 0 0 0	A 1 1 1 1 4	E 0 0 0 0	Avg .000 .000 .000 .000 .000
On base	pct000 • Slugging pct.	.000																		
				#32 M	Natt C	Cronin	- 21 a	ppea	arano	ces (A	All ga	mes)								
Date Feb 18 Feb 21 Feb 24 Mar 03 Mar 09 Mar 14 Mar 23 Mar 25 Mar 29 Mar 31 Apr 06 Apr 10 Apr 14 Apr 20 May 13 May 17 May 25 Jun 03 Jun 11 Totals	Opponent BUCKNELL vs Arizona at San Diego State USC KENT STATE-2 TEXAS KENTUCKY at Florida at Florida at Ole Miss at Ole Miss at Ole Miss at Ole Miss at Ole Miss AUBURN GRAMBLING STATE SOUTH CAROLINA-1 SOUTH CAROLINA-2 at Mississippi State TEXAS A&M at Georgia vs Florida DALLAS BAPTIST SOUTH CAROLINA	GS	1P 1.0 2.1 4.0 2.2 1.0 1.2 2.2 2.0 1.2 3.0 2.0 2.0 2.0 2.0 2.0 2.0 2.0 1.0 42.1	$\begin{matrix} H \\ 1 \\ 0 \\ 2 \\ 0 \\ 1 \\ 4 \\ 1 \\ 1 \\ 1 \\ 1 \\ 1 \\ 0 \\ 0 \\ 1 \\ 0 \\ 3 \\ 0 \\ 2 \\ 0 \end{matrix}$	$R_{0002002010200032101010101010101010101010$	ER E 0 0 2 0 0 2 0 0 2 0 0 0 0 0 0 0 0 0 0	3B SC 1 35 0 1 0 2 0 4 0 4 0 4 0 4 0 1 1 1 <t< td=""><td></td><td>2B 1 0 0 1 0 0 1 0 0 0 0 0 0 0 0 0 0 0 0 0</td><td>3B 0 0 0 0 0 0 0 0 0 0 0 0 0 0 0 0 0 0 0</td><td>HR 0 0 0 0 0 0 0 0 0 0 0 0 0 0 0 0 0 0 0</td><td>WP 0 0 0 0 0 0 0 0 0 0 0 0 0 0 0 0 0 0 0</td><td>BK 0 0 0 0 0 0 0 0 0 0 0 0 0 0 0 0 0 0 0</td><td>HBP 0 0 0 0 0 0 0 0 0 0 0 0 0 0 0 0 0 0 0</td><td></td><td>Score 3-1 1-0 5-2 1-3 4-0 7-5 9-4 6-3 4-5 6-4 10-11 2-1 7-6 2-0 3-0 5-6 6-6 8-2 4-3 14-4 115-75</td><td>W-L 1-0 2-0 2-0 2-0 2-0 2-0 2-0 2-0 2</td><td>SV 0 1 1 1 1 2 3 4 4 5 5 5 6 7 8 9 9 9 10 11 12 12 12 12</td><td>ERA 0.00 0.000 1.80 1.42 2.35 2.08 2.37 2.05 2.62 2.36 2.28 2.20 2.25 2.76 3.12 3.13 2.97 3.05 2.98 2.98</td><td>NP 17 38 49 55 8 20 55 8 20 55 8 20 44 235 20 13 22 517 32 36 20 -</td></t<>		2B 1 0 0 1 0 0 1 0 0 0 0 0 0 0 0 0 0 0 0 0	3B 0 0 0 0 0 0 0 0 0 0 0 0 0 0 0 0 0 0 0	HR 0 0 0 0 0 0 0 0 0 0 0 0 0 0 0 0 0 0 0	WP 0 0 0 0 0 0 0 0 0 0 0 0 0 0 0 0 0 0 0	BK 0 0 0 0 0 0 0 0 0 0 0 0 0 0 0 0 0 0 0	HBP 0 0 0 0 0 0 0 0 0 0 0 0 0 0 0 0 0 0 0		Score 3-1 1-0 5-2 1-3 4-0 7-5 9-4 6-3 4-5 6-4 10-11 2-1 7-6 2-0 3-0 5-6 6-6 8-2 4-3 14-4 115-75	W-L 1-0 2-0 2-0 2-0 2-0 2-0 2-0 2-0 2	SV 0 1 1 1 1 2 3 4 4 5 5 5 6 7 8 9 9 9 10 11 12 12 12 12	ERA 0.00 0.000 1.80 1.42 2.35 2.08 2.37 2.05 2.62 2.36 2.28 2.20 2.25 2.76 3.12 3.13 2.97 3.05 2.98 2.98	NP 17 38 49 55 8 20 55 8 20 55 8 20 44 235 20 13 22 517 32 36 20 -
			ŧ	±37 W	/esto	n Rog	ers - 1	арр	eara	nce ((All ga	amesj)							
Date <u>Mar 21</u> Totals	Opponent at Charlotte	GS O	₽ 0.0 0.0	H 0 0	R 0 0	er e O	3B SC <u>1 (</u> 1 ()	2B 0 0	3B 0 0	HR 0 0	WP 0 0	BK 0 0	HBP 0 0	IBB 0 0	Score 3-6 3-6	₩-L 0-0 0-0	Sv 0 0	ERA 0.00 0.00	NP 6
				#88 2	Zebul	on Ve	rmillio	n - 3	gam	nes (A	All ga	mes)								
Date Mar 09 Mar 17 <u>Apr 21</u> Totals	Opponent KENT STATE-2 KENTUCKY-1 at Mississippi State-1	Pos p p Ogs		B F D C D C D C	000000000000000000000000000000000000000	0	2B 0 0 0	3B 0 0 0 0	HR 0 0 0	BB 0 0 0	SB 0 0 0	CS 0 0 0	HBP 0 0 0	SAC 0 0 0	SF 0 0 0	GDP 0 0 0	K PO 0 0 0 1 0 0 0 1	A 1 0 1 2	E 0 0 0	Avg .000 .000 .000 .000
On base	pct000 • Slugging pct.	Ū																		
			#88	3 Zeb	ulon	Vermi	llion -	7 ap	pear	ance	s (All	gam	es)							
Date Feb 17 Feb 28 Mar 09 Mar 17 Mar 21 Mar 24 <u>Apr 21</u> Totals	Opponent BUCKNELL DAYTON KENT STATE-2 KENTUCKY-1 at Charlotte at Florida at Mississippi State-1	GS O	1.0 3.0 1.0 0.2 2.1 0.1 9.1	H 3 0 2 0 3 1 12	R 2 1 0 1 0 1 1 6	ER E 2 0 1 0 1 1 5	3B SC 0 1 0 3 0 1 0 2 0 4 0 0 0 1 0 1 0 1	3 2 1 1	2B 0 0 0 0 0 1 0 1	3B 0 0 0 0 0 0 0 0	HR 0 0 0 0 0 0 0 0	WP 1 0 0 0 0 1 0 2	BK 0 0 0 0 0 0 0	HBP 0 1 0 0 0 0 0	IBB 0 0 0 0 0 0 0	Score 32-4 18-1 4-10 14-2 3-6 2-17 <u>3-5</u> 76-45	W-L 0-0 0-0 0-0 0-0 0-0 0-0 0-0 0-0	Sv 0 1 1 1 1 1 1	ERA 18.00 4.50 3.60 4.50 4.05 4.00 4.82 4.82	NP 25 38 20 4 29 6



2018 Arkansas Baseball Individual Game-by-Game for Arkansas (as of Jun 18, 2018)

#48 Zack Plunkett - 7 games (All games)

Date Feb 16	Opponent BUCKNELL	Pos ph/c	AB 1	R 0	H 0	RBI 0	2B 0	3B 0	HR 0	BB 0	SB 0	CS 0	HBP S 0	AC 0	SF (GDP 0	К 1	PO 2	A 0	E 0	Avg .000
Feb 17	BUCKNELL	ph/of	2	Ó	Ó	Ó	Ó	Ó	Ó	1	Ó	Ó	0	Ó	Ó	Ó	0	2	Ó	Ó	.000
Feb 28	DAYTON	ċ	3	0	1	1	0	0	0	0	0	0	0	0	0	0	0	5	0	0	.167
Mar 13	TEXAS	С	1	0	0	0	0	0	0	0	0	0	0	0	0	0	0	1	0	0	.143
Mar 17	KENTUCKY-1	ph	1	1	1	1	0	0	1	0	0	0	0	0	0	0	0	0	0	0	.250
Mar 24	at Florida	ph	1	0	0	0	0	0	0	0	0	0	0	0	0	0	0	0	0	0	.222
Apr 21	at Mississippi State-2	Ċ	0	0	0	0	0	0	0	0	0	0	0	0	0	0	0	1	0	0	.222
Totals		0gs	9	1	2	2	0	0	1	1	0	0	0	0	0	0	1	11	0	0	.222

On base pct. .300 • Slugging pct. .556

Career Statistics





								Já	ax B	igge	rs													
Vaar	0.10	~~~~	ab		h	Эh	26	br	chi	+b	ol.c0/	bb	bbo		ada	ob0/	of	ch	ob ott					fld0/
Year 2017	avg .338	<u>gp-gs</u> 63-62	ab 213	48	h 72	2b 14	3b 4	hr 4	rbi 37	tb 106	slg% .498	bb 30	hbp 3	so 30	gdp 2	ob% .423	sf 2	sh 4	sb-att 3-4		ро 83	a 157	е 9	fld% .964
2018	.283	57-55	191	34	54	9	0	4	25	75	.393	36	2	26	2	.390	7	3	7-7		75	96	9	.950
TOTAL		120-117	404	82	126	23	4	8	62	181	.448	66	5	56	4	.407	9	7	10-11			253	18	.958
								Ca	aleh	Bolc	lon													
										DOIC														
Year	avg	gp-gs	ab	r	h	2b	3b	hr	rbi	tb	slg%	bb	hbp	SO	gdp	ob%	sf	sh	sb-att		ро	а	е	fld%
2018	.000	0-0	0	0	0	0	0	0	0	0	.000	0	0	0	0	.000	0	0	0-0		3	5		1.000
TOTAL	.000	0-0	0	0	0	0	0	0	0	0	.000	0	0	0	0	.000	0	0	0-0		3	5	0	1.000
Year	era	W-I	app	gs	cg	sho	SV	i		h	r er				3b	hr		of	bavg	wp	hbp	bk	sfa	
2018	4.40	3-0	10	4	0	0/1	0	28.			14 14					2	12		.306	5	2	0	0	
TOTAL	4.40	3-0	10	4	0	0/1	0	28.	23	33	14 14	13	25	3	0	2	12	5	.306	5	2	0	0	2
								Lu	ke E	Bonfi	eld													
Year	avg	gp-gs	ab	r	h	2b	3b	hr	rbi	tb	slq%	bb	hbp	SO	qdp	ob%	sf	sh	sb-att		ро	а	е	fld%
2015	.177	28-17	62	11	11	1	0	0	7	12	.194	16	0	18	1	.346	0	0	0-0		4	0	0	1.000
2016	.304	49-48	171	29	52	11	0	8	39	87	.509	26	4	41	4	.402	3	0	0-2		42	0	1	.977
2017	.294	64-64	248	41	73	9	1	9	49	111	.448	30	2	44	6	.366	7	1	1-3		54	0	1	.982
2018	.306	59-55	193	39	59	9	1	9	41	97	.503	41	8	39	6	.443	2	0	1-1		4	0		1.000
TOTAL	.289	200-184	674	120	195	30	2	26	136	307	.455	113	14	142	17	.396	12	1	2-6		104	0	2	.981
								Br	усе	Bon	nin													
Year	avq	qp-qs	ab	r	h	2b	3b	hr	rbi	tb	slg%	bb	hbp	SO	qdp	ob%	sf	sh	sb-att		ро	а	e	fld%
2018	.000	0-0	0	0	0	0	0	0	0	0	.000	0	0	0	0	.000	0	0	0-0		2	2		1.000
TOTAL	.000	0-0	0	0	0	0	0	0	0	0	.000	0	0	0	0	.000	0	0	0-0		2	2		1.000
Year	era	w-l	арр	qs	cq	sho	SV	i	0	h	r er	bb	SO	2b	3b	hr	k	of	bavg	wp	hbp	bk	sfa	sha
2018	4.26	1-0	11	1	0	0/1	0	19.			11 9					1		2	.254	3	1	0	1	
TOTAL	4.26	1-0	11	1	0	0/1	0	19.			11 9					1		2	.254	3	1	0	1	
								Isai	ah (Camp	bell													
								10041																
Year	avg	gp-gs	ab	r	h	2b	3b	hr	rbi	tb	slg%	bb	hbp	SO	gdp	ob%		sh	sb-att		po	a	e	fld%
2016 2018	.000 .000	0-0 0-0	0 0	0 0	0 0	0 0	0 0	0 0	0 0	0 0	.000 .000	0 0	0 0	0 0	0 0	.000. 000.	0 0	0 0	0-0 0-0		2 8	6 7		1.000 1.000
TOTAL	.000	0-0	0	0	0	0	0	0	0	0	.000	0	0	0	0	.000	0	0	0-0		10	13		1.000
Year	era	w-l	app	as	са	sho	SV	i	0	h	r er	bb	SO	2b	3b	hr	ł	h	bava	wn	hhn	bk	sfa	ı sha
2016	3.69	3-1	13	6	0	0/0	0	31.			19 13				0	4	13	-	.256	1	3	0	1	3
2017	40.50	0-0	1	0	0	0/0	Õ	0.1		3	3 3		1	1	Ő	0		6	.600	1	Ő	Ő	0	
2018	4.19	4-6	16	15	0	0/1	0	62.			36 29		65	19		4	27		.261	7	2	0	1	
TOTAL	4.28	7-7	30	21	0	0/1	0	94.	2 9	97	58 45	40	89	24	1	8	41	9	.264	9	5	0	2	5
									Eric	Cole	9													
Year	avq	qp-qs	ab	r	h	2b	3b	hr	rbi	tb	slg%	bb	hbp	SO	qdp	ob%	sf	sh	sb-att		DO	а	е	fld%
2016	.265		102	14	27	20	1	0	7	31	.304	13	1	24	<u>gup</u>	.350	1	4	2-2		<u>33</u>	0		1.000
2017		55-51	206	31	58	12	0	5	25	85	.413	19	3	25	3	.349	1	3	3-5		56	0		1.000
2018	.328		262	63	86	14	1	14	51	144	.550	38	3	44	4	.416	2	2	4-6		108	4		1.000
TOTAL	.300	151-140	570	108	171	28	2	19	83	260	.456	70	7	93	7	.381	4	9	9-13		197	4	0	1.000







								N	att	Cror	nin												
																							<i>c</i> i 10 <i>1</i>
Year 2017	avg .000	<u>gp-gs</u> 0-0	ab 0	r 0	<u>h</u> 0	2b 0	3b 0	hr 0	rbi 0	tb 0			hbp 0	50 0	gdp 0	<u>ob%</u> .000	sf 0	<u>sh</u>	sb-att 0-0	po 0	a 2	e 0	fld% 1.000
2018	.000	0-0	0	0	0	0	0	0	0	0			0	0	0	.000	0	0	0-0	0	4		1.000
TOTAL	.000	0-0	0	Ũ	0	Ũ	Ő	0	0	0			0	0	Ũ	.000	0	0	0-0	0	6		1.000
Year	era	W-I	app	gs	cg	sho	SV	i		h		er b		2t		hr		bf	bavg	wp hb			<u>a sha</u>
2017	2.00	3-1	15	0	0	0/2	1	18.0		8		4 1		1		1		76	.136		3 (0 2
2018	2.98	2-1	21	0	0	0/3	12	42.				4 1		5 6		2 3	15 23		.143				4 1
TOTAL	2.69	5-2	36	0	0	0/5	13	60.1	1 .	28	18 1	8 2	4 83	Ċ	6 0	3	Ζ.	54	.141	5	4 (J	4 3
								Dom	inic	: Fle	tcher												
Year	avg	gp-gs	ab	r	h	2b	3b	hr	rbi	tb			hbp	SO	gdp	ob%	sf	sh	sb-att		a	e	fld%
2017 2018	.291 .285	59-56 64-62	220 246	44 41	64 70	7 14	1 1	12 8	37 43	109 110			7 3	36 46	4 3	.356 .338	3 6	3 1	1-2 1-4	128 146	3 4	3 4	.978 .974
TOTAL		123-118	240 466	4 I 85	134	21	2	20	43 80	219			- 3 10	40 82	3 7	.336 .347	9	4	2-6	274	4	4	.974 .976
TOTAL	.200	120 110	100	00	101		-	20	00	210		01	10	02		.011	Ŭ	•	20	27.1			.010
								Ja	ared	l Gat	es												
Year	Jared Gates avg gp-gs ab r h 2b 3b hr rbi tb slg% bb hbp															ob%	sf	sh	sb-att	po	а	e	fld%
2017	avg .246	<u>gp-gs</u> 37-35	ab 122	r 19	h 30	3	3b 0	hr 6	rbi 14	51	.418		hbp 4	so 32	gdp 2	.328	0	1	0-0	16	38	3	.947
2018	.252	41-33	115	21	29	6	0	5	22	50			5	24	2	.367	2	1	2-2	226	15	1	.996
TOTAL	.249	78-68	237	40	59	9	0	11	36	101	.426		9	56	4	.348	2	2	2-2	242	53	4	.987
														_									
								Ja	ack	Kenl	ley												
Year	avg	gp-gs	ab	r	h	2b	3b	hr	rbi	tb	slg%	bb	hbp	SO	gdp	ob%	sf	sh	sb-att	ро	а	e	fld%
2017	.133	34-6	30	5	4	1	0	0	2	5	.167	2	4	13	1	.278	0	3	1-2	5	23	0	1.000
2018	.222	40-16	54	13	12	2	0	0	10	14			3	15	0	.389	2	3	1-1	22	45	3	.957
TOTAL	.190	74-22	84	18	16	3	0	0	12	19	.226	15	7	28	1	.352	2	6	2-3	27	68	3	.969
								Hes	ton	Kjer	stad												
Year	avg	gp-gs	ab	r	h	2b	3b	hr	rbi	tb			hbp	SO	gdp	ob%	sf	sh	sb-att	ро	а	e	fld%
2018	.346	64-64	243	63	84	15	0	14	57	141	.580		18	49	3	.430	7	0	3-3	107	3	7	
TOTAL	.346	64-64	243	63	84	15	0	14	57	141	.580	23	18	49	3	.430	7	0	3-3	107	3	7	.940
								Bla	aine	e Kni	ght												
											0												
Year	avg	gp-gs	ab	r	h	2b	3b	hr	rbi	tb			hbp	SO	gdp	ob%	sf	sh	sb-att	po	а	e	fld%
2016	.000	0-0	0	0	0	0	0	0	0	0			0	0	0	.000	0	0	0-0	4	3	1	.875
2017 2018	.000 .000	0-0 0-0	0 0	0 0	0 0	0 0	0 0	0 0	0 0	0 0			0 0	0 0	0 0	.000 .000	0 0	0 0	0-0 0-0	4	9 10	1 2	.929 .889
TOTAL	.000	0-0	0	0	0	0	0	0	0	0			0	0	0	.000	0	0	0-0	14	22	4	.900
			5	·	5	÷	·	÷	·	5		5	•	·	÷		·	·					
Year	era		app	gs	сg	sho	SV	i;		h		er b		2t		hr		bf	bavg	wp hb			
2016	2.98	2-1	18	7	0	0/0	1	48.				6 1				3		15	.294				2 4
2017	3.28	8-4 12.0	17 10	16 1 9	0	0/2	0	90.2				3 2		14		11	36		.222				1 4 2 1
2018 TOTAL		13-0 23-5	18 53	18 41	0 0	0/1 0/3	0 1	106. 245.				4 2 3 5		10 32		18 32	43 10 ⁻		.226 .239	1 5 1			34 612
	5.04	20-0	55	41	U	0/5	I	240.	ι Z.	<u> </u>	51 0	0 0	5 200	52	<u> </u>	JZ	10	10	.203	5 1	~ (,	0 12







Yang yang globa yit 1 <th1< th=""> <th1< th=""> 1 <</th1<></th1<>							G	irant k	Kocł	J													
2016 276 292 1 2 4 3 447 11 2 9 2 382 0 0 0 10<	Year	ava ap-o	s ab r	h	2b	3b	hr	rbi	tb	sla%	bb	hbp	50	adp	ob%	sf	sh	sb-att	r	00	а	e	fld%
2018 251 61:57 190 35 0 6 0 7 347 387 36 2 42 3 368 4 0 4.5 0 4.66 31 1 988 TOTAL 261 153.141 50 66 10 1 3 297 200 228 447 30 6 100 366 5 0 5.6 1000 101 1 9987 2017 000 00 0																							
TOTAL 261 153-141 510 66 133 25 2 20 92 24 477 80 6 108 10 346 5 0 5.6 1080 101 3 997 Ver 000 000 0	2017	.264 63-6	3 235 40	62	14	1	13	42 1	17	.498	33		47		.358	1	0	1-2	51	1	50	1	
Ver Mit Genes Hi I D <thd< th=""> D <thd< th=""> <thd< <="" td=""><td></td><td></td><td></td><td></td><td></td><td></td><td></td><td></td><td></td><td></td><td></td><td></td><td></td><td></td><td></td><td></td><td></td><td></td><td></td><td></td><td></td><td></td><td></td></thd<></thd<></thd<>																							
Ver oric oric r h 20 30 fr 10 10 500 0	TOTAL	.261 153-1	41 510 86	133	25	2	22	90 2	228	.447	80	6	108	10	.364	5	0	5-8	108	30	101	3	.997
2017 000 0-0 0<							Jaco	b Kos	stysł	nock													
2017 000 0-0 0<	Year	avg gp-g	s ab r	h	2b	3b	hr	rbi	tb	slg%	bb	hbp	SO	gdp	ob%	sf	sh	sb-att	p	00	а	е	fld%
TOTAL .000 0.0 0	2017	.000 0-0	0 0	0	0	0	0	0	0	.000	0	0	0	0	.000	0	0	0-0		1	1	0	1.000
Year Year <th< td=""><td></td><td></td><td></td><td></td><td></td><td></td><td></td><td></td><td></td><td></td><td></td><td></td><td></td><td></td><td></td><td></td><td></td><td></td><td></td><td></td><td></td><td></td><td></td></th<>																							
2017 6,75 1.0 6 0	TOTAL	.000 0-0	0 0	0	0	0	0	0	0	.000	0	0	0	0	.000	0	0	0-0		3	3	0	1.000
2018 6.43 0-0 9 0 0 00 1 14.0 19 12 10 8 10 3 0 1 66 333 2 1 0	Year	era w-l	app gs	cg	sho	SV	ij	o h		r er	bb	SO	2b	3b	hr	b	f b	avg	wp ł	nbp	bk	sfa	sha
TOTAL 6.52 1-0 15 0 0 0 0 1 191 25 16 14 14 16 3 0 1 96 3.21 3 3 0 0 1 Vor 200 and appendix appen																							
Evan Lee Year avo																							
Year and 333 17-8 42 12 14 3 0 0 8 17 A05 7 2 7 0 45 5 sb-att po a c 10% 2017 333 17-8 42 12 14 3 0 0 8 17 A05 7 2 7 0 A51 0 0 1.1 3 1 0 10% 5 2.1 1.2 2.5 2.3 2.6 2.3 2.0 0 1.41 2.2 2.2 2.2 2.3 6.5 2.935 7 0 1.46 1.0 0.00 2 1.5 1.7 6 6 6 1.7 3.0 4 66 3.29 1 0 0 0 1 1.6 6 1.7 3.0 4 6.6 1.7 3.0 1.6 1.0 0.0 0 0 0 0 0	TOTAL	6.52 1-0	15 0	0	0/0	1	19.1	1 25	16	5 14	14	16	3	0	1	96	j	321	3	3	0	0	1
2017 333 17.8 42 12 14 3 0 0 8 17 405 7 2 7 0 451 0 0 1-1 3 1 0 1000 2018 .300 18-14 50 11 15 2 50 3 15 26 520 8 0 1 1 3 1 0 1000 2018 .316 3522 92 5 0 3 23 43 467 15 2 0 0 444 2 2 2 2 2 2 2 1 0 1 <								Evan	Lee														
2016 .300 18:14 50 11 15 2 0 3 15 26 500 8 0 13 0 .383 2 2 1.1 20 5 2 .993 Year era wil app qs ca sho sv lp h r er bb so 13 0 .383 2 2 1.1 2 2 2.1 0 0 1.1 1 2.2 2.2 2.1 1 1 1 1.2 1.1 1.2 <th1.1< th=""> 1.2 2.2 <t< td=""><td>Year</td><td>avg gp-g</td><td>s ab r</td><td>h</td><td>2b</td><td>3b</td><td>hr</td><td>rbi</td><td>tb</td><td>slg%</td><td>bb</td><td>hbp</td><td>SO</td><td>gdp</td><td>ob%</td><td>sf</td><td>sh</td><td>sb-att</td><td>p</td><td>0</td><td>а</td><td>е</td><td>fld%</td></t<></th1.1<>	Year	avg gp-g	s ab r	h	2b	3b	hr	rbi	tb	slg%	bb	hbp	SO	gdp	ob%	sf	sh	sb-att	p	0	а	е	fld%
TOTAL 315 35 22 23 29 5 0 3 23 43 467 15 2 20 0 4.14 2 2 2.2 2.3 6 2 935 Year ara will app qs cq sho sin r er eb so 2b 3b hr bf bawg wp hbp bk sfa sha 2017 3.60 0.43 15 1 0 000 2 15.0 11 7 6 6 17 3 0 4 66 .900 2 1 0 0 1 1 2018 5.00 4.3 10 0.00 2 30.0 3 23 19 16 16 11 4 0 1 6 6 17 7 0 5 152 267 4 2 0 1 1 2016 .000 0.0 0 0 0 0 0	2017	.333 17-	8 42 12	14	3	0	0	8	17	.405	7	2	7	0	.451	0	0	1-1		3	1	0	1.000
Year era w-l app gs cg sho r er bb so 2b hr bf bawq wp hbp bk sfa sha 2017 3.60 0-0 15 1 0 000 2 15.0 11 7 6 6 17 3 0 4 66 .900 2 1 0 0 1 1 1 1 1 1 4 0 1 86 .329 2 1 0 0 1 1 2 0 1 1 2 1 1 0 0 1 1 2 1 0 0 1 1 1 1 1 1 1 0 1 1 1 1 1 1 1 1 1 1 0 0 1 1 1 0 0 1 1 1	2018														.383								
2017 3.60 0-0 15 1 0 0/0 2 15.0 11 7 6 6 17 3 0 4 66 .190 2 1 0 0 1 2018 5.00 4.3 15 1 0 0/0 0 18.0 24 12 10 10 14 4 0 1 86 .329 2 1 0 0 1 1 TOTAL 4.36 4.3 30 2 0 0/0 2 33.0 35 19 16 16 31 7 0 5 152 267 4 2 0 1 2 Barrett Loseke Dot 0 0 0 0 0 0 0 0 0 0 0 0 0 0 0 0 0 0 0	TOTAL	.315 35-2	92 23	29	5	0	3	23	43	.467	15	2	20	0	.414	2	2	2-2	2	23	6	2	.935
2018 5.00 4.3 15 1 0 0/0 2 33.0 35 19 16 16 31 7 0 5 152 2.67 4 2 0 1 2 Barrett Loseke Sigk bb hbp so 0	Year	era w-l	app gs	cg	sho	SV	ij	o h		r er	bb	SO	2b	3b	hr	b	f b	avg	wp ł	nbp	bk	sfa	sha
TOTAL 4.36 4.3 30 2 0 00 2 33.0 35 19 16 16 31 7 0 5 152 2.67 4 2 0 1 2 Wear avg avg ap-a ab r h 2b 3b hr rbi tb slog% bb hbp so adp ob 4 4 0 1.000 2016 .000 0-0 0	2017	3.60 0-0	15 1	0	0/0	2	15.0) 11	7	76	6	17	3	0	4	66			2	1	0	0	1
Barrett Loseke Year avg apg s r h 2b 3b hr rbl tb slg% bb hbp so qd ob/s sl sh sb-att po a e fid% 2016 .000 0.0 0 <t< td=""><td></td><td></td><td></td><td></td><td></td><td></td><td></td><td></td><td></td><td></td><td></td><td></td><td></td><td></td><td></td><td></td><td></td><td></td><td></td><td></td><td></td><td></td><td></td></t<>																							
Year avq gp-qs ab r h 2b 3b hr rbi tb slq% bb hb so qdp obs sl	IOTAL	4.36 4-3	30 2	0	0/0	2	33.0) 35	19	9 16	16	31	7	0	5	152	2 .2	267	4	2	0	1	2
2016 .000 0-0 0							Bar	rrett L	_ose	ke													
2017 .000 0-0 0	Year	avg gp-	s ab r	h	2b	3b	hr	rbi	tb	slg%	bb	hbp	SO	gdp	ob%	sf	sh	sb-att	p	0	а	е	fld%
2018 .000 0-0 0	2016	.000 0-0	0 0	0	0	0	0	0	0	.000	0	0	0	0	.000	0	0	0-0		4	4	0	1.000
TOTAL .000 0-0 0																							
Year era w-l app gs cg sv ip h r er bf bs so 2b 3b hr bf barg wp hbp bk sfa sha 2016 3.03 1-3 17 6 0 0/1 0 32.2 24 11 11 20 35 4 1 2 138 .212 7 3 0 0 2 2017 4.21 3-0 15 2 0 0/0 0 25.2 23 15 12 17 28 3 0 2 121 .240 3 4 0 0 3 2018 3.04 3-2 24 2 0 0/0 4 47.1 31 16 16 27 59 5 0 3 195 .191 2 1 3 2 8 3 2																				•			
2016 3.03 1.3 17 6 0 0/1 0 32.2 24 11 11 20 35 4 1 2 138 212 7 3 0 0 2 2017 4.21 3-0 15 2 0 0/0 0 25.2 23 15 12 17 28 3 0 2 121 .240 3 4 0 0 3 2018 3.04 3-2 24 2 0 0/0 4 47.1 31 16 16 27 59 5 0 3 195 .191 2 1 3 2 3 TOTAL 3.32 7-5 56 10 0 0/1 4 105.2 78 42 39 64 122 12 1 7 454 .210 12 8 3 2 8 2018 .346 62-57 228 44 79 12 0 13 47 130	TOTAL	.000 0-0	0 0	0	0	U	0	0	0	.000	0	0	0	U	.000	0	0	0-0		0	14	2	.917
2017 4.21 3-0 15 2 0 0/0 0 25.2 23 15 12 17 28 3 0 2 121 .240 3 4 0 0 3 2018 3.04 3-2 24 2 0 0/0 4 47.1 31 16 16 27 59 5 0 3 195 .191 2 1 3 2 3 TOTAL 3.32 7-5 56 10 0 0/1 4 105.2 78 42 39 64 122 12 1 7 454 .210 12 8 3 2 8 Casey Martin Year avg gp-gs ab r h 2b 3b hr rbi tb slig% bb hbp so gdp ob% sf sh sb-att po a e fid% 2018 .346 62-57 228 44 79 12																							
2018 3.04 3-2 24 2 0 0/0 4 47.1 31 16 16 27 59 5 0 3 195 .191 2 1 3 2 3 TOTAL 3.32 7-5 56 10 0 0/1 4 105.2 78 42 39 64 122 12 1 7 454 .210 12 8 3 2 8 Casey Martin Year avg qp-gs ab r h 2b 3b hr rbi tb sig% bb hbp so gdp ob% sf sh sb-att po a e fld% 2018 .346 62-57 228 44 79 12 0 13 47 130 .570 27 6 55 1 .426 2 3 8-9 50 90 12 .921 TOTAL .346 62-57 228 44 79 12																							
TOTAL 3.32 7-5 56 10 0 0/1 4 105.2 78 42 39 64 122 12 1 7 454 .210 12 8 3 2 8 Casey Martin Year avg qp-qs ab r h 2b 3b hr rbi tb slq% bb hbp so qdp ob% sf sh sb-att po a e fld% 2018 .346 62-57 228 44 79 12 0 13 47 130 .570 27 6 55 1 .426 2 3 8-9 50 90 12 .921 TOTAL .346 62-57 228 44 79 12 0 13 47 130 .570 27 6 55 1 .426 2 3 8-9 50 90 12 .921 .921 .921 .921 .921 .921 .921 .921 <td></td> <td>0</td> <td></td>																						0	
Year avg qp-qs ab r h 2b 3b hr rbi tb slq% bb hbp so qdp ob% sf sh sb-att po a e fld% 2018 .346 62-57 228 44 79 12 0 13 47 130 .570 27 6 55 1 .426 2 3 8-9 50 90 12 .921 TOTAL .346 62-57 228 44 79 12 0 13 47 130 .570 27 6 55 1 .426 2 3 8-9 50 90 12 .921 JOTdan MCFarland Jordan MCFarland Jordan McFarland Jordan McFarland Jordan McFarland Year avg qp-qs ab r h 2b 3b hr rbi tb slq% bb hbp so qdp ob% sf sh sb-att <																						2	
Year avg qp-qs ab r h 2b 3b hr rbi tb slq% bb hbp so qdp ob% sf sh sb-att po a e fld% 2018 .346 62-57 228 44 79 12 0 13 47 130 .570 27 6 55 1 .426 2 3 8-9 50 90 12 .921 TOTAL .346 62-57 228 44 79 12 0 13 47 130 .570 27 6 55 1 .426 2 3 8-9 50 90 12 .921 JOTdan MCFarland Jordan MCFarland Jordan McFarland Jordan McFarland Jordan McFarland Year avg qp-qs ab r h 2b 3b hr rbi tb slq% bb hbp so qdp ob% sf sh sb-att <							Ca	asev N	Narti	n													
2018 .346 62-57 228 44 79 12 0 13 47 130 .570 27 6 55 1 .426 2 3 8-9 50 90 12 .921 TOTAL .346 62-57 228 44 79 12 0 13 47 130 .570 27 6 55 1 .426 2 3 8-9 50 90 12 .921 Jordan McFarland Year avg qp-qs ab r h 2b 3b hr rbi tb slg% bb hbp so qdp ob% sf sh sb-att po a e fild% 2017 .271 29-19 70 14 19 0 0 2 10 25 .357 9 2 21 0 .366 1 0 1-1 112 5 1 .992 2017 .271 29-45-29 117																							
Year avg qp-qs ab r h 2b 3b hr rbi< tb slq% bb hbp so qdp obs sf sh sb-att po a e fild% 2017 .271 29-19 70 14 19 0 0 2 10 25 .357 9 2 21 0 .366 1 0 1-1 112 5 1 .992 2017 .271 29-19 70 14 19 0 0 2 10 25 .357 9 2 21 0 .366 1 0 1-1 112 5 1 .992 2018 .299 45-29 117 34 35 3 0 3 15 47 .402 13 2 24 3 .379 0 0 0-2 203 15 3 .986																							
Year avg qp-qs ab r h 2b 3b hr rbi tb slq% bb hbp so qdp ob% sf sh sb-att po a e fld% 2017 .271 29-19 70 14 19 0 0 2 10 25 .357 9 2 21 0 .366 1 0 1-1 112 5 1 .992 2018 .299 45-29 117 34 35 3 0 3 15 47 .402 13 2 24 3 .379 0 0 0-2 203 15 3 .986																							
Year avg qp-gs ab r h 2b 3b hr rbi tb slg% bb hbp so gdp obs sf sh sb-att po a e fld% 2017 .271 29-19 70 14 19 0 0 2 10 25 .357 9 2 21 0 .366 1 0 1-1 112 5 1 .992 2018 .299 45-29 117 34 35 3 0 3 15 47 .402 13 2 24 3 .379 0 0 0-2 203 15 3 .986	TOTAL	.346 62-8	67 228 44	79	12	0	13	4/ 1	30	.570	27	6	55	1	.426	2	3	8-9	5	0	90	12	.921
2017 .271 29-19 70 14 19 0 0 2 10 25 .357 9 2 21 0 .366 1 0 1-1 112 5 1 .992 2018 .299 45-29 117 34 35 3 0 3 15 47 .402 13 2 24 3 .379 0 0 0-2 203 15 3 .986							Jord	an Mo	Farl	land													
2017 .271 29-19 70 14 19 0 0 2 10 25 .357 9 2 21 0 .366 1 0 1-1 112 5 1 .992 2018 .299 45-29 117 34 35 3 0 3 15 47 .402 13 2 24 3 .379 0 0 0-2 203 15 3 .986	Year	avg gp-o	s <u>a</u> br	h	<u>2</u> b	<u>3</u> b	hr	rbi	tb	slg%	bb	hbp	<u>s</u> 0	gdp	ob%	sf	sh	sb-att	p	00	а	e	fld%
2018 .299 45-29 117 34 35 3 0 3 15 47 .402 13 2 24 3 .379 0 0 0-2 203 15 3 .986																							
TOTAL .289 74-48 187 48 54 3 0 5 25 72 .385 22 4 45 3 .374 1 0 1-3 315 20 4 .988	2018	.299 45-2	9 117 34		3	0		15	47	.402	13					0	0					3	.986
	TOTAL	.289 74-4	8 187 48	54	3	0	5	25	72	.385	22	4	45	3	.374	1	0	1-3	31	5	20	4	.988







								Kad	cey N	lurp	hy													
Year	avq	ap-as	ab	r	h	2b	3b	hr	rbi	tb	slg%	bb	hbp	SO	qdp	ob%	sf	sh	sb-att		po	а	e	fld%
2016	.000	<u>9p-gs</u>	0	0	0	0	0	0	0	0	.000	0	0	0	0	.000	0	0	0-0		2	1	0	1.000
2017	.000	0-0	0	0	Ő	Ő	Ő	0	0	Ő	.000	Ő	0	Ő	0	.000	0	0	0-0		1	8	0	1.000
2018	.000	0-0	0	0	0	0	0	0	0	0	.000	0	0	0	0	.000	0	0	0-0		4	12	2	.889
TOTAL	.000	0-0	0	0	0	0	0	0	0	0	.000	0	0	0	0	.000	0	0	0-0		7	21	2	.933
Year	era	W-I	app	gs	cg	sho	SV	ip	h h		r er	bb	SO	2b	3b	hr		bf	bavg	wp	hbp	bk	sfa	sha
2016	8.49	0-0	14	0	0	0/1	0	11.2	16	1	3 11	9	14	6	0	1	6	53	.314	0	3	0	0	0
2017	3.65	5-1	19	10	1	1/1	0	49.1				21		8	0		20		.239	1	4	0	2	
2018	3.12	8-5	16	15	0	0/2	0	92.1						9	1		37		.226	6	3	0	3	
TOTAL	3.70	13-6	49	25	1	1/4	0	153.1	136	7	3 63	50	156	23	1	22	64	14	.238	7	10	0	5	8
	avg gp-gs ab r h 2b Nr r colspan="6">r r																							
Year		01.0		r																			e	fld%
2018																								.980
TOTAL	.222	19-7	27	6	6	2	0	0	5	8	.296	3	1	8	0	.303	2	1	0-0		80	19	2	.980
	.222 19-7 27 6 6 2 0 0 5 8 .296 3 1 8 0 .303 2 1 0-0 80 19 2																							
Year	avg	gp-gs	ab	r	h	2b	3b	hr	rbi	tb	slg%	bb	hbp	SO	gdp	ob%	sf	sh	sb-att		ро	а	e	fld%
2018	.222	7-0	9	1	2	0	0	1	2	5	.556	1	0	1	0	.300	0	0	0-0		11	0	0	1.000
TOTAL	.222	7-0	9	1	2	0	0	1	2	5	.556	1	0	1	0	.300	0	0	0-0		11	0	0	1.000
								Ко	le Ra	imaç	ge													
Year	avg	gp-gs	ab	r	h	2b	3b	hr	rbi	tb	slg%	bb	hbp	SO	gdp	ob%	sf	sh	sb-att		ро	а	e	fld%
2018	1.000	1-0	1	0	1	0	0	0	1		1.000	0	0	0		1.000	0	0	0-0		3	6		1.000
TOTAL	1.000	1-0	1	0	1	0	0	0	1	1	1.000	0	0	0	0	1.000	0	0	0-0		3	6	0	1.000
Year	era	W-	app	gs	cg	sho	SV	ip			r er	bb		2b	3b			bf	bavg	wp	hbp	bk	sfa	
2018	4.18	1-1	19	2	0	0/1	0	32.1				15		5	0		15		.270	8	2	0	2	
TOTAL	4.18	1-1	19	2	0	0/1	0	32.1	34	2	9 15	15	47	5	0	3	15	50	.270	8	2	0	2	5
								Ja	ake R	einc	lk													
Year	avg	gp-gs	ab	r	h	2b	3b	hr	rbi	tb	slg%	bb	hbp	SO	gdp	ob%	sf	sh	sb-att		ро	а	e	fld%
2017	.000	0-0	0	0	0	0	0	0	0	0	.000	0	0	0	0	.000	0	0	0-0		3	3	1	.857
2018	.000	0-0	0	0	0	0	0	0	0	0	.000	0	0	0	0	.000	0	0	0-0		2	7	1	.900
TOTAL	.000	0-0	0	0	0	0	0	0	0	0	.000	0	0	0	0	.000	0	0	0-0		5	10	2	.882
Year	era	W-	app	gs	cg	sho	SV	ip	h h		r er	bb	SO	2b	3b	hr		bf	bavg	wp	hbp	bk	sfa	sha
2016	5.40	0-0	6	0	0	0/1	0	5.0			33				0			21	.286	1	0	0	0	
2017	2.31	4-1	24	0	0	0/1	3	50.2				16		10	1		20		.212	4	4	0	1	
2018	2.96	3-1	24	1	0	0/0	5	51.2				18		5	0		22		.237	8	7	0	0	
TOTAL	2.77	7-2	54	1	0	0/2	8	107.1	92	4	2 33	34	117	16	1	5	45	54	.228	13	11	0	1	5







N.						01	01					0/					1.07	c							6 10/
Year	avg	gp-gs	ab	r 7	h	2b	3b	hr	rbi	tb		<u>g%</u>	bb	hbp	SO	gdp	ob%	sf	sh	sb-att		po 4	a	e	fld%
2016 2017	.204 .000	28-16 0-0	49 0	7 0	10 0	0 0	0 0	0 0	6 0	10 0		204 000	6 0	0 0	8 0	1 0	.291 .000	0 0	4 0	4-4 0-0		15 0	23 0	2 1	.950 .000
2017	.000	0-0	0	0	0	0	0	0	0	0		000	0	0	0	0	.000	0	0	0-0		0	4		1.000
TOTAL	.204	28-16	49	7	10	0	0	0	6	10		204	6	0	8	1	.291	0	4	0-0 4-4		15	27	3	.933
Year	era	w-l	app	gs	сg	sho	SV	i	р	h	r	er	bb	SO	2b	3b	hr		bf	bavg	wp	hbp	bk	sfa	sha
2016	5.40	0-0	4	0	0	0/0	0	3.	1	3	2	2	2	1	0	0	0		14	.273	2	1	0	0	0
2017	3.86	0-0	3	0	0	0/0	0	2.	1	3	1	1	1	1	0	1	0		13	.273	1	1	0	0	0
2018	5.14	0-0	15	0	0	0/2	0	14.	0	11	9	8	12	17	2	0	1	6	58	.212	3	2	0	0	2
TOTAL	5.03	0-0	22	0	0	0/2	0	19.3	2	17	12	11	15	19	2	1	1	ģ	95	.230	6	4	0	0	2
								Car	son	ı Sha	add	У													
Year	avq	qp-qs	ab	r	h	2b	3b	hr	rbi	tb	cl	q%	qdp	ob%	sf	sh	sb-att		po	а	е	fld%			
2015	.337	<u>44-14</u>	89	15	30	5	1	3	19	46		517	bb 9	hbp 5	so 26	<u>gup</u>	.427	0	0	1-2		132	19	7	.956
2015	.332	54-53	211	41	30 70	12	2	8	35	110		521	23	3	20 52	4	.427	3	0	5-9		65	60	14	.899
2010	.279	62-62	222	48	62	10	2	8	40	100		150	26	13	61	0	.383	3	0	6-11			134	16	.937
2018	.343	54-51	181	43	62	12	2	13	53	117		646	24	9	55	4	.436	4	4	4-6			129	8	.964
TOTAL		214-180	703	147	224	39	7		147	373		531	82	30	194	12	.407	10	4	16-28			342	45	.942
								Zebu	lon	Veri	milli	on													
Year	avg	gp-gs	ab	r	h	2b	3b	hr	rbi	tb	S	g%	bb	hbp	SO	gdp	ob%	sf	sh	sb-att		ро	а	e	fld%
2018	.000	0-0	0	0	0	0	0	0	0	0	.0	000	0	0	0	0	.000	0	0	0-0		1	2	0	1.000
TOTAL	.000	0-0	0	0	0	0	0	0	0	0	.0	000	0	0	0	0	.000	0	0	0-0		1	2	0	1.000
Year	era	w-l	app	gs	cg	sho	SV	i	р	h	r	er	bb	SO	2b	3b	hr		bf	bavg	wp	hbp	bk	sfa	sha
2018	4.82	0-0	7	0	0	0/0	1	9.	1	12	6	5	0	11	1	0	0	2	10	.308	2	1	0	0	0
TOTAL	4.82	0-0	7	0	0	0/0	1	9.	1	12	6	5	0	11	1	0	0	4	40	.308	2	1	0	0	0
								Hu	nter	- Wil	son	1													
Year	avq	qp-qs	ab	r	h	2b	3b	hr	rbi	tb	cl	q%	bb	hbp	SO	qdp	ob%	sf	sh	sb-att		po	а	е	fld%
2017	.310	<u>99-95</u> 14-10	29	3	9	0	0	0	6	9		<u>970</u> 310	3	1	2	0	.394	0	1	0-1		4	16		1.000
2017	.289	29-12	29 45		9 13	2	0	1	12	9 18		100	3 4	2	2	2	.394 .373	0	1	2-2		4 42	22	4	.941
TOTAL	.209	43-22	43 74	13	22	2	0	1	18	27		365	4 7	2	10	2	.373	0	2	2-2		42 46	38	4	.955
	.201			.0		-	v		.5				,	v	10	-		v	-	20				•	