IV: Radio: Gatellite:	SEC Network Kevin Fitzgera Razorback/IM Chuck Barrett	E INFORMATI ald and Pat Bradle G Sports Network t and Matt Zimme 81, Internet 972	ey 👀	NETWORK	ARKAN Overal Head Coach: At Arkansas: TEXAS Overal	1 : 9-3 Mike And 160-89 (8 A&M	erson (T 8th Yr) •	0-0 S ulsa '82) Overall: 3	CKS C		E MAT	CHUP		 Overall SEC ON At Hom At A&M At Neuron 	l: Ark lea ILY: Ark le ne: Ark le I: Ark lea tral: Ark	ads 57-14	
VE STAT 201 OVER SEC: NOVE 9 Fri. 2 Mon. 8 Sun. 1 Wed. 3 Fri. 1 Sat. 5 Sat. 9 Wed. 2 Sat. 9 Sat. 3 Sat. 9 Sat. 3 Sat.	S: http://stats.st B -19 SC (2 ALL: 9-3 0-0 <u>EMI:3 4: 3</u> vs. Texas # UC Davis + Indiana + Montana State + UT Arlington + <u>EMI:3 4: 7</u> FIU at Colorado State Western Kentucky vs. UTSA ! Georgia Tech Texas State Austin Peay UA: Y at Texas A&M * Florida * LSU * at Tennessee * at Ole Miss * Missouri * at Texas Tech % Georgia * CUA: Y at LSU * Vanderbilt * at South Carolina * at Mississippi State * at Kentucky * CE: Ole Miss * at Vanderbilt * at Kentucky * CE: Ole Miss * at Vanderbilt * At Abaama * SEC Tournament * NCAA 1st-2nd Rds NCAA Regionals	Atbroadcast.com/ Atbroadcast.com/ HEDULE All times Central) Home: 7-2 Ro Home: 0-0 Ro (4-1) Ft. Bliss (El Paso, TX Bud Walton Arena Bud Walton Arena Bud Walton Arena Bud Walton Arena Gollins, Colo. C Bud Walton Arena Bud Walton Arena College Station, Texas Bud Walton Arena Bud Walton Arena College Station, Texas Bud Walton Arena Bud Walton Arena Columbia, S.C. Columbia, S.C. Columbia, S.C. Columbia, S.C. Columbia, Mo. ESPN Bud Walton Arena Auburn, Ala. Bud Walton Arena Auburn, Ky. ES	/RESN ad: 1-0 Net ad: 0-0) ESPN (0T) SEC+ ESPN SEC+ SEC+ SEC SEC SEC SEC SEC SEC SEC SEC SEC SEC	JLTS Itral: 1-1 L 71 73 W 81 58 W 73 72 W 90 68 W 78 60 W 121 89	Head Coach: At A&M: 143-11 Versus Te • This will be Razorbacd 38-37 adv. • Arkansas Aggies joi Oldest, M • Texas A&M played in coinciden common d • The Aggie on back-tt • With Texa: common d • The Aggie on back-tt • With Texa: common d • Even thou 2000, this all-time m SEC Play • Arkansas home to f • Beginning is 15-12 all Last Time • Keyshawn the secon Friday nig the seaso • Embery-S deficit int during the the rally w • Gafford r as he scon blocked si 4-pointers • Arkansas half. The i the Razor • The 2018- Duke, 76- The Razor • The 1993 • 1 of 33	Billy Ken Billy Ken Billy Ken Billy Ken Billy Ken Billy Ken Billy Ken Billy Ken Billy Ken Billy Ken Solution Antice that Billy Ken Billy Ken	(r) • 0ve S M S S S S S S S S	rall: 354- rall: 354- eeting to 55 advare ight 6-4 or the 20 n Rival teams season Texas <i>A</i> Razorbaa the firs in Colle the SEC, 157 gan and Tey n openers. zorbac oschool ference d LSU. on in th peners. zorbac son tiec lp Arkal on Aren ms. d a 20-9 orback a g seven <i>a</i> tisth dc nd pulle e steals. Chaney ts on 2 t 20 assis made ba tisth dc nd pulle e steals. Chaney ts on 2 t 20 assis made ba to back-t Nation	282 (21st petween ntage in d in Col advant D12-13 se on this in 1923 & Manack histo t two m ge Stati the Ag hes play as have er with s. play a e South fis. play a e South is. play a is. c Arkan advanta straigh :12 left i b Arkan d down Isaiah s straigh :12 left i b Arkan c Arkan c Arkan c Arkan (12 left i b Arkan (12 left i b Arkan (13 left) c Arkan c Arka	Arkan: the sa lege St age in / agon. year's : 24. Texas ry. get in ti e enling: e enling: e enling: e e nlict i Texas e astern the Lo t Texas e astern the Lo t Texas e astern reer hic ly past final n sas ru ge. Eml t Arkarn n the g baske baske baske baske baske baske baske baske baske baske baske baske baske baske baske baske baske baske baske baske baske baske baske baske baske baske baske baske baske baske baske baske baske baske baske baske baske baske baske baske baske baske baske baske baske baske baske baske baske baske baske baske baske baske baske baske baske baske baske baske baske baske baske baske baske baske baske baske baske baske baske baske baske baske baske baske baske baske baske baske baske baske baske baske baske baske baske baske baske baske baske baske baske baske baske baske baske baske baske baske baske baske baske baske baske baske baske baske baske baske baske baske baske baske baske baske baske baske baske baske baske baske baske baske baske baske baske baske baske baske baske baske baske baske baske baske baske baske baske baske baske baske baske baske baske baske baske baske baske baske baske baske baske baske baske baske baske baske baske baske baske baske baske baske baske baske baske baske baske baske baske baske baske baske baske baske baske baske baske baske baske baske baske baske baske baske baske baske baske baske baske baske baske baske baske baske baske baske bas	eries, inc ation. games p schedule as is the s in that 27 and 32 e the Rai he series played s nghorns A&M be n Confer h with 14 Austin I on-confer h with 14 Austin I on-confer n that t bery-Sim isas poin ame. n 12 gam bunds wh 15 poin er-high ts. It is in d the six ectly from was the bur came total of us both Iship of Arkai Vational e Final Fc is:	Iuding a layed sin that Arl other. I 2 as the 1923-24 s 2-17. corbacks is is times was the ence, Arl ence, Arl 4 points Peay, 76- rence ga urned a pson sco ts, and c ses this s ile addir is, makin 12 poin the fourt t th time a n an assis fourth t in the s the sea Colorado	slight ice the kansas t is no e most season d' most season d' most s since e 155th urning kansas - all in 65, on ame of 52-48 ored 12 capped season ng four ts. h time to season by four ts. h time to second so State ieating onship.	Texas Arkar Feb. 17, FAYETT up its thi opponent 21 Texas sold-out 1 The Ra Barford (20) would (20)	A&M rsas 2018 – IFVILLE ird home t this seas A&M Aggi Bud Walto zorbacks and Dary afd combine tho a lora rafford. Ba bud Walto zorbacks and ford. Ba ford. Ba ford. Ba om the flo its, two blic as openece is A&M we om the flo its, two blic as openece is A&M we orbit back is minutes is was able opint lead ity. IT SERI at Texas A& Texas A& at Texas A& at Texa	Bud Walto — Arkans. win agains on, defeati es 94-75 in n Arena. were led I Macon, a rford (21) a ef of 41 poin points of his. or with six cycks and a s I the game buld settle un of its o to two. Gaf tfor Arkans in to give A first half at and forth fo of the se to run off of sevens d and cruiss IEES RESS M M M (San Antonik M M (Dallas) M M (Dallas) M M (Dallas) M M M (Dallas) M M M M M M M M M M M M M	
αÓ	NCAA FIIIdi FOUF	minnedpons, minn.	rd?	IDV	1				CON	PAR	ING T	HE T	EAMS				

@RazorbackMBB

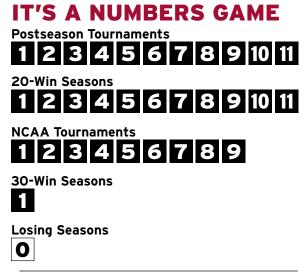
/RazorbackMBB



ONE/

HEAD	C	DACH	NDERSON • TULSA '82 NUMBERS
At Ark	ans	as: 16	0-89 (8 Years)
2018-19	»	9-3	
2017-18	»	23-12	(NCAA First Round)
2016-17	»	26-10	(NCAA Second Round)
2015-16		16-16	
2014-15			(NCAA Third Round)
			(NIT Second Round)
2012-13		19-13	
2011-12	»	18-14	
At Mis	sou	ri: 111-!	57 (5 Years)
2010-11	»	23-11	(NCAA Second Round)
2009-10	»	23-11	(NCAA Second Round)
2008-09			(NCAA Elite Eight)
2007-08		16-16	
2006-07	»	18-12	
At UAE	8: 89	-41 (4)	(ears)
2005-06	»	24-7	(NCAA First Round)
2004-05	»	22-11	(NCAA Second Round)
2003-04	»	22-10	(NCAA Sweet 16, C-USA Co-Champs)
2002-03	»	21-13	(NIT Quarterfinals)
Overall	Re	cord	360-187 (17th Year)

 8TH SEASON AS ARKANSAS HEAD COACH • 17TH SEASON AS HEAD COACH OVERALL 25TH SEASON AT ARKANSAS OVERALL



PERSONAL INFO

Born: Dec. 12, 1959 Hometown: Birmingham, Ala. Alma Mater: Tulsa (1982) Wife: Marcheita Children: Darcheita, Michael Jr., Yvonne Date Named Head Coach at Arkansas: March 23, 2011

CONSISTENCY	Coach	Schools	Yrs
Head coach Mike Anderson is one of just four current Division I	Roy Williams	Kansas/UNC	30
coaches with 15-plus years of head coaching experience and zero	Tom Izzo	Michigan State	23
losing seasons. He is the only coach to accomplish the feat at three	Mark Few	Gonzaga	18
different programs.	Mike Anderson	UAB/Missouri/Arkansas	16

Razorback Nation welcomed home one of its own on March 23, 2011, when Mike Anderson was named the 12th head men's basketball coach in Arkansas history. Charged with bringing back the winning tradition that was synonymous with the Razorback program throughout the '80s and '90s, Anderson has accomplished that and is in his eighth season at Arkansas – 17th as a head coach.

Anderson has brought Arkansas back national relevance by leading the Razorbacks to back-to-back NCAA Tournament berths and postseason appearances in four of the last five years. The Razorbacks won 49 games over the 2016-17 and 2017-18 seasons, rank among the top three in league wins over the last six seasons and the Hogs are one of just two teams in the SEC to finish with a .500 winning percentage or better in league play over the last six years. This success has helped Arkansas' last two recruiting classes rank among the nation's top 25, snagging seven of the top eight players in the state over the span.

During his first seven seasons at Arkansas, Anderson produced a 156-88 record and is the first head coach in program history to win 18 or more games in each of his first four years. Anderson has also re-established Bud Walton Arena as one of the toughest places to play and brought excitement back to the tradition-rich program. Since his return to Fayetteville, the Razorbacks own the seventh-most home victories in the country with 117.

The success on-and-off the court has translated into great fan support as Arkansas has ranked among the top 25 in national attendance each of the last seven years, including No. 10 in 2017-18. Also, in August of 2018, Anderson was honored by the Burlsworth Foundation for this contributions to the state.



» During the last five years, men's basketball has earned 22 SEC All-Academic honors, including seven in 2015-16.

ARKANSAS » 2018-19 RAZORBACK BASKETBALL



BFASTEST40

2018-19 RAZORBACKS Wt.

196

167

222

198

222

166

233

202

180

207

190

221

244

210

209

222

Hometown

Campti, La.

Plano, Texas

Wilson, N.C.

El Dorado, Ark.

Republic. Mo.

Columbia, III.

Toronto, Canada

Maumelle, Ark.

Little Rock, Ark.

Tulsa, Okla.

23

2

4

22

2

15

-5

12

10

22

13

0

1

3

11

23

24

25

35

0

Seniors (0)

Juniors (3)

Sophomores (5)

Freshmen (8)

Adrio Bailey

Jalen Harris

Mason Jones

Tv Stevens

Fort Worth, Texas

Tulsa 1982

Charlotte, 1977

Arkansas, 2002

Arkansas, 1990

Missouri, 2009

Arkansas, 2016

Arkansas, 1980

Arkansas, 2017

Arkansas, 2018

Louisiana-Monroe, 1989

PRONUNCIATION GUIDE

Montevallo, 1982

Philander Smith College 2003

Midwest City, Okla.

Jonesboro, Ark.

Fort Smith, Ark.

Little Rock, Ark.

High School/Previous School

Word of God Christian Acad. / New Mexico

Southwest Christian Academy (Ark.)

Desoto, Texas Triple A Academy / Connors State College

Fort Smith Northside HS

West Plano HS / UT-Tyler

Parkview Magnet HS

IMG Academy (Fla.)

Jonesboro HS

Lakeview HS

El Dorado HS

Republic HS

Columbia HS

Maumelle HS

Parkview Magnet HS

Findlay Prep (Nev.)

8th year at Arkansas

8th year at Arkansas

9th year at Arkansas

8th year at Arkansas

8th year at Arkansas

8th year at Arkansas

3rd vear at Arkansas

36th year at Arkansas

1st year at Arkansas

2nd year at Arkansas

1st vear at Arkansas

Junior

Junior

Junior

Sophomore

Sophomore

Sophomore

Sophomore

Freshman

Freshman

Freshman

Freshman

Freshman

Freshman

Freshman

HENDERSON

Ethan / #24

Grace Preparatory Academy

8th year as Arkansas Head Coach

No.	Name	Pos.	Yr.	Ht.
0	Desi Sills	G	Fr.	6-2
1	Isaiah Joe	G	Fr.	6-5
2	Adrio Bailey	F	Jr.	6-6
3	Khalil Garland	G	R-Fr.	6-5
4	Emeka Obukwelu	F	Jr.	6-8
5	Jalen Harris	G	R-So.	6-2
10	Daniel Gafford	F	So.	6-11
11	Keyshawn Embery-Simpson	G	Fr.	6-3
12	Ty Stevens	G	So.	6-2
13	Mason Jones	G	So.	6-5
15	Jonathan Holmes	G	Jr.	5-10
22	Gabe Osabuohien	F	So.	6-8
23	Ibrahim Ali	F	Fr.	6-10
24	Ethan Henderson	F	Fr.	6-8
25	Jordan Phillips	G	Fr.	6-7
35	Reggie Chaney	F	Fr.	6-8

Head Coach:

Associate Head Coach: **Assistant Coach:** Assistant Coach: **Director of Basketball Operations: Dir. of Student-Athlete Development:** Special Assistant to Head Coach: Video Coordinator: Head Athletic Trainer: Head Strength Coach: **Graduate Assistant** Graduate Assistant:

Mike Anderson Melvin Watkins TJ Cleveland Scotty Thurman Matt Żimmerman Jeff Daniels Will Bartlett Rilev Hall David England Dave Richardson Velton Kennedy Trev Thompson

ROSTER BY STATE

Arka	ansas (6)	
0	Desi Sills	Jonesboro
1	Isaiah Joe	Fort Smith
3	Khalil Garland	Little Rock
10	Daniel Gafford	El Dorado
23		Maumelle
24	Ethan Henderson	Little Rock
Can	ada (1)	
22	Gabe Osabuohien	Toronto
Illin	ois (1)	
15	Jonathan Holmes	Columbia
Loui	isiana (1)	
2	Adrio Bailey	Campti
Miss	souri (1)	
12	Ty Stevens	Republic
Nor	th Carolina (1)	
5	Jalen Harris	Wilson
Теха	as (3)	
4	Emeka Obukwelu	Plano
13	Mason Jones	Desoto
25	Jordan Phillips	Fort Worth
<u>Okla</u>	ahoma (2)	
11	Keyshawn Embery-Simpson	Midwest City
35	Reggie Chaney	Tulsa



ALI Ibrahim / #23



Jonathan / #15





EMBERY-SIMPSON



Gabe / #22	Jordan / #2
OSABUOHIEN	PHILLIPS
2	



Ibrahim (Ibby) IB-ra-him (IB-ee)

Ali ALL-lee

Adrio BaileyA-Dree-O

Emeka..... Eh-MEHK-uh

Obukwelu Oh-Boo-KWEL-lu

Gabe Osabuohien oh-sah-BOY-en

Desi Sills Dez-ee

- Desi Sills Isaiah Joe Khalil Garland **Redshirt Freshman** Keyshawn Embery-Simpson Ibrahim Ali
- Ethan Henderson Jordan Phillips Reggie Chaney



Jalen / #5



- 1 of 6 NCAA Final Four appearances.

- 1 of 2 NCAA Championship appearances as Arkansas returned to the national championship game the following year (1995) as well.

The 1993-94 Razorbacks were led by Hall of Fame coach Nolan Richardson and current Head Hog Mike Anderson was an assistant on that staff.

- Arkansas was ranked #1 nine weeks during that season, was ranked among the top 6 all season, finished with a 31-1 record and was SEC regular-season champion.

- Current Razorback assistant coach Scotty Thurman, who scored 15 points, not only hit critical 3-pointer late in the game as the shot clock expired to break a 70-70 tie. He also hit a 3-pointer late in the first half to give Arkansas a 34-33 lead at the break.

- Corliss Williamson had a game-high 23 points.

- Corey Beck had a double-double (15 pts - 10 rebs).

Texas Connections

 Arkansas has three players with Texas connections, all in the Dallas-Ft. Worth metroplex. Mason Jones hails from DeSoto and Jordan Phillips is from Fort Worth. While Reggie Chaney is from Tulsa, he played at Frisco Liberty HS, where he was the #3 overall prospect in Texas, before he finished his career at Findlay Prep in Nevada. Also, Mason Jones' sister, Jordan, was a standout for the Aggies. (Drafted by WNBA, 2x SEC Defensive POY)

Harris Returns to Form

- Jalen Harris dished out seven assists and had just one turnover in the win over Austin Peay. In the two games prior to that, he played his "worst" two games of the season by having just five assists with four turnovers.
- However, Harris still ranks THIRD IN THE NCAA and FIRST IN THE SEC in assist-to-turnover ratio (5.71). He is also 13th nationally / 2nd in the SEC in assists (6.7 avg.). WAY TOO EARLY RECORD WATCH: With 20 guaranteed games left (regular-season and at least one at SEC Tourney), Jalen Harris is on pace to have 214 assists this season. The Arkansas single-season record for assists is 219, set by Kareem Reid in 1995-96.

No Ordinary Joe

- Isaiah Joe had also struggled the two games prior to Austin Peay, going just 4-of-17 from long range. However, he drained four treys in the win over the Governors and has made at least four 3-pointers in a game six times this season.
- He RANKS SEVENTH THE NCAA and FIRST IN THE SEC in 3-pointers made per game (3.83) and leads the SEC in 3-pointers made (46), ranking 17th nationally
- More impressively, while he is second in the SEC in 3-PT FG attempted, he is also second in the league in 3-point FG% (.455).
- WAY TOO EARLY RECORD WATCH: With 20 guaranteed games left (regular-season and at least one at SEC Tourney), Joe is on pace to finish with 122 3's made. That would shatter the Arkansas single-season mark of 102, set by Scotty Thurman in 1994-95. The SEC season record is 138 set by Marshall Henderson (Ole Miss) in 2013-14.

MASON-ry, Building a Nice Resume

- Mason Jones may be Arkansas' most consistent player this season. He has led the team in both scoring and assists versus Georgia Tech and Texas State. Overall, he has led the team in scoring a team-best five times, while leading the team in assists three times.
- Jones is second on the team in rebounding (5.1) and assists (39) while ranking third in scoring (13.4) and fourth in steals (13).

CHARGE!

- Gabe Osabuohien took two charges versus Texas State to give him a team-best nine for the season. Last season, Daniel Gafford led the team by taking nine charges and Osabuohien tied for second with eight.
- Overall, the Razorbacks took 47 charges last season and have taken 23 to date this season.

3

AZORBACK		NDAGN JI	PEED CHART		#FASTEST 4
	0 • DESI SILLS		ds the team in minutes (16.1) and been 1: 1 games with 9 (WKU and UTSA) A cons	analia kan FO nisili amang tha	CAREER HIGHS 5: 9 (2x), last vs. UTSA (12/15/18)
Y,	G • Fr. • 6-2 • 196 • Jonesboro, Ark. Year GP GS <u>Min Avg FC FGA Pct</u> 2018-19 11 0 169 15.4 18 34 .529		ime, 1st team 6A All-State selection (2017 Off Def Tot Avg PF FO Ast 3 11 14 1.3 22 0 19	rand 2018). RE <u>TO Blk Stl Pts Avg</u> Ass 16 0 7 54 4.9 Stl	 B: 3 (2x), last vs. Austin Peay (12/28/18 F: 6 vs. FIU (12/01/18) L: 2 (2x), last vs. Austin Peay (12/28/18 K:
2.51	1 • ISAIAH JOE G • Fr. • 6-5 • 167 • Fort Smith, Ark.	made/gm (3.83) 2nd in SEC in 3F 7 charges taken Was the USA T(he scored 34 points and made 10-of-3 3 PT FG% (.455) Scored double-digits in a DDAY and Gatorade Arkansas Player of th	's vs. FIU 7th in NCAA in 3's all 12 games 2nd on team w/ ne Year.	CAREER HIGHS 5: 34 vs. FIU (12/01/18) 5: 5 vs. UC Davis (11/12/18)
2	2018-19 12 12 341 28.4 59 134 .440	101 .455 26 34 .765	Off Def Tot Avg PF FO Ast 7 21 28 2.3 22 0 22 Insas on the SEC Men's Basketball Leader	<u>16 0 20 190 15.8</u> STI BLI	T: 5 vs. Montana State (11/21/18) L: 5 (2x), last vs. Austin Peay (12/28/1 K: CAREER HIGHS
	2 • ADRIO BAILEY F • Jr. • 6-6 • 222 • Campti, La. Year GP GS Min Avg F6 F6A Pct 2018-19 12 11 242 202 32 63 508	ship upperclassman on team 2n Davis where he made 1st career 3 [.] <mark>3FGA Pct FT FTA Pct</mark>	id on team with 47 deflections Had car -pointer Also vs UCD, scored 8 pts duri <u>Off Def Tot Avg PF FO As</u> t	eer-high 20-point effort vs UC ng 22-1 run to put game away. TO Blk Stl Pts Avg As	S: 20 vs. UC Davis (11/12/18) B: 7 (2x) - last vs Oklahoma (11/23/17) T: 3 vs. Fresno State (11/17/17) L: 3 (4x) - last vs UTA (11/23/18)
	2018-19 12 11 242 20.2 32 63 508 CAREER 70 29 881 12.6 107 200 .535 5 ◆ JALEN HARRIS	5 .200 44 83 .530 A team captain 3rd in NCAA in a		40 43 39 259 3.7 BLI zero turnovers, has not com-	
6.0	G • R-So. • 6-2 • 166 • Wilson, N.C. Vear CP CS Min Avg F6 F6A Pct 2018-19 12 12 360 300 35 95 .368 CAREER 43 30 999 23.2 82 202 .406	Double-doubles vs Montana St (11 3FGA Pct FI FIA Pct 27 .111 35 44 .795	pts & 11 asts) and UTSA (11 pts & 10 asts) <u>Off Def Tot Avg PF FO Ast</u> <u>6 28 34 2.8 26 0 80</u>	10 assists vs. FIU. RE T <u>0 Blk Stl Pts Avo</u> As 14 1 15 108 9.0 St1	 B: 9 vs. Nevada (01/07/17) B: 9 vs. Nevada (01/07/17) T: 12 at Colorado State (12/05/18) L: 4 at Colorado State (12/05/18) K: 1 (4x) - last vs. Texas State (12/22/1)
	CAREER 43 30 999 23.2 82 202 .406 10 • DANIEL GAFFORD F • So. • 6-11 • 233 • El Dorado, Ark.	A team captain SEC-best 6 double Wooden Award, Naismith Trophy, Lu	8 82 90 2.1 90 0 152 e-doubles 12th NCAA/Ist SEC in FG% .(661 te Olson Award & Kareem Abdul-Jabbar Aw ick on Mock Drafts SEC Player of the We) Team-best 72 deflections ard Watch Lists Preseason 1st	CAREER HIGHS S: 27 vs. Indiana (11/18/18) B: 14 vs. UTSA (12/15/18)
ē,	Year GP GS Min Avg FG FGA Pct 2018-19 12 12 346 28.8 80 121 661 CAREER 47 38 1136 24.2 244 392 622	3FGA Pct FT FTA Pct 0 .000 50 83 .602 0 .000 135 244 .553	Off Def Tot Avg PF FO Ast 33 79 112 9.3 29 1 10 110 219 329 7.0 143 4 34	TO Bik Sti Pts Avg As 34 30 14 210 17.5 STI 71 106 33 623 13.3 BLI	 if a vs. oral Roberts (12/19/17) if a vs. Oral Roberts (12/19/17) if a vs. a vs. Austin Peay (12/28/1 if a vs. Austin Peay (12/28/1 if a vs. Austin Peay (12/27/18)
3	11 • KEYSHAWN EMBERY-SIMPSON G • Fr. • 6-3 • 202 • Midwest City, Okla. Vear 6P 6S Min Avg F6 F6A Pct 2018-19 12 0 168 14.0 19 53 .358	only committed 8 turnovers Pla 22nd-best point guard in the natio	nch Career-high 14 pts at Colorado Sta yed his senior year at IMG Acad. (Fla) 2 on As a junior at Midwest City HS, was I Off Def Tot Avg PF F0 Ast 3 12 15 1.3 15 0 8	247Sports.com tabbed him the ranked #1 player in the state. TO Blk Sti Pts Avg As 8 2 9 56 4.7 STI	CAREER HIGHS 5: 14 (2x), last vs. Austin Peay (12/28/ 18: 3 (2x) - last vs. FIU (12/01/18) 1: 3 vs. FIU (12/01/18) 1: 3 vs. FIU (12/01/18) 1: 1 (2x), last vs. UTSA (12/15/18)
	12 • TY STEVENS G • So. • 6-2 • 180 • Republic, Mo. Vear 62 2018-19 1 1 1.0 0		dded to 2018-19 roster through walk-on n 2017-18 but was not a member of the t ketball Team. Off Def Tot Ava PF FO Ast O O O O.O O O O	eám At Republic HS, tabbed Pr: RE T <u>O Blk Sti Pts Avq</u> AS 0 0 0 0 0.0 STI	CAREER HIGHS 5: 0 6: 0 7: 0 1: 0 1: 0 1: 0
3	13 • MASON JONES G • So. • 6-5 • 207 • Desoto, Texas Year 6P 6S Min Avq F6 F6A Pct 2018-19 12 12 360 30.0 46 109 .422	in steals (13) Led team in scorin adding 7 assists & no TO Had do	Off Def Tot Avg PF FO Ast	39), 3rd in scoring (13.4) & 4th nning reb. and FT vs Indiana – PT: RE TO BIK Sti Pts Ava As 22 1 13 161 13.4 STI	CAREER HIGHS 5: 21 (2x), last vs. Texas State (12/22/1 5: 10 vs. FIU (12/01/18) 1: 7 vs. Indiana (11/18/18) 1: 3 (2x), last vs. Texas State (12/22/1 K: 1 vs. Texas (11/09/18)
T	15 • JONATHAN HOLMES G • Jr. • 5-10 • 190 • Columbia, III.	first collegiate 3-pointer versus B Academic Honor Roll Played in s 3FGA Pct FT FTA Pct	Off Def Tot Avg PF FO Ast 0 0 0 0.0 1 0 0	As a freshman, SEC First-Year PT: RE TO Blk Stl Pts Avg AS 0 0 0 0 0.0 STI	CAREER HIGHS S: 3 (2x) - last vs. Oral Roberts (12/19 B: 1 (4x) - last vs Vanderbilt (02/10/10 T: 1 vs. Samford (11/10/17) L: 1 vs. Bucknell (11/12/17) K: 0
	22 • GABE OSABUOHIEN F * So. * 6-8 * 221 * Toronto, Canada Verr 62 C18-19 12 2018-19 12 12 0 147 12.3 10 38 263	Pronounced oh-sah-BOY-en Higj sas 38-35 lead at halftime vs India Last year, tied for second on tea 310A Pct FT FTA Pct 9 .222 9 21 .429	h energy guy off the bench Made 1st c Ina 2nd career "3" came vs TX ST Lea am in charges taken with eight. Off Def Tot Avg PF Ast 20 16 36 3.0 30 1 14	areer 3-pointer to give Arkan- ads with nine in charges taken PT: REE TO BIK StI Pts Ava As 12 5 6 31 2.6 STI	CAREER HIGHS S: 6 (2x) - last vs. Montana State (11/2 B: 5 (4x) - last vs. Texas State (12/22/ 1: 4 (4x) - last vs. Texas State (12/22/ L: 2 vs. Montana State (11/21/18)
	CAREER 32 0 283 8.8 20 63 .317 23 • IBRAHIM ALI F • Fr. • 6-10 • 244 • Maumelle, Ark.	Prefers to go by Ibby (IB-ee) F	26 38 64 2.0 51 1 21 ull name is pronounced IB-ra-him All-Le 2017-18 season to work on his developm	ee Was a three-star recruit ent. PT:	K: 1 (6x) - last vs. FIU (12/01/18) CAREER HIGHS S: B:
4	Year GP GS Min Avg FG FGA Pct 2018-19 0 0 0 0 0 0 0	3FGA Pet FT FTA Pet 0 0 0 0 0 0	Off Def Tot Avg PF FO Ast 0 0 0 0 0 0 0 0 vy 247Sports.com, ESPN.com and Future15 0 <	TO BIK StI Pts Avg As 0 0 0 0 0 0 sti bli	T: L: K:
	24 ETHAN HENDERSON F • Fr. • 6-8 • 210 • Little Rock, Ark. Year 6P 6S Min Avg F6 FGA Pct 2018-19 5 0 18 3.6 1 1.000		ne nation Named to the USA TODAY All	Arkansas first team Helped Pt: RE T <u>O Blk Sti Pts Avq</u> AS <u>3 1 1 3 0.6</u> STI	CAREER HIGHS S: 3 vs. FIU (12/01/18) B: 2 (2x), last vs. UTA (11/23/18) T: 0 L: 1 vs. FIU (12/01/18) K: 1 vs. FIU (12/01/18) K: 1 vs. Montana State (11/21/18)
R	25 • JORDAN PHILLIPS G • Fr. • 6-7 • 209 •Fort Worth, Texas Year GP GS Min Avg F6 F6A Pct 2018-19 6 0 36 6.0 3 19 .158		he summer of 2018 and saw first game eat improvement at practices Rated 11 he country by 247Sports.com. Off Def Tot Avo PF FO Ast 1 4 5 0.8 6 0 1	th-best prospect in Texas and PT: RE TO BIK Sti Pts Avg AS 2 0 1 10 1.7 STI	CAREER HIGHS S: 4 vs. FIU (12/01/18) B: 2 vs. FIU (12/01/18) T: 1 at Colorado State (12/05/18) L: 1 vs. Austin Peay (12/28/18)
2	35 • REGGIE CHANEY F•Fr.•6-8•222•Tulsa, Okla. Vear 6P 6S Min Avg F6 F6A Pct 2018-19 12 1 206 17.2 36 62 .581	ST Set/tied career highs in assis	17 deflections over 2 games (UTSA & GT sts (4), steals (4) & blocks (3) vs UTSA 3 econd team As junior, rated #3 overall Off Def Tot Avg PF E0 Ast 15 38 53 4.4 29 0 7) to earn 1st career start vs. TX blocks vs Indiana and Ga Tech pr: prospect from TX. RE TO BIK Sti Pts Avr AS 20 21 7 76 6.3 STI	K: 0 CAREER HIGHS \$\$: 12 vs. Austin Peay (12/28/18) \$\$: 82 wb last at Colorado State (12// 17: \$\$: 4 vs. UTSA (12/15/18) \$\$: 4 vs. UTSA (12/15/18) \$\$: 4 vs. UTSA (12/15/18) \$\$: 3 (4x), last vs. Ga Tech (12/19/18)
	1980-82 - Student-Athlete	1985-89 - Volunteer A 1989-00 - Assistant 2000-02 - Assistant He	Coach 2002-06 - Head Coach	2006-11 - Head Coach 11-57 (.660)	2011-Present - Head Coac 160-89 (.643)

Keyshawn and Reggie Double Up Again

- · Versus Colorado State. Keyshawn Embery-Simpson and Reggie Chaney played keys roles in the win and helped Arkansas' bench out-score the Rams' 38-7. Embery-Simpson scored a season-best 14 points while Chaney established season bests with 11 points and eight rebounds.
- The pair were at it again in the win over Austin Peay. Embery-Simpson matched his career high with 14 points scoring 12 points during a decisive 20-5 run. Chaney added a career-high 12 points.

Block Party; 7th in NCAA

- Arkansas has turned away 48 shots over the last seven games 6.8 average. Highlights include a season-high 11 vs. FIU, nine at Colorado State, eight vs. UTSA and six vs. Georgia Tech.
- The Razorbacks have blocked at least four shots in each game this season.
- Arkansas ranks seventh in the NCAA in blocked shots (6.2).

Helping Hand; 12th in the NCAA

- Head coach Mike Anderson has said, the team is starting to trust each other passing up good shots for great shots - which has resulted in a high number of assists.
- Arkansas ranks 12th in the NCAA in assists (18.1).
- · Arkansas had just 10 assists vs Western Kentucky but rallied to have 17 assists on 23 made baskets vs UTSA.
- · Arkansas only had 12 assists (on 21 made baskets) versus Texas State, but the Razorbacks spent most of the game on the charity stripe, making 28of-40.
- This season, an impressive 64 percent of Arkansas' made baskets have come off assists.
- Games of note with high assist-to-made-basket ratio: - Indiana 20 assists 28 FG made 71.4%
- Montana State 29 assists 37 FG made 78.4% - UT Arlington 15 assists 21 FG made 71.4% - FIU 28 assists 42 FG made 66.7% - Colorado State 29 assists 38 FG made 76.3%
- UTSA 17 assists 23 FG made 73.9% - Austin Peay 21 assists 27 FG made 77.8% • In two of its losses, the Razorbacks only had eight assists vs. Texas and just 10 vs. Western Kentucky.

Gafford Backing POY Hype - ONE BLOCK FROM ENTERING SCHOOL TOP 10

- Daniel Gafford is on four National Player of the Year Watch lists and the sophomore has proven why.
- Has six double-doubles in 12 games this season after getting just three in 35 games as a freshman.
- 19.7 pts 11.7 rebs - In games Gafford has a double-double, he averages
- In games Gafford does not have a double-double, he averages 15.3 pts 7.0 rebs
- Gafford ranks 12th in the NCAA in field goal percentage (.658). In the SEC, Gafford also ranks second in rebounding (9.3), second in blocked shots (2.5) and third in scoring (17.5) - the only player in the league to rank among the top five in each category.
- · Named SEC Player of the Week for his play in leading Arkansas to a win over Indiana, scoring a career-high 27 points and tying a then career-high with 12 rebounds.
- · Gafford tied a school record, making 8-of-8 shots from the field versus Montana State. He is the 8th Razorback to make at least all 8 shot attempts in a game and the first to do so twice in his career (also going 8-of-8 versus Minnesota last season).
- · Versus UTA, Gafford made a career-best nine free throws and tied a career-high with 10 attempts. Prior to UTA. Gafford had only made 13 free throws on 28 attempts.
- Recorded his third double-double of the season with 21 points and 12 rebounds versus FIU.
- · At Colorado State, battled foul trouble in the first half and did not attempt a field 9. goal ... Scored 10 points and had six rebounds in the second half and spurred a 13-0 run to put the game away. 11. 106 DANIEL GAFFORD 2018-pres.
- Had a career-high 14 rebounds vs. UTSA and tallied his fourth double-double (13 pts and 14 boards).
- Even, what some would say was a "bad" performance versus Georgia Tech, Gafford still had 14 points, eight rebounds and three blocked shots.
- Fifth double-double came versus Texas State, scoring 19 points and pulling down 10 rebounds. He was 9-of-14 at the line, the second time he has made a career-best 9 and the 14 attempts was a career-high.

Seeing Double

Isaiah Joe and Daniel Gafford are the only two Razorbacks to score in double figures in all 12 games.

Gafford Named SEC Player of the Week

- After posting career highs and leading the Razorbacks to a win over Indiana, Daniel Gafford was been named the SEC Men's Basketball Player of the Week.
- Gafford scored a career-high 27 points and tied his career high with 12 rebounds while adding three blocked shots and two steals. Gafford was most effective in the second half, scoring 19 points, grabbing seven rebounds and getting two steals. In fact, he was 9-for-10 shooting from the field in the period while the rest of the team was just 5-of-23 from the field and scored 16 points.
- Three times in within the final 11 minutes, Indiana took a one-point lead and, each time, Gafford answered to put the Razorbacks back on top. He additionally broke a 63-63 tie with 5:46 left with one of his four dunks on the evening. In the final seconds, Gafford tipped the ball out after a missed shot that led to a Mason Jones rebound and eventual game-winning free throw with 2.5 seconds left.

THE GAFFORD FILE

2019 WOODEN AWARD WATCH LIST

• One of 50 candidates. The John R. Wooden Award presented by Wendy's. Chosen by a preseason poll of national college basketball experts, the list is comprised of 50 student-athletes who are the early front-runners for the most prestigious honors in college basketball, the Wooden Award All American Team and Most Outstanding Player Award.

2019 CITIZEN NAISMITH TROPHY WATCH LIST

• One of 50 candidates as named by the Atlanta Tipoff Club for the 2019 Citizen Naismith Trophy Men's Player of the Year honor..

2019 LUTE OLSON AWARD WATCH LIST

• One of 40 candidates for the top Division I player in college basketball. The award is determined by a committee consisting of current DI head coaches, retired head coaches, athletic directors and/or conference administrators, members of the national media and collegeinsider.com staff members.

2019 KAREEM ABDUL-JABBAR WATCH LIST

• One of 21 candidates as named by the Naismith Memorial Basketball Hall of Fame. The award recognizes the top centers in men's college basketball.

SEC PLAYER OF THE WEEK (Nov .20, 2018)

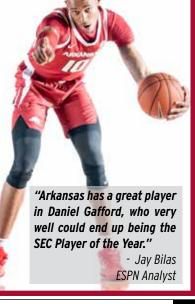
- 2018-19 PRESEASON FIRST TEAM ALL-SEC
- Media and Coaches
- 2017-18 SEC ALL-FRESHMAN TEAM

• Was 3x SEC Freshman of the Week THE 2019 NBA MOCK DRAFTS

- · Is projected to be a NBA Lottery pick in the 2019 draft, including (as of Oct. 20, 2018):
- 7th by NBC Sports
- 8th by Sports Illustrated
- 8th by CBS Sports
- 8th by BustingBrackets.com
- 9th by Forbes - 10th by ESPN
- 10th by NBADraft.net
- 11th by Draftsite.com
- 13th by BleacherReport.com
- 14th by SBNation.com

HOW HE SPENT HIS SUMMER

 Invited to participate in the Nike Basketball Academy in Los Angeles. The annual developmental camp allowed 25 highly-touted college basketball players the opportunity to learn and train with current and past NBA superstars through a series of off-court workouts, drills, film sessions and 5-on-5 competition.





ARKANSAS CAREER

BLOCKED SHOTS

1. 345 Oliver Miller

2. 318 Steven Hill

3. 256 Moses Kingsley

4. 252 Andrew Lang

5. 194 Darian Townes

111 Hunter Mickelson

111 Larry Satchell

107 Delvon Johnson

107 Mike Washington

6. 130 Nick Davis





Kentucky

Oregon

Kansas

Ohio State

Louisville

Arizona

Indiana

Michigan State

ARKANSAS

2.

3.

4.

5.

6.

7.

127

125

123

122

120

118

117

117

117

1989-92

2005-08

2014-17

1985-88

2005-08

1996-98

2011-13

2000-03

2010-11

2007-10

 MISCELLANEOUS STATS • 				
Double-Figure S				<u>^</u>
	<u>16-17</u>	17-18	18-19	Career
Gafford	NA	22	12	34
Joe	NA	NA	12	12
Jones	NA	NA	9	9
Bailey	1	3	5	9
Harris	2	NA	5	7
Chaney	NA	NA	3	3 2
Embery-Simpson	NA	NA	2	2
20+ Point Scori		mes		
	16-17	17-18	18-19	Career
Gafford	NA	2	4	6
Joe	NA	NA	2	2
Jones	NA	NA	2	2
Bailey	0	0	1	1
30+ Point Scori	ng Ga	mes		
Player	16-17		18-19	Career
Joe	NA	NA	1	1
3+ Three-Pointe	rs in	a Gamo		
	16-17	17-18	18-19	Career
Joe	NA	NA	9	9
Jones	NA	NA	5	5
Embery-Simpson	NA	NA	1	1
E. Three Deinte				
5+ Three-Pointe Player	16-17	a Gallie 17-18	18-19	Career
Joe	NA	NA	4	4
Jones	NA	NA	2	2
301163	NA	NA	2	L
Double Figure R		ding Ga		
Player	16-17	17-18	18-19	Career
Gafford	NA	4	6	10
Jones	NA	NA	1	1
Double Figure A	ssists	Games	;	
Player			18-19	Career
Harris	0	NA	4	4
Double-Doubles				
Player	16-17	17-18	18-19	Career
Gafford	NA	3	6	9
Harris	0	NA	2	2
Jones	NĂ	NA	1	1
			•	
5+ Assist Game		17 10	10 10	Caraar
<u>Player</u>	<u>16-17</u> 1	17-18	18-19	<u> </u>
Harris Sills	•	NA	7	8 3
	NA NA	NA NA	3 2	3 2
Jones	INA	INA	2	Z
3+ Steals in a G	ame			
<u>Player</u>	16-17	17-18	18-19	Career
Joe	NA	NA	4	4 3 2 3 1
Bailey	0	1	2 2	3
Jones	NA	NA		2
Harris	2	NA	1	3
Embery-Simpson	NA	NA	1	1
Chaney	NA	NA	1	1 2
Gafford	NA	1	1	Z
3+ Blocks in a (Game			
Player	16-17	17-18	18-19	Career
Gafford	NA	13	5	18
Chaney	NA	NA	3	3
Bailey	0	1	2	3

Joe Named SEC Player of the Week



 Isaiah Joe was named the Southeastern Conference Men's Basketball Player of the Week. Joe scored 34 points - 17 in each half - and made 10-of-13 shots from 3-point range to lead the Razorbacks to a 121-89 victory over FIU.

- Joe joins Courtney Fortson (Dec. 15, 2009) as the only Razorback freshman to be named SEC Player of the Week.
- The 34 points are second (tied) on the Arkansas all-time list for most points by a freshman in a game. Bobby Portis scored 35 as a freshman versus Alabama in 2014. Scotty Thurman scored 34 twice as a freshman.
- He is just the fourth Razorback (fifth time in school history) to make at least 10 3-pointers in a game and just the 10th player in SEC history (11th time in league history) to make at least 10 in a game. (Arkansas' Rotnei Clarke had at least 10, 3's twice in his career).

Joe was 10-for-13 from 3-point range and that .764 percentage ties for the best percentage in SEC history for those that made at least 10 in a game. (Alabama's John Petty was also 10-of-13 last season.)

Joe started the game going 1-for-3 from 3-point range. He then made six straight attempts and finished the game making 9-of-his-last-10 from long distance.

Team Leaders

 DEFLECTIONS SEASON 		MOST IN A GAME
Daniel Gafford	72	10 Daniel Gafford at Colorado State
Adrio Bailey	47	10 Reggie Chaney vs. UTSA
Reggie Chaney	38	9 Daniel Gafford vs. Austin Peay
Isaiah Joe	37	8 Adrio Bailey at Colorado State
Mason Jones	33	7 Daniel Gafford vs. Indiana AND vs. UTSA
Jalen Harris	33	7 Isaiah Joe vs. UC Davis
		7 Adrio Bailey vs. FIU
		7 Reggie Chaney vs. Ga Tech
• CHARGES TAKEN SEAS	ON	MOST IN A GAME
Gabe Osabuohien	9	3 Isaiah Joe vs. UT Arlington
Isaiah Joe	7	2 Gabe Osabuohien vs. UC Davis AND Texas State
Desi Sills	3	

Arkansas is Not Just Young, But Inexperienced Too

2

A hansas is not cast ican	g/ Bat mexperiencea ree	
Arkansas is not only one of the	voundest teams in the nation but	also one of the most inexperienced.
TEAMS WITH NO SENIORS	MOST FR/SO ON SCHOLARSHIP	FEWEST UPPERCLASSMEN ON SCHOLARSHIP
ILAMS WITH NO SERIORS	MOOT TR/50 ON SONOLARSIN	TEWEST OFFERVERSOMEN ON SOMOLARSHIT

TEAMS WITH NO SENIORS	MOST FR/SO ON
ARKANSAS	12 - Duquesne
Mount St. Mary's Univ.	11 - ARKANS
Seattle / Cal Northridge	11 - Mount St. M
Duquesne / North Florida	
Virginia / Cal / UT Arlington	

Keyshawn Embery-Simpson

ISAS t. Mary's Univ.

1 - ARKANSAS 1 - Duquesne

Virginia / Cal / UT Arlington		
MOST SCHOLARSHIP NEWCOMERS	FEWEST RETURNING SCHOLARSHIP PL	AYERS
13 - Detroit Mercy	1 - Chattanoga	
12 - FAU	2 - Duquesne	
12 - Seattle	2 - Drake	"We have a bunch of piglets but
12 - UT Arlington	3 - ARKANSAS	
11 - Missouri State	3 - USF	they are starting to develop
11 - Duquesne	3 - MTSU	teeth. Best thing about piglets is
10 - Mount St. Mary's Univ	3 - Missouri State	they grow up to be Hogs."
10 - Belmont	3 - Mount Saint Mary's Univ.	- Mike Anderson
10 - New Mexico	3 - UTA	
9 - ARKANSAS	3 - Detroit Mercy	Arkansas Head Basketball Coach
9 - Pepperdine	3 - FAU	
9 - MTSU	3 - UT Arlington	

MOST SEC WINS IN THE...

LAST 2 YEARS		LAST 3 YEA	RS	LAST 4 YEA	RS	LAST 5 YEA	RS	LAST 6 YEA	RS
2017-18		2016-18		2015-18		2014-18		2013-18	
1. Kentucky	26	1. Kentucky	39	1. Kentucky	57	1. Kentucky	69	1. Kentucky	81
2. Florida	25	2. Florida	34	2. ARKANSAS	44	2. Florida	60	2. Florida	74
3. ARKANSAS	22	3. ARKANSAS	31	3. Florida	42	3. ARKANSAS	54	3. ARKANSAS	64
4. Tennessee	21	4. South Carolina	30	4. Texas A&M	41	4. Texas A&M	49	4. Georgia	58
5. Auburn	20	Texas A&M	30	5. Georgia	37	Georgia	49	5. Ole Miss	57
6. South Carolina	19	6. Tennessee	27	6. South Carolina	36	6. Ole Miss	45	6. Texas A&M	56
7. Alabama	18	Vanderbilt	27	Vanderbilt	36	Tennessee	45	Tennessee	56
8. Texas A&M	17	8. Alabama	26	Ole Miss	36	8. Vanderbilt	43	8. Alabama	53
9. Georgia	16	Georgia	26	9. Tennessee	34	9. South Carolina	41	9. Vanderbilt	51
Vanderbilt	16	10. Auburn	25	Alabama	34	Alabama	41	10. LSU	50
11. Ole Miss	15	Ole Miss	25	11. LSU	32	LSU	41	11. South Carolina	45
Miss. State	15	12. Miss. State	22	12. Auburn	29	12. Auburn	35	12. Auburn	38
13. Missouri	12	13. LSU	21	13. Miss. State	28	13. Miss. State	31	Missouri	38
14. LSU	10	14. Missouri	15	14. Missouri	18	14. Missouri	27	14. Miss. State	35



More Perspective

• Arkansas has three returning scholarship players, junior Adrio Bailey and sophomores Daniel Gafford and Gabe Osabuohien. Two of those three –Bailey and Osabuohien –are seeing significant minutes compared to their previous time. However, newcomers Jalen Harris, Isaiah Joe and Mason Jones minutes exceed Bailey and Osabuohien.

	2017-18	2018-19	Career		2018-19
Adrio Bailey	439 min	242 min	881 min	Jalen Harris	360 min
Gabe Osabuohien	136 min	147 min	383 min	Mason Jones	360 min
				Isaiah Joe	341 min

Gafford Preseason All-SEC; Hogs Picked 10th

- Daniel Gafford was named to the SEC Men's Basketball Preseason All-Conference first team, as selected by a panel of both league and national media members.
- The Razorbacks, one of a league-record eight teams to play in the NCAA Tournament last season, were picked 10th in the preseason poll.

• The good news for Razorback fans is that Arkansas has exceeded the preseason polls in each of the last five years.

YEAR	PRESEASON	FINISH	Record • SEC
2013-14	8th	5th	22-12 •10-8
2014-15	3rd	2nd	27-9 · 13-8
2015-16	1th	t-8th	16-16 • 9-9
2016-17	5th	t-3rd	26-10 · 12-6
2017-18	6th	t-4th	23-12 · 10-8
2018-19	10th	??	

Did You Know

- Of the 351 teams in NCAA Division I Basketball:
- ^ Only 37 teams have gone to NCAA Tourney in 3 of last 4 years INCLUDING ARKANSAS.
- ^ Only 28 of those 37 played in last year's NCAA Tournament INCLUDING ARKANSAS.

^ Only 23 of those 28 played in each of the last two NCAA Tournaments - INCLUDING ARKANSAS.

Sustained Success, Elite SEC Company

• The Razorbacks are one of two teams in the league to finish .500 or better in SEC play each of the last six years.

Slam Dunk; On Pace to Break Last Year's Record

- The Razorbacks threw down 10 dunks in the win over Montana State the second-best, single-game total in the Mike Anderson era. Arkansas added nine versus FIU.
- Arkansas has 60 dunks in 12 games this season, an average of 5.0 per game.
- Arkansas' 124 dunks in 2017-18 (3.5 per game) were the most of the Mike Anderson era. The only other Arkansas team to reach 100 dunks in a season was the 2014-15 team who totaled exactly 100 dunks.

Percentages Not in Returners Favor

• With three returning players, the 10 newcomers will be counted on heavily to fill several roles.

	Returning	Lost
Scoring	576 / 20.4%	
 3-Pointers Made 	2 / 0.1%	
• FT Made	108 / 20.0%	
Rebounding		
Assists		
Blocked Shots		
Steals		

Anderson's Teams Take Care of the Ball

In each of the last six years, Arkansas basketball has ranked first or second in the SEC in assist-to-turnover ratio.
 SEC RANK IN ASSIST-TO-TURNOVER RATIO 2ND (1.36) 2018-19

	=
• 2nd (1.31) 2017-18	• 2nd (1.17) 2016-17
• 1st (1.46) 2015-16	• 2nd (1.35) 2014-15
• 1st (1.53) 2013-14	• 2nd (1.48) 2012-13

 Also, in Anderson's first five years, Arkansas led the SEC in turnover margin. The Razorbacks' turnover margin last season was 3.1 (same as their league-leading ratio from 2015-16 season), but it was only good for third last season.
 SEC RANK IN TURNOVER MARGIN

KANK IN	IURNUVER MARGIN		
• 1st (3.1)	2015-16	• 1st (3.8)	2014-15
• 1st (5.5)	2013-14	• 1st (5.9)	2012-13
• 1st (3.3)	2011-12		

Gafford on Both Ends of the Floor

- Daniel Gafford had 76 blocked shots and recorded 75 dunks last season. This year he has 37 dunks and 30 rejections.
- He ranked 22nd nationally and second in the SEC with his 76 rejections and is 22nd now with 33 blocks.
- He threw down a school-record 75 dunks, which was more than six SEC teams last season and just two dunks behind Missouri, which finished the season with 77.

No Place Like Home, Especially SEC Saturdays

- In the eight years of the Mike Anderson era, Arkansas has 115 home wins, sixth-most in the NCAA over the span.
- For the second straight year, Arkansas will play five Saturday games in Bud Walton Arena, including each of the Razorbacks' last four home games of the regular season.
- Arkansas is an impressive 25-5 in Saturday SEC home games under head coach Mike Anderson, including a streak of nine consecutive wins.

Familiar Foe in the Big 12/SEC Challenge

- Arkansas will travel to Lubbock, Texas to play in the Big 12/SEC Challenge versus Texas Tech, which reached the Elite 8 last season before falling to eventual national champion, Villanova.
- In the 78 previous meetings with the Red Raiders, Arkansas and Texas Tech are all square at 39-39.

• ABOUT ARKANSAS •

ABOUT ARKANSAS

Location	Fayetteville, Ark.
Enrollment	
Founded	
Colors	Cardinal (PMS 201) and White
Nickname	Razorbacks
Conference	Southeastern (SEC)
Arena (Capacity)	Bud Walton Arena (19,200)

ADMINISTRATION

System President	Dr. Donald R. Bobbitt
Chancellor	Dr. Joseph E. Steinmetz
Athletic Director	Hunter Yurachek
Faculty Representative	Gerald Jordan

COMMUNICATIONS

Basketball SID	Mike Cawood
Email	tmcawood@uark.edu
Cell Phone	
Office Phone	
Office Fax	
Athletic Website	ArkansasRazorbacks.com
Arkansas Ticket Office	

HISTORY

morowi
First Year1923-24
Seasons96th
Overall Conference Championships 24 (2 SEC, 22 SWC)
SEC Overall Championships2 (1992, 1994)
SEC Division Championships 4 (1992, 1993, 1994, 1995)
SEC Tournament Championships1 (2000)
NCAA Tournament Appearances
National Championships1 (1994)
National Runner-Up1 (1995)
NCAA Final Fours6 (1941, 1945, 1978, 1990, 1994, 1995)
NCAA Elite Eight10
NCAA Sweet 16 10
NIT Record (App.)5-4 (3)

* - Arkansas received a bid in 1944 but was unable to participate due to a car accident. Total number of bids is 33 and total number of appearances is 32.

Mike'd Up Radio Show

• Featuring Mike Anderson and Chuck Barrett • Sassy's Red House College Avenue (479-856-6966)

Jussy's neu nouse cone	Je Avenue (+17 000 070
- Monday, Jan. 7	7-8 pm
- Monday, Jan. 21	7-8 pm
- Monday, Jan. 28	7-8 pm
- Monday, Feb. 4	7-8 pm
- Monday, Feb. 18	7-8 pm
- Monday Mar 4	7-8 nm

SEC TELECONFERENCE

THURSDAY,	JAN. 3	Monday, Jan. 14
Thursday, Ja	in. 24	Monday, Feb. 4
Monday, Feb	. 18	Monday, March 4
Monday, Mar	ch 11	Monday, March 18
Order of Appe	arance (ALL T	IMES CENTRAL):
10:00 a.m.	Bryce Drew, Va	nderbilt
10:07 a.m.	Michael White,	Florida
10:14 a.m.	Frank Martin, S	outh Carolina
10:21 a.m.	Tom Crean, Geo	orgia
10:28 a.m.	Will Wade, LSU	
10:35 a.m.	John Calipari, ł	
10:42 a.m.	Rick Barnes, Te	
10:49 A.M.	MIKE ANDER	SON, ARKANSAS
10:56 a.m.	Avery Johnson	
11:03 a.m.	Bruce Pearl, Au	
11:10 a.m.	Kermit Davis, O	le Miss
11:17 a.m.	Ben Howland, M	lississippi State
11:24 a.m.	Cuonzo Martin,	Missouri
11:31 a.m.	Billy Kennedy, 1	Texas A&M



	RECORD BREAKDOWN •
Neutral:	
Against Ranked Teams:	
at Arkansas:	
Awdy: Neutral:	4-27, 2-9 at Arkansa 6-14, 0-7 at Arkansa
	: 47-3
	23-1
Neutral:	8-9, 3-5 at Arkansa
Decided by 5 Pts / Less	:
at Arkansas:	
Home:	
Away:	
	10-13, 4-5 at Arkansa
Away:	
	0-3, 0-2 at Arkansa
Conference Games:	
	101-32, 47-15 at Arkansa 54-79, 23-39 at Arkansa
Home: Away:	0- 0-0, 0-0 at Arkansa 0-4, 0-2 at Arkansa
	0-0, 0-0 at Arkansa
	5-2
Away:	1-16, 0-10 at Arkansa
	2-5, 1-1 at Arkansa
Scoring 60-69 Points:	
at Arkansas:	
	15-38, 4-21 at Arkansa 7-18, 2-11 at Arkansa
	98-5
	14-15, 6-7 at Arkansa
	121-2
Scoring 90-99 Points:	67-
at Arkansas:	
	3-1, 1-0 at Arkansa 3-0, 2-0 at Arkansa
at Arkansas:	ints:24- 11-
Home:	18-0, 9-0 at Arkansa
Away:	1-1, 1-0 at Arkansa
Noutral	5-0 1-0 at Arkansa

• The last time the teams met, which was in the 2016 edition of the Big 12/SEC Challenge, the Razorbacks won, 75-68, in overtime. Arkansas has won five of the last six in the series with Texas Tech and 11 of the last 15.

#FASTEST40

Arkansas will be playing in its fifth consecutive Big 12/SEC Challenge. The Razorbacks are 2-2 in the Big 12/SEC Challenge with wins over Texas Tech (2016) and Oklahoma State (2018). Arkansas lost at Iowa State (2015) and at Oklahoma State (2017).

Anderson Honored by Brandon Burlsworth Foundation

- This past August, University of Arkansas head basketball coach Mike Anderson was honored at the annual Brandon Burlsworth Foundation Legends Dinner. Anderson is the ninth Legend the Burlsworth Foundation has honored,
- "The Legends Dinner recognizes a person each year who has made great contributions to our state," said Marty Burlsworth, Chairman/CEO and Founder of the Brandon Burlsworth Foundation. "Coach Anderson has a long history with the University and the state of Arkansas, so it was an easy choice for our board of directors to honor him in this way."
- Anderson is one of four Division I coaches with 15-plus years of head coaching experience and has never experienced a losing season while being the only coach to accomplish the feat at three different programs. In his first 16 years of being a head coach, Anderson has led his teams to 11 postseason berths, including nine NCAA Tournament appearances, and posted 11, 20-win seasons.
- While his on-court success is evident, Coach Anderson is equally a champion in the community. He created his own Mike Anderson Foundation, which provides funding for programs focused on preventative health care education and assists organizations that offer nutritional support for children. Anderson is active with the Yvonne Richardson Center and Samaritan's Feet. Also, each year at the annual Red-White Game, fans get in free with a canned food item, which helps support the Northwest Arkansas Food Bank. In fact, Anderson has done similar food drives as the head coach at Missouri and UAB as well as assist with Special Olympics at all three stops.

Moncrief Enshrined in Hall of Fame; Joins Richardson and Sutton in Hall

- · Last March, Arkansas legend Sidney Moncrief was elected to the National Collegiate Basketball Hall of Fame Class of 2018. The ceremony was Sunday, Nov. 18 in Kansas City. Others being inducted into the class are Arizona's Sean Elliott, Houston's Otis Birdsong, North Carolina's Sam Perkins, Morgan State's Marvin Webster and USC's Paul Westphal will join former Charleston coach John Kresse and former Oregon Tech coach Danny Miles.
- Moncrief becomes the third Razorback to be inducted into the National Collegiate Basketball Hall of Fame, joining his former coach Eddie Sutton who was selected in 2011 and Nolan Richardson who entered in 2008. All three Arkansas legends have a banner hanging in the rafters of Bud Walton Arena.
- One of the Arkansas' famed "Triplets", Moncrief ended his career as Arkansas's leader in scoring (he ranks seoned now behind Todd Day) with 2,066 points from 1976-79. He poured in 600-plus points each of his last two years in Fayetteville, one of just four Razorbacks to score more than 600 points during two separate seasons.
- Moncrief helped lead Arkansas to two Elite Eight appearances and the 1978 Final Four, when the Razorbacks recorded Arkansas' first of five total 30-win seasons in program history, going 32-4 overall. A 14-time All-American, Moncrief's name is scattered all through Arkansas' record book and he was named All-Southwest Conference his last three years as a Razorback, while being named to the 1978 NCAA Tournament All-Regional West Team and to the 1979 All-Regional Midwest Team.
- Moncrief was drafted fifth overall in the 1979 NBA Draft to the Milwaukee Bucks, where he spent his first 11 NBA seasons, before finishing his career in Atlanta in 1990-91. The Little Rock native was just the second Razorback in school history to be selected in the first round of the NBA Draft and remains as the only player to be taken in the top five. While in Milwaukee, Moncrief earned All-NBA first team honors once (1983) and second team honors four times (1982-85 and 1986). The five-time All-Star was also named to the NBA's All-Defensive first team four years (1983-86) and second team in 1982, along with earning NBA Defensive Player of the Year honors two seasons (1982-83 and 1983-84). During his 12-year NBA career, Moncrief averaged 15.6 points, 4.7 rebounds and 3.6 assists per game.

Arkansas Signs Justice Hill

- Arkansas men's head basketball coach Mike Anderson announced Justice Hill signed a National Letter of Intent.
- · "Obviously, we are very excited to have Justice join our family," Anderson said. "He committed to us as a freshman and has continued to grow both as a player and a person. He is an excellent student and athlete who comes from an outstanding family. Justice possesses good court vision, has really good basketball instincts and is athletic. He will be a perfect fit for our 'FASTEST40' style of play."

Justice Hill

5-11, 170, G Little Rock, Ark. (Little Rock Christian Academy)

- Rated the #3 overall prospect in Arkansas and #36-best point guard in the nation by 247Sports.com ... Also a threestar recruit by Rivals.com, which has him as the 48th-best point guard in the nation.
- Named to the 2018 5A All-State basketball team as a junior as he averaged 19.5 points, six assists, four steals and four rebounds ... As a sophomore, averaged 15 points, four rebounds, three assist and two steals.
- · Played summer ball with the Arkansas Hawks, teaming with current Razorbacks Isaiah Joe, Desi Sills and Ethan Henderson.
- · Son of Dr. Fitz Hill, who was an assistant football coach at Arkansas under Jack Crowe, Danny Ford and Houston Nutt from 1992-2000 and went on to be the head coach at San Jose State (2001-04).
- Has been committed to Arkansas since his freshman year of high school.
- A standout guarterback for the Little Rock Christian football team and received several FBS football scholarship offers as well ... Named the 2018-19 Gatorade Arkansas Football Player of the Year Passed for 3,034 yards with 37 touchdowns and 4 interceptions and rushed for 1,000 yards and 21 touchdowns ... In the playoffs, accounted for seven touchdowns in the both the quarterfinals and semifinals ... Was the game MVP in leading the Warriors to their first state championship beating four-time defending champion Pulaski Academy ... In the title game, accounted for 330 yards and four touchdowns, including two passing and two rushing ... Completed 12-of-25 passes for 218 yards ... On the ground, he had 112 yards on 15 carries.
- Finished second in the 2018 5A state championship in the high jump (6-2) and placed fifth at the state meet in the long jump (21-1.75).
- · High school head coach is Clarence Finley ... Arkansas Hawks AAU coach is Bill Ingram.

Neutral:



	• THE LAS	ST TIME •
POINTS » • Scored 100+ : • Scored 100+ in an SEC game: • Scored fewer than 50:	12/01/18 - 121 vs. FIU 02/10/15 - 101 vs. Auburn 02/09/16 - 46 at Mississippi State	 Points » Scored 30-39 points in a game: Scored 40-49 points in a game: Scored 50+ points in a game: by Todd Day - 01/11/92 (43) vs. LS by Rotnei Clarke - 11/13/09 (51) vs. Alcorn State
Overtime Games » • Played in an OT game: • Played in a 20T game: • Played in a 30T game:	11/09/18 vs Texas, L, 73-71 (OT) 01/23/18 at Georgia, W, 80-77 (2 OT) 02/09/80 vs. Houston, L, 90-84 (3 OT)	Double-Doubles >> • Points/Rebounds: 12/28/18 vs. Austin Peatric 12/15/18 vs. Austin Peatric 12/15/18 vs. UTS • Points/Assists: 12/15/18 vs. UTS • 11 pts and 10 assists by Jalen Harris
Versus Top-25 opponents » • Beat an AP Top 25 team: • Beat an AP Top 20 team: • Beat an AP Top 15 team: • Beat an AP Top 10 team: • Beat an AP Top 5 team:	03/09/18 vs. No. 23 Florida, W, 80-72 02/27/18 vs. No. 14 Auburn, W, 91-82 02/27/18 vs. No. 14 Auburn, W, 91-82 01/27/16 vs. No. 5 Texas A&M, W, 74-71 01/27/16 vs. No. 5 Texas A&M, W, 74-71	Rebounds » • Had 15+ rebounds in a game: by Bobby Portis - 03/07/15 (15) vs. LS • Had 20+ rebounds in a game: by Nick Davis - 11/21/97 (23) vs. Jackson Stat Three-Point Shooting » • • 5+ 3FGM in a game: by Mason Jones - 12/19/18 (5-of-13) vs. GA Tec
Versus Top-25 opponents on • Beat an AP Top 25 team on road: • Beat an AP Top 5 team on road:	the road » 02/15/17 at No. 21 South Carolina, W, 83-76 02/09/94 at No. 4 Kentucky, W, 90-82	AT THE CHARITY STRIPE » • 10+ FTA in a game: by Mason Jones – 12/22/18 (13 / 10-of-13) vs. TX S • 10+ FTA in a game: by Mason Jones – 12/22/18 (10 / 10-of-13) vs. TX S
	12/15/18 vs. UTSA and Jalen Harris (11 pts, 10 assists)	Assists » • 5+ assists in a game: by Jalen Harris – 12/28/18 (7) vs. Austin Pea • 10+ assists in a game: by Jalen Harris – 12/15/18 (10) vs. UTS • Consecutive 5+ assists games: by Jalen Harris – 12/08/18 (7) vs. WK
 3-Point Shooting » 10+ 3FGM in a game: 15+ 3FGM in a game: 	12/05/18 - 14 at Colorado State 01/09/16 - 16 vs. Mississippi State	12/15/18 (10) vs. UTS • Six straight 5+ assists games: by Jalen Harris 11/21/18 (11) vs. Montana S 11/23/18 (6) vs. UT 12/01/18 (10) vs. Fl
At the Charity Stripe » • Attempted 40+ FT in a game: • MADE 20+ FT in a game: • MADE 30+ FT in a game:	12/22/18 - 40 vs. Texas State 12/22/18 - 28 (of 40) vs. Texas State 11/23/18 - 34 vs. UTA	12/05/18 (12) at Colorado Stat 12/08/18 (7) vs. Western Kentuck 12/15/18 (10) vs. UTS • Consecutive 10+ assists games: by Jalen Harris – 12/01/18 (10) vs FI 12/05/18 (12) at Colorado Stat
ASSISTS » • Had 20+ assists: • Had 25+ assists: • Had 20+ assists in back-to-back g	12/28/18 - 21 vs. Austin Peay 12/05/18 - 28 vs. Colorado State James: 12/01/18 (27 vs. FIU)	Blocks >>• Had 3+ blocks in a game:• Had 5+ blocks in a game:by D. Gafford - 12/28/18 - (4) vs. Austin Per by Daniel Gafford -02/27/18 - (7) vs. Aubur
 Had 2 players with 5+ assists: Jalen Harris - 7, Desi Sills - 5 Had 3 players with 5+ assists: Jalen Harris - 11, Isaiah Joe - 5 	12/05/17 (29 vs. Montana State) 12/28/18 vs. Austin Peay 11/21/18 vs. Montana State	Steals >>12/281/18 - 5 by Isaiah Joe vs. Montana Sta• Had consecutive 5+ steal games:01/01/06 - by Ronnie Brewer (5) vs. W. Illing 01/07/06 (5) vs. Mississippi Sta

Batesville (Games) Batesville (Coaches Show) Camden (Games) Camden (Coaches Show) Crossett Crossett De Queen DeWitt El Dorado Fayetteville Fayetteville (Games) Fayetteville KW0Z-FM 103.3 Fayetteville **KBTA-AM 1340** Fayetteville Fayetteville **KAMD-FM 97.1** KCXY-FM 95.3 Forrest City KAGH-AM 800 Fort Smith KAGH-FM 104.9 Glenwood KDQN-FM 92.1 Glenwood KDEW-FM 97.3 Hot Springs/Mena KAGL-FM 93.3 Jonesboro KQSM-FM 92.1 Little Rock KYNG-AM 1500 Magnolia **KAKS-FM 99.5** Marshall

KUOA-AM 1290 KUOA-FM 95.3 KBVA-FM HD3 106.5 KBFC-FM 93.5 KERX-FM 95.3 KHGZ-AM 670 KHGZ-FM 98.9 KTG FM 96.3 KEGI-FM 100.5 KABZ-FM 103.7 KZHE-FM 100.5 KBCN-FM 104.3

Mena	KENA-FM 104.1
Mena / Hot Springs	KTTG-FM 96.3
Monett, Mo.	KKBL-FM 95.9
Monticello	KGPQ-FM 99.9
Morrilton	KCON-FM 99.3
Mountain Home	KOMT-FM 93.5
Ozark	KDYN-AM 1540
Ozark	KDYN-FM 96.7
Searcy	KRZS-FM 99.1
Texarkana, Texas	KKTK-AM 1400
Wynne	KWYN-FM 92.5

● 2018-19 RECORD BREAKDOWN ●

RECORD BREAKDOWN

ONF

At Home (Bud Walton Arena)	7-2
On The Road	1-0
Neutral	1-1
White Uniforms	8-2
Cardinal Uniforms	1-0
Anthracite Uniforms	0-0
Cardinal/Camo Armed Forces Classic Uniform	0-1

GENERAL

When Arkansas controls the tip
When opponent controls the tip
When Arkansas scores first
When opponent scores first

LEADS AND DEFICITS

Leading at the half – home
Leading at the half - road/neutral
Tied at the half – home
Tied at the half – road/neutral
Trailing at the half – home
Trailing at the half – road/neutral
Games decided by 5 points or fewer
Games decided by 10 points or fewer
Leading with 5:00 left in regulation
Leading with 2:00 left in regulation
Overtime games

OFFENSE

Scoring less than 70 points
Scoring 70-79 points
Scoring 80-89 points
Scoring 90-99 points
Scoring 100+ points
2 Players Or Less in Double Figures
3 Players in Double Figures
4 Players in Double Figures
5 Players in Double Figures
6 Players in Double Figures
7 Players in Double Figures
1 Player Scores 20+ Points
2 Players Score 20+ Points
When shooting 50 percent or higher
When shooting less than 50 percent

REBOUNDING/TURNOVERS

When out-rebounding opponent	4-0
When out-rebounded	5-3
When rebounds are even	0-0
When grabbing 10+ offensive reb	6-2
When forcing 15+ turnovers	6-1
When committing less than 15 turnovers	5-0
When committing 15+ turnovers	4-3

When Top Scorer Is (Includes Ties)

Daniel Gafford	Season: 3-1	Career: 7-2
Mason Jones	Season: 4-1	Career: 4-1
Isaiah Joe	Season: 2-1	Career: 2-1

When Top Rebounder Is (Includes Ties)

Season: 7-3	Career: 21-8
Season: 0-0	Career: 1-0
Season: 1-0	Career: 1-0
Season: 1-0	Career: 1-0
	Season: 0-0 Season: 1-0

Months

10

monting	
In November	4-1
In December	5-2
In January	0-0
In February	0-0
In March	0-0

#DUNKPALACE

DUN	KS BY PLAYI	ER CAREER	'18-19
Danie	el Gafford	112	37
Adrio	Bailey	29	8
Regg	ie Chaney	7	7
Jalen	Harris	5	5
Isaiał	n Joe	1	1
Gabe	Osabuohien	4	1
Desi S	Sills	1	1
TOTA	LS	160	60
MOS	T DUNKS IN	A HALF 2018-	-19
6	6 1st Montana State (11/21/18)		(11/21/18)
5	2nd	FIU (12/01 / APS	U (12/28)

RECORD BY DUNKS 2018-19

6-3 3-0 6-3 3-0

7-2 2-0 0-0 0-0 0-0 0-1

2-3 2-3 8-2

9-2

0-1

0-1 5-2 1-0 2-0 1-0 0-0 1-1 6-2 1-0 1-0 0-0 3-1 2-0 3-0 6-3

5+ Dunks	6-0
4+ Dunks	0-1
2+ Dunks	3-1
1 Dunk	0-0
Held Without a Dunk	0-0

• DUNKS IN A GAME							
(ANDERSON ERA)							
Dunks	Opponent	Year					
12	Samford	2017-18					
10	MONTANA STATE	2018-19					
9	FIU	2018-19					
8	Auburn	2017-18					
8	Mississippi State	2012-13					
7	Troy	2017-18					
7	Fresno State	2017-18					
7	Minnesota	2012-13					
7	Alabama A&M	2012-13					
7	Northwestern State	2015-16					
7	Northwestern State	2014-15					
7	Vanderbilt	2014-15					

MOST DUNKS IN THE SEC 2018-19 (as of DEC. 31, 2018)

Auburn	73	13 games
LSU	61	13 games
ARKANSAS	60	12 GAMES
Mississippi State	54	13 games
Vanderbilt	51	12 games
Texas A&M	51	11 games
Tennessee	51	12 games
Kentucky	50	12 games
Georgia	42	12 games
DANIEL GAFFORD	37	12 games
Ole Miss	34	12 games
Alabama	33	12 games
South Carolina	31	12 games
Florida	20	12 games
Missouri	15	12 games

Daniel Gafford has more dunks than FIVE SEC teams »



#FASTEST40

Of Gafford's career 247 field goals made, 45 percent (112 total) have been dunks.



	2018-19 SEC STANDINGS THROUGH MONDAY - DEC 31									
-	SEC	PCT.	HOME	AWAY	OVERALL	PCT.	HOME	ROAD	NEUTRAL	STRK
Mississippi State	0-0	.000	0-0	0-0	12-1	.923	8-0	1-0	3-1	W9
Tennessee	0-0	.000	0-0	0-0	11-1	.917	8-0	1-0	2-1	W7
Auburn	0-0	.000	0-0	0-0	11-2	.846	8-0	1-1	2-1	W2
Kentucky	0-0	.000	0-0	0-0	10-2	.833	8-0	1-0	1-2	W3
Ole Miss	0-0	.000	0-0	0-0	10-2	.833	6-0	1-1	2-1	W7
LSU	0-0	.000	0-0	0-0	10-3	.769	8-0	0-1	2-2	W3
Arkansas	0-0	.000	0-0	0-0	9-3	.750	7-2	1-0	1-1	W2
Alabama	0-0	.000	0-0	0-0	9-3	.750	6-1	1-1	2-1	W4
Missouri	0-0	.000	0-0	0-0	9-3	.750	6-1	0-1	3-1	W6
Vanderbilt	0-0	.000	0-0	0-0	9-3	.750	8-1	1-0	0-2	W2
Florida	0-0	.000	0-0	0-0	8-4	.667	5-1	0-1	3-2	W3
Georgia	0-0	.000	0-0	0-0	8-4	.667	6-1	0-1	2-2	W3
Texas A&M	0-0	.000	0-0	0-0	6-5	.545	5-2	1-1	0-2	L1
South Carolina	0-0	.000	0-0	0-0	5-7	.417	4-4	0-2	1-1	W1

	AP (12/3	1)		U	SA TODAY COAC	HES (1	2/31)	ARK	ANSAS	IN T	ΗE
1	Duke (35)	11-1	1530	1	Duke (10)	11-1	759		RANKI	NGS	
2	Michigan (9)	13-0	1478	2	Virginia (11)	11-0	757	WEEK	AP	COACH	NET
3	Tennessee (12)	11-1	1469	3	Tennessee (7)	11-1	734				
4	Virginia (4)	11-0	1428	4	Michigan (4)	13-0	729	Preseas	on		NA
5	Kansas (4)	11-1	1378	5	Nevada	13-0	655	Nov. 12			NA
6	Nevada	13-0	1317	6	Kansas	11-1	643	Nov. 19	RV (1)		59
7	Gonzaga	12-2	1200	7	Michigan State	11-2	593	Nov. 26		DV (1)	53
8	Michigan State	11-2	1146	8	Gonzaga	12-2	577		RV (6)	KV (I)	
9	Florida State	11-1	1063	9	Florida State	11-1	518	Dec. 3	RV (3)		36
10	Virginia Tech	11-1	934		Virginia Tech	11-1	490	Dec. 10			60
11	Texas Tech	11-1	893	11	Texas Tech	11-1	442	Dec. 17			64
	Auburn	11-2	820	12		12-1	413				
	Kentucky	10-2	799		Auburn	11-2	403	Dec. 24			95
14		12-1	769		Kentucky	10-2	391	Dec. 31			84
15	North Carolina	9-3	744		North Carolina	9-3	374	Jan. 7			
16		11-2	595		Mississippi State	12-1	299				
	Mississippi State North Carolina Stat	12-1	572 424	17 18	Houston	13-0 11-2	233 211	Jan. 14			
	Houston	13-0	424 368		Marquette North Carolina Stat		179	Jan. 21			
	Buffalo	12-1	360 353		Buffalo	12-1	134	Jan. 28			
	Indiana	11-2	330	20	lowa	11-2	134				
	Wisconsin	10-3	250	22	lindiana	11-2	128	Feb. 4			
	Oklahoma	11-1	244		Wisconsin	10-3	117	Feb. 1			
	Nebraska	11-2	204		Nebraska	11-2	117	Feb. 18			
	lowa	11-2	182	25	Oklahoma	11-1	96				
								Feb. 25			
	CEIVING VOTES: Ariz				CEIVING VOTES: Ari			Mar. 4			
	nsas State 61, Villar				lanova 37; Cincinna			Mar. 11			
	II 24, TCU 20, Cinci				nsas State 26; Iowa						
	ate 10, Florida 6 , P				II 18; Florida 12 ; UC						
	5, Louisville 3, St. J kas 1.	John S	i, north		rman 5; North Texa	\$ 3; 31.	JOHNS		<u>st time</u>		
Te.	KdS I.			1, 1	Toledo 1.				<u>nked in</u>	the AP	-
								Poll Top 25:	#22	01/	01/18
									#22 #15		14/00
										1995 Fina	
									#5		07/95
										·95 Prese	
								110. 1.	πι /1	7011630	ujuli

		RAZORBACK
Saturday, January 5	T۱	<u>/ CT</u>
*Kentucky at Alabama	ESPN	12:00 p.m.
*Georgia at Tennessee	SEC Network	
*Arkansas at Texas A&M	SEC Network	
*South Carolina at Florida	ESPN2	
*Ole Miss at Vanderbilt	SEC Network	< 7:30 p.m.
Tuesday, January 8	T۱	
*Texas A&M at Kentucky	SEC Network	6:00 p.m.
*Tennessee at Missouri	ESPN2	
*Mississippi State at South Carolina	ESPNU	
*Alabama at LSU	SEC Network	k 8:00 p.m.
Wednesday, January 9	Τ\	
*Vanderbilt at Georgia	SEC Network	· •••• •
*Auburn at Ole Miss	ESPN2/L	
*Florida at Arkansas	SEC Network	c 7:30 p.m.
Saturday, January 12	T۱	<u> </u>
*Ole Miss at Mississippi State	CBS	S Noon
*Missouri at South Carolina	SEC Network	
*Texas A&M at Alabama	SEC Network	
*Georgia at Auburn	ESPN/2/L	
*Tennessee at Florida	ESPN/2	
*LSU at Arkansas	SEC Network	
*Vanderbilt at Kentucky	SEC Network	c 7:30 p.m.
Tuesday, January 15	T\	
	PN/2/U/SEC Network	
	ESPN/2/U/SEC Network	
	ESPN/2/U/SEC Network	
*LSU at Ole Miss	SEC Network	k 8:00 p.m.
Wednesday, January 16	T\	
*Auburn at Texas A&M	ESPN2/L	
*South Carolina at Vanderbilt	SEC Network	
*Alabama at Missouri	SEC Network	k 8:00 p.m.
Saturday, January 19	T۱	
*Florida at Georgia	CBS	
*Arkansas at Ole Miss	SEC Network	
*Alabama at Tennessee	ESPN/2/L	
*Missouri at Texas A&M	SEC Network	
*Kentucky at Auburn	ESPN/2	
*South Carolina at LSU	SEC Network	
*Mississippi State at Vanderbilt	SEC Network	« 8:30 p.m.

ONE/

#PR HOGS

37	» Arkansas has had 37 all-time NBA Draft selections from 35 different players in program history.
6	» The Razorbacks have 16 All-Star game appearances by Joe Johnson (7), Sidney Moncrief (5) and Alvin Robertson (4).
2	» Arkansas has 12 first round NBA Draft picks in program history with Sidney Moncrief going No. 5 overall in 1979.

#PROHOGS

Arkansas has had 29 former players go on to play in the NBA and three are currently on active rosters. Also, Corliss Williamson, currently with Phoenix, is in his sixth season as an assistant coach in the NBA.

Player	Team	Yrs	Draft Class
Patrick Beverley	Clippers	7th	2009 - 42nd (LAC)
Daryl Macon *	Mavericks	1st	2018-FA
Bobby Portis	Bulls	4th	2015 - 22nd (CHI)

* - signed two-way contract with the Mavericks and their G League affiliate Texas Legends.

G League

<u>o League</u>		
Jaylen Barford	Greensboro Swarm	1st Year
Dusty Hannahs	Memphis Hustle	2nd Year
Michael Qualls	Wisconsin Herd	2nd Year

ONE/

Arkansas in the 2018-19 NCAA/SEC

(Through Games of Jan. 1, 2018)

(Initiagh Cames of	• • • • • • • • • • • • • • • • • • •			
TEAM IN THE NCAA/SEC		NCA	A SEC	NO.
3-pt Field Goal Attempts (351 ranked)		237	7	270
Assist Turnover Ratio (351 ranked)		38	2	1.36
Assists Per Game (351 ranked)		12	2 2 3	18.1
Blocked Shots Per Game (351 ranked)		7	3	6.2
Defensive Rebounds per Game (351 ranked)		84	5	27.33
Fewest Fouls (351 ranked)		229	14	251
Fewest Turnovers (351 ranked)		97	5	160
Field-Goal Percentage (351 ranked)		128	9	46
Field-Goal Percentage Defense (351 ranked)		28	3 2 4	38.8
Free Throw Attempts (351 ranked)		44	2	316
Free Throws Made (351 ranked)		84		208
Free-Throw Percentage (351 ranked)		283	13	65.8
Offensive Rebounds Per Game (351 ranked)		139	9	10.75
Personal Fouls Per Game (351 ranked)		319	14	20.9
Rebound Margin (351 ranked)		260	14	-1.5
Scoring Defense (351 ranked)		153	9	70.3
Scoring Margin (351 ranked)		61	6	11.6
Scoring Offense (351 ranked)		46	5	81.8
Steals Per Game (351 ranked)		24	3	8.8
Three Pt FG Defense (351 ranked)		55	4	30.3
Three-Point Field Goals Per Game (351 ranked)		157	6	8
Three-Point Field-Goal Percentage (351 ranked)		124	6	35.6
Total 3-point FGM (351 ranked)		203	5	96
Total Assists (351 ranked)		50	3 3	217
Total Blocks (351 ranked)		11	3	74
Total Rebounds (351 ranked)		221	8	457
Total Rebounds Per Game (351 ranked)		92	8 3 3 2	38.08
Total Steals (351 ranked)		52	3	105
Turnover Margin (347 ranked)		39	3	3.5
Turnovers Forced (351 ranked)		31	2	16.83
Turnovers Per Game (351 ranked)		164	5	13.3
Won-Lost Percentage (350 ranked)		66	7	75
RAZORBACKS IN THE NCAA/SEC	PLAYER		NCAA	SEC NO.

RAZORBACKS IN THE NCAA/SEC PI AYFR NCAA SEC NO 56 2 3-pt Field Goal Attempts (246 ranked) Isaiah Joe 101 Assist Turnover Ratio (250 ranked) **Jalen Harris** 3 1 5.71 Mason Jones 9 184 1.77 Assists Per Game (247 ranked) **Jalen Harris** 13 2 6.7 Blocked Shots Per Game (236 ranked) **Daniel Gafford** 2 16 2.5 72 10 Reggie Chaney 1.75 22 Adrio Bailev 206 1.08 Defensive Rebounds per Game (250 ranked) **Daniel Gafford** 49 2 6.58 Double Doubles (169 ranked) **Daniel Gafford** 19 1 6 171 Jalen Harris 8 2 Field-Goal Percentage (250 ranked) **Daniel Gafford** 12 1 66.1 83 Free Throw Attempts (240 ranked) **Daniel Gafford** 54 2 144 Free Throws Made (249 ranked) **Daniel Gafford** 5 50 249 10 42 Mason Jones 193 79.5 Free-Throw Percentage (249 ranked) Jalen Harris 8 199 10 79.2 Mason Jones Minutes Per Game (250 ranked) 5 Offensive Rebounds Per Game (249 ranked) **Daniel Gafford** 86 2.75 Points Per Game (248 ranked) 127 3 17.5 **Daniel Gafford** 7 Isaiah Joe 226 15.8 **Daniel Gafford Rebounds Per Game (247 ranked)** 35 2 9.3 152 1.67 Steals Per Game (239 ranked) Isaiah Joe 6 Three-Point Field Goals Per Game (239 ranked) Isaiah Joe 7 1 3.83 9 2.25 228 Mason Jones Three-Point Field-Goal Percentage (152 ranked) Isaiah Joe 30 2 45.5 20 Total 3-point FGM (227 ranked) Isaiah Joe 1 46 Total Assists (244 ranked) **Jalen Harris** 21 2 80 3 Total Blocks (227 ranked) **Daniel Gafford** 22 30 **Reggie Chaney** 81 11 21 Adrio Bailey 233 20 13 Total Field Goal Attempts (250 ranked) Total Field Goals Made (239 ranked) **Daniel Gafford** 131 3 80 Total Minutes (250 ranked) 210 Total Points (248 ranked) **Daniel Gafford** 204 4 Total Rebounds (246 ranked) **Daniel Gafford** 66 2 112 185 Total Steals (218 ranked) Isaiah Joe 7 20 Triple Doubles (1 ranked)

Versus 2018-19 Opponents

NON-CONFERENCE

School	GMS PLAYED	Series Record	н	A	N	Last Meeting

Austin Peay	4	Arkansas Leads, 4-0	4-0	-	-	H - W, 76-65 (12/28/18)
UC DAVIS	2	Arkansas Leads, 2-0	2-0	-	-	H - W, 81-58 (11/12/18)
Colorado State	2	Arkansas Leads, 2-0	1-0	1-0	-	A - W, 98-74 (12/05/18)
FIU	1	Arkansas Leads, 1-0	1-0	-	-	H - W, 121-89 (12/01/18)
GEORGIA TECH	6	Arkansas Trails, 1-5	0-1	0-2	1-2	H - L, 65-69 (12/19/18)
INDIANA	3	Arkansas Leads, 2-1	1-0	0-1	1-0	H - W, 73-72 (11/18/18)
Montana State	1	Arkansas Leads, 1-0	1-0	-	-	H - W, 90-68 (11/21/18)
Texas	155	Arkansas Leads, 87-68	46-21	27-43	14-4	N - L, 73-71 or (11/09/18)
UT ARLINGTON	8	Arkansas Leads, 8-0	6-0	1-0	1-0	H - W, 78-60 (11/23/18)
UT SAN ANTONIO	6	Arkansas Leads, 6-0	3-0	1-0	2-0	H - W, 79-67 (12/15/18)
Texas State	4	Arkansas Leads, 4-0	4-0	-	-	H - W, 73-70 (12/22/18)
Texas Tech	78	SERIES TIED, 39-39	24-11	11-23	4-5	H - W, 75-68 ot (01/30/16)
WESTERN KENTUCKY	7	Arkansas Leads, 4-3	0-2	0-1	4-0	H - L. 77-78 (12/08/18)

#FASTEST40

SOUTHEASTERN CONFERENCE

School	Gms Played	Series Record	H	A	N	Last Meeting
ALABAMA	61	Arkansas Leads, 33-28	18-6	7-20	8-2	A - W, 76-73 (02/24/18)
 SEC ONLY 	51	Arkansas Leads, 27-24				
AUBURN	52	Arkansas Leads, 34-18	21-5	12-13	1-1	H - W, 91-82 (02/27/18)
 SEC ONLY 	51	Arkansas Leads, 34-17				
Florida	35	Arkansas Trails, 12-23	8-6	2-13	2-4	N - W, 80-72 (03/09/18)
 SEC ONLY 	35	Arkansas Trails, 12-23				
GEORGIA	37	Arkansas Leads, 22-15	10-3	6-9	6-3	A - W, 80-77 2ot (01/23/18)
 SEC ONLY 	37	Arkansas Leads, 22-15				
Kentucky	42	Arkansas Trails, 11-31	7-7	3-14	1-10	H - L, 72-87 (02/20/18)
 SEC ONLY 	37	Arkansas Trails, 11-26				
LSU	65	Arkansas Leads, 35-30	19-7	112-17	5-6	A - L, 86-94 (02/03/18)
 SEC ONLY 	56	Arkansas Leads, 31-25				
OLE MISS	79	Arkansas Leads, 47-32	15-11	8-19	24-2	A - W, 75-64 (02/13/18)
 SEC ONLY 	51	Arkansas Trails. 25-26				
Mississippi State	61	Arkansas Leads, 33-28	21-6	7-21	5-1	A - L, 75-78 (01/02/18)
 SEC ONLY 	52	Arkansas Leads, 27-25				
Missouri	50	Arkansas Leads, 26-23	15-9	10-14	1-0	A - L, 67-77 (03/03/18)
 SEC ONLY 	12	Arkansas Trails. 7-5				
South Carolina	33	Arkansas Leads, 20-13	11-4	6-7	3-2	N - W, 69-64 (03/08/18)
 SEC ONLY 	33	Arkansas Leads, 20-13				
Tennessee	40	Series Tied, 20-20	10-4	4-11	6-4	N - L, 66-84 (03/10/18)
 SEC ONLY 	36	Arkansas Trails, 17-19				
Texas A&M	157	Arkansas Leads, 102-55	57-14	38-37	7-4	H - W, 94-75 (02/17/18)
 SEC ONLY 	10	Arkansas Leads 6-4				
VANDERBILT	36	Arkansas Leads, 24-12	14-3	6-8	4-1	H - W, 72-54 (02/10/18)
 SEC ONLY 	33	Arkansas Leads 22-11				

DID YOU KNOW

IN 16 YEARS AS A HEAD COACH, MIKE ANDERSON'S **TEAMS HAVE:**

- RANKED AMONG THE NCAA TOP 30 IN STEALS 13 TIMES, INCLUDING FIRST FOUR TIMES AND 8 TIMES IN THE TOP 10.
- RANKED AMONG THE NCAA TOP 30 IN TURNOVER MARGIN 9 TIMES, INCLUDING FIVE TIMES IN THE TOP 5.
- RANKED AMONG THE NCAA TOP 30 IN ASSISTS PER GAME 7 TIMES, INCLUDING FIRST ONCE.
- RANKED AMONG THE NCAA TOP 30 IN SCORING OFFENSE 7 TIMES.
- RANKED AMONG THE NCAA TOP 30 IN BLOCKED SHOTS PER GAME 6 TIMES OVER THE 8 SEASONS.
- RANKED AMONG THE NCAA TOP 30 IN ASSIST-TO-TURNOVER RATIO 6 TIMES OVER THE LAST 11 SEASONS.

NOTE: Not all above stats were kept by NCAA every year



12



O DESI SILLS

G, Fr., 6-2, 196 | Jonesboro, Ark. / Jonesboro HS

• Name is pronounced Dez-ee

2018-19 (Fr.) HIGHLIGHTS:

- $\boldsymbol{\cdot}$ First sub off the bench (solo or tied) in eight of the first 12 games.
- Among those without a start, leads the team in minutes (16.1).
- Established a career-highs in scoring in four straight games: 7 vs FIU, 8 at Colorado State, 9 vs Western Kentucky and 9 again versus UTSA.

 \cdot As part of his career-high nine points versus Western Kentucky, scored six straight over two

minutes in the second half to tie the game at 62-62 (8:35 mark) and made a free throw to tie game at 70-70 with 4:32 left.
Although he did not score in the win over Austin Peay, he was one of the top-graded players for the game ... Played a season-high 24 minutes, had five assists, two rebounds and tied a season-high with two steals ... Added three deflections.



ONE/

#0 DE	SI SI	LLS 2018	8-19 G	AME S	TATS	
Opponent	Date	GS Min FG FGA	Pct 3FG 3A	Pct FT FTA	Pct 0 D Tot	Ava

Opponent	Date	GS	Min	FG I	GA	Pct	3FG	3A	Pct	FT	FTA	Pct	0	D	Tot	Avg	PF	F0	A	T0	Blk	Stl	Pts	Avg
vs Texas	11/09/18		16	1	2	.500	1	1	1.000	0	0	.000	0	1	1	1.0	2	0	0	0	0	0	3	3.0
UC DAVIS	11/12/18		15	1	2	.500	0	0	.000	0	0	.000	0	1	1	1.0	4	0	0	2	0	0	2	2.5
INDIANA	11/18/18		11	0	2	.000	0	1	.000	2	2	1.000	0	1	1	1.0	1	0	2	1	0	1	2	2.3
MONTANA STATE	11/21/18		16	2	5	.400	1	4	.250	0	1	.000	0	1	1	1.0	3	0	5	1	0	2	5	3.0
UT ARLINGTON	11/23/18		15	1	3	.333	0	2	.000	1	3	.333	1	0	1	1.0	1	0	2	4	0	1	3	3.0
FIU	12/01/18		19	3	4	.750	0	1	.000	1	2	.500	1	2	3	1.3	3	0	6	3	0	1	7	3.7
at Colorado State	12/05/18		16	2	3	.667	2	3	.667	2	2	1.000	0	1	1	1.3	3	0	2	0	0	0	8	4.3
WESTERN KENTUCKY	12/08/18		16	4	6	.667	0	2	.000	1	2	.500	0	2	2	1.4	1	0	0	0	0	1	9	4.9
vs UTSA	12/15/18		18	2	4	.500	1	2	.500	4	4	1.000	0	1	1	1.3	1	0	0	1	0	1	9	5.3
GEORGIA TECH	12/19/18		11	2	3	.667	2	2	1.000	0	0	.000	1	1	2	1.4	1	0	0	3	0	0	6	5.4
TEXAS STATE	12/22/18		16	0	0	.000	0	0	.000	0	0	.000	0	0	0	1.3	2	0	2	1	0	0	0	4.9
AUSTIN PEAY	12/28/18		24	0	3	.000	0	1	.000	0	1	.000	1	2	3	1.4	3	0	5	2	0	2	0	4.5
Totals		0	193	18	37	.486	7	19	.368	11	17	.647	4	13	17	1.4	25	0	24	18	0	9	54	4.5

Assists/game: 2.0 Turnovers/game: 1.5 Assist/turnover ratio: 1.3 Steals/game: 0.8

• PERSONAL BESTS •

POINTS Season: 9 (2x), last vs UTSA (12/15/18) Career:	SEC: SEC:
FIELD GOALS MADE Season: 4 vs Western Ky (12/08/18) Career:	SEC: SEC:
FIELD GOALS ATTEM Season: 6 vs Western Ky (12/08/18) Career:	PTED SEC: SEC:
3-POINT FIELD GOAL Season: 2 (2x), last vs. Ga Tech (12/19/18) Career:	
3-POINT FG ATTEMP' Season: 4 vs. Montana State (11/21/18) Career:	TS SEC: SEC:
FREE THROWS MADE Season: 4, vs. UTSA (21/15/18) Career:	SEC: SEC:
FREE THROWS ATTEL Season: 4, vs. UTSA (21/15/18) Career:	MPTED SEC: SEC:
REBOUNDS Season: 3 (2x), last vs. APSU (12/28/18) Career:	SEC: SEC:
ASSISTS Season: 6 vs. FIU (12/01/18) Career:	SEC: SEC:
STEALS Season: 2 (2x), last vs. APSU (12/28/18) Career:	SEC: SEC:
BLOCKED SHOTS Season: Career:	SEC: SEC:
MINUTES Season: 24 vs. Austin Peay (12/28/18) Career:	SEC: SEC:

DESI SILLS CAREER STATISTICS

Year	GP	GS	Min	Ava	FG	FGA	Pct	3FG	3FGA	Pct	FT	FTA	Pct	Off	Def	Tot	Ava	PF FO	Ast	TO	Blk	Stl	Pts	Ανα
2018-19	12	0		16.1			.486				11							25 0						



1 Isaiah Joe

G, Fr., 6-5, 167 | Fort Smith, Ark. / Fort Smith Northside HS

NAMED SEC PLAYER OF THE WEEK (Dec. 3) ... 34 points and made 10-of-13 3-pointers vs. FIU. • Leads the SEC in 3PT FG made (3.83 avg.) and total 3PT FG made (46) ... 2nd in 3PT % (.455).

- Has sored double digits in all 12 games (and both exhibitions).
- Has led the team in scoring in three times (34 vs FIU; 19 vs WKU and 21 vs UTSA).
- 2nd on the team by taking seven charges ... His 37 deflections ranks 4th-best on the team.
- After back-to-back struggles, making just 4-of-17 3's, made 4-of-7 in win over Austin Peay.

IN THE	NCAA / SEC	
 7th in 	NCAA • 1st in SEC	

- 3-pt FG made (3.83/gm) 20th in NCAA • 1st in SEC 3-pt made (46 made) 30th in NCAA • 2nd in SEC 3-pt FG% (.455) 56th in NCAA • 2nd in SEC 3-pt FG attempts (101) • 152nd in NCAA • 6th in SEC
- 226th in NCAA 7th in SEC
- Steals (1.67 ppg) Scoring (15.8 ppg)

2018-19 (Fr.) HIGHLIGHTS:

- Making 3.82 3-pointers per game to rank fifth in the NCAA ... At that pace, he would finish with 122 3's made through the end of the regular season plus at least one game at SEC (21 games) ... That would shatter the Arkansas single-season mark of 102, set by Scotty Thurman in 1994-95. • Scored 17 in his collegiate debut versus Texas, making 5-of-8 from 3-point range.
- · Struggled early versus UC Davis, but finished with 14 points with five rebounds and three steals.
- Versus Montana State, was just 2-of 10 from 3-pont range, he posted season-bests in assists (5) and steals (5).
- Named SEC Player of the Week (12/3) ... Scored 34 points 17 in each half and made 10-of-13 shots from 3-point range to lead the Razorbacks to a 121-89 victory over FIU ... The 34 points are second (tied) on the Arkansas all-time list for most points by a freshman ... Is just the fourth Razorback (fifth time in school history) and just the 10th player in SEC history (11th time in league history) to make at least 10 in a game. ... After FIU trimmed its deficit to four (24-20) at 8:29 in the first half, Joe drained a 3-pointer and scored 14 points over the next 4:37 to put Arkansas up 20 ... Made six straight attempts and finished the game making 9-of-his-last-10 from long distance.
- Scored game-high 21 points versus UTSA, making 5-of-6 from 3-point range and was 6-of-6 at the line inside the final minute ... Only got one rebound, but it proved key ... On a missed Arkansas free throw, Joe got the rebound and was intentionally fouled ... Made those two free throws and two more on the ensuing possession to put the Razorbacks up 10 with 27 seconds left.
- Double-digit streak nearly ended vs. Texas State, but he was 7-of-8 from the free throw line with a 3-pointer to score 10 ... Was 6-of-7 at the line inside the final minute.
- Got off to a hot start versus Austin Peay, making 4-of-5 from 3-point range and scoring 12 of his 15 points.

#1 ISAIAH JOE 2018-19 GAME STATS

Opponent	Date	GS	Min	FG F	GA	Pct	3FG 3	3A	Pct	FT	FTA	Pct	0	D	Tot	Avg	PF	F0	A	T0	Blk	Stl	Pts	Avg
vs Texas	11/09/18	*	34	6	10	.600	5	8	.625	0	0	.000	0	2	2	2.0	4	0	0	1	0	0	17	17.0
UC DAVIS	11/12/18	*	27	4	7	.571	2	5	.400	4	6	.667	1	4	5	3.5	1	0	2	3	0	3	14	15.5
INDIANA	11/18/18	*	33	5	15	.333	3	11	.273	0	0	.000	0	2	2	3.0	0	0	3	1	0	1	13	14.7
MONTANA STATE	11/21/18	*	27	4	13	.308	2	10	.200	0	0	.000	1	2	3	3.0	1	0	5	2	0	5	10	13.5
UT ARLINGTON	11/23/18	*	26	3	9	.333	2	5	.400	2	2	1.000	1	2	3	3.0	3	0	3	1	0	1	10	12.8
FIU	12/01/18	*	28	11	14	.786	10	13	.769	2	2	1.000	0	1	1	2.7	2	0	3	1	0	0	34	16.3
at Colorado State	12/05/18	*	23	5	12	.417	4	9	.444	0	0	.000	1	1	2	2.6	3	0	1	1	0	0	14	16.0
WESTERN KENTUCKY	12/08/18	*	31	6	13	.462	5	10	.500	2	5	.400	0	3	3	2.6	0	0	1	0	0	1	19	16.4
vs UTSA	12/15/18	*	30	5	9	.556	5	6	.833	6	6	1.000	1	0	1	2.4	2	0	0	3	0	1	21	16.9
GEORGIA TECH	12/19/18	*	31	5	17	.294	3	12	.250	0	0	.000	1	2	3	2.5	0	0	3	2	0	0	13	16.5
TEXAS STATE	12/22/18	*	30	1	6	.167	1	5	.200	7	8	.875	1	2	3	2.5	2	0	0	0	0	3	10	15.9
AUSTIN PEAY	12/28/18	*	21	4	9	.444	4	7	.571	3	5	.600	0	0	0	2.3	4	0	1	1	0	5	15	15.8
Totals		12	341	59 1	34	.440	461	01	.455	26	34	.765	7	21	28	2.3	22	0	22	16	0	20	190	15.8

Assists/game: 1.8 Turnovers/game: 1.3 Assist/turnover ratio: 1.4 Steals/game: 1.7

14

POINTS Season: 34 vs. FIU (12/01/18) SEC: --SEC: Career · **FIELD GOALS MADE** Season: 11 vs. FIU (12/01/18) SEC: SEC: --Career: FIELD GOALS ATTEMPTED Season: 17 vs. Ga Tech (12/19/18) SEC: --SEC: Career: --**3-POINT FIELD GOALS MADE** Season: 10 vs. FIU (12/01/18) SEC: Career: SEC: -**3-POINT FG ATTEMPTS** Season: 13 vs. FIU (12/01/18) SEC: Career · SFC: --**FREE THROWS MADE** Season: 7 vs. Texas State (12/22/18) SEC Career: -SEC **FREE THROWS ATTEMPTED** Season: 8 vs. Texas State (12/22/18) SEC: SEC: -Career: REBOUNDS SEC: --Season: 5 vs. UC Davis (11/12/18) Career -ASSISTS Season: 5 vs. Montana State (11/21/18) SEC: --SEC: --Career: --STEALS Season: 5 (2x), last vs. APSU (2/281/18) SEC: --Career: --SEC: -**BLOCKED SHOTS** SEC: --SEC: --Season: --Career --MINUTES Season: 34 vs. Texas (11/09/18) SEC: --Career: 34 vs. Texas (11/09/18) SEC: --

SAIAH JOE CAREER STATISTICS

Year	CD	GS	Min	Avg	FC	FCA	Det	SEC	3ECV	Det	FT	FΤΛ	Det	∩ff	Dof	Tot	۸va	DF	FΟ	Act	TΟ	RI1/	C+1	Dtc	٨va
ICal	Ur	03	IVIIII	Avy	10	IUA	FUL	210	JIGA	FUL		I IA	FLL		Dei	ΙΟΙ	Avy	F I	10	ครเ	10	DIV	ວເເ	r LS	Avy
2018-19	12	12	2 /1	28.4	E0	12/	110	16	101	155	26	24	745	7	21	20	2.2	22	0	22	14	Δ	20	100	1E 0
2010-13	12	12	341	20.4	37	134	.440	40	101	.455	20	34	.105	1	21	20	2.3	22	U	22	10	U	20	190	13.0

#FASTEST40

PERSONAL BESTS •

ARKANSAS » 2018-19 R



2 Adrio **B**ailey F,

Jr., 6-6, 222 | Campti, La. / Lakeview HS

- Name is pronounced A-Dree-O (with a long A)
- Voted team tri-captain for the 2018-19 season
- Represents Arkansas on the SEC Men's Basketball Leadership Council

2018-19 (Jr.) HIGHLIGHTS:

• Second on the team with 47 deflections, including eight at Colorado State, seven versus FIU, six versus Western Kentucky and five each versus UC Davis and UT Arlington.

• Set a career-highs in points (20), free throws made (9) and free throws attempted (11) in the win over UC Davis ... Helped put the game out of reach, scoring eight (with six free throws) inside the final five minutes during

- a 22-1 run ... Also attempted and later made his first career 3-pointer.
- Was perfect from the field (5-for-5) versus Montana State in scoring 10 points.
- Had season-high and tied career high with three steals versus UTA, adding 14 pts (making 6-of-8 FT) and 5 rebs.
- · Posted a career-high eight rebounds at Colorado State, adding three assists and two blocked shots.
- Only made two baskets in eight minutes versus Austin Peay, but both were dunks to start second half and set the stage for a high-energy period.

#2 ADR	10 B	A		ľ	F	201	8	Í	9 (<u>]</u> .	Ŵ		5	Ŀ	V	5								
Opponent	Date	GS	Min	FG	FGA	Pct	3FG	3A	Pct	FT	FTA	Pct	0	D	Tot	Avg	PF	F0	A	T0	Blk	Stl	Pts	Avg
vs Texas	11/09/18	*	35	4	5	.800	0	1	.000	0	2	.000	0	5	5	5.0	3	0	1	1	1	1	8	8.0
UC DAVIS	11/12/18	*	26	5	8	.625	1	2	.500	9	11	.818	0	4	4	4.5	2	0	2	0	0	2	20	14.0
INDIANA	11/18/18	*	25	2	7	.286	0	1	.000	0	0	.000	0	1	1	3.3	3	0	1	0	0	1	4	10.7
MONTANA STATE	11/21/18	*	19	5	5	1.000	0	0	.000	0	0	.000	2	1	3	3.3	4	0	2	0	1	0	10	10.5
UT ARLINGTON	11/23/18	*	24	4	6	.667	0	0	.000	6	8	.750	2	3	5	3.6	2	0	1	1	2	3	14	11.2
FIU	12/01/18	*	16	4	6	.667	0	0	.000	2	4	.500	0	5	5	3.8	5	1	1	0	4	1	10	11.0
at Colorado State	12/05/18	*	28	5	7	.714	0	0	.000	0	2	.000	2	6	8	4.4	1	0	3	2	2	1	10	10.9
WESTERN KENTUCKY	12/08/18	*	26	0	4	.000	0	0	.000	0	2	.000	1	4	5	4.5	4	0	0	1	1	0	0	9.5
vs UTSA	12/15/18	*	13	1	5	.200	0	0	.000	0	0	.000	0	3	3	4.3	4	0	0	2	2	0	2	8.7
GEORGIA TECH	12/19/18	*	11	0	4	.000	0	0	.000	0	0	.000	2	0	2	4.1	1	0	0	1	0	1	0	7.8
TEXAS STATE	12/22/18		11	0	3	.000	0	1	.000	0	0	.000	1	2	3	4.0	3	0	0	2	0	0	0	7.1
AUSTIN PEAY	12/28/18	*	8	2	3	.667	0	0	.000	1	2	.500	0	1	1	3.8	3	0	0	1	0	0	5	6.9
Totals		11	242	32	63	.508	1	5	.200	18	31	.581	10	35	45	3.8	35	1	11	11	13	10	83	6.9

Assists/game: 0.9 Turnovers/game: 0.9 Assist/turnover ratio: 1.0 Steals/game: 0.8 Blocks/game: 1.1

PERSONAL BESTS •

POINTS Season: 20 vs. UC Davis (11/12/18) Career: 20 vs. UC Davis (11/12/18)	SEC: 10 at Mississippi State (01/02/18 SEC: 10 at Mississippi State (01/02/18
FIELD GOALS MADE Season: 5 (2x), Last vs. MSU (11/21/18) Career: 7 (2x), last vs. Samford (11/10/17)	SEC: 5 at Mississippi State (01/02/18) SEC: 5 at Mississippi State (01/02/18)
FIELD GOALS ATTEMI Season: 8 vs. UC Davis (11/12/18) Career: 8 (4x), last vs. UCD (11/12/18)	PTED SEC: 7 at Mississippi State (01/02/18) SEC: 7 at Mississippi State (01/02/18)
3-POINT FIELD GOAL Season: 1 vs. UC Davis (11/12/18) Career: 1 vs. UC Davis (11/12/18)	S MADE SEC: SEC:
3-POINT FG ATTEMP1 Season: 2 vs. UC Davis (11/12/18) Career: 2 vs. UC Davis (11/12/18)	r s SEC: SEC:
FREE THROWS MADE Season: 9 vs. UC Davis (11/12/18) Career: 9 vs. UC Davis (11/12/18)	SEC: 2 vs. Auburn (2/27/18) SEC: 2 vs. Auburn (2/27/18)
FREE THROWS ATTEN Season: 11 vs. UC Davis (11/12/18) Career: 11 vs. UC Davis (11/12/18)	IPTED SEC: 6 vs. South Carolina (03/08/18) SEC: 3 vs. Alabama (02/01/17)
REBOUNDS Season: 8 at Colorado State (21/05/18) Career: 8 at Colorado State (21/05/18)	SEC: 6 at Mississippi State (01/02/18) SEC: 6 at Mississippi State (01/02/18)
ASSISTS Season: 3 at Colorado State (21/05/18) Career: 3 (2x), last at CSU (12/05/18)	SEC: 2 vs. Ole Miss (01/20/18) SEC: 2 vs. Ole Miss (01/20/18)
STEALS Season: 3 vs. UTA (11/23/18) Career: 3 (2x), last vs. UTA (11/238/18)	SEC: 1 (5x), last at LSU (02/03/18) SEC: 2 vs. Texas A&M (02/22/17)
BLOCKED SHOTS Season: 4 vs FIU (12/01/18) Career: 5 vs. North Carolina (11/24/17)	SEC: 1 (5x), last at Alabama (02/24/18 SEC: 2, vs. Vanderbilt (02/27/17)
MINUTES Season: 35 vs Texas (11/09/18) Career: 35 vs Texas (11/09/18)	SEC: 23 vs. Ole Miss (01/20/18) SEC: 23 vs. Ole Miss (01/20/18)


ADRIO BAILEY CAREER STATISTICS

Year	GP	GS	Min	Avg	FG	FGA	Pct	3FG	3FGA	Pct	FT	FTA	Pct	Off	Def	Tot	Avg	PF	F0	Ast	T0	Blk	Stl	Pts	Avg
2016-17	27	2	200	7.4	22	39	.564	0	0	.000	6	19	.316	13	22	35	1.3	29	0	7	11	7	14	50	1.9
2017-18	31	16	439	14.2	53	98	.541	0	0	.000	20	33	.606	29	50	79	2.5	59	1	17	18	23	15	126	4.1
2018-19	12	11	242	20.2	32	63	.508	1	5	.200	18	31	.581	10	35	45	3.8	35	1	11	11	13	10	83	6.9
TOTAL	70	29	881	12.6	107	200	.535	1	5	.200	44	83	.530	52	107	159	2.3	123	2	35	40	43	39	259	3.7





2018-19 ARKANSAS BASKETBALL » RAZORBACKS 15



5 JALEN HARRIS

G, RSo., 6-2, 166 | Wilson, N.C. / Word of God Christian Acad. / New Mexico

• Voted team tri-captain for the 2018-19 season.

IN THE NCAA/SEC

- 3rd in NCAA 1st in SEC in assist-to-turnover ratio (5.71) 80 assists vs 14 turnovers
- \cdot 13th in NCAA \cdot 2nd in the SEC in assists per game (6.7)
- 21st in NCAA 2nd in the SEC in total assists (80).
- 193rd in NCAA 8th in SEC in free throw pct. (.795)
- After back-to-back struggles (combined 5 assists, 4 turnovers), rallied versus Austin Peay to
 have seven assists and just one turnover.

2018-19 (RSo.) HIGHLIGHTS:

- Is handing out 7.2 assists per game to rank seventh in the NCAA ... At that pace, he would finish 230 through the end of the
 regular season plus at least one game at SEC (22 games) ... The Arkansas single-season record for assists is 219, set by Kareem
 Reid in 1995-96.
- Dished out four assists in each of the first three games (12 total) of the season ... Since then (six games), has 56 assists with just five turnovers with four double-digit assist games.
- Run started by getting a then career-high 11 assists versus Montana State (with just one turnover) ... Added 11 points against the Bobcats for his first career double-double.
- Had 10 assists, with just one turnover, versus FIU.
- Dished out a career-high 12 assists at Colorado State (with just two turnovers) ... Also had career-high four steals.
- Scored in double figures three times, including a season-high 14 versus UTA (making career-highs 8-of-11 FT).
- Versus Western Kentucky, had seven assists and no turnovers in 37 minutes ... Added 13 points, four rebounds and two steals.
 Tallied second career double-double, getting 11 points and dishing out 10 assists with zero turnovers versus UTSA ... Made 7-of-8 from the free throw line.
- Had seven assists and just one turnover vs. Austin Peay ... Made just his second 3-pointer of the season, but it was huge to give Arkansas a 9-poit lead with 1:48 left.

#5 JALEN HARRIS 2018-19 GAME STATS

Opponent	Date	GS	Min	FG	FGA	Pct	3FG	3A	Pct	FT	FTA	Pct	0	D	Tot	Avg	PF	F0	A	T0	Blk	Stl	Pts	Avg
vs Texas	11/09/18	*	39	3	12	.250	0	5	.000	5	6	.833	3	2	5	5.0	2	0	4	2	0	3	11	11.0
UC DAVIS	11/12/18	*	28	1	6	.167	0	1	.000	0	0	.000	0	2	2	3.5	2	0	4	0	0	1	2	6.5
INDIANA	11/18/18	*	25	1	5	.200	1	3	.333	2	2	1.000	0	2	2	3.0	3	0	4	2	0	1	5	6.0
MONTANA STATE	11/21/18	*	25	4	7	.571	1	3	.333	2	2	1.000	0	2	2	2.8	2	0	11	1	0	0	11	7.3
UT ARLINGTON	11/23/18	*	31	3	6	.500	0	1	.000	8	11	.727	0	3	3	2.8	1	0	6	1	0	0	14	8.6
FIU	12/01/18	*	26	2	6	.333	0	1	.000	5	6	.833	0	3	3	2.8	2	0	10	1	0	0	9	8.7
at Colorado State	12/05/18	*	32	4	8	.500	0	2	.000	0	0	.000	1	4	5	3.1	2	0	12	2	0	4	8	8.6
WESTERN KENTUCKY	12/08/18	*	37	6	15	.400	0	2	.000	1	2	.500	1	3	4	3.3	1	0	7	0	0	2	13	9.1
vs UTSA	12/15/18	*	34	2	9	.222	0	3	.000	7	8	.875	0	2	2	3.1	2	0	10	0	0	0	11	9.3
GEORGIA TECH	12/19/18	*	31	3	7	.429	0	3	.000	1	1	1.000	0	3	3	3.1	4	0	4	2	0	1	7	9.1
TEXAS STATE	12/22/18	*	26	5	9	.556	0	1	.000	0	0	.000	0	0	0	2.8	3	0	1	2	1	1	10	9.2
AUSTIN PEAY	12/28/18	*	26	1	5	.200	1	2	.500	4	6	.667	1	2	3	2.8	2	0	7	1	0	2	7	9.0
Totals		12	360	35	95	.368	3	27	.111	35	44	.795	6	28	34	2.8	26	0	80	14	1	15	108	9.0

Assists/game: 6.7 Turnovers/game: 1.2 Assist/turnover ratio: 5.7 Steals/game: 1.3 Blocks/game: 0.1

RAZORBACKS

• PERSONAL BESTS •

POINTS Season: 14 vs. UTA (11/23/18) Career: 15 vs. Nevada (01/07/17)	SEC: SEC:
FIELD GOALS MADE Season: 6 vs Western Ky. (12/08/18) Career: 6 vs Western Ky. (12/08/18)	SEC: SEC:
FIELD GOALS ATTEMI Season: 15 vs Western Ky. (12/08/18) Career: 15 vs Western Ky. (12/08/18)	PTED SEC: SEC:
3-POINT FIELD GOAL: Season: 1 (3x) last vs. APSU (12/28/18) Career: 1 (10x), last vs. APSU (12/28/18)	SEC:
3-POINT FG ATTEMPT Season: 5 vs. Texas (11/09/18) Career: 5 vs. Texas (11/09/18)	r s Sec: Sec:
FREE THROWS MADE Season: 8 vs. UTA (11/23/18) Career: 8 vs. UTA (01/23/18)	SEC: SEC:
FREE THROWS ATTEN Season: 11 vs. UTA (11/23/18) Career: 11 vs. UTA (11/23/18)	IPTED SEC: SEC:
REBOUNDS Season: 9 vs. FIU (12/01/18) Career: 9 (2x), last vs. FIU (12/01/18)	SEC: SEC:
ASSISTS Season: 12 at Colorado State (12/05/18) Career: 12 at Colorado State (12/05/18)	SEC: SEC:
STEALS Season: 4 at Colorado State (12/05/18) Career: 4 at Colorado State (12/05/18)	SEC: SEC:
BLOCKED SHOTS Season: 1 vs. Texas State (12/22/18) Career: 1 (4x), last vs. TX ST (12/22/18)	SEC: SEC:
MINUTES Season: 39 vs. Texas (11/09/18) Career: 39 vs. Texas (11/09/18)	SEC: SEC:

JALEN HARRIS CAREER STATISTICS

Year	GP	GS	Min	Avg	FG	FGA	Pct	3FG	3FGA	Pct	FT	FTA	Pct	Off	Def	Tot	Avg	PF	F0	Ast	T0	Blk	Stl	Pts	Avg
2016-17 *	31	18	639	20.6	47	107	.439	7	27	.259	38	51	.745	2	54	56	1.8	64	0	72	40	3	25	139	4.5
2017-18 - R	Redshirt	ed																							
2018-19	12	12	360	30.0	35	95	.368	3	27	.111	35	44	.795	6	28	34	2.8	26	0	80	14	1	15	108	9.0
TOTAL *	43	30	999	23.2	82	202	.406	10	54	.185	73	95	.768	8	82	90	2.1	90	0	152	54	4	40	247	5.7
* 201/ 17	abobe for	ma lim ale		Mandaa																					

* - 2016-17 stats from/including New Mexico



	10 DANIEL F, So., 6-11, 233	GAFFORD El Dorado, Ark. / El	Dorado HS	
	 Voted team tri-captain f 	ALL-SEC MEDIA • PRES ERY PICK IN 2019 MOCK for the 2018-19 season	EN NAISMITH TROPHY WATCH LIST EM ABDUL-JABBAR AWARD WATCH LIS EASON 1ST TEAM ALL-SEC COACHES DRAFTS State, 9 vs. Austin Peay and seven twice.	
IN THE NCAA/SEC • 12th NCAA • 1st SEC • 19th NCAA • 1st SEC • 49th NCAA • 2nd SEC	Field goal percentage (.661) Double-doubles (6) Defensive Rebounds per game (6.58)	• 16th NCAA • 2nd SEC • 35th NCAA • 2nd SEC • 127th NCAA • 3rd SEC	Blocked shots per game (2.50) Rebounds per game (9.3) Scoring (17.5)	Contraction of the second
2018-19 (So.) HIGHLIG • Has six double-double • Had a double-double	HTS: es in 12 games this year Had three in 35 g in the opener versus Texas with 20 points a	ames last season. nd 12 rebounds, which tied a ca		e

Named jain had 12 rebounds. ... Was most effective in the Player of the week thanks to his career-high 2 points vs. ind ... Unce ac second half, scoring 19 points, grabbing seven rebounds and getting two steals ... In fact, was 9-for-10 shooting in the period while the rest of the team was just 5-of-23 from the field and scored 16 points ... Three times in within the final 11 minutes, Indiana took a one-point lead and, each time, Gafford answered to put the Razorbacks back on top. In the final seconds, Gafford tipped the ball out after a missed shot that led to a Mason Jones rebound and eventual game-winning free throw with 2.5 seconds left.

- Was 8-for-8 from the field versus Montana State (scoring 16 points) with a team-high seven rebounds ... Tied the school record for best FG% in a game (with 8 attempts being minimum),
- · Made career-high nine free throws (tying career-high with 10 att.) en route to 21 points vs. UTA.
- Registered third double-double -21 points and 12 rebounds versus FIU, adding four blocked shots.
- Battled foul trouble in first half at Colorado State and did not attempt a field goal ... Finished with 12 pts and 9 rebs.
- · Fourth double-double of the season came versus UTSA, scoring 13 points with a career-high 14 rebounds ... Had 11 points and eight boards in the second half ... Did not commit a foul and added two blocked shots and a steal.
- · Fifth double-double consisted of 19 points and 10 rebounds versus Texas State ... Added two blocked shots ... Tied career high with 9 free throws made and set career high with 14 free throw attempts ... Also played a career-high 35 minutes.
- · For second straight game, had a double-double vs. Austin Peay (16 pts and 10 rebs) while once again playing career-high 35 minutes ... Also tied carer high with three steals and added seven blocked shots ... Overall, had nine deflections.

#10 DANIEL GAFFORD 2018-19 GAME STATS

Opponent	Date	GS	Min	FG	FGA	Pct	3FG	3A	Pct	FT	FTA	Pct	0	D	Tot	Avg	PF	F0	A	T0	Blk	Stl	Pts	Avg
vs Texas	11/09/18	*	33	8	15	.533	0	0	.000	4	9	.444	2	10	12	12.0	3	0	0	6	2	1	20	20.0
UC DAVIS	11/12/18	*	28	3	3	1.000	0	0	.000	6	9	.667	0	4	4	8.0	2	0	2	6	4	0	12	16.0
INDIANA	11/18/18	*	31	12	15	.800	0	0	.000	3	8	.375	5	7	12	9.3	2	0	0	3	3	2	27	19.7
MONTANA STATE	11/21/18	*	23	8	8	1.000	0	0	.000	0	2	.000	2	5	7	8.8	2	0	0	2	1	1	16	18.8
UT ARLINGTON	11/23/18	*	23	6	10	.600	0	0	.000	9	10	.900	2	3	5	8.0	4	0	0	1	0	2	21	19.2
FIU	12/01/18	*	23	9	12	.750	0	0	.000	5	8	.625	4	8	12	8.7	4	0	0	3	4	1	23	19.8
at Colorado State	12/05/18	*	22	5	12	.417	0	0	.000	2	4	.500	3	6	9	8.7	2	0	3	1	3	1	12	18.7
WESTERN KENTUCKY	12/08/18	*	32	7	12	.583	0	0	.000	3	3	1.000	4	5	9	8.8	1	0	1	2	2	1	17	18.5
vs UTSA	12/15/18	*	29	4	6	.667	0	0	.000	5	8	.625	2	12	14	9.3	0	0	0	4	2	1	13	17.9
GEORGIA TECH	12/19/18	*	32	6	9	.667	0	0	.000	2	4	.500	3	5	8	9.2	5	1	3	3	3	1	14	17.5
TEXAS STATE	12/22/18	*	35	5	9	.556	0	0	.000	9	14	.643	2	8	10	9.3	1	0	1	1	2	0	19	17.6
AUSTIN PEAY	12/28/18	*	35	7	10	.700	0	0	.000	2	4	.500	4	6	10	9.3	3	0	0	2	4	3	16	17.5
Totals		12	346	80	121	.661	0	0	.000	50	83	.602	33	79	112	9.3	29	1	10	34	30	14	210	17.5

Assists/game: 0.8 Turnovers/game: 2.8 Assist/turnover ratio: 0.3 Steals/game: 1.2 Blocks/game: 2.5

ARKANSAS CAREER BLOCKED SHOTS 1. 345 Oliver Miller 1989-92 2. 318 Steven Hill 2005-08

11.	106	DANIEL GAFFORD	2018-pres.
		Mike Washington	
9.	107	Delvon Johnson	2010-11
	111	Larry Satchell	2000-03
7.	111	Hunter Mickelson	2011-13
6.	130	Nick Davis	1996-98
5.	194	Darian Townes	2005-08
4.	252	Andrew Lang	1985-88
3.	256	Moses Kingsley	2014-17
<u> </u>	510	Steven min	2003 00

- PERSUNA	
POINTS Season: 27 vs. Indiana (11/18/18) Career: 27 vs. Indiana (11/18/18)	SEC: 21 vs. Auburn (02/27/18) SEC: 21 vs. Auburn (02/27/18)
FIELD GOALS MADE Season: 12 vs. Indiana (11/18/18) Career: 12 vs. Indiana (11/18/18)	SEC: 10 vs. Auburn (02/27/18) SEC: 10 vs. Auburn (02/27/18)
FIELD GOALS ATTEMI Season: 15 vs. Indiana (11/18/18) Career: 15 (3x), last vs. Ind. (11/18/18)	PTED SEC: 15 vs. Auburn (02/27/18) SEC: 15 vs. Auburn (02/27/18)
3-POINT FIELD GOAL Season: Career:	S MADE SEC: SEC:
3-POINT FG ATTEMPT Season: Career:	rs SEC: SEC:
FREE THROWS MADE Season: 9 (2x), last vs TX ST (12/22/18) Career: 9 (2x), last vs TX ST (12/22/18)	SEC: 7 at Ole Miss (02/13/18) SEC: 7 at Ole Miss (02/13/18)
FREE THROWS ATTER Season: 14 vs Texas State (12/22/118) Career: 14 vs. Texas State (12/212/18)	IPTED SEC: 10 at Ole Miss (02/13/18) SEC: 10 at Ole Miss (02/13/18)
REBOUNDS Season: 14 vs. UTSA (12/15/18) Career: 14 vs. UTSA (12/15/18)	SEC: 11 at Florida (01/17/18) SEC: 11 at Florida (01/17/18)
ASSISTS Season: 3 at Colorado State (12/05/18) Career: 4 vs. Oral Roberts (12/19/17)	SEC: 2 (4x), last vs Auburn (02/27/18 SEC: 2 (4x), last vs Auburn (02/27/18
STEALS Season: 3 vs. Austin Peay (12/28/18) Career: 3 (2x), last vs. APSU (12/28/18)	SEC: 3 vs. Ole Miss (01/20/18) SEC: 3 vs. Ole Miss (01/20/18)
BLOCKED SHOTS Season: 4 (2x, last vs FIU (12/01/118) Career: 7 (2x), last vs. Auburn (02/27/18)	SEC: 7 (2x), last vs. Auburn (02/27/18 SEC: 7 (2x), last vs. Auburn (02/27/18
MINUTES Season: 35 vs. Texas State (12/22/18) Career: 35 vs. Texas State (12/22/18)	SEC: 33 vs. Tennessee (12/30/17) SEC: 33 vs. Tennessee (12/30/17)

DANIEL GAFFORD CAREER STATISTICS

Year	GP	GS	Min	Avg	FG	FGA	Pct	3FG	3FGA	Pct	I FT	FTA	Pct	Off	Def	Tot	Avg	PF	0	Ast	T0	Blk	Stl	Pts	Avg
2017-18	35	26	790	22.6	164	271	.605	0	0	.000	85	161	.528	77	140	217	6.2	114	3	24	37	76	19	413	11.8
2018-19	12	12	346	28.8	80	121	.661	0	0	.000	50	83	.602	33	79	112	9.3	29	1	10	34	30	14	210	17.5
TOTAL	47	38	1136	24.2	244	392	.622	0	0	.000	135	244	.553	110	219	329	7.0	143	4	34	71	106	33	623	13.3

ONE

GAFFORD'S 2018-19	DOUBLE-DO	UBLES
Opp	Pts	Rebs
vs. Texas	20	12
Indiana 🌰	27	12
FIU	23	12
vs. UTSA	13	14
Texas State	19	10
Austin Peay	16	10

• PERSONAL BESTS •

2018-19 ARKANSAS BASKETBALL »	RAZORBACKS	17
-------------------------------	------------	----



11 Keyshawn Embery-Simpson

G, Fr., 6-3, 202 | Midwest City, Okla. / IMG (Fla.) Academy

2018-19 (Fr.) HIGHLIGHTS:

- Averaging 14.0 minutes off the bench, second-best on the team among those without a start. • Did not commit a turnover until game five (vs. UTA) ... Only has eight for the season ... IN fact, has more steals (9) than turnovers (8).
- Scored seven points versus UC Davis, including five in the second half.
- Posted season highs versus FIU with three assists and three steals, while scoring seven points and adding three rebounds.

• Pumped in season-best 14 points at Colorado State, including eight in the first half to keep the Razorbacks in the lead while Daniel Gafford was on the bench in foul trouble ... Was 5-of-6 from the field, including 4-of-5 from 3-point range.

· Matched his season high with 14 points versus Austin Peay ... All came in the second half - nine minutes of play ... More specifically, scored 12 points - including seven straight - during a 20-5 run to lead the Razorbacks to the win.



HII KEVQHAWN	MBERY-SIMPSON 2018-19 GAME STATS
	MIDER I SIMI SUN LUIU I/ VAME SIAIS

_																								
Opponent	Date	GS Mi	n	FG F	GA	Pct	3FG	3A	Pct	FT	FTA	Pct	0	D	Tot	Avg	PF	F0	A	T0	Blk	Stl	Pts	Avg
vs Texas	11/09/18		9	0	2	.000	0	0	.000	0	1	.000	1	1	2	2.0	0	0	0	0	0	0	0	0.0
UC DAVIS	11/12/18	1	8	2	6	.333	1	4	.250	2	2	1.000	0	0	0	1.0	1	0	1	0	0	2	7	3.5
INDIANA	11/18/18	1	4	1	5	.200	0	2	.000	0	0	.000	0	2	2	1.3	3	0	1	0	1	0	2	3.0
MONTANA STATE	11/21/18	1	7	2	5	.400	2	5	.400	0	0	.000	0	0	0	1.0	1	0	1	0	0	1	6	3.8
UT ARLINGTON	11/23/18	1	8	0	5	.000	0	4	.000	2	2	1.000	0	3	3	1.4	1	0	0	1	0	0	2	3.4
FIU	12/01/18	1	8	3	5	.600	1	3	.333	0	2	.000	0	3	3	1.7	1	0	3	2	0	3	7	4.0
at Colorado State	12/05/18	1	6	5	6	.833	4	5	.800	0	0	.000	1	1	2	1.7	2	0	2	0	0	1	14	5.4
WESTERN KENTUCKY	12/08/18		8	0	2	.000	0	2	.000	0	0	.000	0	0	0	1.5	2	0	0	1	0	0	0	4.8
vs UTSA	12/15/18	1	11	0	2	.000	0	2	.000	2	4	.500	0	0	0	1.3	2	0	0	1	1	0	2	4.4
GEORGIA TECH	12/19/18	1	2	0	2	.000	0	2	.000	0	0	.000	0	0	0	1.2	1	0	0	2	0	1	0	4.0
TEXAS STATE	12/22/18	1	4	1	5	.200	0	0	.000	0	0	.000	1	1	2	1.3	1	0	0	1	0	1	2	3.8
AUSTIN PEAY	12/28/18	1	3	5	8	.625	2	4	.500	2	2	1.000	0	1	1	1.3	0	0	0	0	0	0	14	4.7
Totals		0 16	8	19	53	.358	10	33	.303	8	13	.615	3	12	15	1.3	15	0	8	8	2	9	56	4.7

Assists/game: 0.7 Turnovers/game: 0.7 Assist/turnover ratio: 1.0 Steals/game: 0.8 Blocks/game: 0.2

18

Season: 14 (2x), last vs APSU (12/28/18) SEC: Career: --**FIELD GOALS MADE** SEC: SEC: Season: 5 (2x), last vs APSU (12/28/18) Career: FIELD GOALS ATTEMPTED Season: 8 vs Austin Peay (12/28/18) SEC: --SEC: --Career: --**3-POINT FIELD GOALS MADE** SEC: Season: 4 at Colorado State (12/05/18) Career: -SEC: **3-POINT FG ATTEMPTS** Season: 5 (2x), Last at CSU (12/05/18) SEC: Career: --SEC: --FREE THROWS MADE Season: 2 (4x), last vs APSU (12/28/18) SEC Career: --SEC: -FREE THROWS ATTEMPTED Season: 4 vs. UTSA (12/15/18) SEC: SEC: --Career: -REBOUNDS SEC: --SEC: --Season: 3 (2x) last vs. FIU (12/01/18) Career: --ASSISTS Season: 3 vs. FIU (12/01/18) SEC: --SEC: --Career: --STEALS Season: 3 vs. FIU (12/01/18) SEC: --Career: --SEC: --**BLOCKED SHOTS** Season: 1 (2x), last vs UTSA (12/15/18) SEC: --SEC: --Career: --MINUTES Season: 18 (3x) last vs. FIU (12/01/18) SEC: --SEC: --Career: --

• PERSONAL BESTS •

SEC: --

POINTS

(EYSHAWN EMBERY-SIMPSON CAREER STATISTICS

Year	GP	GS	Min	Avg	FG	FGA	Pct	3FG	3FGA	Pct	FT	FTA	Pct	0ff	Def	Tot	Avg	PF F() Ast	T0	Blk	Stl	Pts	Avg
2018-19	12	0	168	14.0	19	53	.358	10	33	.303	8	13	.615	3	12	15	1.3	15 () 8	8	2	9	56	4.7



13 Mason Jones

G, So., 6-5, 207 | Desoto, Texas / Triple A Acad. / Connors State CC

 Scored in double figures in nine of 12 games and has led the team in scoring in five times: UC Davis - 21 | Montana State - 18 | Colorado State - 16 | Georgia Tech - 17 | Texas State - 21 Has also led the team in assists three: Indiana - 7 | Georgia Tech - 5 | Texas State - 4

IN THE SEC

- 9th in the SEC in 3-pt FG made per game (2.25)
- 9th in the SEC in assist-to-turnover ratio (1.77)
- 10th SEC in free throw pct (.792)

2018-19 (So.) HIGHLIGHTS:

- Second on the team in rebounding (5.1) and assists (39) while ranking third in scoring (13.4) and fourth in steals (13).
- Has made Arkansas' first basket of the game in four times (Texas, UC Davis, Montana State) and Colorado State all 3-pointers.
 Led the team in scoring (21) and rebounds (8) in the UC Davis win ... 15 of those points came in the first half (5-of-6 FG 4-5 3FG) ... 7 of his 8 boards came in the 2nd half.
- Hit (and missed) the game-winning free throw versus Indiana with 2.5 seconds left ... Finished with 11 points, five rebounds and seven assists ... Was first Razorback since Jan. 2012 to play at east 35 minutes, have at least 7 assists and commit zero turnovers.
- Scored a team-best 18 points in the Montana State win, making 6-of-8 from the field (5-of-7 from 3-pt range) ... 16 of those points came in the first half.
- Posted first career double-double 19 points and 10 rebounds in the win over FIU ... Was 7-of-9 from free throw line.
- Led the team in scoring (16) at Colorado State ... Got Arkansas of to great start, hitting three, 3-pointers for a 12-2, finished with 16, first-half points.
- Led the team in scoring (17) and assists (5) versus Georgia Tech ... Added six rebounds, second-best on the team ... Tied his season-high with five 3-pointers made.
- For the second straight game, led the team in scoring (21) and assists (4) versus Texas State ... Also had a career-high three steals.



#13 MASON JONES 2018-19 GAME STATS

Opponent	Date	GS	Min	FG FGA	Pct	3FG	3A	Pct	FT	FTA	Pct	0	D	Tot	Avg	PF	F0	A	T0	Blk	Stl	Pts	Avg
vs Texas	11/09/18	*	37	3 10	.300	2	6	.333	3	4	.750	0	6	6	6.0	4	0	3	4	1	0	11	11.0
UC DAVIS	11/12/18	*	31	6 10	.600	4	7	.571	5	7	.714	1	7	8	7.0	1	0	2	2	0	1	21	16.0
INDIANA	11/18/18	*	38	38	.375	1	4	.250	4	6	.667	0	5	5	6.3	2	0	7	0	0	1	11	14.3
MONTANA STATE	11/21/18	*	21	68	.750	5	7	.714	1	2	.500	0	3	3	5.5	2	0	3	3	0	2	18	15.3
UT ARLINGTON	11/23/18	*	25	0 5	.000	0	3	.000	4	4	1.000	1	4	5	5.4	4	0	0	2	0	0	4	13.0
FIU	12/01/18	*	25	58	.625	2	4	.500	7	9	.778	1	9	10	6.2	3	0	3	3	0	2	19	14.0
at Colorado State	12/05/18	*	29	5 10	.500	4	8	.500	2	2	1.000	0	4	4	5.9	2	0	4	0	0	1	16	14.3
WESTERN KENTUCKY	12/08/18	*	29	5 11	.455	3	8	.375	2	2	1.000	1	2	3	5.5	2	0	1	1	0	1	15	14.4
vs UTSA	12/15/18	*	27	27	.286	0	2	.000	2	2	1.000	0	4	4	5.3	5	1	3	3	0	0	6	13.4
GEORGIA TECH	12/19/18	*	35	5 15	.333	5	13	.385	2	2	1.000	3	3	6	5.4	1	0	5	2	0	2	17	13.8
TEXAS STATE	12/22/18	*	33	57	.714	1	3	.333	10	13	.769	0	4	4	5.3	2	0	4	1	0	3	21	14.5
AUSTIN PEAY	12/28/18	*	30	1 10	.100	0	3	.000	0	0	.000	2	1	3	5.1	2	0	4	1	0	0	2	13.4
Totals		12	360	46 109	.422	27	68	.397	42	53	.792	9	52	61	5.1	30	1	39	22	1	13	161	13.4

Assists/game: 3.3 Turnovers/game: 1.8 Assist/turnover ratio: 1.8 Steals/game: 1.1 Blocks/game: 0.1

PERSONAL BESTS

POINTS Season: 21 (2x), last vs. TX ST (21/22/18) Career:	SEC: SEC:
FIELD GOALS MADE Season: 6 vs. UC Davis (11/12/18) Career:	SEC: SEC:
FIELD GOALS ATTEM Season: 15 vs GA Tech (12/19/18) Career:	PTED SEC: SEC:
3-POINT FIELD GOAL Season: 5 (2x), last vs. Ga Tech (12/19/18) Career:	
3-POINT FG ATTEMP Season: 13 vs GA Tech (12/19/18) Career:	TS SEC: SEC:
FREE THROWS MADE Season: 10 vs. Texas State (21/22/18) Career:	SEC: SEC:
FREE THROWS ATTEL Season: 13 vs. Texas State (21/22/18) Career:	M PTED SEC: SEC:
REBOUNDS Season: 10 vs. FIU (12/01/18) Career:	SEC: SEC:
ASSISTS Season: 7 vs. Indiana (11/18/18) Career:	SEC: SEC:
STEALS Season: 3 vs. Texas State (21/22/18) Career:	SEC: SEC:
BLOCKED SHOTS Season: 1 vs. Texas (11/09/18) Career:	SEC: SEC:
MINUTES Season: 38 vs. Indiana (11/18/18) Career:	SEC: SEC:

MASON JONES CAREER STATISTICS

Year	GP	GS	Min	Avg	FG	FGA	Pct	3FG	3FGA	Pct	FT	FTA	Pct	0ff	Def	Tot	Avg	PF FO	Ast	T0	Blk	Stl	Pts /	Avg
2018-19	12	12		30.0										9			5.1			22		13	161 1	13.4



15 JONATHAN HOLMES

G, Jr., 5-10, 190 | Columbia, Ill. / Columbia HS



2018-19 (Jr.) HIGHLIGHTS: • Fan favorite.

• Was the only player on the roster that had made a 3-pointer in an Arkansas uniform to start the season, hitting two last season.



#15 JONATHAN HOLMES 2018-19 GAME STATS

Opponent	Date	GS	Min	FG I	GA	Pct	3FG	3A	Pct	FT	FTA	Pct	0	D	Tot	Avg	PF	F0	A	T0	Blk	Stl	Pts	Avg
vs Texas	11/09/18		DNP																					
UC DAVIS	11/12/18		DNP																					
INDIANA	11/18/18		DNP																					
MONTANA STATE	11/21/18		3	0	3	.000	0	2	.000	0	0	.000	0	0	0	0.0	1	0	0	0	0	0	0	0.0
UT ARLINGTON	11/23/18		1	0	1	.000	0	0	.000	0	0	.000	0	0	0	0.0	0	0	0	0	0	0	0	0.0
FIU	12/01/18		3	0	1	.000	0	1	.000	0	0	.000	0	0	0	0.0	0	0	0	0	0	0	0	0.0
at Colorado State	12/05/18		DNP																					
WESTERN KENTUCKY	12/08/18		DNP																					
vs UTSA	12/15/18		DNP																					
GEORGIA TECH	12/19/18		DNP																					
TEXAS STATE	12/22/18		DNP																					
AUSTIN PEAY	12/28/18		DNP																					
Totals		0	7	0	5	.000	0	3	.000	0	0	.000	0	0	0	0.0	1	0	0	0	0	0	0	0.0

Games played: 3 Minutes/game: 2.3 FG Pct: 0.0 3FG Pct: 0.0

• PERSONAL BESTS •

POINTS Season: Career: 3, (2x), last vs. ORU (12/19/17)	SEC: 2 (2x), last vs. Vandy (02/10/18) SEC: 2 (2x), last vs. Vandy (02/10/18)
FIELD GOALS MADE Season: Career: 1 (7x), last vs. Vandy (02/10/18)	SEC: 1 vs. Vanderbilt (02/10/18) SEC: 1 vs. Vanderbilt (02/10/18)
FIELD GOALS ATTEM Season: 3 vs Montana State (11/21/18) Career: 3 vs Montana State (11/21/18)	PTED SEC: 1 (2x), last vs. TX A&M (02/14/18) SEC: 1 (5x), last vs. TX A&M (02/14/18)
3-POINT FIELD GOAL Season: Career: 1 (2x), last vs. Troy (12/16/17)	S MADE SEC: 1 (2x), last vs. Troy (12/16/17) SEC:
3-POINT FG ATTEMP Season: 2 vs Montana State (11/21/18) Career: 2 vs. Austin Peay (12/03/16)	FS SEC: SEC: 1 (2x), last vs. Ole MIss (02/18/17
FREE THROWS MADE Season: Career: 1 vs. Samford (11/10/17)	SEC: SEC:
Season:	APTED SEC:
Career: 2 vs. Samford (11/10/17)	SEC:
Career: 2 vs. Samford (1/10/17) REBOUNDS Season: Career: 1 (4x), last vs. Vandy (02/10/18)	SEC: 1 vs. Vanderbilt (02/10/18) SEC: 1 vs. Vanderbilt (02/10/18)
REBOUNDS Season:	SEC: 1 vs. Vanderbilt (02/10/18)
REBOUNDS Season: Career: 1 (4x), last vs. Vandy (02/10/18) ASSISTS Season:	SEC: 1 vs. Vanderbilt (02/10/18) SEC: 1 vs. Vanderbilt (02/10/18) SEC:
REBOUNDS Season: Career: 1 (4x), last vs. Vandy (02/10/18) ASSISTS Season: Career: 1 vs. Samford (11/10/17) STEALS Season:	SEC: 1 vs. Vanderbilt (02/10/18) SEC: 1 vs. Vanderbilt (02/10/18) SEC: SEC: SEC:

JONATHAN HOLMES CAREER STATISTICS

Year	GP	GS	Min	Avg	FG	FGA	Pct	3FG	3FGA	Pct	FT	FTA	Pct	0ff	Def	Tot	Avg	PF	F0	Ast	T0	Blk	Stl	Pts	Avg
2016-17	6	0	7	1.2	1	5	.200	0	4	.000	0	0	.000	0	1	1	0.2	1	0	0	0	0	0	2	0.3
2017-18	11	0	18	1.6	6	15	.400	2	6	.333	1	2	.500	2	1	3	0.3	1	0	1	2	0	1	15	1.4
2018-19	3	0	7	2.3	0	5	.000	0	3	.000	0	0	.000	0	0	0	0.0	1	0	0	0	0	0	0	0.0
TOTAL	20	0	32	1.6	7	25	.280	2	13	.154	1	2	.500	2	2	4	0.2	3	0	1	2	0	1	17	0.9

20 ARKANSAS » 2018-19 RAZORBACK BASKETBALL



22 GABE OSABUOHIEN

F, So., 6-8, 221 | Toronto, Canada / Southwest Christian Acad. (Ark.)

Pronounced Oh-sah-BOY-en.

2018-19 (So.) HIGHLIGHTS:

· Leads the team with nine charges taken ... Has 26 deflections, tops among those coming off the bench

- First sub off the bench (solo or tied) in 10 of the first 12 games.
- Has been praised by Coach Anderson for having a positive impact on the game in areas other than scoring ... High energy guy off the bench, gets deflections, takes charges and hits

the boards ... Called a "warrior" by Coach Anderson for his play at Colorado State while Daniel Gafford was saddled with foul trouble.

• Hit his first career 3-pointer versus Indiana (missing the five six of his career) at the first half drew to a close to give the Razorbacks a 38-35 lead.

· Perhaps best all-around game came versus Texas State ... In addition to drawing two charges and getting three deflections, hit his second career 3-pointer as the Hogs went on a 17-0 run ... Tied career high with five rebounds while handing out a career-high four assists.

#22 GA	BE O	SABU	DHIEN	2018-1	19 GA	ME STATS

Opponent	Date	GS	Min	FG	FGA	Pct	3FG	3A	Pct	FT	FTA	Pct	0	D	Tot	Avg	PF	FO	A	TO	Blk	Stl	Pts	Avg
vs Texas	11/09/18		11	0	4	.000	0	1	.000	1	2	.500	2	1	3	3.0	1	0	0	1	1	0	1	1.0
UC DAVIS	11/12/18		14	0	3	.000	0	1	.000	0	2	.000	2	3	5	4.0	4	0	1	0	1	1	0	0.5
INDIANA	11/18/18		10	2	3	.667	1	1	1.000	0	0	.000	0	0	0	2.7	2	0	2	4	0	1	5	2.0
MONTANA STATE	11/21/18		12	2	5	.400	0	2	.000	2	2	1.000	1	1	2	2.5	2	0	1	0	0	2	6	3.0
UT ARLINGTON	11/23/18		13	0	1	.000	0	0	.000	0	2	.000	1	1	2	2.4	5	1	2	2	1	0	0	2.4
FIU	12/01/18		19	1	4	.250	0	1	.000	1	4	.250	1	4	5	2.8	4	0	1	1	1	1	3	2.5
at Colorado State	12/05/18		9	2	5	.400	0	0	.000	1	1	1.000	3	2	5	3.1	3	0	0	0	1	0	5	2.9
WESTERN KENTUCKY	12/08/18		7	0	2	.000	0	1	.000	0	0	.000	0	1	1	2.9	2	0	0	1	0	0	0	2.5
vs UTSA	12/15/18		10	2	6	.333	0	1	.000	0	0	.000	4	0	4	3.0	2	0	0	1	0	0	4	2.7
GEORGIA TECH	12/19/18		10	0	0	.000	0	0	.000	2	2	1.000	1	1	2	2.9	2	0	0	0	0	0	2	2.6
TEXAS STATE	12/22/18		22	1	3	.333	1	1	1.000	1	4	.250	3	2	5	3.1	2	0	4	2	0	0	4	2.7
AUSTIN PEAY	12/28/18		10	0	2	.000	0	0	.000	1	2	.500	2	0	2	3.0	1	0	3	0	0	1	1	2.6
Totals		0	147	10	38	.263	2	9	.222	9	21	.429	20	16	36	3.0	30	1	14	12	5	6	31	2.6

Assists/game: 1.2 Turnovers/game: 1.0 Assist/turnover ratio: 1.2 Steals/game: 0.5 Blocks/game: 0.4

FIELD GOALS ATTEMPTED

Season: 6 vs. UTSA (12/15/18) Career: 6 (2x), last vs. UTSA (12/15/18) SEC: 6 vs. Texas A&M (02/17/18)

SEC: 6 vs. Texas A&M (02/17/18)

3-POINT FIELD GOALS MADE Season: 1 (2x), last vs TX ST (12/22/18) SEC: Career: 1 (2x), last vs TX ST (12/22/18) SEC:

3-POINT FG ATTEMPTS

Season: 2 vs Montana State (11/21/18) SEC: 1 (2x), last vs. Fla. (03/09/18) SEC: 1 (2x), last vs. Fla. (03/09/18) SEC: 1 (2x), last vs. Fla. (03/09/18)

FREE THROWS MADE Season: 2 (2x), last vs Ga Tech (12/19/18) SEC: 1 (2x), last at Miss (02/13/18) Career: **2 (2x), last vs Ga Tech (12/19/18)** SEC: 1 (2x), last at Miss (02/13/18)

FREE THROWS ATTEMPTED Season: 4 (2x), last vs TX ST (12/22/18) SEC: 2 (2x), last at Miss (02/13/18)

Career: 4 (2x), last vs TX ST (12/22/18) SEC: 2 (2x), last at Miss (02/13/18)

REBOUNDS

 Season: 5 (4x)
 last vs TX ST (12/22/18)
 SEC: 4 vs. South Carolina (02/06/18)

 Career: 5 (4x)
 Iast vs TX ST (12/22/18)
 SEC: 4 vs. South Carolina (02/06/18)

ASSISTS

Season: 4 vs. Texas State (12/22/18) SEC: 2 vs. South Carolina (02/06/18) Career: 4 vs. Texas State (12/22/18) SEC: 2 vs. South Carolina (02/06/18)

STEALS Season: 2 vs Montana State (11/21/18) SEC: 1 (2x), last vs. TX A&M (02/17/18) Career: 2 vs Montana State (11/21/18) SEC: 1 (2x), last vs. TX A&M (02/17/18)

BLOCKED SHOTS

SEC: 1 (3x), last vs. TX A&M (02/17/18) SEC: 1 (3x), last vs. TX A&M (02/17/18) Season: 1 (4x), last vs. FIU (12/01/18) Career: 1 (7x), last vs. FIU (12/01/18)

MINUTES

Season: 22 vs Texas State (12/22/18) SEC: 17 vs. S. Carolina (02/06/18) Career: 22 vs. Texas State (12/22/18) SEC: 17 vs. S. Carolina (02/06/18)

GABE OSABUOHIEN CAREER STATISTICS

Year	GP	GS	Min	Avg	FG	FGA	Pct	3FG	3FGA	Pct	FT	FTA	Pct	Off	Def	Tot	Avg	PF	F0	Ast	T0	Blk	Stl	Pts	Avg
2017-18	20	0	136	6.8	10	25	.400	0	4	.000	2	10	.200	6	22	28	1.4	21	0	7	11	3	3	22	1.1
2018-19	12	0	147	12.3	10	38	.263	2	9	.222	9	21	.429	20	16	36	3.0	30	1	14	12	5	6	31	2.6
TOTAL	32	0	283	8.8	20	63	.317	2	13	.154	11	31	.355	26	38	64	2.0	51	1	21	23	8	9	53	1.7








24 ETHAN HENDERSON F, Fr., 6-8, 210 | Little Rock, Ark. / Parkview Magnet HS

2018-19 (Fr.) HIGHLIGHTS:

- $\boldsymbol{\cdot}$ Had two rebounds and a blocked shot in eight minutes versus Montana State.
- $\boldsymbol{\cdot}$ Grabbed two rebounds and dished out first career assist in UTA win.
- Scored first points versus FIU, making a basket and a free throw, and had first steal.



#24 ETHAN HENDERSON 2018-19 GAME STATS

Opponent	Date	GS	Min	FG F	GA	Pct	3FG	3A	Pct	FT	FTA	Pct	0	D	Tot	Avq	PF	F0	A	T0	Blk	Stl	Pts	Avq
vs Texas	11/09/18		DNP																					
UC DAVIS	11/12/18		2	0	0	.000	0	0	.000	0	0	.000	0	0	0	0.0	1	0	0	1	0	0	0	0.0
INDIANA	11/18/18		DNP																					
MONTANA STATE	11/21/18		8	0	0	.000	0	0	.000	0	1	.000	1	1	2	1.0	1	0	0	2	1	0	0	0.0
UT ARLINGTON	11/23/18		2	0	0	.000	0	0	.000	0	0	.000	0	2	2	1.3	1	0	1	0	0	0	0	0.0
FIU	12/01/18		4	1	1	1.000	0	0	.000	1	2	.500	0	1	1	1.3	0	0	0	0	0	1	3	0.8
at Colorado State	12/05/18		2	0	0	.000	0	0	.000	0	0	.000	0	0	0	1.0	0	0	0	0	0	0	0	0.6
WESTERN KENTUCKY	12/08/18		DNP																					
vs UTSA	12/15/18		DNP																					
GEORGIA TECH	12/19/18		DNP																					
TEXAS STATE	12/22/18		DNP																					
AUSTIN PEAY	12/28/18		DNP																					
Totals		0	18	1	1	1.000	0	0	.000	1	3	.333	1	4	5	1.0	3	0	1	3	1	1	3	0.6

Rebounds/game: 1.0 Assists/game: 0.2 Turnovers/game: 0.6 Assist/turnover ratio: 0.3 Steals/game: 0.2 Blocks/game: 0.2

POINTS SEC: --SEC: --Season: 3 vs FIU (12.01/18) Career: --**FIELD GOALS MADE** SEC: --Season: 1 vs FIU (12.01/18) SEC: --Career: --FIELD GOALS ATTEMPTED Season: 1 vs FIU (12.01/18) SEC: --SEC: --Career: -**3-POINT FIELD GOALS MADE** Season: --SEC: --SEC: --Career: -**3-POINT FG ATTEMPTS** Season: --SEC: SEC: --Career: -FREE THROWS MADE Season: 1 vs FIU (12.01/18) SEC: --SEC: --Career: --FREE THROWS ATTEMPTED SEC: --SEC: --Season: 2 vs FIU (12.01/18) Career: --REBOUNDS Season: 2 (2x), last vs. UTA (11/23/18) SEC: --SEC: --Career: -ASSISTS SEC: --SEC: --Season: 1 vs UTA (11/23/18) Career: -STEALS SEC: --Season: --SEC: --Career: -**BLOCKED SHOTS** Season: 1 vs. Montana State (11/21/18) SEC: --Career: -SEC: --MINUTES SEC: --SEC: --Season: 8 vs. Montana State (11/21/18) Career: --

• PERSONAL BESTS •

ETHAN HENDERSON CAREER STATISTICS

Year	GP	GS	Min	Avg	FG F	GA Pct	3FG	3FGA	Pct	FT	FTA	Pct	0ff	Def	Tot	Avg	PF	F0	Ast	T0	Blk	Stl	Pts	Avg
2018-19	5	0	18	3.6	1	1 1.000	0	0	.000	1	3	.333	1	4	5	1.0	3	0	1	3	1	1	3	0.6

22 ARK	INSAS	» 2018-19 RAZORBACK BASKETBALL
---------------	-------	--------------------------------







25 JORDAN PHILLIPS

G, Fr., 6-7, 209 | Fort Worth, Texas / Grace Preparatory Academy

2018-19 (Fr.) HIGHLIGHTS:

- Had meniscus surgery in the summer and was not cleared to fully practice until Nov. 20.
- $\boldsymbol{\cdot}$ Saw first game action (Nov. 21) in Montana State win and played 10 minutes off the bench.
- Hit two free throws versus UTA for his first career points.
- Made two baskets for four points and had two rebounds versus FIU.

• Only scored four points in eight minutes versus Austin Peay, but his contribution was key ... After the Governors took a brief lead on a three pointer, Phillips made a long jumper, sank two free throws and got a steal to help the Razorbacks lead, 34-33, at halftime.



#25 JORDAN PHILLIPS 2018-19 GAME STATS

Opponent	Date	GS Min	I FG	FGA	Pct	13FG	3A	Pct	I FT	FTA	Pct	0	D	Tot	Ava	I PF	FO	I A	T0	Blk	Stl	ı Pts	Avq
vs Texas	11/09/18	DNP-Inj																					
UC DAVIS	11/12/18	DNP-Inj																					
INDIANA	11/18/18	DNP-Inj																					
MONTANA STATE	11/21/18	10	0	5	.000	0	2	.000	0	0	.000	0	1	1	1.0	2	0	0	1	0	0	0	0.0
UT ARLINGTON	11/23/18	4	0	2	.000	0	1	.000	2	2	1.000	0	1	1	1.0	0	0	0	0	0	0	2	1.0
FIU	12/01/18	9	2	6	.333	0	1	.000	0	0	.000	1	1	2	1.3	2	0	0	0	0	0	4	2.0
at Colorado State	12/05/18	4	0	2	.000	0	1	.000	0	0	.000	0	1	1	1.3	1	0	1	0	0	0	0	1.5
WESTERN KENTUCKY	12/08/18	DNP																					
vs UTSA	12/15/18	DNP																					
GEORGIA TECH	12/19/18	DNP																					
TEXAS STATE	12/22/18	1	0	1	.000	0	0	.000	0	0	.000	0	0	0	1.0	0	0	0	0	0	0	0	1.2
AUSTIN PEAY	12/28/18	8	1	3	.333	0	0	.000	2	2	1.000	0	0	0	0.8	1	0	0	1	0	1	4	1.7
Totals		0 36	3	19	.158	0	5	.000	4	4	1.000	1	4	5	0.8	6	0	1	2	0	1	10	1.7

Assists/game: 0.2 Turnovers/game: 0.3 Assist/turnover ratio: 0.5 Steals/game: 0.2

• PERSONAL BESTS • POINTS SEC: --SEC: --Season: 4 vs FIU (12/01/18) Career: --FIELD GOALS MADE SEC: --Season: 2 vs FIU (12/01/18) SEC: --Career: -**FIELD GOALS ATTEMPTED** Season: 6 vs FIU (12/01/18) SEC: SEC: --Career: -**3-POINT FIELD GOALS MADE** Season: --SEC: --SEC: --Career: --**3-POINT FG ATTEMPTS** Season: 2 vs. Montana State (11/21/18) SEC: --SEC: --Career: -FREE THROWS MADE Season: 2 (2x), last vs. APSU (12/28/18) SEC: --SEC: Career: --FREE THROWS ATTEMPTED Season: 2 (2x), last vs. APSU (12/28/18) SEC: SEC: Career: --REBOUNDS Season: 2 vs FIU (12/01/18) SEC: --SEC: --Career: -ASSISTS SEC: --Season: 1 at Colorado State (12/05/18) Career: -SEC: --STEALS Season: 1 vs. Austin Peay (12/28/18) SEC: --Career: -SEC: --**BLOCKED SHOTS** Season: --SEC: --Career: --SEC: --MINUTES Season: 10 vs. Montana State (11/21/18) SEC: --SEC: --Career: --

JORDAN PHILIPS CAREER STATISTICS

Year	GP	GS	Min	Avg	FG	FGA	Pct	3FG	3FGA	Pct	FT	FTA	Pct	Off	Def	Tot	Avg	PF FO	Ast	T0	Blk	Stl	Pts	Avg
2018-19	6	0	36	6.0	3	19	.158	0	5	.000	4	4	1.000	1	4	5	0.8	60	1	2	0	1	10	1.7

2018-19 ARKANSAS BASKETBALL » RAZORBACKS 23



ARKANSAS

35 Reggie Chaney F, Fr., 6-8, 222 | Tulsa, Okla. / Findlay Prep (Nev.)

IN THE NCAA / SEC

• 70th NCAA • 10th SEC Blocked shots - average (1.75) • 78th NCAA • 11th SEC Blocked shots - total (21)

• After two great games versus UTSA and Georgia Tech, he earned his first career start versus Texas State ... Versus UTSA and Tech, played 28 and 27 minutes, respectively, and started the second half each game ... Had team-best 17 deflections over the two games, 8.5 ppg, 4.5 rebs, .615 FG%; 2.5 assists, 3.0 blocked shots, 2.5 assists.

2018-19 (Fr.) HIGHLIGHTS:

- Has seven blocked shots over the last three games (UTSA< Ga Tech and Texas State).
- · Led the team with a season-best eight rebounds versus UT Arlington .. Matched that total at Colorado State.
- Battled foul trouble versus Texas, but still pulled down five rebounds and had a steal in just 11 minutes.
- Was productive in his 13 minutes versus Indiana, getting four points, three rebounds and three blocked shots
- "Started" the second half versus Montana State.
- With Daniel Gafford on the bench at Colorado State in foul trouble in the first half, Chaney stepped up and played a key role in the Razorbacks maintaining the lead ... Had nine points and five rebounds in the half and finished with a season-best 1 points while tying his season-best with eight rebounds.
- Had his best overall game versus UTSA ... Set or tied career highs in minutes (28), points (11 tied), assists (4), steals (4) and blocked shots (3 - tied) ... Added five rebounds ... "Started" the second half and he responded by going 5-of-5 from the field with two steals (both inside the first minute-and-a-half), three blocked shots and two assists.
- Backed that up versus Georgia Tech by playing 27 minutes and earning his third "second-half start" of the season.
- Earned first career start versus Texas State ... Had some struggles as he only played 12 minutes and committed five turnovers ... However, he scored seven points (3-of-4 FG and 1-1 FT) and pulled down six rebounds (five on defensive end) while adding two blocked shots.
- Returned to the bench and his high-level of play by playing 25 minutes versus Austin Peay ... Scored a career-high 12 points, making a career-best 6-of-9 shots from the field.

#35 REGGIE CHANEY 2018-19 GAME STATS


Opponent	Date	GS	Min	FG	FGA	Pct	3FGF	GA	Pct	FT	FTA	Pct	0	D	Tot	Avg	PF	F0	A	T0	Blk	Stl	Pts	Avg
vs Texas	11/09/18		11	0	1	.000	0	0	.000	0	0	.000	2	3	5	5.0	4	0	0	3	0	1	0	0.0
UC DAVIS	11/12/18		11	1	4	.250	0	0	.000	1	4	.250	1	0	1	3.0	3	0	0	1	1	0	3	1.5
INDIANA	11/18/18		13	2	4	.500	0	0	.000	0	1	.000	1	2	3	3.0	0	0	0	1	3	0	4	2.3
MONTANA STATE	11/21/18		18	4	6	.667	0	0	.000	0	0	.000	2	3	5	3.5	4	0	1	2	1	0	8	3.8
UT ARLINGTON	11/23/18		18	4	7	.571	0	0	.000	0	2	.000	2	6	8	4.4	3	0	0	3	1	0	8	4.6
FIU	12/01/18		10	1	2	.500	0	0	.000	0	0	.000	0	0	0	3.7	2	0	0	0	2	1	2	4.2
at Colorado State	12/05/18		19	5	8	.625	0	0	.000	1	3	.333	3	5	8	4.3	3	0	0	1	3	0	11	5.1
WESTERN KENTUCKY	12/08/18		14	2	4	.500	0	0	.000	0	0	.000	0	4	4	4.3	0	0	0	1	1	0	4	5.0
vs UTSA	12/15/18		28	5	7	.714	0	0	.000	1	2	.500	1	4	5	4.3	2	0	4	0	3	4	11	5.7
GEORGIA TECH	12/19/18		27	3	6	.500	0	0	.000	0	0	.000	1	3	4	4.3	2	0	1	1	3	1	6	5.7
TEXAS STATE	12/22/18	*	12	3	4	.750	0	0	.000	1	1	1.000	1	5	6	4.5	4	0	0	5	2	0	7	5.8
AUSTIN PEAY	12/28/18		25	6	9	.667	0	0	.000	0	0	.000	1	3	4	4.4	2	0	1	2	1	0	12	6.3
Totals		1	206	36	62	.581	0	0	.000	4	13	.308	15	38	53	4.4	29	0	7	20	21	7	76	6.3

Assists/game: 0.6 Turnovers/game: 1.7 Assist/turnover ratio: 0.4 Steals/game: 0.6 Blocks/game: 1.8

POINTS Season: 12 vs. Austin Peay (12/28/18) SEC: --SEC: Career · **FIELD GOALS MADE** Season: 6 vs. Austin Peay (12/28/18) SEC: SEC: Career: FIELD GOALS ATTEMPTED Season: 9 vs. Austin Peay (12/28/18) SEC: --SEC: Career: -**3-POINT FIELD GOALS MADE** Season: · SEC: SEC: Career: **3-POINT FG ATTEMPTS** Season: · SEC: Career --SFC: --**FREE THROWS MADE** Season: 1 (4x), last vs. TX ST (12/22/18) SEC Career: -SEC FREE THROWS ATTEMPTED Season: 4 vs. UC Davis (11/12/18) SEC: SEC: -Career: REBOUNDS SEC: --Season: 8 (2x), last at CSU (12/05/18) Career -ASSISTS Season: 4 vs. UTSA (12/15/18) SEC: --SEC: --Career: --STEALS Season: 4 vs. UTSA (12/15/18) SEC: --Career: --SFC: --**BLOCKED SHOTS** Season: 3 (4x), last vs. Ga Tech (12/19/18) SEC: --Secor: -- SEC: --MINUTES Season: 28 vs. UTSA (12/15/18) SEC: --SEC: --Career: -

REGGIE CHANEY C

Year	GP	20	Min	Δva	FG	FGΔ	Pct	3EC	3FGA	Pct	FT	FTΔ	Pct	∩ff	Def	Tot	Δva	PF	FΛ	∆ct	ΤO	Rik	Stl	Ptc	Δvα
ICUI	01	05	VIIII	луу	10	IUA	1.00	510					1.00			101			10	nji	10	DIN	30	113	Avy
2018-19	12	1	206	17.2	36	62	.581	0	0	.000	4	13	.308	15	38	53	4.4	29	0	7	20	21	7	76	6.3



PERSONAL BESTS •

REGG		CH/A	NEY	CA	RE	ER	ST/	ATIS	Ш	CS				
'ear 018-19			Min 206											
24	A	Rk	(A)	IS	A	5	» 2018	8-19 RAZ	ZORBA	CK BA	SKETBA	LL		





ARKANSAS RAZORBACKS 2018-19 SEASON RESULTS & LEADERS

RECORD:	OVERALL	НОМЕ	AWAY	NEUTRAL
ALL GAMES	9-3	7-2	1-0	1-1
CONFERENCE	0-0	0-0	0-0	0-0
NON-CONFERENCE	9-3	7-2	1-0	1-1

DATE	TIME (CT)	OPPONENT	TV		RESULT	ATTEND	RECORD (SEC)	HIGH POINTS	HIGH REBOUNDS
11/09/18	6:00 pm	# vs Texas	ESPN	(ot)	71-73 L	1400	0-1	(20)Daniel Gafford	(12)Daniel Gafford
11/12/18	7:00 pm	+ UC DAVIS	SEC Network +	V	/ 81-58	13444	1-1	(20)Mason Jones	(8)Mason Jones
11/18/18	2:30 pm	+ INDIANA	ESPN	V	1 73-72	17456	2-1	(27)Daniel Gafford	(12)Daniel Gafford
11/21/18	7:00 pm	+ MONTANA STATE	SEC Network +	V	90-68	13698	3-1	(18)Mason Jones	(7)Daniel Gafford
11/23/18	7:00 pm	+ UT ARLINGTON	SEC Network +	V	78-60	17403	4-1	(21)Daniel Gafford	(8)Reggie Chaney
12/01/18	7:00 pm	FIU	SEC Network +	V	/ 121-89	13763	5-1	(34)Isaiah Joe	(12)Daniel Gafford
12/05/18	9:00 pm	at Colorado State	CBS Sports Network	V	/ 98-74	3238	6-1	(16)Mason Jones	(9)Daniel Gafford
12/08/18	2:30 pm	WESTERN KENTUCKY	SEC Network		77-78 L	14488	6-2	(19)Isaiah Joe	(9)Daniel Gafford
12/15/18	7:00 pm	! vs UTSA		V	1 79-67	13728	7-2	(21)Isaiah Joe	(14)Daniel Gafford
12/19/18	8:00 pm	GEORGIA TECH	SEC Network		65-69 L	14368	7-3	(17)Mason Jones	(8)Daniel Gafford
12/22/18	1:00 pm	TEXAS STATE	SEC Network	V	1 73-70	13463	8-3	(21)Mason Jones	(10)Daniel Gafford
12/28/18	7:00 pm	AUSTIN PEAY	SEC Network +	V	1 76-65	14267	9-3	(16)Daniel Gafford	(10)Daniel Gafford
01/05/19	5:00 pm	* at Texas A&M	SEC Network						
01/09/19	7:00 pm	* FLORIDA	SEC Network						
01/12/19	5:00 pm	* LSU	SEC Network						
01/15/19	6:00 pm	* at Tennessee	ESPN/ESPN2/ESPNU/	'SEC					
01/19/19	Noon	* at Ole Miss	SEC Network						
01/23/19	8:00 pm	* MISSOURI	SEC Network						
01/26/19	5:00 pm	% at Texas Tech	ESPN/ESPN2						
01/29/19	6:00 pm	* GEORGIA	ESPNU						
02/02/19	5:00 pm	* at LSU	SEC Network						
02/05/19	8:00 pm	* VANDERBILT	SEC Network						
02/09/19	2:30 pm	* at South Carolina	SEC Network						
02/12/19	8:00 pm	* at Missouri	ESPN/ESPN2/ESPNU						
02/16/19	7:30 pm	* MISSISSIPPI STATE	SEC Network						
02/20/19	7:30 pm	* at Auburn	SEC Network						
02/23/19	7:30 pm	* TEXAS A&M	SEC Network						
02/26/19	8:00 pm	* at Kentucky	ESPN/ESPN2/SEC						
03/02/19	Noon	* OLE MISS	SEC Network						
03/06/19	7:30 pm	* at Vanderbilt	SEC Network						
03/09/19	5:00 pm	* ALABAMA	SEC Network						
03/13-17/1	9	^ SEC Tournament	TBD						

Home Games in CAPS | * - Conference game | # - ESPN Armed Forces Classic (Fort Bliss – El Paso, Texas) | + = Hardwood Classic ! - at Verizon Arena (North Little Rock, Ark.) | % - Big 12/SEC Challenge | ^ - SEC Tournament (Nashville, Tenn. - Bridgestone Arena)

<u>ATTENDANCE SUMMARY</u> Home Away Neutral	<u>GAMES</u> 9 1 2	TOTALS 132350 3238 15128	<u>AVG/GAME</u> 14706 3238 7564
NEUTRAL	2	15128	7564
TOTAL	12	150716	12560





ARKANSAS RAZORBACKS 2018-19 SEASON STATISTICS • ALL GAMES

RECORD: ALL GAMES CONFERENCE NON-CONFERENCE	0VERALL 9-3 0-0 9-3	HOME 7-2 0-0 7-2	AWAY 1-0 0-0 1-0	NEUT 1-1 0-(1-1	l D																			
				• T	ΟΤΑ	L•	•	3 - P	TS•				• R	EBO	UND)S •								
## Player	GP GS	Mir	Avg	FG	FGA	Pct	3FG	FGA	Pct	FT	FTA	Pct	0ff	Def	Tot	Avg	PF	F0	A	T0	Blk	Stl	Pts	Avg
10 Daniel Gafford	12 12	346	28.8	80	121	.661	0	0	.000	50	83	.602	33	79	112	9.3	29	1	10	34	30	14	210	17.5
01 Isaiah Joe	12 12	34	28.4	59	134	.440	46	101	.455	26	34	.765	7	21	28	2.3	22	0	22	16	0	20	190	15.8
13 Mason Jones	12 12	360	30.0	46	109	.422	27	68	.397	42	53	.792	9	52	61	5.1	30	1	39	22	1	13	161	13.4
05 Jalen Harris	12 12	360	30.0	35	95	.368	3	27	.111	35	44	.795	6	28	34	2.8	26	0	80	14	1	15	108	9.0
02 Adrio Bailey	12 11	242	20.2	32	63	.508	1	5	.200	18	31	.581	10	35	45	3.8	35	1	11	11	13	10	83	6.9
35 Reggie Chaney	12 1	206	5 17.2	36	62	.581	0	0	.000	4	13	.308	15	38	53	4.4	29	0	7	20	21	7	76	6.3
11 K. Embery-Simps			8 14.0	19	53	.358	10	33	.303	8	13	.615	3	12	15	1.3	15	0	8	8	2	9	56	4.7
00 Desi Sills	12 0			18	37	.486	7	19	.368	11	17	.647	4	13	17	1.4	25	0	24	18	0	9	54	4.5
22 Gabe Osabuohien		_	12.3	10	38	.263	2	9	.222	9		.429	20	16	36	3.0	30	1	14	12	5	6	31	2.6
25 Jordan Phillips	60			3	19	.158	0	5	.000	4		1.000	1	4	5	0.8	6	0	1	2	0	1	10	1.7
24 Ethan Henderson	50			1		1.000	0	-	.000	1		.333	1	4	5	1.0	3		1	3	1	1	3	0.6
15 Jonathan Holmes		-	2.3	0		.000	0		.000	0		.000	0	0	0	0.0	1	0	0	0	0	0	0	0.0
12 Ty Stevens	1 0		I 1.0	0	0	.000	0	0	.000	0	0	.000	0	0	0	0.0	0	0	0	0	0	0	0	0.0
TM TEAM													20	26	46	3.8	0			0			0	
ARKANSAS				339	737	.460			.356	208	316	.658		328	457	38.1	251	4	217		741		982	
Opponents	12			281	725	.388	97	320	.303	184	280	.657	159	316	475	39.6	281	-	147	202	32	70	843	70.2
SCORE BY PERIODS: Arkansas Opponents DEADBALL REBOUNDS: Arkansas Opponents	1st 468 385 0FF 49 38	2nd 506 448 DEF 15 12	0T 8 10 TOTAL 64 50	Tot 98 84	2																			



2018-19 RAZORBACK GAME-BY-GAME STATISTICS

				•	TOTAL	•	• 3	PTRS	•				•	REBO	UNDS	•							
Opponent	Date	Score	W/L	FG	FGA	Pct	3FG	FGA	Pct	FT	FTA	Pct	0ff	Def	Tot	Avg	PF	A	TO	Blk	Stl	Pts	Avg
vs Texas	11/09/18	71-73	Lot	25	61	.410	8	22	.364	13	24	.542	10	36	46	46.0	23	8	18	5	6	71	71.0
UC DAVIS	11/12/18	81-58	W	23	49	.469	8	20	.400	27	41	.659	5	26	31	38.5	21	14	15	6	10	81	76.0
INDIANA	11/18/18	73-72	W	28	64	.438	6	23	.261	11	19	.579	9	23	32	36.3	16	20	12	7	8	73	75.0
MONTANA STATE	11/21/18	90-68	W	37	70	.529	11	35	.314	5	10	.500	10	24	34	35.8	25	29	14	4	13	90	78.8
UT ARLINGTON	11/23/18	78-60	W	21	55	.382	2	16	.125	34	46	.739	14	32	46	37.8	25	15	16	4	7	78	78.6
FIU	12/01/18	121-89	W	42	69	.609	13	25	.520	24	39	.615	10	40	50	39.8	28	27	14	11	11	121	85.7
at Colorado State	12/05/18	98-74	W	38	73	.521	14	28	.500	8	14	.571	15	31	46	40.7	22	28	7	9	8	98	87.4
WESTERN KENTUCKY	12/08/18	77-78	L	30	69	.435	8	25	.320	9	16	.563	9	25	34	39.9	13	10	7	4	6	77	86.1
vs UTSA	12/15/18	79-67	W	23	55	.418	6	16	.375	27	34	.794	11	28	39	39.8	20	17	15	8	7	79	85.3
GEORGIA TECH	12/19/18	65-69	L	24	63	.381	10	32	.313	7	9	.778	13	18	31	38.9	17	16	16	6	7	65	83.3
TEXAS STATE	12/22/18	73-70	W	21	47	.447	3	11	.273	28	40	.700	9	25	34	38.5	20	12	15	5	8	73	82.4
AUSTIN PEAY	12/28/18	76-65	W	27	62	.435	7	17	.412	15	24	.625	14	20	34	38.1	21	21	11	5	14	76	81.8
Arkansas		982		339	737	.460	96	270	.356	208	316	.658	129	328	457	38.1	251	217	160	74	105	982	81.8
Opponents		843		281	725	.388	97	320	.303	184	280	.657	159	316	475	39.6	281	147	202	32	70	843	70.2

Assists/game: 18.1 Turnovers/game: 13.3 Assist/turnover ratio: 1.4 Steals/game: 8.8 Blocks/game: 6.2

2018-19 OPPONENT GAME-BY-GAME STATISTICS

				•	TOTAL	•	• 3	-PTRS	•				•	REBO	UNDS	•							
Opponent	Date	Score	W/L	FG	FGA	Pct	3FG	FGA	Pct	FT	FTA	Pct	0ff	Def	Tot	Avg	PF	A	T0	Blk	Stl	Pts	Avg
vs Texas	11/09/18	71-73	Lot	21	67	.313	10	31	.323	21	30	.700	16	32	48	48.0	25	10	14	5	8	73	73.0
UC DAVIS	11/12/18	81-58	W	18	56	.321	7	29	.241	15	18	.833	11	25	36	42.0	32	11	24	0	3	58	65.5
INDIANA	11/18/18	73-72	W	27	58	.466	8	20	.400	10	15	.667	8	32	40	41.3	20	13	18	1	4	72	67.7
MONTANA STATE	11/21/18	90-68	W	21	59	.356	11	34	.324	15	24	.625	18	22	40	41.0	17	12	24	0	5	68	67.8
UT ARLINGTON	11/23/18	78-60	W	18	55	.327	6	27	.222	18	27	.667	9	27	36	40.0	34	7	19	2	8	60	66.2
FIU	12/01/18	121-89	W	31	83	.373	6	37	.162	21	34	.618	20	23	43	40.5	27	16	14	2	8	89	70.0
at Colorado State	12/05/18	98-74	W	21	54	.389	11	23	.478	21	30	.700	8	24	32	39.3	15	16	9	1	4	74	70.6
WESTERN KENTUCKY	12/08/18	77-78	L	29	58	.500	9	22	.409	11	17	.647	8	29	37	39.0	15	18	14	8	4	78	71.5
vs UTSA	12/15/18	79-67	W	21	61	.344	8	29	.276	17	24	.708	14	22	36	38.7	29	8	12	3	7	67	71.0
GEORGIA TECH	12/19/18	65-69	L	25	55	.455	5	17	.294	14	20	.700	15	28	43	39.1	16	14	20	6	8	69	70.8
TEXAS STATE	12/22/18	73-70	W	25	60	.417	12	26	.462	8	21	.381	17	25	42	39.4	29	11	16	0	7	70	70.7
AUSTIN PEAY	12/28/18	76-65	W	24	59	.407	4	25	.160	13	20	.650	15	27	42	39.6	22	11	18	4	4	65	70.2
Opponents		843		281	725	.388	97	320	.303	184	280	.657	159	316	475	39.6	281	147	202	32	70	843	70.2
Arkansas		982		339	737	.460	96	270	.356	208	316	.658	129	328	457	38.1	251	217	160	74	105	982	81.8

Assists/game: 12.3 Turnovers/game: 16.8 Assist/turnover ratio: 0.7 Steals/game: 5.8 Blocks/game: 2.7



ARKANSAS RAZORBACKS 2018-19 GAME-BY-GAME POINTS-ASSISTS-REBOUNDS

				00	01	02	05	10	11	12	13	15	22	24	25	35
Opponent	Date	Score	WL	SILLS	JOE	BAILEY	HARRIS	GAFFORD	EMBERY-SIMPSON	STEVENS	JONES	HOLMES	OSABUOHIEN	HENDERSON	PHILLIPS	CHANEY
vs TEX	11/09/18	71-73	LOT	3-1-0	17-2-0	8-5-1	11-5-4	20-12-0	0-2-0	DNP	11-6-3	DNP	1-3-0	DNP	DNP	0-5-0
UCD	11/12/18	81-58	W	2-1-0	14-5-2	20-4-2	2-2-4	12-4-2	7-0-1	DNP	21-8-2	DNP	0-5-1	0-0-0	DNP	3-1-0
IND	11/18/18	73-72	W	2-1-2	13-2-3	4-1-1	5-2-4	27-12-0	2-2-1	DNP	11-5-7	DNP	5-0-2	DNP	DNP	4-3-0
MSU	11/21/18	90-68	W	5-1-5	10-3-5	10-3-2	11-2-11	16-7-0	6-0-1	0-0-0	18-3-3	0-0-0	6-2-1	0-2-0	0-1-0	8-5-1
UTA	11/23/18	78-60	W	3-1-2	10-3-3	14-5-1	14-3-6	21-5-0	2-3-0	DNP	4-5-0	0-0-0	0-2-2	0-2-1	2-1-0	8-8-0
FIU	12/01/18	121-89	W	7-3-6	34-1-3	10-5-1	9-3-10	23-12-0	7-3-3	DNP	19-10-3	0-0-0	3-5-1	3-1-0	4-2-0	2-0-0
at CSU	12/05/18	98-74	W	8-1-2	14-2-1	10-8-3	8-5-12	12-9-3	14-2-2	DNP	16-4-4	DNP	5-5-0	0-0-0	0-1-1	11-8-0
WKU	12/08/18	77-78	L	9-2-0	19-3-1	0-5-0	13-4-7	17-9-1	0-0-0	DNP	15-3-1	DNP	0-1-0	DNP	DNP	4-4-0
vs UTSA	12/15/18	79-67	W	9-1-0	21-1-0	2-3-0	11-2-10	13-14-0	2-0-0	DNP	6-4-3	DNP	4-4-0	DNP	DNP	11-5-4
GT	12/19/18	65-69	L	6-2-0	13-3-3	0-2-0	7-3-4	14-8-3	0-0-0	DNP	17-6-5	DNP	2-2-0	DNP	DNP	6-4-1
TXST	12/22/18	73-70	W	0-0-2	10-3-0	0-3-0	10-0-1	19-10-1	2-2-0	DNP	21-4-4	DNP	4-5-4	DNP	0-0-0	7-6-0
APSU	12/28/18	76-65	W	0-3-5	15-0-1	5-1-0	7-3-7	16-10-0	14-1-0	DNP	2-3-4	DNP	1-2-3	DNP	4-0-0	12-4-1

ARKANSAS RAZORBACKS

2018-19 STARTING LINEUPS

Date	Opponent	GUARD	GUARD	GUARD	FORWARD	FORWARD	1st SUB	Outcome
Nov. 09	vs. Texas	Joe	Harris	Jones	Bailey	Gafford	Gabe	L, 71-73 ot
Nov. 12	UC Davis	Joe	Harris	Jones	Bailey	Gafford	Gabe/Desi	W, 81-58
Nov. 18	Indiana	Joe	Harris	Jones	Bailey	Gafford	Gabe	W, 73-72
Nov. 21	Montana State	Joe	Harris	Jones	Bailey	Gafford	Gabe	W, 90-68
Nov. 23	UT Arlington	Joe	Harris	Jones	Bailey	Gafford	Desi	W, 78-60
Dec. 01	FIU	Joe	Harris	Jones	Bailey	Gafford	Gabe/Desi	W, 121-89
Dec. 05	at Colorado State	Joe	Harris	Jones	Bailey	Gafford	Gabe	W, 98-74
Dec. 08	Western Kentucky	Joe	Harris	Jones	Bailey	Gafford	Gabe/Desi	L, 77-78
Dec. 15	vs. UTSA	Joe	Harris	Jones	Bailey	Gafford	Gabe/Desi	W, 79-67
Dec. 19	Georgia Tech	Joe	Harris	Jones	Bailey	Gafford	Reggie/Desi	L, 65-69
Dec. 22	Texas State	Joe	Harris	Jones	Chaney	Gafford	Gabe/Desi	W, 73-70
Dec. 28	vs. Austin Peay	Joe	Harris	Jones	Bailey	Gafford	Gabe/Desi	W, 76-65

RECORD BY LINEUP:

Joe	Harris	Jones	Bailey	Gafford	8-3
Joe	Harris	Jones	Chaney	Gafford	1-0





ARKANSAS RAZORBACKS

2018-19 SPECIALTY STATS (ARKANSAS/OPPONENT)

	Pts in	Pts Off	2nd	Fast			Lead					
Opponent	Paint	TO	Chance	Break	Bench	Ties	Chng	Largest Lead	Opp Largest Lead	Ark Led	Opp Led	Gm Tied
vs. Texas	20 / 20	14 / 13	6 / 10	2/2	4 / 25	6	10	Ark 8 15:02 1st	Tex 12 9:59 1st	14:56	26:52	3:12
UC Davis	26 / 18	26 / 8	5 / 11	4/3	12 / 17	0	0	Ark 24 00:10 2nd	UCD	39:02		0:58
Indiana	38 / 30	14 / 13	3 / 13	6/4	13 / 14	8	9	Ark 10 17:10 2nd	Ind 5 13:20 1st	26:13	8:31	5:16
Montana St.	46 / 16	29/9	7 / 20	20/3	25 / 9	0	0	Ark 29 04:56 2nd	MSU	39:55		0:05
UT Arlington	32 / 22	25/8	14 / 7	6/2	15 / 21	0	1	Ark 18 04:20 2nd	UTA 1 19:26 1st	38:47	0:49	0:24
FIU	52 / 50	15 / 21	12 / 21	18 / 18	26 / 29	0	0	Ark 35 00:18 2nd	FIU	39:52		0:08
at Colorado St.	40 / 20	16 / 10	22 / 5	17 / 14	38 / 7	0	0	Ark 26 01:22 2nd	CSU	38:57		0:34
Western Ky.	42 / 34	6 / 17	4 / 11	8 / 12	9 / 13	4	5	Ark 9 16:47 1st	WKU 8 12:43 2nd	23:30	15:31	0:59
vs. UTSA	30 / 24	17 / 16	11 / 9	15 / 5	26 / 12	4	6	Ark 12 00:12 2nd	UTSA 5 15:45 1st	23:33	14:11	2:16
Georgia Tech	30 / 26	23 / 13	3 / 15	11 / 11	10 / 14	5	11	Ark 5 13:29 2nd	GT 11 14:37 1st	11:45	23:28	4:37
Texas State	28 / 18	19 / 19	2 / 21	8/2	6 / 19	2	1	Ark 10 03:38 2nd	TXST 13 11:32 1st	26:59	11:59	1:01
Austin Peay	38 / 24	21/5	14 / 7	13 / 6	31 / 29	10	16	Ark 11 04:15 2nd	AP 4 11:26 1st	18:26	13:46	7:20

ARKANSAS RAZORBACKS

2018-19 GAME HIGHS IN...

Opponent	DATE	SCORE	RESULT	POINTS	REBOUNDS	ASSISTS	STEALS	BLOCKED SHOTS
vs Texas	11/09/18	71-73	LOT	20-Daniel Gafford	12-Daniel Gafford	4-Jalen Harris	3-Jalen Harris	2-Daniel Gafford
UC DAVIS	11/12/18	81-58	W	21-Mason Jones	8-Mason Jones	4-Jalen Harris	3-Isaiah Joe	4-Daniel Gafford
INDIANA	11/18/18	73-72	W	27-Daniel Gafford	12-Daniel Gafford	7-Mason Jones	2-Daniel Gafford	3-Reggie Chaney Daniel Gafford
MONTANA STATE	11/21/18	90-68	W	18-Mason Jones	7-Daniel Gafford	11-Jalen Harris	5-Isaiah Joe	1-Ethan Henderson Reggie Chaney Adrio Bailey Daniel Gafford
UT ARLINGTON	11/23/18	78-60	W	21-Daniel Gafford	8-Reggie Chaney	6-Jalen Harris	3-Adrio Bailey	2-Adrio Bailey
FIU	12/01/18	121-89	W	34-Isaiah Joe	12-Daniel Gafford	10-Jalen Harris	3-K. Embery-Simpson	4-Adrio Bailey Daniel Gafford
at Colorado State	12/05/18	98-74	W	16-Mason Jones	9-Daniel Gafford	12-Jalen Harris	4-Jalen Harris	3-Daniel Gafford Reggie Chaney
WESTERN KENTUCKY	12/08/18	77-78	L	19-Isaiah Joe	9-Daniel Gafford	7-Jalen Harris	2-Jalen Harris	2-Daniel Gafford
vs UTSA	12/15/18	79-67	W	21-Isaiah Joe	14-Daniel Gafford	10-Jalen Harris	4-Reggie Chaney	3-Reggie Chaney
GEORGIA TECH	12/19/18	65-69	L	17-Mason Jones	8-Daniel Gafford	5-Mason Jones	2-Mason Jones	3-Reggie Chaney Daniel Gafford
TEXAS STATE	12/22/18	73-70	W	21-Mason Jones	10-Daniel Gafford	4-Mason Jones Gabe Osabuohien	3-Isaiah Joe Mason Jones	2-Reggie Chaney Daniel Gafford
AUSTIN PEAY	12/28/18	76-65	W	16-Daniel Gafford	10-Daniel Gafford	7-Jalen Harris	5-Isaiah Joe	4-Daniel Gafford



Nov. 9, 2018 • Armed Forces Classic • Fort Bliss - El Paso, Texas • ESPN

~	ansas 71 • 0-1			Total	3-Ptr		De	boun								
							i .		· ·							
##	Player			FG-FGA	FG-FGA	FT-FTA	Off	Def	Tot	PF	TP	Α	TO	Blk	Stl	Min
02	Adrio Bailey		f	4-5	0-1	0-2	0	5	5	3	8	1	1	1	1	35
10	Daniel Gafford		f	8-15	0-0	4-9	2	10	12	3	20	0	6	2	1	33
01	Isaiah Joe		g	6-10	5-8	0-0	0	2	2	4	17	0	1	0	0	34
05	Jalen Harris		g	3-12	0-5	5-6	3	2	5	2	11	4	2	0	3	39
13	Mason Jones		g	3-10	2-6	3-4	0	6	6	4	11	3	4	1	0	37
00	Desi Sills			1-2	1-1	0-0	0	1	1	2	3	0	0	0	0	16
11	K. Embery-Simpson			0-2	0-0	0-1	1	1	2	0	0	0	0	0	0	9
22	Gabe Osabuohien			0-4	0-1	1-2	2	1	3	1	1	0	1	1	0	11
35	Reggie Chaney			0-1	0-0	0-0	2	3	5	4	0	0	3	0	1	11
	Team						0	5	5							
	Totals			25-61	8-22	13-24	10	36	46	23	71	8	18	5	6	225
	FG % 1st Half: 12-30	40.0%	2r	nd half: 11	-24 45	.8% OT:	2-7		28.69	6	Game:	25-6	51	41.0%	5	Deadball
	3FG % 1st Half: 4-9	44.4%				3% OT:	1-4		25.09		Game:	8-2		36.4%	·	Rebounds
	FT % 1st Half: 2-5	40.0%	21	nd half: 8	-13 61	5% OT:	3-6	;	50.09	6	Game:	13-2	24	54.2%	5	5
Тех	(as 73 • 1-0															

				Total	3-Ptr			Re	boun	ds							
##	Player			FG-FGA	FG-FG/	A F	T-FTA	Off	Def	Tot	PF	TP	Α	TO	Blk	Stl	Min
20	Jericho Sims		f	4-7	0-0	(5-10	2	3	5	5	14	0	4	2	0	36
21	Dylan Osetkowski		f	2-9	1-4	6	5-10	6	7	13	4	11	1	6	0	3	39
02	Matt Coleman III		g	0-8	0-3		2-2	0	0	0	5	2	4	1	0	1	29
12	Kerwin Roach II		g	6-18	4-11		2-2	1	10	11	2	18	2	2	0	1	39
13	Jase Febres		g	1-6	1-5		0-0	1	0	1	0	3	0	0	0	1	21
03	Courtney Ramey			4-6	2-3		0-0	0	3	3	4	10	2	0	0	0	16
10	Jaxson Hayes			1-2	0-0		0-0	4	4	8	3	2	0	1	2	0	16
33	Kamaka Hepa			1-2	1-1		0-0	0	1	1	0	3	0	0	0	1	5
55	Elijah Mitrou-Long			2-9	1-4		5-6	0	2	2	2	10	1	0	1	1	24
	Team							2	2	4							
	Totals			21-67	10-31	2	1-30	16	32	48	25	73	10	14	5	8	225
	FG % 1st Half: 13-34	38.2%	2r	nd half: 5	-26 1	19.2%	OT:	3-7		42.9%	6	Game:	21-	67	31.39	6	Deadba
	3FG % 1st Half: 7-19	36.8%				30.0%	OT:	0-2		0.09		Game:	10-		32.3%	•	Rebound
	FT % 1st Half: 3-4	75.0%	21	nd half: 14	-20 7	70.0%	OT:	4-6		66.79	6	Game:	21-	30	70.0%	6	3

Technical fouls: Arkansas-None. Texas-None.

. .

Attendance: 1400 2:10 in 1st half - Flagrant 1 foul on #3 (Texas) Ramey

Score by periods	1st	2nd	ОТ	Total
Arkansas	30	33	8	71
Texas	36	27	10	73

GAME 3 Arkansas vs. Indiana

Nov. 18, 2018 • Hardwood Showcase • Fayetteville, Ark. - Bud Walton Arena • ESPN

Inc	liana 72 • 3-1														
			Total	3-Ptr		Re	bound	ds							
##	Player		FG-FGA	FG-FGA	FT-FTA	Off	Def	Tot	PF	TP	Α	TO	Blk	Stl	Min
03	SMITH, JUSTIN	f	1-6	0-2	1-4	0	0	0	2	3	0	2	0	0	15
13	MORGAN, JUWAN	f	6-8	2-3	1-2	3	4	7	4	15	2	2	0	0	23
00	LANGFORD,ROMEO	g	6-15	2-5	8-9	2	8	10	3	22	5	4	1	1	38
01	DURHAM,ALJAMI	g	4-9	3-4	0-0	1	2	3	3	11	3	5	0	0	36
10	PHINISEE,ROB	g	3-7	1-3	0-0	0	2	2	4	7	1	0	0	0	21
20	DAVIS, DE'RON		5-6	0-0	0-0	1	4	5	2	10	1	3	0	1	23
23	ANDERSON, DAMEZI		2-5	0-2	0-0	0	3	3	2	4	1	1	0	1	26
55	FITZNER, EVAN		0-2	0-1	0-0	0	5	5	0	0	0	0	0	1	18
	Team					1	4	5				1			
	Totals		27-58	8-20	10-15	8	32	40	20	72	13	18	1	4	200
	FG % 1st Half: 13-28	46.4%	2nd half: 1	4-30 46	.7% Ga	me:	27-58	4	6.6%						Deadbal
	3FG % 1st Half: 3-9	33.3%	2nd half: 5	5-11 45	.5% Ga	me:	8-20		0.0%					F	Rebound
	FT % 1st Half: 6-10	60.0%	2nd half:	4-5 80	.0% Ga	me:	10-15	e	6.7%						3,2

Arkansas 73 • 2-1

				Total	3-Ptr	r Rebounds										
##	Player			FG-FGA	FG-FGA	FT-FTA	Off	Def	Tot	PF	TP	А	TO	Blk	Stl	Min
02	Adrio Bailey		f	2-7	0-1	0-0	0	1	1	3	4	1	0	0	1	25
10	Daniel Gafford		f	12-15	0-0	3-8	5	7	12	2	27	0	3	3	2	31
01	Isaiah Joe		g	5-15	3-11	0-0	0	2	2	0	13	3	1	0	1	33
05	Jalen Harris		g	1-5	1-3	2-2	0	2	2	3	5	4	2	0	1	25
13	Mason Jones		g	3-8	1-4	4-6	0	5	5	2	11	7	0	0	1	38
00	Desi Sills			0-2	0-1	2-2	0	1	1	1	2	2	1	0	1	11
11	K. Embery-Simpson			1-5	0-2	0-0	0	2	2	3	2	1	0	1	0	14
22	Gabe Osabuohien			2-3	1-1	0-0	0	0	0	2	5	2	4	0	1	10
35	Reggie Chaney			2-4	0-0	0-1	1	2	3	0	4	0	1	3	0	13
	Team						3	1	4							
	Totals			28-64	6-23	11-19	9	23	32	16	73	20	12	7	8	200
	FG % 1st Half: 14-31	45.2%	21	nd half: 1	4-33 42	.4% Ga	me:	28-64	2	43.8%						Deadbal
	3FG % 1st Half: 4-10	40.0%	21	nd half: 2	-13 15	.4% Ga	me:	6-23	2	26.1%					F	Rebound
	FT % 1st Half: 6-10	60.0%	21	nd half:	5-9 55	.6% Ga	me:	11-19	5	57.9%						1,2
	ials: Joe Lindsay, Keith Kiml Inical fouls: Indiana-None, A			ams												
	ndance: 17456	a kanada-140	ne.													

Tickets Scanned: 12,979

30

Score by periods	1st	2nd	Total
Indiana	35	37	72
Arkansas	38	35	73



#FASTEST40

UC	C Davis 58 • 0-3															
				Total	3-Ptr		Re	boun	ds							
==	Player			FG-FGA	FG-FGA	FT-FTA	Off	Def	Tot	PF	TP	Α	то	Blk	Stl	Min
25	John, AJ		f	1-7	1-6	0-0	0	1	1	5	3	1	0	0	1	21
44	Goode, Garrison		f	3-4	0-0	0-0	2	3	5	3	6	0	2	0	0	32
00	Shorts II, TJ		g	5-12	0-2	4-4	3	5	8	2	14	4	7	0	0	35
05	Schneider, Siler		g	3-9	2-6	0-0	1	1	2	5	8	4	5	0	1	30
22	Mooney, Joe		g	2-6	2-6	4-6	0	1	1	4	10	1	4	0	0	19
01	Squire, Damion			0-0	0-0	0-0	0	0	0	2	0	0	3	0	0	4
02	Gonzalez. Stefan			2-10	2-9	3-4	0	6	6	3	9	1	3	0	0	27
11	Fuller, Caleb			0-2	0-0	0-0	0	1	1	0	0	0	0	0	0	6
13	Neufeld, Matt			2-5	0-0	2-2	2	4	6	3	6	0	0	0	0	17
21	Russell, Colin			0-1	0-0	0-0	0	1	1	1	0	0	0	0	0	5
23	Printup, Rogers			0-0	0-0	2-2	1	0	1	3	2	0	0	0	1	4
	Team						2	2	4	1						
	Totals			18-56	7-29	15-18	11	25	36	32	58	11	24	0	3	200
	FG % 1st Half: 11-28	39.3%	21	nd half: 7	-28 25.	0% Ga	me:	18-56	3	32.1%						Deadball
	3FG % 1st Half: 4-12	33.3%					me:	7-29		4.1%					F	tebounds
	FT % 1st Half: 4-4	100.0%	21	nd half: 11	-14 78.	6% Ga	me:	15-18	٤	33.3%						1,2
Ark	ansas 81 • 1-1															
				Total	3-Ptr		Re	boun	ds							
##	Player			FG-FGA	FG-FGA	FT-FTA	Off	Def	Tot	PF	TP	Α	TO	Blk	Stl	Min
02	Adrio Bailey		f	5-8	1-2	9-11	0	4	4	2	20	2	0	0	2	26
10	Daniel Gafford		f	3-3	0-0	6-9	0	4	4	2	12	2	6	4	0	28
01	Isaiah Joe		g	4-7	2-5	4-6	1	4	5	1	14	2	3	0	3	27

10	Daniel Gafford		f	3-3	0-0	6-9	0	4	4	2	12	2	6	4	0	28
01	Isaiah Joe		g	4-7	2-5	4-6	1	4	5	1	14	2	3	0	3	27
05	Jalen Harris		g	1-6	0-1	0-0	0	2	2	2	2	4	0	0	1	28
13	Mason Jones		g	6-10	4-7	5-7	1	7	8	1	21	2	2	0	1	31
00	Desi Sills			1-2	0-0	0-0	0	1	1	4	2	0	2	0	0	15
11	K. Embery-Simpson			2-6	1-4	2-2	0	0	0	1	7	1	0	0	2	18
22	Gabe Osabuohien			0-3	0-1	0-2	2	3	5	4	0	1	0	1	1	14
24	Ethan Henderson			0-0	0-0	0-0	0	0	0	1	0	0	1	0	0	2
35	Reggie Chaney			1-4	0-0	1-4	1	0	1	3	3	0	1	1	0	11
	Team						0	1	1							
	Totals			23-49	8-20	27-41	5	26	31	21	81	14	15	6	10	200
	FG % 1st Half: 13-28	46.4%	21	nd half: 10)-21 47.	.6% Ga	me:	23-49	4	16.9%					ſ	Deadball
	3FG % 1st Half: 5-13	38.5%	21	nd half: 3	I-7 42.	.9% Ga	me:	8-20	4	10.0%					R	ebounds
	FT % 1st Half: 6-14	42.9%	2r	nd half: 21	-27 77.	.8% Ga	me:	27-41	e	5.9%						8,3

Officials: Todd Austin, K.B. Burdett Jr., Hunter Allen

Technical fouls: UC Davis-None. Arkansas-TEAM.

Technical fouls: UC Davis-None. Arkansas-TEAM. Attendance: 13444 Tickets Scanned: 6,373 Fouled Out UC Davis: #25, John (10:17 2H); #5, Schneider (3:39 2H)

1st 2nd Total Score by periods

UC Davis	30	28	58
Arkansas	37	44	81

GAME 4 Arkansas vs. Montana State

	Nov. 21, 2018 • H ntana State 68 • 1-5					,										
				Total	3-Ptr		Re	boun	ds							
**	Player			FG-FGA	FG-FGA	FT-FTA	Off	Def	Tot	PF	TP	Α	то	Blk	Stl	Min
02	BLEVINS, Keljin		f	2-6	0-1	4-8	2	2	4	3	8	0	5	0	0	20
11	RICKETTS, Ladan		f	5-10	3-7	2-2	3	1	4	1	15	0	2	0	2	26
31	KIRBY, Devin		f	2-4	0-0	1-5	4	1	5	3	5	1	2	0	1	28
03	HALL, Tyler		g	10-20	7-15	2-3	0	3	3	0	29	2	0	0	1	32
05	FREY, Harald		g	1-10	0-7	0-0	3	1	4	2	2	4	3	0	1	30
00	QUINLAN, Zeke			0-2	0-0	0-0	1	1	2	1	0	0	1	0	0	4
04	NEUMANN, Sam			0-1	0-1	4-4	2	3	5	2	4	2	3	0	0	21
12	GULIFORD, Quentin			1-1	1-1	0-0	0	2	2	0	3	0	1	0	0	4
13	NIKKARINEN, Lassi			0-1	0-1	0-0	0	0	0	0	0	0	3	0	0	10
20	DANIELS, Russell			0-4	0-1	0-0	2	3	5	2	0	3	4	0	0	17
21	HARUNA, Usman			0-0	0-0	0-0	0	1	1	0	0	0	0	0	0	4
32	SCHUECKER, Max			0-0	0-0	2-2	0	1	1	3	2	0	0	0	0	4
	Team						1	3	4							
	Totals			21-59	11-34	15-24	18	22	40	17	68	12	24	0	5	200
	FG % 1st Half: 12-33	36.4%	21	nd half:	9-26 34	.6% Ga	me:	21-59	з	5.6%						Deadbal
	3FG % 1st Half: 8-21	38.1%						11-34		2.4%					F	Rebound
	FT % 1st Half: 6-11	54.5%	21	nd half:	9-13 69	0.2% Ga	me:	15-24	6	2.5%						5,3

Arkansas 90 • 3-1

AIR	diisds 90 • 5-1														
			Total	3-Ptr		Re	bound	ls							
**	Player		FG-FGA	FG-FGA	FT-FTA	Off	Def	Tot	PF	TP	Α	то	Blk	Stl	Min
02	Adrio Bailey	f	5-5	0-0	0-0	2	1	3	4	10	2	0	1	0	19
10	Daniel Gafford	f	8-8	0-0	0-2	2	5	7	2	16	0	2	1	1	23
01	Isaiah Joe	g	4-13	2-10	0-0	1	2	3	1	10	5	2	0	5	27
05	Jalen Harris	g	4-7	1-3	2-2	0	2	2	2	11	11	1	0	0	25
13	Mason Jones	g	6-8	5-7	1-2	0	3	3	2	18	3	3	0	2	21
00	Desi Sills		2-5	1-4	0-1	0	1	1	3	5	5	1	0	2	16
11	K. Embery-Simpson		2-5	2-5	0-0	0	0	0	1	6	1	0	0	1	17
12	Ty Stevens		0-0	0-0	0-0	0	0	0	0	0	0	0	0	0	1
15	Jonathan Holmes		0-3	0-2	0-0	0	0	0	1	0	0	0	0	0	3
22	Gabe Osabuohien		2-5	0-2	2-2	1	1	2	2	6	1	0	0	2	12
24	Ethan Henderson		0-0	0-0	0-1	1	1	2	1	0	0	2	1	0	8
25	Jordan Philips		0-5	0-2	0-0	0	1	1	2	0	0	1	0	0	10
35	Reggie Chaney		4-6	0-0	0-0	2	3	5	4	8	1	2	1	0	18
	Team					1	4	5							
	Totals		37-70	11-35	5-10	10	24	34	25	90	29	14	4	13	200
	FG % 1st Half: 21-34 61.89	6 2	nd half: 16	6-36 44	.4% Ga	me:	37-70	5	52.9%						Deadball
	3FG % 1st Half: 9-19 47.49	6 21	nd half: 2	-16 12	.5% Ga	me:	11-35		31.4%						Rebounds
	FT % 1st Half: 3-5 60.09	6 21	nd half: 2	2-5 40	.0% Ga	me:	5-10	5	50.0%						3
Tech Atte	ials: Patrick Evans, Brian Shey, Rob nical fouls: Montana State-None. A ndance: 13698 tts Scanned: 8,682														
Scor	re by periods	1st	2nd T	otal					In	0		2nd	Fa		
Mor	ntana State	38	30	68			Points		Paint 16	/T 9		Chance 20		eak 3	Bench 9
Arka	ansas	54	36	90			AR		46	2		7		0	25
Large	G - MSU 2nd-00:21, AR 2nd-04:25. st lead - MSU None, AR by 29 2nd-04:5										d - 0 tin nged - I		i.		

Last FG - MSU 2nd-00:21, AR 2nd-04:25. Largest lead - MSU None, AR by 29 2nd-04:56. MSU led for 00:00. AR led for 39:55. Game was tied for 00:05.



GAME 5 Arkansas vs. UT Arlington

Nov. 23, 2018 • Hardwood Showcase • Fayetteville, Ark. - Bud Walton Arena • SEC+ UT Arlington 60 • 3-3

	•		Total	3-Ptr		Re	bound	ls							
""	Player		FG-FGA	FG-FGA	FT-FTA	Off		Tot	PF	TP	А	то	Blk	Stl	Min
13	NARCIS, JABARI	f	1-3	0-1	1-2	1	5	6	3	3	0	1	0	0	18
00	WARREN, BRIAN	g	4-16	0-5	7-10	1	2	3	4	15	3	4	0	3	36
02	BRYANT,DJ	g	0-2	0-2	0-0	0	0	0	5	0	0	0	0	1	18
05	DENNIS,EDRIC	g	5-14	4-9	5-6	0	5	5	4	19	0	3	0	1	20
10	DAVIS,RADSHAD	g	1-3	0-0	0-0	1	3	4	4	2	0	2	0	1	24
03	NOUHI,AYOUB		3-4	0-1	0-0	2	2	4	2	6	0	2	0	1	15
04	AZORE, DAVID		1-3	0-0	3-4	0	5	5	5	5	2	4	1	0	20
21	CASTRO,PEDRO		0-1	0-1	1-3	0	0	0	1	1	2	0	0	1	7
22	JACKSON-YOUNG, TIANDR		2-5	2-5	0-0	0	2	2	1	6	0	0	1	0	26
23	MWAMBA, PATRICK		1-4	0-3	1-2	1	2	3	4	3	0	1	0	0	16
	Team					3	1	4	1			2			
	Totals		18-55	6-27	18-27	9	27	36	34	60	7	19	2	8	200
Δrk	FG % 1st Half: 8-28 28.6 3FG % 1st Half: 4-17 23.5 FT % 1st Half: 6-11 54.5 ansas 78 • 4-1	% 2	nd half: 2	-10 20	.0% Ga	ime: ime: ime:	18-55 6-27 18-27	2	2.7% 2.2% 66.7%						Deadball Rebounds 3,1
			Total	3-Ptr		Re	bound	ls							
##	Player		FG-FGA	FG-FGA	FT-FTA	Off		Tot	PF	тр	А	то	Blk	Stl	Min
02	Adrio Bailey	f	4-6	0-0	6-8	2	3	5	2	14	1	1	2	3	24
10	Daniel Gafford	f	6-10	0-0	9-10	2	3	5	4	21	0	1	0	2	23
01	Isaiah loe	g	3-9	2-5	2-2	1	2	3	3	10	3	1	0	1	26
05	Jalen Harris	g	3-6	0-1	8-11	0	3	3	1	14	6	1	0	0	31
13	Mason Jones	g	0-5	0-3	4-4	1	4	5	4	4	Ő	2	õ	0	25
00	Desi Sills	0	1-3	0-2	1-3	1	0	1	1	3	2	4	0	1	15
11	K. Embery-Simpson		0-5	0-4	2-2	0	3	3	1	2	0	1	0	0	18
15	Jonathan Holmes		0-1	0-0	0-0	0	0	0	0	0	0	0	0	0	1
22	Gabe Osabuohien		0-1	0-0	0-2	1	1	2	5	0	2	2	1	0	13
24	Ethan Henderson		0-0	0-0	0-0	0	2	2	1	0	1	0	0	0	2
25	Jordan Phillips		0-2	0-1	2-2	0	1	1	0	2	0	0	0	0	4
35	Reggie Chaney		4-7	0-0	0-2	2	6	8	3	8	0	3	1	0	18
	Team					4	4	8							
	Totals		21-55	2-16	34-46	14	32	46	25	78	15	16	4	7	200
	FG % 1st Half: 8-25 32.0 3FG % 1st Half: 1-9 11.1 FT % 1st Half: 14-21 66.7	.% 2	nd half:	1-7 14	.3% Ga	ime:	21-55 2-16 34-46	1	18.2% 12.5% 73.9%						Deadball Rebounds 4,2
Tech Atter Ticke Foule	ials: Steven Anderson, Wil Howard nical fouls: UT Arlington-TEAM. Ar ndance: 17403 ts Scanned: 8,317 ed out: Arkansas #22, Osabuohien UT Arlington #4, Azore (2:18 2H	(6:31 2H); #2, Bry	Reggie Chan I) rant (1:47 21	H)											
	e by periods	1st		otal			Points		In Paint	Of T/		2nd Chance	Fa		Bench
-	rlington	26		60			UTA		22	8		7	Bre		21
Arka	insas	31	47	78			AR		32	2		14	e		15
Large	G - UTA 2nd-03:58, AR 2nd-00:11. st lead - UTA by 1 1st-19:36, AR by 18 ed for 00:49 AR led for 38:47 Game y									ore tied ad char					

Largest lead - UTA by 1 1st-19:36, AR by 18 2nd-04:20. UTA led for 00:49. AR led for 38:47. Game was tied for 00:24.

Arkansas at Colorado State GAME 7 Dec. 5, 2018 • Fort Colins, Colo. - Moby Arena • CBS Sports Network

Arkansas 98 • 6-1

Colorado State 74 • 4-5

			Total	3-Ptr		Re	boun	ds							
**	Player		FG-FGA	FG-FGA	FT-FTA	Off	Def	Tot	PF	TP	А	TO	Blk	Stl	Min
02	Adrio Bailey	f	5-7	0-0	0-2	2	6	8	1	10	3	2	2	1	28
10	Daniel Gafford	f	5-12	0-0	2-4	3	6	9	2	12	3	1	3	1	22
01	Isaiah Joe	g	5-12	4-9	0-0	1	1	2	3	14	1	1	0	0	23
05	Jalen Harris	g	4-8	0-2	0-0	1	4	5	2	8	12	2	0	4	32
13	Mason Jones	g	5-10	4-8	2-2	0	4	4	2	16	4	0	0	1	29
00	Desi Sills		2-3	2-3	2-2	0	1	1	3	8	2	0	0	0	16
11	K. Embery-Simpson		5-6	4-5	0-0	1	1	2	2	14	2	0	0	1	16
22	Gabe Osabuohien		2-5	0-0	1-1	3	2	5	3	5	0	0	1	0	9
24	Ethan Henderson		0-0	0-0	0-0	0	0	0	0	0	0	0	0	0	2
25	Jordan Phillips		0-2	0-1	0-0	0	1	1	1	0	1	0	0	0	4
35	Reggie Chaney		5-8	0-0	1-3	3	5	8	3	11	0	1	3	0	19
	Team					1	0	1							
	Totals		38-73	14-28	8-14	15	31	46	22	98	28	7	9	8	200
	FG % 1st Half: 17-34	50.0%	2nd half: 2:	-39 53	.8% Ga	me:	38-73	5	2.1%						Deadball
	3FG % 1st Half: 6-14						14-28		60.0%					F	Rebounds
	FT % 1st Half: 4-6	66.7%	2nd half: 4	-8 50	.0% Ga	me:	8-14	5	7.1%						2

Total 3-Ptr Rebounds FG-FGA FG-FGA FT-FTA Off Def Tot PF TP A TO Blk Stl Min Plaver ## THISTLEWOOD,Adam 3-6 2-4 2-2 0 2 4 10 1 0 1 26 1 31 2 CARVACHO,Nico 3-7 0-0 6-10 4 5 12 3 1 0 0 27 32 7 11 03 MOORE,Kendle 5-7 2-2 4-4 0 2 2 2 2 16 2 0 0 1 33 MASINTON-BONNER,A 4-11 3-6 2-2 0 2 1 13 0 2 0 2 34 15 16 0 0 7 5 4 0 1 1 2 0 0 1 1 1 0 22 PAIGE LD 4-10 4-7 4-4 0 5 26 1 3 14 TYSON,Zo 0-1 0-0 0-1 01 0 0 0 0 5 8 2 0 0 35 0 3 13 JENKINS.Lorenzo 0-2 0-0 0-0 0 0 0 2-10 0 3 30 MARTIN, Kris 0-4 3-7 2 Team 0 21-54 11-23 21-30 Totals 8 24 32 15 74 16 9 1 4 200 2nd half: 11-25 44.0% FG % 1st Half: 10-29 34.5% Game: 21-54 38.9% Deadball 3FG % 1st Half: 6-14 42.9% FT % 1st Half: 7-11 63.6% 2nd half: 5-9 2nd half: 14-19 55.6% 73.7% Game: 11-23 Game: 21-30 47.8% 70.0% Rebounds 3 Officials: Randy McCall, Verne Harris, D.G. Nelson Technical fouls: Arkansas-None. Colorado State-None. Attendance: 3238 Score by periods 1st 2nd Total Off T/O 16 10 2nd Fast Chance Break 22 17 5 14 Paint 40 20 Points AR CSU Bench 38 7 44 54 **98** Arkansas Colorado State 33 41 74 Last FG - AR 2nd-00:36, CSU 2nd-00:56. Largest lead - AR by 26 2nd-01:22, CSU None. AR led for 38:57. CSU led for 00:00. Game was tied for 00:34. Score tied - 0 times. Lead changed - 0 times.

GAME 6 Arkansas vs. FIU 2018 • Fayetteville, Ark. - Bud Walton Arena • SEC+

FIL	l 89 • 7-2														
			Total	3-Ptr		Re	boun	ds							
##	Player		FG-FGA	FG-FGA	FT-FTA	Off	Def	Tot	PF	TP	Α	то	Blk	Stl	Min
10	ANDREWS, Devon	f	2-7	0-1	0-0	1	2	3	4	4	1	1	0	1	16
22	DIENG, Elhadji	0	1-2	0-0	0-0	2	1	3	5	2	0	3	1	0	11
03	JACOB, Trejon	£	9-18	2-6	0-1	2	6	8	0	20	2	1	0	0	36
04	BEARD, JR., Brian	ŧ	5-15	1-7	10-12	3	5	8	4	21	6	1	0	5	32
20	NUNEZ, JR., Willy	£	4-14	3-13	2-2	0	2	2	0	13	0	0	0	0	28
01	BANKS, Isaiah		4-10	0-5	3-7	5	1	6	3	11	1	1	1	0	23
02	VEIRA, Cordell		0-3	0-2	0-0	0	0	0	1	0	2	1	0	1	10
05	DAYE, JR., Antonio		5-10	0-1	5-10	1	2	3	3	15	2	4	0	0	26
15	AMETEPE, James		1-1	0-0	0-0	0	0	0	2	2	0	0	0	0	3
31	DOUGLAS, Michael		0-3	0-2	1-2	1	3	4	5	1	2	2	0	1	15
	Team					5	1	6							
_	Totals		31-83	6-37	21-34	20	23	43	27	89	16	14	2	8	200
	FG % 1st Half: 10-35 3FG % 1st Half: 3-18						31-83 6-37		7.3% 6.2%						Deadball tebounds
	FT % 1st Half: 12-17	70.6%	2nd half: 9	-17 52	.9% Ga	me:	21-34	e	51.8%						5,1

	Arkansas	121	•	5-1
--	----------	-----	---	-----

			Total	3-Ptr		Re	boun	ds .							
##	Player		FG-FGA	FG-FGA	FT-FTA	Off	Def	Tot	PF	TP	Α	то	Blk	Stl	Min
02	Adrio Bailey	f	4-6	0-0	2-4	0	5	5	5	10	1	0	4	1	16
10	Daniel Gafford	f	9-12	0-0	5-8	4	8	12	4	23	0	3	4	1	23
01	Isaiah Joe	g	11-14	10-13	2-2	0	1	1	2	34	3	1	0	0	28
05	Jalen Harris	g	2-6	0-1	5-6	0	3	3	2	9	10	1	0	0	26
13	Mason Jones	g	5-8	2-4	7-9	1	9	10	3	19	3	3	0	2	25
00	Desi Sills		3-4	0-1	1-2	1	2	3	3	7	6	3	0	1	19
11	K. Embery-Simpson		3-5	1-3	0-2	0	3	3	1	7	3	2	0	3	18
15	Jonathan Holmes		0-1	0-1	0-0	0	0	0	0	0	0	0	0	0	3
22	Gabe Osabuohien		1-4	0-1	1-4	1	4	5	4	3	1	1	1	1	19
24	Ethan Henderson		1-1	0-0	1-2	0	1	1	0	3	0	0	0	1	4
25	Jordan Phillips		2-6	0-1	0-0	1	1	2	2	4	0	0	0	0	9
35	Reggie Chaney		1-2	0-0	0-0	0	0	0	2	2	0	0	2	1	10
	Team					2	3	5							
	Totals		42-69	13-25	24-39	10	40	50	28	121	27	14	11	11	200
	FG % 1st Half: 21-38	55.3%	2nd half: 2	1-31 67	.7% Ga	me:	42-69	e	60.9%						Deadball
	3FG % 1st Half: 7-15						13-25		2.0%					F	Rebounds
	FT % 1st Half: 9-14	64.3%	2nd half: 1	5-25 60	.0% Ga	me:	24-39	e	51.5%						8
Offi	ials: Pat Adams, Wil Howar	d. K.B. Burdett	lr.												

Score by periods

FIU

Officials: Pat Adams, Wil Howard, K.B. Burdett Jr. Technical Fouls: FIU-None. Arkansas-None. Attendance: 13763 Tickets Scanned: 8,920 Fouled out: FIU 422, Oleng (9:492H); #31, Douglas (7:192H) Arkansas #02, Bailey (5:252h)

 35
 54
 89

 58
 63
 121
 Arkansas

Last FG - FIU 2nd-00:02, AR 2nd-00:18. Largest lead - FIU None, AR by 35 2nd-00:18. FIU led for 00:00. AR led for 39:52. Game was tied for 00:08.

Last FG - WKU 2nd-00:19, AR 2nd-00:45.

Largest lead - WKU by 8 2nd-12:43, AR by 9 1st-16:47. WKU led for 15:31. AR led for 23:30. Game was tied for 00:59.

Arkansas vs. Western Kentucky GAME 8 Dec. 8. 2018 • Favetteville, Ark. - Bud Walton Arena • SEC Netwo

1st 2nd Total

	stern Kentucky 78 • 5-4	ŧ														
				Total	3-Ptr		Re	boun	ds							
**	Player			FG-FGA	FG-FGA	FT-FTA	Off	Def	Tot	PF	TP	А	то	Blk	Stl	Mi
14	NELSON, Marek		f	3-6	0-1	0-0	1	2	3	3	6	1	2	1	2	2
23	BASSEY, Charles		c	7-11	0-1	7-8	2	7	9	1	21	1	0	5	0	32
02	SAVAGE, Jared		g	7-12	5-7	1-2	0	3	3	3	20	0	0	0	0	34
11	HOLLINGSWORTH, T.		g	6-12	3-8	2-2	0	6	6	0	17	6	3	0	1	38
20	BANTON, Dalano		g	2-9	1-4	0-0	1	2	3	0	5	7	3	2	0	38
00	SMITH, Tolu			3-4	0-0	0-2	1	3	4	3	6	0	1	0	0	7
04	ANDERSON, Josh			1-2	0-1	1-3	0	2	2	2	3	2	2	0	1	13
13	MURRAY, Desean			0-2	0-0	0-0	1	2	3	3	0	1	1	0	0	11
	Team						2	2	4				2			
	Totals			29-58	9-22	11-17	8	29	37	15	78	18	14	8	4	200
	FG % 1st Half: 13-29	44.8%	21	nd half: 16	5-29 55	2% Ga	me:	29-58		0.0%						Deadba
	3FG % 1st Half: 3-12	25.0%			-10 60		me:	9-22		0.9%						Reboun
	FT % 1st Half: 4-7	57.1%	21	nd half: 7	-10 70	0% Ga	me:	11-17	6	4.7%						2,1
۸L	ansas 77 • 6-2															
-	alisas // • 0-2			Total	3-Ptr		Ro	boun	de							
*#	Player			FG-FGA	FG-FGA			Def	Tot				TO	Blk	Stl	Mir
	ridyci															
_	Adrio Bailey					FT-FTA				PF	TP	A	T0 1			
02	Adrio Bailey		f	0-4	0-0	0-2	1	4	5	4	0	0	1	1	0	26
02 10	Daniel Gafford		f	0-4 7-12	0-0 0-0	0-2 3-3	1	4	5 9	4 1	0 17	0	1 2	1 2	0	26 32
02 10 01	Daniel Gafford Isaiah Joe		f g	0-4 7-12 6-13	0-0 0-0 5-10	0-2 3-3 2-5	1 4 0	4 5 3	5 9 3	4 1 0	0 17 19	0 1 1	1 2 0	1 2 0	0 1 1	26 32 31
02 10 01 05	Daniel Gafford Isaiah Joe Jalen Harris		f g g	0-4 7-12 6-13 6-15	0-0 0-0 5-10 0-2	0-2 3-3 2-5 1-2	1 4 0 1	4 5 3 3	5 9 3 4	4 1 0 1	0 17 19 13	0 1 1 7	1 2 0 0	1 2 0 0	0 1 1 2	26 32 31 37
02 10 01 05 13	Daniel Gafford Isaiah Joe Jalen Harris Mason Jones		f g	0-4 7-12 6-13 6-15 5-11	0-0 0-0 5-10 0-2 3-8	0-2 3-3 2-5 1-2 2-2	1 4 0 1	4 5 3 3 2	5 9 3 4 3	4 1 0 1 2	0 17 19 13 15	0 1 1 7 1	1 2 0 0	1 2 0 0 0	0 1 1 2 1	26 32 31 37 29
02 10 01 05 13 00	Daniel Gafford Isaiah Joe Jalen Harris Mason Jones Desi Sills		f g g	0-4 7-12 6-13 6-15 5-11 4-6	0-0 0-0 5-10 0-2 3-8 0-2	0-2 3-3 2-5 1-2 2-2 1-2	1 4 0 1 1 0	4 5 3 3 2 2	5 9 3 4 3 2	4 1 0 1 2 1	0 17 19 13 15 9	0 1 1 7 1 0	1 2 0 0 1 0	1 2 0 0 0 0	0 1 1 2 1 1	26 32 31 37 29 16
02 10 01 05 13 00 11	Daniel Gafford Isaiah Joe Jalen Harris Mason Jones Desi Sills K. Embery-Simpson		f g g	0-4 7-12 6-13 6-15 5-11 4-6 0-2	0-0 0-0 5-10 0-2 3-8 0-2 0-2	0-2 3-3 2-5 1-2 2-2 1-2 0-0	1 4 0 1 1 0 0	4 5 3 3 2 2 2 0	5 9 3 4 3 2 0	4 1 0 1 2 1 2	0 17 19 13 15 9 0	0 1 1 7 1 0 0	1 2 0 1 1 0	1 2 0 0 0 0 0 0	0 1 1 2 1 1 1 0	26 32 31 37 29 16 8
02 10 01 05 13 00 11 22	Daniel Gafford Isaiah Joe Jalen Harris Mason Jones Desi Sills K. Embery-Simpson Gabe Osabuohien		f g g	0-4 7-12 6-13 6-15 5-11 4-6 0-2 0-2	0-0 0-0 5-10 0-2 3-8 0-2 0-2 0-2 0-1	0-2 3-3 2-5 1-2 2-2 1-2 0-0 0-0	1 4 0 1 1 0 0 0	4 5 3 3 2 2	5 9 3 4 3 2 0 1	4 1 0 1 2 1	0 17 19 13 15 9	0 1 1 7 1 0	1 2 0 1 1 0 1 1	1 2 0 0 0 0 0 0 0	0 1 1 2 1 1 0 0	26 32 31 37 29 16 8 7
02 10 01 13 00 11	Daniel Gafford Isaiah Joe Jalen Harris Mason Jones Desi Sills K. Embery-Simpson Gabe Osabuohien Reggie Chaney		f g g	0-4 7-12 6-13 6-15 5-11 4-6 0-2	0-0 0-0 5-10 0-2 3-8 0-2 0-2	0-2 3-3 2-5 1-2 2-2 1-2 0-0	1 4 0 1 1 0 0 0 0 0	4 5 3 2 2 0 1 4	5 9 3 4 3 2 0 1 4	4 1 0 1 2 1 2 2	0 17 19 13 15 9 0 0	0 1 1 7 1 0 0 0	1 2 0 1 1 0	1 2 0 0 0 0 0 0	0 1 1 2 1 1 1 0	26 32 31 37 29 16 8 7
02 10 01 13 00 11	Daniel Gafford Isaiah Joe Jalen Harris Mason Jones Desi Sills K. Embery-Simpson Gabe Osabuohien		f g g	0-4 7-12 6-13 6-15 5-11 4-6 0-2 0-2	0-0 0-0 5-10 0-2 3-8 0-2 0-2 0-2 0-1	0-2 3-3 2-5 1-2 2-2 1-2 0-0 0-0	1 4 0 1 1 0 0 0	4 5 3 2 2 0 1	5 9 3 4 3 2 0 1	4 1 0 1 2 1 2 2	0 17 19 13 15 9 0 0	0 1 1 7 1 0 0 0	1 2 0 1 1 0 1 1	1 2 0 0 0 0 0 0 0	0 1 1 2 1 1 0 0	26 32 31 37 29 16 8 7 14
02 10 01 13 00 11	Daniel Gafford Isaiah Joe Jalen Harris Mason Jones Desi Sills K. Embery-Simpson Gabe Osabuohien Reggie Chaney Team Totals	44.40	f g g	0-4 7-12 6-13 6-15 5-11 4-6 0-2 0-2 2-4 30-69	0-0 0-0 5-10 0-2 3-8 0-2 0-2 0-2 0-1 0-0 8-25	0-2 3-3 2-5 1-2 2-2 1-2 0-0 0-0 0-0 9-16	1 4 0 1 1 0 0 0 0 0 0 2 9	4 5 3 2 2 0 1 4 1 25	5 9 3 4 3 2 0 1 4 3 3 4	4 1 0 1 2 1 2 2 0 13	0 17 19 13 15 9 0 0 4	0 1 1 7 1 0 0 0 0	1 2 0 1 0 1 1 1	1 2 0 0 0 0 0 0 0 1	0 1 1 2 1 1 0 0 0 0	26 32 31 37 29 16 8 7 14 200
02 10 01 05 13 00 11	Daniel Gafford Isaiah Joe Jalen Harris Mason Jones Desi Sills K. Embery-Simpson Gabe Osabuohien Reggie Chaney Team	44.4% 26.7%	f g g g	0-4 7-12 6-13 6-15 5-11 4-6 0-2 0-2 2-4 30-69 md half: 14	0-0 0-0 5-10 0-2 3-8 0-2 0-2 0-1 0-0 8-25 +-33 42	0-2 3-3 2-5 1-2 2-2 1-2 0-0 0-0 0-0 0-0 9-16 4% Ga	1 4 0 1 1 0 0 0 0 0 0 2 9	4 5 3 2 2 0 1 4 1	5 9 3 4 3 2 0 1 4 3 3 4	4 1 0 1 2 1 2 2 0	0 17 19 13 15 9 0 0 4	0 1 1 7 1 0 0 0 0	1 2 0 1 0 1 1 1	1 2 0 0 0 0 0 0 0 1	0 1 1 2 1 1 0 0 0 0	26 32 31 37 29 16 8 7 14 200 Deadba



2nd Fast Chance Break 21 23 12 18

Bench 29

Off T/O 21 15 Paint 50 52

Score tied - 0 times. Lead changed - 0 times.

Score tied - 4 times

Lead changed - 5 times.

Points FIU AR



Dec. 15, 2018 • North Little Rock, Ark. - Verizon Arena

013	A 07 • 3-7														
			Total	3-Ptr		Re	boun	ds ,							
**	Player		FG-FGA	FG-FGA	FT-FTA	Off	Def	Tot	PF	TP	Α	то	Blk	Stl	Min
03	FROHNEN, Byron	f	2-5	0-0	0-0	6	6	12	2	4	1	1	1	2	30
25	ALLEN, Nick	f	2-5	1-2	0-0	1	3	4	5	5	0	1	0	0	22
02	JACKSON, Jhivvan	g	6-19	3-11	5-10	1	1	2	5	20	2	2	0	2	32
05	DE NICOLAO, Giovanni	g	3-9	0-2	2-2	0	3	3	5	8	2	3	0	2	34
22	WALLACE, Keaton	g	6-18	4-12	2-2	0	0	0	4	18	2	3	1	1	35
04	BYNUM, Tamir		0-0	0-0	0-0	0	0	0	0	0	0	0	0	0	0+
11	IYAYE, Adokiye		1-3	0-2	1-2	0	1	1	3	3	1	0	0	0	19
15	RODRIGUEZ, Adrian		1-2	0-0	2-2	2	0	2	4	4	0	1	0	0	8
23	BIOR, Atem		0-0	0-0	5-6	0	3	3	1	5	0	1	1	0	20
	Team					4	5	9							
	Totals		21-61	8-29	17-24	14	22	36	29	67	8	12	3	7	200
	FG % 1st Half: 10-27 37.0%	21	nd half: 11	-34 32.	.4% Ga	me:	21-61	3	34.4%						Deadball
	3FG % 1st Half: 3-11 27.3%	21	nd half: 5				8-29		27.6%						Rebounds
	FT % 1st Half: 5-9 55.6%	21	nd half: 12	2-15 80.	.0% Ga	me:	17-24	7	70.8%						3,1
۸l.	ancas 70 e 7 2														

Arkansas 79 • 7-2

LITSA 67 • 3-7

$\begin{array}{c ccccccccccccccccccccccccccccccccccc$	Blk Stl 2 0 2 1 0 1 0 0 1 0 0 3 8 7	0 13 1 29 1 30 0 34 0 27 1 18 0 11 0 10 4 28	13 29 30 34 27 18 11 10 28
$ \begin{array}{c ccccccccccccccccccccccccccccccccccc$	2 1 0 1 0 0 0 0 0 1 1 0 0 0 3 4	1 29 1 30 0 34 0 27 1 18 0 11 0 10 4 28	29 30 34 27 18 11 10 28
$ \begin{array}{c ccccccccccccccccccccccccccccccccccc$	0 1 0 0 0 1 1 0 0 0 3 4	1 30 0 34 0 27 1 18 0 11 0 10 4 28	30 34 27 18 11 10 28
$ \begin{array}{c ccccccccccccccccccccccccccccccccccc$	0 0 0 0 0 1 1 0 0 0 3 4	0 34 0 27 1 18 0 11 0 10 4 28	34 27 18 11 10 28
13 Mason Jones g 2-7 0-2 2-2 0 4 4 5 6 3 3 00 Desi Sills 2-4 1-2 4-4 0 1 1 1 9 0 1 11 K. Embery-Simpson 0-2 0-2 2-4 0 0 0 2 2 0 1 22 Gabe Osabuchien 2-6 0-1 0-0 4 0 4 2 4 0 1 25 Gabe Osabuchien 2-6 0-1 0-0 1-2 1 4 5 2 11 4 0 Team 23-55 6-16 27-34 11 28 39 20 79 17 15 F6% ist Half: 11-31 35.5% 2nd half: 12-24 50.0% Game: 23-35 41.8% 37.5% F1% 15 55.6% 2nd half: 19-24 79.2% Game: <t< td=""><td>0 0 0 1 1 0 0 0 3 4</td><td>0 27 1 18 0 11 0 10 4 28</td><td>27 18 11 10 28</td></t<>	0 0 0 1 1 0 0 0 3 4	0 27 1 18 0 11 0 10 4 28	27 18 11 10 28
$ \begin{array}{c c c c c c c c c c c c c c c c c c c $	0 1 1 0 0 0 3 4	1 18 0 11 0 10 4 28	18 11 10 28
11 K. Embery-Simpson 0-2 0-2 2-4 0 0 0 2 2 0 1 22 Gabe Osabuohien 2-6 0-1 0-0 4 0 4 2 4 0 1 35 Reggie Chaney 5-7 0-0 1-2 1 4 5 2 11 4 0 Totals 2.3-55 6-16 27-34 11 2.8 39 20 79 17 15 FG % 1st Half: 5-9 55.6% 2nd half: 12-24 79.2% Game: 27-34 79.4% 79.4% Officials: Brink Half: 1-24 79.2% Game: 27-34 79.4% 79.4%	1 0 0 0 3 4	0 11 0 10 4 28	11 10 28
22 Gabe Osabuchien 2-6 0-1 0-0 4 0 4 2 4 0 1 35 Reggie Chaney 5-7 0-0 1-2 1 4 5 2 11 4 0 Team 23-55 6-16 27-34 11 28 39 20 79 17 15 FG % 1st Half: 1-3 35.5% 2nd half: 12-24 50.0% Game: 23-55 41.8% 3FG % 1st Half: 5-9 55.6% 2nd half: 12-24 50.0% Game: 27-34 79.2% 79 17 15 FG % 1st Half: 5-9 55.6% 2nd half: 19-24 79.2% Game: 27-34 79.4% Officials: Bran Shey, Peter Juzenas, R.B. Clyburn Technical fouls: UTSA-None, Arkansas-None. Status Status Status Status	0 0 3 4	0 10	10 28
35 Reggie Chaney 5-7 0-0 1-2 1 4 5 2 11 4 0 Team 23-55 6-16 27-34 11 28 39 20 79 17 15 F6% 1st Half: 5-9 55.6% 2nd half: 12-7 14.3% Game: 27-34 79 17 15 F6% 1st Half: 5-9 55.6% 2nd half: 17-7 14.3% Game: 27-34 79.4% 79 7 17 15 Officials: Bit Malf: 19-24 79.2% Game: 27-34 79.4% 79.4%	3 4	4 28	28
Team 3 2 5 Totals 23-55 6-16 27-34 11 28 39 20 79 17 15 FG % 1st Half: 11-31 35.5% 2nd half: 12-24 50.0% Game: 23-55 41.8% 3FG % 1st Half: 5-9 55.6% 2nd half: 12-24 50.0% Game: 27-34 79.4% FT % 1st Half: 5-9 55.6% 2nd half: 19-24 79.2% Game: 27-34 79.4% Officials: Brian Shey, Peter Juzenas, R.B. Clyburn Technical foult: USA-NOR. Kistansa-None. 56.6%			
Totals 23-55 6-16 27-34 11 28 39 20 79 17 15 F6 % 1st Half: 11-31 35.5% 2nd half: 12-24 50.0% Game: 23-55 41.8% 3F6 % 1st Half: 5-9 55.6% 2nd half: 1-7 14.3% Game: 6-16 37.5% FT % 1st Half: 8-10 80.0% 2nd half: 19-24 79.2% Game: 27-34 79.4% Officials: Brian Shey, Peter Juzenas, R. 8. Cyburn Technical fouls: UTSA-None. Arkansas-None. Experiment. Experint. Experiment. E	8 7	7 200	00
FG % 1st Half: 11-31 35.5% 2nd half: 12-24 50.0% Game: 23-55 41.8% 3FG % 1st Half: 5-9 55.6% 2nd half: 12-7 14.3% Game: 6-16 37.5% FT % 1st Half: 8-10 80.0% 2nd half: 19-24 79.2% Game: 27-34 79.4% Officials: Brian Shey, Peter Juzenas, R.B. Clyburn Technical foul: UTSA-None. Arkansas-None.	8 7	7 200	00
3FG % 1st Half: 5-9 55.6% 2nd half: 1-7 14.3% Game: 6-16 37.5% FT % 1st Half: 8-10 80.0% 2nd half: 19-24 79.2% Game: 27-34 79.4% Officials: Brian Shey, Peter Juzenas, R.B. Clyburn Technical foul: UTSA-None. Arkansas-None.			
Officials: Brian Shey, Peter Juzenas, R.B. Clyburn Technical fouls: UTSA-None. Arkansas-None.		Deadba Reboun	unds
Technical fouls: UTSA-None. Arkansas-None.		5,2	,2
Attendance: 13728 Trickets Scanned: 12,462 Fouled out: UTSA #25,Alefa (2:42 2H);#2,Jackson(0:43.9 2H) #5,Giovanni (0:29.1 2H) Arkansas #13, Jones (0:43.9 2H)			
Score by periods 1st 2nd Total In Off 2nd	Fast		
UTSA 28 39 67 Points Paint T/O Chance UTSA 24 16 9	Break 5	Bench 12	
Arkansas 35 44 79 015A 24 16 9 AR 30 17 11	15	26	

Last FG - UTSA 2nd-00:04, AR 2nd-00:12. Largest lead - UTSA by 5 1st-15:45, AR by 12 2nd-00:12. UTSA led for 14:11. AR led for 23:33. Game was tied for 02:16.

GAME 11 Arkansas vs. Texas State

Total 2 D+r

Dec. 22. 2018 • Favetteville, Ark. - Bud Walton Arena • SEC Network

Score tied - 4 times. Lead changed - 6 times.

re	cas State 70 • 10-2														
			Total	3-Ptr		Re	bound	ds							
**	Player		FG-FG	A FG-FGA	FT-FTA	Off	Def	Tot	PF	TP	Α	то	Blk	Stl	Min
23	Peacock, Alex		1-9	1-4	0-0	1	7	8	1	3	2	1	0	3	23
45	Terry, Eric		f 0-1	0-0	0-0	1	1	2	4	0	1	2	0	0	9
02	Nottingham, Tre		6-15	6-13	0-1	1	2	3	4	18	1	5	0	2	36
22	Pearson, Nijal		g 6-17	4-8	0-0	1	5	6	4	16	1	1	0	0	36
35	Shead, Jaylen		3 4-5	1-1	5-8	2	4	6	3	14	4	2	0	0	26
00	Gurley, Isaiah		0-0	0-0	0-0	0	0	0	1	0	0	1	0	0	4
03	Davis, Chandler		0-2	0-0	0-0	1	1	2	1	0	0	0	0	0	6
04	Adams, Shelby		0-0	0-0	0-2	0	0	0	1	0	0	0	0	0	7
12	Harrell, Mason		2-3	0-0	1-2	2	0	2	2	5	2	2	0	1	14
14	Scott, Quentin		4-4	0-0	0-6	1	0	1	5	8	0	1	0	0	13
25	Sule, Alonzo		2-4	0-0	2-2	5	3	8	3	6	0	1	0	1	26
	Team					2	2	4							
	Totals		25-60	12-26	8-21	17	25	42	29	70	11	16	0	7	200
	FG % 1st Half: 9-28	32.1%	2nd half:				25-60		11.7%						Deadball
	3FG % 1st Half: 5-11 FT % 1st Half: 4-9	45.5% 44.4%	2nd half: 2nd half:			me: me:	12-26 8-21		46.2% 38.1%					F	ebounds 5

Arkansas 73 • 8-3

				Total	3-Ptr		Re	boun	ds							
##	Player			FG-FGA	FG-FGA	FT-FTA	Off	Def	Tot	PF	TP	А	то	Blk	Stl	Min
10	Daniel Gafford		f	5-9	0-0	9-14	2	8	10	1	19	1	1	2	0	35
35	Reggie Chaney		f	3-4	0-0	1-1	1	5	6	4	7	0	5	2	0	12
01	Isaiah Joe		g	1-6	1-5	7-8	1	2	3	2	10	0	0	0	3	30
05	Jalen Harris		g	5-9	0-1	0-0	0	0	0	3	10	1	2	1	1	26
13	Mason Jones		g	5-7	1-3	10-13	0	4	4	2	21	4	1	0	3	33
00	Desi Sills			0-0	0-0	0-0	0	0	0	2	0	2	1	0	0	16
02	Adrio Bailey			0-3	0-1	0-0	1	2	3	3	0	0	2	0	0	11
11	K. Embery-Simpson			1-5	0-0	0-0	1	1	2	1	2	0	1	0	1	14
22	Gabe Osabuohien			1-3	1-1	1-4	3	2	5	2	4	4	2	0	0	22
25	Jordan Phillips			0-1	0-0	0-0	0	0	0	0	0	0	0	0	0	1
	Team						0	1	1							
	Totals			21-47	3-11	28-40	9	25	34	20	73	12	15	5	8	200
	FG % 1st Half: 12-23	52.2%	2n	d half: 9	-24 37	.5% Ga	me:	21-47	4	4.7%						Deadball
	3FG % 1st Half: 2-5	40.0%					me:	3-11		7.3%					F	lebounds
	FT % 1st Half: 8-14	57.1%	2n	d half: 20	0-26 76	.9% Ga	me:	28-40	7	0.0%						4,1
Offic	ials: Pat Adams, Owen Short	Locue Nie	vac													
	nical fouls: Texas State-None															
Atte	ndance: 13463															
Ticke	ts Scanned: 7,182															
Foul	ed out: North Texas State: #1	4, Scott (0:	12.1	1 2H)												

In Paint 18 28
 1st
 2nd
 Total

 27
 43
 70

 34
 39
 73
 Score by periods
 Off
 2nd
 Fast

 T/O
 Chance
 Break

 19
 21
 2

 19
 2
 8
 Points TXST AR Texas State Arkansas Score tied - 2 times. Lead changed - 1 time

Last FG - TXST 2nd-00:01, AR 2nd-03:38. Largest lead - TXST by 13 1st-11:32, AR by 10 2nd-03:38. TXST led for 11:59. AR led for 26:59. Game was tied for 01:01.

32



 Off
 2nd
 Fast

 T/O
 Chance
 Break
 Bench

 13
 15
 11
 10

 23
 3
 11
 14

Score tied - 5 times. Lead changed - 11 times.

In Paint 30 26

Points GT AR

GAME 10 Arkansas vs. Georgia Tech Dec. 19, 2018 • Fayetteville, Ark. - Bud Walton Arena • SEC Network

Georgia Tech 69 • 6-4

			Total	3-Ptr		Re	bound	ds .							
**	Player		FG-FGA	FG-FGA	FT-FTA	Off	Def	Tot	PF	TP	Α	то	Blk	Stl	Min
05	WRIGHT, MOSES	f	1-6	0-1	2-4	1	3	4	0	4	1	0	1	0	17
12	MOORE, KHALID	f	3-7	0-1	4-6	0	3	3	2	10	3	1	0	0	34
01	BANKS III, JAMES	c	5-7	0-0	4-4	8	6	14	3	14	3	4	5	1	34
00	DEVOE, MICHAEL	g	3-10	1-4	4-5	1	2	3	1	11	2	2	0	2	33
10	ALVARADO, JOSE	g	9-15	2-5	0-1	0	9	9	1	20	1	4	0	2	40
04	ALSTON, BRANDON		1-2	0-1	0-0	0	0	0	3	2	1	4	0	0	17
13	HAYWOOD II, CURTIS		2-6	2-5	0-0	1	1	2	5	6	3	3	0	2	19
34	GUEYE, ABDOULAYE		1-2	0-0	0-0	1	1	2	1	2	0	0	0	1	6
	Team					3	3	6				2			
	Totals		25-55	5-17	14-20	15	28	43	16	69	14	20	6	8	200
	FG % 1st Half: 13-31						25-55		15.5%						Deadball
	3FG % 1st Half: 1-8	12.5%	2nd half: 4	1-9 44	.4% Ga	me:	5-17	2	9.4%					F	lebounds
	FT % 1st Half: 4-7	57.1%	2nd half: 10	0-13 76	.9% Ga	me:	14-20	7	0.0%						1

Ark	ansas 65 • 7-3																	
					Total	3-Pt	r		Re	boun	ds							
**	Player				FG-FGA	FG-FG	GA	FT-FTA	Off	Def	Tot	PF	TP	Α	то	Blk	Stl	Min
02	Adrio Bailey			f	0-4	0-0		0-0	2	0	2	1	0	0	1	0	1	11
10	Daniel Gafford			f	6-9	0-0		2-4	3	5	8	5	14	3	3	3	1	32
01	Isaiah Joe			g	5-17	3-12	2	0-0	1	2	3	0	13	3	2	0	0	31
05	Jalen Harris			g	3-7	0-3		1-1	0	3	3	4	7	4	2	0	1	31
13	Mason Jones			g	5-15	5-13	3	2-2	3	3	6	1	17	5	2	0	2	35
00	Desi Sills				2-3	2-2		0-0	1	1	2	1	6	0	3	0	0	11
11	K. Embery-Sim	pson			0-2	0-2		0-0	0	0	0	1	0	0	2	0	1	12
22	Gabe Osabuoh	ien			0-0	0-0		2-2	1	1	2	2	2	0	0	0	0	10
35	Reggie Chaney				3-6	0-0		0-0	1	3	4	2	6	1	1	3	1	27
	Team								1	0	1							
	Totals				24-63	10-3	2	7-9	13	18	31	17	65	16	16	6	7	200
	FG % 1st Half: 1	1-25	44.0%	21	nd half: 1	3-38	34.2	% Ga	me:	24-63		8.1%						Deadball
		5-17	35.3%			4-15	26.7			10-32		1.3%					F	ebounds
	FT % 1st Half:	4-6	66.7%	21	nd half:	3-3 :	100.0	% Ga	me:	7-9	7	7.8%						0,2
Offic	ials: Tony Greene, B	artlen	ox Steven	Δnde	rson													
	nical fouls: Georgia																	

Technical Touls: Georgia Tech-None. Arkansas-None. Attendance: 14368 Tickets scanned: 8,132 Fouled Out Georgia Tech: #13, Haywood (0:39.9 2H) Fouled Out Arkansas: #10, Gafford (0:36.9 2H)

Score by periods	1st	2nd	Total
Georgia Tech	31	38	69
Arkansas	32	33	65

Last FG - GT 2nd-01:30, AR 2nd-00:05. Largest lead - GT by 11 1st-14:37, AR by 5 2nd-13:29. GT led for 23:38. AR led for 11:45. Game was tied for 04:37.

GAME 12 Arkansas vs. Austin Peay

Au	Dec. 28, 20 stin Peay 65 • 8-5	18	 Fayet 	teville,	Ark	Bud	Wa	ton	Are	ena •	SE	C+			
			Total	3-Ptr		Re	boun	ds							
	Player		FG-FGA	FG-FGA	FT-FTA	Off	Def	Tot	PF	TP	А	то	Blk	Stl	Min
03	PORTER-BUNTON, Chris	f	1-5	1-3	1-2	2	6	8	3	4	2	7	0	0	31
21	TAYLOR, Terry	f	3-9	0-4	2-2	4	6	10	5	8	0	0	0	1	25
10	GIVENS, Jarrett	g	4-9	1-6	0-1	1	3	4	1	9	0	0	0	0	25
23	HARRIS, Steve	g	5-9	0-0	5-6	2	2	4	0	15	1	4	1	0	30
25	GLOTTA, Zach	g	0-7	0-7	0-0	0	3	3	3	0	2	1	0	0	25
01	BUTLER, Antwuan		2-4	0-1	3-3	1	0	1	4	7	5	2	0	0	15
04	GUMM, Dayton		4-10	2-4	0-0	1	3	4	3	10	1	0	0	1	25
15	McGHEE, Jabari		4-5	0-0	2-6	4	2	6	3	10	0	3	2	2	20
33	CUCAK, Ivan		1-1	0-0	0-0	0	0	0	0	2	0	0	1	0	4
	Team					0	2	2				1			
	Totals		24-59	4-25	13-20	15	27	42	22	65	11	18	4	4	200
	FG % 1st Half: 12-26 46.2%	2	nd half: 12	-33 36	.4% Ga	me:	24-59	4	0.7%						Deadball
	3FG % 1st Half: 3-9 33.3%	2	nd half: 1	-16 6	.3% Ga	me:	4-25	1	6.0%					F	Rebounds
	FT % 1st Half: 6-10 60.0%	2	nd half: 7	-10 70	.0% Ga	me:	13-20	e	5.0%						4,1
Ark	ansas 76 • 9-3														

				Total	3-Ptr		Re	boun	ds							
	Player			FG-FGA	FG-FGA	FT-FTA	Off	Def	Tot	PF	TP	Α	то	Blk	Stl	Min
02	Adrio Bailey		f	2-3	0-0	1-2	0	1	1	3	5	0	1	0	0	8
10	Daniel Gafford		f	7-10	0-0	2-4	4	6	10	3	16	0	2	4	3	35
01	Isaiah Joe		g	4-9	4-7	3-5	0	0	0	4	15	1	1	0	5	21
05	Jalen Harris		g	1-5	1-2	4-6	1	2	3	2	7	7	1	0	2	26
13	Mason Jones		g	1-10	0-3	0-0	2	1	3	2	2	4	1	0	0	30
00	Desi Sills			0-3	0-1	0-1	1	2	3	3	0	5	2	0	2	24
11	K. Embery-Simpson			5-8	2-4	2-2	0	1	1	0	14	0	0	0	0	13
22	Gabe Osabuohien			0-2	0-0	1-2	2	0	2	1	1	3	0	0	1	10
25	Jordan Phillips			1-3	0-0	2-2	0	0	0	1	4	0	1	0	1	8
35	Reggie Chaney			6-9	0-0	0-0	1	3	4	2	12	1	2	1	0	25
	Team						3	4	7							
	Totals			27-62	7-17	15-24	14	20	34	21	76	21	11	5	14	200
	FG % 1st Half: 13-33	39.4%	2	nd half: 1	1-29 48	.3% Ga	me:	27-62	4	3.5%						Deadball
	3FG % 1st Half: 4-8	50.0%					me:	7-17		1.2%					1	Rebounds
	FT % 1st Half: 4-8	50.0%	2	nd half: 1	1-16 68	.8% Ga	me:	15-24	e	52.5%						2,3
Offic	ials: Todd Austin, Rusty Phi	llips, Robert	: Fel	der												
Teeb	staal faula, Austia Daari Ma															

Technical fouls: Austin Peay-None. Arkansas-None.


Attendance: 14267

TICKELS	Scarmen. 6,550
Fouled	Out Austin Peau

Bench 19 6

	1st	2nd	Total		In	Off	2nd	Fast
Austin Peay	33	32	65	Points	Paint	T/O	Chance	Break
Arkansas	34	42	76	APSU AR	24 38	5 21	14 7	6 13

25th Anniversary 1994 NATIONAL CHAMPIONSHI





RD1	def. North Carolina A&T	94-79
RD2	def. Georgetown	85-73
Sweet 16	def. Tulsa	103-84
Elite 8	def. Michigan	76-68
Final Four	def. Arizona	91-82
Championship	def. Duke	76-72



1993-94 RAZORBACKS

Alex Dillard **Clint McDaniel** John Engskov **Corey Beck** Dwight Stewart Davor Rimac Ken Biley **Ray Biggers** Scotty Thurman Roger Crawford Lee Wilson **Corliss Williamson Reggie Merritt** Elmer Martin **Darnell Robinson Nolan Richardson** Nolan Richardson III **Mike Anderson** Brad Dunn Wayne Stehlik **Dave England Athletic Trainer**

3

12

13

14

15

22 23

24 30

31

33

34

35

40 44

Bessemer, Ala. Tulsa, Okla. Berryville, Ark. Memphis, Tenn. Memphis, Tenn. Zagreb, Croatia Pine Bluff, Ark. Houston, Texas Ruston, La. Birmingham, Ala. Waco, Texas Russellville, Ark. Little Rock, Ark. Memphis, Tenn. Oakland, Calif. **Head Coach Assistant Coach Assistant Coach Assistant Coach Dir. of Operations**







Record: 31-3, 14-2 SEC **NCAA CHAMPION** SEC CHAMPION

