


KENTUCKY



8 NATIONAL CHAMPIONSHIPS | MOST WINS IN COLLEGE BASKETBALL | 48 SEC TITLES | 31 SEC TOURNAMENT CHAMPIONSHIPS | 55 ALL-AMERICANS | 126 NBA DRAFT PICKS



Tuesday, Feb. 26 • 9 p.m. ET • Rupp Arena (23,000) • Lexington, Ky. #UAvsUK #DreamBIG • @KentuckyMBB 🕥 🚹 📵 🚺

THE BASICS



ohn Calipari	Mike Anderson
Overall Record: 743-208*	Overall Record: 365-197
Record at UK: 298-68	Record at UA: 165-99
Overall Seasons: 27th	Overall Seasons: 17th
At UK: 10th	At UA: Eighth

BY THE NUMBERS

2.286

All-time wins, NCAA leader

298

Calipari passed Hall for the second-most wins at UK

48

SEC reguler-season titles the Wildcats have won

462

Washington's 3-point field-goal percentage

TALE OF THE TAPE

UK	STAT	UA
78.3	Points PG	76.3
64.9	Opp. Points PG	73.9
38.8	Rebounds PG	34.5
14.0	Assists PG	16.1
4.9	Blocks PG	4.9
6.4	Steals PG	8.1
.480	FG Pct.	.445
.359	3-Pt FG Pct.	.324
.747	FT Pct.	.662
.403	Opp. FG Pct.	.425
.348	Opp. 3-Pt FG Pct.	.342

A UK WIN WOULD ...

- Be its 14th in the last 15 games
- Keep the Cats at least tied for the SEC lead
- Put Calipari within one win of 300 as Kentucky's coach
- Mark UK's third straight win at home
- Improve its series record to 32-11 against the Razorbacks and 15-3 when the game is played in Lexington
- Be the seventh straight win in the series
- Move UK's record to 242-40 vs. unranked competition under Calipari
- Improve Calipari's record at home to 166-9 in Rupp Arena

PREVIOUS GAME STARTERS



ASHTON HAGANS

6-3 • 192 • GUARD • FRESHMAN CARTERSVILLE, GA. I NEWTON

Tied Kentucky record with eight steals vs. UNC | Naismith Defensive Player of the Year semifinalist | Leads UK with 4.4 assists per game | Second in SEC with 2.0 steals per game | Two-time SEC Freshman of the Week



KELDON JOHNSON 6-6 • 211 • GUARD • FRESHMAN

SOUTH HILL, VA. | OAK HILL ACADEMY

Three-time SEC Freshman of the Week | Midseason finalist for Julius Erving Award (top SF) | Third in scoring with 13.6 points per game | Had 19 points in win over No. 1 Tennessee | Corralled a game-high 17 boards in win over Auburn





TYLER HERRO

6-5 • 195 • GUARD • FRESHMAN MILWAUKEE | WHITNALL HIGH SCHOOL

Averaging 13.7 points with team-high 46 3-pointers | Two-time SEC Freshman of the Week | Tallied a career-high 24 points en route to being named the game's MVP at Louisville | Leading scorer on the road with a 16.1 average





EJ MONTGOMERY

6-10 • 225 • FORWARD • FRESHMAN FORT PIERCE, FLA. I WHEELER

Made second career start in win over Auburn | Averaging 4.2 points, 4.0 rebounds and 1.0 blocks per game | Had a double-double with 11 points and 13 rebounds against South Carolina | Led the Cats in blocks in 10 games



PJ WASHINGTON

6-8 • 228 • FORWARD • SOPHOMORE DALLAS | FINDLAY PREP

Scored 20 or more in eight of last 10 | Team-leading seven double-doubles | Averaging team highs in points (15.2) and rebounds (7.9) | Midseason finalist for Citizen Naismith Trophy | Reigning Oscar Robertson Trophy National POW

LEADERS

	POINTS PER GA	ME
UK	PJ Washington	15.2
UA	Daniel Gafford	16.6
	REBOUNDS PER O	SAME
UK	PJ Washington	7.9
UA	Daniel Gafford	8.9
	ASSISTS PER GA	ME
UK	Ashton Hagans	4.4
UA	Jalen Harris	5.6
	STEALS PER GA	ME
UK	Ashton Hagans	2.0
UA	Isaiah Joe	1.5
	3-POINTERS	
UK	Tyler Herro	46
UA	Isaiah Joe	93
	FIELD-GOAL PERCE	NTAGE
UK	Nick Richards	.593
UA	Daniel Gafford	.663
	FREE-THROW PERC	ENTAGE
UK	Tyler Herro	.926
UA	Mason Jones	.811

NEED TO KNOW

SEC play. Only two other teams have

PJ Washington is averaging 21.0 points over the last 10 games. He's shooting 55.7 percent from the field and 52.8

UK is in a three-way tie with Tennessee and LSU for the SEC lead. If the season ended today. LSU would be the No. 1 seed in the SEC Tournament. UK would

Reid Travis is expected to miss at least two weeks (from the time of the Feb. 19 injury) with a right knee sprain

Kentucky has won 13 of its last 14 games, limiting opponents to 38.0-percent shooting and 60.1 points per game in those games

to have three players grab at least 17

Kentucky is 994-280 (.780) all-time in won more than 700 league games

percent from 3 in that time span

be No. 2 and UT would be No. 3

UK is one of five teams since 1996-97 boards in a game in the same season

AINDIANA UNIV. OF PA SEC W, 86-64 L, 118-84 6 vs. Duke¹ **ESPN** SOUTHERN ILLINOIS W. 71-59 9 SEC 14 10/2 NORTH DAKOTA² W. 96-58 SEC 18 -/-VMI² W, 92-82 SEC 21 -/-WINTHROP² W, 87-74 SEC W. 77-62 23 TENNESSEE STATE SEC MONMOUTH W, 90-44 DECEMBER 10/9 -/- UNC GREENSBORO 1 ESPN2 W, 78-61 vs. Seton Hall³ L, 84-83^{OT} ESPN2 15 19/18 -/-UTAH W, 88-61 19/18 9/10 vs. North Carolina W, 80-72 29 16/15 RV/RV at Louisville ESPN2 W, 71-58 JANUARY 13/14 -/- at Alabama* **ESPN** L, 77-75 TEXAS A&M* 18/18 -/-SEC W. 85-74 12 VANDERBILT* SEC W. 56-47 15 12/14 -/- at Georgia* **ESPN** W. 69-49 12/14 14/12 at Auburn* W, 82-80 **ESPN** 22 8/9 22/22 MISSISSIPPI STATE* **ESPN** W, 76-55 26 8/9 9/10 KANSAS5 **ESPN** W, 71-63 29 7/6 -/at Vanderhilt³ **FSPN** W 87-52 FEBRUARY 7/6 at Florida* **FSPN** W, 65-54 2 -/-SOUTH CAROLINA* SEC W, 76-48 9 5/5 RV/21 at Mississippi State CBS W 71-67 12 5/5 19/21 LSU* **FSPN** I 73-71 1/1 TENNESSEE* **ESPN** 16 5/5 W, 86-69 -/- at Missouri* **ESPN** 19 W, 66-58 23 4/4 RV/RV AUBURN* CBS W, 80-53 ARKANSAS SEC 9 p.m. MARCH 7/7 at Tennessee* CBS 4/4 2 p.m. at Ole Miss* ESPN 9 p.m. 9 FLORIDA* CBS 2 p.m. 13-ESPN/ -/--/- SEC Tournament⁶ TBA

SCHEDULE

NOVEMBER

2/2 -/- ^TRANSYLVANIA

SEC

W. 94-66

OCTOBER

All times Eastern | *SEC conference game | HOME GAMES IN CAPS | ^Exhibition ¹State Farm Champions Classic (Indianapolis | Bankers Life Fieldhouse) ²Ohio Valley Hardwood Showcase (Rupp Arena | Lexington, Ky.) ³Citi Hoops Classic (Madison Square Garden | New York) ⁴CBS Sports Classic (United Center | Chicago) SEC/Big 12 Challenge (Rupp Arena | Lexington, Ky.)

⁶SEC Tournament (Bridgestone Arena | Nashville, Tenn.)

BROADCAST INFO

SEC NETWORK

17

Karl Ravech, play-by-play Jimmy Dykes, analyst Laura Rutledge, sideline





SEC

SATELLITE RADIO

Sirius 121 | XM 190 | Internet 961





TV CHART



HAGANS Freshman | Guard 6-3 | 192 Cartersville, Ga. Newton **y** @H23Ash @@ashton.hagans



Johnson Freshman | Guard 6-6 | 211 South Hill, Va. Oak Hill Academy @keldonjohnson



RICHARDS Sophomore | Forward 6-11 | 244 Kingston, Jamaica The Patrick School @iamnickrichards @nickrichards_ @iamnickrichards



QUICKLEY Freshman | Guard 6-3 | 185 Havre de Grace, Md. The John Carroll School @@immanuelquickley_



DAVID Senior | Guard 6-2 | 188 Pittsburgh Mt. Lebanon @JonnyDavid @idavid010 @JonnyDavidUK10



CALIPARI Junior | Guard 6-0 | 179 Franklin Lakes, N.J. MacDuffie School @bradcalipari @brad.calipari Ä @bradcalipari



BAKER JR. R-Freshman | Guard 6-4 | 192 Menifee, Calif. Eleanor Roosevelt @jemarlbakerjr @jemarlbakerjr



HERRO Freshman | Guard 6-5 | 195 Milwaukee Whitnall @raf_tyler @ molimitherro



ZAN PAYNE Freshman | G/F 6-4 | 240 Lexington, Ky. Lexington Catholic @youngpayne2321 @ @alexander.payne23



TRAVIS Graduate | Forward 6-8 | 238 Minneapolis Stanford University @2ReidTravis2 @ @reid_travis_22



MONTGOMERY Freshman | Forward 6-10 | 225 Fort Pierce, Fla. Wheeler @E_Montomery @_mont23



Washington Sophomore | Forward 6-8 | 228 Dallas Findlay Prep @PJWashington @pj_washington



Head Coach 10th Season @UKCoachCalipari @ @UKCoachCalipari @UKCoachCalipari



Assoc. Head Coach Fifth season as associate HC



Assistant Coach Fourth season as assistant @CoachTonyBarbee



Assistant Coach Fifth season at UK Third season as assistant @UKCoachJustus @ @UKCoachJustus



Special Asstistant Third season as special asst.

Pronunciation Guide

JEMARL Baker (Jamal) Brad/John CALIPARI (cal-uh-PEAR-ee) Ashton HAGANS (HAY-Gens)

					NUS				
ALPHABETICAL									
No.	Name	Pos.	Нт.	WT.	CL.				
13	Jemarl Baker Jr.	G	6-4	192	R-Fr.				
12	Brad Calipari	G	6-0	179	Jr.				
10	Jonny David	G	6-2	188	Sr.				
2	Ashton Hagans	G	6-3	192	Fr.				
14	Tyler Herro	G	6-5	195	Fr.				
3	Keldon Johnson	G	6-6	211	Fr.				
23	EJ Montgomery	F	6-10	225	Fr.				
21	Zan Payne	G/F	6-4	240	Fr.				
5	Immanuel Quickley	G	6-3	185	Fr.				
4	Nick Richards	F	6-11	244	So.				
22	Reid Travis	F	6-8	238	Gr.				
25	PJ Washington	F	6-8	228	So.				

Head Coach: John Calipari (Clarion, 1982) Associate Head Coach: Kenny Payne (Louisville, 2003) Assistant Coaches: Tony Barbee (UMass, 1993) Joel Justus (UNC Wilmington, 2004)

Special Asst. to the Head Coach: John Robic (Denison, 1986) Assoc. AD/Basketball Operations: Chris Woolard (UCLA, 1997)

Roster

LΡ	PHABETICAL								
o.	NAME	Pos.	Нт.	WT.	CL.	HOMETOWN (PREVIOUS SCHOOL)			
3	Jemarl Baker Jr.	G	6-4	192	R-Fr.	Menifee, Calif. (Eleanor Roosevelt)			
2	Brad Calipari	G	6-0	179	Jr.	Franklin Lakes, N.J. (MacDuffie School)			
)	Jonny David	G	6-2	188	Sr.	Pittsburgh (Mt. Lebanon)			
	Ashton Hagans	G	6-3	192	Fr.	Cartersville, Ga. (Newton)			
1	Tyler Herro	G	6-5	195	Fr.	Milwaukee (Whitnall)			
	Keldon Johnson	G	6-6	211	Fr.	South Hill, Va. (Oak Hill Academy)			
3	EJ Montgomery	F	6-10	225	Fr.	Fort Pierce, Fla. (Wheeler)			
1	Zan Payne	G/F	6-4	240	Fr.	Lexington, Ky. (Lexington Catholic)			
	Immanuel Quickley	G	6-3	185	Fr.	Havre de Grace, Md. (The John Carroll School)			
	Nick Richards	F	6-11	244	So.	Kingston, Jamaica (The Patrick School)			
2	Reid Travis	F	6-8	238	Gr.	Minneapolis (Stanford University)			
5	PJ Washington	F	6-8	228	So.	Dallas (Findlay Prep)			

Director of Basketball Admin.: Will Barton (Kentucky, 2013) Strength Coach: Robert Harris (Kentucky State, 2009) Athletic Trainer: Chris Simmons (Memphis, 2002) Equipment Manager: Mark Evans (Kentucky, 2013) Recruiting Analyst: Brady Kennedy (Kentucky, 2016)

POLLS, STATS, MEDIA INFO

Weekly Media Schedule

25_{Mon.}

Media: 2 p.m.

Practice: 2:30 p.m.

John Calipari Show:

26 Tue.

SEC Network | 9 p.m.

27 wed.

Off day

No media availability

28_{Thu.}

Practice: 2:30 pm.

No media availability

Media: 2 p.m.

Practice: 2:30 p.m.

Travel day

3 sun.

2 Sat.

at Tennessee

CBS | 2 p.m.

Practice: 3:30 pm.

No media availability

Communications & PR Staff



Eric Lindsey

Director

Cell - 859.619.0944

Email - eric.lindsey@uky.edu



Deb Moore

Associate Director Cell - 859.559.5781

Email - deb.moore@uky.edu



Jake Most

Assistant Director Cell - 516.996.3229 Email - jake.most@uky.edu

Media Information

CREDENTIAL REQUESTS

Requests for single-game credentials should be made as far in advance as possible and no later than five days prior to game day online at sportssystems.com/Kentucky.

The University of Kentucky's decision to issue credentials to a media outlet for the purposes of covering a UK basketball home or away event is determined by a variety of factors. They include the following:

- Amount of coverage given to Kentucky throughout the season Intention/ability to cover all 22 sports at Kentucky Distribution/size of publication: free, subscription, sale on newstands, website traffic, etc.
 Radio or TV station program format and size of audience.

- Radio or TV station program format and size of audience Length of existence of the publication, amount of original copy generated, number of full-time employees of the publication and the journalistic experience of the reporter(s)
 Attendance at Kentucky media sessions, including Olympic sport opportunities
 Space availability
 Professionalism, which includes but is not limited to conduct at games, press conferences, practices, on social media, etc.

The University of Kentucky has the right to revoke credentials under its own discretion.

INTERVIEW POLICIES-GENERAL
All interviews with University of Kentucky basketball players or staff members must be arranged through the Communications and public relations office. Media should never contact a player or coach directly.

The Wildcat Coal Lodge, dormitories, team locker rooms and other team quarters are private team areas. Media members are not permitted in these areas unless accompanied by appropriate university personnel.

PRACTICE/PRESS CONFERENCES

Other than announced exceptions, UK basketball practices are closed to the media. UK will accept requests to attend practice. All requests must be made by 10 a.m. the day before the practice. In cases in which practices are open to the media, no cell phones are allowed in the practice facility.

Player interviews are conducted prior to practices the day before a game and will be available to all UK media in the Joe Craft Center lower-level lobby. UK will accept requests for player interviews, but they must be submitted 24 hours prior to the scheduled availability.

Coach John Calipari or an assistant coach will meet with members of the media immediately following player interviews in the lower level lobby of the Joe Craft Center.

Gameday shoot-arounds are closed to the media

TELEPHONE PLAYER INTERVIEWS
Telephone interviews are available to the media on a call-back basis. Individual player and coach telephone numbers will not be given to members of the media.

Players are instructed not to conduct interviews when contacted directly by telephone. The communications and public relations office will arrange for telephone interviews at a time most convenient for the student-athlete.

Other special requests are handled on a case-by-case basis.

POSTGAME INTERVIEWS
Following each game, there is a cooling-off period, during which time the players shower and dress. Approximately 10 minutes after the game ends, Coach Calipari conducts his postgame press conference while a player is taken to the UK Sports Network.

Following Coach Calipari's press conference and the cooling-off period, selected UK players are brought to the media interview room.

The Polls

Associated Press Top 25 Feb. 25

- 1. Gonzaga (4)
- 2. Virginia (15)
- 3. Duke (3)
- 4. Kentucky (2)
- 5. North Carolina
- 6. Michigan State
- 7. Tennessee
- 8. Houston
- 9. Michigan
- 10. Marguette
- 11. Texas Tech
- 12. Nevada
- 13. LSU
- 14. Purdue
- 15. Kansas
- 16. Kansas State
- 17. Maryland
- 18. Florida State
- 19. Wisconsin
- 20. Virginia Tech
- 21. Buffalo
- 22. Iowa
- 23. Cincinnati
- 24. Wofford 25. Washington

Receiving Votes: Louisville, Villanova, Iowa State, Mississippi State, Auburn, Baylor, VCU, Old Dominion, New Mexico State

USA Today Coaches Poll

Feb. 25

- 1. Gonzaga (26) 2. Duke
- 3. Virginia (2)
- 4. Kentucky (4)
- 5. North Carolina
- 6. Houston
- 7. Tennessee
- 8. Michigan State
- 9. Marquette
- 10. Michigan
- 11. Texas Tech 12. Purdue
- 13. Nevada
- 14. LSU
- 15. Kansas State
- 16. Kansas
- 17. Florida State
- 18. Wisconsin
- 19. Virginia Tech
- 20. Maryland
- 21. lowa 22. Cincinnati
- 23. Buffalo
- 24. Louisville
- T25. Washington T25. Wofford

Receiving Votes: Iowa State, Villanova, Mississippi State, Baylor, Auburn, Furman, Arizona State, Hofstra, Florida

UK in the Rankings

Team Rankings (through games on Feb. 23)

Category	Stat	SEC [NCAA
Scoring	78.3	4th [55th]
Scoring Defense	64.2	2nd [33rd]
Scoring Margin	+13.4	2nd [15th]
Free Throw %	.747	4th [42nd]
Field Goal %	.480	2nd [27th]
Field Goal % Def.	.403	2nd [24th]
3-Point FG %	.359	7th [107th]
3-Point FG % Def.	.348	11th [208th]
Rebounding Off.	38.8	2nd
Rebounding Def.	29.2	1st
Rebounding Margin	+9.6	1st [2nd]
Blocks Per Game	4.9	T5th [16th]
Assists Per Game	14.0	7th [130th]
Steals Per Game	6.4	8th [166th]
Turnover Margin	+0.9	7th [128th]
Assist/TO Ratio	1.1	5th [119th]
Off. Rebs. Per Game	12.1	T3rd [52nd]
Def. Rebs. Per Game	26.7	3rd [69th]
Def. Rebound %	.739	1st
Off. Rebound %	.380	1st
3-Point FG Per Game	6.3	14th [302nd]

Individual Rankings

Category/Player	Stat	SEC [NCAA]
Assists Per Game/Hagans	4.4	7th [106th]
Asst. to TO Ratio/Hagans	1.8	6th [131st]
Def. Rebs. Per Game/Washington	5.3	6th [149th]
Double-Doubles/Washington	7	4th [94th]
Field-Goal Pct./Washington	.534	3rd [63rd]
Minutes Per Game/Herro	31.2	18th
Minutes Per Game/Johnson	30.2	T20th
Off. Rebs. Per Game/Travis	2.6	6th [106th]
Off. Rebs. Per Game/Washington	2.6	7th [117th]
Points Per Game/Washington	15.2	9th
Points Per Game/Herro	13.7	17th
Points Per Game/Johnson	13.6	18th
Rebounds Per Game/Washington	7.9	4th [110th]
Rebounds Per Game/Travis	6.9	9th [219th]
Steals Per Game/Hagans	2.0	2nd [43rd]

SEC Standings (through games on Feb. 23)

Team	SEC Record	Overall Record	Games Back
LSU	12-2 (.857)	22-5 (.815)	-
Kentucky	12-2 (.857)	23-4 (.852)	-
Tennessee	12-2 (.857)	24-3 (.889)	-
South Carolina	9-5 (.643)	14-13 (.519)	3.0
Ole Miss	9-5 (.643)	19-8 (.704)	3.0
Mississippi State	8-6 (.571)	20-7 (.741)	4.0
Florida	8-6 (.571)	16-11 (.593)	4.0
Auburn	7-7 (.500)	18-9 (.667)	5.0
Alabama	7-7 (.500)	16-11 (.593)	5.0
Arkansas	5-9 (.357)	14-13 (.519)	7.0
Texas A&M	5-9 (.357)	12-14 (.462)	7.0
Missouri	3-11 (.214)	12-14 (.462)	9.0
Georgia	1-13 (.071)	10-17 (.370)	11.0
Vanderbilt	0-14 (.000)	9-18 (.333)	12.0

Upcoming in the SEC

Feb. 26 - March 6

Contest	Time	TV Network
Tuesday, Feb. 26 Alabama at South Carolina Missouri at Mississippi State Arkansas at Kentucky Texas A&M at LSU	7 p.m. 7 p.m. 9 p.m. 9 p.m.	ESPN/2/U SEC Network ESPN/2/SEC ESPN/2/SEC
Wednesday, Feb. 27 Tennessee at Ole Miss Florida at Vanderbilt Auburn at Georgia	7 p.m. 9 p.m. 9 p.m.	SEC Network SEC Network ESPN2/U
Saturday, March 2 LSU at Alabama Ole Miss at Arkansas Kentucky at Tennessee South Carolina at Missouri Mississippi State at Auburn Vanderbilt at Texas A&M Georgia at Florida	Noon 1 p.m. 2 p.m. 3:30 p.m. 4 p.m. 6 p.m. 8:30 p.m.	ESPN/2 SEC Network CBS SEC Network ESPN/2/U SEC Network SEC Network
Tuesday, March 5 South Carolina at Texas A&M Auburn at Alabama Mississippi State at Tennessee Kentucky at Ole Miss	7 p.m. 9 p.m. 9 p.m. 9 p.m.	SEC Network ESPN/2/U/SEC ESPN/2U/SEC ESPN/2/U/SEC
Wednesday, March 6 Missouri at Georgia LSU at Florida Arkansas at Vanderbilt	6:30 p.m. 7 p.m. 8:30 p.m.	SEC Network ESPN2/U SEC Network

All times Eastern



Honoring the Cats

Ashton Hagans

- Naismith National Defensive Player of the Year Semifinalist
- SEC Freshman of the Week (Jan. 14)
- SEC Freshman of the Week (Dec. 24)

Tyler Herro

- SEC Freshman of the Week (Jan. 21)
- USBWA Wayman Tisdale National Freshman of the Week (Jan. 2)
- NCAA.com National Player of the Week (Dec. 31)
- Bluegrass Sports Commission MVP of
- UK-Louisville Game (Dec. 29)
- SEC Freshman of the Week (Dec. 31)
- Jerry West Award Preseason Watch List

Keldon Johnson

- Julius Erving Award Midseason Finalist
- SEC Freshman of the Week (Jan. 28)
- John R. Wooden Award Midseason Top 25
- SEC Freshman of the Week (Dec. 17)
- SEC Freshman of the Week (Nov. 26)
- John R. Wooden Award Preseason Top 50
 Citizen Naismith Trophy Early Season Watch
- Julius Erving Award Preseason Watch List

Nick Richards

• Kareem Abdul-Jabbar Award Preseason Watch List

Reid Travis

- 3x3U National Championship Late Season Watch List
- Senior CLASS Award Finalist
- Lute Olson Award Midseason Watch List
- John R. Wooden Award Preseason Top 50
- NABC Division I Player of the Year Watch List
- Citizen Naismith Trophy Early Season Watch List
- Preseason AP All-American Honorable Mention
- Preseason All-SEC First Team
- Karl Malone Award Preseason Watch List

PJ Washington

- USBWA Oscar Robertson National Player of the Week (Feb. 19)
- SEC Player of the Week (Feb. 18)
- Citizen Naismith Trophy Midseason Watch
 List
- Karl Malone Award Midseason Finalist
- SEC Co-Player of the Week (Feb. 4)
- John R. Wooden Award Preseason Top 50
 NABC Division I Player of the Year Watch List
- Citizen Naismith Trophy Early Season Watch
 List
- Preseason All-SEC Second Team
- NBC Sports Preseason All-America Fourth Team
- Karl Malone Award Preseason Watch List

Wildcats Roll Past Auburn for Season Sweep

PJ Washington scored 24 points to lead No. 4/4 Kentucky past Auburn, 80-53, on Saturday, as John Calipari moved past Joe B. Hall for the second most wins in school history at 298.

"No one should go by him, so Coach Hall just asked me to vacate any games that go by him," Calipari said. "I said they have already vacated some of my games. Maybe we'll just vacate some more and at the end of the day I'll be one less than him."

Washington led three players in double figures and helped lead the Wildcats to a regular-season sweep of the Tigers. The Wildcats (23-4, 12-2 Southeastern Conference) defeated Auburn 82-80 last month and made things easier the second time around. Tyler Herro followed Washington with 17 points and Ashton Hagans added 14.

Kentucky played without senior forward Reid Travis, who sprained his right ankle in a 66-58 win at Missouri last Tuesday. Travis is expected to miss the next two weeks. Freshman EJ Montgomery started in Travis' absence and scored six points. Nick Richards split time with Montgomery in the post and added four points. Keldon Johnson snagged a career-high 17 rebounds and just missed a double-double with eight points.

"Keldon told on himself today," Calipari said. "If he thinks he's getting two rebounds next game, I'm going to be all over him. He told on himself. You're able to get that many rebounds? You're able to go above the rim against a team like that, that rebounds like crazy, offensively?"

Washington scored 11 of Kentucky's first 16 points and set the tone for the victory. Four of Kentucky's first seven field goals were 3-pointers, including three by Washington. Washington and Herro combined for 27 points in the first half. Washington, with a career-high five 3-pointers, and Herro combined for eight of Kentucky's 11 3-pointers in the contest.

"He's not the same player, and the biggest thing is, he got in great condition," Calipari said of Washington. "Now he can play basketball and, are you ready for this, you can think. If you're not in shape, your whole thought is about I'm dying out here. You're not thinking ahead. You're not anticipating. He's in great, great condition. And he's playing like the best player in the country right now. He really is."

Auburn coach Bruce Pearl agreed.

"He had that ability a year ago," he said. "I've seen it but now it's being brought out. He's playing with great confidence and playing a great role doing the things he's doing. He's a national player of the year candidate without question."

- The 27-point margin of victory is the Wildcats' biggest vs. Auburn since defeating the Tigers 110-75 during the memorable 2014-15 season
- UK now leads the series 94-19, including 48-2 in games played in Lexington
- Kentucky is now 241-40 vs. Associated Press unranked competition under Calipari
- UK held Missouri to 53 points and 32.8-percent shooting. The Wildcats improved to 177-16 under Calipari when holding the opponent to less than 40-percent shooting, including 13-0 this season
- Kentucky is now 72-0 when limiting the opponent to 55 points or less under Calipari, including 8-0 this season
- It's the fifth opponent in conference play that UK has held to its season-low point total at the time of the game
- The Wildcats continue to put opponents away when they get up by double figures. UK moved to 256-5 all-time under Calipari when leading by at least 10 points in the contest
- Kentucky's 18-0 run from the end of the first half through the start of the second is its biggest run of the season
- UK led by as many as 33 points
- The Wildcats shot 54.5 percent from the field and are a perfect 11-0 this season when shooting 50 percent or better
- Kentucky dominated on the boards with a 43-24 advantage to improve to 19-2 this season when winning the battle on the glass
- Washington extended his double-figure scoring streak to 12 games. He's scored 20 or more points in eight of the last 10 games and has 10 such games overall this season
- Johnson's 17 rebounds marked the third game this season where a Wildcat has grabbed 17 or more rebounds. UK is one of just two teams in the country to have done that this season and just the fifth overall since the 1996-97 season, according to STATS
- UK improved to 14-0 this season when Herro scores at least 15 points and 8-0 when he makes at least three 3-pointers
- Hagans scored 14 points, his most since tallying a career-high 23 at Georgia on Jan. 15, in addition to a career-high-tying two 3-pointers and a game-high-tying five assists
- Montgomery had a solid all-around game starting in place of Travis with six points, seven rebounds, a career-high-tying three blocks and a career-high-tying two steals

Calipari Moves into Second Place on UK's All-Time Wins List

A 66-58 win on the road at Missouri may have seemed like business as usual for the Wildcats, but it served as a major coaching milestone for head coach John Calipari. The win signified No. 297 as UK's head coach, which tied him with Joe B. Hall for the second most by a Kentucky head coach. He moved past Hall Saturday with an 80-53 win over Auburn.

Now, only Adolph Rupp owns more victories as UK head coach than Calipari.

Having coached 366 games to date with the Wildcats, he's within striking distance of becoming one of the five fastest coaches to 300 wins at one program in NCAA history. Bill Self at Kansas won his 300th game in the fastest time span of 358 games. Rupp owns the mark at Kentucky. He achieved win No. 300 in just 366 career games.

Travis Out at Least Two Weeks With Right Knee Sprain

Forward Reid Travis is expected to miss at least two weeks after spraining his right knee vs. Missouri on Feb. 19. An MRI conducted after the team returned to Lexington confirmed the sprain. No other damage to the knee was detected.

"I just feel so good that it was more of a sprain than anything else because you just get worried about that stuff when you see someone go down," UK head coach John Calipari said. "We are going to be very conservative with this so he may be out a couple weeks. We hope he will be ready for around the conference tournament or maybe even a little bit before, but I'm happy for Reid that we're going to get him back."

Travis sprained his knee midway through the second half vs. Mizzou when a teammate attempting to rebound a ball inadvertently fell into Travis' right knee. Travis stayed in the game for two possessions before walking gingerly under his own power off the court and into the locker

The graduate transfer from Stanford has been one of the key components to Kentucky's 23-4 start, which includes a 5-2 record vs. Associated Press Top 25 teams and has positioned the Wildcats for a potential top seed in the NCAA Tournament.

Travis is averaging 11.3 points and 6.9 rebounds for the Wildcats while shooting 51.6 percent from the floor and 73.0 percent at the free-throw line. He's started 23 of 26 games, scored in double figures in 14 of them, and posted four games with 20 or more points. He's also recorded two double-doubles.

Three-Way Tie for First in SEC with Four Games Left

The race for the Southeastern Conference regular-season championship appears as though it will come down to the very end with Kentucky, Tennessee and LSU locked in a three-way tie for first place with four games to go. Every remaining game will have significant implications in the SEC title race.

To stay in the race won't be easy. Of Kentucky's four remaining regular-season games, two are against opponents currently ranked or receiving votes in the Associated Press Top 25. Two of those are on the road.

All four of Tennessee's games are against teams ranked or receiving votes in the AP Top 25. LSU doesn't have any but several against teams vying for NCAA Tournament seeding.

LSU's victory over Tennessee on Saturday further complicated things. With the three teams now tied for first, the pecking order of the SEC Tournament seeding -- if the season ended today -- would be LSU, UK and Tennessee based on the best winning percentage of games played among the tied teams. LSU defeated both Kentucky and Tennessee in their lone regular-season matchups and the Wildcats beat the Volunteers in mid-February. Of course, UK owes Tennessee a visit to Knoxville, Tennessee, this weekend, so that tiebreaker is subject to change.

UK is in search of its 49th SEC regular-season championship and sixth under head coach John Calipari.



	21	018-19 Le	ad-Defic	it Com	par	ison		
Opponent	Biggest Lead	Biggest Deficit	Biggest Run	Changes	Ties	Led	Trailed	Result
vs. Duke	None	37 (2nd)	7-0	0	0	0:00	39:14	L, 118-84
S. ILLINOIS	12 (2nd)	8 (1st)	9-0	5	3	17:40	19:31	W, 71-59
N. DAKOTA	38 (2nd)	4 (1st)	15-0	5	2	35:45	1:32	W, 96-58
VMI	19 (2nd)	2 (1st)	12-0	8	6	31:53	2:20	W, 92-82
WINTHROP	26 (2nd)	1 (1st)	11-0	2	0	39:22	0:21	W, 87-74
TENNESSEE ST.	20 (2nd)	6 (1st)	11-0	3	2	29:28	8:45	W, 77-62
MONMOUTH	47 (2nd)	N/A	11-0	0	2	38:53	0:00	W, 90-44
UNCG	17 (2nd)	5 (1st)	10-0	5	5	16:52	19:45	W, 78-61
vs. Seton Hall	8 (1st)	4 (2nd)	8-0	13	11	24:19	7:40	L, 84-83 ^{OT}
UTAH	28 (2nd)	8 (1st)	13-0	2	2	33:21	5:06	W, 88-61
vs. N. Carolina	12 (2nd)	3 (1st)	5-0	2	4	35:33	2:53	W, 89-72
at Louisville	16 (2nd)	3 (1st)	11-0	3	3	36:24	1:09	W, 71-58
at Alabama	5 (1st)	11 (2nd)	10-0	10	9	10:10	25:49	L, 77-75
TEXAS A&M	14 (1st)	10 (1st)	13-0	1	0	30:13	8:09	W, 85-74
VANDERBILT	11 (2nd)	12 (1st)	7-0	1	2	18:48	19:52	W, 56-47
at Georgia	20 (2nd)	5 (1st)	11-0	3	3	30:52	6:14	W, 69-49
at Auburn	17 (2nd)	3 (1st)	11-0	7	7	32:25	4:17	W, 82-80
MISSISSIPPI ST.	21 (2nd)	4 (1st)	10-0	1	0	38:20	0:50	W, 76-55
KANSAS	10 (2nd)	10 (1st)	9-0	6	5	18:58	15:37	W, 71-63
at Vanderbilt	38 (2nd)	1 (1st)	14-0	4	1	37:19	1:22	W, 87-52
at Florida	11 (2nd)	11 (2nd)	14-0	7	4	7:17	31:25	W, 65-54
SOUTH CAROLIN		4 (1st)	10-0	7	5	29:53	8:01	W, 76-48
at Mississippi St		2 (1st)	9-0	5	4	32:40	3:18	W, 71-67
LSU	9 (2nd)	5 (2nd)	6-0	10	7	28:06	8:19	L, 73-71
TENNESSEE	24 (2nd)	2 (1st)	16-0	1	0	38:36	0:28	W, 86-69
at Missouri	20 (2nd)	3 (1st)	8-0	3	1	37:43	0:42	W, 66-58
AUBURN	33 (2nd)		18-0	3	0	37:18		W, 80-53
ARKANSAS	33 (Ziiu)	2 (131)	100			37.10	2.20	vv, 60 33
at Tennessee								
at Ole Miss								
FLORIDA								
BIGGEST/MOST	47	37	18-0	13	11	39:22	39:14	
TOTALS	.,		-50				245:05	
IOIALS						700.00	243.03	

2018-19 Lead-Deficit Comparison

Washington Emerging as National Award Candidate

PJ Washington was always capable of being one of the best players in college basketball, and there were signs of it through the first year and a half of his career.

But it was those glimpses -- take, for instance, a career-high 29-point, 12-re-bound, four-block, four-assist game vs. Seton Hall in December, or a near triple-double (11 points, 10 rebounds and a career-high eight assists) vs. North Carolina in the CBS Sports Classic -- that had John Calipari wanting more from his sophomore forward.

"I think when he plays at a different pace, a different level of intensity, a different level of bouncing and alertness, I'm telling you, he's as good as anybody in the country," Calipari said following Washington's performance vs. Kansas. "He is. When he doesn't, he's OK. He's just OK. So that becomes, what do you want? And then when you play that way ... that's when you become special."

Washington has decided he wants to be special.

He's emerged as a leading candidate for national award consideration, including Southeastern Conference Player of the Year and All-America status, especially with the way he's played the last month.

Over the last 10 games, Washington is averaging 21.0 points, 7.9 rebounds, 1.2 blocks, 1.6 assists and 1.0 steals per game. He's shooting 55.7 percent from the floor and 52.8 percent from long range, making 19 3s.

The two-time SEC Player of the Week has scored 20 or more points in eight of those 10 games and posted three straight double-doubles vs. Kansas, at Vanderbilt and at Florida to become the first Wildcat with three straight double-doubles since Julius Randle did it four times in March 2014. He has a teamhigh seven double-doubles overall.

The 6-foot-8 forward has scored in double figures in 12 straight games overall and is UK's leading scorer (15.2 points per game) and rebounder (7.9 rebounds per game). His scoring average goes up to 17.7 in Southeastern Conference games.

A year after hitting just five 3s in 37 games at a 23.8-percent rate, he's already drained 30 this season in 27 games and is making them at a 46.2-percent clip. He's 21 of 39 (53.8 percent) over his last 12 games.

Through games on Feb. 23, he was one of just two players nationally standing 6-8 or taller averaging at least 15.0 points per game, shooting at least 50 percent from the field, at least 45 percent from 3-point range and with at least 30 made 3-pointers. North Carolina's Cameron Johnson is the other.

In ESPN's latest national player of the year watch (John Gasaway), he was ranked No. 5.

Said Auburn head coach Bruce Pearl after Washington torched the Tigers for 24 points and a career-high five 3-pointers: "He's a national player of the year candidate without question."

Last week he was named the Oscar Robertson National Player of the Week by the U.S. Basketball Writers Association after leading UK to a win over thentop-ranked Tennessee. He became UK's first winner of award since Kevin Knox won it Jan. 31, 2018, and the fifth Wildcat overall since its inception in 2009-10, joining Knox, Malik Monk (2016-17), Julius Randle (2013-14) and Doron Lamb (2010-11).

Washington is on the midseason watch list for the Citizen Naismith Trophy, awarded to the national player of the year by the Atlanta Tipoff Club, and he's one of 10 finalists for the Naismith Memorial Basketball Hall of Fame's Karl Malone Award, which goes to the nation's top power forward.

Kentucky Battle Tested Thanks to Difficult Schedule

Kentucky's schedule, as it is every year under John Calipari, is one of the best in the country.

As of Feb. 24, UK's scheduled ranked the 26th toughest in the NCAA's Net rankings with 12 games vs. quadrant one teams. As the Associated Press Top 25 stands right now, Kentucky's 2018-19 scheduled features 11 games vs. opponents either ranked in the AP Top 25 or receiving votes.

The good news is UK has played some of its best basketball against its best competition, boasting a 9-3 record vs. quadrant one teams and a 5-2 mark vs. teams that were ranked in the AP Top 25 at the time of the game.

That includes the victory over top-ranked Tennessee and a three-game buzzsaw vs. then-No. 14/12 Auburn on the road, then-No. 22/22 Mississippi State and then-No. 9/10 Kansas at home in January that the Wildcats went 3-0 against. It marked the first time since the 2015 NCAA Tournament UK faced three consecutive foes ranked inside the AP Top 25 and the first time in the regular season since the final three games of the 2005-06 regular season.

In the nonconference portion of the schedule, Kentucky faced the likes of Duke (Nov. 6) in Indianapolis in the State Farm Champions Classic, Seton Hall (Dec. 8) in Madison Square Garden in the Citi Hoops Classic, Utah (Dec. 15) in Rupp Arena, North Carolina (Dec. 22) in Chicago in the CBS Sports Classic and concluded December with a road game at Louisville (Dec. 29).

Five of UK's nonconference opponents played in the NCAA Tournament last season. According to a survey among NCAA schools, that's tied for the third most in the country.

And that's just the nonconference slate. The SEC features eight teams in the NCAA Tournament a season ago and UK plays three of those teams twice. The league appears to be every bit as good as last season with three teams ranked in the top 15 of the AP Top 25 this week and two other teams receiving votes. In mid-January, six teams were in the AP Top 25 for the first time since Jan. 21, 2003.



CATS IN THE NBA

At the beginning of the 2018-19 season, 31 former Wildcats were on an opening-day roster, more than any other school in the country. The following listing is as of the NBA All-Star break.

Name	Team
Bam Adebayo	Miami Heat
Eric Bledsoe	Milwaukee Bucks
Devin Booker	Phoenix Suns
Isaiah Briscoe	Orlando Magic
Willie Cauley-Stein	Sacramento Kings
DeMarcus Cousins	Golden State Warriors
Anthony Davis	New Orleans Pelicans
Hamido Diallo	Oklahoma City Thunder
De'Aaron Fox	Sacramento Kings
Wenyen Gabriel	Sacramento Kings
Shai Gilgeous-Alexander	Los Angeles Clippers
Terrence Jones	Houston Rockets
Enes Kanter	Portland Trail Blazers
Michael Kidd-Gilchrist	Charlotte Hornets
Brandon Knight	Cleveland Cavaliers
Kevin Knox	New York Knicks
Skal Labissiere	Portland Trail Blazers
Trey Lyles	Denver Nuggets
Darius Miller	New Orleans Pelicans
Jodie Meeks	Toronto Raptors
Malik Monk	Charlotte Hornets
Jamal Murray	Denver Nuggets
Nerlens Noel	Oklahoma City Thunder
Patrick Patterson	Oklahoma City Thunder
Alex Poythress	Atlanta Hawks
Julius Randle	New Orleans Pelicans
Rajon Rondo	Los Angeles Lakers
Karl-Anthony Towns	Minnesota Timberwolves
Jarred Vanderbilt	Denver Nuggets
John Wall	Washington Wizards

Several former Wildcats are among the NBA league leaders in the major statistical categories. Stats are through Feb. 23. Former UK players are in *BOLD*.

Points Per Game

1. James Harden (Rockets) - 36.5 4. Anthony Davis (Pelicans) - 27.8 13. Devin Booker (Suns) - 24.7 16. Karl-Anthony Towns (Timberwolves) - 23.1

Rebounds Per Game

1. Andre Drummond (Pistons) - 15.1

1. Antide Ditaministic (Fisions) - 13.1 5. Anthony Davis (Pelicans) - 12.8 10. Karl-Anthony Towns (Timberwolves) - 12.0 14. Enes Kanter (Blazers) - 10.4 T20. Julius Randle (Lakers) - 8.9

Assists Per Game

1. Russell Westbrook (Thunder) - 11.0

T8. De'Aaron Fox (Kings) - 7.2 T11. Devin Booker (Suns) - 6.7

Blocks Per Game

1. Myles Turner (Pacers) - 2.74

2. Anthony Davis (Pelicans) - 2.50 10. Karl-Anthony Towns (Timberwolves) - 1.77

Steals Per Game

1. Paul George (Thunder) - 2.22 6. De'Aaron Fox (Kings) - 1.71 12. Anthony Davis (Pelicans) - 1.61

T20. Eric Bledsoe (Bucks) - 1.47

Field-Goal Percentage

1. Rudy Gobert (Jazz) - .654 17. Willie Cauley-Stein (Kings) - .541 18. Enes Kanter (Blazers) - .540 19. Julius Randle (Pelicans) - .539

Double-Doubles

1. Embid/Gobert - 48
2. Karl-Anthony Towns (Timberwolves) - 37
2. T10. Anthony Davis (Pelicans) - 33
2. Enes Kanter (Blazers) - 25
2. T17. Julius Randle (Pelicans) - 24

Wildcats Eye a Top Seed

When the NCAA Division I Men's Basketball Committee released its top 16 seeds for the NCAA Tournament bracket unveil on Feb. 9, Kentucky was tabbed the top overall No. 2 seed.

UK was ranked the No. 5 overall team and a No. 2 seed alongside Michigan, North Carolina and Michigan State, in that order. The No. 1 seeds, in order of rank, were Duke, Tennessee, Virginia and Gonzaga.

Kentucky definitely has a shot at a No. 1 seed with a strong profile to this point and more opportunities ahead. The Feb. 16 victory over a projected one seed, Tennessee, certainly had to help.

UK checks in at No. 5 in the Feb. 24 NET rankings with a 9-3 record vs. quadrant one teams, including four of those victories away from home.

Hold Them to 55 Points, 40 Percent

Defense has always been a recipe for success for the Wildcats under John Calipari. The special ingredient: 55 points. UK is a perfect 72-0 under Calipari when holding the opponent to 55 points or fewer, including 8-0 this season. The Wildcats are 168-7 (.960) under Calipari when limiting the opponent to 63 points or less. Kentucky's 61-59 loss to Tennessee in 2017-18 snapped a 60-game winning streak when holding the opponent to 63 or less.

Kentucky has also fared well when it keeps its opponents to less than a 40-percent field-goal clip from the floor. UK is 177-15 (.922) against opponents under Calipari when its field-goal percentage is 40 percent or lower, including 13-0 this season

This UK team has started to contribute to those stingy defensive numbers (see next section) ...

Defense Making the Difference

After some early-season struggles on the defensive end, this Kentucky team has found the look of John Calipari's past teams: stingy, physical and dominant.

UK's field-goal defense, 3-point defense, steals per game and – the most important defensive statistic -- points allowed per game have all shown significant improvement over the last 14 games, which has included wins over four Associated Press Top 25 opponents, key road victories and against league foes at or near the top of the SEC standings.

Prior to Mississippi State (43.4 percent) and LSU (42.9), UK held seven of eight opponents to less than 40-percent shooting - which is almost always a recipe for success for Calipari's teams (see above note). The five straight games was the longest such streak of opponents being limited to 40 percent or less since the 2017-18 team concluded the season on a stretch of six such games

The Wildcats have held the last two opponents to less than 40 percent and nine of 13 overall.

Seven of eight opponents (prior to MSU, LSU and UT) had also been limited to 63 points or less, as have the last two foes. The Wildcats delivered Mississippi State (in Rupp), Georgia, Vanderbilt (in Rupp), South Carolina and Auburn (in Rupp) their season-low point totals at the time. That included limiting two straight opponents to 50 points or less (47 to Vanderbilt and 49 to Georgia), the first time that's happened since Feb. 14, 2015 vs. South Carolina (43) and Feb. 17, 2015 against Tennessee (48). Prior to the game at Mississippi State, UK had held five straight opponents to 63 or fewer, the first time that's happened since the 2014-15 team held eight straight teams to 63 or less from Jan. 13-Feb. 7, 2015.

Against Kansas, the Wildcats held the Jayhawks to just 20 points in the paint, their lowest total in two seasons, according to ESPN Stats & Info. Kentucky limited Vanderbilt to 17 second-half points in the teams' first meeting and then limited the Commodores to just 15 first-half points on Jan. 29 in Nashville. It was the fewest first-half points the Cats allowed since UCLA scored seven in the first 20 minutes on Dec. 20, 2014.

Despite the last-second loss to LSU, UK's defensive numbers over the last 14 games serves as a snapshot of the defensive turnaround:

	Record	Opp. FG%	Opp. 3FG%	Opp. PPG
First 13 games	10-3	42.6	38.4	70.0
Last 14 games	13-1	38.0	31.4	60.1


Big-Game Cal, Cats

John Calipari's teams aren't just good against the best teams in the country, they're great. Not only does Kentucky have a 57-28 record (.671) vs. Associated Press Top 25 teams, UK is 6-4 when both teams are ranked in the AP top five under Calipari following Saturday's win over top-ranked Tennessee

All-time, Calipari is 12-8 when both teams are ranked in the AP top five. When both teams are ranked in the AP Top 25, Calipari's all-time record is 80-51, including a 49-24 mark at Kentucky. When both are ranked in the top 10 he has a 26-16 record, including

Dating back to last season's Southeastern Conference Tournament championship game, the Wildcats have won six of their last eight matchups when both opponents are ranked.

Measurables



Top Wing Span

1. Nick Richards - 7'5"

2. PJ Washington - 7'3"

3. Reid Travis - 7'0.25" 4. EJ Montgomery - 6'11.5"

5. Keldon Johnson - 6'8.75"

Top Vertical

1. Immanuel Quickley - 37.0"

T2. Johnson/Richards/

Washington - 36.50"

5. Ashton Hagans - 36.0"

6. Reid Travis - 35.5"

Top Hand Width

1. Nick Richards - 10.5"

2. PJ Washington - 10.25"

3. EJ Montgomery - 10.0"

4. Ashton Hagans - 9.75"

5. Jemarl Baker Jr. -9.25"



In terms of this season alone, Kentucky has answered the bell of big-time showdowns after an early season lesson vs. Duke. Since that season-opening loss to the Blue Devils, UK won four straight games vs. AP Top 25 teams before a last-second tip-in against No. 19 LSU snapped its best such streak since winning eight straight during the 2014-15 season.

Then came the national statement vs. then-No. 1 Tennessee. The victory was Kentucky's first vs. the AP No. 1 team since toppling Ohio State in the 2011 NCAA Tournament. All-time it was the Wildcats' eight victory for the No. 1 team in 23 tries and its second largest margin of victory.

Calipari improved to 5-4 vs. the No. 1 team in his career with the win vs. Tennessee, including 2-2 at Kentucky. According to the SEC Network, there have been 87 coaches who have faced the No. 1 team in the country at least seven times but Calipari is the only coach with a winning record.

Four players in particular have stepped up in the top-25 matchups. Below are their averages in UK's seven games vs. AP Top 25 opponents:

- Keldon Johnson 17.6 points per game, 4.9 rebounds per game, .557 field-goal percentage, .50 3-point FG pct.
- PJ Washington 16.6 ppg, 7.4 rpg, .543 FG pct.
- Reid Travis 14.6 ppg, 8.9 rpg, .534 FG pct.
- Tyler Herro 14.3 ppg, 5.7 rpg, 3.7 apg

S-E-C! S-E-C! S-E-C!

Kentucky has the unquestionable reputation as the league's gold standard. Since the SEC's inception in 1932-33, the Wildcats have been the most dominant team in the league, recording a 994-280 mark (.780) in regular-season conference play. Only two other teams have won more than 700 regular-season SEC games (Alabama and Tennessee), and no other team has a better winning percentage.

- Kentucky has averaged 11.6 wins and only 3.3 losses per season in 85 seasons in the SEC
- UK has won 48 SEC titles and 31 SEC Tournament championships
- The Wildcats have won 16 of the last 26 SEC Tournament titles
- Kentucky has won at least a share of five of the last nine SEC regular-season championships under head coach John Calipari
- UK has played in the championship game of the SEC Tournament in eight of Calipari's nine seasons, winning the tournament six times, including each of the last four
- Eight teams made the 2018 NCAA Tournament field, the second most of any league in the country and a new conference record. The league went 8-8
- Three teams from the SEC rank in the top 15 of the Feb. 25 Associated Press Top 25 with another two teams receiving votes. In mid-January, the SEC had six teams in the AP Top 25, the most since the league had six on Jan. 21, 2003
- Seven SEC schools rank in the top 40 of the NCAA's Feb. 24 NET rankings
- The SEC's .747 winning percentage entering league play was its second-best winning percentage in the last 10 years, behind only last season's .763 mark

And the Award Goes to ... Kentucky (and Washington)!

As John Calipari's team has dominated the Southeastern Conference during his tenure, so too have his players.

A UK player has been named one of the weekly winners a league-leading nine times with PJ Washington winning SEC Player of the Week twice. Keldon Johnson has won Freshman of the Week three times while Tyler Herro and Ashton Hagans have each won it twice.

Kentucky has won more weekly SEC honors (98) than any other school during the Calipari era, including 78 SEC Freshman of the Week honors and 20 SEC Player of the Week awards.

When Washington won SEC Player of the Week last week, he became the first Wildcat to win the award twice in one season since Tyler Ulis won it two times during his 2015-16 SEC Player of the Year season. Washington is the fourth player in the Calipari era to win it multiple times in a season, joining Ulis, Julius Randle (2013-14) and Anthony Davis (2011-12).

Hagans Puts Defense First

Ultimately the game of basketball is about who can score the most points, but if John Calipari was to write down some of the most important things that affect a basketball game, scoring would not be near the top of the list.

No player has had a bigger impact than Ashton Hagans doing the "other" things, especially defensively. Embracing his role as a defensive stopper, he has underscored the notion that there are other ways to affect the game than just scoring the ball.

Consider this: He's averaging 7.6 points on the season, but he's been one of the most important players in Kentucky's improved play because of his defensive talents. Take, for example, the North Carolina win. Hagans scored seven points, but his fingerprints were all over the outcome, especially on the defensive end, where he tied a school record with eight steals (previously set by Wayne Turner on Nov. 24, 1997, vs. George Washington and Rajon Rondo on Feb. 19, 2005, vs. Mississippi State).

UNC head coach and Hall of Famer Roy Williams said it best: "Ashton Hagans is 2 for 6, seven points, and I thought in some ways he was more dominating in the game than anybody."

In some ways, it was reminiscent of Anthony Davis' 2012 national championship game performance. In that game, Davis made just 1 of 10 shots but was the most dominant player on the floor because of what he did defensively. He blocked six shots, came up with three steals and grabbed 16 rebounds en route to Final Four Most Outstanding Player honors.

Hagans' 2.0 steals per game is ranked second in the Southeastern Conference and fifth nationally among all freshmen.

Prior to a two-steal night against Mississippi State at home, Hagans had corralled at least three steals in seven straight games. He's the only player in school history with such a streak (since steals became an official NCAA statistic in 1985-86). According to STATS, he was the first major-conference freshman with three or more steals in seven or more straight games since Wake Forest's Chris Paul did it 10 straight games in the 2003-04 season.

He has some catchup to do but Hagans has at least entered himself in the conversation for the most steals in single-season school history. Rajon Rondo owns the record with 87 steals in 2004-05. Through 27 games that season, Rondo had 70 steals. Hagans has 54 to this point.

His defensive effort has not gone unnoticed. He's one of 10 semifinalists for the Naismith National Defensive Player of the Year, as awarded by the Atlanta Tipoff Club. He's one of just three freshmen and one of two SEC players among the semifinalists.

And it's worth noting that as Hagans' defensive stock has been on the rise, his offensive numbers have followed. He's scored seven or more points in 14 of the last 21 games, includ-

		U	K's	Re	cor	d vs	. AF	^P Ra	nke	ed C	pp	one	nts	an	d as	an	AP	Ra	nke	d 0	ppo	ner	nt U	nde	r C	al		
	Opponent Rank																											
Kentucky (RK)	1	2	3	4	5	6	7	8	9	10	11	12	13	14	15	16	17	18	19	20	21	22	23	24	25	RV	NR	TOTAL
1	-	0-1	0-1	1-0	2-0	2-0	-	2-0	1-0	-	0-1	-	-	-	-	2-0	1-0	1-0	-	1-0	3-0	1-0	-	-	-	6-2	46-2	69-7
2	-	-	-	0-1	1-0	0-1	-	-	-	-	-	1-0	1-0	-	1-0	-	1-0	-	0-1	-	-	-	-	-	-	4-0	23-0	32-3
3	-	-	-	1-0	-	-	-	-	0-1	-	-	1-0	-	-	-	-	-	-	-	0-1	-	-	-	-	-	1-0	17-0	20-2
4	-	0-1	-	-	-	-	-	-	-	-	-	-	-	1-0	-	-	-	-	-	-	-	-	-	-	1-0	2-0	7-2	11-3
5	1-0	-	-	-	-	0-1	-	-	-	1-0	-	-	-	-	-	-	-	-	0-1	-	-	-	-	1-0	-	1-0	9-0	13-2
6	-	-	-	-	-	-	1-0	1-0	-	0-1	-	-	-	-	-	-	-	-	1-0	-	-	-	-	-	-	1-0	6-0	10-1
7	-	-	-	0-1	-	-	-	-	-	-	-	-	-	-	-	-	-	-	-	-	-	-	-	-	-	-	4-1	4-2
8	-	-	-	-	-	-	-	-	1-0	-	-	-	1-0	-	-	-	-	-	-	-	-	1-0	-	0-1	-	2-3	11-0	16-4
9	-	-	-	-	-	-	-	-	-	-	-	-	-	-	-	-	-	-	-	-	-	-	-	-	-	-	3-2	3-2
10	-	-	-	-	-	-	-	-	-	-	-	-	-	0-1	-	-	-	-	-	-	-	-	-	-	-	0-3	10-1	10-5
11	1-0	-	-	-	-	-	1-0	-	0-1	-	-	-	1-0	-	-	-	-	0-1	-	-	-	2-0	-	-	-	-	6-1	11-3
12	-	-	-	-	-	-	-	-	-	-	-	-	-	1-0	-	1-0	-	-	-	-	-	-	-	-	-	1-0	2-1	5-1
13	-	-	-	-	-	-	-	-	-	-	-	-	-	-	-	-	-	-	-	-	-	-	-	-	-	-	6-2	6-2
14	-	-	0-1	-	-	-	-	-	-	-	-	-	-	-	-	-	-	-	-	-	-	-	-	-	-	1-1	7-1	8-3
15	-	-	-	-	-	-	-	-	-	-	-	1-0	-	-	-	-	-	-	-	-	-	-	-	-	-	1-0	3-0	5-0
16	-	-	-	-	-	-	-	-	-	-	-	-	-	-	-	-	1-0	-	-	-	-	-	-	-	-	2-0	4-1	7-1
17	-	-	-	-	-	-	-	-	-	-	-	-	-	-	-	-	-	-	-	-	-	-	1-1	-	-	-	3-2	4-3
18	-	-	-	-	-	-	-	-	-	-	-	-	-	-	-	-	-	-	-	-	-	-	0-1	-	-	3-2	6-2	9-4
19	-	-	-	1-0	-	-	-	-	1-0	-	-	-	-	-	-	-	-	-	-	-	-	-	-	-	-	-	2-0	4-0
20	-	-	-	0-1	-	-	-	-	-	-	-	-	-	-	-	-	-	-	-	-	1-0	-	-	-	-	-	3-1	4-2
21	-	-	-	-	-	-	-	-	-	-	-	-	-	-	-	-	-	-	-	-	-	-	-	-	-	1-0	2-1	3-1
22	-	-	-	-	-	-	-	-	-	-	-	-	1-0	-	-	-	-	-	-	-	-	-	-	-	-	1-0	5-1	7-1
23	-	-	-	-	-	-	-	-	-	-	-	-	-	-	-	-	-	-	-	-	-	-	-	-	-	0-1	3-0	3-1
24	-	-	-	-	-	-	-	-	-	-	-	-	-	-	0-1	-	-	-	-	-	-	-	-	-	-	-	0-1	0-2
25	0-1	-	-	-	-	-	0-1	-	-	-	-	-	-	-	-	-	-	-	-	-	-	-	-	-	-	-	1-1	1-3
RV	0-1	1-0	-	-	1-0	-	2-0	-	-	0-1	-	1-0	1-0	-	-	-	-	0-1	-	-	-	-	-	-	-			6-3
NR	-	-	-	0-1	-	-	-	-	-	-	1-0	-	-	-	-	1-0	-	-	-	-	-	-	-	-	-			2-1
TOTAL	2-2	1-2	0-2	3-4	4-1	2-1	4-1	3-0	3-2	1-2	1-1	4-0	5-0	2-1	1-1	4-0	3-0	1-2	1-2	1-1	4-0	4-0	1-2	1-1	1-0		Total Total	273-62 57-28



Points Per Possession

T GIII GI		
Game	Off. PPP	Def. PPP
vs. Duke	1.02	1.44
SOUTHERN ILLINOIS	1.04	0.87
NORTH DAKOTA	1.35	0.82
VMI	1.31	1.17
WINTHROP	1.10	0.94
TENNESSEE STATE	1.07	0.86
MONMOUTH	1.30	0.64
UNC GREENSBORO	1.10	0.86
vs. Seton Hall	1.06	1.08
UTAH	1.40	0.97
vs. North Carolina	0.96	0.87
at Louisville	1.15	0.94
at Alabama	0.96	0.99
TEXAS A&M	1.16	1.01
VANDERBILT	1.00	0.84
at Georgia	1.06	0.75
at Auburn	1.19	1.16
MISSISSIPPI STATE	1.09	0.79
KANSAS	1.04	0.93
at Vanderbilt	1.32	0.79
at Florida	1.03	0.86
SOUTH CAROLINA	1.12	0.71
at Mississippi State	1.13	1.06
LSU	1.09	1.12
TENNESSEE	1.26	1.01
at Missouri	1.12	0.98
AUBURN	1.27	0.84
ARKANSAS		
at Tennessee		
at Ole Miss		
FLORIDA		

Overall

UK offensive high - 1.40 vs. UTAH
UK offensive low - 0.96, twice, last at Alabama
Kentucky SEC offensive high - 1.32 at Vanderbilt
Kentucky SEC offensive low - 0.96 at Alabama
Kentucky postseason high Kentucky postseason low -

Opponent offensive high - 1.44 vs. Duke
Opponent offensive low - 0.64 vs. MONMOUTH
Opponent SEC offensive high - 1.16 at Auburn
Opponent SEC offensive low - 0.71 S. CAROLINA
Opponent postseason high Opponent postseason low -

Clutch Free Throws

Free-throw totals during a single-digit game with 5:00 to play or OT:

Player	FTs (Pct.)
Quade Green	4-4 (1.000)
Tyler Herro	8-9 (.889)
Immanuel Quickley	9-11 (.818)
Keldon Johnson	9-12 (.750)
Reid Travis	5-7 (.714)
Ashton Hagans	12-17 (.706)
PJ Washington	13-20 (.650)
Nick Richards	1-2 (.500)
EJ Montgomery	0-1 (.000)
Kentucky	61-83 (.735)

ing back-to-back-to-back career-high scoring days vs. Louisville (11), Alabama (12) and Texas A&M (18), followed by a 15-point effort vs. Vanderbilt. Hagans then topped it with a career-high 23-point effort in his homecoming on the road at Georgia.

In addition to his scoring output, he's also dished out three or more assists in 19 of the last 21 games and became the first UK player since Tyler Ulis in 2015-16 to register four straight games with six or more assists in games against No. 14/12 Auburn, No. 22/22 Mississippi State, No. 9/10 Kansas and at Vanderbilt. Ulis had a stretch of eight straight games with six or more assists.

Super Herro on the Road

Tyler Herro has been one of Kentucky's best scorers this season but he's been especially good on the road.

The freshman guard is averaging a team-best 16.1 points on 52.3-percent shooting and 43.2 percent from behind the arc in Kentucky's eight true road games.

"I just like hitting big shots against people who don't like us," Herro said after going for 20 points with some big-time makes late in the game at Auburn.

Apparently so.

He scored 15 points after halftime on 5-of-7 shooting in the win at Auburn. He was a perfect 5 of 5 at the free-throw line, including the game-winning free throws in the final seconds of the game.

At Mississippi State he produced a 12-point game that included two 3-pointers and one very big shot. With Kentucky clinging to a four-point lead after a furious MSU comeback, Herro curled off a screen and hit a 3-pointer with a man in his face with 2:59 left in the game.

Said John Calipari: "That was a dagger."

Herro then had a team-high 18 points and went a perfect 6 for 6 from the line in the closing minutes to preserve a win at Missouri.

Herro has scored at least 12 points in all eight away games and is the only player in the country averaging at least 15.0 points on the road while shooting at least 50 percent from the field, 40 percent from 3-point range and 90 percent from the free-throw line.

Overall, Herro is averaging 13.7 points per game with a teambest 46 3-pointers and a team-high 92.6-percent free-throw clip. He has made 46 of his last 47 foul shots.

Hero has also turned into a very reliable defender with 27 steals and is an underrated rebounder with 4.4 boards per game. With a career-high 13 rebounds at home vs. top-ranked Tennessee, he recorded his first career double-double.

Herro's breakthrough performance came in the form of a career-high 24-point effort on the road at Louisville, which marked the second-most points ever by a UK freshman against its archrival. He was named the Bluegrass Sports Commission's MVP of the game and then went on to win the USBWA Wayman Tisdale's National Freshman of the Week honor. NCAA.com named him its national player of the week, and he took home SEC Freshman of the Week accolades.

Travis a Finalist for Senior CLASS Award

Reid Travis is one of 10 finalists for the Senior CLASS Award. Honoring student-athletes who excel both on and off the court, the candidates must be classified as an NCAA Division I senior and have notable achievements in four areas of excellence in community, classroom, character and competition to be eligible for the award.

An acronym for Celebrating Loyalty and Achievement for Staying in School, the Senior CLASS Award focuses on the total student-athlete and encourages students to use their platform in athletics to make a positive impact as leaders in their communities.

Travis is on the official ballot for a nationwide vote from fans, coaches and media. The winner will be announced during the 2019 NCAA Men's Final Four in Minneapolis in April.

Travis graduated from Stanford University in June with a degree in science, technology and society before transferring to Kentucky as a graduate student this summer. He is enrolled in UK's master's program in health promotion with an emphasis in sport leadership. Travis is intrigued by career aspirations in technology entrepreneurship after his time in Silicon Valley.

While at Stanford, he served the Ronald McDonald house once a month, interacting with families and serving dinner. The Cardinal became close with one particular patient, Ty from Lake Tahoe, and the squad adopted him as a member of their team. Ty spent time at practices and games while getting treatment at Stanford. Additionally, Travis has been a mainstay as a volunteer alongside his mom, Jacqueline, at their hometown church in Minneapolis. He's assisted her with setups and the organization of various meals and mass preparation.

While at Kentucky, he helps oversee the execution of UK's God's Pantry initiative as a part of his "Good Deeds" project. He is a part of the organization of stuffing bagged lunches and deliveries to local elementary schools. The entire team participated in Samari-

tan's Feet in the Bahamas and worked with the Salvation Army at Thanksgiving.

On the court, he is a two-time First Team All-Pac 12 selection. He was named to the National Association of Basketball Coaches All-District First Team and the U.S. Basketball Writers Association All-District team a season ago. Travis capped his career with the Cardinal having become one of just three players in program history to amass at least 1,400 career points and 700 rebounds in fewer than 100 games played. He ranked third in the Pac-12 in both scoring (19.5 points per game) and rebounding (8.7 rebounds per game) while scoring in double-figures in all but one game.

This season, Travis is averaging 11.3 points and 6.9 rebounds per game for the 22-4 Wildcats. He's connecting on 51.6 percent of his field goals and 73.0 percent of his free throws. He's blocked 20 shots, already the most he's had in a single season during his career.

Travis has been at his best against the best. He's averaging 14.6 points and a team-best 8.9 rebounds in Kentucky's seven games vs. Associated Press Top 25 opponents.

John Calipari called him the "difference maker" in the win vs. top-ranked Tennessee.

"You can say what you want, but he was a beast against another beast," Calipari said of Travis' physicality. "Like, it negated that (from Tennessee). You're not going to dominate us."

Keep a Watchful Eye on These Cats

Stocked full of some of the nation's top talent, a handful of Wildcats are on a number of national watch lists.

- Ashton Hagans Naismith National Defensive Player of the Year semifinalist
- Tyler Herro Jerry West Award preseason (Naismith Memorial Basketball Hall of Fame's best shooting guard)
- Keldon Johnson John R. Wooden Award preseason and midseason (Los Angeles Athletic Club National Player of the Year), Citizen Naismith Trophy preseason (Atlanta Tipoff Club NPOY), Julius Erving Award preseason and midseason (HOF's best small forward)
- Nick Richards Kareem Abdul-Jabbar Award preseason (HOF's best center)
- PJ Washington National Association of Basketball Coaches Division I Player of the Year, John R. Wooden Award, Citizen Naismith Trophy preseason and midseason, Karl Malone Award preseason and midseason (HOF's best power forward)
- Reid Travis Lute Olson Award, NABC Division I Player of the Year, John R. Wooden Award preseason, Citizen Naismith Trophy preseason, Karl Malone Award (HOF's best power forward), Senior CLASS Award

Johnson Relishes Big Stage

If you've watched Kentucky in some of its biggest games of the season, chances are you've noticed Keldon Johnson making a major impact.

Whether it's scoring the ball, making a timely 3 or lifting the Wildcats with his emotion, he's usually at the center of the big stage.

Johnson is averaging a team-best 17.6 points per game on 55.7-percent shooting and 50.0 percent from behind the arc, in addition to 4.9 rebounds per game in UK's seven matchups with Associated Press Top 25 foes. That includes a 19-point outing in the win over top-ranked Tennessee.

He's what they call a "gamer."

But Johnson's ability to step up when needed doesn't just pertain to matchups vs. AP Top 25 opponents. Take, for instance, the first half of the season. As Kentucky searched for an identity, Johnson was UK's most consistent scorer.

He scored in double figures in 13 of the Wildcats' first 14 games, including four games of 20 or more points during that stretch.

Johnson's scoring average (13.6) has gone down since as PJ Washington and Tyler Herro have emerged, but Johnson is still making a significant impact, if for nothing else because of his efficiency.

He's making 47.7 percent from a guard position and he's become one of Kentucky's most consistent 3-point shooters with a 39.6-percent clip. Johnson is second on the team with 36 3-pointers, and UK is 5-0 this season when he makes at least three 3-pointers in a

Through games on Feb. 23, Johnson is the only freshman in the country averaging at least 13.0 points per game, shooting at least 47 percent from the field, at least 39 percent from 3-point range and made at least 30 3s.

Johnson is also averaging 5.7 rebounds per game, including a monster day on the boards when -- again -- Kentucky needed him most. Without forward Reid Travis down low (sprained right knee), Johnson stepped up his game on the glass with a career-high 17 boards, the most by a Wildcat in a Southeastern Conference game under John Calipari.



Cats Cleaning the Glass

Although this Kentucky team isn't quite as long in the frontcourt as some of John Calipari's more recent teams, it has rebounded the ball in dominating fashion this season and the proof is in the numbers

Kentucky is second in the nation in rebounding margin with a plus-9.6 margin and has outrebounded its opponents in 21 of 27 games. UK is 19-2 in those games.

UK has corralled 327 offensive rebounds on the season compared to just 254 for its opponents. The Cats have hauled in double-digit offensive rebounds in 18 of 27 games (66.7 percent).

That rate has propelled the Wildcats to fifth in KenPom.com's rankings for offensive rebounding percentage at 38.0 percent (through games on Feb. 23). The advantage on the offensive glass has enabled the Wildcats to average 11.8 second-chance points per game.

Prior to the Utah game, Kentucky had outrebounded eight consecutive opponents by a combined 138 rebounds, an average of plus-17.3 per game. It was the best eight-game stretch under Calipari.

Three Wildcats are averaging 5.7 rebounds or more per game, but sophomore PJ Washington has led the way with 7.9 boards per game. He's grabbed seven or more rebounds in 18 games with seven double-figure games (all resulting in double-doubles).

Washington grabbed a career-high 18 boards in the win over VMI with seven offensive boards and 11 on the defensive end.

The remarkable thing is Washington's 18-rebound game isn't even the best of the season. Against Southern Illinois, Nick Richards gobbled up a career-high 19 rebounds -- exactly what SIU totaled as a team -- to help lift Kentucky to a plus-29 margin on the boards. According to Big Blue History, a comprehensive fan website, it's the first time in school history a UK player has recorded as many rebounds as the opponent.

Richards had nine boards on the offensive end vs. SIU -- tied for the most in the Calipari era -- and 10 on the defensive end. The 19 total boards were the most by a Wildcat since Michael Kidd-Gilchrist had 19 in a win over Louisville on Dec. 31, 2011.

When Keldon Johnson grabbed 17 rebounds vs. Auburn at home, Kentucky became just the second team in college basketball this season to have three different players grab at least 17 rebounds in a game this season, according to STATS. It's happened just five times since the 1996-97 season.

Johnson's 17 rebounds were the most by a Wildcat in a Southeastern Conference game in the Calipari era.

Cats Not Counting on the Long Ball

While Kentucky has struggled to defend the 3, it hasn't relied on it offensively even though John Calipari thinks this team has the chance to be the best 3-point shooting team he's coached at Kentucky.

UK is generating just 24.1 percent of its points from 3-pointers, ranked 334th in the country, according to KenPom.com (through games on Feb. 23). Although Calipari believes this is one of his best 3-pointer shooting teams, he's also called this more of a post-up team, and the numbers show it, as UK is taking just 17.5 3-point attempts per game.

But, it should be noted that while the numbers are low compared to the rest of the country, they're about the norm for Calipari's past Kentucky teams. There's an old expression in basketball that you live by the 3 or die by the 3, but UK has generally done neither under Calipari.

In fact, the Wildcats' 3-point field-goal attempt percentage of 30.9 percent is about average for Calipari's previous Kentucky teams, as is the make percentage of .359 (see numbers below). Calipari would like to see his teams take between 20 to 24 3-point attempts per game, which UK has done seven times this season.

Year	Pct. of Attempts that were 3s	3-Point FG Pct.
2009-10:	.313	.331 (lowest)
2010-11:	.324 (highest)	.397 (highest)
2011-12:	.265	.378
2012-13:	.293	.346
2013-14:	.276	.332
2014-15:	.271	.349
2015-16:	.310	.366
2016-17:	.316	.353
2017-18:	.258 (lowest)	.357
2018-19:	.309	.359

UK's 3-Point Defense Returning to the Norm

John Calipari-coached teams are typically among the best in the country at defending the 3-point shot.

Dating back to 2008-09 (the first season the NCAA has 3-point field-goal percentage defense statistics readily available), Calipari's last 10 teams (including his 2008-09 Memphis squad) have ranked in the top 100 in all but one season in 3-point field-goal percentage defense. Three of those have ranked in the top 10 and not a single team allowed opponents to shoot better than 32.6 percent from behind the arc.

As a matter of fact, if one factors in Calipari's teams at UK, Memphis and UMass, only two teams have ever allowed the opposition to shoot better than 35.0 percent for a season and 14 of his prior 26 teams limited the opposition to 32.0 percent or less.

It was a different story for the early part of the season.

Punctuated by VMI's historic 3-point display In the middle of November, a performance that included 19 3-pointers -- the most ever by a Kentucky opponent -- and 10 by Bubba Parham, opponents were lighting up UK from deep in the nonconference season.

Winthrop followed the historic VMI performance with 13-pointers of its own, and after a three-game improvement vs. Tennessee State, Monmouth and UNC Greensboro, Seton Hall hit 11. Six Kentucky opponents have hit 10 or more 3-pointers this season.

However, the Wildcats have made major improvements. UK's 3-point field-goal percentage defense is down to 34.8 percent, and although Kentucky's opponents are still averaging 7.8 3-point makes a game, it's far better than where the number was hoving in December.

The improvements have come in Southeastern Conference play, where opponents are making just 31.8 percent from behind the arc.

Although six Kentucky opponents have hit 10 or more 3-pointers vs. UK this season, it's only happened twice in the last 18 games after happening four times in the first nine. As a matter of fact, eight of the last 13 opponents have hit seven or fewer 3-pointers.

Taking Advantage of Free Points

One of Kentucky's strengths this season has been its success at the free-throw line. UK is earning 22.4 percent of its points at the charity stripe and connecting at a 74.7-percent rate. Kentucky's free-throw rate is ranked 19th in the country, according to KenPom.com (through games on Feb. 23), while its make percentage is 42nd in the nation.

Five players are shooting 73.0 percent or better, led by freshman Tyler Herro's 92.4 percent (Herro has made 44 of his last 45 foul shots).

Kentucky's strong performance at the line isn't relegated to its success rate of makes, but also the frequency in which the Cats are getting to the line and the number of makes per game. Through 27 games, Kentucky is traveling to the line an average of 23.4 times a game. The Wildcats are making an average of 17.5 a game. The opposition is averaging 10.6 makes on an average of 15.2 trips a game.

John Calipari's best free-throw shooting team at Kentucky shot 72.6 percent in 2014-15. The 2013-14 squad averaged the most trips (28.7) and makes (19.5) per game under Calipari's tutelage. UK's current free-throw percentage of .747 would be the highest since the 2008-09 team shot at a 77.3-percent clip.

Always Efficient

According to Ken Pomeroy's calculations on kenpom.com, UK's teams under John Calipari have consistently ranked among the most efficient teams in the country per possession.

Year	Offense (Rank)	Defense (Rank)	Overall
2019	118.2 (9)	89.2 (9)	5th
2018	115.8 (24)	95.4 (22)	17th
2017	119.1 (12)	91.4 (7)	4th
2016	120.4 (5)	98.0 (53)	6th
2015	119.3 (5)	86.5 (2)	1st
2014	117.6 (10)	96.9 (41)	11th
2013	108.8 (42)	99.1 (129)	42nd
2012	122.9 (2)	88.2 (9)	1st
2011	118.1 (7)	90.4 (15)	6th
2010	116.1 (15)	86.2 (6)	3rd

through games on Feb. 23

2018-19 Lineup Comparison

A breakdown of Kentucky's most used lineups, including a breakdown of each lineup's +/- statistics:

Total Minutes	Points For	Points Against	+/-	+/- per 40 min.
260:24	555	474	+81	+12.44
71:41	129	103	+26	+14.51
45:43	78	83	-5	-4.37
44:50	98	69	+29	+25.87
29:09	70	44	+26	+35.68
28:58	54	42	+12	+16.57
28:00	49	39	+10	+14.29
25:24	53	41	+12	+18.90
25:11	44	40	+4	+6.35
23:31	48	48	+0	+0.00
	260:24 71:41 45:43 44:50 29:09 28:58 28:00 25:24 25:11	260:24 555 71:41 129 45:43 78 44:50 98 29:09 70 28:58 54 28:00 49 25:24 53 25:11 44	260:24 555 474 71:41 129 103 45:43 78 83 44:50 98 69 29:09 70 44 28:58 54 42 28:00 49 39 25:24 53 41 25:11 44 40	260:24 555 474 +81 71:41 129 103 +26 45:43 78 83 -5 44:50 98 69 +29 29:09 70 44 +26 28:58 54 42 +12 28:00 49 39 +10 25:24 53 41 +12 25:11 44 40 +4



Cats Deliver the Knockout Punch

UK is 256-5 (.981) in the John Calipari era when leading by at least 10 points at any time in the contest.

When Kentucky failed to put away South Carolina in 2017-18 after leading by as many as 14 points in the second half, it was the first time the Wildcats let a double-digit lead wind up in a loss since losing two such games in the 2015-16 campaign.

UK also gave away two double-digit leads during the 2012-13 season. Four of the five losses have been to conference opponents.

Perhaps most impressive of all is that 71.3 percent of games Calipari has coached in at Kentucky have produced 10-point leads at some point during the game for UK. The Wildcats have led by 10 points or more in a whopping 85.9 percent of Calipari's 298 career wins at Kentucky.

Taking Care of Business

Kentucky's 57-28 record vs. opponents ranked in the Associated Press Top 25 in John Calipari's tenure is impressive, but the Wildcats' ability to beat all-comers can't be overlooked. Under Calipari, UK is 241-40 vs. unranked competition, an .858 winning percentage.

Bounce Back

The Wildcats don't lose very often during the John Calipari era, but when they do, they almost always bounce back. UK improved to 48-12 under Calipari following its loss to LSU with a win over Tennessee

The Wildcats have only lost back-to-back games 12 times during the Calipari era with three of those losses having come during a four-game losing streak from Feb. 3-14, 2018. That was the first four-game losing streak under Calipari.

Previously, the last time UK lost four games in a row was in February 2009, when the Wildcats dropped four straight games to end the regular season. It's the first time Calipari had lost four straight since the end of the 2004-05 season at Memphis.

National Domination

It took 117 seasons of basketball to do, but Kentucky has finally pulled off the rare and impressive feat of having defeated a team from all 50 states in the country.

North Dakota was the lone state from which the Wildcats had never played an opponent (nor, obviously, beaten one). UK finally had the opportunity in November and took care of business with a 96-58 win.

North Dakota is one of five states UK has played only once, the other four being Delaware, New Mexico, South Dakota and Vermont.

Tennessee -- not Kentucky -- is the state that UK has played more games, won more contests and dropped more matchups against than any other state because of Southeastern Conference rivals Tennessee and Vanderbilt.

Forever Young

When PJ Washington, Quade Green (who has now transferred) and Nick Richards, three key pieces on the 2017-18 Southeastern Conference Tournament championship team, decided to return for their sophomore seasons, it marked a big boost in returning talent.

The trio accounted for 2,224 minutes, 905 points, 434 rebounds, 157 assists and 64 blocks a season ago. They combined for 80 starts in 2017-18. That's a lot by the John Calipari era

As a matter of fact, throw in the returning reserves Brad Calipari and Jonny David and UK returned its highest percentage of minutes (33.1 percent), points (32.0 percent) and rebounds (30.6) since the 2014-15 team that went 38-1 and advanced to the Final Four. And that's not even factoring in a graduate transfer (Reid Travis) with more than 100 career starts.

But, to call this team experienced would be inaccurate -- at least according to Ken Pomeroy's experience rankings.

A year after checking in with the least amount of experience in the history of the KenPom. com rankings, UK is near the bottom once again.

Through 27 games of the season, Kentucky ranks 351 out of 353 teams in terms of experience with an average age of 0.63 years. It's the least experienced Power 5 team in the country, according to KenPom.

And according to one NCAA survey, UK is one of just 16 schools with one or fewer scholar-ship players that are seniors or graduate transfers. That same survey revealed that Kentucky is tied nationally for the second-most players who are sophomores or younger on scholarship. Furthermore, Kentucky's roster is made up of 58 percent of its players who are redshirt freshman or younger. Only South Dakota (62 percent) and Wyoming (69 percent) have more youth according to a February survey.

Having said all that, it does rank as one of Calipar's most experienced teams at Kentucky, and that's important. Every team but one in the Calipari era has made the NCAA Tournament, but Calipari's best teams have always combined young talent with a few returning pieces.

The 2009-10 squad with John Wall and DeMarcus Cousins had veteran Patrick Patterson. The 2010-11 Final Four team had DeAndre Liggins and Josh Harrellson. The 2011-12 national championship team boasted three key returners in Terrence Jones, Doron Lamb and Darius Miller. The 2013-14 national runner-up squad featured Alex Poythress and Willie Cauley-Stein. And then the 2014-15 team that nearly ran the table had both Poythress and Cauley-Stein back again in addition to Andrew and Aaron Harrison and Dakari Johnson.

Kentucky Picked to Win 49th SEC Title

With a mix of seasoned veterans and another crop of talented newcomers, Kentucky will once again be the hunted. Of course that's the same mantra every season, but a select panel of media confirmed the standard for 2018-19 when it voted the Wildcats to win their sixth regular-season title under 10th-year head coach John Calipari.

Should Kentucky achieve the feat, it would mark the program's 49th overall regular-season title.

It's the 14th time since the 1998-99 season the Wildcats are the overall preseason favorite. Calipari has directed his teams to regular-season SEC crowns in 2010, 2012, 2015, 2016 and 2017. Kentucky has claimed the SEC Tournament title in each of the last four seasons and six in all, winning in 2010, 2011, 2015, 2016, 2017 and 2018.

Each school selected media members that cover their team and additional media from across the nation were selected by the conference office to comprise the voting panel. Points were compiled on a 14-13-12-11-10-9-8-7-6-5-4-3-2-1 basis. Each media member also voted for two All-SEC teams.

Travis, Washington Tabbed Preseason All-SEC

In a league as talented as it's ever been, Reid Travis and PJ Washington were tabbed preseason All-Southeastern Conference picks by both the league's coaches and the league's media.

Travis and Washington were both picked to the first team by the league's coaches. Travis was tabbed a first-team selection by the media while Washington was picked for the second team. Both players, along with Keldon Johnson, received at least one vote for the preseason pick for SEC Player of the Year by the media.

Kentucky has featured at least one player on the coaches' final All-SEC First Team since the 2006-07 season.

Calipari Redshirting for 2018-19

Junior Brad Calipari plans to redshirt for the 2018-19 season. If he doesn't play this season, he will have two seasons of eligibility remaining. He will continue to practice and travel with the team.

The two-time Southeastern Conference Academic Honor Roll member is on track to graduate in three years with a degree in communication. After that he plans to pursue graduate school.

Calipari has played in 27 career games in his first two seasons as a Wildcat and has recorded 11 points and five rebounds. He played in five of UK's six exhibition games in the preseason, totaling three points, three rebounds and two assists in 40 minutes. He played eight minutes vs. Transylvania but did not appear in the final tune-up against Indiana University of Pennsylvania.

Best in the Bluegrass

Kentucky has been dominant against teams in the state under John Calipari. Kentucky is 17-2 against in-state foes with Calipari at the helm.

The mark also includes a 10-2 mark vs. Louisville. Two of the victories over the Cardinals came in postseason play. UK had its four-game winning streak snapped in 2016-17 but has won all five meetings played in Rupp Arena, including a 29-point blowout in 2017-18, the third-biggest margin of victory in the history of the series. Louisville's two wins have come by a combined six points.

Here's a list of the meetings between the state's two premier programs since Calipari took over at UK:

- Jan. 2, 2010 UK won 71-62 at Rupp Arena
- Dec. 31, 2010 UK won 78-63 at the KFC Yum! Center
- Dec. 31, 2011 UK won 69-62 at Rupp Arena
- March 31, 2012 UK won 69-61 at the Superdome (NCAA Final Four in New Orleans)
- Dec. 29, 2012 Louisville won 80-77 at the KFC Yum! Center
- Dec. 28, 2013 UK won 73-66 at Rupp Arena
- March 28, 2014 UK won 74-69 at Lucas Oil Stadium (NCAA Sweet 16 in Indianapolis)
- Dec. 27, 2014 UK won 58-50 at the KFC Yum! Center
- Dec. 26, 2015 UK won 75-73 at Rupp Arena
- Dec. 21, 2016 Louisville won 73-70 at the KFC Yum! Center
- Dec. 29, 2017 UK won 90-61 at Rupp Arena
- Dec. 29, 2018 UK won 71-58 at the KFC Yum! Center

Kentucky Signs Allen, Maxey

The first two dominoes of what expects to be another stellar Kentucky recuiting class fell this week with the official commitments of highly coveted prospects Tyrese Maxey and Dontaie Allen.

Both signed national letters of intent during the fall signing period and will be eligible to play for Kentucky starting with the 2019-20 season.

Maxey is a consensus top-10 player and a five-star prospect. Allen was a fast-riser in the recruiting rankings this summer and is a four-star prospect.

In every season in the Calipari era, the Wildcats have signed a top-three recruiting class according to the Recruiting Services Consensus Index, which tallies major recruiting rankings and plugs them into a formula to calculate a consensus ranking.

UK can only comment on prospective student-athletes who have signed official paperwork to play at Kentucky.

- Allen At 6-foot-6, 200 pounds, Allen is a wing player by definition because of his ability to play both the guard and forward positions. His ability to shoot and handle the ball bodes well for where the game is trending towards, but he'll also pose matchup problems for smaller defenders because of his athleticism and size. He dominated the Kentucky high school scene during his junior season, averaging 31.8 points and 11.4 rebounds for Pendleton. He shot 59.1 percent from the floor and 39.6 percent from 3-point range. He's ranked as high as No. 54 by Rivals. He's the first player from the state of Kentucky to sign a national letter of intent with UK since Dominque Hawkins and Derek Willis, who were both part of the class of 2013 (current freshman Zan Payne joined the team as a walk-on in the spring and did not sign an NLI)
- Maxey A combo guard out of Garland, Texas, Maxey is a gifted scorer. He averaged 22.5 points, 7.0 rebounds, 3.1 assists and 2.3 steals per game last season while leading South Garland High School to the state semifinals. He was one of the leading scorers on the Nike summer circuit this past season. At 6-foot-4, 185 pounds, Maxey can play both guard positions because of his ability to put the ball in the basket, but he projects as a lead guard at the next level. Maxey is ranked as high as No. 7 overall by ESPN and No. 9 by Rivals.



247 Sports tabs him as the 10th-best overall player in his class. Perhaps his crowning prep achievement to this point was leading USA Basketball to a gold medal at the 2018 FIBA Americas Championship. With Maxey's contributions, Team USA posted a 6-0 record in St. Catharines, Canada. Maxey averaged 8.8 points and 2.0 rebounds during the run

Maxey Chosen for All-Star Games

Kentucky signee Tyrese Maxey will continue the long-standing tradition of representing the Wildcats during the all-star circuits best games. He will appear in the McDonald's All American Game on March 27 in Atlanta and the Nike Hoop Summit Game on April 12 in Portland, Oregon.

Joining an elite list that features some of the greatest players to play for Kentucky, Maxey will suit up for the west team in the 42nd edition of the McDonald's All American Game. Tipoff is set for 7 p.m. ET and it will air live on ESPN2.

With Maxey's selection, UK has signed 34 players during the John Calipari era who have been named to the prestigious high school event, more than any other school in the country during that time period. Kentucky can only publicize recruits who have signed letters of intent with the University of Kentucky. Multiple players from each of Calipari's signing classes have been tabbed McDonald's All Americans, including five each in 2013 and 2017.

Kentucky has signed 66 McDonald's All Americans since the team began in 1977, including current Wildcats Keldon Johnson (2018), EJ Montgomery (2018), Immanuel Quickley (2018), Nick Richards (2017) and PJ Washington (2017). Graduate transfer Reid Travis was also a McDonald's All American in 2014, although he did not sign with UK out of high school.

In the Nike Hoop Summit, Maxey will represent Team USA. Since Calipari's arrival, 29 total players have been selected for the Nike Hoop Summit.

UK Led Nation with 31 Players on NBA Opening-Day Rosters

Every year the numbers gets bigger and wilder, but the bottom line remains the same: No school can match the Kentucky men's basketball team's ability to develop players and put them in the NBA.

A whopping 31 players on NBA opening-day rosters (including two-way, inactive and suspension lists) played and finished their college basketball careers at the University of Kentucky, the nation's most prolific NBA player-producing program in the country. UK's 31 players were once again the most of any college basketball program, beating the next-closest school (Duke with 25) by six players.

Of the 31 players in the NBA to start the 2018-19 season, 6.3 percent played and finished their college basketball careers at UK. There are actually fewer teams without a Wildcat (11) than there are NBA teams featuring Wildcats (19).

John Calipari coached 29 of the 31 Wildcats that were on an opening-day NBA rosters. With Tyreke Evans (Indianapolis Pacers) and Derrick Rose (Minnesota Timberwolves), who played for Calipari at Memphis, Calipari has coached 31 players on 2018-19 opening-day rosters.

Using figures compiled by basketball-reference.com and spotrac.com, Calipari-coached players only (which includes Rose and Evans but not Meeks or Rondo) have amassed nearly \$1.9 billion in career NBA contracts (\$1.87 billion). In the nine seasons Calipari has been the head coach at Kentucky, his players have totaled more than \$1.5 billion in NBA contracts.

In just the 2018-19 season alone, UK players are slated to make almost \$190 million. Calipari-coached players only (which includes Rose and Evans but not Meeks or Rondo) will make nearly \$195 million.

Among the most noteworthy performances of the season so far:

- De'Aaron Fox not only posted his first career triple-double on Nov. 1, he became the youngest player in league history to record 30 or more points, 15 or more assists, and 10 or more rebounds in a game. He joined LeBron James as the only players in NBA history to record 30-point triple-doubles before their 21st birthday
- Devin Booker hit the game-winning shot at the buzzer vs. the Memphis Grizzlies on Nov. 4
- Enes Kanter became the first Knick since 1970-71 to record 20 points and 20 rebounds off the bench with his 23-point, 24-rebound effort vs. the Bulls on Nov. 5
- Jamal Murray just missed out on becoming the eighth former Calipari player to score 50 or more points in a game with a career-high 48 points vs. the Celtics on Nov. 5
- Julius Randle recorded a triple-double vs. the San Antonio Spurs on Nov. 19. In the process, he became just the fourth player in NBA history to record a triple-double in 25 minutes or less
- Anthony Davis reached 10,000 points on Nov. 21, becoming the eighth-youngest player to do so
- Kanter recorded his fourth career 20-20 game as a Knick on Nov. 25. He's one of eight players to have done it four times with the Knicks
- Kevin Knox scored 26 points off the bench on Dec. 1 to become the youngest player in franchise history to score 20 or more points
- On Dec. 9, Knox joined LeBron James as just the second player in NBA history with at least 25 points and 15 rebounds as a teenager. He also became just the second Knicks rookie over the last 35 years with 25 points and 15 rebounds in a game
- Davis tallied his 15th career 40-point, 15-rebound effort on Dec. 10. Only Shaquille O'Neal (19) has more over the last 35 years in the NBA
- On Dec. 16, John Wall became the second player in Washington's history to have multiple career games with 40 or more points and 10 or more assists
- On Jan. 3, Knox was named the Eastern Conference Rookie of the Month for his play during the month of December. He led the conference's rookies in scoring (17.1 ppg), 3-pointers (33), was second in rebounding (6.0 rpg) and led all rookies in minutes (34.9

mpg). He's the sixth different former UK player to win a Rookie of the Month honor

- Murray scored 34 of his 36 points in the second half on Jan. 3 in a win over the Kings. It was the most points scored in a half by a Nuggets player since Carmelo Anthony had 36 in the second half vs. Minnesota on Dec. 10, 2008
- On Jan. 8, Noel charted his 20th consecutive game with at least one block, marking the longest such streak in the NBA this season
- Karl-Anthony Towns posted monster numbers on Jan. 12 vs. the Pelicans, recording 27 points, a career-high 27 rebounds and four blocks. According to the Timberwolves, he's one of just five players in NBA history to post those numbers or better
- Davis recorded his 10th 45-point, 15-rebound game on Jan. 14. He's the only player since at least 1983 to have 10 or more, according to Basketball Reference
- Knox became the sixth-youngest player in NBA history to score 30 or more points in a game on Jan. 14. Booker is among those top six
- DeMarcus Cousins made his much-anticipated return from an achilles tear a year earlier with 14 points, six rebounds and three assists in 15 minutes on Jan. 18
- With 27 points against the Blazers on Jan. 24, Booker became the fifth-youngest player to register 5,000 career points. Only LeBron James, Kevin Durant, Carmelo Anthony and Dwight Howard did it faster
- On Feb. 4, Fox recorded his fifth 20-5-5 game of the season. According to Basketball Reference, since 1983 only two Kings players (Lionel Simmons, Tyreke Evans) have had more in one of their first two NBA seasons
- Hamidou Diallo became the third Wildcat in school history (Kenny Walker in 1989 and John Wall in 2014) to win the NBA Slam Dunk Contest on Feb. 16

Diallo Wins NBA Slam Dunk Contest

Kentucky was well represented at NBA All-Star festivities in Charlotte with seven Wildcats -- Anthony Davis, Karl-Anthony Towns, Devin Booker, De'Aaron Fox, Kevin Knox, Shai Gilgeous-Alexander and Hamidou Diallo -- all participating in the various competitions. Diallo headlined weekend for the NBA Cats by winning the NBA Slam Dunk Contest.

Davis (New Orleans Pelicans) and Towns (Minnesota Timberwolves), as NBA Western Conference All-Star reservers, were a part of the 178-164 Team LeBron victory. Towns scored 11 points in 11 minutes but Davis, coming off an injury recently, was limited to four minutes.

Davis made his sixth consecutive appearance and Towns appeared in the game for the second straight year. Davis' six appearances are the most of any Wildcat in program history. For the second straight year, Kentucky led the league with former players in the NBA's annual game featuring its top players. UK had four selections a season ago and tied Texas (Kevin Durant, LaMarcus Aldridge) with two in 2019.

Diallo became the third UK player to take home top honors in the Dunk Contest with a victory on Saturday night. Kenny "Sky" Walker claimed the crown in 1989 and John Wall captured the title in 2014. Diallo displayed a flash of showmanship on what became his most talked-about dunk of the night. He called Hall of Famer and the original "Superman" Shaquille O'Neal out of the crowd to take part in his flush. Diallo cleared the 7-footer and then stuck his elbow in the rim in a nod to former Dunk Contest winner Vince Carter. He then snatched open his jersey to reveal a Superman shirt underneath. The dunk earned a perfect 50 rating from the judges.

The Queens, New York, native was not the only Wildcat in action on Saturday. Booker (2015) participated in the Mtn Dew 3-Point Contest and Fox (2017) was part of the field in the Taco Bells Skills Challenge.

Kevin Knox (2018), Shai Gilgeous-Alexander (2018) and Fox got the weekend started on Friday in the Mtn Dew Ice Rising Stars Game. Each former Wildcat put up solid numbers in the game featuring the league's top first and second-year players. Fox was one of five starters for Team USA and had a game-high 16 assists and five steals. Knox scored 11 points as USA won 161-144. Gilgeous-Alexander boasted 15 points, six assists, five boards and a trio of steals for Team World

Football Success Spells Basketball Glory?

The Kentucky football team enjoyed a historic season in 2018. The Wildcats accomplished all sorts of firsts, set school records and competed for a conference championship until late in the season. UK ultimately finished with 10 wins for the first time since 1977, punctuated by a victory over Penn State in the VRBO Citrus Bowl.

So what in the world does that have to do with Kentucky basketball?

Well, if you're into historical omens, past football success has coincidentally served as a precursor to the ultimate college basketball accomplishment. In the previous two fall seasons that UK football won at least 10 games, in the fall of 1950 and the fall of 1977, Kentucky basketball followed with a national championship in the spring of 1951 and the spring of 1978.

Can the basketball Wildcats make it three for three?

All Eyes on Kentucky

From Kentucky's rabid fan base to arguably the largest media contingent following a team in the country, the spotlight on UK is both bigger and brighter than any other team in college basketball.

Recent television numbers released underscored that notion.

Through mid-February, Kentucky was featured in four of the top seven most-watched games of the 2018-19 season. UK appears in the top five more than any other school. All three of the games featured at least 2.7 million viewers.

	Wins vs. Losses												
Result	FG%	Opp. FG%	3-Pt. FG%	Opp 3-Pt. FG%	FT%	RPG	APG	TOPG	BPG	SPG	PPG	Opp PPG	
Wins	.489	.388	.378	.337	.745	39.2	13.9	12.8	5.2	6.9	78.3	60.9	
Losses	.431	.478	.257	.406	.759	36.5	14.8	12.5	3.5	3.5	78.2	88.0	



Kentucky has also been featured on ESPN College GameDay twice this season (when Kansas came to town Jan. 26 and Feb. 16 vs. Tennessee). It marked just the second time in College GameDay history that the popular ESPN preview show originated at a school twice in a single season (North Carolina in 2017).

When GameDay visited Memorial Coliseum for the Feb. 16 visit, UK tied North Carolina and Duke for the most GameDay appearances with 18

Davis Inducted into UK Athletics Hall of Fame

Anthony Davis was inducted into the UK Athletics Hall of Fame as a member of the 2017 class in September.

Davis led UK to the 2012 national championship with one of the most dominating seasons by a freshman in college basketball history. A winner of virtually every major national award, Davis was tabbed, among others: National Player of the Year, NCAA Final Four Most Outstanding Player, NCAA Consensus First Team All-American, National Freshman of the Year, Southeastern Conference Player of the Year, SEC Defensive Player of the Year and SEC Freshman of the Year.

The 2011-12 Wildcat guided UK to a 38-2 record and an SEC regular-season championship while shattering the single-season school record for blocks in a season with 186, which ranks as the fourth in NCAA history.

Davis was selected No. 1 overall in the 2012 NBA Draft and is now in his seventh season in the league. He's a five-time NBA All-Star, a three-time All-NBA First Team member, the 2017 NBA All-Star MVP and a 2012 Olympic gold medalist.

Success Rate

The Wildcats received an NCAA award in the spring of 2018 for placing in the top 10 percent of all men's basketball teams in the country in the NCAA's annual Academic Progress Rate. UK scored a perfect 1,000. It's the fourth straight year the men's basketball team received the award and the fifth time since 2009.

The APR provides a real-time look at a team's academic success by the progress of each student-athlete on scholarship. The APR measures academic eligibility, retention and graduation. The scores are a four-year composite, covering the 2013-14 through 2016-17 school years

Every Division I sports team across the nation calculates its APR each academic year, similar to a report card. Scholarship student-athletes each semester earn one point for remaining eligible and one point for staying in school or graduating.

UK has received a perfect 1,000 mark in each of the last five single-year APR rates.

The NCAA cut score to compete in the 2017-18 postseason is a 930 four-year APR. Teams scoring below 930 can face consequences intended to direct additional focus on academics. Those penalties can include practice restrictions and playing-season reductions.

UK to Remain in Champions Classic through '22

The State Farm Champions Classic, perhaps the signature annual event of the college basketball regular season, will continue through 2022 with Kentucky a part of it.

The Champions Classic, a neutral-site doubleheader featuring UK, Duke, Kansas and Michigan State, has added three more years to the current series, which was played in Indianapolis this season and New York next year. The additional three years will bring the event back to Chicago in 2020, New York in 2021 and Indianapolis in 2022.

UK, which played Duke this season at Bankers Life Fieldhouse in Indianapolis to tip off the season, will get Michigan State in 2019, Kansas in 2020, Duke in 2021 and Michigan State in 2022.

The event has been one of the most-watched collegiate events since its inception in 2011 with millions of fans tuning in every year. The series, which pits four programs that have a combined 18 national championships, 56 Final Four appearances and four Naismith Memorial Basketball Hall of Fame coaches, has been tightly bunched. Duke leads the pack with a 5-3 record, UK and Kansas are tied at 4-4, and Michigan State trails with a 3-5 mark.

Kentucky is also still a part of the CBS Sports Classic, which is currently under contract through 2019. UK will play North Carolina on Dec. 22 in Chicago as a part of that series and Ohio State on Dec. 21, 2019, in Las Vegas.

Green Transfers from Kentucky

Sophomore guard Quade Green decided in December to transfer from the University of Kentucky. He will play at Washington next season

"I have loved my time at Kentucky and love Coach Cal and the staff," Green said. "This was a difficult decision and one I didn't take lightly. However, after talking with my family and the coaching staff, I just felt like it was best that I explore other opportunities for my

athletic and academic future. I have enjoyed my time at Kentucky and I'll never forget the Big Blue Nation for its love and its support."

Green appeared in 43 games for the Wildcats over parts of two seasons, averaging 9.0 points and 2.6 assists per game. He was third on the 2017-18 team as a freshman with 41 3-pointers and had made 11 of 26 this season (42.3 percent).

The Philadelphia native started 13 of 34 games in 2017-18 and was averaging 17.8 minutes per game this season. He played a key role on the 2018 Southeastern Conference Tournament championship team, topping double figures 17 times, including six of his final 11 games played. He had three or more assists in 17 games last season. Green hit the game-winning layup in a comeback victory vs. Vanderbilt.

"I met with Quade yesterday and we talked through a lot of different things," UK men's basketball head coach John Calipari said. "The thing that struck me most is what a great kid Quade is. He felt like he was in a position that he couldn't overcome and he had the maturity to come in and sit down and talk through it with me.

"Quade has my full support with this decision. We haven't had many kids leave, but when we do, we always support them and, in just about every case, stay in touch with each other. I hope that will be the case with Quade."

Green scored in double figures in four games this season, including a season-high 17 points with three 3-pointers vs. VMI. He made a career-high four 3-pointers vs. Monmouth and dished out three or more assists in five games this season.

Tracking the Cats

Charges Drawn

Quade Green - 2

Keldon Johnson - 2

Nick Richards - 2

Immanuel Quickley - 1
EJ Montgomery - 1

PJ Washington - 1

First Sub

Nick Richards - 13

Immanuel Quickley - 12

EJ Montgomery - 5

Jemarl Baker Jr. - 4

Quade Green - 4

Ashton Hagans - 4

Reid Travis - 2

Five-Second Violations

Forced by Kentucky - 2

Forced by Opponent - 0

10-Second Violations

Forced by Kentucky - 0

Forced by Opponent - 1

Shot-Clock Violations

Forced by Kentucky - 15

Forced by Opponent - 8

Tipoffs

Won by Kentucky - 11

Won by Opponent - 16

Traditional 3-Point Plays

Reid Travis - 13

PJ Washington - 11

Keldon Johnson - 7

Ashton Hagans - 5

Tyler Herro - 2 Immanuel Quicklev - 2

Nick Richards - 2

Quade Green - 1

Traditional 4-Point Plays

Jemarl Baker Jr. - 1



KENTUCKY BY THE NUMBERS

				••••			
Date	Opponent	Result	Points	Rebounds	Blocks	Steals	Assists
N.6	#4/3 Duke ¹	L, 118-84	Johnson - 23	Herro - 9	Herro - 2^	Johnson - 1	Herro - 5
N.9	SOUTHERN ILLINOIS	W, 71-59	Two tied - 15	Richards - 19^	Richards - 3 [^]	Quickley - 2	Two tied - 3
N.14	NORTH DAKOTA ²	W, 96-59	Washington - 25 [^]	Johnson - 10^	Two tied - 2^	Herro - 5^	Green - 5^
N.18	VMI ²	W, 92-82	Travis - 22	Washington - 18^	Montgomery - 3^	Two tied - 2^	Hagans - 4 [^]
N.21	WINTHROP ²	W, 87-74	Washington - 19 [^]	Washington - 11 [^]	Two tied - 2^	Washington - 3 [^]	Herro - 7^
N.23	TENNESSEE STATE ²	W, 77-62	Johnson - 27^	Travis - 9^	Two tied - 2^	Washington - 2 [^]	Green - 4^
N.28	MONMOUTH	W, 90-44	Herro - 16^	Two tied - 8^	Richards - 3 [^]	Herro - 5^	Two tied - 3^
D.1	UNC GREENSBORO	W, 78-61	Travis - 22^	Travis - 12^	Four tied - 1	Hagans - 3 [^]	Hagans - 3 [^]
D.8	Seton Hall ³	L, 84-83 ^{ot}	Washington - 29 [^]	Washington - 12^	Washington - 4 [^]	Travis - 2	Two tied - 4
D.15	UTAH	W, 88-61	Johnson - 24^	Montgomery - 5	Washington - 3 [^]	Two tied - 2^	Hagans - 7 [^]
D.22	#9/10 North Carolina4	W, 80-72	Johnson - 21^	Washington - 10^	Two tied - 2^	Hagans - 8 [^]	Washington - 8^
D.29	at rv/rv Louisville	W, 71-58	Herro - 24^	Washington - 8	Washington - 4 [^]	Hagans - 3 [^]	Two tied - 3
J. 5	at Alabama*	L, 77-75	Washington - 15	Two tied - 7	Richards - 1	Two tied - 3^	Hagans - 6 [^]
J. 8	TEXAS A&M*	W, 85-74	Herro - 21^	Johnson - 6	Two tied - 2^	Hagans - 5 [^]	Hagans - 5^
J. 12	VANDERBILT*	W, 56-47	Two tied - 15^	Travis - 12^	Travis - 2^	Hagans - 3 [^]	Hagans - 4 [^]
J. 15	at Georgia*	W, 69-49	Hagans - 23 [^]	Two tied - 7	Richards - 3 [^]	Hagans - 4 [^]	Two tied - 4^
J. 19	at #14/12 Auburn*	W, 80-82	Two tied - 20	Three tied - 7	Two tied - 1	Hagans - 3 [^]	Hagans - 6 [^]
J. 22	#22/22 MISSISSIPPI STATE	W, 76-55	Washington - 21 [^]	Travis -12	Washington - 4 [^]	Johnson - 3^	Hagans - 9 [^]
J. 26	#9/10 KANSAS⁵	W, 71-63	Washington - 20 [^]	Washington - 13	Richards - 5^	Hagans - 3 [^]	Hagans - 8 [^]
J. 29	at Vanderbilt*	W, 87-52	Washington - 26 [^]	Washington - 12^	Richards - 4^	Two tied - 3^	Hagans - 8 [^]
F. 2	at Florida*	W, 65-54	Herro - 19^	Washington - 12^	Two tied - 1	Hagans - 2 [^]	Hagans - 4 [^]
F. 5	SOUTH CAROLINA*	W, 76-48	Washington - 20 [^]	Montgomery - 13^	Montgomery - 1 [^]	Two tied - 3^	Two tied - 4^
F. 9	at rv/21 Mississippi State*	W, 71-67	Washington - 23 [^]	Travis - 8^	Travis - 2 [^]	Four tied - 1	Hagans - 9 [^]
F. 12	#19/21 LSU*	L, 73-71	Washington - 20 [^]	Two tied - 9^	Herro - 1	Three tied - 1	Herro - 4
F. 16	#1/1 TENNESSEE*	W, 86-69	Washington - 23 [^]	Herro - 13^	Two tied - 2^	Two tied - 2^	Hagans - 7 [^]
F. 19	at Missouri*	W, 66-58	Two tied - 18^	Washington - 8 [^]	Montgomery - 2 [^]	Three tied - 1	Washington - 3
F. 23	rv/rv AUBURN*	W, 80-53	Washington - 24 [^]	Johnson - 17^	Two tied - 3^	Montgomery - 2 [^]	Two tied - 5^
F. 26	ARKANSAS*						
M. 2	at Tennessee*						
M. 5	at Ole Miss*						
M. 9	FLORIDA*						
All gam	es in BOLD CAPS ; *SEC game, ^ game	high	Times Led	Times Led	Times Led	Times Led	Times Led
1 - Chai	mpions Classic (Bankers Life Fieldhouse	Indianapolis)					
2 - Ohio	Valley Hardwood Showcase (Rupp A	rena)	Washington - 13	Washington - 13	Richards - 12	Hagans - 14	Hagans - 20
3 - CITI	Sports Classic (Madison Square Garde	n New York)	Johnson - 7	Travis - 7	Montgomery - 10	Washington - 6	Green - 4
4 - CBS	Sports Classic (United Center Chicag	(0)	Herro - 6	Herro - 4	Washington - 8	Herro - 6	Herro - 4
	/BIG 12 Challenge (Rupp Arena)		Hagans - 2 Travis - 2	Johnson - 4	Travis - 5 Herro - 3	Johnson - 6 Travis - 4	Washington - 4 Johnson - 1
	,		Quickley - 1	Montgomery - 2 Richards - 2	Hagans - 1	Baker - 1	Quickley - 1
			Quickley - 1	Nicilalus - Z	I lagalis - 1	Croop 1	Quickley - 1

Hagans - 1

Comparing the Calipari Era

A look at the statistics throughout the John Calipari era following 27 games ... Year FG% Opp. FG% 3-Pt. FG% FT% RPG Assists TOs. **Blocks** Steals **Points** PPG Record 2018-19 .359 .747 345 .480 .403 38.8 379 133 172 2113 78.3 23-4 2017-18 .330 373 2047 18-9 .465 .411 .689 39.0 355 137 152 75.8 2016-17 .482 .430 .357 .694 40.4 449 321 152 174 2398 88.8 22-5 2015-16 .474 .393 .357 39.0 379 318 160 2127 78.8 20-7 .677 154 2014-15 .469 .342 .342 .704 38.7 415 302 188 187 2017 74.7 27-0 2013-14 .468 .396 .322 .684 41.4 319 330 175 126 2112 78.2 21-6 2012-13 .483 .647 38.2 357 196 2023 74.9 .393 .364 387 19-8 164 2011-12 .487 .362 381 .718 39.4 368 322 250 176 2100 77.8 26-1 .388 .717 38.7 351 302 176 156 2097 19-8 2010-11 .463 396 77.7 2009-10 .480 42.3 409 192 2171 80.4 .378 .360 .673 414 195 26-1



Green - 1 Montgomery - 1 Quickley - 1

MISCELLANEOUS STATS

	Team Leaders													
	GAME LEADERS GAMES WITH													
No.	NAME	PTS.	REBS.	BLKS.	Assts.	STLS.	10+ PTS	20+ PTS	10+REBS	3+Assts	3+BLKS	3+STLS	3+3s	DOUBLE-DOUBLE
0	Quade Green	- (3)	- (1)	-	4 (11)	1 (5)	4 (21)	- (1)	-	5 (22)	-	1 (1)	2 (6)	-
2	Ashton Hagans	2(2)	1(1)	1(1)	20 (20)	14 (14)	8 (8)	1(1)	-	22 (22)	-	10 (10)	- '	-
3	Keldon Johnson	7 (7)	4 (4)	-	1(1)	6 (6)	20 (20)	5 (5)	4 (4)	4 (4)	-	3 (3)	5 (5)	3 (3)
4	Nick Richards	- (1)	2 (10)	12 (24)	-	-	2 (9)	- (1)	1(2)	-	6 (10)	- ' '	- ' '	- (1)
5	Immanuel Quickley	1(1)	- '	- ` ′	1(1)	1(1)	5 (5)	- ` `	- ` ´	3 (3)	- ` ´	1(1)	1(1)	- ' '
10	Jonny David	- ` ′	-	-	- ` ′	- ` ′	- ` ´	-	-	- ' '	-	- ` ´	- ` ′	-
12	Brad Calipari	-	-	- (1)	-	-	-	-	-	-	-	-	-	-
13	Jemarl Baker Jr.	-	-	- ` `	-	1(1)	-	-	-	1(1)	-	-	-	-
14	Tyler Herro	6 (6)	4 (4)	3 (3)	4 (4)	6 (6)	22 (22)	3 (3)	1(1)	10 (10)	-	3 (3)	8 (8)	1 (1)
21	Zan Payne	- ` ′	-	- ` ′	- ` `	- ` ′	- ` '	- ' '	- ` ´	- ` '	-	- ` ′	- ` ′	- ` `
22	Reid Travis*	2 (38)	7 (56)	5 (16)	- (3)	4 (19)	14 (83)	4 (32)	4 (35)	1 (6)	- (2)	1 (6)	- (1)	2 (28)
23	EJ Montgomery	- ` ´	2(2)	10 (10)	- ' '	1(1)	2(2)	- ` ′	1(1)	- ' '	2 (2)	- ` ′	- ` ′	1(1)
25	PJ Washington	13 (19)	13 (21)	8 (19)	4 (7)	6 (16)	18 (41)	10 (12)	7 (10)	7 (15)	4 (6)	2 (5)	5 (5)	7 (10)

Career total in (parentheses); *Includes Stanford career

	Starting Lineups												
Guard	Guard	G/F	Forward	Forward	Games	W-L							
Hagans	Herro	Johnson	Washington	Travis	19	15-4							
Quickley	Herro	Johnson	Washington	Travis	4	4-0							
Quickley	Herro	Johnson	Washington	Richards	2	2-0							
Quickley	Herro	Johnson	Washington	Montgomery	1	1-0							
Hagans	Herro	Johnson	Washington	Montgomery	1	1-0							

Games Started	Wins	Losses
20	16	4
27	23	4
27	23	4
2	2	0
7	7	0
2	2	0
23	19	4
27	23	4
	20 27 27 2 7 2 2 2 2 2 2	20 16 27 23 27 23 2 2 2 7 7 7 2 2 2 23 19

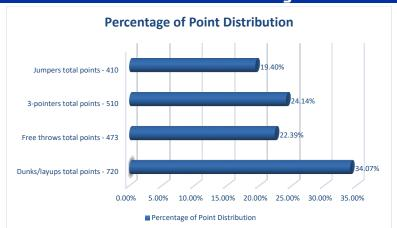
Washington 27		23	4	
Streaks		Win-	·Loss M	arains
Overall	Won 3	Margin	Games Won	Games Lost
Unranked AP teams anywhere	Won 9			G ac5 L 05t
Ranked AP teams anywhere	Won 1	1		1
Home	Won 2	- *		-
Home AP ranked teams	Won 1	2	1	2
Home AP unranked teams	Won 17	- -	•	_
Home SEC	Won 2	3		
Home nonconference	Won 18	. 3		
Home AP ranked SEC	Won 1	4	1	
Home AP unranked SEC	Won 9		•	
Home AP ranked nonconference	Won 1	5		
Home AP unranked nonconference	Won 51	. 3		
Road	Won 6	6		
Road AP ranked teams	Won 1	. 0		
Road AP unranked teams	Won 5	7		
Road SEC	Won 6	. /		
Road nonconference	Won 2		2	
Road AP ranked SEC	Won 1	. 8	3	
Road AP unranked SEC	Won 5	-		
Road AP ranked nonconference	Won 1	. 9	1	
Road AP unranked nonconference	Won 1	-		
Neutral	Won 1	. 10	1	
Neutral AP ranked teams	Won 1		_	
Neutral AP unranked teams	Lost 2	- 11	2	
Neutral SEC	Won 12			
Neutral nonconference	Won 1	12	1	
Neutral AP ranked SEC	Won 3			
Neutral AP ranked SEC Neutral AP unranked SEC	Won 11	13	2	
Neutral AP ranked nonconference	Won 1	-		
Neutral AP unranked nonconference	Lost 2	14		
Neutral AP ullrankeu noncomerence	LUST Z	-		
Active Consecutive Made Starts		15	1	
PJ Washington	33	-		
	27	16		
Tyler Herro	27	-		
Keldon Johnson		17	2	
Ashton Hagans	19	-		
EJ Montgomery	1	- 18		
Anti Community Manda From Thursday				
Active Consecutive Made Free Throws	16	19		
Tyler Herro	4	-		
Ashton Hagans		20	1	
EJ Montgomery	4	-	-	
Nick Richards	2	21	1	
Jonny David			-	
Immanuel Quickley	2	22		
Keldon Johnson	1			
Reid Travis	1	23		
PJ Washington	1	- 23		
Active Consecutive Games with a 3-Pointer		24		
Tyler Herro	7			
PJ Washington	3	25+	6	1
Ashton Hagans	2			
Immanuel Quickley	2			

Dunk Tracker			
Player	Dunks in 2018-19	Dunks in Career	
PJ Washington	25	65	
Nick Richards	16	44	
Reid Travis	19	19 (UK only)	
EJ Montgomery	16	16	
Keldon Johnson	12	12	
Ashton Hagans	3	3	
Tyler Herro	3	3	
Immanuel Quickley	1	1	

	Kent	ucky's R
KENTUCKY RECORD	ALL	SEC
Leading at halftime:	19-3	10-2
Tied at the half:	0-0	0-0
Trailing at halftime:	4-1	2-0
Shoot 50% or better:	11-0	6-0
Shoot less than 50%:	12-4	6-2
Shoot higher % than opp.:	22-0	11-0
Shoot lower % than opp.:	1-4	1-2
Opp. shoot worse than 50%:	23-3	12-2
Opp. shoot 50% or higher:	0-1	0-0
Score less than 60 points:	1-0	1-0
Score 60-69 points:	3-0	3-0
Score 70-79 points:	8-2	3-2
Score 80-89 points:	8-2	5-0
Score 90-99 points:	3-0	0-0
Score 100+ points:	0-0	0-0
Opp. score less than 60 pts.:	12-0	8-0
Opp. score 60-69 pts.:	6-0	2-0
Opp. score 70-79 pts.:	3-2	1-2
Opp. score 80-89 points:	2-1	1-0
Opp. score 90-99 points:	0-0	0-0
Opp. score 100+ points:	0-1	0-0
Outrebounded opponent:	19-2	9-1
Outrebounded by opponent:	3-2	2-1
Equal number of rebounds:	1-0	1-0
Fewer turnovers than opp.:	10-2	4-1
Same turnovers as opp.:	3-0	1-0
More turnovers than opp.:	10-2	7-1
Make 8 or more 3-pointers:	6-0	3-0
Make 7 or fewer 3-pointers:	17-4	9-2
Games decided by 5 or fewer:	2-3	2-2
Overtime games:	0-1	0-0

KENTUCKY RECORD ALL SEC On CBS: 3-0 2-0 On ESPN/ESPN2/ESPNU: 11-3 7-2 On FOX: 0-1 0-0 On SEC Network/(+): 9-0 3-0 vs. SEC at home: 6-1 6-1 SEC on road: 6-1 6-1 Games vs. AP ranked opp.: 5-2 3-1 Games following a loss: 4-0 2-0 Games following a win: 19-3 10-2 More points in the paint: 20-3 11-2 Fewer/Same points in the paint: 3-1 1-0 More bench points than opp.: 10-0 5-0 Fewer or same bench pts.: 13-4 7-2 More 2nd-chance points: 16-2 8-2 Fewer or same 2nd chance pts.: 7-2 4-0 More or same points off TOs: 17-1 10-1 Fewer points off TOs: 6-3 2-1 On Monday: 0-0 0-0 On Tuesday: 6-2 6-1 On Wednesday 3-0 </th <th>ecord When</th> <th></th> <th></th>	ecord When		
On ESPN/ESPN2/ESPNU: 11-3 7-2 On FOX: 0-1 0-0 On SEC Network/(+): 9-0 3-0 vs. SEC at home: 6-1 6-1 vs. SEC on road: 6-1 6-1 Games vs. AP ranked opp.: 5-2 3-1 Games following a loss: 4-0 2-0 Games following a win: 19-3 10-2 More points in the paint: 20-3 11-2 Fewer/Same points in the paint: 3-1 1-0 More bench points than opp.: 10-0 5-0 Fewer or same bench pts.: 13-4 7-2 More 2nd-chance points: 16-2 8-2 Fewer or same bench pts.: 17-2 4-0 More or same points off TOs: 17-1 10-1 Fewer or same points off TOs: 6-3 2-1 On Monday: 0-0 0-0 On Thusday: 6-2 6-1 On Wednesday 3-0 0-0 On Friday: 2-0 0-0 On Saturday: <	KENTUCKY RECORD	ALL	SEC
On FOX: 0-1 0-0 On SEC Network/(+): 9-0 3-0 vs. SEC at home: 6-1 6-1 vs. SEC on road: 6-1 6-1 Games vs. AP ranked opp.: 5-2 3-1 Games following a loss: 4-0 2-0 Games following a win: 19-3 10-2 More points in the paint: 20-3 11-2 Fewer/Same points than opp.: 10-0 5-0 Fewer or same bench pts.: 13-4 7-2 More 2nd-chance points: 16-2 8-2 Fewer or same bench pts.: 17-2 4-0 More or same points off TOs: 17-1 10-1 Fewer or same points off TOs: 6-3 2-1 On Monday: 0-0 0-0 On Tuesday: 0-0 0-0 On Thursday: 0-0 0-0 On Friday: 2-0 0-0 On Saturday: 11-2 6-1 On Sunday: 1-0 0-0 In November 6-1 0-0 <td>On CBS:</td> <td>3-0</td> <td>2-0</td>	On CBS:	3-0	2-0
On SEC Network/(+): 9-0 3-0 vs. SEC at home: 6-1 6-1 6-1 vs. SEC on road: 6-1 6-1 6-1 Games vs. AP ranked opp.: 5-2 3-1 3-1 Games following a loss: 4-0 2-0 3-1 Games following a win: 19-3 10-2 3-1 1-2 More points in the paint: 20-3 11-2 Fewer/same points in the paint: 3-1 1-0 5-0 Fewer/same points than opp.: 10-0 5-0 Fewer or same bench pts.: 13-4 7-2 4-0 More 2nd-chance points: 16-2 8-2 Fewer or same 2nd chance pts.: 7-2 4-0 More or same points off TOs: 17-1 10-1 10-1 Fewer points off TOs: 17-1 10-1 10-1 Fewer points off TOs: 6-3 2-1 0-0	On ESPN/ESPN2/ESPNU:	11-3	7-2
vs. SEC at home: 6-1 6-1 vs. SEC on road: 6-1 6-1 Games vs. AP ranked opp.: 5-2 3-1 Games following a loss: 4-0 2-0 Games following a win: 19-3 10-2 More points in the paint: 20-3 11-2 Fewer/Same points in the paint: 3-1 1-0 More bench points than opp.: 10-0 5-0 Fewer or same bench pts.: 13-4 7-2 More 2nd-chance points: 16-2 8-2 Fewer or same 2nd chance pts.: 7-2 4-0 More or same points off TOs: 17-1 10-1 Fewer points off TOs: 6-3 2-1 On Monday: 0-0 0-0 On Tuesday: 6-2 6-1 On Wednesday 3-0 0-0 On Friday: 2-0 0-0 On Saturday: 11-2 6-1 On Sunday: 1-0 0-0 In November 6-1 0-0 In January 7-1	On FOX:	0-1	0-0
vs. SEC on road: 6-1 6-1 Games vs. AP ranked opp.: 5-2 3-1 Games following a loss: 4-0 2-0 Games following a win: 19-3 10-2 More points in the paint: 20-3 11-2 Fewer points in the paint: 3-1 1-0 More bench points than opp.: 10-0 5-0 Fewer or same bench pts.: 13-4 7-2 More 2nd-chance points: 16-2 8-2 Fewer or same 2nd chance pts.: 7-2 4-0 More or same points off TOs: 6-3 2-1 On Monday: 0-0 0-0 On Tuesday: 6-2 6-1 On Wednesday 3-0 0-0 On Friday: 2-0 0-0 On Saturday: 11-2 6-1 On Sunday: 1-0 0-0 In November 6-1 0-0 In January 7-1 6-1 In February 6-1 6-1 In March 0-0 0-0 <	On SEC Network/(+):	9-0	3-0
Games vs. AP ranked opp.: 5-2 3-1 Games following a loss: 4-0 2-0 Games following a win: 19-3 10-2 More points in the paint: 20-3 11-2 Fewer/Same points in the paint: 3-1 1-0 More bench points than opp.: 10-0 5-0 Fewer or same bench pts.: 13-4 7-2 More 2nd-chance points: 16-2 8-2 Fewer or same bench pts.: 7-2 4-0 More or same points off TOs: 6-3 2-1 On Monday: 0-0 0-0 On Tuesday: 6-2 6-1 On Wednesday 3-0 0-0 On Thriday: 2-0 0-0 On Saturday: 11-2 6-1 On Sunday: 1-0 0-0 In November 6-1 0-0 In January 7-1 6-1 In February 6-1 6-1 In March 0-0 0-0	vs. SEC at home:	6-1	6-1
Games following a loss: 4-0 2-0 Games following a win: 19-3 10-2 More points in the paint: 20-3 11-2 Fewer/Same points in the paint: 3-1 1-0 More bench points than opp.: 10-0 5-0 Fewer or same bench pts.: 13-4 7-2 More 2nd-chance points: 16-2 8-2 Fewer or same 2nd chance pts.: 7-2 4-0 More or same points off TOs: 17-1 10-1 Fewer points off TOs: 6-3 2-1 On Monday: 0-0 0-0 On Tuesday: 6-2 6-1 On Thursday: 0-0 0-0 On Sturday: 11-2 6-1 On Sunday: 11-2 6-1 On Sunday: 1-0 0-0 In November 6-1 0-0 In January 7-1 6-1 In February 6-1 6-1 In March 0-0 0-0	vs. SEC on road:	6-1	6-1
Games following a win: 19-3 10-2 More points in the paint: 20-3 11-2 Fewer/Same points in the paint: 3-1 1-0 More bench points than opp.: 10-0 5-0 Fewer or same bench pts.: 13-4 7-2 More 2nd-chance points: 16-2 8-2 Fewer or same 2nd chance pts.: 7-2 4-0 More or same points off TOs: 17-1 10-1 Fewer points off TOs: 6-3 2-1 On Monday: 0-0 0-0 On Tuesday: 6-2 6-1 On Wednesday 3-0 0-0 On Thursday: 0-0 0-0 On Saturday: 11-2 6-1 On Sunday: 1-0 0-0 In November 6-1 0-0 In January 7-1 6-1 In February 6-1 6-1 In March 0-0 0-0	Games vs. AP ranked opp.:	5-2	3-1
More points in the paint: 20-3 11-2 Fewer/Same points in the paint: 3-1 1-0 More bench points than opp.: 10-0 5-0 Fewer or same bench pts.: 13-4 7-2 More 2nd-chance points: 16-2 8-2 Fewer or same 2nd chance pts.: 7-2 4-0 More or same points off TOs: 17-1 10-1 Fewer points off TOs: 6-3 2-1 On Monday: 0-0 0-0 On Tuesday: 6-2 6-1 On Wednesday 3-0 0-0 On Thursday: 0-0 0-0 On Friday: 2-0 0-0 On Saturday: 11-2 6-1 On Sunday: 1-0 0-0 In November 6-1 0-0 In January 7-1 6-1 In February 6-1 6-1 In March 0-0 0-0	Games following a loss:	4-0	2-0
Fewer/Same points in the paint: 3-1 1-0 More bench points than opp.: 10-0 5-0 Fewer or same bench pts.: 13-4 7-2 More 2nd-chance points: 16-2 8-2 Fewer or same 2nd chance pts.: 7-2 4-0 More or same points off TOs: 17-1 10-1 Fewer points off TOs: 6-3 2-1 On Monday: 0-0 0-0 On Tuesday: 6-2 6-1 On Wednesday 3-0 0-0 On Thirday: 2-0 0-0 On Saturday: 11-2 6-1 On Sunday: 1-0 0-0 In November 6-1 0-0 In December 4-1 0-0 In January 7-1 6-1 In March 0-0 0-0	Games following a win:		
More bench points than opp.: 10-0 5-0 Fewer or same bench pts.: 13-4 7-2 More 2nd-chance points: 16-2 8-2 Fewer or same 2nd chance pts.: 7-2 4-0 More or same points off TOs: 17-1 10-1 Fewer points off TOs: 6-3 2-1 On Monday: 0-0 0-0 On Tuesday: 6-2 6-1 On Thursday: 0-0 0-0 On Thirday: 2-0 0-0 On Saturday: 11-2 6-1 On Sunday: 1-0 0-0 In November 6-1 0-0 In December 4-1 0-0 In January 7-1 6-1 In February 6-1 6-1 In March 0-0 0-0			
Fewer or same bench pts.: 13-4 7-2 More 2nd-chance points: 16-2 8-2 Fewer or same 2nd chance pts.: 7-2 4-0 More or same points off TOs: 17-1 10-1 Fewer points off TOs: 6-3 2-1 On Monday: 0-0 0-0 On Tuesday: 6-2 6-1 On Wednesday 3-0 0-0 On Thursday: 0-0 0-0 On Friday: 2-0 0-0 On Saturday: 11-2 6-1 On Sunday: 1-0 0-0 In November 6-1 0-0 In January 7-1 6-1 In February 6-1 6-1 In March 0-0 0-0			
More 2nd-chance points: 16-2 8-2 Fewer or same 2nd chance pts.: 7-2 4-0 More or same points off TOs: 17-1 10-1 Fewer points off TOs: 6-3 2-1 On Monday: 0-0 0-0 On Tuesday: 6-2 6-1 On Wednesday 3-0 0-0 On Thursday: 0-0 0-0 On Friday: 2-0 0-0 On Saturday: 11-2 6-1 On Sunday: 1-0 0-0 In November 6-1 0-0 In December 4-1 0-0 In January 7-1 6-1 In February 6-1 6-1 In March 0-0 0-0	More bench points than opp.:		
Fewer or same 2nd chance pts.: 7-2 4-0 More or same points off TOs: 17-1 10-1 Fewer points off TOs: 6-3 2-1 On Monday: 0-0 0-0 On Tuesday: 6-2 6-1 On Thursday: 0-0 0-0 On Thirday: 2-0 0-0 On Saturday: 11-2 6-1 On Sunday: 1-0 0-0 In November 6-1 0-0 In December 4-1 0-0 In January 7-1 6-1 In February 6-1 6-1 In March 0-0 0-0	Fewer or same bench pts.:		
More or same points off TOs: 17-1 10-1 Fewer points off TOs: 6-3 2-1 On Monday: 0-0 0-0 On Tuesday: 6-2 6-1 On Wednesday 3-0 0-0 On Thursday: 0-0 0-0 On Friday: 2-0 0-0 On Saturday: 11-2 6-1 On Sunday: 1-0 0-0 In November 6-1 0-0 In January 7-1 6-1 In February 6-1 6-1 In March 0-0 0-0			
Fewer points off TOs: 6-3 2-1 On Monday: 0-0 0-0 On Tuesday: 6-2 6-1 On Wednesday 3-0 0-0 On Thursday: 0-0 0-0 On Friday: 2-0 0-0 On Saturday: 11-2 6-1 On Sunday: 1-0 0-0 In November 6-1 0-0 In January 7-1 6-1 In February 6-1 6-1 In March 0-0 0-0			
On Monday: 0-0 0-0 On Tuesday: 6-2 6-1 On Wednesday 3-0 0-0 On Thursday: 0-0 0-0 On Friday: 2-0 0-0 On Saturday: 11-2 6-1 On Sunday: 1-0 0-0 In November 6-1 0-0 In January 7-1 6-1 In February 6-1 6-1 In March 0-0 0-0			
On Tuesday: 6-2 6-1 On Wednesday 3-0 0-0 On Thursday: 0-0 0-0 On Friday: 2-0 0-0 On Saturday: 11-2 6-1 On Sunday: 1-0 0-0 In November 6-1 0-0 In December 4-1 0-0 In January 7-1 6-1 In February 6-1 6-1 In March 0-0 0-0			
On Wednesday 3-0 0-0 On Thursday: 0-0 0-0 On Friday: 2-0 0-0 On Saturday: 11-2 6-1 On Sunday: 1-0 0-0 In November 6-1 0-0 In December 4-1 0-0 In January 7-1 6-1 In February 6-1 6-1 In March 0-0 0-0			
On Thursday: 0-0 0-0 On Friday: 2-0 0-0 On Saturday: 11-2 6-1 On Sunday: 1-0 0-0 In November 6-1 0-0 In December 4-1 0-0 In January 7-1 6-1 In February 6-1 6-1 In March 0-0 0-0			
On Friday: 2-0 0-0 On Saturday: 11-2 6-1 On Sunday: 1-0 0-0 In November 6-1 0-0 In December 4-1 0-0 In January 7-1 6-1 In February 6-1 6-1 In March 0-0 0-0			
On Saturday: 11-2 6-1 On Sunday: 1-0 0-0 In November 6-1 0-0 In December 4-1 0-0 In January 7-1 6-1 In February 6-1 6-1 In March 0-0 0-0			
On Sunday: 1-0 0-0 In November 6-1 0-0 In December 4-1 0-0 In January 7-1 6-1 In February 6-1 6-1 In March 0-0 0-0			
In November 6-1 0-0 In December 4-1 0-0 In January 7-1 6-1 In February 6-1 6-1 In March 0-0 0-0			
In December 4-1 0-0 In January 7-1 6-1 In February 6-1 6-1 In March 0-0 0-0			0-0
In January 7-1 6-1 In February 6-1 6-1 In March 0-0 0-0			
In February 6-1 6-1 In March 0-0 0-0			
In March 0-0 0-0			
		6-1	6-1
In April 0-0 0-0			
	In April	0-0	0-0

How the Cats are Scoring



Fast F	acts
Shooting Percentage	.480
Avg. Assists Per Game	14.0
Points Off Turnovers	17.6
Second-Chance Points	11.8
Points in the Paint	35.4
Fast Break Points	10.2
Bench Points	17.1
Points Per Possession	1.139
Avg. Time of Possession	17.8

cored Its	First P	oint	5
Dunk/Layup	Jumper	3PT	FT
1	1		
1	1	1	
1	5	3	
			1
1	2		1
3	1	3	1
	Dunk/Layup 1 1 1	Dunk/Layup Jumper 1 1 1 1 1 5 1 2	1 1 1 1 1 1 1 1 1 1 1 1 1 2 2



THE LAST TIME UK ...

INDIVIDUALS

SCORING

Scored 25 points: PJ Washington (26) at Vanderbilt, 1/29/19 Scored 30 points: Shai Gilgeous-Alexander (30) vs. Vanderbilt, 1/30/18

Scored 35 Points: De'Aaron Fox (39) vs. UCLA, 3/24/17 Scored 40 points: Malik Monk (47) vs. North Carolina, 12/17/16

Scored 45 points: Malik Monk (47) vs. North Carolina, 12/17/16

Scored 50 points: Jodie Meeks (54) at Tennessee, 1/13/09 Scored 55 points: Never

Two players had 20 points: Keldon Johnson (20), Tyler Herro (20), at Auburn, 1/19/19

Three players had 20 points: DeMarcus Cousins (27)/John Wall (21)/Patrick Patterson (20) vs. Sam Houston State, 11/19/09

Two players had 30 points: Patrick Patterson (33) and Jodie Meeks (32) vs. Tennessee State, 12/22/08

Scored 20 points in two straight games: PJ Washington (4) 2/5/19 - 2/16/19

Scored 20 points in three straight games: PJ Washington (4) 2/5/19 - 2/16/19

Scored 20 points in four straight games: PJ Washington (4) 2/5/19 - 2/16/19

Scored 20 points in five straight games: Jamal Murray (12) 2/2/16 - 3/12/16

Scored 20 points in six straight games: Jamal Murray (12) 2/2/16 - 3/12/16

Scored 20 points in seven straight games: Jamal Murray (12) 2/2/16 - 3/12/16

Scored 20 points in eight straight games: Jamal Murray (12) 2/2/16 - 3/12/16

Scored 20 points in nine straight games: Jamal Murray (12) 2/2/16 - 3/12/16

Scored 20 points in 10 straight games: Jamal Murray (12) 2/2/16 - 3/12/16

Scored 20 points in 11 straight games: Jamal Murray (12) 2/2/16 - 3/12/16

Scored 20 points in 12 straight games: Jamal Murray (12) 2/2/16 - 3/12/16

Scored 20 points in 15 straight games: Dan Issel (18) 12/1/69

Scored 25 points in three straight games: Tayshaun Prince (3) 3/11/01-3/17/01

Scored 30 points in two straight games: Jodie Meeks vs. Appalachian State (46) 12/20/08; vs. Tennessee State (32) 12/22/08

Scored 30 points in three straight games: Dan Issel (6) 2/14/70 - 3/2/70

Scored in double figures in 10 straight games: PJ Washington (12) 1/15/19-2/23/19

Scored in double figures in 15 straight games: Malik Monk (30) 11/11/16-2/28/17 Scored in double figures in 20 straight games: Malik Monk

(30) 11/11/16-2/28/17

Scored in double figures in 25 straight games: Malik Monk (30) 11/11/16-2/28/17

Scored in double figures in 30 straight games: Malik Monk (30) 11/11/16-2/28/17

Scored in double figures in 33 straight games: Jamal Murray (34) 11/17/15 - 3/19/16

Scored in double figures in 34 straight games: Jamal Murray (34) 11/17/15 - 3/19/16

Scored in double figures in 35 straight games: Kenny Walker (36) 11/14/85 - 3/22/86

Five players scored in double figures: PJ Washington (15), Keldon Johnson (13), Ashton Hagans (12), Tyler Herro (12), Reid Travis (12) at Alabama, 1/5/19

Six players scored in double figures: Kevin Knox (21), Shai Gilgeous-Alexander (14), Quade Green (12), PJ Washington (12), Hamidou Diallo (11), Jarred Vanderbilt (11) vs. Missouri. 2/24/18

Seven players scored in double figures: Randolph Morris (17), Kelenna Azubuike (15), Patrick Sparks (14), Chuck Hayes (12), Rajon Rondo (11), Ravi Moss (10) and Ramel Bradley (10) vs. Mississippi State 2/19/05,

Four players with 15 or more points: Kevin Knox (22), Quade Green (18), Shai Gilgeous-Alexander (17), Wenyen Gabriel (15) vs. Ole Miss, 2/28/18

DOUBLE-DOUBLES

Double-double: Tyler Herro (15 points, 13 rebounds) vs. Tennessee, 2/16/19

Triple-double: Isaiah Briscoe (19 points, 11 rebounds, 10 assists) at Ole Miss, 12/29/16

20-10 (rebs) game: PJ Washington (26 points, 12 rebounds) at

Vanderbilt, 1/29/19

20-10 (assts) game: De'Aaron Fox (24 points, 10 assists) vs. North Carolina, 12/17/16

20-15 game: Nick Richards (25 points, 15 rebounds) vs. Fort Wayne, 11/22/17

30-10 game: Tayshaun Prince (33 points, 11 rebounds) vs. Tennessee State, 12/22/98

Back-to-back 20-10 games: PJ Washington (20 p, 13 r) vs. Kansas, 1/26/19; (26 p, 12 r) at Vanderbilt, 1/29/19

Three straight 20-10 games: Julius Randle (3) 11/8/13 -11/12/13

Double-double in points and rebs.: Tyler Herro (15 points, 13 rebounds) vs. Tennessee, 2/16/19

Double-double in points and assists: Isaiah Briscoe (19 points, 10 assists) at Ole Miss, 12/29/16

Double-double in points and blocks: Never Double-double in points and steals: Never

Double-double in two consecutive games: PJ Washington (20 p, 13 r) vs. Kansas, 1/26/19; (26 p, 12 r) at Vanderbilt, 1/29/19; (15 p, 12 r) at Florida, 2/2/19

Double-double in three consecutive games: PJ Washington (20 p, 13 r) vs. Kansas, 1/26/19; (26 p, 12 r) at Vanderbilt, 1/29/19; (15 p, 12 r) at Florida, 2/2/19

Double-double in four consecutive games: Julius Randle (19 p, 15 r) vs. Kansas State, 3/21/14; (13 p, 10 r), vs. Wichita State, 3/23/14; (15 p, 12 r), vs. Louisville, 3/28/14; (16 p, 11 r), vs. Michigan, 3/30/14

Double-double in five consecutive games: Julius Randle (14 p. 10 r) at Arkansas, (2/27/14); (10 p, 15 r) at South Carolina (3/1/14); (12 p, 11 r) vs. Alabama, (3/4/14); (16 p, 10 r) at Florida, (3/8/14); (17 p, 16 r) vs. LSU, (3/14/14); (12 p, 11 r) vs. Georgia, (3/15/14)

Double-double in six consecutive games: Julius Randle (14 p, 10 r) at Arkansas, (2/27/14); (10 p, 15 r) at South Carolina (3/1/14); (12 p, 11 r) vs. Alabama, (3/4/14); (16 p, 10 r) at Florida, (3/8/14); (17 p, 16 r) vs. LSU, (3/14/14); (12 p, 11 r) vs. Georgia, (3/15/14)

Double-double in seven consecutive games: Julius Randle (7) 11/18/13-11/27/13

Double-double in 10 consecutive games: Jim Andrews, 1972-73 season

Two players record double-doubles: PJ Washington (20 points, 13 rebounds), Reid Travis (18 points, 12 rebounds), Keldon Johnson (15 points, 10 rebounds) vs. Kansas,

Three players record double-doubles: PJ Washington (20 points, 13 rebounds), Reid Travis (18 points, 12 rebounds), Keldon Johnson (15 points, 10 rebounds) vs. Kansas,

Four players record double-doubles: Jack Givens (30 pts, 13 rebs)/Kyle Macy (16 pts, 10 assts)/Mike Phillips (22 pts, 18 rebs)/Rick Robey (23 pts, 13 rebs) vs. Southern Methodist, 11/26/77

Five players record double-doubles: Never

FIELD GOALS

Made 12 FG in a game: Shai Gilgeous-Alexander (12) vs. Vanderbilt, 1/30/18

Made 15 FG in a game: Malik Monk (18) vs. North Carolina, 12/17/16

Made 16 FG in a game: Malik Monk (18) vs. North Carolina, 12/17/16 Made 17 FG in a game: Malik Monk (18) vs. North Carolina,

12/17/16

Made 18 FG in a game: Malik Monk (18) vs. North Carolina, 12/17/16 Made 19 FG in a game: Dan Issel (19) vs. Alabama, 2/23/70

Made 20 FG in a game: Dan Issel (23) vs. Ole Miss, 2/7/70 Made 21 FG in a game: Dan Issel (23) vs. Ole Miss, 2/7/70

Made 22 FG in a game: Dan Issel (23) vs. Ole Miss, 2/7/70

Made 23 FG in a game: Dan Issel (23) vs. Ole Miss, 2/7/70 Made 24 FG in a game: Never

Attempted 17 FG in a game: PJ Washington (17) vs. Kansas, 1/26/19

Attempted 18 FG in a game: Ashton Hagans (18) at Georgia, 1/15/19

Attempted 19 FG in a game: Shai Gilgeous-Alexander (19) vs. Vanderbilt, 1/30/18

Attempted 20 FG in a game: De'Aaron Fox (20) vs. UCLA,

Attempted 25 FG in a game: Malik Monk (28) vs. North Carolina, 12/17/16

3-POINTERS

Made 5 3-pointers in a game: PJ Washington (5) vs. Auburn, 2/23/19

Made 6 3-pointers in a game: Keldon Johnson (6) vs. Utah, 12/15/18

Made 7 3-pointers in a game: Wenyen Gabriel (7) vs. Alabama, 3/10/18

Made 8 3-pointers in a game: Malik Monk (8) vs. North Carolina, 12/17/16

Made 9 3-pointers in a game: Jodie Meeks (10) at Tennessee, 1/13/09

Made 10 3-pointers in a game: Jodie Meeks (10) at Tennessee, 1/13/09

Made 11 3-pointers in a game: Never

Attempted 10 3-pointers in a game: Malik Monk (11) vs. Georgia, 1/31/17

Attempted 15 3-pointers in a game: Jodie Meeks (15) at Tennessee, 1/13/09 Attempted 16 3-pointers in a game: Derrick Miller (16) vs.

LSU 2/15/90

Attempted 17 3-pointers in a game: Derrick Miller (19) vs. Kansas 12/6/89

Attempted 18 3-pointers in a game: Derrick Miller (19) vs. Kansas 12/6/89

Attempted 19 3-pointers in a game: Derrick Miller (19) vs. Kansas 12/6/89

Attempted 20 3-pointers in a game: Never

Made a 3-pointer in 10 straight games: Kevin Knox (10), 2/10/18-3/11/18

Made a 3-pointer in 15 straight games: Jamal Murray (36), 11/13/15 - 3/19/16, Derek Willis (17), 1/12/16 - 3/17/16 Made a 3-pointer in 20 straight games: Jamal Murray (36),

11/13/15 - 3/19/16 Made a 3-pointer in 30 straight games: Jamal Murray (36),

11/13/15 - 3/19/16 Made two 3-pointers in 10 straight games: Kevin Knox (11),

2/10/16 - 3/11/18 Made three 3-pointers in 10 straight games: Gerald Fitch (20)

1/14/03 - 3/23/03 Made three 3-pointers in 15 straight games: Gerald Fitch (20)

1/14/03 - 3/23/03 Made three 3-pointers in 20 straight games: Gerald Fitch (20) 1/14/03 - 3/23/03

Made three 3-pointers in 25 straight games: Keith Bogans (29) 3/14/02 - 2/26/03

FREE THROWS

Made 8 FT in a game: Tyler Herro (8), at MIssouri, 2/19/19 Made 9 FT in a game: Ashton Hagans (10), vs. Texas A&M, 1/8/19

Made 10 FT in a game: Ashton Hagans (10), vs. Texas A&M,

Made 11 FT in a game: PJ Washington (12), vs. Seton Hall, 12/8/18

Made 12 FT in a game: PJ Washington (12), vs. Seton Hall, 12/8/18

Made 13 FT in a game: Keldon Johnson (13), vs. Tennessee State, 11/23/18

Made 14 FT in a game: Tyler Ulis (14) at Arkansas, 1/21/16 Made 15 FT in a game: Rodrick Rhodes (16) vs. Ole Miss 1/18/95 Made 16 FT in a game: Rodrick Rhodes (16)

vs. Ole Miss 1/18/95 Made 17 FT in a game: Dwight Anderson (18) vs. Mississippi State 2/12/79

Made 18 FT in a game: Dwight Anderson (18) vs. Mississippi State 2/12/79

Made 18 FT in a game: Never

Attempted 10 FT in a game: Reid Travis (10), vs. Tennessee,

Attempted 15 FT in a game: Keldon Johnson (18), vs. Tennessee State, 11/23/18

Attempted 20 FT in a game: PJ Washington (20) vs. Kansas State. 3/22/18

Attempted 25 FT in a game: Never

Made 20 Straight FT: Tyler Herro (30), 1/5/19 - 2/16/19 Made 30 Straight FT: Tyler Herro (30), 1/5/19 - 2/16/19

REBOUNDS

15 Rebs: Keldon Johnson (17) vs. Auburn, 2/23/19 16 Rebs: Keldon Johnson (17) vs. Auburn, 2/23/19

17 Rebs: Keldon Johnson (17) vs. Auburn, 2/23/19

18 Rebs: PJ Washington (18) vs. VMI, 11/18/18

19 Rebs: Nick Richards (19) vs. Southern Illinois, 11/9/18

20 Rebs: Jared Prickett (20) vs. Arkansas 2/9/94

25 Rebs: Mike Phillips (28) vs. Tennessee 1/10/76

30 Rebs: Cotton Nash (30) vs. Ole Miss 2/8/64

34 Rebs: Bob Burrow (34) vs. Temple 12/10/55

35 Rebs: Never

10+ Rebs in three consecutive games: PJ Washington (3) 1/26/19 - 2/2/19

10+ Rebs in four consecutive games: Julius Randle (4) 3/21/14 - 3/30/14



THE LAST TIME UK ...

- 10+ Rebs in five consecutive games: Julius Randle (10) 2/12/14 - 3/15/14
- 10+ Rebs in six consecutive games: Julius Randle (10) 2/12/14 - 3/15/14
- 10+ Rebs in seven consecutive games: Julius Randle (10) 2/12/14 - 3/15/14
- 10+ rebs in eight consecutive games: Julius Randle (10) 2/12/14 - 3/15/14
- 10+ rebs in nine consecutive games: Julius Randle (10) 2/12/14 - 3/15/14
- 10+ rebs in 10 consecutive games: Julius Randle (10) 2/12/14 - 3/15/14
- Two players had 10 rebounds: PJ Washington (13), Reid Travis (12), Keldon Johnson (10) vs. Kansas, 1/26/19

 Three players had 10 rebounds: PJ Washington (13), Reid Tra-
- vis (12), Keldon Johnson (10) vs. Kansas, 1/26/19

ASSISTS

6 assists: Ashton Hagans (7) vs. Tennessee, 2/16/19 7 assists: Ashton Hagans (7) vs. Tennessee, 2/16/19 8 assists: Ashton Hagans (9) at Mississippi State, 2/9/19 9 assists: Ashton Hagans (9) at Mississippi State, 2/9/19 10 assists: Shai Gilgeous-Alexander (10) vs. Ole Miss, 2/28/18 11 assists: Isaiah Briscoe (11) at Ole Miss, 12/29/16 12 assists: De'Aaron Fox (12) vs. Stephen F. Austin, 11/11/16 13 assists: Tyler Ulis (14) vs. LSU, 3/5/16

14 assists: Tyler Ulis (14) vs. LSU, 3/5/16 15 assists: John Wall (16) vs. Hartford, 12/29/09

16 assists: John Wall (16) vs. Hartford, 12/29/09 16 assists: Never

5+ assists in four consecutive games: Ashton Hagans (4) 1/19/19 - 1/29/19

8+ assists in two consecutive games: Ashton Hagans (3) 1/22/19 - 1/29/19

BLOCKS

4 blocks: Nick Richards (4) at Vanderbilt, 1/29/19 5 blocks: Nick Richards (5) vs. Kansas, 1/26/19 6 blocks: Skal Labissiere (6) vs. Stony Brook, 3/17/16 7 blocks: Karl-Anthony Towns (7) vs. Vanderbilt, 1/20/15 8 blocks: Willie Cauley-Stein (9) vs. Boise State, 12/10/13 9 blocks: Willie Cauley-Stein (9) vs. Boise State, 12/10/13 10 blocks: Nerlens Noel (12) at Ole Miss, 1/29/13 11 blocks: Nerlens Noel (12) at Ole Miss, 1/29/13 12 blocks: Nerlens Noel (12) at Ole Miss, 1/29/13

STEALS

4 steals: Ashton Hagans (4) at Georgia, 1/15/19 5 steals: Ashton Hagans (5) vs. Texas A&M, 1/8/19 6 steals: Ashton Hagans (8) vs. North Carolina, 12/22/18 7 steals: Ashton Hagans (8) vs. North Carolina, 12/22/18 8 steals: Ashton Hagans (8) vs. North Carolina, 12/22/18 9 steals: Never

3+ steals in five consecutive games: Ashton Hagans (7) 12/22/18 - 1/19/19

3+ steals in 10 consecutive games: Never

13 blocks: Never

MINUTES

Played every minute: PJ Washington (40) vs. Kansas State, 3/22/18

Played 40+ minutes: Keldon Johnson (43) vs. Seton Hall, 12/8/18

Played more than 50 minutes: Patrick Patterson (50) vs. Vanderbilt, 1/12/08

FOULS

Fouled out: PJ Washington at Mississippi State, 2/9/19 Two players fouled out: Jarred Vanderbilt, Wenyen Gabriel, at Texas A&M, 2/10/18

Three players fouled out: Hamidou Diallo, Wenyen Gabriel, Nick Richards at South Carolina, 1/16/18

Four players fouled out: Skal Labissiere, Marcus Lee, Alex Poythress, Derek Willis at Kansas, 1/30/16

Technical foul: PJ Washington, at Mississippi State 2/9/19

TEAM

WINS/LOSSES

Won 10 straight games: 10, 1/8/19 - 2/9/19 Won 20 straight games: 38, 11/14/14 - 3/28/15 Won 30 straight games: 38, 11/14/14 - 3/28/15 Won 40 straight games: Never Lost consecutive games: 4, 2/3/18 - 2/14/18 Lost three straight games: 4, 2/3/18 - 2/14/18 Lost four straight games: 4, 2/3/18 - 2/14/18 Lost five straight games: 5, 12/23/89 - 1/6/90

Lost 10 straight games: Never

STARTS

Started four freshmen: EJ Montgomery, Keldon Johnson, Ashton Hagans, Tyler Herro vs. Auburn, 2/23/19

Started five freshmen: Hamidou Diallo, Shai Gilgeous-Alexander, Kevin Knox, Nick Richards, PJ Washington vs. Kansas State, 3/22/18

SCORING

Scored 90 or more points: 92 vs. Monmouth, 11/28/18 (W, 90-44)

Scored 90 or more points (SEC game): 96 vs. Ole Miss, 2/28/18 (W, 96-78)

Scored 100 or more points: 107 vs. UIC, 11/26/17 (W, 107-73) Scored 100 or more points (SEC game): 100 vs. Texas A&M, 1/3/17 (W. 100-58)

Scored 110 or more points: 115 vs. Arizona State, 11/28/16 (W, 115-69)

Scored 110 or more points (SEC game): 110 vs. Auburn, 2/21/15 (W, 110-75)

Scored 120 or more points: 120 vs. Vanderbilt, 2/7/96 (W,

Scored 120 or more points (SEC game): 120 vs. Vanderbilt, 2/7/96 (W, 120-81)

Scored 130 or more points: 143 vs. Georgia, 2/27/56 (W, 143-66)

Scored 140 or more points: 143 vs. Georgia, 2/27/56 (W, 143-66)

Scored 150 or more points: Never

Scored less than 50 points: 48 vs. Vanderbilt, 3/15/13 (L, 64-48)

Scored 100 points in two consecutive games: vs. Cleveland State (11/23/16), vs. UT Martin (11/25/16), vs. Arizona State (11/28/16)

Scored 100 Points in three consecutive games: vs. Cleveland State (11/23/16), vs. UT Martin (11/25/16), vs. Arizona State (11/28/16)

Scored 100 points in consecutive SEC games: 2/27/56-3/3/56

SHOOTING PERCENTAGES

Shot 70% from the field: .722 vs. Mississippi St., 2/15/86 Shot 65% from the field: .667 vs. UIC, 11/26/17

Shot 30% or less from the field: .281 at Texas A&M (1/10/15) Allowed 50% shooting: .544 vs. Duke, 11/6/18 Allowed 60% shooting: .640 by Florida, 3/4/07

Allowed 30% or less shooting: .276 by Monmouth, 11/28/18 (16-58)

Allowed 20% or less shooting: .197 by Montana State, 11/23/14 (12-61)

FREE THROWS

Shot 90% or better from FT line: 91.3 (21-23) vs. Texas A&M

Shot 100% from FT Line: 11-11 vs. Florida, 2/7/12 Shot 50% or less from FT line: .471 (8-17) at Texas A&M, 2/10/18

Attempted 40 FT: vs. Tennessee State (41), 11/23/18 Attempted five or less FT: vs. South Carolina (4) 1/21/06 Made 30 FT: 30 vs. Auburn, 3/14/15 (30-35)

3-POINTERS

Hit 0 3-pointers: 0 vs. Davidson, 3/15/18 (0-6) Hit 10 3-pointers: 11 vs. Auburn, 2/23/19 (11-24) Hit 11 3-pointers: 11 vs. Auburn, 2/23/19 (11-24) Hit 12 3-pointers: 12 vs. Utah, 12/15/18 (12-21) Hit 13 3-pointers: 13 vs. Texas A&M, 1/3/17 (13-25) Hit 14 3-pointers: 15 vs. Georgia, 3/1/12 (15-27) Hit 15 3-pointers: 15 vs. Georgia, 3/1/12 (15-27) Hit 16 3-pointers: 16 vs. UNC-Asheville, 12/23/96 (16-33) Hit 17 3-pointers: 20 vs. LSU, 3/4/95 (20-35) Hit 18 3-pointers: 20 vs. LSU, 3/4/95 (20-35) Hit 19 3-pointers: 20 vs. LSU, 3/4/95 (20-35) Hit 20 3-pointers: 20 vs. LSU, 3/4/95 (20-35)

Hit 21 3-pointers: 21 vs. North Carolina, 12/27/89 (21-48) Hit 22 3-pointers: Never

SCORING MARGINS

Won game by 50 points or more: 58 vs. Montana State (W, 86-28) 11/23/14

Won game by 60 points or more: 62 vs. Vanderbilt (W, 106-44) 3/5/03

Won game by 70 points or more: 74 vs. Tennessee-Martin (W, 124-50) 11/26/94

Lost game by 30 points or more: 34 vs. Duke (L, 118-84)

Lost game by 40 points or more: 41 at Vanderbilt (L, 93-52) 2/12/08

Lost game by 50 points or more: 55 at Kansas (L, 150-95) 12/9/89

Lost game by 60 points or more: 70 vs. Central (L, 87-17) 1/28/1910

Lost game by 70 points or more: 70 vs. Central (L, 87-17) 1/28/1910

Game decided by one point: vs. Seton Hall, 12/8/18 (L, 84-83

Game decided by two points: vs. LSU, 2/11/19 (L, 73-71) Game decided by three points: vs. Kansas State, 3/22/18 (L, 61-58)

Two consecutive games decided by one point: vs. North Carolina (W, 73-72) 12/3/11 and at Indiana (L, 73-72) 12/10/11 Three consecutive games decided by one point: Never

Two consecutive games decided by two points: at Ole Miss (L, 71-69) 2/1/11 and Florida (L, 70-68) 2/5/11

Came back from 10-point deficit for win: W, 65-54 at Florida (2/2/19); Trailed by 11 at 42-31 (13:59 in 2nd)

Came back from 11-point deficit for win: W, 65-54 at Florida (2/2/19); Trailed by 11 at 42-31 (13:59 in 2nd)

Came back from 12-point deficit for win: W, 56-47 vs. Vanderbilt (1/12/19); Trailed by 12 at 16-4 (15:12 in 1st)

Came back from 13-point deficit for win: W, 83-81 (OT) vs. Vanderbilt (1/30/18); Trailed by 14 at 45-31 (15:23 in 2nd) Came back from 14-point deficit for win: W, 83-81 (OT) vs.

Vanderbilt (1/30/18); Trailed by 14 at 45-31 (15:23 in 2nd) Came back from 15-point deficit for win: W, 83-76 at West

Virginia (1/27/18); Trailed by 17 at 40-23 (18:57 in 2nd) Came back from 16-point deficit for win: W, 83-76 at West Virginia (1/27/18); Trailed by 17 at 40-23 (18:57 in 2nd))

Came back from 17-point deficit for win: W, 83-76 at West Virginia (1/27/18); Trailed by 17 at 40-23 (18:57 in 2nd)

Came back from 18-point deficit for win: W, 73-67 vs. Vanderbilt (2/28/17); Trailed by 19 at 25-6 (8:03 in 1st)

Came back from 19-point deficit for win: W, 73-67 vs. Vanderbilt (2/28/17); Trailed by 19 at 25-6 (8:03 in 1st) Came back from 20-point deficit for win: W, 82-79 at Vander-

bilt (2/22/97); Trailed by 22 at 40-18 (3:51 in 1st) Came back from 30-point deficit for win: W, 99-95 at LSU

(2/15/94); Trailed by 31 at 68-37 (15:34 in 2nd) Came back from 31-point deficit for win: W, 99-95 at LSU (2/15/94); Trailed by 31 at 68-37 (15:34 in 2nd)

REBOUNDS

Pulled down 50 rebounds: 50 (21-29) vs. South Carolina, 2/5/19

Pulled down 55 rebounds: 59 (20-39) vs. Arizona State, 11/28/16

Pulled down 60 rebounds: 62 (19-43) vs. Morehead State, 12/16/96

OVERTIME GAMES

Played an overtime game: vs. Seton Hall, 12/8/18 (L, 84-83

Won an overtime game: vs. Vanderbilt, 1/30/18 (W, 83-81 OT)

Played an SEC overtime game: vs. Vanderbilt, 1/30/18 (W, 83-81 OT)

Won an SEC overtime game: vs. Vanderbilt, 1/30/18 (W, 83-81 OT)

Lost an overtime game: vs. Seton Hall, 12/8/18 (L, 84-83 OT) Lost an SEC overtime game: at Texas A&M, 2/20/16 (L, 79-77

Played an overtime game in SEC Tournament: vs. Texas A&M, 3/13/16 (W, 82-77 OT)

Won an overtime game in SEC Tournament: vs. Texas A&M, 3/13/16 (W, 82-77 OT)

Played two overtimes: at Texas A&M, 1/10/15 (W, 70-64 2ot) Played three overtimes: vs. Temple 12/7/57 (W, 85-83) Played four overtimes: Never played four overtime game Played consecutive games that went to overtime: 1/6/15 vs.

Ole Miss (W, 89-86) and 1/10/15 at Texas A&M (70-64)



THE LAST TIME A UK OPPONENT ...

INDIVIDUALS

SCORING

Scored 25 points: Bryce Brown (28), Auburn, 1/19/19 Scored 30 points: Bubba Parham (35), VMI, 11/21/18 Scored 35 Points: Bubba Parham (35), VMI, 11/21/18 Scored 40 points: Elston Turner (40), Texas A&M, 1/12/13 Scored 45 points: David Robinson (45), Navy, 1/25/87 Scored 50 points: Austin Carr (50), Notre Dame, 12/29/79 Scored 60 points: Pete Maravich (64), LSU, 2/21/70 Scored 65 points: Never

Two players had 20 points: R.J. Barrett, Zion Williamson, Cam Reddish, Duke, 11/6/18

Three players had 20 points: R.J. Barrett, Zion Williamson, Cam Reddish, Duke, 11/6/18

Two players had 30 points: Ronnie Henderson (36) and Claren Ceasar (32), LSU, 2/15/94

Five players scored in double figures: Alabama, 1/5/19

FIELD GOALS

Made 15 FG in a game: David Robinson (17), Navy, 1/25/87 Made 16 FG in a game: David Robinson (17), Navy, 1/25/87 Made 17 FG in a game: David Robinson (17), Navy, 1/25/87 Made 18 FG in a game: Steve Downing (19), Indiana, 12/11/71 Made 19 FG in a game: Steve Downing (19), Indiana, 12/11/71 Made 20 FG in a game: Johnny Neumann (20), Ole Miss,

Made 21 FG in a game: Austin Carr (21), Notre Dame, 12/29/70

Made 22 FG in a game: Austin Carr (22). Notre Dame, 3/12/70 Made 23 FG in a game: Pete Maravich (23), LSU, 2/21/70 Made 24 FG in a game: Never

Attempted 17 FG in a game: Admiral Schofield (18), Tennessee, 2/16/19

Attempted 18 FG in a game: Admiral Schofield (18), Tennessee, 2/16/19

Attempted 19 FG in a game: Bubba Parham (20), VMI, 11/28/18

Attempted 20 FG in a game: Bubba Parham (20), VMI, 11/28/18

Attempted 25 FG in a game: R.J. Barrett (26), Duke, 11/6/18 Attempted 30 FG in a game: Freeman Williams (40), Portland State, 12/16/17

Attempted 35 FG in a game: Freeman Williams (40), Portland State, 12/16/17

Attempted 40 FG in a game: Freeman Williams (40), Portland State, 12/16/17

Attempted 45 FG in a game: Johnny Neumann (50), Ole Miss,

Attempted 50 FG in a game: Johnny Neumann (50), Ole Miss, 1/2/71

Attempted 53 FG in a game: Pete Maravich (53), LSU, 2/22/69 Attempted 54 FG in a game: Never

3-POINTERS

Made 5 3-pointers in a game: Bryce Brown (6), Auburn,

Made 6 3-pointers in a game: Bryce Brown (6), Auburn,

Made 7 3-pointers in a game: Bubba Parham (10), VMI, 11/18/18

Made 8 3-pointers in a game: Bubba Parham (10), VMI, 11/18/18

Made 9 3-pointers in a game: Bubba Parham (10), VMI, 11/18/18

Made 10 3-pointers in a game: Bubba Parham (10), VMI, 11/18/18

Made 11 3-pointers in a game: Corey Allmond (11), Sam Houston State, 11/19/2009

Made 12 3-pointers in a game: Never

Attempted 10 3-pointers in a game: Myles Powell (11), Seton Hall, 12/8/18

Attempted 15 3-pointers in a game: Bubba Parham (16), VMI,

Attempted 16 3-pointers in a game: Bubba Parham (16), VMI,

Attempted 17 3-pointers in a game: Chris Jackson (17), LSU, 2/15/90

Attempted 18 3-pointers in a game: Jeff Boschee (18), Kansas,

Attempted 19 3-pointers in a game: Never

FREE THROWS

Made 10 FT in a game: Jeff Roberson (10), Vanderbilt, 1/30/18 Made 11 FT in a game: J.J. Frazier (12), Georgia, 2/18/17 Made 12 FT in a game: J.J. Frazier (12), Georgia, 2/18/17 Made 13 FT in a game: Sindarius Thornwell (14), South Carolina, 1/21/17

Made 14 FT in a game: Sindarius Thornwell (14), South Carolina, 1/21/17

Made 15 FT in a game: Brenton Williams (15), South Carolina, 3/1/14

Made 16 FT in a game: Dan Cross (16), Florida, 2/18/95 Made 17 FT in a game: John Mengelt (17), Auburn, 3/2/70 Made 18 FT in a game: Pete Maravich (18), LSU, 2/21/70 Made 19 FT in a game: Never

Attempted 10 FT in a game: Grant Williams (10), Tennessee,

Attempted 15 FT in a game: J.J. Frazier (15), Georgia, 2/18/17 Attempted 20 FT in a game: Harding McCaleb (25), Louisville, 2/22/16

Attempted 25 FT in a game: Harding McCaleb (25), Louisville,

Attempted 26 FT in a game: Never

REBOUNDS

15 Rebs: Dedric Lawson (15), Kansas, 1/26/19 16 Rebs: Kennedy Meeks (17), North Carolina, 3/26/17 17 Rebs: Kennedy Meeks (17), North Carolina, 3/26/17 18 Rebs: Sean May (19), North Carolina, 12/4/04 19 Rebs: Sean May (19), North Carolina, 12/4/04 20 Rebs: Andrew DeClercq (20), Florida, 1/18/94 **25 Rebs:** Leon Douglas (25), Alabama, 1/20/75 30 Rebs: Kenneth Stanley (30), USC, 12/4/61 31 Rebs: Never

Two players had 10 rebounds: Desean Murray (11) and Anfernee McLemore (11), Auburn, 2/4/18

Three players had 10 rebounds: Craig Victor II (12), Tim Quarterman (10), Ben Simmons (10), LSU, 1/5/16

ASSISTS

10 assists: Tonny Trocha-Morelos (10), Texas A&M, 3/4/2017 11 assists: Dwyane Wade (11), Marquette, 3/29/03 12 assists: Edgar Padilla (12), UMass, 3/30/96 13 assists: Billy McCaffrey (14), Vanderbilt, 1/13/93 14 assists: Billy McCaffrey (14), Vanderbilt, 1/13/93 15 assists: Eric Richardson (15), Alabama, 2/4/84 16 assists: Never

BLOCKS

5 blocks: Akolda Manyang (5), Utah Valley, 11/10/17 6 blocks: Sagaba Konate (7), West Virginia, 1/27/18 7 blocks: Sagaba Konate (7), West Virginia, 1/27/18 8 blocks: Jarvis Varnado (10), Mississippi State, 1/15/08 9 blocks: Jarvis Varnado (10), Mississippi State, 1/15/08 10 blocks: Jarvis Varnado (10), Mississippi State, 1/15/08 11 blocks: Samaki Walker (11), Louisville, 1/1/95 12 blocks: Never

STEALS

5 steals: Ben Simmons (7), LSU, 3/5/16 6 steals: Ben Simmons (7), LSU, 3/5/16 7 steals: Ben Simmons (7), LSU, 3/5/16 8 steals: Never

TEAM

SCORING

Scored 90 or more points: 118, Duke, 11/6/18 (L, 118-84) Scored 90 or more points (SEC game): 90, Georgia, 3/4/09

Scored 100 or more points: 118, Duke, 11/6/18 (L, 118-84) Scored 100 or more points (SEC game): 101, Arakansas, 2/10/93 (L, 101-94)

Scored 110 or more points: 118, Duke, 11/6/18 (L, 118-84) Scored 110 or more points (SEC game): 110, Vanderbilt,

3/4/67 (L, 110-94)
Scored 120 or more points: 121, North Carolina, 12/27/89 (L, 121-110)

Scored 120 or more points (SEC game): Never

Scored 130 or more points: 150, Kansas, 12/9/89 (L, 150-95) Scored 140 or more points: 150, Kansas, 12/9/89 (L, 150-95) Scored 150 or more points: 150, Kansas, 12/9/89 (L, 150-95) Scored 160 or more points: Never

Scored less than 50 points: 48, South Carolina, 2/5/19 (W, 76-48)

Scored less than 50 points (SEC game): 48, South Carolina, 2/5/19 (W, 76-48)

Scored less than 40 points: 39, West Virginia, 3/26/15 (W, 78-39)

Scored less than 40 points (SEC game): 37, Missouri, 1/13/15 (W, 86-37)

Scored less than 30 points: 28, Montana State, 11/23/14 (W,

Scored less than 30 points (SEC game): 26, Georgia Tech,

Scored less than 20 points: 18, Western Ontario, 12/10/49 (W, 90-21)

Scored less than 20 points (SEC game): 18, Alabama, 2/10/40 (W, 46-18)

Scored less than 10 points: 9, Tulane, 12/21/34 (W, 39-9)

Scored less than 10 points (SEC game): Never

Scored less than 5 points: Never

SHOOTING PERCENTAGES

Shot 70% from the field: Never

Shot 60% from the field: .640, Florida, 3/4/07

Shot 50% from the field: .544, Duke, 11/6/18

Shot 30% or less from the field: .276, Monmouth, 11/28/18

Shot 20% or less from the field: .197, Montana State, 11/23/14 (12-61)

Shot 10% or less from the field: Never (shooting percentages not recorded prior to 1947)

3-Pointers

Made 10 or more 3-pointer: 13, Auburn, 1/19/19 $\textbf{Made 15 or more 3-pointers: } 19, \, \text{VMI, } 11/18/18$ Made 20 or more 3-pointers: Never

Made zero 3-pointers: 0, Auburn, 1/19/13 (0-15)

FREE THROWS

Shot 90% or better from FT line: 92.3 (12-13), Texas A&M, 1/9/19

Shot 100% from FT Line: 5-5, VMI, 11/18/18

Shot 50% or less from FT line: .357 (5-14), South Carolina,

Attempted 40 FT: 47, Kansas, 1/30/16 (30-47) Attempted five or less FT: 5, VMI, 11/18/18 (5-5) Made 30 FT: 30, Tennessee, 2/2/16 (30-34)

REBOUNDS

Pulled down 50 rebounds: 54 (17-37), Florida, 2/4/17



RUPP ARENA

Year	-by-Yea	r Records
Season	W-L	Percetange
2018-19	15-1	.938
2017-18	16-2	.889
2016-17	15-2	.882
2015-16	17-0	1.000
2014-15	19-0	1.000
2013-14	16-2	.889
2012-13	16-2	.889
2011-12	18-0	1.000
2010-11	15-0	1.000
2009-10	18-0	1.000
2008-09	12-6	.667
2007-08	14-4	.778
2006-07	14-2	.875
2005-06	10-5	.667
2004-05	14-1	.933
2003-04	11-2	.846
2002-03	12-1	.923
2001-02	12-3	.800
2000-01	11-1	.917
1999-2000	14-0	1.000
1998-99	12-1	.923
1997-98	9-3	.750
1996-97	12-1	.923
1995-96	13-0	1.000
1994-95	12-1	.923
1993-94	13-1	.929
1992-93	16-0	1.000
1991-92	15-2	.882
1990-91	13-0	1.000
1989-90	13-2	.867
1988-89	8-6	.571
1987-88	14-2	.875
1986-87	13-2	.867
1985-86	18-0	1.000
1984-85	11-3	.786
1983-84 1982-83	16-0 14-1	1.000 .933
	14-1 15-1	.933 .938
1981-82		1.000
1980-81 1979-80	15-0 12-3	.800
1979-80 1978-79	12-3 11-4	.800 .733
1978-79	11-4 16-0	1.000
1977-78	10-0	1.000 .857
Total	592-69	.896
iotai	332-03	.030

Top 10 All-Time Attendances

No.	Att.	Opp.	Date	Result
1.	24,479	Louisville	1/20/10	W, 71-62
2.	24,468	N. Carolina	12/5/09	W, 68-66
3.	24,467	Tennessee	2/16/19	W, 86-69
4.	24,465	Florida	2/10/07	L, 64-61
5.	24,459	Florida	2/4/03	W, 70-55
6.	24,432	Louisville	12/17/05	W, 73-61
7.	24,431	Florida	2/25/17	W, 76-66
8.	24,428	Florida	3/7/15	W, 67-50
9.	24,425	Florida	2/15/14	L, 69-59
10.	24,418	Kansas	1/28/17	L, 79-73

Top 10 Attendances of 18-19

10	9 20 6	ccciida	1663 61	
No.	Att.	Орр.	Date	Result
1.	24,467	Tennessee	2/16/19	W, 86-69
2.	24,387	Kansas	1/26/19	W, 71-63
3.	23,490	LSU	2/12/19	L, 73-71
4.	23,427	Auburn	2/23/19	W, 80-53
5.	22,504	Vanderbilt	1/12/19	W, 56-47
6.	22,048	Texas A&M	1/8/19	W, 85-74
7.	21, 922	Utah	12/15/18	W, 88-61
8.	21,853	UNCG	12/1/18	W, 78-61
9.	20.496	S. Carolina	2/5/19	W, 76-48
10.	21,449	Miss. State	1/22/19	W, 76-55

Cats Rock at Rupp

The Wildcats are 592-69 (.896) in Rupp Arena. Among the most notable marks of dominance as the nation's toughest venue to play include:

- A school record 54-game winning streak to begin the John Calipari
- The Wildcats are 315-43 (.880) in regular-season SEC games in the building
- Kentucky set a new program home record of 19 wins in 2014-15
- The Wildcats have gone undefeated at home in five of John Calipari's
- Overall, UK has posted a perfect mark in 13 of Rupp Arena's 42 seasons

Cal Owns Longest Win Streaks in Rupp

With UK's 2011-12 season-opening victory over Marist, UK head coach John Calipari recorded his 34th consecutive win in Rupp Arena as UK's head coach. It broke former UK head coach Rick Pitino's longest streak of 33 games in the venue.

The winning streak reached as long as 54 games. Calipari didn't suffer his first loss in Rupp Arena until losing to Baylor in his fourth season. The 54-game run, however, was his longest career winning streak. He also had the second-longest streak in the arena as the Cats won 42 straight from March 4, 2014 to Nov. 25, 2016.

Pack the House

Kentucky has led the nation in average home attendance in 20 of the last 23 seasons. That number includes a Rupp Arena record of 24,110 in John Calipari's first season (2009-10) as head coach.

- Kentucky averaged 21,875 fans during the 2017-18 season
- UK has averaged 23,000 or more fans in seven of Calipari's nine complete seasons
- The Wildcats led the nation in average attendance in 2017-18

The Top-Ranked Team at Home

Kentucky has lost just three times at home as the Associated Press topranked team in the history of the program and just twice in Rupp Arena. Prior to the loss to UCLA by three on Dec. 3, 2016, the other two losses came by just one point.

The Wildcats are 53-2 all-time as the AP No. 1 team in Rupp Arena since its opening in 1976. The first loss was to Auburn, 53-52, on Jan. 9,

Coach Cal in Rupp Arena

It's been downright difficult to beat the Wildcats in Rupp Arena during the John Calipari era. UK is 165-9 (.948) in Rupp Arena under Calipari.

- UK is 20-5 (.800) vs. ranked opponents in Rupp in the Calipari era
- The Wildcats are 145-4 (.973) vs. unranked teams in Rupp under Cal
- UK is 86-3 (.966) at home vs. nonconference foes under Calipari
- Calipari notched his 100th career win in Rupp Arena as UK's coach with the Wildcats' 110-75 rout of Auburn on Feb. 21, 2014. It took Calipari just 104 games to reach the century mark at home, the fastest of any UK coach

Cal Passes Hall for Rupp Record

With a 101-70 victory over Cleveland State on Nov. 23, 2016, John Calipari passed former UK head coach Joe B. Hall for wins in Rupp Arena

Calipari currently has 165 victories inside the historic venue. Hall won

Rupp Arena Quick Facts

Year Opened:	1976
First Game:	Nov. 27, 1976
All-Time Record:	592-69 (89.6)
Record Under Calipari:	165-9 (94.8)
Capacity:	23,000
Record Crowd:	24,479 (1/20/10)
Longest Winning Streak:	54 (11/9/10-12/1/12)
Current Winning Streak:	2

2018-19 Opponent Breakdown

Southern Illinois (Nov. 9)

All-time games in Rupp Arena: One UK record in Rupp vs. SIU: 1-0 Last time in Rupp Arena: UK, 71-59 (11/9/18)

North Dakota (Nov. 14)

All-time games in Rupp Arena: One UK record in Rupp vs. NDU: 1-0 Last time in Rupp Arena: UK, 96-58 (11/14/18)

VMI (Nov. 18)

All-time games in Rupp Arena: Three UK record in Rupp vs. VMI: 2-1 Last time in Rupp Arena: UK, 92-82 (11/18/08)

Winthrop (Nov. 21)

All-time games in Rupp Arena: Three UK record in Rupp vs. WU: 3-0 Last time in Rupp Arena: UK, 87-74 (11/21/18)

Tennessee State (Nov. 23)

All-time games in Rupp Arena: Four UK record in Rupp vs. TSU: 4-0 Last time in Rupp Arena: UK, 77-62 (11/23/18)

Monmouth (Nov. 28)

All-time games in Rupp Arena: One UK record in Rupp vs. MU: 1-0 Last time in Rupp Arena: UK, 90-44 (11/28/18)

UNC Greensboro (Nov. 23)

All-time games in Rupp Arena: One UK record in Rupp vs. UNCG: 1-0 Last time in Rupp Arena: UK, 78-61 (12/1/18)

Utah (Dec. 15)

All-time games in Rupp Arena: Three UK record in Rupp vs. Utah: 2-1 Last time in Rupp Arena: UK, 88-61 (12/15/18)

Texas A&M (Jan. 8)

All-time games in Rupp Arena: Six UK record in Rupp vs. TAMU: 4-2 Last time in Rupp Arena: UK, 85-74 (1/8/19)

Vanderbilt (Jan. 12)

All-time games in Rupp Arena: 41 UK record in Rupp vs. VU: 39-2 Last time in Rupp Arena: UK, 56-47 (1/12/19)

Mississippi State (Jan. 22)

All-time games in Rupp Arena: 30 UK record in Rupp vs. MSU: 28-2 Last time in Rupp Arena: UK, 76-55 (1/22/19)

Kansas (Jan. 26)

All-time games in Rupp Arena: Seven UK record in Rupp vs. KU: 5-2 Last time in Rupp Arena: UK, 71-63 (1/29/19)

South Carolina (Feb. 5)

All-time games in Rupp Arena: 27 UK record in Rupp vs. USC: 25-2 Last time in Rupp Arena: UK, 76-48 (2/5/19)

LSU (Feb. 12)

All-time games in Rupp Arena: 32 UK record in Rupp vs. LSU: 26-6 Last time in Rupp Arena: LSU, 73-71 (2/12/19)

Tennessee (Feb. 16)

All-time games in Rupp Arena: 43 UK record in Rupp vs. UT: 38-5 Last time in Rupp Arena: UK, 86-69 (2/16/19)

Auburn (Feb. 23)

All-time games in Rupp Arena: 30 UK record in Rupp vs. AU: 28-2 Last time in Rupp Arena: UK, 80-53 (2/23/19)

Arkansas (Feb. 26)

All-time games in Rupp Arena: 15 UK record in Rupp vs. UA: 12-3 Last time in Rupp Arena: UK, 97-71 (1/7/17)

Florida (Jan. 20) All-time games in Rupp Arena: 42 UK record in Rupp vs. UF: 34-8 Last time in Rupp Arena: UF, 66-64 (1/20/18)



In John Calipari Era (2009-Present)

57-28

57	'-28	
vs. No. 1 Tennessee	Feb. 16, 2019	W, 86-69
vs. No. 19 LSU	Feb. 13, 2019 Jan. 26, 2019	L, 73-71 W, 71-63
vs. No. 9 Kansas vs. No. 22 Mississippi State	Jan. 22, 2019	W, 76-55
at No. 14 Auburn	Jan. 19, 2019	W, 82-80
vs. No. 9 North Carolina (Chicago)	Dec. 22, 2018	W, 80-72
vs. No. 4 Duke (Indianapolis)	Nov. 6, 2018	L, 118-84
vs. No. 13 Tennessee (SECT)	March 11, 2018	W, 77-72
at No. 10 Auburn vs. No. 15 Tennessee	Feb. 14, 2018 Feb. 6, 2018	L, 76-66 L, 61-59
at No. 7 West Virginia	Jan. 27, 2018	W, 83-76
at No. 23 Tennessee	lan 6 2018	L, 76-65
vs. No. 4 Kansas (Chicago)	Nov. 14, 2017	L, 65-61
vs. No. 6 North Carolina (NCAA)	March 26, 2017	L, 75-73
vs. No. 8 UCLA (NCAA) vs. No. 19 Wichita St. (NCAA)	March 24, 2017 March 19, 2017	W, 86-75 W, 65-62
vs. No. 13 Florida	March 19, 2017 Feb. 25, 2017	W, 76-66
at No. 24 Florida	Feb. 4, 2017 Jan. 28, 2017	L, 88-66
vs. No. 2 Kansas	Jan. 28, 2017	L, 79-73
vs. No. 24 South Carolina	Jan. 21, 2017	W, 85-69
at No. 10 Louisville vs. No. 7 North Carolina (Las Vegas)	Dec. 21, 2016	L, 73-70 W, 103-100
vs. No. 11 UCLA	Dec. 17, 2016 Dec. 3, 2016	L, 97-92
vs. No. 13 Michigan St. (New York)	Nov. 15, 2016	W, 69-48
vs. No. 14 Indiana (NCAA)	March 19, 2016	L, 73-67
vs. No. 17 Texas A&M (SECT)	March 13, 2016	W, 82-77
at No. 4 Kansas vs. No. 16 Louisville	Jan. 30, 2016 Dec. 27, 2015	L, 90-84
vs. No. 5 Duke (Chicago)	Nov. 17, 2015	W, 75-73 W, 74-63
vs. No. 3 Wisconsin (NCAA)	April 4, 2015	L, 71-64
vs. No. 8 Notre Dame (NCAA)	April 4, 2015 March 28, 2015	W. 68-66
vs. No. 20 West Virginia (NCAA)	March 26, 2015	W, 78-39 W, 78-63 W, 84-67
vs. No. 21 Arkansas (SECT) vs. No. 18 Arkansas	March 15, 2015	W, 78-63
at No. 4 Louisville	Feb. 28, 2015 Dec. 27, 2014	W, 58-50
vs. No. 21 North Carolina	Dec. 13, 2014	W, 84-70
vs. No. 6 Texas	Dec 5 2014	W, 63-51
vs. No. 5 Kansas (Indianapolis)	Nov. 18, 2014	W, 72-40
VS. NO. 18 UCONN (NCAA)	April 7, 2014 April 5, 2014	L, 60-54
vs. No. 12 Wisconsin (NCAA) vs. No. 7 Michigan (NCAA)	March 30, 3014	W, 74-73 W, 75-72
vs. No. 5 Louisville (NCAA)	March 28, 2014	W, 74-69
vs. No. 2 Wichita St. (NCAA)	March 23, 2014	W, 78-76
vs. No. 1 Florida (SECT)	March 16, 2014	L, 61-60
at No. 1 Florida	March 8, 2014	L, 84-65
vs. No. 3 Florida vs. No. 4 Louisville	Feb. 15, 2014 Dec. 28, 2013	L, 69-59 W, 73-66
at No. 18 North Carolina	Dec. 14, 2013	L, 82-77
vs. No. 20 Baylor (Dallas)	Dec. 6, 2013	L, 67-62
vs. No. 2 Michigan St. (Chicago)	Nov. 12, 2013	L, 78-74
vs. No. 11 Florida	March 9, 2013	W, 61-57
at No. 7 Florida at No. 16 Ole Miss	Feb. 12, 2013 Jan. 29, 2013	L, 69-52 W, 87-74
at No. 4 Louisville	Dec. 29, 2012	L. 80-77
vs. No. 9 Duke (Atlanta)	Dec. 29, 2012 Nov. 13, 2012	L, 80-77 L, 75-68
vs. No. 6 Kansas (NCAA)	April 2, 2012	W, 67-59
VS. NO. 17 LOUISVIIIE (NCAA)	March 31, 2012	W, 69-61
vs. No. 9 Baylor (NCAA)	March 25, 2012	W, 82-70
vs. No. 16 Indiana (NCAA) vs. No. 22 Florida (SECT)	March 23, 2012 March 10, 2012 March 4, 2012	W, 87-71 W, 74-71
at No. 16 Florida		W, 74-71 W, 74-59 W, 78-58 W, 69-62
vs. No. 8 Florida	Feb. 7. 2012	W, 78-58
vs. No. 4 Louisville	Dec. 31, 2011	W, 69-62
vs. No. 5 North Carolina	Dec. 3, 2011	VV, /3-/2
vs. No. 12 Kansas (New York) vs. No. 9 UConn (NCAA)	Nov. 15, 2011 April 2, 2011	W, 75-65 L, 56-55
vs. No. 7 North Carolina (NCAA)	March 27, 2011	W, 76-69
vs. No. 1 Ohio State (NCAA)	March 27, 2011 March 25, 2011	W, 62-60
vs. No. 22 West Virginia (NCAA)	March 19, 2011 March 13, 2011	W, 71-63 W, 70-54
vs. No. 12 Florida (SECT)	March 13, 2011	W, 70-54
vs. No. 21 Vanderbilt vs. No. 13 Florida	March 1, 2011 Feb. 26, 2011	W, 68-66 W, 76-68
at No. 21 Vanderbilt	Feb. 12, 2011	L, 81-77
at No. 22 Louisville	Dec. 31, 2010	W, 78-63
vs. No. 23 Notre Dame (Louisville)	Dec. 8, 2010	W 72-58
vs. No. 13 Washington (Maui)	Nov. 23, 2010	W, 74-67
vs. No. 6 West Virginia (NCAA) vs. No. 15 Tennessee (SECT)	March 27, 2010 March 13, 2010	L. /3-66
at No. 19 Tennessee (SECT)	Feb. 27, 2010	W, 74-45 L, 74-65
at No. 17 Vanderbilt	Feb. 20, 2010	W, 58-56
vs. No. 12 Tennessee	Feb. 13, 2010	W, 73-62
vs. No. 25 Ole Miss	Feb. 2, 2010	W, 85-75
vs. No. 21 Vanderbilt	Jan. 30, 2010 Dec. 9, 2009	W, 85-72
vs. No. 14 UConn (New York) vs. No. 10 North Carolina	Dec. 9, 2009 Dec. 5, 2009	W, 64-61 W 68-66
vs. 1vo. 10 Ivortii Carollila	Dec. 3, 2003	W, 68-66

Calipari's Record at UK vs:

•	
vs. No. 1	2-2
vs. Top 3	3-6
vs. Top 5	10-10
vs. Top 10	23-17
vs. Top 15	36-20
vs. Top 20	46-25
vs. Top 25	57-28
Home	20-5
Away	7-11
Neutral	30-12
SEC Tourney	5-1
NCAA Tourney	15-6

UK vs. AP Ranked Foes Under Cal Moving Up the Kentucky Career Wins List

With an 80-53 victory vs. Auburn on Feb. 23, 2019, John Calipari moved past Joe B. Hall for the second most wins (298) in program history. Calipari now trails only the legendary Adolph Rupp (876 wins) for the most wins at Kentucky and is just two wins shy of 300.

Although he's still climbing the charts, he's doing it nearly as fast as anyone else in school history. With a thrilling 75-73 victory over rival Louisville on Dec. 26, 2015, John Calipari captured his 200th career win at Kentucky faster than any coach in UK history -- and nearly faster than anyone has ever done it at any school.

Calipari reached the 200-win plateau in his 240th career game at Kentucky. Rick Pitino, previously the fastest to 200 wins at UK prior to Calipari, didn't capture his 200th Wildcat win until his 249th game. Rupp reached 200 during his 250th game.

Not only did Calipari reach the 200-win mark in record pace at Kentucky, he also nearly set the all-time Division I mark. With the win over U of L, he became the second-fastest Division I men's basketball coach to reach 200 victories at a single school, behind only LIU-Brooklyn's Clair Bee, who achieved the feat in 231 games.

When Calipari tied Hall with his 297th win at Missouri on Feb. 19, 2019, the did so 32 games faster than Hall and just two games slower than Rupp.

Calipari passed Tubby Smith on Dec. 1, 2019, for the third-most coached games at UK. Smith's 10-year career with the Wildcats ended with his 346th game. Calipari and UK's win over UNC Greensboro on Dec. 1 marked the 347th career game he's been at the helm. Rupp is obviously first in games coached with a 42-year tenure spanning 1,066 career games.

First-Ballot Hall of Famer

Kentucky men's basketball coach John Calipari joined basketball's fraternity of legends in September 2015 after being elected to the Naismith Memorial Basketball Hall of Fame on the first ballot.

Calipari joined an elite group of basketball players and coaches in the Naismith Hall of Fame, considered to be one of the ultimate honors in the sport. The Class of 2015 included Calipari, Dick Bevetta, Wildcat Louie Dampier, Lindsay Gaze, Tom Heinsohn, John Isaacs, Spencer Haywood, Lisa Leslie, Dikembe Mutombo, George Raveling and JoJo White.

A Decorated Decade

Entering year No. 10 at Kentucky, John Calipari's time in Lexington has been every bit as successful -- and more -- as fans could have hoped when he agreed to become the head coach at UK back in the spring of 2009.

By just about every measure, he's been the most successful coach in college basketball during his time at Kentucky as he gets ready to put the first decade behind him. Among schools who have been to at least two Elite Eights and a Final Four since 2009-10, Calipari ranks:

- Second in wins (298)
- First in NCAA Tournament wins (28)
- Fourth in NCAA titles (one)
- First in Final Four appearances (four)
- First in Elite Eight appearances (six)
- First in Sweet 16 appearances (seven)
- Third in regular-season conference titles (five)
- Second in league tournament titles (six)

700 Victories and Counting

With Kentucky's win over UIC on Nov. 26, 2017, John Calipari reached the 700 on-court win plateau. He is one of just 41 coaches, regardless of NCAA level of classification, to reach that barrier. Only 29 coaches have done it with at least 10 seasons at the Division I level. Calipari became the fourth-fastest coach to 700 on-court wins ever. Only Adolph Rupp (836 games), Jerry Tarkanian (876 games) and Roy Williams (879 games) did it faster.

Calipari is currently the only coach in NCAA history with at least 189 victories at three different schools

Calipari in Elite Company with Conference Championships

Kentucky men's basketball coach John Calipari added another first to his Hall of Fame career in 2017.
When Kentucky clinched at least a share of the 2017 Southeastern Conference championship by beating Vanderbilt on Feb. 28, 2017, he made history as a head coach. Calipari became the first NCAA Division I coach to lead three different programs (UMass, Memphis, Kentucky) to five on-court regular-season league titles five different times. He won the Atlantic 10 at the helm of UMass in 1992, 93, 94, 95 and 96. Memphis claimed the Conference USA crown in 2004, 06, 07, 08 and 09. Kentucky has captured the SEC five times in 2010, 12, 15, 16 and 17.

Perhaps more impressive is that Calipari has 30 combined regular-season and tournament championships after the 2018 SEC Tournament title. That trails only Mark Few of Gonzaga (33 titles - who won the West Coast Conference regular-season title in 2019) among all active coaches. All-time, Calipari trails only the great Adolph Rupp (41) and Few.

Calipari Unrivaled in Conference

John Calipari has won 15 league regular-season championships (including the 2010, 2012, 2015, 2016 and 2017 SEC championships) seven more than the next-closest coach in the SEC (Bruce Pearl has eight conference titles). With a 2018 SEC Tournament championship -- Calipari's fourth straight and sixth at UK -- he owns 15 conference tournament titles, 11 more than his closest competitors (Ben Howland and Kermit Davis).

He's tallied a 341-103 (.768) all-time record within conference play as a head coach and owns a 133-37 (.782) record since joining the SEC. Although he's been publicly outspoken against conference tournaments -- only because he doesn't favor playing three or more games on consecutive days to win the tournament -- his teams have gotten up for them. Calipari's teams at UMass, Memphis and Kentucky have been to 19 conference championship games in his 26-year career, winning a remarkable 15 of them.

There's No Place Like Home

Since the 2000-01 season, John Calipari-coached teams have posted a 318-28 (.919) record at home. At UK, Coach Cal is 165-9 (.948)

In five of Calipari's 10 seasons at Kentucky, the Wildcats have posted an undefeated record at home, including a school-record 19-0 mark during the 2014-15 season.

Calipari owns both of UK's longest winning streaks in the arena. He began his career at UK with a 54-game winning streak at Rupp Arena. It was the longest winning streak since the arena opened in 1976. With a win over Georgia on Feb. 9, 2016, he secured the second-longest streak in the storied building at 34 games (which ended at 42).

Coach Streak (Yrs) John Calipari 54 (2010-13)

ON PACE WITH THE BARON OF THE BLUEGRASS

- Legendary coach Adolph Rupp won 876 career games while he was the coach of UK. He also led Kentucky to five NCAA titles during his 41-year tenure.
- John Calipari is just behind pace with Rupp to begin his career at UK in total victories. Calipari (.814) is slightly behind Rupp (.822) in total UK career winning percentage.

Coach	Games	Record	Next Game (367th Game)
Adolph Rupp	366	300-66	def. Georgia 84-45 (Jan. 21, 1947)
John Calipari	366	298-68	Feb. 26 vs. Arkansas
Joe B. Hall	366	279-87	def. Toledo 63-54 (Nov. 27, 1984)



UK vs. AP Ranked Foes Under Cal

Record as AP Top-Ranked Coach Since 2009-10

Coach	Schools	Records
1. John Calipari	Kentucky	69-7
2. Mike Krzyzewski	Duke	47-9
3. Bill Self	Kansas	42-8
4. Jay Wright	Villanova	28-6
5. Jim Boeheim	Syracuse	15-4
6. Tom Crean	Indiana	14-3
7. Thad Matta	Ohio State	13-2
8. Mark Few	Gonzaga	13-3
9. Sean Miller	Arizona	12-1
10. Billy Donovan	Florida	11-1

Record as AP Top-Ranked Coach Active

Coach	Schools	Records
1. Mike Krzyzewski	Duke	213-33
2. John Calipari	UK, Memphis, UMass	110-12
3. Roy Williams	UNC, Kansas	95-18
4. Bill Self	Kansas	44-9
5. Bruce Weber	Illinois	30-2
6. Jay Wright	Villanova	28-6
7. Jim Boeheim	Syracuse	24-5
8. Bob Huggins	Cincinnati	20-4
9. Tom Crean	Indiana	14-3
10.Mark Few	Gonzaga	13-3

through games on Feb. 23

42 (2014-17) Rick Pitino 33 (1992-94) Joe B. Hall 30 (1981-82) Rick Pitino 27 (1995-97)

Life Away From Home Isn't So Bad Either

As good as John Calipari's team's have been at home, they're pretty good in hostile environments on the road. Dating back to the 2005-06 season, Calipari has recorded a 99-44 (.692) record on the road. At neutral-site venues, Kentucky is 73-18 (.802) all-time under Calipari.

Calipari at No. 1

John Calipari is one of just two coaches (Frank McGuire) to lead three programs to a No. 1 ranking. Calipari has led six of his 10 UK teams to the ranking and seven of his last 12 teams to the No. 1 ranking (he's done it nine times overall).

When Coach Cal's teams have been at the top, they've been difficult to knock off:

- Calipari is 110-12 (.902) as the top-ranked Associated Press Top 25 coach in the country
- He's 69-7 (.908) when his team is at the top of the AP Top 25 as UK's head coach
- Calipari tallied a 32-4 mark at UMass at No. 1 and he was 9-1 at Memphis when he had the Tigers at the pinnacle of the rankings
- He (110) trails only Duke's Mike Krzyzewski (213) in active coaches with victories at No. 1
- Calipari has coached 122 career games as a No. 1 team, the fourth most in NCAA history, trailing Krzyzewski (246), John Wooden (228) and Adolph Rupp (131)
- Among coaches who have owned a No. 1 ranking in at least 119 games, Calipari's winning percentage of .902 trails only Wooden (.952) and is ahead of active coach Krzyzewski (.866)
- Calipari is 5-4 vs. the top-ranked team in the land, including 2-2 at Kentucky

30 is the new 20: Calipari Secures Another 20-Win Season

With a 71-67 win over Mississippi State on Feb. 9, 2019, John Calipari achieved another feat in his decorated coaching career. With his 20th victory in 2019, he secured his 25th consecutive on-court 20-win season. He leads all active coaches with that streak, ahead of Mike Krzyzewski (23) and Bill Self (21).

With a first-round win over Northern Kentucky in the 2017 NCAA Tournament, Calipari and the Cats clinched a 30-win season for the fourth time as UK's head coach. Calipari has 10 seasons with 30 or more on-court wins. Only Krzyzewski (14) and Roy Williams (12) have more 30-win seasons as an active head coach. Calipari is the first coach in NCAA Division I history to record five straight on-court 30-win seasons, notching 30 wins in consecutive seasons from 2005-06 to 2009-10.

The Success Rate

John \
AP (1) Antho Micha AP (3) Julius NABC Willie NABO Karl-A Tyler I

John Calipari has graduated 100 percent of the players (18 of 18) who have been eligible to receive their diploma by the end of their senior years and exhausted their athletic eligibility. Of that group, Patrick Patterson, Jarrod Polson and Alex Poythress completed their degrees in three years. Jonny David and Brad Calipari are on track to graduate in May of 2019.

In the NCAA's Academic Progress Rate, which measures eligibility, retention and graduation, UK has posted a single-year Academic Progress Rate of 977 or higher in every season under Calipari, including a perfect 1,000 in the last five single-year reports. Kentucky's four-year composite score in the most recent report, which was released in May of 2018, was a 1,000, earning the team an NCAA aca-

All-Time Calipari Draft Picks

Player (School)	Round	Year (Overall)
Bam Adebayo (UK)	First	2017 (14)
Eric Bledsoe (UK)	First	2010 (18)
Devin Booker (UK)	First	2015 (13)
Antonio Burks (MEM)	Second	2004 (36)
Marcus Camby (UMASS)	First	1996 (2)
Rodney Carney (MEM)	First	2006 (16)
DeMarcus Cousins (UK)	First	2010 (5)
Willie Cauley-Stein (UK)	First	2015 (6)
Anthony Davis (UK)	First	2012 (1)
Hamidou Diallo (UK)	Second	2018 (45)
Joey Dorsey (MEM)	Second	2008 (33)
C. Douglas-Roberts (MEM)	Second	2008 (40)
Robert Dozier (MEM)	Second	2009 (60)
Tyreke Evans (MEM)	First	2009 (4)
De'Aaron Fox (UK)	First	2017 (5)
S. Gilgeous-Alexander (UK)	First	2018 (11)
Archie Goodwin (UK)	First	2013 (29)
Josh Harrellson (UK)	Second	2011 (45)
Andrew Harrison (UK)	Second	2015 (44)
Dakari Johnson (UK)	Second	2015 (44)
Terrence Jones (UK)	First	2012 (18)
Enes Kanter (UK)	First	2012 (10)
Michael Kidd-Gilchrist	First	2012 (2)
Brandon Knight (UK)	First	2012 (2)
Kevin Knox (UK)	First	2011 (8)
Skal Labissiere (UK)	First	2016 (28)
Doron Lamb (UK)	Second	2010 (28)
DeAndre Liggins (UK)	Second	2012 (42)
Trey Lyles (UK)	First	2011 (33)
Darius Miller (UK)	Second	2013 (12)
Malik Monk (UK)	First	2012 (40)
Jamal Murray (UK)	First	2017 (11)
Nerlens Noel (UK)	First	2018 (7)
Daniel Orton (UK)	First	. ,
		2010 (29)
Patrick Patterson (UK)	First	2010 (14)
Julius Randle (UK)	First	2014 (7)
Lou Roe (UMass)	Second	1995 (30)
Derrick Rose (MEM)	First	2008 (1)
Marquis Teague (UK)	First	2012 (29)
Karl-Anthony Towns (UK)	First	2015 (1)
Tyler Ulis (UK)	Second	2016 (34)
Jarred Vanderbilt (UK)	Second	2018 (41)
Dajuan Wagner (MEM)	First	2002 (6)
John Wall (UK)	First	2010 (1)
Shawne Williams (MEM)	First	2006 (17)
James Young (UK)	First	2014 (17)

UK Collegiate Awards Under Calipari All-Ar DeMa AP (1)

merica Honors	All-SEC	
arcus Cousins (2010)	D. Cousins (2010)	1st (Coaches/AP)
), NABC (2), USBWA (2), SN (2)	P. Patterson (2010)	1st (Coaches)/2nd (AP)
, , , , , , , , , , , , , , , , , , , ,	John Wall (2010)	1st (Coaches/AP)
Wall (2010)	T. Jones (2011)	1st (Coaches/AP)
), NABC (2), USBWA (2), SN (2)	B. Knight (2011)	1st (Coaches)/2nd (AP)
,, , , , , , , , , , , , , , , , , , , ,	Anthony Davis (2012)	1st (Coaches/AP)
ony Davis (2012)	M. Kidd-Gilchrist (2012)	
), NABC (2), USBWA (2), SN (2)	T. Jones (2012)	2nd (Coaches/AP)
), TWIDE (2), OSDVVI (2), SIV (2)	Doron Lamb (2012)	2nd (Coaches)
ael Kidd-Gilchrist (2012)	Nerlens Noel (2013)	1st (Coaches/AP)
1), USBWA (2), NABC (3), SN (2)	Julius Randle (2014)	1st (Coaches/AP)
), USBVVA (2), IVABC (3), SIV (2)	James Young (2014)	2nd (Coaches)
Dendle (2014)		2nd (Coaches)
Randle (2014)	Devin Booker (2015)	
C (3)	W. Cauley-Stein (2015)	1st (Coaches/AP)
C	Aa. Harrison (2015)	2nd (Coaches/AP)
Cauley-Stein (2015)	K. Towns (2015)	1st (Coaches/AP)
C (1), USBWA (1), SN (1)	Tyler Ulis (2016)	1st (Coaches/AP)
	Jamal Murray (2016)	1st (Coaches/AP)
Anthony Towns (2015) SN (3)	Malik Monk (2017)	1st (Coaches/AP)
	De'Aaron Fox (2017)	1st (Coaches/AP)
Ulis (2016)	Bam Adebayo (2017)	2nd (Coaches/AP)
), SN (1), USBWA (2), NABC (2)	Kevin Knox (2018)	1st (Coaches)
	S. GAlexander (2018)	2nd (Coaches)

Patrick Patterson	2010
DeAndre Liggins	2011
Anthony Davis	2012
Michael Kidd-Gilchrist	2012
Nerlens Noel	2013
Willie Cauley-Stein	2013
Willie Cauley-Stein	2015
Tyler Ulis	2016

riayer of the real		
Anthony Davis	2012 (Coaches)	Coaches' All-SEC F
Nerlens Noel	2013 (Coaches)	Eric Bledsoe
Willie Cauley-Stein	2015 (Coaches)	DeMarcus Cousins
Tyler Ulis	2016 (Coaches)	John Wall
		Brandon Knight
SEC Freshman(Coaches)/Newcomer(AP)		Terrence Jones
of the Year		Doron Lamb

2010 (Coaches/AP) 2012 (Coaches/AP) 2016 (Coaches/AP) 2017 (AP)

DeMarcus Cousins	2010 (Coaches)
John Wall	2010 (AP)
Terrence Jones	2011 (Coaches/AP)
Anthony Davis	2012 (Coaches/AP)
Nerlens Noel	2013 (Coaches/AP)
Julius Randle	2014 (Coaches/AP)
Karl-Anthony Towns	2015 (Coaches/AP)
Malik Monk	2017 (Coaches/AP)
Kevin Knox	2018 (Coaches)
	,

Malik Monk (2017) SN (2), USBWA (2), NABC (2), AP (2)

SEC Player of the Year John Wall Anthony Davis Tyler Ulis Malik Monk

SEC Defensive Player of the Year Anthony Davis Nerlens Noel

SEC Sixth Man of the	Year
Darius Miller	2012 (Coaches
Kyle Wiltjer	2013 (Coaches
Devin Booker	2015 (Coaches

CoSIDA Academic All-	America
Alex Poythress (2nd)	2016

De'Aaron Fox (2017) Bam Adebayo (2017) Kevin Knox (2018) S. GAlexander (2018)	1st (Coache 2nd (Coache 1st (Coache 2nd (Coache
All-SEC Defensive Tea	m
Patrick Patterson	2010
DeAndre Liggins	2011
Anthony Davis	2012
Michael Kidd-Gilchrist	2012
Nerlens Noel	2013
Willie Cauley-Stein	2013
Willie Cauley-Stein	2015
- 1	2016

Coaches' All-SEC Fresh	man Team
Eric Bledsoe	2010
DeMarcus Cousins	2010
John Wall	2010
Brandon Knight	2011
Terrence Jones	2011
Doron Lamb	2011
Anthony Davis	2012
Michael Kidd-Gilchrist	2012
Willie Cauley-Stein	2013
Archie Goodwin	2013
Nerlens Noel	2013
Alex Poythress	2013
Julius Randle	2014
James Young	2014
Devin Booker	2015
Trey Lyles	2015
Karl-Anthony Towns	2015
Tyler Ulis	2015
Jamal Murray	2016

Shai Gilgeous-Alexander	2018
NCAA Final Four Team Anthony Davis (MVP)	2012

Anthony Davis (MVP) 20	
Michael Kidd-Gilchrist 20	12
Doron Lamb 20	12
Julius Randle 20	14
James Young 20	14

NCAA Regional Touri	nament
DeMarcus Cousins	2010
John Wall	2010
Josh Harrellson	2011
B. Knight (MVP)	2011
DeAndre Liggins	2011
M. Kidd-Gilchrist (MVP)	2012
Anthony Davis	2012
Doron Lamb	2012
Aaron Harrison	2014
Marcus Lee	2014
Julius Randle (MVP)	2014
Willie Cauley-Stein	2015
Andrew Harrison	2015
K. Towns (MVP)	2015
De'Aaron Fox	2017
Isaac Humphries	2017

SEC All-Tournament To	eam
John Wall	2010
Eric Bledsoe	2010
DeMarcus Cousins	2010
Darius Miller	2011
Brandon Knight	2011
Josh Harrellson	2011
Anthony Davis	2012
Terrence Jones	2012
Aaron Harrison	2014
Julius Randle	2014
Willie Cauley-Stein	2015
Aaron Harrison	2015
Andrew Harrison	2015
Jamal Murray	2016
Tyler Ulis	2016
Bam Adebayo	2017
De'Aaron Fox	2017
Dominique Hawkins	2017
Wenyen Gabriel	2018
S. Gilgeous-Alexander	2018
Kevin Knox	2018

	1
John Wall 20	
Darius Miller 20	1
Willie Cauley-Stein 20	1
Tyler Ulis 20	1
De'Aaron Fox 20	1
S. Gilgeous-Alexander 20	1



2017

Malik Monk

De'Aaron Fox Bam Adebayo

demic award for the fourth year in a row for finishing in the top 10 percent of Division I men's basketball programs. Under Calipari, the Wildcats routinely post a 3.0 grade-point average or better.

Dream Maker

As someone who prides himself on helping young men reach their dreams, Coach Cal has helped 46 players earn selection in the NBA Draft during his college coaching career, including 35 over his first nine seasons at Kentucky, which is more than any other coach.

- Four No. 1 overall selections (Derrick Rose, John Wall, Anthony Davis and Karl-Anthony Towns) during the nine drafts from 2008 to 2016. No other coach has more than two No. 1 picks
- In 2010, five of his UK players were selected in the first round for the first time in NBA history
- His six players in the 2012 and 2015 NBA drafts are the most in the two-round era
- Churned out 35 NBA Draft picks, 26 first-rounders, three No. 1 overall selections, seven top-five picks and 19 lottery picks at Kentucky
- Of the 54 players who have finished their college careers at Kentucky under Calipari, 35 have been selected in the NBA Draft (64.8 percent)
- Of the 21 players at UK who have declared for the NBA Draft after their freshman seasons, all 23 of 25 have been first-round picks. He is 27 for 29 in that regard when including his players from Memphis
- Dating back to the 2008 draft, 40 players under Coach Cal have been taken in the NBA Draft, including 28 first-rounders
- Only coach to produce the top two picks in the same draft (2012 Anthony Davis and Michael Kidd-Gilchrist)
- Produced a top-10 pick in 11 straight drafts since 2008, the only school to do so during that time period

Developing Talent

John Calipari hasn't just signed the best talent in the country while he's been at Kentucky; he's been the best at developing that talent and getting it ready for the next level.

Of the 30 top-25 Rivals.com players Kentucky has signed and have completed their college eligibility at UK, 26 were drafted and 21 were selected in the first round. But that's only half the story. Calipari's players don't just make it to the pros; they're better prepared than anyone else. The proof is in the numbers.

Over the course of his career, Calipari's nearly 50 NBA pros have nearly \$1.9 billion in NBA contracts alone, which doesn't include endorsement deals and overseas contracts. Of his UK players in the NBA, they've earned nearly \$1.5 billion in guaranteed contracts.

Double-Digit Win Streaks

Kentucky's 10-game winning streak this season -- its longest since winning 14 consecutive games near the end of the 2016-17 season -- was not abnormal for John Calipari-coached teams. Calipari's teams have posted 19 streaks of 10 or more wins at Kentucky, Memphis and UMass, including seven at UK.

They've won have won 15 or more straight games nine times, 20 or more six times, 25 or more five times, and 30 or more one time. Of course, the most famous streak was the 38-0 start during the 2014-15 season.

1. 38 Kentucky, 2014-15	6. 24 Kentucky, 2011-12	T10. 14 UMass, 1991-92	T16. 10 Kentucky, 2018-19
2. 27 Memphis, 2008-09	7. 19 Kentucky, 2009-10	T12. 12 Memphis, 2007-08	T16. 10 Kentucky, 2010-11
T3. 26 Memphis, 2007-08	8. 16 UMass, 1994-95	T12. 12 Memphis, 2002-03	T16. 10 Memphis, 2001-02
T3. 26 UMass, 1995-96	9. 15 Memphis, 2005-06	T12. 12 UMass, 1992-93	T16. 10 UMass, 1993-94
5. 25 Memphis, 2006-07	T10. 14 Kentucky, 2016-17	15. 11 Memphis, 2003-04	

Calipari Knows Defense

Although the 2018-19 Wildcats are off to a slow defensive start, defense has always been a staple of John Calipari-coached teams. Dating back to complete NCAA records beginning in 2001-02, Calipari's teams have been among national leaders in several critical defensive categories.

Year	FG % Def.	3PT FG % Def.	Rebound Margin	Scoring Margin	Blocks
2001-02 (UM)	13th (39.5)	N/A (29.3)	11th (+6.6)	15th (+11.2)	54th (4.4)
2002-03 (UM)	28th (40.6)	N/A (29.3)	44th (+4.1)	32nd (+8.0)	26th (5.1)
2003-04 (UM)	34th (40.5)	N/A (35.8)	58th (+3.4)	48th (+7.1)	20th (5.0)
2004-05 (UM)	4th (38.4)	N/A (32.7)	75th (+2.9)	62nd (+5.9)	13th (5.4)
2005-06 (UM)	2nd (38.0)	N/A (30.3)	9th (+6.7)	5th (+14.6)	8th (6.4)
2006-07 (UM)	12th (39.0)	N/A (31.3)	28th (+5.3)	5th (+5.8)	12th (5.9)
2007-08 (UM)	12th (39.1)	N/A (30.2)	16th (+6.2)	2nd (+18.0)	8th (6.1)
2008-09 (UM)	1st (37.1)	10th (30.0)	19th (+6.1)	2nd (+16.3)	7th (6.0)
2009-10 (UK)	3rd (37.8)	47th (31.3)	4th (+8.1)	6th (+14.3)	4th (7.2)
2010-11 (UK)	15th (39.4)	59th (32.4)	60th (+3.6)	13th (+11.4)	3rd (6.3)
2011-12 (UK)	1st (37.4)	67th (31.8)	12th (+6.8)	1st (+16.8)	1st (8.6)
2012-13 (UK)	30th (39.2)	104th (32.4)	48th (+4.3)	48th (+8.2)	3rd (6.6)
2013-14 (UK)	59th (41.1)	67th (32.2)	2nd (+9.4)	43rd (+8.2)	13th (5.9)
2014-15 (UK)	1st (35.4)	3rd (27.1)	15th (+6.8)	1st (+20.1)	2nd (6.9)
2015-16 (UK)	24th (39.7)	75th (32.6)	39th (+5.2)	17th (+11.4)	6th (5.8)
2016-17 (UK)	98th (42.4)	12th (30.6)	39th (+4.7)	9th (+13.4)	15th (5.3)
2017-18 (UK)	14th (40.4)	4th (30.1)	40th (+5.1)	68th (+6.5)	31st (4.8)
2018-19 (UK)	24th (40.3)	208th (34.8)	2nd (+9.6)	15th (+13.4)	16th (4.9)

rankings through Feb. 23

Former Players' NBA Awards

		Former	riuyers	NDA AWUI	us		
NBA Player of the Yea	r	DeMarcus Cousins (2nd) 2015	John Wall (2nd)	2015	Derrick Rose	2012
Derrick Rose	2011	Derrick Rose (1st)	2012	Marcus Camby (1st)	2008	Derrick Rose	2011
		Derrick Rose (1st)	2011	Marcus Camby (1st)	2007	Derrick Rose	2010
NBA Rookie of the Yea	ar	` '		Marcus Camby (2nd)	2006		
Karl-Anthony Towns	2016	All-NBA Rookie Team		Marcus Camby (2nd)	2005	All-Star Game MVP	
Tyreke Evans	2010	Jamal Murray (2nd)	2017			Anthony Davis	2017
Derrick Rose	2009	Karl Towns (1st)	2016	NBA All-Star Team		•	
		Devin Booker (1st)	2016	Anthony Davis	2019	Rising Stars Challenge	e MVP
NBA Defensive Player	of	W.Cauley-Stein (2nd)	2016	Karl-Anthony Towns	2019	Jamal Murray	2017
the Year		Nerlens Noel (1st)	2015	DeMarcus Cousins	2018	John Wall	2011
Marcus Camby	2007	Anthony Davis (1st)	2013	Anthony Davis	2018	Tyreke Evans	2010
		M. Kidd-Gilchrist (2nd)	2013	Karl-Anthony Towns	2018		
NBA Cares Community	/ Assist	Brandon Knight (1st)	2012	John Wall	2018	Slam Dunk Contest W	/inner
Award		D. Cousins (1st)	2011	DeMarcus Cousins	2017	Hamidou Diallo	2019
DeMarcus Cousins	2017	John Wall (1st)	2011	Anthony Davis	2017	John Wall	2014
John Wall	2016	Eric Bledsoe (2nd)	2011	John Wall	2017		
		Tyreke Evans (1st)	2010	DeMarcus Cousins	2016	Three-Point Contest \	Winner
All-NBA Team		Derrick Rose (1st)	2010	Anthony Davis	2016	Devin Booker	2018
Anthony Davis (1st)	2018	Marcus Camby (1st)	1997	John Wall	2016		
Karl Towns (3rd)	2018			DeMarcus Cousins	2015	Skills Challenge Winn	er
Anthony Davis (1st)	2017	All-NBA Defensive Tea	m	Anthony Davis	2015	Karl-Antony Towns	2016
John Wall (3rd)	2017	Anthony Davis (1st)	2018	John Wall	2015		
DeMarcus Cousins (2nd) 2016	Anthony Davis (2nd)	2017	Anthony Davis	2014		
Anthony Davis (1st)	2015	Anthony Davis (2nd)	2015	John Wall	2014		

Recruiting Trail

The Wildcats have signed more top-25 players under John Calipari's leadership than any other school. Nearly a quarter of all Rivals' top-10 prospects nationally over the past 10 classes have signed with Coach Cal and the Cats.

10 classes have signed with Co	ach Cal	and th	e Cats		
PLAYER (YEAR)	ESPN NR	RIVALS 55	247	MCD	JB
Dontaie Allen ('19) Tyrese Maxey ('19)	11	9	11	Υ	
Ashton Hagans ('18)	20	13	12		
Tyler Herro ('18)	30	36	38		Υ
Keldon Johnson ('18)	7	15	18	Υ	Υ
EJ Montgomery ('18)	14	11	6	Υ	
Zan Payne ('18)	NR	NR	NR 10	Υ	
Immanuel Quickley ('18) Jemarl Baker ('17)	25 66	22 82	19 90	ī	
Hamidou Diallo ('17)	11~	10~	11		
Shai Gilgeous-Alexander ('17)	35	34	20		
Quade Green ('17)	24	22	33	Υ	Υ
Kevin Knox ('17)	10	10	18	Υ	Υ
Nick Richards ('17)	17	17	15	Y	Y
Jarred Vanderbilt ('17)	19 12	14 15	12 9	Y Y	Y Y
PJ Washington ('17) Bam Adebayo ('16)	5	7	12	Y	Ϋ́
Brad Calipari ('16)	NR	, NR	NR	'	
De'Aaron Fox ('16)	6	6	6	Υ	Υ
Wenyen Gabriel ('16)	14	13	14		Υ
Sacha Killeya-Jones ('16)	24	24	25	Υ	
Malik Monk ('16)	9	9	10	Υ	Υ
Tai Wynyard ('16)	NR	NR	NR	.,	.,
Isaiah Briscoe ('15)	13	10	16 ND @	Υ	Υ
Jonny David ('15) Isaac Humphries ('15)	NR@ 49	NR@ NR^	NR@ 62		
Skal Labissiere ('15)	2	1	2		Υ
Charles Matthews ('15)	42	48	74		Ý
Jamal Murray ('15)	NA^	9	10		
Dillon Pulliam ('15)	NA [#]	NA#	NA#		
Devin Booker ('14)	18	29	22	Υ	Υ
Trey Lyles ('14)	6	13	17	Υ	Υ
Karl-Anthony Towns ('14)	9 25	5 21	2 20	Y Y	Y Y
Tyler Ulis ('14) EJ Floreal ('13)	NR@	NR@	NR@	ī	ī
Aaron Harrison ('13)	9	7	5	Υ	Υ
Andrew Harrison ('13)	5	5	3	Y	Ϋ́
Dominique Hawkins ('13)	NR	NR	151		
Dakari Johnson ('13)	7	9	8	Υ	Υ
Marcus Lee ('13)	25	19	14	Υ	Υ
Julius Randle ('13)	3 NR	2 115	2 58	Υ	Υ
Derek Willis ('13) James Young ('13)	8	115	10	Υ	Υ
Archie Goodwin ('12)	15	14	18	Ý	Ÿ
Willie Cauley-Stein ('12)	40	40	47	-	-
Tod Lanter ('12)	NA#@	NA#@	NA#@		
Julius Mays ('12)	NA#	NA#	NA#		
Nerlens Noel ('12)	1	2	1	.,	Υ
Alex Poythress ('12)	13	8	7	Υ	Υ
Twany Beckham ('11) Anthony Davis ('11)	NA# 1	NA# 2	NA# 1	Υ	v
Ryan Harrow ('11)	NA#	NA#	NA#	'	•
Michael Kidd-Gilchrist ('11)	4	3	2	Υ	Υ
Sam Malone ('11)	NR@	NR@	NR@		
Brian Long ('11)	NR@	NR@	NR@		
Marquis Teague ('11)	8	5	6	Υ	Υ
Kyle Wiltjer ('11)	19	22	21	Υ	Y
Terrence Jones ('10) Enes Kanter ('10)	9 25	13 3	8* 3*	Υ	Υ
Brandon Knight ('10)	4	6	6*	Υ	Υ
Doron Lamb ('10)	29	21	28*	Y	Ý
Jarrod Polson ('10)	NR@	NR@	NR*@)	
Stacey Poole, Jr. ('10)	51	33	67*		
Eloy Vargas ('10)	NA#	NA#	NA*#		
Eric Bledsoe ('09)	NR	23	37*		V
DeMarcus Cousins ('09)	4 NA#	2 NA#	3* NA*#	Υ	Υ
Darnell Dodson ('09) Jon Hood ('09)	92	40	46*		
Daniel Orton ('09)	13	22	17*		Υ
John Wall ('09)	5	1	2*		Y
Top-10 Players			22		
Top-25 Players			12		
Top-50 Players	47	50 4	18		
McDonald's All-Americans	ans			33	37

* Scout.com ranking | ~ final ranking in the 2017 class before early enrollment | ^ reclassified after final rankings were released | # transfer | @ joined team as walk-on



Jordan Brand Classic All-Americans

A "players-first" coach with a penchant for helping people reach their dreams, John Calipari, a Naismith Memorial Basketball Hall of Famer, has guided six teams to the Final Four, led one to a national championship and helped 46 players get selected in the NBA Draft during his 26-year college coaching career.

Calipari guided Kentucky to its eighth national championship and his first national title in 2012. In becoming only the second coach in NCAA history to lead three different schools to the Final Four, he has racked up more than 700 on-court victories, 19 NCAA Tournament appearances, six Final Fours and numerous national coach of the year honors.

In 2015, Coach Cal led college basketball's first ever 38-0 team, and became one of just three coaches to make four Final Fours in a five-year span. At the end of the season, Calipari became the 96th coach to join the Naismith Memorial Basketball Hall of Fame.

While building a program out of obscurity at Massachusetts, laying the foundation at Memphis and restoring luster at the sport's greatest program at Kentucky, he has totaled the second-most wins in NCAA history in the first 20 years of a college coaching career.

Quite honestly, though, Calipari's on-court success overshadows a much more significant picture.

In his goal to lead a players-first program, he has helped 46 players realize their dreams and guided them to NBA Draft selections, including a record five first-round draft picks in 2010. Two years later, six Wildcats heard their names called at the 2012 draft, the most in the two-round draft era. UK, with Calipari's help, would tie those six picks again in 2015, including a record-tying four lottery selections. His four No. 1 overall picks are twice as many as any other coach, and he's had 35 players drafted during his first nine years at Kentucky, including 26 first-round picks.

Calipari's players have entered the league NBA-ready. His players have garnered 18 All-Star selections, with Anthony Davis winning the game's MVP honor in 2017. Rose was named MVP in 2011, five players have been tabbed All-NBA, three have been named NBA Rookie of the Year, and 11 players from Calipari's first nine teams at Kentucky have made the NBA All-Rookie teams.

Much like he did at UMass, where his players graduated at nearly 80 percent, Calipari has stressed academics. Fifteen of his last 18 seniors at Memphis earned their bachelor's degrees, and all 17 players at UK who were eligible to graduate by the end of their senior years walked away with a diploma in hand, including three players who earned their degree in just three years. Another Wildcat, Dillon Pulliam, is set to graduate in May of 2018. Calipari's teams routinely have posted a combined team grade-point averages of 3.0 or better.

His foundation, The Calipari Foundation, has raised millions of dollars to help the lives of those in need in the Commonwealth and across the country. In 2010, he used a telethon to raise more than \$1 million for victims of the devastating earthquake in Haiti. He organized another one in 2012 for victims of Superstorm Sandy and another one in 2017 for victims of Hurricane Harvey.

In 2013, Calipari developed the idea of hosting an annual alumni weekend around his basketball fantasy experience with the intent to raise money for charity. After generating \$350,000 for selected organizations and charities during the inaugural game, the weekend (the game and the fantasy experience) has generated more than \$1 million for charity every year since, including in 2014 without the funds from an alumni game and 2016 with a celebrity softball game in place of the traditional basketball game.

In 2017, Coach Cal was named the head coach of the 2017 USA Basketball Men's U19 World Cup Team, which finished third at the 2017 FIBA U19 World Cup in Cairo.

Author of five books, including the New York Times Best Seller "Players First: Coaching from the Inside Out," Calipari is a master of communication and maximizing talent. He lives by the motto that "it's never a matter of how far you have fallen, but instead it's about how high you bounce back."

CHART SHOWS STATS FROM 2009-10 SEASON THROUGH 2017-18 ONLY SCHOOLS WITH AT LEAST TWO OR MORE ELITE EIGHTS AND AT LEAST ONE FINAL FOUR WERE CONSIDERED								
TEAMS	WINS	NCAA TOURNAMENT WINS	NATIONAL TITLES	FINAL FOURS	ELITE EIGHTS	SWEET 16'S	LEAGUE TITLES (RS)	LEAGUE TOURNAMENT TITLES
ARIZONA /	247	13	0	0	3	5	5	3
DUKE	267	23	(2)	2	4	6	1	3
FLORIDA @	226	17	0	1	5	5	3	1
GONZAGA	271	17	0	1	2	4	8	7
KANSAS 🥳	278	23	0	2	5	5	9	5
KENTUCKY	275	28	1 (4	6	7	5	6
LOUISVILLE	238	16	1	2	3	4	2	3
MICHIGAN	217	17	0	2	3	4	5	2
MICHIGAN ST.	238	17	0	2	3	5	3	3
N. CAROLINA	248	22	1	2	4	5	4	1
SYRACUSE	232	18	0	2	3	5	0	0
UCONN	97	13	(2)	2	2	2	0	2
VILLANOVA	244	16	(2)	2	2	2	4	3
WISCONSIN	228	18	0	2	2	6	1	1

BIOGRAPHICAL INFORMATION

Date of Birth: Feb. 10, 1959 | Wife: Ellen

Children: Erin, Megan, Brad

Education

Clarion State (1982)

Head Coaching Experience

University of Massachusetts (1989-96) New Jersey Nets (NBA) (1997-99) University of Memphis (2001-09) University of Kentucky (2010-present)

COACHING AWARDS

- 2018 Naismith Hall of Fame 'Service Above Self'
- 2018 NABC Metropolitan Award
- 2015 Naismith Memorial Basketball Hall of Fame Inductee
- 2015 AP National Coach of the Year
- 2015 Naismith National Coach of the Year
- 2015 NABC National Coach of the Year
- 2015 The Sporting News National Coach of the Year
- 2015 Adolph Rupp National Coach of the Year
- 2015 SEC Coach of the Year (AP/Coaches)
- 2015 USBWA District IV Coach of the Year
- 2012 Nell & John Wooden Coach of the Year Leadership Award
- 2012 Naismith National Coach of the Year Finalist
- 2012 SEC Coach of the Year (AP/Coaches)
- 2010 Adolph Rupp National Coach of the Year
- 2010 Naismith National Coach of the Year Finalist
- 2010 SEC Coach of the Year (AP)
- 2010 Sporting News SEC Coach of the Year
- 2010 Yahoo! Sports SEC Coach of the Year
- 2010 USBWA District IV Coach of the Year
- 2009 NABC National Co-Coach of the Year
- 2009 Sports Illustrated National Coach of the Year
- 2009 Phelan National Coach of the Year
- 2009 Iba National Coach of the Year Finalist
- 2009 C-USA Coach of the Year
- 2008 Naismith National Coach of the Year
- 2008 C-USA Coach of the Year
- 2008 Iba National Coach of the Year Finalist
- 2008 Phelan National Coach of the Year Finalist
- 2007 Phelan National Coach of the Year Finalist
- 2007 USBWA District IV Coach of the Year
- 2007 Basketball Times South Region Coach of the Year
- 2006 C-USA Coach of the Year
- 2004 NABC District 7 Coach of the Year
- 1996 Naismith National Coach of the Year
- 1996 NABC National Coach of the Year
- 1996 The Sporting News National Coach of the Year
- 1996 Atlantic 10 Coach of the Year
- 1995 Naismith National Coach of the Year Finalist
- 1994 Naismith National Coach of the Year Finalist
- 1994 Atlantic 10 Coach of the Year
- 1993 USBWA District I Coach of the Year
- 1993 Atlantic 10 Coach of the Year
- 1992 Eastern Basketball Coach of the Year



NCAA DIVISION I ACTIVE WINNINGEST COACHES

(On-Court By Percentage - Min. 10 yrs. at Division I level)

DACH/TEAM	YRS.	PCT.
ark Few/Gonzaga	18	.819
y Williams/UNC	30	.788
hn Calipari/Kentucky	26	.779
ike Krzyzewski/Duke	43	.765
II Self/Kansas	25	.765
	ark Few/Gonzaga by Williams/UNC hn Calipari/Kentucky ike Krzyzewski/Duke	ark Few/Gonzaga 18 by Williams/UNC 30 hn Calipari/Kentucky 26 ike Krzyzewski/Duke 43

*numbers going into the 2018-19 season

SINCE 2005-06 ...

Since the 2005-06 season, John Calipari's on-court record ranks him as the winningest coach. Totals through Feb. 23, 2019.

	СОАСН	RECORD
1.	John Calipari	435-82
2.	Bill Self	420-86
3.	Mark Few	403-83
4.	Mike Krzyzewski	403-95
5.	Roy Williams	394-116

MISCELLANEOUS ON-COURT RECORDS

Overall On-Court Record:	743-208 (.781)
March/April Record:	157-44 (.781)
NCAA Record:	53-18 (.746)
Record in Conference Games:	341-103 (.768)
Record in Conference Tourname	nt:56-12 (.824)
	, ,

- Calipari owns the most single-season wins with 38, tying his own record (Memphis in '08 and UK in '12) in 2015 with 38 wins. He owns the most single-season wins at UMass, Memphis and UK
- Calipari is one of two coaches (Roy Williams) in NCAA Division I history to have 400 or more wins in the first 16 years as a head coach. Calipari had 416 wins in his first 16 years
- Calipari is the winningest coach in NCAA Division I history for a five-year span with 173 victories (2008-12)
- Calipari is the first coach in NCAA Division I history to record five straight on-court 30-win seasons. Memphis hit the 30-win plateau from 2006-09
- Calipari is one of only two coaches (Rick Pitino) to lead three different schools to a Final Four
- Calipari is one of only three coaches (John Wooden, Mike Kzryzewski) to go to four Final Fours in five seasons
- Calipari started with a 54-0 record in Rupp Arena as head coach of the Wildcats
 Calipari has 31 playors that have been chosen in the NRA
- Calipari has 31 players that have been chosen in the NBA Draft (24 first-round picks) over the last eight seasons
- Calipari has more wins (327) in a 10-year period (2006-15) than any other coach in college basketball history
- Calipari is the second-fastest Division I men's basketball coach to reach 200 victories at a single school, behind only LIU-Brooklyn's Claire Bee
- Calipari's 30 combined regular season and tournament league titles trail only Mark Few (32) of Gonzaga for the most among active coaches
- Calipari became the fourth-fastest coach to 700 on-court wins, behind only Adolph Rupp, Jerry Tarkanian and Roy Williams
- Calipari has the second-most wins in school history, behind only Adolph Rupp

CAL IN CONFERENCE

	CONFERENCE	Tournament	Conference
SEC COACHES	CHAMPIONSHIPS	Championships	Coach of the Year
Avery Johnson, Alabama	0	0	0
Mike Anderson, Arkansas	1	1	1
Bruce Pearl, Auburn	8	2	7
Michael White, Florida	3	0	3
Tom Crean, Georgia	3	0	3
John Calipari, Kentucky	15	15	9
Will Wade, LSU	0	0	1
Cuonzo Martin, Missouri	1	0	1
Kermit Davis, Ole Miss	7	4	3
Ben Howland, Mississippi State	7	4	3
Frank Martin, South Carolina	0	0	1
Rick Barnes, Tennessee	4	1	6
Billy Kennedy, Texas A&M	5	2	4
Bryce Drew, Vanderbilt	4	2	3
TOTALS	58	31	45

CALIPARI VS. ALL OPPONENTS

Alabama 15-4
Albany1-0
Arizona 2-1
Arizona State 2-1
Arkansas 11-6
Arkansas-Little Rock 3-0
Arkansas-Pine Bluff 1-0
Arkansas State 4-0
Auburn
Austin Peay 6-1
Baylor 1-2
Belmont 2-0
Boise State 1-0
Boston 7-1
Boston College 2-0
Bradley 1-0
Buffalo 2-0
BYU 1-0
Cal State Northridge 1-0
Canisius 1-0
Central Conn. St 2-0
Charlotte 2-3
Chattanooga 2-0
Christian Brothers 2-0
Cincinnati 6-7
Cleveland State 4-0
Coastal Carolina 1-0
Colorado 1-1
Colorado State0-1
Connecticut 2-5
Coppin State 1-0
Cornell 1-0
Dartmouth 1-0
Davidson 1-0
Dayton 1-0
Detroit 1-0
Drexel 2-0
Duke 1-3
Duquesne 12-4
East Carolina 7-0
East Tennessee State 4-0
Eastern Michigan 2-0
Fairfield 1-0
Florida 16-8
Florida State 1-1
Florida Tech 0-1
Fordham 5-0
Fort Wayne 1-0
Furman 1-0

George Mason 1-0	
George Washington 8-9	
Georgetown2-1	
Georgia 17-2	
Georgia Tech 1-1	
Gonzaga 4-0	
Grand Canyon 1-0	
Hampton 1-0	
Hartford 2-0	
Harvard 2-0	
Hofstra 1-0	
Holy Cross 4-1	
Houston16-3	
Howard1-0	
llinois 1-1	
Illinois State 1-0	
ndiana 3-2	
owa 0-1	
owa State 2-0	
Jackson State 2-0	
Kansas 4-6	
Kansas State 2-1	
Keene State 1-0	
Kentucky 2-4	
La Salle 3-0	
Lafayette (Pa.) 1-0	
Lamar 4-0	
LIU-Brooklyn1-0	
Lipscomb 1-0	
Long Beach State 1-0	
Louisiana Tech 1-1	
Louisville 16-7	
Loyola 1-0	
Lowell 2-1	
LSU 11-3	
Manhattan 2-0	
Marist 2-0	
Marquette 3-1	
Marshall 6-0	
Maryland 5-3	
Massachusetts 1-0	
Memphis 1-0	
Miami (Fla.) 0-1	
Miami (Ohio) 2-0	
Michigan 1-0	
Michigan State 2-1	
Middle Tennessee 3-0	
Milwaukee 1-0	
Mississippi State 14-0	
Mississippi Valley St 1-0	
Missouri 9-3	
Monmouth 2-0	
Montana State 1-0	

Morehead State 2-0
Murray State 1-0
Nevada 1-0
New Hampshire 5-0
New Mexico 1-0
New Orleans 1-0
NJIT 1-0
North Carolina State 1-0
North Dakota 1-0
North Texas 1-0
Northeastern 3-1
Northern Kentucky 2-0
Northwestern State 1-0
Notre Dame 2-1
Oakland 1-0
Ohio State 1-2
Oklahoma 5-1
Oklahoma State 0-2
Old Dominion 2-0
Oral Roberts 1-0
Oregon State 1-0
Pennsylvania 3-0
Penn State 4-4
Pepperdine 1-0
Pittsburgh 2-1
Portland 3-0
Princeton 2-0
Providence 3-1
Purdue
Radford1-0
Rhode Island 16-2
Rice 4-0
Richmond 1-0
Robert Morris 1-1
Rutgers 11-4
Saint Louis 4-3
Sam Houston State 1-0
Samford 3-0
Santa Clara 1-0
Savannah State 1-0
Seton Hall 1-1
Siena 4-0
SMU 7-0
South Carolina 14-3
South Connecticut 1-0
Southeastern Louisiana 3-0
Southern Cal 2-0
Southern Illinois 1-0
Southern Illinois 1-0
Southern Illinois 1-0 Southern Miss 15-4 Southwest Texas St 1-0

	_	
St. Bonaventure 1	١7-	1
St. John's		
St. Joseph's1		
St. Mary's		
St. Peter's	1-	0
Stanford	3-	2
Stephen F. Austin	1-	0
Stony Brook	1-	
Syracuse	3-	
TCU	7-	
Temple 13		
Tennessee 1		
Tennessee State	1	
Tennessee Tech	1-	
Texas	2-	
Texas A&M	9-	
Towson State	1-	
Troy	1-	
Tulane 1	16-	0
Tulsa 1	1-	1
UAB 1		
UCF	5-	
UCLA	4-	
UNC Asheville	2-	-
UNC Greensboro	2-	
UNC Wilmington	1-	
	_	_
UIC	1-	
USF 1		
Utah	2-	
Utah Valley	1-	
UTEP	5-	
UT Arlington	3-	
UT Martin	5-	0
Valparaiso	1-	
Vanderbilt 1	١7-	4
Vermont	3-	
Villanova	2-	0
Virginia	0-	
Virginia Tech	3-	
VMI	1-	
Wake Forest	2-	
Washington	1-	_
West Virginia 1		
Western Kentucky	2-	_
Wichita State	2-	
Winthrop	3-	
Wisconsin	1-	
Wofford	1-	
Wright State	1-	_
Xavier	2-	
Yale	1-	0



GAME RECORDS CAL ERA

	NDIVIDU	AL
MOST P	OINTS	
Pts.	Player vs. Opponent	Date
47 39	Malik Monk vs. North Carolina De'Aaron Fox vs. UCLA	12/17/16
37	Malik Monk vs. GEORGIA	3/24/17 1/31/17
35	Jamal Murray vs. FLORIDA	2/6/16
35	Terrence Jones vs. AUBURN	1/11/11
34	Kevin Knox at West Virginia	1/27/17
34 33	Malik Monk at Ole Miss Malik Monk vs. FLORIDA	12/29/16 2/25/17
33	Jamal Murray at Vanderbilt	2/27/16
33	Jamal Murray vs. Ohio State	12/19/15
32	Doron Lamb vs. WINTHROP	12/22/10
30 30	Shai Gilgeous-Alexander vs. VANDERBILT	1/30/18 3/13/16
30	Tyler Ulis vs. Texas A&M Brandon Knight vs. West Virginia	3/19/11
29	PJ Washington vs. Seton Hall	12/8/18
29	Shai Gilgeous-Alexander vs. Tennessee	3/11/18
29	Julius Randle vs. BELMONT	12/21/13
29 29	Terrence Jones vs. Oklahoma Eric Bledsoe vs. East Tennessee State	11/22/10 3/18/10
Postseas SEC Toun NCAA To Rupp Ar On the F Neutral: SEC Roa Ranked Freshma Sophom Junior: 2 Senior: 2 Opener: SEC Ope	Malik Monk vs. GEORGIA, 1/31/17 ion: 39, De'Aaron Fox vs. UCLA, 3/24/17 inney: 30, Tyler Ulis vs. Texas A&M, 3/13/16 iurney: 39, De'Aaron Fox vs. UCLA, 3/24/17 ena: 37, Malik Monk vs. GEORGIA, 1/31/17 toad: 34, Kevin Knox at West Virginia, 1/27/17 47, Malik Monk vs. North Carolina, 12/17/16 d: 34, Malik Monk at Ole Miss, 12/29/16 Opp: 47, Malik Monk vs. North Carolina, 12/17/in: 47, Malik Monk vs. North Carolina, 12/17/in: 47, Malik Monk vs. North Carolina, 12/17/in: 5, Derek Willis vs. Texas A&M, 3/13/16 25, Derek Willis vs. Texas A&M, 3/13/16 25, Terrence Jones vs. ETSU, 11/12/10 ne: 34, Malik Monk at Ole Mis, 12/29/16 ne cases, the most recent occurrence is listed	17/16
Pts.	Player vs. Opponent	Date
37 35	Malik Monk vs. GEORGIA	1/31/17
35	Jamal Murray vs. FLORIDA Terrence Jones vs. AUBURN	2/6/16 1/11/11
34	Malik Monk at Ole Miss	12/29/16
33	Malik Monk vs. FLORIDA	2/25/17
33 30	Jamal Murray at Vanderbilt Shai Gilgeous-Alexander vs. VANDERBILT	2/27/16 1/30/18
28	Jamal Murray vs. TENNESSEE	2/18/16
28	Anthony Davis vs. VANDERBILT	2/25/12
27	Malik Monk vs. VANDERBILT	2/28/17
27	Malik Monk vs. SOUTH CAROLINA	1/21/17
27 27	De'Aaron Fox vs. ARKANSAS Tyler Ulis at South Carolina	1/7/17 2/13/16
27	Terrence Jones at LSU	1/28/12
27	Anthony Davis vs. ARKANSAS	1/17/12
27	DeMarcus Cousins at South Carolina	1/26/10 1/29/19
26 26	PJ Washington at Vanderbilt Malik Monk vs. TEXAS A&M	1/29/19
26	Jamal Murray at South Carolina	2/13/16
26	Aaron Harrison vs. OLE MISS	1/6/15
26	Andrew Harrison vs. TENNESSEE	1/18/14
26 26	James Young vs. MISSISSIPPI STATE Kyle Wiltjer at Ole Miss	1/8/14 1/29/13
26	Brandon Knight at Arkansas	2/23/11

, , ,	17 16 16 16 16 16 16	Terrence Jones at Washington Wenyen Gabriel vs. AUBURN Julius Randle vs. LSU Julius Randle vs. UNC ASHEVILLE Nerlens Noel vs. BAYLOR Anthony Davis vs. Kansas Anthony Davis vs. LITTLE ROCK
6	Postse SEC To NCAA Rupp On th SEC Ro Ranke Freshi Sopho	7, Keldon Johnson vs. AUBURN, 2/23/19 eason: 18, Bam Adebayo vs. NKU, 3/17/17 purney: 16, Julius Randle vs. LSU, 3/14/14 Tourney: 18, Bam Adebayo, vs. NKU, 3/17/17 Arena: 19, Nick Richards vs. SOUTHERN ILLINO! e Road: 17, Terrence Jones at Wash, 11/23/10 pad: 15, Bam Adebayo at Missouri, 2/21/17 dQ Opp.: 19, Michael Kidd-Gilchrist vs. LOUISVILLE, mmc: 19, Michael Kidd-Gilchrist vs. LOUISVILLE, mre: 19, Nick Richards vs. SOUTHERN ILLINO!: 18, Patrick Patterson vs. RIDER, 11/21/109
Date	Senio	r: 14, Josh Harrellson at Arkansas, 2/23/11
1/31/17		er: 16, Julius Randle vs. UNC ASHEVILLE, 11/8/1
2/6/16		pener: 12, Willie Cauley-Stein vs. OLE MISS, 1/6
1/11/11	**In s	ome cases, the most recent occurrence is listed
2/29/16		
2/25/17		T OFFENSIVE REBOUNDS
2/27/16	Rebs	Player vs. Opponent
1/30/18	9	Nick Richards vs. SOUTHERN ILLINOIS
2/18/16	9	Willie Cauley-Stein vs. ARKANSAS
2/25/12	9	DeMarcus Cousins vs. OLE MISS
2/28/17	9	Patrick Patterson vs. RIDER
1/21/17	8	Bam Adebayo vs. UT MARTIN
1/7/17	8	Dakari Johnson vs. GRAND CANYON
2/13/16	8	DeMarcus Cousins vs. VANDERBILT
1/28/12	8	Patrick Patterson at Indiana
1/17/12	8	DeMarcus Cousins vs. SAM HOUSTON STATE
1/26/10		
1/29/19		F DEFENSIVE REBOUNDS
1/3/17	Rebs	Player vs. Opponent
2/13/16	15	Terrence Jones vs. Notre Dame
1/6/15	14	Keldon Johnson vs. AUBURN
1/18/14	14	DeMarcus Cousins vs. LOUISVILLE
1/8/14	13	Anthony Davis vs. LSU
1/29/13	13	Michael Kidd-Gilchrist vs. LOUISVILLE
2/23/11	13	Anthony Davis vs. CHATTANOOGA
	13	Terrence Jones vs. Washington
D. L.	12	Jarred Vanderbilt vs. MISSOURI
Date	12	Bam Adebayo vs. Northern Kentucky
2/25/17	12	Karl-Anthony Towns vs. GEORGIA
2/17/16	12	Julius Randle vs. Kansas State
	12	Anthony Davis us Kansas

MOST POINTS				
Pts. 47	Malik Monk vs. North Carolina	Date 12/17/16		
39	De'Aaron Fox vs. UCLA	3/24/17		
37	Malik Monk vs. GEORGIA	1/31/17		
35 35	Jamal Murray vs. FLORIDA Terrence Jones vs. AUBURN	2/6/16 1/11/11		
34	Kevin Knox at West Virginia	1/27/17		
34	Malik Monk at Ole Miss	12/29/16		
33 33	Malik Monk vs. FLORIDA Jamal Murray at Vanderbilt	2/25/17 2/27/16		
33	Jamal Murray vs. Ohio State	12/19/15		
32	Doron Lamb vs. WINTHROP	12/22/10		
30 30	Shai Gilgeous-Alexander vs. VANDERBILT Tyler Ulis vs. Texas A&M	1/30/18 3/13/16		
30	Brandon Knight vs. West Virginia	3/19/11		
29	PJ Washington vs. Seton Hall	12/8/18		
29 29	Shai Gilgeous-Alexander vs. Tennessee Julius Randle vs. BELMONT	3/11/18 12/21/13		
29	Terrence Jones vs. Oklahoma	11/22/10		
29	Eric Bledsoe vs. East Tennessee State	3/18/10		
SEC: 37, Malik Monk vs. GEORGIA, 1/31/17 Postseason: 39, De'Aaron Fox vs. UCLA, 3/24/17 SEC Tourney: 30, Tyler Ulis vs. Texas A&M, 3/13/16 NCAA Tourney: 39, De'Aaron Fox vs. UCLA, 3/24/17 Rupp Arena: 37, Malik Monk vs. GEORGIA, 1/31/17 On the Road: 34, Kevin Knox at West Virginia, 1/27/17 Neutral: 47, Malik Monk vs. North Carolina, 12/17/16 SEC Road: 34, Malik Monk vs. North Carolina, 12/17/16 SEC Road: 34, Malik Monk vs. North Carolina, 12/17/16 Freshman: 47, Malik Monk vs. North Carolina, 12/17/16 Sphomore: 30, Tyler Ulis vs. Texas A&M, 3/13/16 Junior: 25, Derek Willis vs. TENNESSEE, 2/18/16 Senior: 25, Alex Poythress at Alabama, 1/19/16 Opener: 25, Terrence Jones vs. ETSU, 11/12/10 SEC Opener: 34, Malik Monk at Ole Mis, 12/29/16 **In some cases, the most recent occurrence is listed				
MOST P Pts.	OINTS IN AN SEC GAME Player vs. Opponent	Date		
37	Malik Monk vs. GEORGIA	1/31/17		
35 35	Jamal Murray vs. FLORIDA Terrence Jones vs. AUBURN	2/6/16 1/11/11		
34	Malik Monk at Ole Miss	12/29/16		
33	Malik Monk vs. FLORIDA	2/25/17		
33	Jamal Murray at Vanderbilt	2/27/16		
30 28	Shai Gilgeous-Alexander vs. VANDERBILT Jamal Murray vs. TENNESSEE	1/30/18 9 2/18/16		
28	Anthony Davis vs. VANDERBILT	2/25/12		
27	Malik Monk vs. VANDERBILT	2/28/17		
27	Malik Monk vs. SOUTH CAROLINA	1/21/17		
27	De'Aaron Fox vs. ARKANSAS	1/7/17		
27	Tyler Ulis at South Carolina	2/13/16		
27 27	Terrence Jones at LSU Anthony Davis vs. ARKANSAS	1/28/12 1/17/12		
27	DeMarcus Cousins at South Carolina	1/26/10		
26	PJ Washington at Vanderbilt	1/29/19		
26	Malik Monk vs. TEXAS A&M	1/3/17		
26	Jamal Murray at South Carolina	2/13/16		
26 26	Aaron Harrison vs. OLE MISS Andrew Harrison vs. TENNESSEE	1/6/15 1/18/14		
26	James Young vs. MISSISSIPPI STATE	1/8/14		
26	Kyle Wiltjer at Ole Miss	1/29/13		
26	Brandon Knight at Arkansas	2/23/11		
MOST P Pts.	OINTS IN A HALF Player vs. Opponent	Date		
30	Malik Monk ² vs. FLORIDA	2/25/17		
27	Malik Monk¹ vs. North Carolina	12/17/16		
27 24	Jamal Murray ² vs. Ohio State De'Aaron Fox ² vs. UCLA	12/19/15 3/24/17		
24	Malik Monk¹ at Ole Miss	12/29/16		
23	Malik Monk ² vs. GEORGIA	1/31/17		
23	Julius Randle ² vs. Michigan State	11/12/13		
22 22	Terrence Jones ² vs. AUBURN Eric Bledsoe ² vs. MOREHEAD STATE	1/11/11 11/13/09		
	1 / First Half; 2 / Second Half	11/15/05		
MOST P	OINTS OFF THE BENCH Player vs. Opponent	Date		
35	Terrence Jones vs. AUBURN	1/11/11		
32	Doron Lamb vs. WINTHROP	12/22/10		
27 26	Malik Monk vs. VANDERBILT Kyle Wiltjer at Ole Miss	2/28/17 1/29/13		
24	Shai Gilgeous-Alexander vs. LOUISVILLE	12/29/17		
24	Kyle Wiltjer vs. LOYOLA	12/22/11		
24	Doron Lamb at North Carolina	12/4/10		
23 23	Wenyen Gabriel vs. Alabama Kyle Wiltjer vs. LIPSCOMB	3/10/18 12/15/12		
22	Reid Travis vs. VMI	11/18/18		
	-POINTERS MADE	į,		
3's 8	Player vs. Opponent Malik Monk vs. North Carolina	Date 12/17/16		
8	Jamal Murray vs. FLORIDA	2/6/16		
8	Eric Bledsoe vs. ETSU	3/18/10		
	REE THROWS			
FTs	Player vs. Opponent	Date		
14 13	Tyler Ulis at Arkansas	1/21/16 11/23/18		
13	Keldon Johnson vs. TENNESSEE STATE De'Aaron Fox vs. UCLA	3/24/17		

13 13

Julius Randle at Ole Miss

13	Julius Randle vs. BELMONT	12/21/13
12	PJ Washington vs. Seton Hall	12/8/18
12	Shai Gilgeous-Alexander vs. GEORGIA	12/31/17
12	Tyler Ulis at Tennessee	2/2/16
12	Dakari Johnson vs. UT ARLINGTON	11/25/14
12	Archie Goodwin at Ole Miss	1/29/13
12	Archie Goodwin vs. MOREHEAD STATE	11/21/12
12	Anthony Davis vs. LOUISVILLE	12/31/11
MOST	REBOUNDS	
Rebs	Player vs. Opponent	Date
40	NI'-L D'-LL- COLITHEDNI ILLINOIC	44 10 140

MOST REBOUNDS					
Rebs	Date				
19	Nick Richards vs. SOUTHERN ILLINOIS	11/9/18			
19	Michael Kidd-Gilchrist vs. LOUISVILLE	12/31/11			
18	PJ Washington vs. VMI	11/18/18			
18	Bam Adebayo vs. Northern Kentucky	3/17/17			
18	Anthony Davis vs. CHATTANOOGA	12/17/11			
18	DeMarcus Cousins vs. LOUISVILLE	1/2/10			
18	Patrick Patterson vs. RIDER	11/21/09			
18	DeMarcus Cousins vs. SAM HOUSTON STATE	11/19/09			
17	Keldon Johnson vs. AUBURN	2/23/19			
17	Terrence Jones vs. Notre Dame	12/8/10			
17	Terrence Jones at Washington	11/23/10			
16	Wenyen Gabriel vs. AUBURN	1/14/17			
16	Julius Randle vs. LSU	3/14/14			
16	Julius Randle vs. UNC ASHEVILLE	11/8/13			
16	Nerlens Noel vs. BAYLOR	12/1/12			
16	Anthony Davis vs. Kansas	4/2/12			
16	Anthony Davis vs. LITTLE ROCK	1/3/12			
SEC: 17, Keldon Johnson vs. AUBURN, 2/23/19					

SEC TOUTHEY: 10, Julius Randie vs. 130, 3/14/14
NCAA Tourney: 18, Bam Adebayo, vs. NKU, 3/17/17
Rupp Arena: 19, Nick Richards vs. SOUTHERN ILLINOIS, 11/9/18
On the Road: 17, Terrence Jones at Wash., 11/23/10
SEC Road: 15, Bam Adebayo at Missouri, 2/21/17
Ranked Opp.: 19, Michael Kidd-Gilchrist vs. LOUISVILLE, 12/31/11
Freshman: 19, Michael Kidd-Gilchrist vs. LOUISVILLE, 12/31/11
Sophomore: 19, Nick Richards vs. SOUTHERN ILLINOIS, 11/9/18
Junior: 18, Patrick Patterson vs. RIDER, 11/21/09
Senior: 14, Josh Harrellson at Arkansas, 2/23/11
Opener: 16, Julius Randle vs. UNC ASHEVILLE, 11/8/13
SEC Opener: 12 Willie Cauley-Stein vs. OLF MISS 1/6/15

MOST OFFENSIVE REBOUNDS				
Rebs	Player vs. Opponent	Date		
9	Nick Richards vs. SOUTHERN ILLINOIS	11/9/18		
9	Willie Cauley-Stein vs. ARKANSAS	2/27/14		
9	DeMarcus Cousins vs. OLE MISS	2/2/10		
9	Patrick Patterson vs. RIDER	11/21/09		
8	Bam Adebayo vs. UT MARTIN	11/25/16		
8	Dakari Johnson vs. GRAND CANYON	11/14/14		
8	DeMarcus Cousins vs. VANDERBILT	1/30/10		
8	Patrick Patterson at Indiana	12/12/09		
8	DeMarcus Cousins vs. SAM HOUSTON STATE	11/19/09		

MOST DEFENSIVE REBOUNDS			
Rebs	Player vs. Opponent	Date	
15	Terrence Jones vs. Notre Dame	12/8/10	
14	Keldon Johnson vs. AUBURN	2/23/19	
14	DeMarcus Cousins vs. LOUISVILLE	1/2/10	
13	Anthony Davis vs. LSU	3/9/12	
13	Michael Kidd-Gilchrist vs. LOUISVILLE	12/31/11	
13	Anthony Davis vs. CHATTANOOGA	12/17/11	
13	Terrence Jones vs. Washington	11/23/10	
12	Jarred Vanderbilt vs. MISSOURI	2/24/18	
12	Bam Adebayo vs. Northern Kentucky	3/17/17	
12	Karl-Anthony Towns vs. GEORGIA	2/3/15	
12	Julius Randle vs. Kansas State	3/21/14	
12	Anthony Davis vs. Kansas	4/2/12	
12	Anthony Davis vs. Louisville	3/31/12	
12	Anthony Davis vs. LITTLE ROCK	1/3/12	

Assts.	Player vs. Opponent	Date
16	John Wall vs. HARTFORD	12/29/09
14	Tyler Ulis vs. LSU	3/5/16
14	John Wall vs. UNC Asheville	11/30/09
12	De'Aaron Fox vs. STEPHEN F. AUSTIN	11/11/16
12	Tyler Ulis at South Carolina	2/13/16
11	Isaiah Briscoe at Ole Miss	12/29/16
11	De'Aaron Fox vs. CLEVELAND STATE	11/23/16
11	Tyler Ulis at Florida	3/1/16
11	Tyler Ulis at Texas A&M	2/20/16
11	Tyler Ulis vs. FLORIDA	2/6/16
11	John Wall vs. East Tennessee State	3/18/10
11	John Wall vs. RIDER	11/21/09

SEC: 14, Tyler Ulis vs. LSU, 3/5/16
Postseason: 11, John Wall vs. ETSU, 3/18/10
SEC Tourney: 9, Shai Gilgeous-Alexander vs. Georgia, 3/9/18
NCAA Tourney: 11, J. Wall vs. ETSU, 3/18/10
Rupp Arena: 16, John Wall vs. HARTFORD, 12/29/09
On the Road: 12, Tyler Ulis, at South Carolina, 2/13/16
SEC Road: 12, Tyler Ulis, at South Carolina, 2/13/16
Ranked Opp.: 12, Tyler Ulis, at South Carolina, 2/13/16
Freshman: 16, John Wall vs. HARTFORD, 12/29/09
Sophomore: 14, Tyler Ulis vs. LSU, 3/5/16
Junior: 9, DeAndre Liggins vs. WINTHROP, 12/22/10
Senior: 10, Julius Mays vs. LAFAYETTE, 11/16/12
Opener: 12, De'Aaron Fox vs. SFA, 11/11/16
SEC Opener: 11, Isaiah Briscoe at Ole Miss, 12/29/16

MOST POINTS/REBOUNDS/ASSISTS			
P/R/A	Player vs. Opponent	Date	
49 (47/0/2)	Malik Monk vs. UNC	12/17/16	
47 (27/17/3)	Terrence Jones vs. Notre Dame	12/8/10	
46 (29/13/4)	PJ Washington vs. Seton Hall	12/8/18	
46 (39/3/4)	De'Aaron Fox vs. UCLA	3/24/17	
45 (29/13/3)	Terrence Jones vs. Oklahoma	11/22/10	
45 (27/18/0)	DeMarcus Cousins vs. SAM HOUSTON STAT	E 11/19/09	
44 (24/19/1)	Michael Kidd-Gilchrist vs. LOUISVILLE	12/31/11	
43 (33/9/2)	Jamal Murray at Vanderbilt	2/27/16	
43 (35/8/0)	Terrence Jones vs. AUBURN	1/11/11	
42 (33/4/5)	Malik Monk vs. FLORIDA	2/25/17	
42 (23/11/8)	Isaiah Briscoe vs. GEORGIA	1/31/17	
42 (35/6/1)	Jamal Murray vs. FLORIDA	2/6/16	

MOST MINUTES WITHOUT A TURNOVER		
Mins.	Player vs. Opponent	Date
44	Darius Miller at Arkansas	2/23/11
41	Aaron Harrison vs. LSU	2/22/14
40	Tyler Ulis vs. Duke	11/17/15
40	Aaron Harrison vs. OLE MISS	1/6/15
40	Alex Poythress vs. MISSOURI	2/23/13
39	Nerlens Noel vs. TEXAS A&M	1/12/13
39	Ryan Harrow at Louisville	12/29/12
39	Anthony Davis vs. ALABAMA	1/21/12
39	Michael Kidd-Gilchrist vs. LOUISVILLE	12/31/11
38	Aaron Harrison at LSU	1/28/14
38	Patrick Patterson vs. Mississippi State	3/14/10

MOST BLOCKED SHOTS		
Blks.	Player vs. Opponent	Date
12	Nerlens Noel at Ole Miss	1/29/13
9	Willie Cauley-Stein vs. BOISE STATE	12/10/13
9	Willie Cauley-Stein vs. Providence	12/1/13
8	Nerlens Noel at Alabama	1/22/13
8	Anthony Davis at South Carolina	2/4/12
8	Anthony Davis vs. ST. JOHN'S	12/1/11
7	Karl-Anthony Towns vs. VANDERBILT	1/20/15
7	Willie Cauley-Stein vs. EAST MICHIGAN	11/27/13
7	Willie Cauley-Stein vs. MISSOURI	2/23/13
7	Nerlens Noel at Auburn	1/19/13
7	Nerlens Noel vs. TEXAS A&M	1/12/13
7	Nerlens Noel vs. LIPSCOMB	12/15/12
7	Nerlens Noel vs. PORTLAND	12/8/12
7	Anthony Davis vs. Western Kentucky	3/15/12
7	Anthony Davis at Vanderbilt	2/11/12
7	Anthony Davis vs. TENNESSEE	1/31/12
7	Anthony Davis vs. ARKANSAS	1/17/12
7	Anthony Davis vs. SOUTH CAROLINA	1/7/12
7	Anthony Davis vs. Kansas	11/15/11

SEC: 12, Nerlens Noel at Ole Miss, 1/29/13
Postseason: 7, A. Davis vs. Western Kentucky, 3/15/12
SEC Tourney: 6, Anthony Davis vs. LSU, 3/11/12
NCAA Tourney: 7, A. Davis vs. Western Kentucky, 3/15/12
Rupp Arena: 9, Willie Cauley-Stein vs. BOISE STATE, 12/10/13
On the Road: 12, Nerlens Noel at Ole Miss, 1/29/13
SEC Road: 12, Nerlens Noel at Ole Miss, 1/29/13
Pasked On: 13, Nerlens Noel at Ole Miss, 1/29/13 Ranked Opp.: 12, Nerlens Noel at Ole Miss, 1/29/13
Freshman: 12, Nerlens Noel at Ole Miss, 1/29/13
Freshman: 12, Nerlens Noel at Ole Miss, 1/29/13
Sophomore: 9, Willie Cauley-Stein vs. BOISE STATE, 12/10/13
Junior: 4, Willie Cauley-Stein vs. ARKANSAS, 2/28/15
Senior: 6, Josh Harrellson vs. PENN, 1/3/11
Opener: 5, Anthony Davis vs. MARIST, 11/11/11 **SEC Opener:** 7, A. Davis vs. SOUTH CAROLINA, 1/7/12 **In some cases, the most recent occurrence is listed

MOST STEALS		
Stls.	Player vs. Opponent	Date
8	Ashton Hagans vs. North Carolina	12/22/18
6	Tyler Ulis vs. OLE MISS	1/2/16
6	Willie Cauley-Stein vs. GEORGIA	1/25/14
6	Nerlens Noel vs. BAYLOR	12/1/12
6	John Wall vs. UConn	12/9/09
6	John Wall vs. UNC Asheville	11/30/09
5	Ashton Hagans vs. TEXAS A&M	1/8/19
5	Tyler Herro vs. MONMOUTH	11/28/18
5	Tyler Herro vs. NORTH DAKOTA	11/14/18
5	Shai Gilgeous-Alexander vs. Davidson	3/15/18
5	Malik Monk vs. UCLA	12/3/16
5	Aaron Harrison vs. ARKANSAS	2/28/15
5	Willie Cauley-Stein vs. Texas	12/5/14
5	DeAndre Liggins vs. TENNESSEE	2/8/11
5	Darius Miller at Portland	11/19/10

SEC: 6, Tyler Ulis vs. OLE MISS, 1/2/16 SEC: 6, Tyler Ulis vs. OLE MISS, 1/2/16
Postseason: 5, Shai Gilgeous-Alexander vs. Davidson, 3/15/18
SEC Tourney: 5, John Wall vs. Mississippi State, 3/14/10
NCAA Tourney: 5, Shai Gilgeous-Alexander vs. Davidson, 3/15/18
Rupp Arena: 6, Tyler Ulis vs. OLE MISS, 1/2/16
On the Road: 5, Darius Miller at Portland, 11/19/10
SEC Road: 4, Ashton Hagans at Georgia, 1/15/19
Ranked Opp.: 8, Ashton Hagans vs. North Carolina, 12/22/18
Freshman: 8, Ashton Hagans vs. North Carolina, 12/22/18
Sephomero: 6, Tyler Lister, OLE MISS, 1/2/16 Sophomore: 6, Tyler Ulis vs. OLE MISS, 1/2/16 Junior: 5, Willie Cauley-Stein vs. TEXAS, 12/5/14 Senior: 4, Dominique Hawkins vs. Arkansas, 3/12/17 Opener: 4, Knox/Gilgeous-Alexander vs.UTAH VALLEY, 11/10/17 **SEC Opener:** 6, Tyler Ulis vs. OLE MISS, 1/2/16
**In some cases, the most recent occurrence is listed



2/18/14

TEAM GAME RECORDS CAL ERA

MOST FIELD GOALS		
FGs.	Opponent	Date
46	MARIST	11/11/11
44	vs. Arizona State	11/28/16
44	AUBURN	2/21/15
42	UIC	11/26/17
42	LIU BROOKLYN	11/23/12
41	UT MARTIN	11/25/16
41	HARTFORD	12/29/09
40	vs. North Carolina	12/17/16
40	LAFAYETTE	11/16/12
38	CLEVELAND STATE	11/23/16
38	LSU	3/5/16

FEWEST FIELD GOALS

vs. Wake Forest

3/20/10

FGs.	Opponent	Date
14	at South Carolina	3/1/14
16	vs. Kansas State	3/22/18
16	ALABAMA	3/4/14
17	GEORGIA	12/31/17
17	LOUISVILLE	12/31/11
17	at Auburn	2/12/14
18	vs. LSU	3/9/12
18	vs. Vanderbilt	3/15/13
18	vs. Florida	3/16/14
18	vs. UConn	4/7/14
18	at Texas A&M	1/10/15
18	at South Carolina	1/24/15

MOST FIELD-GOAL ATTEMPTS

FGS.	Opponent	Date
84	vs. Arizona State	11/28/16
80	UCLA	12/3/16
77	ARKANSAS	1/23/10
76	ARKANSAS	2/27/14
75	MARIST	11/11/11
74	at Ole Miss	12/29/16
74	vs. North Carolina	12/17/16
74	UT MARTIN	11/25/16

FEWEST FIELD-GOAL ATTEMPTS

FGS.	Opponent	Date
39	at South Carolina	1/24/15
40	at Robert Morris	3/19/13
41	ALABAMA	1/31/15
41	TENNESSEE	1/31/12
42	at Missouri	2/19/19
42	vs. Kansas State	3/22/18
42	vs. Alabama	3/10/18
42	FLORIDA	2/15/14
42	vs. Providence	12/1/13
42	vs. LSU	3/9/12
42	vs. Cleveland State	11/24/09

MOST FREE THROWS

FTs.	Opponent	Date
35	vs. Indiana	3/23/12
33	at South Carolina	3/1/14
32	LOUISVILLE	12/31/11
31	MOREHEAD STATE	11/21/12
31	INDIANA	12/11/10
30	vs. Auburn	3/14/15
30	UNC ASHEVILLE	11/8/13
30	vs. Baylor	3/25/12
29	VMI	11/18/18
29	ILLINOIS STATE	11/30/15
29	at North Carolina	12/14/13

FEWEST FREE THROWS

FTs.	Opponent	Date
3	ETSU	11/17/17
4	vs. UConn	4/2/11
4	VANDERBILT	1/23/16
5	vs. Georgia	3/9/18
6	vs. Michigan	3/30/14

5	at Florida	2/12/13
5	at Alabama	1/22/13
5	vs. Princeton	3/17/11

MOST FREE-THROW ATTEMPTS

WOST TREE THROW ATTEMETS		
FTs.	Opponent	Date
48	UNC ASHEVILLE	11/8/13
46	ILLINOIS STATE	11/30/15
44	vs. Baylor	3/25/12
44	INDIANA	12/11/10
43	at North Carolina	12/14/13
43	LOUISVILLE	12/31/11
42	at South Carolina	3/1/14
41	vs. TENNESSEE STATE	11/23/18
41	vs. LSU	3/14/14
41	MOREHEAD STATE	11/21/12

FEWEST FREE-THROW ATTEMPTS

ILVVLJI	I KLL IIIKOW AI	I LIVIT I 3
FTs.	Opponent	Date
6	VANDERBILT	1/23/16
10	vs. Georgia	3/9/18
10	vs. Wisconsin	4/4/15
11	at Georgia	1/15/19
11	at Louisville	12/29/18
11	at LSU	2/10/15
11	vs. Michigan	3/30/14
11	MISSISSIPPI STATE	2/27/13
11	at Florida	2/12/13
11	at Alabama	1/22/13
11	at Florida	3/4/12
11	GEORGIA	3/1/12
11	FLORIDA	2/7/12
11	vs. Princeton	3/17/11

MOST 3-POINTERS

3s.	Opponent	Date
15	GEORGIA	3/1/12
15	vs.ETSU	3/18/10
14	HARTFORD	12/29/09
13	TEXAS A&M	1/3/17
13	vs. Alabama	3/11/16
13	ETSU	11/12/10
12	UTAH	12/15/18
12	FLORIDA	2/6/16
12	vs. UCLA	12/20/14
12	CHATTANOOGA	12/17/11
12	vs. North Carolina	3/27/11
12	WINTHROP	12/22/10
12	VANDERBILT	1/30/10

FEWEST 3-POINTERS

35.	Opponent	Date
0	vs. Davidson	3/15/18
1	at South Carolina	1/16/18
1	at Vanderbilt	1/10/17
1	Texas	12/5/14
1	LSU	2/22/14
1	vs. LSU	3/9/12
1	Tennessee	1/31/12
1	vs. Alabama	3/12/10

MOST 3-POINT ATTEMPTS

3s.	Opponent	Date
33	CHATTANOOGA	12/17/11
33	vs. ETSU	3/18/10
33	ARKANSAS	1/23/10
32	vs. West Virginia	3/27/10
28	vs. Arizona State	11/28/16
28	at Texas A&M	1/10/15
28	ALABAMA	3/4/14
28	vs. Vanderbilt	3/11/12
28	HARTFORD	12/29/09
27	GEORGIA	3/1/12
27	vs. UConn	4/2/11

FEWEST 3-POINT ATTEMPTS

3s.	Opponent	Date
5	vs. Wisconsin	4/4/15
5	vs. Wisconsin	4/5/14
5	at Tennessee	1/14/12
6	vs. Davidson	3/15/18
6	FLORIDA	3/7/15
6	Vanderbilt	1/20/15
7	at Missouri	1/29/15
7	PROVIDENCE	11/30/14
7	vs. Louisville	3/31/12
7	at Indiana	12/10/11

MOST REBOUNDS

Rebs.	Opponent	Date
59	vs. Arizona State	11/28/16
59	ARKANSAS	1/23/10
57	LOUISVILLE	12/31/11
56	ROBERT MORRIS	11/17/13
54	NJIT	11/14/15

FEWEST REBOUNDS

FEWES I	KEBOUNDS	
Rebs.	Opponent	Date
21	ALABAMA	1/31/15
21	at Tennessee	2/16/13
22	vs. Wisconsin	4/4/15
23	UTAH	12/15/18
24	GEORGIA	2/3/15
24	NORTH CAROLINA	12/13/14
24	TENNESSEE	1/18/14
25	vs. Baylor	12/6/13
25	at Robert Morris	3/19/13

MOST OFFENSIVE REBOUNDS

MIOST OTTENSIVE REDOCKES		
Rebs.	Opponent	Date
26	ARKANSAS	2/27/14
24	GRAND CANYON	11/14/14
24	vs. West Virginia	3/27/10
22	NJIT	11/14/15
22	at Auburn	2/2/14
22	ARKANSAS	1/23/10
21	SOUTH CAROLINA	2/5/19
21	at West Virginia	1/27/18
21	VALPARAISO	12/7/16
21	COLUMBIA	12/10/14
21	at South Carolina	3/1/14
21	BAYLOR	12/1/12
21	at Indiana	12/12/09

FEWEST OFFENSIVE REBOUNDS

Rebs.	Opponent	Date
1	vs. Alabama	3/10/18
3	at South Carolina	1/24/14
5	GEORGIA	2/3/15
5	ALABAMA	1/31/15
5	MISSISSIPPI STATE	2/15/11
5	GEORGIA	1/29/11

MOST DEFENSIVE REBOUNDS

Rebs.	Opponent	Date
39	vs. Arizona State	11/28/16
39	ROBERT MORRIS	11/17/13
39	EASTERN MICHIGAN	1/2/13
38	TROY	11/20/17
38	vs. Hampton	3/19/15
38	EASTERN KENTUCKY	12/7/14
38	vs. Cleveland State	11/24/09
37	at Texas A&M	1/10/15
37	LOUISVILLE	12/31/11
37	ARKANSAS	1/23/10

FEWEST DEFENSIVE REBOUNDS

keps.	Opponent	Date
9	at Tennessee	2/16/13
13	NORTH CAROLINA	12/13/14
15	vs. Baylor	12/6/13

15	at Alabama	1/18/11
16	UTAH	12/15/18
16	vs. Wisconsin	4/4/15
16	ALABAMA	1/31/15
16	TEXAS A&M	1/12/13
16	at Auburn	1/11/12
16	vs. UConn	11/24/10

MOST ASSISTS

Assts.	Opponent	Date
33	vs. Arizona State	11/28/16
30	HARTFORD	12/29/09
28	LIU BROOKLYN	11/23/12
28	vs. UNC Asheville	11/30/09
25	CLEVELAND STATE	11/23/16
25	AUBURN	2/21/15
25	vs. UCLA	12/20/14
24	vs. North Carolina	12/22/18
24	at Ole Miss	12/29/16
24	UT MARTIN	11/25/16
24	BOSTON	11/21/14
24	MARIST	11/11/11
24	vs. ETSU	3/18/10

FEWEST ASSISTS

Assts.	Opponent	Date
5	LSU	2/22/14
6	vs. Kansas State	3/22/18
6	at Florida	3/3/18
6	VANDERBILT	3/1/11
6	VANDERBILT	3/1/11

MOST TURNOVERS

141031 1	OILINOVEILO	
TOs.	Opponent	Date
24	MOREHEAD STATE	11/13/09
23	SAM HOUSTON STATE	11/19/09
22	ETSU	11/17/17
21	LOUISVILLE	12/31/11
21	vs. Old Dominion	11/20/11
21	NORTH CAROLINA	12/5/09
20	EASTERN MICHIGAN	11/27/13
20	ALBANY	11/13/15
20	vs. Cleveland State	11/24/09

FEWEST TURNOVERS

Os.	Opponent	Date
	at Georgia	3/3/15
	at South Carolina	2/4/12
	ALABAMA	2/23/16
	COLUMBIA	12/10/14
	vs. Wisconsin	4/5/14
	PORTLAND	11/26/11
	vs. Georgia	3/9/18
	vs. Georgia	3/12/16
	at Vanderbilt	2/27/16
	ALABAMA	1/31/15

MOST BLOCKS

Blks.	Opponent	Date
18	ST. JOHN'S	12/1/11
15	vs. Stony Brook	3/17/16
14	at Georgia	3/3/10
13	vs. UCLA	12/20/14
13	at Ole Miss	1/29/13
13	ARKANSAS	1/17/12
13	vs. Kansas	11/15/11
13	MARIST	11/11/11



TEAM GAME RECORDS CAL ERA

VEST	

Blks.	Opponent	Date
1	LSU	2/12/19
1	SOUTH CAROLINA	2/5/19
1	at Alabama	1/5/19
1	vs. Georgia	3/9/18
1	at Vanderbilt	1/10/17
1	vs. Alabama	3/11/16
1	at LSU	1/5/16
1	WRIGHT STATE	11/20/15
1	ALABAMA	1/31/15
1	at Missouri	1/29/15
1	vs. Wisconsin	4/5/14
1	at Florida	3/8/14

MOST STEALS

Stls.	Opponent	Date
15	LAFAYETTE	11/16/12
13	OLE MISS	1/2/16
13	vs. UConn	12/9/09
12	vs. North Carolina	12/22/18
12	NORTH DAKOTA	11/14/18
12	STEPHEN F. AUSTIN	11/11/16
12	BOSTON	11/24/15
12	NORTH CAROLINA	12/13/14
12	PROVIDENCE	11/30/14
12	LIPSCOMB	12/15/12
12	PORTLAND	11/26/11
12	vs. Cornell	3/25/10
12	GEORGIA	1/9/10
12	vs. UNC Asheville	11/30/09

FEWEST STEALS

Stls.	Opponent	Date
0	vs. Baylor	12/6/13
1	vs. Duke	11/7/18
1	at West Virginia	1/27/18
1	vs. Michigan State	11/12/13
1	at Robert Morris	3/19/13
1	vs. West Virginia	3/19/11
1	FLORIDA	2/26/11

MOST PERSONAL FOULS

Opponent	Date
at Kansas	1/30/16
at South Carolina	1/16/18
at Arkansas	1/14/14
at North Carolina	12/14/13
at Missouri	2/3/18
at South Carolina	3/1/14
VANDERBILT	1/30/10
	at Kansas at South Carolina at Arkansas at North Carolina at Missouri at South Carolina

FEWEST PERSONAL FOULS

Fls.	Opponent	Date
7	HARTFORD	12/29/09
8	MONTANA STATE	11/23/14
8	LAFAYETTE	11/16/12
8	vs. Florida	3/10/12
8	vs. Princeton	3/17/11
8	WINTHROP	12/22/10
8	DREXEL	12/21/09
8	vs. UNC Asheville	11/30/09

HIGHEST FIELD-GOAL PCT.

Pct.	Opponent	Date
.677	LIU BROOKLYN	11/23/12
.667	UIC	11/26/17
.647	AUBURN	2/21/15
.645	LAFAYETTE	11/16/12
.643	vs. Alabama	3/10/18
.643	vs. Providence	12/1/13
.614	SOUTH CAROLINA	2/5/13
.613	MARIST	11/11/11
.603	vs. Wake Forest	3/20/10
.603	HARTFORD	12/29/09

LOWEST FIELD-GOAL PCT.

Pct.	Opponent	Date
.269	at South Carolina	3/1/14
.281	at Texas A&M	1/10/15
.296	BAYLOR	12/1/12
.298	LOUISVILLE	12/31/11
.309	at Auburn	2/12/14
.313	at Missouri	2/3/18
.315	GEORGIA	12/31/17
.327	ALABAMA	3/4/14
.339	vs. UConn	4/2/11
.342	ARKANSAS	2/27/14

HIGHEST FREE-THROW PCT.

Pct.	Opponent	Date
1.000	FLORIDA	2/7/12
1.000	AUSTIN PEAY	12/19/09
.958	TENNESSEE	1/18/14
.955	at Florida	2/7/15
.946	vs. Indiana	3/23/12
.923	at Mississippi State	2/25/15
.913	TEXAS A&M	1/8/19
.900	vs. Wisconsin	4/4/15
.900	at Ole Miss	2/18/14
.895	DREXEL	12/21/09
min 10 atte	mpts	

LOWEST FREE-THROW PCT.

Pct.	Opponent	Date
.200	ETSU	11/17/17
.333	vs. UConn	4/2/11
.391	ETSU	11/12/10
.412	vs. Wake Forest	3/20/10
.435	at Vanderbilt	2/27/16
.471	at Texas A&M	2/10/18
.471	PROVIDENCE	11/30/14
.478	at Louisville	12/29/12
min 10 atte	empts	

HIGHEST 3-POINT PCT.

Pct.	Opponent	
.700	at Florida	3/1/16
.692	DREXEL	12/21/09
.667	vs. Alabama	3/10/18
.667	AUSTIN PEAY	12/19/09
.636	vs. Michigan	3/30/14
.625	MISSOURI	2/24/18
.625	BOSTON	11/30/10
.600	FLORIDA	2/6/16
.600	FLORIDA	2/7/12
.591	vs. Alabama	3/11/16
min 10 atte	empts	

LOWEST 3-POINT PCT.

Pct.	Opponent	Date
.000	vs. Davidson	3/15/18
.077	vs. Alabama	3/12/10
.083	TEXAS	12/5/14
.091	at South Carolina	1/16/18
.091	at Tennessee	2/27/10
.100	at Missouri	2/3/18
.100	TENNESSEE	1/31/12
.111	at Vanderbilt	1/10/17
.118	COLUMBIA	12/10/14
.125	vs. LSU	3/9/12
.125	vs. West Virginia	3/27/10
.125	vs. Cornell	3/25/10
min 10 d	attempts	

HIGHEST REBOUND MARGIN

Margin	Opponent Da	
+31	NJIT	11/14/15
+30	NORTH DAKOTA	11/14/18
+30	GRAND CANYON	11/14/14
+29	SOUTHERN ILLINOIS	11/9/18
+28	NKU	11/10/13

+27	vs. Little Rock	1/3/12
+26	vs. Arizona State	11/28/16
+26	LOUISVILLE	12/31/11
+25	EASTERN KENTUCKY	12/9/15
+25	EASTERN MICHIGAN	1/2/13
+25	at Indiana	12/12/09

LOWEST REBOUND MARGIN

Margin	Opponent Dat	
-25	at Florida	2/4/1 7
-18	at Tennessee	2/16/13
-16	vs. Baylor	12/6/13
-16	vs. Maryland	11/9/12
-15	TENNESSEE	1/18/14
-14	at LSU	1/5/16
-12	vs. Wisconsin	4/4/15
-12	GEORGIA	2/3/15
-12	at South Carolina	1/24/14
-12	vs. Alabama	3/12/10
-11	at Kansas	1/30/16
-11	TEXAS	12/5/14

VICTORY MARGINS

Margin (Score)	Opponent	Date
+58 (86-28)	MONTANA STATE	11/13/14
+52 (101-49)	LAFAYETTE	11/16/12
+50 (108-58)	MARIST	11/11/11
+49 (86-37)	MISSOUI	1/13/15
+48 (92-44)	UT ARLINGTON	11/25/14
+48 (88-40)	RADFORD	11/23/11
+46 (90-44)	MONMOUTH	11/28/18
+46 (115-69)	vs. Arizona State	11/28/16
+44 (88-44)	DREXEL	12/21/09
+43 (104-61)	HARTFORD	12/29/09

VICTORY MARGIN IN RUPP ARENA

Margin (Score)	Opponent	Date						
+58 (86-28)	MONTANA STATE	11/13/14						
+52 (101-49)	LAFAYETTE	11/16/12						
+50 (108-58)	MARIST	11/11/11						
+49 (86-37)	MISSOURI	1/13/15						
+48 (92-44)	UT ARLINGTON	11/25/14						
+48 (88-40)	RADFORD	11/23/11						
+46 (90-44)	MONMOUTH	11/28/18						
+44 (88-44)	DREXEL	12/21/09						
+43 (104-61)	HARTFORD	12/29/09						
+42 (100-58)	TEXAS A&M	1/3/17						

VICTORY MARGIN IN SEC PLAY

Margin (Score)	Opponent	Date
+49 (86-37)	MISSOURI	1/13/15
+42 (100-58)	TEXAS A&M	1/3/1
+38 (82-44)	LSU	1/15/1
+35 (87-52)	at Vanderbilt	1/29/19
+35 (110-75)	AUBURN	2/21/1
+34 (82-48)	GEORGIA	2/9/10
+34 (88-54)	MISSOURI	1/27/1
+34 (77-43)	SOUTH CAROLINA	2/14/1
+34 (86-52)	at South Carolina	2/4/12
+31 (90-59)	SOUTH CAROLINA	2/19/1
+31 (101-70)	ARKANSAS	1/23/10

VICTORY MARGIN ON THE ROAD

iviaigiii (Score)	Opponent	Date						
+35 (87-52)	at Vanderbilt	1/29/19						
+34 (86-52)	at South Carolina	2/4/12						
+31 (79-48)	at Portland	11/19/10						
+27 (89-62)	at South Carolina	2/13/16						
+26 (81-55)	at LSU	2/6/10						
+24 (74-50)	at LSU	1/28/12						
+23 (99-76)	at Ole Miss	12/29/16						
+22 (70-48)	at Alabama	1/17/15						
+22 (75-53)	at Auburn	1/19/13						
+20 (69-49)	at Georgia	1/15/19						

VICTORY MARGIN AT A NEUTRAL SITE

Margin (Score)	Opponent	Date						
+46 (115-69)	vs. Arizona State	11/28/16						
+39 (78-39)	vs. West Virginia	3/26/15						
+39 (83-44)	vs. UCLA	12/20/14						
+38 (85-47)	vs. Penn State	11/19/11						
+32 (72-40)	vs. Kansas	11/18/14						
+30 (90-60)	vs. Wake Forest	3/20/10						
+29 (100-71)	vs. ETSU	3/18/10						
+29 (74-45)	vs. Tennessee	3/13/10						
+28 (85-57)	vs. Stony Brook	3/17/16						
+26 (85-59)	vs. Alabama	3/11/16						

VICTORY MARGIN ON THE ROAD IN THE SEC

Margin (Score)	Opponent	Date					
+35 (87-52)	at Vanderbilt	1/29/19					
+34 (86-52)	at South Carolina	2/4/12					
+27 (89-62)	at South Carolina	2/13/16					
+26 (81-55)	at LSU	2/6/10					
+24 (74-50)	at LSU	1/28/12					
+23)99-76)	at Ole Miss	12/29/16					
+22 (70-48)	at Alabama	1/17/15					
+22 (75-53)	at Auburn	1/19/13					
+20 (69-49)	at Georgia	1/15/19					
+18 (74-56)	at Mississippi State	2/25/15					
+18 (66-48)	at Tennessee	2/17/15					

VICTORY MARGIN IN THE SEC TOURNAMENT

Margin (Score)	Opponent	Date
+29 (74-45)	vs. Tennessee	3/13/10
+26 (85-59)	vs. Alabama	3/11/16
+24 (91-67)	vs. Auburn	3/14/15
+23 (86-63)	vs. Alabama	3/10/18
+18 (85-67)	vs. LSU	3/14/14
+17 (82-65)	vs. Arkansas	3/12/17
+16 (70-54)	vs. Florida	3/13/11
+15 (78-63)	vs. Arkansas	3/15/15
+15 (64-49)	vs. Florida	3/13/15
+14 (72-58)	vs. Alabama	3/12/11

VICTORY MARGIN IN THE NCAA TOURNAMENT

Margin (Score)	Opponent	Date						
+39 (78-39)	vs. West Virginia	3/26/15						
+30 (90-60)	vs. Wake Forest	3/20/10						
+29 (100-71)	vs. ETSU	3/18/10						
+28 (85-57)	vs. Stony Brook	3/17/16						
+23 (79-56)	vs. Hampton	3/19/15						
+20 (95-75)	vs. Buffalo	3/17/18						
+17 (62-45)	vs. Cornell	3/25/10						
+16 (87-71)	vs. Iowa State	3/17/12						
+15 (81-66)	vs. Western Kentucky	3/15/12						
+13 (64-51)	vs. Cincinnati	3/21/15						
+12 (82-70)	vs. Baylor	3/25/12						
+12 (102-90)	vs. Indiana	3/23/12						







Freshman | Guard | 6-3 | 192 lbs | Cartersville, Ga. | Newton

@H23Ash

@ @ashton.hagans

2018-19 SEASON/CAREER HIGHS

Points Season

23, at Georgia (1/15/19)

Career 23, at Georgia (1/15/19)

Rebounds

7, at Auburn, (1/19/19) Season Career 7, at Auburn, (1/19/19)

Field Goals

Season 9, at Georgia (1/15/19) 9, at Georgia (1/15/19) Career

Field Goals Attempted

Season 18, at Georgia (1/15/19) 18, at Georgia (1/15/19) Career

3-Point Field Goals

2, 2x, last vs. AUBURN (2/23/19) Season 2, 2x, last vs. AUBURN (2/23/19) Career

3-Point Field Goals Attempted

4, 2x, last vs. AUBURN (2/23/19) Season Career 4, 2x, last vs. AUBURN (2/23/19)

Free Throws

Season 10, vs. TEXAS A&M (1/8/19) Career 10, vs. TEXAS A&M (1/8/19)

Free Throws Attempted

Season 11, vs. TEXAS A&M (1/8/19)

11, vs. TEXAS A&M (1/8/19) Career

Assists

9, 2x, last at Mississippi State (2/9/19) Season Career 9, 2x, last at Mississippi State (2/9/19)

Steals

Season 8. vs. North Carolina (12/22/18) Career 8, vs. North Carolina (12/22/18)

Blocked Shots

2. vs. VMI (11/18/18) Season Career 2, vs. VMI (11/18/18)

Minutes Played

36, vs. TENNESSEE (2/16/19) Season Career 36, vs. TENNESSEE (2/16/19)

MISCELLANEOUS		CAREER
Dunks	3	3
Double-Figure		
Scoring Games	8	8
Double-Figure		
Rebounding Games	0	0
Games With		
Double-Double	0	0
Games Led UK		
in Scoring	2	2
Games Led UK		
in Rebounding	1	1
Games Led UK		
in Assists	20	20
Games Led UK		
in Steals	14	14
Games Led UK		
in Blocks	1	1
Games With		
3+ Assists	22	22
Games With		
3+ Blocks	0	0
Games With		
3+ Steals	10	10
Games With		
3+ 3-Pointers	0	0

• Pronunciation: HAY-gens

Naismith National Defensive Player of the Year Semifinalist

• Two-time SEC Freshman of the Week winner

- Scored in double figures in each of the last two games with a career-high-tying two 3-pointers in each game. Came into those two games with five made 3s on the season
- Leads UK with 54 steals, 16 behind Rajon Rondo's 2004-05 pace through 27 games when he set the single-season school record
- First player in school history with at least three steals in seven straight, a run that ended Jan. 22 vs. Mississippi State
- Steals streak was the longest by a major-conference freshman since Chris Paul had a stretch of 10 straight games with three or more steals in 2003-04
- Leads team with 119 total assists, including three or more in 19 of the last 21
 - Dished a career high nine dimes in each of UK's two games vs. Mississippi State
- UK is 6-0 when Hagans has seven or more assists
- Set all sorts of career highs in his return to Georgia, including points (23), rebounds (five), field goals (19) and minutes (35)
- Scored in double figures in five in a row between Dec. 29-Jan. 15, averaging 15.8 points per game
- Tied Rajon Rondo and Wayne Turner's school record with eight steals against North Carolina
- Forewent his final year of high school eligibility and enrolled at UK a year early
- Won both the Gatorade Georgia Player of the Year and the Mr. Georgia Basketball honor as a junior
- Averaged 20.2 points, 10.7 assists, 7.6 assists, 3.6 steals while leading Newton to 7A state semifinals

Birthday: July 8

Parents: Monica Wheeler and

Marvin Hagans

Major: Undeclared/explorato-

ry studies in agriculture

Off the court he likes to ...

Chill with teammates, play NBA2K, watch highlights, go out to eat and sleep

Did vou know ...

He won a football little league state championship as a kid and is a cousin to former NFL player Ronnie Brown



Game-By-Game Statistics

				Tota	al			Free throws Rebounds		nds										
Opponent	Date	gs	min	fg-fga	pct	3fg-fga	pct	ft-fta	pct	off	def	tot	avg	pf	а		blk	stl	pts	avg
vs #4/3 Duke	11/6/18	*	20	1-3	.333	0-1	.000	0-0	.000	0	1	1	1.0	4	4	3	0	0	2	2.0
SOUTHERN ILLINOIS	11/9/18		13	0-0	.000	0-0	.000	0-0	.000	0	0	0	0.5	3	3	2	0	0	0	1.0
NORTH DAKOTA	11/14/18		16	1-3	.333	0-1	.000	0-0	.000	1	1	2	1.0	0	1	2	0	1	2	1.3
VMI	11/18/18		21	2-3	.667	0-0	.000	1-2	.500	0	1	1	1.0	1	4	0	2	2	5	2.3
WINTHROP	11/21/18		16	1-1	1.000	0-0	.000	0-0	.000	1	1	2	1.2	2	1	3	0	1	2	2.2
TENNESSEE STATE	11/23/18		12	1-4	.250	0-1	.000	0-0	.000	0	0	0	1.0	0	1	1	0	0	2	2.2
MONMOUTH	11/28/18		20	2-3	.667	1-2	.500	2-2	1.000	0	2	2	1.1	1	3	2	0	1	7	2.9
UNCG	12/1/18		28	1-3	.333	0-0	.000	3-3	1.000	0	2	2	1.3	2	3	2	1	3	5	3.1
vs Seton Hall	12/8/18	*	30	3-7	.429	0-2	.000	2-3	.667	1	0	1	1.2	3	4	1	0	1	8	3.7
UTAH	12/15/18	*	23	1-7	.143	0-0	.000	0-0	.000	0	0	0	1.1	1	7	2	0	1	2	3.5
vs #9/10 North Carolina	12/22/18	*	31	2-6	.333	0-0	.000	3-4	.750	1	3	4	1.4	3	3	5	1	8	7	3.8
at RV/RV Louisville	12/29/18	*	24	5-11	.455	0-1	.000	1-2	.500	2	0	2	1.4	3	3	1	0	3	11	4.4
at Alabama	1/5/19	*	33	5-10	.500	0-0	.000	2-2	1.000	1	2	3	1.5	2	6	2	0	3	12	5.0
TEXAS A&M	1/8/19	*	30	4-6	.667	0-1	.000	10-11	.909	0	1	1	1.5	1	5	1	0	5	18	5.9
VANDERBILT	1/12/19	*	33	7-9	.778	0-1	.000	1-2	.500	1	3	4	1.7	1	4	5	0	3	15	6.5
at Georgia	1/15/19	*	35	9-18	.500	1-3	.333	4-5	.800	1	4	5	1.9	1	4	1	0	4	23	7.6
at #14/12 Auburn	1/19/19	*	35	2-4	.500	0-0	.000	2-3	.667	0	7	7	2.2	2	6	3	0	3	6	7.5
#22/22 MISSISSIPPI STAT	1/22/19	*	33	2-6	.333	0-1	.000	1-2	.500	1	1	2	2.2	2	9	4	0	2	5	7.3
#9/10 KANSAS	1/26/19	*	35	4-11	.364	1-3	.333	3-5	.600	1	1	2	2.2	1	8	4	0	3	12	7.6
at Vanderbilt	1/29/19	*	30	3-5	.600	1-2	.500	0-0	.000	1	5	6	2.4	3	8	1	0	1	7	7.6
at Florida	2/2/19	*	32	2-5	.400	0-2	.000	2-2	1.000	0	5	5	2.5	1	4	3	0	2	6	7.5
SOUTH CAROLINA	2/5/19	*	28	1-3	.333	0-1	.000	0-1	.000	0	0	0	2.4	2	4	6	0	3	2	7.2
at RV/#21 Mississippi State	2/9/19	*	35	2-5	.400	1-3	.333	3-5	.600	2	2	4	2.4	1	9	3	0	1	8	7.3
#19/21 LSU	2/12/19	*	21	2-5	.400	0-1	.000	0-0	.000	0	1	1	2.4	3	1	0	0	0	4	7.1
#1/1 TENNNESSEE	2/16/19	*	36	3-6	.500	0-1	.000	3-5	.600	0	2	2	2.4	1	7	1	0	2	9	7.2
at Missouri	2/19/19	*	33	3-5	.600	2-4	.500	4-4	1.000	0	0	0	2.3	2	2	4	0	0	12	7.4
RV/RV AUBURN	2/23/19	*	30	6-8	.750	2-4	.500	0-0	.000	0	1	1	2.2	0	5	3	0	1	14	7.6
Totals		20	733	75-157	.478	9-35	.257	47-63	.746	14	46	60	2.2	46	119	65	4	54	206	7.6

Games played: 27 Minutes/game: 27.1 Points/game: 7.6 FG Pct: 47 8 3FG Pct: 25.7 FT Pct: 74.6

Rebounds/game: 2.2 Assists/game: 4.4 Turnovers/game: 2.4 Assist/turnover ratio: 1.8 Steals/game: 2.0 Blocks/game: 0.1

	Career Statistics															
Year	GP-GS	Min-Avg	FG-FGA	Pct	3FG-FGA	Pct	FT-FTA	Pct	Off-Def-Tot-Avg	PF-FO	Ast	то	Blk	Stl	Pts	Avg
2018-19	27-20	733-27.1	75-157	.478	9-35	.257	47-63	.746	14-46-60-2.2	46-0	119	65	4	54	206	7.6
TOTAL	27-20	733_27 1	75_157	/172	0_25	257	17-63	7/16	1/1-/16-60-2 2	46-0	110	65	//	5/1	206	7.6





Freshman | Guard | 6-6 | 211 lbs | South Hill, Va. | Oak Hill Academy

@keldonjohnson

2018-19 SEASON/CAREER HIGHS

Points

Season 27, vs. TENNESSEE STATE (11/23/18) 27, vs. TENNESSEE STATE (11/23/18) Career

Rebounds

17, vs. AUBURN (2/23/19) Season Career 17, vs. AUBURN (2/23/19)

Field Goals

8, 3x, last vs. TENNESSEE (2/16/19) Season 8, 3x, last vs. TENNESSEE (2/16/19) Career

Field Goals Attempted

16, vs. Duke (11/6/18) Season 16, vs. Duke (11/6/18) Career

3-Point Field Goals

Season 6, vs. UTAH (12/15/18) 6, vs. UTAH (12/15/18) Career

3-Point Field Goals Attempted

7, 2x last vs. North Carolina (12/22/18) Season Career 7, 2x last vs. North Carolina (12/22/18)

Free Throws

13. vs. TENNESSEE STATE (11/23/18)) Season 13, vs. TENNESSEE STATE (11/23/18) Career

Free Throws Attempted

18, vs. TENNESSEE STATE (11/23/18) Season 18, vs. TENNESSEE STATE (11/23/18) Career

Assists

5, vs. AUBURN (2/23/19) Season 5, vs. AUBURN (2/23/19) Career

Steals

3, 3x, last vs. MISS. STATE (1/22/19) Season Career 3, 3x, last vs. MISS. STATE (1/22/19)

Blocked Shots

1. 2x. last vs. MISS. STATE (1/22/19) Season 1, 2x, last vs. MISS. STATE (1/22/19) Career

Minutes Played

Season 43, vs. Seton Hall (12/8/18) 43, vs. Seton Hall (12/8/18) Career

MISCELLANEOUS	2018-19	CAREER
Dunks	12	12
Double-Figure		
Scoring Games	20	20
Double-Figure		
Rebounding Games	4	4
Games With		
Double-Double	3	3
Games Led UK		
in Scoring	7	7
Games Led UK		
in Rebounding	4	4
Games Led UK		
in Assists	1	1
Games Led UK		
in Steals	6	6
Games Led UK		
in Blocks	0	0
Games With		
3+ Assists	4	4
Games With		
3+ Blocks	0	0
Games With		
3+ Steals	3	3
Games With		
3+ 3-Pointers	5	5

- Three-time SEC Freshman of the Week
- Only freshman in the country averaging at least 13.0 points per game, shooting at least 47 percent from the field, at least 39 percent from 3-point range and made at least 30 3s
- Grabbed a career-high 17 rebounds in the home win vs. Auburn and added a career-high five assists
- Scored in double figures in 20 of 27 games and 20 or more in five games
- Averaging 17.6 points and 4.9 rebounds while shooting 55.7 percent in UK's seven games vs. AP Top 25 opponents
- Second on the team with 36 3-pointers and is shooting 39.6 percent from 3
- UK is 5-0 this season when he makes at least three 3-pointers
- Posted his third double-double of the season with 15 points and 10 rebounds in the win vs. No. 9/10 Kansas. Hit three 3-pointers after halftime
- Scored 20 points on 7-of-11 shooting with two 3-pointers in the win at No. 14/12 Auburn
- Hit a buzzer-beater half-court shot to force overtime against Seton Hall
- Posted 24 points on 8-of-9 shooting with a career-high six 3-pointers vs. Utah
- Scored a career-high 27 points vs. Tennessee State and made 13 shots from the foul line
- His 23 points vs. Duke were tied for the fifth most in a debut in program history
- On the midseason watch list for the John R. Wooden Award and the preseason list for the Naismith Trophy
- One of 10 midseason finalists for Naismith Memorial Basketball Hall of Fame's Julius Erving Award (best small forward)
- Averaged 22.1 points, 6.8 boards and 4.4 assists per game for Oak Hill Academy

Birthday: Oct. 11 Parents: Rochelle and Chris Major: Undeclared/exploratory studies in agriculture

Off the court he likes to ...

Play Fortnite, hang out with friends, spend time with family, fish and go to amusement parks

Did you know ...

He was a member of the National Honor Society in high school and he wishes he had the talent to dance well



Game-By-Game Statistics

				Total		3-Pointers		Free throws		Rebounds										
Opponent	Date	gs	min	fg-fga	pct	3fg-fga	pct	ft-fta	pct	off	def	tot	avg	pf	а		blk	stl	pts	avg
vs #4/3 Duke	11/6/18	*	30	8-16	.500	1-3	.333	6-10	.600	1	3	4	4.0	3	2	0	1	1	23	23.0
SOUTHERN ILLINOIS	11/9/18	*	32	5-10	.500	0-3	.000	5-7	.714	0	4	4	4.0	1	2	3	0	1	15	19.0
NORTH DAKOTA	11/14/18	*	34	3-4	.750	0-0	.000	6-8	.750	3	7	10	6.0	2	1	0	0	0	12	16.7
VMI	11/18/18	*	25	4-8	.500	1-2	.500	0-0	.000	2	1	3	5.3	2	2	1	0	1	9	14.8
WINTHROP	11/21/18	*	26	4-10	.400	2-5	.400	3-6	.500	1	6	7	5.6	2	1	2	0	1	13	14.4
TENNESSEE STATE	11/23/18	*	35	7-15	.467	0-2	.000	13-18	.722	3	4	7	5.8	4	0	2	0	0	27	16.5
MONMOUTH	11/28/18	*	31	5-9	.556	1-3	.333	4-5	.800	0	3	3	5.4	1	2	4	0	0	15	16.3
UNCG	12/1/18	*	31	4-7	.571	1-1	1.000	4-6	.667	2	9	11	6.1	1	2	2	0	1	13	15.9
vs Seton Hall	12/8/18	*	43	4-9	.444	2-6	.333	0-0	.000	1	4	5	6.0	3	1	3	0	0	10	15.2
UTAH	12/15/18	*	33	8-9	.889	6-7	.857	2-2	1.000	0	2	2	5.6	2	0	2	0	1	24	16.1
vs #9/10 North Carolina	12/22/18	*	23	7-11	.636	4-7	.571	3-4	.750	0	3	3	5.4	5	3	1	0	3	21	16.5
at RV/RV Louisville	12/29/18	*	34	5-13	.385	1-5	.200	4-4	1.000	1	6	7	5.5	2	2	2	0	1	15	16.4
at Alabama	1/5/19	*	30	5-10	.500	1-3	.333	2-2	1.000	1	6	7	5.6	3	4	1	0	3	13	16.2
TEXAS A&M	1/8/19	*	27	2-9	.222	0-4	.000	4-4	1.000	2	4	6	5.6	1	2	4	0	0	8	15.6
VANDERBILT	1/12/19	*	24	6-8	.750	1-2	.500	2-2	1.000	0	1	1	5.3	5	1	4	0	0	15	15.5
at Georgia	1/15/19	*	27	0-6	.000	0-1	.000	0-0	.000	2	1	3	5.2	1	2	2	0	1	0	14.6
at #14/12 Auburn	1/19/19	*	28	7-11	.636	2-5	.400	4-7	.571	2	1	3	5.1	1	0	1	0	0	20	14.9
#22/22 MISSISSIPPI STAT	1/22/19	*	26	4-8	.500	0-1	.000	1-1	1.000	0	5	5	5.1	5	2	2	1	3	9	14.6
#9/10 KANSAS	1/26/19	*	32	5-9	.556	3-4	.750	2-2	1.000	2	8	10	5.3	3	0	0	0	0	15	14.6
at Vanderbilt	1/29/19	*	23	3-6	.500	3-4	.750	2-2	1.000	0	0	0	5.1	3	2	1	0	0	11	14.4
at Florida	2/2/19	*	30	4-13	.308	2-5	.400	0-0	.000	2	6	8	5.2	2	1	1	0	0	10	14.2
SOUTH CAROLINA	2/5/19	*	31	2-9	.222	0-3	.000	5-6	.833	2	4	6	5.2	0	0	0	0	0	9	14.0
at RV/#21 Mississippi State	2/9/19	*	28	4-10	.400	1-3	.333	4-4	1.000	0	7	7	5.3	3	0	1	0	1	13	13.9
#19/21 LSU	2/12/19	*	36	5-10	.500	1-2	.500	5-9	.556	0	5	5	5.3	0	3	0	0	1	16	14.0
#1/1 TENNNESSEE	2/16/19	*	33	8-14	.571	3-6	.500	0-0	.000	1	3	4	5.2	1	1	2	0	1	19	14.2
at Missouri	2/19/19	*	35	1-6	.167	0-2	.000	3-3	1.000	2	4	6	5.3	2	1	0	0	1	5	13.8
RV/RV AUBURN	2/23/19	*	29	3-8	.375	0-2	.000	2-4	.500	3	14	17	5.7	2	5	2	0	0	8	13.6
Totals		27	816	123-258	.477	36-91	.396	86-116	.741	33	121	154	5.7	60	42	43	2	21	368	13.6

Games played: 27 Minutes/game: 30.2 Points/game: 13.6 FG Pct: 47.7 3FG Pct: 39.6 FT Pct: 74 1

Rebounds/game: 5.7 Assists/game: 1.6 Turnovers/game: 1.6 Assist/turnover ratio: 1.0 Steals/game: 0.8 Blocks/game: 0.1

							Career	Stati	stics							
Year	GP-GS	Min-Avg	FG-FGA	Pct	3FG-FGA	Pct	FT-FTA	Pct	Off-Def-Tot-Avg	PF-FO	Ast	то	Blk	Stl	Pts	Avg
2018-19	27-27	816-30.2	123-258	.477	36-91	.396	86-116	.741	33-121-154-5.7	60-3	42	43	2	21	368	13.6
TOTAL	27-27	816-30.2	123-258	.477	36-91	.396	86-116	.741	33-121-154-5.7	60-3	42	43	2	21	368	13.6





Sophomore | Forward | 6-11 | 240 lbs | Kingston, Jamaica | Patrick School

@iamnickrichards

@ mickrichards_

aiamnickrichards

2018-19 SEASON/CAREER HIGHS

Points

Season 14, at Vanderbilt (1/29/19) 25, vs. FORT WAYNE (11/22/17) Career

Rebounds

19, vs. SOUTHERN ILLINOIS (11/9/18) Season Career 19, vs. SOUTHERN ILLINOIS (11/9/18)

Field Goals

Season 4. 2x. last at Vanderbilt (1/29/19) Career 9, vs. FORT WAYNE (11/22/17)

Field Goals Attempted

Season 8. vs. SOUTHERN ILLINOIS (11/9/18) 10, vs. FORT WAYNE (11/22/17) Career

3-Point Field Goals Season Career

3-Point Field Goals Attempted

Season Career Free Throws

6. at Vanderbilt (1/29/19) Season Career 7, vs. FORT WAYNE (11/22/17)

Free Throws Attempted Season

10, at Vanderbilt (1/29/19) Career 10, at Vanderbilt (1/29/19) Assists

Season

2, at Alabama (1/5/19) 2, 2x, last at Alabama (1/5/19) Career

Steals

1, 4x, last vs. AUBURN (2/23/19) Season 1, 7x, last vs. AUBURN (2/23/19) Career

Blocked Shots

5. vs. KANSAS (1/26/19) Season Career 5, vs. KANSAS (1/26/19)

Minutes Played

27. vs. SOUTHERN ILLINOIS (11/9/18) Season 27, vs. SOUTHERN ILLINOIS (11/9/18) Career

MISCELLANEOUS	2018-19	CAREER	
Dunks	16	44	
Double-Figure			
Scoring Games	2	9	
Double-Figure			
Rebounding Games	1	2	
Games With			
Double-Double	0	1	
Games Led UK			
in Scoring	0	1	
Games Led UK			
in Rebounding	2	10	
Games Led UK			
in Assists	0	0	
Games Led UK			
in Steals	0	0	
Games Led UK			
in Blocks	12	24	
Games With			
3+ Assists	0	0	
Games With			
3+ Blocks	6	10	
Games With			
3+ Steals	0	0	
Games With			
3+ 3-Pointers	0	0	

• Leads the team with 37 blocks

- Blocked a combined nine shots in 23 minutes across the Kansas and Vanderbilt games to conclude January
- UK is 11-0 this season when Richards scores at least four points
- Scored a season-high 14 points at Vanderbilt on Jan. 30 on 4-of-5 shooting and 6 of 10 at the free-throw line
- Turned in a solid 10 minutes vs. Mississippi State on Jan. 22, totaling eight points, six rebounds and a blocked shot. His eight points were his best since 10 vs. Winthrop on Nov. 21
- Grabbed six rebounds and blocked two shots in 10 minutes vs. North Carolina
- Played one of the best games of his career vs. Southern Illinois with eight points, a career-high 19 rebounds and a career-high-tying three blocks
- The 19 rebounds were the most by a UK player since Michael Kidd-Gilchrist hauled in 19 boards vs. Louisville on Dec. 31, 2011. The 19 rebounds also matched SIU's team total
- Named to the Naismith Memorial Basketball Hall of Fame's Kareem Abdul Jabbar Award preseason watch list (best center)
- Averaged 11.5 points, 5.2 rebounds with a team-high-tying 10 blocks in the six exhibition games
- Scored in double figures seven times during his freshman season and started all 37 games
- Averaged 5.1 points, 4.4 rebounds and 0.9 blocks per game a season ago
- Finished second on the team in blocks with 33 and fourth in total rebounds with 163
- Recorded a double-double (25 points, 15 rebounds) vs. Fort Wavne
- Became the third UK player in the Calipari era with 25 points and 15 rebounds in a game (Terrence Jones vs. Notre Dame, 12/8/10): DeMarcus Cousins vs. Sam Houston State. 11/19/09)
- Has the top wingspan on the team at 7-foot-5
- 2017 Mr. New Jersey Basketball

Birthday: Nov. 29 Mother: Marion Tenn Major: Undeclared/exploratory studies in agriculture

Off the court he likes to ...

Play FIFA (video game), shop for sneakers, shop for clothes, watch movies, and hang out with friends and family

Did you know ...

He's the second UK player to hail from the Patrick School, joining Michael Kidd-Gilchrist. He's also a soccer enthusiast



Game-By-Game Statistics

				Tota	al	3-Point	ters	Free th	rows		Rebou	nds								
Opponent	Date	gs	min	fg-fga	pct	3fg-fga	pct	ft-fta	pct	off	def	tot	avg	pf	а	t/o	blk	stl	pts	avg
vs #4/3 Duke	11/6/18		13	0-1	.000	0-0	.000	0-0	.000	0	2	2	2.0	3	0	3	1	0	0	0.0
SOUTHERN ILLINOIS	11/9/18		27	3-8	.375	0-0	.000	2-3	.667	9	10	19	10.5	2	1	3	3	0	8	4.0
NORTH DAKOTA	11/14/18		16	1-2	.500	0-0	.000	0-0	.000	1	1	2	7.7	5	0	2	2	0	2	3.3
VMI	11/18/18		8	3-3	1.000	0-0	.000	0-0	.000	1	1	2	6.3	1	0	0	0	0	6	4.0
WINTHROP	11/21/18	*	12	4-4	1.000	0-0	.000	2-2	1.000	1	0	1	5.2	2	0	2	2	0	10	5.2
TENNESSEE STATE	11/23/18	*	10	1-1	1.000	0-0	.000	0-0	.000	0	1	1	4.5	2	0	0	0	0	2	4.7
MONMOUTH	11/28/18		9	2-3	.667	0-0	.000	2-2	1.000	2	0	2	4.1	3	0	0	3	0	6	4.9
UNCG	12/1/18		1	0-0	.000	0-0	.000	0-0	.000	0	0	0	3.6	1	0	1	1	0	0	4.3
vs Seton Hall	12/8/18		12	1-2	.500	0-0	.000	1-2	.500	2	3	5	3.8	1	0	0	0	0	3	4.1
UTAH	12/15/18		12	0-0	.000	0-0	.000	0-0	.000	0	2	2	3.6	3	0	0	1	0	0	3.7
vs #9/10 North Carolina	12/22/18		10	1-2	.500	0-0	.000	0-0	.000	1	5	6	3.8	1	0	0	2	0	2	3.5
at RV/RV Louisville	12/29/18		7	0-0	.000	0-0	.000	0-0	.000	2	1	3	3.8	1	0	0	1	0	0	3.3
at Alabama	1/5/19		13	0-1	.000	0-0	.000	1-2	.500	2	1	3	3.7	0	2	0	1	0	1	3.1
TEXAS A&M	1/8/19		11	2-2	1.000	0-0	.000	1-1	1.000	0	1	1	3.5	2	0	0	2	0	5	3.2
VANDERBILT	1/12/19		10	1-2	.500	0-0	.000	0-0	.000	0	1	1	3.3	1	0	0	0	1	2	3.1
at Georgia	1/15/19		15	2-5	.400	0-0	.000	0-0	.000	4	3	7	3.6	1	0	0	3	0	4	3.2
at #14/12 Auburn	1/19/19		10	0-0	.000	0-0	.000	1-2	.500	0	1	1	3.4	3	1	0	0	1	1	3.1
#22/22 MISSISSIPPI STAT	1/22/19		10	2-5	.400	0-0	.000	4-8	.500	5	1	6	3.6	3	0	0	1	0	8	3.3
#9/10 KANSAS	1/26/19		9	0-1	.000	0-0	.000	0-0	.000	0	1	1	3.4	1	1	1	5	0	0	3.2
at Vanderbilt	1/29/19		19	4-5	.800	0-0	.000	6-10	.600	0	1	1	3.3	3	0	0	4	0	14	3.7
at Florida	2/2/19		5	0-0	.000	0-0	.000	0-0	.000	0	0	0	3.1	1	0	2	0	0	0	3.5
SOUTH CAROLINA	2/5/19		11	2-2	1.000	0-0	.000	0-0	.000	2	2	4	3.2	4	0	1	0	1	4	3.5
at RV/#21 Mississippi State	2/9/19		7	1-3	.333	0-0	.000	0-0	.000	1	0	1	3.1	2	0	1	1	0	2	3.5
#19/21 LSU	2/12/19		3	0-0	.000	0-0	.000	1-2	.500	0	0	0	3.0	0	0	0	0	0	1	3.4
#1/1 TENNNESSEE	2/16/19		6	1-1	1.000	0-0	.000	1-2	.500	2	0	2	2.9	4	0	1	1	0	3	3.4
at Missouri	2/19/19		13	3-3	1.000	0-0	.000	1-1	1.000	3	1	4	3.0	2	0	1	0	0	7	3.5
RV/RV AUBURN	2/23/19		20	1-3	.333	0-0	.000	2-2	1.000	1	2	3	3.0	2	1	0	3	1	4	3.5
Totals		2	299	35-59	.593	0-0	.000	25-39	.641	39	41	80	3.0	54	6	18	37	4	95	3.5

Games played: 27 Minutes/game: 11.1 Points/game: 3.5 FG Pct: 59.3 FT Pct: 64.1

Rebounds/game: 3.0 Assists/game: 0.2 Turnovers/game: 0.7 Assist/turnover ratio: 0.3 Steals/game: 0.1 Blocks/game: 1.4

							Caree	r Stat i	istics							
Year	GP-GS	Min-Avg	FG-FGA	Pct	3FG-FGA	Pct	FT-FTA	Pct	Off-Def-Tot-Avg	PF-FO	Ast	то	Blk	Stl	Pts	Avg
2017-18	37-37	543-14.7	69-112	.616	0-0	.000	51-71	.718	55-108-163-4.4	76-1	9	26	33	3	189	5.1
2018-19	27-2	299-11.1	35-59	.593	0-0	.000	25-39	.641	39-41-80-3.0	54-1	6	18	37	4	95	3.5
TOTAL	6/1 20	9/12/12/2	10/1171	600	0-0	000	76 110	601	0/1 1/10 2/12 2 9	120.2	15	44	70	7	20/	4.4





Freshman | Guard | 6-3 | 185 lbs | Havre de Grace, Md. | John Carroll School

■ @IQ_GodSon

@immanuelquickley_

2018-19 SEASON/CAREER HIGHS

Points

15, vs. SOUTHERN ILLINOIS (11/9/18) Season Career 15, vs. SOUTHERN ILLINOIS (11/9/18)

Rebounds

6, vs. WINTHROP (11/21/18) Season Career 6, vs. WINTHROP (11/21/18)

Field Goals

Season 6, vs. SOUTHERN ILLINOIS (11/9/18) 6, vs. SOUTHERN ILLINOIS (11/9/18) Career

Field Goals Attempted

Season 10, vs. SOUTHERN ILLINOIS (11/9/18) 10, vs. SOUTHERN ILLINOIS (11/9/18) Career

3-Point Field Goals

3, vs. VANDERBILT (1/12/19) Season 3, vs. VANDERBILT (1/12/19) Career

3-Point Field Goals Attempted

7. vs. VANDERBILT (1/12/19) Season Career 7, vs. VANDERBILT (1/12/19)

Free Throws

Season 8, vs. NORTH DAKOTA (11/14/18) 8, vs. NORTH DAKOTA (11/14/18) Career

Free Throws Attempted

10, vs. NORTH DAKOTA (11/14/18) 10, vs. NORTH DAKOTA (11/14/18) Career

Assists

Season 4, 2x, last vs. S. CAROLINA (2/5/19) 4, 2x, last vs. S. CAROLINA (2/5/19) Career Steals

Season

3, vs. TEXAS A&M (1/8/19) Career 3, vs. TEXAS A&M (1/8/19)

Blocked Shots

Season 1, vs. North Carolina (12/22/18) Career 1, vs. North Carolina (12/22/18)

Minutes Played

31, 2x, last vs. WINTHROP (11/21/18) Season Career 31, 2x, last vs. WINTHROP (11/21/18)

MISCELLANEOUS	2018-19	CAREER
Dunks	1	1
Double-Figure		
Scoring Games	5	5
Double-Figure		
Rebounding Games	0	0
Games With		
Double-Double	0	0
Games Led UK		
in Scoring	1	1
Games Led UK		
in Rebounding	0	0
Games Led UK		
in Assists	1	1
Games Led UK		
in Steals	1	1
Games Led UK		
in Blocks	0	0
Games With		
3+ Assists	3	3
Games With		
3+ Blocks	0	0
Games With		
3+ Steals	1	1
Games With		
3+ 3-Pointers	1	1

• Scored a combined 30 points over a three-game stretch between Jan. 5-12, including at least two 3-pointers during that stretch and a career-high three vs. Vanderbilt

- Made 44 of his 54 foul shots, an 81.5-percent clip
- Scored 12 points in the win over Utah, his best output since scoring 12 on Nov. 14
- Had 12 points and a season-high four assists to couple with two steals vs. North Dakota
- Scored a team-high-tying 15 points in the win vs. Southern Illinois
- Made 6 of 10 from the floor, including 2 of 4 from behind the arc
- Went a perfect 6 for 6 from the line against Duke
- Dished out a team-high 24 assists with just three turnovers over the six exhibition games
- Averaged 7.3 points, 4.5 rebounds and 4.5 assists per game in the four Bahamas exhibition games
- Had four or more assists in all four wins in the
- Scored 12 points with five assists and a steal against Mega Bemax
- Two-time state champion at the John Carroll School
- Three-time Maryland All-State selection
- Averaged 20.0 points, 6.0 rebounds and 6.0 assists per game as a senior
- Also a member of the USA U17 and U19 teams, winning gold with U17 team at the FIBA Championships
- McDonald's Game All American
- Won the 3-point contest at the event
- Ranked a top-three player at his position in class of 2018 by ESPN, 247 and Rivals

Birthday: June 17

Parents: Nitrease and Mar-

Major: Undeclared/exploratory studies in agriculture

Off the court he likes to ...

Play the drums, watch movies, go to church, dance and play video games

Did you know ...

An honor-roll student in high school, he also excels musically and can play the saxaphone, the piano and the



Game-By-Game Statistics

				I Tota	al I	3-Poin	ters	Free th	rows I		Rebou	nds	1							
Opponent	Date	gs	min	fg-fga	pct	3fg-fga	pct	ft-fta	pct	off	def	tot	avg	pf	а	t/o	blk	stl	pts	avg
vs #4/3 Duke	11/6/18		19	0-3	.000	0-2	.000	6-6	1.000	0	1	1	1.0	2	1	1	0	0	6	6.0
SOUTHERN ILLINOIS	11/9/18	*	31	6-10	.600	2-4	.500	1-1	1.000	0	4	4	2.5	2	0	2	0	2	15	10.5
NORTH DAKOTA	11/14/18	*	27	2-5	.400	0-2	.000	8-10	.800	0	1	1	2.0	0	4	0	0	2	12	11.0
VMI	11/18/18	*	27	0-4	.000	0-3	.000	6-6	1.000	0	1	1	1.8	0	2	1	0	1	6	9.8
WINTHROP	11/21/18	*	31	1-1	1.000	1-1	1.000	0-0	.000	0	6	6	2.6	3	3	1	0	0	3	8.4
TENNESSEE STATE	11/23/18	*	26	3-6	.500	1-2	.500	2-2	1.000	1	0	1	2.3	0	2	1	0	0	9	8.5
MONMOUTH	11/28/18	*	20	1-3	.333	0-2	.000	2-2	1.000	0	2	2	2.3	0	2	2	0	0	4	7.9
UNCG	12/1/18	*	17	0-2	.000	0-2	.000	1-2	.500	0	1	1	2.1	1	1	1	0	0	1	7.0
vs Seton Hall	12/8/18		26	3-6	.500	2-3	.667	0-2	.000	0	1	1	2.0	1	2	1	0	0	8	7.1
UTAH	12/15/18		23	4-7	.571	2-3	.667	2-2	1.000	0	1	1	1.9	3	2	1	0	0	12	7.6
vs #9/10 North Carolina	12/22/18		15	0-1	.000	0-1	.000	2-2	1.000	0	3	3	2.0	2	1	3	1	0	2	7.1
at RV/RV Louisville	12/29/18		18	1-3	.333	0-2	.000	0-0	.000	0	1	1	1.9	3	2	2	0	2	2	6.7
at Alabama	1/5/19		15	3-5	.600	2-4	.500	0-0	.000	0	2	2	1.9	1	0	1	0	0	8	6.8
TEXAS A&M	1/8/19		13	4-4	1.000	2-2	1.000	0-1	.000	0	1	1	1.9	0	2	0	0	3	10	7.0
VANDERBILT	1/12/19		20	4-9	.444	3-7	.429	1-2	.500	0	0	0	1.7	0	0	0	0	0	12	7.3
at Georgia	1/15/19		13	1-3	.333	0-1	.000	0-0	.000	0	0	0	1.6	2	2	0	0	1	2	7.0
at #14/12 Auburn	1/19/19		14	1-3	.333	0-1	.000	3-4	.750	0	2	2	1.6	1	1	0	0	1	5	6.9
#22/22 MISSISSIPPI STAT			17	1-3	.333	1-2	.500	2-2	1.000	0	2	2	1.7	1	1	1	0	0	5	6.8
#9/10 KANSAS	1/26/19		11	0-3	.000	0-2	.000	0-0	.000	0	1	1	1.6	0	0	2	0	0	0	6.4
at Vanderbilt	1/29/19		18	2-5	.400	1-3	.333	1-1	1.000	0	2	2	1.7	3	1	0	0	0	6	6.4
at Florida	2/2/19		16	1-6	.167	1-5	.200	4-5	.800	0	1	1	1.6	0	1	0	0	1	7	6.4
SOUTH CAROLINA	2/5/19		19	0-3	.000	0-1	.000	3-4	.750	0	3	3	1.7	0	4	1	0	1	3	6.3
at RV/#21 Mississippi State			12	0-2	.000	0-1	.000	0-0	.000	0	1	1	1.7	0	0	0	0	0	0	6.0
#19/21 LSU	2/12/19		21	1-5	.200	1-4	.250	0-0	.000	0	4	4	1.8	3	1	3	0	0	3	5.9
#1/1 TENNNESSEE	2/16/19		12	0-0	.000	0-0	.000	0-0	.000	0	0	0	1.7	2	1	2	0	0	0	5.6
at Missouri	2/19/19		11	1-2	.500	1-2	.500	0-0	.000	0	0	0	1.6	0	1	0	0	0	3	5.5
RV/RV AUBURN	2/23/19		22	2-3	.667	1-2	.500	0-0	.000	0	3	3	1.7	2	0	1	0	0	5	5.5
Totals		7	514	42-107	.393	21-64	.328	44-54	.815	1	44	45	1.7	32	37	27	1	14	149	5.5

Games played: 27 Minutes/game: 19.0 Points/game: 5.5 3FG Pct: 32.8 FT Pct: 81.5

Rebounds/game: 1.7 Assists/game: 1.4 Turnovers/game: 1.0 Assist/turnover ratio: 1.4 Steals/game: 0.5 Blocks/game: 0.0

							Career	Stati	stics							
Year	GP-GS	Min-Avg	FG-FGA	Pct	3FG-FGA	Pct	FT-FTA	Pct	Off-Def-Tot-Avg	PF-FO	Ast	то	Blk	Stl	Pts	Avg
2018-19	27-7	514-19.0	42-107	.393	21-64	.328	44-54	.815	1-44-45-1.7	32-0	37	27	1	14	149	5.5
TOTAL	27-7	514-19.0	42-107	.393	21-64	.328	44-54	.815	1-44-45-1.7	32-0	37	27	1	14	149	5.5







2018-19 SEASON/CAREER HIGHS

Points Season

Career 5, vs. TEXAS A&M (1/3/17)

Rebounds

1. vs. NORTH DAKOTA (11/14/18) Season Career 1, vs. NORTH DAKOTA (11/14/18)

Field Goals Season

1, vs. TEXAS A&M (1/3/17) Career

Field Goals Attempted

Season

1, 4X, last vs. TEXAS A&M (1/3/17) Career

3-Point Field Goals Season

1, vs. TEXAS A&M (1/3/17) Career

3-Point Field Goals Attempted

Season

Career 1, 3x, last vs. TEXAS A&M (1/3/17)

Free Throws Season

Career 2, 2x, last vs. TEXAS A&M (1/3/17)

Free Throws Attempted

Season

2, 3x, last vs. TEXAS A&M (1/3/17) Career

Assists Season

Career Steals

Season Career

Blocked Shots Season

Career

Minutes Played

2, 3x, last vs. AUBURN (2/23/19) Season Career 3, vs. CLEVELAND STATE (11/23/16)

MISCELLANEOUS	2018-19	CAREER
Dunks	0	0
Double-Figure		
Scoring Games	0	0
Double-Figure		
Rebounding Games	0	0
Games With		
Double-Double	0	0
Games Led UK		
in Scoring	0	0
Games Led UK		
in Rebounding	0	0
Games Led UK		
in Assists	0	0
Games Led UK		
in Steals	0	0
Games Led UK		
in Blocks	0	0
Games With		
3+ Assists	0	0
Games With		
3+ Blocks	0	0
Games With		
3+ Steals	0	0
Games With		
3+ 3-Pointers	0	0

@JonnyDavid

@ @jdavid010

@JonnyDavidUK10

- Seen action in seven games this season
- Snared his first career rebound, on the offensive end, in two minutes against North Dakota
- Played two minutes vs. Auburn, Monmouth and North Dakota
- As a member of UK's Student-Athlete Advisory Committee, played a key role in UK's relationship with the Special Olympics, including helping organize fan participation in the Polar Plunge, a fundraiser for the Special Olympics of Kentucky
- Saw action in UK's final two Bahamas exhibition games
 - Scored the game's final bucket in the win over Team Toronto
- Hauled in a rebound vs. Mega Bemax
- Seen action in 31 career games and scored seven career points
- SEC Academic Honor Roll member the past three seasons
- On pace to graduate in May with a degree in kinesiology
- 1,000-point scorer in high school
- His father was a letterwinner at the University of Pittsburgh while head coach John Calipari was an assistant coach

Birthday: Nov. 7

Parents: Joseph and Sandi

Major: Kinesiology

Off the court he likes to ...

Hang out with family and friends, play video games, watch Netflix/movies, go on adventures, and travel

Did you know ...

He averaged 18.5 points as a senior and knocked down the winning shot on senior night to win a sectional title



									ı											
0	Dete			Total		3-Point		Free th			Rebour						le II -	- 41		
Opponent vs #4/3 Duke	Date 11/6/18	gs	min dnp	fg-fga	pct	3fg-fga	pct	ft-fta	pct	off	def	tot	avg	pf	а	t/o	blk	stl	pts	avg
SOUTHERN ILLINOIS	11/9/18		dnp		-	-	-	-	-	-	-	-	-	-	-	-	-	-	-	_
NORTH DAKOTA	11/14/18		2 2	0-0	.000	0-0	.000	0-0	.000	- 1	0	- 1	1.0	0	-	0	0	0	0	0.0
VMI	11/18/18						.000	0-0	.000	- 1	U	- 1	1.0	U	U	U	U	U	U	0.0
WINTHROP	11/10/10		dnp	-	-	-	-	-	-	-	-	-	-	-	-	-	-	-	-	-
TENNESSEE STATE	11/21/18		dnp	-	-	-	-	-	-	-	-	-	-	-	-	-	-	-	-	-
MONMOUTH	11/28/18		dnp 2	0-0	.000	0-0	.000	0-0	.000	-	0	-	0.5	-	-	-	-	0	-	0.0
UNCG	12/1/18					0-0	.000	0-0	.000	0	U	0	0.5	0	U	U	0	U	0	0.0
vs Seton Hall	12/1/18		dnp	-	-	-	-	-	-	-	-	-	-	-	-	-	-	-	-	-
VS Seton Hall UTAH			dnp 1	0-0	.000	0-0	000	0-0	-	-	0	-	0.2	-	-	0	-	-	0	0.0
	12/15/18			0-0	.000	0-0	.000	0-0	.000	0	U	0	0.3	0	U	U	0	0	U	0.0
vs #9/10 North Carolina	12/22/18 12/29/18		dnp	-	-	-	-	-	-	-	-	-	-	-	-	-	-	-	-	-
at RV/RV Louisville at Alabama			dnp	-	-	-	-	-	-	-	-	-	-	-	-	-	-	-	-	-
at Alabama TEXAS A&M	1/5/19		dnp	-	-	-	-	-	-	-	-	-	-	-	-	-	-	-	-	-
	1/8/19		dnp	-	-	-	-	-	-	-	-	-	-	-	-	-	-	-	-	-
VANDERBILT	1/12/19		dnp	-	-	-	-	-	-	-	-	-	-	-	-	-	-	-	_	-
at Georgia	1/15/19		dnp	-	-	-	-	-	-	-	-	-	-	-	-	-	-	-	-	-
at #14/12 Auburn	1/19/19		dnp	-	-	-	-	-	-	-	-	-	- 0.0	-	-	-	-	-	-	- 0
#22/22 MISSISSIPPI STAT			.1	0-0	.000	0-0	.000	0-0	.000	0	0	0	0.3	0	U	0	0	0	0	0.0
#9/10 KANSAS	1/26/19		dnp	-	-	-	-	-	-	-	-	-	-	-	-	-	-	-	-	-
at Vanderbilt	1/29/19		.1	0-0	.000	0-0	.000	0-0	.000	0	0	0	0.2	0	0	0	0	0	0	0.0
at Florida	2/2/19		dnp	-	-	-	-	-	-	-	-	-	-	-	-	-	-	-	-	-
SOUTH CAROLINA	2/5/19		_1	0-0	.000	0-0	.000	0-0	.000	0	0	0	0.2	0	0	0	0	0	0	0.0
at RV/#21 Mississippi State			dnp	-	-	-	-	-	-	-	-	-	-	-	-	-	-	-	_	
#19/21 LSU	2/12/19		dnp	-	-	-	-	-	-	-	-	-	-	-	-	-	-	-	-	-
#1/1 TENNNESSEE	2/16/19		dnp	-	-	-	-	-	-	-	-	-	-	-	-	-	-	-	_	
at Missouri	2/19/19		dnp	-	-	-	-	-	-	-	-	-	-	-	-	-	-	-	-	-
RV/RV AUBURN	2/23/19	•	2	0-0	.000	0-0	.000	0-0	.000	0	0	0	0.1	0	0	1	0	0	0	0.0
Totals		0	10	0-0	.000	0-0	.000	0-0	.000	1	0	1	0.1	0	0	1	0	0	0	0.0

Game-By-Game Statistics

Games played: 7 Minutes/game: 1.4 Rebounds/game: 0.1 Turnovers/game: 0.1

							Caree	r Stati	stics							
Year	GP-GS	Min-Avg	FG-FGA	Pct	3FG-FGA	Pct	FT-FTA	Pct	Off-Def-Tot-Avg	PF-FO	Ast	то	Blk	Stl	Pts	Avg
2015-16	11-0	11-1.0	0-2	.00	0-2	.000	2-2	1.000	0-0-0-0.0	1-0	0	1	0	0	2	0.2
2016-17	7-0	11-1.6	1-2	.500	1-1	1.000	2-4	.500	0-0-0-0.0	0-0	0	3	0	0	5	0.7
2017-18	6-0	4-0.7	0-0	.000	0-0	.000	0-0	.000	0-0-0-0.0	1-0	0	2	0	0	0	0.0
2018-19	7-0	10-1.4	0-0	.000	0-0	.000	0-0	.000	1-0-1-0.2	0-0	0	1	0	0	0	0.0
TOTAL	31-0	36-1.2	1-4	.250	1-3	.333	4-6	.667	1-0-1-0.0	2-0	0	7	0	0	7	0.2





Junior | Guard | 6-0 | 179 lbs | Franklin Lakes, N.J. | MacDuffie School

@bradcalipari

f abradcalipari

2018-19 SEASON/CAREER HIGHS

Points Season

Career 3, 3x, last vs. MISSOURI (2/24/18)

Rebounds Season

Career 1, 5x, last at Texas A&M (2/10/18)

Field Goals Season

1, 3x, last vs. MISSOURI (2/24/18) Career

Field Goals Attempted

Season

3. 2x. last vs. Arizona State (11/28/16) Career

3-Point Field Goals Season

Career

1, 3x, last vs. MISSOURI (2/24/18)

3-Point Field Goals Attempted

Season

Career 3, vs. CLEVELAND STATE (11/23/16)

Free Throws Season

Career

2, vs. CANISIUS (11/13/16) Free Throws Attempted

Season

3, vs. CANISIUS (11/13/16) Career

Assists

Season

1, 2x, last vs. LOUISVILLE (12/29/17) Career

Steals

Season

Season Career

Blocked Shots

Career 1, vs. CLEVELAND STATE (11/23/16)

Minutes Played

8, vs. CLEVELAND STATE (11/23/16) Career

MISCELLANEOUS	2018-19	CAREER
Dunks	0	0
Double-Figure		
Scoring Games	0	0
Double-Figure		
Rebounding Games	0	0
Games With		
Double-Double	0	0
Games Led UK		
in Scoring	0	0
Games Led UK		
in Rebounding	0	0
Games Led UK		
in Assists	0	0
Games Led UK		
in Steals	0	0
Games Led UK		
in Blocks	0	1
Games With		
3+ Assists	0	0
Games With		
3+ Blocks	0	0
Games With		
3+ Steals	0	0
Games With		
3+ 3-Pointers	0	0

• Pronunciation: cal-uh-PEAR-ee

- Plans to redshirt in 2018-19 and will have two years of eligibility remaining
- On track to graduate this season. Plans to pursue graduate school
- Totaled eight minutes in UK's exhibition against Transylvania
- Played in all four games in the Bahamas. He drained a 3-pointer against the Bahamas National Team and had a rebound in three of the four wins
- Also dished out an assist against Team Toronto
- Has been a part of two international basketball trips with Global Sports Academy
- Averaged 14.3 points, 6.5 assists and 3.3 rebounds in four games in Croatia in 2017
- Averaged 13.2 points and 7.0 assists in four games in Europe in 2018
- Two-time SEC Academic Honor Roll member
- Played in 15 games as a freshman, scoring eight points. Saw action in 12 games and recorded three points and two boards as a sophomore
- Averaged 15.3 points, 3.6 assists and 2.6 rebounds per game as a senior in high school
- Finished his high school career as a 1,000-point scorer

Birthday: Nov. 11 Parents: John and Ellen Major: Communication

Off the court he likes to ...

Play Fortnite, sleep, watch Spongebob Squarepants, cook and listen to music

Did you know ...

He earned academic honors in high schoola for art, specializing in drawing. His definition of a true hero is anyone who is a servant leader



Game-By-Game Statistics

							Caree	r Stat i	stics							
Year	GP-GS	Min-Avg	FG-FGA	Pct	3FG-FGA	Pct	FT-FTA	Pct	Off-Def-Tot-Avg	PF-FO	Ast	то	Blk	Stl	Pts	Avg
2016-17	15-0	45-3.0	2-13	.154	2-12	.167	2-5	.400	1-2-3-0.2	3-0	1	2	1	0	8	0.5
2017-18	12-0	28-2.3	1-7	.143	1-7	.143	0-0	.000	0-2-2-0.2	0-0	1	2	0	0	3	0.3
2018-19	0-0	0-0.0	0-0	.000	0-0	.000	0-0	.000	0-0-0-0.0	0-0	0	0	0	0	0	0.0
TOTAL	27-0	72_2 7	3-20	150	2_10	159	2-5	400	1_/1_5_0 2	3-0	2	/	1	Λ	11	0.4





Redshirt Freshman | Guard | 6-4 | 192 lbs | Menifee, Calif. | Eleanor Roosevelt

💆 @jemarlbakerjr 🛮 🎯 @jemarlbakerjr

2018-19 SEASON/CAREER HIGHS

Points

6. 3x. last at Vanderbilt (1/29/19) Season 6, 3x, last at Vanderbilt (1/29/19) Career

Rebounds

Season 3, vs. SOUTH CAROLINA (2/5/19) Career 3, vs. SOUTH CAROLINA (2/5/19)

Field Goals

Season 2, 4x, last vs. S. CAROLINA (2/5/19) Career 2, 4x, last vs. S. CAROLINA (2/5/19)

Field Goals Attempted

Season 6, at Florida (2/2/19) Career 6, at Florida (2/2/19)

3-Point Field Goals

2. 3x. last at Vanderbilt (1/29/19) Season 2, 3x, last at Vanderbilt (1/29/19) Career

3-Point Field Goals Attempted

Season 4, 2x, last at Florida (2/2/19) Career 4, 2x, last at Florida (2/2/19)

Free Throws

1, 2x, last at Mississippi State (2/9/19) Season Career 1, 2x, last at Mississippi State (2/9/19)

Free Throws Attempted

2, at Mississippi State (2/9/19) Season 2, at Mississippi State (2/9/19) Career

Assists

3. vs. TEXAS A&M (1/8/19) Season Career 3, vs. TEXAS A&M (1/8/19)

Steals

1, 2x, last at Mississippi State (2/9/19) Season Career 1, 2x, last at Mississippi State (2/9/19)

Blocked Shots

1, 2x, last vs. TENNESSEE (2/16/19) Season 1, 2x, last vs. TENNESSEE (2/16/19) Career

Minutes Played

19, at Vanderbilt (1/29/19) Season Career 19, at Vanderbilt (1/29/19)

MISCELLANEOUS	2018-19	CAREER
Dunks	0	0
Double-Figure		
Scoring Games	0	0
Double-Figure		
Rebounding Games	0	0
Games With		
Double-Double	0	0
Games Led UK		
in Scoring	0	0
Games Led UK		
in Rebounding	0	0
Games Led UK		
in Assists	0	0
Games Led UK		
in Steals	1	1
Games Led UK		
in Blocks	0	0
Games With		
3+ Assists	1	1
Games With		
3+ Blocks	0	0
Games With		
3+ Steals	0	0
Games With		
3+ 3-Pointers	0	0

• Pronunciation: like Jamal

• Become a key contributor off the bench with a shot-making ability and solid defense

• Went 2 for 2 from 3-point range at Georgia on Jan. 15 and at Vanderbilt on Jan. 29

 Logged 13 key minutes vs. Texas A&M that included a four-point play, a career-high three assists and solid defense

• Calipari said Baker's ability to be a "willing passer" changed "the whole complexion of the game"

Played a then career-high 15 minutes vs. North Carolina

 Heeding the advice of Coach Cal to shoot the ball when he gets his opportunity, made back-to-back 3-pointers in two minutes vs. Utah

• Made his debut against Seton Hall, entering the game in in the last minute of the first half

• Did not participate in any of the four Bahamas exhibition game with knee soreness

• Returned to practice after the Bahamas and scored 12 points in the Blue-White Game

• Dean's List in fall of 2017 and an SEC First-Year Academic Honor Roll member

• Redshirted in 2017-18 after undergoing knee surgery in October

• Considered one of the premier shooters in the country with range that extends beyond the college 3-point arc

 A consensus four-star prospect ranked among the top 100

Birthday: June 12

Parents: Jemarl Sr. and Portia Major: Undeclared/exploratory studies in agriculture

Off the court he likes to ...

Shop, play video games, eat, watch movies and listen to music

Did you know ...

His dad played basketball at Cal State Northridge and his sister Anyia played hoops at Grand Canyon University



Game-By-Game Statistics

Onnonent Date				Tota		3-Poin	ters	Free th	rows		Rebour	nds	- 1							
Opponent	Date	gs	min	fg-fga	pct	3fg-fga	pct	ft-fta	pct	off	def	tot	avg	pf	а	t/o	blk	stl	pts	avg
vs #4/3 Duke	11/6/18		dnp	-	-	-	-	-	-	-	-	-	-	-	-	-	-	-	-	-
SOUTHERN ILLINOIS	11/9/18		dnp	-	-	-	-	-	-	-	-	-	-	-	-	-	-	-	-	-
NORTH DAKOTA	11/14/18		dnp	-	-	-	-	-	-	-	-	-	-	-	-	-	-	-	-	-
VMI	11/18/18		dnp	-	-	-	-	-	-	-	-	-	-	-	-	-	-	-	-	-
WINTHROP	11/21/18		dnp	-	-	-	-	-	-	-	-	-	-	-	-	-	-	-	-	-
TENNESSEE STATE	11/23/18		dnp	-	-	-	-	-	-	-	-	-	-	-	-	-	-	-	-	-
MONMOUTH	11/28/18		dnp	-	-	-	-	-	-	-	-	-	-	-	-	-	-	-	-	-
UNCG	12/1/18		dnp	-	-	-	-	-	-	-	-	-	-	-	-	-	-	-	-	-
vs Seton Hall	12/8/18		1	0-0	.000	0-0	.000	0-0	.000	0	0	0	0.0	0	0	0	0	0	0	0.0
UTAH	12/15/18		2	2-2	1.000	2-2	1.000	0-0	.000	0	0	0	0.0	1	0	0	0	0	6	3.0
vs #9/10 North Carolina	12/22/18		15	0-3	.000	0-3	.000	0-0	.000	0	1	1	0.3	0	1	1	1	0	0	2.0
at RV/RV Louisville	12/29/18		8	1-4	.250	1-4	.250	0-0	.000	1	0	1	0.5	1	0	1	0	0	3	2.3
at Alabama	1/5/19		6	0-0	.000	0-0	.000	0-0	.000	0	0	0	0.4	0	0	0	0	0	0	1.8
TEXAS A&M	1/8/19		13	1-3	.333	1-2	.500	1-1	1.000	0	1	1	0.5	2	3	1	0	0	4	2.2
VANDERBILT	1/12/19		7	0-3	.000	0-3	.000	0-0	.000	0	0	0	0.4	0	0	0	0	0	0	1.9
at Georgia	1/15/19		13	2-3	.667	2-2	1.000	0-0	.000	0	1	1	0.5	1	1	2	0	1	6	2.4
at #14/12 Auburn	1/19/19		8	0-1	.000	0-1	.000	0-0	.000	0	1	1	0.6	1	0	1	0	0	0	2.1
#22/22 MISSISSIPPI STAT	1/22/19		6	0-1	.000	0-1	.000	0-0	.000	0	0	0	0.5	0	0	1	0	0	0	1.9
#9/10 KANSAS	1/26/19		4	0-1	.000	0-0	.000	0-0	.000	0	1	1	0.5	0	0	0	0	0	0	1.7
at Vanderbilt	1/29/19		19	2-2	1.000	2-2	1.000	0-0	.000	0	1	1	0.6	3	1	0	0	0	6	2.1
at Florida	2/2/19		15	1-6	.167	0-4	.000	0-0	.000	0	0	0	0.5	0	2	0	0	0	2	2.1
SOUTH CAROLINA	2/5/19		11	2-3	.667	1-2	.500	0-0	.000	0	3	3	0.7	1	0	0	0	0	5	2.3
at RV/#21 Mississippi State	2/9/19		12	1-3	.333	0-2	.000	1-2	.500	0	0	0	0.7	0	1	0	0	1	3	2.3
#19/21 LSU	2/12/19		3	0-2	.000	0-2	.000	0-0	.000	0	0	0	0.6	0	0	0	0	0	0	2.2
#1/1 TENNNESSEE	2/16/19		8	0-2	.000	0-1	.000	0-0	.000	0	0	0	0.6	0	0	0	1	0	0	2.1
at Missouri	2/19/19		7	0-0	.000	0-0	.000	0-1	.000	0	1	1	0.6	1	0	1	0	0	0	1.9
RV/RV AUBURN	2/23/19		12	1-4	.250	0-2	.000	0-0	.000	0	1	1	0.6	1	0	0	0	0	2	1.9
Totals		0	170	13-43	.302	9-33	.273	2-4	.500	1	11	12	0.6	12	9	8	2	2	37	1.9

Games played: 19 Minutes/game: 8.9 Points/game: 1.9 FG Pct: 30.2 3FG Pct: 27.3 FT Pct: 50.0

Rebounds/game: 0.6 Assists/game: 0.5 Turnovers/game: 0.4 Assist/turnover ratio: 1.1 Steals/game: 0.1 Blocks/game: 0.1

						1	Career	Statis	tics							
Year	GP-GS	Min-Avg	FG-FGA	Pct	3FG-FGA	Pct	FT-FTA	Pct	Off-Def-Tot-Avg	PF-FO	Ast	TO	Blk	Stl	Pts	Avg
2018-19	19-0	170-8.9	13-43	.302	9-33	.273	2-4	.500	1-11-12-0.6	12-0	9	8	2	2	37	1.9
TOTAL	19-0	170-8.9	13-43	.302	9-33	.273	2-4	.500	1-11-12-0.6	12-0	9	8	2	2	37	1.9

Freshman | Guard | 6-5 | 195 lbs | Milwaukee | Whitnall



@raf_tyler @ anolimitherro

2018-19 SEASON/CAREER HIGHS

Points Season

24, at Louisville (12/29/18)

Career 24, at Louisville (12/29/18)

Rebounds

13, vs. TENNESSEE (2/16/19) Season Career 13, vs. TENNESSEE (2/16/19)

Field Goals

Season 10, at Louisville (12/29/18) 10, at Louisville (12/29/18) Career

Field Goals Attempted

Season 17, vs. North Carolina (12/22/18) 17, vs. North Carolina (12/22/18) Career

3-Point Field Goals

4, at Louisville (12/29/18) Season Career 4, at Louisville (12/29/18)

3-Point Field Goals Attempted

8. 2x. last. vs. North Carolina (12/22/18) Season Career 8, 2x, last. vs. North Carolina (12/22/18)

Free Throws

Season 8, 2x last at Missouri (2/19/19) Career 8, 2x last at Missouri (2/19/19)

Free Throws Attempted

Season 9, vs. TENNESSEE (2/16/19) 9, vs. TENNESSEE (2/16/19) Career

Assists

Season 7, vs. WINTHROP (11/21/18) 7, vs. WINTHROP (11/21/18) Career

Steals

5, 2x, last vs. MONMOUTH (11/28/18) Season Career 5, 2x, last vs. MONMOUTH (11/28/18)

Blocked Shots

2, 2x, last vs. Seton Hall (12/8/18) Season Career 2, 2x, last vs. Seton Hall (12/8/18

Minutes Played

39, vs. LSU (2/12/19) Season Career 39, vs. LSU (2/12/19)

MISCELLANEOUS Dunks	2018-19 3	CAREER 3
Double-Figure		
Scoring Games	22	22
Double-Figure		
Rebounding Games	1	1
Games With		
Double-Double	1	1
Games Led UK		
in Scoring	6	6
Games Led UK		
in Rebounding	4	4
Games Led UK		
in Assists	4	4
Games Led UK		
in Steals	6	6
Games Led UK		
in Blocks	3	3
Games With		
3+ Assists	10	10
Games With		
3+ Blocks	0	0
Games With		
3+ Steals	3	3
Games With		
3+ 3-Pointers	8	8

• Pronunciation: Hero

- Two-time SEC Freshman of the Week
- UK is 8-0 this season when Herro makes at least three 3-pointers and 14-0 when he scores at least 15
- Earned his first career double-double with 15 points and a career-high 13 boards in win over No. 1 UT
- Only player in the country averaging at least 15.0 points on the road while shooting at least 50 percent, 40 percent from 3 and 90 percent from the free-throw line
- Leads UK in scoring on the road with a 16.1 average, shooting 52.3 percent from the field and 43.2 percent from 3
- 20 points, including 15 in the second half and the game-winning free throws, in a win at No. 14/12 Auburn
- Leads Kentucky in 3-pointers made (46) and second on the team in steals (27)
- · Reached double figures in a team-high 22 games
- Made 46 of his last 47 free throws and is shooting 92.6 percent from the line overall
- Led the Wildcats with 19 points at Florida, keeping UK afloat during a cold-shooting first half and then providing a big 3-pointer late in the game
- Recorded 21 points on 7-of-14 shooting with three 3-pointers vs. Texas A&M
- Scored a career-high 24 to win Bluegrass Sports Commission MVP of the Louisville game
- USBWA Wayman Tisdale National Freshman of the Week and NCAA.com National Player of the Week for the week of Dec. 31 after the Louisville game
- Led the Wildcats in scoring during Bahamas trip. Averaged 17.3 points per game while also adding 2.3 rebounds and
- Averaged 32.9 points, 7.4 rebounds, 3.6 assists and 3.3 steals per game as a First Team All-State selection his senior

Birthday: Jan. 20 Parents: Jen and Chris Major: Undeclared/exploratory studies in agriculture

Off the court he likes to ...

Play video games, eat, hang out with friends, spend time with family and ride roller coasters

Did you know ...

His nickname is "Boy Wonder" and he chose No. 14 because he's been wearing it since his freshman year in high school



Game-By-Game Statistics

				Total		3-Poin	ters	Free th	rows		Rebou	nds								
Opponent	Date	gs	min	fg-fga	pct	3fg-fga	pct	ft-fta	pct	off	def	tot	avg	pf	а	t/o	blk	stl	pts	avg
vs #4/3 Duke	11/6/18	*	33	4-11	.364	1-6	.167	5-5	1.000	0	9	9	9.0	1	5	1	2	0	14	14.0
SOUTHERN ILLINOIS	11/9/18	*	20	0-6	.000	0-2	.000	0-0	.000	1	2	3	6.0	1	0	1	0	1	0	7.0
NORTH DAKOTA	11/14/18	*	25	7-12	.583	1-2	.500	3-3	1.000	0	1	1	4.3	0	3	2	0	5	18	10.7
VMI	11/18/18	*	19	2-6	.333	1-3	.333	0-0	.000	0	2	2	3.8	2	2	2	1	0	5	9.3
WINTHROP	11/21/18	*	25	6-14	.429	3-8	.375	0-0	.000	0	3	3	3.6	1	7	1	0	0	15	10.4
TENNESSEE STATE	11/23/18	*	25	3-7	.429	2-6	.333	0-0	.000	0	4	4	3.7	1	0	2	0	1	8	10.0
MONMOUTH	11/28/18	*	28	6-10	.600	2-5	.400	2-2	1.000	1	7	8	4.3	1	1	0	0	5	16	10.9
UNCG	12/1/18	*	35	6-12	.500	2-6	.333	4-6	.667	1	4	5	4.4	3	1	3	1	0	18	11.8
vs Seton Hall	12/8/18	*	26	4-13	.308	0-6	.000	2-2	1.000	0	2	2	4.1	3	1	1	2	0	10	11.6
UTAH	12/15/18	*	31	7-12	.583	2-6	.333	1-2	.500	0	2	2	3.9	0	1	0	0	2	17	12.1
vs #9/10 North Carolina	12/22/18	*	36	6-17	.353	3-8	.375	0-1	.000	1	3	4	3.9	2	5	3	0	1	15	12.4
at RV/RV Louisville	12/29/18	*	36	10-13	.769	4-6	.667	0-0	.000	1	4	5	4.0	2	1	2	1	2	24	13.3
at Alabama	1/5/19	*	35	4-12	.333	2-6	.333	2-2	1.000	0	3	3	3.9	2	0	1	0	0	12	13.2
TEXAS A&M	1/8/19	*	36	7-14	.500	3-7	.429	4-4	1.000	2	3	5	4.0	3	1	4	0	0	21	13.8
VANDERBILT	1/12/19	*	36	1-3	.333	0-2	.000	2-2	1.000	0	6	6	4.1	2	3	3	1	0	4	13.1
at Georgia	1/15/19	*	31	4-10	.400	0-2	.000	4-4	1.000	1	6	7	4.3	0	4	1	0	1	12	13.1
at #14/12 Auburn	1/19/19	*	34	6-12	.500	3-6	.500	5-5	1.000	0	3	3	4.2	2	4	3	0	1	20	13.5
#22/22 MISSISSIPPI STAT	1/22/19	*	37	5-10	.500	3-3	1.000	5-5	1.000	0	5	5	4.3	1	1	2	0	1	18	13.7
#9/10 KANSAS	1/26/19	*	38	2-9	.222	0-4	.000	2-2	1.000	0	5	5	4.3	1	4	3	0	0	6	13.3
at Vanderbilt	1/29/19	*	29	6-13	.462	0-3	.000	0-0	.000	0	3	3	4.3	0	2	1	0	3	12	13.3
at Florida	2/2/19	*	30	6-8	.750	3-4	.750	4-4	1.000	1	5	6	4.3	3	2	3	0	1	19	13.5
SOUTH CAROLINA	2/5/19	*	29	5-11	.455	1-3	.333	0-0	.000	0	3	3	4.3	2	1	1	0	0	11	13.4
at RV/#21 Mississippi State	2/9/19	*	33	5-9	.556	2-4	.500	0-0	.000	0	2	2	4.2	0	1	1	0	0	12	13.3
#19/21 LSU	2/12/19	*	39	5-13	.385	2-5	.400	0-0	.000	0	1	1	4.0	3	4	1	1	1	12	13.3
#1/1 TENNNESSEE	2/16/19	*	32	3-11	.273	1-3	.333	8-9	.889	2	11	13	4.4	0	3	1	0	1	15	13.4
at Missouri	2/19/19	*	35	4-9	.444	2-6	.333	8-8	1.000	0	5	5	4.4	0	2	1	0	1	18	13.5
RV/RV AUBURN	2/23/19	*	29	6-12	.500	3-6	.500	2-2	1.000	0	4	4	4.4	0	2	0	0	0	17	13.7
Totals		27	842	130-289	.450	46-128	.359	63-68	.926	11	108	119	4.4	36	61	44	9	27	369	13.7

Games played: 27 Minutes/game: 31.2 Points/game: 13.7 FG Pct: 45.0 3FG Pct: 35.9 FT Pct: 92.6

Rebounds/game: 4.4 Assists/game: 2.3 Turnovers/game: 1.6 Assist/turnover ratio: 1.4 Steals/game: 1.0 Blocks/game: 0.3

						Career	Stati	stics							
Year	GP-GS	Min-Avg	FG-FGA Pc	t 3FG-FG	A Pct	FT-FTA	Pct	Off-Def-Tot-Avg	PF-FO	Ast	то	Blk	Stl	Pts	Avg
2018-19	27-27	842-31.2	130-289 .45	50 46-128	.359	63-68	.926	11-108-119-4.4	36-0	61	44	9	27	369	13.7
TOTAL	27-27	842-31.2	130-289 .4	50 46-128	.359	63-68	.926	11-108-119-4.4	36-0	61	44	9	27	369	13.7





Freshman | Guard/Forward | 6-4 | 240 lbs | Lexington, Ky. | Lexington Catholic

2018-19 SEASON/CAREER HIGHS **Points** Season Career Rebounds Season Career **Field Goals** Season Career Field Goals Attempted Season Career 3-Point Field Goals Season

- Career 3-Point Field Goals Attempted
- Career Free Throws Season

Season

- Career Free Throws Attempted
- Season Career
- Assists Season Career
- Steals Season
- Career **Blocked Shots** Season Career
- **Minutes Played** Season

Career

MISCELLANEOUS 2018-19 CAREER Dunks Double-Figure Scoring Games 0 Double-Figure Ω **Rebounding Games** 0 Games With Double-Double 0 0 Games Led UK in Scoring 0 0 Games Led UK in Rebounding 0 Games Led UK in Assists 0 0 Games Led UK in Steals 0 Games Led UK in Blocks 0 Ω Games With 3+ Assists 0 0 Games With 3+ Blocks 0 Games With 3+ Steals 0 Games With 3+ 3-Pointers 0

@young payne2321 @ @alexander.payne23



- Will spend his first season as a Wildcat rehabbing his knee after suffering an injury during his senior season in high school
- A highly-productive player out of Lexington Catholic. Scored 1,282 career points, which ranks 14th all-time in program history
- Also collected 934 career rebounds, which ranks fourth all-time in school history
- Three-year starter
- Averaged 19.3 points and 8.7 rebounds a game as a senior

Birthday: March 23 Parents: Kenny and Michelle Major: Undeclared/exploratory studies in agriculture

Off the court he likes to ... Watch movies, shop, fish, hang out with friends and watch football

Did you know ... He chose No. 21 because that's the number his father, associate head coach Kenny

Payne, wore in college at Louisville



Game-By-Game Statistics

							Career	Stati	stics							
Year	GP-GS	Min-Avg	FG-FGA	Pct	3FG-FGA	Pct	FT-FTA	Pct	Off-Def-Tot-Avg	PF-FO	Ast	TO	Blk	Stl	Pts	Avg
2018-19	0-0	0-0.0	0-0	.000	0-0	.000	0-0	.000	0-0-0-0.0	0-0	0	0	0	0	0	0.0
TOTAL	0-0	0-0.0	0-0	.000	0-0	.000	0-0	.000	0-0-0-0.0	0-0	0	0	0	0	0	0.0





Graduate Student | Forward | 6-8 | 238 lbs | Minneapolis | Stanford

@2ReidTravis2

© @reid travis 22

2018-19 SEASON/CAREER HIGHS

Points

Season 22, 3x, last vs. UNCG (12/1/18) Career 33, vs. WASHINGTON (2/22/18)

Rebounds

Season 12. 4x. last vs. KANSAS (1/26/19) 17, vs. Harvard (11/12/16) Career

Field Goals

Season 8, vs. UNCG (12/1/18) Career 11, 4x, last vs. WASHINGTON (2/22/18)

Field Goals Attempted

16, vs. UNCG (12/1/18) Season Career 19, 2x, last at Long Beach St. (12/3/17)

3-Point Field Goals

1, 6x, last vs. LSU (2/12/19) Season 3, vs. ARIZONA STATE (1/17/18) Career

3-Point Field Goals Attempted

4. vs. North Carolina (12/22/18) Season Career 6, vs. ARIZONA STATE (1/17/18)

Free Throws

Season 10, vs. VMI (11/18/18) Career 19, at Kansas (12/3/16)

Free Throws Attempted

13, vs. Duke (11/6/18) Season 22, at Kansas (12/3/16) Career

Assists

Season 3, vs. North Carolina (12/22/18) 4, 2x, last vs. CAL POLY (11/10/17) Career

Steals

3, vs. SOUTH CAROLINA (2/5/19) Season Career 4, vs. DEPAUL (12/15/15)

Blocked Shots

2, 5x, last vs. TENNESSEE (2/16/19) Season 3, 2x, last vs. DARTMOUTH (12/12/15) Career

Minutes Played

Season 38, vs. North Carolina (12/22/18) 44, vs. GREEN BAY (11/13/15) Career

MISCELLANEOUS	2018-19	CAREER*
Dunks	19	-
Double-Figure		
Scoring Games	14	83
Double-Figure		
Rebounding Games	4	35
Games With		
Double-Double	2	28
Games Led UK		
in Scoring	2	38
Games Led UK		
in Rebounding	7	56
Games Led UK		
in Assists	0	3
Games Led UK		
in Steals	4	19
Games Led UK		
in Blocks	5	16
Games With		
3+ Assists	1	6
Games With		
3+ Blocks	0	2
Games With		
3+ Steals	1	6
Games With		
3+ 3-Pointers	0	1
*includes Stanford statistics		

• Preseason All-SEC First Team selection by the league's media

- Senior CLASS Award finalist
- Sprained his right knee at Missouri and is expected to miss at least two weeks from the time of the injury
- Notched his second double-double of the season against No. 9/10 Kansas with 18 points and 12 rebounds
- In UK's seven games against ranked opponents, averaging 14.6 points and 8.9 rebounds per game
- Reached double-figure scoring in 14 games this season
- Averaging 6.9 rebounds, second best on the team, and 11.3 points
- Scored 22 points in three games this season
- On the Naismith Trophy, Wooden Award and NABC National Player of the Year watch lists
- Best SEC game of the season at No. 14/12 Auburn with 17 points and a team-high-tying seven rebounds
- Named to the Naismith Memorial Basketball Hall of Fame's Karl Malone Award preseason watch list (best power forward)
- Graduate transfer who concluded his career at Stanford as a three-time captain and two-time All-Pac-12 First Team
- One of three Stanford players in program history to have at least 1.400 points and 700 rebounds in fewer than 100 games played
- Ranked third in the Pac-12 in both scoring (19.5 ppg) and rebounding (8.7 rpg)
- Scored in double figures in all but one of his 35 games
- Only player in the Pac-12 and one of only five Power 5 conference players to finish the season ranked in the top five of his league in both scoring and rebounding in his junior season
- Out of high school he was a consensus top-50 player
- · Played in the McDonald's All American Game

Birthday: Nov. 25 Parents: Nathaniel and Jacaueline

Graduate Program: Sport Leadership

Off the court he likes to ...

Facetime with family, go to the movies, fish, watch "The Office" or "Seinfeld," and bowl

Did you know ...

He wrote poetry and participated in poetry contests while he was in middle school



Game-By-Game Statistics

				Tota	1	3-Poin	ters	Free thi	rows		Rebou	nds	- 1							
Opponent	Date	gs	min	fg-fga	pct	3fg-fga	pct	ft-fta	pct	off	def	tot	avg	pf	а	t/o	blk	stl	pts	avg
vs #4/3 Duke	11/6/18	*	30	6-8	.750	1-1	1.000	9-13	.692	4	3	7	7.0	2	1	3	1	0	22	22.0
SOUTHERN ILLINOIS	11/9/18	*	14	1-2	.500	0-0	.000	4-6	.667	2	3	5	6.0	2	1	0	1	0	6	14.0
NORTH DAKOTA	11/14/18	*	21	4-12	.333	1-2	.500	2-2	1.000	4	3	7	6.3	3	0	1	0	0	11	13.0
VMI	11/18/18		24	6-8	.750	0-1	.000	10-12	.833	3	3	6	6.3	2	0	3	0	0	22	15.3
WINTHROP	11/21/18		25	3-5	.600	0-0	.000	2-3	.667	2	1	3	5.6	2	2	4	1	1	8	13.8
TENNESSEE STATE	11/23/18		24	4-4	1.000	0-0	.000	5-9	.556	4	5	9	6.2	4	1	2	2	0	13	13.7
MONMOUTH	11/28/18	*	27	4-6	.667	1-2	.500	4-5	.800	0	6	6	6.1	1	1	1	1	0	13	13.6
UNCG	12/1/18	*	37	8-16	.500	1-1	1.000	5-6	.833	4	8	12	6.9	1	2	0	0	1	22	14.6
vs Seton Hall	12/8/18	*	34	3-6	.500	0-0	.000	7-8	.875	1	5	6	6.8	5	2	3	1	2	13	14.4
UTAH	12/15/18	*	32	7-10	.700	0-1	.000	2-4	.500	1	2	3	6.4	0	1	0	0	0	16	14.6
vs #9/10 North Carolina	12/22/18	*	38	6-15	.400	1-4	.250	7-11	.636	3	4	7	6.5	2	3	1	1	0	20	15.1
at RV/RV Louisville	12/29/18	*	30	4-8	.500	0-1	.000	1-2	.500	1	3	4	6.3	3	0	0	2	0	9	14.6
at Alabama	1/5/19	*	29	6-13	.462	0-2	.000	0-1	.000	1	5	6	6.2	3	1	5	0	0	12	14.4
TEXAS A&M	1/8/19	*	30	3-6	.500	0-0	.000	0-0	.000	2	2	4	6.1	2	1	0	1	1	6	13.8
VANDERBILT	1/12/19	*	30	2-6	.333	0-0	.000	1-2	.500	3	9	12	6.5	2	1	2	2	0	5	13.2
at Georgia	1/15/19	*	22	3-7	.429	0-1	.000	0-0	.000	0	5	5	6.4	1	1	1	0	0	6	12.8
at #14/12 Auburn	1/19/19	*	29	6-7	.857	0-0	.000	5-5	1.000	3	4	7	6.4	4	0	1	1	0	17	13.0
#22/22 MISSISSIPPI STAT	1/22/19	*	30	1-6	.167	0-1	.000	3-4	.750	4	8	12	6.7	0	1	3	1	1	5	12.6
#9/10 KANSAS	1/26/19	*	28	7-11	.636	0-0	.000	4-6	.667	7	5	12	7.0	3	0	1	0	0	18	12.8
at Vanderbilt	1/29/19	*	21	0-1	.000	0-0	.000	1-2	.500	0	3	3	6.8	2	0	1	1	0	1	12.3
at Florida	2/2/19	*	27	3-5	.600	0-0	.000	0-0	.000	3	4	7	6.8	1	1	1	0	0	6	12.0
SOUTH CAROLINA	2/5/19	*	22	2-7	.286	0-1	.000	7-8	.875	6	3	9	6.9	3	0	1	0	3	11	11.9
at RV/#21 Mississippi State	2/9/19	*	33	4-9	.444	0-1	.000	0-0	.000	2	6	8	7.0	4	1	1	2	1	8	11.7
#19/21 LSU	2/12/19	*	37	3-7	.429	1-3	.333	2-2	1.000	5	4	9	7.0	3	1	2	0	0	9	11.6
#1/1 TENNNESSEE	2/16/19	*	33	2-4	.500	0-0	.000	7-10	.700	3	5	8	7.1	3	1	2	2	0	11	11.6
at Missouri	2/19/19	*	13	1-3	.333	0-1	.000	1-1	1.000	0	2	2	6.9	3	1	2	0	1	3	11.3
RV/RV AUBURN	2/23/19		dnp	-	-	-	-	-	-	-	-	-	-	-	-	-	-	-	-	-
Totals		23	720	99-192	.516	6-23	.261	89-122	.730	68	111	179	6.9	61	24	41	20	11	293	11.3

Games played: 26 Minutes/game: 27.7 Points/game: 11.3 FG Pct: 51 6 3FG Pct: 26.1 FT Pct: 73.0

Rebounds/game: 6.9 Assists/game: 0.9 Turnovers/game: 1.6 Assist/turnover ratio: 0.6 Steals/game: 0.4 Blocks/game: 0.8

							Career	Stati	stics							
Year	GP-GS	Min-Avg	FG-FGA	Pct	3FG-FGA	Pct	FT-FTA	Pct	Off-Def-Tot-Avg	PF-FO	Ast	то	Blk	Stl	Pts	Avg
2014-15	28-12	646-23.1	67-137	.489	0-0	.000	39-85	.459	62-94-156-5.6	60-0	12	27	7	24	173	6.2
2015-16	8-8	262-32.8	39-70	.557	0-0	.000	24-50	.480	26-31-57-7.1	19-1	6	17	5	6	102	12.8
2016-17	27-27	813-30.1	176-304	.579	0-1	.000	118-181	.652	93-146-239-8.9	64-1	14	56	5	14	470	17.4
2017-18	35-35	1190-34.0	250-474	.527	18-61	.295	164-243	.675	104-202-306-8.7	91-3	47	72	4	26	682	19.5
2018-19	26-23	720-27.7	99-192	.516	6-23	.261	89-122	.730	68-111-179-6.9	61-1	24	41	20	11	293	11.3
TOTAL	124-105	3631-29.3	632-1177	.537	24-85	.282	434-681	.637	353-584-937-7.6	295-6	103	213	41	81	1720	13.9





Freshman | Forward | 6-10 | 225 lbs | Fort Pierce, Fla. | Wheeler

@E_Montomery



2018-19 SEASON/CAREER HIGHS

Points
Season 11, vs. SOUTH CAROLINA (2/5/19)
Career 11, vs. SOUTH CAROLINA (2/5/19)
Rebounds
Season 13, vs. SOUTH CAROLINA (2/5/19)
Career 13, vs. SOUTH CAROLINA (2/5/19)
Field Goals

Career 5, vs. SOUTH CAROLINA (2/5/19)

Field Goals Attempted

 Season
 8, 2x, last vs. N. DAKOTA (11/14/18)

 Career
 8, 2x, last vs. N. DAKOTA (11/14/18)

5, vs. SOUTH CAROLINA (2/5/19)

3-Point Field Goals

Season

Season 1, 2x, last vs. S. CAROLINA (2/5/19) Career 1, 2x, last vs. S. CAROLINA (2/5/19)

3-Point Field Goals Attempted

Season 2, vs. MISSISSIPPI STATE (1/22/19)
Career 2, vs. MISSISSIPPI STATE (1/22/19)

Free Throws

Season 3, vs. TENNESSEE STATE (11/23/18)
Career 3, vs. TENNESSEE STATE (11/23/18)

Free Throws Attempted

Season 4, vs. TENNESSEE STATE (11/23/18)
Career 4, vs. TENNESSEE STATE (11/23/18)

Assists Season

Season 2, 3x, last at Vanderbilt (1/29/19) Career 2, 3x, last at Vanderbilt (1/29/19)

Steals

Season 2, 2x, last vs. AUBURN (2/23/19) Career 2, 2x, last vs. AUBURN (2/23/19)

Blocked Shots

Season 3, 2x, last vs. AUBURN (2/23/19) Career 3, 2x, last vs. AUBURN (2/23/19)

Minutes Played

Season 26, 2x, last vs. MONMOUTH (11/28/18) Career 26, 2x, last vs. MONMOUTH (11/28/18)

MISCELLANEOUS	2018-19	CAREER
Dunks	16	16
Double-Figure		
Scoring Games	2	2
Double-Figure		
Rebounding Games	1	1
Games With		
Double-Double	1	1
Games Led UK		
in Scoring	0	0
Games Led UK		
in Rebounding	2	2
Games Led UK		
in Assists	0	0
Games Led UK		
in Steals	1	1
Games Led UK		
in Blocks	10	10
Games With		
3+ Assists	0	0
Games With		
3+ Blocks	2	2
Games With		
3+ Steals	0	0
Games With		
3+ 3-Pointers	0	0

. Third on the team with 28 blocks

• All-around contributor, averaging 4.2 points, 4.0 rebounds and 1.0 blocks in 14.2 minutes per game

• In the first game without Reid Travis (sprained right knee), started and played 23 minutes -- his most since Nov. 28 -- recording six points, seven rebounds, and tying his career high in blocks (three) and steals (two)

• Had his best game as a Wildcat vs. South Carolina on Feb. 5, notching his first career double-double with 11 points and 13 rebounds, both career highs

- A difference maker in the win at Florida with three rebounds, including two key ones on offense
- Solid game off the bench with six points, six rebounds and a block in 14 minutes at Georgia
- Strong showing vs. Southern Illinois with 10 points, seven boards and two swats
- Nearly matched that effort with eight points, seven boards and two blocks vs. North Dakota in a season-high 26 minutes
- Said Calipari after the UND game: "EJ Montgomery's going to have to play more. ... You need to have separators in the game at some point that can make a play out of nothing. He does that."
- Led Kentucky with 14 points on 7-of-10 shooting against Transylvania
- Also had nine rebounds and a blocked shot
- Averaged 25.6 points, 13.6 rebounds and 4.3 assists per game as a senior at Wheeler
- Scored 12 points and hauled in five rebounds in the Mc-Donald's All American Game
- Considered a five-star recruit and ranked as high as No. 6 overall by 247 Sports

Birthday: Sept. 12 Parents: Efrem and Glenda Major: Undeclared/exploratory studies in agriculture

Off the court he likes to ...

Watch movies, hang out with friends, play video games, spend time with family and go to the beach

Did you know ...

Both of his parents and two older sisters played basketball in college and his favorite movies are "Love and Basketball" and "The Purge"



Game-By-Game Statistics

				Tota	al	3-Poin	iters	Free th	rows		Rebou	nds								
Opponent	Date	gs	min	fg-fga	pct	3fg-fga	pct	ft-fta	pct	off	def	tot	avg	pf	а	t/o	blk	stl	pts	avg
vs #4/3 Duke	11/6/18		22	4-6	.667	0-0	.000	0-0	.000	3	3	6	6.0	4	1	3	0	0	8	8.0
SOUTHERN ILLINOIS	11/9/18		17	4-8	.500	0-0	.000	2-3	.667	4	3	7	6.5	1	0	1	2	0	10	9.0
NORTH DAKOTA	11/14/18		26	4-8	.500	0-1	.000	0-0	.000	3	4	7	6.7	3	0	1	2	0	8	8.7
VMI	11/18/18	*	16	1-5	.200	0-0	.000	1-2	.500	2	3	5	6.3	3	0	2	3	0	3	7.3
WINTHROP	11/21/18		16	2-4	.500	0-0	.000	2-2	1.000	1	1	2	5.4	2	2	0	2	0	6	7.0
TENNESSEE STATE	11/23/18		24	1-3	.333	0-0	.000	3-4	.750	3	3	6	5.5	1	0	1	2	0	5	6.7
MONMOUTH	11/28/18		26	3-6	.500	0-1	.000	1-2	.500	1	3	4	5.3	4	2	1	1	2	7	6.7
UNCG	12/1/18		15	4-6	.667	0-0	.000	0-0	.000	3	2	5	5.3	1	0	2	1	0	8	6.9
vs Seton Hall	12/8/18		8	0-1	.000	0-0	.000	0-0	.000	0	0	0	4.7	2	0	1	0	0	0	6.1
UTAH	12/15/18		12	1-3	.333	0-0	.000	0-0	.000	2	3	5	4.7	0	1	0	1	0	2	5.7
vs #9/10 North Carolina	12/22/18		2	1-1	1.000	0-0	.000	0-0	.000	1	0	1	4.4	1	0	1	0	0	2	5.4
at RV/RV Louisville	12/29/18		10	1-2	.500	0-1	.000	0-1	.000	0	2	2	4.2	3	0	0	0	0	2	5.1
at Alabama	1/5/19		8	1-4	.250	0-0	.000	0-0	.000	0	0	0	3.8	0	0	0	0	0	2	4.8
TEXAS A&M	1/8/19		12	2-4	.500	0-0	.000	0-0	.000	0	2	2	3.7	0	0	1	2	1	4	4.8
VANDERBILT	1/12/19		8	0-0	.000	0-0	.000	0-0	.000	0	3	3	3.7	0	0	0	1	0	0	4.5
at Georgia	1/15/19		14	3-6	.500	0-0	.000	0-0	.000	2	4	6	3.8	3	0	1	1	0	6	4.6
at #14/12 Auburn	1/19/19		10	0-2	.000	0-0	.000	0-0	.000	0	1	1	3.6	2	0	1	0	1	0	4.3
#22/22 MISSISSIPPI STAT	1/22/19		13	2-5	.400	1-2	.500	0-0	.000	2	0	2	3.6	1	0	1	1	1	5	4.3
#9/10 KANSAS	1/26/19		7	0-2	.000	0-1	.000	0-0	.000	2	0	2	3.5	3	0	0	1	0	0	4.1
at Vanderbilt	1/29/19		11	1-2	.500	0-0	.000	2-2	1.000	1	0	1	3.4	2	2	0	1	0	4	4.1
at Florida	2/2/19		10	0-0	.000	0-0	.000	0-0	.000	2	1	3	3.3	1	0	0	1	0	0	3.9
SOUTH CAROLINA	2/5/19		20	5-7	.714	1-1	1.000	0-1	.000	5	8	13	3.8	4	1	2	1	1	11	4.2
at RV/#21 Mississippi State	2/9/19		16	1-3	.333	0-1	.000	0-2	.000	4	3	7	3.9	3	0	1	0	0	2	4.1
#19/21 LSU	2/12/19		13	2-5	.400	0-0	.000	2-2	1.000	4	1	5	4.0	1	1	0	0	0	6	4.2
#1/1 TENNNESSEE	2/16/19		9	3-3	1.000	0-0	.000	0-0	.000	1	3	4	4.0	2	0	0	0	0	6	4.3
at Missouri	2/19/19		16	0-1	.000	0-0	.000	0-0	.000	0	1	1	3.8	4	0	0	2	0	0	4.1
RV/RV AUBURN	2/23/19	*	23	2-4	.500	0-0	.000	2-2	1.000	2	5	7	4.0	2	0	1	3	2	6	4.2
Totals		2	384	48-101	.475	2-8	.250	15-23	.652	48	59	107	4.0	53	10	21	28	8	113	4.2

Games played: 27 Minutes/game: 14.2 Points/game: 4.2 FG Pct: 47.5 3FG Pct: 25.0 FT Pct: 65.2 Rebounds/game: 4.0 Assists/game: 0.4 Turnovers/game: 0.8 Assist/turnover ratio: 0.5 Steals/game: 0.3 Blocks/game: 1.0

							Career	Stati	stics							
Year	GP-GS	Min-Avg	FG-FGA	Pct	3FG-FGA	Pct	FT-FTA	Pct	Off-Def-Tot-Avg	PF-FO	Ast	то	Blk	Stl	Pts	Avg
2018-19	27-2	384-14.2	48-101	.475	2-8	.250	15-23	.652	48-59-107-4.0	53-0	10	21	28	8	113	4.2
TOTAL	27-2	384-14.2	48-101	.475	2-8	.250	15-23	.652	48-59-107-4.0	53-0	10	21	28	8	113	4.2





Sophomore | Forward | 6-8 | 228 lbs | Dallas | Findlay Prep

2018-19 SEASON/CAREER HIGHS

Points

Season 29, vs. Seton Hall (12/8/18) 29, vs. Seton Hall (12/8/18) Career

Rebounds

18, vs. VMI (11/18/18) Season 18, vs. VMI (11/18/18) Career

Field Goals

9, 6x, last vs. AUBURN (2/23/19) Season 9, 6x, last vs. AUBURN (2/23/19 Career

Field Goals Attempted

17, vs. KANSAS (1/26/19) Season 17, vs. KANSAS (1/26/19) Career

3-Point Field Goals

5, vs. AUBURN (2/23/19) Season 5, vs. AUBURN (2/23/19) Career 3-Point Field Goals Attempted

8, vs. AUBURN (2/23/19) Season 8, vs. AUBURN (2/23/19) Career

Free Throws

12, vs. Seton Hall (12/8/18) Season Career 12, vs. Seton Hall (12/8/18)

Free Throws Attempted

13, vs. Seton Hall (12/8/18) Season Career 20, vs. Kansas State (3/22/18)

Assists

Season 8, vs. North Carolina (12/22/18) 8, vs. North Carolina (12/22/18) Career

Steals

3, 2x, last at Vanderbilt (1/29/19) Season 3, 5x, last at Vanderbilt (1/29/19) Career

Blocked Shots

4, 3x, last vs. MISS. STATE (1/22/19) Season 4, 5x, last vs. MISS. STATE (1/22/19) Career

Minutes Played

37, at Missouri (2/19/19) Season 40, vs. Kansas State (3/22/18) Career

MISCELLANEOUS	2018-19	CAREER
Dunks	25	65
Double-Figure		
Scoring Games	18	41
Double-Figure		
Rebounding Games	7	10
Games With		
Double-Double	7	10
Games Led UK		
in Scoring	13	19
Games Led UK		
in Rebounding	13	21
Games Led UK		
in Assists	4	7
Games Led UK		
in Steals	6	16
Games Led UK		
in Blocks	8	19
Games With		
3+ Assists	7	15
Games With		
3+ Blocks	4	6
Games With		
3+ Steals	2	5
Games With		
3+ 3-Pointers	5	5

• Preseason All-SEC First Team selection by the league's media

• Two-time SEC Player of the Week

- Named U.S. Basketball Writers Association Oscar Robertson National Player of the Week after win over No. 1 UT
- Averaging a team-best 15.2 points and 7.9 rebounds per game
- One of two players nationally standing 6-foot-8 or taller averaging at least 15.0 points per game, shooting at least 50 percent from the field, at least 45 from 3-point range and with at least 30 made 3-pointers
- Coming off a 24-point game vs. Auburn that featured a career-high five 3-pointers
- In the midst of the best stretch of his career, having scored 20 or more in eight of the last 10 games, with three double-doubles
- · Averaging 21.0 points and 7.9 boards over the last 10 games • First UK player with three straight double-doubles since Julius Randle did it four times in March 2014
- First UK player with back-to-back 20-10 games since Julius Randle did it three times in November 2013
- Has 12 straight games in double figures
- Has a team-best seven double-doubles
- . Second on the team in blocks with 30
- Has five or more rebounds in all but three games
- Led UK in rebounding in a team-high 13 games this season
- Came close to a triple-double with 11 points, 10 rebounds and a career-high eight assists against North Carolina
- Scored a career-high 29 points in a double-double performance (12 rebounds) against Seton Hall. Also blocked four shots and dished out four assists
- One of 10 finalists for the Naismith Memorial Basketball Hall of Fame's Karl Malone Award (best power forward)
- On the Naismith Trophy, Wooden Award and NABC National Player of the Year watch lists

@PJWashington @ @pj washington

Birthday: August 23 Parents: Sherry and Paul Sr. Major: Undeclared/exploratory studies in agriculture

Off the court he likes to ...

Play Fortnite, spend time with friends, talk to loved ones, shop and watch TV

Did you know ...

He befriended UK football star Josh Allen during a service trip to Marshall County this summer



Game-By-Game Statistics

				Total		3-Poin	ters	Free th	rows		Rebou	nds								
Opponent	Date	gs	min	fg-fga	pct	3fg-fga	pct	ft-fta	pct	off	def	tot	avg	pf	а	t/o	blk	stl	pts	avg
vs #4/3 Duke	11/6/18	*	17	3-7	.429	1-2	.500	1-2	.500	1	1	2	2.0	5	0	0	0	0	8	8.0
SOUTHERN ILLINOIS	11/9/18	*	20	1-2	.500	0-0	.000	1-2	.500	2	4	6	4.0	3	1	5	0	0	3	5.5
NORTH DAKOTA	11/14/18	*	17	9-13	.692	4-5	.800	3-5	.600	1	6	7	5.0	2	1	3	1	1	25	12.0
VMI	11/18/18	*	33	6-12	.500	0-0	.000	7-9	.778	7	11	18	8.3	0	3	1	0	0	19	13.8
WINTHROP	11/21/18	*	27	7-11	.636	0-1	.000	5-7	.714	1	10	11	8.8	0	4	3	1	3	19	14.8
TENNESSEE STATE	11/23/18	*	27	1-6	.167	0-1	.000	4-8	.500	2	5	7	8.5	2	0	1	1	2	6	13.3
MONMOUTH	11/28/18	*	19	3-6	.500	1-2	.500	1-1	1.000	2	6	8	8.4	5	1	1	0	0	8	12.6
UNCG	12/1/18	*	28	4-9	.444	1-1	1.000	0-1	.000	3	5	8	8.4	4	2	4	0	0	9	12.1
vs Seton Hall	12/8/18	*	35	8-15	.533	1-3	.333	12-13	.923	4	8	12	8.8	1	4	2	4	0	29	14.0
UTAH	12/15/18	*	31	4-8	.500	0-2	.000	1-2	.500	3	1	4	8.3	0	1	1	3	2	9	13.5
vs #9/10 North Carolina	12/22/18	*	30	5-9	.556	1-3	.333	0-0	.000	3	7	10	8.5	2	8	2	2	0	11	13.3
at RV/RV Louisville	12/29/18	*	33	2-3	.667	0-0	.000	1-2	.500	2	6	8	8.4	3	3	1	4	1	5	12.6
at Alabama	1/5/19	*	31	4-10	.400	0-3	.000	7-8	.875	1	6	7	8.3	4	1	1	0	1	15	12.8
TEXAS A&M	1/8/19	*	28	4-8	.500	0-2	.000	1-1	1.000	1	4	5	8.1	2	2	1	0	1	9	12.5
VANDERBILT	1/12/19	*	32	1-4	.250	0-1	.000	1-4	.250	5	3	8	8.1	3	1	0	1	1	3	11.9
at Georgia	1/15/19	*	30	4-6	.667	1-1	1.000	1-2	.500	3	3	6	7.9	4	0	1	0	0	10	11.8
at #14/12 Auburn	1/19/19	*	32	4-8	.500	1-2	.500	4-7	.571	3	4	7	7.9	4	2	3	1	0	13	11.8
#22/22 MISSISSIPPI STAT	1/22/19	*	27	9-15	.600	3-5	.600	0-0	.000	2	4	6	7.8	4	0	2	4	0	21	12.3
#9/10 KANSAS	1/26/19	*	36	7-17	.412	0-4	.000	6-8	.750	3	10	13	8.1	1	1	0	2	1	20	12.7
at Vanderbilt	1/29/19	*	29	9-15	.600	3-3	1.000	5-6	.833	4	8	12	8.3	1	2	2	0	3	26	13.4
at Florida	2/2/19	*	35	6-13	.462	0-1	.000	3-5	.600	4	8	12	8.4	3	2	2	1	0	15	13.5
SOUTH CAROLINA	2/5/19	*	28	6-16	.375	2-4	.500	6-7	.857	3	2	5	8.3	1	1	2	0	2	20	13.8
at RV/#21 Mississippi State	2/9/19	*	24	9-13	.692	3-3	1.000	2-4	.500	1	2	3	8.0	5	1	1	1	0	23	14.2
#19/21 LSU	2/12/19	*	27	7-13	.538	0-2	.000	6-8	.750	3	6	9	8.1	4	3	3	0	1	20	14.4
#1/1 TENNNESSEE	2/16/19	*	31	9-12	.750	1-2	.500	4-7	.571	2	3	5	8.0	2	1	1	2	2	23	14.8
at Missouri	2/19/19	*	37	7-13	.538	2-4	.500	2-4	.500	1	7	8	8.0	2	3	3	1	0	18	14.9
RV/RV AUBURN	2/23/19	*	33	9-13	.692	5-8	.625	1-2	.500	2	4	6	7.9	1	2	2	1	1	24	15.2
Totals		27	777	148-277	.534	30-65	.462	85-125	.680	69	144	213	7.9	68	50	48	30	22	411	15.2

Games played: 27 Minutes/game: 28.8 Points/game: 15.2 FG Pct: 53.4 3FG Pct: 46.2 FT Pct: 68.0

Rebounds/game: 7.9 Assists/game: 1.9 Turnovers/game: 1.8 Assist/turnover ratio: 1.0 Steals/game: 0.8 Blocks/game: 1.1

							Career	Stat	istics							
Year	GP-GS	Min-Avg	FG-FGA	Pct	3FG-FGA	Pct	FT-FTA	Pct	Off-Def-Tot-Avg	PF-FO	Ast	TO	Blk	Stl	Pts	Avg
2017-18	37-30	1012-27.4	135-260	.519	5-21	.238	126-208	.606	67-144-211-5.7	100-4	57	71	31	28	401	10.8
2018-19	27-27	777-28.8	148-277	.534	30-65	.462	85-125	.680	69-144-213-7.9	68-3	50	48	30	22	411	15.2
ΤΟΤΔΙ	64-57	1789-28.0	283-537	.527	35-86	.407	211-333	.634	136-288-424-6.6	168-7	107	119	61	50	812	12.7

BOX SCORES

GAME ONE #4/3 DUKE 118, #2/2 KENTUCKY 84

Total 3-Ptr Rebounds Reboun		
Total 3-Ptr Rebounds Rebuilds Rebuil		
x Payer Fr. Fra. Ref. Fra. Ref. Fra. Ref. Tra. A 0 feet Teel Fr Th A TO 88. Sell Ne. x Can Reddish 1 1.5 3.1 1.5 3.4 7 3.2 2.1 1.2 2.2 3.2 2.7 0 2.2 4.2 2.3 3.0 0.4 2.4 2.2 3.0 0.0 2.3 3.2		
12 12 13 14 15 15 15 15 15 15 15		
22 Cam Reddish 1 6-14 3-8 7-7 0 2 4 22 3 0 4 24 S R.J. Barrett f 13-6 3-7 4-8 0 4 4 2 3 0 2 0 4 4 2 1 0		
25 R.J. Barrett 13-26 3-7 4-8 0 4 4 2 33 6 2 0 0 32 2 0 Marques Bolden 3-4 0-0 1-3 3-1 4 4 7 1 0 1 0 1 2 3 3 1 4 4 7 0 1 0 1 0 2 3 3 1 4 4 7 0 1 0 1 0 2 3 3 1 4 4 7 0 1 0 1 0 2 3 3 1 4 4 7 0 1 0 1 0 2 3 3 1 4 4 7 0 1 0 1 0 2 3 3 1 4 4 7 0 1 0 1 0 1 0 1 0 1 0 1 0 1 0 1 0 1 0		
No Marques Bolden 3-4 0-0 1-3 3 1 4 7 1 0 25 30 Tre Jones 9 27 1-1 1-2 0-4 4 6 7 0 0 1 0 1 0		
32 Tre Jones 2-7 1-1 1-2 0 4 4 1 6 7 0 0 1 3 1 4 0		
12 Javin DeLaurier 0-0 0-0 0-0 0 3 3 4 0 0 1 1 2 11 4 4		
44 Jordan Goldwire 0-0 0-0 0-0 0 0 0 0 0		
165 Alex O'Connell 3-6 3-4 0-0 1 2 3 1 9 0		
no Antonio Vrankovic 1-1 0-0 2-2 0		
11 Jack White 4-8 1-5 0-0 6 5 11 4 9 3 0 0 2 30 0 3 1 1 1 1 1 1 1 1 1 1 1 1 1 1 1 1		
50 Justin Robinson 0-0 0-0 0-0 0 0 0 0 0 0 0 0 0 2 Team		
Team 0 0 0		
1-5 / 5 25 25 25 25 25 25 26 27 27 27 27 27 27 27		
3 Keldon Johnson g 8-16 1-3 6-10 1 3 4 3 23 2 0 1 1 30		
33 Keldon Johnson		
33 Keldon Johnson 9 8-16 1-3 6-10 1 3 4 3 23 2 0 1 1 3 0 14 Herro, Tyler 9 4-11 1-6 5-5 0 9 9 1 1 14 5 1 2 0 33 00 Quade Green 0-4 0-2 1-2 0 1 1 1 1 3 1 0 0 16		
03 Keldon Johnson 9 8-16 1-3 6-10 1 3 4 3 23 2 0 1 1 30 1 4 7 9 9 1 14 5 1 2 9 1 14 5 1 2 0 1 1 1 3 2 0 1 1 3 4 9 2 1 4 7 2 8 1 4 9 2 1 4 9 2 4 1 1 2 9 1 1 4 3 2 9 1 1 4 5 2 2 3 0 0 1 0 0 1 0 0 1 0 0 1 0 0 1 0 0 1 0 0 0 0 0 0 0 0 0 0 0 0<		
803 Keldon Johnson 9 8-16 1-3 6-10 1 3 4 3 23 2 0 1 1 10 Herro, Tyler 0 4-11 1-6 5-5 0 9 9 1 1 4 5 1 2 0 3 10 Quade Green 0-4 0-2 1-2 0 1 1 1 1 0 0 16 04 Nick Richards 0-1 0-0 0-0 0 2 2 3 0 3 1 0 1 0 1 0 1 0 0 0 0 2 2 3 0 3 1 0 1 0 1 0 1 0 0 0 0 0 2 2 3 0 0 0 0 0 0 0 0 0 0 0 0 0		
30x Beldon Johnson 8-16 1-3 6-10 1 3 4 3 23 2 0 1 1 3 4x Herro, Tyler 9 4-11 1-6 5-5 0 9 9 1 4 5-1 2 0 1 1 1 5-1 0 1 1 1 1 0 0 1 0 1 1 1 1 1 0 0 1 0 1 1 1 1 0 0 1 0 1 1 0 1 1 0 1 1 0 1 1 0 1 1 0 1 1 0 1 1 0 1 1 0 1 1 0 1 0 1 0 1 0 1 1 0 1 0 1 1 0 1 0 1 1 0 1 0 1 1 0 1 0 1 0 1 0 1 0 1 0 1 0 0 1 0 1 0 1 0 0 0 0<		

GAME FOUR #10/2 KENTUCKY 92, VMI 82

K.	Official Basketball Box Score – Game Totals – Final Statistics VMT vs Kentucky 11/18/18 6:00 pm at Rupp Arena - Lexington, KY
VMI 82 • 3-2	
as Dlaver	Total 3-Ptr Rebounds

			Total	3-Ptr			ooun								
	Player		FG-FGA	FG-FGA	FT-FTA	Off	Def	Tot	PF	TP	Α	TO	Blk	Stl	Min
15	Lewis, Myles	f	1-4	0-0	0-0	2	1	3	4	2	1	0	0	0	14
25	Creammer, Tyler	f	4-7	3-4	2-2	1	4	5	4	13	1	1	0	0	23
02	Gilkeson, Garrett	g	5-8	3-5	0-0	2	4	6	4	13	2	2	0	1	33
03	Parham, Bubba	g	11-20	10-16	3-3	1	2	3	3	35	4	3	0	0	38
05	Parham, Greg	9	4-12	2-8	0-0	0	2	2	1	10	3	2	0	0	34
01	Fahl, Tragen		0-0	0-0	0-0	0	0	0	1	0	0	0	1	0	3
12	Bond, Ta'Vonne		0-1	0-0	0-0	0	0	0	0	0	0	2	0	0	7
21	Arnold, Connor		0-0	0-0	0-0	0	0	0	0	0	0	0	0	0	3
31	Patel, Sarju		3-9	0-4	0-0	0	2	2	4	6	3	2	0	0	28
34	Stephens, Jake		1-1	1-1	0-0	0	0	0	5	3	0	1	0	1	17
	Team					0	1	1							
	Totals		29-62	19-38	5-5	6	16	22	26	82	14	13	1	2	200
3FC	6 % 1st Half: 12-29 41.4% 6 % 1st Half: 7-16 43.8% 7 % 1st Half: 3-3 100.0	2nc	i half: 17 i half: 12 i half: 2		% Gan	ne: 1		50	.8%						Deadball ebounds 1

ve	ntucky 92 • 3-1														
			Total	3-Ptr			bour	ds .							
	Player		FG-FGA	FG-FGA	FT-FTA	Off	Def	Tot	PF	TP	Α	TO	Blk	Stl	Min
23	Montgomery, EJ	f	1-5	0-0	1-2	2	3	5	3	3	0	2	3	0	16
25	Washington, PJ	f	6-12	0-0	7-9	7	11	18	0	19	3	1	0	0	33
03	Johnson, Keldon	9	4-8	1-2	0-0	2	1	3	2	9	2	1	0	1	25
05	Quickley, Immanuel	q	0-4	0-3	6-6	0	1	1	0	6	2	1	0	1	27
14	Herro, Tyler	g	2-6	1-3	0-0	0	2	2	2	5	2	2	1	0	19
00	Green, Quade		5-10	3-5	4-4	1	2	3	1	17	2	1	0	2	27
02	Hagans, Ashton		2-3	0-0	1-2	0	1	1	1	5	4	0	2	2	21
04	Richards, Nick		3-3	0-0	0-0	1	1	2	1	6	0	0	0	0	8
22	Travis, Reid		6-8	0-1	10-12	3	3	6	2	22	0	3	0	0	24
	Team					2	0	2							
_	Totals		29-59	5-14	29-35	18	25	43	12	92	15	11	6	6	200
3FC	% 1st Half: 3-10 30.0%	2nc	half: 14 half: 2 half: 14	-4 50.0	1% Gan	ne: i	5-14	35	.2% .7% .9%						Deadball ebounds 2,1

			In Off 2nd
Points	Points Paint	Points Paint T/O	Points Paint T/O Chance
VMI	VMI 14	VMI 14 18	VMI 14 18 3

Officials: Anthony Jordan, Owen Shortt, Josue Nieves Technical fouls: VMI-None. Kentucky-None.

Score by periods	1st	2nd	Total		In	Off	2nd	Fast	
VMI	34	48	82	Points VMI	Paint 14	T/O	Chance	Break	Ber
Kentucky	48	44	92	UK	42	25	23	8	50
Last FG - VMI 2nd-00:42, UK 2nd Largest lead - VMI by 2 1st-14:49	, UK by	19 2n					I - 6 times iged - 8 t		

GAME SEVEN #10/9 KENTUCKY 90, MONMOUTH 44

	nmouth 44 • 0-8														
			Total	3-Ptr			bound								
	Player	- 1	FG-FGA	FG-FGA	FT-FTA	Off	Def '	Tot	PF	TP	A	TO	Blk	Stl	Min
04	Traore, Mustapha	f	2-4	0-0	0-0	1	0	1	5	4	0	1	0	0	9
00	Salnave, Ray	9	5-17	0-2	4-5	2	2	4	3	14	2	3	0	1	38
03		9	0-5	0-4	0-0	1	0	1	2	0	1	1	0	0	18
05		9	0-4	0-1	0-0	1	5	6	1	0	0	4	1	2	26
13		0	2-4	0-0	0-2	2	1	3	2	4	0	1	0	1	12
02	Martin, Melik		3-6	1-3	0-0	2	2	4	1	7	0	1	0	0	21
10	Gross Jr., Trevon		0-0	0-0	0-0	0	0	0	0	0	0	0	0	0	1
11	Papas, George		1-4	0-3	0-0	0	0	0	2	2	0	0	0	1	12
14			1-1	1-1	0-0	0	0	0	0	3	0	0	0	0	2
	Pillari, Louie	- 1	1-5	0-2	0-0	0	0	0	0	2	0	2	0	0	11
25	Chaput, Samuel Ouinn, Diago	-1	1-3	0-0	6-8	3	2	5	2	8	0	2	1	0	24
	Ibiezugbe, Sam	- 1	0-2	0-0	0-8	1	0	1	2	0	0	1	0	0	12
44	Team	-1	0-2	0-0	0-0	0	0	0	- 2	۷	U	-	U	U	12
	Totals	\dashv	16-58	2-16	10-16				21	44	4	16	7	-	200
FT			half: 2- half: 6	-9 66.7		ne:	2-16 10-16	62	1.6% 1.5% 1.5%						Peadbai ebound 4,2
Ke	7% 1st Haif: 4-7 57.1% 2 ntucky 90 ◆ 6-1	2nd	haif: 6	9 66.7	% Gan	ne: :	2-16 10-16	12 62	.5% .5%					R	4,2
Ke	1% 1st Half: 4-7 57.1% antucky 90 ◆ 6-1 Player	2nd	Total FG-FGA	9 66.7 3-Ptr FG-FGA	% Gar	Rel	2-16 10-16 bound Def	12 62 is Tot	.5% .5%	TP		то		Sti	ebound 4,2 Min
Ke	1% 1st Hair: 4-7 57.1% 2 ntucky 90 ◆ 6-1 Player Travis, Reid	2nd	Total FG-FGA 4-6	3-Ptr FG-FGA 1-2	% Gar	Rei Off	2-16 10-16 bound Def '	fot 62	.5% .5%	13	1	1	1	Sti 0	Min 27
## 22 25	1% 1st Hair: 4-7 57.1% 2 ntucky 90 ● 6-1 Player Travis, Reid Washington, PJ	f f	Total FG-FGA 4-6 3-6	3-Ptr FG-FGA 1-2 1-2	% Gan	Rei Off 0	2-16 10-16 bound Def 6 6	fot 62	.5% .5%	13	1	1	1	Sti O	Min 27
## 22 25 03	1% 1st Half: 4-7 57.1% 2 ntucky 90 ● 6-1 Player Travis, Reid Washington, PJ Johnson, Keldon	f f	Total FG-FGA 4-6 3-6 5-9	3-Ptr FG-FGA 1-2 1-2 1-3	FT-FTA 4-5 1-1 4-5	Rei Off 0 2	2-16 10-16 Def ' 6 6 3	12 62 is Fot 6 8	PF 1 5 1	13 8 15	1 2	1 4	0 0	Sti O O	Min 27 19 31
## 22 25 03 05	1% 1st Half: 4-7 57.1% 2 ntucky 90 • 6-1 Player Travis, Reid Washington, PJ Johnson, Keldon Quickley, Immanuel	f f g	Total FG-FGA 4-6 3-6 5-9 1-3	3-Ptr FG-FGA 1-2 1-2 1-3 0-2	FT-FTA 4-5 1-1 4-5 2-2	Rel Off 0 2 0	2-16 10-16 bound Def ' 6 6 3 2	12 62 is Fot 6 8 3	PF 1 5 1 0	13 8 15 4	1 1 2 2	1 4 2	1 0 0	Stl 0 0 0 0 0	Min 27 19 31 20
## 22 25 03 05 14	1% 1st Half: 4-7 57.1% 2 ntucky 90 • 6-1 Player Travis, Reid Washington, P3 Johnson, Keldon Quickley, Immanuel Herro, Tyler	f f	Total FG-FGA 4-6 3-6 5-9 1-3 6-10	3-Ptr FG-FGA 1-2 1-2 1-3 0-2 2-5	% Gan FT-FTA 4-5 1-1 4-5 2-2 2-2	Rei Off 0 2 0 0	2-16 10-16 50und Def ' 6 6 3 2 7	12 62 1s Fot 8 3 2 8	PF 1 5 1 0 1	13 8 15 4 16	1 1 2 2 1	1 4 2 0	0 0 0 0	Stl 0 0 0 5	Min 27 19 31 20 28
## 22 25 03 05 14 00	1% 1st Half: 4-7 57.1% Intucky 90 • 6-1 Player Travis, Reid Washington, PJ Johnson, Keldon Quickley, Immanuel Herro, Tyler Green, Quade	f f g	Total FG-FGA 4-6 3-6 5-9 1-3	3-Ptr FG-FGA 1-2 1-2 1-3 0-2	FT-FTA 4-5 1-1 4-5 2-2	Rel Off 0 2 0	2-16 10-16 bound Def ' 6 6 3 2	12 62 is Fot 6 8 3	PF 1 5 1 0	13 8 15 4	1 1 2 2	1 4 2	1 0 0	Stl 0 0 0 0 0	Min 27 19 31 20
## 22 25 03 05 14 00 02	1% 1st Half: 4-7 57.1% 2 ntucky 90 • 6-1 Player Travis, Reid Washington, P3 Johnson, Keldon Quickley, Immanuel Herro, Tyler	f f g	Total FG-FGA 4-6 3-6 5-9 1-3 6-10 4-7	3-Ptr FG-FGA 1-2 1-2 1-3 0-2 2-5 4-7	% Gan FT-FTA 4-5 1-1 4-5 2-2 2-2 2-2	Rei Off 0 2 0 1	2-16 10-16 50und Def ' 6 6 3 2 7	12 62 1s 1ot 6 8 3 2 8 2	PF 1 5 1 0 1 0	13 8 15 4 16 14	1 1 2 2 1 3	1 4 2 0 3	1 0 0 0 0	Sti 0 0 0 5 0	Min 27 19 31 20 28 18
## 22 25 03 05 14 00 02	1% 1st Half: 4-7 57.1% 2 ntucky 90 • 6-1 Player Travis, Reid Washington, PJ Johnson, Keldon Quickley, Immanuel Herro, Tyler Green, Quade Hagans, Ashton	f f g	Total FG-FGA 4-6 3-6 5-9 1-3 6-10 4-7 2-3	3-Ptr FG-FGA 1-2 1-2 1-3 0-2 2-5 4-7 1-2	FT-FTA 4-5 1-1 4-5 2-2 2-2 2-2 2-2	Rei Off 0 2 0 0 1	2-16 10-16 0ound Def ' 6 6 3 2 7 2 2	12 62 1s 1ot 6 8 3 2 8 2 2	PF 1 5 1 0 1 1 0 1	13 8 15 4 16 14 7 6	1 1 2 2 1 3 3	1 4 2 0 3 2	1 0 0 0 0	Sti 0 0 0 0 5 0 1 0 0 0	Min 27 19 31 20 28 18 20
## 22 22 25 03 05 14 00 02 04 10	1 % 1st Half: 4-7 57.1% 2 ntucky 90 • 6-1 Player Travis, Reid Washington, PJ Johnson, Keldon Quickley, Immanuel Herro, Tyler Green, Quade Hagans, Ashton Richards, Nick	f f g	Total FG-FGA 4-6 3-6 5-9 1-3 6-10 4-7 2-3 2-3	3-Ptr FG-FGA 1-2 1-2 1-3 0-2 2-5 4-7 1-2 0-0	% Gan 4-5 1-1 4-5 2-2 2-2 2-2 2-2 2-2	Rel Off 0 2 0 0 1 0 2	2-16 10-16 0ound Def ' 6 6 3 2 7 2 2	12 62 is Tot 6 8 3 2 8 2 2 2	PF 1 5 1 0 1 1 3	13 8 15 4 16 14 7 6	1 1 2 2 1 3 3	1 4 2 0 3 2	1 0 0 0 0 0 0	St 0 0 0 0 5 0 1 0	Min 27 19 31 20 28 18 20 9
## 22 22 25 03 05 14 00 02 04 10	"% ise Heif." 4-7 57.1% 2 httucky 90 • 6-1 Player Travis, Reid Washington, PJ Johnson, Keidon Quickley, Immanuel Herro, Tyler Green, Quade Hagans, Ashton Richards, Nick David, Jonny Montgomery, EJ Team	f f g	Total FG-FGA 4-6 3-6 5-9 1-3 6-10 4-7 2-3 2-3 0-0 3-6	3-Ptr FG-FGA 1-2 1-3 0-2 2-5 4-7 1-2 0-0 0-0	FT-FTA 4-5 1-1 4-5 2-2 2-2 2-2 2-2 1-2	Rel Off 0 2 0 0 1 1 0 0 2 0 1 3	2-16 10-16 50und Def 6 6 3 2 7 2 0 0 3	12 62 15 10 10 10 10 10 10 10 10 10 10 10 10 10	PF 1 5 1 0 1 3 0 4	13 8 15 4 16 14 7 6 0 7	1 1 2 2 1 3 3 0 0 2	1 4 2 0 3 2 0 0	1 0 0 0 0 0 0 0 1	Sti 0 0 0 0 5 0 1 0 0 2	Min 27 19 31 20 28 18 20 9 2 26
## 22 22 25 03 05 14 00 02 04 10	1 % 1st Half: 4-7 57.1% 2 ntucky 90 * 6-1 Player Travis, Reid Washington, PJ Johnson, Keldon Quickley, Immanuel Herro, Tyler Green, Quade Hagans, Ashton Richards, Nick David, Jonny Montgomery, EJ	f f g	Total FG-FGA 4-6 3-6 5-9 1-3 6-10 4-7 2-3 2-3 0-0 3-6	3-Ptr FG-FGA 1-2 1-2 1-3 0-2 2-5 4-7 1-2 0-0 0-0	FT-FTA 4-5 1-1 4-5 2-2 2-2 2-2 2-2 0-0	Rel Off 0 2 0 0 1 0 0 2 0 1	2-16 10-16 50und Def 6 6 3 2 7 2 0 0 3	12 62 15 10 10 10 10 10 10 10 10 10 10 10 10 10	PF 1 5 1 0 1 3 0	13 8 15 4 16 14 7 6 0 7	1 1 2 2 1 3 3 0 0	1 4 2 0 3 2 0 0	1 0 0 0 0 0 0 0	Sti 0 0 0 0 5 0 1 0 0 2	Min 27 19 31 20 28 18 20 9
## 222 225 03 05 14 00 02 04 10 23	"% is Helf." 4-7 57.1% 2 Thucky 90 • 6-1 Player Trevic, Red Polymore Trevic, Red Polymore Trevic, Red Polymore Green, Quade Hagans, Ashton Green, Quade Hagans, Ashton Montgomery, E) Team Team	f f g g	Total FG-FGA 4-6 3-6 5-9 1-3 6-10 4-7 2-3 2-3 0-0 3-6	3-Ptr FG-FGA 1-2 1-2 1-3 0-2 2-5 4-7 1-2 0-0 0-1 10-24	FT-FTA 4-5 1-1 4-5 2-2 2-2 2-2 2-2 2-2 2-2 2-2 2-2 2-2 2	Rel: 0 0 0 0 0 1 0 0 0 2 0 0 1 1 0 0 2 0 0 0 1 0 0 0 0	2-16 10-16 0	12 62 15 10 10 10 10 10 10 10 10 10 10 10 10 10	PF 1 5 1 0 1 3 0 4 16	13 8 15 4 16 14 7 6 0 7	1 1 2 2 1 3 3 0 0 2	1 4 2 0 3 2 0 0	1 0 0 0 0 0 0 0 1	Sti 0 0 0 0 5 0 1 0 0 2 8	Min 27 19 31 20 28 18 20 9 2 26
FT Ke 22 25 03 05 14 00 02 04 10 23 FG 3FG	"% ise Hair." 4-7 57.1%; in mucky 90 • 6-1 Player Travis, Reid Washington, PJ Johnson, Keidon Quickley, Immanuel Herror, Tyles Hegans, Ashton Kichards, Nick David, Jonny Montgomery, EJ Team Totals % Ice Hair. 14-28 50.0%; is % Ice Hair. 16-35 50.0%; is % Ice Hair. 16-35 50.0%; is	f f g g	Total FG-FGA 4-6 3-6 5-9 1-3 6-10 4-7 2-3 0-0 3-6 30-53 half: 16	3-Ptr FG-FGA 1-2 1-2 1-3 0-2 2-5 4-7 1-2 0-0 0-1 10-24	FT-FTA 4-5 1-1 4-5 2-2 2-2 2-2 2-2 2-2 2-2 2-2 3-0-0 1-2 20-23	Rel Off 0 2 0 0 1 1 0 0 2 0 1 3 9 9 1 1 1 1 1 1 1 1 1 1 1 1 1 1 1 1	2-16 10-16 bound Def ' 6 6 6 3 2 7 2 2 2 0 0 3 0 31 80-53	12 62 15 10 10 10 10 10 10 10 10 10 10 10 10 10	PF 1 5 1 0 1 1 3 0 4 16 .6% .7%	13 8 15 4 16 14 7 6 0 7	1 1 2 2 1 3 3 0 0 2	1 4 2 0 3 2 0 0	1 0 0 0 0 0 0 0 1	Sti 0 0 0 0 5 0 1 1 0 0 2 8	Min 27 19 31 20 28 18 20 26 200 Deadbar
FT Ke 22 25 03 05 14 00 02 04 10 23 FG 3FG	"% is te Hart." 4-7 57.1% 2 Player Travis, Reid Washington, PJ Johnson, Keldon Quickley, Immanuel Herro, Tyler Green, Quade Hagans, Ashton Richards, Nick Montgomery, EJ Team Totals	f f g g	Total FG-FGA 4-6 3-6 5-9 1-3 6-10 4-7 2-3 0-0 3-6 30-53 half: 16	3-Ptr FG-FGA 1-2 1-2 1-3 0-2 2-5 4-7 1-2 0-0 0-1 10-24	FT-FTA 4-5 1-1 4-5 2-2 2-2 2-2 2-2 2-2 2-2 2-2 3-0-0 1-2 20-23	Rel Off 0 2 0 0 1 1 0 0 2 0 1 3 9 9 1 1 1 1 1 1 1 1 1 1 1 1 1 1 1 1	2-16 10-16 bounne Def ' 6 6 6 3 2 7 2 2 2 0 0 3 0 3 1	12 62 15 10 10 10 10 10 10 10 10 10 10 10 10 10	PF 1 5 1 0 1 1 3 0 4 16 .6% .7%	13 8 15 4 16 14 7 6 0 7	1 1 2 2 1 3 3 0 0 2	1 4 2 0 3 2 0 0	1 0 0 0 0 0 0 0 1	Sti 0 0 0 0 5 0 1 1 0 0 2 8	Min 27 19 31 20 28 18 20 9 2 26 200 200 200 200 200 200 200 200 20
FT Kei 22 25 03 05 14 00 02 23 FG FT	"% ise Hair." 4-7 57.1%; in mucky 90 • 6-1 Player Travis, Reid Washington, PJ Johnson, Keidon Quickley, Immanuel Herror, Tyles Hegans, Ashton Kichards, Nick David, Jonny Montgomery, EJ Team Totals % Ice Hair. 14-28 50.0%; is % Ice Hair. 16-35 50.0%; is % Ice Hair. 16-35 50.0%; is	f f g g g 2nd 2nd 2nd	Total FG-FGA 4-6 3-6 5-9 1-3 6-10 4-7 2-3 0-0 3-6 30-53 half: 16 half: 16	3-Ptr FG-FGA 1-2 1-2 1-3 0-2 2-5 4-7 1-2 0-0 0-1 10-24	FT-FTA 4-5 1-1 4-5 2-2 2-2 2-2 2-2 2-2 2-2 3-6 6-6 6-6 6-6 6-6 6-6 6-6 6-6 6-6 6-6	Rel Off 0 2 0 0 1 1 0 0 2 0 1 3 9 9 1 1 1 1 1 1 1 1 1 1 1 1 1 1 1 1	2-16 10-16 bound Def ' 6 6 6 3 2 7 2 2 2 0 0 3 0 31 80-53	12 62 15 10 10 10 10 10 10 10 10 10 10 10 10 10	PF 1 5 1 0 1 1 3 0 4 16 .6% .7%	13 8 15 4 16 14 7 6 0 7	1 1 2 2 1 3 3 0 0 2	1 4 2 0 3 2 0 0	1 0 0 0 0 0 0 0 1	Sti 0 0 0 0 5 0 1 1 0 0 2 8	Min 27 19 31 20 28 18 20 26 200 Deadbar

Last FG - MONMOUTH 2nd-01:04, UK 2nd-00:42. Largest lead - MONMOUTH None, UK by 47 2nd-02:40. MONMOUTH led for 00:00. UK led for 38:53. Came was tied for 01:07.

GAME TWO #2/2 KENTUCKY 71, SOUTHERN ILLINOIS 59

Soi	uthern Illinois 59 •	0-1	Total	3-Ptr		Reb	ound	ls							
	Player		FG-FGA	FG-FGA	FT-FTA	Off I	Def T	Tot	PF	TP	Α	то	Blk	StI	Min
33	Pippen, Kavion		7-15	0-0	2-3	3	4	7	4	16	3	1	0	2	32
03	Bartley, Marcus	9	2-4	1-3	0-0	0	1	1	4	5	4	2	0	0	36
.0	Cook, Aaron	9	7-12	2-3	2-4	0	0	0	2	18	2	4	0	2	37
13	Lloyd, Sean	9	2-6	0-2	2-3	0	1	1	3	6	1	3	0	1	25
22	Fletcher, Armon	9	2-4	2-3	2-2	1	2	3	5	8	0	1	1	1	15
04	McGill, Eric		2-6	0-2	0-0	1	0	1	3	4	2	0	0	1	26
05	Beane, Darius		0-3	0-2	0-0	0	1	1	0	0	0	1	0	0	7
24	Stradnieks, Rudy		0-2	0-1	0-0	1	0	1	1	0	0	1	0	0	5
25	Gooch, Brendon		0-0	0-0	0-0	0	0	0	0	0	0	0	0	0	0+
40	Bol, Thik		1-4	0-0	0-0	0	3	3	2	2	1	0	1	0	17
	Team		20.56	5.46	0.10					50			-	-	200
	Totals		23-56	5-16	8-12	7	12	19	24	29	13	13	2	7	200
FT	% 1st Half: 4-9 44.4 % 1st Half: 0-1 0.0 ntucky 71 • 1-1		d half: 11 d half: 1 d half: 8	-7 14.1 -11 72.1	3% Gar	ne: 2 ne: 5 ne: 8	i-16 i-12		3%						eadball bounds 0,1
FT Kei	% 1st Half: 0-1 0.0		d half: 1 d half: 8	-7 14.1 -11 72.1	3% Gar	Reb	-16	31 66 Is	3% 7% PF	TP		то	Blk		bounds
FT Kei	% 1st Half: 0-1 0.0 ntucky 71 • 1-1 Player Travis, Reid		d half: 1 d half: 8 Total FG-FGA	3-Ptr FG-FGA	3% Gar 7% Gar FT-FTA 4-6	Reb Off I	ound	31. 66. Is	3% 7% PF 2	6	1	0	1	Sti 0	Min 14
SFG FT Kei	% 1st Half: 0-1 0.0 ntucky 71 • 1-1 Player Travis, Reid Washington, PJ	% 2n	Total FG-FGA 1-2 1-2	3-Ptr FG-FGA 0-0 0-0	7% Gar FT-FTA 4-6 1-2	Reb Off I	ound Def T	31 66 Is Fot	7% PF 2 3	6	1	0	1	Sti 0	Min 14 20
3FG FT Ke i 22 25 33	% 1st Half: 0-1 0.0 ntucky 71 • 1-1 Player Travis, Reid Washington, PJ Johnson, Keldon	% 2n	Total FG-FGA 1-2 1-2 5-10	3-Ptr FG-FGA 0-0 0-0 0-3	FT-FTA 4-6 1-2 5-7	Reb Off I	ound Def T 3 4	31. 66. Is Fot 5 6 4	7% PF 2 3 1	6 3 15	1 2	0 5 3	0 0	Sti 0 0 1	Min 14 20 32
3FG FT Ke i 22 25 23 33	% 1st Half: 0-1 0.0 ntucky 71 • 1-1 Player Travis, Reid Washington, PJ Johnson, Keldon Quickley, Immanuel	% 2n	Total FG-FGA 1-2 1-2 5-10 6-10	3-Ptr FG-FGA 0-0 0-0 0-3 2-4	FT-FTA 4-6 1-2 5-7 1-1	Reb Off I	ound 0ef T 3 4 4	31. 66. Is Fot 5 6 4 4	2 3 1 2	6 3 15 15	1 1 2 0	0 5 3 2	0 0 0	Stl 0 0 1 1 2	Min 14 20 32 31
3FG FT Ke i 22 25 03 05 14	% 1st Half: 0-1 0.0 ntucky 71 • 1-1 Player Travis, Reid Washington, PJ Johnson, Keldon Quickley, Immanuel Herro, Tyler	% 2n	Total FG-FGA 1-2 1-2 5-10 6-10 0-6	3-Ptr FG-FGA 0-0 0-0 0-3 2-4 0-2	FT-FTA 4-6 1-2 5-7 1-1 0-0	Reb Off I 2 2 0 0	ound 0ef T 3 4 4 4	31. 66. 5 6 4 4 3	PF 2 3 1 2 1	6 3 15 15	1 2 0 0	0 5 3 2	0 0 0 0	Sti 0 0 1 2 1	Min 14 20 32 31 20
3FG FT Ke i 22 25 03 05 14	1% 1st Half: 0-1 0.0 ntucky 71 • 1-1 Player Travis, Reid Washington, PJ Johnson, Keldon Quickley, Immanuel Herro, Tyler Green, Quade	% 2n	Total FG-FGA 1-2 1-2 5-10 6-10 0-6 4-8	3-Ptr FG-FGA 0-0 0-3 2-4 0-2 2-5	FT-FTA 4-6 1-2 5-7 1-1 0-0 4-5	Reb Off I 2 2 0 0 1	ound Def T 3 4 4 4 2 0	31. 66. Is fot 5 6 4 4 4 3 0	PF 2 3 1 2 1 0	6 3 15 15 0 14	1 2 0 0 3	0 5 3 2 1 2	1 0 0 0 0	Stl 0 0 1 2 1 1 1	Min 14 20 32 31 20 26
3FG FT Kei 222 25 03 05 14 00	1% 1st Half: 0-1 0.0 ntucky 71 • 1-1 Player Travis, Reid Washington, PJ Johnson, Keldon Quickley, Immanuel Herro, Tyler Green, Quade Haqans, Ashton	% 2n	Total FG-FGA 1-2 1-2 5-10 6-10 0-6 4-8 0-0	3-Ptr FG-FGA 0-0 0-3 2-4 0-2 2-5 0-0	FT-FTA 4-6 1-2 5-7 1-1 0-0 4-5 0-0	Reb Off I 2 2 0 0 1	ound Def T 3 4 4 4 2 0	31. 66. 5 6 4 4 3 0	PF 2 3 1 2 1 0 3	6 3 15 15 0 14 0	1 1 2 0 0 3 3	0 5 3 2 1 2 2	1 0 0 0 0 0	Stl 0 0 1 2 1 1 0	Min 14 20 32 31 20 26 13
3FG FT Ker 22 25 03 05 14 00 02 04	% 1st Half: 0-1 0.0 ntucky 71 • 1-1 Player Travis, Reid Washington, PJ Johnson, Keldon Quickley, Immanuel Herro, Tyler Green, Quade Haqans, Ashton Richards, Nick	% 2n	Total FG-FGA 1-2 5-10 6-10 0-6 4-8 0-0 3-8	3-Ptr FG-FGA 0-0 0-3 2-4 0-2 2-5 0-0	FT-FTA 4-6 1-2 5-7 1-1 0-0 4-5 0-0 2-3	Reb Off I 2 2 0 0 1 0 9	ound Def T 3 4 4 4 2 0 0	31. 66. 5 64 4 4 3 0 0	PF 2 3 1 2 1 0 3 2	6 3 15 15 0 14 0 8	1 1 2 0 0 3 3	0 5 3 2 1 2 2 3	1 0 0 0 0 0 0 0 3	Stl 0 0 1 2 1 1 0 0 0	Min 14 20 32 31 20 26 13 27
FF Kei 12 12 13 13 14 10 10 10 10 10 10 10 10 10 10 10 10 10	% 1st Half: 0-1 0.0 ntucky 71 • 1-1 Player Travis, Reid Washington, PJ Johnson, Keldon Quickley, Immanuel Herro, Tyler Green, Quade Hagans, Ashton Richards, Nick Montgomery, EJ	% 2n	Total FG-FGA 1-2 1-2 5-10 6-10 0-6 4-8 0-0	3-Ptr FG-FGA 0-0 0-3 2-4 0-2 2-5 0-0	FT-FTA 4-6 1-2 5-7 1-1 0-0 4-5 0-0	Reb Off I 2 2 0 0 1 0 9 4	ound Def T 3 4 4 4 2 0 0 10 1	31 66. 5 6 4 4 3 0 0 0 19 7	PF 2 3 1 2 1 0 3	6 3 15 15 0 14 0	1 1 2 0 0 3 3	0 5 3 2 1 2 2	1 0 0 0 0 0	Stl 0 0 1 2 1 1 0	Min 14 20 32 31 20 26 13
FF Kei 12 12 13 13 14 10 10 10 10 10 10 10 10 10 10 10 10 10	% 1st Half: 0-1 0.0 httucky 71 • 1-1 Player Travis, Reid Washington, PJ Johnson, Keldon Quickley, Immanuel Herro, Tyler Green, Quade Haqans, Ashton Richards, Nick Montgomery, EJ Team	% 2n	Total FG-FGA 1-2 1-2 5-10 0-6 4-8 0-0 3-8 4-8	3-Ptr FG-FGA 0-0 0-3 2-4 0-2 2-5 0-0 0-0	FT-FTA 4-6 1-2 5-7 1-1 0-0 4-5 0-0 2-3 2-3	Reb Off I 2 2 0 0 1 0 9 4	ound Def T 3 4 4 4 2 0 0 10 1 3	31. 66. 5 6 4 4 3 0 0 0 19 7	PF 2 3 1 2 1 0 3 2 1	6 3 15 15 0 14 0 8 10	1 1 2 0 0 3 3 1	0 5 3 2 1 2 2 3 1	1 0 0 0 0 0 0 0 3 2	Stl 0 0 1 2 1 1 0 0 0 0	Min 14 20 32 31 20 26 13 27 17
FT Kei FT Kei 12 15 13 14 100 12 14 13	% 1st Half: 0-1 0.0 httucky 71 • 1-1 Player Travis, Reid Washington, Pl Johnson, Keldon Quickley, Immanuel Herro, Tyler Green, Quade Haqans, Ashton Richards, Nick Montgomery, EJ Team Totals	% 2n	Total FG-FGA 1-2 1-2 5-10 6-10 0-6 4-8 0-0 3-8 4-8	3-Ptr FG-FGA 0-0 0-3 2-4 0-2 2-5 0-0 0-0 4-14	5% Gar 6ar FT-FTA 4-6 1-2 5-7 1-1 0-0 4-5 0-0 2-3 2-3	Reb Off I 2 2 0 0 1 0 0 9 4 0	ound Def T 3 4 4 4 2 0 0 10 13 0 30 4	31. 66. Is Fot 5 6 4 4 3 0 0 19 7 0	PF 2 3 1 2 1 0 3 2 1 1 15	6 3 15 15 0 14 0 8	1 1 2 0 0 3 3	0 5 3 2 1 2 2 3	1 0 0 0 0 0 0 0 3	Sti 0 0 1 2 1 1 0 0 0 0 5	Min 14 20 32 31 20 26 13 27 17
FT Kei FT Kei 12 12 15 13 10 10 10 12 14 10 12 13 14 16 17 18 18 18 18 18 18 18 18 18 18 18 18 18	% 1st Half: 0-1 0.0 ntucky 71 • 1-1 Player Travis, Reid Washington, PJ Johnson, Reidon Quickley, Immanuel Herro, Tyler Green, Quade Haqans, Ashton Richards, Nick Montgomery, EJ Team Totals 1st Half: 10-24 41.7	% 2n	Total FG-FGA 1-2 5-10 6-10 0-6 4-8 0-0 3-8 4-8 24-54 d half: 14 half: 14	3-Ptr FG-FGA 0-0 0-3 2-4 0-2 2-5 0-0 0-0 4-14	FT-FTA 4-6 1-2 5-7 1-1 0-0 2-3 2-3 19-27 % Gar	Reb Off I 2 2 0 0 1 0 9 4 0 18	ound Def T 3 4 4 4 2 0 0 0 10 1 3 0 4 4-54	31. 66. Is Fot 5 6 4 4 3 0 0 19 7 0 48	PF 2 3 1 2 1 0 3 2 1 15 4%	6 3 15 15 0 14 0 8 10	1 1 2 0 0 3 3 1	0 5 3 2 1 2 2 3 1	1 0 0 0 0 0 0 0 3 2	Sti 0 0 1 2 1 1 1 0 0 0 0 5	Min 14 20 32 31 20 26 13 27 17 200 eadball
FG FG FG FG FG FG FG FG	% 1st Half: 0-1 0.0 httucky 71 • 1-1 Player Travis, Reid Washington, Pl Johnson, Keldon Quickley, Immanuel Herro, Tyler Green, Quade Haqans, Ashton Richards, Nick Montgomery, EJ Team Totals	% 2n	Total FG-FGA 1-2 5-10 6-10 0-6 4-8 0-0 3-8 4-8 24-54 d half: 14 d half: 3	3-Ptr FG-FGA 0-0 0-3 2-4 0-2 2-5 0-0 0-0 4-14	FT-FTA 4-6 1-2 5-7 1-1 0-0 4-5 0-0 2-3 2-3 19-27 6 Gar	Reb Off I 2 2 0 0 1 0 0 9 4 0	oundd Oper T 3 4 4 2 0 0 10 13 0 3 0 4 4-54	31. 66. Is Fot 5 6 4 4 3 0 0 19 7 0	PF 2 3 1 2 1 0 3 2 1 15 4% 6%	6 3 15 15 0 14 0 8 10	1 1 2 0 0 3 3 1	0 5 3 2 1 2 2 3 1	1 0 0 0 0 0 0 0 3 2	Sti 0 0 1 2 1 1 1 0 0 0 0 5	Min 14 20 32 31 20 26 13 27 17
FG FG FG FG FG FG FG FG	% ist Half: 0-1 0.0 mucky 71 • 1-1 Player Travis, Reid Travis, Reid Travis, Reid Travis, Reid Travis, Reid Herro, Tyler Green, Quade Haqans, Ashton Richards, Nick Montgomery, El Team Totals % 1st Half: 10-24 41.7 % 1st Half: 10-14 71.4 % 1st Half: 10-14 71.4 % 1st Half: 10-14 71.4	% 2n f f g g g 9 % 2n % 2n % 2n	Total FG-FGA 1-2 1-2 5-10 0-6 4-8 0-0 3-8 4-8 24-54 d half: 14 d half: 14 d half: 9	I-7 14.3 3-Ptr FG-FGA 0-0 0-3 2-4 0-2 2-5 0-0 0-0 0-0 1-14 I-30 46.3 I-30 46.3 I-30 46.3 I-30 46.3 I-30 I-30 I-30 I-30 I-30 I-30 I-30 I-30	FT-FTA 4-6 1-2 5-7 1-1 0-0 4-5 0-0 2-3 2-3 19-27 6 Gar	Reb Off I 2 2 0 0 1 0 9 4 0 18	oundd Oper T 3 4 4 2 0 0 10 13 0 3 0 4 4-54	3166 5 6 4 4 3 0 0 119 7 0 48 4428	PF 2 3 1 2 1 0 3 2 1 15 4% 6%	6 3 15 15 0 14 0 8 10	1 1 2 0 0 3 3 1	0 5 3 2 1 2 2 3 1	1 0 0 0 0 0 0 0 3 2	Sti 0 0 1 2 1 1 1 0 0 0 0 5	Min 14 20 32 31 20 26 13 27 17 200 esadball bounds
8FG FT Kei FZ 22 25 03 05 14 00 02 04 23 FG Offico	% lat Half: 0-1 0.0 ntucky 71 • 1-1 Player Travis, Reid Washington, Pl Johnson, Keidon Quickley, Immanuel Herro, Tyler Green, Quade Hagans, Ashton Richards, Nick Montgomery, EJ Team Totalis % lat Half: 10-42 % lat Half: 10-42 % lat Half: 10-42 % lat Half: 10-43 % lat Half: 10-44 % lat Half: 10-44 % lat Half: 10-44 % lat Half: 10-45 % lat Half: 10-44 % lat Half: 10-45 %	% 2n f f g g g g me, KB	Total FG-FGA 1-2 1-2 5-10 6-10 0-6 4-8 0-0 3-8 4-8 24-54 d half: 14 d half: 3 d half: 3 Burdett, 1	3-Ptr FG-FGA 0-0 0-0 0-3 2-4 0-2 2-5 0-0 0-0 4-14 1-30 46.3 1-13 69.3	FT-FTA 4-6 1-2 5-7 1-1 0-0 4-5 0-0 2-3 2-3 19-27 6 Gar	Reb Off I 2 2 0 0 1 0 9 4 0 18	oundd Oper T 3 4 4 2 0 0 10 13 0 3 0 4 4-54	3166 5 6 4 4 3 0 0 119 7 0 48 4428	PF 2 3 1 2 1 0 3 2 1 15 4% 6%	6 3 15 15 0 14 0 8 10	1 1 2 0 0 3 3 1	0 5 3 2 1 2 2 3 1	1 0 0 0 0 0 0 0 3 2	Sti 0 0 1 2 1 1 1 0 0 0 0 5	Min 14 20 32 31 20 26 13 27 17 200 esadball bounds
Kei Kei Kei Kei Kei Kei Kei Kei Kei Kei	% ist Half: 0-1 0.0 mucky 71 • 1-1 Player Travis, Reid Travis, Reid Travis, Reid Travis, Reid Travis, Reid Herro, Tyler Green, Quade Haqans, Ashton Richards, Nick Montgomery, El Team Totals % 1st Half: 10-24 41.7 % 1st Half: 10-14 71.4 % 1st Half: 10-14 71.4 % 1st Half: 10-14 71.4	% 2n f f g g g g me, KB	Total FG-FGA 1-2 1-2 5-10 6-10 0-6 4-8 0-0 3-8 4-8 24-54 d half: 14 d half: 3 d half: 3 Burdett, 1	3-Ptr FG-FGA 0-0 0-0 0-3 2-4 0-2 2-5 0-0 0-0 4-14 1-30 46.3 1-13 69.3	FT-FTA 4-6 1-2 5-7 1-1 0-0 4-5 0-0 2-3 2-3 19-27 6 Gar	Reb Off I 2 2 0 0 1 0 9 4 0 18	oundd Oper T 3 4 4 2 0 0 10 13 0 3 0 4 4-54	3166 5 6 4 4 3 0 0 119 7 0 48 4428	PF 2 3 1 2 1 0 3 2 1 15 4% 6%	6 3 15 15 0 14 0 8 10	1 1 2 0 0 3 3 1	0 5 3 2 1 2 2 3 1	1 0 0 0 0 0 0 0 3 2	Sti 0 0 1 2 1 1 1 0 0 0 0 5	Min 14 20 32 31 20 26 13 27 17 200 esadball bounds
3FG FT Ker 22 25 33 30 30 31 40 30 42 33 FG 6ch ktter	% 1at Helf: 0-1 0.0 mtucky 71 • 1-1 Pleyer Travis, Reid Washington, PJ Johnson, Keldon Quickley, Immanuel Herro, Tyler Green, Quade Hagaans, Ashton Kangonery, EJ Team Totals % 1at Helf: 1-5 2.0.0 % 1at Helf: 1-5 2.0.0 % 1at Helf: 10-14 4.1.7 % 1at Helf: 10-14 7.1.6 % 1	f f g g g g g 9% 2n ne, KB is-Non	Total FG-FGA 1-2 1-2 1-2 5-10 6-10 0-6 4-8 0-0 3-8 4-8 24-54 d half: 14 d half: 9 Burdett, 1 e. Kentuci	3-Ptr FG-FGA 0-0 0-3 2-4 0-2 2-5 0-0 0-0 0-0 4-14 1-30 46.1 1-9 19 33.1 1-9 19 35.1 10 0-1	FT-FTA 4-6 1-2 5-7 1-1 0-0 4-5 0-0 2-3 2-3 19-27 6 Gar	Reb Off I 2 2 0 0 1 0 9 4 0 18	oundd Oper T 3 4 4 2 0 0 10 13 0 3 0 4 4-54	3166 5 6 4 4 3 0 0 119 7 0 48 4428	PF 2 3 1 2 1 0 3 2 1 15 4% 6% 4%	6 3 15 15 0 14 0 8 10	1 1 2 0 0 3 3 1 0	0 5 3 2 1 2 2 3 1	1 0 0 0 0 0 0 0 3 2	Sti 0 0 0 1 2 1 1 0 0 0 0 5 D Re	Min 14 20 32 31 20 26 13 27 17 200 esadball bounds
3FG FT Kei 22 25 23 305 14 00 02 04 23 FG 6ch kttei	% Let Melf: 0-1 0.0 ntucky 71 • 1-1 Player Travis, Reid Washington, PJ Johnson, Keldon Quickley, Immanuel Green, Quade Hagans, Ashton Richards, Nick Montgomery, EJ Team Totals wi siet Melf: 10-24 41.7 % Let Melf: 15- 20.0 % Let	f f g g g g g 9% 2n ne, KB is-Non	Total FG-FGA 1-2 5-10 0-6 4-8 0-0 3-8 4-8 24-54 d half: 14 dhalf: 3 dhalf: 14 dhalf: 2 dhalf: 2 dhalf: 3 dhalf:	3-Ptr FG-FGA 0-0 0-0 0-3 2-4 0-2 2-5 0-0 0-0 4-14 1-30 46.3 1-13 69.3	FT-FTA 4-6 1-2 5-7 1-1 0-0 4-5 0-0 2-3 2-3 19-27 6 Gar	Reb Off I 2 2 0 0 0 1 0 0 9 4 0 1 18 ne: 8	oundd Oper T 3 4 4 2 0 0 10 13 0 3 0 4 4-54	31: 66: 5 6 4 4 3 0 0 19 7 0 48 44.	PF 2 3 1 2 1 0 3 2 1 15 4% 6%	6 3 15 15 0 14 0 8 10	1 1 2 0 0 3 3 1 0	0 5 3 2 1 2 2 3 1	1 0 0 0 0 0 0 3 2	Sti 0 0 0 1 1 2 1 1 1 0 0 0 0 DRes	Min 14 20 32 31 20 26 13 27 17 200 esadball bounds

GAME FIVE #10/10 KENTUCKY 87, WINTHROP 74

			Total	3-Ptr		Ret	ooun	ds							
	Player		FG-FGA	FG-FGA	FT-FTA	Off	Def	Tot	PF	TP	Α	TO	Blk	Stl	Min
25	Ferguson, Josh	f	4-9	3-5	0-0	1	7	8	3	11	2	4	0	1	36
00	Smith, Nych	9	2-10	0-2	0-0	0	2	2	1	4	4	2	0	0	26
03	Anumba, Micheal	9	1-4	0-1	2-3	1	1	2	1	4	1	1	0	0	18
13	Broman, Bjorn	q	2-9	2-7	0-0	0	2	2	3	6	0	1	0	0	30
21	Zunic, Kyle	9	4-4	2-2	0-2	0	0	0	1	10	2	1	0	0	18
11	Falden, Charles		3-5	2-2	3-3	0	3	3	0	11	1	1	0	2	2:
14	Pickett, Adam		5-8	0-2	0-0	0	4	4	4	10	5	7	0	1	24
15	Ukaegbu, Jermaine		2-2	0-0	0-0	0	0	0	5	4	0	1	0	0	- 7
22	Awad, Austin		4-7	3-6	0-0	0	1	1	3	11	0	0	0	0	17
30	Scerbinskis, Raivis		1-1	1-1	0-0	0	0	0	0	3	1	0	0	0	- 3
	Team					0	0	0				1			
	Totals		28-59	13-28	5-8	2	20	22	21	74	16	19	0	4	200

			Total	3-Ptr			boun								
	Player		FG-FGA	FG-FGA	FT-FTA	Off	Def	Tot	PF	TP	A	TO	Blk	StI	Min
04	Richards, Nick	f	4-4	0-0	2-2	1	0	1	2	10	0	2	2	0	12
25	Washington, PJ	f	7-11	0-1	5-7	1	10	11	0	19	4	3	1	3	27
03	Johnson, Keldon	9	4-10	2-5	3-6	1	6	7	2	13	1	2	0	1	26
)5	Quickley, Immanuel	g	1-1	1-1	0-0	0	6	6	3	3	3	1	0	0	31
14	Herro, Tyler	9	6-14	3-8	0-0	0	3	3	1	15	7	1	0	0	25
00	Green, Quade		3-5	1-3	4-4	0	1	1	2	11	0	3	0	2	22
02	Hagans, Ashton		1-1	0-0	0-0	1	1	2	2	2	1	3	0	1	16
22	Travis, Reid		3-5	0-0	2-3	2	1	3	2	8	2	4	1	1	25
23	Montgomery, E3		2-4	0-0	2-2	1	1	2	2	6	2	0	2	0	16
	Team					0	1	1							
	Totals		31-55	7-18	18-24	7	30	37	16	87	20	19	6	8	200
3FG	% 1st Half: 4-10 40.0%	2nc		-25 52.0 -8 37.5 -8 87.5	% Gan	ne:	31-55 7-18 18-24	38	.4% .9% .0%						ebouni 3,1

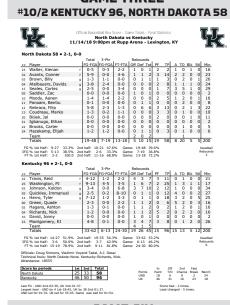
37	37	74	Points	Paint	T/O		Break	
					27	6	Dreak.	39
51	36	87	UK	42	22	4	14	27
				Sco	re tied	- 0 times		
			25, UK 2nd-03:14. 1 1st-19:07, UK by 26 2nd-12:44.	25, UK 2nd-03:14.	25, UK 2nd-03:14. Sco	25, UK 2nd-03:14. Score tied	25, UK 2nd-03:14. Score tied - 0 times	25, UK 2nd-03:14. Score tied - 0 times.

Officials: Todd Austin, Will Howard, K.B. Burdett Jr. Technical fouls: Winthrop-None. Kentucky-None.

GAME EIGHT #10/9 KENTUCKY 78, UNC GREENSBORO 61

			Total	3-Ptr		Ret	ooun	ds							
**	Player		FG-FGA	FG-FGA	FT-FTA	Off	Def		PF	TP		то	Blk	StI	Min
14	Galloway, Kyrin	f	2-6	1-3	0-0	1	6	7	1	5	0	1	1	1	34
21	Dickey, James	f	2-6	0-0	0-2	2	2	4	5	4	0	1	2	1	24
02	Massey, Malik	q	0-7	0-4	0-0	1	0	1	1	0	1	1	0	1	25
10	Alonso, Francis	9	6-12	5-7	5-7	2	1	3	2	22	2	4	0	0	29
11	Troy, Demetrius	9	4-13	1-3	0-0	2	1	3	2	9	2	1	0	3	30
01	Miller, Isaiah		6-16	0-1	0-0	1	1 2	2	0	12	2	2	0	2	31
04	Abdulsalam, Mohamme	9	0-1	0-0	0-0	1	0	3	1	2	0	0	0	0	6
13	Allegri, Angelo Hamilton, Eric		3-3	0-0	1-1	1	3	4	5	7	0	1	0	0	14
35	Hunter, Kaleb		0-1	0-0	0-0	0	0	0	0	ó	0	0	0	0	6
44	Team		0-1	0-1	0-0	1	2	3	0	۰	U	U	U	-	0
			24-67	7-20	6-10	12	18	30	17	61	7	11	3	8	200
3FG FT	Totals i % 1st Half: 14-31 45.2% i % 1st Half: 6-8 75.0% i % 1st Half: 6-8 75.0% ntucky 78 • 7-1	2nc	i half: 10 i half: 1	1-36 27.8 -12 8.3 1-2 0.0	3% Gar	ne:		35 60	.8% .0% .0%				,	- 1	Deadbal ebound 4
3FG FT	i % 1st Half: 14-31 45.2% i % 1st Half: 6-8 75.0% i % 1st Half: 6-8 75.0% ntucky 78 • 7-1	2nc	i half: 10 i half: 1- i half: 0	-12 8.3 -2 0.0	3% Gar 3% Gar	ne:	7-20 6-10	35 60 ds	.0%	те		TO		- 1	Deadbal ebound
SFG FT Ke	i % 1st Half: 14-31 45.2% % 1st Half: 6-8 75.0% % 1st Half: 6-8 75.0% ntucky 78 • 7-1	2nc	i half: 10 i half: 1- i half: 0	-12 8.3 1-2 0.0	3% Gar 3% Gar	ne:	7-20 6-10 coun	35 60 ds Tot	.0% .0%			TO 0		R	Deadbal ebound 4
3FG FT Ke	i % 1st Half: 14-31 45.2% i % 1st Half: 6-8 75.0% i % 1st Half: 6-8 75.0% ntucky 78 • 7-1	2nd 2nd	half: 10 half: 1- half: 0 Total FG-FGA	-12 8.3 -2 0.0 3-Ptr FG-FGA	8% Gar 9% Gar FT-FTA	Ret	7-20 6-10 coun	35 60 ds	.0% .0%	TP 22 9	A 2 2		Blk	Sti	eadbal ebound 4
3FG FT Ke	96 1st Half: 14-31 45.2% 96 1st Half: 6-8 75.0% 96 1st Half: 6-8 75.0% ntucky 78 • 7-1 Player Travis, Reid	2nd 2nd	half: 10 half: 1: half: 0 Total FG-FGA 8-16	-12 8.: -2 0.0 3-Ptr FG-FGA 1-1	6% Gar 5% Gar FT-FTA 5-6	Ret Off	7-20 6-10 bound	35 60 ds Tot 12	.0% .0% PF 1	22	2	0	Blk 0	Sti 1	Min 37
3FG FT Ke 22 25	96 1st Half: 14-31 45.2% 96 1st Half: 6-8 75.0% 96 1st Half: 6-8 75.0% 196 1st Half: 6-8 75.0% 196 1st Half: 6-8 75.0% 196 1st Half: 6-8 75.0% 197 1st Half: 6-8 75.0% 198 1st Half: 6-8 75.	2nd 2nd	Total FG-FGA 8-16 4-9	3-Ptr FG-FGA 1-1 1-1	6% Gar 0% Gar FT-FTA 5-6 0-1	Ret Off 4	7-20 6-10 count Def 8	35 60 ds Tot 12 8 11 1	0% 0% PF 1 4 1	22 9 13	2	0 4 2 1	Bik 0 0	Stil 1 0 1 0	Min 37 28 31 17
3FG FT Ke 22 25 03	% 1st Half: 14-31 45.2% % 1st Half: 6-8 75.0% % 1st Half: 6-8 75.0% ntucky 78 • 7-1 Player Travis, Reid Washington, PJ Johnson, Keldon	2nd 2nd	Total FG-FGA 8-16 4-9 4-7	3-Ptr FG-FGA 1-1 1-1 1-1	FT-FTA 5-6 0-1 4-6	Ret Off 4 3	7-20 6-10 Dound Def 8 5 9 1 4	35 60 ds Tot 12 8 11 1	0% .0% PF 1 4 1 1 3	22 9 13 1 18	2 2	0 4 2 1 3	Blk 0 0 0 0	Sti 1 0 1 0 0 0	Min 37 28 31
3FG F1 Ke 22 25 03 05 14 00	% 1st Half: 14-31 45.2% % 1st Half: 6-8 75.0% % 1st Half: 6-8 75.0% ntucky 78 • 7-1 Player Travis, Reid Washington, PJ Johnson, Keldon Quickley, Immanuel Herro, Tyler Green, Quade	2nd 2nd f f	Total FG-FGA 8-16 4-9 4-7 0-2 6-12 1-3	3-Ptr FG-FGA 1-1 1-1 1-1 0-2 2-6 0-1	FT-FTA 5-6 0-1 4-6 1-2 4-6 0-0	Ret Off 4 3 2 0 1	7-20 6-10 Douni Def 8 5 9 1 4	35 60 ds Tot 12 8 11 1 5	0% .0% PF 1 4 1 1 3	22 9 13 1 18 2	2 2 1 1 1	0 4 2 1 3 2	Blk 0 0 0 0 1	Sti 1 0 1 0 0 0 0	Min 37 28 31 17 35 8
3FG F1 Ke 22 25 03 05 14 00 02	% 1st Half: 14-31 45.2% % 1st Half: 6-8 75.0% % 1st Half: 6-8 75.0% ntucky 78 • 7-1 Player Travis, Reid Washington, PJ Johnson, Keldon Quickley, Immanuel Herro, Tyler Green, Quade	2nd 2nd f f	Total FG-FGA 8-16 4-9 4-7 0-2 6-12 1-3 1-3	3-Ptr FG-FGA 1-1 1-1 1-1 0-2 2-6 0-1 0-0	FT-FTA 5-6 0-1 4-6 1-2 4-6 0-0 3-3	Ret Off 4 3 2 0 1 0 0	7-20 6-10 Def 8 5 9 1 4 0 2	35 60 ds Tot 12 8 11 1 5 0 2	0% .0% .0%	22 9 13 1 18 2 5	2 2 2 1 1 1 3	0 4 2 1 3 2 2	Bik 0 0 0 0 1	Sti 1 0 0 0 0 3	Min 37 28 31 17 35 8 28
3FG F1 Ke 22 25 03 05 14 00 02 04	% 1st Half: 14-31 45.2% % 1st Half: 6-8 75.0% % 1st Half: 6-8 75.0% ntucky 78 • 7-1 Player Travis, Reid Washington, PJ Johnson, Keldon Quickley, Immanuel Herro, Tyler Green, Quade Hagans, Ashton Richards, Nick	2nd 2nd f f	Total FG-FGA 8-16 4-9 4-7 0-2 6-12 1-3 0-0	3-Ptr FG-FGA 1-1 1-1 1-1 0-2 2-6 0-1 0-0	FT-FTA 5-6 0-1 4-6 1-2 4-6 0-0 3-3 0-0	Ret Off 4 3 2 0 1 0 0	7-20 6-10 Def 8 5 9 1 4 0 2	35 60 ds Tot 12 8 11 1 5 0 2	PF 1 4 1 1 3 1 2 1	22 9 13 1 18 2 5	2 2 2 1 1 1 3 0	0 4 2 1 3 2 2	Bik 0 0 0 0 1 1 1 1	Sti 1 0 1 0 0 0 3 0	Min 37 28 31 17 35 8 28 1
3FG F1 Ke 22 25 03 05 14 00 02	% In Half: 14-31 45.2% % In Half: 6-8 7.5% % In Half: 6-8 75.6% In Half: 6-8 75.6% Number of Payer Travis, Reid Washington, PJ Johnson, Keldon Quickley, Immanuel Herro, Tyler Green, Quade Hagans, Ashton Richards, Nick Montgomery, EJ	2nd 2nd f f	Total FG-FGA 8-16 4-9 4-7 0-2 6-12 1-3 1-3	3-Ptr FG-FGA 1-1 1-1 1-1 0-2 2-6 0-1 0-0	FT-FTA 5-6 0-1 4-6 1-2 4-6 0-0 3-3	Ret Off 4 3 2 0 1 0 0 0 3	7-20 6-10 Dound Def 8 5 9 1 4 0 2 0 2	35 60 ds Tot 12 8 11 1 5 0 2 0 5	0% .0% .0%	22 9 13 1 18 2 5	2 2 2 1 1 1 3	0 4 2 1 3 2 2	Bik 0 0 0 0 1	Sti 1 0 0 0 0 3	Min 37 28 31 17 35 8 28
3FG F1 Ke 22 25 03 05 14 00 02 04	% 1st Half: 14-31 45.5% % 1st Half: 6-8 75.0% % 1st Half: 6-8 75.0% % 1st Half: 6-8 75.0% mucky 78 • 7-1 Player Travis, Reid Washington, PJ Johnson, Keidon Quickley, Immanuel Green, Quade Hagans, Ashton Richards, Nick Montpomery, EJ Team	2nd 2nd f f	Total FG-FGA 8-16 4-9 4-7 0-2 6-12 1-3 0-0 4-6	3-Ptr FG-FGA 1-1 1-1 1-1 0-2 2-6 0-1 0-0 0-0	FT-FTA 5-6 0-1 4-6 1-2 4-6 0-0 3-3 0-0 0-0	Ret Off 4 3 2 0 1 0 0 0 3 2	7-20 6-10 Def 8 5 9 1 4 0 2 0 2	35 60 ds Tot 12 8 11 1 5 0 2 0 5 2	PF 1 4 1 1 3 1 2 1	22 9 13 1 18 2 5 0 8	2 2 2 1 1 1 3 0	0 4 2 1 3 2 2 1 2	Bik 0 0 0 0 1 0 1 1	Sti 1 0 0 0 0 3 0 0 0	Min 37 28 31 17 35 8 28 1 15
3FG FT Ke 22 25 03 05 14 00 02 04 23	% 1st Half: 14-31 45.2% % 1st Half: 6-8 75.0% % 1st Half: 6-8 75.0% http://de.com/science/scie	r r r g g	Total FG-FGA 8-16 4-9 4-7 0-2 6-12 1-3 0-0 4-6 28-58	3-Ptr FG-FGA 1-1 1-1 1-1 0-2 2-6 0-1 0-0 0-0	FT-FTA 5-6 0-1 4-6 1-2 4-6 0-0 3-3 0-0 0-0	Rebbers Rebber	7-20 6-10 00unn Def 8 5 9 1 4 0 2 0 2 0 31	35 60 ds Tot 12 8 11 1 5 0 2 0 5 2 46	PF 1 4 1 1 3 1 2 1 1 1 5	22 9 13 1 18 2 5 0 8	2 2 2 1 1 1 3 0	0 4 2 1 3 2 2 1 2	Bik 0 0 0 0 1 1 1 1	Stil 1 0 0 0 0 3 0 0 0 5	Min 37 28 31 17 35 8 28 1 15
3FG FT Ke 22 25 03 05 14 00 02 04 23	% 1st Half: 14-31 45.5% % 1st Half: 6-8 75.0% % 1st Half: 6-8 75.0% % 1st Half: 6-8 75.0% mucky 78 • 7-1 Player Travis, Reid Washington, PJ Johnson, Keidon Quickley, Immanuel Green, Quade Hagans, Ashton Richards, Nick Montpomery, EJ Team	f f g g g	Total FG-FGA 8-16 4-9 4-7 0-2 6-12 1-3 0-0 4-6 28-58 half: 14	3-Ptr FG-FGA 1-1 1-1 1-1 0-2 2-6 0-1 0-0 0-0	FT-FTA 5-6 0-1 4-6 1-2 4-6 0-0 3-3 0-0 0-0	Ret Off 4 3 2 0 1 0 0 0 3 2 15 ne: 2	7-20 6-10 Def 8 5 9 1 4 0 2 0 2	35 60 ds Tot 12 8 11 1 5 0 2 0 5 2 46	PF 1 4 1 1 3 1 2 1 1 1 1 1 5 3%	22 9 13 1 18 2 5 0 8	2 2 2 1 1 1 3 0	0 4 2 1 3 2 2 1 2	Bik 0 0 0 0 1 0 1 1	Stl 1 0 0 0 0 3 3 0 0 0 5	Min 37 28 31 17 35 8 28 1 15

GAME THREE



GAME SIX #10/10 KENTUCKY 77, TENNESSEE STATE 62

			cial Baske Ter /18 7:0	nesse	e State	vs I	(ent	tuck	cy					[Į
Te	nnessee State 62 • 2		710 7.0	о р.ш.	at Kup	, AI	ciia		CAIII	gtoi	i, K				0
			Total	3-Ptr		Rel	boun	ds							
	Player		FG-FGA	FG-FGA	FT-FTA	Off	Def	Tot	PF	TP	Α	то	Blk	Stl	М
02	Egbuta, Emmanuel	f	4-10	0-0	5-7	1	5	6	4	13	1	0	0	2	1
30	Chaffee Jr., Stokley	f	3-4	0-0	2-2	3	1	4	4	8	0	2	0	0	:
00	Chaney, Armani	9	1-6	0-3	0-0	0	1	1	3	2	4	2	0	0	2
03	Fitzpatrick-Dorsey	9	8-14	2-5	0-2	1	3	4	3	18	2	4	0	0	1
11	McKnight, Kamar	9	3-10	1-3	3-6	3	6	9	3	10	2	1	0	1	1
01	Littlejohn, Michael		0-0	0-0	0-0	0	0	0	0	0	2	1	0	0	
04	Moore, Damarri		0-1	0-0	0-0	0	1	1	0	0	0	0	0	0	
05	Morris, Dave		0-4	0-2	2-2	0	1	1	2	2	0	1	1	1	1
10	Davis, Tripp		2-2	2-2	0-0	0	0	0	2	6	0	0	0	1	1
22	Cummings, Daniel		1-1	1-1	0-0	0	0	0	4	3	0	2	0	0	
23	Henderson, Dajion		0-2	0-0	0-0	0	0	0	4	0	0	2	0	0	
	Team					2	0	2				- 4			
	Totals		22-54	6-16	12-19	10	18	28	29	62	11	19	1	- 5	20

	lotais				12-19					02	11	19	1		201
3FC	5 % 1st Half: 10-28 35.7% 5 % 1st Half: 2-5 40.0% 7 % 1st Half: 5-9 55.6%	2no		1-26 46.3 -11 36.4 -10 70.0	1% Gan	ne: 2 ne: 1	5-16	37	.5%						Deadi tebou 6,2
Ke	ntucky 77 • 5-1														
			Total	3-Ptr	ET-ETA		ouni								٠
**							Det	lot		TP			Blk		
04	Richards, Nick	f	1-1	0-0	0-0	0	1	1	2	2	0	0	0	0	1
25	Washington, PJ	f	1-6	0-1	4-8	2	5	7	2	6	0	1	1	2	2
03	Johnson, Keldon	g	7-15	0-2	13-18	3	4	7	4	27	0	2	0	0	3
05	Ouickley, Immanuel	a	3-6	1-2	2-2	1	0	1	0	9	2	1	0	0	1 :
14	Herro, Tyler	a	3-7	2-6	0-0	0	4	4	1	8	0	2	0	1	1
00	Green, Ouade		2-6	1-3	0-0	1	1	2	0	5	4	4	0	1	1
02	Hagans, Ashton		1-4	0-1	0-0	0	0	0	0	2	1	1	0	0	
22	Travis, Reid		4-4	0-0	5-9	4	5	9	4	13	- 1	2	2	0	1
23	Montgomery, EJ		1-3	0-0	3-4	3	3	6	1	- 5	0	1	2	0	-
-	Team		1.5	0.0	3 4	ő	0	0	-			-	-		
	Totals		23-52	4-15	27-41	14	23	37	14	77	8	14	5	4	20
3FC	6 % 1st Half: 9-27 33.3% 6 % 1st Half: 1-10 10.0% 7 % 1st Half: 16-20 80.0%	2no		-25 56.0 -5 60.0 -21 52.4	0% Gan	ne: 2 ne: 4	4-15	26	.2% .7% .9%						Dead tebo

Score by periods	1st	2nd	Total		In	Off	2nd	Fast
Tennessee State	27	35	62	Points	Paint	T/O	Chance 12	Break
Kentucky	35	42	77	TSU UK	32 32	23	12	

Largest lead - TSU by 6 1st-13:03, UK by 20 2nd-07:38. TSU led for 08:45. UK led for 29:28. Game was tied for 01:46. **GAME NINE** SETON HALL 84, #9/8 KENTUCKY 83 (OT)

7			12/8/18 N											
Se	ton Hall 84 • 6-3													
			Total	3-Ptr			ound							
	Player		FG-FGA	FG-FGA	FT-FTA	Off	Def 1	ot	PF	TP			Blk	
22	CALE, MYLES	f	4-18	3-10	6-6	0	4	4	2	17	0	3	0	0
23	MAMUKELASHVILI.S	1	1-3	0-1	1-2	4	4	8	5	3	3	1	0	0
00	MCKNIGHT, QUINCY	q	5-9	1-2	4-4	0	1	1	4	15	5	6	1	4
01	NZEI,MICHAEL	q	2-2	0-0	1-2	1	3	4	5	5	0	1	3	0
13	POWELL, MYLES	g	9-16	6-11	4-8	0	1	1	1	28	4	4	0	1
02	NELSON, ANTHONY		1-3	0-0	1-2	0	1	1	2	3	0	0	0	0
14	RHODEN, JARED		0-0	0-0	0-0	1	3	4	5	0	1	0	0	1
15	THOMPSON, TAUREAN		5-8	1-2	2-2	1	5	6	1	13	2	1	1	2
35	GILL,ROMARO		0-0	0-0	0-0	0	0	0	0	0	0	0	0	0
	Team					3	3							
								6						
	Totals i % 1st Half: 7-21 33.3% i % 1st Half: 3-9 33.3%			-29 48.3			25 :	.7%	G	84 ame:	27-			
3FG FT	i % 1st Half: 7-21 33.3% i % 1st Half: 3-9 33.3%	2nd	half: 14	-29 48.3 -14 42.9	3% OT:	10	25 :	.7%	G	ame:	27- 11-	59 4 26 4	15.89	6 I
3FG FT	i % 1st Half: 7-21 33.3% i % 1st Half: 3-9 33.3% i % 1st Half: 8-14 57.1%	2nd	half: 14 half: 6- half: 11	-29 48.1 -14 42.5 -12 91.1	9% OT: 9% OT: 7% OT:	10 6-9 2-3 0-0	25 : 66 : 66 : 0	.7% .7% .0%	G G	ame: ame: ame:	27- 11- 19-	59 4 26 4 26 1	15.89 12.39 73.19	6 I
3FG FT	i % 1st Half: 7-21 33.3% i % 1st Half: 3-9 33.3% i % 1st Half: 8-14 57.1%	2nd	half: 14 half: 6- half: 11	-29 48.1 -14 42.5 -12 91.1	3% OT:	10 6-9 2-3 0-0	25 : 66 : 66 : 0	.7% .7% .0%	G G	ame:	27- 11- 19-	59 4 26 4 26 1	15.89	6 I
SFG FT Ke	96 1st Half: 7-21 33.3% 196 1st Half: 3-9 33.3% 196 1st Half: 8-14 57.1% ntucky 83 • 7-2 Player Travis, Reld	2nd	half: 14 half: 6- half: 11 Total FG-FGA 3-6	-29 48.3 -14 42.5 -12 91.3 3-Ptr FG-FGA 0-0	8% OT: 9% OT: 9% OT: 9% OT:	10 6-9 2-3 0-0 Ret Off	25 : 66 : 66 : 0 : 0 : 0 : 0 : 0 : 0 : 0 :	35 .7% .7% .0% s	PF 5	ame: ame: ame:	27- 11- 19-	59 4 26 2 26 1	15.89 12.39 73.19 Blk	Stl 2
SFG FT Ke	96 1st Half: 7-21 33.3% 96 1st Half: 3-9 33.3% 96 1st Half: 8-14 57.1% ntucky 83 • 7-2 Player Travis, Reld Washington, PJ	2nd 2nd	half: 14 half: 6- half: 11 Total FG-FGA 3-6 8-15	-29 48.1 -14 42.5 -12 91.1 3-Ptr FG-FGA 0-0 1-3	8% OT: 9% OT: 7% OT: FT-FTA 7-8 12-13	10 6-9 2-3 0-0 Ret	25 : 66 : 66 : 0 : 0 : 0 : 0 : 0 : 0 : 0 :	35 .7% .7% .0%	PF 5	ame: ame: ame: TP 13 29	27- 11- 19- A 2	59 4 26 4 26 1	15.89 12.39 73.19 Blk 1	Stl 2
3FG FT Ke	96 1st Half: 7-21 33.3% 196 1st Half: 3-9 33.3% 196 1st Half: 8-14 57.1% ntucky 83 • 7-2 Player Travis, Reld	2nd 2nd	half: 14 half: 6- half: 11 Total FG-FGA 3-6	-29 48.3 -14 42.5 -12 91.3 3-Ptr FG-FGA 0-0	8% OT: 9% OT: 9% OT: 9% OT:	10 6-9 2-3 0-0 Ret Off	25 : 66 : 66 : 66 : 0 : 0 : 0 : 0 : 0 : 0	35 .7% .7% .0% s ot 12 1	PF 5 1 3	TP 13 29 8	27- 11- 19- A 2 4 4	TO 3 2 1	15.89 12.39 73.19 Blk 1 4 0	Stl 2 0 1
3FG FT Ke 22 25	96 1st Half: 7-21 33.3% 96 1st Half: 3-9 33.3% 96 1st Half: 8-14 57.1% ntucky 83 • 7-2 Player Travis, Reld Washington, PJ	2nd 2nd	half: 14 half: 6- half: 11 Total FG-FGA 3-6 8-15 3-7 4-9	3-Ptr FG-FGA 0-0 1-3 0-2 2-6	5% OT: 5% OT: 7% OT: FT-FTA 7-8 12-13 2-3 0-0	10 6-9 2-3 0-0 Ret Off 1 4 1	25 : 666 : 660 : 00 : 00 : 00 : 00 : 00 :	35 .7% .7% .0% s ot 12 1	PF 5 1 3 3	TP 13 29 8 10	27- 11- 19- A 2 4 4 1	TO 3 2 1 3	15.89 12.39 73.19 Blk 1 4 0	Stl 2 0 1 0
3FG F1 Ke 22 25 02	% 1st Half: 7-21 33.3% % 1st Half: 3-9 33.3% % 1st Half: 8-14 57.1% ntucky 83 • 7-2 Player Travis, Reld Washington, PJ Hagans, Ashton	f f g	half: 14 half: 6- half: 11 Total FG-FGA 3-6 8-15 3-7 4-9 4-13	3-Ptr FG-FGA 0-0 1-3 0-2 2-6 0-6	5% OT: 5% OT: 5% OT: 7-8 12-13 2-3 0-0 2-2	10 6-9 2-3 0-0 Ret Off 1 4 1 1	25 : 66 : 66 : 66 : 66 : 66 : 66 : 66 :	35 .7% .7% .0% s ot 6 12 1 5	PF 5 1 3 3 3 3	TP 13 29 8 10 10	27- 11- 19- A 2 4 4 1	TO 3 2 1 3 1	15.89 12.39 73.19 Blk 1 4 0 0	Stl 2 0 1 0 0
3FG F1 Ke 22 25 02 03	% 1st Half: 7-21 33.3% % 1st Half: 3-9 33.3% % 1st Half: 8-14 57.1% ntucky 83 • 7-2 Player Travis, Reid Washington, PJ Hagans, Ashton Johnson, Keldon	2nd 2nd f f g	half: 14 half: 6- half: 11 Total FG-FGA 3-6 8-15 3-7 4-9 4-13 1-3	3-Ptr FG-FGA 0-0 1-3 0-2 2-6	5% OT: 5% OT: 7% OT: FT-FTA 7-8 12-13 2-3 0-0	10 6-9 2-3 0-0 Ret Off 1 4 1 1 0 0	25 : 666 66 66 66 66 66 66	35 .7% .7% .0% s ot 6 12 1 5 2	PF 5 1 3 3 3 2	TP 13 29 8 10 10 2	27- 11- 19- A 2 4 4 1 1	TO 3 2 1 3 1 3	Blk 1 4 0 0 2	Stl 2 0 1 0 0 0 0
3FG FT Ke 22 25 02 03 14	% 1st Half: 7-21 33.3% % 1st Half: 3-9 33.3% % 1st Half: 8-14 57.1% ntucky 83 • 7-2 Player Travis, Reid Washington, PJ Hagans, Ashton Johnson, Keldon Herro, Tyler	2nd 2nd f f g	half: 14 half: 6- half: 11 Total FG-FGA 3-6 8-15 3-7 4-9 4-13	3-Ptr FG-FGA 0-0 1-3 0-2 2-6 0-6	5% OT: 5% OT: 5% OT: 7-8 12-13 2-3 0-0 2-2	10 6-9 2-3 0-0 Ret Off 1 4 1 1 0 0	25 : 666 66 66 66 66 66 66	35 .7% .7% .0% s ot 6 12 1 5 2 1	PF 5 1 3 3 3 2 1	TP 13 29 8 10 10 2 3	27- 11- 19- A 2 4 4 1 1 0 0	TO 3 2 1 3 1	15.89 12.39 73.19 Blk 1 4 0 0	Sti 2 0 1 1 0 0 0 0 0
3FG F7 Ke 22 25 02 03 14 00	% 1s Half: 7-21 33.3% % 1st Half: 3-9 33.3% % 1st Half: 3-9 33.3% ntucky 83 • 7-2 Player Travis, Reid Washington, P) Hagans, Ashton Johnson, Keldon Herro, Tyler Green, Quade Richards, Nick	2nd 2nd f f g	half: 14 half: 6- half: 11 Total FG-FGA 3-6 8-15 3-7 4-9 4-13 1-3	3-Ptr FG-FGA 0-0 1-3 0-2 2-6 0-0	FT-FTA 7-8 12-13 2-3 0-0 2-2 0-0	10 6-9 2-3 0-0 Ret Off 1 4 1 0 0 2	25 : 666 66 66 66 66 66 66	35 .7% .7% .0% s ot 6 12 1 5 2 1 5	PF 5 1 3 3 2 1 1	TP 13 29 8 10 10 2 3 8	27- 11- 19- A 2 4 4 1 1 0 0 2	TO 3 2 1 3 1 3 0 1	85.89 12.39 73.19 81k 1 4 0 0 0 2 0 0	Sti 2 0 1 0 0 0 0 0 0 0 0
3FG FT Ke 22 25 02 03 14 00 04	% 1st Half: 7-21 33.3% % 1st Half: 3-9 33.3% % 1st Half: 8-14 57.1% ntucky 83 • 7-2 Player Travis, Reid Washington, PJ Hagans, Ashton Johnson, Keldon Herro, Tyler Green, Quade Richards, Nick	2nd 2nd f f g	Total FG-FGA 3-6 8-15 3-7 4-9 4-13 1-3 1-2	3-Ptr FG-FGA 0-0 1-3 0-2 2-6 0-0 0-0 0-0	FT-FTA 7-8 12-13 2-3 0-0 2-2 0-0 1-2	10 6-5 2-3 0-0 Rete Off 1 4 1 1 0 0 2 0 0	25 : 66 : 66 : 66 : 66 : 66 : 66 : 66 :	35 .7% .7% .0% s ot 6 12 1 5 2 1 5	PF 5 1 3 3 3 2 1 1 0	TP 13 29 8 10 10 2 3 8 0	27- 11- 19- A 2 4 4 1 1 1 0 0 0 2	TO 3 2 1 3 1 3 0 1 0	Blk 1 4 0 0 0 0 0 0	Stil 2 0 1 1 0 0 0 0 0 0 0 0 0
3FG F1 Ke 22 25 02 03 14 00 04 05 13	% 1s Half: 7-21 33.3% % 1st Half: 3-9 33.3% % 1st Half: 3-9 33.3% ntucky 83 • 7-2 Player Travis, Reid Washington, P) Hagans, Ashton Johnson, Keldon Herro, Tyler Green, Quade Richards, Nick	2nd 2nd f f g	Total FG-FGA 3-6 8-15 3-7 4-9 4-13 1-2 3-6	3-Ptr FG-FGA 0-0 1-3 0-2 2-6 0-0 0-0 2-3	FT-FTA 7-8 12-13 2-3 0-0 2-2 0-0 1-2 0-2	10 6-9 2-3 0-0 Ret Off 1 4 1 0 0 2	25 : 666 66 66 66 66 66 66	35 .7% .7% .0% s ot 6 12 1 5 2 1 5	PF 5 1 3 3 2 1 1	TP 13 29 8 10 10 2 3 8	27- 11- 19- A 2 4 4 1 1 0 0 2	TO 3 2 1 3 1 3 0 1	85.89 12.39 73.19 81k 1 4 0 0 0 2 0 0	Sti 2 0 1 0 0 0 0 0 0 0 0

Officials: Mike Roberts, Joe Lindsay, Jeffrey Anderson Technical fouls: Seton Hall-None. Kentucky-None. Attendance: 10244 2018 Citi Hoops Classic In Off 2nd Fast
Points Paint T/O Chance Break Bench
HALL 30 17 12 6 16
UK 42 14 10 6 13 Score tied - 13 times. Lead changed - 11 times. Last FG - HALL OT-00:08, UK OT-00:42. Largest lead - HALL by 4 2nd-12:39, UK by 8 1st-04:31. HALL led for 07:40. UK led for 24:19. Game was tied for 13:01.

FG % 1st Half: 9-29 31.0% 2nd half: 15-28 53.6% OT: 3-5 60.0% Game: 27-62 43.5% Deadball 3FG % 1st Half: 3-10 30.0% 2nd half: 1-7 14.3% OT: 1-3 33.3% Game: 5-20 25.0% Rebounds FT% 1st Half: 10-13 76.9% 2nd half: 8-9 88.9% OT: 6-8 75.0% Game: 24-30 80.0% 3



Score tied - 5 times. Lead changed - 5 times.

Last FG - UNCG 2nd-03:23, UK 2nd-00:40. Largest lead - UNCG by 5 1st-19:04, UK by 17 2nd-00:40. UNCG led for 19:45. UK led for 16:52. Game was tied for 03:23

2018-19 Kentucky Men's Basketball

BOX SCORES

GAME 10 #19/18 KENTUCKY 88, UTAH 61

٦	K. ·		cial Baske 5/18 5	Utal	ı vs Ke	ntuc	ky								4	
Jta	ah 61 • 4-5															
			Total	3-Ptr		Reb	ound	ds .								
	Player		FG-FGA	FG-FGA	FT-FTA	Off I	Def 1	Tot	PF	TP	Α	TO	Blk	Stl	Min	
3	Tillman, Donnie	ſ	1-6	1-3	0-0	3	2	- 5	1	3	3	1	1	1	25	
1	Gach, Both	f	8-10	4-6	2-2	1	2	3	2	22	1	3	0	1	26	
1	Battin, Riley	f	2-7	1-4	0-0	2	5	7	0	5	0	2	0	0	32	
4	Johnson, Jayce	c	5-6	0-0	1-1	1	1	2	3	11	0	0	1	0	23	
2	Barefield, Sedrick	9	1-7	0-3	2-3	1	3	4	1	- 4	5	3	0	0	30	
1	Jones, Charles		0-2	0-2	0-0	0	0	0	0	0	2	2	0	0	13	
	Van Dyke, Parker		2-4	1-3	0-0	0	1	1	0	5	0	0	0	0	14	
	Topalovic, Novak		0-3	0-0	0-0	0	2	2	2	0	1	1	0	0	11	
	Allen, Timmy		3-5	0-0	1-2	2	1	3	4	7	0	1	0	0	19	
	Rydalch, Beau		0-0	0-0	0-0	0	0	0	0	0	0	0	0	0	0+	
1	Morley, Brandon		2-4	0-2	0-0	1	0	1	2	4	0	1	0	0	7	
	Team Totals		24-54	7-23	6-8	13	18	31	15		12	18	2	2	200	
FT (e)	ntucky 88 • 8-2															
(e			Total	3-Ptr	l		ound		05	70				cul		
(e	Player	,	FG-FGA	FG-FGA		Off I	Def 1	Tot	PF 0	TP	Α.	TO		Stl	Min 32	
(e)	Player Travis, Reid		FG-FGA 7-10	FG-FGA 0-1	2-4	Off I	Def 1	Tot 3	0	16	1	0	0	0	Min 32 31	
(e)	Player Travis, Reid Washington, PJ	f	FG-FGA 7-10 4-8	FG-FGA		Off I	Def 1 2 1	Tot 3 4	0	16	1	0	0	0	32	
2 5 2	Player Travis, Reid		FG-FGA 7-10	FG-FGA 0-1 0-2	2-4 1-2	Off I	Def 1	Tot 3	0	16	1	0	0	0	32 31	
2 5 2	Player Travis, Reid Washington, PJ Hagans, Ashton	f g	7-10 4-8 1-7	FG-FGA 0-1 0-2 0-0	2-4 1-2 0-0	Off I 3 0	Def 1 2 1 0	3 4 0 2	0 0 1	16 9 2	1 7	0 1 2	3	2	32 31 23	
2 5 2 3 4	Player Travis, Reid Washington, PJ Hagans, Ashton Johnson, Keldon	9	7-10 4-8 1-7 8-9	0-1 0-2 0-0 6-7	2-4 1-2 0-0 2-2	Off I 3 0 0	Def 1 2 1 0 2	3 4 0 2	0 0 1 2	16 9 2 24	1 7 0	0 1 2 2	0 3 0 0	0 2 1	32 31 23 33	
2 5 2 3 4	Player Travis, Reid Washington, PJ Hagans, Ashton Johnson, Keldon Herro, Tyler Richards, Nick Quickley, Immanuel	9	FG-FGA 7-10 4-8 1-7 8-9 7-12 0-0 4-7	FG-FGA 0-1 0-2 0-0 6-7 2-6 0-0 2-3	2-4 1-2 0-0 2-2 1-2 0-0 2-2	0 0 0 0 0 0 0	Def 1 2 1 0 2 2 2 2	3 4 0 2 2 2	0 0 1 2 0 3 3	16 9 2 24 17 0 12	1 7 0 1 0 2	0 1 2 2 0 0	0 3 0 0 0 1	0 2 1 1 2 0 0	32 31 23 33 31 12 23	
2 5 2 3 4 4 5	Player Travis, Reid Washington, PJ Hagans, Ashton Johnson, Keldon Herro, Tyler Richards, Nick Quickley, Immanuel David, Jonny	9	FG-FGA 7-10 4-8 1-7 8-9 7-12 0-0 4-7 0-0	FG-FGA 0-1 0-2 0-0 6-7 2-6 0-0 2-3 0-0	2-4 1-2 0-0 2-2 1-2 0-0	0 0 0 0 0 0 0 0 0 0	Def 1 2 1 0 2 2 2 2 1 0	3 4 0 2 2 2 1	0 0 1 2 0 3 3	16 9 2 24 17 0 12 0	1 7 0 1 0 2	0 1 2 2 0 0 1	0 3 0 0 0 1	0 2 1 1 2 0 0	32 31 23 33 31 12 23 1	
2 5 2 3 4 4 5 0 3	Player Travis, Reid Washington, PJ Hagans, Ashton Johnson, Keldon Herro, Tyler Richards, Nick Quickley, Immanuel David, Jonny Baker, Jemarl	9	7-10 4-8 1-7 8-9 7-12 0-0 4-7 0-0 2-2	FG-FGA 0-1 0-2 0-0 6-7 2-6 0-0 2-3 0-0 2-2	2-4 1-2 0-0 2-2 1-2 0-0 2-2 0-0 0-0	0 0 0 0 0 0 0 0 0 0 0 0 0 0 0 0 0 0 0	Def 1 2 1 0 2 2 2 2 1 0 0	3 4 0 2 2 2 1 0	0 0 1 2 0 3 3 0	16 9 2 24 17 0 12 0 6	1 7 0 1 0 2 0	0 1 2 2 0 0 1 0	0 3 0 0 0 1 0 0	0 2 1 1 2 0 0	32 31 23 33 31 12 23 1 2	
2 5 2 3 4 4 5 0 3	Player Travis, Reid Washington, PJ Hagans, Ashton Johnson, Keldon Herro, Tyler Richards, Nick Quickley, Immanuel David, Jonny Baker, Jemarl Montgomery, EJ	9	FG-FGA 7-10 4-8 1-7 8-9 7-12 0-0 4-7 0-0	FG-FGA 0-1 0-2 0-0 6-7 2-6 0-0 2-3 0-0	2-4 1-2 0-0 2-2 1-2 0-0 2-2 0-0	Off I 3 0 0 0 0 0 0 0 0 0 0 2	Def 1 2 1 0 2 2 2 2 1 0 0 3	3 4 0 2 2 2 1 0 5	0 0 1 2 0 3 3	16 9 2 24 17 0 12 0	1 7 0 1 0 2	0 1 2 2 0 0 1	0 3 0 0 0 1	0 2 1 1 2 0 0	32 31 23 33 31 12 23 1	
2 5 2 3 4 4 5 0 3	Player Travis, Reid Washington, PJ Hagans, Ashton Johnson, Keldon Herro, Tyler Richards, Nick Quickley, Immanuel David, Jonny Baker, Jemarl Montgomery, EJ Team	9	FG-FGA 7-10 4-8 1-7 8-9 7-12 0-0 4-7 0-0 2-2 1-3	FG-FGA 0-1 0-2 0-0 6-7 2-6 0-0 2-3 0-0 2-2 0-0	2-4 1-2 0-0 2-2 1-2 0-0 2-2 0-0 0-0	Off 1 3 0 0 0 0 0 0 0 0 2	Def 1 2 1 0 2 2 2 2 1 0 0 3 3	7 ot 3 4 0 2 2 2 1 0 0 5 4	0 0 1 2 0 3 3 0 1	16 9 2 24 17 0 12 0 6 2	1 7 0 1 0 2 0 0	0 1 2 2 0 0 1 0 0	0 3 0 0 0 1 0 0	0 2 1 2 0 0 0	32 31 23 33 31 12 23 1 2	
2 5 2 3 4 4 5 0 3	Player Travis, Reid Washington, PJ Hagans, Ashton Johnson, Keldon Herro, Tyler Richards, Nick Quickley, Immanuel David, Jonny Baker, Jemarl Montgomery, EJ	9	7-10 4-8 1-7 8-9 7-12 0-0 4-7 0-0 2-2	FG-FGA 0-1 0-2 0-0 6-7 2-6 0-0 2-3 0-0 2-2	2-4 1-2 0-0 2-2 1-2 0-0 2-2 0-0 0-0	Off 1 3 0 0 0 0 0 0 0 0 2	Def 1 2 1 0 2 2 2 2 1 0 0 3 3	3 4 0 2 2 2 1 0 5	0 0 1 2 0 3 3 0	16 9 2 24 17 0 12 0 6 2	1 7 0 1 0 2 0	0 1 2 2 0 0 1 0	0 3 0 0 0 1 0 0	0 2 1 1 2 0 0	32 31 23 33 31 12 23 1 2	
12 12 15 12 13 14 14 15 10 13 13 13 15 16 17 18 18 18 18 18 18 18 18 18 18 18 18 18	Player Travis, Reid Washington, PJ Hagans, Ashton Johnson, Keldon Herro, Tyler Richards, Nick Quickley, Immanuel David, Johny Montgomery, EJ Team Totals % 1st Half: 17-32 53.1% % 1st Half: 12 50.0% 1st Half: 12 50.0%	f g g g g g g g g g g g g g g g g g g g	FG-FGA 7-10 4-8 1-7 8-9 7-12 0-0 4-7 0-0 2-2 1-3 34-58 5 half: 17 1 half: 6 1 half: 7 1 half: 7	FG-FGA 0-1 0-2 0-0 6-7 2-6 0-0 2-3 0-0 2-2 0-0 12-21 -26 65.4 -9 66.7 10 70.0	2-4 1-2 0-0 2-2 1-2 0-0 2-2 0-0 0-0 0-0 8-12	Off 1 3 0 0 0 0 0 0 0 0 2	Def 1 2 1 0 2 2 2 2 1 0 0 3 3 3 16:4-58 2-21	Tot 3 4 0 2 2 2 2 1 0 0 5 4 2 2 2 2 2 3 5 5 5 7 8 8 8 8 8 8 8 8 8 8 8 8 8 8 8 8	0 0 1 2 0 3 3 0 1 0	16 9 2 24 17 0 12 0 6 2	1 7 0 1 0 2 0 0	0 1 2 2 0 0 1 0 0	0 3 0 0 0 1 0 0	0 2 1 2 0 0 0 0	32 31 23 33 31 12 23 1 2	
2 5 2 3 4 4 5 0 3 3 FG FF echtte	Player Travis, Reid Washington, PJ Hagans, Ashton Johnson, Keldon Herro, Tyler Richards, Nicklon Herro, Tyler Richards, Nicklon Herro, Tolaris Baker, Jennari Montgomery, El Team Totalis % 1st Nat: 1-7.32 53.1% % 1st Nat: 1-7.32 53.1% % 1st Nat: 1-7.30 53.0% % 1st Nat: 1	f g g g g g g g g g g g g g g g g g g g	FG-FGA 7-10 4-8 1-7 8-9 7-12 0-0 4-7 0-0 2-2 1-3 34-58 d half: 17 d half: 6 d half: d	FG-FGA 0-1 0-2 0-0 6-7 2-6 0-0 2-3 0-0 2-2 0-0 12-21 12-21 12-26 65.4 9 66.7 10-70.0	2-4 1-2 0-0 2-2 1-2 0-0 2-2 0-0 0-0 0-0 8-12	Off I 3 0 0 0 0 0 0 0 0 0 0 0 0 0 0 0 0 0 0	Def 1 2 1 0 2 2 2 2 1 0 0 3 3 3 16:4-58 2-21	Tot 3 4 0 2 2 2 2 1 0 0 5 4 2 2 2 2 2 3 5 5 5 7 8 8 8 8 8 8 8 8 8 8 8 8 8 8 8 8	0 0 1 2 0 3 3 3 0 1 0	16 9 2 24 17 0 12 0 6 2	1 1 7 0 1 0 2 0 0 1	0 1 2 2 0 0 1 0 0 0	0 3 0 0 0 0 1 0 0 0 1	0 2 1 1 2 0 0 0 0 0	32 31 23 33 31 12 23 1 2 12 200 Deadbal	
2 5 2 3 4 4 5 0 3 3 FG FF echtte	Player Travis, Reid Washington, PJ Hagars, Ashton Johnson, Keldon Herro, Tyler Richards, Micho Herro, Tyler Richards, Micho Baker, Jenny Baker, Jenny Baker, Jenny Montgomery, EJ Team Totals Wi Lit Half: 12-22 53.1% % Lit Half: 12-25 50.0% Wi Lit Half: 12-22 53.1% List Constitution of the Constitution of t	f g g g g g g g g g g g g g g g g g g g	FG-FGA 7-10 4-8 1-7 8-9 7-12 0-0 4-7 0-0 2-2 1-3 34-58 half: 17 half: 6 half: 7 thuck Jone-None.	FG-FGA 0-1 0-2 0-0 6-7 2-6 0-0 2-3 0-0 2-2 0-0 12-21 -26 65.4 -9 66.7 10 70.0	2-4 1-2 0-0 2-2 1-2 0-0 2-2 0-0 0-0 0-0 8-12	0ff 1 3 0 0 0 0 0 0 0 0 2 1 7 ne: 3	Def 1 2 1 0 2 2 2 2 1 0 0 3 3 3 16:4-58 2-21	Tot 3 4 0 2 2 2 1 0 0 5 4 2 2 2 2 2 2 3 5 6 6 6 6 6 6 6 6 6 6 6 6 6 6 6 6 6 6	0 0 1 2 0 3 3 0 1 0	16 9 2 24 17 0 12 0 6 2	1 1 7 0 1 0 0 2 0 0 1	0 1 2 2 0 0 1 0 0	0 3 0 0 0 0 1 0 0 0 1 5	0 2 1 1 2 0 0 0 0 0 0	32 31 23 33 31 12 23 1 2 12 200 Deadbal	

GAME 13 **ALABAMA 77, #13/14 KENTUCKY 75**

			Total	3-Ptr		Re	bour	nds							
	Player		FG-FGA	FG-FGA	FT-FTA	Off	Def	Tot	PF	TP	A	TO	Blk	Stl	Min
22	Travis, Reid	f	6-13	0-2	0-1	1	5	6	3	12	1	5	0	0	29
25	Washington, PJ	f	4-10	0-3	7-8	1	6	7	4	15	1	1	0	1	31
02	Hagans, Ashton	g	5-10	0-0	2-2	1	2	3	2	12	6	2	0	3	33
03	Johnson, Keldon	q	5-10	1-3	2-2	1	6	7	3	13	4	1	0	3	30
14	Herro, Tyler	9	4-12	2-6	2-2	0	3	3	2	12	0	1	0	0	35
04	Richards, Nick		0-1	0-0	1-2	2	1	3	0	1	2	0	1	0	13
05	Quickley, Immanuel		3-5	2-4	0-0	0	2	2	1	8	0	1	0	0	15
13	Baker, Jemarl		0-0	0-0	0-0	0	0	0	0	0	0	0	0	0	6
23	Montgomery, EJ		1-4	0-0	0-0	0	0	0	0	2	0	0	0	0	8
	Team					0	1	1							
	Totals		28-65	5-18	14-17	6	26	32	15	75	14	11	1	7	200
3FC	% 1st Half: 2-6 33.3%	2nc		-35 37.1 12 25.0	% Gan	ne:	28-65 5-18	27	1.1%						Deadball ebounds

Ala	bama 77 • 10-3, 1-0														
			Total	3-Ptr			bour								
	Player		FG-FGA	FG-FGA	FT-FTA	Off	Def	Tot	PF	TP	Α	TO	Blk	Stl	Min
00	Hall, Donta	f	5-7	0-0	1-3	2	8	10	1	11	0	1	0	0	30
34	Mack, Tevin	f	8-12	6-8	0-0	1	4	5	1	22	1	2	0	0	29
02	Lewis Jr., Kira	g	4-14	2-6	2-2	0	2	2	2	12	3	4	0	0	34
10	Jones, Herbert	9	4-4	0-0	2-2	1	7	8	4	10	6	0	0	0	23
12	Ingram, Dazon	g	2-7	1-2	6-6	1	3	4	2	11	4	5	0	0	30
01	Norris, Riley		0-2	0-2	0-0	1	1	2	0	0	0	0	0	1	14
03	Reese, Alex		2-6	1-2	0-0	1	3	4	1	5	0	1	1	0	13
05	Johnson Jr, Avery		0-1	0-0	0-0	0	1	1	1	0	0	0	0	1	4
23	Petty, John		2-5	0-3	2-4	0	1	1	2	6	0	2	2	0	16
30	Smith, Galin		0-1	0-0	0-0	0	2	2	2	0	0	1	1	0	7
	Team					0	1	1				1			
_	Totals		27-59	10-23	13-17	7	33	40	16	77	14	17	4	2	200

FG % 1st Half: 15-31 48.4% 2nd half: 12-28 42.9% Game: 27-59 45.8% 3FG % 1st Half: 7-11 63.6% 2nd half: 3-12 25.0% Game: 10-23 43.5% FT % 1st Half: 1-3 33.3% 2nd half: 12-14 85.7% Game: 13-17 76.5% Officials: Doug Shows, Chuck Jones, Brian Shey Technical fouls: Kentucky-None. Alabama-None.

e by periods	1st	2nd	Total		In	Off	21
ucky	40	35	75	Points	Paint	T/O	Chan
hama	38	39	77	UK IIA	36 32	20	10

GAME 16 #12/14 KENTUCKY 69, GEORGIA 49

Last FG = UK 2nd-01:05, UGA 2nd-05:09. Largest lead = UK by 20 2nd-02:39, UGA by 5 1st-14:14. UK led for 30:52. UGA led for 06:14. Game was tied for 02:54.

GAME 11 #19/18 KENTUCKY 80, #9/10 NORTH CAROLINA 72

	entucky 80 • 9-2		Total	3-Ptr		Reb	ounds							
	Player		FG-FG/	FG-FGA	FT-FTA	Off (Def Tot	PF	TP	Α	TO	Blk	Stl	Min
22	Travis, Reid	f	6-15	1-4	7-11	3	4 7	2	20	3	1	1	0	38
25	Washington, PJ	f	5-9	1-3	0-0	3	7 10	2	11	8	2	2	0	30
02	Hagans, Ashton	q	2-6	0-0	3-4	1	3 4	3	7	3	5	1	8	31
03	Johnson, Keldon	9	7-11	4-7 3-8	3-4 0-1	0	3 3	5	21 15	3 5	1	0	3	23 36
04	Herro, Tyler Richards, Nick	g	1-2	0-0	0-0	1	5 6	1	2	0	0	2	1	10
05	Ouickley, Immanuel		0-1	0-0	2-2	n	3 3	2	2	1	3	1	0	15
13	Baker, Jemari		0-3	0-3	0-0	0	1 1	n	n	1	1	1	0	15
23	Montgomery, EJ		1-1	0-0	0-0	1	0 1	1	2	0	1	0	0	2
	Team					2	3 5				1			
	Totals		28-65	9-26	15-22	12	32 44	18	80	24	18	8	12	200
F	G % 1st Half: 14-35 40.0	196 Zna	d half: 1	4-30 46.7	196 Gar	ne: 21	8-65 4	196						Seadhal
3F(G % 1st Half: 4-15 26.7	% 2ne	d half:	5-11 45.5	% Gar	ne: 9	-26 34	1.6%					R	ebound
F	T % 1st Half: 8-12 66.7	% 2n	d half:	7-10 70.0	1% Gar	ne: 1	5-22 68	3.2%						3,1
#5	9/10 North Carolina	72 •												
			Total	3-Ptr			ounds							
**	Player			FG-FGA					TP		TO		Stl	
15	Garrison Brooks	f	3-3	0-0	1-1	2	6 8	4	7	2	3	0	1	19
32	Luke Maye	f	6-13	3-5	1-2	1	5 6	4	16	1	2	1	2	33
02	Coby White	g	3-10	1-4	1-2	0	2 2	2	8	2	4	0	1	30
13	Cameron Johnson	9	6-10	2-4 1-2	3-4 2-4	0	4 4	1 3	17	2	5	0	1	30 27
24	Kenny Williams Seventh Woods	9	4-10 2-4	0-0	3-3	1 0	5 6	3	11	3	2	0	1	15
00	Leaky Black		0-2	0-0	0-0	0	2 2	0	ó	1	0	0	ô	10
03	Andrew Platek		0-1	0-0	0-0	0	0 0	0	0	0	0	0	0	2
04	Brandon Robinson		0-1	0-0	0-0	0	0 0	0	0	0	0	0	1	7
05	Nassir Little		2-8	0-2	0-0	0	1 1	1	4	2	1	1	0	14
11	Shea Rush		0-0	0-0	0-0	0	0 0	0	0	0	0	0	0	0+
21	Sterling Manley		1-1	0-0	0-0	1	2 3	1	2	0	0	1	0	10
22	Walker Miller		0-0	0-0	0-0	0	0 0	0	0	0	0	0	0	0+
25	Caleb Ellis K1 Smith		0-0	0-0	0-0	0	0 0	0	0	0	0	0	0	0+
	Brandon Huffman		0-0	0-0	0-0	0	0 0	0	0	0	0	0	0	3
42	Team		0-0	0-0	0-0	0	0 0	0	- 0	- 0	- 0	0	- 0	- 3
_	Totals		27-63	7-18	11-16	3	28 33	19	72	18	18	3	8	200
									721	10	10	-		
	G % 1st Half: 14-34 41.2 G % 1st Half: 2-5 40.0		d half: 1 d half: !			ne: 2 ne: 7	7-63 42	2.9% 3.9%						Deadbal
	T % 1st Half: 1-2 50.0			0-14 71.4			1-16 6						-	3,1
					Jul		0							
F	icials: Patrick Evans, Chris I													
F		.m. #9/:	tu worth	carorina-N	one.									
orn Tec	hnical fouls: Kentucky-TEA				Carolina	Played	at.							
Offi Tec Atte	endance: 15124	ind: 0	Kentuck											
Offi Tec Atte					Curoniu.	. ,								
Offi Tec Atte 201	endance: 15124 18-19 Men's Basketball. Roi ore by periods	1st	2nd 1	otal	caronna.			In	0		2nd	F	ast	
Offi Tec Atte 201	endance: 15124 18-19 Men's Basketball. Roi		2nd 1		Caronna.		Points I IK	In Paint 32		0 1	2nd Chanc 12	e Br	ast eak	Bench

GAME 14 #18/18 KENTUCKY 85, TEXAS A&M 74

U				tball Box : Texas / p.m. at	&M vs	Ken	tuc	ky						[¥.	
Te	xas A&M 74 • 6-7, 0-2		Total	3-Ptr			noun									
	Player	-		FG-FGA	LET ETA				DE	TP		то	Blk	cul	Min	
01	Flagg, Savion	f	5-11	3-4	0-0	2	7	9	0	13	3	4	1	0	39	
21	Mekowulu, Christian	1	1-3	0-0	4-4	0	4	4	2	6	0	0	2	1	25	
00	Chandler, Jay Jay	0	7-9	0-0	4-4	0	- 7	1	4	18	0		0	1	28	
02	Starks, TJ	q	7-15	2-5	2-3	0	0	0	4	18	0	2	0	2	34	
11	Mitchell, Wendell	9	3-10	2-4	2-2	1	5	6	3	10	5	4	0	1	29	
13	Mahan, Brandon	- 1	1-4	1-4	0-0	Ô	1		2	3	0	1	0	0	16	
24	Walker, John		2-2	0-0	0-0	0	2	2 2	2	4	0	2	0	1	14	
32	Nebo, Josh		1-2	0-0	0-0	2	0	2	2	2	0	1	0	2	15	
	Team					3	1	4		- 1						
	Totals		27-56	8-17	12-13	8	21	29	19	74	8	19	3	8	200	
3FC	3 % 1st Half: 4-8 50.0%	2nd	half: 4 half: 10	I-29 44.8 I-9 44.6 I-11 90.5	% Gar	ne: 2 ne: 3 ne: 1	8-17 2-13	92	.1%						ebounds 1,1	
			Total	3-Ptr			ooun									
**	Player	_		FG-FGA				Tot		TP			Blk			
22	Travis, Reid	f	3-6	0-0	0-0	2	2	4	2	6	1	0	1	1	30	
25	Washington, PJ	f	4-8	0-2	1-1	1	4	5	2	9	2	1	0	1	28	
02	Hagans, Ashton	9	4-6	0-1	10-11	0	1	1	1	18	5	1	0	5	30	
03	Johnson, Keldon	9	2-9	0-4	4-4	2	4	6	1	8	2	4	0	0	27	
14	Herro, Tyler	q	7-14	3-7	4-4	2	3	5	3	21	1	4	0	0	36	

22	Travis, Reid	f	3-6	0-0	0-0	2	2	4	2	6	1	0	1	1	30
25	Washington, PJ	f	4-8	0-2	1-1	1	4	5	2	9	2	1	0	1	28
02	Hagans, Ashton	g	4-6	0-1	10-11	0	1	1	1	18	5	1	0	5	30
03	Johnson, Keldon	9	2-9	0-4	4-4	2	4	6	1	8	2	4	0	0	27
14	Herro, Tyler	g	7-14	3-7	4-4	2	3	5	3	21	1	4	0	0	36
04	Richards, Nick		2-2	0-0	1-1	0	1	1	2	5	0	0	2	0	11
05	Quickley, Immanuel		4-4	2-2	0-1	0	1	1	0	10	2	0	0	3	13
13	Baker, Jemarl		1-3	1-2	1-1	0	1	1	2	4	3	1	0	0	13
23	Montgomery, EJ		2-4	0-0	0-0	0	2	2	0	4	0	1	2	1	12
	Team					0	2	2							
_	Totals		29-56	6-18	21-23	7	21	28	13	85	16	12	- 5	11	200
3FC	% 1st Half: 4-10 40.0% 2	nc		-27 55.6 -8 25.0 -7 10	% Gan	ne:	6-18	33	.8% 1.3% 3%						Deadball sebounds 0

Score by periods	1st	2nd	Total		In	Off	2nd	Fast	
Texas A&M	34	40	74	Points TAMII	Paint 32	T/O	Chance	Break 10	Benc
Kentucky	46	39	85	UK	42	22	6	11	23

GAME 17 #12/14 KENTUCKY 82, #14/12 AUBURN 80

ĸe	entucky 82 • 14-3, 4-1	3L	Total	3-Ptr		Dat	oune	le							
	Player			IFG-FGA	ET-ETA				PF	TP	Δ.	то	Blk	SH	Min
22	Travis, Reid	ſ	6-7	0-0	5-5	3	4	7	4	17	0	1	1	0	29
25	Washington, PJ	1	4-8	1-2	4-7	3	4	7	4	13	2	3	1	0	
02	Hagans, Ashton		2-4	0-0	2-3	0	7	7	2	6	6	3	Ô	3	35
	Johnson, Keldon	9	7-11	2-5	4-7	2	1	3	1	20	0	1	0	0	28
14	Herro, Tyler	9	6-12	3-6	5-5	ñ	3	3	2	20	4	3	0	1	34
04	Richards, Nick		0-0	0-0	1-2	0	1	1	3	1	1	0	0	1	10
05	Quickley, Immanuel		1-3	0-1	3-4	0	2	2	1	5	1	0	0	î	14
13			0-1	0-1	0-0	0	1	1	1	0	0	1	0	0	
23	Montgomery, EJ		0-2	0-0	0-0	0	1	1	2	0	0	1	0	1	10
	Team					1	0	1							
	Totals		26-48	6-15	24-33	9	24	33	20	82	14	13	2	7	200
F	3 % 1st Half: 3-9 33.3% T % 1st Half: 8-12 66.7% L4/12 Auburn 80 • 13-	2no		5-21 76.2	0% Gar	ne: 2	6-15 4-33 sound	40. 72.							Deadball Rebounds 3
3F0 F #1	T % 1st Half: 8-12 66.7% L4/12 Auburn 80 • 13- Player	2no	1 half: 16 2-2 SE Total	5-21 76.2 C	0% Gar 2% Gar	Ret Off	4-33 oounc	40. 72. Is	.0% .7% PF	TP		то	Blk	F	Rebounds 3
3F0	T % 1st Half: 8-12 66.7% 14/12 Auburn 80 • 13- Player SPENCER, Horace	2no	Total FG-FGA	3-Ptr FG-FGA	0% Gar 2% Gar FT-FTA 0-1	Ret Off	oounc Def 1	40. 72. Is	.0% .7% PF	4	2	4	2	Sti 1	Min 23
3F0 F #1	T % 1st Half: 8-12 66.7% L4/12 Auburn 80 • 13- Player SPENCER, Horace HARPER, Jared	2no	2-2 SE(Total FG-FGA 2-3 5-13	3-Ptr FG-FGA 0-0 2-6	7% Gar 2% Gar FT-FTA 0-1 5-7	Ret Off 2	0 0 0 0 0 0 0 0 0 0 0 0 0 0 0 0 0 0 0	40. 72. Is Tot 8	.0% .7% PF 5 2	17	6	4	0	Stil 1	Min 23 34
#1 00 01 02	T % 1st Half: 8-12 66.7% L4/12 Auburn 80 • 13- Player SPENCER, Horace HARPER, Jared BROWN, Bryce	2no	Total FG-FGA 2-3 5-13 8-9	3-Ptr FG-FGA 0-0 2-6 6-7	PT-FTA 0-1 5-7 6-6	Ret Off 2 0	00unc Def 1 6 0	40. 72. Is Tot 8 0	.0% .7% PF 5 2	4 17 28	6	3	0	Stl 1 1 1	Min 23 34 32
#1 00 01 02 03	T% 1st Half: 8-12 66.7% L4/12 Auburn 80 • 13- Player SPENCER, Horace HARPER, Jared BROWN, Bryce PURIFOY, Danjel	2no	Total FG-FGA 2-3 5-13 8-9 1-4	3-Ptr FG-FGA 0-0 2-6 6-7 1-3	PT-FTA 0-1 5-7 6-6 0-0	Ret Off 2 0 0 0	0 0 0 0	40. 72. Is Tot 8 0 0	.0% .7% PF 5 2 1 2	4 17 28 3	2 6 3 0	4 3 3 0	0 0	Stl 1 1 1 0	Min 23 34 32 8
#1 00 01 02 03 04	T % 1st Half: 8-12 66.7% L4/12 Auburn 80 • 13- Player SPENCER, Horace HARPER, Jared BROWN, Bryce PURIFOY, Danjel DUNBAR, Malik	2no	7-2 SE6 Total FG-FGA 2-3 5-13 8-9 1-4 4-7	3-Ptr FG-FGA 0-0 2-6 6-7 1-3 2-4	FT-FTA 0-1 5-7 6-6 0-0 0-0	Ret Off 2 0 0 0 2	00unc 00unc 00unc 00 00 00 5	40. 72. Is Tot 8 0 0 0 7	.0% .7% PF 5 2 1 2 4	4 17 28 3 10	2 6 3 0	4 3 3 0 0	0 0 0	Stl 1 1 1 0 1 1	Min 23 34 32 8 22
#1 00 01 02 03 04 05	T % 1st Half: 8-12 66.7% L4/12 Auburn 80 • 13- Player SPENCER, Horace HARPER, Jared BROWN, Bryce PURIFOY, Danjel DUNBAR, Malik OKEKE, Chuma	2no	2-2 SE6 Total FG-FGA 2-3 5-13 8-9 1-4 4-7 5-11	3-Ptr FG-FGA 0-0 2-6 6-7 1-3 2-4 1-5	FT-FTA 0-1 5-7 6-6 0-0 0-0	Ret Off 2 0 0 0 2 2	0 0 0 5 4	40. 72. Is Tot 8 0 0 0 7 6	PF 5 2 1 2 4 3	4 17 28 3 10 11	2 6 3 0 0 2	4 3 0 0	0 0 0 0	Stl 1 1 1 1 1 1 1 1 1 1 1 1 1 1 1 1 1 1 1	Min 23 34 32 8 22 32
#1 #1 00 01 02 03 04 05	T % 1st Half: 8-12 66.7% L4/12 Auburn 80 • 13- Player SPENCER, Horace HARPER, Jared BROWN, Bryce PURIFOY, Danjel DUNBAR, Malik OKEKE, Chuma DOUGHTY, Samir	2no	Total FG-FGA 2-3 5-13 8-9 1-4 4-7 5-11 1-4	3-Ptr FG-FGA 0-0 2-6 6-7 1-3 2-4 1-5 1-3	0% Gar 2% Gar 0-1 5-7 6-6 0-0 0-0 0-0 2-2	Ret Off 2 0 0 0 2 2 2	0 0 0 5 4 1	40. 72. Is Tot 8 0 0 0 7 6	.7% PF 5 2 1 2 4 3	4 17 28 3 10 11	2 6 3 0 0 2 3	4 3 3 0 0 0	0 0 0 0 1	Sti 1 1 1 0 1 1 0 0 1 1 0 0	Min 23 34 32 8 22 32 24
#1 00 01 02 03 04 05 10	T % 1st Half: 8-12 66.7% 4/12 Auburn 80 • 13- Player SPENCER, Horace HARPER, Jared BROWN, Bryce PURIFOY, Danjel DUNBAR, Malik OKEKE, Chuma DOUGHTY, Samir MCCORMICK, J'Yon	2no	Total FG-FGA 2-3 5-13 8-9 1-4 4-7 5-11 1-4 0-2	3-Ptr FG-FGA 0-0 2-6 6-7 1-3 2-4 1-5 1-3 0-0	9% Gar 2% Gar FT-FTA 0-1 5-7 6-6 0-0 0-0 2-2 0-0	Ret Off 2 0 0 0 2 2 0	0 0 0 5 4 1 0 0 0	40. 72. Is 0 0 0 7 6 1	PF 5 2 1 2 4 3 1 2	4 17 28 3 10 11 5	2 6 3 0 0 2 3 1	4 3 3 0 0 0 0	2 0 0 0 0 1 0	Sti 1 1 1 1 1 1 1 1 0 0 0 0 0 0	Min 23 34 32 8 22 32 24 8
#1 #1 00 01 02 03 04 05	T % 1st Half: 8-12 66.7% L4/12 Auburn 80 • 13- Player SPENCER, Horace HARPER, Jared BROWN, Bryce PURIFOY, Danjel DUNBAR, Mallik OKEKE, Chuma DOUGHTY, Samir MCCORMICK, J'Von MCLEMORE, Anfernee	2no	Total FG-FGA 2-3 5-13 8-9 1-4 4-7 5-11 1-4	3-Ptr FG-FGA 0-0 2-6 6-7 1-3 2-4 1-5 1-3	0% Gar 2% Gar 0-1 5-7 6-6 0-0 0-0 0-0 2-2	Ret Off 2 0 0 0 2 2 0	0 0 0 5 4 1 0 1	40. 72. Is 0 0 0 7 6 1 1	.7% PF 5 2 1 2 4 3	4 17 28 3 10 11	2 6 3 0 0 2 3	4 3 3 0 0 0	0 0 0 0 1	Sti 1 1 1 0 1 1 0 0 1 1 0 0	Min 23 34 32 8 22 32 24 8
#1 #1 00 01 02 03 04 05 10	T % 1st Half: 8-12 66.7% 4/12 Auburn 80 • 13- Player SPENCER, Horace HARPER, Jared BROWN, Bryce PURIFOY, Danjel DUNBAR, Malik OKEKE, Chuma DOUGHTY, Samir MCCORMICK, J'Yon	2no	Total FG-FGA 2-3 5-13 8-9 1-4 4-7 5-11 1-4 0-2 0-3	3-Ptr FG-FGA 0-0 2-6 6-7 1-3 2-4 1-5 1-3 0-0 0-2	7% Gar 2% Gar 10-1 15-7 6-6 0-0 0-0 0-0 2-2 0-0 2-4	Ret Off 2 0 0 0 2 2 0	00unc Def 1 6 0 0 0 5 4 1 0 1 2	40. 72. Is Fot 8 0 0 7 6 1 1 1 2	PF 5 2 1 2 4 3 1 2 5	4 17 28 3 10 11 5 0 2	2 6 3 0 0 2 3 1	4 3 3 0 0 0 0	2 0 0 0 0 1 0	Stil 1 1 1 0 0 1 1 1 0 0 0 0 0	Min 23 34 32 8 22 32 24 8 17
#1 00 01 02 03 04 05 10 12 24	T % 1st half: 8-12 66.7% 1.4/12 Auburn 80 • 13- Player SPENCER, Horace HARPER, Jared BROWN, Bryce PURIFOY, Danjel DUNBAR, Malik OKEKE, Chuma MCCORNICK, J'Von MCCEMNEK, J'Von MCLEMORE, Anfernee Team Totals	200	Total FG-FGA 2-3 5-13 8-9 1-4 4-7 5-11 1-4 0-2 0-3 26-56	3-Ptr FG-FGA 0-0 2-6 6-7 1-3 2-4 1-5 1-3 0-0 0-2	9% Gar 2% Gar FT-FTA 0-1 5-7 6-6 0-0 0-0 0-0 2-2 0-0 2-4	Ret Off 2 0 0 0 2 2 0 1 0 0 7	00 Def 1 6 0 0 0 5 4 1 0 1 2	40. 72. Is Fot 8 0 0 7 6 1 1 1 2 2 2 6	PF 5 2 1 2 4 3 1 2 5 5 25	4 17 28 3 10 11 5 0 2	2 6 3 0 0 2 3 1	4 3 3 0 0 0 0 1	2 0 0 0 0 1 0 0	Sti 1 1 1 1 0 0 1 1 1 0 0 0 0 0 0 5	Min 23 34 32 8 22 32 24 8 17 200
#1 #1 00 01 02 03 04 05 10 12 24	T % 1st half: 8-12 66.7%. 4/12 Auburn 80 • 13- Player SPENCER, Horace HARPER, Jared HARPER, Jared HARPER, Jared HARPER, James HOLLIFON, Daniel DUNBAR, Malik OKEKE, Chuma DOUGHTY, Samir MCCORMICK, You MCLEMORE, Anfernee Team Totals % Ist half: 9-27 33.3% % Ist half: 9-27 33.3%	2no -4,	FG-FGA 5-13 8-9 1-4 4-7 5-11 1-4 0-2 0-3 26-56	3-Ptr FG-FGA 0-0 2-6 6-7 1-3 2-4 1-5 1-3 0-0 0-2	7% Gar 2% Gar 70-1 5-7 6-6 0-0 0-0 0-0 2-2 0-0 2-4 15-20	Ret Off 2 0 0 0 2 2 0 1 0 0 7 7 ne: 2	00unc Def 1 6 0 0 0 5 4 1 0 1 2	40. 72. 8 0 0 0 7 6 1 1 1 2 2 2 6 4 6 4 6 .	PF 5 2 1 2 4 3 1 2 5 5 25 4%	4 17 28 3 10 11 5 0 2	2 6 3 0 0 2 3 1	4 3 3 0 0 0 0 1	2 0 0 0 0 1 0 0	Stil 1 1 1 1 0 0 0 0 0 5	Min 23 34 32 8 22 32 24 8 17 200 Deadball
#1 #1 00 01 02 03 04 05 10 12 24	T % 1st half: 8-12 66.7% 1.4/12 Auburn 80 • 13- Player SPENCER, Horace HARPER, Jared BROWN, Bryce PURIFOY, Danjel DUNBAR, Malik OKEKE, Chuma MCCORNICK, J'Von MCCEMNEK, J'Von MCLEMORE, Anfernee Team Totals	2no 2no 2no 2no	Total FG-FGA 2-3 5-13 8-9 1-4 4-7 5-11 1-4 0-2 0-3 26-56 half: 15 half: 18	3-Ptr FG-FGA 0-0 2-6 6-7 1-3 2-4 1-5 1-3 0-0 0-2	9% Gar 2% Gar 0-1 5-7 6-6 0-0 0-0 0-0 2-2 0-0 2-4 15-20 5% Gar 1% Gar	Retb Off 2 0 0 0 2 2 0 0 1 1 0 0 7 ne: 2 ne: 1 1 ne: 2 1 ne: 1	00 Def 1 6 0 0 0 5 4 1 0 1 2	40. 72. Is Fort 8 0 0 0 7 6 1 1 1 2 2 6 46. 43.	PF 5 2 1 2 4 3 1 2 5 5 4% 3%	4 17 28 3 10 11 5 0 2	2 6 3 0 0 2 3 1	4 3 3 0 0 0 0 1	2 0 0 0 0 1 0 0	Stil 1 1 1 1 0 0 0 0 0 5	Min 23 34 32 8 22 32 24 8 17 200
#1 00 01 02 03 04 05 10 12 24	T % 1st haft: 8-12 66.7% 4.4/12 Auburn 80 • 13- Player Player SPENCER, Horace HACKER, Horace HACKER, Sand HACKER, Joaniel DUNBAR, Malik OKEKE, Chuma DOUGHTY, Samir MCCORMICK, JYon MCLEMORE, Anfernee Team Totals % 1st haft: 9-27 33.3% % 1st haft: 5-16 31.3% % 1st haft: 5-17 57.1%	2nd 2nd 2nd 2nd 2nd	FG-FGA 2-3 5-13 8-9 1-4 4-7 5-11 1-4 0-2 0-3 26-56 half: 13 half: 8 half: 11	3-Ptr FG-FGA 0-0 2-6 6-7 1-3 2-4 1-5 1-3 0-0 0-2 13-30 1-29 58.6 1-4 57.1 1-13 84.6	9% Gar 2% Gar 0-1 5-7 6-6 0-0 0-0 0-0 2-2 0-0 2-4 15-20 5% Gar 1% Gar	Retb Off 2 0 0 0 2 2 0 0 1 1 0 0 7 ne: 2 ne: 1 1 ne: 2 1 ne: 1	00 0 0 0 0 0 0 0 0 0 0 0 0 0 0 0 0 0 0	40. 72. Is Fort 8 0 0 0 7 6 1 1 1 2 2 6 46. 43.	PF 5 2 1 2 4 3 1 2 5 5 4% 3%	4 17 28 3 10 11 5 0 2	2 6 3 0 0 2 3 1	4 3 3 0 0 0 0 1	2 0 0 0 0 1 0 0	Stil 1 1 1 1 0 0 0 0 0 5	Min 23 34 32 8 22 32 24 8 17 200 Deadball Rebounds
#1 00 01 02 03 04 05 10 12 24 FG 3FG F	T % 1st half: 8-12 66.7% 4/12 Auburn 80 • 13- 18/12 Auburn 80 • 13- Player SPENCER, Horace HARPER, Jared BROWN, Bryce PURIFOY, Danjel DUNBAR, Malik OKEKE, Chumar MCCORMICK, JYon Totals 6% 1st Half: 8-7 27 33.3% 6% 1st Half: 4-7 57.1% 7% 1st Half: 4-7 57.1%	2nc 2nc 2nc 2nc 2nc ents,	Total FG-FGA 2-3 5-13 8-9 1-4 4-7 5-11 1-4 0-2 0-3 E6-56 inalf: 13	3-Ptr FG-FGA 0-0 2-6 6-7 1-3 2-4 1-5 1-3 0-0 0-2 13-30 13-30	9% Gar 2% Gar FT-FTA 0-1 5-7 6-6 0-0 0-0 0-0 2-2 0-0 2-2 0-0 15-20 5% Gar 5% Gar 5% Gar	Ret Off 2 0 0 0 2 2 0 0 1 1 0 0 7 ne: 2 ne: 1 1 ne: 1	00unc Def 1 6 0 0 0 5 4 1 0 1 2 19 6-56 3-30 5-20	40. 72. Is Fort 8 0 0 0 7 6 1 1 1 2 2 6 46. 43.	PF 5 2 1 2 4 3 1 2 5 5 4% 3%	4 17 28 3 10 11 5 0 2	2 6 3 0 0 2 3 1	4 3 3 0 0 0 0 1	2 0 0 0 0 1 0 0	Stil 1 1 1 1 0 0 0 0 0 5	Min 23 34 32 8 22 32 24 8 17 200 Deadball Rebounds
#1 00 01 02 03 04 05 10 12 24 FG 3FG F	T % 1st haft: 8-12 66.7% 4.4/12 Auburn 80 • 13- Player Player SPENCER, Horace HACKER, Horace HACKER, Sand HACKER, Joaniel DUNBAR, Malik OKEKE, Chuma DOUGHTY, Samir MCCORMICK, JYon MCLEMORE, Anfernee Team Totals % 1st haft: 9-27 33.3% % 1st haft: 5-16 31.3% % 1st haft: 5-17 57.1%	2nc 2nc 2nc 2nc 2nc ents,	Total FG-FGA 2-3 5-13 8-9 1-4 4-7 5-11 1-4 0-2 0-3 E6-56 inalf: 13	3-Ptr FG-FGA 0-0 2-6 6-7 1-3 2-4 1-5 1-3 0-0 0-2 13-30 13-30	9% Gar 2% Gar FT-FTA 0-1 5-7 6-6 0-0 0-0 0-0 2-2 0-0 2-2 0-0 15-20 5% Gar 5% Gar 5% Gar	Ret Off 2 0 0 0 2 2 0 0 1 1 0 0 7 ne: 2 ne: 1 1 ne: 1	00unc Def 1 6 0 0 0 5 4 1 0 1 2 19 6-56 3-30 5-20	40. 72. Is Fort 8 0 0 0 7 6 1 1 1 2 2 6 46. 43.	PF 5 2 1 2 4 3 1 2 5 5 4% 3%	4 17 28 3 10 11 5 0 2	2 6 3 0 0 2 3 1	4 3 3 0 0 0 0 1	2 0 0 0 0 1 0 0	Stil 1 1 1 1 0 0 0 0 0 5	Min 23 34 32 8 22 32 24 8 17 200 Deadball Rebounds
#1 00 01 02 03 04 10 12 24 FC 3FC F Ted Attre	Twist Haff: 8-12 66.7% Player SPENCER, Horace HARPER, Jared HARPER, JAR	2nd 2nd 2nd 2nd 2nd 2nd ents,	Total FG-FGA 2-3 5-13 8-9 1-4 4-7 5-11 1-4 0-2 0-3 26-56 half: 17 half: 8 half: 8 half: 18 ha	3-Ptr FG-FGA 0-0 2-6 6-7 1-3 0-0 0-2 1-5 1-5 1-5 1-5 1-5 1-5 1-5 1-5 1-1 8-6 0-0 0-2	9% Gar 2% Gar FT-FTA 0-1 5-7 6-6 0-0 0-0 0-0 2-2 0-0 2-2 0-0 15-20 5% Gar 5% Gar 5% Gar	Ret Off 2 0 0 0 2 2 0 0 1 1 0 0 7 ne: 2 ne: 1 1 ne: 1	00unc Def 1 6 0 0 0 5 4 1 0 1 2 19 6-56 3-30 5-20	40. 72. Is Fort 8 0 0 0 7 6 1 1 1 2 2 6 46. 43.	0% 7% 5 2 1 2 4 3 1 2 5 25 25	4 17 28 3 10 11 5 0 2	2 6 3 0 0 2 3 1 0	4 3 3 0 0 0 0 1 0	2 0 0 0 0 0 1 0 0 1 4	Sti 1 1 1 0 0 0 0 0 5 5	Min 23 34 32 8 22 32 24 8 17 200 Deadball Rebounds
#1 00 01 02 03 04 05 10 12 24 FC 3FC FC Offile Teck	T% is teller. 8-12 66.7% (4/12 Auburn 80 * 13- Rever SPENCER, Horace HARPER, Jared BROWN, Bryce PURIFOV, Danjel DUNGAK, Malik DUNGAK, Malik MCDROMICK, J'Von MCLEMORE, Anferne Team Totalis 1% 15 1616 5-75 3.33% 1% 16	2nd 2nd 2nd 2nd 2nd 2nd ents,	Total FG-FGA 2-3 8-9 1-4 4-7 5-11 1-4 0-2 0-3 26-56 half: 13 half:	3-Ptr FG-FGA 0-0 2-6 6-7 1-3 2-4 1-5 1-3 0-0 0-2 13-30 13-30	9% Gar 2% Gar FT-FTA 0-1 5-7 6-6 0-0 0-0 0-0 2-2 0-0 2-2 0-0 15-20 5% Gar 5% Gar 5% Gar	Ret Off 2 0 0 0 2 2 0 0 1 1 0 0 7 ne: 2 ne: 1 1 ne: 1	00unc Def 1 6 0 0 0 5 4 1 0 1 2 19 6-56 3-30 5-20	40. 72. Is Fot 8 0 0 7 6 1 1 1 2 26 46. 43. 75.	PF 5 2 1 2 4 3 1 2 5 5 4% 3%	4 17 28 3 10 11 5 0 2	2 6 3 0 0 2 3 1 0	4 3 3 0 0 0 0 1	2 0 0 0 0 0 1 0 0 1	Stil 1 1 1 1 0 0 0 0 5 5	Min 23 34 32 8 22 32 24 8 17 200 Deadball Rebounds

GAME 12 #16/15 KENTUCKY 71, LOUISVILLE 58

٧	ntucky 71 • 10-2													
Kei	пейску /1 ● 10-2		Total	3-Ptr		Ret	oound	s						
	Player		FG-FGA	FG-FGA	FT-FTA	Off	Def T	ot	PF	TP	Α	то	Blk	Sti
22	Travis, Reid	ſ	4-8	0-1	1-2	1	3	4	3	9	0	0	2	0
25	Washington, PJ	f	2-3	0-0	1-2	2	6	8	3	5	3	1	4	1
02	Hagans, Ashton	g	5-11	0-1	1-2	2	0	2	3	11	3	1	0	3
03	Johnson, Keldon	9	5-13	1-5	4-4	1	6	7	2	15	2	2	0	1
14	Herro, Tyler	q	10-13	4-6	0-0	1	4	5	2	24	1	2	1	2
04	Richards, Nick		0-0	0-0	0-0	2	1	3	1	0	0	0	1	0
05	Quickley, Immanuel		1-3	0-2	0-0	0	1	1	3	2	2	2	0	2
13	Baker, Jemarl		1-4	1-4	0-0	1	0	1	1	3	0	1	0	0
23	Montgomery, EJ		1-2	0-1	0-1	0	2	2	3	2	0	0	0	0
_	Team Totals		29-57	6-20	7-11	10		1	21	71	11	9	8	9
	% 1st Half: 15-27 55.69		29-57 half: 14			10 ne: 2			9%	/1	11	9	٥	-
FT	% 1st Half: 4-10 40.09 % 1st Half: 1-2 50.09 uisville 58 • 9-4		Total	3-Ptr	7% Gar	Ret	oound	s	6%					F
Lou	% 1st Half: 1-2 50.09 ##################################	6 2nd	Total	3-Ptr	% Gar	Ret Off	7-11 oound Def T	63.	6% PF	TP		то		Sti
LOI ##	% 1st Half: 1-2 50.09 uisville 58 • 9-4 Player Dwayne Sutton	6 2nd	Total FG-FGA 0-3	3-Ptr FG-FGA 0-2	FT-FTA	Ret Off	7-11 oound Def T	63. s	6% PF 3	2	1	1	0	Sti 0
## 24 33	% 1st Half: 1-2 50.09 sisville 58 • 9-4 Player Dwayne Sutton Jordan Nwora	f f	Total FG-FGA 0-3 7-17	3-Ptr FG-FGA 0-2 1-5	FT-FTA 2-2 2-3	Ret Off 2	7-11 cound Def T 1 5	63. ot 3	PF 3 1	2 17	1	1	0	Sti 0 3
## 24 33 23	% 1st Half: 1-2 50.09 sisville 58 • 9-4 Player Dwayne Sutton Jordan Nwora Steven Enoch	f f	Total FG-FGA 0-3 7-17 2-6	3-Ptr FG-FGA 0-2 1-5 0-1	FT-FTA 2-2 2-3 1-2	Ret Off 2 2 3	oound Def T 1 5	63. ot 3 7	PF 3 1 3	2 17 5	0 0	1 1 1	0 0 1	Sti 0 3 0
## 24 33 23 01	% 1st Half: 1-2 50.09 sisville 58 • 9-4 Player Dwayne Sutton Jordan Nwora Steven Enoch Christen Cunningham	f f c	Total FG-FGA 0-3 7-17 2-6 8-14	3-Ptr FG-FGA 0-2 1-5 0-1 3-5	FT-FTA 2-2 2-3 1-2 1-2	Ret Off 2 2 3 0	7-11 Dound Def T 1 5 6 2	63. s ot 7 9	PF 3 1 3 0	2 17 5 20	1 0 0 4	1 1 2	0 0 1 0	Sti 0 3 0 1
## 24 33 23	% 1st Half: 1-2 50.09 sisville 58 • 9-4 Player Dwayne Sutton Jordan Nwora Steven Enoch	f f	Total FG-FGA 0-3 7-17 2-6	3-Ptr FG-FGA 0-2 1-5 0-1	FT-FTA 2-2 2-3 1-2	Ret Off 2 2 3	oound Def T 1 5	63. ot 3 7	PF 3 1 3	2 17 5	0 0	1 1 1	0 0 1	Sti 0 3 0
24 33 23 01 02	1% 1st Half: 1-2 50.09 Isville 58 • 9-4 Player Dwayne Sutton Jordan Nwora Steven Enoch Christen Cunningham Darius Perry	f f c	Total FG-FGA 0-3 7-17 2-6 8-14 2-4	3-Ptr FG-FGA 0-2 1-5 0-1 3-5 1-2	FT-FTA 2-2 2-3 1-2 1-2 0-0	Ret Off 2 2 3 0	7-11 bound Def T 1 5 6 2	63. ot 3 7 9 2	PF 3 1 3 0 1	2 17 5 20 5	1 0 0 4 0	1 1 1 2 5	0 0 1 0	Sti 0 3 0 1 0 0
24 33 23 01 02 04	*% 1st Half: 1-2 50.09 sisville 58 • 9-4 Player Dwayne Sutton Jordan Nwora Steven Enoch Christen Cunningham Darius Perry Khwan Fore	f f c	Total FG-FGA 0-3 7-17 2-6 8-14 2-4 1-4	3-Ptr FG-FGA 0-2 1-5 0-1 3-5 1-2 0-1	FT-FTA 2-2 2-3 1-2 1-2 0-0 1-2	Ret Off 2 2 3 0 0 1 2	7-11 bound Def T 1 5 6 2 1	63. s ot 3 7 9 2 1 1 6 2	PF 3 1 3 0 1 0	2 17 5 20 5 3 2	1 0 0 4 0 1	1 1 2 5 0	0 0 1 0 0	Sti 0 3 0 1 0 1 1
24 33 23 01 02 04 05	% 1st Half: 1-2 50.0% player Dwayne Sutton Jordan Nwora Steven Enoch Christen Cunningham Darius Perry Khwan Fore Malik Williams VJ King Ryan McMahon	f f c	Total FG-FGA 0-3 7-17 2-6 8-14 2-4 1-4 0-2	3-Ptr FG-FGA 0-2 1-5 0-1 3-5 1-2 0-1 0-1	FT-FTA 2-2 2-3 1-2 1-2 0-0 1-2 2-4	Ret Off 2 2 3 0 0 1 2	7-11 Def T 1 5 6 2 1 0 4 1	63 5 ot 3 7 9 2 1 1 6 2 0	PF 3 1 3 0 1 0 3	2 17 5 20 5 3	1 0 0 4 0 1	1 1 2 5 0	0 0 1 0 0 1	Sti 0 3 0 1 0 1 0 0
24 33 23 01 02 04 05 13	% 1st Maff: 1-2 50.0% alsville 58 • 9-4 Player Dwayne Sutton Jordan Nwora Steven Enoch Christen Cunningham Darius Perry Khwan Fore Malik Williams VJ King Ryan McMahon Team	f f c	Total FG-FGA 0-3 7-17 2-6 8-14 2-4 1-4 0-2 0-3 0-2	3-Ptr FG-FGA 0-2 1-5 0-1 3-5 1-2 0-1 0-1 0-2	FT-FTA 2-2 2-3 1-2 1-2 0-0 1-2 2-4 2-2	Ret Off 2 2 3 0 0 1 2 1 0	7-11 Def T 1 5 6 2 1 0 4 1	63 3 7 9 2 1 1 6 2 0 2	PF 3 1 3 0 1 0 3 0 1	2 17 5 20 5 3 2 2 2	1 0 0 4 0 1 0	1 1 2 5 0 0 1 1	0 0 1 0 0 1 0 0	Stil 0 3 3 0 1 1 0 0 0 0 0 0
24 33 23 01 02 04 05 13	% 1st Half: 1-2 50.0% player Dwayne Sutton Jordan Nwora Steven Enoch Christen Cunningham Darius Perry Khwan Fore Malik Williams VJ King Ryan McMahon	f f c	Total FG-FGA 0-3 7-17 2-6 8-14 2-4 1-4 0-2 0-3	3-Ptr FG-FGA 0-2 1-5 0-1 3-5 1-2 0-1 0-1 0-2	FT-FTA 2-2 2-3 1-2 1-2 0-0 1-2 2-4 2-2	Ret Off 2 2 3 0 0 1 2	7-11 Def T 1 5 6 2 1 0 4 1	63 5 ot 3 7 9 2 1 1 6 2 0	PF 3 1 3 0 1 0 3 0	2 17 5 20 5 3 2	1 0 0 4 0 1 0	1 1 2 5 0 0	0 0 1 0 0 1 0	Sti 0 3 0 1 0 0 0 0 0 0
FT Los ## 24 33 23 01 02 04 05 13 30 FG	% 1st Half: 1-2 50.0% alsville 58 • 9-4 Player Dwayne Sutton Jordan Nwora Steven Enoch Christen Cunningham Darlus Perry Khwan Fore Mallk Williams VJ King Ryan McMahon Team Totals 1st Half: 10-24 41.79	f f c g g	Total FG-FGA 0-3 7-17 2-6 8-14 2-4 1-4 0-2 0-3 0-2 20-55	3-Ptr FG-FGA 0-2 1-5 0-1 3-5 1-2 0-1 0-2 0-1 5-20	FT-FTA 2-2 2-3 1-2 1-2 0-0 1-2 2-4 2-2 2-2 13-19 3% Gar	Reti Off 2 2 3 0 0 1 2 1 0 2 13	7-11 pound Def T 1 5 6 2 1 0 4 1 0 0 20 3	63 s ot 3 7 9 2 1 1 6 2 0 2 3 3 3 3 3 3 3 3 3 3 3 3 3	PF 3 1 3 0 1 0 3 0 1 1 12 4%	2 17 5 20 5 3 2 2 2	1 0 0 4 0 1 0	1 1 2 5 0 0 1 1	0 0 1 0 0 1 0 0	Sti 0 3 3 0 1 1 0 0 0 0 0 5
FT Los 24 33 23 01 02 04 05 13 30 FG 3FG	% 1st Half: 1-2 50.0% Alisville 58 • 9-4 Player Dwayne Sutton Jordan Nwora Steven Enoch Christen Cunningham Darius Perry Khwan Fore Malik Williams VJ King Ryan McMahon Team % 1st Half: 10-24 41.7% % 1st Half: 4-10 40.0%	f f c g q	Total FG-FGA 0-3 7-17 2-6 8-14 2-4 1-4 0-2 0-3 0-2 20-55 d half: 10 half: 1	3-Ptr FG-FGA 0-2 1-5 0-1 3-5 1-2 0-1 0-2 0-1 5-20	FT-FTA 2-2 2-3 1-2 0-0 1-2 2-4 2-2 2-2 13-19 3% Gar	Ret Off 2 2 3 0 0 1 2 1 1 0 0 2 13 ne: 2 ne:	7-11 bound Def T 1 5 6 2 1 0 4 1 0 0 20 3	63 5 5 5 6 7 9 2 1 1 6 2 0 2 3 3 3 3 3 3 3 3 3 3 3 3 3	PF 3 1 3 0 1 0 3 0 1 1 12 4% 0%	2 17 5 20 5 3 2 2 2	1 0 0 4 0 1 0	1 1 2 5 0 0 1 1	0 0 1 0 0 1 0 0	Sti 0 3 0 1 0 0 0 0 0 5
## 24 33 23 01 02 04 05 13 30 FG FT	% 1st Half: 1-2 50.09 ulsville S8 • 9-4 Player Dwayne Sutton Lordan Nivora Steven Enoch Christen Cunnlingham Darius Perry Khwan Fore Mallk Williams VJ King Ryan McMahon Team Totals % 1st Half: 10-24 41.79 % 1st Half: 4-10 40.09 is 1st Half: 4-75.09	f f c g g g G 2nd 6 2nd	Total FG-FGA 0-3 7-17 2-6 8-14 2-4 1-4 0-2 0-3 0-2 20-55 d half: 10 d half: 11 d half: 11	3-Ptr FG-FGA 0-2 1-5 0-1 3-5 1-2 0-1 0-2 0-1 5-20	FT-FTA 2-2 2-3 1-2 0-0 1-2 2-4 2-2 2-2 13-19 3% Gar	Ret Off 2 2 3 0 0 1 2 1 1 0 0 2 13 ne: 2 ne:	7-11 pound Def T 1 5 6 2 1 0 4 1 0 0 20 3	63 5 5 5 7 9 2 1 1 6 2 0 2 3 3 3 3 3 3 3 3 3 3 3 3 3	PF 3 1 3 0 1 0 3 0 1 1 12 4% 0%	2 17 5 20 5 3 2 2 2	1 0 0 4 0 1 0	1 1 2 5 0 0 1 1	0 0 1 0 0 1 0 0	Sti 0 3 3 0 1 1 0 0 0 0 0 5
24 33 23 01 02 04 05 13 30 FG FT	% 1st Half: 1-2 50.09 isiville S8 • 9-4 Player Dwayne Sutton Jordan Nwora Steven Enoch Christen Cunningham Darius Perry Khwan Fore Malik Williams Ryan McMahon Team Team % 1st Half: 10-24 41.77 % 1st Half: 10 40.09 % 1st Half: 3-4 75.09	f f c q q q q	Total FG-FGA 0-3 7-17 2-6 8-14 2-4 1-4 0-2 20-55 half: 10	3-Ptr FG-FGA 0-2 1-5 0-1 3-5 1-2 0-1 0-1 0-2 0-1 5-20	FT-FTA 2-2 2-3 1-2 0-0 1-2 2-4 2-2 2-2 13-19 3% Gar	Ret Off 2 2 3 0 0 1 2 1 1 0 0 2 13 ne: 2 ne:	7-11 bound Def T 1 5 6 2 1 0 4 1 0 0 20 3	63 5 5 5 7 9 2 1 1 6 2 0 2 3 3 3 3 3 3 3 3 3 3 3 3 3	PF 3 1 3 0 1 0 3 0 1 1 12 4% 0%	2 17 5 20 5 3 2 2 2	1 0 0 4 0 1 0	1 1 2 5 0 0 1 1	0 0 1 0 0 1 0 0	Sti 0 3 3 0 1 1 0 0 0 0 0 5
## 24 33 23 01 02 04 05 13 30 FG FT Office Tech	% 1st Melf: 1-2 50.09 Jestille 58 • 9-4 Jestille	f f c q q q q	Total FG-FGA 0-3 7-17 2-6 8-14 2-4 1-4 0-2 20-55 half: 10	3-Ptr FG-FGA 0-2 1-5 0-1 3-5 1-2 0-1 0-1 0-2 0-1 5-20	FT-FTA 2-2 2-3 1-2 0-0 1-2 2-4 2-2 2-2 13-19 3% Gar	Ret Off 2 2 3 0 0 1 2 1 1 0 0 2 13 ne: 2 ne:	7-11 bound Def T 1 5 6 2 1 0 4 1 0 0 20 3	63 5 5 5 7 9 2 1 1 6 2 0 2 3 3 3 3 3 3 3 3 3 3 3 3 3	PF 3 1 3 0 1 0 3 0 1 1 12 4% 0%	2 17 5 20 5 3 2 2 2	1 0 0 4 0 1 0	1 1 2 5 0 0 1 1	0 0 1 0 0 1 0 0	Sti 0 3 3 0 1 1 0 0 0 0 0 5
## 24 33 23 01 02 04 05 13 30 FG 3FG FT Office Aktee	% 1st Half: 1-2 50.09 isiville S8 • 9-4 Player Dwayne Sutton Jordan Nwora Steven Enoch Christen Cunningham Darius Perry Khwan Fore Malik Williams Ryan McMahon Team Team % 1st Half: 10-24 41.77 % 1st Half: 10 40.09 % 1st Half: 3-4 75.09	f f c q q q q	Total FG-FGA 0-3 7-17 2-6 8-14 2-4 1-4 0-2 20-55 half: 10	3-Ptr FG-FGA 0-2 1-5 0-1 3-5 1-2 0-1 0-1 0-2 0-1 5-20	FT-FTA 2-2 2-3 1-2 0-0 1-2 2-4 2-2 2-2 13-19 3% Gar	Ret Off 2 2 3 0 0 1 2 1 1 0 0 2 13 ne: 2 ne:	7-11 bound Def T 1 5 6 2 1 0 4 1 0 0 20 3	63 5 5 5 7 9 2 1 1 6 2 0 2 3 3 3 3 3 3 3 3 3 3 3 3 3	PF 3 1 3 0 1 0 3 0 1 1 12 4% 0%	2 17 5 20 5 3 2 2 2	1 0 0 4 0 1 0	1 1 2 5 0 0 1 1	0 0 1 0 0 1 0 0	Sti 0 3 3 0 1 1 0 0 0 0 0 5
## 24 33 23 01 02 04 05 13 30 FG 3FG FT Offic Technal	% sat lest: 1-2 50.01 isville S8 • 9-4 Player Dwayne Sutton Joordan Nwora Steven Enoch Christen Cunningham Steven Enoch Malik Williams VJ King Nyan McMahon Totalis 10-24 43.77 % sat lost: 10-24 43.77 % sat lost: 10-25 43.77 which is the same sat lost lost lost lost lost lost lost los	f f c c q q q	Total FG-FGA 0-3 7-17 2-6 8-14 1-4 0-2 0-3 0-2 20-55 dhalf: 10 dha	3-Ptr FG-FGA 0-2 1-5 0-1 3-5 1-2 0-1 0-1 0-2 0-1 5-20	FT-FTA 2-2 2-3 1-2 0-0 1-2 2-4 2-2 2-2 13-19 3% Gar	Ret Off 2 2 3 0 0 1 2 1 1 0 0 2 13 ne: 2 ne:	7-11 bound Def T 1 5 6 2 1 0 4 1 0 0 20 3	63 5 5 5 7 9 2 1 1 6 2 0 2 3 3 3 3 3 3 3 3 3 3 3 3 3	PF 3 1 3 0 1 0 3 0 1 1 12 4% 0% 4%	2 17 5 20 5 3 2 2 2 2 2	1 0 0 4 0 1 0 0 1 7	1 1 1 2 5 0 0 1 1 1	0 0 1 0 0 1 0 0 0 0 2	Sti 0 3 0 1 0 0 0 0 0 5 F
## 24 33 23 01 02 04 05 13 30 FG 3FG FT Offic Tech Attei	% 1st left. 1-2 50.01 istville 58 • 9-4 Pleser Diveryne Sutton Jordan Nivora Steven Enoch Christen Cunningham Darlus Perry Khwan Fore Malik Williams VJ Kling Ryan McMahon Totals **Sut 161: 10-24 41.77 **Sut 161: 4-10 46.07 **	f f c c q q q	Total FG-FGA 0-3 7-17 2-6 8-14 1-4 0-2 0-3 0-2 20-55 d half: 10 d half: 10 roover ville-None	3-Ptr FG-FGA 0-2 1-5 0-1 3-5 1-2 0-1 0-1 0-2 0-1 5-20	FT-FTA 2-2 2-3 1-2 0-0 1-2 2-4 2-2 2-2 13-19 3% Gar	Ret Off 2 2 3 0 0 1 2 1 1 0 0 2 13 ne: 2 ne:	7-11 bound Def T 1 5 6 2 1 0 4 1 0 0 20 3	63. s ot 3 7 9 2 1 1 6 2 0 2 33 36. 25. 68.	PF 3 1 3 0 1 0 3 0 1 1 12 4% 0%	2 17 5 20 5 3 2 2 2 2	1 0 0 4 0 1 0 0 1 7	1 1 2 5 0 0 1 1	0 0 1 0 0 1 0 0 0 0	Std 0 3 3 0 1 1 0 0 0 0 5 F

GAME 15 #18/18 KENTUCKY 56, VANDERBILT 47

U	***	/12		Vande	Score - Ga bilt vs : Rupp /	Kent	tucky							Ę
Va	nderbilt 47 • 9-6, 0-3	;	Total	3-Ptr		Date	ounds							
	Player				FT-FTA			PF	TP	IΔ	TΩ	Blk	SH	l мі
74	Nesmith, Aaron	f	5-11	1-6	0-0	2	3 5		11	1	1	0	0	3
32	Ryan, Matt	f	1-7	1-6	0-0	0	1 1	3	3	0	0	1	0	2
11	Shittu, Simisola	c	4-10	0-1	0-1	3	2 5	2	8	0	3	1	1	3
00	Lee, Saben	a	2-6	1-2	4-6	0	1 1	2	9	2	0	0	1	3
02	Tove, Joe	9	3-7	2-6	1-3	1	5 6	0	9	1	0	0	0	3
01	Wetzell, Yanni		0-1	0-0	0-0	0	0 0	1	0	0	1	1	0	
03	Evans, Maxwell		0-1	0-0	0-0	0	1 1	2	0	2	4	0	1	1
13	Moyer, Matthew		2-4	2-4	1-2	0	1 1	1	7	0	1	1	1	:
15	Brown, Clevon		0-0	0-0	0-0	0	0 0	0	0	0	0	0	0	
	Team Totals		17-47	7-25	6-12	1	0 1	14	47	6	12			20
	6 % 1st Half: 11-22 50.0% 6 % 1st Half: 5-11 45.5%			-25 24 (7-47 3							
F	F % 1st Half: 3-7 42.9% entucky 56 • 12-3, 2-1	2nd	half: 3	-14 14.3 -5 60.0	% Gan	ne: i	7-25 2 5-12 5	5.2% 8.0% 0.0%						Dead lebo
F	ntucky 56 • 12-3, 2-1	2nd	i half: 3	3-Ptr	9% Gan 9% Gan	ne: 6	7-25 2 5-12 5 ounds	8.0% 0.0%	тр	م ا	то	Rik	F	bebo
Ke	entucky 56 • 12-3, 2-1	2nd	Total FG-FGA	3-Ptr	9% Gan 9% Gan	Reb	r-25 2 5-12 5 ounds Def Tot	8.0% 0.0% PF	TP			Blk 2	Sti	M M
F Ke	Player Travis, Reid	2nd	i half: 3	3-Ptr	9% Gan 9% Gan	Reb Off	7-25 2 5-12 5 ounds Def Tot	9.0% 0.0%	5	1	2	2	Stl 0	M
## 22 25	Player Travis, Reid Washington, PJ	2nd	Total FG-FGA 2-6	3-Ptr FG-FGA	96 Gan 96 Gan FT-FTA	Reb	7-25 2 5-12 5 sounds Def Tot 9 12 3 8	PF 2 3	5		2	2	Stl 0	N
F Ke	Player Travis, Reid Washington, PJ Hagans, Ashton	2nd	Total FG-FGA 2-6 1-4	3-Ptr FG-FGA 0-0 0-1	6 Gan 6 Gan 76 FT-FTA 1-2 1-4	Reti	7-25 2 5-12 5 sounds Def Tot 9 12 3 8 3 4	PF 2 3 1	5 3 15	1 1 4	2	2 1 0	Stl 0	M
## 22 25 02	Player Travis, Reid Washington, PJ	2nd	Total FG-FGA 2-6 1-4 7-9	3-Ptr FG-FGA 0-0 0-1 0-1	FT-FTA 1-2 1-4 1-2	Reb Off	7-25 2 5-12 5 sounds Def Tot 9 12 3 8 3 4	PF 2 3	5	1 1 4	0 5	2 1 0	Stl 0 1 3	M
## 22 25 02 03	Player Travis, Reid Washington, PJ Hagans, Ashton Johnson, Keldon Herro, Tyler	2nd	Total FG-FGA 2-6 1-4 7-9 6-8	3-Ptr FG-FGA 0-0 0-1 0-1 1-2	FT-FTA 1-2 1-4 1-2 2-2	Reti Off 3 5 1	9 12 3 8 3 4 1 1 6 6	PF 2 3 1 5 2 1	5 3 15 15 4 2	1 1 4	2 0 5 4	2 1 0	Stl 0 1 3 0	N
22 25 02 03 14	Player Travis, Reid Washington, PJ Hagans, Ashton Johnson, Keldon Herro, Tyler Richards, Nick	2nd	Total FG-FGA 2-6 1-4 7-9 6-8 1-3	3-Ptr FG-FGA 0-0 0-1 0-1 1-2 0-2	FT-FTA 1-2 1-4 1-2 2-2 2-2	Reti Off 3 5 1 0	9 12 3 8 3 4 1 1 6 6	PF 2 3 1 5 2 1	5 3 15 15	1 4 1 3	2 0 5 4 3	2 1 0 0	Sti 0 1 3 0 0	M
## 22 25 02 03 14 04	Player Travis, Reid Washington, PJ Hagans, Ashton Johnson, Keldon Herro, Tyler	2nd	Total FG-FGA 2-6 1-4 7-9 6-8 1-3 1-2	3-Ptr FG-FGA 0-0 0-1 0-1 1-2 0-2 0-0 3-7 0-3	FT-FTA 1-2 1-4 1-2 2-2 2-2 0-0	Reb Off 3 5 1 0 0	9 12 3 8 3 4 1 1 6 6 1 1 0 0	PF 2 3 1 5 2 1 0	5 3 15 15 4 2	1 4 1 3 0	2 0 5 4 3 0 0	2 1 0 0 1	Sti 0 1 3 3 0 0 0 1 0 0 0 0	N
## 22 25 02 03 14 04 05	ntucky 56 • 12-3, 2-1 Player Travis, Reid Washington, PJ Hagans, Ashton Johnson, Keldon Herro, Tyler Richards, Nick Quickley, Immanuel	2nd	Total FG-FGA 2-6 1-4 7-9 6-8 1-3 1-2 4-9	3-Ptr FG-FGA 0-0 0-1 0-1 1-2 0-2 0-0 3-7	FT-FTA 1-2 1-4 1-2 2-2 2-2 2-2 1-2	Ret: 0 0 0 0 0 0 0	9 12 3 8 3 4 1 1 6 6 1 1 0 0 3 3	PF 2 3 1 5 2 1 0 0 0 0	5 3 15 15 4 2 12	1 4 1 3 0 0	2 0 5 4 3 0	2 1 0 0 1 0	Sti 0 1 3 0 0 1 0	M
## 22 25 02 03 14 04 05 13	ntucky 56 • 12-3, 2-1 Player Travis, Reid Washington, PJ Hagans, Ashton Johnson, Keldon Herro, Tyler Richards, Nick Quickley, Immanuel Baker, Jemarl	2nd	Total FG-FGA 2-6 1-4 7-9 6-8 1-3 1-2 4-9 0-3	3-Ptr FG-FGA 0-0 0-1 0-1 1-2 0-2 0-0 3-7 0-3	FT-FTA 1-2 1-4 1-2 2-2 0-0 1-2 0-0	Ret: 0 0 0 0 0 0	9 12 3 8 3 4 1 1 6 6 1 1 0 0	PF 2 3 1 5 2 1 0 0 0	5 3 15 15 4 2 12 0	1 4 1 3 0 0	2 0 5 4 3 0 0	2 1 0 0 1 0 0 0	Stil 0 1 3 3 0 0 0 1 0 0 0 0 0 0 0	M

Team				3 0	3		1		
Totals	22-44	4-16	8-14 1	2 26	38 14	56 1	0 15	5 5	200
3FG % 1st Half: 2-9 22.2%	2nd half: 6	2-7 28.69 -10 60.09 ick Shanno	6 Game 6 Game	22-44 4-16 8-14	25.0%				Deadball Rebounds 2
	st 2nd T	otal			In	orr	201	Fast	
Score by periods 1									
		47		Point VU		T/O	Chance	Break	Bench

Score by periods	1st	2nd	Total		In	Off	2nd	Fast
Vanderbilt	30	17	47	Points	Paint 16	T/0	Chance 4	Break
Kentucky	28	28	56	UK	32	16	10	13

GAME 18 **#8/9 KENTUCKY 76, #22/22 MISSISSIPPI STATE 55**

2-8 1-3 3-4 3 5 8 5 8 0 2 1	#2	2/22 Mississippi State	55												
00 Weatherspoon, Nick 2-6 0-1 4-4 0 0 0 0 8 2 4 0 0 0 0 8 2 4 0 <th></th>															
2-8 1-3 3-4 3 5 8 5 8 0 2 1	**					FT-FTA		Def	Tot	PF			TO	Blk	
20 Peteris, Lamiar 2-9 1-5 0-1 0 1 1 1 3 5 3 2 0 0 3 0 1 1 1 Weatherspoon, Q 8-17 0-3 2-3 2 3 5 2 19 0 3 0 0 3 0 0 1 1 1 1 1 1 1 1 1 1 1 1 1	00		П												1
11 Weatherspoon, Q 8-17 0-3 3-3 2 3 5 2 19 0 3 0 1	01	Perry, Reggie								5	8	0	2	1	(
12 Woodard, Robert 1-8 0-2 2-3 6 7 13 0 4 0 1 0 0 0	02							1	1	3					- 2
22 Carter, Tyson 4-11 1-4 2-3 1 1 2 1 11 0 0 0 3 3 2-460, Aboth 0-0 0-0 0-0 0-0 1 2 3 2 1 3 3 5 6 6 6 7 6 7 6 7 6 7 6 7 6 7 6 7 6 7 6	11			8-17	0-3			3	5		19		3		:
24 Ado, Abdul 20 0-0 0-0 0-1 1 2 3 2 0 0 3 3 3 Holman, Aric 0-2 0-2 0-0 1 1 2 3 2 0 0 0 3 5 3 Holman, Aric 0-2 0-2 0-0 1 1 2 3 5 0 0 0 2 2 1 5 1 1 2 5 0 0 0 2 2 1 5 1 1 2 5 0 0 0 2 2 1 5 1 1 2 5 0 0 0 2 2 1 5 1 1 2 5 0 0 0 2 2 1 5 1 1 2 1 5 0 0 0 2 2 1 5 1 1 2 1 5 0 0 0 0 2 2 1 5 1 1 2 1 2 1 2 1 2 1 2 1 2 1 2 1	12								13	0					(
38 Holman, Aric 0-2 0-2 0-0 1 1 2 5 0 0 0 2 2 Team Totals 1 1 2 1 1 1 2 1 1 1 2 1 1 1 1 2 1 1 1 1 1 2 1				4-11			1		2						- 2
Team									3	2					(
Totals 19-61 3-20 14-18 15 21 36 18 55 5 15 6	35	Holman, Aric		0-2	0-2	0-0	1	1		5	0	0	0	2	- 2
Total 100 10								1							
*** Player*** G-FGA G-FGA T-TA OT Det Te P* TP A TO BIKS 2 Travis, Rein of 1 - 6 - 0.1 3 - 4 4 8.12 0 5 1 3 1 1 3 1 1 28 Washington, Pi - 7 - 7 - 7 - 7 - 7 - 7 - 7 - 7 - 7 -	3F0	5 % 1st Half: 1-8 12.5% 2	2nd	half: 9- half: 2-	12 16.7	% Gar % Gar	ne: 3	9-61 3-20	31	.1%	33	,	13		٤
22 Travis, Reid 1 1-6 0-1 3-4 4 8 12 0 5 1 3 1 2 2 2 3 3 4 8 12 0 5 1 3 1 2 4 6 4 2 1 0 2 4 4 6 4 2 1 0 2 4 4 4 2 1 0 2 4 4 4 2 1 0 2 4 4 4 2 1 0 2 4 4 4 2 1 0 2 4 4 4 2 1 1 2 2 5 9 4 0 4 1 4 4 4 4 4 4 4 4	3F0	3 % 1st Half: 1-8 12.5% 2 F % 1st Half: 5-8 62.5% 2	2nd	half: 9 half: 2 half: 9	-12 16.7 -10 90.0	% Gar % Gar	ne: 1	9-61 3-20 4-18	31 15 77	.1%	331	,	13		•
235 Washington, Pl. of 19-15 3-5 0-0 2 4 6 4 21 0 2 4 9 4 21 0 2 4 9 4 21 0 2 4 9 4 0 1 1 1 2 2 9 4 4 0 1 1 1 0 5 5 9 2 2 1 1 0 5 5 9 2 2 1 1 0 5 5 9 2 2 2 1 1 2 0 2 1 3 8 0 1 1 2 0 4 8 0 1 1 1 0 5 5 9 2 2 1 3 8 0 0 1 0 5 5 1 1 2 0 0 4 8 0 1 1 0 4 8 0 1 1 0 4 8 0 0 1 0 4 8 0 0 0 0 0 0 0 0 0 0 0 0 0	SFG F	6 % 1st Half: 1-8 12.5% 2 F % 1st Half: 5-8 62.5% 2 entucky 76 ● 15-3, 5-1	2nd 2nd	half: 9 half: 2 half: 9	-12 16.7 -10 90.0 3-Ptr	% Gar % Gar % Gar	ne: 1	9-61 3-20 4-18	31 15 77	.1% .0% .8%					
20 Hajans, Ashton 0 2-6 0-1 1-2 1 1 2 5 9 4 0 1 -1 1 1 2 5 9 4 0 -1 -1 0 5 5 9 2 2 1 1 2 0 0 8 8 0 5 5 9 2 2 1 1 1 0	Ke	6 % 1st Half: 1-8 12.5% 2 6 % 1st Half: 5-8 62.5% 2 entucky 76 • 15-3, 5-1 Player	2nd 2nd	half: 9- half: 2- half: 9- Total FG-FGA	12 16.7 10 90.0 3-Ptr FG-FGA	% Gar % Gar % Gar	ne: 1	9-61 3-20 4-18 oun Def	31 15 77 ds Tot	.1% .0% .8%	тр	A	то	Blk	
03 Johnson, Keldon 04-88 0-11 1-1 0 5 5 5 9 2 2 1 1 Herro, Ylper 05 10 3-3 5-5 0 5 5 1 81 1 2 0 0 1 1 1 1 1 1 1 1	3F0 F Ke	5 % 1st Half: 1-8 12.5 % 2 % 1st Half: 5-8 62.5 % 2 % ntucky 76 • 15-3, 5-1 Player Travis, Reid	2nd 2nd	half: 9- half: 2- half: 9- Total FG-FGA 1-6	3-Ptr FG-FGA	% Gar % Gar % Gar FT-FTA	Reb	9-61 3-20 4-18 oun Def 8	31 15 77 ds Tot	.1% .0% .8% PF	TP 5	A 1	TO 3	Blk 1	St
os Richards, Nick 2-5 0-0 4-8 5 1 6 3 8 0 0 1 1 0 0 0 0 0 0 0 0 0 0 0 0 0 0 0	3F0 F Ke	5 % 1st Half: 1-8 12.5 % 2 f % 1st Half: 5-8 62.5 % 2 entucky 76 • 15-3, 5-1 Player Travis, Reid Washington, PJ	2nd 2nd f	half: 9- half: 2- half: 9- Total FG-FGA 1-6 9-15	3-Ptr FG-FGA 0-1 3-5	% Gar % Gar % Gar FT-FTA 3-4 0-0	Reb Off 4	9-61 3-20 4-18 oun Def 8	31 15 77 ds Tot 12	.1% .0% .8% PF 0 4	TP 5 21	A 1 0	TO 3 2	Blk 1 4	St
os Richards, Nick 2-5 0-0 4-8 5 1 6 3 8 0 0 1 1 0 0 0 0 0 0 0 0 0 0 0 0 0 0 0	3F0 F Ke 22 25 02	3 % 1st Half: 1-8 12.5% 2 1% 1st Half: 5-8 62.5% 2 2 ** **ntucky 76 • 15-3, 5-1 **Player** Travis, Reid Washington, PJ Hagans, Ashton	2nd 2nd f f	half: 9- half: 2- half: 9- Total FG-FGA 1-6 9-15 2-6	3-Ptr FG-FGA 0-1 3-5 0-1	% Gar % Gar % Gar % Gar 76 Gar 1-2	Reb Off 4 2	9-61 3-20 4-18 soun Def 8 4	31 15 77 ds Tot 12 6	.1% .0% .8% PF 0 4 2	TP 5 21 5	A 1 0 9	TO 3 2 4	Blk 1 4 0	St
os Quickley, Immanuel 1-3 1-2 2-2 0 2 2 1 5 1 1 0 10 David, Jonny 0-0 0-0 0-0 0 0 0 0 0 0 0 0 0 0 13 Baker, Jemarl 0-1 0-1 0-0 0 0 0 0 0 0 0 1 0	3F0 F Ke 22 25 02 03	3 % 1st Half: 1-8 12.5% 2 5 % 1st Half: 5-8 62.5% 2 mtucky 76 • 15-3, 5-1 Player Travis, Reid Washington, PJ Hagans, Ashton Johnson, Keldon	f f g g	half: 9- half: 2- half: 9- Total FG-FGA 1-6 9-15 2-6 4-8	3-Ptr FG-FGA 0-1 3-5 0-1 0-1	% Gar % Gar % Gar % Gar 1-2 1-1	Reti Off 4 2 1	9-61 3-20 4-18 soun Def 8 4 1 5	31 15 77 ds Tot 12 6	.1% .0% .8% PF 0 4 2 5	TP 5 21 5	A 1 0 9	TO 3 2 4 2	Blk 1 4 0	St
10 David, Jonny 0-0 0-0 0-0 0 0 0 0 0 0 0 0 0 0 0 13 Baker, Jemarl 0-1 0-1 0-0 0 0 0 0 0 0 0 1 0	3F0 F Ke 22 25 02 03 14	3 % 1st Half: 1-8 12.5% 2 7 % 1st Half: 5-8 62.5% 2 antucky 76 • 15-3, 5-1 Player Travis, Reid Washington, PJ Hagans, Ashton Johnson, Keldon Herro, Tyler	f f g g	half: 9- half: 2- half: 9- Total FG-FGA 1-6 9-15 2-6 4-8 5-10	3-Ptr FG-FGA 0-1 3-5 0-1 0-1 3-3	% Gar % Gar % Gar 76 Gar 1-2 1-1 5-5	Ret: 0 0 0 0	9-61 3-20 4-18 soun Def 8 4 1 5	31 15 77 ds Tot 12 6 2 5	.1% .0% .8% PF 0 4 2 5	TP 5 21 5 9 18	A 1 0 9 2 1	TO 3 2 4 2 2	Blk 1 4 0 1 0	SI
	3F0 F Ke 22 25 02 03 14 04	5% 1st Half: 1-8 12.5% 2 % 1st Half: 5-8 62.5% 2 ntucky 76 • 15-3, 5-1 Player Travis, Reid Washington, PJ Hagans, Ashton Johnson, Keldon Herro, Tyler Richards, Nick	f f g g	half: 9- half: 2- half: 9- Total FG-FGA 1-6 9-15 2-6 4-8 5-10 2-5	3-Ptr FG-FGA 0-1 3-5 0-1 0-1 3-3 0-0	% Gar % Gar % Gar 76 Gar 77 Gar 78 Ga	Reb Off 4 2 1 0 0 5	9-61 3-20 4-18 sound Def 8 4 1 5 5 1 2	311 155 777 ds Tot 12 6 2 5 6 2	.1% .0% .8% PF 0 4 2 5 1 3	TP 5 21 5 9 18 8	A 1 0 9 2 1 0	TO 3 2 4 2 2 0	Blk 1 4 0 1 0	St
	3F0 F Ke 22 25 02 03 14 04 05	5% ist Half: 1-8 12.5% 2 % ist Half: 5-8 62.5% 2 mtucky 76 • 15-3, 5-1 Player Travis, Reid Washington, PJ Hagans, Ashton Johnson, Keldon Herro, Tyler Richards, Nick Quickley, Immanuel	f f g g	half: 9- half: 2- half: 9- Total FG-FGA 1-6 9-15 2-6 4-8 5-10 2-5 1-3	3-Ptr FG-FGA 0-1 3-5 0-1 0-1 3-3 0-0 1-2	% Gar % Gar % Gar 7% Ga	Reb Off 4 2 1 0 0 5	9-61 3-20 4-18 sound Def 8 4 1 5 5 1 2	311 155 777 ds Tot 12 6 2 5 6 2	.1% .0% .8% PF 0 4 2 5 1 3	TP 5 21 5 9 18 8	A 1 0 9 2 1 0 1	TO 3 2 4 2 2 0 1	Blk 1 4 0 1 0 1 0	St
23 Montgomery, E) 2-5 1-2 0-0 2 0 2 1 5 0 1 1	3F0 F Ke 22 25 02 03 14 04 05 10	5% ist Half: 1-8 12.5% 2 ntucky 76 • 15-3, 5-1 Player Travis, Reid Washington, PJ Hagans, Ashton Johnson, Keldon Herro, Tyler Richards, Nick Quickley, Immanuel David, Jonnauel	f f g g	half: 9- half: 2- half: 9- Total FG-FGA 1-6 9-15 2-6 4-8 5-10 2-5 1-3 0-0	3-Ptr FG-FGA 0-1 3-5 0-1 3-5 0-1 3-5 0-1 1-2 0-0	% Gar % Gar % Gar 7% Ga	Ret: 0 0 0 0 0 0 0	9-61 3-20 4-18 sound Def 8 4 1 5 5 1 2 0	31 15 77 ds Tot 12 6 2 5 5 6 2	.1% .0% .8% PF 0 4 2 5 1 3 1	TP 5 21 5 9 18 8 5 0 0	A 1 0 9 2 1 0 1	TO 3 2 4 2 2 0 1 1 0	Blk 1 4 0 1 0 1 0	St
	3F0 F Ke 22 25 02 03 14 04 05 10	5% ist Half: 1-8 12.5% 2 *ntucky 76 • 15-3, 5-1 Player Travis, Reid Washington, PJ Hagans, Ashton Johnson, Keldon Herro, Tyler Richards, Nick Quickley, Immanuel David, Jonny Baker, Jemarl	f f g g	half: 9- half: 2- half: 9- Total FG-FGA 1-6 9-15 2-6 4-8 5-10 2-5 1-3 0-0	3-Ptr FG-FGA 0-1 3-5 0-1 3-5 0-1 3-5 0-1 1-2 0-0	% Gar % Gar % Gar 7% Ga	Ret: 0 0 0 0 0 0 0	9-61 3-20 4-18 sound Def 8 4 1 5 5 1 2 0	31 15 77 ds Tot 12 6 2 5 5 6 2	.1% .0% .8% PF 0 4 2 5 1 3 1	TP 5 21 5 9 18 8 5 0	A 1 0 9 2 1 0 1	TO 3 2 4 2 2 0 1 1 0	Blk 1 4 0 1 0 1 0	S

FG % 1st Half: 13-31		2nd half:			Game:		44.1%
3FG % 1st Half: 4-9	44.4%	2nd half:	4-7	57.1%	Game:	8-16	50.0%
FT % 1st Half: 4-5	80.0%	2nd half:	12-17	70.6%	Game:	16-22	72.7%
Officials: Jeffrey Anderson							
Technical fouls: #22/22 P Attendance: 21449	Mississipp	oi State-N	one. Kei	ntucky-No	one.		
Technical fouls: #22/22 f	Mississipp		one. Kei	itucky-No	one.		In
Technical fouls: #22/22 P Attendance: 21449	Mississipp	oi State-N	one. Kei	ntucky-No	one.	Points MS	In Paint 26

| In Off 2nd Fast | Points Paint T/O Chance Break Bench | MS 26 13 15 8 55 | UK 30 17 11 16 18



2018-19 Kentucky Men's Basketball

Score tied - 3 times. Lead changed - 3 times.

BOX SCORES

GAME 19 #8/9 KENTUCKY 71, #9/10 KANSAS 61





		Total	3-Ptr		Re	bour	ıds							
	Player	FG-FGA	FG-FGA	FT-FTA	Off	Def	Tot	PF	TP	Α	TO	Blk	Stl	Min
00	Garrett, Marcus	1-9	0-2	2-2	1	4	5	4	4	0	3	1	2	32
01	Lawson, Dedric	7-18	2-3	4-4	4	11	15	4	20	2	1	1	1	39
05	Grimes, Quentin	5-9	3-5	0-2	0	1	1	3	13	2	1	0	0	29
11	Dotson, Devon	4-10	1-4	0-0	0	3	3	5	9	4	1	0	0	33
13	Lawson, KJ	0-1	0-0	0-0	0	0	0	1	0	0	0	0	0	3
24	Vick, Lagerald	4-9	2-5	0-0	1	5	6	3	10	1	1	0	1	35
30	Aqbaji, Ochai	2-6	1-4	2-2	2	0	2	0	7	0	1	0	0	21
33	McCormack, David	0-1	0-0	0-1	1	2	3	1	0	0	0	0	0	8
	Team				0	1	1							
	Totals	23-63	9-23	8-11	9	27	36	21	63	9	8	2	4	200
FG % 1st Half: 13-36 36.1% 2nd half: 10-27 37.0% Game: 23-63 36.5% Deadba 3FG % 1st Half: 3-10 30.0% 2nd half: 6-13 46.2% Game: 9-23 39.1% Rebound														

			Total	3-Ptr		Re	bour	ıds _							
**	Player		FG-FGA	FG-FGA	FT-FTA	Off	Def	Tot	PF	TP	Α	TO	Blk	Stl	Min
22	Travis, Reid	f	7-11	0-0	4-6	7	5	12	3	18	0	1	0	0	28
25	Washington, PJ	f	7-17	0-4	6-8	3	10	13	1	20	1	0	2	1	36
02	Hagans, Ashton	g	4-11	1-3	3-5	1	1	2	1	12	8	4	0	3	35
03	Johnson, Keldon	9	5-9	3-4	2-2	2	8	10	3	15	0	0	0	0	32
14	Herro, Tyler	g	2-9	0-4	2-2	0	5	5	1	6	4	3	0	0	38
04	Richards, Nick		0-1	0-0	0-0	0	1	1	1	0	1	1	5	0	9
05	Quickley, Immanuel		0-3	0-2	0-0	0	1	1	0	0	0	2	0	0	11
13	Baker, Jemarl		0-1	0-0	0-0	0	1	1	0	0	0	0	0	0	4
23	Montgomery, EJ		0-2	0-1	0-0	2	0	2	3	0	0	0	1	0	7
	Team					2	0	2							
	Totals		25-64	4-18	17-23	17	32	49	13	71	14	11	8	4	200
3FG	6 % 1st Half: 13-39 33.3% 6 % 1st Half: 0-8 0.0% 7 % 1st Half: 4-6 66.7%	2nd	half: 12 half: 4 half: 13	10 40.0	1% Gan		25-64 4-18 17-23	22	.1% .2%						Deadbal ebound 1,1

Officials: Joe Lindsay, Keith Kimble, Todd Austin Technical fouls: #9/10 Kansas-None. Kentucky-None.

Score by periods	1st	2nd	Total
#9/10 Kansas	33	30	63
Kentucky	30	41	71

Last FG - KU 2nd-00:20, UK 2nd-03:15. Largest lead - KU by 10 1st-09:45, UK by 10 2nd-02:23. KU led for 15:37. UK led for 18:58. Game was tied for 05:25.



GAME 22



#5/5 KENTUCKY 76, SOUTH CAROLINA 48



outh Carolina 48 • 11-11,	6-3	
	Total	3-Ptr

	Player	FG-FGA	FG-FGA	FT-FTA	Off	Def	Tot	PF	TP	Α	TO	Blk	Stl	Min
21	Kotsar, Maik r	2-4	0-0	0-2	1	2	3	3	4	2	2	0	0	27
24	Bryant, Keyshawn r	2-5	1-1	1-2	0	4	4	1	6	1	5	0	1	21
30	Silva, Chris r	1-4	0-1	2-4	1	3	4	4	4	0	2	0	1	15
00	Lawson, A.J. g	6-14	0-2	0-0	2	2	4	2	12	1	3	0	0	31
04	Campbell, Tre g	4-8	3-4	1-2	0	0	0	0	12	1	0	0	1	25
02	Gravett, Hassani	1-6	0-3	0-0	0	4	4	1	2	2	3	0	0	30
13	Haase, Felipe	2-8	1-4	1-2	3	0	3	3	6	2	3	1	0	30
20	Frink, Alanzo	1-2	0-0	0-2	1	1	2	5	2	0	0	1	2	8
23	Hinson, Evan	0-2	0-2	0-0	0	1	1	0	0	1	1	0	1	13
	Team				1	1	2							
	Totals	19-53	5-17	5-14	9	18	27	19	48	10	19	2	6	200

4	Campbell, Tre	9	4-8	3-4	1-2	0	0	0	0	12	1	0	0	1	25
2	Gravett, Hassani		1-6	0-3	0-0	0	4	4	1	2	2	3	0	0	30
3	Haase, Felipe		2-8	1-4	1-2	3	0	3	3	6	2	3	1	0	30
0	Frink, Alanzo		1-2	0-0	0-2	1	1	2	5	2	0	0	1	2	8
3	Hinson, Evan		0-2	0-2	0-0	0	1	1	0	0	1	1	0	1	13
	Team					1	1	2							
	Totals		19-53	5-17	5-14	9	18	27	19	48	10	19	2	6	200
FG		2nd	i half: 8- i half: 1- i half: 3		1% Gan	ne: 1 ne: 5 ne: 5		29	.4%						ebound 5

ve	illucky 70 • 15-5, 6-1															
			Total	3-Ptr		Rel	oour	ds								
	Player			FG-FGA		Off	Def	Tot	PF	TP	Α	TO	Blk	Stl		
22	Travis, Reid	f	2-7	0-1	7-8	6	3	9	3	11	0	1	0	3	22	
25	Washington, PJ	f	6-16	2-4	6-7	3	2	5	1	20	1	2	0	2	28	
02	Hagans, Ashton	9	1-3	0-1	0-1	0	0	0	2	2	4	6	0	3	28	
03	Johnson, Keldon	9	2-9	0-3	5-6	2	4	6	0	9	0	0	0	0	31	
14	Herro, Tyler	g	5-11	1-3	0-0	0	3	3	2	11	1	1	0	0	29	
04	Richards, Nick		2-2	0-0	0-0	2	2	4	4	4	0	1	0	1	11	
05	Quickley, Immanuel		0-3	0-1	3-4	0	3	3	0	3	4	1	0	1	19	
10	David, Jonny		0-0	0-0	0-0	0	0	0	0	0	0	0	0	0	1	
13	Baker, Jemarl		2-3	1-2	0-0	0	3	3	1	5	0	0	0	0	11	
23	Montgomery, EJ		5-7	1-1	0-1	5	8	13	4	11	1	2	1	1	20	
	Team					3	1	4								
	Totals		25.61	5-16	21-27	21	20	50	17	76	11	14	- 1	11	200	

FG % 1st Half: 14-31 45.2% 2nd half: 11-30 36.7% Game: 25-61 41.0% 3FG % 1st Half: 3-9 33.3% 2nd half: 2-7 28.6% Game: 5-16 31.3% FT % 1st Half: 8-11 72.7% 2nd half: 13-16 81.3% Game: 21-27 77.8%

Officials: Joe Lindsay, Pat Driscoll, Byron Jarrett Technical fouls: South Carolina-None. Kentucky-None. Attendance: 20496

Score by periods	1st	2nd	Total		In	Off	2nd	Fast
South Carolina	28	20	48	Points SC	Paint 22	T/O	Chance	Break
Kentucky	39	37	76	UK	30	26	18	2

Largest lead - SC by 4 1st-12:05, UK by 29 2nd-03:23. SC led for 08:01 UK led for 29:53. Game, was tied for 02:06.



GAME 25 #5/5 KENTUCKY 86, #1/1 TENNESSEE 69





		Total	3-Ptr		Re	bour	nds							
••	Player	FG-FGA	FG-FGA	FT-FTA	Off	Def	Tot	PF	TP	А	TO	Blk	Stl	Min
00	Bone, Jordan	8-13	3-4	0-0	0	1	1	4	19	6	3	0	0	34
01	Turner, Lamonte	2-11	0-7	0-0	1	2	3	4	4	3	1	0	1	36
02	Williams, Grant	3-4	2-2	8-9	3	5	8	3	16	2	3	0	2	35
05	Schofield, Admiral	7-18	1-6	2-3	2	4	6	5	17	0	1	0	0	31
10	Fulkerson, John	1-1	0-0	1-2	0	2	2	1	3	0	0	1	0	9
11	Alexander, Kyle	1-3	0-0	2-2	2	1	3	5	4	0	0	0	0	18
13	Johnson, Jalen	0-1	0-1	0-0	0	0	0	0	0	0	0	0	0	2
15	Walker, Derrick	0-0	0-0	0-0	0	0	0	0	0	0	0	0	0	2
23	Bowden, Jordan	1-7	0-4	1-2	1	0	1	3	3	0	1	0	1	27
35	Pons, Yves	1-1	1-1	0-0	0	0	0	0	3	0	0	0	0	6
	Team				0	2	2							
	Totals	24-59	7-25	14-18	9	17	26	25	69	11	9	1	4	200
		nd half: 10	-29 34.5		ne:	24-59		1.7%						Deadba

3FC	6 % 1st Half: 14-30 46.7% 6 % 1st Half: 3-11 27.3% 7 % 1st Half: 0-0 0.0%	2no	i half: 10 i half: 4 i half: 14	14 28.6	% Gan	ne: :	7-25	28	.7% .0% .8%						Deadball ebounds 3,2
Ke	ntucky 86 • 21-4, 10	-2	Total	3-Ptr		Rel	bour	ıds							
	Player		FG-FGA	FG-FGA	FT-FTA	Off	Def	Tot	PF	TP	A	то	Blk	Sti	Min
22	Travis, Reid	f	2-4	0-0	7-10	3	5	8	3	11	1	2	2	0	33
25	Washington, PJ	f	9-12	1-2	4-7	2	3	5	2	23	1	1	2	2	31
02	Hagans, Ashton	g	3-6	0-1	3-5	0	2	2	1	9	7	1	0	2	36
03	Johnson, Keldon	9	8-14	3-6	0-0	1	3	4	1	19	1	2	0	1	33
14	Herro, Tyler	9	3-11	1-3	8-9	2	11	13	0	15	3	1	0	1	32
04	Richards, Nick		1-1	0-0	1-2	2	0	2	4	3	0	1	1	0	6
05	Quickley, Immanuel		0-0	0-0	0-0	0	0	0	2	0	1	2	0	0	12
13	Baker, Jemarl		0-2	0-1	0-0	0	0	0	0	0	0	0	1	0	8
23	Montgomery, EJ		3-3	0-0	0-0	1	3	- 4	2	6	0	0	0	0	9
	Team					1	0	1				1			
	Totals		29-53	5-13	23-33	12	27	39	15	86	14	11	6	6	200

FG % 1st Half: 16-27 59.3% 2nd half: 13-26 50.0% Game: 29-53 \$4.7% Deadball 3f6 thalf: 4-9 44.4% 2nd half: 1-4 25.0% Game: 5-13 38.5% Rabbounds FT % 1st Half: 1-4 25.0% Came: 3-33 69.7% 3 Officials: Doug Sirmons, Lee Cassell, Ron Groover Technical fruits: #1/1 Tennnessee-None Kentucky-None

Score by periods	1st	2nd	
#1/1 Tennnessee	31	38	69
Kentucky	37	49	86

| In Off 2nd Fast | Points | Paint T/O Chance Break Bench | UT 20 18 14 4 69 | UK 36 11 17 6 9 | Score tied - 0 times. Lead changed - 1 time.

GAME 20 #7/6 KENTUCKY 87, VANDERBILT 52



Kentucky 87 • 17-3, 6-1 SEC

			Total	3-Ptr			oour								
	Player		FG-FGA	FG-FGA	FT-FTA	Off	Def	Tot	PF	TP	A	TO	Blk	Stl	Min
22	Travis, Reid	f	0-1	0-0	1-2	0	3	3	2	1	0	1	1	0	21
25	Washington, PJ	f	9-15	3-3	5-6	4	8	12	1	26	2	2	0	3	29
02	Hagans, Ashton	9	3-5	1-2	0-0	1	5	6	3	7	8	1	0	1	30
03	Johnson, Keldon	g	3-6	3-4	2-2	0	0	0	3	11	2	1	0	0	23
14	Herro, Tyler	9	6-13	0-3	0-0	0	3	3	0	12	2	1	0	3	29
04	Richards, Nick		4-5	0-0	6-10	0	1	1	3	14	0	0	4	0	19
05	Quickley, Immanuel		2-5	1-3	1-1	0	2	2	3	6	1	0	0	0	18
10	David, Jonny		0-0	0-0	0-0	0	0	0	0	0	0	0	0	0	1
13	Baker, Jemarl		2-2	2-2	0-0	0	1	1	3	6	1	0	0	0	19
23	Montgomery, E3		1-2	0-0	2-2	1	0	1	2	4	2	0	1	0	11
	Team					0	0	0				1			
	Totals		30-54	10-17	17-23	6	23	29	20	87	18	7	6	7	200
	5 % 1st Half: 17-33 51.5%			-21 61.9			0-5		.6%						Deadba

3FG % 1st Half: 5-10 50.0% 2nd half: 5-7 71.4% Game: 10-17 58.8% FT % 1st Half: 6-7 85.7% 2nd half: 11-16 68.8% Game: 17-23 73.9% Vanderbilt 52 • 9-11, 0-7 SEC 17-46 9-24 9-18 9 20 29 19 52 10 20

FG % 1st Half: 5-20 25.0% 2nd half: 12-26 46.2% Game: 17-46 37.0% 3FG % 1st Half: 2-11 18.2% 2nd half: 7-13 53.8% Game: 9-24 37.5% FT % 1st Half: 3-5 60.0% 2nd half: 6-13 46.2% Game: 9-18 50.0% Officials: Michael Stephens, Tony Greene, Owen Shortt Technical fouls: Kentucky-None. Vanderbilt-None.

Score by periods	1st	2nd	Total
Kentucky	45	42	87
Vanderbilt	15	37	52

| In Off 2nd Fast | Points | Paint 17/0 | Chance Break Bench | UK 32 24 7 10 30 | NI 12 9 5 4 6 |

Last FG - UK 2nd-00:28, VU 2nd-00:36. Largest lead - UK by 38 2nd-09:11, VU by 1 1st-18:13. IIK led for 37:19. VU led for 01:22. Game was tied for 01:19.

GAME 23

#5/5 KENTUCKY 71, RV/#21 MISSISSIPPI STATE 67



ficial Basketball Box Score – Game Totals – Final Statis Kentucky vs RV/#21 Mississippi State

Ke	ntucky	71 • 20-3 (9-1 S	E	C)	
				Total	3
	Player			FG-FGA	FG
	Tomorio	Daild		4.0	

			Total	3-Ptr		Re	bour	ds							
	Player		FG-FGA	FG-FGA	FT-FTA	Off	Def	Tot	PF	TP	Α	TO	Blk	StI	Min
22	Travis, Reid	f	4-9	0-1	0-0	2	6	8	4	8	1	1	2	1	33
25	Washington, PJ	f	9-13	3-3	2-4	1	2	3	5	23	1	1	1	0	24
12	Hagans, Ashton	g	2-5	1-3	3-5	2	2	4	1	8	9	3	0	1	35
13	Johnson, Keldon	9	4-10	1-3	4-4	0	7	7	3	13	0	1	0	1	28
4	Herro, Tyler	g	5-9	2-4	0-0	0	2	2	0	12	1	1	0	0	33
34	Richards, Nick		1-3	0-0	0-0	1	0	1	2	2	0	1	1	0	7
15	Quickley, Immanuel		0-2	0-1	0-0	0	1	1	0	0	0	0	0	0	12
13	Baker, Jemarl		1-3	0-2	1-2	0	0	0	0	3	1	0	0	1	12
23	Montgomery, EJ		1-3	0-1	0-2	4	3	7	3	2	0	1	0	0	16
	Team					1	1	2							
	Totals		27-57	7-18	10-17	11	24	35	18	71	13	9	4	4	200
				-27 40.7 -7 28.6		ne: :	27-57 7-18		.4%						De.

RV/#21 Mississippi State 67 • 16-7 (4-6 SEC)

		Total	3-Ptr			bour	nds							
**	Player	FG-FGA	FG-FGA	FT-FTA	Off	Def	Tot	PF	TP	Α	TO	Blk	Stl	Min
00	Weatherspoon, Nick	4-8	0-0	1-2	0	2	2	4	9	3	1	1	0	26
01	Perry, Reggie	1-3	0-1	2-2	3	3	6	4	4	0	1	1	1	23
02	Peters, Lamar	6-13	4-6	0-0	1	2	3	3	16	2	2	0	2	34
11	Weatherspoon, Q	4-12	3-6	3-4	2	2	4	1	14	1	3	0	3	35
12	Woodard, Robert	3-6	0-1	3-4	0	5	5	2	9	1	0	2	1	24
23	Carter, Tyson	3-6	0-1	0-0	0	0	0	0	6	0	1	0	0	20
24	Ado, Abdul	1-2	0-0	4-5	1	3	4	4	6	0	1	2	0	26
35	Holman, Aric	1-3	0-1	1-1	0	3	3	1	3	0	0	0	0	12
	Team				1	0	1							
	Totals	23-53	7-16	14-18	8	20	28	19	67	7	9	6	7	200
3FC	6 % 1st Half: 0-4 0.0% 2nd		-30 40.0 12 58.3 -14 78.6	% Gan	ne: 2 ne: ne: 1	7-16	43	1.4%						Deadball sebounds 1,2

Officials: Don Daily, Chuck Jones, Owen Shortt Technical fouls: Kentucky-Washington, PJ. RV/#21 Mississippi State-Perry,

Sco Ken RV/

Score by periods	1st	2nd	Total
Kentucky	40	31	71
RV/#21 Mississippi State	25	42	67



GAME 26 #4/4 KENTUCKY 66, MISSOURI 58



Kentucky vs Missouri 2/19/19 9 p.m. ET at Mizzou Arena



20-42 7-19 19-22 6 22 28 16 FG % 1st Half: 15-30 50.0% 2nd half: 5-12 41.7% Game: 20-42 47.6% 3FG % 1st Half: 5-14 35.7% 2nd half: 2-5 40.0% Game: 7-19 36.8% FT % 1st Half: 6-8 75.0% 2nd half: 13-14 92.9% Game: 19-22 86.4%

1 Min
16
14
11
24
23
7
21
11
2 37
24
12
1 200
1 2 1 2 0 2 0 1 1 3 2 3 0 2

FG % 1st Half: 8-26 30.8% 2nd half: 14-33 42.4% Game: 22-59 37.3% 3FG % 1st Half: 2-9 22.2% 2nd half: 7-18 38.9% Game: 9-27 33.3% FT % 1st Half: 5-6 83.3% 2nd half: 0-1 0.0% Game: 5-7 71.4% Officials: Michael Stephens, Don Daily, Pat Adams Technical fouls: Kentucky-None. Missouri-None. Attendance: 10703

Last FG - UK 2nd-06:57, MIZ 2nd-00:14. Largest lead - UK by 20 2nd-16:01, MIZ by 3 1st-19:31. UK led for 37:43. MIZ led for 00:42. Game was tied for 01:35

Score tied - 1 time. Lead changed - 3 times.

GAME 21 #7/6 KENTUCKY 65, FLORIDA 54

Official Basketball Box Score -- Game Totals -- Final Statistics

Kentucky vs Florida

2/2/19 4 p.m. at Exactech Arena -- Gainesville, Fla.



			Total	3-Ptr		Rel	oour	ds .							
	Player		FG-FGA	FG-FGA	FT-FTA	Off	Def	Tot	PF	TP	Α	TO	Blk	Stl	Mir
22	Travis, Reid	f	3-5	0-0	0-0	3	4	7	1	6	1	1	0	0	2
25	Washington, PJ	f	6-13	0-1	3-5	4	8	12	3	15	2	2	1	0	3!
02	Hagans, Ashton	g	2-5	0-2	2-2	0	5	5	1	6	4	3	0	2	3
03	Johnson, Keldon	9	4-13	2-5	0-0	2	6	8	2	10	1	1	0	0	31
14	Herro, Tyler	g	6-8	3-4	4-4	1	5	6	3	19	2	3	0	1	31
04	Richards, Nick		0-0	0-0	0-0	0	0	0	1	0	0	2	0	0	
05	Quickley, Immanuel		1-6	1-5	4-5	0	1	1	0	7	1	0	0	1	10
13	Baker, Jemarl		1-6	0-4	0-0	0	0	0	0	2	2	0	0	0	1!
23	Montgomery, EJ		0-0	0-0	0-0	2	1	3	1	0	0	0	1	0	10
	Team					2	2	4							
Т	Totals		23-56	6-21	13-16	14	32	46	12	65	13	12	2	4	20
				-22 50.0		ne: 2			.1%						Deadt
				-7 42.9			6-21		.6%					P	ebou
F	T % 1st Half: 2-2 100.0	2nc	half: 11	-14 78.6	% Gar	ne: 1	3-16	81	.3%						- 0

Total 3-Per receivable (Frequency Conference of the Conference of 22-63 5-19 5-10 12 22 34 15 54

FG % 1st Half: 13-30 43.3% 2nd half: 9-33 27.3% Game: 22-63 34.9% 3FG % 1st Half: 4-10 40.0% 2nd half: 1-9 11.1% Game: 5-19 26.3% FT% 1st Half: 3-5 60.0% 2nd half: 2-5 40.0% Game: 5-10 50.0% Ga

Officials: Doug Shows, Todd Austin, Wil Howard Technical fouls: Kentucky-None. Florida-None. Attendance: 10763


Score by periods	1st	2nd	Tota
Kentucky	29	36	65
Florida	33	21	54

In Off 2nd Fast
Points Paint T/O Chance Break Bench
UK 26 10 10 4 9
UF 30 14 8 2 13 Score tied - 4 times. Lead changed - 7 times.

Last FG = UK 2nd-01:29, UF 2nd-00:25. Largest lead = UK by 11 2nd-00:43, UF by 11 2nd-13:59. UK led for 07:17. UF led for 31:25. Game was tied for 01:18.

GAME 24 #19/21 LSU 73, #5/5 KENTUCKY 71







FG % 1st Half: 9-27 33.3% 2nd half: 15-29 51.7% Game: 24-56 42.9% 3FG % 1st Half: 5-13 38.5% 2nd half: 1-8 12.5% Game: 6-21 28.6% FT% 1st Half: 9-11 81.8% 2nd half: 10-11 90.9% Game: 19-22 86.4%

			Total	3-Ptr			ooun								
••	Player		FG-FGA	FG-FGA	FT-FTA	Off	Def	Tot	PF	TP	Α	TO	Blk	Stl	М
22	Travis, Reid	f	3-7	1-3	2-2	5	4	9	3	9	1	2	0	0	3
25	Washington, PJ	f	7-13	0-2	6-8	3	6	9	4	20	3	3	0	1	2
02	Hagans, Ashton	g	2-5	0-1	0-0	0	1	1	3	4	1	0	0	0	2
03	Johnson, Keldon	9	5-10	1-2	5-9	0	5	5	0	16	3	0	0	1	3
14	Herro, Tyler	g	5-13	2-5	0-0	0	1	1	3	12	4	1	1	1	3
04	Richards, Nick		0-0	0-0	1-2	0	0	0	0	1	0	0	0	0	
15	Quickley, Immanuel		1-5	1-4	0-0	0	4	4	3	3	1	3	0	0	2
13	Baker, Jemarl		0-2	0-2	0-0	0	0	0	0	0	0	0	0	0	
23	Montgomery, EJ		2-5	0-0	2-2	4	1	5	1	6	1	0	0	0	1
	Team					3	2	5							
_	Totals		25-60	5-19	16-23	15	24	39	17	71	14	9	1	3	20

FG % 1st Half: 14-30 46.7% 2nd half: 11-30 36.7% Game: 25-60 41.7% 3FG % 1st Half: 2-8 25.0% 2nd half: 3-11 27.3% Game: 5-19 26.3% FT % 1st Half: 10-14 71.4% 2nd half: 6-9 66.7% Game: 16-23 69.6%

Officials: Joe Lindsay, Tony Greene, Patrick Evans Technical fouls: #19/21 LSU-None. Kentucky-None.

Score by periods	1st	2nd	Total
#19/21 LSU	32	41	73
Kentucky	40	31	71

| In Off 2nd Fast | Points Paint T/O Chance Break Bench LSU 30 7 12 6 73 | UK 34 6 17 4 10

Last FG - LSU 2nd-00:00, UK 2nd-01:12. Largest lead - LSU by 5 2nd-02:14, UK by 9 2nd-18:51. LSU led for 08:19. UK led for 28:06. Game was tied for 03:35.

GAME 27



#4/4 KENTUCKY 80, RV/RV AUBURN 53





		Total	3-Ptr		Rel	boun	ds							
	Player	FG-FGA	FG-FGA	FT-FTA	Off	Def	Tot	PF	TP	A	TO	Blk	Stl	Mir
10	SPENCER, Horace	1-2	0-0	0-0	0	0	0	2	2	0	0	0	1	11
01	HARPER, Jared	3-11	2-5	4-6	0	1	1	1	12	0	3	0	1	32
12	BROWN, Bryce	2-7	2-5	0-0	0	1	1	0	6	2	1	0	0	33
13	PURIFOY, Danjel	1-4	0-1	0-0	0	2	2	4	2	1	1	0	1	16
14	DUNBAR, Malik	0-6	0-5	0-2	1	3	4	1	0	0	1	0	1	20
15	OKEKE, Chuma	6-13	2-5	0-0	2	1	3	3	14	1	1	0	0	30
0	DOUGHTY, Samir	0-2	0-1	0-0	0	0	0	0	0	1	1	1	1	20
12	MCCORMICK, J'Von	1-2	0-0	1-1	0	0	0	0	3	2	0	0	1	9
94	MCLEMORE, Anfernee	4-9	2-5	0-0	1	7	8	1	10	1	1	0	0	23
50	WILEY, Austin	1-2	0-0	2-2	1	1	2	0	4	0	0	0	0	6
	Team				3	0	3							
	Totals	19-58	8-27	7-11	8	16	24	12	53	8	9	1	6	200

FG % 1st Half: 12-32 37.5% 2nd half: 7-26 26.9% Game: 19-58 32.8% 3FG % 1st Half: 4-13 30.8% 2nd half: 4-14 28.6% Game: 8-27 29.6% FT% 1st Half: 3-3 100.0 2nd half: 4-8 50.0% Game: 7-11 63.6% Kentucky 80 • 23-4, 12-2

30-55 11-24 9-12 9 34 43 10 80 15 11 FG % 1st Half: 17-28 60.7% 2nd half: 13-27 48.1% Game: 30-55 54.5% 3FG % 1st Half: 9-17 52.9% 2nd half: 2-7 28.6% Game: 11-24 45.8% FT % 1st Half: 2-2 100.0 2nd half: 7-10 70.0% Game: 9-12 75.0%

 Score by periods
 1st 2nd
 Total

 RV/RV Auburn
 31 22 53

 Kentucky
 45 35 80
 Last FG - AU 2nd-00:13, UK 2nd-00:43. Largest lead - AU by 2 1st-19:44, UK by 33 2nd-10:52. AU led for 02:26. UK led for 37:18. Game was tied for 00:16.

@KentuckvMBB

| In Off 2nd Fast | Points | Paint T/O Chance Break Bench AU 22 7 6 2 53 | UK 30 13 14 10 11 Score tied - 0 times. Lead changed - 3 times.



2018-19 Kentucky Men's Basketball



The Automated ScoreBook Kentucky Combined Team Statistics (as of Feb 23, 2019) All games



RECORD:	OVERALL	HOME	AWAY	NEUTRAL
ALL GAMES	23-4	15-1	7-1	1-2
CONFERENCE	12-2	6-1	6-1	0-0
NON-CONFERENCE	11-2	9-0	1-0	1-2

					Total		3-Poir	nt	F-Thro	W		Rebou	ınds									
##	Player	gp-gs	min	avg	fg-fga	fg%	3fg-fga	3fg%	ft-fta	ft%	off	def	tot	avg	pf	dq	а	to	blk	stl	pts	avg
25	Washington, PJ	27-27	777	28.8	148-277	.534	30-65	.462	85-125	.680	69	144	213	7.9	68	3	50	48	30	22	411	15.2
14	Herro, Tyler	27-27	842	31.2	130-289	.450	46-128	.359	63-68	.926	11	108	119	4.4	36	0	61	44	9	27	369	13.7
03	Johnson, Keldon	27-27	816	30.2	123-258	.477	36-91	.396	86-116	.741	33	121	154	5.7	60	3	42	43	2	21	368	13.6
22	Travis, Reid	26-23	720	27.7	99-192	.516	6-23	.261	89-122	.730	68	111	179	6.9	61	1	24	41	20	11	293	11.3
00	Green, Quade	9-0	160	17.8	22-49	.449	11-26	.423	17-19	.895	3	9	12	1.3	7	0	21	21	0	9	72	8.0
02	Hagans, Ashton	27-20	733	27.1	75-157	.478	9-35	.257	47-63	.746	14	46	60	2.2	46	0	119	65	4	54	206	7.6
05	Quickley, Immanuel	27-7	514	19.0	42-107	.393	21-64	.328	44-54	.815	1	44	45	1.7	32	0	37	27	1	14	149	5.5
23	Montgomery, EJ	27-2	384	14.2	48-101	.475	2-8	.250	15-23	.652	48	59	107	4.0	53	0	10	21	28	8	113	4.2
04	Richards, Nick	27-2	299	11.1	35-59	.593	0-0	.000	25-39	.641	39	41	80	3.0	54	1	6	18	37	4	95	3.5
13	Baker, Jemarl	19-0	170	8.9	13-43	.302	9-33	.273	2-4	.500	1	11	12	0.6	12	0	9	8	2	2	37	1.9
10	David, Jonny	7-0	10	1.4	0-0	.000	0-0	.000	0-0	.000	1	0	1	0.1	0	0	0	1	0	0	0	0.0
	Team										39	26	65		1			8				
	Total	27	5425		735-1532	.480	170-473	.359	473-633	.747	327	720	1047	38.8	430	8	379	345	133	172	2113	78.3
	Opponents	27	5425		628-1559	.403	211-607	.348	285-411	.693	254	534	788	29.2	529	-	293	370	79	150	1752	64.9

TEAM STATISTICS	UK	OPP		Date	Opponent		Score	Att.
SCORING	2113	1752	1	11/6/18	vs #4/3 Duke	L	84-118	18907
Points per game	78.3	64.9		11/9/18	SOUTHERN ILLINOIS	W	71-59	20277
Scoring margin	+13.4	-	2	11/14/18	NORTH DAKOTA	W	96-58	18555
FIELD GOALS-ATT	735-1532	628-1559	2	11/18/18	VMI	W	92-82	20207
Field goal pct	.480	.403	2	11/21/18	WINTHROP	W	87-74	20070
3 POINT FG-ATT	170-473	211-607	2	11/23/18	TENNESSEE STATE	W	77-62	20224
3-point FG pct	.359	.348		11/28/18	MONMOUTH	W	90-44	18680
3-pt FG made per game	6.3	7.8		12/1/18	UNCG	W	78-61	21853
FREE THROWS-ATT	473-633	285-411	3	12/8/18	vs Seton Hall	Lot	83-84	10244
Free throw pct	.747	.693		12/15/18	UTAH	W	88-61	21922
F-Throws made per game	17.5	10.6	4	12/22/18	vs #9/10 North Carolina	W	80-72	15124
REBOUNDS	1047	788		12/29/18	at RV/RV Louisville	W	71-58	20882
Rebounds per game	38.8	29.2	*	1/5/19	at Alabama	L	75-77	12424
Rebounding margin	+9.6	-	*	1/8/19	TEXAS A&M	W	85-74	22048
ASSISTS	379	293	*	1/12/19	VANDERBILT	W	56-47	22504
Assists per game	14.0	10.9	*	1/15/19	at Georgia	W	69-49	10523
TURNOVERS	345	370	*	1/19/19	at #14/12 Auburn	W	82-80	9121
Turnovers per game	12.8	13.7	*	1/22/19	#22/22 MISSISSIPPI STATE	W	76-55	21449
Turnover margin	+0.9	-	5	1/26/19	#9/10 KANSAS	W	71-63	24387
Assist/turnover ratio	1.1	8.0	*	1/29/19	at Vanderbilt	W	87-52	12298
STEALS	172	150	*	2/2/19	at Florida	W	65-54	10763
Steals per game	6.4	5.6	*	2/5/19	SOUTH CAROLINA	W	76-48	20496
BLOCKS	133	79	*	2/9/19	at RV/#21 Mississippi State	W	71-67	9019
Blocks per game	4.9	2.9	*	2/12/19	#19/21 LSU	L	71-73	23490
ATTENDANCE	344056	140008	*	2/16/19	#1/1 TENNNESSEE	W	86-69	24467
Home games-Avg/Game	16-21504	8-11967	*	2/19/19	at Missouri	W	66-58	10703
Neutral site-Avg/Game	-	3-14758	*	2/23/19	RV/RV AUBURN	W	80-53	23427

Score by Periods	1st	2nd	OT	Totals
Kentucky	1045	1055	13	2113
Opponents	819	919	14	1752

^{* =} Conference game

1 = Champions Classic | Indianapolis (Bankers Life Fieldhouse)

2 = Ohio Valley Hardwood Showcase | Lexington, Ky. (Rupp Arena)

3 = Citi Hoops Classic | New York (Madison Square Garden)

4 = CBS Sports Classic | Chicago (United Center)

5 = SEC/Big 12 Challenge | Lexington, Ky. (Rupp Arena)



The Automated ScoreBook Kentucky Combined Team Statistics (as of Feb 23, 2019) Conference games



RECORD:	OVERALL	HOME	AWAY	NEUTRAL
ALL GAMES	12-2	6-1	6-1	0-0
CONFERENCE	12-2	6-1	6-1	0-0
NON-CONFERENCE	0-0	0-0	0-0	0-0

					Total		3-Poir	nt	F-Thro	W		Rebou	ınds									
##	Player	gp-gs	min	avg	fg-fga	fg%	3fg-fga	3fg%	ft-fta	ft%	off	def	tot	avg	pf	dq	а	to	blk	stl	pts	avg
25	Washington, PJ	14-14	424	30.3	88-159	.553	21-41	.512	43-65	.662	35	64	99	7.1	40	1	21	24	12	12	240	17.1
14	Herro, Tyler	14-14	465	33.2	67-147	.456	25-60	.417	44-45	.978	6	60	66	4.7	18	0	30	23	2	10	203	14.5
03	Johnson, Keldon	14-14	407	29.1	54-128	.422	14-43	.326	34-44	.773	17	61	78	5.6	29	2	24	21	1	11	156	11.1
02	Hagans, Ashton	14-14	444	31.7	51-95	.537	7-24	.292	32-42	.762	7	34	41	2.9	22	0	74	37	0	30	141	10.1
22	Travis, Reid	13-13	356	27.4	36-81	.444	1-10	.100	27-35	.771	32	60	92	7.1	31	0	10	22	10	7	100	7.7
05	Quickley, Immanuel	14-0	223	15.9	21-53	.396	13-35	.371	14-19	.737	0	21	21	1.5	15	0	15	9	0	7	69	4.9
04	Richards, Nick	14-0	153	10.9	19-32	.594	0-0	.000	18-30	.600	20	14	34	2.4	28	0	4	6	16	4	56	4.0
23	Montgomery, EJ	14-1	183	13.1	22-46	.478	2-4	.500	6-9	.667	23	32	55	3.9	25	0	4	8	13	6	52	3.7
13	Baker, Jemarl	14-0	140	10.0	10-33	.303	6-24	.250	2-4	.500	0	9	9	0.6	10	0	8	6	1	2	28	2.0
10	David, Jonny	4-0	5	1.3	0-0	.000	0-0	.000	0-0	.000	0	0	0	0.0	0	0	0	1	0	0	0	0.0
	Team										17	14	31					7				
	Total	14	2800		368-774	.475	89-241	.369	220-293	.751	157	369	526	37.6	218	3	190	164	55	89	1045	74.6
	Opponents	14	2800		303-782	.387	101-318	.318	149-214	.696	136	285	421	30.1	254	-	137	183	48	76	856	61.1

TEAM STATISTICS	UK	OPP
SCORING	1045	856
Points per game	74.6	61.1
Scoring margin	+13.5	-
FIELD GOALS-ATT	368-774	303-782
Field goal pct	.475	.387
3 POINT FG-ATT	89-241	101-318
3-point FG pct	.369	.318
3-pt FG made per game	6.4	7.2
FREE THROWS-ATT	220-293	149-214
Free throw pct	.751	.696
F-Throws made per game	15.7	10.6
REBOUNDS	526	421
Rebounds per game	37.6	30.1
Rebounding margin	+7.5	-
ASSISTS	190	137
Assists per game	13.6	9.8
TURNOVERS	164	183
Turnovers per game	11.7	13.1
Turnover margin	+1.4	-
Assist/turnover ratio	1.2	0.7
STEALS	89	76
Steals per game	6.4	5.4
BLOCKS	55	48
Blocks per game	3.9	3.4
ATTENDANCE	157881	74851
Home games-Avg/Game	7-22554	7-10693
Neutral site-Avg/Game	-	0-0

Score by Periods	1st	2nd	lotals
Kentucky	534	511	1045
Opponents	404	452	856

	Date	Opponent		Score	Att.
*	1/5/19	at Alabama	L	75-77	12424
*	1/8/19	TEXAS A&M	W	85-74	22048
*	1/12/19	VANDERBILT	W	56-47	22504
*	1/15/19	at Georgia	W	69-49	10523
*	1/19/19	at #14/12 Auburn	W	82-80	9121
*	1/22/19	#22/22 MISSISSIPPI STATE	W	76-55	21449
*	1/29/19	at Vanderbilt	W	87-52	12298
*	2/2/19	at Florida	W	65-54	10763
*	2/5/19	SOUTH CAROLINA	W	76-48	20496
*	2/9/19	at RV/#21 Mississippi State	W	71-67	9019
*	2/12/19	#19/21 LSU	L	71-73	23490
*	2/16/19	#1/1 TENNNESSEE	W	86-69	24467
*	2/19/19	at Missouri	W	66-58	10703
*	2/23/19	RV/RV AUBURN	W	80-53	23427

^{* =} Conference game

1 = Champions Classic | Indianapolis (Bankers Life Fieldhouse)

2 = Ohio Valley Hardwood Showcase | Lexington, Ky. (Rupp Arena)

3 = Citi Hoops Classic | New York (Madison Square Garden)

4 = CBS Sports Classic | Chicago (United Center)

5 = SEC/Big 12 Challenge | Lexington, Ky. (Rupp Arena)



The Automated ScoreBook Kentucky Category Leaders (as of Feb 23, 2019) All games



Points	G	Pts	Pts/G	Scoring Average	G	Pts	Avg/G
Washington, PJ	27	411	15.2	Washington, PJ	27	411	15.2
Herro, Tyler	27	369	13.7	Herro, Tyler	27	369	13.7
Johnson, Keldon	27	368	13.6	Johnson, Keldon	27	368	13.6
Travis, Reid	26	293	11.3	Travis, Reid	26	293	11.3
Hagans, Ashton	27	206	7.6	Green, Quade	9	72	8.0
Quickley, Immanuel	27	149	5.5	Hagans, Ashton	27	206	7.6
Montgomery, EJ	27	113	4.2	Quickley, Immanuel	27	149	5.5
Richards, Nick	27	95	3.5	Montgomery, EJ	27	113	4.2
Green, Quade	9	73 72	8.0	Richards, Nick	27	95	3.5
Baker, Jemarl	19	37	6.0 1.9	Baker, Jemarl	19	95 37	3.5 1.9
baker, Jeman	19	31	1.9		7	0	0.0
				David, Jonny	,	U	0.0
FG Percentage	FG	Att	Pct	Field Goal Attempts	G	Att	Att/G
Richards, Nick	35	59	.593	Herro, Tyler	27	289	10.7
Washington, PJ	148	277	.534	Washington, PJ	27	277	10.3
Travis, Reid	99	192	.516	Johnson, Keldon	27	258	9.6
Hagans, Ashton	75	157	.478	Travis, Reid	26	192	7.4
Johnson, Keldon	123	258	.477	Hagans, Ashton	27	157	5.8
Montgomery, EJ	48	101	.475	· ·			
Herro, Tyler	130	289	.450	Field Goals Made	G	Made	Made/G
Green, Quade	22	49	.449	Washington, PJ	27	148	5.5
Quickley, Immanuel	42	107	.393	Herro, Tyler	27	130	4.8
Baker, Jemarl	13	43	.302	Johnson, Keldon	27	123	4.6
Bakorysoman	10	10	.002	Travis, Reid	26	99	3.8
				Hagans, Ashton	27	75	2.8
				riagans, rismon	21	70	2.0
3-Point Percentage	3FG	Att	Pct	3-Point FG Attempts	G	Att	Att/G
Washington, PJ	30	65	.462	Herro, Tyler	27	128	4.7
Green, Quade	11	26	.423	Johnson, Keldon	27	91	3.4
Johnson, Keldon	36	91	.396	Washington, PJ	27	65	2.4
Herro, Tyler	46	128	.359	Quickley, Immanuel	27	64	2.4
Quickley, Immanuel	21	64	.328	Hagans, Ashton	27	35	1.3
Baker, Jemarl	9	33	.273				
Travis, Reid	6	23	.261	3-Point FG Made	G	Made	Made/G
Hagans, Ashton	9	35	.257	Herro, Tyler	27	46	1.7
Montgomery, EJ	2	8	.250	Johnson, Keldon	27	36	1.3
				Washington, PJ	27	30	1.1
				Quickley, Immanuel	27	21	8.0
				Green, Quade	9	11	1.2
Eroo Throw Doroont	EC	۸++	Det	From Throw Attampts	C	Λ++	A++/C
Free Throw Percent	FG 42	Att	Pct 024	Free Throw Attempts Washington, PJ	G	Att	Att/G
Herro, Tyler	63	68	.926	3	27	125	4.6
Green, Quade	17	19	.895	Travis, Reid	26	122	4.7
Quickley, Immanuel	44	54	.815	Johnson, Keldon	27	116	4.3
Hagans, Ashton	47	63	.746	Herro, Tyler	27	68	2.5
Johnson, Keldon	86	116	.741	Hagans, Ashton	27	63	2.3
Travis, Reid	89	122	.730		_		
Washington, PJ	85	125	.680	Free Throws Made	G	Made	Made/G
•					0.7		
Montgomery, EJ	15	23	.652	Travis, Reid	26	89	3.4
Montgomery, EJ Richards, Nick	15 25	23 39	.641	Johnson, Keldon	27	86	3.4 3.2
Montgomery, EJ	15			Johnson, Keldon Washington, PJ		86 85	3.2 3.1
Montgomery, EJ Richards, Nick	15 25	39	.641	Johnson, Keldon	27	86	3.2



The Automated ScoreBook Kentucky Category Leaders (as of Feb 23, 2019) All games



Rebounds	G	Reb	Reb/G	Assists	G	No.	Ast/G
Washington, PJ	27	213	7.9	Hagans, Ashton	27	119	4.4
Travis, Reid	26	179	6.9	Herro, Tyler	27	61	2.3
Johnson, Keldon	27	154	5.7	Washington, PJ	27	50	1.9
Herro, Tyler	27	119	4.4	Johnson, Keldon	27	42	1.6
Montgomery, EJ	27	107	4.0	Quickley, Immanuel	27	37	1.4
Rebound Average	G	Reb	Avg/G	Steals	G	No.	StI/G
Washington, PJ	27	213	7.9	Hagans, Ashton	27	54	2.0
Travis, Reid	26	179	6.9	Herro, Tyler	27	27	1.0
Johnson, Keldon	27	154	5.7	Washington, PJ	27	22	0.8
Herro, Tyler	27	119	4.4	Johnson, Keldon	27	21	0.8
Montgomery, EJ	27	107	4.0	Quickley, Immanuel	27	14	0.5
Offensive Rebounds	G	No.	Avg/G	Blocked Shots	G	No.	Blk/G
Washington, PJ	27	69	2.6	Richards, Nick	27	37	1.4
Travis, Reid	26	68	2.6	Washington, PJ	27	30	1.1
Montgomery, EJ	27	48	1.8	Montgomery, EJ	27	28	1.0
Richards, Nick	27	39	1.4	Travis, Reid	26	20	0.8
Johnson, Keldon	27	33	1.2	Herro, Tyler	27	9	0.3
Defensive Rebounds	G	No.	Avg/G	Minutes	G	No.	Min/G
Washington, PJ	27	144	5.3	Herro, Tyler	27	842	31.2
Johnson, Keldon	27	121	4.5	Johnson, Keldon	27	816	30.2
Travis, Reid	26	111	4.3	Washington, PJ	27	777	28.8
Herro, Tyler	27	108	4.0	Hagans, Ashton	27	733	27.1
Montgomery, EJ	27	59	2.2	Travis, Reid	26	720	27.7
Fouls	G	No.	Per/G	Turnovers	G	No.	TO/G
Washington, PJ	27	68	2.5	Hagans, Ashton	27	65	2.4
Travis, Reid	26	61	2.3	Washington, PJ	27	48	1.8
Johnson, Keldon	27	60	2.2	Herro, Tyler	27	44	1.6
Richards, Nick	27	54	2.0	Johnson, Keldon	27	43	1.6
Montgomery, EJ	27	53	2.0	Travis, Reid	26	41	1.6
Foulouts	G	No.					
Washington, PJ	27	3					
Johnson, Keldon	27	3					
Travis, Reid	26	1					
Richards, Nick	27	1					



The Automated ScoreBook Kentucky Overall/Conference Statistics (as of Feb 23, 2019) All games



				Ove	rall Sta	tistics								Confe	rence S	Statistics				
SUMMARY	gp-gs i	min/a	fg%	3fg%	ft%	r/g	a/g	stl	blk	pts/g	gp-gs	min/a	fg%		ft%	r/g	a/g	stl	blk	pts/g
Washington, PJ	27-27	28.8	.534	.462	.680	7.9	1.9	22	30	15.2	14-14	30.3	.553	.512	.662	7.1	1.5	12	12	17.1
Herro, Tyler	27-27	31.2	.450	.359	.926	4.4	2.3	27	9	13.7	14-14	33.2	.456	.417	.978	4.7	2.1	10	2	14.5
Johnson, Keldon	27-27	30.2	.477	.396	.741	5.7	1.6	21	2	13.6	14-14	29.1	.422	.326	.773	5.6	1.7	11	1	11.1
Travis, Reid	26-23	27.7	.516	.261	.730	6.9	0.9	11	20	11.3	13-13	27.4	.444	.100	.771	7.1	8.0	7	10	7.7
Green, Quade	9-0	17.8	.449	.423	.895	1.3	2.3	9	0	8.0										
Hagans, Ashton	27-20	27.1	.478	.257	.746	2.2	4.4	54	4	7.6	14-14	31.7	.537	.292	.762	2.9	5.3	30	0	10.1
Quickley, Immanuel	27-7	19.0	.393	.328	.815	1.7	1.4	14	1	5.5	14-0	15.9	.396	.371	.737	1.5	1.1	7	0	4.9
Montgomery, EJ	27-2	14.2	.475	.250	.652	4.0	0.4	8	28	4.2	14-1	13.1	.478	.500	.667	3.9	0.3	6	13	3.7
Richards, Nick	27-2	11.1	.593	.000	.641	3.0	0.2	4	37	3.5	14-0	10.9	.594	.000	.600	2.4	0.3	4	16	4.0
Baker, Jemarl	19-0	8.9	.302	.273	.500	0.6	0.5	2	2	1.9	14-0	10.0	.303	.250	.500	0.6	0.6	2	1	2.0
David, Jonny	7-0	1.4	.000	.000	.000	0.1	0.0	0	0	0.0	4-0	1.3	.000	.000	.000	0.0	0.0	0	0	0.0
Totals	27		.480	.359	.747	38.8	14.0	172	133	78.3	14		.475	.369	.751	37.6	13.6	89	55	74.6
Opponent	27		.403	.348	.693	29.2	10.9	150	79	64.9	14		.387	.318	.696	30.1	9.8	76	48	61.1
				Ove	rall Sta	tistics								Confe	rence S	Statistics				
SCORING	fg-fga	fg	% 3	fg-fga	3fg%	ft-fta	fts	%	pts	pts/g	fg-fg	3	fg%	3fg-fga	3fg%	ft-fta	ft?	%	pts	pts/g
Washington, PJ	148-27	7 .53		30-65	.462	85-125	.68	0	411	15.2	88-15	9	.553	21-41	.512	43-65	.66	2	240	17.1
Herro, Tyler	130-289	9 .45	0 4	16-128	.359	63-68	.92	6	369	13.7	67-14	7	.456	25-60	.417	44-45	.97	8	203	14.5
Johnson, Keldon	123-258	8 .47	7	36-91	.396	86-116	.74	1	368	13.6	54-12	8	.422	14-43	.326	34-44	.77	'3	156	11.1
Travis, Reid	99-192	.51	6	6-23	.261	89-122	.73	0	293	11.3	36-81		.444	1-10	.100	27-35	.77	1	100	7.7
Green, Quade	22-49	.44	.9	11-26	.423	17-19	.89	5	72	8.0										
Hagans, Ashton	75-157	.47	8	9-35	.257	47-63	.74	6	206	7.6	51-95	·	.537	7-24	.292	32-42	.76	2	141	10.1
Quickley, Immanuel	42-107	.39	3	21-64	.328	44-54	.81	5	149	5.5	21-53	}	.396	13-35	.371	14-19	.73	37	69	4.9
Montgomery, EJ	48-101	.47	5	2-8	.250	15-23	.65	2	113	4.2	22-46)	.478	2-4	.500	6-9	.66	7	52	3.7
Richards, Nick	35-59	.59	3	0-0	.000	25-39	.64	1	95	3.5	19-32	<u>)</u>	.594	0-0	.000	18-30	.60	00	56	4.0
Baker, Jemarl	13-43	.30	12	9-33	.273	2-4	.50	0	37	1.9	10-33	}	.303	6-24	.250	2-4	.50	00	28	2.0
David, Jonny	0-0	.00	0	0-0	.000	0-0			0	0.0	0-0		.000	0-0	.000	0-0		00	0	0.0
Totals	735-153	.48	0 17	70-473	.359	473-633		7 2	2113	78.3	368-77	4	.475	89-241	.369	220-293	.75	1 1	045	74.6
Opponent	628-155	.40	3 21	11-607	.348	285-411	.69	3 1	1752	64.9	303-78	32	.387	101-318	.318	149-214	.69	96	856	61.1
				Ove	rall Sta	tistics								Confe	rence S	Statistics				
TOTALS	o-reb	d-reb	total	pf	fo	а	to		a/to	hi pts	o-reb	d-re	b tota	al pf	fo	a	to		a/to	hi pts
Washington, PJ	69	144	213		3	50	48		1.0	29	35	6	4 9	9 40			24		0.9	26
Herro, Tyler	11	108	119	36	0	61	44		1.4	24	6	6	0 6	6 18	0	30	23		1.3	21
Johnson, Keldon	33	121	154		3		43		1.0	27	17			8 29			21		1.1	20
Travis, Reid	68	111	179		1	24	41		0.6	22	32	6	0 9	2 31	0	10	22		0.5	17
Green, Quade	3	9	12		0		21		1.0	17										
Hagans, Ashton	14	46	60		0		65		1.8	23	7						37		2.0	23
Quickley, Immanuel	1	44	45		0		27		1.4	15	0						9		1.7	12
Montgomery, EJ	48	59	107		0		21		0.5	11	23			5 25			8		0.5	11
Richards, Nick	39	41	80		1		18		0.3	14	20			4 28			6		0.7	14
Baker, Jemarl	1	11	12		0		8		1.1	6	0			9 10			6		1.3	6
David, Jonny	1	0	1		0		1		0.0	0	0			0 0			1		0.0	0
Totals	327	720	1047		8		345		1.1	96	157				3		164		1.2	87
Opponent	254	534	788	529	-	293	370		8.0	118	136	28	5 42	1 254	-	137	183		0.7	80



The Automated ScoreBook Kentucky Opponent Game-by-Game (as of Feb 23, 2019) All games



OPPONENT STATISTICS

				Total		3-Point	ers	Free th	rows		Rebou	ınds								
Opponent	Date	Score		fg-fga	pct	3fg-fga	pct	ft-fta	pct	off	def	tot	avg	pf	а	t/o	blk	stl	pts	avg
vs #4/3 Duke	11/6/18	84-118	L	43-79	.544	12-26	.462	20-29	.690	13	25	38	38.0	26	22	4	3	10	118	118.0
SOUTHERN ILLINOIS	11/9/18	71-59	W	23-56	.411	5-16	.313	8-12	.667	7	12	19	28.5	24	13	13	2	7	59	88.5
NORTH DAKOTA	11/14/18	96-58	W	19-48	.396	7-19	.368	13-18	.722	5	10	15	24.0	19	8	20	5	5	58	78.3
VMI	11/18/18	92-82	W	29-62	.468	19-38	.500	5-5	1.000	6	16	22	23.5	26	14	13	1	2	82	79.2
WINTHROP	11/21/18	87-74	W	28-59	.475	13-28	.464	5-8	.625	2	20	22	23.2	21	16	19	0	4	74	78.2
TENNESSEE STATE	11/23/18	77-62	W	22-54	.407	6-16	.375	12-19	.632	10	18	28	24.0	29	11	19	1	5	62	75.5
MONMOUTH	11/28/18	90-44	W	16-58	.276	2-16	.125	10-16	.625	13	12	25	24.1	21	4	16	2	6	44	71.0
UNCG	12/1/18	78-61	W	24-67	.358	7-20	.350	6-10	.600	12	18	30	24.9	17	7	11	3	8	61	69.8
vs Seton Hall	12/8/18	83-84	Lot	27-59	.458	11-26	.423	19-26	.731	10	25	35	26.0	25	15	16	5	8	84	71.3
UTAH	12/15/18	88-61	W	24-54	.444	7-23	.304	6-8	.750	13	18	31	26.5	15	12	18	2	2	61	70.3
vs #9/10 North Carolina	12/22/18	80-72	W	27-63	.429	7-18	.389	11-16	.688	5	28	33	27.1	19	18	18	3	8	72	70.5
at RV/RV Louisville	12/29/18	71-58	W	20-55	.364	5-20	.250	13-19	.684	13	20	33	27.6	12	7	12	2	5	58	69.4
at Alabama	1/5/19	75-77	L	27-59	.458	10-23	.435	13-17	.765	7	33	40	28.5	16	14	17	4	2	77	70.0
TEXAS A&M	1/8/19	85-74	W	27-56	.482	8-17	.471	12-13	.923	8	21	29	28.6	19	8	19	3	8	74	70.3
VANDERBILT	1/12/19	56-47	W	17-47	.362	7-25	.280	6-12	.500	7	14	21	28.1	14	6	12	4	4	47	68.7
at Georgia	1/15/19	69-49	W	17-56	.304	4-27	.148	11-16	.688	12	23	35	28.5	15	12	14	4	5	49	67.5
at #14/12 Auburn	1/19/19	82-80	W	26-56	.464	13-30	.433	15-20	.750	7	19	26	28.4	25	17	11	4	5	80	68.2
#22/22 MISSISSIPPI STAT	1/22/19	76-55	W	19-61	.311	3-20	.150	14-18	.778	15	21	36	28.8	18	5	15	6	8	55	67.5
#9/10 KANSAS	1/26/19	71-63	W	23-63	.365	9-23	.391	8-11	.727	9	27	36	29.2	21	9	8	2	4	63	67.3
at Vanderbilt	1/29/19	87-52	W	17-46	.370	9-24	.375	9-18	.500	9	20	29	29.2	19	10	20	3	2	52	66.5
at Florida	2/2/19	65-54	W	22-63	.349	5-19	.263	5-10	.500	12	22	34	29.4	15	7	9	6	7	54	65.9
SOUTH CAROLINA	2/5/19	76-48	W	19-53	.358	5-17	.294	5-14	.357	9	18	27	29.3	19	10	19	2	6	48	65.1
at RV/#21 Mississippi State	2/9/19	71-67	W	23-53	.434	7-16	.438	14-18	.778	8	20	28	29.2	19	7	9	6	7	67	65.2
#19/21 LSU	2/12/19	71-73	L	24-56	.429	6-21	.286	19-22	.864	9	23	32	29.3	17	11	8	4	8	73	65.5
#1/1 TENNNESSEE	2/16/19	86-69	W	24-59	.407	7-25	.280	14-18	.778	9	17	26	29.2	25	11	9	1	4	69	65.6
at Missouri	2/19/19	66-58	W	22-59	.373	9-27	.333	5-7	.714	16	18	34	29.4	21	11	12	0	4	58	65.3
RV/RV AUBURN	2/23/19	80-53	W	19-58	.328	8-27	.296	7-11	.636	8	16	24	29.2	12	8	9	1	6	53	64.9
Opponents		1752		628-1559	.403	211-607	.348	285-411	.693	254	534	788	29.2	529	293	370	79	150	1752	64.9
Kentucky		2113		735-1532	.480	170-473	.359	473-633	.747	327	720	1047	38.8	430	379	345	133	172	2113	78.3

Games played: 27 Points/game: 64.9 FG Pct: 40.3 3FG Pct: 34.8 FT Pct: 69.3 Rebounds/game: 29.2 Assists/game: 10.9 Turnovers/game: 13.7 Assist/turnover ratio: 0.8 Steals/game: 5.6 Blocks/game: 2.9



The Automated ScoreBook Kentucky Team High/Low Analysis (as of Feb 23, 2019) All games



Kentucky - TEAM GAME HIGHS

POINTS	96		NORTH DAKOTA (11/14/18)
	92		VMI (11/18/18)
	90		MONMOUTH (11/28/18)
	88		UTAH (12/15/18)
	87		at Vanderbilt (1/29/19)
	87		WINTHROP (11/21/18)
FIELD GOALS MADE	34		UTAH (12/15/18)
	33		NORTH DAKOTA (11/14/18)
FIELD GOAL ATTEMPTS	65		at Alabama (1/5/19)
	65		vs #9/10 North Carolina (12/22/18)
FIELD GOAL PERCENTAGE	.586	(34-58)	UTAH (12/15/18)
	.566	(30-53)	MONMOUTH (11/28/18)
3 PT FIELD GOALS MADE	12		UTAH (12/15/18)
	11		RV/RV AUBURN (2/23/19)
3 PT FG ATTEMPTS	26		vs #9/10 North Carolina (12/22/18)
	24		RV/RV AUBURN (2/23/19)
	24		MONMOUTH (11/28/18)
3 PT FG PERCENTAGE	.588	(10-17)	at Vanderbilt (1/29/19)
	.571	(12-21)	UTAH (12/15/18)
FREE THROWS MADE	29		VMI (11/18/18)
	28		vs #4/3 Duke (11/6/18)
FREE THROW ATTEMPTS	41		TENNESSEE STATE (11/23/18)
	38		vs #4/3 Duke (11/6/18)
FREE THROW PERCENTAGE	.913	(21-23)	TEXAS A&M (1/8/19)
	.870	(20-23)	MONMOUTH (11/28/18)
REBOUNDS	50		SOUTH CAROLINA (2/5/19)
	49		#9/10 KANSAS (1/26/19)
ASSISTS	24		vs #9/10 North Carolina (12/22/18)
	20		WINTHROP (11/21/18)
STEALS	12		vs #9/10 North Carolina (12/22/18)
	12		NORTH DAKOTA (11/14/18)
BLOCKED SHOTS	8		#9/10 KANSAS (1/26/19)
	8		#22/22 MISSISSIPPI STATE (1/22/19)
	8		at RV/RV Louisville (12/29/18)
	8		vs #9/10 North Carolina (12/22/18)
TURNOVERS	19		WINTHROP (11/21/18)
50111.0	19		SOUTHERN ILLINOIS (11/9/18)
FOULS	25		vs #4/3 Duke (11/6/18)
	21		at RV/RV Louisville (12/29/18)
	21		vs Seton Hall (12/8/18)



The Automated ScoreBook Kentucky High/Low Analysis (as of Feb 23, 2019) All games



Opponent - GAME HIGHS

POINTS	118		vs #4/3 Duke (11/6/18)
FOINTS	84		vs Seton Hall (12/8/18)
	82		VMI (11/18/18)
	80		at #14/12 Auburn (1/19/19)
	77		at Alabama (1/5/19)
FIELD GOALS MADE	43		vs #4/3 Duke (11/6/18)
	29		VMI (11/18/18)
FIELD GOAL ATTEMPTS	79		vs #4/3 Duke (11/6/18)
	67		UNCG (12/1/18)
FIELD GOAL PERCENTAGE	.544	(43-79)	vs #4/3 Duke (11/6/18)
	.482	(27-56)	TEXAS A&M (1/8/19)
3 PT FIELD GOALS MADE	19		VMI (11/18/18)
	13		at #14/12 Auburn (1/19/19)
	13		WINTHROP (11/21/18)
3 PT FG ATTEMPTS	38		VMI (11/18/18)
	30		at #14/12 Auburn (1/19/19)
3 PT FG PERCENTAGE	.500	(19-38)	VMI (11/18/18)
	.471	(8-17)	TEXAS A&M (1/8/19)
FREE THROWS MADE	20	()	vs #4/3 Duke (11/6/18)
	19		#19/21 LSU (2/12/19)
	19		vs Seton Hall (12/8/18)
FREE THROW ATTEMPTS	29		vs #4/3 Duke (11/6/18)
TREE TINOW ATTEMITY	26		vs Seton Hall (12/8/18)
FREE THROW PERCENTAGE	1.000	(5-5)	VMI (11/18/18)
TREE TIROW I ERCENTAGE	.923	(12-13)	TEXAS A&M (1/8/19)
REBOUNDS	40	(12-13)	at Alabama (1/5/19)
REBOUNDS	38		vs #4/3 Duke (11/6/18)
ASSISTS	22		· · ·
H221212			vs #4/3 Duke (11/6/18)
CTEALC	18		vs #9/10 North Carolina (12/22/18)
STEALS	10		vs #4/3 Duke (11/6/18)
	8		#19/21 LSU (2/12/19)
	8		#22/22 MISSISSIPPI STATE (1/22/19)
	8		TEXAS A&M (1/8/19)
	8		vs #9/10 North Carolina (12/22/18)
	8		vs Seton Hall (12/8/18)
	8		UNCG (12/1/18)
BLOCKED SHOTS	6		at RV/#21 Mississippi State (2/9/19)
	6		at Florida (2/2/19)
	6		#22/22 MISSISSIPPI STATE (1/22/19)
TURNOVERS	20		at Vanderbilt (1/29/19)
	20		NORTH DAKOTA (11/14/18)
FOULS	29		TENNESSEE STATE (11/23/18)
	26		VMI (11/18/18)
	26		vs #4/3 Duke (11/6/18)



The Automated ScoreBook Kentucky High/Low Analysis (as of Feb 23, 2019) All games



Kentucky - GAME LOWS

DOINTO	F./		LANDEDDILT (4/40/40)
POINTS	56		VANDERBILT (1/12/19)
	65		at Florida (2/2/19)
	66		at Missouri (2/19/19)
	69		at Georgia (1/15/19)
	71		SOUTHERN ILLINOIS (11/9/18)
	71		at RV/RV Louisville (12/29/18)
	71		#9/10 KANSAS (1/26/19)
	71		at RV/#21 Mississippi State (2/9/19)
	71		#19/21 LSU (2/12/19)
FIELD GOALS MADE	20		at Missouri (2/19/19)
	22		VANDERBILT (1/12/19)
FIELD GOAL ATTEMPTS	42		at Missouri (2/19/19)
	44		VANDERBILT (1/12/19)
FIELD GOAL PERCENTAGE	.391	(25-64)	#9/10 KANSAS (1/26/19)
	.410	(25-61)	SOUTH CAROLINA (2/5/19)
3 PT FIELD GOALS MADE	4	, ,	vs #4/3 Duke (11/6/18)
	4		SOUTHERN ILLINOIS (11/9/18)
	4		TENNESSEE STATE (11/23/18)
	4		VANDERBILT (1/12/19)
	4		at Georgia (1/15/19)
	4		#9/10 KANSAS (1/26/19)
3 PT FG ATTEMPTS	11		at Georgia (1/15/19)
OTTTO ATTEMN TO	12		UNCG (12/1/18)
3 PT FG PERCENTAGE	.222	(4-18)	#9/10 KANSAS (1/26/19)
311101 EROLIVIAGE	.235	(4-17)	vs #4/3 Duke (11/6/18)
FREE THROWS MADE	.233	(4-17)	at RV/RV Louisville (12/29/18)
TREE THROWS WADE	8		UTAH (12/15/18)
	8		VANDERBILT (1/12/19)
FREE THROW ATTEMPTS	11		at RV/RV Louisville (12/29/18)
FREE THROW ATTEMPTS	11		at KV/KV Louisville (12/29/16) at Georgia (1/15/19)
		(0.14)	0 , ,
FREE THROW PERCENTAGE	.571	(8-14)	VANDERBILT (1/12/19)
DEDOUNDS	.588	(10-17)	at RV/#21 Mississippi State (2/9/19)
REBOUNDS	23		UTAH (12/15/18)
	28		TEXAS A&M (1/8/19)
ACCICTO	28		at Missouri (2/19/19)
ASSISTS	8		TENNESSEE STATE (11/23/18)
	10		VANDERBILT (1/12/19)
OTE N. O	10		at Missouri (2/19/19)
STEALS	1		vs #4/3 Duke (11/6/18)
	3		vs Seton Hall (12/8/18)
	3		#19/21 LSU (2/12/19)
	3		at Missouri (2/19/19)
BLOCKED SHOTS	1		at Alabama (1/5/19)
	1		SOUTH CAROLINA (2/5/19)
	1		#19/21 LSU (2/12/19)
TURNOVERS	6		UTAH (12/15/18)
	7		at Vanderbilt (1/29/19)
FOULS	10		UTAH (12/15/18)
	10		RV/RV AUBURN (2/23/19)



The Automated ScoreBook Kentucky High/Low Analysis (as of Feb 23, 2019) All games



Opponent - GAME LOWS

DOINTS	4.4		MONIMOLITI I (11/20/10)
POINTS	44		MONMOUTH (11/28/18)
	47		VANDERBILT (1/12/19)
	48		SOUTH CAROLINA (2/5/19)
	49		at Georgia (1/15/19)
FIELD COALC MADE	52		at Vanderbilt (1/29/19)
FIELD GOALS MADE	16		MONMOUTH (11/28/18)
	17		VANDERBILT (1/12/19)
	17		at Georgia (1/15/19)
FIELD COAL ATTEMPTS	17		at Vanderbilt (1/29/19)
FIELD GOAL ATTEMPTS	46		at Vanderbilt (1/29/19)
FIELD COAL DEDCENTAGE	47	(14 E0)	VANDERBILT (1/12/19)
FIELD GOAL PERCENTAGE	.276	(16-58)	MONMOUTH (11/28/18)
2 DT FIELD COALC MADE	.304	(17-56)	at Georgia (1/15/19)
3 PT FIELD GOALS MADE	2		MONMOUTH (11/28/18)
2 DT CC ATTEMPTS	3		#22/22 MISSISSIPPI STATE (1/22/19)
3 PT FG ATTEMPTS	16		SOUTHERN ILLINOIS (11/9/18)
	16		TENNESSEE STATE (11/23/18)
	16		MONMOUTH (11/28/18)
2 DT FC DEDCENTAGE	16	(2.14)	at RV/#21 Mississippi State (2/9/19)
3 PT FG PERCENTAGE	.125	(2-16)	MONMOUTH (11/28/18)
EDEE TUDOWC MADE	.148	(4-27)	at Georgia (1/15/19)
FREE THROWS MADE	5		VMI (11/18/18)
	5		WINTHROP (11/21/18)
	5		at Florida (2/2/19)
	5		SOUTH CAROLINA (2/5/19)
FREE THROW ATTEMPTS	5		at Missouri (2/19/19)
FREE THROW ATTEMPTS	5 7		VMI (11/18/18) at Missouri (2/19/19)
FREE THROW PERCENTAGE		(E 14)	, ,
FREE INKOW PERCENTAGE	.357 .500	(5-14) (5-10)	SOUTH CAROLINA (2/5/19) at Florida (2/2/19)
		, ,	VANDERBILT (1/12/19)
	.500 .500	(6-12)	at Vanderbilt (1/12/19)
REBOUNDS		(9-18)	NORTH DAKOTA (11/14/18)
REBUUNDS	15 19		` ,
ASSISTS			SOUTHERN ILLINOIS (11/9/18) MONMOUTH (11/28/18)
A331313	4 5		#22/22 MISSISSIPPI STATE (1/22/19)
STEALS	2		i, ,
STEALS	2		VMI (11/18/18)
			UTAH (12/15/18)
	2		at Alabama (1/5/19) at Vanderbilt (1/29/19)
BLOCKED SHOTS	2		,
DLUCKED SHUTS	0		WINTHROP (11/21/18) at Missouri (2/19/19)
TUDNOVEDS	0		· ,
TURNOVERS	4		vs #4/3 Duke (11/6/18)
	8		#9/10 KANSAS (1/26/19)
FOLUS	8		#19/21 LSU (2/12/19)
FOULS	12		at RV/RV Louisville (12/29/18)
	12		RV/RV AUBURN (2/23/19)



The Automated ScoreBook Kentucky Player High/Low Analysis (as of Feb 23, 2019) All games



Kentucky - INDIVIDUAL GAME HIGHS

Points	29		Washington, PJ vs Seton Hall (12/8/18)
Tollits	27		Johnson, Keldon vs Tennessee State (11/23/18)
	26		Washington, PJ at Vanderbilt (1/29/19)
	25		Washington, PJ vs North Dakota (11/14/18)
	24		Washington, PJ vs RV/RV Auburn (2/23/19)
	24		Herro, Tyler at RV/RV Louisville (12/29/18)
	24		Johnson, Keldon vs Utah (12/15/18)
Field Goals Made	10		Herro, Tyler at RV/RV Louisville (12/29/18)
	9		Washington, PJ vs RV/RV Auburn (2/23/19)
	9		Washington, PJ vs #1/1 Tennnessee (2/16/19)
	9		Washington, PJ at RV/#21 Mississippi State (2/9/19)
	9		Washington, PJ at Vanderbilt (1/29/19)
	9		Washington, PJ vs #22/22 Mississippi State (1/22/19)
	9		Hagans, Ashton at Georgia (1/15/19)
	9		Washington, PJ vs North Dakota (11/14/18)
Field Goal Att.	18		Hagans, Ashton at Georgia (1/15/19)
	17		Washington, PJ vs #9/10 Kansas (1/26/19)
	17		Herro, Tyler vs #9/10 North Carolina (12/22/18)
FG Pct (min 5 made)	.889	(8-9)	Johnson, Keldon vs Utah (12/15/18)
	.857	(6-7)	Travis, Reid at #14/12 Auburn (1/19/19)
3-Point FG Made	6		Johnson, Keldon vs Utah (12/15/18)
	5		Washington, PJ vs RV/RV Auburn (2/23/19)
3-Point FG Att.	8		Washington, PJ vs RV/RV Auburn (2/23/19)
	8		Herro, Tyler vs #9/10 North Carolina (12/22/18)
	8		Herro, Tyler vs Winthrop (11/21/18)
3-Pt FG Pct (min 2 made)	1.000	(3-3)	Washington, PJ at RV/#21 Mississippi State (2/9/19)
	1.000	(3-3)	Washington, PJ at Vanderbilt (1/29/19)
	1.000	(3-3)	Herro, Tyler vs #22/22 Mississippi State (1/22/19)
	1.000	(2-2)	Baker, Jemarl at Vanderbilt (1/29/19)
	1.000	(2-2)	Baker, Jemarl at Georgia (1/15/19)
	1.000	(2-2)	Quickley, Immanuel vs Texas A&M (1/8/19)
	1.000	(2-2)	Baker, Jemarl vs Utah (12/15/18)
Free Throws Made	13		Johnson, Keldon vs Tennessee State (11/23/18)
	12		Washington, PJ vs Seton Hall (12/8/18)
Free Throw Att.	18		Johnson, Keldon vs Tennessee State (11/23/18)
	13		Washington, PJ vs Seton Hall (12/8/18)
	13		Travis, Reid vs #4/3 Duke (11/6/18)
FT Pct (min 3 made)	1.000	(8-8)	Herro, Tyler at Missouri (2/19/19)
	1.000	(6-6)	Quickley, Immanuel vs VMI (11/18/18)
	1.000	(6-6)	Quickley, Immanuel vs #4/3 Duke (11/6/18)
	1.000	(5-5)	Herro, Tyler vs #22/22 Mississippi State (1/22/19)
	1.000	(5-5)	Travis, Reid at #14/12 Auburn (1/19/19)
	1.000	(5-5)	Herro, Tyler at #14/12 Auburn (1/19/19)
	1.000	(5-5)	Herro, Tyler vs #4/3 Duke (11/6/18)
	1.000	(4-4)	Hagans, Ashton at Missouri (2/19/19)
	1.000	(4-4)	Johnson, Keldon at RV/#21 Mississippi State (2/9/19)
	1.000	(4-4)	Herro, Tyler at Florida (2/2/19)
	1.000	(4-4)	Herro, Tyler at Georgia (1/15/19)
	1.000	(4-4)	Herro, Tyler vs Texas A&M (1/8/19)
	1.000	(4-4)	Johnson, Keldon vs Texas A&M (1/8/19)
	1.000	(4-4)	Johnson, Keldon at RV/RV Louisville (12/29/18)
	1.000	(4-4)	Green, Quade vs Winthrop (11/21/18)
	1.000	(4-4)	Green, Quade vs VMI (11/18/18)

	1 000	(0, 0)	11 1/ 11 11/1 1/0/(0/(0)
	1.000	(3-3)	Johnson, Keldon at Missouri (2/19/19)
	1.000	(3-3)	Hagans, Ashton vs UNCG (12/1/18)
	1.000	(3-3)	Herro, Tyler vs North Dakota (11/14/18)
Rebounds	19		Richards, Nick vs Southern Illinois (11/9/18)
	18		Washington, PJ vs VMI (11/18/18)
Assists	9		Hagans, Ashton at RV/#21 Mississippi State (2/9/19)
	9		Hagans, Ashton vs #22/22 Mississippi State (1/22/19)
Steals	8		Hagans, Ashton vs #9/10 North Carolina (12/22/18)
	5		Hagans, Ashton vs Texas A&M (1/8/19)
	5		Herro, Tyler vs Monmouth (11/28/18)
	5		Herro, Tyler vs North Dakota (11/14/18)
Blocked Shots	5		Richards, Nick vs #9/10 Kansas (1/26/19)
	4		Richards, Nick at Vanderbilt (1/29/19)
	4		Washington, PJ vs #22/22 Mississippi State (1/22/19)
	4		Washington, PJ at RV/RV Louisville (12/29/18)
	4		Washington, PJ vs Seton Hall (12/8/18)
Turnovers	6		Hagans, Ashton vs South Carolina (2/5/19)
	5		Hagans, Ashton vs Vanderbilt (1/12/19)
	5		Travis, Reid at Alabama (1/5/19)
	5		Hagans, Ashton vs #9/10 North Carolina (12/22/18)
	5		Washington, PJ vs Southern Illinois (11/9/18)
Fouls	5		Washington, PJ at RV/#21 Mississippi State (2/9/19)
	5		Johnson, Keldon vs #22/22 Mississippi State (1/22/19)
	5		Johnson, Keldon vs Vanderbilt (1/12/19)
	5		Johnson, Keldon vs #9/10 North Carolina (12/22/18)
	5		Travis, Reid vs Seton Hall (12/8/18)
	5		Washington, PJ vs Monmouth (11/28/18)
	5		Richards, Nick vs North Dakota (11/14/18)
	5		Washington, PJ vs #4/3 Duke (11/6/18)
Minutes	43		Johnson, Keldon vs Seton Hall (12/8/18)
	39		Herro, Tyler vs #19/21 LSU (2/12/19)
	38		Herro, Tyler vs #9/10 Kansas (1/26/19)
	38		Travis, Reid vs #9/10 North Carolina (12/22/18)
	37		Washington, PJ at Missouri (2/19/19)
	37		Travis, Reid vs #19/21 LSU (2/12/19)
	37		Herro, Tyler vs #22/22 Mississippi State (1/22/19)
	37		Travis, Reid vs UNCG (12/1/18)



The Automated ScoreBook Kentucky Opponent High/Low Analysis (as of Feb 23, 2019) All games



OPPONENT INDIVIDUAL GAME HIGHS

Points	35		Parham, Bubba vs VMI (11/18/18)
	33		R.J. Barrett vs #4/3 Duke (11/6/18)
	28		BROWN, Bryce at #14/12 Auburn (1/19/19)
	28		POWELL, MYLES vs Seton Hall (12/8/18)
	28		Zion Williamson vs #4/3 Duke (11/6/18)
Field Goals Made	13		R.J. Barrett vs #4/3 Duke (11/6/18)
	11		Parham, Bubba vs VMI (11/18/18)
	11		Zion Williamson vs #4/3 Duke (11/6/18)
Field Goal Att.	26		R.J. Barrett vs #4/3 Duke (11/6/18)
	20		Parham, Bubba vs VMI (11/18/18)
FG Pct (min 5 made)	1.000	(5-5)	Williams, Emmitt vs #19/21 LSU (2/12/19)
,	.889	(8-9)	BROWN, Bryce at #14/12 Auburn (1/19/19)
3-Point FG Made	10	•	Parham, Bubba vs VMI (11/18/18)
	6		BROWN, Bryce at #14/12 Auburn (1/19/19)
	6		Mack, Tevin at Alabama (1/5/19)
	6		POWELL,MYLES vs Seton Hall (12/8/18)
3-Point FG Att.	16		Parham, Bubba vs VMI (11/18/18)
	11		POWELL,MYLES vs Seton Hall (12/8/18)
3-Pt FG Pct (min 2 made)	1.000	(2-2)	Williams, Grant vs #1/1 Tennnessee (2/16/19)
,	1.000	(2-2)	Davis, Tripp vs Tennessee State (11/23/18)
	1.000	(2-2)	Falden, Charles vs Winthrop (11/21/18)
	1.000	(2-2)	Zunic, Kyle vs Winthrop (11/21/18)
Free Throws Made	8	,	Williams, Grant vs #1/1 Tennnessee (2/16/19)
	8		Waters, Tremont vs #19/21 LSU (2/12/19)
Free Throw Att.	9		Williams, Grant vs #1/1 Tennnessee (2/16/19)
	9		Lee, Saben at Vanderbilt (1/29/19)
FT Pct (min 3 made)	1.000	(8-8)	Waters, Tremont vs #19/21 LSU (2/12/19)
,	1.000	(7-7)	Cam Reddish vs #4/3 Duke (11/6/18)
	1.000	(6-6)	BROWN, Bryce at #14/12 Auburn (1/19/19)
	1.000	(6-6)	Ingram, Dazon at Alabama (1/5/19)
	1.000	(6-6)	CALE,MYLES vs Seton Hall (12/8/18)
	1.000	(4-4)	Smart, Javonte vs #19/21 LSU (2/12/19)
	1.000	(4-4)	Lawson, Dedric vs #9/10 Kansas (1/26/19)
	1.000	(4-4)	Weatherspoon, Nick vs #22/22 Mississippi State (1/22/19)
	1.000	(4-4)	Mekowulu, Christian vs Texas A&M (1/8/19)
	1.000	(4-4)	Chandler, Jay Jay vs Texas A&M (1/8/19)
	1.000	(4-4)	MCKNIGHT,QUINCY vs Seton Hall (12/8/18)
	1.000	(3-3)	Weatherspoon, Q vs #22/22 Mississippi State (1/22/19)
	1.000	(3-3)	Seventh Woods vs #9/10 North Carolina (12/22/18)
	1.000	(3-3)	Falden, Charles vs Winthrop (11/21/18)
	1.000	(3-3)	Parham, Bubba vs VMI (11/18/18)
Rebounds	15	(3-2)	Lawson, Dedric vs #9/10 Kansas (1/26/19)
	13		Woodard, Robert vs #22/22 Mississippi State (1/22/19)
Assists	7		Tre Jones vs #4/3 Duke (11/6/18)
	6		Bone, Jordan vs #1/1 Tennnessee (2/16/19)
	6		HARPER, Jared at #14/12 Auburn (1/19/19)
	6		Jones, Herbert at Alabama (1/5/19)
	6		R.J. Barrett vs #4/3 Duke (11/6/18)
Steals	4		MCKNIGHT,QUINCY vs Seton Hall (12/8/18)
	4		Cam Reddish vs #4/3 Duke (11/6/18)
Blocked Shots	3		Hayes, Kevarrius at Florida (2/2/19)
. 5	3		Ado, Abdul vs #22/22 Mississippi State (1/22/19)
	3		NZEI,MICHAEL vs Seton Hall (12/8/18)
	•		, , , , , , , , , , , , , , , , , , , ,

Turnovers	7	Pickett, Adam vs Winthrop (11/21/18)
	6	MCKNIGHT,QUINCY vs Seton Hall (12/8/18)
Fouls	5	PICKETT, Javon at Missouri (2/19/19)
	5	Schofield, Admiral vs #1/1 Tennnessee (2/16/19)
	5	Alexander, Kyle vs #1/1 Tennnessee (2/16/19)
	5	Frink, Alanzo vs South Carolina (2/5/19)
	5	Wetzell, Yanni at Vanderbilt (1/29/19)
	5	Dotson, Devon vs #9/10 Kansas (1/26/19)
	5	Holman, Aric vs #22/22 Mississippi State (1/22/19)
	5	Perry, Reggie vs #22/22 Mississippi State (1/22/19)
	5	SPENCER, Horace at #14/12 Auburn (1/19/19)
	5	MCLEMORE, Anfernee at #14/12 Auburn (1/19/19)
	5	NZEI,MICHAEL vs Seton Hall (12/8/18)
	5	MAMUKELASHVILI,S vs Seton Hall (12/8/18)
	5	RHODEN, JARED vs Seton Hall (12/8/18)
	5	Dickey, James vs UNCG (12/1/18)
	5	Hamilton, Eric vs UNCG (12/1/18)
	5	Traore, Mustapha vs Monmouth (11/28/18)
	5	Ukaegbu, Jermaine vs Winthrop (11/21/18)
	5	Stephens, Jake vs VMI (11/18/18)
	5	Fletcher, Armon vs Southern Illinois (11/9/18)



The Automated ScoreBook Kentucky Team Game-by-Game Comparison (as of Feb 23, 2019) All games



Opponent	1st	2nd	Score	Mar	Total FG	FG Pct	3-Pointers	3FG Pct	Free Throws	FT Pct	Rebo	unds	Assist	T/Over	Block	Steal	Fouls
#4/3 Duke	42/59	42/59	84-118	(34)	26-59/43-79	.441/.544	4-17/12-26	.235/.462	28-38/20-29	.737/.690	37/38	(1)	17/22	15/4	5/3	1/10	25/26
SOUTHERN ILLINOIS	31/28	40/31	71-59	+12	24-54/23-56	.444/.411	4-14/5-16	.286/.313	19-27/8-12	.704/.667	48/19	+29	11/13	19/13	6/2	5/7	15/24
NORTH DAKOTA	46/25	50/33	96-58	+38	33-62/19-48	.532/.396	6-13/7-19	.462/.368	24-30/13-18	.800/.722	45/15	+30	15/8	13/20	5/5	12/5	15/19
VMI	48/34	44/48	92-82	+10	29-59/29-62	.492/.468	5-14/19-38	.357/.500	29-35/5-5	.829/1000	43/22	+21	15/14	11/13	6/1	6/2	12/26
WINTHROP	51/37	36/37	87-74	+13	31-55/28-59	.564/.475	7-18/13-28	.389/.464	18-24/5-8	.750/.625	37/22	+15	20/16	19/19	6/0	8/4	16/21
TENNESSEE STATE	35/27	42/35	77-62	+15	23-52/22-54	.442/.407	4-15/6-16	.267/.375	27-41/12-19	.659/.632	37/28	+9	8/11	14/19	5/1	4/5	14/29
MONMOUTH	44/22	46/22	90-44	+46	30-53/16-58	.566/.276	10-24/2-16	.417/.125	20-23/10-16	.870/.625	40/25	+15	15/4	14/16	5/2	8/6	16/21
UNCG	37/40	41/21	78-61	+17	28-58/24-67	.483/.358	5-12/7-20	.417/.350	17-24/6-10	.708/.600	46/30	+16	12/7	17/11	4/3	5/8	15/17
Seton Hall	31/25	39/45	83-84	(1)	27-62/27-59	.435/.458	5-20/11-26	.250/.423	24-30/19-26	.800/.731	38/35	+3	14/15	15/16	7/5	3/8	21/25
UTAH	41/27	47/34	88-61	+27	34-58/24-54	.586/.444	12-21/7-23	.571/.304	8-12/6-8	.667/.750	23/31	(8)	13/12	6/18	5/2	6/2	10/15
#9/10 North Carolina	40/31	40/41	80-72	+8	28-65/27-63	.431/.429	9-26/7-18	.346/.389	15-22/11-16	.682/.688	44/33	+11	24/18	18/18	8/3	12/8	19/19
RV/RV Louisville	35/27	36/31	71-58	+13	29-57/20-55	.509/.364	6-20/5-20	.300/.250	7-11/13-19	.636/.684	34/33	+1	11/7	9/12	8/2	9/5	21/12
Alabama	40/38	35/39	75-77	(2)	28-65/27-59	.431/.458	5-18/10-23	.278/.435	14-17/13-17	.824/.765	32/40	(8)	14/14	11/17	1/4	7/2	15/16
TEXAS A&M	46/34	39/40	85-74	+11	29-56/27-56	.518/.482	6-18/8-17	.333/.471	21-23/12-13	.913/.923	28/29	(1)	16/8	12/19	5/3	11/8	13/19
VANDERBILT	28/30	28/17	56-47	+9	22-44/17-47	.500/.362	4-16/7-25	.250/.280	8-14/6-12	.571/.500	38/21	+17	10/6	15/12	5/4	5/4	14/14
Georgia	35/31	34/18	69-49	+20	28-64/17-56	.438/.304	4-11/4-27	.364/.148	9-11/11-16	.818/.688	43/35	+8	14/12	10/14	4/4	8/5	14/15
#14/12 Auburn	35/27	47/53	82-80	+2	26-48/26-56	.542/.464	6-15/13-30	.400/.433	24-33/15-20	.727/.750	33/26	+7	14/17	13/11	2/4	7/5	20/25
#22/22 MISSISSIPPI STATE	34/26	42/29	76-55	+21	26-59/19-61	.441/.311	8-16/3-20	.500/.150	16-22/14-18	.727/.778	43/36	+7	14/5	16/15	8/6	8/8	17/18
#9/10 KANSAS	30/33	41/30	71-63	+8	25-64/23-63	.391/.365	4-18/9-23	.222/.391	17-23/8-11	.739/.727	49/36	+13	14/9	11/8	8/2	4/4	13/21
Vanderbilt	45/15	42/37	87-52	+35	30-54/17-46	.556/.370	10-17/9-24	.588/.375	17-23/9-18	.739/.500	29/29	-	18/10	7/20	6/3	7/2	20/19
Florida	29/33	36/21	65-54	+11	23-56/22-63	.411/.349	6-21/5-19	.286/.263	13-16/5-10	.813/.500	46/34	+12	13/7	12/9	2/6	4/7	12/15
SOUTH CAROLINA	39/28	37/20	76-48	+28	25-61/19-53	.410/.358	5-16/5-17	.313/.294	21-27/5-14	.778/.357	50/27	+23	11/10	14/19	1/2	11/6	17/19
RV/#21 Mississippi State	40/25	31/42	71-67	+4	27-57/23-53	.474/.434	7-18/7-16	.389/.438	10-17/14-18	.588/.778	35/28	+7	13/7	9/9	4/6	4/7	18/19
#19/21 LSU	40/32	31/41	71-73	(2)	25-60/24-56	.417/.429	5-19/6-21	.263/.286	16-23/19-22	.696/.864	39/32	+7	14/11	9/8	1/4	3/8	17/17
#1/1 TENNNESSEE	37/31	49/38	86-69	+17	29-53/24-59	.547/.407	5-13/7-25	.385/.280	23-33/14-18	.697/.778	39/26	+13	14/11	11/9	6/1	6/4	15/25
Missouri	41/23	25/35	66-58	+8	20-42/22-59	.476/.373	7-19/9-27	.368/.333	19-22/5-7	.864/.714	28/34	(6)	10/11	14/12	3/0	3/4	16/21
RV/RV AUBURN	45/31	35/22	80-53	+27	30-55/19-58	.545/.328	11-24/8-27	.458/.296	9-12/7-11	.750/.636	43/24	+19	15/8	11/9	7/1	5/6	10/12

Note: Game totals are displayed in the format TEAM/OPPONENT for each category