


2019 ARKANSAS BASEBALL MEDIA GUIDE

Facilites



BAUM-WALKER STADIUM

THE CICLOFITS KIND REMAINS COLLEGE BASEBALL'S COLLEGE COLLEGE.

Voted # 1 College Ballpark

Ba BaseBallamerica


ARKANSAS

RAZORBACKS

FOWLER

FAMILY BASEBALL AND TRACK TRAINING CENTER

CLATIC Heave





Thou

2 CHAMPIONSHIPS



Man



PhoElags Andrew Benintendi **BOSTON RED SOX** FOURTH FORMER RAZORBACK TO WIN A WORLD SERIES TITLE. DICK HUGHES - 1967 ERIC HINSKE - 2007 & 2009 DALLAS KEUCHEL - 2017



is CC I

Dallas Keuchel



James McCann



Blake Parker



Drew Smyly



Ryne Stanek



Matt Reynolds

A

|| TABLE OF CONTENTS



2019 ARKANSAS BASEBALL SCHED	ULE
UJK (B3/R)	
FEBRUARY MARCH	
APRIL MAY	
Acc Summer Statum (Payorlands, Adj.) ACC Summer Statum (Augustude, Adj.) B. Assy Cones: S.C.C. Cone S.C.A. Regional Statum (Augustude, Adj.)	
* The control of the	
Contraction of the Contraction o	206

ARKANSAS BASEBALL (1-9)

Facilities	1
OmaHog Heaven	2-3
Tradition	
#ProHogs	6-7
Table of Contents	8
Quick Facts	9

2019 RAZORBACKS (10-70)	
Head Coach Dave Van Horn	11-15
Assistant Coach Nate Thompson	16-17
Assistant Coach Matt Hobbs	
Clay Goodwin/Taylor Smart	20
Support Staff	
Support Staff	
Numerical Roster	
Radio/TV Roster	25
Caleb Bolden	26-27
Isaiah Campbell	28-29
Matt Cronin	30-31
Angus Denton	32-33
Trevor Ezell	34-35
Dominic Fletcher	36-37
Matt Goodheart	38-39
Jack Kenley	40-41
Heston Kjerstad	42-43
Kevin Kopps	44-45
Jacob Kostyshock	46-47
Casey Martin	48-49
Jordan McFarland	50-51
Jacob Nesbit	52-53
Casey Opitz	54-55
Zack Plunkett	56-57
Kole Ramage	58-59
Cody Scroggins	60-61
Zebulon Vermillion	62-63
Newcomers	64-68
RBI Girls	69
Diamond Dolls	70

FACILITIES (71-76)

Baum Stadium History	72-74
Stadium Records	75
Fowler Family Training Center	76

2018 REVIEW (78-92)

Season Review	79-80
Results	81
Game Highs	82
Overall Stats	83
SEC Stats	84
Game-by-Game Hitting	85
Game-by-Game Pitching	
Defensive Starting Lineups	87
Game-by-Game Batting Order	
Home Run Chart	89
Miscellaneous Stats	90
SEC Review	91
SEC Team Stats	
HISTORY & RECORDS (93-164)	
Arkansas Baseball History	94-97
1070 0 - 11 W 1 - 1 C T	

IIISTONT & NECONDS (75 TO-7)	
Arkansas Baseball History	94-97
1979 College World Series Team	98
1985 College World Series Team	99
1987 College World Series Team	100
1989 College World Series Team	101
2004 College World Series Team	102
2009 College World Series Team	103
2012 College World Series Team	104
2015 College World Series Team	105
2018 College World Series Team	106
NCAA Tournament History	107-108
Conference Tournament History	109
All-Americans	110
All-Conference Selections	
All-SWC/All-Tournament	112
MLB Draft Picks	113-114
#ProHogs	115
All-Time Lettermen	116-120
Team Records	121-124
Individual Records	
Career Batting Records	127
Season Batting Records	128

CREDITS

EDITORIAL

Arkansas Communications Department

EDITOR

John Thomas

COVER DESIGNS

A.J. Enloe

ASSISTANT EDITORS

Kevin Trainor, Kyle Parkinson, Michael Minshew, Jeri Thorpe, Devan Lawson, Mary Lynn Gibson, Jimmy Sanchez, Taylor McGillis, Jordan Manning, Craig Thompson

PRINTING

Just-Us Printers, Inc., Springdale, Ark.

PHOTOGRAPHY

Walt Beazley

CONTRIBUTING PHOTOGRAPHY

Gunnar Rathbun, Rhett Hutchins, Danny Parker, Pete Emerson, Michael Zagaris, Ron Vesely, Miles Kennedy, Skip Milos, Mark Cunningham, Detroit Tigers, Boston Red Sox, Miami Marlins, Houston Astros, Cincinnati Reds, Minnesota Twins, Tampa Bay Rays

All names, nicknames, logos and other indicia referring to the University of Arkansas are trademarks owned and protected by the university. Any unauthorized use of the university's trademark is strictly prohibited.

Career Pitching RecordsSeason Pitching Records/Freshman Records	130
Year-by-Year Results	
Record by Date	132
Year-by-Year Hitting	133
Year-by-Year Pitching	134
Year-by-Year Leaders135-	136
Arkansas vs. All Opponents	137
Game-by-Game Series Results138-	154
All-Time Results155-	165

THE UNIVERSITY (166-180)

Razorback Communications	167
Razorback Sports Properties	168
The Southeastern Conference	169
2019 SEC Tournament	170
Chancellor Dr. Joseph E. Steinmetz	171
Faculty Representative Gerald Jordan	172
University Leadership	172
Director of Athletics Hunter Yurachek	173-174
Senior Staff	175
Head Coaches	176
Baseball Support Staff	177
Razorback Foundation, Inc	178
ProHogs Signing Bonuses	180

Pictured on cover (from L to R) - Casey Martin, Matt Cronin, Dominic Fletcher, Heston Kjerstad



Location	Fayetteville, Arkansa
Founded	187
	27,55
	Razorback
	Cardinal (PMS 201) and Whit
Conference	Southeastern (Western Division
Systam Prosident	Dr. Donald R. Bobbitt (Arkansas, 1980
	Joseph E. Steinmetz (Central Michigan, 1977
Faculty Athlatic Pap	Gerald Jordan (Arkansas, 1970
Athlatics Wahsita	ArkansasRazorbacks.co
	1-800-982-H0G
	(479) 575-653
BAUM STADIUM	
Home Facility	Baum Stadium at George Cole Fiel
Capacity	10,737 (8,237 Chairbacks
Largest Crowd	12,167 vs. Missouri State (June 6, 2015
Stadium Opening	April 13, 199
Dedication	
Field Dimensions	LL - 320, LC - 375, CF - 400, RC - 365, RL - 32
	Gras
COACHING STAFF Head Coach	
Record at Arkansas	
	963-521 (24 seasons, .649
Overall as a Head Coach	1,228-604 (30 seasons, .670
Van Horn's DI Postseason Ann (Total/a	t UA)19/
Van Horn's College World Series Annes	irances
Nah)	2001, 2002; Ark: 2004, 2009, 2012, 2015, 201
(New.) Assistant Coach/Postuiting Coordinator	Nate Thompson (Dallas Baptist, 2006)
Assistant Coach	Mate Monipson (Danas Baptist, 2006) Matt Hobbs (Missouri, 2007)
Voluntoor Assistant Coash	Taylor Smart (Tennessee, 201
Student Assistants	Colby Suggs, Bobby Wernes, Harrison Heffle
Student Assistants	Clay Coodwin (Arkanaa 2001
NII. OI BASEDAN OPERALIONS	Clay Goodwin (Arkansas, 2009
Atnietic irainer	Corey Wood (East Carolina, 2008
Strength & Conditioning	Blaine Kinsley (Lenoir-Rhyne, 2010
virector or video and Scouting	Zach Bal
	Doug Willey, Phil Cebuha Sean O'Ne
	Cale Petri
	Hayden Sutto
	Chandler Tolbe
HISTORY First Yoar of Arkansas Rasoball	189
	9
rears or varsity baseban at Arkansas	(1897, 1901-03, 05, 08-16, 19-20, 22-29, 47-1
All-Time Program Record	2,196-1,384-6 (.612
	SEC: 397-383 (.509)/2
An Time Comercial Necolal Idais	SWC: 264-205 (.563)/2
	SWC. 264-205 (.565)/2 Combined: 661-588 (.529)
Conforance Titles/Vears	CEC Overally 2/1000, 200
	SEC Overall: 2/1999, 200 estern Division: 5/1999, 2004, 2007, 2011, 20
2FC M	2011, 2011, 2011, 2014, 2001, 2011,
Conformed Tournament Decembly	SWC: 2/1989, 199 SEC: 33-40 (.452)/2
contenence tournament Record/Years	
	SWC: 18-25 (.419)/
0f	Combined: 51-65 (.440)/:
conterence tournament litles/Years	SEC: Nor
NOAA D. I.	SWC: 1/198
NCAA Doctoopean Docard	83, 85-90, 95-96, 98-99, 2002-15, 2017-1 83-66 (.55
NCAA TUSISEdSUII KECUIU	
	1005 1007 1000 2004 2000 2012 2015 201
(1979,	1985, 1987, 1989, 2004, 2009, 2012, 2015, 201
	15-18 (.45
NCAA Super Regional Appearances	
	(2002, 2004, 2009, 2010, 2012, 2015, 2018
	11-7 (.600
NCAA Regional Appearances	2
NCAA Regional Record	57-41 (.568
Overall NCAA Regional Hosts	7 (1999, 2004, 2006, 2007, 2010, 2017, 201
	1979 and 2018 National Runner-u

TEAM INFORMATION

2018 Overall Record	48-21
Home	35-4
Away	6-13
Neutral	7-4
SEC Record	18-12
SEC Tournament	2-1
CEO E: : 1	T1 CEO W D: : :
SEC Finish	I-IST, SEC Western Division
Postseason	·····
	11-4
PostseasonLettermen Returning/LostPosition Starters (including DH) Returning/Lost	11-4 14/19 6/8
PostseasonLettermen Returning/Lost	11-4 14/19 6/8
PostseasonLettermen Returning/LostPosition Starters (including DH) Returning/Lost	

TOP RETURNING PLAYERS

Casey Martin	INF	So.	.345 BA, 87 H, 14 2B, 0 3B, 13 HR, 49 RBI
Heston Kjerstad	OF	So.	.332 BA, 87 H, 16 2B, 0 3B, 14 HR, 58 RBI
Dominic Fletcher	OF	Jr.	.288 BA, 77 H, 16 2B, 1 3B, 10 HR, 49 RBI
Jordan McFarland	INF	Jr.	.299 BA, 35 H, 3 2B, 0 3B, 3 HR, 15 RBI
Jack Kenley	INF	Jr.	.222 BA, 12 H, 2 2B, 0 3B, 0 HR, 10 RBI
Casey Opitz	C/INF	So.	.222 BA, 6 H, 2 2B, 0 3B, 0 HR, 5 RBI

TOP RETURNING PITCHERS

Isaiah Campbell	RHP	R-Jr
Matt Cronin	LHP	Jr.
Kole Ramage	RHP	So.
Cody Scroggins	RHP	R-Jr
Zebulon Vermillion	RHP	So.
Jacob Kostyshock	RHP	Jr.

TOP NEWCOMERS

Trevor Ezell	INF	R-Sr.
Matt Goodheart	INF/OF	So.
Christian Franklin	OF	Fr.
Patrick Wicklander	LHP	Fr.
Jacob Nesbit	INF	R-Fr.
Jacob Burton	RHP	Fr.

.222 BA, 12 H, 2 2B, 0 3B, 0 HR, 10 RBI .222 BA, 6 H, 2 2B, 0 3B, 0 HR, 5 RBI 5-7, 4.26 ERA, 69.2 IP, 75 K, 0 SV 2-2, 3.54 ERA, 48.1 IP, 59 K, 14 SV 1-1, 4.00 ERA, 36.0 IP, 50 K, 0 SV 0-0, 4.60 ERA, 15.2 IP, 18 K, 0 SV

0-0, 4.82 ERA, 9.1 IP, 11 K, 1 SV 0-0, 6.43 ERA, 14.0 IP, 10 K, 1 SV

Bryant, Ark. (SE Missouri State) Magnolia, Ark. (San Jacinto CC) Overland Park, Kan. (Rockhurst HS) San Jose, Calif. (Valley Christian HS) Coppell, Texas (Coppell HS) Diana, Texas (New Diana HS)



For every home run hit, the Razorbacks awarded their teammate with a special Hog hat at home plate. Arkansas hit a school-record 98 home runs in 2018.





A

DAVE VAN HORN

Head Coach • 17th Season • 4 SEC Championships 7 Career CWS Appearances • 19 Career NCAA Appearances

2

After 16 years as head coach of the Razorback Baseball program, Dave Van Horn has continued to elevate Arkansas into one of the nation's premier teams year in and year out. Over his 16 seasons as head Hog, Van Horn has led Arkansas to five College World Series appearances, 15 NCAA Tournament berths, one Southeastern Conference overall title, four SEC Western Division championships and a total of 643 wins, averaging more than 40 wins a season.

Ever since returning to his alma mater in 2003 to take over for retiring SEC legend Norm DeBriyn, Van Horn has continued to successfully field nationally competitive teams, while also grooming numerous All-Americans, all-conference and future Major League players.

Under his guidance, 24 Razorbacks have been named All-Americans, 33 as All-SEC players, and 101 have been picked in the MLB Draft. Those draft picks are the third-most among all active head coaches in the SEC.

Van Horn is the second-winningest coach in Arkansas history with 643 wins entering the 2019 season. Earlier this year, with a win at San Diego State, Van Horn became only the second active head coach in the SEC with 600 or more wins at their current school.

Including his years at Nebraska, Northwestern State and Central Missouri State, Van Horn has racked up 1,014 wins at four-year institutions, which is 15th-most among all active coaches. He is also one of 10 active coaches with 1,000 or more wins at four-year schools.

The highly decorated coach has both individual and team honors throughout his 30-year coaching resume, beginning at Texarkana (Texas) Community College all the way through the present. Individually, he has been named national coach of the year twice, regional coach of the year twice and conference coach of the year four times. His teams have made seven College World Series appearances, tying for the second most among all active head coaches, won five outright conference championships, a Division II National Championship and made 18 trips to the NCAA Tournament in the last 19 years. Van Horn is one of only 11 coaches in NCAA history to lead two programs to the College World Series.

Since joining the Razorbacks as head coach, Van Horn has led his teams to an SEC Championship, four SEC Western Division titles, 16 NCAA Tournament berths and five College World Series appearances. His players have earned 24 All-America honors, 33 All-SEC nods, 109 SEC Academic Honor Roll spots and 13 Academic All-District accolades. Not resting on his laurels, Van Horn has kept his competitive juices flowing as he seeks to bring a national championship to his alma mater.

Not only have his players flourished in collegiate baseball, but several have gone on to solid professional baseball careers. More than 109 former players have signed professional contracts, including former Razorback standouts Dallas Keuchel, James McCann, Andrew Benintendi, Logan Forsythe, Drew Smyly, Brett Eibner, Craig Gentry, Mike Bolsinger, Zack Cox, and Jess Todd.

This year, there are seven former Hogs that are on active MLB rosters, including Brian Anderson (Miami), Andrew Benintendi (Boston), Logan Forsythe (LA Dodgers), Craig Gentry (Baltimore), Dallas Keuchel (Houston), James McCann (Detroit), and Blake Parker (LA Angels). Keuchel became the second Razorback to win a Cy Young Award when he won the AL Cy Young Award following a spectacular 2015 season and won his first World Series with the Astros in 2017.

Benintendi, another Van Horn pupil that has taken the MLB scene by storm, shows the caliber of players coming out of Arkansas isn't slowing down. After a meteoric rise through the minor league ranks, Benintendi has already played in two postseasons with the Boston Red Sox and finished second in the American League Rookie of the Year voting last year. The former Hog hit 20 home runs and stole 20 bases in 2017 to become the youngest left fielder to achieve the feat since Barry Bonds in 1987. He was also the third Red Sox rookie to have that kind of campaign, joining Normal Garciaparra and Ellis Burks.

Van Horn was successful from the moment he took over the program from legendary head coach Norm DeBriyn in 2003. During his first season, Van Horn guided his inaugural squad to both the SEC and NCAA Tournaments. His team was ranked in all four major baseball polls throughout the year and picked up series wins at No. 6 South Carolina and No. 5 Auburn.

The success of the program and Van Horn's no-nonsense approach to his team has endeared him to the Razorback faithful. The Arkansas fan base has grown steadily since Van Horn was given the reins of the program and three renovations have been completed at Baum Stadium since his arrival to accommodate the growing numbers.

For the 14th-straight year, Arkansas placed in the top five of the nation in total and average attendance after the 2018 season. With 8,857 fans per game over 36 home dates, a total of 318,856 fans visited Baum Stadium, good for third in the country.

Baum Stadium, already one of the nicest collegiate baseball parks in the nation, has grown with the addition of nearly 5,000 chair back seats, 32 luxury boxes and now has a capacity of 10,737. Prior to the 2016 season, a 71 by 25 \pm foot videoboard was installed to dramatically improve in-game experience and is one of the largest videoboards in the country.



A || DAVE VAN HORN

One of the things that Van Horn is known for is recruiting fundamental players and molding them into the stars of tomorrow. In his first season with Arkansas, only two Razorbacks were taken in the Major League Baseball first year player draft. That number has grown significantly over the years with a school-record 11 players being drafted in the 2013 MLB Draft. Five of Arkansas' stars, Nick Schmidt (2007), Logan Forsythe (2008), Zack Cox (2010), Ryne Stanek (2013) and Andrew Benintendi (2015) were selected in the first round of the draft and 39 players have been picked in the first 10 rounds since he took over, with Blaine Knight (3rd, Baltimore), Eric Cole (4th, Kansas City), Grant Koch (5th, Pittsburgh), Jax Biggers (8th, Texas), and Carson Shaddy (10th, Washington) all going in the top 10 rounds in the 2018 draft.

The 2018 season was, arguably, Van Horn's best as the Razorback skipper, winning 48 games and reaching the College World Series Finals for the first time in his career and second time in program history (1979). The 48 wins was the most for any Van Horn-led team in Arkansas history and the Hogs made a near impeccable run through the NCAA Tournament.

Arkansas was selected as one of eight national seeds to host throughout the NCAA Regionals and NCAA Super Regionals. It was the seventh time Baum Stadium was selected as a postseason host site and first time in back-to-back years since 2006-2007.

The Razorbacks went a perfect 3-0 through the NCAA Fayetteville Regional last year defeating Oral Roberts, Southern Miss, and Dallas Baptist to reach its seventh NCAA Super Regional in school history. In the next week, the Hogs secured their spot in Omaha for the ninth time in school history, winning a three-game series with SEC-foe South Carolina, 2-1.

In Omaha, Arkansas barreled through the winner's bracket, defeating Texas, Texas Tech, and defending national-champion Florida for a spot in the finals. Arkansas won the first game of the finals against Oregon State, but the Beavers came out on top in games two and three. Nonetheless, the state of Arkansas was well-represented on the national stage as the Razorbacks are now one of only 13 teams with five or more College World Series appearances since the year 2000.

Seven different Razorbacks earned either All-American or All-SEC status at the end of the season, including Carson Shaddy, Heston Kjerstad, Blaine Knight, Casey Martin, Eric Cole, Grant Koch, and Dominic Fletcher.

Shaddy was named an All-America Third Team player by D1Baseball.com and was the only All-SEC first teamer on the team. Right-handed pitcher Blaine Knight was named a First Team All-American by D1Baseball.com and Second Team All-American by the National College Baseball Writers' Association (NCBWA). Heston Kjerstad and Casey Martin both turned in one of the best seasons by a freshman duo in the nation and were named consensus All-Americans by Collegiate Baseball, the NCBWA, and D1Baseball.com.

Along with the numerous postseason honors, Kjerstad was named the SEC Freshman of the Year after hitting .332 over 69 games with an Arkansas freshman record 87 hits, 14 home runs, and 145 total bases. Martin turned in nearly identical numbers, leading the team with a .345 average over 67 games and matching Kjerstad with 87 hits of his own. He hit 13 home runs and drove in 49 RBIs, while stealing eight bases.

A year after missing the NCAA Tournament for the first time since becoming head coach at Arkansas, Van Horn was determined to not only right the ship in 2017, but return to the high level of success that the Razorbacks have enjoyed for decades.

A 19-game turnaround translated to a 45-win season for the Razorbacks, their seventh 40-win season in the last 10 years. Arkansas also hosted an NCAA Regional for the first time since 2010, reaching the final game against Missouri State in what was the sixth regional ever played at Baum Stadium.

A pivotal part of the season that led to that regional host came in the final month at the SEC Tournament. After multiple delays led to Arkansas not even playing its first game until two days after the scheduled date, the Hogs battled back from a first round loss to Mississippi State to run the table and reach the tournament final for the first time since 2007 and fourth time in school history.

The tournament turned out to be the Chad Spanberger show as he earned tournament MVP honors with two multi-home run games and tournament single-game records for home runs (3 vs. Auburn) and RBIs (7 vs. Auburn). In the five games of the tournament, Spanberger led all players with 10 RBIs, three doubles, five home runs, and 26 total bases.

Arkansas led all SEC teams during the season and finished tied for ninth in the nation with 83 home runs. Spanberger led the team with 20 home runs, good for second in the SEC and ninth in the nation. He was just the sixth player in program history to hit 20 or more home runs in a single season.

Across the board, Arkansas' hitters were among the best in the country in 2017. Joining Spanberger, catcher Grant Koch (13), and outfielder Dominic Fletcher (12) also hit 10 or more home runs making Arkansas one of two teams in the SEC to have three players with 10 or more home runs. For Fletcher, his 12 home runs were just one less than the Arkansas freshman record for home runs in a season as he not only earned an SEC All-Freshman Team nod, but was also named a Freshman All-American by the National College Baseball Writer's Association (NCBWA) and Baseball America.

With the monstrous final month performance by Spanberger, he joined five other Razorbacks that were drafted in the 2017 MLB First-Year Player Draft. Trevor Stephan (3rd round, New York Yankees) led the class, followed by Spanberger (6th round, Colorado), Cannon Chadwick (9th round, New York Mets), Dominic Taccolini (10th round, San Diego), Blaine Knight (29th round, Texas), and Josh Alberius (36th round, Miami). Knight opted to return to Fayetteville for his junior season.

The 2015 season might have been one of the most memorable in Razorback history. Arkansas rebounding from a 15-15 record on April 4 to win 18 of their final 25 regular season games and surge into postseason play. After going 2-2 in the SEC Tournament, the Hogs became one of five teams in the country to advance to 14 consecutive NCAA Tournaments, claiming the No. 2 seed in the Stillwater Regional hosted by Oklahoma State.

In what is likely Van Horn's best coaching job in his 27-year career, the Razorbacks went 3-0 in the Stillwater Regional and came back home to host the second Super Regional in program history, knocking off Missouri State in three games for the most improbable College World Series appearance in Arkansas' storied history. Van Horn made his sixth trip to Omaha, including his fourth as the Razorback skipper. He currently has the second-most College World Series appearances among all head coaches in the SEC.

During the run to Omaha, sophomore outfielder Andrew Benintendi put together arguably the finest season in Razorback history. Benintendi became the first Arkansas player to win the Golden Spikes Award, given annually to the nation's best amateur player. He also won the Dick Howser Trophy and was named Baseball America Player of the Year and Collegiate Baseball Player of the Year as the nation's best collegiate player.

Benintendi became just the third player in SEC history to lead the league in home runs and batting average as he joined Rafael Palmeiro (Mississippi State, 1984) and Jeff Abbott (Kentucky, 1994) as the only players in conference history to accomplish the feat. He became the first player in school history to lead the nation in home runs (20) and became the first Division I player since 2009 to hit 20 home runs and steal 20 bases in one season. His historic season was capped by being selected No. 7 overall by the Boston Red Sox in the 2015 MLB Draft, the highest a Razorback has been drafted since Jeff King went No. 1 overall in 1986.

The 2015 Razorbacks finished 40-25, the sixth time in the past seven seasons that Arkansas won 40 or more games. Four players were selected in the MLB Draft, including Benintendi, and four Razorbacks earned conference honors. Benintendi was named the SEC Player of the Year while relief pitcher Zach Jackson was named First Team All-SEC, third baseman Bobby Wernes earned SEC All-Defensive Team honors and right-handed pitcher Keaton McKinney was named to the SEC All-Freshman Team.



DAVE VAN HORN || A

The Razorbacks finished 2015 at No. 2 in the country in average attendance for the third straight year with 8,290 fans per game. The 12,167 fans that attended the June 6 Super Regional game against Missouri State was the largest crowd in stadium history and the third-largest Super Regional crowd in NCAA history. Arkansas also set school records for actual attendance and tickets sold for a single game during the 2015 season.

In 2014, Van Horn led the Razorbacks to their 13th consecutive NCAA Tournament, making the program one of seven teams in the country to advance to the NCAA Tournament each of the last 13 seasons. Arkansas surged into the SEC Tournament as the No. 7 seed after winning six of its final seven regular season games. The Razorbacks made plenty of noise in Hoover, defeating Texas A&M in the opening round, before knocking off No. 10 Ole Miss twice and advancing to the semifinals against LSU.

Arkansas then received an at-large bid to the NCAA Charlottesville Regional as the No. 2 seed and defeated Liberty and Bucknell to advance to the program's sixth-straight regional final, but the Razorbacks saw their season come to an end against Virginia, who finished as the National Runner-up in Omaha.

Arkansas continued to push its best talent to the next level following the season, as six players were taken in the 2014 Major League Baseball First-Year Player Draft, with five of those signing professional deals

Following the 2014 season, Van Horn's coaching duties were far from finished as he became the manager of the USA Baseball Collegiate National Team. Leading the best collegiate players in the country against some of the top teams in the world, Van Horn and Team USA battled Chinese Taipei in a five-game series, Japan in a three-game set and made trips to The Netherlands and Cuba. The squad finished with an overall record of 18-8-2 and captured the Haarlem-Honkbal Week Championship in The Netherlands after defeating Japan 6-3 in the title game. It was the second time Van Horn donned the Stars and Stripes in his coaching career, as he served as an assistant coach on the Collegiate National Team in the summer of 2011.

Arkansas finished the 2013 season with a 39-22 record and an 18-11 mark in SEC play. The Razorbacks' 18 wins in league play were the most since 2010 and Arkansas won seven of 10 conference series for the first time since the 2004 season. The Razorbacks reached the regional final of the NCAA Manhattan Regional. After dropping the opening game of the regional to Bryant, Arkansas bounced back with victories over Wichita State and Bryant before falling to host school Kansas State in the regional championship.

Following the season, Arkansas set a school record with 11 players taken in the 2013 Major League Baseball First-Year Player Draft. The 11 players drafted also was the most in the country, as 10 of those went on to sign professional contracts.

For the third time in his Arkansas tenure, Van Horn guided the Razorbacks to Omaha and the College World Series in 2012. Arkansas used a dominant pitching staff, timely hitting and strong defense to win the Houston Regional and Waco Super Regional to advance to the seventh College World Series in program history. The Razorbacks won their first two games of the College World Series and finished in a tie for third, equaling the second-best finish to a season in school history. Arkansas finished the season with a 46-22 record, the most wins for UA under Van Horn and the sixth-highest single-season win total in school history. The Razorbacks also won 40 games for the fourth straight season and for the 18th time in program history. Arkansas finished the season ranked in the top six in all four of the major college baseball polls, including a No. 3 national ranking in the USA Today/ESPN Coaches Poll, the NCBWA poll and the Collegiate Baseball poll.

Arkansas had a knack for winning the close games in 2012. The Razorbacks played 32 games decided by one or two runs and went 19-13 in those games. Arkansas was 14-9 in one-run games during the 2012 season and had a streak of seven straight one-run victories late in the season. Six of the Razorbacks' seven wins in the NCAA Tournament were by one run, including a pair of 1-0 victories.

Van Horn reached a milestone as the Razorback head coach in 2012 as he earned his 400th win at Arkansas during UA's NCAA Tournament run. Van Horn's 400th win was a significant one as it came against Rice in the Houston Regional. The 1-0 victory over the eighth-ranked Owls put the Razorbacks in the driver's seat of the regional, which they would eventually win with a 5-1 win over Sam Houston State.

In what many people saw as a rebuilding season in 2011, Van Horn guided the Razorbacks to the program's fourth SEC Western Division championship and to the NCAA Tournament. After posting a 38-20 overall record through the SEC Tournament, the Razorbacks were sent to the NCAA Tempe Regional hosted by Arizona State. After dropping its opening game of the regional, Arkansas rallied to reach the regional championship game before eventually falling to the Sun Devils. Arkansas finished the season with a 40-22 record and closed the season ranked in the top 25 of every major poll with an RPI of 14.



Van Horn led Arkansas to the NCAA Tournament for the ninth consecutive year in 2010. The Razorbacks also reached the Super Regional round in back-to-back years for the first time in program history. On the strength of a 40-18 record after the SEC Tournament, the Razorbacks were selected to host an NCAA Regional for the fifth time in school history. Arkansas advanced to the Super Regionals with a 7-2 victory over Washington State in a winner-take-all regional championship game. In the Super Regionals, the Razorbacks went toe-to-toe with the tournament's top seed, Arizona State, on its home field. Arkansas lost a pair of 12-inning heartbreakers to finish the season with a 43-21 record.

Van Horn achieved three coaching milestones during the 2010 regular season. The Razorback skipper picked up his 300th win at Arkansas on April 9 in an 8-3 win over Mississippi State. On February 27 in a 10-8 win over Troy, Van Horn earned his 600th win as a Division I head coach. He recorded career win No. 900 on May 21 in a 4-3 victory at Vanderbilt.

For the second time in his Razorback coaching career, Van Horn and his team made the ultimate postseason push and collected the program's sixth trip to Omaha for the 2009 College World Series. Rebounding from a late-season slump, Arkansas advanced to the semifinals of the SEC Baseball Tournament, before earning its eighth-consecutive berth into an NCAA Regional. Supported by their fans, the Razorbacks hit the road and swept their way through the Norman Regional and Tallahassee Super Regional, besting Washington State and national seeds Oklahoma and Florida State along the way. In Omaha, Arkansas won two games and tied for a third-place national finish, equaling the 1985 team for the second-best finish in program history.

The 2009 regular season had its share of highlights, too. The Razorbacks jumped out to an 8-0 start in SEC play for the first time in program history. The club achieved another first when Collegiate Baseball released its April 6 poll with Arkansas ranked No. 1, the first top ranking by any publication in program history. Arizona State was also ranked No. 1 the same week in a different poll and were coming to Fayetteville for a pair of midweek games, marking the first No. 1 vs. No. 1 matchup at Baum Stadium. Arkansas solidified its top billing by knocking off the Sun Devils in both games.

In the finale against Arizona State, the Razorbacks had the support of a then-Baum Stadium-record 11,014 fans. That number is a significant reminder of the traditionally strong attendance figures for the Arkansas baseball team. In 2009, the Razorbacks finished No. 2 in national attendance with an average of 7,906 fans per game.

Hitting was the focal point in some seasons, while pitching dominated in others, but Van Horn knows that to accomplish his ultimate goal it takes a total team effort. In 2007, Arkansas won the Razorbacks' third SEC Western Division title, when they went 18-12 in league play. The

A || DAVE VAN HORN

Razorbacks were 43-21 overall, hosted their fourth NCAA Regional and finished the season No. 18 in the final Collegiate Baseball rankings.

That team was one of Van Horn's best in terms of individual pitching prospects. Two-time first-team All-American Nick Schmidt was taken by the San Diego Padres in the first round of the MLB Draft (No. 23 overall). Right-handers Jess Todd and Duke Welker were each taken in the second round by St. Louis and Pittsburgh, respectively. Todd also earned second-team All-America honors.

Schmidt's success on the mound was a continuation of his 2006 season, when the lefty was named the SEC Pitcher of the Year by the league coaches. The Razorbacks went 39-21 that season and hosted another NCAA Regional.

A hot start to the 2005 season had the Razorbacks ranked as high as No. 5 nationally as they opened the year 20-2, but a rash of bad luck sidetracked what was shaping up to be a magical year. Despite the setbacks, the Razorbacks did come just a breath away from pulling one of the nation's biggest upsets as it won its first two games at the NCAA Austin Regional. Arkansas would go all the way to the final game of the regional before losing to eventual national champion Texas.

Arkansas' 2004 season was one for the history books as the Razorbacks won 45 games, shared the SEC regular-season title, hosted NCAA Regional and Super Regional games and made its fifth appearance at the College World Series. The following all came true despite the Razorbacks getting picked to finish last in the SEC's Western Division by the league coaches. Along the way, Arkansas won 19 SEC games, swept a weekend series in Baton Rouge, Louisiana against No. 2 LSU and dispatched a tough Florida State team in the Super Regional in two games. The Razorback sweep of LSU was the first time since 1988 that the Tigers had been swept at home by a conference opponent. The Razorback accomplishments led to a top 10 finish in all four major collegiate baseball polls, including a No. 6 ranking by Baseball America.

Prior to taking the helm of the Arkansas program on June 21, 2002, Van Horn enjoyed a very successful five-year run as the head coach at the University of Nebraska. In a short period of time, he built a once-fledgling program into a national powerhouse. Prior to his arrival, the Cornhuskers had made just four postseason appearances in 108 years of baseball history. With their new skipper on the bench, Nebraska went to four NCAA Tournaments and two College World Series.

During his stint with Nebraska, Van Horn amassed a 214-92 (.699) record, won three consecutive Big 12 Tournament titles and earned Nebraska's first regular-season conference title in 51 years. He was twice named the American Baseball Coaches Association's Midwest Region Coach of the Year and posted back-to-back 50-win seasons in 2000 and 2001. In his second season with Nebraska, Van Horn guided his club to its first NCAA Tournament berth in 18 years after it won the Big 12 Tournament, its first title of any kind in nearly 50 years.

Similar to what he has done at Arkansas, Nebraska's players shined with Van Horn at the helm. The Cornhuskers had at least one player named a finalist for national player of the year honors in three seasons including a pair of Dick Howser Award Finalists. Seven players were named first-team All-America and 26 earned All-Big 12 accolades including a school-record nine in 2000. The Cornhuskers also excelled in the classroom with 30 Phillips 66 Academic All-Big 12 selections (21 first-teamers) and seven players named academic all-district.

Prior to his move to Nebraska, Van Horn coached three seasons with Northwestern State in Natchitoches, Louisiana, his first foray as a head coach in Division I. He went 106-65 (.620) in those three seasons and won two Southland Conference regular-season titles (1995 and 1997). Each title also earned him Southland Conference Coach of the Year honors.

Van Horn spent one season at the Division II level, coaching Central Missouri State in 1994, and his effects there were awe-inspiring. Taking the reins of the program with just six weeks of preparation before the season, the Mules got off to a quick start by winning 12 of their first 13 games and eventually put together a 21-game winning streak. CMSU won the MIAA Conference Championship and the tournament title before eventually dominating at the NCAA Championships to win the school's first national championship. In 2000, Central Missouri honored Van Horn and his 1994 team by inducting them into the Central Missouri State Hall of Fame.

The storied career of Van Horn as a head coach began with a humble start at Texarkana (Texas) Community College in 1989. In five seasons with the Bulldogs, Van Horn guided Texarkana to a 214-72 (.748) record. He set records for single-season wins in four of his five seasons, beginning with his first, and guided his 1992 squad to the NJCAA Texas Eastern Conference Championships.

Prior to his first stint as a head coach, Van Horn worked with the man he replaced at Arkansas, DeBriyn, for four seasons as a graduate assistant, assisting the Razorbacks to a pair of College World Series. Arkansas was 184-71-1 (.721) while he was a GA and made the NCAA Regional Tournament in each of his four seasons.

Van Horn's playing career was spent in the infield, where he was a highly touted player. Two seasons at McLennan (Texas) Community College earned him All-America, Region 5 Player of the Year, all-conference and all-region honors. The standout defensive third baseman was drafted by the Chicago White Sox, but instead Van Horn transferred to Arkansas.

In one year with the Razorbacks, Van Horn earned All-Southwest Conference honors as well as the team's most valuable player and SWC Newcomer of the Year accolades. Following his junior year, the Atlanta Braves selected Van Horn in the 10th round of the 1982 draft. Van Horn would spend three seasons with the Braves organization before returning to Fayetteville to begin his coaching career.

Van Horn is married to the former Karen Lee. The couple has two daughters, Hollan and Mariel.



The Van Horn Family (L to R): Mariel, Karen, Dave, Hollan Clark, and Jacob Clark.

DAVE VAN HORN || 🛕

THE DAVE VAN HORN FILE

PERSONAL

Born: Sept. 17, 1960

Hometown: Kansas City, Mo. Alma Mater: Arkansas (1988)

Masters of Science: East Texas State Univ. (1992)

Wife: Karen

Daughters: Hollan, Mariel

Named Head Coach at Arkansas: June 21, 2002

COACHING HISTORY

2003-Present Arkansas (Head Coach)
 1998-2002 Nebraska (Head Coach)
 1995-1997 Northwestern State (Head Coach)
 1994 Central Missouri State (Head Coach)

1989-1993 Texarkana CC (Head Coach) 1985-1988 Arkansas (Graduate Assistant)

PLAYING HISTORY

1982-1984 Atlanta Braves Organization

1982 MLB Draft: 10th Round (Atlanta Braves)

1982 Arkansas

1980-1981 McLennan (Texas) Community College

HEAD COACH BY THE NUMBERS

1,228-604 (30 Yrs) Overall Record as Head Coach 1,014-532 (25 Yrs) Overall Four Year College Record

 963-521 (24 Yrs)
 Overall D1 Record

 643-364 (16 Yrs)
 Record at Arkansas

 214-92 (5 Yrs)
 Record at Nebraska

106-65 (3 Yrs) Record at Northwestern State
51-11 (1 Yr) Record at Central Missouri State
214-72 (5 Yrs) Record at Texarkana Community College

COACHING HONORS

2004 SEC Coach of the Year 2001 Baseball America National Coach of the Year 2001 BIG 12 Coach of the Year ABCA Midwest Region Coach of the Year 2001 2000 ABCA Midwest Region Coach of the Year Southland Coach of the Year 1997 1995 Southland Coach of the Year 1994 NCAA Division II Coach of the Year 1994 ABCA Central Region Coach of the Year

HALL OF FAME

2019 Arkansas Sports Hall of Fame
 2013 Winnetonka High School Hall of Fame
 2012 Ban Johnson League Hall of Fame
 2001 Central Missouri State Hall of Fame



		VAN H	ORN'S	CARE	ER NUMBE	ERS	
Year	School	Record	Pct.	Conf.	Place	Tourn.	NCAA
1989	Texarkana CC	39-18	.684	NA	NA	NA	
1990	Texarkana CC	44-14	.759	NA	NA	NA	
1991	Texarkana CC	45-12	.789	NA	NA	NA	
1992	Texarkana CC	48-10	.827	NA	1st	NA	
1993	Texarkana CC	38-18	.678	NA	NA	NA	
	Totals	214-72	.748				
1994	Central Missouri St.	51-11	.823	15-1	1st (Div.)	1st (4-1)	NCAA DII Champs
<u></u>	Totals	51-11	.823	15-1		1 (4-1)	
1995	Northwestern St.	37-15	.711	19-5	1st	DNP (0-2)	
1996	Northwestern St.		.557	14-16	2nd (Div.)	2nd (3-2)	
1997	Northwestern St.	35-23	.603	19-9	1st	DNP (0-2)	
<u></u>	Totals	106-65	.620	52-30		3 (3-6)	
1998	Nebraska	24-20	.545	10-13	7th	DNQ	DNQ
1999	Nebraska	42-18	.700	16-9	5th	1st (4-0)	NCAA (1-2)
2000	Nebraska	51-17	.750	21-9	2nd	1st (5-1)	NCAA (4-2)
2001	Nebraska	50-16	.758	20-8	1st	1st (4-0)	CWS (5-2)
2002	Nebraska	47-21	.691	16-11	2nd	2nd (3-1)	CWS (5-3)
	Totals	214-92	.699	67-39		4 (16-2)	4 (15-9)
2003	Arkansas	35-22	.612	14-16	6th West	T-7th (0-2)	NCAA (1-2)
2004	Arkansas	45-24	.652	19-11	T-1st Overall	4th (2-2)	CWS (6-3)
2005	Arkansas	39-22	.636	13-17	T-5th West	T-7th (0-2)	NCAA (2-2)
2006	Arkansas	39-21	.650	18-12	2nd West	T-7th (0-2)	NCAA (1-2)
2007	Arkansas	43-21	.672	18-12	1st West	2nd (3-1)	NCAA (2-2)
2008	Arkansas	34-24	.586	14-15	4th West	DNQ	NCAA (0-2)
2009	Arkansas	41-24	.631	14-15	4th West	4th (2-2)	CWS (7-2)
2010	Arkansas	43-21	.672	18-12	2nd West	T-7th (0-2)	
2011	Arkansas	40-22	.645	15-15	1st West	T-3rd (2-2)	
2012	Arkansas	46-22	.676	16-14	T-2nd West	T-9th (0-2)	, ,
2013	Arkansas	39-22	.639	18-11	2nd West	T-3rd (2-1)	NCAA (2-2)
2014	Arkansas	40-25	.615	16-14	4th West	T-3rd (3-2)	
2015	Arkansas	40-25	.615	17-12	3rd West	T-5th (2-2)	CWS (5-3)
2016	Arkansas	26-29	.473	7-23	7th West	DNQ	DNQ
2017	Arkansas	45-19	.703	18-11	2nd West	2nd (3-2)	NCAA (3-2)
2018	Arkansas	48-21	.696	18-12	T-1st West	T-3rd (2-1)	CWS Runner-Up (9-3)
	Totals	643-364	.639	253-222		14 (21-25)	15 (52-35)
Career	Totals	1,228-604	4 .670	387-292		44-34 (.564	4) 67-44 (.604)

A || COACHING STAFF



NATE THOMPSON

Assistant Coach • Recruiting Coordinator 1 College World Series 3 NCAA Super Regionals • 4 NCAA Regionals

30

Nate Thompson enters his second season as the assistant coach and recruiting coordinator for the Arkansas baseball team.

Thompson's first year with the Razorbacks was nothing short of extraordinary as he guided one of the best hitting lineups in the nation in 2018 to a national runner-up finish at the College World Series. Led by freshman All-Americans Heston Kjerstad and Casey Martin, Arkansas, as a team, hit .296, its best season since 2010 and hit a school-record 98 home runs. The home runs were good for a tie for third-most in the nation as five different Razorbacks notched 10 or more long balls during the season.

As for Martin and Kjerstad, the duo combined for a .339 batting average, 27 home runs and 107 RBIs which led all freshman duos in the SEC. Martin led the team with a .345 average, while Kjerstad led in home runs (14) and RBIs (58). Those home runs also led all freshmen in the SEC.

Centerfielder Dominic Fletcher also turned in a strong sophomore season under Thompson's tutelage as he recorded a .288 batting average with 10 home runs and 49 RBIs becoming the first Razorback with 10 or more home runs in his first two years since Rodney Nye in 1998. Fletcher went on to play for the Team USA Collegiate National Team become the fourth hitter (Jeremy Eierman, Jake Burger, Tate Matheny) in the last four years under Thompson to don the Red, White and Blue.

As a team, Arkansas ranked in the top-25 in the country in sacrifice hits (42, 2nd), home runs (98, 3rd), hits (695, 4th), runs scored (482, 8th), walks (324, 12th), slugging percentage (.475, 13th), batting average (.296, 23rd) and runs per game (7.0, 23rd). The runs, RBIs and walks were Arkansas' best since 2000. In conference play, the Hogs were tops in batting average (.302), on-base percentage (.380), slugging (.486), hits (310), home runs (45), total bases (499) and sacrifice flies (19).

In 2017, his final season with Missouri State, Thompson helped it reach the NCAA Super Regionals as part of a 43-20 season and a Missouri Valley Conference championship. The Bears' offense hit .274 as a team and hit 80 home runs for the second-straight year. With Thompson on staff, Missouri State hit .270 or better in each of his three seasons and averaged just under seven runs per game. In his three years in Springfield, Thompson


helped the Bears average a slash line of .287/.391/.453, while breaking the school record for walks in 2015 (317) and again in 2017 (351).

Thompson was a key reason for the emergence of All-American third baseman Jake Burger, who recently was taken 11th overall in this week's MLB First-Year Player Draft by the Chicago White Sox, and was the first player in Missouri State history to be selected in the first round. Burger led the Bears, offensively, last season, hitting .328 with 22 home runs, 65 RBIs, and a .648 slugging percentage. Burger was named a semifinalist for the Dick Howser Trophy and Golden Spikes Award for the second-straight year. He ranked second among all active Division I hitters with 47 career home runs, while his 241 career hits is the 11th-best total in Missouri State history. In 2017, he was named a first team All-American for the third consecutive season, becoming only the second player in MSU history to earn that distinction.

Shortstop Jeremy Eierman, another pupil of Thompson, put together his own All-American season in 2017, being named a first team All-American by Perfect Game/Rawlings as a shortstop. He hit .313 with 23 home runs and a team-leading 68 RBIs. His home runs were good for fifth nationally and he and Burger formed the nation's top home run hitting duo with 45 combined round-trippers. Eierman went on to get selected in the 2018 MLB Draft by the Oakland Athletics in the supplemental second round.

In 2016, the Bears blossomed at the plate under the tutelage of Thompson with an MVC-best .299 team batting mark-their top single-season average since 2009. MSU led the Valley in nearly every major offensive statistical category, including slugging (.500), on-base percentage (.391), runs scored (440), RBIs (412), doubles (121), triples (26), home runs (80) and total bases (1027). The Bears' 80 long balls ranked as the sixth-best total in club history, led by NCAA Division I home run leader Spencer Johnson (24), who earned All-America honors with Burger (21) after ranking No. 1 and No. 2 in the nation, respectively.

Three different position players signed professional contracts at the conclusion of Thompson's first season with the Bears, including MVC Defensive Player of the Year Joey Hawkins and all-MVC performer Dylan Becker, who signed with the St. Louis Cardinals, as well as first-team all-conference pick Tate Matheny, who agreed to terms with the Boston Red Sox after being selected in the fourth round of the MLB Draft. Johnson joined the



COACHING STAFF || A



group last year, signing with the Houston Astros after being selected in the 16th round of the 2016 MLB Draft. With Burger being drafted in 2017 and Eierman in 2018, Thompson has been responsible for the three highest draft picks in Missouri State history.

During the 2015 season, Burger became just the third Bear rookie, along with Mark Bailey (1980) and Bob Blakley (1974), in the 52-year history of the program to be selected for an All-America team (other than an all-freshman squad).

Additionally, Thompson's first full year with MSU produced one of the top recruiting classes in program history. Anchored by a home-grown crop of standouts that included nine players rated among the top 31 high school recruits in the state of Missouri by either Perfect Game USA or Prep Baseball Report, the Bears' 2015 recruiting class was ranked 35th in the nation by Collegiate Baseball. In 2016, Thompson was named the best recruiter in the Missouri Valley Conference by D1Baseball.com.

Thompson joined the Bears staff in July 2014 as MSU's lead hitting instructor and recruiting coordinator. An assistant coach at Hutchinson (Kan.) Community College for four years, Thompson filled the vacancy left by the retirement of Brent Thomas after 32 years of continuous service on the Bears' staff.

Thompson served as Hutchinson's primary hitting coach from 2011 through the 2014 season, over which time he helped lead the Blue Dragons to a pair of KJCCC West regular-season titles and two of the top five win totals in program history. This past spring Hutchinson broke 17 team or individual school records during a 43-17 campaign that saw it rank among the NJCAA's top 20 nationally in 14 offensive statistical categories. In 2014 alone,

Thompson helped mentor outfielder Matt Jones, a 25th round selection of the Los Angeles Dodgers in the 2014 MLB Draft, Jayhawk West Most Valuable Player Jake Schleppenbach and national pitcher of the year Kyle Simonds, who became the first player in Hutchinson history to earn first-team All-America recognition.

Over his four-year stint as an assistant coach in Hutchinson, Thompson helped steer a program that averaged 35 wins per season while posting a .613 winning percentage and producing 23 All-Jayhawk West Division selections, eight of which went on to earn NJCAA All-Region VI honors. In 2012, the Blue Dragons logged a 40-17 ledger, including a Jayhawk West Division crown with a 23-9 conference mark. Led by second-team All-American Tanner Lubach, seven Blue Dragons earned all-conference honors that season, with four players signing to continue their careers at the Division I level.

Thompson spent three seasons at Nebraska as the Cornhuskers' volunteer assistant prior to his arrival in Hutchinson. In that capacity, he instructed the Husker outfielders and assisted with the infield group, playing key roles in the development of 2008 All-Big

12 performers and MLB draftees Jake Opitz (12th round, Cubs) and Mitch Abeita (19th round, Yankees), as well as future MLB player Cody Asche, who helped Nebraska log an impressive 41-16-1 campaign and earn the right to host an NCAA Regional in Lincoln.

Following the completion of his own collegiate playing career at Dallas Baptist, Thompson began his coaching career as a student assistant with the Patriots. A two-year letterwinner in the DBU outfield, Thompson helped the Patriots claim the 2004 NCCAA national championship after turning in a standout two-year career at Garden City (Kan.) Community College. He was a key figure on the Busters' 2003 Jayhawk West Division championship team, earning NJCCAA Distinguished Academic All-America honors.

During the 2006 season, Thompson aided a Dallas Baptist coaching staff that included current Patriots head coach Dan Heefner, working with the DBU outfielders while assisting with hitting instruction and the implementation of the club's strength and conditioning program. The Patriots recorded a .329 team batting mark en route to a 33-23 season and saw a school-record seven players taken in the MLB Draft. From there, Thompson moved into a graduate assistant role at Fort Hays (Kan.) State, where he served as the Tigers' primary hitting and outfield coach during the 2007 campaign. A pair of Tigers earned ABCA All-Central Region recognition under Thompson's tutelage as Fort Hays State finished with a 33-20 overall record.

Additionally, Thompson gained experience during the summer of 2007 as an assistant coach with the Mat-Su Miners of the Alaska Baseball League, where he was nominated for the league's assistant of the year honor. Thompson also served as director of Nebraska's summer baseball camps from 2008-10, overseeing program development and personnel while assisting with the instruction and skill development phases of the camps.

A native of Goodland, Kan., Thompson graduated cum laude with his bachelor's degree in kinesiology from Dallas Baptist in 2006 and earned a master's degree in sports administration at Fort Hays State in 2008. He married the former Anna Schardt in 2009, and the couple has three daughters, Nevaeh, Natalie and Nora.

PERSONAL

Born: Nov. 11, 1982

Alma Mater: Dallas Baptist (2006)

Wife: Anna

Children: Nevaeh, Natalie, Nora

COACHING HISTORY

2018-Present Arkansas (Assistant Coach/Recruiting Coordinator)

2015-17 Missouri State (Assistant Coach)

2011-2014 Hutchinson (Kan.) Community College (Assistant Coach)

2008-2010Nebraska (Volunteer Assistant Coach)Summer 2007Mat-Su Miners (Assistant Coach)2007Fort Hays State (Graduate Assistant)2006Dallas Baptist (Student Assistant)

PLAYING HISTORY

2004-2005 Dallas Baptist

2002-2003 Garden City (Kan.) Community College



The Thompson Family (L to R): Anna, Navaeh, Natalie, Nate, and Nora (front).

A || COACHING STAFF



MATT HOBBS

Assistant Coach • Pitching Coach 1 Big 12 Tournament Championship 1 NCAA Super Regional • 3 NCAA Regionals

47

Matt Hobbs was announced as the new Razorback pitching coach in November 2018 by head baseball coach Dave Van Horn. Hobbs comes from Wake Forest where he spent the last four seasons.

In Hobbs' four seasons in Winston-Salem, 12 Demon Deacon pitchers were drafted or signed free-agent contracts in four years (2014-18), including four each following the 2016 and 2017 seasons and three after the 2018 season. In his coaching career, 33 student-athletes have either been drafted or signed pro contracts, including 29 who were undrafted heading into college.

Hobbs has coached eight players that have been drafted in the top-10 rounds, including 2018 first-round pick Griffin Roberts, and has helped develop a total of seven big leaguers: Rob Zastrysny, Guido Knudson, Matt Stites, Dylan Axelrod, Jeff Stevens, Chuckie Fick and Tanner Scheppers and Kyle Zimmer.

In each of his first three years in Winston-Salem, the Demon Deacons improved in ERA (5.73 to 5.24 to 4.11), strikeouts (364 to 435 to a program-record 559), walks per nine (5.03 to 4.35 to 3.83) and opponent batting average (.281 to .280 to .247).

The 2018 Deacon pitching staff set a new program record for strikeouts per nine innings, fanning more than one batter per inning. The Demon Deacons also significantly improved their win totals the first three years under Hobbs, from 27 to 35 to 43, winning the 2017 NCAA Winston-Salem Regional and falling a game short of the College World Series at the Gainesville Super Regional.

The pitching staff excelled down the stretch in 2017, recording a 3.81 ERA, .240 opponent batting average and more than a strikeout per inning against the likes of Florida, West Virginia and UMBC in the NCAA Tournament.

Hobbs oversaw Parker Dunshee's development as he became a two-time all-conference starting pitcher, seventh-round draft pick and Wake Forest's all-time strikeout record holder. Fellow pitchers Donnie Sellers (11th round), Connor Johnstone (21st round) and Griffin Roberts (29th round – did not sign) were also drafted for the first time in their careers, as Johnstone and Roberts also earned All-ACC honors. Roberts was drafted No. 43 overall the following year, while Rayne Supple (13th round) and Chris Farish (free agent signee) also started their pro careers in 2018.

Before coming to Wake Forest, Hobbs spent four years as the pitching coach at Missouri, which is also his alma mater. During his four years in Columbia, Hobbs had seven of his pitchers drafted in three seasons and guided four players to all-conference honors.

In 2013, Missouri's first year in the SEC, Hobbs helped mentor Zastryzny, who was selected with the second pick of the second round in the draft. Hobbs also helped quide

pitcher Keaton Steele to All-SEC First Team honors as Steele was the only player in the nation to lead his team in wins and saves.

The pitching staff in 2013, despite being made up of eight newcomers, ranked among the best in recent Mizzou history with a 3.87 ERA in 50 games. That was the best team mark by a Tiger team since 2006. His three regular starters all had ERAs 3.80 or lower and his staff allowed just 152 walks, which was third in the league.

In 2012, he mentored starter Zastryzny to honorable mention All-Big 12 honors and closer Dusty Ross to a spot on the All-Big 12 Second Team.

In 2011, three of his pitchers were selected in the MLB Draft and he coached All-Big 12 Freshman Team honoree Zastryzny and All-Big 12 honorable mention pick Phil McCormick.

Hobbs spent the 2010 season as the pitching coach at the University of San Francisco, where his staff ranked fourth in the West Coast Conference in ERA and was second in the league in fewest walks per nine innings. Also, Hobbs turned Kyle Zimmer from a third baseman into a pitcher. Hobbs' tutelage and foresight paid off for Zimmer, who was drafted fifth overall in the MLB Draft by the Kansas City Royals.

Before USF, Hobbs spent three years as the associate head coach, pitching coach and recruiting coordinator at UC-San Diego. The Tritons made a trip to the Division II College World Series in 2009. They finished that year ranked No. 3 after claiming the school's first ever Regional Championship.

Under Hobbs, UCSD's pitching staff allowed the fewest number of walks per nine innings in D-II in 2009 and ranked 12th nationally with a 3.73 ERA.

Prior to his stint at UC-San Diego, Hobbs spent two seasons as the pitching coach at Santa Barbara City College. In 2006, Hobbs' staff allowed the fewest walks in the Western State Conference, while the 2005 squad led the WSC with a 2.27 ERA. During the summers, Hobbs was the pitching coach for Foresters Baseball, which won the National Baseball Congress World Series in 2006 after finishing runner-up in 2005. Hobbs also served one season as an assistant coach at Chapman University, where he worked with the pitchers and catchers.

Hobbs pitched at Missouri from 1999-2002, where he won 13 games and struck out 125 batters. Hobbs was drafted twice, first by the San Diego Padres in 2001 and then by the Kansas City Royals in 2002.

Hobbs and his wife, Marta, have two daughters, Addison and Taylor, and a son, Will.



COACHING STAFF ||

PERSONAL

Born: March 2, 1980 Alma Mater: Missouri (2002)

Wife: Marta

Children: Addison, Taylor, Will

COACHING HISTORY

Arkansas (Pitching Coach) 2019-Present Wake Forest (Pitching Coach) 2015-18 2011-14 Missouri (Pitching Coach)

University of San Francisco (Pitching Coach) 2010 UC-San Diego (Associate Head Coach) 2008-09 Santa Barbara City College (Pitching Coach) 2006-07 Chapman University (Pitching Coach) 2005

PLAYING HISTORY

MLB Draft: 50th Round (Kansas City Royals) MLB Draft: 30th Round (San Diego Padres) Missouri 2002 2001 1999-2002



The Hobbs Family (L to R): Will, Matt, Addison, Marta, and Taylor.



A || SUPPORT STAFF



CLAY GOODWIN

Director of Baseball Operations 12th Season • Arkansas (2005)

Clay Goodwin is entering his 12th season with the Arkansas coaching staff as its Director of Baseball Operations.


In his capacity as the Director of Baseball Operations, Goodwin coordinates many of the behind-the-scenes aspects of the Razorback baseball program as he works in conjunction with the Arkansas coaching staff.

Prior to his appointment to Director of Operations, Goodwin spent the 2006 season as the Razorbacks' fifth-year student assistant coach. He assisted the UA coaching staff with practices, day-to-day administrative duties and game day activities. He then served as a graduate manager for Arkansas during the 2007 season.

Goodwin was an outstanding player for the Razorbacks over four seasons and his name is littered throughout the Arkansas record book. An excellent defensive third baseman, he was also known to have an effective bat as he finished his career with a .297 average, 49 doubles, 12 home runs and 127 RBI. At the conclusion of his four years, he ranked eighth in career at bats (750), tied for ninth in career hits (223) and tied for fifth in career singles (157). Goodwin appeared in 202 games as a Razorback, making 193 starts.

Goodwin was born on Oct. 1, 1981, and graduated from the University of Arkansas in May of 2005 with a degree in kinesiology. He completed his master's degree in the fall of 2006 at the University of Arkansas in workforce development.

Goodwin is married to the former Jill Johnson. They have one daughter, Caroline (7), and one son, Gage (4).



The Goodwin Family (L to R): Clay, Caroline, Jill, and Gage.



TAYLOR SMART

Volunteer Assistant Coach 1st Season • Tennessee (2017)

9

Former Tennessee standout and MLB Draft pick Taylor Smart will serve as the volunteer assistant for the Razorback baseball team in 2019.

Smart, a member of the Tennessee baseball program for the 2013 and 2014 seasons after transferring from Western Nevada College, was a 26th round draft pick by the Seattle Mariners after his senior season and spent one year in the minor leagues as a third baseman.

Smart recently worked at Arizona under head coach Jay Johnson as the Wildcats' graduate assistant. He was the camp coordinator for the Jay Johnson Baseball Academy and assisted in the day-to-day activities for the Wildcats. Prior to that, Smart was the student assistant at his alma mater for the 2017 season and worked with the infielders, hitters, as well as serving as the first base coach.

A native of Washington, Smart played two seasons (2011, 2012) at Western Nevada College prior to transferring to Tennessee. He led WNC to a 45-15 overall record and the Scenic West Conference championship in 2011. Smart recorded a .427 on-base percentage with 37 walks and nine stolen bases while hitting primarily out of the two-hole to earn All-Region and First Team All-Conference honors as a freshman.

In 2012, he led the team with 53 runs scored while posting a .407 on-base percentage with 34 RBIs and 12 stolen bases. He won All-Region honors again, claiming a spot on the second team and helped the Wildcats reach the 2012 JUCO World Series

At Tennessee, Smart combined to hit .280 over 102 games, while totaling 100 hits, 18 doubles, six home runs, and 48 RBIs. As a junior, he led the Volunteers with 23 walks and three sacrifice flies. As a senior, Smart was the everyday third baseman, playing in 53 of 54 games and making 52 starts. He batted .292 in his final year with nine doubles, 37 runs scored and 29 RBIs.

Smart also tied his career-best six-game hitting streak (March 23-April 4) in which he was an impressive 11-for-24 (.458) with four doubles, five runs scored, one homer and eight RBIs.

After being selected by Seattle in the 2014 draft, Smart went on to play 44 games in the minor leagues with the Everett AquaSox at the Single-A Short Season level, tallying 12 RBI and 11 runs scored on 31 hits.

Smart played for the Amarillo Thunderheads in the Independent American Association in 2015, recording 33 hits and a team-leading five sacrifice hits. He also played a 17-game stint with the Wichita Wingnuts in which he notched 13 hits and 11 RBIs.

In 2016, Smart played for the Windy City Thunderbolts in the Independent Frontier League. He led the team in triples (3) and sacrifice hits (4), while also totaling 64 hits, 34 runs scored, seven doubles and 31 RBIs.

Smart graduated from Tennessee in 2017 with a degree in Sociology.



SUPPORT STAFF || A



ZACH BARR

Director of Video and Scouting 2nd Season • Arkansas (2017)

Zach Barr enters his second season as director of video and scouting for Razorback Baseball.

His duties include studying video of games and practices with the team as well as scouting of opponents during the season.

Barr is a former player under Dave Van Horn as a transfer from Central Arkansas prior to the 2014 season. In his two years at UCA, he pitched in 22 games and had a 3-0 record with a 2.56 ERA and struck out 31 batters.

A native of White Hall, Arkansas, Barr earned all-state and all-conference honors twice in his high school career and played in the AAA All-Star Game and Central Arkansas All-Star Game.



COLBY SUGGS

Student Assistant 2nd Season 38

Colby Suggs is entering his second season on the Arkansas support staff as a student assistant. He was a letterwinner with the Razorbacks from 2011-13 and was 2013 MLB Draft pick by the Miami Marlins.

Suggs was the 73rd overall pick by the Marlins in the Competitive Balance Round B of the 2013 MLB First-Year Player Draft after spending three years with the Hogs.

In 65 career appearances with Arkansas, Suggs compiled a 1.36 career ERA with 87 strikeouts and 13 saves. His career save total is still tied for fifth most at Arkansas all time.

Suggs was a major component in Arkansas' run to the 2012 College World Series where he won seven games in 30 appearances out of the bullpen, finishing with a team-low 1.38 ERA and 11 saves.

Suggs is from Sulphur Springs, Texas and is married to Diamond Dolls coordinator Hannah Suggs. They have a son, Miller.



BLAINE KINSLEY

Strength and Conditioning Coach 2nd Season • Lenoir-Rhyne (2010)

With experience at the college and professional level, Blaine Kinsley was named the strength and conditioning coach for the Razorback baseball team in the summer of 2017.

Kinsley joined the Razorbacks after spending nine months working as the head strength and conditioning coach with the St. Louis Cardinals Double-A affiliate Springfield. He also worked at the Cardinals spring training site in Jupiter, Fla.

Prior to the Cardinals, Kinsley was the assistant strength and conditioning coach at East Carolina University, working primarily with the baseball, soccer, and men's tennis teams. He also assisted with the football program that was the Conference USA Eastern Division Co-Champions in 2011 and 2012.

Kinsley's baseball teams at ECU advanced to the NCAA Regionals in 2014 and 2016, advancing to the Super Regionals in 2016. He's also coached 25 major leaguers in their offseason, including Mike Wright, Shawn Armstrong, and Chris Heston.

Before ECU, he spent 16 months working in the Chicago Cubs organization as the head strength coach for the Peoria Chiefs, the Cubs Low Class A affiliate. While in Peoria, III., he was responsible for implementing the strength and conditioning program and injury prevention program, which earned him 2012 Midwest League Strength Coach-of-the-Year honors.

Prior to his time in the Cubs organization, Kinsley interned at Hendricks Motor Sports where he was responsible for assisting with workouts for the pit crew in the summer of 2010.

Kinsley, who also has three years of coaching experience, served as an assistant Babe Ruth coach at the Greenville Parks and Recreation (2008-09), has worked baseball camps at the University of Virginia (2009) and was an assistant development JV Coach at Lenoir-Rhyne (2010) where he worked with the pitching staff and coached third base.

A native of Greenville, N.C., Kinsley earned his bachelor's degree in sports management with a minor in health and exercise science from Lenoir-Rhyne, where he was a four-year letterwinner in baseball and two-year letterman in football for the Bears.

He is married to Emily Hartley.

-- 2019 TEAM MANAGERS --



DOUG WILLEY



PHIL CEBUHAR



SEAN O'NEIL



CALE PETRIE



HAYDEN SUTTON



CHANDLER TOLBERT

A || SUPPORT STAFF



JARED GATES

Student Assistant 1st Season 6

Jared Gates is entering his first season on the Arkansas coaching staff as a student assistant. He was a letterwinner with the Razorbacks from 2017 and 2018 and was signed as an undrafted free agent by the Baltimore Orioles in the summer of 2018.

Hailing from Wichita, Kansas, Gates became a postseason hero for the Razorbacks over the last two years, earning the nickname "Mr. June" after coming up with clutch hits throughout the SEC and NCAA Tournaments.

Over his 16 games in the NCAA Tournament, Gates was one of the best, hitting .291 combined with 16 runs scored and a .365 on-base percentage.

Gates was endeared by the Razorback faithful in 2017 when he hit a two-run home run in the eighth inning of the NCAA Regional final against Missouri State, a game that was played well into the morning hours the next day and did not finish until 3 a.m. In the regional-deciding game later that day, Gates went deep again, hitting his sixth home run of the year and was responsible for two of Arkansas' five hits.

Gates came to Arkansas prior to the 2017 season after spending two years at Iowa Western Community College where he was a second-team All-America selection and led Iowa Western to the Final Four at the NJCAA World Series.



HARRISON HEFFLEY

Student Assistant 2nd Season 11

Harrison Heffley enters his second season on the Razorback support staff.

Heffley was a standout left-handed pitcher from Rogers High School and went 7-2 with a 2.65 ERA during his senior season. Over 55 innings, he had 67 strikeouts to help lead Rogers High to a 20-8 record in 2016.

During his junior season, Heffley had a 2.50 ERA over 30 innings pitched and pitched a one-hitter in his first varsity start against Siloam Springs in 2015.

Heffley is the son of Lester and Sarah Heffley. His dad played baseball and football at Princeton. He has one brother, Silas, and one sister, Claire, and is majoring in journalism.



COREY WOOD

Athletic Trainer 8th Season • East Carolina (2008)

Corey Wood is entering his eighth season with the Razorback baseball program as the team's athletic trainer.

Wood joined Razorbacks as part of the athletic training staff in June 2011. He spent the previous two years working with Wichita State as a graduate assistant trainer.

While working with WSU's baseball team, he was responsible for the Shockers' day-to-day injury prevention and rehabilitation. Wood also served as the host athletic trainer for the 2011 Missouri Valley Conference baseball tournament and was an intern for the WSU strength and conditioning staff for a year.

Prior to WSU, Wood worked as an intern with the Cleveland Indians through their spring training in 2009. He also directed the aquatic therapy sessions as well as oversaw the strength activities of the year.

Wood earned his bachelor's degree from East Carolina University in May of 2008 and his master's degree in May of 2011 from Wichita State.



KELLY MOORE

Administrative Assistant 16th Season • Arkansas (2004)

Kelly Moore is in her 16th season working for head coach Dave Van Horn in the Arkansas baseball office.

Her duties include coordinating team travel, administration of the equipment budget, organizing recruting databases, and the day-to-day operations of the baseball office.

A native of Fort Smith, Arkansas, Moore also serves as the coordinator for the successful Razorback Baseball Camps.

Moore holds a bachelor's degree in adult education from the University of Arkansas and is married to Max Moore, a native of Fayetteville, Arkansas. The couple has three children, Maddux, Addi Grace, and Sawyer.





ىر		_	- 1-				
No.	Player	Pos.	B/T	Yr.	Ht.	Wt.	Hometown/Previous School
3	Zack Gregory	INF	L/R	Fr	5-10	175	Keller, Texas / Timber Creek HS
4	Trevor Ezell	INF	S/R	R-Sr	5-8	200	Bryant, Ark. / Bryant HS/ Southeast Missouri State
5	Jacob Nesbit	INF	R/R	R-Fr	6-0	170	Coppell, Texas / Coppell HS
7	Jack Kenley	INF	L/R	Jr	6-0	180	Germantown, Tenn. / Houston HS
8	Jordan McFarland	INF/OF	R/R	Jr	6-3	210	Waterloo, III. / Waterloo HS
10	Matt Goodheart	INF/OF	L/R	So	6-1	180	Magnolia, Ark. / San Jacinto CC
12	Casey Opitz	С	S/R	So	5-11	175	Centennial, Colo. / Heritage HS
13	Connor Noland	RHP	R/R	Fr	6-2	215	Greenwood, Ark. / Greenwood HS
14	Caleb Denny	INF	L/R	Fr	6-2	180	Owasso, Okla. / Owasso HS
15	Casey Martin	INF	R/R	So	5-11	175	Lonoke, Ark. / Lonoke HS
16	Andrew Stanley	С	R/R	Fr	5-9	180	Searcy, Ark. / Searcy HS/IMG Academy
17	Trey Harris	OF	R/R	Fr	5-10	165	Little Rock, Ark. / Little Rock Christian Academy
18	Heston Kjerstad	OF	L/R	So	6-3	200	Amarillo, Texas / Randall HS
19	Coby Boulware	INF	R/R	So	5-9	170	Anthem, Ariz. / TCU / Boulder Creek HS
20	Elijah Trest	RHP	L/R	Fr	6-3	205	White Oak, Texas / White Oak HS
21	Jacob Burton	RHP	R/R	Fr	6-0	195	Diana, Texas / New Diana HS
22	Curtis Washington, Jr.	OF/INF	R/R	Fr	6-2	175	West Memphis, Ark. / Academies of West Memphis HS
24	Dominic Fletcher	OF	L/L	Jr	5-9	175	Cypress, Calif. / Cypress HS
25	Christian Franklin	OF	R/R	Fr	5-11	180	Overland Park, Kan. / Rockhurst HS
26	Travis Hester	RHP	R/R	Fr	6-2	195	College Station, Texas / College Station HS
27	Dillon Lifrieri	OF/INF	R/R	Fr	6-0	190	Wilton, CT. / Wilton HS
28	Kole Ramage	RHP	R/R	So	6-1	195	Southlake, Texas / Southlake Carroll HS
29	Marshall Denton	RHP	R/R	R-So	5-11	165	Beebe, Ark. / Beebe HS
31	Caleb Bolden	RHP	R/R	So	6-2	185	Texarkana, Texas / Pleasant Grove HS
32	Matt Cronin	LHP	L/L	Jr	6-2	210	Navarre, Fla. / Navarre HS
33	Patrick Wicklander	LHP	R/L	Fr	6-1	180	San Jose, Calif. / Valley Christian HS
34	Steven Sanchez	LHP	L/L	Fr	6-7	250	Mundelein, III. / Mundelein HS
35	Jacob Kostyshock	RHP	R/R	Jr	6-4	175	O'Fallon, Mo. / Francis Howell HS
37	Caden Monke	LHP	L/L	Fr	6-3	160	Mt. Olive, III. / Mt. Olive HS
39	Evan Taylor	LHP	L/L	Fr	6-4	235	Florence, Ala. / Florence HS
44	Collin Taylor	RHP	R/R	R-So	5-11	220	Florence, Ala. / Florence HS / Walters State CC
45	Kevin Kopps	RHP	R/R	R-Jr	6-0	200	Sugar Land, Texas / George Ranch HS
46	Carter Sells	RHP	R/R	Fr	6-0	190	Brentwood, Tenn. / Ravenwood HS
48	Zack Plunkett	C	R/R	R-Sr	6-2	230	Hurst, Texas / TCU / L.D. Bell HS
49	Liam Henry	LHP	L/L	Fr	6-2	175	Kansas City, Mo. / Park Hill HS
54	Will Barker	RHP	R/R	Fr.	6-2	180	Sherwood, AR / Pulaski Academy
55	Isaiah Campbell	RHP	R/R	R-Jr	6-4	235	Olathe, Kan. / Olathe South HS
57	Cody Scroggins	RHP	R/R	R-Jr	6-0	185	Bentonville, Ark. / Bentonville HS
88	Zebulon Vermillion	RHP	L/R	So	6-4	215	Prairie Village, Kan. / Shawnee Mission East HS
00	TENTION AGUILINION	INTE	L/ N	30	0 4	LIJ	i raille village, Nall. / Silawilee MISSIUII EdSt 113

Coaches and Support Staff

Head Coach:2 Dave Van Horn, 17th Season (Arkansas, 1988)Assistant Coach:30 Nate Thompson, 2nd Season (Dallas-Baptist, 2006)

Assistant Coach: 47 Matt Hobbs, 1st Season (Missouri, 2002)
Volunteer Assistant Coach: 9 Taylor Smart, 1st Season (Tennessee, 2014)

Student Assistants: 38 Colby Suggs, 2nd Season; 11 Harrison Heffley, 2nd Season; 6 Jared Gates, 1st Season

Director of Operations: Clay Goodwin, 12th Season (Arkansas, 2005)
Athletic Trainer: Corey Wood (East Carolina, 2008)
Strength & Conditioning Blaine Kinsley (Lenoir-Rhyne, 2010)

Director of Video and Scouting Zach Barr (Arkansas, 2017)

Managers: Sean O'Neil, Cale Petrie, Hayden Sutton, Chandler Tolbert, Doug Willey, Phil Cebuhar

RADIO/TV ROSTER || A





ZACK GREGORY Fr. • 5-10 • 175 • L/R INF • Keller, Texas



TREVOR EZELL R-Sr. • 5-8 • 200 • S/R INF • Bryant, Ark.



JACOB NESBIT R-Fr. • 6-0 • 170 • R/R INF • Coppell, Texas



JACK KENLEY Jr. • 6-0 • 180 • L/R INF • Germantown, Tenn.



JORDAN MCFARLAND Jr. • 6-3 • 210 • R/R INF/OF • Waterloo, III.



So. • 6-1 • 180 • L/R



CASEY OPITZ So. • 5-11 • 175 • S/R INF/OF • Magnolia, Ark. C/UTL • Centennial, Colo.



CONNOR NOLAND Fr • 6-2 • 215 • R/R RHP · Greenwood, Ark.



CALEB DENNY Fr. • 6-2 • 180 • L/R INF • Owasso, Okla.



CASEY MARTIN So. • 5-11 • 175 • R/R INF · Lonoke, Ark.



ANDREW STANLEY Fr. • 5-9 • 180 • R/R C • Searcy, Ark.



TREY HARRIS Fr. • 5-10 • 165 • R/R OF · Little Rock, Ark.



HESTON KJERSTAD So. • 6-3 • 200 • L/R OF • Amarillo, Texas



COBY BOULWARE So. • 5-9 • 170 • R/R INF • Anthem, Ariz.



ELIJAH TREST Fr. • 6-3 • 205 • L/R RHP • White Oak, Texas



JACOB BURTON Fr. • 6-0 • 195 • R/R RHP • Diana, Texas



CURTIS WASHINGTON, JR. Fr. • 6-2 • 175 • R/R OF/INF · West Memphis, Ark.



DOMINIC FLETCHER Jr. • 5-9 • 175 • L/L OF • Cypress, Calif.



CHRISTIAN FRANKLIN Fr. • 5-11 • 180 • R/R



TRAVIS HESTER Fr. • 6-2 • 195 • R/R OF • Overland Park, Kan. RHP • College Station, Texas



DILLON LIFRIERI Fr. • 6-0 • 190 • R/R OF/INF • Wilton, Conn.



KOLE RAMAGE So. • 6-1 • 195 • R/R RHP • Southlake, Texas



MARSHALL DENTON R-So. • 5-11 • 165 • R/R RHP · Beebe, Ark.



CALEB BOLDEN So. • 6-2 • 185 • R/R RHP • Texarkana, Texas



MATT CRONIN Jr. • 6-2 • 210 • L/L LHP · Navarre, Fla.



PATRICK WICKLANDER Fr • 6-1 • 180 • R/I LHP · San Jose, Calif.



Fr • 6-7 • 250 • 1/1 LHP • Mundelein, III.



Jr • 6-4 • 175 • R/R RHP • O'Fallon, Mo.



CADEN MONKE Fr • 6-3 • 160 • 1 / 1 LHP • Mt. Olive, III.



EVAN TAYLOR Fr. • 6-4 • 235 • L/L LHP • Florence, Ala.



COLLIN TAYLOR R-So. • 5-11 • 220 • R/R RHP • Florence, Ala.



KEVIN KOPPS R-Jr • 6-0 • 200 • R/R RHP • Sugar Land, Texas



CARTER SELLS Fr. • 6-0 • 190 • R/R RHP • Brentwood, Tenn.



ZACK PLUNKETT R-Sr. • 6-2 • 230 • R/R C • Hurst, Texas



LIAM HENRY Fr. • 6-2 • 175 • L/L LHP · Kansas City, Mo.



WILL BARKER Fr. • 6-2 • 180 • R/R RHP · Sherwood, Ark.



ISAIAH CAMPBELL R-Jr. • 6-4 • 235 • R/R RHP • Olathe, Kan.



R-Jr. • 6-0 • 185 • R/R RHP • Bentonville, Ark.



So. • 6-4 • 210 • L/R RHP • Prairie Village, Kan.



DAVE VAN HORN Head Coach 17th Season



Assistant Coach

2nd Season

MATT HOBBS

Assistant Coach

1st Season



Volunteer Assistant

1st Season



CLAY GOODWIN

Dir. of Operations

12th Season



JARED GATES Student Assistant 1st Season



COLBY SUGGS Student Assistant 2nd Season



HARRISON HEFFLEY Student Assistant 2nd Season





CALEB BOLDEN

RHP • R/R • 6-2 • 185 • Sophomore Texarkana, Texas • Pleasant Grove HS 31

As a Freshman (2018)

Made 10 appearances with four starts ... Compiled a 4.40 ERA with a 3-0 record ... One of five freshmen to make at least one start during the season ... Made his first collegiate appearance against Bucknell (Feb. 18), throwing three scoreless innings and two hits allowed ... Made his first career start and picked up the victory vs. Dayton (Feb. 28), throwing six scoreless innings, scattering seven hits while striking out a season-high six batters ... Also earned the victory after three innings of scoreless relief against Texas (March 14) with one hit allowed and three strikeouts ... Matched his season-high strikeout total with six against Grambling State over five innings ... Went a season-long seven innings against ULM without giving up a run and striking out five on 94 pitches.

In the Draft

2017 - Tampa Bay Rays, 16th round (469 overall)

Pleasant Grove High School

Lost only two games in three seasons at Pleasant Grove High School ... Recorded a 0.91 ERA as a senior, one year after recording a 0.43 ERA as a junior ... The No. 53 right-handed pitcher in Texas, No. 174 overall according to Perfect Game ... Led Pleasant Grove to the Texas Class 4A state semifinals in 2016 and 2017 ... Earned first team all-state honors as a junior and senior with a combined record of 26-2 ... During his senior year, he went 14-2 with a 1.17 ERA, 150 strikeouts and 20 walks in 95.1 innings ... Held opponents to a .152 batting average in 2017 ... Unanimous selection as District 14-4A Player of the Year ... Played for Riley Fincher at Pleasant Grove High School.



Caleb Bo	olden C	are	er S	tats																									
Year	ERA	W	L	App	GS	CG	SHO	CBO	SV	IP	H	R	ER	BB	SO	2B	3B	HR	BF	B/Avg	WP	HBP	BK	SFA	SHA	P0	Α	Ε	FLD%
2018	4.40	3	0	10	4	0	0	1	0	28.2	33	14	14	13	25	3	0	2	125	.306	5	2	0	0	2	3	5	0	1.000
TOTAL	4.40	3	0	10	4	0	0	1	0	28.2	33	14	14	13	25	3	0	2	125	.306	5	2	0	0	2	3	5	0	1.000

Caleb Bolden Career SEC Stats

Yea	r	ERA	W	L	App	GS	CG	SHO	CBO	SV	IP	Н	R	ER	BB	SO	2B	3B	HR	BF	B/Avg	WP	HBP	BK	SFA	SHA	P0	Α	Ε	FLD%
2018	1	12.00	0	0	2	0	0	0	0	0	3.0	4	4	4	4	2	0	0	1	15	.364	2	0	0	0	0	0	0	0	.000
TOT	AL 1	2.00	0	0	2	0	0	0	0	0	3.0	4	4	4	4	2	0	0	1	15	.364	2	0	0	0	0	0	0	0	.000





ISAIAH CAMPBELL

RHP • R/R • 6-4 • 235 • R-Junior Olathe, Kansas • Olathe South HS

55

As a Redshirt Sophomore (2018)

Made 18 appearances with 17 starts, including eight in conference play, four in the NCAA Tournament and two in the College World Series ... Recorded a 4.26 ERA and five victories, the third-most wins on the team ... Allowed only 33 earned runs over 69.2 innings and struck out 75 batters, which were also the third-highest total on the team ... Earned wins against Bucknell (Feb. 17), Kentucky (March 17), South Carolina (April 14), Texas A&M (May 13) and Florida (June 22) ... Made his first appearance on Feb. 17 against Bucknell after being shut down for the 2017 season for bone spurs in his throwing elbow ... Struck out a then-career-high seven batters over four innings on 78 pitches against Bucknell ... Struck out a career-high eight batters in a career-long eight innings in the SEC-opening series against Kentucky ... Made the start in the SEC Tournament semifinals against LSU (May 26) and struck out seven over five innings with just one hit allowed in the first five innings ... Earned the victory that sent Arkansas to the CWS final with a 5.1-inning performance against Florida in the semifinals, giving up two hits and tying a career high with eight strikeouts on 86 pitches.

As a Sophomore (2017)

Made one appearance against Bryant (Feb. 25), throwing 0.2 innings, while walking one and striking out one on 26 pitches ... Was shut down for the remainder of the year with an elbow injury, but was given a medical redshirt for the season.


As a Freshman (2016)

Made six starts in 13 appearances ... Recorded 23 strikeouts in 31.2 innings of work, while going 3-1 with a 3.69 ERA ... His 31.2 innings were the fifth-most on the team and he tied for second in wins ... Recorded first career start, strikeout and win against Mississippi Valley State (Feb. 23), going 2.0 innings in a 21-4 victory ... Earned wins against Grambling State (March 15) and No. 25 Creighton (April 19) ... Made seven appearances in SEC play with one start ... Was one of three freshmen to have at least one start in conference play ... Compiled a 3.86 ERA against SEC teams, striking out 10 batters in 16.1 innings ... Longest outing and first quality start was against Alabama (May 13), allowing one run in 5.0 innings pitched with two strikeouts ... Had a career-high four strikeouts against Grambling State (March 15) ... Turned in scoreless outings against Gonzaga (March 9), at Memphis (April 6), No. 25 Creighton (April 19) and Alabama (May 13) ... Played for the Conejo Oaks in the California Collegiate Summer Baseball League where he was named to the South All-Star Team ... Named to the 2015-16 First-Year SEC Academic Honor Roll.

Olathe South High School

Played for head coach Josh Perkins ... Named a top 500 prospect by Perfect Game, including the No. 206 right-handed pitcher in the country ... Ranked as the No. 7 prospect in the state of Kansas and the No. 4 right-handed pitcher in the state ... As a senior, went 5-1 with a 1.66 ERA, while striking out 42 in 33.2 innings ... As a junior, went 5-1 with a 2.60 ERA, while striking out 60 in 35 innings ... As a sophomore, went 5-2 with a 1.40 ERA, while striking out 52 in 37 innings ... Named Perfect Game Underclass High Honorable Mention in 2014 ... Also played basketball as a freshman and sophomore ... Graduated with a 4.125 GPA ... Four-time president's honor roll ... Member of the National Honor Society.





A || VETERANS



MATT CRONIN

LHP • L/L • 6-2 • 210 • Junior Navarre, Florida • Navarre HS

32

As a Sophomore (2018)

Appeared in 25 games, all out of the bullpen, generating a 2-2 record with a 3.54 ERA ... Totaled a school record 14 saves, breaking the previous record of 13 set by current student assistant Colby Suggs in 2013 ... The 14 saves tied for the second-most in the SEC and 14th in the nation ... Threw 48.1 innings and struck out 59 batters, the sixth-most on the staff ... Gave up just 19 earned runs and walked only 14 for a 4.21 strikeout-to-walk ratio ... Held opponents to a .154 batting average, the lowest on the team for the second-consecutive season ... Made 11 appearances in SEC play, tying for the most on the team, throwing 23.2 innings and 27 strikeouts, while corralling seven saves, the second-most among all SEC pitchers ... Made six appearances in the NCAA Tournament, four in the College World Series ... Set the school saves record against Oregon State (June 26) in game one of the CWS Final, throwing a scoreless ninth inning and striking out two on 15 pitches ... Earned his first save of the year in a 1-0 victory over Arizona after pitching the final 2.1 innings and retiring seven of the final eight batters ... Went a career-high four innings against San Diego State (Feb. 24), striking out five and picking up the victory ... Earned the save in four-consecutive appearances from April 6 against Auburn to April 14 against South Carolina ... Threw a scoreless 6.2 innings during streak with four combined strikeouts ... Had a season-high five strikeouts four times (at San Diego State; at Ole Miss - March 29; at Mississippi State - April 20; vs. Florida - May 25) ... Earned three saves during the postseason (vs. Dallas Baptist - June 3; vs. Florida - June 22; vs. Oregon State - June 26), striking out two or more in each opportunity ... Went more than one inning in 10 of his 14 saves, giving up only a combined four earned runs in those appearances ... Suffered from a mild case of mono at the end of April, but came back to earn saves in three of his next four appearances going into the College World Series.

As a Freshman (2017)

Appeared in 15 games, all out of the bullpen, generating a 3-1 record with a 2.00 ERA, the lowest among all Razorback relief pitchers ... Threw 18.0 innings and struck out 31 batters, while walking only 12 and giving up just four earned runs ... Held opponents to a .136 batting average, lowest among all Arkansas pitchers ... Made five appearances in the postseason, three in the NCAA Fayetteville Regional, holding opponents to no hits and striking out 10 ... Combined with Dominic Taccolini and Josh Alberius to throw a seven-inning no-hitter in the SEC Tournament against Auburn (May 25) ... It was the 13th no-hitter in school history and first since 2006 ... Struck out a season-high six batters over three innings to earn the victory over the Tigers, while throwing a season-high 71 pitches ... Earned three wins during the season (at Missouri State - April 11; vs. Memphis - April 18; vs. Auburn - May 25) ... Struck out two or more batters in nine appearances, including four or more three times (4 vs. Alcorn State - March 15; 5 vs. Kansas State - April 25; 6 vs. Auburn - May 25).

Navarre High School


Ranked as the No. 27 left-handed pitcher and the No. 185 overall prospect in the nation by Perfect Game ... Ranked as the No. 6 left-handed pitcher and the No. 33 overall recruit in the state of Florida by Perfect Game ... 2016 Rawlings-Perfect Game All-America honorable mention and Florida first team All-Region ... 2015 Perfect Game Underclassmen High All-America honorable mention ... Named most valuable pitcher of the 2016 Perfect Game 18U Florida State Championship ... Named to the 2015 WWBA World Championship All-Tournament team and the 2013 WWBA Underclass Word Championship Team ... Participated in the 2015 Area Code Baseball Games as part of the Washington Nationals team representing the southeast ... Large School All-Area Pitcher of the Year in 2015 and 2016 ... Posted a 4-1 record with a 1.73 earned run average, 0.77 WHIP and 114 strikeouts in 60.2 innings in 2016 ... Threw a seven-inning perfect game as a senior at Navarre ... Florida 7A All-State selection in 2015 ... Pensacola News Journal Pitcher of the Year in 2015 ... Led the state of Florida with 143 strikeouts and allowed just 22 hits in 68.2 innings ... Played summer and fall ball for Evoshield Canes ... Threw a complete game one-hitter for the Canes in the 2015 World Wood Bat Association World Championship ... Played for head coach Scott Murphy at Navarre High School.





Matt Cro	onin Ca	reei	r Sta	ats																									
Year	ERA	W	L	App	GS	CG	SHO	CBO	SV	IP	Н	R	ER	BB	SO /	2B	3B	HR	BF	B/Avg	WP	HBP	BK	SFA	SHA	P0	Α	Ε	FLD%
2017	2.00	3	1	15	0	0	0	2	1	18.0	8	4	/4	/12/	31	1	0	1	76	.136	0	3	0	0	2	0	2	0	1.000
2018	3.54	2	2	25	0	0	0	3	14	48.1	25	19	/ 19/	14	/59	6	0	3	183	.154	5	1	0	4	2	0	5	0	1.000
TOTAL	3.12	5	3	40	0	0	0	5	15	66.1	33	23	23	/26/	90	7/	0	4	259	.149	5	4	0	4	4	0	7	0	1.000
														/ /															
Matt Cro	onin Ca	reei	r SE	C Stat	S									/	/ /				Y	\ \									
Matt Cro	onin Ca ERA		r SE L	C Stat App		CG	SHO	СВО	SV	IP	Н	R	ER	BB	ŞO	2B	3B	HR	BF	B/Avg	WP	НВР	BK	SFA	SHA	PO	Α	Ε	FLD%
			r SE L 0			CG	SHO	CBO	SV	IP	H	R	ER	BB/	SO	2B	3B	HR 0	BF	B/Avg	WP 0	HBP	BK	SFA	SHA	P0	A	E	FLD%
Year	ERA		0 1			CG 0 0	SHO 0 0	CBO 0 2	SV 0 7		H 1 13	6	ER 0 11	BB/ 1 7	\$0 1 27		0	-	W 1		WP 0 2	HBP 1 0	BK 0 0	SFA 0 0	SHA 1 1	P0 0 0	A 0 2	E 0 0	





MARSHALL **DENTON**

RHP • R/R • 5-11 • 165 • R-Sophomore Beebe, Arkansas • Beebe HS 29

As a Sophomore (2018)Redshirted during his sophomore season.

As a Freshman (2017)

Appeared in eight games, one in conference play ... Threw 10.1 innings and struck out 10 batters, while allowing just six earned runs and three walks ... Worked a season-high 5.2 innings in his lone conference appearance (vs. Auburn - April 21), striking out a season-high five batters and throwing 79 pitches ... Did not give up a run in his first six appearances ... Made his collegiate debut against Bryant (Feb. 25).

Beebe High School

Ranked as the No. 489 right-handed pitcher and a top 1000 recruit in the nation according to Perfect Game ... Ranked the top right-handed pitcher and the No. 8 overall recruit in the state of Arkansas ... Named 2016 Rawlings-Perfect Game Southeast All-Region honorable mention ... Earned all-state honors ... Went 7-1 with a 0.46 earned run average in 2016 ... Recorded 92 strikeouts compared to nine walks in 46.0 innings pitched ... Also hit .442 with eight doubles, seven triples and was a perfect 13-for-13 in stolen base attempts in 2016 ... Struck out 96 batters in 51.0 innings and posted a 0.41 earned run average in 2015 ... Played summer ball for the Diamonds Baseball Club ... Pitched seven scoreless innings for Diamonds Baseball Club at the prestigious East Cobb Invitational in 2015 ... Played for head coach Mark Crafton at Beebe High School ... Also played for the Midland Redskins and played in the Connie Mack World Series.



5 3 0 2 26 .292 0 5 3 0 2 26 .292 0

0 0 0 0

ERA W L App GS CG SHO CBO SV

1 0 0

7.94 0 0

TOTAL 7.94 0 0 1 0 0 0

5.2

0 0 0

0 0 5.2

2

5 5

7 5 5 2

000. 0 0 0

A || VETERANS



TREVOR **EZELL**

INF • S/R • 5-8 • 200 • R-Senior Bryant, Ark. • Bryant HS/Southeast Missouri State

4

As a Redshirt Junior at SE Missouri St. (2018)

>> All-OVC First Team

Returned from injury to start in 56 games and lead the team with a .377 batting average and a .442 on-base percentage ... Finished first on the team in runs scored (52), hits (87), triples (4) and stolen bases (11) ... Hit .409 in OVC play, starting all 30 games and recording over half of his season hits (54) ... Drove in 26 of his 50 RBIs in conference play and stole six of his 11 bases against league opponents ... Finished the year with 24 multi-hit games and 14 multi-RBI games ... Notched 13 multi-hit games with three hits or more ... Had a team-best 42-game reached base streak that lasted from March 9 vs. Morehead State to May 24 vs. Morehead State in the OVC Tournament ... Only went hitless seven times during that streak ... Also opened the year on a season-best 12-game hitting streak, lasting from Feb. 16 at Charleston to March 4 vs. South Dakota State ... Tallied a season-high four hits in three games (vs. South Dakota State - March 4; vs. Morehead St. - March 10; at Tennessee Tech - April 29) ... Went 10-for-14 (.714) at the plate in the Tennessee Tech series earning three or more hits in all three games and six total RBIs.

As a Junior at SE Missouri St.(2017)

Started seven games at second base before a back injury ended his season, was later granted a medical redshirt ... Collected eight hits, six runs scored, a double, one triple, one home run and five RBIs prior to his injury ... Added three stolen bases ... Had a triple, four RBIs and three runs scored vs. Western Illinois (2/24) ... Also posted two hits vs. UT Arlington (2/17) and Western Illinois (2/26) ... Ohio Valley Conference Medal of Honor recipient and OVC Commissioner's Honor Roll selection ... Southeast Scholar-Athlete.

As a Sophomore at SE Missouri St. (2016)

- >> All-OVC Second Team
- >> CoSIDA Academic All-America Third Team

Started 59 games ... Registered a team-high 23 stolen bases in 25 attempts ... Was third on the team in hits (79) and second in on-base percentage (.458) ... Went 3-for-3 on steal attempts while tying for a team-best eight runs scored during the OVC Tournament ... One of three Redhawks to sport at perfect fielding percentage during the OVC Tournament ... Broke the school's single-season runs record with 70 ... Set the new mark in the championship game of the OVC Tournament when he scored three times ... His 246 at-bats set a new Southeast single-season record ... Led the team with 25 multiple-hit games ... Had six multi-RBI performances ... Strung together an 18-game hitting streak and reached base in 28-straight contests ... Ranked nationally in walks (14th, 53), runs (fourth, 70) and runs per game (third, 1.19) ... His 53 walks tied for fourth on the school's single-season list ... Earned CoSIDA Academic All-America status as a third-team infielder with a 3.92 GPA ... Named Louisville Slugger Preseason All-American by Baseball America ... 2016 CoSIDA Academic All-District pick ... Second Team All-OVC honoree ... Earned NCAA Starkville Regional All-Tournament Team honors ... Recipient of the OVC Medal of Honor ... Member of the OVC Commissioner's Honor Roll ... Southeast Scholar-Athlete.

As a Freshman at SE Missouri St. (2015)

Had a breakout season as a true freshman ... Earned NCBWA Freshman All America status ... Named OVC All-Freshman Team ... Ranked ninth nationally in runs per game (1.12), 12th in runs (66), 18th in triples (6) and 43rd in walks (41) ... Started all 59 games ... Made 17 starts in left field before starting eight games at second base ... Started 33 contests at third base ... Served as the team's leadoff hitter in 52 games ... Tied a team-high 77 hits ... Recorded 21 multi-hit games and 11 multi-RBI performances ... Had three or more hits in eight games ... Stole 11 bases ... Had four hits in seven at-bats and drove in four runs at Murray State (4/25) ... Member of the OVC Commissioner's Honor Roll ... Southeast Scholar Athlete.


Bryant High School

Graduated from Bryant High School ... Started and lettered two of his prep seasons ... Hit .516 with 49 hits, 11 doubles and 31 RBIs as a junior ... Earned Second Team Louisville Slugger All-America and All-State honors ... Helped lead his team to a state title in 2012 and two conference championships (2012, 2013) ... Recorded a 4.13 GPA.









DOMINIC FLETCHER

OF • L/L • 5-9 • 175 • Junior Cypress, Calif. • Cypress HS

24

As a Sophomore (2018) >> SEC All-Defensive Team

Played in all 69 games, starting 67 in center field ... Hit .288 with 77 hits, 10 home runs and 49 RBIs ... His 10 long balls made him the first Razorback to hit 10 or more home runs in his first two seasons since Rodney Nye hit 15 and 20 home runs, respectively, in 1998 and 1999 ... Produced a .468 slugging percentage and a .338 on-base percentage ... Only made four errors in the outfield for a .976 fielding percentage, but had four outfield assists, tying for the most among all Razorback outfielders ... Finished the year with 23 multi-hit games and 11 multi-RBI games, both higher totals than his freshman year ... He had four games with four or more RBIs (5 vs. Bucknell - Feb. 17; 4 vs. Alabama - April 29; 5 vs. South Carolina - May 23; 4 vs. Texas Tech - June 20), more than any player on the team ... Hit .325 in SEC play, hitting half of his home runs (5) and driving in 15 runs ... Also had eight doubles in league play after having none during his freshman season ... Hit .286 through the NCAA Tournament, but hit .346 at the College World Series, the second-highest average on the team during the six-game series ... Had nine hits, two home runs and eight RBIs in Omaha ... Tied for the third-most RBIs among the College World Series field and tied for the second-most home runs, while totaling the third most bases (17) ... Was one of only two players in the CWS to record a four-hit game after going 4-for-4 with four RBIs against Texas Tech in the guarterfinals and it was also a career high ... His four-hit and four-RBI game was the first by a player in the CWS at TD Ameritrade Park and the first by a player since 2008 ... It was also the first four-hit performance by a Razorback in the College World Series since Jeff King in 1985 ... Went 8-for-14 (.571) at the plate in the first three College World Series games, including two or more hits in each game ... Notched a career-high five RBIs after going 2-for-4 at the plate with one home run and one double against Bucknell (Feb. 17) ... Tied that personal best later in the season after notching five RBIs against South Carolina (May 23), three coming off a home run ... Fell a triple short of the cycle after going 3-for-5 against LSU (May 5) with two RBIs and a run scored ... Started the season with just eight hits in his first 43 at-bats before hitting the pinch-hit walk-off single against USC (March 4) to help the Razorbacks take the series from the Trojans.

As a Freshman (2017)

- >>> NCBWA Freshman All-American >>> Baseball America Freshman All-American
- >>> SEC All-Freshman Team

Started 56 games in center field ... Hit .291 with 64 hits, 12 home runs, and 37 RBIs ... His 12 long balls were the second-most by a Razorback freshman in a season in school history and the most among all freshmen in the conference in 2017 ... Hit a home run in his first game against Miami (Ohio) (Feb. 17), the first Arkansas freshman to homer in his Razorback debut since Andy Wilkins in 2008 ... Produced a .495 slugging percentage and a .356 on-base percentage ... Struck out just 36 times, the third-lowest among all Arkansas players with 200 or more at-bats ... Was consistent through conference play, hitting .284 in 28 games ... Hit five of his 12 home runs against SEC teams ... Made just three errors in the outfield for a .978 fielding percentage and notched three outfield assists ... Totaled 18 multi-hit games, six with three hits or more ... Also had seven games with two or more RBIs, including two four-RBI games (vs. Memphis - April 18; vs. Florida - May 27) ... Against Memphis, he nearly hit for the cycle, going 3-for-5 at the plate, missing only the home run ... His four RBIs and three runs scored in the game were both season highs ... Matched that performance in the SEC Tournament against the top-seed Florida Gators, going 3-for-4 with four RBIs, one home run, one walk, and three runs scored ... Finished the tournament hitting .350 with six RBIs and four extra-base hits ... Went on to hit .227 in the NCAA Fayetteville Regional, notching at least one hit in four out of five games ... Went 2-for-5 in the first elimination game against Oral Roberts (June 4), with one double ... Had a season-long eight-game hitting streak running from Arkansas' second game of the SEC Tournament (vs. Auburn - May 25) through the first game of the regional final (vs. Missouri State - June 4) ... During the streak, he went 12-for-35 (.343) with three multi-hit games, two home runs, and seven RBIs ... Helped secure a crucial series split at Tennessee (May 6) by hitting a solo home run in the second game of a doubleheader for a

Cypress High School

Ranked as the No. 10 outfielder and the No. 82 overall prospect in the nation by Perfect Game ... Ranked as the No. 4 outfielder and No. 10 overall prospect in the state of California ... Ranked as the No. 209 overall MLB Draft prospect in the Baseball America Top 500 ... 2016 Rawlings-Perfect Game second-team All-American and California first team All-Region ... Considered to have the second-best high school arm and be the fourth-best high school defender by Perfect Game ... 2015 Perfect Game Underclassman first-team All-American ... Participated in the 2015 Perfect Game National Showcase ... Named to the 2015 17U Perfect Game World Series All-Tournament Team ... Named to the 2015 All-CIF Division I team ... Hit .385 at 2015 WWBA World Championship and earned all-tournament recognition ... Participated in the 2015 Area Code Baseball Games as part of the Milwaukee Brewers team representing Southern California ... Attended the 2014 Perfect Game Underclass All-American Games ... 2014 Perfect Game Underclassman High All-American honorable mention ... Orange County baseball player of the year in 2016 and first-team All-Orange County in 2015 ... Named to the California Southern Section All-Division I team ... Batted .365 with 29 runs scored and 27 RBI in 2016 ... Helped lead Cypress to a 25-8 record and advanced to the state quarterfinals ... As a freshman, was part of a Cypress team that finished 26-8 and won the CIF Southern Section Division I State Championship ... Played summer and fall ball for the CBA Marucci 2016 ... Played for head coach John Weber at Cypress High School.









MATT **GOODHEART**

INF/OF • L/R • 6-1 • 180 • Sophomore Magnolia, Ark. • San Jacinto CC 10

San Jacinto Community College (2018)

Batted .355 in 58 games, while hitting seven home runs and notching 43 RBIs with 55 runs scored and nine stolen bases ... Also walked 29 times and had 65 hits with 11 doubles and four triples ... His run total was good for fifth in the nation, while his average (13th), home runs (23rd), hits (11th), RBIs (18th) and walks (19th) were all top-25 totals in the country among junior college players ... Compiled a .464 on-base percentage, which was good for ninth in the nation ... Was named to the NJCAA Region XIV All-Conference Team ... Had a stellar month of March, hitting .418 (23-for-55) with 17 RBIs and a .500 on-base percentage ... Helped lead San Jacinto to an NJCAA Region XIV conference championship and a 52-15 record ... Played in the 2018 JUCO World Series, tallying a 4-for-15 (.267) performance at the plate over a five-game stretch with three runs scored and five RBIs.

Magnolia High School

Named Most Valuable Player (MVP) of the Class 5A state championship game as a junior ... Won state title with Magnolia in 2016 and finished as a runner-up in 2017.







JACK KENLEY

INF • L/R • 6-0 • 180 • Junior Germantown, Tenn. • Houston HS 7

As a Sophomore (2018)

Made a career-high 43 appearances with 16 starts ... Made 10 of his starts in conference play ... Hit .222 with 13 hits, two doubles and 10 RBIs ... Also walked 13 times and had a .389 on-base percentage ... Only made three errors for a .957 fielding percentage ... Five of his 10 RBIs came against SEC opponents ... Started nine of the final 10 games of the regular season at either shortstop or third base ... Had a great season-opening series against Bucknell (Feb. 16-18), going 2-for-4 at the plate with a career-high two RBIs and two runs scored in game two ... Matched his career-high two RBIs against Alabama (April 28) after going 2-for-3 with two singles and one run scored ... Tied a career-high with two hits in the SEC Tournament quarterfinals against South Carolina (May 23) ... Also had one RBI and two walks in win over the Gamecocks ... Appeared in three games in the College World Series, including two of the CWS Finals, all coming as a pinch runner.

As a Freshman (2017)

Made 34 appearances with six starts, five at third base and one at shortstop ... Hit .133 with four hits, one double, two RBIs, and two walks ... Made his first collegiate start at Missouri (March 25) ... Went on to make four starts in the final 13 games, two in the NCAA Fayetteville Regional ... Notched his first collegiate hit, an RBI double, in Arkansas' SEC Tournament opener against Mississippi State (May 25) ... Went a season-best 2-for-4 at the plate in the Hogs' regional opener against Oral Roberts (June 2) with a run scored ... Had one stolen base against LSU in the SEC Tournament championship game ... Did not make an error in 28 chances.

Houston High School

Ranked as the No. 141 shortstop and a top 500 recruit in the nation according to Perfect Game ... Ranked as the No. 2 shortstop and the No. 17 overall recruit in the state of Tennessee ... 2016 Rawlings-Perfect Game All-America honorable mention and Southeast second team All-Region ... 2015 Perfect Game Underclassman High All-America honorable mention ... Named to the 2015 17U WWBA All-Tournament team after hitting .313 with six extra-base hits, three RBIs and five stolen bases for the East Coast Sox Select ... Named to the 2012 WWBA Underclass World Championship All-Tournament team ... Earned all-state honors from the Tennessee Baseball Coaches Association as a junior ... Hit .457 (105-135) with 20 RBIs, eight doubles, three triples and one home run as a junior ... Helped Houston go 4-0 and win the 2015 Louisville Slugger Select Classic #1, hitting .400 with two triples, two RBIs and seven runs en route to earning all-tournament honors ... Helped lead Houston to back-to-back state title game appearances in 2014 and 2015 ... Played fall ball with East Coast Sox ... Played for head coach Lane McCarter at Houston High School.



		ieei 3																							
Year	Avg	GP	GS	AB	R	Н	2B	3B	HR	RBI	TB	SLG%	BB	HBP	SO	GDP	0B%	SF	SH	SB	ATT	P0	Α	Ε	FLD%
2017	.133	34	6	30	5	4	1	0	0	2	5	.167	2	4	13	1	.278	0	3	1	2	5	23	0	1.000
2018	.222	43	16	54	13	12	2	0	0	10	14	.259	13	3	15	0	.389	2	3	1	1	22	45	3	.957
TOTAL	.190	77	22	84	18	16	3	0	0	12	19	.226	15	7	28	1	.352	2	6	2	3	27	68	3	.969
Jack Ke	nley Ca	reer S	EC Sta	ats																					
Jack Ke Year	nley Ca	reer S GP	EC Sta GS	ats AB	R	Н	2B	3B	HR	RBI	ТВ	SLG%	ВВ	НВР	S0	GDP	0B%	SF	SH	SB	ATT	P0	A	Ε	FLD%
					R	H	2B	3B	HR 0	RBI 0	TB	SLG%	BB	HBP	SO	GDP	0B%	SF	SH 2	SB	ATT 0	P0	A	E	FLD% 1.000
Year	Ávg	GP			R 1 4	H 0 7		3B 0 0	HR 0 0	_	_		BB 0 5	HBP 1 1	SO 7 8			SF 0 1	SH 2 2	SB 0 1	ATT 0 1	PO 1 16	A 11 26	E 0 1	





HESTON KJERSTAD

OF • L/R • 6-3 • 200 • Sophomore Amarillo, Texas • Canyon Randall HS

18

As a Freshman (2018)

- >> SEC Freshman of the Year
- >> All-SEC Second Team
- >> SEC All-Freshman Team
- >> NCBWA First Team Freshman All-American
- >> Collegiate Baseball Freshman All-American

Played in and started all 69 games in the outfield ... Hit .332, good for second on the team with 87 hits, 30 for extra bases, 16 doubles, 14 home runs, 58 RBIs and 145 total bases ... Won SEC Freshman of the Year honors, becoming only the third Razorback to win a major SEC award (Andrew Benintendi - 2015; Nick Schmidt - 2006) ... His 87 hits tied with fellow freshman Casey Martin for the Arkansas freshman single-season record ... His 65 runs scored and 14 home runs led the team and were good for fourth and ninth in the SEC, respectively ... The 14 home runs set an Arkansas freshman single-season record, previously set by Zack Cox (13 in 2009) ... His 145 total bases were the most by any freshman in the SEC and also set an Arkansas freshman single-season record, previously set by Danny Hamblin (122 in 2004) ... Hit .322 in SEC play with five home runs and 21 RBIs ... Also slugged .521 and had a .375 on-base percentage against league opponents ... In the NCAA Tournament, he hit .311, the third-highest average on the team with a .659 slugging percentage, three home runs and 11 RBIs ... In the College World Series, he hit .250 with six hits and four RBIs ... Finished the year with 24 multi-hit games and 13 multi-RBI games ... Tallied his first three-hit game on Opening Day vs. Bucknell (Feb. 16), part of a 3-for-4 day with three runs scored and one double ... Hit his first collegiate home run against Arizona (Feb. 21) in San Diego, California, a solo shot that was the only run of the game ... Combined in series at Charlotte (March 21) and Florida (March 23-25), went 9-for-16 (.563) at the plate with six extra-base hits, three home runs and a staggering 1.313 slugging percentage. while striking out just twice ... Had a season-high four RBIs against Dayton (March 1), Missouri State (April 17) and Oral Roberts (June 1) in the NCAA Fayetteville Regional ... In the game against Dayton, he was just 1-for-4, but his lone hit was his first career grand slam ... In the NCAA Regional opener against Oral Roberts, he went 3-for-5 with two home runs, his second multi-home run game of the year ... Finished the regional 5-for-10 (.500), leading all Razorbacks with five RBIs and three walks ... Established Arkansas' freshman single-season home run record (14) with a solo shot in game two of the NCAA Fayetteville Super Regional against South Carolina (June 10) ... Strung together a 14-game hitting streak from March 14 against Texas to April 4 against ULM, the longest hitting streak on the team ... Hit .439 during that streak with eight multi-hit games and three games with three hits or more ... Throughout the month of March, he hit .360 with six home runs and 22 RBIs ... Was one of five freshmen and the only freshman in the SEC to have a .330 batting average or higher and a .550 slugging percentage or higher.

In the Draft

2017 - Seattle Mariners, 36th round (1,083 overall)

Canyon Randall High School

Ranked No. 369 in the nation by Perfect Game and No. 26 in the state of Texas ... Attended the Perfect Game South Underclass Showcase as a freshman ... Named the District 3-5A Newcomer of the Year in 2015 ... Part of Canyon Randall team that finished 2015 with a 33-6 record and a district championship ... Was also a Third Team TSWA 5A All-State player as a sophomore ... Completed a stellar junior campaign by batting .477 at the plate with 32 RBI ... Named District 3-5A MVP and First Team 5A All-State player in 2016 ... Member of Amarillo Globe-News 2016 Baseball Super Team ... Attended the 2016 Perfect Game National Showcase ... Played summer ball with D-Bat 17u Robertson and was part of the AABC Connie Mack World Series ... Named to CMWS All-Tournament Team after batting .524 with five extra-base hits ... Played for Cory Hamilton at Canyon Randall High School.







KEVIN KOPPS

RHP • R/R • 6-0 • 200 • R-Junior Sugar Land, Texas • George Ranch HS 45

As a Redshirt Sophomore (2018)

Did not appear in a game after undergoing Tommy John surgery.

As a Redshirt Freshman (2017)

Made 22 appearances with five starts in his first full season ... Generated a 3.31 ERA and a 3-1 record over 49.0 innings with 40 strikeouts ... Also totaled two saves against New Orleans (March 22) and at Texas A&M (May 20) ... Made 10 appearances in conference play, all out of the bullpen ... Allowed just nine earned runs in 25.0 innings for a 3.24 ERA, the second-lowest among all Razorbacks pitchers with 10.0 or more innings ... Earned a victory in his first collegiate start against Miami (Ohio) (Feb. 19), going 3.1 innings, while allowing one run with a career-high five strikeouts ... Also earned the win against Georgia (April 15) after a career-high 5.2 scoreless innings out of the bullpen with three strikeouts ... Earned the start in the SEC Tournament Championship against LSU (May 28) ... Gave up just one earned run over 3.0 innings with one strikeout and no walks ... Struck out four or more batters four times (Miami [Ohio] - Feb. 19; at Missouri - March 26; at Alabama - April 1; at Texas A&M - May 20) ... Started game one of the NCAA Fayetteville Regional final against Missouri State (June 4), throwing 2.0 innings and allowing two earned runs with two strikeouts in the 11-10 win ... Notched 11 scoreless outings, seven of two innings or more ... Named to SEC Spring Academic Honor Roll.

As a Freshman (2016)

Redshirted the 2016 season ... Named to First-Year SEC Academic Honor Roll

George Ranch High School


Played for head coach Greg Kobza ... 23-5A All-District MVP pitcher ... Two-time All-State honorable mention ... Two-time All-Greater Houston selection ... In his junior and senior seasons, struck out 172 out of 524 batters faced with a 17-4 overall record ... Batted over .300 in the regular season and playoffs combined ... Graduated with a 4.0 GPA ... Member of the National Honor Society ... Most memorable athletic moment was pitching in the Connie Mack World Series.





Kevin K	opps ca	iree	r St	ats																									
Year	ERA	W	L	App	GS	CG	SH0	CBO	SV	IP	Н	R	ER	BB	S0	2B	3B	HR	BF	B/Avg	WP	HBP	BK	SFA	SHA	P0	Α	Ε	FLD%
2016													RE	DSHIF	RT SEA	ASON													_
2017	3.31	3	1	22	5	0	0	2	2	49.0	46	20	18	18	40	7	0	3	203	.254	5	3	0	0	1	4	7	1	.917
2018													IN.	NJURE	D														
TOTAL	3.31	3	1	22	5	0	0	2	2	49.0	46	20	18	18	40	7	0	3	203	.254	5	3	0	0	1	4	7	1	.917
3000																													
Kevin K	opps Ca	ree	r SE	C Stat	S																								
Year	ERA	W	L	App	GS	CG	SHO	CBO	SV	IP	H	R	ER	BB	SO	2B	3B	HR	BF	B/Avg	WP	HBP	BK	SFA	SHA	PO	Α	Ε	FLD%
2016	95			400		-		35		1000	-		RE	DSHIF	RT SEA	ASON		330	305	1000	200	TO ESTA	200						THE CO.
2017	3.24	2	0	10	0	0	0	1	1	25.0	25	9	9	10	22	4	0	1	104	.272	3	2	0	0	0	2	4	0	1.000
2018													IN	JURE	D														
TOTAL	3.24	2	0	10	0	0	0	-1	1	25.0	25	9	9	10	22	4	0	1	104	.272	3	2	0	0	0	2	4	0	1.000





JACOB KOSTYSHOCK

RHP • R/R • 6-4 • 175 • Junior O'Fallon, Mo. • Francis Howell HS

35

As a Sophomore (2018)

Made nine appearances with one save ... Had a 6.43 ERA over 14.0 innings pitched with 10 earned runs allowed and 10 strikeouts ... Three of his appearances came in league play as he threw 4.2 innings with three strikeouts ... Did not give up an earned run in his first four appearances (5.1 innings), striking out six and allowing only five hits ... Threw a career-high 3.2 innings at No. 2 Florida (March 24) ... Picked up his first career save by finishing the final three innings against Texas (March 13), allowing only two runs and striking out one ... Notched a career-high three strikeouts in a three-inning outing at San Diego (Feb. 25).

As a Freshman (2017)

Appeared in six games, earning one victory ... Threw 5.1 innings with just four hits allowed and six strikeouts ... Made his debut against Nebraska (March 4) at the Frisco College Classic, throwing 0.2 innings ... Earned first collegiate victory against Kansas State (April 25) at Kauffman Stadium ... Threw the final inning against the Wildcats, striking out one, to secure the 6-5 win ... Totaled two or more strikeouts in an outing twice (vs. Nebraska - March 4; vs. ULM - March 8) ... His best outing came against ULM, holding the Warhawks hitless over two innings with two strikeouts on 21 pitches.

Francis Howell High School

Ranked as the No. 222 right-handed pitcher and a top 500 recruit according to Perfect Game ... Ranked as the No. 2 right-handed pitcher and the No. 11 overall recruit in the state of Missouri ... Named 2016 Rawlings-Perfect Game All-America honorable mention and Central second team All-Region ... Named 2015 Perfect Game Underclassman High All-America honorable mention ... Selected to the 2016 Class 5 MHSBCA All-State First Team ... 2016 All-Metro Pitcher of the Year ... Posted a 10-1 record with a 0.56 earned run average and struck out 92 batters compared to 32 walks in 62.1 innings ... Helped lead Francis Howell to a 29-11 record and a Missouri Class 5 state championship in 2016 and a 29-11 record and a Missouri Class 5 state runner-up finish in 2015 ... Played summer and fall ball for the St. Louis Pirates Elite ... Played for head coach Tony Perkins at Francis Howell High School.





Jacob K	ostysn	OCK	Car	eer St	ats																								
Year	ERA	W	L	App	GS	CG	SH0	CBO	SV	IP	Н	R	ER	BB	S0	2B	3B	HR	BF	B/Avg	WP	HBP	BK	SFA	SHA	PO	Α	Ε	FLD%
2017	6.75	1	0	6	0	0	0	0	0	5.1	6	4	4	6	6	0	0	0	30	.286	. 1	2	0	0	1	1	1	0	1.000
2018	6.43	0	0	9	0	0	0	0	1	14.0	19	12	10	8	10	3	0	1	66	.333	2	1	0	0	0	2	2	0	1.000
TOTAL	6.52	1	0	15	0	0	0	0	1	19.1	25	16	14	14	16	3	0	1	96	.321	3	3	0	0	1	3	3	0	1.000
Jacob K	ostysh	ock	Car	eer SE	C St	ats																							
Jacob K Year	ostysh ERA						SHO	СВО	SV	IP	Н	R	ER	ВВ	SO	2B	3B	HR	BF	B/Avg	WP	НВР	BK	SFA	SHA	PO	A	Ε	FLD%
	ERA						SHO	CBO	SV	IP 0.0	H	R	ER	BB	SO	2B	3B 0	HR	BF 2	B/Avg .000	WP	HBP	BK 0	SFA 0	SHA 0	PO	A	E	FLD%
Year	ERA 0.00	W					SHO 0 0	CBO 0 0	SV 0 0		H 0 8		ER 0 7	BB 2 5		2B 0 2	3B 0 0	HR 0 0	BF 2 27		WP 0 1	HBP 0 1	BK 0 0		SHA 0 0	PO 0 1	A 0 2	E 0 0	
Year 2017	ERA 0.00	W 0 0	0 0				0	0	0	0.0	0		ER 0 7	BB 2 5		2B 0 2 2	0	0	2	.000	WP 0 1	0 1	0	0	SHA 0 0 0	PO 0 1	A 0 2	E 0 0 0	.000





CASEY MARTIN

INF • R/R • 5-11 • 175 • Sophomore Lonoke, Ark. • Lonoke HS

15

As a Freshman (2018)

- >> All-SEC Second Team
- >> SEC All-Freshman Team
- >> NCBWA First Team Freshman All-American
- >> Collegiate Baseball Freshman All-American

Played in 67 games with 62 starts, primarily at third base ... Hit a team-leading .345 with 87 hits, 14 doubles, 13 home runs and 49 RBIs ... Also led all Razorbacks with a .556 slugging percentage and was fourth with a .418 on-base percentage ... His 87 hits tied with teammate Heston Kjerstad for secondmost on the team and setting an Arkansas freshman single-season record ... His 14 home runs also broke the previous Arkansas freshman single-season record, but were only two less than Kjerstad ... Stole a team-leading eight bases ... Had the third-best average on the team in SEC play (.333) and highest among freshmen ... Led all Razorbacks in the NCAA Tournament with a .352 average, including .357 in the College World Series ... Had 19 hits over 12 games in the NCAA Tournament, including five doubles and 12 runs scored ... Totaled 10 of his 19 tournament hits just in the CWS ... Led all Razorbacks with 29 multi-hit games and was fourth on the team in multi-RBI games (12) ... Had six games with three hits or more and three games with four or more ... His fourhit games came against Bucknell (Feb. 17), at Georgia (May 17) and vs. Florida (June 22) in the College World Series ... Made his first career appearance on Opening Day against Bucknell (Feb. 16) and first career start the next day at third base ... Notched a five-RBI game in his second appearance of the season, going 4-for-6 with a home run, a double and three runs scored ... Had a season-high six-RBI day against Dayton (Feb. 28) with a season-high two home runs ... Was named SEC Freshman of the Week after series against Dayton (Feb. 28-March 1) and USC (March 2-4), hitting .444 over the five-game stretch with seven RBIs and eight hits ... Strung together a 13-game hitting streak from Feb. 28 against Dayton to March 17 against Kentucky ... Hit an even .400 during that streak with 20 hits, three doubles, six home runs and 17 RBIs ... Earned SEC All-Tournament honors after going 4-for-12 (.333) with three home runs, helping Arkansas reach the semifinals ... Notched his second two home run game of the season in the SEC Tournament guarterfinals against South Carolina (May 23), part of a three-RBI day ... Led Arkansas with six hits and five runs scored in the NCAA Super Regional against South Carolina (June 9-11) ... Began the CWS with eight hits in his first 14 at-bats (.571), including a 4-for-5 day against Florida in the CWS Semifinals ... Was one of only two players (Dominic Fletcher) to record a four-hit game in the 2018 CWS ... Finished the CWS with the fourth-most hits (10) of any player in the field and fifth-highest batting average among players with 10 or more at-bats.

Lonoke High School

2018 Arkansas Gatorade Player of the Year ... Ranked No. 270 in the nation by Perfect Game and No. 3 overall in the state of Arkansas ... Batted .508 as a junior for Lonoke High School with 25 runs scored, 18 extra base hits and 30 RBIs ... Also stole 11 bases and compiled a 0.70 ERA on the mound with 18 strikeouts in 10.0 innings pitched ... Named First Team All-State by Arkansas Prep Baseball Report in 2016 ... Was also named to the Arkansas Democrat-Gazette All-Arkansas Baseball First Team ... Named to 4A All-State and All-Tournament Teams as a junior ... Played for Darrick Lowery at Lonoke High School.





A || VETERANS



JORDAN MCFARLAND

INF/OF • R/R • 6-3 • 210 • Junior Waterloo, III. • Waterloo HS

8

As a Sophomore (2018)

Appeared in 45 games with 29 starts, primarily at first base ... Hit .299 with 35 hits, three doubles, three home runs and 15 RBIs ... Also walked 13 times and tallied a .402 slugging percentage with a .379 on-base percentage ... Made only three errors in 221 chances for a .986 fielding percentage ... Played in 26 SEC games and had a .277 batting average against league opponents, nearly 40 points higher than his freshman year ... Had nine multi-hit games and three multi-RBI games ... Had a 10-game hitting streak from March 9 vs. Kent State to March 24 at Florida, going 14-for-29 (.483) during that span with four straight multi-hit games and two games with four or more RBIs ... Set career-highs with five RBIs and two home runs, including a grand slam against Kent State (March 11) after coming in to pinch hit in the seventh inning ... Went 2-for-4 with four RBIs the next game (vs. Texas - March 13) and tacked on two more RBIs in the next two games (vs. Texas - March 14; vs. Kentucky - March 16) to finish with 11 RBIs over a 14 at-bat span ... Notched a career-high three hits in a 3-for-4 game against Alabama (April 29), all singles.

As a Freshman (2017)

Appeared in 29 games with 19 starts, primarily at first base ... Hit .271 with two home runs and 10 RBIs ... Also walked nine times and scored 14 runs ... His 21 strikeouts were lowest among Razorbacks with 50 or more at-bats ... Finished the season with seven multi-hit games and two multi-RBI games ... Made just two errors in 119 chances for a .983 fielding percentage ... Totaled 21 at-bats in SEC play and generated a .238 batting average ... Made first collegiate start vs. Miami (Ohio) (Feb. 18) ... Notched three multi-hit games in his first six appearances with four runs scored and four RBIs over that span ... Hit the go-ahead two-run home run in the seventh inning at Louisiana Tech (March 1) to help the Hogs complete a nine-run comeback, part of a 2-for-5 day with three RBIs ... Had a career-high three hits at Missouri State (April 11) to go with two runs scored.


Waterloo High School

A top 100 recruit and the No. 10 outfielder in the nation according to Perfect Game ... The fourth best player overall and No. 1 outfielder in the state of Illinois by Perfect Game ... No. 66 overall player and No. 7 outfielder nationally according to Prep Baseball Report ... 2015 Perfect Game Underclassman Third-Team All-American ... 2015 third team all-state selection ... Played junior season at Gibault Catholic and hit .442 with six doubles, five triples, eight home runs and 42 RBIs ... 2014 Perfect Game Underclassmen high honorable mention All-America selection ... Hit .437 with 10 doubles, three triples, seven home runs and 41 RBIs as a sophomore at Gibault Catholic ... Played summer ball for the St. Louis Pirates ... Coached by Mark Vogel at Waterloo High School.









JACOB **NESBIT**

INF • R/R • 6-0 • 170 • R-Freshman Coppell, Texas • Coppell HS 5

As a Freshman (2018)Nesbit redshirted during his first year on campus.


Coppell High School

Ranked No. 31 in the state of Texas by Perfect Game and the No. 4 shortstop ... Batted .294 with 21 RBIs, 15 runs, four doubles and one home run as a junior ... Hit .354 at the plate as a sophomore with 26 stolen bases ... Also added seven doubles, four triples and 15 RBIs in 2015 ... Named UIL All-District 7-6A Newcomer of the Year as a sophomore ... Third Team Rawlings-Perfect Game Preseason Underclass All-American as a junior ... Played for Kendall Clark at Coppell HS.





Jacob N	esbit Ca	reer :	Stats																						
Year	Avg	GP	GS	AB	R	Н	2B	3B	HR	RBI	TB	SLG%	BB	HBP	SO.	GDP	OB%	SF	SH	SB	ATT	P0	Α	Ε	FLD%
2018								R	EDSHIF	RT															
TOTAL												/			/				/						
Jacob N	esbit Ca	areer :	SEC S	tats																					
Year	Avg	GP	GS	AB	R	Н	2B	3B	HR	RBI	TB	SLG%	BB	HBP	SO	GDP	0B%	SF	SH	SB	ATT	P0	Α	Ε	FLD%
2018								R	EDSHIF	RT			. //												
TOTAL											/	/.				7-		+							



CASEY OPITZ

C/UTL • S/R • 5-11 • 175 • Sophomore Centennial, Colo. • Heritage HS

12

As a Freshman (2018)

Appeared in 19 games, starting seven ... Compiled a .222 batting average with six hits in 27 at-bats ... Two of his hits went for doubles and he had five RBIs ... Also walked three times and had two sacrifice flies ... Appeared in six conference games with two starts (at Mississippi State - April 21; at Georgia - May 17) ... Totaled two multi-hit games (at San Diego - Feb. 25; vs. Dayton - Mach 1) and had a double and an RBI in both games ... Also tallied RBIs against ULM (April 3), at Mississippi State (April 21) and against Texas A&M (May 13) ... Appeared in two NCAA Fayetteville Regional games (vs. Oral Roberts - June 1; vs. Southern Miss - June 2), both as a defensive replacement ... Caught seven would-be base stealers, two less than every day catcher Grant Koch.

In the Draft

2017 - Cleveland Indians, 27th round (822 overall)

Heritage High School

Ranked the No. 3 player in the state of Colorado and the top catcher overall by Perfect Game ... Combined to hit .313 in his first two years of high school with 27 runs scored, 10 extra-base hits and 32 RBIs ... Upped all of those totals as a junior in 2016, hitting .424 with 23 runs, seven extra-base hits and 11 RBIs in 21 games ... Threw out eight base runners in 11 stolen base attempts ... Named First Team All-Continental League as a sophomore and junior ... Attended the 2016 Perfect Game Rocky Mountain Showcase ... Played summer ball with the Midland Redskins, which made the AABC Connie Mack World Series ... Played for head coach Scott Hormann for Heritage High School.

54



Casey C	Opitz Car	eer St	ats																						
Year	Avg	GP	GS	AB	R	H	2B	3B	HR	RBI	TB	SLG%	BB	HBP	SO	GDP	0B%	SF	SH	SB	ATT	PO	A	E	FLD%
2018	.222	19	7	27	6	6	2	0	0	5	8	.296	3	1	8	0	.303	2	1	0	0	80	19	2	.980
TOTAL	.222	19	7	27	6	6	2	0	0	5	8	.296	3	1	8	0	.303	2	1	0	0	80	19	2	.980
	2.1				2																STATE OF THE PARTY				
Casey C	pitz Car	eer SI	C Sta	ts		2000											- Olas								
Year	Avg	GP	GS	AB	R	Н	2B	3B	HR	RBI	TB	SLG%	BB	HBP	SO	GDP	0B%	SF	SH	SB	ATT	PO	A	E	FLD%
2017	.143	6	2	7	0	1	0	0	0	2	1	.143	1	0	3	0	.222	1	0	0	0	19	8	1	.964
TOTAL																									.964





ZACK PLUNKETT

C • R/R • 6-2 • 230 • R-Senior Hurst, Texas • L.D. Bell HS/TCU 48

As a Redshirt Junior (2018)

Appeared in seven games, hitting .222 with two hits, one being a home run ... Notched two RBIs and one walk ... Three of his appearances came in SEC play (vs. Kentucky - March 17; at Florida - March 24; at Mississippi State - April 21) ... Hit a solo home run in his first SEC appearance (vs. Kentucky - March 17), a pinch-hit home run ... His other hit came against Dayton (Feb. 28), part of a 1-for-3 day at the plate with one RBI.

As a Junior (2017)

Sat out due to NCAA transfer rules.

TCU (2015-16)

Made 19 starts in 39 games for the Horned Frogs ... Totaled 12 hits with 10 runs scored and eight RBIs over the two seasons ... Held a .167 batting average combined for the two seasons ... Of his 39 appearances, 35 were either as a starter at catcher or as a defensive replacement behind the plate ... Posted three multi-hit games and two multi-RBI games in 2015 ... First career start for TCU came on Feb. 14, 2015, against Southern Illinois ... As a sophomore, registered a hit in five games and reached base safely in nine.

L.D. Bell High School

Earned a pair of letters at L.D. Bell High School ... Named district defensive MVP as a senior ... Tabbed an all-area performer as a senior ... Earned honorable mention all-district as a junior ... Selected to the Star-Telegram Baseball Super Team following his senior season ... Recognized as one of the top 500 high school players in the country by Perfect Game ... Was selected to participate in the Perfect Game National Showcase at the Metrodome in Minneapolis, Minn.





Zack Plu	nkett C	areer	Stats																						
Year	Avg	GP	GS	AB	R	Н	2B	3B	HR	RBI	TB	SLG%	BB	HBP	SO	GDP	0B%	SF	SH	SB	ATT	P0	Α	Ε	FLD%
2015 (TCL	J) .149	21	13	47	4	7	0	0	1	8	10	.213	2	2	25	0	.216	0	2	0	0	134	10	0	1.000
2016 (TCL	J) .200	18	6	25	6	2	0	0	0	0	7	.280	4	2	14	0	.355	0	1	0	0	76	3	0	1.000
2018 (ARI	K) .222	7	0	9	1	2	0	0		2	5	.556	1	0	1	0	.300	0	0	0	0	11	0	0	1.000
TOTAL	.136	46	19	81	11	11	0	0	2	10	22	.210	7	4	40	0	.239	0	3	0	0	221	13	0	1.000
Zack Plu	nkett C	areer	SEC S	tats																					
Year	Avg	GP	GS	AB	R	Н	2B	3B	HR	RBI	TB	SLG%	BB	HBP	SO	GDP	0B%	SF	SH	SB	ATT	P0	Α	Ε	FLD%
2018	.500	3	0	2	1	1	0	0	1	1/	4	2.000	0	0	0	0	.500	0	0	0	0	1	0	0	1.000
TOTAL	.500	3	0	2	1	1	0	0	1	1	4	2.000	0	0	0	0	.500	0	0	0	0	1	0	0	1.000





KOLE RAMAGE

RHP • R/R • 6-1 • 195 • Sophomore Southlake, Texas • Southlake Carroll HS 28

As a Freshman (2018)

Made 21 appearances with two starts ... His appearances were the most for any freshman Razorback pitcher and the fourth-most on the pitching staff ... Compiled a 4.00 ERA over 36.0 innings with 50 strikeouts and only 16 earned runs ... Only walked 16 batters and held opponents to a .261 average ... Made six appearances in conference play and only gave up five earned runs over 11.1 innings, while striking out 16 ... Made four appearances in the NCAA Tournament, three coming in the College World Series ... Struck out six over 4.2 innings in the College World Series ... Made his first collegiate appearance against Bucknell (Feb. 16), striking out four over two innings while allowing just one hit ... Made his first collegiate start against Kentucky (March 17) ... Also started the regular-season finale against Georgia (May 19), throwing a season-high 4.2 innings and allowing only two earned runs with a season-high five strikeouts ... Picked up his first collegiate win against Missouri State (April 17) ... Had five appearances with four or more strikeouts (vs. Bucknell - Feb. 16; vs. Kent State - March 9; at Ole Miss - March 30; vs. Grambling State - April 10; at Georgia - May 19).

Southlake Carroll High School

Ranked No. 63 in the state of Texas by Perfect Game ... Attended the 2015 Perfect Game South Underclass Showcase ... Went 8-2 on the mound as a junior with a 1.10 ERA and 75 strikeouts in 70 innings pitched ... Named First Team 7-6A All-District in 2016 ... Was 3-1 as a sophomore with a 2.37 ERA and 40 strikeouts ... Also played football for Southlake Carroll ... Played summer ball with the Dallas Patriots-Stout Team ... Played for Larry Vucan at Southlake Carroll.





	nage c	aice	:1 3	lais																									
Year	ERA	W	L	App	GS	CG	SHO	CBO	SV	IP	Н	R	ER	BB	SO	2B	3B	HR	BF	B/Avg	WP	HBP	BK	SFA	SHA	PO	Α	E	FLD%
2018	4.00	1	1	21	2	0	0	1	0	36.0	36	30	16	16	50	5	0	3	164	.261	8	2	0	2	6	4	8	0	1.000
TOTAL	4.00	1	1	21	2	0	0	1	0	36.0	36	30	16	16	50	5	0	3	164	.261	8	2	0	2	6	4	8	0	1.000
																										2			
Kole Rar	nage C	aree	er S	EC Sta	its																				4				
Kole Rar Year	nage C ERA					CG	SHO	СВО	SV	IP	Н	R	ER	ВВ	SO	2B	3B	HR	BF	B/Avg	WP	НВР	BK	SFA	SHA	PO	A	Ε	FLD%
		W				CG	SHO	CBO	SV	IP	H 10	R 9	ER 5	BB	SO	2B	3B	HR	BF 51	B/Avg .227	WP 4	HBP	BK	SFA 1	SHA 1	PO 3	A	E	FLD% 1.000
Year	ERA	W	L			CG 0		CBO 0	SV 0 0			_	-		16	2B 3	0	HR 1				1 1	BK 0 0	SFA 1	SHA 1	PO 3 3	A 1 1	E 0	





CODY SCROGGINS

RHP • R/R • 6-0 • 185 • R-Junior Bentonville, Ark. • Bentonville HS **57**

As a Redshirt Sophomore (2018)

Made 16 appearances after coming back from Tommy John surgery ... Pitched 15.2 innings and compiled a 4.60 ERA with eight earned runs allowed and 18 strikeouts ... Gave up only three extra-base hits and held opponents to a .211 batting average ... Six of his appearances came in SEC play, throwing 4.2 innings and striking out six ... Made four appearances in the NCAA Tournament and two in the College World Series (vs. Texas - June 17; vs. Oregon State - June 28) ... Threw two innings or more twice (vs. ULM - April 4; vs. South Carolina - June 10), not allowing a run both times and allowing only one hit and three walks ... Struck out two or more batters five times, including once in the NCAA Fayetteville Super Regional against South Carolina (June 10) ... Allowed more than one earned run in an appearance one time (at Georgia - May 18) ... Never allowed more than two hits in an outing.

As a Sophomore (2017)

Made three appearances before suffering a season-ending injury needing Tommy John surgery ... Pitched 2.1 innings and gave up just one earned run with one strikeout and one walk ... Pitched one inning and tallied his lone strikeout against Miami (Ohio) (Feb. 18) ... Suffered his injury at Louisiana Tech (March 1) after throwing 1.1 innings and allowing just one hit.

As a Freshman (2016)

Played in 28 games and made 16 starts ... His 16 starts came at third base, shortstop and second base ... Also pitched in four games, totaling 3.1 innings, two earned runs and no extra-base hits ... Batted .204 with 10 hits, six RBIs and six walks ... Stole four bases ... Eight of his 10 hits and four of six RBIs came in SEC play ... Made first collegiate start against Mississippi Valley State (Feb. 24), going 2-for-3 with two RBIs and two walks ... Became primary third baseman on April 19 when Carson Shaddy was moved to the outfield.

Bentonville High School

Played for head coach Todd Abbott ... Named a top 215 shortstop in the country, the No. 10 recruit in the state of Arkansas and the top shortstop in the state according to Perfect Game ... Named to the USA Today All-Arkansas team ... Played summer ball for the Arkansas Express and was selected to the Midwest USA Baseball team ... Hit .380 in 2014 with six doubles, one triple and 18 stolen bases.



Cody So	croggins	: Ca	reer	Stats																									
Year	ERA	W	L	App	GS	CG	SHO	CB0	SV	IP	H	R	ER	BB	SO	2B	3B	HR	BF	B/Avg	WP	HBP	BK	SFA	SHA	P0	Α	Ε	FLD%
2016	5.40	0	0	4	0	0	0	0	0	3.1	3	2	2	2	1	0	0	0	14	.273	2	1	0	0	0	15	23	2	.950
2017	3.86	0	0	3	0	0	0	0	0	2.1	3	1	1	1	1	0	1	0	13	.273	1	1	0	0	0	0	0	1	.000
2018	4.60	0	0	16	0	0	0	2	0	15.2	12	9	8	12	18	2	0	1	74	.211	3	2	0	1	2	0	4	0	1.000
TOTAL	4.64	0	0	23	0	0	0	2	0	21.1	18	12	11	15	20	2	1	1	101	.228	6	4	0	1	2	15	27	3	.933
Cody So	croggins	Ca	reer	SEC S	tats																								
Year	ERA	W	L	App	GS	CG	SHO	CB0	SV	IP	Н	R	ER	BB	S0	2B	3B	HR	BF	B/Avg	WP	HBP	BK	SFA	SHA	P0	Α	Ε	FLD%
2016	5.40	0	0	4	0	0	0	0	0	3.1	3	2	2	2	1	0	0	0	14	.273	2	1	0	0	0	5	11	2	.889
2018	11.57	0	0	6	0	0	0	0	0	4.2	6	6	6	2	6	0	0	1	24	.300	2	1	0	0	1	0	1	0	1.000
TOTAL																													

A || VETERANS



ZEBULON **VERMILLION**

RHP • L/R • 6-4 • 215 • Sophomore

Prairie Village, Kan. • Shawnee Mission East HS

88

As a Freshman (2018)

Made seven appearances, three in conference play ... Had a 4.82 ERA over 9.1 innings with five earned runs allowed and 11 strikeouts ... Also earned one save coming against Dayton (Feb. 28), one of six Razorbacks to earn a save during the season ... Made his first collegiate appearance against Bucknell (Feb. 17), throwing one inning and striking out one ... In his save against Dayton, threw a season-high three innings, allowing only one unearned run and three strikeouts ... Tallied a season-high four strikeouts in 2.1 innings against Florida with only one earned run allowed on three hits.

Shawnee Mission East High School

Ranked the No. 375 player in the nation by Perfect Game ... Played for the White Sox in the 2015 and 2016 Area Code Games ... Honorable mention for All-Sunflower League in 2015 ... 2016 Perfect Game Underclass High Honorable Mention ... Played for Shawnee Mission East Lancer for Jerrod Ryherd.



Zebulon	Vermil	lion	Cal	CCI 3	lats																								
Year	ERA	W	L	App	GS	CG	SHO	CB0	SV	IP	Н	R	ER	BB	S0	2B	3B	HR	BF	B/Avg	WP	HBP	BK	SFA	SHA	P0	A	Ε	FLD%
2018	4.82	0	0	7	0	0	0	0	1	9.1	12	6	5	0	11	1	0	0	40	.308	2	1	0	0	0	1	2	0	1.000
TOTAL	4.82	0	0	7	0	0	0	0	1	9.1	12	6	5	0	11	1	0	0	40	.308	2	1	0	0	0	1	2	0	1.000
Zebulon	Vermil	lion	Cai	reer SI	EC St	ats																							
Zebulon Year	Vermil ERA						SHO	СВО	SV	IP	Н	R	ER	ВВ	S0	2B	3B	HR	BF	B/Avg	WP	НВР	BK	SFA	SHA	PO	A	E	FLD%
		W	L				SHO	CBO	SV 0	IP 3.2	H	R	ER 3	BB	SO	2B	3B	HR 0	BF 16	B/Avg .375	WP	HBP 0	BK	SFA 0	SHA 0	P0	A	E	FLD% 1.000
Year	ERA	W	L				SH0 0 0	CBO 0 0	SV 0 0		H 6	R 3	ER 3	BB 0 0		1					WP 1	HBP 0 0	BK 0 0		SHA 0 0	P0 1 1	A 1 1	E 0	

A || NEWCOMERS



WILL **BARKER**

RHP • R/R • 6-2 • 180 • Freshman Sherwood, Ark. • Pulaski Academy **54**

Pulaski Academy

Made 12 appearances as a senior and compiled a 3.76 ERA with 37 strikeouts and only 12 earned runs allowed in 22.1 innings ... Helped PA reach the 2018 Class 5A State Tournament ... Played under head coach Billy Adams.



JACOB BURTON

RHP • R/R • 6-0 • 195 • Freshman Diana, Texas • New Diana HS 21

New Diana High School

Ranked in the top 500 in the nation by Perfect Game ... Named a Perfect Game Preseason Underclassmen All-American in 2016 and 2017 ... The No. 63-ranked player in the state of Texas and No. 33-ranked right-handed pitcher ... Was named a Perfect Game Preseason Second Team All-Region player ... Also played in the 2016 Junior National Showcase and 2016 Perfect Game Underclass All-American Games after his sophomore season ... Went 10-4 on the mound as a junior with 112 strikeouts and a 1.39 ERA ... Also hit .382 with eight doubles, five triples, two home runs, 22 RBIs, 46 runs scored and 21 stolen bases as a junior ... Named back-to-back 16-3A Pitcher MVP as a sophomore and junior ... Selected to the TSWA All-State Team ... Played for Bernie Martinez at New Diana High School.



COBY **BOULWARE**

INF • R/R • 5-9 • 170 • Sophomore Anthem, Ariz. • TCU / Boulder Creek HS 19

As a Freshman at TCU (2018)

Played in all 56 games and made 54 starts ... All 54 starts came at second base ... Ranked fourth on the team with a .278 batting average ... Led the team with 24 stolen bases in 28 attempts ... Tallied 17 RBIs ... Recorded 19 multi-hit games and one multi-RBI contest ... Tallied three hits, including his first double, in the series at Grand Canyon (Feb. 16-18) ... Posted back-to-back two-hit games against Long Beach State (Feb. 24-25) ... Went 2-for-4 in the game against Vanderbilt at Dodger Stadium (March 11) ... Went 3-for-5 in the Big 12 Tournament victory over West Virginia (May 26).

Boulder Creek High School

Played final three years at Boulder Creek, earning three letters ... Holds the all-time school-record for career hits (146) and stolen bases (59) ... Named a Rawlings Honorable Mention All-American as a senior ... Also earned first-team all-West Region, first-team all-state and first-team all-section as a senior ... Earned Perfect Game All-American and All-Region high honorable mention as a junior ... Named second-team all-state and first-team all-section ... Took part in the Perfect Game Underclass All-American games.




CALEB **DENNY**

INF • L/R • 6-2 • 180 • Freshman Owasso, Okla. • Owasso HS 14

Owasso High School

Top 500 player in the nation by Perfect Game ... Eighth-ranked player in the state of Oklahoma and No. 3 shortstop ... 2017 Perfect Game Underclassmen All-American Honorable Mention ... 2017 Oklahoma All-State honorable mention ... Hit .393 as a junior with a team-leading 37 RBIs and six home runs ... Finished second on the team in hits (42) and average ... Had a two home run game against Collinsville and hit a solo shot in the Battle of the Bats win over Broken Arrow ... Was a freshman starter at shortstop on the 2015 state championship team ... Played for the Sandlot Sox Baseball Club during the summer ... Played for coach Larry Turner at Owasso High School.





CHRISTIAN FRANKLIN

OF • R/R • 5-11 • 180 • Freshman Overland Park, Kan. • Rockhurst HS 25

Rockhurst High School

Ranked as the top player in the state of Missouri by Perfect Game and No. 29 outfielder in the nation ... Named to back-to-back Perfect Game Preseason Underclassmen All-American Teams in 2016 and 2017 ... Named to 2018 Perfect Game Preseason All-Region Team ... Named to 2018 All-USA Missouri team ... Participated in 2016 WWBA Underclass World Championships and 2017 WWBA World Championships ... Hit .361 over his last two seasons with 18 RBIs and 14 runs scored ... Played for Jim Degraw at Rockhurst High School.



ZACK GREGORY

INF • L/R • 5-10 • 175 • Freshman Keller, Texas • Timber Creek HS

3

Timber Creek High School

An honorable mention for Class 6A TSWA All-State Team in 2018 ... Hit .340 with two home runs, 14 RBIs, 29 runs and three triples as a junior at Timber Creek ... Named to 2016-17 UIL All-District 3-6A First Team ... Earned 5-6A Newcomer of the Year honors in 2016 ... Played summer ball with the NTXBC Dirtbags ... Played for coach Derek Watson at Timber Creek High School.



TREY HARRIS

OF • R/R • 5-10 • 165 • Freshman Little Rock, Ark. • Little Rock Christian HS 17

Little Rock Christian Academy

The No. 5-ranked player in Arkansas and second-ranked outfielder ... A 2018 Perfect Game Preseason All-Southeast Region Honorable Mention ... Hit .408 in the fall of 2017 with the Arkansas Sticks travel team and was successful on all eight stolen base attempts ... Also played for the East Coast Sox in the summers of 2015, 2016 and 2017 ... Named MVP of the 2018 Arkansas High School Coaches Association All-Star Game ... Walked in all three of his plate appearances, stealing two bases and scoring two runs ... Named to 2018 All-USA Arkansas team ... Also named to 2018 AHSAA All-State team ... Led Little Rock Christian to the Arkansas Class 5A state semifinals ... Also played football at LRCA, hauling in 70 receptions as a senior for 1,184 yards and 16 touchdowns.



LIAM **HENRY**

LHP • L/L • 6-2 • 175 • Freshman Kansas City, Mo. • Park Hill HS 49

Park Hill High School

Ranked No. 229 player in the nation according to Perfect Game ... No. 2-ranked player in the state of Missouri according to Perfect Game and top-ranked left-handed pitcher ... A 2018 Perfect Game Preseason All-Central Region First Team selection ... Participated in 2016 Perfect Game Underclass All-American Game and 2017 National Showcase ... Named first team all-conference player after junior season ... Helped Park Hill reach the 2017 Class 4 District 16 tournament ... Served as ace of the pitching staff and also played center field ... Compiled a record of 3-3 with a 2.02 ERA in a team-high 34.2 innings in 2017 ... Struck out 47 batters and walked 19 ... Also hit .361 during his junior year with a team-best .529 on-base percentage ... Played football at Park Hill High School ... Played baseball for coach Bill Sobbe at Park Hill.

A || NEWCOMERS




TRAVIS **HESTER**

RHP • R/R • 6-2 • 195 • Freshman College Station, Texas • College Station HS 26

College Station High School

A top-500 player in the nation according to Perfect Game ... Named a 2018 Collegiate Baseball All-American ... Went 9-1 as a senior with a 1.00 ERA and 70 strikeouts ... Finished his high school career with a 30-4 record ... Named a high honorable mention for the 2017 Perfect Game Preseason Underclassmen All-American Team ... Went 8-0 as a junior with a 0.38 ERA and 76 strikeouts in 55.1 innings ... Was named the 18-5A MVP ... Selected to the THSBCA 5A All-State First Team and the TSWA 5A All-State Third Team ... In 2016, went 10-1 with a 1.86 ERA and 68 strikeouts in 75.1 innings ... Named first team pitcher on 2016 18-5A All-District Team ... Was also 18-5A Newcomer of the Year in 2015 ... Played for coach Scott Holder at College Station High School.




DILLON LIFRIERI

OF/INF • R/R • 6-0 • 190 • Freshman Wilton, CT • Wilton HS 27

Wilton High School

Ranked No. 293 in the nation by Perfect Game ... Sixth-ranked player in the state of Connecticut by Prep Baseball Report ... Second-ranked player in the state of Connecticut according to Perfect Game and the top-ranked outfielder ... Named a 2018 Perfect Game Preseason All-Region player ... Named to 2018 All-USA Connecticut Team ... Named to 2016 and 2017 Perfect Game Preseason Underclassmen All-American Teams ... Played in WWBA World Championships in 2014, 2016 and 2017 ... Part of 2015 and 2017 FCIAC state champion Wilton High School ... Was only player on team to earn all-state honors in 2017 ... Hit .426 as a junior with 24 RBIs and eight stolen bases ... Earned honorable mention All-FCIAC honors after freshman season ... Played for Timothy Eagen at Wilton High School.



CADEN MONKE

LHP • L/L • 6-3 • 160 • Freshman Mt. Olive, III. • Mt. Olive HS 37

Mt. Olive High School

Ranked the No. 364 player in the nation by Perfect Game and is the No. 3 ranked player in the state of Illinois by Prep Baseball Report ... Named to 2016 and 2017 Perfect Game Preseason Underclassmen All-America Teams ... Played in 2017 Perfect Game National Showcase ... As a senior, struck out 57 over 26.2 innings with a 4.46 ERA over eight appearances ... Had seven wins and 100 strikeouts in 66.1 innings over the last three seasons at Mt. Olive High School ... Had his best season as a junior, compiling a 2.62 ERA with a career-high five wins and 66 strikeouts ... Named Prairie State All-Conference in 2016 and 2017 ... Plays under head coach Chris Monke at Mt. Olive High School.



CONNOR NOLAND

RHP • R/R • 6-2 • 215 • Freshman Greenwood, Ark. • Greenwood HS 13

Greenwood High School

A four-star athlete in football, according to ESPN and the No. 6 overall ranked player in the state of Arkansas by Perfect Game ... A 2018 Preseason All-American by Perfect Game and top-500 ranking among all players in the nation ... Compiled a 0.45 ERA over his final two years of high school, including a 0.42 ERA as a senior ... Was a perfect 10-0 on the mound in 2018, allowing just four earned runs in 66.2 innings ... Also struck out 123 batters and walked only 14 ... Notched seven games throughout the year with at least 10 strikeouts ... Did not allow a run in his final eight starts, including a 4-0 win over Benton in the Class 6A state championship game ... Struck out 12 in the championship game in 2018 ... 2018 Arkansas Democrat-Gazette All-Arkansas Preps baseball player of the year ... Also was a force, offensively, hitting .424 with four home runs and 37 RBIs ... Played for head coach Trey Holloway.

NEWCOMERS || A



STEVEN SANCHEZ

LHP • L/L • 6-7 • 250 • Freshman Mundelein, III. • Mundelein HS

34

Mundelein High School

Ranked the No. 6 player in the state of Illinois by Prep Baseball Report ... Earned five wins in nine appearances as a senior with a 2.65 ERA ... Struck out 61 batters in 37 innings with only 13 earned runs allowed in 2018 ... Helped Mundelein High School to the Class 4A Schaumburg Supersectional in 2017 ... Posted a 6-1 record with 55 strikeouts in 40.1 innings for a 0.52 ERA as a junior ... Played for head coach Todd Parola at Mundelein High School.



CARTER SELLS

RHP • R/R • 6-0 • 190 • Freshman Brentwood, Tenn. • Ravenwood HS 46

Ravenwood High School

The No. 22-ranked pitcher in Tennessee by Perfect Game and the 10th-ranked right-handed pitcher ... A 2018 Perfect Game Preseason Southeast Region Honorable Mention ... Helped Ravenwood reach the Tennessee District 11-AAA finals and a berth in the Region 6-AAA tournament in 2018 ... Went 3-2 with a 4.29 ERA as a junior, striking out 32 in 32.2 innings ... Played under head coach Teddy Craig at Ravenwood HS.



ANDREW STANLEY

C • R/R • 5-9 • 180 • Freshman Searcy, Ark. • Searcy HS/IMG Academy 16

COLLIN TAYLOR

RHP • R/R • 5-11 • 220 • Freshman Florence, Ala. • Florence HS/Walters State CC

44

Searcy High School / IMG Academy

The No. 11 ranked player in the state according to Perfect Game and the top-ranked catcher ... A 2018 Perfect Game Preseason All-American ... Batted .346 as a senior at IMG Academy with 28 hits, 13 for extra bases and 20 RBIs ... Also slugged .543 and had a .936 OPS ... Hit .381 as a junior at Searcy High School with 18 RBIs, including four doubles and two home runs.



Was part of a Walters State team that went 60-8 during the 2018 season and reached the final of the NJCAA College World Series ... The No. 62-ranked player in Alabama according to Perfect Game and No. 5-ranked right-handed pitcher ... A 2016 Perfect Game Preseason Southeast Region Honorable Mention.

A || NEWCOMERS



EVAN **TAYLOR**

LHP • L/L • 6-4 • 235 • Freshman Florence, Ala. • Florence HS 39

Florence High School

The No. 25-ranked player in the state of Alabama according to Perfect Game and the No. 6 left-handed pitcher ... A 2018 Perfect Game Preseason All-Region Honorable Mention ... Attended 2017 Perfect Game National Showcase ... Compiled a 2.20 ERA and 50 innings pitched as a junior ... Helped Florence High School to Area Championships in 2015 and 2016 ... Also played in the 2016 National High School Invitational ... Played travel ball for the Louisiana Knights.



ELIJAH TREST

RHP • L/R • 6-3 • 205 • Freshman White Oak, Texas • White Oak HS 20

White Oak High School

Went 11-1 as a senior with a 0.68 ERA and two saves ... Also notched 130 strikeouts with only 30 walks in 91.2 innings ... Threw three no-hitters during the playoffs before falling in the regional finals ... Also batted .367 with eight home runs, seven doubles, six triples, 36 RBIs and 30 runs scored ... Was also 12-for-13 in stolen bases ... Was named the All-East Texas Baseball Player of the Year ... Missed most of junior season due to injury ... Went 7-1 on the mound as a sophomore with a 1.28 ERA and 44 strikeouts in 43.1 innings ... Hit .307 with a pair of home runs and 10 doubles in 2016 ... Also played football for White Oak High School and recorded nearly 200 tackles over his final two seasons ... Plays for head coach Skylar Stagner at White Oak High School.



CURTIS WASHINGTON, JR.

OF/INF • R/R • 6-2 • 175 • Freshman West Memphis, Ark. • Academies of W. Memphis 22

West Memphis High School

Had a combined .420 batting average over his junior and senior seasons ... A 2018 AHSAA Class 6A All-State player ... Notched 17 hits, three home runs and nine RBIs in 2018 ... Slugged .942 as a senior and had a 1.504 OPS ... Led West Memphis to the 2018 state baseball tournament ... Played travel ball for the Dulins Dodgers.



PATRICK WICKLANDER

LHP • R/L • 6-1 • 175 • Freshman San Jose, Calif. • Valley Christian HS 33

Valley Christian High School

No. 267 player in the nation and No. 30 left-handed pitcher by Perfect Game ... Was the No. 5 ranked left-hander in the state of California according to Perfect Game ... Compiled a 1.57 ERA as a senior with seven wins in 15 appearances ... Struck out a career-high 102 batters during his final high school season and ended up with 350 strikeouts in his career ... Threw a no-hitter during his senior season, striking out 18 batters in the process with only one walk in a 7-0 win over San Francisco's Archbishop Riordan ... Compiled a 1.92 ERA as a junior with 94 strikeouts in 80.1 innings and a .192 opponent's batting average ... Helped Valley Christian to the 2017 CCS Open Division Championship ... 2017 Collegiate Baseball Preseason Second-Team High School All-American ... Participated in 2017 Area Code Games for the A's ... Attended 2017 Perfect Game National Showcase ... Played under head coach John Diatte at Valley Christian.

RBI GIRLS ||



Brooke Bailey Spirit Squad Director



Meghan Springston Assistant Coach

The RBI Girls have entertained Razorback baseball fans since the 1997 season, performing dance routines and leading cheers from the top of the dugouts prior to all home games and between innings. They have become an integral part of the game day experience at Baum Stadium. The RBI Girls are accompanied at all baseball games and events by Ribby, the Arkansas baseball mascot. The RBI Girls are coached by Brooke Bailey and Meghan Springston





Emma Anderson Overland Park, Kan.



Brighton Barnard Little Rock, Ark.



Sarah Carney Parkville, Mo.



Karis Cheek Fayetteville, Ark.



Payton Davis Little Rock, Ark.



Tamara Fowler Jonesboro, Ark.



Kamryn Good Bixby, Okla.



Tira Haag Overland Park, Kan.



Annabeth Hall Little Rock, Ark.



Annastyn Henderson Branson, Mo.



Jordan Johnson Fayetteville, Ark.



Dallas, Texas



Mackenzie Johnson



Abby Metz St. Louis, Mo.



Emily McRae St. Louis, Mo.



Victoria Nall Jonesboro, Ark.



Emily Pennell Conway, Ark.



Carly Perrine Springdale, Ark.



Sophie Quandt Bentonville, Ark.



Haley Schauperl Lee's Summit, Mo.



Sara Scheffler Southlake, Texas



Madison Severn Rockwall, Texas



Olivia Sherrington Dallas, Texas



Mariah Snyder Grapevine, Texas



Savannah Stagg North Little Rock, Ark.



Sarah Steiner Bentonville, Ark.



Emily Tracy Lenexa, Kan.



Alexis Ungerank Mountain Home, Ark.



Keely Womack Miami, Okla.




Reed Kilpatrick Ribby

A || DIAMOND DOLLS



Hannah Suggs Coordinator

Under the supervision of coordinator Hannah Suggs, the University of Arkansas Diamond Dolls are a select group of young women who devote countless hours to the Razorback baseball program. The Diamond Dolls' duties include selling scorecards, assisting with on-field promotions and serving as bat girls.





Bella Bain Prarie Grove, Ark.



Madi Bigler Springfield, Mo.



Kasey Davis Houston, Texas



Lindsey Downey Springdale, Ark.



Shelby Ficociello Fullerton, Calif.



Meredith Franzke Fayetteville, Ark.



Hannah Humphrey Pine Bluff, Ark.



Brooke Lawson Memphis, Tenn.



Baylee Lindsey Texarkana, Ark.



Meghan Mock Navasota, Texas



Madison Mohnkern Houston, Texas



Jill Pettit Little Rock, Ark.



Hope Phipps Marion, Ark.



Madalynn Potter Lake Village, Ark.



Hannah Pugh Olathe, Kan.



Rachel Qualls Texarkana, Ark.



Delaney Ream West Plains, Mo.



Sophia Schmidt Overland Park, Kan.



Madeleine Smith Amarillo, Texas



Brooke Spencer Frisco, Texas



Taylor Trantham Fort Worth, Texas



Molly Valentine Fayetteville, Ark.



Katie Wehmeyer Mountain Home, Ark.



Madison Weimer Edwardsville, III.



| BAUM-WALKER STADIUM

When discussing the best college baseball facilities in the country, Baum-Walker Stadium is consistently among one of the first places mentioned. With room for more than 10,000 spectators, an impeccable playing surface and amenities that rival most minor league ballparks, it is the crown jewel of the collegiate ranks. Of course the physical properties of Baum-Walker Stadium are only a portion of the baseball experience with the remainder in the form of fans that flock to the corner of Razorback Road and 15th Street to watch their Razorbacks take on all comers.

Officially named Baum Stadium at George Cole Field at its dedication on May 3, 1996, the facility derives its name from primary backers as well as from the history of Razorback baseball. Arkansas' facility prior to Baum-Walker Stadium was George Cole Field and the new park preserved the tradition with its current name. In 2018, the Willard and Pat Walker Charitable Foundation pledged \$5 million in support of the soon-to-come Baseball Performance Center. As a result of the commitment and pledge, Baum Stadium's name was changed to Baum-Walker Stadium.

In 1998, Baum-Walker Stadium received a special honor, when it was named the nation's No. 1 facility in *Baseball America*'s poll of best college facilities. Five years later it took second in the same poll, cementing its legacy as one of the best facilities in the nation. Since its construction, Arkansas officials have received numerous solicitations by coaches and administrators from across the country for blueprints and tours of the Razorbacks' home ballpark in an attempt to capture some of its charm. Even though Baum-Walker Stadium has been replicated to some degree, no other place in the country has the atmosphere that Baum-Walker Stadium brings to college baseball, which is why it has been the host to six NCAA Regionals and two NCAA Super Regionals.

Baum-Walker Stadium was one of the nation's best facilities when it was constructed, but since then it has undergone four renovations, making it the envy of visiting teams. The first upgrade came prior to the 2003 season, when the hitting and pitching cages were enclosed to ensure a place for Razorback players to practice year round. A total of 2,600 chair back seats also were added to the park, 1,300 of which reside on each foul line.

Baum-Walker Stadium's second renovation came a year later as 12 luxury boxes, coaches' offices, a new scoreboard and natural grass completely changed the feel of the park. A state-of-the-art scoreboard added full video, complete with a message center and an analog clock was added to the right-center field gap,

which stood 45-feet high and 76-feet wide. The original turf field of Baum-Walker Stadium's construction was torn out and rye grass was grown for the 2004 campaign, but replaced by a hybrid Bermuda in 2005. A portion of the upgrades were made possible by contributions from the Willard and Pat Walker Charitable Foundation, Bob and Marilyn Bogle, the Pagnozzi Charities, John Tyson and Stan Ley.

The next renovation came prior to the 2007 season as 20 luxury boxes were built, 1,000 chair back seats were added, restrooms constructed and the Hog Pen and picnic area expanded. A new ticket office, field lights and wall pads were added as well. The final set of upgrades to the park brought capacity to 10,737 seats with 8,237 of those coming from chair backs and 34 from luxury boxes.

New LED ribbon boards were added in 2013, and the Fowler Family Baseball and Track Training Center opened in the fall of 2014, providing Arkansas with the finest collegiate indoor facility in the country. The facility provides approximately 52,000 square feet of climate-controlled practice space, including a full-size practice infield, throwing area, batting areas and ancillary team spaces.

In 2016, the university's partnership with South Dakota-based Daktronics produced the largest video board ever installed at an on-campus college baseball facility in the country. The massive 25 foot by 71 foot LED video board enhances an already memorable experience at Baum Stadium by providing 1,775 square feet of digital space for live high-definition video, instant replays, up-to-the-minute statistics, and game information, graphics and animations.

In 2018, the U of A Board of Trustees approved the construction of a baseball performance center at Baum-Walker Stadium. The new building, which is expected to sit beyond the right field foul pole, will be approximately 40,000+-square feet and will focus on upgraded player amenities including new locker rooms, training rooms, player lounge areas and coaches offices. This new building is also expected to have a new weight room as well as an indoor practice area.

In 2004, Baum Stadium served as host to its second NCAA Regional and first NCAA Super Regional, drawing the largest total attendance in the nation for both events. The series-clinching win over Florida State drew 10,027 fans to Baum Stadium, eclipsing the previous night's record of 9,338, set less than 24 hours earlier. In all, a combined 58,138 attended the NCAA Regional and Super Regional during the 2004 season.



BAUM-WALKER STADIUM ||





Arkansas' 2004 attendance numbers were no fluke as fans continued to pour into the ballpark. The 2005 and 2006 crowds continued to set records for both paid and actual attendance. While the NCAA and SEC recognize tickets sold as their method of ranking schools, Arkansas keeps both actual patrons as well as paid attendance figures and have seen steady increases in both areas.

In an informal study by the Baton Rouge (La.) *Advocate*, Arkansas led the nation in actual attendance between 2004 and 2007 and was edged by LSU in 2008 by 20 fans as patrons returned to Baton Rouge's Alex Box Stadium in its final season.

The combination of the upgrades prior to the 2007 season and a top-10 baseball team produced then-record attendance numbers as Arkansas smashed its school record for the fourth-straight year. The Razorbacks became the first team in NCAA history to average more than 8,000 tickets sold per game (8,069) as their attendance over 33 home games was 266,270. Arkansas also set a then-school record for actual attendance with 198,218 fans (6,007 per game) passing through the gates.

The attendance figures drawn to Baum-Walker Stadium allowed Fayetteville to host its third NCAA Regional in four years in 2007 and its fourth since 1999. Razorback fan support did not flounder as the regional was the best attended of all 16 sites, averaging 6,452 fans over its six games.

In April 2009, Baum-Walker Stadium played host to its first No. 1 versus No. 1 battle when the Razorbacks took on Arizona State. In game two of the midweek series, 11,014 fans were in attendance while 11,434 tickets were sold. Both numbers were then-facility records, topping the previous mark of 10,581 fans to see Arkansas defeat LSU in 2007.

The two-game series against the Sun Devils brought 17,300 fans through the turnstiles, a Razorback midweek record, and the 19,776 tickets sold were also a midweek series highmark.

Razorback fans have continued to set the bar high when it comes to postseason attendance. Baum-Walker Stadium has been lucky to have been a host for the 2015 NCAA Super Regional, the 2017 NCAA Regional and the 2018 NCAA Regional and Super Regional. Eight of the top 10 actual crowds in stadium history have occurred in one of those three postseasons.

On June 6, 2015, a school-record of 12,167 fans watched game two of the NCAA Fayetteville Super Regional between Arkansas and Missouri State. The day before, 11,869 fans came through the turnstiles to watch game one, which still ranks second on the all-time actual crowds list. In game three of that series, the

Razorbacks completed the trifecta with the third-straight day of 11,500+ fans inside the stadium as they witnessed the Hogs lock up their eighth trip to the College World Series.

Three years later, Arkansas nearly matched that fan support in the 2018 Fayetteville Super Regional against SEC-foe South Carolina. More than 11,000 fans entered the grounds to see the Razorbacks earn their ninth trip to Omaha. In total for the entire 2018 postseason, 89,852 fans packed Baum-Walker stadium throughout the two rounds, more than any other postseason site.

Baum-Walker Stadium is the culmination of a vision that was possible only through the dedication of former Arkansas head coach Norm DeBriyn, former U of A Athletics Director Frank Broyles and contributions by the families of Willard and Pat Walker and Charlie Baum.

While the efforts of DeBriyn and Broyles have been instrumental in maintaining a state-of-the-art home for Arkansas baseball since the original George Cole Field opened in 1975, it was the generosity of the Baums and Walkers that allowed Arkansas to abandon plans to renovate its former facility and replace it with a new standard in college baseball venues.

The support of the George Cole family has been an integral part of the program's growth since the former Razorback athlete, coach and athletics director donned the Cardinal and White many years ago.

"Without the support of the Charlie Baum, Willard Walker and George Cole families, this wouldn't have been possible," DeBriyn said when Baum Stadium opened. "It's an incredible facility and there is not one like it anywhere in the country. There is no way to describe the excitement our players and coaches have when they take the field."

Representatives of all three families attended the groundbreaking ceremony on Oct. 12, 1994. Eighteen months later, Arkansas' Matt Carnes delivered Baum Stadium's first pitch to Auburn's Russell Whittenburg, completing the dream. The Razorbacks defeated the Auburn Tigers 9-2 in the stadium's inaugural contest.

|| BAUM-WALKER STADIUM

Named for the late Razorback shortstop and athletics director, George Cole Field served as Arkansas' home field from 1975 until 1996.

With a capacity of 3,000, George Cole Field was located just north of John McDonnell Field.

When it opened in 1975. George Cole Field enabled the Razorbacks to leave the field at the Washington County Fairgrounds and move into an on-campus facility for the first time.

Setting the trend for Arkansas having the finest college baseball park in the nation, George Cole Field was one of the few with artificial turf.

Donations from former Razorbacks Tim Lollar, Johnny Ray and Kevin McReynolds and their agent, Tom Selakovich, provided for the installation of lights at George Cole Field in 1985. On March 22 of that season, the Hogs defeated Southwest Conference rival Texas 5-4 in the first night baseball game on the Arkansas campus. Later that season, George Cole Field played host to the Southwest Conference Tournament for the first time. Arkansas defeated Texas 10-6 in the championship game to win its first conference tournament title. The SWC tournament came to Fayetteville again in 1988.

When the Razorbacks entered the Southeastern Conference in 1992, UA officials recognized the need to improve the school's baseball facility. While plans originally called for the improvement of George Cole Field, generous donations from the Willard and Pat Walker and Charlie Baum families, along with former Razorback Tom Pagnozzi, enabled the Razorbacks to scrap the renovation plans and start from scratch with an entirely new state-of-the-art facility.

During its 21 seasons. George Cole Field was home to a number of future majorleaguers, including Pagnozzi, Ray, McReynolds, Lollar, Les Lancaster and Jeff King.

Although the original George Cole Field played host to its last game on March 31, 1995, the spirit endures in the official name of the Razorbacks' current facility: Baum-Walker Stadium at George Cole Field.

A native of Bauxite, Arkansas, Cole served as athletics director from July 1, 1970, until his retirement on July 1, 1973. A former All-SWC quarterback for the Razorback football team, Cole scored a then-school-record 85 points as a senior in 1927. He began his administrative career at Arkansas as a football line coach in 1936 and became an assistant athletics director under the legendary John Barnhill in 1957.



QUICK FACTS: BAUM-WALKER STADIUM AT GEORGE COLE FIELD

Architect: HOK Sport **Contractor:** Kinco. Inc. **Capacity:** 10.737 Chairback Seats: 8,237

Surface: Natural bermuda-hybrid grass (installed 2005)

Construction Cost: \$8.9 million (initial - 1996)

Parking: 1,100 spaces Groundbreaking: Oct. 12, 1994

First Game: April 13, 1996 (Arkansas 9, Auburn 2) **Dedication:** May 3, 1996 (Arkansas 9, Alabama 3)

Largest Crowd (Actual): June 6, 2015 - 12,167; Missouri St. 3, Arkansas 1

Field Dimensions (L-LC-C-RC-R): 320-375-400-365-320 Grandstand Canopy: Masted, cable-suspended

Dugouts: Built to MLB specifications with tunnel access to

clubhouses

Batter's Eye: 40' x 80' wall behind center field

Bullpens: Allow field visibility

Concourse: Elevated, with unobstructed views of the playing field

throughout from foul pole to foul pole.

Restrooms: On first- and third-base side of grandstand, in

clubhouses, luxury boxes and in press box **Concession Stands:** Eight (full-service)

Hog Pen: Beyond left-field fence with 12 picnic tables and 40 grills Hog Heaven: 98 premium, outdoor seats on the press box level

Suites: 34 luxury suites on press level

Johnny Mike Walker Lounge: Located on press level, accessible to Hog Heaven ticket holders and Swatter's Club members

Press Box: Two seating rows and spacious work area **Press Level Booths:** Two radio booths and a television booth

Sound System: Includes on-demand access to sound effects and

Pitching Development Center: Workout area for pitching staff Tom Pagnozzi Clubhouse: Includes big-screen television, lounge,

oak lockers, pool table, custom chairs and tables

Umpire's Locker Room: Includes dressing, shower and restrooms Offices: Spacious coaches' offices located on third base line overlooking the field

Training Room: Adjacent to home clubhouse; includes two

whirlpools

Equipment Room: With laundry facilities

Novelty Stand: Located behind home plate and on third-base side

of grandstand

Ticket Offices: Located in Razorback Foundation building down the

left-field line

Fountain: Natural water feature with underwater inlet and lighted

fountain; located behind batter's eve

Terrazzo Hog: A Baum-Walker Stadium trademark; located outside

the main entrance

Scoreboard: One of the largest video boards in college baseball, the LED's display's dimensions are 25 feet tall by 71 feet wide providing 1,775 square feet of digital space for live high-definition video, instant replays, up-to-the-minute statistics, and game information, graphics animations.

BAUM-WALKER STADIUM RECORDS ||





12,589

8,335

336,334

33,602

2005 19-9

2015

23-12

(.657)

2018 34-4



ARKANSAS YEAR-BY-YEAR RESULTS AT BAUM-WALKER STADIUM

1996	1997	1998	1999	2000	2001	2002	2003
6-3	26-7	22-9	25-5	16-19	19-8	18-12	22-8
(.667)	(.787)	(.709)	(.833)	(.457)	(.703)	(.600)	(.733)
2006	2007	2008	2009	2010	2011	2012	2013
21-6	22-10	24-9	23-12	29-9	24-7	28-8	24-9

	Top 20 All-Time	e Crowds (ticke	ts sold)
1.	USC	13,472	March 3, 2018
2.	Mississippi State	12,589	April 25, 2015
3.	LSU	11,827	April 8, 2017
4.	Auburn	11,742	April 26, 2014
5.	LSU	11,462	April 9, 2011
6.	Arizona State	11,434	April 8, 2009
7.	Missouri State*	11,317	June 6, 2015
8.	Mississippi State	11,194	April 16, 2011
9.	South Carolina*	11,172	June 9, 2018
10.	Missouri State*	11,169	June 5, 2015
11.	Texas A&M	11,145	April 20, 2013
12.	Missouri State*	11,116	June 7, 2015
13.	South Carolina*	11,093	June 10, 2018
14.	Oral Roberts^	11,088	June 2, 2017
15.	South Carolina*	10,990	June 11, 2018
16.	Miami (Ohio)	10,891	Feb. 18, 2017
17.	Alabama	10,846	April 28, 2018
18.	Alabama	10,835	April 27, 2018
19.	LSU	10,741	April 7, 2017
20.	LSU	10,727	May 5, 2007

^{* -} NCAA Super Regional ^ - NCAA Regional

	Top 20 All-Tim	e Crowds (a	ctual)
1.	Missouri State*	12,167	June 6, 2015
2.	Missouri State*	11,869	June 5, 2015
3.	South Carolina*	11,722	June 9, 2018
4.	Missouri State*	11,694	June 7, 2015
5.	South Carolina*	11,481	June 10, 2018
6.	South Carolina*	11,217	June 11, 2018
7.	LSU	11,103	April 9, 2011
8.	Arizona State	11,014	April 8, 2009
9.	Oral Roberts^	11,088	June 2, 2017
10.	LSU	10,987	April 8, 2017
11.	Mississippi State	10,837	April 25, 2015
12.	Mississippi State	10,784	April 16, 2011
13.	USC	10,732	March 3, 2018
14.	LSU	10,581	May 5, 2007
15.	Texas A&M	10,477	April 20, 2013
16.	Missouri State [^]	10,369	June 3, 2017
17.	Missouri State^	10,273	June 5, 2017
18.	Central Michigan	10,219	Feb. 20, 2016
19.	Auburn	10,217	April 26, 2014
20.	Southern Miss^	10,213	June 2, 2018

^{* -} NCAA Super Regional ^ - NCAA Regional

2016	2017
20-14	30-8
(.588)	(.789)

2018 NCAA ATTENDANCE LEADERS

2004

31-8

2014

25-10

(.714)

Average Home Attendance								
Tea	m	Average						
1.	LSU	10,786						
2.	Ole Miss	8,965						
3.	Arkansas	8,176						
4.	South Carolina	6,748						
5.	Mississippi State	5,812						
6.	Texas	5,272						
7.	Texas A&M	5,026						
8.	Louisiana-Lafayette	4,835						
9.	Clemson	4,580						
10.	TCU	4,422						



The facility provides approximately 52,000 square feet of climate-controlled practice space, including a full size practice infield, throwing area, batting areas and ancillary team spaces.

Thanks in part to the generous \$2.5 million gift provided by the Wallace and Jama Fowler family, the University of Arkansas completed a brand new world class indoor training facility for baseball and track in the summer of 2015.

Dedicated on Sept. 20, 2014 as the Fowler Family Baseball and Track Center, the facility provides approximately 52,000 square feet of climate-controlled practice space, including a full size practice infield, throwing area, batting areas and ancillary team spaces.

The facility includes four batting cages with a drop down and raise up netting system that allows for baseball training and available surface space. The practice infield is suitable for live hitting with nets ensuring safe activity and observation outside the infield space and protective measures toward the facility structure.

The Fowler Family's gift marked substantial progress toward meeting the fundraising goal for the project. Additional gifts are still being sought to meet the fundraising goal for the facility being funded by a combination of capital gifts, athletic revenues and proceeds from a bond issue. The total project cost was \$9.1 million.









IT MEANS MORE THAN CHISELED INTO THE SIDEWALK.






















IT JUST MEANS MORE.

SECsports.com #ItJustMeansMore



2018 SEASON REVIEW ||




Knight And Cronin Lead Pitching Staff To Record Season

On top of the nearly unstoppable offense, Arkansas possessed one of the best starters and closers in Blaine Knight and Matt Cronin. Knight put together one of the best seasons ever by a Razorback pitcher going undefeated at 14-0 and racking up 102 strikeouts. His 14 wins were the most in the SEC and set an Arkansas record for wins in a single season. Knight also became the 13th Razorback to surpass 200 career strikeouts, finishing with 244 for fifth all time. On the tail end, closer Matt Cronin secured his legacy by earning 14 saves, breaking the previous record of 13 set by current student assistant Colby Suggs back in 2013. Both Knight and Cronin set their respective school records in the same game, helping Arkansas defeat Oregon State, 4-1, in game one of the College World Series finals. Knight gave up only one run over six innings in that game, while striking out six. Cronin finished off the ninth inning with two strikeouts of his own. Knight ended up being named a consensus All-American by Collegiate Baseball, D1 Baseball, the NCBWA and Baseball America.

Kjerstad And Martin Rewrite Freshman Record Books

In 2018, Arkansas was able to tout that it had not only one, but two of the top freshmen in the country in Heston Kjerstad and Casey Martin. In their first years, the duo combined to hit .339 with 27 home runs and 107 RBIs. Both players broke or tied the previous Arkansas freshman records for hits, home runs and total bases and both ranked in top-10 in the SEC in each of those categories, including slugging percentage and on-base percentage. Kjerstad is now the Arkansas freshman record holder for home runs (14) and total bases (145), while him and Martin together hold the freshman record for hits (87). The home run record was previously set in 2009, while the hits record stood since 2011. The total bases record was last set by Danny Hamblin, who had 122 total bases in 2004.



Blaine Knight earned his 'big-game' nickname throughout the 2018 season as he was the only starting pitcher in the SEC to not register a loss and have an ERA under 3.00. He was also the only pitcher in the nation with a 14-0 record, setting an Arkansas single-season school record for wins in the process.



For the ninth time in school history, Arkansas earned a spot in the College World Series after defeating South Carolina, 14-4, in game three of the NCAA Fayetteville Super Regional. Carson Shaddy (above) went 2-for-5 in the deciding game with a home run and three RBIs.

Razorbacks Make Ninth College World Series; Finish National Runners-Up

For the ninth time in school history and fifth time under head coach Dave Van Horn, Arkansas returned to Omaha for the College World Series and nearly took home its first national title. The Razorbacks finished as national runners-up for the first time since 1979, winning four of six games at TD Ameritrade Park. Arkansas rode a wave of momentum through the NCAA Regional and Super Regional after earning the No. 5 national seed, its highest in school history. By playing at home throughout the regional and super regional, Arkansas defeated Oral Roberts, Southern Miss, Dallas Baptist and South Carolina by a combined score of 52-22 before defeating Texas, Texas Tech, Florida and Oregon State in its first four games in Omaha.

Top-Five In The Nation In Attendance Once Again

For the 14th-straight year, Arkansas placed in the top five in the nation in total and average attendance. With 8,176 fans per game over 39 home dates, the Hogs finished third overall in average and total attendance. A total of 318,856 fans visited Baum Stadium during the 2018 season, including 89,852 that attended the NCAA Regional and Super Regional. The biggest crowds came during the super regional matchup with SECfoe South Carolina as crowds eclipsed the 11,000 plateau on all three days. Also, for the ninth-straight year, more than 7,000 fans attended Opening Day, as 7,389 Razorbacks fans were in attendance for Arkansas' 14-2 win over Bucknell.

Arkansas Sets School Home Run Record

Arkansas had one of the best offenses in the nation in 2018 and much of that was with the help of the home run. Not unlike in 2017, the Razorbacks hit homers at an unreal pace in 2018, putting 98 into the seats. They not only had the second-most home runs in the nation, but set a single-season school record in the process. Five different players hit 10 or more home runs during the season, led by freshman Heston Kjerstad and junior Eric Cole, who each launched 14. Kjerstad set an Arkansas single-season freshman record with his total, while Cole beat his previous career-high by nine and finished with the ninth-most in the SEC. Carson Shaddy, Dominic Fletcher and Casey Martin each turned in 10+ home runs also. Shaddy hit six in conference play while Fletcher became the first Razorback to hit 10 or more home runs in his first two seasons since Rodney Nye in 1998 and 1999.

A || 2018 SEASON REVIEW



Baum Stadium hosted nine games during the 2018 NCAA Regionals and Super Regionals, welcoming more fans than any other ballpark in the nation with 89,852 packing the stadium during the two rounds that saw Arkansas advance to the program's ninth College World Series. Last year, the Hogs were 35-4 at home, good for the best home record in the SEC.

Kjerstad Wins SEC Freshman of The Year Award

For the second time in four seasons, Arkansas had a player take home one of the SEC's major end-of-year awards as Heston Kjerstad was named the SEC Freshman of the Year, becoming the first player in program history to earn the honor. He's also the third Razorback to win a major conference award, joining Andrew Benintendi (Player of the Year, 2015) and Nick Schmidt (Pitcher of the Year, 2006). In addition to being named the league's top freshman, Kjerstad was also named to the All-SEC Second Team and SEC All-Freshman team. Kjerstad went on to be named a freshman All-American by Collegiate Baseball, the NCBWA and D1 Baseball after hitting .332 with a team-leading 14 home runs and 58 RBIs.

Razorbacks Tie School Record With 11 MLB Draft Picks

For the 44th-consecutive year, Arkansas had at least one player selected in the MLB Draft. Arkansas tied its school record with 11 draftees in the 2018 MLB Draft, five who went in the first 10 rounds. Right-hander Blaine Knight led all Razorbacks after being selected in the third round by the Baltimore Orioles, becoming the 14th Razorback taken in the draft's first three rounds since 2010 and the fifth pitcher since 2013. Eric Cole (4th round, Kansas City), Grant Koch (5th round, Pittsburgh), Jax Biggers (8th round, Texas), Carson Shaddy (10th round, Washington), Kacey Murphy (11th round, Detroit), Evan Lee (15th round, Washington), Barrett Loseke (17th round, NY Yankees), Jake Reindl (17th round, Chicago Cubs), Isaiah Campbell (24th round, LA Angels) and Zack Plunkett (37th round, Arizona) all followed, giving Arkansas its first draft with 10 or more draft picks since 2013.

Fletcher And Cronin Compete With Team USA

After Arkansas' run to the College World Series finals, outfielder Dominic Fletcher and pitcher Matt Cronin spent the summer playing for the USA Baseball Collegiate National Team, becoming the 15th and 16th Razorbacks to don the Red, White and Blue. Both players were able to make tours throughout the east coast as well as a five-game series in Havana, Cuba as part of the 7th Annual USA vs. Cuba International Friendship Series. Fletcher appeared in 10 games, tallying six hits and two RBIs, while Cronin made four appearances, notching one win and one save.



Outfielder Heston Kjerstad took home the SEC Freshman of the Year award last year, becoming the third Razorback in school history to take home a major SEC award, joining Andrew Benintendi (2015 Player of the Year) and Nick Schmidt (2006 Pitcher of the Year).

2018 SEASON RESULTS || A

2018 RECORD: 48-21 • HOME: 35-4 • AWAY: 6-13 • NEUTRAL: 7-4 • SEC: 18-12 • NCAA TOURNAMENT: 9-3

Game date	Opposing team	Score	Arkansas R-H-E	Opponent R-H-E	Inns	Overall	SEC	Pitcher of record	Attend	Time
Feb 16, 2018	BUCKNELL	W, 14-2	14-12-2	2-2-1	9	1-0-0	0-0-0	B. Knight (W 1-0)	7389	3:40
Feb 17, 2018	BUCKNELL	W, 32-4	32-22-0	4-7-2	9	2-0-0	0-0-0	I. Campbell (W 1-0)	7862	3:58
Feb 18, 2018	BUCKNELL	W, 3-1	3-9-1	1-6-0	9	3-0-0	0-0-0	M. Cronin (W 1-0)	7954	2:59
Feb 21, 2018	vs Arizona@	W, 1-0	1-4-0	0-2-0	9	4-0-0	0-0-0	K. Murphy (W 1-0)	315	3:13
Feb 23, 2018	vs Cal Poly^	L, 4-3	3-8-3	4-7-2	9	4-1-0	0-0-0	J. Reindl (L 0-1)	450	3:06
Feb 24, 2018	at San Diego State^	W, 5-2	5-3-2	2-5-1	9	5-1-0	0-0-0	M. Cronin (W 2-0)	1532	3:33
Feb 25, 2018	at San Diego^	L, 7-6	6-9-2	7-12-0	9	5-2-0	0-0-0	E. Lee (L 0-1)	675	2:45
Feb 28, 2018	DAYTON	W, 18-1	18-20-1	1-10-2	9	6-2-0	0-0-0	C. Bolden (W 1-0)	6897	3:37
Mar 01, 2018	DAYTON	W, 11-0	11-11-0	0-4-1	9	7-2-0	0-0-0	B. Bonnin (W 1-0)	6836	2:47
Mar 02, 2018	USC	W, 4-0	4-8-1	0-7-0	9	8-2-0	0-0-0	B. Knight (W 2-0)	8142	2:54
Mar 03, 2018	USC	L, 3-1	1-9-0	3-5-0	9	8-3-0	0-0-0	I. Campbell (L 1-1)	13472	3:07
Mar 04, 2018	USC	W, 7-6	7-11-2	6-10-0	8	9-3-0	0-0-0	J. Rutledge (W 1-0)	7388	3:43
Mar 09, 2018	KENT STATE-1	W, 7-2	7-10-0	2-7-0	9	10-3-0	0-0-0	B. Knight (W 3-0)	-	2:47
Mar 09, 2018	KENT STATE-2	L, 10-4	4-7-2	10-9-0	9	10-4-0	0-0-0	I. Campbell (L 1-2)	8924	3:14
Mar 11, 2018	KENT STATE	W, 11-4	11-10-1	4-6-1	9	11-4-0	0-0-0	E. Lee (W 1-1)	3049	3:15
Mar 13, 2018	TEXAS	W, 13-4	13-13-0	4-9-2	9	12-4-0	0-0-0	K. Murphy (W 2-0)	8051	2:55
Mar 14, 2018	TEXAS	W, 7-5	7-10-0	5-9-2	9	13-4-0	0-0-0	C. Bolden (W 2-0)	8007	3:22
Mar 16, 2018	#4 KENTUCKY*	W, 9-4	9-11-1	4-12-0	9	14-4-0	1-0-0	J. Reindl (W 1-1)	8751	4:09
Mar 17, 2018	#4 KENTUCKY-1*	W, 14-2	14-19-0	2-5-0	9	15-4-0	2-0-0	I. Campbell (W 2-2)	-	3:05
Mar 17, 2018	#4 KENTUCKY-2*	W, 16-9	16-19-2	9-14-1	9	16-4-0	3-0-0	K. Murphy (W 3-0)	10418	3:50
Mar 21, 2018	at Charlotte	L, 6-3	6-9-2	3-7-3	9	16-5-0	3-0-0	K. Ramage (L 0-1)	815	3:16
Mar 23, 2018	at #2 Florida*	W, 6-3	6-10-0	3-7-1	9	17-5-0	4-0-0	B. Knight (W 4-0)	5025	3:05
Mar 24, 2018	at #2 Florida*	L, 17-2	2-8-2	17-15-0	9	17-6-0	4-1-0	I. Campbell (L 2-3)	4815	3:08
Mar 25, 2018	at #2 Florida*	L, 5-4	4-10-1	5-5-1	9	17-7-0	4-2-0	K. Murphy (L 3-1)	4510	3:00
Mar 27, 2018	at Memphis#	W, 8-7	8-9-0	7-11-3	9	18-7-0	4-2-0	J. Rutledge (W 2-0)	2995	3:55
Mar 29, 2018	at #4 Ole Miss*	W, 6-4	6-14-1	4-8-0	9	19-7-0	5-2-0	B. Knight (W 5-0)	9619	3:27
Mar 30, 2018	at #4 Ole Miss*	L, 5-4	4-11-2	5-9-0	9	19-8-0	5-3-0	E. Lee (L 1-2)	10648	3:17
Mar 31, 2018	at #4 Ole Miss*	L, 11-10	10-12-2	11-10-0	9	19-9-0	5-4-0	K. Murphy (L 3-2)	11146	3:26
Apr 03, 2018	ULM	W, 10-9	10-12-4	9-7-2	(10)	20-9-0	5-4-0	E. Lee (W 2-2)	6682	4:14
Apr 04, 2018	ULM	W, 4-0	4-8-0	0-7-0	9	21-9-0	5-4-0	C. Bolden (W 3-0)	6963	2:36
Apr 06, 2018	#13 AUBURN*	W, 2-1	2-7-0	1-6-1	9	22-9-0	6-4-0	B. Knight (W 6-0)	8609	2:44
Apr 07, 2018	#13 AUBURN*	W, 13-2	13-17-0	2-6-1	9	23-9-0	7-4-0	K. Murphy (W 4-2)	9817	3:16
Apr 08, 2018	#13 AUBURN*	W, 5-4	5-7-0	4-7-2	9	24-9-0	8-4-0	J. Reindl (W 2-1)	7530	3:03
Apr 10, 2018	GRAMBLING STATE&	W, 7-6	7-10-1	6-7-1	9	25-9-0	8-4-0	J. Rutledge (W 3-0)	8719	3:19
Apr 12, 2018	SOUTH CAROLINA*	L, 3-2	2-13-0	3-12-2	9	25-10-0	8-5-0	B. Loseke (L 0-1)	8416	3:32
Apr 14, 2018	SOUTH CAROLINA-1*	W, 2-0	2-4-0	0-1-1	7	26-10-0	9-5-0	K. Murphy (W 5-2)	-	2:14
Apr 14, 2018	SOUTH CAROLINA-2*	W, 3-0	3-4-0	0-3-0	7	27-10-0	10-5-0	I. Campbell (W 3-3)	9680	2:03
Apr 17, 2018	MISSOURI STATE	W, 11-7	11-12-0	7-10-1	9	28-10-0	10-5-0	K. Ramage (W 1-1)	7983	3:50
Apr 20, 2018	at Mississippi State*	L, 6-5	5-9-1	6-7-2	9	28-11-0	10-6-0	M. Cronin (L 2-1)	7303	3:13
Apr 21, 2018	at Mississippi State-1*	L, 5-3	3-13-1	5-10-0	9	28-12-0	10-7-0	K. Murphy (L 5-3)	-	3:34
Apr 21, 2018	at Mississippi State-2*	L, 7-5	5-10-1	7-11-1	9	28-13-0	10-8-0	I. Campbell (L 3-4)	10147	2:50
Apr 24, 2018	#4 TEXAS TECH	W, 5-1	5-10-0	1-4-4	9	29-13-0	10-8-0	E. Lee (W 3-2)	8455	3:11
Apr 27, 2018	ALABAMA*	W, 7-3	7-11-0	3-6-2	9	30-13-0	11-8-0	B. Knight (W 7-0)	10835	3:02
Apr 28, 2018	ALABAMA*	W, 7-4	7-9-0	4-8-2	9	31-13-0	12-8-0	E. Lee (W 4-2)	10846	3:37
Apr 29, 2018	ALABAMA*	W, 9-7	9-14-3	7-6-3	9	32-13-0	13-8-0	B. Loseke (W 1-1)	9265	4:27
May 04, 2018	at LSU*	W, 5-4	5-10-0	4-9-0	9	33-13-0	14-8-0	B. Loseke (W 2-1)	10776	3:25
May 05, 2018	at LSU*	L, 6-4	4-9-3	6-9-0	9	33-14-0	14-9-0	K. Murphy (L 5-4)	10948	3:30
May 06, 2018	at LSU*	L, 7-5	5-7-1	7-13-2	9	33-15-0	14-10-0	I. Campbell (L 3-5)	10932	2:56
May 11, 2018	#21 TEXAS A&M*	W, 9-3	9-10-1	3-6-0	9	34-15-0	15-10-0	B. Knight (W 8-0)	9826	3:27
May 12, 2018	#21 TEXAS A&M*	W, 3-1	3-7-1	1-6-1	9	35-15-0	16-10-0	K. Murphy (W 6-4)	9989	3:33
May 13, 2018	#21 TEXAS A&M*	W, 6-3	6-8-1	3-8-4	9	36-15-0	17-10-0	I. Campbell (W 4-5)	8538	3:14
May 17, 2018	at #13 Georgia*	W, 8-6	8-11-3	6-11-1	9	37-15-0	18-10-0	B. Knight (W 9-0)	2222	3:27
May 18, 2018	at #13 Georgia*	L, 8-7	7-10-2	8-12-1	(10)	37-16-0	18-11-0	B. Loseke (L 2-2)	2331	3:43
May 19, 2018	at #13 Georgia*	L, 3-2	2-6-0	3-8-0	9	37-17-0	18-12-0	E. Lee (L 4-3)	2337	2:34
May 23, 2018	vs South Carolina\$	W, 13-8	13-11-5	8-11-1	9	38-17-0	18-12-0	K. Murphy (W 7-4)	6710	3:46
May 25, 2018	vs Florida\$	W, 8-2	8-10-0	2-5-0	9	39-17-0	18-12-0	B. Knight (W 10-0)	1384	3:16
May 26, 2018	VS LSU\$	L, 2-1	1-3-0	2-5-0	9	39-18-0	18-12-0	I. Campbell (L 4-6)	10381	2:36
Jun 01, 2018	ORAL ROBERTS!	W, 10-2	10-14-0	2-5-1	9	40-18-0	18-12-0	B. Knight (W 11-0)	9215	3:12
Jun 02, 2018	SOUTHERN MISS!	W, 10-2	10-13-1	2-5-1	9	41-18-0	18-12-0	K. Murphy (W 8-4)	10213	2:53
Jun 03, 2018	DALLAS BAPTIST!	W, 4-3 W 0-3	4-7-1 0-10-2	3-9-0	9	42-18-0	18-12-0	J. Reindl (W 3-1)	9715	2:46
Jun 09, 2018	SOUTH CAROLINA+	W, 9-3	9-10-2 5-10-0	3-6-0 9-10-4	9	43-18-0	18-12-0 18-12-0	B. Knight (W 12-0)	11722	3:41
Jun 10, 2018	SOUTH CAROLINA+	L, 8-5	5-10-0	8-10-4	9	43-19-0	18-12-0	K. Murphy (L 8-5)	11481	3:53
Jun 11, 2018	SOUTH CAROLINA+	W, 14-4	14-11-0	4-6-1 5-0-0	9	44-19-0 45-10-0	18-12-0	B. Loseke (W 3-2)	11217	4:01
Jun 17, 2018	vs Texas~	W, 11-5	11-15-1	5-9-0 4-6-0	9	45-19-0	18-12-0	B. Knight (W 13-0)	23034	3:55
Jun 20, 2018	vs Texas Tech~	W, 7-4	7-12-1	4-6-0	9	46-19-0	18-12-0	B. Loseke (W 4-2)	13637	3:31
Jun 22, 2018	vs Florida~	W, 5-2	5-11-1	2-3-2	9	47-19-0	18-12-0	I. Campbell (W 5-6)	25016	3:06
Jun 26, 2018	vs Oregon State~	W, 4-1	4-5-0 2-7-1	1-9-1 5-12-1	9	48-19-0	18-12-0	B. Knight (W 14-0)	25321	3:52
Jun 27, 2018 Jun 28, 2018	vs Oregon State~ vs Oregon State~	L, 5-3 L, 5-0	3-7-1 0-2-1	5-12-1 5-7-0	9	48-20-0	18-12-0 18-12-0	M. Cronin (L 2-2) I. Campbell (L 5-7)	25580 19323	4:07 3:05
		1 7-0	U-/-I	:)*/*()	9	48-21-0	10-12-0	i. Camppell (L 31/)	17.37.3	ה אורי

^{@ -} Played at Tony Gwynn Stadium (San Diego, Calif.) • ^ - Tony Gwynn Legacy Tournament (San Diego, Calif.) • * - SEC Game • # - Played at AutoZone Park (Memphis, Tenn.) • & - Played at Dickey-Stephens Park (North Little Rock, Ark.) • \$ - SEC Tournament (Hoover, Ala.) • ! - NCAA Fayetteville Regional (Baum Stadium) • * - College World Series (Omaha, Neb.)



Team Batting		
At bats:	46	vs Dayton (Feb 28, 2018)
Runs scored:	32	vs Bucknell (Feb 17, 2018)
Hits:	22	vs Bucknell (Feb 17, 2018)
RBIs:	30	vs Bucknell (Feb 17, 2018)
Doubles:	5	vs Bucknell (Feb 16, 2018)
Triples:	1	(5 games)
Home runs:	6	vs Bucknell (Feb 17, 2018)
Total bases:	44	vs Bucknell (Feb 17, 2018)
Walks:	15	vs Bucknell (Feb 16, 2018)
	15	vs Bucknell (Feb 17, 2018)
Strikeouts:	16	vs Oregon State (Jun 26, 2018 at Omaha, Neb.)
Sac hits:	2	(4 games)
Sac flies:	3	(4 games)
Stolen bases:	3	vs Dayton (Mar 01, 2018)
	3	vs USC (Mar 02, 2018)
Hit by pitch:	3	(6 games)
Caught stealing:	2	vs Kent State (Mar 09, 2018)
Runners LOB:	16	vs Bucknell (Feb 16, 2018)
Hit into DP:	3	vs Bucknell (Feb 18, 2018)
	3	vs South Carolina (Apr 12, 2018)

Team Fielding		
Putouts:	30	vs ULM (Apr 03, 2018)
Assists:	16	vs USC (Mar 03, 2018)
Errors:	5	vs South Carolina (May 23, 2018 at Hoover, Ala.)
Passed balls:	1	(13 games)
DPs turned:	4	at Ole Miss (Mar 30, 2018)

Team Pitching		
Innings pitched:	10.0	vs ULM (Apr 03, 2018)
Runs allowed:	17	at Florida (Mar 24, 2018)
Earned runs:	14	at Florida (Mar 24, 2018)
Walks allowed:	15	vs Alabama (Apr 29, 2018)
Strikeouts:	17	vs Texas Tech (Apr 24, 2018)
Hits allowed:	15	at Florida (Mar 24, 2018)
Doubles allowed:	5	at LSU (May 06, 2018)
Triples allowed:	1	at San Diego State (Feb 24, 2018)
	1	at Florida (Mar 25, 2018)
	1	vs Texas (Jun 17, 2018 at Omaha, Neb.)
Homers allowed:	3	(4 games)
Wild pitches:	7	vs Alabama (Apr 29, 2018)
Hit batters:	2	(6 games)

Individual Batt	ing	
At bats:	6	(7 games)
Runs scored:	5	Jordan McFarland vs Bucknell (Feb 17, 2018)
	5	Eric Cole vs South Carolina (Jun 11, 2018)
Hits:	4	(7 games)
RBIs:	6	Casey Martin vs Dayton (Feb 28, 2018)
Doubles:	2	Eric Cole vs Texas (Mar 13, 2018)
	2	Jax Biggers vs Kentucky (Mar 16, 2018)
	2	Heston Kjerstad at Florida (Mar 25, 2018)
Triples:	1	(5 games)
Home runs:	2	(8 games)
Total bases:	10	Carson Shaddy vs Kentucky (Mar 17, 2018)
	10	Eric Cole at LSU (May 04, 2018)
Walks:	3	(12 games)
Strikeouts:	5	Heston Kjerstad at LSU (May 05, 2018)
Sac hits:	1	(21 games)
Sac flies:	2	Jax Biggers vs Auburn (Apr 07, 2018)
Stolen bases:	2	Casey Martin vs Dayton (Mar 01, 2018)
	2	Jax Biggers vs USC (Mar 02, 2018)
Hit by pitch:	2	Heston Kjerstad vs Bucknell (Feb 17, 2018)
	2	Luke Bonfield at San Diego State (Feb 24, 2018)
	2	Carson Shaddy vs ULM (Apr 03, 2018)
Caught stealing:	1	(12 games)
Runners LOB:	7	Carson Shaddy at San Diego State (Feb 24, 2018)
Fielding		
Putouts:	16	Grant Koch vs Texas Tech (Apr 24, 2018)

Putouts:	16	Grant Koch vs Texas Tech (Apr 24, 2018)
	16	Grant Koch vs Alabama (Apr 28, 2018)
Assists:	7	Carson Shaddy vs USC (Mar 03, 2018)
	7	Casey Opitz at Mississippi State (Apr 21, 2018)
Errors:	2	(4 games)
Passed balls:	1	(13 games)

Pitching

Innings pitched:	8.0	Isaiah Campbell vs Kentucky (Mar 17, 2018)
	8.0	Blaine Knight vs Oral Roberts (Jun 01, 2018)
	8.0	Kacey Murphy vs Southern Miss (Jun 02, 2018)
Runs allowed:	7	Jacob Kostyshock at Florida (Mar 24, 2018)
Earned runs:	5	(6 games)
Walks allowed:	4	(4 games)
Strikeouts:	11	Kacey Murphy vs Alabama (Apr 28, 2018)
	11	Blaine Knight vs Texas A&M (May 11, 2018)
Hits allowed:	8	(4 games)
Doubles allowed:	4	Isaiah Campbell at Mississippi State (Apr 21, 2018)
	4	Isaiah Campbell at LSU (May 06, 2018)
Triples allowed:	1	Isaiah Campbell at San Diego State (Feb 24, 2018)
	1	Kacey Murphy at Florida (Mar 25, 2018)
	1	Blaine Knight vs Texas (Jun 17, 2018 at Omaha, Neb.)
Homers allowed:	3	Kacey Murphy vs Alabama (Apr 28, 2018)
Wild pitches:	3	Jackson Rutledge vs Alabama (Apr 29, 2018)
Hit batters:	2	Blaine Knight at Georgia (May 17, 2018)
	2	Jake Reindl vs Dallas Baptist (Jun 03, 2018)



Arkansas was just one run short of tying a school record for runs scored in a single game when it defeated Bucknell, 32-4, on the second day of the season. Casey Martin, making his first career start went 4-for-6 at the plate with one of the Hogs' six home runs in the game.



Kacey Murphy nearly matched his career high when he struck out 11 Alabama batters in only five innings on April 28. Arkansas went on to defeat the Crimson Tide, 7-4, and earn one of its four SEC sweeps in 2018.

2018 OVERALL STATISTICS ||



2018 RECORD: 48-21 • HOME: 35-4 • AWAY: 6-13 • NEUTRAL: 7-4 • SEC: 18-12 • NCAA TOURNAMENT: 9-3

Individual Hitting																									
# Player	AVG	GP	GS	AB	R	Н	2B	3B	HR	RBI	TB	SLG%	BB	HBP	S0	GDP	0B%	SF	SH	SB	ATT	P0	Α	E	FLD%
15 Casey Martin	.345	67	62	252	50	87	14	0	13	49	140	.556	27	6	64	2	.418	2	3	8	9	55	92	15	.907
18 Heston Kjerstad	.332	69	69	262	65	87	16	0	14	58	145	.553	26	18	55	3	.419	7	0	3	3	116	4	7	.945
20 Carson Shaddy	.330	59	56	197	45	65	12	2	13	55	120	.609	27	9	63	4	.426	4	4	4	6	93	136	8	.966
8 Eric Cole	.313	69	69	281	64	88	14	- 1	14	52	146	.520	42	4	48	5	.407	2	2	4	6	115	4	0	1.000
17 Luke Bonfield	.296	64	60	213	39	63	10	1	9	44	102	.479	42	8	45	6	.426	2	0	1	1	4	0	0	1.000
24 Dominic Fletcher	.288	69	67	267	43	77	16	-1	10	49	125	.468	20	3	53	3	.338	6	1	- 1	4	162	4	4	.976
9 Jax Biggers	.280	62	60	207	35	58	9	0	4	26	79	.382	38	3	31	2	.388	7	3	7	8	83	103	9	.954
33 Grant Koch	.245	66	62	216	36	53	7	0	7	35	81	.375	38	2	45	3	.358	4	0	4	5	513	34	- 1	.998
28 Kole Ramage	1.000	1	0	1	0	1	0	0	0	1	1	1.000	0	0	0	0	1.000	0	0	0	0	4	8	0	1.000
27 Evan Lee	.300	18	14	50	11	15	2	0	3	15	26	.520	8	0	13	0	.383	2	2	1	1	20	5	2	.926
13 Jordan McFarland	.299	45	29	117	34	35	3	0	3	15	47	.402	13	2	24	3	.379	0	0	0	2	203	15	3	.986
6 Hunter Wilson	.283	30	12	46	10	13	2	0	1	12	18	.391	4	2	9	2	.365	0	1	2	2	42	22	4	.941
3 Jared Gates	.241	46	38	133	25	32	6	0	6	23	56	.421	17	6	29	3	.348	2	1	2	2	254	16	1	.996
7 Jack Kenley	.222	43	16	54	13	12	2	0	0	10	14	.259	13	3	15	0	.389	2	3	1	1	22	45	3	.957
12 Casey Opitz	.222	19	7	27	6	6	2	0	0	5	8	.296	3	1	8	0	.303	2	1	0	0	80	19	2	.980
48 Zack Plunkett	.222	7	0	9	1	2	0	0	1	2	5	.556	1	0	1	0	.300	0	0	0	0	11	0	0	1.000
10 Easton Murrell	.125	7	0	8	4	1	0	0	0	1	1	.125	3	2	2	1	.462	0	0	0	0	3	5	1	.889
14 Cole Turney	.000	4	0	7	1	0	0	0	0	0	0	.000	2	0	6	0	.222	0	0	1	1	0	0	0	.000
Totals	.296	69	69	2347	482	695	115	5	98	452	1114	.475	324	69	511	37	.391	42	21	39	51	1810	581	68	.972
Opponents	.237	69	69	2240	290	530	78	3	57	258	785	.350	228	35	619	49	.314	19	39	23	39	1748	575	68	.972

LOB - Team (577), Opp (461). DPs turned - Team (60), Opp (44). CI - Team (0), Opp (4). IBB - Team (7), C. Shaddy 2, H. Kjerstad 2, L. Bonfield 1, D. Fletcher 1, G. Koch 1, Opp (2). Picked off - J. Biggers 1, J. McFarland 1, H. Kjerstad 1.

Individual Pitching																									
# Player	ERA	W	L	APP	GS	CG	SHO	CB0	SV	IP	Н	R	ER	BB	S0	2B	3B	HR	AB	B/Avg	WP	HBP	BK	SFA	SHA
16 Blaine Knight	2.80	14	0	19	19	0	0	1	0	112.1	96	39	35	25	102	12	1	18	417	.230	1	7	3	3	4
21 Kacey Murphy	3.20	8	5	18	17	0	0	2	0	101.1	85	44	36	22	85	10	1	15	374	.227	7	4	0	3	9
55 Isaiah Campbell	4.26	5	7	18	17	0	0	1	0	69.2	67	41	33	29	75	19	1	4	269	.249	8	4	0	1	2
37 Weston Rogers	0.00	0	0	1	0	0	0	0	0	0.0	0	0	0	1	0	0	0	0	0	.000	0	0	0	0	0
46 Barrett Loseke	2.68	4	2	27	2	0	0	0	4	53.2	37	16	16	27	68	5	0	3	185	.200	2	1	3	2	4
34 Jake Reindl	2.91	3	1	27	1	0	0	0	5	55.2	51	24	18	23	66	5	0	3	213	.239	10	7	0	0	4
99 Jackson Rutledge	3.45	3	0	12	2	0	0	1	1	15.2	13	10	6	11	14	1	0	2	62	.210	5	0	0	1	1
32 Matt Cronin	3.54	2	2	25	0	0	0	3	14	48.1	25	19	19	14	59	6	0	3	162	.154	5	1	0	4	2
28 Kole Ramage	4.00	1	1	21	2	0	0	1	0	36.0	36	30	16	16	50	5	0	3	138	.261	8	2	0	2	6
4 Bryce Bonnin	4.26	1	0	11	1	0	0	1	0	19.0	17	11	9	12	16	2	0	1	67	.254	3	1	0	1	1
31 Caleb Bolden	4.40	3	0	10	4	0	0	1	0	28.2	33	14	14	13	25	3	0	2	108	.306	5	2	0	0	2
47 Hunter Milligan	4.50	0	0	3	2	0	0	1	0	4.0	2	2	2	3	4	0	0	0	13	.154	1	1	1	0	1
11 Keaton McKinney	4.50	0	0	1	1	0	0	0	0	2.0	1	1	1	2	2	0	0	0	6	.167	0	0	0	0	0
57 Cody Scroggins	4.60	0	0	16	0	0	0	2	0	15.2	12	9	8	12	18	2	0	1	57	.211	3	2	0	1	2
88 Zebulon Vermillion	4.82	0	0	7	0	0	0	0	1	9.1	12	6	5	0	11	1	0	0	39	.308	2	1	0	0	0
27 Evan Lee	5.00	4	3	15	1	0	0	0	0	18.0	24	12	10	10	14	4	0	1	73	.329	2	1	0	1	1
35 Jacob Kostyshock	6.43	0	0	9	0	0	0	0	1	14.0	19	12	10	8	10	3	0	1	57	.333	2	1	0	0	0
Totals Opponents	3.55 6.81	48 21	21 48	69 69	69 69	0 1	6 1	6 0	26 14	603.1 582.2	530 695	290 482	238 441	228 324	619 511	78 115	3 5	57 98	2240 2347	.237 .296	64 65	35 69	7 6	19 42	39 21

PB - Team (13), G. Koch 9, C. Opitz 4, Opp (11). Pickoffs - Team (6), C. Opitz 2, C. Bolden 1, B. Knight 1, E. Lee 1, K. Murphy 1, Opp (3), SBA/ATT - G. Koch (17-26), C. Opitz (6-13), I. Campbell (4-8), J. Reindl (6-8), B. Knight (2-5), C. Bolden (2-3), J. Rutledge (2-3), K. Murphy (1-3), M. Cronin (1-2), B. Loseke (1-2), E. Lee (1-1), B. Bonnin (1-1), C. Scroggins (1-1), K. Ramage (0-1), H. Milligan (1-1).

Position Player Fielding											
# Player	C	P0	Α	Ε	FLD%	DPs	SBA	CSB	SBA%	PB	CI
8 Eric Cole	119	115	4	0	1.000	0	0	0	-	0	0
55 Isaiah Campbell	15	8	7	0	1.000	1	4	4	.500	0	0
28 Kole Ramage	12	4	8	0	1.000	1	0	1	.000	0	0
48 Zack Plunkett	11	11	0	0	1.000	0	0	0	-	0	0
46 Barrett Loseke	11	1	10	0	1.000	2	1	1	.500	0	0
31 Caleb Bolden	8	3	5	0	1.000	1	2	1	.667	0	0
32 Matt Cronin	5	0	5	0	1.000	0	1	1	.500	0	0
4 Bryce Bonnin	4	2	2	0	1.000	0	1	0	1.000	0	0
35 Jacob Kostyshock	4	2	2	0	1.000	1	0	0	-	0	0
17 Luke Bonfield	4	4	0	0	1.000	0	0	0	-	0	0
57 Cody Scroggins	4	0	4	0	1.000	0	1	0	1.000	0	0
88 Zebulon Vermillio	3	1	2	0	1.000	0	0	0	-	0	0
47 Hunter Milligan	1	0	1	0	1.000	0	1	0	1.000	0	0
33 Grant Koch	548	513	34	1	.998	1	17	9	.654	9	0
3 Jared Gates	271	254	16	1	.996	18	0	0	-	0	0
13 Jordan McFarland	221	203	15	3	.986	32	0	0	-	0	0
12 Casey Opitz	101	80	19	2	.980	0	6	7	.462	4	0
24 Dominic Fletcher	170	162	4	4	.976	2	0	0	-	0	0

Position Player Fielding # Player	С	P0	Α	Ε	FLD%	DPs	SBA	CSB	SBA%	РВ	CI
20 Carson Shaddy	237	93	136	8	.966	26	0	0	- JDA 70	0	0
7 Jack Kenley	70	22	45	3	.957	11	0	0	-	0	0
9 Jax Biggers	195	83	103	9	.954	31	0	0	-	0	0
18 Heston Kierstad	127	116	4	7	.945	2	0	0	-	0	0
6 Hunter Wilson	68	42	22	4	.941	6	0	0	-	0	0
27 Evan Lee	27	20	5	2	.926	2	1	0	1.000	0	0
34 Jake Reindl	11	2	8	1	.909	2	6	2	.750	0	0
15 Casey Martin	162	55	92	15	.907	16	0	0	-	0	0
16 Blaine Knight	18	6	10	2	.889	0	2	3	.400	0	0
10 Easton Murrell	9	3	5	1	.889	2	0	0	-	0	0
21 Kacey Murphy	19	4	12	3	.842	1	1	2	.333	0	0
99 Jackson Rutledge	4	1	1	2	.500	0	2	1	.667	0	0
37 Weston Rogers	0	0	0	0	.000	0	0	0	-	0	0
14 Cole Turney	0	0	0	0	.000	0	0	0	-	0	0
11 Keaton McKinney	0	0	0	0	.000	0	0	0	-	0	0
Totals	2459	1810	581	68	.972	60	23	16	.590	13	0
Opponents	2391	1748	575	68	.972	44	39	12	.765	11	4

Hitting minimums - 1 Game 2.5 AB/Game
Pitching minimums - 1 Game 20% of Games 1.0 IP/Game



2018 SEC RECORD: 18-12 • HOME: 14-1 • AWAY: 4-11

Individual Hitting																									
# Player	AVG	GP	GS	AB	R	Н	2B	3B	HR	RBI	TB	SLG%	BB	HBP	S0	GDP	OB %	SF	SH	SB	ATT	P0	Α	Ε	FLD%
20 Carson Shaddy	.395	24	24	81	18	32	8	0	6	22	58	.716	11	3	25	0	.474	2	2	2	3	39	60	4	.961
8 Eric Cole	.346	30	30	130	26	45	7	0	8	28	76	.585	13	1	21	2	.407	1	1	0	1	51	3	0	1.000
15 Casey Martin	.333	30	29	117	14	39	4	0	3	11	52	.444	15	0	29	1	.406	1	1	3	3	29	43	6	.923
24 Dominic Fletcher	.325	30	30	120	21	39	8	1	5	15	64	.533	5	0	21	1	.346	2	0	0	1	79	1	3	.964
18 Heston Kjerstad	.322	30	30	121	28	39	9	0	5	21	63	.521	7	5	30	1	.375	3	0	1	1	47	1	3	.941
17 Luke Bonfield	.272	28	25	92	18	25	3	0	6	19	46	.500	17	4	20	4	.407	0	0	1	1	0	0	0	.000
9 Jax Biggers	.264	26	25	87	11	23	4	0	2	12	33	.379	14	1	12	1	.362	3	3	1	1	30	44	2	.974
33 Grant Koch	.255	30	28	98	19	25	4	0	5	20	44	.449	17	1	16	2	.361	3	0	1	2	237	17	0	1.000
48 Zack Plunkett	.500	3	0	2	1	1	0	0	1	1	4	2.000	0	0	0	0	.500	0	0	0	0	1	0	0	1.000
13 Jordan McFarland	.277	26	19	65	15	18	1	0	1	4	22	.338	10	1	16	0	.382	0	0	0	1	121	10	3	.978
6 Hunter Wilson	.250	10	5	16	2	4	1	0	0	2	5	.313	1	1	3	1	.333	0	0	2	2	21	8	3	.906
27 Evan Lee	.238	8	5	21	4	5	1	0	2	6	12	.571	2	0	9	0	.292	1	1	1	1	0	2	0	1.000
3 Jared Gates	.212	13	8	33	2	7	1	0	1	6	11	.333	4	1	9	1	.308	1	0	0	0	63	3	0	1.000
7 Jack Kenley	.194	21	10	36	4	7	1	0	0	5	8	.222	5	1	8	0	.302	1	2	1	1	16	26	1	.977
12 Casey Opitz	.143	6	2	7	0	1	0	0	0	2	1	.143	1	0	3	0	.222	1	0	0	0	19	8	1	.964
Totals	.302	30	30	1026	183	310	52	1	45	174	499	.486	122	19	222	14	.380	19	10	13	18	769	261	29	.973
Opponents	.258	30	30	970	143	250	37	1	33	129	388	.400	94	12	266	22	.328	11	17	9	16	761	240	29	.972

LOB - Team (254), Opp (192). DPs turned - Team (25), Opp (18). CI - Team (0), Opp (2). IBB - Team (2), C. Shaddy 1, G. Koch 1, Opp (2). Picked off - J. McFarland 1.

Individual Pitching																									
# Player	ERA	W	L	APP	GS	CG	SHO	CB0	SV	IP	Н	R	ER	BB	S0	2B	3B	HR	AB	B/Avg	WP	HBP	BK	SFA	SHA
21 Kacey Murphy	3.24	4	4	10	9	0	0	1	0	58.1	53	27	21	10	56	7	1	10	218	.243	5	2	0	3	7
16 Blaine Knight	3.70	6	0	10	10	0	0	0	0	58.1	57	28	24	14	61	6	0	12	225	.253	0	4	0	2	2
55 Isaiah Campbell	5.09	3	3	9	8	0	0	1	0	35.1	38	22	20	15	34	11	0	3	135	.281	4	1	0	1	2
34 Jake Reindl	1.25	2	0	11	0	0	0	0	3	21.2	16	5	3	11	30	0	0	0	78	.205	3	2	0	0	0
46 Barrett Loseke	2.79	2	2	10	0	0	0	0	2	19.1	15	6	6	15	18	1	0	1	64	.234	1	0	1	2	3
28 Kole Ramage	3.97	0	0	6	2	0	0	0	0	11.1	10	9	5	4	16	3	0	1	44	.227	4	1	0	1	1
32 Matt Cronin	4.18	0	1	11	0	0	0	2	7	23.2	13	11	11	7	27	2	0	2	83	.157	2	0	0	0	1
27 Evan Lee	5.62	1	2	8	1	0	0	0	0	8.0	15	7	5	2	6	2	0	1	36	.417	0	0	0	1	0
4 Bryce Bonnin	7.36	0	0	2	0	0	0	0	0	3.2	7	3	3	2	1	2	0	1	15	.467	2	0	0	0	0
88 Zebulon Vermillio	7.36	0	0	3	0	0	0	0	0	3.2	6	3	3	0	6	1	0	0	16	.375	1	0	0	0	0
57 Cody Scroggins	11.57	0	0	6	0	0	0	0	0	4.2	6	6	6	2	6	0	0	1	20	.300	2	1	0	0	1
31 Caleb Bolden	12.00	0	0	2	0	0	0	0	0	3.0	4	4	4	4	2	0	0	1	11	.364	2	0	0	0	0
35 Jacob Kostyshock	13.50	0	0	3	0	0	0	0	0	4.2	8	9	7	5	3	2	0	0	21	.381	1	1	0	0	0
99 Jackson Rutledge	27.00	0	0	3	0	0	0	0	0	0.2	2	3	2	3	0	0	0	0	4	.500	3	0	0	1	0
Totals	4.21	18	12	30	30	0	2	2	12	256.1	250	143	120	94	266	37	1	33	970	.258	30	12	1	11	17
Opponents	5.96	12	18	30	30	0	0	0	8	253.2	310	183	168	122	222	52	1	45	1026	.302	27	19	1	19	10

PB - Team (4), G. Koch 3, C. Opitz 1, Opp (4). Pickoffs - Team (4), C. Opitz 1, B. Knight 1, K. Murphy 1, E. Lee 1, Opp (1). SBA/ATT - G. Koch (9-13), I. Campbell (2-5), B. Knight (2-4), C. Opitz (0-3), B. Loseke (1-2), M. Cronin (1-1), E. Lee (1-1), C. Scroggins (1-1), K. Murphy (1-1), J. Reindl (0-1).

Position Player Fielding											
# Player	С	P0	Α	Ε	FLD%	DPs	SBA	CSB	SBA%	PB	CI
33 Grant Koch	254	237	17	0	1.000	0	9	4	.692	3	0
3 Jared Gates	66	63	3	0	1.000	5	0	0	-	0	0
8 Eric Cole	54	51	3	0	1.000	0	0	0	-	0	0
55 Isaiah Campbell	10	4	6	0	1.000	0	2	3	.400	0	0
46 Barrett Loseke	6	1	5	0	1.000	1	1	1	.500	0	0
28 Kole Ramage	4	3	1	0	1.000	0	0	0	-	0	0
35 Jacob Kostyshock	3	1	2	0	1.000	1	0	0	-	0	0
32 Matt Cronin	2	0	2	0	1.000	0	1	0	1.000	0	0
88 Zebulon Vermillio	2	1	1	0	1.000	0	0	0	-	0	0
27 Evan Lee	2	0	2	0	1.000	0	1	0	1.000	0	0
48 Zack Plunkett	1	1	0	0	1.000	0	0	0	-	0	0
57 Cody Scroggins	1	0	1	0	1.000	0	1	0	1.000	0	0
13 Jordan McFarland	134	121	10	3	.978	16	0	0	-	0	0
7 Jack Kenley	43	16	26	1	.977	6	0	0	-	0	0
9 Jax Biggers	76	30	44	2	.974	14	0	0	-	0	0
12 Casey Opitz	28	19	8	1	.964	0	0	3	.000	1	0
24 Dominic Fletcher	83	79	1	3	.964	1	0	0	-	0	0
20 Carson Shaddy	103	39	60	4	.961	12	0	0	-	0	0
18 Heston Kjerstad	51	47	1	3	.941	1	0	0	-	0	0

Position Player Fielding											
# Player	C	P0	Α	Ε	FLD%	DPs	SBA	CSB	SBA%	PB	CI
15 Casey Martin	78	29	43	6	.923	8	0	0	-	0	0
16 Blaine Knight	11	4	6	1	.909	0	2	2	.500	0	0
6 Hunter Wilson	32	21	8	3	.906	2	0	0	-	0	0
21 Kacey Murphy	10	1	8	1	.900	0	1	0	1.000	0	0
34 Jake Reindl	5	1	3	1	.800	1	0	1	.000	0	0
4 Bryce Bonnin	0	0	0	0	.000	0	0	0	-	0	0
99 Jackson Rutledge	0	0	0	0	.000	0	0	0	-	0	0
31 Caleb Bolden	0	0	0	0	.000	0	0	0	-	0	0
17 Luke Bonfield	0	0	0	0	.000	0	0	0	-	0	0
Totals	1059	769	261	29	.973	25	9	7	.563	4	0
Opponents	1030	761	240	29	.972	18	13	5	.722	4	2

Hitting minimums - 1 Games 2.5 AB/Game

Pitching minimums - 1 Games 20% of Games 1.0 IP/Game

GAME-BY-GAME HITTING | 1

2018 RECORD: 48-21 • HOME: 35-4 • AWAY: 6-13 • NEUTRAL: 7-4 • SEC: 18-12 • NCAA TOURNAMENT: 9-3

Field 2, 2018 Field	Date	Opponent	AB	R	Н	RBI	2B	3B	HR	ВВ	IBB	SB	cs	НВР	SAC	SF	GDP	K	P0	Α	E	Avg
reb Reb 22008 BUCKNOLL 30 3 9 3 1 0 0 1 4 0 1 0 2 0 0 2 2 2 2 7 0 1 389 Feb 22 2008 WALTENING STOP 1 1 1 1 0 1 0 1 0 1 0 1 0 1 77 0 2 3 389 Feb 22 2008 WALTENING STOP 1 1 1 1 1 0 1 0 1 0 1 0 1 1 0 1 77 0 2 3 389 Feb 22 2008 WALTENING STOP 1 1 1 1 1 0 1 0 1 0 1 0 1 0 1 77 0 2 3 389 Feb 22 2008 WALTENING STOP 1 1 1 1 1 1 0 1 0 1 0 1 0 1 0 1 0 1 0	·		35	14	12	12	5		-	15			0	3		1		8	27	5	2	.343
rebe 2, 2008																						
rake 3, 2008												•										
Figh 24, 2008 al Sam Dilogo Stale* 28 5 3 4 10 1 9 1 2 0 2 1 2 0 7 27 5 2 289 Figh 25, 2008 abs Dilogo Stale* 24 6 9 6 2 0 0 2 0 0 0 0 0 0																						
Feb 25 2018 al San Priegro' 34 6 9 8 6 2 0 0 0 0 2 0 0 0 2 1 0 0 0 1 1 24 5 2 235 1 350 1 1 1 1 0 1 24 5 2 235 1 350 1 1 1 1 0 1 2 1 1 2 1 1 2 1 350 1 1 1 1 1 0 1 2 1 1 2 1 1 2 1 1 350 1 1 1 1 1 1 1 1 1 1 1 1 1 1 1 1 1 1 1		,									1											
Fig. 22.08 B. DINTON		•									0				1							
Mar De 2018 USC		,						0		6	0	0			0	0	0					
May 02,008 USC 33 7 9 1 2 0 1 4 0 1 0 0 0 0 2 8 27 16 0 304 May 03,008 MSC 31 7 11 6 2 1 0 8 0 2 0 0 2 0 0 7 72 7 2 308 May 03,008 MSC M	Mar 01, 2018	DAYTON	33	11	11	9	2	1	2	4	0	3	0	0	0	1	1	10	27	9	0	.312
ME 09 2018 MSC 31 7 11 6 2 1 0 0 8 2 0 0 2 0 0 1 7 7 24 7 2 308 MI 09 2018 MSC MST STATE 32 7 10 7 2 0 3 6 6 3 0 2 2 1 0 0 0 1 7 7 24 7 2 308 MI 09 2018 MSC MST STATE 32 4 7 4 1 0 0 0 2 0 0 1 0 1 0 1 1 1 1 1 1 1 1 1						4			1			3					1					
Mac 09, 2018								0									2					
ME 09 208 KENT STATE								1									1					
METH 12018 METH 15018 METH 15018 METH 15018 METH 15018 METH 25018 METH 2																	1					
Mari 3,2018 TEXAS 35 13 31 12 4 0 1 6 0 1 0 2 0 1 0 1 5 27 10 0 306 Mari 5,2018 EXPLICACY 43 44 9 11 9 34 0 5 7 0 0 0 0 2 0 1 0 0 8 27 6 1 309 Mari 5,2018 EXPLICACY 43 44 9 13 1 0 5 4 0 5 7 0 0 0 0 2 0 1 0 0 8 27 6 1 309 Mari 5,2018 EXPLICACY 43 44 9 13 1 0 5 4 0 5 7 0 0 0 1 0 0 9 27 4 0 3.18 Mari 7,2018 EXPLICACY 43 44 9 13 1 0 5 4 0 5 7 0 0 0 1 1 1 0 0 6 27 7 2 327 Mari 7,2018 EXPLICACY 43 44 9 13 1 0 0 0 0 0 0 0 0 0	•															•	1					
Mart A2088 EXAS 29 7 10 6 3 0 1 7 0 0 1 0 2 0 1 5 72 10 0 308 Mart A2088 Mart A2088 EXHITICION* 34 9 11 9 40 3 3 7 0 0 0 0 2 0 1 5 72 10 0 308 Mart A2088 Mart A2088 EXHITICION* 40 16 9 16 4 0 5 7 0 0 0 0 1 0 0 0 6 27 7 2 327 328 Mart A2088 4 Charlotte 35 3 7 3 0 0 2 1 0 0 0 0 1 1 0 0 6 27 7 2 327 328 Mart A2088 4 Charlotte 35 3 7 3 0 0 2 1 0 0 0 0 1 1 9 27 3 3 3 3 3 3 3 3 3												•										
Mart 7, 2018									1			0		0		0						
Mar IP, 2008 KENTUCKY* 40 16 19 16 4 0 5 7 0 0 0 1 1 1 0 6 27 7 2 322	Mar 16, 2018	KENTUCKY*	34	9	11	9	4	0	3	7	0	0	0	2	0	1	0	8	27	6	1	.309
Mar 24, 2018 at Charlotte 35 3 3 7 3 0 0 0 2 1 0 0 0 1 1 0 0 0 8 24 7 3 3.32 Mar 24, 2018 at Florida' 36 6 10 6 1 0 0 2 3 0 1 0 0 0 0 1 1 9 2 7 3 0.319 Mar 24, 2018 at Florida' 35 2 8 8 2 0 0 1 5 5 0 0 0 0 0 0 0 0 0 0 9 24 11 2 3.315 Mar 25, 2018 at Florida' 35 4 10 4 3 0 2 5 5 0 0 0 0 1 0 0 0 0 0 9 24 11 2 3.315 Mar 27, 2018 at Memphisit 35 8 8 9 8 1 1 0 1 9 2 5 0 0 0 1 1 0 0 0 1 1 6 27 10 1 3.311 Mar 27, 2018 at Memphisit 35 8 8 9 8 8 1 0 0 1 9 2 1 0 1 0 0 0 1 1 0 1 1 2 7 10 1 3.311 Mar 30, 2018 at Ole Miss' 40 6 14 6 0 0 2 2 1 0 1 0 0 0 0 1 0 0 1 2 2 4 15 1 0 1 3.311 Mar 30, 2018 at Ole Miss' 36 4 11 4 3 3 0 0 4 5 0 0 0 1 0 0 0 1 0 1 12 24 15 2 3.313 Mar 30, 2018 at Ole Miss' 39 10 12 10 3 0 4 2 0 0 0 2 1 0 1 0 0 1 12 24 15 2 3.313 Mar 30, 2018 ULM 37 10 12 29 1 1 0 1 1 7 0 0 1 0 3 2 2 1 1 3 30 1 3 4 3.313 Mar 30, 2018 ULM 37 10 12 29 1 1 0 1 1 7 0 0 1 0 3 2 2 1 1 3 30 1 3 4 3.313 Mar 30, 2018 ULM 32 4 8 3 3 1 0 0 1 1 0 0 1 1 0 1 0 3 2 2 1 1 3 30 1 3 4 3.313 Mar 30, 2018 ULM 32 4 8 8 3 1 0 0 1 1 7 0 0 1 0 0 3 2 2 2 1 3 3 30 1 3 4 3.313 Mar 30, 2018 ULM 32 4 8 8 3 1 7 0 1 1 0 0 0 0 1 0 0 1 0 0 0 0 5 5 27 11 0 3.314 Mar 30, 2018 ULM 32 4 8 8 3 1 7 0 1 2 0 0 0 7 0 0 1 0 1 3 3 0 4 2 7 0 3.34 Mar 30, 2018 ULM 32 4 8 3 3 1 7 1 2 2 0 0 0 7 0 0 1 0 1 3 1 0 1 2 7 7 0 3.34 Mar 30, 2018 ULM 32 4 8 3 3 1 7 1 2 2 0 0 0 7 0 0 1 0 1 0 1 0 1 1 0 1 7 7 7 0 3.34 Mar 30, 2018 ULM 32 4 3 3 0 1 1 1 0 0 0 0 0 0 0 0 0 0 7 7 7 7 7 0 3.34 Mar 30, 2018 ULM 32 4 3 2 2 3 3 0 1 3 1 1 2 0 0 0 0 3 3 0 0 0 0 0 0 0 0 0 0 7 7 7 7	·															0						
Mar 22,008 at Florida" 36 6 10 6 10 0 2 3 0 1 0 0 0 1 1 9 27 3 0 3/39 Mar 25,2018 at Florida" 35 2 8 2 0 0 1 5 0 0 0 0 0 0 0 0 7 24 8 1 2 3/39 Mar 25,2018 at Florida" 35 2 8 2 0 0 1 5 0 0 0 0 1 0 0 7 24 8 1 3/34 Mar 25,2018 at Florida" 35 4 10 4 3 0 0 2 5 0 0 0 1 1 0 2 0 7 24 8 1 3/34 Mar 25,2018 at Florida" 35 4 10 4 3 0 0 2 5 0 0 1 1 0 0 1 6 27 10 0 3/34 Mar 25,2018 at Ole Miss" 40 6 1 14 6 0 0 0 2 1 1 0 0 0 1 6 27 10 0 1 3/34 Mar 25,2018 at Ole Miss" 36 4 11 4 3 0 0 0 5 0 0 1 0 0 0 1 0 1 0 12 2 1 15 0 0 1 0 0 1 0 1 2 2 3/33 Mar 32,2018 at Ole Miss" 36 4 11 4 3 0 0 0 5 0 0 1 0 0 0 1 0 0 1 0 1 27 10 1 3/34 Mar 32,2018 at Ole Miss" 36 4 11 4 3 0 0 0 5 0 0 0 1 0 0 0 1 0 0 1 0 1 2 7 10 1 3/34 Mar 32,2018 at Ole Miss" 37 10 12 9 1 0 1 7 0 1 0 3 0 2 2 1 1 3 0 3 13 4 4 7 2 3/313 Mar 32,2018 at Ole Miss" 37 10 12 9 1 0 1 1 0 0 1 0 1 0 0 0 0 1 0 0 1 0 0 0 0 1 3 24 7 2 3/313 Mar 32,2018 at Ole Miss" 37 13 17 12 4 0 0 1 1 1 0 0 0 0 1 1 0 0 0 0 7 27 7 0 0 3/40 / Mar 00 6,2018 Albushn* 37 13 17 12 4 0 0 0 7 0 1 1 0 0 0 0 0 0 7 27 7 0 0 3/40 / Mar 00 6,2018 Albushn* 37 13 17 12 4 0 0 0 7 0 1 1 0 0 1 1 0 1 0 0 0 7 27 7 0 0 3/40 / Mar 00 6,2018 Albushn* 32 5 7 7 4 2 0 0 0 7 0 1 1 0 0 1 1 0 1 1 0 0 0 7 7 7 0 0 3/40 / Mar 00 6,2018 Albushn* 32 5 7 7 4 2 0 0 0 7 0 1 1 0 0 1 1 0 1 1 0 0 0 7 27 1 0 1 3/34 / Mar 12 0 0 0 0 0 0 0 0 7 27 7 0 0 3/44 / Mar 12 0 0 0 0 0 0 0 0 0 0 7 27 7 7 0 0 3/44 / Mar 12 0 0 0 0 0 0 0 0 0 0 0 7 27 7 7 0 0 3/44 / Mar 12 0 0 0 0 0 0 0 0 0 0 0 7 27 7 7 0 0 3/44 / Mar 12 0 0 0 0 0 0 0 0 0 0 0 0 0 0 0 0 0 0															•	1						
Mar 24, 2018 at Florida* 35 2 8 2 0 0 1 5 0 0 0 0 0 0 0 0 0 0 9 24 11 2 315 2 8 1 314 4 2 315 2 8 1 314 4 312 2 315 314 4 312 2 315 314 4 312 2 315 314 4 312 2 315 314 4 312 3 315 314 4 312 3 315 314 4 312 3 315 314 4 312 3 315 314 4 312 3 315 314 4 312 3 315 314 4 312 3 315 314 4 312 3 315 314 4 312 3 315 314 4 312 3 315 314 314 4 312 3 315 314 4 312 3 315 314 314 4 312 3 315 314 4 312 3 315 314 314 4 312 3 315 314 314 314 314 314 314 314 31 3 3 3 3																0	0					
Mar 27, 2018 at Florida* 35 4 10 4 5 0 2 5 0 0 0 0 1 0 2 0 7 24 8 1 314 Marg 27, 2018 at Memphists 35 8 9 8 1 0 1 1 9 0 2 1 1 1 0 0 1 1 0 1 27 10 1 318 Marg 27, 2018 at Ole Miss* 40 6 14 14 6 0 0 0 2 1 1 0 0 1 0 1 0 1 0 1 27 10 1 318 Marg 37, 2018 at Ole Miss* 36 4 11 4 3 0 0 0 5 0 0 1 0 0 1 1 0 1 0 11 27 10 1 3 138 Marg 39, 2018 at Ole Miss* 39 10 12 10 15 0 0 4 2 0 1 1 0 0 1 0 1 0 1 27 10 1 3 138 Marg 39, 2018 at Ole Miss* 39 10 12 10 15 0 0 4 2 0 0 0 0 0 0 0 0 0 0 0 0 0 0 0 0												•				0	0					
Mar 27, 2018 at Memphis+ Mar 27, 2018 at Jole Miss* Mar 30, 2018 at Ole M										-												
Mar 90, 2018 at 0 le Miss* 39 0 12 10 1 3 0 4 2 0 0 0 5 0 0 1 1 0 0 1 0 12 24 15 2 313 Mar 91, 2018 at 0 le Miss* 39 10 12 10 3 0 4 2 0 0 0 0 2 0 1 0 3 24 7 2 313 Apr 03, 2018 ULM 37 10 12 9 1 0 1 1 7 0 1 1 0 0 3 2 2 1 1 3 30 13 4 313 Apr 03, 2018 ULM 37 10 12 9 1 0 1 1 7 0 0 1 0 0 0 1 0 0 0 5 27 1 1 0 313 4 Apr 03, 2018 ULM 37 10 12 9 1 0 1 1 0 0 0 0 0 1 0 0 0 0 0 0 0 0 5 27 1 1 0 0 31 4 Apr 03, 2018 Apr 04, 2018 ULM 37 1 0 12 9 1 0 0 1 1 0 0 0 0 0 1 0 0 0 0 0 0 0 7 7 27 7 0 0 309 Apr 07, 2018 Apr 04, 2018														1				6			0	
Mar 31, 2018	Mar 29, 2018	at Ole Miss*	40	6	14	6	0	0	2	1	0	1	0	0	0	1	0	11	27	10	1	.313
Apr 03, 2018 ULM 37 10 12 9 1 0 1 7 7 0 1 0 3 2 2 2 1 3 3 0 13 4 .313 Apr 04, 2018 ULM 32 4 8 3 1 0 1 1 1 0 0 0 0 0 0 0 0 0 5 5 2 11 0 .313 Apr 04, 2018 Alburn* 31 2 7 2 3 3 0 1 1 1 0 0 0 0 0 0 0 0 0 0 5 5 2 7 7 0 .309 Apr 07, 2018 Alburn* 37 13 17 7 12 4 0 0 0 7 0 0 1 1 0 0 0 1 1 0 0 1 0 1 0 27 6 0 0 .314 Apr 08, 2018 Alburn* 37 13 17 12 4 0 0 0 0 7 0 0 1 1 0 0 0 1 1 0 0 1 0 1 0																1						
Agr 04, 2018 ULM 32																1						
Apr 06, 2018 AJBBIRN* 31 2 7 2 3 3 0 1 1 1 0 0 0 0 0 0 0 0 7 7 27 7 0 309 Apr 07, 2018 AJBBIRN* 31 3 17 10 12 4 0 0 7 0 0 1 1 0 0 1 1 3 0 4 27 7 0 319 Apr 08, 2018 AJBBIRN* 32 5 7 7 4 2 0 0 0 7 0 0 1 0 0 0 1 0 0 1 1 0 0 7 27 6 0 311 Apr 18, 2018 SOUTH CAROLINA* 32 5 7 7 4 2 0 0 0 5 0 0 0 0 0 0 0 1 1 0 0 7 27 10 1 311 Apr 12, 2018 SOUTH CAROLINA* 33 7 10 5 2 0 0 0 3 3 0 0 0 0 0 1 1 0 0 0 1 1 0 0 7 27 10 1 311 Apr 12, 2018 SOUTH CAROLINA* 36 2 13 1 2 0 0 0 3 3 0 0 0 0 0 0 1 1 0 0 0 6 21 3 0 308 Apr 12, 2018 SOUTH CAROLINA* 22 2 4 1 1 0 0 0 1 3 3 0 0 0 0 1 1 0 0 0 6 21 3 3 0 308 Apr 12, 2018 MISSOURI STATE 35 11 12 11 12 11 2 1 2 7 7 0 1 1 0 2 0 1 1 1 1 1 1 1 1 1 1 1 1 1 1																						
Agr Off, 2018 AJBUBN* 37 13 17 12 4 0 0 7 0 0 1 0 1 3 0 4 27 7 0 314 Apr 10, 2018 GRAMBLING STATES 33 7 10 5 2 0 0 5 0 0 0 0 0 1 0 1 0 7 27 10 0 311 Apr 12, 2018 SOUTH CAROLINA* 36 2 3 1 2 0 0 0 3 0 0 0 0 0 1 0 7 27 10 1 311 Apr 12, 2018 SOUTH CAROLINA* 36 2 3 1 2 0 0 0 3 0 0 0 0 0 1 0 0 7 27 10 1 311 Apr 12, 2018 SOUTH CAROLINA* 36 2 3 1 2 0 0 0 3 0 0 0 0 0 1 0 0 6 21 3 310 Apr 14, 2018 SOUTH CAROLINA* 21 3 4 3 0 0 1 4 0 0 0 0 1 0 0 4 21 5 0 308 Apr 14, 2018 SOUTH CAROLINA* 21 3 4 3 0 0 1 4 0 0 0 0 0 1 0 0 4 21 5 0 308 Apr 12, 2018 Attribute	•									•												
Apr 08, 2018 AJBURN*										•			1									
April 2018 SOUTH CAROLINA* 36 2 13 1 2 0 0 5 0 0 0 0 0 0 1 0 7 27 10 1 311													0		•							
Apr 12, 2018 SOUTH CAROLINA* 36 2 13 1 2 0 0 0 3 0 0 0 0 0 1 1 2 6 6 27 9 0 312 Apr 14, 2018 SOUTH CAROLINA* 21 3 4 1 10 0 0 1 1 3 0 0 0 1 1 0 0 0 6 21 3 0 308 Apr 14, 2018 SOUTH CAROLINA* 21 3 4 4 3 0 0 0 1 1 4 0 0 0 0 0 1 1 0 0 0 4 21 5 0 308 Apr 17, 2018 MISSOURI STATE 35 11 12 11 2 1 2 7 0 1 0 1 0 2 0 1 1 1 6 27 10 0 309 Apr 14, 2018 3 1 MISSISSIPPI STATE* 34 5 9 5 0 0 1 1 3 0 0 1 0 1 0 1 0 1 1 1 12 24 5 1 3.00 Apr 14, 2018 3 1 MISSISSIPPI STATE* 34 5 9 5 0 0 1 1 3 0 0 1 0 1 0 1 0 1 1 1 12 24 5 1 3.00 Apr 12, 2018 at MISSISSIPPI STATE* 38 3 3 13 3 1 0 0 2 3 0 0 1 0 0 1 0 1 0 1 1 1 12 24 5 1 3.00 Apr 12, 2018 at MISSISSIPPI STATE* 35 5 10 4 2 0 0 0 4 0 1 0 1 0 1 0 0 1 1 7 24 13 1 3.00 Apr 12, 2018 Apr 12, 2018 ALABAMA* 35 7 1 11 7 2 0 0 3 2 0 0 0 4 0 1 0 0 1 0 0 1 1 7 27 6 0 3.00 Apr 27, 2018 ALABAMA* 33 9 14 9 1 0 0 2 6 0 1 1 0 0 0 1 1 0 0 1 0 3 27 6 0 3.00 Apr 29, 2018 ALABAMA* 33 9 14 9 1 0 0 2 6 0 1 1 1 0 0 0 1 1 0 0 3 27 6 0 3.00 Apr 29, 2018 ALABAMA* 33 9 14 9 1 0 0 2 6 0 1 1 1 0 0 0 1 1 0 0 3 27 6 0 3.00 Apr 29, 2018 ALABAMA* 33 9 10 4 9 1 0 0 2 6 0 1 1 1 0 0 0 1 1 0 0 1 1 0 0 3 27 6 0 3.00 Apr 29, 2018 ALABAMA* 33 9 9 10 9 10 0 1 1 0 0 0 1 1 0 0 0 1 1 0 0 1 1 0 0 3 27 6 0 3.00 Apr 29, 2018 ALABAMA* 33 9 9 10 9 10 0 1 1 0 0 0 1 1 0 0 0 1 1 0 0 0 1 1 0 0 3 27 6 0 3.00 Apr 29, 2018 ALABAMA* 33 9 9 10 9 10 0 1 1 0 0 0 0 1 1 0 0 0 1 1 0 0 0 1 1 0 0 3 2 7 6 0 3.00 Apr 29, 2018 ALABAMA* 33 9 9 10 9 0 0 0 1 1 0 0 0 0 1 1 0 0 0 1 1 0 0 0 1 1 0 0 3 2 7 6 0 3.00 Apr 29, 2018 ALABAMA* 33 9 9 10 9 0 0 0 1 1 0 0 0 0 1 1 0 0 0 1 1 0 0 0 1 1 0 0 3 2 7 6 0 3.00 Apr 29, 2018 ALABAMA* 33 9 9 10 9 0 0 0 1 1 0 0 0 0 1 1 0 0 0 1 1 0 0 0 1 1 0 0 3 2 7 6 0 3.00 Apr 29, 2018 ALABAMA* 33 9 9 10 9 0 0 0 1 1 0 0 0 0 0 0 0 0 0 0												0				1	•					
Apr	Apr 12, 2018	SOUTH CAROLINA*	36	2	13	1	2	0	0	3	0	0	0	0	0	1	2	6	27	9	0	.312
Apr 17, 2018 MISSOURI STATE 35 11 12 11 2 1 2 7 0 1 0 2 0 1 1 6 27 10 0 308 Apr 20, 2018 at Mississippi State* 38 3 3 3 1 0 2 0 1 0 1 1 12 24 5 1 308 Apr 21, 2018 at Mississippi State* 36 5 10 5 3 0 0 1 0 0 1 7 24 13 1 308 Apr 22, 2018 at Mississippi State* 36 5 10 4 0 0 0 1 0 0 1 0 0 1 0 0 1 0 0 1 0 0 1 0 0 1 0 0 0 1 0 0 0 1 0 0 0 3 27 </td <td></td> <td></td> <td></td> <td></td> <td></td> <td>1</td> <td></td> <td></td> <td>1</td> <td></td> <td></td> <td></td> <td></td> <td></td> <td>1</td> <td></td> <td></td> <td></td> <td></td> <td></td> <td></td> <td></td>						1			1						1							
Apr 20, 2018								0				0				0	0					
Apr 21, 2018								I				1				1	1					
Apr 24, 2018																	1					
Apr 24, 2018 TEXAS TECH 35 5 10 4 2 0 0 1 0 3 0 0 1 7 27 6 0 307 Apr 27, 2018 ALABAMA* 35 7 11 7 2 0 3 2 0 0 0 0 1 7 27 4 0 308 Apr 29, 2018 ALABAMA* 29 7 9 7 0 0 1 0 0 5 27 11 3 330 Apr 29, 2018 ALABAMA* 33 9 14 9 1 0 2 0 1 0 5 27 11 3 330 May 04, 2018 at LSU* 35 4 9 4 3 0 0 0 0 0 1 8 27 1 30 May 10, 2018 at LSU* 34 5 7	•	''															0					
Apr 27, 2018 ALABAMA* 35 7 11 7 2 0 3 2 0 0 0 0 1 0 3 27 6 0 308 Apr 28, 2018 ALABAMA* 33 9 14 9 1 0 2 6 0 1 1 0 1 7 27 4 0 308 Apr 29, 2018 ALABAMA* 33 9 14 9 1 0 2 6 0 1 1 0 1 2 0 5 27 11 3 3 3 3 9 14 9 1 0 2 0 0 0 1 2 0 0 0 1 2 0 <		- ''										1					1					
Apr 29, 2018	Apr 27, 2018	ALABAMA*	35	7	11	7	2	0	3	2	0	0	0	0	0	1	0	3	27	6	0	.308
May 04, 2018 at LSU* 35 5 10 5 1 0 3 2 0 2 0 1 0 0 0 1 8 27 10 0 .310 May 05, 2018 at LSU* 35 4 9 4 3 0 1 4 0 0 0 0 1 0 0 1 8 24 8 3 .308 May 06, 2018 at LSU* 34 5 7 3 1 0 1 2 0 0 0 0 0 0 0 0 0 0 6 24 9 1 .306 May 11, 2018 TEXAS A&M* 33 9 10 9 0 0 1 5 0 1 0 1 0 1 0 6 27 5 1 .306 May 11, 2018 TEXAS A&M* 30 3 7 3 3 3 0 0 4 0 0 0 0 3 1 0 0 7 27 10 1 .305 May 12, 2018 TEXAS A&M* 29 6 8 6 1 0 1 3 3 0 0 0 4 0 0 0 0 3 1 0 0 0 7 27 10 1 .305 May 13, 2018 TEXAS A&M* 29 6 8 6 1 0 1 1 5 1 1 0 0 1 0 0 0 8 27 13 .304 May 18, 2018 at Georgia* 38 8 11 6 0 1 1 5 1 1 1 0 1 1 0 0 0 0 8 27 11 3 .304 May 18, 2018 at Georgia* 39 7 10 7 3 0 0 1 7 7 0 1 0 1 0 0 0 0 8 27 11 3 .304 May 18, 2018 at Georgia* 39 7 10 7 3 0 0 1 7 7 0 1 0 1 0 0 0 2 9 28 11 2 .303 May 19, 2018 at Georgia* 31 2 6 2 3 0 0 3 1 0 0 0 0 0 1 1 2 4 12 0 .301 May 19, 2018 at Georgia* 31 2 6 2 3 0 0 3 1 0 0 0 0 0 1 1 2 4 12 0 .301 May 19, 2018 ws South Carolina\$ 32 13 11 13 0 0 3 8 0 1 1 0 0 0 0 0 0 1 12 4 12 0 .301 May 25, 2018 ws Florida\$ 34 8 10 8 1 0 2 6 0 1 0 1 0 1 0 0 0 2 7 27 9 0 .302 May 25, 2018 ws Florida\$ 34 8 10 8 1 0 2 6 0 1 0 1 0 1 0 0 0 2 7 27 9 0 .302 May 26, 2018 ws LSUS 30 1 3 1 0 0 0 1 2 0 0 0 0 0 0 0 0 0 8 27 10 0 .299 Jun 01, 2018 GARROBERTS! 37 10 14 9 2 0 4 4 0 1 1 2 1 0 0 2 2 7 27 9 0 .302 May 26, 2018 ws LSUS 30 1 3 10 0 2 1 2 2 0 4 4 0 1 1 2 1 0 0 2 2 7 6 0 3.00 Jun 02, 2018 SOUTHERN MISS! 37 10 13 10 2 1 2 2 0 4 4 0 1 1 2 2 1 0 0 2 2 7 6 0 3.00 Jun 03, 2018 DALLAS BAPTIST! 31 4 7 4 0 0 0 0 2 2 0 0 0 0 1 0 0 0 0 0 0 0 2 2 7 3 1 3 1 3.00 Jun 13, 2018 SOUTH CAROLINA+ 32 14 11 13 2 0 0 2 6 0 0 0 0 0 0 0 0 0 0 0 0 0 0 0	•						0			6		0	1		0	1	1					
May 05, 2018 at LSU* 35 4 9 4 3 0 1 4 0 0 0 0 1 0 0 0 1 8 24 8 3 .308 May 06, 2018 at LSU* 34 5 7 3 1 0 1 2 0 0 0 0 0 0 0 0 0 6 24 9 1 .306 May 10, 2018 TEXAS A&M* 33 9 10 9 0 0 1 5 0 1 0 1 0 1 0 1 0 0 7 27 10 1 .306 May 11, 2018 TEXAS A&M* 30 3 7 3 3 3 0 0 4 0 0 0 0 3 1 0 0 0 7 27 10 1 .305 May 13, 2018 TEXAS A&M* 29 6 8 6 6 1 0 1 3 3 0 0 0 0 1 2 1 2 1 2 3 27 13 1 .304 May 17, 2018 at Georgia* 38 8 11 6 0 1 1 5 1 1 0 1 0 0 0 8 27 11 3 .304 May 19, 2018 at Georgia* 39 7 10 7 3 0 1 7 0 1 0 1 0 0 0 2 9 28 11 2 .303 May 19, 2018 at Georgia* 31 2 6 2 3 0 0 3 1 0 0 0 0 1 2 1 2 2 4 12 0 .301 May 19, 2018 at Georgia* 31 2 6 2 3 0 0 3 1 0 0 0 0 0 1 1 2 2 1 2 2 4 12 0 .301 May 2018 at Georgia* 31 2 6 2 3 0 0 3 1 0 0 0 0 0 0 1 1 2 2 4 12 0 .301 May 2018 at Georgia* 31 2 6 2 3 0 0 3 1 0 0 0 0 0 0 0 1 1 2 2 4 12 0 .301 May 2018 at Georgia* 31 2 6 2 2 3 0 0 3 1 0 0 0 0 0 0 0 1 1 2 2 4 12 0 .301 May 2018 at Georgia* 31 2 6 2 2 3 0 0 3 3 1 0 0 0 0 0 0 0 1 1 2 2 4 12 0 .301 May 2018 at Georgia* 31 2 6 2 2 3 0 0 3 3 1 0 0 0 0 0 0 0 0 1 1 2 2 4 12 0 .301 May 2018 at Georgia* 31 2 6 2 2 3 0 0 3 3 1 0 0 0 0 0 0 0 0 0 0 1 1 2 2 4 12 0 .301 May 2018 at Georgia* 31 2 6 2 2 3 0 0 0 3 1 0 0 0 0 0 0 0 0 0 1 1 2 2 4 12 0 .301 May 2018 at Georgia* 31 2 6 2 2 3 0 0 0 3 1 0 0 0 0 0 0 0 0 0 0 0 0 0 0							1					•		0			0					
May 0, 0, 2018 at LSU* 34 5 7 3 1 0 1 2 0 0 0 0 6 24 9 1 306 May 11, 2018 TEXAS A&M* 33 9 10 9 0 0 1 5 0 1 0 1 0 6 27 5 1 306 May 12, 2018 TEXAS A&M* 30 3 7 3 3 0 0 0 0 0 0 7 27 10 1 305 May 17, 2018 at Georgia* 38 8 11 6 0 1 1 0 0 0 0 8 27 11 3 304 May 17, 2018 at Georgia* 38 8 11 6 0 1 7 0 1 0 0 0 8 27 11 3 304 May 15, 2018 <td>•</td> <td></td> <td></td> <td></td> <td></td> <td></td> <td>1</td> <td></td> <td>-</td> <td></td> <td></td> <td></td> <td></td> <td>1</td> <td></td> <td></td> <td>1</td> <td></td> <td></td> <td></td> <td></td> <td></td>	•						1		-					1			1					
May 11, 2018 TEXAS A&M* 33 9 10 9 0 0 1 5 0 1 0 1 0 6 27 5 1 .306 May 12, 2018 TEXAS A&M* 29 6 8 6 1 0 1 0 0 7 27 10 1 305 May 13, 2018 TEXAS A&M* 29 6 8 6 1 0 1 3 1 0 0 0 7 27 10 1 304 May 13, 2018 at Georgia* 38 8 11 6 0 1 7 0 1 0 0 0 8 27 11 3 304 0 1 7 0 1 0					-						-	-	-	•	-					-		
May 12, 2018 TEXAS A&M* 30 3 7 3 3 0 0 4 0 0 0 3 1 0 0 7 27 10 1 305 May 13, 2018 TEXAS A&M* 29 6 8 6 1 0 1 2 1 2 3 27 13 1 304 May 17, 2018 at Georgia* 38 8 11 6 0 1 1 0 1 0 0 0 2 9 28 11 3 304 May 18, 2018 at Georgia* 39 7 10 7 3 0 1 7 0 1 0 0 0 2 9 28 11 2 303 3 1 0 0 0 0 0 0 0 0 0 0 0 0 0 0 0 0																					•	
May 17, 2018 at Georgia* 38 8 11 6 0 1 1 5 1 1 0 0 0 8 27 11 3 .304 May 18, 2018 at Georgia* 31 2 6 2 3 0 0 1 0 0 0 2 9 28 11 2 .303 May 19, 2018 at Georgia* 31 2 6 2 3 0 0 3 1 0 0 0 0 1 12 24 12 .303 May 23, 2018 vs South Carolina\$ 34 8 10 8 1 0 2 6 0 1 0 0 2 7 27 9 0 302 May 25, 2018 vs Florida\$ 34 8 10 8 1 0 2 0 0 0 0 0 0 0 0 </td <td></td> <td></td> <td></td> <td></td> <td></td> <td></td> <td></td> <td></td> <td>0</td> <td></td> <td></td> <td>0</td> <td></td> <td></td> <td></td> <td>0</td> <td></td> <td></td> <td></td> <td></td> <td>1</td> <td></td>									0			0				0					1	
May 18, 2018 at Georgia* 39 7 10 7 3 0 1 7 0 1 0 0 2 9 28 11 2 .303 May 19, 2018 at Georgia* 31 2 6 2 3 0 0 3 1 0 0 0 0 1 12 24 12 0 .301 May 23, 2018 vs South Carolina\$ 32 13 11 13 0 0 3 8 0 1 0 2 2 2 0 11 27 12 5 .302 May 26, 2018 vs Florida\$ 34 8 10 8 1 0 2 6 0 1 0 0 2 7 7 9 0 .302 May 26, 2018 vs LSUS 30 1 3 1 0 0 1 2 0 0 0 <td>May 13, 2018</td> <td>TEXAS A&M*</td> <td></td> <td>6</td> <td>8</td> <td>6</td> <td>1</td> <td>0</td> <td>1</td> <td>3</td> <td>0</td> <td>0</td> <td>0</td> <td>1</td> <td>2</td> <td>1</td> <td>2</td> <td>3</td> <td>27</td> <td>13</td> <td>1</td> <td>.304</td>	May 13, 2018	TEXAS A&M*		6	8	6	1	0	1	3	0	0	0	1	2	1	2	3	27	13	1	.304
May 19, 2018 at Georgia** 31		,																				
May 23, 2018 vs South Carolina\$ 32 13 11 13 0 0 0 3 8 0 1 0 2 2 2 2 0 11 27 12 5 .302 May 25, 2018 vs Florida\$ 34 8 10 8 1 0 2 6 0 1 0 1 0 1 0 0 2 7 27 9 0 .302 May 26, 2018 vs LSU\$ 30 1 3 1 0 0 1 2 0 0 0 0 0 0 0 0 8 27 10 0 .299 Jun 01, 2018 ORAL ROBERTS! 37 10 14 9 2 0 4 4 0 1 1 2 1 0 0 2 27 6 0 .300 Jun 02, 2018 SOUTHERN MISS! 37 10 13 10 2 1 2 5 0 0 0 0 1 0 1 2 5 27 7 1 .301 Jun 03, 2018 DALLAS BAPTIST! 31 4 7 4 0 0 0 0 3 0 1 0 0 0 0 0 0 4 27 6 1 .300 Jun 09, 2018 SOUTH CAROLINA+ 28 9 10 9 2 0 0 8 1 0 1 2 0 3 0 8 27 3 2 .301 Jun 10, 2018 SOUTH CAROLINA+ 37 5 10 4 0 0 2 2 2 0 2 0 1 0 1 0 1 0 9 24 7 0 .300 Jun 11, 2018 SOUTH CAROLINA+ 32 14 11 13 2 0 2 2 6 0 0 0 0 1 0 1 0 1 0 9 24 7 0 .300 Jun 11, 2018 SOUTH CAROLINA+ 32 14 11 13 2 0 2 2 6 0 0 0 0 1 0 1 0 0 0 0 5 27 3 1 .302 Jun 20, 2018 vs Texas Tech~ 36 7 12 7 2 0 2 2 2 0 0 1 0 0 1 0 0 0 0 0 5 27 3 1 .302 Jun 22, 2018 vs Florida~ 40 5 11 5 1 0 1 1 1 0 0 0 0 0 0 0 0 0 0 0																						
May 25, 2018 vs Florida\$ 34 8 10 8 1 0 2 6 0 1 0 1 0 0 2 7 27 9 0 .302 May 26, 2018 vs LSU\$ 30 1 3 1 0 0 1 2 0<																						
May 26, 2018 Vs LSU\$ 30 1 3 1 0 0 1 2 0		· ·																				
Jun 01, 2018 ORAL ROBERTS! 37 10 14 9 2 0 4 4 0 1 1 2 1 0 0 2 27 6 0 .300 Jun 02, 2018 SOUTHERN MISS! 37 10 13 10 2 1 2 5 0 0 0 1 0 1 2 5 27 7 1 .301 Jun 03, 2018 DALLAS BAPTIST! 31 4 7 4 0 0 0 3 0 1 0 0 0 4 27 6 1 .300 Jun 10, 2018 SOUTH CAROLINA+ 28 9 10 9 2 0 0 8 1 0 1 2 0 3 0 8 27 3 2 .301 Jun 11, 2018 SOUTH CAROLINA+ 32 14 11 13 2 0 2																						
Jun 02, 2018 SOUTHERN MISS! 37 10 13 10 2 1 2 5 0 0 0 1 0 1 2 5 27 7 1 .301 Jun 03, 2018 DALLAS BAPTIST! 31 4 7 4 0 0 0 3 0 1 0 0 0 0 4 27 6 1 .300 Jun 10, 2018 SOUTH CAROLINA+ 28 9 10 9 2 0 0 8 1 0 1 2 0 3 0 8 27 3 2 .301 Jun 10, 2018 SOUTH CAROLINA+ 37 5 10 4 0 0 2 2 0 1 0 1 0 9 24 7 0 .300 Jun 11, 2018 SOUTH CAROLINA+ 32 14 11 13 2 0 2 6																						
Jun 03, 2018 DALLAS BAPTIST! 31 4 7 4 0 0 0 3 0 1 0 0 0 0 4 27 6 1 .300 Jun 10, 2018 SOUTH CAROLINA+ 28 9 10 9 2 0 0 8 1 0 1 2 0 3 0 8 27 3 2 .301 Jun 10, 2018 SOUTH CAROLINA+ 37 5 10 4 0 0 2 2 0 1 0 1 0 9 24 7 0 .300 Jun 11, 2018 SOUTH CAROLINA+ 32 14 11 13 2 0 2 6 0 0 0 2 0 3 1 7 27 7 0 .301 Jun 20, 2018 vs Texas Tech~ 36 7 12 7 2 0 2 2																						
Jun 10, 2018 SOUTH CAROLINA+ 37 5 10 4 0 0 2 2 0 2 0 1 0 9 24 7 0 .300 Jun 11, 2018 SOUTH CAROLINA+ 32 14 11 13 2 0 2 6 0 0 0 2 0 3 1 7 27 7 0 .301 Jun 17, 2018 vs Texas 39 11 15 11 2 0 1 0 0 0 5 27 3 1 .302 Jun 20, 2018 vs Texas Tech~ 36 7 12 7 2 0 2 0	Jun 03, 2018				7	4	0		0	3				0	0		0	4	27			
Jun 11, 2018 SOUTH CAROLINA+ 32 14 11 13 2 0 2 6 0 0 0 2 0 3 1 7 27 7 0 .301 Jun 17, 2018 vs Texas 39 11 15 11 2 0 1 5 0 0 0 0 0 5 27 3 1 .302 Jun 20, 2018 vs Texas Tech~ 36 7 12 7 2 0 2 0 0 0 0 0 1 10 27 4 1 .303 Jun 22, 2018 vs Florida~ 40 5 11 5 1 0 1 1 0																						
Jun 17, 2018 vs Texas~ 39 11 15 11 2 0 1 5 0 0 0 0 1 0 0 5 27 3 1 .302 Jun 20, 2018 vs Texas Tech~ 36 7 12 7 2 0 2 2 0 0 1 0 0 0 1 10 27 4 1 .303 Jun 22, 2018 vs Florida~ 40 5 11 5 1 0 1 1 0 0 0 0 0 6 27 3 1 .302 Jun 26, 2018 vs Oregon State~ 32 4 5 4 2 0 0 7 0																						
Jun 20, 2018 vs Texas Tech~ 36 7 12 7 2 0 2 2 0 0 1 0 0 0 1 10 27 4 1 .303 Jun 22, 2018 vs Florida~ 40 5 11 5 1 0 1 1 0 0 0 0 0 0 6 27 3 1 .302 Jun 26, 2018 vs Oregon State~ 32 4 5 4 2 0 0 7 0 0 0 0 0 1 16 27 8 0 .300 Jun 27, 2018 vs Oregon State~ 34 3 7 2 1 0 0 0 0 0 0 1 16 27 4 1 .299 Jun 28, 2018 vs Oregon State~ 29 0 2 0 1 0 0 0 0 0 0 0 0 0 0 0 0 0 0 0 0 <td></td>																						
Jun 22, 2018 vs Florida~ 40 5 11 5 1 0 1 1 0																						
Jun 26, 2018 vs Oregon State~ 32 4 5 4 2 0 0 7 0 0 0 2 0 0 1 16 27 8 0 .300 Jun 27, 2018 vs Oregon State~ 34 3 7 2 1 0 0 3 0 0 0 1 0 0 1 12 27 4 1 .299 Jun 28, 2018 vs Oregon State~ 29 0 2 0 1 0 </td <td></td>																						
Jun 27, 2018 vs Oregon State~ 34 3 7 2 1 0 0 3 0 0 0 1 0 0 1 12 27 4 1 .299 Jun 28, 2018 vs Oregon State~ 29 0 2 0 1 0 <td></td>																						
<u>Jun 28, 2018 vs Oregon State~ 29 0 2 0 1 0 0 2 0 0 0 0 0 0 10 24 8 1 .296</u>																						
Totals 2347 482 695 452 115 5 98 324 7 39 12 69 21 42 37 511 1810 581 68 .296		vs Oregon State~																10				
		Totals	2347	482	695	452	115	5	98	324	7	39	12	69	21	42	37	511	1810	581	68	.296

^{@ -} Played at Tony Gwynn Stadium (San Diego, Calif.) • ^ - Tony Gwynn Legacy Tournament (San Diego, Calif.) • * - SEC Game • # - Played at AutoZone Park (Memphis, Tenn.) • & - Played at Dickey-Stephens Park (North Little Rock, Ark.) • \$ - SEC Tournament (Hoover, Ala.) • ! - NCAA Fayetteville Regional (Baum Stadium) • + - NCAA Fayetteville Super Regional (Baum Stadium) • ~ - College World Series (Omaha, Neb.)



2018 RECORD: 48-21 • HOME: 35-4 • AWAY: 6-13 • NEUTRAL: 7-4 • SEC: 18-12 • NCAA TOURNAMENT: 9-3

Date	Opponent	IP	Н	R	ER	ВВ	S0	2B	3B	HR	WP	вк	НВР	DP	IBB	Score	W	L	SV	ERA
Feb 16, 2018	BUCKNELL	9.0	2	2	0	2	11	0	0	0	0	0	0	1	0	14-2	1	0	0	0.00
Feb 17, 2018	BUCKNELL	9.0	7	4	4	4	12	1	0	0	2	0	0	0	0	32-4	2	0	0	2.00
Feb 18, 2018	BUCKNELL	9.0	6	1	1	4	8	2	0	0	0	0	0	2	0	3-1	3	0	1	1.67
Feb 21, 2018	vs Arizona@	9.0	2	0	0	4	11	0	0	0	0	0	1	1	0	1-0	4	0	2	1.25
Feb 23, 2018 Feb 24, 2018	vs Cal Poly^	9.0 9.0	7	4	2	3	9	1	0	0	0	1	0	1	0	3-4 5-2	4 5	1	2	1.40 1.33
Feb 25, 2018	at San Diego State^ at San Diego^	9.0 8.0	5 12	7	6	2	12 7	2	0	1	2	0	0	0	0	5-2 6-7	5 5	2	2	2.03
Feb 28, 2018	DAYTON	9.0	10	1	0	0	9	0	0	0	0	0	1	2	0	18-1	6	2	3	1.77
Mar 01, 2018	DAYTON	9.0	4	0	0	2	13	0	0	0	0	0	2	0	0	11-0	7	2	3	1.58
Mar 02, 2018	USC	9.0	7	0	0	2	6	0	0	0	0	1	1	1	0	4-0	8	2	4	1.42
Mar 03, 2018	USC	9.0	5	3	3	5	4	2	0	0	2	0	0	1	0	1-3	8	3	4	1.56
Mar 04, 2018	USC	8.0	10	6	4	4	6	2	0	0	1	0	1	1	0	7-6	9	3	4	1.78
Mar 09, 2018	KENT STATE	9.0	7	2	2	1	11	1	0	1	3	0	0	i	0	7-2	10	3	4	1.80
Mar 09, 2018	KENT STATE	9.0	9	10	6	7	9	2	0	0	2	0	1	0	0	4-10	10	4	4	2.10
Mar 11, 2018	KENT STATE	9.0	6	4	3	4	4	0	0	0	1	0	0	3	0	11-4	11	4	4	2.17
Mar 13, 2018	TEXAS	9.0	9	4	4	2	4	1	0	3	0	0	0	3	0	13-4	12	4	5	2.28
Mar 14, 2018	TEXAS	9.0	9	5	5	7	9	3	0	0	1	2	1	2	0	7-5	13	4	6	2.44
Mar 16, 2018	KENTUCKY*	9.0	12	4	4	4	10	1	0	1	0	0	1	1	0	9-4	14	4	7	2.53
Mar 17, 2018	KENTUCKY-1*	9.0	5	2	2	4	10	0	0	1	0	0	1	0	0	14-2	15	4	7	2.50
Mar 17, 2018	KENTUCKY-2*	9.0	14	9	5	1	11	2	0	1	1	0	1	0	0	16-9	16	4	7	2.63
Mar 21, 2018	at Charlotte	8.0	9	6	3	3	11	1	0	0	1	1	1	1	0	3-6	16	5	7	2.66
Mar 23, 2018	at Florida*	9.0	7	3	3	4	14	1	0	2	0	0	0	0	0	6-3	17	5	8	2.68
Mar 24, 2018	at Florida*	8.0	15	17	14	8	8	3	0	1	2	0	1	2	0	2-17	17	6	8	3.19
Mar 25, 2018	at Florida*	8.0	5	5	4	3	6	1	1	2	2	0	0	0	0	4-5	17	7	8	3.24
Mar 27, 2018	at Memphis#	9.0	11	7	6	5	11	2	0	1	2	0	0	0	0	8-7	18	7	8	3.35
Mar 29, 2018	at Ole Miss*	9.0	8	4	2	2	12	1	0	1	0	0	0	2	0	6-4	19	7	9	3.30
Mar 30, 2018	at Ole Miss*	8.0	9	5	4	3	6	2	0	1	2	0	1	4	0	4-5	19	8	9	3.34
Mar 31, 2018	at Ole Miss*	8.0	10	11	7	5	6	1	0	2	0	0	0	1	0	10-11	19	9	9	3.49
Apr 03, 2018	ULM	10.0	7	9	4	6	12	0	0	3	2	0	1	0	0	10-9	20	9	9	3.49
Apr 04, 2018	ULM	9.0	7	0	0	1	7	1	0	0	1	0	1	2	0	4-0	21	9	9	3.38
Apr 06, 2018	AUBURN*	9.0	6	1	1	1	7	0	0	1	0	0	0	0	0	2-1	22	9	10	3.30
Apr 07, 2018	AUBURN*	9.0	6	2	2	2	8	0	0	2	0	0	0	1	0	13-2	23	9	10	3.26
Apr 08, 2018	AUBURN*	9.0	7	4	4	2	13	2	0	0	0	0	0	0	0	5-4	24	9	10	3.28
Apr 10, 2018	GRAMBLING STATE&	9.0	7	6	2	3	13	1	0	0	2	0	2	0	0	7-6	25	9	11	3.24
Apr 12, 2018	SOUTH CAROLINA*	9.0	12	3	3	1	9	2	0	1	1	0	0	0	0	2-3	25	10	11	3.23
Apr 14, 2018	SOUTH CAROLINA-1*	7.0	1	0	0	0	7	0	0	0	0	0	0	0	0	2-0	26	10	12	3.16
Apr 14, 2018 Apr 17, 2018	SOUTH CAROLINA-2* MISSOURI STATE	7.0 9.0	3 10	0 7	0 7	5	2 12	3	0	0	0	0	2	3	0	3-0 11-7	27 28	10 10	13 14	3.09 3.20
Apr 20, 2018	at Mississippi State*	8.0	7	6	6	4	10	1	0	1	2	0	0	0	0	5-6	28	11	14	3.28
Apr 21, 2018	at Mississippi State-1*	8.0	10	5	5	1	4	2	0	1	4	0	1	1	0	3-5	28	12	14	3.34
Apr 21, 2018	at Mississippi State-2*	8.0	11	7	6	3	8	4	0	0	2	0	0	0	0	5-7	28	13	14	3.41
Apr 24, 2018	TEXAS TECH	9.0	4	1	1	3	17	0	0	0	2	0	0	1	0	5-1	29	13	15	3.35
Apr 27, 2018	ALABAMA*	9.0	6	3	3	3	10	1	0	1	0	0	0	1	0	7-3	30	13	16	3.34
Apr 28, 2018	ALABAMA*	9.0	8	4	4	4	16	0	0	3	0	0	0	1	0	7-4	31	13	17	3.36
Apr 29, 2018	ALABAMA*	9.0	6	7	6	15	13	0	0	2	7	0	0	1	0	9-7	32	13	18	3.42
May 04, 2018	at LSU*	9.0	9	4	4	5	7	1	0	1	1	0	0	2	0	5-4	33	13	19	3.43
May 05, 2018	at LSU*	8.0	9	6	2	5	7	1	0	0	1	0	0	1	0	4-6	33	14	19	3.41
May 06, 2018	at LSU*	8.0	13	7	7	0	5	5	0	0	0	0	0	0	0	5-7	33	15	19	3.50
May 11, 2018	TEXAS A&M*	9.0	6	3	3	0	15	0	0	2	0	0	2	0	0	9-3	34	15	19	3.49
May 12, 2018	TEXAS A&M*	9.0	6	1	1	3	7	1	0	0	1	0	1	0	0	3-1	35	15	20	3.43
May 13, 2018	TEXAS A&M*	9.0	8	3	3	4	11	1	0	0	2	0	1	3	0	6-3	36	15	20	3.43
May 17, 2018	at Georgia*	9.0	11	6	4	1	9	1	0	2	0	0	2	1	0	8-6	37	15	21	3.44
May 18, 2018	at Georgia*	9.1	12	8	8	3	7	2	0	2	1	1	0	1	2	7-8	37	16	21	3.52
May 19, 2018	at Georgia*	8.0	8	3	3	2	8	1	0	2	1	0	0	2	0	2-3	37	17	21	3.52
May 23, 2018	vs South Carolina\$	9.0	11	8	7	4	5	1	0	1	1	0	0	2	0	13-8	38	17	21	3.59
May 25, 2018	vs Florida\$	9.0	5	2	2	5	11	1	0	1	1	1	1	2	0	8-2	39	17	22	3.56
May 26, 2018	vs LSU\$	9.0	5	2	2	1	10	0	0	1	0	0	1	0	0	1-2	39	18	22	3.53
Jun 01, 2018	ORAL ROBERTS!	9.0	5	2	2	2	3	1	0	2	0	0	1	0	0	10-2	40	18	22	3.50
Jun 02, 2018	SOUTHERN MISS!	9.0	5	2	2	2	6	1	0	1	0	0	0	1	0	10-2	41	18	22	3.48
Jun 03, 2018	DALLAS BAPTIST!	9.0	9	3	3	2	8	1	0	0	1	0	2	0	0	4-3	42	18	23	3.47
Jun 09, 2018	SOUTH CAROLINA+	9.0	6	3	3	2	8	1	0	2	0	0	0	1	0	9-3	43	18	24	3.46
Jun 10, 2018	SOUTH CAROLINA+	8.0	10	8	8	10	2	0	0	3	1	0	0	1	0	5-8	43	19	24	3.54
Jun 11, 2018	SOUTH CAROLINA+	9.0	6	4	4	7	12	2	0	2	1	0	0	0	0	14-4	44	19	24	3.55
Jun 17, 2018	vs Texas~	9.0	9	5	5	7	10	2	1	0	0	0	0	0	0	11-5	45	19	24	3.57
Jun 20, 2018	vs Texas Tech~	9.0	6	4	4	3	14	2	0	0	1	0	1	0	0	7-4 5-2	46	19	24	3.58
Jun 22, 2018	vs Florida~ vs Oregon State~	9.0	3	2	2	2	11	0	0	0	2	0	1	0	0	5-2 4-1	47	19	25	3.55
Jun 26, 2018 Jun 27, 2018	vs Oregon State~	9.0 9.0	9 12	5	1 5	1	11 7	2	0	0	0	0	0	1	0	4-1 3-5	48 48	19 20	26 26	3.52 3.54
Jun 28, 2018	vs Oregon State~	8.0	7	5 5	э 4	4	7	0	0	0	1	0	1	0	0	0-5	48	21	26	3.55
Juli 20, 2010	Totals	603.1		2 90	238	228	619	78	3	57	64	7	35	60	2	482-290		21	26	3.55
	iotuis	003.1	220	290	230	220	017	10	3	31	J-4	•	33	50	_	70L L7U	+0	41	20	3.33

^{@ -} Played at Tony Gwynn Stadium (San Diego, Calif.) • ^ - Tony Gwynn Legacy Tournament (San Diego, Calif.) • * - SEC Game • # - Played at AutoZone Park (Memphis, Tenn.) • & - Played at Dickey-Stephens Park (North Little Rock, Ark.) • \$ - SEC Tournament (Hoover, Ala.) • ! - NCAA Fayetteville Regional (Baum Stadium) • + - NCAA Fayetteville Super Regional (Baum Stadium) • ~ - College World Series (Omaha, Neb.)

DEFENSIVE STARTING LINEUPS ||



2018 RECORD: 48-21 • HOME: 35-4 • AWAY: 6-13 • NEUTRAL: 7-4 • SEC: 18-12 • NCAA TOURNAMENT: 9-3

Date	Opposing team	С	1B	2B	3B	SS	LF	CF	RF	DH
Feb. 16, 2018	BÚCKNELĹ	Koch	Lee	Shaddy	Gates	Biggers	Kjerstad	Fletcher	Cole	Bonfield
Feb. 17, 2018	BUCKNELL	Koch	McFarland	Shaddy	Martin	Biggers	Kjerstad	Fletcher	Cole	Bonfield
Feb. 18, 2018	BUCKNELL	Koch	Lee	Shaddy	Gates	Biggers	Kjerstad	Fletcher	Cole	Bonfield
Feb. 21, 2018	vs. Arizona@	Koch	Gates	Shaddy	Wilson	Biggers	Kjerstad	Fletcher	Cole	Bonfield
Feb. 23, 2018	vs. Cal Poly^	Koch	Lee	Shaddy	Gates	Biggers	Kjerstad	Fletcher	Cole	Bonfield
Feb. 24, 2018	at San Diego State^	Koch	Gates	Shaddy	Martin	Biggers	Kjerstad	Fletcher	Cole	Bonfield
Feb. 25, 2018	at San Diego^	Opitz	Gates	Shaddy	Martin	Biggers	Kjerstad	Fletcher	Cole	Bonfield
Feb. 28, 2018	DAYTON	Koch	Gates	Martin	Wilson	Biggers	Kjerstad	Fletcher	Cole	Lee
March 1, 2018	DAYTON	Opitz	Gates	Shaddy	Martin	Kenley	Kjerstad	Fletcher	Cole	Bonfield
March 2, 2018	USC	Koch	Gates	Shaddy	Martin	Biggers	Kjerstad	Fletcher	Cole	Bonfield
March 3, 2018	USC	Koch	McFarland	Shaddy	Martin	Biggers	Kjerstad	Fletcher	Cole	Bonfield
March 4, 2018	USC	Koch	Gates	Wilson	Martin	Biggers	Bonfield	Cole	Kjerstad	Lee
March 9, 2018	KENT STATE	Koch	Gates	Shaddy	Martin	Biggers	Kjerstad	Fletcher	Cole	Bonfield
March 9, 2018	KENT STATE	Opitz	McFarland	Shaddy	Martin	Biggers	Kjerstad	Fletcher	Cole	Bonfield
March 11, 2018	KENT STATE	Koch	Gates	Shaddy	Martin	Biggers	Kjerstad	Fletcher	Cole	Bonfield
March 13, 2018	TEXAS	Koch	McFarland	Shaddy	Martin	Biggers	Kjerstad	Fletcher	Cole	Bonfield
March 14, 2018	TEXAS	Koch	McFarland	Wilson	Martin	Biggers	Kjerstad	Fletcher	Cole	Lee
March 16, 2018	KENTUCKY*	Koch	McFarland	Shaddy	Martin	Biggers	Kjerstad	Fletcher	Cole	Bonfield
March 17, 2018	KENTUCKY*-1	Koch	McFarland	Shaddy	Martin		Kjerstad	Fletcher	Cole	Bonfield
						Biggers				
March 17, 2018	KENTUCKY*-2	Koch	McFarland	Shaddy	Martin	Biggers	Kjerstad	Fletcher	Cole	Bonfield
March 21, 2018	at Charlotte	Koch	McFarland	Martin	Kenley	Biggers	Kjerstad	Fletcher	Cole	Bonfield
March 24, 2018	at Florida*	Koch	McFarland	Shaddy	Martin	Biggers	Kjerstad	Fletcher	Cole	Bonfield
March 25, 2018	at Florida*	Koch	McFarland	Shaddy	Martin	Biggers	Kjerstad	Fletcher	Cole	Bonfield
March 26, 2018	at Florida*	Koch	Gates	Shaddy	Wilson	Biggers	Kjerstad	Fletcher	Cole	Lee
March 28, 2018	at Memphis#	Koch	McFarland	Shaddy	Martin	Biggers	Kjerstad	Fletcher	Cole	Bonfield
March 29, 2018	at Ole Miss*	Koch	McFarland	Shaddy	Martin	Biggers	Kjerstad	Fletcher	Cole	Bonfield
March 30, 2018	at Ole Miss*	Koch	McFarland	Shaddy	Martin	Biggers	Kjerstad	Fletcher	Cole	Bonfield
March 31, 2018	at Ole Miss*	Koch	McFarland	Shaddy	Martin	Biggers	Kjerstad	Fletcher	Cole	Bonfield
April 3, 2018	ULM	Opitz	Gates	Shaddy	Martin	Kenley	Bonfield	Cole	Kjerstad	Lee
April 4, 2018	ULM	Koch	McFarland	Shaddy	Martin	Biggers	Kjerstad	Fletcher	Cole	Lee
April 6, 2018	AUBURN*	Koch	McFarland	Shaddy	Martin	Biggers	Kjerstad	Fletcher	Cole	Bonfield
April 7, 2018	AUBURN*	Koch	McFarland	Shaddy	Martin	Biggers	Kjerstad	Fletcher	Cole	Bonfield
April 8, 2018	AUBURN*	Koch	Gates	Shaddy	Martin	Biggers	Kjerstad	Fletcher	Cole	Bonfield
April 10, 2018	GRAMBLING STATE&	Opitz	Gates	Wilson	Kenley	Biggers	Kjerstad	Fletcher	Cole	Lee
April 12, 2018	SOUTH CAROLINA*	Koch	McFarland	Shaddy	Martin	Biggers	Kjerstad	Fletcher	Cole	Bonfield
April 14, 2018	SOUTH CAROLINA*-1	Koch	McFarland	Shaddy	Martin	Biggers	Kjerstad	Fletcher	Cole	Bonfield
April 14, 2018	SOUTH CAROLINA*-2	Koch	McFarland	Shaddy	Martin	Biggers	Kjerstad	Fletcher	Cole	Bonfield
April 17, 2018	MISSOURI STATE	Koch	McFarland	Shaddy	Martin	Kenley	Kjerstad	Fletcher	Cole	Bonfield
April 20, 2018	at Mississippi State*	Koch	McFarland	Shaddy	Martin	Biggers	Kjerstad	Fletcher	Cole	Bonfield
April 21, 2018	at Mississippi State*-1	Koch	McFarland	Shaddy	Martin	Biggers	Kjerstad	Fletcher	Cole	Bonfield
April 21, 2018	at Mississippi State*-2	Opitz	Gates	Wilson	Martin	Biggers	Kjerstad	Fletcher	Cole	Lee
April 24, 2018	TEXAS TECH	Koch	McFarland	Wilson	Gates	Biggers	Kjerstad	Fletcher	Cole	Bonfield
April 27, 2018	ALABAMA*	Koch	Gates	Martin	Kenley		Kjerstad	Fletcher	Cole	Lee
April 28, 2018	ALABAMA*	Koch	McFarland	Martin	Kenley	Biggers Biggers	Kjerstad	Fletcher	Cole	Bonfield
•					•		•			
April 29, 2018	ALABAMA*	Koch	McFarland	Martin	Kenley	Biggers	Kjerstad	Fletcher	Cole	Bonfield
May 4, 2018	at LSU*	Koch	Gates	Martin	Kenley	Biggers	Kjerstad	Fletcher	Cole	Lee
May 5, 2018	at LSU*	Koch	Gates	Martin	Kenley	Biggers	Kjerstad	Fletcher	Cole	Lee
May 6, 2018	at LSU*	Koch	McFarland	Shaddy	Martin	Biggers	Kjerstad	Fletcher	Cole	Bonfield
May 11, 2018	TEXAS A&M*	Koch	Wilson	Shaddy	Martin	Biggers	Kjerstad	Fletcher	Cole	Bonfield
May 12, 2018	TEXAS A&M*	Koch	Gates	Shaddy	Martin	Kenley	Kjerstad	Fletcher	Cole	Bonfield
May 13, 2018	TEXAS A&M*	Koch	Wilson	Shaddy	Martin	Kenley	Kjerstad	Fletcher	Cole	Bonfield
May 17, 2018	at Georgia*	Opitz	Wilson	Shaddy	Martin	Kenley	Kjerstad	Fletcher	Cole	Bonfield
May 18, 2018	at Georgia*	Koch	Gates	Shaddy	Martin	Kenley	Kjerstad	Fletcher	Cole	Bonfield
May 19, 2018	at Georgia*	Koch	McFarland	Shaddy	Martin	Kenley	Kjerstad	Fletcher	Cole	Bonfield
May 23, 2018	vs. South Carolina\$	Koch	Gates	Shaddy	Martin	Kenley	Kjerstad	Fletcher	Cole	Bonfield
May 25, 2018	vs. Florida\$	Koch	Gates	Shaddy	Martin	Biggers	Kjerstad	Fletcher	Cole	Bonfield
May 26, 2018	vs. LSU\$	Koch	Gates	Shaddy	Martin	Biggers	Kjerstad	Fletcher	Cole	Bonfield
June 1, 2018	ORU!	Koch	Gates	Shaddy	Martin	Biggers	Kjerstad	Fletcher	Cole	Bonfield
June 2, 2018	SOUTHERN MISS!	Koch	Gates	Shaddy	Martin	Biggers	Kjerstad	Fletcher	Cole	Bonfield
June 3, 2018	DBU!	Koch	Gates	Shaddy	Martin	Biggers	Kjerstad	Fletcher	Cole	Bonfield
June 9, 2018	SOUTH CAROLINA+	Koch	Gates	Shaddy	Martin	Biggers	Kjerstad	Fletcher	Cole	Bonfield
June 10, 2018	SOUTH CAROLINA+	Koch	Gates	Shaddy	Martin	Biggers	Kjerstad	Fletcher	Cole	Bonfield
June 11, 2018	SOUTH CAROLINA+	Koch	Gates	Shaddy	Martin	Biggers	Kjerstad	Fletcher	Cole	Bonfield
June 17, 2018	vs. Texas~	Koch	Gates	Shaddy	Martin	Biggers	Kjerstad	Fletcher	Cole	Bonfield
	vs. Texas Tech~	Koch			Martin		,		Cole	Bonfield
June 20, 2018			Gates	Shaddy		Biggers	Kjerstad	Fletcher		
June 22, 2018	vs. Florida~	Koch	Gates	Shaddy	Martin	Biggers	Kjerstad	Fletcher	Cole	Bonfield
June 26, 2018	vs. Oregon State~	Koch	Gates	Shaddy	Martin	Biggers	Kjerstad	Fletcher	Cole	Bonfield
June 27, 2018	vs. Oregon State~	Koch	Gates	Shaddy	Martin Martin	Biggers	Kjerstad	Fletcher Fletcher	Cole Cole	Bonfield Bonfield
JUNE 28, 2018	vs. Oregon State~	Koch	Gates	Shaddy		Biggers	Kjerstad			

^{@ -} Played at Tony Gwynn Stadium (San Diego, Calif.) • ^ - Tony Gwynn Legacy Tournament (San Diego, Calif.) • * - SEC Game • # - Played at AutoZone Park (Memphis, Tenn.) • & - Played at Dickey-Stephens Park (North Little Rock, Ark.) • \$ - SEC Tournament (Hoover, Ala.) • ! - NCAA Fayetteville Regional (Baum Stadium) • + - NCAA Fayetteville Super Regional (Baum Stadium) • ~ - College World Series (Omaha, Neb.)

A || GAME-BY-GAME BATTING ORDER

2018 RECORD: 48-21 • HOME: 35-4 • AWAY: 6-13 • NEUTRAL: 7-4 • SEC: 18-12 • NCAA TOURNAMENT: 9-3

Date	Opposing team	1	2	3	4	5	6	7	8	9
Feb. 16, 2018	BUCKNELL	Biggers	Fletcher	Cole	Bonfield	Kjerstad	Lee	Koch	Gates	Shaddy
Feb. 17, 2018	BUCKNELL	Biggers	Cole	Fletcher	Bonfield	Koch	Kjerstad	McFarland	Shaddy	Martin
Feb. 18, 2018	BUCKNELL	Biggers	Fletcher	Cole	Bonfield	Kjerstad	Lee	Koch	Gates	Shaddy
Feb. 21, 2018	vs. Arizona@	Biggers	Fletcher	Cole	Bonfield	Kjerstad	Koch	Gates	Shaddy	Wilson
Feb. 23, 2018	vs. Cal Poly^	Biggers	Fletcher	Cole	Bonfield	Kjerstad	Gates	Koch	Lee	Shaddy
Feb. 24, 2018	at San Diego State^	Biggers	Cole	Fletcher	Bonfield	Kjerstad	Shaddy	Gates	Koch	Martin
Feb. 25, 2018	at San Diego^	Biggers	Cole	Fletcher	Bonfield	Kjerstad	Shaddy	Gates	Opitz	Martin
Feb. 28, 2018	DAYTON	Biggers	Cole	Kjerstad	Gates	Fletcher	Lee	Koch	Wilson	Martin
March 1, 2018	DAYTON	Martin	Cole	Kjerstad	Bonfield	Fletcher	Gates	Shaddy	Opitz	Kenley
March 2, 2018	USC	Biggers	Cole	Kjerstad	Bonfield	Fletcher	Koch	Gates	Shaddy	Martin
March 3, 2018	USC	Biggers	Cole	Kjerstad	Bonfield	Koch	McFarland	Fletcher	Shaddy	Martin
March 4, 2018	USC	Biggers	Cole	Kjerstad	Bonfield	Lee	Martin	Gates	Koch	Wilson
March 9, 2018	KENT STATE	Biggers	Cole	Martin	Bonfield	Kjerstad	Koch	Fletcher	Gates	Shaddy
March 9, 2018	KENT STATE	Biggers	Cole	Martin	Bonfield	Kjerstad	Shaddy	Fletcher	McFarland	0pitz
March 11, 2018	KENT STATE	Biggers	Cole	Kjerstad	Bonfield	Fletcher	Martin	Gates	Koch	Shaddy
March 13, 2018	TEXAS	Martin	Cole	Kjerstad	Bonfield	Fletcher	Koch	Biggers	McFarland	Shaddy
March 14, 2018	TEXAS	Biggers	Cole	Kjerstad	McFarland	Fletcher	Martin	Lee	Koch	Wilson
March 16, 2018	KENTUCKY*	Biggers	Cole	Martin	Bonfield	Fletcher	McFarland	Kjerstad	Koch	Shaddy
March 17, 2018	KENTUCKY*-1	Biggers	Cole	Martin	Bonfield	Fletcher	McFarland	Kjerstad	Koch	Shaddy
March 17, 2018	KENTUCKY*-2	Biggers	Cole	Martin	Bonfield	Fletcher	McFarland	Kjerstad	Koch	Shaddy
March 21, 2018	at Charlotte	Biggers	Cole	Martin	Bonfield	Fletcher	McFarland	Kjerstad	Koch	Kenley
March 23, 2018	at Florida*	Biggers	Cole	Martin	Bonfield	Fletcher	McFarland	Kjerstad	Koch	Shaddy
March 24, 2018	at Florida*	Biggers	Cole	Martin	Bonfield	Fletcher	McFarland	Kjerstad	Koch	Shaddy
March 26, 2018	at Florida*	Biggers	Cole	Kjerstad	Fletcher	Gates	Lee	Koch	Wilson	Shaddy
March 28, 2018	at Memphis#	Biggers	Cole	Martin	Bonfield	McFarland	Fletcher	Koch	Kjerstad	Shaddy
March 29, 2018	at Ole Miss*	Biggers	Cole	Martin	Bonfield	Kjerstad	Koch	Fletcher	McFarland	Shaddy
March 30, 2018	at Ole Miss*	Biggers	Cole	Martin	Bonfield	Kjerstad	Koch	Fletcher	McFarland	Shaddy
March 31, 2018	at Ole Miss*	Biggers	Cole	Martin	Kjerstad	Bonfield	Fletcher	McFarland	Koch	Shaddy
April 3, 2018	ULM	Lee	Cole	Martin	Kjerstad	Bonfield	Gates	Shaddy	Opitz	Kenley
April 4, 2018	ULM AUDUDAI*	Biggers	Cole	Martin	Kjerstad	Fletcher	McFarland	Lee	Koch	Wilson
April 6, 2018	AUBURN*	Biggers	Cole	Martin	Kjerstad	Bonfield	Fletcher	Koch	McFarland	Shaddy
April 7, 2018	AUBURN*	Biggers	Cole	Martin	Bonfield	Kjerstad	Koch	Fletcher	McFarland	Shaddy
April 8, 2018	AUBURN*	Biggers	Cole	Martin	Kjerstad	Bonfield	Fletcher	Koch	Gates	Shaddy
April 10, 2018	GRAMBLING STATE&	Biggers	Cole	Lee	Kjerstad	Fletcher	Gates	Kenley	Opitz McCarland	Wilson
April 12, 2018	SOUTH CAROLINA*	Biggers	Cole	Martin	Kjerstad	Bonfield	Fletcher	Koch	McFarland	Shaddy
April 14, 2018	SOUTH CAROLINA*-1	Martin	Cole	Bonfield	Kjerstad	Shaddy	Fletcher	Koch	McFarland	Biggers
April 14, 2018 April 17, 2018	SOUTH CAROLINA*-2 MISSOURI STATE	Martin Martin	Cole Cole	Bonfield Bonfield	Kjerstad	Shaddy	Fletcher Fletcher	Koch Koch	McFarland	Biggers
					Kjerstad	Shaddy			McFarland	Kenley
April 20, 2018	at Mississippi State*	Martin	Cole	Bonfield	Kjerstad	Shaddy	Koch	Fletcher	McFarland	Biggers
April 21, 2018	at Mississippi State*-1	Biggers	Cole Cole	Martin	Kjerstad	Shaddy	Koch	Bonfield	Fletcher	McFarland
April 21, 2018	at Mississippi State*-2 TEXAS TECH	Lee Cole	Kjerstad	Martin Bonfield	Kjerstad Fletcher	Gates Gates	Fletcher McFarland	Biggers	Opitz Koch	Wilson
April 24, 2018 April 27, 2018	ALABAMA*	Cole	Kjerstad	Martin	Lee	Fletcher	Gates	Biggers Koch		Wilson
April 28, 2018	ALABAMA*	Cole	Martin	Kjerstad	Bonfield	Fletcher	McFarland		Biggers Koch	Kenley
April 29, 2018	ALABAMA*	Cole	Biggers	Martin	Bonfield	Kjerstad	Koch	Biggers Fletcher	McFarland	Kenley Kenley
May 4, 2018	at LSU*	Cole	Fletcher	Martin	Kjerstad	Lee	Gates	Biggers	Koch	Kenley
May 5, 2018	at LSU*	Cole	Fletcher	Martin	Kjerstad	Lee	Gates		Koch	Kenley
May 6, 2018	at LSU*	Cole	Martin	Fletcher	Bonfield	Shaddy	Kjerstad	Biggers Koch	McFarland	Biggers
May 11, 2018	TEXAS A&M*	Cole	Martin	Kjerstad	Bonfield	Fletcher	Shaddy	Koch	Biggers	Wilson
May 12, 2018	TEXAS A&M*	Cole	Martin	Kjerstad	Bonfield	Shaddy	Fletcher	Koch	Gates	Kenley
May 13, 2018	TEXAS A&M*	Cole	Martin	Kjerstad	Bonfield	Fletcher	Shaddy	Koch	Wilson	Kenley
May 17, 2018	at Georgia*	Cole	Martin	Kjerstad	Bonfield	Fletcher	Shaddy	Wilson	Opitz	Kenley
May 18, 2018	at Georgia*	Cole	Martin	Kjerstad	Bonfield	Fletcher	Shaddy	Koch	Gates	Kenley
May 19, 2018	at Georgia*	Cole	Martin	Bonfield	Kjerstad	Shaddy	Koch	Fletcher	McFarland	Kenley
May 23, 2018	vs. South Carolina\$	Cole	Shaddy	Kjerstad	Bonfield	Fletcher	Martin	Koch	Gates	Kenley
May 25, 2018	vs. Florida\$	Cole	Shaddy	Kjerstad	Bonfield	Fletcher	Martin	Koch	Gates	Biggers
May 26, 2018	vs. LSU\$	Cole	Shaddy	Kjerstad	Bonfield	Fletcher	Martin	Koch	Gates	Biggers
June 1, 2018	ORAL ROBERTS!	Cole	Martin	Kjerstad	Bonfield	Fletcher	Shaddy	Gates	Koch	Biggers
June 2, 2018	SOUTHERN MISS!	Cole	Martin	Kjerstad	Bonfield	Fletcher	Shaddy	Koch	Gates	Biggers
June 3, 2018	DALLAS BAPTIST!	Cole	Martin	Kjerstad	Bonfield	Fletcher	Shaddy	Koch	Gates	Biggers
June 9, 2018	SOUTH CAROLINA+	Cole	Martin	Kjerstad	Bonfield	Fletcher	Shaddy	Koch	Gates	Biggers
June 10, 2018	SOUTH CAROLINA+	Cole	Martin	Kjerstad	Bonfield	Fletcher	Shaddy	Koch	Gates	Biggers
June 11, 2018	SOUTH CAROLINA+	Cole	Martin	Kjerstad	Bonfield	Fletcher	Shaddy	Gates	Koch	Biggers
June 17, 2018	vs. Texas~	Cole	Martin	Kjerstad	Bonfield	Fletcher	Shaddy	Gates	Koch	Biggers
II, LUIU	vs. Texas Tech~	Cole	Martin	Kjerstad	Bonfield	Fletcher	Shaddy	Gates	Koch	Biggers
		OUIC								
June 20, 2018		Cole	Martin	Kierstad	KONTIAIN	FIELCHEL	Shanny	13160	Kocn	RIUUDIC
June 20, 2018 June 22, 2018	vs. Florida~	Cole	Martin Martin	Kjerstad Kjerstad	Bonfield Bonfield	Fletcher Fletcher	Shaddy Shaddy	Gates Gates	Koch	Biggers Biggers
June 20, 2018 June 22, 2018 June 26, 2018 June 27, 2018		Cole Cole Cole	Martin Martin Martin	Kjerstad Kjerstad Kjerstad	Bonfield Bonfield	Fletcher	Shaddy Shaddy Shaddy	Gates Gates	Koch Koch	Biggers Biggers Biggers

^{@ -} Played at Tony Gwynn Stadium (San Diego, Calif.) • ^ - Tony Gwynn Legacy Tournament (San Diego, Calif.) • * - SEC Game • # - Played at AutoZone Park (Memphis, Tenn.) • & - Played at Dickey-Stephens Park (North Little Rock, Ark.) • \$ - SEC Tournament (Hoover, Ala.) • ! - NCAA Fayetteville Regional (Baum Stadium) • + - NCAA Fayetteville Super Regional (Baum Stadium) • ~ - College World Series (Omaha, Neb.)

HOME RUN CHART ||

7	1
1	4
4	- 1

No.	Player	Gm#	Date	Opponent	Pitcher	On Base	Inn	Outs	Count	Score	Final
1.	C. Shaddy	1	Feb. 16	Búćknell	Tailor	2. 2.	2	2	0-0	7-0	Final W, 14-2
2. 3.	L. Bonfield C. Shaddy	2222234568899	Feb. 17 Feb. 17 Feb. 17 Feb. 17 Feb. 17 Feb. 18 Feb. 21 Feb. 23 Feb. 24 Feb. 28 Feb. 28	Bucknell Bucknell	Grabek Grabek	∠. 0	1 2 2 6 6 7	1	2-0 3-1	0-1 3-1	W, 32-4 W, 32-4 W, 32-4
4.	D. Fletcher	2	Feb. 17	Bucknell	Grabek	0 2.	2	1	3-1 1-0	3-1 5-1	₩, 32-4
5. 6	G. Koch C. Martin	2	teb. 17 Feb. 17	Bucknell Bucknell	Grabek Strahm	0 2. .1	6	1 2 0	0-0 1-1	8-1 22-2	W, 32-4 W, 32-4 W, 32-4
6. 7.	J. Gates	2	Feb. 17	Bucknell	Korchak	<u>.</u> 1	<u>6</u>	ğ	1-1 2-2	22-2 25-2	W, 32-4
8. 9.	E. Cole H. Kierstad	3	teb. 18 Feb. 21	Bucknell vs Arizona	Gottesman Labaut. R.	0 0	/ 5	1 1	1-0 0-0	2-1 0-0	₩, 3-1 ₩, 1-0
10.	H. Kjerstad D. Fletcher	5	Feb. 23	vs. Arizona vs. Cal Poly	Dollard	.1	5 7	2	0-0	1-3	L. 3-4
11. 12	E. Cole C. Martin	6 8	teb. 24 Feb. 28	at San Diego STate Dayton	Pyatt Wagner R	*0 . <u>.</u> 2.	6	0	0-0 0-0	1-1 0-0	W, 5−2 W 18−1
12. 13.	C. Martin	8		Dayton	Wagner, R. Kutruff.M.	1	2 7	2 2 1	1-1	14-0	W, 18-1 W, 18-1
14. 15	J. Gates H. Kjerstad	9	March 1 March 1	Dayton Dayton	Cline, A. Jones T	0 2. .1	4 5 1	1	1-2	2-0 3-0	W, 11-0 W, 11-0
15. 16.	L. Bonfield	10	March 2	Dayton USC	Jones, T. Clark. C.	.1		2	1-2 0-1	0-0	W 4-0
17. 18.	E. Cole G. Koch	11 13	March 3 March 9	USC Kent State	Longrie, Q. Kraus	*0	8 2	0	2- <u>1</u> 1-1	0-2 0-2	L, 3-1 W, 7-2 W, 7-2 W, 7-2
19.	E. Cole	13	March 9	Kent State	Kraus	.1 2.	4	1 2	1-1 2-2	0-2 3-1	₩, <u>7</u> -2
20. 21	C. Shaddy C. Martin	13 15	March 9 March 11	Kent State Kent State	Schreiber Schultz	0 *0	4 5 7 7	0	2-0 3-2	6-1 4-4	W, 7-2 W, 11-4
21. 22.	J. McFarland	15	March 11	Kent State	Schultz	0	7	Ŏ	3-2 3-2	5-4	W, 11-4
23. 24.	C. Shaddy J. McFarland	15 15	March 11 March 11	Kent State Kent State	Schultz Parks	0 3	<i>1</i> 8	1	1-1 1-1	6-4 7-4	W, 11-4 W. 11-4
24. 25.	C. Martin	16	March 11 March 13	Texas	Whelan	3 2.	5	1 1 2	0-2	7-4 8-2 0-2	W, 13-4
26. 27.	C. Martin F. Cole	11 13 13 15 15 16 17 18 18 18 19 19 19 20 20 20 21 22 22 24 24 25 26 28 28 28 29 31 33 33 33 33 33 33 33 33 33 33 33 33	March 14 March 16	Texas Kentucky	O'Donnell S. Hielle	0 0	8 5 2 1 5 7	1	1-1 1-2	0-0	W, 7-5 W. 9-4
27. 28.	E. Cole G. Koch	18	March 16	Kentucky	S. Hjelle M. Hazelwood	.1	5	1	1-2 1-0	4-2 6-2	₩, 9-4
29. 30.	G. Koch E. Cole	18 18	March 16 March	Kentucky Kentucky	T. Lockhart J. Lewis	0 0	1	1 2 1 2 1	0-1 1-1	6-2 0-0	W, 9-4 W. 14-2
30. 31.	L. Bonfield	19	March 17	Kentucký	J. Lewis	ŏ	1 3	2	0-1	1-0	W, 14-2 W, 14-2
32. 33.	H. Kjerstad J. Biggers	19 19	March 17 March 17	Kentucky Kentucky	J. Lewis J. Lewis	0 2. 2.	3 5	1	1-1 2-1	4-0 8-1	W, 14-2 W, 14-2
33. 34.	J. Biggers Z. Plunkett	<u>1</u> 9	March 17	Kentucký	A. McGeorge	*0	8	Ō	2-1 2-2 1-2	13-1	W, 14-2 W, 14-2
35. 36.	C. Shaddy L. Bonfield	20 20	March 17 March 17	Kentucky Kentucky	Z. Haake Z. Haake	.1 0	1 4	2 1 1	1-2 3-0	5-0 7-4	W, 16-9 W, 16-9
36. 37.	L. Bonfield	20	March 17 March 17	Kentucký	Z. Haake	0	4		3-0	7-4	W, 16−9
38. 39.	C. Shaddy C. Martin	20 20	March 17 March 17	Kentucky Kentucky	A. Maley C. Coleman	*0 .1	7	0	2-0	11-6 13-6	W, 16-9 W, 16-9
40.	H. Kjerstad	21	March 17 March 21	Kentucký at Charlotte	C. Gooding	.1	2 9	Ž	0-0	0-0	L 6-3
41. 42	H. Kjerstad D Fletcher	21 22	March 21 March 23	at Charlotte at Florida	C. Bruce B. Singer	*0 *0	4	0	2-1 0-1	2-6 3-0	L, 6-3 W, 6-3
42. 43.	H. Kjerstad	22	March 23 March 23 March 24	at Florida	B. Singer	0	6	0 2 2 0	1-1	3-0 5-2	W, 6-3 W, 6-3 L, 1 <u>7</u> -2
44. 45	G. Koch J. Gates	23 24	March 24 March 25	at Florida at Florida	J. Kowar Dyson	.1 *0	4 4	0	3-1 2-2 0-1	0-12 0-1	L, 17-2 L, 5-4
45. 46.	E. Lee	24	March 25 March 25	at Florida	Dýson	0	4	0		1-1	L, 5-4
47. 48.	J. Biggers J. Biggers	25 25	March 27 March 27	at Memphis at Memphis	D. Denz D. Denz	0 0	3	2 2 0	0-1 0-1	0-1 0-1	W, 8-7 W, 8-7
48.	J. Biggers C. Shaddy	26	March 27 March 29 March 29	at Memphis at Ole Miss	D. Denz R. Rolison	.1	2		0-0	2-0	W, 6−4
49. 50.	J. McFarland H. Kjerstad	26 28	March 29 March 31	at Ole Miss at Ole Miss	R. Rolison J. McArthur	0 0	3 2 6 6 7	1 2	1-0 0-0	4-4 1-5	W, 6-4 L. 11-10
51.	D. Fletcher	28	March 31 March 31	at Ole Miss	J. McArthur	*0	7	0	0-0	1-5 2-8	L, 11-10 L, 11-10
52. 53.	G. Koch E. Cole	28 28	March 31 March 31	at Ole Miss at Ole Miss	W. Ethridge W. Stokes	.1 2. 2.	8	0 1	0-0 0-0	3-8 7-11	L, 11-10 L, 11-10
53. 54.	F. Lee	29	April 3	ULM	C. Gray	2.	6	1	0-0	3-4	Ŵ, 10−9
55. 56.	H. Kjerstad L. Bonfield	30 31	April 4 April 6	ULM Auburn	R. Hebert C. Mize	*0 0	6 2 4 2 6 5 5	0 1	2-0 0-2	0-0 0-1	W, 4-0 W, 2-1
56. 57.	C. Shaddy	36	April 14	South Carolina South Carolina	Hill	0	2	1	2-0 2-0	0-0	₩, 2-0 ₩, 3-0
58. 59.	C. Shaddy H. Kjerstad	38	April 14 April 17	Missouri St.	Demurias Russell	.1 *0	5	Ö	2-2	1-0 4-7	W, 3-0 W, 11-7 W, 11-7
60.	C. Martin E. Cole	38	April 17	Missouri St.	J. Fromson	2.	5	Ž 2	0-1 0-1	6-7 0-0	W, 11-7 L, 5-6
61. 62.			April 20 April 21	at Mississippi State at Mississippi State	K. Pilkington K. James	3 *0	7		0-1 0-2 1-0	1-3	
62. 63. 64.	E. Lee E. Cole D. Fletcher	40	April 21	at Mississippi State at Mississippi State Alabama	K. James B. Smith Finnerty	0 0	9	2	1-0 3-1	2-5	L, 3-5 w 7-3
65. 66.	C. Martin	43	April 27	Alabama	Finnerty	*0	5	0	1-1	4-3	W, 7-3
66. 67.	E. Cole L. Bonfield	43	April 21 April 21 April 27 April 27 April 27 April 28 April 29 April 29	Alabama Alabama	Finnertý Gardner	.1 *0	6	0 2 2 0 1 0	0-0 3-1	1-3 2-5 3-2 4-3 5-3 6-3	L, 3-5 L, 3-5 W, 7-3 W, 7-3 W, 7-4 W, 9-7 W, 9-7 W, 5-4 W, 5-4
68. 69.	C. Martin	45	April 29	Alabama	Cameron Duarte	*0 2.	3	Ŏ	0-1	3-6 5-7	₩, 9-7
69. 70.	D. Fletcher E. Cole	45 46	April 29 May 4	Alabama at LSU	Duarte Hess	2. *0	5 1	1	0-2 3-2	5-7 0-0	W, 9-7 W 5-4
71. 72.	G. Koch	46	May 4 May 4 May 4	at LSU at LSU	Hess	*0	3	ŏ	0-0	1-1 2-4	W, 5-4
72. 73.	E. Cole D. Fletcher	46 47	May 4 May 5	at LSU at LSU	Hess Hilliard	*0 .1	8	0 1	0-1 2-1	2-4 0-2	W, 5-4 L, 4-6
74. 75.	H. Kjerstad	48	May 5 May 6 May 11 May 13 May 17 May 18 May 23 May 23 May 23 May 23 May 25 May 25 May 26	at LSU	Labas	0	5	1	0-0	0-1	Ľ, 5-7
75. 76.	H. Kjerstad C. Shaddy L. Bonfield	49 51	May 11 May 13	Texas A&M Texas A&M	Kilkenny Kolek	0 2. .1 .1 .2. .1 0	1 3	2	1-0 3-1	1-0 1-0	L, 5-7 W, 9-3 W, 6-3 W, 8-6 L, 7-8
<u>77</u> .	L. Bontield	52	May 17	at Georgia	Locev	. <u>ī</u>	7	ğ	-	3-4	₩, <u>8</u> -6
77. 78. 79.	H. Kjerstad D. Fletcher	53 55	May 18 May 23	at Georgia vs. South Carolina	Hancock L. Chapman	.1 2	1	1 2	- 3-1	0-0 0-0	L, 7-8 W 13-8
80.	C. Martin	55 55	May 23	vs. South Carolina vs. South Carolina	Lomas	. <u>1</u>	4	1	1-2 2-1	8-1	W, 13-8 W, 13-8 W, 13-8
81. 82.	C. Martin C. Martin	55 56	May 23 May 25	vs. South Carolina vs. Florida	Coyne Kowar	0 .1 <u>.</u> .	6	2 1	2-1 1-0	10-6 0-0	W, 13-8 W 8-2
83. 84.	H. Wilson	<u>56</u>	May 25	vs. Florida vs. LSU	Baker	3 0	9	2	1-0	4-2	W, 8-2 W, 8-2 L, 1-2 W, 10-2
84. 85.	J. Gates H. Kjerstad	57 58	May 26 June 1	VS. LSU Oral Roberts	Hess I McGregor	0 .1	3	1 2	2-0 2-0	0-0 0-0	L, 1-2 W 10-2
86.	C. Shaddy Jared Gates	58	June 1	Oral Roberts	J. McGregor J. McGregor	Λ	6	į	2-2 0-1	2-1	W, 10-2
87. 88.	Jared Gates H. Kjerstad	58 58	June 1 June 1	Oral Roberts Oral Roberts Oral Roberts Oral Roberts Oral Roberts	B. Womacks G. Townsend	.1	6 8	1	0-1 1-2	2-1 4-1 7-2	W, 10-2 W 10-2
89.	E. Cóle	59	June 2	Southern Miss	Powers	.1 .1 .1 .1 .1	2	i	1-2 1-1 3-2 3-2 3-2 3-2 2-0	0-0	W, 10-2 W, 10-2 W, 10-2 W, 10-2 W, 10-2
90.	J. Gates C. Shaddy	59 62	June 2 June 2 June 10	Southern Miss South Carolina	Powers Lawson	.1	2	1	3-2 3-2	2-0 1-7	W, 10-2 L, 5-8
91. 92. 93.	H Kierstad	62	June 10	South Carolina	Bridges Mlodzinski	0 2.	7	i	3-2	3-8	1 5-8
93. 94.	C. Shaddy E. Cole	63 63	June 11 June 11	South Carolina South Carolina Sou <u>t</u> h Carolina	Mlodzinski R. Chapman	2. 0	1 7	1	2-0 0-0	2-0 13-3	W, 14-4 W 14-4
94. 95. 96.	L. Bonfield	64	June 17	vs. Texas	N. Kingham D. Martin	.1	5	0 0 1 1 1 2 1 2 1 2 1 1 1 1 1 1 1 1 2 0	1-1	1-2 2-0	W, 14-4 W, 14-4 W, 1 <u>1</u> -5
96. 97.	J. Gates D. Fletcher	40 40 43 43 44 45 46 46 47 48 49 55 55 55 55 55 58 58 58 59 59 62 63 64 65	June 20 June 20	vs. Texas Tech vs. <u>T</u> exas Tech	D. Martin D. Martin	*0 *0	935673513835137114629336682267175245	0	1-1 1-2	2-0 3-0	W, 7-4 W, 7-4
98.	D. Fletcher	66	June 22	vs. Florida	B. Singer	0	5	0	1-0	3-0	W, 5-2



MISCELLANEOUS STATS

Hitting Streaks	Longest	Current
18 Heston Kjerstad	14	-
15 Casey Martin	13	2
8 Eric Cole	12	-
13 Jordan McFarland	10	-
20 Carson Shaddy	8	-
17 Luke Bonfield	8	-
9 Jax Biggers	8	-
33 Grant Koch	8	1
24 Dominic Fletcher	7	-
3 Jared Gates	7	-
7 Jack Kenley	4	1
27 Evan Lee	3	-
6 Hunter Wilson	2	-
48 Zack Plunkett	1	-
10 Easton Murrell	1	-
12 Casey Opitz	1	-
28 Kole Ramage	1	1

I	Reached Base Streaks	Longest	Current
	15 Casey Martin	25	2
	17 Luke Bonfield	23	-
	33 Grant Koch	18	1
	8 Eric Cole	17	3
	3 Jared Gates	16	-
	18 Heston Kjerstad	16	3
	9 Jax Biggers	15	-
	24 Dominic Fletcher	13	-
	13 Jordan McFarland	10	-
	20 Carson Shaddy	9	-
	7 Jack Kenley	7	1
	12 Casey Opitz	4	-
	27 Evan Lee	4	-
	6 Hunter Wilson	3	-
	10 Easton Murrell	3	1
	14 Cole Turney	2	2
	48 Zack Plunkett	2	-
١	28 Kole Ramage	1	1

Multiple Hit Games	2	3	4	5+	Tot
15 Casey Martin	23	3	3	-	29
18 Heston Kjerstad	16	8	-	-	24
8 Eric Cole	11	10	2	-	23
24 Dominic Fletcher	17	5	1	-	23
20 Carson Shaddy	13	5	-	-	18
9 Jax Biggers	13	2	1	-	16
17 Luke Bonfield	9	4	-	-	13
33 Grant Koch	12	-	-	-	12
13 Jordan McFarland	8	1	-	-	9
3 Jared Gates	7	1	-	-	8
27 Evan Lee	4	1	-	-	5
12 Casey Opitz	2	-	-	-	2
6 Hunter Wilson	2	-	-	-	2
7 Jack Kenley	2	-	-	-	2
TEAM	139	40	7	0	186
Multiple RBI Games	2	3	4	5+	Tot
00 0 01 11		7	•		4.0

Multiple RBI Games	2	3	4	5+	Tot
20 Carson Shaddy	5	7	3	-	15
8 Eric Cole	10	3	1	-	14
18 Heston Kjerstad	5	5	3	-	13
15 Casey Martin	6	3	1	2	12
24 Dominic Fletcher	7	-	2	2	11
17 Luke Bonfield	6	2	3	-	11
33 Grant Koch	7	2	1	-	10
3 Jared Gates	5	-	1	-	6
9 Jax Biggers	4	1	1	-	6
27 Evan Lee	3	1	-	-	4
13 Jordan McFarland	1	-	1	1	3
7 Jack Kenley	2	-	-	-	2
6 Hunter Wilson	1	-	1	-	2
TEAM	62	24	18	5	109

STARTERS SUMMARY

Player	GS	р	С	1b	2b	3b	SS	lf	cf	rf	of	dh	1st	2nd	3rd	4th	5th	6th	7th	8th	9th
Cole	69								2	67			28	37	4						
Kjerstad	69							67		2				2	30	16	12	2	6	1	
Fletcher	67								67					6	4	2	35	10	9	1	
Koch	62		62														2	11	25	24	
Martin	62				7	55							6	20	24			6			6
Bonfield	60							2				58			6	48	5		1		
Biggers	60						60						33	1					6	2	18
Shaddy	56				56									3			8	19	2	4	20
Gates	38			34		4										1	3	7	14	13	
McFarland	29			29												1	1	10	2	14	1
Knight	19	19																			
Murphy	17	17																			
Campbell	17	17																			
Kenley	16					7	9												1		15
Lee	15	1		3								11	2		1	1	3	4	2	1	
Wilson	12			3	6	3													1	3	8
0pitz	7		7																	6	1
Bolden	4	4																			
Ramage	2	2																			
Rutledge	2	2																			
Loseke	2	2																			
Milligan	2	2																			
McKinney	1	1																			
Bonnin	1	1																			
Reindl	1	1																			



Eric Cole was Arkansas' version of the Iron Man in 2018. The Southlake, Texas native started in all 69 games while hitting .313 and tying for the team lead with 14 home runs. Both his average and home runs, as well as his RBI total (52) and hit total (88) were all career highs as well.



2018 SEC FINAL STANDINGS

Eastern	Division
School	

School	SEC	Pct.	GB	All	Pct.	Last 10	Streak
Florida^#	20-10	.667		49-21	.700	6-4	L1
Georgia	18-12	.600	2.0	39-21	.650	5-5	W3
South Carolina	17-13	.567	3.0	37-26	.587	6-4	L1
Vanderbilt	16-14	.533	4.0	35-27	.565	7-3	L1
Kentucky	13-17	.433	7.0	34-22	.607	4-6	L4
Missouri	12-18	.400	8.0	34-22	.607	4-6	L1
Tennessee	12-18	.400	8.0	29-27	.518	4-6	L1

Western Division

School	SEC	Pct.	GB	All	Pct.	Last 10	Streak
Ole Miss%	18-12	.600		48-17	.738	7-3	L2
Arkansas%	18-12	.600		48-21	.696	7-3	L2
Auburn	15-15	.500	3.0	43-23	.652	6-4	L1
LSU	15-15	.500	3.0	39-27	.591	6-4	L1
Mississippi State^	15-15	.500	3.0	39-29	.574	7-3	L2
Texas A&M	13-17	.433	5.0	40-22	.645	5-5	L2
Alabama	8-22	.267	10.0	27-29	.482	4-6	L1

- SEC Champion • ^ - SEC Tournament Champion • % - SEC Western Division Co-Champion

2018 SEC HONORS

Player of the Year: Jonathan India, Florida Pitcher of the Year: Brady Singer, Florida Freshman of the Year: Heston Kjerstad, Arkansas Coach of the Year: Kevin O'Sullivan, Florida Co-Scholar-Athlete of the Year: Keegan McGovern, Georgia Co-Scholar-Athlete of the Year: Nico Mascia, Tennessee

All-SEC First Team

C:	JJ Schwarz, Florida
1B:	Kole Cottam, Kentucky
2B:	Carson Shaddy, Arkansas
3B:	Jonathan India, Florida
SS:	Braden Shewmake, Texas A&M
OF:	Jake Mangum, Mississippi St.
OF:	Ryan Olenek, Ole Miss
OF:	Keegan McGovern, Georgia
DH/UT:	Luke Heyer, Kentucky
SP:	Brady Singer, Florida
SP:	Casey Mize, Auburn
RP:	Michael Byrne, Florida

All-SEC Second Team

C:	Nick Fortes, Ole Miss
1B:	Adam Sasser, Georgia
2B:	Michael Helman, Texas A&M
3B:	Casey Martin, Arkansas
SS:	Will Holland, Auburn
OF:	Eric Cole, Arkansas
OF:	Wil Dalton, Florida
OF:	Heston Kjerstad, Arkansas
DH/UT:	Michael Curry, Georgia
SP:	Blaine Knight, Arkansas
SP:	Jackson Kowar, Florida
RP:	Parker Caracci, Ole Miss

^{* -} Denotes a tie in voting. Ties are not broken.

All-Freshman Team

C:	Mason Meadows, Georgia
1B:	Tanner Allen, Mississippi State
2B:	Anthony Servideo, Ole Miss
3B:	Casey Martin, Arkansas
OF:	Heston Kjerstad, Arkansas
OF:	Daniel Cabrera, LSU
OF:	Steven Williams, Auburn
DH/UT:	Edouard Julien, Auburn
SP:	Ma'Khail Hilliard, LSU
SP:	Tanner Burns, Auburn
RP:	Cody Greenhill, Auburn

All-Defensive Team

AII-De	All-Defelisive fealif									
C:	Grant Koch, Arkansas									
1B:	Cole Zabowski, Ole Miss									
2B:	Luke Jarvis, Auburn									
3B:	Jonathan India, Florida									
SS:	Connor Kaiser, Vanderbilt									
OF:	Zach Watson, LSU									
OF:	Jake Mangum, Mississippi St.									
OF:	Dominic Fletcher, Arkansas									
P·	Will Neely Tennessee									

SEC Player of the Week									
Week 1:	Carson Shaddy, Arkansas								
Week 2:	Keegan McGovern, Georgia/Brian Sharp, Missouri								
Week 3:	Luke Heyer, Kentucky								
Week 4:	Troy Squires, Kentucky								
Week 5:	Jax Biggers, Arkansas								
Week 6:	Luke Heyer, Kentucky								
Week 7:	Jonathan India, Florida								
Week 8:	Tristan Pompey, Kentucky								
Week 9:	JJ Schwarz, Florida/Austin Bain, LSU								
Week 10:	Wil Dalton, Florida								
Week 11:	Kole Cottam, Kentucky								
Week 12:	Adam Sasser, Georgia								
Week 13:	Tyler Keenan, Ole Miss								
Week 14:	Will Holland, Auburn								

	2018 S	EC TOURNAMENT								
Tuesday,	May 22									
Game 1	9:30 a.m.	#11 Texas A&M 3, #6 Vanderbilt 1								
Game 2	2:10 p.m.	#7 Auburn 4, #10 Kentucky 3								
Game 3	4:30 p.m.	#8 LSU 8, #9 Mississippi State 5								
Game 4	10:31 p.m.	#5 South Carolina 4, #12 Missouri 2								
Wednesd	Wednesday, May 23									
Game 5	9:30 a.m.	#11 Texas A&M 7, #3 Georgia 0								
Game 6	2:11 p.m.	#7 Auburn 9, #2 Ole Miss 3								
Game 7	4:30 p.m.	#1 Florida 4, #8 LSU 3								
Game 8	9:45 p.m.	#4 Arkansas 13, #5 South Carolina 8								
Thursday	y, May 24									
Game 9	9:30 a.m.	#2 Ole Miss 5, #3 Georgia 4								
Game 10	3:05 p.m.	#8 LSU 6, #5 South Carolina 4								
Game 11	4:30 p.m.	#11 Texas A&M 4, #7 Auburn 2								
Friday, M	1ay 25									
Game 12	10 a.m.	#4 Arkansas 8, #1 Florida 2								
Game 13	3 p.m.	#2 Ole Miss 7, #7 Auburn 0								
Game 14	9 p.m.	#8 LSU 11, #1 Florida 0								
Saturday	y, May 26									
Game 15	Noon	#2 Ole Miss 2, #11 Texas A&M 1								
Game 16	3:40 p.m.	#8 LSU 2, #4 Arkansas 1								
Sunday, May 27										

SEC Pitcher of the Week

Game 17 2 p.m.

Week 1:	Ryan Rolison, Ole Miss
Week 2:	Adam Hill, South Carolina
Week 3:	Bryce Montes De Oca, Missouri
Week 4:	Casey Mize, Auburn
Week 5:	Casey Mize, Auburn
Week 6:	Mason Hickman, Vanderbilt
Week 7:	Parker Caracci, Ole Miss
Week 8:	Mitchell Kilkenny, Texas A&M/Michael Plassmeyer, Missouri
Week 9:	Chris Machamer, Kentucky
Week 10:	Justin Lewis, Kentucky
Week 11:	Barrett Loseke, Arkansas
Week 12:	Casey Mize, Auburn/Brady Singer, Florida
Week 13:	Cody Morris, South Carolina
Week 14:	Kevin Smith, Georgia/Jake Walters, Alabama

#2 Ole Miss 9, #8 LSU 1

SEC Freshman of the Week

Week 1: Zach DeLoach, Texas A&M

Zach DeLoach, Texas A&M
Casey Martin, Arkansas
Jayson Gonzalez, Vanderbilt
Casey Martin, Arkansas
Ryan Webb, Georgia
Tyler Keenan, Ole Miss/Ma'Khail Hilliard, LSU
Tyler Keenan, Ole Miss
Austin Martin, Vanderbilt
Steven Williams, Auburn/Logan Chapman, South Carolina
Zach DeLoach, Texas A&M
AJ Labas, LSU
Daniel Cabrera, LSU
Tanner Allen, Mississippi State



Batting • Sorted by Batting Average

Team	AVG	G	AB	R	Н	2B	3B	HR	RBI	TB	SLG%	BB	HP	S0	GDP	0B%	SF	SH	SB-ATT	P0	Α	Ε	FLD%
Ole Miss	.300	65	2200	451	660	132	6	79	411	1041	.473	268	70	414	49	.388	32	14	66-93	1730	586	52	.978
Arkansas	.296	69	2347	482	695	115	5	98	452	1114	.475	324	69	511	37	.391	42	21	39-51	1810	581	68	.972
Kentucky	.294	56	1880	397	553	118	5	81	367	924	.491	281	69	455	36	.401	20	40	58-84	1468	467	54	.973
Texas A&M	.287	62	2171	368	624	103	21	50	331	919	.423	228	45	446	53	.364	23	25	40-46	1680	659	65	.973
LSU	.283	66	2196	388	622	122	18	48	362	924	.421	252	51	408	51	.366	25	34	70-88	1731	547	50	.979
Georgia	.283	60	2065	385	584	87	8	64	353	879	.426	243	49	459	41	.367	27	33	47-61	1618	587	47	.979
Auburn	.282	66	2223	467	626	124	4	73	423	977	.439	309	84	501	35	.386	26	17	50-75	1737	593	61	.974
Mississippi State	.277	68	2417	408	670	141	14	45	367	974	.403	247	57	503	40	.354	30	33	34-46	1844	657	70	.973
South Carolina	.275	63	2170	390	597	111	12	79	357	969	.447	277	53	437	27	.368	22	19	48-61	1660	591	45	.980
Florida	.274	70	2342	459	642	134	13	100	412	1102	.471	320	55	572	35	.370	34	10	75-110	1855	642	59	.977
Vanderbilt	.269	62	2078	386	559	106	13	67	339	892	.429	296	65	565	25	.375	13	18	101-122	1622	549	41	.981
Missouri	.266	56	1909	337	508	84	8	38	301	722	.378	279	52	458	41	.371	19	38	67-90	1527	570	42	.980
Alabama	.256	56	1889	310	483	104	8	44	289	735	.389	270	78	466	34	.369	15	16	34-51	1474	556	65	.969
Tennessee	.254	56	1868	295	474	89	10	42	270	709	.380	258	65	467	41	.361	16	19	47-62	1497	544	64	.970
Totals	.279	875	29755	5523	8297	1570	145	908	5031	1288	.433	3852	862	6662	545	.423	344	337	776-1040	2325	8129	783	.976

CI - Alabama 3, Vanderbilt 2, South Carolina 1, Ole Miss 1.

Pitching • Sorted by Earned Run Average

Team	ERA	W-L	G	CG	SHO	SV	IP	Н	R	ER	BB	S0	2B	3B	HR	B/AVG	WP	HP	BK	SFA	SHA
Texas A&M	3.38	40-22	62	1	3/3	18	560.0	511	257	210	198	523	94	7	39	.243	32	66	6	16	30
Florida	3.46	49-21	70	1	5/4	19	618.1	548	281	238	208	607	83	2	55	.234	37	63	13	13	27
Arkansas	3.55	48-21	69	0	6/6	26	603.1	530	290	238	228	619	78	3	57	.237	64	35	7	19	39
Missouri	3.73	34-22	56	3	6/5	13	509.0	472	227	211	187	531	82	9	40	.247	45	53	5	15	19
Ole Miss	3.89	48-17	65	0	4/4	21	576.2	545	289	249	227	621	114	10	48	.249	48	49	2	19	19
Georgia	3.97	39-21	60	0	6/6	18	539.1	474	267	238	236	532	86	6	53	.236	41	71	4	18	19
Alabama	4.10	27-29	56	1	6/5	11	491.1	507	271	224	195	370	71	4	40	.267	39	24	6	20	30
Auburn	4.13	43-23	66	3	5/4	17	579.0	545	299	266	223	595	127	11	54	.248	36	34	6	18	22
Vanderbilt	4.23	35-27	62	1	4/3	13	540.2	486	280	254	239	567	84	8	45	.243	60	53	6	26	31
Mississippi State	4.42	39-29	68	0	3/3	14	614.2	628	341	302	266	619	113	13	45	.267	79	66	6	27	32
South Carolina	4.42	37-26	63	0	4/4	14	553.1	494	296	272	274	542	72	13	56	.243	55	46	5	32	30
Tennessee	4.56	29-27	56	6	3/1	10	499.0	531	309	253	206	383	89	10	58	.273	47	54	12	14	24
LSU	4.87	39-27	66	2	5/4	14	577.0	570	333	312	251	547	115	9	51	.256	69	70	7	13	29
Kentucky	5.37	34-22	56	0	1/1	11	489.1	494	315	292	214	519	93	5	60	.260	56	46	4	15	25
Totals	4.13	541-334	875	18	61/53	219	7751.0	7335	4055	3559	3152	7575	1301	110	701	.250	708	730	89	266	376

PB - Florida 16, Ole Miss 15, Mississippi State 14, Arkansas 13, Missouri 12, LSU 12, Texas A&M 12, Auburn 12, Tennessee 12, Georgia 11, South Carolina 11, Vanderbilt 9, Alabama 6, Kentucky 5. Pickoffs - Tennessee 14, Ole Miss 11, Auburn 9, Georgia 8, Mississippi State 7, Vanderbilt 7, Alabama 7, Texas A&M 6, Arkansas 6, Kentucky 5, South Carolina 3, LSU 3, Missouri 3, Florida 1.

Fielding • Sorted by Fielding Percentage

Team	С	P0	Α	Е	FLD%	DP	SBA	CSB	SBA%	РВ	CI
Vanderbilt	2212	1622	549	41	.981	43	50	21	.704	9	2
South Carolina	2296	1660	591	45	.980	54	44	25	.638	11	- 1
Missouri	2139	1527	570	42	.980	46	27	23	.540	12	0
Georgia	2252	1618	587	47	.979	50	43	22	.662	11	0
LSU	2328	1731	547	50	.979	40	59	18	.766	12	0
Ole Miss	2368	1730	586	52	.978	46	37	18	.673	15	1
Florida	2556	1855	642	59	.977	48	42	10	.808	16	0
Auburn	2391	1737	593	61	.974	42	42	19	.689	12	0
Texas A&M	2404	1680	659	65	.973	48	55	18	.753	12	0
Kentucky	1989	1468	467	54	.973	31	28	6	.824	5	0
Mississippi State	2571	1844	657	70	.973	63	43	28	.606	14	0
Arkansas	2459	1810	581	68	.972	60	23	16	.590	13	0
Tennessee	2105	1497	544	64	.970	50	73	17	.811	12	0
Alabama	2095	1474	556	65	.969	45	36	15	.706	6	3
Totals	32165	23253	8129	783	.976	666	602	256	.702	160	7



Once again, Arkansas boasted one of the best pitching staffs in the SEC as it matched its strikeout total (619) from 2017 and held opponents to the second-lowest batting average (.237) in the SEC.



A

|| PROGRAM HISTORY

Few schools in America enjoy as rich a history as that of the Arkansas Razorback baseball program. With nine College World Series appearances - including national runner-up finishes in 1979 and 2018 - and 30 NCAA postseason appearances to its credit, the University of Arkansas has long been considered one of the nation's elite programs.

Entering their 97th season of play, the Razorbacks fielded their first team in 1897. Arkansas played for 24 years before seeing its team discontinued from 1930 to 1946. Hugo Bezdek, E.T. Pickering, T.T. McConnell, Claude Watts, Norman Coyle and Francis Schmidt served as coaches during the early days of the program. All but Watts and Coyle also served as head football coaches at the university.

The Razorbacks got back in the baseball business again in 1947 with Deke Brackett serving the first of three seasons as head coach. It was in 1950, with Razorback athletic trainer Bill Ferrell taking the reins, that modern day interest in the sport ignited for the first time. Though compiling only a 139-149 record during his 16-year tenure, the foundation was laid for what was to come.

Wayne Robbins took over for the popular Ferrell in 1966 and coached four seasons, going 50-51. His successor was a fiery young coach from Wisconsin who would eventually build the program into one of national prominence.

Norm DeBriyn was hired by Arkansas Athletics Director George Cole in 1970 and charged with making the Razorbacks competitive on a conference and national level. Arkansas baseball had not been a baseball-playing member of a league since dropping out of Southwest Conference play in 1926. One of DeBriyn's first tasks was to resume a SWC schedule, a feat which was accomplished in time for the 1974 season. His teams proved competitive in one of the nation's toughest baseball leagues and Arkansas would end up qualifying for 14 of the 15 SWC Tournaments held during the Razorbacks' membership in the league.

The Razorbacks became competitive on a larger scale as well under DeBriyn. Arkansas participated in its first NCAA postseason in 1973, DeBriyn's fourth season, and made its first trip to the NCAA College World Series in just his 10th campaign.

That trip to Omaha in 1979 saw the Razorbacks finish as national runners-up to Cal State Fullerton.

In his final season as coach in 2002, DeBriyn guided Arkansas to an NCAA Super Regional after winning the Wichita Regional with a perfect 3-0 mark. The Razorbacks came within two runs of advancing to their fifth NCAA College World Series, losing the Super Regional two games to one to host Clemson.

A new chapter in Arkansas baseball history began in 2003 when former Razorback player and graduate assistant coach Dave Van Horn was named head coach after DeBriyn retired. Since taking over at his alma mater, Van Horn has continued to grow the Razorback program with trips to the College World Series in 2004, 2009, 2012, 2015 and 2018, 15 NCAA Tournament berths and six super regional appearances in his first 16 seasons.



Head coach Norm DeBriyn led the Razorbacks to their first SEC title in 1999 and again in 2004. In his career, he guided Arkansas to four conference titles combined in the SWC and SEC.



With the installation of lights at George Cole Field, Arkansas was able to host its first night game and the Southwest Conference Tournament in 1985.

Facilities have played an important role in the history of Razorback baseball. Upon DeBriyn's arrival, the Razorbacks were playing games at the run-down and disheveled Washington County Fairgrounds field barely fit for pasture land. By 1975, Arkansas had moved into George Cole Field, one of the few college ballparks in the country with an artificial playing surface. The park gave the program immediate respectability and Arkansas would advance five times to NCAA postseason play and twice to the NCAA College World Series in its first decade in the park.

Lights were added in 1985 with the help of former standouts Kevin McReynolds, Johnny Ray and Tim Lollar, a move that again advanced the program to another level.

George Cole Field was the site of the Razorback baseball program's coming of age. The Razorbacks would go 567-142-2 at the facility for a winning percentage of .799. It was the site of the school's first league tournament championship, in 1985, and home to a parade of all-conference and All-America players. McReynolds, Ray, Lollar and Tom Pagnozzi - some of the first Razorbacks to make a significant impact in Major League Baseball - were just a few of many DeBriyn pupils who honed their skills at George Cole Field and went on to excel in the majors.

Although he retired following the 2002 season, the magic continued with DeBriyn's subtle influence on the lives of Charlie Baum and Willard and Pat Walker families, key contributors to perhaps the crowning achievement of DeBriyn's tenure - Baum Stadium at George Cole Field.

The 8,237-seat stadium, which can accommodate a crowd of 10,737, is unparalleled in the country in form and function and moved the program to an even higher level of achievement.

Designed by the nationally acclaimed firm HOK, designers of such jewels as Oriole Park at Camden Yards, Coors Field and Progressive Field, Baum Stadium at George Cole Field played host to its first game on April 13, 1996, as a crowd of 3,328 saw the Razorbacks defeat Auburn in a doubleheader sweep.

Named the best college baseball facility in the nation by Baseball America in 1998 and 2018, the stadium has ignited the interest of Razorback fans throughout the region and helped Arkansas lead the nation in tickets sold in 2007 with 8,069 per game and set a then-NCAA record in the process.

Since 2004, the Hogs' second season under Van Horn, Arkansas has ranked in the top-five nationally in average attendance each year, bringing in 7,617 fans per game.

Another crown jewel of Razorback baseball is the new Fowler Family Baseball and Track Training Center. The 52,000 square-foot climate-controlled indoor facility opened in the fall of 2014 and includes a full-size practice infield that is suitable for live hitting, fielding and base running. The facility also includes four batting cages and protective netting around the facility to ensure safe activity and observation while taking protective measures toward the facility structure.

PROGRAM HISTORY ||

 \mathbb{A}

Arkansas baseball is not just about those who have been able to play the game for a living. The Razorbacks have produced 86 all-conference selections (all since 1976 when Bill Montgomery was named All-Southwest Conference), 24 All-America picks (Lollar was the first in 1978), 21 freshman All-America selections, 58 conference all-tournament selections, four conference titles (1989, 1990, 1999, 2004), one conference tournament championship and 10 NCAA Regional Tournament championships.

Since joining the SEC in 1992, Arkansas has already placed 44 players on All-SEC lists. Throughout the years, 59 former Razorbacks have played in the big leagues and eight were major league first-round draft picks in McReynolds (1981), Jeff King (1986), David Walling (1999), Nick Schmidt (2007), Logan Forsythe (2008), Zack Cox (2010), Ryne Stanek (2013) and Andrew Benintendi (2015).

Many former Razorbacks have given something back to the program that helped propel them to the professional ranks, but none so much as the all-star catcher Tom Pagnozzi. In addition to contributing the funds which made possible the Razorback clubhouse that bears his name, the annual Tom Pagnozzi Invitational Golf Tournament and surrounding events raise thousands of dollars each year for the Arkansas baseball program.

Memorable moments of Arkansas baseball vary with the observer. Arkansas' first NCAA postseason appearance in 1973 at Arlington Stadium in Arlington, Texas, will long be considered a watershed moment for DeBriyn's program. Though the Razorbacks lost two straight, it was a signal the program had arrived. Just six years later, the Razorbacks raced through the NCAA East Regional in Tallahassee, Florida, in four games to advance to the College World Series in Omaha, Nebraska, for the first time.

Three more wins in the then-true double elimination event put Arkansas in the championship game against Cal State Fullerton. Fullerton, playing with one loss, won the first championship game, 13-10, to force a winner-take-all rematch. Fullerton won that one 2-1, sending the disappointed Razorbacks home with the national runner-up trophy.

A third-place finish at the 1985 CWS also saw the Razorbacks go through Tallahassee and started a five-year stretch in which Arkansas advanced to Omaha three times, each time on an odd year. Fifth-place finishes in 1987 and 1989 were outstanding achievements for those teams.

Arkansas played host to its first Southwest Conference Tournament in 1985, winning three straight games at George Cole Field with an opening win over Baylor and

back-to-back victories over rival Texas. It was another example of facilities playing a role in the program's success - only the addition of lights that season enabled the school to snare the tournament host honor from traditional sites Texas and Texas A&M.

Memorable moments are hard to narrow to such a small space but would include some hard-to-forget home runs and pitching performances. Ralph Kraus ushered in the school's first night game in classic style with a home run in the bottom of the ninth inning to defeat Texas before thousands in 1985.

There have been 13 no-hitters in school history, the most recent by the combination of Dominic Taccolini, Matt Cronin, and Josh Alberius in the 2017 SEC Tournament. They blanked Auburn to join former Razorbacks Rich Erwin (1976), David Rhodes (1977), Scott Glanz (1982), Tim Deitz (1983), Fred Faust (1984), Steve Parker (1986), Dennis Fletcher-Tim Sherrill-Tim Peters (1987), Brian Cook-Brian Dennison (1991), Todd Abbott (1994), Richie Nye (1996), Scott Roehl (2001), and Nick Schmidt-Brian McLelland. Devin Collis (2006) as no-hit specialists.


Another Nye helped the Razorbacks make history again on the final day of the 1999 regular season. Rodney Nye homered in each of his first three trips to the plate to help the Razorbacks to a victory that gave UA its first SEC Western Division and overall titles.

Baum Stadium has already seen its share of memorable games in its short lifespan, such as Arkansas' 11-run rally to beat South Carolina, 17-16, in 1998 and a 16-0 win over Eastern Illinois in which David Walling fanned 16 batters to help give Norm DeBriyn his 1,000th career victory.

In 1999, the Razorbacks took their home field advantage to a new level, going 14-1 in home SEC games and ending the season with 13 consecutive conference victories at the facility. The solid play in home league games helped the Razorbacks earn division and overall league titles and brought an NCAA regional to the UA campus for the first time in school history.

In 2004, Arkansas duplicated the feat again earning a share of the SEC crown and topping the SEC West. Picked last in the division to begin the season, head coach Dave Van Horn guided this gritty bunch of Razorbacks to their second league title since joining the SEC. For their efforts, Arkansas earned a coveted national seed in the NCAA Tournament draw and hosted its second regional in school history.

The Razorbacks hosted, at the time, the largest attended NCAA Regional as 38,773 fans packed Baum Stadium for the three-day event. Arkansas didn't disappoint, although it took a historic comeback to send the home crowd away happy.



Former Razorbacks Ronn Reynolds, Kevin McReynolds, Tim Lollar and Johnny Ray with long-time Arkansas head coach Norm DeBriyn (middle). All four #ProHogs played in the Major Leagues for at least six years and each played in at least 100 games or more during thier careers.

| PROGRAM HISTORY



Arkansas clinched its eighth trip to the College World Series in 2015 after defeating Missouri State in game three of the NCAA Fayetteville Super Regional. Arkansas won 21 of its final 29 games that year to reach its 14th-straight NCAA Tournament. In game two of the Super Regional, fans set a single-game Baum Stadium attendance record (12,167) that still stands today.

Down to its last out in an elimination game against Wichita State, Arkansas got a grand slam from junior catcher Brady Toops to complete an improbable 11-9 comeback win against Wichita State. Arkansas held off the Shockers, 4-3, in the regional final to secure the school's first-ever NCAA Super Regional.

The following weekend, Arkansas dominated No. 12 Florida State in a two-game sweep of the Seminoles televised nationally by ESPN. Razorback fans set a new NCAA record for super regional attendance at an on-campus venue drawing 9,338 on Friday and 10,027 on Saturday. With the 4-2 win in game two, Arkansas clinched its fifth College World Series berth.

During the 2009 regular season, Arkansas earned its first No. 1 ranking and defeated Arizona State in front of a then-Baum-record 11,014 fans in the facility's first matchup between top-ranked teams; the Sun Devils were also ranked No. 1 at the time in other national polls.

That same year, the Hogs swept through the Norman Regional and Tallahassee Super Regional, upsetting national seeds Oklahoma and Florida State, respectively, to earn the program's sixth trip to Omaha.

On college baseball's grandest stage at historic Rosenblatt Stadium, Arkansas split its first two games of the 2009 College World Series, besting Cal State Fullerton and then losing to LSU. The Razorbacks found themselves one out away from elimination against Virginia before Brett Eibner lifted a two-run shot to left field to tie the game. Arkansas went on to win the instant classic, 4-3, in 12 innings, and finished the series in third place.

The Razorbacks reached the College World Series for the third time under Van Horn in 2012 as Arkansas put together a memorable postseason run that saw them down old SWC rivals Rice and Baylor on their home fields. Arkansas opened its tournament run in Houston as it defeated Sam Houston State twice and downed eighth-ranked Rice in a 1-0 shutout.

The next week, Arkansas returned to the state of Texas and faced No. 4 national seed Baylor. After dropping the opener of the Super Regional, Arkansas responded by winning the next two games to punch its ticket to Omaha.

A scoreless game until the top of the 10th inning, Arkansas broke through on Jake Wise's RBI single, scoring Brian Anderson. Randall Fant, Nolan Sanburn, Brandon

Moore, Trent Daniel and Colby Suggs combined to shut down the high-powered Baylor offense and send Arkansas to Omaha.

In the College World Series, the Razorbacks opened by winning its first two games, defeating Kent State, 8-1, in the opener and then downing South Carolina, 2-1, to snap the Gamecocks' 22-game NCAA postseason win streak. Arkansas would finish tied for third in the CWS after eventual-runner up South Carolina defeated the Razorbacks twice.

The 2015 season saw the greatest individual performance ever by an Arkansas baseball player as outfielder Andrew Benintendi became the first Razorback to win the Golden Spikes Award given to the national player of the year. The sophomore wowed the crowds at Baum Stadium as he became just the third player in SEC history to lead the league in home runs (20) and batting average (.376).

With the help of Benintendi, Arkansas had an improbable run culminating in one of the most memorable seasons in Razorback history. Entering April at 14-14, Arkansas went on a tear, going 21-8 in its final 29 games and earned a two-seed in the NCAA Tournament.

Arkansas headed to the Stillwater Regional and cruised through, winning all three games they played. The Hogs won the Regional and won the right to host a Super Regional the following week against national-seed Missouri State.

The Razorbacks split the first two games of the Fayetteville Super Regional setting up a winner-take-all third game. Behind a raucous and stadium-record crowd of 12,167 fans, first team All-SEC closer Zach Jackson took the mound with a one run lead and 11 outs standing between the Razorbacks and Omaha. Jackson retired 11 straight, including a series-ending strikeout that sent Baum Stadium into hysteria and the Razorbacks to the College World Series for the third time in the past seven years.

Arkansas continued its trend of making it to Omaha every three seasons as it returned to the College World Series in 2018, the fifth time under head coach Dave Van Horn and ninth time overall. In turn, the Razorbacks made its deepest run since 1979.

The road to its ninth College World Series was not easy as Arkansas' regular-season schedule was, arguably, the toughest in the nation. The Hogs faced four of the seven other teams (Mississippi State, Florida, Texas, Texas Tech) that made the CWS

PROGRAM HISTORY ||



field and went on to win 35 games at home, never losing a series at Baum Stadium in the process.

For the third time in its history, Arkansas was awarded a national seed (No. 5) for the NCAA Tournament ultimately giving it home field advantage all the way to the College World Series. The Hogs won three-straight games in the regional and two of three games in the Super Regional against SEC foe, South Carolina to earn the coveted spot in Omaha. The fans responded with the opportunity of having postseason baseball at Baum Stadium, making it the highest attended regional and super regional for 2018.


In Omaha, the Razorbacks won their first three games of the series, defeating Texas, Texas Tech and Florida to earn its first trip to the CWS final since 1979. Arkansas won game one of the final against Oregon State, 4-1, utilizing another stellar pitching performance from junior Blaine Knight, who ended his Razorback career setting the Arkansas single-season record for wins with a perfect 14-0 record. His closer, Matt Cronin, also set the Arkansas single-season saves record (14) in the same game.

Arkansas came within one strike of winning its first national championship in game two against Oregon State, but the Beavers scored three runs in the ninth inning and claimed game three the next day to give Arkansas its second national runner-up trophy in school history.

A rich history with legendary players, coaches and games make Arkansas baseball a unique and treasured program. With Baum Stadium as a backdrop for the Razorbacks' continued competition in the toughest league in the nation, Arkansas baseball promises to bring fans many more great moments for many years to come.




Head coach Dave Van Horn has reached the College World Series seven times in his career, five with Arkansas. His seven trips to Omaha ties for the second-most of any active coach in the nation.



Arkansas earned its most recent trip to the College World Series in 2018, earning the No. 5 national seed in the NCAA Tournament, its highest seed in program history. The Razorbacks swept through the NCAA Fayetteville Regional and was able to clinch its spot in its ninth CWS in front of its home fans in the NCAA Fayetteville Super Regional with a 14-4 victory over South Carolina. The Hogs finished the year with the best home record (35-4) in the SEC.

A

| 1979 COLLEGE WORLD SERIES



RAZORBACKS FINISH SECOND IN FIRST CWS APPEARANCE

Overall Record: 49-15 | SWC Record: 19-5

SWC Finish: 2nd

SWC Tournament Finish: 2nd College World Series Finish: 2nd

All-America Selections: Ronn Reynolds, C **CWS All-Tournament Team:** Marc Brumble, OF

All-SWC Selections: Steve Krueger, LHP; Johnny Ray, 2B; Ronn Reynolds, C; Ed Wallace, 1B **All-SWC Tournament Selections:** Marc Brumble, OF; John Hennell, 1B; Johnny Ray, 2B; Ronn Reynolds, C; Scott Tabor, P; Larry Wallace, SS

1979 Roster

Head Coach: Norm DeBriyn

Assistant Coaches: Doug Clark, Tom Hilton, Ban Ormsby





1	9	79	R	es	πĺ	ltς

19/9 Ke			
Date	Result	Opponent	Location
2/23	W, 7-1	William Jewell	Fayetteville
2/23	W, 13-2	William Jewell	Fayetteville
2/27	W, 5-0	Missouri Southern	Fayetteville
2/27	W, 3-2	Missouri Southern	Fayetteville
3/2	W, 2-0	Texas*	Fayetteville
3/3	L, 3-2	Texas*	Fayetteville
3/3	L, 1-0	Texas*	Fayetteville
3/4	L, 3-2	Southern Illinois	Fayetteville
3/4	L, 18-5	Southern Illinois	Fayetteville
3/5	W, 5-0	Southwest Baptist	Fayetteville
3/5	W, 9-2	Southwest Baptist	Fayetteville
3/6	W, 4-1	Tulsa	Fayetteville
3/6	W, 8-1	Tulsa	Fayetteville
3/9	W, 6-3	Rice*	Houston, Texas
3/10	W, 7-2	Rice*	Houston, Texas
3/10	W, 12-3	Rice*	Houston, Texas
3/16	W, 12-1	Baylor*	Fayetteville
3/17	W, 5-1	Baylor*	Fayetteville
3/17	L, 4-0	Baylor*	Fayetteville
3/19	W, 13-0	Missouri Western	Fayetteville
3/19	W, 7-6 (11)	Missouri Western	Fayetteville
3/23	W, 7-1	TCU*	Fort Worth, Texas
3/24	W, 10-1	TCU*	Fort Worth, Texas
3/24	W, 9-4	TCU*	Fort Worth, Texas
3/26	W, 6-2	Eastern Michigan	Fayetteville
3/26	W, 1-0	Eastern Michigan	Fayetteville
3/27	W, 7-4	Iowa	Fayetteville
3/27	W, 6-0	Eastern Michigan	Fayetteville
3/30	W, 3-1	SMU*	Fayetteville
3/31	W, 3-1	SMU*	Fayetteville
3/31	W, 9-2	SMU*	Fayetteville
4/3	W, 5-1	SMS	Fayetteville
4/3	W, 4-3	SMS	Fayetteville
4/6	L, 9-8	Texas Tech*	Lubbock, Texas
4/7	W, 6-2	Texas Tech*	Lubbock, Texas
4/7	W, 12-9	Texas Tech*	Lubbock, Texas
4/13	W, 4-0	South Dakota	Fayetteville
4/13	W, 7-0	South Dakota	Fayetteville
4/14	W, 7-1	South Dakota	Fayetteville
4/14	W, 8-1	South Dakota	Fayetteville
4/17	L, 5-2	Oral Roberts	Tulsa, Okla.
4/20	W, 5-3	Houston*	Fayetteville
4/21	W, 3-0	Houston*	Fayetteville
4/21	W, 11-10 (8)	Houston*	Fayetteville
4/27	L, 6-0	Texas A&M*	College Station, Texas
4/28	W, 2-0 (11)	Texas A&M*	College Station, Texas
4/28	W, 9-1	Texas A&M*	College Station, Texas
4/30	L, 9-8	Missouri Southern	Joplin, Mo.
4/30	W, 6-5	Missouri Southern	Joplin, Mo.
5/4	L, 7-6	Wichita State	Wichita, Kan.
5/4	L, 5-4	Wichita State	Wichita, Kan.
5/12	W, 6-1	Baylor!	Austin, Texas
5/13	L, 6-2	Texas!	Austin, Texas
5/14	W, 6-2	Texas A&M!	Austin, Texas
5/14	L, 12-6	Texas!	Austin, Texas
5/25	W, 12-11	George Washington+	Tallahassee, Fla.
5/26	W, 9-1	Florida+	Tallahassee, Fla.
5/26	W, 8-6	Delaware+	Tallahassee, Fla.
5/27	W, 4-3	Delaware+	Tallahassee, Fla.
6/1	W, 5-4	Pepperdine#	Omaha, Neb.
6/3	W, 10-3	Arizona#	Omaha, Neb.
6/5	W, 9-4	Texas#	Omaha, Neb.
6/6	L, 13-10	Cal State Fullerton#	Omaha, Neb.
6/8	L, 2-1	Cal State Fullerton#	Omaha, Neb.
.,-	-,		omana, neb.

^{* -} SWC Game; ! - SWC Tournament; + - NCAA East Regional;

^{# -} College World Series

1985 COLLEGE WORLD SERIES ||





RAZORBACKS WIN 51 GAMES, FINISH THIRD AT CWS

Overall Record: 51-15 | SWC Record: 13-7

SWC Finish: 3rd

SWC Tournament Finish: 1st College World Series Finish: 3rd All-America Selections: Mike Loggins, OF

CWS All-Tournament Team: Jeff King, 3B; Ralph Kraus, OF

All-SWC Selections: Tim Deitz, P; Fred Farwell, P; Jeff King, 3B; Mike Loggins, OF;

Norm Roberts, OF

All-SWC Tournament Selections: Tim Deitz, P; Fred Farwell, P; Jeff King, 3B; Mike Loggins, OF; Dave Patterson, 1B (MVP); Norm Roberts, OF; Doyle Wilson, C

1985 Roster

Head Coach: Norm DeBriyn

Assistant Coaches: Doug Clark, Dave Jorn, Rex Dickerson (GA), Rude Garcia (GA),

Dave Van Horn (GA)

Name	Pos.	Yr.	Hometown (Last School)
Joe Blair	2B	Fr.	Orlando, Fla. (Bishop)
Kevin Campbell	RHP	So.	Des Arc, Ark. (Des Arc)
Dera Clark	RHP	So.	Artesia, N.M. (Artesia)
Steve Clements	0F	Sr.	Vancouver, British Columbia (S. Idaho JC)
Jay Cleveland	RHP	So.	Amarillo, Texas (UTEP)
Tim Deitz	RHP	Jr.	Tulsa, Okla. (Hale)
Joe DiLeo	INF	Fr.	Scranton, Pa. (Central)
Bobby Joe Edmonds	0F	So.	St. Louis, Mo. (Luthern North)
Fred Farwell	LHP	Jr.	Nashua, N.H. (Crowder JC)
Fred Faust	RHP	Jr.	Fayetteville, Ark. (Fayetteville)
David Ferrell	2B	Jr.	West Fork, Ark. (Northark JC)
Chris Flake	OF	Fr.	North Little Rock, Ark. (Northeast)
Rob Gee	LHP	Jr.	North Little Rock, Ark. (Westark JC)
Ray Harris	LHP	Fr.	Jacksonville, Ark. (Jacksonville)
Jim Hartman	OF	Fr.	Bedford, Texas (Trinity)
Keith Helton	LHP	So.	North Little Rock, Ark. (Ole Main)
Howard Hilton	RHP	Sr.	Oxnard, Calif. (Oxnard JC)
Rick Huntze	RHP	Sr.	Tulsa, Okla. (Bacone JC)
Mark Jackson	OF	Jr.	North Little Rock, Ark. (Northeast)
Joe Jakonczuk	1B	Fr.	Cabot, Ark. (Cabot)
Kevin Kee	RHP	Fr.	Wichita Falls, Texas (Hirschi)
Keith Kerns	2B	Jr.	Salina, Okla. (Bacone JC)
Jeff King	3B	So.	Colorado Springs, Colo. (Rampart)
Ralph Kraus	1B/0F	Jr.	Plano, Texas (Plano)
Jim Kremers	INF	Fr.	North Little Rock, Ark. (Catholic)
Mike Loggins	OF	Jr.	Crossett, Ark. (Crossett)
Chris Lusker	С	Jr.	Pittsburg, Kan. (Labette JC)
Ron Meilleur	RHP	Fr.	Winnipeg, Canada (Winnipeg)
Gary Murphy	RHP	Jr.	Hazleton, Pa. (Luzerne JC)
Greg Murtha	С	Fr.	Little Rock, Ark. (Westark JC)
David Patterson	INF	Jr.	Ventura, Calif. (Ventura JC)
Tony Peters	С	Jr.	Nicholson, Pa. (Lackawanna)
Pat Rice	RHP	Jr.	Colorado Springs, Colo. (Academy)
Derrick Richardson	INF	Sr.	Fort Smith, Ark. (Northside)
Norm Roberts	OF	Sr.	Texarkana, Texas (Texas)
Ellis Roby	SS	Jr.	North Little Rock, Ark. (Ole Main)
Doyle Wilson	С	Jr.	Chandler, Ariz. (Mesa JC)




1985 Results

1985 Re	esults		
Date	Result	Opponent	Location
2/9	L, 5-2	Miami (Fla.)	Coral Gables, Fla.
2/9	L, 2-1	Miami (Fla.)	Coral Gables, Fla.
2/10	L, 4-0	Miami (Fla.)	Coral Gables, Fla.
2/16	W, 4-0	Oklahoma City	Fayetteville
2/16	W, 20-13	Oklahoma City	Fayetteville
2/17	W, 5-2	Oklahoma City	Fayetteville
2/22	W, 5-1	Kansas State	Fayetteville
2/25	W, 12-1	Missouri Southern	Fayetteville
2/25	W, 8-3	Missouri Southern	Fayetteville
3/1	W, 15-4	Lubbock Christian	Fayetteville
3/2	W, 15-1	Lubbock Christian	Fayetteville
3/2	W, 4-1	Lubbock Christian	Fayetteville
3/3	W, 11-3	Northwest Missouri State	Fayetteville
3/4	W, 18-8	Northeast Missouri State	Fayetteville
3/5	W, 15-6	Southeast Oklahoma State	Fayetteville
3/8	W, 9-7	Indiana State	Fayetteville
3/9	W, 7-2	Indiana State	Fayetteville
3/9	W, 3-1	Indiana State	Fayetteville
3/17	W, 8-4	Rice*	Houston, Texas
3/17	L, 13-2	Rice*	Houston, Texas
3/18	W, 10-0	Missouri Western	Fayetteville
3/18	W, 4-0	Missouri Western	Fayetteville
3/19	W, 4-3	School of the Ozarks	Fayetteville
3/19	W, 6-0	School of the Ozarks	Favetteville
3/22	W, 5-4	Texas*	Fayetteville
3/23	W, 3-4 W, 2-1	Texas*	Fayetteville
3/23	W, 2-1 L, 13-3	Texas*	Fayetteville
3/26		Oklahoma State	Stillwater, Okla.
	L, 3-1		· ·
3/29	L, 6-2	Texas A&M*	College Station, Texas
3/31	W, 6-4	Texas A&M*	College Station, Texas
3/31	W, 15-4	Texas A&M*	College Station, Texas
4/2	L, 6-14	Oklahoma State	Fayetteville
4/5	W, 16-12	Houston*	Fayetteville
4/6	W, 5-4	Houston*	Fayetteville
4/6	L, 10-9	Houston*	Fayetteville
4/12	W, 14-4	Texas Tech*	Lubbock, Texas
4/13	W, 14-11	Texas Tech*	Lubbock, Texas
4/13	W, 22-5	Texas Tech*	Lubbock, Texas
4/16	W, 6-5	SMS	Fayetteville
4/19	W, 19-7	TCU*	Fort Worth, Texas
4/20	L, 4-3	TCU*	Fort Worth, Texas
4/20	W, 12-6	TCU*	Fort Worth, Texas
4/26	L, 7-6	Baylor*	Fayetteville
4/27	W, 5-4	Baylor*	Fayetteville
4/27	L, 11-8	Baylor*	Fayetteville
4/30	L, 16-2	Mississippi State	Greenville, Miss.
5/1	W, 13-1	Mississippi State	Little Rock, Ark.
5/3	W, 10-4	Kansas	Fayetteville
5/4	W, 6-5	Kansas	Fayetteville
5/4	W, 6-2	Kansas	Fayetteville
5/6	W, 14-4	Oklahoma Christian	Fayetteville
5/9	W, 6-4	Oral Roberts	Fayetteville
5/10	W, 5-1	Oral Roberts	Fayetteville
5/11	W, 9-5	Oral Roberts	Tulsa, Okla.
5/15	W, 11-2	Louisiana-Lafayette!	Fayetteville
5/17	W, 6-4	Baylor!	Fayetteville
5/18	W, 9-5	Texas!	Fayetteville
5/19	W, 10-6	Texas!	Fayetteville
5/23	W, 20-13	Eastern Kentucky+	Tallahassee, Fla.
5/24	W, 13-9	George Mason+	Tallahassee, Fla.
5/25	W, 7-6	Florida State+	Tallahassee, Fla.
5/26	W, 7-5	Georgia Tech+	Tallahassee, Fla.
5/31	W, 1-0	South Carolina#	Omaha, Neb.
6/3	L, 5-4	Mississippi State#	Omaha, Neb.
6/6	W, 10-4	Stanford#	Omaha, Neb.
6/8	L, 8-7	Texas#	Omaha, Neb.

^{* -} SWC Game; ! - SWC Tournament; + - NCAA South II Regional; # - College World Series

A

|| 1987 COLLEGE WORLD SERIES



RAZORBACKS MAKE 3RD CWS APPEARANCE, FINISH 5TH

Overall Record: 51-16 | SWC Record: 17-4

SWC Finish: 2nd

SWC Tournament Finish: 2nd College World Series Finish: 5th All-America Selections: Andy Skeels, C CWS All-Tournament Team: None

All-SWC Selections: Bobby Edwards, P; Tim Peters, P; Andy Skeels, C

All-SWC Tournament Selections: Andy Skeels, C

1987 Roster

Head Coach: Norm DeBriyn

Assistant Coaches: Doug Clark, Dave Jorn, Dave Van Horn (GA), Jerry Pufall (GA)

Name	Pos.	Yr.	Hometown (Last School)
Jim Anderson	C/OF	Fr.	St. Louis, Mo. (Lindbergh)
Bob Bailey	INF	Fr.	Newport, Ark. (Newport)
Randy Bobb	1B	Jr.	Broken Arrow, Okla. (Broken Arrow)
Jim Calhoon	INF	Fr.	Jacksonville, Ark. (Jacksonville)
Dan Campbell	OF	Jr.	Palos Verdes, Calif. (L.A. Harbor JC)
Kyle Caple	С	Fr.	Plano, Texas (Plano)
Bubba Carpenter	OF/LHP	Fr.	Winslow, Ark. (West Fork)
John Cebuhar	LHP	Jr.	Tulsa, Okla. (East Oklahoma JC)
Jay Cleveland	RHP	Sr.	Amarillo, Texas (UTEP)
Stan Click	OF	Jr.	Crossett, Ark. (Garden City JC)
Greg D'Alexander	3B	Fr.	Allen Park, Mich. (Cabrini)
Bob Edwards	RHP	Jr.	Salt Lake City, Utah (Coll. of S. Idaho)
Troy Eklund	1B/0F	So.	Kansas City, Mo. (Parkhill)
Dennis Fletcher	RHP	So.	Farmington, Ark. (Farmington)
Shawn Gore	1B/0F	Fr.	West Fork, Ark. (Farmington)
Bill Gunger	OF	So.	Aubun, N.Y. (Quinnipiac College)
Ray Harris	LHP	Jr.	Jacksonville, Ark. (Jacksonville)
Keith Helton	LHP	Sr.	North Little Rock, Ark. (Ole Main)
Mickey House	OF	So.	DeKalb, Texas (Texarkana JC)
Greg King	INF	Fr.	Lenexa, Kan. (Shawnee Mission South)
Jim Kremers	C/OF	Jr.	North Little Rock, Ark. (Catholic)
Allen Lester	LHP	Fr.	Fort Smith, Ark. (Southside)
Rod Moore	OF	Sr.	Oklahoma City, Okla. (Seminole JC)
Mike Oquist	RHP	Fr.	LaJunta, Colo. (Lajunta)
Tim Peters	RHP	Sr.	Portland, Ore. (Coll. of S. Idaho)
Tony Peters	С	Sr.	Nicholson, Pa. (Lackawana JC)
Jim Phillips	1B	Jr.	Texarkana, Texas (Seminole JC)
Scott Pose	INF	So.	West Des Moines, Iowa (Iowa West CC)
Ken Reese	INF	Jr.	Texarkana, Texas (Panola JC)
Tim Sherrill	LHP	Sr.	Harrison, Ark. (North Arkansas CC)
Britt Shoptaw	RHP	Fr.	Little Rock, Ark. (McClellan)
Mike Sisco	SS	Sr.	Des Peres, Mo. (Merramec JC)
Andy Skeels	C/OF	Sr.	Thousand Oaks, Calif. (Oxnard JC)
Don Thomas	3B/0F	So.	Pine Bluff, Ark. (Dollarway)
Kendall Trainor	OF	So.	Fredonia, Kan. (Fredonia)
Spencer Wilkinson	RHP	Jr.	Muskogee, Okla. (Connors State CC)
Kelly Zane	INF	Jr.	Wichita, Kan. (Butler County CC)



1987 Re _{Date}	Sults Result	Opponent	Location
2/14	W, 3-1	Memphis	Memphis, Tenn.
2/14	T, 2-2	Memphis	Memphis, Tenn.
2/21	W, 21-5	Memphis	Fayetteville
2/22	W, 14-7	Memphis	Fayetteville
2/23	W, 4-3	Missouri Southern	Fayetteville
2/23	W, 13-10	Missouri Southern	Fayetteville
2/25	L, 6-4	Hawaii Pacific	Honolulu, Hawaii
2/26	W, 10-7	Hawaii Pacific	Honolulu, Hawaii
2/27	L, 8-4	Hawaii	Honolulu, Hawaii
2/28	L, 6-5 (10)	Hawaii	Honolulu, Hawaii
3/1	W, 9-7 (10)	Hawaii	Honolulu, Hawaii
3/2	W, 7-4	Hawaii	Honolulu, Hawaii
3/6	L, 4-3	Kansas State	Fayetteville
3/7	W, 12-7	Kansas State	Fayetteville
3/8	W, 13-4	North Texas	Fayetteville
3/9	W, 13-3	Lubbock Christian	Fayetteville
3/10	W, 20-10	St. Louis	Fayetteville
3/11	W, 9-0	St. Louis	Fayetteville
3/11	W, 15-5	St. Louis	Fayetteville
3/13	W, 10-3	Northern Iowa	Fayetteville
3/14	W, 8-3	Western Kentucky	Fayetteville
3/15	W, 5-2	Western Kentucky	Fayetteville
3/15	L, 11-5	Washington State	Fayetteville
3/20	W, 17-10	Texas A&M*	College Station, Texas
3/21	W, 8-2	Texas A&M*	College Station, Texas
3/21	W, 7-3	Texas A&M*	College Station, Texas
3/25	L, 8-1	Oklahoma State	Stillwater, Okla.
3/27	L, 4-3	Houston*	Fayetteville
3/28	W, 10-3	Houston*	Fayetteville
3/28	W, 12-6	Houston*	Fayetteville
3/31	W, 11-2	Missouri-St. Louis	Fayetteville
3/31	W, 14-2	Missouri-St. Louis	Fayetteville
1/3	W, 2-0	Texas Tech*	Lubbock, Texas
1/4	W, 8-6	Texas Tech*	Lubbock, Texas
1/4	W, 9-0	Texas Tech*	Lubbock, Texas
1/7	W, 16-2	Evangel	Fayetteville
1/10	W, 9-7	TCU*	Fort Worth, Texas
1/11	L, 7-6	TCU*	Fort Worth, Texas
1/11	W, 13-7	TCU*	Fort Worth, Texas
1/15	W, 12-11	Oklahoma	Fayetteville
1/17	W, 5-3	Baylor*	Fayetteville
1/18	W, 8-0	Baylor*	Fayetteville
1/18	W, 6-5	Baylor*	Fayetteville
1/20	W, 12-1	School of the Ozarks	Fayetteville
1/21	W, 9-8	Oklahoma State	Fayetteville
1/24	W, 4-3	Rice*	Houston, Texas
1/25	W, 5-1	Rice*	Houston, Texas
1/25	W, 3-0	Rice*	Houston, Texas
1/28	W, 14-10	Southeast Oklahoma State	Fayetteville
1/29	W, 20-5	Missouri Southern	Fayetteville
5/1	L, 9-5	Texas*	Fayetteville
5/2	W, 9-3	Texas*	Fayetteville
5/2	L, 4-1	Texas*	Fayetteville
5/7	W, 14-4	Oral Roberts	Fayetteville
5/8	W, 17-5	Oral Roberts	Fayetteville
5/10	L, 10-2	Oral Roberts	Tulsa, Okla.
5/10	L, 12-11 (10)	Missouri	Columbia, Mo.
5/15	W, 4-3	Texas A&M!	Austin, Texas
5/17	L, 10-3	Texas!	Austin, Texas
5/17	W, 14-9	Houston!	Austin, Texas
5/18	L, 3-2	Texas!	Austin, Texas
5/22	W, 10-7	Middle Tennessee+	Huntsville, Ala.
5/22	W, 7-2	West Virginia+	Huntsville, Ala.
5/23	W, 6-5 (10)	Clemson+	Huntsville, Ala.
5/24	W, 4-2	Clemson+	Huntsville, Ala.
5/30	L, 13-6	Texas#	Omaha, Neb.
5/31	W, 5-4	Georgia#	Omaha, Neb.
5/3	L, 5-2	LSU#	Omaha, Neb.

^{* -} SWC Game; ! - SWC Tournament; + - NCAA South I Regional; # - College World Series

1989 COLLEGE WORLD SERIES ||





ARKANSAS MAKES THIRD CWS IN FIVE YEARS, FINISH 4TH

Overall Record: 51-16 | SWC Record: 17-4

SWC Finish: T-1st

SWC Tournament Finish: 2nd College World Series Finish: 5th All-America Selections: Troy Eklund, OF CWS All-Tournament Team: None

All-SWC Selections: Bubba Carpenter, 1B/OF; Greg D'Alexander, 3B; Troy Eklund, OF;

Mike Oquist, P; Scott Pose, OF; Phillip Stidham, P; Mark Swope, P

All-SWC Tournament Selections: None

1989 Roster

Head Coach: Norm DeBriyn

Assistant Coaches: Doug Clark, John Luedtke, Abraham Flores (GA), Rod Moore (GA),

Shannon Rhea (GA)

Name	Pos.	Yr.	Hometown (Last School)
Bill Abbott	RHP	Jr.	Springfield, Mo. (Labette CC)
Doug Bennett	RHP	Fr.	Springfield, Mo. (Hillcrest)
Brent Birch	LHP	Fr.	North Little Rock, Ark. (Northeast)
Greg Boyd	С	Jr.	Paragould, Ark. (Three Rivers JC)
Chris Bryan	LHP	So.	Pine Bluff, Ark. (Pine Bluff)
Jim Calhoon	INF	Jr.	Jacksonville, Ark. (Jacksonville)
Bubba Carpenter	INF/OF	So.	Brentwood, Ark. (West Fork)
Jay Carpenter	INF/OF	Jr.	Brentwood, Ark. (Arkansas Tech)
Brian Cook	RHP	Fr.	Tulsa, Okla. (Memorial)
Greg D'Alexander	3B	Jr.	Allen Park, Mich. (Cabrini)
Charles Downey	SS	Fr.	League City, Texas (Dickinson)
Troy Eklund	OF	Sr.	Kansas City, Kan. (Park Hill)
Scott Epps	SS	Fr.	Jenks, Okla. (Jenks)
Haden Etheridge	OF	So.	North Little Rock, Ark. (Northeast)
Dennis Fletcher	RHP	Sr.	Farmington, Ark. (Farmington)
Tony Gilmore	С	Jr.	Tulsa, Okla. (Eastern Oklahoma JC)
Juju Harshaw	C/OF	Fr.	North Little Rock, Ark. (Northeast)
Glen Ray Hines	1B/3B	So.	Houston, Texas (Rice)
Todd Hobson	OF	Fr.	Indianapolis, Ind. (Lawrence North)
Dan Hreha	INF	Fr.	Brooklyn Center, Minn. (Park Center)
Cole Hyson	RHP	Jr.	Durango, Colo. (Eastern Utah)
Brett Kemohah	C/OF	Fr.	Vinita, Okla. (Vinita)
Greyson Liles	1B/0F	Fr.	Houston, Texas (Bellaire)
Ron Moore	0F	So.	Oklahoma City, Okla. (Murray State JC)
Mike Oquist	RHP	Jr.	LaJunta, Colo. (LaJunta)
Scott Osmon	RHP	Sr.	Mountain Home, Ark. (North Ark CC)
Kirk Piskor	С	Fr.	Plano, Texas (Plano East)
Scott Pose	0F	Sr.	West Des Moines, Iowa (Iowa West JC)
Peter Raether	RHP	Fr.	Edina, Minn. (Edina)
Phillip Stidham	RHP	Fr.	Tulsa, Okla. (Nathan Hale)
Rod Stillwell	SS	Sr.	Thousand Oaks, Calif. (Moorpark JC)
Mark Swope	RHP	So.	Spring Hill, Kan. (Spring Hill)
Jim Tejcek	RHP	Jr.	San Diego, Calif. (Southern Idaho)
Don Thomas	OF	Sr.	Pine Bluff, Ark. (Dollarway)
Tim Thomas	2B	So.	St. Paul, Minn. (Iowa Western JC)




1989 Results

Dato Results		Opponent	Location
2/19	W, 5-1	Opponent Wichita State	Fayetteville
2/24	W, 6-2	Missouri Southern	Fayetteville
2/25	W, 3-2	Kansas	Fayetteville
2/25	W, 7-0	Kansas	Fayetteville
2/26	W, 18-4	Kansas	Fayetteville
2/28	W, 8-4	Kentucky	Lakeland, Fla.
3/1	W, 2-1	Penn State	Lakeland, Fla.
3/1	L, 6-2	Kentucky	Lakeland, Fla.
3/2	L, 6-2	Western Michigan	Lakeland, Fla.
3/3	W, 8-2	Eckerd	Lakeland, Fla.
3/4	W, 15-0	Western Michigan	Lakeland, Fla.
3/10	W, 1-0	Iowa State	Fayetteville
3/11	W, 9-4	Iowa State	Fayetteville
3/12	W, 4-1	Nebraska	Fayetteville
3/13	W, 9-1	Stephen F. Austin	Fayetteville
3/14	W, 13-4	Wisconsin-Osh Kosh	Fayetteville
3/15	W, 9-4	Wisconsin-Osh Kosh	Fayetteville
3/17	W, 3-2	Northwestern State	Shreveport, La.
3/18	L, 10-2	Oklahoma State	Shreveport, La.
3/19	L, 8-4	Louisiana-Lafayette	Shreveport, La.
3/20 3/21	W, 14-4 W, 12-1	Northern Iowa Southwest Baptist	Fayetteville
3/22	W, 14-5	School of the Ozarks	Fayetteville Fayetteville
3/22	W, 10-0	School of the Ozarks	Fayetteville
3/24	W, 10-1	Houston*	Fayetteville
3/25	W, 3-0	Houston*	Fayetteville
3/25	W, 8-3	Houston*	Fayetteville
3/27	W, 11-3	St. Olaf	Fayetteville
3/31	W, 12-0	Texas Tech*	Lubbock, Texas
4/1	W, 3-2	Texas Tech*	Lubbock, Texas
4/1	W, 6-5	Texas Tech*	Lubbock, Texas
4/4	W, 10-4	Oklahoma State	Stillwater, Okla.
4/5	W, 6-4	Evangel	Fayetteville
4/7	W, 5-4	TCU*	Fort Worth, Texas
4/8	W, 8-6	TCU*	Fort Worth, Texas
4/8	W, 11-3	TCU*	Fort Worth, Texas
4/9	W, 11-1	Southeastern (Okla.) State	Fayetteville
4/10	L, 10-8	Dallas Baptist	Fayetteville
4/11	W, 7-4	Missouri	Columbia, Mo.
4/14	W, 8-4	Baylor*	Fayetteville
4/15	W, 9-1	Baylor*	Fayetteville
4/15	W, 10-3	Baylor*	Fayetteville
4/19 4/21	W, 9-8 W, 10-2	Northeastern (Okla.) State Rice*	Fayetteville Houston, Texas
4/22	L, 3-1	Rice*	Houston, Texas
4/22	W, 8-4	Rice*	Houston, Texas
4/26	L, 3-2	Oklahoma	Fayetteville
4/28	L, 5-4	Texas*	Fayetteville
4/29	W, 8-4	Texas*	Fayetteville
4/29	W, 14-7	Texas*	Fayetteville
4/30	W, 9-4	Kansas State	Fayetteville
5/1	L, 7-2	Kansas State	Fayetteville
5/5	W, 11-9 (16)	Texas A&M*	College Station, Texas
5/6	L, 3-2	Texas A&M*	College Station, Texas
5/7	L, 9-0	Texas A&M*	College Station, Texas
5/10	W, 10-6	Oklahoma State	Fayetteville
5/18	L, 8-3	Texas!	College Station, Texas
5/19	W, 5-4	Houston!	College Station, Texas
5/20	L, 9-1	Texas!	College Station, Texas
5/25	L, 7-5	Le Moyne+	Waterbury, Conn.
5/26	W, 8-2	George Washington+	Waterbury, Conn.
5/28	W, 9-2	Illinois+	Waterbury, Conn.
5/29	W, 1-0	Arizona State+	Waterbury, Conn.
5/29	W, 6-5	Le Moyne+	Waterbury, Conn.
6/2	L, 3-1	Wichita State#	Omaha, Neb.
6/4	W, 7-3	North Carolina#	Omaha, Neb.
6/6	L, 8-4	Wichita State#	Omaha, Neb.

^{* -} SWC Game; ! - SWC Tournament; + - NCAA Midwest Regional; # - College World Series

A

|| 2004 COLLEGE WORLD SERIES



ARKANSAS RETURNS TO OMAHA UNDER DAVE VAN HORN

Overall Record: 45-24 | SEC Record: 19-11 SEC Finish: T-1st Overall/1st in Western Division

SEC Tournament Finish: 3rd College World Series Finish: 7th All-America Selections: None CWS All-Tournament Selections: None All-SEC Selections: Scott Hode, SS

All-SEC Tournament Selections: Jake Dugger, OF

2004 Roster

Head Coach: Dave Van Horn

Assistant Coaches: Matt Deggs, Dave Jorn, Tom Pagnozzi

No.	Name	Pos.	Yr.	Hometown (Last School)
1	Casey Rowlett	INF/OF	Jr.	Jones, Okla. (Jones)
3	Danny Hamblin	3B/1B	Fr.	Rowlett, Texas (Rowlett)
5	Brady Toops	C	Jr.	New London, Minn. (New London)
6	Scott Hode	INF	Jr.	Crystal Lake, III. (Crystal Lake)
7	Trey Holloway	LHP	Jr.	Booneville, Ark. (Booneville)
8	Kern Watts	0F	Fr.	Brampton, Ontario (Brampton Centennial)
9	Bubbs Merrill	INF	Sr.	Omaha, Neb. (Millard North)
11	Scott Bridges	INF/OF	Jr.	White Hall, Ark. (White Hall)
12	Devin Day	INF	Jr.	Gilbert, Ariz. (Gilbert)
14	Stephen Robison	0F	Fr.	Tulsa, Okla. (Union)
17	Justin White	RHP	Fr.	Fort Gibson, Okla. (Fort Gibson)
18	Clay Goodwin	1B/3B	Jr.	Benton, Ark. (Benton)
20	Blake Parker	C/1B/0F	Fr.	Fayetteville, Ark. (Fayetteville)
22	Haas Pratt	INF	Sr.	San Diego, Calif. (Rancho Bernardo)
24	Jake Dugger	0F	Fr.	Omaha, Neb. (Millard West)
25	Brett Hagedorn	INF	Sr.	Fort Smith, Ark. (Southside)
27	Caton Hall	RHP	Sr.	McCrory, Ark. (McCrory)
28	Daryl Maday	RHP	Fr.	Bristol, Wis. (Westosha)
30	James Gilbert	LHP	Fr.	Katy, Texas (James E. Taylor)
32	Ryan Lennerton	LHP	So.	Langley, British Columbia (Brookswood)
34	Boyd Goodner	RHP	Sr.	Benton, Ark. (Benton)
35	Brian McLelland	RHP	Fr.	DeQueen, Ark. (DeQueen)
36	Clint Brannon	LHP	Jr.	Bradford, Ark. (Bradford)
37	Jay Sawatski	LHP	Sr.	Little Rock, Ark. (Pulaski Academy)
38	Matt Stallings	RHP	So.	Colleyville, Texas (Missouri)
40	Robby Daniel	RHP	Fr.	Poyen, Ark. (Poyen)
41	Knox McCorquodale	C/1B	Fr.	Orange, Texas (Little Cypress)
43	Joe Skinner	LHP	Fr.	Grand Rapids, Mich. (South Christian)
45	Charley Boyce	RHP	So.	Broken Arrow, Okla. (Tulsa Union)
47	Josh Smith	RHP	So.	Lake Havasu City, Ariz. (Lake Havasu)
48	Jason Deere	C/OF	So.	Conway, Ark. (Conway)



20	04	Res	ults
LU	v+	VC2	uits


2004 Ke			
Date	Result	Opponent Tank	Location
2/13	W, 2-0	Louisiana Tech	Fayetteville
2/14	W, 22-2	Louisiana Tech	Fayetteville
2/15	W, 13-2	Louisiana Tech	Fayetteville
2/20	W, 14-7	St. John's	Fayetteville
2/21	W, 6-5	St. John's	Fayetteville
2/22	W, 14-3	St. John's McNeese State	Fayetteville
2/24	W, 7-1		Fayetteville
2/25	W, 7-2	McNeese State	Fayetteville
2/27	L, 3-1	New Mexico	College Station, Texas
2/27	L, 7-5	Texas A&M New Mexico	College Station, Texas
2/28 2/28	W, 13-3 W, 6-4	Texas A&M	College Station, Texas
2/29		Texas A&M	College Station, Texas College Station, Texas
2/29	L, 9-7 W, 5-2	New Mexico	College Station, Texas
3/6	w, 5-2 L, 4-1	Texas-Pan American	Edinburg, Texas
3/7	L, 4-1 L, 11-4	Texas-Pan American	Edinburg, Texas
3/12	W, 4-3	Illinois-Chicago	Fayetteville
3/14	w, 4 3 L, 9-1	Illinois-Chicago	Fayetteville
3/16	W, 10-9	Centenary	Fayetteville
3/17	W, 15-3	Centenary	Fayetteville
3/19	W, 13 3 L, 11-1	Florida*	Gainesville, Fla.
3/20	W, 8-2	Florida*	Gainesville, Fla.
3/21	L, 7-6 (10)	Florida*	Gainesville, Fla.
3/26	W, 5-3	South Carolina*	Fayetteville
3/27	W, 5-4	South Carolina*	Fayetteville
3/28	L, 10-2	South Carolina*	Fayetteville
3/30	W, 10-4	Wichita State	Fayetteville
4/2	L, 6-3	Alabama*	Fayetteville
4/3	W, 7-2	Alabama*	Fayetteville
4/4	W, 11-6	Alabama*	Favetteville
4/6	L, 6-5 (16)	SMS	Fayetteville
4/9	W, 11-8	LSU*	Baton Rouge, La.
4/10	W, 11-10	LSU*	Baton Rouge, La.
4/11	W, 7-5	LSU*	Baton Rouge, La.
4/13	L, 6-4	Oral Roberts	Fayetteville
4/16	W, 6-3	Vanderbilt*	Nashville, Tenn.
4/17	W, 9-4	Vanderbilt*	Nashville, Tenn.
4/18	L, 14-8	Vanderbilt*	Nashville, Tenn.
4/20	W, 5-2	Oklahoma State	Fayetteville
4/23	W, 9-4	Kentucky*	Fayetteville
4/24	W, 5-4	Kentucky*	Fayetteville
4/25	W, 11-10	Kentucky*	Fayetteville
4/27	W, 8-4	Oral Roberts	Tulsa, Okla.
4/30	L, 9-3	Tennessee*	Fayetteville
5/1	W, 4-1	Tennessee*	Fayetteville
5/2	W, 5-3	Tennessee*	Fayetteville
5/7	L, 1-0	Ole Miss*	Oxford, Miss.
5/8	W, 3-1	Ole Miss*	Oxford, Miss.
5/9	L, 5-3	Ole Miss*	Oxford, Miss.
5/11	W, 13-2	Texas-Pan American	Fayetteville
5/15	L, 3-2	Mississippi State*	Starkville, Miss.
5/16	L, 5-4	Mississippi State*	Starkville, Miss.
5/16	W, 4-2	Mississippi State*	Starkville, Miss.
5/21	W, 9-7	Auburn*	Fayetteville
5/22	L, 7-4	Auburn*	Fayetteville
5/23	W, 15-3	Auburn*	Fayetteville
5/26	L, 8-6	Tennessee!	Hoover, Ala.
5/27	W, 4-3	Ole Miss!	Hoover, Ala.
5/28	W, 4-1	Tennessee!	Hoover, Ala.
5/29	L, 3-2	South Carolina!	Hoover, Ala.
6/4	W, 4-1	Le Moyne+	Fayetteville
6/5	L, 4-1	Wichita State+	Fayetteville
6/5	W, 10-7	Missouri+	Fayetteville
6/6	W, 11-9	Wichita State+	Fayetteville
6/6	W, 4-3	Wichita State+	Fayetteville
6/11	W, 7-5	Florida State\$	Fayetteville
6/12	W, 4-2	Florida State\$	Fayetteville
	1 12 2	Texas#	Omaha, Neb.
6/18 6/19	L, 13-2 L, 7-2	Arizona#	Omaha, Neb.

^{* -} SEC; ! - SEC Tournament; + - NCAA Fayetteville Regional;

^{\$ -} NCAA Fayetteville Super Regional; # - College World Series

2009 COLLEGE WORLD SERIES ||





POSTSEASON PUSH LEADS ARKANSAS TO SIXTH CWS

Overall Record: 41-24 | SEC Record: 14-15 SEC Finish: 7th Overall/4th in Western Divison

SEC Tournament Finish: 3rd College World Series Finish: 3rd

All-America Selections: Zack Cox, INF/RHP (Freshman)

CWS All-Tournament Selections: None

All-SEC Selections: None

All-SEC Tournament Selections: Bo Bigham, INF; Zack Cox, INF; Ben Tschepikow, INF

2009 Roster

Head Coach: Dave Van Horn

Assistant Coaches: Todd Butler, Dave Jorn, Chris Curry

No.	Name	Pos.	Yr.	Hometown (Last School)
1	Ben Tschepikow	INF	Sr.	Fayetteville, Ark. (Fayetteville HS)
3	Scott Lyons	INF	Sr.	Covina, Calif. (Mt. San Antonio [Calif.] JC)
5	Seth Gardner	0F	Fr.	Dallas, Texas (Highland Park HS)
6	Ryan Cisterna	C	Sr.	Gilbert, Ariz. (Chandler-Gilbert [Ariz.] JC)
7	Zack Cox	INF/RHP	Fr.	Louisville, Ky. (Pleasure Ridge Park HS)
8	Chase Leavitt	0F	Sr.	St. George, Utah (Dixie College/CCSN)
9	Jacob House	OF/INF	So.	Mansfield, Texas (Timberview HS)
10	Kendall Wehrle	INF/RHP	Fr.	Papillion, Neb. (Papillion-La Vista South HS)
11	Jonathan Perlman	INF	Fr.	Dallas, Texas (Highland Park HS)
12	Bo Bigham	INF	Fr.	Texarkana, Ark. (Arkansas HS)
14	Jarrod McKinney	0F	Fr.	Hughes Springs, Texas (Hughes Springs HS)
15	T.J. Forrest	RHP	Jr.	Bossier City, La. (Bossier Parish CC)
16	Travis Sample	0F	So.	Dallas, Texas (Howard JC)
17	Andy Wilkins	INF	So.	Broken Arrow, Okla. (Broken Arrow HS)
18	Tim Carver	INF	Fr.	Fayetteville, Ark. (Fayetteville HS)
19	Tom Hauskey	C	Jr.	Springdale, Ark. (Springdale HS)
20	Zac Russell	C	Fr.	Bulverde, Texas (Smithson Valley HS)
21	Kyle Atkins	0F	Fr.	DeQueen, Ark. (DeQueen HS)
24	Brett Eibner	OF/RHP	So.	Houston, Texas (The Woodlands HS)
25	Collin Kuhn	OF/INF	Fr.	Beaver Dam, Wis. (Beaver Dam HS)
27	James McCann	C	Fr.	Santa Barbara, Calif. (Dos Pueblos HS)
29	Dallas Keuchel	LHP	Jr.	Tulsa, Okla. (Bishop Kelley HS)
30	Justin Wells	RHP	Sr.	Bryant, Ark. (Texarkana College)
32	Mike Bolsinger	RHP	Jr.	McKinney, Texas (Grayson [Texas] CC)
33	Drew Smyly	LHP	Fr.	Little Rock, Ark. (Central HS)
34	Jeremy Heatley	RHP	Jr.	Breckenridge, Texas (North Lake College)
35	Christian Kowalchuk	LHP	Jr.	Saskatoon, Saskatchewan (Seward CC)
36	Scott Limbocker	LHP	So.	Overland Park, Kan. (Blue Valley North HS)
37	Trevor Cousineau	LHP	Fr.	Davison, Mich. (Davison HS)
38	Bryan Bigham	RHP	Jr.	Allen, Texas (Navarro College)
42	James Mahler	RHP	So.	Sandy, Utah (Jordan HS)
44	Andrew Darr	OF/INF	Sr.	Gilbert, Ariz. (Chandler-Gilber [Ariz.] JC)
45	Sam Murphy	RHP	So.	Omaha, Neb. (Westside HS)
47	Geoffrey Davenport	LHP	Fr.	Ft. Worth, Texas (Paschal HS)
48	Zack Hall	LHP	Fr.	Springdale, Ark. (Har-Ber HS)
49	Stephen Richards	LHP	Jr.	Plano, Texas (Plano East HS)



2009 Results


	Results		
Date	Result	Opponent	Location
2/20	W, 4-2	Washington State-1	Fayetteville
- /	W, 7-5	Washington State-2	Fayetteville
2/22	W, 4-3	Washington State	Fayetteville
2/24	L, 9-3	Kansas	Fayetteville
2/25	W, 9-8	Kansas	Fayetteville
2/27	W, 8-7	Western Illinois	Fayetteville
3/3	W, 7-3	Valparaiso	Fayetteville
3/4	W, 9-6	Valparaiso	Fayetteville
36	W, 5-4	California	Fayetteville
3/7	L, 12-6	California	Fayetteville
3/8	W, 13-3	California	Fayetteville
3/10	L, 8-3	at Centenary	Shreveport, La.
3/13	W, 11-4	#18 Florida*	Fayetteville
3/14	W, 8-4	#18 Florida*	Fayetteville
3/15	W, 4-2	#18 Florida*	Fayetteville
3/17	W, 7-3	Nebraska	Fayetteville
3/18	L, 7-4	Nebraska	Fayetteville
3/20	W, 3-2	at Auburn*	Auburn, Ala.
3/21	W, 10-6	at Auburn*	Auburn, Ala.
3/22	W, 12-6	at Auburn*	Auburn, Ala.
3/25	W, 10-0	Missouri State	Fayetteville
3/27	W, 20-9	Mississippi State*	Fayetteville
3/29	W, 5-1	Mississippi State-1*	Fayetteville
JILI	L, 12-4	Mississippi State-2*	Fayetteville
3/31	W, 2-0	at Missouri State	Springfield, Mo.
4/3	W, 6-4	at South Carolina*	Columbia, S.C.
4/4	L, 9-1	at South Carolina*	Columbia, S.C.
4/5	W, 7-4	at South Carolina*	
4/7	w, r-4 W. 7-3	#1 Arizona State	Columbia, S.C.
	, .		Fayetteville
4/8	W, 8-7	#1 Arizona State	Fayetteville
4/10	L, 9-0	Vanderbilt*	Fayetteville
4/11	L, 13-6	Vanderbilt*	Fayetteville
4/14	L, 3-2	Louisiana-Monroe	Fayetteville
4/15	W, 10-9	Louisiana-Monroe	Fayetteville
4/17	L, 4-3	at #1 Georgia*	Athens, Ga.
4/18	L, 4-3	at #1 Georgia*	Athens, Ga.
4/19	W, 2-0	at #1 Georgia*	Athens, Ga.
4/21	W, 9-6	at Oral Roberts	Tulsa, Okla.
4/24	W, 9-3	at Tennessee*	Knoxville, Tenn.
4/25	L, 5-4	at Tennessee*	Knoxville, Tenn.
4/26	W, 15-8	at Tennessee*	Knoxville, Tenn.
4/28	W, 8-7	#9 Oklahoma	Fayetteville
5/2	W, 11-4	#4 LSU-1*	Fayetteville
	L, 5-0	#4 LSU-2*	Fayetteville
5/3	L, 4-3	#4 LSU*	Fayetteville
5/8	L, 2-1	at #21 Alabama*	Tuscaloosa, Ala.
5/9	L, 8-6	at #21 Alabama*	Tuscaloosa, Ala.
5/10	L, 6-5	at #21 Alabama*	Tuscaloosa, Ala.
5/12	W, 3-2	Oral Roberts	Fayetteville
5/14	L, 7-5	#9 Ole Miss*	Fayetteville
5/15	L, 9-3	#9 Ole Miss*	Fayetteville
5/16	L, 16-3	#9 Ole Miss*	Fayetteville
5/20	W, 8-5	vs. #9 Florida!	Hoover, Ala.
5/21	L, 2-1	vs. #21 Georgia!	Hoover, Ala.
5/22	W, 10-7	vs. #9 Florida!	Hoover, Ala.
5/23	L, 11-1	vs. Vanderbilt!	Hoover, Ala.
5/29	W, 10-3	vs. #24 Washington State+	Norman, Okla.
5/30	W, 17-6	at #9 Oklahoma+	Norman, Okla.
5/31	W, 11-0	at #9 Oklahoma+	Norman, Okla.
6/5	W, 7-2	at #5 Florida State\$	Tallahassee, Fla.
6/6	W, 9-8	at #5 Florida State\$	Tallahassee, Fla.
6/13	W, 10-6	vs. #3 Cal State Fullerton#	Omaha, Neb.
6/15	L, 9-1	vs. #1 LSU#	Omaha, Neb.
6/17	W, 4-3	vs. #6 Virginia#	Omaha, Neb.
6/19	L, 14-5	vs. #1 LSU#	Omaha, Neb.
	=		, 11001

^{* -} SEC; ! - SEC Tournament; + - NCAA Norman Regional

^{\$ -} NCAA Tallahassee Super Regional; # - College World Series

A

|| 2012 COLLEGE WORLD SERIES



STRONG PITCHING, TIMELY HITTING LEAD TO SEVENTH CWS

Overall Record: 46-22 | SEC Record: 16-14 SEC Finish: T-5th Overall/T-2nd in Western Division

SEC Tournament Finish: T-9th College World Series Finish: T-3rd All-America Selections: Matt Reynolds, 3B CWS All-Tournament Selections: None

All-SEC Selections: Bo Bigham, 2B; Dominic Ficociello, 1B; Matt Reynolds, 3B

All-SEC Tournament Selections: None

2012 Roster

Head Coach: Dave Van Horn

Assistant Coaches: Todd Butler, Dave Jorn, Brian Walker, Matt Willard

No.	Name	Pos.	Yr.	Hometown (Last School)
1	Brian Anderson	INF	Fr.	Edmond, Okla. (Deer Creek HS)
3	Jacob Mahan	INF	Jr.	Camarillo, Calif. (Oxnard College)
4	Jacob Morris	OF/RHP	So.	Coppell, Texas (Coppell HS)
5	Matt Reynolds	INF	Jr.	Tulsa, Okla. (Bishop Kelley HS)
6	Jimmy Bosco	OF	So.	Granite Bay, Calif. (California)
7	David Masters	INF	Fr.	Lake St. Louis, Mo. (Timberland HS)
8	Tyler Spoon	INF/OF	Fr.	Van Buren, Ark. (Van Buren HS)
9	Derrick Bleeker	OF/RHP	Jr.	Longmont, Colo. (Howard JC)
10	Joe Serrano	INF	Fr.	Tucson, Ariz. (Salpointe Catholic HS)
12	Bo Bigham	INF	Sr.	Texarkana, Ark. (Arkansas HS)
13	Michael Gunn	OF/LHP	Fr.	Wilson, Ark. (Christian Brothers HS)
14	John Clay Reeves	C	Fr.	Monroe, La. (Neville HS)
15	Nolan Sanburn	RHP	So.	Kokomo, Ind. (Kokomo HS)
16	Sam Bates	0F	Sr.	Cabot, Ark. (Crowder JC)
17	Barrett Astin	RHP	So.	Forrest City, Ark. (Forrest City HS)
18	Tim Carver	INF	Sr.	Fayetteville, Ark. (Fayetteville HS)
19	Jake Wise	C	So.	Houston, Texas (Cypress Falls HS)
20	Matt Vinson	0F	Jr.	Alma, Ark. (Alma HS)
24	DJ Baxendale	RHP	Jr.	Jacksonville, Ark. (Sylvan Hills HS)
25	Dominic Ficociello	INF	So.	Fullerton, Calif. (Fullerton Union HS)
27	Jean Ramirez	C	Fr.	Ft. Worth, Texas (Boswell HS)
28	Conor Costello	OF/RHP	Fr.	Edmond, Okla. (Santa Fe HS)
30	Brandon Moore	RHP	So.	Van Buren, Ark. (Van Buren HS)
32	Randall Fant	LHP	Jr.	Texarkana, Texas (Texas HS)
33	Greg Milhorn	RHP	Fr.	Texarkana, Ark. (Arkansas HS)
34	Colby Suggs	RHP	So.	Sulphur Springs, Texas (Sulphur Springs HS)
35	Mark Reyes	LHP	Fr.	Hot Springs Village, Ark. (Jessieville HS)
36	Jeff Harvill	LHP	So.	Keithville, La. (Evangel Christian Academy)
37	Trent Daniel	LHP	Jr.	Bryant, Ark. (Arkansas-Fort Smith)
39	Chris Oliver	RHP	Fr.	Farmington, Ark. (Shiloh Christian HS)
45	Landon Simpson	RHP	Fr.	Magnolia, Ark. (Magnolia HS)
47	Tyler Wright	LHP	Jr.	Houston, Texas (San Jacinto CC)
51	Cade Lynch	LHP	Jr.	Jonesboro, Ark. (Panola JC)
55	Ryne Stanek	RHP	So.	Overland Park, Kan. (Blue Valley HS)



2012 Resu	ılt:
-----------	------

2012 R	esults		
Date	Result	Opponent	Location
2/17	W, 11-5	Villanova	Fayetteville
2/18	W, 13-1	Villanova	Fayetteville
2/19	W, 17-1	Villanova	Fayetteville
2/21	W, 8-7	Northwestern State	Fayetteville
2/22	W, 6-2	Northwestern State	Fayetteville
2/24	W, 7-3	Valparaiso	Fayetteville
2/25	W, 4-3	Valparaiso	Fayetteville
2/26 2/28	L, 10-9 (10) W, 5-0	Valparaiso BYU	Fayetteville Fayetteville
2/29	W, 8-1	BYU	Fayetteville
3/2	W, 3-1	vs. Texas Tech	Houston, Texas
3/3	L. 4-1	vs. Houston	Houston, Texas
3/4	W, 7-3	vs. #21 Texas	Houston, Texas
3/9	W, 4-0	Binghamton	Fayetteville
3/10	W, 5-3	Binghamton	Fayetteville
3/10	W, 6-0	Binghamton	Fayetteville
3/13	W, 1-0	Gonzaga	Fayetteville
3/14	W, 5-3	Gonzaga	Fayetteville
3/16	W, 4-3 (12)	Alabama*	Fayetteville
3/17	W, 8-4	Alabama*	Fayetteville
3/18	W, 7-4	Alabama*	Fayetteville
3/21	W, 10-2	Nevada	Fayetteville
3/23	L, 11-2	at Mississippi State*	Starkville, Miss.
3/24	W, 8-0	at Mississippi State*	Starkville, Miss.
3/25	W, 8-5 (11)	at Mississippi State*	Starkville, Miss.
3/30	L, 10-6	at #15 LSU*	Baton Rouge, La.
3/31	L, 2-1	at #15 LSU*	Baton Rouge, La.
4/1	L, 3-2 (11)	at #15 LSU*	Baton Rouge, La.
4/6	L, 4-2	Georgia*	Fayetteville
4/7	W, 8-3	Georgia*	Fayetteville
4/8 4/10	W, 8-0 L, 4-0	Georgia* at Oklahoma	Fayetteville
4/13	L, 4-0 W, 8-7	#3 Kentucky*	Norman, Okla. Fayetteville
4/14	L, 5-4	#3 Kentucky-1*	Fayetteville
7/17	L, 2-1	#3 Kentucky-2*	Fayetteville
4/17	W, 8-3	Stephen F. Austin-1	Fayetteville
4	W, 4-3	Stephen F. Austin-2	Fayetteville
4/20	L, 8-2	at #22 Ole Miss*	Oxford, Miss.
4/21	L, 1-0	at #22 Ole Miss*	Oxford, Miss.
4/22	W, 11-3	at #22 Ole Miss*	Oxford, Miss.
4/24	W, 6-1	Oral Roberts	Fayetteville
4/27	L, 3-2	at #5 Florida*	Gainesville, Fla.
4/28	W, 5-1	at #5 Florida*	Gainesville, Fla.
4/29	W, 3-1 (10)	at #5 Florida*	Gainesville, Fla.
5/1	W, 6-3	Missouri	Fayetteville
5/2	W, 2-0	Missouri	Fayetteville
5/4	L, 8-6 (10)	#5 South Carolina*	Fayetteville
5/5	W, 7-6	#5 South Carolina*	Fayetteville
5/6	L, 10-7	#5 South Carolina*	Fayetteville
5/10	L, 3-2 (10)	Auburn*	Fayetteville
5/11	W, 5-4	Auburn*	Fayetteville
5/12	L, 12-5	Auburn*	Fayetteville
5/15 5/17	W, 6-5 (10) W, 8-0	Louisiana Tech at Tennessee*	N. Little Rock, Ark.
5/18	W, 0-0 W, 10-3	at Tennessee*	Knoxville, Tenn. Knoxville, Tenn.
5/19	W, 10 3 W, 8-2	at Tennessee*	Knoxville, Tenn.
5/22	L, 9-1	vs. #24 Mississippi State!	Hoover, Ala.
5/23	L, 2-0	vs. Ole Miss!	Hoover, Ala.
6/1	W, 5-4	vs. Sam Houston State+	Houston, Texas
6/2	W, 1-0	at Rice+	Houston, Texas
6/3	W, 5-1	at Sam Houston State+	Houston, Texas
6/9	L, 8-1	at #4 Baylor\$	Waco, Texas
6/10	W, 5-4	at #4 Baylor\$	Waco, Texas
6/11	W, 1-0 (10)	at #4 Baylor\$	Waco, Texas
0/11	W, 1 0 (10)		
	W, 1 0 (10) W, 8-1	vs. Kent State#	Omaha, Neb.
616			Omaha, Neb. Omaha, Neb.
616 6/18 6/21	W, 8-1	vs. Kent State#	

^{* -} SEC; ! - SEC Tournament; + - NCAA Houston Regional;

^{\$ -} NCAA Waco Super Regional; # - College World Series

2015 COLLEGE WORLD SERIES ||





BIG SECOND HALF LEADS TO EIGHTH CWS APPEARANCE

Overall Record: 40-25 | SEC Record: 17-12 SEC Finish: 5th Overall/3rd in Western Division

SEC Tournament Finish: 5th College World Series Finish: 7th

All-America Selections: Andrew Benintendi, OF; Keaton McKinney, RHP (Freshman)

CWS All-Tournament Selections: None SEC Player of the Year: Andrew Benintendi, OF

All-SEC Selections: Andrew Benintendi, OF; Zach Jackson, RHP; Keaton McKinney, RHP (Freshman); Bobby Wernes, 3B (Defense)

All-SEC Tournament Selections: None

2015 Roster

Head Coach: Dave Van Horn

Assistant Coaches: Tony Vitello, Dave Jorn, Christian Kowalchuck, Tim Carver, Jake Wise

No.	Name	Pos.	Yr.	Hometown (Last School)
1	Rick Nomura	INF	Jr.	Waipahu, Hawaii (Alvin CC)
3	Michael Bernal	INF	Jr.	El Paso, Texas (New Mexico JC)
5	Brett McAfee	INF	Jr.	Longview, Texas (Panola JC)
6	Blake Wiggins	INF/C	Fr.	Little Rock, Ark. (Pulaski Academy)
7	Bobby Wernes	INF	Jr.	Overland Park, Kan. (Neosho CC)
8	Tyler Spoon	OF/INF	Jr.	Van Buren, Ark. (Van Buren HS)
9	Clark Eagan	OF/INF	So.	Appleton, Wis. (Appleton North HS)
10	Joe Serrano	0F	Sr.	Tucson, Ariz. (Salpointe Catholic HS)
11	Keaton McKinney	RHP/1B	Fr.	Ankeny, Iowa (Centennial HS)
12	Max Hogan	INF	Jr.	Belton, Texas (McLennan CC)
13	Josh Alberius	RHP	So.	Little Rock, Ark. (Little Rock Christian Academy)
14	Matt Campbell	INF	Jr.	Chesapeake, Va. (McLennan CC)
16	Andrew Benintendi	0F	So.	Cincinnati, Ohio (Madeira HS)
17	Luke Bonfield	0F	Fr.	Skillman, N.J. (IMG Academy)
20	Carson Shaddy	C/OF	Fr.	Fayetteville, Ark. (Fayetteville HS)
21	Trey Killian	RHP	Jr.	Mountain Home, Ark. (Mountain Home HS)
24	Chad Spanberger	C/1B	Fr.	Granite City, III. (Granite City HS)
25	Dominic Taccolini	RHP	So.	Sugar Land, Texas (Kempner HS)
26	Jack Benninghoff	OF	Fr.	Overland Park, Kan. (Rockhurst HS)
27	Tucker Pennell	С	Jr.	Georgetown, Texas (Temple JC)
28	James Teague	RHP	So.	Bartlesville, Okla. (Bartlesville HS)
29	Cullen Gassaway	INF	Jr.	Bedford, Texas (Blinn JC)
30	Jacob Stone	RHP	Sr.	Fort Worth, Texas (Weatherford JC)
32	Zach Jackson	RHP	So.	Berryhill, Okla. (Berryhill HS)
33	Krisjon Wilkerson	0F	Sr.	Bay St. Louis, Miss. (Pearl River CC)
34	Parker Sanburn	RHP	Fr.	Kokomo, Ind. (Kokomo HS)
35	Jackson Lowery	RHP	Sr.	Little Rock, Ark. (Meridian CC)
36	Cannon Chadwick	RHP	So.	Paris, Texas (Paris JC)
38	Lance Phillips	RHP	Sr.	Nacogdoches, Texas (Bossier Parish CC)
39	Kyle Pate	LHP	Fr.	Fayetteville, Ark. (Fayetteville HS)
40	Kevin Silky	INF	Fr.	Dublin, Calif. (Dublin HS)
41	Darien Simms	0F	Fr.	Spring, Texas (Northland Christian HS)
44	Alex Gosser	С	So.	North Little Rock, Ark. (North Little Rock HS)
48	Jonah Patten	RHP	Fr.	Indianapolis, Ind. (Norwell HS)
49	Ryan Fant	LHP	Fr.	Texarkana, Texas (Texas HS)



2015 Results

2015 Result			
Date	Result	Opponent	Location
2/13	W, 11-4	North Dakota	Fayetteville
2/14	W, 13-2	North Dakota	Fayetteville
2/14	W, 12-1	North Dakota	Fayetteville
2/20	L, 9-5	vs. #22 UCF	Mobile, Ala.
2/21 2/22	W, 7-0 L, 13-6	at South Alabama vs. #13 Maryland	Mobile, Ala. Mobile, Ala.
3/2	W, 4-1	Eastern Illinois	·
3/2	W, 8-1	Eastern Illinois	Fayetteville
3/3	W, 7-0	Eastern Illinois	Fayetteville Fayetteville
3/6	W, 7 0 W, 2-1	Loyola Marymount	Fayetteville
3/7	W, 13-7	Loyola Marymount	Fayetteville
3/8	L, 9-0	Loyola Marymount	Fayetteville
3/10	L, 6-2	Gonzaga	Fayetteville
3/11	L, 15-5	Gonzaga	Fayetteville
3/14	L, 8-7 (12)	at #5 Vanderbilt-1*	Nashville, Tenn.
5/11	L, 9-1	at #5 Vanderbilt-2*	Nashville, Tenn.
3/15	L, 1-0	at #5 Vanderbilt*	Nashville, Tenn.
3/17	W, 4-3	Southeast Missouri St.	Fayetteville
3/18	L, 12-11	Southeast Missouri St.	Fayetteville
3/19	W, 5-1	#1 LSU*	Fayetteville
3/20	L, 16-3	#1 LSU*	Fayetteville
3/21	L, 7-4	#1 LSU*	Fayetteville
3/24	L, 5-4	Memphis	N. Little Rock, Ark.
3/25	W, 7-3	at Memphis	Memphis, Tenn.
3/26	W, 10-3	Ole Miss*	Fayetteville
3/27	L, 5-4	Ole Miss*	Fayetteville
3/28	W, 5-2	Ole Miss*	Fayetteville
3/31	L, 2-0	Missouri State	Fayetteville
4/3	W, 10-7	at Auburn*	Auburn, Ala.
4/4	L, 3-2	at Auburn*	Auburn, Ala.
4/5	W, 6-4	at Auburn*	Auburn, Ala.
4/7	W, 8-1	Miss. Valley State	Fayetteville
4/8	W, 14-0	Miss. Valley State	Fayetteville
4/10	W, 5-3	Kentucky*	Fayetteville
4/11	L, 16-4	Kentucky*	Fayetteville
4/12	W, 7-3	Kentucky*	Fayetteville
4/14	W, 8-2	Stephen F. Austin	Fayetteville
4/15	W, 15-3	Stephen F. Austin	Fayetteville
4/18	L, 16-3	at #1 Texas A&M-1*	College Station, Texas
	W, 9-8	at #1 Texas A&M-2*	College Station, Texas
4/19	W, 8-2	at #1 Texas A&M*	College Station, Texas
4/24	W, 7-6	Mississippi State*	Fayetteville
4/25	W, 6-1	Mississippi State*	Fayetteville
4/26	L, 2-1	Mississippi State*	Fayetteville
4/30	W, 5-1	at Alabama*	Tuscaloosa, Ala.
5/1	W, 8-4	at Alabama*	Tuscaloosa, Ala.
5/2	W, 4-0	at Alabama*	Tuscaloosa, Ala.
5/8	L, 5-4	Tennessee*	Fayetteville
5/10	W, 5-2	Tennessee*	Fayetteville
5/12	W, 6-2	at Creighton	Omaha, Neb. Athens. Ga.
5/14	L, 10-1	at Georgia*	,
5/15	W, 9-0	at Georgia*	Athens, Ga.
5/16 E/10	W, 8-1	at Georgia*	Athens, Ga.
5/19 5/20	W, 2-1 W, 7-6	vs. Tennessee! vs. Florida!	Hoover, Ala. Hoover, Ala.
5/21	u, 7-6 L, 10-5	vs. LSU!	Hoover, Ala.
5/22	L, 10-0	vs. Florida!	Hoover, Ala.
5/29	W, 8-6	vs. Oral Roberts+	Stillwater, Okla.
5/30	W, 0-6 W, 7-5	at #11 Oklahoma St.+	Stillwater, Okla.
5/31	w, <i>1</i> -5 W, 4-3	vs. St. John's+	Stillwater, Okla.
6/5	W, 18-4	#9 Missouri State\$	Fayetteville
6/6	L, 3-1	#9 Missouri State\$	Fayetteville
6/7	W, 3-2	#9 Missouri State\$	Fayetteville
6/13	L, 5-3	vs. Virginia#	Omaha, Neb.
6/15	L, 4-3	vs. Miami#	Omaha, Neb.
-,	-,		Jilialia, NCD.

^{* -} SEC; ! - SEC Tournament; + - NCAA Stillwater Regional;

^{\$ -} NCAA Fayetteville Super Regional; # - College World Series

|| 2018 COLLEGE WORLD SERIES



EXPERIENCE LEADS HOGS TO NINTH CWS; RUNNER-UP FINISH

Overall Record: 48-21 | SEC Record: 18-12

SEC Finish: T-2nd Overall/ T-1st in Western Division

SEC Tournament Finish: T-3rd

College World Series Finish: Runner-up

All-America Selections: Blaine Knight, RHP; Carson Shaddy, INF; Casey Martin, INF (Freshman);

Heston Kjerstad, OF (Freshman)

CWS All-Tournament Selections: Jared Gates, 1B; Casey Martin, 3B; Dominic Fletcher, OF;

Heston Kjerstad, OF; Blaine Knight, RHP

SEC Freshman of the Year: Heston Kjerstad, OF

All-SEC Selections: Heston Kjerstad, OF; Carson Shaddy, INF; Eric Cole, OF; Blaine Knight, RHP;

Casey Martin, INF; Grant Koch, C (Defense); Dominic Fletcher, OF (Defense)

All-SEC Tournament Selections: Casey Martin, INF

2018 Roster

Head Coach: Dave Van Horn

Assistant Coaches: Wes Johnson, Nate Thompson, Craig Parry, Colby Suggs, Jake Arledge

No.	Name	Pos.	Yr.	Hometown (Last School)
3	Jared Gates	INF	Sr.	Wichita, Kan. (Iowa West. CC)
4	Bryce Bonnin	RHP	Fr.	Mont Belvieu, Texas (Barbers Hill HS)
5	Jacob Nesbit	INF	Fr.	Coppell, Texas (Coppell HS)
6	Hunter Wilson	INF	R-Jr.	Spiro, Okla. (Eastern OK St. JC)
7	Jack Kenley	INF	So.	Germantown, Tenn. (Houston HS)
8	Eric Cole	OF	Jr.	Southlake, Texas (Southlake Carroll HS)
9	Jax Blggers	INF	Jr.	Missouri City, Texas (Cisco JC)
10	Easton Murrell	INF	Fr.	Prosper, Texas (Prosper HS)
11	Keaton McKinney	RHP	R-Jr.	Ankeny, Iowa (Centennial HS)
12	Casey Opitz	C/INF	Fr.	Centennial, Colo. (Heritage HS)
13	Jordan McFarland	INF	So.	Waterloo, III. (Waterloo HS)
14	Cole Turney	OF	Fr.	Richmond, Texas (Fort Bend Travis HS)
15	Casey Martin	INF	Fr.	Lonoke, Ark. (Lonoke HS)
16	Blaine Knight	RHP	Jr.	Bryant, Ark. (Bryant HS)
17	Luke Bonfield	OF	Sr.	Skillman, N.J. (IMG Academy)
18	Heston Kjerstad	OF	Fr.	Amarillo, Texas (Randall HS)
19	Brady Disher	C/INF	Fr.	Trophy Club, Texas (Byron Nelson HS)
20	Carson Shaddy	INF	R-Sr.	Fayetteville, Ark. (Fayetteville HS)
21	Kacey Murphy	LHP	Jr.	Rogers, Ark. (Rogers Heritage HS)
22	Ben McClain	OF	Fr.	Lee's Summit, Mo. (Lee's Summit West HS)
24	Dominic Fletcher	OF	So.	Cypress, Calif. (Cypress HS)
26	Ryan Drake	INF	Fr.	Grapevine, Texas (Grapevine HS)
27	Evan Lee	LHP/OF	So.	Bryant, Ark. (Bryant HS)
28	Kole Ramage	RHP	Fr.	Southlake, Texas (Southlake Carroll HS)
29	Angus Denton	RHP	So.	Beebe, Ark. (Beebe HS)
31	Caleb Bolden	RHP	Fr.	Texarkana, Texas (Pleasant Grove HS)
32	Matt Cronin	LHP	So.	Navarre, Fla. (Navarre HS)
33	Grant Koch	С	Jr.	Fayetteville, Ark. (Fayetteville HS)
34	Jake Reindl	RHP	Jr.	Fayetteville, Ark. (Shiloh Christian)
35	Jacob Kostyshock	RHP	So.	O'Fallon, Mo. (Francis Howell HS)
37	Weston Rogers	LHP	Jr.	Springdale, Ark. (Har-Ber HS)
44	Derek Ripp	INF	Fr.	Olathe, Kan. (St. James Academy HS)
45	Kevin Kopps	RHP	R-So.	Sugar Land, Texas (George Ranch HS)
46	Barrett Loseke	RHP	Jr.	Tulsa, Okla. (Jenks HS)
47	Hunter Milligan	LHP	Fr.	Greenbrier, Ark. (Greenbrier HS)
48	Zack Plunkett	С	R-Jr.	Hurst, Texas (TCU)
55	Isaiah Campbell	RHP	R-So.	Olathe, Kan. (Olathe South HS)
57	Cody Scroggins	RHP	R-So.	Bentonville, Ark. (Bentonville HS)
88	Zebulon Vermillion	RHP	Fr. Pi	rairie Village, Kan. (Shawnee Mission East)
99	Jackson Rutledge	RHP	Fr.	St. Louis, Mo. (Rockwood Summit HS)



2018 Results

ZOIO KESUI		0	Laastian
Date	Result	Opponent	Location
2/16	W, 14-2	Bucknell	Fayetteville
2/17	W, 32-4	Bucknell	Fayetteville
2/18	W, 3-1	Bucknell	Fayetteville
2/21	W, 1-0	vs. Arizona@	San Diego, Calif.
2/23	L, 4-3	vs. Cal Poly^	San Diego, Calif.
2/24	W, 5-2	at San Diego State^	San Diego, Calif.
2/25	L, 7-6	at San Diego^	San Diego, Calif.
2/28	W, 18-1	Dayton	Fayetteville
3/1	W, 11-0	Dayton	Fayetteville
3/2	W, 4-0	USC	Fayetteville
3/3	L, 3-1	USC	Fayetteville
3/4	W, 7-6 (8)	USC	Fayetteville
3/9	W, 7-2	Kent State-1	Fayetteville
3/7			
3/11	L, 10-4	Kent State-2	Fayetteville
	W, 11-4	Kent State	Fayetteville
3/13	W, 13-4	Texas	Fayetteville
3/14	W, 7-5	Texas	Fayetteville
3/16	W, 9-4	#4 Kentucky*	Fayetteville
3/17	W, 14-2	#4 Kentucky-1*	Fayetteville
	W, 16-9	#4 Kentucky-2*	Fayetteville
3/21	L, 6-3	at Charlotte	Charlotte, N.C.
3/23	W, 6-3	at #2 Florida*	Gainesville, Fla.
3/24	L, 17-2	at #2 Florida*	Gainesville, Fla.
3/25	L, 5-4	at #2 Florida*	Gainesville, Fla.
3/27	W, 8-7	at Memphis~	Memphis, Tenn.
3/29	W, 6-4	at #4 Ole Miss*	Oxford, Miss.
3/30	L, 5-4	at #4 Ole Miss*	Oxford, Miss.
3/31	L, 11-10	at #4 Ole Miss*	Oxford, Miss.
4/3	W, 10-9 (10)	ULM	Fayetteville
4/4	W, 4-0	ULM	Fayetteville
4/6		#13 Auburn*	,
	W, 3-1		Fayetteville
4/7	W, 13-2	#13 Auburn*	Fayetteville
4/8	W, 5-4	#13 Auburn*	Fayetteville
4/10	W, 7-6	Grambling State&	North Little Rock, Ark.
4/12	L, 3-2	South Carolina*	Fayetteville
4/14	W, 2-0	South Carolina-1*	Fayetteville
	W, 3-0	South Carolina-2*	Fayetteville
4/17	W, 11-7	Missouri State	Fayetteville
4/20	L, 6-5	at Mississippi State*	Starkville, Miss.
4/21	L, 5-3	at Mississippi State-1*	Starkville, Miss.
	L, 7-5	at Mississippi State-2*	Starkville, Miss.
4/24	W, 5-1	#4 Texas Tech	Fayetteville
4/27	W, 7-3	Alabama*	Fayetteville
4/28	W, 7-4	Alabama*	Fayetteville
4/29	W, 9-7	Alabama*	Fayetteville
5/4	W, 5-4	at LSU*	Baton Rouge, La.
5/5	L, 6-4	at LSU*	Baton Rouge, La.
5/6	L, 7-5	at LSU*	Baton Rouge, La.
5/11			, .
	W, 9-3	#21 Texas A&M*	Fayetteville
5/12	W, 3-1	#21 Texas A&M*	Fayetteville
5/13	W, 6-3	#21 Texas A&M*	Fayetteville
5/17	W, 8-6	at #13 Georgia*	Athens, Ga.
5/18	L, 8-7 (10)	at #13 Georgia*	Athens, Ga.
5/19	L, 3-2	at #13 Georgia*	Athens, Ga.
5/23	W, 13-8	vs. South Carolina\$	Hoover, Ala.
5/25	W, 8-2	vs. Florida\$	Hoover, Ala.
5/26	L, 2-1	vs. LSU\$	Hoover, Ala.
6/1	W, 10-2	Oral Roberts!	Fayetteville
6/2	W, 10-2	Southern Miss!	Fayetteville
6/3	W, 4-3	Dallas Baptist!	Favetteville
6/9	W, 9-3	South Carolina%	Fayetteville
6/10	L, 8-5	South Carolina%	Fayetteville
6/11	W, 14-4	South Carolina%	Favetteville
6/17	W, 14-4 W, 11-5	Texas+	Omaha, Neb.
	W, 11-5 W. 7-4	Texas Tech+	
6/20			Omaha, Neb.
6/22	W, 5-2	Florida+	Omaha, Neb.
6/26	W, 4-1	Oregon State+	Omaha, Neb.
6/27	L, 5-3	Oregon State+	Omaha, Neb.
6/28	L, 5-0	Oregon State+	Omaha, Neb.

^{@ -} Tony Gwynn Stadium; ^ - Tony Gwynn Legacy Tournament; * - SEC; ~ - AutoZone Park & - Dickey-Stephens Park; \$ - SEC Tournament; ! - NCAA Fayetteville Regional; % - NCAA Fayetteville Super Regional; + - College World Series

ROAD TO OMAHA HISTORY |

7	
7_	7
7	1

NCAA Tournament (74-63, .5	40)	2014 Charlottesvill	e Regional (2	-2)	2009 Norman Regi	ional (3-0)		2004 Fayette
Regional Record:	57-41 (.582)	Davenport Field • Ch	arlottesville, V	a.	Mitchell Park • Norm	nan, Okla.		Baum Stadium
Super Regional Record:	11-7 (.611)	Liberty	W	3-2	Washington State	W	10-3	Florida State
CWS Record:	15-18 (.455)	Virginia	L	3-0	Oklahoma	W	17-6	Florida State
		Bucknell	W	10-0	Oklahoma	W	11-0	
2018 College World Series (4	l-2)	Virginia	L	9-2				2004 College
TD Ameritrade Park • Omaha, N					2009 Tallahassee S	Super Regiona	ıl (2-0)	Rosenblatt Stac
Texas W	11-5	2013 Manhattan Re	gional (2-2)		Howser Stadium • Ta			Texas
Texas Tech W	7-4	Tointon Stadium • Ma	anhattan, Kan.		Florida State	W	7-2	Arizona
Florida W	5-2	Bryant	L	4-1	Florida State	W	9-8	
Oregon State W	4-1	Wichita State	W	3-1				2003 Austin R
Oregon State L	5-3	Bryant	W	12-3	2009 College Worl	d Series (2-2))	Disch-Falk Field
Oregon State L	5-0	Kansas State	L	4-3	Rosenblatt Stadium			Lamar
,					Cal State Fullerton	W	10-6	Bucknell
2018 Fayetteville Super Regi	onal (2-1)	2012 Houston Region	onal (3-0)		LSU	Ë	9-1	Lamar
Baum Stadium • Fayetteville, A		Reckling Park • Hous			Virginia	W	4-3 (12)	
South Carolina W	9-3	Sam Houston State	W	5-4	LSU	Ü.	14-5	2002 Wichita
South Carolina L	8-5	Rice	W	1-0	200	-	110	Eck Stadium • V
South Carolina W	14-4	Sam Houston State	W	5-1	2008 Stanford Reg	ional (0-2)		Oklahoma
Jodin Caronna W	17 7	Julii Houston State	**	31	Klein Field • Palo Alt			Oral Roberts
2018 Fayetteville Regional (3	8-0)	2012 Waco Super R	ogional (2-1)		Pepperdine	L	4-3	Oral Roberts
Baum Stadium • Fayetteville, A		Baylor Ballpark • Wad			Stanford	L	5-1	
Oral Roberts W	10-2	Baylor Banpark - wat		8-1	Stalliolu	L	31	2002 Clemsor
		· ·	L W	5-4	2007 Favetteville I	Damianal (2-2)		Kingsmore Sta
	10-2 4-3	Baylor Baylor	W	1-0 (10)	2007 Fayetteville F Baum Stadium • Fay		1	Clemson
Dallas Baptist W	4-3	DdylUl	VV	1-0 (10)			9-0	Clemson
2017 Farrattavilla Banianal (2	. 2)	2012 Callana Wantel	C (2.2)		Albany	W		Clemson
2017 Fayetteville Regional (3		2012 College World			Oklahoma State	L	14-3	
Baum Stadium • Fayetteville, A		T.D. Ameritrade Park			Creighton	W	6-0	1999 Fayettev
Oral Roberts W	3-0	Kent State	W	8-1	Oklahoma State	L	7-6	Baum Stadium
Missouri State L	5-4	South Carolina	W	2-1				Delaware
Oral Roberts W	4-3	South Carolina	L	2-0	2006 Fayetteville			SMS
Missouri State W	11-10	South Carolina	L	3-2	Baum Stadium • Fay			Clemson
Missouri State L	3-2				Oral Roberts	L	4-3 (11)	
		2011 Tempe Regiona			Princeton	W	6-2	1998 Midwest
2015 Stillwater Regional (3-		Packard Stadium • Te			Oklahoma State	L	6-5	Eck Stadium • V
Allie P. Reynolds Stadium • Still	lwater, Okla.	Charlotte	L	3-2				Arizona State
Oral Roberts W	8-6	New Mexico	W	3-0	2005 Austin Regio			Wichita State
Oklahoma State W	7-5	Charlotte	W	11-3	Disch-Falk Field • Au			Georgia Tech
St. John's W	4-3	Arizona State	L	13-4	Miami (Ohio)	W	9-5	
					Texas	W	9-2	1996 Central I
2015 Fayetteville Super Regi	onal (2-1)	2010 Fayetteville R	egional (3-1)		Texas	L	19-8	Dan Law Field •
Baum Stadium • Fayetteville, A	rk.	Baum Stadium • Faye	etteville, Ark.		Texas	L	5-2	Oklahoma State
Missouri State W	18-4	Grambling State	W	19-7				Southern Califo
Missouri State L	3-1	Washington State	W	6-4	2004 Fayetteville			4005 1111
Missouri State W	3-2	Washington State	L	10-7	Baum Stadium • Fay			1995 Midwest
		Washington State	W	7-2	Le Moyne	W	4-1	Eck Stadium • V
2015 College World Series (0)-2)	, ,		_	Wichita State	L	4-3	Stanford
TD Ameritrade Park • Omaha, N		2010 Tempe Super	Regional (0-2)	Missouri	W	10-7	Texas Tech
Virginia L	5-3	Packard Stadium • Te		•	Wichita State	W	11-9	4000
Miami (Fla.)	4-3	Arizona State	L	7-6 (12)	Wichita State	W	4-3	1990 Midwest
	. 3	Arizona State	Ĺ	7-5 (12)				Eck Stadium • V
		ATIZOTIA STATE		1 J (IL)				Fordham
								Wichita State
		NA					The second	1989 Northeas
			-					Municipal Stadi



The Razorbacks secured their third national seed in school history and had home field advantage throughout the 2018 NCAA Regional and Super Regional. That advantage helped them lock up their ninth College World Series appearance in school history, which resulted in the second national runner-up finish in school history.

2004 Fayetteville Su	per Regiona	1 (2-0)
Baum Stadium • Fayett		
Florida State	W	7-5
Florida State	W	4-2
i ioriua State	**	4 4
2004 Callana Wanid	C: (O 2)	
2004 College World		
Rosenblatt Stadium • (
Texas	L	13-2
Arizona	L	7-2
2003 Austin Regiona	ıl (1-2)	
Disch-Falk Field • Aust	in, Texas	
Lamar	L	3-2
Bucknell	W	10-7
Lamar	L	7-6
2002 Wichita Region	al (3-0)	
Eck Stadium • Wichita,		
Oklahoma	W	8-5
Oral Roberts	W	7-6
Oral Roberts	W	11-6
Oldi Kobel (2	VV	11 0
2002 01 6	D11.44	21
2002 Clemson Super		-2)
Kingsmore Stadium • (
Clemson	W	9-6
Clemson	L	8-7
Clemson	L	7-4
1999 Fayetteville Rec	gional (1-2)	
Baum Stadium • Fayett	teville, Ark.	
Delaware	W	10-6
SMS	Ë	9-8 (10)
Clemson	Ĺ	12-4
Cicilison	-	12 7
1998 Midwest Region	nal (1-2)	
Eck Stadium • Wichita,		
Arizona State	L	0.4
Wichita State		8-4
	W	3-2 (11)
Georgia Tech	L	2-0
1996 Central II Regio		
Dan Law Field • Lubbo	ck, Texas	
Oklahoma State	L	6-5
Southern California	L	15-5
1995 Midwest I Regio	nal (0-2)	
Eck Stadium • Wichita,	Kan.	
Stanford	L	10-3
Texas Tech	L	14-10
1990 Midwest Region	nal (0-2)	
Eck Stadium • Wichita,		
Fordham	L	8-5
Wichita State	Ĺ	7-6
memta state	-	10
1989 Northeast Regi	onal (/I-1)	
		ın.
Municipal Stadium • W		
Le Moyne	L	7-5
George Washington	W	8-2
Illinois	W	9-2
Arizona State	W	1-0
Le Moyne	W	6-5
1989 College World S	eries (1-2)	
Rosenhlatt Stadium • (

Le Moyne	W	6-5
1989 College Wor	ld Series (1-2)	
Rosenblatt Stadiur	n • Omaha, Neb.	
Wichita State	L	3-2
North Carolina	W	7-3
Wichita State	L	8-4
1988 Midwest Re	nional (0-2)	

Allie P. Reynolds Stadiun	n • Still	water, Okla.
Loyola-Marymount	L	8-3
Oklahoma State	L	13-7



|| ROAD TO OMAHA HISTORY

1987	NCAA	South I	Regional	(4-0)

Joe W. Davies Stadiun	n• Hunts	ville, Ala.
Middle Tenn. State	W	10-7
West Virginia	W	7-2
Clemson	W	6-5 (10)
Clemson	W	4-2

1987 College World Series (1-2)

Rosenblatt Stadiur	n • Omaha, Neb.	
Texas	L	13-6
Georgia	W	5-4
LSU	L	5-2

1986 NCAA Midwest Regional (1-2)

Allie P. Reynolds S	Stadium • Stillwater, C)kla.
Oregon State	W	4-3
Stanford	L	2-0
Oregon State	L	1-0

1985 South II Regional (4-0)

Seminole Stadium	 Tallahassee, Fla. 	
Eastern Kentucky	W	20-13
George Mason	W	13-9
Florida State	W	7-6
Georgia Tech	W	7-5

1985 College World Series (2-2)

Rosenblatt Stadium	• Omaha, Neb.	
South Carolina	W	1-0
Mississippi State	L	5-4
Stanford	W	10-4
Техас	1	8-7

1983 Midwest Regional (0-2)

Allie P. Reynolds	Stadium •	Stillwater, Okla.
Oral Roberts	L	7-6
Wichita State	L	6-3

1980 Midwest Regional (1-2)

J.L. Johnson Stadium	 Tulsa, Okla. 	
Oral Roberts	W	3-2
Missouri	L	6-0
California	L	7-1

1979 East Regional (4-0)

Seminole Stadium •	Tallahassee, Fla.	
George Washington	W	12-11
Florida	W	9-1
Delaware	W	8-6
Delaware	W	4-3

1979 College World Series (3-2)

comogo moma		
Rosenblatt Stadium •	Omaha, Neb.	
Pepperdine	W	5-4
Arizona	W	10-3
Texas	W	9-4
Cal State Fullerton	L	13-10
Cal State Fullerton	L	2-1

1973 NCAA District VI (0-2)

Arlington Stadium • A	rlington, Texas	
Trinity	L	6-0
Texas-Pan American	L	4-2



All-American catcher Ronn Reynolds was a pivotal piece in leading Arkansas to its first College World Series appearance in 1979 and a runner-up finish. Reynolds led the offense by hitting .347 and driving in 42 runs. He was a unanimous All-SWC selection and made the SWC All-Tournament team.

CONFERENCE TOURNAMENT HISTORY |

١

4-3

7-1

3-2

2018 SEC Tournament (2-1) Hoover Metropolitan Stadium • Hoover, A			
			Hoover, Ala.
	South Carolina	W	13-8
	Florida	W	8-2
	LSU	L	2-1

2017	SEC	Tournament (3-2)	
2011	SEC	ioui iidillelli (3-2)	

Hoover Metropolita	ın Stadiur	m • Hoover, Ala.
Mississippi State	L	4-3
Auburn	W	12-0 (7)
Mississippi State	W	9-2
Florida	W	16-0 (7)
LSU	L	4-2

2015 SEC Tournament (2-2)

Hoover Metropolitan Stadium • Hoover, Ala.			loover, Ala.
	Tennessee	W	2-1
	Florida	W	7-6
	LSU	L	10-5
	Florida	L	10-0

2014 SEC Tournament (3-2)

Hoover Metropolitan Stadium • Hoover, Ala.		
Texas A&M	W	4-0
Ole Miss	W	2-1
LSU	L	7-2
Ole Miss	W	8-7
LSU	L	11-1

2013 SEC Tournament (2-1)

Hoover Metropolitan Stadium • Hoover, Ala.		
Ole Miss	W	2-1 (10)
LSU	W	4-1
LSU	L	3-1

2012 SEC Tournament (0-2)

Regions Park • Hoo		
Mississippi State	L	9-1
Ole Miss	L	2-0

2011 SEC Tournament (2-2)

Regions Park • Hoover, Ala.			
Alabama	L	7-4	
Mississippi State	W	7-2	
Alabama	W	4-1	
Vanderbilt	L	3-2	

2010 SEC Tournament (0-2)

Regions Park •	Hoover, Ala.	
Vanderbilt	L	2-0
Florida	1	5-4

2009 SEC Tournament (2-2)

Regions Park		
Florida	W	8-5
Georgia	L	2-1
Florida	W	10-7
Vanderbilt	L	11-1

2007 SEC Tournament (3-1)

Regions Park • Hoover, Ala.			
Alabama	W	6-0	
South Carolina	W	6-0	
South Carolina	W	3-2	
Vanderbilt	L	7-4	

2006 SEC Tournament (0-2)

Hoover Metropolitan	Stadium	· Hoover, Ala.
Ole Miss	L	9-4
Alabama	L	4-3

2005 SEC Tournament (0-2)

Hoover Metropoli	tan Stadium •	Hoover, Ala.
Florida	L	9-8
Alabama	L	5-4

2004 SEC Tournament (2-2)

an Stadium	• Hoover, Ala.
L	8-6
W	4-3
W	4-1
L	3-2
	L W

2003 SEC Tournament (0-2)

Hoover	metropolitan	Stadium	 Hoover, Ala. 	
LSU		L	5·	-4
Ole Mis	S	L	8	-7

2002 SEC Tournament (1-2)

Stadium • Hoover	r, Ala.
L	10-1
W	8-5
L	6-2
	L

1999 SEC Tournament (4-2)

Hoover Metropolitan Stadium • Hoover, Ala.		
Kentucky	W	6-4
Auburn	L	3-2 (11)
LSU	W	9-8
Auburn	W	9-5
Auburn	W	9-6
Alabama	L	9-3

1998 SEC Tournament (3-1)

Hoover Metropolitan Stadiun			 Hoover, Ala.
	LSU	W	8-4
	Mississippi State	W	10-3
	Mississippi State	W	7-3
	Auburn	L	7-5

1997 SEC Tournament (0-1)

Golden Park •	Columbus, Ga.	
Auburn	L	7-3

1996 SEC Tournament (0-1)

Hoover	Metropolitan	Stadium •	Hoover, Ala	
Kentuc	ky	L		7-5

1995 SEC W. Div. Tournament (2-2)

Dudy Noble Fiel	d · Starkville, Mis	SS.
Ole Miss	W	5-2
Alabama	W	5-2
Alabama	L	8-7
LSU	L	7-6

1994 SEC W. Div. Tournament (0-2)

Swayze Field •	Oxford, Miss.	
Auburn	L	3-1 (17)
LSU	L	5-2

1993 SEC W. Div. Tournament (1-2)

Alex Box Stadium	• Baton Rouge, La.	
Mississippi State	W	5-2
Auburn	L	3-1
LSU	L	13-7

1992 SEC Tournament (1-2)

Superdome • New	Orleans, La.	
South Carolina	W	8-6
LSU	L	8-1
South Carolina	L	9-5

SWC Tournament (18-25)

1990 SWC Tournament (1-2)

Disch-Falk Fiel	d • Austin, Texas	
Rice	W	7-5
Texas	L	11-4
Houston	L	7-1

1989 SWC Tournament (1-2)

Olsen Field • College Station, Texas		
Texas	L	8-3
Houston	W	5-4
Texas	L	9-1

1988 SWC Tournament (0-2) George Cole Field • Fayetteville, Ark.

Texas A&M

Texas

Texas

1987 SWC Tournament (2-2)			
Texas A&M	W	4-3	
Texas	L	10-3	
Houston	W	14-9	

1

1986 SWC Tournament (0-1)

Olsen Field • C	College Station, Texas	
Texas A&M	L	4-0

1985 SWC Tournament (3-0)

George Cole Field	 Fayetteville, Ark. 	
Baylor	W	6-4
Texas	W	9-5
Texas	W	10-6

1984 SWC Tournament (0-2)

Disch-Falk Field	• Austin, Texas	
Texas	L	8-1
Rice	L	8-1

1983 SWC Tournament (3-2)

Disch-Falk Field • Austin, Texas				
Houston	W	4-3		
Texas	L	9-2		
Houston	W	9-7		
Texas	W	5-4		
Texas	L	14-0		

1982 SWC Tournament (1-2)

Olsen Field • College Station, Texas			
Houston	W	9-6	
Texas	L	8-0	
Houston	L	9-8	

1981 SWC Tournament (2-2)

Disch-Falk Field	· Austin. Texas	
Houston	L	7-2
Rice	W	5-4
Houston	W	9-3
Texas	L	11-1

1980 SWC Tournament (3-2)

Olsen Field · Co	llege Station, Te	xas
Texas A&M	W	19-10
Texas	L	6-4
Texas Tech	W	6-5
Texas	W	8-
Texas	1	9-2

1979 SWC Tournament (2-2)

Disch-Falk Field • Austin, Texas			
Baylor	W	6-1	
Texas	L	6-2	
Texas A&M	W	6-2	
Texas	L	12-6	

1978 SWC Tournament (0-2)

Disch-Falk Field	I ∙ Austin, Texas	
Baylor	L	1-0
Texas A&M	L	5-0

1977 SWC Tournament (0-2)

Disch-Falk Field	1 • Austin, Texas	
Texas A&M	L	5-2
Texas	L	8-1



Jess Todd struck out a school-record 17 batters, including the first nine hitters he faced, in Arkansas' 6-0 win over South Carolina in the 2007 SEC Tournament.

|| ALL-AMERICANS (24)



Tim Lollar P/DH - 1978



Ronn Reynolds C - 1979



Steve Krueger LHP - 1980



Kevin McReynolds OF - 1980, 81



Jeff King 3B - 1985, 86



Mike Loggins OF - 1985



Ralph Kraus 0F - 1986



Andy Skeels C - 1987



Troy Eklund OF - 1989



Greg D'Alexander 3B - 1990



Phillip Stidham RHP - 1990, 91



Kenderick Moore 2B - 1996





Ryan Lundquist OF - 1997



Charlie Isaacson RHP - 1999



David Walling RHP - 1998, 99



Jess Todd RHP - 2007



Nick Schmidt LHP - 2006, 07



Zack Cox INF - 2010



Brett Eibner OF/RHP - 2010



Matt Reynolds INF - 2012



Ryne Stanek RHP - 2013



Andrew Benintendi OF - 2015




Blaine Knight RHP - 2018



Carson Shaddy INF - 2018

FRESHMAN ALL-AMERICANS (21)



Jeff King 3B - 1984




Phillip Stidham RHP - 1989



Matt Carnes RHP - 1995



Matt Erickson 3B - 1995



Brian Kirby OF - 1998



Charlie Isaacson RHP - 1999



Jake Dugger OF - 2004



Danny Hamblin DH - 2004



Nick Schmidt LHP - 2005



Shaun Seibert RHP - 2005



James Ewing 2B - 2006



Brett Eibner OF/RHP - 2008



Zack Cox 3B - 2009



Barrett Astin RHP - 2011



Dominic Ficociello INF - 2011



Nolan Sanburn RHP - 2011



Tyler Spoon OF - 2013



Keaton MicKinney RHP - 2015



Dominic Fletcher CF - 2017



Heston Kjerstad OF - 2018




Casey Martin INF - 2018

ALL-SEC (44) || A





Allen Williams INF - 1992 (2nd) 1994 (2nd)



Ty Bilderback OF - 1995 (1st)



Kit Pellow DH - 1995 (1st)




Matt Carnes RHP - 1996 (2nd), 1997 (2nd)



Kenderick Moore 2B - 1996 (1st)



Matt Erickson 3B - 1996 (2nd) 1997 (1st)



Jeremy Jackson OF - 1997 (1st)



Ryan Lundquist OF - 1997 (1st), 1998 (2nd)



Charlie Isaacson RHP - 1999 (1st)



Rodney Nye 3B - 1999 (2nd)



David Walling RHP - 1998 (1st), 1999 (2nd)



Ryan Fox OF - 2003 (1st)



Scott Hode SS - 2004 (2nd)



Clint Arnold OF - 2005 (Fr.)



Jake Dugger OF - 2006 (2nd)



Jess Todd RHP - 2007 (1st)



Nick Schmidt LHP - 2005 (Fr.), 2006 (1st), 2007 (1st)



Dallas Keuchel LHP - 2007 (Fr.)



Logan Forsythe 3B - 2008 (1st)



Zack Cox INF - 2010 (1st)



Brett Eibner OF/RHP - 2010 (2nd)



Drew Smyly LHP - 2010 (2nd)



DJ Baxendale RHP - 2011 (2nd)



Dominic Ficociello INF - 2011 (Fr., Def.), 2012 (Def.)



Bo Bigham INF - 2012 (2nd)



Matt Reynolds INF - 2012 (1st)



Brian Anderson OF - 2013 (2nd)




Ryne Stanek RHP - 2013 (1st)



Jake Wise C - 2014 (Def.)



Eric Fisher 1B - 2014 (2nd, Def.)



Andrew Benintendi OF - 2014 (Fr.), 2015 (1st)



Zach Jackson RHP - 2015 (1st)



Keaton McKinney RHP - 2015 (Fr.)



Bobby Wernes 3B - 2015 (Def.)



Jax Biggers SS - 2017 (2nd)



Grant Koch C - 2017 (1st)



Dominic Fletcher CF - 2017 (Fr.)



Heston Kjerstad OF - 2018 (2nd, Fr.)



Carson Shaddy INF - 2018 (1st)



Eric Cole OF - 2018 (2nd)



Blaine Knight RHP - 2018 (2nd)



Casey Martin INF - 2018 (2nd, Fr.)



Grant Koch C - 2018 (Def.)



Dominic Fletcher OF - 2018 (Def.)



|| ALL-SWC / ALL-TOURNAMENT

All-SWC Selections	
Player, Pos.	Year(s)
Marc Brumble, OF	1977
Kevin Campbell, RHP	1984
Bubba Carpenter, 1B/OF	1989-91
Charlie Corbell, RHP	1982
Greg D'Alexander, 3B	1989-90
Billy Dees, 1B	1982-83
Tim Deitz, RHP	1985
Bobby Edwards, RHP	1987-88
Troy Eklund, OF	1988-89
Fred Farwell, RHP	1985
Tony Gilmore, C	1990
Jeff Hemm, C	1978
John Hennell, 1B	1981
Mark Johnson, OF	1990-91
Jeff King, 3B	1985-86
Ralph Kraus, OF	1986
Steve Krueger, LHP	1979-80
Mike Loggins, OF	1984-85
Tim Lollar, LHP/DH	1978
Scott Loseke, OF	1983
Kevin McReynolds OF	1980-81
Bill Montgomery, OF	1976
Mike Oquist, RHP	1989
Tom Pagnozzi, C	1983
Steve Parker, RHP	1986
Dave Patterson, 1B	1986
Tim Peters, RHP	1987
Kirk Piskor, C/OF	1991
Scott Pose, OF	1989
Johnny Ray, 2B	1978-79

Ronn Reynolds, C	1979
Norm Roberts, OF	1983, 85
Kenny Rogers, 3B	1981
Andy Skeels, C	1987
Phillip Stidham, RHP	1989-91
Mark Swope, RHP	1989-90
Scott Tabor, RHP	1981-82
Tim Thomas, 2B	1990
Dave Van Horn, 2B	1982
Ed Wallace, 1B	1979
Larry Wallace, SS	1979
Doyle Wilson, C	1986

SWC All-Tournament Selections	
Player, Pos.	Year(s)
Marc Brumble, OF	1979
Bubba Carpenter, 1B	1990
Don Carter, OF	1981
Randell Carter, 2B	1980
Charlie Corbell, P	1983
Tim Deitz, P	1985
Fred Farwell, P	1985
Jeff Hemm, C	1977
John Hennell, 1B	1979-81
Jeff Houck, OF	1990
Jeff King, 3B	1984, 1985
Ralph Kraus, OF	1986
Mike Loggins, OF	1985
Scott Loseke, OF	1982, 1983
Kevin McReynolds, OF	1980 (MVP)
Dave Patterson, 1B	1985 (MVP)
Kirk Piskor, OF	1990

Johnny Ray, 2B	1979
Ronn Reynolds, C	1979, 1980
Norm Roberts, OF	1983, 1985
Mike Robinson, OF	1982
Kenny Rogers, 3B	1981
Andy Skeels, C	1987
Scott Tabor, P	1979
Reggie Thomas, DH/OF	1980, 1981
Dave Van Horn, 2B	1982
Reggie Thomas, DH/OF	1980, 1981
Dave Van Horn, 2B	1982
Larry Wallace, SS	1979
Doyle Wilson, C	1985


SEC All-Tournament Selections	
Player, Pos.	Year(s)
Bo Bigham, 2B	2009
Luke Bonfield, OF/DH	2017
Mark Burnett, 2B	1999
Brent Caldwell, C	1998
Matt Carnes, RHP	1995
Cody Clark, C	2002
Casey Coon, OF	2007
Zack Cox, 3B	2009
Jake Dugger, OF	2004
Scott Epps, C	1992
Danny Hamblin, 1B	2007
Joe Jester, SS	1998-99
Casey Martin, 3B	2018
James McCann, C	2011
Kenderick Moore, 1B/0F	1994, 99
Kacey Murphy, LHP	2017

Rodney Nye, 1B	1998, 1999 (MVP)
Nick Pitts, OF	2003
Kyle Robinson, OF	2011
Nick Schmidt, LHP	2007
David Skeels, C	1995
Chad Spanberger, 1B	2017 (MVP)
Tyler Spoon, OF	2013
Ryne Stanek, RHP	2013
Jess Todd, RHP	2007
Ben Tschepikow, SS	2009
Matt Vinson, OF	2013
Jack Welsh, OF	1998

CWS All-Tournament Selections Player, Pos. Year(s) 1979 2018 Marc Brumble, OF Dominic Fletcher, CF 2018 Jared Gates, 1B 1985 Jeff King, 3B Heston Kjerstad, LF 2018 Blaine Knight, RHP 2018 Ralph Kraus, OF 1985 Steve Krueger, LHP Casey Martin, 3B 1979 2018 Kevin McReynolds, OF 1979

1979

Larry Wallace, SS



Outfielder Kevin McReynolds earned the distinction as one of the greatest Razorbacks of all time after his three years in Fayetteville. McReynolds was named an All-American and All-SWC player in 1980 and 1981. He was a member of Arkansas' first College World Series team in 1979 and went on to have a productive MLB career, playing 12 seasons combined between the San Diego Padres, New York Mets and Kansas City Royals.

MLB DRAFT (224) ||



Key: Players selected in the June first-year player draft unless otherwise noted. Following the 1987 season there has only been one draft (June Draft). The first MLB Draft was held in 1965. Prior to 1965, players just signed professional contracts once their collegiate careers were over.

- \$ Selected in January draft
- % Selected in June secondary draft * Played or plays in the Major Leagues
- ^ Returned to school

First-Round	Razorbacks
-------------	------------

1979 (2)

Ronn Reynolds, C^*

Johnny Ray, 2B*

Year	Player	Team	Rd (Pick)						
1981	Kevin McReynolds, OF	Padres	1st (6)						
1986	Jeff King, SS/3B	Pirates	1st (1)						
1999	David Walling, RHP	Yankees	1st (27)						
2007	Nick Schmidt, LHP	Padres	1st (23)						
2008	Logan Forsythe, 3B	Padres	1st (46)						
2010	Zack Cox, 3B	Cardinals	1st (25)						
2013	Ryne Stanek, RHP	Rays	1st (29)						
2015	Andrew Benintendi, OF	Red Sox	1st (7)						
1965	(1)								
Bill Gr	ay, OF	Twins	37th (665)						
1973	• •								
	Cochran, 2B	Cardinals	33rd (683)						
	nan Smith, OF	Cardinals	45th (733)						
	ıy Neal, OF	Cardinals	47th (737)						
Steph	en Ballard, 1B	Cardinals	48th (739)						
1975	(1)								
Richa	rd Miller, P	Astros	15th (350)						
1976	· ·								
Byron	Ormsby, SS	Red Sox	16th (382)						
1977	(1)								
Tim L	ollar, LHP^*	Indians	5th (115)						
1978	(3)								
	ollar, LHP*	Yankees	4th (104)						
Arvis	Harper, OF	Astros	14th (349)						
Bill Ba	akewell, RHP^	Reds	28th (657)						

White Sox

Astros

Steve Krueger, LHP	Mariners	4th (84)
Ronn Reynolds, C*	Mets	5th (105)
John Hennell, 1B^	Mets	15th (365)
Randall Carter, 2B	Rangers	19th (482)
Todd Zacher, 3B^	Dodgers	28th (684)
1981 (7)		
Kevin McReynolds, OF*	Padres	1st (6)
Reggie Thomas, OF	Tigers	8th (197)
Scott Tabor, RHP^	Braves	12th (296)
Don Carter, OF	Expos	12th (302)
John Hennell, 1B	Padres	13th (316)
Todd Zacher, 3B	Giants	23rd (579)
Ed Vidmar, P	White Sox	32nd (770)
1982 (5)		
Chris Shaddy, SS	Blue Jays	8th (186)
Dave Van Horn, 2B	Braves	10th (245)
Scott Tabor, RHP	Tigers	11th (282)
Ed Myers, RHP	Athletics	12th (313)
Scott Glanz, P	Angels	13th (321)
1983 (5)		
Mike Robinson, OF	Cardinals	5th (130)
Tom Pagnozzi, C*	Cardinals	8th (208)
Scott Loseke, OF	Reds	11th (264)
Charlie Corbell, RHP	Giants	21st (534)
Bobby Joe Edmonds, OF%	Cardinals	3rd (55)
1984 (4)		
Brett Harrison, SS	Cardinals	4th (87)
Jim Ward, 2B	Dodgers	5th (129)
Mark Berry, C	Reds	6th (137)
Derrick Richardson, 3B% [^]	Cubs	2nd (39)
1985 (10)		
Mike Loggins, OF	Royals	3rd (71)
Ellic Doby 2D	Drauge	E+b (120)

Braves

Cardinals

Orioles

Dodgers

Astros

Reds

Phillies

Cardinals

Reds

5th (120)

6th (136)

8th (202) 8th (203)

10th (246)

14th (352)

20th (500)

21st (538)

22nd (566)

A	

Ellis Roby, 2B

Tim Deitz, RHP

Mark Jackson, INF/OF Norm Roberts, OF

Fred Farwell, LHP

Gary Murphy, RHP

Derrick Richardson, INF

Howard Hilton, RHP*

Gary Curtis, SS

5th (109)

12th (294)

Jeff King was selected with the No. 1 overall pick of the 1986 draft by the Pittsburgh Pirates. He played 11 seasons with the Pirates and Kansas City Royals. He is one of eight Razorbacks to be drafted in the first round.

MLB	DRAFT	(224)	A
1986 (7)			
Jeff King, SS/3B*		Pirates	1st (1)
Kevin Campbell,	RHP*	Dodgers	5th (120)
Doyle Wilson, C		Indians	10th (239)
Ralph Kraus, OF	D.	Yankees	10th (262)
Steve Parker, LHI Dave Patterson,		Cubs Giants	12th (298) 14th (344)
Bob Chadwick, P		Brewers	6th (92)
	70	biewers	Oth (72)
1987 (8) Andy Skeels, C		Padres	7th (172)
Jim Kremers, 3B,	/0F^*	Reds	8th (206)
Keith Helton, LHI	Þ	Mariners	14th (344)
Spencer Wilkinso		Rangers	14th (362)
Ray Harris, LHP^		Angels	14th (368)
Tim Sherrill, LHP	*	Cardinals	18th (461)
Mike Sisco, SS	LIDA	Mariners	20th (500)
John Cebuhar, LI	17"	Reds	22nd (569)
1988 (4)		Draves	2nd (22)
Jim Kremers, C* John Cebuhar, LI	НЪ	Braves Cardinals	2nd (33) 14th (366)
Ray Harris, LHP	Ш	Athletics	22nd (567)
Troy Eklund, OF^		Indians	35th (891)
1989 (7)			
Cole Hyson, RHP		Astros	9th (228)
Mike Oquist, RHP)*	Orioles	13th (321)
Troy Eklund, OF		Rangers	25th (637)
Dennis Fletcher,	Р	Cardinals	28th (716)
Greg D'Alexande	r, 3B/C^	Orioles	31st (789)
Scott Pose, OF*		Reds	34th (885)
Rod Stillwell, SS		Royals	60th (1,417)
1990 (3)		Actroc	Q+h (210)
Tony Gilmore, C Phil Stidham, RH	D^*	Astros Braves	8th (218) 11th (282)
Mark Swope, RHF		Twins	11th (293)
1991 (4)			
Doug Bennett, RI	НP	Dodgers	5th (144)
Phil Stidham, RH	P*	Tigers	15th (401)
Mark Johnson, 0		Royals	17th (445)
Brian Dennison,	LHP	Brewers	23rd (599)
1992 (1) Allen Williams, 3	D	Red Sox	46th (1,290)
Alleli Williams, Si	D	neu sox	40(11 (1,270)
1993 (3)			
Tom Czanstkows		Astros	26th (728)
Ryan Whitaker, R Kortney Paul, C^	HP	Athletics Cardinals	27th (769) 48th (1,332)
1994 (4) Bob Hughes, OF		Expos	18th (504)
Doyle Preston, 3	B/1B	Reds	35th (968)
Scott Cunningha		Cardinals	37th (1,034)
Todd Abbott, RHI	ΣΛ	Indians	38th (1,053)
1995 (6)			
Jeff Parsons, SS	LID	Mets	5th (133)
Alan Mahaffey, L	пг	Twins	16th (436)
Tim Mosley, RHP Ty Bilderback, Of	=	Cubs Angels	27th (756) 31st (844)
Chris Clark, OF^		Tigers	35th (966)
Todd Abbott, RHI	?	Athletics	44th (1,212)
1996 (4)			
Jason Stephens,	RHP	Angels	9th (265)
Kit Pellow, OF*		Royals	22nd (649)
Richie Nye, RHP	LUDA	Twins	23rd (667)
Barry Lunney Jr.	, LHP^	Twins	45th (1,316)
1997 (6) Matt Carnes, RHF)	Twins	7th (213)
Matt Carnes, RHF Matt Erickson, 3E		Marlins	7th (213) 7th (216)
Jeremy Jackson		Rockies	8th (252)
Chris Clark, OF		Marlins	34th (1,026)
Dan Wright, RHP	۸*	Braves	46th (1,359)
Jason McConnel		Twins	48th (1,384)
1998 (2)			
Ryan Lundquist,	OF^	Twins	10th (289)
Eric Hinske, 3B*		Cubs	17th (496)



⚠ || MLB DRAFT (224)

A	DRAI I	(224)
1999 (7) David Walling, RHP	Yankees	1st (27)
Dan Wright, RHP*	White Sox	2nd (64)
Rodney Nye, 3B	Mets	7th (226)
Joe Jester, INF	Giants	7th (228)
Ryan Lundquist, OF	Reds	8th (248)
Kevin Vent, RHP	Giants	8th (258)
Mark Burnett, 2B	Reds	20th (608)
2000 (3)	F	445 (10.4)
Cliff Lee, LHP* Matt Riethmaier, RHP	Expos Phillies	4th (104) 5th (145)
Brad Bohannon, RHP	White Sox	28th (832)
2001 (3)		
Wes McCrotty, LHP	Marlins	23rd (692)
Brian Kirby, C	Indians	31st (937)
Charlie Isaacson, RHP [^]	Cubs	34th (1,008)
2002 (2) Charlie Isaacson, RHP	Yankees	29th (876)
Gary Hogan, RHP	Rangers	32nd (952)
	Rangers	JEHU (JJE)
2003 (4) Scott Roehl, RHP	Indians	10th (288)
Andrew Wishy, OF	Rangers	12th (346)
Jarrett Gardner, RHP	Red Sox	19th (564)
Ryan Fox, OF	Rockies	21st (617)
2004 (4)		
Jay Sawatski, LHP	Twins	8th (241)
Brady Toops, C	Cardinals	10th (300)
Haas Pratt, 1B Clint Brannon, LHP	Athletics Rangers	30th (907) 34th (1,011)
2005 (3)		
2005 (3) Scott Bridges	Giants	8th (278)
Scott Hode, SS	Cubs	24th (730)
Casey Rowlett, OF/INF	Cardinals	32nd (980)
2006 (5)		
Danny Hamblin, 1B^	Athletics	9th (278)
Craig Gentry, OF*	Rangers	10th (298)
Blake Parker, C* Devin Collis, LHP	Cubs Rockies	16th (479) 26th (768)
Daryl Maday, RHP	Giants	30th (896)
2007 (9)		
Nick Schmidt, LHP	Padres	1st (23)
Duke Welker, RHP*	Pirates	2nd (68)
Jess Todd, RHP*	Cardinals	2nd (82)
Danny Hamblin, 1B/3B	Athletics	10th (330)
Chris Rhoads, RHP	Phillies	28th (863)
Brian Walker, C Jacob Julius, OF	Angels Orioles	29th (898) 33rd (997)
Jake Dugger, OF	Nationals	49th (1,417)
Matt Willard, SS	Indians	49th (1,423)
2008 (4)		
Logan Forsythe, 3B*	Padres	1st (46)
Cliff Springston, LHP	Rangers	11th (333)
Jeff Nutt, C	Yankees	25th (770)
Aaron Murphree, OF	Padres	27th (825)
2009 (6) Dallas Keuchel, LHP*	Astros	7th (221)
Stephen Richards, LHP	Marlins	8th (248)
		15th (452)
	Royals	
Scott Lyons, INF Ben Tschepikow, INF	Royals Royals	
Scott Lyons, INF		17th (512) 33rd (993)
Scott Lyons, INF Ben Tschepikow, INF	Royals	17th (512) 33rd (993)
Scott Lyons, INF Ben Tschepikow, INF Mike Bolsinger, RHP^ Ryan Cisterna, C	Royals Athletics Angels	17th (512) 33rd (993) 34th (1,041)
Scott Lyons, INF Ben Tschepikow, INF Mike Bolsinger, RHP^ Ryan Cisterna, C 2010 (8) Zack Cox, 3B	Royals Athletics Angels Cardinals	17th (512) 33rd (993) 34th (1,041) 1st (25)
Scott Lyons, INF Ben Tschepikow, INF Mike Bolsinger, RHP^ Ryan Cisterna, C 2010 (8) Zack Cox, 3B Brett Eibner, CF*	Royals Athletics Angels Cardinals Royals	17th (512) 33rd (993) 34th (1,041) 1st (25) 2nd (54)
Scott Lyons, INF Ben Tschepikow, INF Mike Bolsinger, RHP^ Ryan Cisterna, C 2010 (8) Zack Cox, 3B Brett Eibner, CF* Drew Smyly, LHP*	Royals Athletics Angels Cardinals Royals Tigers	17th (512) 33rd (993) 34th (1,041) 1st (25) 2nd (54) 2nd (68)
Scott Lyons, INF Ben Tschepikow, INF Mike Bolsinger, RHP^ Ryan Cisterna, C 2010 (8) Zack Cox, 3B Brett Eibner, CF* Drew Smyly, LHP* Andy Wilkins, IB*	Royals Athletics Angels Cardinals Royals Tigers White Sox	17th (512) 33rd (993) 34th (1,041) 1st (25) 2nd (54) 2nd (68) 5th (158)
Scott Lyons, INF Ben Tschepikow, INF Mike Bolsinger, RHP^ Ryan Cisterna, C 2010 (8) Zack Cox, 3B Brett Eibner, CF* Drew Smyly, LHP* Andy Wilkins, IB* Mike Bolsinger, RHP*	Royals Athletics Angels Cardinals Royals Tigers White Sox Diamondbacks	17th (512) 33rd (993) 34th (1,041) 1st (25) 2nd (54) 2nd (68) 5th (158) 15th (451)
Scott Lyons, INF Ben Tschepikow, INF Mike Bolsinger, RHP^ Ryan Cisterna, C 2010 (8) Zack Cox, 3B Brett Eibner, CF* Drew Smyly, LHP* Andy Wilkins, IB*	Royals Athletics Angels Cardinals Royals Tigers White Sox	17th (512) 33rd (993) 34th (1,041) 1st (25) 2nd (54) 2nd (68) 5th (158)



Andrew Benintendi was selected seventh overall by the Boston Red Sox in the 2015 MLB Draft, becoming the eighth Razorback to be selected in the first round and the highest Arkansas player selected since Jeff King went No. 1 overall in 1986.

2011 (6)		
James McCann, C*	Tigers	2nd (76)
Collin Kuhn, OF	White Sox	17th (531)
Trent Daniel, LHP [^]	Tigers	23rd (707)
Kyle Robinson, OF	White Sox	28th (861)
Jarrod McKinney, OF	Astros	31st (940)
Geoffrey Davenport, LHP	Indians	43rd (1,298)
2012 (8)		
Matt Reynolds, INF*	Mets	2nd (71)
Nolan Sanburn, RHP	Athletics	2nd (74)
DJ Baxendale, RHP	Twins	10th (310)
Tim Carver, INF	Phillies	19th (608)
Sam Bates, OF	Royals	28th (893)
Randall Fant, LHP^	Indians	29th (893)
Derrick Bleeker, OF/RHP	Orioles	37th (1,122)
Jacob Morris, OF^	Indians	37th (1,133)
2013 (11)		
Ryne Stanek, RHP*	Rays	1st (29)
Colby Suggs, RHP	Marlins	2nd (73)
Barrett Astin, RHP*	Brewers	3rd (90)
Dominic Ficociello, INF	Tigers	12th (366)
Trent Daniel, LHP	Rockies	17th (499)
Brandon Moore, RHP	Brewers	17th (512)
Jacob Morris, OF	White Sox	24th (723)
Tyler Wright, LHP	Mariners	26th (777)
Randall Fant, LHP	Astros	29th (857)
Eric Fisher, INF [^]	Marlins	30th (892)
Matt Vinson, OF	Diamondbacks	37th (1,110)
2014 (6)		
Brian Anderson, INF*	Marlins	3rd (76)
Chris Oliver, RHP	Phillies	4th (112)
Jalen Beeks, LHP*	Red Sox	12th (374)
Michael Gunn, RHP	Red Sox	16th (494)
Eric Fisher, 1B	Marlins	17th (497)
Tyler Spoon, OF [^]	Athletics	36th (1,092)

2015 (4)		
Andrew Benintendi, OF*	Red Sox	1st (7)
Trey Killian, RHP	Rockies	9th (257)
Bobby Wernes, INF	Astros	30th (889)
Tyler Spoon, OF	Red Sox	35th (1,041)
2016 (6)		
Zach Jackson, RHP	Blue Jays	3rd (102)
Clark Eagan, OF	Pirates	9th (285)
Dominic Taccolini, RHP [^]	Blue Jays	16th (492)
Michael Bernal, SS	Giants	29th (876)
Doug Willey, RHP	Angels	32nd (966)
James Teague, RHP	Orioles	37th (1,111)
2017 (6)		
Trevor Stephan, RHP	Yankees	3rd (92)
Chad Spanberger, INF	Rockies	6th (176)
Cannon Chadwick, RHP	Mets	9th (277)
Dominic Taccolini, RHP	Padres	10th (288)
Blaine Knight, RHP [^]	Rangers	29th (884)
Josh Alberius, RHP	Marlins	36th (1,079)
		,,,,,,,
2018 (11)		
Blaine Knight, RHP	Orioles	3rd (87)
Eric Cole, OF	Royals	4th (122)
Grant Koch, C	Pirates	5th (144)
Jax Biggers, INF	Rangers	8th (239)
Carson Shaddy, INF	Nationals	10th (311)
Kacey Murphy, LHP	Tigers	11th (315)
Evan Lee, LHP	Nationals	15th (461)
Barrett Loseke, RHP	Yankees	17th (517)
Jake Reindl, RHP	Cubs	17th (518)
Isaiah Campbell, RHP^	Angels	24th (721)
Zack Plunkett, C^	Diamondbacks	37th (1,119)





Former Arkansas players have made an appearance in Major League Baseball, starting with Chuck Tompkins in 1912.

DRAFT STREAK

Arkansas has had at least one player selected in each of the past 44 MLB Drafts, dating back to 1975. In the 2018 MLB Draft, Arkansas tied the school record with 11 players selected, marking the third time (1985, 2013) it has had double figure players taken in a single draft.

BENINTENDI WINS WORLD SERIES WITH BOSTON

Former Razorback and national player of the year Andrew Benintendi became a World Series champion with the Boston Red Sox last year after going five games against the Los Angeles Dodgers. Benintendi is the fourth former Razorback to win a World Series title, joining Dick Hughes (1967 - St. Louis), Eric Hinske (2007 - Boston; 2009 - NY Yankees) and Dallas Keuchel (2017 - Houston).

BEEKS MAKES MAJOR LEAGUE DEBUT

In early June, left-handed pitcher Jalen Beeks became the 59th former Razorback to make an appearance in an MLB game when he earned the spot start for the Boston Red Sox against the Detroit Tigers. Beeks was one of Boston's top pitching prospect in AAA Pawtucket prior to his debut. He was traded to Tampa Bay later in the year and he made 12 appearances for the Rays out of the bullpen.

BEST OF THE BEST

Kevin McReynolds leads all #ProHogs with 211 career home runs, while Johnny Ray has a career-best 1,502 hits. Cliff Lee holds nearly every pitching record, including 143 wins on the mound and 1,824 strikeouts in 2,156.2 innings of work.

#PROHOGS AT THE PLATE

Name	Yrs	From	To	ASG	G	PA	AB	R	Н	2B	3B	HR	RBI	SB	CS	ВВ	S0	BA	OBP	SLG	OPS	Yrs at Ark
Brian Anderson	2	2017	2018	0	181	765	674	98	183	41	5	11	73	2	4	72	157	.272	.354	.396	.354	2012-14
Andrew Benintendi	3	2016	2018	0	333	1437	1257	203	354	78	8	38	191	42	8	151	243	.282	.359	.447	.806	2014-15
Bud Bloomfield	2	1963	1964	0	8	7	7	1	1	0	0	0	0	0	0	0	0	.143	.143	.143	.286	1955-56
Bubba Carpenter	1	2000	2000	0	15	31	27	4	6	0	0	3	5	0	0	4	13	.222	.323	.556	.878	1988-91
Cody Clark	1	2013	2013	0	16	40	38	1	4	1	0	0	0	0	0	1	15	.105	.128	.132	.260	2001-02
Chuck Corgan	2	1925	1927	0	33	113	104	7	23	2	1	0	1	0	0	7	13	.221	.270	.260	.530	1922-25
Al Cypert (Boyd)	1	1914	1914	0	1	1	1	0	0	0	0	0	0	0	0	0	1	.000	.000	.000	.000	1912
Brett Eibner	2	2016	2017	0	87	244	220	24	42	10	1	8	28	0	2	21	67	.191	.263	.355	.618	2008-10
Babe Ellison	5	1916	1920	0	135	395	348	32	75	13	4	1	39	9	1	30	55	.216	.282	.284	.566	1914-16
Matt Erickson	1	2004	2004	0	4	6	6	0	1	0	0	0	0	0	0	0	1	.167	.167	.167	.333	1995-97
Logan Forsythe	8	2011	2018	0	857	3135	2769	349	686	132	12	63	266	40	16	295	645	.248	.327	.372	.700	2006-08
Craig Gentry	10	2009	2018	0	601	1402	1242	180	325	47	14	7	104	94	20	102	250	.262	.339	.339	.672	2005-06
Eric Hinske	12	2002	2013	0	1387	4310	3797	549	947	240	18	137	522	61	21	452	949	.249	.332	.430	.762	1996-98
Randy Jackson	10	1950	1959	2	955	3549	3203	412	835	115	44	103	415	36	16	281	382	.261	.320	.421	.741	1944
Skeeter Kell	1	1952	1952	0	75	236	213	24	47	8	3	0	17	5	1	14	18	.221	.275	.286	.561	1948-51
Jeff King	11	1989	1999	0	1201	4812	4262	600	1091	222	18	154	709	75	32	442	584	.256	.324	.425	.749	1984-86
Jimmy Kremers	1	1990	1990	0	29	79	73	7	8	1	1	1	2	0	0	6	27	.110	.177	.192	.369	1985-88
James McCann	5	2014	2018	0	452	1658	1536	135	368	58	8	40	177	2	5	91	406	.240	.288	.366	.653	2009-11
Kevin McReynolds	12	1983	1994	0	1502	6039	5423	727	1439	284	35	211	807	93	32	522	707	.265	.328	.447	.775	1979-81
Tom Pagnozzi	12	1987	1998	1	927	3142	2896	247	733	153	11	44	320	18	21	189	450	.253	.299	.359	.658	1983
Kit Pellow	3	2002	2004	0	99	227	202	27	52	9	2	4	19	2	1	17	68	.257	.335	.381	.716	1995-96
Scott Pose	4	1993	2000	0	202	353	313	52	75	7	1	0	21	9	6	38	50	.240	.321	.268	.589	1987-89
Johnny Ray	10	1981	1990	1	1353	5664	5188	604	1502	294	36	53	594	80	49	353	329	.290	.333	.391	.724	1978-79
Matt Reynolds	3	2016	2018	0	127	240	215	24	48	9	2	4	19	0	2	19	75	.223	.295	.340	.635	2010-12
Ronn Reynolds	6	1982	1990	0	143	381	356	22	67	12	0	4	21	0	1	18	96	.188	.228	.256	.483	1979-80
John Vann	1	1913	1913	0	1	1	1	0	0	0	0	0	0	0	0	0	1	.000	.000	.000	.000	1910
Andy Wilkins	2	2014	2016	0	43	72	67	5	9	3	0	1	5	1	0	5	32	.134	.194	.224	.418	2008-10
Roy Wood	3	1913	1915	0	119	362	333	33	77	12	4	1	20	7	11	16	47	.231	.285	.300	.585	1912-13

#PROHOGS ON THE MOUND

Name	Yrs	From	To	ASG	W	L	W-L%	ERA	G	GS	GF	CG	SHO	SV	IP	Н	R	ER	HR	ВВ	IBB	S0	НВР	BK	WP	BF	Yrs at Ark
Darrel Akerfelds	5	1986	1991	0	9	10	.474	5.08	125	13	33	1	0	3	233.2	216	146	132	36	127	16	129	13	1	21	1047	1981-82
Barrett Astin	1	2017	2017	0	0	0		6.75	6	0	1	0	0	0	8.0	9	6	6	2	7	0	2	2	0	0	41	2011-13
Jalen Beeks	1	2018	2018	0	5	1	.833	5.51	14	1	0	0	0	0	50.2	52	31	31	6	24	0	42	3	0	0	223	2013-14
Sid Benton	1	1922	1922	0	0	0			1	0	0	0	0	0	0.0	0	0	0	0	2		0	0	0	0	2	1912
Mike Bolsinger	4	2014	2017	0	8	19	.296	4.92	48	41	2	0	0	0	230.2	251	138	126	34	98	5	210	6	2	9	1022	2008-10
Kevin Campbell	5	1991	1995	0	4	3	.571	4.55	77	5	18	0	0	1	138.1	127	72	70	11	80	4	83	3	0	5	604	1984-86
Gerald Hannahs	4	1976	1979	0	3	7	.300	5.07	16	12	2	0	0	1	71.0	76	51	40	11	42	1	42	0	0	7	326	1971-74
Howard Hilton	1	1990	1990	0	0	0		0.00	2	0	1	0	0	0	3.0	2	0	0	0	3	0	2	0	0	0	14	1984-85
Dick Hughes	3	1966	1968	0	20	9	.690	2.79	68	34	17	13	4	8	307.0	221	101	95	29	76	12	230	7	2	8	1205	1957-58
Lefty Jamerson	1	1924	1924	0	0	0		18.00	1	0	1	0	0	0	1.0	1	2	2	0	3		0	0	0	0	7	1919-21
Dallas Keuchel	7	2012	2018	2	76	63	.547	3.66	192	183	2	12	4	0	1189.1	1144	521	484	115	343	7	945	21	0	44	4937	2007-09
Les Lancaster	7	1987	1993	0	41	28	.594	4.05	323	39	110	3	1	22	703.2	715	345	317	60	261	45	408	11	14	28	3032	1982-84
Cliff Lee	13	2002	2014	4	143	91	.611	3.52	328	324	1	29	12	0	2156.2	2116	923	843	223	464	12	1824	50	2	41	8917	2000
Dixie Leverett	5	1922	1929	0	29	34	.460	4.51	122	77	30	33	4	7	637.0	725	374	319	25	221		193	17	5	11	2838	1914
Tim Lollar	7	1980	1986	0	47	52	.475	4.27	199	131	20	9	4	4	906.0	841	459	430	93	480	21	600	17	12	47	3941	1977-78
Mike Oquist	7	1993	1999	0	25	31	.446	5.46	133	79	13	1	0	0	555.0	623	348	337	73	243	19	351	21	0	14	2492	1987-89
Blake Parker	6	2012	2018	0	8	7	.533	3.29	229	0	91	0	0	14	224.1	193	90	82	30	68	4	256	8	0	15	927	2004-06
Robert Person	9	1995	2003	0	51	42	.548	4.64	206	135	26	4	2	9	897.1	813	496	463	129	438	12	773	35	3	39	3896	1988
Pat Rice	1	1991	1991	0	1	1	.500	3.00	7	2	0	0	0	0	21.0	18	10	7	3	10	1	12	1	0	0	91	1984-86
Tim Sherrill	2	1990	1991	0	0	0		7.71	18	0	5	0	0	0	18.2	30	18	16	2	6	1	7	2	0	2	92	1986-87
Drew Smyly	5	2012	2017	0	31	27	.534	3.74	156	85	9	1	1	2	570.1	523	253	237	77	161	6	522	7	0	28	2350	2009-10
Ryne Stanek	2	2017	2018	0	2	3	.400	3.65	80	29	14	0	0	0	86.1	71	36	35	14	39	3	110	1	0	9	358	2011-13
Phil Stidham	1	1994	1994	0	0	0		24.92	5	0	0	0	0	0	4.1	12	12	12	3	4	1	4	0	0	0	26	1989-91
Jess Todd	2	2009	2010	0	0	1	.000	7.62	25	0	8	0	0	0	28.1	43	24	24	4	12	1	29	0	0	2	139	2007
Chuck Tompkins	1	1912	1912	0	0	0		0.00	1	0	1	0	0	0	3.0	5	1	0	0	0		1	0	0	0	14	1909-11
Matt Wagner	1	1996	1996	0	3	5	.375	6.86	15	14	0	1	0	0	80.0	91	62	61	15	38	2	41	3	0	0	364	1991-92
Jim E. Walkup	6	1934	1939	0	16	38	.296	6.74	116	53	34	11	1	1	462.1	614	381	346	49	260		134	5	1	20	2195	1928-29
Jim H. Walkup	1	1927	1927	0	0	0		5.40	2	0	2	0	0	0	1.2	3	1	1	0	0		0	0	0	0	8	1915-16
Duke Welker	1	2013	2013	0	0	0		0.00	2	0	1	0	0	0	1.1	0	0	0	0	0	0	1	0	0	0	4	2007
Jack Whillock	1	1971	1971	0	0	2	.000	5.63	7	0	2	0	0	1	8.0	10	5	5	0	2	0	6	0	0	0	35	1962-64
Dan Wright	4	2001	2004	0	20	26	.435	5.65	70	64	2	1	1	1	366.2	393	249	230	65	167	5	225	13	2	21	1638	1997-99

A | ALL-TIME LETTERMEN

A	
Abbott, Todd	1994, '95
Abbott, Williams Lewis	1970
Abramczyk, John Paul	1959, '60, '61
Achenback, C.H.	1913
Adams, Harold Eugene	1948, '49
Aikman, Bruce Lynn	1951
Akerfelds, Darrel	1981, '82
Alberius, Josh	2014, '15, '16, '17
Alexander, George Baker	1958
Alexander, John	1949
Alexander, Otto	1908
Alexander, Tim	1978
Allen, Joe	1911
Anderson, Brian	2012, '13, '14
Anderson, Pat	1977, '78
Andree, James M.	1972, '73, '74
Arledge, Jake	2016, '17
Arnold, Charles	1965
Arnold, Clint	2005, '06
Asbill, Teddy	1976, '77
Ash, Jeff	1979, '80
Astin, Barrett	2011, '12, '13
Atha, Larry D.	1979, '80, '81
Atkins, Donald	1979, '80, '81
Atkins, Howard Cullin Jr.	1966
Atkins, Kyle	2010, '11
Austell. Tom	1903
Ayers, James	1926

Ayers, Junes	1720
В	
Baber, Oscar	1910, '11, '12 1972, '73
Backham, David C.	1972, '73
Bailey, Kenneth	1966
Baker, J.P.	1929
Baker, Terry Lee	1967, '68
Bakewell, Bill	1977, '78, '79
Ballard, Keach	1982
Ballard, Stephen D.	1972, '73
Balay, John	1949, '50, '51
Bane, James Harrison	1963, '64
Barksdale, Ronald Douglas	1964, '65
Barr, Brandon	2007
Barton, Larry	1982, '83
Bates, Sam	2011, '12
Baxendale, Blake	2014
Baxendale, DJ	2010, '11, '12
Beckemeyer, Lyle	1992, '93
Beeks, Jalen	2013, '14
Benard, Joe	1905, '06
Benberg, John	1982
Benintendi, Andrew	2014, '15
Bennett, Dick	1925
Bennett, Doug	1989, '90, '91
Bennett, George Bennett, J.G.	1927 1921, '22
Benninghoff, Jack	2016
Benton, Sid	1912
Bernal, Michael	
	2014, '15, '16
Berry, Layne	2001, '02
Berry, Mark	1983, '84
Bertotti, Mike	1984
Biggers, Jax	2017, '18
Bigham, Bo	2009, '10, '11, '12
Bigham, Bryan	2009
Bilderback, Ty	1992, '93, '94, '95
Birch, Brent	1990, '91, '92, '93
Birel, William George	1967, '68
Bishop, William E.	1969, '70
Black, Dave	1903
Black, H.	1912
Black, John	1919, '20, '21
Black, Neeley	1905
Blackburn, W.D.	1929
Blackwood, Jerry Don	1968, '69, '70
Blagg, Billy Justin	1950, '52, '53
Blair	1906

Bleeker, Derrick	2010, '12
Block, Dave	1903, '05
Bloomfield, Bud	1955, '56
Blum, Greg	1999, 2000
Bobb, Randy	1987, '88
Boever, David Bogan, Charles	1988 1954, '55
Bohannan, Brad	1999, 2000
Bohart, G.T.	1905, '06
Bolden, Caleb	2018
Bollman, Brett	2005
Bolsinger, Mike	2008, '09, '10
Bond, Brock	2005
Bone, George Thomas	1955, '56
Bone, Jim	1961, '62, '63
Bonfield, Luke	2015, '16, '17, '18
Bonnin, Bryce	2018
Booker, P.	1903 2012
Bosco, Jimmy Boyce, Charley	
Bowden, William P.	2003, '04, '05, '06 1952, '53, '54
Bowen, Luther	1994, '96
Bradbury, Ralph	1974, '75, '76, '77
Bradford, Hollis	1922
Bradford, James	1976, '77
Bradley, Eugene Alford	1953
Bradley, Keith	1995, '96
Brail, Rick	1991
Brannon, Clint	2000, '03, '04
Brazil, Ernest	1919
Breeden, Bill	1969, '70, '71
Brenton, Gene Thomas Brewer, Dale	1963, '64, '65 1928, '29
Brewer, Timothy	1973, '74
Bridges, Scott	2002, '03, '04, '05
Briggs, Oscar	1899, 1902
Brocail, Scott	1991, '92, '93, '94
Broadway, Barry	1980
Brown, Charles Arthur	1952
Brown, Dale	1977
Brown, Dan	1990, '91
Brown, John	1924, '25
Brown, Silas Christian	1949, '50, '51
Broyles, Franco Brumble, Marc	2011
Bryan, Chris	1976, '77, '78 1988, '89
Bryan, Lemuel	1902, '03
Buchanan, F.E.	1908
Buckley, S.S.	1913
Buckley, Virgil	1912
Bulgarelli, Mark	1976, '77, '78, '79
Bull, Scott	1972, '76
Bumpers, Mike	1992
Burch, Matt	2017
Burgess, John	1986
Burnett, Mark	1998, '99
Burton, P.O.	1898
С	
Caldwell, Brent	1997, '98
Caldwell, Robert	1947
Calhoon, Jim	1987, '88, '89
Callaway, Jerry	1978
Campbell, Dan	1987
Campbell, Isaiah	2016, '18
Campbell, Kevin	1984, '85, '86
Campbell, Mike	1968

Caple, Donald Lee

Carpenter, Bubba Carpenter, Preston

Carlton, Jerry Carnes, Matt


Carr, J.F.

1963, '64, '65 1960, '61, '62 1995, '96, '97

1988, '89, '90, '91 1988, '89, '90

1954, '55, '56

1898



	, , , , , , , , , , , , , , , , , , , ,
Carson, Randall	1976, '77
Carter, Don	1981
Carter, Harry	1947
Carter, Marl D.	1962, '63
Carter, Randall	1979, '80
Carver, Tim	2009, '10, '11, '12
Catron, Austin	2016
Cebuhar, John	1987, '88
Cecil	1905
Center, Jerry	1976
Chadwick, Bob	1986
Chadwick, Cannon	2015, '16, '17
Charlton, Aaron	1993
Childress, Robert M.	1956, '57
Chipman, Marvin	1926, '27
Christian, Carroll	1923, '24
Christian, O.	1898
Cisterna, Ryan	2008, '09
. ,	·
Clancy, Tim	1978, '79, '80
Clark, Cody	2001, '02
Clark, Chris	1993, '94, '95, '97
Clark, Dera	1984
Clark, Kyle	1997, '98
Clark, M.D.	1898
Clayton, Walker B.	1923
Clements, Charles M.	1972
Clements, Steve	1984, '85
Clinkenbeard, Bob	1981
Cloninger, Chris	1996
Cobb, David	1994
Cochran, Keith	1971, '72, '73
Cole, Eric	2016, '17, '18
Cole, George Sr.	1926, '27, '28
Cole, John Conway Jr.	1951
Cole, Kenneth	1908
Coleman, Walter C.	1972, '73, '74
Collis, Devin	2005, '06
Conner, Michael	2001, 02
Conway, George	1902
Cook, Brian	1990, '91, '92, '93
Cook, Damon Lee	1966
Cook, Joe	1908, '09
Coon, Casey	2007, '08
Coppock, Mark	1990, '91
Corbell, Charlie	1982, '83
Corgan, Chuck	1922, '23, '24, '25
Costello, Conor	2012
Cotton, Delano Talbert	1962, '63
	., 52, 66

Cox, Evan	2007, '08
Cox, Harold Earl	1948, '49
Cox, Zack	2009, '10
Coyle, Norman	1910, '11
Craig, Charles	1924
Crawford, C.	1929
Crawford, Rick	1982
Creekmore, Stephen W.	1910, '11
Cronin, Matt	2017, '18
Crossett, Scott	1998, '99, 2000, '01
Crouse, Cliff	2000, '01, '02
Croxsdale, E.W.	1913
Cunard, Craig	1981
Cunningham, Scott	1993, '94
Curtis, Gary	1983
Cusack, Thomas	1953, '54, '55
Cypert, Boyd	1912
Czanstkowski, Tom	1992, '93

D	
D'Alexander, Greg	1987, '88, '89, '90
D'Amico, Joe	1992, '93
Dahl, Anthony	2016
Dailey, Randy	1971, '72
Daly, Cory	1995
Daniel, Trent	2011, '12, '13
Darr, Andrew	2008, '09
Davenport, Geoffrey	2009, '10, '11
Davis, Joe	1991
Davis, Matt	1998
Davis, Menar	1912
Davis, Mike	1910, '11, '12
Dawson, Bill	1988
Day, Chris	1978
Day, Devin	2004
DeBriyn, Marty	1997
Deason, Jesse Wayne	1956
Deere, Jason	2004
Dees, Billy	1981, '82
Deitz, Tim	1983, '84, '85
Dellasega, Joe	1980
Dennison, Brian	1991
Denton, Angus	2017
Dickinson, Wallace	1924, '25
DiLeo, Joe	1985, '86
Dipper, Wayne	1968
Dodd, Rob	1990
Donathan, Jeff	1926, '27, '28

ALL-TIME LETTERMEN || A





All-SEC shortstop Scott Hode played four years for Arkansas and was a career .282 hitter while playing in 210 games.

Dorothy, William N.	1969, '70
Dougherty, Harry K.	1947, '48
Douglas, Hall	1928, '29
Dowell, O.	1903
Downey, Charles	1990
DuBose, Dave	1976, '77
Dudley, Kirk	1981, '82
Dugger, Jake	2004, '05, '06, '07
Duka, Michael	1953
Dunlap, Tyrie	1974

Ε	
Eagan, Clark	2014, '15, '16
Eason, Alcuin	1903
East, Jack	1920, '21
Edmonds, Bobby Joe	1986
Edwards, Bobby	1987, '88
Edwards, Delmar Butch	1965, '66, '67
Eibner, Brett	2008, '09, '10
Eklund, Troy	1986, '87, '88, '89
Elliot, Lynn Blaine	1961, '62, '63
Ellis, Scott	1996, '97, '98
Ellison, Babe	1914, '15, '16
Epps, Scott	1989, '90, '91, '92
Erickson, Matt	1995, '96, '97
Erwin, Richard	1976, '77, '78, '79
Erwin, Wally	1979
Etheridge, Haden	1988, '89, '90, '91
Ewing, James	2006

<u>F</u>	
Falwell, Chris	2014
Fanning, Chris	1991
Fant, Randall	2010, '11, '12, '13
Farris, Jordan	2013
Farwell, Fred	1985
Faust, Fred	1983
Feeny, Chris	1995
Ferguson, Rick	1981, '82
Fernell, David	1984
Ficociello, Dominic	2011, '12, '13
Fields, James E.	1970
Fincher, L.J.	1921
Fischel, Frank James	1949, '50, '51, '52
Fishback, Herbert	1897
Fisher, Eric	2011, '13, '14
Fisher, Joe	1994
Fisk, Gregory Michael	1967
Fleming, P.A.	1898
Fletcher, Dennis	1986, '87, '88, '89
Fletcher, Dominic	2017, '18
Fletcher, Jeff	1999, 2000, '01, '02
Flowers, Jeromy	1998
Forrest, TJ	2009, '10
•	

Forsythe, Logan	2006, '07, '08
Foster, Herbert R.	1957
Foster, Pat Duane	1959, '60, '61
Foster, Rodney	1992
Foster, Virgil Lynn	1966
Foundren, Price	1927, '28, '29
Fox, Ryan	2001, '02, '03
Franks, Lance	1996, '97
Freeman, Wallace Britton	1964, '65
Fry, Jeff	1993
Fulmer, Doyle	1928
Fuqua, Jason	2010

G	
Gaffney, W.C.	1919, '20, '21
Garcia, Rudy	1982, '83, '84
Gardner, Jarrett	2002, '03
Garrett, John Doyle Jr.	1956
Garrison, Johnny	1950
Gassaway, Cullen	2015, '16
Gates, Jared	2017, '18
Gatling, Tom	1908
Geis, Clarence	1928
Gentry, Aaron	1994
Gentry, Craig	2005, '06
Geren, J.M.	1913
Gessner, Tom	1998
Gilbert, James	2004, '05, '06, '07
Giles, Danny	1997, '98
Gilleland, Greg	1998, '99
Gilmore, Kale	1991, '92
Gilmore, Tony	1989, '90
Glanz, Scott	1980, '81, '82
Glaze, Thomas Arthur	1958, '59
Glynn, Josh	2002
Gonring, Doug	1981
Goodner, Boyd	2003, '04
Goodwin, Clay	2002, '03, '04, '05
Gorman, Henry F.	1981
Gosser, Alex	2014, '15, '16, '17
Grant, Dale	1986
Graves, Aaron	2001, '02
Gray, William Lewis	1963, '64, '65
Green, Doyle	1974, '76
Grubb, Bill	1979
Gunn, Michael	2012, '13, '14

ourin, iniciaci	LOIL, 10, 11
Н	
Haaser, Steven L.	1972, '73
Hadley, Ray C.	1925, '27, '28
Hagedorn, Brad	1997, '98, '99, 00
Hagedorn, Brett	2001, '02, '03, '04
Haizlip, Ralph	1926, '27, '28

Hall Catan	2002 104
Hall, Caton	2003, '04
Hall, H.C.	1959, '60
Hall, Zack Hamblin, Danny	2010, '11
Hamilton, Jim	2004, '05, '06, '07
Hancock, Doy	1924, '25
Hannahs, Gerald	1924, 23 1071 '72' 77' 1071
Hargroves, Willie	1971, '72, '73, '74 1977, '78
Harper, Arvis	1976, '77, '78
Harper, Bland Robert	1965
Harris, Gary	1990
Harris, Kyle	1992, '93, '94
Harris, Ray	1985, '86, '87, '88
Harris, Ty	2016
Harrison, Brett	1983, '84
Hart, Hunter	2016
Hartman, Jim	1985
Harvill, Jeff	2011
Hatfield, Kenneth Wahl	1963, '64, '65
Hauskey, Thomas Haynie, Arnold Augustus	2007, '08, '09, '10 1962, '63, '64
, ,	
Haynie, Bracey	1922, '23
Hays, Ben	2011
Heather, Scott	1997, '98
Heatley, Jeremy	2009, '10
Heiss, Brenden	2017
Hellbusch, Isaac	2013
Helton, Keith	1984, '85, '86, '87
Hemm, Jeff	1975, '76, '77, '78
Hemm, Warren	1975, '76
Henderson, DeMatt	1899, 1900, '01
Hendricks, Charles Lowber	
Hendey, Waldersee	1921
Hennell, John	1978, '79, '80, '81
Hennesey	1911
Henson, James W.	1972
Henry, Thomas Walter	1967
Hernandez, Darin	1986
Hester, Bart	1998, '99, 2000
Hicks, Quazar	1994
Highfill, H.H.	1912
Hill, Thomas Jasper Jr.	1964
Hill, Travis	2007, '08
Hilton, Howard	1984, '85
Hindman, Randy	1982
Hinds, Hubert	1919, '20
Hines, Glen Ray	1989
Hinske, Eric	1996, '97, '98
Hinton, Percy	1911, '12, '13
	1711, IL, IJ

	~ \
Hobson, Edward Louis	1957, '58, '59
Hobson, Todd	1989, '90
Hode, Scott	2002, '03, '04, '05
Hoefler, Jeff	2000, '01
Hogan, Gary Jr.	2000, '01, '02
Hogan, Max	2015
Hollensworth, Chris	2005, '06
Holloway, Max Marvin	1958, '59, '60
Holloway, Trey	2004, '05, '06
Holt, Henry Cecil	1912
Hom	1906, '09
Hon, Jackson	1925
Hopkins, Thomas Hugh	1966, '67, '68
Horn, Jack	1908
Horne, David Buford	1959, '61
Horton, Donald Clyn	1956, '57, '58
Horton, Ralph H.	unknown
Hotchkiss, Henry	1910
Houck, Jeff	1990, '91, '92, '93
House, Herbert Claude	1967, '68
House, Jacob	2008, '09
Howard, Fred	1970
Hreha, Dan	1989, '90, '92
Hrozek, Wayne	2006, '07
Huchingson, Stuart	1979, '80, '81
Huddleston, Jeff	1978, '79, '80
Hughes, Bob	1993, '94
Hughes, Howard (Dick)	1957, '58
Hunt, Claude Ruse	1957
Huntze, Rick	1983, '84, '85
Hum, David	2006
Hurley, Scott	1998, '99
Hyatt, Robert F	1905, '06, '08
Hyson, Cole	1989

Isaacson, Charlie	1999, 2000, '01, '02
J	
Jackson, Jeremy	1997
Jackson, Mark	1983, '84, '85
Jackson, Randy	1944
Jackson, Zach	2014, '15, '16
Jacobs, Robert	1924, '26
Jamerson, Charles (Lefty)	1919, '20, '21
Jamerson, D.C	1922
Jameson, Jasen	1994
Jay, Jim Wilbur	1963, '64
Jenkins, John	1973



Logan Forsythe played three years with Arkansas and was drafted in the first round of the 2008 MLB Draft by the San Diego Padres.



A || ALL-TIME LETTERMEN

Jennings, Archie Winthrop	1966
Jester, Joe	1997, '98, '99
Johnson, Charles	1965
Johnson, Danny	1980
Johnson, Mark	1990, '91
Jones, Ben	1943, '44
Jones, Donald Gilbert	1956, '57
Jones, Gary	1982
Jones, Mark A.	1969, '70
Jones, Randall E.	1972, '73, '74
Jones, Sean	2007, '08
Joiner	1902
Julius, Jacob	2007

K	
Kauffman, Rob	1977, '78, '79, '80
Kearns, Walter Lewis	1951, '52, '53
Kee, Kevin	1985, '86
Keeter, Daniel R.	1970
Keith, Charles	1908
Kell, Skeeter	1948, '49, '50, '51
Kelly, E.L.	1897
Kemp, Jarrell R.	1921
Kenley, Jack	2017, '18
Kent, Elmore	1922, '23
Kerns, Keith	1985
Kerr, John Herman	1958, '59, '60
Keuchel, Dallas	2007, '08, '09
Kilgallen, Richard	1947, '48, '49
Killian, Trey	2013, '14, '15
Kindle, Judd	2003
King, Bryan	2000
King, C.H.	1922
King, Cyrus	1923, '24, '25
King, Dave	1979
King, Jeff	1984, '85, '86
Kirby, Brian	1998, '99, 2000, 01
Kirk, Scott	1978
Kirkland, Mike	1973, '74
Kizer, Roland	1919, '20
Kjerstad, Heston	2018
Klein, Mike	1994
Kline, Richard	1964, '65
Knight, Blaine	2016, '17, '18
Koch, Grant	2016, '17, '18
Kopps, Kevin	2017
Korbal, Kendall	2008
Kostyshock, Jacob	2017, '18
Kowalchuk, Christian	2009, '10
Kraus, Ralph	1983, '84, '85, '86
Kreder, Monk	2010
Kregal, Horace	1927
Kremers, Jim	1985, '86, '87, '88
Kretschmar, James Joseph	n 1955, '56
Kreymborg, Mike	1979
Krueger, Steve	1979, '80
Kuhn, Collin	2009, '10, '11

1	
Lacey, Shaun	1977, '78
Lahay, Bruce	1978
Laird, Tony	1983, '84
Lamberth, John	1973
Lambeth, Dan	1982, '84
Lancaster, Les	1982, '83, '84
Land, Lee	2005
Leach, Aaron	1998
Leavitt, Chase	2008, '09
Lee, Cliff	2000
Lee, Evan	2017, '18
Lenox, Greg	1971
Lennerton, Ryan	2004
Leraris, Justin	2001, '02
Leuppe, Ed	1981, '82, '83
Leverette, Dixie	1914
Leverette, Edward Vaulx	1898, 1905
Ley, Stan	1971, '72

Lidell, Finessee	1909, '10
Liles, Greyson	1989, '90, '91
Limbocker, Scott	2007, '09
Lindsey, James Edgar	1964, '65
Linebarier, Bobby Joe	1951
Lipsmeyer, David	1978
Little, Blake	1990, '91
Loggins, Mike	1983, '84, '85
Lollar, Tim	1977, '78
Long, Frances Jones	1952, '53, '54
Long, Gordon	1947, '48, '49
Longonitti, Henry P.	1947
Longoria, Keith	1981, '82
Loseke, Barrett	2016, '17, '18
Loseke, Scott	1982, '83
Lowery, Jackson	2014, '15
Lubker, Herman	1947
Lundquist, Dennis	1974, '75
Lundquist, Ryan	1996, '97, '98, '99
Lundquist, Tim	1976, '77
Lunney, Barry Jr.	1993, '94, '95, '97
Lusker, Chris	1985
Lutes, Charles, Russell	1953
Lyles, Robert Earl	1956
Lyles, Tigger	2001
Lynch, Cade	2011, '12, '13
Lyon, Earl	1926
Lyons, Scott	2008, '09
Lyons, W.A.	1922, '23

LYONS, W.A.	1922, 23
М	
Maday, Daryl	2004, '05, '06
Magness, James Edward	1963, '64
Mahaffey, Alan	1995
Mahan, Jacob	2012, '13
Mahler, James	2008
Manatt, Jared	1999, 2000
Marshall, David	1969, '70, '71
Marquardt, John Henry	2005, '06
Martin, Casey	2018
Martin, E.G.	1898
Martin, Mike	1978, '79
Masanda, Daren	1994, '95, '96
Mason, Donald	1965, '66
Masters, David	2012
Matheson, Derek	1996, '97, '98, '99
Matthews, Walter Ray	1954, '55, '56
McAfee, Brett	2013, '14, '15
McAllister, Leslie Edward	1967, '69
McAlvain, Jarred	1996
McCann, James	2009, '10, '11
McCaughtry, Floyd	1960, '61
McClain, Mark	1976, '77
McClure, Dave	1980, '81
McConnell, Jason	1995, '96, '97
McConnell, Kirk	2002, '03
McCorquodale, Knox	2002, 03
McCowan	1902
McCrotty, Wes	1998. '99. 2000
McCullough, William Glenr	
, ,	1979
McDaniel, Dale	
McDaniel, Larry L.	1972
McDaniel, Travis	1997, '98, '99, 2000
McGaha, Mel	1947, '48
McGehee, Mel	1945, '47, '48
McGurk, Pat	1980
McFarland, Jordan	2017, '18
McHale, Robert	1979, '80
McHan, Lamar	1952, '53
McKenzie, James Horace	1961
McKinney, Jarrod	2009, '10, '11
McKinney, Keaton	2015, '16, '18
McKissack, Stephen Louis	
McLelland, Brian	2004, '05, '06, '07
McNemer, Phil	1908, '09



Dallas Keuchel earned SEC All-Freshman honors in 2007, the AL Cy Young Award in 2015, and added a World Series title in 2017.

McNiel, Donald	1975, '76, '77
McReynolds, Kevin	1979, '80, '81
McShane, Mickey Paul	1964, '65
Mercado, Jose Egardo	1951
Merrill, Bubbs	2004
Merryman, Josh	2000, '01, '02, '03
Methvin, Garrett	2010
Milburn, Frank H.	1923, '24
Milford, Clinton G.	1909, '10, '11
Miller, Donald L.	1950, '51
Miller, Grady	1908, '09, '10, '11
Miller, John	1983, '84
Miller, Ray	1995
Miller, Richard L.	1972, '73, '74
Milligan, Hunter	2018
Milwee, F.B.	1913
Mitchell, Bruce	1971, '72, '73, '74
Mitchell, S.D.	1921
Mobbs, Jimmy	2003
Mont, Theodore Jr.	1961, '62, '63
Montgomery, Bill	1975, '76
Moody, Billy Joe	1962
Moore, Brandon	2011, '12, '13
Moore, Kenderick	1993, '94, '95, '96
Moore, Rod	1986, '87
Moore, Ron	1989, '90, '91
Mooty, James Wesley	1958
Moriarity, Mike	1996, '97, '98, 2000
Morris, Jacob	2011, '12, '13
Morris, William T.	1972, '73
Mosley, Tim	1995
Muldoon, Allen Mike	1967
Mulhollen, Danny Byron	1962, '63, '64
Mulvaney, Brad	1994, '95, '96
Murphree, Aaron	2007, '08
Murphy, Bill	1974
Murphy, Gary	1984, '85
Murphy, Jon	2000
Murphy, Kacey	2016, '17, '18
Murphy, Sam	2008, '09, '10
Murrell, Easton	2018
Muse, Preston	1926
Myers, Ed	1981, '82
N	
Nauman, John	1971, '73
Neal, Tommy A.	1972, '73
Nelson, Peyton	2000
Newland, Josh	2000
Newman, Willie	1988
Newton, C.B. Jr.	1958, '59
Nix, Bobby	1965

Nix, Lowell Edsel	1952, '53, '54
Nomura, Rick	2015, '16
Norcott, A.	1912, '13
Norton, Delbert	1902
Nosari, Eldon Joe	1958, '59, '60
Nutt, Jeff	2007, '08
Nye, Elmer Lloyd	1967
Nye, Richie	1996
Nye, Rodney	1998, '99

1982
2012, '13, '14
1929
2018
1987, '88, '89
1976
1965
1989
1955, '56, '57

75, '76	P	
1962	Pagnozzi, Tom	1983
'12, '13	Palen, Mike	1992, '93
95, '96	Parker, Blake	2004, '05, '06
36, '87	Parker, Steve	1986
90, '91	Parsons, Jeff	1993, '94, '95
1958	Pate, Kyle	2015
, 2000	Patten, Jonah	2015
'12, '13	Patterson, Dave	1985, '86
72, '73	Paul, Kortney	1991, '93
1995	Paulsen, Larry	1970, '71, '72, '73
1967	Payne, Buck	1916
63, '64	Peace, John	1971
95, '96	Pearson, Jeffrey Lynn	1964, '65, '66
07, '08	Pellow, Kit	1995, '96
1974	Pennell, Tucker	2015, '16
34, '85	Perdue, Monroe	1922 1988
2000	Person, Robert Peters, Darrell	1959, '60
17, 18	Peters, Tim	1986. '87
09, '10	Peters, Tony	1986
2018	Phelan, Brian	1996. '97
1926	Phillip, Alex	2014
81, '82	Phillips, Jimmy	1987
01, 02	Phillips, Lance	2014, '15
	Pierce, Chad	2008
71, '73	Piskor, Kirk	1989, '90, '91
72, '73	Pittman, Donald	1898
2000	Pitts, Nick	2000, '01, '02, '03
2000	Plunkett, Zack	2018
1988	Poché, Colin	2013, '14
58, '59	Pogue, Doug	1974
1965	Pohle, Ike	1998, '99

ALL-TIME LETTERMEN ||

Pomeroy, Kyler	2002, '03
Porter, A.W.	1926
Porter, Tom	1947, '48, '49
Pose, Scott	1987, '88, '89
Potts, Thomas	1898
Powell, David	1982, '83
Pratt, Haas	2003, '04
Pratt, Jordan	2010
Preston, Doyle	1993, '94
Pridemore, Harold C.	1951
Pryor, Michael Scott	1968, '69, '70, '71
Pryor, Shap Hanner	1952, '53
Ptak, V. James	1919, '20
Pufall, Ed	1974, '75
Pugh, Dennis	1973, '74
Pyle, Jason	2003
Q	
Quarnstrom, Rob	1995, '96, '97, '98

Pugh, Dennis	1973, '74
Pyle, Jason	2003
•	
Q Overnatrom Deb	1995, '96, '97, '98
Quarnstrom, Rob	1990, 90, 91, 90
R	
Raether, Pete	1989, '91
Ragland, H.S.	1902
Ramage, Kole	2018
Ramirez, Jean	2013
Rankin, Jeremy	2000, '01
Ray, Johnny	1978, '79
Rayder, Jan Wayne	1955, '56, '57
Raynor, Arthur	1927, '28, '29
Reagan, Stephen Earl	1967, '68
Reese, Ken	1987, '88 2012
Reeves, John Clay Reindl, Jake	2016, '17, '18
Renfro, Elza	1924
Reves, Arch	1905
Reyes, Mark	2012
Reynolds, Matt	2010, '11, '12
Reynolds, Ronn	1979, '80
Rhoades, Barton R.	1972
Rhoads, Chris	2006, '07
Rhodes, Dave	1977, '78
Rice, Jacob	2011
Rice, Pat	1984, '85, '86
Richards, Stephen	2007, '08, '09
Richardson, Bryant	1994
Richardson, Derrick	1984, '85
Richmond, Jonathan	2001, '02, '03
Riethmaier, Matt	1998, '99, 2000
Riley, Justin	2000 1951, '52
Rinehart, Jimmy Jarrell Robbins	1931, 32
Roberts, Derek	1998
Roberts, Norm	1982, '83, '84, '85
Robertson, O. Leland	1920, '22, '23
Robinson, Kyle	2010, '11
Robinson, Mike	1981, '82, '83
Robison, Stephen	2004, '05, '06, '07
Roby, Ellis	1983, '84, '85
Rock, Mike	1981, '82, '83
Rodriguez, Jordan	2016
Roehl, Scott	2001, '02, '03 1994, '95, '96, '97
Rogers, Brian	1994, '95, '96, '97
Rogers, Kenny	1980, '81
Rogers, Marty	1980, '81
Rogers, Ted Don	1957
Rogers, Weston	2016, '17, '18
Rogerson, J.B.	1920, '21
Roller, Robert Michael	1966
Rose, Glen	1927, '28
Rosson, Sam Rowlett, Casey	1926 2004, '05
Rucker, Charles	
Rucker, Garrett	1925 2014
Rucker, Jeff	1924, '25, '26
Rucker, Paul	1934, '35
Ruckerman, Charles	1923, '24, '25
	20, 2., 20

Ruder, Russ Russell, Zac	1981 2010
Rutledge, Jackson	2018
6	
Sample, Charles	1910
Sample, Travis	2009, '10
Sanburn, Nolan	2011, '12
Sanburn, Parker	2015
Sawatski, Jay Sayles, Rickey	2003, '04 1964
Schalchlin, George W.	1912
Schaufele, Louis J.	1949, '50, '51
Schmidt, Nick	2005, '06, '07
Schoonover, Wear Schrantz, Jeff	1929 1981, '83
Schwanke, Willie	2013
Scott, H.A.	1969, '70, '71
Scott, John T.	1902
Scroggins, Cody	2016, '17, '18
Secrist, Brad Seibert, Shaun	2007 2005, '06, '07, '08
Serrano, Joe	2012, '13, '14, '15
Seward, Tim	1981, '82
Shaddy, Carson	2015, '16, '17, '18
Shaddy, Chris	1980, '81, '82
Shawgo, Jack Edwin	1949, '50
Sheredy, Kevin Sherrill, Tim	1994, '95 1986, '87
Shock, Billy	1980
Simms, Darien	2016
Shoptaw, Britt	1988
Simpson, Landon	2013, '14
Sisco, Mike	1986, '87
Skeels, Andy Skeels, David	1986, '87 1992, '93, '94, '95
Skinner, Joe	2004
Slembarski, Ron	1983
Smalling, Tim	2007, '08
Smith, Austin	1925
Smith, C.S.	1913
Smith, Don Roy Smith, James Howard	1956, '57, '58 1950, '51, '52
Smith, Jarrette Dean	1950, 31, 32
Smith, Josh	2005, '06
Smith, Thurman Jr.	1970, '72, '73
Smyly, Drew	2009, '10
Smyor, C.P. Snowden, Greg	1898 1973, '74
Soden, James Paul	1962, '63, '64
Spanberger, Chad	2015, '16, '17
Spence, Jeff	1977, '78
Spence, Thad Burke	1948
Spikes, James L.	1920, '21, '24
Spoon, Tyler Springston, Cliff	2013, '14, '15 2008
Stafford, Joe Herman	1965, '66, '67
Stall, Carl	1992, '93
Stallings, Matt	2004
Standley, Billy Glenn	1967, '68, '69
Stanek, Ryne	2011, '12, '13
Stanley, J.H. Stanley, John	1905 1979, '80
Stanley, Tom	1903, '06
Starkey, Chuck	1980
Stephan, Trevor	2017
Stephens, Bob	1976
Stephens, G.K.	1898
Stephens, Jason Stricklin, Clayborne Jr.	1996 1968, '69
Stidham, Phillip	1989, '90, '91
Stillwell, Rod	1988, '89
Stinson, Ryan	1992, '93
Stoakes, Sid	1909, '10
Stolzer, Robert Stone, Jacob	1957, '58 2014, '15
שנטווכ, טמנטט	۷۱۱4, ۱۵

Stout, S.R.	1911, '12, '13
St. Pierre, Robert	1953
Suggs, Colby	2011, '12, '13
Sutton, Mark	1976
Swope, Mark	1988, '89, '90

Swope, Mark	1988, '89, '90
T	
Tabor, Scott	1979, '80, '81, '82
Taccolini, Domonic	2014, '15, '16, '17
Taft, Steve	1990, '91, '93, '94
Talbot, Jeremy	1996
Teague, James	2014, '15, '16
Tejcek, Jim	1989
Thomas	1902
Thomas, Don	1986, '87, '88, '89
Thomas, Everett William	1986, '87, '88, '89 1956, '57, '58
Thomas, O.C.	1912
Thomas, Reggie	1980, '8'
Thomas, Richard	1992
Thomas, Tim	1989, '90, '92
Thomason, Dewey Jr.	1947, '48, '49, '50
Thomason, Joe Henry	1954, '55, '56
Thompson, Burl	1929
Thompson, Clark	1908
Thompson, Gerald	1978
Thompson, Henry	1976, '77, '78
Thorne, Matt	2000
Tidwell, Chad	1995, '96
Tiffee, Ronald C.	1966, '67, '68
Tisher, Mitch	2000
Todd, Jess	2007
Tompkins, Chuck	1909, '10, '1
Toops, Brady	2002, '03, '04
Trainor, Kendall	1986, '87, '88
Trapp, Charles	1930
Trigg, J.W.	1903
Trigg, Tom	1905
Trimble, Claud	1928, '29
Triplett, Gerald	1903
Troglin, Mike	1990
Tschepikow, Ben	2005, '07, '08, '09
Tucker, Jeff	1992
Turney, Cole	2018
Tyra, John	1966, '67, '68

V	
Van Every, Lynn	1986
Van Horn, Dave	1982
Vann, John S.	1910
Vaske, Terry	1992
Vent, Kevin	1998
Verhage, Terry	1968, '69, '70, '7
Vermillion, Zebulon	2018
Vidmar, Ed	1980, '8'
Villanueva, Eddie	197
Vincenheller, G. Aston	1898, '1902

LETTERMEN	Ш
Vincent, Farrell	
Vinson, Matt	2010
W	
Wachter, Scott	
Wagner, Matt	
Wales, Ted	1
Walker, Brian	20


	<i>7</i> - \ \ \ \ \ \ \ \ \ \ \ \ \ \ \ \ \ \ \
Vincent, Farrell	1971
Vinson, Matt	2010, '11, '12, '13
,	, , , .
W	
Wachter, Scott	1980. '81
Wagner, Matt	1980, '81 1991, '92
Wales, Ted	1970, '71, '72
Walker, Brian	2005, '06, '07
Walker, Brian	1992
Walker, Clint	1996
Walker, Doug	1991
Walker, Johnny	1975
Walkup, Jim	1928, '29
Wallace, Ed	1978, '79
Wallace, George	1922
Wallace, Larry	1976, '77, '78, '79
Walling, David	1998, '99
Wanger, Fred	1969, '70
Ward, Jim	1982, '83, '84
Warram, James	1925
Warrior, Manual	1978, '79
Washburn, Kyle	2000, '01
Washington, Fredy Lee	1968
Watkins, David	1992
Watkins, James	1902
Watts, Kern	2004
Watson, J.T.	1905, '06, '08
Watson, John R.	1905, '06
Watson, Michael	1976
Weatherford, Luke	2001, '02
Weaver, Gary Francis	1960, '61, '62
Webb, Richard	1981
Weckel, Wilfin R.	1973
Wehrle, Kendall	2009
Welker, Brad (Duke)	2007
Wells, Justin	2008, '09
Wells, S.R.	1912
Welsh, Jack	1997, '98, '99, 2000
Wernes, Bobby	2014, '15
Westerside, Kenneth	1967
Westphal, Robbie	1954, '55
Wheller, Jerry Thomas	1961, '62
Whillock, Jack	1962, '63, '64
Whitaker, Ryan	1991, '92, '93
White, Justin	2004
Whitekiller, Jerel	1998
Wiggins, Blake	2015
Wild, Michael	2006
Wilkerson, Krisjon	2014, '15
Wilkerson, Lyle Allen Jr.	1952, '53, '54
Wilkinson, Spencer	1987
Wilkins, Andy	2008, '09, '10
Wilkins, Charles	1925, '26
Willard, Matt	2006, '07
Willey, Doug	2016
Williams, Allen	1991, '92, '93, '94
WIIIIaiiis, Alieli	1771, 76, 73, 94



Drew Smyly was an SEC All-Conference second team selection in 2010.

A || ALL-TIME LETTERMEN

\mathcal{A}	
Williams, Alvin Lee	1947, '48
Williams, Chris	2003
Williams, Darrell Dean	1960, '61, '62
Williams, David Lee	1968, '69, '70, '71
Williams, Jarrell	1959, '60, '61
Williams, Jaxon	2017
Williams, L.J.	1919, '20, '21
Williams, Michael	1973, '74
Williams, Paul	1968, '69, '70, '71
Williams, Paul X	1927, '28, '29
Williams, Reggie	1995, '96
Williams, Robert James	1949, '50, '51
Willis, Billy Don	1967, '68
Wimot, J.C.	1898
Wilmith, John Alan	1968
Wilson, Andy	1996
Wilson, Doyle	1985, '86
Wilson, Gary	1982
Wilson, Hunter	2017, '18
Wilson, Joe Bill	1954
Wilson, Roger	1988
Wilson, Tommy	1909, '10, '11
Wise, Jake	2011, '12, '13, '14
Wishy, Andrew	2001, '02, '03
Wofford, Tim	1982, '83
Wood, David	1974
Wood, Roy	1912, '13
Woodruff, Jim	1970
Woodruff, Patrick	2002
Woods, Jeremy	1995, '96
Woods, Scott	2001, '02
Workman, Richie	1993, '94, '95, '96
Wright, A.E.	1909
Wright, Dan	1997, '98, '99
Wright, Myron Ernest	1964, '65, '66
Wright, Tyler	2012, '13
Wyles, Bill	1970, '71
Υ	
Yost, Matt	2003
Young, Clint	1910, '11
Young, Donald	1948
Youngblood, Jon	2000
Z	
Zacher, Todd	1980, 81
Zambrana, Luis	1979, 80
Zane, Kelly	1987, 88



Catcher Jake Wise earned four letters with the Razorbacks and was named an SEC All-Defensive player in 2014 after catching 20 base stealers.

* Current players in bold

TEAM RECORDS || A

BATTING

Batting Average

Rank	Total (H/AB)	Year/Games
1.	.341 (723/2118)	1997 / 56
2.	.334 (593/1775)	1984 / 56
3.	.326 (740/2273)	1987 / 68
4. 5.	.325 (548/1995)	1990 / 62
5.	.321 (704/2192)	1985 / 66
6.	.316 (666/2110)	1998 / 59
7.	.313 (655/2123)	1996 / 59
8. 9.	.312 (525/1681)	1982 / 57
9.	.312 (533/1707)	1981 / 52
10.	.309 (240/777)	1973 / 28

At Bats

Game: 67, Texas A&M - 5/5/89

Rank	Total	Year / Games	Avg./Gm
1.	2402	2004 / 69	34.81
2.	2347	2018 / 69	34.01
3.	2339	1999 / 65	35.98
4.	2276	2010 / 64	35.56
5.	2273	1987 / 68	33.43
6.	2247	2012 / 68	33.04
7.	2233	1989 / 67	33.33
8.	2207	2009 / 65	33.95
9.	2203	2007 / 64	34.42
10.	2194	2017 / 64	34.28

Runs

Inning: 14, Saint Louis (1st) - 4/7/10 Game: 33, Southwest Baptist - 3/21/84

Rank	Total	Year / Games	Avg./Gm
1.	589	1997 / 56	10.52
2.	575	1987 / 68	8.46
3. 4. 5.	543	1985 / 66	8.23
4.	529	1999 / 65	8.14
	498	1998 / 59	8.44
6.	482	2018 / 69	6.99
	482	1988 / 62	7.77
8.	481	2010 / 64	7.52
	481	2007 / 64	7.52
10.	477	1996 / 59	8.08

Hits

Game: 32, Southwest Baptist - 3/21/84

Jane. 32, 300thwest baptist 3/21/04			
Rank	Total	Year / Games	Avg./Gm
1.	740	1987 / 68	10.88
2.	723	1997 / 56	12.91
3.	705	1999 / 65	10.85
4. 5.	704	1985 / 66	10.66
5.	697	2010 / 64	10.89
	697	2004 / 69	10.10
7.	695	2018 / 69	10.07
8.	686	1989 / 67	10.24
9.	666	1998 / 59	11.29
10.	655	1996 / 59	11.10

Doubles

Game: 11, Texas Tech - 4/13/85

Rank	Total	Year / Games	Avg./Gm
1.	172	1987 / 68	2.53
2.	168	1997 / 56	3.00
3.	153	1999 / 65	2.35
4.	142	1998 / 59	2.41
	142	1989 / 67	2.12
6.	139	1985 / 66	2.11
7.	135	2007 / 64	2.11
8.	133	2005 / 61	2.18
9.	130	2010 / 64	2.03
10.	127	1996 / 59	2.15

Triples

Game: 5 3x, last vs. Memphis - 2/20/87

Rank	Total	Year / Games	Avg./Gm
1.	40	1979 / 64	.325
2.	38	1994 / 57	.667
	38	1987 / 68	.559
	38	1983 / 65	.585
5.	35	1989 / 67	.522
	35	1980 / 66	.530
7.	34	1993 / 59	.576
	34	1990 / 62	.548
	34	1984 / 56	.607
	34	1985 / 66	.515

Home Runs

Game: 9, Grambling State - 6/4/10

Rank	Total	Year / Games	Avg./Gm
1.	98	2018 / 69	1.42
2.	92	2010 / 64	1.44
3.	84	1999 / 65	1.29
2. 3. 4.	83	2017 / 64	1.30
5.	80	2009 / 65	1.23
	80	1997 / 56	1.43
7.	77	2008 / 58	1.32
8.	75	2007 / 64	1.17
9.	74	1985 / 66	1.15
10.	71	1998 / 59	1.20

RBI

Game: 30 3x, last vs. Bucknell - 2/17/18

Rank	Total	Year / Games	Avg./Gm
1.	525	1997 / 56	9.38
2. 3.	498	1987 / 68	7.32
3.	473	1999 / 65	7.28
4. 5.	470	1985 / 66	7.12
5.	459	1998 / 59	7.78
6.	452	2018 / 69	6.55
7.	449	2010 / 64	7.01
8.	433	2007 / 64	6.77
9.	420	1996 / 59	7.12
10.	417	1988 / 62	6.73

Walks

Game: 19. vs. Alabama A&M - 3/12/13

Game: 19, VS. Alabama A&M - 3/12/13				
Rank	Total	Year / Games	Avg./Gm	
1.	361	1985 / 66	5.47	
2. 3.	355	1987 / 68	5.22	
	325	1999 / 65	5.00	
4. 4.	324	2018 / 69	4.70	
4.	309	1990 / 62	4.98	
5.	304	2004 / 69	4.41	
6.	301	1988 / 62	4.85	
7.	290	1989 / 67	4.33	
	290	1983 / 65	4.46	
9.	288	2007 / 64	4.50	
10.	280	1992 / 57	4.91	



Arkansas set a team record with nine home runs in its 19-7 win over Grambling State in the 2010 NCAA Fayetteville Regional, including a career-high three homers from Brett Eibner.

A

|| TEAM RECORDS

Total Bases

Rank	Total	Year / Games	Avg./Gm
1.	1198	1987 / 68	17.62
2.	1189	1997 / 56	21.23
3.	1133	1985 / 66	17.17
4.	1125	2010 / 64	17.58
5.	1124	1999 / 65	17.29
6.	1114	2018 / 69	16.14
7.	1047	1998 / 59	17.75
8.	1012	1989 / 67	15.10
9.	1008	2007 / 64	15.75
10.	1004	2004 / 69	14.55

Strikeouts

Game: 25, Auburn - 5/19/94

Rank	Total	Year / Games	Avg./Gm
1.	518	2009 / 65	7.97
2.	511	2018 / 69	7.41
3.	482	2007 / 64	7.53
4.	463	2017 / 64	7.23
5.	462	2002 / 63	7.33
6.	454	2006 / 60	7.57
7.	451	2004 / 69	6.54
8.	445	2012 / 68	6.54
9.	441	2011 / 62	7.11
	441	1999 / 65	6.78

Stolen Bases

Game: 12, Central Missouri State - 2/28/92

Rank	Total	Year / Games	Avg./Gm		
1.	155	1983 / 65	2.38		
2.	142	1982 / 57	2.49		
3.	136	1999 / 65	2.09		
4.	133	1995 / 61	2.18		
5.	123	1987 / 68	1.81		
6.	122	2011 / 62	1.97		
7.	119	1994 / 57	2.09		
8.	117	1990 / 62	1.89		
9.	115	1993 / 59	1.95		
	115	1989 / 67	1.72		

Slugging Percentage

Rank	Total	Year / Games
1.	.561	1997 / 56
2. 3.	.527	1987 / 68
3.	.517	1985 / 66
4. 5.	.504	1984 / 56
5.	.496	1998 / 59
6. 7.	.494	2010 / 64
	.488	1988 / 62
8. 9.	.486	1990 / 62
	.485	1986 / 60
10.	.481	1999 / 65

Sacrifice Hits

Rank	Total	Year / Games
1.	56	2011 / 62
2. 3.	54	2014 / 54
3.	52	2013 / 61
4.	48	2012 / 68
	48	2004 / 69
6.	45	1995 / 61
	45	1982 / 57
8.	44	1987 / 68
8. 9.	43	2009 / 65
10.	42	1976 / 47



Arkansas set a school record for home runs in a single season when it hit 98 long balls during the 2018 season. Junior Eric Cole tied for the team lead with 14 home runs and was one of five Razorbacks to hit 10 or more home runs during the year.

Sacrifice Flies

Rank	Total	Year / Games
1.	42	2018 / 69
	42	1995 / 61
3. 4.	40	1986 / 60
4.	37	1991 / 62
	37	1989 / 67
6.	36	2014 / 36
7.	34	2007 / 64
	34	2004 / 69
9.	32	2005 / 61
	32	1988 / 62

Hit By Pitch

Rank	Total	Year / Games
1.	107	2007 / 64
2.	94	2003 / 57
3.	93	2010 / 64
4.	90	1999 / 65
 3. 4. 6. 7. 	89	2002 / 63
6.	85	2014 / 65
7.	74	2005 / 61
8. 9.	72	2000 / 64
9.	69	2018 / 69
10.	68	2004 / 69
	68	1998 / 59

PITCHING

Innings Pitched

Game: 17.0, Auburn - 5/19/94

Rank	Total	Year / Games
1.	621.1	2004 / 69
2. 3.	613.0	2012 / 68
3.	603.1	2018 / 69
4. 5.	580.0	2009 / 65
5.	578.0	1999 / 65
6. 7.	576.0	1989 / 67
7.	575.1	2014 / 65
8.	574.2	2010 / 64
9.	570.2	2015 / 65
10.	569.0	2007 / 64

ERA (Lowest)

Rank	Total	Year / Games
1.	1.89	2013 / 61
2.	2.63	2014 / 65
3.	2.74	1976 / 47
4.	2.83	2012 / 68
5.	2.84	1977 / 51
6.	2.96	1971 / 41
7.	3.00	1982 / 57
	3.00	1968 / 28
9.	3.02	1979 / 64
10.	3.18	1973 / 31
4. 5. 6. 7. 9.	2.83 2.84 2.96 3.00 3.00 3.02	2012 / 68 1977 / 5 1971 / 4 1982 / 57 1968 / 28 1979 / 64

ERA (Highest)

Rank	Total	Year / Games
1.	6.27	2000 / 54
2.	6.20	1997 / 56
3.	5.90	1992 / 57
4.	5.43	1988 / 62
5.	5.28	1998 / 59
6.	5.12	1999 / 65
7.	5.05	1994 / 57
8.	5.00	2016 / 55
9.	4.92	2008 / 58
10.	4.75	1995 / 6

Strikeouts

Game: 18, Missouri State - 3/25/09; Grand Canyon - 4/5/17

Rank	Total	Year / Games	Avg./Gm
1.	619	2017 / 64	9.67
	619	2018 / 69	8.97
3.	565	2007 / 64	8.83
4.	554	1999 / 65	8.63
5.	551	2010 / 64	8.61
6.	534	2012 / 68	7.85
7.	511	2009 / 65	7.86
8.	506	1995 / 61	8.49
9.	496	1987 / 68	7.87
10.	495	1989 / 67	7.73

TEAM RECORDS || A

Walks

Game: 15, Alabama - 4/29/18

Rank	Total	Year / Games	Avg./Gm
1.	315	1987 / 68	5.00
2.	314	1988 / 62	5.56
3.	297	1999 / 65	4.62
4.	295	1994 / 57	5.13
5.	290	1985 / 66	4.78
6.	287	1980 / 66	5.16
7.	282	2015 / 65	4.34
8.	275	1979 / 64	4.91
9.	264	1995 / 61	4.43
10.	263	2000 / 54	4.97

Runs Allowed

Game: 25, Oklahoma State - 1948

Rank	Total	Year / Games	Avg./Gm
1.	416	2000 / 54	7.86
2. 3.	405	1997 / 56	7.44
	397	1999 / 65	6.18
4.	366	1998 / 59	6.33
4. 5.	363	2009 / 65	5.58
6.	355	1994 / 57	6.18
7.	353	1992 / 57	6.60
8.	348	1988 / 62	6.16
9.	344	2008 / 58	5.93
	344	1987 / 68	5.46

Earned Runs Allowed

Rank	Total	Year / Games	Avg./Gm
1.	338	1997 / 56	6.21
2. 3.	332	2000 / 54	6.27
	329	1999 / 65	5.12
4.	316	1992 / 67	5.90
5.	307	1988 / 62	5.43
6.	305	1998 / 57	5.28
7.	301	2009 / 65	4.63
8.	290	1994 / 57	5.05
9.	283	2008 / 58	4.88
	283	1995 / 61	4.75

Hits Allowed

Rank	Total	Year / Games	Avg./Gm
1.	686	2004 / 69	9.93
2.	624	2002 / 63	9.94
3.	595	2009 / 65	9.15
4.	590	1987 / 68	9.36
5.	581	1997 / 56	10.67
6.	579	1999 / 65	9.02
7.	568	2000 / 54	10.73
8.	567	1985 / 66	9.34
9.	562	1994 / 57	9.78
10.	558	2010 / 64	8.72

Complete Games

Rank	Total	Year / Games	
1.	34	1980 / 66	
2.	32	1979 / 64	
3.	30	1982 / 57	
4.	29	1974 / 43	
5.	27	1976 / 47	
6.	21	1981 / 52	
7.	18	1973 / 31	
8.	16	1984 / 56	
9.	15	1992 / 57	
	15	1970 / 32	

Consecutive Shutouts

Season: 4 - 1980 (March 15-16 - 2 DHs)

Shutouts

Rank	Total	Year / Games
1.	13	1977 / 51
2.	10	2014 / 65
	10	2012 / 68
4.	9	1980 / 66
	9	1979 / 64
	9	1978 / 44
	9	1976 / 47
8.	8	2013 / 61
	8	1986 / 60
10.	7	2007 / 64
	7	2017 / 64

Rank	Total	Year / Games
1.	26	2018 / 69
2. 3.	20	2011 / 62
3.	19	2013 / 61
	19	2006 / 60
5.	17	2012 / 68
	17	1989 / 67
7.	16	2009 / 65
	16	2004 / 69
	16	1987 / 68
10.	15	2015 / 65
	15	1995 / 61
	15	1990 / 62



The 2013 Arkansas pitching staff finished the season with a school-record 1.89 team ERA, led by Ryne Stanek's 1.39 ERA, which ranked as the third-lowest single-season ERA in school history.



Arkansas' pitching staff set a single-season record with 619 strikeouts in 2017, good for second in the SEC and sixth in the nation. Trevor Stephan led all Razorback pitchers with 120 strikeouts, the most by an Arkansas hurler in a season since 2007.



TEAM FIELDING

Percentage Season: .976 - 2017

Assists

Game: 24, Auburn - 5/19/94 **Season:** 746 - 2012

Putouts

Game: 51, Auburn - 5/19/94 **Season:** 1839 - 2012

Errors

Game: 7, 4x, last vs. Louisiana Tech - 3/20/01

Season: 115 - 1983

Double Plays

Game: 5, at South Alabama - 2/21/15

Season: 77 - 1985

Triple Plays Game: 1, 3 times

1B Dominic Ficociello to SS Tim Carver at Mississippi State, 3/25/12:

2B Mark Burnett to SS Joe Jester to 1B Rodney Nye vs. Auburn (SEC Tournament), 5/17/98;

2B Brett Harrison to SS Jim Ward to 1B Ralph Kraus vs. Texas (1983 SWC Tournament)

TEAM MISCELLANEOUS

Longest Game, innings

17 innings, Auburn - 5/19/94

Longest Game, time

6:00, vs No. 21 Missouri State (NCAA Regional) - 6/4/17

Most Runs, combined

Game: 40, Arkansas 32, Saint Louis 8 - 4/7/10

Most Runners Left on Base

Game: 19, vs. Tennessee - 4/20/02

Most Wins

Season: 51 - 1985, 1987, 1989

Most Losses

Season: 30 - 2000

Most Consecutive Wins

18 - 2/7/96-3/5/96

Most Consecutive Losses

13 - 4/30/16-5/21/16

Most Consecutive SEC Wins

10 - 3/21/99-4/11/99

Most Consecutive SEC Losses

18 - 3/12/00-4/28/00

Most Wins to Start Season

18 -2/7/96-3/5/96

Most SEC Wins

22 - 1999

Most SEC Losses

23 - 2016

ATTENDANCE

Home Game

Regular season (Tickets sold):

12,589 vs. Mississippi State - 4/25/15

Regular season (Actual):

11.103 vs. LSU - 4/9/11

Home Series

Regular season (Tickets sold):

31,584 vs. LSU (three dates) - 4/7/17-4/9/17

Regular season (Actual):

29,931 vs. LSU (three dates) - 5/4/07 - 5/6/07

Home Total Season

Tickets sold: 336,334 (39 dates) - 2018

Actual: 244,182 (39 dates) - 2018

Home Average Season

Tickets sold: 8,335 (30 dates) - 2013

Actual: 7,419 (34 dates) - 2018

NCAA Postseason Home Game

12,167 vs. Missouri State - 6/6/15 (NCAA Fayetteville Super Regional)

All Games

25,580 vs. Oregon State - 6/27/18 (College World Series Final Game 3, Omaha, Neb.)



Arkansas has finished in the top five nationally in attendance each of the last 13 years, including 2015 when the Razorbacks ranked second nationally with an average attendance of 7,817 fans per game. The 2015 season saw the largest crowd in Baum Stadium history with 12,167 fans against Missouri State for Game 2 of the NCAA Fayetteville Super Regional on June 6.

TEAM RECORDS ||

INDIVIDUAL BATTING

Games

Season: 69, Heston Kjerstad, Eric Cole, Dominic Fletcher - 2018

Career: 246, Danny Hamblin - 2004-07

Batting Average

Season (min. 95 AB): .429, Zack Cox - 2010 Career (min. 300 AB): .377, Matt Erickson - 1995-97

At Bats

Game: 9, Scott Pose, Greg D'Alexander vs. Texas A&M - 5/5/89

Season: 281. Eric Cole - 2018 Career: 940, Danny Hamblin - 2004-07

Runs

Game: 6, Jeremy Jackson vs. Northeastern (Okla.) State - 4/16/97; Todd Zacher vs. Western Michigan - 2/28/81

Season: 87, Eric Hinske - 1997 Career: 241, Ryan Lundquist - 1996-99

Game: 6, Jeremy Jackson vs. Northeastern (Okla.) State - 4/16/97; Jason McConnell vs. Vanderbilt - 3/16/97: Kenderick Moore vs. Alabama - 5/20/95; Jeff King vs. Houston - 4/14/84

Season: 102, Zack Cox - 2010

Career: 288, Ryan Lundquist - 1996-99

Doubles

Game: 4. Rodnev Nve vs. Louisiana Tech - 3/31/98

Season: 28, Jim Kremers - 1987 Career: 68, Ryan Lundquist - 1996-99

Triples

Game: 2, by many; last by Bobby Wernes vs. North Dakota - 2/14/15

Season: 12, Troy Eklund - 1989; Johnny Ray - 1979

Career: 20, Ty Bilderback - 1992-95

Home Runs

Game: 3, Chad Spanberger vs. Auburn - 5/25/17; Brett Eibner vs. Grambling State - 6/4/10; Tim Smalling at Ole Miss - 4/26/08; Aaron Murphree vs. Siena - 3/7/08: Danny Hamblin vs. Oral Roberts - 4/12/05; Rodney Nye at South Carolina - 5/16/99; Ryan Lundquist vs. Central Missouri State - 3/4/97; Scott Epps vs. SMS - 4/30/92; Kevin McReynolds vs. TCU - 4/27/80; Greg Snowden vs. Rice - 1974

Season: 24, Ryan Lundquist - 1997 Career: 57, Danny Hamblin - 2004-07

Game: 9. Rvan Lundquist vs. Central Missouri State - 3/4/97

Season: 82, Jeff King - 1985 Career: 232, Ryan Lundguist - 1996-99

Walks

Game: 5, Jake Dugger vs. Alabama - 5/5/06;

Jim Kremers vs. Northwest Missouri State - 3/4/85

Season: 68, Scott Loseke - 1983 Career: 163, Jake Dugger - 2004-07

Strikeouts

Game: 5, Ty Bilderback, Jeff Parsons vs. Auburn - 5/19/94;

Heston Kjerstad at LSU - 5/5/08 Season: 73, Brian Kirby - 1999 Career: 235, Danny Hamblin - 2004-07



Danny Hamblin holds the UA career records for home runs (57) and games played (246).

Stolen Bases

Game: 4, four times; last by Logan Forsythe vs. Ole Miss - 5/19/07

Season: 42, Scott Loseke - 1983 Career: 95, Kenderick Moore - 1992-96

Total Bases

Game: 15, Ryan Lundquist vs. Central Missouri St. - 3/4/97

Season: 190, Ryan Lundquist - 1997 Career: 538, Ryan Lundquist - 1996-99

Extra-Base Hits

Game: 4, Brett Eibner vs. Grambling State - 6/4/10; Andy Wilkins at Oklahoma - 5/30/09; Danny Hamblin at Oral Roberts - 4/12/05: Rodney Nye vs. Louisiana Tech - 3/31/98: Ryan Lundquist vs. Central Missouri St. - 3/4/97; Greg D'Alexander vs. Indiana State - 4/1/90: Kirk Piskor vs. Wis.-Oshkosh - 3/19/90; Ralph Kraus vs. TCU - 4/19/85

Season: 50, Andy Skeels - 1987 Career: 131, Ryan Lundquist - 1996-99

Slugging Percentage

Season (min. 150 AB): .819, Ryan Lundquist - 1997 Career (min. 300 AB): .694, Jeff King - 1984-86

Hit By Pitch

Game: 3, Collin Kuhn vs. Georgia - 4/18/10 Judd Kindle vs. Kansas St. - 3/10/03;

Jack Welsh vs. Florida - 3/25/00, vs. Centenary - 3/1/00

Season: 25, Collin Kuhn - 2010 Career: 53. Collin Kuhn - 2009-11

Sacrifice Hits

Game: 2, by many; last by Jax Biggers vs. Missouri St. - 4/11/17

Season: 15, Joe Serrano - 2013 Career: 36, Jeff Houck - 1990-93

Sacrifice Flies

Game: 2, 14 times; last by Jax Biggers vs. Auburn - 4/7/18

Season: 12, Greg D'Alexander - 1989 Career: 20, Greg D'Alexander - 1987-90

INDIVIDUAL PITCHING

Wins

Season: 14, Blaine Knight- 2018 Career: 34. Scott Tabor - 1979-82

Appearances

Season: 36, Phillip Stidham - 1989, 1991 Career: 105, Phillip Stidham - 1989-91

Innings Pitched

Game: 11.2, Charlie Corbell vs. Rice - 1983

Season: 124.0, Nick Schmidt - 2007; Rich Erwin - 1979

Career: 383.1, Charley Boyce - 2003-06

Strikeouts

Game: 17, Jess Todd vs. South Carolina - 5/24/07

Season: 155. David Walling - 1999 Career: 345, Nick Schmidt - 2005-07

Walks

Game: 9. John Cebuhar vs. Missouri - 4/27/88: Steve Parker vs. Rice - 3/15/86 Season: 73. John Cebuhar - 1987 Career: 165, Barry Lunney - 1993-97

Season (min. 45 IP): 0.95, Phillip Stidham - 1990 Career (min. 100 IP): 1.62, Phillip Stidham - 1989-91

Saves

Season: 14, Matt Cronin - 2018 Career: 33, Phillip Stidham - 1989-91

Games Started

Season: 20, DJ Baxendale - 2012 Career: 55, Charley Boyce - 2003-06

Complete Games

Season: 11, Steve Krueger - 1979, 1980 Career: 28, Scott Tabor - 1979-82

A || INDIVIDUAL RECORDS

INDIVIDUAL FIELDING

Putouts

Game: 20, Andy Wilkins vs. Washington St. - 5/29/09 Season: 627, Dominic Ficociello - 2012 Career: 1,301, Danny Hamblin - 2004-07

Assists

Game: 10, 2x, last - Bo Bigham vs. Vanderbilt - 3/26/11 Season, infielder: 197, Tim Carver - 2012 Season, outfielder: 11, Jay Carpenter - 1988 11, Tyler Spoon - 2014

Career: 539, Tim Thomas - 1989-92

Errors

Game: 4, Chris Shaddy vs. TCU - 4/27/80 Season: 28, Jason McConnell - 1996 Career: 57, Allen Williams - 1991-94

INDIVIDUAL MISCELLANEOUS

Longest Hit Streak

30 games, Randy Bobb - 1987

Consecutive Hits

10, Craig Gentry - 2005

Consecutive Steals

37, Chris Clark - 1994-97

Fewest Strikeouts (min. 200 AB)

6, Keith Longoria (202 AB) - 1982

Consecutive Strikeouts (start game)

9, Jess Todd - vs. South Carolina - 5/24/07

Consecutive Batters Retired

20, Richie Nye vs. Iowa State - 1996 Tim Deitz vs. Texas A&M -1983

Consecutive Scoreless Innings Pitched

29.0, David Walling - 1998

Fewest Walks (season, min. 30 IP)

5, Jarrett Gardner (93.1 IP - 2003)

Fewest Hits (season, min. 30 IP)

12, Bill Bakewell (31 IP), 1977

Fewest Runs (season, min. 30 IP)

4, Michael Gunn (36.2 IP) - 2014

Fewest Earned Runs (season, min. 30 IP)

3, Michael Gunn (36.2 IP) - 2014

Most Defeats (season)

10, Charley Boyce - 2005

Longest Relief Appearance

9.0 IP, Les Lancaster vs. Oral Roberts - 5/9/82

Best Win Pct. by Pitcher (min. 10 decisions)

1.000, Blaine Knight (14-0) - 2018 1.000, Steve Krueger (13-0) - 1980



Craig Gentry patrolled the Razorbacks' outfield in 2005 and 2006. He set the Arkansas record for most consecutive hits with 10 in 2005.



DJ Baxendale set the Arkansas single-season record with 20 starts in the 2012 season.

CAREER BATTING RECORDS ||

1996-99

2004-07

1984-86

1987-90

1992-96

1983-86

1991-94 2004-07

1998-01 1986-89

GAMES PLAYED				
	Gms	Player	Years	
1.	246	Danny Hamblin	2004-07	
2.	242	Kenderick Moore	1992-96	
3.	239	Jake Dugger	2004-07	
4.	236	Jeff Houck	1990-93	
5.	234	Don Thomas	1986-89	
6.	232	Ryan Lundquist	1996-99	
7.	228	Brian Kirby	1998-01	
8.	226	Ralph Kraus	1983-86	
9.	223	Greg D'Alexander	1987-90	
	223	Troy Eklund	1986-89	

,	П
Years	l
2004-07	l
1992-96	l
2004-07	l
1990-93	l
1986-89	l
1996-99	l
1998-01	l
1983-86	l
1987-90	l
1986-89	l
	l
00 AB)	l
,	н

			סטע
'S		2B	Player
)7	1.	68	Ryan Lun
16	2.	62	Matt Eric
)7	3.	61	Danny Ha
93	4.	60	Allen Will
19	5.	58	Brian Kirl
19		58	Jim Krem
01		58	Ralph Kra
16	8.	56	Greg D'Al
0		56	Jeff King
19	10.	55	Eric Hins
		55	John Her

DOUBLES				
	2B	Player	Years	
	68	Ryan Lundquist	1996-99	
	62	Matt Erickson	1995-97	
}.	61	Danny Hamblin	2004-07	
ŀ.	60	Allen Williams	1991-94	
).	58	Brian Kirby	1998-01	
	58	Jim Kremers	1985-88	
	58	Ralph Kraus	1983-86	
3.	56	Greg D'Alexander	1987-90	
	56	Jeff King	1984-86	
0.	55	Eric Hinske	1996-98	
	55	John Hennell	1978-81	

		RBI	
	RBI	Player	Year
1.	233	Ryan Lundquist	1996-99
2.	219	Danny Hamblin	2004-0
3.	204	Jeff King	1984-8
4.	184	Greg D'Alexander	1987-90
5.	180	Troy Eklund	1986-89
6.	173	Eric Hinske	1996-98
	173	Jim Kremers	1985-88
8.	165	Andy Wilkins	2008-10
	165	Brian Kirby	1998-0
10.	159	Jake Dugger	2004-0

Ryan Lundquist

Danny Hamblin

Greg D'Alexander

Kenderick Moore

Ralph Kraus

Allen Williams

Jake Dugger

Brian Kirby Troy Eklund

Jeff King

538

400

400

399

388

10. 386

2. 522

3. 443 4. 416

8. 394

		STRIKEOUTS	
	K	Player	Years
1.	235	Danny Hamblin	2004-07
2.	224	Brian Kirby	1998-01
3.	211	Jake Dugger	2004-07
4.	202	Carson Shaddy	2015-18
5.	168	Ryan Lundquist	1996-99
6.	161	Brett Eibner	2008-10
7.	151	Matt Vinson	2010-13
	151	Ryan Fox	2001-03
9.	148	Luke Bonfield	2015-18
10.	146	Collin Kuhn	2009-11

BATTING	AVG	(MIN.	300	AB

	AVG	Player	Years
1.	.377	Matt Erickson	1995-97
2.	.373	Dave Patterson	1985-86
3.	.372	Jeff King	1984-86
4.	.358	Andy Skeels	1986-87
5.	.356	Randy Bobb	1987-88
6.	.355	Zack Cox	2009-10
7.	.350	Jeff Hoefler	2000-01
8.	.349	Mark Johnson	1990-91
9.	.348	Ryan Hinske	1996-98
10.	.343	Scott Loseke	1982-83

	TRIPLES
3B	Player

		IKILEES	
	3B	Player	Years
1.	20	Ty Bilderback	1992-95
2.	19	Allen Williams	1991-94
3.	18	Norm Roberts	1982-85
4.	17	Troy Eklund	1986-89
	17	Ralph Kraus	1983-86
6.	15	Jason McConnell	1995-97
7.	14	Scott Epps	1989-92
	14	Kevin McReynolds	1979-81
	14	Johnny Ray	1978-79
10.	13	Kenderick Moore	1992-96
	13	Bubba Carpenter	1988-91
	13	John Hennell	1978-81

וטא	riayei	i cai s
233	Ryan Lundquist	1996-99
219	Danny Hamblin	2004-07
204	Jeff King	1984-86
184	Greg D'Alexander	1987-90
180	Troy Eklund	1986-89
173	Eric Hinske	1996-98
173	Jim Kremers	1985-88
165	Andy Wilkins	2008-10
165	Brian Kirby	1998-01
159	Jake Dugger	2004-07
	TOTAL BASES	
TB	Player	Years
	219 204 184 180 173 173 165 165 159	233 Ryan Lundquist 219 Danny Hamblin 204 Jeff King 184 Greg D'Alexander 180 Troy Eklund 173 Eric Hinske 173 Jim Kremers 165 Andy Wilkins 165 Brian Kirby 159 Jake Dugger TOTAL BASES

SACRIFICE HITS

	SH	Player	Years
1.	36	Jeff Houck	1990-93
2.	32	Joe Serrano	2012-15
3.	24	Tim Carver	2009-12
4.	22	Scott Hode	2002-05
5.	18	Jacob Morris	2011-13
	18	Scott Bridges	2002-05
	18	Tim Thomas	1989-92
	18	Don Thomas	1986-89
9.	17	James McCann	2009-11
	17	Allen Williams	1991-94

AT BATS

	AB	Player	Years
1.	940	Danny Hamblin	2004-07
2.	880	Kenderick Moore	1992-96
3.	874	Ryan Lundquist	1996-99
4.	863	Jake Dugger	2004-07
5.	776	Scott Hode	2002-05
6.	770	Jeff Houck	1990-93
7.	769	Allen Williams	1991-94
8.	766	Brian Kirby	1998-01
9.	759	Jack Welsh	1997-00
10.	756	Bo Bigham	2009-12
	756	Tim Carver	2009-12

L	ın	M		D	ш	NS
	w	IVI	Е.	ĸ	U	N.

	HR	Player	Years
1.	57	Danny Hamblin	2004-07
2.	56	Ryan Lundquist	1996-99
3.	42	Brett Eibner	2008-10
	42	Andy Wilkins	2008-10
	42	Jeff King	1984-86
6.	39	Brian Kirby	1998-01
7.	35	Rodney Nye	1998-99
	35	Greg D'Alexander	1987-90
9.	34	Jake Dugger	2004-07
10.	33	Ryan Fox	2001-03
	33	Kevin McReynolds	1979-81

	EBH	Player	Years
1.	131	Ryan Lundquist	1996-99
2.	121	Danny Hamblin	2004-07
3.	110	Jeff King	1984-86
4.	98	Brian Kirby	1998-01
5.	97	Allen Williams	1991-94
	97	Greg D'Alexander	1987-90
7.	96	Ralph Kraus	1983-86
8.	93	Troy Eklund	1986-89
9.	91	Eric Hinske	1996-98
10.	88	Jim Kremers	1985-88

STOLEN BASES

SACRIFICE	FILES
SACKIFICE	L L L L L L

	SF	Player	Years
1.	20	Greg D'Alexander	1987-90
2.	18	Jeff King	1984-86
3.	16	Danny Hamblin	2004-07
4.	15	Kenderick Moore	1992-96
	15	Allen Williams	1991-94
6.	13	Jack Welsh	1997-00
	13	Troy Eklund	1986-89
8.	12	Luke Bonfield	2015-18
	12	Dominic Ficociello	2011-13
	12	Scott Hode	2002-05
	12	Eric Hinske	1996-98
	12	Kyle Harris	1992-94

HITS

	Hits	Player	Years
1.	288	Ryan Lundquist	1996-99
2.	284	Danny Hamblin	2004-07
3.	282	Kenderick Moore	1992-96
4.	260	Matt Erickson	1995-97
5.	247	Allen Williams	1991-94
6.	245	Ralph Kraus	1983-86
7.	243	Greg D'Alexander	1987-90
8.	242	Jake Dugger	2004-07
9.	237	Jeff King	1984-86
10.	229	Jack Welsh	1997-00

SLUGGING PCT. (MIN. 300 AB)

	SLG	Player	Years
1.	.695	Jeff King	1984-86
2.	.681	Andy Skeels	1986-87
3.	.642	Kevin McReynolds	1979-81
4.	.632	Rodney Nye	1998-99
5.	.616	Ryan Lundquist	1996-99
6.	.608	Eric Hinske	1996-98
7.	.589	Andy Wilkins	2008-10
8.	.587	Brett Eibner	2008-10
	.587	Norm Roberts	1982-85
10.	.586	Zack Cox	2009-10

	2.
	3.
s	4.

	SB	Player	Years
1.	95	Kenderick Moore	1992-96
2.	72	Scott Bridges	2002-05
3.	71	Allen Williams	1991-94
4.	68	Scott Pose	1987-89
5.	65	Jeff Houck	1990-93
6.	63	Jeff Parsons	1993-95
7.	57	Scott Loseke	1982-83
8.	50	Collin Kuhn	2009-11
	50	Scott Bridges	2002-05
	50	Jack Welsh	1997-00

HIT	BY	PITCH

	HBP	Player	Years
1.	53	Collin Kuhn	2009-1
2.	52	Jack Welsh	1997-00
3.	48	Ryan Lundquist	1996-99
4.	34	Kenderick Moore	1992-96
	34	Michael Bernal	2014-16
6.	33	Joe Jester	1997-99
7.	32	Brady Toops	2002-04
8.	30	Carson Shaddy	2015-18
	30	Brian Anderson	2012-14
10.	29	Casey Coon	2007-08
	29	Scott Bridges	2002-0

* Current players in bold

SINGLES

	1B	Player	Years
1.	209	Kenderick Moore	1992-96
2.	183	Matt Erickson	1995-97
3.	176	Jeff Houck	1990-93
4.	174	Bo Bigham	2009-12
5.	165	Joe Serrano	2012-15
	165	Jack Welsh	1997-00
7.	163	Danny Hamblin	2004-07
8.	162	Jake Dugger	2004-07
9.	161	Tim Carver	2009-12
10.	157	Ben Tschepikow	2005-09
	157	Clay Goodwin	2002-05
	157	Ryan Lundquist	1996-99

RUNS

	KUNJ			
	Runs	Player	Years	
1.	241	Ryan Lundquist	1996-99	
2.	212	Jack Welsh	1997-00	
3.	204	Kenderick Moore	1992-96	
4.	202	Danny Hamblin	2004-07	
5.	193	Allen Williams	1991-94	
6.	188	Matt Erickson	1995-97	
7.	182	Jake Dugger	2004-07	
	182	Troy Eklund	1986-89	
9.	178	Eric Hinske	1996-98	
	178	Jeff Kina	1984-86	

WALKS			
	BB	Player	Years
1.	163	Jake Dugger	2004-07
2.	156	Tim Thomas	1989-92
3.	129	Allen Williams	1991-94
4.	121	Danny Hamblin	2004-07
	121	Bubba Carpenter	1988-91
6.	120	Jeff Houck	1990-93
7.	114	Luke Bonfield	2015-18
8.	112	Andy Wilkins	2008-10
9.	110	Scott Pose	1987-89
10.	106	Jeff Parsons	1993-95



|| SEASON BATTING RECORDS

GAMES PLAYED			
	Gms	Player	Year
1.	69	Heston Kjerstad	2018
	69	Eric Cole	2018
	69	Dominic Fletcher	2018
4.	68	Haas Pratt	2004
	68	Casey Rowlett	2004
6.	67	Tim Carver	2012
	67	Dominic Ficociello	2012
	67	Matt Reynolds	2012
	67	Jake Dugger	2004
	67	Jim Kremers	1987
	67	Andy Skeels	1987
	67	Kelly Zane	1987

	Gms	Player	Year
1.	69	Heston Kjerstad	2018
	69	Eric Cole	2018
	69	Dominic Fletcher	2018
4.	68	Haas Pratt	2004
	68	Casey Rowlett	2004
6.	67	Tim Carver	2012
	67	Dominic Ficociello	2012
	67	Matt Reynolds	2012
	67	Jake Dugger	2004
	67	Jim Kremers	1987
	67	Andy Skeels	1987
	67	Kelly Zane	1987
	DATT	INO AVO (MIN. OF	4 D)
	KΛII	ING AVG (MIN Q5	ΛK1

ı.	69	neston kjerstau	2010
	69	Eric Cole	2018
	69	Dominic Fletcher	2018
4.	68	Haas Pratt	2004
	68	Casey Rowlett	2004
6.	67	Tim Carver	2012
	67	Dominic Ficociello	2012
	67	Matt Reynolds	2012
	67	Jake Dugger	2004
	67	Jim Kremers	1987
	67	Andy Skeels	1987
	67	Kelly Zane	1987
	BAT	TING AVG (MIN. 95	AB)
	ΔVG	Player	Vear

		ING AVG (MIN. 95	•
	AVG	Player	Year
1.	.429	Zack Cox	2010
2.	.425	Jeremy Jackson	1997
3.	.417	Bill Dorothy	1969
4.	.398	Matt Erickson	1997
5.	.397	Ryan Lundquist	1997
	.397	Ralph Kraus	1986
7.	.393	Jim Kremers	1987
8.	.391	Matt Erickson	1996
9.	.387	Greg D'Alexander	1990
	.387	Dave Patterson	1986

AT BATS			
	AB	Player	Year
1.	281	Eric Cole	2018
2.	269	Rodney Nye	1999
3.	267	Dominic Fletcher	2018
4.	264	Tim Carver	2012
5.	263	Joe Jester	1999
6.	262	Heston Kjerstad	2018
	262	Ryan Lundquist	1999
8.	259	Collin Kuhn	2010
9.	258	Haas Pratt	2004
10.	255	Jason McConnell	1996

HITS			
	Hits	Player	Year
1.	102	Zack Cox	2010
2.	97	Matt Erickson	1996
3.	94	Matt Erickson	1997
	94	Jeremy Jackson	1997
	94	Jim Kremers	1987
6.	93	Jeff King	1985
7.	92	Ryan Lundquist	1997
8.	91	Andy Skeels	1987
	91	Ralph Kraus	1986
	91	Dave Patterson	1986

		SINGLES	
	1B	Player	Year
1.	78	Zack Cox	2010
2.	68	Matt Erickson	1996
3.	67	Tom Pagnozzi	1983
4.	66	Scott Pose	1989
	66	Dave Patterson	1986
	66	Dave Patterson	1985
7.	64	Jason McConnell	1996
8.	62	Tim Carver	2012
9.	60	Casey Martin	2018
	60	Casey Rowlett	2004
	60	Matt Erickson	1997
	60	Kenderick Moore	1995
	60	Kirk Piskor	1990
	60	Greg D'Alexander	1989

DOUBLES				
	2B	Player	Year	
1.	28	Jim Kremers	1987	
2.	27	Eric Hinske	1998	
	27	Matt Erickson	1997	
	27	Ralph Kraus	1986	
5.	26	Jeff King	1985	
6.	25	Andrew Wishy	2003	
	25	Andy Skeels	1987	
8.	24	Rodney Nye	1998	
	24	Matt Erickson	1996	
	24	Kelly Zane	1987	

TRIPLES				
	3B	Player	Year	
	12	Troy Eklund	1989	
	12	Johnny Ray	1979	
3.	9	Bob Hughes	1994	
4.	8	Kirk McConnell	2002	
	8	Jeremy Jackson	1997	
	8	Scott Loseke	1983	
	8	Kevin McReynolds	1979	
	8	Stan Ley	1971	
	8	David Marshall	1971	
0.	7	Jason McConnell	1996	
	7	Ty Bilderback	1994	
	7	Andy Skeels	1987	
	7	Ralph Kraus	1986	
	7	Norm Roberts	1985	
	7	Chris Shaddy	1981	

		HOME RUNS	
	HR	Player	Year
1.	24	Ryan Lundquist	1997
2.	22	Brett Eibner	2010
	22	Danny Hamblin	2007
4.	20	Andrew Benintendi	2015
	20	Chad Spanberger	2017
	20	Rodney Nye	1999
7.	19	Andy Wilkins	2009
	19	Ryan Fox	2003
9.	18	Andy Skeels	1987
10.	17	Danny Hamblin	2006
	17	Michael Conner	2002
	17	Eric Hinske	1997
	17	Jeff King	1986
	17	Jeff King	1985
	17	Kevin McReynolds	1980

	SLUGG	ING PCT (MIN. 150	AB)
	SLG	Player	Year
1.	.819	Ryan Lundquist	1997
2.	.802	Jeff King	1986
3.	.763	Andy Skeels	1987
4.	.734	Ralph Kraus	1986
5.	.723	Kevin McReynolds	1980
6.	.718	Brett Eibner	2010
7.	.717	Andrew Benintendi	2015
8.	.701	Jeremy Jackson	1997
	.701	Jeff King	1985
10.	.689	Greg D'Alexander	1990

	RUNS				
	Runs	Player	Year		
1.	87	Eric Hinske	1997		
2.	86	Matt Erickson	1997		
3.	83	Ryan Lundquist	1997		
4.	78	Jason McConnell	1996		
5.	76	Joe Jester	1999		
6.	72	Dave Patterson	1986		
7.	71	Jason McConnell	1997		
	71	Scott Loseke	1983		
9.	70	Andy Skeels	1987		
10.	69	Matt Erickson	1996		
	69	Mark Johnson	1991		
	69	Kelly Zane	1987		

RBI				
	RBI	Player	Year	
1.	82	Jeff King	1985	
2.	78	Rodney Nye	1999	
	78	Ryan Lundquist	1997	
4.	76	Eric Hinske	1997	
	76	Jim Kremers	1987	
	76	Andy Skeels	1987	
7.	72	Jeremy Jackson	1997	
8.	71	Brett Eibner	2010	
	71	Casey Coon	2007	
	71	Eric Hinske	1998	

		TOTAL BASES	
	TB	Player	Year
1.	190	Ryan Lundquist	1997
2.	184	Andy Skeels	1987
3.	178	Jeff King	1985
4.	168	Ralph Kraus	1986
5.	167	Rodney Nye	1999
6.	162	Andrew Benintendi	2015
7.	161	Collin Kuhn	2010
8.	159	Kevin McReynolds	1980
9.	158	Jim Kremers	1987
10.	155	Brett Eibner	2010
	155	Eric Hinske	1997
	155	Jeremy Jackson	1997

EXTRA-BASE HITS				
	EBH	Player	Year	
1.	50	Andy Skeels	1987	
2.	48	Ryan Lundquist	1997	
3.	47	Jeff King	1985	
4.	46	Ralph Kraus	1986	
5.	42	Jim Kremers	1987	
	42	Jeff King	1986	
7.	39	Brett Eibner	2010	
	39	Rodney Nye	1999	
	39	Rodney Nye	1998	
10.	38	Collin Kuhn	2010	
	38	Eric Hinske	1998	
	CD	STOLEN BASES	Voor	

	SB	Player	Year
1.	42	Scott Loseke	1983
2.	35	Joe Jester	1999
	35	Gary Jones	1982
4.	32	Jeff Parsons	1995
5.	29	Kenderick Moore	1996
	29	Allen Williams	1992
7.	28	Ty Bilderback	1995
	28	Scott Pose	1989
9.	27	Jim Ward	1984
10.	26	Kenderick Moore	1995
	26	Mark Johnson	1990
	26	Dan Campbell	1987
		WALKS	

WALKS			
	BB	Player	Year
1.	68	Scott Loseke	1983
2.	58	Gary Jones	1982
3.	57	Jeff King	1986
4.	54	Tim Thomas	1990
5.	53	Mark Burnett	1999
6.	50	Andrew Benintendi	2015
	50	Jake Dugger	2004
8.	49	Chase Leavitt	2009
9.	48	Andy Wilkins	2009
	48	Tim Thomas	1992

		STRIKEOUTS	
	K	Player	Yea
1.	73	Brian Kirby	1999
2.	69	Danny Hamblin	200
3.	65	Zack Cox	2009
4.	64	Casey Martin	2018
5.	63	Carson Shaddy	2018
6.	62	Danny Hamblin	2006
7.	61	Tim Smalling	2008
8.	61	Brian Kirby	2000
9.	60	Brett Eibner	2009
	60	Danny Hamblin	2004

		SACRIFICE HITS	
	SH	Player	Year
1.	15	Joe Serrano	2013
2.	11	Jeff Houck	1992
3.	10	Tim Carver	2012
	10	Jacob Morris	2012
	10	Jeff Houck	1993
	10	Ron Moore	1987
7.	9	Brady Toops	2004
	9	Matt Erickson	1995
	9	David Williams	1971
10.	8	Matt Reynolds	2011
	8	Jake Arledge	2017
	8	Collin Kuhn	2009
	8	Kenderick Moore	1995
	8	Jeff Parsons	1994
	8	Jeff Houck	1991
	8	Tim Thomas	1990
	8	Don Thomas	1988
	8	Dan Lambeth	1982
		SACRIFICE FLIES	

	SF	Player	Year
1.	12	Greg D'Alexander	1989
2.	9	Eric Hinske	1997
3.	8	Brian Anderson	2014
	8	Jack Welsh	1999
5.	7	Heston Kjerstad	2018
	7	Jax Biggers	2018
	7	Luke Bonfield	2017
	7	Tyler Spoon	2015
	7	Scott Hode	2004
	7	Allen Williams	1994
	7	Kyle Harris	1992
	7	Jeff King	1986
	7	Doyle Wilson	1985
	7	Kevin McReynolds	1979
		•	

		HIT BY PITCH	
	HBP	Player	Year
	25	Collin Kuhn	2010
	22	Joe Jester	1999
3.	21	Casey Coon	2007
1.	18	Heston Kjerstad	2018
	18	Michael Bernal	2014
	18	Michael Conner	2002
	18	Jack Welsh	2000
	17	Brady Toops	2004
3.	16	Collin Kuhn	2011
	16	Jack Welsh	1998
0.	15	Brian Anderson	2014
	15	Ryan Fox	2003
	15	Jack Welsh	1999

* Current players in bold

CAREER PITCHING RECORDS ||

		APPEARANCES	
	APP	Player	Years
1.	105	Phillip Stidham	1989-91
2.	87	Charley Boyce	2003-06
3.	82	Rob Quarnstrom	1995-98
4.	78	Josh Merryman	2000-03
5.	77	Barrett Astin	2011-13
6.	71	Josh Alberius	2014-17
	71	Brandon Moore	2011-13
	71	Wes McCrotty	1998-01
9.	69	Dominic Taccolini	2014-17
	69	Trent Daniel	2011-13
	69	Zach Jackson	2014-16

VICTORIES

	Wins	Player	Years
1.	34	Scott Tabor	1979-82
2.	30	Charley Boyce	2003-06
3.	28	Nick Schmidt	2005-07
4.	26	Dennis Fletcher	1986-89
5.	25	Brian Cook	1990-93
6.	24	Blaine Knight	2016-18
	24	Matt Carnes	1995-97
7.	23	Doug Bennett	1989-91
	23	Kevin Campbell	1984-86
	23	Steve Krueger	1979-80
	23	Rich Erwin	1976-79

SAVES

	Saves	Player	Years
1.	33	Phillip Stidham	1989-91
2.	15	Matt Cronin	2017-pres.
	15	Barrett Astin	2011-13
	15	Bill Bakewell	1977-79
5.	14	Tim Deitz	1983-85
6.	13	Colby Suggs	2011-13
	13	Stephen Richards	2007-09
	13	Les Lancaster	1982-84
9.	12	Tim Peters	1986-87
10.	11	Zach Jackson	2014-16
5. 6.	15 15 14 13 13 13 12	Barrett Astin Bill Bakewell Tim Deitz Colby Suggs Stephen Richards Les Lancaster Tim Peters	2011-13 1977-79 1983-85 2011-13 2007-09 1982-84 1986-87

COMPLETE GAMES

	CG	Player	Years
1.	28	Scott Tabor	1979-82
2.	22	Steve Krueger	1979-80
3.	18	Terry Verhage	1968-71
4.	16	Kevin Campbell	1984-86
5.	15	Matt Carnes	1995-97
6.	14	Rich Erwin	1976-79
	14	Mark McClain	1976-77
	14	Larry Paulsen	1970-73
9.	13	Charlie Corbell	1982-83
10.	10	Brian Cook	1990-93
	10	Warren Hemm	1975-76

GAMES STARTED

	GS	Player	Years
1.	55	Charley Boyce	2003-06
2.	52	Nick Schmidt	2005-07
3.	49	Randall Fant	2010-13
4.	46	Kevin Campbell	1984-86
	46	Scott Tabor	1979-82
6.	45	Ryne Stanek	2011-13
7.	44	Dennis Fletcher	1986-89
8.	43	Charlie Isaacson	1999-02
9.	42	Blaine Knight	2016-18
	42	Barry Lunney Jr.	1993-97
	42	Brent Birch	1990-93
	42	Brian Cook	1990-93

INNINGS PITCHED

	IP	Player	Years
1.	383.1	Charley Boyce	2003-06
2.	368.0	Scott Tabor	1979-82
3.	340.1	Nick Schmidt	2005-07
4.	306.0	Matt Carnes	1995-97
5.	301.2	Kevin Campbell	1984-86
6.	278.0	Charlie Isaacson	1999-02
7.	272.2	Brent Birch	1990-93
8.	265.0	Rich Erwin	1976-79
9.	261.2	Ray Harris	1985-88
10.	260.0	Brian Cook	1990-93

STRIKEOUTS

	K	Player	Years
1.	345	Nick Schmidt	2005-07
2.	301	Matt Carnes	1995-97
3.	283	David Walling	1998-99
4.	261	Scott Tabor	1979-82
5.	244	Blaine Knight	2016-18
6.	229	Charley Boyce	2003-06
7.	225	Gerald Hannahs	1971-74
8.	223	Mike Oquist	1987-89
9.	219	Charlie Isaacson	1999-02
10.	217	DJ Baxendale	2010-12

WALKS

	BB	Player	Years
1.	165	Barry Lunney Jr.	1993-97
2.	164	Kevin Campbell	1984-86
3.	161	Dennis Fletcher	1986-89
4.	158	Scott Tabor	1979-82
5.	141	John Cebuhar	1987-88
6.	140	Nick Schmidt	2005-07
7.	129	Matt Carnes	1995-97
8.	122	Charlie Isaacson	1999-02
9.	119	Butch Hopkins	1967-69
10.	118	Scott Brocail	1991-94

ERA (MIN. 100 IP)

	ERA	Player	Years
1.	1.62	Phillip Stidham	1989-91
2.	1.66	Steve Krueger	1979-80
3.	2.05	Jalen Beeks	2013-14
4.	2.11	Barrett Astin	2011-13
5.	2.17	Tim Lollar	1977-78
6.	2.28	Zach Jackson	2014-15
7.	2.35	David Rhodes	1977-78
8.	2.55	Ryne Stanek	2011-13
9.	2.64	Chris Oliver	2012-14
10.	2.67	Scott Tabor	1979-82

* Current players in bold



Charley Boyce is the Razorbacks' all-time leader in innings pitched and starts.



Dominic Taccolini, Matt Cronin, and Josh Alberius combined for the 13th no-hitter in school history on May 25, 2017 vs. Auburn in the quarterfinals of the SEC Tournament. Alberius (pictured above) closed the game out over the final two innings after Taccolini started the game (2.0) and Cronin threw the middle innings (3.0).

A	RKANSAS NO-HITTERS		
Player	Opponent	Score	Date
*Rich Erwin	Missouri Southern	0-0	3/12/76
David Rhodes	Northeastern (Okla.) State	2-0	3/1/77
Scott Glanz	North Dakota State	10-1	3/17/82
Tim Deitz	Texas A&M	3-0	4/2/83
#Fred Faust	Southwest Baptist	21-0	3/21/84
+Steve Parker	Texas A&M	10-0	3/29/86
Dennis Fletcher, Tim Sherrill, Tim Peters	St. Louis	9-0	3/11/87
Brian Cook, Brian Dennison	Evangel	10-0	4/2/91
Todd Abbott	Vanderbilt	6-0	4/1/94
Richie Nye	Iowa State	14-0	3/1/96
Scott Roehl	Kansas State	2-0	3/20/01
Nick Schmidt, Brian McLelland, Devin Collis	Oklahoma State	3-0	2/11/06
+Dominic Taccolini, Matt Cronin, Josh Alberius	Auburn (SEC Tournament)	12-0	5/25/17
		* - 10	0.2 IP; # - 5.0 IP; + - 7.0 IP



A || SEASON PITCHING RECORDS

	L		
		APPEARANCES	
	APP	Player	Year
1.	36	Phillip Stidham	1991
	36	Phillip Stidham	1989
3.	34	Tim Deitz	1985
4.	33	Devin Collis	2006
	33	Phillip Stidham	1990
	33	Bobby Edwards	1987
7.	32	Barrett Astin	2012
	32	Boyd Goodner	2004
	32	Les Lancaster	1983
10.	31	Stephen Richards	2009
	31	Kevin Vent	1999
		VICTORIES	
	Wins	Player	Year
1.	14	Blaine Knight	2018
2.	13	Steve Krueger	1980
	13	Rich Erwin	1979
4.	11	Nick Schmidt	2007
	11	Charley Boyce	2005
	11	Bobby Edwards	1988
	11	John Cebuhar	1987
	11	Fred Farwell	1985
	11	Scott Tabor	1981
10.	10	Ryne Stanek	2013
	10	DJ Baxendale	2011
	10	Nick Schmidt	2007
	10	Charley Boyce	2004
	10	Jay Sawatski	2004
	10	David Walling	1999
	10	David Walling	1998
	10	Matt Carnes	1996
	10	Doug Bennett	1990
	10	Dennis Fletcher	1989
	10	Mike Oquist	1989
	10	Kevin Campbell	1985
	10	Charlie Corbell	1983
	10	Steve Krueger	1979
	10		

		SAVES	
	Sv	Player	Year
1.	14	Matt Cronin	2018
2.	13	Colby Suggs	2013
3.	12	Phillip Stidham	1989
	12	Tim Deitz	1985
5.	11	Barrett Astin	2012
	11	Phillip Stidham	1990
7.	10	Phillip Stidham	1991
8.	9	Zach Jackson	2015
	9	Stephen Richards	2009
	9	Devin Collis	2006
	9	Jason Stephens	1996

8.	9	Zach Jackson	2015
	9	Stephen Richards	2009
	9	Devin Collis	2006
	9	Jason Stephens	1996
	С	OMPLETE GAMES	
	CG	Player	Year
1.	11	Steve Krueger	1980
	11	Steve Krueger	1979
3.	10	Scott Tabor	1981
	10	Rich Erwin	1979
	10	Larry Paulsen	1972
6.	8	Mark McClain	1976
7.	7	Charlie Corbell	1982
	7	Warren Hemm	1976
9.	6	Eight others	

	(GAMES STARTED	
	GS	Player	Year
1.	20	DJ Baxendale	2012
2.	19	Blaine Knight	2018
	19	Charley Boyce	2004
	19	Clint Brannon	2004
4.	18	Keaton McKinney	2015
	18	Nick Schmidt	2007
	18	Duke Welker	2007
	18	John Cebuhar	1987
	18	Kevin Campbell	1985
	18	Fred Farwell	1985
10.	17	Kacey Murphy	2018
	17	Isaiah Campbell	2018
	17	Ryne Stanek	2012
	17	Brett Eibner	2009
	17	Dallas Keuchel	2009
	17	Nick Schmidt	2006
	17	Nick Schmidt	2005
	17	Matt Carnes	1996

INNINGS PITCHED			
	IP	Player	Year
1.	124.0	Nick Schmidt	2007
	124.0	Rich Erwin	1979
3.	122.1	Charley Boyce	2005
4.	121.1	David Walling	1999
5.	120.2	Fred Farwell	1985
6.	117.0	Nick Schmidt	2007
	117.0	Matt Carnes	1996
8.	116.2	Nick Schmidt	2006
	116.2	Scott Cunningham	1994
10.	115.2	John Cebuhar	1987

STRIKEOUTS			
	K	Player	Year
1.	155	David Walling	1999
2.	145	Nick Schmidt	2006
3.	128	Jess Todd	2007
	128	David Walling	1998
5.	120	Trevor Stephan	2017
6.	114	Drew Smyly	2010
7.	111	Nick Schmidt	2007
	111	Matt Carnes	1995
9.	106	John Cebuhar	1987
10.	105	Matt Carnes	1996

		WALKS	
	BB	Player	Year
1.	73	John Cebuhar	1987
2.	71	Kevin Campbell	1985
3.	68	John Cebuhar	1988
4.	65	Barry Lunney Jr.	1994
5.	58	Scott Cunningham	1994
	58	Dennis Fletcher	1988
7.	55	Darrel Akerfelds	1982
	55	Scott Tabor	1979
9.	53	Charlie Isaacson	1999
	53	Stuart Huchingson	1980

	ERA	(MIN.	45	IP)

	ERA	Player	Year
1.	0.95	Phillip Stidham	1990
2.	1.20	Phillip Stidham	1991
3.	1.39	Ryne Stanek	2013
4.	1.49	Tim Brewer	1973
5.	1.50	Boyd Goodner	2004
6.	1.58	DJ Baxendale	2011
7.	1.59	Steve Krueger	1980
8.	1.73	Steve Krueger	1979
9.	1.79	Barrett Astin	2013
10.	1.93	David Rhodes	1978
	1.93	Gerald Hannahs	1971

* Current players in bold



Matt Cronin set a UA single-season record with 14 saves during the 2018 season.

FRESHMAN RECORDS

Walks

	HITTING	
Games	s Played	
69	Heston Kjerstad	2018
67	Casey Martin	2018
67	Jake Dugger	2004
Battin	g Average	
.383	Jeff King	1984
.345	Casey Martin	2018
At Bat	s	
262	Heston Kjerstad	2018
253	Danny Hamblin	2004
252	Casey Martin	2018
Hits		
87	Casey Martin	2018
87	Heston Kjerstad	2018
75	Dominic Ficociello	2011
75	Jeff King	1984
Double	es	
19	Danny Hamblin	2004

Triple	S	
8	Kevin McReynolds	1979
	_	
Home		
14	Heston Kjerstad	2018
13	Casey Martin	2018
13	Zack Cox	2009
12	Dominic Fletcher	2017
Runs		
65	Heston Kjerstad	2018
53	Danny Hamblin	2004
53	Jeff Houck	1990
RBI		
58	Heston Kjerstad	2018
55	Jeff King	1984
Stoler	ı Bases	
23	Jeff Houck	1990
Total	Bases	
145	Heston Kjerstad	2018
140	Casey Martin	2018
122	Danny Hamblin	2004
	•	

50	Jake Dugger	2004			
Strike	eouts				
65	Zack Cox	2009			
Sacri	fice Hits				
9	Matt Erickson	1995			
Sacri	fice Flies				
7	Heston Kjerstad	2018			
7	Kyle Harris	1992			
7	Kevin McReynolds	1979			
Hit by	Pitch				
18	Heston Kjerstad	2018			
12	Ryan Lundquist	1996			
	PITCHING				
Wins					
10	Scott Tabor	1979			
ERA (ERA (min: 45 IP)				
1.93	Gerald Hannahs	1971			

nnings	Pitched	
99.2	Nick Schmidt	2005
99.2	Charlie Isaacson	1999
Appear	rances	
36	Phillip Stidham	1989
Saves		
2	Phillip Stidham	1989
Comple	ete Games	
5	Kevin Campbell	1984
Starts		
8	Keaton McKinney	2015
Striked	outs	
11	Matt Carnes	1995
Nalks		
55	Scott Tabor	1979

YEAR-BY-YEAR RESULTS ||



	Ove	rall			С	onfere	nce	
Year	W	L	T	Pct.	W	L	Pct.	Coach
1897	2	4	0	.333				None Appointed
1901	5	1	0	.833				None Appointed
1902	2	7	0	.222				None Appointed
1903	6	2	0	.750				None Appointed
1905 1908	5 18	4 5	0	.556 .783				None Appointed
1909	12	5	0	.705				Hugo Bezdek Hugo Bezdek
1910	12	8	0	.600				Hugo Bezdek
1911	9	5	0	.791				Hugo Bezdek
1912	7	8	0	.467				Hugo Bezdek
1913	13	6	0	.684				Hugo Bezdek
1914	14	5	0	.737				E.T. Pickering
1915	19	7	0	.731				E.T. Pickering
1916	10	5	0	.667				T.T. McConnell
1919	5 3	3	0	.625				Claude Watts
1920 1922	0	6	0	.500 .000	0	6	.000	Claude Watts Norman Coyle
1923	5	11	0	.313	2	5	.286	Francis Schmidt
1924	3	11	0	.214	0	8	.000	Francis Schmidt
1925	5	11	0	.313	1	11	.083	Francis Schmidt
1926	4	13	0	.235	1	10	.091	Francis Schmidt
1927	8	5	0	.615				Francis Schmidt
1928	7	6	0	.538				Francis Schmidt
1929	6	7	0	.461				Francis Schmidt
(Baseba								D D I
1947	4	8	0	.333				Deke Brackett Deke Brackett
1948 1949	12 7	9 5	0	.571 .538				Deke Brackett
1950	6	6	0	.500				Bill Ferrell
1951	10	7	0	.588				Bill Ferrell
1952	6	9	0	.400				Bill Ferrell
1953	7	11	0	.388				Bill Ferrell
1954	5	16	0	.238				Bill Ferrell
1955	11	11	0	.500				Bill Ferrell
1956	14	6	0	.700				Bill Ferrell
1957	6	7	0	.462				Bill Ferrell
1958 1959	8 6	10 8	0	.444 .429				Bill Ferrell Bill Ferrell
1960	14	9	0	.609				Bill Ferrell
1961	9	8	0	.529				Bill Ferrell
1962	13	7	0	.650				Bill Ferrell
1963	13	10	0	.565				Bill Ferrell
1964	8	10	0	.444				Bill Ferrell
1965	3	14	0	.176				Bill Ferrell
1966	4 15	16 14	0	.200				Wayne Robbins
1967 1968	13	14	0	.517 .541				Wayne Robbins Wayne Robbins
1969	18	10	0	.643				Wayne Robbins
1970	19	13	0	.594				Norm DeBriyn
1971	23	18	1	.560				Norm DeBriyn
1972	16	16	0	.500				Norm DeBriyn
1973	23	7	1	.758				Norm DeBriyn
1974	22	21	0	.512	9	15	.375	Norm DeBriyn
1975	20	22	0	.476	8	14	.364	Norm DeBriyn
1976	31	15	1	.670	12	12	.500	Norm DeBriyn
1977 1978	33 31	18 13	0	.647 .705	14 18	10 6	.583 .750	Norm DeBriyn Norm DeBriyn
1979	49	15	0	.766	19	5	.792	Norm DeBriyn
1980	44	22	0	.667	15	8	.652	Norm DeBriyn
1981	31	21	0	.596	12	9	.571	Norm DeBriyn
1982	40	15	2	.719	13	8	.619	Norm DeBriyn
1983	44	21	0	.677	13	8	.619	Norm DeBriyn
1984	40	16	0	.714	12	9	.571	Norm DeBriyn
1985	51	15	0	.773	13	7	.650	Norm DeBriyn
1986	43	17	0	.717	15	6	.714	Norm DeBriyn
1987 1988	51	16	1	.757	17	4	.810 571	Norm DeBriyn
1988	39 51	23 16	0	.629 .761	12 17	9	.571 .810	Norm DeBriyn Norm DeBriyn
1990	47	15	0	.758	16	5	.762	Norm DeBriyn
1991	40	22	0	.645	10	11	.476	Norm DeBriyn
1992	31	26	0	.544	10	13	.436	Norm DeBriyn
1993	33	26	0	.559	11	16	.407	Norm DeBriyn

	0ve	rall			С	onfere	nce	
Year	W	L	T	Pct.	W	L	Pct.	Coach
1994	30	27	0	.526	13	13	.500	Norm DeBriyn
1995	38	23	0	.623	13	15	.448	Norm DeBriyn
1996	39	20	0	.661	15	15	.500	Norm DeBriyn
1997	36	20	0	.643	15	14	.517	Norm DeBriyn
1998	38	21	0	.644	13	14	.481	Norm DeBriyn
1999	42	23	0	.646	22	8	.733	Norm DeBriyn
2000	24	30	0	.444	8	20	.286	Norm DeBriyn
2001	27	29	0	.482	11	19	.367	Norm DeBriyn
2002	35	28	0	.556	13	14	.481	Norm DeBriyn
2003	35	22	0	.614	14	16	.467	Dave Van Horn
2004	45	24	0	.652	19	11	.633	Dave Van Horn
2005	39	22	0	.639	13	17	.433	Dave Van Horn
2006	39	21	0	.650	18	12	.600	Dave Van Horn
2007	43	21	0	.672	18	12	.600	Dave Van Horn
2008	34	24	0	.586	14	15	.483	Dave Van Horn
2009	41	24	0	.631	14	15	.483	Dave Van Horn
2010	43	21	0	.672	18	12	.600	Dave Van Horn
2011	40	22	0	.645	15	15	.500	Dave Van Horn
2012	46	22	0	.676	16	14	.533	Dave Van Horn
2013	39	22	0	.639	18	11	.621	Dave Van Horn
2014	40	25	0	.615	16	14	.533	Dave Van Horn
2015	40	25	0	.615	17	12	.586	Dave Van Horn
2016	26	29	0	.473	7	23	.233	Dave Van Horn
2017	45	19	0	.703	18	11	.621	Dave Van Horn
2018	48	21	0	.696	18	12	.600	Dave Van Horn

Team Records - Season All-Time Record/Seasons:

All-Time Conference Record/Seasons:

2,196-1,384-6 (.612)/96 Southeastern Conference - 397-383 (.509)/27 Southwest Conference - 249-190 (.567)/23 Total Conference Record - 646-573 (.530)/50

Razorback All-Time Head Coaching Records

Coach	W	L	Т	Pct.	Tenure (Yrs.)
None	20	18	0	.527	1897-1905 (9)
Hugo Bezdek	81	37	0	.704	1908-13 (6)
E.T. Pickering	23	12	0	.657	1914-15 (2)
T.T. McConnell	10	5	0	.667	1916 (1)
Claude Watts	8	6	0	.571	1919-20 (2)
Norman Coyle	0	6	0	.000	1922 (0)
Francis Schmidt	38	64	0	.373	1923-29 (7)
Deke Brackett	23	22	0	.511	1947-49 (3)
Bill Ferrell	139	149	0	.483	1950-65 (16)
Wayne Robbins	50	51	0	.495	1966-69 (4)
Norm DeBriyn	1,161	650	6	.640	1970-2002 (33)
Dave Van Horn	643	356	0	.644	2003-Present (16)
Totals	2 196	1 384	6	612	



SEC legend Norm DeBriyn and current head coach Dave Van Horn have combined for 1,804 of Arkansas' 2,196 total wins in program history.



|| RECORD BY DATE

February							
Day	W-L	Win %	Home	Away	Neu.		
Day 2	1-0	1.000	0-0	1-0	0-0		
3	0-1	.000	0-0	0-1	0-0		
4	2-0	1.000	1-0	1-0	0-0		
5	1-0	1.000	1-0	0-0	0-0		
6	1-0	1.000	1-0	0-0	0-0		
7	1-0	1.000	1-0	0-0	0-0		
8	0-0	.000	0-0	0-0	0-0		
9	2-3	.400	1-0	1-3	0-0		
10	4-3	.571	1-0	2-3	1-0		
11	10-1	.909	5-0	4-1	1-0		
12	5-2	.714	4-0	0-2	1-0		
13	7-3	.700	5-1	2-1	0-1		
14	11-1-1	.885	8-0	2-0-1	1-1		
15	11-3	.785	8-1	2-1	1-1		
16	11-4	.733	9-1	2-2	0-1		
17	17-2	.895	12-1	3-1	1-0		
18	16-3	.842	12-2	2-1	2-0		
19	17-5	.773	16-2	1-3	0-0		
20	13-4	.765	11-2	2-0	0-2		
21	17-2	.895	13-2	2-0	2-0		
22	19-5	.792	19-2	0-2	0-1		
23	18-4	.818	17-2	1-1	0-1		
24	16-5	.762	14-4	2-1	0-0		
25	22-6	.786	21-2	0-4	1-0		
26	12-8	.600	10-4	1-3	1-1		
27	18-7	.720	15-3	2-2	1-2		
28	18-5	.783	10-0	2-2	6-3		
29	7-1	.875	3-0	1-1	3-0		
Totals	276-78-1	.777	218-29	36-35-1	22-14		

		Ma	rch		
Day	W-L	Win %	Home	Away	Neu.
1	18-12	.600	10-5	3-5	5-2
2	25-9	.735	17-3	3-3	5-3
3	11-10	.524	7-3	1-3	3-4
4	22-6	.786	16-2	3-3	3-1
5	22-6	.786	18-2	4-4	0-0
6	20-9	.690	14-5	4-3	2-1
7	16-9	.640	15-2	0-5	1-2
8	21-5-1	.778	19-2-1	1-3	1-0
9	20-16	.556	18-9	2-7	0-0
10	31-6	.838	26-4	5-2	0-0
11	20-6	.769	18-3	2-3	0-0
12	15-12-1	.536	13-6-1	1-6	1-0
13	28-5	.848	25-2	3-1	0-2
14	26-9	.743	22-2	1-7	3-0
15	22-14	.611	20-6	0-7	2-1
16	29-4	.879	21-1	7-2	1-1
17	30-12	.714	19-5	7-7	4-0
18	20-12	.625	11-6	8-5	1-1
19	21-14-1	.583	13-2-1	7-10	1-2
20	21-12	.636	10-3	10-8	1-1
21	28-13	.683	18-5	10-8	0-0
22	25-13	.658	15-6	9-7	1-0
23	24-13	.649	14-3	10-10	0-0
24	15-12	.556	7-6	8-5	0-1
25	31-13	.705	25-6	4-8	1-0
26	21-13-1	.600	17-9-1	3-3	1-1
27	27-13	.675	19-5	6-3	1-6
28	21-14	.600	14-5	6-4	1-5
29	12-19	.387	8-6	4-11	0-2
30	15-15	.500	11-4	4-11	0-0
31	26-9	.743	14-5	10-4	2-0
Totals	682-336-4	.667	494-133-4	145-166	42-38

Totals	682-336-4	.667	494-133-4	145-166	42-38
31	26-9	.743	14-5	10-4	2-0
30	15-15	.500	11-4	4-11	0-0
29	12-19	.387	8-6	4-11	0-2
28	21-14	.600	14-5	6-4	1-5
27	27-13	.675	19-5	6-3	1-6
26	21-13-1	.600	17-9-1	3-3	1-1
25	31-13	.705	25-6	4-8	1-0
24	15-12	.556	7-6	8-5	0-1
23	24-13	.649	14-3	10-10	0-0
22	25-13	.658	15-6	9-7	1-0
21	28-13	.683	18-5	10-8	0-0
20	21-12	.636	10-3	10-8	1-1
19	21-14-1	.583	13-2-1	7-10	1-2
18	20-12	.625	11-6	8-5	1-1
17	30-12	.714	19-5	7-7	4-0
16	29-4	.879	21-1	7-2	1-1
15	22-14	.611	20-6	0-7	2-1
13 14	26-9	.743	23-2	1-7	3-0
13	28-5	.848	25-2	3-1	0-2
12	15-12-1	.536	13-6-1	1-6	1-0
10 11	31-6 20-6	. 838 .769	2 6-4 18-3	2-3	0-0
9 10	20-16 31-6	.556 .838	18-9 26-4	2-7 5-2	0-0
8 9	21-5-1	.778	19-2-1	1-3	1-0
7 8	16-9	.640	15-2	0-5	1-2
6	20-9	.690	14-5	4-3	2-1
5	22-6	.786	18-2	4-4	0-0
4	22-6	.786	16-2	3-3	3-1
3	11-10	.524	7-3	1-3	3-4
2	25-9	.735	17-3	3-3	5-3
	10 12	.000	10 3	3 3	J 2

Tim Carver got off to a red hot start in 2012, hitting .462 in February

with 12 hits, eight runs scored and nine RBI.

		Ap	ril		
Day	W-L	Win %	Home	Away	Neu.
1	21-15	.583	11-3	10-10	0-2
2	15-14	.517	5-6	10-7	0-1
3	23-10	.697	12-2	11-7	0-1
4	19-17	.528	10-10	9-7	0-0
5	24-12	.667	18-3	6-9	0-0
6	19-16	.543	15-10	4-6	0-0
7	24-7	.774	18-3	6-4	0-0
8	23-13	.639	20-9	3-4	0-0
9	23-10	.697	18-4	5-6	0-0
10	14-15	.483	9-8	5-7	0-0
11	21-12	.636	11-4	9-9	0-0
12	13-17	.433	9-4	4-13	0-0
13	24-11	.686	17-6	7-5	0-0
14	22-14	.611	17-8	4-6	1-0
15	26-11	.703	18-3	8-8	0-0
16	16-14	.533	8-5	8-9	0-0
17	22-10	.688	14-2	8-8	0-0
18	20-12	.625	12-1	8-11	0-0
19	23-14	.622	7-6	16-7	0-1
20	19-15	.559	15-4	2-11	2-0
21	20-19	.513	14-5	5-14	1-0
22	14-15	.483	3-4	11-11	0-0
23	20-16	.556	12-5	8-10	0-1
24	20-11	.645	9-6	11-3	0-2
25	15-15	.500	7-2	6-13	2-0
26	14-16	.467	8-5	6-10	0-1
27	22-15	.595	6-4	15-11	1-0
28	16-11	.593	9-4	7-6	0-1
29	22-6	.786	15-1	6-3	1-2
30	21-9	.700	15-4	6-4	0-1
Totals	594-393	.602	361-141	225-239	8-13


		Ma	av		
Day	W-L	Win %	Home	Away	Neu.
1	10-13	.435	6-11	3-2	1-0
2	12-15	.444	9-9	3-6	0-0
3	12-7	.632	8-3	4-4	0-0
4	13-13	.500	10-7	3-6	0-0
5	11-7	.611	6-5	5-2	0-0
6	13-6	.684	11-3	2-3	0-0
7	11-7	.611	6-1	5-6	0-0
8	8-15	.348	5-3	3-10	0-2
9	11-8	.578	6-1	3-7	2-0
10	9-9	.500	6-3	3-5	0-1
11	11-8	.579	7-3	3-5	1-0
12	18-5	.783	7-1	10-2	1-2
13	8-13	.381	3-4	2-7	3-2
14	9-14	.391	3-5	3-7	3-2
15	14-13	.519	4-5	7-4	3-4
16	6-11	.353	0-3	4-7	2-1
17	12-4	.750	5-2	4-1	3-1
18	6-9	.400	3-2	2-6	1-1
19	9-8	.529	4-2	1-4	4-2
20	6-9	.400	1-3	1-2	4-4
21	7-8	.467	4-2	1-1	2-5
22	10-8	.556	0-2	3-1	7-5
23	8-8	.500	1-0	0-0	7-8
24	3-6	.333	0-0	0-0	3-6
25	4-7	.364	0-0	1-0	3-7
26	7-6	.538	0-0	0-1	7-5
27	4-6	.400	0-0	0-0	4-6
28	3-5	.429	1-0	0-1	2-4
29	4-3	.571	1-2	0-0	3-1
30	3-3	.500	1-0	1-0	1-3
31	6-4	.600	0-0	0-2	6-2
Totals	268-258	.510	118-82	77-103	73-74

	EB
4	

Haas Pratt caught fire in April of 2004, hitting .351 with 27 hits, nine doubles and 21 RBI to spark a CWS run.

		Ju	ne		
Day	W-L	Win %	Home	Away	Neu
1	7-1	.875	2-0	0-1	5-0
2	5-4	.556	2-2	1-1	2-
	6-5	.545	3-2	0-0	3-3
4	6-2	.750	3-2	1-0	2-0
5	6-4	.600	3-2	1-2	2-0
6	4-5	.444	2-2	1-1	1-2
7	3-0	1.000	2-0	1-0	0-0
8	0-3	.000	0-0	0-1	0-2
9	1-2	.333	1-0	0-2	0-0
10	1-1	.500	0-1	1-0	0-0
11	3-0	1.000	2-0	1-0	0-0
12	1-1	.500	1-0	0-1	0-0
13	1-2	.333	0-0	0-1	1-
14	0-0	.000	0-0	0-0	0-0
15	0-2	.000	0-0	0-0	0-2
16	1-0	1.000	0-0	0-0	1-0
17	2-0	1.000	0-0	0-0	2-0
18	1-1	.500	0-0	0-0	1-
19	0-2	.000	0-0	0-0	0-2
20	1-0	1.000	0-0	0-0	1-0
21	0-1	.000	0-0	0-0	0-
22	1-1	.500	0-0	0-0	1-
23	0-0	.000	0-0	0-0	0-0
24	0-0	.000	0-0	0-0	0-0
25	0-0	.000	0-0	0-0	0-0
26	1-0	1.000	0-0	0-0	1-0
27	0-1	.000	0-0	0-0	0-
28	0-1	.000	0-0	0-0	0-
Totals	52-38	.551	22-10	7-10	23-19

*Bold indicates 2018 game date



Chad Spanberger hit nine home runs and drove in 18 runs during May of 2017, propelling Arkansas to host an NCAA Regional.



Joe Serrano had a June to remember in 2012, hitting .444 with 12 hits to lead Arkansas to the CWS.

YEAR-BY-YEAR HITTING ||

1	1
7_	4
1	1

																	7	
Year	G	AB	R	Н	Avg.	2B	3B	HR	RBI	TB	Slg.%	BB	HBP	S0	SB	SF	SH	E
1968	24	739	146	215	.291	41	9	8	124	290	.403	125	10	118	37	-	17	-
1969	28	841	171	252	.300	44	7	23	145	379	.451	127	-	141	38	-	-	-
1970	32	890	193	247	.278	31	13	14	142	346	.389	138	7	154	49	-	30	-
1971	41	1166	221	320	.274	53	22	17	180	468	.401	142	12	183	66	-	30	-
1972	34	963	140	242	.251	32	16	11	116	339	.352	100	7	173	33	-	25	-
1973	28	777	167	240	.309	31	7	18	140	339	.436	124	8	117	50	-	11	-
1974	43	1256	209	335	.266	49	7	27	175	456	.363	157	12	216	42	-	28	55
1975	42	1193	186	297	.249	49	16	4	143	400	.335	169	17	183	51	-	24	75
1976	47	1382	226	379	.274	55	16	21	195	529	.383	194	9	194	72	-	42	-
1977	51	1459	225	356	.244	51	14	20	194	495	.339	191	20	246	79	13	14	-
1978	44	1288	235	347	.269	52	21	22	194	507	.394	224	13	173	89	14	11	60
1979	64	1978	393	600	.303	115	40	47	351	936	.473	246	22	245	75	28	23	91
1980	66	2023	408	624	.308	107	35	57	357	972	.480	221	14	268	78	22	11	108
1981	52	1707	398	533	.312	96	25	38	351	793	.465	236	9	251	69	26	22	73
1982	57	1681	349	525	.312	69	26	21	286	709	.422	223	13	218	142	30	45	74
1983	65	2079	437	618	.297	112	38	31	367	899	.432	290	28	345	155	26	20	115
1984	56	1775	439	593	.334	100	34	45	373	896	.504	247	32	230	103	30	25	88
1985	66	2192	543	704	.321	139	34	74	470	1133	.517	361	25	356	95	24	25	90
1986	60	1988	457	613	.308	123	33	54	416	964	.485	279	25	303	77	40	26	84
1987	68	2273	575	740	.326	172	38	70	498	1198	.527	355	23	348	123	31	44	96
1988	62	2019	482	610	.302	125	29	64	417	985	.488	301	31	309	100	32	28	67
1989	67	2233	466	686	.307	142	35	38	405	1012	.453	290	32	327	115	37	30	64
1990	62	1995	437	548	.325	115	34	46	394	969	.486	309	39	276	117	19	28	75
1991	62	1979	392	547	.276	103	31	37	329	823	.416	237	45	289	73	37	34	79
1992	57	1878	399	542	.289	101	30	29	347	790	.421	280	40	331	112	29	38	64
1993	59	1917	379	548	.286	106	34	26	326	797	.416	261	32	335	115	20	35	84
1994	57	2094	420	629	.300	119	38	36	357	932	.445	234	35	400	119	25	30	110
1995	61	2110	407	642	.304	106	34	34	342	918	.435	196	49	352	133	42	45	99
1996	59	2123	477	655	.313	127	31	38	420	968	.456	252	61	323	94	21	21	109
1997	56	2118	589	723	.341	168	29	80	525	1189	.561	236	50	355	90	27	14	91
1998	59	2110	498	666	.316	142	13	71	459	1047	.496	251	68	374	64	31	25	87
1999	65	2339	529	705	.301	153	7	84	473	1124	.481	325	90	441	136	27	33	88
2000	54	1904	381	550	.289	119	12	35	332	798	.419	229	72	358	66	26	32	101
2001	56	1954	353	570	.292	105	15	45	318	840	.430	207	61	357	73	19	32	101
2002	63	2187	399	608	.278	104	15	51	354	895	.409	241	89	462	63	21	37	80
2003	57	1994	377	574	.288	125	14	53	347	886	.444	206	94	370	43	16	38	89
2004	69	2402	446	697	.290	126	11	53	389	1004	.418	304	68	451	112	34	48	111
2005	61	2119	400	643	.303	133	10	53	368	955	.451	214	74	386	108	32	33	87
2006	60	2057	380	584	.284	118	11	64	336	916	.445	272	58	454	82	19	39	90
2007	64	2203	481	634	.288	135	7	75	433	1008	.458	288	107	482	68	34	38	85
2008	58	2004	418	582	.290	106	11	77	373	941	.470	270	59	439	61	21	40	75
2009	65	2207	412	603	.273	112	13	80	373	981	.444	279	59	518	67	15	43	82
2010	64	2276	481	697	.306	130	11	92	449	1125	.494	261	93	423	73	25	23	87
2011	62	2015	324	544	.270	100	16	38	293	790	.392	198	59	441	122	29	56	76
2012	68	2247	351	608	.271	119	9	39	319	862	.384	245	62	445	68	31	48	80
2013	61	2015	298	524	.260	75	12	27	270	704	.349	242	36	378	49	27	52	87
2014	65	2101	323	552	.263	92	9	28	294	746	.355	219	85	397	56	36	54	73
2015	65	2164	387	623	.288	107	18	53	343	925	.427	273	57	418	55	31	29	63
2016	55	1870	324	515	.275	90	13	49	288	778	.416	222	39	413	40	24	26	63
2017	64	2194	422	627	.286	97	13	83	385	999	.455	258	63	463	27	24	25	55
2018	69	2347	482	695	.296	115	5	98	452	1114	.475	324	69	511	39	42	21	68


Numbers in **Bold** indicate school records



Rodney Nye set the single-season record for at-bats with 269 in 1999 when he hit .320 with 11 home runs.



Eric Hinske cracked 30 home runs and 91 extra-base hits at Arkansas and continued his success in his 16-year MLB playing career.



Andy Wilkins hit 15 home runs in 2010 and played a large part in the Razorbacks setting a then-single-season record with 92 home runs.

A || YEAR-BY-YEAR PITCHING

Year	G	W-L	Pct.	IP	Н	R	ER	ERA	BB	S0	CG	SHO	SV
1967	29	15-14	.517	213.1	215	143	109	4.60	137	214	13	2	-
1968	24	13-11	.541	-	-	-	-	-	-	-	-	1	-
1969	28	18-10	.643	210.0	166	95	70	3.00	114	200	13	3	-
1970	32	19-13	.594	228.0	239	132	94	3.71	106	210	15	5	-
1971	41	23-17	.561	298.0	261	157	98	2.96	108	262	-	4	-
1972	34	16-18	.471	248.0	221	137	100	3.63	110	227	13	5	-
1973	31	23- 7	.758	204.0	197	105	72	3.18	107	175	18	5	-
1974	43	22-21	.512	330.2	341	287	162	4.41	174	281	29	3	-
1975	42	20-22	.476	310.1	317	188	139	4.03	206	231	11	3	-
1976	47	31-15	.674	361.1	314	147	110	2.74	131	254	27	9	-
1977	51	33-18	.647	390.1	303	153	123	2.84	170	308	14	13	-
1978	44	31-13	.705	343.1	282	178	132	3.46	190	320	11	9	6
1979	64	49-15	.766	503.0	401	215	169	3.02	275	341	32	9	7
1980	66	44-22	.667	500.2	450	286	209	3.76	287	340	34	9	5
1981	52	31-21	.596	414.1	389	255	205	4.45	235	265	21	5	4
1982	57	40-15	.603	447.1	335	201	149	3.00	254	349	30	6	4
1983	65	44-21	.698	526.2	527	322	240	4.10	238	286	10	4	11
1984	56	40-16	.714	444.2	430	253	199	4.03	224	312	16	5	12
1985	66	51 -15	.773	546.1	567	332	277	4.56	290	361	14	5	14
1986	60	43-17	.717	501.0	447	250	205	3.68	242	358	14	8	10
1987	68	51 -16	.757	567.1	590	344	281	4.46	315	496	7	5	16
1988	62	39-23	.629	508.2	489	348	307	5.43	314	401	14	5	9
1989	67	51 -16	.761	576.0	504	255	216	3.38	249	495	12	6	17
1990	62	47-15	.758	520.0	513	255	210	3.63	208	390	10	2	15
1991	62	40-22	.645	518.2	472	268	207	3.59	240	387	3	3	13
1992	57	31-26	.544	481.2	539	353	316	5.90	226	317	15	5	3
1993	59	33-26	.559	500.1	501	288	239	4.30	222	432	6	2	9
1994	57	30-27	.526	517.1	562	355	290	5.05	295	377	7	3	9
1995	61	38-23	.623	536.1	547	337	283	4.75	264	506	10	2	15
1996	59	39-20	.661	522.0	504	305	243	4.19	206	434	10	3	12
1997	56	36-20	.643	491.0	581	405	338	6.20	248	414	3	1	9
1998	59	38-21	.644	520.1	551	366	305	5.28	208	480	4	2	14
1999	65	42-23	.646	578.0	579	397	329	5.12	297	554	6	0	11
2000	54	24-30	.444	476.1	568	416	332	6.27	263	365	1	1	12
2001	56	27-29	.482	490.2	490	325	253	4.64	209	403	2	3	10
2002	63	35-28	.556	565.0	624	336	277	4.41	181	378	2	2	14
2003	57	35-22	.614	513.2	557	293	233	4.08	111	383	3	0	10
2004	69	45-24	.652	621.1	686	339	267	3.87	186	448	3	1	16
2005	61	39-22	.639	540.1	552	300	243	4.05	196	371	3	2	13
2006	60	39-21	.650	536.0	519	273	217	3.64	169	453	1	1	19
2007	64	43-21	.672	569.0	532	294	249	3.94	219	565	7	5	12
2008	58	34-24	.586	518.0	550	344	283	4.92	220	445	2	1	9
2009	65	41-24	.631	580.0	595	363	301	4.52	245	511	1	4	16
2010	64	43-21	.672	574.2	558	297	251	3.93	189	551	2	2	13
2010	62		.645				193	3.20	204	447	2		20
		40-22 46-22		542.2	474 512	222 231						6	
2012	68		.676	613.0	513		193	2.83	224	534	0	10	17
2013	61 (F	39-22	.639	547.1	413	166	115	1.89	195	477	1	8	19
2014	65	40-25	.615	575.1	440	206	168	2.63	210	435	6	10	14
2015	65	40-25	.615	570.2	543	304	259	4.08	282	484	2	5	15
2016	55	26-29	.473	484.0	503	317	269	5.00	238	452	2	4	9
2017	64	45-19	.703	564.0	486	254	226	3.61	207	619	2	7	14

 ${\it Numbers in } \textit{\textbf{Bold} indicate school records}$

2018



48-21

.696

603.1

530

Cliff Lee posted a 4-3 record in 2000 with the Razorbacks and went on to win the American League Cy Young Award in 2008.



290

238

3.55

228

619

Arkansas set a single-season record with 619 strikeouts in 2017 and then went 14-0 in 2018, setting the wins record. He was the only pitcher in the nation with a 14-0 record and became the second Arkansas pitcher to go undefeated throughout a season.



26

Matt Carnes recorded 301 strikeouts and 24 wins during his three-year career out of Miami (Okla.) High School.

YEAR-BY-YEAR LEADERS || A



	Average	
Year	AVG	Playe
1952	.308	Lyle Wilkerso
1953	.394	Lamar McHa
1954	.333	Preston Carpente
1955	.359	Joe Thompson
1956	.386	Joe Kretschma
1957	.400	L. Drummond
1958	.369	L. Drummond
1959	.320	Pat Foste
1960	.341	Jerry Carlto
	.341	Pat Foste
1961	.375	Jerry Carlto
1962	.382	Jerry Carlto
1963	.371	lim la
		Jim Ja
1964	.383	Mike Hayni
1965	.322	Bill Gra
1966	.292	Ronnie Tiffe
1967	.341	Fredy Washingto
1968	.352	Mike Pryo
1969	.417	
		Bill Doroth
1970	.342	Mike Pryo
1971	.326	David Marsha
1972	.327	Stan Le
1973	.395	Keith Cochra
1974	.372	John Jenkin
1975	.358	Wally Erwi
1976	.350	Bill Montgomer
1977	.301	Arvis Harpe
1978	.356	Tim Lolla
1979	.357	Ed Wallac
1980	.386	Kevin McReynold
1981	.378	Billy Dee
1982	.367	Dave Van Hor
1983	.362	Tom Pagnozz
1984	.383	Jeff Kin
1985	.366	Jeff Kin
1986	.397	Ralph Krau
1987	.393	Jim Kremer
1988	.337	Randy Bob
1989	.383	Scott Pos
1990	.387	Greg D'Alexande
1991	.354	Mark Johnso
1992	.335	Scott Epp
1993	.335	Allen William
1994	.353	Kyle Harri
1995	.371	Ty Bilderbac
1996	.391	Matt Erickso
1997	.425	Jeremy Jackso
1998	.365	Eric Hinsk
1999	.338	Joe Jeste
2000	.356	Scott Crosset
2001	.357	Jeff Hoefle
2002	.316	Scott Bridge
2003	.332	Clay Goodwi
2004	.319	Clay Goodwi
2005	.341	Danny Hambli
2006	.326	Craig Gentr
2007	.347	Logan Forsyth
2008	.366	Chase Leavit
2009	.319	Andy Wilkin
2010	.429	Zack Co
2010		Dominic Ficociell
	.335	
2012	.323	Matt Reynold
2013	.325	Brian Anderso
2014	.328	Brian Anderso
2015	.376	Andrew Benintend
2016	.332	Carson Shadd
2017	.338	Jax Bigger
2018	.345	Casey Marti

2010	.0 10	odocy martin
At Bats		
Year	AB	Player
1967	102	Randy Marshall
1968	76	Bill Brill
1969	104	Mike Pryor
1970	98	Fred Wanger
1971	141	Stan Ley
	141	David Marshall
1972	110	Stan Ley
1973	95	Thurman Smith
1974	137	Doug Pogue
1975	134	Ralph Bradbury
1976	171	Ralph Bradbury
1977	187	Ralph Bradbury
1978	154	Johnny Ray
1979	235	Johnny Ray
1980	220	Kevin McReynolds
1981	196	Billy Dees
1982	202	Keith Longoria
1983	250	Brett Harrison
1984	196	Jeff King
1985	254	Jeff King
1986	235	Dave Patterson
1987	241	Andy Skeels
1988	215	Jim Kremers
1989	242	Greg D'Alexander
1990	247	Kirk Piskor
1991	226	Mark Johnson
1992	229	Allen Williams

1993	212	Allen Williams
1994	243	Kenderick Moore
1995	252	Kenderick Moore
1996 1997	255 251	Jason McConnell Jason McConnell
1998	233	Eric Hinske
1999	269	Rodney Nye
2000	203	Brian Kirby
2001	202	Brian Kirby
2002	224 232	Michael Conner
2003 2004	258	Haas Pratt Haas Pratt
2005	224	Clay Goodwin
2006	235	Danny Hamblin
2007	232	Danny Hamblin
2008	224	Tim Smalling
2009	241	Scott Lyons
2010 2011	259 237	Collin Kuhn
2012	264	Bo Bigham Tim Carver
2013	236	Tyler Spoon
2014	241	Brian Anderson
2015	245	Tyler Spoon
2016	211	Carson Shaddy
2017	248	Luke Bonfield
2018	267	Dominic Fletcher
Runs		
Year	Runs	Player
1967	31	Fredy Washington
1968	20	Fredy Washington
1969 1970	26 27	Mike Pryor H.A. Scott
1970	38	David Marshall
1972	22	Stan Lev
1973	23	Thurman Smith
1974	27	Dennis Lundquist
1975	30	Wally Erwin
1976	31	Bill Montgomery
1977	27 27	Arvis Harper Tim Lollar
1978	27	Shaun Lacey
1710	27	Johnny Ray
1979	55	Johnny Ray
1980	57	Kevin McReynolds
1981	45	Todd Zacher
1982	65	Gary Jones
1983 1984	71 52	Scott Loseke Brett Harrison
1985	64	Jeff King
1986	72	Dave Patterson
1987	70	Andy Skeels
1988	54	Troy Eklund
1989	62	Troy Eklund
1990	56	Kirk Piskor
1991 1992	69 50	Mark Johnson Allen Williams
1993	59	Allen Williams
1994	58	Allen Williams
1995	61	Ty Bilderback
1996	78	Jason McConnell
1997	87	Eric Hinske
1998 1999	65	Jack Welsh
2000	76 66	Joe Jester Jack Welsh
2001	39	Michael Conner
2002	52	Michael Conner
2003	50	Ryan Fox
2004	53	Danny Hamblin
2005	44	Danny Hamblin
2006 2007	46 59	Danny Hamblin Danny Hamblin
2007	60	Chase Leavitt
2009	54	Ben Tschepikow
2010	67	Zack Cox
2011	44	Collin Kuhn
2012	48	Matt Reynolds
2013	47	Brian Anderson
2014 2015	45 62	Andrew Benintendi Andrew Benintendi
2016	41	Carson Shaddy
2010	41	Rick Nomura
2017	54	Chad Spanberger
2018	65	Heston Kjerstad
Hits		
Year	Hits	Player
1967	31	Fredy Washington
1968	25	Mike Pryor
1969	40	Bill Dorothy
1970 1971	33 46	Fred Wanger David Marshall
1972	36	Stan Ley
1973	30	Keith Cochran
1974	48	John Jenkins
1975	43	Wally Erwin
1976	31	Bill Montgomery
1977	44	Arvis Harper
1978	47	Johnny Ray
1979	11	
1979 1980	77 85	Johnny Ray Kevin McRevnolds
1979 1980 1981	85 74	Kevin McReynolds Billy Dees
1980	85	Kevin McReynolds

1983	88	Tom Pagnozzi
1984	75	Jeff King
1985	93	Jeff King
1986	91 91	Ralph Kraus Dave Patterson
1987	94	Jim Kremers
1988	70	Randy Bobb
1989	86	Greg D'Alexander
1990	89	Kirk Piskor
1991 1992	80 73	Mark Johnson Scott Epps
1772	73	Allen Williams
1993	71	Allen Williams
1994	76	Bob Hughes
1995	80	Kenderick Moore
1996	97 94	Matt Erickson
1997	94	Matt Erickson Jeremy Jackson
1998	85	Eric Hinske
1999	89	Joe Jester
2000	67	Scott Crossett
2001	61	Jeff Hoefler
2002	64 72	Michael Conner Haas Pratt
2003	80	Haas Pratt
2005	75	Danny Hamblin
2006	68	Danny Hamblin
2007	78	Logan Forsythe
2008 2009	65 76	Logan Forsythe Ben Tschepikow
2010	102	Zack Cox
2011	75	Dominic Ficociello
2012	79	Tim Carver
2013	68	Brian Anderson
2014	68	Tyler Spoon
2014 2015	79 85	Brian Anderson Andrew Benintendi
2016	70	Carson Shaddy
2017	73	Chad Spnaberger
2018	88	Eric Cole
DDI		
RBI Year	RBI	Player
1967	21	Bill Brill
1968	16	Fredy Washington
1969	27	H.A. Scott
1970 1971	30 29	Fred Howard H.A. Scott
1972	17	Stephen Ballard
1973	19	Stephen Ballard
4074	19	Tommy Neal
1974	28	Dennis Lundquist
	22	
1975	23 35	Bill Montgomery
	23 35 30	Bill Montgomery Marc Brumble
1975 1976 1977 1978	35 30 28	Bill Montgomery
1975 1976 1977 1978 1979	35 30 28 47	Bill Montgomery Marc Brumble Arvis Harper Johnny Ray
1975 1976 1977 1978 1979 1976	35 30 28 47 35	Bill Montgomery Marc Brumble Arvis Harper Johnny Ray Bill Montgomery
1975 1976 1977 1978 1979	35 30 28 47	Bill Montgomery Marc Brumble Arvis Harper Johnny Ray Bill Montgomery Marc Brumble
1975 1976 1977 1978 1979 1976	35 30 28 47 35 30	Bill Montgomery Marc Brumble Arvis Harper Johnny Ray Bill Montgomery Marc Brumble Arvis Harper Johnny Ray
1975 1976 1977 1978 1979 1976 1977 1978	35 30 28 47 35 30 28	Bill Montgomery Marc Brumble Arvis Harper Johnny Ray Bill Montgomery Marc Brumble Arvis Harper Johnny Ray Kevin McReynolds
1975 1976 1977 1978 1979 1976 1977 1978 1979 1980 1981	35 30 28 47 35 30 28 47 57	Bill Montgomery Marc Brumble Arvis Harper Johnny Ray Bill Montgomery Marc Brumble Arvis Harper Johnny Ray Kevin McReynolds John Hennell
1975 1976 1977 1978 1979 1976 1977 1978 1979 1980 1981 1982	35 30 28 47 35 30 28 47 57 50 39	Bill Montgomery Marc Brumble Arvis Harper Johnny Ray Bill Montgomery Marc Brumble Arvis Harper Johnny Ray Kevin McReynolds John Hennell Mike Robinson
1975 1976 1977 1978 1979 1976 1977 1978 1979 1980 1981 1982 1983	35 30 28 47 35 30 28 47 57 50 39	Bill Montgomery Marc Brumble Arvis Harper Johnny Ray Bill Montgomery Marc Brumble Arvis Harper Johnny Ray Kevin McReynolds John Hennell Mike Robinson Tom Pagnozzi
1975 1976 1977 1978 1979 1976 1977 1978 1979 1980 1981 1982	35 30 28 47 35 30 28 47 57 50 39	Bill Montgomery Marc Brumble Arvis Harper Johnny Ray Bill Montgomery Marc Brumble Arvis Harper Johnny Ray Kevin McReynolds John Hennell Mike Robinson
1975 1976 1977 1978 1979 1976 1977 1978 1979 1980 1981 1982 1983 1984 1985	35 30 28 47 35 30 28 47 57 50 39 50 55 82 67	Bill Montgomery Marc Brumble Arvis Harper Johnny Ray Bill Montgomery Marc Brumble Arvis Harper Johnny Ray Kevin McReynolds John Hennell Mike Robinson Tom Pagnozzi Jeff King Jeff King
1975 1976 1977 1978 1979 1979 1976 1977 1978 1979 1980 1981 1982 1983 1984 1985	35 30 28 47 35 30 28 47 57 50 39 50 55 82 67 76	Bill Montgomery Marc Brumble Arvis Harper Johnny Ray Bill Montgomery Marc Brumble Arvis Harper Johnny Ray Kevin McReynolds John Hennell Mike Robinson Tom Pagnozzi Jeff King Jeff King Jim Kremers
1975 1976 1977 1978 1979 1976 1976 1977 1978 1979 1980 1981 1982 1983 1984 1985 1986 1987	35 30 28 47 35 30 28 47 57 50 39 50 55 82 67 76	Bill Montgomery Mare Brumble Arvis Harper Johnny Ray Bill Montgomery Mare Brumble Arvis Harper Johnny Ray Kevin McReynolds John Hennell Mike Robinson Tom Pagnozzi Jeff King Jeff King Jeff King Jim Kremers Andy Skeels
1975 1976 1977 1978 1979 1976 1977 1978 1979 1980 1981 1982 1983 1984 1985	35 30 28 47 35 30 28 47 57 50 39 50 55 82 67 76	Bill Montgomery Marc Brumble Arvis Harper Johnny Ray Bill Montgomery Marc Brumble Arvis Harper Johnny Ray Kevin McReynolds John Hennell Mike Robinson Tom Pagnozzi Jeff King Jeff King Jim Kremers
1975 1976 1977 1978 1979 1979 1976 1977 1978 1977 1980 1981 1982 1983 1984 1985 1986 1987	35 30 28 47 35 30 28 47 57 50 39 50 55 82 67 76 76 62 66	Bill Montgomery Marc Brumble Arvis Harper Johnny Ray Bill Montgomery Marc Brumble Arvis Harper Johnny Ray Kevin McReynolds John Hennell Mike Robinson Tom Pagnozzi Jeff King Jeff King Jeff King Jim Kremers Andy Skeels Jim Kremers Greg D'Alexander Greg D'Alexander
1975 1976 1977 1978 1979 1976 1977 1978 1977 1980 1981 1982 1983 1984 1985 1986 1987	35 30 28 47 35 30 28 47 57 50 39 50 55 82 67 76 62 66 65 51	Bill Montgomery Mare Brumble Arvis Harper Johnny Ray Bill Montgomery Mare Brumble Arvis Harper Johnny Ray Kevin McReynolds John Hennell Mike Robinson Tom Pagnozzi Jeff King Jeff King Jeff King Jim Kremers Andy Skeels Jim Kremers Greg D'Alexander Greg D'Alexander
1975 1976 1977 1978 1979 1979 1976 1977 1978 1979 1980 1981 1983 1984 1985 1986 1987	35 30 28 47 35 30 28 47 57 50 39 50 55 82 67 76 62 66 65 51	Bill Montgomery Marc Brumble Arvis Harper Johnny Ray Bill Montgomery Marc Brumble Arvis Harper Johnny Ray Kevin McReynolds John Hennell Mike Robinson Tom Pagnozzi Jeff King Jeff King Jim Kremers Andy Skeels Jim Kremers Greg D'Alexander Greg D'Alexander Mark Johnson Allen Williams
1975 1976 1977 1977 1978 1979 1976 1977 1978 1979 1980 1981 1982 1983 1984 1985 1986 1987 1987 1989 1990 1991	35 30 28 47 35 30 28 47 57 50 39 50 55 82 67 76 76 62 66 65 51	Bill Montgomery Marc Brumble Arvis Harper Johnny Ray Bill Montgomery Marc Brumble Arvis Harper Johnny Ray Kevin McReynolds John Hennell Mike Robinson Tom Pagnozzi Jeff King Jeff King Jeff King Jeff King Jim Kremers Andy Skeels Jim Kremers Greg D'Alexander Mark Johnson Allen Williams Bob Hughes
1975 1976 1977 1978 1979 1979 1976 1977 1978 1979 1980 1981 1983 1984 1985 1986 1987	35 30 28 47 35 30 28 47 57 50 39 50 55 82 67 76 62 66 65 51	Bill Montgomery Marc Brumble Arvis Harper Johnny Ray Bill Montgomery Marc Brumble Arvis Harper Johnny Ray Kevin McReynolds John Hennell Mike Robinson Tom Pagnozzi Jeff King Jeff King Jim Kremers Andy Skeels Jim Kremers Greg D'Alexander Greg D'Alexander Mark Johnson Allen Williams
1975 1976 1977 1978 1979 1976 1977 1978 1977 1980 1981 1982 1983 1984 1985 1986 1987	35 30 28 47 35 30 28 47 57 50 39 50 55 82 67 76 62 66 55 51 49 43 62	Bill Montgomery Mare Brumble Arvis Harper Johnny Ray Bill Montgomery Mare Brumble Arvis Harper Johnny Ray Kevin McReynolds John Hennell Mike Robinson Tom Pagnozzi Jeff King Jeff King Jeff King Jeff King Jeff King Jim Kremers Greg D'Alexander Greg D'Alexander Mark Johnson Allen Williams Bob Hughes
1975 1976 1977 1978 1979 1979 1976 1977 1978 1979 1980 1981 1982 1983 1984 1985 1986 1987 1988 1989 1990 1991 1992 1993 1994 1995	35 30 28 47 35 30 28 47 57 50 39 50 55 82 67 76 62 66 65 51 49 43 62 55 66 78	Bill Montgomery Mare Brumble Arvis Harper Johnny Ray Bill Montgomery Mare Brumble Arvis Harper Johnny Ray Kevin McReynolds John Hennell Mike Robinson Tom Pagnozzi Jeff King Jeff King Jeff King Jeff King Jim Kremers Andy Skeels Jim Kremers Greg D'Alexander Greg D'Alexander Mark Johnson Allen Williams Bob Hughes Bob Hughes Kit Pellow Kit Pellow Ryan Lundquist
1975 1976 1977 1978 1979 1976 1977 1978 1977 1978 1980 1981 1982 1983 1984 1985 1986 1987 1990 1991 1992 1993 1994 1995 1996	35 30 28 47 35 30 28 47 57 50 39 50 55 82 67 76 62 66 65 51 49 43 62 55 66 78	Bill Montgomery Marc Brumble Arvis Harper Johnny Ray Bill Montgomery Marc Brumble Arvis Harper Johnny Ray Kevin McReynolds John Hennell Mike Robinson Tom Pagnozzi Jeff King Jeff King Jim Kremers Andy Skeels Jim Kremers Greg D'Alexander Greg D'Alexander Greg D'Alexander Mark Johnson Allen Williams Bob Hughes Kit Pellow Kit Pellow Kyan Lundquist Eric Hinske
1975 1976 1977 1978 1979 1977 1978 1976 1977 1978 1980 1981 1982 1983 1984 1985 1986 1987 1989 1990 1991 1992 1993 1994 1995 1996 1997	35 30 28 47 35 30 28 47 57 50 39 50 55 82 67 76 76 62 66 65 51 49 43 62 55 66 78 71	Bill Montgomery Marc Brumble Arvis Harper Johnny Ray Bill Montgomery Marc Brumble Arvis Harper Johnny Ray Kevin McReynolds John Hennell Mike Robinson Tom Pagnozzi Jeff King Jeff King Jeff King Jim Kremers Andy Skeels Jim Kremers Greg D'Alexander Mark Johnson Allen Williams Bob Hughes Bob Hughes Kit Pellow Kit Pellow Ryan Lundquist Eric Hinske Rodney Nye
1975 1976 1977 1978 1979 1976 1977 1978 1977 1978 1980 1981 1982 1983 1984 1985 1986 1987 1990 1991 1992 1993 1994 1995 1996	35 30 28 47 35 30 28 47 57 50 39 50 55 82 67 76 62 66 65 51 49 43 62 55 66 78	Bill Montgomery Marc Brumble Arvis Harper Johnny Ray Bill Montgomery Marc Brumble Arvis Harper Johnny Ray Kevin McReynolds John Hennell Mike Robinson Tom Pagnozzi Jeff King Jeff King Jim Kremers Andy Skeels Jim Kremers Greg D'Alexander Greg D'Alexander Greg D'Alexander Mark Johnson Allen Williams Bob Hughes Kit Pellow Kit Pellow Kyan Lundquist Eric Hinske
1975 1976 1977 1978 1979 1979 1970 1978 1977 1978 1977 1980 1981 1982 1983 1984 1985 1986 1987 1988 1989 1999 1991 1992 1993 1994 1995 1996 1997 1998	35 30 28 47 35 30 28 47 57 50 39 50 55 82 67 76 62 66 65 51 49 43 62 55 66 78 71 78	Bill Montgomery Marc Brumble Arvis Harper Johnny Ray Bill Montgomery Marc Brumble Arvis Harper Johnny Ray Kevin McReynolds John Hennell Mike Robinson Tom Pagnozzi Jeff King Jeff King Jeff King Jeff King Jeff King Jeff King Mike Robinson Tom Pagnozzi Jeff King Kremers Greg D'Alexander Mark Johnson Allen Williams Bob Hughes Bob Hughes Kit Pellow Kit Pellow Ryan Lundquist Eric Hinske Rodney Nye Kyle Washburn
1975 1976 1977 1978 1979 1979 1970 1978 1979 1980 1981 1982 1983 1984 1985 1986 1987 1988 1989 1990 1991 1992 1993 1994 1995 1996 1997 1998 1997 1998 2000 2001 2002 2003	35 30 28 47 35 30 28 47 57 50 39 50 55 82 67 76 62 66 65 51 49 43 62 55 66 67 78 71 78 78 78 78 78 78 78 78 78 78 78 78 78	Bill Montgomery Marc Brumble Arvis Harper Johnny Ray Bill Montgomery Marc Brumble Arvis Harper Johnny Ray Kevin McReynolds John Hennell Mike Robinson Tom Pagnozzi Jeff King Kremers Andy Skeels Jim Kremers Andy Skeels Jim Kremers Andy Skeels Jim Kremers Greg D'Alexander Mark Johnson Allen Williams Bob Hughes Bob Hughes Rob Hughes Kit Pellow Kit Pellow Ryan Lundquist Eric Hinske Rodney Nye Kyle Washburn Kyle Washburn Ryan Fox Andrew Wishy
1975 1976 1977 1978 1979 1978 1979 1978 1979 1980 1981 1982 1983 1984 1985 1986 1987 1988 1989 1990 1991 1992 1993 1994 1995 1996 1997 1998 1999 2000 2001 2002 2003 2004	35 30 28 47 35 30 28 47 57 50 39 50 55 82 67 76 62 66 65 51 49 43 62 55 66 78 71 78 46 38 53 50 50 50 50 50 50 50 50 50 50 60 60 70 70 70 70 70 70 70 70 70 70 70 70 70	Bill Montgomery Marc Brumble Arvis Harper Johnny Ray Bill Montgomery Marc Brumble Arvis Harper Johnny Ray Kevin McReynolds John Hennell Mike Robinson Tom Pagnozzi Jeff King Jeff King Jim Kremers Andy Skeels Jim Kremers Greg D'Alexander Greg D'Alexander Greg D'Alexander Mark Johnson Allen Williams Bob Hughes Kit Pellow Kit Pellow Kit Pellow Kit Pellow Kyn Lundquist Eric Hinske Rodney Nye Kyle Washburn Kyle Washburn Kyle Washburn Ryan Fox Andrew Wishy Haas Pratt
1975 1976 1977 1978 1979 1978 1979 1978 1979 1980 1981 1983 1984 1985 1986 1987 1988 1989 1990 1991 1992 1993 1994 1995 1996 1997 1998 1999 2000 2000 2002 2003 2004 2005	35 30 28 47 35 30 28 47 57 50 39 50 55 82 67 76 76 62 66 65 51 49 43 62 55 66 67 78 71 78 46 38 55 55 55 66 77 78 49 49 49 49 49 49 49 49 49 49 49 49 49	Bill Montgomery Marc Brumble Arvis Harper Johnny Ray Bill Montgomery Marc Brumble Arvis Harper Johnny Ray Kevin McReynolds John Hennell Mike Robinson Tom Pagnozzi Jeff King Jef
1975 1976 1977 1978 1979 1979 1970 1978 1979 1980 1981 1982 1983 1984 1985 1986 1987 1988 1989 1990 1991 1992 1993 1994 1995 1996 1997 1998 1997 1998 1999 2000 2001 2002 2003 2004 2005 2006	35 30 28 47 35 30 28 47 57 50 39 50 55 82 67 76 76 62 66 65 51 49 43 62 55 66 78 78 71 78 46 38 50 50 50 50 50 50 50 50 50 50 50 50 50	Bill Montgomery Marc Brumble Arvis Harper Johnny Ray Bill Montgomery Marc Brumble Arvis Harper Johnny Ray Kevin McReynolds John Hennell Mike Robinson Tom Pagnozzi Jeff King Kremers Andy Skeels Jim Kremers Andy Skeels Jim Kremers Andy Skeels Jim Kremers Kreep D'Alexander Mark Johnson Allen Williams Bob Hughes Röb Hughes Röb Hughes Röb Hughes Kit Pellow Rya Lundquist Eric Hinske Rodney Nye Kyle Washburn Kyle Washburn Kyle Washburn Ryan Fox Andrew Wishy Haas Pratt Danny Hamblin
1975 1976 1977 1978 1979 1978 1979 1978 1979 1980 1981 1983 1984 1985 1986 1987 1988 1989 1990 1991 1992 1993 1994 1995 1996 1997 1998 1999 2000 2000 2002 2003 2004 2005	35 30 28 47 35 30 28 47 57 50 39 50 55 82 67 76 76 62 66 65 51 49 43 62 55 66 67 78 71 78 46 38 55 55 55 66 77 78 49 49 49 49 49 49 49 49 49 49 49 49 49	Bill Montgomery Marc Brumble Arvis Harper Johnny Ray Bill Montgomery Marc Brumble Arvis Harper Johnny Ray Kevin McReynolds John Hennell Mike Robinson Tom Pagnozzi Jeff King Jef
1975 1976 1977 1978 1979 1978 1979 1978 1979 1980 1981 1982 1983 1984 1985 1986 1987 1988 1989 1990 1991 1992 1993 1994 1995 1996 1997 1998 1999 2000 2001 2002 2003 2004 2005 2006	35 30 28 47 35 30 28 47 57 50 39 50 55 82 67 76 62 66 65 51 49 43 62 55 66 78 71 78 46 38 53 50 50 50 50 60 60 78 78 78 78 78 78 78 78 78 78 78 78 78	Bill Montgomery Marc Brumble Arvis Harper Johnny Ray Bill Montgomery Marc Brumble Arvis Harper Johnny Ray Kevin McReynolds John Hennell Mike Robinson Tom Pagnozzi Jeff King Jeff King Jeff King Jim Kremers Andy Skeels Jim Kremers Greg D'Alexander Greg D'Alexander Greg D'Alexander Mark Johnson Allen Williams Bob Hughes Kit Pellow Kit Pellow Kit Pellow Kit Pellow Kyn Lundquist Eric Hinske Rodney Nye Kyle Washburn Kyle Washburn Ryan Fox Andrew Wishy Haas Pratt Danny Hamblin Danny Hamblin
1975 1976 1977 1978 1979 1978 1979 1978 1979 1980 1981 1982 1983 1984 1985 1986 1987 1988 1989 1991 1992 1993 1994 1995 1996 1997 1998 1997 1998 1997 1998 1997 1998 1997 1998 1997 1998 1997 1998 1997 1998 1997 1998 1999 2000 2001 2002 2004 2005 2006 2007 2008 2009 2010	35 30 28 47 35 30 28 47 57 50 39 50 55 82 67 76 62 66 65 51 49 43 62 55 66 78 71 78 46 38 53 50 50 50 51 62 66 68 71 78 60 60 60 60 60 60 60 60 60 60 60 60 60	Bill Montgomery Marc Brumble Arvis Harper Johnny Ray Bill Montgomery Marc Brumble Arvis Harper Johnny Ray Kevin McReynolds John Hennell Mike Robinson Tom Pagnozzi Jeff King Jeff King Jeff King Jim Kremers Andy Skeels Jim Kremers Greg D'Alexander Greg D'Alexander Greg D'Alexander Mark Johnson Allen Williams Bob Hughes Kit Pellow
1975 1976 1977 1978 1979 1978 1979 1978 1979 1980 1981 1982 1983 1984 1985 1986 1987 1988 1989 1990 1991 1992 1993 1992 1993 1999 2000 2003 2004 2005 2006 2007 2008 2009 2010 2011	35 30 28 47 35 30 28 47 57 50 39 50 55 82 67 76 62 66 65 51 49 43 62 55 66 67 78 49 43 67 71 78 46 86 71 71 71 48 58 71 50 50 50 50 50 50 50 50 50 50 50 50 50	Bill Montgomery Marc Brumble Arvis Harper Johnny Ray Bill Montgomery Marc Brumble Arvis Harper Johnny Ray Kevin McReynolds John Hennell Mike Robinson Tom Pagnozzi Jeff King Kremers Greg D'Alexander Mark Johnson Allen Williams Bob Hughes Kit Pellow Kit Pellow Kit Pellow Rya Lundquist Eric Hinske Rodney Nye Kyle Washburn Kyle Washburn Ryan Fox Andrew Wishy Haas Pratt Danny Hamblin Danny Hamblin Danny Hamblin Casey Coon Brett Eibner Andy Wilkins Brett Eibner
1975 1976 1977 1978 1979 1979 1979 1980 1981 1982 1983 1984 1985 1986 1987 1988 1989 1990 1991 1992 1993 1994 1995 1996 1997 1998 1997 1998 1999 2000 2001 2002 2003 2004 2007 2006 2007 2008 2009 2010 2010 2011 2012	35 30 28 47 35 30 28 47 57 50 39 50 55 82 67 76 76 66 65 51 49 43 62 55 66 67 78 71 78 46 38 55 55 66 66 65 78 71 78 49 49 49 49 49 49 49 49 49 49 49 49 49	Bill Montgomery Marc Brumble Arvis Harper Johnny Ray Bill Montgomery Marc Brumble Arvis Harper Johnny Ray Kevin McReynolds John Hennell Mike Robinson Tom Pagnozzi Jeff King Jeff King Jeff King Jeff King Jim Kremers Andy Skeels Jim Kremers Andy Skeels Jim Kremers Andy Skeels Jim Kremers Keels Jim Kremers Andy Skeels Jim Kremers Keels Jim Kremers Andy Skeels Jim Kremers Kit Pellow Ki
1975 1976 1977 1978 1979 1978 1979 1978 1979 1980 1981 1982 1983 1984 1985 1986 1987 1988 1989 1999 1991 1992 1993 1994 1995 1996 1997 1998 1999 2000 2001 2002 2003 2004 2005 2006 2007 2008 2007 2008 2009 2010 2011 2012 2012	35 30 28 47 35 30 28 47 57 50 39 50 55 82 67 76 62 66 65 51 49 43 62 55 66 78 71 78 46 38 53 50 50 51 62 66 68 71 78 49 49 40 40 40 40 40 40 40 40 40 40 40 40 40	Bill Montgomery Marc Brumble Arvis Harper Johnny Ray Bill Montgomery Marc Brumble Arvis Harper Johnny Ray Kevin McReynolds John Hennell Mike Robinson Tom Pagnozzi Jeff King Jeff King Jeff King Jim Kremers Andy Skeels Jim Kremers Greg D'Alexander Greg D'Alexander Greg D'Alexander Mark Johnson Allen Williams Bob Hughes Kit Pellow
1975 1976 1977 1978 1979 1979 1979 1980 1981 1982 1983 1984 1985 1986 1987 1988 1989 1990 1991 1992 1993 1994 1995 1996 1997 1998 1997 1998 1999 2000 2001 2002 2003 2004 2007 2006 2007 2008 2009 2010 2010 2011 2012	35 30 28 47 35 30 28 47 57 50 39 50 55 82 67 76 76 66 65 51 49 43 62 55 66 67 78 71 78 46 38 55 55 66 66 65 78 71 78 49 49 49 49 49 49 49 49 49 49 49 49 49	Bill Montgomery Marc Brumble Arvis Harper Johnny Ray Bill Montgomery Marc Brumble Arvis Harper Johnny Ray Kevin McReynolds John Hennell Mike Robinson Tom Pagnozzi Jeff King Jeff King Jeff King Jeff King Jim Kremers Andy Skeels Jim Kremers Andy Skeels Jim Kremers Andy Skeels Jim Kremers Keels Jim Kremers Andy Skeels Jim Kremers Keels Jim Kremers Andy Skeels Jim Kremers Kit Pellow Ki
1975 1976 1977 1978 1979 1977 1978 1979 1980 1981 1982 1983 1984 1985 1986 1987 1988 1989 1999 1999 1999 1999 1999	35 30 28 47 35 30 28 47 57 50 39 50 55 82 66 65 51 49 43 62 66 65 71 78 43 62 66 65 71 78 49 43 50 50 50 50 51 51 51 51 51 52 47 78 78 78 78 78 78 78 78 78 78 78 78 78	Bill Montgomery Marc Brumble Arvis Harper Johnny Ray Bill Montgomery Marc Brumble Arvis Harper Johnny Ray Kevin McReynolds John Hennell Mike Robinson Tom Pagnozzi Jeff King Jeff King Jeff King Jim Kremers Andy Skeels Jim Kremers Greg D'Alexander Greg D'Alexander Greg D'Alexander Mark Johnson Allen Williams Bob Hughes Kit Pellow
1975 1976 1977 1978 1979 1978 1979 1978 1979 1980 1981 1982 1983 1984 1985 1986 1987 1988 1989 1990 1991 1992 1993 1994 1995 1998 1999 2000 2001 2002 2003 2004 2005 2006 2007 2008 2009 2010 2011 2012 2013 2014 2015 2016 2017	35 30 28 47 35 30 28 47 57 50 39 50 55 82 67 76 62 66 65 51 49 43 62 65 55 66 67 78 71 78 48 53 50 55 66 67 71 78 48 50 71 71 71 71 71 71 71 71 71 71 71 71 71	Bill Montgomery Marc Brumble Arvis Harper Johnny Ray Bill Montgomery Marc Brumble Arvis Harper Johnny Ray Kevin McReynolds John Hennell Mike Robinson Tom Pagnozzi Jeff King Jeff King Jeff King Jim Kremers Andy Skeels Jim Kremers Greg D'Alexander Greg D'Alexander Mark Johnson Allen Williams Bob Hughes Bob Hughes Kit Pellow Kit Pellow Kit Pellow Kit Pellow Kit Pellow Ryan Lundquist Eric Hinske Rodney Nye Kyle Washburn Ryle Tox Andrew Wishy Haas Pratt Danny Hamblin Casey Coon Brett Eibner Andy Wilkins Brett Eibner Dominic Ficociello Matt Reynolds Tyler Spoon Brian Anderson Andrew Benintendi Luke Bonfield Chad Spanberger
1975 1976 1977 1978 1979 1977 1978 1979 1980 1981 1982 1983 1984 1985 1986 1987 1988 1989 1999 1999 1999 1999 1999	35 30 28 47 35 30 28 47 57 50 39 50 55 82 66 65 51 49 43 62 66 65 71 78 43 62 66 65 71 78 49 43 50 50 50 50 51 51 51 51 51 52 47 78 78 78 78 78 78 78 78 78 78 78 78 78	Bill Montgomery Marc Brumble Arvis Harper Johnny Ray Bill Montgomery Marc Brumble Arvis Harper Johnny Ray Kevin McReynolds John Hennell Mike Robinson Tom Pagnozzi Jeff King Jeff King Jeff King Jim Kremers Andy Skeels Jim Kremers Greg D'Alexander Greg D'Alexander Greg D'Alexander Mark Johnson Allen Williams Bob Hughes Kit Pellow

Doubles		,
Year	2B	Diavar
1967	6	Player Ronnie Tiffee
1701	6	Fredy Washington
1968	9	Bill Brill
1969	10	Fred Wanger
1970	7	H.A. Scott
1910	7	Fred Wanger
1971	12	
	9	Stan Ley
1972	-	Stan Ley
1973	7	Keith Cochran
1974	8	Dennis Lundquist
	8	Doug Pogue
1975	9	Dennis Lundquist
1976	13	Jeff Hemm
1977	10	Tim Lollar
1978	8	Johnny Ray
1979	17	Marc Brumble
1980	21	John Hennell
1981	18	Billy Dees
	18	John Hennell
1982	10	Mike Robinson
	10	Chris Shaddy
1983	16	Tom Pagnozzi
1984	15	Jim Ward
1985	26	Jeff King
1986	27	Ralph Kraus
1987	28	Jim Kremers
1988	20	Jim Kremers
1989	16	Troy Eklund
1990	18	Greg D'Alexander
1770	18	Tim Thomas
1991	21	Mark Johnson
1992	17	Allen Williams
1993	21	Allen Williams
1994	19	
1995	16	Bob Hughes
		Kit Pellow
1996	24	Matt Erickson
1997	27	Matt Erickson
1998	27	Eric Hinske
1999	20	Joe Jester
	20	Ryan Lundquist
2000	20	Greg Blum
2001	16	Brian Kirby
2002	14	Ryan Fox
2003	25	Andrew Wishy
2004	19	Danny Hamblin
2005	19	Danny Hamblin
2006	18	Chris Hollensworth
2007	16	Logan Forsythe
	16	Jeff Nutt
2008	15	Ben Tschepikow
2009	18	Andy Wilkins
2010	18	Collin Kuhn
2011	15	Dominic Ficociello
2012	20	Matt Reynolds
2013	12	Brian Anderson
2014	16	Eric Fisher
2015	20	Tyler Spoon
2016	14	Rick Nomura
2017	14	Jax Biggers
LUII	14	Grant Koch
2018	16	Heston Kjerstad
2010		
	16	Dominic Fletcher
Triples		
Voar	3R	Player

	10	Dominic Fieterie
Triples Year	3B	Playe
1967	2	Ronnie Tiffe
1968	3	Randy Marshal
1969	3	H.A. Scot
1970	5	Freddy Howard
1971	8	Stan Le
	8	David Marshal
1972	5	Stan Le
1973	2	Tommy Nea
	2	Greg Snowder
1974	2	John Jenkin
	2	Mike Kirkland
	2	Grea Snowder
1975	6	Wally Erwin
1976	4	Ralph Bradbur
1977	5	Arvis Harpe
1978	6	Arvis Harpe
1979	12	Johnny Ray
1980	6	Kevin McReynold
1981	7	Chris Shadd
1982	6	Gary Jone
1983	8	Scott Losek
1984	5	Norm Roberts
1985	7	Norm Roberts
1986	7	Ralph Krau
1987	7	Andy Skeel
1988	6	Scott Posi
1989	12	Troy Eklund
1990	6	Scott Epp:
1991	6	Bubba Carpente
	6	Mark Johnson
1992	6	Allen William
1993	6	Allen William
1994	9	Bob Hughe
1995	6	Ty Bilderbac
1996	7	Jason McConnel



|| YEAR-BY-YEAR LEADERS

,	_	
1997	8	Jeremy Jackson
1998	3	Brent Caldwell
1999	3	Jack Welsh
2000	3	Jeff Hoefler
	3	Kyle Washburn
2001	2	Ryan Fox
	2	Kyle Washburn
	2	Andrew Wishy
2002	8	Kirk McConnell
2003	3	Scott Bridges
	3	Clay Goodwin
2004	3	Jake Dugger
	3	Scott Hode
2005	2	Clay Goodwin
	2	Casey Rowlett
2006	3	Craig Gentry
2007	2	Logan Forsythe
	2	Brad Secrist
2008	3	Ben Tschepikow
2009	4	Ben Tschepikow
2010	4	Collin Kuhn
2011	4	Kyle Robinson
2012	3	Derrick Bleeker
	3	Jacob Morris
2013	5	Brian Anderson
2014	3	Brian Anderson
2015	6	Bobby Wernes
2016	3	Jake Arledge
2017	4	Jax Biggers
2018	2	Carson Shaddy
Home R	uns	

2018	2	Carson Shaddy
Home R Year	uns HR	Player
1967	4	Bill Brill
1968	3	Randy Marshall
1969	8	Mike Pryor
1970	3	Bill Dorothy
	3	Mark Jones
	3	H.A. Scott
1971	6	Greg Palka
	6	H.A. Scott
1972	4	Barton Rhoades
1973	4	Mike Kirkland
1974	5	John Jenkins
1975	1	James Andree
1713	1	Jeff Hemm
	1	Dennis Lundauist
	1	Doug Poque
1976	5	Bill Montgomery
1977	6	Marc Brumble
1978	6	Tim Lollar
1978 1979	8	John Hennel
1212	8	Kevin McReynolds
1980	17	Kevin McReynolds
1981	10	Reggie Thomas
1982	6	Gary Jones
1983	6	Mike Robinson
1984	8	Jeff King
1704	8	Tony Laird
1005	o 17	
1985		Jeff King
1986	17 18	Jeff King
1987		Andy Skeels
1988	13	Greg D'Alexander
1989	9	Troy Eklund
1990	14	Greg D'Alexander
1991	7	Kirk Piskor
1992	10	Scott Epps
1993	7	Allen Williams
1994	6	Steve Taft
	6	Allen Williams
1995	12	Kit Pellow
1996	9	Kenderick Moore
1997	24	Ryan Lundquist
1998	15	Rodney Nye
1999	20	Rodney Nye
2000	9	Brian Kirby
2001	9	Michael Conner
	0	Prian Kirby

20

20 14

2002 2003 2004

2014 2015 2016

2017 2018

Brian Kirby
Michael Conner
Brian Kirby
Michael Conner
Ryan Fox
Jake Dugger
Danny Hamblin
Haas Pratt

Danny Hamblin Danny Hamblin Danny Hamblin

Aaron Murphree Andy Wilkins

Brett Eibner

Kyle Robinson Matt Reynolds Brian Anderson Tyler Spoon Eric Fisher

Andrew Benintendi Carson Shaddy Michael Bernal Luke Bonfield

Chad Spanberger Heston Kjerstad Casey Martin

Stolen Base		_,
Year	SB	Player
1967	6	Terry Baker
1968	12	Fredy Washington
1969	10	Mike Pryor
1970	16	David Marshall
1971	15	H.A. Scott
1972	6	Keith Cochran
	6	Stan Ley
	6	Bruce Mitchell
4070	6	Thurman Smith
1973	10	Thurman Smith
1974	9	James Andree
1975	18	Wally Erwin
1976	13	Michael Watson
1977	17	Hank Thompson
1978	24	Shaun Lacey
1979	19	Larry Wallace
1980	20	Todd Zacher
1981	20	Don Carter
	20	Todd Zacher
1982	35	Gary Jones
1983	42	Scott Loseke
1984	27	Jim Ward
1985	15	Mike Loggins
1986	17	Darin Hernandez
1987	26	Dan Campbell
1988	20	Scott Pose
1989	28	Scott Pose
1990	26	Mark Johnson
1991	23	Mark Johnson
1992	29	Allen Williams
1993	18	Allen Williams
1994	24	Kenderick Moore
1995	32	Jeff Parsons
1996	29	Kenderick Moore
1997	21	Jason McConnell
1998	19	Eric Hinske
1999	35	Joe Jester
2000	19	Jack Welsh
2001	13	Michael Conner
2002	13	Scott Bridges
2003	13	Scott Bridges
2004	24	Scott Bridges
2005	22	Scott Bridges
2006	16	Craig Gentry
2007	18	Logan Forsythe
2008	11	Logan Forsythe
2009	17	Ben Tschepikow
2010	17	Collin Kuhn
2011	24	Tim Carver
2012	16	Matt Revnolds
2012	8	Matt Vinson
2013	17	Andrew Benintendi
2014	24	Andrew Benintendi
2015	7	Jake Arledge
2016	7	Jake Arledge
	8	,
2018	0	Casey Martin

PITCHING (min. 20% team games)

Victories		
Year	Wins	Player
1967	8	Butch Hopkins
1968	3	Joe Fair
	3	Stephan Reagan
1969	7	Jerry Blackwood
1970	6	Terry Verhage
	6	Bill Wyles
1971	7	Terry Verhage
1972	6	Larry Paulsen
1973	5	Tim Brewer
	5	Larry Paulsen
1974	5	Gerald Hannahs
	5	Dennis Pugh
1975	5	Warren Hemm
	5	Richard Miller
1976	8	Warren Hemm
1977	8	Mark McClain
1978	6	Tim Lollar
1979	13	Rich Erwin
1980	13	Steve Krueger
1981	11	Scott Tabor
1982	7	Ed Myers
1983	10	Charlie Corbell
1984	8	Kevin Campbell
1985	11	Fred Farwell
1986	9	Steve Parker
1987	11	John Cebuhar
1988	11	Bobby Edwards
1989	10	Dennis Fletcher
	10	Mike Oquist
1990	10	Doug Bennett
1991	6	Doug Bennett
	6	Brian Cook
1992	8	Scott Brocail
1993	9	Brian Cook
1994	8	Scott Cunningham
1995	9	Alan Mahaffey
1996	10	Matt Carnes
1997	7	Matt Carnes

	7	Lance Franks
1998	10	David Walling
1999	10	David Walling
2000	4	Gary Hogan Jr.
	4	Cliff Lee
2001	4	Scott Roehl
2002	7	Charlie Isaacson
2003	8	Scott Roehl
2004	10	Charley Boyce
	10	Jay Sawatski
2005	11	Charley Boyce
2006	9	Nick Schmidt
2007	11	Nick Schmidt
2008	5	Cliff Springston
2009	9	Dallas Keuchel
2010	9	Drew Smyly
2011	10	DJ Baxendale
2012	8	DJ Baxendale
	8	Ryne Stanek
2013	10	Ryne Stanek
2014	9	Chris Oliver
2015	7	Jackson Lowery
2016	5	Dominic Taccolini
2017	8	Blaine Knight
2018	14	Blaine Knight
ERA		
Year	ERA	Player
1967	3.48	John Tyra
1968	J.70	not available
1969	2.08	Jerry Blackwood
1970	2.67	Freddy Howard
1971	1.79	Gerald Hannahs
1972	2.23	Larry Paulsen

1967	3.48	John Tyra
1968		not available
1969	2.08	Jerry Blackwood
1970	2.67	Freddy Howard
1971	1.79	Gerald Hannahs
1972	2.23	Larry Paulsen
1973	1.91	Tim Brewer
1974	3.16	Gerald Hannahs
1975	3.28	Richard Miller
1976	2.23	Rich Erwin
1977	1.16	Bill Bakewell
1978	1.37	Bill Bakewell
1979	1.73	Steve Krueger
1980	1.40	John Stanley
1981	2.38	Scott Tabor
1982	2.59	Scott Tabor
1983	2.88	Charlie Corbell
1984	2.36	Dera Clark
1985	2.53	Tim Dietz
1986	2.30	Steve Parker
1987	2.73	Dennis Fletcher
1988	4.42	Bobby Edwards
1989	2.68	Phillip Stidham
1990	0.95	Phillip Stidham
1991	1.20	Phillip Stidham
1992	3.08	Lyle Beckemeyer
1993	2.88	Brian Cook
1994	3.08	Scott Brocail
1995	2.20	Rob Quarnstrom
1996	2.14	Brian Rogers
1997	4.52	Lance Franks
1998	2.77	Kevin Vent
1999	3.16	Charlie Isaacson
2000	4.25	Jeremy Rankin
2001	2.32	Scott Woods
2002	2.62	Scott Woods
2003	2.67	Boyd Goodner
2004	1.50	Boyd Goodner
2005	2.80	Nick Schmidt
2006	2.77	Shaun Seibert
2007	2.69	Nick Schmidt
2008	3.90	Cliff Springston
2009	2.19	Stephen Richards
2010	2.11	Christian Kowalchuk
2011	1.58	DJ Baxendale
2012	1.38	Colby Suggs
2013	1.39	Ryne Stanek
2014	0.74	Michael Gunn
2015	2.10	Zach Jackson
2016	2.98	Blaine Knight
2017	2.00	Matt Cronin
2018	2.68	Barrett Loseke
LUIU	2.00	Durrett Loseke

Innings	Pitched	
Year	IP	Player
1967	68.2	Butch Hopkins
1968		not available
1969	66.0	Butch Hopkins
1970	76.0	Terry Verhage
1971	75.0	Terry Verhage
1972	84.2	Larry Paulsen
1973	48.0	Larry Paulsen
1974	68.1	Gerald Hannahs
1975	74.0	Richard Miller
1976	90.0	Warren Hemm
1977	76.2	Mark McClain
1978	79.1	David Rhodes
1979	124.0	Rich Erwin
1980	96.0	Steve Krueger
1981	109.2	Scott Tabor
1982	80.2	Charlie Corbell
1983	115.2	Charlie Corbell
1984	86.1	Kevin Campbell
1985	120.2	Fred Farwell
1986	101.2	Kevin Campbell

1987	115.2	John Cebuhar
1988	93.2	Bobby Edwards
1989	109.0	Mike Oquist
1990	96.0	Doug Bennett
1991	60.0	Phillip Stidham
1992	92.2	Scott Brocail
1993	97.0	Brent Birch
1994	116.1	Scott Cunningham
1995	100.0	Alan Mahaffey
1996	117.0	Matt Carnes
1997	96.1	Matt Carnes
1998	103.1	David Walling
1999	121.1	David Walling
2000	65.0	Gary Hogan Jr.
2001	82.0	Charlie Isaacson
2002	90.1	Charlie Isaacson
2003	93.1	Jarrett Gardner
2004	115.1	Charley Boyce
2005	122.1	Charley Boyce
2006	116.2	Nick Schmidt
2007	124.0	Nick Schmidt
2008	87.2	Cliff Springston
2009	108.0	Dallas Keuchel
2010	103.0	Drew Smyly
2011	85.1	DJ Baxendale
2012	107.0	DJ Baxendale
2013	97.1	Ryne Stanek
2014	94.0	Trey Killian
2015	87.0	Trey Killian
	87.0	Keaton McKinney
2016	72.0	Dominic Taccolini
2017	91.0	Trevor Stephan
2018	112.1	Blaine Knight

2018	112.1	Blaine Knight
Strikeouts		
Year	SO.	Player
1967	91	Butch Hopkins
1968		not available
1969	65	Butch Hopkins
1970	59	Terry Verhage
1971	55	Terry Verhage
1972	78	Larry Paulsen
1973	48	Larry Paulsen
1974	83	Gerald Hannahs
1975	75	Richard Miller
1976	66	Warren Hemm
1977	53	David Rhodes
1978	73 75	David Rhodes
1979	74	Rich Erwin
1980		Steve Krueger
1981	65 76	Scott Tabor Darrell Akerfelds
1982 1983		
	51 61	Les Lancaster
1984 1985	90	Kevin Campbell Fred Farwell
1986	72	Kevin Campbell
1986	106	John Cebuhar
1988	76	Bobby Edwards
1989	93	
1989	86	Mike Oquist Doug Bennett
1990	56	Matt Wagner
1992	63	Scott Brocail
1993	84	Brent Birch
1994	87	Scott Cunningham
1995	111	Matt Carnes
1996	105	Matt Carnes
1997	85	Matt Carnes
1998	128	David Walling
1999	155	David Walling
2000	77	Cliff Lee
2000	63	Charlie Isaacson
2002	62	Gary Hogan, Jr.
2002	59	Charley Boyce
2004	86	Jay Sawatski
2005	89	Nick Schmidt
2006	145	Nick Schmidt
2007	128	Jess Todd
2008	76	Justin Wells
2009	79	Mike Bolsinger
2010	114	Drew Smyly
2011	77	DJ Baxendale
2012	96	DJ Baxendale
2013	79	Rvne Stanek
2014	68	Jalen Beeks
2015	89	Zach Jackson
2016	66	Zach Jackson
2017	120	Trevor Stephan
2018	102	Blaine Knight
2010	IUL	Dianie Knight

Bold denotes Arkansas modern-era record (since 1967).

ARKANSAS VS. ALL OPPONENTS ||

1	1	
Z	_	
C	\neg	١
•		w

Opponent Abilene Christian	2 2	2 1	0 1	Win% 1.000	^UA 15	**OPP	2-0 0-0	0-0	0-0
Air Force Alabama	2 88	1 41	1 47	.500 .466	18 478	2 507	0-0 24-18	0-0 14-24	1-1 3-5
Alabama A&M	2	2	0	1.000	33	2	2-0	0-0	0-0
Albany	1	1	0	1.000	9	0	1-0	0-0	0-0
Alcorn State American Christian	3	3 1	0	1.000 .250	23	6	3-0 1-3	0-0 0-0	0-0 0-0
Appalachian State	3	3	0	1.000	27	11	3-0	0-0	0-0
Arizona	7	3	4	.429	34	31	0-0	1-2	2-2
Arizona State Auburn	11 90	3 44	8 46	.273 .489	47 548	64 555	2-0 24-18	0-5 16-23	1-3 4-5
Baker	8	7	1	.875	65	18	7-1	0-0	0-0
Ball State	3	2	1	.667	21	10	2-1	0-0	0-0
Baylor Belhaven	66	38 2	28 1	.576 .667	386 10	317 11	22-7 0-0	14-19 2-1	2-2 0-0
Benedictine	1	1	0	1.000	9	0	1-0	0-0	0-0
Binghamton	3	3	0	1.000	15	3	3-0	0-0	0-0
Bryant Bucknell	5 5	4 5	1	.800 1.000	40 69	21 14	3-0 3-0	0-0 0-0	1-1 2-0
Buena Vista	22	14	8	.636	149	111	13-8	0-0	1-0
BYU	3	2	1	.667	18	7	2-0	0-0	0-1
California Cal Poly	9	4	5 1	.444	45 3	46 4	2-1 0-0	2-3 0-0	0-1 0-1
Cal State Fullerton	4	1	3	.250	26	27	0-0	0-0	1-3
Cal State Northridge	3	3	0	1.000	22	12	3-0	0-0	0-0
Carthage*	2	1	0	.750	10	3	1-0-1	0-0	0-0
Centenary	40	32	8	.800	363	181	20-4	12-4	0-0
Central Michigan	5 9	5 9	0	1.000	30	12	5-0	0-0	0-0
Central Missouri Central Oklahoma	1	1	0	1.000	89 6	38 2	9-0 1-0	0-0 0-0	0-0 0-0
Charlotte	3	1	2	.333	16	12	0-0	0-1	1-1
Clemson	6	3	3	.500	34	40	0-1	1-2	2-0
Coastal Carolina Colorado	3	1 2	2	.333 1.000	16 25	22 4	1-2 2-0	0-0 0-0	0-0 0-0
colorado Creighton	15	10	5	.667	25 78	46	2-0 5-1	0-0 5-4	0-0
Dallas Baptist	19	12	7	.632	131	98	10-5	1-0	1-2
Dayton Delaware	2	2	0	1.000	29	1	2-0	0-0	0-0
Delaware Delaware State	3	3	0	1.000	22 24	15 2	1-0 3-0	0-0 0-0	2-0 0-0
Delta State	5	2	3	.400	27	38	0-0	2-3	0-0
Orake	6	5	1	.833	39	27	5-1	0-0	0-0
Eastern Illinois Eastern Kentucky	28	26	2 0	.929 1.000	255 20	68 13	26-2 0-0	0-0 0-0	0-0 1-0
astern Michigan	15	14	1	.933	104	48	7-0	0-0	7-1
ast Texas Baptist	2	0	2	.000	1	6	0-0	0-2	0-0
Ckerd	1 13	1 8	0 5	1.000 .615	8 109	2 91	0-0 5-1	0-0 2-4	1-0 1-0
Emporia State Evangel	20	20	0	1.000	166	33	12-0	8-0	0-0
Evansville	11	9	2	.818	78	42	9-2	0-0	0-0
Torida Torida Southorn	64	32	32	.500	356	324 9	13-11	12-18	7-3
Torida Southern Torida State	3 5	2 5	1	.667 1.000	21 34	23	0-0 2-0	2-1 3-0	0-0 0-0
ordham	1	0	1	.000	5	8	0-0	0-0	0-1
Fresno State	1	1	0	1.000	6	4 10	0-0 0-0	1-0 0-0	0-0 2-0
George Mason George Washington	2	2	0	1.000	17 25	10 14	0-0	0-0	3-0
Georgia	57	34	23	.596	383	285	20-7	13-15	1-1
Georgia Tech	3	1	2	.333	9	10	0-0	0-0	1-2
Gonzaga Grambling State	8 6	3 6	5 0	.375 1.000	31 55	52 22	2-3 6-0	0-1 0-0	1-1 0-0
Grand Canyon	2	2	0	1.000	17	3	2-0	0-0	0-0
lawaii	8	4	4	.500	51	46	0-0	4-4	0-0
Hawaii Pacific Houston	4 65	3 38	1 27	.750 .585	31 383	19 315	0-0 17-7	3-1 14-16	0-0 7-4
llinois	65 3	38	0	1.000	383	315 12	2-0	0-0	7-4 1-0
llinois-Chicago	8	7	1	.875	63	35	7-1	0-0	0-0
Ilinois State	6	5	1	.833	66	33	5-1 1-0	0-0	0-0
ndiana ndiana State	2 15	1 11	1	.500 .733	8 89	16 68	1-0 9-3	0-0 2-1	0-1 0-0
owa	2	2	0	1.000	33	10	1-0	0-0	1-0
owa State	11	11	0	1.000	116	34	11-0	0-0	0-0
Kansas Kansas State	48 50	36 30	12 20	.750 .600	352 347	215 243	33-9 28-14	3-3 0-5	0-0 2-1
Kent State	4	3	1	.750	30	17	2-1	0-0	1-0
(entucky	67	42	25	.627	476	377	23-10	17-13	2-2
.amar .e Moyne	8	5 2	3	.625 .667	57 15	46 13	5-1 1-0	0-0 0-0	0-2 1-1
iberty	1	1	0	1.000	3	2	0-0	0-0	1-0
.incoln	2	2	0	1.000	18	2	2-0	0-0	0-0
ong Beach State	13 1	6	7	.461 .000	73 5	83 12	4-3 0-0	2-4 0-1	0-0 0-0
ouisiana College ouisiana-Lafayette	5	1	4	.200	22	32	1-0	0-1 0-2	0-0
ouisiana Tech	28	23	5	.821	229	119	11-1	7-3	5-1
oyola (La.)	2	0	2	.000	11	20	0-0	0-2	0-0
.oyola Marymount . SU	4 105	2 32	2 73	.500 .305	18 494	25 730	2-1 16-24	0-0 12-36	0-1 4-13
ubbock Christian	4	4	0	1.000	47	9	4-0	0-0	0-0
uther	4	4	0	1.000	34	9	4-0	0-0	0-0
Maine Maryland	1	1	0	1.000	14 6	0 13	0-0 0-0	0-0 0-0	1-0 0-1
Memphis*	39	25	13	.641	230	173	11-3	11-8-1	2-3
Miami (Fla.)	5	0	5	.000	8	23	0-0	0-3	0-2
Miami (Ohio)	6	6	0	1.000	23	13	5-0	0-0	1-0
Mankato State McNeese State	4 9	3 6	1	.750 .667	11 53	11 42	3-1 4-3	0-0 2-0	0-0 0-0
Middle Tennessee	1	1	0	1.000	10	7	0-0	0-0	1-0
Minnesota	10	7	3	.700	59	53	4-0	2-2	1-1
Mississippi College	4	2	2 56	.500	20	10	0-0	2-2	0-0 9-9
Mississippi State Miss. Valley State	1 02 10	46 10	56	.451 1.000	581 104	614 10	22-18 8-0	16-29 0-0	9-9 2-0
Missouri	32	18	14	.563	190	221	8-4	9-6	1-4
Missouri Southern*	46	44	1	.967	471	145	43-0-1	1-1	0-0
Missouri State	80	54 2	26	. 675	525	382	36-13	18-12 0-0	0-1
	2		0	1.000	25	4	2-0	0-0	0-0
Missouri-St. Louis Missouri Valley	1	1	Ω	[()()()	1		1-()	()-()	[]-[]
Missouri-St. Louis Missouri Valley Missouri Western	1 18	1 17	0	1.000 .944	7 157	1 37	1-0 17-1	0-0 0-0	0-0 0-0
Missouri Valley									

								" <i></i> _	1
Opponent	G	W	L	Win%	^UA	^OPP	Home	Away	Neu.
Nebraska Nebraska-Kearney	21 2	10 1	11	.476 .500	111 5	112 4	8-7 1-1	1-3 0-0	1-1 0-0
Nevada	1	1	0	1.000	10	2	1-0	0-0	0-0
New Mexico	9	7	2	.778	43	24	3-1	1-0	3-1
New Mexico State New Orleans	5	2	0	1.000 .600	16 30	7 18	0-0 3-0	1-0 0-1	1-0 0-1
Nicholls State	1	0	1	.000	3	5	0-0	0-1	0-0
North Carolina North Dakota	1	1	0	1.000	7 36	3 7	0-0 3-0	0-0 0-0	1-0 0-0
North Dakota State	2	3	0	1.000	20	3	2-0	0-0	0-0
Northeastern State	27	25	2	.926	219	77	25-2	0-0	0-0
Northern Colorado Northern Illinois	8	7	1	.875 1.000	61 34	28 10	7-1 3-0	0-0 0-0	0-0 0-0
Northern Iowa	5	5	0	1.000	62	9	5-0	0-0	0-0
North Texas	11	11	0	1.000	110	15	11-0	0-0	0-0
Northwestern State Northwest Mo. State*	19	17	2	.894 .864	135 79	79 43	9-1 9-1-1	5-1 0-0	3-0 0-0
Northwood Institute	1	1	0	1.000	9	1	1-0	0-0	0-0
Notre Dame	3	2	1	.667	16	13	1-0	0-0	1-1
Ohio State Oklahoma	1 25	1 14	0	1.000 .560	8 152	6 123	0-0 6-2	0-0 7-9	1-0 1-0
Oklahoma Baptist	9	6	3	.667	45	40	4-2	2-1	0-0
Oklahoma Christian	1	1	0	1.000	14	4	1-0	0-0	0-0
Oklahoma City Oklahoma State	24 43	23 18	1 25	.958 .419	217 245	82 296	15-0 9-9	8-1 7-10	0-0 2-6
Ole Miss	91	47	44	.516	532	484	21-19	21-21	5-4
Omaha Oral Roberts	2 104	0 69	2 35	.000 .663	10 703	15 474	0-2 38-14	0-0 28-20	0-0 3-1
Oregon State	5	3	3	.500	16	19	0-0	0-0	3-3
Pacific	1	0	1	.000	3	4	0-0	0-0	0-1
Pacific Lutheran Penn State	1	1	0	1.000 1.000	8	1	0-0 0-0	0-0 0-0	1-0 1-0
Pepperdine	2	1	1	.500	8	8	0-0	0-0	1-1
Pittsburg State	15	15	0	1.000	111	27	11-0	4-0	0-0
Princeton Rice*	1 61	1 42	0 18	1.000 .697	6 337	2 220	1-0 23-4-1	0-0 16-11	0-0 3-3
Rhode Island	3	2	1	.667	8	7	2-1	0-0	0-0
Saint Louis	9	9	0	1.000	127	46	8-0	1-0	0-0
Sam Houston State San Diego	2	2	0	1.000	10 6	5 7	0-0 0-0	0-0 0-1	2-0 0-0
San Diego State	10	9	1	.900	59	27	4-0	4-1	1-0
San Francisco	1 2	0	1	.000	1 19	2 12	0-0	0-0	0-1
San Jose State Santa Clara	1	1	0	1.000 1.000	10	3	0-0 0-0	2-0 0-0	0-0 1-0
School of the Ozarks	9	8	1	.889	81	24	8-1	0-0	0-0
Siena SIU-Edwardsville	3	3 1	0	1.000 .500	41 9	11 8	3-0 1-1	0-0 0-0	0-0 0-0
SMU	26	22	4	.846	135	71	11-0	11-4	0-0
South Alabama	5	3	2	.600	31	14	1-2	2-0	0-0
South Carolina South Dakota	76 6	42 6	34 0	.553 1.000	446 48	432 6	22-12 6-0	14-16 0-0	6-6 0-0
South Dakota State	4	3	1	.750	56	10	3-1	0-0	0-0
SE Missouri State	11	6	5	.545	67	52	6-5	0-0	0-0
SE Oklahoma State Southern California	2 4	6 2	0 2	1.000 .500	78 17	41 24	6-0 2-1	0-0 0-0	0-0 0-1
Southern Illinois	9	3	6	.333	28	54	3-6	0-0	0-0
Southern Miss Southwest Baptist	13 18	5 18	8	.385 1.000	73 244	89 45	3-1 18-0	2-7 0-0	0-0 0-0
SW (Okla.) State	4	1	3	.250	15	21	1-3	0-0	0-0
Stanford	4	1	3	.250	14	21	0-0	0-1	1-2
St. Cloud State* St. Edwards	3	2	0	.833	34 15	30 14	2-0-1 0-0	0-0 0-1	0-0 1-0
Stephen F. Austin	7	7	0	1.000	66	21	6-0	0-0	1-0
St. John's	4	4	0	1.000	38	18	3-0	0-0	1-0
St. Mary's (Texas) St. Olaf	4	2	2	.500 1.000	13 15	8	0-0 2-0	2-2 0-0	0-0 0-0
TCU	64	45	19	.703	414	320	25-2	19-17	1-0
Tennessee Texas	60 85	33 31	27 54	.550 .365	393 366	328 555	16-10 14-15	14-16 13-28	3-1 4-11
Texas A&M	83	42	41	.506	428	420	19-20	20-19	3-2
Texas-Arlington	8	7	1	.875	53	20	0-0	4-1	3-0
Texas Lutheran Texas-Pan American	3 20	1 5	2 15	.333 .250	12 71	14 100	0-0 1-0	1-1 4-11	0-1 0-4
Texas-San Antonio	13	10	3	.769	103	53	4-1	6-2	0-0
Texas State	1	1	0	1.000	6	5	1-0	0-0	0-0
Texas Tech Texas Wesleyan	60 7	46 6	14 1	.767 .857	487 60	312 34	22-6 6-1	20-7 0-0	4-1 0-0
Trinity	4	2	2	.500	21	36	0-0	2-1	0-1
Troy Truman State	6 2	5 2	1	.833 1.000	64 28	31 13	3-0 1-0	2-1 0-0	0-0
Tulane	3	2	1	.666	13	3	0-0	1-1	1-0 1-0
Tulsa	41	20	21	.488	221	211	13-7	7-14	0-0
UCF UCLA	1	0	1	.000	5 7	9	0-0 0-2	0-0 0-0	0-1 0-0
ULM	19	12	7	.632	128	93	7-1	5-5	0-0
Union	4	1	3	.250	11	18	1-1	0-2	0-0
UNLV Upper Iowa	5 3	1	4	.250 .667	30 16	36 17	1-1 2-1	0-3 0-0	0-0 0-0
Utah	3	3	0	1.000	18	7	3-0	0-0	0-0
UT Martin	1	1	0	1.000	6	2	1-0	0-0	0-0
Valparaiso Vanderbilt	4 58	3 31	1 27	.750 .534	27 333	19 302	3-1 18-11	0-0 13-11	0-0 0-5
Villanova	3	3	0	1.000	41	7	3-0	0-0	0-0
Virginia	4	1	3	.250	9	20	0-0	0-2	1-1
Washington Washington State	10	0 7	1	.000 .700	2 55	5 48	0-0 5-2	0-0 0-0	0-1 2-1
Western Illinois	10	9	1	.900	75	35	9-1	0-0	0-0
Western Kentucky	2	2	0	1.000	13	5	2-0	0-0	0-0
Western Michigan West Texas State	9	7	2	.778 .000	99 7	54 9	2-0 0-0	0-0 0-0	5-2 0-2
West Virginia	1	1	0	1.000	7	2	0-0	0-0	1-0
Wichita State	43	21	22	.488	214	227	13-2	7-17	1-3
William Carey William Jewell	1 13	0 10	1	.000 .769	0 79	1 37	0-0 10-3	0-1 0-0	0-0
Wisconsin	9	8	1	.889	72	12	7-1	0-0	1-0
Wisconsin-Milwaukee	9 10	9	0	1.000	103 88	32 31	9-0 9-1	0-0 0-0	0-0 0-0
Wisconsin-Osh Kosh Wright State	3	3	0	.900 1.000	21	31 11	3-0	0-0	0-0
Yankton	5	5	0	1.000	26	11	5-0	0-0	0-0

^{* -} includes one tie (Arkansas has six ties in program history) | ^ - runs | **Bold** indicates 2019 opponent



	eries Record: 2-0 1 Fayetteville, Ark.: 2-0		
DATE	SITE	W/L	SCORE
4/6/71	Fayetteville, Ark.	W	4-3
4/6/71	Fayetteville, Ark.	W	11-1

AIR FORCE
Overall Series Record: 1-1
Record at Neutral Sites: 1-1

DATE	SITE	W/L	SCORE
3/26/68	San Antonio, Texas	L	1-0
2/15/02	Arlington, Texas	W	18-1

ALABAMA
Overall Series Record: 41-47
Record in Fayetteville, Ark.: 24-18
Record in Tuscaloosa, Ala.: 14-24

DATE	SITE	W/L	SCORE
5/2/92	Fayetteville, Ark.	L	11-2
5/2/92	Fayetteville, Ark.	L	4-3
5/3/92 = /0/02	Fayetteville, Ark. Tuscaloosa, Ala.	W L	7-3 4-2
5/8/93 5/8/93	Tuscaloosa, Ala.	W	8-1
5/9/93	Tuscaloosa, Ala.	Ľ	10-1
5/6/94	Fayetteville, Ark.	W	6-5
5/7/94	Fayetteville, Ark.	W	14-6
5/8/94	Fayetteville, Ark.	W	7-3
5/5/95	Tuscaloosa, Ala.	W	12-4
5/6/95 5/7/95	Tuscaloosa, Ala. Tuscaloosa, Ala.	W L	9-3 7-4
5/19/95	Starkville, Miss.!	W	5-2
5/20/95	Starkville, Miss.!	Ĺ	8-7
5/3/96	Fayetteville, Ark.	W	9-3
5/4/96	Fayetteville, Ark.	L	7-3
5/5/96	Fayetteville, Ark.	L	3-2
4/25/97 4/26/97	Tuscaloosa, Ala. Tuscaloosa, Ala.	L	11-10 13-2
4/26/97 4/3/98	Fayetteville, Ark.	W	11-8
4/4/98	Fayetteville, Ark.	Ľ	9-1
4/5/98	Fayetteville, Ark.	Ĺ	5-3
4/23/99	Tuscaloosa, Ala.	L	8-3
4/24/99	Tuscaloosa, Ala.	L	15-8
4/25/99	Tuscaloosa, Ala.	L	9-8
5/23/99 4/14/00	Hoover, Ala.! Fayetteville, Ark.	L	9-3 6-5
4/15/00	Fayetteville, Ark.	L	8-7
4/16/00	Fayetteville, Ark.	Ĺ	9-8
5/11/01	Tuscaloosa, Ala.	L	11-6
5/12/01	Tuscaloosa, Ala.	L	10-9
5/13/01	Tuscaloosa, Ala.	L	8-6
3/22/02 3/23/02	Fayetteville, Ark. Fayetteville, Ark.	L W	9-5 10-0
3/24/02	Fayetteville, Ark.	Ľ	4-1
4/25/03	Tuscaloosa, Ala.	Ĺ	10-2
4/26/03	Tuscaloosa, Ala.	L	6-3
4/27/03	Tuscaloosa, Ala.	L	14-2
4/2/04	Fayetteville, Ark.	L	6-3
4/3/04	Fayetteville, Ark.	W	7-2 11-6
4/4/04 5/13/05	Fayetteville, Ark. Tuscaloosa, Ala.	W	5-4
5/14/05	Tuscaloosa, Ala.	Ľ	5-2
5/15/05	Tuscaloosa, Ala.	W	3-2
5/26/05	Hoover, Ala.!	L	5-4
5/5/06	Fayetteville, Ark.	W	4-3 (11)
5/6/06	Fayetteville, Ark.	W	13-6
5/7/06 5/25/06	Fayetteville, Ark. Hoover, Ala.!	L	5-3 4-3
5/11/07	Tuscaloosa, Ala.	Ĺ	10-0
5/12/07	Tuscaloosa, Ala.	W	12-5
5/13/07	Tuscaloosa, Ala.	L	9-5
5/23/07	Hoover, Ala.!	W	6-0
5/2/08	Fayetteville, Ark.	L	11-7 11-6
5/3/08 5/4/08	Fayetteville, Ark. Fayetteville, Ark.	L W	5-4
5/8/09	Tuscaloosa, Ala.	Ľ	2-1
5/9/09	Tuscaloosa, Ala.	Ĺ	8-6
5/10/09	Tuscaloosa, Ala.	L	6-5
3/26/10	Fayetteville, Ark.	W	9-8
3/27/10	Fayetteville, Ark.	W	4-3
3/28/10 4/1/11	Fayetteville, Ark. Tuscaloosa, Ala.	W L	10-5 5-3
	Tuscaloosa, Ala.	L	5-3
4/2/11			
4/2/11 4/3/11	Tuscaloosa, Ala.	W	4-3
4/3/11 5/25/11	Hoover, Ala.!	L	7-4
4/3/11			

3/17/12	Fayetteville, Ark.	W	8-4
3/18/12	Fayetteville, Ark.	W	7-4
4/4/13	Tuscaloosa, Ala.	W	3-1
4/5/13	Tuscaloosa, Ala.	W	6-0
4/6/13	Tuscaloosa, Ala.	L	5-0
3/21/14	Fayetteville, Ark.	L	17-9
3/22/14	Fayetteville, Ark.	W	2-1
3/23/14	Fayetteville, Ark.	W	1-0
4/30/15	Tuscaloosa, Ala.	W	5-1
5/1/15	Tuscaloosa, Ala.	W	8-4
5/2/15	Tuscaloosa, Ala.	W	4-0
5/13/16	Fayetteville, Ark.	L	8-6
5/14/16	Fayetteville, Ark.	L	10-4
5/15/16	Fayetteville, Ark.	L	7-4
3/31/17	Tuscaloosa, Ala.	W	7-1
4/1/17	Tuscaloosa, Ala.	L	7-1
4/2/17	Tuscaloosa, Ala.	W	8-5
4/27/18	Fayetteville, Ark.	W	7-3
4/28/18	Fayetteville, Ark.	W	7-4
4/29/18	Fayetteville, Ark.	W	9-7

ALABAMA A&M Overall Series Record: 2-0

Record in Fayetteville, Ark.: 2-0

DATE	SITE	W/L	SCORE
3/12/13	Fayetteville, Ark.	W	20-2
3/13/13	Fayetteville, Ark.	W	13-0

ALBANY
Overall Series Record: 1-0 Record in Fayetteville, Ark.: 1-0

DATE	SITE	W/L	SCORE
6/1/07	Fayetteville, Ark.+	W	9-0

ALCORN STATE
Overall Series Record: 3-0
Record in Fayetteville, Ark.: 3-0

DATE	SITE	W/L	SCORE
4/16/08	Fayetteville, Ark.	W	9-1
3/14/17	Fayetteville, Ark.	W	3-2
3/15/17	Fayetteville, Ark.	W	11-3

AMERICAN CHRISTIAN
Overall Series Record: 1-3
Record in Fayetteville, Ark.: 1-3

DATE	SITE	W/L	SCORE
4/21/75	Fayetteville, Ark.	L	6-0
4/21/75	Fayetteville, Ark.	L	2-
4/27/76	Fayetteville, Ark.	W	2-0
4/27/76	Fayetteville, Ark.	L	1-(

APPALACHIAN STATE Overall Series Record: 3-0

Record in Fayetteville, Ark.: 3-0

DATE	SITE	W/L	SCORE
2/14/14	Fayetteville, Ark.	W	12-2
2/15/14	Fayetteville, Ark.	W	7-6
2/16/14	Fayetteville, Ark.	W	8-3

ARIZONA
Overall Series Record: 3-4
Record in Tucson, Ariz.: 1-2
Record at Neutral Sites: 2-2

DATE	SITE	W/L	SCORE
6/3/79	Omaha, Neb.+	W	10-3
2/18/88	Tucson, Ariz.	L	12-11
2/19/88	Tucson, Ariz.	L	4-3
2/20/88	Tucson, Ariz.	W	7-2
6/19/04	Omaha, Neb.+	L	7-2
3/3/17	Frisco, Texas	L	3-0
2/21/18	San Diego, Calif.	W	1-0

ARIZONA STATE

Overall Series Record: 3-8
Record in Fayetteville, Ark.: 2-0
Record in Tempe, Ariz.: 0-5
Record at Neutral Sites: 1-3

DATE	SITE	W/L	SCORE
5/29/89	Waterbury, Conn.+	W	1-0
5/21/98	Wichita, Kan.+	L	8-4
3/11/08	Tempe, Ariz.	L	6-5
3/12/08	Tempe, Ariz.	L	7-4
4/7/09	Fayetteville, Ark.	W	7-3
4/8/09	Fayetteville, Ark.	W	8-7
6/12/10	Tempe, Ariz.+	L	7-6 (12)
6/13/10	Tempe, Ariz.+	L	7-5 (12)

6/5/11	Tempe, Ariz.+	L	13-4
2/28/13	Surprise, Ariz.	Ĺ	3-2
3/2/13	Surprise, Ariz.	L	3-1

AUBURN Overall Series Record: 44-46 Record in Fayetteville, Ark.: 24-18

	ıyetteville, Ark.: 24-18 uburn, Ala.: 16-23		
	eutral Sites: 4-5		
DATE	SITE	W/L	SCORE
4/11/92	Fayetteville, Ark.	W	9-7
4/11/92	Fayetteville, Ark.	W	4-1
4/12/92	Fayetteville, Ark.	L	14-4
4/17/93 4/17/93	Auburn, Ala. Auburn, Ala.	W L	8-7 6-1
4/18/93	Auburn, Ala.	Ĺ	8-3
5/21/93	Baton Rouge, La.!	L	3-1
4/15/94	Fayetteville, Ark.	W	7-6
4/16/94	Fayetteville, Ark.	L	6-3
4/17/94 5/19/94	Fayetteville, Ark. Oxford, Miss.!	W L	10-0 3-1
4/14/95	Auburn, Ala.	Ĺ	7-1
4/15/95	Auburn, Ala.	Ĺ	3-1
4/16/95	Auburn, Ala.	L	11-7
4/13/96	Fayetteville, Ark.	W	9-2
4/13/96	Fayetteville, Ark.	W	9-6
4/14/96 4/18/97	Fayetteville, Ark. Auburn, Ala.	L	4-2 11-4
4/19/97	Auburn, Ala.	W	9-5
4/20/97	Auburn, Ala.	Ĺ	12-3
5/14/97	Columbus, Ga.!	L	7-3
4/10/98	Fayetteville, Ark.	L	11-2
4/11/98	Fayetteville, Ark.	L W	6-5
4/12/98 5/17/98	Fayetteville, Ark. Hoover, Ala.!	VV L	4-2 7-5
3/12/99	Auburn, Ala.	Ĺ	11-4
3/13/99	Auburn, Ala.	W	20-9
3/14/99	Auburn, Ala.	L	13-12
5/20/99	Hoover, Ala.!	L	3-2 (11)
5/22/99	Hoover, Ala.!	W	9-5
5/22/99 3/17/00	Hoover, Ala.! Fayetteville, Ark.	W L	9-6 11-6
3/18/00	Fayetteville, Ark.	Ĺ	10-7
3/19/00	Fayetteville, Ark.	Ĺ	21-11
4/13/01	Auburn, Ala.	L	10-1
4/14/01	Auburn, Ala.	L	11-4
4/15/01	Auburn, Ala.	L W	10-5
5/17/02 5/18/02	Fayetteville, Ark. Fayetteville, Ark.	L VV	18-5 7-3
5/19/02	Fayetteville, Ark.	W	4-1
5/23/02	Hoover, Ala.!	W	7-3
4/18/03	Auburn, Ala.	W	9-7
4/19/03	Auburn, Ala.	W	11-6
4/20/03 5/21/04	Auburn, Ala. Fayetteville, Ark.	L W	5-2 9-7
5/22/04	Fayetteville, Ark.	L	7-4
5/23/04	Fayetteville, Ark.	W	15-3
4/1/05	Auburn, Ala.	L	5-1
4/2/05	Auburn, Ala.	L	8-7
4/3/05	Auburn, Ala.	W	8-6
5/18/06 5/19/06	Fayetteville, Ark. Fayetteville, Ark.	W	6-3 10-5
5/20/06	Fayetteville, Ark.	W	11-2
4/27/07	Auburn, Ala.	W	12-1
4/28/07	Auburn, Ala.	L	11-9
4/29/07	Auburn, Ala.	W	8-1
4/4/08	Fayetteville, Ark.	L	5-2
4/5/08	Fayetteville, Ark.	W L	5-4 12-10 (10)
4/6/08 3/20/09	Fayetteville, Ark. Auburn, Ala.	W	3-2
3/21/09	Auburn, Ala.	W	10-6
3/22/09	Auburn, Ala.	W	12-6
4/30/10	Fayetteville, Ark.	W	9-4
5/1/10	Fayetteville, Ark.	L	8-7
5/2/10 3/18/11	Fayetteville, Ark.	L W	13-2 6-5 (11)
3/19/11	Auburn, Ala. Auburn, Ala.	L	9-5
3/20/11	Auburn, Ala.	Ĺ	8-7
5/10/12	Fayetteville, Ark.	L	3-2 (10)
5/11/12	Fayetteville, Ark.	W	5-4
5/12/12	Fayetteville, Ark.	L	12-5
5/16/13 5/17/13	Auburn, Ala. Auburn, Ala.	L W	3-0 1-0
5/1/8/13	Auburn, Ala.	L VV	11-6
4/25/14	Fayetteville, Ark.	Ĺ	2-1
4/26/14	Fayetteville, Ark.	W	4-3 (10)
4/26/14	Fayetteville, Ark.	L	7-2
4/3/15	Auburn, Ala.	W	10-7
4/4/15	Auburn, Ala.	L	3-2



								S	ERIES HIS	TORY	Δ
4/5/15	Auburn, Ala.	W	6-4	4/18/87	Fayetteville, Ark.	W	6-5	3/25/71	Fayetteville, Ark.	W	5-1
3/25/16	Fayetteville, Ark.	W	3-2	4/22/88	Waco, Texas	W	4-2	3/25/71	Fayetteville, Ark.	W	3-2
3/26/16	Fayetteville, Ark.	W	14-7	4/23/88	Waco, Texas	L	7-5	3/31/72	Tulsa, Okla.	W	1-0
3/27/16	Fayetteville, Ark.	W	3-1	4/23/88	Waco, Texas	W	11-10				
4/21/17	Auburn, Ala.	L	15-2	4/14/89	Fayetteville, Ark.	W	8-4	BYU			
4/22/17	Auburn, Ala.	W	7-3	4/15/89	Fayetteville, Ark.	W	9-1	Overall Se	ries Record: 2-1		
4/23/17	Auburn, Ala.	L W	11-6	4/15/89	Fayetteville, Ark.	W	10-3		Fayetteville, Ark.: 2-0		
5/25/17 4/6/18	Hoover, Ala.! Fayetteville, Ark.	W	12-0 (7) 2-1	4/13/90 4/14/90	Waco, Texas Waco, Texas	W L	13-3 2-1	кесога ат	Neutral Sites: 0-1		
4/7/18	Fayetteville, Ark.	W	13-2	4/14/90	Waco, Texas	W	3-2	DATE	SITE	W/L	SCORE
4/8/18	Fayetteville, Ark.	W	5-4	4/19/91	Fayetteville, Ark.	W	13-5	3/13/90	Fresno, Calif.	L	6-5
1,0,10	rayotto riiio, rii ii		0 .	4/20/91	Fayetteville, Ark.	W	7-6	2/28/12	Fayetteville, Ark.	W	5-0
BAKER				4/20/91	Fayetteville, Ark.	L	7-6	2/29/12	Fayetteville, Ark.	W	8-1
	ries Record: 7-1			3/10/98	Fayetteville, Ark.	W	9-1				
Record in	Fayetteville, Ark.: 7-1			6/9/12	Waco, Texas+	L	8-1	CALIFOR			
DATE	SITE	W/L	SCORE	6/10/12	Waco, Texas+	W	5-4		ries Record: 4-5 Fayetteville, Ark.: 2-1		
3/17/75	Fayetteville, Ark.	W	3-2	6/11/12	Waco, Texas+	W	1-0 (10)		Berkeley, Calif.: 2-3		
3/17/75	Fayetteville, Ark.	Ĺ	2-0	DELLIAV	EN .			Record at	Neutral Sites: 0-1		
3/10/76	Fayetteville, Ark.	W	11-0	Overall Se	ries Record: 2-1			DATE	SITE	W/L	SCORE
3/11/76	Fayetteville, Ark.	W	9-7		Jackson, Miss.: 2-1			5/24/80	Tulsa, Okla.+	L	7-1
3/7/77	Fayetteville, Ark.	W	6-0					3/6/09	Fayetteville, Ark.	W	5-4 (10)
3/7/77	Fayetteville, Ark.	W	11-1	DATE	SITE	W/L	SCORE	3/7/09	Fayetteville, Ark.	L	12-6
3/13/80	Fayetteville, Ark.	W W	16-2 9-4	3/25/69 3/26/69	Jackson, Miss.	L W	7-2	3/8/09	Fayetteville, Ark.	W	13-3
3/13/80	Fayetteville, Ark.	VV.	9-4	3/26/69	Jackson, Miss. Jackson, Miss.	W	4-2 4-2	3/5/10	Berkeley, Calif.	W	7-3
BALL STA	ΔTF			3/21/07	ouchoull, MISS.	¥¥	4 4	3/6/10	Berkeley, Calif.	W	9-5
	ries Record: 2-1			BENEDIO	TINE			3/7/10	Berkeley, Calif.	L	6-0
	Fayetteville, Ark.: 2-1				ries Record: 1-0			3/9/14 3/9/14	Berkeley, Calif. Berkeley, Calif.	L L	4-3 2-1
		w/ı	66655		Fayetteville, Ark.: 1-0			JJ 7/ 14	Del Keley, Calll.	L	۷-۱
DATE	SITE	W/L	SCORE	DATE	CITE	w/i	COORE	CAL POL	v		
2/19/10 2/20/10	Fayetteville, Ark. Fayetteville, Ark.	W L	10-2 5-2	3/9/88	SITE Fayetteville, Ark.	W/L W	9-0		ries Record: 0-1		
2/21/10	Fayetteville, Ark.	W	9-3	J) 7) UO	rayerteville, AIK.	VV	9-0		Neutral Sites: 0-1		
-, -, 1, 10	rayottovino, Arn.	"	, ,	BINGHA	мтом					w/	CCORE
BAYLOR					ries Record: 3-0			DATE 2/23/18	SITE San Diego, Calif.	W/L	SCORE 4-3
Overall Se	ries Record: 38-28				Fayetteville, Ark.: 3-0			L/LJ/10	Juli Diego, Calli.	L	4-3
Record in	Fayetteville, Ark.: 22-7			DATE	•	W/L	CCORE	CAI STA	TE FULLERTON		
	Waco, Texas: 14-19			3/9/12	SITE Fayetteville, Ark.	W/L W	SCORE 4-0		ries Record: 1-3		
кесоrd at	Neutral Sites: 2-2			3/9/12	Fayetteville, Ark.	W	5-3		Neutral Sites: 1-3		
DATE	SITE	W/L	SCORE	3/11/12	Fayetteville, Ark.	W	6-0			w/	CCORE
4/14/60	Monroe, La.	W	8-0		. ,	**		DATE 6/6/79	SITE Omaha, Neb.+	W/L	13-10
4/6/61	Waco, Texas	L	16-2	BRYANT				6/8/79	Omaha, Neb.+	L	2-1
4/6/61	Waco, Texas	L	5-1 5-0	Overall Se	ries Record: 4-1			3/7/93	Minneapolis, Minn.	L	6-5
4/19/62 3/21/66	Monroe, La. Waco, Texas	L L	5-0 13-7		Fayetteville, Ark.: 3-0			6/13/09	Omaha, Neb.+	W	10-6
3/8/74	Waco, Texas Waco, Texas	L	13-7 7-6	Kecord at	Neutral Sites: 1-1						
3/9/74	Waco, Texas	L	7-6 7-2	DATE	SITE	W/L	SCORE	CAL STA	TE NORTHRIDGE		
3/9/74	Waco, Texas	Ĺ	9-0	5/31/13	Manhattan, Kan.+	Ĺ	4-1	Overall Se	ries Record: 3-0		
3/7/75	Fayetteville, Ark.	Ĺ	11-2	6/2/13	Manhattan, Kan.+	W	12-3	Record in	Fayetteville, Ark.: 3-0		
3/8/75	Fayetteville, Ark.	W	5-4	2/24/17	Fayetteville, Ark.	W	11-8	DATE	SITE	W/L	SCORE
3/8/75	Fayetteville, Ark.	W	7-4	2/25/17	Fayetteville, Ark.	W	13-7	3/10/06	Fayetteville, Ark.	W	6-5
4/9/76	Waco, Texas	L	5-0	2/26/17	Fayetteville, Ark.	W	16-6	3/11/06	Fayetteville, Ark.	W	8-1
4/10/76	Waco, Texas	L	2-0	DIICUNE	11			3/12/06	Fayetteville, Ark.	W	8-6
4/10/76 4/8/77	Waco, Texas Fayetteville, Ark.	L L	5-2 5-3	Overall Se	ries Record: 5-0						
4/6/11	Fayetteville, Ark.	W	5-3 5-2		Fayetteville, Ark.: 3-0			CARTHA			
4/9/77	Fayetteville, Ark.	W	6-1		Neutral Sites: 2-0				ries Record: 1-0-1		
3/17/78	Waco, Texas	Ľ	12-11			\//I	CCORE	vecoi a iu	Fayetteville, Ark.: 1-0-1		
3/18/78	Waco, Texas	W	7-6	DATE 5/31/03	SITE Austin, Texas+	W/L W	SCORE 10-7	DATE	SITE	W/L	SCORE
3/18/78	Waco, Texas	Ĺ	9-8	6/1/14	Charlottesville, Va.+	W	10-7 10-0	1971	Fayetteville, Ark.	W	8-1
5/12/78	Austin, Texas!	L	1-0	2/16/18	Fayetteville, Ark.	W	14-2	1971	Fayetteville, Ark.	T	2-2
3/16/79	Fayetteville, Ark.	W	12-1	2/17/18	Fayetteville, Ark.	W	32-4				
3/17/79	Fayetteville, Ark.	W	5-1	2/18/18	Fayetteville, Ark.	W	3-1	CENTEN			
3/17/79	Fayetteville, Ark.	L	4-0	'					ries Record: 32-8		
5/12/79	Austin, Texas!	W	6-1 2-1	BUENA 1					Fayetteville, Ark.: 20-4 Shreveport, La.: 12-4		
4/18/80 4/19/80	Waco, Texas Waco, Texas	L W	2-1 3-2	Overall Se	ries Record: 14-8				•		
4/19/80	Waco, Texas	W	3-2 7-6		Fayetteville, Ark.: 13-8			DATE	SITE	W/L	SCORE
3/20/81	Fayetteville, Ark.	W	11-3	кесоrd at	Neutral Sites: 1-0			1960	Shreveport, La.	L	13-12
3/21/81	Fayetteville, Ark.	W	3-1	DATE	SITE	W/L	SCORE	1960	Shreveport, La.	L W	3-2 10-2
3/21/81	Fayetteville, Ark.	W	12-0	1960	Fayetteville, Ark.	W	10-4	4/14/61 4/27/62	Fayetteville, Ark. Shreveport, La.	W	10-2 6-2
3/19/82	Waco, Texas	W	8-2	1960	Fayetteville, Ark.	L	3-1	4/28/62	Shreveport, La.	W	7-2
3/20/82	Waco, Texas	W	8-7	3/27/61	Fayetteville, Ark.	L	10-6	4/8/63	Fayetteville, Ark.	Ë	7-6
3/20/82	Waco, Texas	L	5-4 (10)	3/29/61	Fayetteville, Ark.	W	2-0	4/9/63	Fayetteville, Ark.	W	3-2
3/11/83	Fayetteville, Ark.	W	8-5	3/26/62	Fayetteville, Ark.	L	8-4	4/3/64	Shreveport, La.	W	8-4
3/12/83	Fayetteville, Ark.	W	5-3	3/27/62 3/28/62	Fayetteville, Ark. Fayetteville, Ark.	L W	8-7 5-4	4/4/64	Shreveport, La.	L	8-7
3/12/83 3/16/84	Fayetteville, Ark. Waco, Texas	L W	3-2 10-9	3/25/63	Fayetteville, Ark.	W	9-1	4/10/65	Fayetteville, Ark.	L	10-7
3/10/04	Waco, Texas	L VV	8-7	3/25/63	Fayetteville, Ark.	W	8-7	4/10/65 4/16/66	Fayetteville, Ark. Shreveport, La.	L W	8-4 4-2
3/17/84	Waco, Texas	W	10-3	3/26/63	Fayetteville, Ark.	W	11-10	4/16/66	Shreveport, La. Shreveport, La.	W	4-2 3-2
4/26/85	Fayetteville, Ark.	ï	7-6	3/23/64	Fayetteville, Ark.	Ĺ	6-5	4/1/80	Fayetteville, Ark.	W	2-1
4/27/85	Fayetteville, Ark.	W	5-4	3/24/64	Fayetteville, Ark.	L	16-13	4/1/80	Fayetteville, Ark.	W	7-5
4/27/85	Fayetteville, Ark.	L	11-8	3/31/66	Fayetteville, Ark.	L	3-0	3/20/88	Shreveport, La.	W	12-2
5/17/85	Fayetteville, Ark.!	W	6-4	4/1/66	Fayetteville, Ark.	W	16-13	4/8/90	Fayetteville, Ark.	W	9-5
4/25/86	Waco, Texas	L	10-8	3/21/67	Fayetteville, Ark.	W	6-1	3/17/91	Shreveport, La.	W	7-3
4/26/86	Waco, Texas	L	6-4	3/21/67 3/22/67	Fayetteville, Ark. Fayetteville, Ark.	W L	4-3	4/21/92	Fayetteville, Ark.	W	9-8 (10)
				3////b/	raverreville, AFK.	1	6-3	3/5/94	Fayetteville, Ark.	VV	11-5
4/26/86	Waco, Texas	W	10-7								
4/17/87	Fayetteville, Ark.	W	5-3	4/1/69	Fayetteville, Ark.	W	16-4	3/6/94	Fayetteville, Ark.	W	13-1



	SERIE	ES HIST	ORY
2/29/00	Fayetteville, Ark.	W	7-6 (10)
3/1/00	Fayetteville, Ark.	W	21-9
3/21/01	Shreveport, La.	W	5-0
3/26/02	Fayetteville, Ark.	W	16-4
3/27/02	Fayetteville, Ark.	W	10-2
3/19/03	Shreveport, La.	W	14-9
3/16/04	Fayetteville, Ark.	W	10-9
3/17/04	Fayetteville, Ark.	W	15-3
3/22/05	Shreveport, La.	W	10-1
3/23/05	Shreveport, La.	W	14-1
3/21/06	Fayetteville, Ark.	W	10-2
3/22/06	Fayetteville, Ark.	W	8-5
3/21/07	Shreveport, La.	W	16-14
3/25/08	Fayetteville, Ark.	W	9-0
3/26/08	Fayetteville, Ark.	L	5-1
3/10/09	Shreveport, La.	L	8-3
3/30/10	Fayetteville, Ark.	W	18-2
3/31/10	Fayetteville, Ark.	W	9-4
	L MICHIGAN		
	ries Record: 5-0		
Record in	Fayetteville, Ark.: 5-0		
DATE	SITE	W/L	SCORE
3/24/98	Fayetteville, Ark.	W	4-2
3/25/98	Fayetteville, Ark.	W	7-2
2/19/16	Fayetteville, Ark.	W	6-1
2/20/16	Fayetteville, Ark.	W	9-4
0/01/10	- 11 111 111	147	4.0

CENTRAL MISSOURI

2/21/16

Overall Series Record: 9-0 Record in Fayetteville, Ark.: 9-0

Fayetteville, Ark.

DATE	SITE	W/L	SCORE
4/29/64	Fayetteville, Ark.	W	7-5
4/29/64	Fayetteville, Ark.	W	10-9
3/15/83	Fayetteville, Ark.	W	7-5
3/15/83	Fayetteville, Ark.	W	5-0
3/16/83	Fayetteville, Ark.	W	12-3
3/16/83	Fayetteville, Ark.	W	8-1
2/28/92	Fayetteville, Ark.	W	9-1
3/8/95	Fayetteville, Ark.	W	9-8
3/4/97	Fayetteville, Ark.	W	22-6

CENTRAL OKLAHOMA

Overall Series Record: 1-0 Record in Fayetteville, Ark.: 1-0

DATE	SITE	W/L	SCORE
4/8/91	Fayetteville, Ark.	W	6-2

CHARLOTTE

Overall Series Record: 1-2 Record in Charlotte, N.C.: 0-1 Record at Neutral Sites: 1-1

DATE	SITE	W/L	SCORE
6/3/11	Tempe, Ariz.+	L	3-2
6/5/11	Tempe, Ariz.+	W	11-3
3/21/18	Charlotte, N.C.	L	6-3

CLEMSON

Overall Series Record: 3-3 Record in Fayetteville, Ark.: 0-1 Record in Clemson, S.C.: 1-2 Record at Neutral Sites: 2-0

DATE	SITE	W/L	SCORE
5/23/87	Huntsville, Ala.+	W	6-5 (10)
5/24/87	Huntsville, Ala.+	W	4-2
5/29/99	Fayetteville, Ark.+	L	12-4
6/7/02	Clemson, S.C.+	W	9-6
6/8/02	Clemson, S.C.+	L	8-7
6/9/02	+ 12 nozmal1		7-4

COASTAL CAROLINA

Overall Series Record: 1-2 Record in Fayetteville, Ark.: 1-2

DATE	SITE	W/L	SCORE
5/20/83	Fayetteville, Ark.	L	5-3
5/21/83	Fayetteville, Ark.	L	13-7
5/21/83	Fayetteville, Ark.	W	6-4

COLORADO
Overall Series Record: 2-0
Record in Fayetteville, Ark.: 2-0

DATE	SITE	W/L	SCORE
1960	Fayetteville, Ark.	W	17-2
1960	Fayetteville, Ark.	W	8-2

CREIGHTON

Overall Series Record: 10-5 Record in Fayetteville, Ark.: 5-1 Record in Omaha, Neb.: 5-4

DATE	SITE	W/L	SCORE
5/7/71	Omaha, Neb.	L	6-4
5/7/71	Omaha, Neb.	W	2-0
5/8/71	Omaha, Neb.	L	3-2
5/8/71	Omaha, Neb.	L	2-1
4/27/73	Omaha, Neb.	W	5-1
4/27/73	Omaha, Neb.	W	11-2
4/28/73	Omaha, Neb.	W	3-1
4/28/73	Omaha, Neb.	L	6-2
3/6/74	Fayetteville, Ark.	L	12-1
3/6/74	Fayetteville, Ark.	W	12-4
3/13/77	Fayetteville, Ark.	W	8-0
2/11/03	Fayetteville, Ark.	W	9-5
6/3/07	Fayetteville, Ark.+	W	6-0
5/12/15	Omaha, Neb.	W	6-2
4/19/16	Fayetteville, Ark.	W	6-2

DALLAS BAPTIST

4-3

Overall Series Record: 12-7 Record in Fayetteville, Ark.: 10-5 Record in Dallas, Texas: 1-0 Record at Neutral Sites: 1-2

DATE	SITE	W/L	SCOR
4/30/82	Fayetteville, Ark.	W	4-2
4/30/82	Fayetteville, Ark.	W	6-
5/1/82	Fayetteville, Ark.	L	3-
5/1/82	Fayetteville, Ark.	W	7-2
4/29/83	Fort Smith, Ark.	L	19-9
4/30/83	Fayetteville, Ark.	W	8-4
4/30/83	Fayetteville, Ark.	W	8-
3/19/84	Fayetteville, Ark.	W	8-2
3/20/84	Fayetteville, Ark.	L	6-3
3/20/84	Fayetteville, Ark.	W	3-(
3/28/88	Fayetteville, Ark.	L	9-6
4/10/89	Fayetteville, Ark.	L	10-8
4/16/90	Fayetteville, Ark.	W	10-6
4/22/91	Fayetteville, Ark.	L	7-4
4/23/92	Fayetteville, Ark.	W	13-3
2/14/99	Lafayette, La.	L	10-8
2/11/05	Dallas, Texas	W	13-3
2/12/05	Arlington, Texas	W	8-
6/3/18	Fayetteville, Ark.+	W	4-3

DAYTON

Overall Series Record: 2-0 Record in Fayetteville, Ark.: 2-0

DATE	SITE	W/L	SCORE
2/28/18	Fayetteville, Ark.	W	18-1
3/1/18	Fayetteville, Ark.	W	11-0

DELAWARE

Overall Series Record: 3-0 Record in Fayetteville, Ark.: 1-0 Record at Neutral Sites: 2-0

DATE	SITE	W/L	SCORE
5/26/79	Tallahassee, Fla.+	W	8-6
5/27/79	Tallahassee, Fla.+	W	4-3
5/28/99	Fayetteville, Ark.+	W	10-6

DELAWARE STATE

Overall Series Record: 3-0 Record in Fayetteville, Ark.: 3-0

DATE	SITE	W/L	SCORE
2/18/11	Fayetteville, Ark.	W	5-0
2/19/11	Fayetteville, Ark.	W	9-2
2/20/11	Fayetteville, Ark.	W	10-0

DELTA STATE

Overall Series Record: 2-3 Record in Cleveland, Miss.: 2-3

DATE	SITE	W/L	SCORE
4/19/63	Cleveland, Miss.	W	5-2
4/20/63	Cleveland, Miss.	L	10-2
4/21/65	Cleveland, Miss.	L	5-1
4/22/65	Cleveland, Miss.	L	12-7
4/17/67	Cleveland, Miss.	W	12-9

DRAKE

Overall Series Record: 5-1 Record in Fayetteville, Ark.: 5-1

DATE	SITE	W/L	SCORE
3/17/71	Fayetteville, Ark.	W	6-2
3/17/71	Fayetteville, Ark.	L	7-6
3/18/72	Fayetteville, Ark.	W	9-4
3/18/72	Fayetteville, Ark.	W	4-2
3/22/73	Fayetteville, Ark.	W	11-10
3/22/73	Fayetteville, Ark.	W	3-2

EASTERN ILLINOIS

Overall Series Record: 26-2 Record in Fayetteville, Ark.: 26-2

DATE	SITE	W/L	SCORE
3/22/84	Fayetteville, Ark.	W	6-0
3/22/84	Fayetteville, Ark.	W	16-2
3/13/93	Fayetteville, Ark.	W	8-3
3/14/93	Fayetteville, Ark.	W	8-7
3/14/93	Fayetteville, Ark.	W	7-
2/20/98	Fayetteville, Ark.	W	16-0
2/21/98	Fayetteville, Ark.	L	5-4
2/22/98	Fayetteville, Ark.	W	8-
2/26/99	Fayetteville, Ark.	W	8-3
2/27/99	Fayetteville, Ark.	W	17-2
2/28/99	Fayetteville, Ark.	W	10-3
2/23/01	Fayetteville, Ark.	W	6-2
2/25/01	Fayetteville, Ark.	W	10-4
2/25/01	Fayetteville, Ark.	W	17-4
2/14/03	Fayetteville, Ark.	W	5-
2/15/03	Fayetteville, Ark.	W	17-3
3/11/05	Fayetteville, Ark.	W	17-2
3/12/05	Fayetteville, Ark.	W	12-
3/13/05	Fayetteville, Ark.	W	6-0
2/21/14	Fayetteville, Ark.	W	6-2
2/22/14	Fayetteville, Ark.	W	8-3
2/23/14	Fayetteville, Ark.	W	8-3
3/2/15	Fayetteville, Ark.	W	4-
3/2/15	Fayetteville, Ark.	W	8-
3/3/15	Fayetteville, Ark.	W	7-0
3/4/16	Fayetteville, Ark.	W	5-2
3/5/16	Fayetteville, Ark.	L	10-8
3/6/16	Fayetteville, Ark.	W	3-2

EASTERN KENTUCKY

Overall Series Record: 1-0 Record at Neutral Sites: 1-0

DATE	SITE	W/L	SCORE
5/23/85	Tallahassee, Fla.+	W	20-13

w/i

SCORE

EASTERN MICHIGAN

DATE

Overall Series Record: 14-1 Record in Fayetteville, Ark.: 7-0 Record at Neutral Sites: 7-1 SITE

3/23/77 Fayetteville, Ark. W 3/26/79 Fayetteville, Ark. W 3/26/79 Fayetteville, Ark. W 3/27/79 Fayetteville, Ark. W 3/27/79 Fayetteville, Ark. W 3/27/79 Fayetteville, Ark. W 3/28/10 Lakeland, Fla. W 3/3/81 Lakeland, Fla. L 3/6/81 Lakeland, Fla. W 3/6/81 Lakeland, Fla. W 2/25/84 Lakeland, Fla. W 2/25/84 Lakeland, Fla. W 3/28/44 Lakeland, Fla. W 3/28/40 Lakeland, Fla. W 3/16/90 Fresno, Calif. W 3/11/91 Fayetteville, Ark. W	DAIL	SIIL	**/ L	SCORE
3/26/79 Fayetteville, Ark. W 3/26/79 Fayetteville, Ark. W 3/27/79 Fayetteville, Ark. W 3/1/81 Lakeland, Fla. W 3/3/81 Lakeland, Fla. L 3/6/81 Lakeland, Fla. W 2/25/84 Lakeland, Fla. W 2/29/84 Lakeland, Fla. W 3/2/84 Lakeland, Fla. W 3/16/90 Fresno, Calif. W 3/11/91 Fayetteville, Ark. W	3/23/77	Fayetteville, Ark.	W	4-3
3/26/79 Fayetteville, Ark. W 3/27/79 Fayetteville, Ark. W 6/3/27/79 Fayetteville, Ark. W 6/3/27/79 Fayetteville, Ark. W 6/3/27/79 Fayetteville, Ark. W 6/3/3/81 Lakeland, Fla. L 3/6/81 Lakeland, Fla. W 6/2/25/84 Lakeland, Fla. W 6/2/29/84 Lakeland, Fla. W	3/23/77	Fayetteville, Ark.	W	8-
3/27/79 Fayetteville, Ark. W 6/3 3/1/81 Lakeland, Fla. W 17 3/3/81 Lakeland, Fla. L 3/3/6/81 Lakeland, Fla. W 6/3 3/6/81 Lakeland, Fla. W 6/3 3/6/81 Lakeland, Fla. W 9/2/25/84 Lakeland, Fla. W 9/2/25/84 Lakeland, Fla. W 9/2/26/84 Lak	3/26/79	Fayetteville, Ark.	W	6-2
3/1/81 Lakeland, Fia. W 17 3/3/81 Lakeland, Fia. L 3/6/81 Lakeland, Fia. W 9 3/6/81 Lakeland, Fia. W 9 2/25/84 Lakeland, Fia. W 9 2/29/84 Lakeland, Fia. W 9 3/2/84 Lakeland, Fia. W 9 3/2/84 Lakeland, Fia. W 9 3/1/90 Fresno, Calif. W 9 3/11/91 Fayetteville, Ark. W 9	3/26/79	Fayetteville, Ark.	W	1-0
3/3/81 Lakeland, Fla. L 3/6/81 Lakeland, Fla. W 3/6/81 Lakeland, Fla. W 2/25/84 Lakeland, Fla. W 2/29/84 Lakeland, Fla. W 3/2/84 Lakeland, Fla. W 3/2/84 Lakeland, Fla. W 3/1/87 Fresno, Calif. W 3/1/91 Fayetteville, Ark. W	3/27/79	Fayetteville, Ark.	W	6-0
3/6/81 Lakeland, Fla. W 9/8/81 Lakeland, Fla. W 9/8/82/5/84 Lakeland, Fla. W 9/8/82/5/84 Lakeland, Fla. W 9/8/8/84 Lakeland, Fla. W 9/8/8/84 Lakeland, Fla. W 9/8/8/84 Lakeland, Fla. W 9/8/8/8/8/8/8/8/8/8/8/8/8/8/8/8/8/8/8/8	3/1/81	Lakeland, Fla.	W	17-10
3/6/81 Lakeland, Fla. W 9.2/25/84 Lakeland, Fla. W 9.2/25/84 Lakeland, Fla. W 9.2/29/84 Lakeland, Fla. W 9.3/2/84 Lakeland, Fla. W 9.3/16/90 Fresno, Calif. W 9.3/11/91 Fayetteville, Ark. W 9.3/11/91 Fayetteville, Ark.	3/3/81	Lakeland, Fla.	L	7-5
2/25/84 Lakeland, Fla. W 2/29/84 Lakeland, Fla. W 3/2/84 Lakeland, Fla. W 3/16/90 Fresno, Calif. W 6 3/11/91 Fayetteville, Ark. W 6	3/6/81	Lakeland, Fla.	W	6-2
2/29/84 Lakeland, Fla. W 3/2/84 Lakeland, Fla. W 3/16/90 Fresno, Calif. W 6 3/11/91 Fayetteville, Ark. W 6	3/6/81	Lakeland, Fla.	W	9-8
3/2/84 Lakeland, Fla. W 3/16/90 Fresno, Calif. W 6 3/11/91 Fayetteville, Ark. W 6	2/25/84	Lakeland, Fla.	W	3-2
3/16/90 Fresno, Calif. W 6 3/11/91 Fayetteville, Ark. W 6	2/29/84	Lakeland, Fla.	W	8-
3/11/91 Fayetteville, Ark. W	3/2/84	Lakeland, Fla.	W	4-
	3/16/90	Fresno, Calif.	W	6-4
3/12/91 Favetteville Ark W 13	3/11/91	Fayetteville, Ark.	W	6-5
STEPT TOYOTE VIIIC, ATR. W	3/12/91	Fayetteville, Ark.	W	12-4

EAST TEXAS BAPTIST

Overall Series Record: 0-2 Record in Marshall, Texas: 0-2

DATE	SITE	W/L	SCORE
3/23/68	Marshall, Texas	L	4-0
3/23/68	Marshall, Texas	L	2-1

Overall Series Record: 1-0 Record at Neutral Sites: 1-0

necord at recatrar offes. Fo						
DATE	SITE	W/L	SCORE			
3/3/89	Lakeland, Fla.	W	8-2			

SERIES HISTORY ||



EMP0	RIA ST	ATE	-
Overall	Series	Rec	ord:

: 8-5 Record in Fayetteville, Ark.: 5-1 Record in Emporia, Kan.: 2-4 Record at Neutral Sites: 1-0

DATE	SITE	W/L	SCORE
1960	Fayetteville, Ark.	W	19-11
1960	Fayetteville, Ark.	W	11-4
4/19/61	Emporia, Kan.	L	4-2
4/20/61	Chanute, Kan.	W	15-10
4/13/62	Fayetteville, Ark.	W	6-2
4/14/62	Fayetteville, Ark.	W	12-3
4/3/63	Emporia, Kan.	W	12-8
4/3/63	Emporia, Kan.	L	18-2
4/13/64	Fayetteville, Ark.	W	8-3
4/13/64	Fayetteville, Ark.	L	10-6
4/6/65	Emporia, Kan.	L	8-4
1967	Emporia, Kan.	W	8-5
1967	Emporia, Kan.	L	5-4

EVANGEL

Overall Series Record: 20-0 Record in Fayetteville, Ark.: 12-0 Record in Springfield, Mo.: 8-0

DATE	SITE	W/L	SCORE
1968	Fayetteville, Ark.	W	3-1
1968	Fayetteville, Ark.	W	2-1
5/3/69	Springfield, Mo.	W	3-0
5/3/69	Springfield, Mo.	W	18-0
5/12/70	Springfield, Mo.	W	10-0
5/12/70	Springfield, Mo.	W	6-0
5/5/71	Springfield, Mo.	W	12-1
5/5/71	Springfield, Mo.	W	13-0
1973	Fayetteville, Ark.	W	5-4
1973	Fayetteville, Ark.	W	11-0
4/15/74	Springfield, Mo.	W	6-4
4/15/74	Springfield, Mo.	W	5-3
3/16/82	Fayetteville, Ark.	W	5-1
3/16/82	Fayetteville, Ark.	W	4-1
4/7/87	Fayetteville, Ark.	W	16-2
4/5/88	Fayetteville, Ark.	W	13-8
4/5/89	Fayetteville, Ark.	W	6-4
3/27/90	Fayetteville, Ark.	W	8-3
4/2/91	Fayetteville, Ark.	W	10-0
3/30/92	Fayetteville, Ark.	W	10-0
4/5/89 3/27/90 4/2/91	Fayetteville, Ark. Fayetteville, Ark. Fayetteville, Ark.	W W W	6-4 8-3 10-0

EVANSVILLE

Overall Series Record: 9-2 Record in Fayetteville, Ark.: 9-2

DATE	SITE	W/L	SCORE
3/23/86	Fayetteville, Ark.	W	18-8
3/24/86	Fayetteville, Ark.	W	4-0
3/25/86	Fayetteville, Ark.	W	9-8
2/24/95	Fayetteville, Ark.	W	8-5
2/25/95	Fayetteville, Ark.	W	6-5
2/26/95	Fayetteville, Ark.	L	3-2
3/6/01	Fayetteville, Ark.	L	4-1
3/7/01	Fayetteville, Ark.	W	5-1
2/22/13	Fayetteville, Ark.	W	10-4
2/23/13	Fayetteville, Ark.	W	5-2
2/24/13	Fayetteville, Ark.	W	10-2

FLORIDA

Overall Series Record: 32-32 Record in Fayetteville, Ark.: 13-11 Record in Gainesville, Fla.: 12-18 Record at Neutral Sites: 7-3

necoru at	Neutral Sites. 1 3		
DATE	SITE	W/L	SCORE
5/26/79	Tallahassee, Fla.+	W	9-1
4/8/94	Gainesville, Fla.	L	5-2
4/9/94	Gainesville, Fla.	L	8-7
4/10/94	Gainesville, Fla.	L	3-2 (11)
4/7/95	Fayetteville, Ark.	W	5-4
4/8/95	Fayetteville, Ark.	W	13-5
4/9/95	Fayetteville, Ark.	L	5-2
5/1/98	Fayetteville, Ark.	L	7-6
5/2/98	Fayetteville, Ark.	L	13-9
5/3/98	Fayetteville, Ark.	W	4-3
4/2/99	Gainesville, Fla.	W	8-1
4/3/99	Gainesville, Fla.	W	6-5
4/4/99	Gainesville, Fla.	W	10-5
3/24/00	Fayetteville, Ark.	L	8-7 (11)
3/25/00	Fayetteville, Ark.	L	8-7 (10)
3/26/00	Fayetteville, Ark.	L	7-4
3/23/01	Gainesville, Fla.	L	7-4
3/24/01	Gainesville, Fla.	L	8-4
3/25/01	Gainesville, Fla.	L	4-1

2/10/04	C-::: - E -		11 1
3/19/04 3/20/04	Gainesville, Fla.	L W	11-1 8-2
	Gainesville, Fla.	W L	7-6 (10)
3/21/04	Gainesville, Fla.	W	7-6 (10) 4-1
5/6/05	Fayetteville, Ark.	W	
5/7/05	Fayetteville, Ark.		3-2 (10)
5/8/05	Fayetteville, Ark.	L	11-10 9-8
5/25/05	Hoover, Ala.!	_	6-3
3/17/06	Gainesville, Fla.	L W	
3/18/06	Gainesville, Fla.		4-2
3/19/06	Gainesville, Fla.	L	8-7
4/14/07	Fayetteville, Ark.	W	14-3
4/14/07	Fayetteville, Ark.	W	7-1
4/15/07	Fayetteville, Ark.	W	10-7
4/11/08	Gainesville, Fla.	W	2-1
4/12/08	Gainesville, Fla.	L	6-1
4/13/08	Gainesville, Fla.	W	10-4
3/13/09	Fayetteville, Ark.	W	11-4
3/14/09	Fayetteville, Ark.	W	8-4
3/15/09	Fayetteville, Ark.	W	4-2
5/20/09	Hoover, Ala.!	W	8-5
5/22/09	Hoover, Ala.!	W	10-7
4/23/10	Gainesville, Fla.	W	8-3
4/24/10	Gainesville, Fla.	L	8-2
4/25/10	Gainesville, Fla.	L	2-1
5/27/10	Hoover, Ala.!	L	5-4
5/5/11	Fayetteville, Ark.	W	4-3
5/6/11	Fayetteville, Ark.	W	5-3
5/7/11	Fayetteville, Ark.	L	5-3
4/27/12	Gainesville, Fla.	L	3-2
4/28/12	Gainesville, Fla.	W	5-1
4/29/12	Gainesville, Fla.	W	3-1 (10)
4/14/14	Gainesville, Fla.	L	2-1
4/15/14	Gainesville, Fla.	L	1-0
3/16/14	Gainesville, Fla.	W	9-3
5/20/15	Hoover, Ala.!	W	7-6
5/22/15	Hoover, Ala.!	L	10-0
4/14/16	Fayetteville, Ark.	L	12-8
4/15/16	Fayetteville, Ark.	L	9-2
4/16/16	Fayetteville, Ark.	L	8-2
5/27/17	Hoover, Ala.!	W	16-0 (7)
3/23/18	Gainesville, Fla.	W	6-3
3/24/18	Gainesville, Fla.	L	17-2
3/25/18	Gainesville, Fla.	L	5-4
5/25/18	Hoover, Ala.!	W	8-2
6/22/18	Omaha, Neb.+	W	5-2

FLORIDA SOUTHERN

Overall Series Record: 2-1 Record in Lakeland, Fla.: 2-1

DATE	SITE	W/L	SCORE
3/4/81	Lakeland, Fla.	L	5-3
3/5/81	Lakeland, Fla.	W	13-3
3/1/84	Lakeland, Fla.	W	5-1

FLORIDA STATE

Overall Series Record: 5-0 Record in Fayetteville, Ark.: 2-0 Record in Tallahassee, Fla.: 3-0

DATE	SITE	W/L	SCORE
5/25/85	Tallahassee, Fla.+	W	7-6
6/11/04	Fayetteville, Ark.+	W	7-5
6/12/04	Fayetteville, Ark.+	W	4-2
6/5/09	Tallahassee, Fla.+	W	7-2
6/6/09	Tallahassee, Fla.+	W	9-8

FORDHAM

Overall Series Record: 0-1 Record at Neutral Sites: 0-1

necord at neather ores. or				
DATE	SITE	W/L	SCORE	
5/25/90	Wichita Kan+	1	8-5	

FRESNO STATE

Overall Series Record: 1-0 Record in Fresno, Calif.: 1-0

DATE	SITE	W/L	SCORE
3/17/90	Fresno, Calif.	W	6-4

GEORGE MASON

Overall Series Record: 2-0 Record at Neutral Sites: 2-0

DATE	SITE	W/L	SCORE
5/24/85	Tallahassee, Fla.+	W	13-9
2/10/06	Mobile, Ala.	W	4-1

GEORGE WASHINGTON

Overall Series Record: 3-0 Record at Neutral Sites: 3-0

DATE	SITE	W/L	SCORE
5/25/79	Tallahassee, Fla.+	W	12-1
5/26/89	Waterbury, Conn.+	W	8-2
3/12/90	Fresno, Calif.	W	5-

GEORGIA

Overall Series Record: 34-23 Record in Fayetteville, Ark.: 20-7 Record in Athens, Ga.: 13-15 Record at Neutral Sites: 1-1

DATE	SITE	W/L	SCORE
5/31/87	Omaha, Neb.+	W	5-4
3/21/92	Athens, Ga.	W	1-0
3/21/92	Athens, Ga.	W	5-3
3/27/93	Fayetteville, Ark.	W	7-2
3/27/93	Fayetteville, Ark.	W	11-1
3/28/93	Fayetteville, Ark.	W	5-4 (10)
4/5/96	Athens, Ga.	L	7-3
4/6/96	Athens, Ga.	W	4-3
4/7/96	Athens, Ga.	L	7-6
4/5/97	Fayetteville, Ark.	W	11-2
4/5/97	Fayetteville, Ark.	W	15-6
4/6/97	Fayetteville, Ark.	W	17-8
4/21/00	Athens, Ga.	L	10-2
4/22/00	Athens, Ga.	L	14-8
4/23/00	Athens, Ga.	L	15-5
3/16/01	Fayetteville, Ark.	W	8-5
3/17/01	Fayetteville, Ark.	W L	20-3
3/18/01	Fayetteville, Ark.	_	7-6
3/15/02	Athens, Ga.	L	10-3
3/16/02 3/17/02	Athens, Ga. Athens, Ga.	W	8-4 16-12 (10)
4/4/03	Fayetteville, Ark.	W	9-4
4/4/03	Favetteville, Ark.	W	14-3
4/6/03	Fayetteville, Ark.	L	10-4
3/24/06	Fayetteville, Ark.	L	2-0
3/25/06	Fayetteville, Ark.	L	8-7
3/26/06	Fayetteville, Ark.	W	5-4 (10)
4/20/07	Athens, Ga.	L	6-1
4/21/07	Athens, Ga.	W	7-6 (10)
4/22/07	Athens, Ga.	W	9-3
3/14/08	Favetteville, Ark.	W	5-1
3/15/08	Fayetteville, Ark.	Ï.	15-11
3/16/08	Fayetteville, Ark.	Ĺ	13-2
4/17/09	Athens, Ga.	Ĺ	4-3
4/18/09	Athens, Ga.	Ĺ	4-3
4/19/09	Athens, Ga.	W	2-0
5/21/09	Hoover, Ala.!	L	2-1 (10)
4/16/10	Fayetteville, Ark.	W	10-2
4/17/10	Fayetteville, Ark.	W	10-2
4/18/10	Fayetteville, Ark.	W	13-5
4/29/11	Athens, Ga.	W	10-4
4/30/11	Athens, Ga.	L	3-0
5/1/11	Athens, Ga.	L	6-5
4/6/12	Fayetteville, Ark.	L	4-2
4/7/12	Fayetteville, Ark.	W	8-3
4/8/12	Fayetteville, Ark.	W	8-0
4/26/13	Athens, Ga.	W	2-0
4/27/13	Athens, Ga.	W	2-1
5/14/15	Athens, Ga.	L	10-1
5/15/15	Athens, Ga.	W	9-0
5/16/15	Athens, Ga.	W	8-1
4/13/17	Fayetteville, Ark.	W	14-4
4/14/17	Fayetteville, Ark.	W	5-4 (10)
4/15/17	Fayetteville, Ark.	W	11-3
5/17/18	Athens, Ga.	W	8-6
5/18/18	Athens, Ga.	L	8-7 (10)
5/19/18	Athens, Ga.	L	3-2

GEORGIA TECH

Overall Series Record: 1-2 Record at Neutral Sites: 1-2

DATE	SITE	W/L	SCORE
5/26/85	Tallahassee, Fla.+	W	7-5
3/6/93	Minneapolis, Minn.	L	3-2
5/23/98	Wichita, Kan.+	L	2-0



|| SERIES HISTORY

GONZAGA

Overall Series Record: 3-5 Record in Fayetteville, Ark.: 2-3 Record in Seattle, Wash.: 0-1 Record at Neutral Sites: 1-1

DATE	SITE	W/L	SCORE
3/14/90	Fresno, Calif.	W	7-4
3/12/92	Seattle, Wash.	L	6-1
3/13/12	Fayetteville, Ark.	W	1-0
3/14/12	Fayetteville, Ark.	W	5-3
3/1/13	Surprise, Ariz.	L	3-0
3/10/15	Fayetteville, Ark.	L	6-2
3/11/15	Fayetteville, Ark.	L	15-5
3/9/16	Fayetteville, Ark.	L	15-10

GRAMBLING STATE

Overall Series Record: 6-0 Record in Fayetteville, Ark.: 5-0 Record in North Little Rock, Ark.: 1-0

DATE	SITE	W/L	SCORE
6/4/10	Fayetteville, Ark.+	W	19-7
3/18/14	Fayetteville, Ark.	W	4-3
3/19/14	Fayetteville, Ark.	W	8-0
3/15/16	Fayetteville, Ark.	W	14-4
3/16/16	Fayetteville, Ark.	W	3-2
4/10/18	North Little Rock, Ark.	W	7-6

GRAND CANYON

Overall Series Record: 2-0 Record in Fayetteville, Ark.: 2-0

DATE	SITE	W/L	SCORE
4/5/17	Fayetteville, Ark.	W	11-2
4/5/17	Fayetteville, Ark.	W	6-1

HAWAII

Overall Series Record: 4-4 Record in Honolulu, Hawaii: 4-4

DATE	SITE	W/L	SCORE
2/27/87	Honolulu, Hawaii	L	8-4
2/28/87	Honolulu, Hawaii	L	6-5 (10)
3/1/87	Honolulu, Hawaii	W	9-7 (10)
3/2/87	Honolulu, Hawaii	W	7-4
3/1/90	Honolulu, Hawaii	L	9-3
3/2/90	Honolulu, Hawaii	W	17-9
3/2/90	Honolulu, Hawaii	L	2-1
3/2/06	Honolulu, Hawaii	W	5-1

HAWAII PACIFIC

Overall Series Record: 3-1 Record in Honolulu, Hawaii: 3-1

DATE	SITE	W/L	SCORE
2/25/87	Honolulu, Hawaii	L	6-4
2/26/87	Honolulu, Hawaii	W	10-7
2/27/91	Honolulu, Hawaii	W	12-2
2/28/91	Honolulu, Hawaii	W	5-4

HOUSTON

Overall Series Record: 38-27 Record in Fayetteville, Ark.: 17-7 Record in Houston, Texas: 14-16 Record at Neutral Sites: 7-4

DATE	SITE	W/L	SCORE
4/27/74	Houston, Texas	L	8-0
4/27/74	Houston, Texas	L	6-5
4/27/74	Houston, Texas	L	8-3
4/25/75	Houston, Texas	W	5-1
4/26/75	Houston, Texas	W	3-0
4/26/75	Houston, Texas	L	10-3
3/5/76	Houston, Texas	L	9-4
3/6/76	Houston, Texas	L	1-0
3/6/76	Houston, Texas	L	3-2
3/4/77	Fayetteville, Ark.	W	5-3
3/5/77	Fayetteville, Ark.	W	2-0
3/5/77	Fayetteville, Ark.	L	5-0
4/21/78	Houston, Texas	W	6-5
4/22/78	Houston, Texas	W	5-1
4/22/78	Houston, Texas	L	14-4
4/20/79	Fayetteville, Ark.	W	5-3
4/21/79	Fayetteville, Ark.	W	3-0
4/21/79	Fayetteville, Ark.	W	11-10 (8)
3/21/80	Houston, Texas	W	13-6
3/22/80	Houston, Texas	W	4-2
3/22/80	Houston, Texas	L	11-6
4/17/81	Fayetteville, Ark.	L	5-3
4/18/81	Fayetteville, Ark.	W	15-4

. 40 104			
4/18/81	Fayetteville, Ark.	W	2-1
5/15/81	Austin, Texas!	L	7-2
5/17/81	Austin, Texas!	W	9-3
4/16/82	Houston, Texas	L	7-3
4/17/82	Houston, Texas	L	2-0
4/17/82	Houston, Texas	W	1-0 (10)
5/14/82	College Station, Texas!	W	9-6
5/16/82	College Station, Texas!	L	9-8
4/10/83	Fayetteville, Ark.	W	1-0
4/10/83	Fayetteville, Ark.	L	12-8
4/11/83	Fayetteville, Ark.	W	9-1
5/13/83	Austin, Texas!	W	4-3
5/15/83	Austin, Texas!	W	9-7
4/14/84	Houston, Texas	L	6-5
4/14/84	Houston, Texas	W	17-4
4/15/84	Houston, Texas	L	4-3
4/5/85	Fayetteville, Ark.	W	16-12
4/6/85	Fayetteville, Ark.	W	5-4
4/6/85	Fayetteville, Ark.	L	10-9
4/4/86	Houston, Texas	W	15-6
4/5/86	Houston, Texas	W	3-2
4/5/86	Houston, Texas	W	10-6
3/27/87	Fayetteville, Ark.	L	4-3
3/28/87	Fayetteville, Ark.	W	10-3
3/28/87	Fayetteville, Ark.	W	12-6
5/17/87	Austin, Texas!	W	14-9
4/1/88	Houston, Texas	L	8-2
4/2/88	Houston, Texas	W	16-7
4/2/88	Houston, Texas	L	6-5 (10)
3/24/89	Fayetteville, Ark.	W	10-1
3/25/89	Fayetteville, Ark.	W	3-0
3/25/89	Fayetteville, Ark.	W	8-3
5/19/89	College Station, Texas!	W	5-4
3/23/90	Houston, Texas	W	6-1
3/24/90	Houston, Texas	W	6-4
3/24/90	Houston, Texas	L	6-0
5/19/90	Austin, Texas!	L	7-1
3/29/91	Fayetteville, Ark.	Ī.	4-3
3/30/91	Fayetteville, Ark.	W	6-2
3/30/91	Fayetteville, Ark.	Ĺ	6-5
3/3/12	Houston, Texas	Ĺ	4-1
2/27/17	Houston, Texas	W	12-3
-,,	, .3/100		12.0

ILLINOIS
Overall Series Record: 3-0
Record in Fayetteville, Ark.: 2-0
Record at Neutral Sites: 1-0

DATE	SITE	W/L	SCORE
3/13/84	Fayetteville, Ark.	W	18-5
3/14/84	Fayetteville, Ark.	W	6-5
5/28/89	Waterbury Conn +	W	9-2

ILLINOIS-CHICAGO

Overall Series Record: 7-1 Record in Fayetteville, Ark.: 7-1

DATE	SITE	W/L	SCORE
3/1/03	Fayetteville, Ark.	W	8-7 (11)
3/1/03	Fayetteville, Ark.	W	6-4
3/2/03	Fayetteville, Ark.	W	13-2
3/12/04	Fayetteville, Ark.	W	4-3
3/14/04	Fayetteville, Ark.	L	9-1
3/3/05	Fayetteville, Ark.	W	7-4
3/5/05	Fayetteville, Ark.	W	15-4
3/6/05	Fayetteville, Ark.	W	9-2

ILLINOIS STATE

Overall Series Record: 5-1 Record in Fayetteville, Ark.: 5-1

DATE	SITE	W/L	SCORE
3/6/92	Fayetteville, Ark.	W	14-3
3/7/92	Fayetteville, Ark.	W	6-5 (10)
3/8/92	Fayetteville, Ark.	W	15-4
2/23/07	Fayetteville, Ark.	W	12-1
2/24/07	Fayetteville, Ark.	L	12-10
2/25/07	Fayetteville, Ark.	W	9-8 (10)

INDIANA

Overall Series Record: 1-1 Record in Fayetteville, Ark.: 1-0 Record at Neutral Sites: 0-1

DATE	SITE	W/L	SCORE
3/28/67	San Antonio, Texas	L	13-3
3/21/82	Fayetteville, Ark.	W	5-3

INDIANA STATE

Overall Series Record: 11-4 Record in Fayetteville, Ark.: 9-3 Record in Terre Haute, Ind.: 2-1

DATE	SITE	W/L	SCORE
3/10/84	Fayetteville, Ark.	W	3-2
3/10/84	Fayetteville, Ark.	W	7-3
3/11/84	Fayetteville, Ark.	W	6-3
3/8/85	Fayetteville, Ark.	W	9-7
3/9/85	Fayetteville, Ark.	W	7-2
3/9/85	Fayetteville, Ark.	W	3-1
3/9/86	Fayetteville, Ark.	L	5-1
3/9/86	Fayetteville, Ark.	W	2-1
3/10/86	Fayetteville, Ark.	W	12-3
3/12/88	Fayetteville, Ark.	L	11-9
3/12/88	Fayetteville, Ark.	L	13-9
4/1/90	Fayetteville, Ark.	W	4-2
4/26/91	Terre Haute, Ind.	L	7-3
4/27/91	Terre Haute, Ind.	W	6-5
4/27/91	Terre Haute, Ind.	W	8-3

IOWA

Overall Series Record: 2-0 Record in Fayetteville, Ark.: 1-0 Record at Neutral Sites: 1-0

DATE	SITE	W/L	SCORE
3/27/79	Fayetteville, Ark.	W	7-4
2/14/97	Arlington, Texas	W	26-6

IOWA STATE

Overall Series Record: 11-0 Record in Fayetteville, Ark.: 11-0

DATE	SITE	W/L	SCORE
3/14/77	Fayetteville, Ark.	W	4-1
3/14/77	Fayetteville, Ark.	W	2-0
3/16/86	Fayetteville, Ark.	W	4-0
3/10/89	Fayetteville, Ark.	W	1-0
3/11/89	Fayetteville, Ark.	W	9-4
3/1/96	Fayetteville, Ark.	W	14-0
3/2/96	Fayetteville, Ark.	W	21-5
3/3/96	Fayetteville, Ark.	W	12-2
3/10/97	Fayetteville, Ark.	W	21-11
2/20/99	Fayetteville, Ark.	W	10-4
2/21/99	Fayetteville, Ark.	W	18-7

KANSAS

Overall Series Record: 36-12 Record in Fayetteville, Ark.: 33-9 Record in Lawrence, Kan.: 3-3

DATE	SITE	W/L	SCORE
3/28/60	Fayetteville, Ark.	W	11-6
3/29/60	Fayetteville, Ark.	W	18-0
4/1/63	Lawrence, Kan.	W	15-7
4/2/63	Lawrence, Kan.	L	9-1
5/3/85	Fayetteville, Ark.	W	10-4
5/4/85	Fayetteville, Ark.	W	6-5
5/4/85	Fayetteville, Ark.	W	6-2
2/27/88	Fayetteville, Ark.	W	12-3
2/27/88	Fayetteville, Ark.	W	19-4
2/28/88	Fayetteville, Ark.	W	5-3
2/25/89	Fayetteville, Ark.	W	3-2
2/25/89	Fayetteville, Ark.	W	7-0
2/26/89	Fayetteville, Ark.	W	18-4
2/24/90	Fayetteville, Ark.	L	10-4
2/25/90	Fayetteville, Ark.	W	3-2
2/22/91	Fayetteville, Ark.	W	8-1
2/23/91	Fayetteville, Ark.	W	6-5
2/24/91	Fayetteville, Ark.	W	17-3
2/21/92	Fayetteville, Ark.	W	13-5
2/22/92	Fayetteville, Ark.	L	7-4
2/23/92	Fayetteville, Ark.	L	4-1
3/17/92	Lawrence, Kan.	L	6-5
2/27/93	Fayetteville, Ark.	L	3-1
2/27/93	Fayetteville, Ark.	W	6-4
2/28/93	Fayetteville, Ark.	W	9-2
2/18/94	Fayetteville, Ark.	L	5-3
2/19/94	Fayetteville, Ark.	L	4-2
2/20/94	Fayetteville, Ark.	W	5-3
2/17/95	Fayetteville, Ark.	W	12-10
2/18/95	Fayetteville, Ark.	W	8-2
2/19/95	Fayetteville, Ark.	W	8-6
3/18/96	Lawrence, Kan.	L	8-3
3/18/97	Fayetteville, Ark.	W	8-5
3/19/97	Fayetteville, Ark.	L	8-2
3/18/98	Lawrence, Kan.	W	12-7
3/23/99	Fayetteville, Ark.	W	7-6
3/24/99	Fayetteville, Ark.	L	9-6





3/22/00	Lawrence, Kan.	W	10-3
3/27/01	Fayetteville, Ark.	W	6-5
3/11/03	Fayetteville, Ark.	W	2-1
3/9/07	Fayetteville, Ark.	W	8-7
3/10/07	Fayetteville, Ark.	W	4-0
3/11/07	Fayetteville, Ark.	W	5-2
2/27/08	Fayetteville, Ark.	W	2-1
2/24/09	Fayetteville, Ark.	L	9-3
2/25/09	Fayetteville, Ark.	W	9-8 (10)
3/2/10	Fayetteville, Ark.	W	15-3
3/15/11	Fayetteville, Ark.	W	4-2

KANSAS STATE

Overall Series Record: 30-20 Record in Fayetteville, Ark.: 28-14 Record in Manhattan, Kan.: 0-5 Record at Neutral Sites: 2-1

DATE	SITE	W/L	SCORE
4/4/66	Fayetteville, Ark.	L	12-3
4/4/66	Fayetteville, Ark.	L	6-2
5/8/67	Manhattan, Kan.	L	13-2
5/8/67	Manhattan, Kan.	L	3-2
4/26/69	Fayetteville, Ark.	W	10-6
4/26/69	Fayetteville, Ark.	L	6-4
3/14/73	Fayetteville, Ark.	W	9-7
3/14/73	Fayetteville, Ark.	W	8-2
3/12/74	Fayetteville, Ark.	L	2-1
3/12/74	Fayetteville, Ark.	L	2-1
3/1/75	Fayetteville, Ark.	L	3-0
3/1/75	Fayetteville, Ark.	W	6-1
3/2/75	Fayetteville, Ark.	L	5-4
3/2/75	Fayetteville, Ark.	W	11-1
3/14/80	Fayetteville, Ark.	W	8-4
3/14/80	Fayetteville, Ark.	W	8-3
3/13/83	Fayetteville, Ark.	W	12-1
2/22/85	Fayetteville, Ark.	W	5-1
2/20/86	Fayetteville, Ark.	L	8-7
3/6/87	Fayetteville, Ark.	L	4-3
3/7/87	Fayetteville, Ark.	W	12-7
3/4/88	Fayetteville, Ark.	W	8-7
3/5/88	Fayetteville, Ark.	W	9-5
4/30/89	Fayetteville, Ark.	W	9-4
5/1/89	Fayetteville, Ark.	L	7-2
2/17/90	Fayetteville, Ark.	W	2-1
2/17/90	Fayetteville, Ark.	W	5-1
2/18/90	Fayetteville, Ark.	L	5-4
2/16/91	Fayetteville, Ark.	L	6-0
2/16/91	Fayetteville, Ark.	W	3-2
2/17/91	Fayetteville, Ark.	W	3-2 (10)
2/15/92	Fayetteville, Ark.	L	18-13
2/15/92	Fayetteville, Ark.	W	13-0
2/16/92	Fayetteville, Ark.	W	19-9
3/16/92	Manhattan, Kan.	L	11-7
2/21/93	Fayetteville, Ark.	W	10-1
2/25/94	Fayetteville, Ark.	W	22-4
2/26/94	Fayetteville, Ark.	L	11-10
2/27/94	Fayetteville, Ark.	W	4-1
2/23/96	Fayetteville, Ark.	W	7-6 (10)
2/24/96	Fayetteville, Ark.	W	9-5
2/25/96	Fayetteville, Ark.	W	11-3
2/15/97	Arlington, Texas	L	7-6
3/20/01	Shreveport, La.	W	2-0
3/7/03	Manhattan, Kan.	Ĺ	9-8
3/9/03	Fayetteville, Ark.	W	12-4
3/10/03	Fayetteville, Ark.	W	4-3
3/10/03	Fayetteville, Ark.	W	18-5
6/2/13	Manhattan, Kan.+	Ë	4-3
4/25/17	Kansas City, Mo.	W	6-5
,,			0.0

KENT STATE

Overall Series Record: 3-1 Record in Fayetteville, Ark.: 2-1 Record at Neutral Sites: 1-0

DATE	SITE	W/L	SCORE
6/16/12	Omaha, Neb.+	W	8-1
3/9/18	Fayetteville, Ark.	W	7-2
3/9/18	Fayetteville, Ark.	L	10-4
3/11/18	Favetteville Ark	W	11-⊿

KENTUCKY

Overall Series Record: 42-25 Record in Fayetteville, Ark.: 23-10 Record in Lexington, Ky.: 17-13 Record at Neutral Sites: 2-2

DATE	SITE	W/L	SCORE
2/28/89	Lakeland, Fla.	W	8-4
3/1/89	Lakeland Fla		6-2

4/4/92	Lexington, Ky.	L	14-6
4/4/92	Lexington, Ky.	W	10-9
4/5/92	Lexington, Ky,	L	10-7
4/9/93	Fayetteville, Ark.	W	1-0
4/10/93	Fayetteville, Ark.	L W	9-3 8-4
4/10/93 3/23/96	Fayetteville, Ark. Lexington, Ky.	W	16-9
3/23/96	Lexington, Ky.	L	6-5
3/24/96	Lexington, Ky.	W	7-5
5/15/96	Birmingham, Ala.!	Ë	7-5
3/21/97	Fayetteville, Ark.	Ĺ	11-5
3/22/97	Fayetteville, Ark.	W	9-8 (10)
3/23/97	Fayetteville, Ark.	W	11-4
4/24/98	Lexington, Ky.	W	17-1
4/25/98	Lexington, Ky.	L	15-5
4/26/98	Lexington, Ky.	L	4-3
4/9/99	Fayetteville, Ark.	W	15-2
4/10/99	Fayetteville, Ark.	W	10-1 9-5
4/11/99 5/19/99	Fayetteville, Ark. Hoover, Ala.!	W	6-4
4/28/00	Fayetteville, Ark.	Ľ	7-6
4/29/00	Fayetteville, Ark.	W	12-10
4/30/00	Fayetteville, Ark.	W	8-5
4/27/01	Lexington, Ky.	L	5-4
4/28/01	Lexington, Ky.	W	16-11
4/29/01	Lexington, Ky.	W	9-5
5/3/02	Fayetteville, Ark.	W	5-1
5/4/02	Fayetteville, Ark.	L	5-2
5/5/02	Fayetteville, Ark.	L	1-0
3/28/03	Lexington, Ky.	W	9-2
3/29/03 3/30/03	Lexington, Ky. Lexington, Ky.	W	2-1 10-9
4/23/04	Fayetteville, Ark.	W	9-4
4/24/04	Fayetteville, Ark.	W	5-4
4/25/04	Fayetteville, Ark.	W	11-10
4/30/05	Lexington, Ky.	W	8-5
4/30/05	Lexington, Ky.	L	11-8
5/1/05	Lexington, Ky.	L	7-1
4/14/06	Fayetteville, Ark.	W	10-9
4/15/06	Fayetteville, Ark.	W	10-6
4/16/06	Fayetteville, Ark.	L	7-5
3/16/07	Lexington, Ky.	W	10-2
3/17/07	Lexington, Ky.	L W	7-5 14-5
3/18/07 4/2/10	Lexington, Ky. Fayetteville, Ark.	L	12-8
4/3/10	Fayetteville, Ark.	W	10-1
4/4/10	Fayetteville, Ark.	W	17-16
4/23/11	Lexington, Ky.	Ĺ	3-2
4/23/11	Lexington, Ky.	L	3-1
4/24/11	Lexington, Ky.	W	5-1 (6)
4/13/12	Fayetteville, Ark.	W	8-7
4/14/12	Fayetteville, Ark.	L	5-4
4/14/12	Fayetteville, Ark.	L	2-1
5/3/13	Lexington, Ky.	W	2-1
5/4/13 5/4/13	Lexington, Ky.	W L	5-3 4-3
4/10/15	Lexington, Ky. Fayetteville, Ark.	W	5-3
4/10/15	Fayetteville, Ark.	L	16-4
4/12/15	Fayetteville, Ark.	W	7-3
4/22/16	Lexington, Ky.	W	1-0
4/23/16	Lexington, Ky.	W	2-0
4/23/16	Lexington, Ky.	L	5-4
3/16/18	Fayetteville, Ark.	W	9-4
3/17/18	Fayetteville, Ark.	W	14-2
3/17/18	Fayetteville, Ark.	W	16-9

Overall Series Record: 5-3 Record in Fayetteville, Ark.: 5-1 Record at Neutral Sites: 0-2

DATE	SITE	W/L	SCORE
3/25/74	Fayetteville, Ark.	W	5-4
3/27/91	Fayetteville, Ark.	W	14-2
3/28/91	Fayetteville, Ark.	W	6-5
5/12/93	Fayetteville, Ark.	W	5-1
5/13/93	Fayetteville, Ark.	W	12-10
5/13/93	Fayetteville, Ark.	L	14-7
5/30/03	Austin, Texas+	L	3-2
5/31/03	Austin, Texas+	L	7-6 (11)

LE MOYNE

Overall Series Record: 2-1 Record in Fayetteville, Ark.: 1-0 Record at Neutral Sites: 1-1

DATE	SITE	W/L	SCORE
5/25/89	Waterbury, Conn.+	L	7-5
5/29/89	Waterbury, Conn.+	W	6-5
6/4/04	Fayetteville, Ark.+	W	4-1

LIBERTY

Overall Series Record: 1-0 Record at Neutral Sites: 1-0

necord at recation offices. Fo					
DATE	SITE	W/L	SCORE		
5/30/14	Charlottesville, Va.+	W	3-2		

LINCOLN

Overall Series Record: 2-0 Record in Fayetteville, Ark.: 2-0

DATE	SITE	W/L	SCORE
3/8/72	Fayetteville, Ark.	W	8-2
3/8/72	Fayetteville, Ark.	W	10-0

LONG BEACH STATE

Overall Series Record: 6-7 Record in Fayetteville, Ark.: 4-3 Record in Long Beach, Calif.: 2-4

DATE	SITE	W/L	SCORE
4/7/98	Fayetteville, Ark.	W	5-3
4/8/98	Fayetteville, Ark.	W	12-9
3/5/99	Long Beach, Calif.	L	5-4 (12)
3/6/99	Long Beach, Calif.	W	11-4
3/7/99	Long Beach, Calif.	L	8-0
2/25/00	Fayetteville, Ark.	L	9-8
2/26/00	Fayetteville, Ark.	L	16-3
2/27/00	Fayetteville, Ark.	L	8-6
2/17/01	Fayetteville, Ark.	W	12-4
2/18/01	Fayetteville, Ark.	W	6-3
2/22/02	Long Beach, Calif.	L	7-1
2/23/02	Long Beach, Calif.	L	4-0
2/24/02	Long Beach, Calif.	W	5-3

LOUISIANA COLLEGE

Overall Series Record: 0-1 Record in Pineville, La.: 0-1

DATE	SITE	W/L	SCORE
1960	Pineville, La.	L	12-5

LOUISIANA-LAFAYETTE

Overall Series Record: 1-4 Record in Fayetteville, Ark.: 1-0 Record in Lafayette, La.: 0-2 Record at Neutral Sites: 0-2

DATE	SITE	W/L	SCORE
5/15/85	Fayetteville, Ark.	W	11-2
2/26/86	Lafayette, La.	L	5-3
3/19/89	Shreveport, La.	L	8-4
3/16/91	Shreveport, La.	L	11-2
2/12/99	Lafayette, La.	L	6-2

LOUISIANA TECH

Overall Series Record: 23-5 Record in Fayetteville, Ark.: 11-1 Record in Ruston, La.: 7-3 Record at Neutral Sites: 5-1

nccoru ut	incutiui oites. o i		
DATE	SITE	W/L	SCORE
2/27/86	Ruston, La.	W	12-2
3/18/88	Shreveport, La.	W	4-2
3/21/90	Fayetteville, Ark.	W	6-3
3/21/90	Fayetteville, Ark.	W	4-1
4/9/97	Fayetteville, Ark.	W	8-0
4/9/97	Fayetteville, Ark.	W	3-2
3/31/98	Fayetteville, Ark.	W	19-8
3/16/99	Ruston, La.	W	10-3
3/20/01	Shreveport, La.	L	12-1
3/19/03	Shreveport, La.	W	19-7
2/13/04	Fayetteville, Ark.	W	2-0
2/14/04	Fayetteville, Ark.	W	22-2
2/15/04	Fayetteville, Ark.	W	13-2
2/18/05	Ruston, La.	W	5-2
2/19/05	Ruston, La.	L	10-8
2/20/05	Ruston, La.	W	9-4
2/24/06	Fayetteville, Ark.	W	10-9
2/24/06	Fayetteville, Ark.	W	13-2
2/25/06	Fayetteville, Ark.	W	10-2
2/2/07	Ruston, La.	W	4-2
2/3/07	Ruston, La.	L	9-2
2/4/07	Ruston, La.	W	6-2
2/29/08	College Station, Texas	W	9-8
5/11/10	North Little Rock, Ark.	W	5-4 (10)
5/15/12	North Little Rock, Ark.	W	6-5 (10)
3/2/16	Fayetteville, Ark.	Ĺ	3-2
2/28/17	Ruston, La.	Ĺ	4-3
3/1/17	Ruston, La.	W	13-10
0, .,		••	10 10



|| SERIES HISTORY

LOYOL	Α	(LA	.)
Overall	Se	ries	Re

ecord: 0-2 Record in New Orleans, La.: 0-2

DATE	SITE	W/L	SCORE
1960	New Orleans, La.	L	11-6
1960	New Orleans, La.	L	9-5

LOYOLA MARYMOUNT

Overall Series Record: 2-2 Record at Home: 2-1 Record at Neutral Sites: 0-1

DATE	SITE	W/L	SCORE
5/27/88	Stillwater, Okla.+	L	8-3
3/6/15	Fayetteville, Ark.	W	2-1
3/7/15	Fayetteville, Ark.	W	13-7
3/8/15	Fayetteville, Ark.	L	9-0

LSU

Overall Series Record: 32-73 Record in Fayetteville, Ark.: 16-24 Record in Baton Rouge, La.: 12-36

DATE	SITE	W/L	SCORE
1960	Fayetteville, Ark.	L	5-1
1960	Baton Rouge, La.	W	11-5
4/15/63	Baton Rouge, La.	L	10-5
4/16/63	Baton Rouge, La.	L	10-2
2/22/86	Baton Rouge, La.	L	8-7
2/23/86	Baton Rouge, La.	W	7-6 5-2
6/3/87	Omaha, Neb.+	L	5-2 12-2
4/18/92 4/18/92	Baton Rouge, La. Baton Rouge, La.	L	12-4
4/19/92	Baton Rouge, La.	Ĺ	8-4
5/14/93	New Orleans, La.!	Ĺ	8-1
4/24/93	Fayetteville, Ark.	Ĺ	3-0
4/24/93	Fayetteville, Ark.	Ĺ	4-2
4/25/93	Fayetteville, Ark.	Ĺ	8-2
5/22/93	Baton Rouge, La.!	Ĺ	13-7
4/23/94	Baton Rouge, La.	Ī	11-3
4/23/94	Baton Rouge, La.	Ī	16-4
4/24/94	Baton Rouge, La.	W	6-5
5/20/94	Oxford, Miss.!	L	6-4
4/21/95	Fayetteville, Ark.	L	10-3
4/23/95	Fayetteville, Ark.	L	13-7
4/23/95	Fayetteville, Ark.	W	5-3
5/21/95	Starkville, Miss.!	L	7-6
4/19/96	Baton Rouge, La.	W	3-2
4/20/96	Baton Rouge, La.	L	11-4
4/21/96	Baton Rouge, La.	L	9-4
5/2/97	Fayetteville, Ark.	L	13-8
5/3/97	Fayetteville, Ark.	L	11-5
5/4/97	Fayetteville, Ark.	W	16-1
2/28/98	New Orleans, La.	W	6-5 (10)
3/20/98	Baton Rouge, La.	L	9-5
3/21/98	Baton Rouge, La.	L	6-3
3/22/98	Baton Rouge, La.	L W	27-6 8-4
5/13/98 3/19/99	Hoover, Ala.! Fayetteville, Ark.	W	0-4 11-4
3/20/99	Fayetteville, Ark.	L	10-4
3/21/99	Fayetteville, Ark.	W	7-6
5/21/99	Hoover, Ala.!	W	9-8
4/7/00	Baton Rouge, La.	Ë	12-3
4/8/00	Baton Rouge, La.	Ĺ	12-5
4/9/00	Baton Rouge, La.	Ī	17-11
5/4/01	Fayetteville, Ark.	W	8-1
5/5/01	Fayetteville, Ark.	W	5-4
5/6/01	Fayetteville, Ark.	W	4-3
4/26/02	Baton Rouge, La.	L	3-0
4/27/02	Baton Rouge, La.	L	8-0
4/28/02	Baton Rouge, La.	L	13-5
5/16/03	Fayetteville, Ark.	L	11-3
5/17/03	Fayetteville, Ark.	W	6-5 (10)
5/18/03	Fayetteville, Ark.	L	6-2
5/22/03	Hoover, Ala.!	L	5-4
4/9/04	Baton Rouge, La.	W	11-8
4/10/04	Baton Rouge, La.	W	11-10
4/11/04	Baton Rouge, La.	W	7-5
4/22/05	Fayetteville, Ark.	L	10-7
4/23/05	Fayetteville, Ark.	L	7-0
4/24/05	Fayetteville, Ark.	L	6-0
4/28/06	Baton Rouge, La.	L	7-6
4/29/06 4/30/06	Baton Rouge, La.	W L	4-2 7-5
4/30/06 5/4/07	Baton Rouge, La. Fayetteville, Ark.	L	7-5 6-5
5/5/07	Fayetteville, Ark.	W	5-0
5/6/07	Fayetteville, Ark.	L	5-0
3/21/08	Baton Rouge, La.	Ĺ	8-7 (11)
3//1/118			

3/23/08	Baton Rouge, La.	L	4-2
5/2/09	Fayetteville, Ark.	W	11-4
5/2/09	Fayetteville, Ark.	L	5-0
5/3/09	Fayetteville, Ark.	L	4-3
6/15/09	Omaha, Neb.+	L	9-1
6/19/09	Omaha, Neb.+	L	14-5
3/19/10	Baton Rouge, La.	W	6-3
3/20/10	Baton Rouge, La.	L	8-7
3/21/10	Baton Rouge, La.	L	5-1
4/8/11	Fayetteville, Ark.	W	2-0
4/9/11	Fayetteville, Ark.	W	4-3
4/10/11	Fayetteville, Ark.	W	5-4
3/30/12	Baton Rouge, La.	L	10-6
3/31/12	Baton Rouge, La.	L	2-1
4/1/12	Baton Rouge, La.	L	3-2 (11)
4/12/13	Fayetteville, Ark.	L	6-2
4/13/13	Fayetteville, Ark.	W	8-3
4/14/13	Fayetteville, Ark.	L	5-3 (10)
5/23/13	Hoover, Ala.!	W	4-1
5/25/13	Hoover, Ala.!	L	3-1
4/11/14	Baton Rouge, La.	L	10-7
4/12/14	Baton Rouge, La.	L	5-3
4/13/14	Baton Rouge, La.	W	10-4
5/22/14	Hoover, Ala.!	L	7-2
5/24/14	Hoover, Ala.!	L	11-1
3/19/15	Fayetteville, Ark.	W	5-1
3/20/15	Fayetteville, Ark.	L	16-3
3/21/15	Fayetteville, Ark.	L	7-4
5/21/15	Hoover, Ala.!	L	10-5
5/6/16	Baton Rouge, La.	L	5-4
5/7/16	Baton Rouge, La.	L	10-9 (10)
5/8/16	Baton Rouge, La.	L	7-1
4/7/17	Fayetteville, Ark.	W	9-3
4/8/17	Fayetteville, Ark.	L	10-8
4/9/17	Fayetteville, Ark.	L	2-0
5/27/17	Hoover, Ala.!	L	4-2
5/4/18	Baton Rouge, La.	W	5-4
5/5/18	Baton Rouge, La.	L	6-4
5/6/18	Baton Rouge, La.	L	7-5
5/26/18	Hoover, Ala.!	L	2-1

LUBBOCK CHRISTIAN

Overall Series Record: 4-0 Record in Fayetteville, Ark.: 4-0

DATE	SITE	W/L	SCORE
3/1/85	Fayetteville, Ark.	W	15-4
3/2/85	Fayetteville, Ark.	W	15-1
3/2/85	Fayetteville, Ark.	W	4-1
3/9/87	Fayetteville, Ark.	W	13-3

LUTHER

Overall Series Record: 4-0
Record in Fayetteville, Ark.: 4-0

DATE	SITE	W/L	SCOR
3/22/76	Fayetteville, Ark.	W	6-
3/22/76	Fayetteville, Ark.	W	13-
3/20/78	Fayetteville, Ark.	W	5.
3/20/78	Fayetteville, Ark.	W	10-

MAINE

Overall Series Record: 1-0 Record at Neutral Sites: 1-0

DATE	SITE	W/L	SCORE
3/15/90	Fresno, Calif.	W	14-0

MANKATO STATE

Overall Series Record: 3-1 Record in Fayetteville, Ark.: 3-1

DATE	SITE	W/L	SCORE
3/18/74	Fayetteville, Ark.	W	4-2
3/18/74	Fayetteville, Ark.	L	9-3
3/23/76	Fayetteville, Ark.	W	2-0
3/23/76	Fayetteville, Ark.	W	2-0

MARYLAND

Overall Series Record: 0-1 Record at Neutral Sites: 0-1

DATE	SITE	W/L	SCOR
2/22/15	Mobile, Ala.	L	13-

MCNEESE STATE

Overall Series Record: 6-3 Record in Fayetteville, Ark.: 4-3 Record in Lake Charles, La.: 2-0

DATE	SITE	W/L	SCORE
3/8/02	Fayetteville, Ark.	W	5-2
3/9/02	Fayetteville, Ark.	L	14-9
3/10/02	Fayetteville, Ark.	L	4-
2/24/04	Fayetteville, Ark.	W	7-
2/25/04	Fayetteville, Ark.	W	7-2
3/23/10	Lake Charles, La.	W	3-2
3/24/10	Lake Charles, La.	W	7-6
3/1/11	Fayetteville, Ark.	L	8-6
3/2/11	Fayetteville, Ark.	W	8-3

MEMPHIS

Overall Series Record: 25-13-1 Record in Fayetteville, Ark.: 10-3 Record in Memphis, Tenn.: 11-7-1 Record in North Little Rock, Ark.: 2-1 Record at Neutral Sites: 2-1

DATE	SITE	W/L	SCORE
3/27/64	Little Rock, Ark.	L	5-3
3/28/64	Little Rock, Ark.	L	13-6
3/30/64	Memphis, Tenn.	L	6-0
3/31/64	Memphis, Tenn.	W	4-0
4/23/65	Fayetteville, Ark.	L	6-4
4/23/65	Fayetteville, Ark.	W	4-2
4/9/66	Memphis, Tenn.	L	9-8
4/9/66	Memphis, Tenn.	L	6-1
4/15/67	Memphis, Tenn.	L	8-1
4/15/67	Memphis, Tenn.	W	4-0
4/15/68	Fayetteville, Ark.	L	7-4
4/15/68	Fayetteville, Ark.	W	13-7
4/12/69	Memphis, Tenn.	L	6-0
4/12/69	Memphis, Tenn.	W	10-3
5/2/70	Memphis, Tenn.	W	7-6
5/2/70	Memphis, Tenn.	W	7-3
4/24/71	Fayetteville, Ark.	W	6-5
4/24/71	Fayetteville, Ark.	W	4-3
4/14/73	Fayetteville, Ark.	W	1-0
4/14/73	Fayetteville, Ark.	L	3-0
3/1/86	Little Rock, Ark.	W	6-2
2/14/87	Memphis, Tenn.	W	3-1
2/14/87	Memphis, Tenn.	T	2-2
2/21/87	Fayetteville, Ark.	W	21-5
2/22/87	Fayetteville, Ark.	W	14-7
3/15/93	Memphis, Tenn.	L	6-3
3/17/93	Memphis, Tenn.	L	8-7
3/16/94	Fayetteville, Ark.	W	7-1
3/17/94	Fayetteville, Ark.	W	6-3
5/15/95	Memphis, Tenn.	W	1-0
2/23/03	Memphis, Tenn.	W	10-9
3/22/11	North Little Rock, Ark.	W	7-2
3/23/11	Memphis, Tenn.	W	7-3
3/24/15	North Little Rock, Ark.	L	5-4
3/25/15	Memphis, Tenn.	W	7-3
4/6/16	Memphis, Tenn.	W	12-4
4/18/17	Fayetteville, Ark.	W	16-7
4/19/17	North Little Rock, Ark.	W	2-0
3/27/18	Memphis, Tenn.	W	8-7

MIAMI (FLA.)

Overall Series Record: 0-5 Record in Coral Gables, Fla.: 0-3 Record at Neutral Sites: 0-2

DATE	SITE	W/L	SCORE
2/9/85	Coral Gables, Fla.	L	5-2
2/9/85	Coral Gables, Fla.	L	2-1
2/10/85	Coral Gables, Fla.	L	4-0
3/4/01	Minneapolis, Minn.	L	8-2
6/15/15	Omaha, Neb.+	L	4-3

MIAMI (OHIO)

Overall Series Record: 6-0 Record in Fayetteville, Ark.: 5-0 Record at Neutral Sites: 1-0

DATE	SITE	W/L	SCORE
3/4/00	Fayetteville, Ark.	W	15-5
3/5/00	Fayetteville, Ark.	W	5-
6/3/05	Austin, Texas+	W	9-5
2/17/17	Fayetteville, Ark.	W	7-0
2/18/17	Fayetteville, Ark.	W	5-
2/19/17	Fayetteville, Ark.	W	11-

SERIES HISTORY ||

7	1
7_	4
~	- 1

Overall Se	ries Record: 1-0 Neutral Sites: 1-0		
DATE	SITE	W/L	SCORE
5/22/87	Huntsville, Ala.+	W	10-7
MINNES	OTA		
Overall Se	ries Record: 7-3		
Record in	Fayetteville, Ark.: 4-0		
Record in	Minneapolis, Minn.: 2-2		

Overall Series Record: 7-3
Record in Fayetteville, Ark.: 4-0
Record in Minneapolis, Minn.: 2-2
Record at Neutral Sites: 1-1

DATE	SITE	W/L	SCORE
3/28/70	San Antonio, Texas	L	10-1
3/28/70	San Antonio, Texas	W	8-7
4/3/83	Fayetteville, Ark.	W	8-5
3/5/93	Minneapolis, Minn.	W	11-4
3/2/01	Minneapolis, Minn.	L	6-0
2/25/05	Fayetteville, Ark.	W	5-4
2/26/05	Fayetteville, Ark.	W	12-3
2/27/05	Fayetteville, Ark.	W	4-3
3/4/07	Minneapolis, Minn.	W	5-1
3/4/07	Minneapolis, Minn.	L	10-5

MISSISSIPPI COLLEGE

Overall Series Record: 2-2 Record in Clinton, Miss.: 2-2

DATE	SITE	W/L	SCORE
4/17/63	Clinton, Miss.	W	7-3
4/18/63	Clinton, Miss.	L	3-0
3/22/69	Clinton, Miss.	W	13-3
3/24/69	Clinton, Miss.	L	1-0

MISSISSIPPI STATE

Overall Series Record: 43-56 Record in Fayetteville, Ark.: 19-18 Record in Starkville, Miss.: 16-29 Record at Neutral Sites: 8-9

DATE	SITE	W/L	SCORE
1960	Fayetteville, Ark.	L	3-2
4/11/66	Starkville, Miss.	L	9-3
4/12/66	Starkville, Miss.	L	18-0
4/12/68	Starkville, Miss.	L	19-1
5/4/70	Starkville, Miss.	L	6-0
5/4/70	Starkville, Miss.	L	1-(
4/23/80	Greenville, Miss.	L	7-6 (11
4/29/81	Greenville, Miss.	L	11-6
4/28/82	Greenville, Miss.	L	8-
4/26/83	Greenville, Miss.	L	9-7
4/27/83	Helena, Ark.	W	5-3
4/24/84	Greenville, Miss.	L	9-8
4/25/84	Little Rock, Ark.	W	10-9 (10
4/30/85	Greenville, Miss.	L	16-7
5/1/85	Little Rock, Ark.	W	13-
6/3/85	Omaha, Neb.+	L	5-4
4/25/92	Starkville, Miss.	Ī	2-(
4/25/92	Starkville, Miss.	Ī	3-
4/26/92	Starkville, Miss.	Ĺ	7-
5/1/93	Fayetteville, Ark.	Ĺ	5-
5/1/93	Fayetteville, Ark.	Ĺ	6-
5/2/93	Fayetteville, Ark.	W	8-
5/20/93	Baton Rouge, La.!	W	5-
4/29/94	Starkville, Miss.	L L	10-
4/30/94	Starkville, Miss.	W	12-1
5/1/94	Starkville, Miss.	W	14-
4/28/95	Fayetteville, Ark.	W	16-
4/29/95	Fayetteville, Ark.	W	10-
4/30/95	Fayetteville, Ark.	W	12-
4/26/96	Starkville, Miss.	ï	8-
4/27/96	Starkville, Miss.	W	6-
4/28/96	Starkville, Miss.	Ľ	10-
5/9/97	Fayetteville, Ark.	W	8-
5/10/97	Fayetteville, Ark.	L L	13-
5/11/97	Fayetteville, Ark.	Ĺ	17-10
5/8/98	Starkville, Miss.	W	14-10 (10
5/9/98	Starkville, Miss.	Ľ	17-
5/10/98	Starkville, Miss.	W	8-
5/14/98	Hoover, Ala.!	W	10-
5/16/98	Hoover, Ala.!	W	7-
4/30/99	Favetteville, Ark.	W	6-
5/1/99	Fayetteville, Ark.	W	7-
5/2/99	Favetteville, Ark.	W	7-
	Starkville, Miss.	L VV	3-
3/31/00		W	6-
3/30/01	Fayetteville, Ark.		9-
3/31/01	Fayetteville, Ark.	L	
4/1/01	Fayetteville, Ark.	L	10-
4/12/02	Starkville, Miss.	L	17-4
4/13/02	Starkville, Miss.	W	7-:

4/14/02	Starkville, Miss.	L	6-4
3/21/03	Fayetteville, Ark.	L	4-3 (10)
3/22/03	Fayetteville, Ark.	L	8-3
3/23/03	Fayetteville, Ark.	L	5-1
5/15/04	Starkville, Miss.	L	3-2
5/16/04	Starkville, Miss.	L	5-4
5/16/04	Starkville, Miss.	W	4-2
3/25/05	Fayetteville, Ark.	L	5-3
3/26/05	Fayetteville, Ark.	L	13-4
3/27/05	Fayetteville, Ark.	W	10-5
4/22/06	Starkville, Miss.	W	6-2
4/22/06	Starkville, Miss.	L	9-8
4/23/06	Starkville, Miss.	W	6-4
4/6/07	Fayetteville, Ark.	L	11-9
4/7/07	Fayetteville, Ark.	L	2-1
4/8/07	Fayetteville, Ark.	W	9-3
5/15/08	Starkville, Miss.	L	6-5
5/16/08	Starkville, Miss.	L	6-5
5/17/08	Starkville, Miss.	W	15-10
3/27/09	Fayetteville, Ark.	W	20-9
3/29/09	Fayetteville, Ark.	W	5-1
3/29/09	Fayetteville, Ark.	L	12-4
4/9/10	Starkville, Miss.	W	8-3
4/10/10	Starkville, Miss.	W	8-5
4/11/10	Starkville, Miss.	W	13-3
4/15/11	Fayetteville, Ark.	W	6-5
4/16/11	Fayetteville, Ark.	W	6-1
4/17/11	Fayetteville, Ark.	L	5-3
5/26/11	Hoover, Ala.!	W	7-2
3/23/12	Starkville, Miss.	L	11-2
3/24/12	Starkville, Miss.	W	8-0
3/25/12	Starkville, Miss.	W	8-5 (11)
5/22/12	Hoover, Ala.!	L	9-1
3/29/13	Fayetteville, Ark.	W	5-4
3/30/13	Fayetteville, Ark.	L	4-1
3/31/13	Fayetteville, Ark.	W	3-1
3/29/14	Starkville, Miss.	W	4-0
3/29/14	Starkville, Miss.	L	5-1
3/30/14	Starkville, Miss.	L	5-1
4/24/15	Fayetteville, Ark.	W	7-6
4/25/15	Fayetteville, Ark.	W	6-1
4/26/15	Fayetteville, Ark.	L	2-1
5/19/16	Starkville, Miss.	L	7-0
5/20/16	Starkville, Miss.	L	5-1
5/21/16	Starkville, Miss.	L	9-4
3/17/17	Fayetteville, Ark.	W	3-1
3/18/17	Fayetteville, Ark.	W	5-4
3/19/17	Fayetteville, Ark.	W	6-1
5/25/17	Hoover, Ala.!	L	4-3
5/26/17	Hoover, Ala.!	W	9-2
4/20/18	Starkville, Miss.	L	6-5
4/21/18	Starkville, Miss.	L	5-3
4/21/18	Starkville, Miss.	L	7-5

MISSISSIPPI VALLEY STATE

Overall Series Record: 10-0 Record in Fayetteville, Ark.: 8-0 Record at Neutral Sites: 2-0

DATE	SITE	W/L	SCORE
5/12/08	Fayetteville, Ark.	W	12-3
3/26/13	Fayetteville, Ark.	W	6-0
3/27/13	North Little Rock, Ark.	W	2-1
3/25/14	Fayetteville, Ark.	W	6-0
3/25/14	Fayetteville, Ark.	W	12-1
3/26/14	North Little Rock, Ark.	W	3-0
4/7/15	Fayetteville, Ark.	W	8-1
4/8/15	Fayetteville, Ark.	W	14-0
2/23/16	Fayetteville, Ark.	W	21-4
2/24/16	Fayetteville, Ark.	W	20-0

MISSOURI

Overall Series Record: 18-14 Record in Fayetteville, Ark.: 8-4 Record in Columbia, Mo.: 9-6 Record at Neutral Sites: 1-4

DATE	SITE	W/L	SCORE
1960	Fayetteville, Ark.	L	21-8
1960	Fayetteville, Ark.	W	9-8
4/3/62	Columbia, Mo.	L	15-7
4/4/62	Columbia, Mo.	L	10-4
3/30/63	Fayetteville, Ark.	L	10-6
3/30/63	Fayetteville, Ark.	W	6-5
3/27/68	San Antonio, Texas	L	8-4
3/22/72	Columbia, Mo.	W	9-6
3/22/72	Columbia, Mo.	L	3-1
5/23/80	Tulsa, Okla.+	L	6-0
3/2/81	Lakeland, Fla.	W	7-5
3/3/81	Lakeland, Fla.	L	8-6

			, -
2/27/84	Lakeland, Fla.	L	4-0
5/10/87	Columbia, Mo.	L	12-11 (10)
4/27/88	Fayetteville, Ark.	W	8-6
4/11/89	Columbia, Mo.	W	7-4
4/16/91	Columbia, Mo.	L	11-3
4/1/97	Fayetteville, Ark.	W	4-3
4/15/97	Columbia, Mo.	W	8-6
3/19/02	Columbia, Mo.	W	11-10
6/5/04	Fayetteville, Ark.+	W	10-7
5/1/12	Fayetteville, Ark.	W	6-3
5/2/12	Fayetteville, Ark.	W	2-0
5/15/14	Columbia, Mo.	W	9-4
5/16/14	Columbia, Mo.	W	4-0
5/17/14	Columbia, Mo.	W	7-5 (10)
4/1/16	Fayetteville, Ark.	W	7-6
4/2/16	Fayetteville, Ark.	L	8-5
4/3/16	Fayetteville, Ark.	L	10-
3/24/17	Columbia, Mo.	W	9-2
3/25/17	Columbia, Mo.	L	7-2
3/26/17	Columbia, Mo.	W	9-8

MISSOURI SOUTHERN

Overall Series Record: 44-1-1 Record in Fayetteville, Ark.: 43-0-1 Record in Joplin, Mo.: 1-1

DATE	SITE	W/L	SCORE
3/12/76	Fayetteville, Ark.	W	7-0
3/12/76	Fayetteville, Ark.	T	0-0 (12)
3/9/77	Fayetteville, Ark.	W	6-0
3/9/77	Fayetteville, Ark.	W	7-6
2/17/78	Fayetteville, Ark.	W	5-3
2/17/78	Fayetteville, Ark.	W	6-0
2/27/79	Fayetteville, Ark.	W	5-0
2/27/79	Fayetteville, Ark.	W	3-2
1979	Joplin, Mo.	L	9-8
1979	Joplin, Mo.	W	6-5
2/22/80	Fayetteville, Ark.	W	15-0
2/22/80	Fayetteville, Ark.	W	7-0
2/24/81	Fayetteville, Ark.	W	8-2
2/24/81	Fayetteville, Ark.	W	7-4
2/20/82	Fayetteville, Ark.	W	7-2
2/20/82	Fayetteville, Ark.	W	14-2
2/25/83	Fayetteville, Ark.	W	11-3
2/25/83	Fayetteville, Ark.	W	8-6
4/9/84	Fayetteville, Ark.	W	12-
2/25/85	Fayetteville, Ark.	W	12-
2/25/85	Fayetteville, Ark.	W	8-3
4/30/86	Fayetteville, Ark.	W	4-1
2/23/87	Fayetteville, Ark.	W	4-3
2/23/87	Fayetteville, Ark.	W	13-10
4/29/87	Fayetteville, Ark.	W	20-5
2/13/88	Fayetteville, Ark.	W	12-4
2/14/88	Fayetteville, Ark.	W	17-5
2/24/89	Fayetteville, Ark.	W	6-2
2/16/90	Fayetteville, Ark.	W	12-6
2/15/91	Fayetteville, Ark.	W	7-5
2/14/92	Fayetteville, Ark.	W	12-
2/13/93	Fayetteville, Ark.	W	17-1
2/14/93	Fayetteville, Ark.	W	10-5
3/2/94	Fayetteville, Ark.	W	10-3
2/10/95	Fayetteville, Ark.	W	5-4
2/7/96	Fayetteville, Ark.	W	15-2
4/16/96	Fayetteville, Ark.	W	4-2
2/11/97	Fayetteville, Ark.	W	24-
4/2/97	Fayetteville, Ark.	W	12-8
2/11/98	Fayetteville, Ark.	W	24-5
4/21/98	Fayetteville, Ark.	W	11-2
2/6/99	Fayetteville, Ark.	W	7-6
2/5/00	Fayetteville, Ark.	W	18-5
2/4/01	Fayetteville, Ark.	W	25-6
2/11/02	Fayetteville, Ark.	W	13-1
4/29/03	Fayetteville, Ark.	W	7-3

MISSOURI STATE

Overall Series Record: 54-26 Record in Fayetteville, Ark.: 36-13 Record in Springfield, Mo.: 18-12 Record at Neutral Sites: 0-1

DATE	SITE	W/L	SCORE
3/26/66	Fayetteville, Ark.	W	7-5
4/22/67	Springfield, Mo.	L	6-5
4/22/67	Springfield, Mo.	L	4-3
1968	Springfield, Mo.	W	12-9
5/6/69	Fayetteville, Ark.	W	3-2
5/6/69	Fayetteville, Ark.	L	2-0
4/18/70	Springfield, Mo.	W	6-4
4/13/71	Fayetteville, Ark.	W	6-2
4/13/71	Fayetteville, Ark.	L	3-2



|| SERIES HISTORY

\mathcal{H}	II SEKIES	пізіокі	
4/18/72	Springfield, Mo.	L	7-2
4/18/72	Springfield, Mo.	W	8-7
1973	Fayetteville, Ark.	W	7-5
1973 4/9/74	Fayetteville, Ark. Springfield, Mo.	W	13-4 9-5
4/9/74	Springfield, Mo.	W	10-8
4/6/76	Fayetteville, Ark.	W	11-3
4/6/76	Fayetteville, Ark.	W	8-5
4/5/77	Fayetteville, Ark.	W	4-3
4/5/77	Fayetteville, Ark.	W	6-3
4/5/78	Springfield, Mo.	L	15-4
4/5/78 4/3/79	Springfield, Mo. Fayetteville, Ark.	W	3-2 5-1
4/3/79	Fayetteville, Ark.	W	4-3
4/27/81	Fayetteville, Ark.	W	6-4
4/27/81	Fayetteville, Ark.	L	4-3
4/20/82	Fayetteville, Ark.	W	9-8
4/20/82	Fayetteville, Ark.	W	6-2
4/19/83	Springfield, Mo.	W	6-3
4/19/83	Springfield, Mo.	L W	3-2 9-5
4/17/84 4/17/84	Fayetteville, Ark. Fayetteville, Ark.	W	9-5 5-1
4/16/85	Fayetteville, Ark.	W	6-5
4/8/86	Favetteville, Ark.	W	6-2
5/10/88	Springfield, Mo.	L	9-5
3/2/90	Fayetteville, Ark.	W	12-11
4/18/90	Fayetteville, Ark.	W	7-2
4/24/91	Fayetteville, Ark.	W	1-0
4/30/91	Springfield, Mo.	L W	6-4 15-8
3/4/92 4/30/92	Fayetteville, Ark. Springfield, Mo.	W	12-10
3/24/93	Fayetteville, Ark.	W	8-4
4/28/93	Springfield, Mo.	Ĺ	11-10
4/19/94	Springfield, Mo.	W	16-7
2/21/96	Springfield, Mo.	W	6-0
2/24/98	Fayetteville, Ark.	L	4-2
3/2/99	Springfield, Mo.	L	9-3 9-8 (10)
5/29/99 5/2/00	Fayetteville, Ark.+ Fayetteville, Ark.	W	7-2
4/3/01	Springfield, Mo.	Ľ	10-9
2/16/02	Arlington, Texas	Ĺ	3-2
3/5/02	Fayetteville, Ark.	W	10-1
4/3/02	Springfield, Mo.	W	7-4
5/1/02	Fayetteville, Ark.	L	10-7
3/25/03	Fayetteville, Ark.	W	5-4
4/6/04	Fayetteville, Ark.	L	6-5 (16)
4/13/05	Fayetteville, Ark.	W	14-5
4/19/05	Springfield, Mo.	W	9-4
4/4/06	Fayetteville, Ark.	L	10-5 4-2
4/11/06 4/11/07	Springfield, Mo. Fayetteville, Ark.	W	2-0
4/18/07	Springfield, Mo.	W	16-2
4/1/08	Springfield, Mo.	W	7-6 (10)
4/30/08	Fayetteville, Ark.	W	14-6
3/25/09	Fayetteville, Ark.	W	10-0
3/31/09	Springfield, Mo.	W	2-0
4/28/10	Fayetteville, Ark.	W	5-4
4/12/11	Springfield, Mo.	W	2-1
4/30/13	Fayetteville, Ark.	W	6-3
4/29/14	Springfield, Mo.	W	4-1
3/31/15	Fayetteville, Ark.	L	2-0
6/5/15 6/6/15	Fayetteville, Ark.+	W L	18-4 3-1
	Fayetteville, Ark.+ Fayetteville, Ark.+	W	3-2
6/7/15 5/3/16	Springfield, Mo.	W L	14-6
5/17/16	Fayetteville, Ark.	L	8-2
4/11/17	Springfield, Mo.	W	12-4
	Fayetteville, Ark.+	ï	5-4
6/3/17			
6/3/17 6/4/17	Fayetteville, Ark.+	W	11-10
6/4/17 6/5/17	Fayetteville, Ark.+ Fayetteville, Ark.+	L	3-2
6/4/17	Fayetteville, Ark.+		

DATE	SITE	W/L	SCORE
3/31/87	Fayetteville, Ark.	W	11-2
3/31/87	Fayetteville, Ark.	W	14-2

MISSOURI VALLEY

Overall Series Record: 1-0 Record in Fayetteville, Ark.: 1-0

DATE	SITE	W/L	SCOR
2/27/02	Fayetteville, Ark.	W	7

MISSOURI WESTERN

Overall Series Record: 17-1 Record in Fayetteville, Ark.: 17-1

DATE	SITE	W/L	SCORE
4/7/72	Fayetteville, Ark.	W	8-5
4/7/72	Fayetteville, Ark.	W	4-3
3/5/74	Fayetteville, Ark.	W	4-0
3/5/74	Fayetteville, Ark.	W	5-2
3/21/78	Fayetteville, Ark.	W	6-3
3/21/78	Fayetteville, Ark.	L	9-8
3/19/79	Fayetteville, Ark.	W	13-0
3/19/79	Fayetteville, Ark.	W	7-6 (11)
3/16/81	Fayetteville, Ark.	W	15-2
3/16/81	Fayetteville, Ark.	W	10-0
3/14/82	Fayetteville, Ark.	W	11-1
3/15/82	Fayetteville, Ark.	W	11-0
3/15/82	Fayetteville, Ark.	W	7-0
3/14/83	Fayetteville, Ark.	W	9-4
3/14/83	Fayetteville, Ark.	W	13-2
3/18/85	Fayetteville, Ark.	W	10-0
3/18/85	Fayetteville, Ark.	W	4-0
3/11/86	Fayetteville, Ark.	W	12-0

MORNINGSIDE

Overall Series Record: 1-1 Record in Fayetteville, Ark.: 1-1

DATE	SITE	W/L	SCORE
4/5/68	Fayetteville, Ark.	L	13-12
4/6/68	Fayetteville, Ark.	W	29-4

MURRAY STATE

Overall Series Record: 2-0 Record in Fayetteville, Ark.: 2-0

DATE	SITE	W/L	SCORE
5/2/86	Fayetteville, Ark.	W	9-3
5/3/86	Fayetteville, Ark.	W	3-2

NAVY

Overall Series Record: 2-0 Record at Neutral Sites: 2-0

DATE	SITE	W/L	SCORE
2/28/97	Millington, Texas	W	6-4
2/21/03	Memphis, Tenn.	W	8-1

NEBRASKA

Overall Series Record: 10-11 Record in Fayetteville, Ark.: 8-7 Record in Lincoln, Neb.: 1-3 Record at Neutral Sites: 1-1

DATE	SITE	W/L	SCORE
3/24/75	Fayetteville, Ark.	W	15-6
3/24/75	Fayetteville, Ark.	W	10-4
3/25/75	Fayetteville, Ark.	L	5-4
3/25/75	Fayetteville, Ark.	W	4-2
3/13/88	Fayetteville, Ark.	W	7-4
3/13/88	Fayetteville, Ark.	L	8-5
3/12/89	Fayetteville, Ark.	W	4-1
3/6/91	Fayetteville, Ark.	W	4-3
3/6/91	Fayetteville, Ark.	L	5-3
2/20/00	Arlington, Texas	L	13-2
3/14/00	Fayetteville, Ark.	L	10-4
3/15/00	Fayetteville, Ark.	L	10-3
3/18/08	Lincoln, Neb.	L	6-1
3/19/08	Lincoln, Neb.	W	9-4
3/17/09	Fayetteville, Ark.	W	7-3
3/18/09	Fayetteville, Ark.	L	7-4
4/16/13	Lincoln, Neb.	L	3-0
4/16/13	Lincoln, Neb.	L	4-2
4/1/14	Fayetteville, Ark.	W	4-3
4/2/14	Fayetteville, Ark.	L	6-4
3/4/17	Frisco, Texas	W	15-5

NEBRASKA-KEARNEY

Overall Series Record: 1-1 Record in Fayetteville, Ark.: 1-1

DATE	SITE	W/L	SCORE
4/4/70	Fayetteville, Ark.	W	5-0
4/4/70	Fayetteville, Ark.	L	4-0

Overall Series Record: 1-0 Record in Fayetteville, Ark.: 1-0

DATE	SITE	W/L	SCORE
3/21/12	Fayetteville, Ark.	W	10-2

NEW MEXICO

Overall Series Record: 7-2 Record in Fayetteville, Ark.: 3-1 Record in Las Cruces, N.M.: 1-0 Record at Neutral Sites: 3-1

DAIL	SIIE	W/L	SCURE
3/17/73	Las Cruces, N.M.	W	8-4
2/27/04	College Station, Texas	L	3-1
2/28/04	College Station, Texas	W	13-3
2/29/04	College Station, Texas	W	5-2
4/13/10	Fayetteville, Ark.	W	4-3 (11)
4/14/10	Fayetteville, Ark.	W	5-4
6/4/11	Tempe, Ariz.+	W	3-0
4/9/13	Fayetteville, Ark.	L	3-0
4/9/13	Fayetteville, Ark.	W	4-3

w/ı

SCUDE

NEW MEXICO STATE

Overall Series Record: 2-0 Record in Las Cruces, N.M.: 1-0 Record at Neutral Sites: 1-0

DATE	SITE	W/L	SCORE
3/17/73	Las Cruces, N.M.	W	8-4
3/14/91	Shreveport, La.	W	8-3

NEW ORLEANS

Overall Series Record: 3-2 Record in Fayetteville, Ark: 3-0 Record in New Orleans, La.: 0-1 Record at Neutral Sites: 0-1

DATE	SITE	W/L	SCORE
3/15/91	Shreveport, La.	L	3-2
3/1/98	New Orleans, La.	L	13-6
2/19/13	Fayetteville, Ark.	W	14-0 (7)
2/19/13	Fayetteville, Ark.	W	3-0
3/22/17	Fayetteville, Ark.	W	5-2

NICHOLLS STATE

Overall Series Record: 0-1 Record in Thibodaux, La.: 0-1

DATE	SITE	W/L	SCORE
2/25/86	Thibodaux, La.	L	5-3

NORTH CAROLINA

Overall Series Record: 1-0 Record at Neutral Sites: 1-0

DATE	SITE	W/L	SCORE
6/4/89	Omaha, Neb.+	W	7-3

NORTH DAKOTA

Overall Series Record: 3-0 Record in Fayetteville, Ark.: 3-0

DATE	SITE	W/L	SCORE
2/13/15	Fayetteville, Ark.	W	11-4
2/14/15	Fayetteville, Ark.	W	13-2
2/14/15	Fayetteville, Ark.	W	12-

NORTH DAKOTA STATE

Overall Series Record: 2-0 Record in Fayetteville, Ark.: 2-0

DATE	SITE	W/L	SCORE
3/17/82	Fayetteville, Ark.	W	10-2
3/17/82	Fayetteville, Ark.	W	10-1

NORTHEASTERN (OKLA.) STATE

Overall Series Record: 25-2 Record in Fayetteville, Ark.: 25-2

DATE	SITE	W/L	SCORE
972	Fayetteville, Ark.	L	5-4
972	Fayetteville, Ark.	W	2-0
3/2/74	Fayetteville, Ark.	W	8-4
3/2/74	Fayetteville, Ark.	W	4-1
3/4/75	Fayetteville, Ark.	W	7-6
3/4/75	Fayetteville, Ark.	W	8-6
1/3/75	Fayetteville, Ark.	W	9-2
1/3/75	Fayetteville, Ark.	W	4-0
2/28/76	Fayetteville, Ark.	W	2-0
2/28/76	Fayetteville, Ark.	W	7-6
2/19/77	Fayetteville, Ark.	W	11-2
2/19/77	Fayetteville, Ark.	W	5-0
3/2/77	Fayetteville, Ark.	W	11-0
2/26/82	Fayetteville, Ark.	W	5-0
2/26/82	Fayetteville, Ark.	W	7-
2/22/83	Fayetteville, Ark.	W	19-3



4/21/86	Fayetteville, Ark.	W	15-4
4/19/89	Fayetteville, Ark.	W	9-8
4/17/90	Fayetteville, Ark.	W	12-5
2/12/91	Fayetteville, Ark.	W	6-2
4/14/92	Fayetteville, Ark.	W	6-5
3/25/93	Fayetteville, Ark.	W	5-2
4/21/93	Fayetteville, Ark.	L	9-7
4/27/94	Fayetteville, Ark.	W	4-0
3/29/95	Fayetteville, Ark.	W	11-0
	Fayetteville, Ark.	W	7-3
5/1/96		**	
4/16/97	Fayetteville, Ark.	W	24-3
Overall Se	RN COLORADO ries Record: 7-1 Fayetteville, Ark.: 7-1		
DATE	SITE	W/L	SCORE
4/5/05	Fayetteville, Ark.	W	9-3
4/6/05	Fayetteville, Ark.	W	7-4
4/18/06	Fayetteville, Ark.	W	2-1
4/19/06	Fayetteville, Ark.	ï	4-2
4/3/07	Fayetteville, Ark.	W	14-6
4/4/07	Fayetteville, Ark.	W	9-7
4/22/08	Fayetteville, Ark.	W	9-2
4/23/08	Fayetteville, Ark.	W	9-1
	RN ILLINOIS ries Record: 3-0		
	Fayetteville, Ark.: 3-0		
DATE	SITE	W/L	SCORE
3/20/93	Fayetteville, Ark.	W	12-2
3/21/93	Fayetteville, Ark.	W	11-3
3/21/93	Fayetteville, Ark.	W	11-5
	•		
	RN IOWA ries Record: 5-0		
	Fayetteville, Ark.: 5-0		
DATE	SITE	W/L	SCORE
3/13/87	Fayetteville, Ark.	W	10-3
	Fayetteville, Ark.	W	6-0
		YY	0 0
		W	17-0
3/22/88	Fayetteville, Ark.	W	17-0
3/22/88 3/22/88		W W W	17-0 15-2 14-4
3/21/88 3/22/88 3/22/88 3/20/89 NORTH 1	Fayetteville, Ark. Fayetteville, Ark. Fayetteville, Ark. FEXAS	W	15-2
3/22/88 3/22/88 3/20/89 NORTH 1 Overall Se	Fayetteville, Ark. Fayetteville, Ark. Fayetteville, Ark.	W	15-2
3/22/88 3/22/88 3/20/89 NORTH 1 Overall Se Record in	Fayetteville, Ark. Fayetteville, Ark. Fayetteville, Ark. Fayetteville, Ark. EXAS ries Record: 11-0 Fayetteville, Ark.: 11-0	W W	15-2 14-4
3/22/88 3/22/88 3/20/89 NORTH 1 Overall Se Record in DATE	Fayetteville, Ark. Fayetteville, Ark. Fayetteville, Ark. Fayetteville, Ark. Fayetteville, Ark. Fayetteville, Ark.: 11-0 SITE	W W	15-2 14-4 SCORE
3/22/88 3/22/88 3/20/89 NORTH 1 Overall Se Record in DATE 4/13/78	Fayetteville, Ark. Fayetteville, Ark. Fayetteville, Ark. EXAS ries Record: 11-0 Fayetteville, Ark.: 11-0 SITE Fayetteville, Ark.	W W W/L W	15-2 14-4 SCORE 4-0
3/22/88 3/22/88 3/20/89 NORTH 1 Overall Se Record in DATE 4/13/78 4/13/78	Fayetteville, Ark. Fayetteville, Ark. Fayetteville, Ark. EXAS ries Record: 11-0 Fayetteville, Ark.: 11-0 SITE Fayetteville, Ark. Fayetteville, Ark. Fayetteville, Ark.	W W/L W W	15-2 14-4 SCORE 4-0 12-0
3/22/88 3/22/88 3/20/89 NORTH 1 Overall Se Record in DATE 4/13/78 4/13/78 4/14/78	Fayetteville, Ark. Fayetteville, Ark. Fayetteville, Ark. Fayetteville, Ark. Fayetteville, Ark.: 11-0 SITE Fayetteville, Ark. Fayetteville, Ark. Fayetteville, Ark. Fayetteville, Ark.	W W/L W W W	15-2 14-4 SCORE 4-0 12-0 9-0
3/22/88 3/22/88 3/20/89 NORTH 1 Overall Se Record in DATE 4/13/78 4/13/78 4/14/78	Fayetteville, Ark. Fayetteville, Ark. Fayetteville, Ark. EXAS ries Record: 11-0 Fayetteville, Ark.: 11-0 SITE Fayetteville, Ark. Fayetteville, Ark. Fayetteville, Ark.	W W/L W W	15-2 14-4 SCORE 4-0 12-0
3/22/88 3/22/88 3/20/89 NORTH 1 Overall Se Record in DATE 4/13/78 4/14/78 4/14/78	Fayetteville, Ark. Fayetteville, Ark. Fayetteville, Ark. Fayetteville, Ark. Fayetteville, Ark.: 11-0 SITE Fayetteville, Ark. Fayetteville, Ark. Fayetteville, Ark. Fayetteville, Ark. Fayetteville, Ark.	W W/L W W W	15-2 14-4 SCORE 4-0 12-0 9-0
3/22/88 3/20/89 MORTH 1 Overall Se Record in DATE 4/13/78 4/14/78 4/14/78 2/15/86	Fayetteville, Ark. Fayetteville, Ark. Fayetteville, Ark. EXAS ries Record: 11-0 Fayetteville, Ark.: 11-0 SITE Fayetteville, Ark.	W W/L W W W W W W	15-2 14-4 SCORE 4-0 12-0 9-0 6-0 10-0
3/22/88 3/22/88 3/20/89 NORTH 1 Overall Se Record in DATE 4/13/78 4/14/78 4/14/78 2/15/86 2/15/86	Fayetteville, Ark. Fayetteville, Ark. Fayetteville, Ark. Fayetteville, Ark. Fayetteville, Ark.: 11-0 SITE Fayetteville, Ark.	W/L W W W W W	15-2 14-4 SCORE 4-0 12-0 9-0 6-0 10-0 9-0
3/22/88 3/22/88 3/20/89 NORTH 1 Overall Se Record in DATE 4/13/78 4/14/78 4/14/78 4/14/78 6/15/86 2/15/86	Fayetteville, Ark. Fayetteville, Ark. Fayetteville, Ark. Fayetteville, Ark. Fayetteville, Ark.: 11-0 SITE Fayetteville, Ark.	W/L W W W W W W W W	SCORE 4-0 12-0 9-0 10-0 9-0 26-1
3/22/88 3/22/88 3/20/89 NORTH 1 Overall Se Record in DATE 4/13/78 4/13/78 4/14/78 4/14/78 2/15/86 2/15/86 2/16/86 3/8/87	Fayetteville, Ark. Fayetteville, Ark. Fayetteville, Ark. Fies Record: 11-0 Fayetteville, Ark.: 11-0 SITE Fayetteville, Ark.	W/L W W W W W W W W	SCORE 4-0 12-0 9-0 6-0 10-0 9-0 26-1 13-4
3/22/88 3/22/88 3/20/89 NORTH 1 Overall Se Record in DATE 4/13/78 4/14/78 4/14/78 4/14/78 4/14/78 6/215/86 6/216/86 6/3/8/87 8/6/88	Fayetteville, Ark.	W/L W W W W W W W W W W	SCORE 4-0 12-0 9-0 6-0 10-0 9-1 13-4 10-1
3/22/88 3/22/88 3/20/89 NORTH 1 Overall Se Record in DATE 4/13/78 4/14/78 4/14/78 4/14/78 2/15/86 2/15/86 3/8/87 3/6/88	Fayetteville, Ark. Fayetteville, Ark. Fayetteville, Ark. Fayetteville, Ark. Fayetteville, Ark.: 11-0 SITE Fayetteville, Ark.	W/L W W W W W W W W W W W W	SCORE 4-0 12-0 9-0 10-0 9-0 26-1 13-4 10-1 5-4
3/22/88 3/22/88 3/20/89 NORTH 1 Overall Se Record in DATE 4/13/78 4/14/78 4/14/78 4/14/78 6/15/86 6/15/86 6/16/88 8/1/88	Fayetteville, Ark.	W/L W W W W W W W W W W	SCORE 4-0 12-0 9-0 6-0 10-0 9-1 13-4 10-1
3/22/88 3/22/88 3/20/89 NORTH 1 Overall Se Record in DATE 4/13/78 4/13/78 4/14/78 2/15/86 2/15/86 2/15/86 3/6/88 3/7/88 NORTHW	Fayetteville, Ark. Fayetteville, Ark. Fayetteville, Ark. Fayetteville, Ark. Fayetteville, Ark.: 11-0 SITE Fayetteville, Ark.	W/L W W W W W W W W W W W W	SCORE 4-0 12-0 9-0 10-0 9-0 26-1 13-4 10-1 5-4
3/22/88 3/22/88 3/20/89 NORTH 1 Overall Se Record in DATE 4/13/78 4/14/78 2/15/86 2/15/86 2/15/86 3/8/87 3/6/88 3/7/88 NORTHW Overall Se	Fayetteville, Ark.	W/L W W W W W W W W W W W W	SCORE 4-0 12-0 9-0 10-0 9-0 26-1 13-4 10-1 5-4
3/22/88 3/22/88 3/20/89 NORTH 1 Overall Se Record in DATE 4/13/78 4/14/78 4/14/78 4/14/78 4/14/78 3/6/86 3/7/88 3/7/88 NORTHW Overall Se Record in Record in	Fayetteville, Ark. Fayetteville,	W/L W W W W W W W W W W W W	SCORE 4-0 12-0 9-0 10-0 9-0 26-1 13-4 10-1 5-4
8/22/88 8/22/88 8/20/89 NORTH 1 Overall Se Record in DATE 4/13/78 4/14/78 2/15/86 2/15/86 2/15/86 3/8/87 3/6/88 3/7/88 NORTHW Overall Se Record in Record at	Fayetteville, Ark. Fayetteville,	W/L W W W W W W W W	SCORE 4-0 12-0 9-0 6-0 10-0 9-0 26-1 13-4 10-1 5-4
3/22/88 3/22/88 3/20/89 NORTH 1 Overall Se Record in DATE 4/13/78 4/14/78 4/14/78 4/14/78 4/14/78 6/16/86 3/7/88 3/7/88 3/7/88 NORTHW Overall Se Record in Record at	Fayetteville, Ark. Fayetteville,	W/L W/L W W W W W W W W W W W W W W W	SCORE 4-0 12-0 9-0 10-0 9-0 26-1 13-4 10-1 5-4 6-5
8/22/88 8/22/88 8/20/89 NORTH 1 Overall Se Record in DATE 4/13/78 4/13/78 4/13/78 4/14/78 4/14/78 2/15/86 2/15/86 2/15/86 2/15/86 3/7/88 3/7/88 NORTHW Overall Se Record in Record at DATE 1960	Fayetteville, Ark. Fayetteville, Ark. Fayetteville, Ark. Fayetteville, Ark. Fayetteville, Ark. Fayetteville, Ark.: 11-0 SITE Fayetteville, Ark.	W/L W/L W/L W/L	SCORE 4-0 12-0 9-0 10-0 9-0 26-1 13-4 10-1 5-4 6-5
8/22/88 8/20/89 NORTH 1 Overall Se Record in DATE 4/13/78 4/14/78 2/15/86 2/15/86 2/15/86 3/8/87 3/6/88 3/7/88 NORTHW Overall Se Record in Record at DATE	Fayetteville, Ark. Fayetteville, Ark. Fayetteville, Ark. Fayetteville, Ark. Fayetteville, Ark. Fayetteville, Ark.: 11-0 SITE Fayetteville, Ark. Fayetteville, Ark.: 9-1 Natchitoches, La.: 5-1 Neutral Sites: 3-0 SITE Natchitoches, La. Monroe, La.	W/L W/L W W W W W W W W	SCORE 4-0 12-0 9-0 10-0 10-1 13-4 10-1 5-4 6-5 SCORE 4-3 13-8
8/22/88 8/22/88 8/20/89 NORTH 1 Overall Se Record in DATE 4/13/78 4/14/78 2/15/86 2/15/86 2/15/86 3/8/87 8/6/88 8/7/88 NORTHW Overall Se Record in Record at DATE 19/60 19/60 14/20/62	Fayetteville, Ark. WESTERN STATE Fies Record: 17-2 Fayetteville, Ark.: 9-1 Natchitoches, La.: 5-1 Neutral Sites: 3-0 SITE Natchitoches, La. Monroe, La. Monroe, La.	W/L W W W W W W W W W W W W W W W W W W	\$CORE 4-0 12-0 9-0 6-0 10-0 9-0 26-1 13-4 10-1 5-4 6-5
8/22/88 8/22/88 8/20/89 NORTH 1 Diverall Se Record in DATE 4/13/78 4/14/78 4/14/78 4/14/78 4/14/78 4/14/78 6/15/86 6/15/86 8/7/88 8/7/88 8/7/88 8/7/88 NORTHW Diverall Se Record in Record at DATE 960 4/20/62 4/21/62	Fayetteville, Ark. Fayetteville,	W/L W/L W W W W W W W W W	SCORE 4-0 12-0 9-0 6-0 10-0 9-0 26-1 13-4 10-1 5-4 6-5
8/22/88 8/22/88 8/20/89 NORTH 1 Diverall Se Record in DATE 4/13/78 4/14/78 4/14/78 4/14/78 4/14/78 4/14/78 6/15/86 6/15/86 8/7/88 8/7/88 8/7/88 8/7/88 NORTHW Diverall Se Record in Record at DATE 960 4/20/62 4/21/62	Fayetteville, Ark. WESTERN STATE Fies Record: 17-2 Fayetteville, Ark.: 9-1 Natchitoches, La.: 5-1 Neutral Sites: 3-0 SITE Natchitoches, La. Monroe, La. Monroe, La.	W/L W W W W W W W W W W W W W W W W W W	\$CORE 4-0 12-0 9-0 6-0 10-0 9-0 26-1 13-4 10-1 5-4 6-5
8/22/88 8/22/88 8/20/89 NORTH 1 Overall Se Record in DATE 4/13/78 4/13/78 4/14/78 4/14/78 4/14/78 4/14/78 2/15/86 2/15/86 2/15/86 8/7/88	Fayetteville, Ark. Fayetteville,	W/L W/L W W W W W W W W W	SCORE 4-0 12-0 9-0 6-0 10-0 9-0 26-1 13-4 10-1 5-4 6-5
8/22/88 8/22/88 8/20/89 NORTH 1 Overall Se Record in DATE 4/13/78 4/13/78 4/13/78 4/14/78 4/14/78 2/15/86 2/15/86 2/15/86 2/15/86 2/15/86 3/7/88 3/7/88 NORTHW Overall Se Record in Record in Record at DATE 19960 4/20/62 4/25/62 4/25/62 4/25/62	Fayetteville, Ark. Fayetteville, Ark. Fayetteville, Ark. Fayetteville, Ark. Fayetteville, Ark. Fayetteville, Ark.: 11-0 SITE Fayetteville, Ark.	W/L W W W W W W W W W W W W W W W W W W	SCORE 4-0 12-0 9-0 6-0 10-0 13-4 10-1 5-4 6-5 SCORE 4-3 13-8 8-4 4-2-2 2-1 3-2
8/22/88 8/22/88 8/22/88 8/20/89 NORTH 1 Overall Se Record in DATE 4/13/78 4/14/78 2/15/86 2/15/86 2/15/86 8/87/88 8/7/88 NORTHW Overall Se Record in Record at DATE 19/60 4/20/62 4/21/62 4/25/62 4/25/62 3/17/89	Fayetteville, Ark. SITE Natchitoches, La. Monroe, La. Monroe, La. Natchitoches, La. Shreveport, La. Fayetteville, Ark. Fayetteville, Ark.	W/L W W W W W W W W W W W W W W W W W W	SCORE 4-0 12-0 9-0 6-0 10-0 26-1 13-4 10-1 5-4 6-5 SCORE 4-3 13-8 8-4 4-2 2-1 3-2 6-5 (II)
3/22/88 3/22/88 3/20/89 NORTH 1 Overall Se Record in DATE 4/13/78 4/14/78 2/15/86 2/15/86 2/15/86 2/15/86 3/6/88 3/7/88 NORTHW Overall Se Record in Record at DATE 1960 4/20/62 4/25/62 4/25/62 4/25/62 4/25/62 4/25/92 2/29/92	Fayetteville, Ark. Morroe, La. Natchitoches, La. Natchitoches, La. Natchitoches, La. Shreveport, La. Fayetteville, Ark. Fayetteville, Ark. Fayetteville, Ark. Fayetteville, Ark.	W/L W W W W W W W W W W W W W W W W W W	SCORE 4-0 12-0 9-0 6-0 10-0 9-0 26-1 13-4 10-1 5-4 6-5
8/22/88 8/22/88 8/20/89 NORTH 1 Overall Se Record in DATE 4/13/78 4/13/78 4/13/78 4/14/78 4/14/78 2/15/86 2/15/86 2/15/86 2/15/86 3/7/88 3/7/88 3/7/88 NORTHW Overall Se Record in Record at DATE 1960 4/20/62 4/21/62 4/25/62 4/25/62 4/25/62 4/25/62 5/2/95	Fayetteville, Ark. Monroe, La. Natchitoches, La. Natchitoches, La. Shreveport, La. Fayetteville, Ark. Fayetteville, Ark. Fayetteville, Ark. Fayetteville, Ark. Fayetteville, Ark.	W/L W/W W W W W W W W W W W W W W W W W	SCORE 4-0 12-0 9-0 6-0 10-0 9-0 26-1 13-4 10-1 5-4 6-5 SCORE 4-3 13-8 8-4 4-2 2-1 3-2 6-5 (III) 7-2 5-2
3/22/88 3/22/88 3/20/89 NORTH 1 Overall Se Record in DATE 4/13/78 4/13/78 4/14/78 2/15/86 2/15/86 2/16/86 3/6/88 3/7/88 NORTHW Overall Se Record in Record at	Fayetteville, Ark. Morroe, La. Natchitoches, La. Natchitoches, La. Natchitoches, La. Shreveport, La. Fayetteville, Ark. Fayetteville, Ark. Fayetteville, Ark. Fayetteville, Ark.	W/L W W W W W W W W W W W W W W W W W W	SCORE 4-0 12-0 9-0 6-0 10-0 9-0 26-1 13-4 10-1 5-4 6-5
8/22/88 8/22/88 8/20/89 NORTH 1 Overall Se Record in DATE 4/13/78 4/13/78 4/13/78 4/14/78 4/14/78 2/15/86 2/15/86 2/15/86 2/15/86 3/7/88 3/7/88 3/7/88 NORTHW Overall Se Record in Record at DATE 1960 4/20/62 4/21/62 4/25/62 4/25/62 4/25/62 4/25/62 5/2/95	Fayetteville, Ark. Monroe, La. Monroe, La. Natchitoches, La. Shreveport, La. Fayetteville, Ark.	W/L W/W W W W W W W W W W W W W W W W W	SCORE 4-0 12-0 9-0 6-0 10-0 9-0 26-1 13-4 10-1 5-4 6-5 SCORE 4-3 13-8 8-4 4-2 2-1 3-2 6-5 (III) 7-2 5-2
8/22/88 8/22/88 8/20/89 NORTH 1 Overall Se Record in DATE 4/13/78 4/14/78 2/15/86 2/15/86 2/15/86 3/8/87 8/6/88 8/7/88 NORTHW Overall Se Record in Record at DATE 1960 4/20/62 4/21/62 4/25/62 4/25/62 4/26/62 8/26/99 2/29/92 2/29/92 2/29/92 2/16/96 2/17/96	Fayetteville, Ark. Sayetteville, Ark. Fayetteville, Ark.	W/L W/W W W W W W W W W W W W W W W W W	SCORE 4-0 12-0 9-0 6-0 10-0 9-0 26-1 13-4 10-1 5-4 6-5 SCORE 4-3 13-8 8-4 4-2 2-1 3-2 6-5 (II) 7-2 5-2 13-6 14-5
8/22/88 8/22/88 8/20/89 NORTH 1 Overall Se Record in DATE 4/13/78 4/14/78 2/15/86 2/15/86 2/15/86 3/8/88 3/7/88 NORTHW Overall Se Record in Record at DATE 19/420/62 4/21/62 4/25/62 4/25/62 4/25/62 2/16/95 2/16/96 2/16/96 2/16/96 2/16/96 2/16/96 2/16/96	Fayetteville, Ark. Fayetteville, Ark. Fayetteville, Ark. Fayetteville, Ark. Fires Record: 11-0 Fayetteville, Ark. Fayetteville, Ark.: 9-1 Natchitoches, La.: 5-1 Neutral Sites: 3-0 SITE Natchitoches, La. Monroe, La. Natchitoches, La. Natchitoches, La. Shreveport, La. Fayetteville, Ark. Fayetteville, Ark. Fayetteville, Ark. Fayetteville, Ark. Natchitoches, La. Natchitoches, La. Natchitoches, La. Natchitoches, La. Natchitoches, La. Natchitoches, La.	W/L W W W W W W W W W W W W W W W W W W	SCORE 4-0 12-0 9-0 6-0 10-0 9-0 26-1 13-4 10-1 5-4 6-5 SCORE 4-3 13-8 8-4 4-2 2-1 3-2 6-5 (II) 7-2 5-2 13-6 14-5 10-5
8/22/88 8/22/88 8/20/89 NORTH 1 Overall Se Record in DATE 4/13/78 4/14/78 4/14/78 4/14/78 4/14/78 6/15/86 6/16/86 8/7/88 8/7/88 8/7/88 NORTHW Overall Se Record in Record at DATE 1960 4/20/62 4/21/62 4/21/62 4/21/62 4/21/62 6/21/89	Fayetteville, Ark. Solution Sites: 3-0 SITE Natchitoches, La. Fayetteville, Ark. Natchitoches, La. Fayetteville, Ark.	W/L W/W W W W W W W W W W W W W W W W W	SCORE 4-0 12-0 9-0 6-0 10-0 9-0 26-1 13-4 10-1 5-4 6-5 SCORE 4-3 13-8 8-4 4-2 2-1 3-2 6-5 (III) 7-2 5-2 13-6 14-5 10-5 5-4
8/22/88 8/22/88 8/20/89 NORTH 1 Overall Se Record in DATE 4/13/78 4/13/78 4/14/78 4/14/78 4/14/78 4/14/78 2/15/86 2/15/86 2/15/86 2/15/86 2/15/86 8/7/88	Fayetteville, Ark. Fayetteville, Ark. Fayetteville, Ark. Fayetteville, Ark. Fires Record: 11-0 Fayetteville, Ark.: 11-0 SITE Fayetteville, Ark. Sayetteville, Ark. Fayetteville, Ark. Solutral Sites: 3-0 SITE Natchitoches, La. Monroe, La. Natchitoches, La.	W/L W W W W W W W W W W W W W W W W W W	SCORE 4-0 12-0 9-0 10-0 10-0 9-0 26-1 13-4 10-1 5-4 6-5 SCORE 4-3 13-8 8-4 4-2 2-1 3-2 6-5 (I1) 7-2 13-6 14-5 10-5 5-4 13-8
8/22/88 8/22/88 8/22/88 8/20/89 WORTH 1 Diverall Se Record in DATE 1/13/78 1/14/78 1/14/78 1/14/78 1/14/78 1/14/78 1/14/78 1/14/78 1/14/78 1/14/78 1/14/78 1/16/86 1/15/86 1/16/88 1/188 1	Fayetteville, Ark. Solution Sites: 3-0 SITE Natchitoches, La. Monroe, La. Monroe, La. Natchitoches, La. Natchitoches, La. Shreveport, La. Fayetteville, Ark.	W/L W W W W W W W W W W W W W W W W W W	SCORE 4-0 12-0 9-0 6-0 10-0 9-0 26-1 13-4 10-1 5-4 6-5 SCORE 4-3 13-8 8-4 4-2 2-1 3-2 6-5 (II) 7-2 5-2 13-6 14-5 10-5 5-4 13-8 8-4
8/22/88 8/22/88 8/20/89 NORTH 1 Diverall Se Record in DATE 4/13/78 4/14/78 4/14/78 2/15/86 2/15/86 8/87 8/88 8/7/88 8/7/88 8/7/88 NORTHW Diverall Se Record in Record in Record at DATE 960 4/20/62 4/21/62 4/25/62 8/	Fayetteville, Ark. Fayetteville, Ark. Fayetteville, Ark. Fayetteville, Ark. Fires Record: 11-0 Fayetteville, Ark.: 11-0 SITE Fayetteville, Ark. Sayetteville, Ark. Fayetteville, Ark. Solutral Sites: 3-0 SITE Natchitoches, La. Monroe, La. Natchitoches, La.	W/L W W W W W W W W W W W W W W W W W W	SCORE 4-0 12-0 9-0 10-0 10-0 9-0 26-1 13-4 10-1 5-4 6-5 SCORE 4-3 13-8 8-4 4-2 2-1 3-2 6-5 (I1) 7-2 13-6 14-5 10-5 5-4 13-8
8/22/88 8/22/88 8/22/88 8/20/89 NORTH 1 Diverall Se Record in DATE 4/13/78 4/14/78 2/15/86 2/15/86 8/16/88 8/7/88 8/7/88 NORTHW Diverall Se Record in Record at DATE 4/20/62 4/21/62 4/25/62 4/25/62 8/17/96 2/18/96	Fayetteville, Ark. Solution Sites: 3-0 SITE Natchitoches, La. Monroe, La. Monroe, La. Natchitoches, La. Natchitoches, La. Shreveport, La. Fayetteville, Ark.	W/L W W W W W W W W W W W W W W W W W W	SCORE 4-0 12-0 9-0 6-0 10-0 9-0 26-1 13-4 10-1 5-4 6-5 SCORE 4-3 13-8 8-4 4-2 2-1 3-2 6-5 (II) 7-2 5-2 13-6 14-5 10-5 5-4 13-8 8-4
8/22/88 8/20/89 NORTH 1 Diverall Se Record in DATE 4/13/78 4/14/78 4/14/78 4/14/78 4/14/78 6/16/86 8/7/88	Fayetteville, Ark. Sayetteville, Ark. Fayetteville, Ark.	W/L W W W W W W W W W W W W W W W W W W	SCORE 4-0 12-0 9-0 6-0 10-0 9-0 26-1 13-4 6-5 SCORE SCORE 13-4 10-1 5-4 6-5 13-8 8-4 4-2 2-1 3-2 6-5 (11) 7-2 5-2 13-6 14-5 10-5 5-4 13-8 8-4 8-7

	EST MISSOURI STATE ies Record: 9-1-1		
	ayetteville, Ark.: 9-1-1		
DATE	SITE	W/L	SCORE
3/6/78	Fayetteville, Ark.	W	7-6
3/6/78	Fayetteville, Ark.	L	4-2
3/10/80	Fayetteville, Ark.	W	11-6
3/10/80 3/7/82	Fayetteville, Ark. Fayetteville, Ark.	W	7-1 3-1
3/7/82	Fayetteville, Ark.	W	3-1 4-1
3/8/82	Fayetteville, Ark.	W	3-0
3/8/82	Fayetteville, Ark.	T	7-7
3/3/85	Fayetteville, Ark.	W	11-3
3/8/90	Fayetteville, Ark.	W	17-9
3/13/91	Fayetteville, Ark.	W	7-5
	OOD INSTITUTE		
	ies Record: 1-0 ayetteville, Ark.: 1-0		
DATE	SITE	W/L	SCORE
3/4/90	Fayetteville, Ark.	W	9-1
NOTRE DA	AME ies Record: 2-1		
	ayetteville, Ark.: 1-0		
	leutral Sites: 1-1		
		/ı	
DATE	SITE	W/L	SCORE
3/17/73 3/17/83	Las Cruces, N.M. Fayetteville, Ark.	W	6-5 5-0
2/28/97	Millington, Texas	L	8-5
LILOIJI	minington, rexus	-	0.5
OHIO STA	TE		
	ies Record: 1-0		
Record at N	leutral Sites: 1-0		
DATE	SITE	W/L	SCORE
3/2/08	College Station, Texas	W	8-6
0/2/00	conege clution, resus		0.0
OKLAHOM	14		
	ies Record: 14-11		
	ayetteville, Ark.: 6-2		
	lorman, Okla.: 7-9		
Record at N	leutral Sites: 1-0		
necora at r	icutiui sites. i o		
		W/L	SCORE
DATE 5/11/70	SITE Fayetteville, Ark.	W/L	SCORE 2-1
DATE	SITE		
DATE 5/11/70 5/11/70 5/2/72	Fayetteville, Ark. Fayetteville, Ark. Norman, Okla.	L	2-1
DATE 5/11/70 5/11/70 5/2/72 5/2/72	Fayetteville, Ark. Fayetteville, Ark. Norman, Okla. Norman, Okla.	L W L L	2-1 5-2 3-2 4-3
DATE 5/11/70 5/11/70 5/2/72 5/2/72 4/11/77	Fayetteville, Ark. Fayetteville, Ark. Norman, Okla. Norman, Okla. Norman, Okla.	L W L L	2-1 5-2 3-2 4-3 5-2
DATE 5/11/70 5/11/70 5/2/72 5/2/72 4/11/77 4/11/77	Fayetteville, Ark. Fayetteville, Ark. Norman, Okla. Norman, Okla. Norman, Okla. Norman, Okla.	L W L L W	2-1 5-2 3-2 4-3 5-2 4-3
DATE 5/11/70 5/11/70 5/2/72 5/2/72 4/11/77 4/11/77 3/5/83	Fayetteville, Ark. Fayetteville, Ark. Norman, Okla. Norman, Okla. Norman, Okla. Norman, Okla. Norman, Okla.	L W L L W L	2-1 5-2 3-2 4-3 5-2 4-3 11-4
DATE 5/11/70 5/11/70 5/2/72 5/2/72 4/11/77 4/11/77 3/5/83 3/5/83	Fayetteville, Ark. Fayetteville, Ark. Norman, Okla.	L W L L W L L	2-1 5-2 3-2 4-3 5-2 4-3 11-4
DATE 5/11/70 5/11/70 5/2/72 5/2/72 4/11/77 4/11/77 3/5/83 3/5/83 3/6/83	Fayetteville, Ark. Fayetteville, Ark. Norman, Okla.	L W L L W L L W	2-1 5-2 3-2 4-3 5-2 4-3 11-4 14-3 7-2
DATE 5/11/70 5/11/70 5/2/72 5/2/72 4/11/77 4/11/77 3/5/83 3/5/83 3/6/83 4/15/87	Fayetteville, Ark. Fayetteville, Ark. Norman, Okla. Rorman, Okla. Fayetteville, Ark.	L W L L U L W W W	2-1 5-2 3-2 4-3 5-2 4-3 11-4 14-3 7-2
DATE 5/11/70 5/11/70 5/2/72 5/2/72 4/11/77 3/5/83 3/5/83 3/6/83 4/15/87 4/12/88	Fayetteville, Ark. Fayetteville, Ark. Norman, Okla.	L W L L W L L W	2-1 5-2 3-2 4-3 5-2 4-3 11-4 14-3 7-2
DATE 5/11/70 5/11/70 5/2/72 5/2/72 4/11/77 4/11/77 3/5/83 3/5/83 3/6/83 4/15/87	Fayetteville, Ark. Fayetteville, Ark. Norman, Okla. Fayetteville, Ark. Norman, Okla.	L W L L W L W W L L W W L L W	2-1 5-2 3-2 4-3 5-2 4-3 11-4 14-3 7-2 12-11
DATE 5/11/70 5/11/70 5/2/72 5/2/72 4/11/77 4/11/77 3/5/83 3/5/83 3/6/83 4/15/87 4/12/88 4/26/89	Fayetteville, Ark. Fayetteville, Ark. Norman, Okla. Fayetteville, Ark. Norman, Okla. Fayetteville, Ark.	L W L L W U L L W U L L U W U L L U W W U L L L L	2-1 5-2 3-2 4-3 5-2 4-3 11-4 14-3 7-2 12-11 11-3
DATE 5/11/70 5/11/70 5/11/70 5/2/72 5/2/72 5/2/72 4/11/77 4/11/77 3/5/83 3/5/83 3/6/83 4/15/87 4/12/88 4/26/89 3/20/91 4/6/94	Fayetteville, Ark. Fayetteville, Ark. Fayetteville, Ark. Norman, Okla. Fayetteville, Ark.	L W L L W L L W L L W W W W W U L L U W W U L U W W U L U	2-1 5-2 3-2 4-3 5-2 4-3 11-4 14-3 7-2 12-11 11-3 3-2 11-2 8-0
DATE 5/11/70 5/11/70 5/2/72 5/2/72 5/2/72 4/11/77 3/5/83 3/5/83 3/5/83 3/6/83 3/6/83 3/6/83 3/6/83 3/20/91 3/23/93 3/23/93 3/23/93 4/6/94 2/27/96	Fayetteville, Ark. Fayetteville, Ark. Norman, Okla. Fayetteville, Ark.	L W L L W L L W W W W L L W W W U L W W W W	2-1 5-2 3-2 4-3 5-2 4-3 11-4 14-3 7-2 12-11 11-3 3-2 11-2 8-0 11-2 9-8
DATE 5/11/70 5/11/70 5/2/72 5/2/72 5/2/72 4/11/77 3/5/83 3/5/83 3/5/83 4/15/87 4/12/88 4/26/89 3/20/91 3/23/93 4/6/94 4/10/01	Fayetteville, Ark. Fayetteville, Ark. Norman, Okla. Fayetteville, Ark.	L W L L W U L W W W W W U L U W W W W W	2-1 5-2 3-2 4-3 5-2 4-3 11-4 14-3 7-2 12-11 11-3 3-2 11-2 8-0 11-2 9-8
DATE 5/11/70 5/11/70 5/2/72 5/2/72 5/2/72 4/11/77 3/5/83 3/5/83 3/6/83 4/15/87 4/12/88 4/26/89 3/20/91 3/23/93 4/6/94 4/10/01 3/12/02	Fayetteville, Ark. Fayetteville, Ark. Norman, Okla. Fayetteville, Ark.	L W L U W L U W W W W U L U W W W U U W W U U W W U U W W U U W W U U W W U U	2-1 5-2 3-2 4-3 5-2 4-3 11-4 14-3 7-2 12-11 11-3 3-2-2 11-2 8-0 11-2 9-8 5-4
DATE 5/11/70 5/11/70 5/11/70 5/2/72 5/2/72 5/2/72 4/11/77 4/11/77 3/5/83 3/5/83 4/15/87 4/12/88 4/26/89 3/23/93 4/6/94 2/27/96 4/10/01	Fayetteville, Ark. Fayetteville, Ark. Norman, Okla. Fayetteville, Ark.	L W L U W L U W W W W L U W W U U W W U U W W U U W W U U W W W U U U W W W W U U W W W W U U W W W W U U W W W W U U W W W W U U W W W U U W W W W U U W W W W U U W W W W U U W W W W U U W W W W U U W W W W U U W W W W U U W W W W U U W W W W U U W W W W U W W W U W W W W U U W W W W W U W W W W W U W	2-1 5-2 3-2 4-3 5-2 4-3 11-4 14-3 7-2 12-11 11-3 3-2 11-2 9-8 5-4 7-1
DATE 5/11/70 5/11/70 5/2/72 5/2/72 5/2/72 4/11/77 4/11/77 3/5/83 3/5/83 3/6/83 4/15/87 4/12/88 4/26/89 3/20/91 3/20/91 3/12/02 4/10/01 3/12/02 5/31/02	Fayetteville, Ark. Fayetteville, Ark. Norman, Okla. Fayetteville, Ark. Wichita, Kan.+	L W L L W L L W W W W L L W W W U U W W W W	2-1 5-2 3-2 4-3 5-2 4-3 11-4 14-3 7-2 12-11 11-3 3-2 11-2 8-0 11-2 9-8 5-4 7-1 9-6 8-5
DATE 5/11/70 5/11/70 5/2/72 5/2/72 5/2/72 4/11/77 3/5/83 3/5/83 3/5/83 3/6/83 3/6/83 3/6/83 3/6/83 3/6/83 3/20/91 3/23/93 4/15/87 4/12/88 4/26/89 4/10/01 3/12/02 4/9/02 4/9/02 4/9/02 4/28/09	Fayetteville, Ark. Fayetteville, Ark. Norman, Okla. Fayetteville, Ark. Wichita, Kan.+ Fayetteville, Ark.	L W L L W L L W W W U L L W W U L W W W U L W W W W	2-1 5-2 3-2 4-3 5-2 4-3 11-4 14-3 7-2 12-11 11-3 3-2 11-2 8-0 11-2 9-8 5-4 7-1 9-6 8-5 8-7 (10)
DATE 5/11/70 5/11/70 5/2/72 5/2/72 5/2/72 4/11/77 3/5/83 3/5/83 3/5/83 3/6/83 3/6/83 3/6/83 3/6/83 3/6/83 3/6/83 4/15/87 4/12/88 4/26/89 3/20/91 3/23/93 4/6/94 4/10/01 3/12/02 4/9/02 4/9/02 4/28/09 5/30/09	Fayetteville, Ark. Fayetteville, Ark. Norman, Okla. Fayetteville, Ark. Wichita, Kan.+	L W L L W L L W W W W L L W W W U U W W W W	2-1 5-2 3-2 4-3 5-2 4-3 11-4 14-3 7-2 12-11 11-3 3-2 11-2 8-0 11-2 9-8 5-4 7-1 9-6 8-5
DATE 5/11/70 5/11/70 5/2/72 5/2/72 5/2/72 4/11/77 3/5/83 3/5/83 3/5/83 3/6/83 3/6/83 3/6/83 3/6/83 3/6/83 3/20/91 3/23/93 4/15/87 4/12/88 4/26/89 4/10/01 3/12/02 4/9/02 4/9/02 4/9/02 4/28/09	Fayetteville, Ark. Fayetteville, Ark. Norman, Okla. Fayetteville, Ark. Norman, Okla.	L W L W U U W W W U U U W W U U U W W W U U W W W U U W W W U U W W W U U W W W W U W	2-1 5-2 3-2 4-3 5-2 4-3 11-4 14-3 7-2 12-11 11-3 3-2 11-2 8-0 11-2 9-8 5-4 7-1 9-6 8-5 8-7 (10)
DATE 5/11/70 5/11/70 5/11/70 5/2/72 5/2/72 5/2/72 4/11/77 4/11/77 3/5/83 3/5/83 3/5/83 4/15/87 4/12/88 4/26/89 3/20/91 3/23/93 4/6/94 2/27/96 4/10/01 3/12/02 4/9/02 5/31/02 4/28/09 5/31/09	Fayetteville, Ark. Fayetteville, Ark. Norman, Okla. Fayetteville, Ark. Wichita, Kan.+ Fayetteville, Ark. Norman, Okla.+ Norman, Okla.+	L W L L W W L L W W W U L U W W W W U U W W W W	2-1 5-2 3-2 4-3 5-2 4-3 11-4 14-3 7-2 12-11 11-3 3-2 11-2 8-0 11-2 9-8 5-4 7-1 9-6 8-5 8-7 (10-6
DATE 5/11/70 5/11/70 5/11/70 5/2/72 5/2/72 5/2/72 4/11/77 3/5/83 3/5/83 3/5/83 3/6/83 3/6/83 3/6/83 3/6/83 3/6/83 3/20/91 3/22/98 4/10/01 3/12/02 4/28/09 5/31/02 4/28/09 5/31/02 4/10/12	Fayetteville, Ark. Fayetteville, Ark. Norman, Okla. Fayetteville, Ark. Norman, Okla.+ Norman, Okla.+ Norman, Okla.	L W L U W U L U W W W U L U W W U U U W W U U W W U U W W U U W W W W W W W W W W W W W W W U U U W W W W W W W W W W W W W W W W W	2-1 5-2 3-2 4-3 5-2 4-3 11-4 14-3 7-2 12-11 11-3 3-2 11-2 9-8 5-4 7-1 9-6 8-5 8-7 (10) 17-6
DATE 5/11/70 5/11/70 5/11/70 5/2/72 5/2/72 5/2/72 4/11/77 3/5/83 3/5/83 3/5/83 3/5/83 3/5/83 3/5/83 3/6/83 3/6/83 3/20/91 3/22/96 4/10/01 3/12/02 4/9/02 5/30/09 5/30/09 5/31/09 5/31/09 5/18/10 6/KLAHOM	Fayetteville, Ark. Fayetteville, Ark. Norman, Okla. Fayetteville, Ark. Norman, Okla. Forman, Okla.+ Norman, Okla.+ Norman, Okla. Norman, Okla.	L W L U W U L U W W W U L U W W U U U W W U U W W U U W W U U W W W W W W W W W W W W W W W U U U W W W W W W W W W W W W W W W W W	2-1 5-2 3-2 4-3 5-2 4-3 11-4 14-3 7-2 12-11 11-3 3-2 11-2 9-8 5-4 7-1 9-6 8-5 8-7 (10) 17-6
DATE 5/11/70 5/11/70 5/11/70 5/2/72 5/2/72 5/2/72 4/11/77 4/11/77 3/5/83 3/5/83 3/5/83 4/15/87 4/12/88 4/26/89 3/20/91 3/23/93 4/6/94 2/27/96 4/10/02 5/31/02 4/28/09 5/31/09 5/18/10 0VECAHON OVERAIL SET	Fayetteville, Ark. Fayetteville, Ark. Norman, Okla. Fayetteville, Ark. Wichita, Kan.+ Fayetteville, Ark. Norman, Okla.+ Norman, Okla.+ Norman, Okla Norman, Okla. Norman, Okla. Norman, Okla. Norman, Okla. Ma BAPTIST ies Record: 6-3	L W L U W U L U W W W U L U W W U U U W W U U W W U U W W U U W W W W W W W W W W W W W W W U U U W W W W W W W W W W W W W W W W W	2-1 5-2 3-2 4-3 5-2 4-3 11-4 14-3 7-2 12-11 11-3 3-2 11-2 9-8 5-4 7-1 9-6 8-5 8-7 (10) 17-6
DATE 5/11/70 5/11/70 5/11/70 5/11/70 5/2/72 5/2/72 5/2/72 4/11/77 4/11/77 3/5/83 3/5/83 4/15/87 4/12/88 4/26/89 3/20/91 4/10/01 2/27/96 4/10/01 5/31/02 4/28/09 5/31/02 4/28/09 5/31/02 4/10/12 OKLAHON OVERAIL SER Record in F	Fayetteville, Ark. Fayetteville, Ark. Fayetteville, Ark. Norman, Okla. Fayetteville, Ark. Norman, Okla. Norman, Okla. Norman, Okla. Norman, Okla. Norman, Okla. Norman, Okla.	L W L U W U L U W W W U L U W W U U U W W U U W W U U W W U U W W W W W W W W W W W W W W W U U U W W W W W W W W W W W W W W W W W	2-1 5-2 3-2 4-3 5-2 4-3 11-4 14-3 7-2 12-11 11-3 3-2 11-2 9-8 5-4 7-1 9-6 8-5 8-7 (10) 17-6
DATE 5/11/70 5/11/70 5/11/70 5/2/72 5/2/72 5/2/72 4/11/77 4/11/77 3/5/83 3/5/83 3/5/83 4/15/87 4/12/88 4/26/89 3/23/93 4/6/94 2/27/96 4/10/01 3/23/93 4/6/94 2/27/96 5/31/02 4/28/09 5/31/09 5/31/09 5/18/10 0VECAHOM Overall Ser Record in F Record in S	Fayetteville, Ark. Fayetteville, Ark. Norman, Okla. Fayetteville, Ark. Wichita, Kan.+ Fayetteville, Ark. Worman, Okla.+ Norman, Okla.+ Norman, Okla.+ Norman, Okla. Norman, Okla. Norman, Okla. Norman, Okla. Ma BAPTIST ies Record: 6-3 ayetteville, Ark.: 4-2 hawnee, Okla.: 2-1	L W L W U U W W W W U U U W W W U U U W W U U U W W U U U U W U	2-1 5-2 3-2 4-3 5-2 4-3 11-4 14-3 7-2 12-11 11-3 3-2 11-2 8-0 11-2 9-8 8 5-4 7-1 9-6 8-5 8-7 (10) 11-0 5-2 4-0
DATE 5/11/70 5/11/70 5/11/70 5/11/70 5/2/72 5/2/72 5/2/72 4/11/77 4/11/77 3/5/83 3/5/83 4/15/87 4/12/88 4/26/89 3/20/91 4/10/01 2/27/96 4/10/02 5/31/02 4/28/09 5/31/02 4/28/09 5/31/02 4/10/12 OKLAHON OVERAIL SER Record in F. Record in S.	Fayetteville, Ark. Fayetteville, Ark. Fayetteville, Ark. Norman, Okla. Fayetteville, Ark. Norman, Okla. Norman, Okla. Norman, Okla. Norman, Okla. STERESTERESTERESTERESTERESTERESTERESTER	L W L W W W W L W W W W W W W W W W W W W	2-1 5-2 3-2 4-3 5-2 4-3 11-4 14-3 3-2 12-11 11-3 3-2 11-2 9-8 5-4 7-1 9-6 8-5 8-7 (10) 11-0 5-2 4-0
DATE 5/11/70 5/11/70 5/11/70 5/2/72 5/2/72 5/2/72 5/2/72 5/2/72 4/11/77 4/11/77 3/5/83 3/5/83 3/6/83 4/15/87 4/12/88 4/26/89 3/20/91 3/20/93 4/6/94 2/27/96 4/10/01 3/12/02 5/31/02 4/28/09 5/30/09 5/	Fayetteville, Ark. Fayetteville, Ark. Norman, Okla. Fayetteville, Ark. Norman, Okla. Sire Record: 6-3 Sayetteville, Ark.: 4-2 hawnee, Okla.: 2-1 SITE Fayetteville, Ark.	L W L L W W W W L W W W W W W W W W W W W W	2-1 5-2 3-2 4-3 11-4 14-3 11-4 14-3 3-2 11-2 8-0 11-2 9-8 5-4 7-1 9-6 8-5 8-7 (10) 17-6 11-0 5-2 4-0
DATE 5/11/70 5/11/70 5/11/70 5/2/72 5/2/72 5/2/72 4/11/77 4/11/77 3/5/83 3/5/83 3/5/83 3/6/83 4/15/87 4/12/88 4/26/89 3/20/91 3/23/93 3/23/93 3/23/93 3/23/93 3/23/93 3/23/93 3/23/93 3/23/93 3/23/93 4/10/12 0KLAHON Overall Ser Record in S DATE 4/29/67	Fayetteville, Ark. Fayetteville, Ark. Norman, Okla. Fayetteville, Ark. Norman, Okla. Norman, Okla. Norman, Okla. Sorman, Okla. Norman, Okla. Sorman, Okla. Fayetteville, Ark. Sorman, Okla. Sorman, Okla. Fayetteville, Ark. Fayetteville, Ark. Fayetteville, Ark. Fayetteville, Ark. Fayetteville, Ark.	L W L W W W W U U W W W W W W W W W W W W W	2-1 5-2 3-2 4-3 5-2 4-3 11-4 14-3 7-2 12-11 11-3 3-2 11-2 8-0 11-2 9-8 5-4 7-1 9-6 8-5 8-7 (10) 17-6 11-0 5-2 4-0
DATE 5/11/70 5/11/70 5/11/70 5/2/72 5/2/72 5/2/72 4/11/77 4/11/77 4/11/77 3/5/83 3/5/83 3/5/83 4/15/87 4/12/88 4/26/89 3/23/93 4/6/94 2/27/96 4/10/01 3/23/93 4/6/94 2/27/96 5/31/02 4/28/09 5/31/09 5/18/10 0VECAHON Overall Ser Record in F Record in S Record in S Record in S Record in S PATE 4/29/67 4/29/67 4/22/68	Fayetteville, Ark. Fayetteville, Ark. Norman, Okla. Fayetteville, Ark. Wichita, Kan.+ Fayetteville, Ark. Norman, Okla. Signature of 6-3 Sayetteville, Ark. Fayetteville, Ark.	L W L W W W W U W W W W W W W W W W W W W	2-1 5-2 3-2 4-3 5-2 4-3 11-4 14-3 7-2 12-11 11-3 3-2-2 11-2 8-0 11-2 9-8 5-4 7-1 9-6 8-5-4 7-1 9-6 11-0 5-2 4-0 SCORE 2-1 6-0 12-0
DATE 5/11/70 5/11/70 5/11/70 5/11/70 5/2/72 5/2/72 5/2/72 4/11/77 4/11/77 3/5/83 3/5/83 4/15/87 4/12/88 4/26/89 3/23/93 4/6/94 2/27/96 4/10/01 3/12/02 4/9/02 5/31/09 5/18/10 4/10/12 OKLAHOM Overall Ser Record in F Record in S PATE 4/29/67 4/29/67 4/29/68	Fayetteville, Ark. Fayetteville, Ark. Fayetteville, Ark. Norman, Okla. Fayetteville, Ark. Norman, Okla. Norman, Okla. Norman, Okla. Norman, Okla. Sayetteville, Ark. Tayetteville, Ark. Fayetteville, Ark.	L W L W W W W W L W W W W W W W W W W W W W	2-1 5-2 3-2 4-3 5-2 4-3 11-4 14-3 7-2 12-11 11-3 3-2 11-2 8-0 11-2 9-8 5-4 7-1 9-6 8-5 8-7 (10) 17-0 5-2 4-0 SCORE 2-1 6-0 12-0 4-3
DATE 5/11/70 5/11/70 5/11/70 5/11/70 5/2/72 5/2/72 5/2/72 5/2/72 5/2/72 4/11/77 4/11/77 3/5/83 3/6/83 4/15/87 4/12/88 4/26/89 3/20/91 3/20/91 4/10/12 2/27/96 4/10/02 5/31/02 4/28/09 5/31/02 4/28/09 5/31/02 4/28/09 5/31/02 4/28/09 5/31/02 4/28/09 5/31/02 4/28/09 5/31/02 4/28/09 5/31/02 4/28/09 5/31/02 4/28/09 5/31/02 4/28/09 5/31/02 4/28/09 5/31/02 4/28/09 5/31/09	Fayetteville, Ark. Fayetteville, Ark. Fayetteville, Ark. Norman, Okla. Fayetteville, Ark. Norman, Okla. Norman, Okla. Norman, Okla. **	L W L W W W W U W W W W W W W W W W W W W	2-1 5-2 3-2 4-3 5-2 4-3 11-4 14-3 7-2 12-11 11-3 3-2-2 11-2 8-0 11-2 9-8 5-4 7-1 9-6 8-5-4 7-1 9-6 11-0 5-2 4-0 SCORE 2-1 6-0 12-0
DATE 5/11/70 5/11/70 5/11/70 5/11/70 5/2/72 5/2/72 5/2/72 4/11/77 4/11/77 3/5/83 3/5/83 4/15/87 4/12/88 4/26/89 3/23/93 4/6/94 2/27/96 4/10/01 3/12/02 4/9/02 5/31/09 5/18/10 4/10/12 OKLAHOM Overall Ser Record in F Record in S PATE 4/29/67 4/29/67 4/29/68	Fayetteville, Ark. Fayetteville, Ark. Fayetteville, Ark. Norman, Okla. Fayetteville, Ark. Norman, Okla. Norman, Okla. Norman, Okla. Norman, Okla. Sayetteville, Ark. Tayetteville, Ark. Fayetteville, Ark.	L W L U W U L U W W W U L U W W U L W W U U W W W W	2-1 5-2 3-2 4-3 5-2 4-3 11-4 14-3 1-3 3-2 11-2 8-0 11-2 9-8 5-4 7-1 9-6 8-5 8-7 (10) 17-6 11-0 5-2 4-0 SCORE 2-1 6-0 12-0 4-3 5-2
DATE 5/11/70 5/11/70 5/11/70 5/11/70 5/2/72 5/2/72 5/2/72 4/11/77 4/11/77 3/5/83 3/5/83 3/6/83 4/15/87 4/12/88 4/26/89 3/20/91 3/12/02 4/28/09 5/33/09 5/33/09 5/33/09 5/38/09	Fayetteville, Ark. Fayetteville, Ark. Norman, Okla. Fayetteville, Ark. Norman, Okla. Sayetteville, Ark. Fayetteville, Ark.	L W L L W W W W U L U W W W U L W W W W	2-1 5-2 3-2 4-3 5-2 4-3 11-4 14-3 7-2 12-11 11-3 3-2 11-2 8-0 11-2 9-8 5-4 7-1 9-6 8-5 8-7 (10) 17-6 11-0 5-2 4-0 SCORE 2-1 6-0 12-0 4-3 5-2 9-6

DATE	SITE	W/L	SCORE
5/6/85	Fayetteville, Ark.	W	14-4
OKLAHO	MA CITY		
Overall Se	ries Record: 23-1		
Record in	Fayetteville, Ark.: 15-0		
Record in	Oklahoma City, Okla.: 8-1		
DATE	SITE	W/L	SCORE
4/7/61	Oklahoma City, Okla.	W	9-2
4/9/68	Fayetteville, Ark.	W	12-3
4/19/69	Oklahoma City, Okla.	W	2-0
4/21/70	Fayetteville, Ark.	W	9-4
4/21/70	Fayetteville, Ark.	W	9-3
4/19/71	Oklahoma City, Okla.	W	11-0
4/19/71	Oklahoma City, Okla.	W	13-
1973	Oklahoma City, Okla.	W	6-
1973	Oklahoma City, Okla.	W	10-0
4/21/73	Fayetteville, Ark.	W	8-7
4/21/73	Fayetteville, Ark.	W	3-7
4/2/74	Oklahoma City, Okla.	L	5-4
4/2/74	Oklahoma City, Okla.	W	9-(
3/6/83	Oklahoma City, Okla.	W	13-4
2/16/85	Fayetteville, Ark.	W	4-0
2/16/85	Fayetteville, Ark.	W	20-1
2/17/85	Fayetteville, Ark.	W	5-7
2/13/96	Fayetteville, Ark.	W	11-9
2/19/97	Fayetteville, Ark.	W	14-6
3/4/98	Fayetteville, Ark.	W	9-6
2/23/99	Fayetteville, Ark.	W	10-8
2/22/00	Fayetteville, Ark.	W	7-:
2/21/01	Fayetteville, Ark.	W	14-4
2/12/02	Fayetteville, Ark.	W	5-4
OKLAHO	MA STATE		
Overall Se	ries Record: 18-25		
Record in	Fayetteville, Ark.: 9-9		
	Stillwater, Okla.: 7-10		
Record in Record in	Fayetteville, Ark.: 9-9		

Record at			
DATE	SITE	W/L	SCORE
4/15/70	Fayetteville, Ark.	W	5-3
4/15/70	Fayetteville, Ark.	W	3-
4/21/71	Stillwater, Okla.	L	6-4
4/21/71	Stillwater, Okla.	L	7-4
4/29/80	Tulsa, Okla.	W	7-6
2/21/81	Fayetteville, Ark.	L	5-4 (11)
3/26/85	Stillwater, Okla.	L	3-
4/2/85	Fayetteville, Ark.	L	14-6
4/1/86	Fayetteville, Ark.	L	11-9
4/15/86	Stillwater, Okla.	L	8-7
3/25/87	Stillwater, Okla.	L	8-
4/21/87	Fayetteville, Ark.	W	9-8
3/19/88	Shreveport, La.	L	5-4
4/11/88	Stillwater, Okla.	W	6-5
5/28/88	Stillwater, Okla.+	L	13-7
3/18/89	Shreveport, La.	L	10-2
4/4/89	Stillwater, Okla.	W	10-4
5/10/89	Fayetteville, Ark.	W	10-6
4/24/90	Stillwater, Okla.	W	7-5
3/19/91	Stillwater, Okla.	L	9-5
4/9/91	Fayetteville, Ark.	W	9-4
3/31/92	Fayetteville, Ark.	L	7-4
4/19/93	Fayetteville, Ark.	W	4-
4/26/93	Stillwater, Okla.	L	4-
3/15/94	Fayetteville, Ark.	W	10-5
3/23/94	Stillwater, Okla.	W	13-9
3/20/95	Stillwater, Okla.	L	18-6
3/22/95	Fayetteville, Ark.	L	22-9
5/23/96	Lubbock, Texas+	L	6-5
4/1/98	Tulsa, Okla.	L	7-3
3/21/00	Stillwater, Okla.	W	10-8
3/28/00	Fayetteville, Ark.	L	2-
4/24/01	Tulsa, Okla.	L	6-5
4/20/04	Fayetteville, Ark.	W	5-2
3/8/05	Stillwater, Okla.	W	11-7
2/11/06	Mobile, Ala.	W	3-0
6/4/06	Fayetteville, Ark.+	L	6-5
6/2/07	Fayetteville, Ark.+	L	14-3
6/3/07	Fayetteville, Ark.+	L	7-6
5/30/15	Stillwater, Okla.+	W	7-5
3/29/16	Stillwater, Okla.	L	5-4
4/26/16	Fayetteville, Ark.	W	7-6
3/5/17	Frisco, Texas	L	8-3



|| SERIES HISTORY

OLE MISS

Overall Series Record: 47-47 Record in Fayetteville, Ark.: 21-19 Record in Oxford, Miss.: 21-24

DATE	SITE	W/L	SCORE
4/11/82	Fayetteville, Ark.	W	7-2
5/9/92	Fayetteville, Ark.	L	8-4
5/9/92	Fayetteville, Ark.	W	15-3
5/10/92 5/15/93	Fayetteville, Ark. Oxford, Miss.	W	10-0 8-7
5/15/93	Oxford, Miss.	W	5-1
5/16/93	Oxford, Miss.	L	3-1
5/13/94	Fayetteville, Ark.	Ĺ	12-6
5/14/94	Fayetteville, Ark.	Ĺ	7-2
5/15/94	Fayetteville, Ark.	W	8-5
5/12/95	Oxford, Miss.	Ĺ	3-1
5/13/95	Oxford, Miss.	L	11-2
5/14/95	Oxford, Miss.	W	5-4
5/18/95	Starkville, Miss.!	W	5-2
5/10/96	Oxford, Miss.	W	18-4
5/11/96	Oxford, Miss.	L	3-2
5/12/96	Oxford, Miss.	W	8-3
4/11/97	Fayetteville, Ark.	W	14-13 (10)
4/12/97	Fayetteville, Ark.	W	12-7
4/13/97	Fayetteville, Ark.	W	8-6
3/27/98 3/28/98	Oxford, Miss. Oxford, Miss.	W	12-10 16-8
3/29/98	Oxford, Miss.	L	13-10
5/7/99	Fayetteville, Ark.	W	8-1
5/8/99	Fayetteville, Ark.	W	9-4
5/9/99	Fayetteville, Ark.	W	7-4
5/12/00	Oxford, Miss.	W	6-1
5/13/00	Oxford, Miss.	Ĺ	12-5
5/14/00	Oxford, Miss.	W	8-1
4/6/01	Fayetteville, Ark.	W	3-2
4/7/01	Fayetteville, Ark.	L	11-6
4/8/01	Fayetteville, Ark.	W	10-3
5/10/02	Oxford, Miss.	W	5-4
5/11/02	Oxford, Miss.	W	11-5
5/12/02	Oxford, Miss.	W	10-8
5/2/03	Fayetteville, Ark.	L	5-2
5/3/03	Fayetteville, Ark.	W	7-6
5/4/03 5/23/03	Fayetteville, Ark. Hoover, Ala.!	W L	6-3 8-7 (11)
5/7/04	Oxford, Miss.	L	1-0
5/8/04	Oxford, Miss.	W	3-1
5/9/04	Oxford, Miss.	Ü.	5-3
5/27/04	Hoover, Ala.!	W	4-3
5/20/05	Fayetteville, Ark.	L	5-3
5/21/05	Fayetteville, Ark.	L	10-2
5/22/05	Fayetteville, Ark.	L	9-1
5/12/06	Oxford, Miss.	W	12-3
5/13/06	Oxford, Miss.	L	7-3
5/14/06	Oxford, Miss.	L	5-4
5/24/06	Hoover, Ala.!	L	9-4
3/2/07	Minneapolis, Minn.	L	5-4
5/17/07	Fayetteville, Ark.	L W	5-4
5/18/07 5/19/07	Fayetteville, Ark. Fayetteville, Ark.	L	4-3 (10) 5-0
4/25/08	Oxford, Miss.	L	12-4
4/26/08	Oxford, Miss.	W	13-11 (10)
4/27/08	Oxford, Miss.	W	12-4
5/14/09	Fayetteville, Ark.	Ë	7-5
5/15/09	Fayetteville, Ark.	Ĺ	9-3
5/16/09	Fayetteville, Ark.	L	16-3
5/7/10	Oxford, Miss.	W	11-4
5/8/10	Oxford, Miss.	L	3-2
5/9/10	Oxford, Miss.	W	7-0
5/19/11	Fayetteville, Ark.	L	2-1
5/21/11	Fayetteville, Ark.	W	2-0
5/21/11	Fayetteville, Ark.	W	5-3
4/21/12	Oxford, Miss.	L	8-2
4/21/12 4/22/12	Oxford, Miss. Oxford, Miss.	L W	1-0 11-3
5/23/12	Hoover, Ala.!	L	2-0
3/15/13	Fayetteville, Ark.	L	7-1
3/16/13	Fayetteville, Ark.	W	10-1
3/17/13	Fayetteville, Ark.	L	6-4 (13)
5/22/13	Hoover, Ala.!	W	2-1 (10)
5/2/14	Oxford, Miss.	Ĺ	3-2
5/3/14	Oxford, Miss.	Ĺ	7-4
5/4/14	Oxford, Miss.	W	11-1
5/21/14	Hoover, Ala.!	W	2-1
5/23/14	Hoover, Ala.!	W	8-7
3/26/15	Fayetteville, Ark.	W	10-3
3/27/15	Fayetteville, Ark.	L	5-4
3/28/15	Fayetteville, Ark.	W	5-2
4/8/16	Oxford, Miss.	L	7-3

4/9/16 Oxford, Miss. L	4-9
4/10/16 Oxford, Miss. L	8-7
4/27/17 Fayetteville, Ark. L	9-1
4/28/17 Fayetteville, Ark. L	4-1
4/28/17 Fayetteville, Ark. W	7-4
3/29/18 Oxford, Miss. W	6-4
3/30/18 Oxford, Miss. L	5-4
3/31/18 Oxford, Miss. L	1-10

DATE	SITE	W/L	SCORE
4/13/65	Fayetteville, Ark.	L	9-7
4/13/65	Fayetteville, Ark.	L	6-3

3/31/18	Oxford, Miss.	Ĺ	11-10
ОМАНА			
	ries Record: 0-2		
Record in	Fayetteville, Ark.: 0-2		
DATE	SITE	W/L	SCORE
4/13/65 4/13/65	Fayetteville, Ark. Fayetteville, Ark.	L L	9-7 6-3
4/13/03	rayetteville, Ark.	L	0.3
ORAL RO	BERTS		
	ries Record: 69-35		
	Fayetteville, Ark.: 38-14 Tulsa, Okla.: 28-20		
Record at	Neutral Sites: 3-1		
DATE	SITE	W/L	SCORE
4/29/70	Fayetteville, Ark.	W	7-0
4/29/70 4/27/71	Fayetteville, Ark. Tulsa, Okla.	W	8-0 6-1
4/27/71	Tulsa, Okla.	Ĺ	6-4
5/4/71	Fayetteville, Ark.	W	12-11
5/4/71 3/25/72	Fayetteville, Ark. Tulsa, Okla.	L L	5-2 8-4
3/25/72	Tulsa, Okla.	W	2-1
1973	Tulsa, Okla.	W	5-4
1973 3/27/74	Tulsa, Okla.	L	2-0
3/27/74	Tulsa, Okla. Tulsa, Okla.	W L	1-0 1-0
4/15/75	Fayetteville, Ark.	W	5-1
4/15/75	Fayetteville, Ark.	W	4-2
3/30/76 3/30/76	Tulsa, Okla. Tulsa, Okla.	W L	6-5 6-3
2/22/77	Fayetteville, Ark.	W	7-0
2/22/77	Fayetteville, Ark.	L	2-0
4/17/79	Tulsa, Okla.	L	5-2
3/11/80 3/11/80	Fayetteville, Ark. Fayetteville, Ark.	L	7-3 5-0
5/3/80	Tulsa, Okla.	W	4-2
5/22/80	Tulsa, Okla.+	W	3-2
3/10/81 3/10/81	Fayetteville, Ark. Fayetteville, Ark.	L L	6-3 11-6
5/1/81	Tulsa, Okla.	W	8-6
5/2/81	Tulsa, Okla.	L	5-1
5/2/81	Tulsa, Okla.	L W	8-2 10-3
5/8/82 5/8/82	Fayetteville, Ark. Fayetteville, Ark.	L	9-1
5/9/82	Tulsa, Okla.	L	9-4
5/9/82	Tulsa, Okla.	W	10-4
5/6/83 5/6/83	Fayetteville, Ark. Fayetteville, Ark.	W	6-3 11-3
5/7/83	Tulsa, Okla.	L	8-3
5/7/83	Tulsa, Okla.	W	4-1
5/26/83 5/4/84	Stillwater, Okla.+ Fayetteville, Ark.	L W	7-6 13-1
5/4/84	Fayetteville, Ark.	W	12-4
5/5/84	Tulsa, Okla.	L	9-8
5/5/84 5/9/85	Tulsa, Okla. Fayetteville, Ark.	W	3-1 6-4
5/10/85	Fayetteville, Ark.	W	5-1
5/11/85	Fayetteville, Ark.	W	9-5
5/8/86	Fayetteville, Ark. Tulsa, Okla.	W	7-5 15-6
5/9/86 5/12/86	Tulsa, Okla.	W	9-8 (12)
5/7/87	Fayetteville, Ark.	W	14-4
5/8/87	Fayetteville, Ark.	W	17-5
5/10/87 5/15/88	Tulsa, Okla. Fayetteville, Ark.	L W	10-2 18-7
5/16/88	Tulsa, Okla.	Ë	11-3
4/23/90	Fayetteville, Ark.	W	10-3
2/21/91 3/25/92	Fayetteville, Ark. Fayetteville, Ark.	W L	2-1 5-3
3/31/93	Fayetteville, Ark.	W	13-5
4/20/93	Tulsa, Okla.	W	16-1
3/30/94	Tulsa, Okla.	L	8-7
3/31/94 4/12/94	Fayetteville, Ark. Tulsa, Okla.	W L	7-4 3-1
4/20/94	Fayetteville, Ark.	Ĺ	12-2
3/21/95	Tulsa, Okla.	W	7-0
4/4/95 4/25/95	Tulsa, Okla. Tulsa, Okla.	W L	8-2 (11) 5-0
4/26/95	Fayetteville, Ark.	W	9-1
2/20/96	Fayetteville, Ark.	W	19-7

4/2/96	Tulsa, Okla.	W	3-2
4/10/96	Tulsa, Okla.	L	8-7 (10)
4/24/96	Fayetteville, Ark.	W	18-5
4/22/97	Tulsa, Okla.	W	11-6
4/23/97	Fayetteville, Ark.	W	15-5
4/15/98	Fayetteville, Ark.	W	19-7
4/22/98	Tulsa, Okla.	W	8-5
4/14/99	Tulsa, Okla.	W	15-6
4/21/99	Fayetteville, Ark.	L	12-5
4/11/00	Tulsa, Okla.	W	5-4
4/18/00	Fayetteville, Ark.	L	8-4
4/17/01	Tulsa, Okla.	W	4-2
5/1/01	Fayetteville, Ark.	W	10-0
4/16/02	Tulsa, Okla.	W	14-0
4/30/02	Fayetteville, Ark.	W	6-3
6/1/02	Wichita, Kan.+	W	7-6
6/2/02	Wichita, Kan.+	W	11-6
4/1/03	Fayetteville, Ark.	W	9-3
4/15/03	Tulsa, Okla.	W	8-2
4/13/04	Fayetteville, Ark.	L	6-4
4/27/04	Tulsa, Okla.	W	8-4
4/12/05	Tulsa, Okla.	W	15-8
4/26/05	Fayetteville, Ark.	W	5-2
5/2/06	Tulsa, Okla.	L	5-4
6/2/06	Fayetteville, Ark.+	L	4-3 (11)
3/13/07	Fayetteville, Ark.	W	10-2
3/27/07	Tulsa, Okla.	L	5-3
4/8/08	Fayetteville, Ark.	L	9-4
4/15/08	Tulsa, Okla.	L	12-2
4/21/09	Tulsa, Okla.	W	9-6
5/12/09	Fayetteville, Ark.	W	3-2
4/20/10	Fayetteville, Ark.	W	9-5
4/19/11	Tulsa, Okla.	W	6-5
4/24/12	Fayetteville, Ark.	W	6-1
5/29/15	Stillwater, Okla.+	W	8-6
6/2/17	Fayetteville, Ark.+	W	3-0
6/4/17	Fayetteville, Ark.+	W	4-3
6/1/18	Fayetteville, Ark.+	W	10-2

OREGON STATE

Overall Series Record: 3-3 Record at Neutral Sites: 3-3

DATE	SITE	W/L	SCORE
5/22/86	Stillwater, Okla.+	W	4-3
5/24/86	Stillwater, Okla.+	L	1-0
3/17/95	San Jose, Calif.	W	5-4
6/26/18	Omaha, Neb.+	W	4-1
6/27/18	Omaha, Neb.+	L	5-3
6/28/18	Omaha, Neb.+	L	5-0

PACIFIC

Overall Series Record: 0-1 Record at Neutral Sites: 0-1

DATE	SITE	W/L	SCORE	
3/3/13	Surprise, Ariz.	L	4-3	

PACIFIC LUTHERAN

Overall Series Record: 1-0 Record at Neutral Sites: 1-0

DATE	SITE	W/L	SCORE	
3/15/92	Seattle, Wash.	W	8-1	

PENN STATE

Overall Series Record: 1-0 Record at Neutral Sites: 1-0

DATE	SITE	W/L	SCORE
3/1/89	Lakeland, Fla.	W	2-1

PEPPERDINE

Overall Series Record: 1-1 Record at Neutral Sites: 1-1

DATE	SITE	W/L	SCORE
6/1/79	Omaha, Neb.+	W	5-4
5/30/08	Palo Alto, Calif.+	L	4-3

PITTSBURG STATE

Overall Series Record: 15-0 Record in Fayetteville, Ark.: 11-0 Record in Pittsburg, Kan.: 4-0

DATE	SITE	W/L	SCORE
4/7/62	Fayetteville, Ark.	W	5-1
4/7/62	Fayetteville, Ark.	W	11-3
4/30/63	Pittsburg, Kan.	W	9-4
4/30/63	Pittsburg, Kan.	W	2-1
1967	Fayetteville, Ark.	W	8-1

4/8/16

Oxford, Miss.

7-3

0.47	F (1 10 10 1 1		
967 1/27/68	Fayetteville, Ark. Pittsburg, Kan.	W W	6-2 8-4
/27/68	Pittsburg, Kan.	W	3-0
/17/71	Fayetteville, Ark.	W	6-0
/17/71	Fayetteville, Ark.	W	11-1
/11/72	Fayetteville, Ark.	W	5-0
/11/72 /5/96	Fayetteville, Ark. Fayetteville, Ark.	W	9-0 10-5
/18/98	Fayetteville, Ark.	W	13-4
17/02	Fayetteville, Ark.	W	5-1
RINCE verall Se	TON eries Record: 1-0		
ecord in	Fayetteville, Ark.: 1-0		
ATE	SITE Founttoville Ark	W/L	SCORE
3/06	Fayetteville, Ark.+	W	6-2
	ISLAND eries Record: 2-1		
	Fayetteville, Ark.: 2-1		
ATE	SITE	W/L	SCORE
10/17 10/17	Fayetteville, Ark. Fayetteville, Ark.	W W	5-2 3-2
12/17	Fayetteville, Ark.	L	3-0
ICE			
verall Se	eries Record: 42-18-1		
	Fayetteville, Ark.: 23-4-1		
	Houston, Texas: 16-11 : Neutral Sites: 3-3		
ATE	SITE	W/L	SCORE
/2/71	Edinburg, Texas	L	5-2
3/71	Edinburg, Texas	L	4-3
6/74 6/74	Fayetteville, Ark. Fayetteville, Ark.	L W	6-5 6-3
6/74	Fayetteville, Ark.	W	9-7
4/75	Houston, Texas	W	5-0
IE 12E	Houston, Texas	L	5-1
5/75	Houston, Texas	L	9-0
/5/75 /16/76	Houston, Texas Fayetteville, Ark.	W	4-1
5/75 16/76 17/76	Houston, Texas Fayetteville, Ark. Fayetteville, Ark.		
/5/75 /5/75 /16/76 /17/76 /17/76 /15/77	Houston, Texas Fayetteville, Ark.	W W	4-1 4-1
/5/75 /16/76 /17/76 /17/76 /15/77 /16/77	Houston, Texas Fayetteville, Ark. Fayetteville, Ark. Fayetteville, Ark. Houston, Texas Houston, Texas	W W W L	4-1 4-1 1-0 8-3 7-1
/5/75 /16/76 /17/76 /17/76 /15/77 /16/77	Houston, Texas Fayetteville, Ark. Fayetteville, Ark. Fayetteville, Ark. Houston, Texas Houston, Texas Houston, Texas	W W W L W	4-1 4-1 1-0 8-3 7-1 9-4
/5/75 /16/76 /17/76 /17/76 /15/77 /16/77 /16/77	Houston, Texas Fayetteville, Ark. Fayetteville, Ark. Fayetteville, Ark. Houston, Texas Houston, Texas Houston, Texas Fayetteville, Ark.	W W W L W	4-1 4-1 1-0 8-3 7-1 9-4 6-0
5/75 16/76 17/76 17/76 15/77 16/77 16/77 10/78	Houston, Texas Fayetteville, Ark. Fayetteville, Ark. Fayetteville, Ark. Houston, Texas Houston, Texas Houston, Texas	W W W L W	4-1 4-1 1-0 8-3 7-1 9-4
(5/75 (16/76 (17/76 (17/76 (15/77 (16/77 (10/78 (11/78 (11/78	Houston, Texas Fayetteville, Ark. Fayetteville, Ark. Fayetteville, Ark. Houston, Texas Houston, Texas Houston, Texas Houston, Texas Fayetteville, Ark. Fayetteville, Ark. Houston, Texas	W W W L W W W	4-1 4-1 1-0 8-3 7-1 9-4 6-0 1-0 6-0 6-3
(5/75 (16/76 (17/76 (17/76 (15/77 (16/77 (16/77 (10/78 (11/78 (17/78 (19/79 (10/79	Houston, Texas Fayetteville, Ark. Fayetteville, Ark. Fayetteville, Ark. Houston, Texas Houston, Texas Houston, Texas Fayetteville, Ark. Fayetteville, Ark. Fayetteville, Ark. Houston, Texas Houston, Texas Houston, Texas	W W W L W W W W	4-1 4-1 1-0 8-3 7-1 9-4 6-0 1-0 6-0 6-3 7-2
5/75 16/76 17/76 17/76 15/77 16/77 16/77 10/78 11/78 9/79 10/79	Houston, Texas Fayetteville, Ark. Fayetteville, Ark. Houston, Texas Houston, Texas Houston, Texas Fayetteville, Ark. Fayetteville, Ark. Fayetteville, Ark. Houston, Texas Houston, Texas Houston, Texas Houston, Texas Houston, Texas	W W W L W W W W W	4-1 4-1 1-0 8-3 7-1 9-4 6-0 1-0 6-3 7-2
(5/75 (16/76 (17/76 (17/76 (15/77 (16/77 (16/77 (10/78 (11/78 (11/78 (19/79 (10/79 (10/79 (11/80	Houston, Texas Fayetteville, Ark. Fayetteville, Ark. Fayetteville, Ark. Houston, Texas Houston, Texas Houston, Texas Fayetteville, Ark. Fayetteville, Ark. Fayetteville, Ark. Houston, Texas Houston, Texas Houston, Texas Fayetteville, Ark.	W W W L W W W W W W W W W	4-1 4-1 1-0 8-3 7-1 9-4 6-0 1-0 6-3 7-2 12-3
(5/75 (16/76 (17/76 (17/76 (15/77 (16/77 (16/77 (10/78 (11/78 (11/78 (10/79 (10/79 (10/79 (11/80 (12/80	Houston, Texas Fayetteville, Ark. Fayetteville, Ark. Houston, Texas Houston, Texas Houston, Texas Fayetteville, Ark. Fayetteville, Ark. Fayetteville, Ark. Houston, Texas Houston, Texas Houston, Texas Houston, Texas Houston, Texas	W W W L W W W W W	4-1 4-1 1-0 8-3 7-1 9-4 6-0 1-0 6-3 7-2
(5/75 (16/76 (17/76 (17/76 (15/77 (16/77 (16/77 (10/78 (11/78 (11/78 (10/79 (10/79 (10/79 (12/80 (12/80	Houston, Texas Fayetteville, Ark. Fayetteville, Ark. Fayetteville, Ark. Houston, Texas Houston, Texas Houston, Texas Houston, Texas Fayetteville, Ark. Fayetteville, Ark. Fayetteville, Ark. Houston, Texas Houston, Texas Houston, Texas Fayetteville, Ark. Fayetteville, Ark. Fayetteville, Ark. Fayetteville, Ark. Fayetteville, Ark. Houston, Texas	W W W U W W W W W W W W W W W W W W W W	4-1 4-1 1-0 8-3 7-1 9-4 6-0 1-0 6-3 7-2 12-3 14-6 5-2 9-8
5/75 16/76 17/76 17/76 17/76 15/77 16/77 16/77 10/78 11/78 9/79 10/79 11/80 12/80 27/81 28/81	Houston, Texas Fayetteville, Ark. Fayetteville, Ark. Fayetteville, Ark. Houston, Texas Fayetteville, Ark. Fayetteville, Ark. Fayetteville, Ark. Fayetteville, Ark. Fayetteville, Ark. Houston, Texas Houston, Texas Houston, Texas Houston, Texas Houston, Texas	W W W U W W W W W W W W W W W W W W W U U U U	4-1 4-1 1-0 8-3 7-1 9-4 6-0 1-0 6-3 7-2 12-3 14-6 5-2 9-8 3-2
(5/75 (16/76 (17/76 (17/76 (15/77 (16/77 (16/77 (10/78 (11/78 (11/78 (11/78 (11/78) (10/79 (10/79 (10/79 (12/80 (12/80) (12/80) (12/81 (12/81)	Houston, Texas Fayetteville, Ark. Fayetteville, Ark. Fayetteville, Ark. Houston, Texas Houston, Texas Houston, Texas Houston, Texas Fayetteville, Ark. Fayetteville, Ark. Fayetteville, Ark. Houston, Texas Houston, Texas Fayetteville, Ark. Fayetteville, Ark. Fayetteville, Ark. Fayetteville, Ark. Houston, Texas Houston, Texas Houston, Texas Houston, Texas Houston, Texas Houston, Texas	W W W L W W W W W W W U U U U U U U U U	4-1 4-1 1-0 8-3 7-1 9-4 6-0 1-0 6-3 7-2 12-3 14-6 5-2 9-8 3-2 5-4
(5/75) (16/76) (17/76) (17/76) (17/76) (15/77) (16/77) (16/77) (10/78) (11/78) (11/78) (11/78) (10/79) (10/79) (11/280) (12/80	Houston, Texas Fayetteville, Ark. Fayetteville, Ark. Fayetteville, Ark. Houston, Texas Houston, Texas Houston, Texas Houston, Texas Fayetteville, Ark. Fayetteville, Ark. Houston, Texas	W W W U W W W W W W W U W W W W W W W W	4-1 1-0 8-3 7-1 9-4 6-0 1-0 6-3 7-2 12-3 14-6 5-2 9-8 3-2 5-4
55/75 16/76 17/76 17/76 15/77 16/77 116/77 110/78 11/78 11/78 11/78 11/78 11/78 12/80 12/8	Houston, Texas Fayetteville, Ark. Fayetteville, Ark. Fayetteville, Ark. Houston, Texas Houston, Texas Houston, Texas Houston, Texas Fayetteville, Ark. Fayetteville, Ark. Fayetteville, Ark. Houston, Texas Houston, Texas Fayetteville, Ark. Fayetteville, Ark. Fayetteville, Ark. Fayetteville, Ark. Houston, Texas Houston, Texas Houston, Texas Houston, Texas Houston, Texas Houston, Texas	W W W L W W W W W W W U U U U U U U U U	4-1 4-1 1-0 8-3 7-1 9-4 6-0 1-0 6-3 7-2 12-3 14-6 5-2 9-8 3-2
55/75 16/76 17/76 17/76 17/76 15/77 16/77 10/78 11/78 11/78 11/78 11/78 11/78 11/78 11/78 11/78 11/80 112/80 112/80 112/80 112/80 112/80 10/80 1	Houston, Texas Fayetteville, Ark. Fayetteville, Ark. Fayetteville, Ark. Houston, Texas Houston, Texas Houston, Texas Houston, Texas Fayetteville, Ark. Fayetteville, Ark. Houston, Texas Fayetteville, Ark.	W W W U U W W W W W W W U U U U W U U U W U U W W W W U U U W	4-1 4-1 1-0 8-3 7-1 9-4 6-0 1-0 6-3 7-2 12-3 14-6 5-2 9-8 3-2 5-4 4-3 5-4
55/75 16/76 17/76 117/76 15/77 16/77 16/77 10/78 11/78 11/78 19/9/79 10/79 11/80 112/80 10	Houston, Texas Fayetteville, Ark. Fayetteville, Ark. Fayetteville, Ark. Houston, Texas Houston, Texas Houston, Texas Houston, Texas Fayetteville, Ark. Fayetteville, Ark. Houston, Texas Houston, Texas Houston, Texas Houston, Texas Houston, Texas Fayetteville, Ark. Fayetteville, Ark. Houston, Texas Houston, Texas Houston, Texas Houston, Texas Houston, Texas Houston, Texas Fayetteville, Ark.	W W W U W W W W W W W U U W W W W W W W	4-1 4-1 1-0 8-3 7-1 9-4 6-0 1-0 6-3 7-2 12-3 14-6 5-2 9-8 3-2 5-4 4-3 4-4 (11) 2-1 17-2 6-1
15/75 16/76 117/76 117/76 115/77 116/77 110/78 111/78 11/78	Houston, Texas Fayetteville, Ark. Fayetteville, Ark. Fayetteville, Ark. Houston, Texas Houston, Texas Houston, Texas Houston, Texas Houston, Texas Fayetteville, Ark. Fayetteville, Ark. Houston, Texas Fayetteville, Ark. Houston, Texas	W W W W W W W W W W W T W W U L L W T	4-1 4-1 1-0 8-3 7-1 9-4 6-0 1-0 6-3 7-2 12-3 14-6 5-2 9-8 3-2 5-4 4-3 17-2 6-1 17-2 6-1
/5/75 /16/76 /16/76 /17/76 /17/76 /15/77 /16/77 /16/77 /16/77 /16/79 /11/80 /11/80 /12/80 /12/80 /12/80 /12/80 /12/81 /12	Houston, Texas Fayetteville, Ark. Fayetteville, Ark. Fayetteville, Ark. Houston, Texas Fayetteville, Ark.	W W W W W W W W W W W W W W W W W W W	4-1 4-1 1-0 8-3 7-1 9-4 6-0 1-0 6-3 7-2 12-3 14-6 5-2 9-8 3-2 5-4 4-3 17-2 6-1 17-2 6-1 3-2 (12)
/5/75 /16/76 /11/76 /11/76 /11/76 /15/77 /16/77 /16/77 /16/77 /10/78 /11	Houston, Texas Fayetteville, Ark. Fayetteville, Ark. Fayetteville, Ark. Houston, Texas Houston, Texas Houston, Texas Houston, Texas Houston, Texas Fayetteville, Ark. Fayetteville, Ark. Houston, Texas Fayetteville, Ark. Houston, Texas	W W W W W W W W W W W T W W U L L W T	4-1 4-1 1-0 8-3 7-1 9-4 6-0 1-0 6-3 7-2 12-3 14-6 5-2 9-8 3-2 5-4 4-3 17-2 6-1 17-2 6-1
15/75 16/76 117/76 117/76 115/77 116/77 116/77 110/78 111/78 111/78 111/78 11/79 10/79 111/80 112/80 112/80 112/80 112/80 12/8	Houston, Texas Fayetteville, Ark. Fayetteville, Ark. Fayetteville, Ark. Houston, Texas Houston, Texas Houston, Texas Houston, Texas Fayetteville, Ark. Fayetteville, Ark. Houston, Texas Houston, H	W W W W W W W W W W W W W W W U L W L L W T W W W W W W W W W W W W W W	4-1 4-1 1-0 8-3 7-1 9-4 6-0 1-0 6-3 7-2 12-3 14-6 5-2 9-8 3-2 5-4 4-4 (11) 2-1 17-2 6-1 3-2 (12) 7-4 (10) 5-3 6-3
/5/75 /16/76 /17/76 /17/76 /15/77 /16/77 /16/77 /10/78 /10/78 /10/79	Houston, Texas Fayetteville, Ark. Fayetteville, Ark. Fayetteville, Ark. Houston, Texas Houston, Texas Houston, Texas Houston, Texas Houston, Texas Fayetteville, Ark. Fayetteville, Ark. Fayetteville, Ark. Houston, Texas Houston, Hou	W W W W W W W W W W W W W W W U L W L L W W W W	4-1 4-1 1-0 8-3 7-1 9-4 6-0 1-0 6-3 7-2 12-3 14-6 5-2 9-8 3-2 5-4 4-3 5-4 4-4 (11) 2-1 17-2 6-1 3-2 (12) 7-4 (10) 5-3 6-3 7-2
15/75 16/76 11/76 11/76 11/76 11/76 11/77 16/77 116/77 116/77 11/78 11/78 11/78 11/78 11/78 11/78 11/78 11/78 12/80 12/8	Houston, Texas Fayetteville, Ark. Fayetteville, Ark. Fayetteville, Ark. Houston, Texas Houston, Houston, Houston, Houston, Houston, Houston,	W W W W W W W L L W W W W W W W W W W W	4-1 4-1 1-0 8-3 7-1 9-4 6-0 1-0 6-3 7-2 12-3 14-6 5-2 9-8 3-2 5-4 4-3 17-2 6-1 3-2 (12) 7-4 (10) 5-3 6-3
5/75 16/76 11/76 11/76 11/76 11/76 11/77 16/77 16/77 16/77 16/77 10/78 11/78 11/78 11/78 11/78 11/78 11/78 11/78 11/78 11/80 12/80 10/80 1	Houston, Texas Fayetteville, Ark. Fayetteville, Ark. Fayetteville, Ark. Houston, Texas Houston, Texas Houston, Texas Houston, Texas Houston, Texas Fayetteville, Ark.	W W W W W W W W W W W W W W W W W W W	4-1 1-0 8-3 7-1 9-4 6-0 1-0 6-0 6-3 7-2 12-3 14-6 5-2 9-8 3-2 5-4 4-3 (1-1 17-2 6-1 3-2 (12) 7-4 (10) 5-3 6-3 7-2 8-1
55/75 16/76 11/76 11/76 11/76 11/76 11/76 11/78	Houston, Texas Fayetteville, Ark. Fayetteville, Ark. Fayetteville, Ark. Houston, Texas Houston, Houston, Houston, Houston, Houston, Houston,	W W W W W W W L L W W W W W W W W W W W	4-1 4-1 1-0 8-3 7-1 9-4 6-0 1-0 6-3 7-2 12-3 14-6 5-2 9-8 3-2 5-4 4-3 17-2 6-1 3-2 (12) 7-4 (10) 5-3 6-3
55/75 16/76 17/76 17/76 17/76 17/76 17/76 16/77 16	Houston, Texas Fayetteville, Ark. Fayetteville, Ark. Fayetteville, Ark. Houston, Texas Houston, Housto	W W W W W W W W W W W W W W W U L W L L W W U L W W W W	4-1 4-1 1-0 8-3 7-1 9-4 6-0 1-0 6-3 7-2 12-3 14-6 5-2 9-8 3-2 5-4 4-3 5-4 4-4 (11) 2-1 17-2 6-1 3-2 (12) 7-4 (10) 5-3 6-3 7-2 8-1 8-4 13-2 6-0 10-5
/5/75 /16/76 /17/76 /15/77 /16/77 /16/77 /16/77 /10/78 /10/78 /10/79	Houston, Texas Fayetteville, Ark. Fayetteville, Ark. Fayetteville, Ark. Houston, Texas Houston, Texas Houston, Texas Houston, Texas Fayetteville, Ark. Fayetteville, Ark. Fayetteville, Ark. Houston, Texas Fayetteville, Ark. Fay	W W W W W W W W W W W W W W W U L W L U W U U U W W W W	4-1 4-1 1-0 8-3 7-1 9-4 6-0 1-0 6-3 7-2 12-3 14-6 5-2 9-8 3-2 5-4 4-3 5-4 13-2 (12) 7-4 (10) 5-3 7-2 8-1 8-4 13-2 6-0

4/24/87

4/25/87

4/25/87

5/13/88

5/14/88

5/14/88

4/21/89

4/22/89

4/22/89

4/20/90

4/21/90

4/21/90

5/17/90

Houston, Texas

Houston, Texas

Houston, Texas

Fayetteville, Ark.

Fayetteville, Ark.

Fayetteville, Ark.

Houston, Texas

Houston, Texas

Houston, Texas

Fayetteville, Ark.

Fayetteville, Ark.

Fayetteville, Ark.

Austin, Texas!

W

4-3

5-1

3-0

6-1

10-1

9-8

10-2

3-1

8-4 9-1

6-5 7-5

3/26/92

Fayetteville, Ark.

2-1 (11)

3/8/91	Houston, Texas	L	4-3
3/9/91	Houston, Texas	W	8-4
3/9/91	Houston, Texas	Ĭ.	9-8
6/2/12	Houston, Texas+	W	1-0
2/26/16	Houston, Texas	W	5-2
L/ L0/ 10	riouston, rexus	"	3.2
SAINT L			
	ries Record: 9-0 Fayetteville, Ark.: 8-0		
	St. Louis, Mo.: 1-0		
DATE	SITE	W/L	SCORE
3/10/87	Fayetteville, Ark.	W	20-10
3/11/87	Fayetteville, Ark.	W	9-0
3/11/87	Fayetteville, Ark.	W	15-5
3/3/90	Fayetteville, Ark.	W	14-4
3/3/90	Fayetteville, Ark.	W	10-7
3/7/00	Fayetteville, Ark.	W	7-4
3/8/00	Fayetteville, Ark.	W	14-4
3/20/02	St. Louis, Mo.	W	6-4
4/7/10	Fayetteville, Ark.	W	32-8
4.4	,		
	USTON STATE		
	ries Record: 2-0 Neutral Sites: 2-0		
		w/ı	COORE
DATE 6/1/12	SITE Houston, Texas+	W/L W	SCORE 5-4
6/3/12	Houston, Texas+	W	5-1
	·		
SAN DIE			
	ries Record: 0-1 San Diego, Calif.: 0-1		
		w/s	
DATE 2/25/18	SITE San Diogo, Calif	W/L	SCORE 7-6
2/23/10	San Diego, Calif.	L	1-0
SAN DIE	GO STATE		
	eries Record: 9-1		
Record in	Fayetteville, Ark: 4-0		
	San Diego, Calif.: 4-1		
	Neutral Sites: 1-0		
DATE	SITE	W/L	SCORE
3/3/01	Minneapolis, Minn.	W	6-4
3/10/11	San Diego, Calif.	W	12-4
3/11/11	San Diego, Calif.	W	11-6
3/12/11	San Diego, Calif.	L	3-2
3/13/11	San Diego, Calif.	W	5-2
3/7/13	Fayetteville, Ark.	W	2-0
3/8/13	Fayetteville, Ark.	W	4-3
3/9/13	Fayetteville, Ark.	W	8-2
3/9/13	Fayetteville, Ark.	W	4-1
2/24/18	San Diego, Calif.	W	5-2
	•		
	ANCISCO eries Record: 0-1		
	Neutral Sites: 0-1		
DATE	SITE	W/L	SCORE
3/7/14	Berkeley, Calif.	L	2-1
	,		
	SE STATE		
	eries Record: 2-0 San Jose, Calif.: 2-0		
		w/:	-2005
DATE 3/18/95	SITE San Jose, Calif.	W/L W	SCORE 12-8
3/19/95	San Jose, Calif.	W	7-4
SANTA C			
Overall Se	eries Record: 1-0		
Record at	Neutral Sites: 1-0		
DATE	SITE	W/L	SCORE
3/17/95	San Jose, Calif.	W	10-3
conos.	OF THE 0745"		
	of THE OZARKS eries Record: 8-1		
	Fayetteville, Ark.: 8-1		
		w/ı	CCORE
DATE 3/23/84	SITE Fayetteville, Ark.	W/L W	SCORE 6-2
3/19/85		W	4-3
	Fayetteville, Ark.	W	
3/19/85	Fayetteville, Ark.	W	6-0
4/20/87 3/22/89	Fayetteville, Ark. Fayetteville, Ark.	W	12-1 14-5
		W	10-0
3/22/89	Fayetteville, Ark.	**	
4/4/90	Fayetteville, Ark.	L W	5-1 15-5
2/19/91	Fayetteville, Ark.	W	15-5

SIENA			, -
Overall Se	ries Record: 3-0		
Record in	Fayetteville, Ark.: 3-0		
DATE	SITE	W/L	SCORI
3/7/08	Fayetteville, Ark.	W	14-
3/8/08	Fayetteville, Ark.	W	17-
3/9/08	Fayetteville, Ark.	W	10-4
SIII-FDV	VARDSVILLE		
	ries Record: 1-1		
	Fayetteville, Ark.: 1-1		
DATE	SITE	W/L	SCORI
3/29/76	Fayetteville, Ark.		5-
3/29/76	Fayetteville, Ark.	W	7-
cuu			
Overall Se	ries Record: 22-4		
	Fayetteville, Ark.: 11-0		
	Dallas, Texas: 11-4		
DATE	SITE	W/L	SCOR
4/4/61	Dallas, Texas	L W	7- 11-
4/5/61 4/4/67	Dallas, Texas	W	4-
	Fayetteville, Ark.	VV	4
		W	0
4/4/67	Fayetteville, Ark.	W	
4/4/67 4/22/69	Fayetteville, Ark. Dallas, Texas	Ĺ	8-
4/4/67 4/22/69 1973	Fayetteville, Ark. Dallas, Texas Dallas, Texas	L W	8-
4/4/67 4/22/69 1973 1973	Fayetteville, Ark. Dallas, Texas Dallas, Texas Dallas, Texas	L W W	8- 3- 4-
4/4/67 4/22/69 1973 1973 3/15/74	Fayetteville, Ark. Dallas, Texas Dallas, Texas Dallas, Texas Fayetteville, Ark.	L W W	8- 3 4- 4-
4/4/67 4/22/69 1973 1973 3/15/74 3/16/74	Fayetteville, Ark. Dallas, Texas Dallas, Texas Dallas, Texas Fayetteville, Ark. Fayetteville, Ark.	L W W W	8- 3 ⁻ 4- 4- 11-
4/4/67 4/22/69 1973 1973 3/15/74 3/16/74	Fayetteville, Ark. Dallas, Texas Dallas, Texas Dallas, Texas Fayetteville, Ark. Fayetteville, Ark. Fayetteville, Ark.	W W W W	8- 3 4- 4- 11- 6-
4/4/67 4/22/69 1973 1973 3/15/74 3/16/74 3/16/74 1975	Fayetteville, Ark. Dallas, Texas Dallas, Texas Dallas, Texas Fayetteville, Ark. Fayetteville, Ark. Fayetteville, Ark. Dallas, Texas	W W W W W	8- 3 4- 4- 11- 6- 4
4/4/67 4/22/69 1973 1973 3/15/74 3/16/74 3/16/74 1975 3/26/76	Fayetteville, Ark. Dallas, Texas Dallas, Texas Dallas, Texas Fayetteville, Ark. Fayetteville, Ark. Fayetteville, Ark. Dallas, Texas Dallas, Texas	U W W W W W	8- 3 4- 4- 11- 6- 4 17-
4/4/67 4/22/69 1973 1973 3/15/74 3/16/74 3/16/74 1975 3/26/76 3/27/76	Fayetteville, Ark. Dallas, Texas Dallas, Texas Dallas, Texas Fayetteville, Ark. Fayetteville, Ark. Fayetteville, Ark. Dallas, Texas Dallas, Texas Dallas, Texas	L W W W W W	8- 3 4- 4- 11- 6- 4 17- 10
4/4/67 4/22/69 1973 1973 3/15/74 3/16/74 1975 3/26/76 3/27/76	Fayetteville, Ark. Dallas, Texas Dallas, Texas Dallas, Texas Fayetteville, Ark. Fayetteville, Ark. Fayetteville, Ark. Dallas, Texas Dallas, Texas Dallas, Texas Dallas, Texas	U W W W W W W	8- 3 4- 4- 11- 6- 4 17- 10
4/4/67 4/22/69 1973 1973 3/15/74 3/16/74 1975 3/26/76 3/27/76 3/27/76 3/25/77	Fayetteville, Ark. Dallas, Texas Dallas, Texas Dallas, Texas Fayetteville, Ark. Fayetteville, Ark. Fayetteville, Ark. Dallas, Texas Dallas, Texas Dallas, Texas Dallas, Texas Fayetteville, Ark.	L W W W W W W	8- 3 4- 4- 11- 6- 4 17- 10 2
4/4/67 4/22/69 1973 1973 3/15/74 3/16/74 1975 3/26/76 3/27/76 3/27/76 3/25/77 3/26/77	Fayetteville, Ark. Dallas, Texas Dallas, Texas Dallas, Texas Payetteville, Ark. Fayetteville, Ark. Fayetteville, Ark. Dallas, Texas Dallas, Texas Dallas, Texas Dallas, Texas Fayetteville, Ark. Fayetteville, Ark. Fayetteville, Ark.	L W W W W W W W	8- 3 4- 41- 6- 4 17- 10 2 1-
4/4/67 4/22/69 1973 1973 3/15/74 3/16/74 1975 3/26/76 3/27/76 3/27/76 3/25/77 3/26/77	Fayetteville, Ark. Dallas, Texas Dallas, Texas Dallas, Texas Payetteville, Ark. Fayetteville, Ark. Fayetteville, Ark. Dallas, Texas Dallas, Texas Dallas, Texas Dallas, Texas Fayetteville, Ark. Fayetteville, Ark. Fayetteville, Ark. Fayetteville, Ark.	L W W W W W W W W	8- 3 4- 4- 11- 6- 4 17- 10 2- 1- 4
4/4/67 4/22/69 1973 1973 3/16/74 3/16/74 1975 3/26/76 3/27/76 3/27/76 3/25/77 3/26/77 3/26/77 3/31/78	Fayetteville, Ark. Dallas, Texas Dallas, Texas Dallas, Texas Dallas, Texas Fayetteville, Ark. Fayetteville, Ark. Fayetteville, Ark. Dallas, Texas Dallas, Texas Dallas, Texas Dallas, Texas Dallas, Texas Fayetteville, Ark. Fayetteville, Ark. Fayetteville, Ark. Dallas, Texas	L W W W W W W W	8- 3 4- 11- 6- 4 17- 10 2 1- 4 3 5-
4/4/67 4/22/69 1973 1973 3/15/74 3/16/74 1975 3/26/76 3/27/76 3/25/77 3/26/77 3/26/77 3/26/77 3/26/77	Fayetteville, Ark. Dallas, Texas Dallas, Texas Dallas, Texas Dallas, Texas Fayetteville, Ark. Fayetteville, Ark. Fayetteville, Ark. Dallas, Texas Dallas, Texas Dallas, Texas Dallas, Texas Fayetteville, Ark. Fayetteville, Ark. Fayetteville, Ark. Dallas, Texas Dallas, Texas Dallas, Texas	L W W W W W W W W	8- 3 4- 4- 11- 6- 4 17- 100 2 1- 4 3 5- 9-
4/4/67 4/22/69 1973 1973 3/15/74 3/15/74 3/16/74 1975 3/26/76 3/27/76 3/25/77 3/26/77 3/26/77 3/26/77 3/26/77	Fayetteville, Ark. Dallas, Texas Dallas, Texas Dallas, Texas Dallas, Texas Fayetteville, Ark. Fayetteville, Ark. Dallas, Texas Dallas, Texas Dallas, Texas Dallas, Texas Dallas, Texas Fayetteville, Ark. Fayetteville, Ark. Fayetteville, Ark. Dallas, Texas Dallas, Texas Dallas, Texas Dallas, Texas Dallas, Texas Dallas, Texas	L W W W W W W W W W	8- 3 4- 11- 6- 4 17- 100 2 1- 4 3 5- 9- 6-
4/4/67 4/22/69 1973 3/15/74 3/16/74 3/16/74 3/26/76 3/25/76 3/27/76 3/25/77 3/26/77 3/26/77 3/3/3/78 4/1/78 3/30/79	Fayetteville, Ark. Dallas, Texas Dallas, Texas Dallas, Texas Dallas, Texas Fayetteville, Ark. Fayetteville, Ark. Fayetteville, Ark. Dallas, Texas Dallas, Texas Dallas, Texas Dallas, Texas Fayetteville, Ark. Fayetteville, Ark. Fayetteville, Ark. Dallas, Texas Dallas, Texas Dallas, Texas Dallas, Texas Dallas, Texas Dallas, Texas Fayetteville, Ark.	L W W W W W W W W W W	8- 3 4- 4- 11- 6- 4 17- 10 2 1- 4 3 5- 9- 6- 3
4/4/67 4/22/69 1973 1973 3/15/74 3/16/74 3/16/74 1975 3/26/76 3/27/76 3/25/77 3/26/77 3/26/77 3/31/78 4/1/78 3/30/79 3/31/79	Fayetteville, Ark. Dallas, Texas Dallas, Texas Dallas, Texas Dallas, Texas Fayetteville, Ark. Fayetteville, Ark. Dallas, Texas Dallas, Texas Dallas, Texas Dallas, Texas Dallas, Texas Dallas, Texas Fayetteville, Ark. Fayetteville, Ark. Fayetteville, Ark. Dallas, Texas	L W W W W W W W W W W	8- 8- 3 4- 4- 11- 6- 4 17- 100 2: 1- 4 3 5- 9- 6- 3 3
4/4/67 4/22/69 1973 3/15/74 3/16/74 3/16/74 1975 3/26/76 3/27/76 3/27/76 3/26/77 3/26/77 3/26/77 3/3/26/77 3/3/3/78 4/1/78 4/1/78 3/3/3/79 3/3/1/79	Fayetteville, Ark. Dallas, Texas Dallas, Texas Dallas, Texas Dallas, Texas Fayetteville, Ark. Fayetteville, Ark. Fayetteville, Ark. Dallas, Texas Dallas, Texas Dallas, Texas Dallas, Texas Dallas, Texas Fayetteville, Ark. Fayetteville, Ark. Dallas, Texas Dallas, Texas Dallas, Texas Dallas, Texas Fayetteville, Ark. Fayetteville, Ark. Fayetteville, Ark. Fayetteville, Ark. Fayetteville, Ark. Fayetteville, Ark.	L W W W W W W W W W W W	8- 3 4- 4- 11- 6- 4 17- 100 2- 1- 4 3 5- 9- 6- 3 3
4/4/67 4/22/69 1973 1973 3/15/74 3/16/74 3/16/74 1975 3/26/76 3/27/76 3/25/77 3/26/77 3/26/77 3/31/78 4/1/78 3/30/79 3/31/79	Fayetteville, Ark. Dallas, Texas Dallas, Texas Dallas, Texas Dallas, Texas Fayetteville, Ark. Fayetteville, Ark. Dallas, Texas Dallas, Texas Dallas, Texas Dallas, Texas Dallas, Texas Dallas, Texas Fayetteville, Ark. Fayetteville, Ark. Fayetteville, Ark. Dallas, Texas	L W W W W W W W W W W W	8- 3 4- 4- 11- 6- 4 17- 10 2 1- 4 3 5- 9- 6- 3

SOUTH ALABAMA			
Overall Series Record: 3-2			
Record in Fayetteville, Ark.: 1-2			
Record in Mobile, Ala.: 2-0			

DATE	SITE	W/L	SCORE
2/12/06	Mobile, Ala.	W	8-7
2/28/14	Fayetteville, Ark.	W	2-
3/1/14	Fayetteville, Ark.	L	2-
3/1/14	Fayetteville, Ark.	L	5-3
2/21/15	Mobile, Ala.	W	7-0

SOUTH CAROLINA Overall Series Record: 42-34 Record in Fayetteville, Ark.: 22-12 Record in Columbia, S.C.: 14-16 Record at Neutral Sites: 6-6

13-3

nccoru ut	incutiui Sites. 0 0		
DATE	SITE	W/L	SCORE
5/31/85	Omaha, Neb.+	W	1-0
3/28/92	Fayetteville, Ark.	W	8-3
3/28/92	Fayetteville, Ark.	W	7-2
3/29/92	Fayetteville, Ark.	L	20-11
5/13/92	New Orleans, La.!	W	8-6
5/15/92	New Orleans, La.!	L	9-5
4/3/93	Columbia, S.C.	L	18-11
4/3/93	Columbia, S.C.	L	8-1
4/4/93	Columbia, S.C.	L	5-3
3/29/96	Fayetteville, Ark.	W	8-1
3/30/96	Fayetteville, Ark.	W	2-1
3/31/96	Fayetteville, Ark.	L	13-2
3/28/97	Columbia, S.C.	W	11-8
3/29/97	Columbia, S.C.	L	14-9
3/30/97	Columbia, S.C.	W	30-7
3/6/98	Fayetteville, Ark.	W	11-1
3/8/98	Fayetteville, Ark.	W	17-16
5/14/99	Columbia, S.C.	W	8-2
5/15/99	Columbia, S.C.	L	16-6
5/16/99	Columbia, S.C.	W	13-5
5/5/00	Fayetteville, Ark.	L	8-2
5/6/00	Fayetteville, Ark.	W	11-10



|| SERIES HISTORY

\mathcal{H}	II STILLS	111310K1	
5/7/00	Fayetteville, Ark.	W	9-3
3/9/01	Columbia, S.C.	Ĺ	16-5
3/10/01	Columbia, S.C.	L	7-4
3/11/01	Columbia, S.C.	Ĺ	9-3
4/5/02	Fayetteville, Ark.	W	7-4
4/6/02	Fayetteville, Ark.	W	8-7 (15)
5/22/02	Hoover, Ala.!	Ľ	10-1
5/24/02	Hoover, Ala.!	L	4-1
3/14/03	Columbia, S.C.	L	7-2
3/16/03	Columbia, S.C.	W	2-1
3/16/03	Columbia, S.C.	W	4-1
3/26/04	Fayetteville, Ark.	W	5-3
3/27/04	Fayetteville, Ark.	W	5-4
3/28/04	Fayetteville, Ark.	Ĺ	10-2
5/29/04	Hoover, Ala.!	L	3-2
3/18/05	Columbia, S.C.	W	9-1
3/19/05	Columbia, S.C.	L	12-3
3/20/05	Columbia, S.C.	W	5-3
5/24/07	Hoover, Ala.!	W	6-0
5/26/07	Hoover, Ala.!	W	3-2
5/9/08	Fayetteville, Ark.	W	12-11
5/10/08	Fayetteville, Ark.	W	6-3
5/11/08	Fayetteville, Ark.	W	4-2
4/3/09	Columbia, S.C.	W	6-4
4/4/09	Columbia, S.C.	L	9-1
4/5/09	Columbia, S.C.	W	7-4
5/14/10	Fayetteville, Ark.	L	3-2
5/15/10	Fayetteville, Ark.	L	5-0
5/16/10	Fayetteville, Ark.	L	5-3
5/13/11	Columbia, S.C.	W	6-2
5/14/11	Columbia, S.C.	L	6-5
5/15/11	Columbia, S.C.	L	7-1
5/4/12	Fayetteville, Ark.	L	8-6 (10)
5/5/12	Fayetteville, Ark.	W L	7-6
5/6/12	Fayetteville, Ark. Omaha, Neb.+	W	10-7 2-1
6/18/12	Omaha. Neb.+	L	2-0
6/21/12 6/22/12	Omaha, Neb.+	L	3-2
3/22/13	Columbia, S.C.	W	15-3
3/23/13	Columbia, S.C.	W	4-2
3/24/13	Columbia, S.C.	W	5-3 (11)
4/4/14	Fayetteville, Ark.	ï	2-1
4/4/14	Fayetteville, Ark.	W	4-1
4/5/14	Fayetteville, Ark.	W	7-0
3/18/16	Columbia, S.C.	Ľ	10-6
3/19/16	Columbia, S.C.	Ĺ	6-2
3/20/16	Columbia, S.C.	Ĺ	8-6
4/12/18	Fayetteville, Ark.	L	3-2
4/14/18	Fayetteville, Ark.	W	2-0
4/14/18	Fayetteville, Ark.	W	3-0
5/23/18	Hoover, Ala.!	W	13-8
6/9/18	Fayetteville, Ark.+	W	9-3
6/10/18	Fayetteville, Ark.+	L	8-5
6/11/18	Fayetteville, Ark.+	W	14-4

				
รด	UTH	DΔ	KΩ	TΔ

Overall Series Record: 6-0 Record in Fayetteville, Ala.: 6-0

DATE	SITE	W/L	SCORE
4/13/79	Fayetteville, Ark.	W	4-0
4/13/79	Fayetteville, Ark.	W	7-0
4/14/79	Fayetteville, Ark.	W	7-1
4/14/79	Fayetteville, Ark.	W	8-1
3/9/82	Fayetteville, Ark.	W	12-4
3/9/82	Fayetteville, Ark.	W	10-0

SOUTH DAKOTA STATE

Overall Series Record: 3-1 Record in Fayetteville, Ark.: 3-1

DATE	SITE	W/L	SCORE
3/5/08	Fayetteville, Ark.	W	13-1
3/5/08	Fayetteville, Ark.	W	20-4
3/9/10	Fayetteville, Ark.	L	3-2
3/10/10	Fayetteville, Ark.	W	21-2

SOUTHEAST MISSOURI STATE

Overall Series Record: 6-5 Record in Fayetteville, Ark.: 6-5

DATE	SITE	W/L	SCORE
4/12/95	Fayetteville, Ark.	W	10-6
3/26/96	Fayetteville, Ark.	W	8-3
2/11/00	Fayetteville, Ark.	W	4-3
2/12/00	Fayetteville, Ark.	W	3-1
2/13/00	Fayetteville, Ark.	L	8-7
5/14/02	Fayetteville, Ark.	L	5-1
5/15/02	Fayetteville, Ark.	L	5-4
5/3/11	Favetteville, Ark.	W	10-0

I	5/4/11	Fayetteville, Ark.	L	5-6
	3/17/15	Fayetteville, Ark.	W	4-3
	3/18/15	Fayetteville, Ark.	L	12-11
ı				

SOUTHEAST OKLAHOMA STATE

Overall Series Record: 6-0 Record in Fayetteville, Ark.: 6-0

DATE	SITE	W/L	SCORE
3/5/85	Fayetteville, Ark.	W	15-6
4/28/87	Fayetteville, Ark.	W	14-10
4/25/88	Fayetteville, Ark.	W	10-5
4/26/88	Fayetteville, Ark.	W	15-13
4/9/89	Fayetteville, Ark.	W	11-1
3/4/94	Fayetteville, Ark.	W	13-6

SOUTHERN CALIFORNIA

Overall Series Record: 2-2 Record in Fayetteville, Ark.: 2-1 Record at Neutral Sites: 0-1

DATE	SITE	W/L	SCORE
5/24/96	Lubbock, Texas+	L	15-5
3/2/18	Fayetteville, Ark.	W	4-0
3/3/18	Fayetteville, Ark.	L	3-1
3/4/18	Fayetteville, Ark.	W	7-6 (8 inn.)

SOUTHERN ILLINOIS

Overall Series Record: 3-6 Record in Fayetteville, Ark.: 3-6

DATE	SITE	W/L	SCORE
5/5/66	Fayetteville, Ark.	L	7-0
3/4/79	Fayetteville, Ark.	L	3-2
3/4/79	Fayetteville, Ark.	L	18-5
3/9/80	Fayetteville, Ark.	W	6-5
3/9/80	Fayetteville, Ark.	L	8-4
3/2/82	Fayetteville, Ark.	L	3-0
3/2/82	Fayetteville, Ark.	W	2-1
3/1/83	Fayetteville, Ark.	L	7-3
3/1/83	Fayetteville, Ark.	W	6-2

SOUTHERN MISS

Overall Series Record: 5-8 Record in Fayetteville, Ark.: 3-1 Record in Hattiesburg, Miss.: 2-7

DATE	SITE	W/L	SCOR
4/12/63	Hattiesburg, Miss.	L	5-4
4/13/63	Hattiesburg, Miss.	L	4-(
4/16/65	Hattiesburg, Miss.	L	4-
4/17/65	Hattiesburg, Miss.	L	15-1
4/13/66	Hattiesburg, Miss.	L	13-0
4/14/66	Hattiesburg, Miss.	L	19-0
3/11/94	Fayetteville, Ark.	W	4-
3/12/94	Fayetteville, Ark.	W	16-1
3/13/94	Fayetteville, Ark.	L	9-8 (10
3/10/95	Hattiesburg, Miss.	W	10-
3/11/95	Hattiesburg, Miss.	L	4-3 (12
3/12/95	Hattiesburg, Miss.	W	8-
6/2/18	Fayetteville, Ark.+	W	10-

SOUTHWEST BAPTIST

Overall Series Record: 18-0 Record in Fayetteville, Ark.: 18-0

DATE	SITE	W/L	SCORE
3/13/76	Fayetteville, Ark.	W	9-1
3/13/76	Fayetteville, Ark.	W	6-1
3/5/79	Fayetteville, Ark.	W	5-0
3/5/79	Fayetteville, Ark.	W	9-2
3/12/80	Fayetteville, Ark.	W	10-3
3/12/80	Fayetteville, Ark.	W	11-1
3/17/81	Fayetteville, Ark.	W	20-9
3/17/81	Fayetteville, Ark.	W	8-3
2/26/83	Fayetteville, Ark.	W	10-1
2/26/83	Fayetteville, Ark.	W	8-2
3/21/84	Fayetteville, Ark.	W	21-0
3/21/84	Fayetteville, Ark.	W	33-4
4/18/88	Fayetteville, Ark.	W	16-3
3/21/89	Fayetteville, Ark.	W	12-1
2/22/93	Fayetteville, Ark.	W	21-5
2/22/94	Fayetteville, Ark.	W	15-6
2/21/95	Fayetteville, Ark.	W	10-1
2/23/98	Fayetteville, Ark.	W	20-2

SOUTHWESTERN (OKLA.) STATE

Overall Series Record: 1-3 Record in Fayetteville, Ark.: 1-3

DATE	SITE	W/L	SCORE
4/6/72	Fayetteville, Ark.	L	6-2
4/8/75	Favetteville, Ark.	L	8-7

4/8/75	Fayetteville, Ark.	L	7-4
3/1/77	Fayetteville, Ark.	W	2-0

STANFORD

Overall Series Record: 1-3 Record in Palo Alto, Calif.: 0-1 Record at Neutral Sites: 1-2

DATE	SITE	W/L	SCORE
6/6/85	Omaha, Neb.+	W	10-4
5/24/86	Stillwater, Okla.+	L	1-0
5/27/95	Wichita, Kan.+	L	10-3
5/31/08	Palo Alto, Calif.+	L	5-

ST. CLOUD STATE

Overall Series Record: 2-0-1 Record in Fayetteville, Ark.: 2-0-1

DATE	SITE	W/L	SCORE
1971	Fayetteville, Ark.	W	8-7
3/20/72	Fayetteville, Ark.	W	9-6
3/19/73	Fayetteville, Ark.	T	17-17

ST. EDWARDS

Overall Series Record: 1-1 Record in Austin, Texas: 0-1 Record at Neutral Sites: 1-0

DATE	SITE	W/L	SCORE
3/31/67	San Antonio, Texas	W	8-6
1970	Austin, Texas	L	8-7

STEPHEN F. AUSTIN

Overall Series Record: 7-0 Record in Fayetteville, Ark.: 6-0 Record at Neutral Sites: 1-0

DATE	SITE	W/L	SCORE
3/13/89	Fayetteville, Ark.	W	9-
2/18/06	Edinburg, Texas	W	15-7
4/17/12	Fayetteville, Ark.	W	8-3
4/17/12	Fayetteville, Ark.	W	4-3
4/15/14	Fayetteville, Ark.	W	7-2
4/14/15	Fayetteville, Ark.	W	8-2
4/15/15	Fayetteville, Ark.	W	15-3

ST. JOHN'S

Overall Series Record: 4-0 Record in Fayetteville, Ark.: 3-0 Record at Neutral Sites: 1-0

DATE	SITE	W/L	SCORE
2/20/04	Fayetteville, Ark.	W	14-7
2/21/04	Fayetteville, Ark.	W	6-5
2/22/04	Fayetteville, Ark.	W	14-3
5/31/15	Stillwater, Okla.+	W	4-3

ST. MARY'S (TEXAS)

Overall Series Record: 2-2 Record in San Antonio, Texas: 2-2

DATE	SITE	W/L	SCORE
3/25/68	San Antonio, Texas	W	3-2
1970	San Antonio, Texas	W	8-1
3/26/70	San Antonio, Texas	L	1-0
3/29/71	San Antonio, Texas	L	4-2

ST. OLAF

Overall Series Record: 2-0 Record in Fayetteville, Texas: 2-0

DATE	SITE	W/L	SCORE
3/27/73	Fayetteville, Ark.	W	4-0
3/27/89	Fayetteville, Ark.	W	11-3

TCU

Overall Series Record: 45-19 Record in Fayetteville, Ark.: 25-2 Record in Fort Worth, Texas: 19-17 Record at Neutral Sites: 1-0

DATE	SITE	W/L	SCORE
4/3/61	Fort Worth, Texas	W	7-4
3/22/66	Fort Worth, Texas	L	9-3
4/21/69	Fort Worth, Texas	L	14-13
4/12/74	Fort Worth, Texas	L	8-2
4/13/74	Fort Worth, Texas	L	6-5
4/13/74	Fort Worth, Texas	L	5-3
4/11/75	Fort Worth, Texas	L	9-8
4/12/75	Fort Worth, Texas	L	13-1
4/12/75	Fort Worth Texas		4-2

SERIES HISTORY ||

	λ
- 7	$\boldsymbol{\leftarrow}$
_	. /

4/2/76	Fayetteville, Ark.	W	7-5
4/3/76	Fayetteville, Ark.	L	6-5
4/3/76	Fayetteville, Ark.	W	7-6
4/1/77	Fort Worth, Texas	L	5-2
4/2/77	Fort Worth, Texas	W	3-0
4/2/77	Fort Worth, Texas	W	6-5
3/24/78	Fayetteville, Ark.	W	6-3
3/25/78	Fayetteville, Ark.	W	4-3
3/25/78	Fayetteville, Ark.	W	7-2
3/23/79	Fort Worth, Texas	W	7-1
3/24/79	Fort Worth, Texas	W	10-1
3/24/79	Fort Worth, Texas	W	9-4
4/25/80	Fayetteville, Ark.	W	5-1
4/26/80	Fayetteville, Ark.	W	3-2
4/26/80	Fayetteville, Ark.	W	18-17
3/13/81	Fort Worth, Texas	W	4-1
3/14/81	Fort Worth, Texas	L	6-5
3/14/81	Fort Worth, Texas	L	6-5
3/13/82	Fayetteville, Ark.	W	3-1
3/13/82	Fayetteville, Ark.	W	2-1
3/13/82	Fayetteville, Ark.	W	8-4
4/23/83	Fort Worth, Texas	W	4-3
4/23/83	Fort Worth, Texas	W	10-5
4/24/83	Fort Worth, Texas	W	9-3
4/28/84	Fayetteville, Ark.	W	6-5
4/28/84	Fayetteville, Ark.	W	8-5
4/29/84	Fayetteville, Ark.	W	6-5 (10)
4/19/85	Fort Worth, Texas	W	19-7
4/20/85	Fort Worth, Texas	L	4-3
4/20/85	Fort Worth, Texas	W	12-6
4/18/86	Fayetteville, Ark.	W	13-3
4/20/86	Fayetteville, Ark.	W	7-6
4/20/86	Fayetteville, Ark.	W	6-5 (10)
4/10/87	Fort Worth, Texas	W	9-7
4/11/87	Fort Worth, Texas	L	7-6
4/11/87	Fort Worth, Texas	W	13-7
4/15/88	Fayetteville, Ark.	W	3-2
4/16/88	Fayetteville, Ark.	L	3-1
4/16/88	Fayetteville, Ark.	W	3-2
4/7/89	Fort Worth, Texas	W	5-4
4/8/89	Fort Worth, Texas	W	8-6
4/8/89	Fort Worth, Texas	W	11-3
4/6/90	Fayetteville, Ark.	W	10-3
4/7/90	Fayetteville, Ark.	W	4-3
4/7/90	Fayetteville, Ark.	W	7-3
4/12/91	Fort Worth, Texas	L	4-1
4/13/91	Fort Worth, Texas	W	12-2
4/14/91	Fort Worth, Texas	W	12-6
2/11/94	Fort Worth, Texas	L	7-3
2/12/94	Fort Worth, Texas	L	21-4
2/13/94	Fort Worth, Texas	L	6-4 (13)
3/4/95	Fayetteville, Ark.	W	9-7
3/5/95	Fayetteville, Ark.	W	8-4
3/5/95	Fayetteville, Ark.	W	3-2
2/17/06	Edinburg, Texas	W	5-2

TENNESSEE

Overall Series Record: 33-27 Record in Fayetteville, Ark.: 16-10 Record in Knoxville, Tenn.: 14-16 Record at Neutral Sites: 3-1

DATE	SITE	W/L	SCORE
3/14/92	Seattle, Wash.	W	1-0
3/25/94	Fayetteville, Ark.	L	8-4
3/26/94	Fayetteville, Ark.	L	12-11 (10)
3/27/94	Fayetteville, Ark.	W	17-11
3/24/95	Knoxville, Tenn.	L	7-0
3/25/95	Knoxville, Tenn.	L	5-4 (12)
3/26/95	Knoxville, Tenn.	L	5-4
3/9/96	Fayetteville, Ark.	L	9-3
3/9/96	Fayetteville, Ark.	L	4-3
3/10/96	Fayetteville, Ark.	W	15-3
3/7/97	Knoxville, Tenn.	L	5-3
3/8/97	Knoxville, Tenn.	L	13-10
3/9/97	Knoxville, Tenn.	L	13-12
4/17/98	Knoxville, Tenn.	W	11-8
3/26/99	Fayetteville, Ark.	W	10-6
3/27/99	Fayetteville, Ark.	W	7-3
3/28/99	Fayetteville, Ark.	W	13-12
3/10/00	Knoxville, Tenn.	W	10-5
3/11/00	Knoxville, Tenn.	W	14-5
3/12/00	Knoxville, Tenn.	L	14-0
4/20/01	Knoxville, Tenn.	L	8-7
4/21/01	Knoxville, Tenn.	L	6-3
4/22/01	Knoxville, Tenn.	W	14-1
4/19/02	Fayetteville, Ark.	L	14-9
4/20/02	Fayetteville, Ark.	W	7-6 (12)
4/21/02	Fayetteville, Ark.	W	9-2
5/9/03	Knoxville, Tenn.	L	1-0 (12)

5/10/03	Knoxville, Tenn.	L	8-1
5/11/03	Knoxville, Tenn.	L	4-3 (11)
4/30/04	Fayetteville, Ark.	L	9-3
5/1/04	Fayetteville, Ark.	W	4-1
5/2/04	Fayetteville, Ark.	W	5-3
5/26/04	Hoover, Ala.!	L	8-6
5/28/04	Hoover, Ala.!	W	4-1
4/15/05	Knoxville, Tenn.	W	4-1
4/16/05	Knoxville, Tenn.	L	8-2
4/17/05	Knoxville, Tenn.	L	4-3
3/31/06	Fayetteville, Ark.	W	6-1
4/1/06	Fayetteville, Ark.	L	11-6
4/2/06	Fayetteville, Ark.	W	13-11
3/30/07	Knoxville, Tenn.	W	6-2
3/31/07	Knoxville, Tenn.	W	4-3
4/1/07	Knoxville, Tenn.	W	11-7
4/18/08	Fayetteville, Ark.	W	5-4
4/19/08	Fayetteville, Ark.	W	5-4 (10)
4/20/08	Fayetteville, Ark.	L	7-6 (10)
4/24/09	Knoxville, Tenn.	W	9-3
4/25/09	Knoxville, Tenn.	L	5-4
4/26/09	Knoxville, Tenn.	W	15-8
5/17/12	Knoxville, Tenn.	W	8-0
5/18/12	Knoxville, Tenn.	W	10-3
5/19/12	Knoxville, Tenn.	W	8-2
5/10/13	Fayetteville, Ark.	L	8-3
5/11/13	Fayetteville, Ark.	W	11-1
5/12/13	Fayetteville, Ark.	W	10-2
5/8/15	Fayetteville, Ark.	L	5-4
5/10/15	Fayetteville, Ark.	W	5-2
5/19/15	Hoover, Ala.!	W	2-1
5/4/17	Knoxville, Tenn.	L	5-4
5/6/17	Knoxville, Tenn.	W	2-0
	·		

TEXAS

3/23/85

Fayetteville, Ark.

Overall Series Record: 31-54 Record in Fayetteville, Ark.: 14-15 Record in Austin, Texas: 13-28 Record at Neutral Sites: 4-11

DATE	SITE	W/L	SCORE
3/29/74	Fayetteville, Ark.		19-4
3/30/74	Fayetteville, Ark.	Ĺ	3-2
3/30/74	Fayetteville, Ark.	W	8-5
3/29/75	Austin, Texas	Ľ	6-1
3/29/75	Austin, Texas	Ĺ	5-1
3/29/75	Austin, Texas	Ĺ	3-2
4/23/76	Austin, Texas	Ĺ	10-1
4/24/76	Austin, Texas	Ĺ	6-3
4/24/76	Austin, Texas	W	5-2
4/22/77	Fayetteville, Ark.	i.	5-1
4/23/77	Fayetteville, Ark.	Ī.	7-1
4/23/77	Fayetteville, Ark.	W	1-0
5/14/77	Austin, Texas!	L.	8-1
3/3/78	Austin, Texas	W	5-4
3/4/78	Austin, Texas	W	2-1
3/4/78	Austin, Texas	i.	8-3
3/2/79	Fayetteville, Ark.	W	2-0
3/3/79	Fayetteville, Ark.	Ü.	3-2
3/3/79	Fayetteville, Ark.	Ĺ	1-0
5/13/79	Austin, Texas!	Ĺ	6-2
5/14/79	Austin, Texas!	Ĺ	12-6
6/5/79	Omaha, Neb.+	W	9-4
4/4/80	Austin, Texas	W	2-1
4/5/80	Austin, Texas	Ï.	15-3
4/5/80	Austin, Texas	W	8-6
5/8/80	College Station, Texas!	Ĺ	6-4
5/9/80	College Station, Texas!	W	8-7
5/10/80	College Station, Texas!	Ĺ	9-4
4/3/81	Fayetteville, Ark.	W	7-0
4/4/81	Fayetteville, Ark.	Ĺ	5-4
4/4/81	Fayetteville, Ark.	Ĺ	8-6
5/18/81	Austin, Texas!	L	11-1
4/2/82	Austin, Texas	W	8-1
4/3/82	Austin, Texas	Ĺ	11-5
4/3/82	Austin, Texas	L	5-2
5/15/82	College Station, Texas!	Ĺ	8-0
3/27/83	Little Rock, Ark.	Ĺ	9-4
3/27/83	Little Rock, Ark.	L	6-1
3/27/83	Little Rock, Ark.	Ĺ	11-9
5/14/83	Austin, Texas!	Ĺ	9-2
5/15/83	Austin, Texas!	W	5-4
5/16/83	Austin, Texas!	Ĺ	14-0
3/30/84	Austin, Texas	Ĺ	5-2
3/31/84	Austin, Texas	Ĺ	7-5
3/31/84	Austin, Texas	W	13-4
5/11/84	Austin, Texas!	Ľ	8-1
3/22/85	Fayetteville, Ark.	W	5-4
3/23/85	Fayetteville, Ark.	W	2-1
	,		

5/18/85	Fayetteville, Ark.!	W	9-5
5/19/85	Fayetteville, Ark.!	W	10-6
6/8/85	Omaha, Neb.+	L	8-7
3/21/86	Austin, Texas	L	8-0
3/22/86	Austin, Texas	W	3-0
3/22/86	Austin, Texas	L	12-3
5/1/87	Fayetteville, Ark.	L	9-5
5/2/87	Fayetteville, Ark.	W	9-3
5/2/87	Fayetteville, Ark.	L	4-1
5/17/87	Austin, Texas!	L	10-3
5/18/87	Austin, Texas!	L	3-2
5/30/87	Omaha, Neb.+	L	13-6
5/7/88	Austin, Texas	W	5-0
5/8/88	Austin, Texas	L	8-1
5/8/88	Austin, Texas	L	15-2
5/20/88	Fayetteville, Ark.!	L	7-1
4/28/89	Fayetteville, Ark.	L	5-4
4/29/89	Fayetteville, Ark.	W	8-4
4/29/89	Fayetteville, Ark.	W	14-7
5/18/89	College Station, Texas!	L	8-3
5/20/89	College Station, Texas!	L	9-1
4/27/90	Austin, Texas	W	13-11
4/28/90	Austin, Texas	L	4-3
4/28/90	Austin, Texas	W	6-5
5/18/90	Austin, Texas!	L	11-4
5/3/91	Fayetteville, Ark.	L	4-2
5/4/91	Fayetteville, Ark.	L	3-2
5/4/91	Fayetteville, Ark.	W	4-2
6/18/04	Omaha, Neb.+	L	13-2
6/4/05	Austin, Texas+	W	9-2
6/5/05	Austin, Texas+	L	19-8
6/6/05	Austin, Texas+	L	5-2
3/4/12	Houston, Texas	W	7-3
3/13/18	Fayetteville, Ark.	W	13-4
3/14/18	Fayetteville, Ark.	W	7-5
6/17/18	Omaha, Neb.+	W	11-5

TEXAS A&M

13-3

Overall Series Record: 42-41 Record in Fayetteville, Ark.: 19-20 Record in College Station, Texas: 20-19 Record at Neutral Sites: 3-2

DATE	SITE	W/L	SCORE
3/22/74	College Station, Texas	L	5-2
3/23/74	College Station, Texas	L	15-1
3/23/74	College Station, Texas	L	15-0
3/21/75	Fayetteville, Ark.	W	4-1
3/22/75	Fayetteville, Ark.	L	3-2
3/22/75	Fayetteville, Ark.	L	5-0
4/30/76	Fayetteville, Ark.	L	7-6
5/1/76	Fayetteville, Ark.	L	3-1
5/1/76	Fayetteville, Ark.	L	7-5
2/25/77	College Station, Texas	L	6-0
2/26/77	College Station, Texas	L	4-3
2/26/77	College Station, Texas	L	4-0
5/13/77	Austin, Texas!	L	5-2
4/28/78	Fayetteville, Ark.	L	6-1
4/29/78	Fayetteville, Ark.	L	5-0
4/29/78	Fayetteville, Ark.	W	6-5
5/13/78	Austin, Texas!	L	5-0
4/27/79	College Station, Texas	L	6-0
4/28/79	College Station, Texas	W	2-0 (11)
4/28/79	College Station, Texas	W	9-1
5/14/79	Austin, Texas!	W	6-2
3/28/80	Fayetteville, Ark.	W	4-2
3/28/80	Fayetteville, Ark.	L	8-5
5/7/80	College Station, Texas!	W	19-10
4/10/81	College Station, Texas	W	4-0
4/11/81	College Station, Texas	L	9-2
4/11/81	College Station, Texas	W	19-6
4/9/82	Fayetteville, Ark.	W	6-5
4/10/82	Fayetteville, Ark.	L	5-2
4/10/82	Fayetteville, Ark.	W	16-9
4/1/83	College Station, Texas	W	10-8
4/2/83	College Station, Texas	W	3-0
4/2/83	College Station, Texas	W	10-9
4/6/84	Fayetteville, Ark.	L	10-8
4/7/84	Fayetteville, Ark.	W	1-0
4/7/84	Fayetteville, Ark.	W	4-0
3/29/85	College Station, Texas	L	6-2
3/31/85	College Station, Texas	W	6-4
3/31/85	College Station, Texas	W	15-4
3/28/86	Fayetteville, Ark.	L	6-0
3/29/86	Fayetteville, Ark.	W	10-0
3/29/86	Fayetteville, Ark.	L	5-2
5/16/86	College Station, Texas!	L	4-0
3/20/87	College Station, Texas	W	17-10
3/21/87	College Station, Texas	W	8-2
3/21/87	College Station, Texas	W	7-3



| SERIES HISTORY

	l		
5/15/87	Austin, Texas!	W	4-3
3/25/88	Fayetteville, Ark.	W	5-0
3/26/88	Fayetteville, Ark.	L	6-1
3/26/88	Fayetteville, Ark.	L	8-6
5/19/88	Fayetteville, Ark.!	L	4-3
5/5/89	College Station, Texas	W	11-9 (16)
5/6/89	College Station, Texas	L	3-2
5/7/89	College Station, Texas	L	9-0
5/5/90	Fayetteville, Ark.	L	4-3
5/5/90	Fayetteville, Ark.	W	6-2
5/6/90	Fayetteville, Ark.	W	13-4
3/22/91	College Station, Texas	L	9-3
3/23/91	College Station, Texas	L	2-0
3/23/91	College Station, Texas	W	7-4
2/27/04	College Station, Texas	L	7-5
2/28/04	College Station, Texas	W	6-4
2/29/04	College Station, Texas	L	9-7
3/1/08	College Station, Texas	L	15-7
4/19/13	Fayetteville, Ark.	L	5-3
4/20/13	Fayetteville, Ark.	W	12-2
4/21/13	Fayetteville, Ark.	W	2-1
5/9/14	Fayetteville, Ark.	W	3-2
5/10/14	Fayetteville, Ark.	W	7-3
5/11/14	Fayetteville, Ark.	L	6-5 (10)
5/20/14	Hoover, Ala.!	W	4-0
4/18/15	College Station, Texas	L	13-6
4/18/15	College Station, Texas	W	9-8
4/19/15	College Station, Texas	W	8-2
4/30/16	Fayetteville, Ark.	W	9-5
4/30/16	Fayetteville, Ark.	L	11-8
5/1/16	Fayetteville, Ark.	L	6-2
5/18/17	College Station, Texas	W	6-4 (10)
5/19/17	College Station, Texas	L	5-2
5/20/17	College Station, Texas	W	8-0
5/11/18	Fayetteville, Ark.	W	9-3
5/12/18	Fayetteville, Ark.	W	3-1
5/13/18	Fayetteville, Ark.	W	6-3

TEXAS-ARLINGTON

Overall Series Record: 7-1 Record in Arlington, Texas: 4-1 Record at Neutral Sites: 3-0

DATE	SITE	W/L	SCORE
2/16/97	Arlington, Texas	W	11-1
2/19/00	Arlington, Texas	L	8-5
2/17/02	Arlington, Texas	W	7-1
2/13/05	Arlington, Texas	W	2-1
2/13/05	Arlington, Texas	W	4-1 (12)
3/1/06	Honolulu, Hawaii	W	12-4
3/3/06	Honolulu, Hawaii	W	5-3
3/4/06	Honolulu Hawaii	W	7-1

TEXAS LUTHERAN

Overall Series Record: 1-2 Record in Seguin, Texas: 1-1 Record at Neutral Sites: 0-1

DATE	SITE	W/L	SCORE
3/27/67	San Antonio, Texas	L	2-1
3/25/70	Seguin, Texas	L	11-5
3/31/71	Seguin, Texas	W	6-1

TEXAS-PAN AMERICAN

Overall Series Record: 5-15 Record in Fayetteville, Ark.: 1-0 Record in Edinburg, Texas: 4-11 Record at Neutral Sites: 0-4

DATE	SITE	W/L	SCORE
3/28/67	San Antonio, Texas	L	4-0
3/29/67	San Antonio, Texas	L	10-4
3/29/67	San Antonio, Texas	L	2-
3/28/68	Edinburg, Texas	L	7-2
3/29/68	Edinburg, Texas	L	10-5
3/23/70	Edinburg, Texas	L	8-6
3/28/70	Edinburg, Texas	W	4-3
4/1/71	Edinburg, Texas	L	10-0
4/1/71	Edinburg, Texas	L	5-0
5/28/73	Arlington, Texas+	L	4-2
2/15/80	Edinburg, Texas	W	9-3
2/15/80	Edinburg, Texas	L	2-0
2/16/80	Edinburg, Texas	L	3-1
2/16/80	Edinburg, Texas	Ĺ	5-0
2/17/80	Edinburg, Texas	W	4-2
2/17/80	Edinburg, Texas	Ĺ	3-2
3/6/04	Edinburg, Texas	L	4-1
3/7/04	Edinburg, Texas	Ĺ	11-4
5/11/04	Fayetteville, Ark.	W	13-2
2/19/06	Edinburg, Texas	W	13-2

TEXAS-SAN ANTONIO

Overall Series Record: 10-3 Record in Fayetteville, Ark.: 4-1 Record in San Antonio, Texas: 6-2

DATE	SITE	W/L	SCORE
2/10/96	San Antonio, Texas	W	9-6
2/10/96	San Antonio, Texas	W	10-7
2/11/96	San Antonio, Texas	W	18-1
2/22/97	Fayetteville, Ark.	W	8-4
2/22/97	Fayetteville, Ark.	W	13-5
2/23/97	Fayetteville, Ark.	L	7-2
2/14/98	San Antonio, Texas	W	4-1
2/15/98	San Antonio, Texas	W	10-5
2/19/99	Fayetteville, Ark.	W	12-2
2/21/99	Fayetteville, Ark.	W	5-3
2/9/01	San Antonio, Texas	L	7-6
2/10/01	San Antonio, Texas	L	4-2
2/11/01	San Antonio, Texas	W	4-1

TEXAS STATE

Overall Series Record: 1-0 Record in Fayetteville, Ark.: 1-0

DATE	SITE	W/L	SCORE
4/6/11	Fayetteville, Ark.	W	6-5

TEXAS TECH

6/20/18

Omaha, Neb.+

W

Overall Series Record: 46-14 Record in Fayetteville, Ark.: 22-6 Record in Lubbock, Texas: 20-7 Record at Neutral Sites: 4-1

DATE	SITE	W/L	SCORE
4/19/74	Fayetteville, Ark.	W	9-3
4/20/74	Fayetteville, Ark.	W	15-6
4/20/74	Fayetteville, Ark.	W	7-6
4/18/75	Lubbock, Texas	W	6-4
4/19/75	Lubbock, Texas	L	14-5
4/19/75	Lubbock, Texas	L	13-11
3/19/76	Fayetteville, Ark.	W	5-4
3/20/76	Fayetteville, Ark.	W	4-3
3/20/76	Fayetteville, Ark.	W	10-2
3/18/77	Lubbock, Texas	W	13-10
3/19/77	Lubbock, Texas	Ë	7-4
3/19/77	Lubbock, Texas	W	14-7
4/7/78	Fayetteville, Ark.	W	6-1
4/8/78	Fayetteville, Ark.	W	13-2
4/8/78	Fayetteville, Ark.	W	2-1
4/6/79	Lubbock, Texas	Ë	9-8
4/7/79	Lubbock, Texas	W	6-2
4/7/79	Lubbock, Texas	W	12-9
3/7/80	Fayetteville, Ark.	W	2-1
3/8/80	Fayetteville, Ark.	Ë	5-3
3/8/80	Fayetteville, Ark.	W	9-2
5/9/80	College Station, Texas!	W	6-5
4/24/81	Lubbock, Texas	W	13-4
4/25/81	Lubbock, Texas	W	8-5
4/25/81	Lubbock, Texas	L	7-5
4/23/82	Fayetteville, Ark.	W	7-6
4/24/82	Fayetteville, Ark.	L	4-3
4/24/82	Fayetteville, Ark.	L	11-8
4/24/62	Lubbock, Texas	W	7-1
		W	8-7
4/16/83 4/17/83	Lubbock, Texas	L	9-10
	Lubbock, Texas	L	9-10 8-6
4/20/84	Fayetteville, Ark.	L	
4/21/84	Fayetteville, Ark.	W	9-8
4/21/84	Fayetteville, Ark.		9-7
4/12/85	Lubbock, Texas	W	14-4
4/13/85	Lubbock, Texas		14-11
4/13/85	Lubbock, Texas	W	22-5
4/11/86	Fayetteville, Ark.	W	20-3
4/12/86	Fayetteville, Ark.	W	9-4
4/12/86	Fayetteville, Ark.	W	8-3
4/3/87	Lubbock, Texas	W	2-0
4/4/87	Lubbock, Texas	W	8-6
4/4/87	Lubbock, Texas	W	9-0
4/8/88	Fayetteville, Ark.	W	7-6 (10)
4/9/88	Fayetteville, Ark.	L	11-8
4/9/88	Fayetteville, Ark.	W	5-4
3/31/89	Lubbock, Texas	W	12-0
4/1/89	Lubbock, Texas	W	3-2
4/1/89	Lubbock, Texas	W	6-5
3/30/90	Fayetteville, Ark.	W	6-5
3/31/90	Fayetteville, Ark.	W	7-6
3/31/90	Fayetteville, Ark.	W	12-4
4/5/91	Lubbock, Texas	L	4-1
4/6/91	Lubbock, Texas	W	18-10
4/6/91	Lubbock, Texas	W	6-2
5/28/95	Wichita, Kan.+	L	14-10
3/2/12	Houston, Texas	W	3-1
2/28/16	Houston, Texas	W	10-6
4/24/18	Fayetteville, Ark.	W	5-1
6/20/18	Omaha Noh+	W	7-/

TEXAS WESLEYAN

Overall Series Record: 6-1 Record in Fayetteville, Ark.: 6-1

DATE	SITE	W/L	SCORE
2/18/83	Fayetteville, Ark.	W	8-7
2/19/83	Fayetteville, Ark.	L	2-0
2/19/83	Fayetteville, Ark.	W	11-5
2/17/84	Fayetteville, Ark.	W	6-2
2/18/84	Fayetteville, Ark.	W	9-8
2/18/84	Fayetteville, Ark.	W	13-5
3/23/88	Fayetteville, Ark.	W	13-5

TRINITY

Overall Series Record: 2-2 Record in San Antonio, Texas: 2-1 Record at Neutral Sites: 0-1

DATE	SITE	W/L	SCORE
4/1/67	San Antonio, Texas	W	11-9
3/30/68	San Antonio, Texas	L	19-7
3/29/71	San Antonio, Texas	W	3-2
5/27/73	Arlington, Texas+	L	6-0

TROY

Overall Series Record: 5-1 Record in Fayetteville, Ark.: 3-0 Record in Troy, Ala.: 2-1

DATE	SITE	W/L	SCORE
2/9/07	Troy, Ala.	W	13-1
2/10/07	Troy, Ala.	L	13-8
2/11/07	Troy, Ala.	W	16-2
2/26/10	Fayetteville, Ark.	W	10-1
2/27/10	Fayetteville, Ark.	W	10-8
2/28/10	Favetteville, Ark.	W	7-6

TRUMAN STATE

Overall Series Record: 2-0 Record in Fayetteville, Ark.: 1-0 Record at Neutral Sites: 1-0

DATE	SITE	W/L	SCORE
1970	San Antonio, Texas	W	10-5
3/4/85	Fayetteville, Ark.	W	18-8

TULANE

Overall Series Record: 2-1 Record in New Orleans, La.: 1-1 Record at Neutral Sites: 1-0

ITE	W/L	SCORE
ew Orleans, La.	L	3-0
ew Orleans, La.	W	9-0
erkeley, Calif.	W	4-0
	ew Orleans, La. ew Orleans, La.	ew Orleans, La. L ew Orleans, La. W

TULSA

Overall Series Record: 20-21 Record in Fayetteville, Ark.: 13-7 Record in Tulsa, Okla.: 7-14

DATE	SITE	W/L	SCORE
3/28/61	Tulsa, Okla.	W	9-6
3/28/61	Tulsa, Okla.	L	8-2
4/25/61	Fayetteville, Ark.	W	12-2
4/25/61	Fayetteville, Ark.	W	12-3
4/23/63	Fayetteville, Ark.	W	3-1
4/23/63	Fayetteville, Ark.	W	9-4
4/10/64	Fayetteville, Ark.	W	9-4
4/10/64	Fayetteville, Ark.	L	6-4
4/24/64	Tulsa, Okla.	W	18-9
4/24/64	Tulsa, Okla.	W	16-5
4/27/65	Tulsa, Okla.	L	5-4
4/27/65	Tulsa, Okla.	W	7-1
4/19/66	Tulsa, Okla.	L	12-6
4/19/66	Tulsa, Okla.	L	14-4
4/11/70	Tulsa, Okla.	L	8-7
3/3/71	Tulsa, Okla.	L	4-3
3/3/71	Tulsa, Okla.	L	18-2
1972	Fayetteville, Ark.	L	15-3
1972	Fayetteville, Ark.	L	4-3
3/30/72	Tulsa, Okla.	L	3-2
4/1/72	Tulsa, Okla.	L	3-0
4/2/72	Tulsa, Okla.	L	5-3
3/18/73	Tulsa, Okla.	L	10-0
4/24/73	Fayetteville, Ark.	W	2-0
4/24/73	Fayetteville, Ark.	L	7-2
3/15/76	Fayetteville, Ark.	W	1-0
3/15/76	Fayetteville, Ark.	W	1-0
3/15/77	Tulsa, Okla.	L	2-1
3/15/77	Tulsa, Okla.	L	6-4

4/19/77	Fayetteville, Ark.	L	6-3
4/19/77	Fayetteville, Ark.	Ĺ	6-1
2/25/78	Fayetteville, Ark.	W	9-4
2/25/78	Fayetteville, Ark.	Ĺ	10-0
4/25/78	Tulsa, Okla.	W	8-6
5/3/78	Tulsa, Okla.	Ĺ	3-2
3/6/79	Fayetteville, Ark.	W	4-1
3/6/79	Fayetteville, Ark.	W	8-1
2/23/80	Fayetteville, Ark.	W	10-0
2/23/80	Favetteville, Ark.	W	12-0
4/15/80	Tulsa, Okla.	W	8-3
4/15/80	Tulsa, Okla.	W	17-6
UCF	rice December 0.1		
	ries Record: 0-1 Neutral Sites.: 0-1		
DATE	SITE	W/L	SCORE
2/20/15	Mobile, Ala.	L	9-5
UCLA	ries Record: 0-2		
	Fayetteville, Ark.: 0-2		
DATE	SITE	W/L	SCORE
4/6/99	Fayetteville, Ark.	L	6-3
4/7/99	Fayetteville, Ark.	L	5-4
Record in	North Little Rock, Ark.: 1-0 Monroe, La.: 5-5 Neutral Sites: 0-1	W/L	SCORE
1960	Monroe, La.	W	11-8
4/20/62	Monroe, La.	Ľ	3-2
		W	5-4
4/21/62	Monroe, La.		
4/23/62	Monroe, La.	W	10-7
4/23/62	Monroe, La.	W	6-1
4/1/64	Monroe, La.	L	1-0
4/2/64	Monroe, La.	L	7-5
4/20/65	Monroe, La.	L	11-10
4/20/65	Monroe, La.	L W	2-1
2/9/97	Fayetteville, Ark.	•••	10-6
2/9/97 2/13/99	Fayetteville, Ark. Lafayette, La.	Ĺ	8-6
2/9/97 2/13/99 3/17/99	Fayetteville, Ark. Lafayette, La. Monroe, La.	L W	8-6 10-8
2/9/97 2/13/99 3/17/99 4/14/09	Fayetteville, Ark. Lafayette, La. Monroe, La. Fayetteville, Ark.	L W L	8-6 10-8 3-2
2/9/97 2/13/99 3/17/99 4/14/09 4/15/09	Fayetteville, Ark. Lafayette, La. Monroe, La. Fayetteville, Ark. Fayetteville, Ark.	L W L W	8-6 10-8 3-2 10-9 (10)
2/9/97 2/13/99 3/17/99 4/14/09 4/15/09 4/12/16	Fayetteville, Ark. Lafayette, La. Monroe, La. Fayetteville, Ark. Fayetteville, Ark. North Little Rock, Ark.	L W L W	8-6 10-8 3-2 10-9 (10) 3-1
2/9/97 2/13/99 3/17/99 4/14/09 4/15/09 4/12/16 3/7/17	Fayetteville, Ark. Lafayette, La. Monroe, La. Fayetteville, Ark. Fayetteville, Ark. North Little Rock, Ark. Fayetteville, Ark.	L W L W W	8-6 10-8 3-2 10-9 (10) 3-1 12-3
2/9/97 2/13/99 3/17/99 4/14/09 4/15/09 4/12/16 3/7/17	Fayetteville, Ark. Lafayette, La. Monroe, La. Fayetteville, Ark. Fayetteville, Ark. North Little Rock, Ark. Fayetteville, Ark. Fayetteville, Ark.	L W L W W	8-6 10-8 3-2 10-9 (10) 3-1 12-3 11-2
2/9/97 2/13/99 3/17/99 4/14/09 4/15/09 4/12/16 3/7/17 3/8/17 4/3/18	Fayetteville, Ark. Lafayette, La. Monroe, La. Fayetteville, Ark. Fayetteville, Ark. North Little Rock, Ark. Fayetteville, Ark. Fayetteville, Ark. Fayetteville, Ark. Fayetteville, Ark.	L W L W W W	8-6 10-8 3-2 10-9 (10) 3-1 12-3 11-2
2/9/97 2/13/99 3/17/99 4/14/09 4/15/09 4/12/16 3/7/17 3/8/17 4/3/18	Fayetteville, Ark. Lafayette, La. Monroe, La. Fayetteville, Ark. Fayetteville, Ark. North Little Rock, Ark. Fayetteville, Ark. Fayetteville, Ark.	L W L W W	8-6 10-8 3-2 10-9 (10) 3-1 12-3 11-2
2/9/97 2/13/99 3/17/99 4/14/09 4/15/09 4/12/16 3/7/17 3/8/17 4/3/18 4/4/18 UNION Overall Se Record in	Fayetteville, Ark. Lafayette, La. Monroe, La. Fayetteville, Ark. Fayetteville, Ark. North Little Rock, Ark. Fayetteville, Ark. Fayetteville, Ark. Fayetteville, Ark. Fayetteville, Ark. Fayetteville, Ark. Fayetteville, Ark. Ties Record: 1-3 Fayetteville, Ark.: 1-1 Jackson, Tenn.: 0-2	L W L W W W W	8-6 10-8 3-2 10-9 (10) 3-1 12-3 11-2 10-9 (10) 4-0
2/9/97 2/13/99 3/17/99 4/14/09 4/12/16 3/7/17 3/8/17 4/3/18 4/4/18 UNION Overall Se Record in Record in	Fayetteville, Ark. Lafayette, La. Monroe, La. Fayetteville, Ark. Fayetteville, Ark. North Little Rock, Ark. Fayetteville, Ark. Fayetteville, Ark. Fayetteville, Ark. Fayetteville, Ark. Fayetteville, Ark. Fayetteville, Ark. Sayetteville, Ark. Fayetteville, Ark. Fayetteville, Ark. Fayetteville, Ark.: 1-1 Jackson, Tenn.: 0-2 SITE	L W L W W W W	8-6 10-8 3-2 10-9 (10) 3-1 12-3 11-2 10-9 (10) 4-0
2/9/97 2/13/99 3/17/99 4/14/09 4/15/09 4/15/09 4/12/16 3/7/17 3/8/17 4/3/18 4/4/18 UNION Overall Se Record in Record in DATE 5/15/71	Fayetteville, Ark. Lafayette, La. Monroe, La. Fayetteville, Ark. Fayetteville, Ark. North Little Rock, Ark. Fayetteville, Ark. Fayetteville, Ark. Fayetteville, Ark. Fayetteville, Ark. Fayetteville, Ark. Fayetteville, Ark. Fise Record: 1-3 Fayetteville, Ark.: 1-1 Jackson, Tenn.: 0-2 SITE Fayetteville, Ark.	L W L W W W W W	8-6 10-8 3-2 10-9 (10) 3-1 11-2 10-9 (10) 4-0 SCORE 5-2
2/9/97 2/13/99 3/17/99 3/17/99 4/15/09 4/15/09 4/12/16 3/7/17 3/8/17 3/8/17 0/18 4/4/3/18 4/4/3/18 4/4/3/18 4/4/18 UNION Overall Se Record in DATE 5/15/71	Fayetteville, Ark. Lafayette, La. Monroe, La. Fayetteville, Ark. Fayetteville, Ark. North Little Rock, Ark. Fayetteville, Ark. Fayetteville, Ark. Fayetteville, Ark. Fayetteville, Ark. Fayetteville, Ark. Fayetteville, Ark. Sayetteville, Ark. Fayetteville, Ark.	W L W W W W W W	8-6 10-8 3-2 10-9 (10) 3-1 12-3 11-2 10-9 (10) 4-0 SCORE 5-2 6-2
2/9/97 2/13/99 3/17/99 4/14/09 4/15/09 4/12/16 3/7/17 3/8/17 4/3/18 UNION Overall Se Record in Record in DATE 5/15/71 5/15/71	Fayetteville, Ark. Lafayette, La. Monroe, La. Fayetteville, Ark. Fayetteville, Ark. North Little Rock, Ark. Fayetteville, Ark. Fayetteville, Ark. Fayetteville, Ark. Fayetteville, Ark. Fayetteville, Ark. Fayetteville, Ark. Fise Record: 1-3 Fayetteville, Ark.: 1-1 Jackson, Tenn.: 0-2 SITE Fayetteville, Ark.	L W L W W W W W	8-6 10-8 3-2 10-9 (10) 3-1 12-3 11-2 10-9 (10) 4-0 SCORE 5-2 6-2 4-2
2/9/97 2/13/99 3/17/99 3/17/99 3/17/09 4/12/16 3/7/17 3/8/17 3/8/17 3/8/17 0/18 4/3/18 4/4/18 UNION Overall Se Record in DATE 5/15/71 4/22/72 4/22/72 UNLV Overall Se Record in	Fayetteville, Ark. Lafayette, La. Monroe, La. Fayetteville, Ark. Tespetteville, Ark. Fayetteville, Ark. Fayetteville, Ark. Fayetteville, Ark. Fayetteville, Ark. Fayetteville, Ark. Jackson, Tenn.	W U W W W W W W W W W W W W W W W W W W	8-6 10-8 3-2 10-9 (10) 3-1 12-3 11-2 10-9 (10) 4-0
2/9/97 2/13/99 3/17/99 3/17/99 4/15/09 4/15/09 4/12/16 3/7/17 3/8/17 3/8/17 3/8/17 0/18 4/3/18 4/4/3/18 4/4/3/18 4/4/3/18 4/4/3/18 4/4/3/18 4/4/3/18 4/4/3/18 4/4/3/18 4/3/18 4/3/18 4/3/18 4/3/18 4/3/18 4/3/18 4/3/18 4/3/18 4/3/18 4/2/72 4/22/72	Fayetteville, Ark. Lafayette, La. Monroe, La. Fayetteville, Ark. Fayetteville, Ark. North Little Rock, Ark. Fayetteville, Ark. Fayetteville, Ark. Fayetteville, Ark. Fayetteville, Ark. Fayetteville, Ark. Fayetteville, Ark. Tries Record: 1-3 Fayetteville, Ark.: 1-1 Jackson, Tenn.: 0-2 SITE Fayetteville, Ark. Fayetteville, Ark. Fayetteville, Ark. Fayetteville, Ark. Fayetteville, Ark. Jackson, Tenn. Jackson, Tenn. Jackson, Tenn. Jackson, Tenn. Jackson, Tenn. Sitte Fayetteville, Ark.: 1-1 Las Vegas, Nev.: 0-3 SITE	W U W W W W W W W W W W W W W W W W W W	8-6 10-8 3-2 10-9 (10) 3-1 12-3 11-2 10-9 (10) 4-0 SCORE 5-2 6-2 4-2 6-2
2/9/97 2/13/99 3/17/99 4/14/09 4/15/09 4/15/09 4/12/16 3/7/17 3/8/17 4/3/18 4/4/18 UNION Overall Se Record in DATE 5/15/71 5/15/71 4/22/72 4/22/72 UNLV Overall Se Record in Record in Record in Record in Record in DATE 3/19/94	Fayetteville, Ark. Lafayette, La. Monroe, La. Fayetteville, Ark. Fayetteville, Ark. North Little Rock, Ark. Fayetteville, Ark. Fayetteville, Ark. Fayetteville, Ark. Fayetteville, Ark. Fayetteville, Ark. Fayetteville, Ark. Ties Record: 1-3 Fayetteville, Ark.: 1-1 Jackson, Tenn.: 0-2 SITE Fayetteville, Ark. Fayetteville, Ark. Jackson, Tenn. Jackson, Tenn. Jackson, Tenn. Jackson, Tenn. Jackson, Tenn. Jackson, Tenn. Sitte Las Vegas, Nev.: 0-3 SITE Las Vegas, Nev.	W	8-6 10-8 3-2 10-9 (10) 3-1 12-3 11-2 10-9 (10) 4-0 SCORE 5-2 6-2 4-2 6-2
2/9/97 2/13/99 3/17/99 4/14/09 4/15/09 4/12/16 3/7/17 3/8/17 4/3/18 4/4/18 UNION Overall Se Record in Record in DATE 5/15/71 4/22/72 4/22/72 UNLV Overall Se Record in DATE BATE BATE OVERALL SE RECORD IN DATE BATE BATE BATE BATE BATE BATE BATE B	Fayetteville, Ark. Lafayette, La. Monroe, La. Fayetteville, Ark. Ties Record: 1-3 Fayetteville, Ark. 1-1 Jackson, Tenn.: 0-2 SITE Fayetteville, Ark. Jackson, Tenn.	W/L W W/L W W W W W W U U U U U U U U U U U U U	8-6 10-8 3-1 10-9 (10) 3-1 11-2 10-9 (10) 4-0 SCORE 5-2 6-2 4-2 6-2 SCORE 9-3 7-4 (11)
2/9/97 2/13/99 3/17/99 4/14/09 4/15/09 4/12/16 3/7/17 3/8/17 4/3/18 4/4/18 UNION Overall Se Record in Record in DATE 5/15/71 4/22/72 4/22/72 UNLV Overall Se Record in Record in DATE	Fayetteville, Ark. Lafayette, La. Monroe, La. Fayetteville, Ark. Ties Record: 1-3 Fayetteville, Ark. Fayetteville, Ark. Fayetteville, Ark. Fayetteville, Ark. Jackson, Tenn. Jackson, Tenn. Jackson, Tenn. Ties Record: 1-4 Fayetteville, Ark.: 1-1 Las Vegas, Nev.: 0-3 SITE Las Vegas, Nev. Las Vegas, Nev. Las Vegas, Nev. Las Vegas, Nev.	W/L W/L W/L L L	8-6 10-8 3-1 10-9 (10) 3-1 11-2 10-9 (10) 4-0 SCORE 5-2 6-2 4-2 6-2 SCORE 9-3 7-4 (11) 8-7
2/9/97 2/13/99 3/17/99 4/14/09 4/15/09 4/15/09 4/12/16 3/7/17 3/8/18 4/4/18 WNION Overall Se Record in n Record in 15/15/71 4/22/72 4/22/72 UNLV Overall Se Record in Record in Record in Record in Record in DATE 3/19/94 3/21/94 4/8/14	Fayetteville, Ark. Lafayette, La. Monroe, La. Fayetteville, Ark. Ties Record: 1-3 Fayetteville, Ark. 1-1 Jackson, Tenn.: 0-2 SITE Fayetteville, Ark. Jackson, Tenn.	W/L W W/L W W W W W W U U U U U U U U U U U U U	8-6 10-8 3-2 10-9 (10) 3-1 12-3 11-2 10-9 (10) 4-0 SCORE 5-2 4-2 6-2 SCORE 9-3 7-4 (11) 8-7 10-7
2/9/97 2/13/99 3/17/99 4/14/09 4/15/09 4/12/16 3/7/17 3/8/17 4/3/18 4/4/18 UNION Overall Se Record in Record in DATE 5/15/71 4/22/72 4/22/72 UNLV Overall Se Record in DATE 3/15/71 4/22/72 4/22/72 UNLV UNLV UNLV UNLV UNLV UNLV UNLV UNLV	Fayetteville, Ark. Lafayette, La. Monroe, La. Fayetteville, Ark. Ties Record: 1-3 Fayetteville, Ark. Ties Record: 1-3 Fayetteville, Ark. Ties Record: 1-1 Jackson, Tenn.: 0-2 SITE Fayetteville, Ark. Jackson, Tenn. Jackson, Tenn. Jackson, Tenn. Jackson, Tenn. Jackson, Tenn. Sitte Las Vegas, Nev.: 0-3 SITE Las Vegas, Nev. Las Vegas, Nev. Las Vegas, Nev. Fayetteville, Ark. Fayetteville, Ark. Fayetteville, Ark. Fayetteville, Ark.	W/L W/L L L L L	8-6 10-8 3-2 10-9 (10) 3-1 12-3 11-2 10-9 (10) 4-0 SCORE 5-2 4-2 6-2 SCORE 9-3 7-4 (11) 8-7 10-7
2/9/97 2/13/99 3/17/99 4/14/09 4/15/09 4/12/16 3/7/17 3/8/17 4/3/18 4/4/18 UNION Overall Se Record in Record in DATE 5/15/71 4/22/72 4/22/72 UNLV Overall Se Record in Record in DATE 8/3/19/19/19/19/19/19/19/19/19/19/19/19/19/	Fayetteville, Ark. Lafayette, La. Monroe, La. Fayetteville, Ark. Fayetteville, Ark. North Little Rock, Ark. Fayetteville, Ark. Fayetteville, Ark. Fayetteville, Ark. Fayetteville, Ark. Fayetteville, Ark. Fayetteville, Ark. Ties Record: 1-3 Fayetteville, Ark. Ties Record: 1-3 Fayetteville, Ark. Ties Record: 1-4 Fayetteville, Ark. Jackson, Tenn. Jackson, Tenn. Jackson, Tenn. Jackson, Tenn. Tries Record: 1-4 Fayetteville, Ark.: 1-1 Las Vegas, Nev.: 0-3 SITE Las Vegas, Nev. Las Vegas, Nev. Las Vegas, Nev. Fayetteville, Ark. Fayetteville, Ark. Fayetteville, Ark. Fayetteville, Ark.	W/L W/L L L L L	8-6 10-8 3-2 10-9 (10) 3-1 12-3 11-2 10-9 (10) 4-0 SCORE 5-2 4-2 6-2 SCORE 9-3 7-4 (11) 8-7 10-7
2/9/97 2/13/99 3/17/99 4/14/09 4/15/09 4/15/09 4/12/16 3/7/17 3/8/17 4/3/18 4/4/18 UNION Overall Se Record in DATE 5/15/71 4/22/72 4/22/72 UNLV Overall Se Record in DATE 3/19/94 3/20/94 4/8/14 4/9/14 UPPER IO Overall Se Record in	Fayetteville, Ark. Lafayette, La. Monroe, La. Fayetteville, Ark. Jackson, Tenn. Jackson, Tenn. Jackson, Tenn. Fies Record: 1-4 Fayetteville, Ark.: 1-1 Las Vegas, Nev.: 0-3 SITE Las Vegas, Nev. Las Vegas, Nev. Las Vegas, Nev. Fayetteville, Ark. Fayetteville, Ark. Fayetteville, Ark. Fayetteville, Ark. Fayetteville, Ark.	W/L W/L L L L L	8-6 10-8 3-1 10-9 (10) 3-1 11-2 10-9 (10) 4-0 SCORE 5-2 6-2 4-2 6-2 SCORE 9-3 7-4 (11)
2/9/97 2/13/99 3/17/99 4/14/09 4/15/09 4/12/16 3/7/17 3/8/18 4/4/18 <i>UNION</i> Overall Se Record in Record in DATE 5/15/71 4/22/72 4/22/72 UNLV Overall Se Record in Record in DATE 3/15/11 4/22/72 4/22/72 4/22/72 UNLV Overall Se Record in DATE 3/19/94 3/20/94 3/21/94 4/9/14 UPPER IV Overall Se Record in	Fayetteville, Ark. Lafayette, La. Monroe, La. Fayetteville, Ark. Ties Record: 1-3 Fayetteville, Ark. Ties Record: 1-3 Fayetteville, Ark. Fayetteville, Ark. Jackson, Tenn. Jackson,	W	8-6 10-8 3-1 10-9 (10) 3-1 12-3 11-2 10-9 (10) 4-0 SCORE 5-2 4-2 6-2 4-2 6-2 SCORE 9-3 7-4 (11) 8-7 10-7 9-2
2/9/97 2/13/99 3/17/99 4/14/09 4/15/09 4/12/16 3/7/17 3/8/18 4/4/18 UNION Overall Se Record in Record in DATE 5/15/71 4/22/72 4/22/72 UNLV Overall Se Record in Record in DATE 3/19/14 4/2/14 4/2/14 4/2/14 4/2/14 4/2/14 4/2/14 4/2/14 4/2/14 4/2/14 4/2/14 4/2/14	Fayetteville, Ark. Lafayette, La. Monroe, La. Fayetteville, Ark. Jackson, Tenn. Jackson, Tenn. Jackson, Tenn. Fies Record: 1-4 Fayetteville, Ark.: 1-1 Las Vegas, Nev.: 0-3 SITE Las Vegas, Nev. Las Vegas, Nev. Las Vegas, Nev. Fayetteville, Ark. SITE	W	8-6 10-8 3-2 10-9 (10) 3-1 12-3 11-2 10-9 (10) 4-0 SCORE 5-2 4-2 6-2 SCORE 9-3 7-4 (11) 8-7 10-7 9-2

6-3 6-1 9-4 10-0 8-6 3-2 4-1 8-1 10-0 12-0 8-3 17-6	UTAH Overall S Record ir DATE 2/25/11 2/26/11 2/27/11 UT MAR Overall S Record ir
	DATE 5/17/11 VALPAR
9-5	Overall S Record in
SCORE	3/3/09 2/24/12 2/25/12 2/26/12
6-3 5-4	VANDER Overall Si Record in Record in
11-8 3-2 5-4 10-7 6-1 1-0-6 8-6 10-8 3-2 -9 (10) 3-1 12-3 11-2 9 (10) 4-0	DATE 5/8/70 4/1/94 4/2/94 4/2/94 4/3/94 3/31/95 4/1/95 4/2/95 3/15/96 3/17/96 3/14/97 3/15/97 3/15/97 3/15/97 3/15/99 4/16/99 4/17/99 3/30/02 4/11/03 4/12/03 4/12/03 4/16/04 4/17/04 4/18/05
5-2 6-2 4-2 6-2	4/8/05 4/9/05 4/10/05 4/7/06 4/8/06 4/9/06 3/23/07 3/24/07 3/25/07 5/27/07
9-3 7-4 (11) 8-7 10-7 9-2	3/29/08 3/30/08 4/10/09 4/11/09 5/23/09 5/20/10 5/21/10 5/22/10 5/26/10 3/25/11 3/26/11 3/27/11
CORE	5/28/11 4/18/14 4/19/14

Overall Se	ries Record: 3-0		
Record in	Fayetteville, Ark.: 3-0		
DATE	SITE	W/L	SCORE
2/25/11	Fayetteville, Ark.	W	3-2
2/26/11	Fayetteville, Ark.	W	5-4
2/27/11	Fayetteville, Ark.	W	10-1
UT MAR	TIN		
Overall Se	ries Record: 1-0		
Record in	Fayetteville, Ark.: 1-0		
DATE	SITE	W/L	SCORE
5/17/11	Fayetteville, Ark.	W	6-2
VALPAR	4ISO		
Overall Se	ries Record: 3-1		
Record in	Fayetteville, Ark.: 3-1		
DATE	SITE	W/L	SCORE
3/3/09	Fayetteville, Ark.	W	7-3
3/3/07			
2/24/12	Fayetteville, Ark.	W	
2/24/12 2/25/12	Fayetteville, Ark. Fayetteville, Ark.	W W	
2/24/12			4-3
2/24/12 2/25/12	Fayetteville, Ark. Fayetteville, Ark.	W	4-3
2/24/12 2/25/12 2/26/12 VANDER	Fayetteville, Ark. Fayetteville, Ark.	W	7-3 4-3 9-10 (10)
2/24/12 2/25/12 2/26/12 VANDER Overall Se	Fayetteville, Ark. Fayetteville, Ark.	W	4-3

DATE	SITE	W/L	SCORE
5/8/70	Covington, Tenn.	Ĺ	9-6
4/1/94	Nashville, Tenn.	W	6-0
4/2/94	Nashville, Tenn.	W	12-7
4/3/94	Nashville, Tenn.	W	7-5
3/31/95	Fayetteville, Ark.	W	10-7
4/1/95	Fayetteville, Ark.	W	15-5
4/2/95	Favetteville, Ark.	L	7-6 (10)
3/15/96	Fayetteville, Ark.	L	5-2
3/16/96	Fayetteville, Ark.	W	6-3
3/17/96	Fayetteville, Ark.	W	16-11
3/14/97	Nashville, Tenn.	W	13-4
3/15/97	Nashville, Tenn.	Ĺ	13-10 (12)
3/16/97	Nashville, Tenn.	W	18-5
3/13/98	Fayetteville, Ark.	W	5-3
3/14/98	Fayetteville, Ark.	W	10-4
3/15/98	Fayetteville, Ark.	i.	9-4
4/16/99	Nashville, Tenn.	Ĺ	6-5
4/17/99	Nashville, Tenn.	W	5-2
4/18/99	Nashville, Tenn.	W	10-7
3/30/02	Nashville, Tenn.	L	4-3
4/11/03	Fayetteville, Ark.	L	6-4
		W	17-7
4/12/03	Fayetteville, Ark.	W	
4/13/03	Fayetteville, Ark.	W	8-5
4/16/04	Nashville, Tenn.		6-3
4/17/04	Nashville, Tenn.	W	9-4
4/18/04	Nashville, Tenn.	L	14-8
4/8/05	Fayetteville, Ark.	W	6-5
4/9/05	Fayetteville, Ark.	W	5-4 (10)
4/10/05	Fayetteville, Ark.	W	3-0
4/7/06	Nashville, Tenn.	L	7-
4/8/06	Nashville, Tenn.	W	5-3
4/9/06	Nashville, Tenn.	W	4-3
3/23/07	Fayetteville, Ark.	W	8-7 (10)
3/24/07	Fayetteville, Ark.	L	6-3
3/25/07	Fayetteville, Ark.	W	8-3
5/27/07	Hoover, Ala.!	L	7-4
3/29/08	Nashville, Tenn.	L	6-5 (12)
3/30/08	Nashville, Tenn.	L	6-2
4/10/09	Fayetteville, Ark.	L	9-0
4/11/09	Fayetteville, Ark.	L	13-6
5/23/09	Hoover, Ala.!	L	11-1 (7)
5/20/10	Nashville, Tenn.	L	4-3
5/21/10	Nashville, Tenn.	W	4-3
5/22/10	Nashville, Tenn.	W	7-5
5/26/10	Hoover, Ala.!	L	2-0
3/25/11	Fayetteville, Ark.	W	2-
3/26/11	Fayetteville, Ark.	L	4-
3/27/11	Fayetteville, Ark.	L	2-
5/28/11	Hoover, Ala.!	Ĺ	3-2
4/18/14	Fayetteville, Ark.	W	6-2
4/19/14	Fayetteville, Ark.	Ë	2-1
4/20/14	Fayetteville, Ark.	W	3-1
3/14/15	Nashville, Tenn.	Ľ	8-7 (12)
3/14/15	Nashville, Tenn.	L	9-1
3/15/15	Nashville, Tenn.	L	1-0
5/12/17	Fayetteville, Ark.	W	4-3
		W L	
5/13/17	Fayetteville, Ark. Fayetteville, Ark.	W	6-2 7-1

5	SERIES HIS	TORY	A
VILLANO	DVA		
	eries Record: 3-0		
Record in	Fayetteville, Ark.: 3-0		
DATE	SITE	W/L	SCORE
2/17/12	Fayetteville, Ark.	W	11-5
2/18/12	Fayetteville, Ark.	W	13-1
2/19/12	Fayetteville, Ark.	W	17-1
VIRGINI	4		
Overall Se	eries Record: 1-3		
Record in	Charlottesville, Va.: 0-2		
Record at	Neutral Sites: 1-1		
DATE	SITE	W/L	SCORE
6/17/09	Omaha, Neb.+	W	4-3 (12)
5/31/14	Charlottesville, Va.+	L	3-0
6/1/14	Charlottesville, Va.+	L	9-2
6/13/15	Omaha, Neb.+	L	5-3
WASHIN	GTON		
Overall Se	eries Record: 0-1		
Record at	Neutral Sites: 0-1		
DATE	SITE	W/L	SCORE
2/28/06	Honolulu, Hawaii	L	5-2

s Record: 7-3		
yetteville, Ark.: 5-2		
eutral Sites: 2-1		
SITE	W/L	SCORE
Fayetteville, Ark.	L	11-5
Seattle, Wash.	L	8-4
Arlington, Texas	W	1-0
Fayetteville, Ark.	W	4-2
Fayetteville, Ark.	W	7-5 (10)
Fayetteville, Ark.	W	4-3
Norman, Okla.+	W	10-3
Fayetteville, Ark.+	W	6-4
Fayetteville, Ark.+	L	10-7
Favetteville, Ark.+	W	7-2
	yetteville, Ark.: 5-2 eutral Sites: 2-1 SITE Fayetteville, Ark. Seattle, Wash. Arlington, Texas Fayetteville, Ark. Fayetteville, Ark. Fayetteville, Ark. Norman, Okla.+ Fayetteville, Ark.+ Fayetteville, Ark.+ Fayetteville, Ark.+	yetteville, Ark.: 5-2 utral Sites: 2-1 SITE W/L Fayetteville, Ark. L Seattle, Wash. L Arlington, Texas W Fayetteville, Ark. + L

WASHINGTON STATE

WESTERN ILLINOIS Overall Series Record: 9-1 Record in Fayetteville, Ark.: 9-1				
DATE	SITE	W/L	SCORE	
3/17/86	Fayetteville, Ark.	W	12-5	
3/18/86	Fayetteville, Ark.	W	7-2	
5/19/08	Fayetteville, Ark.	W	12-6	
2/27/09	Fayetteville, Ark.	W	8-7 (10)	
2/15/13	Fayetteville, Ark.	W	9-1	
2/16/13	Fayetteville, Ark.	W	7-2	
2/17/13	Fayetteville, Ark.	L	7-5	
3/11/16	Fayetteville, Ark.	W	3-2	
3/12/16	Fayetteville, Ark.	W	9-3	
3/13/16	Fayetteville, Ark.	W	3-0	

3/18/86	Fayetteville, Ark.	W	7-2
5/19/08	Fayetteville, Ark.	W	12-6
2/27/09	Fayetteville, Ark.	W	8-7 (10)
2/15/13	Fayetteville, Ark.	W	9-1
2/16/13	Fayetteville, Ark.	W	7-2
2/17/13	Fayetteville, Ark.	L	7-5
3/11/16	Fayetteville, Ark.	W	3-2
3/12/16	Fayetteville, Ark.	W	9-3
3/13/16	Fayetteville, Ark.	W	3-0
WESTER	N KENTUCKY		
Overall Se	eries Record: 2-0		
Record in	Fayetteville, Ark.: 2-0		

necord in rayetteville, Ark 2 0				
DATE	SITE	W/L	SCORE	
3/14/87	Fayetteville, Ark.	W	8-3	
3/15/87	Fayetteville, Ark.	W	5-2	

3/15/87	Fayetteville, Ark.	W	5-2
WESTER	N MICHIGAN		
Overall Se	ries Record: 7-2		
Record in	Fayetteville, Ark.: 2-0		
Record at	Neutral Sites: 5-2		
DATE	SITE	W/L	SCORE
2/28/81	Lakeland, Fla.	W	25-5
3/7/81	Lakeland, Fla.	W	15-11
2/26/84	Lakeland, Fla.	L	15-10
3/1/84	Lakeland, Fla.	W	13-8
3/2/84	Lakeland, Fla.	W	9-4
3/2/89	Lakeland, Fla.	L	6-2
3/4/89	Lakeland, Fla.	W	15-0
3/4/03	Fayetteville, Ark.	W	6-2
3/5/03	Fayetteville, Ark.	W	4-3

WEST TE	XAS STATE		
Overall Se	eries Record: 0-2		
Record at	Neutral Sites: 0-2		
DATE	SITE	W/L	SCORE
3/28/72	Tulsa, Okla.	L	5-4
4/1/72	Tulsa, Okla,	1	4-3



|| SERIES HISTORY

WEST VIRGINIA

Overall Series Record: 1-0 Record at Neutral Sites: 1-0

DATE	SITE	W/L	SCORE
5/22/87	Huntsville, Ala.+	W	7-2

WICHITA STATE

Overall Series Record: 21-22 Record in Fayetteville, Ark.: 13-2 Record in Wichita, Kan.: 7-17 Record at Neutral Sites: 1-3

DATE	SITE	W/L	SCORE
1960	Fayetteville, Ark.	W	7-6
1960	Fayetteville, Ark.	W	9-5
4/17/61	Wichita, Kan.	Ë	7-2
4/18/61	Wichita, Kan.	Ĺ	5-4
4/7/65	Wichita, Kan.	W	3-0
4/7/65	Wichita, Kan.	i.	2-0
5/9/67	Wichita, Kan.	Ĺ	6-3
1979	Wichita, Kan.	Ī	7-6
1979	Wichita, Kan.	Ĺ	5-4
5/4/80	Wichita, Kan.	Ī	6-2
5/4/80	Wichita, Kan.	L	14-0
5/27/83	Stillwater, Okla.+	L	6-3
3/8/86	Fayetteville, Ark.	W	6-5 (10)
5/11/86	Wichita, Kan.	W	12-3
2/19/89	Fayetteville, Ark.	W	5-1
6/2/89	Omaha, Neb.+	L	3-1
6/6/89	Omaha, Neb.+	L	8-4
5/12/90	Wichita, Kan.	W	6-4
5/13/90	Wichita, Kan.	L	3-0
5/26/90	Wichita, Kan.+	L	7-6
5/11/91	Fayetteville, Ark.	W	10-1
5/12/91	Fayetteville, Ark.	W	6-5
4/7/92	Wichita, Kan.	W	5-4
4/8/92	Wichita, Kan.	L	22-4
3/30/93	Fayetteville, Ark.	W	4-3
4/5/93	Wichita, Kan.	L	9-1
4/5/95	Wichita, Kan.	L	5-1
3/13/96	Fayetteville, Ark.	W	5-0
4/29/97	Wichita, Kan.	L	9-7 (10)
4/28/98	Fayetteville, Ark.	W	16-5
5/22/98	Wichita, Kan.+	W	3-2 (11)
4/27/99	Wichita, Kan.	L	5-4 (14)
4/25/00	Wichita, Kan.	W	15-14
3/13/01	Wichita, Kan.	L	5-0
4/23/02	Fayetteville, Ark.	L	3-2
4/22/03	Wichita, Kan.	L	6-5 (10)
3/30/04	Fayetteville, Ark.	W	10-4
6/5/04	Fayetteville, Ark.+	L	4-1
6/6/04	Fayetteville, Ark.+	W	11-9
6/6/04	Fayetteville, Ark.+	W	4-3
3/28/06	Wichita, Kan.	W	4-3 (11)
4/25/07	Fayetteville, Ark.	W	10-2
6/1/13	Manhattan, Kan.+	W	3-1

WILLIAM CAREY

Overall Series Record: 0-1 Record in Hattiesburg, Miss.: 0-1

DATE	SITE	W/L	SCORE
1969	Hattiesburg, Miss.	L	1-0

WILLIAM JEWELL
Overall Series Record: 10-3 Record in Fayetteville, Ark.: 10-3

	•		
DATE	SITE	W/L	SCORE
4/8/67	Fayetteville, Ark.	W	8-5
4/8/67	Fayetteville, Ark.	L	8-2
4/30/69	Fayetteville, Ark.	W	12-1
4/30/69	Fayetteville, Ark.	L	4-0
4/8/70	Fayetteville, Ark.	W	7-2
4/8/70	Fayetteville, Ark.	L	3-2
3/10/72	Fayetteville, Ark.	W	12-4
3/11/72	Fayetteville, Ark.	W	3-2
3/14/76	Fayetteville, Ark.	W	6-4
3/10/77	Fayetteville, Ark.	W	5-1
3/10/77	Fayetteville, Ark.	W	2-0
2/23/79	Fayetteville, Ark.	W	7-1
2/23/79	Fayetteville, Ark.	W	13-2

WISCONSIN

Overall Series Record: 8-1 Record in Fayetteville, Ark.: 7-1 Record at Neutral Sites: 1-0

DATE	SITE	W/L	SCORE
3/25/67	San Antonio, Texas	W	5-3
3/15/80	Fayetteville, Ark.	W	9-0
3/15/80	Fayetteville, Ark.	W	3-0
3/16/80	Fayetteville, Ark.	W	9-0
3/16/80	Fayetteville, Ark.	W	9-0
3/9/90	Fayetteville, Ark.	W	8-1
3/9/90	Fayetteville, Ark.	L	6-4
3/10/90	Fayetteville, Ark.	W	9-0
3/10/90	Fayetteville, Ark.	W	16-2

WISCONSIN-MILWAUKEE

Overall Series Record: 9-0 Record in Fayetteville, Ark.: 9-0

DATE	SITE	W/L	SCORE
2/18/07	Fayetteville, Ark.	W	8-3
2/18/07	Fayetteville, Ark.	W	28-2
2/19/07	Fayetteville, Ark.	W	8-1
3/12/10	Fayetteville, Ark.	W	14-6
3/13/10	Fayetteville, Ark.	W	7-0
3/14/10	Fayetteville, Ark.	W	3-2 (10)
3/4/11	Fayetteville, Ark.	W	15-6
3/5/11	Fayetteville, Ark.	W	13-9
3/6/11	Fayetteville, Ark.	W	7-3

WISCONSIN-OSH KOSH

Overall Series Record: 9-1 Record in Fayetteville, Ark.: 9-1

DATE	SITE	W/L	SCORE
3/19/86	Fayetteville, Ark.	W	14-3
3/19/86	Fayetteville, Ark.	W	4-3
3/16/88	Fayetteville, Ark.	W	16-3
3/14/89	Fayetteville, Ark.	W	13-4
3/15/89	Fayetteville, Ark.	W	9-4
3/19/90	Fayetteville, Ark.	W	7-5
3/20/90	Fayetteville, Ark.	W	13-2
3/18/91	Fayetteville, Ark.	W	3-0
3/18/92	Fayetteville, Ark.	L	3-2
3/15/95	Fayetteville, Ark.	W	7-4

WRIGHT STATE

Overall Series Record: 3-0 Record in Fayetteville, Ark.: 3-0

DATE	SITE	W/L	SCORE
2/22/08	Fayetteville, Ark.	W	9-4
2/23/08	Fayetteville, Ark.	W	5-4
2/24/08	Fayetteville, Ark.	W	7-3

YANKTON

Overall Series Record: 5-0 Record in Fayetteville, Ark.: 5-0

DATE	SITE	W/L	SCORE
1968	Fayetteville, Ark.	W	4-3
1968	Fayetteville, Ark.	W	7-2
1968	Fayetteville, Ark.	W	4-3
4/8/69	Fayetteville, Ark.	W	5-2
4/8/69	Favetteville, Ark.	W	6-1

! - Conference Tournament Game + - NCAA Tournament Game Records since the 1960 season

1960 (14-9) Bill Ferrell

Date	Result	Opponent	Location
	W, 7-6	Wichita State	Fayetteville
	W, 9-5	Wichita State	Fayetteville
3/28	W, 11-6	Kansas	Fayetteville
3/29	W, 18-0	Kansas	Fayetteville
	W, 19-11	Emporia State	Fayetteville
	W, 11-4	Emporia State	Fayetteville
	L, 8-21	Missouri	Fayetteville
	W, 9-8	Missouri	Fayetteville
	W, 10-4	Buena Vista	Fayetteville
	L, 1-3	Buena Vista	Fayetteville
	W, 17-2	Colorado	Fayetteville
	W, 8-2	Colorado	Fayetteville
4/14	W, 8-0	Baylor	Monroe, La.
	L, 1-5	LSU	Fayetteville
	W, 4-3	Northwestern St.	Natchitoches, La.
	L, 2-3	Mississippi State	Fayetteville
	W, 11-8	Louisiana-Monroe	Monroe, La.
	L, 6-11	Loyola (La.)	New Orleans, La.
	L, 5-9	Loyola (La.)	New Orleans, La.
	W, 11-5	LSÜ	Baton Rouge, La.
	L, 5-12	Louisiana College	Pineville, La.
	L, 12-13	Centenary	Shreveport, La.
	L, 2-3	Centenary	Shreveport, La.

1961 (9-8) Bill Ferrell

Date	Result	Opponent	Location
3/27	L, 6-10	Buena Vista	Fayetteville
3/28	W, 9-6	Tulsa	Tulsa, Okla.
3/28	L, 2-8	Tulsa	Tulsa, Okla.
3/29	W, 2-0	Buena Vista	Fayetteville
4/3	W, 7-4	TCU	Fort Worth, Texas
4/4	L, 1-7	SMU	Dallas, Texas
4/5	W, 11-7	SMU	Dallas, Texas
4/6	L, 2-16	Baylor	Waco, Texas
4/6	L, 1-5	Baylor	Waco, Texas
4/7	W, 9-2	Oklahoma City	Oklahoma City, Okla.
4/14	W, 10-2	Centenary	Fayetteville
4/17	L, 2-7	Wichita State	Wichita, Kan.
4/18	L, 4-5	Wichita State	Wichita, Kan.
4/19	L, 2-4	Emporia State	Emporia, Kan.
4/20	W, 15-10	Emporia State	Chanute, Kan.
4/25	W, 12-2	Tulsa	Fayetteville
4/25	W, 12-3	Tulsa	Fayetteville

1962 (13-7) Bill Ferrell

Date	Result	Opponent	Location
3/26	L, 4-8	Buena Vista	Fayetteville
3/27	L, 7-8	Buena Vista	Fayetteville
3/28	W, 5-4	Buena Vista	Fayetteville
4/3	L, 7-15	Missouri	Columbia, Mo.
4/4	L, 4-10	Missouri	Columbia, Mo.
4/7	W, 5-1	Pittsburg State	Fayetteville
4/7	W, 11-3	Pittsburg State	Fayetteville
4/13	W, 6-2	Emporia State	Fayetteville
4/14	W, 12-3	Emporia State	Fayetteville
4/19	L, 0-5	Baylor	Monroe, La.
4/20	L, 2-3	Louisiana-Monroe	Monroe, La.
4/20	W, 13-8	Northwestern State	Monroe, La.
4/21	W, 5-4	Louisiana-Monroe	Monroe, La.
4/21	W, 8-4	Northwestern State	Monroe, La.
4/23	W, 10-7	Louisiana-Monroe	Monroe, La.
4/23	W, 6-1	Louisiana-Monroe	Monroe, La.
4/25	L, 2-4	Northwestern St.	Natchitoches, La.
4/26	W, 2-1	Northwestern St.	Natchitoches, La.
4/27	W, 6-2	Centenary	Shreveport, La.
4/28	W, 7-2	Centenary	Shreveport, La.

1963 (13-10) Bill Ferrell

Date	Result	Opponent	Location
3/25	W, 9-1	Buena Vista	Fayetteville
3/25	W, 8-7	Buena Vista	Fayetteville
3/26	W, 11-10	Buena Vista	Fayetteville
3/30	L, 6-10	Missouri	Fayetteville
3/30	W, 6-5	Missouri	Fayetteville
4/1	W, 15-7	Kansas	Lawrence, Kan.
4/2	L, 1-9	Kansas	Lawrence, Kan.
4/3	W, 12-8	Emporia State	Emporia, Kan.
4/3	L, 2-18	Emporia State	Emporia, Kan.
4/8	L, 6-7	Centenary	Fayetteville
4/9	W, 3-2	Centenary	Fayetteville
4/12	L, 4-5	Southern Miss.	Hattiesburg, Miss.
4/13	L, 0-4	Southern Miss.	Hattiesburg, Miss.
4/15	L, 5-10	LSU	Baton Rouge, La.
4/16	L, 2-10	LSU	Baton Rouge, La.
4/17	W, 7-3	Miss. College	Clinton, Miss.
4/18	L, 0-3	Miss. College	Clinton, Miss.
4/19	W, 5-2	Delta State	Cleveland, Miss.
4/20	L, 2-10	Delta State	Cleveland, Miss.
4/23	W, 3-1	Tulsa	Fayetteville
4/23	W, 9-4	Tulsa	Fayetteville
4/30	W, 9-4	Pittsburg State	Pittsburg, Kan.
4/30	W. 2-1	Pittsburg State	Pittsburg, Kan.

1964 (8-10) Bill Ferrell

Date	Result	Opponent	Location
3/23	L, 5-6	Buena Vista	Fayetteville
3/24	L, 13-16	Buena Vista	Fayetteville
3/27	L, 3-5	Memphis	Little Rock, Ark.
3/28	L, 6-13	Memphis	Little Rock, Ark.
3/30	L, 0-6	Memphis	Memphis, Tenn.
3/31	W, 4-0	Memphis	Memphis, Tenn.
4/1	L, 0-1	Louisiana-Monroe	Monroe, La.
4/2	L, 5-7	Louisiana-Monroe	Monroe, La.
4/3	W, 8-4	Centenary	Shreveport, La.
4/4	L, 7-8	Centenary	Shreveport, La.
4/10	W, 9-4	Tulsa	Fayetteville
4/10	L, 4-6	Tulsa	Fayetteville
4/13	W, 8-3	Emporia State	Fayetteville
4/13	L, 6-10	Emporia State	Fayetteville
4/24	W, 18-9	Tulsa	Tulsa, Okla.
4/24	W, 16-5	Tulsa	Tulsa, Okla.
4/29	W, 7-5	Central Missouri St.	Fayetteville
4/29	W, 10-9	Central Missouri St.	Fayetteville

1965 (3-14) Bill Ferrell

Date	Result	Opponent	Location
4/6	L, 4-8	Emporia State	Emporia, Kan.
4/7	W, 3-0	Wichita State	Wichita, Kan.
4/7	L, 0-2	Wichita State	Wichita, Kan.
4/10	L, 7-10	Centenary	Fayetteville
4/10	L, 4-8	Centenary	Fayetteville
4/13	L, 7-9	0maha .	Fayetteville
4/13	L, 3-6	0maha	Fayetteville
4/16	L, 1-4	Southern Miss	Hattiesburg, Miss.
4/17	L, 9-15	Southern Miss	Hattiesburg, Miss.
4/20	L, 10-11	Louisiana-Monroe	Monroe, La.
4/20	L, 1-2	Louisiana-Monroe	Monroe, La.
4/21	L, 1-5	Delta State	Cleveland, Miss.
4/22	L, 7-12	Delta State	Cleveland, Miss.
4/23	L, 4-6	Memphis	Fayetteville
4/23	W, 4-2	Memphis	Fayetteville
4/27	L, 4-5	Tulsa	Tulsa, Okla.
4/27	W, 7-1	Tulsa	Tulsa, Okla.

1966 (4-16) Wayne Robbins

Date	Result	Opponent	Location
3/21	L, 7-13	Baylor	Waco, Texas
3/22	L, 3-9	TCU	Fort Worth, Texas
3/26	W, 7-5	SMS	Fayetteville
3/31	L, 0-3	Buena Vista	Fayetteville
4/1	W, 16-13	Buena Vista	Fayetteville
4/4	L, 3-12	Kansas State	Fayetteville
4/4	L, 2-6	Kansas State	Fayetteville
4/9	L, 8-9	Memphis	Memphis, Tenn.
4/9	L, 1-6	Memphis	Memphis, Tenn.
4/11	L, 3-9	Mississippi State	Starkville, Miss.
4/12	L, 0-18	Mississippi State	Starkville, Miss.
4/13	L, 0-13	Southern Miss	Hattiesburg, Miss.
4/14	L, 0-19	Southern Miss	Hattiesburg, Miss.
4/16	W, 4-2	Centenary	Shreveport, La.
4/16	W, 3-2	Centenary	Shreveport, La.
4/19	L, 6-12	Tulsa	Tulsa, Okla.
4/19	L, 4-14	Tulsa	Tulsa, Okla.
5/5	L, 0-7	Southern Illinois	Fayetteville

1967 (15-14) Wayne Robbins

Date	Result	Opponent	Location
3/21	W, 6-1	Buena Vista	Fayetteville
3/21	W, 4-3	Buena Vista	Fayetteville
3/22	L, 3-6	Buena Vista	Fayetteville
3/25	W, 5-3	Wisconsin	San Antonio, Texas
3/27	L, 1-2	Texas Lutheran	San Antonio, Texas
3/28	L, 3-13	Indiana	San Antonio, Texas
3/28	L, 0-4	Texas-Pan American	San Antonio, Texas
3/29	L, 4-10	Texas-Pan American	San Antonio, Texas
3/29	L, 1-2	Texas-Pan American	San Antonio, Texas
3/31	W, 8-6	St. Edwards	San Antonio, Texas
4/1	W, 11-9	Trinity	San Antonio, Texas
4/4	W, 4-1	SMU	Fayetteville
			-


4/4	W, 8-7	SMU	Fayetteville
4/8	W, 8-5	William Jewell	Fayetteville
4/8	L, 2-8	William Jewell	Fayetteville
4/15	L, 1-8	Memphis	Memphis, Tenn.
4/15	W, 4-0	Memphis	Memphis, Tenn.
4/17	W, 12-9	Delta State	Cleveland, Miss.
	W, 8-1	Pittsburg State	Fayetteville
	W, 6-2	Pittsburg State	Fayetteville
4/22	L, 5-6	SMS	Springfield, Mo.
4/22	L, 3-4	SMS	Springfield, Mo.
4/29	W, 2-1	Oklahoma Baptist	Fayetteville
4/29	W, 6-0	Oklahoma Baptist	Fayetteville
5/8	L, 2-13	Kansas State	Manhattan, Kan.
5/8	L, 2-3	Kansas State	Manhattan, Kan.
5/9	L, 3-6	Wichita State	Wichita, Kan.
	W, 8-5	Emporia State	Emporia, Kan.
	L, 4-5	Emporia State	Emporia, Kan.

1968 (13-11) Wayne Robbins

Date	Result	Opponent	Location
3/23	L, 0-4	East Texas Baptist	Marshall, Texas
3/23	L, 1-2	East Texas Baptist	Marshall, Texas
3/25	W, 3-2	St. Mary's (Texas)	San Antonio
3/26	L, 0-1	Air Force	San Antonio
3/27	L, 4-8	Missouri	San Antonio
3/28	L, 2-7	Texas-Pan Am.	Edinburg, Texas
3/29	L, 5-10	Texas-Pan Am.	Edinburg, Texas
3/30	L, 7-19	Trinity	San Antonio, Texas
4/5	L, 12-13	Morningside	Fayetteville
4/6	W, 29-4	Morningside	Fayetteville
	W, 4-3	Yankton	Fayetteville
	W, 7-2	Yankton	Fayetteville
4/9	W, 12-3	Oklahoma City	Fayetteville
	W, 4-3	Yankton	Fayetteville
4/12	L, 11-19	Mississippi State	Starkville, Miss.
4/15	L, 4-7	Memphis	Fayetteville
4/15	W, 13-7	Memphis	Fayetteville
4/22	L, 0-12	Oklahoma Baptist	Fayetteville
4/22	W, 4-3	Oklahoma Baptist	Fayetteville
4/27	W, 8-4	Pittsburg State	Pittsburg, Kan.
4/27	W, 3-0	Pittsburg State	Pittsburg, Kan.
	W, 12-9	SMS	Springfield, Mo.
	W, 3-1	Evangel	Fayetteville
	W, 2-1	Evangel	Fayetteville

1969 (18-10) Wayne Robbins

Date	Result	Opponent	Location
3/22	W, 13-3	Mississippi College	Clinton, Miss.
3/24	L, 0-1	Mississippi College	Clinton, Miss.
3/25	L, 2-7	Belhaven	Jackson, Miss.
3/26	W, 4-2	Belhaven	Jackson, Miss.
3/27	W, 4-2	Belhaven	Jackson, Miss.
	L, 0-1	William Carey	Hattiesburg, Miss.
4/1	W, 16-4	Buena Vista	Fayetteville
4/1	W, 14-1	Buena Vista	Fayetteville
4/5	L, 5-12	Upper Iowa	Fayetteville
4/5	W, 7-4	Upper Iowa	Fayetteville
4/5	W, 4-1	Upper Iowa	Fayetteville
4/8	W, 5-2	Yankton	Fayetteville
4/8	W, 6-1	Yankton	Fayetteville
4/12	L, 0-6	Memphis	Memphis, Tenn.
4/12	W, 10-3	Memphis	Memphis, Tenn.
4/18	W, 5-2	Okla. Baptist	Shawnee, Okla.
4/19	W, 2-0	Oklahoma City	Oklahoma City
4/21	L, 13-14	TCU	Fort Worth, Texas
4/22	L, 3-8	SMU	Dallas, Texas
4/26	W, 10-6	Kansas State	Fayetteville
4/26	L, 4-6	Kansas State	Fayetteville
4/30	W, 12-1	William Jewell	Fayetteville
4/30	L, 0-4	William Jewell	Fayetteville
5/3	W, 3-0	Evangel	Springfield, Mo.
5/3	W, 18-0	Evangel	Springfield, Mo.
5/6	W, 3-2	SMS	Fayetteville
5/6	L, 0-2	SMS	Fayetteville



Bill 'Groundhog' Ferrell coached Arkansas from 1950-65 and compiled a 139-149 record.

1970 (19-13) Norm DeBriyn

Date	Result	0	Location
Date	W. 8-1	Opponent St. Mary's (Tx)	San Antonio
3/23	L. 6-8	Texas-Pan Am.	Edinburg, Texas
JILJ	L, 7-8	St. Edwards	Austin, Texas
	W, 10-5	NF Missouri St	San Antonio
3/25	L. 5-11	Texas Lutheran	Seguin, Texas
3/26	L, 0-1	St. Mary's (Texas)	San Antonio
3/28	L, 1-10	Minnesota	San Antonio, Texas
3/28	W. 8-7	Minnesota	San Antonio, Texas
3/28	W, 4-3	Texas-Pan Am.	Edinburg, Texas
4/4	W, 4-3 W, 5-0	Nebraska-Kearnev	
4/4	L. 0-4	Nebraska-Kearney	
4/8	W. 7-2	William Jewell	Favetteville
4/8	L. 2-3	William Jewell	Fayetteville
4/11	1. 7-8	Tulsa	Tulsa, Okla,
4/13	W. 9-6	Oklahoma Baptist	Favetteville
4/13	L. 4-9	Oklahoma Baptist	Fayetteville
4/15	W. 5-3	Oklahoma State	Favetteville
4/15	W, 3-1	Oklahoma State	Favetteville
4/18	W, 6-4	SMS	Springfield, Mo.
4/21	W. 9-4	Oklahoma City	Favetteville
4/21	W. 9-3	Oklahoma City	Favetteville
4/29	W. 7-0	Oral Roberts	Fayetteville
4/29	W. 8-0	Oral Roberts	Favetteville
5/2	W, 7-6	Memphis	Memphis, Tenn.
5/2	W. 7-3	Memphis	Memphis, Tenn.
5/4	L. 0-6	Mississippi State	Starkville, Miss.
5/4	L, 0-1	Mississippi State	Starkville, Miss.
5/8	L, 6-9	Vanderhilt	Covington, Tenn.
5/11	L, 1-2	Oklahoma	Favetteville
5/11	W. 5-2	Oklahoma	Favetteville
5/12	W, 10-0	Evangel	Springfield, Mo.
5/12	W, 6-0	Evangel	Springfield, Mo.
J/ 1Z	11, 0 0	Evallyel	Springheid, Mo.



The 1912 Razorback baseball team went 7-8 on the season under head coach Hugo Bezdek.



|| ALL-TIME RESULTS

1971 (23-18) Norm DeBriyn

		. ,	
Date	Result	Opponent	Location
3/3	L, 3-4	Tulsa	Tulsa, Okla.
3/3	L, 2-18	Tulsa	Tulsa, Okla.
3/17	W, 6-2	Drake	Fayetteville
3/17	L, 6-7	Drake	Fayetteville
3/20	W, 13-3	Okla. Baptist	Shawnee, Okla.
3/20	L, 2-4	Okla. Baptist	Shawnee, Okla.
	W, 8-7	St. Cloud State	Fayetteville
3/25	W, 5-1	Buena Vista	Fayetteville
3/25	W, 3-2	Buena Vista	Fayetteville
3/29	W, 3-2	Trinity	San Antonio, Texas
3/29	L, 2-4	St. Mary's (Texas)	San Antonio, Texas
3/31	W, 6-1	Texas Lutheran	Seguin, Texas
4/1	L, 0-10	Texas-Pan Am.	Edinburg, Texas
4/1	L, 0-5	Texas-Pan Am.	Edinburg, Texas
4/2	L, 2-5	Rice	Edinburg, Texas
4/3	L, 3-4	Rice	Edinburg, Texas
4/6	W, 4-3	Abeline Christian	Fayetteville
4/6	W, 11-1	Abeline Christian	Fayetteville
	W, 8-1	Carthage	Fayetteville
	T, 2-2	Carthage	Fayetteville
4/13	W, 6-2	SMS	Fayetteville
4/13	L, 2-3	SMS	Fayetteville
4/17	W, 6-0	Pittsburg State	Fayetteville
4/17	W, 11-1	Pittsburg State	Fayetteville
4/19	W, 11-0	Oklahoma City	Oklahoma City
4/19	W, 13-1	Oklahoma City	Oklahoma City
4/21	L, 4-6	Oklahoma St.	Stillwater, Okla.
4/21	L, 4-7	Oklahoma St.	Stillwater, Okla.
4/24	W, 6-5	Memphis	Fayetteville
4/24	W, 4-3	Memphis	Fayetteville
4/27	W, 6-1	Oral Roberts	Tulsa, Okla.
4/27	L, 4-6	Oral Roberts	Tulsa, Okla.
5/4	W, 12-11	Oral Roberts	Fayetteville
5/4	L, 2-5	Oral Roberts	Fayetteville
5/5	W, 12-1	Evangel	Springfield, Mo.
5/5	W, 13-0	Evangel	Springfield, Mo.
5/7	L, 4-6	Creighton	Omaha, Neb.
5/7	W, 2-0	Creighton	Omaha, Neb.
5/8	L, 2-3	Creighton	Omaha, Neb.
5/8	L, 1-2	Creighton	Omaha, Neb.
5/15	W, 5-2	Union	Fayetteville
5/15	L, 2-6	Union	Fayetteville

1972 (16-16) Norm DeBriyn

Date	Result	Opponent	Location
3/8	W, 8-2	Lincoln	Fayetteville
3/8	W, 10-0	Lincoln	Fayetteville
3/10	W, 12-4	William Jewell	Fayetteville
3/11	W, 3-2	William Jewell	Fayetteville
	L, 3-15	Tulsa	Fayetteville
	L, 3-4	Tulsa	Fayetteville
	L, 4-5	Northeastern St.	Fayetteville
	W, 2-0	Northeastern St.	Fayetteville
3/18	W, 9-4	Drake	Fayetteville
3/18	W, 4-2	Drake	Fayetteville
3/20	W, 9-6	St. Cloud State	Fayetteville
3/22	W, 9-6	Missouri	Columbia, Mo.
3/22	L, 1-3	Missouri	Columbia, Mo.
3/25	L, 4-8	Oral Roberts	Tulsa, Okla.
3/25	W, 2-1	Oral Roberts	Tulsa, Okla.
3/28	L, 4-5	West Texas State	Tulsa, Okla.
3/30	L, 2-3	Tulsa	Tulsa, Okla.
3/31	W, 1-0	Buena Vista	Tulsa, Okla.
4/1	L, 0-3	Tulsa	Tulsa, Okla.
4/1	L, 3-4	West Texas State	Tulsa, Okla.
4/2	L, 3-5	Tulsa	Tulsa, Okla.
4/6	L, 2-6	Southwestern St.	Fayetteville
4/7	W, 8-5	Missouri Western	Fayetteville
4/7	W, 4-3	Missouri Western	Fayetteville
4/11	W, 5-0	Pittsburg State	Fayetteville
4/11	W, 9-0	Pittsburg State	Fayetteville
4/18	L, 2-7	SMS	Springfield, Mo.
4/18	W, 8-7	SMS	Springfield, Mo.
4/22	L, 2-4	Union	Jackson, Tenn.
4/22	L, 2-6	Union	Jackson, Tenn.
5/2	L, 2-3	Oklahoma	Norman, Okla.
5/2	L, 3-4	Oklahoma	Norman, Okla.



Norm DeBriyn took over the Razorbacks in 1970 and built it into a national power over his 33 years at the helm. He won a school-record 1,161 games and three conference titles.

1973 (23-7) Norm DeBriyn

Date	Result	Opponent	Location
	W, 3-1	SMU	Dallas, Texas
	W, 4-3	SMU	Dallas, Texas
3/14	W, 9-7	Kansas State	Fayetteville
3/14	W, 8-2	Kansas State	Fayetteville
3/17	W, 6-5	Notre Dame	Las Cruces, N.M.
3/17	W, 8-4	New Mexico St.	Las Cruces, N.M.
3/18	L, 0-10	Tulsa	Tulsa, Okla.
3/19	T, 17-17	St. Cloud State	Fayetteville
3/22	W, 11-10	Drake	Fayetteville
3/22	W, 3-2	Drake	Fayetteville
3/27	W, 4-0	St. Olaf	Fayetteville
	W, 6-1	Oklahoma City	Oklahoma City, Okla.
	W, 10-0	Oklahoma City	Oklahoma City, Okla.
	W, 7-5	SMS	Fayetteville
	W, 13-4	SMS	Fayetteville
4/14	W, 1-0	Memphis	Fayetteville
4/14	L, 0-3	Memphis	Fayetteville
	W, 5-4	Evangel	Fayetteville
	W, 11-0	Evangel	Fayetteville
	W, 5-4	Oral Roberts	Tulsa, Okla.
	L, 0-2	Oral Roberts	Tulsa, Okla.
4/21	W, 8-2	Oklahoma City	Fayetteville
4/21	W, 3-2	Oklahoma City	Fayetteville
4/24	W, 2-0	Tulsa	Fayetteville
4/24	L, 2-7	Tulsa	Fayetteville
4/27	W, 5-1	Creighton	Omaha, Neb.
4/27	W, 11-2	Creighton	Omaha, Neb.
4/28	W, 3-1	Creighton	Omaha, Neb.
4/28	L, 2-6	Creighton	Omaha, Neb.
5/27	L, 0-6	Trinity+	Arlington, Texas
5/28	L, 2-4	Texas-Pan Am+	Arlington, Texas
+ - NC	AA District VI To	urnament	

1974 (22-21; 9-15 7th SWC) Norm DeBriyn

NOTHI DEBITYII				
Date	Result	Opponent	Location	
3/2	W, 8-4	Northeastern (Okla.) St		
3/2	W, 4-1	Northeastern (Okla.) St	Fayetteville	
3/5	W, 4-0	Missouri Western	Fayetteville	
3/5	W, 5-2	Missouri Western	Fayetteville	
3/6	L, 1-12	Creighton	Fayetteville	
3/6	W, 12-4	Creighton	Fayetteville	
3/8	L, 6-7	Baylor*	Waco, Texas	
3/9	L, 2-7	Baylor*	Waco, Texas	
3/9	L, 0-9	Baylor*	Waco, Texas	
3/12	L, 1-2	Kansas State	Fayetteville	
3/12	L, 1-2	Kansas State	Fayetteville	
3/15	W, 4-2	SMU*	Fayetteville	
3/16	W, 11-3	SMU*	Fayetteville	
3/16	W, 6-2	SMU*	Fayetteville	
3/18	W, 4-2	Mankato State	Fayetteville	
3/18	L, 3-9	Mankato State	Fayetteville	
3/22	L. 2-5	Texas A&M*	College Station	
3/23	L, 1-15	Texas A&M*	College Station	
3/23	L, 0-15	Texas A&M*	College Station	
3/25	W. 5-4	Lamar	Favetteville	
3/27	W, 1-0	Oral Roberts	Tulsa, Okla.	
3/27	L, 0-1	Oral Roberts	Tulsa, Okla.	
3/29	L, 4-19	Texas*	Fayetteville	
3/30	L, 2-3	Texas*	Fayetteville	
3/30	W, 8-5	Texas*	Fayetteville	
4/2	L. 4-5	Oklahoma City	Oklahoma City	
4/2	W. 9-0	Oklahoma City	Oklahoma City	
4/6	L, 5-6	Rice*	Fayetteville	
4/6	W, 6-3	Rice*	Fayetteville	
4/6	W, 9-7	Rice*	Fayetteville	
4/9	W. 9-5	SMS	Springfield, Mo.	
4/9	W. 10-8	SMS	Springfield, Mo.	
4/12	L, 2-8		Fort Worth, Texas	
4/13	L. 5-6		Fort Worth, Texas	
4/13	L, 3-5		Fort Worth, Texas	
4/15	W. 6-4	Evangel	Springfield, Mo.	
4/15	W, 5-3	Evangel	Springfield, Mo.	
4/19	W. 9-3	Texas Tech*	Fayetteville	
4/20	W. 15-6	Texas Tech*	Fayetteville	
4/20	W, 7-6	Texas Tech*	Fayetteville	
4/27	L. 0-8	Houston*	Houston, Texas	
4/27	L. 5-6	Houston*	Houston, Texas	
4/27	L, 3-8	Houston*	Houston, Texas	
.,	_, _ 0		rondo	

1975 (20-22; 8-14 7th SWC) Norm DeBriyn

Date	Result	Opponent	Location
3/1	L, 0-3	Kansas State	Fayetteville
3/1	W, 6-1	Kansas State	Fayetteville
3/2	L, 4-5	Kansas State	Fayetteville
3/2	W, 11-1	Kansas State	Fayetteville
3/4	W, 7-6	Northeastern St.	Fayetteville
3/4	W, 8-6	Northeastern St.	Fayetteville
3/7	L, 2-11	Baylor*	Fayetteville
3/8	W, 5-4	Baylor*	Fayetteville
3/8	W, 7-4	Baylor*	Fayetteville
	W, 4-1	SMU*	Dallas, Texas
3/17	W, 3-2	Baker	Fayetteville
3/17	L, 0-2	Baker	Fayetteville
3/21	W, 4-1	Texas A&M*	Fayetteville
3/22	L, 2-3	Texas A&M*	Fayetteville
3/22	L, 0-5	Texas A&M*	Fayetteville
3/24	W, 15-6	Nebraska	Fayetteville
3/24	W, 10-4	Nebraska	Fayetteville
3/25	L, 4-5	Nebraska	Fayetteville

3/25	W, 4-2	Nebraska	Fayetteville
3/29	L, 1-6	Texas*	Austin, Texas
3/29	L, 1-5	Texas*	Austin, Texas
3/29	L, 2-3	Texas*	Austin, Texas
3/3	W, 9-2	Northeastern St.	Fayetteville
3/3	W, 4-0	Northeastern St.	Fayetteville
4/4	W, 5-0	Rice*	Houston, Texas
4/5	L, 1-5	Rice*	Houston, Texas
4/5	L, 0-9	Rice*	Houston, Texas
4/8	L, 7-8	Southwestern St.	Fayetteville
4/8	L, 4-7	Southwestern St.	Fayetteville
4/11	L, 8-9	TCU*	Fort Worth, Texas
4/12	L, 1-13	TCU*	Fort Worth, Texas
4/12	L, 2-4	TCU*	Fort Worth, Texas
4/15	W, 5-1	Oral Roberts	Fayetteville
4/15	W, 4-2	Oral Roberts	Fayetteville
4/18	W, 6-4	Texas Tech*	Lubbock, Texas
4/19	L, 5-14	Texas Tech*	Lubbock, Texas
4/19	L, 11-13	Texas Tech*	Lubbock, Texas
4/21	L, 0-6	American Christian	Fayetteville
4/21	L, 1-2	American Christian	Fayetteville
4/25	W, 5-1	Houston*	Houston, Texas
4/26	W, 3-0	Houston*	Houston, Texas
4/26	L, 3-10	Houston*	Houston, Texas
* - SW(C Game		

1976 (31-15-1; 12-12 5th SWC) Norm DeBriyn

Date	Result	Opponent	Location
2/28	W, 2-0	Northeastern (Okla.) St	Fayetteville
2/28	W, 7-6	Northeastern (Okla.) St	Fayetteville
3/5	L, 4-9	Houston*	Houston, Texas
3/6	L, 0-1	Houston*	Houston, Texas
3/6	L, 2-3	Houston*	Houston, Texas
3/10	W, 11-0	Baker	Fayetteville
3/11	W. 9-7	Baker	Favetteville
3/12	W, 7-0	Missouri Southern	Favetteville
3/12	T. 0-0 (12)	Missouri Southern\$	Favetteville
3/13	W. 9-1	Southwest Baptist	Favetteville
3/13	W. 6-1	Southwest Baptist	Favetteville
3/14	W, 6-4	William Jewell	Fayetteville
3/15	W, 1-0	Tulsa	Favetteville
3/15	W, 1-0	Tulsa	Fayetteville
3/19	W, 5-4	Texas Tech*	Fayetteville
3/20	W. 4-3	Texas Tech*	Fayetteville
3/20	W. 10-2	Texas Tech*	Fayetteville
3/22	W, 6-5	Luther	Fayetteville
3/22	W. 13-3	Luther	Favetteville
3/23	W, 13 3 W, 2-0	Mankato State	Favetteville
3/23	W, 2-0	Mankato State	Fayetteville
3/26	W, 17-2	SMU*	Dallas, Texas
3/27	W, 11-2 W. 10-1	SMU*	Dallas, Texas
3/27	W, 10-1 W, 2-1	SMU*	Dallas, Texas
3/29	u, 2-1 L. 2-5	Illinois-Edwardsville	Fayetteville
3/29	U, 7-3	Illinois-Edwardsville	Fayetteville
3/30	W, 1-3 W, 6-5	Oral Roberts	
3/30			Tulsa, Okla.
	L, 3-6	Oral Roberts	Tulsa, Okla.
4/2	W, 7-5	TCU*	Fayetteville
4/3	L, 5-6	TCU*	Fayetteville
4/3	W, 7-6	TCU*	Fayetteville
4/6	W, 11-3	SMS	Fayetteville
4/6	W, 8-5	SMS	Fayetteville
4/9	L, 0-5	Baylor*	Waco, Texas
4/10	L, 0-2	Baylor*	Waco, Texas
4/10	L, 2-5	Baylor*	Waco, Texas
4/16	W, 4-1	Rice*	Fayetteville
4/17	W, 4-1	Rice*	Fayetteville
4/17	W, 1-0	Rice*	Fayetteville
4/23	L, 1-10	Texas*	Austin, Texas
4/24	L, 3-6	Texas*	Austin, Texas
4/24	W, 5-2	Texas*	Austin, Texas
4/27	W, 2-0	American Christian	Fayetteville
4/27	L, 0-1	American Christian	Fayetteville
4/30	L, 6-7	Texas A&M*	Fayetteville
5/1	L, 1-3	Texas A&M*	Fayetteville
5/1	L, 5-7	Texas A&M*	Fayetteville
* - SW(C Game		

\$ - Game called after 12 innings

1977 (33-18; 14-10 4th SWC) Norm DeBriyn

Date	Result	Opponent		Location
2/19	W, 11-2	Northeastern (Ok	la.) St	Fayetteville
2/19	W, 5-0	Northeastern (Ok	la.) St	Fayetteville
2/22	W, 7-0	Oral Roberts		Fayetteville
2/22	L, 0-2	Oral Roberts		Fayetteville
2/25	L, 0-6	Texas A&M*	College S	Station, Texas
2/26	L, 3-4	Texas A&M*	College S	Station, Texas
2/26	L, 0-4	Texas A&M*	College S	Station, Texas
3/1	W, 2-0	Southwestern St.		Fayetteville
3/2	W, 11-0	Northeastern St.		Fayetteville
3/4	W, 5-3	Houston*		Fayetteville
3/5	W, 2-0	Houston*		Fayetteville
3/5	L, 0-5	Houston*		Fayetteville
3/7	W, 6-0	Baker		Fayetteville
3/7	W, 11-1	Baker		Fayetteville
3/9	W, 6-0	Missouri South	ern	Fayetteville
3/9	W, 7-6	Missouri South	ern	Fayetteville
3/10	W, 5-1	William Jewell		Fayetteville
3/10	W, 2-0	William Jewell		Fayetteville
3/13	W, 8-0	Creighton		Fayetteville
3/14	W, 4-1	Iowa State		Fayetteville
3/14	W, 2-0	Iowa State		Fayetteville
3/15	L, 1-2	Tulsa		Tulsa, Okla.
3/15	L, 4-6	Tulsa		Tulsa, Okla.
3/18	W, 13-10	Texas Tech*		ıbbock, Texas
3/19	L, 4-7	Texas Tech*	Lu	ıbbock, Texas

3/19	W, 14-7	Texas Tech*	Lubbock, Texas
3/23	W, 4-3	Eastern Michigan	Fayetteville
3/23	W, 8-1	Eastern Michigan	Fayetteville
3/25	W, 1-0	SMU*	Fayetteville
3/26	W, 4-1	SMU*	Fayetteville
3/26	W, 3-1	SMU*	Fayetteville
4/1	L, 2-5	TCU*	Fort Worth, Texas
4/2	W, 3-0	TCU*	Fort Worth, Texas
4/2	W, 6-5	TCU*	Fort Worth, Texas
4/5	W, 4-3	SMS	Fayetteville
4/5	W, 6-3	SMS	Fayetteville
4/8	L, 3-5	Baylor*	Fayetteville
4/9	W, 5-2	Baylor*	Fayetteville
4/9	W, 6-1	Baylor*	Fayetteville
4/11	W, 5-2	Oklahoma	Norman, Okla.
4/11	L, 3-4	Oklahoma	Norman, Okla.
4/15	L, 3-8	Rice*	Houston, Texas
4/16	W, 7-1	Rice*	Houston, Texas
4/16	W, 9-4	Rice*	Houston, Texas
4/19	L, 3-6	Tulsa	Fayetteville
4/19	L, 1-6	Tulsa	Fayetteville
4/22	L, 1-5	Texas*	Fayetteville
4/23	L, 1-7	Texas*	Fayetteville
4/23	W, 1-0	Texas*	Fayetteville
5/13	L, 2-5	Texas A&M!	Austin, Texas
5/14	L, 1-8	Texas!	Austin, Texas
* - SW(C Game		

! - SWC Tournament

1978 (31-13; 18-6 2nd SWC) Norm DeBriyn

Date	Result	Opponent	Location
2/17	W, 5-3	Missouri Southern	Fayetteville
2/17	W, 6-0	Missouri Southern	Fayetteville
2/25	W, 9-4	Tulsa	Fayetteville
2/25	L, 0-10	Tulsa	Fayetteville
3/3	W, 5-4	Texas*	Austin, Texas
3/4	W, 2-1	Texas*	Austin, Texas
3/4	L, 3-18	Texas*	Austin, Texas
3/6	W, 7-6	Northwestern Mo. St.	Fayetteville
3/6	L, 2-4	Northwestern Mo. St.	Fayetteville
3/10	W, 6-0	Rice*	Fayetteville
3/11	W, 1-0	Rice*	Fayetteville
3/11	W, 6-0	Rice*	Fayetteville
3/17	L, 11-12	Baylor*	Waco, Texas
3/18	W, 7-6	Baylor*	Waco, Texas
3/18	L, 8-9	Baylor*	Waco, Texas
3/20	W, 5-1	Luther	Fayetteville
3/20	W, 10-0	Luther	Fayetteville
3/21	W, 6-3	Missouri Western	Fayetteville
3/21	L, 8-9	Missouri Western	Fayetteville
3/24	W, 6-3	TCU*	Fayetteville
3/25	W, 4-3	TCU*	Fayetteville
3/25	W, 7-2	TCU*	Fayetteville
3/31	W, 5-2	SMU*	Dallas, Texas
4/1	W, 9-2	SMU*	Dallas, Texas
4/1	W, 6-4	SMU*	Dallas, Texas
4/5	L, 4-15	SMS	Springfield, Mo.
4/5	W, 3-2	SMS	Springfield, Mo.
4/7	W, 6-1	Texas Tech*	Fayetteville
4/8	W, 13-2	Texas Tech*	Fayetteville
4/8	W, 2-1	Texas Tech*	Fayetteville
4/13	W, 4-0	North Texas	Fayetteville
4/13	W, 12-0	North Texas	Fayetteville
4/14	W, 9-0	North Texas	Fayetteville
4/14	W, 6-0	North Texas	Fayetteville
4/21	W, 6-5	Houston*	Houston, Texas
4/22	W, 5-1	Houston*	Houston, Texas
4/22	L, 4-14	Houston*	Houston, Texas
4/25	W, 8-6	Tulsa	Tulsa, Okla.
4/28	L, 1-6	Texas A&M*	Fayetteville
4/29	L, 0-5	Texas A&M*	Fayetteville
4/29	W, 6-5	Texas A&M*	Fayetteville
5/3	L, 2-3	Tulsa	Tulsa, Okla.
5/12	L, 0-1	Baylor!	Austin, Texas
5/13	L, 0-5	Texas A&M!	Austin, Texas
* - SW	C Game		

* - SWC Game ! - SWC Tournament

ALL-TIME RESULTS ||

1979 (49-15; 19-5 2nd SWC) Norm DeBriyn

		North Debriyn	
Date	Result	Opponent	Location
2/23	W, 7-1	William Jewell	Fayetteville
2/23	W, 13-2	William Jewell	Fayetteville
2/27	W, 5-0	Missouri Southern	Fayetteville
2/27	W, 3-2	Missouri Southern	Fayetteville
3/2	W, 2-0	Texas*	Fayetteville
3/3	L, 2-3	Texas*	Fayetteville
3/3	L, 0-1	Texas* Southern Illinois	Fayetteville
3/4 3/4	L, 2-3 L, 5-18	Southern Illinois	Fayetteville Fayetteville
3/5	W, 5-0	Southwest Baptist	Fayetteville
3/5	W, 9-2	Southwest Baptist	Fayetteville
3/6	W, 4-1	Tulsa	Fayetteville
3/6	W. 8-1	Tulsa	Fayetteville
3/9	W, 6-3	Rice*	Houston, Texas
3/10	W, 7-2	Rice*	Houston, Texas
3/10	W, 12-3	Rice*	Houston, Texas
3/16	W, 12-1	Baylor*	Fayetteville
3/17	W, 5-1	Baylor*	Fayetteville
3/17	L, 0-4	Baylor*	Fayetteville
3/19	W, 13-0	Missouri Western	Fayetteville
3/19	W, 7-6 (11)	Missouri Western	Fayetteville
3/23	W, 7-1	TCU*	Fort Worth, Texas
3/24	W, 10-1	TCU*	Fort Worth, Texas
3/24	W, 9-4	TCU*	Fort Worth, Texas
3/26	W, 6-2	Eastern Michigan	Fayetteville
3/26	W, 1-0	Eastern Michigan	Fayetteville
3/27	W, 7-4	lowa	Fayetteville
3/27	W, 6-0	Eastern Michigan	Fayetteville
3/30	W, 3-1	SMU*	Fayetteville
3/31	W, 3-1 W, 9-2	SMU* SMU*	Fayetteville Fayetteville
4/3	W, 9-2 W, 5-1	SMS	Fayetteville
4/3	W, 4-3	SMS	Fayetteville
4/6	L, 8-9	Texas Tech*	Lubbock, Texas
4/7	W, 6-2	Texas Tech*	Lubbock, Texas
4/7	W, 12-9	Texas Tech*	Lubbock, Texas
4/13	W. 4-0	South Dakota	Fayetteville
4/13	W, 7-0	South Dakota	Fayetteville
4/14	W, 7-1	South Dakota	Fayetteville
4/14	W, 8-1	South Dakota	Fayetteville
4/17	L, 2-5	Oral Roberts	Tulsa, Okla.
4/20	W, 5-3	Houston*	Fayetteville
4/21	W, 3-0	Houston*	Fayetteville
4/21	W, 11-10 (8)	Houston*	Fayetteville
4/27	L, 0-6	Texas A&M* Coll	ege Station, Texas
4/28	W, 2-0 (11)		lege Station, Texas
4/28	W, 9-1		lege Station, Texas
	L, 8-9	Missouri Southern	Joplin, Mo.
	W, 6-5	Missouri Southern	Joplin, Mo.
	L, 6-7	Wichita State	Wichita, Kan.
5/12	L, 4-5	Wichita State	Wichita, Kan.
5/12	W, 6-1 L. 2-6	Baylor! Texas!	Austin, Texas Austin, Texas
5/14	W, 6-2	Texas A&M!	Austin, Texas
5/14	w, 6-2 L, 6-12	Texas!	Austin, Texas
5/25	W, 12-11	George Wash+	Tallahassee, Fla.
5/26	W, 9-1	Florida+	Tallahassee, Fla.
5/26	W, 8-6	Delaware+	Tallahassee, Fla.
5/27	W, 4-3	Delaware+	Tallahassee, Fla.
6/1	W. 5-4	Pepperdine#	Omaha, Neb.
6/3	W, 10-3	Arizona#	Omaha, Neb.
6/5	W, 9-4	Texas#	Omaha, Neb.
6/6	L, 10-13	Cal St. Fullerton#	Omaha, Neb.
6/8	L, 1-2	Cal St. Fullerton#	Omaha, Neb.

- 6/8 L, 1-2 Ci * SWC Game ! SWC Tournament + NCAA East Regional # College World Series

1980 (44-22; 15-8 3rd SWC) Norm DeBriyn

Date	Result	Opponent	Location
2/15	W, 9-3	Texas-Pan Am	Edinburg, Texas
2/15	L, 0-2	Texas-Pan Am	Edinburg, Texas
2/16	L, 1-3	Texas-Pan Am	Edinburg, Texas
2/16	L, 0-5	Texas-Pan Am	Edinburg, Texas
2/17	W, 4-2	Texas-Pan Am	Edinburg, Texas
2/17	L, 2-3	Texas-Pan Am	Edinburg, Texas
2/22	W, 15-0	Missouri Southern	Fayetteville
2/22	W, 7-0	Missouri Southern	Fayetteville
2/23	W, 10-0	Tulsa	Fayetteville
2/23	W, 12-0	Tulsa	Fayetteville
2/29	W, 2-0	SMU*	Dallas, Texas
3/1	L, 1-2	SMU*	Dallas, Texas
3/1	L. 1-9	SMU*	Dallas, Texas

3/7	W, 2-1	Texas Tech*	Fayetteville
3/8	L, 3-5	Texas Tech*	Fayetteville
3/8	W, 9-2	Texas Tech*	Fayetteville
3/9	W, 6-5	Southern Illino	
3/9	L, 4-8	Southern Illino	is Fayetteville
3/10	W, 11-6	Northwestern Mo	o. St. Fayetteville
3/10	W, 7-1	Northwestern Mo	o. St. Fayetteville
3/11	L, 3-7	Oral Roberts	Fayetteville
3/11	L, 0-5	Oral Roberts	Fayetteville
3/12	W, 10-3	Southwest Bap	tist Fayetteville
3/12	W, 11-1	Southwest Bap	tist Fayetteville
3/13	W, 16-2	Baker	Fayetteville
3/13	W, 9-4	Baker	Fayetteville
3/14	W, 8-4	Kansas State	Fayetteville
3/14	W, 8-3	Kansas State	Fayetteville
3/15	W, 9-0	Wisconsin	Fayetteville
3/15	W, 3-0	Wisconsin	Fayetteville
3/16	W, 9-0	Wisconsin	Fayetteville
3/16	W, 9-0	Wisconsin	Fayetteville
3/21	W, 13-6	Houston*	Houston, Texas
3/22	W, 4-2	Houston*	Houston, Texas
3/22	L, 6-11	Houston*	Houston, Texas
3/28	W, 4-2	Texas A&M*	Fayetteville
3/28	L, 5-8	Texas A&M*	Fayetteville
4/1	W, 2-1	Centenary	Fayetteville
4/1	W, 7-5	Centenary	Fayetteville
4/4	W, 2-1	Texas*	Austin, Texas
4/5	L, 3-15	Texas*	Austin, Texas
4/5	W, 8-6	Texas*	Austin, Texas
4/11	W, 14-6	Rice*	Fayetteville
4/12	W, 5-2	Rice*	Fayetteville
4/12	L, 8-9	Rice*	Fayetteville
4/15	W, 8-3	Tulsa	Tulsa, Okla.
4/15	W, 17-6	Tulsa Paular*	Tulsa, Okla.
4/18	L, 1-2	Baylor*	Waco, Texas
4/19	W, 3-2	Baylor*	Waco, Texas
4/19 4/23	W, 7-6	Baylor*	Waco, Texas
	L, 6-7 (11)	Mississippi St.	Greenville, Miss.
4/25 4/26	W, 5-1	TCU* TCU*	Fayetteville
4/26	W, 3-2 W. 18-17	TCU*	Fayetteville Favetteville
4/29	W, 10-17 W, 7-6	Oklahoma State	
5/3	W, 1-6 W, 4-2	Oral Roberts	Tulsa, Okla.
5/4	w, 4-2 L, 2-6	Wichita State	Wichita, Kan.
5/4	L, 0-14	Wichita State	Wichita, Kan.
5/7	W, 19-10	Texas A&M!	College Station, Texas
5/8	L, 4-6	Texas!	College Station, Texas
5/9	W, 6-5	Texas Tech!	College Station, Texas
5/9	W, 8-7	Texas!	College Station, Texas
5/10	L, 4-9	Texas!	College Station, Texas
5/22	W, 3-2	Oral Roberts+	Tulsa, Okla.
5/23	L. 0-6	Missouri+	Tulsa, Okla.
5/24	L, 0 6	California+	Tulsa, Okla.
* = CM/		ouiiioiiiiu.	ruisu, UNIA.

- 5/23 L, 0-6 Misso 5/24 L, 1-7 Califo * SWC Game ! SWC Tournament + NCAA Midwest Regional

1981 (31-21; 12-9 2nd SWC) Norm DeBriyn

Date	Result	Opponent	Location
2/21	L, 4-5 (11)	Oklahoma State	Fayetteville
2/24	W, 8-2	Missouri Southern	Fayetteville
2/24	W, 7-4	Missouri Southern	Fayetteville
2/28	W, 25-5	Western Michigan	Lakeland, Fla.
3/1	W, 17-10	Eastern Michigan	Lakeland, Fla.
3/2	W, 7-5	Missouri	Lakeland, Fla.
3/3	L, 5-7	Eastern Michigan	Lakeland, Fla.
3/3	L, 6-8	Missouri	Lakeland, Fla.
3/4	L, 3-5	Florida Southern	Lakeland, Fla.
3/5	W, 13-3	Florida Southern	Lakeland, Fla.
3/6	W, 6-2	Eastern Michigan	Lakeland, Fla.
3/6	W, 9-8	Eastern Michigan	Lakeland, Fla.
3/7	W, 15-11	Western Michigan	Lakeland, Fla.
3/10	L, 3-6	Oral Roberts	Fayetteville
3/10	L, 6-11	Oral Roberts	Fayetteville
3/13	W, 4-1	TCU*	Fort Worth, Texas
3/14	L, 5-6	TCU*	Fort Worth, Texas
3/14	L, 5-6	TCU*	Fort Worth, Texas
3/16	W, 15-2	Missouri Western	Fayetteville
3/16	W, 10-0	Missouri Western	Fayetteville
3/17	W, 20-9	Southwest Baptist	Fayetteville
3/17	W, 8-3	Southwest Baptist	Fayetteville
3/20	W, 11-3	Baylor*	Fayetteville
3/21	W, 3-1	Baylor*	Fayetteville
3/21	W, 12-0	Baylor*	Fayetteville
3/27	W, 3-2	Rice*	Houston, Texas
3/28	L, 4-5	Rice*	Houston, Texas
3/28	L, 3-4	Rice*	Houston, Texas
4/3	W, 7-0	Texas*	Fayetteville
4/4	L. 4-5	Texas*	Favetteville



Arkansas' 1979 team made the school's first appearance in the College World Series and finished second.



Kevin McReynolds was the Southwest Conference's first triple crown winner in 1980. He was drafted No. 6 overall by the Padres in 1981 and ended his career at Arkansas leading 12 offensive categories.

4/4	L. 6-8	Texas*	Fayetteville
4/10	W. 4-0	Texas A&M*	College Station, Texas
4/11	L, 2-9	Texas A&M*	College Station, Texas
4/11	W, 19-6	Texas A&M*	College Station, Texas
4/17	L, 3-5	Houston*	Fayetteville
4/18	W, 15-4	Houston*	Fayetteville
4/18	W, 2-1	Houston*	Fayetteville
4/24	W, 13-4	Texas Tech*	Lubbock, Texas
4/25	W, 8-5	Texas Tech*	Lubbock, Texas
4/25	L, 5-7	Texas Tech*	Lubbock, Texas
4/27	W, 6-4	SMS	Fayetteville
4/27	L, 3-4	SMS	Fayetteville
4/29	L, 6-11	Mississippi St.	Greenville, Miss.
5/1	W, 8-6	Oral Roberts	Tulsa, Okla.
5/2	L, 1-5	Oral Roberts	Tulsa, Okla.
5/2	L, 2-8	Oral Roberts	Tulsa, Okla.
5/15	L, 2-7	Houston!	Austin, Texas
5/16	W, 5-4	Rice!	Austin, Texas
5/17		Houston!	Austin, Texas
5/18	L, 1-11	Texas!	Austin, Texas
	C Game		
! - SW(C Tournament		

1982 (40-15-2; 13-8 3rd SWC) Norm DeBriyn

D-4	D 14		1
Date 2/20	Result W. 7-2	Opponent Missouri Southe	Location rn Favetteville
2/20	W, 1-2 W, 14-2	Missouri Southe	
2/26	W, 14 2 W. 5-0	Northeastern (Okla	
2/26	W, 7-1	Northeastern (Okla	
3/2	L, 0-3	Southern Illinois	
3/2	W, 2-1	Southern Illinois	
3/7	W, 2 1 W, 3-1	Northwest Missour	
3/7	W, 4-1	Northwest Missour	
3/8	W. 3-0	Northwest Missour	
3/8	T, 7-7	Northwest Missour	
3/9	W, 12-4	South Dakota	Fayetteville
3/9	W. 10-0	South Dakota	Favetteville
3/13	W, 3-1	TCU*	Favetteville
3/13	W, 2-1	TCU*	Fayetteville
3/13	W, 8-4	TCU*	Fayetteville
3/14	W, 11-1	Missouri Western	n Fayetteville
3/15	W, 11-0	Missouri Westeri	n Fayetteville
3/15	W, 7-0	Missouri Western	n Fayetteville
3/16	W, 5-1	Evangel	Fayetteville
3/16	W, 4-1	Evangel	Fayetteville
3/17	W, 10-2	North Dakota Sta	
3/17	W, 10-1	North Dakota Sta	ate Fayetteville
3/19	W, 8-2	Baylor*	Waco, Texas
3/20	W, 8-7	Baylor*	Waco, Texas
3/20	L, 4-5 (10)	Baylor*	Waco, Texas
3/21	W, 5-3	Indiana	Fayetteville
3/26	T, 4-4 (11)	Rice*	Fayetteville
3/27	W, 2-1	Rice*	Fayetteville
3/27	W, 17-2	Rice*	Fayetteville
3/28	W, 6-1	Rice*	Fayetteville
4/2	W, 8-1	Texas*	Austin, Texas
4/3	L, 5-11	Texas*	Austin, Texas
4/3	L, 2-5	Texas*	Austin, Texas
4/9	W, 6-5	Texas A&M*	Fayetteville
4/10	L, 2-5	Texas A&M*	Fayetteville
4/10 4/11	W, 16-9	Texas A&M*	Fayetteville
4/16	W, 7-2 L, 3-7	Ole Miss Houston*	Fayetteville Houston, Texas
4/17	L, 3-7 L, 0-2	Houston*	Houston, Texas
4/17	W, 1-0 (10)	Houston*	Houston, Texas
4/20	W, 9-8	SMS	Fayetteville
4/20	W. 6-2	SMS	Favetteville
4/23	W, 7-6	Texas Tech*	Fayetteville
4/24	L, 3-4	Texas Tech*	Fayetteville
4/24	L, 8-11	Texas Tech*	Fayetteville
4/28	L, 7-8	Mississippi St.	Greenville, Miss.
4/30	W. 4-2	Dallas Baptist	Fayetteville
4/30	W. 6-1	Dallas Baptist	Fayetteville
5/1	L, 1-3	Dallas Baptist	Fayetteville
5/1	W, 7-2	Dallas Baptist	Fayetteville
5/8	W, 10-3	Oral Roberts	Fayetteville
5/8	L, 1-9	Oral Roberts	Fayetteville
5/9	L, 4-9	Oral Roberts	Tulsa, Okla.
5/9	W, 10-4	Oral Roberts	Tulsa, Okla.
5/14	W, 9-6		College Station, Texas
5/15	L, 0-8	Texas! (College Station, Texas
5/16	L, 8-9	Houston! (College Station, Texas
	C Game		
! - SWC	Tournament		

1983 (44-21; 13-8 2nd SWC) Norm DeBriyn

		,	
Date	Result	Opponent	Location
2/18 2/19	W, 8-7 L, 0-2	Texas Wesleyan Texas Wesleyan	Fayetteville Fayetteville
2/19	W, 11-5	Texas Wesleyan	Favetteville
2/22	W. 19-3	Northeastern (Okl	
2/25	W, 11-3	Missouri Southe	
2/25	W, 8-6	Missouri Southe	
2/26	W, 10-1	Southwest Bapt	
2/26	W, 8-2	Southwest Bapt	ist Fayetteville
3/1	L, 3-7	Southern Illinoi	
3/1	W, 6-2	Southern Illinoi	
3/5	L, 4-11	Oklahoma	Norman, Okla.
3/5 3/6	W, 14-3	Oklahoma City	Norman, Okla.
3/6	W, 13-4 W, 7-2	Oklahoma City Oklahoma	Oklahoma City, Okla. Norman, Okla.
3/11	W, 7 Z W, 8-5	Baylor*	Fayetteville
3/12	W, 5-3	Baylor*	Fayetteville
3/12	L, 2-3	Baylor*	Fayetteville
3/13	W, 12-1	Kansas State	Fayetteville
3/14	W, 9-4	Missouri Wester	n Fayetteville
3/14	W, 13-2	Missouri Wester	
3/15	W, 7-5 W, 5-0	Central Mo. Stat	
3/15	W, 5-0	Central Mo. Stat	
3/16	W, 12-3	Central Mo. Stat	
3/16 3/17	W, 8-1 W, 5-0	Central Mo. Stat Notre Dame	
3/17	w, 5-0 L, 1-6	Rice*	Fayetteville Houston, Texas
3/19	L, 2-3 (12)	Rice*	Houston, Texas
3/20	W, 7-4 (10)	Rice*	Houston, Texas
3/27	L. 4-9	Texas*	Little Rock, Ark.
3/27	L, 1-6	Texas*	Little Rock, Ark.
3/27	L. 9-11	Texas*	Little Rock, Ark.
4/1	W, 10-8		College Station, Texas
4/2	W, 3-0		College Station, Texas
4/2	W, 10-9		College Station, Texas
4/3	W, 8-5	Minnesota	Fayetteville
4/10 4/10	W, 1-0	Houston* Houston*	Fayetteville Fayetteville
4/11	L, 8-12 W, 9-1	Houston*	Fayetteville
4/16	W, 7-1	Texas Tech*	Lubbock, Texas
4/16	W, 8-7	Texas Tech*	Lubbock, Texas
4/17	L, 9-10	Texas Tech*	Lubbock, Texas
4/19	W, 6-3	SMS	Springfield, Mo.
4/19	L, 2-3	SMS	Springfield, Mo.
4/23	W, 4-3	TCU*	Fort Worth, Texas
4/23	W, 10-5	TCU* TCU*	Fort Worth, Texas
4/24 4/26	W, 9-3 L, 2-9	Mississippi St.	Fort Worth, Texas Greenville, Miss.
4/27	W, 5-3	Mississippi Stat	
4/29	L, 9-19	Dallas Baptist	Fort Smith, Ark.
4/30	W. 8-4	Dallas Baptist	Fayetteville
4/30	W, 8-7	Dallas Baptist	Fayetteville
5/6	W, 6-3	Oral Roberts	Fayetteville
5/6	W, 11-3	Oral Roberts	Fayetteville
5/7	L, 3-8	Oral Roberts	Tulsa, Okla.
5/7	W, 4-1	Oral Roberts	Tulsa, Okla.
5/13	W, 4-3	Houston!	Austin, Texas
5/14	L, 2-9 W, 9-7	Texas!	Austin, Texas Austin, Texas
5/15 5/15	W, 9-7 W, 5-4	Houston! Texas!	Austin, Texas Austin, Texas
5/16	w, 5-4 L. 0-14	Texas!	Austin, Texas
5/20	L, 0 14 L, 3-5	Coastal Carolina	
5/21	L, 7-13	Coastal Carolina	
5/21	W, 6-4	Coastal Carolina	
5/26	L, 6-7	Oral Roberts+	Stillwater, Okla.
5/27	L, 3-6	Wichita State+	Stillwater, Okla.
* - SW	C Game		

- * SWC Game ! SWC Tournament + NCAA Midwest Regional



|| ALL-TIME RESULTS

1984 (40-16; 12-9 4th SWC)

Norm DeBriyn				
Date	Result	Opponent	Location	
2/17	W, 6-2	Texas Wesleyan	Fayetteville	
2/18	W, 9-8	Texas Wesleyan	Fayetteville	
2/18	W, 13-5	Texas Wesleyan	Fayetteville	
2/25	W, 3-2	Eastern Michigan	Lakeland, Fla.	
2/26	L, 10-15	Western Michigan	Lakeland, Fla.	
2/27	L, 0-4	Missouri	Lakeland, Fla.	
2/29	W, 8-1	Eastern Michigan	Lakeland, Fla.	
3/1	W, 13-8	Western Michigan	Lakeland, Fla.	
3/1 3/2	W, 5-1 W, 9-4	Florida Southern Western Michigan	Lakeland, Fla. Lakeland, Fla.	
3/2	W, 9-4 W. 4-1		Lakeland, Fla.	
3/2 3/10	W, 4-1 W, 3-2	Eastern Michigan Indiana State		
3/10	W, 3-2 W, 7-3	Indiana State	Fayetteville Fayetteville	
3/10	W, 1-3 W, 6-3	Indiana State	Favetteville	
3/13	W, 0-3 W, 18-5	Illinois	Favetteville	
3/14	W, 16-5 W, 6-5	Illinois	Fayetteville	
3/14	W, 0-5 W, 10-9	Bavlor*	Waco, Texas	
3/17	L, 7-8	Baylor*	Waco, Texas	
3/17	W, 10-3	Baylor*	Waco, Texas	
3/19	W, 10-3 W, 8-2	Dallas Baptist	Favetteville	
3/20	w, 6-2 L, 3-6	Dallas Baptist	Fayetteville	
3/20	W, 3-0	Dallas Baptist	Fayetteville	
3/21	W, 21-0	Southwest Baptist	Favetteville	
3/21	W, 21 0 W, 33-4	Southwest Baptist	Fayetteville	
3/22	W, 6-0	Eastern Illinois	Fayetteville	
3/22	W. 16-2	Fastern Illinois	Favetteville	
3/23	W, 6-2	School of Ozarks	Fayetteville	
3/25	W, 5-3	Rice*	Fayetteville	
3/25	W. 6-3	Rice*	Fayetteville	
3/26	L, 2-7	Rice*	Fayetteville	
3/30	L. 2-5	Texas*	Austin, Texas	
3/31	L, 5-7	Texas*	Austin, Texas	
3/31	W. 13-4	Texas*	Austin, Texas	
4/6	L, 8-10	Texas A&M*	Fayetteville	
4/7	W. 1-0	Texas A&M*	Favetteville	
4/7	W. 4-0	Texas A&M*	Fayetteville	
4/9	W, 12-1	Missouri Southern	Fayetteville	
4/14	L, 5-6	Houston*	Houston, Texas	
4/14	W, 17-4	Houston*	Houston, Texas	
4/15	L, 3-4	Houston*	Houston, Texas	
4/17	W, 9-5	SMS	Fayetteville	
4/17	W, 5-1	SMS	Fayetteville	
4/20	L, 6-8	Texas Tech*	Fayetteville	
4/21	L, 8-9	Texas Tech*	Fayetteville	
4/21	W, 9-7	Texas Tech*	Fayetteville	
4/24	L, 8-9	Mississippi St.	Greenville, Miss.	
4/25	W, 10-9 (10)	Mississippi St.	Little Rock, Ark.	
4/28	W, 6-5	TCU*	Fayetteville	
4/28	W, 8-5	TCU*	Fayetteville	
4/29	W, 6-5 (10)	TCU*	Fayetteville	
5/4	W, 13-1	Oral Roberts	Fayetteville	
5/4	W, 12-4	Oral Roberts	Fayetteville	
5/5	L, 8-9	Oral Roberts	Tulsa, Okla.	
5/5	W, 3-1	Oral Roberts	Tulsa, Okla.	
5/11	L, 1-8	Texas!	Austin, Texas	
5/12	L, 1-8	Rice!	Austin, Texas	
	C Game			
! - SW(C Tournament			

1985 (51-15; 13-7 3rd SWC) Norm DeBriyn

Date	Result	Opponent	Location
2/9	L, 2-5	Miami (Fla.)	Coral Gables, Fla.
2/9	L, 1-2	Miami (Fla.)	Coral Gables, Fla.
2/10	L, 0-4	Miami (Fla.)	Coral Gables, Fla.
2/16	W, 4-0	Oklahoma City	Fayetteville
2/16	W, 20-13	Oklahoma City	Fayetteville
2/17	W, 5-2	Oklahoma City	Fayetteville
2/22	W, 5-1	Kansas State	Fayetteville
2/25	W, 12-1	Missouri Souther	rn Fayetteville
2/25	W, 8-3	Missouri Souther	rn Fayetteville
3/1	W, 15-4	Lubbock Christia	in Fayetteville
3/2	W, 15-1	Lubbock Christia	in Fayetteville
3/2	W, 4-1	Lubbock Christia	in Fayetteville
3/3	W, 11-3	Northwest Missour	ri St Fayetteville
3/4	W, 18-8	Northeast Missou	ri St Fayetteville
3/5	W, 15-6	Southeast Okla. St.	. Fayetteville
3/8	W, 9-7	Indiana State	Fayetteville
3/9	W. 7-2	Indiana State	Favetteville
3/9	W, 3-1	Indiana State	Fayetteville
3/17	W, 8-4	Rice*	Houston, Texas
3/17	L. 2-13	Rice*	Houston, Texas
3/18	W, 10-0	Missouri Western	n Fayetteville
3/18	W, 4-0	Missouri Western	n Fayetteville
3/19	W. 4-3	School of Ozarks	Fayetteville
3/19	W. 6-0	School of Ozarks	
3/22	W, 5-4	Texas*	Fayetteville
3/23	W. 2-1	Texas*	Favetteville
3/23	L. 3-13	Texas*	Fayetteville
3/26	L, 1-3	Oklahoma St.	Stillwater, Okla.
3/29	L. 2-6	Texas A&M* C	ollege Station, Texas
3/31	W. 6-4		College Station, Texas
3/31	W, 15-4	Texas A&M* C	College Station, Texas
4/2	L. 6-14	Oklahoma State	Favetteville
4/5	W. 16-12	Houston*	Fayetteville
4/6	W, 5-4	Houston*	Fayetteville
4/6	L, 9-10	Houston*	Fayetteville
4/12	W, 14-4	Texas Tech*	Lubbock, Texas
4/13	W, 14-11	Texas Tech*	Lubbock, Texas
4/13	W, 22-5	Texas Tech*	Lubbock, Texas
4/16	W, 6-5	SMS	Fayetteville
4/19	W, 19-7	TCU*	Fort Worth, Texas
4/20	L, 3-4	TCU*	Fort Worth, Texas

4/20	W, 12-6	TCU*	Fort Worth, Texas
4/26	L, 6-7	Baylor*	Fayetteville
4/27	W, 5-4	Baylor*	Fayetteville
4/27	L, 8-11	Baylor*	Fayetteville
4/30	L, 2-16	Mississippi St.	Greenville, Miss.
5/1	W, 13-1	Mississippi St.	Little Rock, Ark.
5/3	W, 10-4	Kansas	Fayetteville
5/4	W, 6-5	Kansas	Fayetteville
5/4	W, 6-2	Kansas	Fayetteville
5/6	W, 14-4	Oklahoma Christian	Fayetteville
5/9	W, 6-4	Oral Roberts	Fayetteville
5/10	W, 5-1	Oral Roberts	Fayetteville
5/11	W, 9-5	Oral Roberts	Tulsa, Okla.
5/15	W, 11-2	Louisiana-Lafayette	! Fayetteville
5/17	W, 6-4	Baylor!	Fayetteville
5/18	W, 9-5	Texas!	Fayetteville
5/19	W, 10-6	Texas!	Fayetteville
5/23	W, 20-13	Eastern Kent.+	Tallahassee, Fla.
5/24	W, 13-9	George Mason+	Tallahassee, Fla.
5/25	W, 7-6	Florida State+	Tallahassee, Fla.
5/26	W, 7-5	Georgia Tech+	Tallahassee, Fla.
5/31	W, 1-0	South Carolina#	Omaha, Neb.
6/3	L, 4-5	Mississippi State#	Omaha, Neb.
6/6	W, 10-4	Stanford#	Omaha, Neb.
6/8	L, 7-8	Texas#	Omaha, Neb.
* - SWC	C Game		

- ! SWC Tournament + NCAA South II Regional # College World Series

1986 (43-17; 15-6 3rd SWC) Norm DeBriyn Opponent North Texas

Date	Result	Opponent	Location
2/15	W, 10-0	North Texas	Fayetteville
2/15	W, 9-0	North Texas	Fayetteville
2/16	W, 26-1	North Texas	Fayetteville
2/20	L, 7-8	Kansas State	Fayetteville
2/22	L, 7-8	LSU	Baton Rouge, La
2/23	W, 7-6	LSU	Baton Rouge, La
2/24	L, 0-3	Tulane	New Orleans, La
2/25	L, 3-5	Nicholls State	Thibodaux, La
2/26	L, 3-5	La-Lafayette	Lafayette, La
2/27	W, 12-2	Louisiana Tech	Ruston, La
3/1	W, 6-2	Memphis	Little Rock, Ark
3/8	W, 6-5 (10)	Wichita State	Fayetteville
3/9	L, 1-5 W, 2-1	Indiana State Indiana State	Fayetteville
3/9			Fayetteville
3/10	W, 12-3	Indiana State	Fayetteville
3/11	W, 12-0	Missouri Western	Fayetteville
3/15 3/15	W, 6-0 W. 10-5	Rice*	Fayetteville
		Rice*	Fayetteville
3/15 3/16	W, 15-7 W, 4-0		Fayetteville
		Iowa State Western Illinois	Fayetteville
3/17 3/18	W, 12-5 W. 7-2	Western Illinois	Fayetteville Fayetteville
3/10	W, 1-2 W, 14-3	Wisconsin-Osh Kosh	Fayetteville
		Wisconsin-Osh Kosh	
3/19 3/21	W, 4-3 L. 0-8	Texas*	Fayetteville Austin, Texas
3/21	W, 3-0	Texas*	Austin, Texas
	w, 3-0 L, 3-12	Texas*	Austin, Texas
3/22 3/23	W, 18-8	Evansville	Fayetteville
3/24	W, 10-0 W, 4-0	Evansville	Fayetteville
3/25	W, 9-8	Evansville	Fayetteville
3/28	L. 0-6	Texas A&M*	Fayetteville
3/29	W. 10-0	Texas A&M*	Fayetteville
3/29	w, 10-0 L, 2-5	Texas A&M*	Fayetteville
3/29 4/1	L, 2-3 L, 9-11	Oklahoma State	Fayetteville
4/4	W, 15-6	Houston*	Houston, Texas
4/5	W, 13-0 W, 3-2	Houston*	Houston, Texas
4/5	W, 3 2 W. 10-6	Houston*	Houston, Texas
4/8	W, 10 0 W, 6-2	SMS	Fayetteville
4/11	W, 20-3	Texas Tech*	Favetteville
4/12	W, 20 3 W, 9-4	Texas Tech*	Fayetteville
4/12	W, 8-3	Texas Tech*	Fayetteville
4/15	L, 7-8	Oklahoma State	Stillwater, Okla
4/18	W. 13-3	TCU*	Favetteville
4/20	W, 7-6	TCU*	Fayetteville
4/20	W, 6-5 (10)	TCU*	Fayetteville
4/21	W. 15-4	Northeastern (Okla.) St	
4/25	L, 8-10	Baylor*	Waco Texas
4/26	L, 4-6	Baylor*	Waco, Texas Waco, Texas
4/26	W, 10-7	Baylor*	Waco, Texas
4/30	W, 4-1	Missouri Southern	Fayetteville
5/2	W, 9-3	Murray State	Fayetteville
5/3	W, 3-2	Murray State	Fayetteville
5/8	W, 7-5	Oral Roberts	Fayetteville
5/9	W, 15-6	Oral Roberts	Tulsa, Okla
5/11	W, 12-3	Wichita State	Wichita, Kan
	W, 12-3 W, 9-8 (12)	Oral Roberts	Tulsa, Okla
5/12			
5/12 5/16	L, 0-4		ge Station, Texas
5/12 5/16 5/22	L, 0-4 W, 4-3	Oregon State+	Stillwater, Okla
5/12	L, 0-4		

- ! SWC Tournament + NCAA Midwest Regional

1987 (51-16-1; 17-4 2nd SWC) Norm DeBriyn

Date	Result	Opponent	Location
2/14	W, 3-1 T, 2-2	Memphis	Memphis, Tenn.
2/14	T. 2-2	Memphis	Memphis, Tenn. Memphis, Tenn.
2/21	W, 21-5	Memphis	Fayetteville
2/22	W, 14-7	Memphis	Fayetteville
2/23	W, 4-3	Missouri Southern	Fayetteville
2/23	W, 13-10	Missouri Southern	Fayetteville
2/25	L, 4-6	Hawaii Pacific	Honolulu, Hawaii
2/26	W, 10-7	Hawaii Pacific	Honolulu, Hawaii
2/27	L, 4-8	Hawaii	Honolulu, Hawaii
2/28	L, 5-6 (10)	Hawaii	Honolulu, Hawaii
3/1	W, 9-7 (10)	Hawaii	Honolulu, Hawaii
3/2	W, 7-4	Hawaii	Honolulu, Hawaii
3/6 3/7	L, 3-4 W. 12-7	Kansas State Kansas State	Fayetteville Fayetteville
3/8	W, 12 7 W, 13-4	North Texas	Fayetteville
3/9	W, 13-4 W, 13-3	Lubbock Christian	Fayetteville
3/10	W, 20-10	Saint Louis	Fayetteville
3/11	W, 9-0	Saint Louis	Fayetteville
3/11	W, 15-5	Saint Louis	Fayetteville
3/13	W, 10-3	Northern Iowa	Fayetteville
3/14	W, 8-3	Western Kentucky	Fayetteville
3/15	W, 5-2	Western Kentucky	Fayetteville
3/15	L, 5-11	Washington State	Fayetteville
3/20	W, 17-10	Texas A&M* Coll	ege Station, Texas
3/21	W, 8-2	Texas A&M* Coll	ege Station, Texas ege Station, Texas
3/21	W, 7-3	Texas A&M* Coll	ege Station, Texas
3/25	L, 1-8	Oklahoma State	Stillwater, Okla.
3/27	L, 3-4	Houston*	Fayetteville
3/28 3/28	W, 10-3 W. 12-6	Houston* Houston*	Fayetteville
3/31	W, 12-6 W. 11-2	Missouri-St. Louis	Fayetteville Fayetteville
3/31	W, 11-2 W, 14-2	Missouri-St. Louis	Fayetteville
4/3	W, 2-0		
4/4	W, 8-6	Texas Tech* Texas Tech*	Lubbock, Texas Lubbock, Texas
4/4	W, 9-0	Texas Tech*	Lubbock, Texas
4/7	W, 16-2	Evangel	Fayetteville
4/10	W, 9-7	TCU*	Fort Worth, Texas
4/11	L, 6-7	TCU*	Fort Worth, Texas
4/11	W, 13-7	TCU*	Fort Worth, Texas
4/15	W, 12-11	Oklahoma	Fayetteville
4/17	W, 5-3	Baylor*	Fayetteville
4/18	W, 8-0	Baylor*	Fayetteville
4/18 4/20	W, 6-5 W, 12-1	Baylor* School of Ozarks	Fayetteville Fayetteville
4/21	W, 12-1 W, 9-8	Oklahoma State	Fayetteville
4/24	W, 4-3	Rice*	Houston, Texas
4/25	W. 5-1	Rice*	Houston, Texas
4/25	W, 3-0	Rice*	Houston, Texas
4/28	W, 14-10	Southeast Okla. State	Fayetteville
4/29	W, 20-5	Missouri Southern	Fayetteville
5/1	L, 5-9 W, 9-3	Texas*	Fayetteville
5/2	W, 9-3	Texas*	Fayetteville
5/2	L, 1-4	Texas*	Fayetteville
5/7	W, 14-4	Oral Roberts	Fayetteville
5/8	W, 17-5	Oral Roberts	Fayetteville
5/10	L, 2-10	Oral Roberts	Tulsa, Okla.
5/10	L, 11-12 (10)	Missouri	Columbia, Mo.
5/15 5/17	W, 4-3 L, 3-10	Texas A&M!	Austin, Texas
5/17	L, 3-10 W, 14-9	Texas! Houston!	Austin, Texas
5/18	W, 14-9 L, 2-3	Texas!	Austin, Texas Austin, Texas
5/22	W, 10-7	Middle Tenn.+	Huntsville, Ala.
5/22	W. 7-2	West Virginia+	Huntsville, Ala.
5/23	W, 6-5 (10)	Clemson+	Huntsville, Ala.
5/24	W, 4-2	Clemson+	Huntsville, Ala.
5/30	L, 6-13	Texas#	Omaha, Neb.
5/31		Georgia#	Omaha, Neb.
6/3	W, 5-4 L, 2-5	LSU#	Omaha, Neb.
* - SW	C Game		

- * SWC Game ! SWC Tournament + NCAA South I Regional
- # College World Series



Jeff King was the heart of a dangerous Razorback lineup in the mid-1980s. He finished his career as the all-time leader in home runs, RBI, runs scored and total bases. King was the No. 1 overall pick of the Pirates in the 1986 MLB Draft.

1988 (39-23; 12-9 3rd SWC) Norm DeBriyn

Date	Result	Opponent	Location
2/13	W, 12-4	Missouri Southern	Fayetteville
2/14	W, 17-5	Missouri Southern	Fayetteville
2/18	L, 11-12	Arizona	Tucson, Ariz.
2/19	L, 3-4	Arizona	Tucson, Ariz.
2/20	W, 7-2	Arizona	Tucson, Ariz.
2/27	W, 12-3	Kansas	Fayetteville
2/27	W, 19-4	Kansas	Fayetteville
2/28	W, 5-3	Kansas	Fayetteville
3/4	W, 8-7	Kansas State	Fayetteville
3/5	W, 9-5	Kansas State	Favetteville
3/6	W, 10-1	North Texas	Fayetteville
3/7	W. 5-4	North Texas	Fayetteville
3/7	W, 6-5	North Texas	Fayetteville
3/9	W, 9-0	Benedictine	Fayetteville
		Indiana State	
3/12	L, 9-11		Fayetteville
3/12	L, 9-13	Indiana State	Fayetteville
3/13	W, 7-4	Nebraska	Fayetteville
3/13	L, 5-8	Nebraska	Fayetteville
3/16	W, 16-3	Wisconsin-Osh Kosh	Fayetteville
3/18	W, 4-2	Louisiana Tech	Shreveport, La.
3/19	L, 4-5	Oklahoma State	Shreveport, La.
3/20	W, 12-2	Centenary	Shreveport, La.
3/21	W, 6-0	Northern Iowa	Fayetteville
3/22	W, 17-0	Northern Iowa	Fayetteville
3/22	W, 15-2	Northern Iowa	Fayetteville
3/23	W, 13-5	Texas Wesleyan	Fayetteville
3/25	W, 5-0	Texas A&M*	Fayetteville
3/26	L, 1-6	Texas A&M*	Fayetteville
3/26	L, 6-8	Texas A&M*	Fayetteville
3/28		Dallas Baptist	
	L, 6-9		Fayetteville
4/1	L, 2-8	Houston*	Houston, Texas
4/2	W, 16-7	Houston*	Houston, Texas
4/2	L, 5-6 (10)	Houston*	Houston, Texas
4/5	W, 13-8	Evangel	Fayetteville
4/8	W, 7-6 (10)	Texas Tech*	Fayetteville
4/9	L, 8-11	Texas Tech*	Fayetteville
4/9	W, 5-4	Texas Tech*	Fayetteville
4/11	W, 6-5	Oklahoma State	Stillwater, Okla.
4/12	L, 3-11	Oklahoma	Norman, Okla.
4/15	W, 3-2	TCU*	Fayetteville
4/16	L, 1-3	TCU*	Fayetteville
4/16	W, 3-2	TCU*	Fayetteville
4/18	W, 16-3	Southwest Baptist	Fayetteville
4/22	W, 4-2	Baylor*	Waco, Texas
4/23		Baylor*	
4/23	L, 5-7 W, 11-10	Baylor*	Waco, Texas Waco, Texas
4/25	W, 10-5	Southeastern St.	Fayetteville
4/26	W, 15-13	Southeastern St.	Fayetteville
4/27	W, 8-6	Missouri	Fayetteville
5/7	W, 5-0	Texas*	Austin, Texas
5/8	L, 1-8	Texas*	Austin, Texas
5/8	L, 2-15	Texas*	Austin, Texas
5/10	L, 5-9	SMS	Springfield, Mo.
5/13	W, 6-1	Rice*	Fayetteville
5/14	W, 10-1	Rice*	Fayetteville
5/14	W, 9-8	Rice*	Fayetteville
5/15	W, 18-7	Oral Roberts	Fayetteville
5/16	L, 3-11	Oral Roberts	Tulsa, Okla.
5/19	L, 3-4	Texas A&M!	Fayetteville
5/20	L, 1-7	Texas!	Fayetteville
5/27	L, 1-7 L, 3-8	Loyola Marymount+	Stillwater, Okla.
5/28	L, 7-13		Stillwater, Okla.
		Oklahoma State+	StillWater, UKId.
- 2M(C Game		
- 2MC	: Tournament		

- + NCAA Midwest Regional

ALL-TIME RESULTS ||

1989 (51-16; 17-4 T-1st SWC) Norm DeBrivn

Norm DeBriyn				
Date	Result	Opponent	Location	
2/19	W, 5-1	Wichita State	Fayetteville	
2/24	W, 6-2	Missouri Souther		
2/25	W, 3-2	Kansas	Fayetteville	
2/25	W, 7-0	Kansas	Fayetteville	
2/26	W, 18-4	Kansas	Fayetteville	
2/28	W, 8-4	Kentucky	Lakeland, Fla.	
3/1	W, 2-1	Penn State	Lakeland, Fla. Lakeland, Fla.	
3/1	L, 2-6	Kentucky	LdKeldIIU, Fld.	
3/2	L, 2-6	Western Michiga		
3/3 3/4	W, 8-2 W, 15-0	Eckerd Western Michiga	Lakeland, Fla. n Lakeland, Fla.	
3/10	W, 15 0	Iowa State	Fayetteville	
3/11	W, 9-4	Iowa State	Fayetteville	
3/12	W, 4-1	Nebraska	Fayetteville	
3/13	W, 9-1	Stephen F. Austir		
3/14	W, 13-4	Wisconsin-Osh K		
3/15	W, 9-4	Wisconsin-Osh K		
3/17	W, 3-2	Northwestern St	Shreveport, La.	
3/18	L, 2-10	Oklahoma State	Shreveport, La.	
3/19	L. 4-8	La-Lafayette	Shreveport, La.	
3/20	W, 14-4	Northern Iowa	Fayetteville	
3/21	W, 12-1	Southwest Baptis		
3/22	W, 14-5	School of Ozarks	Fayetteville	
3/22	W, 10-0	School of Ozarks		
3/24	W, 10-1	Houston*	Fayetteville	
3/25	W, 3-0	Houston*	Fayetteville	
3/25	W, 8-3	Houston*	Fayetteville	
3/27	W. 11-3	St. Olaf	Fayetteville	
3/31	W, 12-0	Texas Tech*	Lubbock, Texas	
4/1	W, 3-2	Texas Tech*	Lubbock, Texas	
4/1	W, 6-5	Texas Tech*	Lubbock, Texas	
4/4	W, 10-4	Oklahoma State	Stillwater, Okla.	
4/5	W, 6-4	Evangel	Fayetteville	
4/7	W, 5-4	TCU*	Fort Worth, Texas	
4/8	W, 8-6	TCU*	Fort Worth, Texas	
4/8	W, 11-3	TCU*	Fort Worth, Texas	
4/9	W, 11-1	Southeastern (Okla		
4/10	L, 8-10	Dallas Baptist	Fayetteville	
4/11	W, 7-4	Missouri	Columbia, Mo.	
4/14	W, 8-4	Baylor*	Fayetteville	
4/15	W, 9-1	Baylor*	Fayetteville	
4/15	W, 10-3	Baylor*	Fayetteville	
4/19	W, 9-8	Northeastern (Okla		
4/21	W, 10-2	Rice*	Houston, Texas	
4/22	L, 1-3	Rice*	Houston, Texas	
4/22	W, 8-4	Rice*	Houston, Texas	
4/26	L, 2-3 L, 4-5	Oklahoma	Fayetteville	
4/28	L, 4-5	Texas*	Fayetteville	
4/29	W, 8-4	Texas*	Fayetteville	
4/29	W, 14-7	Texas*	Fayetteville	
4/30	W, 9-4	Kansas State	Fayetteville	
5/1	L, 2-7	Kansas State	Fayetteville	
5/5	W, 11-9 (16)	Texas A&M* C	ollege Station, Texas	
5/6	L, 2-3	Texas A&M* C	ollege Station, Texas ollege Station, Texas	
5/7	L, 0-9	Texas A&M* C	ollege Station, Texas	
5/10	W, 10-6	Oklahoma State	Fayetteville	
5/18	L, 3-8	Texas! C	ollege Station, Texas	
5/19	L, 3-8 W, 5-4	Houston! C	ollege Station, Texas	
5/20	L, 1-9	Texas! C	ollege Station, Texas	
5/25	L, 5-7	Le Moyne+	Waterbury, Conn.	
5/26	W, 8-2	George Wa.+	Waterbury, Conn.	
5/28	W, 9-2	Illinois+	Waterbury, Conn.	
5/29	W, 1-0	Arizona St.+	Waterbury, Conn.	
5/29	W, 6-5	Le Moyne+	Waterbury, Conn.	
6/2	L, 1-3	Wichita State#	Omaha, Neb.	
6/4	W, 7-3	North Carolina#	Omaha, Neb.	
6/6	L, 4-8	Wichita State#	Omaha, Neb.	
* - SW	C Game			

- 6/2 L, I-3 6/4 W, 7-3 6/6 L, 4-8 * SWC Game ! SWC Tournament
- + NCAA Midwest Regional # College World Series

1990 (47-15; 16-5 1st SWC) Norm DeBriyn

Date	Result	Opponent	Location
2/16	W, 12-6	Missouri Southern	Fayetteville
2/17	W, 2-1	Kansas State	Fayetteville
2/17	W, 5-1	Kansas State	Fayetteville
2/18	L, 4-5	Kansas State	Fayetteville
2/24	L, 4-10	Kansas	Fayetteville
2/25	W, 3-2	Kansas	Fayetteville
3/2	W, 12-11	SMS	Fayetteville
3/3	W, 14-4	Saint Louis	Fayetteville
3/3	W, 10-7	Saint Louis	Fayetteville
3/4	W, 9-1	Northwood Inst.	Fayetteville
3/8	W, 17-9	Northwest Mo. St.	Fayetteville
3/9	W, 8-1	Wisconsin	Fayetteville
3/9	L, 4-6	Wisconsin	Fayetteville
3/10	W, 9-0	Wisconsin	Fayetteville
3/10	W, 16-2	Wisconsin	Fayetteville
3/12	W, 5-1	George Washington	Fresno, Calif.
3/13	L, 5-6	BYU	Fresno, Calif.
3/14	W, 7-4	Gonzaga	Fresno, Calif.
3/15	W, 14-0	Maine	Fresno, Calif.
3/16	W, 9-2	Eastern Michigan	Fresno, Calif.
3/17	W, 6-4	Fresno State	Fresno, Calif.
3/19	W, 7-5	Wisconsin-Osh Kosh	Fayetteville
3/20	W, 13-2	Wisconsin-Osh Kosh	Fayetteville
3/21	W, 6-3	Louisiana Tech	Fayetteville
3/21	W, 4-1	Louisiana Tech	Fayetteville
3/23	W, 6-1	Houston*	Houston, Texas
3/24	W, 6-4	Houston*	Houston, Texas
3/24	L, 0-6	Houston*	Houston, Texas
3/27	W, 8-3	Evangel	Fayetteville

3/30	W, 6-5	Texas Tech*	Fayetteville
3/31	W, 7-6	Texas Tech*	Fayetteville
3/31	W, 12-4	Texas Tech*	Fayetteville
4/1	W, 4-2	Indiana State	Fayetteville
4/4	L, 1-5	School of Ozarks	Fayetteville
4/6	W, 10-3	TCU*	Fayetteville
4/7	W, 4-3	TCU*	Fayetteville
4/7	W, 7-3	TCU*	Fayetteville
4/8	W, 9-5	Centenary	Fayetteville
4/13	W, 13-3	Baylor*	Waco, Texas
4/14	L, 1-2	Baylor*	Waco, Texas
4/14	W, 3-2	Baylor*	Waco, Texas
4/16	W, 10-6	Dallas Baptist	Fayetteville
4/17	W, 12-5	Northeastern State	Fayetteville
4/18	W, 7-2	SMS	Fayetteville
4/20	W, 9-1	Rice*	Fayetteville
4/21	L, 1-2 (11)	Rice*	Fayetteville
4/21	W, 6-5	Rice*	Fayetteville
4/23	W, 10-3	Oral Roberts	Fayetteville
4/24	W, 7-5	Oklahoma St.	Stillwater, Okla
4/27	W, 13-11	Texas*	Austin, Texas
4/28	L, 3-4	Texas*	Austin, Texas
4/28	W, 6-5	Texas*	Austin, Texas
5/5	L, 3-4	Texas A&M*	Fayetteville
5/5	W, 6-2	Texas A&M*	Fayetteville
5/6	W, 13-4	Texas A&M*	Fayetteville
5/12	W, 6-4	Wichita State	Wichita, Kan
5/13	L, 0-3	Wichita State	Wichita, Kan
5/17	W, 7-5	Rice!	Austin, Texas
5/18	L, 4-11	Texas!	Austin, Texas
5/19	L, 1-7	Houston!	Austin, Texas
5/25	L, 5-8	Fordham+	Wichita, Kan
5/26	L, 6-7	Wichita State+	Wichita, Kan
* - SW	C Game		

- ! SWC Garrie ! SWC Tournament Game + NCAA Midwest Regional

1991 (40-22; 10-11 T-4th SWC) Norm DeBriyn

Date	Result	Opponent	Location
2/12	W, 6-2	Northeastern (Okla.) S	
2/15	W, 7-5	Missouri Southern	Fayetteville
2/16	L, 0-6	Kansas State	Fayetteville
2/16	W, 3-2	Kansas State	Fayetteville
2/17	W, 3-2 (10)	Kansas State	Fayetteville
2/19	W, 15-5	School of Ozarks	Fayetteville
2/21	W, 2-1	Oral Roberts	Fayetteville
2/22	W, 8-1	Kansas	Fayetteville
2/23	W, 6-5	Kansas	Fayetteville
2/24	W, 17-3	Kansas	Fayetteville
2/27	W, 12-2	Hawaii Pacific	Honolulu, Hawaii
2/28	W, 5-4	Hawaii Pacific	Honolulu, Hawaii
3/1	L, 3-9	Hawaii	Honolulu, Hawaii
3/2	W, 17-9	Hawaii	Honolulu, Hawaii
3/2	L, 1-2	Hawaii	Honolulu, Hawaii
3/6	W, 4-3	Nebraska	Fayetteville
3/6	L, 3-5	Nebraska	Fayetteville
3/8	L, 3-4	Rice*	Houston, Texas
3/9	W, 8-4	Rice*	Houston, Texas
3/9	L, 8-9	Rice*	Houston, Texas
3/11	W, 6-5	Eastern Michigan	Fayetteville
3/12	W, 12-4	Eastern Michigan	Fayetteville
3/13	W, 7-5	Northwest Missouri S	
3/14	W, 8-3	New Mexico St.	Shreveport, La
3/15	L, 2-3	New Orleans	Shreveport, La
3/16	L, 2-11	La-Lafayette	Shreveport, La
3/17	W, 7-3	Centenary	Shreveport, La
3/18	W, 3-0	Wisconsin-Osh Kosl	
3/19	L, 5-9	Oklahoma State	Stillwater, Okla
3/20	W, 11-2	Oklahoma	Norman, Okla
3/22	L, 3-9	Texas A&M* Coll	ege Station, Texas
3/23	L, 0-2	Texas A&M* Coll	ege Station, Texas
3/23	W, 7-4		ege Station, Texas
3/27	W, 14-2	Lamar	Fayetteville
3/28	W, 6-5	Lamar	Fayetteville
3/29	L, 3-4	Houston*	Fayetteville
3/30	W, 6-2	Houston*	Fayetteville
3/30	L, 5-6	Houston*	Fayetteville
4/2	W, 10-0	Evangel	Fayetteville
4/5	L, 1-4	Texas Tech*	Lubbock, Texas
4/6	W, 18-10	Texas Tech*	Lubbock, Texas
4/6	W, 6-2	Texas Tech*	Lubbock, Texas
4/8	W, 6-2	Central Oklahoma	Fayetteville
4/9	W, 9-4	Oklahoma State	Fayetteville
4/12	L, 1-4	TCU*	Fort Worth, Texas
4/13	W, 12-2	TCU*	Fort Worth, Texas
4/14	W, 12-6	TCU*	Fort Worth, Texas
4/16	L, 3-11	Missouri	Columbia, Mo.
4/19	W, 13-5	Baylor*	Fayetteville
4/20	W, 7-6	Baylor*	Fayetteville
4/20	L, 6-7	Baylor*	Fayetteville
4/22	L, 4-7	Dallas Baptist	Fayetteville
4/24	W, 1-0	SMS	Fayetteville
4/26	L, 3-7	Indiana State	Terre Haute, Ind
4/27	W, 6-5	Indiana State	Terre Haute, Ind
4/27	W, 8-3	Indiana State	Terre Haute, Ind
4/30	L, 4-6	SMS	Springfield, Mo
5/3	L, 2-4	Texas*	Fayetteville
5/4	L, 2-3	Texas*	Fayetteville
5/4	W, 4-2	Texas*	Fayetteville
5/11	W, 10-1	Wichita State	Fayetteville
5/12	W, 6-5	Wichita State	Fayetteville
	C Game		

1992 (31-26; 10-13 3rd SEC West) Norm DeBriyn

Date	Result	Opponent	Location
2/14	W, 12-1	Missouri Southern	Fayetteville
2/15	L, 13-18	Kansas State	Fayetteville
2/15	W, 13-0	Kansas State	Fayetteville
2/16	W, 19-9	Kansas State	Fayetteville
2/21	W, 13-5	Kansas	Fayetteville
2/22	L. 4-7	Kansas	Fayetteville
2/23	L, 1-4	Kansas	Fayetteville
2/28	W, 9-1	Central Missouri St	Fayetteville
2/29	W, 6-5 (11)	Northwestern State	Favetteville
3/1	W, 7-2	Northwestern State	Fayetteville
3/4	W, 15-8	SMS	Fayetteville
3/6	W. 14-3	Illinois State	Fayetteville
3/7	W, 6-5 (10)	Illinois State	Favetteville
3/8	W, 15-4	Illinois State	Fayetteville
3/12	L, 1-6	Gonzaga	Seattle, Wash.
3/13	L, 4-8	Washington State	Seattle, Wash.
3/14	W, 1-0	Tennessee	Seattle, Wash.
3/15	W. 8-1	Pacific Lutheran	Seattle, Wash,
3/16	L, 7-11	Kansas State	Manhattan, Kan.
3/17	L, 5-6	Kansas	Lawrence, Kan.
3/18	L, 2-3	Wisconsin-Osh Kosh	Fayetteville
3/21	W, 1-0	Georgia*	Athens, Ga.
3/21	W, 5-3	Georgia*	Athens, Ga.
3/25	L, 3-5	Oral Roberts	Favetteville
3/26	W. 13-3	School of Ozarks	Fayetteville
3/28	W, 8-3	South Carolina*	Fayetteville
3/28	W. 7-2	South Carolina*	Fayetteville
3/29	L, 11-20	South Carolina*	Fayetteville
3/30	W, 10-0	Evangel	Fayetteville
3/31	L. 4-7	Oklahoma State	Favetteville
4/4	L, 6-14	Kentucky*	Lexington, Ky.
4/4	W, 10-9	Kentucky*	Lexington, Ky.
4/5	L, 7-10	Kentucky*	Lexington, Ky.
4/7	W, 5-4	Wichita State	Wichita, Kan.
4/8	L, 4-22	Wichita State	Wichita, Kan.
4/11	W, 9-7	Auburn*	Fayetteville
4/11	W, 4-1	Auburn*	Fayetteville
4/12	L, 4-14	Auburn*	Fayetteville
4/14	W. 6-5	Northeastern St.	Favetteville
4/18	L. 2-12	LSU*	Baton Rouge, La.
4/18	L, 4-12	LSU*	Baton Rouge, La.
4/19	L. 4-8	LSU*	Baton Rouge, La.
4/21	W, 9-8 (10)	Centenary	Fayetteville
4/23	W. 13-3	Dallas Baptist	Favetteville
4/25	L, 0-2	Mississippi State*	Starkville, Miss.
4/25	L, 2-3	Mississippi St.*	Starkville, Miss.
4/26	L, 6-7	Mississippi St.*	Starkville, Miss.
4/30	W, 12-10	SMS	Springfield, Mo.
5/2	L, 2-11	Alabama*	Fayetteville
5/2	L, 3-4	Alabama*	Fayetteville
5/3	W, 7-3	Alabama*	Fayetteville
5/9	L, 4-8	Ole Miss*	Fayetteville
5/9	W, 15-3	Ole Miss*	Fayetteville
5/10	W, 10-0	Ole Miss*	Fayetteville
5/13	W, 8-6	S. Carolina!	New Orleans, La.
5/14	L, 1-8	LSU!	New Orleans, La.
5/15	L, 5-9	S. Carolina!	New Orleans, La.
	C Game	o. caronna.	Orreans, Eu.
	Tournament		
. 020			

1993 (33-26; 11-16 4th SEC West) Norm DeBriyn

Date	Result	Opponent	Location
2/13	W, 17-1	Missouri Southern	Fayetteville
2/14	W, 10-5	Missouri Southern	Fayetteville
2/21	W, 10-1	Kansas State	Fayetteville
2/22	W, 21-5	Southwest Baptist	Fayetteville
2/27	L, 1-3	Kansas	Fayetteville
2/27	W, 6-4	Kansas	Fayetteville
2/28	W, 9-2	Kansas	Fayetteville
3/5	W, 11-4	Minnesota	Minneapolis, Minn.
3/6	L, 2-3	Ga Tech	Minneapolis, Minn.
3/7	L, 5-6	Cal St Fullerton	Minneapolis, Minn.
3/13	W, 8-3	Eastern Illinois	Fayetteville
3/14	W, 8-7	Eastern Illinois	Fayetteville
3/14	W, 7-1	Eastern Illinois	Fayetteville
3/15	L, 3-6	Memphis	Memphis, Tenn.
3/17	L, 7-8	Memphis	Memphis, Tenn.
3/20	W, 12-2	Northern Illinois	Fayetteville
3/21	W, 11-3	Northern Illinois	Fayetteville
3/21	W, 11-5	Northern Illinois	Fayetteville
3/23	W, 8-0	Oklahoma	Fayetteville
3/24	W, 8-4	SMS	Fayetteville
3/25	W, 5-2	Northeastern St.	Fayetteville
3/27	W, 7-2	Georgia*	Fayetteville
3/27	W, 11-1	Georgia*	Fayetteville
3/28	W, 5-4 (10)	Georgia*	Fayetteville
3/30	W, 4-3	Wichita State	Fayetteville
3/31	W, 13-5	Oral Roberts	Fayetteville
4/3	L, 11-18	South Carolina*	Columbia, S.C.
4/3	L, 1-8	South Carolina*	Columbia, S.C.
4/4	L, 3-5	South Carolina*	Columbia, S.C.
4/5	L, 1-9	Wichita State	Wichita, Kan.
4/9	W, 1-0	Kentucky*	Fayetteville
4/10	L, 3-9	Kentucky*	Fayetteville
4/10	W, 8-4	Kentucky*	Fayetteville
4/17	W, 8-7	Auburn*	Auburn, Ala.
4/17	L, 1-6	Auburn*	Auburn, Ala.
4/18	L, 3-8	Auburn*	Auburn, Ala.
4/19	W, 4-1	Oklahoma State	Fayetteville
4/20	W, 16-1	Oral Roberts	Tulsa, Okla.
4/21	L, 7-9	Northeastern (Okla.) :	
4/24	L, 0-3	LSU*	Fayetteville
4/24	L, 2-4	LSU*	Fayetteville



Phillip Stidham was a dominating player for the Razorbacks in the late '80s and early '90s. He was a freshman All-Ameri-can in 1989 and three-time All-SWC selection.

cuii iii	1707 dild tillet	time im one selection	""		
4/25	L, 2-8	LSU*	Fayetteville		
4/26	L, 1-4	Oklahoma State	Stillwater, Okla.		
4/28	L, 10-11	SMS	Springfield, Mo.		
5/1	L, 3-5	Mississippi State*	Fayetteville		
5/1	L, 4-6	Mississippi State*	Fayetteville		
5/2	W, 8-3	Mississippi State*	Fayetteville		
5/8	L, 2-4	Alabama*	Tuscaloosa, Ala.		
5/8	W, 8-1	Alabama*	Tuscaloosa, Ala.		
5/9	L, 1-10	Alabama*	Tuscaloosa, Ala.		
5/12	W, 5-1	Lamar	Fayetteville		
5/13	W, 12-10	Lamar	Fayetteville		
5/13	L, 7-14	Lamar	Fayetteville		
5/15	W, 8-7	Ole Miss*	Oxford, Miss.		
5/15	W, 5-1	Ole Miss*	Oxford, Miss.		
5/16	L, 1-3	Ole Miss*	Oxford, Miss.		
5/20	W, 5-2	Mississippi St.!	Baton Rouge, La.		
5/21	L, 1-3	Auburn!	Baton Rouge, La.		
5/22	L, 7-13	LSU!	Baton Rouge, La.		
* - SEC	Game				
I - SEC Tournament					

! - SEC Tournament

Date Result

1994 (30-27; 13-13 4th SEC West) Norm DeBriyn Opponent

Data.	Desult	0	Laaatian
Date 2/11	Result	Opponent	Location
	L, 3-7 L, 4-21	TCU TCU	Fort Worth, Texas
2/12 2/13	L, 4-21 L, 4-6 (13)	TCU	Fort Worth, Texas Fort Worth, Texas
2/18	L, 4-6 (13)	Kansas	Favetteville
2/19	L, 2-4	Kansas	Fayetteville
2/20	W, 5-3	Kansas	Fayetteville
2/22	W, 15-6	Southwest Baptist	Fayetteville
2/25	W, 13 0 W, 22-4	Kansas State	Fayetteville
2/26	L, 10-11	Kansas State	Fayetteville
2/27	W. 4-1	Kansas State	Fayetteville
3/2	W. 10-3	Missouri Southern	Fayetteville
3/4	W, 13-6	Southeastern (Okla.) S	
3/5	W, 11-5	Centenary	Fayetteville
3/6	W, 13-1	Centenary	Fayetteville
3/11	W, 4-2	Southern Miss	Fayetteville
3/12	W, 16-9	Southern Miss	Fayetteville
3/13	L, 8-9 (10)	Southern Miss	Fayetteville
3/15	W, 10-5	Oklahoma State	Fayetteville
3/16	W, 7-1	Memphis	Fayetteville
3/17	W. 6-3	Memphis	Fayetteville
3/19	L, 3-9	UNLV	Las Vegas, Nev.
3/20	L, 4-7 (11)	UNLV	Las Vegas, Nev.
3/21	L, 7-8	UNLV	Las Vegas, Nev.
3/23	W, 13-9	Oklahoma State	Stillwater, Okla.
3/25	L, 4-8	Tennessee*	Fayetteville
3/26	L, 11-12 (10)	Tennessee*	Fayetteville
3/27	W, 17-11	Tennessee*	Fayetteville
3/30	L, 7-8	Oral Roberts	Tulsa, Okla.
3/31	W, 7-4	Oral Roberts	Fayetteville
4/1	W, 6-0	Vanderbilt*	Nashville, Tenn.
4/2	W, 12-7	Vanderbilt*	Nashville, Tenn.
4/3	W, 7-5	Vanderbilt*	Nashville, Tenn.
4/6	L, 2-11	Oklahoma	Norman, Okla.
4/8	L, 2-5	Florida*	Gainesville, Fla.
4/9	L, 7-8	Florida*	Gainesville, Fla.
4/10	L, 2-3 (11)	Florida*	Gainesville, Fla.
4/12	L, 1-3	Oral Roberts	Tulsa, Okla.
4/15	W, 7-6	Auburn*	Fayetteville
4/16	L, 3-6	Auburn*	Fayetteville
4/17	W, 10-0	Auburn*	Fayetteville
4/19	W, 16-7	SMS	Springfield, Mo.
4/20	L, 2-12	Oral Roberts	Fayetteville
4/23	L, 3-11	LSU*	Baton Rouge, La.
4/23	L, 4-16	LSU*	Baton Rouge, La.
4/24	W, 6-5	LSU*	Baton Rouge, La.
4/27	W, 4-0	Northeastern (Okla.) S	
4/29	L, 9-10	Mississippi St.*	Starkville, Miss.
4/30	W, 12-11	Mississippi St.*	Starkville, Miss.
5/1	W, 14-4	Mississippi St.*	Starkville, Miss.
5/6 5/7	W, 6-5 W 14-6	Alabama* Alabama*	Fayetteville
5/7 5/8	W, 14-6 W, 7-3	Alabama*	Fayetteville
			Fayetteville
5/13 5/14	L, 6-12 L, 2-7	Ole Miss* Ole Miss*	Fayetteville Fayetteville
5/14 5/15	L, 2-1 W. 8-5	Ole Miss*	Fayetteville
5/15 5/19	w, o-5 L, 1-3	Auburn!	Oxford, Miss.
5/20	L, 1-3 L. 4-6	LSU!	Oxford, Miss.
* - SEC		200.	UNIUIU, MISS.
JLU	ouille		

! - SEC Western Division Tournament



|| ALL-TIME RESULTS

1995 (38-23; 13-15 5th SEC West)

Norm DeBriyn			
Date	Result	Opponent	Location
2/10	W, 5-4	Missouri Southern	Fayetteville
2/17	W, 12-10	Kansas	Fayetteville
2/18	W, 8-2	Kansas	Fayetteville
2/19	W, 8-6	Kansas	Fayetteville
2/21	W, 10-1	Southwest Baptist	Fayetteville
2/24	W, 8-5	Evansville	Fayetteville
2/25	W, 6-5	Evansville	Fayetteville
2/26	L, 2-3	Evansville	Fayetteville
3/4 3/5	W, 9-7 W, 8-4	TCU TCU	Fayetteville
3/5	W, 6-4 W, 3-2	TCU	Fayetteville Fayetteville
3/8	W, 9-8	Central Missouri St	Fayetteville
3/10	W, 10-1	Southern Miss.	Hattiesburg, Miss.
3/11	L, 3-4 (12)	Southern Miss.	Hattiesburg, Miss.
3/12	W, 8-2	Southern Miss.	Hattiesburg, Miss.
3/15	W, 7-4	Wisconsin-Osh Kosh	Fayetteville
3/17	W, 5-4	Oregon State	San Jose, Calif.
3/17	W, 10-3	Santa Clara	San Jose, Calif.
3/18	W, 12-8	San Jose State	San Jose, Calif.
3/19	W, 7-4	San Jose State	San Jose, Calif.
3/20	L, 6-18	Oklahoma State	Stillwater, Okla.
3/21	W, 7-0	Oral Roberts	Tulsa, Okla.
3/22	L, 9-22	Oklahoma State	Fayetteville
3/24	L, 0-7	Tennessee*	Knoxville, Tenn.
3/25	L, 4-5 (12)	Tennessee*	Knoxville, Tenn.
3/26	L, 4-5	Tennessee*	Knoxville, Tenn.
3/29	W, 11-0	Northeastern (Okla.) St	Fayetteville
3/31	W, 10-7	Vanderbilt*	Fayetteville
4/1	W, 15-5	Vanderbilt*	Fayetteville
4/2	L, 6-7 (10)	Vanderbilt*	Fayetteville
4/4	W, 8-2 (11)	Oral Roberts	Tulsa, Okla.
4/5	L, 1-5	Wichita State	Wichita, Kan.
4/7	W, 5-4	Florida*	Fayetteville
4/8	W, 13-5	Florida*	Fayetteville
4/9	L, 2-5	Florida*	Fayetteville
4/12	W, 10-6	Southeast Mo. St.	Fayetteville
4/14	L, 1-7	Auburn*	Auburn, Ala. Auburn, Ala.
4/15 4/16	L, 1-3 L, 7-11	Auburn* Auburn*	
4/10	L, 7-11 L, 3-10	LSU*	Auburn, Ala. Fayetteville
4/23	L, 7-13	LSU*	Fayetteville
4/23	W, 5-3	LSU*	Fayetteville
4/25	L, 0-5	Oral Roberts	Tulsa, Okla.
4/26	W, 9-1	Oral Roberts	Fayetteville
4/28	W, 16-1	Mississippi State*	Fayetteville
4/29	W, 10-9	Mississippi State*	Fayetteville
4/30	W, 12-7	Mississippi State*	Fayetteville
5/2	W, 5-2	Northwestern State	Fayetteville
5/5	W, 12-4	Alabama*	Tuscaloosa, Ala.
5/6	W, 9-3	Alabama*	Tuscaloosa, Ala.
5/7	L, 4-7	Alabama*	Tuscaloosa, Ala.
5/12	L, 1-3	Ole Miss*	Oxford, Miss.
5/13	L, 2-11	Ole Miss*	Oxford, Miss.
5/14	W, 5-4	Ole Miss*	Oxford, Miss.
5/15	W, 1-0	Memphis	Memphis, Tenn. Starkville, Miss.
5/18	W, 5-2	Ole Miss!	Starkville, Miss.
5/19	W, 5-2	Alabama!	Starkville, Miss.
5/20	L, 7-8	Alabama!	Starkville, Miss.
5/21	L, 6-7	LSU!	Starkville, Miss.
5/27	L, 3-10	Stanford+	Wichita, Kan.
5/28	L, 10-14	Texas Tech+	Wichita, Kan.
	Game	inian Tauranana	

- ! SEC Western Division Tournament + NCAA Midwest I Regional

1996 (39-20; 15-15 4th SEC West) Norm DeBriyn

Date	Result	Opponent	Location
2/7	W, 15-2	Missouri Southern	Fayetteville
2/10	W, 9-6	Texas-San Antonio	San Antonio, Texas
2/10	W, 10-7	Texas-San Antonio	San Antonio, Texas
2/11	W, 18-1	Texas-San Antonio	San Antonio, Texas
2/13	W, 11-9	Oklahoma City	Fayetteville
2/16	W, 13-6	N. Western St.	Natchitoches, La.

2/17	W, 14-5	N. Western St.	Natchitoches, La
2/18	W, 10-5	N. Western St.	Natchitoches, La
2/20	W, 19-7	Oral Roberts	Fayetteville
2/21	W, 6-0	SMS	Springfield, Mo
2/23	W, 7-6 (10)	Kansas State	Fayetteville
2/24	W, 9-5	Kansas State	Fayetteville
2/25	W, 11-3	Kansas State	Fayetteville
2/27	W, 9-8	Oklahoma	Fayetteville
3/1	W, 14-0	Iowa State	Fayetteville
3/2	W, 21-5	Iowa State	Fayetteville
3/3	W, 12-2	Iowa State	Fayetteville
3/5	W, 10-5	Pittsburg State	Fayetteville
3/9	L, 3-9	Tennessee*	Fayetteville
3/9	L, 3-4	Tennessee*	Fayetteville
3/10	W, 15-3	Tennessee*	Fayetteville
3/13	W. 5-0	Wichita State	Favetteville
3/15	L, 2-5	Vanderbilt*	Fayetteville
3/16	W, 6-3	Vanderbilt*	Fayetteville
3/17	W. 16-11	Vanderbilt*	Favetteville
3/18	L, 3-8	Kansas	Lawrence, Kan
3/23	W, 16-9	Kentuckv*	Lexington, Ky
3/23	L, 5-6	Kentucky*	Lexington, Ky
3/24	W. 7-5	Kentucky*	Lexington, Ky
3/26	W, 8-3	Southeast Mo. St.	Fayetteville
3/29	W, 8-1	South Carolina*	Fayetteville
3/30	W, 2-1	South Carolina*	Fayetteville
3/31	L, 2-13	South Carolina*	Fayetteville
4/2	W, 3-2	Oral Roberts	Tulsa, Okla
4/5	L, 3-7	Georgia*	Athens, Ga
4/6	W, 4-3	Georgia*	Athens, Ga
4/7	L. 6-7	Georgia*	Athens, Ga
4/10	L, 7-8 (10)	Oral Roberts	Tulsa, Okla
4/13	W, 9-2	Auburn*	Fayetteville
4/13	W, 9-6	Auburn*	Fayetteville
4/14	L. 2-4	Auburn*	Favetteville
4/16	W, 4-2	Missouri Southern	Fayetteville
4/19	W. 3-2	LSU*	Baton Rouge, La
4/20	L, 4-11	LSU*	Baton Rouge, La
4/21	L, 4-9	LSU*	Baton Rouge, La
4/24	W, 18-5	Oral Roberts	Fayetteville
4/26	L, 6-8	Mississippi St.*	Starkville, Miss
4/27	W, 6-2	Mississippi St.*	Starkville, Miss
4/28	L. 6-10	Mississippi St.*	Starkville, Miss
5/1	W, 7-3	Northeastern (Okla.) St	
5/3	W, 9-3	Alabama*	Fayetteville
5/4	L, 3-7	Alabama*	Fayetteville
5/5	L, 2-3	Alabama*	Fayetteville
5/10	W, 18-4	Ole Miss*	Oxford, Miss
5/11		Ole Miss*	Oxford, Miss
5/12	L, 2-3 W. 8-3	Ole Miss*	Oxford, Miss
5/15	w, o-3 L, 5-7	Kentucky!	Birmingham, Ala
5/23		Oklahoma St.+	
5/23	L, 5-6 L, 5-15	Southern Cal+	Lubbock, Texas
* - SEC		Southern Cq1+	Lubbock, Texas
- SEC	Udille		

- * SEC Game ! SEC Tournament + NCAA Central II Regional

1997 (36-20; 15-14 5th SEC West) Norm DeBriyn

Date	Result	Opponent	Location
2/9	W, 10-6	Louisiana-Monroe	Fayetteville
2/11	W, 24-1	Missouri Southern	Fayetteville
2/14	W, 26-6	lowa	Arlington, Texas
2/15	L, 6-7	Kansas State	Arlington, Texas
2/16	W, 11-1	Texas-Arlington	Arlington, Texas
2/19	W, 14-6	Oklahoma City	Fayetteville
2/22	W, 8-4	Texas-San Antonio	Fayetteville
2/22	W, 13-5	Texas-San Antonio	Fayetteville
2/23	L, 2-7	Texas-San Antonio	Fayetteville
2/28	W, 6-4	Navy	Millington, Texas
2/28	L, 5-8	Notre Dame	Millington, Texas
3/4	W, 22-6	Central Mo. State	Fayetteville
3/7	L, 3-5	Tennessee*	Knoxville, Tenn.
3/8	L, 10-13	Tennessee*	Knoxville, Tenn.
3/9	L, 12-13	Tennessee*	Knoxville, Tenn.
3/10	W, 21-11	Iowa State	Fayetteville
3/14	W, 13-4	Vanderbilt*	Nashville, Tenn.
3/15	L, 10-13 (12)	Vanderbilt*	Nashville, Tenn.



Norm DeBriyn accepting the 1999 SEC Championship trophy after his Razorbacks posted a 22-8 record in conference play for their first SEC crown.

3/16	W. 18-5	Vanderbilt*	Nashville, Tenn.
3/18	W, 8-5	Kansas	Fayetteville
3/19	L, 2-8	Kansas	Fayetteville
3/21	L. 5-11	Kentucky*	Fayetteville
3/22	W, 9-8(10)	Kentucky*	Fayetteville
3/23	W, 11-4	Kentucky*	Fayetteville
3/25	W, 5-4	Northwestern State	Fayetteville
3/26	W. 13-8	Northwestern State	Fayetteville
3/28	W, 11-8	South Carolina*	Columbia, S.C.
3/29	L, 9-14	South Carolina*	Columbia, S.C.
3/30	W, 30-7	South Carolina*	Columbia, S.C.
4/1	W, 4-3	Missouri	Fayetteville
4/2	W. 12-8	Missouri Southern	Fayetteville
4/5	W, 11-2	Georgia*	Fayetteville
4/5	W, 15-6	Georgia*	Fayetteville
4/6	W. 17-8	Georgia*	Favetteville
4/9	W, 8-0	Louisiana Tech	Fayetteville
4/9	W, 3-2	Louisiana Tech	Fayetteville
4/11	W, 14-13 (10)	Ole Miss*	Fayetteville
4/12	W, 12-7	Ole Miss*	Fayetteville
4/13	W, 8-6	Ole Miss*	Fayetteville
4/15	W, 8-6	Missouri	Columbia, Mo.
4/16	W, 24-3	Northeastern St.	Fayetteville
4/18	L, 4-11	Auburn*	Auburn, Ala.
4/19	W, 9-5	Auburn*	Auburn, Ala.
4/20	L, 3-12	Auburn*	Auburn, Ala.
4/22	W, 11-6	Oral Roberts	Tulsa, Okla.
4/23	W, 15-5	Oral Roberts	Fayetteville
4/25	L, 10-11	Alabama*	Tuscaloosa, Ala.
4/26	L, 2-13	Alabama*	Tuscaloosa, Ala.
4/29	L, 7-9 (10)	Wichita State	Wichita, Kan.
5/2	L, 8-13	LSU*	Fayetteville
5/3	L, 5-11	LSU*	Fayetteville
5/4	W, 16-1	LSU*	Fayetteville
5/9	W, 8-5	Mississippi State*	Fayetteville
5/10	L, 5-13	Mississippi State*	Fayetteville
5/11	L, 10-17	Mississippi State*	Fayetteville
5/14	L, 3-7	Auburn!	Columbus, Ga.
	C Game		
! - SEC	Tournament		

1998 (38-21; 13-14 5th SEC West) Norm DeBriyn

Date	Result	Opponent	Location
2/11	W, 24-5	Missouri Southern	Fayetteville
2/14	W. 4-1	Texas-San Antonio	San Antonio, Texas
2/15	W, 10-5	Texas-San Antonio	San Antonio, Texas
2/18	W. 13-4	Pittsburg State	Fayetteville
2/20	W, 16-0	Eastern Illinois	Favetteville
2/21	L. 4-5	Eastern Illinois	Fayetteville
2/22	W, 8-1	Eastern Illinois	Favetteville
2/23	W, 20-2	Southwest Baptist	Fayetteville
2/24	L, 2-4	SMS	Fayetteville
2/27	W, 9-0	Tulane	New Orleans, La.
2/28	W, 6-5 (10)	LSU	New Orleans, La.
3/1	L, 6-13	New Orleans	New Orleans, La.
3/4	W, 9-6	Oklahoma City	Fayetteville
3/6	W, 11-1	South Carolina*	Fayetteville
3/8	W, 17-16	South Carolina*	Fayetteville
3/10	W, 9-1	Baylor	Fayetteville
3/13	W, 5-3	Vanderbilt*	Fayetteville
3/14	W, 10-4	Vanderbilt*	Fayetteville
3/15	L, 4-9	Vanderbilt*	Fayetteville
3/18	W, 12-7	Kansas	Lawrence, Kan.
3/20	L, 5-9	LSU*	Baton Rouge, La.
3/21	L, 3-6	LSU*	Baton Rouge, La.
3/22	L, 6-27	LSU*	Baton Rouge, La.
3/24	W, 4-2	Central Michigan	Fayetteville
3/25	W, 7-2	Central Michigan	Fayetteville
3/27	W, 12-10	Ole Miss*	Oxford, Miss.
3/28	W, 16-8	Ole Miss*	Oxford, Miss.
3/29	L, 10-13	Ole Miss*	Oxford, Miss.
3/31	W, 19-8	Louisiana Tech	Fayetteville
4/1	L, 3-7	Oklahoma State	Tulsa, Okla.
4/3	W, 11-8	Alabama*	Fayetteville
4/4	L, 1-9	Alabama*	Fayetteville
4/5	L, 3-5	Alabama*	Fayetteville
4/7	W, 5-3	Long Beach State	Fayetteville
4/8	W, 12-9	Long Beach State	Fayetteville
4/10	L, 2-11	Auburn*	Fayetteville
4/11	L, 5-6	Auburn*	Fayetteville
4/12	W, 4-2	Auburn*	Fayetteville
4/15	W, 19-7	Oral Roberts	Fayetteville
4/17	W, 11-8	Tennessee*	Knoxville, Tenn.
4/21	W, 11-2	Missouri Southern	Fayetteville
4/22	W, 8-5	Oral Roberts	Tulsa, Okla.
4/24	W, 17-1	Kentucky*	Lexington, Ky.
4/25	L, 5-15	Kentucky*	Lexington, Ky.
4/26	L, 3-4	Kentucky*	Lexington, Ky.
4/28	W, 16-5	Wichita State	Fayetteville
5/1	L, 6-7	Florida*	Fayetteville
5/2	L, 9-13	Florida*	Fayetteville
5/3	W, 4-3	Florida*	Fayetteville
5/8	W, 14-10 (10)	Mississippi St.*	Starkville, Miss.
5/9 5/10	L, 3-17 W, 8-3	Mississippi St.*	Starkville, Miss.
5/10	W, 8-3 W, 8-4	Mississippi St.* LSU!	Starkville, Miss.
5/14	W, 0-4 W, 10-3	Mississippi State!	Hoover, Ala. Hoover, Ala.
5/16	W, 10-3 W, 7-3		Hoover, Ala.
5/16	W, 1-3 L, 5-7	Mississippi State! Auburn!	Hoover, Ala. Hoover, Ala.
5/21	L, 3-7 L, 4-8	Arizona State+	Wichita, Kan.
5/22	W, 3-2 (11)	Wichita State+	Wichita, Kan.
5/23	w, 3-2 (11) L, 0-2	Georgia Tech+	Wichita, Kan.
* - SEC	Game	ocorgia recir	micinta, nall.

- * SEC Game ! SEC Tournament + NCAA Midwest Regional



Ryan Lundquist is Arkansas' single-season home run leader with 24 in 1997.

1999 (42-23; 22-8 SEC Champs) Norm DeBriyn

Date	Result	Opponent	Location
2/6	W, 7-6	Missouri Southern	Fayetteville
2/12	L, 2-6	La-Lafeyette	Lafayette, La.
2/13	L, 6-8	Louisiana-Monroe	Lafayette, La.
2/14	L, 8-10	Dallas Baptist	Lafayette, La.
2/19	W, 12-2	Texas-San Antonio	Fayetteville
2/20	W, 10-4	Iowa State	Fayetteville
2/21	W, 5-3	Texas-San Antonio	Fayetteville
2/21	W, 18-7	lowa State	Fayetteville
2/23	W, 10-8 W, 8-3	Oklahoma City Eastern Illinois	Fayetteville Fayetteville
2/27	W, 0-3 W, 17-2	Eastern Illinois	Fayetteville
2/28	W, 10-3	Eastern Illinois	Fayetteville
3/2	1 3-9	SMS	Springfield, Mo.
3/5	L, 3-9 L, 4-5 (12)	Long Beach St.	Long Beach, Calif.
3/6	W, 11-4	Long Beach St.	Long Beach, Calif.
3/7	L, 0-8	Long Beach St.	Long Beach, Calif.
3/12	L, 4-11	Auburn*	Auburn, Ala.
3/13	W, 20-9	Auburn*	Auburn, Ala.
3/14	L, 12-13	Auburn*	Auburn, Ala.
3/16	W, 10-3	Louisiana Tech	Ruston, La.
3/17	W, 10-8	Louisiana-Monroe	Monroe, La.
3/19	W, 11-4	LSU*	Fayetteville
3/20	L, 4-10	LSU*	Fayetteville
3/21	W, 7-6	LSU*	Fayetteville
3/23	W, 7-6	Kansas	Fayetteville
3/24	L, 6-9	Kansas	Fayetteville
3/26	W, 10-6	Tennessee*	Fayetteville
3/27 3/28	W, 7-3 W, 13-12	Tennessee* Tennessee*	Fayetteville Fayetteville
3/31	W, 13-12 W, 18-2	Centenary	Fayetteville
4/2	W, 10 Z W, 8-1	Florida*	Gainesville, Fla.
4/3	W, 6-5	Florida*	Gainesville, Fla.
4/4	W, 10-5	Florida*	Gainesville, Fla.
4/6	L, 3-6	UCLA	Fayetteville
4/7	L, 4-5	UCLA	Fayetteville
4/9	W, 15-2	Kentucky*	Fayetteville
4/10	W, 10-1	Kentucky*	Fayetteville
4/11	W, 9-5	Kentucky*	Fayetteville
4/14	W, 15-6	Oral Roberts	Tulsa, Okla.
4/16	L, 5-6	Vanderbilt*	Nashville, Tenn.
4/17	W, 5-2	Vanderbilt*	Nashville, Tenn.
4/18	W, 10-7	Vanderbilt*	Nashville, Tenn.
4/21	L, 5-12	Oral Roberts	Fayetteville
4/23	L, 3-8	Alabama*	Tuscaloosa, Ala.
4/24 4/25	L, 8-15 L, 8-9	Alabama* Alabama*	Tuscaloosa, Ala.
4/27	L, 4-5 (14)	Wichita State	Tuscaloosa, Ala. Wichita, Kan.
4/30	W, 6-4	Mississippi State*	Fayetteville
5/1	W, 7-4	Mississippi State*	Fayetteville
5/2	W, 7-5	Mississippi State*	Fayetteville
5/7	W. 8-1	Ole Miss*	Fayetteville
5/8	W, 9-4	Ole Miss*	Fayetteville
5/9	W, 7-4	Ole Miss*	Fayetteville
5/14	W, 8-2	South Carolina*	Columbia, S.C.
5/15	L, 6-16	South Carolina*	Columbia, S.C.
5/16	W, 13-5	South Carolina*	Columbia, S.C.
5/19	W, 6-4	Kentucky!	Hoover, Ala.
5/20	L, 2-3 (11)	Auburn!	Hoover, Ala.
5/21	W, 9-8	LSU!	Hoover, Ala.
5/22	W, 9-5	Auburn!	Hoover, Ala.
5/22 5/23	W, 9-6 L, 3-9	Auburn!	Hoover, Ala.
	L, 3-9 W, 10-6	Alabama! Delaware+	Hoover, Ala.
5/28 5/29	w, 10-6 L, 8-9 (10)	SMS+	Fayetteville Fayetteville
5/29	L, 6-9 (10) L. 4-12	Clemson+	Fayetteville
	C Game	olemaon.	rayetteville
I - CEC	Tournament		

- ! SEC Tournament + NCAA Fayetteville Regional

ALL-TIME RESULTS ||





Dave Van Horn became Razorback Baseball's fourth head coach since 1950 when he was hired prior to the 2003 season. He has taken Arkansas to the College World Series in four of his 13 seasons.

2000 (24-30; 8-20 6th SEC West) Norm DeBriyn

2/5 W, 18+5 Missouri Southern Fayetteville 2/12 W, 4-3 Southeast Mo. St Fayetteville 2/12 W, 3-1 Southeast Mo. St Fayetteville 2/18 L, 7-8 Southeast Mo. St Fayetteville 2/19 L, 5-8 Texas-Arlington Arlington, Texas 2/20 L, 2-13 Nebraska Arlington, Texas 2/22 L, 2-18 Nebraska Arlington, Texas 2/25 L, 8-9 Long Beach State Fayetteville 2/27 L, 6-8 Long Beach State Fayetteville 2/27 L, 6-8 Long Beach State Fayetteville 2/27 W, 7-6 Miami (Ohio) Fayetteville 3/1 W, 12-9 Centenary Fayetteville 3/2 W, 15-5 Miami (Ohio) Fayetteville 3/8 W, 14-4 Saint Louis Fayetteville 3/10 W, 10-5 Fannessee* Knoxville, Tenn. 3/11 W, 14-5 Tennessee* Knoxville, Tenn.	Date	Result	Opponent	Location
2/12 W, 3-1 Southeast Mo. St Fayetteville 2/18 W, 7-8 Southeast Mo. St Fayetteville 2/18 W, 1-0 Washington St. Arlington, Texas 2/19 L, 5-8 Texas-Arlington Arlington, Texas 2/20 L, 2-13 Nebraska Arlington, Texas 2/22 W, 7-3 Oklahoma City Fayetteville 2/25 L, 8-9 Long Beach State Fayetteville 2/27 L, 6-8 Long Beach State Fayetteville 2/29 W, 7-6 (10) Gentenary Fayetteville 3/1 W, 19-9 Centenary Fayetteville 3/3 W, 21-9 Centenary Fayetteville 3/5 W, 5-1 Miami (Ohio) Fayetteville 3/8 W, 14-4 Saint Louis Fayetteville 3/10 W, 10-5 Tennessee* Knoxville, Tenn. 3/11 W, 14-5 Tennessee* Knoxville, Tenn. 3/12 L, 0-14 Tennessee* Knoxville, Tenn.	2/5	W, 18-5	Missouri Southern	Fayetteville
2/13 L, 7-8 Southeast Mo. St Fayetteville 2/18 W, 1-0 Washington St. Arlington, Texas 2/19 L, 5-8 Texas-Arlington Arlington, Texas 2/20 L, 2-13 Nebraska Arlington, Texas 2/22 L, 3-16 Long Beach State Fayetteville 2/25 L, 8-9 Long Beach State Fayetteville 2/27 L, 6-8 Long Beach State Fayetteville 2/29 W, 7-6 (10) Centenary Fayetteville 3/1 W, 21-9 Centenary Fayetteville 3/1 W, 19-5 Miami (Ohio) Fayetteville 3/8 W, 14-4 Saint Louis Fayetteville 3/10 W, 10-5 Tennessee* Knoxville, Tenn. 3/10 W, 10-5 Tennessee* Knoxville, Tenn. 3/10 W, 10-1 Tennessee* Knoxville, Tenn. 3/10 L, 2-10 Nebraska Fayetteville 3/11 L, 4-10 Auburn* Fayetteville	2/11	W, 4-3	Southeast Mo. St	Fayetteville
2/13 L, 7-8 Southeast Mo. St Fayetteville 2/18 W, 1-0 Washington St. Arlington, Texas 2/19 L, 5-8 Texas-Arlington Arlington, Texas 2/20 L, 2-13 Nebraska Arlington, Texas 2/22 L, 3-16 Long Beach State Fayetteville 2/25 L, 8-9 Long Beach State Fayetteville 2/27 L, 6-8 Long Beach State Fayetteville 2/29 W, 7-6 (10) Centenary Fayetteville 3/1 W, 21-9 Centenary Fayetteville 3/1 W, 19-5 Miami (Ohio) Fayetteville 3/8 W, 14-4 Saint Louis Fayetteville 3/10 W, 10-5 Tennessee* Knoxville, Tenn. 3/10 W, 10-5 Tennessee* Knoxville, Tenn. 3/10 W, 10-1 Tennessee* Knoxville, Tenn. 3/10 L, 2-10 Nebraska Fayetteville 3/11 L, 4-10 Auburn* Fayetteville	2/12	W. 3-1	Southeast Mo. St	Favetteville
2/18 W, 1-0 Washington St. Paras-Arlington Arlington, Texas Arlingto			Southeast Mo. St	
2/19				
2/20 2-13 Nebraska				
2/22 W, 7-3 Oklahoma City Fayetteville 2/25 L, 8-9 Long Beach State Fayetteville 2/26 L, 3-16 Long Beach State Fayetteville 2/27 L, 6-8 Long Beach State Fayetteville 2/27 L, 6-8 Long Beach State Fayetteville 3/1 W, 21-9 Centenary Fayetteville 3/2 W, 19-5 Miami (Ohio) Fayetteville 3/5 W, 5-1 Miami (Ohio) Fayetteville 3/8 W, 14-4 Saint Louis Fayetteville 3/10 W, 10-5 Tennessee* Knoxville, Tenn. 3/10 W, 10-5 Tennessee* Knoxville, Tenn. 3/12 L, 0-14 Tennessee* Knoxville, Tenn. 3/12 L, 0-14 Nebraska Fayetteville 3/12 L, 6-11 Auburn* Fayetteville 3/17 L, 6-11 Auburn* Fayetteville 3/18 L, 7-10 Auburn* Fayetteville 3/19				
2/25 L, 8-9 Long Beach State Fayetteville 2/26 L, 3-16 Long Beach State Fayetteville 2/27 L, 6-8 Long Beach State Fayetteville 2/27 L, 6-8 Long Beach State Fayetteville 2/29 W, 7-6 (10) Centenary Fayetteville 3/1 W, 12-9 Centenary Fayetteville 3/5 W, 5-1 Miami (Ohio) Fayetteville 3/8 W, 14-4 Saint Louis Fayetteville 3/10 W, 10-5 Tennessee* Knoxville, Tenn. 3/11 W, 14-5 Tennessee* Knoxville, Tenn. 3/12 L, 0-14 Tennessee* Knoxville, Tenn. 3/12 L, 0-14 Tennessee* Knoxville, Tenn. 3/12 L, 6-11 Auburn* Fayetteville 3/12 L, 6-11 Auburn* Fayetteville 3/12 L, 6-11 Auburn* Fayetteville 3/12 L, 7-10 Auburn* Fayetteville 3/12				
2/26 L. 3-16 Long Beach State Fayetteville 2/27 L. 6-8 Long Beach State Fayetteville 2/29 W. 7-6 (10) Centenary Fayetteville 3/1 W. 21-9 Centenary Fayetteville 3/4 W. 15-5 Miami (Ohio) Fayetteville 3/5 W. 5-1 Miami (Ohio) Fayetteville 3/8 W. 14-4 Saint Louis Fayetteville 3/10 W. 10-5 Tennessee* Knoxville, Tenn. 3/11 W. 14-5 Tennessee* Knoxville, Tenn. 3/12 L. 0-14 Tennessee* Knoxville, Tenn. 3/12 L. 0-14 Tennessee* Knoxville, Tenn. 3/15 L. 3-10 Nebraska Fayetteville 3/15 L. 3-10 Nebraska Fayetteville 3/18 L. 7-10 Auburn* Fayetteville 3/19 L. 1-21 Auburn* Fayetteville 3/19 L. 1-21 Auburn* Fayetteville 3/21 L				
2/27 L. 6-8 Long Beach State Fayetteville 2/29 W, 7-6 (10) Centenary Fayetteville 3/1 W, 12-9 Centenary Fayetteville 3/4 W, 15-5 Miami (Ohio) Fayetteville 3/5 W, 5-1 Miami (Ohio) Fayetteville 3/8 W, 14-4 Saint Louis Fayetteville 3/10 W, 10-5 Tennessee* Knoxville, Tenn. 3/11 W, 14-5 Tennessee* Knoxville, Tenn. 3/12 L, 0-14 Tennessee* Knoxville, Tenn. 3/12 L, 0-14 Tennessee* Knoxville, Tenn. 3/12 L, 0-14 Auburn* Fayetteville 3/12 L, 6-11 Auburn* Fayetteville 3/12 L, 6-11 Auburn* Fayetteville 3/12 W, 10-8 Oklahoma State Stillwater, Okla. 3/22 L, 78 (11) Florida* Fayetteville 3/22 L, 78 (10) Florida* Fayetteville 3/23				
2/29 W, 7-6 (10) Centenary Fayetteville 3/1 W, 21-9 Centenary Fayetteville 3/4 W, 15-5 Miami (Ohio) Fayetteville 3/5 W, 5-1 Miami (Ohio) Fayetteville 3/8 W, 14-4 Saint Louis Fayetteville 3/8 W, 14-4 Saint Louis Fayetteville 3/8 W, 14-4 Saint Louis Fayetteville 3/10 W, 10-5 Tennessee* Knoxville, Tenn. 3/11 L, 4-1 Nebraska Fayetteville 3/12 L, 0-14 Tennessee* Knoxville, Tenn. 3/15 L, 3-10 Nebraska Fayetteville 3/15 L, 3-10 Nebraska Fayetteville 3/18 L, 7-10 Auburn* Fayetteville 3/18 L, 7-10 Auburn* Fayetteville 3/18 L, 7-10 Auburn* Fayetteville 3/21 L, 7-8 (II) Fayetteville 3/22 L, 7-8 (II) </td <td></td> <td></td> <td></td> <td></td>				
3/4 W, 15-5 Miami (Ohio)				
3/5 W. 5-1 Miami (Ohio) Fayetteville 3/8 W. 7-4 Saint Louis Fayetteville 3/8 W. 14-4 Saint Louis Fayetteville 3/10 W. 10-5 Tennessee* Knoxville, Tenn. 3/12 L. 0-14 Tennessee* Knoxville, Tenn. 3/12 L. 0-14 Tennessee* Knoxville, Tenn. 3/12 L. 0-14 Tennessee* Knoxville, Tenn. 3/15 L. 3-10 Nebraska Fayetteville 3/15 L. 3-10 Nebraska Fayetteville 3/15 L. 3-10 Nebraska Fayetteville 3/17 L. 6-11 Auburn* Fayetteville 3/18 L. 7-10 Auburn* Fayetteville 4/18 L. 2-3 Mississipsi St.* Starkville, Miss. 4/7 L. 3-12 L. SU* Baton Rouge, La. 4/11 M. 5-4 Oral Roberts Tulsa, Okla. 4/14 L. 5-6 Alabama* Fayetteville 4/16 L. 8-9 Alabama* Fayetteville 4/16 L. 8-9 Alabama* Fayetteville 4/18 L. 8-8 Alabama* Fayetteville 4/18 L. 8-9 Alabama* Fayetteville 5/18 M. 8-10 Michita State Michita State Michita, Kan. 4/18 L. 8-9 Alabama* Faye				
3/7 W, 7-4 Saint Louis Fayetteville 3/8 W, 14-4 Saint Louis Fayetteville 3/10 W, 10-5 Tennessee* Knoxville, Tenn. 3/10 W, 10-5 Tennessee* Knoxville, Tenn. 3/11 L, 4-10 Nebraska Fayetteville 3/12 L, 0-14 Tennessee* Knoxville, Tenn. 3/12 L, 0-14 Nebraska Fayetteville 3/12 L, 3-10 Nebraska Fayetteville 3/17 L, 6-11 Auburn* Fayetteville 3/18 L, 7-10 Auburn* Fayetteville 3/21 W, 10-8 Oklahoma State Stillwater, Okla. 3/22 W, 10-3 Kansas Lawrence, Kan. 3/24 L, 7-8 (II) Florida* Fayetteville 3/25 L, 7-8 (II) Florida* Fayetteville 3/28 L, 1-2 Oklahoma State Fayetteville 3/28 L, 1-2 Oklahoma State Fayetteville 3/28 L				
3/8				
3/10				
3/11				
3/12				
3/14				
3/15				
3/17			Nebraska	Fayetteville
3/18	3/15	L, 3-10	Nebraska	Fayetteville
3/19 L, 11-21 Auburn* Fayetteville	3/17	L, 6-11	Auburn*	Fayetteville
3/21	3/18	L, 7-10	Auburn*	Fayetteville
3/22 W, 10-3 Kansas Lawrence, Kan.	3/19	L, 11-21	Auburn*	Fayetteville
3/22 W, 10-3 Kansas Lawrence, Kan.	3/21	W. 10-8	Oklahoma State	Stillwater, Okla.
			Kansas	
3/26		L. 7-8 (11)	Florida*	
3/26		L. 7-8 (10)	Florida*	
3/28 L 1-2			Florida*	
3/31 L, 2-3 Mississippi St.* Starkville, Miss, 4/7 L, 3-12 LSU* Baton Rouge, La. 4/8 L, 5-12 LSU* Baton Rouge, La. 4/9 L, 11-17 LSU* Baton Rouge, La. 4/11 W, 5-4 Oral Roberts Tulsa, Okla. 4/11 L, 5-6 Alabama* Fayetteville 4/15 L, 7-8 Alabama* Fayetteville 4/16 L, 8-9 Alabama* Fayetteville 4/16 L, 8-9 Alabama* Fayetteville 4/18 L, 2-10 Georgia* Athens, Ga. 4/22 L, 8-14 Georgia* Athens, Ga. 4/22 L, 5-15 Georgia* Athens, Ga. 4/22 L, 5-15 Georgia* Athens, Ga. 4/24 Wichita State Wichita, Kan. 4/28 L, 6-7 Kentucky* Fayetteville 4/30 W, 8-5 Kentucky* Fayetteville 5/2 W, 12-10 Kentucky* Fayetteville 5/2 W, 7-2 SMS Fayetteville 5/12 W, 6-1 Ole Miss* Oxford, Miss. 5/13 L, 5-12 Ole Miss* Oxford, Miss. 5/13 L, 5-12 Ole Miss* Oxford, Miss. 5/14 W, 8-1 Ole Miss* Oxford, Miss.				
4/7 L, 3-12 LSU* Baton Rouge, La. 4/8 L, 5-12 LSU* Baton Rouge, La. 4/9 L, 11-17 LSU* Baton Rouge, La. 4/11 W, 5-4 Oral Roberts Tulsa, Okla. 4/14 L, 5-6 Alabama* Fayetteville 4/15 L, 7-8 Alabama* Fayetteville 4/16 L, 8-9 Alabama* Fayetteville 4/18 L, 4-8 Oral Roberts Fayetteville 4/12 L, 2-10 Georgia* Athens, Ga. 4/22 L, 8-14 Georgia* Athens, Ga. 4/23 L, 5-15 Georgia* Athens, Ga. 4/23 L, 5-14 Wichita State Wichita, Kan. 4/28 L, 6-7 Kentucky* Fayetteville 5/2 W, 8-1 Kentucky* Fayetteville 5/2 W, 7-2 SMS Fayetteville 5/5 L, 2-8 South Carolina* Fayetteville 5/12 W, 6-1 Ole Miss* <				
4/8 L, 5-12 LSU* Baton Rouge, La. 4/9 L, 11-17 LSU* Baton Rouge, La. 4/9 L, 11-17 LSU* Baton Rouge, La. 4/10 L, 5-6 Alabama* Fayetteville 4/15 L, 7-8 Alabama* Fayetteville 4/16 L, 8-9 Alabama* Fayetteville 4/18 L, 2-10 Georgia* Athens, Ga. 4/21 L, 2-10 Georgia* Athens, Ga. 4/22 L, 8-14 Georgia* Athens, Ga. 4/25 W, 15-14 Wichita State Wichita, Kan. 4/28 L, 6-7 Kentucky* Fayetteville 4/30 W, 8-5 Kentucky* Fayetteville 5/2 L, 2-8 South Carolina* Fayetteville 5/2 W, 7-2 SMS Fayetteville 5/6 W, 11-10 South Carolina* Fayetteville 5/12 W, 6-1 Ole Miss* Oxford, Miss. 5/13 L, 5-12 Ole Miss*				
4/9 L, 11-17 LSU* Baton Rouge, La 1/11 W, 5-4 Oral Roberts Tulsa, Okla, 4/11 L, 5-6 Alabama* Fayetteville 4/15 L, 7-8 Alabama* Fayetteville 4/16 L, 8-9 Alabama* Fayetteville 4/18 L, 4-8 Oral Roberts Fayetteville 4/21 L, 2-10 Georgia* Athens, Ga. 4/22 L, 8-14 Georgia* Athens, Ga. 4/23 L, 5-15 Georgia* Athens, Ga. 4/28 L, 6-7 Kentucky* Fayetteville 4/29 W, 12-10 Kentucky* Fayetteville 5/2 W, 7-2 SMS Fayetteville 5/2 W, 7-2 SMS Fayetteville 5/6 M, 11-10 South Carolina* Fayetteville 5/12 W, 6-1 Ole Miss* Oxford, Miss. 5/13 L, 5-12 Ole Miss* Oxford, Miss. 5/14 W, 8-1 Ole Miss* O				
4/11 W, 5-4 Oral Roberts Tulsa, Okla.				
4/14 L, 5-6 Alabama* Fayetteville 4/15 L, 7-8 Alabama* Fayetteville 4/16 L, 8-9 Alabama* Fayetteville 4/18 L, 8-9 Alabama* Fayetteville 4/18 L, 4-8 Oral Roberts Fayetteville 4/21 L, 2-10 Georgia* Athens, Ga. 4/22 L, 8-14 Georgia* Athens, Ga. 4/25 W, 15-14 Wichita State Wichita, Kan. 4/28 L, 6-7 Kentucky* Fayetteville 4/29 W, 12-10 Kentucky* Fayetteville 5/2 W, 7-2 SMS Fayetteville 5/2 L, 2-8 South Carolina* Fayetteville 5/6 W, 11-10 South Carolina* Fayetteville 5/12 W, 6-1 Ole Miss* Oxford, Miss. 5/13 L, 5-12 Ole Miss* Oxford, Miss. 5/14 W, 8-1 Ole Miss* Oxford, Miss.				
4/15 L, 7-8 Alabama* Fayetteville 4/16 L, 8-9 Alabama* Fayetteville 4/18 L, 4-8 Oral Roberts Fayetteville 4/21 L, 2-10 Georgia* Athens, Ga. 4/22 L, 8-14 Georgia* Athens, Ga. 4/23 L, 5-15 Georgia* Athens, Ga. 4/28 L, 6-7 Kentucky* Fayetteville 4/28 L, 6-7 Kentucky* Fayetteville 4/29 W, 12-10 Kentucky* Fayetteville 5/2 W, 7-2 SMS Fayetteville 5/2 W, 7-2 SMS Fayetteville 5/5 L, 2-8 South Carolina* Fayetteville 5/7 W, 9-3 South Carolina* Fayetteville 5/12 W, 6-1 Ole Miss* Oxford, Miss. 5/14 W, 8-1 Ole Miss* Oxford, Miss.				
4/16 L 8-9 Alabama* Fayetteville 4/18 L 4-8 Oral Roberts Fayetteville 4/21 L 2-10 Georgia* Athens, Ga. 4/22 L 8-14 Georgia* Athens, Ga. 4/23 L 5-15 Georgia* Athens, Ga. 4/25 W 15-14 Wichita State Wichita Kate 4/28 L 6-7 Kentucky* Fayetteville 4/29 W 12-0 Kentucky* Fayetteville 5/2 W 7-2 SMS Fayetteville 5/2 W 7-2 SMS Fayetteville 5/6 W 1-10 South Carolina* Fayetteville 5/12 W 6-1 Ole Miss* Oxford, Miss. 5/12 W 6-1 Ole Miss* Oxford, Miss. 5/14 W 8-1 Ole Miss* Oxford, Miss.				
4/18 L. 4-8 Oral Roberts Fayetteville 4/21 L. 2-10 Georgia* Athens, Ga. 4/22 L. 8-14 Georgia* Athens, Ga. 4/23 L. 5-15 Georgia* Athens, Ga. 4/25 W, 15-14 Wichita State Wichita, Kan. 4/28 L, 6-7 Kentucky* Fayetteville 4/29 W, 12-10 Kentucky* Fayetteville 5/2 W, 7-2 SMS Fayetteville 5/2 W, 7-2 SMS Fayetteville 5/6 W, 11-10 South Carolina* Fayetteville 5/6 W, 16-10 Osuth Carolina* Fayetteville 5/12 W, 6-1 Ole Miss* Oxford, Miss. 5/13 L, 5-12 Ole Miss* Oxford, Miss. 5/14 W, 8-1 Ole Miss* Oxford, Miss.				
4/21 L, 2-10 Georgia* Athens, Ga. 4/22 L, 8-14 Georgia* Athens, Ga. 4/23 L, 5-15 Georgia* Athens, Ga. 4/25 L, 5-15 Georgia* Athens, Ga. 4/25 L, 6-7 Kentucky* Fayetteville 4/28 L, 6-7 Kentucky* Fayetteville 4/30 W, 8-1 Kentucky* Fayetteville 5/2 W, 7-2 SMS Fayetteville 5/5 L, 2-8 South Carolina* Fayetteville 5/7 W, 9-3 South Carolina* Fayetteville 5/12 W, 6-1 Ole Miss* Oxford, Miss. 5/13 L, 5-12 Ole Miss* Oxford, Miss. 5/14 W, 8-1 Ole Miss* Oxford, Miss.				
4/22 L, 8-14 Georgia* Athens, Ga. 4/23 L, 5-15 Georgia* Athens, Ga. 4/25 W, 15-14 Wichita State Wichita, Kan. 4/28 L, 6-7 Kentucky* Fayetteville 4/29 W, 12-10 Kentucky* Fayetteville 5/2 W, 7-2 SMS Fayetteville 5/5 L, 2-8 South Carolina* Fayetteville 5/6 W, 11-10 South Carolina* Fayetteville 5/12 W, 6-1 Ole Miss* Oxford, Miss. 5/12 W, 6-1 Ole Miss* Oxford, Miss. 5/14 W, 8-1 Ole Miss* Oxford, Miss.				
4/23 L, 5-15 Georgia* Athens, Ga. 4/25 W, 15-14 Wichita State Wichita, Kan. 4/28 L, 6-7 Kentucky* Fayetteville 4/29 W, 12-10 Kentucky* Fayetteville 5/2 W, 7-2 SMS Fayetteville 5/2 L, 2-8 South Carolina* Fayetteville 5/6 W, 11-10 South Carolina* Fayetteville 5/12 W, 6-1 Ole Miss* Oxford, Miss. 5/13 L, 5-12 Ole Miss* Oxford, Miss. 5/14 W, 8-1 Ole Miss* Oxford, Miss.				
4/25 W, 15-14 Wichita State Wichita, Kan. 4/29 W, 12-10 Kentucky* Fayetteville 4/29 W, 12-10 Kentucky* Fayetteville 5/2 W, 7-2 SMS Fayetteville 5/5 L, 2-8 South Carolina* Fayetteville 5/6 W, 11-10 South Carolina* Fayetteville 5/7 W, 9-3 South Carolina* Fayetteville 5/12 W, 6-1 Ole Miss* Oxford, Miss. 5/13 L, 5-12 Ole Miss* Oxford, Miss. 5/14 W, 8-1 Ole Miss* Oxford, Miss.				
4/28 L, 6-7 Kentucky* Fayetteville 4/29 W, 12-10 Kentucky* Fayetteville 4/30 W, 8-5 Kentucky* Fayetteville 5/2 W, 7-2 SMS Fayetteville 5/5 L, 2-8 South Carolina* Fayetteville 5/6 W, 11-10 South Carolina* Fayetteville 5/12 W, 6-1 Ole Miss* Oxford, Miss. 5/13 L, 5-12 Ole Miss* Oxford, Miss. 5/14 W, 8-1 Ole Miss* Oxford, Miss.				
4/29 W, 12-10 Kentucky* Fayetteville 4/30 W, 8-5 Kentucky* Fayetteville 5/2 W, 7-2 SMS Fayetteville 5/5 L, 2-8 South Carolina* Fayetteville 5/6 W, 11-10 South Carolina* Fayetteville 5/17 W, 9-3 South Carolina* Fayetteville 5/12 W, 6-1 Ole Miss* Oxford, Miss. 5/13 L, 5-12 Ole Miss* Oxford, Miss. 5/14 W, 8-1 Ole Miss* Oxford, Miss.				
4/30 W. 8-5 Kentucky* Fayetteville 5/2 W. 7-2 SMS Fayetteville 5/5 L. 2-8 South Carolina* Fayetteville 5/6 W. 11-10 South Carolina* Fayetteville 5/7 W. 9-3 South Carolina* Fayetteville 5/12 W. 6-1 Ole Miss* Oxford, Miss. 5/13 L, 5-12 Ole Miss* Oxford, Miss. 5/14 W. 8-1 Ole Miss* Oxford, Miss.				
5/2 W, 7-2 SMS Fayetteville 5/5 L, 2-8 South Carolina* Fayetteville 5/6 W, 11-10 South Carolina* Fayetteville 5/7 W, 9-3 South Carolina* Fayetteville 5/12 W, 6-1 Ole Miss* Oxford, Miss. 5/13 L, 5-12 Ole Miss* Oxford, Miss. 5/14 W, 8-1 Ole Miss* Oxford, Miss.				
5/5 L,2-8 South Carolina* Fayetteville 5/6 W,11-10 South Carolina* Fayetteville 5/7 W,9-3 South Carolina* Fayetteville 5/12 W,6-1 Ole Miss* Oxford, Miss. 5/13 L, 5-12 Ole Miss* Oxford, Miss. 5/14 W, 8-1 Ole Miss* Oxford, Miss.				
5/6 W, 11-10 South Carolina* Fayetteville 5/7 W, 9-3 South Carolina* Fayetteville 0xford, Miss. Oxford, Miss. Oxford, Miss. 5/13 L, 5-12 Ole Miss* Oxford, Miss. 5/14 W, 8-1 Ole Miss* Oxford, Miss.				
5/7 W, 9-3 South Carolina* Fayetteville 5/12 W, 6-1 Ole Miss* Oxford, Miss. 5/13 L, 5-12 Ole Miss* Oxford, Miss. 5/14 W, 8-1 Ole Miss* Oxford, Miss.				
5/12 W, 6-1 Ole Miss* Oxford, Miss. 5/13 L, 5-12 Ole Miss* Oxford, Miss. 5/14 W, 8-1 Ole Miss* Oxford, Miss.	5/6	W, 11-10	South Carolina*	Fayetteville
5/13 L, 5-12 Ole Miss* Oxford, Miss. 5/14 W, 8-1 Ole Miss* Oxford, Miss.	5/7		South Carolina*	Fayetteville
5/14 W, 8-1 Ole Miss* Oxford, Miss.	5/12	W, 6-1		Oxford, Miss.
	5/13	L, 5-12	Ole Miss*	Oxford, Miss.
	5/14	W, 8-1	Ole Miss*	Oxford, Miss.

2001 (27-29; 11-19 6th SEC West) Norm DeBriyn

Location

Opponent

2/4	W, 25-6	Missouri Southern	Fayetteville
2/9	L, 6-7	Texas-San Antonio	San Antonio, Texas
2/10	L, 2-4	Texas-San Antonio	San Antonio, Texas
2/11	W, 4-1	Texas-San Antonio	San Antonio, Texas
2/17	W, 12-4	Long Beach State	Fayetteville
2/18	W, 6-3	Long Beach State	Fayetteville
2/21	W, 14-4	Oklahoma City	Fayetteville
2/23	W. 6-2	Eastern Illinois	Favetteville
2/25	W. 10-4	Eastern Illinois	Favetteville
2/25	W, 17-4	Eastern Illinois	Fayetteville
2/27	1. 4-8	Northwestern State	
3/2	L, 0-6	Minnesota	Minneapolis, Minn
3/3	W, 6-4	San Diego St.	Minneapolis, Minn
3/4	L. 2-8	Miami (Fla.)	Minneapolis, Minn
3/6	L, 1-4	Evansville	Favetteville
3/7	W. 5-1	Evansville	Fayetteville
3/9	L, 5-16	South Carolina*	Columbia, S.C
		South Carolina*	
3/10	L, 4-7		Columbia, S.C
3/11	L, 3-9	South Carolina*	Columbia, S.C
3/13	L, 0-5	Wichita State	Wichita, Kan
3/16	W, 8-5	Georgia*	Fayetteville
3/17	W, 20-3	Georgia*	Fayetteville
3/18	L, 6-7	Georgia*	Fayetteville
3/20	W, 2-0	Kansas State	Shreveport, La
3/20	L, 1-12	Louisiana Tech	Shreveport, La
3/21	W, 5-0	Centenary	Shreveport, La
3/23	L, 4-7	Florida*	Gainesville, Fla
3/24	L, 4-8	Florida*	Gainesville, Fla
3/25	L, 1-4	Florida*	Gainesville, Fla
3/27	W, 6-5	Kansas	Fayetteville
3/30	W, 6-5	Mississippi State*	Fayetteville
3/31	L, 3-9	Mississippi State*	Favetteville
4/1	L. 2-10	Mississippi State*	Fayetteville
4/3	L, 9-10	SMS	Springfield, Mo
4/6	W, 3-2	Ole Miss*	Fayetteville
4/7	L, 6-11	Ole Miss*	Fayetteville
4/8	W. 10-3	Ole Miss*	Favetteville
4/10	W. 5-4	Oklahoma	Norman, Okla
4/13	L, 1-10	Auburn*	Auburn, Ala
4/14	L, 4-11	Auburn*	Auburn, Ala
4/15	L, 4 11 L, 5-10	Auburn*	Auburn, Ala
4/15	L, 5-10 W. 4-2	Oral Roberts	
			Tulsa, Okla
4/20	L, 7-8	Tennessee*	Knoxville, Tenn
4/21	L, 3-6	Tennessee*	Knoxville, Tenn
4/22	W, 14-1	Tennessee*	Knoxville, Tenn
4/24	L, 5-6	Oklahoma State	Tulsa, Okla
4/27	L, 4-5	Kentucky*	Lexington, Ky
4/28	W, 16-11	Kentucky*	Lexington, Ky
4/29	W, 9-5	Kentucky*	Lexington, Ky
5/1	W, 10-0	Oral Roberts	Fayetteville
5/4	W, 8-1	LSU*	Fayetteville
5/5	W, 5-4	LSU*	Fayetteville
5/6	W, 4-3	LSU*	Fayetteville
5/11	L. 6-11	Alabama*	Tuscaloosa, Ala
5/12	L. 9-10	Alabama*	Tuscaloosa, Ala
5/13	L, 6-8	Alabama*	Tuscaloosa, Ala

2002 (35-28; 13-14 5th SEC West) Norm DeBriyn

Date	Result	Opponent	Location
2/11	W, 13-1 W, 5-4	Missouri Southern	Fayetteville
2/12	W, 5-4	Oklahoma City	Fayetteville
2/15	W, 18-1	Air Force	Arlington, Texas
2/16	L, 2-3	SMS	Arlington, Texas
2/17	W, 7-1	Texas-Arlington	Arlington, Texas
2/22	L, 1-7	Long Beach St.	Long Beach, Calif.
2/23	L, 0-4	Long Beach St.	Long Beach, Calif.
2/24	W, 5-3	Long Beach St.	Long Beach, Calif.
2/27	W, 7-1	Missouri Valley	Fayetteville
3/5	W, 10-1	SMS MaNagas State	Fayetteville
3/8 3/9	W, 5-2 L, 9-14	McNeese State McNeese State	Fayetteville
3/10	L, 9-14 L. 1-4	McNeese State	Fayetteville Favetteville
3/12	L, 1-7	Oklahoma	Norman, Okla.
3/15	L, 3-10	Georgia*	Athens, Ga.
3/16	L, 4-8	Georgia*	Athens, Ga.
3/17	W, 16-12 (10)	Georgia*	Athens, Ga.
3/19	W, 11-10	Missouri	Columbia, Mo.
3/20	W, 6-4	Saint Louis	St. Louis, Mo.
3/22	L, 5-9	Alabama*	Fayetteville
3/23	W, 10-0	Alabama*	Fayetteville
3/24	L, 1-4	Alabama*	Fayetteville
3/26	W, 16-4	Centenary	Fayetteville
3/27	W, 10-2	Centenary	Fayetteville
3/30	L, 3-4	Vanderbilt*	Nashville, Tenn.
4/3	W, 7-4	SMS	Springfield, Mo.
4/5	W, 7-4	South Carolina*	Fayetteville
4/6	W, 8-7 (15)	South Carolina*	Fayetteville
4/9	W, 9-6	Oklahoma	Fayetteville
4/12	L, 4-17	Mississippi St.*	Starkville, Miss.
4/13	W, 7-3	Mississippi St.*	Starkville, Miss.
4/14	L, 4-6	Mississippi St.*	Starkville, Miss.
4/16	W, 14-0	Oral Roberts	Tulsa, Okla
4/17	W, 5-1	Pittsburg State	Fayetteville
4/19 4/20	L, 9-14	Tennessee* Tennessee*	Fayetteville
4/21	W, 7-6 (12)	Tennessee*	Fayetteville Fayetteville
4/23	W, 9-2 L, 2-3	Wichita State	Fayetteville
4/26	L, 0-3	LSU*	Baton Rouge, La.
4/27	L, 0-8	LSU*	Baton Rouge, La.
4/28	L, 5-13	LSU*	Baton Rouge, La.
4/30	W. 6-3	Oral Roberts	Favetteville
5/1	L. 7-10	SMS	Fayetteville
5/3	W, 5-1	Kentucky*	Fayetteville
5/4	L, 2-5	Kentucky*	Fayetteville
5/5	L, 0-1	Kentucky*	Fayetteville
5/10	W, 5-4	Ole Miss*	Oxford, Miss.
5/11	W, 11-5	Ole Miss*	Oxford, Miss.
5/12	W, 10-8	Ole Miss*	Oxford, Miss.
5/14	L, 1-5	Southeast Mo. St.	Fayetteville
5/15	L, 4-5	Southeast Mo. St.	Fayetteville
5/17	W, 18-5	Auburn*	Fayetteville
5/18	L, 3-7	Auburn*	Fayetteville
5/19	W, 4-1	Auburn*	Fayetteville
5/22	L, 1-10	South Carolina!	Hoover, Ala.
5/23 5/24	W, 7-3	Auburn! South Carolina!	Hoover, Ala.
5/24	L, 1-4 W, 8-5	Oklahoma+	Hoover, Ala. Wichita, Kan.
6/1	w, o-5 W, 7-6	Oral Roberts+	Wichita, Kan.
6/2	W, 1-6 W. 11-6	Oral Roberts+	Wichita, Kan.
6/7	W, 9-6	Clemson\$	Clemson, S.C.
6/8	L, 7-8	Clemson\$	Clemson, S.C.
6/9	L, 4-7	Clemson\$	Clemson, S.C.
* CEC	Come		3101110011, 0.0.

- 6/9 L, 4-7 Ulemson\$ * SEC Game ! SEC Tournament + NCAA Wichita Regional \$ NCAA Clemson Super Regional

Dave Van Horn

Date	Result	Opponent	Location
2/11	W, 9-5	Creighton	Fayetteville
2/14	W, 5-1	Eastern Illinois	Fayetteville
2/15	W, 17-3	Eastern Illinois	Fayetteville
2/21	W, 8-1	Navy	Memphis, Tenn.
2/23	W, 10-9	Memphis	Memphis, Tenn.
3/1	W, 8-7 (11)	Illinois-Chicago	Fayetteville
3/1	W, 6-4	Illinois-Chicago	Fayetteville
3/2	W, 13-2	Illinois-Chicago	Fayetteville
3/4	W, 6-2	Western Michigan	Fayetteville
3/5	W, 4-3	Western Michigan	Fayetteville
3/7	L, 8-9	Kansas State	Manhattan, Kan.
3/9	W, 12-4	Kansas State	Fayetteville
3/10	W, 4-3	Kansas State	Fayetteville
3/10	W, 18-5	Kansas State	Fayetteville
3/11	W, 2-1	Kansas	Fayetteville
3/14	L, 2-7	South Carolina*	Columbia, S.C.
3/16	W, 2-1	South Carolina*	Columbia, S.C.
3/16	W, 4-1	South Carolina*	Columbia, S.C.
3/19	W, 14-9	Centenary	Shreveport, La.
3/19	W, 19-7	Louisiana Tech	Shreveport, La.
3/21	L, 3-4 (10)	Mississippi State*	Fayetteville
3/22	L, 3-8	Mississippi State*	Fayetteville
3/23	L, 1-5	Mississippi State*	Fayetteville
3/25	W, 5-4	SMS	Fayetteville
3/28	W, 9-2	Kentucky*	Lexington, Ky.
3/29	W, 2-1	Kentucky*	Lexington, Ky.
3/30	W, 10-9	Kentucky*	Lexington, Ky.
4/1	W, 9-3	Oral Roberts	Fayetteville
4/4	W, 9-4	Georgia*	Fayetteville
4/5	W, 14-3	Georgia*	Fayetteville
4/6	L, 4-10	Georgia*	Fayetteville
4/11	L, 4-6	Vanderbilt*	Fayetteville
4/12	W, 17-7	Vanderbilt*	Fayetteville
4/13	W, 8-5	Vanderbilt*	Fayetteville
4/15	W, 8-2	Oral Roberts	Tulsa, Okla.
4/18	W, 9-7	Auburn*	Auburn, Ala.
4/19	W, 11-6	Auburn*	Auburn, Ala.
4/20	L, 2-5	Auburn*	Auburn, Ala.
4/22	L, 5-6 (10)	Wichita State	Wichita, Kan.
4/25	L, 2-10	Alabama*	Tuscaloosa, Ala.
4/26	L, 3-6	Alabama*	Tuscaloosa, Ala.
4/27	L, 2-14	Alabama*	Tuscaloosa, Ala.
4/29	W, 7-3	Missouri Southern	Fayetteville
5/2	L, 2-5	Ole Miss*	Fayetteville
5/3	W, 7-6	Ole Miss*	Fayetteville
5/4	W, 6-3	Ole Miss*	Fayetteville
5/9	L, 0-1 (12)	Tennessee*	Knoxville, Tenn.
5/10	L, 1-8	Tennessee*	Knoxville, Tenn.
5/11	L, 3-4 (11)	Tennessee*	Knoxville, Tenn.
5/16	L, 3-11	LSU*	Fayetteville
5/17	W, 6-5 (10)	LSU*	Fayetteville
5/18	L, 2-6	LSU*	Fayetteville
5/22	L, 4-5	LSU!	Hoover, Ala.
5/23	L, 7-8 (11)	Ole Miss!	Hoover, Ala.
5/30	L, 2-3	Lamar+	Austin, Texas
5/31	W, 10-7	Bucknell+	Austin, Texas
5/31	L, 6-7 (11)	Lamar+	Austin, Texas
* -SEC			
1-SFC	Tournament		

! -SEC Game ! -SEC Tournament + - NCAA Austin Regional



Cliff Lee was a fourth-round draft pick in 2000 by the Montreal Expos. He won the 2008 American League Cy Young Award with the Cleveland Indians and is a four-time All-Star for the Indians and the Philadelphia Phillies.

|| ALL-TIME RESULTS

2004 (45-24; 19-11 SEC Champs) Dave Van Horn

Dave vali norii			
Date	Result	Opponent	Location
2/13 2/14	W, 2-0 W, 22-2	Louisiana Tech Louisiana Tech	Fayetteville Fayetteville
2/15	W, 13-2	Louisiana Tech	Fayetteville
2/20	W, 14-7	St. John's	Fayetteville
2/21	W, 6-5	St. John's	Fayetteville
2/22	W, 14-3	St. John's	Fayetteville
2/24	W, 7-1	McNeese State	Fayetteville
2/25	W, 7-2	McNeese State	Fayetteville
2/27 2/27	L, 1-3 L, 5-7	New Mexico C Texas A&M C	college Station, Texas college Station, Texas
2/28	W, 13-3	New Mexico C	College Station, Texas
2/28	W, 6-4	Texas A&M C	college Station, Texas college Station, Texas
2/29	L, 7-9 W, 5-2	Texas A&M C	ollege Station, Texas
2/29	W, 5-2	New Mexico C	ollege Station, Texas
3/6	L, 1-4	Texas-Pan Am	Edinburg, Texas
3/7 3/12	L, 4-11 W, 4-3	Texas-Pan Am Illinois-Chicago	Edinburg, Texas Fayetteville
3/14	L, 1-9	Illinois-Chicago	Fayetteville
3/16	W. 10-9	Centenary	Favetteville
3/17	W, 15-3	Centenary	Fayetteville
3/19	L, 1-11	Florida*	Gainesville, Fla.
3/20	W, 8-2	Florida*	Gainesville, Fla.
3/21 3/26	L, 6-7 (10) W, 5-3	Florida* South Carolina*	Gainesville, Fla.
3/27	W, 5-3 W, 5-4	South Carolina*	Fayetteville Fayetteville
3/28	L, 2-10	South Carolina*	Fayetteville
3/30	W, 10-4	Wichita State	Fayetteville
4/2	L, 3-6	Alabama*	Fayetteville
4/3	W, 7-2	Alabama*	Fayetteville
4/4	W, 11-6	Alabama*	Fayetteville
4/6 4/9	L, 5-6 (16) W, 11-8	SMS LSU*	Fayetteville Baton Rouge, La.
4/10	W, 11-10	LSU*	Baton Rouge, La.
4/11	W, 7-5	LSU*	Baton Rouge, La.
4/13	L, 4-6	Oral Roberts	Fayetteville
4/16	W, 6-3	Vanderbilt*	Nashville, Tenn.
4/17	W, 9-4	Vanderbilt*	Nashville, Tenn. Nashville, Tenn.
4/18 4/20	L, 8-14 W 5-2	Vanderbilt* Oklahoma State	Fayetteville
4/23	W, 5-2 W, 9-4	Kentucky*	Fayetteville
4/24	W, 5-4	Kentucky*	Fayetteville
4/25	W, 11-10	Kentucky*	Fayetteville
4/27	W, 8-4	Oral Roberts	Tulsa, Okla.
4/30	L, 3-9	Tennessee*	Fayetteville
5/1 5/2	W, 4-1 W, 5-3	Tennessee* Tennessee*	Fayetteville Fayetteville
5/7	L, 0-1	Ole Miss*	Oxford, Miss.
5/8	W, 3-1	Ole Miss*	Oxford, Miss.
5/9	L, 3-5 W, 13-2	Ole Miss*	Oxford, Miss.
5/11	W, 13-2	Texas-Pan Ameri	
5/15	L, 2-3	Mississippi State	
5/16 5/16	L, 4-5 W, 4-2	Mississippi State Mississippi State	
5/21	W, 9-7	Auburn*	Fayetteville
5/22	L, 4-7	Auburn*	Fayetteville
5/23	W, 15-3	Auburn*	Fayetteville
5/26	L, 6-8	Tennessee!	Hoover, Ala.
5/27	W, 4-3	Ole Miss!	Hoover, Ala.
5/28 5/29	W, 4-1 L, 2-3	Tennessee! South Carolina!	Hoover, Ala. Hoover, Ala.
6/4	L, 2-3 W. 4-1	Le Moyne+	Fayetteville
6/5	L, 1-4	Wichita State+	Fayetteville
6/5	W, 10-7	Missouri+	Fayetteville
6/6	W, 11-9	Wichita State+	Fayetteville
6/6	W, 4-3	Wichita State+	Fayetteville
6/11	W, 7-5	Florida State\$	Fayetteville
6/12 6/18	W, 4-2 L, 2-13	Florida State\$ Texas#	Fayetteville Omaha, Neb.
6/19	L, 2-7	Arizona#	Omaha, Neb.
* - SF(`Gamo		, 11001


- 6/18 L, 2·13 Texas# 6/19 L, 2·7 Arizona# * SEC Game ! SEC Tournament + NCAA Fayetteville Regional \$ NCAA Fayetteville Super Regional # College World Series

2005 (39-22; 13-17 T-5th SEC West) Dave Van Horn

Date	Result	Opponent	Location
2/11	W, 13-3	Dallas Baptist	Dallas, Texas
2/12	W, 8-1	Dallas Baptist	Arlington, Texas
2/13	W, 2-1	Texas-Arlington	Arlington, Texas
2/13	W, 4-1 (12)	Texas-Arlington	Arlington, Texas
2/18	W, 5-2	Louisiana Tech	Ruston, La.
2/19	L, 8-10	Louisiana Tech	Ruston, La.
2/20	W, 9-4	Louisiana Tech	Ruston, La.
2/25	W, 5-4	Minnesota	Fayetteville
2/26	W, 12-3	Minnesota	Fayetteville
2/27	W, 4-3	Minnesota	Fayetteville
3/3	W. 7-4	Illinois-Chicago	Fayetteville
3/5	W, 15-4	Illinois-Chicago	Fayetteville
3/6	W, 13-4 W, 9-2	Illinois-Chicago	Fayetteville
3/8		Oklahoma State	
	W, 11-7		Stillwater, Okla.
3/11	W, 17-2	Eastern Illinois	Fayetteville
3/12	W, 12-1	Eastern Illinois	Fayetteville
3/13	W, 6-0	Eastern Illinois	Fayetteville
3/18	W, 9-1	South Carolina*	Columbia, S.C.
3/19	L, 3-12	South Carolina*	Columbia, S.C.
3/20	W, 5-3	South Carolina*	Columbia, S.C.
3/22	W, 10-1	Centenary	Shreveport, La.
3/23	W, 14-1	Centenary	Shreveport, La.
3/25	L, 3-5	Mississippi State*	Fayetteville
3/26	L, 4-13	Mississippi State*	Fayetteville
3/27	W, 10-5	Mississippi State*	Fayetteville
4/1	L, 1-5	Auburn*	Auburn, Ala.
4/2	L, 7-8	Auburn*	Auburn, Ala.
4/3	W, 8-6	Auburn*	Auburn, Ala.
4/5	W, 9-3	Northern Colorado	Fayetteville
4/6	W. 7-4	Northern Colorado	Favetteville
4/8	W, 6-5	Vanderbilt*	Fayetteville
4/9	W, 5-4 (10)	Vanderbilt*	Fayetteville
4/10	W. 3-0	Vanderbilt*	Fayetteville
4/12	W. 15-8	Oral Roberts	Tulsa, Okla.
4/13	W, 14-5	SMS	Fayetteville
4/15	W, 4-1	Tennessee*	Knoxville, Tenn.
4/16	L, 2-8	Tennessee*	
4/17	L, 3-4	Tennessee*	Knoxville, Tenn. Knoxville, Tenn.
4/19	W. 9-4	SMS	Springfield, Mo.
4/22	L, 7-10	LSU*	Fayetteville
4/23	L, 0-7	LSU*	Fayetteville
4/24	L, 0-6	LSU*	Fayetteville
4/26	W, 5-2	Oral Roberts	Fayetteville
4/30	W, 8-5	Kentucky*	Lexington, Ky.
4/30	L, 8-11	Kentucky*	Lexington, Ky.
5/1	L, 1-7	Kentucky*	Lexington, Ky.
5/6			
5/7	W, 4-1	Florida*	Fayetteville
	W, 3-2 (10)	Florida*	Fayetteville
5/8	L, 10-11	Florida*	Fayetteville
5/13	W, 5-4	Alabama*	Tuscaloosa, Ala.
5/14	L, 2-5	Alabama*	Tuscaloosa, Ala.
5/15	W, 3-2	Alabama*	Tuscaloosa, Ala.
5/20	L, 3-5	Ole Miss*	Fayetteville
5/21	L, 2-10	Ole Miss*	Fayetteville
5/22	L, 1-9	Ole Miss*	Fayetteville
5/25	L, 8-9	Florida!	Hoover, Ala.
5/26	L, 4-5	Alabama!	Hoover, Ala.
6/3	W, 9-5	Miami (Ohio)+	Austin, Texas
6/4	W, 9-2	Texas+	Austin, Texas
6/5	L, 8-19	Texas+	Austin, Texas
6/6	L, 2-5	Texas+	Austin, Texas
* - SEC	C Game		

^{* -} SEC Game ! - SEC Tournament + - NCAA Austin Regional





Jess Todd was an integral part of Arkansas' stellar pitching staff in 2007. He was one of three pitchers to be drafted in the first two rounds of the MLB Draft.

2006 (39-21; 18-12 2nd SEC West) Dave Van Horn

Data	Docult	Onnonent	Location
Date 2/10	Result W, 4-1	Opponent George Mason^	Location Mobile, Ala.
2/11	W, 3-0	Oklahoma State*	Mobile, Ala.
2/12	W. 8-7	South Alabama^	Mobile, Ala.
2/17	W, 5-2	TCU%	Edinburg, Texas
2/18	W, 15-7	SF Austin%	Edinburg, Texas
2/19	W, 13-2	Texas-Pan Am%	Edinburg, Texas
2/24	W, 10-9	Louisiana Tech	Fayetteville
2/24	W, 13-2	Louisiana Tech	Fayetteville
2/25	W, 10-2	Louisiana Tech	Fayetteville
2/28	L, 2-5		Honolulu, Hawaii
3/1	W, 12-4	Texas-Arlington\$	Honolulu
3/2	W, 5-1	Hawaii\$	Honolulu
3/3	W, 5-3	Texas-Arlington\$	Honolulu
3/4 3/10	W, 7-1	Texas-Arlington\$	Honolulu
3/10	W, 6-5 W, 8-1	Cal State Northridge Cal State Northridge	Fayetteville Fayetteville
3/12	W, 8-6	Cal State Northridge	
3/17	L, 3-6	Florida*	Gainesville, Fla.
3/18	W. 4-2	Florida*	Gainesville, Fla.
3/19	L, 7-8	Florida*	Gainesville, Fla.
3/21	W. 10-2	Centenary	Fayetteville
3/22	W, 8-5	Centenary	Fayetteville
3/24	L, 0-2	Georgia*	Favetteville
3/25	L, 7-8	Georgia*	Fayetteville
3/26	W, 5-4 (10)	Georgia*	Fayetteville
3/28	W, 4-3 (11)	Wichita State	Wichita, Kan.
3/31	W, 6-1	Tennessee*	Fayetteville
4/1	L, 6-11	Tennessee*	Fayetteville
4/2	W, 13-11	Tennessee*	Fayetteville
4/4	L, 5-10	Missouri State	Fayetteville
4/7	L, 1-7	Vanderbilt*	Nashville, Tenn.
4/8	W, 5-3	Vanderbilt*	Nashville, Tenn.
4/9	W, 4-3	Vanderbilt*	Nashville, Tenn.
4/11	L, 2-4	Missouri State	Springfield, Mo.
4/14 4/15	W, 10-9	Kentucky*	Fayetteville
4/15	W, 10-6 L, 5-7	Kentucky* Kentucky*	Fayetteville Fayetteville
4/18	W, 2-1	Northern Colorado	Favetteville
4/19	L. 2-4	Northern Colorado	Fayetteville
4/22	W, 6-2	Mississippi State*	Starkville, Miss.
4/22	L. 8-9	Mississippi State*	Starkville, Miss.
4/23	W, 6-4	Mississippi State*	Starkville, Miss.
4/28	L, 6-7		Baton Rouge, La.
4/29	W. 4-2		Baton Rouge, La.
4/30	L. 5-7		Baton Rouge, La.
5/2	L, 4-5	Oral Roberts	Tulsa, Okla.
5/5	W, 4-3 (11)	Alabama*	Fayetteville
5/6	W, 13-6	Alabama*	Fayetteville
5/7	W, 5-3	Alabama*	Fayetteville
5/12	W, 12-3	Ole Miss*	Oxford, Miss.
5/13	L, 3-7	Ole Miss*	Oxford, Miss.
5/14	L, 4-5	Ole Miss*	Oxford, Miss.
5/18	W, 6-3	Auburn*	Fayetteville
5/19	W, 10-5	Auburn*	Fayetteville
5/20	W, 11-2	Auburn*	Fayetteville
5/24	L, 4-9	Ole Miss!	Hoover, Ala.
5/25	L, 3-4	Alabama!	Hoover, Ala.
6/2	L, 3-4 (11)	Oral Roberts+	Fayetteville
6/3	W, 6-2	Princeton+	Fayetteville
6/4	L, 5-6 Juar Invitationa	Oklahoma State+	Fayetteville
Jay	uui iiivitatiUlld		

- 6/4 L, 5-6 Uklanoma s Jaguar Invitational % Al Ogletree Classic \$ Rainbow Baseball Tournament * SEC Game
- ! SEC Tournament + NCAA Fayetteville Regional

2007 (43-21; 18-12 1st SEC West) Dave Van Horn

Date 2/2	Result W, 4-2	Opponent Louisiana Tech	Location
2/3	W, 4-2 L, 2-9	Louisiana Tech	Ruston, La. Ruston, La.
2/4	W, 6-2	Louisiana Tech	Ruston, La.
2/9	W, 13-1	Troy	Troy, Ala.
2/10	L. 8-13	Troy	Troy, Ala.
2/11	W, 16-2	Troy	Troy, Ala.
2/18	W, 8-3	WiscMilwaukee	Fayetteville
2/18	W, 28-2	WiscMilwaukee	Fayetteville
2/19	W, 8-1	WiscMilwaukee	Fayetteville
2/23	W, 12-1	Illinois State	Fayetteville
2/24	L, 10-12	Illinois State	Fayetteville
2/25 3/2	W, 9-8 (10) L, 4-5	Illinois State Ole Miss^	Fayetteville
3/4	U, 4-5 W, 5-1	Minnesota [^]	Minneapolis, Minn. Minneapolis, Minn.
3/4	L. 5-10	Minnesota^	Minneapolis, Minn.
3/9	W, 8-7	Kansas	Fayetteville
3/10	W, 4-0	Kansas	Fayetteville
3/11	W, 5-2	Kansas	Fayetteville
3/13	W, 10-2	Oral Roberts	Fayetteville
3/16	W, 10-2	Kentucky*	Lexington, Ky.
3/17	L, 5-7	Kentucky*	Lexington, Ky.
3/18	W, 14-5	Kentucky*	Lexington, Ky.
3/21	W, 16-14	Centenary	Shreveport, La.
3/23	W, 8-7 (10)	Vanderbilt	Fayetteville
3/24	L, 3-6	Vanderbilt	Fayetteville
3/25	W, 8-3	Vanderbilt	Fayetteville
3/27	L, 3-5	Oral Roberts	Tulsa, Okla.
3/30	W, 6-2 W, 4-3	Tennessee* Tennessee*	Knoxville, Tenn.
3/31 4/1	W, 4-3 W, 11-7	Tennessee*	Knoxville, Tenn. Knoxville, Tenn.
4/3	W, 11-7 W, 14-6	Northern Colorado	
4/4	W, 9-7	Northern Colorado	
4/6	L, 9-11	Mississippi State*	Fayetteville
4/7	L, 1-2	Mississippi State*	Fayetteville
4/8		Mississippi State*	Fayetteville
4/11	W, 9-3 W, 2-0	Missouri State	Fayetteville
4/14	W, 14-3	Florida*	Fayetteville
4/14	W, 7-1	Florida*	Fayetteville
4/15	W, 10-7	Florida*	Fayetteville
4/18	W, 16-2	Missouri State	Springfield, Mo.
4/20	L, 1-6	Georgia*	Athens, Ga.
4/21 4/22	W, 7-6 (10) W. 9-3	Georgia*	Athens, Ga.
4/25	W, 9-3 W, 10-2	Georgia*	Athens, Ga.
4/27	W, 10-2 W, 12-1	Wichita State Auburn*	Fayetteville Auburn, Ala.
4/28	L, 9-11	Auburn*	Auburn, Ala.
4/29	W, 8-1	Auburn*	Auburn, Ala.
5/4	L, 5-6	LSU*	Fayetteville
5/5	W, 5-0	LSU*	Fayetteville
5/6	L, 3-5	LSU*	Fayetteville
5/11	L, 0-10	Alabama*	Tuscaloosa, Ala.
5/12	W, 12-5	Alabama*	Tuscaloosa, Ala.
5/13	L, 5-9 L, 4-5	Alabama*	Tuscaloosa, Ala.
5/17	L, 4-5	Ole Miss*	Fayetteville
5/18	W, 4-3 (10)	Ole Miss*	Fayetteville
5/19	L, 0-5	Ole Miss*	Fayetteville
5/23	W, 6-0	Alabama!	Hoover, Ala.
5/24	W, 6-0	South Carolina!	Hoover, Ala.
5/26	W, 3-2	South Carolina!	Hoover, Ala.
5/27 6/1	L, 4-7 W, 9-0	Vanderbilt!	Hoover, Ala.
6/2	w, 9-0 L, 3-14	Albany+ Oklahoma State+	Fayetteville Fayetteville
6/3	U, 6-0	Creighton+	Fayetteville
6/3	L, 6-7	Oklahoma State+	Fayetteville
	ry Queen Classi		rayetteville
* - SFC	i game	-	

- * SEC Game ! SEC Tournament + NCAA Fayetteville Regional



Scott Hode hit .293 with seven home runs and a team-leading 53 RBI to lead Arkansas to the College World Series in 2004.

ALL-TIME RESULTS ||

2008 (34-24; 14-15 4th SEC West) Dave Van Horn

Dave vali norii				
Date	Result	Opponent	Location	
2/22	W, 9-4	Wright State	Fayetteville	
2/23	W, 5-4	Wright State	Fayetteville	
2/24	W, 7-3	Wright State	Fayetteville	
2/27	W, 2-1	Kansas	Fayetteville	
2/29	W, 9-8		ollege Station, Texas	
3/1	L, 7-15		ollege Station, Texas	
3/2	W, 8-6		ollege Station, Texas	
3/5	W, 13-1	South Dakota Sta		
3/5	W, 20-4	South Dakota Sta		
3/7	W, 14-5	Siena	Fayetteville	
3/8	W, 17-2	Siena	Fayetteville	
3/9	W, 10-4	Siena	Fayetteville	
3/11	L, 5-6	Arizona State	Tempe, Ariz.	
3/12	L, 4-7	Arizona State	Tempe, Ariz.	
3/14	W, 5-1	Georgia*	Fayetteville	
3/15	L, 11-15	Georgia*	Fayetteville	
3/16	L, 2-13	Georgia*	Fayetteville	
3/18	L, 1-6	Nebraska	Lincoln, Neb.	
3/19	W, 9-4	Nebraska	Lincoln, Neb.	
3/21	L, 7-8 (11)	LSU*	Baton Rouge, La.	
3/22	W, 14-13 (10)	LSU*	Baton Rouge, La.	
3/23	L, 2-4	LSU*	Baton Rouge, La.	
3/25	W, 9-0	Centenary	Fayetteville	
3/26	L, 1-5	Centenary	Fayetteville	
3/29	L, 5-6 (12)	Vanderbilt*	Nashville, Tenn.	
3/30	L, 2-6	Vanderbilt*	Nashville, Tenn.	
4/1	W, 7-6 (10)	Missouri State	Springfield, Mo.	
4/4	L, 2-5	Auburn*	Fayetteville	
4/5	W, 5-4	Auburn*	Fayetteville	
4/6	L, 10-12 (10)	Auburn*	Fayetteville	
4/8	L, 4-9	Oral Roberts	Fayetteville	
4/11 4/12	W, 2-1	Florida* Florida*	Gainesville, Fla.	
4/12	L, 1-6 W, 10-4	Florida*	Gainesville, Fla. Gainesville, Fla.	
4/15	W, 10-4 L, 2-12	Oral Roberts	Tulsa, Okla.	
4/15	W. 9-1	Alcorn State	Favetteville	
4/18	W, 5-1 W, 5-4	Tennessee*	Fayetteville	
4/19	W, 5-4 (10)	Tennessee*	Fayetteville	
4/20	L, 6-7 (10)	Tennessee*	Fayetteville	
4/22	W, 9-2	Northern Colorad		
4/23	W, 9-1	Northern Colorad		
4/25	L. 4-12	Ole Miss*	Oxford, Miss.	
4/26	W, 13-11 (10)	Ole Miss*	Oxford, Miss.	
4/27	W, 12-4	Ole Miss*	Oxford, Miss.	
4/30	W, 14-6	Missouri State	Fayetteville	
5/2	L, 7-11	Alabama*	Fayetteville	
5/3	L, 6-11	Alabama*	Fayetteville	
5/4	W, 5-4	Alabama*	Favetteville	
5/9	W, 12-11	South Carolina*	Fayetteville	
5/10	W, 6-3	South Carolina*	Fayetteville	
5/11	W, 4-2	South Carolina*	Fayetteville	
5/12	W, 12-3	Mississippi Valley		
5/15	L, 5-6	Mississippi State*		
5/16	L, 5-6	Mississippi State*		
5/17	W, 15-10	Mississippi State*		
5/19	W, 12-6	Western Illinois	Fayetteville	
5/30	L, 3-4	Pepperdine+	Palo Alto, Calif.	
5/31	L, 1-5	Stanford+	Palo Alto, Calif.	
A = Do	minoc Dizza Cl	accic		

- ^ Dominos Pizza Classic
- * SEC Game + NCAA Stanford Regional

2009 (41-24; 14-15 4th SEC West) Dave Van Horn

Location

Date	Result	Opponent	Location
2/20	W, 4-2	Washington State	Fayetteville
2/20	W, 7-5 (10)	Washington State	Fayetteville
2/22	W, 4-3	Washington State	Fayetteville
2/24	L, 3-9	Kansas	Fayetteville
2/25	W, 9-8 (10)	Kansas	Fayetteville
2/27	W, 8-7 (10)	Western Illinois	Fayetteville
3/3	W, 7-3	Valparaiso	Fayetteville
3/6	W, 5-4 (10)	California	Fayetteville
3/7	L, 6-12	California	Fayetteville
3/8	W, 13-3	California	Fayetteville
3/10	L, 3-8	Centenary	Shreveport, La.
3/13	W, 11-4	Florida*	Fayetteville
3/14	W, 8-4	Florida*	Fayetteville
3/15	W, 4-2	Florida*	Fayetteville
3/17	W, 7-3	Nebraska	Fayetteville
3/18	L, 4-7	Nebraska	Fayetteville
3/20	W, 3-2	Auburn*	Auburn, Ala.
3/21	W, 10-6	Auburn*	Auburn, Ala.
3/22	W, 12-6	Auburn*	Auburn, Ala.
3/25	W, 10-0	Missouri State	Fayetteville
3/27	W, 20-9	Mississippi State*	Fayetteville
3/29	W, 5-1	Mississippi State*	Fayetteville
3/29	L, 4-12	Mississippi State*	Fayetteville
3/31	W, 2-0	Missouri State	Springfield, Mo.
4/3	W, 6-4	South Carolina*	Columbia, S.C.
4/4	L, 1-9	South Carolina*	Columbia, S.C.
4/5	W, 7-4	South Carolina*	Columbia, S.C.
4/7	W, 7-3	Arizona State	Fayetteville
4/8	W, 8-7	Arizona State	Fayetteville
4/10	L, 0-9	Vanderbilt*	Fayetteville
4/11	L, 6-13	Vanderbilt*	Fayetteville
4/14	L, 2-3	ULM	Fayetteville
4/15	W, 10-9 (10)	ULM	Fayetteville
4/17	L, 3-4	Georgia*	Athens, Ga.
4/18	L, 3-4	Georgia*	Athens, Ga.
4/19	W, 2-0	Georgia*	Athens, Ga.
4/21	W, 9-6	Oral Roberts	Tulsa, Okla.
4/24	W, 9-3	Tennessee*	Knoxville, Tenn.
4/25	L, 4-5	Tennessee*	Knoxville, Tenn.

4/26	W, 15-8	lennessee*	Knoxville, lenn.
4/28	W, 8-7 (10)	Oklahoma	Fayetteville
5/2	W, 11-4	LSU*	Fayetteville
5/2	L, 0-5	LSU*	Fayetteville
5/3	L, 3-4	LSU*	Fayetteville
5/8	L, 1-2	Alabama*	Tuscaloosa, Ala.
5/9	L, 6-8	Alabama*	Tuscaloosa, Ala.
5/10	L, 5-6	Alabama*	Tuscaloosa, Ala.
5/12	W, 3-2	Oral Roberts	Fayetteville
5/14	L, 5-7	Ole Miss*	Fayetteville
5/15	L, 3-9	Ole Miss*	Fayetteville
5/16	L, 3-16	Ole Miss*	Fayetteville
5/20	W, 8-5	Florida!	Hoover, Ala.
5/21	L, 1-2 (10)	Georgia!	Hoover, Ala.
5/22	W, 10-7	Florida!	Hoover, Ala.
5/23	L, 1-11 (7)	Vanderbilt!	Hoover, Ala.
5/29	W, 10-3	Washington St.+	Norman, Okla.
5/30	W, 17-6	Oklahoma+	Norman, Okla.
5/31	W, 11-0	Oklahoma+	Norman, Okla.
6/5	W, 7-2	Florida State\$	Tallahassee, Fla.
6/6	W, 9-8	Florida State\$	Tallahassee, Fla.
6/13	W, 10-6	Cal St. Fullerton#	Omaha, Neb.
6/15	L, 1-9	LSU#	Omaha, Neb.
6/17	W, 4-3 (12)	Virginia#	Omaha, Neb.
6/19	L, 5-14	LSU#	Omaha, Neb.
* - SEC	C Game		

! - SEC Tournament

 Date
 Result

 2/19
 W, 10-2

 2/20
 L, 2-5

- + NCAA Norman Regional \$ NCAA Tallahassee Super Regional # College World Series

2010 (43-21; 18-12 2nd SEC West) Dave Van Horn

Opponent Ball State Ball State

Location Fayetteville Fayetteville

4/17	W, 10-Z	Dali State	rayetteville
2/20	L, 2-5	Ball State	Fayetteville
2/21	W, 9-3	Ball State	Fayetteville
2/26	W, 10-1	Troy	Fayetteville
2/27	W, 10-8	Troy	Fayetteville
2/28	W, 7-6	Troy	Fayetteville
3/2	W, 15-3	Kansas	Fayetteville
3/5	W, 7-3	California	Berkeley, Calif
3/6	W, 9-5	California	Berkeley, Calif
3/7	L. 0-6	California	Berkeley, Calif
3/9		South Dakota State	Favetteville
	L, 2-3 W, 21-2		
3/10		South Dakota State	Fayetteville
3/12	W, 14-6	WiscMilwaukee	Fayetteville
3/13	W, 7-0	WiscMilwaukee	Fayetteville
3/14	W, 3-2 (10)	WiscMilwaukee	Fayetteville
3/19	W, 6-3	LSU*	Baton Rouge, La
3/20	L, 7-8	LSU*	Baton Rouge, La
		LSU*	
3/21	L, 1-5		Baton Rouge, La
3/23	W, 3-2	McNeese State	Lake Charles, La
3/24	W, 7-6	McNeese State	Lake Charles, La
3/26	W. 9-8	Alabama*	Favetteville
3/27	W, 4-3	Alabama*	Fayetteville
3/28	W, 10-5	Alabama*	Fayetteville
3/30	W, 18-2	Centenary	Fayetteville
3/31	W, 9-4	Centenary	Fayetteville
4/2	L, 8-12	Kentucky*	Fayetteville
4/3	W, 10-1	Kentucky*	Fayetteville
4/4	W, 17-16	Kentucky*	Fayetteville
4/7	W. 32-8	Saint Louis	Fayetteville
4/9	W. 8-3	Mississippi State*	
			Starkville, Miss
4/10	W, 8-5	Mississippi State*	Starkville, Miss
4/11	W, 13-3	Mississippi State*	Starkville, Miss
4/13	W, 4-3 (11)	New Mexico	Fayetteville
4/14	W, 5-4	New Mexico	Fayetteville
4/16	W, 10-2	Georgia*	Favetteville
4/17	W, 10-2	Georgia*	Fayetteville
4/18	W, 13-5	Georgia*	Fayetteville
4/20	W, 9-5	Oral Roberts	Fayetteville
4/23	W, 8-3	Florida*	Gainesville, Fla
4/24	L, 2-8	Florida*	Gainesville, Fla
4/25	L, 1-2	Florida*	Gainesville, Fla
4/28	W, 5-4	Missouri State	Fayetteville
	W, J 4		
4/30	W, 9-4	Auburn*	Fayetteville
5/1	L, 7-8	Auburn*	Fayetteville
5/2	L, 2-13	Auburn*	Fayetteville
5/7	W, 11-4	Ole Miss*	Oxford, Miss
5/8	L, 2-3	Ole Miss*	Oxford, Miss
5/9	W, 7-0	Ole Miss*	Oxford, Miss
5/11	W, 7-0 W, 5-4 (10)		N. Little Rock, Ark
5/14	L, 2-3	South Carolina*	Fayetteville
5/15	L, 0-5	South Carolina*	Fayetteville
5/16	L, 3-5	South Carolina*	Fayetteville
5/18	L, 2-5	Oklahoma	Norman, Okla
5/20	L, 3-4	Vanderbilt*	Nashville, Tenn
5/21	W, 4-3	Vanderbilt*	Nashville, Tenn
5/22	W, 7-5	Vanderbilt*	Nashville, Tenn
5/26	L, 0-2	Vanderbilt!	Hoover, Ala
5/27	L, 4-5	Florida!	Hoover, Ala
6/4	W, 19-7	Grambling State+	Fayetteville
6/5	W, 6-4	Washington State+	Fayetteville
6/6			
	L, 7-10	Washington State+	Fayetteville
6/7	W, 7-2	Washington State+	Fayetteville
6/12	L, 6-7 (12)	Arizona State\$	Tempe, Ariz
		4 . 01 1 0	T 4 .
6/13	L, 5-7 (12)	Arizona State\$	Tempe, Ariz

- ! SEC Tournament + NCAA Fayetteville Regional
- \$ NCAA Tempe Super Regional

2011 (40-22; 15-15 1st SEC West) Dave Van Horn

	_		
Date	Result	Opponent	Location
2/18	W, 5-0	Delaware State	Fayetteville
2/19	W, 9-2	Delaware State	Fayetteville
2/20	W, 10-0	Delaware State	Fayetteville
2/25	W, 3-2	Utah Utah	Fayetteville
2/26 2/27	W, 5-4 W, 10-1	Utah	Fayetteville Fayetteville
3/1	L, 6-8	McNeese State	Fayetteville
3/2	W, 8-3	McNeese State	Fayetteville
3/4	W, 15-6	WiscMilwaukee	Fayetteville
3/5	W, 13-9	WiscMilwaukee	Fayetteville
3/6	W. 7-3	WiscMilwaukee	Fayetteville
3/10	W, 12-4	San Diego St.	San Diego, Calif.
3/11	W, 11-6	San Diego St.	San Diego, Calif.
3/12	L, 2-3	San Diego St.	San Diego, Calif.
3/13	W, 5-2	San Diego St.	San Diego, Calif.
3/15	W, 4-2	Kansas	Fayetteville
3/18	W, 6-5 (11)	Auburn*	Auburn, Ala.
3/19	L, 5-9	Auburn*	Auburn, Ala.
3/20	L, 7-8	Auburn*	Auburn, Ala.
3/22	W, 7-2	Memphis%	N. Little Rock, Ark.
3/23	W, 7-3	Memphis	Memphis, Tenn.
3/25	W, 2-1	Vanderbilt*	Fayetteville
3/26	L, 1-4	Vanderbilt*	Fayetteville
3/27	L, 1-2	Vanderbilt*	Fayetteville
1/1	L, 3-5	Alabama*	Tuscaloosa, Ala.
1/2	L, 3-5	Alabama*	Tuscaloosa, Ala.
1/3	W, 4-3	Alabama*	Tuscaloosa, Ala.
1/6	W, 6-5	Texas State	Fayetteville
1/8	W, 2-0	LSU*	Fayetteville
1/9	W, 4-3 W. 5-4	LSU* LSU*	Fayetteville
1/10 1/12	W, 5-4 W, 2-1	Missouri State	Fayetteville Springfield, Mo.
1/12 1/15	W, 2-1 W, 6-5	Mississippi State*	Favetteville
1/16	W, 6-1	Mississippi State*	Fayetteville
1/17	L, 3-5	Mississippi State*	Fayetteville
1/19	W, 6-5	Oral Roberts	Tulsa, Okla.
1/23	L, 2-3	Kentucky*	Lexington, Ky.
1/23	L, 1-3	Kentucky*	Lexington, Ky.
1/24	W, 5-1 (6)	Kentucky*	Lexington, Ky.
1/29	W, 10-4	Georgia*	Athens, Ga.
1/30	L, 0-3	Georgia*	Athens, Ga.
5/1	L, 5-6	Georgia*	Athens, Ga.
5/3	W, 10-0	Southeast Mo. St.	Fayetteville
5/4	L, 5-6	Southeast Mo. St	Fayetteville
5/5	W, 4-3	Florida*	Fayetteville
5/6	W, 5-3	Florida*	Fayetteville
5/7	L, 3-5	Florida*	Fayetteville
5/13	W, 6-2	South Carolina*	Columbia, S.C.
5/14	L, 5-6	South Carolina*	Columbia, S.C.
5/15	L, 1-7	South Carolina*	Columbia, S.C.
5/17	W, 6-2	UT Martin	Fayetteville
5/19	L, 1-2	Ole Miss* Ole Miss*	Fayetteville
5/21 5/21	W, 2-0 W 5-3	Ole Miss*	Fayetteville
5/25	W, 5-3 L. 4-7	Alabama!	Fayetteville Hoover, Ala.
5/26	U, 7-2	Mississippi State!	Hoover, Ala.
5/27	W, 1-2 W, 4-1	Alabama!	Hoover, Ala.
5/28	W, 4-1 L, 2-3	Vanderbilt!	Hoover, Ala.
5/3	L, 2-3	Charlotte+	Tempe, Ariz.
5/4	W, 3-0	New Mexico+	Tempe, Ariz.
5/5	W, 11-3	Charlotte+	Tempe, Ariz.
5/5	L, 4-13	Arizona State+	Tempe, Ariz.

- 6/3 W, 11-3 Arizona State+

 * SEC Game
 % Game played at Dickey-Stephens Park
 ! SEC Tournament
 + NCAA Tempe Regional

2012 (46-22; 16-14 T-2nd SEC West) Dave Van Horn

Data	Result	Onnonont	Location
Date 2/17	W. 11-5	Opponent Villanova	Fayetteville
2/18	W, 13-1	Villanova	Fayetteville
2/19	W, 17-1	Villanova	Fayetteville
2/21	W, 8-7	Northwestern State	e Fayetteville
2/22	W, 6-2	Northwestern State	
2/24	W, 7-3	Valparaiso	Fayetteville
2/25	W, 4-3	Valparaiso	Fayetteville
2/26 2/28	L, 9-10 (10) W. 5-0	Valparaiso BYU	Fayetteville Favetteville
2/29	W, 3-0 W, 8-1	BYU	Fayetteville
3/2	W. 3-1	Texas Tech^	Houston, Texas
3/3	L, 1-4	Houston*	Houston, Texas
3/4	W, 7-3 W, 4-0	Texas^	Houston, Texas
3/9		Binghamton	Fayetteville
3/10	W, 5-3	Binghamton	Fayetteville
3/10	W, 6-0	Binghamton	Fayetteville
3/13 3/14	W, 1-0 W, 5-3	Gonzaga Gonzaga	Fayetteville Favetteville
3/16	W, 4-3 (12)	Alabama*	Fayetteville
3/17	W, 8-4	Alabama*	Fayetteville
3/18	W, 7-4	Alabama*	Fayetteville
3/21	W, 10-2	Nevada	Fayetteville
3/23	L, 2-11	Mississippi St.*	Starkville, Miss.
3/24	W, 8-0	Mississippi St.*	Starkville, Miss.
3/25 3/30	W, 8-5 (11)	Mississippi St.* LSU*	Starkville, Miss.
3/31	L, 6-10 L, 1-2	LSU*	Baton Rouge, La. Baton Rouge, La.
4/1	L, 2-3 (11)	LSU*	Baton Rouge, La.
4/6	L, 2-4	Georgia*	Fayetteville
4/7	W, 8-3	Georgia*	Fayetteville
4/8	W, 8-0	Georgia*	Fayetteville
4/10	L, 0-4	Oklahoma	Norman, Okla.
4/13	W, 8-7	Kentucky*	Fayetteville
4/14 4/14	L, 4-5	Kentucky*	Fayetteville
4/17	L, 1-2 W. 8-3	Kentucky* Stephen F. Austin	Fayetteville Fayetteville
4/17	W, 4-3	Stephen F. Austin	Fayetteville
4/21	L, 2-8	Ole Miss*	Oxford, Miss.
4/21	L, 0-1	Ole Miss*	Oxford, Miss. Oxford, Miss.
4/22	W, 11-3	Ole Miss*	
4/24	W, 6-1	Oral Roberts	Fayetteville
4/27 4/28	L, 2-3 W, 5-1	Florida* Florida*	Gainesville, Fla. Gainesville, Fla.
4/29	W, 3-1 (10)	Florida*	Gainesville, Fla.
5/1	W. 6-3	Missouri	Fayetteville
5/2	W, 2-0	Missouri	Fayetteville
5/4	L, 6-8 (10)	South Carolina*	Fayetteville
5/5	W, 7-6	South Carolina*	Fayetteville
5/6	L, 7-10 L, 2-3 (10)	South Carolina*	Fayetteville
5/10	L, 2-3 (10)	Auburn*	Fayetteville
5/11 5/12	W, 5-4 L, 5-12	Auburn* Auburn*	Fayetteville Fayetteville
5/15	W, 6-5 (10)		N. Little Rock, Ark.
5/17	W. 8-0	Tennessee*	Knoxville, Tenn.
5/18	W, 10-3	Tennessee*	Knoxville, Tenn.
5/19	W, 8-2	Tennessee*	Knoxville, Tenn.
5/22	L, 1-9	Mississippi State!	Hoover, Ala.
5/23	L, 0-2	Ole Miss!	Hoover, Ala.
6/1	W, 5-4	Sam Houston St+	Houston, Texas
6/2 6/3	W, 1-0 W, 5-1	Rice+ Sam Houston St+	Houston, Texas Houston, Texas
6/9	W, 5-1 L, 1-8	Baylor\$	Waco, Texas
6/10	W, 5-4	Baylor\$	Waco, Texas
6/11	W, 1-0 (10)	Baylor\$	Waco, Texas
6/16	W, 8-1	Kent State#	Omaha, Neb.
6/18	W, 2-1	South Carolina#	Omaha, Neb.
6/21	L, 0-2	South Carolina#	Omaha, Neb.
6/22	L, 2-3 uston College	South Carolina#	Omaha, Neb.

- ^ Houston College Classic * SEC Game % Game played at Dickey-Stephens Park
- ! SEC Tournament + NCAA Houston Regional \$ NCAA Waco Super Regional
- # College World Series



In three years at Arkansas, Nick Schmidt went 22-8 with a 2.83 ERA. The southpaw was the No. 23 pick of the San Diego Padres

|| ALL-TIME RESULTS

2013 (39-22; 18-11 2nd SEC West) Dave Van Horn

Dave van norn				
Date	Result	Opponent	Location	
2/15	W, 9-1	Western Illinois	Fayetteville	
2/16	W, 7-2	Western Illinois	Fayetteville	
2/17	L, 5-7	Western Illinois	Fayetteville	
2/19	W, 14-0 (7)	New Orleans	Fayetteville	
2/19	W, 3-0	New Orleans	Fayetteville	
2/22	W, 10-4	Evansville	Fayetteville	
2/23	W, 5-2	Evansville	Fayetteville	
2/24	W, 10-2	Evansville	Fayetteville	
2/28	L, 2-3	vs. Arizona State^	Surprise, Ariz.	
3/1	L, 0-3	vs. Gonzaga^	Surprise, Ariz.	
3/2	L, 1-3	vs. Arizona State^	Surprise, Ariz.	
3/3	L, 3-4	vs. Pacific^	Surprise, Ariz.	
3/7	W, 2-0	San Diego State	Fayetteville	
3/8	W, 4-3	San Diego State	Fayetteville	
3/9	W, 8-2	San Diego State	Fayetteville	
3/9	W, 4-1	San Diego State	Fayetteville	
3/12	W, 20-2	Alabama A&M	Fayetteville	
3/13	W, 13-0	Alabama A&M	Fayetteville	
3/15	L, 1-7	Ole Miss*	Fayetteville	
3/16	W, 10-1	Ole Miss*	Fayetteville	
3/17	L, 4-6 (13)	Ole Miss*	Fayetteville	
3/22	W, 15-3	South Carolina*	Columbia, S.C.	
3/23	W, 4-2	South Carolina*	Columbia, S.C.	
3/24	W, 5-3 (11)	South Carolina*	Columbia, S.C.	
3/26	W, 6-0	Miss. Valley St.	Fayetteville	
3/27	W, 2-1	Miss. Valley St%	N. Little Rock, Ark.	
3/29	W, 5-4	Mississippi St.*	Fayetteville	
3/30	L, 1-4	Mississippi St.*	Fayetteville	
3/31	W, 3-1	Mississippi St.*	Fayetteville	
4/4	W, 3-1	at Alabama*	Tuscaloosa, Ala.	
4/5 4/6	W, 6-0	at Alabama* at Alabama*	Tuscaloosa, Ala.	
4/9	L, 0-5	New Mexico	Tuscaloosa, Ala.	
4/9	L, 0-3 W. 4-3	New Mexico	Fayetteville Favetteville	
4/12	L, 2-6	LSU*	Fayetteville	
4/13	W, 8-3	LSU*	Favetteville	
4/14	L, 3-5 (10)	LSU*	Fayetteville	
4/16	L, 0-3	at Nebraska	Lincoln, Neb.	
4/16	L, 2-4	at Nebraska	Lincoln, Neb.	
4/19	L, 3-5	Texas A&M*	Fayetteville	
4/20	W, 12-2	Texas A&M*	Fayetteville	
4/21	W, 2-1	Texas A&M*	Fayetteville	
4/26	W. 2-0	at Georgia*	Athens, Ga.	
4/27	W, 2-1	at Georgia*	Athens, Ga.	
4/30	W, 6-3	Missouri State	Fayetteville	
5/3	W, 2-1	at Kentucky*	Lexington, Ky.	
5/4	W, 5-3	at Kentucky*	Lexington, Ky.	
5/4	L, 3-4	at Kentucky*	Lexington, Ky.	
5/10	L, 3-8	Tennessee*	Fayetteville	
5/11	W, 11-1	Tennessee*	Fayetteville	
5/12	W, 10-2	Tennessee*	Fayetteville	
5/16	L, 0-3	at Auburn*	Auburn, Ala.	
5/17	W, 1-0	at Auburn*	Auburn, Ala.	
5/18	L, 6-11	at Auburn*	Auburn, Ala.	
5/22	W, 2-1 (10)	vs. Ole Miss!	Hoover, Ala.	
5/23	W, 4-1	vs. LSU!	Hoover, Ala.	
5/25	L, 1-3	vs. LSU!	Hoover, Ala.	
5/31	L, 1-4	vs. Bryant+	Manhattan, Kan.	
6/1	W, 3-1	vs. Wichita St+	Manhattan, Kan.	
6/2	W, 12-3	vs. Bryant+	Manhattan, Kan.	
6/2	L, 3-4	at Kansas St.+	Manhattan, Kan.	
A - Ca	na-Cala Claccic			

- ^ Coca-Cola Classic
- ^- Loca-Cola Classic *- SEC Game %- Game played at Dickey-Stephens Park !- SEC Tournament +- NCAA Manhattan Regional

2014 (40-25; 16-14 4th SEC West) Dave Van Horn

	- "		
Date	Result	Opponent	Location
2/14	W, 12-2 W, 7-6	Appalachian St.	Fayetteville
2/15		Appalachian St.	Fayetteville
2/16 2/21	W, 8-3 W, 6-2	Appalachian St. Eastern Illinois	Fayetteville Fayetteville
2/22	W, 8-3	Eastern Illinois	Fayetteville
2/23	W, 8-3	Eastern Illinois	
2/28	W, 0-3 W, 12-1	South Alabama	Fayetteville
3/1	L, 1-2	South Alabama	Fayetteville Fayetteville
3/1			Fayetteville
3/7	L, 3-5 L, 1-2	South Alabama vs. San Francisco [^]	Fayetteville Berkeley, Calif.
3/8	V, 4-0	vs. Tulane^	Berkeley, Calif.
3/9	L, 3-4	at California*	Berkeley, Calif.
2/0		at California^	
3/9 3/14	L, 1-2	at Florida*	Berkeley, Calif.
3/15	L, 1-2 L, 0-1	at Florida*	Gainesville, Fla. Gainesville, Fla.
3/16	W, 9-3	at Florida*	Gainesville, Fla.
3/18	W, 4-3	Grambling St.	Fayetteville
3/19	W, 8-0	Grambling St.	Fayetteville
3/21	L, 9-17	Alabama*	Fayetteville
3/22	W, 2-1	Alabama*	Fayetteville
3/23	W. 1-0	Alabama*	Favetteville
3/25	W, 6-0	Miss. Valley St.	Fayetteville
3/25	W, 0 0 W, 12-1	Miss. Valley St.	Fayetteville
3/26	W, 3-0	vs. Miss. Valley St.	
3/29	W. 4-0	at Mississippi St.*	Starkville, Miss.
3/29	L, 1-5	at Mississippi St.*	Starkville, Miss.
3/30	L, 1-5	at Mississippi St.*	Starkville, Miss.
4/1	W, 4-3	Nebraska	Fayetteville
4/2	L, 4-6	Nebraska	Fayetteville
4/4	L, 1-2	South Carolina*	Fayetteville
4/4	W, 4-1	South Carolina*	Fayetteville
4/5	W, 7-0	South Carolina*	Fayetteville
4/8	L, 7-10	UNLV	Fayetteville
4/9	W, 9-2	UNLV	Fayetteville
4/11	L, 3-5	at LSU*	Baton Rouge, La.
4/12	L. 4-5	at LSU*	Baton Rouge, La.
4/13	W. 10-4	at LSU*	Baton Rouge, La.
4/15	W, 7-2	Stephen F. Austin	Fayetteville
4/18	W, 6-2	Vanderbilt*	Fayetteville
4/19	L, 1-2	Vanderbilt*	Fayetteville
4/20	W, 3-1	Vanderbilt*	Fayetteville
4/22	W. 8-1	Northwestern St.	Fayetteville
4/23	W. 15-3	Northwestern St.	Fayetteville
4/25	L, 1-2	Auburn*	Fayetteville
4/26	W, 4-3 (10)	Auburn*	Fayetteville
4/26	L, 2-7	Auburn*	Fayetteville
4/29	W. 4-1	at Missouri State	Springfield, Mo.
5/2	L, 2-3	at Ole Miss*	Oxford, Miss.
5/3	L, 4-7	at Ole Miss*	
5/4	W, 11-1	at Ole Miss*	Oxford, Miss. Oxford, Miss.
5/9	W, 3-2	Texas A&M*	Fayetteville
5/10	W, 7-3	Texas A&M*	Fayetteville
5/11	L, 5-6 (10)	Texas A&M*	Fayetteville
5/15	W, 9-4	at Missouri*	Columbia, Mo.
5/16	W, 4-0	at Missouri*	Columbia, Mo.
5/17	W, 7-5 (10)	at Missouri*	Columbia, Mo.
5/20	W. 4-0	vs. Texas A&M!	Hoover, Ala.
5/21	W, 2-1	vs. Ole Miss!	Hoover, Ala.
5/22	L, 2-7	vs. LSU!	Hoover, Ala.
5/23	W, 8-7	vs. Ole Miss!	Hoover, Ala.
5/24	L, 1-11	vs. LSU!	Hoover, Ala.
5/30	W, 3-2		Charlottesville, Va.
5/31	L. 0-3		Charlottesville, Va.
6/1	W, 10-0		Charlottesville, Va.
6/1	L, 2-9		Charlottesville, Va.
	Baseball Class		
* - SEC	Game		

- ^ Cal ชอรยบสา เวอรอเ-* SEC Game % Game played at Dickey-Stephens Park ! SEC Tournament + NCAA Charlottesville Regional



Arkansas advanced to the College World Series for the seventh time in program history in 2012 after winning two of three games over No. 4 Baylor in the Waco Super Regional.



The Razorbacks won a thrilling game three in the NCAA Fayetteville Super Regional to advance to the 2015 College World Series - the school's eighth appearance in Omaha.

2015 (40-25; 17-12 3rd SEC West) Dave Van Horn

Date	Result	Opponent	Location
2/13	W, 11-4	North Dakota	Fayetteville
2/14	W, 13-2	North Dakota	Fayetteville
2/14	W, 12-1	North Dakota	Fayetteville
2/20	L, 5-9	vs. UCF^	Mobile, Ala.
2/21	W, 7-0	at South Alabama^	Mobile, Ala.
2/22	L, 6-13	vs. Maryland^	Mobile, Ala.
3/2	W, 4-1	Eastern Illinois	Fayetteville
3/2	W, 8-1	Eastern Illinois	Fayetteville
3/3	W, 7-0	Eastern Illinois	Fayetteville
3/6	W, 2-1	Loyola Marymount	Fayetteville
3/7 3/8	W, 13-7 L. 0-9	Loyola Marymount	Fayetteville
3/10	L, 0-9 L, 2-6	Loyola Marymount Gonzaga	Fayetteville Fayetteville
3/11	L, 5-15	Gonzaga	Fayetteville
3/14	L, 7-8	at Vanderbilt*	Nashville, Tenn.
3/14	L, 1-9	at Vanderbilt*	Nashville, Tenn.
3/15	L, 0-1	at Vanderbilt*	Nashville, Tenn.
3/17	W, 4-3	Southeast Mo. St.	Fayetteville
3/18	L, 11-12	Southeast Mo. St.	Fayetteville
3/19	W. 5-1	LSU*	Fayetteville
3/20	L, 3-16	LSU*	Fayetteville
3/21	L, 4-7	LSU*	Fayetteville
3/24	L, 4-5	vs. Memphis%	N. Little Rock, Ark.
3/25	W, 7-3	at Memphis	Memphis, Tenn.
3/26	W, 10-3	Ole Miss*	Fayetteville
3/27	L, 4-5	Ole Miss*	Fayetteville
3/28	W, 5-2	Ole Miss*	Fayetteville
3/31	L, 0-2	Missouri State	Fayetteville
4/3	W, 10-7	at Auburn*	Auburn, Ala.
4/4	L, 2-3	at Auburn*	Auburn, Ala.
4/5	W, 6-4	at Auburn*	Auburn, Ala.
4/7	W, 8-1	Miss. Valley St.	Fayetteville
4/8 4/10	W, 14-0 W, 5-3	Miss. Valley St.	Fayetteville
4/10	w, 5-5 L, 4-16	Kentucky* Kentucky*	Fayetteville Fayetteville
4/12	W, 7-3	Kentucky*	Fayetteville
4/14	W, 8-2	Stephen F. Austin	Fayetteville
4/15	W, 15-3	Stephen F. Austin	Fayetteville
4/18	L, 6-13	at Texas A&M* Coll	
4/18	W, 9-8	at Texas A&M* Coll	ege Station, Texas
4/19	W, 8-2	at Texas A&M* Coll	
4/24	W, 7-6	Mississippi State*	Fayetteville
4/25	W, 6-1	Mississippi State*	Fayetteville
4/26	L, 1-2	Mississippi State*	Fayetteville
4/30	W, 5-1	at Alabama*	Hoover, Ala.
5/1	W, 8-4	at Alabama*	Hoover, Ala.
5/2	W, 4-0	at Alabama*	Hoover, Ala.
5/8	L, 4-5	Tennessee*	Fayetteville
5/10	W, 5-2	Tennessee*	Fayetteville
5/12	W, 6-2	at Creighton	Omaha, Neb.
5/14 5/15	L, 1-10 W, 9-0	at Georgia*	Athens, Ga.
5/16	W, 9-0 W, 8-1	at Georgia* at Georgia*	Athens, Ga. Athens, Ga.
5/19	W, 01 W, 2-1	vs. Tennessee!	Hoover, Ala.
5/20	W, 7-6	vs. Florida!	Hoover, Ala.
5/21	L, 5-10	vs. LSU!	Hoover, Ala.
5/22	L, 0-10	vs. Florida!	Hoover, Ala.
5/29	W, 8-6	vs. Oral Roberts+	Stillwater, Okla.
5/30	W. 7-5	at Oklahoma State+	
5/31	W, 4-3	vs. St. John's+	Stillwater, Okla.
6/5	W, 18-4	Missouri State\$	Fayetteville
6/6	L, 1-3	Missouri State\$	Fayetteville
6/7	W, 3-2 L, 3-5	Missouri State\$	Fayetteville
6/13	L, 3-5	vs. Virginia#	Omaha, Neb.
6/15	L, 3-4	vs. Miami#	Omaha, Neb.
1 - SOI	ith Alabama To	nurnament	

- 6/15 L, 3-4 vs. Miami#
 ^- South Alabama Tournament
 *- SEC Game
 %- Game played at Dickey-Stephens Park
 !- SEC Tournament
 !- SEC Tournament
 \$- KEA Stillwater Regional
 \$- NCAA Stillwater Regional
 #- College World Series

2016 (26-29; 7-23 7th SEC West) Dave Van Horn

2/99 W. 6-1 Central Michigan Carteril Michigan Fayetteville Fayetteville Fayetteville Fayetteville Fayetteville Fayetteville Fayetteville Fayetteville St. 2/21 W. 94 (8) Central Michigan Fayetteville Fayetteville St. Fayetteville Fayetteville Fayetteville St. 2/22 W. 20-0 Mississisppi Valley St. Fayetteville Fayett	Date	Result	Opponent	Location
2/20 W. 4-3 Central Michigan Fayetteville 2/21 W. 9-4 (8) Central Michigan Fayetteville 2/22 W. 21-4 Mississippi Valley St. Fayetteville 2/23 W. 21-4 Mississippi Valley St. Fayetteville 2/24 W. 20-0 Mississippi Valley St. Fayetteville 2/27 W. 12-3 vs. Houston* Houston, Texas 2/28 W. 10-6 vs. Texas Tech* Houston, Texas 3/2 L. 2-3 Lousiana Tech Fayetteville 3/34 W. 5-2 Eastern Illinois Fayetteville 3/36 W. 3-2 Eastern Illinois Fayetteville 3/39 L. 10-15 Gonzaga Fayetteville 3/11 W. 3-2 (10) Western Illinois Fayetteville 3/12 W. 9-3 Western Illinois Fayetteville 3/18 L. 6-10 at South Carolina* Columbia, S.C. 3/19 L. 2-6 at South Carolina* Columbia, S.C. 3/20 L. 6-8 at South Carolina* Columbia, S.C. 3/20 W. 3-1 Auburn* Fayetteville 3/21 W. 3-1 Auburn* Fayetteville				
2/23 W, 21-4 Mississippi Valley St. Fayetteville Ps. 2/24 W, 20-0 Mississippi Valley St. Fayetteville Ps. 2/26 W, 5-2 vs. Rice* Houston, Fexas Ps. 2/27 W, 12-3 vs. Houston* Houston, Fexas Ps. 3/2 L, 2-3 Louisiana Tech Fayetteville Fayett				
2/24 W, 20-0 Mississippi Valley St. Fayetteville 2/26 W, 5-2 vs. Rice* Houston, Texas 2/27 W, 12-3 vs. Houston* Houston, Texas 2/28 W, 10-6 vs. Texas Tech* Houston, Texas 3/4 W, 5-2 Louisiana Tech Fayetteville 3/3 L, 6-10 (I2) Eastern Illinois Fayetteville 3/6 W, 3-2 Eastern Illinois Fayetteville 3/9 L, 10-15 Gonzaga Fayetteville 3/11 W, 3-2 (I0) Western Illinois Fayetteville 3/12 W, 9-3 Western Illinois Fayetteville 3/12 W, 9-3 Western Illinois Fayetteville 3/12 M, 9-3 Western Illinois Fayetteville 3/18 L, 6-6 at South Carolina* Columbia, S.C. 3/19 L, 2-6 at South Carolina* Columbia, S.C. 3/20 L, 6-8 at South Carolina* Columbia, S.C. 3/20 M, 3-1 Auburn* Faye				
2/26 W, 5-2 vs. Rice^h Houston, Texas 2/27 W, 12-3 vs. Houston^h Houston, Texas 2/28 W, 10-6 vs. Texas Fech^h Houston, Texas 3/2 L, 2-3 Louisiana Tech Fayetteville 3/5 L, 8-10 (12) Eastern Illinois Fayetteville 3/6 W, 3-2 Eastern Illinois Fayetteville 3/19 L, 10-15 Gonzaga Fayetteville 3/11 W, 3-2 (10) Western Illinois Fayetteville 3/13 M, 3-0 Western Illinois Fayetteville 3/15 W, 14-4 Grambling State Fayetteville 3/18 L, 6-10 at South Carolina* Columbia, S.C. 3/19 L, 2-6 at South Carolina* Columbia, S.C. 3/19 L, 2-6 at South Carolina* Columbia, S.C. 3/10 L, 6-8 at South Carolina* Eayetteville 3/20 L, 6-8 at Oklahoma State Fayetteville 3/21 W, 3-1 Auburn* Fay				
2/27 W, 12-3 vs. Houston^* Houston, Texas 3/2 L, 2-3 Louisiana Tech Fayetteville 3/3 L, 8-10 (12) Eastern Illinois Fayetteville 3/6 W, 3-2 Eastern Illinois Fayetteville 3/6 W, 3-2 Eastern Illinois Fayetteville 3/9 L, 10-15 Gonzaga Fayetteville 3/11 W, 3-2 Western Illinois Fayetteville 3/12 W, 9-3 Western Illinois Fayetteville 3/15 W, 14-4 Grambling State Fayetteville 3/16 W, 3-2 Grambling State Fayetteville 3/16 W, 3-2 Grambling State Fayetteville 3/18 L, 6-10 at South Carolina* Columbia, S.C. 3/19 L, 2-6 at South Carolina* Columbia, S.C. 3/20 L, 6-8 at South Carolina* Fayetteville 3/27 W, 3-1 Auburn* Fayetteville 3/28 L, 4-5 at Molanma State Stillwater, Okla				
2/28 W.,10-6 ws. Texas Tech* Houston, Texas 3/2 L., 2-3 Louisiana Tech Fayetteville 3/4 W., 5-2 Eastern Illinois Fayetteville 3/5 L., 8-10 (12) Eastern Illinois Fayetteville 3/6 W., 3-2 Eastern Illinois Fayetteville 3/9 L., 10-15 Gonzaga Fayetteville 3/10 W., 3-2 (10) Western Illinois Fayetteville 3/12 W., 9-3 Western Illinois Fayetteville 3/15 W., 14-4 Grambling State Fayetteville 3/16 W., 3-2 Grambling State Fayetteville 3/10 L., 2-6 at South Carolina* Columbia, S.C. 3/20 L., 6-8 at South Carolina* Columbia, S.C. 3/27 W., 3-1 Auburn* Fayetteville 3/28 W., 4-7 Auburn* Fayetteville 4/1 W., 7-6 Missouri* Fayetteville 4/2 L., 5-8 </td <td></td> <td></td> <td></td> <td></td>				
3/5				
3/6				
3/9				
3/33 W.3-0 Western Illinois Fayetteville 3/16 W.3-2 Grambling State Fayetteville 3/16 W.3-2 Grambling State Fayetteville 3/18 L. 6-10 at South Carolina* Columbia, S.C. 3/20 L. 6-8 at South Carolina* Columbia, S.C. 3/20 L. 6-8 at South Carolina* Fayetteville 3/27 W.3-1 Auburn* Fayetteville 3/27 W.3-1 Auburn* Fayetteville 3/27 W.3-1 Auburn* Fayetteville 3/27 W.3-1 Auburn* Fayetteville 4/2 L. 5-8 Missouri* Fayetteville 4/3 L. 1-10 Missouri* Fayetteville 4/4 W.12-4 at Memphis Memphis, Fenn. 4/8 L. 3-7 at Ole Miss* Oxford, Miss. 4/10 L. 7-8 Forida* Fayetteville 4/14 L. 8-12 Florida* Fayetteville 4/15 L. 2-9 Florida* Fayetteville 4/16 L. 2-8 Florida* Fayetteville 4/19 W. 6-2 Creighton 4/22 W. 1-0 (10) at Kentucky* Lexington, Ky. 4/23 W. 2-0 (7) at Kentucky* Lexington, Ky. 4/23 L. 4-5 (7) at Kentucky* Lexington, Ky. 4/26 L. 8-11 Fexas A&M* Fayetteville 5/5/1 L. 2-6 Texas A&M* Fayetteville 5/5/1 L. 2-7 at LSU* Baton Rouge, La. 5/5/1 L. 2-8 Missouri State 5/5/2 L. 4-7 Alabama* Fayetteville 5/5/2 L. 4-9 at Mississippi State* Starkville, Miss. 5/20 L. 1-15 at Mississippi State* Starkville, Miss.				
3/15 W. 14-4 Grambling State Fayetteville 3/18 L, 6-10 at South Carolina* Columbia, S.C. 3/19 L, 2-6 at South Carolina* Columbia, S.C. 3/25 W. 3-2 Auburn* Fayetteville 3/26 W. 3-2 Auburn* Fayetteville 3/27 W. 3-1 Auburn* Fayetteville 3/27 W. 3-1 Auburn* Fayetteville 3/27 W. 3-1 Auburn* Fayetteville 4/3 L, 4-5 at Oklahoma State Stillwater, Okla Fayetteville 4/3 L, 1-10 Missouri* Fayetteville 4/3 L, 1-10 Missouri* Fayetteville 4/3 L, 1-10 Missouri* Fayetteville All W. 2-4 at Memphis Fayetteville All W. 2-4 at Memphis Memphis Fayetteville All W. 2-4 at Memphis Memphis Fayetteville All W. 2-5 Auburn* Fayetteville Fayetteville All W. 2-6 Auburn* Fayetteville Fayetteville All W. 2-7 Auburn* Fayetteville Fayetteville All W. 2-8 Florida* Fayetteville Fayetteville All W. 2-8 Florida* Fayetteville Fayettev				
3/36 W. 3-2 Grambling State at South Carolina* Fayetteville South Carolina* Columbia, S.C. 3/79 L, 2-6 at South Carolina* Columbia, S.C. 3/20 L, 6-8 at South Carolina* Columbia, S.C. 3/25 W, 3-2 Auburn* Fayetteville Fayetteville Fayetteville South Carolina* 3/26 W, 14-7 Auburn* Fayetteville Fa				
3/8				
Age				
3/20				
3/25 W, 3-2 Auburn* Fayetteville				
3/26 W, 14-7				
3/29 L, 4-5				
4/1 W, 7-6 Missouri* Fayetteville 4/2 L, 5-8 Missouri* Fayetteville 4/3 L, 1-10 Missouri* Fayetteville 4/3 L, 1-10 Missouri* Fayetteville 4/3 L, 1-10 Missouri* Memphis, Tenn 4/6 W, 12-4 at Ole Miss* Oxford, Miss. 4/9 L, 9-14 at Ole Miss* Oxford, Miss. 4/10 L, 7-8 at Ole Miss* Oxford, Miss. 4/12 W, 3-1 ULM% N. Little Rock, Ark. 4/12 W, 3-1 ULM% N. Little Rock, Ark. 4/15 L, 2-9 Florida* Fayetteville 4/16 L, 2-8 Florida* Fayetteville 4/19 W, 6-2 Creighton Fayetteville 4/23 W, 2-0 (7) at Kentucky* Lexington, Ky. 4/23 W, 2-0 (7) at Kentucky* Lexington, Ky. 4/20 W, 7-6 Oklahoma State Fayetteville 5/1 L, 2-6		W, 3-1		Fayetteville
4/2 L. 5-8 Missouri* Fayetteville 4/3 L. 1-10 Missouri* Fayetteville 4/4 L. 1-10 Missouri* Fayetteville 4/4 L. 1-10 Missouri* Fayetteville 4/6 W. 12-4 at Ole Miss* Oxford, Miss. Oxford, Miss. 4/10 L. 7-8 at Ole Miss* Oxford, Miss. 4/10 L. 7-8 at Ole Miss* Oxford, Miss. 4/10 L. 7-8 at Ole Miss* Oxford, Miss. 4/10 L. 7-8 Fayetteville Fayetteville 4/15 L. 2-9 Florida* Fayetteville 4/15 L. 2-9 Florida* Fayetteville 4/16 L. 2-8 Florida* Fayetteville 4/19 W. 6-2 Creinton Fayetteville Fayetteville 4/19 W. 6-2 Creinton Fayetteville Fayetteville 4/22 W. 1-0 (10) at Kentucky* Lexington, Ky. 4/23 W. 2-0 (7) at Kentucky* Lexington, Ky. 4/23 W. 2-0 (7) at Kentucky* Lexington, Ky. 4/26 W. 7-6 Oxlahoma State Fayetteville Fayettev			at Oklahoma State	Stillwater, Okla.
4/3 L, 1-10 Missouri* Fayetteville 4/6 W, 12-4 at Memphis S Memphis, Fenn. 4/8 L, 9-7 at Ole Miss* Oxford, Miss. 4/9 L, 9-14 at Ole Miss* Oxford, Miss. 4/10 L, 7-8 at Ole Miss* Oxford, Miss. 4/12 W, 3-1 ULM% N. Little Rock, Ark. 4/14 L, 8-12 Florida* Fayetteville 4/16 L, 2-8 Florida* Fayetteville 4/20 W, 10-0 (10) at Kentucky* Lexington, Ky. 4/23 W, 2-0 (7) at Kentucky* Lexington, Ky. 4/25 W, 7-6 Oklahoma State Fayetteville 4/30 W, 9-5 Texas A&M* Fayetteville 5/16 L, 2-6 <td>4/1</td> <td>W, 7-6</td> <td>Missouri*</td> <td>Fayetteville</td>	4/1	W, 7-6	Missouri*	Fayetteville
4/6 W, 12-4 at MemphisS Memphis, Tenn. 4/8 L, 3-7 at Ole Miss* Oxford, Miss. 4/9 L, 9-14 at Ole Miss* Oxford, Miss. 4/10 L, 7-8 at Ole Miss* Oxford, Miss. 4/10 L, 7-8 at Ole Miss* Oxford, Miss. 4/12 W, 3-1 ULM% N. Little Rock, Ark. 4/14 L, 8-12 Florida* Fayetteville 4/15 L, 2-9 Florida* Fayetteville 4/16 L, 2-8 Florida* Fayetteville 4/19 W, 6-2 Creighton Fayetteville 4/19 W, 6-2 Creighton Fayetteville 4/23 W, 1-0 (10) at Kentucky* Lexington, Ky. 4/23 L, 4-5 (7) at Kentucky* Lexington, Ky. 4/24 L, 4-5 (7) at Kentucky* Lexington, Ky. 4/25 L, 4-5 (7) at Kentucky* Fayetteville 5/10 L, 8-11 Fexas A&M* Fayetteville 5/11 L, 2-6 Faxes A&M* Fayetteville 5/12 L, 4-6 Taxas A&M* Fayetteville 5/13 L, 6-8 Alabama* Fayetteville 5/14 L, 4-10 Alabama* Fayetteville 5/15 L, 2-8 Missouri State* Starkville, Miss. 5/20 L, 1-5 at Mississippi State* Starkville, Miss. 5/20 L, 1-5 at Mississippi State* Starkville, Miss. 5/20 L, 1-9 at Mississippi State* Starkville, Miss. 6-1 A-9 at Mississippi State* Starkville, Miss.	4/2	L, 5-8	Missouri*	Fayetteville
4/8 L. 3-7 at 0le Miss* Oxford, Miss. 4/10 L. 7-8 at 0le Miss* Oxford, Miss. 4/10 L. 7-8 at 0le Miss* Oxford, Miss. 4/10 L. 7-8 at 0le Miss* Oxford, Miss. 4/12 W. 3-1 ULM% N. Little Rock, Ark. 4/14 L. 8-12 Florida* Fayetteville 4/15 L. 2-9 Florida* Fayetteville 4/16 L. 2-8 Florida* Fayetteville 4/19 W. 6-2 Creinton Fayetteville 4/22 W. 1-0 (10) at Kentucky* Lexington, Ky. 4/23 U. 4-5 (7) at Kentucky* Lexington, Ky. 4/23 L. 4-5 (7) at Kentucky* Lexington, Ky. 4/26 W. 7-6 Oxlahoma State Fayetteville 4/30 U. 8-11 Texas A&M* Fayetteville 5/11 L. 2-6 Texas A&M* Fayetteville 5/12 L. 4-6 At LSU* Baton Rouge, La. 5/13 L. 6-14 at Missouri State 5/14 L. 4-10 Alabama* Fayetteville 5/15 L. 4-7 Alabama* Fayetteville 5/15 L. 2-8 Missouri State 5/14 L. 4-10 Alabama* Fayetteville 5/15 L. 2-8 Missouri State 5/19 L. 0-7 at Missosippi State* Starkville, Miss. 5/20 L. 1-5 at Mississippi State* Starkville, Miss. 5/20 L. 1-5 at Mississippi State* Starkville, Miss. 6-14 Alustane State Starkville, Miss. 6-14 Alustane State Starkville, Miss. 6-15 Alustane State Starkville, Miss. 6-16 Alustane State Starkville, Miss. 6-17 L. 4-9 at Mississippi State* Starkville, Miss. 6-18 Alustane State Starkville, Miss. 6-19 L. 0-7 at Mississippi State* Starkville, Miss. 6-19 L. 0-7 at Mississippi State* Starkville, Miss. 6-19 L. 0-7 at Mississippi State* Starkville, Miss. 6-10 L. 0-10 L. 0-1	4/3	L, 1-10	Missouri*	Fayetteville
4/9 L. 9-14 at 0 le Miss* Oxford, Miss. 4/10 L, 7-8 at 0 le Miss* Oxford, Miss. 4/10 L, 7-8 at 0 le Miss* Oxford, Miss. 4/12 W, 3-1 ULM% N. Little Rock, Ark. 4/14 L, 8-12 Florida* Fayetteville 4/15 L, 2-9 Florida* Fayetteville 4/16 L, 2-8 Florida* Fayetteville 4/16 L, 2-8 Florida* Lexington, Ky. 4/22 W, 10-10 (0) at Kentucky* Lexington, Ky. 4/23 W, 2-0 (7) at Kentucky* Lexington, Ky. 4/24 W, 10-10 (0) at Kentucky* Lexington, Ky. 4/25 W, 2-6 (7) at Kentucky* Lexington, Ky. 4/26 W, 7-6 (7) oklahoma State Fayetteville 4/30 W, 9-5 Texas A&M* Fayetteville 5/3 L, 6-14 at Missouri State Springfield, Mo. 5/3 L, 6-14 at LSU* Baton Rouge, La.	4/6	W, 12-4	at Memphis\$	Memphis, Tenn.
Affile A	4/8	L, 3-7	at Ole Miss*	Oxford, Miss.
4/12 W, 3-1 ULM% N. Little Rock, Ark. 4/14 L, 8-12 Florida* Fayetteville 4/15 L, 2-9 Florida* Fayetteville 4/16 L, 2-8 Florida* Fayetteville 4/19 W, 6-2 Creighton Fayetteville 4/22 W, 1-0 (10) at Kentucky* Lexington, Ky. 4/23 W, 2-0 (7) at Kentucky* Lexington, Ky. 4/23 L, 4-5 (7) at Kentucky* Lexington, Ky. 4/26 W, 7-6 Oklahoma State 4/30 W, 9-5 Texas A&M* Fayetteville 5/10 L, 2-6 Texas A&M* Fayetteville 5/11 L, 6-8 Texas A&M* Fayetteville 5/12 L, 6-14 at Missouri State 5/13 L, 6-14 at Missouri State 5/14 L, 4-10 Alabama* Fayetteville 5/15 L, 4-7 Alabama* Fayetteville 5/16 L, 4-8 Missouri State* Starkville, Miss. 5/20 L, 1-5 at Mississippi State* Starkville, Miss. 5/20 L, 1-5 at Mississippi State* Starkville, Miss. 5/20 L, 1-9 at Mississippi State* Starkville, Miss. 5/21 L, 4-9 at Mississippi State* Starkville, Miss. 5-10 College Classica & Minute Maid Park	4/9	L, 9-14	at Ole Miss*	Oxford, Miss.
4/12 W, 3-1 ULM% N. Little Rock, Ark, 4/14 L, 8-12 Florida* Fayetteville 4/15 L, 2-9 Florida* Fayetteville 4/16 L, 2-8 Florida* Fayetteville 4/19 W, 6-2 Creighton Fayetteville 4/22 W, 1-0 (10) at Kentucky* Lexington, Ky, 4/23 W, 2-0 (7) at Kentucky* Lexington, Ky, 4/23 L, 4-5 (7) at Kentucky* Lexington, Ky, 4/26 W, 7-6 (Mahoma State Fayetteville 4/30 U, 8-11 Fexas A&M* Fayetteville 5/1 L, 2-6 Italia 4 Missouri state Fayetteville 5/16 L, 4-7 at LSU* Baton Rouge, La. 5/16 L, 4-7 at LSU* Baton Rouge, La. 5/16 L, 4-7 Alabama* Fayetteville 5/15 L, 2-8 Missouri State Starkville, Miss. 5/19 L, 0-7 at Missosippi State* Starkville, Miss. 5/20 L, 1-5 at Mississippi State* Starkville, Miss. 6/21 L, 4-9 at Mississippi State* Starkville, Miss. 6/21	4/10	L, 7-8	at Ole Miss*	Oxford, Miss.
4/14 L, 8-12 Florida* Fayetteville 4/16 L, 2-9 Florida* Fayetteville 4/16 L, 2-8 Florida* Fayetteville 4/19 W, 6-2 Creighton Fayetteville 4/22 W, 10-0 (10) at Kentucky* Lexington, Ky 4/23 W, 2-0 (7) at Kentucky* Lexington, Ky 4/26 W, 7-6 Oklahoma State Fayetteville 4/30 W, 9-5 Texas A&M* Fayetteville 5/1 L, 2-6 Texas A&M* Fayetteville 5/3 L, 6-14 at Missouri State Springfield, Mo. 5/6 L, 4-5 at LSU* Baton Rouge, La. 5/7 L, 9-10 (10) at LSU* Baton Rouge, La. 5/8 L, 1-7 at LSU* Baton Rouge, La. 5/1 L, 2-8 Alabama* Fayetteville 5/1 L, 2-8 Missouri State Starkville, Miss. 5/1 L, 2-8 Mississippi State* Starkville, Miss. 5/17 <td>4/12</td> <td></td> <td>ULM% N</td> <td>I. Little Rock, Ark.</td>	4/12		ULM% N	I. Little Rock, Ark.
4/16 L.2-8 Florida* Fayetteville 4/19 W.6-2 Creighton Fayetteville 4/22 W.1-0 (10) at Kentucky* Lexington, Ky 4/23 W.2-0 (7) at Kentucky* Lexington, Ky 4/26 W.7-6 Oklahoma State Fayetteville 4/30 W.9-5 Texas A&M* Fayetteville 5/1 L.2-6 Texas A&M* Fayetteville 5/3 L. 6-14 at Missouri State Springfield, Mo 5/6 L.4-5 at LSU* Baton Rouge, La 5/8 L,1-7 at LSU* Baton Rouge, La 5/13 L,6-8 Alabama* Fayetteville 5/15 L,4-7 Alabama* Fayetteville 5/17 L,2-8 Missouri State* Starkville, Miss. 5/17 L,0-8 Alabama* Fayetteville 5/10 L,0-7 at Mississippi State* Starkville, Miss. 5/10 L,0-7 at Mississippi State* Starkville, Miss. 5/20	4/14	L, 8-12		
4/16 L.2-8 Florida* Fayetteville 4/19 W.6-2 Creighton Fayetteville 4/22 W.1-0 (10) at Kentucky* Lexington, Ky 4/23 W.2-0 (7) at Kentucky* Lexington, Ky 4/26 W.7-6 Oklahoma State Fayetteville 4/30 W.9-5 Texas A&M* Fayetteville 5/1 L.2-6 Texas A&M* Fayetteville 5/3 L. 6-14 at Missouri State Springfield, Mo 5/6 L.4-5 at LSU* Baton Rouge, La 5/8 L,1-7 at LSU* Baton Rouge, La 5/13 L,6-8 Alabama* Fayetteville 5/15 L,4-7 Alabama* Fayetteville 5/17 L,2-8 Missouri State* Starkville, Miss. 5/17 L,0-8 Alabama* Fayetteville 5/10 L,0-7 at Mississippi State* Starkville, Miss. 5/10 L,0-7 at Mississippi State* Starkville, Miss. 5/20	4/15	L, 2-9	Florida*	Fayetteville
4/19 W. 6-2 Creighton Fayetteville 4/22 W. 1-0 (10) at Kentucky* Lexington, Ky. 4/23 W. 2-0 (7) at Kentucky* Lexington, Ky. 4/23 W. 2-0 (7) at Kentucky* Lexington, Ky. 4/26 W. 7-6 Oklahoma State Fayetteville 4/30 W. 9-5 Texas A&M* Fayetteville 5/1 L. 2-6 Texas A&M* Fayetteville 5/3 L, 6-14 at Missouri State Springfield, Mo. 5/6 L, 4-5 at LSU* Baton Rouge, La. 5/7 L, 9-10 (10) at LSU* Baton Rouge, La. 5/8 L, 1-7 at LSU* Baton Rouge, La. 5/13 L, 6-8 Alabama* Fayetteville 5/14 L, 4-10 Alabama* Fayetteville 5/17 L, 2-8 Missouri State Starkville, Miss. 5/19 L, 0-7 at Mississippi State* Starkville, Miss. 5/20 L, 1-5 at Mississippi State* Starkville, Miss.	4/16		Florida*	Favetteville
4/22 W, 1-0 (10) at Kentucky* Lexington, Ky. 4/23 L, 4-5 (7) at Kentucky* Lexington, Ky. 4/23 L, 4-5 (7) at Kentucky* Lexington, Ky. 4/26 W, 7-6 Oklahoma State Fayetteville 4/30 L, 8-11 Texas A&M* Fayetteville 5/3 L, 6-14 at Missouri State Springfield, Mo. 5/6 L, 4-5 at LSU* Baton Rouge, La. 5/7 L, 9-10 (10) at LSU* Baton Rouge, La. 5/8 L, 1-7 at LSU* Baton Rouge, La. 5/13 L, 6-8 Alabama* Fayetteville 5/14 L, 4-10 Alabama* Fayetteville 5/17 L, 2-8 Missouri State Starkville, Miss. 5/18 L, 1-7 Alabama* Fayetteville 5/19 L, 0-7 at Mississippi State* Starkville, Miss. 5/20 L, 1-9 at Mississippi State* Starkville, Miss. 6/21 L, 4-9 at Mississippi State* Starkville	4/19	W. 6-2	Creighton	
4/23 W, 2-0 (7) at Kentucky* Lexington, Ky. 4/23 L, 4-5 (7) at Kentucky* Lexington, Ky. 4/26 W, 7-6 Oklahoma State Fayetteville 4/30 W, 9-5 Texas A&M* Fayetteville 5/3 L, 6-14 Texas A&M* Fayetteville 5/3 L, 6-45 at Missouri State Springfield, Mo. 5/6 L, 4-5 at LSU* Baton Rouge, La. 5/8 L, 1-7 at LSU* Baton Rouge, La. 5/13 L, 6-8 Alabama* Fayetteville 5/15 L, 2-7 Alabama* Fayetteville 5/17 L, 2-8 Missouri State* Starkville, Miss. 5/17 L, 2-8 Mississippi State* Starkville, Miss. 5/20 L, 1-5 at Mississippi State* Starkville, Miss. 5/21 L, 4-9 at Mississippi State* Starkville, Miss.				
4/23 L. 4-5 (7) at Kentucký* Lexington, Ky 4/26 W, 7-6 Oklahoma State Fayetteville 4/30 W, 9-5 Texas A&M* Fayetteville 5/3 L, 6-11 Texas A&M* Fayetteville 5/3 L, 6-14 at Missouri State Springfield, Mo. 5/6 L, 4-5 at LSU* Baton Rouge, La. 5/7 L, 9-10 (10) at LSU* Baton Rouge, La. 5/8 L, 1-7 at LSU* Baton Rouge, La. 5/13 L, 6-8 Alabama* Fayetteville 5/14 L, 4-10 Alabama* Fayetteville 5/17 L, 2-8 Missouri State Starkville, Miss. 5/17 L, 2-8 At Mississippi State* Starkville, Miss. 5/20 L, 1-5 at Mississippi State* Starkville, Miss. 5/21 L, 4-9 at Mississippi State* Starkville, Miss.				
4/26 W, 7-6 Oklahoma State Fayetteville 4/30 W, 9-5 Texas A&M* Fayetteville 5/1 L, 2-6 Texas A&M* Fayetteville 5/3 L, 6-14 at Missouri State Springfield, Mo. 5/6 5/6 L, 4-5 at LSU* Baton Rouge, La. 5/7 5/7 L, 9-10 (10) at LSU* Baton Rouge, La. 5/8 5/8 L, 1-7 Baton Rouge, La. 5/13 L, 6-8 Alabama* Fayetteville 5/13 L, 6-8 Alabama* Fayetteville Fayetteville 5/14 L, 4-10 Alabama* Fayetteville 5/17 L, 2-8 Missouri State Starkville, Miss. 5/20 5/20 L, 1-5 at Mississippi State* Starkville, Miss. 5/21 6/21 L, 4-9 at Mississippi State* Starkville, Miss. 5/21				
A/300 W, 9-5 Texas A&M* Fayetteville 4/30 L, 8-11 Texas A&M* Fayetteville 5/1 L, 2-6 Texas A&M* Fayetteville 5/3 L, 6-14 at Missouri State Springfield, Mo. 5/6 L, 4-5 at LSU* Baton Rouge, La. 5/8 L, 1-7 at LSU* Baton Rouge, La. 5/8 L, 1-7 Alabama* Fayetteville 5/13 L, 6-8 Alabama* Fayetteville 5/14 L, 4-10 Alabama* Fayetteville 5/15 L, 2-8 Missouri State Starkville, Miss. 5/17 L, 2-8 Mississippi State* Starkville, Miss. 5/20 L, 1-5 at Mississippi State* Starkville, Miss. 5/21 L, 4-9 at Mississippi State* Starkville, Miss.				
4/30 L, 8-11				
5/1 L, 2-6 Texas A&M* Fayetteville 5/3 L, 6-14 at Missouri State Springfield, Mo. 5/6 5/6 L, 4-5 at LSU* Baton Rouge, La. 5/7 5/7 L, 9-10 (10) at LSU* Baton Rouge, La. 5/13 5/8 L, 1-7 Baton Rouge, La. 5/13 L, 6-8 Alabama* Fayetteville 5/13 L, 6-8 Alabama* Fayetteville Fayetteville 5/14 L, 4-10 Alabama* Fayetteville Fayetteville 5/17 L, 2-8 Missouri State Starkville, Miss. 5/20 L, 6-7 at Mississippi State* Starkville, Miss. 5/20 L, 4-9 at Mississippi State* Starkville, Miss. 6/20 A- Houston College Classic at Minute Maid Park				
5/3 L. 6-14 at Missouri State Springfield, Mostor 5/6 L. 4-5 at LSU* Baton Rouge, La. 5/7 L. 9-10 (10) at LSU* Baton Rouge, La. 5/8 L. 1-7 at LSU* Baton Rouge, La. 5/13 L. 6-8 Alabama* Fayetteville 5/14 L. 4-10 Alabama* Fayetteville 5/15 L. 2-8 Missouri State Fayetteville 5/17 L. 2-8 Mississippi State* Starkville, Miss. 5/20 L. 1-5 at Mississippi State* Starkville, Miss. 5/21 L. 4-9 at Mississippi State* Starkville, Miss. ^- Houston College Classica at Minute Maid Park				
5/6 L, 4-5 at LSU* Baton Rouge, La. 5/7 L, 9-10 (10) at LSU* Baton Rouge, La. 5/8 L, 1-7 at LSU* Baton Rouge, La. 5/13 L, 6-8 Alabama* Fayetteville 5/15 L, 4-10 Alabama* Fayetteville 5/15 L, 2-8 Missouri State Tayetteville 5/19 L, 0-7 at Mississippi State* Starkville, Miss. 5/20 L, 1-5 at Mississippi State* Starkville, Miss. ^- Houston College Classica & Minute Maid Park				
5/7 L, 9-10 (10) at LSU* Baton Rouge, La. 5/8 L, 1-7 at LSU* Baton Rouge, La. 5/13 L, 6-8 Alabama* Fayetteville 5/14 L, 4-10 Alabama* Fayetteville 5/17 L, 2-8 Missouri State Fayetteville 5/19 L, 0-7 at Mississippi State* Starkville, Miss. 5/20 L, 1-5 at Mississippi State* Starkville, Miss. ^- Houston College Classic at Minute Maid Park				
5/8 L, 1-7 at LSU" Baton Rouge, La 5/13 L, 6-8 Alabama" Fayetteville 5/14 L, 4-10 Alabama" Fayetteville 5/15 L, 4-7 Alabama" Fayetteville 5/17 L, 2-8 Missouri State Fayetteville 5/19 L, 0-7 at Mississippi State* Starkville, Miss. 5/20 L, 1-5 at Mississippi State* Starkville, Miss. ^- Houston College Classica at Minute Maid Park				
5/13 L', 6-8 Alabama* Fayetteville 5/14 L, 4-10 Alabama* Fayetteville 5/15 L, 4-7 Alabama* Fayetteville 5/17 L, 2-8 Missouri State Fayetteville, Miss. 5/19 L, 0-7 at Mississippi State* Starkville, Miss. 5/20 L, 1-5 at Mississippi State* Starkville, Miss. 5/21 L, 4-9 at Mississippi State* Starkville, Miss. ^- Houston College Classica at Minute Maid Park				
5/14 L, 4:10 Alabama* Fayetteville 5/15 L, 4:7 Alabama* Fayetteville 5/17 L, 2:8 Missouri State Fayetteville 5/19 L, 0:7 at Mississippi State* Starkville, Miss. 5/20 L, 1:5 at Mississippi State* Starkville, Miss. 6/21 L, 4:9 at Mississippi State* Starkville, Miss. 6/22 A- Houston College Classic at Minute Maid Park				
5/15 L, 4-7 Alabama* Fayetteville 5/17 L, 2-8 Missouri State Fayetteville 5/19 L, 0-7 at Mississippi State* Starkville, Miss. 5/20 L, 1-5 at Mississippi State* Starkville, Miss. 5/21 L, 4-9 at Mississippi State* Starkville, Miss. ^- Houston College Classic at Minute Maid Park				
5/17 L, 2-8 Missouri State Fayetteville 5/19 L, 0-7 at Mississippi State* Starkville, Miss. 5/20 L, 1-5 at Mississippi State* Starkville, Miss. 5/21 L, 4-9 at Mississippi State* Starkville, Miss. ^-Houston College Classic at Minute Maid Park				
5/19 L, 0-7 at Mississippi State* Starkville, Miss. 5/20 L, 1-5 at Mississippi State* Starkville, Miss. 5/21 L, 4-9 at Mississippi State* Starkville, Miss. ^- Houston College Classic at Minule Maid Park				
5/20 L, 1-5 at Mississippi State* Starkville, Miss. 5/21 L, 4-9 at Mississippi State* Starkville, Miss. ^- Houston College Classic at Minute Maid Park				
5/21 L, 4-9 at Mississippi State* Starkville, Miss. ^- Houston College Classic at Minute Maid Park				
^ - Houston College Classic at Minute Maid Park				
			assıc at Minute Maid I	Park

- * SEC Game
- \$ Game played at AutoZone Park % Game played at Dickey-Stephens Park

ALL-TIME RESULTS ||

2017 (45-19; 18-11 2nd SEC West) Dave Van Horn

Dave van Horn			
Date	Result	Opponent	Location
2/17 2/18	W, 7-0 W, 5-1	Miami (Ohio)	Fayetteville
		Miami (Ohio)	Fayetteville Fayetteville
2/19 2/24	W, 11-1 W, 11-8	Miami (Ohio) Bryant	Fayetteville
2/25	W, 11-6 W. 13-7	Bryant	Fayetteville
2/26	W, 16-6	Bryant	Fayetteville
2/28		at Louisiana Tech	Ruston, La.
3/1	L, 3-4 W, 13-10	at Louisiana Tech	Ruston, La.
3/3	L, 0-3	vs. Arizona^	Frisco, Texas
3/4	W, 15-5	vs. Nebraska^	Frisco, Texas
3/5	L, 3-8	vs. Oklahoma State	 Frisco, Texas
3/7	W, 12-3	ULM	Fayetteville
3/8	W, 11-2	ULM	Fayetteville
3/10	W, 5-2	Rhode Island	Fayetteville
3/10	W, 3-2	Rhode Island	Fayetteville
3/12	L, 0-3	Rhode Island	Fayetteville
3/14	W, 3-2	Alcorn State	Fayetteville
3/15	W, 11-3	Alcorn State	Fayetteville
3/17	W, 3-1	Mississippi State*	Fayetteville
3/18	W, 5-4	Mississippi State*	Fayetteville
3/19	W, 6-1	Mississippi State*	Fayetteville
3/22	W, 5-2	New Orleans	Fayetteville
3/24	W, 9-2	at Missouri* at Missouri*	Columbia, Mo.
3/25 3/26	L, 2-7 W, 9-8	at Missouri*	Columbia, Mo. Columbia, Mo.
3/29	Cancelled	Grambling State	Fayetteville
3/31	W, 7-1	at Alabama*	Tuscaloosa, Ala.
4/1	L, 1-7	at Alabama*	Tuscaloosa, Ala.
4/2	W, 8-5	at Alabama*	Tuscaloosa, Ala.
4/5	W, 11-2	Grand Canyon	Fayetteville
4/5	W, 6-1	Grand Canyon	Fayetteville
4/7	W. 9-3	LSU*	Fayetteville
4/8	L. 8-10	LSU*	Fayetteville
4/9	L, 0-2	LSU*	Fayetteville
4/11	W, 12-4	at Missouri State	Springfield, Mo.
4/13	W, 14-4	Georgia*	Fayetteville
4/14	W, 5-4 (10)	Georgia*	Fayetteville
4/15	W, 11-3	Georgia*	Fayetteville
4/18	W, 16-7	Memphis	Fayetteville
4/19	W, 2-0		N. Little Rock, Ark.
4/21	L, 2-15	at Auburn*	Auburn, Ala.
4/22	W, 7-3	at Auburn*	Auburn, Ala.
4/23 4/25	L, 6-11 W, 6-5	at Auburn* vs. Kansas State%	Auburn, Ala. Kansas City, Mo.
4/27	L, 1-9	Ole Miss*	Fayetteville
4/28	L, 1-4	Ole Miss*	Fayetteville
4/28	W, 7-4	Ole Miss*	Fayetteville
5/4	L, 4-5	at Tennessee*	Knoxville, Tenn.
5/6	W, 2-0	at Tennessee*	Knoxville, Tenn.
5/12	W, 4-3	Vanderbilt*	Fayetteville
5/13	L, 2-6	Vanderbilt*	Fayetteville
5/14	W, 7-1	Vanderbilt*	Fayetteville
5/18	W, 6-4 (10)	Texas A&M* Coll	ege Station, Texas
5/19	L, 2-5	Texas A&M* Coll	ege Station, Texas
5/20	W, 8-0	Texas A&M* Coll	ege Station, Texas
5/25	L, 3-4	vs. Mississippi State	
5/25	W, 12-0 (7)	vs. Auburn&	Hoover, Ala.
5/26	W, 9-2	vs. Mississippi State	
5/27	W, 16-0 (7)	vs. Florida&	Hoover, Ala.
5/28	L, 2-4	vs. LSU&	Hoover, Ala.
6/2	W, 3-0	Oral Roberts#	Fayetteville
	1 4-5		
6/3	L, 4-5	Missouri State#	Fayetteville
6/3 6/4	L, 4-5 W, 4-3	Oral Roberts#	Fayetteville
6/3	L, 4-5		

- 6/5 L, 2-3 MISSOURI STATE# *- Frisco College Classic at Dr. Pepper Ballpark *- SEC Game %- Game played at Kauffman Stadium &- SEC Tournament #- NCAA Fayetteville Regional

Date Result

2018 (48-21; 18-12 T-1st SEC West) Dave Van Horn

Location

Opponent

2/16	W, 14-2	Bucknell	Fayetteville
2/17	W, 32-4	Bucknell	Fayetteville
2/18	W, 3-1	Bucknell	Fayetteville
2/21	W, 1-0	vs. Arizona@	San Diego, Calif.
2/23	L, 4-3	vs. Cal Poly [^]	San Diego, Calif.
2/24	W, 5-2	at San Diego State^	San Diego, Calif.
2/25	L, 7-6	at San Diego^	San Diego, Calif.
2/28	W, 18-1	Dayton	Fayetteville
3/1	W, 11-0	Dayton	Fayetteville
3/2	W, 4-0	USC	Fayetteville
3/3	L, 3-1	USC	Fayetteville
3/4	W, 7-6 (8)	USC	Fayetteville
3/9	W, 7-2	Kent State	Fayetteville
3/9	L, 10-4	Kent State	Fayetteville
3/11	W, 11-4	Kent State	Fayetteville
3/13	W, 13-4	Texas	Fayetteville
3/14	W, 7-5	Texas	Fayetteville
3/16	W, 9-4	Kentucky*	Fayetteville
3/17	W, 14-2	Kentucky*	Fayetteville
3/17	W, 16-9	Kentucky*	Fayetteville
3/21	L, 6-3	at Charlotte	Charlotte, N.C.
3/23	W, 6-3	at Florida*	Gainesville, Fla.
3/24	L, 17-2	at Florida*	Gainesville, Fla.
3/25	L, 5-4	at Florida*	Gainesville, Fla.
3/27	W, 8-7	at Memphis#	Memphis, Tenn.
3/29	W, 6-4	at Ole Miss*	Oxford, Miss.
3/30	L, 5-4	at Ole Miss*	Oxford, Miss.
3/31	L, 11-10	at Ole Miss*	Oxford, Miss.
4/3	W, 10-9 (10)	ULM	Fayetteville
4/4	W, 4-0	ULM	Fayetteville

4/6	W, Z-I	Auburn*	Fayetteville
4/7	W, 13-2	Auburn*	Fayetteville
4/8	W, 5-4	Auburn*	Fayetteville
4/10	W, 7-6	Grambling State& N	. Little Rock, Ark.
4/12	L, 3-2	South Carolina*	Fayetteville
4/14	W, 2-0	South Carolina*	Fayetteville
4/14	W, 3-0	South Carolina*	Fayetteville
4/17	W, 11-7	Missouri State	Fayetteville
4/20	L, 6-5	at Mississippi State*	Starkville, Miss.
4/21	L, 5-3	at Mississippi State*	Starkville, Miss.
4/21	L, 7-5	at Mississippi State*	Starkville, Miss.
4/24	W, 5-1	Texas Tech	Fayetteville
4/27	W, 7-3	Alabama*	Fayetteville
4/28	W, 7-4	Alabama*	Fayetteville
4/29	W, 9-7	Alabama*	Fayetteville
5/4	W, 5-4	at LSU*	Baton Rouge, La.
5/5	L, 6-4	at LSU*	Baton Rouge ,La.
5/6	L, 7-5	at LSU*	Baton Rouge, La.
5/11	W, 9-3	Texas A&M*	Fayetteville
5/12	W, 3-1	Texas A&M*	Fayetteville
5/13	W, 6-3	Texas A&M*	Fayetteville
5/17	W, 8-6	at Georgia*	Athens, Ga.
5/18	L, 8-7 (10)	at Georgia*	Athens, Ga.
5/19	L, 3-2	at Georgia*	Athens, Ga
5/23	W, 13-8	vs. South Carolina\$	Hoover, Ala
5/25	W, 8-2	vs. Florida\$	Hoover, Ala
5/26	L, 2-1	vs. LSU\$	Hoover, Ala
6/1	W, 10-2	Oral Roberts!	Fayetteville
6/2	W, 10-2	Southern Miss!	Fayetteville
6/3	W, 4-3	Dallas Baptist!	Fayetteville
6/9	W, 9-3	South Carolina+	Fayetteville
6/10	L, 8-5	South Carolina+	Fayetteville
6/11	W, 14-4	South Carolina+	Fayetteville
6/17	W, 11-5	vs. Texas%	Omaha, Neb.
6/20	W, 7-4	vs. Texas Tech%	Omaha, Neb.
6/22	W, 5-2	vs. Florida%	Omaha, Neb.
6/26	W, 4-1	vs. Oregon State%	Omaha, Neb.
6/27	L, 5-3	vs. Oregon State%	Omaha, Neb.
6/28	L, 5-0	vs. Oregon State%	Omaha, Neb.
@ - G	ame played at	Tony Gwynn Stadium (Sa	an Diego Calif)

∆uhurn*

Favetteville


- Game played at Tony Gwynn Stadium (San Diego, Calif.)
 Tony Gwynn Legacy Tournament (San Diego, Calif.)
 SEC Game

4/6 W 2-1

- * St. Game
 # Game played at AutoZone Park (Memphis, Tenn.)
 & Game played at Dickey-Stephens Park (NLR, Ark.)
 \$ SEC Tournament (Hoover, Ala.)
 ! NCAA Fayetteville Regional
 + NCAA Fayetteville Super Regional
 % College World Series



In one of the wildest and most memorable games in Razorback history, Arkansas was on the brink of elimination in the 2017 NCAA Fayetteville Regional against Missouri State. After enduring a 9 p.m. start and multiple rain delays, the Hogs and Bears played into the wee hours of the morning, finishing well after 3 a.m. Junior Jared Gates' go-ahead home run in eighth inning was enough to force a regional-deciding game, which was played later that day.



MEDIA INFORMATION || A

GAME CREDENTIALS

Members of the media should contact John Thomas to request individual game credentials for Razorback home games. Credential requests should be made no later than noon (CT) the day before the scheduled contest and should be directed by e-mail to John Thomas. Credential requests for away games should be made to the communications contact of the home team. Only fully accredited personnel directly involved in the coverage of the game will be admitted. Credentials are non-transferable.

INTERVIEW POLICIES

Please direct all requests for interviews with coaches and players to John Thomas. For home SEC weekends, Coach Dave Van Horn will hold his weekly press conference on Thursday with players and assistant coaches available prior to Van Horn. On road SEC weekends, Coach Van Horn will hold his weekly press conference on Wednesday with players and assistant coaches available prior to Wednesday's practice. Players are not available for interviews on gamedays, except for post-game interviews. Post-game press conferences are held in the indoor batting cages located down the third base line. Coach Van Horn and two or three most requested Razorback players will address the media. In the event of a doubleheader, the only Arkansas player available between games for interviews is the starting pitcher of game one. The Arkansas clubhouse is off limits to the media at all times.

E-MAIL UPDATES

Members of the media may request to be added to the Arkansas communications baseball e-mail group. Subscribers will receive game notes, game stories and other information. To subscribe, send a request to John Thomas. Please identify yourself and your organization in your request as this service is only available to members of the media.

GAMEDAY MEDIA SERVICES

The Arkansas communications staff provides scorecards, rosters, updated statistics and results for each team in the Baum Stadium press box prior to home games. Box scores, play-by-play and any postgame notes are disseminated approximately 10 minutes after the conclusion of the game. An Associated Press-style game story is also produced by the communications office. Members of the media may request these stories be sent to their organization via e-mail by contacting a member of the communications office.

WIRELESS INTERNET

The Baum Stadium press box is equipped with wireless internet for use by the media. Media members should log on to the "UARK Media" network by using the password "RazorBack\$10."



ARKANSAS ATHLETIC COMMUNICATIONS

The University of Arkansas athletic communications office is located on the second floor of the Broyles Athletic Center on North Razorback Road with office hours from 8 a.m. to 5 p.m., Monday through Friday. You can often reach us after hours by phone, but if not, please leave a message on our voice mail system.

Office: 479-575-2751 | Fax: 479-575-7481 | Press Box: 479-575-6622

Mailing Address Razorbacks Communications P.O. Box 7777 Fayetteville, AR 72702-7777

Overnight Address University of Arkansas Razorbacks Communications Broyles Athletic Center 350 N Razorback Road Fayetteville AR 72701

GAMEDAY LIVE STATS

Live in-game stats will be provided at http://arkansas.statbroadcast.com.

FACILITIES/PARKING

The Arkansas baseball team conducts all games at Baum Stadium at George Cole Field. Baum Stadium is located just off Razorback Road south of Martin Luther King, Jr., Boulevard. There is space for media parking on game day. Only cars with a parking credential will be allowed access to the parking lot.

PHOTOGRAPHERS

No cameras are allowed on the Baum Stadium playing surface during games. Photographers are encouraged to use the photo wells at the end of each dugout and behind home plate.



A

|| RAZORBACK SPORTS PROPERTIES

For the 28th consecutive season, every pitch of the Arkansas baseball season can be heard on the Razorback Sports Network from IMG College. The network spans the state of Arkansas and can also be heard in neighboring states as well as across the globe via the internet.

The Razorback Baseball Radio Network is one of the largest collegiate baseball radio networks in the nation. With more than 20 affiliates, Razorback baseball games are never more than a dial away no matter where an Arkansas fan resides.

Phil Elson begins his fifth season as the play-by-play announcer for the Razorbacks. Named the 2009 and 2018 Arkansas Sportscaster of the Year, Elson has 19 years of professional baseball broadcasting experience, including 14 seasons as the Director of Broadcasting and Media Relations for the Arkansas Travelers, the AA affiliate of the Los Angeles Angels.

Bubba Carpenter begins his second season as the radio analyst for the Razorbacks. A three-time All-Southwest Conference player and four-year letterwinner for the Hogs from 1988 to 1991. Carpenter was part of an Arkansas team that reached the 1989 College World Series and he was a member of three NCAA Tournament teams (1988-90). He is still scattered in the Razorback records book, tied for fourth all-time with 121 walks and tied for 10th with 13 career triples. Carpenter finished his career with a .332 batting average, 195 hits, 141 runs, 10 home runs and 119 RBI.



Phil Elson Play-by-Play



Bubba Carpenter Analyst



David Shoemaker RSP General Manager



IMG

sports · entertainment · media

2019 RAZORBACK BASEBALL SPORTS NETWORK AFFILIATES

ZUI9 RAZUKBAU	K RAZERALL ZAOKIZ NEIM	OKK AFFILIATES
Arkadelphia	KYXK-FM	106.9
Conway	KASR-FM	92.7
Crossett	KAGH-FM	104.9
El Dorado	KELD-FM	106.5
Fayetteville	KQSM-FM	92.1
Forrest City	KXJK-AM	950
Fort Smith	KHGG-FM	103.1
Fort Smith	KHGG-AM	1580
Glenwood	KWXI-FM	98.9
Glenwood	KWXI-AM	670
Helena	KFFA-AM	1360
Helena	KFFA-FM	103.1
Норе	KXAR-AM	(SEC Games) 1490
Little Rock	KABZ-FM	103.7
Marshall	KBCN-FM	104.3
Mena	KTTG-FM	96.3
Prescott	KTPA-AM	(SEC Games) 1370
Rogers	KURM-AM	790
Rogers	KURM-FM	100.3
Russellville	KARV-AM	610
Russellville	KARV-FM	101.3
Stuttgart	KWAK-FM	105.5
Texarkana, Texas	KKTK-AM	1400



SOUTHEASTERN CONFERENCE |





GREG SANKEY Commissioner



BEN BEATYAssistant Director of Communications

The SEC led all conferences with three representatives in the 2018 College World Series. Florida made its 12th trip to the College World Series and fourth in a row, while Mississippi State reached the CWS for the 10th time and first time since 2013, and NCAA runner-up Arkansas made its ninth trip to Omaha and first since 2015.

- The SEC has now sent 61 teams to the College World Series since 1990. LSU has been to Omaha 15 times in that stretch, Florida 12 times, Mississippi State and South Carolina six times, Georgia and Arkansas five times, while Alabama, Tennessee and Vanderbilt have been three times each, Auburn twice and Texas A&M once as a member of the Southeastern Conference.
- SEC teams have won 11 of the last 29 national championships, with LSU winning six (1991, 1993, 1996, 1997, 2000, 2009), South Carolina winning two (2010, 2011), Florida taking home the title last year, Vanderbilt in 2014 and Georgia claiming the 1990 title. The SEC has finished runner-up 11 times in that span: 1997, 2002, 2005, 2008, 2011, 2012, 2013, 2014, 2015, 2017 and 2018.
- With Arkansas reaching the CWS Championship Series, the SEC has had a team in the College World Series final in 10 of the last 11 years.
- At least one SEC team played in 13 of the 16 College World Series games in 2018.
- For the second consecutive year, the SEC tied its own national record with six teams in the NCAA Super Regionals. Six SEC teams also reached the Super Regionals in 2004. No other conference had more than two representatives in the Super Regionals.
- The SEC led all conferences with its 10 selections to the NCAA Tournament.
- Four SEC schools were selected as NCAA Regional host sites and were among eight national seeds Florida, Ole Miss, Arkansas and Georgia.
- Florida won the SEC regular season title, while Ole Miss claimed the SEC Tournament crown.
- Total attendance for the SEC Tournament was 144,086, which is second most all-time. The championship game on May 27 between Ole Miss and LSU drew 14,126 fans, which is the fourth largest crowd in any SEC Tournament game.
- SEC teams combined for a 302-95 (.761) non-conference record, which is best among all conferences.
- Year after year, the SEC is the leader in college baseball attendance. In 2018, for the eighth consecutive year, the SEC's institutions drew more than 2 million fans, with a nation-leading attendance total of more than 2.2 million fans. The SEC averaged more than 4,800 fans per game in 2018. The SEC and its member schools own virtually all regular season, conference tournament, NCAA Regional and Super Regional attendance records, and the top-four national attendance leaders were all from the SEC (LSU, Ole Miss, Arkansas and South Carolina).
- Seven SEC student-athletes were selected on the first day of the Major League Baseball Draft. Auburn's Casey Mize was taken as the No. 1 overall pick by the Detroit Tigers. Florida's Jonathan India (fifth) and Brady Singer (18th) and Ole Miss' Ryan Rolison (22nd) were also selected in the first round. The SEC led all conferences with 38 players chosen in the first 10 rounds and 99 players selected overall.
- A total of 38 student-athletes wore the SEC Graduate Patch during the 2018 SEC Baseball Tournament.
- 2018 Major League Baseball All-Star Game rosters included five players from SEC institutions.

SEC Members

University of Alabama
University of Arkansas
Auburn University
University of Florida
University of Georgia
University of Kentucky
Louisiana State University
University of Mississippi
Mississippi State University
University of Missouri
University of South Carolina
University of Tennessee
Texas A&M University
Vanderbilt University

Conference Office

2201 Richard Arrington Blvd. North Birmingham, AL 35203

Switchboard: 205-458-3000 Media Relations: 205-458-3010 Baseball Contact: Ben Beaty

Fax: 205-458-3030

Web site: www.secsports.com

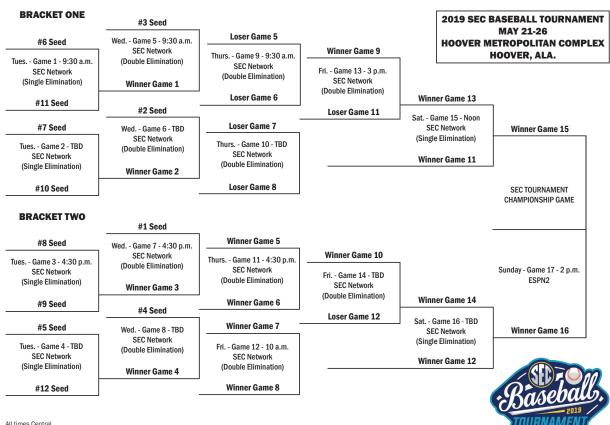






2019 SEC TOURNAMENT

May 21-26 | Hoover Metropolitan Stadium | Hoover, Ala.



The second game of each session will begin approximately 30 minutes after the conclusion of the first game.

TV Network designations subject to change.

UNIVERSITY OF ARKANSAS ||



DR. JOSEPH E. STEINMETZ | CHANCELLOR


Dr. Joseph E. Steinmetz became the sixth chancellor of the University of Arkansas on January 1, 2016.

Among his priorities as chief executive officer are advancing student success, creating more need-based scholarships, growing graduate programs, and continuing to advance diversity. To that end, Dr. Steinmetz oversaw the establishment of the University's 8 Guiding Priorities, which have led to new programs and initiatives like the Advance Arkansas scholarship program and the Chancellor's Discovery and Innovation Fund, as well as increased investments in research and commercialization.

His support for the arts also helped facilitate the creation of a School of Art through a \$120 million gift from the Walton Family Charitable Support Foundation. He continues to meet with a broad range of stakeholders across the state to advocate for public education and to learn how they can work together for the common goal of strengthening the flagship.

A nationally respected behavioral neuroscientist, Dr. Steinmetz was recognized in 1996 by the National Academy of Sciences for his contributions to the fields of experimental psychology and neuroscience. In 2012 he was named an AAAS Fellow.

Dr. Steinmetz earned his bachelor's and master's degrees at Central Michigan University and his doctorate at Ohio University. He and his wife, Sandy, have two sons and five grandchildren.



GERALD JORDAN | FACULTY ATHLETICS REPRESENTATIVE

Gerald Jordan, associate professor of journalism, worked 25 years for metropolitan daily newspapers before he joined the U of A faculty. His appointment as the faculty athletics representative marks a return to his start as a student covering the Razorbacks.

As his predecessor, Dr. Sharon Hunt, Jordan is an Arkansas alumnus and he becomes only the fourth U of A faculty member to fill this position. Chancellor Joe Steinmetz appointed Jordan to be the faculty member who certifies the eligibility of student-athletes and will be the university's faculty representative to the NCAA and the Southeastern Conference.

Jordan graduated from the University of Arkansas in 1970 with a degree in journalism, and earned his master's degree in journalism at Northwestern University in 1971. He is a 1982 Nieman Fellow at Harvard University.

Jordan began his career as a sports reporter for The Kansas City Star, where he subsequently wrote editorials and was a TV columnist. He wrote editorials for The Boston Globe. At The Philadelphia Inquirer, Jordan was a reporter, a Washington correspondent and worked as an editor in several departments before joining the journalism faculty. He returned to The Inquirer as an editor for 15 summers. He also worked two summers on News21, a national investigative journalism project at the Walter Cronkite School, Arizona State University.

Jordan has been an innovative teacher, developing the Digital Media Lab, a semester block of journalism courses designed to provide intensive teaching and training for a limited number of students in a realistic multimedia news environment. He also helped create the Lemke Journalism Project, which has brought minority high school students interested in journalism to the university for the past 18 years. He was awarded the 2017 Barry Bingham Sr. Fellowship, presented by the American Society of News Editors. The award is given in recognition of an educator's outstanding efforts to encourage students of color in the field of journalism.

Jordan served as president of the Arkansas Alumni Association Board of Directors, and he is the founding leader of two alumni societies for U of A graduates.

He received the UofA's Silas Hunt Legacy Award in 2010, and a Lifetime Achievement Award from the Northwest Arkansas Martin Luther King Jr. Planning Committee.

He was also the first faculty member to receive the university's national award as Volunteer of the Year.

As the U of A faculty athletics representative Jordan will work closely with the athletics department, be involved with the student-athlete advisory council, in addition to attending SEC and NCAA meetings.

| UNIVERSITY OF ARKANSAS

UNIVERSITY OF ARKANSAS LEADERSHIP

The Board of Trustees of the University of Arkansas serve as the institution's governing body. The board is comprised of 10 trustees representing each of the state's four congressional districts. The president is the chief executive officer of the University of Arkansas System and reports to the Board of Trustees. Each campus has a chancellor as its chief executive officer, reporting directly to the president.





Joseph E. Steinmetz Chancellor

Mark Waldrip Chairman Moro (2020)



John Goodson Vice Chairman Texarkana (2021)



BOARD OF TRUSTEES

Morril Harriman Secretary Little Rock (2024)



Kelly Eichler Assistant Secretary Little Rock (2026)

A MESSAGE FROM CHANCELLOR STEINMETZ

Razorback baseball fans are some of the best you'll find anywhere – ranking in the top five nationally in attendance for more than a decade. Your consistent support has helped Coach Van Horn's teams advance to NCAA Tournament play for 16 of the last 17 years, including coming within one out of winning the College World Series last year. Baum Stadium at George Cole Field is one of the nation's finest college baseball facilities and I always look forward to seeing it full of cheering Razorback fans.


At the University of Arkansas, we're extremely proud of Razorback athletics and our student athletes. Our athletics department is perennially recognized as being among the top 25 departments in the country - and was ranked number one last year among schools with 19 or fewer sports.

Our student athletes are having similar success in the classroom, maintaining a cumulative departmental GPA of 3.0 or better for 18 consecutive semesters. Even better, 90 percent of Razorback student-athletes who exhausted their athletics eligibility graduated last year. In fact, a program record 131 student-athletes graduated - almost double the number from just a decade ago.

I am very proud of the fact that our student athletes excel in academics as well as in athletics – and you should be proud, too. After all, you're helping to make it happen.

On behalf of the entire University of Arkansas family, thank you for your passionate support of the Razorbacks. We couldn't do it without you.

Go Hogs! Joseph E. Steinmetz Chancellor



David H. Pryor Fayetteville (2019)



Stephen Broughton, M.D. Pine Bluff (2022)



C.C. "Cliff" Gibson III Monticello (2023)



Sheffield Nelson Little Rock (2025)



Tommy Boyer Fayetteville (2027)



Steve Cox Jonesboro (2028)

UNIVERSITY OF ARKANSAS CAMPUS LEADERSHIP FAYETTEVILLE EXECUTIVE COMMITTEE

Joseph E. Steinmetz

Chancellor

Randy Massanelli

Vice Chancellor for Governmental Relations

Mark Power

Vice Chancellor for University Advancement

Yvette Murphy-Erby

Vice Chancellor for Diversity & Inclusion

Daniel Sui

Vice Chancellor for Research & Innovation

James S. Coleman

Provost and Executive Vice Chancellor for Academic Affairs

Stacy Leeds

Vice Chancellor for Economic Development

Chris McCo

Vice Chancellor for Finance & Administration

Marcia Overby

Associate Vice Chancellor for Administration

Hunter Yurachek

Vice Chancellor for Intercollegiate Athletics

Charles Robinson

Vice Chancellor for Student Affairs

Laura Jacobs

Associate Vice Chancellor and Chief of Staff

Bill Kincaid

Associate General Counsel

HUNTER YURACHEK || 🔥

In his first full year as vice chancellor and director of athletics at the University of Arkansas, Hunter Yurachek has made the most of his time since Chancellor Joseph Steinmetz announced him as vice chancellor and director of athletics on Dec. 4, 2017

Shortly after his arrival in Fayetteville, Yurachek introduced a program wide strategic plan that focused on fostering student-athlete success and centered on achieving the program's mission of building Razorbacks/Champions for Life. Thanks to the dedicated efforts of Razorback student-athletes, coaches, administrators, Razorback Foundation members and fans, results are already being realized on and off the field.

In the 2018 spring semester, Razorback student-athletes earned a record-tying 3.25 GPA and 282 student-athletes secured a spot on the department honor roll. In addition, nearly 125 Razorback student-athletes added their name to Senior Walk as graduates of the University of Arkansas.

Arkansas tied a program record with a No. 16 finish in the 2017-18 Learfield Sports Directors Cup, a program that ranks the nation's most successful intercollegiate athletics programs. Arkansas finished first in the nation in the rankings among schools with 19 or fewer sports.

In 2017-18, Arkansas captured four SEC championships (men's and women's cross country, women's indoor track, women's golf), including the school's first SEC crown in women's golf. The Razorbacks earned three top-five national finishes including national championship runner-up finishes at the 2018 NCAA Women's Indoor Track and Field Championships and the 2018 College World Series. Four Arkansas student-athletes earned individual national championships in 2017-18.

Since taking his leadership role within Razorback Athletics, Yurachek has traveled the state for a series of meet and greets to hear from Arkansans on what the Razorback program means to them. It is all part of building a solid foundation for fulfilling the program' vision – To Be the Best.

Yurachek came to Arkansas from the University of Houston where he served as the vice president for athletics. Prior to Houston, Yurachek served as Director of Athletics at Coastal Carolina University, where Coastal won 29 Big South Conference championships. Yurachek was named Under Armor FCS Athletic Director of the Year in 2014. He has also worked at the University of Akron, the University of Virginia, Western Carolina University, Vanderbilt University and Wake Forest University.

In Yurachek's first two years at Houston, the Cougars' sport programs eclipsed 225 points in the Learfield Directors' Cup in back-to-back years for the first time in department history, securing top-three finishes in The American Athletic Conference both years. The Cougars improved to second in 2016-17 after finishing third in 2015-16.

The feat was bolstered in 2016-17 by 11 of 17 programs qualifying for NCAA postseason competition. Houston's programs combined for a league-leading five American Conference team championships and 22 American Conference individual titles.

The postseason had a Houston flair as the men's 4x100-meter relay of John Lewis



The Yurachek family (I-r): Brooks, Jennifer, Hunter, Ryan, and Jake.



III, Mario Burke, Jacarias Martin and Cameron Burrell claimed an NCAA National Championship, while Burrell claimed silver at both the NCAA Indoor (60-meter dash) and Outdoor (100-meter dash) Championships. At home, the Houston baseball program was selected to host an NCAA Regional for the fourth time in program history and the second time in the last three years.

The success was not limited to the field of play, however, as UH student-athletes opened the fall semester with a record 96 student-athletes on the Dean's List. That record was short lived as 109 student-athletes earned Dean's List honors in the spring semester. Houston student-athletes combined for the highest spring GPA (2.95), highest cumulative GPA following a spring semester (2.93) and the highest average hours passed in a spring semester (14.1) in department history.

Twelve of 17 sport programs recorded a GPA of 3.0 or higher, while 75 student-athletes completed their graduation requirements. Three programs, men's cross country, women's cross country and women's golf each earned the NCAA's Public Recognition Award ranking among the top 10 percent in the nation in academic progress rate scores.

The 2016-17 year also saw the continuation of an aggressive facilities plan as construction began on the \$60 million renovation of the Fertitta Center, the football indoor practice facility and a baseball player development center and clubhouse with more than \$85 million of projects all privately funded.

In his first year in the role, Houston recorded its highest finish in the Learfield Directors' Cup since 1999-2000 and its second-highest finish in school history with 296.5 points to finish 73rd nationally.

The 2015-16 academic year saw the Houston football program capture The American Athletic Conference Championship and a Chick-fil-A Peach Bowl win over Florida State, the Houston men's track & field program win The American Indoor and Outdoor Championships and the Houston women's golf program claim an American Championship in only its second year with a full team. In addition, the men's basketball program returned to the NCAA postseason for the 29th time in program history and the men's golf program advanced to the NCAA Championships for the third straight year.

All of the athletic achievements occurred while UH student-athletes recorded the second-best fall GPA, 2.91, and second-best spring GPA, 2.87, in athletic department history while placing a record 88 student-athletes on the University's Dean's Honor List in the spring.

Yurachek led the Houston Athletics fundraising charge with a record amount \$5.2 million in private donations to the Athletics general scholarship fund in the 2014-15 fiscal year. Focused on improving the student-athlete experience, Yurachek has also led a department that unveiled the completed Guy V. Lewis Development Center for the Houston men's and women's basketball programs, Carolyn and Ron Yokubaitis Field at Carl Lewis International Track & Field Complex, one of the nation's largest collegiate baseball video boards, a renovated Houston football locker room and a short game facility for the Houston men's and women's golf programs.

Named by Chancellor Dr. Renu Khator as Chair for a campus-wide steering committee established to oversee the grand opening events for the \$128 million

A

|| HUNTER YURACHEK

TDECU Stadium, Yurachek assisted in the cultivation, solicitation and securing of a 10-year, \$15 million-naming rights agreement for TDECU Stadium with the per year value ranking in the top ten nationally for collegiate venue naming rights agreements.

Yurachek was instrumental in the national search and hiring of football and men and women's basketball head coaches (Tom Herman, Kelvin Sampson, Ronald Hughey) while overseeing the development and implementation of a \$500,000 remodeling project to the men and women's basketball locker rooms.

He served as liaison with an architectural design firm on the plans for the \$25-million Guy V. Lewis Development Center as well as overseeing the development and implementation of a \$500,000 facility enhancement to the Athletics/Alumni Center, including the addition of Cougar Cafe, a student-athlete nutrition center.

Yurachek came to Houston after serving four years as Director of Athletics at Coastal Carolina University where he oversaw a department featuring 18 men's and women's NCAA Division I sport programs. A testament of his vision, Yurachek was named the 2014 Under Armour FCS Athletic Director of the Year in May of 2014.

Under Yurachek's leadership, the Chanticleers won a total of 29 Big South Championships (both regular season and tournament championships), made 30 NCAA appearances and finished a program-best 79th in the 2012-13 Learfield Director's Cub.

During Yurachek's time of leadership, Coastal hosted an NCAA Baseball Regional; NCAA Baseball Super Regional; NCAA Division I Football championship contests in 2010 and '13; and NCAA Men's Soccer Championship matches in 2011, '12 and '13, as well as winning a competitive bid to host the VisitMyrtleBeach.com Men's and Women's Big South Basketball Championships in 2013, 2014 and 2015, sponsored by the Myrtle Beach Area Chamber of Commerce.

Coastal Carolina student-athletes posted a 3.028 grade point average (GPA) for the fall 2013 semester and saw its overall GPA rise from 3.053 to 3.108. Of the 434 student-athletes, 253 – or 58.3 percent – posted a GPA between 4.0 and 3.0, including 28 who earned President's List (4.0 GPA for the semester) and an additional 117 who earned Dean's List recognition. Further breakdown shows that 125 of the 175 women student-athletes (71.4 percent) posted a GPA between 4.0 and 3.0, while 128 of the 259 men (49.4 percent) accomplished the feat.

In addition, during Yurachek's tenure Coastal Carolina student-athletes earned:

- · 363 All-Big South honors
- 31 All-Big South Player of the Year honors along with 13 Big South Freshman of the Year honors
- · 28 All-America honors
- 11 Big South Scholar-Athlete of the Year honors in their respective sports
- 5 Academic All-America honors
- 4 national postgraduate scholarships

• 3 Big South Conference Christenberry Awards for Academic Excellence With all the success, the Coastal Carolina department operated within a balanced budget during Yurachek's tenure, thanks to his zero-budget initiative and the unprecedented revenues generated since his arrival with his restructuring of the external relations department. In his first year, the department revenue was at \$560,000, including \$316,000 in ticket sales and sponsorships at \$250,000. After the 2012-13 year, revenue came in at \$1.4 million, thanks to \$549,000 in ticket sales and \$600,000 in sponsorships.

Since 2010, the Department of Athletics added women's lacrosse; launched Champions for Life, a life skills enhancement program for student-athletes; signed a five-year \$1.1 million contract with an athletic apparel provider; established the Letterwinners Association; successfully completed NCAA Cycle 3 Recertification; and has been featured on the front page of the sports section of USA Today with the headline reading "Coastal Carolina Piles up Sports Success."

Also during Yurachek's tenure, several major projects that supported intercollegiate athletics totaling more than \$250 million were included in the University's in ongoing capital improvements across the campus.

The HTC Center opened in 2012 and is the home for Coastal Carolina's men's and women's basketball and women's volleyball programs – as well as the three-year home to the Big South Men's and Women's Basketball Championships. In addition, Adkins Field House, the Boni Belle Baseball/Softball Hitting & Practice Facility, the Will Garland Academic Enhancement Center and the Richard M. Ward MD Sports Performance Center were completed and dedicated while the \$10.2 million Baseball/Softball complex was completed in 2014. Yurachek also secured a 12-court tennis facility and a student-athlete training table facility.

Prior to his appointment at Coastal Carolina University, Yurachek was executive senior associate athletics director at the University of Akron. He led and managed the Zips' external relations unit, which included marketing and promotions, media relations, ticket operations, development (Z-Fund), video operations and merchandising.

In addition, he was the sport administrator for men's basketball, men's golf and women's golf and worked closely with the football program.

Yurachek has also held various athletics administration leadership positions at the University of Virginia, Western Carolina University, Vanderbilt University and Wake Forest University.

He earned his bachelor's degree in business management at Guilford College in 1990, where he was a four-year letter winner in basketball.

He earned his master's degree in sports administration from the University of Richmond in 1994. Hunter and his wife Jennifer have three sons, Ryan, Jake and Brooks.



ATHLETICS ADMINISTRATION ||





HUNTER YURACHEK Vice Chancellor & Director of Athletics



JULIE CROMER **PEOPLES** Deputy AD External Engagement & Administration



JON FAGG Deputy AD Student-Athlete Experience



CLAYTON **HAMILTON** Deputy AD/Internal Engagement, Finance & Capital Projects



CHRIS POHL Senior Associate AD Guest Experience & **Event Management**



DERITA RATCLIFFE Senior Associate AD Student-Athlete Experience



KEVIN TRAINOR Senior Associate AD **Public Relations**



MATT TRANTHAM Senior Associate AD Capital Projects Facility Maintenance Grounds & Equipment



Senior Associate General Counsel for Athletics



PETE HEIM Associate AD Ticket Sales



JUSTIN MALAND Associate AD **Facilities**



ELVIS MOYA Associate AD Marketing & Community Outreach



KYLE PARKINSON Associate AD Communications



FELECIA SAINE Associate AD Academics



TRACEY STEHLIK Associate AD Compliance



JULIE CAIN Assistant AD **Event Management**



J.T. GEREN Assistant AD Marketing & Revenue Generation



MICHELLE GLOVER Assistant AD **Broadcast Services**



WILL LANDRETH Assistant AD Compliance



SCOTT SARGENT Assistant AD **Faclities**



TAYLOR MCGILLIS Assistant AD **Brand Development**



LACY NEEDHAM Assistant AD **Business Operations**



ANDREW ROBERTS Assistant AD Finance

A || HEAD COACHES



Dave Van Horn Baseball 17th Season



Mike Anderson Men's Basketball 8th Season



Mike Neighbors Women's Basketball 2nd Season



Chris Bucknam Men's Cross Country/ Track & Field 11th Season



Lance Harter Women's Cross Country/ Track & Field 29th Season



Chad Morris Football 1st Season



Brad McMakin Men's Golf 13th Season



Shauna Taylor Women's Golf 12th Season



Mark Cook Gymnastics 17th Season



Colby Hale Women's Soccer 7th Season



Courtney Deifel Softball 4th Season



Neil Harper Swimming & Diving 3rd Season



Andy Jackson Men's Tennis 6th Season



Courtney Steinbock Women's Tennis 1st Season



Jason Watson Volleyball 3rd Season

BASEBALL SUPPORT STAFF || A





Corey Wood Athletic Trainer



Blaine Kinsley Strength & Conditioning



Kelly Moore Administrative Assistant Camp Coordinator



Zach Barr Video Coordinator



Mark Taylor Equipment



Chris Arnold Orthopedic Physician



Ramon Ylanan Team Physician



Britta DeLay Academics



Roy Jacobson **Event Management**



John Thomas Communications



Jimmy Sanchez Marketing



A.J. Enloe Graphic Design

|| RAZORBACK FOUNDATION



ABOUT THE FOUNDATION

The mission of The Razorback Foundation, Inc., is to support the athletic endeavors of the University of Arkansas Razorbacks. The Foundation assists Razorback student-athletes by providing financial support for scholarships, facilities and various programs that enable them to realize their dreams of achieving a quality college education while participating in athletics on a nationally competitive level. Razorback Athletics is one of a handful of NCAA Division I Athletic Departments in the nation that is financially self-sustaining and requires no UA student fees revenue or taxpayer support.

HOW TO INVEST IN RAZORBACK STUDENT-ATHLETES AND RAZORBACK ATHLETICS Annual Fund

Annual Fund memberships begin with a contribution as small as \$50. Annual Fund gift(s)* may be designated to Football, Men's Basketball, Baseball, Men's Olympic Sports and/or Women's Sports. Gifts from each sport are combined to determine your member classification. To see a full list of membership levels and benefits, please visit RazorbackFoundation.com.

Capital Campaign Gifts

Capital Campaign offts help develop and sustain the Athletic Department of the University of Arkansas by providing world-class athletic facilities such as the existing plans for the Baseball Performance Center, the Track High-Performance Center and renovations to the Randal Tyson Track Center.

Additionally, the Foundation offers other ways to support Razorback student-athletes and Razorback Athletics, including: -Collegiate Membership -Young Alumni Membership

- -Matching Gift Programs -Real Estate/Securities Gifts

*Due to a change in federal tax law, Annual Fund gifts associated with season ticket purchases are no longer tax-deductible. Please note that the Razorback Foundation does not provide tax or legal advice; we encourage you to consult your tax or legal counsel with questions.

THE BASEBALL PERFORMANCE CENTER
The Baseball Performance Center (BPC), an approximately 40,000+ square foot baseball clubhouse facility will provide student-athletes with a state-of-the-art locker room, team room, weight room, training room, meeting rooms, nutrition space, player and pitching development spaces and in-venue batting cages. The BPC will be constructed behind the right field corner of Baum Stadium, connecting it with the current west concourse and providing new premium viewing areas for games.

The total project cost of the Baseball Performance Center is currently estimated to be \$20-25 million.

Fans interested in joining the Razorback Foundation Annual Fund or supporting the Baseball Performance Center are encouraged to contact the Razorback Foundation at (479) 443-9000 or gohogs@razorbackfoundation.com.



SCOTT VARADY Executive Director & General Counsel



BILLYE VETETO Chief Financial Officer



JOHN MATSKO Senior Associate Director



MARVIN CASTON Senior Director of Development



MICA STROTHER Senior Director of Development



KASSIDIE BLACKSTOCK Director of Strategic Communications and Stewardship



COLTON PRIMM Associate Director of Development



NORM DeBRIYN Director of Development



LEAH MACMOYLE Member Relations Specialist



DEAN WEBER Assistant Director of Development



ANNA KAY HILBURN Assistant Director of Development



CASSY JULICH Special Events Coordinator



JACKIE ROLLINS Member Relations/ Assistant to the **Executive Director**



CHARLOTTE FAUCETTE Member Relations



DEBBIE SCOGGIN Member Relations



JULIA WOODS Member Relations



IT MEANS MORE

The control of the co



IT JUST MEANS MORE.



DRAFT PICKS EARNED MORE THAN

IN SIGNING BONUSES

2018

BLAINE KNIGHT

2015

ANDREW BENINTENDI

2013

RYNE STANEK

2010

ZACK COX

2010

BRETT EIBNER

2010

DREW SMYLY

2007

NICK SCHMIDT

2019 ARKANSAS BASEBALL SCHEDULE



☐ Home Games (Baum Stadium | Fayetteville, AR)

6:30 PM

NsU 6:30 PM

G 6:30 PM 25

3:00 PM

* SEC Game

+ North Little Rock, AR (Dickey-Stephens Park) All times are CT and subject to change

SEC Tournament (Hoover, AL) | May 21-26 NCAA Regionals | May 31-June 3 NCAA Super Regionals | June 7-10 College World Series (Omaha, NE) | June 14-26

31

23

30

29

2:00 PM

6:30 PM

f 🔰 🞯 | @RazorbackBSB

26

27

28