

NSAS RAZORBAC

GAME 28 • Kentucky • Feb. 26, 2019 • 8 pm (CT)/ 9 pm (ET) • Lexington, Ky. / Rupp Arena (23,000) • SEC Network

GAME INFORMATION

TV: **SEC Network**

2018-19

OVERALL: 14-13

NOVEMBER

9 Fri. vs. Texas #

12 Mon. UC Davis +

18 Sun. Indiana+

21 Wed. Montana State +

5 Wed. at Colorado State

8 Sat. Western Kentucky

23 Fri. UT Arlington +

DECEMBER

15 Sat. vs. UTSA!

19 Wed. Georgia Tech

22 Sat. Texas State

28 Fri. Austin Peay

5 Sat. at Texas A&M *

15 Tues. at #3 Tennessee *

26 Sat. at #13 Texas Tech % Lubbock, Texas

19 Sat. at #18 Ole Miss *

JANUARY

9 Wed. Florida *

23 Wed. Missouri*

29 Tues. Georgia *

FEBRUARY

2 Sat. at #19 LSU

5 Tues. Vanderbilt *

12 Tues. at Missouri *

20 Wed. at Auburn*

MARCH

APRIL

23 Sat. Texas A&M *

26 Tues. at #4 Kentucky *

2 Sat. Ole Miss * <>

6 Wed. at Vanderbilt *

9 Sat. at South Carolina *

16 Sat. Mississippi State *

12 Sat. LSU*

1 Sat. FIU

SEC: 5-9

Karl Ravech, Jimmy Dykes, Laura Rutledge

RADIO: Razorback/IMG Sports Network

Chuck Barrett and Matt Zimmerman

SCHEDUL

SATELLITE: XM (385), Internet (976)

LIVE STATS: https://ukathletics.com/sidearmstats/mbball/summary

(all times Central)

Home: 10-6

Home: 3-4

Bud Walton Arena

North Little Rock

Bud Walton Arena

Baton Rouge, La.

Columbia, S.C.

Columbia, Mo.

Auburn, Ala.

Lexington, Ky.

Bud Walton Arena

Bud Walton Arena

Bud Walton Arena

Bud Walton Arena

Nashville, Tenn.

Knoxville. Tenn.

Oxford, Miss

(2-5)

College Station, Texas SEC

(3-5)

Ft. Bliss (El Paso, TX) ESPN

(4-1)

(5-2)

Road: 3-6

Road: 2-5

SEC+

ESPN

SEC+

SEC+

SEC+

SEC

SEC

SEC

SEC+

SEC

SEC

SEC

SEC

FSPN2

ESPNU

SEC

SEC

SEC

SEC

SEC

SEC

SEC

SEC

SEC

ESPNU

ESPN2

Fort Collins, Colo. CBS Sports Net W

Neutral: 1-1

(OT) L 71 73

W 73 72

W 90 68

81 58

78 60

W 121 89

98 74

67

L 77 78

79

L 65 69

73 70

76 65

73 71

87 106

72 60

90 89

69 66

65 77

L 67 77

L 56 79

L 80 87

8:00 pm

Noon

TBD

7:30 pm

L 78 79

L 67 84

1 64 67

W 70 60

L 51 57

(OT) L 88 94

L

W

THE MATCHUP

ARKANSAS RAZORBACKS Overall: 14-13 5-9 SEC

Head Coach: Mike Anderson (Tulsa '82)

At Arkansas: 165-99 (8th Yr) • Overall: 365-197 (17th Yr)



#4 KENTUCKY WILDCATS

Overall: 23-4 12-2 SEC

At UK: 298-68 (10th Yr) • Overall: 742-208 (27th Yr)



Versus Kentucky

This will be the 43rd meeting between Arkansas and Kentucky. The Wildcats own a 31-11 advantage in the series, including a 27-11 advantage since Arkansas joined the SEC for the 1991-92 season. Kentucky is also 14-3 versus the Razorbacks in games played in Lexington.

One of those three Razorback wins in Lexington came under head coach Mike Anderson on Feb. 27, 2014, a 71-67 overtime win. Of the 11 Arkansas wins over Kentucky, three have come in the Mike Anderson era. (Anderson is 3-7 versus the Wildcats as Arkansas head coach.)

Of the 38 previous SEC meetings between the schools, eight have been at the SEC Tournament. More specifically, six have been in the championship game (1995, '99, '07, '08, '15 and '17).

SEC Leaders Since 2011-12

Since Mike Anderson took over at Arkansas for the 2011-12 season (including 27 games this season):

^ The SEC top 5 in total wins are 1. Kentucky (234), 2. Florida (192), 3. ARKANSAS (165), 4. Ole Miss (160) and 5. Tennessee (160).

^ The top 5 in SEC only wins are 1. Kentucky (109), 2. Florida (92), 3. Tennessee (78), 4. ARKANSAS (75) and 5. Ole Miss (74).

ARKANSAS and Kentucky are the only two teams in the league to finish .500 or better in SEC play each of the last six years (2013-18). Since Anderson's arrival at Arkansas for the 2011-12 season, Kentucky and Arkansas are two of 10 schools in the NCAA with 120 home wins over the span. Kentucky leads the NCAA with 133 home wins (2011-12 season to present) and ARKANSAS is tied for ninth with 120.

Over the last seven years, the SEC leaders in NCAA appearances have been 1. Kentucky (6), 2. Florida (5), 3. ARKANSAS (3) and Vanderbilt (3).

In the eight years of the Anderson era with the Razorbacks, Kentucky (7), ARKANSAS (2) and Florida (2) are the only three teams to play in the SEC Championship game more than once.

Last Time Out for Razorbacks

Texas A&M used an 8-0 run inside the final five minutes to pull away from Arkansas and the Aggies held on for an 87-80 victory over the Razorbacks Saturday night at Bud Walton Arena.

A tight game through the first 35 minutes, Arkansas was down three (67-64) with 4:42 left before the Aggies' 8-0 run to take an 11-point lead with 2:28 left - the first double-digit lead of the game. The Razorbacks fouled down the stretch to extend the game and got to within six twice but could not get any closer.

Texas A&M out-rebounded the Razorbacks 35-25 and made 25 free throws on 34 attempts, compared to 15-of-21 by the Razorbacks. While Arkansas shot 47.6 percent from the field, A&M made 58.3 percent of its field goals.

The Aggies were led by Savion Flagg and Wendell Mitchell. The duo scored 22 and 20 points, respectively, while Josh Nebo scored 14 and TJ Starks had 11.

Daniel Gafford, who was 5-of-5 from the field in the second half, recorded his ninth double-double of the season, scoring 23 points and grabbing 13 rebounds. Isaiah Joe added 20 while Mason Jones contributed 11.

Other Notes From A&M Game

76.3

OFF

78.3

.445

OFF

FG%

.480

.324

OFF

3PT%

Arkansas' starters were Desi Sills (G) - Isaiah Joe (G) - Jalen Harris

.662

OFF

COMPARING TI

16.1

ASSTS

PER GM

4.9

BLKS

PER GM

4.9

34.5

REBS

/GM

KENTUCKY SERIES:

• Overall:	Ark trails	11-31
SEC ONLY:	Ark trails	11-27
At Home:	Series Tied	7-7
• At UK:	Ark trails	3-14
• At Neutral:	Ark trails	1-10

LAST TIME THEY MET:

Kentucky 8	7
Arkansas7	2
Feb. 20, 2018 - Bud Walton Area	

FAYETTEVILLE - Arkansas could not hold on to its early lead as the Razorbacks fell to Kentucky, 87-72.

Arkansas came out swinging and used an 11-0 run right out of the gate. Kentuck clawed its way back and eventually took the lead. However, Arkansas rebounded and would tie it at half, 43-43.

With 13:16 left in the game, Arkansas led 61-56 after a pull-up three in transition by Anton Beard. However, the Wildcat answered with a 25-5 run over the next eight-plus minutes to take their largest lead of the night at 81-66. During the span, Arkansas went 7:43 without a made basket. Arkansas missed 10 of its last 12 shots of the game, including a streak of seven straight.

Arkansas blocked seven shots including four by Daniel Gafford, and only committed nine turnovers.

L, 42-67

.425

OPP

FG%

.403

73.9

OPP

64.9

SERIES RESULTS

1945-46 at Kentucky

1948-49	5 6 8 9 9 9 9 8 9 8 9 7 7 7 7 7 7 7 7 7 7 7
3/25/78 vs #1 Kentucky (Final4) W, 59- 1/25/92 at #8 Kentucky W, 105- 2/10/93 at #4 Kentucky (SEC) L, 81- 2/09/94 at #4 Kentucky (SEC) L, 78- 1/29/95 ws #3 Kentucky (SEC) (bt) L, 93- 2/11/96 at #2 Kentucky (SEC) (ct) L, 93- 2/11/96 at #2 Kentucky L, 73- 3/9/96 vs #3 Kentucky L, 73- 1/17/98 at #2 Kentucky L, 73- 1/17/98 vs #1 Kentucky L, 73- 1/17/98 vs #1 Kentucky L, 73- 1/17/98 vs #1 Kentucky L, 73- 1/17/99 vs #1 Kentucky (SEC) L, 74- 1/20/99 ws #1 Kentucky (SEC) L, 74- 1/20/99 vs #14 Kentucky (SEC) L, 63- 1/20/01 at #11 Kentucky (SEC) L, 66- 1/10/01 vs #16 Kentucky (SEC) W, 86- 1/25/01 ws #16 Kentucky (SEC) L, 74- 1/20/92 vs #16 Kentucky (SEC) L, 63- 1/20/01 vs #16 Kentucky (SEC) L, 63- 1/20/01 vs #16 Kentucky (SEC) L, 74- 1/20/99 vs #14 Kentucky (SEC) L, 64- 1/20/02 at #11 Kentucky L, 66- 1/20/03 ut #12 Kentucky L, 78- 1/20/04 ut #12 Kentucky L, 78- 1/20	68.9.9.8.9.9.8.9.7.7.7.7.7.7.7.7.7.7.7.7.
1/25/92 at #8 Kentucky W, 105- 2/10/93 #2 Kentucky W, 105- 3/13/93 at #4 Kentucky (SEC) L, 81- 2/09/94 at #4 Kentucky (SEC) L, 78- 1/29/95 #5 Kentucky (SEC) L, 78- 1/29/95 #5 Kentucky (SEC) (c) L, 94- 3/12/95 vs #3 Kentucky (SEC) (c) L, 79- 3/19/96 vs #3 Kentucky L, 79- 3/9/96 at #2 Kentucky L, 79- 3/9/97 ws #1 Kentucky L, 73- 1/17/98 at #6 Kentucky (c) L, 74- 2/20/99 #6 Kentucky (SEC) L, 74- 2/20/99 vs #14 Kentucky (SEC) L, 74- 2/20/99 vs #14 Kentucky (SEC) L, 63- 2/26/00 at #11 Kentucky (SEC) L, 63- 3/10/01 vs #16 Kentucky U, 78- 3/10/01 vs #15 Kentucky L, 78- 2/23/02 at #12 Kentucky L, 59-	899899898977777
2/10/93	99899898977777
3/13/93 at #4 Kentucky (SEC) L, 81- 2/09/94 at #4 Kentucky W, 90- 3/12/94 vs #10 Kentucky (SEC) L, 78- 2/12/95 vs #3 Kentucky (SEC) (ot) L, 93- 2/11/96 at #2 Kentucky L, 79- 3/9/96 vs #1 Kentucky L, 75- 1/26/97 #3 Kentucky L, 73- 1/17/98 vs #1 Kentucky L, 75- 1/17/98 vs #1 Kentucky L, 73- 3/07/98 vs #6 Kentucky (SEC) L, 74- 2/20/99 vs #14 Kentucky (SEC) L, 74- 2/26/00 at #11 Kentucky L, 66- 3/10/00 vs #16 Kentucky (SEC) W, 86- 3/10/01 vs #16 Kentucky (SEC) L, 63- 3/10/01 vs #16 Kentucky L, 78- 1/23/02 at #12 Kentucky L, 78- 2/19/03 #2 Kentucky L, 50-	9899898977777
2/09/94 at #4 Kentucky W, 90-3/12/94 vs #10 Kentucky (SEC) L, 78-1/29/95 ws #3 Kentucky (SEC) (ct) L, 93-3/19/96 vs #3 Kentucky L, 75-3/9/96 vs #1 Kentucky L, 75-1/26/97 #3 Kentucky L, 75-1/79/80 vs #1 Kentucky L, 75-1/79/80 vs #1 Kentucky L, 75-1/79/99 vs #1 Kentucky L, 75-1/79/99 vs #1 Kentucky L, 75-1/79/99 vs #16 Kentucky (SEC) L, 74-1/79/99 vs #14 Kentucky (SEC) L, 74-1/79/90 vs #16 Kentucky W, 74-3/10/100 vs #16 Kentucky L, 66-3/10/100 vs #16 Kentucky W, 82-1/79/100 vs #15 Kentucky L, 78-1/79/100 vs	89988977777
3/12/94 vs #10 Kentucky (SEC) L, 78-1/29/95 #5 Kentucky W, 94-3/12/95 vs #3 Kentucky (SEC) (of) L, 93-1/196 at #2 Kentucky L, 79-3/9/96 vs #1 Kentucky L, 75-1/26/97 #3 Kentucky L, 73-1/17/98 at #6 Kentucky (of) L, 77-3/07/98 vs #7 Kentucky (SEC) L, 74-2/20/99 vs #16 Kentucky (SEC) L, 74-2/20/99 vs #16 Kentucky (SEC) L, 63-2/26/00 at #11 Kentucky (SEC) L, 63-3/10/00 vs #16 Kentucky (SEC) W, 86-2/25/01 #13 Kentucky L, 68-2/23/02 at #12 Kentucky L, 59-2/19/03 #2 Kentucky L, 59-2/19/03	99898897777
1/29/95 #5 Kentucky W, 94 3/12/95 s #3 Kentucky (SEC) (ot) L, 93 2/11/96 at #2 Kentucky L, 79 1/16/97 #3 Kentucky L, 75 1/17/98 at #6 Kentucky (SEC) (ot) L, 77 3/07/98 s #3 Kentucky (SEC) L, 74 2/20/99 #6 Kentucky (SEC) L, 74 2/20/90 at #11 Kentucky (SEC) L, 63 2/26/00 at #11 Kentucky (SEC) W, 86 3/10/01 vs #16 Kentucky W, 22 3/10/01 vs #15 Kentucky L, 78 2/23/02 at #12 Kentucky L, 58 2/19/03 #2 Kentucky L, 59	9989897777
3/12/95 vs #3 Kentucky (SEC) (ot) L, 93- 2/11/96 at #2 Kentucky L, 75- 3/9/96 vs #1 Kentucky L, 75- 1/16/97 #3 Kentucky (bt) L, 73- 1/17/98 vs #1 Kentucky (bt) L, 73- 3/07/98 vs #7 Kentucky (SEC) L, 74- 2/20/99 vs #14 Kentucky (SEC) L, 63- 3/10/00 vs #16 Kentucky (SEC) W, 86- 3/10/01 vs #16 Kentucky W, 82- 3/10/01 vs #15 Kentucky W, 82- 3/10/01 vs #15 Kentucky L, 78- 2/23/02 at #12 Kentucky L, 50-	989897777
2/11/96 at #2 Kentucky L, 79-3/9/96 vs #1 Kentucky L, 75-1/26/97 #3 Kentucky L, 75-1/26/97 at #6 Kentucky (ot) L, 77-3/07/98 vs #7 Kentucky (SEC) L, 74-2/20/99 #6 Kentucky (SEC) L, 74-2/26/00 at #11 Kentucky (SEC) L, 63/10/00 vs #16 Kentucky (SEC) W, 86-2/25/01 #13 Kentucky (SEC) W, 86-2/25/01 #13 Kentucky L, 78-2/23/02 at #12 Kentucky L, 58-2/19/03 #2 Kentucky L, 59-2/19/03 #2 Kentucky L, 78-2/19/03 #2 Kentucky L, 59-2/19/03 #2 Kentucky L, 59-2/19/03 #2 Kentucky L, 78-2/19/03 #2 Kentucky L, 59-2/19/03	8 9 8 8 9 7 7 7 7
3/9/96 vs #1 Kentucky L, 75- 1/26/97 #3 Kentucky L, 73- 1/17/98 at #6 Kentucky (0;) L, 77- 3/07/98 vs #7 Kentucky (SEC) L, 74- 2/20/99 #6 Kentucky (SEC) L, 63- 2/26/00 at #11 Kentucky (SEC) L, 63- 2/25/01 ws #16 Kentucky (SEC) W, 86- 2/25/01 ws #15 Kentucky L, 63- 2/23/02 at #12 Kentucky L, 59- 2/19/03 #2 Kentucky L, 59-	9 8 8 9 7 7 7 7
1/26/97 #3 Kentucky L, 73- 1/17/98 at #6 Kentucky (ot) L, 77- 3/07/98 vs #7 Kentucky (SEC) L, 74- 3/07/99 vs #14 Kentucky (SEC) L, 63- 2/26/00 at #11 Kentucky (SEC) W, 86- 3/10/00 vs #16 Kentucky (SEC) W, 86- 3/10/01 vs #16 Kentucky W, 82- 3/10/01 vs #15 Kentucky L, 78- 2/23/02 at #12 Kentucky L, 58- 2/19/03 #2 Kentucky L, 50-	-8 -9 -7 -7 -7 -7
1/17/98 at #6 Kentucky (ot) L, 77- 3/07/98 vs #7 Kentucky (SEC) L, 74- 2/20/99 #6 Kentucky (SEC) L, 63- 2/26/00 at #11 Kentucky (SEC) L, 63- 3/10/00 vs #16 Kentucky (SEC) W, 86- 3/10/01 vs #15 Kentucky W, 82- 3/10/01 vs #15 Kentucky L, 78- 2/23/02 at #12 Kentucky L, 50- 2/19/03 #2 Kentucky L, 50-	8 -7 -7 -7 -7
1/17/98	8 -7 -7 -7 -7
2/20/99	-7 -7 -7 -7
3/07/99 vs #14 Kentucky (SEC) L, 63 2/26/00 at #11 Kentucky L, 66 3/10/00 vs #16 Kentucky (SEC) W, 86 2/25/01 #13 Kentucky W, 82 3/10/01 vs #15 Kentucky L, 78 2/23/02 at #12 Kentucky L, 58 2/19/03 #2 Kentucky L, 50	-7 -7 -7
2/26/00 at #11 Kentucky L, 66-3/10/00 vs #16 Kentucky (SEC) W, 86-2/25/01 #13 Kentucky W, 82-3/10/01 vs #15 Kentucky L, 78-2/23/02 at #12 Kentucky L, 58-2/19/03 #2 Kentucky L, 50-	-7 -7 -7
3/10/00 vs #16 Kentucky (SEC) W, 86- 2/25/01 #13 Kentucky W, 82- 3/10/01 vs #15 Kentucky L, 78- 2/23/02 at #12 Kentucky L, 50- 2/19/03 #2 Kentucky L, 50-	-7 -7
2/25/01 #13 Kentucky W, 82 3/10/01 vs #15 Kentucky L, 78 2/23/02 at #12 Kentucky L, 58 2/19/03 #2 Kentucky L, 50	-7
3/10/01 vs #15 Kentucky L, 78- 2/23/02 at #12 Kentucky L, 58- 2/19/03 #2 Kentucky L, 50-	
2/23/02 at #12 Kentucky L, 58 2/19/03 #2 Kentucky L, 50-	-8
2/19/03 #2 Kentucky L, 50-	_
	٠Ī
2/10/04 -1 40 /1	6
2/18/04 at #9 Kentucky L, 56-	-7
1/29/05 #6 Kentucky L, 67-	6
1/29/06 at Kentucky L, 76-	-7
2/03/07 #24 Kentucky L, 74-	8
2/23/08 at Kentucky L, 58-	6
2/14/09 Kentucky L, 63-	-7
1/23/10 at #2 Kentucky L, 70-	1(
2/23/11 #22 Kentucky (ot) W, 77	-7
1/17/12 at #2 Kentucky L, 63-	8
3/02/13 Kentucky W, 73-	6
1/14/14 #13 Kentucky (ot) W, 87-	8
2/27/14 at #17 Kentucky (ot) W, 71-	6
2/28/15 at #1 Kentucky L, 67-	8
3/15/15 vs #1 Kentucky (SEC) L, 63-	
1/21/16 #23 Kentucky L, 66-	
1/07/17 at #6 Kentucky L, 71-	.g
3/12/17 vs #8 Kentucky (SEC) L, 65-	
2/20/18 Kentucky L, 72-	8

9 Sat. Alabama* **Bud Walton Arena** SEC 5:00 pm 13-17 SEC Tournament ^ Nashville, Tenn. SEC/ESPN **TBD** 20-23 NCAA 1st-2nd Rds TBD **TBD** TBD 27-31 **NCAA Regionals** TBD TBD **TBD**

Minneapolis, Minn. CBS **NCAA Final Four**

BOLD - Home Game * - SEC Game # - ESPN Armed Forces Classic (Fort Bliss) + - Hardwood Showcase I - Verizon Arena % - Big 12/SEC Challenge

^ - Bridgestone Arena \$ - U.S. Bank Stadium - 25th Anniversary of 1994 National Championship Celebration





-4.0

REB

MARGIN

+9.6

1.2

ASST-TO

RATIO

1.1

8.1

STEALS

PER GM

6.4





MIKE ANDERSON **HEAD COACH • TULSA '82** CAREER NUMBERS

At Arkansas: 165-99 (8 Years)

2018-19 **»** 14-13

2017-18 23-12 (NCAA First Round) 26-10 (NCAA Second Round) 2016-17

2015-16 » 16-16

2014-15 » 27-9 (NCAA Third Round)

2013-14 » 22-12 (NIT Second Round)

2012-13 » 19-13 2011-12 18-14

At Missouri: 111-57 (5 Years)

2010-11 » 23-11 (NCAA Second Round) 2009-10 » 23-11 (NCAA Second Round) 2008-09 » 31-7 (NCAA Elite Eight)

2007-08 » 16-16

2006-07 » 18-12

At UAB: 89-41 (4 Years)

2005-06 » 24-7 (NCAA First Round)

2004-05 » 22-11 (NCAA Second Round) 2003-04 » 22-10 (NCAA Sweet 16, C-USA Co-Champs)

2002-03 » 21-13 (NIT Quarterfinals)

Overall Record 365-197 (17th Year)

• 8TH SEASON AS ARKANSAS HEAD COACH

• 17TH SEASON AS HEAD COACH OVERALL

25TH SEASON AT ARKANSAS OVERALL

IT'S A NUMBERS GAME

Postseason Tournaments

1 2 3 4 5 6 7 8 9 10 11

20-Win Seasons

1 2 3 4 5 6 7 8 9 10 11

NCAA Tournaments

123456789

30-Win Seasons



Losing Seasons



PERSONAL INFO

Born: Dec. 12, 1959

Hometown: Birmingham, Ala. Alma Mater: Tulsa (1982)

Wife: Marcheita

Children: Darcheita, Michael Jr., Yvonne

Date Named Head Coach at Arkansas: March 23, 2011

CONSISTENCY

Head coach Mike Anderson is one of just four current Division I coaches with 15-plus years of head coaching experience and zero losing seasons. He is the only coach to accomplish the feat at three different programs.

Coach	Schools	<u>Yrs</u>
Roy Williams	Kansas/UNC	30
Tom Izzo	Michigan State	23
Mark Few	Gonzaga	18
Mike Anderson	UAB/Missouri/Arkansas	16

Razorback Nation welcomed home one of its own on March 23, 2011, when Mike Anderson was named the 12th head men's basketball coach in Arkansas history. Charged with bringing back the winning tradition that was synonymous with the Razorback program throughout the '80s and '90s, Anderson has accomplished that and is in his eighth season at Arkansas – 17th as a head coach.

Anderson has brought Arkansas back national relevance by leading the Razorbacks to back-to-back NCAA Tournament berths and postseason appearances in four of the last five years. The Razorbacks won 49 games over the 2016-17 and 2017-18 seasons, rank among the top three in league wins over the last six seasons and the Hogs are one of just two teams in the SEC to finish with a .500 winning percentage or better in league play over the last six years. This success has helped Arkansas' last two recruiting classes rank among the nation's top 25, snagging seven of the top eight players in the state over the span.

During his first seven seasons at Arkansas, Anderson produced a 156-88 record and is the first head coach in program history to win 18 or more games in each of his first four years. Anderson has also re-established Bud Walton Arena as one of the toughest places to play and brought excitement back to the tradition-rich program. Since his return to Fayetteville, the Razorbacks rank among the NCAA top 10 in home victories in the country with 120.

The success on-and-off the court has translated into great fan support as Arkansas has ranked among the top 25 in national attendance each of the last seven years, including No. 10 in 2017-18. Also, in August of 2018, Anderson was honored by the Burlsworth Foundation for this contributions to the state.

» Five Arkansas players have earned SEC Academic Honor Roll recognition each of the last five years.

» Arkansas has had 19 players graduate since May 2014, averaging nearly four graduates per year.

» During the last five years, men's basketball has earned 22 SEC All-Academic honors, including seven in 2015-16.



PLAY HARD ACT RIGHT

#FASTEST40

		ONE /
(G) - Daniel Gafford	l (F) - Gabe	Osabuohien (F). It was

the first time for this starting five. Desi Sills and Gabe Osabuohien earn their first respective starts. Isaiah Joe pulled down a career-high six rebounds. Joe was also a career-best 8-of-9 from the line. With two 3-pointers, Joe moved to fifth on the single-season list for 3's made with 83. Pat Bradley also made 93 in 1998

Daniel Gafford had his second-best career rebounding effort, getting 13. Gafford and Joe combined to collect 19 of the team's 25 rebounds. Gafford also blocked three shots to move into a tie for sixth on the school's all-time

Mason Jones had a team-best four assists. It was the

Who is the only player in the SEC to rank among the top

^ GAFFORD (1st w/ .8.9 rpg, 1st w/ /663 FG%, 4th w/ 2.0

bpg, 5th w/ 16.6 ppg, 1st w/ 2.9 off rpg, 2nd w/ 6.1 def rpg).

Daniel Gafford is one of just two players in the NCAA

to shoot at least 60 percent from the field and average

at least 15.0 points, 8.0 rebounds and 2.0 blocked shots.

Daniel Gafford is one of just four players in the NCAA

to shoot 60 percent from the field while averaging over

Gafford ranks fifth in the NCAA in field goal percentage

· The Naismith Memorial Basketball Hall of Fame announced on Feb. 8 that Arkansas sophomore Daniel

Gafford is one of 10 candidates for the 2019 Kareem

The annual honor in its fifth year recognizes the top

Also making the top 10 list are 2018-19 Razorback opponents Nico Carvacho (Colorado State) and Charles

Gafford Makes Kareem Abdul-Jabbar Top 10

Abdul-Jabbar Center of the Year Award.

centers in men's college basketball.

Bassey (Western Kentucky).

8.9 rpa

8.3 rpg

66.3% FG 16.6 ppg

6283% FG 17.4 ppg

68.3% FG 21.6 ppg

68.4% FG 16.5 ppg

16.6 ppg

16.5 ppg

2.0 blks

31 hlks

8.9 rpg

8.9 rpg

8.8 rpg

8.3 rpg

eighth time he has led the team in assists. Pop Quiz (CliffsNotes answer is Gafford) Daniel Gafford is putting together some of the best stats

in the SEC this season. How good you ask? Who leads the SEC in field goal percentage?

3 in both offensive and defensive rebounds? ^ GAFFORD (1st w/ 2.9 off. rebs and 2nd w/ 6.1 def. rebs.) Who is the only player in the SEC to rank among the SEC

^ GAFFORD (5th w/ 16.6 ppg and 1st w/ 8.9 rpg) Who is the only player in the SEC to rank among the SEC top 5 in scoring, rebounding and blocked shots? ^ GAFFORD (5th w/ 16.6 ppg, 1st w/ 8.9 rpg, 5th w/ 2.0 bpg) Who is the only player to rank among the SEC top 5 - much less the top 10 - in rebounding, field goal percentage, scoring, blocked shots, offensive rebounds

Who leads the SEC in rebounding?

top 5 in scoring and rebounding?

and defensive rebounds?

Daniel Gafford, Arkansas 66.3% FG

Brandon Clarke, Gonzaga

15 points and eight rebounds.

Daniel Gafford, Arkansas

Brandon Clarke, Gonzaga

Matt Rafferty, Furman

Zion Williamson, Duke

(.663)

68.4% FG

Gafford on the National Scene

and 1999.

list, now with 130.

^ GAFFORD (.663)

^ GAFFORD (8.9)

2018-19 RAZORBACKS							
No.	Name	Pos.	Yr.	Ht.	Wt.	Hometown	High School/Previous School
0	Desi Sills	G	Fr.	6-2	196	Jonesboro, Ark.	Jonesboro HS
1	Isaiah Joe	G	Fr.	6-5	167	Fort Smith, Ark.	Fort Smith Northside HS
2	Adrio Bailey	F	Jr.	6-6	222	Campti, La.	Lakeview HS
3	Khalil Garland	G	R-Fr.	6-5	198	Little Rock, Ark.	Parkview Magnet HS
4	Emeka Obukwelu	F	Jr.	6-8	222	Plano, Texas	West Plano HS / UT-Tyler
5	Jalen Harris	G	R-So.	6-2	166	Wilson, N.C. Wor	d of God Christian Acad. / New Mexico
10	Daniel Gafford	F	So.	6-11	233	El Dorado, Ark.	El Dorado HS
11	Keyshawn Embery-Simpson	G	Fr.	6-3	202	Midwest City, Okla.	IMG Academy (Fla.)
12	Ty Stevens	G	So.	6-2	180	Republic, Mo.	Republic HS
13	Mason Jones	G	So.	6-5	207	Desoto, Texas Trip	le A Academy / Connors State College
15	Jonathan Holmes	G	Jr.	5-10	190	Columbia, III.	Columbia HS
22	Gabe Osabuohien	F	So.	6-8	221	Toronto, Canada	Southwest Christian Academy (Ark.)
23	Ibrahim Ali	F	Fr.	6-10	244	Maumelle, Ark.	Maumelle HS
24	Ethan Henderson	F	Fr.	6-8	210	Little Rock, Ark.	Parkview Magnet HS
35	Reggie Chaney	F	Fr.	6-8	222	Tulsa, Okla.	Findlay Prep (Nev.)
	Justice Hill	G	Fr.	5-11	170	Little Rock, Ark.	Little Rock Christian Academy

ROSTER BY STATE

Desi Sills

Isaiah Joe

Ibrahim Ali

Justice Hill

Khalil Garland

Daniel Gafford

Fthan Henderson

Gabe Osabuohien

Jonathan Holmes

Arkansas (7)

0

3

10

23

24

Canada (1)

Illinois (1)

Louisiana (1)

2 Adrio Bailey

Head Coach:

Jonesboro

Fort Smith

Little Rock

El Dorado

Maumelle

Little Rock

Little Rock

Toronto

Columbia

Campti

Republic

Charlotte, 1977 Arkansas, 2002 Philander Smith College 200 Arkansas, 1990 Montevallo, 1982 Missouri, 2009 Arkansas, 2016 Arkansas, 1980 Louisiana-Monroe, 1989	8th year at Arkansas 8th year at Arkansas 8th year at Arkansas 3rd year at Arkansas 36th year at Arkansas 1st year at Arkansas
Louisiana-Monroe, 1989 Arkansas, 2017	1st year at Arkansas 2nd year at Arkansas
Arkansas, 2018	1st year at Arkansas

PRONUNCIATION GUIDE

23	Ibrahim (Ibby)	IB-ra-him (IB-ee)
	Ali	ALL-lee
2	Adrio Bailey	A-Dree-0
4	Emeka	Eh-MEHK-uh
	Obukwelu	Oh-Boo-KWEL-lu
22	Gabe Osabuohien	oh-sah-BOY-en
0	Desi Sills	Dez-ee

	Gabe Osabuohien Desi Sills	oh-sah-BOY-	en
ROS	STER BY CLASS		
Seni	ors: 0		
Junio	ors: 3 (1 Scholarship - 1 walk-on - 1	ineligible transfer)
2	Adrio Bailey	Jun	ior
15	Jonathan Holmes (walk-on)	Jun	ior
4	Emeka Obukwelu (walk-on, ineligibl	le 2018-19) Juni	ior
Soph	omores: 5 (4 scholarship - 1 walk	r-on)	
5	Jalen Harris	Redshirt Sophomo	re

Suprioritiones. 5 (4 Scholarship - I wark-on)				
5	Jalen Harris	Redshirt Sophomore		
10	Daniel Gafford	Sophomore		
22	Gabe Osabuohien	Sophomore		
13	Mason Jones	Sophomore		
12	Ty Stevens (walk-on)	Sophomore		
Freshmen: 8 (5 active - 3 inactive				

Fres	reshmen: 8 (5 active - 3 inactive						
0	Desi Sills	Freshman					
1	Isaiah Joe	Freshman					
11	Keyshawn Embery-Simpson	Freshman					
24	Ethan Henderson	Freshman					
35	Reggie Chaney	Freshman					
	Justice Hill (practice player)	Freshman					
3	Khalil Garland (will not play '18-19)	Redshirt Freshman					
23	Ibrahim Ali (scheduled to redshirt)	Freshman					

HIII

Justice





Reggie / #35



Kevshawn / #11

Tulsa



Daniel / #10



Khalil / #3



Jalen / #5



Fthan / #24

Gafford, Sporting News Midseason All-American

- The Sporting News announced its 2018-19 Midseason All-American squad on Jan. 15 and Arkansas sophomore Daniel Gafford was selected to the third team.
- Gafford and Tennessee's Grant Williams were the only two SEC players on the 15-member team.

Missouri (1) 12 Ty Stevens

North Carolina (1) Wilson Jalen Harris Texas (2) Emeka Obukwelu Plano Mason Jones Desoto

Oklahoma (2)

Keyshawn Embery-Simpson Midwest City Reggie Chaney





Jonathan / #15





Isaiah / #1











30 50 .600 **56 102 .549**

Pct 3FG 3FGA Pct FT FTA Pct Off Def Tot Avg PF FO As

0 .000 182 324 .562 154 304 458

.131 70 101 .693 14 61 75 2.8 .170 108 152 .711 16 115 131 2.3

2018-19 27 27 809 30.0 121 288 .420 93 223 .417 45 60 .750 16 56 72 2.7 51 0 45 33

Pct 3FG 3FGA

#FASTEST40

CAREER HIGHS



DESI SILLS G • Fr. • 6-2 • 196 Joneshoro, Ark

Earned 1st career start vs Texas A&M (2/23) ... Started 2nd half at Auburn & had career highs in free throws (5-8), rebs (4) & minutes (23) ... Been first (or tied) sub in 13 of 27 games ... Leads bench (3rd overall) with 45 assists ... Scored career-high 14 at Texas A&M, including 13 in the 1st half ... A consensus top 50 pick among the nation's top point guards ... Two-time, 1st team 6A All-State selection (2017 and 2018).

PTS: 14 at Texas A&M (01/05/19) REB: 3 (3x) last vs. Missouri (01/23/19) AST: 6 vs. FIU (12/01/18)

GP GS Min Avg FG FGA Pct 3FG 3FGA Pct FT FTA Pct Off Def Tot Avg PF FO Ast TO Blk Stl Pts Avg STL: 2 (2x) last vs. Austin Peay (12/28/18) 2018-19 27 1 404 15.0 33 81 .407 12 37 .324 27 41 .659 10 22 32 1.2 49 0 45 39 0 13 105 3.9 blk:

ISAIAH JOE G • Fr. • 6-5 • 167 Fort Smith, Ark.

SEC Player of the Week (12/3) - scored 34 points and made 10-of-3 3's vs. FIU ... 18th in NCAA in 3's made (3.44) ... Among NCAA Frosh, 1st in 3-pointers made ... Leads SEC in 3's made (93), attempted (223) and Pct. (.417) ... Scored double-digits in each of the first 13 games and 22 of 27 ... Leads team in steals (40) and charges taken (23) Was the USA TODAY and Gatorade Arkansas Player of the Year. GP GS Min Avg FG FGA Pct 3FG 3FGA Pct FT FTA Pct Off Def Tot Avg PF FO Ast TO BIK Stl Pts Avg

CAREER HIGHS

PTS: 34 vs. FIU (12/01/18) **REB:** 6 vs. Texas A&M (02/23/19)

AST: 5 (2x) last vs. Vanderbilt (02/05/19) STL: 5 (2x), last vs. Austin Peay (12/28/18) BLK: 1 (2x) last at S. Carolina (02/09/19)

ADRIO BAILEY Campti, La.

A team captain ... Scored 8 pts and played SEC-best 27 minutes vs. Miss State ... Set SEC career highs at USC & led team in both rebounds (6) and steals (3) ... Represents Arkansas on the SEC Men's Basketball Leadership Council ... 2nd on team with 84 deflections ... Had career-high 20-point effort vs UC Davis where he made 1st career 3-pointer ... Also vs UCD, scored 8 pts during 22-1 run to put game away

FT FTA Pct Off Def Tot Avg PF FO Ast

25 61 86 **67 133 200**

CAREER HIGHS PTS: 20 vs. UC Davis (11/12/18)

REB: 7 (2x) last vs Oklahoma (11/23/17)

AST: 3 vs. Fresno State (11/17/17) STL: 3 (5x) last at S. Carolina (01/09/10) **BLK:** 5 vs. North Carolina (11/24/17)

JALEN HARRIS Wilson, N.C.

A team captain ... 16th in NCAA / 1st in SEC in assist-turnover ratio (3.02) ... 4th in SEC in assists (5.6) 7 games w/ no turnovers and 5 w/ just 1 ... Had career-high 17 points (7-10 FT) at USC ... Scored 15 pts at TX A&M, adding 9 assists ... Career-high 12 assists at Colorado St. ... Double-doubles vs Montana St (11 pts & 11 asts) and vs. UTSA (11 pts & 10 asts) ... 10 assists vs. FIU and at Mizzou.

3.2 **2.4**

8.9 **7.4**

160 3

126 1

190 6

CAREER HIGHS

PTS: 17 at South Carolina (02/09/19) REB: 9 vs. Nevada (01/07/17) AST: 12 at Colorado State (12/05/18)

STL: 4 at Colorado State (12/05/18) BLK: 2 vs. Georgia (01/29/19)

PTS: 32 vs. LSU (01/12/19)



DANIEL GAFFORD F • So. • 6-11 • 233 El Dorado, Ark.

A team captain ... Kareem Abdul-Jabbar Top 10 Finalist and Sporting News Midseason All-American (3rd tm) ... SEC Player of the Week (27 pts & 12 rebs vs. Indiana) ... 9 double-doubles ... Career-high 32 vs LSU ... 5th NCAA in FG% .(663) Only player in SEC in top 5 in rebs (1st, 8.9) and Pts ((5th, 16.6) Team-best 135 deflections Preseason 1st team All-SEC ... Consensus lottery pick on Mock Drafts. Pct 3FG 3FGA Pct FT FTA Pct Off Def Tot Avg PF FO Ast TO BIK Stl Pts Avg

REB: 14 vs. UTSA (12/15/18)

<u>2 40 380 14.1</u>

TO BIK StI Pts Avg

53 49 50

45 109 130 48

AST: 4 vs. Oral Roberts (12/19/17) **STL:** 3 (2x) last vs. Austin Peay (12/28/18) BLK: 7 (2x) last vs. Auburn (02/27/18)

CAREER HIGHS

CAREER HIGHS

CAREER HIGHS



KEYSHAWN EMBERY-SIMPSON

Midwest City, Okla

Among those without start, leads team in scoring (4.6 ppg) & minutes off the bench (15.5) ... 1st sub in 6 of last 9 games ... Made 3-pointer with 14 seconds left vs. Vandy for a 67-66 lead ... Career-high 16 pts at Ole Miss and at LSU ... Played his senior year at IMG Acad. (Fla) ... 247Sports.com tabbed him the 22nd-best point guard in the nation ... As a junior at Midwest City HS, was ranked #1 player in the state.

GP GS Min Avg FG FGA Pct 3FG 3FGA Pct FT FTA Pct Off Def Tot Avg PF FO Ast TO BIK Stl Pts Avg

AST: 3 (2x) last at Tennessee (01/16/19)

REB: 3 (3x) last vs. Georgia (01/29/19) 3 vs. FIU (12/01/18) BLK: 1 (2x) last vs. UTSA (12/15/18)

PTS: 30 (2x) vs. Miss State (02/16/19)

PTS: 16 (2x) last at LSU (02/02/19)



MASON JONES Desoto, Texas

Career-high 30 pts vs. Florida and Miss State ... Scored game winner 2x this season (FT w/ 2 seconds left vs. Indiana and FG with 22 seconds left at #19 LSU) ... Led team in scoring 8x, assists 8x & both points and assists in same game 4x ... 2nd on team rebounds & assists, third in scoring ... Had career-high 7 assists with no turnovers versus Indiana ... Had double-double (19 and 10) vs. FIU. Min Avg FG FGA Pct 3FG 3FGA Pct FT FTA Pct Off Def Tot Avg PF FO Ast TO Blk Stl Pts Avg 815 30.2 109 275 .396 57 172 .331 99 122 .811 14 95 109 4.0 62 2 80 52 5 26 374 13.9

REB: 10 vs. FIU (12/01/18) AST: 7 vs. Indiana (11/18/18)

STL: 3 (2x) last vs. Texas State (12/22/18) **BLK:** 1 (5x) last at S. Carolina (02/09/19)



JONATHAN HOLMES Columbia, III.

GP GS Min Avg

Fan favorite ... Given scholarship on Feb. 7, 2019 ... Last season saw action in 11 games and scored 15 points with three rebounds ... Hit his first collegiate 3-pointer versus Bucknell and added a trey versus Troy ... As a freshman, SEC First-Year Academic Honor Roll ... Played in six games as a walk-on.

FG FGA Pct 3FG 3FGA Pct FT FTA Pct Off Def Tot Avg PF FO Ast TO BIK Stl Pts Avg

CAREER HIGHS

PTS: 3 (2x) last vs. Oral Roberts (12/19/17) REB: 1 (4x) last vs Vanderbilt (02/10/18) 1 vs. Samford (11/10/17) AST:

STL: 1 vs. Bucknell (11/12/17) BLK: 0 -

CAREER GABE OSABUOHIEN F • So. • 6-8 • 221

Toronto, Canada

Pronounced oh-sah-BOY-en ... 1st career start vs Texas A&M (2/23) High energy guy ... 1st sub in 17 of 27 games ... 2nd on the team with 20 charges taken (2nd last year with 8) ... Had career-high 13 pts at Ole Miss, career-high 8 rebounds vs. Florida & career-high three steals at Auburn ... Made (5) and took (7) career-high FT at Tenn Made 1st career 3-pointer to give Arkansas 38-35 lead at halftime vs Indiana FG FGA PCt 3FG 3FGA PCt FT FTA PCt Off Def Tot Avg PF FO Ast TO BIK Stl Pts Avg

4 0.2

CAREER HIGHS

PTS: 13 at Ole Miss (01/19/19) **REB:** 8 vs. Florida (01/09/19)

AST: 6 at LSU (02/02/19) 3 at Auburn (02/20/19) BLK: 2 vs. Georgia (01/29/19)

ETHAN HENDERSON Little Rock, Ark.

Had two steals and a put-back basket at Tennessee ... Rated the top player in Arkansas by 247Sports. com, ESPN.com and Future150.com, which also tabbed him the 30th-best power forward in the nation ... Named to the USA TODAY All-Arkansas first team ... Helped Parkview HS win the 2018 and 2016 5A state championships FG FGA Pct 3FG 3FGA Pct FT FTA Pct Off Def Tot Avg PFFO Ast TO BIK Stl Pts Avg

35 41 76 2.8 41 63 104 2.2

CAREER HIGHS

PTS: 3 vs. FIU (12/01/18) **REB:** 2 (2x) last vs. UTA (11/23/18)

AST: 0 STL: 2 at Tennessee (01/15/19) BLK: 1 (2x) last at Auburn (02/20/19)

REGGIE CHANEY ■ F • Fr. • 6-8 • 222 Tulsa, Okla.

Had career-high 5 BLKS vs UGA & added 6 rebs ... Had a BLK in 15 straight gms (Gms 2-16) ... Career-high 12 pts vs. Austin Peay & vs. LSU ... 2nd on team with 84 deflections Started vs. Austin Peay & at Ole Miss ... Had 3 blocks vs Indiana & Ga Tech ... On the USA TODAY All-Nevada second team (Findley Prep) ... REB: 8 (2x) last at Colorado St. (12/05/18) As junior, rated #3 overall prospect from TX (Frisco Liberty HS). FG FGA Pct 3FG 3FGA Pct FT FTA Pct Off Def Tot Avg PF FO Ast TO BIK Stl Pts Avg

32 63

PTS: 12 (2x) last vs. LSU (01/12/19)

AST: 4 (2x) last vs. Missouri (01/23/19) STL: 4 (2x) last vs. LSU (01/12/19) BLK: 5 vs. Georgia (01/29/19)

CAREER HIGHS







5 .000 **25 .280**

<u>31 83 .313</u> **41 108 .380**





68 1



18 39 34 16 143 5.3

0.6



165-98 (.627)



#FASTEST40

Hey Joe, Where You Going with That Ball in Your Hand?

- · The answer ... Isaiah Joe is going into the record books. He has already set one school record, is on pace for a second school record, is threatening an SEC record and could have one of the top freshman seasons in NCAA history.
- **√RECORD WATCH 1:** Joe set the Arkansas freshman record for 3-pointers made in a season at Missouri. He has made 93 3-pointers, breaking the previous mark of 83 by Rotnei Clarke in 2009.
- RECORD WATCH 2: Joe's 93 3-pointers made to date ranks fifth (tied) on the school's single-season list with Pat Bradley, who made 93 in both the 1998 and 1999 seasons.

With 5 guaranteed games left (4 regular season and 1 SEC tourney), Joe is currently on pace to finish with 110 3-pointers made this season. . The Arkansas record for 3's made in a season is 102 by Scotty Thurman in

- **RECORD WATCH 3:** At Joe's current on pace of finishing with 110 3-pointers made, he would threaten the SEC freshman leader for 3-pointers made. The current record is 113 by Kentucky' Jamal Murray
- RECORD WATCH 4: If Joe finishes with 110 3-pointers made, he would rank fifth all-time among NCAA freshman. Current freshman Antoine

Davis of Detroit Mercy leads the NCAA in 3-point shooting and is just one trey away from Stephen Curry's freshman

Joe 2nd Among NCAA Frosh in 3's - Leads SEC in 3's made, attempted and percentage

- Joe leads all SEC players in 3-pointers made (3.44 avg and 93 total), 3-pointers attempted (223) and 3-point field goal percentage (.417).
- Over his last three games, Joe is just 7-for-27 (.259) from 3-point range but he still leads all SEC players and ranks third among NCAA freshman in 3-point percentage (.417).

Turover Margin

- Over the last 10 games, Arkansas has forced 20-plus turnovers six times and are forcing teams to turn the ball over an average of 17.9 times over the span.
- Overall, Arkansas ranks second in the SEC by forcing 450 turnovers this season.
- On the flip side and for the sixth time in the last eight games, Arkansas committed 15 or less turnovers. The Hogs committed 13 versus the Aggies and are averaging just 13.25 over the last eight games.
- The Razorback rank third in the SEC in turnover margin at +2.9 and second in the SEC in assist-to-turnover ratio (+1.2).

CHARGE! 37 over Last 15 (2.5 avg)

- · Arkansas took six charges in the win over Vanderbilt, including two by Isaiah Joe. It was the second time this season the Razorbacks took six in a game - UT Arlington being the other.
- Arkansas has taken at least one charge in 15 straight games.
- ^ Over that 15-game span, Arkansas has taken a total of 37 charges -2.5 per game.
- ^ Arkansas's totals were bolstered by taking four charges at LSÚ, six versus Vanderbilt and three at South Carolina.
- Isaiah Joe has taken at least one charge in five of the last six games (8 total) and in 11 of the last 15 games (16 total).
- Joe leads the team with 23 charges taken this season. Osabuohien is second with 20.
- · Gabe Osabuohien took three charges at LSU. It was the second time this season he has taken three in a game (also versus UT Arlington) and the third time a Razorback has done so as Isaiah Joe took three versus UT Arlington.
- Last season, Daniel Gafford led the team by taking nine charges and Osabuohien tied for second with eight.
- Overall, the Razorbacks took 47 charges last season and have taken 61 to date this season.

Slam Dunk; Razorbacks Reach Century Again - On Pace to Break Last Year's Record

- · Earlie this season, the Razorbacks threw down 10 dunks in the win over Montana State the second-best, single-game total in the Mike Anderson era. Later, Arkansas added nine versus FIU.
- Arkansas has 116 dunks in 27 games this season, an average of 4.3 per game, and on pace for 140 this season.
- · Arkansas' 124 dunks last season (3.5 per game) were the most of the Mike Anderson era. The only other Anderson-led Arkansas team to reach 100 dunks in a season was the 2014-15 team who totaled exactly 100 dunks.

Gafford Backing Hype

- Daniel Gafford was on four preseason National Player of the Year Watch lists, named to the Sporting News 2019 Midseason All-American team and is one of 10 finalist for the Kareem Abdul-Jabbar Award.
- · He has nine double-doubles, second-best in the SEC. He only had three in 35 games as a freshman. Gafford has scored in double figures 22 times and pulled down double digits in rebounds 12 times.

1. 345

- In games Gafford has a double-double, he averages 11.5 rebs Arkansas is 7-2 18.3 pts - In games Gafford does not have a double-double, he averages 15.7 pts 7.7 rebs Arkansas is 7-11

 Gafford ranks fifth in the NCAA and first in the SEC in field goal percentage (.663).

- He is one of four players in the NCAA to shoot over 60 percent while averaging over 16 points and 8 rebounds.
- · Gafford is the only player in the SEC to rank among the league's top 10 (or top 5 for that matter) in scoring (5th, 16.6), rebounding (1st, 8.9), blocked shots (5th, 2.0), offensive rebounds (1st, 29) and defensive rebounds (2nd,
- Gafford and Alabama's Donta Hall are the only two players to rank among the top 5 in both offensive and defensive rebounds.

· Gafford was named SEC Player of the Week for his play in leading Arkansas to a win over Indiana, scoring a then

ARKANSAS CAREER BLOCKED SHOTS

Oliver Miller

	130	Nick Davis	1996-98
6.	130	DANIEL GAFFORD	2018-pres.
5.	194	Darian Townes	2005-08
4.	252	Andrew Lang	1985-88
3.	256	Moses Kingsley	2014-17
2.	318	Steven Hill	2005-08
•••	0.0	Oll For Infilitor	1,0,,,

1989-92

THE GAFFORD FILE

2019 KAREEM ABDUL-JABBAR TOP 10

MOST HOME WINS IN

NCAA SINCE 2011-12

when Anderson took reigns at Arkansas

(thru Feb. 23, 2019)

133

130

129

125

125

124

124

121

120

120

119

118

Kentucky

Kansas

Oregon

Louisville

Ohio State

Cincinnati

ARKANSAS

Syracuse

Arizona

Marvland

Virginia

11. Duke

Michigan State

• On Feb. 8, the preseason list was trimmed from 21 to 10 candidates as determined by the Naismith Memorial Basketball Hall of Fame. The award recognizes the top center in men's college basketball.

2019 SPORTING NEWS MIDSEASON ALL-AMERICAN

One of 15 players. Gafford was named to the third team and was one of just two SEC players to make the list (UT's Grant Williams was 1st team pick).

2019 CITIZEN NAISMITH TROPHY PRESEASON WATCH LIST

· One of 50 candidates as named by the Atlanta Tipoff Club for the 2019 Citizen Naismith Trophy Men's Player of the Year honor..

2019 LUTE OLSON AWARD PRESEASON WATCH LIST

 One of 40 candidates for the top Division I player in college basketball. The award is determined by a committee consisting of current DI head coaches, retired head coaches, athletic directors and/or conference administrators, members of the national media and collegeinsider.com staff members.

SEC PLAYER OF THE WEEK (Nov .20, 2018)

2018-19 PRESEASON FIRST TEAM ALL-SEC

• Media and Coaches

2017-18 SEC ALL-FRESHMAN TEAM

• Was 3x SEC Freshman of the Week

THE 2019 NBA MOCK DRAFTS

- Is projected to be a NBA Lottery pick in the 2019 draft, including (as of Oct. 20, 2018):
 - 7th by NBC Sports
- 8th by Sports Illustrated
- 8th by CBS Sports
- · 8th by BustingBrackets.com
- 9th by Forbes
- 10th by ESPN
- · 10th by NBADraft.net
- 11th by Draftsite.com
- 13th by BleacherReport.com
- 14th by SBNation.com

HOW HE SPENT HIS SUMMER

 Invited to participate in the Nike Basketball Academy in Los Angeles. The annual developmental camp allowed 25 highly-touted college basketball players the opportunity to learn and train with current and past NBA superstars through a series of off-court workouts, drills, film sessions and 5-on-5 competition.





MISCELLANEOUS STATS •

Double-Figure Scoring Games						
Player	16-17	17-18	18-19	Career		
Gafford	NA	22	22	44		
Joe	NA	NA	22	22		
Jones	NA	NA	19	19		
Harris	2	NA	10	12		
Bailey	1	3	5	9		
Chaney	NA	NA	5	5		
Embery-Simpson	NA	NA	4	4		
Osabuohien	NA	0	1	1		

20+ Point Scoring Games

Sills

Player	16-17	17-18	18-19	Career
Gafford	NA	2	9	11
Jones	NA	NA	6	6
Joe	NA	NA	5	5
Bailey	0	0	1	1

30+ Point Scoring Games

Player	16-17	17-18	18-19	Career
Joe	NA	NA	2	2
Gafford	NA	0	1	1
Jones	NA	NA	1	1

3+ Three-Pointers in a Game

16-17	17-18	18-19	Career
NA	NA	18	18
NA	NA	9	9
NA	NA	2	2
NA	NA	1	1
	NA NA NA	NA NA NA NA NA NA	NA NA 18 NA NA 9 NA NA 2

5+ Three-Pointers in a Game

Player	16-17	17-18	18-19	Career
Joe	NA	NA	7	7
Jones	NA	NA	3	3

Double Figure Rebounding Games

Player	16-17	17-18	18-19	Career
Gafford	NA	4	12	16
Jones	NA	NA	1	1

Double Figure Assists Games

Player		17-18	18-19	Career
Harris	0	NA	5	5

Double-Doubles

Player	16-17	17-18	18-19	Career
Gafford	NA	3	8	11
Harris	0	NA	2	2
Jones	NA	NA	1	1

5+ Assist Games

16-1 <i>1</i>	17-18	18-19	Career
1	NA	15	16
NA	NA	4	4
NA	NA	4	4
NA	NA	2	2
NA	0	1	1
	1 NA NA NA	1 NA NA NA NA NA NA NA	1 NA 15 NA NA 4 NA NA 4 NA NA 2

3+ Steals in a Game

o · ottouio iii u o									
Player	16-17	17-18	18-19	Careei					
Joe	NA	NA	5	5					
Bailey	0	1	3	4					
Jones	NA	NA	2	2					
Chaney	NA	NA	2	2					
Harris [']	2	NA	2	4					
Gafford	NA	1	1	2					
Embery-Simpson	ı NA	NA	1	1					
Osabuohien	NA	0	1	1					

3+ Blocks in a Game

Player	16-17	17-18	18-19	Career
Gafford	NA	13	8	21
Chaney	NA	NA	4	4
Bailey	0	1	2	3

career-high 27 points and tying a then career-high with 12 rebounds.

- Gafford tied a school record, making 8-of-8 shots from the field versus Montana State. He is the 8th Razorback to make at least all 8 shot attempts in a game and the first to do so twice in his career (also going 8-of-8 versus Minnesota last season).
- At Colorado State, battled foul trouble in the first half and did not attempt a field goal. He scored 10 points and had six rebounds in the second half and spurred a 13-0 run to put the game away.
- Had a career-high 14 rebounds vs. UTSA and tallied his fourth double-double (13 pts and 14 boards).
- Gafford posted a career-high 32 points versus LSU, making career-highs 14 shots ad having a career-high 19 attempts.
- Made a career-high 10 free throws (on 12 attempts) in scoring 28 points in a win over Vanderbilt.

No Ordinary Joe; SEC's Top 3-Point Shooter; Sets Arkansas Frosh Record

- · Isaiah Joe has made at least one 3-pointer in 25 of 27 games (was 0-for-1 vs. LSU and 0-for-5 at Texas Tech) and made at least three 3-pointers in a game 17 times this season.
- Recently, he made six in the win versus Vanderbilt with four coming on Arkansas's last five possessions of the first half against the Commodores to get Arkansas to within one at the break, 35-34.
- At Missouri, Joe made four treys and SET THE ARKANSAS FRESHMAN RECORD FOR 3-POINTERS MADE IN A **SEASON**. He now has 93 for the season with the previous record being 83 by Rotnei Clarke in 2009.
- · He RANKS 18TH THE NCAA and FIRST IN THE SEC in 3-pointers made per game (3.44). He also leads the SEC in 3-pointers made (93), which ranks 17th-best in the NCAA.
- More impressively, not only does he leads the SEC in 3-attempted (223), he leads the SEC and is THIRD among all NCAA freshmen in 3-point FG% (.417).

AMONG NCAA FRESHMEN:

- 3rd in 3-pt FG pct. (.423)
- NCAA Frosh Leader is .428 and 2nd is .420
- 2nd in 3-pt FG made (93)
- 2nd in 3-pt FG made per game (3.44) NCAA FR Leader (2nd overall) (Detroit Mercy's Antoine Davis 4.48) NCAA FR Leader & 2nd Overall (Detroit Mercy's Antoine Davis - 121)
- RECORD WATCH: With five quaranteed games left (4 regular-season and at least one at SEC Tourney), Joe is on pace to finish with 110 3's made. That would break the Arkansas single-season mark of 102, set by Scotty Thurman in 1994-95.
- SEC RECORD WATCH: Joe is on pace to make 110 3-pointers. The SEC freshman record for 3-pointers made in a season is 113 by Kentucky' Jamal Murray in the 2015-16 season.

Harris Helper

1

- · Jalen Harris, who scored a career-high 17 points at South Carolina, has seven games this season with no turnovers and five more game with just one turnover. With that, he ranks 16TH IN THE NCAA and FIRST in the SEC in assistto-turnover ratio (3.02). He is 4th in the SEC in assists per game (5.6).
- RECORD WATCH: With five guaranteed games left (4 regular-season and at least one at SEC Tourney), Jalen Harris is on pace to have 179 assists this season, which would rank the school's top 10 single-season list. The Arkansas singleseason record for assists is 219, set by Kareem Reid in 1995-96.

MASON-ry; Building a Nice Resume

- Mason Jones has figured prominently in Arkansas' most recent wins and is having an impressive campaign overall.
- Jones has led the team in both scoring and assists in the same game four times this season (Georgia Tech, Texas State, Florida and Georgia). Overall, he has led the team in scoring eight times, while leading the team in assists eight times and rebounding twice.
- Jones ranks second on the team in rebounding (4.0) and assists (80) while ranking third in scoring 13.9.
- In SEC games, Jones ranks second in scoring (14.4), rebounding (3.2) and assists (40).
- · He tied a career-high with 30 points versus Mississippi State, making five 3-pointers. He also scored 30 in a home loss to Florida.
- He led the team in scoring (23), rebounding (6) and assists (4) in the win over Georgia.
- · While he only scored 10 points at #19 LSU, those final two points a jumper in the lane with 22 seconds left gave Arkansas a 90-89 lead to propel the Razorbacks to the win.
- Versus Vandy, he only scored seven points, but sank two free throws with seven seconds left to give Arkansas a 69-66

MOST SEC WINS IN THE...

LAST 2 YEA	RS	LAST 3 YEA	RS	LAST 4 YEA	RS	LAST 5 YEA	RS	LAST 6 YEA	RS
2017-2018		2016-2018		2015-2018		2014-2018		2013-2018	
1. Kentucky	26	1. Kentucky	39	1. Kentucky	57	1. Kentucky	69	1. Kentucky	81
2. Florida	25	2. Florida	34	2. ARKANSAS	44	2. Florida	60	2. Florida	74
3. ARKANSAS	22	3. ARKANSAS	31	3. Florida	42	3. ARKANSAS	54	3. ARKANSAS	64
4. Tennessee	21	4. South Carolina	30	4. Texas A&M	41	4. Texas A&M	49	4. Georgia	58
5. Auburn	20	Texas A&M	30	5. Georgia	37	Georgia	49	5. Ole Miss	57
6. South Carolina	19	6. Tennessee	27	6. South Carolina	36	6. Ole Miss	45	6. Texas A&M	56
7. Alabama	18	Vanderbilt	27	Vanderbilt	36	Tennessee	45	Tennessee	56
8. Texas A&M	17	8. Alabama	26	Ole Miss	36	8. Vanderbilt	43	8. Alabama	53
9. Georgia	16	Georgia	26	9. Tennessee	34	9. South Carolina	41	9. Vanderbilt	51
Vanderbilt	16	10. Auburn	25	Alabama	34	Alabama	41	10. LSU	50
11. Ole Miss	15	Ole Miss	25	11. LSU	32	LSU	41	11. South Carolina	45
Miss. State	15	12. Miss. State	22	12. Auburn	29	12. Auburn	35	12. Auburn	38
13. Missouri	12	13. LSU	21	13. Miss. State	28	13. Miss. State	31	Missouri	38
14. LSU	10	14. Missouri	15	14. Missouri	18	14. Missouri	27	14. Miss. State	35

#FASTEST40

Team Leaders

• DEFLECTIONS SEASON		MOST IN A GAME 2018-19
Daniel Gafford	135	10 Daniel Gafford at Colorado State
Adrio Bailey	84	10 Reggie Chaney vs. UTSA
Reggie Chaney	84	9 Daniel Gafford vs. Austin Peay
Isaiah Joe	73	8 Adrio Bailey at Colorado State
Mason Jones	72	8 Mason Jones at Ole Miss
Gabe Osabuohien	69	7 Daniel Gafford vs. Indiana, UTSA AND Vandy
Jalen Harris	67	7 Isaiah Joe vs. UC Davis
Keyshawn Embery-Simpson	52	7 Adrio Bailey vs. FIU
Desi Sills	37	7 Reggie Chaney vs. Ga Tech
• CHARGES TAKEN SEASON		MOST IN A GAME 2018-19
Isaiah Joe	23	3 Gabe Osabuohien vs. UT Arlington AND at LSU
Gabe Osabuohien	20	3 Isaiah Joe vs. UT Arlington
Keyshawn Embery-Simpson	6	2 Gabe Osabuohien vs. UC Davis, Texas St AND at Ole Miss
Jalen Harris	4	2 Isaiah Joe vs. Florida, LSU AND Vandy
Desi Sills	3	 ·

Helping Hand; 24th in the NCAA/2nd in SEC

- Arkansas has dished out at least 20 assists in a game seven times this season and has had seven games with over 70 percent of its made baskets off assists.
- Arkansas ranks 24th in the NCAA and second in the SEC in assists (16.1).
- · Games of note with high assist-to-made-basket ratio:

- Indiana	20 assists	28 FG made	71.4%
- Montana State	29 assists	37 FG made	78.4%
- UT Arlington	15 assists	21 FG made	71.4%
- FIU	28 assists	42 FG made	66.7%
- at Colorado State	29 assists	38 FG made	76.3%
- UTSA	17 assists	23 FG made	73.9%
- Austin Peay	21 assists	27 FG made	77.8%
- LSU	21 assists	34 FG made	61.8%
- Missouri	18 assists	26 FG made	69.2%
- at LSU	20 assists	35 FG Made	57.1%
- Vanderbilt	18 assists	23 FG Made	78.3%

• In four of its losses, the Razorbacks only had 6 assists at Texas Tech, 8 vs. Texas, 10 vs. Western Kentucky and 10 vs. Florida.

Arkansas is Not Just Young, But Inexperienced Too

· Arkansas is not only one of the youngest teams in the nation, but also one of the most inexperienced.

11 - Mount St. Mary's Univ.

9 TEAMS WITH NO SENIORS	MOST FR/SO ON SCHOLARSHIP	FEWEST UPPERCLASSMEN ON SCHOLARSHIP
ARKANSAS	12 - Duquesne	1 - ARKANSAS
Mount St. Mary's Univ	11 - ARKANSAS	1 - Duquesne

Seattle / Cal Northridge Duquesne / North Florida Virginia / Cal / UT Arlington

MUCT CURITYDORID NEWCOMEDS CEMEST DETIIDNING CORNING PRINTED DI VACO

MASI SCHAFFKSHIL NEMCAMERS	LEMESI KETAKNING SCHOLVKSUIL LIV	NIEW2
13 - Detroit Mercy	1 - Chattanooga	
12 - FAU	2 - Duquesne	
12 - Seattle	2 - Drake	"We have a bunch of piglets but
12 - UT Arlington	3 - ARKANSAS	• •
11 - Missouri State	3 - USF	they are starting to develop
11 - Duquesne	3 - MTSU	teeth. Best thing about piglets is
10 - Mount St. Mary's Univ	3 - Missouri State	they grow up to be Hogs."
10 - Belmont	3 - Mount Saint Mary's Univ.	- Mike Anderson
10 - New Mexico	3 - UTA	
9 - ARKANSAS	3 - Detroit Mercy	Arkansas Head Basketball Coach
9 - Pepperdine	3 - FAU	
9 - MTSU	3 - UT Arlington	

Percentages Not in Returners Favor

• With three returning players, the 10 newcomers will be counted on heavily to fill several roles.

	Returning	Lost
Scoring	576 / 20.4%	2243 / 79.6%
 3-Pointers Made 	2 / 0.1%	267 / 99.9%
 FT Made 		
Rebounding	327 / 27.1%	880 / 72.9%
Assists		
Blocked Shots	97 / 59.5%	66 / 40.5%
Steals	38 / 17.4%	180 / 82.6%

Block Party; 16th in NCAA/5th in SEC

- The Razorbacks blocked 14 shots in the win over Georgia and have blocked at least three shots in 23 of their 27 games this season. (Had 1 at Tennessee, 0 versus Missouri, 2 at Texas Tech and 2 versus Vanderbilt.)
- Arkansas ranks 16th in the NCAA, but fifth in the SEC in blocked shots (4.9).

ARAIIT ADKANG

ADUUI	ARRANSAS •
ABOUT ARKANSAS	
	Fayetteville, Ark.
	27,558
	1871
Colors	Cardinal (PMS 201) and White
Nickname	Razorbacks
Conference	Southeastern (SEC)
Arena (Capacity)	Bud Walton Arena (19,200)
ADMINISTRATION System President	Dr. Donald R. Bobbitt
Chancellor	Dr. Joseph E. Steinmetz
	Gerald Jordan

COMMUNICATIONS

Basketball SID	Mike Cawood
Email	tmcawood@uark.edu
Cell Phone	479-236-2090
Office Phone	479-575-3114
Office Fax	479-575-7481
Athletic Website	ArkansasRazorbacks.com
Arkansas Ticket Office	479-575-5151

<u>HISTORY</u>	
First Year1923	-24
Seasons9	6th
Overall Conference Championships 24 (2 SEC, 22 SV	WC)
SEC Overall Championships2 (1992, 19	94)
SEC Division Championships 4 (1992, 1993, 1994, 19	95)
SEC Tournament Championships1 (20)	
NCAA Tournament Appearances	33*
National Championships1 (19	94)
National Runner-Up1 (19	
NCAA Final Fours6 (1941, 1945, 1978, 1990, 1994, 19	95)
NCAA Elite Eight	10
NCAA Sweet 16	
NIT Record (App.)5-4	(3)

* - Arkansas received a bid in 1944 but was unable to participate due to a car accident. Total number of bids is 33 and total number of appearances is 32.

Mike'd Up Radio Show

- Featuring Mike Anderson and Chuck Barrett
- Sassy's Red House College Avenue (479-856-6966)

MONDAY, MARCH 4 7-8 PM

SEC TELECONFERENCE

MONDAY, MARCH 4

Monday, March 11 Monday, March 18

Order of Appearance (ALL TIMES CENTRAL):

10:00 a.m.	Bryce Drew, Vanderbilt
10:07 a.m.	Michael White, Florida
10:14 a.m.	Frank Martin, South Carolina
10:21 a.m.	Tom Crean, Georgia
10:28 a.m.	Will Wade, LSU
10:35 a.m.	John Calipari, Kentucky
10:42 a.m.	Rick Barnes, Tennessee
10:49 A.M.	MIKE ANDERSON, ARKANS

AS

10:56 a.m.	Avery Johnson, Alabama
11:03 a.m.	Bruce Pearl, Auburn
11:10 a.m.	Kermit Davis, Ole Miss
11:17 a.m.	Ben Howland, Mississippi State
11:24 a.m.	Cuonzo Martin, Missouri
11:31 a.m.	Billy Kennedy, Texas A&M



ANDERSON RECORD BREAKDOWN •

Overall:	365-1	97 (.649)
Home:		
Away:		
Neutral:		51-4
At Arkansas:	165-	99 (.625)
Home:		
Away:		
Neutral:		
Against Ranked Teams:		
at Arkansas:		
Home: Away:	5-14, 10-5 5-14, 2-12	at Arkansas
Neutral:	6-14, 0-7	at Arkansas
One-Possession Games:		
at Arkansas:		
Home:	25-9, 15-4	at Arkansas
Away:	16-23, 7-10	at Arkansas
Neutral:	8-9, 3-5	at Arkansas
Decided by 5 Pts / Less:	•••••	73-64
at Arkansas:		40-27
Home:		
Away: Neutral:		
	•	
n Overtime Games:		
at Arkansas: Home:		
nome: Away:		
Neutral:		
Canfaranca Camacı		160-120
Conference Games: It Arkansas:		
Home:		
\way:	56-84, 25-44	at Arkansas
Scoring Below 50 Points:		0-4
at Arkansas:		
Home:		
Away:		
Neutral:		
Scoring 50-59 Points:		
at Arkansas: Home:		3-15
nome: Away:		
Neutral:		
Scoring 60-69 Points:		
at Arkansas:		
Home:		
Away:	15-41, 4-24	at Arkansas
Veutral:	7-18, 2-11	at Arkansas
Scoring 70-79 Points:	•••••	101-60
at Arkansas:		49-25
Home:		
Away:		
Neutral:		
Scoring 80-89 Points:		
at Arkansas:		
Home: Away:		
Neutral:		
Scoring 90-99 Points:		
at Arkansas: Home:		
Away:		
Neutral:	3-0, 2-0	at Arkansas
Scoring 100 or More Points:		
at Arkansas:		
Home:		
_	1110	-L Aul
Away: Neutral:		

25th Anniversary of National Championship - Celebration is March 2 vs. Ole Miss

- The 2018-19 season is the 25th anniversary of Arkansas defeating Duke, 76-72 in Charlotte, for the 1994 NCAA National Championship. The Razorbacks defeated Arizona, 91-82, in the Final Four.
- The 1993-94 season for the Razorbacks was:
- 1 of 33 NCAA berths (32 appearances).
- 1 of 6 NCAA Final Four appearances.
- 1 of 2 NCAA Championship appearances as Arkansas returned to the national championship game the following year (1995) as well.
- The 1993-94 Razorbacks were led by Hall of Fame coach Nolan Richardson and current Head Hog Mike Anderson was an assistant on that staff.
- Arkansas was ranked #1 nine weeks during that season, was ranked among the top 6 all season, finished with a 31-1 record and was SEC regular-season champion.
- Current Razorback assistant coach Scotty Thurman, who scored 15 points, is know for hitting critical 3-pointer late in the game as the shot clock expired to break a 70-70 tie. He also hit a 3-pointer late in the first half to give Arkansas a 34-33 lead at the break.
- Corliss Williamson had a game-high 23 points and Corey Beck had a double-double (15 pts 10 rebs).

Anderson's Teams Take Care of the Ball

- · In each of the last six years, Arkansas basketball has ranked first or second in the SEC in assist-to-turnover ratio.
- Arkansas ranks second in the SEC this season (1.2) in the category.

- SEC RANK IN ASSIST-TO-TURNOVER RATIO

· 2nd (1.31) 2017-18 · 2nd (1.17) 2016-17 • 1st (1.46) 2015-16 · 2nd (1.35) 2014-15 · 1st (1.53) 2013-14 · 2nd (1.48) 2012-13

- · Also, in Anderson's first five years, Arkansas led the SEC in turnover margin.
- The Razorbacks' turnover margin last season was 3.1 (same as their league-leading ratio from 2015-16 season), but it was only good for third last season. Arkansas also ranks third in the SEC in the category this season (+2.9).

- SEC RANK IN TURNOVER MARGIN

• 1st (3.1) 2015-16 • 1st (3.8) 2014-15 · 1st (5.5) 2013-14 • 1st (5.9) 2012-13 • 1st (3.3) 2011-12

Gafford Named SEC Player of the Week

- After posting career highs and leading the Razorbacks to a win over Indiana, Daniel Gafford was been named the SEC Men's Basketball Player of the Week.
- Gafford scored a career-high 27 points and tied his career high with 12 rebounds while adding three blocked shots and two steals. Gafford was most effective in the second half, scoring 19 points, grabbing seven rebounds and getting two steals. In fact, he was 9-for-10 shooting from the field in the period while the rest of the team was just 5-of-23 from the field and scored 16 points.
- Three times in within the final 11 minutes, Indiana took a one-point lead and, each time, Gafford answered to put the Razorbacks back on top. He additionally broke a 63-63 tie with 5:46 left with one of his four dunks on the evening. In the final seconds, Gafford tipped the ball out after a missed shot that led to a Mason Jones rebound and eventual game-winning free throw with 2.5 seconds left.

Joe Named SEC Player of the Week

- · Isaiah Joe was named the Southeastern Conference Men's Basketball Player of the Week. Joe scored 34 points 17 in each half - and made 10-of-13 shots from 3-point range to lead the Razorbacks to a 121-89 victory over FIU.
- Joe joins Courtney Fortson (Dec. 15, 2009) as the only Razorback freshman to be named SEC Player of the Week.
- · The 34 points are second (tied) on the Arkansas all-time list for most points by a freshman in a game. Bobby Portis scored 35 as a freshman versus Alabama in 2014. Scotty Thurman scored 34 twice as a freshman. This was just the seventh time a Razorback freshman has ever scored at least 30 points in a game.
- He is just the fourth Razorback (fifth time in school history) to make at least 10 3-pointers in a game and just the 10th player in SEC history (11th time in league history) to make at least 10 in a game. (Arkansas' Rotnei Clarke had at least 10. 3's twice in his career).
- Joe was 10-for-13 from 3-point range and that .764 percentage ties for the best percentage in SEC history for those that made at least 10 in a game. (Alabama's John Petty was also 10-of-13 last season.)
- After FIU trimmed its deficit to four (24-20) at 8:29 in the first half, Joe drained a 3-pointer and scored 14 points over the next 4:37 to put Arkansas up 20.
- Joe started the game going 1-for-3 from 3-point range. He then made six straight attempts and finished the game making 9-of-his-last-10 from long distance.

Gafford Preseason All-SEC: Hogs Picked 10th

- Daniel Gafford was named to the SEC Men's Basketball Preseason All-Conference first team, as selected by a panel of both league and national media members.
- · The Razorbacks, one of a league-record eight teams to play in the NCAA Tournament last season, were picked 10th in the preseason poll.
- The good news for Razorback fans is that Arkansas has exceeded the preseason polls in each of the last five years.

YEAR	PRESEASON	FINISH	Record • SEC
2013-14	8th	5th	22-12 •10-8
2014-15	3rd	2nd	27-9 · 13-8
2015-16	1th	t-8th	16-16 • 9-9
2016-17	5th	t-3rd	26-10 • 12-6
2017-18	6th	t-4th	23-12 • 10-8
2018-19	10th	??	

#FASTEST40

Did You Know

- Of the 351 teams in NCAA Division I Basketball:
- ^ Only 37 teams have gone to NCAA Tourney in 3 of last 4 years INCLUDING ARKANSAS.
- ^ Only 28 of those 37 played in last year's NCAA Tournament INCLUDING ARKANSAS.
- ^ Only 23 of those 28 played in each of the last two NCAA Tournaments INCLUDING ARKANSAS.

Moncrief Enshrined in Hall of Fame; Joins Richardson and Sutton in Hall

- Last March, Arkansas legend Sidney Moncrief was elected to the National Collegiate Basketball Hall of Fame Class of 2018. The ceremony was **Sunday, Nov. 18** in Kansas City. Others being inducted into the class are Arizona's Sean Elliott, Houston's Otis Birdsong, North Carolina's Sam Perkins, Morgan State's Marvin Webster and USC's Paul Westphal will join former Charleston coach John Kresse and former Oregon Tech coach Danny Miles.
- Moncrief is the third Razorback to be inducted into the National Collegiate Basketball Hall of Fame, joining his former coach Eddie Sutton who was selected in 2011 and Nolan Richardson who entered in 2008. All three Arkansas legends have a banner hanging in the rafters of Bud Walton Arena.
- One of the Arkansas' famed "Triplets", Moncrief ended his career as Arkansas's leader in scoring (he ranks seoned now behind Todd Day) with 2,066 points from 1976-79. He poured in 600-plus points each of his last two years in Fayetteville, one of just four Razorbacks to score more than 600 points during two separate seasons.
- Moncrief helped lead Arkansas to two Elite Eight appearances and the 1978 Final Four. A 14-time All-American, Moncrief's
 name is scattered all through Arkansas' record book and he was named All-Southwest Conference his last three years,
 while being named to the 1978 NCAA Tournament All-Regional West Team and to the 1979 All-Regional Midwest Team.
- Moncrief was drafted fifth overall in the 1979 NBA Draft to the Milwaukee Bucks, where he spent his first 11 NBA seasons, before finishing his career in Atlanta in 1990-91. The Little Rock native was just the second Razorback in school history to be selected in the first round of the NBA Draft and remains as the only player to be taken in the top five. While in Milwaukee, Moncrief earned All-NBA first team honors once (1983) and second team honors four times (1982-85 and 1986). The five-time All-Star was also named to the NBA's All-Defensive first team four years (1983-86) and second team in 1982, along with earning NBA Defensive Player of the Year honors two seasons (1982-83 and 1983-84).

Anderson Honored by Brandon Burlsworth Foundation

- This past August, University of Arkansas head basketball coach Mike Anderson was honored at the annual Brandon Burlsworth Foundation Legends Dinner. Anderson is the ninth Legend the Burlsworth Foundation has honored...
- Anderson is one of four Division I coaches with 15-plus years of head coaching experience and has never experienced
 a losing season while being the only coach to accomplish the feat at three different programs. In his first 16 years of
 being a head coach, Anderson has led his teams to 11 postseason berths, including nine NCAA Tournament appearances,
 and posted 11, 20-win seasons.
- While his on-court success is evident, Coach Anderson is equally a champion in the community. He created his own Mike Anderson Foundation, which provides funding for programs focused on preventative health care education and assists organizations that offer nutritional support for children. Anderson is active with the Yvonne Richardson Center and Samaritan's Feet. Also, each year at the annual Red-White Game, fans get in free with a canned food item, which helps support the Northwest Arkansas Food Bank. In fact, Anderson has done similar food drives as the head coach at Missouri and UAB as well as assist with Special Olympics at all three stops.

Signnee Justice Hill Joins Team

- On Nov. 14, 2018, Arkansas men's head basketball coach Mike Anderson announced Justice Hill signed a National Letter of Intent. Hill graduated high school in December 2018 and, on Jan. 3, 2019, Hill began practicing with the Razorback basketball team.
- Through his junior season, Hill was rated the #3 overall prospect in Arkansas and #36-best point guard in the nation by 247Sports.com ... Also a three-star recruit by Rivals.com, which has him as the 48th-best point guard in the nation.
- Named to the 2018 5A All-State basketball team as a junior as he averaged 19.5 points, six assists, four steals and four rebounds ... As a sophomore, averaged 15 points, four rebounds, three assist and two steals.
- A standout quarterback for the Little Rock Christian football team and received several FBS football scholarship offers as well ... Named the 2018-19 Gatorade Arkansas Football Player of the Year Passed for 3,034 yards with 37 touchdowns and 4 interceptions and rushed for 1,000 yards and 21 touchdowns ... In the playoffs, accounted for seven touchdowns in the both the quarterfinals and semifinals ... Was the game MVP in leading the Warriors to their first state championship beating four-time defending champion Pulaski Academy ... In the title game, accounted for 330 yards and four touchdowns, including two passing and two rushing ... Completed 12-of-25 passes for 218 yards ... On the ground. he had 112 yards on 15 carries.
- Finished second in the 2018 5A state championship in the high jump (6-2) and placed fifth at the state meet in the long jump (21-1.75).
- · High school head coach is Clarence Finley ... Arkansas Hawks AAU coach is Bill Ingram.
- Son of Dr. Fitz Hill, who was an assistant football coach at Arkansas under Jack Crowe, Danny Ford and Houston Nutt from 1992-2000 and went on to be the head coach at San Jose State (2001-04).

15

Johnny Gets Scholly

- Junior walk-on Jonathan Holmes better know at Johnny Buckets by the Razorback faithful – was given a scholarship after practice on Thursday (Feb. 7, 2019).
- Although a walk-on, Holmes was THE ONLY player returning from last year's team to make a 3-pointer, hitting two last season.
- Holmes is a fan favorite, has played in 20 games and scored 17 career points.
- A great teammate and selfless player in practice, Holmes is also a standout student, posting a GPA over 3.0.

"Nothing but love and respect for this guy. Hardest working Hog right here."
- Daniel Gafford

https://twitter.com/RazorbackMBB/status/1093654203795292160

SEASON DECODO WATCH

9	EAS	UN KECUKU WA	IUN
Ar	kansas	Record - FG Percentage	
1.	.704	Oliver Miller (254-361)	1991
2.	.699	Leroy Sutton (79-113)	1983
3.	.691	Charles Balentine (47-68)	1983
4.	.678	Steven Hill (59-87)	2008
5.	.674	Lee Wilson (58-86)	1995
6.	.665	Sidney Moncrief (149-224)	1976
	.663	Daniel Gafford (175-265)	2019
8.	.662	Leroy Sutton (100-151)	1984
Ar	kansas	Record - FG% SEC GAMES (DNLY
1.	.652	Corliss Williamson (129-198)	1994
2.	.647	Daniel Gafford (88-136)	2019
3.	.625	Darian Townes (70-112)	2008
4.	.594	Oliver Miller (82-138)	1992
Ar	kansas	Record - 3's Made	
1.	102	Scotty Thurman	1995
2.	100	Rotnei Clarke	2010
3.	98	Pat Bradley	1997
4.	95	Jannero Pargo	2002
5.	93	ISAIAH JOE	2019
	93	Pat Bradley	1998
	93	Pat Bradley	1999
Ar	kansas	Record - 3's Attempted	
1.	249	Pat Bradley	1999
2.	242	Pat 5Bradley	1998
3.	239	Scotty Thurman	1995
4.	234	Rotnei Clarke	2010
5.	230	Pat Bradley	1997
6.	223	ISAIAH JOE	2019
Ar	kansas	Record - 3's Made SEC GAME	S ONLY
1.	52	Anthion Bell	2016
	52	Jannero Pargo	2002
3.	48	Jaylen Barford	2018
4.	47	ISAIAH JOE	2019
	47	Dusty Hannahs	2016
	47	Scotty Thurman	1995
	47	Pat Bradley	1998
Ar	kansas	Record - Assists in a Season	

Arkansas Record - Assists in a Season

<u>l.</u>	219	Kareem Reid	1996
10.	172	Courtney Fortson	2009
	151	JALEN HARRIS	2019

SEC Single-Season Record for Three-Point Field Goals Made by Frosh

Player, School - Year	Gms	<u>Made</u>	
1. Jamal Murray, Kentucky - 2016	36	113	
- Isaiah Joe, Arkansas - 2019	27	93	

NCAA Single-Season Record for Three-Point Field Goals Made by Frosh

Player, School - Year	Gms	Made	
1. Stephen Curry, Davidson - 2007	34	122	
2. Antoine Davis, Detroit Mercy - 2019	27	121	
3. Trae Young, Oklahoma - 2018	32	118	
4. Jamal Murray, Kentucky - 2016	36	113	
5. Tajuan Porter, Oregon - 2007	35	110	
6. Keydren Clark, Saint Peter's - 2003	29	109	
RJ Cole, Howard - 2018	33	109	
- Isaiah Joe, Arkansas - 2019	27	93	



● 2018-19 RI	ECORD BREAK	DOWN •
RECORD BREAKDOV	VN	
At Home		10-6
On The Road		3-6
Neutral White Uniforms		1-1 11-6
White Uniforms Cardinal Uniforms		3-5
Anthracite Uniforms		0-1
Cardinal/Camo Arme	d Forces Classic Uni	
our uman, oumo mmo	a rorces orassic om	
GENERAL		
When Arkansas cont		10-5
When opponent conf When Arkansas score		4-8 9-6
When opponent scor		5-7
when opponent scor	C3 111 3t	31
LEADS AND DEFICE		
Leading at the half -	home	8-2
Leading at the half -		4-2 0-0
Tied at the half – ho Tied at the half – roa	ille ad/noutral	0-0
Trailing at the half -		1-3
Trailing at the half –		0-5
Games decided by 5	points or fewer	4-5
Games decided by 10	points or fewer	4-7
Leading with 5:00 le		10-2
Leading with 2:00 le	tt in regulation	11-2
Overtime games		0-2
OFFENSE		
Scoring less than 70		1-7
Scoring 70-79 points		8-3
Scoring 80-89 points		1-3
Scoring 90-99 points Scoring 100+ points	5	3-0 1-0
2 Players Or Less in	Double Figures	1-0
3 Players in Double F		2-7
4 Players in Double I		7-3
5 Players in Double F		2-0
6 Players in Double I		1-0
7 Players in Double Figures		0-0
1 Player Scores 20+ Points 2 Players Score 20+ Points		4-2 2-2
When shooting 50 percent or higher		4-1
When shooting less than 50 percent		10-12
REBOUNDING/TURN When out-reboundin		5-2
When out-rebounded		9-11
When rebounds are		0-0
When grabbing 10+ o	ffensive reb	7-8
When forcing 15+ tur		8-7
When committing les		
When committing 15	+ turnovers	6-9
When Top Scorer Is	(Includes Ties)	
Daniel Gafford	Season: 5-5	Career: 9-6
Mason Jones	Season: 5-2	Career: 5-2
Isaiah Joe	Season: 2-3	Career: 2-3
Jalen Harris	Season: 1-1	Career: 1-1
K. Emery-Simpson	Season: 0-1	Career: 0-1
When Top Rebound	er Is (Includes Ties	s)
Daniel Gafford	Season: 10-11	Career: 24-16
Mason Jones	Season: 2-1	Career: 2-1
Adrio Bailey	Season: 0-1	Career: 1-1
Reggie Chaney	Season: 1-0	Career: 1-0
Months		
In November		4-1
In December		5-2
In January		3-5
In February		2-5
In March In April		0-0 0-0
ιιι Αμι ΙΙ		0-0

DUNKS BY PLAYER	CAREER	'18-1
Daniel Gafford	146	71
Reggie Chaney	14	14
Adrio Bailey	36	15
Jalen Harris	9	9
Gabe Osabuohien	8	5
Isaiah Joe	1	1
Desi Sills	1	1
TOTALS	216	116

MOST	DUNKS	IN A HALF 2018-19
6	1st	Montana State (11/21/18)
5	2nd	FIU (12/01 / APSU (12/28

RECORD BY DUNKS 2018-19	
5+ Dunks	8-3
4 Dunks	0-3
2-3 Dunks	6-4
1 Dunk	0-1
0 Dunks	0-0

• DUNKS IN A GAME •		
Dunks	(ANDERSON ERA) Opponent	Year
12	Samford	2017-18
10	MONTANA STATE	2018-19
9	FIU	2018-19
8	Auburn	2017-18
8	Mississippi State	2012-13
9	FIU	2018-19
7	LSU	2018-19
7	Troy	2017-18
7	Fresno State	2017-18
7	Minnesota	2012-13
7	Alabama A&M	2012-13
7	Northwestern State	2015-16
7	Northwestern State	2014-15
7	Vanderbilt	2014-15

	(ANDERSON ERA)	
Dunks		Year
124		2017-18
1116		2018-19
100		2014-15

• DUNKS IN A SEASON •

116 DUNKS IN 27 GAMES (4.3 avg)



Of Gafford's career 339 field goals made, 43 percent (146 total) have been dunks.





2018-19 SEC STANDINGS THROUGH SUNDAY - FEB. 24 **HOME ROAD NEUTRAL SEC** PCT. **HOME AWAY** OVERALL PCT. **STRK** 1. LSU 12-2 .857 5-2 .815 12-2 W1 7-0 22-5 7-1 2-2 12-2 6-1 23-4 .852 7-1 1-2 Kentucky .857 6-1 14-1 W3 **Tennessee** 12-2 .857 7-0 5-2 24-3 .889 16-0 6-1 2-1 L1 9-5 10-5 4. South Carolina .643 6-1 3-4 14-13 .519 3-7 1-1 L1 9-5 11-3 3-1 W1 Ole Miss .643 5-2 4-3 19-8 .704 5-4 4-3 4-3 20-7 12-3 5-3 3-1 6. Mississippi State 8-6 .571 .741 W4 .593 4-3 4-3 9-4 3-2 Florida 8-6 .571 16-11 4-5 W4 7-7 .500 5-2 2-5 18-9 13-2 2-1 L2 8. Auburn .667 3-6 Alabama 7-7 .500 5-2 2-5 16-11 .593 10-3 3-7 3-1 W1 5-9 2-5 .519 L5 10. Arkansas .357 3-4 14-13 10-6 3-6 1-1 5-9 Texas A&M .357 2-5 3-4 12-14 .462 8-7 4-5 0-2 W2 12. Missouri 3-11 .214 2-5 1-6 12-14 .462 8-6 1-7 3-1 L3 13. Georgia 1-13 .071 .370 1-8 L8 1-6 0-7 10-17 8-7 1-2 14. Vanderbilt 0-14 .000 0-7 0-7 9-18 .333 8-8 1-9 0-1 L15

	AP (2/2	25)		U	SA TODAY COA	CHES (2	2/25)
1	Gonzaga (44)	27-2	1,569	1	Gonzaga (26)	27-2	792
2	Virginia (15)	24-2	1,513	2	Duke	24-3	733
3	Duke (3)	24-3	1,502	2	Virginia (2)	24-2	733
4	KENTUCKY (2)	23-4	1,418	4	KENTUCKY (4)	23-4	726
5	North Carolina	22-5	1,326	5	North Carolina	22-5	657
6	Michigan State	23-5	1,232	6	Houston	26-1	600
7	TENNESSEE	24-3	1,190	7	TENNESSEE	24-3	586
8	Houston	26-1	1,145	8	Michigan State	23-5	582
9	Michigan	24-4	1,057	9	Marquette	23-4	526
10	Marquette	23-4	1,019	10	Michigan	24-4	498
11	TEXAS TECH	22-5	938	11	TEXAS TECH	22-5	454
12	Nevada	25-2	883	12	Purdue	20-7	445
	LSU	22-5	836	13	Nevada	25-2	425
14		20-7	820	14	LSU	22-5	382
15	Kansas	20-7	580	15	Kansas State	21-6	291
16	Kansas State	21-6	559	16	Kansas	20-7	269
17	Maryland	21-7	549	17	Florida State	21-6	266
18	Florida State	21-6	501	18	Wisconsin	19-8	223
19	Wisconsin	19-8	466	19	Virginia Tech	21-6	206
20	Virginia Tech	21-6	392	20	Maryland	21-7	204
21	Buffalo	24-3	288	21	lowa	21-6	189
	lowa	21-6	278		Cincinnati	23-4	173
	Cincinnati	23-4	263		Buffalo	24-3	138
	Wofford	24-4	112	24	Louisville	18-10	71
25	Washington	22-5	92	25	Wofford	24-4	50
					Washington	22-5	50
DF	CEIVING VOTES: 1	ouicvillo	00: Vil-	DE	CEIVING VOTES.	Jama Ch	.t. 10.

lanova 63; lowa State 58; MISSISSIP- Villanova 40; MISSISSIPPI STATE PI STATE 28; AUBURN 16; Baylor 10; 18; Baylor 7; AUBURN 6; Furman 5; VCU 4; Old Dominion 2; New Mexico Arizona State 4; Hofstra 1; **FLORIDA 1**. State 1.

RECEIVING VOTES: Louisville 90; Vil- RECEIVING VOTES: Iowa State 49;

ARKANSAS IN THE
RANKINGS

1/2		103	
WEEK	AP	COACH	NET
Preseaso	n		NA
Nov. 12			NA
Nov. 19	RV (1)		59
Nov. 26	RV (6)	RV (1)	53
Dec. 3	RV (3)		36
Dec. 10			60
Dec. 17			64
Dec. 24			95
Dec. 31			84
Jan. 7			71
Jan. 14			75
Jan. 21			84
Jan. 28			69
Feb. 4			57
Feb. 11			62
Feb. 18			71
Feb. 25			77
Mar. 4			
Mar. 11			

The last time Arkansas was ranked in the AP Poll...

01/01/18 Top 25: #22 Top 15: #15 11/14/00 Top 10: #6 1995 Final Poll #5 03/07/95 Top 5: '94-95 Preseason #1

	· //	TEONDACK .
Tuesday, February 26	TV	СТ
*Alabama at South Carolina	ESPN2	6:00 p.m.
*Missouri at Mississippi State	SEC Network	6:00 p.m.
*Arkansas at Kentucky	SEC Network	8:00 p.m.
*Texas A&M at LSU	ESPN2	8:00 p.m.
TEXAS AGM AT LSU	LSFINZ	ο.οο μ.π.
Wednesday, February 27	TV	CT
*Tennessee at Ole Miss	SEC Network	6:00 p.m.
*Auburn at Georgia	ESPN2U	8:00 p.m.
*Florida at Vanderbilt	SEC Network	8:00 p.m.
Catanadan Manata 2		,
Saturday, March 2	TV	CT
*LSU at Alabama	ESPN/2	11:00 a.m.
*Ole Miss at Arkansas	SEC Network	Noon
*Kentucky at Tennessee	CBS	1:00 p.m.
*South Carolina at Missouri	SEC Network	2:30 p.m.
*Mississippi State at Auburn	ESPN/2/U	3:00 p.m.
*Vanderbilt at Texas A&M	SEC Network	5:00 p.m.
*Georgia at Florida	SEC Network	7:30 p.m.
Tuesday, March 5	τv	СТ
*South Carolina at Texas A&M	SEC Network	6:00 p.m.
*Auburn at Alabama	ESPN/2/U/SEC Network	7:00 p.m.
*Mississippi State at Tennessee		7:00 p.m.
*Kentucky at Ole Miss	ESPN/2/U/SEC Network	8:00 p.m.
Refituery at the Miss	LSI N/L/O/SLC NELWOIK	0.00 p.iii.
Wednesday, March 6	TV	СТ
*Missouri at Georgia	SEC Network	5:30 p.m.
*LSU at Florida	ESPN2/U	6:00 p.m.
*Arkansas at Vanderbilt	SEC Network	7:30 p.m.
Saturday, March 9	TV	СТ
*Tennessee at Auburn	ESPN/2	11:00 a.m.
*Georgia at South Carolina	SEC Network	Noon
*Florida at Kentucky	CBS	1:00 p.m.
*Texas A&M at Mississippi State	ESPN/2	1:00 p.m.
*Ole Miss at Missouri	SEC Network	2:30 p.m.
*Alabama at Arkansas	SEC Network	5:00 p.m.
*Vanderbilt at LSU	SEC Network	7:30 p.m.
variaci biit at £30	SEC NELWOIK	1.50 p.111.

SEC TOURNAMENT

» Arkansas has had 37 all-time NBA Draft selections from 35 different players in program history.

» The Razorbacks have 16 All-Star game appearances by Joe Johnson (7), Sidney Moncrief (5) and Alvin Robertson (4).

» Arkansas has 12 first round NBA Draft picks in program history with Sidney Moncrief going No. 5 overall in 1979.

#PROHOGS

Arkansas has had 29 former players go on to play in the NBA and three are currently on active rosters. Also, Corliss Williamson, currently with Phoenix, is in his sixth season as an assistant coach in the NBA.

Player	Team	Yrs	Draft Class
Patrick Beverley	Clippers	7th	2009 - 42nd (LAC)
Daryl Macon *	Mavericks	1st	2018-FA
Bobby Portis	Bulls	4th	2015 - 22nd (CHI)

* - signed two-way contract with the Mavericks and their G League affiliate Texas Legends.

G League

Jaylen Barford Greensboro Swarm 1st Year Dusty Hannahs Memphis Hustle 2nd Year Michael Qualls Wisconsin Herd 2nd Year



ARKANSAS IN THE 2018-19 NCAA/SEC 🤝



(Through Games of Feb. 23, 2019)

TEAM IN THE NCAA/SEC	NCAA	SEC	NO.
3-pt Field Goal Attempts (351 ranked)	172	4	612
Assist Turnover Ratio (351 ranked)	88	2	1.17
Assists Per Game (351 ranked)	24	2	16.1
Blocked Shots Per Game (351 ranked)	16	5	4.9
Defensive Rebounds per Game (351 ranked)	279	12	24.04
Fewest Fouls (351 ranked)	322	14	563
Fewest Turnovers (351 ranked)	233	11	373
Field-Goal Percentage (351 ranked)	179	9	44.5
Field-Goal Percentage Defense (351 ranked)	103	7	42.5
Free Throw Attempts (351 ranked)	29	2	639
Free Throws Made (351 ranked)	68	6	423
Free-Throw Percentage (351 ranked)	314	14	66.2
Offensive Rebounds Per Game (351 ranked)	146	11	10.44
Personal Fouls Per Game (351 ranked)	332	14	20.9
Rebound Margin (351 ranked)	320	14	-4
Scoring Defense (351 ranked)	237	11	73.9
Scoring Margin (351 ranked)	157	8	2.3
Scoring Offense (351 ranked)	91	7	76.3
Steals Per Game (351 ranked)	23	4	8.1
Three Pt FG Defense (351 ranked)	174	9	34.2
Three-Point Field Goals Per Game (351 ranked)	220	8	7.3
Three-Point Field-Goal Percentage (351 ranked)	281	13	32.4
Total 3-point FGM (351 ranked)	222	8	198
Total Assists (351 ranked)	39	2	435
Total Blocks (350 ranked)	19	5	133
Total Rebounds (351 ranked)	244	12	931
Total Rebounds Per Game (351 ranked)	230	13	34.48
Total Steals (351 ranked)	31	4	218
Turnover Margin (349 ranked)	40	3	2.9
Turnovers Forced (351 ranked)	16	2	16.67
Turnovers Per Game (351 ranked)	246	9	13.8
Won-Lost Percentage (351 ranked)	172	9	51.9

_				
RAZORBACKS IN THE NCAA/SEC_	PLAYER	NCAA	SEC	
3-pt Field Goal Attempts (247 ranked)	Isaiah Joe	26	1	223
	Mason Jones	141	6	172
Assist Turnover Ratio (250 ranked)	Jalen Harris	16	1	3.02
Assists Per Game (250 ranked)	Jalen Harris	32	4	5.6
Blocked Shots Per Game (246 ranked)	Daniel Gafford	37	4	2
	Reggie Chaney	145	15	1.26
Defensive Rebounds per Game (246 ranked)	Daniel Gafford	81	2	6.07
Double Doubles (207 ranked)	Daniel Gafford	53	2	9
Field-Goal Percentage (250 ranked)	Daniel Gafford	5	1	66.3
Free Throw Attempts (248 ranked)	Daniel Gafford	68	4	163
	Mason Jones	227	10	122
Free Throws Made (250 ranked)	Mason Jones	163	6	99
	Daniel Gafford	176	8	97
Free-Throw Percentage (249 ranked)	Mason Jones	129	7	81.1
Minutes Per Game (250 ranked)				
Offensive Rebounds Per Game (249 ranked)	Daniel Gafford	61	1	2.85
Points Per Game (250 ranked)	Daniel Gafford	163	5	16.6
Rebounds Per Game (248 ranked)	Daniel Gafford	43	1	8.9
Steals Per Game (250 ranked)	Isaiah Joe	172	10	1.48
Three-Point Field Goals Per Game (250 ranked)		18	1	3.44
Three-Point Field-Goal Percentage (132 ranked)		36	1	41.7
Total 3-point FGM (230 ranked)	Isaiah Joe	17	1	93
Total Assists (246 ranked)	Jalen Harris	36	4	151
Total Blocks (235 ranked)	Daniel Gafford	36	4	54
	Reggie Chaney	135	14	34
Total Field Goal Attempts (250 ranked)				
Total Field Goals Made (250 ranked)	Daniel Gafford	84	2	175
Total Minutes (250 ranked)				
Total Points (248 ranked)	Daniel Gafford	176	5	447
Total Rebounds (244 ranked)	Daniel Gafford	51	1	241
Total Steals (232 ranked)	Isaiah Joe	163	9	40

Versus 2018-19 Opponents

NON-CONFERENCE

SCHOOL	GMS PLAYED	SERIES RECORD	Н	Α	N	LAST MEETING
AUSTIN PEAY	4	ARKANSAS LEADS, 4-0	4-0	-	-	H - W, 76-65 (12/28/18)
UC DAVIS	2	ARKANSAS LEADS, 2-0	2-0	-	-	H - W, 81-58 (11/12/18)
COLORADO STATE	2	ARKANSAS LEADS, 2-0	1-0	1-0	-	A - W, 98-74 (12/05/18)
FIU	1	ARKANSAS LEADS, 1-0	1-0	-	-	H - W, 121-89 (12/01/18)
GEORGIA TECH	6	ARKANSAS TRAILS, 1-5	0-1	0-2	1-2	H - L, 65-69 (12/19/18)
Indiana	3	ARKANSAS LEADS, 2-1	1-0	0-1	1-0	H - W, 73-72 (11/18/18)
Montana State	1	ARKANSAS LEADS, 1-0	1-0	-	-	H - W, 90-68 (11/21/18)
TEXAS	155	ARKANSAS LEADS, 87-68	46-21	27-43	14-4	N - L, 73-71 ot (11/09/18)
UT ARLINGTON	8	ARKANSAS LEADS, 8-0	6-0	1-0	1-0	H - W, 78-60 (11/23/18)
UT SAN ANTONIO	6	ARKANSAS LEADS, 6-0	3-0	1-0	2-0	H - W, 79-67 (12/15/18)
TEXAS STATE	4	ARKANSAS LEADS, 4-0	4-0	-	-	H - W, 73-70 (12/22/18)
TEXAS TECH	79	ARKANSAS TRAILS, 39-40	24-11	11-24	4-5	A - L, 64-67 (01/26/19)
Western Kentucky	7	ARKANSAS LEADS, 4-3	0-2	0-1	4-0	H - L, 77-78 (12/08/18)

SOUTHEASTERN CONFERENCE

SCHOOL	GMS PLAYED	SERIES RECORD	Н	Α	N	Last Meeting
ALABAMA	61	ARKANSAS LEADS, 33-28	18-6	7-20	8-2	A - W, 76-73 (02/24/18)
• SEC ONLY	51	ARKANSAS LEADS, 27-24				
AUBURN	53	ARKANSAS LEADS, 34-19	21-5	12-14	1-1	A - L, 56-79 (02/20/19)
• SEC ONLY	52	ARKANSAS LEADS, 34-18				
FLORIDA	36	Arkansas Trails, 12-24	8-7	2-13	2-4	H - L, 57-51 (01/09/19)
• SEC ONLY	36	Arkansas Trails, 12-24				
GEORGIA	38	ARKANSAS LEADS, 23-15	11-3	6-9	6-3	H - W, 70-60 (01/29/19)
• SEC ONLY	38	ARKANSAS LEADS, 23-15				
KENTUCKY	42	Arkansas Trails, 11-31	7-7	3-14	1-10	H - L, 72-87 (02/20/18)
 SEC ONLY 	37	Arkansas Trails, 11-26				
LSU	67	ARKANSAS LEADS, 36-31	19-8	12-17	5-6	A - W, 90-89 (02/02/19)
• SEC ONLY	58	ARKANSAS LEADS, 32-26				
OLE MISS	80	ARKANSAS LEADS, 47-33	15-11	8-20	24-2	A - L, 67-84 (01/19/19)
 SEC ONLY 	52	Arkansas Trails. 25-27				
MISSISSIPPI STATE	62	ARKANSAS LEADS, 33-29	21-7	7-21	5-1	H - L, 67-77 (02/16/18)
• SEC ONLY	53	ARKANSAS LEADS, 28-25				
Missouri	51	ARKANSAS LEADS, 27-24	16-9	10-15	1-0	A - L, 78-79 (02/12/19)
 SEC ONLY 	13	ARKANSAS LEADS. 8-6				
South Carolina	34	ARKANSAS LEADS, 20-14	11-4	6-8	3-2	A - L, 65-77 (02/09/19)
• SEC ONLY	34	ARKANSAS LEADS, 20-14				
TENNESSEE	41	Arkansas Trails, 20-21	10-4	4-12	6-5	A - L, 87-106 (01/15/19)
• SEC ONLY	37	Arkansas Trails, 17-20				
Texas A&M	159	ARKANSAS LEADS, 103-56	57-15	39-37	7-4	H - L, 80-87 (02/23/19)
• SEC ONLY	12	ARKANSAS LEADS 7-5				
VANDERBILT	37	Arkansas Leads, 25-12	15-3	6-8	4-1	H - W, 69-66 (02/05/19)
• SEC ONLY	35	Arkansas Leads 24-11				

DID YOU KNOW...

IN 16 YEARS AS A HEAD COACH, MIKE ANDERSON'S **TEAMS HAVE:**

- RANKED AMONG THE NCAA TOP 30 IN STEALS 13 TIMES, INCLUDING FIRST FOUR TIMES AND 8 TIMES IN THE TOP 10.
- RANKED AMONG THE NCAA TOP 30 IN TURNOVER MARGIN 9 TIMES, INCLUDING FIVE TIMES IN THE TOP 5.
- RANKED AMONG THE NCAA TOP 30 IN ASSISTS PER GAME 7 TIMES, INCLUDING FIRST ONCE.
- RANKED AMONG THE NCAA TOP 30 IN SCORING OFFENSE 7 TIMES.
- RANKED AMONG THE NCAA TOP 30 IN BLOCKED SHOTS PER GAME 6 TIMES OVER THE 8 SEASONS.
- RANKED AMONG THE NCAA TOP 30 IN ASSIST-TO-TURNOVER RATIO 6 TIMES **OVER THE LAST 11 SEASONS.**

NOTE: NOT ALL ABOVE STATS WERE KEPT BY NCAA EVERY YEAR

#FASTEST40





O DESI SILLS

G, Fr., 6-2, 196 | Jonesboro, Ark. / Jonesboro HS

· Name is pronounced Dez-ee

2018-19 (Fr.) HIGHLIGHTS:

- Last two games ... Started second half at Auburn, started game and second half versus Texas
- Earned first carer start vs. Texas A&M (2/23) and scored seven points on 3-of-6 shooting, including the game's fist points a 3-pointer from the top of the key.
- First sub off the bench (solo or tied) in 13 of 27 games.
- · Leads bench (third overall) in assists with 45.
- Established then career-highs in scoring in four straight games: 7 vs FIU, 8 at Colorado State, 9 vs Western Kentucky and 9
 again versus UTSA.
- As part of his nine points versus Western Kentucky, scored six straight over two minutes in the second half to tie the game at 62-62 (8:35 mark) and made a free throw to tie game at 70-70 with 4:32 left.
- Although he did not score in the win over Austin Peay, he was one of the top-graded players for the game ... Played a season-high 24 minutes, had five assists, two rebounds and tied a season-high with two steals ... Added three deflections.
- Had break-out game in the win at Texas A&M, scoring a career-high 14 points ... 13 of those points came in the first half, including eight straight at one spell, to lead the Razorbacks to a 33-32 halftime lead.
- Hit a 3-pointer to cut Arkansas deficit to two, 12-10, versus Georgia. It was his first 3-pointer made since he scored a career-high 14 at Texas A&M (Jan. 5), snapping an 0-for-7 drought from long-range.
- · Had five assists and no turnovers in 18 minutes versus LSU.
- · Versus Vandy, had three assists.
- Started the second half at Auburn ... Made (5) and took (8) career high free throws ... Had a career-high four rebonds ... Played 23 minutes, his most in SEC game ... Added a team-high three assists.



	0 D	1=51	S	1157	2018	-19	GA	ME S	<u> </u>	S
--	-----	------	---	------	-------------	-----	----	------	----------	---

Opponent	Date	GS	Min	FG	GA	Pct	3FG	3A	Pct	FT	FTA	Pct	0	D	Tot	Avg	PF	FO	Α	T0	Blk	Stl	Pts	Avg
vs Texas	11/09/18		16	1	2	.500	1	- 11	.000	0	0	.000	0	1	1	1.0	2	0	0	0	0	0	3	3.0
UC DAVIS	11/12/18		15	1	2	.500	0	0	.000	0	0	.000	0	_1	1	1.0	4	0	0	2	0	0	2	2.5
INDIANA	11/18/18		11	0	2	.000	0	1	.000	2	21	.000	0	1	1	1.0	1	0	2	1	0	1	2	2.3
MONTANA STATE	11/21/18		16	2	5	.400	1	4	.250	0	1	.000	0	1	1	1.0	3	0	5	1	0	2	5	3.0
UT ARLINGTON	11/23/18		15	1	3	.333	0	2	.000	1	3	.333	1	0	1	1.0	1	0	2	4	0	1	3	3.0
FIU	12/01/18		19	3	4	.750	0	1	.000	1	2	.500	1	2	3	1.3	3	0	6	3	0	1	7	3.7
at Colorado State	12/05/18		16	2	3	.667	2	3	.667	2	21	.000	0	1	1	1.3	3	0	2	0	0	0	8	4.3
WESTERN KENTUCKY	12/08/18		16	4	6	.667	0	2	.000	1	2	.500	0	2	2	1.4	1	0	0	0	0	1	9	4.9
vs UTSA	12/15/18		18	2	4	.500	1	2	.500	4	41	.000	0	1	1	1.3	1	0	0	1	0	1	9	5.3
GEORGIA TECH	12/19/18		11	2	3	.667	2	21	.000	0	0	.000	1	1	2	1.4	1	0	0	3	0	0	6	5.4
TEXAS STATE	12/22/18		16	0	0	.000	0	0	.000	0	0	.000	0	0	0	1.3	2	0	2	1	0	0	0	4.9
AUSTIN PEAY	12/28/18		24	0	3	.000	0	1	.000	0	1	.000	1	2	3	1.4	3	0	5	2	0	2	0	4.5
at Texas A&M	01/05/19		18	5	9	.556	3	6	.500	1	2	.500	1	0	1	1.4	3	0	1	3	0	0	14	5.2
FLORIDA	01/09/19		18	0	3	.000	0	2	.000	0	0	.000	0	0	0	1.3	3	0	0	2	0	0	0	4.9
LSU	01/12/19		18	0	4	.000	0	2	.000	0	1	.000	0	1	1	1.3	1	0	5	0	0	0	0	4.5
at Tennessee	01/15/19		10	1	1	1.000	0	0	.000	0	0	.000	0	0	0	1.2	1	0	1	0	0	0	2	4.4
at Ole Miss	01/19/19		7	0	0	.000	0	0	.000	2	21	.000	0	0	0	1.1	1	0	0	3	0	0	2	4.2
MISSOURI	01/23/19		20	3	5	.600	0	0	.000	2	3	.667	2	1	3	1.2	3	0	1	3	0	1	8	4.4
at Texas Tech	01/26/19		8	0	1	.000	0	1	.000	1	2	.500	0	2	2	1.3	- 1	0	0	2	0	0	1	4.3
GEORGIA	01/29/19		18	1	6	.167	1	4	.250	0	0	.000	0	1	1	1.3	2	0	1	0	0	1	3	4.2
at LSU	02/02/19	ı	8	0	0	.000	0	0	.000	0	0	.000	0	1	1	1.2	2	0	1	2	0	0	0	4.0
VANDERBILT	02/05/19)	10	0	1	.000	0	0	.000	2	21	.000	0	0	0	1.2	0	0	3	1	0	0	2	3.9
at South Carolina	02/09/19		7	0	1	.000	0	0	.000	0	0	.000	0	1	1	1.2	0	0	2	1	0	0	0	3.7
at Missouri	02/12/19		16	0	-1	.000	0	0	.000	3	4	.750	0	0	0	1.1	2	0	- 1	1	0	1	3	3.7
MISSISSIPPI STATE	02/16/19		9	0	1	.000	0	0	.000	0	0	.000	0	0	0	1.1	0	0	2	0	0	1	0	3.6
at Auburn	02/20/19	1	23	2	5	.400	0	1	.000	5	8	.625	2	2	4	1.2	2	0	3	1	0	0	9	3.8
TEXAS A&M	02/23/19	*	21	3	6	.500	1	2	.500	0	0	.000	1	0	1	1.2	3	0	0	2	0	0	7	3.9
Totals		1 4	404	33	81	.407	12	37	.324	27	41	.659	10	22	32	1.2	49	0	45	39	0	13	105	3.9

Assists/game: 1.7 Turnovers/game: 1.4 Assist/turnover ratio: 1.2 Steals/game: 0.5

FG MADE	SEC ONLY
POINTS Season: 14 at Texas A&M (01/05/19) Career:	SEC ONLY 14 at Texas A&M (01/05/19
• PERSONA	AL BESTS •

3-POINT FG MADE
Season: 3 at Texas A&M (01/05/19)

Season: 9 at Texas A&M (01/05/19)

SEC ONLY
3 at Texas A&M (01/05/19)

3-PT FG ATTEMPTS Season: 6 at Texas A&M (01/05/19) Career: -- **SEC ONLY** 6 at Texas A&M (01/05/19)

9 at Texas A&M (01/05/19)

FT MADE
Season: 5 at Auburn (02/21/19)
Career: -FT ATTEMPTED

Career: --

SEC ONLY5 at Auburn (02/21/19)
--

Season: 8 at Auburn (02/21/19)
Career: -REBOUNDS

SEC ONLY 8 at Auburn (02/21/19) --

Season: 4 at Auburn (02/21/19) Career: -- **SEC ONLY** 4 at Auburn (02/21/19) --

ASSISTS Season: 6 vs. FIU (12/01/18) Career: --

STEALS

Season: -

Career: --

5 vs. LSU (01/12/19) --SEC ONLY

1(3x), last at Missouri (02/12/19)

SEC ONLY

Season: 2 (2x), last vs. APSU (12/28/18) Career: -
BLOCKED SHOTS

SEC ONLY

Career: -
MINUTES
Season: 24 vs. Austin Peay (12/28/18)

SEC ONLY 23 at Auburn (02/21/19)

DESI SILLS CAREER STATISTICS

Year	GP	GS	Min	Avg	FG	FGA	Pct	3FG	3FGA	Pct	FT	FTA	Pct	0ff	Def	Tot	Ava	PF F	O A:	t 1	0 BI	k Stl	Pts	Avg
2018-19	27	1	404	15.0	33	81	.407	12	37	.324	27	41	.659	10	22	32	1.2	49	0 4		19	0 13	105	



1 Isaiah Joe

G, Fr., 6-5, 167 | Fort Smith, Ark. / Fort Smith Northside HS

NAMED SEC PLAYER OF THE WEEK (Dec. 3) ... 34 points and made 10-of-13 3-pointers vs. FIU.

- 2nd Among ALL NCAA FRESHMEN IN 3's Made (3.44 avg. and 93 total)
- LEADS THE SEC in 3PT FG Made (3.44) Total 3's Made (93) 3PT FG% (.417)
- Scored double digits in each of the first 13 games and 22 of 27
- · Has led the team in scoring in six times

34 vs FIU | 19 vs WKU | 21 vs UTSA | 23 at Tennessee | 23 vs. Missouri | 14 at Auburn

- HE PLAYS DEFENSE TOO: Leads team in steals (40) and by taking 23 charges.
- Has made 3-plus 3's in a game 17 times this season.

IN THE NCAA / SEC

• 17th in NCAA 1st in SEC • 18th in NCAA 1st in SEC · 36th in NCAA 1st in SEC 1st in SEC · 26th in NCAA 10th in SEC • 172nd in NCAA

3-pt made (93 made) 3-pt FG made (3.44/gm) 3-pt FG% (.423) 3-pt FG attempts 223) Steals (1.48 spg)

AMONG NCAA/SEC FROSH

2nd among NCAA Frosh (Antoine Davis - Detroit Mercy, 121) 2nd among NCAA Frosh (Antoine Davis - Detroit Mercy, NCAA-best 4.48) 3rd among NCAA Frosh (1st is .428 and 2nd is .420)

2nd among SEC Frosh (UK's Ashton Hagans leads Fr, at 2.0) 2nd among SEC Frosh (Bama's Kira Lewis leads Fr. at 14.2)

2018-19 (Fr.) HIGHLIGHTS:

13th in SEC

· Scored 17 in his collegiate debut versus Texas, making 5-of-8 from 3-point range.

Scoring (14.1)

- · Struggled early versus UC Davis, but finished with 14 points with five rebounds and three steals.
- · Versus Montana State, was just 2-of 10 from 3-pont range, he posted season-bests in assists (5) and steals (5).
- Named SEC Player of the Week (12/3) ... Scored 34 points 17 in each half and made 10-of-13 shots from 3-point range to lead the Razorbacks to a 121-89 victory over FIU ... The 34 points are second (tied) on the Arkansas all-time list for most points by a freshman ... Just the fourth Razorback (fifth in school history) and just 10th player in SEC history (11th in league history) to make at least 10 in a game. ... After FIU trimmed its deficit to four (24-20) at 8:29 in the first half, Joe drained a 3-pointer and scored 14 points over the next 4:37 to put Arkansas up 20 ... Made six straight and finished the game making 9-of-his-last-10 from long distance.
- Scored game-high 21 points versus UTSA, making 5-of-6 from 3-point range and was 6-of-6 at the line inside the final minute ... Only got one rebound, but it proved key ... On a missed Arkansas free throw, Joe got the rebound and was intentionally fouled ... Made those two free throws and two more on the ensuing possession to put the Razorbacks up 10 with 27 seconds left.
- Double-digit streak nearly ended vs. Texas State, but he was 7-of-8 from the free throw line with a 3-pointer to score 10 ... Was 6-of-7 at the line inside the final minute.
- Got off to a hot start versus Austin Peay, making 4-of-5 from 3-point range and scoring 12 of his 15 points.
- Broke out of a 2-for-10 dry spell from 3-point range over two games to lead the Hogs with 23 points at #3 Tennessee, making 7-of-13 from 3-point range ... Added four rebounds and two steals.
- · He and Missouri's Mark Smith (the two rank 1-2 in SEC 3-point shooting) did not disappoint ... Joe was 7-of-12 from 3-point range and Smith was 6-of-11, scoring 23 and 22 respectively. ... Joe added three steals.
- At #19 LSU, scored 18 in the win ... Only had three points in first half, scored 15 in the second ... Started 2nd half with a 3-pointer ... Stopped a 7-0 Tiger run by hitting back-to-back 3-pointers (11:31 left and 10:33) for a 17-point lead ... When LSU cut lead to single-digits with 7:08 left, Joe hit a jumper for 11-point lead ... After LSU took first lead of the 2nd half (85-84 with 3:39 left), Joe sank 2 FT to give Arkansas the lead again.
- Versus Vanderbilt, scored 18 (6-of-10 3PT FG) and tied career high with five assists ... Made 3-pointers on 4 of Arkansas' last 5 possessions of the first half to cut deficit to one, 35-34, at halftime
- At Missouri, broke the school record for 3-pointers made in a season by making four (for 86 at the time previous record was 83) ... Finished with 17 points, adding four rebounds, two steals and a charge taken
- Scored 20 versus Texas A&M as he established career highs in rebounds (6), free throws made (8) and free throws attempted (9).

ISAIAH JOE 2018-19 GAME STATS

Opponent	Date	GS	Min	FG FGA	Pct	3FG	3A	Pct	FT	FTA	Pct	0	D	Tot	Avg	PF	F0	A	T0	Blk	Stl	Pts	Avg
vs Texas	11/09/18	*	34	6 10	.600	5	8	.625	0	0	.000	0	2	2	2.0	4	0	0	1	0	0	17	17.0
UC DAVIS	11/12/18	*	27	4 7	.571	2	5	.400	4	6	.667	1	4	5	3.5	_1	0	2	3	0	3	14	15.5
INDIANA	11/18/18	*	33	5 15	.333	3	11	.273	0	0	.000	0	2	2	3.0	0	0	3	1	0	1	13	14.7
MONTANA STATE	11/21/18	*	27	4 13	.308	2	10	.200	0	0	.000	1	2	3	3.0	- 1	0	5	2	0	5	10	13.5
UT ARLINGTON	11/23/18	*	26	3 9	.333	2	5	.400	2	2	1.000	1	2	3	3.0	3	0	3	1	0	1	10	12.8
FIU	12/01/18	*	28	11 14	.786	10	13	.769	2	2	1.000	0	1	1	2.7	2	0	3	1	0	0	34	16.3
at Colorado State	12/05/18	*	23	5 12	.417	4	9	.444	0	0	.000	1	1	2	2.6	3	0	1	1	0	0	14	16.0
WESTERN KENTUCKY	12/08/18	*	31	6 13	.462	5	10	.500	2	5	.400	0	3	3	2.6	0	0	1	0	0	1	19	16.4
vs UTSA	12/15/18	*	30	5 9	.556	5	6	.833	6	6	1.000	1	0	1	2.4	2	0	0	3	0	1	21	16.9
GEORGIA TECH	12/19/18	*	31	5 17	.294	3	12	.250	0	0	.000	1	2	3	2.5	0	0	3	2	0	0	13	16.5
TEXAS STATE	12/22/18	*	30	1 6	.167	1	5	.200	7	8	.875	1	2	3	2.5	2	0	0	0	0	3	10	15.9
AUSTIN PEAY	12/28/18	*	21	4 9	.444	4	7	.571	3	5	.600	0	0	0	2.3	4	0	1	1	0	5	15	15.8
at Texas A&M	01/05/19	*	27	3 8	.375	3	7	.429	2	4	.500	0	2	2	2.3	2	0	1	1	0	1	11	15.5
FLORIDA	01/09/19	*	35	2 10	.200	2	9	.222	0	1	.000	0	3	3	2.4	2	0	3	3	1	1	6	14.8
LSU	01/12/19	*	34	2 5	.400	0	1	.000	1	2	.500	2	3	5	2.5	4	0	2	2	0	1	5	14.1
at Tennessee	01/15/19	*	30	7 15	.467	7	13	.538	2	2	1.000	2	2	4	2.6	1	0	0	0	0	2	23	14.7
at Ole Miss	01/19/19	*	33	4 11	.364	3	9	.333	0	0	.000	2	3	5	2.8	0	0	1	0	0	0	11	14.5
MISSOURI	01/23/19	*	33	8 13	.615	7	12	.583	0	0	.000	0	1	1	2.7	2	0	2	2	0	3	23	14.9
at Texas Tech	01/26/19	*	29	1 6	.167	0	5	.000	3	3	1.000	0	0	0	2.5	2	0	1	1	0	2	5	14.4
GEORGIA	01/29/19	*	21	1 4	.250	1	3	.333	0	0	.000	0	0	0	2.4	1	0	0	0	0	1	3	13.9
at LSU	02/02/19	*	34	6 13	.462	4	8	.500	2	3	.667	0	3	3	2.4	2	0	2	1	0	1	18	14.0
VANDERBILT	02/05/19		34	6 11	.545	6	10	.600	0	0	.000	1	3	4	2.5	2	0	5	0	0	0	18	14.2
at South Carolina	02/09/19		29	4 11	.364	3	9	.333	0	0	.000	1	2	3	2.5	2	0	0	0	1	2	11	14.1
at Missouri	02/12/19		32	6 11	.545	4	9	.444	1	2	.500	0	4	4	2.6	1	0	0	1	0	2	17	14.2
MISSISSIPPI STATE	02/16/19	*	28	2 6	.333	1	5	.200	0	0	.000	Ō	2	2	2.6	4	0	3	3	0	2	5	13.8
at Auburn	02/20/19	*	37	5 18	.278	4	14	.286	0	0	.000	1	1	2	2.5	1	0	1	1	0	1	14	13.8
TEXAS A&M	02/23/19		32	5 12	.417	2	8	.250	8	9	.889	0	6	6	2.7	3	0	2	2	0	1	20	14.1
Totals	_,_,_,,		809	121 288	.420	93 2	223	.417	45	60	.750	16	56	72	2.7	51	0	45	33	2	40	380	14.1

Assists/game: 1.7 Turnovers/game: 1.2 Assist/turnover ratio: 1.4 Steals/game: 1.5 Blocks/game: 0.1

PERSONAL BESTS **POINTS SEC ONLY**

Season: 34 vs. FIU (12/01/18) 23 (2x), last vs. Mizzou (01/23/19) **FG MADE** SEC ONLY 8 vs. Missouri (01/23/19) Season: 11 vs. FIU (12/01/18)

> **SEC ONLY** 18 at Auburn (0220/19)

SEC ONLY

SEC ONLY 14 at Auburn (0220/19)

SEC ONLY

SEC ONLY

SEC ONLY

8 vs. Texas A&M (02/23/19)

9 vs. Texas A&M (02/23/19)

6 vs. Texas A&M (02/23/19)

7 (2x), last vs. Mizzou (01/23/19)

FG ATTEMPTED Season: 18 at Auburn (0220/19)

Career: -

Career: **3-POINT FG MADE** Season: 10 vs. FIU (12/01/18)

3-PT FG ATTEMPTS

Season: 14 at Auburn (0220/19) Career: -

FT MADE Season: 8 vs. Texas A&M (02/23/19) Career:

FT ATTEMPTED Season: 9 vs. Texas A&M (02/23/19)

REBOUNDS Season: 6 vs. Texas A&M (02/23/19) Career:

ASSISTS Season: 5 (2x), last vs. Vanderbilt (02/05/19) 5 vs. Vanderbilt (02/05/19) Career:

STEALS Season: 5 (2x), last vs. APSU (2/281/18)

BLOCKED SHOTS Season: 1 vs. Florida (01/09/19)

MINUTES Season: 37 at Auburn (0220/19) Career: --

Career:

SEC ONLY SEC ONLY 3 vs. Missouri (01/23/19)

SEC ONLY 1 vs. Florida (01/09/19)

SEC ONLY 37 at Auburn (0220/19)

SAIAH JOE CAREER STATISTICS

Year	GP	GS	Min	Avg	FG	FGA	Pct	3FG	3FGA	Pct	FT	FTA	Pct	0ff	Def	Tot	Avg	PF F	-0	Ast	T0	Blk	Stl	Pts	Avg
2018-19	27	27	809	30.0	121	288	.420	93	223	.417	45	60	.750	16	56	72	2.7	51	0	45	33	2	40	380	14.1

ONE /



2 Adrio Bailey

F, Jr., 6-6, 222 | Campti, La. / Lakeview HS

- Name is pronounced A-Dree-O (with a long A)
- Voted team tri-captain for the 2018-19 season
- Represents Arkansas on the SEC Men's Basketball Leadership Council
- Despite the five-game losing streak, Bailey has a combined eight steals and blocked shots, getting four of each over the span.
- Second on the team with 84 deflections, including eight at Colorado State, seven versus FIU, six versus Western Kentucky and five each versus UC Davis and UT Arlington.

2018-19 (Jr.) HIGHLIGHTS:

- Set a career-highs in points (20), free throws made (9) and free throws attempted (11) in the win over UC Davis ... Helped put the game out of reach, scoring eight (with six free throws) inside the final five minutes during a 22-1 run ... Also attempted and later made his first career 3-pointer.
- Was perfect from the field (5-for-5) versus Montana State in scoring 10 points.
- Had season-high and tied career high with three steals versus UTA, adding 14 pts (making 6-of-8 FT) and 5 rebs.
- Posted a career-high eight rebounds at Colorado State, adding three assists and two blocked shots.
- Only made two baskets in eight minutes versus Austin Peay, but both were dunks to start second half and set the stage for a high-energy period.
- Versus LSU, scored eight points and had three assists, tying a career high ... Had a big two-minute spurt in the second half when LSU threatened to take complete control of the game, Bailey scored six points and had two rebounds to keep the Tigers within striking distance with 11 minutes to left in regulation.
- Took a career-high nine shots at #3 Tennessee, making three and scoring seven points.

- Scored eight points (3-of-4 shooting from the field and 2-of-4 from FT line) at #13 Texas Tech.
- · Hit a 3-pointer in LSU win, just his second of the season and second of his career –and added two steals.
- At South Carolina, scored six points and led the team in rebounds (6) and steals (3) ... Also set or tied SEC career highs in rebounds (6), steals (3), free throws made (2) and minutes (25).
- Perhaps had his best all-around game versus Mississippi State, especially versus SEC competition ... Was 4-of-6 from the field for eight points with four rebounds, in an SEC, career-high 27 minutes played.

#2 ADR	10 B	١.	4	<u> 1</u>		201	8-			1:	Ŵ	1	ĽΣ	1	E									
Opponent	Date	GS	Min	FG I	GA	Pct	3FG	3A	Pct	FT	FTA	Pct	0	D	Tot	Avg	PF	F0	A	T0	Blk	Stl	Pts	Avg
vs Texas	11/09/18	*	35	4	5	.800	0	1	.000	0	2	.000	0	5	5	5.0	3	0	1	1	- 1	1	8	8.0
UC DAVIS	11/12/18	*	26	5	8	.625	1	2	.500	9	- 11	.818	0	4	4	4.5	2	0	2	0	0	2	20	14.0
INDIANA	11/18/18	*	25	2	7	.286	0	1	.000	0	0	.000	0	- 1	1	3.3	3	0	1	0	0	1	4	10.7
MONTANA STATE	11/21/18	*	19	5	5	1.000	0	0	.000	0	0	.000	2	_1	3	3.3	4	0	2	0	- 1	0	10	10.5
UT ARLINGTON	11/23/18	*	24	4	6	.667	0	0	.000	6	8	.750	2	3	5	3.6	2	0	_1	_1	2	3	14	11.2
FIU	12/01/18	*	16	4	6	.667	0	0	.000	2	4	.500	0	5	5	3.8	5	1	1	0	4	_1_	10	11.0
at Colorado State	12/05/18	*	28	5	7	.714	0	0	.000	0	2	.000	2	6	8	4.4	1	0	3	2	2	_1_	10	10.9
WESTERN KENTUCKY	12/08/18	*	26	0	4	.000	0	0	.000	0	2	.000	1	4	5	4.5	4	0	0	_1	_1	0	0	9.5
vs UTSA	12/15/18	*	13	1	5	.200	0		.000	0	0	.000	0	3	3	4.3	4	0	0	2	2	0	2	8.7
GEORGIA TECH	12/19/18	*	11	0	4	.000	0	0	.000	0	0	.000	2	0	2	4.1	1	0	0	_1	0	1	0	7.8
TEXAS STATE	12/22/18		11	0	3	.000	0	1	.000	0	0	.000	1	2	3	4.0	3	0	0	2	0	0	0	7.1
AUSTIN PEAY	12/28/18	*	8	2	3	.667	0	0	.000	1	2	.500	0	_1	_1	3.8	3	0	0	_1	0	0	5	6.9
at Texas A&M	01/05/19	*	25	2	7	.286	0	0	.000	1	3	.333	2	3	5	3.8	1	0	0	0	0	0	5	6.8
FLORIDA	01/09/19	*	21	2	8	.250	0	0	.000	0	0	.000	1	4	5	3.9	3	0	0	0	_1	2	4	6.6
LSU	01/12/19	*	15	3	7	.429	0	0	.000	2		1.000	1	2	3	3.9	0	0	3	0	_1	0	8	6.7
at Tennessee	01/15/19	*	25	3	9	.333	0	0	.000	1	2	.500	1	_1	2	3.8	5	1	0	5	0	0	7	6.7
at Ole Miss	01/19/19		10	2	4	.500	0	0	.000	0	0		1	_1	2	3.6	2	0	2	0	0	0	4	6.5
MISSOURI	01/23/19	*	8	0	2	.000	0	0	.000	1	2	.500	0	0	0	3.4	2	0	0	0	0	0	1	6.2
at Texas Tech	01/26/19	*	24	3	4	.750	0	_	.000	2	4		0	2	2	3.4	0	0	_1	_1	0	2	8	6.3
GEORGIA	01/29/19	*	16	4	7	.571	0		.000	0		.000	0	2	2	3.3	4	0	0	0	0	0	8	6.4
at LSU	02/02/19		22	1	4	.250	1		.000	2		1.000	0	_1	_1	3.2	4	0	0	2	0	2	5	6.3
VANDERBILT	02/05/19		19	2	5	.400	0		.000	0		.000	1	2	3	3.2	3	0	_1	_1	0	1	4	6.2
at South Carolina	02/09/19	*	25	2	4	.500	0	1_	.000	2	2	1.000	3	3	6	3.3	4	0	_1	0	_1	3	6	6.2
at Missouri	02/12/19	*	14	2	4	.500	0	2	.000	0	0	.000	2	0	2	3.3	3	0	2	_1	0	0	4	6.1
MISSISSIPPI STATE	02/16/19	*	27	4	6	.667	0	0	.000	0	0	.000	0	4	4	3.3	2	0	_1	3	_1	0	8	6.2
at Auburn	02/20/19	*	12	0	2	.000	0	0	.000	1	2	.500	1	_1	2	3.2	_1	0	0	0	0	0	1	6.0
TEXAS A&M	02/23/19		19	2	5	.400	0	0	.000	0	0	.000	2	0	2	3.2	3	0	0	0	2	1	4	5.9
<u>Totals</u>		24	524	64	141	.454	2	9	.222	30	50	.600	25	61	86	3.2	72	2	22	24	19	21	160	5.9

Assists/game: 0.8 Turnovers/game: 0.9 Assist/turnover ratio: 0.9 Steals/game: 0.8 Blocks/game: 0.7

NATURAL DESIGNATION OF THE PARTY OF THE PART	
A	

• PERSONA POINTS	L BESTS • SEC ONLY
Season: 20 vs. UC Davis (11/12/18)	8 (3x), last vs. Miss State (02/16/19)
Career: 20 vs. UC Davis (11/12/18)	10 at Mississippi State (01/02/18)
FG MADE	SEC ONLY
Season: 5 (2x), Last vs. MSU (11/21/18)	4 (2x), last vs. Miss State (02/16/19)
Career: 7 (2x), last vs. Samford (11/10/17)	5 at Mississippi State (01/02/18)
FG ATTEMPTED	SEC ONLY
Season: 9 at Tennessee (01/15/19)	9 at Tennessee (01/15/19)
Season: 9 at Tennessee (01/15/19)	9 at Tennessee (01/15/19)
3-POINT FG MADE	SEC ONLY
Season: 1 (2x), last at LSU (02/02/19)	1 at LSU (02/0219)
Career: 1 (2x), last at LSU (02/02/19)	1 at LSU (02/02/19)
3-PT FG ATTEMPTS Season: 2 vs. UC Davis (11/12/18) Career: 2 vs. UC Davis (11/12/18)	SEC ONLY
FT MADE	SEC ONLY
Season: 9 vs. UC Davis (11/12/18)	2 (3x), last at USC (02/09/19)
Career: 9 vs. UC Davis (11/12/18)	2 (4x), last at USC (02/09/19)
FT ATTEMPTED	SEC ONLY
Season: 11 vs. UC Davis (11/12/18)	3 at Texas A&M (01/05/19)
Career: 11 vs. UC Davis (11/12/18)	6 vs. South Carolina (03/08/18)
REBOUNDS	SEC ONLY
Season: 8 at Colorado State (21/05/18)	6 at South Carolina (02/09/19)
Career: 8 at Colorado State (21/05/18)	6 (2x), last at USC (02/09/19)
ASSISTS Season: 3 (2x), last vs. LSU (01/12/19) Career: 3 (3x), last at LSU (01/12/19)	SEC ONLY 3 vs. LSU (01/12/19) 3 (3x), last vs. LSU (01/12/19)
STEALS Season: 3 (2x), last at USC (02/09/19) Career: 3 (4x), last at USC (02/09/19)	SEC ONLY 3 at South Carolina (02/09/19) 3 at South Carolina (02/09/19)
BLOCKED SHOTS	SEC ONLY
Season: 4 vs FIU (12/01/18)	1 (3x), last vs. Miss State (02/16/19)

ADRIO BAILEY CAREER STATISTICS

Year	GP	GS	Min	Avg	FG	FGA	Pct	3FG	3FG/	A Pct	FT	FTA	Pct	Off	Def	Tot	Avg	PF	F0	Ast	T0	Blk	Stl	Pts	Avg
2016-17	27	2	200	7.4	22	39	.564	0	0	.000	6	19	.316	13	22	35	1.3	29	0	7	11	7	14	50	1.9
2017-18	31	16	439	14.2	53	98	.541	0	0	.000	20	33	.606	29	50	79	2.5	59	1	17	18	23	15	126	4.1
2018-19	27	24	524	19.4	64	141	.454	2	9	.222	30	50	.600	25	61	86	3.2	72	2	22	24	19	21	160	5.9
TOTAL	85	42	1163	13.7	139	278	.500	2	9	.222	56	102	.549	67	133	200	2.4	160	3	46	53	49	50	336	4.0

Career: 5 vs. North Carolina (11/24/17)

Season: 35 vs Texas (11/09/18)

Career: 35 vs Texas (11/09/18)

MINUTES

2 vs. Vanderbilt (02/27/17)

27 vs. Mississippi State (02/16/19)

27 vs. Miss State (02/16/19)

SEC ONLY



5 Jalen Harris

G, RSo., 6-2, 166 | Wilson, N.C. / Word of God Christian Acad. / New Mexico

· Voted team tri-captain for the 2018-19 season.

IN THE NCAA/SEC

- 16th in NCAA 1st in the SEC in assist-to-turnover ratio (3.02) 151 assists vs 50 turnovers
- 32nd in NCAA 4th in the SEC in assists per game (5.6)
- 36th in NCAA 4th in the SEC in total assists (151)
- Has five games with double-digit assists; 16 with at least five
- · Has seven games with zero turnovers this season; five more with just one

2018-19 (RSo.) HIGHLIGHTS:

- In games 5-11 of the season, had 56 assists with just five turnovers with four double-digit assist games.
- Run started by getting a then career-high 11 assists versus Montana State (with just one turnover) ... Added 11 points again: the Bobcats for his first career double-double.
- · Had 10 assists, with just one turnover, versus FIU.
- Dished out a career-high 12 assists at Colorado State (with just two turnovers) ... Also had career-high four steals.
- · Scored 14 versus UTA (making career-highs 8-of-11 FT.
- · Versus Western Kentucky, had seven assists and no turnovers in 37 minutes ... Added 13 points, four rebounds and two steals
- Tallied second career double-double, getting 11 points and dishing out 10 assists with zero turnovers versus UTSA ... Mad 7-of-8 from the free throw line.
- · Had seven assists and just one turnover vs. Austin Peay ... Made just his second 3-pointer of the season, but it was huge to give Arkansas a 9-poit lead with 1:48 left.
- Tied then career high with 15 points at Texas A&M ... Also his first time to lead the team in scoring ... Added nine assists with zero turnovers in 36 minutes of playing time.
- · Had his fifth game with no turnovers, playing 32 minutes versus Missouri ... Handed out six assists, scored 10 points and had three steals.
- At #13 Texas Tech, scored 11 points and had three steals ... Made a basket between mid-court and top of the key to give Arkansas a 33-30 lead at the break.
- · Had a career-high two blocked shots versus Georgia as Arkansas blocked 14 as a team ... Added 13 points.
- Scored a career-high 17 points at South Carolina, making 7-of-10 at the free throw line.
- At Missouri, had 10 assists with just one turnover, adding four rebounds.

0	
st	RAZORDACKS 5
s. de	
aive .	Arkansas a 9-poit lead with 1:48 left.

#5 JALI	= \ 	1	13	RIS	20 °	18		9	G	41	/ =	\mathfrak{S}	1	V	5								
Opponent	Date	GS	Min	FG FGA	Pct	3FG	3A	Pct	FT	FTA	Pct	0	D	Tot	Avg	PF	F0	Α	T0	Blk	Stl	Pts	Avg
vs Texas	11/09/18	*	39	3 12	.250	0	5	.000	5	6	.833	3	2	5	5.0	2	0	4	2	0	3	11	11.0
UC DAVIS	11/12/18	*	28	1 6	.167	0	- 1	.000	0	0	.000	0	2	2	3.5	2	0	4	0	0	1	2	6.5
INDIANA	11/18/18	*	25	1 5	.200	1	3	.333	2	2	1.000	0	2	2	3.0	3	0	4	2	0	1	5	6.0
MONTANA STATE	11/21/18	*	25	4 7	.571	1	3	.333	2	2	1.000	0	2	2	2.8	2	0	11	1	0	0	11	7.3
UT ARLINGTON	11/23/18	*	31	3 6	.500	0	_1	.000	8	11	.727	0	3	3	2.8	1	0	6	_1	0	0	14	8.6
FIU	12/01/18	*	26	2 6	.333	0	1	.000	5	6	.833	0	3	3	2.8	2	0	10	_1	0	0	9	8.7
at Colorado State	12/05/18	*	32	4 8	.500	0		.000	0	0		1	4	5	3.1	2	0	12	2	0	4	8	8.6
WESTERN KENTUCKY	12/08/18	*	37	6 15	.400	0	2	.000	_1		.500	1	3	4	3.3	1	0	7	0	0	2	13	9.1
vs UTSA	12/15/18	*	34	2 9	.222	0	3	.000	7	8	.875	0	2	2	3.1	2	0	10	0	0	0	11	9.3
GEORGIA TECH	12/19/18	*	31	3 7	.429	0	3	.000	_1	1	1.000	0	3	3	3.1	4	0	4	2	0	1	7	9.1
TEXAS STATE	12/22/18	*	26	5 9	.556	0	_1	.000	0	0	.000	0	0	0	2.8	3	0	1_	2	_1	1	10	9.2
AUSTIN PEAY	12/28/18	*	26	1 5	.200	1		.500	4	6	.667	1	2	3	2.8	2	0	7	1	0	2	7	9.0
at Texas A&M	01/05/19		36	4 9	.444	1	_	.333	6	11	.545	0	3	3	2.8	2	0	9	0	0	0	15	9.5
FLORIDA	01/09/19	*	35	1 5	.200	0	3	.000	0		.000	0	1	1	2.7	2	0	3	3	0	0	2	8.9
LSU	01/12/19	*	32	2 7	.286	1	4	.250	2		.500	0	_1	1	2.6	1	0	6	5	0	0	7	8.8
at Tennessee	01/15/19	*	28	3 7	.429	0	1	.000	0		.000	1	2	3	2.6	1	0	5	4	0	1	6	8.6
at Ole Miss	01/19/19	*	30	1 4	.250	1		.333	0		.000	_1_	5	6	2.8	1	0	7	4	0	_1	3	8.3
MISSOURI	01/23/19	*	32	3 7	.429	0	2	.000	4		1.000	0	2	2	2.8	3	0	6	0	0	3	10	8.4
at Texas Tech	01/26/19	*	34	4 12	.333	1		.333	2		1.000	0	_1	_1	2.7	2	0	2	3	_1	3	11	8.5
GEORGIA	01/29/19	*	33	4 12	.333	0	2	.000	5	7	.714	1	2	3	2.7	3	0	1_	0	2	1	13	8.8
at LSU	02/02/19		24	5 7	.714	1	3	.333	0	0	.000	0	_1	_1	2.6	5	1	5	2	0	_1	11	8.9
VANDERBILT	02/05/19		30	1 6	.167	0		.000	0	_1	.000	1	4	5	2.7	3	0	3	0	0	0	2	8.5
at South Carolina	02/09/19	*	36	5 16	.313	0	2	.000	7	10	.700	1	2	3	2.7	1	0	2	5	0	2	17	8.9
at Missouri	02/12/19	*	29	1 6	.167	0	_1	.000	4		1.000	0	4	4	2.8	3	0	10	_1_	0	0	6	8.8
MISSISSIPPI STATE	02/16/19	*	35	3 6	.500	0	_1	.000	2		.500	2	2	4	2.8	4	0	7_	3	0	_1_	8	8.8
at Auburn	02/20/19		23	1 5	.200	0	_1	.000	3	4	.750	1	3	4	2.9	1	0	2	3	0	0	5	8.6
TEXAS A&M	02/23/19		34	1 5	.200	0	3	.000	0	2	.000	0	0	0	2.8	4	0	3	3	0	0	2	8.4
Totals		27	831	74 209	.354	8	61	.131	70	101	.693	14	61	75	2.8	62	1	151	50	4	28	226	8.4

Assists/game: 5.6 Turnovers/game: 1.9 Assist/turnover ratio: 3.0 Steals/game: 1.0 Blocks/game: 0.1

PERSONAL	
POINTS Season: 17 at South Carolina (02/09/19) Career: 17 at South Carolina (02/09/19)	SEC ONLY 17 at South Carolina (02/09/19)
FG MADE Season: 6 vs Western Ky. (12/08/18) Career: 6 vs Western Ky. (12/08/18)	SEC ONLY 5 (2x)< last at USC (02/09/19)
FG ATTEMPTED Season: 16 at South Carolina (02/09/19) Career: 16 at South Carolina (02/09/19)	SEC ONLY 16 at South Carolina (02/09/19)
3-POINT FG MADE Season: 1 (6x) last at LSU (02/02/19) Career: 1 (13x), last at LSU (02/02/19)	SEC ONLY 1 (4x), last at LSU (02/02/19)
3-PT FG ATTEMPTS Season: 5 vs. Texas (11/09/18) Career: 5 vs. Texas (11/09/18)	SEC ONLY 3 at Texas A&M (01/05/19)
FT MADE Season: 8 vs. UTA (11/23/18) Career: 8 vs. UTA (01/23/18)	SEC ONLY 7 at South Carolina (02/09/19)
FT ATTEMPTED Season: 11 (2x)< last at TX A&M (01/05/19) Career: 11 (2x), last at TX A&M (01/05/19)	SEC ONLY 11 at Texas A&M (01/05/19)
REBOUNDS Season: 9 vs. FIU (12/01/18) Career: 9 (2x), last vs. FIU (12/01/18)	SEC ONLY 6 at Ole Miss (01/19/19)
ASSISTS Season: 12 at Colorado State (12/05/18) Career: 12 at Colorado State (12/05/18)	SEC ONLY 10 at Missouri (02/12/19)
STEALS Season: 4 at Colorado State (12/05/18) Career: 4 at Colorado State (12/05/18)	SEC ONLY 3 vs. Missouri (01/23/19)
BLOCKED SHOTS Season: 2 vs. Georgia (01/29/19) Career: 2 vs. Georgia (01/29/19)	SEC ONLY 2 vs. Georgia (01/29/19)
MINUTES Season: 39 vs. Texas (11/09/18)	SEC ONLY 36 at Texas A&M (01/05/19)

Season: 39 vs. Texas (11/09/18) Career: 39 vs. Texas (11/09/18)

JALEN HARRIS CAREER STATISTICS

Year	GP	GS	Min	Avg	FG	FGA	Pct	3FG	3FGA	Pct	FT	FTA	Pct	Off	Def	Tot	Avg	PF	FO	Ast	T0	Blk	Stl	Pts	Avg
2016-17 *	31	18	639	20.6	47	107	.439	7	27	.259	38	51	.745	2	54	56	1.8	64	0	72	40	3	25	139	4.5
2017-18 -	Redshii	ted at	Arkan	sas																					
2018-19	27	27	831	30.8	74	209	.354	8	61	.131	70	101	.693	14	61	75	2.8	62	1	151	50	4	28	226	8.4
TOTAL	58	45	1470	25.3	121	316	.383	15	88	.170	108	152	.711	16	115	131	2.3	126	1	223	90	7	53	365	6.3

^{* - 2016-17} stats from/including New Mexico

#FASTEST40



10 Daniel Gafford

F, So., 6-11, 233 | El Dorado, Ark. / El Dorado HS

- KAREEM ABDUL-JABBAR AWARD TOP 10 FINALIST
- SPORTING NEWS MIDSEASON ALL-AMERICAN
- PRESEASON 1ST TEAM ALL-SEC (MEDIA AND COACHES)
- CONSENSUS NBA FIRST ROUND PICK IN 2019 MOCK DRAFTS
- Voted team tri-captain for 2018-19 ... Has 9 Double-Doubles and team is 7-2 in such games
- Team-best 135 deflections, including 10 at Colorado State, 9 vs. Austin Peay and 7 3 times.
- Only player to rank among SEC top 10 in rebs, scoring, blocks, FG%, off. rebs and def. rebs.

IN THE NCAA/SEC

• 5th NCAA • 1st SEC Field goal percentage (.663)

• 53rd NCAA • 2nd SEC Double-Doubles (9)

• 61st NCAA • 1st SEC Offensive Rebounds per game (2.85)

• 81st NCAA • 2nd SEC Defensive Rebounds per game (6.07)

• 43rd NCAA • 1st SEC Rebounding (8.9)

• 37th NCAA • 4th SEC Blocked shots per game (2.0)

• 163rd NCAA • 5th SEC Scoring (16.6)

ONLY PLAYER IN SEC TO RANK IN TOP 5 IN SCORING AND REBOUNDING

AND THE STATE OF T

GAFFORD'S '18-19

DOUBLE-DOUBLES (9) Pts Rebs 0pp vs. Texas 20 12 Indiana 27 12 FIU 23 12 13 14 vs. UTSA **Texas State** 19 10 **Austin Peav** 10 16 at Texas A&M 11 11 Missouri 13 10 23 13 Texas A&M

2018-19 (So.) HIGHLIGHTS:

- · Had a double-double in the opener versus Texas with 20 points and 12 rebounds, which tied a career high at the time.
- Named SEC Player of the Week thanks to his then-high 27 points and then career-high 12 rebounds vs. Indiana ... Scored 19, second-half points while grabbing seven rebounds and getting two steals ... Was 9-for-10 shooting in the period while the rest of the team was just 5-of-23 from the field and scored 16 points ... Three times in within the final 11 minutes, Indiana took a one-point lead and, each time, Gafford answered to put the Razorbacks back on top.
- Was 8-for-8 from the field versus Montana State (scoring 16 points) with a team-high seven rebounds ... Tied the school record for best FG% in a game (with 8 attempts being minimum),
- · Made then career-high nine free throws (tying then career-high with 10 att.) en route to 21 points vs. UTA.
- Registered third double-double -21 points and 12 rebounds versus FIU, adding four blocked shots.
- Fourth double-double of the season came versus UTSA, scoring 13 points with a career-high 14 rebounds ... Had 11 points and eight boards in the second half ... Did not commit a foul and added two blocked shots and a steal.
- Fifth double-double consisted of 19 points and 10 rebounds versus Texas State ... Added two blocked shots ... Made nine free throws and set career high with 14 free throw attempts ... Also played a career-high 35 minutes.
- For second straight game, had a double-double vs. Austin Peay (16 pts and 10 rebs) while once again playing career-high 35 minutes ... Also tied carer high with three steals and added seven blocked shots ... Overall, had nine deflections.
- Battled foul trouble at Texas A&M< but still recorded his third straight double-double, getting 11 points and 11 rebounds.
- Scored a career-high 32 points vs. LSU on 14-of-19 shooting, including a dunk with 30 seconds left to force overtime.
- · Posted eighth double-double versus Missouri (13 and 10) ... Had an off-balanced shot at the buzzer to cut deficit to two at halftime that spurred second-half comeback ... Played 35 minutes with zero fouls.
- Went 7-for-7 from the field at #13 Texas Tech and led the team in scoring (16)) ... Battled foul trouble in the first half, played seven minutes with two points ... Played 19 minutes in second half and made all six FG.
- Scored a game-high 23 points at LSU, making 11-of-15 from the field ... Added eight rebounds, two blocked shots and two steals ... Scored 15 in the first half to lead the Razorbacks to a 45-41 advantage at the break.
- Had game-high 28 points vs Vandy, making 9-of-14 FG and career-high 10 free throws (12 attempts) ... Had three assists, career-high in SEC game ... Added nine rebounds ... Scored first five points of second half.
- At Missouri, scored team's first 10 points and finished with 26 on 12-of-17 shooting ... Added eight rebounds and two blocked shots.

· Posted ninth double-double with 23 points and 13 rebounds in home loss to Texas A&M ... Was 5-of-5 from the field in the 2nd half ... 13 rebounds is second-best career tota

#10 DANIEL GAFFORD 2018-19 GAME STATS

Opponent	Date	GS	Min	FG FGA	Pct	3FG	3A	Pct	FT	FTA	Pct	0	D	Tot	Avg	PF	F0	A	T0	Blk	Stl	Pts Avg
vs Texas	11/09/18	*	33	8 15	.533	0	0	.000	4	9	.444	2	10	12	12.0	3	0	0	6	2	1	20 20.0
UC DAVIS	11/12/18	*	28	3 3	1.000	0	0	.000	6	9	.667	0	4	4	8.0	2	0	2	6	4	0	12 16.0
INDIANA	11/18/18	*	31	12 15	.800	0	0	.000	3	8	.375	5	7	12	9.3	2	0	0	3	3	2	27 19.7
MONTANA STATE	11/21/18	*	23	8 8	1.000	0	0	.000	0	2	.000	2	5	7	8.8	2	0	0	2	_1	1	16 18.8
UT ARLINGTON	11/23/18	*	23	6 10	.600	0	0	.000	9	10	.900	2	3	5	8.0	4	0	0	1	0	2	21 19.2
FIU	12/01/18	*	23	9 12	.750	0	0	.000	5	8	.625	4	8	12	8.7	4	0	0	3	4	_1	23 19.8
at Colorado State	12/05/18	*	22	5 12	.417	0	0	.000	2	4	.500	3	6	9	8.7	2	0	3	_1	3	_1	12 18.7
WESTERN KENTUCKY	12/08/18	*	32	7 12	.583	0	0	.000	3	31	1.000	4	5	9	8.8	1	0	1	2	2	1	17 18.5
vs UTSA	12/15/18	*	29	4 6	.667	0	0	.000	5	8	.625	2	12	14	9.3	0	0	0	4	2	_1	13 17.9
GEORGIA TECH	12/19/18	*	32	6 9	.667	0	0	.000	2	4	.500	3	5	8	9.2	5	1	3	3	3	1	14 17.5
TEXAS STATE	12/22/18	*	35	5 9	.556	0	0	.000	9	14	.643	2	8	10	9.3	1	0	1	_1	2	0	19 17.6
AUSTIN PEAY	12/28/18	*	35	7 10	.700	0	0	.000	2	4	.500	4	6	10	9.3	3	0	0	2	4	3	16 17.5
at Texas A&M	01/05/19	*	25	5 11	.455	0	0	.000	1	2	.500	6	5	11	9.5	4	0	1	_1	_1	0	11 17.0
FLORIDA	01/09/19	*	27	3 4	.750	0	0	.000	3	6	.500	2	10	12	9.6	4	0	1	0	0	1	9 16.4
LSU	01/12/19	*	37	14 19	.737	0	0	.000	4	9	.444	4	3	7	9.5	4	0	0	4	2	0	32 17.5
at Tennessee	01/15/19	*	20	4 6	.667	0	0	.000	2	4	.500	3	4	7	9.3	5	1	0	2	0	2	10 17.0
at Ole Miss	01/19/19	*	31	2 6	.333	0	0	.000	5	6	.833	0	10	10	9.4	2	0	1	5	2	1	9 16.5
MISSOURI	01/23/19	*	35	6 9	.667	0	0	.000	1	5	.200	4	6	10	9.4	0	0	1	0	0	2	13 16.3
at Texas Tech	01/26/19	*	26	7 7	1.000	0	0	.000	2	5	.400	2	3	5	9.2	3	0	0	2	_1	0	16 16.3
GEORGIA	01/29/19	*	22	3 4	.750	0	0	.000	5	7	.714	1	4	5	9.0	3	0	2	3	4	0	11 16.1
at LSU	02/02/19	*	32	11 15	.733	0	0	.000	1	2	.500	4	4	8	8.9	5	1_	0	4	2	2	23 16.4
VANDERBILT	02/05/19	*	33	9 14	.643	0	0	.000	10	12	.833	2	7	9	8.9	2	0	3	2	2	0	28 16.9
at South Carolina	02/09/19	*	22	4 5	.800	0	0	.000	0	_1	.000	2	3	5	8.7	4	0	1	2	0	2	8 16.5
at Missouri	02/12/19	*	32	12 17	.706	0	0	.000	2	4	.500	3	5	8	8.7	4	0	0	4	2	_1	26 16.9
MISSISSIPPI STATE	02/16/19	*	34	2 7	.286	0	0	.000	4	5	.800	4	7	11	8.8	3	0	1	3	4	2	8 16.6
at Auburn	02/20/19	*	27	4 5	.800	0	0	.000	2	5	.400	1	7	8	8.8	3	0	0	2	1	2	10 16.3
TEXAS A&M	02/23/19	*	29	9 14	.643	0	0	.000	5	7	.714	6	7	13	8.9	1	0	0	4	3	0	23 16.6
<u>Totals</u>		27	778	175 264	.663	0	0	.000	97	163	.595	77	164	241	8.9	76	3	21	72	54	29	447 16.6

Assists/game: 0.8 Turnovers/game: 2.7 Assist/turnover ratio: 0.3 Steals/game: 1.1 Blocks/game: 2.0

			 _	_			_		$\overline{}$	_			$\overline{}$				_	_		~	_	—		-	$\overline{}$	-,	\sim	$\overline{}$
'n	y , '	١,	۱ -	L		7.1	ы	-	т	١.	lı	١.	r	м		۱ ٦	Н	(II)		4	4	44		1	4	ľ	Ц	-
٠.	1:	۱ı	 1 -		Ų,	<i>l</i> : '	М	ш	u	I V	١.		v	/ i	١,١	١-		м	ĸ	٠,	•	٠,	u		٠,	L	7	3

Year	GP	GS	Min	Avg	FG	FGA	Pct	3FG	3FGA	Pct	FT	FTA	Pct	0ff	Def	Tot	Avg	PF F0	Ast	T0	Blk	Stl	Pts	Avg
2017-18	35	26	790	22.6	164	271	.605	0	0	.000	85	161	.528	77	140	217	6.2	114 3	24	37	76	19	413	11.8
2018-19	27	27	778	28.8	175	264	.663	0	0	.000	97	163	.595	77	164	241	8.9	76 3	21	72	54	29	447	16.6
TOTAL	62	53	1568	25.3	339	535	.634	0	0	.000	182	324	.562	154	304	458	7.4	190 6	45	109	130	48	860	13.9

second-best career total. • PERSONAL	BESTS •
POINTS Season: 32 vs. LSU (01/12/19) Career: 32 vs. LSU (01/12/19)	SEC ONLY 32 vs. LSU (01/12/19) 32 vs. LSU (01/12/19)
FG MADE Season: 14 vs. LSU (01/12/19) Career: 14 vs. LSU (01/12/19)	SEC ONLY 14 vs. LSU (01/12/19) 14 vs. LSU (01/12/19)
FG ATTEMPTED Season: 19 vs. LSU (01/12/19) Career: 19 vs. LSU (01/12/19)	SEC ONLY 19 vs. LSU (01/12/19) 19 vs. LSU (01/12/19)
3-POINT FG MADE Season: Career:	SEC ONLY
3-PT FG ATTEMPTS Season: Career:	SEC ONLY
FT MADE Season: 10 vs. Vanderbilt (02/05/19) Career: 10 vs. Vanderbilt (02/05/19)	SEC ONLY 10 vs. Vanderbilt (02/05/19) 10 vs. Vanderbilt (02/05/19)
FT ATTEMPTED Season: 14 vs Texas State (12/22/118) Career: 14 vs. Texas State (12/212/18)	SEC ONLY 12 vs. Vanderbilt (02/05/19) 12 10 vs. Vanderbilt (02/05/
REBOUNDS Season: 14 vs. UTSA (12/15/18) Career: 14 vs. UTSA (12/15/18)	SEC ONLY 12 vs. Florida (01/05/19) 12 vs. Florida (01/05/19)
ASSISTS Season: 3 (2x), last vs. Vanderbilt (02/05/19) Career: 4 vs. Oral Roberts (12/19/17)	SEC ONLY 3 vs. Vanderbilt (02/05/19) 3 vs. Vanderbilt (02/05/19)
STEALS Season: 3 vs. Austin Peay (12/28/18) Career: 3 (2x), last vs. APSU (12/28/18)	SEC ONLY 2 (5x), last vs. Miss State (02, 3 vs. Ole Miss (01/20/18)
BLOCKED SHOTS Season: 4 (3x), last vs. Georgia (01/29/19) Career: 7 (2x), last vs. Auburn (02/27/18)	SEC ONLY 4 (2x), last vs. Miss State (02) 7 (2x), last vs. Auburn (02/27)
MINUTES Season: 37 vs. LSU (01/12/19) Career: 37 vs. LSU (01/12/19)	SEC ONLY 37 vs. LSU (01/12/19) 37 vs. LSU (01/12/19)





11 Keyshawn Embery-Simpson

G, Fr., 6-3, 202 | Midwest City, Okla. / IMG (Fla.) Academy

- Among those without a start, leads team in minutes (15.5) and scoring (4.6) off the bench.
- At Texas Tech, was the first sub off the bench for the first time this season ... Including Texas Tech, has been first sub (solo or tied) in six of the last nine games.
- Did not commit a turnover until game five (vs. UTA) ... Has team-low 18 for the season ... In fact, has more steals (20) and assists (19) than turnovers (18).
- Had career-highs in points twice (at Ole Miss and at LSU) ... Hit a clutch 3-pointer with 14 seconds left to lift Razorbacks to win over Vanderbilt.

2018-19 (Fr.) HIGHLIGHTS:

- Scored seven points versus UC Davis, including five in the second half.
- · Posted season highs versus FIU with three assists and three steals, while scoring seven points and adding three rebounds.
- Pumped in a then season-best 14 points at Colorado State, including eight in the first half to keep the Razorbacks in the lead while Daniel Gafford was on the bench in foul trouble ... Was 5-of-6 from the field, including 4-of-5 from 3-point range.
- · Matched his then season high with 14 points versus Austin Peay ... All came in the second half nine minutes of play ... More specifically, scored 12 points – including seven straight – during a 20-5 run to lead the Razorbacks to the win.
- At Ole Miss, scored a career-high 16 points 12 in the second half.
- Only made one basket versus Missouri, but the banked 3-pointer gave team its first lead of the game, 30-29, with 2:10 left in
- Tied his career high with 16 points at LSU with career highs for field goals made (6) and 3-pointers made (4) ... Scored 13 of those in the first half, going 5-of-6 from the field and 3-of-3 from 3-point range ... Only made one basket in the second half but it came five second off the bench after he sat four minutes due to an injury to give Arkansas a 12-point lead with 8:57 left.
- Only scored five points versus Vanderbilt, but one of his two field goals made was huge ... The Commodores were up two (66-64) with 40 seconds left, Arkansas called timeout ... Embery-Simpson, who had been sitting on the bench for over four minutes due to injury, checked into the game during the stoppage and, 20 seconds later, hit the biggest shot of his young career to put his squad up one with 14 seconds left.
- Earned first "second-half start" at Auburn ... Tied career high with 22 minutes played.



11
E

Opponent .	Date	GS Min	FG FGA	Pct	3FG	3A	Pct	FT	FTA	Pct	0	D	Tot	Avg	PF	F0	A	T0	Blk	Stl	_I Pts	Avg
vs Texas	11/09/18	9	0 2	.000	0	0	.000	0	_1	.000	1	_1	2	2.0	0	0	0	0	0	0	0	0.0
UC DAVIS	11/12/18	18	2 6	.333	1	4	.250	2	21	.000	0	0	0	1.0	1	0	1	0	0	2	7	3.5
INDIANA	11/18/18	14	1 5	.200	0	2	.000	0	0	.000	0	2	2	1.3	3	0	1	0	_1	0	2	3.0
MONTANA STATE	11/21/18	17	2 5	.400	2	5	.400	0	0	.000	0	0	0	1.0	_ 1	0	1	0	0	1	6	3.8
UT ARLINGTON	11/23/18	18	0 5	.000	0	4	.000	2	21	.000	0	3	3	1.4	1	0	0	1	0	0	2	3.4
FIU	12/01/18	18	3 5	.600	1	3	.333	0	2	.000	0	3	3	1.7	1	0	3	2	0	3	7	4.0
at Colorado State	12/05/18	16	5 6	.833	4	5	.800	0	0	.000	1	_1	2	1.7	2	0	2	0	0	1	14	5.4
WESTERN KENTUCKY	12/08/18	8	0 2	.000	0	2	.000	0	0	.000	0	0	0	1.5	2	0	0	1	0	0	0	4.8
vs UTSA	12/15/18	11	0 2	.000	0	2	.000	2	4	.500	0	0	0	1.3	2	0	0	1	_1	0	2	4.4
GEORGIA TECH	12/19/18	12	0 2	.000	0	2	.000	0	0	.000	0	0	0	1.2	1	0	0	2	0	1	0	4.0
TEXAS STATE	12/22/18	14	1 5	.200	0	0	.000	0	0	.000	1	- 1	2	1.3	1	0	0	1	0	1	2	3.8
AUSTIN PEAY	12/28/18	13	5 8	.625	2	4	.500	2	21	.000	0	- 1	- 1	1.3	0	0	0	0	0	0	14	4.7
at Texas A&M	01/05/19	14	0 4	.000	0	3	.000	0	0	.000	0	2	2	1.3	0	0	0	1	0	1	0	4.3
FLORIDA	01/09/19	11	0 4	.000	0	2	.000	0	0	.000	1	2	3	1.4	0	0	0	0	0	1	0	4.0
LSU	01/12/19	12	1 4	.250	0	3	.000	0	0	.000	0	0	0	1.3	3	0	2	0	0	2	2	3.9
at Tennessee	01/15/19	20	1 5	.200	1	4	.250	0	0	.000	0	0	0	1.3	3	0	3	1	0	1	3	3.8
at Ole Miss	01/19/19	20	5 8	.625	2	5	.400	4	5	.800	1	0	_1	1.2	1	0	0	0	0	1	16	4.5
MISSOURI	01/23/19	14	1 4	.250	1	2	.500	2	21	.000	0	_1	_1	1.2	0	0	2	-1	0	0	5	4.6
at Texas Tech	01/26/19	26	1 5	.200	0	3	.000	3	4	.750	0	_1	_1	1.2	3	0	1	1	0	2	5	4.6
GEORGIA	01/29/19	16	0 4	.000	0	3	.000	0	0	.000	0	3	3	1.3	0	0	1	0	0	0	0	4.4
at LSU	02/02/19	22	6 9	.667	4	6	.667	0	0	.000	0	2	2	1.3	- 1	0	0	2	0	0	16	4.9
VANDERBILT	02/05/19	14	2 5	.400	1	2	.500	0	0	.000	0	_1	_1	1.3	1	0	0	0	0	0	5	4.9
at South Carolina	02/09/19	15	2 6	.333	0	3	.000	0	0	.000	0	_1	_1	1.3	2	0	0	0	0	1	4	4.9
at Missouri	02/12/19	18	1 3	.333	0	2	.000	1	2	.500	1	_1	2	1.3	1	0	0	0	0	1	3	4.8
MISSISSIPPI STATE	02/16/19	17	1 4	.250	1	3	.333	0	0	.000	0	0	0	1.3	- 1	0	0	- 1	0	1	3	4.7
at Auburn	02/20/19	22	1 6	.167	0	3	.000	0	0	.000	1	- 1	2	1.3	2	0	2	2	0	0	2	4.6
TEXAS A&M	02/23/19	9	1 2	.500	1	2	.500	0	0	.000	0	0	0	1.3	2	0	0	1	0	0	3	4.6
Totals		0 418	42 126	.333	21	79	.266	18	26	.692	7	27	34	1.3	35	0	19	18	2	20	123	4.6

Assists/game: 0.7 Turnovers/game: 0.7 Assist/turnover ratio: 1.1 Steals/game: 0.7 Blocks/game: 0.1

EMBERY-SIMPSON CAREER STATISTICS

Voor	CD	CC	Min	Aug	FC	EC A	Dot	250	2ECA	Det	ГТ	ГТА	Dot	Vŧŧ	Dof	Tof	Ava	DE EC	\ Act	TΛ	DIL	Cfl	Dło	Ava
Year	GP	63	MIIII	Avy	ГU	ΓUΑ	PCL	210	SFUA	PCL	F I	ГІА	PCL	VII	Dei	IOL	Avy	PF FC	ASL	IU	DIK	วแ	715	Avg
2018-19	27	0	418	15.5	42	126	.333	21	79	.266	18	26	.692	7	27	34	1.3	35 C	19	18	2	20	123	4.6

PERSONAL	. BESTS •
POINTS Season: 16 (2x), last at LSU (02/02/19) Career:	SEC ONLY 16 (2x), last at LSU (02/02/19)
FG MADE Season: 6 at LSU (02/02/19) Career:	SEC ONLY 6 at LSU (02/02/19)
FG ATTEMPTED Season: 9 at LSU (02/02/19) Career:	SEC ONLY 9 at LSU (02/02/19)
3-POINT FG MADE Season: 4 (2x), last at LSU (02/02/19) Career:	SEC ONLY 4 at LSU (02/02/19)
3-PT FG ATTEMPTS Season: 6 at LSU (02/02/19) Career:	SEC ONLY 6 at LSU (02/02/19)
FT MADE Season: 4 at Ole Miss (01/19/19) Career:	SEC ONLY 4 at Ole Miss (01/19/19)
FT ATTEMPTED Season: 5 at Ole Miss (01/19/19) Career:	SEC ONLY 5 at Ole Miss (01/19/19)
REBOUNDS Season: 3 (4x) last vs. Georgia (01/29/19) Career:	SEC ONLY 3 (2x) last vs. Georgia (01/29/19)
ASSISTS Season: 3 vs. FIU (12/01/18) Career:	SEC ONLY 2 (2x, Last vs Mizzou (01/23/19)
STEALS Season: 3 vs. FIU (12/01/18) Career:	SEC ONLY 2 vs LSU (01/12/19)
BLOCKED SHOTS Season: 1 (2x), last vs UTSA (12/15/18) Career:	SEC ONLY
MINUTES Season: 22 (2x), last at Auburn (02/20/19) Career:	SEC ONLY 22 (2x), last at Auburn (02/20/19)





13 Mason Jones

G, So., 6-5, 207 | Desoto, Texas / Triple A Acad. / Connors State CC

Reached double figures in 18 of 25 games ... Has led the team in scoring 8 times:
 UC Davis - 21 | Montana St. - 18 | Colorado St. - 16 | Georgia Tech - 17
 Texas State - 21 | Florida - 30 | Georgia - 23 | Miss State - 30

· Has also led the team in assists 8 times:

Indiana - 7 | Ga Tech - 5 | Texas St - 4 | Florida - 3 | Tennessee - 6 UGA - 4 | at USC - 4 | Texas A&M -4

- Has led the team in scoring and assists in the same game 4 times.
- Second on the team in rebounding (4.0) and assists (80); 2nd in scoring (13.9).
- Clutch in the final seconds in 3x ... Vs. Indiana, made free throw with two seconds left for

73-72 win ... At LSU, Hit jumper in lane with 22 seconds left to give team 90-89 led (which was final score) ...Vs. Vandy and team up one, made two free throws with seven seconds left for 69-66 lead (which was final score).

Tonys S

2018-19 (So.) HIGHLIGHTS:

- Led the team in scoring (21) and rebounds (8) in the UC Davis win ... 15 of those points came in the first half (5-of-6 FG 4-5 3FG) ... 7 of his 8 boards came in the 2nd half.
- Hit (and then missed on purpose) the game-winning free throw versus Indiana with 2.5 seconds left ... Finished with 11 points, five rebounds and seven assists ... Was first Razorback since Jan. 2012 to play at least 35 minutes, have at least 7 assists and commit zero turnovers.
- · Scored a team-best 18 points in the Montana State win, making 6-of-8 from the field (5-of-7 from 3-pt range) ... 16 of those points came in the first half.
- Posted first career double-double 19 points and 10 rebounds in the win over FIU ... Was 7-of-9 from free throw line.
- · Led the team in scoring (16) at Colorado State ... Got Arkansas of to great start, hitting three, 3-pointers for a 12-2, finished with 16, first-half points.
- Led the team in scoring (17) and assists (5) versus Georgia Tech ... Added six rebounds, second-best on the team ... Tied his season-high with five 3-pointers made.
- Led the team in scoring (21) and assists (4) versus Texas State ... Also had a career-high three steals.
- At Texas A&M, missed his first seven 3-pointers (and was 1-of-his-last-17 over 2 games) but had the confidence to still shoot late in the game ... In fact, made three straight from long range to give Arkansas a lead it would not relinquish.
- Scored a **career-high 30 points versus Florida** (team scored 51), making four 3-pointers and sinking 12-of-13 at the line ... Also tied for the team lead with three assists ... With Arkansas down 15 with six to play, Jones scored 11 in a 15-2 to get the Razorbacks to within two (53-51).
- Continued strong play vs. LSU, scoring 22 points and adding six rebounds ... Was 8-of-9 at the free throw line.
- Pumped in 18 at #3 Tennessee while tying for the team lead in rebounds (7) and leading the team with six assists.
- At Ole Miss, suffered through a 1-of-10 performance from the field (0-for-6 from 3-pt range), but had a blocked shot, two steals and a team-best seven deflections.
- · Led the team in scoring (23), rebounds (6) and assists (4) in the win over Georgia ... Had 15 of team's 1st-half 31 points, including a 3-pointer to tie game with 23 second left in half.
- Only scored 10 points at LSU but the final two led team to a win over he #19 Tigers ... Down one, Jones hit a jumper in the lane with 22 seconds left for a 90-89 lead, which was the final.
- Sealed Vanderbilt win by making two free throws with seven seconds left to give Arkansas a 69-66 lead (which was final score).
- · Scored 15 points and had team-high four assists at South Carolina ... Was 3-of-6 from 3-point range, the first of which gave Arkansas a triple its 1,000th-straight game.
- Tied career-high with 30 points versus Mississippi State ... Tied career-high with five 3-pointer made

MASON **JONES 2018-19** GAME GS Min **Opponent** Date Pct | 3FG 3A D Tot Avg PF FO A TO BIK Sti Pts Avg 37 .300 .333 4 0 vs Texas 11/09/18 3 10 .750 6.0 6 6 1 0 UC DAVIS 11/12/18 10 .600 .571 .714 3 INDIANA 11/18/18 38 8 .375 4 .250 4 6 .667 5 2 0 0 MONTANA STATE 11/21/18 6 .750 7 .714 2 .500 2 0 11/23/18 0 41.000 UT ARLINGTON 0 .000 3 .000 5 5.4 4 0 0 25 4 4 13.0 12/01/18 FIU 5 4 .500 9 .778 .625 3 0 at Colorado State 12/05/18 10 .500 8 .500 21.000 WESTERN KENTUCK 12/08/18 * 8 .375 21.000 .455 1 15 14.4 21.000 vs UTSA 12/15/18 27 2 .000 6 13.4 .286 4 5.3 5 1 1 0 5 GEORGIA TECH 12/19/18 35 .333 13 .385 21.000 17 13.8 12/22/18 * 2 0 2 0 TEXAS STATE 33 .714 3 .333 10 13 .769 4 5.3 0 0.000 **AUSTIN PEAY** 12/28/18 30 1 10 .100 0 3 .000 5.1 2 13.4 000.0 01/05/19 24 11 .273 3 11 .273 0 3 0 at Texas A&M 3 01/09/19 * FLORIDA 7 13 .538 9 .444 12 13 .923 4.9 0 0 0 2 01/12/19 38 10 5 9 LSU 6 .600 .400 2 .889 6 4.9 0 01/15/19 7 8 .250 at Tennessee .438 3 .667 18 15.0 at Ole Miss .100 5 14.4 01/19/19 31 10 0 6 .000 4 .750 49 **MISSOURI** 01/23/19 10 .200 8 .250 0 0.000 01/26/19 * at Texas Tech 8 .375 6 .333 4 .750 3 4.7 5 1 GEORGIA 01/29/19 8 .571 7 .286 6 .833 4.8 4 0 6 32 .375 02/02/19 * 3 8 5 .400 4 .500 1 0 at LSU 4.6 10 14.0 02/05/19 * VANDERBILT .286 5 .200 3 .667 45 0 at South Carolina 02/09/19 * 34 .444 6 .500 5 .800 2 0 4.4 02/12/19 * 3 .300 51.000 1 0 2 at Missouri 10 4 .250 5 3 4.3 0 0 12 13.7 MISSISSIPPI STATE 02/16/19 * 9 18 11 .455 2 4.2 3 0 32 .500 5 9 .778 0 0 0 30 14.4 at Auburn 02/20/19 .111 0 6 .000 21.000 0 4.2 0 0 TEXAS A&M 02/23/19 4 13 .308 1 7 .143 2 21.000 0 0 0 4.0 2 0 4 0 0 0 11 13.9 .396 | 57 172 .331 | 99 122 .811 | 14 95 109 4.0 | 62 2 | 80 52 5 26 | 374 13.9 Totals

Assists/game: 3.0 Turnovers/game: 1.9 Assist/turnover ratio: 1.5 Steals/game: 1.0 Blocks/game: 0.2

MASON JONES CA	REER STATISTICS
----------------	-----------------

Year	GP	GS	Min	Avg	FG	FGA	Pct	3FG	3FGA	Pct	FT	FTA	Pct	Off	Def	Tot	Avg	PF	F0	Ast	T0	Blk	Stl	Pts	Avg
2018-19	27	26	815	30.2	109	275	.396	57	172	.331	99	122	.811	14	95	109	4.0	62	2	80	52	5	26	374	13.9

PERSONAL	BESTS •
POINTS Season: 30 (2x), last vs. Miss State (02/16/19) Career:	SEC ONLY 30 (2x), last vs. Miss State (02/16,
FG MADE Season: 9 vs Miss State (02/16/19) Career:	SEC ONLY 9 vs. Miss State (02/16/19)
FG ATTEMPTED Season: 18 vs Miss State (02/16/19) Career:	SEC ONLY 18 vs. Miss State (02/16/19)
3-POINT FG MADE Season: 5 (3x), last vs. Miss State (02/16/19) Career:	SEC ONLY 5 vs. Miss State (02/16/19)
3-PT FG ATTEMPTS Season: 13 vs GA Tech (12/19/18) Career:	SEC ONLY 11 (2x), last vs. Miss State (02/16/1
FT MADE Season: 12 vs. Florida (01/09/19) Career:	SEC ONLY 12 vs. Florida (01/09/19)
FT ATTEMPTED Season: 13 (2x), last vs. Fla (01/09/19) Career:	SEC ONLY 13 vs. Florida (01/09/19)
REBOUNDS Season: 10 vs. FIU (12/01/18) Career:	SEC ONLY 6 (2x), last vs. Georgia (01/29/19
ASSISTS Season: 7 vs. Indiana (11/18/18) Career:	SEC ONLY 5 at LSU (02/02/19)
STEALS Season: 3 vs. Texas State (21/22/18) Career:	SEC ONLY 1 (3x), last vs. Georgia (01/29/19
BLOCKED SHOTS Season: 1 (5x), last at USC (02/09/19) Career:	SEC ONLY 1 (4x), last at USC (02/02/19)
MINUTES Season: 38 (2x), last vs. LSU (01/12/19) Career:	SEC ONLY 38 vs. LSU (01/12/19)




15 JONATHAN HOLMES

G, Jr., 5-10, 190 | Columbia, III. / Columbia HS

2018-19 (Jr.) HIGHLIGHTS:

- Fan favorite.
- Put on scholarship on Feb. 7, 2019 with the Twitter video getting nearly 1,800 likes and 55,000 media vies the night it was posted.
- Was the only player on the roster that had made a 3-pointer in an Arkansas uniform to start the season, hitting two last season.



#15 JONATHAN HOLMES 2018-19 GAME STATS

Opponent	Date	GS N		FG F	GA	Pct	3FG	3A	Pct	FT	FTA	Pct	0	D	Tot	Avg	PF	F0	Α	TO	Blk	Stl	Pts	Avg
vs Texas	11/09/18	D	NP																					
UC DAVIS	11/12/18		NP																					
INDIANA	11/18/18	D	NP																					
MONTANA STATE	11/21/18		3	0	3	.000	0	2	.000	0	0	.000	0	0	0	0.0	_1	0	0	0	0	0	0	0.0
UT ARLINGTON	11/23/18		1	0	1	.000	0		.000	0		.000	0	0	0	0.0	0	0	0	0	0	0	0	0.0
FIU	12/01/18		3	0	1	.000	0	_1	.000	0	0	.000	0	0	0	0.0	0	0	0	0	0	0	0	0.0
at Colorado State	12/05/18		NP																					
WESTERN KENTUCKY			NP																					
vs UTSA	12/15/18		NP																					
GEORGIA TECH	12/19/18		NP																					
TEXAS STATE	12/22/18	D	NP																					
AUSTIN PEAY	12/28/18		NP																					
at Texas A&M	01/05/19		NP																					
FLORIDA	01/09/19	DI	NP																					
LSU	01/12/19	D	NP																					
at Tennessee	01/15/19		NP																					
at Ole Miss	01/19/19	D	NP																					
MISSOURI	01/23/19		NP																					
at Texas Tech	01/26/19	D	NP																					
GEORGIA	01/29/19	DI	NP																					
at LSU	02/02/19		NP																					
VANDERBILT	02/05/19		NP																					
at South Carolina	02/09/19		NP																					
at Missouri	02/12/19		NP																					
MISSISSIPPI STATE	02/16/19	DI	NP																					
at Auburn	02/20/19) DI	NP																					
TEXAS A&M	02/23/19	D	NP																					
Totals		0	7	0	5	.000	0	3	.000	0	0	.000	0	0	0	0.0	1	0	0	0	0	0	0	0.0

Games played: 3 Minutes/game: 2.3 FG Pct: 0.0 3FG Pct: 0.0

PERSONAL	BESTS •
POINTS	SEC ONLY
Season: Career: 3, (2x), last vs. ORU (12/19/17)	2 (2x), last vs. Vandy (02/10/18)
FG MADE	SEC ONLY
Season: Career: 1 (7x), last vs. Vandy (02/10/18)	1 vs. Vanderbilt (02/10/18)
FG ATTEMPTED	SEC ONLY
Season: 3 vs Montana State (11/21/18) Career: 3 vs Montana State (11/21/18)	1 (5x), last vs. TX A&M (02/14/18)
3-POINT FG MADE	SEC ONLY
Season: Career: 1 (2x), last vs. Troy (12/16/17)	
3-PT FG ATTEMPTS	SEC ONLY
Season: 2 vs Montana State (11/21/18) Career: 2 vs. Austin Peay (12/03/16)	1 (2x), last vs. Ole MIss (02/18/17)
FT MADE	SEC ONLY
Season: Career: 1 vs. Samford (11/10/17)	-
FT ATTEMPTED	SEC ONLY
Season: Career: 2 vs. Samford (11/10/17)	-
REBOUNDS	SEC ONLY
Season:	1 1/
Career: 1 (4x), last vs. Vandy (02/10/18) ASSISTS	1 vs. Vanderbilt (02/10/18) SEC ONLY
Season: -	UNLY
Career: 1 vs. Samford (11/10/17)	-
STEALS Season:	SEC ONLY
Career::1 vs Bucknell (11/12/17)	-
BLOCKED SHOTS	SEC ONLY
Season: Career:	-
MINUTES	SEC ONLY
Season: 3 (2x) last vs FIU (12/01/18)	

JONATHAN HOLMES CAREER STATISTICS

Year	GP	GS	Min	Avg	FG	FGA	Pct	3FG	3FGA	Pct	FT	FTA	Pct	Off	Def	Tot	Avg	PF	F0	Ast	TO	Blk	Stl	Pts	Avg
2016-17	6	0	7	1.2	1	5	.200	0	4	.000	0	0	.000	0	1	1	0.2	1	0	0	0	0	0	2	0.3
2017-18	11	0	18	1.6	6	15	.400	2	6	.333	1	2	.500	2	1	3	0.3	1	0	1	2	0	1	15	1.4
2018-19	3	0	7	2.3	0	5	.000	0	3	.000	0	0	.000	0	0	0	0.0	1	0	0	0	0	0	0	0.0
TOTAL	20	0	32	1.6	7	25	.280	2	13	.154	1	2	.500	2	2	4	0.2	3	0	1	2	0	1	17	0.9

#FASTEST40



22 GABE OSABUOHIEN

F, So., 6-8, 221 | Toronto, Canada / Southwest Christian Acad. (Ark.)

- Pronounced Oh-sah-BOY-en
- After getting 1st "second-half" start at Auburn, **got first career start versus Texas A&M** ... Versus the Aggies, was 4-of-4 from the field (8 pts) and added two assists and two steals but only played 16 minutes due to foul trouble.
- In the first two SEC games this season, set career highs in rebounds first getting seven at Texas A&M and followed by getting eight versus Florida.
- · Scored a career-high 13 points at Ole Miss.
- Took three charges at LSU and is second on the team with 20 charges taken ... Also took three charges versus UT Arlington this season.
- First sub off the bench (solo or tied) in 17 of the 27 games.
- Has been praised by Coach Anderson for having a positive impact on the game in areas other than scoring ... High energy guy off the bench, gets deflections, takes charges and hits the boards.

2018-19 (So.) HIGHLIGHTS:

- Hit his first career 3-pointer versus Indiana (missing the five six of his career) at the first half drew to a close to give the Razorbacks a 38-35 lead.
- · Took three charges versus UT Arlington.
- Perhaps best all-around game came versus Texas State ... In addition to drawing two charges and getting three deflections, hit his second career 3-pointer as the Hogs went on a 17-0 run ... Tied career high with five rebounds while handing out a career-high four assists.
- Set or tied then career highs in points (6), rebounds (7) and steals (2) at Texas A&M ... Also took a charge while playing 18 minutes, his most in an SEC game.
- · Grabbed a career-best eight boards versus Florida.
- Was 5-of-7 at the free throw line at #3 Tennessee, both career highs.
- Scored a career-high 13 points at Ole Miss while taking two charges.
- Hit his third career 3-pointer at #13 Texas Tech as part of 8-0 run in the first half.
- Despite foul trouble, had a well-rounded game in Georgia win ... Drained a 3-pointer, took a charge and had three rebonds, three assists (most in SEC game) and career-high two blocked shots.
- Took three charges and drained a 3-pointers in the win at #19 LSU.
- · Battled foul trouble vs. Vandy, but had a key steal late in the game that Coach Anderson said "was one of the biggest plays of the game."
- Started the second half at Auburn ... Had a career-high three steals.



• PERSONAL BESTS •

SEC ONLY

SEC ONLY

13 at Ole Miss (01/19/19)

13 at Ole Miss (01/19/19)

POINTS

FG MADE

Season: 13 at Ole Miss (01/19/19)

Season: 13 at Ole Miss (01/19/19)

#22 GABE OSABUOHIEN 2018-19 GAME STATS

Opponent	Date	GS Min	FG FG	A Pct	3FG	3A	Pct	FT	FTA P	ct	0	D	Tot	Avg	PF	F0	A	TO I	Blk	Stl	Pts	Avg
vs Texas	11/09/18	11	0	4 .000	0	1.0	000	1	2 .50	00	2	-1	3	3.0	1	0	0	1	1	0	1	1.0
UC DAVIS	11/12/18	14	0	3 .000	0	1.0	000	0	2 .00	00	2	3	5	4.0	4	0	1_	0	1	1	0	0.5
INDIANA	11/18/18	10	2	3 .667	1	11.0	000	0	0 .00	00	0	0	0	2.7	2	0	2	4	0	1	5	2.0
MONTANA STATE	11/21/18	12	2	5 .400	0	2 .0	000	2	21.00	00	1	1	2	2.5	2	0	1	0	0	2	6	3.0
UT ARLINGTON	11/23/18	13	0	1 .000	0	0 .0	000	0	2 .00	00	1	-1	2	2.4	5	1	2	2	1	0	0	2.4
FIU	12/01/18	19	1	4 .250	0	1 .0	000	1	4 .2!	50	1	4	5	2.8	4	0	1	1	1	1	3	2.5
at Colorado State	12/05/18	9	2	5 .400	0	0 .0	000	1	11.00	00	3	2	5	3.1	3	0	0	0	1	0	5	2.9
WESTERN KENTUCKY	12/08/18	7	0	2 .000	0	1.0	000	0	0 .00	00	0	1	1	2.9	2	0	0	1	0	0	0	2.5
vs UTSA	12/15/18	10	2	6 .333	0	1.0	000	0	0 .00	00	4	0	4	3.0	2	0	0	1	0	0	4	2.7
GEORGIA TECH	12/19/18	10	0	000.	0	0 .0	000	2	21.00	00	1	1	2	2.9	2	0	0	0	0	0	2	2.6
TEXAS STATE	12/22/18	22	1	3 .333	1	11.0	000	1	4 .2!	50	3	2	5	3.1	2	0	4	2	0	0	4	2.7
AUSTIN PEAY	12/28/18	10	0	2 .000	0	0 .0	000	1	2 .50	00	2	0	2	3.0	1	0	3	0	0	1	1	2.6
at Texas A&M	01/05/19	18	3	6 .500	0	2 .0	000	0	0 .00	00	3	4	7	3.3	4	0	1	1	1	1	6	2.8
FLORIDA	01/09/19	14	0	1 .000	0	1.0	000	0	4 .00	00	3	5	8	3.6	5	1	0	2	1	0	0	2.6
LSU	01/12/19	12	0	2 .000	0	1.0	000	0	0 .00	00	0	0	0	3.4	3	0	1	0	0	1	0	2.5
at Tennessee	01/15/19	10	0	000. 0	0	0.0	000	5	7 .7	14	0	1	1	3.3	5	1	0	2	0	0	5	2.6
at Ole Miss	01/19/19	26	5	9 .556	0	0 .0	000	3	4 .7!	50	2	1	3	3.2	4	0	1	4	0	1	13	3.2
MISSOURI	01/23/19	9	0	2 .000	0	1.0	000	0	0 .00	00	0	2	2	3.2	3	0	1	1	0	1	0	3.1
at Texas Tech	01/26/19	14	1	3 .333	1	11.0	000	0	0 .00	00	1	1	2	3.1	1	0	0	3	0	0	3	3.1
GEORGIA	01/29/19	16	1	2 .500	1	2 .5	500	0	1 .00	00	0	3	3	3.1	1	0	3	0	2	2	3	3.1
at LSU	02/02/19	16	1	2 .500	1	11.0	000	0	0 .00	00	0	3	3	3.1	5	1	6	1	0	1	3	3.0
VANDERBILT	02/05/19	10	0	000. 0	0	0.0	000	0	0 .00	00	0	1	1	3.0	4	0	1	1	0	2	0	2.9
at South Carolina	02/09/19	20	0	3 .000	0	1 .0	000	0	0 .00	00	1	1	2	3.0	2	0	1	0	0	1	0	2.8
at Missouri	02/12/19	10	3	6 .500	0	2 .0	000	1	2 .50	00	1	1	2	2.9	2	0	1	1	1	0	7	3.0
MISSISSIPPI STATE	02/16/19	8	0	1 .000	0	0.0	000	0	0 .00	00	2	0	2	2.9	3	0	0	3	0	0	0	2.8
at Auburn	02/20/19	19	3	4 .750	0	1 .0	000	1	2 .50	00	2	2	4	2.9	0	0	0	1	1	3	7	3.0
TEXAS A&M	02/23/19	* 16	4	4 1.000	0	0.0	000	0	1 .00	00	0	0	0	2.8	4	0	2	0	0	2	8	3.2
Totals		1 365	31 8	3 .373	5	22 .7	227	19	42 .4	52	35	41	76	2.8	76	4	32	32	11	21	86	3.2

Assists/game: 1.2 Turnovers/game: 1.2 Assist/turnover ratio: 1.0 Steals/game: 0.8 Blocks/game: 0.4

201

GABE OSABUOHIEN CAREER STATISTICS	

Season: 5 at 0 Season: 5 at				at Ole at Ole		/19/19) 01/19/19])
FG ATTI Season: 9 at 0 Season: 9 at	le Miss (01/1	19/19)	9	SEC OI at Ole at Ole	Miss (01	/19/19) 01/19/19])
3-POIN Season: 1 (5x), Career: 1 (5x),	last at LSU ((02/02/19)	1		t at LSU	(02/02/19 U (02/02/	
3-PT FG Season: 2 (4x), Career: 2 (4x)	last at Misso	ouri (02/12/19) 2		st at Mis	ssouri (02/ i ssouri (0 2/	
FT MAD Season: 5 at Te Season: 5 at T	ennessee (01,		5	SEC O	essee ((01/15/19) 1 01/15/19)	
FT ATTI Season: 7 at Te Season: 7 at T	ennessee (01/	/15/19)	7	SEC O at Tenn at Tenr	essee ((01/15/19) 01/15/19)	
REBOUR Season: 8 vs. F Career: 8 vs.	Torida (01/09		8	SEC OI B vs. Flor B vs. Flo	ida (01/0)9/19) 1/09/19)	
ASSISTS Season: 6 at LS Career: 6 at LS	SU (02/02/19)		6	SEC OI S at LSU S at LSU	(02/02/1		
STEALS Season: 3 at A Career: 3 at A	uburn (02/20		3	SEC O B at Aubu B at Aub	urn (02/2		
BLOCKE Season: 2 vs. G Career: 2 vs. G	eorgia (01/29	9/19)	2	SEC OI 2 vs. Geo 2 vs. Geo	rgia (01/	29/19) /29/19)	
MINUTE Season: 26 at Season: 26 a	Ole Miss (01,		2	SEC 01 26 at 01e 26 at 01	Miss (C	1/19/19) (01/19/1 !	9)
ot Avg	PF F0	Ast	TO	Blk	Stl	Pts	Avg
28 1.4 76 2.8	21 0 76 4	7	11 32	3	3 21	22 86	1.1

'ear	GP	GS	Min	Avg	FG	FGA	Pct	3FG	3FGA	Pct	ı FT	FTA	Pct	Off	Def	Tot	Avg	PF F	0	Ast	T0	Blk	Stl	Pts	Avg
017-18	20	0	136	6.8	10	25	.400	0	4	.000	2	10	.200	6	22	28	1.4	21	0	7	11	3	3	22	1.1
018-19	27	1	365	13.5	31	83	.373	5	22	.227	19	42	.452	35	41	76	2.8	76	4	32	32	11	21	86	3.2
OTAL	47	1	501	10.7	41	108	.380	5	26	.192	21	52	.404	41	63	104	2.2	97	4	39	43	14	24	108	2.3






24 ETHAN HENDERSON

F, Fr., 6-8, 210 | Little Rock, Ark. / Parkview Magnet HS

2018-19 (Fr.) HIGHLIGHTS:

- Had two rebounds and a blocked shot in eight minutes versus Montana State.
- Grabbed two rebounds and dished out first career assist in UTA win.
- Scored first points versus FIU, making a basket and a free throw, and had first steal.
- Saw his first action in eight games at #3 Tennessee and responded well .. Scored on an offensive put-back and had two steals in four minutes of action.
- Only played the final minute at Auburn, but had a block to tie for the team lead in the category.



#24 ETHAN HENDERSON 2018-19 GAME STATS

Opponent	Date	GS Min	FG F	GA	Pct	3FG	3A	Pct	FT	FTA	Pct	0	D	Tot	Avg	PF	F0	A	TO	Blk	Stl	Pts	Avg
vs Texas	11/09/18	DNP																					
UC DAVIS	11/12/18	2	0	0	.000	0	0	.000	0	0	.000	0	0	0	0.0	1	0	0	1	0	0	0	0.0
INDIANA	11/18/18	DNP																					
MONTANA STATE	11/21/18	8	0	0	.000	0		.000	0	_1	.000	1	1	2	1.0	1	0	0	2	1	0	0	0.0
UT ARLINGTON	11/23/18	2	0	0	.000	0	0	.000	0	0	.000	0	2	2	1.3	1	0	1	0	0	0	0	0.0
FIU	12/01/18	4	1	1	1.000	0	0	.000	1	2	.500	0	1	1	1.3	0	0	0	0	0	1	3	0.8
at Colorado State	12/05/18	2	0	0	.000	0	0	.000	0	0	.000	0	0	0	1.0	0	0	0	0	0	0	0	0.6
WESTERN KENTUCKY	12/08/18	DNP																					
vs UTSA	12/15/18	DNP																					
GEORGIA TECH	12/19/18	DNP																					
TEXAS STATE	12/22/18	DNP																					
AUSTIN PEAY	12/28/18	DNP																					
at Texas A&M	01/05/19	DNP																					
FLORIDA	01/09/19	DNP																					
LSU	01/12/19	DNP																					
at Tennessee	01/15/19	4	1	1	1.000	0	0	.000	0	0	.000	1	0	1	1.0	0	0	0	0	0	2	2	0.8
at Ole Miss	01/19/19	DNP																					
MISSOURI	01/23/19	DNP																					
at Texas Tech	01/26/19	DNP																					
GEORGIA	01/29/19	1	0	1	.000	0	0	.000	0	0	.000	0	0	0	0.9	1	0	0	0	0	0	0	0.7
at LSU	02/02/19	DNP																					
VANDERBILT	02/05/19	DNP																					
at South Carolina	02/09/19	DNP																					
at Missouri	02/12/19	DNP																					
MISSISSIPPI STATE	02/16/19	DNP																					
at Auburn	02/20/19	1	0	0	.000	0	0	.000	0	0	.000	0	0	0	0.8	0	0	0	0	1	0	0	0.6
TEXAS A&M	02/23/19	DNP																					
Totals		0 24	2	3	.667	0	0	.000	1	3	.333	2	4	6	0.8	4	0	1	3	2	3	5	0.6

Assists/game: 0.1 Turnovers/game: 0.4 Assist/turnover ratio: 0.3 Steals/game: 0.4 Blocks/game: 0.3

PERSONAI	L BESTS •
POINTS Season: 3 vs FIU (12.01/18) Career:	SEC ONLY 2 at Tennessee (01/15/19)
FG MADE Season: 1 (2x), last at Tenn. (01/15/19) Career:	SEC ONLY 1 at Tennessee (01/15/19)
FG ATTEMPTED Season: 1 (3x), last Vs. Georgia (01/29/19) Career:	SEC ONLY 1 (2x), last vs. Georgia (01295/19)
3-POINT FG MADE Season: Career:	SEC ONLY
3-PT FG ATTEMPTS Season: Career:	SEC ONLY
FT MADE Season: 1 vs FIU (12.01/18) Career:	SEC ONLY
FT ATTEMPTED Season: 2 vs FIU (12.01/18) Career:	SEC ONLY
REBOUNDS Season: 2 (2x), last vs. UTA (11/23/18) Career:	SEC ONLY 1 at Tennessee (01/15/19)
ASSISTS Season: 1 vs UTA (11/23/18) Career:	SEC ONLY
STEALS Season: 2 at Tennessee (01/15/19) Career:	SEC ONLY 2 at Tennessee (01/15/19)
BLOCKED SHOTS Season: 1 vs. Montana State (11/21/18) Career:	SEC ONLY
MINUTES Season: 8 vs. Montana State (11/21/18)	SEC ONLY 4 at Tennessee (01/15/19)

Career: --

ETHAN HENDERSON CAREER STATISTICS

Year	GP	GS	Min	Avg	FG	FGA	Pct	3FG	3FGA	Pct	FT	FTA	Pct	Off	Def	Tot	Avg	PF F	O A:	st	TO	Blk	Stl	Pts	Avg
2018-19	7	0	23	3.3	2	3	.667	0	0	.000	1	3	.333	2	4	6	0.9	4	0	1	3	1	3	5	0.7



35 Reggie Chaney

F, Fr., 6-8, 222 | Tulsa, Okla. / Findlay Prep (Nev.)

- 14th in the SEC with 35 total blocked shots ... 3rd on team with 77 deflections.
- Blocked a shot in 15 straight games (Games 2-16) ... Had a career-high five blocked shots in win over Georgia ... Has blocked four shots on three other occasions.
- Earned starts versus Texas State and at Ole Miss.
- · Has been the fist sub (solo or tied) six times.
- · Second on the team with 84 deflections

2018-19 (Fr.) HIGHLIGHTS:

- Led the team with a season-best eight rebounds versus UT Arlington .. Matched that total at Colorado State.
- · Battled foul trouble versus Texas in debut, but still pulled down five rebounds and had a steal in just 11 minutes.
- · Was productive in his 13 minutes versus Indiana, getting four points, three rebounds and three blocked shots
- With Daniel Gafford on the bench at Colorado State in foul trouble in the first half, Chaney stepped up and played a key role in the Razorbacks maintaining the lead ... Had nine points and five rebounds in the half and finished with a season-best 1 points while tying his season-best with eight rebounds.
- · Had his best overall game versus UTSA ... Set or tied career highs in minutes (28), points (11 tied), assists (4), steals (4) and blocked shots (3 - tied) ... Added five rebounds ... "Started" the second half and he responded by going 5-of-5 from the field with two steals, three blocked shots and two assists.
- · Backed that up versus Georgia Tech by playing 27 minutes and earning his third "second-half start" of the season.
- Earned first career start versus Texas State ... Had some struggles as he only played 12 minutes and committed five turnovers ... However, he scored seven points (3-of-4 FG and 1-1 FT) and pulled down six rebounds while adding two blocked shots.
- Returned to the bench and his high-level of play by playing 25 minutes versus Austin Peay ... Scored a career-high 12 points, making a career-best 6-of-9 shots from the field.
- Struggled in his first two SEC games, but bounced back to play perhaps his best game vs. LSU ... Tied career-highs with 12 points and four steals, adding five rebounds and two blocked shots.
- Followed that by scoring 11 at #3 Tennessee (5-of-7 FG) with six rebounds (five offensive) in 20 minutes.
- Spurred a run in the first half (two layups and a steal) to get the team going in win over Missouri ... Finished with six points, six rebounds, two steals and tied career high with four assists.
- Blocked a career-high five shots in the win over Georgia as team had 14 (most ever by the hogs in SEC game) ... Tied for the team lead in rebounds (6) and had two assists.
- Was a season-best 3-of-3 at the free throw line versus Mississippi State.



#35 R	EGGIE	CH	AN	4	20 1	8- 1	9	GA	<u> </u>	E	על	1	S
Opponent	Date	GS Min	FG FGA	Pct	3FG FGA	Pct	FT FT	A Pct	0	D	Tot	Avg	PF FO
vs Texas	11/09/18	11	0 1	.000	0 0	.000	0	000.0	2	3	5	5.0	4 0
UC DAVIS	11/12/18	11	1 4	.250	0 0	.000	1	4 .250	1	0	1	3.0	3 0
INDIANA	11/18/18	13	2 4	.500	0 0	.000	0	1 .000	1	2	3	3.0	0 0

Opponent	Date	GS Mi		FG FGA	Pct	3FG I	GA	Pct	FT	FTA	Pct	0	D	Tot	Avg	PF	F0	A		Blk	Stl	Pts	Avg
vs Texas	11/09/18		1	0 1	.000	0	0	.000	0	0	.000	2	3	5	5.0	4	0	0	3	0	1	0	0.0
UC DAVIS	11/12/18		1	1 4	.250	0	0	.000	1	4	.250	1	0	_1	3.0	3	0	0	_1	_1	0	3	1.5
INDIANA	11/18/18	1;		2 4	.500	0	0	.000	0		.000	1_	2	3	3.0	0	0	0	_1	3	0	4	2.3
MONTANA STATE	11/21/18	18		4 6	.667	0	0	.000	0		.000	2	3	5	3.5	4	0	1	2	1	0	8	3.8
UT ARLINGTON	11/23/18	18	_	4 7	.571	0	0	.000	0		.000	2	6	8	4.4	3	0	0	3	_1	0	8	4.6
FIU	12/01/18	10	_	1 2	.500	0	0	.000	0		.000	0	0	0	3.7	2	0	0	0	2	1	2	4.2
at Colorado State	12/05/18	19	_	5 8	.625	0	0	.000	1	3	.333	3	5	8	4.3	3	0	0	_1	3	0	11	5.1
WESTERN KENTUCKY		14		2 4	.500	0	0	.000	0		.000	0	4	4	4.3	0	0	0	1	1	0	4	5.0
vs UTSA	12/15/18	28		5 7	.714	0	0	.000	1	2	.500	1_	4	5	4.3	2	0	4	0	3	4	11	5.7
GEORGIA TECH	12/19/18	2		3 6	.500	0	0	.000	0		.000	1	3	4	4.3	2	0	1	1	3	1	6	5.7
TEXAS STATE	12/22/18	* 1	_	3 4	.750	0	0	.000	1		.000	1_	5	6	4.5	4	0	0	5	2	0	7	5.8
AUSTIN PEAY	12/28/18	2!		6 9	.667	0	0	.000	0		.000	1	3	4	4.4	2	0	1	2	_1	0	12	6.3
at Texas A&M	01/05/19	1		1 4	.250	0	0	.000	0		.000	0	3	3	4.3	3	0	0	0	_1	0	2	6.0
FLORIDA	01/09/19		5	0 2	.000	0	0	.000	0		.000	0	1	1	4.1	1	0	0	_1	_1	0	0	5.6
LSU	01/12/19	2		6 8	.750	0	0	.000	0		.000	_1_	4	5	4.1	5	1	_1	2	2	4	12	6.0
at Tennessee	01/15/19	20		5 7	.714	0	0	.000	1	2	.500	5	_1	6	4.3	4	0	1	_1	_1	0	11	6.3
at Ole Miss	01/19/19	* 17		2 3	.667	0	0	.000	0	0	.000	_1_	0	1	4.1	2	0	0	0	0	0	4	6.2
MISSOURI	01/23/19	2:		3 7	.429	0	0	.000	0		.000	2	4	6	4.2	4	0	4	_1	0	2	6	6.2
at Texas Tech	01/26/19	12		1 2	.500	0	0	.000	2		.000	2	_1	3	4.1	3	0	0	2	0	0	4	6.1
GEORGIA	01/29/19	2!		3 7	.429	0	0	.000	0		.000	2	4	6	4.2	3	0	2	1	5	0	6	6.1
at LSU	02/02/19			2 2	1.000	0	0	.000	0		.000	0	0	0	4.0	4	0	1_	_1	_1	0	4	6.0
VANDERBILT	02/05/19			1 2	.500	0	0	.000	1		.500	1	_1	2	3.9	1	0	0	3	0	0	3	5.8
at South Carolina	02/09/19			1 2	.500	0	0	.000	2		.000	0	3	3	3.9	_1	0	0	_1	_1	0	4	5.7
at Missouri	02/12/19	1!	5	0 2	.000	0	0	.000	0	0	.000	1	0	1	3.8	0	0	0	2	0	0	0	5.5
MISSISSIPPI STATE	02/16/19	10)	1 3	.333	0	0	.000	3	31	.000	0	2	2	3.7	3	0	0	2	0	0	5	5.5
at Auburn	02/20/19	10	5	2 4	.500	0	0	.000	0	1_	.000	1	0	1_	3.6	3	0	0	2	0	2	4	5.4
TEXAS A&M	02/23/19		_	1 2	.500	0	0	.000	0		.000	1	_1	2	3.5	2	0	2	0	1	1	2	5.3
Totals		2 43	5	65 119	.546	0	0	.000	13	27	.481	32	63	95	3.5	68	1	18	39	34	16	143	5.3

Assists/game: 0.7 Turnovers/game: 1.4 Assist/turnover ratio: 0.5 Steals/game: 0.6 Blocks/game: 1.3

REGGIE	CHANEY	CAREER	STATIST	rics

Year	GP	GS	Min	Avg	FG	FGA	Pct	3FG	3FGA	Pct	FT	FTA	Pct	0ff	Def	Tot	Avg	PF FC) Ast	ī	O Blk	Stl	Pts	Avg
2018-19	27	2	436	16.1	65	119	.546	0	0	.000	13	27	.481	32	63	95	3.5	68	1 18	3	9 34	16	143	5.3

• PERSONAI	L BESTS •
POINTS Season: 12 (2x), last vs. LSU (01/12/19) Career:	SEC ONLY 12 vs. LSU (01/12/19)
FG MADE Season: 6 (2x), last vs. LSU (01/12/19) Career:	SEC ONLY 6 vs. LSU (01/12/19)
FG ATTEMPTED Season: 9 vs. Austin Peay (12/28/18) Career:	8 vs. LSU (01/12/19)
3-POINT FG MADE Season:- Career:	SEC ONLY
3-PT FG ATTEMPTS Season: Career:	SEC ONLY
FT MADE Season: 3 vs Miss State (02/16/19) Career:	SEC ONLY 3 vs Miss State (02/16/19)
FT ATTEMPTED Season: 4 vs. UC Davis (11/12/18) Career:	SEC ONLY 3 vs Miss State (02/16/19)
REBOUNDS Season: 8 (2x), last at CSU (12/05/18) Career:	SEC ONLY 6 (3x), last vs. Georgia (01/29/19)
ASSISTS Season: 4 (2x), last vs. Mizzou (01/23/19) Career:	SEC ONLY 4 vs. Missouri (01/23/19)
STEALS Season: 4 (2x), last vs. LSU (01/12/19) Career:	SEC ONLY 4 vs. LSU (01/12/19)
BLOCKED SHOTS Season: 5 vs. Georgia (01/29/19) Career:	SEC ONLY 5 vs. Georgia (01/29/19)
MINUTES Season: 28 vs. UTSA (12/15/18) Career:	SEC ONLY 27 vs. LSU (01/12/19)



2018-19 SEASON RESULTS & LEADERS

OVERALL HOME AWAY NEUTRAL RECORD: **ALL GAMES** 14-13 10-6 3-6 1-1 CONFERENCE 5-9 0-0 2-5 3-4 NON-CONFERENCE 7-2 9-4

11/09/18 6:00 pm	DATE	TIME (CT)		OPPONENT	TV	ı	RESULT	ATTEND	RECORD	(SEC)	HIGH POINTS	HIGH REBOUNDS
11/18/18 2-30 pm + INDIANA ESPN W 73-72 17456 2-1 (27)Daniel Gafford (12)Daniel Gafford 11/21/18 7-00 pm + MONTANA STATE SEC Network Plus W 90-68 13698 3-1 (18)Mason Jones (7)Daniel Gafford 11/23/18 7-00 pm + UT ARLINGTON SEC Network Plus W 78-60 17403 4-1 (21)Daniel Gafford (8)Reggie Chaney 12/20/18 7-00 pm FIU SEC Network Plus W 78-60 17403 4-1 (21)Daniel Gafford (8)Reggie Chaney 12/20/18 7-00 pm at Colorado State CBS Sports Network W 98-74 3238 6-1 (16)Mason Jones (9)Daniel Gafford 12/20/18 7-00 pm at Colorado State CBS Sports Network W 98-74 3238 6-1 (16)Mason Jones (9)Daniel Gafford 12/26/18 7-00 pm at Colorado State CBS Sports Network W 78-77 13728 7-2 (21)Isaiah Joe (14)Daniel Gafford 12/26/18 7-00 pm V SUTSA W 79-67 13728 7-2 (21)Isaiah Joe (14)Daniel Gafford 12/22/18 8-00 pm GEORGÍA TECH SEC Network W 73-70 13463 R-3 (21)Mason Jones (10)Daniel Gafford 12/22/18 7-00 pm AUSTIN PEAY SEC Network W 73-71 100-49 10-3 1-0 (15)Jaien Harris (11)Daniel Gafford 10/05/19 5:00 pm at Texas A&M SEC Network W 73-71 100-49 10-3 1-0 (15)Jaien Harris (11)Daniel Gafford 01/05/19 5:00 pm at Texas A&M SEC Network SEC N	11/09/18	6:00 pm	#	vs Texas	ESPN	(ot)	71-73 L					(12)Daniel Gafford
	11/12/18	7:00 pm	+	UC DAVIS	SEC Network Plus	W	81-58	13444	1-1		(20)Mason Jones	(8)Mason Jones
11/23/18 7:00 pm + UT ARLINGTON SEC Network Plus W 78-60 T4403 4-1 (21)Daniel Gafford (8)Reggie Chaney 12/01/18 7:00 pm FIU SEC Network Plus W 121-89 13763 5-1 (34)Isaiah Joe (12)Daniel Gafford 12/05/18 9:00 pm at Colorado State CBS Sports Network W 98-74 3238 6-1 (16)Mason Jones (9)Daniel Gafford 12/05/18 7:00 pm at Colorado State CBS Sports Network W 98-74 3238 6-1 (16)Mason Jones (9)Daniel Gafford 12/05/18 7:00 pm v UTSA V V V V V V V V V V V V V V V V V V	11/18/18	2:30 pm	+	INDIANA	ESPN	W	73-72	17456	2-1		(27)Daniel Gafford	(12)Daniel Gafford
12/01/18 7:00 pm	11/21/18	7:00 pm	+	MONTANA STATE	SEC Network Plus	W	90-68	13698	3-1		(18)Mason Jones	(7)Daniel Gafford
12/05/18 9:00 m at Colorado State CBS Sports Network W 98-74 3238 6-1 (16)Mason Jones (9)Daniel Gafford 12/05/18 2:30 pm WESTERN KENTUCKY SEC Network 77-78 L 14488 6-2 (19)Isaiah Joe (14)Daniel Gafford 12/15/18 7:00 pm 1 vs UTSA W 79-67 13728 7-2 (21)Isaiah Joe (14)Daniel Gafford 12/15/18 8:00 pm GEORGIA TECH SEC Network 65-69 L 14368 7-3 (17)Mason Jones (8)Daniel Gafford 12/12/218 1:00 pm EXAS STATE SEC Network W 73-70 13463 8-3 (21)Mason Jones (10)Daniel Gafford 12/12/28/18 7:00 pm AUSTIN PEAY SEC Network Plus W 73-71 10049 10-3 1-0 (15)Jalen Harris (11)Daniel Gafford 10)/05/19 5:00 pm * ATEAS STATE SEC Network W 73-71 10049 10-3 1-0 (15)Jalen Harris (11)Daniel Gafford 10)/05/19 5:00 pm * ATEAS STATE SEC Network W 73-71 10049 10-3 1-0 (15)Jalen Harris (11)Daniel Gafford 10)/05/19 5:00 pm * ATEAS STATE SEC Network W 73-71 10049 10-3 1-0 (15)Jalen Harris (11)Daniel Gafford 10)/05/19 5:00 pm * ATEAS STATE SEC Network W 73-71 10049 10-3 1-0 (15)Jalen Harris (11)Daniel Gafford 10)/05/19 5:00 pm * ATEAS STATE SEC Network W 73-71 10049 10-3 1-0 (15)Jalen Harris (11)Daniel Gafford 10)/05/19 5:00 pm * ATEAS STATE SEC Network W 73-71 10049 10-3 1-0 (15)Jalen Harris (11)Daniel Gafford 10)/05/19 5:00 pm * ATEAS STATE SEC Network W 73-71 10049 10-3 1-0 (15)Jalen Harris (10)Daniel Gafford 10)/05/19 5:00 pm * ATEAS STATE SEC Network W 72-60 13881 11-7 2-4 (23)Isaiah Joe (10)Daniel Gafford 10)/05/19 5:00 pm * ATEAS STATE SEC Network W 70-60 13970 12-8 3-4 (23)Daniel Gafford (3)Daniel Gafford 10)/05/19 5:00 pm * ATEAS STATE SEC Network W 69-66 13587 14-5 5-4 (23)Daniel Gafford (3)Daniel Gafford 10)/05/19 7:30 pm * ATEAS STATE SEC Network SEC Network SEC Network SEC Networ	11/23/18	7:00 pm	+	UT ARLINGTON	SEC Network Plus	W	78-60	17403	4-1		(21)Daniel Gafford	(8)Reggie Chaney
12/08/18 2:30 pm	12/01/18	7:00 pm		FIU	SEC Network Plus	W	121-89	13763	5-1		(34)Isaiah Joe	(12)Daniel Gafford
12/15/18 7:00 pm	12/05/18	9:00 pm		at Colorado State	CBS Sports Network	W	98-74	3238	6-1		(16)Mason Jones	(9)Daniel Gafford
12/19/18 8:00 pm GEORGIA TECH SEC Network 65-69 L 14368 7-3 (17)Mason Jones (8)Daniel Gafford 12/22/18 1:00 pm TEXAS STATE SEC Network W 73-70 13463 8-3 (21)Mason Jones (10)Daniel Gafford 12/28/18 7:00 pm AUSTIN PEAY SEC Network W 73-71 10049 10-3 1-0 (15)Jalen Harris (11)Daniel Gafford 10)Vo9/19 7:00 pm * at Texas A&M SEC Network W 73-71 10049 10-3 1-0 (15)Jalen Harris (11)Daniel Gafford 10)Vo9/19 7:00 pm * FLORIDA SEC Network W 73-71 10049 10-3 1-0 (15)Jalen Harris (11)Daniel Gafford 10)Vo9/19 7:00 pm * ELSU SEC Network (ot) 88-94 L 17361 10-5 1-2 (32)Daniel Gafford (7)Daniel Gafford 10)Vo9/19 8:00 pm * at #3 Tennessee ESPN2 87-106 L 19282 10-6 L-3 (23)Isaiah Joe (7)Daniel Gafford 10)Vo9/19 8:00 pm * MISSOURI SEC Network W 72-60 13881 11-7 2-4 (23)Isaiah Joe (10)Daniel Gafford 10)Vo9/19 8:00 pm * at #3 Texas Tech ESPN2 64-67 L 14290 11-8 (16)Daniel Gafford (5)Daniel Gafford 10)Vo9/19 8:00 pm * at #3 Texas Tech ESPN2 64-67 L 14290 11-8 (16)Daniel Gafford (5)Daniel Gafford 10)Vo9/19 8:00 pm * at #3 Texas Tech ESPN2 64-67 L 14290 11-8 (16)Daniel Gafford (5)Daniel Gafford 10)Vo9/19 8:00 pm * at #3 Texas Tech ESPNU W 70-60 13970 12-8 3-4 (23)Daniel Gafford (3)Daniel Gafford 10)Vo9/19 12-9	12/08/18	2:30 pm		WESTERN KENTUCKY	SEC Network		77-78 L	14488	6-2		(19)Isaiah Joe	(9)Daniel Gafford
12/22/18 1:00 pm	12/15/18	7:00 pm	!	vs UTSA		W	79-67	13728	7-2		(21)Isaiah Joe	(14)Daniel Gafford
12/28/18 7:00 pm AUSTIN PEAY SEC Network Plus W 76-65 14267 9-3 (16)Daniel Gafford (10)Daniel Gafford 01/05/19 5:00 pm * at Texas A&M SEC Network W 73-71 10049 10-3 1-0 (15)Jalen Harris (11)Daniel Gafford 01/09/19 7:00 pm * ELORIDA SEC Network 51-57 L 17160 10-4 1-1 (30)Mason Jones (12)Daniel Gafford 01/12/19 5:00 pm * LSU SEC Network (ot) 88-94 L 17361 10-5 1-2 (32)Daniel Gafford (7)Daniel Gafford 01/15/19 6:00 pm * at #18 Ole Miss SEC Network 67-84 L 9500 10-7 1-4 (16)K. Embery-Simpson (10)Daniel Gafford 01/23/19 8:00 pm * MISSOURI SEC Network W 72-60 13881 11-7 2-4 (23)Isaiah Joe (10)Daniel Gafford 01/29/19 6:00 pm * at #13 Texas Tech ESPNU W 70-60 13970 12-8 3-4 (23)Mason Jones (6)Regogie Chaney 02/20/19	12/19/18	8:00 pm		GEORGIA TECH	SEC Network		65-69 L	14368	7-3		(17)Mason Jones	(8)Daniel Gafford
01/05/19 5:00 pm * at Texas A&M SEC Network W 73-71 10049 10-3 1-0 (15)Jalen Harris (11)Daniel Gafford 01/09/19 7:00 pm * FLORIDA SEC Network 51-57 L 17160 10-4 1-1 (30)Mason Jones (12)Daniel Gafford 01/12/19 5:00 pm * LSU SEC Network (0t) 88-94 L 17361 10-5 1-2 (32)Daniel Gafford (7)Daniel Gafford 01/15/19 6:00 pm * at #18 Ole Miss SEC Network 67-84 L 9500 10-7 1-4 (16)K. Embery-Simpson (10)Daniel Gafford 01/23/19 8:00 pm * MISSOURI SEC Network W 72-60 13881 11-7 2-4 (23)Isaiah Joe (10)Daniel Gafford 01/26/19 5:00 pm % at #13 Texas Tech ESPN2 64-67 L 14290 11-8 (16)Daniel Gafford (5)Daniel Gafford 01/26/19 5:00 pm % at #19 LSU SEC Network W 70-60 13970 12-8 3-4 (23)Mason Jones (6)Mason Jones (6)Mason Jones (6	12/22/18	1:00 pm		TEXAS STATE	SEC Network	W	73-70	13463	8-3		(21)Mason Jones	(10)Daniel Gafford
01/09/19 7:00 pm * FLORIDA SEC Network 51-57 L 17160 10-4 1-1 (30)Mason Jones (12)Daniel Gafford 01/12/19 5:00 pm * LSU SEC Network (ot) 88-94 L 17361 10-5 1-2 (32)Daniel Gafford (7)Daniel Gafford 01/15/19 6:00 pm * at #13 Tennessee ESPN2 87-106 L 19282 10-6 1-3 (23)Isaiah Joe (7)Daniel Gafford 01/19/19 Noon * at #18 Ole Miss SEC Network 67-84 L 9500 10-7 1-4 (16)K. Embery-Simpson (10)Daniel Gafford 01/23/19 8:00 pm * MISSOURI SEC Network W 72-60 13881 11-7 2-4 (23)Isaiah Joe (10)Daniel Gafford 01/26/19 5:00 pm * at #13 Texas Tech ESPN2 64-67 L 14290 11-8 (16)Daniel Gafford (5)Daniel Gafford 01/29/19 6:00 pm * at #19 LSU SEC Network W 90-89 13311 13-8 4-4 (23)Daniel Gafford (8)Daniel Gafford <td< td=""><td>12/28/18</td><td>7:00 pm</td><td></td><td>AUSTIN PEAY</td><td>SEC Network Plus</td><td>W</td><td>76-65</td><td>14267</td><td>9-3</td><td></td><td>(16)Daniel Gafford</td><td>(10)Daniel Gafford</td></td<>	12/28/18	7:00 pm		AUSTIN PEAY	SEC Network Plus	W	76-65	14267	9-3		(16)Daniel Gafford	(10)Daniel Gafford
01/12/19 5:00 pm * LSU SEC Network (ot) 88-94 L 17361 10-5 1-2 (32)Daniel Gafford (7)Daniel Gafford 01/15/19 6:00 pm * at #13 Tennessee ESPN2 87-106 L 19282 10-6 1-3 (23)Isaiah Joe (7)Daniel Gafford (7)Mason Jones 01/19/19 Noon * at #18 Ole Miss SEC Network 67-84 L 9500 10-7 1-4 (16)K. Embery-Simpson (10)Daniel Gafford 01/23/19 8:00 pm * MISSOURI SEC Network W 72-60 13881 11-7 2-4 (23)Isaiah Joe (10)Daniel Gafford 01/26/19 5:00 pm % at #13 Texas Tech ESPN2 64-67 L 14290 11-8 (16)Daniel Gafford (5)Daniel Gafford 01/29/19 6:00 pm * at #19 LSU SEC Network W 70-60 13970 12-8 3-4 (23)Mason Jones (6)Rason Jones 02/02/19 6:00 pm * at #19 LSU SEC Network W 90-89 13311 13-8 4-4 (23)Daniel Gafford (8)Daniel Gafford <t< td=""><td>01/05/19</td><td>5:00 pm</td><td>*</td><td>at Texas A&M</td><td>SEC Network</td><td>W</td><td>73-71</td><td>10049</td><td>10-3</td><td>1-0</td><td>(15)Jalen Harris</td><td>(11)Daniel Gafford</td></t<>	01/05/19	5:00 pm	*	at Texas A&M	SEC Network	W	73-71	10049	10-3	1-0	(15)Jalen Harris	(11)Daniel Gafford
101/15/19 6:00 pm	01/09/19	7:00 pm	*	FLORIDA	SEC Network		51-57 L	17160	10-4	1-1	(30)Mason Jones	(12)Daniel Gafford
O1/19/19	01/12/19	5:00 pm	*	LSU	SEC Network	(ot)	88-94 L	17361	10-5	1-2	(32)Daniel Gafford	(7)Daniel Gafford
01/23/19 8:00 pm * MISSOURI SEC Network W 72-60 13881 11-7 2-4 (23)Isaiah Joe (10)Daniel Gafford 01/26/19 5:00 pm * at #13 Texas Tech ESPN2 64-67 L 14290 11-8 (16)Daniel Gafford (5)Daniel Gafford 01/29/19 6:00 pm * GEORGIA ESPNU W 70-60 13970 12-8 3-4 (23)Mason Jones (6)Reggie Chaney 02/02/19 5:00 pm * at #19 LSU SEC Network W 90-89 13311 13-8 4-4 (23)Daniel Gafford (8)Daniel Gafford 02/05/19 8:00 pm * VANDERBILT SEC Network W 69-66 13587 14-5 5-4 (28)Daniel Gafford (9)Daniel Gafford 02/09/19 2:30 pm * at South Carolina SEC Network 65-77 L 12374 14-9 5-5 (17)Jalen Harris (6)Adrio Bailey 02/12/19 8:00 pm * at Missouri ESPNU 78-79 L 9489 14-10 5-6 (26)Daniel Gafford (8)Daniel Gafford 02/16/19 7:30 pm * at Muburn SEC Network 67-77 L 17022 14-11	01/15/19	6:00 pm	*	at #3 Tennessee	ESPN2		87-106 L	19282	10-6	1-3	(23)Isaiah Joe	• • • • • • • •
01/26/19 5:00 pm % at #13 Texas Tech ESPN2 64-67 L 14290 11-8 (16)Daniel Gafford (5)Daniel Gafford 01/29/19 6:00 pm * GEORGIA ESPNU W 70-60 13970 12-8 3-4 (23)Mason Jones (6)Reggie Chaney 02/02/19 5:00 pm * at #19 LSU SEC Network W 90-89 13311 13-8 4-4 (23)Daniel Gafford (8)Daniel Gafford 02/05/19 8:00 pm * VANDERBILT SEC Network W 69-66 13587 14-5 5-4 (28)Daniel Gafford (9)Daniel Gafford 02/09/19 2:30 pm * at South Carolina SEC Network 65-77 L 12374 14-9 5-5 (17)Jalen Harris (6)Adrio Bailey 02/12/19 8:00 pm * at Missouri ESPNU 78-79 L 9489 14-10 5-6 (26)Daniel Gafford (8)Daniel Gafford 02/16/19 7:30 pm * MISSISSIPPI STATE SEC Network 67-77 L 17022 14-11 5-7 (30)Mason Jones (11)Daniel Gafford 02/20/19 7:30 pm * at Auburn SEC Network 56-79 L 7493 14-12 5-8 (14)Isaiah Joe (8)Daniel Gafford 02/23/19 7:30 pm * TEXAS A&M SEC Network 80-87 L 16108 14-13 5-9 (23)Daniel Gafford (13)Daniel Gafford 02/26/19 8:00 pm * at #4 Kentucky SEC Network 03/06/19 7:30 pm * at Vanderbilt SEC Network 03/06/19 7:30 pm * ALABAMA SEC Network 03/09/19 5:00 pm * ALABAMA SEC Network	01/19/19	Noon	*	at #18 Ole Miss	SEC Network		67-84 L	9500	10-7	1-4	(16)K. Embery-Simpson	(10)Daniel Gafford
01/29/19 6:00 pm * GEORGIA ESPNU W 70-60 13970 12-8 3-4 (23)Mason Jones (6)Mason Jones (6)Reggie Chaney 02/02/19 5:00 pm * at #19 LSU SEC Network W 90-89 13311 13-8 4-4 (23)Daniel Gafford (8)Daniel Gafford 02/05/19 8:00 pm * VANDERBILT SEC Network W 69-66 13587 14-5 5-4 (28)Daniel Gafford (9)Daniel Gafford 02/09/19 2:30 pm * at South Carolina SEC Network 65-77 L 12374 14-9 5-5 (17)Jalen Harris (6)Adrio Bailey 02/12/19 8:00 pm * at Missouri ESPNU 78-79 L 9489 14-10 5-6 (26)Daniel Gafford (8)Daniel Gafford 02/16/19 7:30 pm * MISSISSIPPI STATE SEC Network 67-77 L 17022 14-11 5-7 (30)Mason Jones (11)Daniel Gafford 02/20/19 7:30 pm * at Auburn SEC Network 56-79 L 7493 14-12 5-8 (14)Isaiah Joe (8)Daniel Gafford 02/23/19 7:30 pm * TEXAS A&M SEC Network 80-87 L 16108 14-13 5-9 (23)Daniel Gafford (13)Daniel Gafford 02/26/19 8:00 pm * at #4 Kentucky SEC Network 03/06/19 7:30 pm * at Vanderbilt SEC Network 03/09/19 5:00 pm * ALABAMA SEC Network	01/23/19	8:00 pm	*	MISSOURI	SEC Network	W	72-60	13881	11-7	2-4	(23)Isaiah Joe	(10)Daniel Gafford
O2/02/19 5:00 pm * at #19 LSU SEC Network W 90-89 13311 13-8 4-4 (23)Daniel Gafford (8)Daniel Gafford O2/05/19 8:00 pm * VANDERBILT SEC Network W 69-66 13587 14-5 5-4 (28)Daniel Gafford (9)Daniel Gafford O2/09/19 2:30 pm * at South Carolina SEC Network 65-77 L 12374 14-9 5-5 (17)Jalen Harris (6)Adrio Bailey O2/12/19 8:00 pm * at Missouri ESPNU 78-79 L 9489 14-10 5-6 (26)Daniel Gafford (8)Daniel Gafford O2/16/19 7:30 pm * MISSISSIPPI STATE SEC Network 67-77 L 17022 14-11 5-7 (30)Mason Jones (11)Daniel Gafford O2/20/19 7:30 pm * at Auburn SEC Network 56-79 L 7493 14-12 5-8 (14)Isaiah Joe (8)Daniel Gafford O2/23/19 7:30 pm * at Auburn SEC Network 80-87 L 16108 14-13 5-9 (23)Daniel Gafford (13)Daniel Gafford O2/26/19 8:00 pm * at #4 Kentucky SEC Network SEC Network O3/06/19 7:30 pm * at Vanderbilt SEC Network	01/26/19	5:00 pm	%	at #13 Texas Tech	ESPN2		64-67 L	14290	11-8		(16)Daniel Gafford	(5)Daniel Gafford
02/05/19 8:00 pm * VANDERBILT SEC Network W 69-66 13587 14-5 5-4 (28)Daniel Gafford (9)Daniel Gafford 02/09/19 2:30 pm * at South Carolina SEC Network 65-77 L 12374 14-9 5-5 (17)Jalen Harris (6)Adrio Bailey 02/12/19 8:00 pm * at Missouri ESPNU 78-79 L 9489 14-10 5-6 (26)Daniel Gafford (8)Daniel Gafford 02/16/19 7:30 pm * MISSISSIPPI STATE SEC Network 67-77 L 17022 14-11 5-7 (30)Mason Jones (11)Daniel Gafford 02/20/19 7:30 pm * at Auburn SEC Network 56-79 L 7493 14-12 5-8 (14)Isaiah Joe (8)Daniel Gafford 02/23/19 7:30 pm * TEXAS A&M SEC Network 80-87 L 16108 14-13 5-9 (23)Daniel Gafford (13)Daniel Gafford 02/26/19 8:00 pm * at #4 Kentucky SEC Network SEC Network 56-79 16108 14-13 5-9 (23)Daniel Gafford (13)Daniel Gafford 14-13 5-9	01/29/19	6:00 pm	*	GEORGIA	ESPNU	W	70-60	13970	12-8	3-4	(23)Mason Jones	
02/09/19 2:30 pm * at South Carolina SEC Network 65-77 L 12374 14-9 5-5 (17) Jalen Harris (6) Adrio Bailey 02/12/19 8:00 pm * at Missouri ESPNU 78-79 L 9489 14-10 5-6 (26) Daniel Gafford (8) Daniel Gafford 02/16/19 7:30 pm * MISSISSIPPI STATE SEC Network 67-77 L 17022 14-11 5-7 (30) Mason Jones (11) Daniel Gafford 02/20/19 7:30 pm * at Auburn SEC Network 56-79 L 7493 14-12 5-8 (14) Isaiah Joe (8) Daniel Gafford 02/23/19 7:30 pm * TEXAS A&M SEC Network 80-87 L 16108 14-13 5-9 (23) Daniel Gafford (13) Daniel Gafford 02/26/19 8:00 pm * at #4 Kentucky SEC Network SEC Network 80-87 L 16108 14-13 5-9 (23) Daniel Gafford (13) Daniel Gafford 03/02/19 Noon * OLE MISS SEC Network SEC Network 80-87 L 16108 14-13 5-9 (23) Daniel Gafford (13) Daniel Gafford 03/02/19 Noon * OLE MISS SEC Network SEC Network 80-9 (23) Daniel Gafford <td>02/02/19</td> <td>5:00 pm</td> <td>*</td> <td>at #19 LSU</td> <td>SEC Network</td> <td>W</td> <td>90-89</td> <td>13311</td> <td>13-8</td> <td>4-4</td> <td>(23)Daniel Gafford</td> <td>(8)Daniel Gafford</td>	02/02/19	5:00 pm	*	at #19 LSU	SEC Network	W	90-89	13311	13-8	4-4	(23)Daniel Gafford	(8)Daniel Gafford
02/12/19 8:00 pm * at Missouri ESPNU 78-79 L 9489 14-10 5-6 (26)Daniel Gafford (8)Daniel Gafford 02/16/19 7:30 pm * MISSISSIPPI STATE SEC Network 67-77 L 17022 14-11 5-7 (30)Mason Jones (11)Daniel Gafford 02/20/19 7:30 pm * at Auburn SEC Network 56-79 L 7493 14-12 5-8 (14)Isaiah Joe (8)Daniel Gafford 02/23/19 7:30 pm * TEXAS A&M SEC Network 80-87 L 16108 14-13 5-9 (23)Daniel Gafford (13)Daniel Gafford 03/02/19 8:00 pm * at #4 Kentucky SEC Network 03/02/19 Noon * OLE MISS SEC Network 03/09/19 5:00 pm * at Vanderbilt SEC Network	02/05/19	8:00 pm	*	VANDERBILT	SEC Network	W	69-66	13587	14-5	5-4	(28)Daniel Gafford	(9)Daniel Gafford
02/16/19 7:30 pm * MISSISSIPPI STATE SEC Network 67-77 L 17022 14-11 5-7 (30)Mason Jones (11)Daniel Gafford 02/20/19 7:30 pm * at Auburn SEC Network 56-79 L 7493 14-12 5-8 (14)Isaiah Joe (8)Daniel Gafford 02/23/19 7:30 pm * TEXAS A&M SEC Network 80-87 L 16108 14-13 5-9 (23)Daniel Gafford (13)Daniel Gafford 02/26/19 8:00 pm * at #4 Kentucky SEC Network 03/02/19 Noon * OLE MISS SEC Network 03/06/19 7:30 pm * at Vanderbilt SEC Network 03/09/19 5:00 pm * ALABAMA SEC Network	02/09/19	2:30 pm	*	at South Carolina	SEC Network		65-77 L	12374	14-9	5-5	(17)Jalen Harris	(6)Adrio Bailey
02/20/19 7:30 pm * at Auburn SEC Network 56-79 L 7493 14-12 5-8 (14)Isaiah Joe (8)Daniel Gafford 02/23/19 7:30 pm * TEXAS A&M SEC Network 80-87 L 16108 14-13 5-9 (23)Daniel Gafford (13)Daniel Gafford 02/26/19 8:00 pm * at #4 Kentucky SEC Network 03/02/19 Noon * OLE MISS SEC Network 03/06/19 7:30 pm * at Vanderbilt SEC Network 03/09/19 5:00 pm * ALABAMA SEC Network	02/12/19	8:00 pm	*	at Missouri	ESPNU		78-79 L	9489	14-10	5-6	(26)Daniel Gafford	(8)Daniel Gafford
02/23/19 7:30 pm * TEXAS A&M SEC Network 80-87 L 16108 14-13 5-9 (23)Daniel Gafford (13)Daniel Gafford 02/26/19 8:00 pm * at #4 Kentucky SEC Network 03/02/19 Noon * OLE MISS SEC Network 03/06/19 7:30 pm * at Vanderbilt SEC Network 03/09/19 5:00 pm * ALABAMA SEC Network	02/16/19	7:30 pm	*	MISSISSIPPI STATE	SEC Network		67-77 L	17022	14-11	5-7	(30)Mason Jones	(11)Daniel Gafford
02/26/19 8:00 pm * at #4 Kentucky SEC Network 03/02/19 Noon * OLE MISS SEC Network 03/06/19 7:30 pm * at Vanderbilt SEC Network 03/09/19 5:00 pm * ALABAMA SEC Network	02/20/19	7:30 pm	*	at Auburn	SEC Network		56-79 L	7493	14-12	5-8	(14)Isaiah Joe	(8)Daniel Gafford
03/02/19 Noon * OLE MISS SEC Network 03/06/19 7:30 pm * at Vanderbilt SEC Network 03/09/19 5:00 pm * ALABAMA SEC Network	02/23/19	7:30 pm	*	TEXAS A&M	SEC Network		80-87 L	16108	14-13	5-9	(23)Daniel Gafford	(13)Daniel Gafford
03/06/19 7:30 pm * at Vanderbilt SEC Network 03/09/19 5:00 pm * ALABAMA SEC Network	02/26/19	8:00 pm	*	at #4 Kentucky	SEC Network							
03/09/19 5:00 pm * ALABAMA SEC Network	03/02/19	Noon	*	OLE MISS	SEC Network							
	03/06/19	7:30 pm	*	at Vanderbilt	SEC Network							
03/13-17/19 ^ SEC Tournament TBD	03/09/19	5:00 pm	*	ALABAMA	SEC Network							
	03/13-17/1	9	۸	SEC Tournament	TBD							

Home Games in CAPS | * - Conference game | # - ESPN Armed Forces Classic (Fort Bliss - El Paso, Texas) | + = Hardwood Classic ! - at Verizon Arena (North Little Rock, Ark.) | % - Big 12/SEC Challenge | ^ - SEC Tournament (Nashville, Tenn. - Bridgestone Arena)

ATTENDANCE SUMMARY	GAMES	TOTALS	AVG/GAME
HOME	16	241439	15090
AWAY	9	99026	11003
NEUTRAL	2	15128	7564
TOTAL	27	355593	13170



ARKANSAS RAZORBACKS 2018-19 SEASON STATISTICS • ALL GAMES

RECORD:	OVERALL	HOME	AWAY	NEUTRAL
ALL GAMES	14-13	10-6	3-6	1-1
CONFERENCE	5-9	3-4	2-5	0-0
NON-CONFERENCE	9-4	7-2	1-1	1-1

					• T	0 T A	L •	•	3 - P	TS •				• R	EBC	UND	S •								
## Pla	ayer	GP GS	Min A	١vg	FG	FGA	Pct	3FG	FGA	Pct	FT	FTA	Pct	Off	Def	Tot	Avg	PF	F0	Α	T0	Blk	Stl	Pts	Avg
10 Da	niel Gafford	27 27	778 28	3.8	175	264	.663	0	0	.000	97	163	.595	77	164	241	8.9	76	3	21	72	54	29	447	16.6
01 Isa	aiah Joe	27 27	809 30	0.0	121	288	.420	93	223	.417	45	60	.750	16	56	72	2.7	51	0	45	33	2	40	380	14.1
13 Ma	ason Jones	27 26	815 30	0.2	09	275	.396	57	172	.331	99	122	.811	14	95	109	4.0	62	2	80	52	5	26	374	13.9
05 Jal	ılen Harris	27 27	831 30	0.8	74	209	.354	8	61	.131	70	101	.693	14	61	75	2.8	62	1	151	50	4	28	226	8.4
02 Ad	frio Bailey	27 24	524 1	9.4	64	141	.454	2	9	.222	30	50	.600	25	61	86	3.2	72	2	22	24	19	21	160	5.9
35 Re	eggie Chaney	27 2	436 1	6.1	65	119	.546	0	0	.000	13	27	.481	32	63	95	3.5	68	1	18	39	34	16	143	5.3
11 K.	Embery-Simpson	27 0	418 1	5.5	42	126	.333	21	79	.266	18	26	.692	7	27	34	1.3	35	0	19	18	2	20	123	4.6
00 De	esi Sills	27 1	404 1	5.0	33	81	.407	12	37	.324	27	41	.659	10	22	32	1.2	49	0	45	39	0	13	105	3.9
22 Ga	abe Osabuohien	27 1	365 13	3.5	31	83	.373	5	22	.227	19	42	.452	35	41	76	2.8	76	4	32	32	11	21	86	3.2
25 Joi	ordan Phillips	7 0	38 !	5.4	3	20	.150	0	6	.000	4	4	1.000	1	4	5	0.7	6	0	1	2	0	1	10	1.4
24 Eth	han Henderson	8 0	24 :	3.0	2	3	.667	0	0	.000	1	3	.333	2	4	6	0.8	4	0	1	3	2	3	5	0.6
15 Joi	nathan Holmes	3 0	7 7	2.3	0	5	.000	0	3	.000	0	0	.000	0	0	0	0.0	1	0	0	0	0	0	0	0.0
12 Ty	Stevens	1 0	1	1.0	0	0	.000	0	0	.000	0	0	.000	0	0	0	0.0	0	0	0	0	0	0	0	0.0
	AM													49	51	100	3.7	1			9			0	
A	ARKANSAS	27			719	1614	.445	198	612	.324	423	639	.662	282	649	931	34.5	563	13	435	373	133	218	2059	76.3
Op	ponents	27		6	60	1554	.425	225	658	.342	451	649	.695	337	703	1040	38.5	606	-	354	450	86	170	1996	73.9

SCORE BY PERIODS: 2nd **0T** Total 15 23 1070 2059 Arkansas Opponents

DEADBALL REBOUNDS: 0FF DEF **TOTAL** 22 21 127 105 Arkansas 105 **Opponents**

ARKANSAS RAZORBACKS

2018-19 STATISTICS • SEC GAMES ONLY

RECORD: All games	OVERALL 5-9	H0ME 3-4	AWAY 2-5		TRAL -0																		
				• T	OTAL •	•	3-P	TS •				• R	EB0	UND	S •								
## Player	GP GS	Min	Avg	FG	FGA Pct	3FG	FGA	Pct	FT	FTA	Pct	0ff	Def	Tot	Avg	PF	F0	Α	T0	Blk	St	Pts	Avg
10 Daniel Gafford	14 14	406	29.0	88	136 .647	0	0	.000	45	75	.600	42	82	124	8.9	44	2	11	36	23	15	221	15.8
13 Mason Jones	14 13	428	30.6	60	158 .380	28	98	.286	54	65	.831	5	40	45	3.2	27	0	40	30	4	12	202	14.4
01 Isaiah Joe	14 14	439	31.4	61	148 .412	47	117	.402	16	23	.696	9	35	44	3.1	27	0	22	16	2	18	185	13.2
05 Jalen Harris	14 14	437	31.2	35	102 .343	4	31	.129	33	55	.600	8	32	40	2.9	34	1	69	33	2	10	107	7.6
02 Adrio Bailey	14 12	258	18.4	29	74 .392	1	4	.250	10	15	.667	15	24	39	2.8	37	1	10	12	6	9	69	4.9
35 Reggie Chaney	14	218	15.6	28	55 .509	0	0	.000	7	12	.583	15	24	39	2.8	36	1	11	17	13	9	63	4.5
11 K. Embery-Simps	on 14 C	224	16.0	22	68 .324	11	43	.256	7	9	.778	4	14	18	1.3	17	0	10	9	0	9	62	4.4
22 Gabe Osabuohier	n 14 1	204	14.6	20	42 .476	2	12	.167	10	21	.476	14	24	38	2.7	45	3	18	17	6	15	52	3.7
00 Desi Sills	14 1	203	14.5	15	43 .349	5	17	.294	15	22	.682	6	7	13	0.9	23	0	21	19	0	4	50	3.6
24 Ethan Hendersor	n 3 0	6	2.0	1	2 .500	0	0	.000	0	0	.000	1	0	1	0.3	1	0	0	0	1	2	2	0.7
25 Jordan Phillips	1 0	2	2.0	0	1 .000	0	1	.000	0	0	.000	0	0	0	0.0	0	0	0	0	0	0	0	0.0
TM TEAM												25	21	46	3.3	1			7			0	
RAZORBACKS	14			359	829 .433	98	323	.303	197	297	.663	144	303	447	31.9	292	8	212	196	57	103	1013	72.4
Opponents	14			357	786 .454	118	319	.370	254	350	.726	172	368	540	38.6	304	-	193	227	50	95	1086	77.6

SCORE BY PERIODS: 2nd **0T** Total 1013 527 13 **Opponents** 1086

DEF **TOTAL DEADBALL REBOUNDS:** 0FF 49 43 56 52 Arkansas **Opponents**



2018-19 RAZORBACK GAME-BY-GAME STATISTICS

				•	TOTAL	•	• 3	-PTRS	•				•	REBO	UNDS	•							
<u>Opponent</u>	Date	Score	W/L	FG	FGA	Pct	3FG	FGA	Pct	FT	FTA	Pct	Off	Def	Tot	Avg	PF	Α	T0	Blk	Stl	Pts	Avg
vs Texas	11/09/18	71-73	Lot	25	61	.410	8	22	.364	13	24	.542	10	36	46	46.0	23	8	18	5	6	71	71.0
UC DAVIS	11/12/18	81-58	W	23	49	.469	8	20	.400	27	41	.659	5	26	31	38.5	21	14	15	6	10	81	76.0
INDIANA	11/18/18	73-72	W	28	64	.438	6	23	.261	11	19	.579	9	23	32	36.3	16	20	12	7	8	73	75.0
MONTANA STATE	11/21/18	90-68	W	37	70	.529	11	35	.314	5	10	.500	10	24	34	35.8	25	29	14	4	13	90	78.8
UT ARLINGTON	11/23/18	78-60	W	21	55	.382	2	16	.125	34	46	.739	14	32	46	37.8	25	15	16	4	7	78	78.6
FIU	12/01/18	121-89	W	42	69	.609	13	25	.520	24	39	.615	10	40	50	39.8	28	27	14	11	11	121	85.7
at Colorado State	12/05/18	98-74	W	38	73	.521	14	28	.500	8	14	.571	15	31	46	40.7	22	28	7	9	8	98	87.4
WESTERN KENTUCKY	12/08/18	77-78	L	30	69	.435	8	25	.320	9	16	.563	9	25	34	39.9	13	10	7	4	6	77	86.1
vs UTSA	12/15/18	79-67	W	23	55	.418	6	16	.375	27	34	.794	11	28	39	39.8	20	17	15	8	7	79	85.3
GEORGIA TECH	12/19/18	65-69	L	24	63	.381	10	32	.313	7	9	.778	13	18	31	38.9	17	16	16	6	7	65	83.3
TEXAS STATE	12/22/18	73-70	W	21	47	.447	3	11	.273	28	40	.700	9	25	34	38.5	20	12	15	5	8	73	82.4
AUSTIN PEAY	12/28/18	76-65	W	27	62	.435	7	17	.412	15	24	.625	14	20	34	38.1	21	21	11	5	14	76	81.8
at Texas A&M	01/05/19	73-71	W	26	70	.371	10	33	.303	11	22	.500	17	30	47	38.8	22	16	8	3	3	73	81.2
FLORIDA	01/09/19	51-57	L	15	50	.300	6	26	.231	15	26	.577	10	32	42	39.0	20	10	16	5	5	51	79.0
LSU	01/12/19	88-94	Lot	34	66	.515	3	16	.188	17	28	.607	11	20	31	38.5	24	21	16	5	9	88	79.6
at Tennessee	01/15/19	87-106	L	32	67	.478	10	26	.385	13	22	.591	16	17	33	38.1	28	16	19	1	9	87	80.1
at Ole Miss	01/19/19	67-84	L	22	55	.400	6	23	.261	17	21	.810	10	21	31	37.7	15	14	17	3	6	67	79.3
MISSOURI	01/23/19	72-60	W	26	59	.441	10	25	.400	10	16	.625	8	21	29	37.2	20	18	14	0	13	72	78.9
at Texas Tech	01/26/19	64-67	L	21	48	.438	4	19	.211	18	26	.692	9	18	27	36.7	20	6	17	2	10	64	78.1
GEORGIA	01/29/19	70-60	W	25	61	.410	5	21	.238	15	22	.682	6	26	32	36.5	22	14	4	14	6	70	77.7
at LSU	02/02/19		W	35	60	.583	13	24	.542	7	11	.636	4	16	20	35.7	29	20	18	3	8	90	78.3
VANDERBILT	02/05/19	69-66	W	23	51	.451	8	19	.421	15	20	.750	8	21	29	35.4	17	18	11	2	4	69	77.9
at South Carolina	02/09/19	65-77	L	22	57	.386	6	22	.273	15	20	.750	9	20	29	35.1	18	11	14	4	13	65	77.3
at Missouri	02/12/19	78-79	L	28	60	.467	5	20	.250	17	23	.739	13	20	33	35.0	17	16	12	3	5	78	77.3
MISSISSIPPI STATE	02/16/19	67-77	L	22	52	.423	7	20	.350	16	21	.762	9	22	31	34.8	23	16	20	5	7	67	76.9
at Auburn	02/20/19	56-79	L	19	58	.328	4	26	.154	14	24	.583	12	23	35	34.8	13	9	15	3	10	56	76.1
TEXAS A&M	02/23/19	80-87	L	30	63	.476	5	22	.227	15	21	.714	11	14	25	34.5	24	13	12	6	5	80	76.3
Arkansas		2059		719	1614	.445	198	612	.324	423		.662	282	649	931	34.5	563	435	373			2059	76.3
Opponents		1996		660	1554	.425	225	658	.342	451	649	.695	337	703	1040	38.5	606	354	450	86	170	1996	73.9

Assists/game: 16.1 Turnovers/game: 13.8 Assist/turnover ratio: 1.2

Steals/game: 8.1 Blocks/game: 4.9





2018-19 OPPONENT GAME-BY-GAME STATISTICS

					TOTAL		• 3	-PTRS	; •					REBO	UNDS	•							
Opponent	Date	Score	W/L	FG	FGA	Pct	3FG	FGA	Pct	FT	FTA	Pct	0ff	Def	Tot	Avg	PF	Α	T0	Blk	Stl	Pts	Avg
vs Texas	11/09/18	71-73	Lot	21	67	.313	10	31	.323	21	30	.700	16	32	48	48.0	25	10	14	5	8	73	73.0
UC DAVIS	11/12/18	81-58	W	18	56	.321	7	29	.241	15	18	.833	11	25	36	42.0	32	11	24	0	3	58	65.5
INDIANA	11/18/18	73-72	W	27	58	.466	8	20	.400	10	15	.667	8	32	40	41.3	20	13	18	1	4	72	67.7
MONTANA STATE	11/21/18	90-68	W	21	59	.356	11	34	.324	15	24	.625	18	22	40	41.0	17	12	24	0	5	68	67.8
UT ARLINGTON	11/23/18	78-60	W	18	55	.327	6	27	.222	18	27	.667	9	27	36	40.0	34	7	19	2	8	60	66.2
FIU	12/01/18	121-89	W	31	83	.373	6	37	.162	21	34	.618	20	23	43	40.5	27	16	14	2	8	89	70.0
at Colorado State	12/05/18	98-74	W	21	54	.389	11	23	.478	21	30	.700	8	24	32	39.3	15	16	9	1	4	74	70.6
WESTERN KENTUCKY	12/08/18	77-78	L	29	58	.500	9	22	.409	11	17	.647	8	29	37	39.0	15	18	14	8	4	78	71.5
vs UTSA	12/15/18	79-67	W	21	61	.344	8	29	.276	17	24	.708	14	22	36	38.7	29	8	12	3	7	67	71.0
GEORGIA TECH	12/19/18	65-69	L	25	55	.455	5	17	.294	14	20	.700	15	28	43	39.1	16	14	20	6	8	69	70.8
TEXAS STATE	12/22/18	73-70	W	25	60	.417	12	26	.462	8	21	.381	17	25	42	39.4	29	11	16	0	7	70	70.7
AUSTIN PEAY	12/28/18	76-65	W	24	59	.407	4	25	.160	13	20	.650	15	27	42	39.6	22	11	18	4	4	65	70.2
at Texas A&M	01/05/19	73-71	W	25	61	.410	5	24	.208	16	25	.640	11	31	42	39.8	22	14	8	6	2	71	70.3
FLORIDA	01/09/19	51-57	L	18	58	.310	6	26	.231	15	19	.789	10	29	39	39.7	25	9	12	2	4	57	69.4
LSU	01/12/19	88-94	Lot	33	64	.516	10	25	.400	18	22	.818	12	24	36	39.5	28	15	19	3	7	94	71.0
at Tennessee	01/15/19	87-106	L	30	57	.526	11	18	.611	35	39	.897	12	22	34	39.1	17	19	17	3	9	106	73.2
at Ole Miss	01/19/19	67-84	L	31	64	.484	7	22	.318	15	17	.882	13	27	40	39.2	18	19	13	3	13	84	73.8
MISSOURI	01/23/19	72-60	W	19	42	.452	10	25	.400	12	17	.706	4	26	30	38.7	21	9	24	0	2	60	73.1
at Texas Tech	01/26/19	64-67	L	22	43	.512	10	19	.526	13	19	.684	6	19	25	37.9	21	14	21	4	5	67	72.7
GEORGIA	01/29/19	70-60	W	19	65	.292	7	24	.292	15	29	.517	23	33	56	38.8	26	12	16	4	2	60	72.1
at LSU	02/02/19		W	26	59	.441	5	24	.208	32	38	.842	19	25	44	39.1	18	11	21	3	8	89	72.9
VANDERBILT	02/05/19	69-66	W	22	49	.449	9	21	.429	13	21	.619	11	21	32	38.8	23	12	14	4	5	66	72.6
at South Carolina	02/09/19	65-77	L	26	48	.542	10	15	.667	15	24	.625	8	28	36	38.7	19	15	21	5	4	77	72.8
at Missouri	02/12/19	78-79	L	28	61	.459	9	26	.346	14	18	.778	16	23	39	38.7	22	14	11	4	4	79	73.0
MISSISSIPPI STATE	02/16/19	67-77	L	26	56	.464	6	20	.300	19	27	.704	12	23	35	38.5	21	15	13	2	14	77	73.2
at Auburn	02/20/19	56-79	L	26	54	.481	17	33	.515	10	20	.500	9	33	42	38.7	24	16	20	6	11	79	73.4
TEXAS A&M	02/23/19	80-87	L	28	48	.583	6	16	.375	25	34	.735	12	23	35	38.5	20	13	18	5	10	87	73.9
Opponents		1996		660	1554	.425	225	658	.342	451		.695	337	703	1040	38.5	606	354	450	86	170	1996	73.9
Arkansas		2059		719	1614	.445	198	612	.324	423	639	.662	282	649	931	34.5	563	435	373	133	218	2059	76.3

Assists/game: 13.1 Turnovers/game: 16.7 Assist/turnover ratio: 0.8

Steals/game: 6.3 Blocks/game: 3.2



2018-19 GAME-BY-GAME POINTS-ASSISTS-REBOUNDS

				00	01	02	05	10	11	12	13	15	22	24	35	
Opponent	Date	Score	WL	SILLS	JOE	BAILEY	HARRIS	GAFFORD	EMBERY-SIMPSON	STEVENS	JONES	HOLMES	OSABUOHIEN	HENDERSON	CHANEY	
vs TEX	11/09/18	71-73	LOT	3-1-0	17-2-0	8-5-1	11-5-4	20-12-0	0-2-0	DNP	11-6-3	DNP	1-3-0	DNP	0-5-0	
UCD	11/12/18	81-58	W	2-1-0	14-5-2	20-4-2	2-2-4	12-4-2	7-0-1	DNP	21-8-2	DNP	0-5-1	0-0-0	3-1-0	
IND	11/18/18	73-72	W	2-1-2	13-2-3	4-1-1	5-2-4	27-12-0	2-2-1	DNP	11-5-7	DNP	5-0-2	DNP	4-3-0	
MSU	11/21/18	90-68	W	5-1-5	10-3-5	10-3-2	11-2-11	16-7-0	6-0-1	0-0-0	18-3-3	0-0-0	6-2-1	0-2-0	8-5-1	
UTA	11/23/18	78-60	W	3-1-2	10-3-3	14-5-1	14-3-6	21-5-0	2-3-0	DNP	4-5-0	0-0-0	0-2-2	0-2-1	8-8-0	
FIU	12/01/18	121-89	W	7-3-6	34-1-3	10-5-1	9-3-10	23-12-0	7-3-3	DNP	19-10-3	0-0-0	3-5-1	3-1-0	2-0-0	
at CSU	12/05/18	98-74	W	8-1-2	14-2-1	10-8-3	8-5-12	12-9-3	14-2-2	DNP	16-4-4	DNP	5-5-0	0-0-0	11-8-0	
WKU	12/08/18	77-78	L	9-2-0	19-3-1	0-5-0	13-4-7	17-9-1	0-0-0	DNP	15-3-1	DNP	0-1-0	DNP	4-4-0	
vs UTSA	12/15/18	79-67	W	9-1-0	21-1-0	2-3-0	11-2-10	13-14-0	2-0-0	DNP	6-4-3	DNP	4-4-0	DNP	11-5-4	
GT	12/19/18	65-69	L	6-2-0	13-3-3	0-2-0	7-3-4	14-8-3	0-0-0	DNP	17-6-5	DNP	2-2-0	DNP	6-4-1	
TXST	12/22/18	73-70	W	0-0-2	10-3-0	0-3-0	10-0-1	19-10-1	2-2-0	DNP	21-4-4	DNP	4-5-4	DNP	7-6-0	
APSU	12/28/18	76-65	W	0-3-5	15-0-1	5-1-0	7-3-7	16-10-0	14-1-0	DNP	2-3-4	DNP	1-2-3	DNP	12-4-1	
at TAMU	01/05/19	73-71	W	14-1-1	11-2-1	5-5-0	15-3-9	11-11-1	0-2-0	DNP	9-5-3	DNP	6-7-1	DNP	2-3-0	
UF	01/09/19	51-57	L	0-0-0	6-3-3	4-5-0	2-1-3	9-12-1	0-3-0	DNP	30-2-3	DNP	0-8-0	DNP	0-1-0	
LSU	01/12/19	88-94	LOT	0-1-5	5-5-2	8-3-3	7-1-6	32-7-0	2-0-2	DNP	22-6-1	DNP	0-0-1	DNP	12-5-1	
at UT	01/15/19	87-106	L	2-0-1	23-4-0	7-2-0	6-3-5	10-7-0	3-0-3	DNP	18-7-6	DNP	5-1-0	2-1-0	11-6-1	
at OM	01/19/19	67-84	L	2-0-0	11-5-1	4-2-2	3-6-7	9-10-1	16-1-0	DNP	5-2-2	DNP	13-3-1	DNP	4-1-0	
MIZ	01/23/19	72-60	W	8-3-1	23-1-2	1-0-0	10-2-6	13-10-1	5-1-2	DNP	6-4-1	DNP	0-2-1	DNP	6-6-4	
at TTU	01/26/19	64-67	L	1-2-0	5-0-1	8-2-1	11-1-2	16-5-0	5-1-1	DNP	11-3-1	DNP	3-2-0	DNP	4-3-0	
UGA	01/29/19	70-60	W	3-1-1	3-0-0	8-2-0	13-3-1	11-5-2	0-3-1	DNP	23-6-4	DNP	3-3-3	0-0-0	6-6-2	
at LSU	02/02/19	90-89	W	0-1-1	18-3-2	5-1-0	11-1-5	23-8-0	16-2-0	DNP	10-1-5	DNP	3-3-6	DNP	4-0-1	
VU	02/05/19	69-66	W	2-0-3	18-4-5	4-3-1	2-5-3	28-9-3	5-1-0	DNP	7-1-2	DNP	0-1-1	DNP	3-2-0	
at SC	02/09/19	65-77	L	0-1-2	11-3-0	6-6-1	17-3-2	8-5-1	4-1-0	DNP	15-3-4	DNP	0-2-1	DNP	4-3-0	
at MIZ	02/12/19	78-79	L	3-0-1	17-4-0	4-2-2	6-4-10	26-8-0	3-2-0	DNP	12-3-2	DNP	7-2-1	DNP	0-1-0	
MS	02/16/19	67-77	L	0-0-2	5-2-3	8-4-1	8-4-7	8-11-1	3-0-0	DNP	30-2-2	DNP	0-2-0	DNP	5-2-0	
at AU	02/20/19	56-79	L	9-4-3	14-2-1	1-2-0	5-4-2	10-8-0	2-2-2	DNP	4-3-1	DNP	7-4-0	0-0-0	4-1-0	
TAMU	02/23/19	80-87	L	7-1-0	20-6-2	4-2-0	2-0-3	23-13-0	3-0-0	DNP	11-0-4	DNP	8-0-2	DNP	2-2-2	

ARKANSAS RAZORBACKS

2018-19 STARTING LINEUPS

Date	Opponent	GUARD	GUARD	GUARD	FORWARD	FORWARD	1st SUB	Outcome
Nov. 09	vs. Texas	Joe	Harris	Jones	Bailey	Gafford	Gabe	L, 71-73 ot
Nov. 12	UC Davis	Joe	Harris	Jones	Bailey	Gafford	Gabe/Desi	W, 81-58
Nov. 18	Indiana	Joe	Harris	Jones	Bailey	Gafford	Gabe	W, 73-72
Nov. 21	Montana State	Joe	Harris	Jones	Bailey	Gafford	Gabe	W, 90-68
Nov. 23	UT Arlington	Joe	Harris	Jones	Bailey	Gafford	Desi	W, 78-60
Dec. 01	FIU	Joe	Harris	Jones	Bailey	Gafford	Gabe/Desi	W, 121-89
Dec. 05	at Colorado State	Joe	Harris	Jones	Bailey	Gafford	Gabe	W, 98-74
Dec. 08	Western Kentucky	Joe	Harris	Jones	Bailey	Gafford	Gabe/Desi	L, 77-78
Dec. 15	vs. UTSA	Joe	Harris	Jones	Bailey	Gafford	Gabe/Desi	W, 79-67
Dec. 19	Georgia Tech	Joe	Harris	Jones	Bailey	Gafford	Reggie/Desi	L, 65-69
Dec. 22	Texas State	Joe	Harris	Jones	Chaney	Gafford	Gabe/Desi	W, 73-70
Dec. 28	vs. Austin Peay	Joe	Harris	Jones	Bailey	Gafford	Gabe/Desi	W, 76-65
Jan. 05	at Texas A&M	Joe	Harris	Jones	Bailey	Gafford	Gabe/Desi	W, 73-71
Jan. 09	Florida	Joe	Harris	Jones	Bailey	Gafford	Gabe	L, 51-57
Jan. 12	LSU	Joe	Harris	Jones	Bailey	Gafford	Gabe/Reggie	L, 88-94 ot
Jan. 15	at Tennessee	Joe	Harris	Jones	Bailey	Gafford	Desi/Reggie	L, 87-106
Jan. 19	at Ole Miss	Joe	Harris	Jones	Chaney	Gafford	Desi	L, 67-84
Jan. 23	Missouri	Joe	Harris	Jones	Bailey	Gafford	Gabe/Desi	W, 72-60
Jan. 26	at Texas Tech	Joe	Harris	Jones	Bailey	Gafford	Keyshawn	L, 64-67
Jan. 29	Georgia	Joe	Harris	Jones	Bailey	Gafford	Key/Reggie	W, 70-60
Feb. 2	at LSU	Joe	Harris	Jones	Bailey	Gafford	Gabe	W, 90-89
Feb. 5	Vanderbilt	Joe	Harris	Jones	Bailey	Gafford	Gabe	W, 69-66
Feb. 09	at South Carolina	Joe	Harris	Jones	Bailey	Gafford	Keyshawn	L, 65-77
Feb. 12	at Missouri	Joe	Harris	Jones	Bailey	Gafford	Desi/Reggie Gabe/Keysha	L, 78-79 wn
Feb. 16	Mississippi State	Joe	Harris	Jones	Bailey	Gafford	Keyshawn	L, 67-77
Feb. 20	at Auburn	Joe	Harris	Jones	Bailey	Gafford	Keyshawn	L, 56-79
Feb. 23	Texas A&M	Joe	Harris	Sills	Osabuohien	Gafford	Reggie	L, 80-87

KECUKU	DI LINEUP.					
Joe	Harris	Jones	Bailey	Gafford	13-11	
Joe	Harris	Jones	Chaney	Gafford	1-1	
Joe	Harris	Sills	Osabuohien	Gafford	0-1	





2018-19 SPECIALTY STATS (ARKANSAS/OPPONENT)

	Pts in	Pts Off	2nd	Fast			Lead					
Opponent	Paint	TO	Chance	Break	Bench	Ties	Chng	Ark Largest Lead	Opp Largest Lead	Ark Led	Opp Led	Gm Tied
vs. Texas	20 / 20	14 / 13	6 / 10	2/2	4 / 25	6	10	8 15:02 1st	12 09:59 1st	14:56	26:52	3:12
UC Davis	26 / 18	26 / 8	5 / 11	4/3	12 / 17	0	0	24 00:10 2nd		39:02		0:58
Indiana	38 / 30	14 / 13	3 / 13	6/4	13 / 14	8	9	10 17:10 2nd	5 13:20 1st	26:13	8:31	5:16
Montana St.	46 / 16	29 / 9	7 / 20	20/3	25 / 9	0	0	29 04:56 2nd		39:55		0:05
UT Arlington	32 / 22	25 / 8	14 / 7	6/2	15 / 21	0	1	18 04:20 2nd	1 19:26 1st	38:47	0:49	0:24
FIU	52 / 50	15 / 21	12 / 21	18 / 18	26 / 29	0	0	35 00:18 2nd		39:52		0:08
at Colorado St.	40 / 20	16 / 10	22 / 5	17 / 14	38 / 7	0	0	26 01:22 2nd		38:57		0:34
Western Ky.	42 / 34	6 / 17	4 / 11	8 / 12	9 / 13	4	5	9 16:47 1st	8 12:43 2nd	23:30	15:31	0:59
vs. UTSA	30 / 24	17 / 16	11 / 9	15 / 5	26 / 12	4	6	12 00:12 2nd	5 15:45 1st	23:33	14:11	2:16
Georgia Tech	30 / 26	23 / 13	3 / 15	11 / 11	10 / 14	5	11	5 13:29 2nd	11 14:37 1st	11:45	23:28	4:37
Texas State	28 / 18	19 / 19	2 / 21	8/2	6 / 19	2	1	10 03:38 2nd	13 11:32 1st	26:59	11:59	1:01
Austin Peay	38 / 24	21 / 5	14 / 7	13 / 6	31 / 29	10	16	11 04:15 2nd	4 11:26 1st	18:26	13:46	7:20
at Texas A&M	26 / 38	10 / 6	18 / 16	5/8	22 / 13	- 11	16	8 14:09 1st	3 03:31 1st	23:19	7:00	9:41
Florida	18 / 18	12 / 7	2/5	2/2	0 / 10	1	1	4 18:06 1st	16 02:35 2nd	4:04	32:48	3:08
LSU	54 / 44	17 / 23	16 / 15	11 / 10	14 / 14	6	2	2 04:41 OT	13 17:17 2nd	0:30	40:11	4:19
at Tennessee	42 / 32	20 / 35	19 / 15	6 / 11	23 / 50	0	0		30 07:51 2nd		39:43	0:17
at Ole Miss	28 / 44	18 / 22	15 / 17	0/9	34 / 21	0	0		19 02:00 2nd		39:20	0:40
Missouri	30 / 16	27 / 13	10 / 9	8/4	19 / 15	0	5	12 01:26 2nd	13 11:12 1st	19:21	20:13	0:26
at Texas Tech	28 / 16	25 / 26	11 / 2	4/2	15 / 15	5	6	3 00:00 1st	12 08:28 2nd	1:37	35:54	2:39
Georgia	34 / 24	16 / 7	5 / 17	8/5	12 / 16	7	7	10 00:15 2nd	9 15:31 1st	18:09	18:12	3:39
at LSU	32 / 42	24 / 21	6 / 21	2/4	23 / 25	6	8	18 13:45 2nd	4 17:02 1st	32:58	05:13	1:49
Vanderbilt	26 / 24	14 / 11	6 / 10	13 / 11	10 / 23	4	12	10 10:17 2nd	10 03:57 1st	20:12	17:24	2:24
at USC	26 / 24	25 / 14	15 / 12	10 / 8	8 / 12	4	4	13 15:37 2nd	12 00:41 2nd	29:24	07:59	2:37
at Missouri	42 / 29	15 / 8	16 / 21	0/0	13 / 24	2	1	2 19:47 1st	14 10:42 1st	00:52	28:10	0:58
Miss State	22 / 36	22 / 27	9 / 14	17 / 20	15 / 8	5	5	8 19:47 2nd	16 10:15 2nd	18:09	19:15	2:36
at Auburn	26 / 18	18 / 24	11 / 11	10 / 10	22 / 19	0	0		32 15:52 2nd		29:50	0:10
Texas A&M	40 / 40	20 / 19	11 / 16	4 / 10	20 / 31	3	7	6 13:30 1st	11 2:28 2nd	12:56	25:17	1:47



2018-19 GAME HIGHS IN...

Opponent	DATE		RESULT	POINTS	REBOUNDS	ASSISTS	STEALS	BLOCKED SHOTS
vs Texas	11/09/18	71-73	LOT	20-Daniel Gafford	12-Daniel Gafford	4-Jalen Harris	3-Jalen Harris	2-Daniel Gafford
UC DAVIS	11/12/18	81-58	W	21-Mason Jones	8-Mason Jones	4-Jalen Harris	3-Isaiah Joe	4-Daniel Gafford
INDIANA	11/18/18	73-72	W	27-Daniel Gafford	12-Daniel Gafford	7-Mason Jones	2-Daniel Gafford	3-Reggie Chaney Daniel Gafford
MONTANA STATE	11/21/18	90-68	W	18-Mason Jones	7-Daniel Gafford	11-Jalen Harris	5-Isaiah Joe	1-Ethan Henderson Reggie Chaney Adrio Bailey Daniel Gafford
UT ARLINGTON	11/23/18		W	21-Daniel Gafford	8-Reggie Chaney	6-Jalen Harris	3-Adrio Bailey	2-Adrio Bailey
FIU	12/01/18			34-Isaiah Joe	12-Daniel Gafford	10-Jalen Harris	3-K. Embery-Simpson	Daniel Gafford
at Colorado State	12/05/18		W	16-Mason Jones	9-Daniel Gafford	12-Jalen Harris	4-Jalen Harris	3-Daniel Gafford Reggie Chaney
WESTERN KENTUCKY			L	19-Isaiah Joe	9-Daniel Gafford	7-Jalen Harris	2-Jalen Harris	2-Daniel Gafford
vs UTSA	12/15/18		W	21-Isaiah Joe	14-Daniel Gafford	10-Jalen Harris	4-Reggie Chaney	3-Reggie Chaney
GEORGIA TECH	12/19/18		L	17-Mason Jones	8-Daniel Gafford	5-Mason Jones	2-Mason Jones	3-Reggie Chaney Daniel Gafford
TEXAS STATE	12/22/18		W	21-Mason Jones	10-Daniel Gafford	4-Mason Jones Gabe Osabuohien	3-Isaiah Joe Mason Jones	2-Reggie Chaney Daniel Gafford
AUSTIN PEAY	12/28/18		W	16-Daniel Gafford	10-Daniel Gafford	7-Jalen Harris	5-Isaiah Joe	4-Daniel Gafford
at Texas A&M	01/05/19	73-71	W	15-Jalen Harris	11-Daniel Gafford	9-Jalen Harris	1-Gabe Osabuohien K. Embery-Simpson Isaiah Joe	1-Reggie Chaney Daniel Gafford Gabe Osabuohien
FLORIDA	01/09/19	51-57	L	30-Mason Jones	12-Daniel Gafford	3-Mason Jones Isaiah Joe Jalen Harris	2-Adrio Bailey	1-Isaiah Joe Adrio Bailey Reggie Chaney Mason Jones Gabe Osabuohien
LSU	01/12/19	88-94	LOT	32-Daniel Gafford	7-Daniel Gafford	6-Jalen Harris	4-Reggie Chaney	2-Daniel Gafford Reggie Chaney
at Tennessee	01/15/19	87-106	L	23-Isaiah Joe	7-Mason Jones Daniel Gafford	6-Mason Jones	2-Isaiah Joe Daniel Gafford Ethan Henderson	1-Reggie Chaney
at Ole Miss	01/19/19	67-84	L	16-K. Embery-Simpson	10-Daniel Gafford	7-Jalen Harris	2-Mason Jones	2-Daniel Gafford
MISSOURI	01/23/19	72-60	W	23-Isaiah Joe	10-Daniel Gafford	6-Jalen Harris	3-Isaiah Joe Jalen Harris	None
at Texas Tech	01/26/19	64-67	L	16-Daniel Gafford	5-Daniel Gafford	2-Jalen Harris	3-Jalen Harris	1-Daniel Gafford Jalen Harris
GEORGIA	01/29/19		W	23-Mason Jones	6-Reggie Chaney Mason Jones	4-Mason Jones	2-Gabe Osabuohien	5-Reggie Chaney
at LSU	02/02/19	9 90-89	W	23-Daniel Gafford	8-Daniel Gafford	6-Gabe Osabuohien	2-Adrio Bailey Daniel Gafford	2-Daniel Gafford
VANDERBILT	02/05/19		W	28-Daniel Gafford	9-Daniel Gafford	5-Isaiah Joe	2-Gabe Osabuohien	2-Daniel Gafford
at South Carolina			Ë	17-Jalen Harris	6-Adrio Bailey	4-Mason Jones	3-Adrio Bailey	1-Adrio Bailey Mason Jones Isaiah Joe Reggie Chaney
at Missouri	02/12/19	78-79	L	26-Daniel Gafford	8-Daniel Gafford	10-Jalen Harris	2-Isaiah Joe	2-Daniel Gafford
MISSISSIPPI STATE	02/16/19		L	30-Mason Jones	11-Daniel Gafford	7-Jalen Harris	2-Daniel Gafford Isaiah Joe	4-Daniel Gafford
at Auburn	02/20/19	56-79	L	14-Isaiah Joe	8-Daniel Gafford	3-Desi Sills	3-Gabe Osabuohien	1-Gabe Osabuohien Daniel Gafford Ethan Henderson
TEXAS A&M	02/23/19	80-87	L	23-Daniel Gafford	13-Daniel Gafford	4-Mason Jones	2-Gabe Osabuohien	3-Daniel Gafford

LED TEAM IN	POINTS	LED TEAM	IN REBS	LED TEAM IN	<u>ASSISTS</u>	LED TEAM IN STE	<u>als</u>	LED TEAM IN	I BLKS
(including	ties)	(includin	ig ties)	(including	ties)	(including ties)		(including	ties)
Gafford	10	Gafford	23	Harris	17	Joe	9	Gafford	20
Jones	8	Jones	3	Jones	8	Osabuohien	5	Chaney	12
Joe	6	Chaney	2	Osabuohien	2	Harris	4	Bailey	5
Harris	2	Bailey	1	Joe	2	Bailey	4	Osabuohien	3
Embery-Simps	son 1			Sills	1	Gafford	4	Jones	2
						Jones	3	Joe	2
						Embery-Simpson	2	Henderson	2
						Henderson	1	Harris	1

GAME1 Arkansas vs. Texas

Arkansas	71	٠	0-1

			Total	3-Ptr		Re	boun	ds							
##	Player		FG-FGA	FG-FGA	FT-FTA	Off	Def	Tot	PF	TP	Α	TO	Blk	Stl	Min
02	Adrio Bailey	f	4-5	0-1	0-2	0	5	5	3	8	1	1	1	1	35
10	Daniel Gafford	f	8-15	0-0	4-9	2	10	12	3	20	0	6	2	1	33
01	Isaiah Joe	g	6-10	5-8	0-0	0	2	2	4	17	0	1	0	0	34
05	Jalen Harris	g	3-12	0-5	5-6	3	2	5	2	11	4	2	0	3	39
13	Mason Jones	g	3-10	2-6	3-4	0	6	6	4	11	3	4	1	0	37
00	Desi Sills		1-2	1-1	0-0	0	1	1	2	3	0	0	0	0	16
11	K. Embery-Simpson		0-2	0-0	0-1	1	1	2	0	0	0	0	0	0	9
22	Gabe Osabuohien		0-4	0-1	1-2	2	1	3	1	1	0	1	1	0	11
35	Reggie Chaney		0-1	0-0	0-0	2	3	5	4	0	0	3	0	1	11
	Team					0	5	5							
	Totals		25-61	8-22	13-24	10	36	46	23	71	8	18	5	6	225
	FG % 1st Half: 12-30 3FG % 1st Half: 4-9 FT % 1st Half: 2-5	44.4%	nd half:	3-9 33	.8% OT: .3% OT: .5% OT:			28.69 25.09 50.09	6	Game: Game: Game:	25-6 8-2 13-2	2	41.0% 36.4% 54.2%	, F	Deadball Rebounds 5

Texas 73 • 1-0

			Total	3-Ptr		Re	boun	ds							
##	Player		FG-FGA	FG-FGA	FT-FTA	Off	Def	Tot	PF	TP	Α	TO	Blk	StI	Min
20	Jericho Sims	f	4-7	0-0	6-10	2	3	5	5	14	0	4	2	0	36
21	Dylan Osetkowski	f	2-9	1-4	6-10	6	7	13	4	11	1	6	0	3	39
02	Matt Coleman III	8	0-8	0-3	2-2	0	0	0	5	2	4	1	0	1	29
12	Kerwin Roach II	8	6-18	4-11	2-2	1	10	11	2	18	2	2	0	1	39
13	Jase Febres	8	1-6	1-5	0-0	1	0	1	0	3	0	0	0	1	21
03	Courtney Ramey		4-6	2-3	0-0	0	3	3	4	10	2	0	0	0	16
10	Jaxson Hayes		1-2	0-0	0-0	4	4	8	3	2	0	1	2	0	16
33	Kamaka Hepa		1-2	1-1	0-0	0	1	1	0	3	0	0	0	1	5
55	Elijah Mitrou-Long		2-9	1-4	5-6	0	2	2	2	10	1	0	1	1	24
	Team					2	2	4							
	Totals		21-67	10-31	21-30	16	32	48	25	73	10	14	5	8	225
	FG % 1st Half: 13-34	38.2%	2nd half: 5	-26 19	.2% OT:	3-7		42.99	6	Game:			31.3%		Deadball
	3FG % 1st Half: 7-19	36.8%	2nd half: 3	-10 30	.0% OT:	0-2		0.09	6	Game:	10-3	31	32.3%	, F	Rebounds
	FT % 1st Half: 3-4	75.0%	2nd half: 1	4-20 70	.0% OT:	4-6		66.79	6	Game:	21-3	30	70.0%	,	3

Officials: Jerry Pollard, Kip Kissinger, Keith Kimble Technical fouls: Arkansas-None. Texas-None. Attendance: 1400 2:10 in 1st half - Flagrant 1 foul on #3 (Texas) Ramey

Score by periods	1st	2nd	ОТ	Total
Arkansas	30	33	8	71
Texas	36	27	10	73

GAME3 Arkansas vs. Indiana

Nov. 18, 2018 • Hardwood Showcase • Fayetteville, Ark. - Bud Walton Arena • ESPN

IIIC	ildild /2 • 3-1																
				Total	3-Ptr			Re	boun	ds							
##	Player			FG-FGA	FG-FG/	A FT-F	TA	Off	Def	Tot	PF	TP	Α	TO	Blk	Stl	Min
03	SMITH, JUSTIN		f	1-6	0-2	1-	4	0	0	0	2	3	0	2	0	0	15
13	MORGAN, JUWAN		f	6-8	2-3	1-	2	3	4	7	4	15	2	2	0	0	23
00	LANGFORD,ROMEO		g	6-15	2-5	8-	9	2	8	10	3	22	5	4	1	1	38
01	DURHAM,ALJAMI		g	4-9	3-4	0-	0	1	2	3	3	11	3	5	0	0	36
10	PHINISEE,ROB		g	3-7	1-3	0-	0	0	2	2	4	7	1	0	0	0	21
20	DAVIS, DE'RON			5-6	0-0	0-	0	1	4	5	2	10	1	3	0	1	23
23	ANDERSON, DAMEZI			2-5	0-2	0-	0	0	3	3	2	4	1	1	0	1	26
55	FITZNER,EVAN			0-2	0-1	0-	0	0	5	5	0	0	0	0	0	1	18
	Team							1	4	5				1			
	Totals			27-58	8-20	10-	15	8	32	40	20	72	13	18	1	4	200
	FG % 1st Half: 13-28	46.4%	21	nd half: 14	1-30	16.7%	Gar	ne:	27-58	4	6.6%						Deadbal
	3FG % 1st Half: 3-9	33.3%				15.5%	Gar		8-20		0.0%					F	Rebound
	FT % 1st Half: 6-10	60.0%	21	nd half: 4	1-5 8	30.0%	Gar	ne:	10-15	6	6.7%						3,2

Arkansas 73 • 2-1

			Iotai	3-Ptr		. KE	poun	as .							
##	Player		FG-FGA	FG-FGA	FT-FTA	Off	Def	Tot	PF	TP	Α	TO	Blk	Stl	Min
02	Adrio Bailey	1	2-7	0-1	0-0	0	1	1	3	4	1	0	0	1	25
10	Daniel Gafford	1	12-15	0-0	3-8	5	7	12	2	27	0	3	3	2	31
01	Isaiah Joe	E	5-15	3-11	0-0	0	2	2	0	13	3	1	0	1	33
05	Jalen Harris		1-5	1-3	2-2	0	2	2	3	5	4	2	0	1	25
13	Mason Jones		3-8	1-4	4-6	0	5	5	2	11	7	0	0	1	38
00	Desi Sills		0-2	0-1	2-2	0	1	1	1	2	2	1	0	1	11
11	K. Embery-Simpson		1-5	0-2	0-0	0	2	2	3	2	1	0	1	0	14
22	Gabe Osabuohien		2-3	1-1	0-0	0	0	0	2	5	2	4	0	1	10
35	Reggie Chaney		2-4	0-0	0-1	1	2	3	0	4	0	1	3	0	13
	Team					3	1	4							
	Totals		28-64	6-23	11-19	9	23	32	16	73	20	12	7	8	200
	FG % 1st Half: 14-31	45.2%	2nd half: 1	4-33 42	.4% Ga	me:	28-64	4	3.8%						Deadbal
	3FG % 1st Half: 4-10	40.0%	2nd half: 2	-13 15	.4% Ga	ime:	6-23		6.1%					F	Rebound
	FT % 1st Half: 6-10	60.0%	2nd half: !	5-9 55	.6% Ga	me:	11-19	5	7.9%						1,2

FT % 1st Half: 6-10 60.0% 2nd half: 5-9 55.6% Game: 11-19 57.9%

Officials: Joe Lindsay, Keith Kimble, Gerald Williams Technical fouls: Indiana-None, Arkansas-None,

Attendance: 17456 Tickets Scanned: 12,979

Score by periods	1st	2nd	Total
Indiana	35	37	72
Arkansas	38	35	73

GAME 2 Arkansas vs. UC Davis

Total 3-Ptr

Nov. 12, 2018 • Hardwood Showcase • Fayetteville, Ark. - Bud Walton Arena • SEC+

Rebounds

UC Davis 58 • 0-3

			iotai	3-r ti		I/C	Douill	us .							
##	Player		FG-FGA	FG-FGA	FT-FTA	Off	Def	Tot	PF	TP	Α	TO	Blk	Stl	Min
25	John, AJ	f	1-7	1-6	0-0	0	1	1	5	3	1	0	0	1	21
44	Goode, Garrison	f	3-4	0-0	0-0	2	3	5	3	6	0	2	0	0	32
00	Shorts II, TJ	g	5-12	0-2	4-4	3	5	8	2	14	4	7	0	0	35
05	Schneider, Siler	g	3-9	2-6	0-0	1	1	2	5	8	4	5	0	1	30
22	Mooney, Joe	g	2-6	2-6	4-6	0	1	1	4	10	1	4	0	0	19
01	Squire, Damion		0-0	0-0	0-0	0	0	0	2	0	0	3	0	0	4
02	Gonzalez. Stefan		2-10	2-9	3-4	0	6	6	3	9	1	3	0	0	27
11	Fuller, Caleb		0-2	0-0	0-0	0	1	1	0	0	0	0	0	0	6
13	Neufeld, Matt		2-5	0-0	2-2	2	4	6	3	6	0	0	0	0	17
21	Russell, Colin		0-1	0-0	0-0	0	1	1	1	0	0	0	0	0	5
23	Printup, Rogers		0-0	0-0	2-2	1	0	1	3	2	0	0	0	1	4
	Team					2	2	4	1						
	Totals		18-56	7-29	15-18	11	25	36	32	58	11	24	0	3	200
	3FG % 1st Half: 4-12 3	3.3% 2	nd half: 3	-28 25. -17 17. -14 78.	6% Ga	me:	18-56 7-29 15-18	2	2.1% 4.1% 3.3%						Deadball Rebounds 1,2
	F1 /0 15t Hall. 4-4 10	0.076 21	iu iiaii. 11	-14 /0.	070 Ga	me.	13-10		13.370						,

Arl	kansas 81 • 1-1															
				Total	3-Ptr		Re	boun	ds							
nn	Player			FG-FGA	FG-FGA	FT-FTA	Off	Def	Tot	PF	TP	Α	TO	Blk	Stl	Min
02	Adrio Bailey		f	5-8	1-2	9-11	0	4	4	2	20	2	0	0	2	26
10	Daniel Gafford		f	3-3	0-0	6-9	0	4	4	2	12	2	6	4	0	28
01	Isaiah Joe		g	4-7	2-5	4-6	1	4	5	1	14	2	3	0	3	27
05	Jalen Harris		g	1-6	0-1	0-0	0	2	2	2	2	4	0	0	1	28
13	Mason Jones		g	6-10	4-7	5-7	1	7	8	1	21	2	2	0	1	31
00	Desi Sills			1-2	0-0	0-0	0	1	1	4	2	0	2	0	0	15
11	K. Embery-Simpson			2-6	1-4	2-2	0	0	0	1	7	1	0	0	2	18
22	Gabe Osabuohien			0-3	0-1	0-2	2	3	5	4	0	1	0	1	1	14
24	Ethan Henderson			0-0	0-0	0-0	0	0	0	1	0	0	1	0	0	2
35	Reggie Chaney			1-4	0-0	1-4	1	0	1	3	3	0	1	1	0	11
	Team						0	1	1							
	Totals			23-49	8-20	27-41	5	26	31	21	81	14	15	6	10	200
	FG % 1st Half: 13-28	46.4%					ame:	23-49		6.9%						Deadball
	3FG % 1st Half: 5-13 FT % 1st Half: 6-14	38.5% 42.9%					ame: ame:	8-20 27-41		0.0% 5.9%					F	Rebounds 8,3

Officials: Todd Austin, K.B. Burdett Jr., Hunter Allen Technical fouls: UC Davis-None. Arkansas-TEAM.

Attendance: 13444 Tickets Scanned: 6,373 Fouled Out UC Davis: #25, John (10:17 2H); #5, Schneider (3:39 2H)

Score by periods	1st	2nd	Total
UC Davis	30	28	58
Arkansas	37	44	81

GAME 4 Arkansas vs. Montana State

Nov. 21, 2018 • Hardwood Showcase • Fayetteville, Ark. - Bud Walton Arena • SEC+

Montana State 68 • 1-5

			Total	3-Ptr	tr Rebounds										
##	Player		FG-FGA	FG-FGA	FT-FTA	Off	Def	Tot	PF	TP	Α	TO	Blk	Stl	Min
02	BLEVINS, Keljin	f	2-6	0-1	4-8	2	2	4	3	8	0	5	0	0	20
11	RICKETTS, Ladan	f	5-10	3-7	2-2	3	1	4	1	15	0	2	0	2	26
31	KIRBY, Devin	f	2-4	0-0	1-5	4	1	5	3	5	1	2	0	1	28
03	HALL, Tyler	g	10-20	7-15	2-3	0	3	3	0	29	2	0	0	1	32
05	FREY, Harald	g	1-10	0-7	0-0	3	1	4	2	2	4	3	0	1	30
00	QUINLAN, Zeke		0-2	0-0	0-0	1	1	2	1	0	0	1	0	0	4
04	NEUMANN, Sam		0-1	0-1	4-4	2	3	5	2	4	2	3	0	0	21
12	GULIFORD, Quentin		1-1	1-1	0-0	0	2	2	0	3	0	1	0	0	4
13	NIKKARINEN, Lassi		0-1	0-1	0-0	0	0	0	0	0	0	3	0	0	10
20	DANIELS, Russell		0-4	0-1	0-0	2	3	5	2	0	3	4	0	0	17
21	HARUNA, Usman		0-0	0-0	0-0	0	1	1	0	0	0	0	0	0	4
32	SCHUECKER, Max		0-0	0-0	2-2	0	1	1	3	2	0	0	0	0	4
	Team					1	3	4							
	Totals		21-59	11-34	15-24	18	22	40	17	68	12	24	0	5	200
	FG % 1st Half: 12-33	36.4% 2	nd half: 9	-26 34	.6% Ga	me:	21-59	3	5.6%						Deadball
	3FG % 1st Half: 8-21						11-34		2.4%					F	Rebounds
	FT % 1st Half: 6-11	54.5% 2	nd half: 9	-13 69	.2% Ga	me:	15-24	6	2.5%						5,3

Arkansas 90 • 3-1

			Total	3-Ptr		Re	ds								
##	Player		FG-FGA	FG-FGA	FT-FTA	Off	Def	Tot	PF	TP	Α	TO	Blk	Stl	Min
02	Adrio Bailey	f	5-5	0-0	0-0	2	1	3	4	10	2	0	1	0	19
10	Daniel Gafford	f	8-8	0-0	0-2	2	5	7	2	16	0	2	1	1	23
01	Isaiah Joe	g	4-13	2-10	0-0	1	2	3	1	10	5	2	0	5	27
05	Jalen Harris	g	4-7	1-3	2-2	0	2	2	2	11	11	1	0	0	25
13	Mason Jones	g	6-8	5-7	1-2	0	3	3	2	18	3	3	0	2	21
00	Desi Sills		2-5	1-4	0-1	0	1	1	3	5	5	1	0	2	16
11	K. Embery-Simpson		2-5	2-5	0-0	0	0	0	1	6	1	0	0	1	17
12	Ty Stevens		0-0	0-0	0-0	0	0	0	0	0	0	0	0	0	1
15	Jonathan Holmes		0-3	0-2	0-0	0	0	0	1	0	0	0	0	0	3
22	Gabe Osabuohien		2-5	0-2	2-2	1	1	2	2	6	1	0	0	2	12
24	Ethan Henderson		0-0	0-0	0-1	1	1	2	1	0	0	2	1	0	8
25	Jordan Philips		0-5	0-2	0-0	0	1	1	2	0	0	1	0	0	10
35	Reggie Chaney		4-6	0-0	0-0	2	3	5	4	8	1	2	1	0	18
	Team					1	4	5							
	Totals		37-70	11-35	5-10	10	24	34	25	90	29	14	4	13	200
	FG % 1st Half: 21-34 6	1.8% 2r	nd half: 16	5-36 44.	4% Ga	me:	37-70	5	2.9%						Deadball
	3FG % 1st Half: 9-19 4	7.4% 2r	nd half: 2	-16 12.	5% Ga	me:	11-35	3	1.4%					F	Rebounds
	FT % 1ct Half: 3-5 6	n n% 2	nd half: 1	-5 40	0% Ga	me.	5-10		n n%						3

Officials: Patrick Evans, Brian Shey, Robert Felder Technical fouls: Montana State-None. Arkansas-None. Attendance: 13698 Tickets Scanned: 8,682

			Total
Montana State	38	30	68
Arkansas	54	36	90

Last FG - MSU 2nd-00:21, AR 2nd-04:25. Largest lead - MSU None, AR by 29 2nd-04:56. MSU led for 00:00. AR led for 39:55. Game was tied for 00:05.

Score tied - 0 times. Lead changed - 0 times.



GAME 5 Arkansas vs. UT Arlington

Nov. 23, 2018 • Hardwood Showcase • Fayetteville, Ark. - Bud Walton Arena • SEC+

٠.	Allington 00 -	3-3															
					Total	3-Ptr	1 1										
##	Player				FG-FGA	FG-FGA	FT-FTA	Off	Def	Tot	PF	TP	Α	TO	Blk	Stl	Min
13	NARCIS,JABA	RI		f	1-3	0-1	1-2	1	5	6	3	3	0	1	0	0	18
00	WARREN, BRI	AN		g	4-16	0-5	7-10	1	2	3	4	15	3	4	0	3	36
02	BRYANT,DJ			g	0-2	0-2	0-0	0	0	0	5	0	0	0	0	1	18
05	DENNIS,EDRI	C		g	5-14	4-9	5-6	0	5	5	4	19	0	3	0	1	20
10	DAVIS,RADSI	HAD		g	1-3	0-0	0-0	1	3	4	4	2	0	2	0	1	24
03	NOUHI,AYOU	JB			3-4	0-1	0-0	2	2	4	2	6	0	2	0	1	15
04	AZORE,DAVII	D			1-3	0-0	3-4	0	5	5	5	5	2	4	1	0	20
21	CASTRO,PED	RO			0-1	0-1	1-3	0	0	0	1	1	2	0	0	1	7
22	JACKSON-YO	UNG,TI	ANDR		2-5	2-5	0-0	0	2	2	1	6	0	0	1	0	26
23	MWAMBA,P.	ATRICK			1-4	0-3	1-2	1	2	3	4	3	0	1	0	0	16
	Team							3	1	4	1			2			
	Totals				18-55	6-27	18-27	9	27	36	34	60	7	19	2	8	200
	FG % 1st Half: 3FG % 1st Half:	8-28 4-17	28.6% 23.5%	2	nd half: 2	-10 20	.0% Ga	me:	18-55 6-27	2	12.7% 12.2%						Deadball tebounds 3.1
	FT % 1st Half:	6-11	54.5%	2	nd half: 12	2-16 75	.0% Ga	ıme:	18-27	6	6.7%						3,1

Arkansas 78 • 4-1

			lotai	3-Ptr		Kebounds									
##	Player		FG-FGA	FG-FGA	FT-FTA	Off	Def	Tot	PF	TP	Α	TO	Blk	Stl	Min
02	Adrio Bailey	f	4-6	0-0	6-8	2	3	5	2	14	1	1	2	3	24
10	Daniel Gafford	f	6-10	0-0	9-10	2	3	5	4	21	0	1	0	2	23
01	Isaiah Joe	g	3-9	2-5	2-2	1	2	3	3	10	3	1	0	1	26
05	Jalen Harris	g	3-6	0-1	8-11	0	3	3	1	14	6	1	0	0	31
13	Mason Jones	g	0-5	0-3	4-4	1	4	5	4	4	0	2	0	0	25
00	Desi Sills		1-3	0-2	1-3	1	0	1	1	3	2	4	0	1	15
11	K. Embery-Simpson		0-5	0-4	2-2	0	3	3	1	2	0	1	0	0	18
15	Jonathan Holmes		0-1	0-0	0-0	0	0	0	0	0	0	0	0	0	1
22	Gabe Osabuohien		0-1	0-0	0-2	1	1	2	5	0	2	2	1	0	13
24	Ethan Henderson		0-0	0-0	0-0	0	2	2	1	0	1	0	0	0	2
25	Jordan Phillips		0-2	0-1	2-2	0	1	1	0	2	0	0	0	0	4
35	Reggie Chaney		4-7	0-0	0-2	2	6	8	3	8	0	3	1	0	18
	Team					4	4	8							
	Totals		21-55	2-16	34-46	14	32	46	25	78	15	16	4	7	200
	FG % 1st Half: 8-25 3FG % 1st Half: 1-9 FT % 1st Half: 14-21	1-7 14	.3% Ga	me:	21-55 2-16 34-46	1	8.2% 2.5% 3.9%						Deadball Rebounds 4,2		

Officials: Steven Anderson, Wil Howard, Bart Lenox Technical fouls: UT Arting Attendance: 1740 Tickets Scanned: 8,317 Fouled out: *Artansas #22, Osabuohien (6:31 2H) UT Arlington #4, Azore (2:18 2H); #2, Bryant (1:47 2H)

Score by periods	1st	2nd	Total
UT Arlington	26	34	60
Arkansas	31	47	78

Last FG - UTA 2nd-03:58, AR 2nd-00:11. Largest lead - UTA by 1 1st-19:36, AR by 18 2nd-04:20. UTA led for 00:49. AR led for 38:47. Game was tied for 00:24.

Points	In Paint	Off T/O	2nd Chance	Fast Break	Bench
UTA	22	8	7	2	21
AR	32	25	14	6	15

Score tied - 0 times. Lead changed - 1 time.

GAME 6 Arkansas vs. FIU

Dec. 1, 2010 - rayetteville, Aik Duu Waltoli Alelia - SEC+																
FIL	J 89 • 7-2															
				Total	3-Ptr		, F	ebour	nds							
##	Player			FG-FGA	FG-FGA	FT-FT/	A Of	f Def	Tot	PF	TP	Α	TO	Blk	Stl	Min
10	ANDREWS, Devon		f	2-7	0-1	0-0	- 1	L 2	. 3	4	4	1	1	0	1	16
22	DIENG, Elhadji		с	1-2	0-0	0-0		2 1	. 3	5	2	0	3	1	0	11
03	JACOB, Trejon		g	9-18	2-6	0-1		2 6	8	0	20	2	1	0	0	36
04	BEARD, JR., Brian		g	5-15	1-7	10-12	2	3 5	8	4	21	6	1	0	5	32
20	NUNEZ, JR., Willy		g	4-14	3-13	2-2	- () 2	. 2	0	13	0	0	0	0	28
01	BANKS, Isaiah			4-10	0-5	3-7		5 1	. 6	3	11	1	1	1	0	23
02	VEIRA, Cordell			0-3	0-2	0-0	- (0	0	1	0	2	1	0	1	10
05	DAYE, JR., Antonio			5-10	0-1	5-10		L 2	. 3	3	15	2	4	0	0	26
15	AMETEPE, James			1-1	0-0	0-0	- (0	0	2	2	0	0	0	0	3
31	DOUGLAS, Michael			0-3	0-2	1-2		1 3	4	5	1	2	2	0	1	15
	Team							5 1	. 6							
	Totals			31-83	6-37	21-34	1 2	23	43	27	89	16	14	2	8	200
	FG % 1st Half: 10-35 3FG % 1st Half: 3-18 FT % 1st Half: 12-17	28.6% 16.7% 70.6%	2	nd half: 3	-19 1	15.8%	Game: Game: Game:	31-8 6-37 21-3	1	37.3% 16.2% 51.8%						Deadbal Rebound 5,1

c 1 2018 • Favetteville Ark - Rud Walton Arena • SEC+

Arkansas 121 • 5-1

			Total	3-Ptr		Re	boun	ds							
##	Player		FG-FGA	FG-FGA	FT-FTA	Off	Def	Tot	PF	TP	Α	TO	Blk	Stl	Min
02	Adrio Bailey	f	4-6	0-0	2-4	0	5	5	5	10	1	0	4	1	16
10	Daniel Gafford	f	9-12	0-0	5-8	4	8	12	4	23	0	3	4	1	23
01	Isaiah Joe	g	11-14	10-13	2-2	0	1	1	2	34	3	1	0	0	28
05	Jalen Harris	g	2-6	0-1	5-6	0	3	3	2	9	10	1	0	0	26
13	Mason Jones	g	5-8	2-4	7-9	1	9	10	3	19	3	3	0	2	25
00	Desi Sills		3-4	0-1	1-2	1	2	3	3	7	6	3	0	1	19
11	K. Embery-Simpson		3-5	1-3	0-2	0	3	3	1	7	3	2	0	3	18
15	Jonathan Holmes		0-1	0-1	0-0	0	0	0	0	0	0	0	0	0	3
22	Gabe Osabuohien		1-4	0-1	1-4	1	4	5	4	3	1	1	1	1	19
24	Ethan Henderson		1-1	0-0	1-2	0	1	1	0	3	0	0	0	1	4
25	Jordan Phillips		2-6	0-1	0-0	1	1	2	2	4	0	0	0	0	9
35	Reggie Chaney		1-2	0-0	0-0	0	0	0	2	2	0	0	2	1	10
	Team					2	3	5							
	Totals		42-69	13-25	24-39	10	40	50	28	121	27	14	11	11	200
	FG % 1st Half: 21-38	55.3% 2	nd half: 21	1-31 67	.7% Ga	me:	42-69	6	50.9%						Deadball
	2EC % 1ct Half: 7-15	46.7% 2	nd half- 6	-10 60	0% Ga	ma:	12-25		390 C						Rehound

3FG % 1st Half: 7-15 46.7% 2nd half: 6-10 FT % 1st Half: 9-14 64.3% 2nd half: 15-25

Officials: Pat Adams, Wil Howard, K.B. Burdett Jr. Technical fouls: Fil-None. Arkansas-None. Attendance: 13763 Tickets Scanned: 8,920 Fouled out: Fill UR2, Dieng (9.49 2H); #31, Douglas (7:19 2H) Arkansas #02, Bailey (5:25 2h)

Score by periods	1st	2nd	Total
FIU	35	54	89
Arkansas	58	63	121

Last FG - FIU 2nd-00:02, AR 2nd-00:18. Largest lead - FIU None, AR by 35 2nd-00:18. FIU led for 00:00. AR led for 39:52. Game was tied for 00:08.

2nd Fast Chance Break 21 23 12 18

Arkansas at Colorado State

Dec. 5, 2018 • Fort Colins, Colo. - Moby Arena • CBS Sports Network

Arkansas 98 • 6-1

			Total	3-Ptr		Re	boun	ds							
nn	Player		FG-FGA	FG-FGA	FT-FTA	Off	Def	Tot	PF	TP	Α	TO	Blk	Stl	Min
02	Adrio Bailey	f	5-7	0-0	0-2	2	6	8	1	10	3	2	2	1	28
10	Daniel Gafford	f	5-12	0-0	2-4	3	6	9	2	12	3	1	3	1	22
01	Isaiah Joe	g	5-12	4-9	0-0	1	1	2	3	14	1	1	0	0	23
05	Jalen Harris	g	4-8	0-2	0-0	1	4	5	2	8	12	2	0	4	32
13	Mason Jones	g	5-10	4-8	2-2	0	4	4	2	16	4	0	0	1	29
00	Desi Sills		2-3	2-3	2-2	0	1	1	3	8	2	0	0	0	16
11	K. Embery-Simpson		5-6	4-5	0-0	1	1	2	2	14	2	0	0	1	16
22	Gabe Osabuohien		2-5	0-0	1-1	3	2	5	3	5	0	0	1	0	9
24	Ethan Henderson		0-0	0-0	0-0	0	0	0	0	0	0	0	0	0	2
25	Jordan Phillips		0-2	0-1	0-0	0	1	1	1	0	1	0	0	0	4
35	Reggie Chaney		5-8	0-0	1-3	3	5	8	3	11	0	1	3	0	19
	Team					1	0	1							
	Totals		38-73	14-28	8-14	15	31	46	22	98	28	7	9	8	200

Colorado State 74 • 4-5

FG % 1st Half: 17-34 3FG % 1st Half: 6-14 FT % 1st Half: 4-6

50.0% 42.9% 66.7%

2nd half: 21-39 2nd half: 8-14 2nd half: 4-8

			Total	3-Ptr	Rebounds			ds							
nn	Player		FG-FGA	FG-FGA	FT-FTA	Off	Def	Tot	PF	TP	Α	TO	Blk	Stl	Min
31	THISTLEWOOD,Adam	f	3-6	2-4	2-2	0	2	2	4	10	1	1	0	1	26
32	CARVACHO,Nico	с	3-7	0-0	6-10	4	7	11	5	12	3	1	0	0	27
03	MOORE,Kendle	g	5-7	2-2	4-4	0	2	2	2	16	2	0	0	1	33
15	MASINTON-BONNER,A.	g	4-11	3-6	2-2	0	2	2	1	13	0	2	0	2	34
22	PAIGE,J.D.	g	4-10	4-7	4-4	0	5	5	0	16	1	2	0	0	26
01	TYSON,Zo		0-1	0-0	0-1	1	3	4	1	0	1	1	1	0	14
13	JENKINS,Lorenzo		0-2	0-0	0-0	0	0	0	0	0	0	0	0	0	5
30	MARTIN, Kris		2-10	0-4	3-7	0	3	3	2	7	8	2	0	0	35
	Team					3	0	3							
	Totals		21-54	11-23	21-30	8	24	32	15	74	16	9	1	4	200
	FG % 1st Half: 10-29 34.5%	2	nd half: 11	-25 44.	0% Ga	me:	21-54	3	8.9%						Deadball
	3FG % 1st Half: 6-14 42.9%						11-23		17.8%					F	Rebounds
	FT % 1st Half: 7-11 63.6%	2	nd half: 14	-19 73.	7% Ga	me:	21-30	7	0.0%						3

53.8% 57.1% 50.0%

Game: 38-73 Game: 14-28 Game: 8-14

Officials: Randy McCall, Verne Harris, D.G. Nelson Technical fouls: Arkansas-None. Colorado State-None. Attendance: 3238

Score by periods	1st	2nd	Total
Arkansas	44	54	98
Colorado State	33	41	74

Last FG - AR 2nd-00:36, CSU 2nd-00:56. Largest lead - AR by 26 2nd-01:22, CSU None. AR led for 38:57. CSU led for 00:00. Game was tied for 00:34.

	In	Off	2nd	Fast		
Points	Paint	T/O	Chance	Break	Bench	
AR	40	16	22	17	38	
CSU	20	10	5	14	7	

Score tied - 0 times. Lead changed - 0 times.

Arkansas vs. Western Kentuckv

Dec. 8, 2018 • Fayetteville, Ark. - Bud Walton Arena • SEC Network

Western Kentucky 78 • 5-4

			Total	3-Ptr		Re	boun	ds							
##	Player		FG-FGA	FG-FGA	FT-FTA	Off	Def	Tot	PF	TP	Α	TO	Blk	Stl	Min
14	NELSON, Marek	f	3-6	0-1	0-0	1	2	3	3	6	1	2	1	2	27
23	BASSEY, Charles	с	7-11	0-1	7-8	2	7	9	1	21	1	0	5	0	32
02	SAVAGE, Jared	g	7-12	5-7	1-2	0	3	3	3	20	0	0	0	0	34
11	HOLLINGSWORTH, T.	g	6-12	3-8	2-2	0	6	6	0	17	6	3	0	1	38
20	BANTON, Dalano	g	2-9	1-4	0-0	1	2	3	0	5	7	3	2	0	38
00	SMITH, Tolu		3-4	0-0	0-2	1	3	4	3	6	0	1	0	0	7
04	ANDERSON, Josh		1-2	0-1	1-3	0	2	2	2	3	2	2	0	1	13
13	MURRAY, Desean		0-2	0-0	0-0	1	2	3	3	0	1	1	0	0	11
	Team					2	2	4				2			
	Totals		29-58	9-22	11-17	8	29	37	15	78	18	14	8	4	200
	FG % 1st Half: 13-29	44.8% 2	nd half: 16	5-29 55	.2% Ga	me:	29-58	5	0.0%						Deadball
	3FG % 1st Half: 3-12	25.0% 2	nd half: 6	-10 60	.0% Ga	me:	9-22	4	0.9%					F	Rebounds
	ET % 1ct Half: A-7	57.1%	and half: 7	-10 70	0% Ga	ma:	11-17	-	1 794						2.1

Arkansas 77 • 6-2

			Total	3-Ptr		Re	boun	ds							
nn	Player		FG-FGA	FG-FGA	FT-FTA	Off	Def	Tot	PF	TP	Α	TO	Blk	Stl	Min
02	Adrio Bailey	f	0-4	0-0	0-2	1	4	5	4	0	0	1	1	0	26
10	Daniel Gafford	f	7-12	0-0	3-3	4	5	9	1	17	1	2	2	1	32
01	Isaiah Joe	g	6-13	5-10	2-5	0	3	3	0	19	1	0	0	1	31
05	Jalen Harris	g	6-15	0-2	1-2	1	3	4	1	13	7	0	0	2	37
13	Mason Jones	g	5-11	3-8	2-2	1	2	3	2	15	1	1	0	1	29
00	Desi Sills		4-6	0-2	1-2	0	2	2	1	9	0	0	0	1	16
11	K. Embery-Simpson		0-2	0-2	0-0	0	0	0	2	0	0	1	0	0	8
22	Gabe Osabuohien		0-2	0-1	0-0	0	1	1	2	0	0	1	0	0	7
35	Reggie Chaney		2-4	0-0	0-0	0	4	4	0	4	0	1	1	0	14
	Team					2	1	3							
	Totals		30-69	8-25	9-16	9	25	34	13	77	10	7	4	6	200
	FG % 1st Half: 16-36 3FG % 1st Half: 4-15 FT % 1st Half: 5-11	26.7% 2	nd half: 4	-10 40	.0% Ga	me: me: me:	30-69 8-25 9-16	3	13.5% 12.0% 16.3%						Deadball Rebounds 7

Officials: Brian Shey, Wil Howard Technical fouls: Western Kentucky-None. Arkansas-None. Attendance: 14488

Tickets Scanned: 9,349 WKU #4 Anderson ejected (Flagrant 2) @ 2:04 H1

Score by periods	1ST	Zna	Total
Western Kentucky	33	45	78
Arkansas	41	36	77

Last FG - WKU 2nd-00:19. AR 2nd-00:45. Largest lead - WKU by 8 2nd-12:43, AR by 9 1st-16:47. WKU led for 15:31. AR led for 23:30. Game was tied for 00:59. Off T/O 6 17 2nd Fast Chance Break 4 8 11 12

Score tied - 4 times Lead changed - 5 times.

ONE

GAME 9 Arkansas vs. UTSA

			Total	3-Ptr		Po	boun	de							
	Discourse		1			1			PF			то.	DII.	cul	
ип	Player		FG-FGA	FG-FGA	FT-FTA	Off	Def	Tot	PF	TP	Α	TO	Blk	Stl	Min
03	FROHNEN, Byron	f	2-5	0-0	0-0	6	6	12	2	4	1	1	1	2	30
25	ALLEN, Nick	f	2-5	1-2	0-0	1	3	4	5	5	0	1	0	0	22
02	JACKSON, Jhivvan	g	6-19	3-11	5-10	1	1	2	5	20	2	2	0	2	32
05	DE NICOLAO, Giovanni	g	3-9	0-2	2-2	0	3	3	5	8	2	3	0	2	34
22	WALLACE, Keaton	g	6-18	4-12	2-2	0	0	0	4	18	2	3	1	1	35
04	BYNUM, Tamir		0-0	0-0	0-0	0	0	0	0	0	0	0	0	0	0+
11	IYAYE, Adokiye		1-3	0-2	1-2	0	1	1	3	3	1	0	0	0	19
15	RODRIGUEZ, Adrian		1-2	0-0	2-2	2	0	2	4	4	0	1	0	0	8
23	BIOR, Atem		0-0	0-0	5-6	0	3	3	1	5	0	1	1	0	20
	Team					4	5	9							
	Totals		21-61	8-29	17-24	14	22	36	29	67	8	12	3	7	200
	FG % 1st Half: 10-27 37.0%	2	nd half: 1:	1-34 32	.4% Ga	me:	21-61	3	4.4%						Deadbal
	3FG % 1st Half: 3-11 27.3%					me:	8-29		7.6%					-	Rebound
	FT % 1st Half: 5-9 55.6%	2	nd half: 12	2-15 80	.0% Ga	me:	17-24	7	0.8%						3,1

Arkansas 79 • 7-2

		Total	3-Ptr		Re	boun	ds _							
uu	Player	FG-FGA	FG-FGA	FT-FTA	Off	Def	Tot	PF	TP	Α	TO	Blk	Stl	Min
02	Adrio Bailey f	1-5	0-0	0-0	0	3	3	4	2	0	2	2	0	13
10	Daniel Gafford f	4-6	0-0	5-8	2	12	14	0	13	0	4	2	1	29
01	Isaiah Joe g	5-9	5-6	6-6	1	0	1	2	21	0	3	0	1	30
05	Jalen Harris g	2-9	0-3	7-8	0	2	2	2	11	10	0	0	0	34
13	Mason Jones g	2-7	0-2	2-2	0	4	4	5	6	3	3	0	0	27
00	Desi Sills	2-4	1-2	4-4	0	1	1	1	9	0	1	0	1	18
11	K. Embery-Simpson	0-2	0-2	2-4	0	0	0	2	2	0	1	1	0	11
22	Gabe Osabuohien	2-6	0-1	0-0	4	0	4	2	4	0	1	0	0	10
35	Reggie Chaney	5-7	0-0	1-2	1	4	5	2	11	4	0	3	4	28
	Team				3	2	5							
	Totals	23-55	6-16	27-34	11	28	39	20	79	17	15	8	7	200

FG % 1st Half: 11-31 35.5% 2nd half: 12-24 3FG % 1st Half: 5-9 55.6% 2nd half: 1-7 FT % 1st Half: 8-10 80.0% 2nd half: 19-24

Officials: Brian Shey, Peter Juzenas, R.B. Clyburn Technical fouls: UTSA-None. Arkansas-None. Attendance: 13728 Titches: Scanned: 12,462 Tickets Scanned: 12,462 Fouled out: UTSA #25,Allen (2:42 2H);#2,Jackson(0:43.9 2H) #5, Giovanni (0:29.1.2H) Arkansas #13, Jones (0:43.9 2H)

Score by periods	1st	2nd	Total
UTSA	28	39	67
Arkansas	35	44	79

Last FG - UTSA 2nd-00:04, AR 2nd-00:12. Largest lead - UTSA by 5 1st-15:45, AR by 12 2nd-00:12. UTSA led for 14:11. AR led for 23:33. Game was tied for 02:16.

	In	Off	2nd	Fast	
Points	Paint	T/O	Chance	Break	Bench
UTSA	24	16	9	5	12
AR	30	17	11	15	26

Score tied - 4 times. Lead changed - 6 times.

GAME 10 Arkansas vs. Georgia Tech

Dec. 19, 2018 • Fayetteville, Ark. - Bud Walton Arena • SEC Network

Georgia Tech 69 • 6-4															
			Total	3-Ptr		Re	bound	ds							
##	Player		FG-FGA	FG-FGA	FT-FTA	Off	Def	Tot	PF	TP	Α	TO	Blk	Stl	Min
05	WRIGHT, MOSES	f	1-6	0-1	2-4	1	3	4	0	4	1	0	1	0	17
12	MOORE, KHALID	f	3-7	0-1	4-6	0	3	3	2	10	3	1	0	0	34
01	BANKS III, JAMES	с	5-7	0-0	4-4	8	6	14	3	14	3	4	5	1	34
00	DEVOE, MICHAEL	g	3-10	1-4	4-5	1	2	3	1	11	2	2	0	2	33
10	ALVARADO, JOSE	g	9-15	2-5	0-1	0	9	9	1	20	1	4	0	2	40
04	ALSTON, BRANDON		1-2	0-1	0-0	0	0	0	3	2	1	4	0	0	17
13	HAYWOOD II, CURTIS		2-6	2-5	0-0	1	1	2	5	6	3	3	0	2	19
34	GUEYE, ABDOULAYE		1-2	0-0	0-0	1	1	2	1	2	0	0	0	1	6
	Team					3	3	6				2			
	Totals		25-55	5-17	14-20	15	28	43	16	69	14	20	6	8	200
	FG % 1st Half: 13-31 41.9 3FG % 1st Half: 1-8 12.5	% 2	nd half:	1-9 44	.4% Ga	me:	25-55 5-17	2	5.5% 9.4%						Deadball Rebounds
	FT % 1st Half: 4-7 57.1	% 2	nd half: 10	0-13 76	.9% Ga	me:	14-20	/	0.0%						1

Arkansas 65 • 7-3

			Total	3-Ptr		Re	boun	ds							
nn	Player		FG-FGA	FG-FGA	FT-FTA	Off	Def	Tot	PF	TP	Α	TO	Blk	Stl	Min
02	Adrio Bailey	f	0-4	0-0	0-0	2	0	2	1	0	0	1	0	1	11
10	Daniel Gafford	f	6-9	0-0	2-4	3	5	8	5	14	3	3	3	1	32
01	Isaiah Joe	g	5-17	3-12	0-0	1	2	3	0	13	3	2	0	0	31
05	Jalen Harris	g	3-7	0-3	1-1	0	3	3	4	7	4	2	0	1	31
13	Mason Jones	g	5-15	5-13	2-2	3	3	6	1	17	5	2	0	2	35
00	Desi Sills		2-3	2-2	0-0	1	1	2	1	6	0	3	0	0	11
11	K. Embery-Simpson		0-2	0-2	0-0	0	0	0	1	0	0	2	0	1	12
22	Gabe Osabuohien		0-0	0-0	2-2	1	1	2	2	2	0	0	0	0	10
35	Reggie Chaney		3-6	0-0	0-0	1	3	4	2	6	1	1	3	1	27
	Team					1	0	1							
	Totals		24-63	10-32	7-9	13	18	31	17	65	16	16	6	7	200
	FG % 1st Half: 11-25			3-38 34 -15 26			24-63 10-32		38.1% 31.3%						Deadball Rebounds

FT % 1st Half: 4-6 66.7% 2nd half: 3-3 100.0% Game: 7-9 Officials: Tony Greene, Bart Lenox, Steven Anderson

Technical fouls: Georgia Tech-None. Arkansas-None

Technical fouls: Georgia Tech-None. Arkansas-None. Attendance: 14368 Tickets scanned: 8,132 Fouled Out Georgia Tech: #13, Haywood (0:39.9 2H)

Fouled Out Arkansas: #10, Gafford (0:36.9 2H)

Score by periods	1st	2nd	lotai
Georgia Tech	31	38	69
Arkansas	32	33	65

Last FG - GT 2nd-01:30, AR 2nd-00:05. Largest lead - GT by 11 1st-14:37, AR by 5 2nd-13:29. GT led for 23:38. AR led for 11:45. Game was tied for 04:37.

Off T/O 13 23 Fast Break 11 11 15

Score tied - 5 times. Lead changed - 11 times.

GAME 11 Arkansas vs. Texas State

Dec. 22, 2018 • Fayetteville, Ark. - Bud Walton Arena • SEC Network

ıex	as State 70 • 10-2														
			Total	3-Ptr		Re	boun	ds .							
##	Player		FG-FGA	FG-FGA	FT-FTA	Off	Def	Tot	PF	TP	Α	TO	Blk	Stl	Min
23	Peacock, Alex	f	1-9	1-4	0-0	1	7	8	1	3	2	1	0	3	23
45	Terry, Eric	f	0-1	0-0	0-0	1	1	2	4	0	1	2	0	0	9
02	Nottingham, Tre	g	6-15	6-13	0-1	1	2	3	4	18	1	5	0	2	36
22	Pearson, Nijal	g	6-17	4-8	0-0	1	5	6	4	16	1	1	0	0	36
35	Shead, Jaylen	g	4-5	1-1	5-8	2	4	6	3	14	4	2	0	0	26
00	Gurley, Isaiah		0-0	0-0	0-0	0	0	0	1	0	0	1	0	0	4
03	Davis, Chandler		0-2	0-0	0-0	1	1	2	1	0	0	0	0	0	6
04	Adams, Shelby		0-0	0-0	0-2	0	0	0	1	0	0	0	0	0	7
12	Harrell, Mason		2-3	0-0	1-2	2	0	2	2	5	2	2	0	1	14
14	Scott, Quentin		4-4	0-0	0-6	1	0	1	5	8	0	1	0	0	13
25	Sule, Alonzo		2-4	0-0	2-2	5	3	8	3	6	0	1	0	1	26
	Team					2	2	4							
	Totals		25-60	12-26	8-21	17	25	42	29	70	11	16	0	7	200

FG % 1st Half: 9-28 3FG % 1st Half: 5-11 32.1% 2nd half: 16-32 50.0% 46.7% Deadball 45.5% 2nd half: 7-15 Game: 12-26 46.2% Rebounds FT % 1st Half: 4-9 44.4% 2nd half: 4-12 33.3% Game: 8-21 38.1%

Arkansas 73 • 8-3

			Lotal	3-Ptr		Re	boun	as	1 1							
##	Player		FG-FGA	FG-FGA	FT-FTA	Off	Def	Tot	PF	TP	Α	TO	Blk	Stl	Min	
10	Daniel Gafford	f	5-9	0-0	9-14	2	8	10	1	19	1	1	2	0	35	
35	Reggie Chaney	f	3-4	0-0	1-1	1	5	6	4	7	0	5	2	0	12	
01	Isaiah Joe	g	1-6	1-5	7-8	1	2	3	2	10	0	0	0	3	30	
05	Jalen Harris	g	5-9	0-1	0-0	0	0	0	3	10	1	2	1	1	26	
13	Mason Jones	g	5-7	1-3	10-13	0	4	4	2	21	4	1	0	3	33	
00	Desi Sills		0-0	0-0	0-0	0	0	0	2	0	2	1	0	0	16	
02	Adrio Bailey		0-3	0-1	0-0	1	2	3	3	0	0	2	0	0	11	
11	K. Embery-Simpson		1-5	0-0	0-0	1	1	2	1	2	0	1	0	1	14	
22	Gabe Osabuohien		1-3	1-1	1-4	3	2	5	2	4	4	2	0	0	22	
25	Jordan Phillips		0-1	0-0	0-0	0	0	0	0	0	0	0	0	0	1	
	Team					0	1	1								
	Totals		21-47	3-11	28-40	9	25	34	20	73	12	15	5	8	200	

FG % 1st Half: 12-23 52.2% 2nd half: 9-24 Deadball Rebounds 4,1 3FG % 1st Half: 2-5 40.0% 2nd half: 1-6 FT % 1st Half: 8-14 57.1% 2nd half: 20-26 3-11 28-40

Officials: Pat Adams, Owen Shortt, Josue Nieves Technical fouls: Texas State-None. Arkansas-None. Attendance: 13463 Tickets Scanned: 7,182

Fouled out: North Texas State: #14, Scott (0:12.1 2H)

Score by periods	1st	2nd	Total
Texas State	27	43	70
Arkansas	34	39	73

Last FG - TXST 2nd-00:01, AR 2nd-03:38. Largest lead - TXST by 13 1st-11:32, AR by 10 2nd-03:38. TXST led for 11:59. AR led for 26:59. Game was tied for 01:01.

Score tied - 2 times. Lead changed - 1 time.

GAME 12 Arkansas vs. Austin Peay

2018 • Fayetteville, Ark. - Bud Walton Arena • SEC+

			Total	3-Ptr		Re	boun	ds							
vıı	Player		FG-FGA	FG-FGA	FT-FTA	Off	Def	Tot	PF	TP	Α	TO	Blk	Stl	Min
03	PORTER-BUNTON, Chris	f	1-5	1-3	1-2	2	6	8	3	4	2	7	0	0	31
21	TAYLOR, Terry	f	3-9	0-4	2-2	4	6	10	5	8	0	0	0	1	25
LO	GIVENS, Jarrett	g	4-9	1-6	0-1	1	3	4	1	9	0	0	0	0	25
23	HARRIS, Steve	g	5-9	0-0	5-6	2	2	4	0	15	1	4	1	0	30
5	GLOTTA, Zach	g	0-7	0-7	0-0	0	3	3	3	0	2	1	0	0	25
1	BUTLER, Antwuan		2-4	0-1	3-3	1	0	1	4	7	5	2	0	0	15
14	GUMM, Dayton		4-10	2-4	0-0	1	3	4	3	10	1	0	0	1	25
15	McGHEE, Jabari		4-5	0-0	2-6	4	2	6	3	10	0	3	2	2	20
33	CUCAK, Ivan		1-1	0-0	0-0	0	0	0	0	2	0	0	1	0	4
	Team					0	2	2				1			
	Totals		24-59	4-25	13-20	15	27	42	22	65	11	18	4	4	200

3FG % 1st Half: 3-9 FT % 1st Half: 6-10 33.3% 2nd half: 1-16 2nd half: 7-10 6.3% Game: 4-25 Game: 13-20

Arkansas 76 • 9-3

			Total	3-Ptr	1 1 1										
nn	Player		FG-FGA	FG-FGA	FT-FTA	Off	Def	Tot	PF	TP	Α	TO	Blk	Stl	Min
02	Adrio Bailey	f	2-3	0-0	1-2	0	1	1	3	5	0	1	0	0	8
10	Daniel Gafford	f	7-10	0-0	2-4	4	6	10	3	16	0	2	4	3	35
01	Isaiah Joe	E	4-9	4-7	3-5	0	0	0	4	15	1	1	0	5	21
05	Jalen Harris	E	1-5	1-2	4-6	1	2	3	2	7	7	1	0	2	26
13	Mason Jones	E	1-10	0-3	0-0	2	1	3	2	2	4	1	0	0	30
00	Desi Sills		0-3	0-1	0-1	1	2	3	3	0	5	2	0	2	24
11	K. Embery-Simpson		5-8	2-4	2-2	0	1	1	0	14	0	0	0	0	13
22	Gabe Osabuohien		0-2	0-0	1-2	2	0	2	1	1	3	0	0	1	10
25	Jordan Phillips		1-3	0-0	2-2	0	0	0	1	4	0	1	0	1	8
35	Reggie Chaney		6-9	0-0	0-0	1	3	4	2	12	1	2	1	0	25
	Team					3	4	7							
	Totals		27-62	7-17	15-24	14	20	34	21	76	21	11	5	14	200
	FG % 1st Half: 13-33					me:	27-62		3.5%						Deadball
	3FG % 1st Half: 4-8					me:	7-17		1.2%					F	Rebounds
	FT % 1st Half: 4-8	50.0%	2nd half: 1	l-16 68	.8% Ga	me:	15-24	6	2.5%						2,3

Officials: Todd Austin, Rusty Phillips, Robert Felder Technical fouls: Austin Peay-None. Arkansas-None. Attendance: 14267

Tickets Scanned: 8,556

Fouled Out Austin Peay: #21, Taylor (0:53.2 2H)

Score by periods	1st	2nd	Total
Austin Peay	33	32	65
Arkansas	34	42	76

Last FG - APSU 2nd-01:02, AR 2nd-01:48. Largest lead - APSU by 4 1st-11:26, AR by 11 2nd-04:15. APSU led for 13:46. AR led for 18:26. Game was tied for 07:20.

	In	Off	2nd	Fast	
Points	Paint	T/O	Chance	Break	Bench
APSU	24	5	14	6	29
AR	38	21	7	13	31

Score tied - 10 times. Lead changed - 16 times.



GAME 13 Arkansas at Texas A&M

Jan. 5, 2019 • College Station, Texas - Reed Arena • SEC Network

			Total	3-Ptr		Re	boun	ds							
t II	Player		FG-FGA	FG-FGA	FT-FTA	Off	Def	Tot	PF	TP	Α	TO	Blk	Stl	Min
01	Isaiah Joe	*	3-8	3-7	2-4	0	2	2	2	11	1	1	0	1	27
02	Adrio Bailey		2-7	0-0	1-3	2	3	5	1	5	0	0	0	0	25
05	Jalen Harris		4-9	1-3	6-11	0	3	3	2	15	9	0	0	0	36
10	Daniel Gafford		5-11	0-0	1-2	6	5	11	4	11	1	1	1	0	25
13	Mason Jones		3-11	3-11	0-0	0	5	5	3	9	3	1	0	0	24
00	Desi Sills		5-9	3-6	1-2	1	0	1	3	14	1	3	0	0	18
11	K. Embery-Simpson		0-4	0-3	0-0	0	2	2	0	0	0	1	0	1	14
22	Gabe Osabuohien		3-6	0-2	0-0	3	4	7	4	6	1	1	1	1	18
25	Jordan Phillips		0-1	0-1	0-0	0	0	0	0	0	0	0	0	0	2
35	Reggie Chaney		1-4	0-0	0-0	0	3	3	3	2	0	0	1	0	11
	Team					5	3	8							
	Totals		26-70	10-33	11-22	17	30	47	22	73	16	8	3	3	200
	FG % 1st Half: 13-36 36.1% 2nd half: 13-34 38.2% Game: 26-70 37.1% Deadball 3FG % 1st Half: 5-14 35.7% 2nd half: 5-19 26.3% Game: 10-33 30.3% Rebounds														

55.6%

Game: 11-22

50.0%

FT % 1st Half: 1-4 Texas A&M 71 • 6-6, 0-1 SEC

25.0%

2nd half: 10-18

			Total	3-Ptr											
##	Player		FG-FGA	FG-FGA	FT-FTA	Off	Def	Tot	PF	TP	Α	TO	Blk	Stl	Min
01	Flagg,Savion		8-11	1-2	3-7	4	11	15	5	20	2	1	1	0	36
02	Starks,TJ		8-18	2-7	5-8	0	2	2	4	23	5	3	0	1	33
11	Mitchell, Wendell		2-11	0-7	3-4	1	1	2	4	7	2	1	0	0	33
13	Mahan,Brandon		2-5	2-5	0-0	0	3	3	3	6	1	0	0	0	24
21	Mekowulu,Christian		1-3	0-0	0-0	2	5	7	4	2	0	0	2	0	20
00	Chandler, Jay Jay		2-7	0-2	2-2	1	0	1	0	6	2	0	0	1	19
12	Collins,Chris		0-0	0-0	0-0	0	0	0	0	0	0	0	0	0	4
24	Walker, John		1-3	0-1	1-2	2	2	4	1	3	2	2	0	0	13
32	Nebo,Josh		1-3	0-0	2-2	1	5	6	1	4	0	1	3	0	18
	Team					0	2	2							
	Totals		25-61	5-24	16-25	11	31	42	22	71	14	8	6	2	200
	FG % 1st Half: 12-28 3FG % 1st Half: 1-9 FT % 1st Half: 6-9	11.1%	2nd half: 4	-15 26	.7% Ga	me:	25-61 5-24 16-25	2	1.0% !0.8% i4.0%						Deadball Rebounds 4

Officials: Bart Lenox, Vladimir Voyard-Tadal, Josue Nieves Technical fouls: Arkansas-None, Texas A&M-None Attendance: 10049

Score by periods	1st	2nd	Total
Arkansas	32	41	73
Texas A&M	31	40	71

Last FG - AR 2nd-01:34, TAMU 2nd-00:02. Largest lead - AR by 8 1st-14:09, TAMU by 3 1st-03:31. AR led for 23:19. TAMU led for 07:00. Game was tied for 09:41.

2nd Chance 18 16 Fast Break 5 8 Points AR TAMU

GAME 14 Arkansas vs. Florida

2019 • Fayetteville, Ark. - Bud Walton Arena • SEC Network

Flo	rida 57 • 9-5, 1-1 SEC														
			Total	3-Ptr		Re	eboun	ds .							
nn	Player		FG-FGA	FG-FGA	FT-FTA	Off	Def	Tot	PF	TP	Α	TO	Blk	Stl	Min
13	HAYES, KEVARRIUS	с	1-3	0-0	2-2	1	1	2	4	4	0	0	0	2	17
02	NEMBHARD, ANDREW	g	2-6	1-2	1-2	0	5	5	2	6	4	1	0	0	31
03	HUDSON, JALEN	g	4-15	1-5	0-2	1	5	6	3	9	0	1	0	0	23
05	ALLEN, KEVAUGHN	g	3-11	1-9	11-12	0	5	5	3	18	1	2	0	0	33
10	LOCKE, NOAH	g	4-8	2-5	0-0	2	3	5	4	10	1	1	0	1	25
00	OKAURU, MIKE		1-4	1-3	0-0	0	2	2	0	3	0	0	0	0	13
11	JOHNSON, KEYONTAE		0-2	0-0	0-0	0	3	3	2	0	1	0	0	0	12
21	BASSETT, DONTAY		3-5	0-0	1-1	3	2	5	3	7	1	1	1	0	23
24	BALLARD, DEAUNDRAE		0-2	0-1	0-0	0	0	0	1	0	0	1	0	0	10
25	STONE, KEITH		0-2	0-1	0-0	1	1	2	3	0	1	3	1	1	13
	Team					2	2	4				2			
	Totals		18-58	6-26	15-19	10	29	39	25	57	9	12	2	4	200
	FG % 1st Half: 10-32 31.3%	2	nd half: 8	-26 3	0.8%	iame:	18-58	3	1.0%						Deadball
	3FG % 1st Half: 3-16 18.8%					iame:	6-26		3.1%					F	Rebounds
	FT % 1st Half: 10-12 83.3%	2	nd half:	5-7 7	1.4%	iame:	15-19	7	8.9%						1,1

Δrkansas 51 • 10-4 1-1 SEC

			Total	3-Ptr	r Rebounds										
##	Player		FG-FGA	FG-FGA	FT-FTA	Off	Def	Tot	PF	TP	Α	TO	Blk	Stl	Min
02	Adrio Bailey	f	2-8	0-0	0-0	1	4	5	3	4	0	0	1	2	21
10	Daniel Gafford	f	3-4	0-0	3-6	2	10	12	4	9	1	0	0	1	27
01	Isaiah Joe	g	2-10	2-9	0-1	0	3	3	2	6	3	3	1	1	35
05	Jalen Harris	g	1-5	0-3	0-2	0	1	1	2	2	3	3	0	0	35
13	Mason Jones	g	7-13	4-9	12-13	0	2	2	0	30	3	4	1	0	34
00	Desi Sills		0-3	0-2	0-0	0	0	0	3	0	0	2	0	0	18
11	K. Embery-Simpson		0-4	0-2	0-0	1	2	3	0	0	0	0	0	1	11
22	Gabe Osabuohien		0-1	0-1	0-4	3	5	8	5	0	0	2	1	0	14
35	Reggie Chaney		0-2	0-0	0-0	0	1	1	1	0	0	1	1	0	5
	Team					3	4	7				1			
	Totals		15-50	6-26	15-26	10	32	42	20	51	10	16	5	5	200
	FG % 1st Half: 7-25	28.0% 2	nd half: 8	-25 32	.0% Ga	me:	15-50	3	0.0%						Deadball
l	3FG % 1st Half: 2-14	14.3% 2	nd half: 4	-12 33	.3% Ga	me:	6-26	2	3.1%					-	Rebounds
ı	FT % 1st Half: 6-10	60.0% 2	nd half: 9	-16 56	.3% Ga	me:	15-26	5	7.7%						6,1

3FG % 1st Half: 2-14 14.3% 2nd half: 4-12 33.3% Game: 6-26 23.1% FT % 1st Half: 6-10 60.0% 2nd half: 9-16 56.3% Game: 15-26 57.7% Officials: Ine Lindsey Mike Nance Patrick Evans

Omicials: Joe Lindsey, Mike Nance, Patrick Evans Technical fouls: Florida-None. Arkansas-None. Attendance: 17160 Tickets Scanned: 9,950 Fouled Out: Arkansas, #22, Osabuohien (6:57 2H)

Score by periods	1st	2nd	Total	
Florida	33	24	57	Points
Arkansas	22	29	51	UF AR

Last FG - UF 2nd-02:35, AR 2nd-02:13. Largest lead - UF by 16 2nd-09:13, AR by 4 1st-18:06. UF led for 32:48. AR led for 04:04. Game was tied for 03:08.

Score tied - 1 time. Lead changed - 1 time.

GAME 15 Arkansas vs. LSU

Jan. 12, 2019 • Fayetteville, Ark. - Bud Walton Arena • SEC Network

LSU	J 94 ● 12-3, 2-0 SEC														
			Total	3-Ptr		Re	boun	ds .							
nn	Player		FG-FGA	FG-FGA	FT-FTA	Off	Def	Tot	PF	TP	Α	TO	Blk	Stl	Min
00	REID, Naz	1	10-12	4-4	3-4	2	5	7	4	27	2	2	0	0	26
11	BIGBY-WILLIAMS, K.	1	0-2	0-0	0-1	0	0	0	5	0	0	0	1	0	18
03	WATERS, Tremont		6-15	1-6	4-4	0	2	2	3	17	11	7	0	3	42
04	MAYS, Skylar	E	5-13	2-6	3-4	0	4	4	1	15	1	2	0	2	41
14	TAYLOR, Marlon		7-8	1-2	6-6	4	3	7	3	21	1	1	0	1	37
01	SMART, Ja'vonte		2-7	2-4	2-2	0	2	2	5	8	0	4	0	0	23
22	DAYS, Darius		0-4	0-3	0-0	1	1	2	3	0	0	1	1	1	12
24	WILLIAMS, Emmitt		3-3	0-0	0-1	4	6	10	4	6	0	2	1	0	26
	Team					1	1	2							
	Totals		33-64	10-25	18-22	12	24	36	28	94	15	19	3	7	225
	FG % 1st Half: 18-30	60.0%	2nd half: 1	1-29 37	.9% OT:	4-5		80.09	6	Game:	33-	54	51.6%	5	Deadball
	3FG % 1st Half: 6-12				.2% OT:	2-2		100.09		Game:	10-		40.0%		Rebounds
	FT % 1st Half: 8-9	88.9%	2nd half:	7-10 70	.0% OT:	3-3		100.09	6	Game:	18-	22	81.8%	5	1,1

FT % 1st Half: 8-9 Arkansas 88 • 10-5. 1-2 SEC

			TOLAI	3-PU		re	Douii	us							
nn	Player		FG-FGA	FG-FGA	FT-FTA	Off	Def	Tot	PF	TP	Α	TO	Blk	Stl	Min
02	Adrio Bailey	1	3-7	0-0	2-2	1	2	3	0	8	3	0	1	0	15
10	Daniel Gafford	1	14-19	0-0	4-9	4	3	7	4	32	0	4	2	0	37
01	Isaiah Joe		2-5	0-1	1-2	2	3	5	4	5	2	2	0	1	34
05	Jalen Harris		2-7	1-4	2-4	0	1	1	1	7	6	5	0	0	32
13	Mason Jones		6-10	2-5	8-9	1	5	6	3	22	1	3	0	1	38
00	Desi Sills		0-4	0-2	0-1	0	1	1	1	0	5	0	0	0	18
11	K. Embery-Simpson		1-4	0-3	0-0	0	0	0	3	2	2	0	0	2	12
22	Gabe Osabuohien		0-2	0-1	0-0	0	0	0	3	0	1	0	0	1	12
35	Reggie Chaney		6-8	0-0	0-1	1	4	5	5	12	1	2	2	4	27
	Team					2	1	3							
	Totals		34-66	3-16	17-28	11	20	31	24	88	21	16	5	9	225
	FG % 1st Half: 17-32	53.1%	2nd half: 1	4-26 53	.8% OT:	3-8		37.59	%	Game:	34-6	56	51.5%		Deadball
	3FG % 1st Half: 1-7	14.3%	2nd half:	2-6 33	.3% OT:	0-3		0.09	%	Game:	3-1	.6	18.8%	é F	Rebounds
	FT % 1st Half: 7-11	63.6%	2nd half: 9	9-15 60	.0% OT:	1-2		50.09	%	Game:	17-2	28	60.7%	6	7,2

Officials: Terry Oglesby, Wil Howard, Brian Shey

Officials: Terry Oglesby, Will Howard, Brian Shey Technical folis: ISUR-REID, Naz. Arkansas-None. Attendance: 17361 Tickets Scanned: 11,525 Fouled out: ISU #11, Bigby-Williams (5:38 2H); #1, Smart (1:36 OT) Arkansas #35, Chaney (1:29 OT)

Score by periods	1st	2nd	ОТ	Total
LSU	50	31	13	94
Arkansas	42	39	7	88

Last FG - LSU OT-01:29, AR OT-00:05. Largest lead - LSU by 13 2nd-17:17, AR by 2 OT-04:41. LSU led for 40:11. AR led for 00:30. Game was tied for 04:19.

	In	Off	2nd	Fast	
Points	Paint	T/O	Chance	Break	Bench
LSU	44	23	15	10	14
AR	54	17	16	11	14

Score tied - 6 times. Lead changed - 2 times.

GAME 16 Arkansas at #3 Tennessee

Jan. 15, 2019 • Knoxville, Tenn. - Thompson-Boling Arena • ESPN2

Arkansas 87 • 10-6. 1-3 SEC Total 3-Ptr Rebounds FG-FGA FG-FGA Off Def Tot Adrio Bailey 3-9 0-0 1-2 0 0 25 10 Daniel Gafford 4-6 0-0 2-4 5 0 20 Isaiah Joe 7-13 1 1 2 2 1 1 0 1 2 3 2 5 7 5 0 Jalen Harris 3-7 0-1 0-2 28 Mason Jones 0 0 Desi Sills 1-1 0-0 0-0 0 1 1 0 0 10 K. Embery-Simpson 1-4 20 1-5 0-0 Gabe Osabuohien 0-0 0-0 5-7 0 1 5 0 0 0 10 0-0 0 0 Ethan Henderson 0-0 1-1 0 Reggie Chaney 5-7 0-0 1-2 4 11 1 1 1 0 20 Team 13-22 87 16 19 9 200 32-67 10-26 Totals 17 33 28

2nd half: 20-35 FG % 1st Half: 12-32 37.5% 57.1% Game: 32-67 47.8% Deadball 3FG % 1st Half: 4-13 FT % 1st Half: 6-11 2nd half: 2nd half: 46.2% 63.6%

Tennessee 106 • 15-1, 4-0 SEC

			Total	3-Ptr		Re	boun	ds .							
ни	Player		FG-FGA	FG-FGA	FT-FTA	Off	Def	Tot	PF	TP	Α	TO	Blk	Stl	Min
02	Williams, Grant	f	2-7	0-1	14-14	2	5	7	2	18	4	3	1	0	33
11	Alexander, Kyle	f	4-6	0-0	4-5	3	2	5	4	12	0	3	0	2	26
00	Bone, Jordan	g	2-10	0-1	4-4	1	1	2	1	8	8	2	0	2	30
05	Schofield, Admiral	g	7-11	3-4	0-0	2	3	5	2	17	2	4	0	0	24
35	Pons, Yves	g	0-2	0-2	1-2	1	1	2	0	1	0	0	0	0	21
01	Turner, Lamonte		6-8	3-4	6-6	0	2	2	3	21	2	2	0	1	19
10	Fulkerson, John		2-4	0-0	3-4	1	3	4	2	7	2	2	2	3	17
13	Johnson, Jalen		0-0	0-0	0-0	0	0	0	0	0	0	0	0	0	2
15	Walker, Derrick		1-1	0-0	1-2	1	1	2	0	3	0	0	0	0	3
23	Bowden, Jordan		6-7	5-6	2-2	0	1	1	3	19	1	1	0	1	24
34	Jancek, Brock		0-1	0-0	0-0	0	0	0	0	0	0	0	0	0	1
	Team					1	3	4							
	Totals		30-57	11-18	35-39	12	22	34	17	106	19	17	3	9	200
	FG % 1st Half: 15-30 50.0% 3FG % 1st Half: 5-8 62.5%						30-57 11-18		2.6%						Deadball ebounds

2nd half: 15-16

FG % 1st Half: 5-8 62.5% FT % 1st Half: 20-23 87.0% Officials: Joe Lindsay, Chuck Jones, Bart Leno Technical fouls: Arkansas-TEAM. Tennessee-None Attendance: 19282

Score by periods	1st	2nd	Total
Arkansas	34	53	87
Tennessee	55	51	106

Last FG - AR 2nd-00:01, UT 2nd-00:15. Largest lead - AR None, UT by 30 2nd-07:51. AR led for 00:00. UT led for 39:43. Game was tied for 00:17.

Score tied - 0 times. Lead changed - 0 times.

GAME 17 Arkansas at #18 Ole Miss

Jan. 19, 2019 • Oxford, Miss. - The Pavilion • SEC Network

Arkansas 67	• 10-7, 1-4 SEC

			Total	3-Ptr		Re	boun	ds							
##	Player		FG-FGA	FG-FGA	FT-FTA	Off	Def	Tot	PF	TP	Α	TO	Blk	Stl	Min
10	Daniel Gafford	f	2-6	0-0	5-6	0	10	10	2	9	1	5	2	1	31
35	Reggie Chaney	f	2-3	0-0	0-0	1	0	1	2	4	0	0	0	0	12
01	Isaiah Joe	g	4-11	3-9	0-0	2	3	5	0	11	1	0	0	0	33
05	Jalen Harris	g	1-4	1-3	0-0	1	5	6	1	3	7	4	0	1	30
13	Mason Jones	g	1-10	0-6	3-4	1	1	2	2	5	2	1	1	2	31
00	Desi Sills		0-0	0-0	2-2	0	0	0	1	2	0	3	0	0	7
02	Adrio Bailey		2-4	0-0	0-0	1	1	2	2	4	2	0	0	0	10
11	K. Embery-Simpson		5-8	2-5	4-5	1	0	1	1	16	0	0	0	1	20
22	Gabe Osabuohien		5-9	0-0	3-4	2	1	3	4	13	1	4	0	1	26
	Team					1	0	1							
	Totals		22-55	6-23	17-21	10	21	31	15	67	14	17	3	6	200

2nd half: 11-30 36.7% Game: 22-55 40.0% FG % 1st Half: 11-25 44.0% Deadball 2nd naii. __ 2nd half: 3-14 3FG % 1st Half: 33.3% 21.4% Game: 6-23 26.1% Rebounds 0,1 FT % 1st Half: 10-13 76.9% 2nd half: 87.5% Game: 17-21 81.0%

Ole Miss 84 • 14-3, 4-1 SEC

	•														
			Total	3-Ptr		. Re	boun	ds .							
##	Player		FG-FGA	FG-FGA	FT-FTA	Off	Def	Tot	PF	TP	Α	TO	Blk	Stl	Min
00	Hinson,Blake	1	1-5	0-3	1-2	0	4	4	3	3	1	3	0	0	19
13	Olejniczak, Dominik	(5-7	0-0	3-3	1	4	5	2	13	1	1	2	0	22
03	Davis,Terence	8	6-11	2-5	4-5	2	7	9	4	18	7	3	0	5	32
04	Tyree,Breein	8	7-15	2-7	6-6	2	2	4	1	22	2	2	1	3	36
20	Davis, D.C.	8	3-5	0-1	1-1	1	1	2	2	7	4	0	0	1	27
01	Naylor,Zach		0-0	0-0	0-0	0	1	1	0	0	0	0	0	0	2
02	Shuler, Devontae		1-6	1-3	0-0	0	2	2	1	3	3	3	0	2	25
12	Stevens, Bruce		6-7	2-3	0-0	3	4	7	2	14	1	0	0	1	18
14	Buffen, KJ		2-8	0-0	0-0	2	2	4	3	4	0	1	0	1	19
	Team					2	0	2							
	Totals		31-64	7-22	15-17	13	27	40	18	84	19	13	3	13	200
	FG % 1st Half: 18-35						31-64		8.4%						Deadball
	3FG % 1st Half: 3-11					me:	7-22		1.8%						Rebounds
	FT % 1st Half: 7-8	87.5%	2nd half:	8-9 88	.9% Ga	me:	15-17	8	8.2%						U

3FG % 1st Half: 3-11 27.3% 2nd half: FT % 1st Half: 7-8 87.5% 2nd half: Officials: Doug Shows, Tony Greene, R.B. Clyburn Technical fouls: Arkansas-None. Ole Miss-None. Attendance: 9500

Score by periods	1st	2nd	Total
Arkansas	35	32	67
Ole Miss	46	38	84

Last EG - AR 2nd-00:07, OM 2nd-00:16. Largest lead - AR None, OM by 19 2nd-02:00. AR led for 00:00. OM led for 39:20. Game was tied for 00:40.

Poin	In ts Paint	Off T/O	2nd Chance	Fast Break	Bench
AR	28	18	15	0	35
OM	44	22	17	9	21

Score tied - 0 times

GAME 18 Arkansas vs. Missouri

2019 • Fayetteville, Ark. - Bud Walton Arena • SEC Network

Mi	ssouri 60 • 10-7, 1-4 SE	c														
				Total	3-Ptr		Re	boun	ds							
nn	Player			FG-FGA	FG-FGA	FT-FTA	Off	Def	Tot	PF	TP	Α	TO	Blk	Stl	Min
23	TILMON, Jeremiah		f	4-5	0-0	1-3	2	3	5	5	9	2	4	0	0	27
24	PURYEAR, Kevin		f	2-8	1-5	2-2	1	3	4	1	7	0	1	0	0	26
04	PICKETT, Javon		g	0-1	0-1	0-0	0	0	0	1	0	0	2	0	0	10
13	SMITH, Mark		g	8-14	6-11	0-0	0	7	7	2	22	0	2	0	1	37
15	GEIST, Jordan		g	2-6	1-4	2-3	1	5	6	1	7	4	5	0	0	35
00	WATSON, Torrence			0-0	0-0	2-2	0	0	0	2	2	0	2	0	0	8
01	PINSON, Xavier			2-4	1-2	3-4	0	2	2	1	8	2	4	0	0	21
02	SANTOS, K.J.			0-1	0-0	0-1	0	4	4	2	0	0	1	0	0	20
03	SUGGS, Ronnie			1-3	1-2	2-2	0	1	1	2	5	0	2	0	0	12
14	NIKKO, Reed			0-0	0-0	0-0	0	0	0	4	0	1	0	0	1	4
	Team						0	1	1				1			
	Totals			19-42	10-25	12-17	4	26	30	21	60	9	24	0	2	200
	FG % 1st Half: 12-27	44.4%	21	nd half: 7	-15 46	.7% Ga	me:	19-42	4	5.2%						Deadball
	3FG % 1st Half: 5-15	33.3%	21	nd half: 5	-10 50	.0% Ga	me:	10-25	4	10.0%					F	Rebounds
	FT % 1st Half: 5-6	83.3%	21	nd half: 7	-11 63	.6% Ga	ame:	12-17	7	0.6%						2,3

Δrkansas 72 • 11-7, 2-4 SEC

			Total	3-Ptr		Re	boun	ds							
nn	Player		FG-FGA	FG-FGA	FT-FTA	Off	Def	Tot	PF	TP	Α	TO	Blk	Stl	Min
02	Adrio Bailey	f	0-2	0-0	1-2	0	0	0	2	1	0	0	0	0	8
10	Daniel Gafford	f	6-9	0-0	1-5	4	6	10	0	13	1	0	0	2	35
01	Isaiah Joe	g	8-13	7-12	0-0	0	1	1	2	23	2	2	0	3	33
05	Jalen Harris	g	3-7	0-2	4-4	0	2	2	3	10	6	0	0	3	32
13	Mason Jones	g	2-10	2-8	0-0	0	4	4	3	6	1	5	0	1	26
00	Desi Sills		3-5	0-0	2-3	2	1	3	3	8	1	3	0	1	20
11	K. Embery-Simpson		1-4	1-2	2-2	0	1	1	0	5	2	1	0	0	14
22	Gabe Osabuohien		0-2	0-1	0-0	0	2	2	3	0	1	1	0	1	9
35	Reggie Chaney		3-7	0-0	0-0	2	4	6	4	6	4	1	0	2	23
	Team					0	0	0				1			
	Totals		26-59	10-25	10-16	8	21	29	20	72	18	14	0	13	200
	FG % 1st Half: 12-32	37.5% 2	nd half: 14	I-27 51.	.9% Ga	me:	26-59	4	14.1%						Deadball

3FG % 1st Half: 3-12 FT % 1st Half: 5-8 25.0% 2nd half: 7-13 Game: 10-25 Game: 10-16 62.5% 2nd half: 5-8

Officials: Anthony Jordan Ted Valentine Patrick Evans Officials: Antrony Jordan, Ted Valentine, Patrick Technical fouls: Missouri-None. Arkansas-None. Attendance: 13881 Tickets Scanned: 7,198 Fouled out: Missouri #23, Tilmon (3:32 2H)

Last FG - MIZ 2nd-05:04, AR 2nd-02:28. Largest lead - MIZ by 13 1st-11:12, AR by 12 2nd-01:26. MIZ led for 20:13. AR led for 19:21. Game was tied for

Score tied - 0 times. Lead changed - 5 times.

GAME 19 Arkansas at #13 Texas Tech

Jan. 23, 2019 • Lubbock, Texas - United Supermarkets Arena • ESPN2

Arkansas 64 • 11-8

			Total	3-Ptr		Re	bound	ds .							
##	Player		FG-FGA	FG-FGA	FT-FTA	Off	Def	Tot	PF	TP	Α	TO	Blk	Stl	Min
01	Isaiah Joe		1-6	0-5	3-3	0	0	0	2	5	1	1	0	2	29
02	Adrio Bailey		3-4	0-0	2-4	0	2	2	0	8	1	1	0	2	24
05	Jalen Harris		4-12	1-3	2-2	0	1	1	2	11	2	3	1	3	34
10	Daniel Gafford		7-7	0-0	2-5	2	3	5	3	16	0	2	1	0	26
13	Mason Jones		3-8	2-6	3-4	0	3	3	5	11	1	0	0	1	27
00	Desi Sills		0-1	0-1	1-2	0	2	2	1	1	0	2	0	0	8
11	K. Embery-Simpson		1-5	0-3	3-4	0	1	1	3	5	1	1	0	2	26
22	Gabe Osabuohien		1-3	1-1	0-0	1	1	2	1	3	0	3	0	0	14
35	Reggie Chaney		1-2	0-0	2-2	2	1	3	3	4	0	2	0	0	12
	Team					4	4	8				2			
	Totals		21-48	4-19	18-26	9	18	27	20	64	6	17	2	10	200
	FG % 1st Half: 11-27	40.7% 2	nd half: 1	0-21 47	.6% Ga	me:	21-48	4	3.8%					[Deadball
	3FG % 1st Half: 3-10	30.0% 2	nd half:	1-9 11	.1% Ga	me:	4-19	2	1.1%					R	ebounds
	FT % 1st Half: 8-9	88.9% 2	nd half: 1	0-17 58	.8% Ga	me:	18-26	6	9.2%						7

Texas Tech 67 • 16-4

			rotar	3-Ptr		ке	poun	as							
##	Player		FG-FGA	FG-FGA	FT-FTA	Off	Def	Tot	PF	TP	Α	TO	Blk	Stl	Min
11	Owens,Tariq		1-1	0-0	0-0	1	2	3	5	2	2	1	3	0	21
13	Mooney,Matt		4-8	1-2	3-4	2	1	3	0	12	2	5	0	0	29
23	Culver,Jarrett		5-12	4-5	1-4	0	3	3	3	15	4	4	0	3	36
25	Moretti,Davide		6-9	3-6	6-7	1	1	2	4	21	2	1	0	1	32
32	Odiase,Norense		1-1	0-0	0-0	1	6	7	4	2	1	4	1	0	23
00	Edwards,Kyler		2-5	0-1	3-4	0	2	2	1	7	1	2	0	1	16
01	Francis, Brandone		2-5	1-3	0-0	0	2	2	2	5	1	1	0	0	29
03	Corprew,Deshawn		1-2	1-2	0-0	0	2	2	2	3	1	0	0	0	13
24	Benson, Avery		0-0	0-0	0-0	0	0	0	0	0	0	0	0	0	1
	Team					1	0	1				3			
	Totals		22-43	10-19	13-19	6	19	25	21	67	14	21	4	5	200
	FG % 1st Half: 11-20	55.0% 2	nd half: 11	l-23 47.	8% Ga	me:	22-43	5	51.2%						Deadball

Game: 13-19

Score tied - 5 times. Lead changed - 6 times.

Officials: Ray Natili, Darron George, Marques Pettigrew Technical fouls: Arkansas-None, Texas Tech-None Attendance: 14290

FT % 1st Half: 3-6

Score by periods	1st	2nd	Total
Arkansas	33	31	64
Texas Tech	30	37	67

50.0%

2nd half: 10-13

Last FG - AR 2nd-00:01, TTU 2nd-07:41. Largest lead - AR by 3 1st-00:01, TTU by 12 2nd-08:28. AR led for 01:37. TTU led for 35:54. Game was tied for 02:29.

	FG-FGA	FG-FGA	FT-FTA	Off	Def	Tot	PF	TP	Α	то	Blk	Stl	Min
*	1-6	0-5	3-3	0	0	0	2	5	1	1	0	2	29
	3-4	0-0	2-4	0	2	2	0	8	1	1	0	2	24
	4-12	1-3	2-2	0	1	1	2	11	2	3	1	3	34
	7-7	0-0	2-5	2	3	5	3	16	0	2	1	0	26
	3-8	2-6	3-4	0	3	3	5	11	1	0	0	1	27
	0-1	0-1	1-2	0	2	2	1	1	0	2	0	0	8
	1-5	0-3	3-4	0	1	1	3	5	1	1	0	2	26
	1-3	1-1	0-0	1	1	2	1	3	0	3	0	0	14
	1-2	0-0	2-2	2	1	3	3	4	0	2	0	0	12
				4	4	8				2			
	21-48	4-19	18-26	9	18	27	20	64	6	17	2	10	200
21	nd half: 10	1-21 47.	6% Ga	me:	21-48	4	3.8%						Deadhall

2nd half:	10-21	47.6%	Game:	21-48	43.8%	Deadba
2nd half:	1-9	11.1%	Game:	4-19	21.1%	Reboun
2nd half:	10-17	58.8%	Game:	18-26	69.2%	7

GAME 20 Arkansas vs. Georgia

Jan. 29, 2019 • Fayetteville, Ark. - Bud Walton Arena • ESPNU

			Total	3-Ptr		Re	boun	ds .							
u	Player		FG-FGA	FG-FGA	FT-FTA	Off	Def	Tot	PF	TP	Α	TO	Blk	Stl	Min
3	WILRIDGE, E'TORRION	f	0-8	0-1	2-2	6	4	10	2	2	3	0	0	1	30
0	HAMMONDS, RAYSHAUN	f	3-13	1-4	1-2	5	8	13	5	8	2	2	1	0	31
3	CLAXTON, NICOLAS	f	3-7	1-2	7-10	2	5	7	4	14	2	4	2	0	29
0	JACKSON II, WILLIAM	g	4-11	2-5	1-2	2	2	4	4	11	2	2	0	1	35
14	CRUMP, TYREE	g	3-13	3-11	0-0	2	1	3	4	9	0	0	0	0	28
)1	HIGHTOWER, TESHAUN		0-2	0-0	0-0	0	2	2	2	0	0	4	0	0	12
1	HARRISON, CHRISTIAN		0-0	0-0	0-0	0	1	1	1	0	2	2	0	0	6
14	FAGAN, TYE		0-0	0-0	0-0	0	2	2	0	0	0	0	0	0	4
25	NGUMEZI, AMANZE		0-2	0-1	2-2	1	0	1	2	2	0	0	1	0	3
34	OGBEIDE, DEREK		6-9	0-0	2-11	2	6	8	2	14	1	2	0	0	20
43	SARGIUNAS, IGNAS		0-0	0-0	0-0	0	0	0	0	0	0	0	0	0	2
	Team					3	2	5							
	Totals		19-65	7-24	15-29	23	33	56	26	60	12	16	4	2	200

FG % 1st Half: 8-26 30.8% 2nd half: 11-39 2nd half: 5-16 3FG % 1st Half: 25.0% 31.3% Game: 29.2% FT % 1st Half: 11-20 55.0% 2nd half: 4-9 44.4% Game: 15-29 51.7%

Arkansas 70 • 12-8, 3-4 SEC

Min
16
22
21
33
32
18
16
16
1
25
200

FG % 1st Half: 11-32 3FG % 1st Half: 2-11 FT % 1st Half: 7-8 34.4% 2nd half: 14-29 18.2% 2nd half: 3-10 87.5% 2nd half: 8-14 48.3% Game: 25-61

Officials: Ron Groover, Pat Adams, Steven Anderson Technical fouls: Georgia-None. Arkansas-None. Attendance: 13970 Tickets Scanned: 6738

Fouled Out: Georgia, #20, Hammonds (0:45.9, 2H) 1st 2nd Total 29 31 60 31 39 70 Score by periods Georgia

Last FG - UGA 2nd-00:49, AR 2nd-02:08. Largest lead - UGA by 9 1st-15:31, AR by 10 2nd-00:15. UGA led for 18:12. AR led for 18:09. Game was tied for 03:39.

Points UGA AR	In Paint 24 34	Off T/O 7 16	2nd Chance 17 5	Fast Break 5 8	Benci 16 12
		re tied - 7 d change	times. d - 7 times.		

Deadball



GAME 21 Arkansas at #19 LSU

Feb. 2, 2019 • Baton Rouge, La. - Pete Maravich Assembly Center • SEC Network

Arkansas 90 • 13-8 (4-4)

			Total	3-Ptr		Re	boun	ds							
##	Player		FG-FGA	FG-FGA	FT-FTA	Off	Def	Tot	PF	TP	Α	TO	Blk	Stl	Min
02	Adrio Bailey		f 1-4	1-1	2-2	0	1	1	4	5	0	2	0	2	22
10	Daniel Gafford		f 11-15	0-0	1-2	4	4	8	5	23	0	4	2	2	32
01	Isaiah Joe		g 6-13	4-8	2-3	0	3	3	2	18	2	1	0	1	34
05	Jalen Harris		g 5-7	1-3	0-0	0	1	1	5	11	5	2	0	1	24
13	Mason Jones		g 3-8	2-5	2-4	0	1	1	1	10	5	1	0	1	32
00	Desi Sills		0-0	0-0	0-0	0	1	1	2	0	1	2	0	0	8
11	K. Embery-Simpson		6-9	4-6	0-0	0	2	2	1	16	0	2	0	0	22
22	Gabe Osabuohien		1-2	1-1	0-0	0	3	3	5	3	6	1	0	1	16
35	Reggie Chaney		2-2	0-0	0-0	0	0	0	4	4	1	1	1	0	10
	Team					0	0	0				2			
	Totals		35-60	13-24	7-11	4	16	20	29	90	20	18	3	8	200
	FG % 1st Half: 19-30	63.3%	2nd half:	16-30 53	.3% Ga	me:	35-60	5	8.3%					1	Deadball
	3FG % 1st Half: 6-11	54.5%					13-24		4.2%					R	Rebounds
	FT % 1st Half: 1-1	100.0%	2nd half:	6-10 60	.0% Ga	me:	7-11	6	3.6%						0

LSU 89 • 17-4 (7-1)

			Total	3-Ptr		Re	boun	ds							
##	Player		FG-FGA	FG-FGA	FT-FTA	Off	Def	Tot	PF	TP	Α	TO	Blk	Stl	Min
00	REID, Naz	f	5-9	1-3	8-9	2	8	10	4	19	2	5	0	1	33
11	BIGBY-WILLIAMS, K.	f	4-5	0-0	2-4	4	0	4	1	10	1	1	0	0	17
03	WATERS, Tremont	g	3-12	1-6	5-6	0	8	8	1	12	6	5	0	2	34
04	MAYS, Skylar	g	5-12	2-7	5-5	0	2	2	3	17	1	4	1	3	37
14	TAYLOR, Marlon	g	2-3	0-0	2-2	2	1	3	4	6	0	2	2	0	18
01	SMART, Ja'vonte		5-12	1-5	7-8	1	2	3	2	18	1	1	0	2	31
22	DAYS, Darius		0-4	0-3	0-0	4	3	7	3	0	0	1	0	0	13
24	WILLIAMS, Emmitt		2-2	0-0	3-4	4	0	4	0	7	0	2	0	0	17
	Team					2	1	3							
	Totals		26-59	5-24	32-38	19	25	44	18	89	11	21	3	8	200
	FG % 1st Half: 13-27 3FG % 1st Half: 3-13 FT % 1st Half: 12-13	23.1% 2	nd half: 2	-11 18	2% Ga	me:	26-59 5-24 32-38	2	14.1% 10.8% 14.2%					-	Deadball ebounds 4

Officials: Joe Lindsay, Vladimir Voyard-Tadal, K.B. Burdett, Jr.

Technical fouls: Arkansas-None. LSU-None. Attendance: 13311

LSU

Score by periods 1st 2nd Total 45 45 **90** 41 48 **89**

	In	Off	2nd	Fast	
Points	Paint	T/O	Chance	Break	Bench
AR	32	24	6	2	23
LSU	42	21	21	4	25

Last FG - AR 2nd-00:22, LSU 2nd-03:39. Largest lead - AR by 18 2nd-13:45, LSU by 4 1st-17:03. AR led for 32:58. LSU led for 05:13. Game was tied for 01:49. Score tied - 6 times

GAME 22 Arkansas vs. Vanderbilt

Feb. 5, 2019 • Fayetteville, Ark. - Bud Walton Arena • SEC Network

Va	nderbilt 66 • 9-13, 0-9	SEC													
			Total	3-Ptr		Re	boun	ds							
##	Player		FG-FGA	FG-FGA	FT-FTA	Off	Def	Tot	PF	TP	Α	TO	Blk	Stl	Min
11	SHITTU, Simisola	f	4-7	0-0	4-5	5	3	8	3	12	2	4	1	0	27
15	BROWN, Clevon	f	3-5	0-1	0-3	2	5	7	4	6	0	0	0	1	24
24	NESMITH, Aaron	f	3-10	2-6	0-0	0	5	5	4	8	2	2	0	2	34
32	RYAN, Matt	f	1-5	1-5	3-3	0	2	2	2	6	2	1	0	0	21
00	LEE, Saben	g	3-3	2-2	3-4	0	1	1	5	11	4	3	1	0	23
01	WETZELL, Yanni		2-4	0-0	1-2	1	1	2	0	5	0	0	2	1	16
02	TOYE, Joe		6-11	4-6	2-4	2	2	4	2	18	0	2	0	1	28
03	EVANS, Maxwell		0-2	0-1	0-0	0	0	0	2	0	2	1	0	0	17
13	MOYER, Matthew		0-2	0-0	0-0	0	1	1	1	0	0	0	0	0	10
	Team					1	1	2				1			
	Totals		22-49	9-21	13-21	11	21	32	23	66	12	14	4	5	200
	FG % 1st Half: 13-25	52.0% 2	nd half: 9	-24 37	.5% Ga	me:	22-49	4	4.9%						Deadball
	3FG % 1st Half: 3-10					me:	9-21		2.9%					F	Rebounds
	FT % 1st Half: 6-9	66.7% 2	nd half: 7	-12 58	.3% Ga	me:	13-21	6	1.9%						3,2

Arkansas 69 • 14-8, 5-4 SEC

			Total	3-Ptr		Rel	bound	ls							
##	Player		FG-FGA	FG-FGA	FT-FTA	Off	Def	Tot	PF	TP	Α	TO	Blk	Stl	Min
02	Adrio Bailey	f	2-5	0-0	0-0	1	2	3	3	4	1	1	0	1	19
10	Daniel Gafford	f	9-14	0-0	10-12	2	7	9	2	28	3	2	2	0	33
01	Isaiah Joe	g	6-11	6-10	0-0	1	3	4	2	18	5	0	0	0	34
05	Jalen Harris	g	1-6	0-2	0-1	1	4	5	3	2	3	0	0	0	30
13	Mason Jones	g	2-7	1-5	2-3	0	1	1	1	7	2	2	0	1	32
00	Desi Sills		0-1	0-0	2-2	0	0	0	0	2	3	1	0	0	10
11	K. Embery-Simpson		2-5	1-2	0-0	0	1	1	1	5	0	0	0	0	14
22	Gabe Osabuohien		0-0	0-0	0-0	0	1	1	4	0	1	1	0	2	10
35	Reggie Chaney		1-2	0-0	1-2	1	1	2	1	3	0	3	0	0	18
	Team					2	1	3				1			
	Totals		23-51	8-19	15-20	8	21	29	17	69	18	11	2	4	200
	FG % 1st Half: 10-23	43.5% 2	nd half: 13	3-28 46.	4% Ga	me:	23-51	4	5.1%						Deadbal
	3FG % 1st Half: 6-13	46.2% 2	nd half:	2-6 33.	3% Ga	me:	8-19	4	2.1%						Rebound
	FT % 1st Half: 8-10	80.0% 2	nd half: 7	-10 70.	0% Ga	me:	15-20	7	5.0%						2

Officials: Doug Shows, Todd Austin, Mike Nance Attendance: 13587

Tickets Scanned: 6.347

Fouled out: Vanderbilt #0. Lee (0:08.2 2H)

Score by periods	1st	2nd	Total
Vanderbilt	35	31	66
A-I	34	25	69
Arkansas	34	35	09

Last FG - VU 2nd-00:40, AR 2nd-00:14. Largest lead - VU by 10 1st-03:57, AR by 10 2nd-10:17. VU led for 17:24. AR led for 20:12. Game was tied for 02:24.

Score tied - 4 times. Lead changed - 12 times.

AME 23 Arkansas at South Carolina

Feb. 9, 2019 • Columbia. S.C. - Colonial Life Arena • SEC Network

Arkansas 65 • 14-9, 5-5 SEC

~	unisus 05 - 14 5, 5 5 5 5															
				Total	3-Ptr		Re	boun	ds							
##	Player			FG-FGA	FG-FGA	FT-FTA	Off	Def	Tot	PF	TP	Α	TO	Blk	Stl	Min
02	Adrio Bailey		f	2-4	0-1	2-2	3	3	6	4	6	1	0	1	3	25
10	Daniel Gafford		f	4-5	0-0	0-1	2	3	5	4	8	1	2	0	2	22
01	Isaiah Joe		g	4-11	3-9	0-0	1	2	3	2	11	0	0	1	2	29
05	Jalen Harris		g	5-16	0-2	7-10	1	2	3	1	17	2	5	0	2	36
13	Mason Jones		g	4-9	3-6	4-5	0	3	3	2	15	4	5	1	2	34
00	Desi Sills			0-1	0-0	0-0	0	1	1	0	0	2	1	0	0	7
11	K. Embery-Simpson			2-6	0-3	0-0	0	1	1	2	4	0	0	0	1	15
22	Gabe Osabuohien			0-3	0-1	0-0	1	1	2	2	0	1	0	0	1	20
35	Reggie Chaney			1-2	0-0	2-2	0	3	3	1	4	0	1	1	0	12
	Team						1	1	2							
	Totals			22-57	6-22	15-20	9	20	29	18	65	11	14	4	13	200
	FG % 1st Half: 12-32	37.5%	21	nd half: 10	0-25 40	.0% Ga	me:	22-57	3	8.6%						Deadball
	3FG % 1st Half: 3-14	21.4%					me:	6-22		7.3%					-	Rebounds
	FT % 1st Half: 8-10	80.0%	21	nd half: 7	-10 70	.0% Ga	me:	15-20	7	75.0%						2

South Carolina 77 • 12-11. 7-3 SEC

			Total	3-Ptr		Re	boun	ds							
##	Player		FG-FGA	FG-FGA	FT-FTA	Off	Def	Tot	PF	TP	Α	TO	Blk	Stl	Min
21	KOTSAR, Maik	f	2-6	0-0	0-0	1	3	4	3	4	2	3	1	0	28
24	BRYANT, Keyshawn	f	7-11	1-2	2-7	1	2	3	1	17	1	5	1	2	35
30	SILVA, Chris	f	4-5	0-0	8-10	2	6	8	3	16	0	3	3	1	30
00	LAWSON, A.J.	g	8-12	4-5	4-5	1	6	7	2	24	3	4	0	0	33
04	CAMPBELL, Tre	g	1-6	1-3	1-2	0	1	1	4	4	3	1	0	0	18
02	GRAVETT, Hassani		3-6	3-4	0-0	0	5	5	3	9	3	3	0	1	31
13	HAASE, Felipe		1-2	1-1	0-0	0	5	5	1	3	3	1	0	0	20
20	FRINK, Alanzo		0-0	0-0	0-0	0	0	0	1	0	0	1	0	0	2
23	HINSON, Evan		0-0	0-0	0-0	0	0	0	1	0	0	0	0	0	3
	Team					3	0	3							
	Totals		26-48	10-15	15-24	8	28	36	19	77	15	21	5	4	200
	FG % 1st Half: 9-20						26-48		4.2%						Deadball

Officials: Pat Adams, Bart Lenox, Wil Howard Technical fouls: Arkansas-None. South Carolina-None. Attendance: 12374

FT % 1st Half: 8-14

Score by periods	1st	2nd	Total
Arkansas	35	30	65
South Carolina	31	46	77

57.1% 2nd half: 7-10

Last FG - AR 2nd-03:11, SC 2nd-00:51. Largest lead - AR by 13 2nd-15:37, SC by 12 2nd-00:41. AR led for 29:24. SC led for 07:59. Game was tied for 02:37.

Points	In Paint	Off T/O	2nd Chance	Fast Break	Bench
AR	26	25	15	10	8
SC	24	14	12	8	12

GAME 24 Arkansas at Missouri

12, 2019 • Columbia, Mo. - Mizzou Arena • ESPNU

			Total	3-Ptr		Re	boun	ds							
ı	Player		FG-FGA	FG-FGA	FT-FTA	Off	Def	Tot	PF	TP	Α	TO	Blk	Stl	Min
)1	Isaiah Joe	*	6-11	4-9	1-2	0	4	4	1	17	0	1	0	2	32
12	Adrio Bailey	*	2-4	0-2	0-0	2	0	2	3	4	2	1	0	0	14
)5	Jalen Harris	*	1-6	0-1	4-4	0	4	4	3	6	10	1	0	0	29
.0	Daniel Gafford		12-17	0-0	2-4	3	5	8	4	26	0	4	2	1	32
3	Mason Jones		3-10	1-4	5-5	1	2	3	1	12	2	1	0	0	34
00	Desi Sills		0-1	0-0	3-4	0	0	0	2	3	1	1	0	1	16
1	K. Embery-Simpson		1-3	0-2	1-2	1	1	2	1	3	0	0	0	1	18
!2	Gabe Osabuohien		3-6	0-2	1-2	1	1	2	2	7	1	1	1	0	10
35	Reggie Chaney		0-2	0-0	0-0	1	0	1	0	0	0	2	0	0	15
	Team					4	3	7							
	Totals		28-60	5-20	17-23	13	20	33	17	78	16	12	3	5	200

44.4%

Game: 5-20 Game: 17-23

75.0% Game: 14-18 77.8%

FT % 1st Half: 9-12 Missouri 79 • 12-11. 3-8 SEC

9.1%

2nd half: 8-11

			Total	3-Ptr		Re	boun	ds							
##	Player		FG-FGA	FG-FGA	FT-FTA	Off	Def	Tot	PF	TP	Α	TO	Blk	Stl	Min
00	WATSON, Torrence	*	2-5	1-4	0-0	0	2	2	2	5	1	2	0	0	26
04	PICKETT, Javon	*	1-9	1-6	0-0	0	1	1	3	3	3	2	0	0	29
15	GEIST, Jordan	*	5-14	4-12	4-6	1	4	5	0	18	2	0	0	1	35
23	TILMON, Jeremiah	*	8-11	0-0	5-6	3	2	5	3	21	0	1	3	0	30
24	PURYEAR, Kevin	*	3-5	0-0	2-2	5	3	8	4	8	4	2	0	2	20
01	PINSON, Xavier		4-9	1-2	2-2	2	7	9	3	11	3	3	0	1	30
02	SANTOS, K.J.		0-1	0-0	1-2	1	0	1	3	1	0	0	0	0	7
03	SUGGS, Ronnie		2-2	1-1	0-0	1	0	1	1	5	0	0	0	0	6
05	SMITH, Mitchell		1-1	1-1	0-0	1	1	2	2	3	1	0	1	0	7
14	NIKKO, Reed		2-4	0-0	0-0	2	1	3	1	4	0	0	0	0	10
	Team					0	2	2				1			
	Totals		28-61	9-26	14-18	16	23	39	22	79	14	11	4	4	200
	FG % 1st Half: 16-37 43.2%	21	nd half: 12	-24 50.	0% Ga	me:	28-61	4	5.9%						Deadball
	3FG % 1st Half: 6-15 40.0%	21	nd half: 3-	-11 27.	3% Ga	me:	9-26	3	4.6%					F	Rebounds

Officials: Michael Stephens, Todd Austin, Keith Kimble Technical fouls: Arkansas-None. Missouri-TILMON, Jeremiah. Attendance: 9489

L	Score by periods	1st	2nd	Total
	Arkansas	36	42	78
	Missouri	46	33	79

FT % 1st Half: 8-10 80.0% 2nd half: 6-8

Last FG - AR 2nd-00:11, MIZ 2nd-01:12. Largest lead - AR by 2 1st-19:47, MIZ by 14 1st-10:42. AR led for 00:52. MIZ led for 38:10. Game was tied for 00:58.

15 8

Score tied - 2 times. Lead changed - 1 time.

3,1



GAME 25 Arkansas vs. Mississippi State Feb. 16, 2019 • Fayetteville, Ark. - Bud Walton Arena • SEC Network

Mississippi State 77 • 18-7, 6-6 SEC

			Total	3-Ptr		Re	boun	ds							
##	Player		FG-FGA	FG-FGA	FT-FTA	Off	Def	Tot	PF	TP	Α	TO	Blk	Stl	Min
01	Reggie Perry	f	5-10	0-0	2-4	5	5	10	4	12	3	1	0	2	32
24	Abdul Ado	f	2-5	0-0	1-2	3	4	7	3	5	1	0	0	1	29
02	Lamar Peters	g	1-6	1-5	2-4	0	1	1	4	5	3	3	0	2	26
11	Q Weatherspoon	g	6-12	2-5	8-10	0	2	2	3	22	3	3	0	6	37
23	Tyson Carter	g	7-15	0-5	4-4	0	3	3	3	18	4	2	0	1	36
12	Robert Woodard II		3-6	2-4	2-2	0	4	4	2	10	1	1	1	0	24
35	Aric Holman		2-2	1-1	0-1	2	2	4	2	5	0	3	1	2	16
	Team					2	2	4							
	Totals		26-56	6-20	19-27	12	23	35	21	77	15	13	2	14	200
	FG % 1st Half: 11-25	44.0% 2	nd half: 1	5-31 48	4% Ga	me:	26-56	4	6.4%						Deadball
	3FG % 1st Half: 3-10	30.0% 2	nd half: 3	-10 30	0% Ga	me:	6-20	3	0.0%					F	Rebounds

70.6%

Game: 19-27

70.4%

3FG % 1st Half: 3-10 Arkansas 67 • 14-11, 5-7 SEC

			Total	3-Ptr		Re	boun	ds							
##	Player		FG-FGA	FG-FGA	FT-FTA	Off	Def	Tot	PF	TP	Α	TO	Blk	Stl	Min
02	Adrio Bailey		4-6	0-0	0-0	0	4	4	2	8	1	3	1	0	27
10	Daniel Gafford		2-7	0-0	4-5	4	7	11	3	8	1	3	4	2	34
01	Isaiah Joe		2-6	1-5	0-0	0	2	2	4	5	3	3	0	2	28
05	Jalen Harris		3-6	0-1	2-4	2	2	4	4	8	7	3	0	1	35
13	Mason Jones		9-18	5-11	7-9	0	2	2	3	30	2	2	0	0	32
00	Desi Sills		0-1	0-0	0-0	0	0	0	0	0	2	0	0	1	9
11	K. Embery-Simpson		1-4	1-3	0-0	0	0	0	1	3	0	1	0	1	17
22	Gabe Osabuohien		0-1	0-0	0-0	2	0	2	3	0	0	3	0	0	8
35	Reggie Chaney		1-3	0-0	3-3	0	2	2	3	5	0	2	0	0	10
	Team					1	3	4							
	Totals		22-52	7-20	16-21	9	22	31	23	67	16	20	5	7	200
	FG % 1st Half: 14-24 3FG % 1st Half: 6-10 FT % 1st Half: 4-5	58.3% 60.0% 80.0%	2nd half:	1-10 10	.0% Ga	me:	22-52 7-20 16-21	3	12.3% 35.0% 76.2%						Deadball Rebounds 3,1

Officials: Patrick Evans, Brian Shey, Darron George Technical fouls: Mississippi State-Reggie Perry. Arkansas-Reggie Chaney.
Attendance: 17022 Tickets Scanned: 11.034

3FG % 1st Half: 3-10 30.0% 2nd half: 3-10 FT % 1st Half: 7-10 70.0% 2nd half: 12-17

Score by periods	1st	2nd	Total
Mississippi State	32	45	77
Arkansas	38	29	67

Last FG - MS 2nd-01:32, AR 2nd-00:13. Largest lead - MS by 16 2nd-10:15, AR by 8 2nd-19:47. MS led for 19:15. AR led for 18:09. Game was tied for 02:36.

	In	Off	2nd	Fast	
Points	Paint	T/O	Chance	Break	Bench
MS	36	27	14	20	15
AR	22	22	9	17	8

Score tied - 5 times.

GAME 26 Arkansas at Auburn

		4.44													
Ar	kansas 56 • 14-12, 5-8 S	SEC													
			Total	3-Ptr		Re	boun	ds							
##	Player		FG-FGA	FG-FGA	FT-FTA	Off	Def	Tot	PF	TP	Α	TO	Blk	Stl	Min
02	Adrio Bailey	f	0-2	0-0	1-2	1	1	2	1	1	0	0	0	0	12
10	Daniel Gafford	f	4-5	0-0	2-5	1	7	8	3	10	0	2	1	2	27
01	Isaiah Joe	g	5-18	4-14	0-0	1	1	2	1	14	1	1	0	1	37
05	Jalen Harris	g	1-5	0-1	3-4	1	3	4	1	5	2	3	0	0	23
13	Mason Jones	g	1-9	0-6	2-2	0	3	3	0	4	1	2	0	2	20
00	Desi Sills		2-5	0-1	5-8	2	2	4	2	9	3	1	0	0	23
11	K. Embery-Simpson		1-6	0-3	0-0	1	1	2	2	2	2	2	0	0	22
22	Gabe Osabuohien		3-4	0-1	1-2	2	2	4	0	7	0	1	1	3	19
24	Ethan Henderson		0-0	0-0	0-0	0	0	0	0	0	0	0	1	0	1
35	Reggie Chaney		2-4	0-0	0-1	1	0	1	3	4	0	2	0	2	16
	Team					2	3	5				1			
	Totals		19-58	4-26	14-24	12	23	35	13	56	9	15	3	10	200
	FG % 1st Half: 8-30					ame:	19-58		32.8%						Deadball
	3FG % 1st Half: 2-13					ame:	4-26		15.4%					-	Rebounds
	FT % 1st Half: 2-6	33.3% 2	nd half: 1	12-18 6	5.7% G	ame:	14-24		8.3%						4

Feb. 20, 2019 • Auburn, Ala. - Auburn Arena • SEC Network

Auburn 79 • 18-8, 7-6 SEC

			Total	3-Ptr		Re	boun	ds _							
nn.	Player		FG-FGA	FG-FGA	FT-FTA	Off	Def	Tot	PF	TP	Α	TO	Blk	Stl	Min
04	DUNBAR, Malik	f	3-8	2-5	0-0	0	5	5	2	8	3	2	0	2	22
05	OKEKE, Chuma	f	4-8	3-5	0-0	0	4	4	1	11	5	2	3	1	29
24	MCLEMORE, Anfernee	f	5-7	2-3	1-2	2	4	6	4	13	1	2	2	0	17
01	HARPER, Jared	g	3-9	3-7	1-1	0	2	2	0	10	4	2	0	0	30
02	BROWN, Bryce	g	6-10	5-8	1-2	1	2	3	3	18	1	2	0	1	24
00	SPENCER, Horace		1-2	0-0	1-2	1	2	3	2	3	0	1	0	1	10
03	PURIFOY, Danjel		0-2	0-2	0-0	0	3	3	0	0	0	0	0	1	17
10	DOUGHTY, Samir		2-3	1-2	1-1	0	4	4	4	6	2	5	0	2	21
12	MCCORMICK, J'Von		1-2	1-1	3-6	1	1	2	3	6	0	2	0	2	12
14	COOK, Preston		0-1	0-0	0-0	1	0	1	0	0	0	0	0	0	1
20	PARKER, Myles		0-1	0-0	0-0	0	0	0	0	0	0	0	0	0	1
22	MACOY, Will		0-0	0-0	0-0	0	0	0	0	0	0	1	0	0	1
33	MAASDORP, Chase		0-0	0-0	0-0	0	0	0	0	0	0	1	0	0	1
41	BLACKSTOCK, Cole		0-0	0-0	0-0	0	0	0	1	0	0	0	0	0	1
50	WILEY, Austin		1-1	0-0	2-6	2	2	4	4	4	0	0	1	1	13
	Team					1	4	5							
	Totals		26-54	17-33	10-20	9	33	42	24	79	16	20	6	11	200
	FG % 1st Half: 14-29						26-54		8.1%						Deadball
	3FG % 1st Half: 10-19						17-33		1.5%					В	ebounds 6
	FT % 1st Half: 7-14	50.0% 21	nd half· 3	8-6 50	0% Ga	me.	10-20		O 0%						

Officials: Doug Sirmons, Chuck Jones, Mike Nance Technical fouls: Arkansas-Gabe Osabuohien. Auburn-None. Attendance: 7493

Score by periods	1st	2nd	Total		In	Off	2nd	Fast	
Arkansas	20	36	56	Points	Paint	T/O	Chance	Break	
Auburn	45	34	79	AR AU	26 18	18 24	11	10 11	

Last FG - AR 2nd-00:29, AU 2nd-01:50. Largest lead - AR None, AU by 32 2nd-15:54. AR led for 00:00. AU led for 39:50. Game was tied for 00:10.

Arkansas vs. Texas A&M

Feb. 23, 2019 • Fayetteville, Ark. - Bud Walton Arena • SEC Network

ıe	as A&IVI 8/ • 12-14, 5-9 SEC														
			Total	3-Ptr		Re	boun	ds							
пп	Player		FG-FGA	FG-FGA	FT-FTA	Off	Def	Tot	PF	TP	Α	TO	Blk	Stl	Min
01	Flagg,Savion	f	6-11	2-4	8-10	4	5	9	1	22	4	4	0	1	36
21	Mekowulu,Christian	f	2-2	0-0	0-1	2	3	5	4	4	0	3	3	0	16
11	Mitchell,Wendell	g	7-9	3-5	3-3	0	3	3	5	20	2	2	0	1	20
12	Collins,Chris	g	0-0	0-0	5-6	0	1	1	2	5	3	0	0	4	20
13	Mahan,Brandon	g	1-3	1-2	2-2	0	2	2	1	5	0	1	1	0	25
00	Chandler, Jay Jay		1-4	0-2	2-2	0	1	1	3	4	1	0	0	1	20
02	Starks,TJ		5-11	0-3	1-6	0	0	0	2	11	2	7	0	3	26
24	Walker, John		1-2	0-0	0-0	1	2	3	1	2	1	0	0	0	13
32	Nebo,Josh		5-6	0-0	4-4	2	4	6	1	14	0	1	1	0	24
	Team					3	2	5							
	Totals		28-48	6-16	25-34	12	23	35	20	87	13	18	5	10	200
	FG % 1st Half: 12-24 50.09	5 2	nd half: 16	5-24 66	.7% Ga	me:	28-48	5	8.3%						Deadball
	3FG % 1st Half: 2-9 22.29	5 2	nd half: 4	I-7 57	.1% Ga	me:	6-16	3	7.5%					R	ebounds
	FT % 1st Half: 12-16 75.09	5 2	nd half: 13	3-18 72	.2% Ga	me:	25-34	7	3.5%						3

Arkansas 80 • 14-13, 5-9 SEC

Total 3-Ptr Rebounds Rebounds Rebounds Rebounds Rebounds Rebounds Ref-FGA FG-FGA FG-FGA FT-FTA Off Def Tot PF Tot A TO Blk Ref-FGA Ref-FGA FT-FTA Off Def Tot PF Tot A TO Blk Ref-FGA Ref-FGA FT-FTA Off Def Tot PF Tot A To Blk Ref-FGA Ref-F																
Daniel Gafford				Total	3-Ptr		Re	boun	ds							
22 Gabe Osabuohien on Desi Sills f 4-4 0-0 0-1 0 0 0 4 8 2 0 0 00 Desi Sills g 3-6 1-2 0-0 1 0 1 3 7 0 2 0 0 1 3 7 0 2 0 0 1 0 1 0 1 0 1 0 1 0 1 0 0 0 0 2 2 0	##	Player		FG-FGA	FG-FGA	FT-FTA	Off	Def	Tot	PF	TP	Α	TO	Blk	Stl	Min
oo Desi Sills g 3-6 1-2 0-0 1 0 1 3 7 0 2 0 01 Isalah Joe g 5-12 2-8 8-9 0 6 6 3 20 2 2 0 05 Jalen Harris g 1-5 0-3 0-2 0 0 4 2 3 3 0 0 0 0 4 2 3 3 0 0 0 0 0 0 2 3 3 0 0 0 0 0 2 3 3 0 0 0 0 0 2 3 0 0 0 0 0 0 0 0 1 0 0 0 0 1 1 0 0 0 0 0 1 1 0 0 0 0 1 1 0 0	10	Daniel Gafford	- 1	9-14	0-0	5-7	6	7	13	1	23	0	4	3	0	29
01 Isaiah Joe g 5-12 2-8 8-9 0 6 6 6 3 2 0 2 2 0 0 0 0 4 2 3 3 0 0 2 2 0 0 0 0 0 0 0 0 0 0 0 0 0	22	Gabe Osabuohien	1	4-4	0-0	0-1	0	0	0	4	8	2	0	0	2	16
05 Jalen Harris g 1-5 0-3 0-2 0 0 0 4 2 3 3 0 02 Adrio Bailey 2-5 0-0 0-0 2 0 2 3 4 0 0 2 11 K. Embery-Simpson 1-2 1-2 0-0 0 0 0 2 3 0 1 0 0 2 3 0 1 0 0 0 2 3 0 1 0 0 0 0 0 2 3 0 1 0 0 0 0 2 3 0 1 0 0 0 0 0 0 0 0 1 1 0 0 0 0 0 1 1 0 <td>00</td> <td>Desi Sills</td> <td>8</td> <td>3-6</td> <td>1-2</td> <td>0-0</td> <td>1</td> <td>0</td> <td>1</td> <td>3</td> <td>7</td> <td>0</td> <td>2</td> <td>0</td> <td>0</td> <td>21</td>	00	Desi Sills	8	3-6	1-2	0-0	1	0	1	3	7	0	2	0	0	21
02 Adrio Bailey 2-5 0-0 0-0 2 0 2 3 4 0 0 0 1 3 4 0 0 0 2 3 0 1 0 0 0 0 0 2 3 0 1 0 0 0 0 2 3 0 1 0 0 0 0 2 1 0 0 0 0 0 2 11 4 0 0 0 0 0 0 1 1 0 0 0 0 0 1 1 0	01	Isaiah Joe	8	5-12	2-8	8-9	0	6	6	3	20	2	2	0	1	32
11 K. Embery-Simpson 1-2 1-2 0-0 0 0 0 0 2 3 0 1 0 13 Mason Jones 4-13 1-7 2-2 0 0 0 2 11 4 0 0 58 Reggie Chaney 1-2 0-0 0-0 1 1 2 2 2 2 0 0 1 Totals 30-63 5-22 15-21 11 14 25 24 80 13 12 6 FG % 1st Half: 13-30 43.3% 2nd half: 1-10 10.0% Game: 30-63 47.6% 36 % 1st Half: 4-12 33.3% 2nd half: 1-10 10.0% Game: 5-22 22.7%	05	Jalen Harris	8	1-5	0-3	0-2	0	0	0	4	2	3	3	0	0	34
13 Mason Jones 4-13 1-7 2-2 0 0 0 2 11 4 0 0 55 Reggie Chaney 1-2 0-0 0-0 1 1 2 2 2 2 2 0 1 Totals Totals 30-63 5-22 15-21 11 14 25 24 80 13 12 6 FG % 1st Half: 13-30 43.3% 2nd half: 17-33 51.5% Game: 30-63 47.6% 36G % 1st Half: 4-12 33.3% 2nd half: 1-10 10.0% Game: 5-22 22.7%	02	Adrio Bailey		2-5	0-0	0-0	2	0	2	3	4	0	0	2	1	19
Team 1-2 0-0 0-0 1 1 2 2 2 2 0 1 1 2 2 2 2 0 1 1 2 2 2 2 0 1 1 2 2 2 2 0 1 1 2 2 2 2 0 1 1 2 2 2 2 2 0 1 2 2 2 2 2 2 2 2 2	11	K. Embery-Simpson		1-2	1-2	0-0	0	0	0	2	3	0	1	0	0	9
Team 30-63 5-22 15-21 11 04 25 24 80 13 12 6 F6% 1st Half: 13-30 43.3% 2nd half: 17-33 51.5% Game: 30-63 47.6% 3F6% 1st Half: 4-12 33.3% 2nd half: 1-10 10.0% Game: 5-22 22.7%	13	Mason Jones		4-13	1-7	2-2	0	0	0	2	11	4	0	0	0	26
Totals 30-63 5-22 15-21 11 14 25 24 80 13 12 6 FG % 1st Half: 13-30 43.3% 2nd half: 17-33 51.5% Game: 30-63 47.6% 316 % 1st Half: 4-12 33.3% 2nd half: 1-10 10.0% Game: 5-22 22.7%	35	Reggie Chaney		1-2	0-0	0-0	1	1	2	2	2	2	0	1	1	14
FG % 1st Half: 13-30 43.3% 2nd half: 17-33 51.5% Game: 30-63 47.6% 3FG % 1st Half: 4-12 33.3% 2nd half: 1-10 10.0% Game: 5-22 22.7%		Team					1	0	1							
3FG % 1st Half: 4-12 33.3% 2nd half: 1-10 10.0% Game: 5-22 22.7%		Totals		30-63	5-22	15-21	11	14	25	24	80	13	12	6	5	200
117/0 13CHail. 7 12 30:370 Ella Hail. 6 3 60:370 Gallie. 13 21 71:470			33.3%	2nd half: 1	-10 10	0% Ga	me:		2	2.7%						Deadball Rebounds 5

Officials: Patrick Evans, Brian Shey, Vladimir Voyard-Tadal Technical fouls: Texas A&M-None. Arkansas-None. Attendance: 16108 Tickets Scanned: 9,180 Fouled out: TAMU #11, Mitchell (1:03 2H)

Score by periods	1st	2nd	Total
Texas A&M	38	49	87
Arkansas	37	43	80

Last FG - TAMU 2nd-01:50, AR 2nd-00:07. Largest lead - TAMU by 11 2nd-02:28, AR by 6 1st-13:50. TAMU led for 25:17. AR led for 12:56. Game was tied for 01:47.

Znd Fast Chance Break 16 10 11 4 31 20

Score tied - 3 times. Lead changed - 7 times.



ST TIME AN ARKANSAS PLAYER...

• SCORING •

Scored 25 Points: 26 by Daniel Gafford at Missouri (02/12/19) Scored 30 Points: 30 by Mason JOnes vs. Mississippi State (02/16/19)

Scored 40 Points: 43 by Todd Day at LSU (01/11/92)

Scored 50 Points: 51 by Rotnei Clarke vs. Alcorn State (11/13/09) RECORD: 51 by Rotnei Clarke vs. Alcorn State (11/13/09)

• FIELD GOALS MADE •

Made 15 Field Goals: 15 (15-21) by Rotnei Clarke vs. Alcorn State (11/13/09) Made 20 Field Goals: 20 (2-30) by Dean Tolson vs. Texas A&M (03/02/74) RECORD: 20 (20-30) by Dean Tolson vs. Texas A&M (03/02/74)

FIELD GOALS ATTEMPTED •

Attempted 20 Field Goals: 20 (10-20) by Jaylen Barford vs. Georgia (01/23/18) Attempted 25 Field Goals: 26 (9-26) by Courtney Fortson at Mississippi State (01/14/10) RECORD: 30 (20-30) by Dean Tolson vs. Texas A&M (03/02/74)

FIELD GOAL PERCENTAGE

Shot 100% FG (Min. 7 att): Daniel Gafford (7-7) at Texas Tech (01/26/19) RECORD (min 8 att): 100% 8x - Best: Daryll Saulsberry (10-10) 1975

• 3-POINTERS MADE •

Made 7 3-pointers: 7 (7-12) by Isaiah Joe vs. Missouri (01/23/19) Made 10 3-pointers: 10 (10-13) by Isaiah Joe vs. FIU (12/01/18) Made 11-Plus 3-pointers: 13 (13-17) by Rotnei Clarke vs. Alcorn State (11/13/09)

RECORD: 13 (13-17) by Rotnei Clarke vs. Alcorn State (11/13/09) (SEC record)

3-POINTERS ATTEMPTED •

Attempted 15 3-Pointers: 17 (13-17) by Rotnei Clarke vs. ETSU (11/27/09) Attempted 20 3-Pointers: 24 (10-24) by Pat Bradley vs. North Texas (12/30/98) RECORD: 24 (10-24) by Pat Bradley vs. North Texas (12/30/98) (SEC record)

• FREE THROWS MADE •

Made 10 Free Throws: 10 (10-12) by Daniel Gafford vs. Vanderbilt (02/05/19) Made 15 Free Throws: 17 (17-22) by Corliss Williamson vs. Ole Miss (02/18/95) Made 20 Plus Free Throws: 22 (22-24) by Martin Terry vs. Texas A&M (01/22/72) RECORD: 22 (22-24) by Martin Terry vs. Texas A&M (01/22/72)

• FREE THROWS ATTEMPTED •

Attempted 15 Free Throws: 15 (7-15) by Marshawn Powell vs. Vanderbilt (03/14/13) Attempted 20 Free Throws: 22 (17-22) by Corliss Williamson vs. Ole Miss (02/18/95) Attempted 24 Plus Free Throws: 24 (22-24) by Martin Terry vs. Texas A&M (01/22/72) RECORD: 24 (22-24) by Martin Terry vs. Texas A&M (01/22/72)

• FREE THROW PERCENTAGE •

Shot 100% FT (min 10 att): 14-14 by Daryl Macon vs. Texas (12/17/16) RECORD (min. 11 att): 8x - Best Tommy Boyer (18-18) in 1963

• REBOUNDS •

Grabbed 10-14 Rebounds: 13 by Daniel Gafford vs. Texas A&M (02/23/19)

Grabbed 15-29 Rebounds: 15 by Bobby Portis vs. Mississippi State (02/07/15) Grabbed 20-Plus Rebounds: 23 by Nick Davis vs. Jackson State (11/21/97) RECORD: 23 by Nick Davis vs. Jackson State (11/21/97)

- Grabbed 10 Offensive Rebounds: 10 by Bobby Portis vs. LSU (03/07/15)
- Grabbed 10 Defensive Rebounds: 10 by Daniel Gafford vs. Ole Miss (01/19/19)

• ASSISTS •

Had 10 Assists: 10 by Jalen Harris at Missouri (02/12/19)

Had 15 Assists: 15 by Dontell Jefferson vs. Portland State (11/18/05) RECORD: 15 by Dontell Jefferson vs. Portland State (11/18/05)

STEALS •

Had 5 Steals: 5 by Isaiah Joe vs. Austin Peay (12/28/18)

Had 6-7 Steals: 6 by Jabril Durham vs. Mississippi State (01/09/16) Had 8-9 Steals: 9 by Robert Shepard at Arizona (12/06/92)

RECORD: 9 by Robert Shepard at Arizona (12/06/92)

BLOCKED SHOTS

Had 5 Blocks: 5 by Reggie Chaney vs. Georgia (01/29/19) Had 6-9 Blocks: 7 by Daniel Gafford vs. Auburn (02/27/18)

Had 10 Blocks: 10 by Steven Hill vs. Texas State (12/06/05)

RECORD: 10 by Steven Hill vs. Texas St. (12/06/05) & Oliver Miller vs. Texas (02/04/90)

• TURNOVERS •

Committed 5-9 Turnovers: 6 by Daniel Gafford vs. UC Davis (11/12/18) Committed 10 Plus Turnovers: 10 by Courtney Fortson at South Carolina (02/21/09)

• MINUTES PLAYED •

Played 38 Minutes: Mason Jones vs. LSU (01/12/19) Played 39 Minutes; Jalen Harris (OT) vs. Texas (11/09/18)

Played 40 Minutes (Regulation): Julysses Nobles vs. Louisville (11/17/09)

Played 40 Minutes (OT): Dusty Hannahs (OT) vs. Texas Tech (01/30/16)

Played 45 Plus Minutes: 47 by BJ Young vs. Auburn (01/16/13)

MISCELLANEOUS

Scored 20 Or More Points In Back-To-Back Games: Daniel Gafford 23 at LSU (02/02/19) and 28 vs. Vanderbilt (02/05/19)

Scored 20 or More Points in Five-Plus Consecutive Games: (7) by Daryl Macon

20, 25, 22, 20, 22, 25, 21 (01/18/18 to 02/10/19)

Scored 20 or More Points in 10-Plus Consecutive Games: (11) by Todd Day 20, 23, 26, 26, 22, 31, 23, 21, 27, 21, 20 (12/01/90 to 01/12/91)

Scored 30 or More Points in Back-To-Back Games: Jannero Pargo 35 vs. Florida (01/26/02) and 33 at Alabama (01/30/02)

Most Points in Back-To-Back Games: 82 by Martin Terry 35 at TCU (02/20/73) and 47 vs. SMU (02/24/73)

Consecutive Free Throws Made: 48 by Ricky Medlock (20 gms; 12/21/74 to 03/04/75) Double-Double: Pts/Rebs: Daniel Gafford (13 & 10) vs. Missouri (01/23/19)

Double-Double: Pts/Assists: Jalen Harris (11 & 10) vs. UTSA (12/15/18)

Two Players with Double-Double in Same Game: vs. UTSA (12/15/18) Daniel Gafford (13 pts, 14 rebs) and Jalen Harris (11 pts, 10 assists)

Had 5-Plus Assists in 5-Plus Consecutive Games: (6) by Jalen Harris 11, 6, 10, 12, 7, 10 (11/21/81 thru 12/15/18)

Had 10 or More Assists in Back-to-Back Games: Jalen Harris

10 vs. FIU (12/01/18) and 12 at Colorado State (12/05/18) Three-Plus Players with 5-Plus Assists in a Game: vs. Montana State (11/21/18)

Jalen Harris (11), Isaiah Joe (5) and Desi Sills (5)

Had 5 or More Steals in Back-to-Back Games: Ronnie Brewer 5 vs. Western Illinois (01/01/06) and 5 vs. Mississippi State (01/07/06)

LAST TIME AN OPPONENT PLAYER...

SCORING •

Scored 25 Points: 27 by Naz Reid vs. LSU (01/12/19)

Scored 30 Points: 31 by Prentiss Nixon vs. Colorado State (01/20/17)

Scored 40 Points: 45 by Jodie Meeks vs. Kentucky (02/14/09) Scored 50 Points: 56 by Oscar Robertson vs. Cincinnati (03/15/58) **(on record)**

FIELD GOALS MADE

Made 15 Field Goals: 17 (17-24) by Jodie Meeks vs. Kentucky (02/14/09) Made 20 Field Goals: 21 by Oscar Robertson vs. Cincinnati (03/15/58) (on record)

FIELD GOALS ATTEMPTED •

Attempted 20 Field Goals: 20 (10-20) by Tyler Hall vs. Montana State (11/21/18) Attempted 25 Field Goals: 28 (11-28) by Devan Downey vs. South Carolina (02/17/10)

• FIELD GOAL PERCENTAGE •

Shot 100% FG (Min. 7 att): Adam Wing (8-8) vs. Evansville (12/08/15)

3-POINTERS MADE

Made 7 3-pointers: 7 (7-15) by Tyler Hall vs. Montana State (11/21/18) Made 10 3-pointers: 10 (10-19) by Lance Weems at Auburn (01/06/96)

• 3-POINTERS ATTEMPTED •

Attempted 15 3-pointers: 15 (7-15) by Tyler Hall vs. Montana State (11/21/18) Attempted 20 3-pointers: 22 (5-22) by Jeff Fryer vs. Loyola Marymount (03/16/89)

FREE THROWS MADE

Made 10 Free Throws: 11 (11-12) by Kevaughn Allen vs. Florida (01/09/19) Made 15 Free Throws: 17 (17-19) by Mike Boynton vs. South Carolina (03/11/04)

FREE THROWS ATTEMPTED •

Attempted 15 Free Throws: 17 (11-17) by Tyler Davis vs. Texas A&M (02/17/18) Attempted 20 Free Throws: 24 (18-24) by Frank Williams vs. Illinois (12/08/01)

• FREE THROW PERCENTAGE •

Shot 100% FT (min 10 att): 14-14 by Grant Williams at Tennessee (01/15/19)

REBOUNDS •

Grabbed 10-14 Rebounds: 10 by Reggie Perry vs. Mississippi State (02/16/19) Grabbed 15-19 Rebounds: 15 by Savion Flagg at Texas A&M (01/05/19)

Grabbed 20 Rebounds: 20 by Antonio McDvess vs. Alabama (03/11/95)

• Grabbed 10 Offensive Rebounds: 11 by Tyler Davis at Texas A&M (01/30/18)

• Grabbed 10 Defensive Rebounds: 10 by Kevin Roach II vs. Texas (11/09/18)

ASSISTS •

Had 10 Assists: 11 by Tremont Waters vs. LSU (01/12/19)

Had 13 Assists: 13 by Chuck Evans at Mississippi State (01/27/93) (on record)

• STEALS •

Had 5 Steals: 6 by Quinndary Weatherspoon vs. Mississippi State (02/16/19) Had 8 Steals: 8 by Terry Conerway vs. Texas State (12/21/02)

BLOCKED SHOTS

Had 5 Blocks: 5 by James Banks III vs. Georiga Tech (12/19/18) Had 6-9 Blocks: 7 by Stefan Moody at Ole Miss (02/13/16)

Had 10 Plus Blocks: 10 by P.J. Roberson vs. Grambling State (11/26/11)

TURNOVERS

Committed 5-9 Turnovers: 5 by Tremont Waters & Naz Reid at LSU (02/02/19) Committed 10 Plus Turnovers: 12 by Devin Gibson vs. UTSA (12/12/07)

AST TIME ARKANSAS HIGHS...

• SCORING •

Scored 100 Points: 104 vs. Oral Roberts (12/19/17) Scored 120-Plus Points: 121 vs. FIU (12/01/18) Scored 50 Points in 1st Half: 58 vs. FIU (12/01/18) Scored 50 Points in 2nd Half: 53 at Tennessee (01/15/19) Scored 60 or More Points in a Half: 63 (2nd) vs. FIU (12/01/18)

Scored 70 or More Points in a Half: 71 (1st) vs. Alcorn (11/13/09)

Scored 80 or More Points in a Half: 88 (2nd) vs. U.S. International (12/09/89)

• FIELD GOALS MADE •

Made 30 Field Goals: 35 (35-60) at LSU (02/02/19) Made 40 Field Goals: 42 (42-69) vs. FIU (12/01/18) Made 50 Field Goals: 57 (57-99) vs. Troy (12/10/96) RECORD: 68 (68-101) vs. U.S. International (12/09/89)

• FIELD GOALS ATTEMPTED •

Attempted 70 Field Goals: 73 (38-73) at Colorado State (12/05/18) Attempted 80 Field Goals: 83 (34-83) vs. Iona (11/30/14)

Attempted 90 Field Goals: 99 (57-99) vs. Troy (12/10/96) Attempted 100 Field Goals: 101 (68-101) vs. US International (12/09/89)

RECORD: 101 (68-101) vs. U.S. International (12/09/89)

• FIELD GOALS PERCENTAGE •

Shot 60% FG: 60.9 (42-69) vs. FIU (12/01/18)

Shot 70% or Better FG: 72.7 (32-44) vs. Alabama State (12/21/83)

RECORD: 79.4 (27-34) vs. Texas Tech (1979)

• 3-POINTERS MADE •

Made 15 3-pointers: 16 (16-24) vs. Mississippi State (01/09/16) Made 20 3-pointers: 21 (21-37) vs. Troy (12/10/96) RECORD: 21 (21-37) vs. Troy (12/10/96)

• 3-POINTERS ATTEMPTED •

Attempted 25 3-pointers: 26 (4-26) at Auburn (02/20/19) Attempted 30 3-pointers: 33 (10-33) at Texas A&M (01/05/19) Attempted 35 3-pointers: 35 (11-35) vs. Montana State (11/21/18)

RECORD: 54 (19-54) vs. North Texas (12/30/98)

• 3-POINT PERCENTAGE •

Shot 50% 3PT FG (min. 15 att): 54.2 (13-24) at LSU (02/02/19) Shot 60% or Better 3PT FG (min. 15 att): 66.7 (16-24) vs. Mississippi State (01/09/16) RECORD (min. 15 att): 66.7 (16-24) vs. Mississippi State (01/09/16)

• FREE THROWS MADE •

Made 20 Free Throws: 28 (28-40) vs. Texas State (12/22/18) Made 30 Free Throws: 34 (34-46) vs. UT Arlington (11/23/18) Made 40 Free Throws: 41 (41-49) at Kentucky (01/25/92)

RECORD: 48 (48-53) vs. Ole Miss (01/17/04)

• FREE THROW ATTEMPTS •

Attempted 40 Free Throws: 46 (34-46) vs. UT Arlington (11/23/18) Attempted 50 Free Throws: 53 (35-53) vs. Northeastern Illinois (11/16/97)

Attempted 60 Free Throws: 65 vs. TCU (1955) RECORD: 65 vs. TCU (1955)

• FREE THROW PERCENTAGE •

Shot 80% FT (min. 10 att): .810 (17-21) at Ole Miss (01/19/19) Shot 90% or Better FT (min. 10 att): 93.5 (39-31) vs. Texas (12/17/16)

RECORD (min 10 att): 100 3x - Best 16-16 at Kentucky (02/27/14)

REBOUNDS •

Grabbed 40 Rebounds: 47 at Texas A&M (01/05/19) Grabbed 50 Rebounds: 50 vs. FIU (12/01/18) Grabbed 55-Plus Rebounds: 55 vs. Utah Valley (01/03/15)

RECORD: 77 vs. Jackson State (01/22/02)

ASSISTS •

Had 25 Assists: 29 vs. Montana State (11/21/18)

Had 30 Assists: 32 vs. Jackson State (11/22/96) Had 40 Assists: 40 vs. Troy (12/10/96)

RECORD: 47 vs. U.S. International (12/09/89)

• STEALS •

Had 15 Steals: 15 vs Auburn (02/17/16)

Had 20 Steals: 24 vs. Maryland-Eastern Shore (01/02/01) Had 25 Steals: 26 vs. Louisiana-Monroe (11/25/00)

RECORD: 26 vs. Louisiana-Monroe (11/25/00)

• BLOCKED SHOTS •

Had 10 Blocks: 14 vs. Georgia (01/29/19) - school record vs SEC opp Had 15 Blocks: 15 vs. South Alabama (12/30/91)

RECORD: 18 vs. Missouri (12/05/95)

MOST TURNOVERS

Had 20 Turnovers: 20 vs. Mississippi State (02/16/19)

Had 25 Turnovers: 25 at South Carolina (02/21/09) Had 30 Turnovers: 31 vs. Alcorn State (12/02/95)

RECORD: 32 vs. Providence (11/16/07)

• FOULS •

Committed 15 Fouls: 18 at South Carolina (02/09/19) Committed 20 Fouls: 24 vs. Texas A&M (02/23/19) Committed 25 Fouls: 29 at LSU (02/02/19) Committed 30 Fouls: 31 at Kentucky (01/07/17)

RECORD: 38 vs. Missouri (12/04/61)

LAST TIME ARKANSAS LOWS...

Held to 40-45 Points: 43 at Florida (01/22/11) Held to 46-49 Points: 46 at Mississippi State (02/09/16)

Held to 50-55 Points: 51 vs. Florida (01/19/19) Held to 56-59 Points: 56 at Auburn (02/20/19)

Held to 19 Points or Less in a Half: 18 (1st half) vs. Vanderbilt (02/07/17)

• FIELD GOALS •

Held to Below 20 Field Goals Made: 15 (15-50) vs. Florida (01/19/19)

• FIELD GOAL PERCENTAGE •

Held to 20-29% FG: 27.9 (17-61) vs. South Carolina (02/03/15) Held to 30-35% FG: .300 (15-50) vs. Florida (01/09/19)

• 3-POINTERS •

Held to 1-4 3-PT FG Made: 4 (4-26) at Auburn (02/20/19)

Held to 5-10 3-PT FG Made: 7 (7-20) vs. Mississippi State (02/16/19)

Attempted Single-Digit 3-pointers: 8 (3-8) at LSU (02/03/18)

• 3-POINT PERCENTAGE •

Shot 10% or Worse 3PT FG: 10.0 (1-10) at Mississippi State (02/09/16) Shot 11-19% 3PT FG: 15.4 (4-26) at Auburn (02/20/19)

• FREE THROWS •

Made Single Digit Free Throws: 7 (7-11) at LSU (02/02/19)

Attempted Single Digit Free Throws: 9 (7-9) vs. Georgia Tech (12/19/18)

• FREE THROW PERCENTAGE •

Shot 40-49% FT: 40.0 (6-15) at Florida (01/17/18) Shot Below 40% FT: 26.7 (4-15) at Texas A&M (01/09/13)

• REBOUNDING •

Had 19 or Fewer Rebounds: 19 at Missouri (03/05/13) Had 20-25 Rebounds: 25 vs. Texas A&M (02/23/19)

• ASSISTS •

Held to Single Digit Assists: 6 at Texas Tech (01/26/19)

• STEALS •

Had No Steals: None on record

Had 1 Steal: 1 vs. Florida (03/09/18)

Had 2-4 Steals: 3 at Texas A&M (01/05/19)

BLOCKED SHOTS

Had No Blocked Shots: 0 vs. Missouri (1/23/19)

• FEWEST TURNOVERS •

Had 1-4 Turnovers: 4 vs. Georgia (01/29/19)

Had 5-10 Turnovers: 7 vs. Western Kentucky (12/08/18)

FOULS •

Had Single Digit Fouls: 9 vs. LSU (02/17/07)

ARKANSAS MISCELLANEOUS...

Played in an OT game:	01/12/19 vs LSU	L, 94-88 (OT)
Played in a 20T game:	01/23/18 at Georgia	W, 80-77 (2 OT)
Played in a 30T game:	02/09/80 vs. Houston	L, 90-84 (3 OT)
Beat AP team ranked 21-25: Beat AP team ranked 16-20: Beat AP team ranked 11-15: Beat AP team ranked 6-9: Beat AP team ranked 2-5: Beat AP team ranked #1: Beat AP Top 25 team on road: Beat AP Top 10 team on road:	03/09/18 vs. #23 Florida (SEC) 02/02/19 at #19 LSU 02/27/18 vs. #14 Auburn 12/30/17 vs. #9 Tennessee 01/27/16 vs. #5 Texas A&M 02/12/84 vs. #1 North Carolina (PB) 02/02/19 at #19 LSU 02/09/94 at #4 Kentucky	W, 80-72 W, 90-89 W, 91-82 W, 95-93 (OT) W, 74-71 W, 65-64 W, 90-89 W, 90-82



AST TIME AN OPPONENT HIGHS...

SCORING •

Scored 100 Points: 106 at Tennessee (01/15/19)

Scored 110 Points: 117 at Ole Miss (12/10/73

Scored 50 Points in 1st Half: 55 at Tennessee (01/15/19) Scored 50 Points in 2nd Half: 51 at Tennessee (01/15/19) Scored 60 or More Points in a Half: 60 (1st half) vs. Alabama (0228/96)

• FIELD GOALS MADE •

Made 30 Field Goals: 31 (31-64) by Ole Miss (01/19/19)

Made 40 Field Goals: 40 (40-68) by Texas (01/05/10) Made 45 Field Goals: 45 (45-80) vs. Pittsburgh (12/29/86)

• FIELD GOALS ATTEMPTED •

Attempted 70 Field Goals: 71 (32-71) by Tennessee (12/30/17) Attempted 80 Field Goals: 83 (31-83) by FIU (12/01/018)

• FIELD GOAL PERCENTAGE •

Shot 60% FG: 61.1 (15-23) vs. Auburn (02/17/16)

Shot 65% FG: 67.7 (4-65) vs. North Carolina (03/23/08) Shot 69% FG: 69.8 (37-53) at Auburn (01/14/95)

• 3-POINTERS MADE •

Made 15 3-pointers: 15 (15-30) at LSU (02/03/18)

Made 17 3-pointers: 17 (17-33) at Auburn (02/20/19)

• 3-POINTERS ATTEMPTED •

Attempted 25 3-pointers: 26 (9-26) at Missouri (02/12/19) Attempted 30 3-pointers: 33 (17-33) at Auburn (02/20/19)

Attempted 35 3-pointers: 37 (6-37) by FIU (12/01/18)

3-POINT PERCENTAGE

Shot 50% 3PT FG (min 15 att): 51.5 (17-33) at Auburn (02/20/19)

Shot 60% or Better 3PT FG (min 15 att): 62.7 (10-15) at South Carolina (02/09/19)

• FREE THROWS •

Made 20 Free Throws: 26 (26-28) vs. Georgia (03/04/17) Made 30 Free Throws: 32 (32-38) at LSU (02/02/19) Made 40 Free Throws: 40 (40-50) vs. UMass (11/25/94)

• FREE THROW ATTEMPTS •

Attempted 35 Free Throws: 38 (32-38) at LSU (02/02/19)

Attempted 40 Free Throws: 40 (24-40) at Mississippi State (01/02/18) Attempted 50 Free Throws: 50 (39-50) vs. South Carolina (03/11/04)

• FREE THROW PERCENTAGE •

Shot 80% FT (min. 10 att): .882 (15-17) at Ole Miss (01/19/19)

Shot 90% or Better FT (min. 10 att): 91.2 (31-34) vs. Auburn (02/27/18)

REBOUNDING

Grabbed 40 Rebounds: 44 at LSU (02/02/19)

Grabbed 50 Rebounds: 50 at LSU (02/11/17)

Grabbed 55-Plus Rebounds: 56 vs. Georgia (01/29/19)

• ASSISTS •

Had 25 Assists: 25 vs. Louisville (11/17/09)

Had 30 Assists: 30 at UAB (01/27/90)

• STEALS •

Had 15 Steals: 15 at LSU (02/24/10)

Had 18 Steals: 18 vs. Alcorn State (12/02/95)

• BLOCKED SHOTS •

Had 10 Blocks: 10 at Tennessee (01/22/14)

Had 13 Blocks: 13 at Mississippi State (01/14/10)

• MOST TURNOVERS •

Had 20 Turnovers: 21 at LSU (02/02/19)

Had 25 Turnovers: 27 vs. Oral Roberts (12/19/17)

Had 30 Turnovers: 30 vs. Louisiana-Monroe (12/31/04)

• FOULS •

Committed 10-14 Fouls: 11 at LSU (02/02/19)

Committed 15-19 Fouls: 19 at South Carolina (02/09/19) Committed 20-29 Fouls: 20 vs. Texas A&M (02/23/19)

Committed 30-44 Fouls: 34 vs. UT Arlington (11/23/18) Committed 45 Fouls: 36 vs. Centenary (12/04/82)

LAST TIME AN OPPONENT LOWS

SCORING •

Held to 30-39 Points: 33 vs. Vanderbilt (01/12/13)

Held to 40-45 Points: 41 by Mississippi State (02/07/15)

Held to 46-49 Points: 46 by Utah Valley (01/03/15)

Held to 50-55 Points: 54 vs. Vanderbilt (02/10/18) Held to 56-59 Points: 57 vs. Florida (01/09/19)

Held to 19 Points or Less in a Half: 11 vs. Vanderbilt (01/12/13)

FIELD GOAL PERCENTAGE

Held to 21% or Worse FG: 20.97 (13-62) vs. Jackson State (11/22/02)

Held to 20-29% FG: 29.2 (19-65) vs. Georgia (01/29/19) Held to 30-35% FG: 31.0 (18-58) vs. Florida (01/09/19)

• 3-POINTERS •

Did not Make a 3-pointer: 0 (0-10) by Mississippi State (02/07/15)

Held to 1-4 3-PT FG Made: 4 (4-25) vs. Austin Peay (12/28/18) Held to 5-10 3-PT FG Made: 6 (6-16) vs. Texas A&M (02/23/19)

• 3-POINT PERCENTAGE •

Shot 10% or Worse 3PT FG: 7.1 (1-14) vs. Northwestern State (12/29/12)

Shot 11-19% 3PT FG: 16.0 (4-25) vs. Austin Peay (12/28/18)

• FREE THROWS •

Made 1-5 Free Throws: 3 (3-7) vs. Oral Roberts (12/19/17)

Made 6-9 Free Throws: 8 (8-21) vs. Texas State (12/22/18)

FREE THROW ATTEMPTS

Attempted Single Digit Free Throws: 7 (3-7) vs. Oral Roberts (12/19/17)

• FREE THROW PERCENTAGE •

Shot 40-49% FT: 47.4 (9-19) vs. Auburn (02/17/16)

Shot Below 40% FT: 38.1 (8-21) vs. Texas State (12/22/18)

REBOUNDING

Had 19 or Fewer Rebounds: 19 vs, Missouri-Kansas City (12/02/06)

Had 20-25 Rebounds: 25 at Texas Tech (01/26/19)

• ASSISTS •

Held to Single Digit Assists: 8 vs. UTSA (12/15/18)

STEALS •

Had No Steals: 0 by North Texas (01/03/04)

Had 1 Steal: 1 at Florida (01/17/18

Had 2-4 Steals: 4 at South Carolina (02/09/19)

BLOCKED SHOTS

Had No Blocked Shots: 0 vs. Missouri (01/23/19)

• FEWEST TURNOVERS •

Had Single Digit Turnovers: 8 at Texas A&M (01/05/19)

FOULS

Had Single Digit Fouls: 8 at Michigan (12/08/12)

ONE /

25th Anniversary 1994 NATIONAL CHAMPIONSH








Record: 31-3, 14-2 SEC **NCAA CHAMPION SEC CHAMPION**









	1993-94 KAZU	KBACKS
3	Alex Dillard	Bessemer, Ala.
12	Clint McDaniel	Tulsa, Okla.
13	John Engskov	Berryville, Ark.
14	Corey Beck	Memphis, Tenn.
15	Dwight Stewart	Memphis, Tenn.
22	Davor Rimac	Zagreb, Croatia
23	Ken Biley	Pine Bluff, Ark.
24	Ray Biggers	Houston, Texas
30	Scotty Thurman	Ruston, La.
31	Roger Crawford	Birmingham, Ala.
33	Lee Wilson	Waco, Texas
34	Corliss Williamson	Russellville, Ark.
35	Reggie Merritt	Little Rock, Ark.
40	Elmer Martin	Memphis, Tenn.
44	Darnell Robinson	Oakland, Calif.
	Nolan Richardson	Head Coach
	Nolan Richardson III	Assistant Coach
	Mike Anderson	Assistant Coach
	Brad Dunn	Assistant Coach
	Wayne Stehlik	Dir. of Operations
	Dave England	Athletic Trainer

