

RAZU

Jeri Thorpe | Associate Communications Director P: 479-283-3344 | E: ithorpe@uark.edu | ArkansasRazorbacks.com

2018-19 ARKANSAS WOMEN'S BASKETBALL

THE SCHEDULE | 17-13, 6-10 SEC

Jan. 13 Vanderbilt* SECN+ W, 83 Jan. 21 at Tennessee* SECN W, 80 Jan. 24 Alabama* (We Back Pat) SECN+ W, 7 Jan. 27 at Florida* SECN+ W, 83 rv-Jan. 31 Georgia* SECN+ L, 80 rv-Feb. 3 #16 South Carolina* SECN L, 81	
Nov. 1 East Central Univ. (Exh.) 7 p.m. W, 101 Nov. 9 Northwestern St. (Elem. Day) SECN+ W, 96 Nov. 14 at UT Arlington ESPN+ W, 66 Nov. 18 No. 22 Arizona State SECN L, 85 Nov. 23 vs. Tennessee State-! 7:30 p.m. W, 75 Nov. 24 vs. Pittsburgh-! 7:30 p.m. W, 69 Nov. 25 vs. Wisconsin-! 7:30 p.m. W, 69 Nov. 28 Oral Roberts SECN+ W, 7 Dec. 2 at No. 23 lowa State# 2 p.m. L, 9 Dec. 3 at Abliene Christian SCDN W, 80 Dec. 4 Tennessee Tech SECN+ W, 71 Dec. 8 at Abliene Christian SCDN W, 80 Dec. 16 Prairie View A&M SECN+ W, 71 Dec. 18 Nebraska SECN+ W, 72 Dec. 30 Jackson State SECN+ W, 73 Jan. 3 #7/6 Mississippi State* SECN J, 73 Jan. 1	5-53
Nov. 14 at UT Arlington ESPN+ W, 66 Nov. 18 No. 22 Arizona State SECN L, 85 Nov. 23 vs. Tennessee State-! 7:30 p.m. W, 79 Nov. 24 vs. Pittsburgh-! 7:30 p.m. L, 61 Nov. 25 vs. Wisconsin-! 7:30 p.m. W, 65 Nov. 28 Oral Roberts SECN+ W, 70 Dec. 2 at No. 23 lowa State# 2 p.m. L, 9 Dec. 4 Tennessee Tech SECN+ W, 65 Dec. 8 at Abilene Christian SCDN W, 80 Dec. 16 Prairie View A&M SECN+ W, 74 Dec. 18 Nebraska SECN+ W, 74 Dec. 30 Jackson State SECN+ W, 76 Jan. 3 #7/6 Mississispipi State* SECN L, 7 Jan. 6 at Ole Miss* SECN W, 85 Jan. 10 at Missouri* SECN+ W, 85 Jan. 21 at Tennessee* SECN W, 85 Jan. 24 Alabama* (We Bac	-46
Nov. 18 No. 22 Arizona State SECN L, 85 Nov. 23 vs. Tennessee State-! 7:30 p.m. W, 79 Nov. 24 vs. Pittsburgh-! 7:30 p.m. L, 61 Nov. 25 vs. Wisconsin-! 7:30 p.m. L, 69 Nov. 28 Oral Roberts SECN+ W, 79 Dec. 2 at No. 23 lowa State# 2 p.m. L, 99 Dec. 4 Tennessee Tech SECN+ W, 65 Dec. 8 at Abilene Christian SCDN W, 80 Dec. 16 Prairie View A&M SECN+ W, 74 Dec. 18 Nebraska SECN+ W, 74 Dec. 20 at Tulsa CST W, 65 Dec. 30 Jackson State SECN+ W, 75 Jan. 3 #7/6 Mississispipi State* SECN L, 93 Jan. 6 at Ole Miss* SECN W, 83 Jan. 13 Vanderbilt* SECN+ W, 83 Jan. 24 Alabama* (We Back Pat) SECN+ W, 7 Jan. 27 at Florida* <td>3-53</td>	3-53
Nov. 23 vs. Tennessee State-! 7:30 p.m. W, 75 Nov. 24 vs. Pittsburgh-! 7:30 p.m. L, 61 Nov. 25 vs. Wisconsin-! 7:30 p.m. W, 69 Nov. 28 Oral Roberts SECN+ W, 75 Dec. 2 at No. 23 lowa State# 2 p.m. L, 99 Dec. 4 Tennessee Tech SECN+ W, 69 Dec. 8 at Abilene Christian SCDN W, 80 Dec. 16 Prairie View A&M SECN+ W, 71 Dec. 18 Nebraska SECN+ W, 74 Dec. 30 Jackson State SECN+ W, 76 Jan. 3 #7/6 Mississippi State* SECN L, 93 Jan. 6 at Ole Miss* SECN W, 85 Jan. 10 at Missouri* SECN+ L, 7 Jan. 21 at Tennessee* SECN W, 84 Jan. 21 at Tennessee* SECN+ W, 76 Jan. 24 Alabama* (We Back Pat) SECN+ W, 75 Jan. 24 Alabama* (We Bac	-65
Nov. 23 vs. Tennessee State-! 7:30 p.m. W, 75 Nov. 24 vs. Pittsburgh-! 7:30 p.m. L, 61 Nov. 25 vs. Wisconsin-! 7:30 p.m. W, 69 Nov. 28 Oral Roberts SECN+ W, 75 Dec. 2 at No. 23 lowa State# 2 p.m. L, 99 Dec. 4 Tennessee Tech SECN+ W, 69 Dec. 8 at Abilene Christian SCDN W, 80 Dec. 16 Prairie View A&M SECN+ W, 71 Dec. 18 Nebraska SECN+ W, 74 Dec. 30 Jackson State SECN+ W, 76 Jan. 3 #7/6 Mississippi State* SECN L, 93 Jan. 6 at Ole Miss* SECN W, 85 Jan. 10 at Missouri* SECN+ L, 7 Jan. 21 at Tennessee* SECN W, 84 Jan. 21 at Tennessee* SECN+ W, 76 Jan. 24 Alabama* (We Back Pat) SECN+ W, 75 Jan. 24 Alabama* (We Bac	-83
Nov. 25 vs. Wisconsin-! 7:30 p.m. W, 69 Nov. 28 Oral Roberts SECN+ W, 7 Dec. 2 at No. 23 lowa State# 2 p.m. L, 9 Dec. 4 Tennessee Tech SECN+ W, 80 Dec. 8 at Abilene Christian SCDN W, 80 Dec. 16 Prairie View A&M SECN+ W, 76 Dec. 18 Nebraska SECN+ W, 84 Dec. 20 at Tulsa CST W, 69 Dec. 30 Jackson State SECN+ W, 76 Jan. 3 #7/6 Mississispipi State* SECN L, 93 Jan. 10 at Missouri* SECN+ L, 7 Jan. 10 at Missouri* SECN+ L, 7 Jan. 21 at Tennessee* SECN+ W, 83 Jan. 24 Alabama* (We Back Pat) SECN+ W, 76 Jan. 24 Alabama* (We Back Pat) SECN+ W, 76 Jan. 21 at Florida* SECN+ W, 83 Ty-Jan. 31 Georgia* SECN	
Nov. 28 Oral Roberts SECN+ W, 7- Dec. 2 at No. 23 lowa State# 2 p.m. L, 9! Dec. 4 Tennessee Tech SECN+ W, 65 Dec. 8 at Abilene Christian SCDN W, 80 Dec. 16 Prairie View A&M SECN+ W, 74 Dec. 18 Nebraska SECN+ W, 84 Dec. 20 at Tulsa CST W, 6 Dec. 30 Jackson State SECN+ W, 76 Jan. 3 #7/6 Mississippi State* SECN L, 93 Jan. 6 at Ole Miss* SECN W, 85 Jan. 10 at Missouri* SECN+ L, 7 Jan. 21 at Tennessee* SECN+ W, 83 Jan. 21 at Jennessee* SECN+ W, 83 Jan. 24 Alabama* (We Back Pat) SECN+ W, 74 Jan. 27 at Florida* SECN+ W, 83 Tv-Jan. 31 Georgia* SECN+ W, 83 SECN+ W, 83 W, 84 W, 85 <td>-54</td>	-54
Dec. 2 at No. 23 lowa State# 2 p.m. L, 9' Dec. 4 Tennessee Tech SECN+ W, 65 Dec. 8 at Abilene Christian SCDN W, 80 Dec. 16 Prairie View A&M SECN+ W, 74 Dec. 18 Nebraska SECN+ W, 84 Dec. 20 at Tulsa CST W, 65 Dec. 30 Jackson State SECN+ W, 75 Jan. 3 #7/6 Mississispip State* SECN L, 93 Jan. 6 at Ole Miss* SECN W, 85 Jan. 13 Vanderbilt* SECN+ L, 7' Jan. 21 at Tennessee* SECN W, 83 Jan. 24 Alabama* (We Back Pat) SECN+ W, 7 Jan. 23 at Florida* SECN+ W, 83 Tv-Jan. 31 Georgia* SECN+ L, 8 V-Feb. 3 #16 South Carolina* SECN L, 8	-68
Dec. 4 Tennessee Tech SECN+ W, 65 Dec. 8 at Abilene Christian SCDN W, 80 Dec. 16 Prairie View A&M SECN+ W, 71 Dec. 18 Nebraska SECN+ W, 84 Dec. 20 at Tulsa CST W, 65 Dec. 30 Jackson State SECN+ W, 76 Jan. 3 #7/6 Mississippi State* SECN L, 93 Jan. 6 at Ole Miss* SECN W, 85 Jan. 10 at Missouri* SECN+ L, 7' Jan. 13 Vanderbilt* SECN+ W, 83 Jan. 21 at Tennessee* SECN+ W, 76 Jan. 24 Alabama* (We Back Pat) SECN+ W, 72 Jan. 24 Alabama* (We Back Pat) SECN+ W, 73 Jan. 21 at Florida* SECN+ W, 85 Vr-Jan. 31 Georgia* SECN+ W, 85 Vr-Feb. 3 #16 South Carolina* SECN L, 86	4-61
Dec. 8 at Abilene Christian SCDN W, 80 Dec. 16 Prairie View A&M SECN+ W, 71 Dec. 18 Nebraska SECN+ W, 84 Dec. 20 at Tulsa CST W, 66 Dec. 30 Jackson State SECN+ W, 76 Jan. 3 #7/6 Mississippi State* SECN U, 93 Jan. 6 at Ole Miss* SECN W, 85 Jan. 10 at Missouri* SECN+ L, 7' Jan. 13 Vanderbilt* SECN+ W, 85 Jan. 21 at Tennessee* SECN W, 86 Jan. 24 Alabama* (We Back Pat) SECN+ W, 76 Jan. 24 Alabama* (We Back Pat) SECN+ W, 83 rv-Jan. 31 Georgia* SECN+ L, 80 rv-Feb. 3 #16 South Carolina* SECN L, 80	I-82
Dec. 16 Prairie View A&M SECN+ W, 71 Dec. 18 Nebraska SECN+ W, 84 Dec. 20 at Tulsa CST W, 6 Dec. 30 Jackson State SECN+ W, 76 Jan. 3 #7/6 Mississispipi State* SECN L, 93 Jan. 6 at Ole Miss* SECN W, 85 Jan. 10 at Missouri* SECN+ L, 7 Jan. 13 Vanderbilt* SECN+ W, 83 Jan. 21 at Tennessee* SECN W, 86 Jan. 24 Alabama* (We Back Pat) SECN+ W, 73 Jan. 24 Alabama* (We Back Pat) SECN+ W, 73 rv-Jan. 31 Georgia* SECN+ L, 80 rv-Feb. 3 #16 South Carolina* SECN L, 80	5-42
Dec. 18 Nebraska SECN+ W, 84 Dec. 20 at Tulsa CST W, 6 Dec. 30 Jackson State SECN+ W, 76 Jan. 3 #7/6 Mississippi State* SECN L, 93 Jan. 6 at Ole Miss* SECN+ L, 7 Jan. 10 at Missouri* SECN+ L, 7 Jan. 13 Vanderbilt* SECN+ W, 83 Jan. 21 at Tennessee* SECN W, 86 Jan. 24 Alabama* (We Back Pat) SECN+ W, 73 Jan. 27 at Florida* SECN+ W, 83 rv-Jan. 31 Georgia* SECN+ L, 80 rv-Feb. 3 #16 South Carolina* SECN L, 80	1-68
Dec. 20 at Tulsa CST W, 6 Dec. 30 Jackson State SECN+ W, 76 Jan. 3 #7/6 Mississispip State* SECN L, 93 Jan. 6 at Ole Miss* SECN+ W, 85 Jan. 10 at Missouri* SECN+ L, 7' Jan. 13 Vanderbilt* SECN+ W, 83 Jan. 21 at Tennessee* SECN W, 80 Jan. 24 Alabama* (We Back Pat) SECN+ W, 7' Jan. 27 at Florida* SECN+ W, 83 Tv-Jan. 31 Georgia* SECN+ L, 80 rv-Feb. 3 #16 South Carolina* SECN L, 80	-44
Dec. 30 Jackson State SECN+ W, 76 Jan. 3 #7/6 Mississippi State* SECN L, 93 Jan. 6 at Ole Miss* SECN W, 85 Jan. 10 at Missouri* SECN+ L, 7' Jan. 13 Vanderbilt* SECN+ W, 83 Jan. 21 at Tennessee* SECN W, 80 Jan. 24 Alabama* (We Back Pat) SECN+ W, 7' Jan. 27 at Florida* SECN+ W, 83 rv-Jan. 31 Georgia* SECN+ L, 80 rv-Feb. 3 #16 South Carolina* SECN L, 80	-80
Jan. 3 #7/6 Mississippi State* SECN L, 93 Jan. 6 at Ole Miss* SECN W, 85 Jan. 10 at Missouri* SECN+ L, 7' Jan. 13 Vanderbilt* SECN+ W, 83 Jan. 21 at Tennessee* SECN W, 85 Jan. 24 Alabama* (We Back Pat) SECN+ W, 7 Jan. 27 at Florida* SECN+ W, 83 rv-Jan. 31 Georgia* SECN+ L, 80 rv-Feb. 3 #16 South Carolina* SECN L, 80	I-59
Jan. 6 at Ole Miss* SECN W, 85 Jan. 10 at Missouri* SECN+ L, 7' Jan. 13 Vanderbilt* SECN+ W, 83 Jan. 21 at Tennessee* SECN W, 85 Jan. 24 Alabama* (We Back Pat) SECN+ W, 7' Jan. 27 at Florida* SECN+ W, 85 rv-Jan. 31 Georgia* SECN+ L, 80 rv-Feb. 3 #16 South Carolina* SECN L, 80	5-57
Jan. 10 at Missouri* SECN+ L, 7' Jan. 13 Vanderbilt* SECN+ W, 83' Jan. 21 at Tennessee* SECN W, 80' Jan. 24 Alabama* (We Back Pat) SECN+ W, 7' Jan. 27 at Florida* SECN+ W, 83' rv-Jan. 31 Georgia* SECN+ L, 80' rv-Feb. 3 #16 South Carolina* SECN L, 80'	-69
Jan. 13 Vanderbilt* SECN+ W, 83 Jan. 21 at Tennessee* SECN W, 80 Jan. 24 Alabama* (We Back Pat) SECN+ W, 7 Jan. 27 at Florida* SECN+ W, 83 rv-Jan. 31 Georgia* SECN+ L, 80 rv-Feb. 3 #16 South Carolina* SECN L, 81	j-55_
Jan. 21 at Tennessee* SECN W, 8C Jan. 24 Alabama* (We Back Pat) SECN+ W, 7. Jan. 27 at Florida* SECN+ W, 83 rv-Jan. 31 Georgia* SECN+ L, 80 rv-Feb. 3 #16 South Carolina* SECN L, 80	1-53
Jan. 24 Alabama* (We Back Pat) SECN+ W, 7. Jan. 27 at Florida* SECN+ W, 83 rv-Jan. 31 Georgia* SECN+ L, 80 rv-Feb. 3 #16 South Carolina* SECN L, 81	3-62
Jan. 27 at Florida* SECN+ W, 83 rv-Jan. 31 Georgia* SECN+ L, 80 rv-Feb. 3 #16 South Carolina* SECN L, 81	
rv-Jan. 31 Georgia* SECN+ L, 80 rv-Feb. 3 #16 South Carolina* SECN L, 81	
rv-Feb. 3 #16 South Carolina* SECN L, 87	3-73
Feb. 7 at LSU* SECN L. 7	
	1-34
Feb. 10 Auburn* (Play4Kay) SECN L, 75	
Feb. 17 at #17 Kentucky* SECN+ L, 61	I-59
Feb. 21 at Georgia* SECN+ L, 93	-83
Feb. 24 Ole Miss* (Senior Day) SECN W, 73	
Feb. 28 RV Missouri* SECN L, 73	
March 3 at #19 Texas A&M* SECN L, 66	
March 7 Georgia+ SECN 5 p	o.m.

!-Music City Thanksgiving Challenge, Nashville, Tenn. #-Big 12/SEC Challenge, Ames, Iowa

- +-SEC Tournament, Greenville, S.C.
- *-SEC Contest

OLLOW, WATCH & LISTEN









Broadcast: SECN (https://es.pn/2TutN7J) Talent Pam Ward & Carolyn Peck Live Scoring: http://bit.ly/2Fft4jA Razorback Sports Network from IMG (Radio)

Fayetteville - KQSM-FM-92.1 /// KYNG-AM - 1590* Fort Smith - KFPW-AM-1230 /// KHGG-AM-1580* Rogers - KURM-AM-790 /// FM-100.3 *If there are conflicts on the FM station

GAME 31 | GEORGIA (18-11, 9-7) | March 7 | Greenville, S.C. (Bon Secours Wellness Arena)

SERIES		ARKANSAS RAZORBACKS	GEORGIA LADY BULLDDOGS
Overall	5-34	PTS / GAME72.0	PTS / GAME68.1
SEC	3-18	PTS ALLOWED / GAME68.4	PTS ALLOWED / GAME 59.2
In Fayetteville	3-16	FG %	FG %
Away	2-17	FG DEFENSE %	FG DEFENSE %
Neutral	0-1	3-PT FG %	3-PT FG %
Postseason	0-0	3-PT FG DEFENSE %	3-PT FG DEFENSE %
		REB / GAME37.2	REB / GAME 39.9
		REB ALLOWED / GAME 44.2	REB ALLOWED / GAME34.8
		LEADING SCORER Dungee, 19.5	LEADING SCORER Robinson, 14.5
		LEADING REBOUNDER Williams, 6.7	LEADING REBOUNDERRobinson, 8.2
\ WOMEN'S /		LEADER IN ASSISTSMonk, 98	LEADER IN ASSISTS Cole, 192
JUURIIHIIIE			
20 TI		HEAD COACH Mike Neighbors	HEAD COACHJoni Taylor
13	-	ARKANSAS RECORD 30-31/9-23 SEC (2)	SCHOOL RECORD 81-43 (4)
		CAREER RECORD128-72 (6)	CAREER RECORD 81-43 (4)

WHAT'S GOING ON IN OUR NEIGHBORHOOD

- → Arkansas opens SEC Tournament play with Georgia. This is the third meeting between these teams this season with the Bulldogs winning both contests.
- → Arkansas enters the tournament as the No. 10 seed. It is the sixth time in program history the Razorbacks have been a 10 seed. Arkansas is 0-5 in that spot.
- → The Razorbacks are 0-3 against Georgia in the SEC Tournament. They faced each other in the first round in 1993 and 1994 and met in the semifinals in 2001.

GET IT TO DUNGEE

- → Scored double figures in 27 of 30 games ... Scored 20+ points 15 times ... Scored 30+ points three times ... Scored 41 points against Auburn. It is the second most points in a single game and an SEC game record for a Razorback.
- → Ten consecutive double figure scoring games
- → Scored 20+ points in 7 of last 10 games
- → Averaging 25.1 points per game, 5.0 rebounds per game and made 82-of-95 free throws in the last
- → Led the team in scoring in 18 games ... See a lot more about Chelsea Dungee on page 6.

JUST FYI

- → Thirteen losses Six to teams in this week's AP Top-25 and two more to teams who are receiving
- → Three one-possession losses two against ranked teams
- → Eight losses are 9 points or less four against ranked teams
- → Of the 13 losses, six are to teams with a top-30 RPI
- → Wins over Tennessee (RPI 43), Nebraska (RPI 85), UT Arlington (RPI 94) * RPI when we played

ALEXIS TOLEFREE



Jr | Conway, Ark. FG% RPG 3-PT .308 3.0



Sr | N. Little Rock, Ark. PPG FG% RPG Ast .402 2.3





Jr | Little Rock, Ark. PPG FG% RPG 10 .572 6.7



Jr | Mason, Ohio PPG FG% RPG .382 3.7





RSo | Sapulpa, Okla. PPG FG% RPG FT% 33 19.5 .387 4.5



2018-19 @RAZORBACKWBB

NUMER	ICAL					
NO.	NAME	POS	HT	CL	HOMETOWN/PREVIOUS SCHOOL	TWITTER
0	A'Tyanna Gaulden	G	5-7	RSo	Ocilla, Ga./Americus Sumter HS/Florida State	<pre>@AtyannaGaulden</pre>
1	Raven Northcross-Baker	G	5-9	Sr	Malvern, Ark./Malvern HS/Chipola College	@ravenbaker_4
2	Alexis Tolefree	G	5-8	Jr	Conway, Ark./Conway HS/Jones County JC	@a2smooth_
3	Malica Monk	G	5-5	Sr	N. Little Rock, Ark./NLR HS	@TheRealMalica
10	Kiara Williams	С	6-1	Jr	Little Rock, Ark./LR Central HS	@kiara_will22
13	Grayce Spangler	G	5-11	So	Fayetteville, Ark./Fayetteville HS	@grayce_1313
14	Jailyn Mason	PG	5-9	Jr	Mason, Ohio/William Mason HS	@UofAjbmason
20	Sydney Stout	F	6-0	Jr	Bixby, Okla./Bixby HS	@sydeny_stout_
22	Bailey Zimmerman	F	6-0	Sr	St. Vincent, Ark. /Wonderview HS	@Bailey_Ann22
23	Amber Ramirez*	G	5-9	Jr	San Antonio, Texas/Wagner HS/TCU	@yungram_
24	Taylah Thomas	F	6-1	So	Arlington, Texas/Mansfield Timberview HS	@hailtaylahh
30	Macy Weaver	F	6-3	So	Davis Junction, III./Stillman Valley HS	@macyweaver528
33	Chelsea Dungee	G	5-11	RSo	Sapulpa, Okla./Sapulpa HS/Oklahoma	@ChelseaDungee22
52	Rokia Doumbia	G	5-9	Fr	Bradenton, Fla./IMG Academy/Mali, Africa	@23RokiaDoumbia

^{*}Will redshirt due to NCAA transfer rules

COACHING STAFF			
Title	Name	Year	Alma Mater
Head Coach	Mike Neighbors	2nd Season	Arkansas, 1993
Assistant Coach	Todd Schaefer	2nd Season	Thomas More College, 1995
Assistant Coach	Lacey Goldwire	2nd Season	Oklahoma State, 2010
Assistant Coach	Pauline Love	2nd Season	Southern Miss, 2010
Director of Operations	Amber Shirey	31st Season	Arkansas, 1992
Director of Video and Scouting	Jeff Brazil	12th Season	Arkansas, 2010
Dir. of Student-Athlete Devel.	C'eira Ricketts	2nd Season	Arkansas, 2015

ELIGIBILITY	Juniors (5)	Sophomores (5)	Freshmen (1)
Seniors (3)	Alexis Tolefree	Chelsea Dungee	Rokia Doumbia
Raven Northcross-Baker	Jailyn Mason	A'Tyanna Gaulden	
Malica Monk	Amber Ramierz*	Grayce Spangler	
Bailey Zimmerman	Sydney Stout	Taylah Thomas	
•	Kiara Williams	Macy Weaver	

ALPHABETICAL

NO.	NAME	POS	HT	CL	MAJOR
52	Rokia Doumbia	G	5-9	Fr	Pre-Business
33	Chelsea Dungee	G	5-11	R-So	Communication
0	A'Tyanna Gaulden	G	5-7	R-So	Apparel Merchandise & Product Development
14	Jailyn Mason	PG	5-9	Jr	Journalism: News/Editorial
3	Malica Monk	G	5-5	Sr	Recreation & Sport Management
1	Raven Northcross-Baker	G	5-9	Sr	Criminal Justice and Sociology
23	Amber Ramirez	G	5-9	Jr	Criminal Justice
13	Grayce Spangler	G	5-11	So	Journalism: Broadcast
20	Sydney Stout	F	6-0	Jr	Marketing
24	Taylah Thomas	F	6-1	So	Nursing/Public Health
2	Alexis Tolefree	G	5-8	Jr	Sociology
30	Macy Weaver	F	6-3	So	Supply Chain Management
10	Kiara Williams	C	6-1	Jr	Communication
22	Bailey Zimmerman	F	6-0	Sr	Apparel Merchandise & Product Development

BY STATE ARKANSAS

Malica Monk	N. Little Rock
Raven Northcross-Baker	Malvern
Grayce Spangler	Fayetteville
Alexis Tolefree	Conway
Kiara Williams	Little Rock
Bailey Zimmerman	St. Vincent

GEORGIA	
A'Tyanna Gaulden	Ocilla

ILLIN	OIS
Масу	Weave

acy	weaver	Davis	Junction

Mason

OHIO Jailyn Mason

OKLAHOMA		

Cheisea Dungee	Sapulpa
Sydney Stout	Bixby

TEXAS

Amber Ramirez	San Antonio
Taylah Thomas	Arlington

AFRICA

nkia	Doumbia	Mali
UNIU	Douiliblu	Muli

FA-NETIK PRONUNCIATIONS

1 1/4	DINGINGIAL ION	•
0	A'Tyanna	AH-tee-ah-nuh
3	Malica	mal-ick-cuh
10	Kiara	key-R-uh
13	Grayce	GRACE
14	Jailyn	JAY-lyn
23	Rokia Doumbia	ro-KEY-uh
		doom-BE-uh
24	Taylah	TAI-lah



THE SOUTHEASTERN CONFERENCE

		S	EC				Over	all			
Team	W-L	Pct.	Н	Α	W-L	Pct.	Н	Α	N	Strk	RPI
Mississippi State*	15-1	.938	7-1	8-0	27-2	.931	14-1	13-1	0-0	W5	9
South Carolina	13-3	.813	6-2	7-1	21-8	.724	11-4	9-2	1-2	L1	15
Texas A&M	12-4	.750	7-2	5-2	23-6	.793	13-3	8-2	2-1	W4	18
Kentucky	11-5	.687	5-3	6-2	24-6	.800	15-3	6-3	3-0	W1	21
Missouri	10-6	.625	7-1	3-5	21-9	.700	12-3	7-5	2-1	W2	27
Auburn	9-7	.563	3-5	6-2	21-8	.724	9-5	10-3	2-0	W1	50
Georgia	9-7	.563	5-3	4-4	18-11	.621	13-3	4-7	1-1	L1	98
Tennessee	7-9	.438	3-5	4-4	18-11	.621	10-7	6-4	2-0	W1	63
LSU	7-9	.438	4-4	3-5	16-12	.571	11-6	5-6	0-0	L3	64
Arkansas	6-10	.375	3-5	3-5	17-13	.567	9-6	6-6	2-1	L2	96
Alabama	5-11	.313	3-5	2-6	13-16	.448	9-6	3-7	1-3	L1	151
Ole Miss	3-13	.187	2-6	1-7	9-21	.300	8-10	1-8	0-3	L5	214
Florida	3-13	.187	2-6	1-7	7-22	.241	6-9	1-12	0-1	W1	225
Vanderbilt	2-14	.125	1-7	1-7	7-22	.241	5-9	2-10	0-3	L1	177

ARKANSAS & GEORGIA

- → Georgia won both meetings this year with an 80-72 victory in Fayetteville and a 93-83 win in Athens.
- → Arkansas has four players who averaged double figures against the Bulldogs this year.
- → Chelsea Dungee (23.0 ppg) | Malica Monk (12.5 ppg) | A'Tyanna Gaulden (12.0 ppg) | Alexis Tolefree (11.0 ppg).
- → Arkansas has been outscored -9.0 ppg and outrebounded -12.0 rpg.
- → The Razorbacks are +5.5 on turnover margin. Arkansas has 27 miscues to Georgia's 38 turnovers.
- → The Razorbacks have more steals, 22-18.
- → Georgia has dominated the third guarter, 43-28.
- → Georgia ranks second in the SEC and fifth in DI averaging 6.0 blocks per game. They had nine blocks in the two meetings with Arkansas this season.
- → Taja Cole leads the SEC in assists, assists per game and blocked shots. Caliya Robinson is first in the conference in blocks per game.
- → Georgia ranks in the top-5 in the SEC in 11 statistical categories including ranking second in the league for assists, assists per game, blocks and blocks per game.
- → Georgia's Caliya Robinson is an All-SEC First-Team selection with Arkansas' Chelsea Dungee earning second-team honors. Robinson was also named tot he All-Defensive team.
- → Arkansas is 5-34 all-time against Georgia. The Razorbacks have lost five in a row with the most recent Arkansas victory coming in 2015 in a 54-48 win.

ARKANSAS IN THE SEC TOURNAMENT

- → 27th Appearance
- → All-Time Record: 12-26
- → Best Finish: Semifinals in 2001, 2002
- → Faced Ole Miss most with a 3-4 record | Have never played Missouri in the SEC Tournament
- → Under Mike Neighbors | 2018 def. Vanderbilt; lost to #15 Texas A&M

2019 SEC Women's Basketball Tournament March 6 - 10 • Greenville, SC Bon Secours Wellness Arena					
FIRST ROUI Wednesday 10 a.m.		SECN SECN			
SECOND RO Thursday, I 11 a.m.		SECN SECN			
5 p.m.	G5 - #10 Arkansas vs. #7 Georgia G6 - G2 winner vs. #6 Auburn	SECN SECN			
QUARTERFI Friday, Mar 11 a.m. 5 p.m.		SECN SECN SECN SECN			
SEMIFINAL: Saturday, N 4 p.m.		ESPNU ESPNU			
FINALS Sunday, Ma 1 p.m.	arch 10 G13 - G11 winner vs. G12 winner	ESPN2			
All times CENTRAL and subject to change. The second game in a session begins 25 minutes following the conclusion of previous					

	SEC Preseason hes Poll		3 SEC Preseason ia Poll
1.	Mississippi	1.	Mississippi
State		State	e
2.	South Carolina	2.	South Carolina
3.	Georgia	3.	Tennessee
4.	Tennessee	4.	Georgia
5.	Missouri	5.	Missouri
	Texas A&M	6.	Texas A&M
7.	Kentucky	7.	Kentucky
8.	Auburn	8.	Auburn
9.	LSU	9.	LSU
10.	Alabama	10.	Alabama
11.	Arkansas	11.	Arkansas
12.	Florida	12.	Florida
13.	Vanderbilt	13.	Vanderbilt
14.	Ole Miss	14.	Ole Miss

2019 SEC Women's Basketball Tournament March 6 - 10 • Greenville, S.C. • Bon Secours Wellness Arena



CONGRATS GRADUATES!

Seniors Malica Monk and Bailey Zimmerman donned a cap and gown in December as they graduated with their undergrad degrees. Monk is a rec and sport management major while Zimmerman majored in apparel merchandise and product development. Both players began graduate school in January. Raven Northcross-Baker and Sydeny Stout will graduate in May.



DUNGEE EARNS ALL-SEC HONOR

University of Arkansas redshirt sophomore Chelsea Dungee earned selection to the All-Southeastern Conference Second-Team the league office announced Tuesday. Dungee, who sat out last season after transferring to Arkansas, has led Arkansas in scoring all season. Her selection is the first All-SEC postseason honor for Arkansas since 2016 and the 23rd overall. The Sapulpa, Oklahoma, native is in the midst of a record-setting season. She enters the week averaging 19.5 points per game with 27 double figure scoring contests this year. Dungee has had 15 games with 20 or more points, two games with 30 or more points and set a program record in a conference game with a 41-point effort against Auburn.

A LOT OF OFFENSE

- → Five different players (Tolefree, Monk, Dungee, Thomas & Northcross-Baker) have led Arkansas
- → in scoring.
- ightarrow Dungee and Monk average double figures at 19.5 ppg and 13.1 ppg, respectively.
- → Both players have scored over 390 points this season with Dungee over the 580-point mark.
- → Dungee, Monk and Alexis Tolefree (292 pts) have scored 1,268 of Arkansas' 2,161 points this season. That is 58.7% of the team's offense.
- → Dungee, Monk and Tolefree have combined for 100 20+ point performances and they have 41 performances with 15 or more points.
- → Arkansas is 2-2 when Alexis Tolefree or Malica Monk score 20+, and 7-8 when Chelsea Dungee has 20 or more points in a game.

WHAT'S HE SAYIN?

Don't be alarmed if you don't understand what Head Coach Mike Neighbors is saying on the bench. He has a language all his own.

Coach Neighbors plays "Positionless Basketball". Instead of having guards, forwards and centers, he has Rabbits, Rackers, Locks and Dragons.



Rabbits run the floor and look to score quickly with a layup.



Rackers are the player with the ball - go to the rack.

Locks are the players who are trying to win the race to the corners



The Dragon is the last player down the court. Watch out for a long distance shot from this spot.

BY THE NUMBERS

- \rightarrow 13-2 when leading or tied (#16 South Carolina, #17 Kentucky) at the half.
- → Forced double digit turnovers in 29 of 30 games (Kentucky).
- → Committed 10 or fewer turnovers in 13 games.
- → Made double figure 3-point field goals in nine games ... 7-2 when making 10+ from distance.
- → 4-3 in one-possession games.
- → Twenty games with the same or more made free throws that their opponent. 13-6 when making more bonus shots than their opponents.
- → Shot 70% or better from the line in 17 games including a stretch of eight in a row (Miss State-SC). Perfect 12-for-12 against Missouri at home.
- → Double-figure steals in 12 games this season.
- → Bettered the overall and SEC win totals from a year ago.
- → Won or tied the second half in 17 games.
- → Ten games this season with 80+ points ... Only four games with 80+ points all of 2017-18.

RARE AIR

Malica Monk is one of seven players in program history to have 1000+ points, 250+ rebounds and 300+ assists for her career.

Player	Points	Rebounds	Assists
Kim Wilson (94-97)	1733	499	332
C'eira Ricketts (09-12)*	1557	666	523
Christy Smith (95-98)	1459	294	507
Malica Monk (16-pres.)	1243	285	350
Tracy Webb (84-87)	1343	388	424
Cheryl Orcholski (81-84)	1239	667	323
Amber Nicholas (89-92)*	1209	428	537
*Current staff members for	the Razor	backs	

OUR RECORD WHEN ... Overall..... Home / Away / Neutral......9-6 / 6-6 / 2-1 SEC......6-10 Home / Away 3-5 / 3-4 White Uniforms......9-6 Cardinal Uniforms......8-5 Anthracite Uniforms 0-2 LEADS/QUARTERS/HALFTIME/OT Leading after the 1st quarter Leading after the 2nd guarter/Half......12-3 Leading after the 3rd quarter.....15-1 Leading at the half, home7-2 Leading at the half, road/neutral5-2 Tied at the half, home1-0 Tied at the half, road/neutral.....-Games decided by 5 points or fewer Games decided by 10 points or fewer.....7-8 Leading with 5:00 left15-0 Leading with 2:00 left......16-0 Overtime games.....-Scoring less than 70 points..... Scoring 70-79 points......6-3 Scoring 80-89 points......6-3 Scoring 90-99 points1-0 Scoring 100+ points..... 2 Players Or Less in Double Figures3-6 3 Players in Double Figures6-3 4 Players in Double Figures6-4 5 Players in Double Figures More than 5 players in Double Figures1-0 (NSU) 1 Player Scores 20+ Points8-5 2 Players Score 20+ Points...... When shooting 50 percent or higher.....1-0 When shooting less than 50 percent16-13 REBOUNDING/TURNOVERS When outrebounding opponent When outrebounded9-13 When rebounds are even.....2-0 When grabbing 10+ offensive reb.....13-8 When forcing 15+ turnovers......16-7 When committing less than 15 turnovers......13-12 When committing 15+ turnovers4-1 Top Scorers (Includes Ties) Tolefree.....NSU, UTA, ASU, Pitt, ACU, JSU MonkUTA, UT, ALA, FLA Dungee.... TSU, WIS, ORU, ISU, TTU, NEB, TUL, MSU, OM, MUFLA, GA, SC. LSU, AU, KY, GA, OM, MU, TAMU ThomasPVAM Northcross-Baker......VU Top Rebounders (Includes Ties) Williams..... NSU, ASU, TSU, ORU, ISU, TTU, ACU, PVAM, NEB, TUL, JSU, OM, KY, GA Thomas NSU, UTA, WIS, MSU, MU, UT, FLA, GA, LSU Zimmerman Pitt, VU, OM Dungee.....MU, AU, MU, TAMU Doumbia.....VU Mason.....ALA, GA, SC Monk AU Northcross-Baker......AU

Tolefree......TAMU

 In December
 6-1

 In January
 5-3

 In February
 1-6

 In March
 0-1

In November.....

Months

GAME WINNERS

When the game is on the line, Arkansas senior Malica Monk is at her best. Monk has hit three game-winning shots in the closing seconds this season.

- → She crossed over a Tennessee defender to create separation and hit about a 12-foot jumper with 3.6 seconds remaining to give Arkansas an 80-79 win its first road win over the Volunteers since 2012 and only the second for the Razorbacks in 16 games at Thompson-Boling Arena.
- → Monk's layup with 4.7 seconds remaining completed a 15-point comeback in the Razorbacks' 69-68 win over Wisconsin on Nov. 25 during an event in Nashville, Tenn.
- → On Dec. 20 she made a layup with eight seconds remaining to give Arkansas the go-ahead points in a 61-59 win at Tulsa.
- → Tennessee's shot was the fourth game winner in Monk's career and second in an SEC game. She followed a miss with a layup at the buzzer to beat Vanderbilt 57-56 at Bud Walton Arena as a freshman three years ago.

ARKANSAS FROM DISTANCE

- → Arkansas is second in the SEC and 41st in Division I with 230 made 3-point field goals.
- → The Razorbacks are first in the conference and 13th in DI with 758 attempts.
- → Arkansas is third in the SEC and 53rd in Division I averaging 7.7 made 3-pointers a game.
- → In SEC-only games Arkansas is third the league with 123 makes, third with 405 attempts and third with 7.7 made 3-pointers in a game.
- → Arkansas has 230 3-point field goals through 30 games. They broke into the program team single season top-10 at Florida. This year's total ranks second and climbing in program history.

2017-18 2018-19
2011 10
2018-19
2000-01
2005-06
2008-09
1998-99
1997-98
2013-14
2016-17
2010-11

IN THE 4TH QUARTER ARKANSAS HAS ...

- → Outscored opponents 593-552
- → Won the fourth quarter in 18 games
- → Shot .416 from the floor
- → Committed fewer turnovers (66-121)
- → Had more steals (67-37)

A FREE SHOT

- → Arkansas is fourth in the SEC for made free throws with 409.
- → Chelsea Dungee leads the Razorbacks shooting .819 (172-210) from the line.
- → Dungee is second in the SEC in FT% at .819.
- → Dungee leads the SEC with 172 made free throws and with 210 attempts.
- → Arkansas is 40th in the NCAA and fourth in the SEC with 573 free throw attempts.
- → The Razorbacks are fourth in the SEC and 30th in the country with 409 made free throws.

UNDER 10

- → Arkansas has played 14 games to a 10 or fewer point margin.
- → The Razorbacks have won three games by a single point (UT-Arlington, Wisconsin, Tennessee). They defeated Tulsa by two and Nebraska by four.
- → Arkansas lost to No. 22 Arizona State, Auburn and at No. 17 Kentucky by one possession.
- → Arkansas lost on a neutral site to Pitt by seven points, at No. 22 lowa State by nine points, to Georgia, South Carolina by eight points and Missouri by six points.

CHASING LAST YEAR'S NUMBERS

- → Last season, Arkansas had 47 performances of 10-14 points in a game for a single player. They had 27 performances of 15-19 points; 18 times in which players scored 20-25 points and one 26+point performance.
- → This season (30 games) Arkansas has 47 10-14 point performances. They have 28 performances with 15-19 points; 17 with 20-25 points, four 26+ point and two 30+ and one 40+-point performances.

THE PATH TO A MILESTONE

- → Malica Monk became the 28th player in program history to score 1,000 career-points. She reached the milestone with a layup in the second quarter in the win over Nebraska.
- → Monk scored 110, 247 and 494 points, respectively, in each of her first three seasons.
- → Monk has 392 points as a senior through 30 games more points than she had in her first two years combined.
- → Monk has 34 made 3-point baskets this season. That is more than she had as a freshman (2) or a sophomore (7) and four shy of last year.
- → Monk has started 93 of 115 games including 86 in a row (She has missed some games with injury so the number is not consecutive).
- → She has scored in double figures in 65 games, had 14 games with 20+ points and led the team in scoring in 17 games.

1,000 POINT CLUB			
NAME (CAREER)	YR	GP	PTS
15. Lyndsay Harris (09-12)	4	123	1,347
16. India Lewis (99-03)	4	128	1,308
17. Cheryl Orcholski (80-84)	4	123	1,239
18. Malica Monk (2016-)	4	114	1,230
19. Juliet Jackson (86-90)	4	120	1,213
20. Amber Nicholas (88-92)	4	117	1,209
21. Stephanie Bloomer (91-95)	4	105	1,159
22. Amanda Holley (81-84)	3	94	1,154
23. Monica Brown (83-87)	4	103	1,145
24. Kelly Johnson (92-96)	4	113	1,109
25. Blair Savage (89-93)	4	114	1,072
Jailyn Mason (2017-)	3	90	774

A LOOK AT CHELSEA DUNGEE

- → Scored double figures in 27 of 30 games
- → Scored 20+ points 15 times
- → Scored 30+ points twice
- → Scored 41 points against Auburn. It is the second most points in a single game and an SEC game record for a Razorback.
- → Dungee's 19.5 points per game rank second all-time in a single season for a Razorback player.
- → Her 19.5 ppg average is the best since Shameka Christon's 16.7 ppg in 2001-02.

SC	ORIN	IG AVERAGE	
1.	23.1	Shelly Wallace	1988-89
2.	21.8	Shameka Christon	2003-04
3.	20.0	Delmonica DeHorney	1989-90
4.	19.8	Bettye Fiscus	1984-85
5.	19.5	Chelsea Dungee	2018-19
5.	18.7	Bettye Fiscus	1881-82
6.	18.3	Bettye Fiscus	1982-83
7.	18.2	Delmonica DeHorney	1990-91
8.	18.1	Sha Hopson	1991-92

→ Dungee's 584 points ranks fourth all-time in a single season behind Shameka Christon's 611 points. Christon holds the top three spots.

		SEASON RECORDS	
1	INTS	-	1000.00
I.		Shelly Wallace	1988-89
2.	655	Bettye Fiscus	1981-82
3.	611	Shameka Christon	2003-04
4.	584	Chelsea Dungee	2018-19
5.	583	Delmonica DeHorney	1990-91
6.	581	Delmonica DeHorney	1989-90
7.	554	Bettye Fiscus	1984-85
8.	517	Shameka Christon	2001-02
9.	502	Kimberly Wilson	1995-96
10.	501	Karyn Karlin	1997-98

→ Dungee's 167 made free throws is second and her 204 free throw attempts is fifth all-time in program history for a single season.



FR	EE T	HROWS MADE	
1.	183	Bettey Fiscus, Fr.	1981-82
2.	172	Chelsea Dungee	2018-19
3.	158	Shelly Wallace	1988-89
4.	143	Delmonica DeHorney	1989-90
5.	134	Christy Smith	1994-95
6.	132	Kelsey Brooks	2014-15
FR	REE T	HROWS ATTEMPTED	
1.	229	Bettye Fiscus, Fr.	1981-82
2.	220	Shelly Wallace	1988-89
3.	220	Shelly Wallace, Sr.	1988-89
4.	213	Delmonica DeHorney, Jr.	1989-90
5.	210	Chelsea Dungee, So.	2018-19
6.	199	Kelsey Brooks, So.	2014-15
7.	194	Shea Hnderson, Sr.	2014-15
8.	180	Delmonica DeHorney, Fr.	1987-88
9.	177	Delmonica DeHorney, Sr.	1990-91

- → Dungee has scored in double figures nine times in the first half of games, however, she averages just 7.2 ppg in the first 20 minutes. That number jumps to 12.3 ppg in the second half.
- → Dungee is solid in Arkansas' wins averaging 17.3 ppg and going 78-of-102 from the line. She has 75 rebounds and 20 assists in the 16 victories.
- → Dungee elevates her game in the losses averaging 22.3 ppg going 94-108 (.870) from the line. She has 61 rebounds and 22 assists.

Double Figure Scoring In A Season (Since 2005-06)

Games	20+	30+	Year	Consecutive
28/34	3	-	2010-11	8
27/31	2	-	2006-07	14
27/30	13	2	2018-19	10
26/32	5	-	2014-15	12
26/30	8	-	2015-16	10
25/30	7	1	2013-14	10
25/32	2	-	2008-09	8
	28/34 27/31 27/30 26/32 26/30 25/30	28/34 3 27/31 2 27/30 13 26/32 5 26/30 8 25/30 7	28/34 3 - 27/31 2 - 27/30 13 2 26/32 5 - 26/30 8 - 25/30 7 1	28/34 3 - 2010-11 27/31 2 - 2006-07 27/30 13 2 2018-19 26/32 5 - 2014-15 26/30 8 - 2015-16 25/30 7 1 2013-14

DUNGEE GOES FOR 41 POINTS

- → Chelsea Dungee scored a career-best 41 points against Auburn.
- → Dungee was 10-for-18 from the floor including a 4-for-7 performance from the line.
- → Four 3-point field goals ties her career-best and 17 made and 19 attempted free throws are career-highs.
- → Her 17-for-19 output from the line ranks first and third, respectively, in single-game history at Arkansas.
- → Dungee went 17-for-19 from the line and played all 40 minutes against the Tigers.
- → The 41 points is an SEC game program record and just three points shy of the single game record at Arkansas.

ABOUT THE LOSSES

- → Arkansas has 13 losses this year three of which are by just one pos-
- → 88-85, to No. 22 Arizona State | 75-72 to Auburn | 61-59 at No. 17 Kentucky
- → The Razorbacks have eight losses by single digits.
- → Five of the 13 losses are to ranked teams.
- → Eight of the 13 losses are to teams with RPI's in the top-50.
- → Seven-of-13 are at a neutral or road venues.
- → The Razorbacks have been out-rebounded by a 13.9 margin in the losses.
- → Only two players, Chelsea Dungee (22.3 ppg) and Malica Monk (11.8 ppg) average double figures in the losses.

T	HE POLLS				
М	arch 4, 2019			March 5, 2019	
A	P TOP 25			USA TODAY COACHES	P
R	K TEAM	RECORD	PTS	RK TEAM REC	01
1	Baylor (28)	27-1	700	1. Baylor (28-1) 77	5
2	Connecticut	27-2	663	2. Connecticut (28-2) 73	8
3	Louisville	27-2	638	3. Louisville (27-2) 70	8
4	Notre Dame	27-3	625	4. Notre Dame (27-3) 68	32
5	Mississippi State	27-2	580	5. Mississippi St (27-2) 65	51
6	Oregon	27-3	567	6. Oregon (27-3) 62	8
7	Stanford	25-4	518	7. Stanford (25-4) 58	32
8	Maryland	26-3	508	8. Maryland (26-3) 56	51
9	North Carolina S	t 25-4	442	9. Oregon State (24-6) 49)2
10) lowa	23-6	431	10. Iowa (23-6) 48	37
11	Oregon State	24-6	428	11. NC State (25-4) 48	3
12	South Carolina	21-8	348	12. Gonzaga (27-3) 38	34
<u>13</u>	Kentucky	24-6	326	1 <u>3. South Carolina (21-8)3</u>	4
14	Gonzaga	27-3	320	14. Kentucky (24-6) 33	32
<u>15</u>	Texas A&M	23-6	307	15. Miami (Fla.) (24-7) 32	6
16	Miami	24-7	289	16. Syracuse (22-7) 30	0
17	Marquette	24-6	268	17. Marquette (24-6) 29	2
18	S Syracuse	22-7	239	18. Texas A&M (23-6) 28	37
19	lowa State	22-7	235	19. Iowa State (23-7) 23	0
20	O Arizona State	19-9	151	20. Arizona State (19-9) 21	4
21	Texas	21-8	119	21. Florida State (22-7) 12	5
22	2 Florida State	22-7	82	22. Texas (21-8) 11	8
22	2 Drake	23-5	82	23. Drake (23-5) 11	5
24	1 Rice	24-3	75	24. DePaul (23-7) 8	1
25	5 UCLA	19-11	62	25. South Dakota (26-4) 4	7
	thers receiving vo 3; South Dakota S			Others receiving votes: 33; UCLA (19-11) 24; Missi	

Kansas State 7; BYU 7; Rutgers 7; Florida Gulf Coast 5; UCF 4; Missouri 2.

	rcn 5, 2019		
US	A TODAY COACHI	S POLL	
RK	TEAM R	ECORD	PTS
1.	Baylor (28-1)	775	1
2.	Connecticut (28-2)	738	2
3.	Louisville (27-2)	708	3
4.	Notre Dame (27-3)	682	4
5.	Mississippi St (27-2) 651	5
6.	Oregon (27-3)	628	6
7.	Stanford (25-4)	582	7
8.	Maryland (26-3)	561	9
9.	Oregon State (24-6) 492	8
10.	lowa (23-6)	487	11
11.	NC State (25-4)	483	10
12.	Gonzaga (27-3)	384	14
1 <u>3.</u>	South Carolina (21-	8)343	15 (Tie)
14.	Kentucky (24-6)	332	13
15.	Miami (Fla.) (24-7)	326	15 (Tie)
16.	Syracuse (22-7)	300	17
17.	Marquette (24-6)	292	12
18.	Texas A&M (23-6)	287	18
<u>19.</u>	Iowa State (23-7)	230	22
20.	Arizona State (19-9) 214	20
21.	Florida State (22-7)	125	21
22.	Texas (21-8)	118	19
23.	Drake (23-5)	115	23
24.	DePaul (23-7)	81	24

eceiving votes: Rice (24-3) (19-11) 24; Missouri (21-9) 13; Rutgers (21-8) 6; Boise State (24-4) 5; South Dakota State (23-6) 5; Central Florida (24-5) 4; Texas-Arlington (22-6) <u>4.</u>

25

→ Arkansas has made and taken fewer free throws that its opponents in the losses (138-185 | 217-265).

WILLIAMS HAS CAREER NIGHT

- → Kiara Williams posted a career-best 17 rebounds at Kentucky.
- → She had a career-high 7 blocked shots against the Wildcats.
- → Williams tied her career-best with seven field goals at Kentucky.
- → She scored 14 points and had 17 rebounds in Lexington. It was her third double-double of the season and the eighth of her career. It was just the fourth double-double of the season for Arkansas.
- → Williams' 17 rebounds is T-9 and her seven blocks are T-3 in the Arkansas single game records.

DOUBLING UP

- → Chelsea Dungee has scored in double figures in 27 games with 20+ points 15 times (Arizona State (20), Wisconsin (20), Oral Roberts (21), Iowa State (27), TTU (28), NEB (23), TUL (23), MSU (25), FLA (25), GA (28), SC (32), AU (41), KY (20), OM (33) MU (25).
- → Malica Monk has scored in double figures in 22 games while Alexis Tolefree has posted double digits 15 times.
- → Dungee (15x), Monk (4x) and Tolefree (2x) have scored 20+ points.



- → Three players have had double figure rebounding games. Kiara Williams had a career-best 17 boards on the road at No. 17 Kentucky. She was also in double figures at Ole Miss, vs. TSU, PVAMU, Tulsa, at ORU and at ACU.
- ightarrow Bailey Zimmerman had 11 rebounds against Pitt & PVAMU and Taylah Thomas grabbed 12 rebounds against Wisconsin.
- → Bailey Zimmerman had the first double-double of the season and of her career with 11 points and 11 rebounds against Pitt.
- → Kiara Williams has three double-doubles this season / eight in her career.

NEWCOMERS CAN SCORE

- ightarrow Alexis Tolefree (6x) and Chelsea Dungee (21x) have led Arkansas in scoring.
- → Redshirt transfer Chelsea Dungee leads the team averaging 19.5 points per game.
- → Junior college transfer Alexis Tolefree is third on the team averaging 9.7 points per game.
- → Newcomers Chelsea Dungee, Alexis Tolefree, A'Tyanna Gaulden and Rokia Doumbia have scored 1,023 of Arkansas' 2,161 points. That is 47.3% of the team's points this season.

SEC CAREER LEADERS

- → Malica Monk ranks 13th among active SEC players for career points with 1,243.
- → Kiara Williams is 15th among active SEC players with 466 career rebounds and is ninth with 73 career blocked shots.
- ightarrow Malica Monk ranks fourth with 175 career steals and is eighth with 350 career assists.
- \rightarrow Monk is one of only seven players who rank in three or more of the SEC career categories.

HOME GROWN

- → Arkansas has six in-state players on the roster this year.
- → That is the most Arkansasans on the team since 2010 when there were seven in-state players.
- → The Razorbacks have had 113 players from the state on its rosters with Little Rock producing the most with 11 student-athletes.

GUARD HEAVY

- → Arkansas has nine players who list their positions as guard or point guard and two others who are guard/forwards.
- → The guard-heavy lineup allows the Razorbacks to play "Functionally Fast" or as fast as they can while functioning at a high level.
- → Look for senior Malica Monk and redshirt sophomore A'Tyanna Gualden to handle the ball a lot. Both players are fast and don't make many mistakes.

FUNCTIONALLY FAST

- → Coach Neighbors wants Arkansas to play as fast as they can function. That means move quickly but don't make a lot of mistakes and that is exactly what the Razorbacks did last year.
- → Arkansas led the SEC and ranked fourth in the nation for fewest turnovers with just 360 miscues in 31 games last season.
- → Play fast and don't turn it over is Arkansas' motto this year.
- \rightarrow Possessions are important. Arkansas has taken 2,539 shots (1,966 FG+573 FT) with 1,170 (761 FG+409 FT) makes (46.1%).
- → Arkansas has turned the ball over only 344 times. The Razorbacks have played 10 games (Pitt, Iowa State, Tennessee Tech, Abilene Christian, PVAMU, MU, Tenn., Fla., SC, MU) with single-digit turnovers and 13 games with 10 or fewer miscues.
- → Arkansas has forced double figure turnovers in 29 of 30 games.
- 8 Social | @RazorbackWBB

STARTERS					
Game	G	G	G	G	F
NSU	Northcross-Baker	Tolefree	Monk	Dungee	Williams
UTA	Mason	Tolefree	Monk	Dungee	Williams
ASU	Mason	Tolefree	Monk	Dungee	Williams
TSU	Mason	Tolefree	Monk	Dungee	Williams
PITT	Mason	Tolefree	Monk	Dungee	Williams
WISC	Mason	Tolefree	Monk	Dungee	Williams
ORU	Mason	Tolefree	Monk	Dungee	Williams
ISU	Zimmerman	Mason	Monk	Dungee	Williams
TTU	Mason	Tolefree	Monk	Dungee	Williams
ACU	Mason	Tolefree	Monk	Dungee	Williams
PVAM	Mason	Tolefree	Monk	Dungee	Williams
NEB	Mason	Tolefree	Monk	Dungee	Williams
TUL	Mason	Tolefree	Monk	Dungee	Williams
JSU	Mason	Tolefree	Monk	Dungee	Williams
MSU	Mason	Tolefree	Monk	Dungee	Williams
OM	Mason	Tolefree	Monk	Dungee	Williams
MO	Mason	Tolefree	Monk	Dungee	Williams
VU	Mason	Tolefree	Monk	Dungee	Williams
UT	Mason	Tolefree	Monk	Dungee	Williams
ALA	Mason	Tolefree	Monk	Dungee	Williams
FLA	Mason	Tolefree	Monk	Dungee	Williams
GA	Mason	Tolefree	Monk	Dungee	Williams
SC	Mason	Tolefree	Monk	Dungee	Williams
LSU	Mason	Tolefree	Monk	Dungee	Williams
AU	Mason	Tolefree	Monk	Dungee	Williams
KY	Mason	Tolefree	Monk	Dungee	Williams
GA	Mason	Tolefree	Monk	Dungee	Williams
OM	Mason	Tolefree	Monk	Dungee	Williams
MO	Mason	Tolefree	Monk	Dungee	Williams
TAMU GA	Mason	Tolefree	Monk	Dungee	Williams

→ Arkansas is fourth in the SEC & 11th in DI with a +6.0 turnover margin. They have the fewest miscues (344) in the league and lead the SEC and are seventh in Division 1 with just 11.5 tpg.

FINISHING STRONG

Along with the fast starts, Arkansas is looking to finish strong - that is the benefit of depth late in the game. Scoring in the final five minutes:

SWB	9-0 (exh)	ISU	5-6 (L)	MU	10-12 (L)	KY	8-9 (L)
ECU	17-8 (exh)	TTU	2-9 (W)	VU	8-11 (W)	GA	13-17 (L)
NSU	9-5 (W)	ACU	4-4 (W)	UT	13-9 (W)	OM	10-9 (W)
UTA	4-6 (W)	PVAM	7-9 (W)	AL	12-8 (W)	MO	19-21 (L)
ASU	16-11 (L)	NEB	7-15 (W)	FLA	9-7 (W)	TAMU	6-4 (L)
TSU	14-4 (W)	TUL	12-14 (W)	GA	8-11 (L)		
Pitt	5-8 (L)	JSU	15-10 (W)	SC	15-15 (L)		
Wis	12-12 (W)	MSU	16-12 (L)	LSU	4-9 (L)		
ORU	9-10 (W)	OM	19-6 (W)	AU	14-10 (L)		



SOME THINGS REMAIN THE SAME - TRUST, TALENT AND TIME

My program will be built on three things. It's very simple.

- → TRUST The highest form of loyalty that has to be earned, managed and sometimes re-earned. If we don't have this, nothing will work and the stool's legs will fall off and everything will collapse.
- → TALENT It doesn't mean you can dribble, shoot, pass and rebound. It's a lot of other things like the ability to engage with the fan base and willingness to sign autographs for a 10-year-old child you might be inspiring.
- \rightarrow TIME It's just not being on time or making time. It's how you utilize your time and who you invest your time with and be around.

Trust, talent and time. Those will be our pillars.

SIDE BY SIDE

- → One thing Mike Neighbors stressed when he was hired was his desire to take care of the players, the staff and the fans who have been loyal to the Razorback program. He has told our fans that he wants them to stand "Beside Us". Don't be behind us, stand next to us and go through the process of building our program.
- → You will notice the team and coaches line up and walk side-by-side from the half court line to the baseline every game. It is a final moment of reflection, a chance to clear your head and a reminder that we are in this together.

HOME SWEET HOME

- → Arkansas has had just one losing home season in 42 years (2009-10)
- → Arkansas is 432-151 (9-6 in '18-'19) in home games including a 273-116 record in Bud Walton Arena. Arkansas was 159-35 in Barnhill Arena.

FROM MIKE NEIGHBORS

Here is a quick look at a couple observations from head coach Mike Neighbors about this year's team:

- → We are still small. There is no getting around it Malica Monk did not grow in the off-season. This year, Arkansas has nine guards with Monk listed at 5-5 and Grayce Spangler and Chelsea Dungee at 5-11. If you look at the four guards who return with playing experience our average height is about 5-7.
- → We may be small but we are fast. Look for Arkansas to push the tempo even more this season. Not only do the Razorbacks have individually fast players, they have a lot of them so legs should be fresh for the entire game.
- → Neighbors is looking for a high number of shot attempts versus a low number of turnovers. Turnovers are a wasted possession you don't have a chance to score. Last season, Arkansas took 2077 shots and committed just 360 turnovers. Arkansas ranked fifth in the SEC in shots taken and was first in the SEC with just 360 turnovers.
- → Arkansas has more shot-makers this year. The Razorbacks return their leading scorer and add in a couple of redshirt players who have made significant offensive contributions this season.

MONK GETS PRESEASON NOD

Senior Malica Monk was selected as a Second-Team All-Southeastern Conference honoree in a vote by the league's coaches. Monk, a senior from Little Rock, Arkansas, led the Razorbacks and was 12th in the SEC averaging 15.9 points per game a year ago. Billed as one of the fastest players in the SEC, Monk also accounted for 3.4 rebounds per game, had a team-best 122 assists, made 38 3-pointers and went 114-146 from the line as a junior.

ZIMMERMAN EARNS SEC COMMUNITY SERVICE SELECTION

Zimmerman, a 6-0 forward from St. Vincent, Arkansas, is the 21st Razorback selected to the SEC Community Service Team. She graduated in December with a degree in apparel merchandising and is currently pursuing her master's degree at Arkansas.

Zimmerman is active in a variety of community service projects in Northwest Arkansas. During her senior season, she has taken part in a visit to the Northwest Arkansas Children's Hospital, made several appearances at area elementary schools as part of the department's Sweat Hogs program to encourage physical activity for all students, helped coordinate Angle Tree donations for Potter House, volunteered at the Alumni House and went shopping with area youth over the holidays.

Zimmerman is also a member of the Arkansas Student-Athlete Advisory Committee

BIGS KEY TRANSITION

Coach Neighbors believes that the bigs key Arkansas' transition game. If they can run the court - and Kiara Williams, Taylah Thomas and Macy Weaver can - it puts pressure on the defense. If our opponents' bigs don't get back, a guard has to pick one of our players up leaving someone open.

THE 2018 SIGNING CLASS

Signee	Pos.	Ht.	Hometown
Destinee Oberg	С	6-3	Burnsville, Minn.
Makayla Daniels	PG	5-8	Frederick, Md.
Marquesha Davis	F	6-0	Springdale, Ark.
Ginger Reece	F	5-10	Lawton, Okla.
Amber Ramirez	G	5-9	San Antonio, Texas

THE CLASS WAS RANKED NO. 11 BY BLUE STAR SPORTS

→ The recruiting class is ranked No. 4 in the Southeastern Conference behind powerhouses South Carolina, Tennessee and Mississippi State by All Star Girls Report. The class ranks 15th in the nation by the same service.

1 RAZORBACK I	
LEADS AND DEFICITS	LEADING REBOUNDER
Biggest Halftime Lead 29, NSU	Williams 13
Biggest Halftime Lead Lost 6, S. Caorlina	
Biggest Halftime Deficit 27, Pitt	
Biggest HT Deficit Erased -	Dungee 4
Biggest Overall Lead 46, NSU	Mason 3
Biggest Win Margin 45, NSU	Doumbia 1
Biggest Loss Margin 36, LSU	Monk 1
Biggest Deficit Overcome 15, Wisc.	Northcross-Baker 1
biggest benefit evercome 10, moe.	Tolefree 1
JUMP BALLS	
Arkansas 4	DOUBLE DOUBLES
Opponents 26	Zimmerman Pitt
	Williams ACU, OM, KY
FIRST POINTS	
Tolefree NSU, ASU, TSU, ACU, PVAM, MSU, MU	5+ASSISTS/10+ ASSISTS
ALA	Tolefree Pitt
Dungee Pitt, Wis., ACU (FT), VU (FT), GA, AU,	Mason ACU, UT (5), KY (5)
KY, OM	Monk OM, VU (9), GA (6), KY (6), MU (5)
Monk UTA, ISU, TUL, JSU, UT	Dungee MU (5)
Williams ISU (FT), PVAM (Ft), NEB, VU	
FLA (FT), FLA, SC, GA, TAMU	FIRST OFF THE BENCH
Mason TTU, OM, LSU, MU	Thomas 25
	Zimmerman 24
DOUBLE FIGURE POINTS	Gaulden 5
Dungee 27	Northcross-Baker 3
Monk 23	Doumbia 2
Tolefree 15	Gaulden 2
Mason 9	Mason 1
Williams 8	Tolefree 1
Thomas 4	
Gaulden 4	CHARGES DRAWN
Zimmerman 2	Gaulden ASU
Northcross-Baker 2	Dungee Pitt, MSU, OM, FLA, GA, MU
Doumbia 1	Tolefree ORU (2), ACU
	Monk PVAM
LEADING SCORER	Northcross-Baker VU
Dungee 20	Zimmerman MU
Tolefree 5	
Monk 4	FORCED 10 SECOND VIOLATION
Zimmerman 1	2018-19 TBA
Thomas 1	2010 17
Northcross-Baker 1	FORCED SHOT CLOCK VIOLATION
	2018-19 19 (6 vs. TTU)
DOUBLE FIGURES FIRST HALF	,
Tolefree NSU, ASU, UT	FORCED INBOUND VIOLATION
Dungee UTA, TTU, JSU, MSU, GA, SC, LSU, KY	2018-19 ASU
OM	
Monk ACU, OM, GA, SC, LSU	AND 1 CONVERSIONS
Mason OM	Dungee 13
Northcross-Baker VU	Monk 6
	Gaulden 2
DOUBLE FIGURES/QUARTER	Doumbia 2
Tolefree ASU (1Q), UT (1Q-11)	Williams 2
Dungee ISU (3Q-19), TTU (1Q-10), TUL (4Q-11)	Zimmerman 2
MSU (1Q-12), SC (2Q-10 3Q -10),	Tolefree 2
AU (3Q-17 4Q-15), OM (1Q-10 4Q-11),	
MU (3Q-10)	AND 1 MISS
Monk SC (10-11)	Williams 4
	Gaulden 2
20-PLUS POINTS	Dungee 1
Tolefree ASU, ACU	Monk 1
Dungee ASU, WIS, ORU, ISU, TTU, NEB, TUL	Tolefree 1
MSU, FLA, GA, KY, OM, MU	Northcross-Baker 1
Monk ISU,UT, FLA, SC	Weaver 1
30-39 POINTS	BUZZER BEATERS (UNDER 8 SEC)
Dungee SC (32), OM (33)	Tolefree UTA (game winner)
	Tulsa (:05, 30, 39-43)
40-PLUS POINTS	Monk Wisc (4.7 seconds, game winner)
Dungee AU (41)	Tulsa (8.0 seconds, game winner)
	Tennessee (4.0 seconds, game winner)
DOUBLE FIGURE REBOUNDS	S. Carolina (5.0 seconds, 20, 39-33)
Williams TSU, ORU, ACU, PVAM, TUL, OM, KY	at Kentucky (8.0 seconds, 30, 47-46
Zimmerman Pitt, PVAM	Gaulden ORU (:01, 1Q, 20-11)
	Williams Neb (:03, 30, 57-56
	Williams Neb (:03, 30, 57-56 Mason FLA (:001, 20, 37-35)

SCORE	S BY QUA	ARTERS					
Oppone	ent 1	2	HT	3	4	OT	Total
NSU	28/14	28/13	56/27	20/19	22/17	-	98/53
UTA	15/16	21/15	36/31	17/23	13/11	-	66/65
ASU	25/29	17/17	42/46	20/23	23/19	-	85/88
TSU	22/12	15/22	37/34	15/14	27/7	-	79/55
PITT	10/17	8/8	18/25	20/21	15/16	-	54/61
WISC	20/17	11/16	31/33	15/19	23/16	-	69/68
ORU	20/11	18/12	38/23	18/15	18/23	-	74/61
ISU	15/18	18/19	33/37	31/39	18/15	-	82/91
TTU	18/4	17/16	35/20	23/7	7/15	-	65/42
ACU	14/16	28/23	42/39	15/16	23/13	-	80/68
PVAM	13/18	13/4	26/22	21/9	24/13	-	71/44
NEB	10/15	21/21	31/36	26/20	27/24	-	84/80
TUL	18/17	8/10	26/27	13/16	22/16	-	61/59
JSU	16/15	12/13	28/28	26/9	22/20	-	76/57
MSU	17/28	16/22	33/50	8/23	28/20	-	69/93
OM	17/13	25/12	43/25	18/11	25/19	-	85/55
MO	9/15	5/19	14/34	16/15	23/22	-	53/71
VU	21/9	26/11	47/20	23/21	13/21	-	83/62
UT	20/15	20/16	40/31	23/28	17/30	-	80/79
ALA	19/13	14/16	33/29	20/17	19/15	-	72/61
FLA	7/19	30/16	37/35	28/21	18/17	-	83/73
GA	17/18	26/20	43/38	12/24	17/18	-	72/80
SC	20/16	19/17	39/33	17/19	23/35	-	79/87
LSU	5/18	5/18	10/36	17/13	7/22	-	34/71
AU	15/18	9/20	24/38	23/22	25/15	-	72/75
KY	14/22	19/8	33/30	13/17	13/14	-	59/61
GA	21/22	17/23	38/45	16/19	29/29	-	83/93
OM	18/18	17/15	35/33	2214	1614	-	7361
MO	11/21	5/12	16/24	25/13	26/36	-	67/73
TAMU	14/18	12/23	26/41	18/14	9/11	-	53/66

CUKKE 2017-18		R DOUBLE-DOUBL	.E3
ZIMMER	MAN, Baile	У	
11 pts	11 reb	Pittsburgh	11/24/18
2017-18	}		
MONK, N	<u> Malica</u>		
10 pts	10 ast	Grambling	12/28/17
WILLIAM	IS, Kiara		
11 pts	11 reb	vs NMSU	11/25/17
12 pts	16 reb	Grambling	12/28/17
15 pts	14 reb	at Auburn	1/14/18
25 pts	10 reb	vs Vanderbilt	2/28/18
12 pts	11 reb	at Abilene Christia	an 12/8/18
13 pts	10 reb	at Ole Miss	1/6/19
14 pts	17 reb	at Kentucky	2/17/19
2016-17	7		
MASON,	Jailyn		
		at Ole Miss	1/1/17
	11 ast		

#SIDEBYSIDE



THE LAST TIME ...

OFFENSE	
Scored 110+	110, vs. Providence (11/16/98)
Scored 100+ points at home	101, Houston Baptist, 12-28-16
Scored 100+ points on the road	108, Baylor (3-6-91; SWC Tourn., Dallas)
Scored 90-99 points	98 vs. Northwestern State, 11-9-18
	98 vs. Northwestern State, 11-9-18
Scored 90+ points on the road	91, (91-80 Win in 30T, 2-10-13, at Alabama)
Scored 80-89 points	83, at Georgia, 2-21-19
Scored 80-89 points at home	86, Mississippi Valley State (12-28-15)
Scored 80-89 points on the road	83, at Florida (1-27-19)
	72, Auburn, 2-10-19
	73, Ole Miss, 2-24-19
	61, at Tulsa, 12-20-18
	67, Missouri, 2-28-19
	53 at No. 19 Texas A&M, 3-3-19
Was held to 49-40	42 at No. 9 South Carolina (1-25-18)
	34, at LSU, 2-7-19
	N/A
	33 at Georgia, 2-21-19
	22, Missouri, 2-28-19
Made 10-19 field goals	18 at No. 19 Texas A&M, 3-3-19
	11, Missouri, 2-28-19
Did not make 3-pointer (since 1986)	0-10, at LSU, 2-7-19 (Previous 0-10, at Miss State (L 44-47), 2-3-13)
	38 at Florida (38-54); (2-22-04)
Made 15+ Free Throws	
Shot 40-49 or better	45.1% (23-51) Ole Miss, 2-24-19
Shot 50-59 or better	57.6 (34-59) vs. Northwestern State, 11-9-18
Shot 60 % or better	
Held to less than 40 %	30.5% (18-59) at No. 19 Texas A&M, 3-3-19
Held to less than 30 %	26.5% (13-49), at LSU, 2-7-19
Held to less than 20 %	
Opponent shot over 50%	50.8% (33-65) at Georgia, 2-21-19
	39.7% (23-58), Ole Miss, 2-24-19
	25.0% (18-72) Prairie View A&M (12-16-18)
Had ZU or more assists in a game	27, Houston Baptist, 12-28-16
DEFENCE	
DFFFNSF	

DEFENSE	
Allowed 100 points	104 vs. No. 17 Texas A&M (2-22-18)
Allowed 80-99 points	93 at Georgia, 2-21-19
Allowed 70-79 points	73, Missouri, 2-28-19
Allowed 69-60 points	66 at No. 19 Texas A&M, 3-3-19
Held opponent to 59-50 points	
Held opponent to 40-49 points	
Held opponent to 39-30	36, Northwestern State, 12-18-16
Held opponent under 45 points three cons. games	45, SHSU (11-8-13, W 81-45);
	33 ORU (11-13-13, W 91-33); 45, Furman (11-16-13, W, 74-45)
Held an SEC opponent under 50 points in 3 cons. games	
W, 52-47); 42, A	
Held opponent to 29 points or less	
Held an opponent under 15 points in a half	
Held opponent under 15 field goals	14, Houston Baptist, 12-28-16
Held opponent under 15% from 3-point	12.5% (2-16) Prairie View A&M (12-16-18)
Had 70+ rebounds	(4, Mississippi Valley State (11-24-89)
Had 60-69 rebounds	64, Prairie View A&M (12-16-18)
Had 50-59 rebounds	
Had five or more blocked shots in a game	
	6, #16 South Carolina, 2-3-19
Had 20 or more steals in a game	
Had 15 or more steals in a game	
Had 20 or more turnovers in a game	
Forced 20-25 or more Turnovers in a game	ZI, MISSOUTI, Z-Z8-19

OTHER

Won an overtime game	91-80 Win in 30T, 2-10-13, at Alabama
	Florida (71-66), 1-28-16
	73-72, vs. Florida (1-29-12)
Lost a double overtime game	N/A
	91-80 Win in 30T, 2-10-13, at Alabama
	1-24-16 at Auburn (lost); 1-28-16 vs Florida (lost)
	Nugget Classic (Reno, Nev., Nov. 25-26, 2016)
	64-52, No. 24 Missouri, 1-17-16
	57-53, at #19/18 LSU, 2-23-14; 77-76, #17/16 Iowa (Las Vegas), 12-18-14
All-time SEC win streak	8 games (1-15-12: Auburn through 2-15-12: at Auburn)
All-time SEC home win streak	5 games (1-15-12: Auburn 2-9-12: S. Carolina)

Defeated a ranked team on the road	57-53, at #19/18 LSU, 2-23-14; 77-76, #17/16 Iowa (Las Vegas), 12-18-14
All-time SEC win streak	8 games (1-15-12: Auburn through 2-15-12: at Auburn) 5 games (1-15-12: Auburn 2-9-12: S. Carolina)
All-time SEC home win streak	5 games (1-15-12: Auburn 2-9-12: S. Carolina)
A RAZORBACK PLAYER	
Scored 20-24 points	20, Chelsea Dungee at No. 17 Kentucky, 2-17-19
Scored 25-29 points	25, Chelsea Dungee, Missouri, 2-28-19
Scored 30+ points	33, Chelsea Dungee, Ole Miss, 2-24-19
Scored 40+ points	33, Chelsea Dungee, Ole Miss, 2 24 1741, Chelsea Dungee vs Auburn, 2-10-19
Scored 20+ points 10 times in a season	Chelsea Dungee (15x 2018-19)
Double figures in 15 cons games (Season)	Jessica Jackson, 11/11/16, LSU 1-8-17
Coard 22 points in three cons games	Chelsea Dungee (Fla., 25; Ga., 28; SC, 32)
The analysis are also and double figures in 1 and a	
Inree players scored double figures in 1 game	at No. 17 Kentucky, 2-17-19 (Dungee 20, Williams, 14, Monk 10)
Four players scored double figures in 1 game	Missouri, 2-28-19 (Dungee 25, Monk 16, Tolefree 14, Maosn 10)
Four players scored doubles figures for 4 cons. gam	nes12-6-12 - 12-21-12;
	nes
Five players scored double figures in 1 game	Nebraska (12-18-18)
	Dungee (23), Monk (16), Tolefree (13), Williams (11), Mason (11) Nebraska (12:18:18) Dungee (23), Monk (16), Tolefree (13), Williams (11), Mason (11)
Five Starters In Double Figures	Nebraska (12-18-18)
	Dungee (23), Monk (16), Tolefree (13), Williams (11), Mason (11)
Seven players scored in double figures in 1 game	vs. Northwestern State, 11-9-18
	(Tolefree, Gaulden, Monk, Thomas, Doumbia, Dungee, Williams) 10, Chelsea Dungee, Auburn, 2-10-19
Made 10+ field goals in a game	10, Chelsea Dungee, Auburn, 2-10-19
Attempted 15-19 field goals in a game	17, Chelsea Dungee, Ole Miss, 2-24-19
Attempted 20+ field goals in a game	24. Chelsea Dungee. Missouri. 2-28-19
Attempted 10 free throws in a game	15. Chelsea Dungee. Ole Miss. 2-24-19
Made 5 or more 3-nt FG in a name	5 Chelsea Dungee Ole Miss 2-24-19
Attempted 10+ 3-pointers in a game	13 Alexis Tolefree at No. 19 Texas A&M 3-3-19
Had 10-14 rehounds	10, Kiara Williams, at Ole Miss (1-6-19) 17, Kiara Williams at No. 17 Kentucky, 2-17-19
Had 15+ rehounds	17 Kiara Williams at No. 17 Kentucky. 2-17-19
Had 10 offensive reh - Records on hack to 05-06	
	11, Nata Williams at No. 17 Rentocky, 2 17 19
Had 10 defensive reh - Records on hack to 05-06	
Had 10 detensive reb Records go back to 05 00	
Had 10+ assists	io, Malica Molik, Oralibility State, 12 20 11
ildu lo+ assists ili colls galiles	Janyn Mason (11 vs. 1100, 12 20 10 and 10 at the
Had Et blocks in a game	iss, 1-1-17), Calli Berna (11 vs. No. 10/8 KY 2/7/13 and 11 at UA 2/10/13)7, Kiara Williams at No. 17 Kentucky, 2-17-199, Robyn Irwin vs. SMSU, 12-19-88 (school record)
Idd 0+ blocks III d ydlle	O. Dahua Izuia va CMCH 12 10 00 (ashad zacad)
Had 10+ DIOCKS In a game	
Had 5 or more steals in a game	5, Alexis Tolefree at Abilene Christian (12-8-18) Kiara Williams (14/17) at No. 17 Kentucky, 2-17-19
Had a double-double	Kiara Williams (14/17) at No. 17 Kentucky, 2-17-19
Had a double-double in two cons games	2017-18: Devin Cosper (25/14)
	Charlotte and (11/11) Tulsa
Had two players record a double-double	Kiara Williams (12 pts/16 reb) &
	——————————————————————————————————————
Had covon double-doubles in a coacon	Davin Cosper 2017-18
	(SHSU, ORU, NMSU, Char., Tulsa, OM, AL)
Had 10+ double-doubles in a season	2006-07, Lauren Ervin (14)
Had a triple-double	(SHSU, ORU, NMSU, Char., Tulsa, OM, AL)2006-07, Lauren Ervin (14)14 pts, 13 reb, 12 asts, C'eira Ricketts vs. Auburn (1-18-09)
•	, , , , , , , , , , , , , , , , , , , ,

MORE ABOUT MIKE

Hometown: Greenwood, Ark. (Greenwood HS) Family: Daughter Abby; Son Alec Alma Mater: Arkansas, 1993

NE

NEIGHBORS BY THE NUMBERS

128	Wins (128-72, 6 seasons)
11	Players drafted in the WNBA
10	Signed McDonalds' All-Americans
5	Years as a head coach
4	Postseason appearances
1	Final Four appearance



LEARN MORE

Sign up for Mike Neighbors' newsletter and listen to his podcasts at CoachNeighbors.com



NABES FAVES

TOP 10 MOVIES

- 1. A Few Good Men
- 2. The Hunt For Red October
- 3. The Silence Of The Lambs
- 4. Hoosiers
- 5. Pretty Woman
- 6. Moneyball
- 7. Top Gun
- 8. JFK
- 9. The Lion King
- 10. Purple Rain

See the entire list here: http://imdb.to/2royaE0

TOP 10 SONGS

- 1. Sweet Child O' Mine (Guns N' Roses)
- 2. You Shook Me All Night Long (AC/DC)
- 3. Man In The Mirror (Michael Jackson)
- 4. Amarillo By Morning (George Strait)
- 5. Jessie's Girl (Rick Springfield)
- 6. Hysteria (Def Leppard)
- 7. Fishin' In The Dark (Nitty Gritty Dirt Band)
- 8. The Ballad of Curtis Loew (Lynyrd Skynyrd)
- 9. Wanted Dead Or Alive (Bon Jovi)
- 10. Let's Go Crazy (Prince)

TOP 10 TV SHOWS

- 1. West Wing (first three seasons)
- 2. The Wire
- 3. Breaking Bad
- 4. Seinfeld
- 5. The Newsroom
- 6. Prison Break
- 7. Arrested Development
- 8. Game of Thrones
- 9. The Sopranos
- 10. The Goldbergs

Entire list: http://www.imdb.com/list/ls009377912/



MIKE NEIGHBORS

THE MOST INTERESTING COACH IN COLLEGE BASKETBALL

Second Season | Career Record: 128-72 (6) | Arkansas Record: 30-31 (2)

ROOKIE NOD TO NAISMITH NOMINEE

In four short years Mike Neighbors went from a Spalding Maggie Dixon Division I Rookie Coach of the Year nominee in 2014, to a Naismith Women's College Coach of the Year national semifinalist in 2017.

Neighbors guided UW to an historic campaign in 2016-17 leading the Huskies to 27 wins, it's second most in program history, and he was just one shy of the all-time a school record set in 1990 (28).

Picked to place third in the Pac-12 in the preseason poll, UW tied for second in the league with a 15-3 record, it's best conference finish since 2003. The Huskies' 15 conference wins tied for third most in program history. Washington, who entered conference play with the program-best 12 non-conference wins, clinched its first-ever bye in the first round of the Pac-12 Tournament. Washington put together an 11-game win streak and a six-game win streak in Pac-12 play in 2016-17.

TIMELINE

\rightarrow	Bentonville HS Head Coach	1994-98
\rightarrow	Cabot HS Head Coach	1998-99
\rightarrow	Arkansas Director of Ops	1999-01
\rightarrow	Tulsa Univ. Assistant Coach	2001-05
\rightarrow	Univ. of Colorado Assistant Coach	2005-06
\rightarrow	Univ. of Arkansas Assistant Coach	2006-07
\rightarrow	Xavier Assistant Coach	2007-2011
\rightarrow	Univ. of Washington Assistant Coac	h 2011-13
\rightarrow	Univ. of Washington Head Coach	2013-17
\rightarrow	Univ. of Arkansas Head Coach 20	17-present

COACHING AT MY ALMA MATER

- → Mike Neighbors Arkansas, 1993
 → Holly Warlick Tennessee, 1981
- A couple of other coaches have SEC ties. Joni Taylor is the head coach at Georgia and a 2002 graduate of Alabama. Matthew Mitchell is a 1995 graduate of Mississippi State and is the head coach at Kentucky. Nikki Fargas graduated from Tennessee in 1994 and is the head coach at LSU. Vic Schaefer is the head coach at Mississippi State and a 1984 graduate of Texas A&M.

CO	ACHING HI	STORY									
University of Washington											
Year	Year Overall Pac-12										
2013-14	20-14 (.588)	10-8 (.556)	6								
2014-15	23-10 (.697)	11-7 (.611)	5								
2015-16	26-11 (.703)	11-7 (.611)	5								
2016-17	29-6 (.829)	15-3 (.833)	T-2								
Univers	ity of Arkans	as									
Year	Overall	SEC	<u>Finish</u>								
2017-18	13-18 (.419)	3-13 (.188)	T-11								
2018-19	17-13 (.567)	6-10 (.375)	TBA								
Totals	128-72 (.640)	56-49 (.533)	6 vrs								

PLAYER DEVELOPMENT

YEAR	UNIVERSITY	PLAYER	ROUND	OVERA	LL TEAM NOTE
2017	Washington	Kelsey Plum	1	1	San Antonio Spurs!@
	Washington	Chantel Osahor	2	21	Chicago Sky!@
2016	Washington	Talia Walton	3	29	Los Angeles Sparks!@
2011	Xavier	Amber Harris	1	4	Minnesota Lynx #
	Xavier	Ta'Shia Phillips	1	8	Atlanta Dream #
	TAMU/UAFS	Tanisha Smith	2	22	Seattle Storm #
	Colorado	Brittany Spears	2	19	Phoenix Mercury *
2009	Arkansas	Shameka Christor	n 1	5	New York Liberty #
2008	Arkansas	Lauren Ervin	3	37	Connecticut Sun #
2006	Tulsa	Megan Moody	-	-	Houston Comets
					Free Agent #
2003	Tulsa	Allison Curtin	1	12	Houston Comets!#
					Traded to Detroit Shock
	Arkansas	Dana Cherry	2	23	Charlotte Sting

^{*-}Recruited but did not coach
I-At the school when player was drafted
@-Worked with player as a head coach
#-Worked with player as an assistant coach
\$-Worked with player as other (GA, etc)

COACHING DEVELOPMENT

Coach	w/Nabes	Now
Fred Castro	'14, '15, '16	HC Eastern Michigan
Adia Barnes	'14, '15	HC Arizona
Adam Call	'14	AC Eastern Michigan
Morgan Valley	'16	AC Arizona
Todd Schaefer	'16	AC Arkansas
Jasmine Lister	'16	AC DePaul

THE MOST INTERESTING MAN IN COLLEGE BASKETBALL

- → Grew up with a "Big Touk": Coach is lactose intolerant and often had Coke in his bottle.
- → Blueberry Please: When he got old enough to make his own breakfast, Pop Tarts were a regular. He liked the chocolate ones as a kid but prefers frosted blueberry now.
- → Movies: His expansive movie collection includes digital, disk and VHS copies. Did you know he used to work at BlockBuster?
- → Lunch Boxes: Coach collects tin lunch boxes and has them displayed in his home. His first lunch box had KISS on it. He got it in second grade.
- → Athens City Champion: Coach stumbled upon a dart tournament while on a trip to Athens, Georgia. He joined in and was one of the two-man winning team.
- → Lunchboxes are just one of the many things Coach collects. Ask him about shoes, music, movies, guitars, figurines just about anything!





US .	•••	Grand Canyon	1	0
2	0	Hartford	1	0
2	1	Hawai'i	1	0
2	6	Houston	1	0
6	0	Idaho	1	0
1	1	Iowa State	0	1
1	0	Jackson State	1	0
1	0	Kansas	0	1
4	3	Kentucky	1	3
1	0	Louisiana-Monroe	1	0
1	0	LSU	0	2
9	0	Maryland	1	0
1	0	Miami	0	1
0	1	Mississippi State	0	3
1	0	Missouri	1	4
1	0	Montana State	2	0
1	1	Nebraska	1	1
2	0	New Mexico State	1	0
1	0	Northwestern State	1	0
0	3	Notre Dame	0	1
2	0	Oklahoma	1	2
	2 2 2 6 1 1 1 4 1 1 9 1 0 1 1 1 1 2 1	2 1 2 6 6 0 1 1 1 1 0 4 3 1 0 1 0 9 0 1	2	2 0 Hartford 1 2 1 Hawai'i 1 2 6 Houston 1 6 0 Idaho 1 1 1 Iowa State 0 1 0 Jackson State 1 1 0 Kansas 0 4 3 Kentucky 1 1 0 LSU 0 9 0 Maryland 1 1 0 Mississispipi State 0 0 1 Missouri 1 1 0 Missouri 1 1 0 Montana State 2 1 1 New Mexico State 1 1 0 Northwestern State 1 Notre Dame 0

Ole N	Miss	3	0	Tennessee State	1	0
Oral	Roberts	2	0	Tennessee Tech	1	0
Oreg	on State	1	6	Texas A&M	1	4
Oreg	on	5	3	Texas Tech	1	0
Penr	ısylvania	1	0	TULSA	2	0
Pitts	burgh	1	_1	UC Irvine	1	0
Port	land	3	1	UC Riverside	2	0
Prair	ie View A&M	1	0	UCLA	4	2
Sain	t Mary's	0	1	USC	6	0
Sam	Houston State	1	0	Utah	7	3
Sam	ford	1	0	UT-Arlington	2	0
San	Diego State	2	0	UTEP	0	2
	Diego	1	0	Vanderbilt	2	_1
Sant	a Clara	1	0	Washington State	5	3
Sava	nnah State	1	0	Weber State	1	0
Seat	tle	4	0	Wisconsin	2	0
Sout	h Carolina	0	2	<u>Yale</u>	1	0
Sout	h Dakota	2	0	TOTALS	128	72
Stan	ford	3	5			
Syra	cuse	0	2			
Tonn	00000	1	1			





IT'S BIGGER THAN THE GAME

Mike Neighbors continued his support of breast cancer awareness this year serving as a Koman Ozarks Big Wig. He headlined a team tasked to raise both money and awareness for and of breast cancer.

Former Razorback India Lewis (1999-2003) lost her battle with breast cancer in August 2018. She was just 36 years old.





Replying to @RazorbackWBB

While we will be fighting for all, #21 India Lewis, will never be forgotten by the Razorbacks.

8:20am · 5 Sep 2018 · Twitter for iPhone





@RazorbackWBB STATISTICS AR Combined Team Statistics (as of Mar 03, 2019) All games



RECORD:	OVERALL	HOME	AWAY	NEUTRAL
ALL GAMES	17-13	9-6	6-6	2-1
CONFERENCE	6-10	3-5	3-5	0-0
NON-CONFERENCE	11-3	6-1	3-1	2-1

					Total		3-Poir	nt	F-Thro	W		Rebou	ınds									
##	Player	gp-gs	min	avg	fg-fga	fg%	3fg-fga	3fg%	ft-fta	ft%	off	def	tot	avg	pf	dq	а	to	blk	stl	pts	avg
33	DUNGEE, Chelsea	30-30	976	32.5	179-463	.387	54-163	.331	172-210	.819	21	115	136	4.5	75	1	42	65	13	42	584	19.5
03	MONK, Malica	30-30	873	29.1	144-358	.402	34-102	.333	70-105	.667	16	54	70	2.3	72	0	98	52	6	40	392	13.1
02	TOLEFREE, Alexis	30-29	704	23.5	99-321	.308	61-222	.275	33-44	.750	14	75	89	3.0	45	0	30	39	10	42	292	9.7
14	MASON, Jailyn	30-29	869	29.0	83-217	.382	29-92	.315	14-19	.737	15	95	110	3.7	58	0	62	46	12	34	209	7.0
10	WILLIAMS, Kiara	30-30	622	20.7	79-138	.572	0-0	.000	35-61	.574	86	114	200	6.7	72	1	16	25	39	33	193	6.4
00	GAULDEN, A'Tyanna	23-0	305	13.3	49-120	.408	2-7	.286	25-32	.781	9	24	33	1.4	23	0	56	31	2	13	125	5.4
22	ZIMMERMAN, Bailey	30-1	585	19.5	34-116	.293	19-72	.264	29-44	.659	49	68	117	3.9	37	0	13	22	16	16	116	3.9
24	THOMAS, Taylah	30-0	525	17.5	45-88	.511	0-0	.000	21-36	.583	58	101	159	5.3	49	1	5	23	9	19	111	3.7
01	NORTHCROSS-BAKE	28-1	317	11.3	31-94	.330	24-78	.308	1-3	.333	4	25	29	1.0	34	0	12	12	1	16	87	3.1
30	WEAVER, Macy	12-0	49	4.1	5-10	.500	0-0	.000	5-8	.625	9	11	20	1.7	8	0	1	3	9	2	15	1.3
52	DOUMBIA, Rokia	19-0	119	6.3	8-27	.296	2-11	.182	4-7	.571	7	13	20	1.1	21	1	7	19	2	4	22	1.2
13	SPANGLER, Grayce	11-0	29	2.6	4-13	.308	4-9	.444	0-4	.000	3	0	3	0.3	9	0	0	3	1	1	12	1.1
20	STOUT, Sydney	13-0	27	2.1	1-1	1.000	1-1	1.000	0-0	.000	1	2	3	0.2	2	0	1	0	0	0	3	0.2
	Team										63	63	126		2			4				
	Total	30	6000		761-1966	.387	230-757	.304	409-573	.714	355	760	1115	37.2	507	4	343	344	120	262	2161	72.0
	Opponents	30	5998		766-1875	.409	155-527	.294	366-535	.684	409	916	1325	44.2	544	12	415	524	109	175	2053	68.4

TEAM STATISTICS	AR	OPP
SCORING	2161	2053
Points per game	72.0	68.4
Scoring margin	+3.6	-
FIELD GOALS-ATT	761-1966	766-1875
Field goal pct	.387	.409
3 POINT FG-ATT	230-757	155-527
3-point FG pct	.304	.294
3-pt FG made per game	7.7	5.2
FREE THROWS-ATT	409-573	366-535
Free throw pct	.714	.684
F-Throws made per game	13.6	12.2
REBOUNDS	1115	1325
Rebounds per game	37.2	44.2
Rebounding margin	-7.0	-
ASSISTS	343	415
Assists per game	11.4	13.8
TURNOVERS	344	524
Turnovers per game	11.5	17.5
Turnover margin	+6.0	-
Assist/turnover ratio	1.0	8.0
STEALS	262	175
Steals per game	8.7	5.8
BLOCKS	120	109
Blocks per game	4.0	3.6
ATTENDANCE	28554	44444
Home games-Avg/Game	15-1904	12-3585
Neutral site-Avg/Game	-	3-475

Score by Periods	1st	2nd	3rd	4th	Totals
AR	489	500	579	593	2161
Opponents	493	477	531	552	2053

	Date	Opponent		Score	Att.
_	11/09/18	NORTHWESTERN STATE	W	98-53	5497
	11/14/18	at UT Arlington	W	66-65	1081
	11/18/18	NO. 22 ARIZONA STATE	L	85-88	1519
!	11/23/18	vs Tennessee State	W	79-55	750
!	11/24/18	vs Pittsburgh	L	54-61	225
!	11/25/18	vs Wisconsin	W	69-68	450
	11/28/18	ORAL ROBERTS	W	74-61	1119
#	12/02/18	at No. 22/23 Iowa State	L	82-91	10097
	12/04/18	TENNESSEE TECH	W	65-42	915
	12/08/18	at Abilene Christian	W	80-68	1288
	12/16/18	PRAIRIE VIEW A&M	W	71-44	1892
	12/18/18	NEBRASKA	W	84-80	1335
	12/20/18	at Tulsa	W	61-59	1222
	12/30/18	JACKSON STATE	W	76-57	2270
*	01/03/19	#7/6 MISS STATE	L	69-93	2263
*	01/06/19	at Ole Miss	W	85-55	1642
*	01/10/19	at Mizzou	L	53-71	4216
*	01/13/19	VANDERBILT	W	83-62	1553
*	01/21/19	at Tennessee	W	80-79	7259
*	01/24/19	ALABAMA	W	72-61	1375
*	01/27/19	at Florida	W	83-73	2009
*	01/31/19	GEORGIA	L	72-80	1116
*	02/03/19	#16 SOUTH CAROLINA	L	79-87	1637
*	02/07/19	at LSU	L	34-71	1599
*	02/10/19	AU	L	72-75	2455
*	02/17/19	at No. 17 Kentucky	L	59-61	5680
*	2/21/19	at Georgia	L	83-93	3317
*	02/24/19	OLE MISS	W	73-61	2455
*	02/28/19	MISSOURI	L	67-73	1153
*	03/03/19	at No. 19 Texas A&M	L	53-66	3609

^{!-}Challenge in Music City (Nashville, Tenn.) #- Big 12/SEC Challenge (Ames, Iowa) +-SEC Tournament (Greenville, S.C.) * = Conference game





@RazorbackWBB STATISTICS AR Combined Team Statistics (as of Mar 03, 2019) Conference games only



RECORD:	OVERALL	HOME	AWAY	NEUTRAL
ALL GAMES	6-10	3-5	3-5	0-0
CONFERENCE	6-10	3-5	3-5	0-0
NON-CONFERENCE	0-0	0-0	0-0	0-0

					Total		3-Poir	nt	F-Thro	W		Rebou	ınds									
<u>##</u>	Player	gp-gs	min	avg	fg-fga	fg%	3fg-fga	3fg%	ft-fta	ft%	off	def	tot	avg	pf	dq	а	to	blk	stl	pts	avg
33	DUNGEE, Chelsea	16-16	557	34.8	105-263	.399	32-89	.360	104-121	.860	12	59	71	4.4	46	0	27	36	10	20	346	21.6
03	MONK, Malica	16-16	505	31.6	79-203	.389	18-60	.300	36-45	.800	7	30	37	2.3	33	0	64	27	4	20	212	13.3
02	TOLEFREE, Alexis	16-16	344	21.5	40-139	.288	27-101	.267	12-16	.750	5	35	40	2.5	27	0	8	16	3	15	119	7.4
14	MASON, Jailyn	16-16	492	30.8	45-120	.375	15-56	.268	5-6	.833	5	57	62	3.9	32	0	30	24	5	18	110	6.9
10	WILLIAMS, Kiara	16-16	333	20.8	41-67	.612	0-0	.000	13-28	.464	37	42	79	4.9	42	1	9	12	19	11	95	5.9
00	GAULDEN, A'Tyanna	9-0	108	12.0	21-50	.420	2-6	.333	5-6	.833	3	6	9	1.0	8	0	20	9	0	6	49	5.4
01	NORTHCROSS-BAKE	16-0	220	13.8	25-68	.368	20-56	.357	0-0	.000	2	19	21	1.3	24	0	5	9	1	10	70	4.4
24	THOMAS, Taylah	16-0	289	18.1	23-44	.523	0-0	.000	10-11	.909	29	50	79	4.9	31	1	3	15	6	9	56	3.5
22	ZIMMERMAN, Bailey	16-0	274	17.1	13-50	.260	6-28	.214	13-19	.684	18	28	46	2.9	17	0	8	12	6	11	45	2.8
30	WEAVER, Macy	6-0	14	2.3	2-4	.500	0-0	.000	2-3	.667	3	3	6	1.0	0	0	0	2	0	0	6	1.0
13	SPANGLER, Grayce	6-0	10	1.7	2-5	.400	2-3	.667	0-0	.000	0	0	0	0.0	5	0	0	3	1	1	6	1.0
52	DOUMBIA, Rokia	10-0	43	4.3	1-10	.100	1-5	.200	0-2	.000	5	6	11	1.1	8	1	1	9	0	1	3	0.3
20	STOUT, Sydney	7-0	11	1.6	0-0	.000	0-0	.000	0-0	.000	0	1	1	0.1	1	0	1	0	0	0	0	0.0
	Team										33	41	74		2			1				
	Total	16	3200		397-1023	.388	123-404	.304	200-257	.778	159	377	536	33.5	276	3	176	175	55	122	1117	69.8
	Opponents	16	3200		432-1001	.432	78-270	.289	219-304	.720	217	491	708	44.2	260	5	221	251	58	92	1161	72.6

TEAM STATISTICS	AR	OPP
SCORING	1117	1161
Points per game	69.8	72.6
Scoring margin	-2.7	-
FIELD ĞOALS-ATT	397-1023	432-1001
Field goal pct	.388	.432
3 POINT FG-ATT	123-404	78-270
3-point FG pct	.304	.289
3-pt FG made per game	7.7	4.9
FREE THROWS-ATT	200-257	219-304
Free throw pct	.778	.720
F-Throws made per game	12.5	13.7
REBOUNDS	536	708
Rebounds per game	33.5	44.2
Rebounding margin	-10.7	-
ASSISTS	176	221
Assists per game	11.0	13.8
TURNOVERS	175	251
Turnovers per game	10.9	15.7
Turnover margin	+4.8	-
Assist/turnover ratio	1.0	0.9
STEALS	122	92
Steals per game	7.6	5.8
BLOCKS	55	58
Blocks per game	3.4	3.6
ATTENDANCE	14007	29331
Home games-Avg/Game	8-1751	8-3666
Neutral site-Avg/Game	-	0-0

Score by Periods	1st	2nd	3rd	4th	Totals
AR	245	265	299	308	1117
Opponents	274	268	291	328	1161

_	Date	Opponent		Score	Att.
*	01/03/19	#7/6 MISS STATE	L	69-93	2263
*	01/06/19	at Ole Miss	W	85-55	1642
*	01/10/19	at Mizzou	L	53-71	4216
*	01/13/19	VANDERBILT	W	83-62	1553
*	01/21/19	at Tennessee	W	80-79	7259
*	01/24/19	ALABAMA	W	72-61	1375
*	01/27/19	at Florida	W	83-73	2009
*	01/31/19	GEORGIA	L	72-80	1116
*	02/03/19	#16 SOUTH CAROLINA	L	79-87	1637
*	02/07/19	at LSU	L	34-71	1599
*	02/10/19	AU	L	72-75	2455
*	02/17/19	at No. 17 Kentucky	L	59-61	5680
*	2/21/19	at Georgia	L	83-93	3317
*	02/24/19	OLE MISS	W	73-61	2455
*	02/28/19	MISSOURI	L	67-73	1153
*	03/03/19	at No. 19 Texas A&M	L	53-66	3609

!-Challenge in Music City (Nashville, Tenn.) #- Big 12/SEC Challenge (Ames, Iowa) +-SEC Tournament (Greenville, S.C.)

^{* =} Conference game



TEAM GAME BY GAME HIGHS POINTS REBOUNDS ASSISTS BLOCKED SHOTS Opponent Date Score WL **STEALS** 9-THOMAS, Taylah NORTHWESTERN STATE 11/09/18 98-53 W 19-TOLEFREE, Alexis 4-MONK, Malica 3-THOMAS, Taylah 1-ZIMMERMAN, Bailey WILLIAMS, Kiara MASON, Jailyn WILLIAMS, Kiara MASON, Jailvn at UT Arlington 11/14/18 66-65 W 18-TOLEFREE, Alexis 9-THOMAS, Taylah 3-MONK, Malica 3-MASON, Jailyn 1-DUNGEE, Chelsea MONK, Malica TOLEFREE, Alexis ZIMMERMAN, Bailey WILLIAMS, Kiara TOLEFREE, Alexis NO. 22 ARIZONA STATE 11/18/18 22-TOLEFREE, Alexis 9-WILLIAMS, Kiara 3-MASON, Jailyn 85-88 3-WILLIAMS Kiara None 1 11/23/18 79-55 16-DUNGEE, Chelsea 11-WILLIAMS, Kiara 4-MONK, Malica 3-MONK, Malica 3-ZIMMERMAN, Bailey vs Tennessee State W vs Pittsburgh 11/24/18 54-61 L 12-TOLEFREE, Alexis 11-ZIMMERMAN, Bailey 5-TOLEFREE, Alexis 4-TOLEFREE, Alexis 2-DUNGEE, Chelsea vs Wisconsin 11/25/18 69-68 W 20-DUNGEE, Chelsea 12-THOMAS, Taylah 4-GAULDEN, A'Tyanna 3-DUNGEE, Chelsea None WILLIAMS, Kiara ORAL ROBERTS 11/28/18 74-61 21-DUNGEE, Chelsea 11-WILLIAMS, Kiara 3-MONK, Malica 2-TOLEFREE, Alexis 3-WILLIAMS, Kiara W 3-GAULDEN, A'Tyanna at No. 22/23 Iowa State 12/02/18 82-91 L 27-DUNGEE, Chelsea 6-WILLIAMS, Kiara 2-WILLIAMS, Kiara 1-GAULDEN, A'Tyanna WILLIAMS, Kiara 12/04/18 65-42 W 3-GAULDEN, A'Tyanna TENNESSEE TECH 28-DUNGEE, Chelsea 9-WILLIAMS, Kiara 3-MASON, Jailyn 5-WILLIAMS, Kiara MASON, Jailyn at Abilene Christian 12/08/18 80-68 W 21-TOLEFREE, Alexis 11-WILLIAMS, Kiara 5-MASON, Jailyn 5-TOLEFREE, Alexis 1-WILLIAMS, Kiara TOLEFREE, Alexis MASON, Jailyn ZIMMERMAN, Bailey PRAIRIE VIEW A&M 12/16/18 71-44 W 11-THOMAS, Taylah 11-ZIMMERMAN, Bailev 3-GAULDEN, A'Tvanna 2-WILLIAMS, Kiara 3-WILLIAMS, Kiara DOUMBIA, Rokia NEBRASKA 12/18/18 84-80 W 23-DUNGEE, Chelsea 9-WILLIAMS, Kiara 4-MONK, Malica 3-WILLIAMS, Kiara 1-TOLEFREE, Alexis MASON, Jailyn ZIMMERMAN, Bailey WILLIAMS, Kiara 12/20/18 61-59 at Tulsa W 23-DUNGEE, Chelsea 10-WILLIAMS, Kiara 3-MASON, Jailyn 3-DUNGEE, Chelsea 1-THOMAS, Taylah TOLEFREE, Alexis TOLEFREE, Alexis MONK, Malica GAULDEN, A'Tyanna MASON, Jailyn JACKSON STATE 12/30/18 17-TOLEFREE, Alexis 3-WILLIAMS, Kiara 76-57 W 8-WILLIAMS, Kiara 4-GAULDEN, A'Tyanna 7-DUNGEE, Chelsea 01/03/19 69-93 4-DUNGEE, Chelsea #7/6 MISS STATE 1 25-DUNGEE, Chelsea 9-THOMAS, Taylah 4-MONK, Malica 3-TOLEFREE, Alexis GAULDEN, A'Tvanna at Ole Miss 01/06/19 85-55 W 17-DUNGEE, Chelsea 10-WILLIAMS, Kiara 5-MONK, Malica 5-WILLIAMS, Kiara 1-THOMAS, Taylah 01/10/19 53-71 15-DUNGEE, Chelsea 6-THOMAS, Taylah 4-MONK, Malica 2-DUNGEE, Chelsea 1-MONK, Malica at Mizzou L DUNGEE, Chelsea MONK, Malica MASON, Jailyn VANDERBILT 01/13/19 83-62 W 16-NORTHCROSS-BAKER, Ra 7-ZIMMERMAN, Bailey 9-MONK, Malica 3-NORTHCROSS-BAKER, Ra 1-SPANGLER, Grayce DOUMBIA, Rokia DUNGEE, Chelsea MASON, Jailyn at Tennessee 01/21/19 80-79 W 23-MONK, Malica 7-THOMAS, Taylah 5-MASON, Jailyn 4-ZIMMERMAN, Bailey 1-WILLIAMS, Kiara ZIMMERMAN, Bailey ALABAMA 01/24/19 72-61 W 16-MONK, Malica 9-MASON, Jailyn 4-MONK, Malica 2-TOLEFREE, Alexis 1-WILLIAMS, Kiara MASON, Jailyn MONK, Malica MONK, Malica MASON, Jailyn at Florida 01/27/19 83-73 W 25-MONK, Malica 6-THOMAS, Taylah 4-MONK, Malica 2-MONK, Malica 2-WILLIAMS, Kiara DUNGEE, Chelsea DUNGEE, Chelsea **GEORGIA** 01/31/19 72-80 L 28-DUNGEE, Chelsea 6-MASON, Jailyn 6-MONK, Malica 4-MONK, Malica 2-DUNGEE, Chelsea THOMAS, Taylah #16 SOUTH CAROLINA 02/03/19 79-87 L 32-DUNGEE, Chelsea 7-MASON, Jailyn 3-MONK, Malica 2-MASON, Jailyn 3-ZIMMERMAN, Bailey TOLEFREE, Alexis DUNGEE, Chelsea at LSU 02/07/19 34-71 L 14-DUNGEE, Chelsea 6-THOMAS, Taylah 1-NORTHCROSS-BAKER, Ra 2-MASON, Jailyn 1-WILLIAMS, Kiara WILLIAMS, Kiara STOUT, Sydney 02/10/19 72-75 41-DUNGEE, Chelsea 4-MONK, Malica 5-MONK, Malica 2-MASON, Jailyn 1-THOMAS, Taylah DUNGEE. Chelsea NORTHCROSS-BAKER, Ra 02/17/19 59-61 20-DUNGEE, Chelsea 17-WILLIAMS, Kiara 6-MONK, Malica 2-DUNGEE, Chelsea 7-WILLIAMS, Kiara at No. 17 Kentucky 3-MONK, Malica 2/21/19 83-93 L 18-DUNGEE, Chelsea 7-WILLIAMS, Kiara 2-MASON, Jailyn 2-WILLIAMS, Kiara at Georgia GAULDEN, A'Tvanna NORTHCROSS-BAKER, Ra WILLIAMS, Kiara DUNGEE, Chelsea 2-ZIMMERMAN, Bailey **OLE MISS** 02/24/19 73-61 W 33-DUNGEE, Chelsea 5-ZIMMERMAN, Bailey 3-MONK, Malica 3-TOLEFREE, Alexis TOLEFREE, Alexis 5-DUNGEE, Chelsea MISSOURI 02/28/19 67-73 L 25-DUNGEE Chelsea 7-DUNGEE, Chelsea 3-MONK Malica 1-WILLIAMS Kiara ZIMMERMAN, Bailey MONK, Malica DUNGEE, Chelsea DUNGEE, Chelsea 03/03/19 53-66 L 6-DUNGEE, Chelsea 4-DUNGEE, Chelsea 1-THOMAS, Taylah at No. 19 Texas A&M 15-DUNGEE, Chelsea 2-GAULDEN, A'Tyanna TOLEFREE, Alexis WILLIAMS, Kiara MASON, Jailyn





@RazorbackWBB STATISTICS AR Category Leaders (as of Mar 03, 2019) All games



Points	G	Pts	Pts/G	Scoring Average	G	Pts	Avg/G
DUNGEE, Chelsea	30	584	19.5	DUNGEE, Chelsea	30	584	19.5
MONK, Malica	30	392	13.1	MONK, Malica	30	392	13.1
TOLEFREE, Alexis	30	292	9.7	TOLEFREE, Alexis	30	292	9.7
MASON, Jailyn	30	209	7.0	MASON, Jailyn	30	209	7.0
WILLIAMS, Kiara	30	193	6.4	WILLIAMS, Kiara	30	193	6.4
GAULDEN, A'Tyanna	23	125	5.4	GAULDEN, A'Tyanna	23	125	5.4
ZIMMERMAN, Bailey	30	116	3.9	ZIMMERMAN, Bailey	30	116	3.9
THOMAS, Taylah	30	111	3.7	THOMAS, Taylah	30	111	3.7
NORTHCROSS-BAKER, Ra	28	87	3.1	NORTHCROSS-BAKER, Ra	28	87	3.1
DOUMBIA, Rokia	19	22	1.2	WEAVER, Macy	12	15	1.3
WEAVER, Macy	12	15	1.3	DOUMBIA, Rokia	19	22	1.2
SPANGLER, Grayce	11	12	1.1	SPANGLER, Grayce	11	12	1.1
				, ,			
FG Percentage	FG	Att	Pct	Field Goal Attempts	G	Att	Att/G
STOUT, Sydney	1	1	1.000	DUNGEE, Chelsea	30	463	15.4
WILLIAMS, Kiara	79	138	.572	MONK, Malica	30	358	11.9
THOMAS, Taylah	45	88	.511	TOLEFREE, Alexis	30	321	10.7
WEAVER, Macy	5	10	.500	MASON, Jailyn	30	217	7.2
GAULDEN, A'Tyanna	49	120	.408	WILLIAMS, Kiara	30	138	4.6
MONK, Malica	144	358	.402	,			
DUNGEE, Chelsea	179	463	.387	Field Goals Made	G	Made	Made/G
MASON, Jailyn	83	217	.382	DUNGEE, Chelsea	30	179	6.0
NORTHCROSS-BAKER, Ra	31	94	.330	MONK, Malica	30	144	4.8
TOLEFREE, Alexis	99	321	.308	TOLEFREE, Alexis	30	99	3.3
SPANGLER, Grayce	4	13	.308	MASON, Jailyn	30	83	2.8
DOUMBIA, Rokia	8	27	.296	WILLIAMS, Kiara	30	79	2.6
BOOMBIN I, NORIG	J	21	.200	WILLIA WIO, Mara	00	70	2.0
3-Point Percentage	3FG	Att	Pct	3-Point FG Attempts	G	Att	Att/G
3-Point Percentage STOUT, Sydney	3FG 1	Att 1	Pct 1.000	3-Point FG Attempts TOLEFREE, Alexis	G 30	Att 222	Att/G 7.4
STOUT, Sydney	1	1	1.000	TOLEFREE, Alexis	30	222	7.4
STOUT, Sydney SPANGLER, Grayce MONK, Malica	1 4	1 9 102	1.000 .444 .333	TOLEFREE, Alexis DUNGEE, Chelsea MONK, Malica	30 30	222 163	7.4 5.4
STOUT, Sydney SPANGLER, Grayce MONK, Malica DUNGEE, Chelsea	1 4 34	1 9	1.000 .444	TOLEFREE, Alexis DUNGEE, Chelsea MONK, Malica MASON, Jailyn	30 30 30	222 163 102 92	7.4 5.4 3.4
STOUT, Sydney SPANGLER, Grayce MONK, Malica	1 4 34 54 29	1 9 102 163 92	1.000 .444 .333 .331 .315	TOLEFREE, Alexis DUNGEE, Chelsea MONK, Malica	30 30 30 30	222 163 102	7.4 5.4 3.4 3.1
STOUT, Sydney SPANGLER, Grayce MONK, Malica DUNGEE, Chelsea MASON, Jailyn NORTHCROSS-BAKER, Ra	1 4 34 54 29 24	1 9 102 163 92 78	1.000 .444 .333 .331 .315 .308	TOLEFREE, Alexis DUNGEE, Chelsea MONK, Malica MASON, Jailyn NORTHCROSS-BAKER, Ra	30 30 30 30	222 163 102 92 78	7.4 5.4 3.4 3.1 2.8
STOUT, Sydney SPANGLER, Grayce MONK, Malica DUNGEE, Chelsea MASON, Jailyn NORTHCROSS-BAKER, Ra GAULDEN, A'Tyanna	1 4 34 54 29 24 2	1 9 102 163 92 78 7	1.000 .444 .333 .331 .315 .308 .286	TOLEFREE, Alexis DUNGEE, Chelsea MONK, Malica MASON, Jailyn NORTHCROSS-BAKER, Ra 3-Point FG Made	30 30 30 30 28 G	222 163 102 92 78	7.4 5.4 3.4 3.1 2.8 Made/G
STOUT, Sydney SPANGLER, Grayce MONK, Malica DUNGEE, Chelsea MASON, Jailyn NORTHCROSS-BAKER, Ra GAULDEN, A'Tyanna TOLEFREE, Alexis	1 4 34 54 29 24 2 61	1 9 102 163 92 78 7 222	1.000 .444 .333 .331 .315 .308 .286 .275	TOLEFREE, Alexis DUNGEE, Chelsea MONK, Malica MASON, Jailyn NORTHCROSS-BAKER, Ra 3-Point FG Made TOLEFREE, Alexis	30 30 30 30 28 G 30	222 163 102 92 78 Made	7.4 5.4 3.4 3.1 2.8 Made/G 2.0
STOUT, Sydney SPANGLER, Grayce MONK, Malica DUNGEE, Chelsea MASON, Jailyn NORTHCROSS-BAKER, Ra GAULDEN, A'Tyanna TOLEFREE, Alexis ZIMMERMAN, Bailey	1 4 34 54 29 24 2 61	1 9 102 163 92 78 7 222 72	1.000 .444 .333 .331 .315 .308 .286 .275	TOLEFREE, Alexis DUNGEE, Chelsea MONK, Malica MASON, Jailyn NORTHCROSS-BAKER, Ra 3-Point FG Made TOLEFREE, Alexis DUNGEE, Chelsea	30 30 30 30 28 G 30 30	222 163 102 92 78 Made 61 54	7.4 5.4 3.4 3.1 2.8 Made/G 2.0 1.8
STOUT, Sydney SPANGLER, Grayce MONK, Malica DUNGEE, Chelsea MASON, Jailyn NORTHCROSS-BAKER, Ra GAULDEN, A'Tyanna TOLEFREE, Alexis	1 4 34 54 29 24 2 61	1 9 102 163 92 78 7 222	1.000 .444 .333 .331 .315 .308 .286 .275	TOLEFREE, Alexis DUNGEE, Chelsea MONK, Malica MASON, Jailyn NORTHCROSS-BAKER, Ra 3-Point FG Made TOLEFREE, Alexis DUNGEE, Chelsea MONK, Malica	30 30 30 30 28 G 30 30 30	222 163 102 92 78 Made 61 54 34	7.4 5.4 3.4 3.1 2.8 Made/G 2.0 1.8 1.1
STOUT, Sydney SPANGLER, Grayce MONK, Malica DUNGEE, Chelsea MASON, Jailyn NORTHCROSS-BAKER, Ra GAULDEN, A'Tyanna TOLEFREE, Alexis ZIMMERMAN, Bailey	1 4 34 54 29 24 2 61	1 9 102 163 92 78 7 222 72	1.000 .444 .333 .331 .315 .308 .286 .275	TOLEFREE, Alexis DUNGEE, Chelsea MONK, Malica MASON, Jailyn NORTHCROSS-BAKER, Ra 3-Point FG Made TOLEFREE, Alexis DUNGEE, Chelsea MONK, Malica MASON, Jailyn	30 30 30 30 28 G 30 30 30 30	222 163 102 92 78 Made 61 54 34 29	7.4 5.4 3.4 3.1 2.8 Made/G 2.0 1.8 1.1 1.0
STOUT, Sydney SPANGLER, Grayce MONK, Malica DUNGEE, Chelsea MASON, Jailyn NORTHCROSS-BAKER, Ra GAULDEN, A'Tyanna TOLEFREE, Alexis ZIMMERMAN, Bailey	1 4 34 54 29 24 2 61	1 9 102 163 92 78 7 222 72	1.000 .444 .333 .331 .315 .308 .286 .275	TOLEFREE, Alexis DUNGEE, Chelsea MONK, Malica MASON, Jailyn NORTHCROSS-BAKER, Ra 3-Point FG Made TOLEFREE, Alexis DUNGEE, Chelsea MONK, Malica	30 30 30 30 28 G 30 30 30	222 163 102 92 78 Made 61 54 34	7.4 5.4 3.4 3.1 2.8 Made/G 2.0 1.8 1.1
STOUT, Sydney SPANGLER, Grayce MONK, Malica DUNGEE, Chelsea MASON, Jailyn NORTHCROSS-BAKER, Ra GAULDEN, A'Tyanna TOLEFREE, Alexis ZIMMERMAN, Bailey	1 4 34 54 29 24 2 61	1 9 102 163 92 78 7 222 72	1.000 .444 .333 .331 .315 .308 .286 .275	TOLEFREE, Alexis DUNGEE, Chelsea MONK, Malica MASON, Jailyn NORTHCROSS-BAKER, Ra 3-Point FG Made TOLEFREE, Alexis DUNGEE, Chelsea MONK, Malica MASON, Jailyn NORTHCROSS-BAKER, Ra	30 30 30 30 28 G 30 30 30 30	222 163 102 92 78 Made 61 54 34 29	7.4 5.4 3.4 3.1 2.8 Made/G 2.0 1.8 1.1 1.0
STOUT, Sydney SPANGLER, Grayce MONK, Malica DUNGEE, Chelsea MASON, Jailyn NORTHCROSS-BAKER, Ra GAULDEN, A'Tyanna TOLEFREE, Alexis ZIMMERMAN, Bailey DOUMBIA, Rokia	1 4 34 54 29 24 2 61 19 2	1 9 102 163 92 78 7 222 72 11	1.000 .444 .333 .331 .315 .308 .286 .275 .264 .182	TOLEFREE, Alexis DUNGEE, Chelsea MONK, Malica MASON, Jailyn NORTHCROSS-BAKER, Ra 3-Point FG Made TOLEFREE, Alexis DUNGEE, Chelsea MONK, Malica MASON, Jailyn NORTHCROSS-BAKER, Ra Free Throw Attempts	30 30 30 30 28 G 30 30 30 30 28	222 163 102 92 78 Made 61 54 34 29 24	7.4 5.4 3.4 3.1 2.8 Made/G 2.0 1.8 1.1 1.0 0.9
STOUT, Sydney SPANGLER, Grayce MONK, Malica DUNGEE, Chelsea MASON, Jailyn NORTHCROSS-BAKER, Ra GAULDEN, A'Tyanna TOLEFREE, Alexis ZIMMERMAN, Bailey DOUMBIA, Rokia Free Throw Percent DUNGEE, Chelsea	1 4 34 54 29 24 2 61 19 2	1 9 102 163 92 78 7 222 72 11	1.000 .444 .333 .331 .315 .308 .286 .275 .264 .182	TOLEFREE, Alexis DUNGEE, Chelsea MONK, Malica MASON, Jailyn NORTHCROSS-BAKER, Ra 3-Point FG Made TOLEFREE, Alexis DUNGEE, Chelsea MONK, Malica MASON, Jailyn NORTHCROSS-BAKER, Ra Free Throw Attempts DUNGEE, Chelsea	30 30 30 30 28 G 30 30 30 28 G	222 163 102 92 78 Made 61 54 34 29 24 Att	7.4 5.4 3.4 3.1 2.8 Made/G 2.0 1.8 1.1 1.0 0.9 Att/G 7.0
STOUT, Sydney SPANGLER, Grayce MONK, Malica DUNGEE, Chelsea MASON, Jailyn NORTHCROSS-BAKER, Ra GAULDEN, A'Tyanna TOLEFREE, Alexis ZIMMERMAN, Bailey DOUMBIA, Rokia Free Throw Percent DUNGEE, Chelsea GAULDEN, A'Tyanna	1 4 34 54 29 24 2 61 19 2	1 9 102 163 92 78 7 222 72 11 Att 210 32	1.000 .444 .333 .331 .315 .308 .286 .275 .264 .182	TOLEFREE, Alexis DUNGEE, Chelsea MONK, Malica MASON, Jailyn NORTHCROSS-BAKER, Ra 3-Point FG Made TOLEFREE, Alexis DUNGEE, Chelsea MONK, Malica MASON, Jailyn NORTHCROSS-BAKER, Ra Free Throw Attempts DUNGEE, Chelsea MONK, Malica	30 30 30 30 28 G 30 30 30 28 G 30 30 30	222 163 102 92 78 Made 61 54 34 29 24 Att 210 105	7.4 5.4 3.4 3.1 2.8 Made/G 2.0 1.8 1.1 1.0 0.9 Att/G 7.0 3.5
STOUT, Sydney SPANGLER, Grayce MONK, Malica DUNGEE, Chelsea MASON, Jailyn NORTHCROSS-BAKER, Ra GAULDEN, A'Tyanna TOLEFREE, Alexis ZIMMERMAN, Bailey DOUMBIA, Rokia Free Throw Percent DUNGEE, Chelsea GAULDEN, A'Tyanna TOLEFREE, Alexis	1 4 34 54 29 24 2 61 19 2 FG 172 25 33	1 9 102 163 92 78 7 222 72 11 Att 210 32 44	1.000 .444 .333 .331 .315 .308 .286 .275 .264 .182 Pct .819 .781	TOLEFREE, Alexis DUNGEE, Chelsea MONK, Malica MASON, Jailyn NORTHCROSS-BAKER, Ra 3-Point FG Made TOLEFREE, Alexis DUNGEE, Chelsea MONK, Malica MASON, Jailyn NORTHCROSS-BAKER, Ra Free Throw Attempts DUNGEE, Chelsea MONK, Malica WILLIAMS, Kiara	30 30 30 30 28 G 30 30 30 28 G 30 30 30 30 30 30 30 30 30 30 30 30 30	222 163 102 92 78 Made 61 54 34 29 24 Att 210 105 61	7.4 5.4 3.4 3.1 2.8 Made/G 2.0 1.8 1.1 1.0 0.9 Att/G 7.0 3.5 2.0
STOUT, Sydney SPANGLER, Grayce MONK, Malica DUNGEE, Chelsea MASON, Jailyn NORTHCROSS-BAKER, Ra GAULDEN, A'Tyanna TOLEFREE, Alexis ZIMMERMAN, Bailey DOUMBIA, Rokia Free Throw Percent DUNGEE, Chelsea GAULDEN, A'Tyanna TOLEFREE, Alexis MASON, Jailyn	1 4 34 54 29 24 2 61 19 2 FG 172 25 33 14	1 9 102 163 92 78 7 222 72 11 Att 210 32 44 19	1.000 .444 .333 .331 .315 .308 .286 .275 .264 .182 Pct .819 .781 .750	TOLEFREE, Alexis DUNGEE, Chelsea MONK, Malica MASON, Jailyn NORTHCROSS-BAKER, Ra 3-Point FG Made TOLEFREE, Alexis DUNGEE, Chelsea MONK, Malica MASON, Jailyn NORTHCROSS-BAKER, Ra Free Throw Attempts DUNGEE, Chelsea MONK, Malica WILLIAMS, Kiara TOLEFREE, Alexis	30 30 30 30 28 G 30 30 30 28 G 30 30 30 30 30 30 30 30 30 30 30 30 30	222 163 102 92 78 Made 61 54 34 29 24 Att 210 105 61 44	7.4 5.4 3.4 3.1 2.8 Made/G 2.0 1.8 1.1 1.0 0.9 Att/G 7.0 3.5 2.0 1.5
STOUT, Sydney SPANGLER, Grayce MONK, Malica DUNGEE, Chelsea MASON, Jailyn NORTHCROSS-BAKER, Ra GAULDEN, A'Tyanna TOLEFREE, Alexis ZIMMERMAN, Bailey DOUMBIA, Rokia Free Throw Percent DUNGEE, Chelsea GAULDEN, A'Tyanna TOLEFREE, Alexis MASON, Jailyn MONK, Malica	1 4 34 54 29 24 2 61 19 2 FG 172 25 33 14 70	1 9 102 163 92 78 7 222 72 11 Att 210 32 44 19 105	1.000 .444 .333 .331 .315 .308 .286 .275 .264 .182 Pct .819 .781 .750 .737	TOLEFREE, Alexis DUNGEE, Chelsea MONK, Malica MASON, Jailyn NORTHCROSS-BAKER, Ra 3-Point FG Made TOLEFREE, Alexis DUNGEE, Chelsea MONK, Malica MASON, Jailyn NORTHCROSS-BAKER, Ra Free Throw Attempts DUNGEE, Chelsea MONK, Malica WILLIAMS, Kiara	30 30 30 30 28 G 30 30 30 28 G 30 30 30 30 30 30 30 30 30 30 30 30 30	222 163 102 92 78 Made 61 54 34 29 24 Att 210 105 61	7.4 5.4 3.4 3.1 2.8 Made/G 2.0 1.8 1.1 1.0 0.9 Att/G 7.0 3.5 2.0
STOUT, Sydney SPANGLER, Grayce MONK, Malica DUNGEE, Chelsea MASON, Jailyn NORTHCROSS-BAKER, Ra GAULDEN, A'Tyanna TOLEFREE, Alexis ZIMMERMAN, Bailey DOUMBIA, Rokia Free Throw Percent DUNGEE, Chelsea GAULDEN, A'Tyanna TOLEFREE, Alexis MASON, Jailyn MONK, Malica ZIMMERMAN, Bailey	1 4 34 54 29 24 2 61 19 2 FG 172 25 33 14 70 29	1 9 102 163 92 78 7 222 72 11 Att 210 32 44 19 105 44	1.000 .444 .333 .331 .315 .308 .286 .275 .264 .182 Pct .819 .781 .750 .737 .667	TOLEFREE, Alexis DUNGEE, Chelsea MONK, Malica MASON, Jailyn NORTHCROSS-BAKER, Ra 3-Point FG Made TOLEFREE, Alexis DUNGEE, Chelsea MONK, Malica MASON, Jailyn NORTHCROSS-BAKER, Ra Free Throw Attempts DUNGEE, Chelsea MONK, Malica WILLIAMS, Kiara TOLEFREE, Alexis ZIMMERMAN, Bailey	30 30 30 30 28 G 30 30 30 28 G 30 30 30 30 30 30 30 30 30 30 30 30 30	222 163 102 92 78 Made 61 54 34 29 24 Att 210 105 61 44 44	7.4 5.4 3.4 3.1 2.8 Made/G 2.0 1.8 1.1 1.0 0.9 Att/G 7.0 3.5 2.0 1.5 1.5
STOUT, Sydney SPANGLER, Grayce MONK, Malica DUNGEE, Chelsea MASON, Jailyn NORTHCROSS-BAKER, Ra GAULDEN, A'Tyanna TOLEFREE, Alexis ZIMMERMAN, Bailey DOUMBIA, Rokia Free Throw Percent DUNGEE, Chelsea GAULDEN, A'Tyanna TOLEFREE, Alexis MASON, Jailyn MONK, Malica ZIMMERMAN, Bailey WEAVER, Macy	1 4 34 54 29 24 2 61 19 2 5 33 14 70 29 5	1 9 102 163 92 78 7 222 72 11 Att 210 32 44 19 105 44 8	1.000 .444 .333 .331 .315 .308 .286 .275 .264 .182 Pct .819 .781 .750 .737 .667 .659	TOLEFREE, Alexis DUNGEE, Chelsea MONK, Malica MASON, Jailyn NORTHCROSS-BAKER, Ra 3-Point FG Made TOLEFREE, Alexis DUNGEE, Chelsea MONK, Malica MASON, Jailyn NORTHCROSS-BAKER, Ra Free Throw Attempts DUNGEE, Chelsea MONK, Malica WILLIAMS, Kiara TOLEFREE, Alexis ZIMMERMAN, Bailey Free Throws Made	30 30 30 30 28 G 30 30 30 28 G 30 30 30 30 30 30 28	222 163 102 92 78 Made 61 54 34 29 24 Att 210 105 61 44 44 Made	7.4 5.4 3.4 3.1 2.8 Made/G 2.0 1.8 1.1 1.0 0.9 Att/G 7.0 3.5 2.0 1.5 1.5 Made/G
STOUT, Sydney SPANGLER, Grayce MONK, Malica DUNGEE, Chelsea MASON, Jailyn NORTHCROSS-BAKER, Ra GAULDEN, A'Tyanna TOLEFREE, Alexis ZIMMERMAN, Bailey DOUMBIA, Rokia Free Throw Percent DUNGEE, Chelsea GAULDEN, A'Tyanna TOLEFREE, Alexis MASON, Jailyn MONK, Malica ZIMMERMAN, Bailey WEAVER, Macy THOMAS, Taylah	1 4 34 54 29 24 2 61 19 2 5 33 14 70 29 5 21	1 9 102 163 92 78 7 222 72 11 Att 210 32 44 19 105 44 8 36	1.000 .444 .333 .331 .315 .308 .286 .275 .264 .182 Pct .819 .781 .750 .737 .667 .659 .625 .583	TOLEFREE, Alexis DUNGEE, Chelsea MONK, Malica MASON, Jailyn NORTHCROSS-BAKER, Ra 3-Point FG Made TOLEFREE, Alexis DUNGEE, Chelsea MONK, Malica MASON, Jailyn NORTHCROSS-BAKER, Ra Free Throw Attempts DUNGEE, Chelsea MONK, Malica WILLIAMS, Kiara TOLEFREE, Alexis ZIMMERMAN, Bailey Free Throws Made DUNGEE, Chelsea	30 30 30 30 28 G 30 30 30 28 G 30 30 30 30 30 28	222 163 102 92 78 Made 61 54 34 29 24 Att 210 105 61 44 44 Made	7.4 5.4 3.4 3.1 2.8 Made/G 2.0 1.8 1.1 1.0 0.9 Att/G 7.0 3.5 2.0 1.5 1.5 Made/G 5.7
STOUT, Sydney SPANGLER, Grayce MONK, Malica DUNGEE, Chelsea MASON, Jailyn NORTHCROSS-BAKER, Ra GAULDEN, A'Tyanna TOLEFREE, Alexis ZIMMERMAN, Bailey DOUMBIA, Rokia Free Throw Percent DUNGEE, Chelsea GAULDEN, A'Tyanna TOLEFREE, Alexis MASON, Jailyn MONK, Malica ZIMMERMAN, Bailey WEAVER, Macy THOMAS, Taylah WILLIAMS, Kiara	1 4 34 54 29 24 2 61 19 2 5 33 14 70 29 5 21 35	1 9 102 163 92 78 7 222 72 11 Att 210 32 44 19 105 44 8 36 61	1.000 .444 .333 .331 .315 .308 .286 .275 .264 .182 Pct .819 .781 .750 .737 .667 .659 .625 .583 .574	TOLEFREE, Alexis DUNGEE, Chelsea MONK, Malica MASON, Jailyn NORTHCROSS-BAKER, Ra 3-Point FG Made TOLEFREE, Alexis DUNGEE, Chelsea MONK, Malica MASON, Jailyn NORTHCROSS-BAKER, Ra Free Throw Attempts DUNGEE, Chelsea MONK, Malica WILLIAMS, Kiara TOLEFREE, Alexis ZIMMERMAN, Bailey Free Throws Made DUNGEE, Chelsea MONK, Malica	30 30 30 30 28 G 30 30 30 30 30 30 30 30 30 30 30 6 30 30 30 30 30 30 30 30 30 30 30 30 30	222 163 102 92 78 Made 61 54 34 29 24 Att 210 105 61 44 44 Made	7.4 5.4 3.4 3.1 2.8 Made/G 2.0 1.8 1.1 1.0 0.9 Att/G 7.0 3.5 2.0 1.5 1.5 Made/G 5.7 2.3
STOUT, Sydney SPANGLER, Grayce MONK, Malica DUNGEE, Chelsea MASON, Jailyn NORTHCROSS-BAKER, Ra GAULDEN, A'Tyanna TOLEFREE, Alexis ZIMMERMAN, Bailey DOUMBIA, Rokia Free Throw Percent DUNGEE, Chelsea GAULDEN, A'Tyanna TOLEFREE, Alexis MASON, Jailyn MONK, Malica ZIMMERMAN, Bailey WEAVER, Macy THOMAS, Taylah WILLIAMS, Kiara DOUMBIA, Rokia	1 4 34 54 29 24 2 61 19 2 5 33 14 70 29 5 21 35 4	1 9 102 163 92 78 7 222 72 11 Att 210 32 44 19 105 44 8 36 61 7	1.000 .444 .333 .331 .315 .308 .286 .275 .264 .182 Pct .819 .781 .750 .737 .667 .659 .625 .583 .574 .571	TOLEFREE, Alexis DUNGEE, Chelsea MONK, Malica MASON, Jailyn NORTHCROSS-BAKER, Ra 3-Point FG Made TOLEFREE, Alexis DUNGEE, Chelsea MONK, Malica MASON, Jailyn NORTHCROSS-BAKER, Ra Free Throw Attempts DUNGEE, Chelsea MONK, Malica WILLIAMS, Kiara TOLEFREE, Alexis ZIMMERMAN, Bailey Free Throws Made DUNGEE, Chelsea MONK, Malica WILLIAMS, Kiara TOLEFREE, Alexis ZIMMERMAN, Bailey	30 30 30 30 28 G 30 30 30 30 30 30 30 30 30 30 30 30 30	222 163 102 92 78 Made 61 54 34 29 24 Att 210 105 61 44 44 Made 172 70 35	7.4 5.4 3.4 3.1 2.8 Made/G 2.0 1.8 1.1 1.0 0.9 Att/G 7.0 3.5 2.0 1.5 1.5 Made/G 5.7 2.3 1.2
STOUT, Sydney SPANGLER, Grayce MONK, Malica DUNGEE, Chelsea MASON, Jailyn NORTHCROSS-BAKER, Ra GAULDEN, A'Tyanna TOLEFREE, Alexis ZIMMERMAN, Bailey DOUMBIA, Rokia Free Throw Percent DUNGEE, Chelsea GAULDEN, A'Tyanna TOLEFREE, Alexis MASON, Jailyn MONK, Malica ZIMMERMAN, Bailey WEAVER, Macy THOMAS, Taylah WILLIAMS, Kiara	1 4 34 54 29 24 2 61 19 2 5 33 14 70 29 5 21 35	1 9 102 163 92 78 7 222 72 11 Att 210 32 44 19 105 44 8 36 61	1.000 .444 .333 .331 .315 .308 .286 .275 .264 .182 Pct .819 .781 .750 .737 .667 .659 .625 .583 .574	TOLEFREE, Alexis DUNGEE, Chelsea MONK, Malica MASON, Jailyn NORTHCROSS-BAKER, Ra 3-Point FG Made TOLEFREE, Alexis DUNGEE, Chelsea MONK, Malica MASON, Jailyn NORTHCROSS-BAKER, Ra Free Throw Attempts DUNGEE, Chelsea MONK, Malica WILLIAMS, Kiara TOLEFREE, Alexis ZIMMERMAN, Bailey Free Throws Made DUNGEE, Chelsea MONK, Malica	30 30 30 30 28 G 30 30 30 30 30 30 30 30 30 30 30 6 30 30 30 30 30 30 30 30 30 30 30 30 30	222 163 102 92 78 Made 61 54 34 29 24 Att 210 105 61 44 44 Made	7.4 5.4 3.4 3.1 2.8 Made/G 2.0 1.8 1.1 1.0 0.9 Att/G 7.0 3.5 2.0 1.5 1.5 Made/G 5.7 2.3







@RazorbackWBB STATISTICS AR Category Leaders (as of Mar 03, 2019) All games

Rebounds	G	Reb	Reb/G	Assists	G	No.	Ast/G
WILLIAMS, Kiara	30	200	6.7	MONK, Malica	30	98	3.3
THOMAS, Taylah	30	159	5.3	MASON, Jailyn	30	62	2.1
DUNGEE, Chelsea	30	136	4.5	GAULDEN, A'Tyanna	23	56	2.4
ZIMMERMAN, Bailey	30	117	3.9	DUNGEE, Chelsea	30	42	1.4
MASON, Jailyn	30	110	3.7	TOLEFREE, Alexis	30	30	1.0
Rebound Average	G	Reb	Avg/G	Steals	G	No.	StI/G
WILLIAMS, Kiara	30	200	6.7	DUNGEE, Chelsea	30	42	1.4
THOMAS, Taylah	30	159	5.3	TOLEFREE, Alexis	30	42	1.4
DUNGEE, Chelsea	30	136	4.5	MONK, Malica	30	40	1.3
ZIMMERMAN, Bailey	30	117	3.9	MASON, Jailyn	30	34	1.1
MASON, Jailyn	30	110	3.7	WILLIAMS, Kiara	30	33	1.1
Offensive Rebounds	G	No.	Avg/G	Blocked Shots	G	No.	Blk/G
WILLIAMS, Kiara	30	86	2.9	WILLIAMS, Kiara	30	39	1.3
THOMAS, Taylah	30	58	1.9	ZIMMERMAN, Bailey	30	16	0.5
ZIMMERMAN, Bailey	30	49	1.6	DUNGEE, Chelsea	30	13	0.4
DUNGEE, Chelsea	30	21	0.7	MASON, Jailyn	30	12	0.4
MONK, Malica	30	16	0.5	TOLEFREE, Alexis	30	10	0.3
Defensive Rebounds	G	No.	Avg/G	Minutes	G	No.	Min/G
DUNGEE, Chelsea	30	115	3.8	DUNGEE, Chelsea	30	976	32.5
WILLIAMS, Kiara	30	114	3.8	MONK, Malica	30	873	29.1
THOMAS, Taylah	30	101	3.4	MASON, Jailyn	30	869	29.0
MASON, Jailyn	30	95	3.2	TOLEFREE, Alexis	30	704	23.5
TOLEFREE, Alexis	30	75	2.5	WILLIAMS, Kiara	30	622	20.7
Fouls	G	No.	Per/G	Turnovers	G	No.	TO/G
DUNGEE, Chelsea	30	75	2.5	DUNGEE, Chelsea	30	65	2.2
MONK, Malica	30	72	2.4	MONK, Malica	30	52	1.7
WILLIAMS, Kiara	30	72	2.4	MASON, Jailyn	30	46	1.5
MASON, Jailyn	30	58	1.9	TOLEFREE, Alexis	30	39	1.3
THOMAS, Taylah	30	49	1.6	GAULDEN, A'Tyanna	23	31	1.3
Foulouts	G	No.					
DOUMBIA, Rokia	19	1					
WILLIAMS, Kiara	30	1					
DUNGEE, Chelsea	30	1					
THOMAS, Taylah	30	1					
, ,							





@RazorbackWBB STATISTICS
AR Team Game-by-Game Comparison (as of Mar 03, 2019)
All games





Opponent	1st	2nd	Score	Mar	Total FG	FG Pct	3-Pointers	3FG Pct	Free Throws	FT Pct	Rebounds	spun	Assist	T/Over	Block	Steal	Fouls
NORTHWESTERN STATE	56/27	42/26	98-53	+45	34-59/19-57	.576/.333	11-23/8-21	.478/.381	19-33/7-12	.576/.583	38/34	+4	18/14	16/30	3/1	11/10	15/27
UT Arlington	36/31	30/34	66-65	7	26-63/25-72	.413/.347	5-16/7-15	.313/.467	9-18/8-12	200/.667	42/39	+3	8/18	19/15	4/4	10/12	20/19
NO. 22 ARIZONA STATE	42/46	43/42	82-88	(3)	32-67/31-63	.478/.492	6-19/5-16	.316/.313	15-22/21-33	.682/.636	35/43	(8)	9/16	13/17	0/2	9/9	22/21
Tennessee State	37/34	42/21	79-55	+24	23-62/17-63	.371/.270	7-20/4-17	.350/.235	26-38/17-26	.684/.654	41/53	(12)	16/11	14/23	8/3	12/8	21/27
Pittsburgh	18/25	36/36	54-61	(-)	19-74/25-52	.257/.481	7-35/2-9	.200/.222	9-17/9-14	.529/.643	40/48	(8)	11/17	8/22	3/4	10/4	14/18
Wisconsin	31/33	38/35	89-69	Ŧ	24-65/27-63	.369/.429	5-19/7-28	.263/.250	16-28/7-13	.571/.538	44/43	Ŧ	11/21	10/16	9/0	11/1	17/22
ORAL ROBERTS	38/23	36/38	74-61	+13	23-66/21-61	.348/.344	4-20/5-18	.200/.278	24-29/14-18	.828/.778	45/41	+4	2//8	14/19	1/1	4/8	14/23
No. 22/23 lowa State	33/37	49/54	82-91	6)	26-68/34-69	.382/.493	11-27/8-29	.407/.276	19-25/15-19	.760/.789	37/47	(10)	13/20	7/11	2/7	6/1	22/19
TENNESSEE TECH	35/20	30/22	65-42	+23	27-74/18-56	.365/.321	7-23/4-16	.304/.250	4-6/2-9	.667/.222	42/42	•	9/11	9/21	13/5	13/2	12/12
Abilene Christian	42/39	38/29	89-08	+12	28-65/24-54	.431/.444	10-29/5-14	.345/.357	14-20/15-20	.700/.750	33/41	(8)	16/14	8/20	4/2	13/4	17/18
PRAIRIE VIEW A&M	26/22	45/22	71-44	+27	25-76/18-72	.329/.250	3-23/2-16	.130/.125	18-26/6-11	.692/.545	64/46	+18	11/7	8/13	9/8	7/4	12/20
NEBRASKA	31/36	53/44	84-80	+4	27-67/28-61	.403/.459	13-37/9-21	.351/.429	17-23/15-23	.739/.652	37/41	(4)	16/13	10/15	3/6	8/7	20/24
Tulsa	26/27	35/32	61-59	+5	23-63/23-66	.365/.348	6-25/5-17	.240/.294	9-16/8-13	.563/.615	41/50	(6)	7/12	18/23	4/1	12/8	14/17
JACKSON STATE	28/28	48/29	76-57	+19	27-74/24-65	.365/.369	12-37/6-20	.324/.300	10-15/3-8	.667/.375	40/49	(6)	15/12	15/28	6/3	17/8	11/17
#7/6 MISS STATE	33/20	36/43	69-93	(24)	27-72/37-75	.375/.493	3-17/3-9	.176/.333	12-15/16-22	.800/.727	31/57	(56)	10/16	10/13	9/8	9/8	13/15
Ole Miss	42/25	43/30	85-55	+30	32-67/21-64	.478/.328	12-30/3-15	.400/.200	9-11/10-13	.818/.769	39/39		18/6	11/15	1/4	10/8	14/20
Mizzou	14/34	39/37	53-71	(18)	19-64/27-54	.297/.500	9-31/2-10	.290/.200	6-7/15-17	.857/.882	28/45	(17)	9/13	9/17	2/0	5/4	18/14
VANDERBILT	47/20	36/42	83-62	+21	30-75/18-47	.400/.383	13-35/1-7	.371/.143	10-14/25-32	.714/.781	44/35	6+	17/8	12/23	3/2	8/4	28/12
Tennessee	40/31	40/48	80-79	+	27-75/30-68	.360/.441	12-32/5-20	.375/.250	14-17/14-18	.824/.778	39/47	(8)	12/11	8/16	2/4	10/6	15/17
ALABAMA	33/29	39/32	72-61	+17	27-62/22-61	.435/.361	8-22/10-29	.364/.345	10-13/7-11	.769/.636	36/40	(4)	13/16	11/16	2/4	9/1	11/14
Florida	37/35	46/38	83-73	+10	30-63/27-67	.476/.403	5-22/12-37	.227/.324	18-23/7-14	.783/.500	35/43	(8)	7/17	8/15	2/0	9/9	15/20
GEORGIA	43/38	29/42	72-80	(8)	24-64/31-62	.375/.500	7-27/7-11	.259/.636	17-18/11-15	.944/.733	28/44	(16)	11/19	13/22	5/4	14/8	18/15
#16 SOUTH CAROLINA	39/33	40/24	79-87	(8)	29-74/32-80	.392/.400	7-25/5-20	.280/.250	14-19/18-24	.737/.750	42/24	(12)	9/12	9/11	9/9	2//2	20/16
rsn	10/36	24/35	34-71	(37)	13-49/33-61	.265/.541	0-10/1-5	.000/.200	8-18/4-9	.444/.444	26/46	(20)	2/16	18/16	1/2	8/6	16/15
AU	24/38	48/37	72-75	(3)	21-57/28-61	.368/.459	9-25/5-17	.360/.294	21-24/14-17	.875/.824	32/37	(2)	9/15	12/11	1/5	2/9	17/23
No. 17 Kentucky	33/30	26/31	59-61	(2)	22-55/23-67	.400/.343	4-21/4-18	.190/.222	11-15/11-22	.733/.500	36/45	(6)	12/10	13/9	8/4	4/5	16/14
Georgia	38/45	45/48	83-93	(10)	33-72/33-65	.458/.508	7-28/6-17	.250/.353	10-15/21-28	.667/.750	34/42	8	13/19	14/16	2/2	8/10	23/17
OLE MISS	35/33	38/28	73-61	+12	23-51/23-58	.451/.397	7-21/4-20	.333/.200	20-26/11-17	.769/.647	30/36	(9)	10/11	11/16	3/1	4/5	13/20
MISSOURI	16/24	51/49	67-73	(9)	22-64/19-45	.344/.422	11-29/9-24	.379/.375	12-12/26-27	1000/.963	23/45	(22)	13/12	4/21	3/2	9/2	23/18
No. 19 Texas A&M	26/41	27/25	23-66	(13)	18-59/28-66	.305/.424	9-29/1-11	.310/.091	8-10/9-18	.800/.500	33/53	(20)	11/20	12/14	3/6	2/1	16/10

Note: Game totals are displayed in the format TEAM/OPPONENT for each category







@RazorbackWBB STATISTICS AR Points-Rebounds-Assists (as of Mar 03, 2019) All games

				00	01	02	03	10	13	14
Opponent	Date	Score		GAULDEN,A'	NORTHCROSS	TOLEFREE,A	MONK,MALIC	WILLIAMS,K	SPANGLER,G	MASON,JAIL
NORTHWESTERN STATE	11/09/18	98-53	W	16-2-3	0-1-2	19-3-0	12-0-4	10-9-1	0-0-0	4-4-4
at UT Arlington	11/14/18	66-65	W	2-3-1	2-3-1	18-4-0	18-8-3	4-6-0	DNP	0-1-2
NO. 22 ARIZONA STATE	11/18/18	85-88	L	9-0-0	0-0-0	22-3-2	13-4-1	8-9-2	DNP	11-4-3
vs Tennessee State	11/23/18	79-55	W	9-2-3	4-0-1	14-3-2	13-2-4	6-11-2	DNP	4-2-2
vs Pittsburgh	11/24/18	54-61	L	2-2-3	0-0-0	12-6-5	5-3-2	5-4-0	DNP	5-1-1
vs Wisconsin	11/25/18	69-68	W	1-0-4	DNP	5-2-1	13-1-3	13-8-0	DNP	12-7-1
ORAL ROBERTS	11/28/18	74-61	W	2-1-1	3-0-0 0-0-0	4-5-1 10-5-2	17-3-3	6-11-0	DNP	12-6-0
at No. 22/23 Iowa State TENNESSEE TECH	12/02/18 12/04/18	82-91 65-42	L W	4-2-3 12-5-3	0-0-0	5-2-0	22-1-0 2-1-1	4-6-1 6-9-0	DNP 0-2-0	10-4-2 4-2-3
at Abilene Christian	12/04/18	80-68	W	7-1-4	DNP	21-1-3	18-0-4	12-11-0	DNP	5-5-5
PRAIRIE VIEW A&M	12/16/18	71-44	W	6-4-3	5-2-0	7-4-2	8-6-1	6-10-0	0-1-0	6-1-0
NEBRASKA	12/18/18	84-80	W	0-0-3	3-0-0	13-6-2	16-1-4	10-9-1	0-0-0	11-0-4
at Tulsa	12/20/18	61-59	W	4-2-1	0-0-0	6-4-1	12-1-2	6-10-0	DNP	6-5-3
JACKSON STATE	12/30/18	76-57	W	2-0-4	0-1-3	17-1-1	11-2-2	2-8-0	6-0-0	9-6-2
#7/6 MISS STATE	01/03/19	69-93	L	6-0-4	0-2-0	11-1-0	6-1-4	4-1-0	DNP	2-1-1
at Ole Miss	01/06/19	85-55	W	4-1-4	6-0-1	4-5-1	16-0-5	13-10-1	0-0-0	16-6-3
at Mizzou	01/10/19	53-71	L	2-1-2	5-0-0	6-3-0	5-1-4	5-5-1	0-0-0	7-1-0
VANDERBILT	01/13/19	83-62	W	4-1-2	16-0-1	9-2-1	15-2-9	11-3-0	6-0-0	5-4-2
at Tennessee	01/21/19	80-79	W	DNP	3-0-0	16-3-1	23-3-3	2-2-1	DNP	7-6-5
ALABAMA	01/24/19	72-61	W	DNP	3-1-0	13-1-0	16-3-4	4-5-1	0-0-0	7-9-4
at Florida	01/27/19 01/31/19	83-73 72-80	W	DNP DNP	0-0-0 5-3-1	2-5-1 5-1-1	25-4-4 19-0-6	8-5-0 2-4-1	DNP DNP	12-5-1 4-6-1
GEORGIA #16 SOUTH CAROLINA	02/03/19	72-80	L	DNP	5-1-0	2-0-0	25-4-3	6-5-1	DNP	5-7-1
at LSU	02/03/19	34-71	L	DNP	0-1-1	0-0-0	12-1-0	1-3-0	0-0-0	2-2-0
AU	02/07/19	72-75	L	DNP	12-5-0	1-1-0	2-5-4	2-4-2	DNP	9-2-1
at No. 17 Kentucky	02/17/19	59-61	Ĺ	0-1-0	3-0-0	0-2-0	10-2-6	14-17-0	DNP	6-2-5
at Georgia	2/21/19	83-93	L	12-2-3	9-4-0	17-4-1	6-2-3	15-7-1	DNP	6-3-2
OLE MIŠS	02/24/19	73-61	W	12-1-2	0-1-1	10-4-2	3-3-3	4-3-0	0-0-0	10-2-0
MISSOURI	02/28/19	67-73	L	2-0-1	0-1-0	14-2-0	16-2-5	0-1-0	DNP	10-4-1
at No. 19 Texas A&M	03/03/19	53-66	L	7-2-2	3-2-0	9-6-0	13-4-1	4-4-0	DNP	2-2-3
				20	00	04	20	22	F0	
0	Data	C		20	22	24	30	33	52	
Opponent NODTH NATED NOTATE	Date	Score		STOUT,SYDN	ZIMMERMAN,	THOMAS,TAY	WEAVER,MAC	DUNGEE,CHE	DOUMBIA,RO	
NORTHWESTERN STATE	11/09/18	98-53	W	STOUT,SYDN 0-0-0	ZIMMERMAN, 4-4-1	THOMAS,TAY 11-9-0	WEAVER,MAC 0-0-0	DUNGEE,CHE 11-3-3	DOUMBIA,RO 11-1-0	
NORTHWESTERN STATE at UT Arlington	11/09/18 11/14/18	98-53 66-65	W	STOUT,SYDN 0-0-0 DNP	ZIMMERMAN, 4-4-1 4-5-0	THOMAS,TAY 11-9-0 2-9-0	WEAVER,MAC 0-0-0 DNP	DUNGEE,CHE 11-3-3 16-3-1	DOUMBIA,RO 11-1-0 0-0-0	
NORTHWESTERN STATE at UT Arlington NO. 22 ARIZONA STATE	11/09/18 11/14/18 11/18/18	98-53 66-65 85-88	W	0-0-0 DNP DNP	ZIMMERMAN, 4-4-1 4-5-0 2-1-0	THOMAS,TAY 11-9-0 2-9-0 0-2-0	WEAVER,MAC 0-0-0 DNP DNP	DUNGEE,CHE 11-3-3 16-3-1 20-6-1	11-1-0 0-0-0 0-1-0	
NORTHWESTERN STATE at UT Arlington NO. 22 ARIZONA STATE vs Tennessee State	11/09/18 11/14/18 11/18/18 11/23/18	98-53 66-65 85-88 79-55	W L W	0-0-0 DNP DNP 0-0-0	ZIMMERMAN, 4-4-1 4-5-0 2-1-0 12-4-1	11-9-0 2-9-0 0-2-0 1-3-0	WEAVER,MAC 0-0-0 DNP DNP 0-5-0	11-3-3 16-3-1 20-6-1 16-6-0	DOUMBIA,RO 11-1-0 0-0-0 0-1-0 0-0-1	
NORTHWESTERN STATE at UT Arlington NO. 22 ARIZONA STATE vs Tennessee State vs Pittsburgh	11/09/18 11/14/18 11/18/18 11/23/18 11/24/18	98-53 66-65 85-88 79-55 54-61	W L W L	0-0-0 DNP DNP 0-0-0 DNP	2IMMERMAN, 4-4-1 4-5-0 2-1-0 12-4-1 11-11-0	THOMAS,TAY 11-9-0 2-9-0 0-2-0 1-3-0 4-8-0	WEAVER,MAC 0-0-0 DNP DNP 0-5-0 DNP	DUNGEE,CHE 11-3-3 16-3-1 20-6-1 16-6-0 10-1-0	DOUMBIA,RO 11-1-0 0-0-0 0-1-0 0-0-1 DNP	
NORTHWESTERN STATE at UT Arlington NO. 22 ARIZONA STATE vs Tennessee State vs Pittsburgh vs Wisconsin	11/09/18 11/14/18 11/18/18 11/23/18 11/24/18 11/25/18	98-53 66-65 85-88 79-55 54-61 69-68	W L W L	0-0-0 DNP DNP 0-0-0 DNP DNP DNP	ZIMMERMAN, 4-4-1 4-5-0 2-1-0 12-4-1 11-11-0 3-4-1	THOMAS,TAY 11-9-0 2-9-0 0-2-0 1-3-0 4-8-0 2-12-0	WEAVER,MAC 0-0-0 DNP DNP 0-5-0 DNP DNP	11-3-3 16-3-1 20-6-1 16-6-0 10-1-0 20-5-1	DOUMBIA,RO 11-1-0 0-0-0 0-1-0 0-0-1 DNP 0-1-0	
NORTHWESTERN STATE at UT Arlington NO. 22 ARIZONA STATE vs Tennessee State vs Pittsburgh vs Wisconsin ORAL ROBERTS	11/09/18 11/14/18 11/18/18 11/23/18 11/24/18 11/25/18 11/28/18	98-53 66-65 85-88 79-55 54-61 69-68 74-61	W L W L	0-0-0 DNP DNP 0-0-0 DNP	ZIMMERMAN, 4-4-1 4-5-0 2-1-0 12-4-1 11-11-0 3-4-1 4-3-0	THOMAS,TAY 11-9-0 2-9-0 0-2-0 1-3-0 4-8-0 2-12-0 0-6-0	WEAVER,MAC 0-0-0 DNP DNP 0-5-0 DNP	DUNGEE,CHE 11-3-3 16-3-1 20-6-1 16-6-0 10-1-0 20-5-1 21-5-1	DOUMBIA,RO 11-1-0 0-0-0 0-1-0 0-0-1 DNP	
NORTHWESTERN STATE at UT Arlington NO. 22 ARIZONA STATE vs Tennessee State vs Pittsburgh vs Wisconsin	11/09/18 11/14/18 11/18/18 11/23/18 11/23/18 11/24/18 11/25/18 11/28/18 12/02/18 12/04/18	98-53 66-65 85-88 79-55 54-61 69-68 74-61 82-91 65-42	W L W L W	STOUT,SYDN 0-0-0 DNP DNP 0-0-0 DNP DNP DNP DNP DNP DNP DNP DN	ZIMMERMAN, 4-4-1 4-5-0 2-1-0 12-4-1 11-11-0 3-4-1 4-3-0 3-3-2 7-5-0	THOMAS,TAY 11-9-0 2-9-0 0-2-0 1-3-0 4-8-0 2-12-0 0-6-0 2-4-1 1-2-0	WEAVER,MAC 0-0-0 DNP DNP 0-5-0 DNP DNP 4-1-0 DNP 0-3-0	DUNGEE,CHE 11-3-3 16-3-1 20-6-1 16-6-0 10-1-0 20-5-1 21-5-1 27-5-2 28-5-2	DOUMBIA,RO 11-1-0 0-0-0 0-1-0 0-0-1 DNP 0-1-0 1-0-1 DNP 0-1-0	
NORTHWESTERN STATE at UT Arlington NO. 22 ARIZONA STATE vs Tennessee State vs Pittsburgh vs Wisconsin ORAL ROBERTS at No. 22/23 lowa State TENNESSEE TECH at Abilene Christian	11/09/18 11/14/18 11/18/18 11/23/18 11/24/18 11/25/18 11/28/18 12/02/18 12/04/18 12/08/18	98-53 66-65 85-88 79-55 54-61 69-68 74-61 82-91 65-42 80-68	W L W L W	STOUT,SYDN 0-0-0 DNP DNP 0-0-0 DNP DNP DNP DNP DNP DNP DNP DN	ZIMMERMAN, 4-4-1 4-5-0 2-1-0 12-4-1 11-11-0 3-4-1 4-3-0 3-3-2 7-5-0 3-5-0	THOMAS,TAY 11-9-0 2-9-0 0-2-0 1-3-0 4-8-0 2-12-0 0-6-0 2-4-1 1-2-0 12-6-0	WEAVER,MAC 0-0-0 DNP DNP 0-5-0 DNP DNP 4-1-0 DNP 0-3-0 DNP	DUNGEE,CHE 11-3-3 16-3-1 20-6-1 16-6-0 10-1-0 20-5-1 21-5-1 27-5-2 28-5-2 2-1-0	DOUMBIA,RO 11-1-0 0-0-0 0-1-0 0-0-1 DNP 0-1-0 1-0-1 DNP 0-1-0 DNP	
NORTHWESTERN STATE at UT Arlington NO. 22 ARIZONA STATE vs Tennessee State vs Pittsburgh vs Wisconsin ORAL ROBERTS at No. 22/23 lowa State TENNESSEE TECH at Abilene Christian PRAIRIE VIEW A&M	11/09/18 11/14/18 11/18/18 11/23/18 11/24/18 11/25/18 11/28/18 12/02/18 12/08/18 12/08/18 12/16/18	98-53 66-65 85-88 79-55 54-61 69-68 74-61 82-91 65-42 80-68 71-44	W L W L W W L W	STOUT,SYDN 0-0-0 DNP DNP 0-0-0 DNP DNP DNP DNP DNP DNP DNP DN	ZIMMERMAN, 4-4-1 4-5-0 2-1-0 12-4-1 11-11-0 3-4-1 4-3-0 3-3-2 7-5-0 3-5-0 5-11-0	THOMAS,TAY 11-9-0 2-9-0 0-2-0 1-3-0 4-8-0 2-12-0 0-6-0 2-4-1 1-2-0 12-6-0 11-7-0	WEAVER,MAC 0-0-0 DNP DNP 0-5-0 DNP 4-1-0 DNP 0-3-0 DNP 4-3-1	DUNGEE,CHE 11-3-3 16-3-1 20-6-1 16-6-0 10-1-0 20-5-1 21-5-1 27-5-2 28-5-2 2-1-0 8-6-1	DOUMBIA,RO 11-1-0 0-0-0 0-1-0 0-0-1 DNP 0-1-0 1-0-1 DNP 0-1-0 DNP 2-4-3	
NORTHWESTERN STATE at UT Arlington NO. 22 ARIZONA STATE vs Tennessee State vs Pittsburgh vs Wisconsin ORAL ROBERTS at No. 22/23 lowa State TENNESSEE TECH at Abilene Christian PRAIRIE VIEW A&M NEBRASKA	11/09/18 11/14/18 11/18/18 11/123/18 11/23/18 11/25/18 11/28/18 12/02/18 12/08/18 12/08/18 12/18/18	98-53 66-65 85-88 79-55 54-61 69-68 74-61 82-91 65-42 80-68 71-44 84-80	W L W L W W L W	STOUT,SYDN 0-0-0 DNP DNP 0-0-0 DNP DNP DNP DNP DNP DNP DNP DN	ZIMMERMAN, 4-4-1 4-5-0 2-1-0 12-4-1 11-11-0 3-4-1 4-3-0 3-3-2 7-5-0 3-5-0 5-11-0 3-7-0	THOMAS,TAY 11-9-0 2-9-0 0-2-0 1-3-0 4-8-0 2-12-0 0-6-0 2-4-1 1-2-0 12-6-0 11-7-0 5-5-1	WEAVER,MAC 0-0-0 DNP DNP 0-5-0 DNP 4-1-0 DNP 0-3-0 DNP 4-3-1 DNP	DUNGEE,CHE 11-3-3 16-3-1 20-6-1 16-6-0 10-1-0 20-5-1 21-5-1 27-5-2 28-5-2 2-1-0 8-6-1 23-5-1	DOUMBIA,RO 11-1-0 0-0-0 0-1-0 0-0-1 DNP 0-1-0 1-0-1 DNP 0-1-0 DNP 2-4-3 DNP	
NORTHWESTERN STATE at UT Arlington NO. 22 ARIZONA STATE vs Tennessee State vs Pittsburgh vs Wisconsin ORAL ROBERTS at No. 22/23 Iowa State TENNESSEE TECH at Abilene Christian PRAIRIE VIEW A&M NEBRASKA at Tulsa	11/09/18 11/14/18 11/18/18 11/23/18 11/23/18 11/25/18 11/28/18 12/02/18 12/04/18 12/08/18 12/16/18 12/18/18 12/20/18	98-53 66-65 85-88 79-55 54-61 69-68 74-61 82-91 65-42 80-68 71-44 84-80 61-59	W L W W W L W W W	STOUT,SYDN 0-0-0 DNP DNP 0-0-0 DNP DNP DNP DNP DNP DNP O-1-0 DNP 3-1-0 0-0-0 DNP	ZIMMERMAN, 4-4-1 4-5-0 2-1-0 12-4-1 11-11-0 3-4-1 4-3-0 3-3-2 7-5-0 3-5-0 5-11-0 3-7-0 4-4-0	THOMAS,TAY 11-9-0 2-9-0 0-2-0 1-3-0 4-8-0 2-12-0 0-6-0 2-4-1 1-2-0 12-6-0 11-7-0 5-5-1 0-1-0	WEAVER,MAC 0-0-0 DNP DNP 0-5-0 DNP DNP 4-1-0 DNP 0-3-0 DNP 4-3-1 DNP DNP	DUNGEE,CHE 11-3-3 16-3-1 20-6-1 16-6-0 10-1-0 20-5-1 21-5-1 27-5-2 28-5-2 2-1-0 8-6-1 23-5-1	DOUMBIA,RO 11-1-0 0-0-0 0-1-0 0-0-1 DNP 0-1-0 1-0-1 DNP 0-1-0 DNP 2-4-3 DNP DNP	
NORTHWESTERN STATE at UT Arlington NO. 22 ARIZONA STATE vs Tennessee State vs Pittsburgh vs Wisconsin ORAL ROBERTS at No. 22/23 lowa State TENNESSEE TECH at Abilene Christian PRAIRIE VIEW A&M NEBRASKA at Tulsa JACKSON STATE	11/09/18 11/14/18 11/18/18 11/23/18 11/24/18 11/25/18 11/28/18 12/02/18 12/04/18 12/08/18 12/16/18 12/18/18 12/16/18 12/18/18 12/18/18 12/30/18	98-53 66-65 85-88 79-55 54-61 69-68 74-61 82-91 65-42 80-68 71-48 84-80 61-59 76-57	W L W W W W W W	STOUT,SYDN 0-0-0 DNP DNP 0-0-0 DNP DNP DNP DNP DNP DNP O-1-0 DNP 3-1-0 0-0-0 DNP 0-0-0	ZIMMERMAN, 4-4-1 4-5-0 2-1-0 12-4-1 11-11-0 3-4-1 4-3-0 3-3-2 7-5-0 3-5-0 5-11-0 3-7-0 4-4-0 6-4-0	THOMAS,TAY 11-9-0 2-9-0 0-2-0 1-3-0 4-8-0 2-12-0 0-6-0 2-4-1 1-2-0 12-6-0 11-7-0 5-5-1 0-1-0 4-6-0	WEAVER,MAC 0-0-0 DNP DNP 0-5-0 DNP DNP 4-1-0 DNP 0-3-0 DNP 4-3-1 DNP DNP 1-2-0	DUNGEE,CHE 11-3-3 16-3-1 20-6-1 16-6-0 10-1-0 20-5-1 21-5-1 27-5-2 28-5-2 2-1-0 8-6-1 23-5-1 23-9-0 13-5-2	DOUMBIA,RO 11-1-0 0-0-0 0-1-0 0-0-1 DNP 0-1-0 1-0-1 DNP 0-1-0 DNP 2-4-3 DNP DNP DNP 5-1-1	
NORTHWESTERN STATE at UT Arlington NO. 22 ARIZONA STATE vs Tennessee State vs Pittsburgh vs Wisconsin ORAL ROBERTS at No. 22/23 lowa State TENNESSEE TECH at Abilene Christian PRAIRIE VIEW A&M NEBRASKA at Tulsa JACKSON STATE #7/6 MISS STATE	11/09/18 11/14/18 11/18/18 11/23/18 11/23/18 11/25/18 11/25/18 12/02/18 12/04/18 12/08/18 12/16/18 12/16/18 12/20/18 12/20/18 01/03/19	98-53 66-65 85-88 79-55 54-61 69-68 74-61 82-91 65-42 80-68 71-44 84-80 61-57 69-93	W L W W W W W W W W	STOUT,SYDN 0-0-0 DNP DNP 0-0-0 DNP DNP DNP DNP DNP DNP O-1-0 DNP 3-1-0 0-0-0 DNP O-0-0 DNP	ZIMMERMAN, 4-4-1 4-5-0 2-1-0 12-4-1 11-11-0 3-4-1 4-3-0 3-3-2 7-5-0 3-5-0 5-11-0 3-7-0 4-4-0 6-4-0 0-3-0	THOMAS,TAY 11-9-0 2-9-0 0-2-0 1-3-0 4-8-0 2-12-0 0-6-0 2-4-1 1-2-0 12-6-0 11-7-0 5-5-1 0-1-0 4-6-0 15-9-0	WEAVER,MAC 0-0-0 DNP DNP 0-5-0 DNP DNP 4-1-0 DNP 0-3-0 DNP 4-3-1 DNP DNP DNP	DUNGEE,CHE 11-3-3 16-3-1 20-6-1 16-6-0 10-1-0 20-5-1 21-5-1 27-5-2 28-5-2 2-1-0 8-6-1 23-5-1 23-9-0 13-5-2 25-2-1	DOUMBIA,RO 11-1-0 0-0-0 0-1-0 0-0-1 DNP 0-1-0 1-0-1 DNP 0-1-0 DNP 2-4-3 DNP DNP DNP 5-1-1 0-1-0	
NORTHWESTERN STATE at UT Arlington NO. 22 ARIZONA STATE vs Tennessee State vs Pittsburgh vs Wisconsin ORAL ROBERTS at No. 22/23 lowa State TENNESSEE TECH at Abilene Christian PRAIRIE VIEW A&M NEBRASKA at Tulsa JACKSON STATE #7/6 MISS STATE at Ole Miss	11/09/18 11/14/18 11/18/18 11/123/18 11/23/18 11/25/18 11/25/18 12/02/18 12/02/18 12/08/18 12/16/18 12/16/18 12/18/18 12/20/18 12/30/18 01/03/19 01/06/19	98-53 66-65 85-88 79-55 54-61 69-68 74-61 82-91 65-42 80-68 71-44 84-80 61-57 69-93 85-55	W L W W W W W W W W W W	0-0-0 DNP DNP 0-0-0 DNP DNP DNP DNP DNP DNP DNP DNP DNP O-1-0 DNP 3-1-0 0-0-0 DNP 0-0-0	ZIMMERMAN, 4-4-1 4-5-0 2-1-0 12-4-1 11-11-0 3-4-1 4-3-0 3-3-2 7-5-0 3-5-0 5-11-0 3-7-0 4-4-0 6-4-0 0-3-0 6-2-0	THOMAS,TAY 11-9-0 2-9-0 0-2-0 1-3-0 4-8-0 2-12-0 0-6-0 2-4-1 1-2-0 12-6-0 11-7-0 5-5-1 0-1-0 4-6-0 15-9-0 0-3-0	WEAVER,MAC 0-0-0 DNP DNP 0-5-0 DNP 4-1-0 DNP 4-3-1 DNP DNP 1-2-0 DNP 0-0-0	DUNGEE,CHE 11-3-3 16-3-1 20-6-1 16-6-0 10-1-0 20-5-1 21-5-1 27-5-2 28-5-2 2-1-0 8-6-1 23-5-1 23-9-0 13-5-2 25-2-1 17-3-2	DOUMBIA,RO 11-1-0 0-0-0 0-1-0 0-0-1 DNP 0-1-0 1-0-1 DNP 0-1-0 DNP 2-4-3 DNP DNP DNP 5-1-1 0-1-0 3-2-1	
NORTHWESTERN STATE at UT Arlington NO. 22 ARIZONA STATE vs Tennessee State vs Pittsburgh vs Wisconsin ORAL ROBERTS at No. 22/23 lowa State TENNESSEE TECH at Abilene Christian PRAIRIE VIEW A&M NEBRASKA at Tulsa JACKSON STATE #7/6 MISS STATE at Ole Miss at Mizzou	11/09/18 11/14/18 11/18/18 11/123/18 11/22/18 11/25/18 11/25/18 12/02/18 12/04/18 12/04/18 12/08/18 12/18/18 12/18/18 12/13/18 12/30/18 01/03/19 01/06/19 01/10/19	98-53 66-65 85-88 79-55 54-61 69-68 74-61 82-91 65-42 80-68 71-44 84-80 61-59 76-57 69-93 85-55 53-71	W L W L W W W W W W L W U L	0-0-0 DNP	ZIMMERMAN, 4-4-1 4-5-0 2-1-0 12-4-1 11-11-0 3-4-1 4-3-0 3-3-2 7-5-0 3-5-0 5-11-0 3-7-0 4-4-0 6-4-0 0-3-0 6-2-0 5-2-1	THOMAS,TAY 11-9-0 2-9-0 0-2-0 1-3-0 4-8-0 2-12-0 0-6-0 2-4-1 1-2-0 12-6-0 11-7-0 5-5-1 0-1-0 4-6-0 15-9-0 0-3-0 0-6-0	0-0-0 DNP DNP 0-5-0 DNP DNP 4-1-0 DNP 0-3-0 DNP DNP 4-3-1 DNP DNP 1-2-0 DNP 0-0-0	DUNGEE,CHE 11-3-3 16-3-1 20-6-1 16-6-0 10-1-0 20-5-1 21-5-1 27-5-2 28-5-2 2-1-0 8-6-1 23-5-1 23-9-0 13-5-2 25-2-1 17-3-2 15-6-1	DOUMBIA,RO 11-1-0 0-0-0 0-1-0 0-1-1 DNP 0-1-0 1-0-1 DNP 0-1-0 DNP 2-4-3 DNP DNP 5-1-1 0-1-0 3-2-1	
NORTHWESTERN STATE at UT Arlington NO. 22 ARIZONA STATE vs Tennessee State vs Pittsburgh vs Wisconsin ORAL ROBERTS at No. 22/23 lowa State TENNESSEE TECH at Abilene Christian PRAIRIE VIEW A&M NEBRASKA at Tulsa JACKSON STATE #7/6 MISS STATE at Ole Miss at Mizzou VANDERBILT	11/09/18 11/14/18 11/18/18 11/18/18 11/23/18 11/25/18 11/25/18 12/02/18 12/04/18 12/06/18 12/16/18 12/16/18 12/30/18 01/03/19 01/06/19 01/13/19	98-53 66-65 85-88 79-55 54-61 69-68 74-61 82-91 65-42 80-68 71-44 84-80 61-59 76-57 69-93 85-55 3-71 83-62	W L W W W W W W L W W L W	0-0-0 DNP	ZIMMERMAN, 4-4-1 4-5-0 2-1-0 12-4-1 11-11-0 3-4-1 4-3-0 3-3-2 7-5-0 3-5-0 5-11-0 3-7-0 4-4-0 6-4-0 0-3-0 6-2-0 5-2-1 3-7-1	THOMAS,TAY 11-9-0 2-9-0 0-2-0 1-3-0 4-8-0 2-12-0 0-6-0 2-4-1 1-2-0 12-6-0 11-7-0 5-5-1 0-1-0 4-6-0 15-9-0 0-3-0 0-6-0 4-6-0	WEAVER,MAC 0-0-0 DNP DNP 0-5-0 DNP DNP 4-1-0 DNP 4-3-1 DNP DNP 1-2-0 DNP 0-0-0 3-1-0 0-4-0	DUNGEE,CHE 11-3-3 16-3-1 20-6-1 16-6-0 10-1-0 20-5-1 21-5-1 27-5-2 28-5-2 2-1-0 8-6-1 23-5-1 23-9-0 13-5-2 25-2-1 17-3-2 15-6-1 10-3-1	DOUMBIA,RO 11-1-0 0-0-0 0-1-0 0-0-1 DNP 0-1-0 1-0-1 DNP 2-4-3 DNP DNP 5-1-1 0-1-0 3-2-1 0-0-0 0-7-0	
NORTHWESTERN STATE at UT Arlington NO. 22 ARIZONA STATE vs Tennessee State vs Pittsburgh vs Wisconsin ORAL ROBERTS at No. 22/23 Iowa State TENNESSEE TECH at Abilene Christian PRAIRIE VIEW A&M NEBRASKA at Tulsa JACKSON STATE #7/6 MISS STATE at Ole Miss at Mizzou VANDERBILT at Tennessee	11/09/18 11/14/18 11/18/18 11/23/18 11/24/18 11/25/18 11/28/18 12/02/18 12/04/18 12/08/18 12/16/18 12/16/18 12/30/18 01/03/19 01/03/19 01/10/19 01/13/19	98-53 66-65 85-88 79-55 54-61 69-68 74-61 82-91 65-42 80-68 71-44 84-80 61-59 76-57 69-93 85-55 53-71 83-62 80-79	W L W W W W W W L W W W W W W W W W W W	STOUT, SYDN 0-0-0 DNP DNP 0-0-0 DNP DNP DNP DNP O-1-0 DNP 3-1-0 0-0-0 DNP 0-0-0 DNP 0-0-0 DNP 0-0-0 DNP	ZIMMERMAN, 4-4-1 4-5-0 2-1-0 12-4-1 11-11-0 3-4-1 4-3-0 3-3-2 7-5-0 3-5-0 5-11-0 3-7-0 4-4-0 6-4-0 0-3-0 6-2-0 5-2-1 3-7-1 6-5-0	THOMAS,TAY 11-9-0 2-9-0 0-2-0 1-3-0 4-8-0 2-12-0 0-6-0 2-4-1 1-2-0 12-6-0 11-7-0 5-5-1 0-1-0 4-6-0 15-9-0 0-3-0 0-6-0 4-6-0 4-7-0	WEAVER,MAC 0-0-0 DNP DNP 0-5-0 DNP DNP 4-1-0 DNP 0-3-0 DNP 4-3-1 DNP DNP 1-2-0 DNP 0-0-0 3-1-0 0-4-0 DNP	DUNGEE,CHE 11-3-3 16-3-1 20-6-1 16-6-0 10-1-0 20-5-1 21-5-1 27-5-2 28-5-2 2-1-0 8-6-1 23-5-1 23-9-0 13-5-2 25-2-1 17-3-2 15-6-1 10-3-1 19-5-2	DOUMBIA,RO 11-1-0 0-0-0 0-1-0 0-1-0 0-1-0 1-0-1 DNP 0-1-0 DNP 2-4-3 DNP DNP 5-1-1 0-1-0 3-2-1 0-0-0 0-7-0 0-0-0	
NORTHWESTERN STATE at UT Arlington NO. 22 ARIZONA STATE vs Tennessee State vs Pittsburgh vs Wisconsin ORAL ROBERTS at No. 22/23 lowa State TENNESSEE TECH at Abilene Christian PRAIRIE VIEW A&M NEBRASKA at Tulsa JACKSON STATE #7/6 MISS STATE at Ole Miss at Mizzou VANDERBILT	11/09/18 11/14/18 11/18/18 11/123/18 11/223/18 11/25/18 11/25/18 12/02/18 12/02/18 12/04/18 12/08/18 12/16/18 12/16/18 12/18/18 12/30/18 01/03/19 01/06/19 01/13/19 01/12/1/19 01/27/19	98-53 66-65 85-88 79-55 54-61 69-68 74-61 82-91 65-42 80-68 71-44 84-80 61-59 76-57 69-93 85-55 3-71 83-62	W L W W W W W W L W W L W	0-0-0 DNP	ZIMMERMAN, 4-4-1 4-5-0 2-1-0 12-4-1 11-11-0 3-4-1 4-3-0 3-3-2 7-5-0 3-5-0 5-11-0 3-7-0 4-4-0 6-4-0 0-3-0 6-2-0 5-2-1 3-7-1 6-5-0 5-4-2 5-0-0	THOMAS,TAY 11-9-0 2-9-0 0-2-0 1-3-0 4-8-0 2-12-0 0-6-0 2-4-1 1-2-0 12-6-0 11-7-0 5-5-1 0-1-0 4-6-0 15-9-0 0-3-0 0-6-0 4-6-0	WEAVER,MAC 0-0-0 DNP DNP 0-5-0 DNP DNP 4-1-0 DNP 4-3-1 DNP DNP 1-2-0 DNP 0-0-0 3-1-0 0-4-0	DUNGEE,CHE 11-3-3 16-3-1 20-6-1 16-6-0 10-1-0 20-5-1 21-5-1 27-5-2 28-5-2 2-1-0 8-6-1 23-5-1 23-9-0 13-5-2 25-2-1 17-3-2 15-6-1 10-3-1 19-5-2 9-2-2 25-5-1	DOUMBIA,RO 11-1-0 0-0-0 0-1-0 0-1-1 DNP 0-1-0 1-0-1 DNP 2-4-3 DNP DNP 5-1-1 0-1-0 3-2-1 0-0-0 0-7-0 0-0-0 DNP	
NORTHWESTERN STATE at UT Arlington NO. 22 ARIZONA STATE vs Tennessee State vs Pittsburgh vs Wisconsin ORAL ROBERTS at No. 22/23 lowa State TENNESSEE TECH at Abilene Christian PRAIRIE VIEW A&M NEBRASKA at Tulsa JACKSON STATE #7/6 MISS STATE at Ole Miss at Mizzou VANDERBILT at Tennessee ALABAMA	11/09/18 11/14/18 11/18/18 11/18/18 11/23/18 11/25/18 11/25/18 12/02/18 12/02/18 12/08/18 12/08/18 12/18/18 12/18/18 12/20/18 12/30/18 01/03/19 01/10/19 01/13/19 01/12/1/19 01/24/19 01/24/19 01/31/19	98-53 66-65 85-88 79-55 54-61 69-68 74-61 82-91 65-42 80-68 71-44 84-80 61-59 76-59 76-93 85-55 53-71 83-62 80-79 72-61	W L W W W W W W L W W W W W W W W W W W	STOUT,SYDN 0-0-0 DNP DNP 0-0-0 DNP DNP DNP DNP 0-1-0 DNP 3-1-0 0-0-0 DNP 0-0-0 DNP 0-0-0 DNP 0-0-0 DNP 0-0-0	ZIMMERMAN, 4-4-1 4-5-0 2-1-0 12-4-1 11-11-0 3-4-1 4-3-0 3-3-2 7-5-0 3-5-0 5-11-0 3-7-0 4-4-0 6-4-0 0-3-0 6-2-0 5-2-1 3-7-1 6-5-0 5-4-2 5-0-0 5-4-0	THOMAS,TAY 11-9-0 2-9-0 0-2-0 1-3-0 4-8-0 2-12-0 0-6-0 2-4-1 1-2-0 12-6-0 11-7-0 5-5-1 0-1-0 4-6-0 15-9-0 0-3-0 0-6-0 4-6-0 4-7-0 15-7-0 6-6-0 4-6-0	WEAVER,MAC 0-0-0 DNP DNP 0-5-0 DNP 0-5-0 DNP 4-1-0 DNP 0-3-0 DNP 4-3-1 DNP DNP 1-2-0 DNP 0-0-0 3-1-0 0-4-0 DNP 0-0-0 DNP	DUNGEE,CHE 11-3-3 16-3-1 20-6-1 16-6-0 10-1-0 20-5-1 21-5-1 27-5-2 28-5-2 2-1-0 8-6-1 23-5-1 23-9-0 13-5-2 25-2-1 17-3-2 15-6-1 10-3-1 19-5-2 9-2-2 25-5-1 28-2-1	DOUMBIA,RO 11-1-0 0-0-0 0-1-0 0-1-1 DNP 0-1-0 1-0-1 DNP 0-1-0 DNP 2-4-3 DNP DNP 5-1-1 0-1-0 3-2-1 0-0-0 0-7-0 0-0-0 DNP DNP	
NORTHWESTERN STATE at UT Arlington NO. 22 ARIZONA STATE vs Tennessee State vs Pittsburgh vs Wisconsin ORAL ROBERTS at No. 22/23 lowa State TENNESSEE TECH at Abilene Christian PRAIRIE VIEW A&M NEBRASKA at Tulsa JACKSON STATE #7/6 MISS STATE at Ole Miss at Mizzou VANDERBILT at Tennessee ALABAMA at Florida	11/09/18 11/14/18 11/18/18 11/18/18 11/23/18 11/25/18 11/25/18 12/02/18 12/04/18 12/04/18 12/06/18 12/16/18 12/30/18 01/03/19 01/06/19 01/13/19 01/21/19 01/21/19 01/21/19 01/21/19 01/21/19 01/31/19 02/03/19	98-53 66-65 85-88 79-55 54-61 69-68 74-61 82-91 65-42 80-68 71-44 84-80 61-59 76-57 69-93 85-55 53-71 83-62 80-79 72-61 83-73	W L W W W W W L L W W W W W W W W W W W	STOUT, SYDN 0-0-0 DNP DNP O-0-0 DNP DNP DNP DNP O-1-0 DNP 3-1-0 0-0-0 DNP 0-0-0 DNP 0-0-0 DNP 0-0-0 DNP 0-0-0 DNP 0-0-0 DNP	ZIMMERMAN, 4-4-1 4-5-0 2-1-0 12-4-1 11-11-0 3-4-1 4-3-0 3-3-2 7-5-0 3-5-0 5-11-0 3-7-0 4-4-0 6-4-0 0-3-0 6-2-0 5-2-1 3-7-1 6-5-0 5-4-2 5-0-0 5-4-0 0-3-0	THOMAS,TAY 11-9-0 2-9-0 0-2-0 1-3-0 4-8-0 2-12-0 0-6-0 2-4-1 1-2-0 12-6-0 11-7-0 5-5-1 0-1-0 4-6-0 15-9-0 0-3-0 0-6-0 4-6-0 4-7-0 15-7-0 6-6-0 4-6-0 4-6-0 4-6-0 4-6-1	WEAVER,MAC 0-0-0 DNP DNP 0-5-0 DNP DNP 4-1-0 DNP 0-3-0 DNP 4-3-1 DNP DNP 1-2-0 DNP 0-0-0 3-1-0 0-4-0 DNP 0-0-0 DNP	DUNGEE,CHE 11-3-3 16-3-1 20-6-1 16-6-0 10-1-0 20-5-1 21-5-1 27-5-2 28-5-2 2-1-0 8-6-1 23-5-1 23-9-0 13-5-2 25-2-1 17-3-2 15-6-1 10-3-1 19-5-2 9-2-2 25-5-1 28-2-1 32-5-3	DOUMBIA,RO 11-1-0 0-0-0 0-1-0 0-1-0 1-0-1 DNP 0-1-0 1-0-1 DNP 2-4-3 DNP DNP 5-1-1 0-1-0 3-2-1 0-0-0 0-7-0 0-0-0 DNP DNP DNP	
NORTHWESTERN STATE at UT Arlington NO. 22 ARIZONA STATE vs Tennessee State vs Pittsburgh vs Wisconsin ORAL ROBERTS at No. 22/23 Iowa State TENNESSEE TECH at Abilene Christian PRAIRIE VIEW A&M NEBRASKA at Tulsa JACKSON STATE #7/6 MISS STATE at Ole Miss at Mizzou VANDERBILT at Tennessee ALABAMA at Florida GEORGIA #16 SOUTH CAROLINA at LSU	11/09/18 11/14/18 11/18/18 11/123/18 11/23/18 11/25/18 11/25/18 12/02/18 12/02/18 12/08/18 12/16/18 12/16/18 12/16/18 12/30/18 01/03/19 01/06/19 01/13/19 01/24/19 01/24/19 01/27/19 01/23/19 02/03/19	98-53 66-65 85-88 79-55 54-61 69-68 74-61 82-91 65-42 80-68 71-44 84-80 61-59 76-57 69-93 85-55 53-71 83-62 80-79 72-61 83-73 72-80 79-87 34-71	W L W W W W W L W W W W L W W W L W	STOUT, SYDN 0-0-0 DNP DNP 0-0-0 DNP DNP DNP DNP 0-1-0 DNP 3-1-0 0-0-0 DNP 0-0-0 DNP 0-0-0 DNP 0-0-0 DNP 0-0-0 DNP 0-0-1 DNP 0-0-1 DNP 0-0-1	ZIMMERMAN, 4-4-1 4-5-0 2-1-0 12-4-1 11-11-0 3-4-1 4-3-0 3-3-2 7-5-0 3-5-0 5-11-0 3-7-0 4-4-0 6-4-0 0-3-0 6-2-0 5-2-1 3-7-1 6-5-0 5-4-2 5-0-0 5-4-0 0-3-0 2-5-0	THOMAS,TAY 11-9-0 2-9-0 0-2-0 1-3-0 4-8-0 2-12-0 0-6-0 2-4-1 1-2-0 11-7-0 5-5-1 0-1-0 4-6-0 15-9-0 0-3-0 0-6-0 4-6-0 4-7-0 15-7-0 6-6-0 4-6-0 4-6-0 4-6-0 4-6-1 0-6-0	WEAVER,MAC 0-0-0 DNP DNP 0-5-0 DNP 0-5-0 DNP 4-1-0 DNP 0-3-0 DNP 4-3-1 DNP DNP 1-2-0 DNP 0-0-0 3-1-0 0-4-0 DNP 0-0-0 DNP	DUNGEE,CHE 11-3-3 16-3-1 20-6-1 16-6-0 10-1-0 20-5-1 21-5-1 27-5-2 28-5-2 2-1-0 8-6-1 23-5-1 23-9-0 13-5-2 25-2-1 17-3-2 15-6-1 10-3-1 19-5-2 9-2-2 25-5-1 28-2-1 32-5-3 14-3-0	DOUMBIA,RO 11-1-0 0-0-0 0-1-0 0-1-0 0-1-0 1-0-1 DNP 0-1-0 DNP 2-4-3 DNP DNP 5-1-1 0-1-0 3-2-1 0-0-0 0-7-0 0-0-0 DNP DNP DNP DNP DNP	
NORTHWESTERN STATE at UT Arlington NO. 22 ARIZONA STATE vs Tennessee State vs Pittsburgh vs Wisconsin ORAL ROBERTS at No. 22/23 lowa State TENNESSEE TECH at Abilene Christian PRAIRIE VIEW A&M NEBRASKA at Tulsa JACKSON STATE #7/6 MISS STATE at Ole Miss at Mizzou VANDERBILT at Tennessee ALABAMA at Florida GEORGIA #16 SOUTH CAROLINA at LSU AU	11/09/18 11/14/18 11/18/18 11/123/18 11/23/18 11/25/18 11/25/18 11/25/18 12/02/18 12/02/18 12/08/18 12/16/18 12/16/18 12/16/18 12/16/18 12/30/18 01/03/19 01/03/19 01/13/19 01/21/19 01/21/19 01/21/19 01/21/19 01/21/19 02/07/19 02/07/19	98-53 66-65 85-88 79-55 54-61 69-68 74-61 82-91 65-42 80-68 71-44 84-80 61-59 76-53 76-93 85-55 53-71 83-62 80-79 72-61 83-73 72-80 79-87 72-81 72-75	W L W W W W W W L L L L L	STOUT, SYDN 0-0-0 DNP DNP 0-0-0 DNP DNP DNP DNP 0-1-0 DNP 3-1-0 0-0-0 DNP 0-0-0 DNP 0-0-0 DNP 0-0-0 DNP DNP 0-0-0 DNP 0-1-1 DNP	ZIMMERMAN, 4-4-1 4-5-0 2-1-0 12-4-1 11-11-0 3-4-1 4-3-0 3-3-2 7-5-0 3-5-0 5-11-0 3-7-0 4-4-0 6-4-0 0-3-0 6-2-0 5-2-1 3-7-1 6-5-0 5-4-2 5-0-0 5-4-0 0-3-0 2-5-0 3-4-1	THOMAS,TAY 11-9-0 2-9-0 0-2-0 1-3-0 4-8-0 2-12-0 0-6-0 2-4-1 1-2-0 12-6-0 11-7-0 5-5-1 0-1-0 4-6-0 15-9-0 0-3-0 0-6-0 4-6-0 4-7-0 15-7-0 6-6-0 4-6-1 0-6-0 2-1-0	WEAVER,MAC 0-0-0 DNP DNP 0-5-0 DNP DNP 4-1-0 DNP 0-3-0 DNP 4-3-1 DNP DNP 1-2-0 DNP 0-0-0 3-1-0 0-4-0 DNP	DUNGEE,CHE 11-3-3 16-3-1 20-6-1 16-6-0 10-1-0 20-5-1 21-5-1 27-5-2 28-5-2 2-1-0 8-6-1 23-5-1 23-9-0 13-5-2 25-2-1 17-3-2 15-6-1 10-3-1 19-5-2 9-2-2 25-5-1 28-2-1 32-5-3 14-3-0 41-5-1	DOUMBIA,RO 11-1-0 0-0-0 0-1-0 0-1-0 1-0-1 DNP 0-1-0 1-0-1 DNP 2-4-3 DNP DNP 5-1-1 0-1-0 3-2-1 0-0-0 0-7-0 0-0-0 DNP DNP DNP DNP DNP	
NORTHWESTERN STATE at UT Arlington NO. 22 ARIZONA STATE vs Tennessee State vs Pittsburgh vs Wisconsin ORAL ROBERTS at No. 22/23 lowa State TENNESSEE TECH at Abilene Christian PRAIRIE VIEW A&M NEBRASKA at Tulsa JACKSON STATE #7/6 MISS STATE at Ole Miss at Mizzou VANDERBILT at Tennessee ALABAMA at Florida GEORGIA #16 SOUTH CAROLINA at LSU AU at No. 17 Kentucky	11/09/18 11/14/18 11/18/18 11/18/18 11/23/18 11/25/18 11/25/18 12/02/18 12/02/18 12/04/18 12/08/18 12/16/18 12/16/18 12/18/19 01/03/19 01/06/19 01/10/19 01/13/19 01/21/19 01/21/19 02/03/19 02/03/19 02/17/19	98-53 66-65 85-88 79-55 54-61 69-68 74-61 82-91 65-42 80-68 71-44 84-80 61-59 76-57 69-93 85-55 53-71 83-62 80-79 72-61 83-73 72-80 79-87 34-71 72-75 59-61	W L W W W W W L L W W W L L L L L	STOUT, SYDN 0-0-0 DNP DNP 0-0-0 DNP DNP DNP 0-1-0 DNP 3-1-0 0-0-0 DNP 0-0-0 DNP 0-0-0 DNP 0-0-0 DNP 0-0-1 DNP 0-0-0 DNP 0-0-0 DNP DNP DNP DNP DNP	ZIMMERMAN, 4-4-1 4-5-0 2-1-0 12-4-1 11-11-0 3-4-1 4-3-0 3-3-2 7-5-0 3-5-0 5-11-0 3-7-0 4-4-0 6-4-0 0-3-0 6-2-0 5-2-1 3-7-1 6-5-0 5-4-2 5-0-0 5-4-0 0-3-0 2-5-0 3-4-1 4-0-0	THOMAS,TAY 11-9-0 2-9-0 0-2-0 1-3-0 4-8-0 2-12-0 0-6-0 2-4-1 1-2-0 12-6-0 11-7-0 5-5-1 0-1-0 4-6-0 15-9-0 0-3-0 0-6-0 4-7-0 15-7-0 6-6-0 4-6-0 4-6-1 0-6-0 2-1-0 2-2-0	WEAVER,MAC 0-0-0 DNP DNP 0-5-0 DNP 4-1-0 DNP 0-3-0 DNP 4-3-1 DNP DNP 1-2-0 DNP 0-0-0 3-1-0 0-4-0 DNP DNP DNP DNP DNP DNP DNP	DUNGEE,CHE 11-3-3 16-3-1 20-6-1 16-6-0 10-1-0 20-5-1 21-5-1 27-5-2 28-5-2 2-1-0 8-6-1 23-5-1 23-9-0 13-5-2 25-2-1 17-3-2 15-6-1 10-3-1 19-5-2 9-2-2 25-5-1 28-2-1 32-5-3 14-3-0 41-5-1 20-7-1	DOUMBIA,RO 11-1-0 0-0-0 0-1-0 0-1-1 DNP 0-1-0 1-0-1 DNP 2-4-3 DNP DNP 5-1-1 0-1-0 3-2-1 0-0-0 0-7-0 0-0-0 DNP DNP DNP DNP	
NORTHWESTERN STATE at UT Arlington NO. 22 ARIZONA STATE vs Tennessee State vs Pittsburgh vs Wisconsin ORAL ROBERTS at No. 22/23 lowa State TENNESSEE TECH at Abilene Christian PRAIRIE VIEW A&M NEBRASKA at Tulsa JACKSON STATE #7/6 MISS STATE at Ole Miss at Mizzou VANDERBILT at Tennessee ALABAMA at Florida GEORGIA #16 SOUTH CAROLINA at LSU AU at No. 17 Kentucky at Georgia	11/09/18 11/14/18 11/18/18 11/12/18 11/25/18 11/25/18 11/25/18 12/02/18 12/04/18 12/04/18 12/06/18 12/16/18 12/16/18 12/16/18 12/16/18 12/16/19 01/03/19 01/03/19 01/10/19 01/12/1/19 01/21/19 01/21/19 01/21/19 02/03/19 02/07/19 02/17/19	98-53 66-65 85-88 79-55 54-61 69-68 74-61 82-91 65-42 80-68 71-44 84-80 61-59 76-57 69-93 85-55 53-71 83-62 80-79 72-61 83-73 72-80 79-87 34-71 72-75 59-61 83-93	W L W W W W W L L W W W L L L L L L L	STOUT, SYDN 0-0-0 DNP DNP 0-0-0 DNP DNP DNP DNP 0-1-0 DNP 3-1-0 0-0-0 DNP 0-0-0 DNP 0-0-0 DNP 0-0-0 DNP 0-0-1 DNP 0-0-1 DNP DNP DNP DNP DNP DNP DNP DN	ZIMMERMAN, 4-4-1 4-5-0 2-1-0 12-4-1 11-11-0 3-4-1 4-3-0 3-3-2 7-5-0 3-5-0 5-11-0 3-7-0 4-4-0 6-4-0 0-3-0 6-2-0 5-2-1 3-7-1 6-5-0 5-4-2 5-0-0 5-4-2 5-0-0 0-3-0 2-5-0 3-4-1 4-0-0 0-0-1	THOMAS,TAY 11-9-0 2-9-0 0-2-0 1-3-0 4-8-0 2-12-0 0-6-0 2-4-1 1-2-0 12-6-0 11-7-0 5-5-1 0-1-0 4-6-0 4-6-0 4-7-0 15-7-0 6-6-0 4-6-0 4-6-0 4-6-1 0-6-0 2-1-0 2-2-0 0-4-0	WEAVER,MAC 0-0-0 DNP DNP 0-5-0 DNP 4-1-0 DNP 0-3-0 DNP 1-2-0 DNP 0-0-0 3-1-0 0-4-0 DNP DNP DNP DNP DNP DNP DNP	DUNGEE, CHE 11-3-3 16-3-1 20-6-1 16-6-0 10-1-0 20-5-1 21-5-1 27-5-2 28-5-2 2-1-0 8-6-1 23-5-1 23-9-0 13-5-2 25-2-1 17-3-2 15-6-1 10-3-1 19-5-2 9-2-2 25-5-1 28-2-1 32-5-3 14-3-0 41-5-1 20-7-1 18-6-2	DOUMBIA,RO 11-1-0 0-0-0 0-1-0 0-1-1 DNP 0-1-0 1-0-1 DNP 0-1-0 DNP 2-4-3 DNP DNP 5-1-1 0-1-0 3-2-1 0-0-0 0-7-0 0-0-0 DNP DNP DNP DNP DNP DNP DNP DNP DNP	
NORTHWESTERN STATE at UT Arlington NO. 22 ARIZONA STATE vs Tennessee State vs Pittsburgh vs Wisconsin ORAL ROBERTS at No. 22/23 Iowa State TENNESSEE TECH at Abilene Christian PRAIRIE VIEW A&M NEBRASKA at Tulsa JACKSON STATE #7/6 MISS STATE at Ole Miss at Mizzou VANDERBILT at Tennessee ALABAMA at Tennessee ALABAMA at Florida GEORGIA #16 SOUTH CAROLINA at LSU AU at No. 17 Kentucky at Georgia OLE MISS	11/09/18 11/14/18 11/18/18 11/18/18 11/23/18 11/25/18 11/25/18 12/02/18 12/04/18 12/04/18 12/04/18 12/04/18 12/18/18 12/18/18 12/18/18 12/30/18 01/03/19 01/06/19 01/13/19 01/24/19 01/24/19 02/03/19 02/07/19 02/10/19 02/17/19 02/19/19	98-53 66-65 85-88 79-55 54-61 69-68 74-61 82-91 65-42 80-68 71-44 84-80 61-59 76-57 69-93 85-55 53-71 83-62 80-79 72-61 83-73 72-80 79-87 34-71 72-75 59-61 83-93 73-61	W L W W W W W W W L L L L L W	STOUT, SYDN 0-0-0 DNP DNP 0-0-0 DNP DNP DNP 0-1-0 DNP 3-1-0 0-0-0 DNP 0-0-0 DNP 0-0-0 DNP 0-1-1 DNP DNP DNP DNP 0-0-0 DNP 0-0-0 DNP 0-0-0 DNP 0-0-0 DNP 0-0-0 DNP 0-0-0 DNP DNP DNP DNP DNP DNP DNP DNP DNP DN	ZIMMERMAN, 4-4-1 4-5-0 2-1-0 12-4-1 11-11-0 3-4-1 4-3-0 3-3-2 7-5-0 3-5-0 5-11-0 3-7-0 4-4-0 6-4-0 0-3-0 6-2-0 5-2-1 3-7-1 6-5-0 5-4-2 5-0-0 5-4-2 5-0-0 3-4-1 4-0-0 0-0-1 1-5-2	THOMAS,TAY 11-9-0 2-9-0 0-2-0 1-3-0 4-8-0 2-12-0 0-6-0 2-4-1 1-2-0 12-6-0 11-7-0 5-5-1 0-1-0 4-6-0 15-9-0 0-3-0 0-6-0 4-7-0 15-7-0 6-6-0 4-6-0 4-6-0 4-6-1 0-6-0 2-1-0 2-2-0 0-4-0	WEAVER,MAC 0-0-0 DNP DNP 0-5-0 DNP 0-5-0 DNP 4-1-0 DNP 4-3-1 DNP 1-2-0 DNP 0-0-0 3-1-0 0-4-0 DNP	DUNGEE,CHE 11-3-3 16-3-1 20-6-1 16-6-0 10-1-0 20-5-1 21-5-1 27-5-2 28-5-2 2-1-0 8-6-1 23-5-1 23-9-0 13-5-2 25-2-1 17-3-2 15-6-1 10-3-1 19-5-2 9-2-2 25-5-1 28-2-1 32-5-3 14-3-0 41-5-1 20-7-1 18-6-2 33-4-0	DOUMBIA,RO 11-1-0 0-0-0 0-1-0 0-1-0 1-0-1 DNP 0-1-0 1-0-1 DNP 2-4-3 DNP DNP 5-1-1 0-1-0 3-2-1 0-0-0 0-7-0 0-0-0 DNP	
NORTHWESTERN STATE at UT Arlington NO. 22 ARIZONA STATE vs Tennessee State vs Pittsburgh vs Wisconsin ORAL ROBERTS at No. 22/23 lowa State TENNESSEE TECH at Abilene Christian PRAIRIE VIEW A&M NEBRASKA at Tulsa JACKSON STATE #7/6 MISS STATE at Ole Miss at Mizzou VANDERBILT at Tennessee ALABAMA at Florida GEORGIA #16 SOUTH CAROLINA at LSU AU at No. 17 Kentucky at Georgia	11/09/18 11/14/18 11/18/18 11/12/18 11/25/18 11/25/18 11/25/18 12/02/18 12/04/18 12/04/18 12/06/18 12/16/18 12/16/18 12/16/18 12/16/18 12/16/19 01/03/19 01/03/19 01/10/19 01/12/1/19 01/21/19 01/21/19 01/21/19 02/03/19 02/07/19 02/17/19	98-53 66-65 85-88 79-55 54-61 69-68 74-61 82-91 65-42 80-68 71-44 84-80 61-59 76-57 69-93 85-55 53-71 83-62 80-79 72-61 83-73 72-80 79-87 34-71 72-75 59-61 83-93	W L W W W W W L L W W W L L L L L L L	STOUT, SYDN 0-0-0 DNP DNP 0-0-0 DNP DNP DNP DNP 0-1-0 DNP 3-1-0 0-0-0 DNP 0-0-0 DNP 0-0-0 DNP 0-0-0 DNP 0-0-1 DNP 0-0-1 DNP DNP DNP DNP DNP DNP DNP DN	ZIMMERMAN, 4-4-1 4-5-0 2-1-0 12-4-1 11-11-0 3-4-1 4-3-0 3-3-2 7-5-0 3-5-0 5-11-0 3-7-0 4-4-0 6-4-0 0-3-0 6-2-0 5-2-1 3-7-1 6-5-0 5-4-2 5-0-0 5-4-2 5-0-0 0-3-0 2-5-0 3-4-1 4-0-0 0-0-1	THOMAS,TAY 11-9-0 2-9-0 0-2-0 1-3-0 4-8-0 2-12-0 0-6-0 2-4-1 1-2-0 12-6-0 11-7-0 5-5-1 0-1-0 4-6-0 4-6-0 4-7-0 15-7-0 6-6-0 4-6-0 4-6-0 4-6-1 0-6-0 2-1-0 2-2-0 0-4-0	WEAVER,MAC 0-0-0 DNP DNP 0-5-0 DNP 4-1-0 DNP 0-3-0 DNP 1-2-0 DNP 0-0-0 3-1-0 0-4-0 DNP DNP DNP DNP DNP DNP DNP	DUNGEE, CHE 11-3-3 16-3-1 20-6-1 16-6-0 10-1-0 20-5-1 21-5-1 27-5-2 28-5-2 2-1-0 8-6-1 23-5-1 23-9-0 13-5-2 25-2-1 17-3-2 15-6-1 10-3-1 19-5-2 9-2-2 25-5-1 28-2-1 32-5-3 14-3-0 41-5-1 20-7-1 18-6-2	DOUMBIA,RO 11-1-0 0-0-0 0-1-0 0-1-1 DNP 0-1-0 1-0-1 DNP 0-1-0 DNP 2-4-3 DNP DNP 5-1-1 0-1-0 3-2-1 0-0-0 0-7-0 0-0-0 DNP DNP DNP DNP DNP DNP DNP DNP DNP	





O A'Tyanna Gaulden | So. | 5-7 | G | Ocilla, Ga. (Americus Sumter HS) | Florida State

SEASON HIGHS Points NSU 11-9-18 FG Made at Georgia 2-21-19* FG Att. 16 TTU 12-4-18 2-24-19 3FG Made 1 Ole Miss Ole Miss 2-24-19* 3FG Att. 2 FT Made #22 ASU 11-18-18 FT Att. NSU 11-9-18 Off. Reb. TTU 12-4-18 Def. Reb. 3 at UTA 11-14-18 Rebounds TTU 12-4-18 **Assists** at Ole Miss 1-6-19* **Blocks** at #22 ISU 12-2-18

NSU

TTU

CAREER HIGHS

Steals Minutes 2

24

Points	16	NSU	11-9-18
FG Made	6	at Georgia	2-21-19*
FG Att.	16	TTU	12-4-18
3FG Made	1	Ole Miss	2-24-19
3FG Att.	2	Ole Miss	2-24-19*
FT Made	5	#22 ASU	11-18-18
FT Att.	7	NSU	11-9-18
Off. Reb.	3	TTU	12-4-18
Def. Reb.	3	at UTA	11-14-18
Rebounds	5	TTU	12-4-18
Assists	4	at Ole Miss	1-6-19*
Blocks	1	at #22 ISU	12-2-18
Steals	2	NSU	11-9-18
Minutes	24	TTU	12-4-18
*Most Rece	nt		

SEASON I CAREER SUPERLATIVES

SEASUN CA	KEEK :	SUPE
Stat	'18-'19	Career
Double Figure Pts	4	4
Double Figure Rebs		
Double-Doubles		
5 + Assists		
5 + Blocks		
5 + Steals		
Led Team in Pts		
Led Team in Reb		
20 + Points		

NUTES

11-9-18


12-4-18

- ightarrow One of seven players in double figures in the season opener with 16 points versus Northwestern State
- → Twelve points in 24 minutes versus Tennessee Tech. Four games with double figure points.
- → Redshirted the 2017-18 season due to NCAA transfer rules.
- → Played in 21 games averaging 1.1 ppg, 0.6 rpg and 1.0 apg in 5.7 minutes per game at FSU.
- → As a prep player, was ranked sixth among all guard in the ESPNW 2016 recruiting class and was No. 23 overall ... Five-star player who earned Atlanta Journal Constitution Player of the Year after her senior season.

NÖFTHWESTERN STATE 11/09/18					Total		3-Point	ers	Free th	rows		Rebou	nds	- 1							
at UT Arlington 11/14/18 11 1.3 3.33 0.0 0.000 0.0 0.000 0.0 3.3 3.2.5 1.1 3.0 0.0 2.9.6 NO. 22 ARIZONA STATE 11/18/18 13 2.5 4.00 0.0 0.00 3.4 4.750 0.2 2.1.8 3.0 0.0 1.7 0.0 1.0 1.0 1.0 1.0 1	Opponent		gs														t/o				avg
NO. 22 ARIZONA STATE											-				0	3	-	-	2		16.0
vs Tennessee State	at UT Arlington										0	3	3			1	3	0	0		9.0
VS Pittsburgh 11/24/18 11 1-6 1.67 0-1 0.00 0-0 0.00 1 1 2 1.8 0 3 0 0 1 2 7.6 VS Wisconsin 11/25/18 17 0-3 0.00 0-0 0.00 1-2 5.50 0 0 0 1.5 1 4 1 0 1 1 6 5.0 CRAL ROBERTS 11/28/18 7 1-2 5.00 0-0 0.00 0-1 5.50 0 0 0 1.5 1 4 1 2 0 0 2 5.5 At No. 22/23 lowa State 12/02/18 16 1-3 333 0-0 0.00 0-2 10.00 0 0 1 1 1 1.4 0 1 2 0 0 2 5.5 At No. 22/23 lowa State 12/02/18 16 1-3 333 0-0 0.00 0-2 10.00 0 2 2 1.5 2 3 2 1 1 4 5.5 TENNESSEE TECH 12/04/18 24 6-16 3.75 0-0 0.00 0-0 0.00 3 2 5 1.9 1 3 1 0 0 12 6.5 At Abliene Christian 12/08/18 14 2-5 4.00 0-0 0.00 0-3 3 1.00 0 1 1 1 1.8 3 4 1 0 0 7 6 4 PRAIRE VIEW A&M 12/16/18 18 2-6 333 0-0 0.00 0-2 1.00 1 3 4 2.0 2 3 1 0 0 6 6 8 At Tulsa 12/20/18 10 2-2 1.00 0-0 0.00 0-0 0.00 1 3 4 2.0 2 3 1 0 0 6 6 8 At Tulsa 12/20/18 10 2-2 1.00 0-0 0.00 0-0 0.00 0 0 1 1 2 1.8 1 1 1 0 0 4 5.7 AJACKSON STATE 12/30/18 11 1-3 333 0-0 0.00 0-0 0.00 0 0 0 1.7 1 4 2 0 0 0 2 5 5 At Ole Miss 01/06/19 13 2-4 5.00 0-0 0.00 0-0 0.00 0 0 1 1 1.6 1 4 1 0 0 4 5.7 At Ole Miss 01/10/19 12 1-7 143 0-2 0.00 0-0 0.00 0 1 1 1.5 1 2 0 0 0 2 5 5 AL ABAMA 01/24/19 dnp	NO. 22 ARIZONA STATE	11/18/18					0-0	.000	5-6	.833	0	0	0	1.7	0	0	1	0	1	9	9.0
VISINGEDISTIS 11/25/18 17 0-3 0.00 0-0 0.00 1-2 5.00 0 0 0 1.5 1 4 1 0 1 1 6.5 1 1 1 1 1 1 1 6.5 1 1 1 1 1 1 1 1 1 1 1 1 1 1 1 1 1 1 1	vs Tennessee State										0	2			3		0	0	1	9	9.0
ORAL ROBERTS 11/28/18 7 1-2 5.00 0-0 0.00 0-0 0.00 0 1 1 1.4 0 1 2 0 0 2 5.5 at No. 22/23 lows State 12/02/18 16 1-3 3.33 0-0 0.000 2-2 1.000 0 2 2 1.5 2 3 2 1 1 4 5.6 at No. 22/23 lows State 12/02/18 2 6-16 3.75 0-0 0.00 0-0 0.00 3 2 5 1.9 1 3 1 0 0 12 6.3 at Abilene Christian 12/08/18 14 2-5 4.00 0-0 0.00 0-0 0.00 3 2 5 1.9 1 3 1 0 0 12 6.3 at Abilene Christian 12/08/18 14 2-5 4.00 0-0 0.00 3-3 1.000 0 1 1 1.8 3 4 1 0 0 7 6.4 PRAIRIE VIEW A&M 12/16/18 18 2-6 3.33 0-0 0.00 2-2 1.000 1 3 4 2.0 2 3 1 0 0 6 6.4 at Tulsa 12/20/18 19 0 0-0 0.00 0-0 0.000 0 0 0 0 1.8 0 3 3 0 0 0 6 5.8 at Tulsa 12/20/18 10 2-2 1.000 0-0 0.000 0-0 0.000 0 0 0 1.8 0 3 3 0 0 0 5.5 at Tulsa 12/20/18 11 1-3 3.33 0-0 0.00 0-0 0.000 0 0 0 1.7 1 4 2 0 0 2 5.4 ACKSON STATE 12/30/18 11 1-3 3.33 0-0 0.000 0-0 0.000 0 0 0 1.7 1 4 2 0 0 2 5.4 ACKSON STATE 12/30/18 11 1-3 3.33 0-0 0.000 0-0 0.000 0 0 0 1.7 1 4 2 0 0 2 5.4 ACKSON STATE 10/30/19 13 2-4 5.00 0-0 0.000 0-0 0.000 0 0 1 1 1.6 1 4 1 0 0 4 5.7 ACKSON STATE 10/30/19 13 2-4 5.00 0-0 0.000 0-0 0.000 0 1 1 1.6 1 4 1 0 0 4 5.4 ACKSON STATE 10/30/19 13 2-4 5.00 0-0 0.000 0-0 0.000 0 1 1 1.5 1 2 0 0 0 2 5.5 ACKSON STATE 10/30/19 13 2-4 5.00 0-0 0.000 0-0 0.000 0 1 1 1.5 1 2 0 0 0 2 5.5 ACKSON STATE 10/30/19 13 2-4 5.00 0-0 0.000 0-0 0.000 0 1 1 1.5 1 2 0 0 0 2 5.5 ACKSON STATE 10/30/19 13 2-4 5.00 0-0 0.000 0-0 0.000 0 1 1 1.5 1 2 0 0 0 2 5.5 ACKSON STATE 10/30/19 13 2-4 5.00 0-0 0.000 0-0 0.000 0 1 1 1.5 1 2 0 0 0 2 5.5 ACKSON STATE 10/30/19 13 2-4 5.00 0-0 0.000 0-0 0.000 0 1 1 1.5 1 2 0 0 0 2 5.5 ACKSON STATE 10/30/19 13 2-4 5.00 0-0 0.000 0-0 0.000 0 1 1 1.5 1 2 0 0 0 0 2 5.5 ACKSON STATE 10/30/19 13 2-4 5.00 0-0 0.000 0-0 0.000 0 1 1 1.5 1 2 0 0 0 1 2 5.5 ACKSON STATE 10/30/19 14 1 1.0 0 0 0 0 0 0 0 0 0 0 0 0 0 0 0 0 0	vs Pittsburgh	11/24/18				.167		.000			1	1	2		0	3	0	0	1	2	7.6
at No. 22/23 lowa State 12/02/18	vs Wisconsin			17				.000		.500	0	0	0	1.5	1	4	1	0	1	1	6.5
TENNESSEE TECH 12/04/18 24 6-16 375 0-0 000 0-0 000 3 2 5 1.9 1 3 1 0 0 12 5.2 at abliene Christian 12/08/18 14 2-5 400 0-0 000 3-3 1.000 0 1 1 1.8 3 4 1 0 0 7 6.4 at Microsometric Probability of the Christian 12/08/18 18 2-6 .333 0-0 .000 2-2 1.000 1 3 4 2.0 2 3 1 0 0 6 6.4 by REARSKA 12/18/18 9 0-0 0.000 0-0 .000 0-0 .000 0 0 0 1.8 0 3 3 0 0 0 0 5 5.4 at Tulsa 12/20/18 10 2-2 1.000 0-0 .000 0-0 .000 0 0 0 1 1 2 1.8 1 1 1 0 0 4 5.7 by Albahama 12/20/18 10 2-2 1.000 0-0 .000 0-0 .000 0 0 0 0 1.7 1 4 2 0 0 2 5.4 by Albahama 12/20/18 11 1-3 .333 0-0 .000 0-0 .000 0 0 0 0 1.7 1 4 2 0 0 2 5.4 by Albahama 12/20/19 16 3-9 .333 0-0 .000 0-0 .000 0 0 0 0 1.6 0 4 0 0 1 6 5.4 by Albahama 12/20 0 0 1/10/19 12 1-7 .143 0-2 .000 0-0 .000 0 0 1 1 1 1.5 1 2 0 0 0 1 6 5.4 by Albahama 12/20 0 0 0 0 0 0 0 0 0 0 0 1 1 1 1.5 1 2 0 0 0 1 4 5.7 by Albahama 12/20 0 0 0 0 0 0 0 0 0 0 0 0 0 0 0 0 0 0	ORAL ROBERTS	11/28/18		7	1-2	.500	0-0	.000	0-0	.000	0	1	1	1.4	0	1	2	0	0	2	5.9
at Abilene Christian 12/08/18 14 2-5 4-00 0-0 0-00 3-3 1.000 0 1 1 1 1.8 3 4 1 0 0 0 7 6-4 PRAIRIE VIEW A&M 12/16/18 18 2-6 3.33 0-0 0.000 2-2 1.000 1 3 4 2.0 2 3 1 0 0 0 6 6-6 6 33 0 0 0 0 0 0 0 0 0 0 0 0 0	at No. 22/23 Iowa State	12/02/18		16	1-3	.333	0-0	.000	2-2	1.000	0	2	2	1.5	2	3	2	1	1	4	5.6
PRAIRIE VIEW A&M 12/16/18 18 2-6 333 0-0 000 0-2-2 1,000 1 3 4 2.0 2 3 1 0 0 6 6 6 6 6 6 6 6 6 6 6	TENNESSEE TECH	12/04/18		24	6-16	.375	0-0	.000	0-0	.000	3	2	5	1.9	1	3	1	0	0	12	6.3
NEBRASKA 12/18/18 9 0-0 0.000 0-0 0.000 0-0 0.000 0 0 1.8 0 3 3 0 0 0 5.8 at Tuisa 12/20/18 10 2-2 1.000 0-0 0.000 0-0 0.000 1 1 2 1.8 1 1 1 1 1 0 4 5.7 at Tuisa 12/20/18 11 1-3 333 0-0 0.000 0-0 0.000 0 1 1 2 1.8 1 1 1 1 1 0 4 5.7 at Ole Miss 10/10/3/19 16 3-9 3.33 0-0 0.000 0-0 0.000 0 0 0 1.6 0 4 0 0 1 6 5.8 at Ole Miss 01/10/19 13 2-4 5.00 0-0 0.000 0-0 0.000 0 1 1 1.6 1 4 1 0 0 4 5.3 at Ole Miss 01/10/19 13 2-4 5.00 0-0 0.000 0-0 0.000 0 1 1 1.6 1 4 1 0 0 4 5.3 at Ole Miss 01/10/19 12 1-7 143 0-2 0.000 0-0 0.000 0 1 1 1.5 1 2 0 0 0 2 5.4 ANDERBILT 01/13/19 9 1-5 2.00 0-0 0.000 2-2 1.000 1 0 1 1.5 1 2 0 0 0 1 4 5.1 at Tennessee 01/21/19 dnp	at Abilene Christian	12/08/18		14	2-5	.400	0-0	.000	3-3	1.000	0	1	1	1.8	3	4	1	0	0	7	6.4
at Tulsa 12/20/18 10 2-2 1.000 0-0 .000 0-0 .000 1 1 2 1.8 1 1 1 1 1 0 4 5.7 JACKSON STATE 12/30/18 11 1-3 .333 0-0 .000 0-0 .000 0 0 0 1.7 1 4 2 0 0 2 5.4 #76 MISS STATE 01/03/19 13 2-4 .500 0-0 .000 0-0 .000 0 0 0 1.6 0 4 0 0 1 6 5.5 at Ole Miss 01/06/19 13 2-4 .500 0-0 .000 0-0 .000 0 1 1 1 1.6 1 4 1 0 0 4 5.4 #76 MISS STATE 01/03/19 12 1-7 .143 0-2 .000 0-0 .000 0 1 1 1.6 1 4 1 0 0 4 5.4 #76 MISS STATE 01/03/19 12 1-7 .143 0-2 .000 0-0 .000 0 1 1 1.5 1 2 0 0 0 2 5.2 #76 MISS STATE 01/03/19 0 0 0 0 0 0 0 0 0 0 0 0 0 0 0 0 0 0 0	PRAIRIE VIEW A&M	12/16/18		18	2-6	.333	0-0	.000	2-2	1.000	1	3	4	2.0	2	3	1	0	0	6	6.4
JACKSON STATE 12/30/18 11 1-3 3.33 0-0 0.000 0-0 0.000 0 0 0 1.7 1 4 2 0 0 0 2 5.4 17/6 MISS STATE 01/03/19 16 3-9 3.33 0-0 0.000 0-0 0.000 0 0 0 1.6 0 4 0 0 1 6 5.5 14 16 10 16 MISS STATE 01/03/19 16 3-9 3.33 0-0 0.000 0-0 0.000 0 0 1 1 1.6 1 4 1 0 0 4 5.4 16 MISS O1/10/19 12 1-7 143 0-2 0.000 0-0 0.000 0 1 1 1.5 1 2 0 0 0 2 5.4 16 MISS O1/19 19 1-5 2.00 0-0 0.000 0-0 0.000 0 1 1 1.5 1 2 0 0 0 1 4 5.4 16 MISS O1/2/19 0 0 1 1 1 1.5 1 2 0 0 0 1 4 5.4 16 MISS O1/19 0 0 1 1 1 1 1 1 1 1 1 1 1 1 1 1 1 1 1	NEBRASKA	12/18/18		9	0-0	.000	0-0	.000	0-0	.000	0	0	0	1.8	0	3	3	0	0	0	5.8
#7/6 MISS STATE 01/03/19 16 3-9 .333 0-0 .000 0-0 .000 0 0 1.6 0 4 0 0 1 6 5.5 at Ole Miss 01/06/19 13 2-4 .500 0-0 .000 0-0 .000 0 1 1 1.6 1 4 1 0 0 4 5.5 at Ole Miss 01/06/19 12 1-7 .143 0-2 .000 0-0 .000 0 1 1 1.5 1 2 0 0 0 2 5.2 VANDERBILT 01/13/19 9 1-5 .200 0-0 .000 2-2 1.000 1 0 1 5.5 1 2 0 0 1 4 5.1 at Tennessee 01/21/19 dnp	at Tulsa	12/20/18		10	2-2	1.000	0-0	.000	0-0	.000	1	1	2	1.8	1	1	1	1	0	4	5.7
at Ole Miss	JACKSON STATE	12/30/18		11	1-3	.333	0-0	.000	0-0	.000	0	0	0	1.7	1	4	2	0	0	2	5.4
at Mizzou 01/10/19 12 1.7 1.43 0.2 0.00 0.0 0.00 0 1 1 1.5 1 2 0 0 0 0 2 5.2 VANDERBILT 01/13/19 9 1.5 200 0.0 0.00 2.2 1.000 1 0 1 1.5 1 2 0 0 0 1 4 5.1 at Tennessee 01/21/19 dnp	#7/6 MISS STATE	01/03/19		16	3-9	.333	0-0	.000	0-0	.000	0	0	0	1.6	0	4	0	0	1	6	5.5
VANDERBILT 01/13/19 9 1-5 2.00 0-0 .000 2-2 1.000 1 0 1 1.5 1 2 0 0 1 4 5.1 at Tennessee 01/21/19 dnp	at Ole Miss	01/06/19		13	2-4	.500	0-0	.000	0-0	.000	0	1	1	1.6	1	4	1	0	0	4	5.4
at Tennessee 01/21/19 dnp	at Mizzou	01/10/19		12	1-7	.143	0-2	.000	0-0	.000	0	1	1	1.5	1	2	0	0	0	2	5.2
ALBAMA 01/24/19 dnp	VANDERBILT	01/13/19		9	1-5	.200	0-0	.000	2-2	1.000	1	0	1	1.5	1	2	0	0	1	4	5.1
at Florida 01/27/19 dnp	at Tennessee	01/21/19		dnp	-	-	-	-	-	-	-		-	-	-	-	-	-	-	-	-
GEORGIA 01/31/19 dnp	ALABAMA	01/24/19		dnp	-	-	-	-	-	-	-	-	-	-	-	-	-	-	-	-	-
#16 SOUTH CAROLINA 02/03/19 dnp	at Florida	01/27/19		dnp	-	-	-	-	-		-	-	-	-	-	-	-	-	-	-	-
at LSU 02/07/19 dnp	GEORGIA	01/31/19		dnp	-	-	-	-	-	-	-	-	-	-	-	-	-	-	-	-	-
AU 02/10/19 dnp	#16 SOUTH CAROLINA	02/03/19		dnp	-	-	-	-	-	-	-		-	-	-	-	-	-	-	-	-
at No. 17 Kentucky 02/17/19 3 0-1 .000 0-0 .000 0-0 .000 1 0 1 .5 0 0 0 0 1 0 4.8 at Georgia 2/21/19 16 6-7 .857 0-0 .000 0-0 .000 0 2 2 1.5 0 3 4 0 0 12 5.5 OLE MISS 02/24/19 19 4-7 .571 1-2 .500 3-4 .750 0 1 1 1.5 2 2 1 0 12 5.5 MISSOURI 02/28/19 8 1-5 .200 0-1 .000 0-0 .000 0 0 0 1.4 1 1 0 0 1 2 5.4 at No. 19 Texas A&M 03/03/19 12 3-5 .600 1-1 1.000 0-0 .000 1 1 2 1.4 2 2 3 0 2 7 5.4	at LSU	02/07/19		dnp	-	-	-	-	-	-	-		-	-	-	-	-	-	-	-	-
at No. 17 Kentucky 02/17/19 3 0-1 .000 0-0 .000 0-0 .000 1 0 1 1.5 0 0 0 0 1 0 4.8 at Georgia 2/21/19 16 6-7 .857 0-0 .000 0-0 .000 0 2 2 1.5 0 3 4 0 0 12 5.5 MISS 02/24/19 19 4-7 .571 1-2 .500 3-4 .750 0 1 1 1.5 2 2 1 0 0 12 5.5 MISSOURI 02/28/19 8 1-5 .200 0-1 .000 0-0 .000 0 0 0 1.4 1 1 0 0 1 2 5.4 at No. 19 Texas A&M 03/03/19 12 3-5 .600 1-1 1.000 0-0 .000 1 1 2 1.4 2 2 3 0 2 7 5.4	AU	02/10/19		dnp	-	-	-	-	-	-	-	-	-	-	-	-	-	-	-	-	-
at Georgia 2/21/19 16 6-7 8.57 0-0 .000 0-0 .000 0 2 2 1.5 0 3 4 0 0 12 5.2 0LE MISS 02/24/19 19 4-7 .571 1-2 .500 3-4 .750 0 1 1 1.5 2 2 1 0 0 12 5.2 0 1 0 0 12 5.2 0 1 0 0 12 5.2 0 1 0 0 12 5.2 0 1 0 0 1 1 1 1.5 2 2 1 0 0 1 1 1 1 1 1 1 1 1 1 1 1 1 1 1	at No. 17 Kentucky	02/17/19			0-1	.000	0-0	.000	0-0	.000	1	0	1	1.5	0	0	0	0	1	0	4.8
OLE MÍSS 02/24/19 19 4-7 571 1-2 500 3-4 7.50 0 1 1 1.5 2 2 1 0 0 12 5.5 MISSOURI 02/28/19 8 1-5 .200 0-1 .000 0-0 .000 0 0 1.4 1 1 0 0 1 2 5.4 at No. 19 Texas A&M 03/03/19 12 3-5 .600 1-1 1.000 0-0 .000 1 1 2 1.4 2 2 3 0 2 7 5.4	at Georgia	2/21/19		16	6-7	.857	0-0	.000	0-0	.000	0	2	2	1.5	0	3	4	0	0	12	5.2
MISSOURI 02/28/19 8 1-5 .200 0-1 .000 0-0 .000 0 0 1.4 1 1 0 0 1 2 5.4 at No. 19 Texas A&M 03/03/19 12 3-5 .600 1-1 1.000 0-0 .000 1 1 2 1.4 2 2 3 0 2 7 5.4	OLE MISS	02/24/19		19	4-7	.571	1-2	.500	3-4	.750	0	1	1	1.5	2	2	1	0	0	12	5.5
	MISSOURI	02/28/19		8	1-5	.200	0-1	.000	0-0	.000	0	0	0	1.4	1		0	0	1	2	5.4
Totals 0 305 49-120 .408 2-7 .286 25-32 .781 9 24 33 1.4 23 56 31 2 13 125 5.4	at No. 19 Texas A&M	03/03/19		12	3-5	.600	1-1	1.000	0-0	.000	1	1	2	1.4	2	2	3	0	2	7	5.4
	Totals		0	305	49-120	.408	2-7	.286	25-32	.781	9	24	33	1.4	23	56	31	2	13	125	5.4

Games played: 23 Minutes/game: 13.3 Points/game: 5.4 FG Pct: 40.8 3FG Pct: 28.6 FT Pct: 78.1 Rebounds/game: 1.4 Assists/game: 2.4 Turnovers/game: 1.3 Assist/turnover ratio: 1.8 Steals/game: 0.6 Blocks/game: 0.1

CAREE	R STA	FISTIC	S																							
					Total			3-Poin	ıt	F	-Thro	W		Reb	ounds											
Year	GP-GS	Min	Avg	FG	FGA	Pct	FG	FGA	Pct	FT	FTA	Pct	Off	Def	Tot	t A	vg P	F	F0	Ast	TC) B	31k	StI	Pts	Avg
2015-16*	21-0	119	5.7	7	15	.467	0	0	.000	9	14	.643	2	10	12	0	.6 2	24	1	22	15		0	13	23	1.1
*at Florid	da State																									
5088	on	gp-gs	min	/avg	тg-	-rga	pct	- 9	тд-тда	pc	τ	п-па	рсц	ОΠ	TBD	tot	avg	рт	TO	ast	to	DIK	STI	pts	avg	
2018	-19	23-0	305/	13.3	49-	120	.408		2-7	.286	6	25-32	.781	9	24	33	1.4	23	0	56	31	2	13	125	5.4	
TOTA	AL	23-0	305/	13.3	49-	120	.408		2-7	.286	3	25-32	.781	9	24	33	1.4	23	0	56	31	2	13	125	5.4	





1 Raven Northcross Baker | Sr. | 5-9 | G | Malvern, Ark. (Malvern HS) | Chipola Junior College

SEASON	HIGHS		
Points	16	Vanderbilt	1-13-19
FG Made	6	Vanderbilt	1-13-19
FG Att.	13	Vanderbilt	1-13-19
3FG Made	4	Auburn	2-7-19&
3FG Att.	11	Vanderbilt	1-13-19
FT Made	1	TSU	11-23-18
FT Att.	2	TSU	11-23-18
Off. Reb.	1	PVAM	12-16-18*
Def. Reb.	5	Auburn	2-7-19
Rebounds	5 5	Auburn	2-7-19
Assists	3	JSU	12-30-18
Blocks			
Steals	3	Vanderbilt	1-13-19
Minutes	27	Auburn	2-7-19

CAREER HIGHS (AT ARKANSAS)

Points	22	UTA	12-17-17
FG Made	8	UTA	12-17-17
FG Att.	13	Vanderbilt	1-13-19*
3FG Made	6	UTA	12-17-17
3FG Att.	12	Vanderbilt	2-28-18
FT Made	7	ACU	11-29-17
FT Att.	8	ACU	11-29-17
Off. Reb.	3	Grambling	12-18-17
Def. Reb.	7	Tulsa	12-10-17
Rebounds	9	Tulsa	12-10-17
Assists	7	Vanderbilt	2-28-18
Blocks	1	at #9 SC	1-25-18*
Steals	3	Vanderbilt	1-13-19*
Minutes	29	Florida	1-18-18
*Most Rece	nt		

SEASON | CAREER SUPERLATIVES

Stat	'17-'18	'18-'19	Career
Double Figure Pts	3	2	6
Double Figure Rebs			
Double-Doubles			
5 + Assists			
5 + Blocks			
5 + Steals			
Led Team in Pts	2	1	3
Led Team in Reb			
20 + Points	1	-	1

NOTES

- → Season-best 16 points versus Vanderbilt in 2019.
- → Three games in double figures as a junior.
- → Ten games with two or more 3-point field goals as a junior.
- → Arkansas Athletics Department Honor Roll (3.0-3.49 GPA) | Fall 2017.
- → 17 points in exhibition (2017) including 12 points in the first guarter.
- → Had her first 20+ point game as a Razorback with 22 points against UTA as a junior.

Opponent Date qs min fq-fqa pct 3fq-fqa pct ft-fta pct off def tot avg pf a t/o bli	
NORTHWESTERN STATE 11/09/18 * 16 0-0 .000 0-0 .000 0-0 .000 1 0 1 1.0 2 2 1 0	1 0 0.0
at UT Arlington 11/14/18 10 1-5 .200 0-2 .000 0-0 .000 0 3 3 2.0 1 1 0 0	0 2 1.0
NO. 22 ARIZONA STATE 11/18/18 4 0-1 .000 0-1 .000 0-0 .000 0 0 1.3 2 0 1 0	0 0 0.7
vs Tennessee State 11/23/18 9 1-2 .500 1-2 .500 1-2 .500 0 0 0 1.0 0 1 0 0	2 4 1.5
vs Pittsburgh 11/24/18 3 0-0 .000 0-0 .000 0-0 .000 0 0 0 0.8 1 0 0 0	0 0 1.2
vs Wisconsin 11/25/18 dnp	
ORAL ROBERTS 11/28/18 9 1-2 .500 1-2 .500 0-0 .000 0 0 0.7 1 0 0 0	0 3 1.5
at No. 22/23 Iowa State 12/02/18 2 0-0 .000 0-0 .000 0-0 .000 0 0 0 0.6 0 0 0 0	0 0 1.3
TENNESSEE TECH 12/04/18 4 0-2 .000 0-2 .000 0-0 .000 0 1 1 0.6 0 0 0 0	0 0 1.1
at Abilene Christian 12/08/18 dnp	
PRAIRIE VIEW A&M 12/16/18 12 2-6 .333 1-5 .200 0-1 .000 1 1 2 0.8 2 0 1 0	1 5 1.6
NEBRASKA 12/18/18 7 1-3 .333 1-3 .333 0-0 .000 0 0 0.7 0 0 0 0	1 3 1.7
at Tulsa 12/20/18 5 0-1 .000 0-1 .000 0-0 .000 0 0 0 0.6 0 0 0	0 0 1.5
JACKSON STATE 12/30/18 16 0-4 .000 0-4 .000 0-0 .000 0 1 1 0.7 1 3 0 0	1 0 1.4
#7/6 MISS STATE 01/03/19 10 0-2 .000 0-1 .000 0-0 .000 1 1 2 0.8 0 0 0 0	0 0 1.3
at Ole Miss 01/06/19 14 2-3 .667 2-3 .667 0-0 .000 0 0 0.7 1 1 1 1	1 6 1.6
at Mizzou 01/10/19 12 2-4 .500 1-3 .333 0-0 .000 0 0 0.7 3 0 0	0 5 1.9
VANDERBILT 01/13/19 23 6-13 .462 4-11 .364 0-0 .000 0 0 0.66 1 1 3 0	3 16 2.8
at Tennessee 01/21/19 6 1-2 .500 1-2 .500 0-0 .000 0 0 0.6 0 0 0	0 3 2.8
ALABAMA 01/24/19 5 1-3 .333 1-3 .333 0-0 .000 0 1 1 0.6 1 0 0	0 3 2.8
at Florida 01/27/19 14 0-1 .000 0-1 .000 0-0 .000 0 0 0 0.6 0 0 1	0 0 2.6
GEORGIA 01/31/19 18 2-7 .286 1-6 .167 0-0 .000 0 3 3 0.7 3 1 1 0	1 5 2.8
#16 SOUTH CAROLINA 02/03/19 18 2-6 .333 1-2 .500 0-0 .000 0 1 1 0.7 3 0 0 0	0 5 2.9
at LSU 02/07/19 9 0-2 .000 0-2 .000 0-0 .000 0 1 1 0.7 1 1 2 0	1 0 2.7
AU 02/10/19 27 4-8 .500 4-7 .571 0-0 .000 0 5 5 0.9 2 0 0 0	1 12 3.1
at No. 17 Kentucky 02/17/19 17 1-3 .333 1-3 .333 0-0 .000 0 0 0.9 3 0 0 0	1 3 3.1
at Georgia 2/21/19 17 3-8 .375 3-8 .375 0-0 .000 0 4 4 1.0 3 0 0 0	2 9 3.4
OLE MISS 02/24/19 5 0-2 .000 0-2 .000 0-0 .000 1 0 1 1.0 1 1 0 0	0 0 3.2
MISSOURI 02/28/19 7 0-0 .000 0-0 .000 0-0 .000 0 1 1 1.0 2 0 0 0	0 0 3.1
at No. 19 Texas A&M 03/03/19 18 1-4 .250 1-2 .500 0-0 .000 0 2 2 1.0 0 0 1 0	0 3 3.1
Totals 1 317 31-94 .330 24-78 .308 1-3 .333 4 25 29 1.0 34 12 12	16 87 3.1

Games played: 28 Minutes/game: 11.3 Points/game: 3.1 FG Pct: 33.0 3FG Pct: 30.8 FT Pct: 33.3

24-78 .308

61-215 .284

Rebounds/game: 1.0 Assists/game: 0.4 Turnovers/game: 0.4 Assist/turnover ratio: 1.0 Steals/game: 0.6 Blocks/game: 0.0

CA	REE	STA'	TISTICS
\mathbf{c}		l JIM	1131163

					Total			3-Poin	ıt		F-Thro	W		Reb	ounds											
Year	GP-GS	Min	Avg	FG	FGA	Pct	FG	FGA	Pct	FT	FTA	Pct	Off	Def	Tot	Αv	g P	F	F0	Ast	TO) E	31k	Stl	Pts	Avg
2015-16*	26-14	69	2.7	97	229	.424	58	149	.389	21	33	.636	47	39	86	3.	3 6	ó	-	46	32		-	58	273	10.5
2016-17*	33-33	210	6.4	171	433	.395	77	247	.312	54	83	.651	74	77	151	4.	6 9	9	-	77	44		3	56	473	14.3
Totals*	59-47	279	4.7	268	662	.405	135	396	.341	75	116	.647	121	116	237	4.	0 1	5	-	123	76		3	114	746	12.6
*Chipola	Junior Col	lege gp-gs	min	ravgi	TQ-	-тga	pct		гд-тда	рс	τι	п-па	pcti	оπ	QeT	τοτ	avg	рт	то	ast	το	DIK	STI	pts	avg	
2017-	-18	31-1	603/	19.5	57-	193	.295	3	7-137	.27	ol	22-33	.667	32	50	82	2.6	47	1	50	28	4	18	173	5.6	

1-3 .333

23-36 .639

4 25

36 75

29

1.0 34

1.9 81

0 12 12

87 3.1

260 4.4

28-1 317/11.3

59-2

920/15.6

31-94 .330

88-287

.307

2018-19

TOTAL





2 Alexis Tolefree | Jr. | 5-8 | G | Conway, Ark. (Conway HS) | Jones County JC

SEASON HIGHS

Points	22	#22 ASU	11-18-18
FG Made	8	at ACU	12-8-18*
FG Att.	23	Pitt	11-24-18
3FG Made	5	JSU	12-30-18*
3FG Att.	16	Pitt	11-24-18
FT Made	4	NEB	12-18-18*
FT Att.	6	NSU	11-9-18
Off. Reb.	2	at Georgia	2-21-19*
Def. Reb.	6	NEB	12-18-18
Rebounds	6	at #19 Texas A&M	3-3-19*
Assists	5	Pitt	11-24-18
Blocks	2	ORU	11-28-18
Steals	5	at ACU	12-8-18
Minutes	36	#7/6 MSU	1-3-19*

CAREER HIGHS

Points	22	#22 ASU	11-18-18
FG Made	8	at ACU	12-8-18*
FG Att.	23	Pitt	11-24-18
3FG Made	5	JSU	12-30-18*
3FG Att.	16	Pitt	11-24-18
FT Made	4	NEB	12-18-18*
FT Att.	6	NSU	11-9-18
Off. Reb.	2	at Georgia	2-21-19*
Def. Reb.	6	NEB	12-18-18
Rebounds	6	at #19 Texas A&M	3-3-19*
Assists	5	Pitt	11-24-18
Blocks	2	ORU	11-28-18
Steals	5	at ACU	12-8-18
Minutes	36		
*Most Rece	nt		

SEASON I CAREER SUPERLATIVES

Stat	'16-'17*	'17-18	'18-'19	Career
Double Figure Pts		26	15	41*
Double Figure Rebs		-		
Double-Doubles		-		
5 + Assists		3	1	4*
5 + Blocks				
5 + Steals		3		
Led Team in Pts		-	6	6
Led Team in Reb			1	1
20 + Points		18	2	20*
30/40/50+ Points		1/1/1		
*missing junior college	e freshman	season		

NOTES

- → Arkansas career-best 22 points against No. 22 Arizona State.
- → Scored in double figures in 15 games this year.
- → Junior College All American.
- \rightarrow Scored 50 points (16-26) vs. Copiah-Lincoln ... 42 points at Meridian (16-22) and 31 points vs. Copiah-Lincon (8-22, 5-14, 10-10) in 2017-18 at Jones County.
- → Ranked second in the MACJC and seventh nationally in scoring.
- → Ranked third in the nation in 3-point field goals per game.
- → Lead team to Region 23 Title- with 50 points vs. Copiah-Lincoln.

				Total	- 1	3-Point	ers	Free th	rows		Rebou	nds	- 1							
Opponent	Date	gs	min	fg-fga	pct	3fg-fga	pct	ft-fta	pct	off	def	tot	avg	pf	а	t/o	blk	stl	pts	avg
NORTHWESTERN STATE	11/09/18	*	21	5-11	.455	5-10	.500	4-6	.667	0	3	3	3.0	0	0	3	0	2	19	19.0
at UT Arlington	11/14/18	*	36	6-19	.316	3-9	.333	3-3	1.000	1	3	4	3.5	0	0	1	1	3	18	18.5
NO. 22 ARIZONA STATE	11/18/18	*	33	8-20	.400	3-9	.333	3-4	.750	0	3	3	3.3	4	2	4	0	1	22	19.7
vs Tennessee State	11/23/18	*	27	4-12	.333	3-8	.375	3-4	.750	1	2	3	3.3	2	2	3	0	1	14	18.3
vs Pittsburgh	11/24/18	*	32	4-23	.174	3-16	.188	1-2	.500	2	4	6	3.8	3	5	2	0	4	12	17.0
vs Wisconsin	11/25/18	*	17	2-9	.222	1-6	.167	0-0	.000	2	0	2	3.5	0	1	1	0	0	5	15.0
ORAL ROBERTS	11/28/18	*	26	1-8	.125	0-6	.000	2-2	1.000	0	5	5	3.7	1	1	2	2	2	4	13.4
at No. 22/23 Iowa State	12/02/18		26	4-12	.333	1-5	.200	1-2	.500	1	4	5	3.9	2	2	1	0	0	10	13.0
TENNESSEE TECH	12/04/18	*	20	2-11	.182	1-8	.125	0-0	.000	0	2	2	3.7	0	0	1	0	2	5	12.1
at Abilene Christian	12/08/18	*	29	8-16	.500	5-12	.417	0-1	.000	1	0	1	3.4	2	3	1	1	5	21	13.0
PRAIRIE VIEW A&M	12/16/18	*	19	3-10	.300	1-6	.167	0-0	.000	1	3	4	3.5	0	2	1	1	1	7	12.5
NEBRASKA	12/18/18	*	25	3-11	.273	3-11	.273	4-4	1.000	0	6	6	3.7	3	2	1	1	0	13	12.5
at Tulsa	12/20/18	*	26	3-8	.375	0-5	.000	0-0	.000	0	4	4	3.7	1	1	1	1	3	6	12.0
JACKSON STATE	12/30/18	*	23	6-12	.500	5-10	.500	0-0	.000	0	1	1	3.5	0	1	1	0	3	17	12.4
#7/6 MISS STATE	01/03/19	*	36	4-13	.308	2-8	.250	1-2	.500	0	1	1	3.3	2	0	2	0	3	11	12.3
at Ole Miss	01/06/19	*	20	2-10	.200	0-6	.000	0-0	.000	0	5	5	3.4	2	1	1	0	0	4	11.8
at Mizzou	01/10/19	*	25	2-9	.222	2-7	.286	0-0	.000	1	2	3	3.4	0	0	1	0	0	6	11.4
VANDERBILT	01/13/19	*	14	3-6	.500	3-5	.600	0-0	.000	0	2	2	3.3	4	1	0	0	1	9	11.3
at Tennessee	01/21/19	*	19	5-17	.294	4-12	.333	2-2	1.000	1	2	3	3.3	2	1	1	0	1	16	11.5
ALABAMA	01/24/19	*	26	4-8	.500	4-7	.571	1-2	.500	0	1	1	3.2	1	0	0	0	2	13	11.6
at Florida	01/27/19	*	16	0-4	.000	0-3	.000	2-2	1.000	1	4	5	3.3	1	1	2	0	1	2	11.1
GEORGIA	01/31/19	*	13	2-6	.333	1-4	.250	0-0	.000	0	1	1	3.2	2	1	3	0	0	5	10.9
#16 SOUTH CAROLINA	02/03/19	*	19	1-7	.143	0-4	.000	0-0	.000	0	0	0	3.0	1	0	1	0	2	2	10.5
at LSU	02/07/19	*	16	0-7	.000	0-3	.000	0-0	.000	0	0	0	2.9	3	0	0	0	1	0	10.0
AU	02/10/19	*	14	0-4	.000	0-4	.000	1-2	.500	0	1	1	2.8	0	0	0	0	0	1	9.7
at No. 17 Kentucky	02/17/19	*	16	0-3	.000	0-3	.000	0-0	.000	0	2	2	2.8	1	0	1	0	0	0	9.3
at Georgia	2/21/19	*	27	7-14	.500	3-8	.375	0-1	.000	2	2	4	2.9	4	1	0	0	0	17	9.6
OLE MISS	02/24/19	*	23	3-8	.375	1-5	.200	3-3	1.000	0	4	4	2.9	0	2	2	3	2	10	9.6
MISSOURI	02/28/19	*	31	4-9	.444	4-9	.444	2-2	1.000	0	2	2	2.9	3	0	0	0	1	14	9.8
at No. 19 Texas A&M	03/03/19	*	29	3-14	.214	3-13	.231	0-0	.000	0	6	6	3.0	1	0	2	0	1	9	9.7
Totals		29	704	99-321	.308	61-222	.275	33-44	.750	14	75	89	3.0	45	30	39	10	42	292	9.7

Games played: 30 Minutes/game: 23.5 Points/game: 9.7 FG Pct: 30.8 3FG Pct: 27.5 FT Pct: 75.0

Rebounds/game: 3.0 Assists/game: 1.0 Turnovers/game: 1.3 Assist/turnover ratio: 0.8 Steals/game: 1.4 Blocks/game: 0.3

					Total		:	3-Poin	t	F	-Thro	w		Reb	ounds											
Year	GP-GS	Min	Avg	FG	FGA	Pct	FG	FGA	Pct	FT	FTA	Pct	Off	Def	Tot	: A\	rg P	F	F0	Ast	TC) E	31k	StI	Pts	Avg
2016-17*	NA																									_
2017-18*	29-27	867	29.9	205	476	.431	104	286	.364	104	127	.819	19	73	92	3.	2 6	4	0	75	58	}	13	58	618	21.3
*at Jones	County J	JC																								
50as0	n	gp-gs	min	/avg	rg-	rga	pct	9	rg-тga	pc	τ	п-па	pct	ОΠ	TOD	τοτ	avg	рт	TO	ast	τo	DIK	STI	pts	avg	
2018-	-19	30-29	704/	23.5	99-3	321	.308	6	1-222	.275	5	33-44	.750	14	75	89	3.0	45	0	30	39	10	42	292	9.7	
TOTA	AL.	30-29	704/	23.5	99-3	321	.308	6	1-222	.275	5	33-44	.750	14	75	89	3.0	45	0	30	39	10	42	292	9.7	





3 Malica Monk | Gr. | 5-5 | G | N. Little Rock, Ark. (N. Little Rock HS)

SEASON HIGHS

Points	25	#16 S Carolina	2-3-19*
FG Made	11	at Florida	1-27-19
FG Att.	25	at Tennessee	1-21-19
3FG Made	5	at #22 ISU	12-2-18
3FG Att.	9	#16 S Carolina	2-3-19
FT Made	7	Georgia	1-21-19*
FT Att.	8	Georgia	1-21-19*
Off. Reb.	3	at UTA	11-14-18
Def. Reb.	6	PVAMU	12-16-18
Rebounds	8	at UTA	11-14-18
Assists	9	Vanderbilt	1-13-19
Blocks	1	at Florida	1-27-19*
Steals	4	Georgia	1-21-19
Minutes	40	#16 S Carolina	2-3-19*

CAREER HIGHS

Points	25	at Florida	1-27-19*
FG Made	11	at Florida	1-27-19
FG Att.	28	Florida	1-18-18
3FG Made	5	at #22 ISU	12-2-18
3FG Att.	10	at Kentucky	2-15-18
FT Made	12	UTA	12-17-17
FT Att.	12	UTA	12-17-17
Off. Reb.	3	at UTA	11-14-18*
Def. Reb.	8	Samford	11-12-17
Rebounds	9	Samford	11-12-17
Assists	10	Grambling	12-18-17
Blocks	3	LSU	1-8-17
Steals	6	Kentucky	2-16-17*
Minutes	40	#16 S Carolina	2-3-19*
*Most Rece	nt		

SEASON | CAREER SUPERLATIVES

Stat	'15-'16	'16'17	'17-'18	'18-'19	Career
Double Figure Pts	3	13	27	22	65
Double Figure Rebs					
Double-Doubles (pts/ast)	-	-	1	-	1
5 + Assists	3	4	12	3	22
5 + Blocks					
5 + Steals	-	2	-	-	2
Led Team in Pts	-	-	13	4	17
Led Team in Reb	-	-	3	-	3
20 + Points	-	-	10	3	13

NOTES

- → Twenty-two games in double figures this season.
- → Game-winning layup helping Arkansas erase a 15-point deficit to Wisconsin.
- → Game-winning shot at Tulsa with 8 seconds on the clock.
- → Game-winning jumper with four seconds on clock at Tennessee for just the second win in Knoxville.
- → Career-best five 3-point field goals at No. 22 lowa State.
- → Team's leading scorer from a year ago.
- → Sixty-five career games with double figure scoring.
- → Twenty-three career games with five or more assists.
- → Arkansas Athletics Department Honor Roll (3.0-3.49 GPA) | Fall 2016, Fall 2017, Spring 2018, Fall 2018.
- → Graduated in December with a degree in Sports & Recreation Management.
- → Twenty-eighth 1,000-point scorer in program history.

				Total		3-Point	ers	Free th	rows		Rebou	nds								
Opponent	Date	gs	min	fg-fga	pct	3fg-fga	pct	ft-fta	pct	off	def	tot	avg	pf	а		blk		pts	avg
NORTHWESTERN STATE		*	22	4-5	.800	2-3	.667	2-4	.500	0	0	0	0.0	2	4	3	0	1	12	12.0
at UT Arlington	11/14/18	*	29	7-15	.467	0-2	.000	4-8	.500	3	5	8	4.0	4	3	4	0	2	18	15.0
NO. 22 ARIZONA STATE	11/18/18	*	27	5-14	.357	0-1	.000	3-8	.375	0	4	4	4.0	4	1	1	0	0	13	14.3
vs Tennessee State	11/23/18	*	21	4-9	.444	1-3	.333	4-7	.571	1	1	2	3.5	4	4	3	0	3	13	
vs Pittsburgh	11/24/18	*	31	2-12	.167	0-4	.000	1-2	.500	2	1	3	3.4	3	2	1	0	2	5	12.2
vs Wisconsin	11/25/18	*	27	5-11	.455	0-0	.000	3-8	.375	0	1	1	3.0	1	3	0	0	1	13	12.3
ORAL ROBERTS	11/28/18	*	33	5-16	.313	0-2	.000	7-8	.875	1	2	3	3.0	2	3	1	0	0	17	13.0
at No. 22/23 Iowa State	12/02/18	*	24	8-15	.533	5-8	.625	1-2	.500	0	1	1	2.8	4	0	0	0	1	22	14.1
TENNESSEE TECH	12/04/18	*	17	1-3	.333	0-0	.000	0-0	.000	0	1	1	2.6	2	1	1	1	1	2	12.8
at Abilene Christian	12/08/18	*	26	6-10	.600	3-5	.600	3-4	.750	0	0	0	2.3	3	4	3	0	3	18	13.3
PRAIRIE VIEW A&M	12/16/18	*	22	3-9	.333	0-2	.000	2-2	1.000	0	6	6	2.6	2	1	1	1	1	8	12.8
NEBRASKA	12/18/18	*	31	7-13	.538	2-5	.400	0-0	.000	1	0	1	2.5	4	4	1	0	1	16	13.1
at Tulsa	12/20/18	*	30	5-13	.385	1-2	.500	1-3	.333	1	0	1	2.4	3	2	4	0	3	12	13.0
JACKSON STATE	12/30/18	*	28	3-10	.300	2-5	.400	3-4	.750	0	2	2	2.4	1	2	2	0	1	11	12.9
#7/6 MISS STATE	01/03/19	*	23	2-10	.200	0-2	.000	2-2	1.000	1	0	1	2.3	2	4	0	0	1	6	12.4
at Ole Miss	01/06/19	*	26	7-13	.538	2-5	.400	0-0	.000	0	0	0	2.1	2	5	1	0	0	16	12.6
at Mizzou	01/10/19	*	29	2-12	.167	1-3	.333	0-0	.000	0	1	1	2.1	2	4	2	1	2	5	12.2
VANDERBILT	01/13/19	*	30	6-11	.545	0-3	.000	3-4	.750	0	2	2	2.1	2	9	0	0	0	15	12.3
at Tennessee	01/21/19	*	36	9-25	.360	3-7	.429	2-2	1.000	1	2	3	2.1	2	3	1	0	2	23	12.9
ALABAMA	01/24/19	*	39	5-14	.357	1-3	.333	5-6	.833	0	3	3	2.2	0	4	2	1	2	16	13.1
at Florida	01/27/19	*	40	11-16	.688	1-2	.500	2-2	1.000	0	4	4	2.2	3	4	1	1	2	25	13.6
GEORGIA	01/31/19	*	39	5-15	.333	2-6	.333	7-8	.875	0	0	0	2.1	3	6	6	1	4	19	13.9
#16 SOUTH CAROLINA	02/03/19	*	40	9-19	.474	3-9	.333	4-4	1.000	0	4	4	2.2	3	3	1	0	1	25	14.3
at LSU	02/07/19	*	34	4-13	.308	0-0	.000	4-7	.571	1	0	1	2.2	2	0	2	0	1	12	14.3
AU	02/10/19	*	29	1-7	.143	0-2	.000	0-0	.000	1	4	5	2.3	1	4	4	0	1	2	13.8
at No. 17 Kentucky	02/17/19	*	37	4-11	.364	1-6	.167	1-2	.500	0	2	2	2.3	3	6	1	0	0	10	13.6
at Georgia	2/21/19	*	24	3-8	.375	0-3	.000	0-0	.000	1	1	2	2.3	4	3	2	0	0	6	13.3
OLE MISS	02/24/19	*	20	1-3	.333	0-2	.000	1-2	.500	0	3	3	2.3	0	3	2	0	0	3	13.0
MISSOURI	02/28/19	*	31	6-17	.353	2-4	.500	2-2	1.000	0	2	2	2.3	4	5	1	0	3	16	13.1
at No. 19 Texas A&M	03/03/19	*	28	4-9	.444	2-3	.667	3-4	.750	2	2	4	2.3	0	1	1	0	1	13	13.1
Totals		30	873	144-358	.402	34-102	.333	70-105	.667	16	54	70	2.3	72	98	52	6	40	392	13.1

Games played: 30 Minutes/game: 29.1 Points/game: 13.1 FG Pct: 40.2 3FG Pct: 33.3 FT Pct: 66.7 Rebounds/game: 2.3 Assists/game: 3.3 Turnovers/game: 1.7 Assist/turnover ratio: 1.9 Steals/game: 1.3 Blocks/game: 0.2

Season	gp-gs	min/avg	тд-тда	рсц	тg-тga	pct	п-па	pct	ОΠ	Qet	tot	avg	рт	TO	ast	το	DIK	Sti	pts	avg
2015-16	27-5	461/17.1	48-136	.353	2-10	.200	12-19	.632	6	23	29	1.1	60	2	47	44	5	23	110	4.1
2016-17	27-27	842 <i>[</i> 31.2	96-230	.417	7-25	.280	48-71	.676	29	52	81	3.0	79	2	83	59	7	62	247	9.1
2017-18	31-31	1061/34.2	171-488	.350	38-126	.302	114-146	.781	21	84	105	3.4	69	1	122	70	6	50	494	15.9
2018-19	30-30	873/29.1	144-358	.402	34-102	.333	70-105	.667	16	54	70	2.3	72	0	98	52	6	40	392	13.1
TOTAL	115-93	3237/28.1	459-1212	.379	81-263	.308	244-341	.716	72	213	285	2.5	280	5	350	225	24	175	1243	10.8





10 Kiara Williams | Jr. | 6-1 | F/C | Little Rock, Ark. (Little Rock Central HS)

SEASON HIGHS

15	at Georgia	2-21-19
7	at Georgia	2-21-19*
10	at Georgia	2-21-19*
4	NEB	12-18-18*
7	NEB	12-18-18
7	at No. 17 Kentucky	2-17-19
10	at No. 17 Kentucky	2-17-19
17	at No. 17 Kentucky	2-17-19
2	TSU	11-23-18*
7	at No. 17 Kentucky	2-17-19
5	at Ole Miss	1-6-19
32	at No. 17 Kentucky	2-17-19
	7 10 4 7 7 10 17 2 7 5	7 at Georgia 10 at Georgia 4 NEB 7 NEB 7 at No. 17 Kentucky 10 at No. 17 Kentucky 17 at No. 17 Kentucky 2 TSU 7 at No. 17 Kentucky 5 at Ole Miss

CAREER HIGHS

Points	25	Vanderbilt	2-28-18							
FG Made	11	at Vanderbilt	2-28-18							
FG Att.	13	at Vanderbilt	2-28-18							
3FG Made	1	#5 Miss St.	1-4-18							
3FG Att.	1	#5 Miss St.	1-4-18							
FT Made	7	LSU	2-20-18							
FT Att.	11	Charlotte	12-6-17							
Off. Reb.	8	Grambling	12-18-17*							
Def. Reb.	11	at Kansas	12-3-17							
Rebounds	17	at No. 17 Kentucky	2-17-19							
Assists	2	TSU	11-23-18*							
Blocks	5	TTU	12-4-18							
Steals	5	at Ole Miss	1-6-19							
Minutes	32	at No. 17 Kentucky	2-17-19*							
*Most Recent										

SEASON | CAREER SUPERLATIVES

Stat	'16'17	'17-'18	'18-'19	Career
Double Figure Pts	-	12	8	20
Double Figure Rebs	-	8	7	15
Double-Doubles (pts/reb)	-	4	3	7
5 + Assists				
5 + Blocks	-	-	1	1
5 + Steals				
Led Team in Pts	-	4	-	4
Led Team in Reb	-	13	13	25
20 + Points	-	1	-	1

NOTES

- → Career-best 17 rebounds and seven blocks at No. 17 Kentucky.
- → Season-best 15 points at Georgia.
- → Team-best five blocks vs Tennessee Tech leading team to a program record 13 blocks.
- → Team's leading rebounder.
- → Twenty career games in double figure scoring and 15 career games with double digit rebounds.
- → Led Arkansas with a career-best 25 points in SEC Tournament win over Vanderbilt.
- → Career-best 16 rebounds, including 11 defensive rebounds, twice (Kansas & Grambling).
- → Six career double-doubles (two as a senior).
- → Made her first career 3-point basket in the opening shot of the No. 5/3 Mississippi State game.

				Tota	1	3-Point	ers	Free th	rows		Rebou	nds								
Opponent	Date	gs	min	fg-fga	pct	3fg-fga	pct	ft-fta	pct	off	def	tot	avg	pf	а	t/o	blk	stl	pts	avg
NORTHWESTERN STATE		*	19	5-7	.714	0-0	.000	0-0	.000	5	4	9	9.0	1	1	2	1	1	10	10.0
at UT Arlington	11/14/18	*	18	2-4	.500	0-0	.000	0-1	.000	2	4	6	7.5	3	0	2	1	0	4	7.0
NO. 22 ARIZONA STATE	11/18/18	*	25	4-6	.667	0-0	.000	0-0	.000	4	5	9	8.0	1	2	1	0	3	8	7.3
vs Tennessee State	11/23/18	*	20	2-4	.500	0-0	.000	2-2	1.000	3	8	11	8.8	3	2	1	1	2	6	7.0
vs Pittsburgh	11/24/18	*	21	2-4	.500	0-0	.000	1-3	.333	2	2	4	7.8	1	0	0	0	0	5	6.6
vs Wisconsin	11/25/18	*	23	5-10	.500	0-0	.000	3-5	.600	6	2	8	7.8	4	0	1	0	3	13	7.7
ORAL ROBERTS	11/28/18	*	20	2-3	.667	0-0	.000	2-2	1.000	5	6	11	8.3	4	0	0	3	0	6	7.4
at No. 22/23 Iowa State	12/02/18	*	23	1-3	.333	0-0	.000	2-2	1.000	2	4	6	8.0	2	1	0	1	2	4	7.0
TENNESSEE TECH	12/04/18	*	16	3-4	.750	0-0	.000	0-0	.000	1	8	9	8.1	0	0	0	5	1	6	6.9
at Abilene Christian	12/08/18	*	21	4-6	.667	0-0	.000	4-6	.667	4	7	11	8.4	2	0	0	1	1	12	7.4
PRAIRIE VIEW A&M	12/16/18	*	20	1-6	.167	0-0	.000	4-4	1.000	6	4	10	8.5	1	0	1	3	2	6	7.3
NEBRASKA	12/18/18	*	24	3-4	.750	0-0	.000	4-7	.571	1	8	9	8.6	4	1	1	1	3	10	7.5
at Tulsa	12/20/18	*	23	3-5	.600	0-0	.000	0-1	.000	3	7	10	8.7	3	0	3	0	1	6	7.4
JACKSON STATE	12/30/18	*	16	1-5	.200	0-0	.000	0-0	.000	5	3	8	8.6	1	0	1	3	3	2	7.0
#7/6 MISS STATE	01/03/19	*	20	1-1	1.000	0-0	.000	2-2	1.000	1	0	1	8.1	0	0	1	2	0	4	6.8
at Ole Miss	01/06/19	*	25	6-9	.667	0-0	.000	1-1	1.000	4	6	10	8.3	2	1	0	0	5	13	7.2
at Mizzou	01/10/19	*	22	2-2	1.000	0-0	.000	1-2	.500	4	1	5	8.1	2	1	2	0	0	5	7.1
VANDERBILT	01/13/19	*	14	5-7	.714	0-0	.000	1-2	.500	2	1	3	7.8	3	0	0	0	0	11	7.3
at Tennessee	01/21/19	*	24	1-2	.500	0-0	.000	0-2	.000	1	1	2	7.5	1	1	0	1	0	2	7.0
ALABAMA	01/24/19	*	18	1-3	.333	0-0	.000	2-2	1.000	1	4	5	7.4	3	1	0	1	0	4	6.9
at Florida	01/27/19	*	15	3-6	.500	0-0	.000	2-4	.500	3	2	5	7.2	2	0	0	2	0	8	6.9
GEORGIA	01/31/19	*	21	0-1	.000	0-0	.000	2-2	1.000	2	2	4	7.1	2	1	0	1	1	2	6.7
#16 SOUTH CAROLINA	02/03/19	*	23	3-4	.750	0-0	.000	0-2	.000	2	3	5	7.0	3	1	1	0	0	6	6.7
at LSU	02/07/19	*	16	0-1	.000	0-0	.000	1-6	.167	1	2	3	6.8	2	0	1	1	2	1	6.4
AU	02/10/19	*	18	1-5	.200	0-0	.000	0-0	.000	3	1	4	6.7	5	2	2	0	1	2	6.2
at No. 17 Kentucky	02/17/19	*	32	7-8	.875	0-0	.000	0-1	.000	7	10	17	7.1	3	0	5	7	0	14	6.5
at Georgia	2/21/19	*	24	7-10	.700	0-0	.000	1-2	.500	3	4	7	7.1	3	1	0	2	2	15	6.9
OLE MISS	02/24/19	*	21	2-4	.500	0-0	.000	0-0	.000	2	1	3	7.0	3	0	0	0	0	4	6.8
MISSOURI	02/28/19	*	18	0-1	.000	0-0	.000	0-0	.000	1	0	1	6.8	4	0	0	1	0	0	6.5
at No. 19 Texas A&M	03/03/19	*	22	2-3	.667	0-0	.000	0-0	.000	0	4	4	6.7	4	0	0	1	0	4	6.4
Totals		30	622	79-138	.572	0-0	.000	35-61	.574	86	114	200	6.7	72	16	25	39	33	193	6.4

Games played: 30 Minutes/game: 20.7 Points/game: 6.4 FG Pct: 57.2 FT Pct: 57.4 Rebounds/game: 6.7 Assists/game: 0.5 Turnovers/game: 0.8 Assist/turnover ratio: 0.6 Steals/game: 1.1 Blocks/game: 1.3

Season	gp-gs	minavg	тд-тда	pct	тд-тда	pct	п-па	pct	ОΠ	TOD	tot	avg	рт	TO	ast	το	DIK	Sti	pts	avg
2016-17	20-5	227/11.4	26-48	.542	0-0	.000	10-26	.385	24	31	55	2.8	34	1	3	15	5	9	62	3.1
2017-18	31-30	602/19.4	105-201	.522	1-3	.333	43-75	.573	92	119	211	6.8	68	1	7	28	29	33	254	8.2
2018-19	30-30	622/20.7	79-138	.572	0-0	.000	35-61	.574	86	114	200	6.7	72	1	16	25	39	33	193	6.4
TOTAL	81-65	1451/17.9	210-387	.543	1-3	.333	88-162	.543	202	264	466	5.8	174	3	26	68	73	75	509	6.3





13 Grayce Spangler | So. | 5-10 | G | Fayetteville, Ark. (Fayetteville HS)

SEASON HIGHS

Points	6	Vanderbilt	1-13-19*
FG Made	2	Vanderbilt	1-13-19*
FG Att.	4	TTU	12-4-18
3FG Made	2	Vanderbilt	1-13-19*
3FG Att.	2	Vanderbilt	1-13-19*
FT Made			
FT Att.	2	JSU	12-30-18*
Off. Reb.	2	TTU	12-4-18
Def. Reb.			
Rebounds	2	TTU	12-4-18
Assists			
Blocks	1_	Vanderbilt	1-13-19
Steals	1_	Vanderbilt	1-13-19
Minutes	6	TTU	12-4-18

CAREER HIGHS

OAILER II		'	
Points	6	Vanderbilt	1-13-19*
FG Made	2	Vanderbilt	1-13-19*
FG Att.	4	TTU	12-4-18
3FG Made	2	Vanderbilt	1-13-19*
3FG Att.	2	Vanderbilt	1-13-19*
FT Made	3	UTA	12-17-17
FT Att.	4	#13 Missouri	2-12-18
Off. Reb.	2	TTU	12-4-18
Def. Reb.	11	at ASU	12-21-17*
Rebounds	2	TTU	12-4-18
Assists	1	at Kentucky	2-15-18
Blocks	1	Vanderbilt	1-13-19
Steals	1	Vanderbilt	1-13-19*
Minutes	9	at #9 SC	1-25-18
*Most Rece	nt		

SEASON | CAREER SUPERLATIVES

Stat	1/-18	18-19	Care
Double Figure Dtc			

Double Figure Pts
Double Figure Rebs

Double-Doubles

5 + Assists 5 + Blocks

5 + Steals

Led Team in Pts

Led Team in Reb

20 + Points

NOTES

- → Tied season/career best with six points in three minutes versus Vanderbilt.
- → Career-best six points in win over Jackson State to close the non-conference schedule as a sophomore.
- → Arkansas Athletics Department Athletics Director's List (3.5-3.99 GPA) | Fall 2017, Spring 2018.
- → Arkansas Athletics Department Honor Roll (3.0-3.49 GPA) | Fall 2018.
- → Scored her first points as a Razorback going 3-for-3 from the line in a win over UTA as a freshman.
- \rightarrow Arkansas Ties: Father Shannon lettered as a linebacker (1989) and mother, Stacy, was a member of the Pom Squad at Arkansas

			ı	Total	1	3-Poin	ters	Free th	rows I		Rehou	nds	- 1							
Opponent	Date	qs	min	fg-fga	pct	3fg-fga	pct	ft-fta	pct	off	def	tot	avg	pf	а	t/o	blk	stl	pts	avg
NORTHWESTERN STATE	11/09/18		5	0-1	.000	0-1	.000	0-0	.000	0	0	0	0.0	2	0	0	0	0	0	0.0
NO. 22 ARIZONA STATE	11/18/18		dnp	-	-	-	-	-	-	-	-	-	-	-	-	-	-	-	-	-
vs Tennessee State	11/23/18		dnp	-	-	-	-	-	-	-	-	-	-	-	-	-	-	-	-	-
vs Pittsburgh	11/24/18		dnp	-	-	-	-	-	-	-	-	-	-	-	-	-	-	-	-	-
vs Wisconsin	11/25/18		dnp	-	-	-	-	-	-	-		-	-	-	-	-	-	-	-	-
ORAL ROBERTS	11/28/18		dnp	-	-	-	-	-	-	-	-	-	-	-	-	-	-	-	-	-
at No. 22/23 Iowa State	12/02/18		dnp	-	-	-	-	-	-	-	-	-	-	-	-	-	-	-	-	-
TENNESSEE TECH	12/04/18		6	0-4	.000	0-2	.000	0-0	.000	2	0	2	1.0	2	0	0	0	0	0	0.0
at Abilene Christian	12/08/18		dnp	-	-	-	-	-	-	-	-	-	-	-	-	-	-	-	-	-
PRAIRIE VIEW A&M	12/16/18		5	0-1	.000	0-1	.000	0-2	.000	1	0	1	1.0	0	0	0	0	0	0	0.0
NEBRASKA	12/18/18		0	0-0	.000	0-0	.000	0-0	.000	0	0	0	0.8	0	0	0	0	0	0	0.0
at Tulsa	12/20/18		dnp		-	-	-	-	-	-	-	-	-	-	-	-	-	-	-	-
JACKSON STATE	12/30/18		3	2-2	1.000	2-2	1.000	0-2	.000	0	0	0	0.6	0	0	0	0	0	6	1.2
#7/6 MISS STATE	01/03/19		dnp		-	-	-	-	-	-	-	-	-	-	-	-	-	-	-	-
at Ole Miss	01/06/19		1	0-0	.000	0-0	.000	0-0	.000	0	0	0	0.5	0	0	0	0	0	0	1.0
at Mizzou	01/10/19		1	0-0	.000	0-0	.000	0-0	.000	0	0	0	0.4	0	0	0	0	0	0	0.9
VANDERBILT	01/13/19		3	2-2	1.000	2-2	1.000	0-0	.000	0	0	0	0.4	2	0	2	1	1	6	1.5
at Tennessee	01/21/19		dnp	-	-	-	-	-	-	-	-	-	-	-	-	-	-	-	-	-
ALABAMA	01/24/19		1	0-0	.000	0-0	.000	0-0	.000	0	0	0	0.3	2	0	1	0	0	0	1.3
at Florida	01/27/19		dnp	-	-	-	-	-	-	-	-	-	-	-	-	-	-	-	-	-
GEORGIA	01/31/19		dnp	-	-	-	-	-	-	-	-	-	-	-	-	-	-	-	-	-
#16 SOUTH CAROLINA	02/03/19		dnp		-	-	-	-	-	-	-	-	-	-	-	-	-	-	-	-
at LSU	02/07/19		3	0-3	.000	0-1	.000	0-0	.000	0	0	0	0.3	1	0	0	0	0	0	1.2
AU	02/10/19		dnp		-	-	-	-	-	-	-	-	-	-	-	-	-	-	-	-
at No. 17 Kentucky	02/17/19		dnp	-	-	-	-	-	-	-	-	-	-	-	-	-	-	-	-	
at Georgia	2/21/19		dnp	-	-	-	-	-	-	-	-	-	-	-	-	-	-	-	-	-
OLE MISS	02/24/19		1	0-0	.000	0-0	.000	0-0	.000	0	0	0	0.3	0	0	0	0	0	0	1.1
MISSOURI	02/28/19		dnp	-	-	-	-	-	-	-	-	-	-	-	-	-	-	-	-	-
at No. 19 Texas A&M	03/03/19		dnp	-	-	-	-	-	-	-	-	-	-	-	-	-	-	-	-	_
Totals		0	29	4-13	.308	4-9	.444	0-4	.000	3	0	3	0.3	9	0	3	1	1	12	1.1

Games played: 11 Minutes/game: 2.6 Points/game: 1.1 FG Pct: 30.8 3FG Pct: 44.4 FT Pct: 0.0 Rebounds/game: 0.3 Turnovers/game: 0.3 Steals/game: 0.1 Blocks/game: 0.1

CAREER STATISTICS

Season	gp-gs	min/avg	fg-fga	pct	fg-fga	pct	ft-fta	pct	off	def	tot	avg	pf	fo	ast	to	blk	stl	pts	avg
2017-18	17-0	67/3.9	2-16	.125	0-6	.000	4-10	.400	1	4	5	0.3	13	0	1	5	0	1	8	0.5
2018-19	11-0	29/2.6	4-13	.308	4-9	.444	0-4	.000	3	0	3	0.3	9	0	0	3	1	1	12	1.1
TOTAL	28-0	96/3.4	6-29	.207	4-15	.267	4-14	.286	4	4	8	0.3	22	0	1	8	1	2	20	0.7

26 - Social | @RazorbackWBB



Jailyn Mason | Jr. | 5-9 | G | Mason, Ohio (William Mason HS)

SEASON HIGHS

Points	16	at Ole Miss	1-6-19
FG Made	6	at Ole Miss	1-6-19
FG Att.	14_	Wisconsin	11-25-18
3FG Made	4	at Ole Miss	1-6-19
3FG Att.	6	at Ole Miss	1-6-19
FT Made	2	ORU	11-28-18*
FT Att.	3	ORU	11-28-18
Off. Reb.	3	Wisconsin	11-25-18
Def. Reb.	9	Alabama	1-24-19
Rebounds	9	Alabama	1-24-19
Assists	5	Missouri	2-28-19*
Blocks	2	TSU	11-23-18
Steals	3	TTU	12-4-18*
Minutes	39	at Tennessee	1-21-19

CAREER HIGHS

Points	19	ORU	12-21-16
FG Made	9	No. 11 Tenn.	2-8-18*
FG Att.	21	No. 11 Tenn.	2-8-18
3FG Made	4	at Ole Miss	1-6-19*
3FG Att.	8	at Kentucky	2-15-18
FT Made	4	#13 Missouri	2-12-18*
FT Att.	4	#13 Missouri	2-12-18*
Off. Reb.	4	Texas Tech	12-3-16
Def. Reb.	9	Alabama	1-24-19
Rebounds	9	Alabama	1-24-19*
Assists	11	HBU	12-28-16
Blocks	3	SHSU	11-10-17
Steals	5	at Georgia	1-11-18
Minutes	40	Vanderbilt	2-28-18*
*Most Rece	nt		

SEASON | CAREER SUPERLATIVES

Stat	'16'17	'17-'18	'18-'19	Career
Double Figure Pts	10	19	9	38
Double Figure Rebs				
Double-Doubles (pts/ast)	2	-	-	2
5 + Assists	6	5	4	17
5 + Blocks				
5 + Steals				
Led Team in Pts	-	8	-	8
Led Team in Reb	-	1	3	4
20 + Points				

NOTES

- → Nine games in double figure scoring 38 games in her career.
- → Has a Jordan shoe collection and is interning with the Athletics Department photographer.
- → Member of the SEC WBB Leadership Council.
- → SEC All-Freshman Team | 2017
- → Two-time SEC Freshman of the Week | 2016-17
- → She has 35 games in double figure scoring including a streak of five in a row twice as a sophomore and an eight-game streak that was snapped at Alabama last season.
- → Scored 12 points, all in the second half, fueling a 15-point comeback win versus Wisconsin.

				Total		3-Poin	ters	Free th	rows		Rebou	nds	- 1							
Opponent	Date	gs	min	fg-fga	pct	3fg-fga	pct	ft-fta	pct	off	def	tot	avg	pf	а	t/o	blk	stl	pts	avg
NORTHWESTERN STATE	11/09/18		19	1-3	.333	0-1	.000	2-2	1.000	0	4	4	4.0	2	4	2	1	0	4	4.0
at UT Arlington	11/14/18	*	23	0-2	.000	0-0	.000	0-0	.000	0	1	1	2.5	2	2	1	0	3	0	2.0
NO. 22 ARIZONA STATE	11/18/18	*	31	5-6	.833	1-1	1.000	0-0	.000	1	3	4	3.0	4	3	0	0	1	11	5.0
vs Tennessee State	11/23/18	*	22	1-9	.111	0-3	.000	2-2	1.000	1	1	2	2.8	1	2	4	2	1	4	4.8
vs Pittsburgh	11/24/18	*	21	2-5	.400	1-3	.333	0-0	.000	0	1	1	2.4	1	1	1	0	1	5	4.8
vs Wisconsin	11/25/18	*	36	5-14	.357	1-4	.250	1-2	.500	3	4	7	3.2	3	1	1	0	2	12	6.0
ORAL ROBERTS	11/28/18	*	27	4-7	.571	2-2	1.000	2-3	.667	1	5	6	3.6	0	0	1	1	0	12	6.9
at No. 22/23 Iowa State	12/02/18	*	30	4-10	.400	2-3	.667	0-0	.000	0	4	4	3.6	4	2	1	0	0	10	7.3
TENNESSEE TECH	12/04/18	*	25	1-5	.200	1-1	1.000	1-2	.500	1	1	2	3.4	1	3	1	1	3	4	6.9
at Abilene Christian	12/08/18	*	36	2-8	.250	1-4	.250	0-0	.000	1	4	5	3.6	1	5	1	1	2	5	6.7
PRAIRIE VIEW A&M	12/16/18	*	22	3-6	.500	0-2	.000	0-0	.000	1	0	1	3.4	0	0	1	0	1	6	6.6
NEBRASKA	12/18/18	*	33	4-8	.500	2-4	.500	1-2	.500	0	0	0	3.1	3	4	2	0	0	11	7.0
at Tulsa	12/20/18	*	34	2-6	.333	2-4	.500	0-0	.000	0	5	5	3.2	1	3	3	1	1	6	6.9
JACKSON STATE	12/30/18	*	18	4-8	.500	1-4	.250	0-0	.000	1	5	6	3.4	3	2	3	0	1	9	7.1
#7/6 MISS STATE	01/03/19	*	20	1-5	.200	0-1	.000	0-0	.000	0	1	1	3.3	1	1	2	0	2	2	6.7
at Ole Miss	01/06/19	*	29	6-11	.545	4-6	.667	0-0	.000	1	5	6	3.4	1	3	3	0	1	16	7.3
at Mizzou	01/10/19	*	25	3-6	.500	1-4	.250	0-0	.000	0	1	1	3.3	1	0	0	1	0	7	7.3
VANDERBILT	01/13/19	*	24	2-6	.333	1-2	.500	0-0	.000	1	3	4	3.3	1	2	1	1	0	5	7.2
at Tennessee	01/21/19	*	39	3-8	.375	1-3	.333	0-0	.000	1	5	6	3.5	3	5	4	0	2	7	7.2
ALABAMA	01/24/19	*	29	3-7	.429	1-4	.250	0-0	.000	0	9	9	3.8	1	4	2	0	2	7	7.2
at Florida	01/27/19	*	36	4-8	.500	2-5	.400	2-2	1.000	0	5	5	3.8	3	1	2	1	1	12	7.4
GEORGIA	01/31/19	*	37	2-8	.250	0-5	.000	0-0	.000	0	6	6	3.9	4	1	1	0	2	4	7.2
#16 SOUTH CAROLINA	02/03/19	*	30	2-7	.286	1-3	.333	0-0	.000	1	6	7	4.0	4	1	3	1	2	5	7.1
at LSU	02/07/19	*	36	1-4	.250	0-2	.000	0-0	.000	0	2	2	4.0	2	0	2	0	2	2	6.9
AU	02/10/19	*	30	3-10	.300	1-4	.250	2-2	1.000	0	2	2	3.9	2	1	1	0	2	9	7.0
at No. 17 Kentucky	02/17/19	*	40	2-9	.222	1-3	.333	1-2	.500	0	2	2	3.8	1	5	1	0	0	6	7.0
at Georgia	2/21/19	*	31	3-9	.333	0-5	.000	0-0	.000	1	2	3	3.8	4	2	1	0	2	6	6.9
OLE MISS	02/24/19	*	29	5-7	.714	0-1	.000	0-0	.000	0	2	2	3.7	2	0	1	0	0	10	7.0
MISSOURI	02/28/19	*	33	4-6	.667	2-2	1.000	0-0	.000	0	4	4	3.7	2	1	0	0	0	10	7.1
at No. 19 Texas A&M	03/03/19	*	24	1-9	.111	0-6	.000	0-0	.000	0	2	2	3.7	0	3	0	1	0	2	7.0
Totals		29	869	83-217	.382	29-92	.315	14-19	.737	15	95	110	3.7	58	62	46	12	34	209	7.0

Games played: 30 Minutes/game: 29.0 Points/game: 7.0 FG Pct: 38.2 3FG Pct: 31.5 FT Pct: 73.7

Rebounds/game: 3.7 Assists/game: 2.1 Turnovers/game: 1.5 Assist/turnover ratio: 1.3 Steals/game: 1.1 Blocks/game: 0.4

CAREER STATISTICS

Season	gp-gs	min/avg	тд-тда	pct	тg-тga	pct	п-па	pct	ОΠ	Q OT	τοτ	avg	рт	TO	ast	το	DIK	Sti	pts	avg
2016-17	30-30	894/29.8	100-256	.391	19-53	.358	7-11	.636	21	96	117	3.9	72	2	93	56	8	31	226	7.5
2017-18	31-31	1031/33.3	139-344	.404	47-130	.362	16-19	.842	17	111	128	4.1	56	1	92	67	14	34	341	11.0
2018-19	30-29	869/29.0	83-217	.382	29-92	.315	14-19	.737	15	95	110	3.7	58	0	62	46	12	34	209	7.0
TOTAL	91-90	2794/30.7	322-817	.394	95-275	.345	37-49	.755	53	302	355	3.9	186	3	247	169	34	99	776	8.5





20 Sydney Stout | Jr. | 6-0 | F | Bixby, Okla. (Bixby HS)

SEASON HIGHS

3	PVAM	12-16-18
1	PVAM	12-16-18
1_	PVAM	12-16-18
1_	PVAM	12-16-18
1	PVAM	12-16-18
1	PVAM	12-16-18
1	TTU	12-4-18
1	PVAM	12-16-18*
5	TTU	12-4-18
	1 1 1 1 1 1	1 PVAM 1 PVAM 1 PVAM 1 PVAM 1 PVAM 1 TTU 1 PVAM

CAREER HIGHS

OMILE II		,	
Points	8	HBU	12-28-16
FG Made	3	HBU	12-28-16
FG Att.	5	HBU	12-28-16
3FG Made	2	HBU	12-28-16
3FG Att.	4	HBU	12-28-16
FT Made	2	Texas A&M	1-12-17
FT Att.	4	Texas A&M	1-12-17
Off. Reb.	1	SHSU	11-10-17*
Def. Reb.	6	HBU	12-28-16
Rebounds	6	HBU	12-28-16
Assists	1	#13 Missouri	2-12-18*
Blocks	1	ULM	11-13-16
Steals	2	at S Carolina	1-25-18
Minutes	15	HBU	12-28-16
*Most Rece	nt		

SEASON | CAREER SUPERLATIVES

Stat	'16'17	'17-'18	'18-'19	Career

Double Figure Pts Double Figure Rebs

Double-Doubles 5 + Assists

5 + Blocks

5 + Steals

Led Team in Pts

Led Team in Reb

20 + Points

NOTES

- → Arkansas Athletics Department Honor Roll (3.0-3.49 GPA) | Fall 2016.
- → Arkansas Athletics Depart. Academic Champion (4.0 GPA) | Spring 2017, Fall 2017, Spring 2018, Fall 2018.
- → SEC First Year Academic Honor Roll (2016-2017)
- → Plans to graduate a year early with a degree in Marketing.

				Tota	ı	3-Poin	ters	Free th	rows		Rebou	nds	- 1							
Opponent	Date	gs	min	fg-fga	pct	3fg-fga	pct	ft-fta	pct	off	def	tot	avg	pf	а	t/o	blk	stl	pts	avg
NORTHWESTERN STATE	11/09/18		4	0-0	.000	0-0	.000	0-0	.000	0	0	0	0.0	1	0	0	0	0	0	0.0
NO. 22 ARIZONA STATE	11/18/18		dnp	-	-	-	-	-	-	-	-	-	-	-	-	-	-	-	-	-
vs Tennessee State	11/23/18		1	0-0	.000	0-0	.000	0-0	.000	0	0	0	0.0	0	0	0	0	0	0	0.0
vs Pittsburgh	11/24/18		dnp	-	-	-	-	-	-	-	-	-	-	-	-	-	-	-	-	-
vs Wisconsin	11/25/18		dnp	-	-	-	-	-	-	-	-	-	-	-	-	-	-	-	-	-
ORAL ROBERTS	11/28/18		dnp	-	-	-	-	-	-	-	-	-	-	-	-	-	-	-	-	-
at No. 22/23 Iowa State	12/02/18		dnp	-	-	-	-	-	-	-	-	-	-	-	-	-	-	-	-	-
TENNESSEE TECH	12/04/18		5	0-0	.000	0-0	.000	0-0	.000	0	1	1	0.3	0	0	0	0	0	0	0.0
at Abilene Christian	12/08/18		dnp	-	-	-	-	-	-	-	-	-	-	-	-	-	-	-	-	-
PRAIRIE VIEW A&M	12/16/18		3	1-1	1.000	1-1	1.000	0-0	.000	1	0	1	0.5	0	0	0	0	0	3	0.8
NEBRASKA	12/18/18		0	0-0	.000	0-0	.000	0-0	.000	0	0	0	0.4	0	0	0	0	0	0	0.6
at Tulsa	12/20/18		dnp		-	-	-	-	-	-	-	-	-	-	-	-	-	-	-	-
JACKSON STATE	12/30/18		3	0-0	.000	0-0	.000	0-0	.000	0	0	0	0.3	0	0	0	0	0	0	0.5
#7/6 MISS STATE	01/03/19		dnp		-	-	-	-	-	-	-	-	-	-	-	-	-	-	-	-
at Ole Miss	01/06/19		1	0-0	.000	0-0	.000	0-0	.000	0	0	0	0.3	0	0	0	0	0	0	0.4
at Mizzou	01/10/19		1	0-0	.000	0-0	.000	0-0	.000	0	0	0	0.3	0	0	0	0	0	0	0.4
VANDERBILT	01/13/19		3	0-0	.000	0-0	.000	0-0	.000	0	0	0	0.2	0	0	0	0	0	0	0.3
at Tennessee	01/21/19		dnp	-	-	-	-	-	-	-	-	-	-	-	-	-	-	-	-	-
ALABAMA	01/24/19		1	0-0	.000	0-0	.000	0-0	.000	0	0	0	0.2	0	0	0	0	0	0	0.3
at Florida	01/27/19		dnp		-	-	-	-	-	-	-	-	-	-	-	-	-	-	-	-
GEORGIA	01/31/19		dnp	-	-	-	-	-	-	-	-	-	-	-	-	-	-	-	-	-
#16 SOUTH CAROLINA	02/03/19		dnp	-	-	-	-	-	-	-	-	-	-	-	-	-	-	-	-	-
at LSU	02/07/19		3	0-0	.000	0-0	.000	0-0	.000	0	1	1	0.3	0	1	0	0	0	0	0.3
AU	02/10/19		dnp	-	-	-	-	-	-	-	-	-	-	-	-	-	-	-	-	-
at No. 17 Kentucky	02/17/19		dnp	-	-	-	-	-	-	-	-	-	-	-	-	-	-	-	-	-
at Georgia	2/21/19		dnp	-	-	-	-	-	-	-	-	-	-	-	-	-	-	-	-	-
OLE MISS	02/24/19		1	0-0	.000	0-0	.000	0-0	.000	0	0	0	0.3	1	0	0	0	0	0	0.3
MISSOURI	02/28/19		dnp	-	-	-	-	-	-	-		-	-	-	-	-	-	-	-	-
at No. 19 Texas A&M	03/03/19		1	0-0	.000	0-0	.000	0-0	.000	0	0	0	0.2	0	0	0	0	0	0	0.2
Totals		0	27	1-1	1.000	1-1	1.000	0-0	.000	1	2	3	0.2	2	1	0	0	0	3	0.2

Games played: 13 Minutes/game: 2.1 Points/game: 0.2 FG Pct: 100.0 3FG Pct: 100.0 Rebounds/game: 0.2 Assists/game: 0.1 Assist/turnover ratio: 99.9

CAREER STATISTICS

Season	gp-gs	minvavg	тg-тga	рст	тg-тga	рсц	п-па	рсц	ОΠ	Q OT	tot	avg	рт	TO	ast	το	DIK	ទប	pts	avg
2016-17	15-0	72/4.8	5-14	.357	4-12	.333	2-4	.500	2	9	11	0.7	15	0	1	2	1	0	16	1.1
2017-18	16-0	84/5.3	1-9	.111	1-6	.167	3-6	.500	4	6	10	0.6	4	0	3	3	0	3	6	0.4
2018-19	13-0	27/2.1	1-1	1.000	1-1	1.000	0-0	.000	1	2	3	0.2	2	0	1	0	0	0	3	0.2
TOTAL	44-0	183/4.2	7-24	292	6-19	316	5-10	500	7	17	24	0.5	21	0	5	5	1	3	25	0.6

SINGLE-GAME HIGHS [all-time ranking]:





22 Bailey Zimmerman | Sr. | 6-0 | F | St. Vincent, Ark. (Wonderview HS)

SEASON HIGHS

TSU	11-23-18
Pitt	11-24-18
Pitt	11-24-18
JSU	12-30-18*
at #22 ISU	12-2-18
PVAM	12-16-18
PVAM	12-16-18*
Pitt	11-24-18
NEB	12-18-18*
PVAM	12-16-18*
Alabama	1-24-19*
#16 S Carolina	2-3-19*
at Tennessee	1-21-19
at ACU	12-8-18
	Pitt Pitt JSU at #22 ISU PVAM PVAM Pitt

CAREER HIGHS

Points	14	#13 Missouri	2-12-18*								
FG Made	4	Pitt	11-24-18								
FG Att.	11	#11 Tennessee	2-8-18*								
3FG Made	3	at Kentucky	2-15-18*								
3FG Att.	8	at Auburn	1-14-18								
FT Made	5	PVAM	12-16-18								
FT Att.	6	PVAM	12-16-18*								
Off. Reb.	7	Pitt	11-24-18								
Def. Reb.	6	NEB	12-18-18*								
Rebounds	11	PVAM	12-16-18*								
Assists	3	at Kentucky	2-15-18*								
Blocks	3	#16 S Carolina	2-3-19*								
Steals	4	at Tennessee	1-21-19								
Minutes 40 #11 Tennessee 2-8-18											
*Most Recent											

SEASON | CAREER SUPERLATIVES

Stat	'15-'16	'16'17	'17-'18	'18-'19	Career
Double Figure Pts	-	2	5	2	9
Double Figure Rebs	-	-	-	2	2
Double-Doubles	-	-	-	1	1
5 + Assists					
5 + Blocks					
5 + Steals					
Led Team in Pts					
Led Team in Reb	-	-	2	3	5
20 + Points					

NOTES

- → First career double-double with 11 points and 11 rebounds against Pitt.
- → Two games as a senior in double figure scoring and two with double digit rebounds.
- → SEC Academic Honor Roll | 2016-17, 2017-18.
- → Arkansas Athletics Department Academic Champion (4.0 GPA) | Spring 2017.
- → Arkansas Athletics Director's List (3.5-3.99 GPA) | Fall 2015, Fall 2016, Fall 2017, Fall 2018.
- → Arkansas Athletics Department Honor Roll (3.0-3.49 GPA) | Fall 2017, Spring 2018.
- → Graduated in December with a degree in Apparel Merchandising.
- → Named to SEC Community Service Team | February 2019

				Tota		3-Poin	ters	Free throws			Rebou	nds	- 1							
Opponent	Date	gs	min	fg-fga	pct	3fg-fga	pct	ft-fta	pct	off	def	tot	avg	pf	а		blk	stl	pts	avg
NORTHWESTERN STATE			17	1-4	.250	1-3	.333	1-2	.500	0	4	4	4.0	0	1	0	1	0	4	4.0
at UT Arlington	11/14/18		21	2-3	.667	0-1	.000	0-2	.000	3	2	5	4.5	2	0	1	1	0	4	4.0
NO. 22 ARIZONA STATE	11/18/18		21	1-2	.500	0-1	.000	0-0	.000	0	1	1	3.3	1	0	1	0	0	2	3.3
vs Tennessee State	11/23/18		25	3-5	.600	2-4	.500	4-6	.667	2	2	4	3.5	3	1	0	3	0	12	5.5
vs Pittsburgh	11/24/18		28	4-8	.500	2-5	.400	1-2	.500	7	4	11	5.0	2	0	2	1	1	11	6.6
vs Wisconsin	11/25/18		25	1-5	.200	0-4	.000	1-1	1.000	2	2	4	4.8	2	1	0	0	0	3	6.0
ORAL ROBERTS	11/28/18		21	1-5	.200	1-3	.333	1-2	.500	2	1	3	4.6	0	0	1	0	0	4	5.7
at No. 22/23 Iowa State	12/02/18	*	29	1-7	.143	1-6	.167	0-0	.000	2	1	3	4.4	3	2	1	0	0	3	5.4
TENNESSEE TECH	12/04/18		22	2-6	.333	1-3	.333	2-2	1.000	1	4	5	4.4	1	0	1	1	1	7	5.6
at Abilene Christian	12/08/18		30	1-5	.200	1-4	.250	0-0	.000	3	2	5	4.5	3	0	0	1	1	3	5.3
PRAIRIE VIEW A&M	12/16/18		19	0-4	.000	0-2	.000	5-6	.833	5	6	11	5.1	0	0	0	0	0	5	5.3
NEBRASKA	12/18/18		19	1-4	.250	1-3	.333	0-0	.000	1	6	7	5.3	2	0	2	1	1	3	5.1
at Tulsa	12/20/18		18	1-3	.333	1-2	.500	1-2	.500	1	3	4	5.2	1	0	1	0	1	4	5.0
JACKSON STATE	12/30/18		16	2-5	.400	2-3	.667	0-0	.000	2	2	4	5.1	0	0	0	1	0	6	5.1
#7/6 MISS STATE	01/03/19		12	0-2	.000	0-1	.000	0-0	.000	0	3	3	4.9	0	0	0	0	0	0	4.7
at Ole Miss	01/06/19		22	1-4	.250	0-2	.000	4-4	1.000	1	1	2	4.8	1	0	0	0	3	6	4.8
at Mizzou	01/10/19		18	2-5	.400	1-3	.333	0-0	.000	1	1	2	4.6	2	1	0	0	0	5	4.8
VANDERBILT	01/13/19		16	1-6	.167	1-3	.333	0-0	.000	4	3	7	4.7	2	1	0	0	0	3	4.7
at Tennessee	01/21/19		25	1-4	.250	1-3	.333	3-4	.750	3	2	5	4.7	2	0	2	1	4	6	4.8
ALABAMA	01/24/19		25	2-2	1.000	1-1	1.000	0-0	.000	0	4	4	4.7	0	2	3	0	1	5	4.8
at Florida	01/27/19		17	1-6	.167	1-6	.167	2-4	.500	0	0	0	4.5	1	0	0	0	0	5	4.8
GEORGIA	01/31/19		21	2-6	.333	1-2	.500	0-0	.000	1	3	4	4.5	1	0	1	1	1	5	4.8
#16 SOUTH CAROLINA	02/03/19		21	0-4	.000	0-2	.000	0-2	.000	1	2	3	4.4	2	0	0	3	0	0	4.6
at LSU	02/07/19		18	1-3	.333	0-1	.000	0-0	.000	1	4	5	4.4	0	0	1	0	0	2	4.5
AU	02/10/19		20	1-3	.333	0-1	.000	1-1	1.000	2	2	4	4.4	2	1	0	0	0	3	4.4
at No. 17 Kentucky	02/17/19		10	1-1	1.000	0-0	.000	2-2	1.000	0	0	0	4.2	0	0	1	0	0	4	4.4
at Georgia	2/21/19		8	0-0	.000	0-0	.000	0-0	.000	0	0	0	4.1	1	1	1	0	0	0	4.3
OLE MISS	02/24/19		21	0-2	.000	0-1	.000	1-2	.500	3	2	5	4.1	0	2	1	0	2	1	4.1
MISSOURI	02/28/19		10	0-1	.000	0-1	.000	0-0	.000	0	1	1	4.0	1	0	0	1	0	0	4.0
at No. 19 Texas A&M	03/03/19		10	0-1	.000	0-1	.000	0-0	.000	1	0	1	3.9	2	0	2	0	0	0	3.9
Totals		1	585	34-116	.293	19-72	.264	29-44	.659	49	68	117	3.9	37	13	22	16	16	116	3.9

Games played: 30 Minutes/game: 19.5 Points/game: 3.9 FG Pct: 29.3 3FG Pct: 26.4 FT Pct: 65.9 Rebounds/game: 3.9 Assists/game: 0.4 Turnovers/game: 0.7 Assist/turnover ratio: 0.6 Steals/game: 0.5 Blocks/game: 0.5

Season	gp-gs	minvavg	тд-тда	pct	тд-тда	pct	п-па	pct	ОΠ	qer	tot	avg	pr	TO	ast	το	DIK	Stij	pts	avg
2015-16	20-1	174/8.7	6-48	.125	4-33	.121	7-12	.583	12	9	21	1.1	9	0	4	15	2	4	23	1.2
2016-17	30-23	627/20.9	45-144	.313	24-84	.286	20-39	.513	35	80	115	3.8	46	0	28	37	10	19	134	4.5
2017-18	31-31	744/24.0	42-161	.261	18-87	.207	28-46	.609	49	49	98	3.2	55	1	37	35	12	12	130	4.2
2018-19	30-1	585/19.5	34-116	.293	19-72	.264	29-44	.659	49	68	117	3.9	37	0	13	22	16	16	116	3.9
TOTAL	111-56	2130/19.2	127-469	.271	65-276	.236	84-141	.596	145	206	351	3.2	147	1	82	109	40	51	403	3.6





Taylah Thomas | So. | 6-1 | F | Arlington, Texas (Mansfield Timberview HS)

SEASON HIGHS

Points	15	Alabama	1-24-19*
FG Made	7	Alabama	1-24-19
FG Att.	10	Alabama	1-24-19
3FG Made			
3FG Att.			
FT Made	3	#7/6 MSU	1-3-19*
FT Att.	6	NSU	11-9-18
Off. Reb.	5	Alabama	1-24-19*
Def. Reb.	9	Wisconsin	11-25-18
Rebounds	12	Wisconsin	11-25-18
Assists	1	Nebraska	12-18-18*
Blocks	2	#7/6 MSU	1-3-18
Steals	3	Georgia	1-21-19*
Minutes	25	at Florida	1-27-19

CAREER HIGHS

Points	15	Alabama	1-24-19*								
FG Made	7	Alabama	1-24-19								
FG Att.	10	Alabama	1-24-19								
3FG Made	1	Ole Miss	12-31-17*								
3FG Att.	1	at #9 SC	1-25-18*								
FT Made	3	#7/6 MSU	1-3-19*								
FT Att.	6	NSU	11-9-18*								
Off. Reb.	6	Nebraska	11-16-17								
Def. Reb.	9	Wisconsin	11-25-18								
Rebounds	12	Wisconsin	11-25-18								
Assists	2	at #11 Missouri	1-21-18								
Blocks	2	#7/6 MSU	1-3-19*								
Steals	3	Georgia	1-21-19*								
Minutes	29	at Georgia	1-11-18								
*Most Recent											

SEASON I CAREER SUPERLATIVES

Stat	'17-'18	'18-'19	Career
Double Figure Pts	1	4	5
Double Figure Rebs	1	1	2
Double-Doubles			
5 + Assists			
5 + Blocks			
5 + Steals			
Led Team in Pts	-	1	1
Led Team in Reb	7	6	13
20 + Points			

NOTES

- → Scored in double figures in five games, tying her career-best with 15 points versus Alabama.
- → Was team's leading scorer against PVAMU.
- → Scored 22 points in three games in Italy in August.
- → Arkansas Athletics Department Athletic Director's List (3.5-3.99 GPA) | Fall 2017, Spring 2018.
- → Arkansas Athletics Department Academic Honor Roll (3.0-3.49 GPA) | Fall 2018.
- → Considered one of the top power forwards out of Texas.
- → Played in every game of her career.
- → Scored in double figures four times in her career.

			Tot		3-Point		Free th			Rebou									
Opponent NORTHWESTERN STATE		gs min 17	fg-fga 4-7	pct .571	3fg-fga 0-0	.000	ft-fta 3-6	.500	off 5	def 4	tot 9	9.0	pf ∩	0 0	t/o 0	blk 0	stl 3	pts 11	11.0
	11/14/18	22	1-2	.500	0-0	.000	0-2	.000	2	7	9	9.0	0	0	2	-	1	2	
at UT Arlington NO. 22 ARIZONA STATE			0-0										1		4	0		_	6.5
	11/18/18	15		.000	0-0	.000	0-0	.000	0	2	2	6.7	0	0	1	0	0	0	4.3
vs Tennessee State	11/23/18	10	0-3	.000	0-0	.000	1-2	.500	0	3	3	5.8	1	0	1	1	0	1	3.5
vs Pittsburgh	11/24/18	19	2-3	.667	0-0	.000	0-2	.000	3	5	8	6.2	2	0	1	0	0	4	3.6
vs Wisconsin	11/25/18	17	1-2	.500	0-0	.000	0-0	.000	3	9	12	7.2	3	0	0	0	1	2	3.3
ORAL ROBERTS	11/28/18	17	0-3	.000	0-0	.000	0-2	.000	2	4	6	7.0	2	0	1	0	1	0	2.9
at No. 22/23 Iowa State	12/02/18	17	1-1	1.000	0-0	.000	0-1	.000	1	3	4	6.6	1	1	0	0	1	2	2.8
TENNESSEE TECH	12/04/18	15	0-1	.000	0-0	.000	1-2	.500	2	0	2	6.1	0	0	0	0	0	1	2.6
at Abilene Christian	12/08/18	19	5-6	.833	0-0	.000	2-2	1.000	2	4	6	6.1	2	0	1	0	0	12	3.5
PRAIRIE VIEW A&M	12/16/18	15	5-9	.556	0-0	.000	1-2	.500	3	4	7	6.2	2	0	0	1	0	11	4.2
NEBRASKA	12/18/18	16	1-3	.333	0-0	.000	3-4	.750	4	1	5	6.1	3	1	0	0	2	5	4.3
at Tulsa	12/20/18	17	0-1	.000	0-0	.000	0-0	.000	0	1	1	5.7	1	0	1	1	0	0	3.9
JACKSON STATE	12/30/18	20	2-3	.667	0-0	.000	0-0	.000	2	4	6	5.7	0	0	0	0	1	4	3.9
#7/6 MISS STATE	01/03/19	20	6-7	.857	0-0	.000	3-4	.750	4	5	9	5.9	3	0	0	2	0	15	4.7
at Ole Miss	01/06/19	11	0-0	.000	0-0	.000	0-0	.000	0	3	3	5.8	1	0	1	1	0	0	4.4
at Mizzou	01/10/19	17	0-0	.000	0-0	.000	0-0	.000	2	4	6	5.8	3	0	1	0	1	0	4.1
VANDERBILT	01/13/19	21	1-3	.333	0-0	.000	2-2	1.000	1	5	6	5.8	5	0	1	0	1	4	4.1
at Tennessee	01/21/19	16	2-4	.500	0-0	.000	0-0	.000	3	4	7	5.8	1	0	0	0	0	4	4.1
ALABAMA	01/24/19	21	7-10	.700	0-0	.000	1-1	1.000	5	2	7	5.9	1	0	1	0	1	15	4.7
at Florida	01/27/19	25	2-4	.500	0-0	.000	2-2	1.000	1	5	6	5.9	3	0	1	0	0	6	4.7
GEORGIA	01/31/19	18	2-3	.667	0-0	.000	0-0	.000	2	4	6	5.9	0	0	0	0	3	4	4.7
#16 SOUTH CAROLINA	02/03/19	16	2-6	.333	0-0	.000	0-0	.000	2	4	6	5.9	1	1	1	0	1	4	4.7
at LSU	02/07/19	19	0-0	.000	0-0	.000	0-0	.000	2	4	6	5.9	3	0	4	0	0	0	4.5
AU	02/10/19	22	1-2	.500	0-0	.000	0-0	.000	1	Ó	1	5.7	2	0	2	1	0	2	4.4
at No. 17 Kentucky	02/17/19	8	0-1	.000	0-0	.000	2-2	1.000	2	0	2	5.6	1	0	2	1	0	2	4.3
at Georgia	2/21/19	16	0-1	.000	0-0	.000	0-0	.000	1	3	4	5.5	Ó	0	1	0	0	0	4.1
OLE MISS	02/24/19	19	0-0	.000	0-0	.000	0-0	.000	2	2	4	5.5	1	0	0	0	0	0	4.0
MISSOURI	02/24/19	22	0-0	.000	0-0	.000	0-0	.000	0	2	2	5.3	3	1	0	0	1	0	3.8
at No. 19 Texas A&M	03/03/19	18	0-1	.000	0-0	.000	0-0	.000	1	3	4	5.3	3	1	0	1	1	0	3.7
Totals	03/03/19	0 525	45-88	.511	0-0	.000	21-36	.583	58	101	159	5.3	49	5	23	9	19	111	3.7

Games played: 30 Minutes/game: 17.5 Points/game: 3.7 FG Pct: 51.1 FT Pct: 58.3

Rebounds/game: 5.3 Assists/game: 0.2 Turnovers/game: 0.8 Assist/turnover ratio: 0.2 Steals/game: 0.6 Blocks/game: 0.3

CAREER STATISTICS

Season	gp-gs	minvavg	тg-тga	pct	rg-rga	pct	п-па	pct	ОΠ	TBD	τοτ	avg	рт	TO	ast	το	DIK	Sti	pts	avg
2017-18	31-2	527/17.0	44-100	.440	3-10	.300	25-42	.595	55	89	144	4.6	58	1	5	25	6	8	116	3.7
2018-19	30-0	525/17.5	45-88	.511	0-0	.000	21-36	.583	58	101	159	5.3	49	1	5	23	9	19	111	3.7
TOTAL	61-2	1052/17.2	89-188	.473	3-10	.300	46-78	.590	113	190	303	5.0	107	2	10	48	15	27	227	3.7

SINGLE-GAME HIGHS Tall-time rankingle





30 Macy Weaver | So. | 6-3 | F | Davis Junction, III. (Stillman Valley HS)

SEASON HIGHS

Points	4	PVAM	12-16-18*
FG Made	2	PVAM	12-16-18
FG Att.	2	PVAM	12-16-18
3FG Made			
3FG Att.			
FT Made	2	ORU	11-28-18
FT Att.	2	JSU	12-30-18*
Off. Reb.	3	TSU	11-23-18
Def. Reb.	3	Vanderbilt	1-13-19
Rebounds	5	TSU	11-23-18
Assists	1	PVAM	12-16-18
Blocks	4	TTU	12-4-18
Steals	2	TTU	12-4-18
Minutes	10	TSU	11-23-18

CAREER HIGHS

Points	7	#9/7 SC	1-25-18
FG Made	3	#9/7 SC	1-25-18
FG Att.	4	#9/7 SC	1-25-18
3FG Made	-		
3FG Att.	-		
FT Made	3	#13 Missouri	2-12-18
FT Att.	6	#13 Missouri	2-12-18
Off. Reb.	3	Vanderbilt	1-13-19*
Def. Reb.	4	UTA	12-17-17
Rebounds	5	TSU	11-23-18*
Assists	1	PVAM	12-16-18*
Blocks	4	TTU	12-4-18*
Steals	2	TTU	12-4-18*
Minutes	19	UTEP	11-24-17
*Most Rece	nt		

SEASON | CAREER SUPERLATIVES

Stat	'17-'18	'18-'19	Career
Double Figure Pts			
Double Figure Rebs			
Double-Doubles			

5 + Assists

5 + Blocks

5 + Steals

Led Team in Pts

Led Team in Reb

20 + Points

NOTES

- → Tied career-best with four blocks in nine minutes versus Tennessee Tech.
- → Played in 20 games as a freshman.
- → Arkansas Athletics Department Athletic Director's List (3.5-3.99 GPA) | Fall 2017, Spring 2018.
- → Arkansas Athletics Department Academic Honor Roll (3.0-3.49 GPA) | Fall 2018.
- → Played 19 minutes with four blocks and solid defense at UTEP.
- → Career High seven points in 11 minutes vs South Carolina.

				Tota	1	3-Point	ers	Free th	rows		Rebou	nds								
Opponent	Date	gs	min	fg-fga	pct	3fg-fga	pct	ft-fta	pct	off	def	tot	avg	pf	а	t/o	blk	stl	pts	avg
NORTHWESTERN STATE	11/09/18		4	0-0	.000	0-0	.000	0-0	.000	0	0	0	0.0	1	0	0	0	0	0	0.0
NO. 22 ARIZONA STATE	11/18/18		dnp	-	-	-	-	-	-	-	-	-	-	-	-	-	-	-	-	-
vs Tennessee State	11/23/18		10	0-0	.000	0-0	.000	0-0	.000	3	2	5	2.5	2	0	0	1	0	0	0.0
vs Pittsburgh	11/24/18		dnp	-	-	-	-	-	-	-	-	-	-	-	-	-	-	-	-	-
vs Wisconsin	11/25/18		dnp	-	-	-	-	-	-	-	-	-	-	-	-	-	-	-	-	-
ORAL ROBERTS	11/28/18		3	1-1	1.000	0-0	.000	2-2	1.000	0	1	1	2.0	2	0	1	1	0	4	1.3
at No. 22/23 Iowa State	12/02/18		dnp	-	-	-	-	-	-	-	-	-	-	-	-	-	-	-	-	-
TENNESSEE TECH	12/04/18		9	0-3	.000	0-0	.000	0-0	.000	1	2	3	2.3	2	0	0	4	2	0	1.0
at Abilene Christian	12/08/18		dnp	-	-	-	-	-	-	-	-	-	-	-	-	-	-	-	-	-
PRAIRIE VIEW A&M	12/16/18		5	2-2	1.000	0-0	.000	0-1	.000	2	1	3	2.4	1	1	0	1	0	4	1.6
NEBRASKA	12/18/18		dnp	-	-	-	-	-	-	-	-	-	-	-	-	-	-	-	-	-
at Tulsa	12/20/18		dnp	-	-	-	-	-	-	-	-	-	-	-	-	-	-	-	-	-
JACKSON STATE	12/30/18		4	0-0	.000	0-0	.000	1-2	.500	0	2	2	2.3	0	0	0	2	0	1	1.5
#7/6 MISS STATE	01/03/19		dnp	-	-	-	-	-	-	-	-	-	-	-	-	-	-	-	-	-
at Ole Miss	01/06/19		1	0-0	.000	0-0	.000	0-0	.000	0	0	0	2.0	0	0	0	0	0	0	1.3
at Mizzou	01/10/19		1	1-1	1.000	0-0	.000	1-1	1.000	1	0	1	1.9	0	0	1	0	0	3	1.5
VANDERBILT	01/13/19		5	0-1	.000	0-0	.000	0-0	.000	1	3	4	2.1	0	0	1	0	0	0	1.3
at Tennessee	01/21/19		dnp	-	-	-	-	-	-	-	-	-	-	-	-	-	-	-	-	-
ALABAMA	01/24/19		1	0-0	.000	0-0	.000	0-0	.000	0	0	0	1.9	0	0	0	0	0	0	1.2
at Florida	01/27/19		dnp	-	-	-	-	-	-	-	-	-	-	-	-	-	-	-	-	-
GEORGIA	01/31/19		dnp	-	-	-	-	-	-	-	-	-	-	-	-	-	-	-	-	-
#16 SOUTH CAROLINA	02/03/19		dnp		-	-	-	-	-	-	-	-	-	-	-	-	-	-	-	-
at LSU	02/07/19		5	1-2	.500	0-0	.000	1-2	.500	0	0	0	1.7	0	0	0	0	0	3	1.4
AU	02/10/19		dnp	-	-	-	-	-	-	-		-	-	-	-	-	-	-	-	-
at No. 17 Kentucky	02/17/19		dnp	-	-	-	-	-	-	-	-	-	-	-	-	-	-	-	-	-
at Georgia	2/21/19		dnp	-	-	-	-	-	-	-	-	-	-	-	-	-	-	-	-	-
OLE MISS	02/24/19		1	0-0	.000	0-0	.000	0-0	.000	1	0	1	1.7	0	0	0	0	0	0	1.3
MISSOURI	02/28/19		dnp		-	-	-	-	-	-	-	-	-	-	-	-	-	-	-	-
at No. 19 Texas A&M	03/03/19		dnp	-	-	-	-	-	-	-	-	-	-	-	-	-	-	-	-	-
Totals		0	49	5-10	.500	0-0	.000	5-8	.625	9	11	20	1.7	8	1	3	9	2	15	1.3

Games played: 12 Minutes/game: 4.1 Points/game: 1.3 FG Pct: 50.0 FT Pct: 62.5 Rebounds/game: 1.7 Assists/game: 0.1 Turnovers/game: 0.3 Assist/turnover ratio: 0.3 Steals/game: 0.2 Blocks/game: 0.8

Season	gp-gs	min/avg	fg-fga	pct	fg-fga	pct	ft-fta	pct	off	def	tot	avg	pf	fo	ast	to	blk	stl	pts	avg
2017-18	20-0	144/7.2	8-20	.400	0-0	.000	11-24	.458	16	18	34	1.7	28	0	1	5	10	3	27	1.4
2018-19	11-0	48/4.4	5-10	.500	0-0	.000	5-8	.625	8	11	19	1.7	8	0	1	3	9	2	15	1.4
TOTAL	31-0	192/6.2	13-30	.433	0-0	.000	16-32	.500	24	29	53	1.7	36	0	2	8	19	5	42	1.4



33 Chelsea Dungee | R-So. | 5-11 | G | Sapulpa, Okla. (Sapulpa HS) | University of Oklahoma

SEASON HIGHS

Points	41	Auburn	2-7-19
FG Made	12	TTU	12-4-18
FG Att.	24	Missouri	2-18-19*
3FG Made	5	Ole Miss	2-24-19
3FG Att.	11	at Tulsa	12-20-18*
FT Made	17	Auburn	2-7-19
FT Att.	19	Auburn	2-7-19
Off. Reb.	2	at Georgia	2-21-19*
Def. Reb.	8	at Tulsa	12-20-18
Rebounds	9	at Tulsa	12-20-18
Assists	3	#16 S Carolina	2-3-19*
Blocks	4	#7/6 MSU	1-3-19
Steals	7	JSU	12-30-18
Minutes	40	Auburn	2-7-19

CAREER HIGHS

Points	41	Auburn	2-7-19
FG Made	12	TTU	12-4-18
FG Att.	24	Missouri	2-18-19*
3FG Made	5	Ole Miss	2-24-19
3FG Att.	11	at Tulsa	12-20-18*
FT Made	17	Auburn	2-7-19
FT Att.	19	Auburn	2-7-19
Off. Reb.	2	at Georgia	2-21-19*
Def. Reb.	8	at Tulsa	12-20-18
Rebounds	9	at Tulsa	12-20-18
Assists	3	#16 S Carolina	2-3-19*
Blocks	4	#7/6 MSU	1-3-19
Steals	7	JSU	12-30-18
Minutes	40	Auburn	2-7-19
*Most Rece	nt I #a	at OU	

SFASON I CAREER SUPERLATIVES

SEASUN CAR	KEEK	SUPEKL
Stat	'18-'19	Career
Double Figure Pts	27	27
Double Figure Rebs		
Double-Doubles		
5 + Assists		
5 + Blocks		
5 + Steals		
Led Team in Pts	18	18
Led Team in Reb	1	1
20 + Points	15	15
30+ Points	3	3
40+ Points	1	1

NOTES

- → AII-SEC Second-Team | 2019
- → 41 points versus Auburn with 17 points in 3Q and 15 in 4Q. That is a program record in an SEC game and three points shy of the all-time mark at Arkansas.
- → 41 points is the most scored by an SEC player this season.
- → Double figure scoring in 27 games this year.
- → Twenty-plus points 15 times as a sophomore ... 28 points twice in 2018-19 ... 32 points versus #16 South Carolina & 33 versus Ole Miss ... Career-best 41 points against Auburn.
- → Challenge in Music City All-Tournament Team.
- → Redshirted the 2017-18 season at Arkansas.
- → Arkansas Athletics Department Honor Roll (3.0-3.49 GPA) | Fall 2017, Fall 2018.
- \rightarrow Won a gold medal with USA Basketball ... All Big 12 freshman team in 2017 ... Oklahoma Gatorade Player of the Year in 2014 ... Won a gold medal with USA basketball ... At Oklahoma- Big 12 freshman of the year.

NORTHWESTERN STATE 11/09/18 * 22 48 500 23 667 1.3 333 1 2 3 3.0 2 3 1 0 0 11 11. at UT Arlington 11/14/18 * 26 6-9 667 2-2 1.000 2-2 1.000 1 5 6 4.0 4 1 1 0 0 20 15. NO. 22 ARIZONA STATE 11/18/18 * 24 7-13 5.538 2-6 .333 4-4 1.000 1 5 6 4.0 4 1 1 0 0 20 15. vs Tennessee State 11/23/18 * 30 5-9 .556 0-0 .000 6-9 .667 1 5 6 4.5 2 0 2 0 2 0 1 6 15. vs Tennessee State 11/23/18 * 34 2-13 .154 1-6 .167 5-6 .833 0 1 1 1 3.8 1 0 1 2 1 10 14. vs Wisconsin 11/25/18 * 34 5-11 .455 3-5 .600 7-10 .700 1 4 5 4.0 3 1 4 0 3 20 15. ORAL ROBERTS 11/28/18 * 32 7-19 .368 0-5 .000 7-7 1.000 1 4 5 4.0 3 1 4 0 3 20 15. ORAL ROBERTS 11/28/18 * 38 12-18 .667 4-6 .667 0-0 .000 1 4 5 4.3 4 2 2 0 1 2 7 17. TENNESSEE TECH 12/04/18 * 28 12-18 .667 4-6 .667 0-0 .000 1 4 5 4.3 4 2 2 0 1 2 7 17. TENNESSEE TECH 12/04/18 * 36 7-21 .333 4-11 .364 5-6 .833 0 5 5 4.3 4 2 2 0 1 2 2 18. NEBRASKA 12/18/18 * 36 7-21 .333 4-11 .364 5-6 .833 0 5 5 5 4.3 1 1 0 0 1 2 17. JACKSON STATE 12/20/18 * 37 7-24 .292 2-11 .182 0-0 .000 1 1 4 5 4.3 1 1 0 0 1 0 1 0 1 2 17. JACKSON STATE 12/30/18 * 37 7-24 .292 2-11 .182 0-0 .000 1 1 8 0 4.0 3 1 4 0 0 0 2 2 15. VANDERBILT 01/13/19 * 37 10-23 .335 1-4 .250 4-5 .800 1 1 2 2 4.5 3 1 2 0 0 2 1 5 17. VANDERBILT 01/13/19 * 34 4-17 .235 3-9 .333 4-4 1.000 0 6 6 4.5 3 1 2 2 0 2 1 1 1 1 0					Total	- 1	3-Poin	ters	Free the	ows		Rebou	nds	- 1							
at UT Arlington 11/14/18 2 6 6-9 .667 2-2 1.000 2-2 1.000 1 2 3 3.0 5 1 4 1 0 0 2 16 15. NO. 22 ARIZONA STATE 11/18/18 2 6 6-9 .667 2-2 1.000 2-2 1.000 1 2 3 3.0 5 1 4 1 0 0 2 0 16 13. NO. 22 ARIZONA STATE 11/18/18 3 0 5-9 .556 0-0 .000 6-9 .667 1 5 6 4.0 4 1 1 0 0 2 0 12 15. vs Pinnessee State 11/12/18 3 4 2-13 .154 1-6 .167 5-6 .833 0 1 1 3.8 1 0 1 2 1 10 14. vs Wisconsin 11/12/18 3 4 2-13 .154 1-6 .167 5-6 .833 0 1 1 3.8 1 0 1 2 1 10 14. vs Wisconsin 11/12/18 3 4 5-11 .455 3-5 .600 7-7 1.000 1 4 5 4.0 3 1 4 0 3 2 0 12 1 10 14. vs Wisconsin 11/12/18 3 2 7-19 .368 0-5 .000 7-7 1.000 1 4 5 4.0 3 1 4 0 3 2 0 12 1 10 14. vs Wisconsin 11/12/18 * 33 6-17 .353 2-5 .400 13-16 .813 0 5 5 5 4.3 4 2 2 0 0 1 27 17. TENNESSEE TECH 12/04/18 2 5 0-9 .000 0-4 .000 2-4 .500 0 1 1 1 4.0 1 0 1 0 1 2 1 7. TENNESSEE TECH 12/08/18 2 7 -2-11 .182 0-2 .000 4-6 .667 0-1 .5 6 4.2 1 1 1 0 0 1 0 1 2 1 7. PRAIRIE VIEW A&M 12/18/18 3 7 -7-24 .292 2-11 .182 7-70 .700 1 4 5 4.3 1 2 3 0 4 0 3 23 17. JACKSON STATE 12/20/18 3 7 7-24 .292 2-11 .182 7-70 .700 1 8 9 4.6 3 0 4 0 0 2 3 16. TENNESSEATE DI/03/19 3 7 7-24 .292 2-11 .182 7-70 .700 1 8 9 4.6 3 0 4 0 0 2 3 17. JACKSON STATE 12/30/18 3 1 4-18 .222 0-8 .000 5-6 .833 0 5 5 4.3 1 1 0 0 1 2 2 17. JACKSON STATE 12/30/18 3 1 4-18 .222 0-8 .000 5-6 .833 0 5 5 4.3 1 1 0 0 1 2 2 17. JACKSON STATE 12/30/18 3 3 4-11 .273 2-7 .286 2-4 .500 0 1 1 1 2 4.5 3 1 1 0 0 1 2 17. TANDERBILT 11/31/19 3 3 5-11 .455 .24 .500 7-7 .000 0 3 3 4.4 2 2 0 0 7 13 17. ALABAMA 11/2/19/19 3 3 5-11 .455 .24 .500 7-7 .000 0 1 4 5 4.3 1 2 2 0 0 0 1 1 1 1 1 1 1 1 1 1 1 1 1 1	Opponent																t/o				avg
NO. 22 ARÏZONA STATE 11/18/18 * 24 7-13 .538 2-6 .333 4-4 1.000 1 5 6 4.0 4 1 1 0 0 0 20 15. Vs Tennessee State 11/23/18 * 34 5-9 .556 0-0 .000 6-9 .667 1 5 6 4.5 2 0 2 0 2 16 15. Vs Tennessee State 11/23/18 * 34 2-13 .154 1-6 .167 5-6 .833 0 1 1 5 6 4.5 2 0 2 0 2 16 15. Vs Wisconsin 11/26/18 * 34 5-11 .455 3-5 .600 7-7 1.000 1 4 5 4.0 3 1 4 0 3 20 15. At No. 22/23 lows State 12/02/18 * 33 6-17 .353 2-5 .400 13-16 .813 0 5 5 4.3 4 2 2 0 1 2 7 17. TENNESSEE TECH 12/04/18 * 28 12-18 .667 4-6 .667 0-0 .000 1 4 5 4.3 1 2 3 0 2 2 81 18. At No. 22/23 lows State 12/02/18 * 33 6-17 .353 2-5 .400 13-16 .813 0 5 5 4.3 4 2 2 0 0 1 27 17. TENNESSEE TECH 12/04/18 * 28 12-18 .667 4-6 .667 0-0 .000 1 4 5 4.3 1 2 3 0 2 2 81 18. At No. 22/23 lows State 12/06/18 * 27 2-11 .182 0-2 .000 4-6 .667 0-0 .000 1 4 5 4.3 1 2 3 0 2 2 81 18. At NEBRASKA 12/18/18 * 36 7-21 .333 4-11 .364 5-6 .833 0 5 5 5 4.3 1 1 0 0 1 2 1 0 1 2 17. ALABASKA 12/18/18 * 36 7-21 .333 4-11 .364 5-6 .833 0 5 5 5 4.3 1 1 0 0 0 2 23 16. AT TICKNESSETATE 12/30/18 * 31 4-18 .222 0-8 .000 5-6 .833 0 5 5 5 4.6 1 2 2 2 0 7 7 13 17. ALABAMA 11/21/19 * 34 4-17 .255 3-9 .333 4-4 1.000 0 6 6 4.5 3 1 1 0 0 0 2 2 15 17. ALABAMA 01/27/19 * 33 4-15 .267 0-4 .500 1-2 .500 0 2 2 4.3 2 2 2 1 1 0 1 1 0 1 0 1 1 1 1 1 1 1 1 1			*								1		3		2	3	1	0	0		11.0
vs Tennessee State			*								1					1	4	1	0		13.5
vs Pittsburgh	NO. 22 ARIZONA STATE	11/18/18	*	24	7-13	.538	2-6	.333	4-4	1.000	1	5	6	4.0	4	1	1	0	0	20	15.7
VS Wisconsin 11/25/18 * 34 5-11 A55 3-5 .600 7-10 .700 1 4 5 4.0 3 1 4 0 3 20 15. ORAL ROBERTS 11/28/18 * 32 7-19 .368 0-5 .000 7-7 1.000 1 4 5 4.0 3 1 4 0 3 20 15. ORAL ROBERTS 11/28/18 * 33 6-17 .353 2-5 .400 13-16 .813 0 5 5 4.3 4 2 2 0 1 1 27 17. TENNESSEE TECH 12/04/18 * 28 12-18 .667 4-6 .667 0-0 .000 1 4 5 4.3 4 2 2 0 1 1 27 17. TENNESSEE TECH 12/04/18 * 28 12-18 .667 4-6 .667 0-0 .000 1 4 5 4.3 4 2 2 0 1 1 0 1 27 17. TENNESSEE TECH 12/04/18 * 25 0-9 .000 0-4 .000 2-4 .500 0 1 4 5 4.3 4 2 2 0 1 1 0 1 2 17. TENNESSEE TECH 12/04/18 * 25 0-9 .000 0-4 .000 2-4 .500 0 1 4 5 4.3 4 0 1 0 1 0 1 2 1 7. TENNESSEE TECH 12/04/18 * 27 2-11 .182 0-2 .000 4-6 .667 1 5 6 4.2 1 1 1 0 0 1 2 17. TENNESSEE TECH 12/04/18 * 36 7-21 .333 4-11 .384 5-6 .833 0 5 5 4.3 1 1 0 0 1 2 1 8 16. NEBRASKA 12/18/18 * 36 7-21 .333 4-11 .384 5-6 .833 0 5 5 5 4.3 1 1 0 0 0 2 23 16. TENNESSEE TECH 12/20/18 * 31 4-18 .222 0-18 .000 5-6 .833 0 5 5 5 4.6 1 2 2 0 0 7 13 17. JACKSON STATE 12/30/18 * 31 4-18 .222 0-18 .000 5-6 .833 0 5 5 5 4.6 1 2 2 0 0 7 13 17. JACKSON STATE 01/03/19 * 37 10-23 .435 1-4 .250 4-5 .800 1 1 2 4.5 3 1 4 4 1 25 17. TAST 14/26/18 10 10/06/19 * 34 4-17 .235 3-9 .333 4-4 1.000 0 3 3 3 4.4 3 2 2 0 0 2 15 17. JACKBERILT 01/13/19 * 34 4-17 .235 3-9 .333 4-4 1.000 0 3 3 3 4.4 3 2 2 0 0 1 7 17 17. ALMBAMA 01/24/19 * 33 5-11 .455 2-4 .500 7.7 1.000 1 4 5 4.3 4 2 2 0 0 1 1 9 16. GEORGIA 01/21/19 * 33 9-18 .500 1-5 .200 6-7 .857 2 3 5 4.3 2 1 1 0 0 2 2 5 17. GEORGIA 01/21/19 * 33 9-18 .500 1-5 .200 6-7 .857 2 3 5 4.3 2 2 1 1 1 0 2 2 2 1 1 1 1 1 1 1 1 1 1 1	vs Tennessee State	11/23/18	*	30	5-9	.556	0-0	.000	6-9	.667	1	5	6	4.5	2	0	2	0	2	16	15.8
ORAL ROBERTS 11/28/18 * 32 7-19 .368 0-5 .000 7-7 1.000 1 4 5 4.1 0 1 3 0 1 21 16. at No. 22/23 lows State 12/02/18 * 33 6-17 .353 2-5 .000 1-316 .813 0 5 5 4.3 1 2 2 0 1 27 17. TENNESSEE TECH 12/04/18 * 28 12-18 .667 4-6 .667 0-0 .000 1 4 5 5 4.3 1 2 2 0 1 2 7 17. TENNESSEE TECH 12/04/18 * 25 0-9 .000 0-4 .000 2-4 .500 0 1 1 1 4.0 1 0 1 0 1 0 1 2 17. PRAIRIE VIEW A&M 12/16/18 * 27 2-11 .182 0-2 .000 4-6 .667 1 5 6 4.2 1 1 1 0 0 1 0 1 2 17. PRAIRIE VIEW A&M 12/16/18 * 37 7-24 .292 2-11 .182 0-2 .000 4-6 .667 1 5 6 4.2 1 1 1 0 0 0 23 16. at Tulsa 12/20/18 * 37 7-24 .292 2-11 .182 7-10 .700 1 8 9 4.6 3 0 4 0 3 23 17. JACKSON STATE 12/30/18 * 31 4-18 .222 0-8 .000 5-6 .833 0 5 5 4.6 1 2 2 0 7 13 17. at Ole Miss 01/06/19 * 29 5-12 .417 3-7 .429 4-4 1.000 0 3 3 3 4.4 3 2 1 0 0 0 1 7 17. at Ole Miss 01/06/19 * 29 5-12 .417 3-7 .429 4-4 1.000 0 3 3 3 4.4 3 2 1 0 0 0 1 7 17. at Mizzou 01/10/19 * 34 4-17 .235 3-9 .333 4-4 1.000 0 6 6 4.5 3 1 1 0 0 0 1 7 17. At ALABAMA 01/24/19 * 33 5-11 .455 2-4 .500 7-7 1.000 1 4 5 4.3 2 2 2 0 0 1 1 1 1 1 0 1 6. At Tennessee 01/21/19 * 33 5-11 .455 2-4 .500 7-7 1.000 1 4 5 4.3 2 2 2 0 0 1 1 1 1 1 0 1 6. At Tennessee 01/21/19 * 33 9-18 .500 2-4 .500 8-8 1.000 0 2 2 2 4.3 2 2 2 0 0 1 1 1 1 1 1 0 1 0 1 1 1 1 1 1	vs Pittsburgh	11/24/18	*	34	2-13	.154	1-6	.167	5-6	.833	0	1	1	3.8	1	0	1	2	1	10	14.6
at No. 22/23 lowa State	vs Wisconsin	11/25/18	*	34	5-11	.455	3-5	.600	7-10	.700	1	4	5	4.0	3	1	4	0	3	20	15.5
TENNESSEE TECH 12/08/18 * 28 12-18 667 4-6 667 0-0 0.00 0-1 4 5 4.3 1 2 3 0 2 28 18. at Abliene Christian 12/08/18 * 25 0.99 0.000 0-4 0.000 2-4 0.500 0 1 4 5 4.0 1 0 1 0 1 0 1 2 17. PRAIRIE VIEW A&M 12/16/18 * 27 2-11 0.182 0-2 0.000 4-6 0.667 1 5 6 4.2 1 1 1 0 0 1 2 17. PRAIRIE VIEW A&M 12/16/18 * 36 7-21 0.33 4-11 0.84 5-6 0.833 0 5 5 4.3 1 1 0 0 0 0 2.3 16. NEBRASKA 12/18/18 * 36 7-21 0.333 4-11 0.364 5-6 0.833 0 5 5 5 4.6 1 0 0 0 0 2.3 16. T. JACKSON STATE 12/30/18 * 37 7-24 0.292 2-11 0.182 7-10 0.700 1 8 9 4.6 3 0 4 0 0 0 2.3 16. JACKSON STATE 12/30/18 * 37 10-23 0.35 1-4 0.292 2-11 0.182 7-10 0.700 1 8 9 4.6 3 0 0 4 0 0 0 2.3 16. JACKSON STATE 12/30/18 * 37 10-23 0.35 1-4 0.250 0.56 0.833 0 5 5 4.6 1 2 2 0 0 7 13 17. ALOE MISS STATE 01/03/19 * 37 10-23 0.35 1-4 0.250 0.56 0.833 0 5 5 4.6 1 2 2 0 0 7 13 17. ALOE MISS 01/10/19 * 34 4-17 0.255 0.99 0.333 4-4 1.000 0 0 3 3 4.4 3 2 0 0 0 1 7 17. ALOE MISS 01/10/19 * 34 4-17 0.255 0.99 0.333 4-4 1.000 0 0 3 3 0.4 4 2 1 0 0 0 17 17. ALOE MISS 01/10/19 * 33 5-11 0.4 55 0.4 5 0.000 0 0 0 6 6 6 4.5 3 0 1 0 0 0 0 0 0 0 0 0 0 0 0 0 0 0 0 0	ORAL ROBERTS	11/28/18	*	32	7-19	.368	0-5	.000	7-7	1.000	1	4	5	4.1	0	1	3	0	1	21	16.3
at Abilene Christian 12/08/18 * 25 0-9 0.00 0-4 0.000 2-4 0.500 0 1 1 1 4.0 1 0 1 0 1 0 1 2 17. PRAIRIE VIEW A&M 12/16/18 * 27 2-11 1.82 0-2 0.00 4-6 0.667 1 5 6 4.2 1 1 1 1 0 0 1 2 17. REBRASKA 12/18/18 * 36 7-21 3.33 4-11 3.64 5-6 8.33 0 5 5 6 4.2 1 1 1 0 0 0 23 16. at Tulsa 12/20/18 * 37 7-24 2.92 2.11 1.82 7-10 7.00 1 8 9 4.6 3 0 4 0 3 23 17. JACKSON STATE 12/30/18 * 31 4-18 2.22 0-8 0.00 5-6 8.33 0 5 5 4.6 1 2 2 0 7 13 17. TAY/6 MISS STATE 10/30/19 * 29 5-12 4.17 3-7 4.29 4-4 1.000 0 3 3 3 4.4 3 2 1 0 0 0 17 17. at Oile Miss 01/06/19 * 29 5-12 4.17 3-7 4.29 4-4 1.000 0 3 3 3 4.4 3 2 1 0 0 0 17 17. at Mizzou 01/10/19 * 34 4-17 2.35 3-9 3.33 4-4 1.000 0 6 6 4.5 3 1 1 0 0 0 17 17. ALABAMA 01/24/19 * 33 5-11 4.55 2-4 5.00 7-7 1.000 1 4 5 4.4 4 2 0 0 1 1 0 16. at Tennessee 01/21/19 * 33 5-11 4.55 2-4 5.00 7-7 1.000 1 4 5 4.4 4 2 0 0 0 1 19 17. ALABAMA 01/24/19 * 33 9-18 5.00 2-4 5.00 1-5 2.00 6-7 8.57 2 3 5 4.3 2 1 1 0 0 2 15 17. GEORGIA 01/31/19 * 33 9-18 5.00 2-4 5.00 8-8 1.000 0 2 2 2 4.3 2 2 2 0 0 1 1 9 16. GEORGIA 01/31/19 * 33 9-18 5.00 2-4 5.00 8-8 1.000 0 2 2 2 4.2 3 1 1 0 2 2 25 17. GEORGIA 01/31/19 * 33 9-18 5.00 2-4 5.00 8-8 1.000 0 2 2 2 4.2 3 1 1 0 2 2 25 17. GEORGIA 01/31/19 * 37 9-18 5.56 4-7 5.7 17.1 9.85 1 4 5 4.2 2 0 2 0 1 4 18. AU 02/07/19 * 37 7-18 5.89 1-6 5.6 6.83 0 0 4 4 4 4.4 3 0 4 4 1 2 2 0 2 0 1 4 18. AU 02/07/19 * 37 7-18 5.89 1-6 5.6 6.83 0 0 4 4 4 4.4 4 4 4 4 4 4 4 4 5 5 0 2 0 2 0 1 4 18. AU 02/07/19 * 37 7-18 5.56 4-7 5.7 17.1 17.1 9.85 1 4 5 4.2 2 1 1 3 0 1 4 1 18. AU 02/07/19 * 37 4-15 5.66 4-7 5.71 17.1 9.85 1 4 5 4.2 2 1 1 3 0 1 4 1 18. AU 02/07/19 * 37 7-18 5.89 1-6 5.6 6.83 0 0 4 4 4 4.4 4 3 0 0 4 0 0 3 3 14. AU 02/07/19 * 37 4-15 5.20 5.7 14 2.50 9-12 5.60 0 4 5 4.4 4 4 4 4 5 5 0 0 2 2 18. AU 02/07/19 * 37 4-15 5.60 0 1.5 5.60 0 1 6 7 5.50 0 1 4 5 5.2 0 0 0 1 1 4 5 5.0 0 1 1 1 4 5 5.0 0 1 1 1 4 5 5.0 0 1 1 1 4 1 1 1 1 1 1 1 1 1 1 1 1 1 1	at No. 22/23 Iowa State	12/02/18	*	33	6-17	.353	2-5	.400	13-16	.813	0	5	5	4.3	4	2	2	0	1	27	17.6
PRAIRE VIEW A&M 12/16/18 * 27 2-11 1.82 0-2 0.00 4-6 .667 1 5 6 4.2 1 1 1 0 0 1 8 16. NEBRASKA 12/18/18 * 36 7-21 .333 4-11 .364 5-6 .833 0 5 5 4.3 1 1 0 0 1 2 3 16. at Tulsa 12/20/18 * 37 7-24 .292 2-11 .182 7-10 .700 1 8 9 4.6 3 0 4 0 3 23 16. At Tulsa 12/20/18 * 37 7-24 .292 2-11 .182 7-10 .700 1 8 9 4.6 3 0 4 0 3 23 16. At Tulsa 12/20/18 * 37 7-24 .292 2-11 .182 7-10 .700 1 8 9 4.6 3 0 4 0 3 23 16. At Tulsa 12/20/18 * 37 7-24 .292 2-11 .182 7-10 .700 1 8 9 4.6 3 0 4 0 3 23 16. At Tulsa 12/20/18 * 31 4-18 .222 0-8 .000 5-6 .833 0 5 5 4.6 1 2 2 2 0 7 7 13 17. At Ole Miss 01/06/19 * 29 5-12 .417 3-7 .429 4-4 .000 0 3 3 4.4 3 2 1 0 0 7 17 17. At Mizzou 01/10/19 * 34 4-17 .235 3-9 .333 4-4 1.000 0 6 6 4.5 3 1 2 0 0 2 15 17. At MIZZOU 01/10/19 * 34 4-17 .235 3-9 .333 4-4 1.000 0 6 6 4.5 3 1 2 0 0 2 15 17. At MIZZOU 01/10/19 * 33 5-11 .455 2-4 .500 7-7 .000 0 3 3 4.4 2 2 1 1 1 1 1 0 1 10 16. At Tennessee 01/21/19 * 33 5-11 .455 2-4 .500 7-7 .000 0 1 4 5 4.4 4 2 0 0 0 1 1 9 17. ALABAMA 01/24/19 * 33 4-15 .267 0-4 .500 7-7 .500 0 2 2 2 4.3 2 2 2 0 0 1 1 9 17. ALABAMA 01/24/19 * 33 9-18 .500 2-4 .500 8-8 1.000 0 2 2 2 4.2 3 1 1 0 2 2 2 8 17. ALEONIA 01/27/19 * 33 9-18 .500 2-4 .500 8-8 1.000 0 2 2 2 4.2 3 1 1 0 2 2 2 8 17. ALEONIA 01/27/19 * 33 9-18 .500 2-4 .500 8-8 1.000 0 2 2 2 4.2 3 1 1 0 2 2 2 8 17. ALEONIA 01/27/19 * 37 9-18 .500 2-4 .500 8-8 1.000 0 2 2 2 4.2 3 1 1 0 2 2 2 8 17. ALEONIA 01/27/19 * 37 9-18 .500 2-4 .500 8-8 1.000 0 2 2 2 4.2 3 1 1 0 2 2 2 8 17. ALEONIA 01/27/19 * 37 9-18 .389 1-6 .500 8-8 1.000 0 2 2 2 4.2 3 1 1 0 2 2 2 8 17. ALEONIA 01/27/19 * 37 9-18 .389 1-6 .500 8-8 8 1.000 0 4 4 4 4.4 3 0 3 0 0 1 4 14 18. ALEONIA 02/07/19 * 37 7-18 .389 1-6 .560 8-3 3 0 7 7 7 4.3 4 1 2 0 0 2 2 10 18 18. ALEONIA 02/07/19 * 37 7-18 .389 1-6 .560 8-3 3 0 7 7 7 4.3 4 1 2 0 0 2 2 0 18 18. ALEONIA 02/07/19 * 37 4-15 .267 1-4 .250 9-12 .500 0 4 4 4 4.4 3 0 0 4 0 0 3 3 19. ALEONIA 02/07/19 * 37 4-15 .267 1-4 .250 9-12 .500 0 4 4 4 4.4 3 0 0 4 0 0 0 3 3 19. ALEONIA 02/07/19 * 37 4-15 .267 1-4 .250 9-12 .500 0 4 4 4	TENNESSEE TECH	12/04/18	*	28	12-18	.667	4-6	.667	0-0	.000	1	4	5	4.3	1	2	3	0	2	28	18.8
NEBRASKA 12/18/18 * 36 7-21 3.33 4.11 3.64 5-6 8.33 0 5 5 5 4.3 1 1 0 0 0 0 23 16. at Tulsa 12/20/18 * 37 7-24 2.92 2-11 1.82 7-10 7.00 1 8 9 4.6 3 0 4 0 3 23 17. ACKISON STATE 12/20/18 * 37 7-24 2.92 2-11 1.82 7-10 7.00 1 8 9 4.6 3 0 4 0 3 23 17. ##/6 MISS STATE 01/03/19 * 37 10-23 4.35 1-4 2.50 4-5 8.00 1 1 1 2 4.5 3 1 4 4 1 2.5 17. ##/6 MISS STATE 01/03/19 * 37 10-23 4.35 1-4 2.50 4-5 8.00 1 1 1 2 4.5 3 1 4 4 1 1 2.5 17. ##/6 MISS STATE 01/03/19 * 29 5-12 4.17 3-7 4.29 4-4 1.000 0 3 3 4.4 3 2 1 0 0 1 77 17. VANDERBILT 01/10/19 * 34 4-17 2.35 3-9 3.33 4-4 1.000 0 6 6 6.5 3 3 1 2 0 2 1 5 17. VANDERBILT 01/13/19 * 24 3-11 2.73 2-7 2.86 2-4 5.00 0 3 3 4.4 2 1 1 1 2 0 2 15 17. VANDERBILT 01/13/19 * 33 5-11 4.55 2-4 5.00 7-7 1.000 1 4 5 4.4 4 2 0 0 1 1 9 16. at Tennessee 01/12/19 * 37 9-18 5.00 1-5 2.00 6-7 8.57 2 3 5 4.3 2 1 1 0 2 2 5 17. GEORGIA 01/03/19 * 33 9-18 5.00 2-4 5.00 8-8 1.000 0 2 2 2 4.2 3 1 1 0 2 2 25 17. GEORGIA 01/37/19 * 33 9-18 5.00 2-4 5.00 8-8 1.000 0 2 2 2 4.2 3 1 1 0 2 2 25 17. GEORGIA 01/37/19 * 34 6-13 4.62 0-1 0.00 2-3 8.67 0 1 2 3 4.2 2 0 2 0 1 1 4 18. AU 02/07/19 * 34 6-13 4.62 0-1 0.00 2-3 8.67 0 1 2 3 4.2 2 0 2 0 1 14 18. AU 02/07/19 * 37 7-18 3.89 1-6 1.76 5-6 8.33 0 7 7 7 4.3 4 1 2 5 0 2 2 1 1 4 1 1 1. AU 02/07/19 * 37 7-18 3.89 1-6 1.67 5-6 8.33 0 7 7 7 4.3 4 1 2 5 0 2 2 1 1 4 1 1 1 1 1. AU 02/07/19 * 37 4-15 2.67 1-4 2.50 9-12 5.50 2 4 6 4 4 4 4 2 5 0 2 2 1 1 4 1 1 1 1 1 1 1 1 1 1 1 1 1 1 1	at Abilene Christian	12/08/18	*	25	0-9	.000	0-4	.000	2-4	.500	0	1	1	4.0	1	0	1	0	1	2	17.1
at Tulsa	PRAIRIE VIEW A&M	12/16/18	*	27	2-11	.182	0-2	.000	4-6	.667	1	5	6	4.2	1	1	1	0	1	8	16.3
JACKSON STATE 1/2/30/18 * 31 4-18 2/22 0-8 .000 5-6 .833 0 5 5 4.6 1 2 2 0 7 7 13 17. #7/6/MISS STATE 01/03/19 * 37 10-23 .435 1-4 .250 4-5 .800 1 1 2 4.5 3 1 4 4 1 125 17. #7/6/MISS STATE 01/03/19 * 37 10-23 .435 1-4 .250 4-5 .800 1 1 2 4.5 3 1 4 4 1 125 17. #7/6/MISS STATE 01/03/19 * 34 4-17 2.35 3-9 .333 4-4 1.000 0 3 3 4.4 3 2 1 1 0 0 77 17. #7/6/MISS STATE 01/13/19 * 34 4-17 2.35 3-9 .333 4-4 1.000 0 6 6 4.5 3 1 2 0 2 15 17. #7/6/MISS STATE 01/13/19 * 34 4-17 2.35 3-9 .333 4-4 1.000 0 6 6 4.5 3 1 2 0 0 2 15 17. #7/6/MISS STATE 01/13/19 * 34 4-17 2.35 3-9 .333 4-4 1.000 0 6 6 4.5 3 1 2 0 0 1 1 1 0 16. #7/6/MISS STATE 01/13/19 * 33 5-11 .455 2-4 .500 7-7 1.000 0 6 6 4.5 3 1 2 0 0 1 1 1 0 16. #7/6/MISS STATE 01/13/19 * 33 4-15 .267 0-4 .500 0 1 2 5.00 0 2 2 4.3 2 2 2 0 0 1 1 9 17. #7/6/MISS STATE 01/13/19 * 33 9-18 .500 1-5 .200 6-7 .857 2 3 5 4.8 2 1 1 0 0 2 25 17. #7/6/MISS STATE 01/13/19 * 33 9-18 .500 1-5 .200 6-7 .857 2 3 5 4.8 2 1 1 0 0 2 2 5 17. #7/6/MISS STATE 01/13/19 * 33 9-18 .500 1-5 .200 6-7 .857 2 3 5 4.8 2 1 1 0 0 2 2 2 8 17. #7/6/MISS STATE 01/13/19 * 33 9-18 .500 1-5 .200 6-7 .857 2 3 5 4.8 2 1 1 0 0 2 2 2 8 17. #7/6/MISS STATE 01/13/19 * 33 9-18 .500 1-5 .200 6-7 .857 2 3 5 4.8 2 1 1 0 0 2 2 2 8 17. #7/6/MISS STATE 01/13/19 * 33 9-18 .500 1-5 .200 6-7 .857 2 3 5 4.8 2 1 1 0 0 2 2 2 8 17. #7/6/MISS STATE 01/13/19 * 33 9-18 .500 1-5 .200 6-7 .857 2 3 5 4.3 2 1 1 0 2 2 2 8 17. #7/6/MISS STATE 01/13/19 * 33 9-18 .500 1-5 .200 6-7 .857 2 2 3 5 4.3 2 1 1 0 0 2 2 28 17. #7/6/MISS STATE 01/13/19 * 33 9-18 .500 1-5 .500 0 0 2 2 2 4.2 3 1 1 0 0 2 2 28 17. #7/6/MISS 01/74/MISS 01/74/MI	NEBRASKA	12/18/18	*	36	7-21	.333	4-11	.364	5-6	.833	0	5	5	4.3	1	1	0	0	0	23	16.8
#7/6 MISS STATE 01/03/19 * 37 10-23 435 1-4 250 4-5 800 1 1 2 4.5 3 1 4 4 1 25 17. #7/6 MISS STATE 01/06/19 * 29 5-12 417 3-7 429 4-4 1.000 0 3 3 4.4 3 2 1 0 0 17 17. #7/6 MISS STATE 01/06/19 * 29 5-12 417 3-7 429 4-4 1.000 0 3 3 4.4 3 2 1 0 0 17 17. #7/6 MISS STATE 01/06/19 * 29 5-12 417 3-7 429 4-4 1.000 0 6 6 6 4.5 3 1 2 0 2 15 17. #7/6 MISS STATE 01/06/19 * 34 4-17 235 3-9 3.33 4-4 1.000 0 6 6 6 4.5 3 1 2 0 2 15 17. #7/6 MISS STATE 01/13/19 * 24 3-11 2.73 2-7 2.86 2-4 5.00 0 3 3 4.4 2 1 1 1 1 1 1 0 16. #7/6 MISS STATE 01/13/19 * 33 4-15 2.67 0 4.000 1 1 0 1 0 1 0 1 0 1 0 1 0 1 0 1 0 1	at Tulsa	12/20/18	*	37	7-24	.292	2-11	.182	7-10	.700	1	8	9	4.6	3	0	4	0	3	23	17.3
at Ole Miss	JACKSON STATE	12/30/18	*	31	4-18	.222	0-8	.000	5-6	.833	0	5	5	4.6	1	2	2	0	7	13	17.0
at Mizzou 01/10/19 * 34 4-17 2.25 3.9 .333 4-4 1.000 0 6 6 6 4.5 3 1 2 0 2 15 17. VANDERBILT 01/13/19 * 24 3.11 2.73 2-7 2.86 2-4 .500 0 3 3 4.4 2 1 1 1 1 10 19 17. ALABAMA 01/24/19 * 33 4-15 2.67 0-4 .500 1-2 .500 0 2 2 2 4.3 2 2 0 0 1 19 17. ALABAMA 01/24/19 * 33 4-15 2.67 0-4 .500 1-2 .500 0 2 2 2 4.3 2 2 2 0 1 9 16 15 17. ALABAMA 01/27/19 * 37 9-18 .500 1-5 .200 6-7 .857 2 3 5 4.3 2 1 1 0 2 2 28 17. GEORGÍA 01/27/19 * 33 9-18 .500 2-4 .500 8-8 .1000 0 2 2 4.2 3 1 1 0 2 2 28 17. GEORGÍA 01/31/19 * 33 9-18 .500 2-4 .500 8-8 .1000 0 2 2 4.2 3 1 1 0 2 2 28 17. GEORGÍA 02/07/19 * 33 10-21 .476 2-5 .400 10-11 .909 1 4 5 4.3 3 3 2 2 1 1 1 0 2 2 28 17. ALABAMA 01/27/19 * 37 10-21 .476 2-5 .400 10-11 .909 1 4 5 4.3 3 3 2 2 2 1 1 3 2 18. AU 02/07/19 * 40 10-18 .556 4-7 .571 17-19 .895 1 4 5 4.2 2 1 3 3 0 1 4 18. AU 02/10/19 * 37 7-18 .389 1-6 .167 5-6 .833 0 7 7 4.3 4 1 2 0 2 20 1 41 18. AU 02/10/19 * 39 8-17 .471 5-7 .714 12-15 .800 0 4 4 4.4 3 0 0 4 0 0 3 3 19. OLE MISS 02/28/19 * 39 8-17 .471 5-7 .714 12-15 .800 0 4 4 4.4 4 3 0 0 4 0 0 3 3 19. MISSOURI 02/28/19 * 37 4-12 .333 2-3 .667 5-6 .833 2 4 6 6 7 4.5 3 5 3 1 3 0 0 1 5 19.	#7/6 MISS STATE	01/03/19	*	37	10-23	.435	1-4	.250	4-5	.800	1	1	2	4.5	3	1	4	4	1	25	17.5
VANDERBILT 01/13/19 * 24 3-11 273 2-7 286 2-4 .500 0 3 3 4.4 2 1 1 1 1 1 0 16. at Tennessee 01/12/119 * 33 5-11 .455 2-4 .500 7-7 1.000 1 4 5 4.4 4 2 0 0 1 19 17. ALABAMA 01/24/19 * 37 3 4-15 267 0 4 .000 1-12 .500 0 2 2 4.3 2 2 2 0 1 1 9 16. at Florida 01/27/19 * 37 9-18 .500 1-5 .200 6-7 .857 2 3 5 4.3 2 1 1 0 2 2 51 7. GEORGIA 01/37/19 * 33 9-18 .500 2-4 .500 8-8 1.000 0 2 2 4.2 3 1 1 2 2 2 81 7. GEORGIA 01/37/19 * 33 9-18 .500 2-4 .500 8-8 1.000 0 2 2 4.2 3 1 1 2 2 2 81 7. GEORGIA 01/37/19 * 33 9-18 .500 2-4 .500 8-8 1.000 0 2 2 4.2 3 1 1 2 2 2 81 7. GEORGIA 01/37/19 * 33 10-21 .476 2-5 .400 10-11 .900 1 4 5 4.3 3 3 2 2 1 1 2 2 2 81 7. AU 02/07/19 * 34 6-13 .462 0-1 .000 2-3 .667 1 2 3 4.2 2 0 2 0 1 14 18. AU 02/10/19 * 40 10-18 .556 4-7 .571 17-19 .895 1 4 5 4.2 2 1 3 0 1 4 1 18. AU 02/10/19 * 37 7-18 .389 1-6 .167 5-6 .833 0 7 7 7 4.3 4 1 2 0 2 2 18 18. OLE MISS 02/24/19 * 39 8-17 .471 5-7 .714 12-15 .800 0 4 4 4.4 3 0 4 2 5 0 2 2 18 18. OLE MISS 02/24/19 * 39 8-17 .471 5-7 .714 12-15 .800 0 4 4 4.4 3 0 0 4 0 0 33 19 3 10 10 10 10 10 10 10 10 10 10 10 10 10	at Ole Miss	01/06/19	*	29	5-12	.417	3-7	.429	4-4	1.000	0	3	3	4.4	3	2	1	0	0	17	17.5
at Tennessee 01/21/19 * 33 5-11 .455 2-4 .500 7-7 1.000 1 4 5 4.4 4 2 0 0 1 1 91 17. ALABAMA 01/24/19 * 33 5-11 .455 2-4 .500 7-7 1.000 1 4 5 4.4 4 2 0 0 1 1 91 17. ALABAMA 01/24/19 * 37 9-18 .500 1-5 .200 6-7 .857 2 3 5 4.3 2 1 1 0 0 2 25 17. GEORGIA 01/31/19 * 33 9-18 .500 1-5 .200 8-8 1.000 0 2 2 4.2 3 1 1 0 2 2 28 17. GEORGIA 01/31/19 * 33 9-18 .500 2-4 .500 8-8 1.000 0 2 2 4.2 3 1 1 0 2 2 2 81 17. GEORGIA 01/31/19 * 34 6-13 .462 0-1 .000 2-3 .667 1 2 3 4.2 2 0 2 0 1 1 1 0 2 2 2 81 17. AU 02/07/19 * 34 6-13 .462 0-1 .000 2-3 .667 1 2 3 .42 2 0 2 0 2 0 1 41 18. AU 02/10/19 * 40 10-18 .556 4-7 .571 17-19 .895 1 4 5 4.2 2 1 3 0 1 4 1 8. AU 02/10/19 * 37 7-18 .389 1-6 .167 5-6 .833 0 7 7 4.3 4 1 2 0 0 1 4 11 41. AU 02/24/19 * 37 4-15 .267 1-4 .250 9-12 .750 2 4 6 4.4 4 2 5 0 0 2 2 18 18. OLE MISS 02/24/19 * 39 8-17 .471 5-7 .714 12-15 .800 0 4 4 4 4.4 3 0 4 4 0 0 0 33 19. At No. 19 Texas A&M 03/03/19 * 37 4-12 .333 2-3 .667 5-6 .833 2 4 6 6.5 5 3 5 3 1 0 3 0 5 15 19.	at Mizzou	01/10/19	*	34	4-17	.235	3-9	.333	4-4	1.000	0	6	6	4.5	3	1	2	0	2	15	17.4
ALABAMA 01/24/19 * 33 4-15 267 0-4 .000 1-2 .500 0 2 2 4.3 2 2 2 0 1 9 16. at Florida 01/27/19 * 37 9-18 .500 1-5 .200 6-7 .857 2 3 5 4.3 2 2 2 0 1 9 16. at Florida 01/27/19 * 33 9-18 .500 1-5 .200 6-7 .857 2 3 5 4.3 2 1 1 0 2 2 51 17. #16 SOUTH CAROLINA 02/03/19 * 33 10-21 .476 2-5 .400 10-11 .909 1 4 5 4.3 3 3 2 2 1 1 2 2 2 8 17. #16 SOUTH CAROLINA 02/03/19 * 34 6-13 .462 0-1 .000 2-3 .667 1 2 3 4.2 2 0 2 0 1 1 41 18. AU 02/10/19 * 40 10-18 .556 4-7 .571 17-19 .895 1 4 5 4.2 2 1 3 0 1 14 18. AU 02/10/19 * 37 7-18 .389 1-6 .167 5-6 .833 0 7 7 74.3 4 1 2 0 2 0 2 0 1 41 18. At No. 17 Kentucky 02/17/19 * 37 4-15 .267 1-4 .250 9-12 .750 2 4 6 4.4 4 2 5 0 2 2 18 18. OLE MISS 02/24/19 * 39 8-17 .471 5-7 .714 12-15 .800 0 4 4 4.4 3 0 4 4 0 0 33 19 14 0 0.15 19. at No. 19 Texas A&M 03/03/19 * 37 4-12 .333 2-3 .667 5-6 .833 2 4 6 6.5 3 5 3 1 3 2 5 19. at No. 19 Texas A&M 03/03/19 * 37 4-12 .333 2-3 .667 5-6 .833 2 4 6 6.5 3 4 3 0 0 0 15 19.	VANDERBILT	01/13/19	*	24	3-11	.273	2-7	.286	2-4	.500	0	3	3	4.4	2	1	1	1	1	10	16.9
at Florida 01/27/19 * 37 9-18 5.00 1-5 2.00 6-7 8.57 2 3 5 4.3 2 1 1 0 2 2 25 17. GEORGIA 01/31/19 * 33 9-18 5.00 2-4 5.00 8-8 1.000 0 2 2 4.2 3 1 1 2 2 2 81 17. #16 SOUTH CAROLINA 02/03/19 * 34 6-13 4.62 0-1 0.00 2-3 6.67 1 2 3 4.2 2 0 2 0 1 1 41 8. AU 02/07/19 * 40 10-18 5.56 4-7 5.71 17-19 8.95 1 4 5 4.2 2 1 3 0 1 41 18. AU 02/07/19 * 37 7-18 0.389 1-6 1.6 1.67 5-6 8.33 0 7 7 7 4.3 4 1 2 0 0 1 41 18. AU at South Carolina 02/07/19 * 37 7-18 0.389 1-6 1.6 1.67 5-6 8.33 0 7 7 7 4.3 4 1 2 0 0 2 2 18 18. BUE MISS 02/24/19 * 39 8-17 471 5-7 7-14 12-15 8.00 0 4 4 4.4 3 0 4 2 5 0 2 18 18. BUE MISS 02/28/19 * 39 8-17 471 5-7 7-14 12-15 8.00 0 4 4 4.4 4.3 0 0 4 0 0 33 19 1 18 18. BUE MISS 02/28/19 * 37 4-12 0.333 0-3 6.67 5-6 8.33 2 4 6 6 4.5 3 4 3 0 0 0 15 19. BUE MISS 03/03/19 * 37 4-12 0.333 0-3 6.67 5-6 8.33 2 4 6 6 4.5 3 4 3 0 0 0 15 19. BUE MISS 03/03/19 * 37 4-12 0.333 0-3 6.67 5-6 8.33 2 2 4 6 6 4.5 3 4 3 0 0 1 5 19. BUE MISS 03/03/19 * 37 4-12 0.333 0-3 6.67 5-6 8.33 2 2 4 6 6 4.5 3 4 3 0 0 1 5 19. BUE MISS 03/03/19 * 37 4-12 0.333 0-3 6.67 5-6 8.33 2 2 4 6 6 4.5 3 4 3 0 0 1 5 19. BUE MISS 03/03/19 * 37 4-12 0.333 0-3 6.67 5-6 8.33 2 2 4 6 6 4.5 5 3 4 3 0 0 0 15 19. BUE MISS 03/03/19 * 37 4-12 0.333 0-3 6.67 5-6 8.33 2 2 4 6 6 4.5 5 3 4 3 0 0 0 15 19. BUE MISS 03/03/19 * 37 4-12 0.333 0-3 6.67 5-6 8.33 2 2 4 6 6 4.5 5 3 4 3 0 0 0 15 19. BUE MISS 03/03/19 * 37 4-12 0.333 0-3 6.67 5-6 8.33 2 2 4 6 6 4.5 5 3 4 3 0 0 0 15 19. BUE MISS 03/03/19 * 37 4-12 0.333 0-3 6.67 5-6 8.33 2 2 4 6 6 4.5 5 3 4 3 0 0 0 15 19. BUE MISS 03/03/19 * 37 4-12 0.333 0-3 6.67 5-6 8.33 2 2 4 6 6 4.5 5 3 4 3 0 0 0 15 19. BUE MISS 03/03/19 * 37 4-12 0.333 0-3 6.67 5-6 8.33 2 2 4 6 6 4.5 5 3 4 3 0 0 0 15 19. BUE MISS 03/03/19 * 37 4-12 0.333 0-3 6.67 5-6 8.33 2 2 4 6 6 4.5 5 3 4 3 0 0 0 15 19. BUE MISS 03/03/19 * 37 4-12 0.333 0-3 6.67 6 6.8 8.1000 1 1 6 7 7 4.5 5 3 1 1 1 0 0 2 2 18 18. BUE MISS 03/03/19 * 37 4-12 0.333 0-3 6.67 6 6 8.33 2 2 4 6 6 4.5 5 3 4 3 0 0 0 15 19. BUE MISS 03/03/19 * 37	at Tennessee	01/21/19	*	33	5-11	.455	2-4	.500	7-7	1.000	1	4	5	4.4	4	2	0	0	1	19	17.1
at Florida 01/27/19 * 37 9-18 5.00 1-5 2.00 6-7 8.57 2 3 5 4.3 2 1 1 0 2 2 25 17. GEORGIA 01/31/19 * 33 9-18 5.00 2-4 5.00 8-8 1.000 0 2 2 4.2 3 1 1 2 2 2 81 17. #16 SOUTH CAROLINA 02/03/19 * 34 6-13 4.62 0-1 0.00 2-3 6.67 1 2 3 4.2 2 0 2 0 1 1 41 8. AU 02/07/19 * 40 10-18 5.56 4-7 5.71 17-19 8.95 1 4 5 4.2 2 1 3 0 1 41 18. AU 02/07/19 * 37 7-18 0.389 1-6 1.6 1.67 5-6 8.33 0 7 7 7 4.3 4 1 2 0 0 1 41 18. AU at South Carolina 02/07/19 * 37 7-18 0.389 1-6 1.6 1.67 5-6 8.33 0 7 7 7 4.3 4 1 2 0 0 2 2 18 18. BUE MISS 02/24/19 * 39 8-17 471 5-7 7-14 12-15 8.00 0 4 4 4.4 3 0 4 2 5 0 2 18 18. BUE MISS 02/28/19 * 39 8-17 471 5-7 7-14 12-15 8.00 0 4 4 4.4 4.3 0 0 4 0 0 33 19 1 18 18. BUE MISS 02/28/19 * 37 4-12 0.333 0-3 6.67 5-6 8.33 2 4 6 6 4.5 3 4 3 0 0 0 15 19. BUE MISS 03/03/19 * 37 4-12 0.333 0-3 6.67 5-6 8.33 2 4 6 6 4.5 3 4 3 0 0 0 15 19. BUE MISS 03/03/19 * 37 4-12 0.333 0-3 6.67 5-6 8.33 2 2 4 6 6 4.5 3 4 3 0 0 1 5 19. BUE MISS 03/03/19 * 37 4-12 0.333 0-3 6.67 5-6 8.33 2 2 4 6 6 4.5 3 4 3 0 0 1 5 19. BUE MISS 03/03/19 * 37 4-12 0.333 0-3 6.67 5-6 8.33 2 2 4 6 6 4.5 3 4 3 0 0 1 5 19. BUE MISS 03/03/19 * 37 4-12 0.333 0-3 6.67 5-6 8.33 2 2 4 6 6 4.5 5 3 4 3 0 0 0 15 19. BUE MISS 03/03/19 * 37 4-12 0.333 0-3 6.67 5-6 8.33 2 2 4 6 6 4.5 5 3 4 3 0 0 0 15 19. BUE MISS 03/03/19 * 37 4-12 0.333 0-3 6.67 5-6 8.33 2 2 4 6 6 4.5 5 3 4 3 0 0 0 15 19. BUE MISS 03/03/19 * 37 4-12 0.333 0-3 6.67 5-6 8.33 2 2 4 6 6 4.5 5 3 4 3 0 0 0 15 19. BUE MISS 03/03/19 * 37 4-12 0.333 0-3 6.67 5-6 8.33 2 2 4 6 6 4.5 5 3 4 3 0 0 0 15 19. BUE MISS 03/03/19 * 37 4-12 0.333 0-3 6.67 5-6 8.33 2 2 4 6 6 4.5 5 3 4 3 0 0 0 15 19. BUE MISS 03/03/19 * 37 4-12 0.333 0-3 6.67 5-6 8.33 2 2 4 6 6 4.5 5 3 4 3 0 0 0 15 19. BUE MISS 03/03/19 * 37 4-12 0.333 0-3 6.67 5-6 8.33 2 2 4 6 6 4.5 5 3 4 3 0 0 0 15 19. BUE MISS 03/03/19 * 37 4-12 0.333 0-3 6.67 6 6.8 8.1000 1 1 6 7 7 4.5 5 3 1 1 1 0 0 2 2 18 18. BUE MISS 03/03/19 * 37 4-12 0.333 0-3 6.67 6 6 8.33 2 2 4 6 6 4.5 5 3 4 3 0 0 0 15 19. BUE MISS 03/03/19 * 37	ALABAMA	01/24/19	*	33	4-15	.267	0-4	.000	1-2	.500	0	2	2	4.3	2	2	2	0	1	9	16.7
#16 SOUTH CAROLINA 02/03/19 * 33 10-21 .476 2-5 .400 10-11 .909 1 4 5 4.3 3 3 2 2 1 32 18. at LSU 02/07/19 * 34 6-13 .462 0-1 .000 2-3 .667 1 2 3 4.2 2 0 2 0 1 1 41 18. AU 02/10/19 * 37 7-18 .389 1-6 .167 5-6 .833 0 7 7 7 4.3 4 1 2 0 2 2 0 19. at Georgia 2/21/19 * 37 4-15 .267 1-4 .250 9-12 .750 2 4 6 4.4 4 2 5 0 2 2 1 8 18. OLE MISS 02/24/19 * 39 8-17 .471 5-7 .714 12-15 .800 0 4 4 4.4 3 0 4 0 0 33 19 * MISSOURI 02/28/19 * 37 4-12 .333 2-3 .667 5-6 .833 2 4 6 6 4.5 3 4 3 0 0 1 5 19. at No. 19 Texas A&M 03/03/19 * 37 4-12 .333 2-3 .667 5-6 .833 2 2 4 6 6 4.5 3 4 3 0 0 0 0 15 19.	at Florida	01/27/19	*	37	9-18	.500	1-5	.200	6-7	.857	2	3	5	4.3	2	1	1	0	2	25	17.0
at LSU 02/07/19 * 34 6-13 .462 0-1 .000 2-3 .667 1 2 3 4.2 2 0 2 0 1 1 44 18. AU 02/10/19 * 40 10-18 .556 4-7 .571 17-19 .895 1 4 5 4.2 2 1 3 0 1 41 18. AU 18 18 10. 17 Kentucky 02/17/19 * 37 7-18 .389 1-6 .167 5-6 .833 0 7 7 74.3 4 1 2 0 2 2 0 19. at Georgia 2/21/19 * 37 4-15 .267 1-4 .250 9-12 .750 2 4 6 4.4 4 2 5 0 2 18 18. OLE MISS 02/24/19 * 39 8-17 .471 5-7 .714 12-15 .800 0 4 4 4.4 3 0 4 2 5 0 2 18 18. OLE MISS 02/28/19 * 39 8-17 .471 5-7 .714 12-15 .800 0 4 4 4.4 3 0 3 0 4 0 0 33 19 at No. 19 Texas A&M 03/03/19 * 37 4-12 .333 2-3 .667 5-6 .833 2 4 6 6 4.5 3 4 3 0 0 15 19.	GEORGIA	01/31/19	*	33	9-18	.500	2-4	.500	8-8	1.000	0	2	2	4.2	3	1	1	2	2	28	17.5
AU 02/10/19 * 40 10-18 .556 4-7 .571 17-19 .895 1 4 5 4.2 2 1 3 0 1 4 1 18. at No. 17 Kentucky 02/17/19 * 37 7-18 .389 1-6 .167 5-6 .833 0 7 7 4.3 4 1 2 0 2 20 19. at Georgia 2/21/19 * 37 4-15 .267 1-4 .250 9-12 .750 2 4 6 4.4 4 2 5 0 2 18 18. OLE MISS 02/24/19 * 39 8-17 471 5-7 .714 12-15 .800 0 4 4 4.4 3 0 4 0 0 33 19. at No. 19 Texas A&M 03/03/19 * 37 4-12 .333 2-3 .667 5-6 .833 2 4 6 4.5 3 4 3 0 0 1 5 19. at No. 19 Texas A&M 03/03/19 * 37 4-12 .333 2-3 .667 5-6 .833 2 4 6 4.5 3 4 3 0 0 1 5 19. at No. 19 Texas A&M 03/03/19 * 37 4-12 .333 2-3 .667 5-6 .833 2 4 6 4.5 3 4 3 0 0 1 5 19. at No. 19 Texas A&M 03/03/19 * 37 4-12 .333 2-3 .667 5-6 .833 2 2 4 6 4.5 3 4 3 0 0 1 5 19. at No. 19 Texas A&M 03/03/19 * 37 4-12 .333 2-3 .667 5-6 .833 2 2 4 6 4.5 3 4 3 0 0 1 5 19. at No. 19 Texas A&M 03/03/19 * 37 4-12 .333 2-3 .667 5-6 .833 2 2 4 6 4.5 3 4 3 0 0 1 5 19. at No. 19 Texas A&M 03/03/19 * 37 4-12 .333 2-3 .667 5-6 .833 2 2 4 6 4.5 3 4 3 0 0 1 5 19. at No. 19 Texas A&M 03/03/19 * 37 4-12 .333 2-3 .667 5-6 .833 2 2 4 6 4.5 3 4 3 0 0 1 5 19. at No. 19 Texas A&M 03/03/19 * 37 4-12 .333 2-3 .667 5-6 .833 2 2 4 6 4.5 5 3 4 3 0 0 1 4 1 18.	#16 SOUTH CAROLINA	02/03/19	*	33	10-21	.476	2-5	.400	10-11	.909	1	4	5	4.3	3	3	2	2	1	32	18.2
at No. 17 Kentucky 02/17/19 * 37 7-18 .389 1-6 .167 5-6 .833 0 7 7 7 4.3 4 1 2 0 2 20 19. at Georgia 2/21/19 * 37 4-15 .267 1-4 .250 9-12 .750 2 4 6 4.4 4 2 5 0 2 18 18. OLE MISS 02/24/19 * 39 8-17 .471 5-7 .714 12-15 .800 0 4 4 4.4 3 0 4 0 0 33 19. MISSOURI 02/28/19 * 40 7-24 .292 3-12 .250 8-8 1.000 1 6 7 4.5 3 5 3 1 3 25 19. at No. 19 Texas A&M 03/03/19 * 37 4-12 .333 2-3 .667 5-6 .833 2 4 6 4.5 3 4 3 0 0 15 19.	at LSU	02/07/19	*	34	6-13	.462	0-1	.000	2-3	.667	1	2	3	4.2	2	0	2	0	1	14	18.0
at Georgia 2/21/19 * 37 4-15 2.67 1-4 2.50 9-12 7.50 2 4 6 4.4 4 2 5 0 2 18 18. OLE MISS 02/24/19 * 39 8-17 4.71 5-7 7.714 12-15 800 0 4 4 4.4 3 0 4 0 0 33 19. MISSOURI 02/28/19 * 40 7-24 2.92 3-12 2.50 8-8 1.000 1 6 7 4.5 3 5 3 1 3 25 19. at No. 19 Texas A&M 03/03/19 * 37 4-12 3.33 2-3 .667 5-6 .833 2 4 6 4.5 3 4 3 0 0 15 19.	AU	02/10/19	*	40	10-18	.556	4-7	.571	17-19	.895	1	4	5	4.2	2	1	3	0	1	41	18.9
at Georgia 2/21/19 * 37 4-15 2.67 1-4 2.50 9-12 7.50 2 4 6 4.4 4 2 5 0 2 18 18. OLE MISS 02/24/19 * 39 8-17 4.71 5-7 7.714 12-15 8.00 0 4 4 4.4 3 0 4 0 0 33 19. MISSOURI 02/28/19 * 40 7-24 2.92 3-12 2.50 8-8 1.000 1 6 7 4.5 3 5 3 1 3 25 19. at No. 19 Texas A&M 03/03/19 * 37 4-12 3.33 2-3 .667 5-6 .833 2 4 6 4.5 3 4 3 0 0 15 19.	at No. 17 Kentucky	02/17/19	*	37	7-18	.389	1-6	.167	5-6	.833	0	7	7	4.3	4	1	2	0	2	20	19.0
OLE MIŠS 02/24/19 * 39 8-17 471 5-7 7.14 12-15 800 0 4 4 4.4 3 0 4 0 0 33 19. MISSOURI 02/28/19 * 40 7-24 .292 3-12 .250 8-8 1.000 1 6 7 4.5 3 5 3 1 3 25 19. at No. 19 Texas A&M 03/03/19 * 37 4-12 .333 2-3 .667 5-6 .833 2 4 6 4.5 3 4 3 0 0 15 19.			*	37			1-4		9-12		2	4	6		4	2		0	2		18.9
MISSOURI 02/28/19 * 40 7-24 .292 3-12 .250 8-8 1.000 1 6 7 4.5 3 5 3 1 3 25 19. at No. 19 Texas A&M 03/03/19 * 37 4-12 .333 2-3 .667 5-6 .833 2 4 6 4.5 3 4 3 0 0 15 19.	OLE MISS		*												3			0			19.4
at No. 19 Texas A&M 03/03/19 * 37 4-12 .333 2-3 .667 5-6 .833 2 4 6 4.5 3 4 3 0 0 15 19.	MISSOURI		*				3-12				1							1			19.6
			*								2	-				-		0	-		19.5
	Totals		30	976	179-463	.387	54-163	.331	172-210	.819	21	115	136	4.5	75	42	65	13	42	584	19.5

Games played: 30 Minutes/game: 32.5 Points/game: 19.5 FG Pct: 38.7 3FG Pct: 33.1 FT Pct: 81.9 Rebounds/game: 4.5 Assists/game: 1.4 Turnovers/game: 2.2 Assist/turnover ratio: 0.6 Steals/game: 1.4 Blocks/game: 0.4

				T	Total		3-Poi	nt	F-	-Throw		Re	bounds	5										
Year	GP-GS	Min	Avg F	G I	FGA P	ct FG	FGA	Pct	FT	FTA Pct	Off	Def	i To	ot A	vg P	F	F0	Ast	TC) E	31k	Stl	Pts	Avg
2016-17*	33-18	695	21.1 8	31	214 .3	79 22	65	.338	60	74 .811	18	66	8	4 2	.5 6	2	0	26	51		5	19	244	7.4
2017-18	Redshirt																							
Oklahom	а																							
3886	on	gp-gs	min/av	9	тд-тда	я рс	ų	тg-тga	pct	п-па	pct	ОΠ	Qet	τοτ	avg	рт	TO	ast	to	DIK	Sti	pts	avg	
2018	-19	30-30	976/32.	5	179-463	.38	7 5	4-163	.331	172-210	.819	21	115	136	4.5	75	1	42	65	13	42	584	19.5	
TOTA	ΔI	30-30	976/32	5	179-463	38.	7 .	14-163	331	172.210	810	21	115	136	4.5	75	1	12	65	13	12	584	10.5	





52 Rokia Doumbia | Fr. | 5-9 | G | Mali, Africa | Bradenton, Fla. (IMG Academy)

SEASON HIGHS Points NSU 11-9-18 FG Made NSU 11-9-18 NSU 11-9-18 FG Att. 6 3FG Made 1 at Ole Miss 1-6-19* Vanderbilt 1-13-19* 3FG Att. 2 FT Made NSU 11-9-18 FT Att. NSU 11-9-18 Off. Reb. Vanderbilt 1-13-19 Def. Reb. 4 Vanderbilt 1-13-19 Rebounds Vanderbilt 1-13-19 Assists PVAM 12-16-18 **Blocks** PVAM 12-16-18 TTU 12-4-18* Steals 1 **Minutes** 17 NSU 11-9-18

CAREER HIGHS

Points	11	NSU	11-9-18
FG Made	4	NSU	11-9-18
FG Att.	6	NSU	11-9-18
3FG Made	1	at Ole Miss	1-6-19*
3FG Att.	2	Vanderbilt	1-13-19*
FT Made	2	NSU	11-9-18
FT Att.	3	NSU	11-9-18
Off. Reb.	3	Vanderbilt	1-13-19
Def. Reb.	4	Vanderbilt	1-13-19
Rebounds	7	Vanderbilt	1-13-19
Assists	3	PVAM	12-16-18
Blocks	1	PVAM	12-16-18
Steals	1	TTU	12-4-18*
Minutes	17	NSU	11-9-18
*Most Rece	nt		

SEASON | CAREER SUPERLATIVES

Stat	'18-'19	Career
Double Figure Pts	1	1
Double Figure Rebs		
Double-Doubles		
5 + Assists		
5 + Blocks		
5 + Steals		
Led Team in Pts		
Led Team in Reb	1	1
20 + Points		

NOTES

- → Career-best seven rebounds against Vanderbilt.
- → Speaks three languages: French, English, Bambara.
- → Left-handed.
- → Originally from Mali, Africa, and attended high school at IMG Academy in Bradenton, Florida
- → Four-star recruit and was a member of the U16 Mali (Africa) National Team in 2016 and 2017.
- → Was the MVP of the FIBA U16 Africa Championship in 2015.

				Tota	- 1	3-Poin	ters	Free th	rows		Rebou	nds	- 1							
Opponent	Date	gs	min	fg-fga	pct	3fg-fga	pct	ft-fta	pct	off	def	tot	avg	pf	а			stl	pts	avg
NORTHWESTERN STATE			17	4-6	.667	1-2	.500	2-3	.667	0	1	1	1.0	2	0	0	0	1	11	11.0
at UT Arlington	11/14/18		4	0-1	.000	0-0	.000	0-0	.000	0	0	0	0.5	1	0	1	0	1	0	5.5
NO. 22 ARIZONA STATE	11/18/18		7	0-0	.000	0-0	.000	0-0	.000	0	1	1	0.7	2	0	1	0	0	0	3.7
vs Tennessee State	11/23/18		6	0-0	.000	0-0	.000	0-0	.000	0	0	0	0.5	0	1	0	0	0	0	2.8
vs Pittsburgh	11/24/18		dnp	-	-	-	-	-	-	-	-	-	-	-	-	-	-	-	-	-
vs Wisconsin	11/25/18		4	0-0	.000	0-0	.000	0-0	.000	0	1	1	0.6	0	0	1	0	0	0	2.2
ORAL ROBERTS	11/28/18		5	0-0	.000	0-0	.000	1-1	1.000	0	0	0	0.5	2	1	2	0	0	1	2.0
at No. 22/23 Iowa State	12/02/18		dnp	-		-	-	-	-	-		-	-	-	-	-	-	-	-	-
TENNESSEE TECH	12/04/18		9	0-1	.000	0-1	.000	0-0	.000	0	1	1	0.6	2	0	1	1	1	0	1.7
at Abilene Christian	12/08/18		dnp			-	-	-	-	-		-	-	-	-	-	-	-	-	-
PRAIRIE VIEW A&M	12/16/18		13	1-5	.200	0-2	.000	0-0	.000	1	3	4	1.0	1	3	1	1	0	2	1.8
NEBRASKA	12/18/18		dnp	-		-	-	-	-	-		-	-	-	-	-	-	-	-	-
at Tulsa	12/20/18		dnp	-	-	-	-	-	-	-	-	-	-	-	-	-	-	-	-	-
JACKSON STATE	12/30/18		11	2-4	.500	0-1	.000	1-1	1.000	1	0	1	1.0	3	1	3	0	0	5	2.1
#7/6 MISS STATE	01/03/19		6	0-0	.000	0-0	.000	0-0	.000	1	0	1	1.0	1	0	1	0	0	0	1.9
at Ole Miss	01/06/19		8	1-1	1.000	1-1	1.000	0-2	.000	1	1	2	1.1	0	1	2	0	0	3	2.0
at Mizzou	01/10/19		3	0-1	.000	0-0	.000	0-0	.000	0	0	0	1.0	1	0	0	0	0	0	1.8
VANDERBILT	01/13/19		14	0-4	.000	0-2	.000	0-0	.000	3	4	7	1.5	5	0	2	0	0	0	1.7
at Tennessee	01/21/19		2	0-2	.000	0-1	.000	0-0	.000	0	0	0	1.4	0	0	0	0	0	0	1.6
ALABAMA	01/24/19		1	0-0	.000	0-0	.000	0-0	.000	0	0	0	1.3	0	0	0	0	0	0	1.5
at Florida	01/27/19		dnp	-		-	-	-	-	-		-	-	-	-	-	-	-	-	-
GEORGIA	01/31/19		dnp	-	-	-	-	-	-	-	-	-	-	-	-	-	-	-	-	-
#16 SOUTH CAROLINA	02/03/19		dnp	-		-	-	-	-	-	-	-	-	-	-	-	-	-	-	-
at LSU	02/07/19		7	0-1	.000	0-0	.000	0-0	.000	0	1	1	1.3	0	0	4	0	1	0	1.4
AU	02/10/19		0	0-0	.000	0-0	.000	0-0	.000	0	0	0	1.2	0	0	0	0	0	0	1.3
at No. 17 Kentucky	02/17/19		dnp	-	-	-	-	-	-	-	-	-	-	-	-	-	-	-	-	-
at Georgia	2/21/19		dnp			-	-	-	-	-	-	-	-	-	-	-	-	-	-	-
OLE MISS	02/24/19		1	0-1	.000	0-1	.000	0-0	.000	0	0	0	1.1	0	0	0	0	0	0	1.2
MISSOURI	02/28/19		dnp				-	-		-	-		-	-			-	-		-
at No. 19 Texas A&M	03/03/19		1	0-0	.000	0-0	.000	0-0	.000	0	0	0	1.1	1	0	0	0	0	0	1.2
Totals		0	119	8-27	.296	2-11	.182	4-7	.571	7	13	20	1.1	21	7	19	2	4	22	1.2

Games played: 19 Minutes/game: 6.3 Points/game: 1.2 FG Pct: 29.6 3FG Pct: 18.2 FT Pct: 57.1 Rebounds/game: 1.1 Assists/game: 0.4 Turnovers/game: 1.0 Assist/turnover ratio: 0.4 Steals/game: 0.2 Blocks/game: 0.1

CAREER STATISTICS

Season	gp-gs	mirvavgi	тд-тда	рсц	тд-тда	pct	п-па	pct	ΟΠ	QeT	τοτ	avg	рт	TO	ast	το	DIK	SU	ртв	avg
2018-19	19-0	119/6.3	8-27	.296	2-11	.182	4-7	.571	7	13	20	1.1	21	1	7	19	2	4	22	1.2
TOTAL	19-0	119/6.3	8-27	.296	2-11	.182	4-7	.571	7	13	20	1.1	21	1	7	19	2	4	22	1.2

SINGLE-GAME HIGHS [all-time ranking]:



anna Gaulder So | 5-7 | G Ocilla, Georgia



Sr | 5-9 | G Malvern, Arkansas



Alexis Tolefre Jr | 5-8 | G Conway, Arkansas



Malica Monk Sr | 5-5 | G North Little Rock, Arkansas



Kiara Williams Jr | 6-1 | C Little Rock, Arkansas



Grayce Spangler So | 5-11 | G Fayetteville, Arkansas



Jailyn Mason Jr | 5-9 | G Mason, Ohio



Sydney Stout Jr | 6-0 | F Bixby, Oklahoma



Bailey Zimmerman Sr | 6-0 | F St. Vincent, Arkansas



Taylah Thomas So | 6-1 | C Arlington, Texas



Macy Weaver So | 6-3 | C Davis Junction, Illinois



Chelsea Dungee So | 5-11 | G Sapulpa, Oklahoma



Rokia Doumbia Fr | 5-7 | G Bradenton, Florida/Mali, Africa



Mike Neighbors Head Coach Second Season



Todd Schaefer Assistant Coach Second Season



Lacey Goldwire Assistant Coach Second Season



Pauline Love **Assistant Coach** Second Season



Amber Shirey Director of Operations



C'eira Ricketts Director of Student-Athlete Development



Director of Video and Scouting



Natalie Trotter Athletic Trainer



Todd Barbour Strength and Conditioning Coach



Marissa Byler Administrative Assistant



Jalen Powell **Graduate Assistant**



Heather Corral Graduate Assistant

SEC TOURNAMENT HISTORY

Beginning with its inception on Feb. 7, 1980, and through 1986, the tournament was held at campus sites. The tournament was then sent to Albany, Ga., which served as the site for six years from 1987-92. The tournament then moved to Chattanooga, Tenn., where it was held from 1993-2000, with the exception of 1998 when the tournament moved to Columbus, Ga.


Since 2001, the tournament has enjoyed many new sites, including Memphis, Nashville, North Little Rock, Ark., Greenville, S.C and Duluth, Ga.

SEC TOURNAMENT FACT

The SEC was the first conference ever to televise every game of its postseason Women's Basketball Tournament.

SEC TOURNAMENT CHANGES

The 2012-13 season marked the second time in SEC history the Women's Basketball Tournament underwent a format change. The tournament, which had been a four-day event featuring 12 teams since 1992, expanded to 14 teams, adding an extra day of competition. The addition of a day to the tournament will feature two additional contests played on Wednesday. Seeds 11 through 14 will compete in the opening games of the bracket, with the rest of the event continuing on Thursday.



PREVIOUS SEC WOMEN'S BASKETBALL TOURNAMENT SITES:

Fourteen cities have hosted: Albany, Ga. (1987-1992); Athens, Ga. (1984, 1986); Baton Rouge, La. (1981); Chattanooga, Tenn. (1993-1997, 1999-2000); Columbus, Ga. (1998); Duluth, Ga. (2007, 2010, 2013, 2014); Greenville, S.C. (2005, 2017); Jacksonville, Fla. (2016); Knoxville, Tenn. (1980, 1983); Lexington, Ky. (1982); Oxford, Miss. (1985); Memphis, Tenn. (2001); Nashville, Tenn. (2002, 2004, 2008, 2011, 2012, 2018); and North Little Rock, Ark. (2003, 2006, 2009, 2015).

SEC TOURNAMENT RESULTS

1992 (Albany, Ga.) 11 Seed

First round I. Kentucky, 79-63

1993 (Chattanooga, Tenn.) 10 Seed

First round I. Georgia, 84-73

1994 (Chattanooga, Tenn.) 9 Seed

First round I. Georgia, 84-62

1995 (Chattanooga, Tenn.) 5 Seed

First round d. South Carolina, 80-70 Second round l. #16 Alabama, 86-72

1996 (Chattanooga, Tenn.) 10 Seed

First round 1. Ole Miss. 76-73

1997 (Chattanooga, Tenn.) 7 Seed

First round d. Kentucky, 71-60 Second round l. #7 Alabama, 85-63

1998 (Columbus, Ga.) 7 Seed

First round d. Auburn, 59-43 Second round l. #10 Florida, 63-49

1999 (Chattanooga, Tenn.) 11 Seed

First round I. Mississippi State, 79-70

2000 (Chattanooga, Tenn.) 10 Seed

First round I. Florida, 96-86

2001 (Memphis, Tenn.) 7 Seed

First round d. Mississippi State, 94-76 Second round d. #10 Florida, 78-69 Semifinals l. #6 Georgia, 63-44 2002 (Nashville, Tenn.) 7 Seed

First round d. Ole Miss, 78-68
Second round d. #12 South Carolina,79-61
Semifinals l. #6 Vanderbilt, 81-78

2003 (Little Rock, Ark.) 7 Seed

First round d. Alabama, 53-48 Second round l. #6 LSU 78-72

2004 (Nashville, Tenn.) 9 Seed

First round I. Mississippi State, 79-74

2005 (Greenville, S.C.) 11 Seed

First round d. Mississippi State, 80-73 Second round l. #20 Vanderbilt, 79-60

2006 (Little Rock, Ark.) 9 Seed

First round I. Ole Miss, 94-64

2007 (Duluth, Ga.) 10 Seed

First round I. Kentucky, 72-57

2008 (Nashville, Tenn.) 11 Seed

First round I. Auburn, 73-51

2009 (Little Rock, Ark.) 8 Seed

First round I. Ole Miss, 65-60

2010 (Duluth, Ga.) 12 Seed

First round I. Vanderbilt, 65-64 OT

2011 (Nashville, Tenn.) 9 Seed

First round I. Florida, 68-59

2012 (Nashville, Tenn.) 5 SeedFirst round d. Ole Miss, 67-4

First round d. Ole Miss, 67-47 Second round l. LSU, 41-40 2013 (Duluth, Ga.) 8 Seed

First round bye Second round I. Florida, 64-59 OT

2014 (Duluth, Ga.) 11 Seed

First round I. Ole Miss, 62-63

2015 (Little Rock, Ark.) 9 Seed First round bye

Second round d. Ole Miss, 72-61
Semifinals I. #3 South Carolina, 36-58

2016 (Jacksonville, Fla.) 10 Seed

First round bye

Second round I. Tennessee, 68-51

2017 (Jacksonville, Fla.) 10 Seed

First round I. Florida, 71-61

2018 (Nashville, Tenn.) 13 Seed

First round d. Vanderbilt, 88-76

Second round I. #15 Texas A&M, 82-52

MISCELLANEOUS

Ole Miss 3-4 Florida 1-5 Mississippi State 2-2 South Carolina 2-1 Vanderbilt 1-3 Alahama 1-2 Kentucky 1-2 Georgia 0-3 Auburn 1-1 LSU 0-2 0-1 Tennessee 0-1 Texas A&M Missouri 0-0 Total 12-27

SEC TOURNAMENT RECORDS

INDIVIDUAL

Points: 40, Shameka Christon (vs. Vandy, 3/2/02) Points by Opponent: 44, LaToya Thomas, MSU (3/1/01) Field Goals: 16, Shameka Christon (vs. Vandy, 3/2/02)

Field Goal Att.: 23, Shameka Christon (vs. LSU, 3/7/03 & vs. Vandy, 3/2/02)

Field Goal Pct.: .696, (16-23) Shameka Christon (vs. Vandy, 3/2/02)

Three-Point Goals: 6, Lyndsay Harris (vs. Florida, 3/3/11)
Three-Point Att.: 13, Kimberly Wilson (vs. Georgia, 3/4/94)
Three-Point Pct.: .750 (3-4), Lyndsay Harris (Ole Miss, 3/1/12)

Free Throws: 10, Christy Smith (vs. Alabama, 3/4/95) Free Throw Att.: 10, Dana Cherry (vs. Alabama, 3/6/03);

Christy Smith (vs. Alabama, 3/4/95)

Free Throw Pct (min 10 att).: 1.000 (10-10), Christy Smith (vs. AL, 3/4/95)

Rebounds: 12, Kristin Moore (vs. MSU, 3/4/04); Celia Anderson (MSU, 3/1/01); Karen Jones (UK, 2/28/97); Ashley Daniels (vs. LSU 3/2/12); Melissa Wolff (UT, 3/3/16) Rebounds by Opponent: 19, Jennifer Humphrey, Ky. (3/1/07)

Assists: 12, Amy Wright (vs. Miss. State, 3/1/01) Blocked Shots: 4, Lauren Ervin (vs. Kentucky, 3/1/07) Turnovers: 7, Brittney Vaughn (vs. Kentucky, 3/1/07) Steals: 6, Shea Henderson (vs. Georgia, 3/4/94);

C'eira Ricketts (vs. Florida, 3/3/11)

Minutes Played: 45 Charity Ford (vs. Vandy, 3/4/10-0T) 40, Christy Smith (vs. USC, 3/3/95 and vs. Bama, 3/4/95); Dominique Washington (vs Kentucky, 3/1/07); Calli Berna (vs. Florida, 3/7/13); Calli Berna (vs. Ole Miss, 3/5/14); Calli Berna (vs. #3/3 South Carolina, 3-6-15); Calli Berna (vs. Ole Miss, 3-5-15); Kelsey Brooks (vs. #3/3 South Carolina,

3-6-15); Jailyn Mason (Vanderbilt, 2-28-18)

TEAM

Points

Game, High: 94 vs. Miss State, 3/1/01

Game, Low: 36, vs. #3/3 South Carolina, 3/6/15

Opponent High: 96 by Florida, 3/2/00

Half, High: (2nd) 52 vs. VU, 3/2/02; vs. MSU, 3/1/01

(1st) 48 vs. Florida, 3/2/00

Half, Low: 13 (1st) vs. Georgia, 3/3/01

Field Goals

High: 39 vs. Miss. State, 3/1/01

Low: 11, vs. #3/3 South Carolina, 3/6/15

Field Goal Attempts

High: 81 vs No. 15 Texas A&M, 3-1-18

81 vs. Ole Miss, 3/2/06

Low: 41, vs. #3/3 South Carolina, 3/6/15

Field Goal Percentage

High: .509 vs. Miss. State, 3/6/05

Low: .13 (11-57), vs. #3/3 South Carolina, 3/6/15 Opponent, High: .750 by Georgia, 3/5/93

Opponent, Low: .308 by Auburn, 2/27/98

Three-Point Goals

High: 12 vs. Vanderbilt, 3/1/18 Low: 1 vs. Florida, 2/28/98

Three-Point Attempts

High: 33 vs. Vanderbilt, 3/1/18

Low: 8 vs. Kentucky, 3/1/07; LSU, 3/7/03

Three-Point Percentage

High: .500 (9-18), vs. Ole Miss, 3/2/12

Low: .070 vs. Florida, 2/27/98

Opponent, High: .750 by Georgia, 3/5/93 Opponent, Low: .100 (1-10), Ole Miss, 3/5/14

Free Throws

High: 29 vs. USC, 3/3/95 Low: 3 vs. Florida, 3/7/13 Free Throw Attempts

High: 35 vs. Ole Miss, 3/5/\^5

Low: 6 vs. Kentucky, 3/1/07; vs. Florida, 3/7/13

Free Throw Percentage

High: .889 vs. Miss. State, 3/1/01

Low: .556 vs. Kentucky, 3/6/92; Ole Miss, 3/5/14)

Opponent, High: 1.000 by USC, 3/3/95

Opponent, Low: .471 by Ole Miss (8-17), 3/5/15

Rebounds

Rebounds, High: 49 vs. Ole Miss, 3/2/06 Rebounds, Low: 20 vs. Auburn, 3/6/08 Offensive, High: 18 vs. Ole Miss, 3/2/06 Offensive, Low: 6 vs. Florida, 3/7/13 Defensive, High: 31, Ole Miss, 3/2/06) Defensive, Low: 12 vs. Florida, 3/2/00 Opponent, High: 63, No. 15 Texas A&M, 3/1/18 Opponent, Low: 26, by Miss. State, 3/4/04

Assists

High: 25 vs. Vanderbilt, 2/28/18

Low: 5, vs. LSU, 3/2/12

Blocked Shots

High: 8 vs. Kentucky, 3/1/07

Low: 0 vs. Florida, 3/2/00; vs. LSU, 3/2/12

Steals

High: 13 vs. Kentucky, 3/6/92 Low: 3 vs. Ole Miss, 3/1/96; UT, 3/3/16

Turnovers

High: 22 vs. Miss. State, 3/4/04 Low: 4 vs. Vanderbilt, 3/2/02

Personal Fouls

High: 27 vs. Kentucky, 3/6/92 Low: 11 vs. USC, 3/3/95 Northwestern State 53 ● 0-1





Official Basketball Box Score – Game Totals – Final Statistics Northwestern State vs AR 11/09/18 10:30am at Fayetteville, AR Bud Walton Arena



			Total	3-Ptr		Reb	ooun	ıds							
##	Player		FG-FGA	FG-FGA	FT-FTA	Off	Def	Tot	PF	TP	Α	то	Blk	Stl	Min
15	JOHNSON, JASMYN	f	2-6	2-6	0-0	3	2	5	4	6	3	1	0	5	25
22	GILLIAM, LIBBA	f	6-14	1-5	0-0	1	3	4	0	13	3	3	0	0	27
23	SCOTT, JOCELYN	f	0-6	0-0	1-2	7	5	12	2	1	0	3	0	2	20
00	GRANT, NAUTICA	g	5-8	3-5	1-2	0	2	2	3	14	2	2	0	0	33
05	THOMAS, SAMI	g	2-7	1-2	2-2	0	2	2	3	7	3	1	0	1	22
03	FREEMAN, JADA		1-6	0-2	0-0	0	2	2	2	2	2	5	1	1	24
04	SAVAGE, LACEE		0-2	0-0	2-2	1	0	1	0	2	0	2	0	0	6
13	MILLER, VICTORIA		0-1	0-0	0-0	0	0	0	2	0	1	0	0	0	7
20	BARNES, LEAH		1-1	0-0	0-0	0	0	0	3	2	0	2	0	0	9
24	BONNER, KIRA		2-4	1-1	0-0	1	1	2	4	5	0	2	0	1	10
32	NERO, RAVON		0-2	0-0	1-4	0	0	0	4	1	0	8	0	0	17
	Team					1	3	4				1			
	Totals		19-57	8-21	7-12	14	20	34	27	53	14	30	1	10	200
1st			30.0%	3rd: 3-16		4th:			1.2%	Gam	e: 19-		33.3%		Deadball
	3FG %: 2-4 50.0%	2-5	40.0%	1-5	20.0%		3-7		2.9%		8-3		38.1%	R	ebounds

Λ	0	as	2 -	1	_^

			Total	3-Ptr		Reb	oun	ds .							
##	Player		FG-FGA	FG-FGA	FT-FTA	Off	Def	Tot	PF	TP	Α	TO	Blk	Stl	Min
10	WILLIAMS, Kiara	С	5-7	0-0	0-0	5	4	9	1	10	1	2	1	1	19
01	NORTHCROSS-BAKER,	g	0-0	0-0	0-0	1	0	1	2	0	2	1	0	1	16
02	TOLEFREE, Alexis	g	5-11	5-10	4-6	0	3	3	0	19	0	3	0	2	21
03	MONK, Malica	g	4-5	2-3	2-4	0	0	0	2	12	4	3	0	1	22
33	DUNGEE, Chelsea	g	4-8	2-3	1-3	1	2	3	2	11	3	1	0	0	22
00	GAULDEN, A'Tyanna		6-7	0-0	4-7	0	2	2	0	16	3	4	0	2	17
13	SPANGLER, Grayce		0-1	0-1	0-0	0	0	0	2	0	0	0	0	0	5
14	MASON, Jailyn		1-3	0-1	2-2	0	4	4	2	4	4	2	1	0	19
20	STOUT, Sydney		0-0	0-0	0-0	0	0	0	1	0	0	0	0	0	4
22	ZIMMERMAN, Bailey		1-4	1-3	1-2	0	4	4	0	4	1	0	1	0	17
24	THOMAS, Taylah		4-7	0-0	3-6	5	4	9	0	11	0	0	0	3	17
30	WEAVER, Macy		0-0	0-0	0-0	0	0	0	1	0	0	0	0	0	4
52	DOUMBIA, Rokia		4-6	1-2	2-3	0	1	1	2	11	0	0	0	1	17
	Team					0	2	2							
	Totals		34-59	11-23	19-33	12	26	38	15	98	18	16	3	11	200
1 ct	- FG %: 11-19 57.9% 2nd: 9	-13	69.2%	3rd: 6-13	46.2%	4th:	8-1-	4 5	7.1%	Game	e: 34-	59	57.6%		Deadball
150		4-6	66.7%	1-5	20.0%	-FUII.	3-6		0.0%	Gaille	11-		17.8%		ebounds

Officials: Scott Yarbrough, Jennifer Rezac, Meadow Overstreet Technical fouls: Northwestern State-None. AR-None. Attendance: 5497 Elementary Day Scanned Tickets: 4,889

Score by periods	1st	2nd	3rd	4th	Total
Northwestern State	14	13	9	17	53
AD	20	20	20	22	00



Official Basketball Box Score – Game Totals – Final Statistics AR vs UT Arlington 11/14/18 7:00 pm at



AR 66 • 2-0

			Total	3-Ptr		Reb	oun	ds .							
##	Player		FG-FGA	FG-FGA	FT-FTA	Off	Def	Tot	PF	TP	Α	то	Blk	Stl	Min
10	WILLIAMS, Kiara	f	2-4	0-0	0-1	2	4	6	3	4	0	2	1	0	18
02	TOLEFREE, Alexis	g	6-19	3-9	3-3	1	3	4	0	18	0	1	1	3	36
03	MONK, Malica	g	7-15	0-2	4-8	3	5	8	4	18	3	4	0	2	29
14	MASON, Jailyn	g	0-2	0-0	0-0	0	1	1	2	0	2	1	0	3	23
33	DUNGEE, Chelsea	g	6-9	2-2	2-2	1	2	3	5	16	1	4	1	0	26
00	GAULDEN, A'Tyanna		1-3	0-0	0-0	0	3	3	1	2	1	3	0	0	11
01	NORTHCROSS-BAKER,		1-5	0-2	0-0	0	3	3	1	2	1	0	0	0	10
22	ZIMMERMAN, Bailey		2-3	0-1	0-2	3	2	5	2	4	0	1	1	0	21
24	THOMAS, Taylah		1-2	0-0	0-2	2	7	9	1	2	0	2	0	1	22
52	DOUMBIA, Rokia		0-1	0-0	0-0	0	0	0	1	0	0	1	0	1	4
	Team					0	0	0							
	Totals		26-63	5-16	9-18	12	30	42	20	66	8	19	4	10	200
1st		-14 2-5 5-8	50.0% 40.0% 62.5%	3rd: 6-19 1-4 4-8	31.6% 25.0% 50.0%	4th:	6-17 1-4 0-2	2	5.3% 5.0% 0.0%	Game:	26- 5- 9-	16	41.3% 31.3% 50.0%	R	Deadball ebounds 6,6
HIT	Arlington 65 • 1-1														

UT Arlington 65 ● 1-1

	_		Total	3-Ptr		Pol	ooun	de							
##	Player			FG-FGA	ET-ETA			Tot	PF	TP	٨	то	Blk	CHI	Min
33	Kelsey Johnson	f	0-1	0-0	0-0	0	0	0	0	0	0	0	0	0	6
00	Cierra Johnson	g	9-18	0-2	4-4	5	4	9	3	22	3	4	0	2	35
01	Laurynn McGowen	g	1-4	0-0	0-0	0	0	0	3	2	2	4	0	0	18
02	Lauren Billie	g	7-13	5-7	2-3	2	3	5	3	21	0	0	0	3	31
12	Brooke Alexander	g	0-1	0-0	0-0	0	0	0	2	0	0	1	0	0	10
03	Misty Dossey		1-2	0-0	0-0	0	1	1	2	2	0	0	0	0	3
13	Daiane Machado		2-3	0-0	0-1	1	2	3	0	4	1	0	0	0	9
20	Claire Chastain		0-3	0-1	0-0	1	2	3	0	0	2	1	0	0	12
21	Terryn Milton		0-7	0-0	2-2	3	3	6	0	2	2	2	0	1	28
24	Aysia Evans		2-9	1-3	0-0	0	2	2	3	5	2	1	0	2	18
41	Katie Ferrell		3-11	1-2	0-2	0	10	10	3	7	6	2	4	4	28
	Team					0	0	0							
	Totals		25-72	7-15	8-12	12	27	39	19	65	18	15	4	12	198
1 ct	- FG %: 7-19 36.8% 2nd:	6.10	33.3%	3rd: 8-21	38.1%	4th:	4-1-		3.6%	Came	: 25-	72	34.7%		Deadb
150	3FG %: 2-6 33.3%	1-3	33.3%	2-2	100.0%	401.	2-4		0.0%	Gairie	7-		46.7%		ebour
	FT %: 0-0 0.0%	2-2	100.0%	5-6	83.3%		1-4	25	5.0%		8-	12	56.7%		3,1

Officials:
Technical fouls: AR-DUNGEE, Chelsea. UT Arlington-None.
Attendance: 1081
2018-19 Women's Basketball. Round: 0. Arkansas vs UT Arlington. Played at .

Score by periods	1st	2nd	3rd	4th	Total
AR	15	21	17	13	66
UT Arlington	16	15	23	11	65

Official Basketball Box Score -- Game Totals -- Final Statistics No. 22 Arizona State vs AR 11/18/18 7 p.m. at Fayetteville, Ark. (Bud Walton Arena)

No. 22 Arizona State 88 • 2-1

		Total	3-Ptr		Rel	ooun	ds							
##	Player	FG-FGA	FG-FGA	FT-FTA	Off	Def	Tot	PF	TP	Α	TO	Blk	Stl	Min
42	IBIS, KIANNA	9-14	0-1	2-2	2	3	5	2	20	1	4	1	1	27
33	JOHNSON-CHAPMAN, C	3-5	0-0	0-0	3	4	7	4	6	1	0	0	1	16
01	RICHARDSON, REILI	1-4	0-2	5-8	0	3	3	1	7	5	1	0	2	28
11	RYAN, ROBBI	3-6	2-2	5-6	2	1	3	2	13	1	2	0	0	20
22	EKMARK, COURTNEY	0-5	0-4	0-0	1	2	3	3	0	2	1	0	0	24
00	HANSON, TAYA	2-7	1-3	0-0	1	2	3	0	5	1	0	0	0	17
04	RUSSELL, KIARA	0-1	0-0	1-2	0	0	0	2	1	1	0	0	0	2
05	LOERA, JAMIE	2-4	2-3	2-2	1	1	2	0	8	0	1	0	0	14
21	ELENGA, SOPHIA	5-7	0-0	1-2	4	8	12	2	11	0	4	1	1	25
23	MBULITO, IRIS	4-6	0-1	5-11	1	2	3	4	13	4	3	0	1	16
32	VAN HYFTE, JAYDE	1-2	0-0	0-0	0	0	0	1	2	0	0	0	0	8
52	RUDEN, JAMIE	1-2	0-0	0-0	0	0	0	0	2	0	0	0	0	3
	Team				0	2	2				1			
	Totals	31-63	5-16	21-33	15	28	43	21	88	16	17	2	6	200
1st	- FG %: 11-19 57.9% 2nd: 5-19		3rd: 11-1		4th:			4.4%	Gam	e: 31-		49.2%		Deadball
	3FG %: 2-5 40.0% 2-5 FT %: 5-9 55.6% 5-6	40.0%	0-1 1-2	0.0%		1-5		2.5%		5-: 21-		31.3% 63.6%	R	ebounds

AR 85 • 2-1

			Total	3-Ptr		Rel	ooun	ds							
##	Player		FG-FGA	FG-FGA	FT-FTA	Off	Def	Tot	PF	TP	Α	TO	Blk	Stl	Min
10	WILLIAMS, Kiara	С	4-6	0-0	0-0	4	5	9	1	8	2	1	0	3	25
02	TOLEFREE, Alexis	g	8-20	3-9	3-4	0	3	3	4	22	2	4	0	1	33
03	MONK, Malica	g	5-14	0-1	3-8	0	4	4	4	13	1	1	0	0	27
14	MASON, Jailyn	g	5-6	1-1	0-0	1	3	4	4	11	3	0	0	1	31
33	DUNGEE, Chelsea	g	7-13	2-6	4-4	1	5	6	4	20	1	1	0	0	24
00	GAULDEN, A'Tyanna		2-5	0-0	5-6	0	0	0	0	9	0	1	0	1	13
01	NORTHCROSS-BAKER,		0-1	0-1	0-0	0	0	0	2	0	0	1	0	0	4
22	ZIMMERMAN, Bailey		1-2	0-1	0-0	0	1	1	1	2	0	1	0	0	21
24	THOMAS, Taylah		0-0	0-0	0-0	0	2	2	0	0	0	1	0	0	15
52	DOUMBIA, Rokia		0-0	0-0	0-0	0	1	1	2	0	0	1	0	0	7
	Team					4	1	5				1			
	Totals		32-67	6-19	15-22	10	25	35	22	85	9	13	0	6	200
1.00	- FG %: 8-16 50.0% 2nd: 7	-16	43.8%	3rd: 8-16	50.0%	4th:	9-1	9 4	7.4%	Game	32-	67	47.8%		eadball
100	3FG %: 2-7 28.6%	0-1	0.0%	2-6	33.3%	7011	2-5	41	0.0%	Game	6-3	19	31.6%		ebounds
	FT %: 7-9 77.8%	3-4	75.0%	2-3	66.7%		3-6	51	0.0%		15-	22	58.2%		3,1
															-/-

Officials: Mark Zentz, Maj Forsberg, Roy Gulbeyan Technical fouls: No. 22 Arizona State-None. AR-None. Attendance: 1519 Total Scanned Tickets: 1,189

Score by periods	1st	2nd	3rd	4th	Total
No. 22 Arizona State	29	17	23	19	88
AR	25	17	20	23	85



Official Basketball Box Score - Game Totals - Final Statistics AR vs Tennessee State 11/23/18 7:30 p.m. at Municipal Auditorium, Nashville, Tenn.



AR 79 • 3-1

			Total	3-Ptr		Ret	oour	ds .							
##	Player		FG-FGA	FG-FGA	FT-FTA	Off	Def	Tot	PF	TP	Α	TO	Blk	Stl	Min
10	WILLIAMS, Kiara	f	2-4	0-0	2-2	3	8	11	3	6	2	1	1	2	20
02	TOLEFREE, Alexis	g	4-12	3-8	3-4	1	2	3	2	14	2	3	0	1	27
03	MONK, Malica	g	4-9	1-3	4-7	1	1	2	4	13	4	3	0	3	21
14	MASON, Jailyn	g	1-9	0-3	2-2	1	1	2	1	4	2	4	2	1	22
33	DUNGEE, Chelsea	g	5-9	0-0	6-9	1	5	6	2	16	0	2	0	2	30
00	GAULDEN, A'Tyanna		3-9	0-0	3-4	0	2	2	3	9	3	0	0	1	19
01	NORTHCROSS-BAKER, Ra		1-2	1-2	1-2	0	0	0	0	4	1	0	0	2	9
20	STOUT, Sydney		0-0	0-0	0-0	0	0	0	0	0	0	0	0	0	1
22	ZIMMERMAN, Bailey		3-5	2-4	4-6	2	2	4	3	12	1	0	3	0	25
24	THOMAS, Taylah		0-3	0-0	1-2	0	3	3	1	1	0	1	1	0	10
30	WEAVER, Macy		0-0	0-0	0-0	3	2	5	2	0	0	0	1	0	10
52	DOUMBIA, Rokia		0-0	0-0	0-0	0	0	0	0	0	1	0	0	0	6
_	Team					2	1	3							
	Totals		23-62	7-20	26-38	14	27	41	21	79	16	14	8	12	200
1st	t - FG %: 8-19	12	25.0% 25.0% 50.0%	3rd: 4-15 1-3 6-7	26.7% 33.3% 85.7%	4th:	7-1 1-1 12-1	10	8.3% 0.0% 5.7%	Game	23- 7-2 26-	20	37.1% 35.0% 58.4%		Deadball ebounds 6

Tennessee State 55 ● 0-5

		Total 3-Ptr Rebounds													
##	Player		FG-FGA	FG-FGA	FT-FTA	Off	Def	Tot	PF	TP	Α	TO	Blk	Stl	Min
03	WRIGHTSELL, Jaden	f	2-6	0-0	0-2	3	4	7	5	4	1	1	0	0	25
22	WOOTEN,Tia	f	4-14	0-0	1-2	4	3	7	3	9	2	2	1	0	33
00	ROBERTS, Taylor	g	8-18	2-5	5-6	1	6	7	3	23	1	7	0	4	36
10	ELLIOT,Lauren	g	1-9	0-4	3-4	1	6	7	2	5	0	4	0	1	31
24	SIMS,Asia	g	0-3	0-1	2-2	3	6	9	3	2	3	2	0	1	20
01	YOUNG,Jazmine		0-3	0-1	0-0	2	0	2	1	0	0	2	0	0	3
02	WRISTER, Andreana		0-3	0-3	0-0	1	0	1	0	0	1	2	1	0	9
04	BANNER,Terrysha		2-5	2-3	4-4	0	1	1	2	10	0	1	0	0	19
11	PIZZO,Isabella		0-0	0-0	0-0	0	0	0	0	0	0	0	0	0	0+
14	PRIMAS, Ashley		0-0	0-0	0-0	1	0	1	2	0	0	0	0	1	4
20	OUTLOW,Cebria		0-1	0-0	2-6	5	4	9	5	2	3	1	1	1	15
31	BURNETT, Annaliese		0-1	0-0	0-0	0	0	0	1	0	0	0	0	0	2
32	BRONER, Jasmine		0-0	0-0	0-0	0	0	0	0	0	0	0	0	0	3
	Team					1	1	2				1			
	Totals		17-63	4-17	17-26	22	31	53	27	55	11	23	3	8	200
1st	3FG %: 1-4 25.0%	5-15 3-5 9-12	33.3% 60.0% 75.0%	3rd: 6-18 0-4 2-6	33.3% 0.0% 33.3%	4th:	2-14 0-4 3-4		4.3% 0.0% 5.0%	Game	2: 17- 4-1 17-	17	27.0% 23.5% 55.4%		Deadball ebounds 6

Officials: D'Lynn Schertz, Erika Herriman-Camarota, Royce Blevins Technical fouls: AR-None. Tennessee State-None. Attendance:

Score by periods	1st	2nd	3rd	4th	Total
AR	22	15	15	27	79
Tennessee State	12	22	14	7	55

Official Basketball Box Score – Game Totals – Final Statistics Pittsburgh vs Arkansas 11/24/18 7:30 p.m. at Municipal Auditorium, Nashville, Tenn.

Pittsburgh 61 • 3-4

			Total	3-Ptr		Ret	oun	ds							
##	Player		FG-FGA	FG-FGA	FT-FTA	Off	Def	Tot	PF	TP	A	TO	Blk	Stl	Min
01	Danielle Garven	f	4-9	0-0	4-4	1	3	4	3	12	4	6	0	0	30
11	Cara Judkins	с	4-5	0-0	0-2	2	5	7	1	8	1	2	1	0	20
03	Jasmine Whitney	g	3-6	0-2	0-0	0	7	7	4	6	5	4	1	1	36
04	Cassidy Walsh	g	1-6	0-1	4-4	1	3	4	2	6	1	2	1	0	32
13	Kyla Nelson	g	1-6	1-3	0-2	0	2	2	2	3	1	1	0	0	29
00	Jahsyni Knight		3-6	0-0	0-0	0	2	2	0	6	1	0	0	2	13
10	Ismini Prapa		0-0	0-0	0-0	0	0	0	0	0	0	2	0	0	1
14	Kauai Bradley		2-5	1-3	0-0	1	3	4	4	5	1	4	0	0	16
22	Jaala Henry		0-0	0-0	0-0	0	1	1	1	0	0	1	0	0	1
32	Kalista Walters		7-9	0-0	1-2	3	4	7	1	15	3	0	1	1	22
	Team					2	8	10							
	Totals		25-52	2-9	9-14	10	38	48	18	61	17	22	4	4	200
1st	- FG %: 7-16 43.8% 3FG %: 1-2 50.0% FT %: 2-2 100.0%	2nd: 4-12 0-3 0-0	33.3% 0.0% 0.0%	3rd: 9-14 1-3 2-2	64.3% 33.3% 100.0%	4th:	5-10 0-1 5-10		0.0% 0.0% 0.0%	Game	25- 2- 9-:	9	48.1% 22.2% 54.3%		Deadball ebounds 3

Arkansas 54 • 3-2

			Total	3-Ptr		Rel	ooun	ids .							
##	Player		FG-FGA	FG-FGA	FT-FTA	Off	Def	Tot	PF	TP	Α	TO	Blk	Stl	Min
10	WILLIAMS, Kiara	f	2-4	0-0	1-3	2	2	4	1	5	0	0	0	0	21
02	TOLEFREE, Alexis	g	4-23	3-16	1-2	2	4	6	3	12	5	2	0	4	32
03	MONK, Malica	g	2-12	0-4	1-2	2	1	3	3	5	2	1	0	2	31
14	MASON, Jailyn	g	2-5	1-3	0-0	0	1	1	1	5	1	1	0	1	21
33	DUNGEE, Chelsea	g	2-13	1-6	5-6	0	1	1	1	10	0	1	2	1	34
00	GAULDEN, A'Tyanna		1-6	0-1	0-0	1	1	2	0	2	3	0	0	1	11
01	NORTHCROSS-BAKER,		0-0	0-0	0-0	0	0	0	1	0	0	0	0	0	3
22	ZIMMERMAN, Bailey		4-8	2-5	1-2	7	4	11	2	11	0	2	1	1	28
24	THOMAS, Taylah		2-3	0-0	0-2	3	5	8	2	4	0	1	0	0	19
	Team					4	0	4							
	Totals		19-74	7-35	9-17	21	19	40	14	54	11	8	3	10	200
1st	3FG %: 2-8 25.0% 0	16 -5 -3	25.0% 0.0% 0.0%	3rd: 6-17 3-9 5-6	35.3% 33.3% 83.3%	4th:	5-2: 2-1: 4-8	3 1	1.7% 5.4% 0.0%	Game	7-3 9-1	15	25.7% 20.0% 52.9%		Deadball ebounds 4

Officials: Troy Winders, Meadow Overstreet, Erika Herriman-Camarota Technical fouls: Pittsburgh-None. Arkansas-None. Attendance:

Score by periods	1st	2nd	3rd	4th	Total
Pittsburgh	17	8	21	15	61
Arkansas	10	8	20	16	54

Last FG - UP 4th-01:42, AR 4th-00:21. Largest lead - UP by 15 3rd-07:06, AR by 2 1st-09:40. UP led for 36:21. AR led for 00:20. Game was tied for 03:00.

	In	Off	2nd	Fast	
Points	Paint	T/O	Chance	Break	Bench
UP	42	4	10	2	26
AR	22	19	10	10	17

Score tied - 2 times. Lead changed - 1 time.



Official Basketball Box Score -- Game Totals -- Final Statistics **AR vs Wisconsin**11/25/18 7:30 p.m. at Nashville, TN (Municipal Auditorium)



AR 69 • 4-2

			Total	3-Ptr		Reb	our	ds							
**	Player		FG-FGA	FG-FGA	FT-FTA	Off	Def	Tot	PF	TP	Α	то	Blk	Stl	Min
10	WILLIAMS, Kiara	f	5-10	0-0	3-5	6	2	8	4	13	0	1	0	3	23
02	TOLEFREE, Alexis	g	2-9	1-6	0-0	2	0	2	0	5	1	1	0	0	17
03	MONK, Malica	g	5-11	0-0	3-8	0	1	1	1	13	3	0	0	1	27
14	MASON, Jailyn	g	5-14	1-4	1-2	3	4	7	3	12	1	1	0	2	36
33	DUNGEE, Chelsea	g	5-11	3-5	7-10	1	4	5	3	20	1	4	0	3	34
00	GAULDEN, A'Tyanna		0-3	0-0	1-2	0	0	0	1	1	4	1	0	1	17
22	ZIMMERMAN, Bailey		1-5	0-4	1-1	2	2	4	2	3	1	0	0	0	25
24	THOMAS, Taylah		1-2	0-0	0-0	3	9	12	3	2	0	0	0	1	17
52	DOUMBIA, Rokia		0-0	0-0	0-0	0	1	1	0	0	0	1	0	0	4
	Team					1	3	4				1			
	Totals		24-65	5-19	16-28	18	26	44	17	69	11	10	0	11	200
1st		5-12	41.7%	3rd: 5-20		4th:			2.9%	Gami	e: 24-		36.9%	-	Deadball
	3FG %: 2-6 33.3%	0-2	0.0%	2-8	25.0%		1-3		3.3%		5-		26.3%	P	ebounds

Wisconsin 68 • 6-1

					Total	3-Ptr		Rel	bour	ıds į							
##	Player				FG-FGA	FG-FGA	FT-FTA	Off	Def	Tot	PF	TP	Α	TO	Blk	Stl	Min
11	Howard,M	arsha		f	3-4	0-0	4-8	3	5	8	4	10	0	2	2	1	27
34	Lewis,Ima	ni		f	5-8	0-0	3-5	4	8	12	3	13	2	1	0	0	31
02	Karlis, Kell	у		g	0-3	0-3	0-0	1	0	1	2	0	1	1	1	0	15
10	Van Leeuv		a	g	5-14	2-6	0-0	2	6	8	3	12	12	5	0	0	33
44	Luehring,	Alex		g	3-10	3-10	0-0	0	3	3	1	9	4	2	1	0	34
03	Gilreath,S	uzanne			2-6	2-6	0-0	0	1	1	2	6	0	0	0	0	5
14	Laszewski	,Abby			4-6	0-0	0-0	2	1	3	2	8	0	2	1	0	21
20	Bragg,Dia	mond			1-2	0-0	0-0	0	1	1	1	2	1	2	0	0	8
23	Hale,Jasm	ine			4-10	0-3	0-0	1	2	3	4	8	1	1	1	0	26
	Team							1	2	3							
	Totals				27-63	7-28	7-13	14	29	43	22	68	21	16	6	1	200
1st	- FG %: 7-18		nd: 6-1		40.0%	3rd: 8-17	47.1%	4th			5.2%	Gam			42.9%		Deadball
	3FG %: 1-9 FT %: 2-4	11.1% 50.0%	3-1 1-4		37.5% 25.0%	1-4 2-2	25.0% 100.0%		2-7		3.6% 5.7%		7- 7-		25.0% 53.8%		ebounds 2

Officials: Felicia Grinter, Troy Winders, Neonta Williams Technical fouls: AR-None. Wisconsin-None. Attendance:

Score by periods	1st	2nd	3rd	4th	Total
AR	20	11	15	23	69
Wisconsin	17	16	19	16	68

Last FG - AR 4th-00:11, WIS 4th-01:04. Largest lead - AR by 7 1st-04:45, WIS by 15 3rd-04:12. AR led for 10:54. WIS led for 25:21. Game was tied for 03:06.

Score tied - 4 times. Lead changed - 6 times.

Official Basketball Box Score -- Game Totals -- Final Statistics Oral Roberts vs AR 11/28/18 7 p.m. at Fayetteville, Ark. (Bud Walton Arena)

Oral Roberts 61 • 3-4

		Total	3-PU		Reb	oun	us							
##	Player	FG-FGA	FG-FGA	FT-FTA	Off [Def	Tot	PF	TP	Α	TO	Blk	Stl	Min
21	Torrey, Rylie	0-6	0-5	0-0	0	1	1	4	0	0	5	1	0	26
24	Brotons, Montserrat	6-13	0-0	4-8	1	6	7	3	16	1	2	0	0	27
03	Kirkhart, Katie	1-6	0-0	0-0	1	2	3	2	2	1	3	0	1	22
10	Mayberry, Maya	3-12	1-5	0-0	0	3	3	5	7	2	3	0	2	30
23	Beatty, Lakota	2-5	1-1	0-0	1	6	7	0	5	1	1	0	1	33
13	Skalnik, Rachel	0-1	0-1	0-0	1	0	1	4	0	0	1	0	1	8
20	Schumacher, Regan	0-1	0-0	0-0	0	2	2	1	0	0	1	0	1	9
32	Garvie, Sarah	3-5	2-4	0-0	0	2	2	1	8	2	0	0	1	20
33	Lippe, KeniJo	6-12	1-2	10-10	4	5	9	3	23	1	2	0	1	25
	Team				3	3	6				1			
	Totals	21-61	5-18	14-18	11	30	41	23	61	8	19	1	8	200
1st	- FG %: 5-13 38.5% 2nd: 5-12 3FG %: 1-3 33.3% 1-1	41.7% 100.0%	3rd: 5-16 0-5	31.3%	4th:	6-20 3-9	3	0.0%	Game	21- 5-	18	34.4% 27.8%		Deadball ebounds

AR 74 • 5-2

			Total	3-Ptr		Ret	oun	ıds							
# 1	Player		FG-FGA	FG-FGA	FT-FTA	Off	Def	Tot	PF	TP	Α	TO	Blk	Stl	Min
10	WILLIAMS, Kiara	c	2-3	0-0	2-2	5	6	11	4	6	0	0	3	0	20
02	TOLEFREE, Alexis	g	1-8	0-6	2-2	0	5	5	1	4	1	2	2	2	26
03	MONK, Malica	g	5-16	0-2	7-8	1	2	3	2	17	3	1	0	0	33
14	MASON, Jailyn	g	4-7	2-2	2-3	1	5	6	0	12	0	1	1	0	27
33	DUNGEE, Chelsea	g	7-19	0-5	7-7	1	4	5	0	21	1	3	0	1	32
00	GAULDEN, A'Tyanna		1-2	0-0	0-0	0	1	1	0	2	1	2	0	0	7
01	NORTHCROSS-BAKER,		1-2	1-2	0-0	0	0	0	1	3	0	0	0	0	9
22	ZIMMERMAN, Bailey		1-5	1-3	1-2	2	1	3	0	4	0	1	0	0	21
24	THOMAS, Taylah		0-3	0-0	0-2	2	4	6	2	0	0	1	0	1	17
30	WEAVER, Macy		1-1	0-0	2-2	0	1	1	2	4	0	1	1	0	3
52	DOUMBIA, Rokia		0-0	0-0	1-1	0	0	0	2	1	1	2	0	0	5
	Team					1	3	4							
	Totals		23-66	4-20	24-29	13	32	45	14	74	7	14	7	4	200
1	3FG %: 2-6 33.3% 1	-14 L-4 7-8	35.7% 25.0% 87.5%	3rd: 5-17 0-4 8-10	29.4% 0.0% 80.0%	4th:	5-10 1-6 7-9	1	7.8% 5.7% 7.8%	Game:	23- 4-2 24-	20 :	34.8% 20.0% 82.8%		Deadball ebounds 5

Officials: Jesse Dickerson, Douglas Knight, Angel Stanton Technical fouls: Oral Roberts-None. AR-None. Attendance: 1119 Tickets Scanned: 721 Fouled out: ORU #10, Mayberry (0:08.4 4Q)

Score by periods	1st	2nd	3rd	4th	Total
Oral Roberts	11	12	15	23	61
AR	20	18	18	18	74

Last FG - ORU 4th-00:36, AR 4th-02:55. Largest lead - ORU None, AR by 23 3rd-04:42. ORU led for 00:00. AR led for 38:33. Game was tied for 01:24.

Off 2nd Fast T/O Chance Break Bench 13 10 7 31 22 7 7 14

Score tied - 0 times. Lead changed - 0 times



Official Basketball Box Score – Game Totals – Final Statistics AR vs No. 22/23 Iowa State 12/02/18 2:05 p.m. at Hilton Coliseum - Ames, Iowa



AR 82 • 5-3

			IULai	J-PU		. Ker	Journ	us .							
##	Player		FG-FGA	FG-FGA	FT-FTA	Off	Def	Tot	PF	TP	Α	TO	Blk	Stl	Min
03	MONK, Malica	*	8-15	5-8	1-2	0	1	1	4	22	0	0	0	1	24
10	WILLIAMS, Kiara	*	1-3	0-0	2-2	2	4	6	2	4	1	0	1	2	23
14	MASON, Jailyn	*	4-10	2-3	0-0	0	4	4	4	10	2	1	0	0	30
22	ZIMMERMAN, Bailey	*	1-7	1-6	0-0	2	1	3	3	3	2	1	0	0	29
33	DUNGEE, Chelsea	*	6-17	2-5	13-16	0	5	5	4	27	2	2	0	1	33
00	GAULDEN, A'Tyanna		1-3	0-0	2-2	0	2	2	2	4	3	2	1	1	16
01	NORTHCROSS-BAKER,		0-0	0-0	0-0	0	0	0	0	0	0	0	0	0	2
02	TOLEFREE, Alexis		4-12	1-5	1-2	1	4	5	2	10	2	1	0	0	26
24	THOMAS, Taylah		1-1	0-0	0-1	1	3	4	1	2	1	0	0	1	17
	Team					6	1	7							
	Totals		26-68	11-27	19-25	12	25	37	22	82	13	7	2	6	200
1st		-16 2-3)-1	50.0% 66.7% 0.0%	3rd: 8-19 4-9 11-12	44.4%	4th:	6-1: 3-8 3-6	37	0.0% 7.5% 0.0%	Gam	e: 26- 11- 19-	27	38.2% 40.7% 76.0%		Deadball ebounds 3

No. 22/23 Iowa State 91 • 6-1

			Total	3-Ptr		Reb	oun	ıds							
##	Player		FG-FGA	FG-FGA	FT-FTA	Off	Def	Tot	PF	TP	Α	TO	Blk	Stl	Min
01	Wise, Madison	*	3-7	1-3	2-2	1	2	3	3	9	1	1	0	0	38
21	Carleton, Bridget	*	8-15	3-6	5-6	5	6	11	1	24	4	5	1	1	37
24	Joens, Ashley	*	6-12	2-7	0-0	1	3	4	4	14	0	0	1	0	32
32	Burkhall, Meredith	*	4-4	0-0	0-0	2	6	8	1	8	2	2	1	0	15
33	Middleton, Alexa	*	7-14	1-4	0-1	0	4	4	4	15	8	1	1	0	23
04	Johnson, Rae		0-4	0-4	0-0	0	7	7	2	0	4	2	1	0	21
13	Camber, Adriana		0-2	0-2	0-0	0	0	0	1	0	0	0	0	0	9
15	Nezerwa, Ines		0-1	0-0	0-0	0	0	0	0	0	0	0	0	0	1
25	Scott, Kristin		6-10	1-3	8-10	5	2	7	3	21	1	0	2	0	24
	Team					0	3	3							
	Totals		34-69	8-29	15-19	14	33	47	19	91	20	11	7	1	200
15	t - FG %: 8-17 47.1% 3FG %: 2-6 33.3% FT %: 0-0 0.0%	2nd: 7-18 2-10 3-4	38.9% 20.0% 75.0%	3rd: 14-19 2-5 9-11	40.0%	4th:	5-1: 2-8 3-4	3 2	3.3% 5.0% 5.0%	Gami	e: 34- 8-: 15-	29	49.3% 27.6% 78.9%	R	Deadball ebounds 0

Officials: Bryan Enterline, Kevin Pethtel, Tiffany Bird Technical fouls: AR-None. No. 22/23 Iowa State-None. Attendance: 10097
SEC/Big 12 Challenge
AP Ranking: 15U #23
Fouled Out: none

Score by periods	1st	2nd	3rd	4th	Total
AR	15	18	31	18	82
No. 22/23 Iowa State	18	19	39	15	91

Last FG - AR 4th-03:10, ISU 4th-02:11. Largest lead - AR by 2 2nd-03:40, ISU by 14 3rd-01:07. AR led for 01:23. ISU led for 36:40. Game was tied for 01:57.

Off 2nd Fast T/O Chance Break Bench 6 14 0 16 5 18 0 21





Official Basketball Box Score -- Game Totals -- Final Statistics Tennessee Tech vs AR



12/04/18 7 p.m. at Fayetteville, Ark. (Bud Walton Arean)

Tennessee Tech 42 ◆ 5-3															
			Total	3-Ptr		Rel	ooun	ds							
##	Player		FG-FGA	FG-FGA	FT-FTA	Off	Def	Tot	PF	TP	Α	то	Blk	Stl	Min
44	CANTRELL, Lacy	f	1-5	0-0	1-2	2	7	9	0	3	0	0	1	0	16
00	HARRIS, Akia	g	2-7	0-2	1-3	0	5	5	1	5	4	1	0	1	37
02	BROCK, Jordan	g	3-10	1-4	0-0	0	2	2	0	7	2	2	0	0	28
11	ALEXANDER, Kentoria	g	2-7	1-1	0-2	2	3	5	2	5	4	5	1	1	34
14	BUCKNER, Abby	g	4-11	1-6	0-0	1	6	7	3	9	1	3	0	0	38
10	LAMB, Taylor		2-3	0-0	0-0	0	2	2	2	4	0	0	1	0	18
15	WILKINSON, Anacia		3-6	0-0	0-0	0	1	1	1	6	0	2	2	0	10
20	BRADY, Kesha		1-3	1-2	0-2	0	2	2	2	3	0	4	0	0	13
33	COLEMAN, Mackenzie		0-4	0-1	0-0	1	0	1	1	0	0	2	0	0	6
	Team					6	2	8				2			
	Totals		18-56	4-16	2-9	12	30	42	12	42	11	21	5	2	200
15	3FG %: 0-2 0.0%	7-18 2-7 0-0	38.9% 28.6% 0.0%	3rd: 3-12 0-3 1-3	25.0% 0.0% 33.3%	4th	6-1- 2-4 1-6	5	2.9% 0.0% 5.7%	Gam	e: 18- 4-: 2-	16	32.1% 25.0% 22.2%		Deadball ebounds 3.1

		Total	3-Ptr			boun
##	Player	FG-FGA	FG-FGA	FT-FTA	Off	Def
10	WILLIAMS, Kiara c	3-4	0-0	0-0	1	8
02	TOLEFREE, Alexis g	2-11	1-8	0-0	0	2
03	MONK, Malica g	1-3	0-0	0-0	0	1

A11	05 4 0-5														
			Total	3-Ptr		Reb	oun	ds							
##	Player		FG-FGA	FG-FGA	FT-FTA	Off	Def	Tot	PF	TP	Α	TO	Blk	Stl	Min
10	WILLIAMS, Kiara	С	3-4	0-0	0-0	1	8	9	0	6	0	0	5	1	16
02	TOLEFREE, Alexis	g	2-11	1-8	0-0	0	2	2	0	5	0	1	0	2	20
03	MONK, Malica	g	1-3	0-0	0-0	0	1	1	2	2	1	1	1	1	17
14	MASON, Jailyn	g	1-5	1-1	1-2	1	1	2	1	4	3	1	1	3	25
33	DUNGEE, Chelsea	g	12-18	4-6	0-0	1	4	5	1	28	2	3	0	2	28
00	GAULDEN, A'Tyanna		6-16	0-0	0-0	3	2	5	1	12	3	1	0	0	24
01	NORTHCROSS-BAKER,		0-2	0-2	0-0	0	1	1	0	0	0	0	0	0	4
13	SPANGLER, Grayce		0-4	0-2	0-0	2	0	2	2	0	0	0	0	0	6
20	STOUT, Sydney		0-0	0-0	0-0	0	1	1	0	0	0	0	0	0	5
22	ZIMMERMAN, Bailey		2-6	1-3	2-2	1	4	5	1	7	0	1	1	1	22
24	THOMAS, Taylah		0-1	0-0	1-2	2	0	2	0	1	0	0	0	0	15
30	WEAVER, Macy		0-3	0-0	0-0	1	2	3	2	0	0	0	4	2	9
52	DOUMBIA, Rokia		0-1	0-1	0-0	0	1	1	2	0	0	1	1	1	9
	Team					3	0	3							
	Totals		27-74	7-23	4-6	15	27	42	12	65	9	9	13	13	200
1st	3FG %: 3-8 37.5% (7-17 0-4 3-4	41.2% 0.0% 75.0%	3rd: 10-16 3-5 0-0	62.5% 60.0% 0.0%	4th:	3-2: 1-6 0-0	16	3.0% 5.7% 0.0%	Game	: 27- 7-: 4-	23	36.5% 30.4% 56.7%		Deadball ebounds 3,3

Officials: Denise Brooks, Michael McConnell, Mark Resch Technical fouls: Tennessee Tech-None. AR-None. Attendance: 915 Tickets Scanned: 502

Score by periods	1st	2nd	3rd	4th	Total
Tennessee Tech	4	16	7	15	42
AR	18	17	23	7	65

Last FG - TTU 4th-01:18, AR 4th-03:05. Largest lead - TTU None, AR by 31 3rd-00:36. TTU led for 00:00. AR led for 36:31. Game was tied for 03:28.

Off 2nd Fast T/O Chance Break Bench 10 5 2 13 28 13 4 20

Score tied - 0 times. Lead changed - 0 times.



Official Basketball Box Score -- Game Totals -- Final Statistics AR vs Abilene Christian 12/08/18 1 p.m. at Abilene, Texas (Moody Coliseum)



AR 80 • 7-3

		lotai	3-Ptr		. Ket	oun	ıas į							
##	Player	FG-FGA	FG-FGA	FT-FTA	Off	Def	Tot	PF	TP	Α	TO	Blk	Stl	Min
02	TOLEFREE, Alexis *	8-16	5-12	0-1	1	0	1	2	21	3	1	1	5	29
03	MONK, Malica *	6-10	3-5	3-4	0	0	0	3	18	4	3	0	3	26
10	WILLIAMS, Kiara *	4-6	0-0	4-6	4	7	11	2	12	0	0	1	1	21
14	MASON, Jailyn *	2-8	1-4	0-0	1	4	5	1	5	5	1	1	2	36
33	DUNGEE, Chelsea *	0-9	0-4	2-4	0	1	1	1	2	0	1	0	1	25
00	GAULDEN, A'Tyanna	2-5	0-0	3-3	0	1	1	3	7	4	1	0	0	14
22	ZIMMERMAN, Bailey	1-5	1-4	0-0	3	2	5	3	3	0	0	1	1	30
24	THOMAS, Taylah	5-6	0-0	2-2	2	4	6	2	12	0	1	0	0	19
	Team				2	1	3							
	Totals	28-65	10-29	14-20	13	20	33	17	80	16	8	4	13	200
1st	- FG %: 5-16 31.3% 2nd: 10-16 3FG %: 2-7 28.6% 4-8 FT %: 2-4 50.0% 4-4	62.5% 50.0% 100.0%	3rd: 5-16 1-9 4-7	31.3% 11.1% 57.1%	4th:	8-1 3-5 4-5	6	7.1% 0.0% 0.0%	Game	28- 10- 14-	29	43.1% 34.5% 70.0%		Deadball tebounds 2

Abilene Christian 68 • 7-2

			Total	3-Ptr		Rebo	ounds							
##	Player		FG-FGA	FG-FGA	FT-FTA	Off D	ef Tot	PF	TP	Α	то	Blk	Stl	Min
03	Golightly, Dominique	*	3-11	2-6	0-0	1	5 6	2	8	1	1	0	1	39
10	Wright, Breanna	*	4-11	2-5	8-8	2	4 6	2	18	5	7	0	2	40
11	Williamson, Sara	*	5-12	0-0	2-6	1	4 5	2	12	3	7	1	0	38
32	Mabry, Makayla	*	0-0	0-0	0-0	0	1 1	5	0	2	2	0	1	18
44	Ducat, Lexie	*	9-14	1-2	0-0	4	4 8	3	19	0	1	1	0	33
13	Taylor, Jazz		0-0	0-0	0-0	0	0 0	0	0	1	1	0	0	3
33	Adams, Alyssa		3-6	0-1	5-6	1	6 7	4	11	2	1	0	0	29
	Team					4	4 8							
	Totals		24-54	5-14	15-20	13 2	28 41	18	68	14	20	2	4	200
1st	- FG %: 6-18 33.3% 2nd: 3FG %: 2-4 50.0% FT %: 2-4 50.0%	8-12 1-3 6-6	66.7% 33.3% 100.0%	3rd: 5-12 2-4 4-6	41.7% 50.0% 66.7%	4th:	0-3	1.7% 0.0% 5.0%	Game	24- 5-1 15-	14 3	44.4% 35.7% 75.0%		Deadball ebounds 2

Officials: Britton Sherry, Shandra Twine, Stacie Blow Technical fouls: AR-None. Abilene Christian-None. Attendance: 1288

Score by periods	1st	2nd	3rd	4th	Total]
AR	14	28	15	23	80	Point:
Abilene Christian	16	23	16	13	68	AR ACU

Last FG - AR 4th-04:17, ACU 4th-02:06. Largest lead - AR by 16 4th-03:47, ACU by 5 2nd-02:58. AR led for 31:10. ACU led for 04:08. Game was tied for 04:37.



Prairie View A&M 44 • 3-5

Official Basketball Box Score – Game Totals – Final Statistics Prairie View A&M vs AR



12/16/18 2 p.m. at Fayetteville, Ark. (Bud Walton Arena)

			Total	3-Ptr		Reb	oun	ds							
##	Player		FG-FGA	FG-FGA	FT-FTA	Off	Def	Tot	PF	TP	Α	то	Blk	Stl	Min
20	WILLIAMS,KE'ASIA	f	3-8	0-0	0-0	6	6	12	1	6	2	1	0	1	29
23	NEALEY, LA'NEIQUE	f	2-7	0-0	0-2	3	2	5	2	4	0	2	1	1	19
05	DOBBINS,SHALA	g	2-16	0-4	3-4	1	1	2	2	7	1	2	0	1	28
10	WILLIS, ERIN	g	2-4	0-0	1-1	2	0	2	2	5	1	1	0	0	26
12	NEWMAN, DOMINIQUE	g	1-6	1-4	0-0	2	4	6	3	3	1	1	0	0	18
02	PENNIMAN, JORDYN		0-3	0-2	0-0	0	2	2	0	0	0	0	0	0	8
03	SHEPHERD, SIERRA		0-2	0-1	0-0	0	2	2	1	0	1	2	0	0	13
04	TOLBERT, KEAYNNA		0-2	0-2	0-0	0	1	1	1	0	0	0	0	0	3
22	TIEUEL, CHELSEA		1-3	1-3	0-0	0	0	0	0	3	0	0	0	0	13
24	FORD, ARTAVIA		4-12	0-0	0-0	0	5	5	3	8	0	2	2	0	15
32	COBB,JHYRAH		1-5	0-0	0-0	2	3	5	3	2	0	2	3	0	14
33	BURRELL, PASSION		0-0	0-0	0-0	0	0	0	0	0	0	0	0	0	4
40	CAMPBELL, MARIAH		2-4	0-0	2-4	0	0	0	2	6	1	0	0	1	10
	Team					2	2	4							
	Totals		18-72	2-16	6-11	18	28	46	20	44	7	13	6	4	200
1st		16 -2 -0	12.5% 0.0% 0.0%	3rd: 4-17 0-2 1-1	23.5% 0.0% 100.0%	4th:	4-14 1-6 4-6	1	8.6% 5.7% 5.7%	Game:	18- 2-1 6-1	16	25.0% 12.5% 54.5%		Deadball ebounds 3.1

		701		
۸D	71		8-3	

An	71 4 0-3														
			Total	3-Ptr		Reb	oun	ds							
##	Player		FG-FGA	FG-FGA	FT-FTA	Off	Def	Tot	PF	TP	Α	TO	Blk	Stl	Min
10	WILLIAMS, Kiara	f	1-6	0-0	4-4	6	4	10	1	6	0	1	3	2	20
02	TOLEFREE, Alexis	g	3-10	1-6	0-0	1	3	4	0	7	2	1	1	1	19
03	MONK, Malica	g	3-9	0-2	2-2	0	6	6	2	8	1	1	1	1	22
14	MASON, Jailyn	9	3-6	0-2	0-0	1	0	1	0	6	0	1	0	1	22
33	DUNGEE, Chelsea	g	2-11	0-2	4-6	1	5	6	1	8	1	1	0	1	27
00	GAULDEN, A'Tyanna		2-6	0-0	2-2	1	3	4	2	6	3	1	0	0	18
01	NORTHCROSS-BAKER, Ra		2-6	1-5	0-1	1	1	2	2	5	0	1	0	1	12
13	SPANGLER, Grayce		0-1	0-1	0-2	1	0	1	0	0	0	0	0	0	5
20	STOUT, Sydney		1-1	1-1	0-0	1	0	1	0	3	0	0	0	0	3
22	ZIMMERMAN, Bailey		0-4	0-2	5-6	5	6	11	0	5	0	0	0	0	19
24	THOMAS, Taylah		5-9	0-0	1-2	3	4	7	2	11	0	0	1	0	15
30	WEAVER, Macy		2-2	0-0	0-1	2	1	3	1	4	1	0	1	0	5
52	DOUMBIA, Rokia		1-5	0-2	0-0	1	3	4	1	2	3	1	1	0	13
	Team					3	1	4							
	Totals		25-76	3-23	18-26	27	37	64	12	71	11	8	8	7	200
1st	3FG %: 1-5 20.0% 0	-19 -7 -12	10.5% 0.0% 75.0%	3rd: 8-19 0-4 5-7	42.1% 0.0% 71.4%	4th:	11-2 2-7 0-3	2	0.0% 3.6% 0.0%	Gam	e: 25- 3-: 18-	23	32.9% 13.0% 59.2%		Deadball ebounds 3,1

Officials: Karen Preato, Mark Resch, Marcus Clayton Technical fouls: Prairie View A&M-None. AR-None. Attendance: 1892 Tickets Scanned: 1,041

Score by periods	1st	2nd	3rd	4th	Total
Prairie View A&M	18	4	9	13	44
AR	13	13	21	24	71

Last FG - PVAM 4th-01:42, AR 4th-00:01. Largest lead - PVAM by 7 1st-00:16, AR by 27 4th-05:10. PVAM led for 13:08. AR led for 24:11. Game was tied for 02:41.





Official Basketball Box Score - Game Totals - Final Statistics Nebraska vs AR 12/18/18 7 p.m. at Fayetteville, Ark. (Bud Walton Arena)



Ne	braska 80 • 5-6														
			Total	3-Ptr		Rel	ooun	ds							
##	Player		FG-FGA	FG-FGA	FT-FTA	Off	Def	Tot	PF	TP	Α	TO	Blk	Stl	Min
24	SIMON,MADDIE	f	1-3	1-1	1-2	0	6	6	1	4	1	4	0	0	16
31	CAIN,KATE	С	2-5	0-0	0-0	1	4	5	5	4	1	0	3	0	17
03	WHITISH, HANNAH	g	4-10	2-5	1-2	1	5	6	0	11	3	3	1	0	28
05	ELIELY, NICEA	g	2-3	0-1	0-1	1	2	3	1	4	0	0	0	0	23
33	KISSINGER, TAYLOR	g	4-7	2-4	2-2	1	4	5	3	12	3	1	0	1	29
04	HAIBY,SAM		6-13	1-2	3-5	1	3	4	3	16	2	2	0	3	24
13	VEERBEEK, ASHTYN		5-10	2-5	2-3	1	4	5	5	14	0	4	0	1	19
14	MITCHELL, GRACE		0-0	0-0	0-0	0	0	0	2	0	0	0	0	0	5
32	BROWN, LEIGHA		3-7	1-3	2-2	0	2	2	1	9	1	1	0	0	16
44	MERSHON,KAYLA		1-3	0-0	4-6	2	2	4	3	6	2	0	2	2	23
	Team					0	1	1							
	Totals		28-61	9-21	15-23	8	33	41	24	80	13	15	6	7	200
1st	- FG %: 6-16 37.5% 2nd: 3FG %: 3-6 50.0% FT %: 0-0 0.0%	8-16 4-7 1-2	50.0% 57.1% 50.0%	3rd: 7-14 1-5 5-7	50.0% 20.0% 71.4%	4th:	7-1: 1-3 9-1	3	5.7% 3.3% 4.3%	Gam	e: 28- 9-; 15-	21 4	45.9% 42.9% 55.2%		Deadball ebounds 2,1

AR 84 • 9-3

			Total	3-Ptr		Re	boun	ds							
##	Player		FG-FGA	FG-FGA	FT-FTA	Off	Def	Tot	PF	TP	Α	TO	Blk	Stl	Min
10	WILLIAMS, Kiara	С	3-4	0-0	4-7	1	8	9	4	10	1	1	1	3	24
02	TOLEFREE, Alexis	g	3-11	3-11	4-4	0	6	6	3	13	2	1	1	0	25
03	MONK, Malica	g	7-13	2-5	0-0	1	0	1	4	16	4	1	0	1	31
14	MASON, Jailyn	g	4-8	2-4	1-2	0	0	0	3	11	4	2	0	0	33
33	DUNGEE, Chelsea	g	7-21	4-11	5-6	0	5	5	1	23	1	0	0	0	36
00	GAULDEN, A'Tyanna		0-0	0-0	0-0	0	0	0	0	0	3	3	0	0	9
01	NORTHCROSS-BAKER,		1-3	1-3	0-0	0	0	0	0	3	0	0	0	1	7
13	SPANGLER, Grayce		0-0	0-0	0-0	0	0	0	0	0	0	0	0	0	0+
20	STOUT, Sydney		0-0	0-0	0-0	0	0	0	0	0	0	0	0	0	0+
22	ZIMMERMAN, Bailey		1-4	1-3	0-0	1	6	7	2	3	0	2	1	1	19
24	THOMAS, Taylah		1-3	0-0	3-4	4	1	5	3	5	1	0	0	2	16
	Team					1	3	4							
	Totals		27-67	13-37	17-23	8	29	37	20	84	16	10	3	8	200
1st	3FG %: 2-11 18.2%	'-15 2-8 5-8	46.7% 25.0% 62.5%	3rd: 7-16 5-10 7-7	43.8% 50.0% 100.0%	4th	9-18 4-8 5-8	5	0.0% 0.0% 2.5%	Gam	e: 27- 13- 17-	37	40.3% 35.1% 73.9%		Deadball debounds 4,2

Officials: Eric J Brewton, Julie Krommernhoek, Pualani Spuriock Technical fouls: Nebraska-None. AR-None. Attendance: 1335 Tickets Scanned: 709 Fouled out: Nebraska #31, Cain (7:19 4Q); #13, Veerbeek (0:05.7 4Q)

Score by periods	1st	2nd	3rd	4th	Total]	In	Off
Nebraska	15	21	20	24	80	Points NEB	Paint 36	T/0
AR	10	21	26	27	84	AR	24	10 25

Last FG - NEB 4th-01:22, AR 4th-00:43. Largest lead - NEB by 13 1st-03:30, AR by 9 4th-07:19. NEB led for 22:29. AR led for 15:32. Game was tied for 01:59.





Official Basketball Box Score -- Game Totals -- Final Statistics AR vs Tulsa



12/20/18 2:07 pm at Donald W. Reynolds Center (Tulsa, Okla.)

ΑI	R 61 • 10-3														
			Total	3-Ptr		Rel	oour	ıds							
##	Player		FG-FGA	FG-FGA	FT-FTA	Off	Def	Tot	PF	TP	Α	TO	Blk	Stl	Min
10	WILLIAMS, Kiara	С	3-5	0-0	0-1	3	7	10	3	6	0	3	0	1	23
02	TOLEFREE, Alexis	g	3-8	0-5	0-0	0	4	4	1	6	1	1	1	3	26
03	MONK, Malica	g	5-13	1-2	1-3	1	0	1	3	12	2	4	0	3	30
14	MASON, Jailyn	g	2-6	2-4	0-0	0	5	5	1	6	3	3	1	1	34
33	DUNGEE, Chelsea	g	7-24	2-11	7-10	1	8	9	3	23	0	4	0	3	37
00	GAULDEN, A'Tyanna		2-2	0-0	0-0	1	1	2	1	4	1	1	1	0	10
01	NORTHCROSS-BAKER,		0-1	0-1	0-0	0	0	0	0	0	0	0	0	0	5
22	ZIMMERMAN, Bailey		1-3	1-2	1-2	1	3	4	1	4	0	1	0	1	18
24	THOMAS, Taylah		0-1	0-0	0-0	0	1	1	1	0	0	1	1	0	17
	Team					2	3	5							
	Totals		23-63	6-25	9-16	9	32	41	14	61	7	18	4	12	200
15	st - FG %: 7-16 43.8% 2nd: 3-: 3FG %: 2-5 40.0% 1- FT %: 2-2 100.0% 1-	-7	18.8% 14.3% 50.0%	3rd: 4-14 1-6 4-8	28.6% 16.7% 50.0%	4th:	9-1 2-7 2-4	2	2.9% 8.6% 0.0%	Game:	23- 6-: 9-	25 2	36.5% 24.0% 56.3%		Deadball ebounds 2

	Tu	lsa 59 ● 5-7														
				Total	3-Ptr		Rel	ooun	ıds							
	##	Player		FG-FGA	FG-FGA	FT-FTA	Off	Def	Tot	PF	TP	Α	TO	Blk	Stl	Mir
-	32	LEWIS, Desiree	f	3-6	0-0	1-2	3	5	8	5	7	3	3	0	1	29
:	33	POLK, Crystal	f	7-16	0-1	6-6	2	6	8	3	20	0	4	1	1	29
	11	BITTLE, Maddie	g	1-8	1-6	0-0	2	2	4	1	3	0	2	0	2	33
:	21	LESCAY, Rebecca	g	3-9	0-0	1-2	1	3	4	1	7	0	5	0	2	28
	22	BRADY, Morgan	g	6-13	4-5	0-0	1	8	9	0	16	2	2	0	0	36
	10	GAULDEN, Alexis		3-12	0-5	0-3	0	5	5	4	6	5	6	0	1	23
	23	MOUTRY, Kayla		0-1	0-0	0-0	1	2	3	2	0	1	0	0	0	11
:	25	SCALES, Tyjae'		0-1	0-0	0-0	2	3	5	1	0	1	0	0	1	11
		Team					2	2	4				1			
-		Totals		23-66	5-17	8-13	14	36	50	17	59	12	23	1	8	200

Team							2	2	4		1	L		
Totals			23-66	5-1	L7	8-13	14	36	50 17	59	12 23	3 1	8	200
1st - FG %: 8-19 3FG %: 1-4 FT %: 0-2	42.1% 2nd: 25.0% 0.0%	4-18 2-7 0-0	22.2% 28.6% 0.0%	3rd:	1-3	33.3% 33.3% 100.0%	4th:	6-14 1-3 3-6	42.9% 33.3% 50.0%	Game:	23-66 5-17 8-13	34.8% 29.4% 61.5%		Deadbal ebound

Officials: Joseph Vaszily, Jeffrey Smith, Katie Lukanich Technical fouls: AR-None. Tulsa-None. Attendance: 1222

Score by periods	1st	2nd	3rd	4th	Total
AR	18	8	13	22	61
Tulsa	17	10	16	16	59

Last FG - AR 4th-00:08, TLS 4th-01:26. Largest lead - AR by 6 4th-07:20, TLS by 6 3rd-05:52. AR led for 16:00. TLS led for 15:16. Game was tied for 08:44.

Points	In Paint	Off T/O	2nd Chance	Fast Break	Bench
AR	26	16	8	8	8
TLS	24	23	8	2	6



Official Basketball Box Score -- Game Totals -- Final Statistics Jackson State vs AR 12/30/18 2 p.m. at Fayetteville, Ark. (Bud Walton Arena)



Jackson State 57 • 4-7

			IULai	J-PU		. Kei	Journ	ius .							
##	Player		FG-FGA	FG-FGA	FT-FTA	Off	Def	Tot	PF	TP	Α	то	Blk	Stl	Min
02	WOMACK, Antionette	f	1-4	0-0	0-2	4	2	6	4	2	0	2	1	0	24
23	HAMER, Marneisha	f	10-15	1-1	0-0	3	5	8	3	21	0	7	1	1	26
01	LUCKY, Kaisah	g	4-12	0-1	1-4	0	7	7	3	9	4	9	1	2	34
03	MITCHELL, D'Asia	g	4-16	4-13	0-0	0	4	4	2	12	0	2	0	1	27
22	REDMON, Jasmine	g	0-2	0-1	0-0	1	1	2	0	0	2	0	0	0	10
04	ELLIS, Christina		4-7	1-3	2-2	1	2	3	1	11	2	1	0	1	23
11	WILLIAMS, Sumer		0-1	0-0	0-0	0	3	3	1	0	2	3	0	2	20
20	TALLIE, J'niya		0-1	0-1	0-0	0	1	1	1	0	1	1	0	0	6
32	KING, Bianca		0-1	0-0	0-0	3	2	5	0	0	1	0	0	0	9
35	CAUSEY, Chelsea		1-4	0-0	0-0	1	4	5	0	2	0	2	0	0	10
42	AUGUSTINE, Shelby		0-2	0-0	0-0	1	1	2	1	0	0	1	0	1	11
	Team					1	2	3	1						
	Totals		24-65	6-20	3-8	15	34	49	17	57	12	28	3	8	200
1st	- FG %: 7-19 36.8% 2nd: 6-3 3FG %: 0-4 0.0% 1-	2	42.9% 50.0%	3rd: 4-12 1-5	33.3% 20.0%	4th:	4-9	4	5.0% 4.4%	Gam	6-2	20	36.9% 30.0%		Deadball ebounds
	FT %: 1-2 50.0% 0-	0	0.0%	0-4	0.0%		2-2	10	0.0%		3-	8	37.5%		2.2

AR 76 • 11-3

			Total	3-Ptr		Rel	ooun	ds .							
00	Player		FG-FGA	FG-FGA	FT-FTA	Off	Def	Tot	PF	TP	Α	TO	Blk	Stl	Min
10	WILLIAMS, Kiara	С	1-5	0-0	0-0	5	3	8	1	2	0	1	3	3	16
02	TOLEFREE, Alexis	g	6-12	5-10	0-0	0	1	1	0	17	1	1	0	3	23
03	MONK, Malica	g	3-10	2-5	3-4	0	2	2	1	11	2	2	0	1	28
14	MASON, Jailyn	g	4-8	1-4	0-0	1	5	6	3	9	2	3	0	1	18
33	DUNGEE, Chelsea	g	4-18	0-8	5-6	0	5	5	1	13	2	2	0	7	31
00	GAULDEN, A'Tyanna		1-3	0-0	0-0	0	0	0	1	2	4	2	0	0	11
01	NORTHCROSS-BAKER,		0-4	0-4	0-0	0	1	1	1	0	3	0	0	1	16
13	SPANGLER, Grayce		2-2	2-2	0-2	0	0	0	0	6	0	0	0	0	3
20	STOUT, Sydney		0-0	0-0	0-0	0	0	0	0	0	0	0	0	0	3
22	ZIMMERMAN, Bailey		2-5	2-3	0-0	2	2	4	0	6	0	0	1	0	16
24	THOMAS, Taylah		2-3	0-0	0-0	2	4	6	0	4	0	0	0	1	20
30	WEAVER, Macy		0-0	0-0	1-2	0	2	2	0	1	0	0	2	0	4
52	DOUMBIA, Rokia		2-4	0-1	1-1	1	0	1	3	5	1	3	0	0	11
	Team					1	3	4				1			
	Totals		27-74	12-37	10-15	12	28	40	11	76	15	15	6	17	200
1st	- FG %: 6-18 33.3% 2nd: 4-2)	20.0%	3rd: 10-22	2 45.5%	4th	7-1-	4 5	0.0%	Gam	e: 27-	74	36.5%		Deadbal

	0-8	33.3% 0.0% 100.0%		2-13	20.0% 15.4% 66.7%		6-9	45.5% 66.7% 0.0%		4-7	50.0% 57.1% 50.0%		12-37	32.4%	
--	-----	-------------------------	--	------	-------------------------	--	-----	------------------------	--	-----	-------------------------	--	-------	-------	--

Officials: Brian Hall, Missy Brooks, Kylie Galloway Technical fouls: Jackson State-TEAM. AR-None. Attendance: 2270 Tickets Scanned: 1,326

Score by periods	1st	2nd	3rd	4th	Total
Jackson State	15	13	9	20	57
AR	16	12	26	22	76

Last FG - JSU 4th-00:03, AR 4th-00:43. Largest lead - JSU by 5 2nd-03:00, AR by 23 4th-02:16. JSU led for 11:04. AR led for 22:29. Game was tied for 06:27.

Score tied - 7 times. Lead changed - 11 times.



Official Basketball Box Score – Game Totals – Final Statistics #7/6 Miss State vs Arkansas 01/03/19 6 p.m. at Fayetteville, Ark. (Bud Walton Arena)



#7/6 Miss State 93 • 13-1, 1-0 SEC

	/ 0 11100 Dtate 30 - 10	·													
			Total	3-Ptr		Ret	ooun	ıds							
##	Player		FG-FGA	FG-FGA	FT-FTA	Off	Def	Tot	PF	TP	Α	TO	Blk	Stl	Min
05	HOWARD, ANRIEL	f	4-8	0-0	0-0	3	3	6	4	8	2	2	0	1	21
55	BIBBY,CHLOE	f	4-8	1-3	2-2	3	1	4	1	11	2	3	0	0	29
15	MCCOWAN, TEAIRA	С	7-11	0-0	2-2	8	14	22	3	16	1	3	3	0	25
10	HOLMES, JAZZMUN	g	4-6	0-0	6-8	0	4	4	0	14	5	1	0	3	30
24	DANBERRY, JORDAN	g	11-21	0-0	4-8	5	4	9	2	26	4	3	1	2	32
01	TAYLOR, MYAH		0-2	0-2	2-2	0	0	0	2	2	1	0	0	0	10
02	ESPINOZA-HUNTE, AND		2-7	1-3	0-0	0	0	0	0	5	0	0	0	0	12
04	CARTER, JESSIKA		1-2	0-0	0-0	0	2	2	1	2	0	0	0	0	13
11	WIGGINS,XARIA		1-4	0-0	0-0	0	1	1	0	2	1	0	1	0	8
20	TATE,NYAH		0-0	0-0	0-0	0	1	1	0	0	0	0	0	0	2
23	SCOTT, BRE'AMBER		3-6	1-1	0-0	0	2	2	2	7	0	1	1	0	14
25	CAMPBELL, ZION		0-0	0-0	0-0	0	0	0	0	0	0	0	0	0	4
	Team					3	3	6							
	Totals		37-75	3-9	16-22	22	35	57	15	93	16	13	6	6	200
1st		20 -4 -4	45.0% 50.0% 50.0%	3rd: 9-19 0-0 5-6	47.4% 0.0% 83.3%	4th:	6-19 1-5 7-10	2	1.6% 0.0% 0.0%	Gam	e: 37- 3- 16-	9 3	49.3% 33.3% 72.7%	R	Deadball ebounds 4

Arkansas 69 • 11-4, 0-1 SEC

	•		Total	3-Ptr		Reb	our	ıds							
**	Player		FG-FGA	FG-FGA	FT-FTA	Off	Def	Tot	PF	TP	Α	то	Blk	Stl	Min
10	WILLIAMS, KIARA	С	1-1	0-0	2-2	1	0	1	0	4	0	1	2	0	20
02	TOLEFREE, ALEXIS	g	4-13	2-8	1-2	0	1	1	2	11	0	2	0	3	36
03	MONK, MALICA	g	2-10	0-2	2-2	1	0	1	2	6	4	0	0	1	23
14	MASON, JAILYN	g	1-5	0-1	0-0	0	1	1	1	2	1	2	0	2	20
33	DUNGEE, CHELSEA	g	10-23	1-4	4-5	1	1	2	3	25	1	4	4	1	37
00	GAULDEN, A'TYANNA		3-9	0-0	0-0	0	0	0	0	6	4	0	0	1	16
01	NORTHCROSS-BAKER,		0-2	0-1	0-0	1	1	2	0	0	0	0	0	0	10
22	ZIMMERMAN, BAILEY		0-2	0-1	0-0	0	3	3	0	0	0	0	0	0	12
24	THOMAS, TAYLAH		6-7	0-0	3-4	4	5	9	3	15	0	0	2	0	20
52	DOUMBIA, ROKIA		0-0	0-0	0-0	1	0	1	1	0	0	1	0	0	6
	Team					4	6	10	1						
	Totals		27-72	3-17	12-15	13	18	31	13	69	10	10	8	8	200
1st	3FG %: 2-3 66.7% 0	-17 2 -10	23.5% 0.0% 80.0%	3rd: 3-15 1-8 1-2	20.0% 12.5% 50.0%	4th:	13-2 0-4 2-2		1.9% 0.0% 0.0%	Game	27- 3-1 12-	17	37.5% 17.6% 80.0%		Deadball ebounds 0

Officials: Bryan Enterline, Maj Forsberg, Kevin Pethtel Technical fouls: #7/6 Miss State-None. Arkansas-TEAM. Attendance: 2263 Tickets Scanned: 1535

Score by periods	1st	2nd	3rd	4th	Total
#7/6 Miss State	28	22	23	20	93
Arkansas	17	16	8	28	69

Last FG - MS 4th-01:42, AR 4th-01:00. Largest lead - MS by 34 4th-09:01, AR by 1 1st-08:45. MS led for 39:14. AR led for 00:22. Game was tied for 00:24.

	In	Off	2nd	Fast	
Points	Paint	T/O	Chance	Break	Bench
MS	62	14	22	15	18
AR	40	14	6	15	21

Score tied - 0 times. Lead changed - 2 times.



Official Basketball Box Score - Game Totals - Final Statistics AR vs Ole Miss 01-06-19 2 PM at Oxford, Miss. (The Pavilion at Ole Miss)



AR 85 • 12-4, 1-1 SEC

			Total	3-Ptr		Ret	ooun	ds .							
##	Player		FG-FGA	FG-FGA	FT-FTA	Off	Def	Tot	PF	TP	Α	TO	Blk	Stl	Min
10	WILLIAMS, Kiara	f	6-9	0-0	1-1	4	6	10	2	13	1	0	0	5	25
02	TOLEFREE, Alexis	g	2-10	0-6	0-0	0	5	5	2	4	1	1	0	0	20
03	MONK, Malica	g	7-13	2-5	0-0	0	0	0	2	16	5	1	0	0	26
14	MASON, Jailyn	g	6-11	4-6	0-0	1	5	6	1	16	3	3	0	1	29
33	DUNGEE, Chelsea	g	5-12	3-7	4-4	0	3	3	3	17	2	1	0	0	29
00	GAULDEN, A'Tyanna		2-4	0-0	0-0	0	1	1	1	4	4	1	0	0	13
01	NORTHCROSS-BAKER,		2-3	2-3	0-0	0	0	0	1	6	1	1	0	1	14
13	SPANGLER, Grayce		0-0	0-0	0-0	0	0	0	0	0	0	0	0	0	1
20	STOUT, Sydney		0-0	0-0	0-0	0	0	0	0	0	0	0	0	0	1
22	ZIMMERMAN, Bailey		1-4	0-2	4-4	1	1	2	1	6	0	0	0	3	22
24	THOMAS, Taylah		0-0	0-0	0-0	0	3	3	1	0	0	1	1	0	11
30	WEAVER, Macy		0-0	0-0	0-0	0	0	0	0	0	0	0	0	0	1
52	DOUMBIA, Rokia		1-1	1-1	0-2	1	1	2	0	3	1	2	0	0	8
	Team					3	4	7							
	Totals		32-67	12-30	9-11	10	29	39	14	85	18	11	1	10	200
1st	: - FG %: 7-22 31.8% 2nd: 10	-17	58.8%	3rd: 7-15	46.7%	4th:	8-1	3 61	1.5%	Gami	e: 32-	67	47.8%	-	Deadball
	3FG %: 3-8 37.5% 4	-6	66.7%	2-9	22.2%		3-7	42	2.9%	-	12-	30	40.0%		ebounds
	FT %: 0-0 0.0% 1	-1	100.0%	2-2	100.0%		6-8	75	5.0%		9-	11	81.8%		1.2

Ole Miss 55 • 6-10, 0-2 SEC

			Total	3-PLF		Rei	Jour	ius .							
##	Player		FG-FGA	FG-FGA	FT-FTA	Off	Def	Tot	PF	TP	Α	TO	Blk	Stl	Min
00	Crawford, Gabby	f	2-5	0-1	0-0	5	2	7	4	4	0	1	0	1	23
20	Matthews, Mahogany	f	2-4	0-0	0-0	1	2	3	1	4	0	2	3	1	17
02	Reid, Mimi	g	1-4	0-1	1-3	1	5	6	0	3	2	2	0	0	26
05	Allen, Crystal	g	4-15	2-9	3-4	0	2	2	4	13	1	3	0	1	35
21	Smith, Taylor	g	2-3	0-0	2-2	1	0	1	5	6	0	3	0	2	17
03	Dunlap, Jhileiya		0-1	0-0	0-0	0	0	0	2	0	0	1	1	0	8
10	Muhate, Cecilia		1-6	0-0	0-0	0	4	4	0	2	0	0	0	0	16
23	Sessom, Shandricka		3-14	0-3	0-0	0	5	5	0	6	2	2	0	1	28
24	Dozier, Shannon		1-3	0-0	4-4	1	1	2	3	6	0	0	0	2	21
32	Kitchens, Iyanla		0-0	0-0	0-0	1	0	1	0	0	0	0	0	0	1
33	Salter, La'Karis		5-9	1-1	0-0	2	1	3	1	11	1	0	0	0	8
	Team					1	4	5				1			
	Totals		21-64	3-15	10-13	13	26	39	20	55	6	15	4	8	200

Dehounde

Total 3-Dtr

 1st - FG %:
 6:17
 35.3%
 2nd:
 5:16
 31.3%
 3rd:
 2:14
 14.3%
 4th:
 8:17
 47.1%
 Game:
 21-64
 32.8%
 Deadball

 876%:
 0-2
 0.0%
 0-1
 0.0%
 7-8
 37.5%
 37.5%
 3-15
 20.0%
 86bounds

 FT %:
 1-3
 33.3%
 2-2
 100.0%
 7-8
 87.5%
 0-0
 0.0%
 10-13
 76.9%
 2

Officials: Cameron Inouye, Eric Koch, Troy Winders Technical fouls: AR-None. Ole Miss-None. Attendance: 1642

Score by periods	1st	2nd	3rd	4th	Total		In	Off	2nd	Fast	
AR	17	25	18	25	85	Points	Paint	T/O	Chance	Break	В
Ole Miss	13	12	11	19	55	AR OM	32 28	16	12	10	
									-		





Official Basketball Box Score -- Game Totals -- Final Statistics AR vs Mizzou 1-10-19 7 p.m. CT at Columbia, Mo. (Mizzou Arena)



AR 53 • 12-5, 1-2

			Total	. 3-Ptr		Ret	oun	as ု							
##	Player		FG-FGA	FG-FGA	FT-FTA	Off	Def	Tot	PF	TP	Α	TO	Blk	Stl	Min
02	TOLEFREE, Alexis	*	2-9	2-7	0-0	1	2	3	0	6	0	1	0	0	25
03	MONK, Malica	*	2-12	1-3	0-0	0	1	1	2	5	4	2	1	2	29
10	WILLIAMS, Kiara	*	2-2	0-0	1-2	4	1	5	2	5	1	2	0	0	22
14	MASON, Jailyn	*	3-6	1-4	0-0	0	1	1	1	7	0	0	1	0	25
33	DUNGEE, Chelsea	*	4-17	3-9	4-4	0	6	6	3	15	1	2	0	2	34
00	GAULDEN, A'Tyanna		1-7	0-2	0-0	0	1	1	1	2	2	0	0	0	12
01	NORTHCROSS-BAKER, Ra		2-4	1-3	0-0	0	0	0	3	5	0	0	0	0	12
13	SPANGLER, Grayce		0-0	0-0	0-0	0	0	0	0	0	0	0	0	0	1
20	STOUT, Sydney		0-0	0-0	0-0	0	0	0	0	0	0	0	0	0	1
22	ZIMMERMAN, Bailey		2-5	1-3	0-0	1	1	2	2	5	1	0	0	0	18
24	THOMAS, Taylah		0-0	0-0	0-0	2	4	6	3	0	0	1	0	1	17
30	WEAVER, Macy		1-1	0-0	1-1	1	0	1	0	3	0	1	0	0	1
52	DOUMBIA, Rokia		0-1	0-0	0-0	0	0	0	1	0	0	0	0	0	3
	Team					0	2	2							
	Totals		19-64	9-31	6-7	9	19	28	18	53	9	9	2	5	200
1st		15 -7 -0	13.3% 14.3% 0.0%	3rd: 5-16 3-11 3-4		4th:	8-16 4-8 3-3	51	0.0% 0.0% 0.0%	Game:	19- 9-3 6-	31	29.7% 29.0% 85.7%	R	Deadball ebounds

Mizzou 71 • 14-3, 3-0

			Total	3-Ptr		Reb	oun	ds							
##	Player		FG-FGA	FG-FGA	FT-FTA	Off	Def	Tot	PF	TP	Α	ТО	Blk	Stl	Min
03	Cunningham, Sophie	*	5-10	1-1	0-0	0	7	7	2	11	2	3	0	1	29
05	Aldridge, Lauren	*	1-1	1-1	0-0	0	3	3	2	3	0	3	0	0	26
13	Schuchts, Hannah	*	2-3	0-1	0-0	0	2	2	0	4	0	0	0	0	12
22	Roundtree, Jordan	*	2-9	0-3	4-4	1	1	2	1	8	2	0	0	0	23
23	Smith, Amber	*	5-8	0-1	5-6	3	9	12	2	15	3	2	0	0	28
01	Winfrey, Kelsey		0-0	0-0	0-0	0	0	0	0	0	0	0	0	1	1
02	Levy, Akira		2-4	0-1	0-0	0	3	3	1	4	2	3	0	1	12
10	Green, Nadia		0-0	0-0	0-0	0	0	0	0	0	0	0	0	0	1
11	Troup, Haley		0-1	0-1	0-0	0	0	0	0	0	1	1	0	0	13
12	Brown, Elle		0-0	0-0	0-0	0	0	0	1	0	0	1	0	0	2
21	Porter, Cierra		3-6	0-0	3-3	2	5	7	0	9	0	1	0	0	13
24	Chavis, Jordan		0-1	0-1	0-0	0	1	1	1	0	0	0	0	0	9
34	Tahane, Emmanuelle		5-8	0-0	3-4	2	3	5	2	13	2	0	0	1	23
43	Berg, Grace		2-3	0-0	0-0	0	1	1	2	4	1	1	0	0	8
	Team					1	1	2				2			
	Totals		27-54	2-10	15-17	9	36	45	14	71	13	17	0	4	200
1st	FF %: 6-15 40.0% 2nd: 8-1 3FG %: 0-2 0.0% 0-1 FT %: 3-3 100.0% 3-4	2	57.1% 0.0% 75.0%	3rd: 5-12 1-4 4-4	41.7% 25.0% 100.0%	4th:	8-1: 1-2 5-6	5	1.5% 0.0% 3.3%	Gam	e: 27- 2- 15-	10	50.0% 20.0% 88.2%	R	Deadball ebound:

Officials: Dee Kanter, Dawn Marsh, Douglas Knight Technical fouls: AR-None. Mizzou-None. Attendance: 4216

Score by periods	1st	2nd	3rd	4th	Total
AR	9	5	16	23	53
Mizzou	15	19	15	22	71

Last FG - AR 4th-00:38, MISSOURI 4th-00:21. Largest lead - AR None, MISSOURI by 21 4th-02:24. AR led for 00:00. MISSOURI led for 37:58. Game was tied for 02:02.

Points AR MISSOU	In Paint 14 48	Off T/O 8 6	2nd Chance 7 10	Fast Break 4 4	Bench 15 30	
------------------------	-------------------------	----------------------	--------------------------	-------------------------	-------------------	--



Official Basketball Box Score -- Game Totals -- Final Statistics Vanderbilt vs AR 01/13/19 2 p.m. at Fayetteville, Ark. (Bud Walton Arena)



Vanderbilt 62 • 5-12, 0-4 SEC

						Total	3-Ptr		Rel	oour	ıds į							
	##	Player				FG-FGA	FG-FGA	FT-FTA	Off	Def	Tot	PF	TP	Α	TO	Blk	Stl	Min
- 7	24	NEWBY, A	utumn		f	2-7	0-0	2-2	2	8	10	4	6	1	2	0	0	26
	34	FASOULA,	, Mariella		f	5-13	0-0	6-9	1	11	12	2	16	0	6	2	1	36
	10	WALKER,	Cierra		g	2-6	1-2	5-6	0	4	4	0	10	1	1	0	2	40
	30	CARTER, I	LEALEA		g	6-12	0-0	8-9	0	1	1	0	20	1	4	1	1	31
	35	CLEMONS	-GREEN,	Kalei	g	2-6	0-4	4-6	0	2	2	4	8	4	1	1	0	30
	01	GORDON,	Sarah			0-0	0-0	0-0	0	0	0	0	0	0	0	0	0	1
-	03	CAMBRID	GE, Jordy	yn		1-2	0-1	0-0	1	1	2	0	2	0	5	0	0	8
	22	HORROCK	S, Bree			0-1	0-0	0-0	0	3	3	2	0	1	4	1	0	28
		Team							1	0	1							
		Totals				18-47	1-7	25-32	5	30	35	12	62	8	23	5	4	200
	1st	- FG %: 3-9 3FG %: 0-2 FT %: 3-5	33.3% 0.0% 60.0%		14 -2 -8	14.3% 0.0% 87.5%	3rd: 7-11 1-1 6-8	63.6% 100.0% 75.0%	4th	6-1 0-2 9-1	2 (5.2% 0.0% 1.8%	Game	18- 1- 25-	7	38.3% 14.3% 78.1%		Deadball ebounds 3,1

AR 83 • 13-5, 2-2 SEC

		To	tal	3-Ptr		Re	bour	ıds							
#	# Player	FG-	FGA	FG-FGA	FT-FTA	Off	Def	Tot	PF	TP	Α	TO	Blk	Stl	Min
10	WILLIAMS, Kiara	5	-7	0-0	1-2	2	1	3	3	11	0	0	0	0	14
02	TOLEFREE, Alexis	3	-6	3-5	0-0	0	2	2	4	9	1	0	0	1	14
03	MONK, Malica	6-	11	0-3	3-4	0	2	2	2	15	9	0	0	0	30
14	MASON, Jailyn	2	-6	1-2	0-0	1	3	4	1	5	2	1	1	0	24
33	DUNGEE, Chelsea	3-	11	2-7	2-4	0	3	3	2	10	1	1	1	1	24
00	GAULDEN, A'Tyanna	1.	-5	0-0	2-2	1	0	1	1	4	2	0	0	1	9
0:	NORTHCROSS-BAKER,	6-	13	4-11	0-0	0	0	0	1	16	1	3	0	3	23
13	SPANGLER, Grayce	2	-2	2-2	0-0	0	0	0	2	6	0	2	1	1	3
20	STOUT, Sydney	0	-0	0-0	0-0	0	0	0	0	0	0	0	0	0	3
22	ZIMMERMAN, Bailey	1	-6	1-3	0-0	4	3	7	2	3	1	0	0	0	16
24	THOMAS, Taylah	1.	-3	0-0	2-2	1	5	6	5	4	0	1	0	1	21
30	WEAVER, Macy	0	-1	0-0	0-0	1	3	4	0	0	0	1	0	0	5
52	DOUMBIA, Rokia	0	-4	0-2	0-0	3	4	7	5	0	0	2	0	0	14
	Team					3	2	5				1			
	Totals	30	-75	13-35	10-14	16	28	44	28	83	17	12	3	8	200
1	st - FG %: 7-19 36.8% 2nd: 8-1 3FG %: 2-7 28.6% 5-1 FT %: 5-6 83.3% 5-8		9%	3rd: 10-2: 3-7 0-0	47.6% 42.9% 0.0%	4th	5-1 3-1 0-0	1 2	1.3% 7.3% 0.0%	Gam	e: 30- 13- 10-	35	40.0% 37.1% 71.4%		Deadball ebounds 2

Officials: Scott Yarbrough, Brian Garland, Tiara Cruse Technical fouis: Vanderbilt-None. AR-None. Attendance: 13.192 Ticket Scanned: 1,192 Fouled out: Arkansas #52,Doumbia (3:14 4Q); #24,Thomas (1:33 4Q)

Score by periods	1st	2nd	3rd	4th	Total				
Vanderbilt	9	11	21	21	62				
AR	21 26 23 13 83								
Last FG - VANDY 4th-01:10, AR 4th Largest lead - VANDY by 2 1st-09:4 VANDY led for 00:20. AR led for 38	14, AR	by 32			0:44.				

Off 2nd Fast T/O Chance Break Bench 8 2 2 2 27 15 10 33



Official Basketball Box Score - Game Totals - Final Statistics AR vs Tennessee



01/21/19 7:02 p.m. at Knoxville, Tenn. (Thompson-Boling Arena)

AR 80 • 14-5, 3-2 SEC

			Total	3-Ptr		Ret	our	ıds							
##	Player		FG-FGA	FG-FGA	FT-FTA	Off	Def	Tot	PF	TP	Α	TO	Blk	Stl	Min
10	WILLIAMS, Kiara	f	1-2	0-0	0-2	1	1	2	1	2	1	0	1	0	24
02	TOLEFREE, Alexis	g	5-17	4-12	2-2	1	2	3	2	16	1	1	0	1	19
03	MONK, Malica	g	9-25	3-7	2-2	1	2	3	2	23	3	1	0	2	36
14	MASON, Jailyn	g	3-8	1-3	0-0	1	5	6	3	7	5	4	0	2	39
33	DUNGEE, Chelsea	g	5-11	2-4	7-7	1	4	5	4	19	2	0	0	1	33
01	NORTHCROSS-BAKER,		1-2	1-2	0-0	0	0	0	0	3	0	0	0	0	6
22	ZIMMERMAN, Bailey		1-4	1-3	3-4	3	2	5	2	6	0	2	1	4	25
24	THOMAS, Taylah		2-4	0-0	0-0	3	4	7	1	4	0	0	0	0	16
52	DOUMBIA, Rokia		0-2	0-1	0-0	0	0	0	0	0	0	0	0	0	2
	Team					5	3	8							
	Totals		27-75	12-32	14-17	16	23	39	15	80	12	8	2	10	200
1st	3FG %: 3-5 60.0% 2	-20 2-7 0-0	45.0% 28.6% 0.0%	3rd: 8-22 5-12 2-2		4th:	6-1 2-8 3-3	3 2	5.3% 5.0% 0.0%	Gam	27- 12- 14-	32	36.0% 37.5% 82.4%		Deadball ebounds 3


Tennessee 79 • 12-6, 1-5 SEC Total 3-Ptr

16	remiessee 79 • 12-0, 1-3 SEC														
			Total	3-Ptr		Rel	ooun	ds							
##	Player		FG-FGA	FG-FGA	FT-FTA	Off	Def	Tot	PF	TP	Α	TO	Blk	Stl	Min
15	Green,Cheridene	f	6-9	0-0	3-3	5	7	12	3	15	1	3	2	0	28
11	Kushkituah,Kasiyahna	С	1-2	0-0	0-1	1	3	4	0	2	0	2	1	1	12
02	Westbrook, Evina	g	10-17	2-7	2-2	0	4	4	2	24	5	2	0	3	35
10	Jackson,Meme	g	0-4	0-2	5-6	0	1	1	2	5	0	3	0	1	21
14	Green,Zaay	g	8-14	1-3	0-0	4	2	6	3	17	3	0	0	0	27
00	Davis,Rennia		3-12	1-6	2-2	1	3	4	3	9	1	4	0	1	30
04	Collins,Mimi		0-1	0-0	2-2	2	1	3	1	2	0	0	0	0	4
05	Harris,Kamera		0-0	0-0	0-0	0	0	0	0	0	0	0	0	0	3
12	Burrell,Rae		1-3	1-1	0-0	0	5	5	3	3	1	2	0	0	22
13	Massengill, Jazmine		1-6	0-1	0-2	1	4	5	0	2	0	0	1	0	18
	Team					1	2	3							
	Totals		30-68	5-20	14-18	15	32	47	17	79	11	16	4	6	200
1st	- FG %: 5-20 25.0% 2nd: 7	-17	41.2%	3rd: 11-16	68.8%	4th:	7-1	5 46	5.7%	Game	e: 30-	68	44.1%		Deadball
	3FG %: 1-9 11.1%	0-1	0.0%	3-5	60.0%		1-5	20	0.0%		5-	20 :	25.0%		ebounds

Officials: Jesse Dickerson, Brian Hall, Amy Bonner Technical fouls: AR-None. Tennessee-None. Attendance: 7259

Score by periods	1st	2nd	3rd	4th	Total
AR	20	20	23	17	80
Tennessee	15	16	28	20	79

Last FG - AR 4th-00:04, UT 4th-01:00. Largest lead - AR by 13 2nd-02:28, UT by 7 1st-05:24. AR led for 25:35. UT led for 12:26. Game was tied for 01:59.



Score tied - 4 times. Lead changed - 7 times.



Official Basketball Box Score -- Game Totals -- Final Statistics Alabama vs AR 01/24/19 7 p.m. at Fayettville, Ark. (Bud Walton Arena)



Alabama 61 • 10-10, 2-5 SEC

			Total	3-Ptr		Rei	ooun	as .							
##	Player		FG-FGA	FG-FGA	FT-FTA	Off	Def	Tot	PF	TP	Α	TO	Blk	Stl	Min
22	Copeland, Ariyah	f	4-7	0-0	3-4	3	7	10	4	11	1	3	4	0	30
40	Walker, Jasmine	f	7-16	4-9	0-0	1	11	12	0	18	0	4	0	0	37
01	Abrams, Megan	g	0-5	0-3	0-0	0	2	2	0	0	1	0	0	0	19
04	Johnson, Cierra	g	5-14	2-6	2-5	0	3	3	3	14	6	4	0	0	32
23	Wade, Shaquera	g	0-3	0-1	0-0	1	1	2	3	0	3	1	0	1	16
05	Barber, Hannah		2-7	1-4	0-0	0	1	1	1	5	4	2	0	0	26
12	Cruce, Allie Craig		0-0	0-0	0-0	0	2	2	0	0	0	0	0	0	3
24	Benjamin, De'Sha		4-8	3-6	2-2	1	3	4	0	13	1	2	0	0	27
25	Knight, Ashley		0-1	0-0	0-0	0	1	1	3	0	0	0	0	0	10
	Team					3	0	3							
	Totals		22-61	10-29	7-11	9	31	40	14	61	16	16	4	1	200
15	t - FG %: 5-16 31.3% 3FG %: 2-8 25.0% FT %: 1-3 33.3%	2nd: 6-17 4-10 0-0	35.3% 40.0% 0.0%	3rd: 6-12 1-3 4-6	50.0% 33.3% 66.7%	4th	5-10 3-8 2-2	3	1.3% 7.5% 0.0%	Gam	22- 10- 7-1	29	36.1% 34.5% 53.6%		Deadball ebounds 3

AR 72 • 15-5, 4-2 SEC

AI	AR 72 • 13-5, 4-2 5EC														
			Total	3-Ptr		Rel	ooun	ds							
##	Player		FG-FGA	FG-FGA	FT-FTA	Off	Def	Tot	PF	TP	Α	TO	Blk	Stl	Min
10	WILLIAMS, Kiara	С	1-3	0-0	2-2	1	4	5	3	4	1	0	1	0	18
02	TOLEFREE, Alexis	g	4-8	4-7	1-2	0	1	1	1	13	0	0	0	2	26
03	MONK, Malica	g	5-14	1-3	5-6	0	3	3	0	16	4	2	1	2	39
14	MASON, Jailyn	g	3-7	1-4	0-0	0	9	9	1	7	4	2	0	2	29
33	DUNGEE, Chelsea	g	4-15	0-4	1-2	0	2	2	2	9	2	2	0	1	33
01	NORTHCROSS-BAKER,		1-3	1-3	0-0	0	1	1	1	3	0	0	0	0	5
13	SPANGLER, Grayce		0-0	0-0	0-0	0	0	0	2	0	0	1	0	0	1
20	STOUT, Sydney		0-0	0-0	0-0	0	0	0	0	0	0	0	0	0	1
22	ZIMMERMAN, Bailey		2-2	1-1	0-0	0	4	4	0	5	2	3	0	1	25
24	THOMAS, Taylah		7-10	0-0	1-1	5	2	7	1	15	0	1	0	1	21
30	WEAVER, Macy		0-0	0-0	0-0	0	0	0	0	0	0	0	0	0	1
52	DOUMBIA, Rokia		0-0	0-0	0-0	0	0	0	0	0	0	0	0	0	1
	Team					0	4	4							
	Totals		27-62	8-22	10-13	6	30	36	11	72	13	11	2	9	200
1st		-19	26.3%	3rd: 7-14	50.0%	4th:	7-13		3.8%	Gam	e: 27-		43.5%		Deadball

8-22 36.4% Rebounds 10-13 76.9% 1,1 3FG %: 3-6 50.0% FT %: 0-0 0.0% 1-6 16.7% 2-6 33.3% 3-3 100.0% 4-6 66.7%

Officials: Cameron Inouye, Dawn Marsh, Bill Larance Technical fouls: Alabama-None. AR-None. Attendance: 1375 Tickets Scanned: 906

 1st
 2nd
 3rd
 4th
 Total

 13
 16
 17
 15
 61

 19
 14
 20
 19
 72
 Score by periods Alabama AR

Last FG - UA 4th-00:12, AR 4th-00:57. Largest lead - UA None, AR by 17 4th-00:57. UA led for 00:00. AR led for 38:56. Game was tied for 01:04.

Off 2nd Fast T/O Chance Break Bench 12 8 0 18 19 5 2 23 Points UA AR

Score tied - 0 times. Lead changed - 0 times.





Official Basketball Box Score -- Game Totals -- Final Statistics Georgia vs AR



01/31/19 7 p.m. at Fayetteville, Ark. (Bud Walton Arena)

Georgia 80 • 13-8, 4-4 SEC															
			Total	3-Ptr		Rel	ooun	ds							
##	Player		FG-FGA	FG-FGA	FT-FTA	Off	Def	Tot	PF	TP	Α	TO	Blk	Stl	Min
04	ROBINSON, Caliya	f	4-8	1-1	0-1	2	7	9	3	9	1	1	0	3	24
00	COLE, Taja	g	4-12	0-1	4-5	0	9	9	1	12	7	5	0	2	40
02	CONNALLY, Gabby	g	7-13	3-5	4-4	1	3	4	1	21	8	3	1	1	38
11	CALDWELL, Maya	g	6-13	0-1	0-0	2	1	3	2	12	2	2	0	1	27
23	MORRISON, Que	g	1-2	1-1	0-0	0	3	3	4	3	1	2	0	1	15
01	JOHNSON, Donnetta		0-0	0-0	0-0	0	0	0	0	0	0	1	0	0	2
03	PAUL, Stephanie		3-5	0-0	2-3	2	2	4	3	8	0	5	2	0	18
12	HUBBARD, Kaila		3-4	2-2	1-2	1	1	2	1	9	0	3	0	0	25
14	STAITI, Jenna		3-5	0-0	0-0	0	3	3	0	6	0	0	1	0	11
	Team					3	4	7							
	Totals		31-62	7-11	11-15	11	33	44	15	80	19	22	4	8	200

 1st - FG %:
 7-15
 46.7%
 2nd:
 8-17
 47.1%
 3rd:
 10-17
 58.8%
 4th:
 6-13
 46.2%
 Game:
 31-62
 50.0%
 Deadball

 3FG %:
 1-2
 50.0%
 3-3
 100.0%
 0-1
 0.0%
 7-11
 61.3%
 Rebounds

 FF %:
 3-4
 75.0%
 1-1-15
 73.3%
 1.1
 1.1

AΒ	77	-	16-6.	E_2	CEC

			Total	3-Ptr		Re	bour	ıds							
##	Player		FG-FGA	FG-FGA	FT-FTA	Off	Def	Tot	PF	TP	Α	TO	Blk	Stl	Min
10	WILLIAMS, Kiara	С	0-1	0-0	2-2	2	2	4	2	2	1	0	1	1	21
02	TOLEFREE, Alexis	g	2-6	1-4	0-0	0	1	1	2	5	1	3	0	0	13
03	MONK, Malica	g	5-15	2-6	7-8	0	0	0	3	19	6	6	1	4	39
14	MASON, Jailyn	g	2-8	0-5	0-0	0	6	6	4	4	1	1	0	2	37
33	DUNGEE, Chelsea	g	9-18	2-4	8-8	0	2	2	3	28	1	1	2	2	33
01	NORTHCROSS-BAKER,		2-7	1-6	0-0	0	3	3	3	5	1	1	0	1	18
22	ZIMMERMAN, Bailey		2-6	1-2	0-0	1	3	4	1	5	0	1	1	1	21
24	THOMAS, Taylah		2-3	0-0	0-0	2	4	6	0	4	0	0	0	3	18
	Team					1	1	2							
	Totals		24-64	7-27	17-18	6	22	28	18	72	11	13	5	14	200
1		8-16 2-5	50.0% 40.0%	3rd: 3-15	20.0%	4th	: 6-1 1-8		7.5% 2.5%	Game	24-		37.5% 25.9%		Deadba ebound
		8-8	100.0%	5-6	83.3%		4-4		0.0%		17-		94.4%		1.1

Officials: Michael McConnell, Carla Fountain, Roy Gulbeyan Technical fouls: Georgia-None. AR-None. Attendance: 1116 Tickets Scanned: 782

Score by periods	1st	2nd	3rd	4th	Total
Georgia	18	20	24	18	80
AR	17	26	12	17	72

Last FG - UGA 4th-00:30, AR 4th-00:21. Largest lead - UGA by 10 4th-08:28, AR by 5 2nd-01:03. UGA led for 31:50. AR led for 03:25. Game was tied for 04:45.





Official Basketball Box Score – Game Totals – Final Statistics #16 South Carolina vs AR 02/03/19 4 p.m. at Fayetteville, Ark. (Bud Walton Arena)



#16 South Carolina 87 • 16-5, 8-1 SEC

					Total	3-Ptr		Rel	ooun	ds							
4	##	Player			FG-FGA	FG-FGA	FT-FTA	Off	Def	Tot	PF	TP	Α	ТО	Blk	Stl	Min
3	35	JENNING:	S, Alexis	f	5-8	0-0	0-0	5	7	12	0	10	0	2	1	2	23
C)1	CUEVAS-	MOORE, Biand	g	4-21	0-6	6-6	1	2	3	3	14	0	0	0	2	31
()2	COOPER,	Te'a	g	3-13	0-2	1-1	3	1	4	2	7	0	2	0	0	17
0)4	CLINEY, I	Doniyah	g	0-4	0-0	1-2	2	7	9	3	1	3	1	0	0	23
5	52	HARRIS,		g	6-10	2-4	1-3	1	3	4	4	15	5	3	0	1	33
(00	PERRY, N	elly		0-2	0-1	1-2	0	1	1	1	1	0	1	0	0	9
()3	HENDERS	ON, Destanni		7-11	3-6	2-3	2	2	4	1	19	2	1	0	0	23
C)5	SAXTON,	Victaria		7-7	0-0	5-5	5	4	9	0	19	1	0	3	0	20
1	LO	JACKSON	, Bianca		0-1	0-1	0-0	0	1	1	0	0	1	1	0	0	7
2	21	HERBERT	HARRIGAN,		0-3	0-0	1-2	0	3	3	2	1	0	0	1	0	11
2	24	GRISSET	Γ, LeLe		0-0	0-0	0-0	0	1	1	0	0	0	0	1	0	3
		Team						1	2	3							
		Totals			32-80	5-20	18-24	20	34	54	16	87	12	11	6	5	200
	1st	- FG %: 7-20 3FG %: 1-4 FT %: 1-2	35.0% 2nd: 25.0% 50.0%	7-20 0-4 3-4	35.0% 0.0% 75.0%	3rd: 6-19 1-6 6-6	31.6% 16.7% 100.0%	4th:	12-2 3-6 8-1	5	7.1% 0.0% 5.7%	Gam	e: 32- 5-2 18-	20 :	40.0% 25.0% 75.0%		Deadbal ebound 4,1

AR 79 • 16-7, 5-4 SEC

			TOLAI	J=PU		Rei	Journ	us .							
##	Player		FG-FGA	FG-FGA	FT-FTA	Off	Def	Tot	PF	TP	Α	TO	Blk	Stl	Min
10	WILLIAMS, Kiara	f	3-4	0-0	0-2	2	3	5	3	6	1	1	0	0	23
02	TOLEFREE, Alexis	g	1-7	0-4	0-0	0	0	0	1	2	0	1	0	2	19
03	MONK, Malica	g	9-19	3-9	4-4	0	4	4	3	25	3	1	0	1	40
14	MASON, Jailyn	g	2-7	1-3	0-0	1	6	7	4	5	1	3	1	2	30
33	DUNGEE, Chelsea	g	10-21	2-5	10-11	1	4	5	3	32	3	2	2	1	33
01	NORTHCROSS-BAKER,		2-6	1-2	0-0	0	1	1	3	5	0	0	0	0	18
22	ZIMMERMAN, Bailey		0-4	0-2	0-2	1	2	3	2	0	0	0	3	0	21
24	THOMAS, Taylah		2-6	0-0	0-0	2	4	6	1	4	1	1	0	1	16
	Team					5	6	11							
	Totals		29-74	7-25	14-19	12	30	42	20	79	9	9	6	7	200
1st	- FG %: 8-23 34.8% 2nd: 6- 3FG %: 3-8 37.5% 2-		33.3% 28.6%	3rd: 5-11 1-5	45.5% 20.0%	4th	10-2		5.5%	Game	: 29-		39.2% 28.0%		Deadball

7-25 28.0% Rebounds 14-19 73.7% 3 1-5 20.0% 6-8 75.0% Officials: Bryan Enterline, Katie Lukanich, Karen Preato Technical fouls: #16 South Carolina-None. AR-None. Attendance: 1637 Tickets Scanned: 1211

Score by periods	1st	2nd	3rd	4th	Total]
#16 South Carolina	16	17	19	35	87	Point
AR	20	19	17	23	79	SC AR

Last FG - SC 4th-00:41, AR 4th-00:13. Largest lead - SC by 9 4th-05:49, AR by 12 1st-04:08. SC led for 07:10. AR led for 30:15. Game was tied for 02:35.

Off 2nd Fast T/O Chance Break Bench 10 19 10 40 12 13 16 9

Score tied - 1 time. Lead changed - 3 times.



Official Basketball Box Score - Game Totals - Final Statistics AR vs LSU





02/07/19 8 p.m. at Maravich Center, Baton Rouge, La.

AR 34 • 16-8, 5-5

			Total	3-Ptr		Ret	oun	as .							
##	Player		FG-FGA	FG-FGA	FT-FTA	Off	Def	Tot	PF	TP	Α	TO	Blk	Stl	Min
10	WILLIAMS, Kiara	С	0-1	0-0	1-6	1	2	3	2	1	0	1	1	2	16
02	TOLEFREE, Alexis	g	0-7	0-3	0-0	0	0	0	3	0	0	0	0	1	16
03	MONK, Malica	g	4-13	0-0	4-7	1	0	1	2	12	0	2	0	1	34
14	MASON, Jailyn	g	1-4	0-2	0-0	0	2	2	2	2	0	2	0	2	36
33	DUNGEE, Chelsea	g	6-13	0-1	2-3	1	2	3	2	14	0	2	0	1	34
01	NORTHCROSS-BAKER,		0-2	0-2	0-0	0	1	1	1	0	1	2	0	1	9
13	SPANGLER, Grayce		0-3	0-1	0-0	0	0	0	1	0	0	0	0	0	3
20	STOUT, Sydney		0-0	0-0	0-0	0	1	1	0	0	1	0	0	0	3
22	ZIMMERMAN, Bailey		1-3	0-1	0-0	1	4	5	0	2	0	1	0	0	18
24	THOMAS, Taylah		0-0	0-0	0-0	2	4	6	3	0	0	4	0	0	19
30	WEAVER, Macy		1-2	0-0	1-2	0	0	0	0	3	0	0	0	0	5
52	DOUMBIA, Rokia		0-1	0-0	0-0	0	1	1	0	0	0	4	0	1	7
	Team					2	1	3							
	Totals		13-49	0-10	8-18	8	18	26	16	34	2	18	1	9	200
1st		-11	18.2% 0.0%	3rd: 6-15	40.0%	4th:	3-1		0.0%	Game:			26.5%		Deadball
		-7	14 3%	0-1 5-7	71 4%		1-3		0.0%		0-1		44 4%	К	ebounds.

LSU 71 • 14-8, 5-5

				Total	3-Ptr		Rel	oour	ıds							
**	Player			FG-FGA	FG-FGA	FT-FTA	Off	Def	Tot	PF	TP	Α	TO	Blk	Stl	Min
05	Ayana Mitchell		f	10-16	0-2	1-3	5	12	17	2	21	2	1	0	2	30
24	Faustine Aifuwa		С	3-6	0-0	0-0	2	1	3	2	6	0	0	0	0	21
02	Shanice Norton		g	6-11	1-1	0-0	2	3	5	2	13	3	3	0	1	36
03	Khayla Pointer		g	4-9	0-0	2-3	0	6	6	2	10	8	2	0	2	36
25	Rakell Spencer		g	2-3	0-0	0-0	0	1	1	2	4	1	2	0	0	11
01	Jailin Cherry			1-2	0-0	0-0	0	2	2	0	2	0	0	1	0	3
12	Mercedes Brooks			1-6	0-2	0-0	1	4	5	1	2	1	1	1	1	25
13	J. Richard-Harris			1-1	0-0	0-0	0	1	1	4	2	0	1	0	0	9
14	Latoya Ashman			0-0	0-0	1-2	0	1	1	0	1	0	2	0	0	2
23	Karli Seay			5-7	0-0	0-1	1	1	2	0	10	1	3	0	2	27
	Team						2	1	3				1			
	Totals			33-61	1-5	4-9	13	33	46	15	71	16	16	2	8	200
1s	t - FG %: 9-19 47.4% 3FG %: 0-2 0.0% FT %: 0-0 0.0%	2nd: 9-1 0- 0-	0	64.3% 0.0% 0.0%	3rd: 5-11 0-0 3-4	45.5% 0.0% 75.0%	4th	10-1 1-3	3	3.8% 3.3% 5.0%	Gam	e: 33- 1- 4-	5	54.1% 20.0% 44.4%		Deadball ebounds 2

Officials: Jesse Dickerson, Douglas Knight, Angelica Suffren Technical fouls: AR-None. LSU-None. Attendance: 1599

Score by periods	1st	2nd	3rd	4th	Total		In	Off	2nd
AR	5	5	17	7	34	Points	Paint	T/O	Chance
LSU	18	18	13	22	71	AR LSU	24 52	15 25	15

Last FG - AR 4th-01:39, LSU 4th-02:25. Largest lead - AR None, LSU by 40 4th-02:11. AR led for 00:00, LSU led for 38:58, Game was tied for 01:01.

Score tied - 1 time. Lead changed - 0 times.



Official Basketball Box Score - Game Totals - Final Statistics

AU vs AR 02/10/19 1 p.m. at Fayetteville, Ark. (Bud Walton Arena)



AU 75 • 18-6, 6-5 (SEC)

			lotai	3-Ptr		. Ket	oun	as .							
##	Player		FG-FGA	FG-FGA	FT-FTA	Off	Def	Tot	PF	TP	Α	TO	Blk	Stl	Min
20	Unique Thompson	f	4-12	0-0	5-6	4	8	12	1	13	3	3	1	2	34
00	Daisa Alexander	g	7-14	2-6	2-2	2	1	3	4	18	1	0	0	2	31
23	Crystal Primm	g	4-5	0-0	1-1	0	1	1	5	9	2	2	0	0	23
24	Erin Howard	g	3-9	1-5	0-0	2	6	8	0	7	3	1	3	2	30
33	Janiah McKay	g	4-6	0-0	5-6	0	3	3	5	13	6	0	0	1	34
01	Robyn Benton		4-8	2-4	1-2	1	0	1	1	11	0	1	0	0	12
02	Brooke Moore		0-2	0-2	0-0	0	0	0	1	0	0	0	0	0	4
03	Erica Sanders		1-2	0-0	0-0	1	1	2	4	2	0	2	0	0	18
04	Abigayle Jackson		1-3	0-0	0-0	1	2	3	1	2	0	1	1	0	8
10	Kiyae' White		0-0	0-0	0-0	0	0	0	1	0	0	1	0	0	6
	Team					1	3	4							
	Totals		28-61	5-17	14-17	12	25	37	23	75	15	11	5	7	200
1st	- FG %: 7-15 46.7% 3FG %: 2-6 33.3% FT %: 2-3 66.7%	2nd: 8-17 3-5 1-2	47.1% 60.0% 50.0%	3rd: 10-19 0-5 2-2	52.6% 0.0% 100.0%	4th:	3-10 0-1 9-10	. (0.0% 0.0% 0.0%	Gam	e: 28- 5- 14-	17	45.9% 29.4% 82.4%	R	Deadball ebounds 3

AR 72 • 16-9, 5-6 (SEC)

			Total	3-Ptr		Ret	oun	ds .							
##	Player		FG-FGA	FG-FGA	FT-FTA	Off	Def	Tot	PF	TP	Α	TO	Blk	Stl	Min
10	WILLIAMS, Kiara	С	1-5	0-0	0-0	3	1	4	5	2	2	2	0	1	18
02	TOLEFREE, Alexis	g	0-4	0-4	1-2	0	1	1	0	1	0	0	0	0	14
03	MONK, Malica	g	1-7	0-2	0-0	1	4	5	1	2	4	4	0	1	29
14	MASON, Jailyn	g	3-10	1-4	2-2	0	2	2	2	9	1	1	0	2	30
33	DUNGEE, Chelsea	g	10-18	4-7	17-19	1	4	5	2	41	1	3	0	1	40
01	NORTHCROSS-BAKER,		4-8	4-7	0-0	0	5	5	2	12	0	0	0	1	27
22	ZIMMERMAN, Bailey		1-3	0-1	1-1	2	2	4	2	3	1	0	0	0	20
24	THOMAS, Taylah		1-2	0-0	0-0	1	0	1	2	2	0	2	1	0	22
52	DOUMBIA, Rokia		0-0	0-0	0-0	0	0	0	0	0	0	0	0	0	0+
	Team					4	1	5	1						
	Totals		21-57	9-25	21-24	12	20	32	17	72	9	12	1	6	200
1st	3FG %: 3-8 37.5%	-15 0-5 1-1	26.7% 0.0% 100.0%	3rd: 5-12 4-6 9-11	41.7% 66.7% 81.8%	4th:	6-1- 2-6 11-1	33	2.9% 3.3% 1.7%	Game:	21- 9-2 21-	25	36.8% 36.0% 37.5%		Deadball ebounds 2,1

Officials: Frank Steratore, Jennifer Rezac, Brian Garland Technical fouls: AU-Crystal Primm; TEAM. AR-None. Attendance: 2455 Tickets Scanned: 2,061 Fouled out: *Arkansas #10, Williams (2:40 Q4) Auburn #23, Primm (1:39 Q4); #33 McKay (0:3.6 Q4)

Score by periods	1st	2nd	3rd	4th	Total
AU	18	20	22	15	75
AR	15	9	23	25	72

Last FG - AU 4th-02:41, AR 4th-02:20. Largest lead - AU by 17 3rd-08:29, AR by 5 1st-07:44. AU led for 32:26. AR led for 05:35. Game was tied for 01:59.

Off 2nd Fast T/O Chance Break Bench 20 17 8 15 13 13 2 17 Points AU AR





Official Basketball Box Score - Game Totals -- Final Statistics AR vs No. 17 Kentucky



02/17/19 2:02pm at Memorial Coliseum, Lexington, Ky.

AR 59 • 16-10, 5-7

			Total	. 3-Ptr		Rel	ooun	ds .							
##	Player		FG-FGA	FG-FGA	FT-FTA	Off	Def	Tot	PF	TP	Α	TO	Blk	Stl	Min
10	WILLIAMS, Kiara	f	7-8	0-0	0-1	7	10	17	3	14	0	5	7	0	32
02	TOLEFREE, Alexis	g	0-3	0-3	0-0	0	2	2	1	0	0	1	0	0	16
03	MONK, Malica	g	4-11	1-6	1-2	0	2	2	3	10	6	1	0	0	37
14	MASON, Jailyn	g	2-9	1-3	1-2	0	2	2	1	6	5	1	0	0	40
33	DUNGEE, Chelsea	g	7-18	1-6	5-6	0	7	7	4	20	1	2	0	2	37
00	GAULDEN, A'Tyanna		0-1	0-0	0-0	1	0	1	0	0	0	0	0	1	3
01	NORTHCROSS-BAKER,		1-3	1-3	0-0	0	0	0	3	3	0	0	0	1	17
22	ZIMMERMAN, Bailey		1-1	0-0	2-2	0	0	0	0	4	0	1	0	0	10
24	THOMAS, Taylah		0-1	0-0	2-2	2	0	2	1	2	0	2	1	0	8
	Team					1	2	3							
	Totals		22-55	4-21	11-15	11	25	36	16	59	12	13	8	4	200
1st		14 -4 -5	50.0% 25.0% 80.0%	3rd: 6-16 1-6 0-0	37.5% 16.7% 0.0%	4th	5-1 1-5 2-4	2	1.7% 0.0% 0.0%	Game	22- 4-2 11-	21	40.0% 19.0% 73.3%		Deadball ebounds 2,1

No. 17 Kentucky 61 • 21-5, 8-4

			Total	3-Ptr		Rel	ooun	ds							
##	Player		FG-FGA	FG-FGA	FT-FTA	Off	Def	Tot	PF	TP	Α	TO	Blk	Stl	Min
03	McKinney, KeKe	f	1-9	0-3	0-2	3	3	6	0	2	1	1	1	1	27
14	Wyatt, Tatyana	f	2-7	0-2	0-0	0	1	1	3	4	0	2	1	0	16
04	Morris, Maci	g	2-11	1-4	6-8	0	3	3	1	11	2	2	1	0	33
10	Howard, Rhyne	g	7-15	3-8	1-2	7	7	14	4	18	4	1	1	3	35
24	Murray, Taylor	g	7-14	0-1	2-6	3	4	7	2	16	2	1	0	1	36
05	Green, Blair		2-5	0-0	0-0	2	3	5	1	4	0	2	0	0	24
12	Paschal, Amanda		1-1	0-0	0-0	0	0	0	2	2	0	0	0	0	9
21	Anyagaligbo, Ogechi		0-3	0-0	0-0	1	1	2	0	0	0	0	0	0	6
32	Roper, Jaida		1-2	0-0	2-4	0	0	0	1	4	1	0	0	0	14
	Team					5	2	7							
	Totals		23-67	4-18	11-22	21	24	45	14	61	10	9	4	5	200
15	3FG %: 2-4 50.0%	2-16 1-8 3-6	12.5% 12.5% 50.0%	3rd: 8-18 1-4 0-0	44.4% 25.0% 0.0%	4th:	4-13 0-2 6-1		3.3% 0.0% 2.9%	Gam	e: 23- 4- 11-	18	34.3% 22.2% 50.0%		Deadbal ebound 8

Officials: Cameron Inouye, Meadow Overstreet, Douglas Knight Technical fouls: AR-None. No. 17 Kentucky-None. Attendance: 5680

Score by periods	1st	2nd	3rd	4th	Total
AR	14	19	13	13	59
No. 17 Kentucky	22	8	17	14	61

Last FG - AR 4th-00:22, UK 4th-00:03. Largest lead - AR by 4 2nd-02:00, UK by 8 1st-00:09. AR led for 10:06. UK led for 27:14. Game was tied for 02:39.



Official Basketball Box Score -- Game Totals -- Final Statistics AR vs Georgia 2/21/19 7 p.m. ET at Athens, Ga. - Stegeman Coliseum



AR 83 • 16-11, 5-8 SEC

			Total	3-Ptr		Rel	oour	ıds							
##	Player		FG-FGA	FG-FGA	FT-FTA	Off	Def	Tot	PF	TP	Α	TO	Blk	Stl	Min
10	WILLIAMS, Kiara	С	7-10	0-0	1-2	3	4	7	3	15	1	0	2	2	24
02	TOLEFREE, Alexis	g	7-14	3-8	0-1	2	2	4	4	17	1	0	0	0	27
03	MONK, Malica	g	3-8	0-3	0-0	1	1	2	4	6	3	2	0	0	24
14	MASON, Jailyn	g	3-9	0-5	0-0	1	2	3	4	6	2	1	0	2	31
33	DUNGEE, Chelsea	g	4-15	1-4	9-12	2	4	6	4	18	2	5	0	2	37
00	GAULDEN, A'Tyanna		6-7	0-0	0-0	0	2	2	0	12	3	4	0	0	16
01	NORTHCROSS-BAKER,		3-8	3-8	0-0	0	4	4	3	9	0	0	0	2	17
22	ZIMMERMAN, Bailey		0-0	0-0	0-0	0	0	0	1	0	1	1	0	0	8
24	THOMAS, Taylah		0-1	0-0	0-0	1	3	4	0	0	0	1	0	0	16
	Team					2	0	2							
	Totals		33-72	7-28	10-15	12	22	34	23	83	13	14	2	8	200
1s	3FG %: 3-9 33.3% 2	-18 -9 -2	38.9% 22.2% 50.0%	3rd: 5-16 1-5 5-6	31.3% 20.0% 83.3%	4th	12-2 1-5 4-7	2	7.1% 0.0% 7.1%	Gam		28	45.8% 25.0% 56.7%		Deadball ebounds

Georgia 93 • 16-10, 7-6 SEC

			Total	3-Ptr		Re	bour	ıds							
##	Player		FG-FGA	FG-FGA	FT-FTA	Off	Def	Tot	PF	TP	Α	TO	Blk	Stl	Min
04	ROBINSON, Caliya	f	8-14	0-2	5-5	1	10	11	3	21	5	3	3	2	33
11	CALDWELL, Maya	f	4-6	0-0	4-5	1	3	4	2	12	1	2	0	1	19
00	COLE, Taja	g	5-11	0-2	2-4	1	6	7	4	12	8	4	0	3	40
02	CONNALLY, Gabby	g	5-8	2-4	2-4	0	1	1	4	14	3	4	0	1	24
23	MORRISON, Que	g	5-7	3-5	3-4	0	4	4	2	16	1	2	0	3	37
01	JOHNSON, Donnet	ta	3-8	0-3	1-2	3	0	3	0	7	0	0	0	0	15
03	PAUL, Stephanie		2-6	0-0	4-4	3	2	5	1	8	0	0	0	0	16
12	HUBBARD, Kaila		0-0	0-0	0-0	0	0	0	0	0	1	0	0	0	3
14	STAITI, Jenna		1-5	1-1	0-0	2	3	5	1	3	0	1	2	0	13
	Team					1	1	2							
	Totals		33-65	6-17	21-28	12	30	42	17	93	19	16	5	10	200
1st	- FG %: 9-17 52.9% 3FG %: 1-5 20.0% FT %: 3-3 100.0%	2nd: 9-20 2-4 3-4	45.0% 50.0% 75.0%	3rd: 6-15 1-5 6-7	40.0% 20.0% 85.7%	4th	9-1 2-3 9-1	6	9.2% 5.7% 4.3%	Gam	e: 33- 6- 21-	17	50.8% 35.3% 75.0%		Deadball ebounds 5

Officials: Dee Kanter, Dawn Marsh and Amy Bonner Technical fouls: AR-TEAM. Georgia-None. Attendance: 3317

Score by periods	1st	2nd	3rd	4th	Total]
AR	21	17	16	29	83] '
Georgia	22	23	19	29	93	1 1

Last FG - AR 4th-00:43, UGA 4th-01:28. Largest lead - AR by 4 2nd-09:05, UGA by 16 3rd-05:18. AR led for 05:45. UGA led for 31:22. Game was tied for 02:53.

Off 2nd Fast T/O Chance Break Bench 21 12 11 21 19 19 8 18 Score tied - 5 times. Lead changed - 12 times



Official Basketball Box Score -- Game Totals -- Final Statistics Ole Miss vs AR



Off 2nd Fast T/O Chance Break Bench 10 14 2 9 10 13 4 10

Score tied - 6 times. Lead changed - 2 times

02/24/19 3 p.m. at Fayetteville, Ark. (Bud Walton Arena)

Ole Miss 61 • 9-19, 3-11 SEC

	,		Total	3-Ptr		Reb	oun	ds							
##	Player		FG-FGA	FG-FGA	FT-FTA	Off I	Def	Tot	PF	TP	Α	то	Blk	Stl	Min
10	Muhate, Cecilia	f	0-1	0-0	0-0	0	1	1	5	0	2	2	1	0	23
33	Salter, La'Karis	f	4-8	0-1	3-3	0	6	6	0	11	2	4	0	0	24
02	Reid, Mimi	g	3-6	0-1	4-6	1	0	1	4	10	6	2	0	1	35
05	Allen, Crystal	g	4-12	3-6	1-2	2	3	5	2	12	0	4	0	0	29
23	Sessom, Shandricka	g	3-16	1-11	2-2	1	3	4	1	9	0	1	0	2	29
00	Crawford, Gabby		2-3	0-0	0-2	4	2	6	0	4	1	0	0	0	18
20	Matthews, Mahogany		0-2	0-0	1-2	2	2	4	2	1	0	1	0	1	11
21	Smith, Taylor		3-4	0-0	0-0	3	0	3	0	6	0	2	0	1	14
24	Dozier, Shannon		4-6	0-1	0-0	1	1	2	5	8	0	0	0	0	16
32	Kitchens, Iyanla		0-0	0-0	0-0	0	0	0	1	0	0	0	0	0	1
	Team					1	3	4							
	Totals		23-58	4-20	11-17	15	21	36	20	61	11	16	1	5	200
1st	- FG %: 6-13 46.2% 2nd: 3FG %: 1-4 25.0% FT %: 5-5 100.0%	7-14 1-4 0-2	50.0% 25.0% 0.0%	3rd: 6-14 0-3 2-4	42.9% 0.0% 50.0%	4th:	4-17 2-9 4-6	2	3.5% 2.2% 5.7%	Game	e: 23- 4-2 11-	20 2	39.7% 20.0% 54.7%		Deadball ebounds 3

AR 73 • 17-11, 6-8 SEC

			Total	3-Ptr		Rebounds									
##	Player		FG-FGA	FG-FGA	FT-FTA	Off	Def	Tot	PF	TP	Α	то	Blk	StI	Min
10	WILLIAMS, Kiara	С	2-4	0-0	0-0	2	1	3	3	4	0	0	0	0	21
02	TOLEFREE, Alexis	g	3-8	1-5	3-3	0	4	4	0	10	2	2	3	2	23
03	MONK, Malica	g	1-3	0-2	1-2	0	3	3	0	3	3	2	0	0	20
14	MASON, Jailyn	g	5-7	0-1	0-0	0	2	2	2	10	0	1	0	0	29
33	DUNGEE, Chelsea	g	8-17	5-7	12-15	0	4	4	3	33	0	4	0	0	39
00	GAULDEN, A'Tyanna		4-7	1-2	3-4	0	1	1	2	12	2	1	0	0	19
01	NORTHCROSS-BAKER,		0-2	0-2	0-0	1	0	1	1	0	1	0	0	0	5
13	SPANGLER, Grayce		0-0	0-0	0-0	0	0	0	0	0	0	0	0	0	1
20	STOUT, Sydney		0-0	0-0	0-0	0	0	0	1	0	0	0	0	0	1
22	ZIMMERMAN, Bailey		0-2	0-1	1-2	3	2	5	0	1	2	1	0	2	21
24	THOMAS, Taylah		0-0	0-0	0-0	2	2	4	1	0	0	0	0	0	19
30	WEAVER, Macy		0-0	0-0	0-0	1	0	1	0	0	0	0	0	0	1
52	DOUMBIA, Rokia		0-1	0-1	0-0	0	0	0	0	0	0	0	0	0	1
	Team					0	2	2							
	Totals		23-51	7-21	20-26	9	21	30	13	73	10	11	3	4	200

Officials: Felicia Grinter, Kevin Pethtel, William Smith Technical fouls: Ole Miss-None. AR-None. Attendance: 2455
Tickets Scanned: 2,061
Fouled out: Ole Miss #10, Muhate (8:15 4Q); #24, Dozier (1:26 4Q)

Score by periods	1st	2nd	3rd	4th	Total
Ole Miss	18	15	14	14	61
AR	18	17	22	16	73

Last FG - OM 4th-00:59, AR 4th-01:49. Largest lead - OM by 2 1st-04:23, AR by 15 4th-01:26. OM led for 01:42. AR led for 34:34. Game was tied for 03:09.

Score tied - 6 times. Lead changed - 8 times



Official Basketball Box Score -- Game Totals -- Final Statistics Missouri vs AR



02/28/19 8 p.m. at Fayetteville, Ark. (Bud Walton Arena) Missouri 73 • 20-9, 9-6 SEC

			Total	3-Ptr		Re	bour	ds							
##	Player		FG-FGA	FG-FGA	FT-FTA	Off	Def	Tot	PF	TP	Α	TO	Blk	StI	Min
21	PORTER, CIERRA	f	5-7	0-0	11-11	2	7	9	1	21	4	5	2	1	30
03	CUNNINGHAM, SOPHIE	g	2-11	0-4	9-10	0	12	12	4	13	3	4	0	1	36
05	ALDRIDGE, LAUREN	g	2-5	2-5	0-0	0	3	3	4	6	1	3	0	0	32
22	ROUNDTREE, JORDAN	g	6-10	4-7	0-0	1	2	3	1	16	1	2	0	0	24
23	SMITH, AMBER	g	2-3	1-1	1-1	1	7	8	3	6	3	2	0	0	20
11	TROUP, HALEY		0-1	0-1	0-0	0	1	1	0	0	0	0	0	0	11
13	SCHUCHTS, HANNAH		0-2	0-1	0-0	1	2	3	0	0	0	0	0	0	8
24	CHAVIS, JORDAN		2-6	2-5	5-5	0	1	1	3	11	0	0	0	0	27
34	TAHANE, EMMANUELLE		0-0	0-0	0-0	1	2	3	2	0	0	3	0	0	12
	Team					1	1	2				2			
	Totals		19-45	9-24	26-27	7	38	45	18	73	12	21	2	2	200

19-45 9-24 26-27 7 38

AR 67 • 17-12, 6-9 SEC

			Total	. 3-Ptr		Ret	oun	ds .							
##	Player		FG-FGA	FG-FGA	FT-FTA	Off	Def	Tot	PF	TP	Α	TO	Blk	StI	Min
10	WILLIAMS, Kiara	С	0-1	0-0	0-0	1	0	1	4	0	0	0	1	0	18
02	TOLEFREE, Alexis	g	4-9	4-9	2-2	0	2	2	3	14	0	0	0	1	31
03	MONK, Malica	g	6-17	2-4	2-2	0	2	2	4	16	5	1	0	3	31
14	MASON, Jailyn	g	4-6	2-2	0-0	0	4	4	2	10	1	0	0	0	33
33	DUNGEE, Chelsea	g	7-24	3-12	8-8	1	6	7	3	25	5	3	1	3	40
00	GAULDEN, A'Tyanna		1-5	0-1	0-0	0	0	0	1	2	1	0	0	1	8
01	NORTHCROSS-BAKER,		0-0	0-0	0-0	0	1	1	2	0	0	0	0	0	7
22	ZIMMERMAN, Bailey		0-1	0-1	0-0	0	1	1	1	0	0	0	1	0	10
24	THOMAS, Taylah		0-1	0-0	0-0	0	2	2	3	0	1	0	0	1	22
	Team					2	1	3							
	Totals		22-64	11-29	12-12	4	19	23	23	67	13	4	3	9	200
1st		15 -7 -0	13.3% 14.3% 0.0%	3rd: 9-17 5-5 2-2	52.9% 100.0% 100.0%	4th:	7-18 4-10 8-8) 41	8.9% 0.0% 0.0%	Game	22- 11- 12-	29 :	34.4% 37.9% 00.0%		Deadball ebounds 0

Officials: Tina Napier, Gina Cross, Julie Krommenhoek Technical fouls: Missouri-None. AR-None. Attendance: 1153 Tickets Scanned: 720

Score by periods	1st	2nd	3rd	4th	Total
Missouri	12	12	13	36	73
AR	11	5	25	26	67

Last FG - MU-W 4th-02:52, AR 4th-00:11. Largest lead - MU-W by 11 3rd-09:36, AR by 4 1st-08:11. MU-W led for 28:57. AR led for 07:13. Game was tied for 03:50.

Score tied - 5 times. Lead changed - 7 times.





Official Basketball Box Score – Game Totals – Final Statistics **AR vs No. 19 Texas A&M**03/03/19 4 p.m. at College Station, Texas (Reed Arena)



AR 53 • 17-13, 6-10 SEC

			Total	3-Ptr		Rel	ooun	ds							
##	Player		FG-FGA	FG-FGA	FT-FTA	Off	Def	Tot	PF	TP	Α	TO	Blk	Stl	Min
02	TOLEFREE, Alexis	*	3-14	3-13	0-0	0	6	6	1	9	0	2	0	1	29
03	MONK, Malica	*	4-9	2-3	3-4	2	2	4	0	13	1	1	0	1	28
10	WILLIAMS, Kiara	*	2-3	0-0	0-0	0	4	4	4	4	0	0	1	0	22
14	MASON, Jailyn	*	1-9	0-6	0-0	0	2	2	0	2	3	0	1	0	24
33	DUNGEE, Chelsea	*	4-12	2-3	5-6	2	4	6	3	15	4	3	0	0	37
00	GAULDEN, A'Tyanna		3-5	1-1	0-0	1	1	2	2	7	2	3	0	2	12
01	NORTHCROSS-BAKER,		1-4	1-2	0-0	0	2	2	0	3	0	1	0	0	18
20	STOUT, Sydney		0-0	0-0	0-0	0	0	0	0	0	0	0	0	0	1
22	ZIMMERMAN, Bailey		0-1	0-1	0-0	1	0	1	2	0	0	2	0	0	10
24	THOMAS, Taylah		0-2	0-0	0-0	1	3	4	3	0	1	0	1	1	18
52	DOUMBIA, Rokia		0-0	0-0	0-0	0	0	0	1	0	0	0	0	0	1
	Team					1	1	2							
	Totals		18-59	9-29	8-10	8	25	33	16	53	11	12	3	5	200
1st	3FG %: 2-5 40.0% 2	-14 -10 1-4	21.4% 20.0% 100.0%	3rd: 6-14 3-6 3-4	42.9% 50.0% 75.0%	4th:	3-1 2-8 1-2	2	7.6% 5.0% 0.0%	Gam	e: 18- 9-2 8-1	29 3	30.5% 31.0% 80.0%		Deadball ebounds 1

No. 19 Texas A&M 66 • 23-6, 12-4 SEC

			Total	3-Ptr		Rel	boun	ds .							
##	Player		FG-FGA	FG-FGA	FT-FTA	Off	Def	Tot	PF	TP	Α	то	Blk	Stl	Min
03	Carter, Chennedy	*	11-18	1-4	1-2	3	3	6	2	24	1	3	1	4	31
04	Washington, Shambria	*	4-13	0-2	0-2	3	5	8	2	8	9	6	1	0	39
11	Wells, Kayla	*	2-10	0-4	4-7	0	3	3	1	8	2	2	0	0	32
31	Jones, N'dea	*	6-10	0-1	1-2	5	11	16	1	13	2	2	1	1	35
40	Johnson, Ciera	*	3-6	0-0	1-1	0	6	6	2	7	2	1	2	1	32
00	Ellison, Aja		0-1	0-0	0-0	1	1	2	0	0	1	0	0	0	4
14	Walton, Jada		1-3	0-0	1-2	2	2	4	1	3	3	0	1	0	17
15	Williams, Jasmine		0-0	0-0	0-0	0	0	0	0	0	0	0	0	0	2
34	Martin, Caylinne		1-5	0-0	1-2	1	2	3	1	3	0	0	0	1	8
	Team					4	1	5							
	Totals		28-66	1-11	9-18	19	34	53	10	66	20	14	6	7	200
1st		0-18 0-3 3-5	55.6% 0.0% 60.0%	3rd: 7-18 0-3 0-2	38.9% 0.0% 0.0%	4th:	3-1 0-0 5-9		7.3% 0.0% 5.6%	Gam	e: 28- 1- 9-	11	42.4% 9.1% 50.0%		Deadball tebounds 3

Officials: Dee Kantner, Jennifer Rezac, Roy Gulbeyan Technical fouls: AR-None. No. 19 Texas A&M-None. Attendance: 3609

Score by periods	1st	2nd	3rd	4th	Total
AR	14	12	18	9	53
No. 19 Texas A&M	18	23	14	11	66

Last FG - AR 4th-01:18, TAMU 4th-03:20. Largest lead - AR by 4 1st-05:51, TAMU by 17 2nd-00:28. AR led for 02:45. TAMU led for 34:18. Game was tied for 02:57.

	In	Off	2nd	Fast	
Points	Paint	T/O	Chance	Break	Bench
AR	12	10	5	3	10
TAMU	38	17	19	6	6

Score tied - 3 times. Lead changed - 2 times.