

NSAS RAZORBAC

GAME 28 • Ole Miss • Mar. 2, 2019 • Noon • Fayetteville, Ark. / Bud Walton Arena (19,200) • SEC Network

GAME INFORMATION

(all times Central)

Home: 10-6

Home: 3-4

Bud Walton Arena

North Little Rock

Bud Walton Arena

Baton Rouge, La.

Columbia, S.C.

Columbia, Mo.

Auburn, Ala.

Lexington, Ky.

Bud Walton Arena

Nashville, Tenn.

Nashville, Tenn.

Knoxville. Tenn.

Oxford, Miss

(2-6)

College Station, Texas SEC

(3-5)

Ft. Bliss (El Paso, TX) ESPN

(4-1)

(5-2)

Road: 3-7

Road: 2-6

SEC+

ESPN

SEC+

SEC+

SEC+

SEC

SEC

SEC

SEC+

SEC

SEC

SEC

SEC

FSPN2

ESPNU

SEC

TBD

TBD

SEC/ESPN

ESPNU

ESPN2

Fort Collins, Colo. CBS Sports Net W

TV: SEC Network

OVERALL: 14-14

SEC: 5-10

NOVEMBER

9 Fri. vs. Texas #

12 Mon. UC Davis +

18 Sun. Indiana+

21 Wed. Montana State +

5 Wed. at Colorado State

8 Sat. Western Kentucky

23 Fri. UT Arlington +

DECEMBER

15 Sat. vs. UTSA!

19 Wed. Georgia Tech

22 Sat. Texas State

28 Fri. Austin Peay

5 Sat. at Texas A&M *

15 Tues. at #3 Tennessee *

26 Sat. at #13 Texas Tech % Lubbock, Texas

19 Sat. at #18 Ole Miss *

JANUARY

9 Wed. Florida *

23 Wed. Missouri*

29 Tues. Georgia *

FEBRUARY

2 Sat. at #19 LSU

5 Tues. Vanderbilt *

12 Tues. at Missouri *

20 Wed. at Auburn*

MARCH

13-17

20-23

27-31

23 Sat. Texas A&M *

26 Tues. at #4 Kentucky *

2 Sat. Ole Miss * <>

6 Wed. at Vanderbilt *

SEC Tournament ^

NCAA 1st-2nd Rds

NCAA Regionals

9 Sat. Alabama*

9 Sat. at South Carolina *

16 Sat. Mississippi State *

12 Sat. LSU*

1 Sat. FIU

Richard Cross and Barry Booker

RESULTS

Neutral: 1-1

(OT) L 71 73

W 73 72

W 90 68

W 78 60

W

81 58

W 121 89

98 74

67

L 77 78

79

L 65 69

73 70

76 65

W 73 71

L 51 57

87 106

L 67 84

W 72 60

1 64 67

W 70 60

90 89

69 66

65 77

L 67 77

L 56 79

L 80 87

L 66 70

Noon

7:30 pm

5:00 pm

TBD

TBD

TBD

L 78 79

(OT) L 88 94

L

RADIO: Razorback/IMG Sports Network Chuck Barrett and Matt Zimmerman

SATELLITE: Sirius (133), XM (191), Internet (962)

LIVE STATS: http://Arkansas.Statbroadcast.com

2018-19 SCHEDULE

THE MATCHUP

ARKANSAS RAZORBACKS Overall: 14-14 5-10 SEC

Head Coach: Mike Anderson (Tulsa '82)

At Arkansas: 165-100 (8th Yr) • Overall: 365-198 (17th Yr)



OLE MISS REBELS

9-6 SEC Overall: 19-9

Head Coach: Kermit Davis (Mississippi State, 1982) At OM: 19-9 (1st Yr) • Overall: 488-272 (25th Yr)



Versus Ole Miss

This will be the 81st meeting between Arkansas and Ole Miss - and the second this season. The Razorbacks own a 47-33 advantage in the series, including a 15-11 cushion in games played in Fayetteville.

Other than Texas A&M, who Arkansas faced as members of the Southwest Conference from 1924-91, Ole Miss is Arkansas' most common SEC opponent.

The first 19 meetings between the schools (1938-68) and 25 of the first 28 meetings were played at neutral sites - Little Rock, Memphis, Shreveport, Pine Bluff and Blytheville.

Notes from Last Meeting with Ole Miss

Keyshawn Embery-Simpson (16 points) and Gabe Osabuohien (13 points) each scored career highs. Embery-Simpson scored 12 of his 16 in the second half and Osabuohien scored seven of his 13 in the first. Daniel Gafford had 10 rebounds, all on the defensive end.

25th Anniversary of National Championship

The 2018-19 season is the 25th anniversary of Arkansas defeating Duke, 76-72 in Charlotte, for the 1994 NCAA National Championship. The Razorbacks defeated Arizona, 91-82, in the Final Four.

• The 1993-94 season for the Razorbacks was:

- 1 of 33 NCAA berths (32 appearances).
- 1 of 6 NCAA Final Four appearances.

- 1 of 2 NCAA Championship appearances as Arkansas returned to the national championship game the following year (1995) as well.

- The 1993-94 Razorbacks were led by Hall of Fame coach Nolan Richardson and current Head Hog Mike Anderson was an assistant on that staff.
- Arkansas was ranked #1 nine weeks during that season, was ranked among the top 6 all season, finished with a 31-1 record and was SEC regular-season champion.
- Current Razorback assistant coach Scotty Thurman, who scored 15 points, is know for hitting critical 3-pointer late in the game as the shot clock expired to break a 70-70 tie. He also hit a 3-pointer late in the first half to give Arkansas a 34-33 lead at the break.
- Corliss Williamson had a game-high 23 points and Corey Beck had a double-double (15 pts - 10 rebs).

Last Time Out for Razorbacks

.443

OFF

FG%

75.9

OFF

76.2

.329

OFF

3PT%

· Immanuel Quickley made two free throws with one second left to secure a 70-66 victory for the fourth-ranked Kentucky Wildcats over Arkansas last Tuesday night at Rupp Arena.

The Razorbacks were down one, 66-65, with 12 seconds left after a Mason Jones 3-pointer. Tyler Herro, who scored a game-high 29 points, was fouled and made two free throws to give Kentucky a threepoint lead. The Wildcats chose to foul Jalen Harris in the back-court to keep the Razorbacks from attempting a game-tying 3-pointer. Harris made the first free throw and intentionally miss the second. A violation on the second attempt gave Kentucky the ball. Arkansas defended Kentucky's inbound play twice, but Kentucky eventually got the ball in to Quickley, who sealed the win.

The Razorbacks played a near-perfect first half, committing just one turnover with 10 assists, that led 39-28 Arkansas lead at the break.

.662

OFF

34.2

REBS

/GM

OLE MISS SERIES:

 Overall: 	Ark leads	47-33
SEC ONLY:	Ark trails	25-27
At Home:	Ark leads	15-11
At OM:	Ark trails	8-20
 At Neutral: 	Ark leads	24-2

LAST TIME THEY MET: Jan. 19, 2019 • The Pavilion

OXFORD, Miss. - Keyshawn Embery Simpson (16 points) and Gabe Osabuohiei (13 points) each scored career highs but it wasn't enough as #18 Ole Miss claimed an 84-67 victory Saturday afternoon at the Pavilion.

Ole Miss controlled the opening tip, raced out to an 11-2 lead and held the advantage the rest of the game.

While Ole Miss led by 11-point lead by halftime. Arkansas opened the second half strong, cutting its deficit to six (49-43) with the ball. However, that is as close as the Razorbacks would get as the Rebels lead by double digits the final 13 minutes of the game.

On a positive note, Arkansas shot a season-best 81 percent (17-of-21) from the free throw line at Ole Miss.

ARK-OM RECENT SERIES

W. 63-62

1/10/96 at Ole Miss

1/10/96	at the Miss	W, 63-62
2/14/96	Ole Miss	W, 79-73
1/02/97	Ole Miss	L, 74-9
1/29/97	at Ole Miss	L, 52-7
2/5/98	#17 Ole Miss	W, 100-87
2/25/98	at #25 Ole Miss	L, 65-8
1/09/99	Ole Miss	L, 65-76
1/30/99	at Ole Miss	L, 81-89
1/05/00	Ole Miss	W, 71-64
2/02/00		L, 82-87
1/10/01	#20 Ole Miss	L, 48-53
1/31/01	at Ole Miss	L, 73-84
1/19/02	Ole Miss	L, 64-70
2/09/02	at Ole Miss	L, 67-79
1/25/03	at Ole Miss	L, 53-74
3/08/03	Ole Miss	L, 54-64
1/17/04	Ole Miss	W, 86-78
3/06/04	at Ole Miss	L, 45-55
1/05/05	Ole Miss	W, 69-46
2/05/05	at Ole Miss	W, 66-65
1/25/06	Ole Miss	W, 71-58
2/15/06	at Ole Miss	L, 70-73
1/13/07	at Ole Miss	L, 72-74
2/17/07	Ole Miss	W, 83-66
2/09/08	Ole Miss	W, 75-69
3/04/08	at Ole Miss	L, 72-8
1/14/09	at Ole Miss	L, 65-74
3/04/09	Ole Miss	(ot) L, 91-98
1/31/10	at #18 Ole Miss	W, 80-73
3/06/10	Ole Miss	L, 66-68
2/05/11	Ole Mis	L, 60-69
3/05/11	at Ole Miss	L, 74-84
1/11/12	at Ole Miss	L. 63-7
2/28/12	Ole Miss	L, 75-77
1/19/13	at Ole Miss	L, 64-76
3/05/14	Ole Miss	W, 110-80
1/17/15	Ole Miss	L, 82-96
2/14/15	at Ole Miss	W, 71-70
2/12/16	at Ole Miss	L, 60-76
2/18/17	Ole Miss	W, 98-80
3/10/17	vs Ole Miss (Nashville)	W, 73-72
1/20/18	Ole Miss	W, 97-93
2/13/18	at Ole Miss	W, 75-64

APRIL TBD **NCAA Final Four** Minneapolis, Minn. CBS

TBD

TBD

BOLD - Home Game * - SEC Game # - ESPN Armed Forces Classic (Fort Bliss) + - Hardwood Showcase I - Verizon Arena % - Big 12/SEC Challenge

^ - Bridgestone Arena \$ - U.S. Bank Stadium - 25th Anniversary of 1994 National Championship Celebration

#FASTEST40

@RazorbackMBB



COMPARING THE TEAMS

4.9

BLKS

PER GM

3.8

16.0

ASSTS

PER GM



1/19/19

-4.4

REB

MARGIN

+2.1

8.0

STEALS

PER GM

7.7

at #18 Ole Miss

1.2

ASST-TO

RATIO

1.1

73.8

OPP

70.3

L. 67-84

.427

OPP

FG%

.434







MIKE ANDERSON **HEAD COACH • TULSA '82** CAREER NUMBERS

At Arkansas: 165-100 (8 Years)

2018-19 **»** 14-14

2017-18 23-12 (NCAA First Round) 26-10 (NCAA Second Round) 2016-17

2015-16 » 16-16

2014-15 » 27-9 (NCAA Third Round) 2013-14 » 22-12 (NIT Second Round)

2012-13 » 19-13 2011-12 18-14

At Missouri: 111-57 (5 Years)

2010-11 » 23-11 (NCAA Second Round) 2009-10 » 23-11 (NCAA Second Round) 2008-09 » 31-7 (NCAA Elite Eight)

2007-08 » 16-16

2006-07 » 18-12

At UAB: 89-41 (4 Years)

2005-06 » 24-7 (NCAA First Round) 2004-05 » 22-11 (NCAA Second Round)

2003-04 » 22-10 (NCAA Sweet 16, C-USA Co-Champs)

2002-03 » 21-13 (NIT Quarterfinals)

Overall Record 365-198 (17th Year) • 8TH SEASON AS ARKANSAS HEAD COACH

• 17TH SEASON AS HEAD COACH OVERALL

25TH SEASON AT ARKANSAS OVERALL

IT'S A NUMBERS GAME

Postseason Tournaments

1 2 3 4 5 6 7 8 9 10 11

20-Win Seasons

1 2 3 4 5 6 7 8 9 10 11

NCAA Tournaments

123456789

30-Win Seasons



Losing Seasons



PERSONAL INFO

Born: Dec. 12, 1959

Hometown: Birmingham, Ala. Alma Mater: Tulsa (1982)

Wife: Marcheita

Children: Darcheita, Michael Jr., Yvonne

Date Named Head Coach at Arkansas: March 23, 2011

CONSISTENCY

Head coach Mike Anderson is one of just four current Division I coaches with 15-plus years of head coaching experience and zero losing seasons. He is the only coach to accomplish the feat at three different programs.

Coach	Schools	Yrs
Roy Williams	Kansas/UNC	30
Tom Izzo	Michigan State	23
Mark Few	Gonzaga	18
Mike Anderson	UAB/Missouri/Arkansas	16

Razorback Nation welcomed home one of its own on March 23, 2011, when Mike Anderson was named the 12th head men's basketball coach in Arkansas history. Charged with bringing back the winning tradition that was synonymous with the Razorback program throughout the '80s and '90s, Anderson has accomplished that and is in his eighth season at Arkansas – 17th as a head coach.

Anderson has brought Arkansas back national relevance by leading the Razorbacks to back-to-back NCAA Tournament berths and postseason appearances in four of the last five years. The Razorbacks won 49 games over the 2016-17 and 2017-18 seasons, rank among the top three in league wins over the last six seasons and the Hogs are one of just two teams in the SEC to finish with a .500 winning percentage or better in league play over the last six years. This success has helped Arkansas' last two recruiting classes rank among the nation's top 25, snagging seven of the top eight players in the state over the span.

During his first seven seasons at Arkansas, Anderson produced a 156-88 record and is the first head coach in program history to win 18 or more games in each of his first four years. Anderson has also re-established Bud Walton Arena as one of the toughest places to play and brought excitement back to the tradition-rich program. Since his return to Fayetteville, the Razorbacks rank among the NCAA top 10 in home victories in the country with 120.

The success on-and-off the court has translated into great fan support as Arkansas has ranked among the top 25 in national attendance each of the last seven years, including No. 10 in 2017-18. Also, in August of 2018, Anderson was honored by the Burlsworth Foundation for this contributions to the state.

» Five Arkansas players have earned SEC Academic Honor Roll recognition each of the last five years.

» Arkansas has had 19 players graduate since May 2014, averaging nearly four graduates per year.

» During the last five years, men's basketball has earned 22 SEC All-Academic honors, including seven in 2015-16.



PLAY HARD ACT RIGHT

#FASTEST40

0	N	E	7
RAZ	ORBA	<i>ICK</i>	L

		20	18	16	Z₹	<u> AZORBA</u>	CKS
No.	Name	Pos.	Yr.	Ht.	Wt.	Hometown	High School/Previous School
0	Desi Sills	G	Fr.	6-2	196	Jonesboro, Ark.	Jonesboro HS
1	Isaiah Joe	G	Fr.	6-5	167	Fort Smith, Ark.	Fort Smith Northside HS
2	Adrio Bailey	F	Jr.	6-6	222	Campti, La.	Lakeview HS
3	Khalil Garland	G	R-Fr.	6-5	198	Little Rock, Ark.	Parkview Magnet HS
4	Emeka Obukwelu	F	Jr.	6-8	222	Plano, Texas	West Plano HS / UT-Tyler
5	Jalen Harris	G	R-So.	6-2	166	Wilson, N.C.	Word of God Christian Acad. / New Mexico
10	Daniel Gafford	F	So.	6-11	233	El Dorado, Ark.	El Dorado HS
11	Keyshawn Embery-Simpson	G	Fr.	6-3	202	Midwest City, Ok	,
12	Ty Stevens	G	So.	6-2	180	Republic, Mo.	Republic HS
13	Mason Jones	G	So.	6-5	207	Desoto, Texas	Triple A Academy / Connors State College
15	Jonathan Holmes	G	Jr.	5-10	190	Columbia, III.	Columbia HS
22	Gabe Osabuohien	F	So.	6-8	221	Toronto, Canada	,
23	Ibrahim Ali	F	Fr.	6-10	244	Maumelle, Ark.	Maumelle HS
24	Ethan Henderson	F	Fr.	6-8	210	Little Rock, Ark.	Parkview Magnet HS
35	Reggie Chaney	F	Fr.	6-8	222	Tulsa, Okla.	Findlay Prep (Nev.)
	Justice Hill	G	Fr.	5-11	170	Little Rock, Ark.	Little Rock Christian Academy

Associate Head Coach:
Assistant Coach:
Assistant Coach:
Director of Basketball Operations:
Dir. of Student-Athlete Development:
Special Assistant to Head Coach:
Video Coordinator:
Head Athletic Trainer:
Head Strength Coach:
Graduate Assistant
Graduate Assistant:

ROSTER BY STATE

Desi Sills Isaiah Joe

Khalil Garland

Daniel Gafford

Ethan Henderson

Gabe Osabuohien

Jonathan Holmes

Ibrahim Ali

Justice Hill

Arkansas (7)

0

3

10

23

24

Canada (1)

Illinois (1)

Louisiana (1) 2 Adrio Bailey

Missouri (1) Ty Stevens

Texas (2)

North Carolina (1)

Jalen Harris

Emeka Obukwelu

Mason Jones

Reggie Chaney

Head Coach:

Jonesboro

Fort Smith

Little Rock

El Dorado

Maumelle

Little Rock

Little Rock

Toronto

Columbia

Campti

Republic

Wilson

Plano

Tulsa

Desoto

Tulsa 1982	8th year a	s Arkansas	Head Coach
Charlotte, 1977		8th year	at Arkansas
Arkansas, 2002		8th year	at Arkansas
Philander Smith Colleg	e 2003	9th year	at Arkansas
Arkansas, 1990		8th year	at Arkansas
Montevallo, 1982		8th year	at Arkansas
Missouri, 2009		8th year	at Arkansas
Arkansas, 2016		3rd year	at Arkansas
Arkansas, 1980		36th year	at Arkansas
Louisiana-Monroe, 1989)	1st year	at Arkansas
Arkansas, 2017		2nd year	at Arkansas
Arkansas, 2018		1st year	at Arkansas

PRONUNCIATION GUIDE

23	Ibrahim (Ibby)	IB-ra-him (IB-ee)
	Ali	ALL-lee
2	Adrio Bailey	A-Dree-0
	Emeka	
	Obukwelu	Oh-Boo-KWEL-lu
22	Gabe Osabuohien	
-0		Dez-ee
•	DC31 31113	

4	Ellithd	
	Obukwelu	Oh-Boo-KWEL-lu
22	Gabe Osabuohie	n oh-sah-BOY-en
0	Desi Sills	Dez-ee
ROS	TER BY CLASS	
Seni	ors: 0	
Junio	ors: 3 (1 Scholarship	- 1 walk-on - 1 ineligible transfer)
2	Adrio Bailey	Junior

7	Lillena Obukwelu (waik t	ii, iiieiigibie 2010 17)	Juliloi	
Sophomores: 5 (4 scholarship - 1 walk-on)				
5	Jalen Harris	Redshirt So	phomore	
10	Daniel Gafford	So	phomore	
22	Gabe Osabuohien	So	phomore	
13	Mason Jones	So	phomore	

Freshmen: 8	(5	active -	3	inactive

rres	nmen: 8 (5 active - 3 inactive	
0	Desi Sills	Freshmar
1	Isaiah Joe	Freshmar
11	Keyshawn Embery-Simpson	Freshmar
24	Ethan Henderson	Freshmar
35	Reggie Chaney	Freshmar
	Justice Hill (practice player)	Freshmar
3	Khalil Garland (will not play '18-19)	Redshirt Freshmar
23	Ibrahim Ali (scheduled to redshirt)	Freshmar

Desi Sills hit two 3-pointers to start the second half and Arkansas would build its lead to as many as 15, 45-30. Isaiah Joe also made a big 3-pointer as the shot clock expired to give Arkansas a 12-point cushion with 14:40

- Kentucky answered with an 18-3 run to take a 3-point lead, 54-51, with 7:07 left and never relinquished the lead although Arkansas kept it at least a two-possession game the rest of the contest.
- Joe led the Razorbacks with 19 points, making 5-of-7 from 3-point range. Sills tied his career high with 15 points, making 3-of-5 from long range and 4-of-4 from the line. Daniel Gafford finished with 14 points and eight rebounds, including 12 points and seven rebounds in the second half.

Turover Margin

- Arkansas forced 12 first-half turnovers at Kentucky -a team that was only averaging 10.9 turnovers per game over its previous eight games.
- It was the second time this season Arkansas defense disrupted a team known for not committing turnovers. In a close loss at Texas Tech, Arkansas forced the Red Raiders to turn the ball over 15 times in the first half. Texas Tech only averages 12.6 turnovers per game this
- Overall, Arkansas ranks 17th in the NCAA by forcing 16.61 turnovers per game and ranks second in the SEC by forcing 465 turnovers this season.
- On the flip side and for the seventh time in the last nine games, Arkansas committed 15 or less turnovers. The Hogs committed just seven versus the Wildcats including one in the first half - and are averaging just 12.6 over the last eight games.
- The Razorbacks rank third in the SEC in turnover margin at +3.0 and second in the SEC in assist-to-turnover ratio

CHARGE! 38 over Last 16 (2.4 avg)

- Arkansas took six charges in the win over Vanderbilt, including two by Isaiah Joe. It was the second time this season the Razorbacks took six in a game - UT Arlington being the other.
- Arkansas has taken at least one charge in 16 straight games.
- ^ Over that 16-game span, Arkansas has taken a total of 38 charges -2.4 per game.
- Arkansas's totals were bolstered by taking four charges at LSU, six versus Vanderbilt and three at South
- Isaiah Joe has taken at least one charge in five of the last seven games (8 total) and in 12 of the last 16 games
- Joe leads the team with 23 charges taken this season. Gabe Osabuohien is second with 21.
- Gabe Osabuohien took three charges at LSU. It was the second time this season he has taken three in a game (also versus UT Arlington) and the third time a Razorback has done so as Isaiah Joe took three versus UT Arlington.
- Last season, Daniel Gafford led the team by taking nine charges and Osabuohien tied for second with eight.
- Overall, the Razorbacks took 47 charges last season and have taken 62 to date this season.

Pop Quiz (CliffsNotes answer is Gafford)

- Daniel Gafford is putting together some of the best stats in the SEC this season. How good you ask?
- Who leads the SEC in field goal percentage?
- ^ GAFFORD (.655) next closest568 (Grant Williams)
- Who leads the SEC in rebounding?
- ^ GAFFORD (8.9)
- Who is the only player in the SEC to rank among the top 2 in both offensive and defensive rebounds?
- ^ GAFFORD (1st w/ 3.0 off. rebs and 2nd w/ 5.9 def. rebs.)
- Who is the only player in the SEC to rank among the SEC top 5 in scoring, rebounding and blocked shots? ^ GAFFORD (5th w/ 16.5 ppg, 1st w/ 8.9 rpg, 4th w/ 2.0 bpg)



Jonathan Holmes (walk-on)

res	reshmen: 8 (5 active - 3 inactive					
0	Desi Sills	Freshman				
1	Isaiah Joe	Freshman				
11	Keyshawn Embery-Simpson	Freshman				
24	Ethan Henderson	Freshman				
35	Reggie Chaney	Freshman				
	Justice Hill (practice player)	Freshman				
2	1/6 - 121 011 (-21111 100 10)	Dealete Late Construction				



Justice

Oklahoma (2)

Keyshawn Embery-Simpson





Kevshawn / #11

Midwest City



Daniel / #10





Jalen / #5



Junior

Sophomore



Jonathan / #15

Adrio / #2



Isaiah / #1







Desi / #0



Ty / #12



30 50 .600 **56 102 .549**

Pct 3FG 3FGA Pct FT FTA Pct Off Def Tot Avg PF FO As

.131 70 101 .693 14 61 75 2.8 .170 108 152 .711 16 115 131 2.3

0 .000 182 325 .560 160 306 466 7.4

42 127 .331 21 79 .266 18 26 .692 7 27 34 1.2 35 0 19 18

37 89 .416 15 42 .357

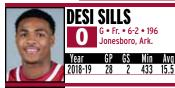
Pct 3FG 3FGA

.496

2018-19 28 28 843 30.1 127 298 .426 98 230 .426 47 62 .758 16 57 73 2.6 52 0 48 35

10 .200

#FASTEST40



DESI SILLS G • Fr. • 6-2 • 196 Joneshoro, Ark

Earned 1st career starts vs Texas A&M (2/23) and aat Kentucky (2/26) ... Scored career-high 15 at Kentucky ... Started 2nd half at Auburn & had career highs in free throws (5-8), rebs (4) & minutes (23) Was first (or tied) sub in 13 times ... Scored 14 at Texas A&M, including 13 in the 1st half ... A consensus top 50 pick among the nation's top point guards ... Two-time, 1st team 6Å All-State selection (2017 and 2018).

CAREER HIGHS

PTS: 15 at Kentucky (02/26/19) **REB:** 3 (3x) last vs. Missouri (01/23/19) AST: 6 vs. FIU (12/01/18)

GP GS Min Avg FG FGA Pct 3FG 3FGA Pct FT FTA Pct Off Def Tot Avg PF FO Ast TO Blk Stl Pts Avg STL: 2 (2x) last vs. Austin Peay (12/28/18) 31 45 .689 10 22 32 1.1 50 0 45 40 0 14 120 4.3 BLK:

1	á		
05	9	3	d
	Ē	ē,	
1	ì		

ISAIAH JOE G • Fr. • 6-5 • 167 Fort Smith, Ark.

GP GS Min Avg

SEC Player of the Week (12/3) - scored 34 points and made 10-of-3 3's vs. FIU ... 18th in NCAA in 3's made (3.44) ... Among NCAA Frosh, 2nd in 3's made and Pct. ... Leads SEC in 3's made (98), 3's /gm (3.5) and Pct. (.426) ... Scored double-digits in each of the first 13 games and 23 of 28 ... Leads team in steals (41) and charges taken (23) Was the USA TODAY and Gatorade Arkansas Player of the Year. FG FGA Pct 3FG 3FGA Pct FT FTA Pct Off Def Tot Avg PF FO Ast TO BIK Stl Pts Avg **CAREER HIGHS**

PTS: 34 vs. FIU (12/01/18)

REB: 6 vs. Texas A&M (02/23/19) AST: 5 (2x) last vs. Vanderbilt (02/05/19)

STL: 5 (2x), last vs. Austin Peay (12/28/18) 2 41 399 14.3 BLK: 1 (2x) last at S. Carolina (02/09/19)

ADRIO BAILEY Campti, La.

A team captain ... Scored 8 pts and played SEC-best 27 minutes vs. Miss State ... Set SEC career highs at USC & led team in both rebounds (6) and steals (3) ... Represents Arkansas on the SEC Men's Basketball Leadership Council ... 2nd on team with 86 deflections ... Had career-high 20-point effort vs UC Davis where he made 1st career 3-pointer ... Also vs UCD, scored 8 pts during 22-1 run to put game away

26 65 91 3.3 68 137 205 2.4

FT FTA Pct Off Def Tot Avg PFFO Ast TO BIK Stl Pts Avg

76 2 **164 3**

126 1

194 6

53

45 109 132 48

49 50

CAREER HIGHS

PTS: 20 vs. UC Davis (11/12/18) REB: 7 (2x) last vs Oklahoma (11/23/17) **AST:** 3 vs. Fresno State (11/17/17)

STL: 3 (5x) last at S. Carolina (01/09/10) **BLK:** 5 vs. North Carolina (11/24/17)



JALEN HARRIS Wilson, N.C.

A team captain ... 13th in NCAA / 1st in SEC in assist-turnover ratio (3.02) ... 4th in SEC in assists (5.5) 7 games w/ no turnovers and 6 w/ just 1 ... Had career-high 17 points (7-10 FT) at USC ... Scored 15 pts at TX A&M, adding 9 assists ... Career-high 12 assists at Colorado St. ... Double-doubles vs Montana St (11 pts & 11 asts) and vs. UTSA (11 pts & 10 asts) ... 10 assists vs. FIU and at Mizzou.

CAREER HIGHS

PTS: 17 at South Carolina (02/09/19) REB: 9 vs. Nevada (01/07/17) AST: 12 at Colorado State (12/05/18) STL: 4 at Colorado State (12/05/18)

BLK: 2 vs. Georgia (01/29/19)



DANIEL GAFFORD

F • So. • 6-11 • 233 El Dorado, Ark.

A team captain ... Kareem Abdul-Jabbar Top 10 Finalist and Sporting News Midseason All-American (3rd tm) ... SEC Player of the Week (27 pts & 12 rebs vs. Indiana) ... 9 double-doubles ... Career-high 32 vs LSU ... 7th NCAA in FG% (.655) Only player in SEC in top 5 in rebs, pts, blks, off reb and def reb Team-best 138 deflections Preseason 1st team All-SEC ... Consensus lottery pick on Mock Drafts. FG FGA Pct 3FG 3FGA Pct FT FTA Pct Off Def Tot Avg PF FO Ast TO BIK Stl Pts Avg

PTS: 32 vs. LSU (01/12/19) REB: 14 vs. UTSA (12/15/18) AST: 4 vs. Oral Roberts (12/19/17)

STL: 3 (2x) last vs. Austin Peay (12/28/18) BLK: 7 (2x) last vs. Auburn (02/27/18)

CAREER HIGHS



Midwest City, Okla

KEYSHAWN EMBERY-SIMPSON Among those without start, leads team in scoring (4.4 ppg) & minutes off the bench (15.2) ... 1st sub in 6 of last 10 games ... Made 3-pointer with 14 seconds left vs. Vandy for a 67-66 lead ... Career-high 16 pts at Ole Miss and at LSU ... Played his senior year at IMG Acad. (Fla) ... 247Sports.com tabbed him the 22nd-best point guard in the nation ... As a junior at Midwest City HS, was ranked #1 player in the state. GP GS Min Avg FG FGA Pct 3FG3FGA Pct FT FTA Pct Off Def Tot Avg PF FO Ast TO BIK Stl Pts Avg

CAREER HIGHS

PTS: 16 (2x) last at LSU (02/02/19)

REB: 3 (3x) last vs. Georgia (01/29/19) **AST:** 3 (2x) last at Tennessee (01/16/19)

3 vs. FIU (12/01/18)

BLK: 1 (2x) last vs. UTSA (12/15/18)



MASON JONES Desoto, Texas

Career-high 30 pts vs. Florida and Miss State ... Scored game winner 2x this season (FT w/ 2 seconds left vs. Indiana and FG with 22 seconds left at #19 LSU) ... Led team in scoring 8x, assists 8x & both points and assists in same game 4x ... 2nd on team rebounds & assists, third in scoring ... Had career-high 7 assists with no turnovers versus Indiana ... Had double-double (19 and 10) vs. FIU. Min Avg F6 FGA Pct 3FG 3FGA Pct FT FTA Pct Off Def Tot Avg PF F0 Ast T0 Blk Stl Pts Avg 840 30.0 112 284 .394 59 176 .335 100 125 .800 14 96 110 3.9 65 2 83 52 5 27 383 13.7

PTS: 30 (2x) vs. Miss State (02/16/19)

REB: 10 vs. FIU (12/01/18) AST: 7 vs. Indiana (11/18/18)

STL: 3 (2x) last vs. Texas State (12/22/18) **BLK:** 1 (5x) last at S. Carolina (02/09/19)

CAREER HIGHS



JONATHAN HOLMES Columbia, III.

GP GS Min Avg

28 26 840 30.0 112 284 .394

5 .000 **25 .280**

Fan favorite ... Given scholarship on Feb. 7, 2019 ... Last season saw action in 11 games and scored 15 points with three rebounds ... Hit his first collegiate 3-pointer versus Bucknell and added a trey versus Troy ... As a freshman, SEC First-Year Academic Honor Roll ... Played in six games as a walk-on.

FG FGA Pct 3FG 3FGA Pct FT FTA Pct Off Def Tot Avg PF FO Ast TO BIK Stl Pts Avg

CAREER HIGHS

PTS: 3 (2x) last vs. Oral Roberts (12/19/17) REB: 1 (4x) last vs Vanderbilt (02/10/18)

1 vs. Samford (11/10/17) AST: STL: 1 vs. Bucknell (11/12/17)

BLK: 0 -



CAREER GABE OSABUOHIEN

F • So. • 6-8 • 221 Toronto, Canada

Pronounced oh-sah-BOY-en ... 1st career starts vs Texas A&M (2/23) and at Kentucky (2/26) High energy guy ... 1st sub 17 times ... 2nd on the team with 21 charges taken ... Career-high 13 pts at Ole Miss, career-high 8 rebounds vs. Florida & career-high three steals at Auburn ... Made 1st career 3-pointer to give Arkansas 38-35 lead at halftime vs Indiana

CAREER HIGHS PTS: 13 at Ole Miss (01/19/19)

REB: 8 vs. Florida (01/09/19) **AST:** 6 at LSU (02/02/19) 3 at Auburn (02/20/19)



ETHAN HENDERSON

Little Rock, Ark.

Had two steals and a put-back basket at Tennessee ... Rated the top player in Arkansas by 247Sports. com, ESPN.com and Future150.com, which also tabbed him the 30th-best power forward in the nation ... Named to the USA TODAY All-Arkansas first team ... Helped Parkview HS win the 2018 and 2016 5A state championships

45 81 2.9 67 109 2.3

BLK: 2 vs. Georgia (01/29/19)

FG FGA Pct 3FG 3FGA Pct FT FTA Pct Off Def Tot Avg PFFO Ast TO BIK Stl Pts Avg 0.6

Pct 3FG 3FGA Pct FT FTA Pct Off Def Tot Avg

.154

CAREER HIGHS

PTS: 3 vs. FIU (12/01/18) REB: 2 (2x) last vs. UTA (11/23/18)

AST: 0 STL: 2 at Tennessee (01/15/19) BLK: 1 (2x) last at Auburn (02/20/19)



REGGIE CHANEY ■ F • Fr. • 6-8 • 222 Tulsa, Okla.

12 pts vs. Austin Peay & vs. LSU ... 2nd on team with 86 deflections Started vs. Austin Peay & at Ole Miss ... Had 3 blocks vs Indiana & Ga Tech ... On the USA TODAY All-Nevada second team (Findley Prep) ... REB: 8 (2x) last at Colorado St. (12/05/18) As junior, rated #3 overall prospect from TX (Frisco Liberty HS). FG FGA PCT 3FG 3FGA PCT FT FTA PCT Off Def Tot Avg PF FO Ast TO BIK Stl Pts Avg

Had career-high 5 BLKS vs UGA & added 6 rebs ... Had a BLK in 15 straight gms (Gms 2-16) ... Career-high

CAREER HIGHS

PTS: 12 (2x) last vs. LSU (01/12/19)

AST: 4 (2x) last vs. Missouri (01/23/19)

STL: 4 (2x) last vs. LSU (01/12/19) BLK: 5 vs. Georgia (01/29/19)









2000-02 - Assistant Head Coac



70 1



19 40 34 17 151 5.4



165-100 (.627)

#FASTEST40

- Who is the only player to rank among the SEC top 5 much less the top 10 in rebounding, field goal percentage, scoring, blocked shots, offensive rebounds and defensive rebounds?
- ^ GAFFORD (1st w/ .8.9 rpg, 1st w/ .655 FG%, 4th w/ 2.0 bpg, 5th w/ 16.5 ppg, 1st w/ 3.0 off rpg, 2nd w/ 5.9 def rpg).

Gafford on the National Scene

 Daniel Gafford is one of just two players in the NCAA to shoot at least 60 percent from the field and average at least 15.0 points, 8.0 rebounds and 2.0 blocked shots.

Daniel Gafford, Arkansas

65.5% FG	16.5 ppg	8.9 rpg	2.0 blks
Brandon Clarke, Go	onzaga		
68.8% FG	16.7 ppa	8.5 rpa	3.1 blks

Daniel Gafford is one of just four players in the NCAA to shoot 60
percent from the field while averaging over 15 points and eight rebounds.

Daniel Gafford, Arkansas	65.5% FG	16.5 ppg	8.9 rpg
Matt Rafferty, Furman	63.0% FG	17.3 ppg	9.0 rpg
Zion Williamson, Duke	68.3% FG	21.6 ppg	8.8 rpg
Brandon Clarke, Gonzaga	68.8% FG	16.7 ppg	8.5 rpg

MOST HOME WINS IN NCAA SINCE 2011-12

when Anderson took reigns at Arkansa (thru Feb. 28, 2019)

1.	Kentucky	134
2.	Kansas	131
3.	Oregon	130
4.	Ohio State	126
5.	Louisville	125
6.	Michigan State	124
	Cincinnati	124
8.	Syracuse	121
	Arizona	120
10.	ARKANSAS	120
11.	Duke	119
	Maryland	119
	Virginia	119

THE GAFFORD FILE

2019 KAREEM ABDUL-JABBAR TOP 10

 On Feb. 8, the preseason list was trimmed from 21 to 10 candidates as determined by the Naismith Memorial Basketball Hall of Fame. The award recognizes the top center in men's college basketball.

2019 SPORTING NEWS MIDSEASON ALL-AMERICAN

• One of 15 players. Gafford was named to the third team and was one of just two SEC players to make the list (UT's Grant Williams was 1st team pick).

2019 CITIZEN NAISMITH TROPHY PRESEASON WATCH LIST

• One of 50 candidates as named by the Atlanta Tipoff Club for the 2019 Citizen Naismith Trophy Men's Player of the Year honor..

2019 LUTE OLSON AWARD PRESEASON WATCH LIST

 One of 40 candidates for the top Division I player in college basketball. The award is determined by a committee consisting of current DI head coaches, retired head coaches, athletic directors and/or conference administrators, members of the national media and collegeinsider.com staff members.

SEC PLAYER OF THE WEEK (Nov .20, 2018)

2018-19 PRESEASON FIRST TEAM ALL-SEC

Media and Coaches

2017-18 SEC ALL-FRESHMAN TEAM

 Was 3x SEC Freshman of the Week THE 2019 NBA MOCK DRAFTS

Is projected to be a NBA Lottery pick in the 2019 draft, including (as of Oct. 20, 2018):

- 7th by NBC Sports
- 8th by Sports Illustrated
- 8th by CBS Sports
- 8th by BustingBrackets.com
- 9th by Forbes
- 10th by ESPN
- 10th by NBADraft.net
- 11th by Draftsite.com
- 13th by BleacherReport.com
- 14th by SBNation.com

HOW HE SPENT HIS SUMMER

 Invited to participate in the Nike Basketball Academy in Los Angeles. The annual developmental camp allowed 25 highly-touted college basketball players the opportunity to learn and train with current and past NBA superstars through a series of off-court workouts, drills, film sessions and 5-on-5 competition.

Gafford Makes Kareem Abdul-Jabbar Top 10 The Naismith Memorial Raskethall Hall of Fame annual Property of the Naismith Memorial Raskethall Hall of Fame annual Property of the Naismith Memorial Raskethall Hall of Fame annual Property of the Naismith Memorial Raskethall Hall of Fame annual Property of the Naismith Memorial Raskethall Hall of Fame annual Property of the Naismith Memorial Raskethall Hall of Fame annual Property of the Naismith Memorial Raskethall Hall of Fame annual Property of the Naismith Memorial Raskethall Hall of Fame annual Property of the Naismith Memorial Raskethall Hall of Fame annual Property of the Naismith Memorial Raskethall Hall of Fame annual Property of the Naismith Memorial Raskethall Hall of Fame annual Property of the Naismith Memorial Raskethall Hall of Fame annual Property of the Naismith Memorial Raskethall Hall of Fame annual Property of the Naismith Memorial Raskethall Hall of Fame annual Property of the Naismith Memorial Raskethall Hall of Fame annual Property of the Naismith Memorial Raskethall Hall of Fame annual Property of the Naismith Memorial Raskethall Hall of Fame annual Property of the Naismith Memorial Raskethall Hall of Fame annual Property of the Naismith Memorial Raskethall Hall of Fame annual Property of the Naismith Memorial Raskethall Hall of Fame annual Property of the Naismith Memorial Raskethall Hall of Fame annual Property of the Naismith Memorial Raskethall Hall of Fame annual Property of the Naismith Memorial Raskethall Hall of Fame annual Property of the Naismith Memorial Raskethall Hall of Fame annual Property of the Naismith Memorial Raskethall Hall of Fame annual Property of the Naismith Memorial Raskethall Hall of Fame annual Property of the Naismith Memorial Raskethall Rasket

- The Naismith Memorial Basketball Hall of Fame announced on Feb. 8 that Arkansas sophomore Daniel Gafford is one of 10 candidates for the 2019 Kareem Abdul-Jabbar Center of the Year Award.
- The annual honor in its fifth year recognizes the top centers in men's college basketball.
- Also making the top 10 list are 2018-19 Razorback opponents Nico Carvacho (Colorado State) and Charles Bassey (Western Kentucky).

Gafford, Sporting News Midseason All-American

- The Sporting News announced its 2018-19 Midseason All-American squad on Jan. 15 and Arkansas sophomore Daniel Gafford was selected to the third team.
- Gafford and Tennessee's Grant Williams were the only two SEC players on the 15-member team.

Hey Joe, Where You Going with That Ball in Your Hand?

- The answer ... Isaiah Joe is going into the record books. He has already set two school records, is on pace for a third school record, is threatening an SEC record and could have one of the top freshman seasons in NCAA history.
- Joe made five 3-pointers at Kentucky to give him 98 for the season. Joe now ranks third on the school's single-season list with Pat Bradley, who made 98 in 1997.
- **√RECORD WATCH 1:** Joe set the Arkansas freshman record for 3-pointers made in a season at Missouri (making seven in the game on Feb. 12). He has made 98 3-pointers, breaking the previous mark of 83 by Rotnei Clarke in 2009.
- **▼RECORD WATCH 2:** Joe tied the Arkansas record for 3-pointers made during SEC play in a season at Kentucky (Feb. 26), making five at Rupp Arena. He has made 52 3-pointers in league action this season, tying the mark set by Athlon Bell (2016) and Janero Pargo (2002).
- RECORD WATCH 3: Joe's 98 3-pointers made to date ranks third (tied) on the school's single-season list with Pat Bradley, who made 98 in 1197.
- ^ With 4 guaranteed games left (3 regular season and 1 SEC tourney), Joe is currently on pace to finish with 112 3-pointers made this season. The Arkansas record for 3's made in a season is 102 by Scotty Thurman in 1994-95.

 RECORD WATCH 4: At Joe's current on pace of finishing with 112 3-pointers made, he would threaten the SEC freshman
- leader for 3-pointers made. The current record is 113 by Kentucky' Jamal Murray (2015-16).

 *RECORD WATCH 5: If Joe finishes with 112 3-pointers made, he would rank fifth all-time among NCAA freshman.

 *Current freshman Antoine Davis of Detroit Mercy has made 125 treys this season and broke the NCAA

Joe 2nd Among NCAA Frosh in 3's - Leads SEC in 3's - Leader vs Ranked Teams

- Joe leads all SEC players in 3-pointers made (3.5 avg and 98 total), 3-pointers attempted (230) and 3-point field goal percentage (.426).
- Nationally, Joe ranks second among the freshman in makes and percentage.

freshman record previously held by Stephen Curry's (122).

In Arkansas' five games versus ranked teams (at Tennessee, at Ole Miss, at Texas Tech, at LSU an at Kentucky),
 Joe is scoring a team-best 15.2 points while shooting 45.2 (19-of-42) from 3-point range with six steals.

Gafford Backing Hype

- Daniel Gafford was on four preseason National Player of the Year Watch lists, named to the Sporting News 2019
 Midseason All-American team and is one of 10 finalist for the Kareem Abdul-Jabbar Award.
- He has nine double-doubles, second-best in the SEC. He only had three in 35 games as a freshman. Gafford has scored
 in double figures 23 times and pulled down double digits in rebounds 12 times.
- In games Gafford has a double-double, he averages
 In games Gafford does not have a double-double, he averages
 Gafford ranks seventh in the NCAA and first in the SEC in
- field goal percentage (.655).
 He is one of four players in the NCAA to shoot over 60 percent while averaging over 16 points and 8 rebounds.
- Gafford is the only player in the SEC to rank among the league's top 10 (or top 5 for that matter) in scoring (5th, 16.5), rebounding (1st, 8.9), blocked shots (4th, 2.0), offensive rebounds (1st, 3.0) and defensive rebounds (2nd, 59)
- Gafford and Alabama's Donta Hall are the only two players to rank among the top 5 in both offensive and defensive rebounds.

ARKANSAS CAREER BLOCKED SHOTS

Arkansas is 7-2


Arkansas is 7-11

11.5 rebs

18.3 pts

15.5 pts 7.7 rebs

6.	132	DANIEL GAFFORD	2018-pres.
5.	194	Darian Townes	2005-08
4.	252	Andrew Lang	1985-88
3.	256	Moses Kingsley	2014-17
2.	318	Steven Hill	2005-08
1.	345	Oliver Miller	1989-92





MISCELLANEOUS STATS •

Double-Figure Scoring Games						
16-17	17-18	18-19	Career			
NA	22	23	45			
NA	NA	23	23			
NA	NA	19	19			
2	NA	10	12			
1	3	5	9			
NA	NA	5	5			
NA	NA	4	4			
NA	NA	2	2			
NA	0	1	1			
	16-17 NA NA NA 2 1 NA NA NA	16-17 17-18 NA 22 NA NA NA NA 1 3 NA NA NA NA NA NA	16-17 17-18 18-19 NA 22 23 NA NA 23 NA NA 19 2 NA 10 1 3 5 NA NA 5 NA NA 4 NA NA 2			

20+ Point Scoring Games

Player	16-17	17-18	18-19	Career
Gafford	NA	2	9	11
Jones	NA	NA	6	6
Joe	NA	NA	5	5
Bailey	0	0	1	1

30+ Point Scoring Games

Player	16-17	17-18	18-19	Career
Joe	NA	NA	2	2
Gafford	NA	0	1	1
Jones	NA	NA	1	1

3+ Three-Pointers in a Game

Player	16-17	17-18	18-19	Career
Joe	NA	NA	18	18
Jones	NA	NA	9	9
Embery-Simpson	NA	NA	2	2
Sills	NA	NA	1	1

5+ Three-Pointers in a Game

Player	16-17	17-18	18-19	Career
Joe	NA	NA	8	8
Jones	NA	NA	3	3

Double Figure Rebounding Games

Player	16-17	17-18	18-19	Career
Gafford	NA	4	12	16
Jones	NA	NA	1	1

Double Figure Assists Games

riayei	10-11	11-10	10-17	Career
Harris	0	NA	5	5
Doublo-Doublo	-			

Double-Doubles

Player	16-17	17-18	18-19	Career
Gafford	NA	3	8	11
Harris	0	NA	2	2
Jones	NA	NA	1	1

5+ Assist Games

Player	16-17	17-18	18-19	Career
Harris	1	NA	15	16
Sills	NA	NA	4	4
Jones	NA	NA	4	4
Joe	NA	NA	2	2
Osabuohien	NA	0	1	1

3+ Steals in a Game

Player	16-17	17-18	18-19	Career
Joe	NA	NA	5	5
Bailey	0	1	3	4
Jones	NA	NA	2	2
Chaney	NA	NA	2	2
Harris '	2	NA	2	4
Gafford	NA	1	1	2
Embery-Simpson	NA	NA	1	1
Osabuohien	NA	0	1	1

3+ Blocks in a Game

Player	16-17	17-18	18-19	Career
Gafford	NA	13	8	21
Chaney	NA	NA	4	4
Bailey	0	1	2	3

- Gafford was named SEC Player of the Week for his play in leading Arkansas to a win over Indiana, scoring a then career-high 27 points and tying a then career-high with 12 rebounds.
- Gafford tied a school record, making 8-of-8 shots from the field versus Montana State. He is the 8th Razorback to make at least all 8 shot attempts in a game and the first to do so twice in his career (also going 8-of-8 versus Minnesota
- At Colorado State, battled foul trouble in the first half and did not attempt a field goal. He scored 10 points and had six rebounds in the second half and spurred a 13-0 run to put the game away.
- Had a career-high 14 rebounds vs. UTSA and tallied his fourth double-double (13 pts and 14 boards).
- Gafford posted a career-high 32 points versus LSU, making career-highs 14 shots ad having a career-high 19 attempts.
- Made a career-high 10 free throws (on 12 attempts) in scoring 28 points in a win over Vanderbilt.

No Ordinary Joe

- · Isaiah Joe has made at least one 3-pointer in 26 of 28 games (was 0-for-1 vs. LSU and 0-for-5 at Texas Tech) and made at least three 3-pointers in a game 18 times this season.
- Recently, he made six in the win versus Vanderbilt with four coming on Arkansas's last five possessions of the first half against the Commodores to get Arkansas to within one at the break, 35-34. At Kentucky, he drained five.
- At Missouri, Joe made four treys and SET THE ARKANSAS FRESHMAN RECORD FOR 3-POINTERS MADE IN A SEASON. He now has 98 for the season with the previous record being 83 by Rotnei Clarke in 2009.
- · He RANKS 12TH THE NCAA and FIRST IN THE SEC in 3-pointers made per game (3.5). He also leads the SEC in 3-pointers made (98), which ranks 9th-best in the NCAA.
- More impressively, not only does he rank second the SEC in 3-attempted (230), he leads the SEC and is **SECOND among** all NCAA freshmen in 3-point FG% (.426).

AMONG NCAA FRESHMEN:

- 2ndd in 3-pt FG pct. (.426)
- 2nd in 3-pt FG made per game (3.5)
- 2nd in 3-pt FG made (98)

NCAA Frosh Leader is .432 (Idaho's Cameron Tyson) NCAA FR Leader (Detroit Mercy's Antoine Davis - 4.46)

NCAA FR Leader & NCAA FR record (Detroit Mercy's Antoine Davis - 125) RECORD WATCH: With four guaranteed games left (3 regular-season and at least one at SEC Tourney), Joe is on pace

to finish with 112 3's made. That would break the Arkansas single-season mark of 102, set by Scotty Thurman in 1994-95. SEC RECORD WATCH: Joe is on pace to make 112 3-pointers. The SEC freshman record for 3-pointers made in a season is 113 by Kentucky' Jamal Murray in the 2015-16 season.

Harris Helper

- · Jalen Harris, who scored a career-high 17 points at South Carolina, has seven games this season with no turnovers and six more game with just one turnover. With that, he ranks 13TH IN THE NCAA and FIRST in the SEC in assistto-turnover ratio (3.02). He is 4th in the SEC in assists per game (5.5).
- RECORD WATCH: With four guaranteed games left (3 regular-season and at least one at SEC Tourney), Jalen Harris is on pace to have 176 assists this season, which would rank 10th on the school's single-season list. The Arkansas singleseason record for assists is 219, set by Kareem Reid in 1995-96.

MASON-ry; Building a Nice Resume

- · Mason Jones has figured prominently in Arkansas' most recent wins and is having an impressive campaign overall.
- Jones has led the team in both scoring and assists in the same game four times this season (Georgia Tech, Texas State, Florida and Georgia). Overall, he has led the team in scoring eight times, while leading the team in assists eight times and rebounding twice.
- Jones ranks second on the team in rebounding (3.9) and assists (83) while ranking third in scoring 13.7.
- In SEC games, Jones ranks second in scoring (14.1), rebounding (3.1) and assists (43)
- · He tied a career-high with 30 points versus Mississippi State, making five 3-pointers. He also scored 30 in a home loss
- He led the team in scoring (23), rebounding (6) and assists (4) in the win over Georgia.
- · While he only scored 10 points at #19 LSU, those final two points a jumper in the lane with 22 seconds left gave Arkansas a 90-89 lead to propel the Razorbacks to the win.
- Versus Vandy, he only scored seven points, but sank two free throws with seven seconds left to give Arkansas a 69-66

MOST SEC WINS IN THE...

LAST 2 YEA	RS	LAST 3 YEA	RS	LAST 4 YEA	RS	LAST 5 YEA	RS	LAST 6 YEA	RS
2017-2018		2016-2018		2015-2018		2014-2018		2013-2018	
1. Kentucky	26	1. Kentucky	39	1. Kentucky	57	1. Kentucky	69	1. Kentucky	81
2. Florida	25	2. Florida	34	2. ARKANSAS	44	2. Florida	60	2. Florida	74
3. ARKANSAS	22	3. ARKANSAS	31	3. Florida	42	3. ARKANSAS	54	3. ARKANSAS	64
4. Tennessee	21	4. South Carolina	30	4. Texas A&M	41	4. Texas A&M	49	4. Georgia	58
5. Auburn	20	Texas A&M	30	5. Georgia	37	Georgia	49	5. Ole Miss	57
6. South Carolina	19	6. Tennessee	27	6. South Carolina	36	6. Ole Miss	45	6. Texas A&M	56
7. Alabama	18	Vanderbilt	27	Vanderbilt	36	Tennessee	45	Tennessee	56
8. Texas A&M	17	8. Alabama	26	Ole Miss	36	8. Vanderbilt	43	8. Alabama	53
9. Georgia	16	Georgia	26	9. Tennessee	34	9. South Carolina	41	9. Vanderbilt	51
Vanderbilt	16	10. Auburn	25	Alabama	34	Alabama	41	10. LSU	50
11. Ole Miss	15	Ole Miss	25	11. LSU	32	LSU	41	11. South Carolina	45
Miss. State	15	12. Miss. State	22	12. Auburn	29	12. Auburn	35	12. Auburn	38
13. Missouri	12	13. LSU	21	13. Miss. State	28	13. Miss. State	31	Missouri	38
14. LSU	10	14. Missouri	15	14. Missouri	18	14. Missouri	27	14. Miss. State	35

#FASTEST40

Team Leaders

DEFLECTIONS SEASON		MOST IN A GAME 2018-19
Daniel Gafford	138	10 Daniel Gafford at Colorado State
Adrio Bailey	86	10 Reggie Chaney vs. UTSA
Reggie Chaney	86	9 Daniel Gafford vs. Austin Peay
Isaiah Joe	80	8 Adrio Bailey at Colorado State
Mason Jones	76	8 Mason Jones at Ole Miss
Gabe Osabuohien	73	7 Daniel Gafford vs. Indiana, UTSA AND Vandy
Jalen Harris	71	7 Isaiah Joe vs. UC Davis AND at Kentucky
Keyshawn Embery-Simpson	53	7 Adrio Bailey vs. FIU
Desi Sills	37	7 Reggie Chaney vs. Ga Tech
• CHARGES TAKEN SEASON		MOST IN A GAME 2018-19
Isaiah Joe	23	3 Gabe Osabuohien vs. UT Arlington AND at LSU
Gabe Osabuohien	21	3 Isaiah Joe vs. UT Arlington
Keyshawn Embery-Simpson	6	2 Gabe Osabuohien vs. UC Davis, Texas St AND at Ole Miss
Jalen Harris	4	2 Isaiah Joe vs. Florida, LSU AND Vandy
Desi Sills	3	· ,

Helping Hand; 24th in the NCAA/2nd in SEC

- Arkansas has dished out at least 20 assists in a game seven times this season and has had seven games with over 70 percent of its made baskets off assists.
- Arkansas ranks 24th in the NCAA and second in the SEC in assists (16.1).
- Games of note with high assist-to-made-basket ratio:

dulles of flote with high assist to made basket ratio				
- Indiana	20 assists	28 FG made	71.4%	
- Montana State	29 assists	37 FG made	78.4%	
- UT Arlington	15 assists	21 FG made	71.4%	
- FIU	28 assists	42 FG made	66.7%	
- at Colorado State	29 assists	38 FG made	76.3%	
- UTSA	17 assists	23 FG made	73.9%	
- Austin Peay	21 assists	27 FG made	77.8%	
- LSU	21 assists	34 FG made	61.8%	
- Missouri	18 assists	26 FG made	69.2%	
- at LSU	20 assists	35 FG Made	57.1%	
- Vanderbilt	18 assists	23 FG Made	78.3%	

• In four of its losses, the Razorbacks only had 6 assists at Texas Tech, 8 vs. Texas, 10 vs. Western Kentucky and 10 vs. Florida.

Arkansas is Not Just Young, But Inexperienced Too

· Arkansas is not only one of the youngest teams in the nation, but also one of the most inexperienced.

9 TEAMS WITH NO SENIORS	MOST FR/SO ON SCHOLARSHIP	FEWEST UPPERCLASSMEN ON SCHOLARSHIP
ARKANSAS	12 - Duquesne	1 - ARKANSAS
Mount St. Mary's Univ.	11 - ARKANSAS	1 - Duquesne

Seattle / Cal Northridge 11 - Mount St. Mary's Univ.

Duquesne / North Florida Virginia / Cal / UT Arlington

MOST SCHOLARSHIP NEWCOMERS	FEWEST RETURNING SCHOLARSHIP PLA	YERS
13 - Detroit Mercy	1 - Chattanooga	
12 - FAU	2 - Duquesne	
12 - Seattle	2 - Drake	"We have a bunch of piglets but
12 - UT Arlington	3 - ARKANSAS	, , , , , , , , , , , , , , , , , , ,
11 - Missouri State	3 - USF	they are starting to develop
11 - Duquesne	3 - MTSU	teeth. Best thing about piglets is
10 - Mount St. Mary's Univ	3 - Missouri State	they grow up to be Hogs."
10 - Belmont	3 - Mount Saint Mary's Univ.	- Mike Anderson
10 - New Mexico	3 - UTA	
9 - ARKANSAS	3 - Detroit Mercy	Arkansas Head Basketball Coach
9 - Pepperdine	3 - FAU	
9 - MTSU	3 - UT Arlington	

Percentages Not in Returners Favor

· With three returning players, the 10 newcomers will be counted on heavily to fill several roles.

	Returning	Lost
Scoring	576 / 20.4%	2243 / 79.6%
 3-Pointers Made 		
 FT Made 	108 / 20.0%	432 / 80.0%
Rebounding	327 / 27.1%	880 / 72.9%
Assists		
Blocked Shots	97 / 59.5%	66 / 40.5%
Steals	38 / 17.4%	180 / 82.6%

Slam Dunk; Razorbacks Reach Century Again - On Pace to Break Last Year's Record

- · Earlie this season, the Razorbacks threw down 10 dunks in the win over Montana State the second-best, single-game total in the Mike Anderson era. Later, Arkansas added nine versus FIU.
- Arkansas has 120 dunks in 28 games this season, an average of 4.3 per game, and on pace for 140 this season.
- · Arkansas' 124 dunks last season (3.5 per game) were the most of the Mike Anderson era. The only other Anderson-led Arkansas team to reach 100 dunks in a season was the 2014-15 team who totaled exactly 100 dunks.

ABOUT ARKANSA

ABOUT ARKANSAS	
Location	Fayetteville, Ark.
Enrollment	27,558
Founded	1871
Colors	Cardinal (PMS 201) and White
Nickname	Razorbacks
Conference	Southeastern (SEC)
Arena (Capacity)	Bud Walton Arena (19,200)
ADMINISTRATION	
System President	Dr. Donald R. Bobbitt
Chancellor	Dr. Joseph E. Steinmetz
	Hunter Yurachek
Faculty Representative	Gerald Jordan

COMMUNICATIONS

Mike Cawood
tmcawood@uark.edu
479-236-2090
479-575-3114
479-575-7481
ArkansasRazorbacks.com
479-575-5151

HISTORY
First Year1923-24
Seasons96th
Overall Conference Championships 24 (2 SEC, 22 SWC)
SEC Overall Championships2 (1992, 1994)
SEC Division Championships 4 (1992, 1993, 1994, 1995)
SEC Tournament Championships1 (2000)
NCAA Tournament Appearances33*
National Championships1 (1994)
National Runner-Up1 (1995)
NCAA Final Fours6 (1941, 1945, 1978, 1990, 1994, 1995)
NCAA Elite Eight10
NCAA Sweet 16 10
NIT Record (App.)5-4 (3)
<i>'</i>

* - Arkansas received a bid in 1944 but was unable to participate due to a car accident. Total number of bids is 33 and total number of appearances is 32.

Mike'd Up Radio Show

- Featuring Mike Anderson and Chuck Barrett
- Sassy's Red House College Avenue (479-856-6966)

MONDAY, MARCH 4 7-8 PM

SEC TELECONFERENCE

MONDAY, MARCH 4

Monday, March 11 Monday, March 18

Order of Appearance (ALL TIMES CENTRAL):

Oluci ol Appe	COLUMN TO STATE TO STATE OF THE
10:00 a.m.	Bryce Drew, Vanderbilt
10:07 a.m.	Michael White, Florida
10:14 a.m.	Frank Martin, South Carolina
10:21 a.m.	Tom Crean, Georgia
10:28 a.m.	Will Wade, LSU
10:35 a.m.	John Calipari, Kentucky
10:42 a.m.	Rick Barnes, Tennessee
10.40 A M	MIKE VADEDCON VDRVNC

10:56 a.m.	Avery Johnson, Alabama
11:03 a.m.	Bruce Pearl, Auburn
11:10 a.m.	Kermit Davis, Ole Miss
11:17 a.m.	Ben Howland, Mississippi State
11:24 a.m.	Cuonzo Martin, Missouri
11:31 a.m.	Billy Kennedy, Texas A&M



KE ANDERSON RECORD BREAKDOWN

- MINE ANDERSON	KECOKN RKEAVNOMU •
	365-198 (.648)
	66-111
	51-41
	165-100 (.623)
	120-22 27-57
,	18-21
Against Ranked Teams	:30-59
at Arkansas:	14-25 18-14, 10-5 at Arkansas
Awav:	5-14, 10-5 at Arkansas 5-15, 3-13 at Arkansas
	6-14, 0-7 at Arkansas
	s:49-41
	25-19 25-9, 15-4 at Arkansas
Away:	16-23, 7-10 at Arkansas
Neutral:	8-9, 3-5 at Arkansas
•	ss:73-65
	40-28 35-16, 21-6 at Arkansas
Away:	28-38, 15-17 at Arkansas
	10-13, 4-5 at Arkansas
	12-13
	8-8 9-2, 6-2 at Arkansas
Away:	3-8, 2-4 at Arkansas
	0-3, 0-2 at Arkansas
	160-121
	104-36, 50-19 at Arkansas
Away:	56-85, 25-45 at Arkansas
	ts:0-4
	0-2 0-0, 0-0 at Arkansas
Away:	0-4, 0-2 at Arkansas
	0-0, 0-0 at Arkansas
•	5-29
	2-7, 2-3 at Arkansas
	1-17, 0-11 at Arkansas
	2-5, 1-1 at Arkansas
	44-75
Home:	22-15, 12-6 at Arkansas
Away:	15-42, 4-25 at Arkansas
	7-18, 2-11 at Arkansas
	101-60 49-25
Home:	60-15, 30-7 at Arkansas
	27-30, 13-13 at Arkansas
	14-15, 6-7 at Arkansas
	121-27
Home:	87-9, 37-7 at Arkansas
Away: Neutral:	15-15, 4-5 at Arkansas 19-3, 5-1 at Arkansas
	68-1
Home:	59-0, 30-0 at Arkansas
Away: Neutral:	4-1, 2-0 at Arkansas 3-0, 2-0 at Arkansas
	oints:24-1
	OINTS:24-1 11-0
	18-0, 9-0 at Arkansas
	1-1, 1-0 at Arkansas 5-0, 1-0 at Arkansas
11CULI UI	U, I U at AI Kall5d5

Block Party; 18th in NCAA/5th in SEC

- The Razorbacks blocked 14 shots in the win over Georgia and have blocked at least three shots in 24 of their 28 games this season. (Had 1 at Tennessee, O versus Missouri, 2 at Texas Tech and 2 versus Vanderbilt.)
- Arkansas ranks 18th in the NCAA, but seventh in the SEC in blocked shots (4.9).

Anderson's Teams Take Care of the Ball

- In each of the last six years, Arkansas basketball has ranked first or second in the SEC in assist-to-turnover ratio.
- Arkansas ranks second in the SEC this season (1.2) in the category.
- SEC RANK IN ASSIST-TO-TURNOVER RATIO

· 2nd (1.31) 2017-18 · 2nd (1.17) 2016-17 · 1st (1.46) 2015-16 · 2nd (1.35) 2014-15 · 1st (1.53) 2013-14 · 2nd (1.48) 2012-13

- Also, in Anderson's first five years, Arkansas led the SEC in turnover margin.
- The Razorbacks' turnover margin last season was 3.1 (same as their league-leading ratio from 2015-16 season), but it was only good for third last season. Arkansas also ranks third in the SEC in the category this season (+3.0).

- SEC RANK IN TURNOVER MARGIN

• 1st (3.1) 2015-16 • 1st (3.8) 2014-15 · 1st (5.5) 2013-14 • 1st (5.9) 2012-13

• 1st (3.3) 2011-12

Gafford Named SEC Player of the Week

- After posting career highs and leading the Razorbacks to a win over Indiana, Daniel Gafford was been named the SEC Men's Basketball Player of the Week.
- Gafford scored a career-high 27 points and tied his career high with 12 rebounds while adding three blocked shots and two steals. Gafford was most effective in the second half, scoring 19 points, grabbing seven rebounds and getting two steals. In fact, he was 9-for-10 shooting from the field in the period while the rest of the team was just 5-of-23 from the field and scored 16 points.
- Three times in within the final 11 minutes, Indiana took a one-point lead and, each time, Gafford answered to put the Razorbacks back on top. He additionally broke a 63-63 tie with 5:46 left with one of his four dunks on the evening. In the final seconds, Gafford tipped the ball out after a missed shot that led to a Mason Jones rebound and eventual game-winning free throw with 2.5 seconds left.

Joe Named SEC Player of the Week

- · Isaiah Joe was named the Southeastern Conference Men's Basketball Player of the Week. Joe scored 34 points 17 in each half - and made 10-of-13 shots from 3-point range to lead the Razorbacks to a 121-89 victory over FIU.
- Joe joins Courtney Fortson (Dec. 15, 2009) as the only Razorback freshman to be named SEC Player of the Week.
- · The 34 points are second (tied) on the Arkansas all-time list for most points by a freshman in a game. Bobby Portis scored 35 as a freshman versus Alabama in 2014. Scotty Thurman scored 34 twice as a freshman. This was just the seventh time a Razorback freshman has ever scored at least 30 points in a game.
- He is just the fourth Razorback (fifth time in school history) to make at least 10 3-pointers in a game and just the 10th player in SEC history (11th time in league history) to make at least 10 in a game. (Arkansas' Rotnei Clarke had at least 10. 3's twice in his career).
- Joe was 10-for-13 from 3-point range and that .764 percentage ties for the best percentage in SEC history for those that made at least 10 in a game. (Alabama's John Petty was also 10-of-13 last season.)
- After FIU trimmed its deficit to four (24-20) at 8:29 in the first half, Joe drained a 3-pointer and scored 14 points over the next 4:37 to put Arkansas up 20.
- Joe started the game going 1-for-3 from 3-point range. He then made six straight attempts and finished the game making 9-of-his-last-10 from long distance.

Gafford Preseason All-SEC; Hogs Picked 10th

- Daniel Gafford was named to the SEC Men's Basketball Preseason All-Conference first team, as selected by a panel of both league and national media members.
- The Razorbacks, one of a league-record eight teams to play in the NCAA Tournament last season, were picked 10th in the preseason poll.
- The good news for Razorback fans is that Arkansas has exceeded the preseason polls in each of the last five years.

YEAR	PRESEASON	FINISH	Record • SEC
2013-14	8th	5th	22-12 •10-8
2014-15	3rd	2nd	27-9 · 13-8
2015-16	1th	t-8th	16-16 • 9-9
2016-17	5th	t-3rd	26-10 · 12-6
2017-18	6th	t-4th	23-12 • 10-8
2018-19	10th	77	

Did You Know

- Of the **351 teams** in NCAA Division I Basketball:
- ^ Only 37 teams have gone to NCAA Tourney in 3 of last 4 years INCLUDING ARKANSAS.
- Only 28 of those 37 played in last year's NCAA Tournament INCLUDING ARKANSAS.
- Only 23 of those 28 played in each of the last two NCAA Tournaments INCLUDING ARKANSAS.

Moncrief Enshrined in Hall of Fame; Joins Richardson and Sutton in Hall

- · Last March, Arkansas legend Sidney Moncrief was elected to the National Collegiate Basketball Hall of Fame Class of 2018. The ceremony was **Sunday. Nov. 18** in Kansas City. Others being inducted into the class are Arizona's Sean Elliott. Houston's Otis Birdsong, North Carolina's Sam Perkins, Morgan State's Marvin Webster and USC's Paul Westphal will join former Charleston coach John Kresse and former Oregon Tech coach Danny Miles.
- Moncrief is the third Razorback to be inducted into the National Collegiate Basketball Hall of Fame, joining his former coach Eddie Sutton who was selected in 2011 and Nolan Richardson who entered in 2008. All three Arkansas legends have a banner hanging in the rafters of Bud Walton Arena.
- One of the Arkansas' famed "Triplets". Moncrief ended his career as Arkansas's leader in scoring (he ranks seoned now behind Todd Day) with 2,066 points from 1976-79. He poured in 600-plus points each of his last two years in Fayetteville,

#FASTEST40

one of just four Razorbacks to score more than 600 points during two separate seasons.

- Moncrief helped lead Arkansas to two Elite Eight appearances and the 1978 Final Four. A 14-time All-American, Moncrief's
 name is scattered all through Arkansas' record book and he was named All-Southwest Conference his last three years,
 while being named to the 1978 NCAA Tournament All-Regional West Team and to the 1979 All-Regional Midwest Team.
- Moncrief was drafted fifth overall in the 1979 NBA Draft to the Milwaukee Bucks, where he spent his first 11 NBA seasons, before finishing his career in Atlanta in 1990-91. The Little Rock native was just the second Razorback in school history to be selected in the first round of the NBA Draft and remains as the only player to be taken in the top five. While in Milwaukee, Moncrief earned All-NBA first team honors once (1983) and second team honors four times (1982-85 and 1986). The five-time All-Star was also named to the NBA's All-Defensive first team four years (1983-86) and second team in 1982, along with earning NBA Defensive Player of the Year honors two seasons (1982-83 and 1983-84).

Anderson Honored by Brandon Burlsworth Foundation

- This past August, University of Arkansas head basketball coach Mike Anderson was honored at the annual Brandon Burlsworth Foundation Legends Dinner. Anderson is the ninth Legend the Burlsworth Foundation has honored,.
- Anderson is one of four Division I coaches with 15-plus years of head coaching experience and has never experienced
 a losing season while being the only coach to accomplish the feat at three different programs. In his first 16 years of
 being a head coach, Anderson has led his teams to 11 postseason berths, including nine NCAA Tournament appearances,
 and posted 11, 20-win seasons.
- While his on-court success is evident, Coach Anderson is equally a champion in the community. He created his own
 Mike Anderson Foundation, which provides funding for programs focused on preventative health care education and
 assists organizations that offer nutritional support for children. Anderson is active with the Yvonne Richardson Center
 and Samaritan's Feet. Also, each year at the annual Red-White Game, fans get in free with a canned food item, which
 helps support the Northwest Arkansas Food Bank. In fact, Anderson has done similar food drives as the head coach at
 Missouri and UAB as well as assist with Special Olympics at all three stops.

Signnee Justice Hill Joins Team

- On Nov. 14, 2018, Arkansas men's head basketball coach Mike Anderson announced Justice Hill signed a National Letter of Intent. Hill graduated high school in December 2018 and, on Jan. 3, 2019, Hill began practicing with the Razorback basketball team.
- Through his junior season, Hill was rated the #3 overall prospect in Arkansas and #36-best point guard in the nation by 247Sports.com ... Also a three-star recruit by Rivals.com, which has him as the 48th-best point guard in the nation.
- Named to the 2018 5A All-State basketball team as a junior as he averaged 19.5 points, six assists, four steals and four rebounds ... As a sophomore, averaged 15 points, four rebounds, three assist and two steals.
- A standout quarterback for the Little Rock Christian football team and received several FBS football scholarship offers as well ... Named the 2018-19 Gatorade Arkansas Football Player of the Year Passed for 3,034 yards with 37 touchdowns and 4 interceptions and rushed for 1,000 yards and 21 touchdowns ... In the playoffs, accounted for seven touchdowns in the both the quarterfinals and semifinals ... Was the game MVP in leading the Warriors to their first state championship beating four-time defending champion Pulaski Academy ... In the title game, accounted for 330 yards and four touchdowns, including two passing and two rushing ... Completed 12-of-25 passes for 218 yards ... On the ground, he had 112 yards on 15 carries.
- Finished second in the 2018 5A state championship in the high jump (6-2) and placed fifth at the state meet in the long jump (21-1.75).
- High school head coach is Clarence Finley ... Arkansas Hawks AAU coach is Bill Ingram.
- Son of Dr. Fitz Hill, who was an assistant football coach at Arkansas under Jack Crowe, Danny Ford and Houston Nutt from 1992-2000 and went on to be the head coach at San Jose State (2001-04).



Johnny Gets Scholly

- Junior walk-on Jonathan Holmes better know at Johnny Buckets by the Razorback faithful – was given a scholarship after practice on Thursday (Feb. 7, 2019).
- Although a walk-on, Holmes was THE ONLY player returning from last year's team to make a 3-pointer, hitting two last season.
- Holmes is a fan favorite, has played in 20 games and scored 17 career points.
- A great teammate and selfless player in practice, Holmes is also a standout student, posting a GPA over 3.0.

"Nothing but love and respect for this guy. Hardest working Hog right here." - Daniel Gafford

https://twitter.com/RazorbackMBB/status/1093654203795292160



SEASON RECORD WATCH

2	4:5	UN KELUKU WA	ГСП
Ar	kansas	Record - FG Percentage	
1.	.704	Oliver Miller (254-361)	1991
2.	.699	Leroy Sutton (79-113)	1983
	.691	Charles Balentine (47-68)	1983
4.		Steven Hill (59-87)	2008
5.		Lee Wilson (58-86)	1995
6.	.665	Sidney Moncrief (149-224)	1976
7.	.662	Leroy Sutton (100-151)	1984
8.	.655	Daniel Gafford (182-278)	2019
Ar	kansas	Record - FG% SEC GAMES O	NLY
1.	.652	Corliss Williamson (129-198)	1994
	.633	Daniel Gafford (95-150)	2019
3.	.625	Darian Townes (70-112)	2008
4.	.594	Oliver Miller (82-138)	1992
۸r	kancac	Record - 3's Made	
AI 1.	102	Scotty Thurman	1995
ı. 2.	102	Rotnei Clarke	2010
3.	98	ISAIAH JOE	2019
٥.	98	Pat Bradley	1997
_		•	1771
		Record - 3's Attempted	1000
1.	249	Pat Bradley	1999
	242	Pat 5Bradley	1998
	239	Scotty Thurman	1995
4.	234	Rotnei Clarke	2010
5.	230	ISAIAH JOE	2019
	230	Pat Bradley	1997
		Record - 3's Made SEC GAMES	
1.	52	ISAIAH JOE	2019
	52	Anthlon Bell	2016
	52	Jannero Pargo	2002
4.	48	Jaylen Barford	2018
Ar		Record - Assists in a Season	
1.	219	Kareem Reid	1996

SEC Single-Season Record for Three-Point Field Goals Made by Frosh

Courtney Fortson

JALEN HARRIS

2009

2019

Player, School - Year	Gms	Made
1. Jamal Murray, Kentucky - 2016	36	113
Isaiah Joe, Arkansas - 2019	28	98

NCAA Single-Season Record for Three-Point Field Goals Made by Frosh

Player, School - Year	Gms	Made
1. Antoine Davis, Detroit Mercy - 2019	28	125
2. Stephen Curry, Davidson - 2007	34	122
3. Trae Young, Oklahoma - 2018	32	118
4. Jamal Murray, Kentucky - 2016	36	113
5. Tajuan Porter, Oregon - 2007	35	110
6. Keydren Clark, Saint Peter's - 2003	29	109
RJ Cole, Howard - 2018	33	109
Isaiah Joe, Arkansas - 2019	28	98

10. 172

-- 154



RECORD BREAKDOWN

• 2018-19 RECORD BREAKDOWN •

At Home On The Road Neutral White Uniforms Cardinal Uniforms Anthracite Uniforn Cardinal/Camo Arn		10-6 3-7 1-1 11-6 3-6 0-1 form 0-1
GENERAL When Arkansas co When opponent co When Arkansas sco When opponent sc	ntrols the tip ores first	10-5 4-9 9-6 5-8
LEADS AND DEFIC Leading at the halt Leading at the halt Tied at the half - r Trailing at the half Trailing at the half Games decided by Games decided by Leading with 5:00 Leading with 2:00 Overtime games	f – home f – road/neutral nome oad/neutral – home – road/neutral 5 points or fewer O points or fewer left in regulation	8-2 4-3 0-0 0-0 1-3 0-5 4-6 4-8 10-2 11-2 0-2
OFFENSE Scoring less than a Scoring 70-79 poin Scoring 80-89 poir Scoring 90-99 poir Scoring 100+ point 2 Players or Less i 3 Players in Double 4 Players in Double 5 Players in Double 6 Players in Double 1 Player Scores 20-2 Players Score 20 When shooting 50 When shooting les	ts nts s n Double Figures e Figures e Figures e Figures e Figures e Figures e Figures + Points + Points percent or higher s than 50 percent	1-8 8-3 1-3 3-0 1-0 1-2 2-8 7-3 2-0 1-0 0-0 4-2 2-2 4-1 10-13
REBOUNDING/TUI When out-rebound When out-rebounds are When grabbing 10+ When forcing 15+ t When committing When committing	ing opponent ed e even · offensive reb urnovers less than 15 turnovers	5-2 9-12 0-0 7-9 8-8 8-5 6-9
When Top Scorer Daniel Gafford Mason Jones Isaiah Joe Jalen Harris K. Emery-Simpson	Season: 5-5 Season: 5-2 Season: 2-4 Season: 1-1 Season: 0-1	Career: 9-6 Career: 5-2 Career: 2-4 Career: 1-1 Career: 0-1
When Top Reboun Daniel Gafford Mason Jones Adrio Bailey Reggie Chaney	der Is (Includes Ties) Season: 10-12 Season: 2-1 Season: 0-1 Season: 1-0	Career: 24-17 Career: 2-1 Career: 1-1 Career: 1-0
Months In November In December In January In February In March In April		4-1 5-2 3-5 2-6 0-0 0-0

DUNKS BY PLAYER	CAREER	'18-19
Daniel Gafford	149	74
Reggie Chaney	15	15
Adrio Bailey	36	15
Jalen Harris	9	9
Gabe Osabuohien	8	5
Isaiah Joe	1	1
Desi Sills	1	1
TOTALS	220	120

MOST DUNKS IN A HALF 2018-19

6	1st	Montana State (11/21/18)
5	2nd	FIU (12/01/18)
		Austin Peay (12/28/18)

RECORD BY DUNKS 2018-19

5+ Dunks	8-3
4 Dunks	0-4
2-3 Dunks	6-4
1 Dunk	0-1
0 Dunks	0-0

• DUNKS IN A GAME • (ANDERSON ERA)

	_ *	
Dunks	Opponent	Year
12	Samford	2017-18
10	MONTANA STATE	2018-19
9	FIU	2018-19
8	Auburn	2017-18
8	Mississippi State	2012-13
9	FIU	2018-19
7	LSU	2018-19
7	Troy	2017-18
7	Fresno State	2017-18
7	Minnesota	2012-13
7	Alabama A&M	2012-13
7	Northwestern State	2015-16
7	Northwestern State	2014-15
7	Vanderbilt	2014-15

• DUNKS IN A SEASON • (ANDERSON ERA)

Dunks	Year
124	2017-18
1116	2018-19
100	2014-15

120 DUNKS IN 28 GAMES (4.3 avg)



Of Gafford's career 346 field goals made, 43 percent (149 total) have been dunks.





2018-19 SEC STANDINGS THROUGH WEDNESDAY - FEB. 27 **HOME ROAD NEUTRAL** SEC PCT. **HOME AWAY** OVERALL PCT. **STRK** 1. LSU 13-2 .867 6-2 13-2 W2 7-0 23-5 .821 7-1 2-2 13-2 6-1 7-1 Kentucky .867 7-1 24-4 .857 16-1 1-2 W4 **Tennessee** 13-2 .867 7-0 6-2 25-3 .893 16-0 7-2 2-1 W1 5-5 4. Florida 9-6 .600 4-3 5-3 17-11 .607 9-4 3-2 W5 3-1 Mississippi State 9-6 .600 5-3 4-3 21-7 .750 13-3 5-3 **W5** 9-6 5-3 4-3 19-9 .679 5-4 3-1 Ole Miss .600 11-4 L1 6-2 3-4 .500 3-7 South Carolina 9-6 .600 14-14 10-6 1-1 L2 .533 5-2 3-5 19-9 W1 8. Auburn 8-7 .679 13-2 4-6 2-1 Alabama 8-7 .533 5-2 3-5 17-11 .607 10-3 4-7 3-1 W2 5-10 .333 2-6 .500 3-7 10. Arkansas 3-4 14-14 10-6 1-1 **L6** Texas A&M 5-10 .333 2-5 3-5 12-15 .444 8-7 4-6 0-2 L1 12. Missouri 3-12 .200 12-15 2-5 1-7 .444 8-6 1-8 3-1 L4 1-8 13. Georgia .067 1-7 0-7 10-18 .357 L9 1-14 8-8 1-2 14. Vanderbilt 0-15 .000 0-8 0-7 9-19 .321 8-9 1-9 0-1 L16

AP (2/25)				USA TODAY COACHES (2/25)			
1	Gonzaga (44)	27-2	1,569	1	Gonzaga (26)	27-2	792
2	Virginia (15)	24-2	1,513	2	Duke	24-3	733
3	Duke (3)	24-3	1,502	2	Virginia (2)	24-2	733
4	KENTUCKY (2)	23-4	1,418	4	KENTUCKY (4)	23-4	726
5	North Carolina	22-5	1,326	5	North Carolina	22-5	657
6	Michigan State	23-5	1,232	6	Houston	26-1	600
7	TENNESSEE	24-3	1,190	7	TENNESSEE	24-3	586
8	Houston	26-1	1,145	8	Michigan State	23-5	582
9	Michigan	24-4	1,057	9	Marquette	23-4	526
10	Marquette	23-4	1,019	10	Michigan	24-4	498
11	TEXAS TECH	22-5	938	11	TEXAS TECH	22-5	454
12	Nevada	25-2	883	12	Purdue	20-7	445
13	LSU	22-5	836	13	Nevada	25-2	425
14	Purdue	20-7	820	14	LSU	22-5	382
15	Kansas	20-7	580	15	Kansas State	21-6	291
16	Kansas State	21-6	559	16	Kansas	20-7	269
17	Maryland	21-7	549	17	Florida State	21-6	266
18	Florida State	21-6	501	18	Wisconsin	19-8	223
19	Wisconsin	19-8	466	19	Virginia Tech	21-6	206
20	Virginia Tech	21-6	392	20	Maryland	21-7	204
21	Buffalo	24-3	288	21	lowa	21-6	189
	lowa	21-6	278	22	Cincinnati	23-4	173
23	Cincinnati	23-4	263	23	Buffalo	24-3	138
24	Wofford	24-4	112	24	Louisville	18-10	71
25	Washington	22-5	92	25	Wofford	24-4	50
					Washington	22-5	50

lanova 63; lowa State 58; MISSISSIP- Villanova 40; MISSISSIPPI STATE PI STATE 28; AUBURN 16; Baylor 10; 18; Baylor 7; AUBURN 6; Furman 5; VCU 4; Old Dominion 2; New Mexico Arizona State 4; Hofstra 1; **FLORIDA 1**. State 1.

RECEIVING VOTES: Louisville 90; Vil- RECEIVING VOTES: Iowa State 49;

ARKANSAS IN THE
RANKINGS

	WEEK	AP	COACH	NET
	Preseason			NA
	Nov. 12			NA
	Nov. 19	RV (1)		59
	Nov. 26	RV (6)	RV (1)	53
	Dec. 3	RV (3)		36
	Dec. 10			60
	Dec. 17			64
	Dec. 24			95
	Dec. 31			84
	Jan. 7			71
	Jan. 14			75
	Jan. 21			84
	Jan. 28			69
	Feb. 4			57
	Feb. 11			62
	Feb. 18			71
	Feb. 25			77
	Mar. 4			
:	Mar 11			

The last time Arkansas was ranked in the AP Poll...

01/01/18 Top 25: #22 Top 15: #15 11/14/00 Top 10: #6 1995 Final Poll #5 03/07/95 Top 5: '94-95 Preseason #1

Tuesday, February 26	TV	СТ
*Alabama at South Carolina	ESPN2	6:00 p.m.
*Missouri at Mississippi State	SEC Network	6:00 p.m.
*Arkansas at Kentucky	SEC Network	8:00 p.m.
*Texas A&M at LSU	ESPN2	8:00 p.m.
Wednesday, February 27	TV	СТ
*Tennessee at Ole Miss	SEC Network	6:00 p.m.
*Auburn at Georgia	ESPN2U	8:00 p.m.
*Florida at Vanderbilt	SEC Network	8:00 p.m.
Saturday, March 2	TV	СТ
*LSU at Alabama	ESPN/2	11:00 a.m.
*Ole Miss at Arkansas	SEC Network	Noon
*Kentucky at Tennessee	CBS	1:00 p.m.
*South Carolina at Missouri	SEC Network	2:30 p.m.
*Mississippi State at Auburn	ESPN/2/U	3:00 p.m.
*Vanderbilt at Texas A&M	SEC Network	5:00 p.m.
*Georgia at Florida	SEC Network	7:30 p.m.
Tuesday, March 5	TV	СТ
*South Carolina at Texas A&M	SEC Network	6:00 p.m.
*Auburn at Alabama	ESPN/2/U/SEC Network	7:00 p.m.
*Mississippi State at Tennessee		7:00 p.m.
*Kentucky at Ole Miss	ESPN/2/U/SEC Network	8:00 p.m.
Wednesday, March 6	TV	СТ
*Missouri at Georgia	SEC Network	5:30 p.m.
*LSU at Florida	ESPN2/U	6:00 p.m.
*Arkansas at Vanderbilt	SEC Network	7:30 p.m.
Catuaday March O	TV	ст
Saturday, March 9 *Tennessee at Auburn	ESPN/2	11:00 a.m.
*Georgia at South Carolina	SEC Network	Noon
*Florida at Kentucky	CBS	1:00 p.m.
*Texas A&M at Mississippi State	ESPN/2	1:00 p.m.
*Ole Miss at Missouri	SEC Network	2:30 p.m.
*Alabama at Arkansas	SEC Network	5:00 p.m.
*Vanderbilt at LSU	SEC Network	7:30 p.m.
Tallaci bilt at 200	SEC NCINOIR	1.50 p.m.

SEC TOURNAMENT

» Arkansas has had 37 all-time NBA Draft selections from 35 different players in program history.

» The Razorbacks have 16 All-Star game appearances by Joe Johnson (7), Sidney Moncrief (5) and Alvin Robertson (4).

» Arkansas has 12 first round NBA Draft picks in program history with Sidney Moncrief going No. 5 overall in 1979.

#PROHOGS

Arkansas has had 29 former players go on to play in the NBA and three are currently on active rosters. Also, Corliss Williamson, currently with Phoenix, is in his sixth season as an assistant coach in the NBA.

Player	Team	Yrs	Draft Class
Patrick Beverley	Clippers	7th	2009 - 42nd (LAC)
Daryl Macon *	Mavericks	1st	2018-FA
Bobby Portis	Bulls	4th	2015 - 22nd (CHI)

* - signed two-way contract with the Mavericks and their G League affiliate Texas Legends.

G League

Jaylen Barford Greensboro Swarm 1st Year Dusty Hannahs Memphis Hustle 2nd Year Michael Qualls Wisconsin Herd 2nd Year



ARKANSAS IN THE 2018-19 NCAA/SEC 🤝

(Through Games of Feb. 23, 2019)



(Imough oumes of rest 20, 2017)			
TEAM IN THE NCAA/SEC	NCAA	SEC	NO.
3-pt Field Goal Attempts (351 ranked)	162	5	632
Assist Turnover Ratio (351 ranked)	85	2	1.18
Assists Per Game (351 ranked)	26	2	16
Blocked Shots Per Game (351 ranked)	18	7	4.9
Defensive Rebounds per Game (351 ranked)	287	12	23.79
Fewest Fouls (351 ranked)	331	14	586
Fewest Turnovers (351 ranked)	226	9	380
Field-Goal Percentage (351 ranked)	188	9	44.3
Field-Goal Percentage Defense (351 ranked)	113	8	42.7
Free Throw Attempts (351 ranked)	27	3	654
Free Throws Made (350 ranked)	71	6	433
Free-Throw Percentage (351 ranked)	314	14	66.2
Offensive Rebounds Per Game (351 ranked)	145	11	10.43
Personal Fouls Per Game (351 ranked)	334	14	20.9
Rebound Margin (351 ranked)	329	14	-4.4
Scoring Defense (351 ranked)	240	13	73.8
Scoring Margin (351 ranked)	160	8	2.1
Scoring Offense (351 ranked)	100	7	75.9
Steals Per Game (351 ranked)	25	4	8
Three Pt FG Defense (351 ranked)	192	9	34.4
Three-Point Field Goals Per Game (351 ranked)	215	7	7.4
Three-Point Field-Goal Percentage (351 ranked)	258	11	32.9
Total 3-point FGM (351 ranked)	203	7	208
Total Assists (351 ranked)	40	2	449
Total Blocks (351 ranked)	19	7	136
Total Rebounds (351 ranked)	243	12	958
Total Rebounds Per Game (351 ranked)	246	13	34.21
Total Steals (351 ranked)	28	4	225
Turnover Margin (349 ranked)	37	3	3
Turnovers Forced (351 ranked)	16	2	16.61
Turnovers Per Game (351 ranked)	230	9	13.6
Won-Lost Percentage (351 ranked)	180	9	50

		-		
RAZORBACKS IN THE NCAA/SEC	PLAYER	NCAA	SEC	NO.
3-pt Field Goal Attempts (249 ranked)	Isaiah Joe	28	2	230
	Mason Jones	134	6	176
Assist Turnover Ratio (249 ranked)	Jalen Harris	13	1	3.02
Assists Per Game (250 ranked)	Jalen Harris	38	4	5.5
Blocked Shots Per Game (250 ranked)	Daniel Gafford	37	4	2
	Reggie Chaney	153	15	1.21
Defensive Rebounds per Game (250 ranked)	Daniel Gafford	92	2	5.93
Double Doubles (211 ranked)	Daniel Gafford	55	2	9
Field-Goal Percentage (250 ranked)	Daniel Gafford	7	1	65.5
Free Throw Attempts (245 ranked)	Daniel Gafford	71	4	164
	Mason Jones	223	10	125
Free Throws Made (248 ranked)	Mason Jones	171	8	100
, _ , ,, , ,,	Daniel Gafford	185	9	97
Free-Throw Percentage (250 ranked)	Mason Jones	152	8	80
Minutes Per Game (250 ranked)		4=		
Offensive Rebounds Per Game (244 ranked)	Daniel Gafford	47	1	2.96
Points Per Game (250 ranked)	Daniel Gafford	176	5	16.5
Rebounds Per Game (250 ranked)	Daniel Gafford	44	1	8.9
Steals Per Game (249 ranked)	Isaiah Joe	187	10	1.46
Three-Point Field Goals Per Game (249 ranked)		12 32	1	3.5 42.6
Three-Point Field-Goal Percentage (130 ranked)	Isaiah Joe	9	i	98
Total 3-point FGM (249 ranked)	Mason Jones	232	8	59
Total Assists (241 ranked)	Jalen Harris	36	3	154
Total Blocks (249 ranked)	Daniel Gafford	36	4	56
Iotal Blocks (247 Talikeu)	Reggie Chaney	141	14	34
Total Field Goal Attempts (244 ranked)		171	17	J4
Total Field Goals Made (250 ranked)	Daniel Gafford	71	2	182
Total Minutes (250 ranked)		•••	_	IUL
Total Points (248 ranked)	Daniel Gafford	170	5	461
Total Rebounds (249 ranked)	Daniel Gafford	45	1	249
Total Steals (229 ranked)	Isaiah Joe	158	9	41
Triple Doubles (2 ranked)			-	
•				

Versus 2018-19 Opponents

NON-CONFERENCE

SCHOOL	GMS PLAYED	SERIES RECORD	Н	Α	N	Last Meeting
AUSTIN PEAY	4	ARKANSAS LEADS, 4-0	4-0	-	-	H - W, 76-65 (12/28/18)
UC DAVIS	2	ARKANSAS LEADS, 2-0	2-0	-	-	H - W, 81-58 (11/12/18)
COLORADO STATE	2	ARKANSAS LEADS, 2-0	1-0	1-0	-	A - W, 98-74 (12/05/18)
FIU	1	ARKANSAS LEADS, 1-0	1-0	-	-	H - W, 121-89 (12/01/18)
GEORGIA TECH	6	ARKANSAS TRAILS, 1-5	0-1	0-2	1-2	H - L, 65-69 (12/19/18)
Indiana	3	ARKANSAS LEADS, 2-1	1-0	0-1	1-0	H - W, 73-72 (11/18/18)
Montana State	1	ARKANSAS LEADS, 1-0	1-0	-	-	H - W, 90-68 (11/21/18)
TEXAS	155	ARKANSAS LEADS, 87-68	46-21	27-43	14-4	N - L, 73-71 ot (11/09/18)
UT ARLINGTON	8	ARKANSAS LEADS, 8-0	6-0	1-0	1-0	H - W, 78-60 (11/23/18)
UT SAN ANTONIO	6	ARKANSAS LEADS, 6-0	3-0	1-0	2-0	H - W, 79-67 (12/15/18)
TEXAS STATE	4	ARKANSAS LEADS, 4-0	4-0	-	-	H - W, 73-70 (12/22/18)
TEXAS TECH	79	ARKANSAS TRAILS, 39-40	24-11	11-24	4-5	A - L, 64-67 (01/26/19)
Western Kentucky	7	ARKANSAS LEADS, 4-3	0-2	0-1	4-0	H - L, 77-78 (12/08/18)

SOUTHEASTERN CONFERENCE

School	GMS PLAYED	SERIES RECORD	Н	Α	N	LAST MEETING
ALABAMA	61	Arkansas Leads, 33-28	18-6	7-20	8-2	A - W, 76-73 (02/24/18)
• SEC ONLY	51	ARKANSAS LEADS, 27-24				
AUBURN	53	ARKANSAS LEADS, 34-19	21-5	12-14	1-1	A - L, 56-79 (02/20/19)
• SEC ONLY	52	ARKANSAS LEADS, 34-18				
FLORIDA	36	Arkansas Trails, 12-24	8-7	2-13	2-4	H - L, 57-51 (01/09/19)
• SEC ONLY	36	Arkansas Trails, 12-24				
GEORGIA	38	ARKANSAS LEADS, 23-15	11-3	6-9	6-3	H - W, 70-60 (01/29/19)
• SEC ONLY	38	Arkansas Leads, 23-15				
KENTUCKY	43	Arkansas Trails, 11-32	7-7	3-15	1-10	A - L, 66-70 (02/27/19)
• SEC ONLY	38	Arkansas Trails, 11-27				
LSU	67	Arkansas Leads, 36-31	19-8	12-17	5-6	A - W, 90-89 (02/02/19)
• SEC ONLY	58	Arkansas Leads, 32-26				
OLE MISS	80	ARKANSAS LEADS, 47-33	15-11	8-20	24-2	A - L, 67-84 (01/19/19)
• SEC ONLY	52	Arkansas Trails. 25-27				
Mississippi State	62	ARKANSAS LEADS, 33-29	21-7	7-21	5-1	H - L, 67-77 (02/16/18)
• SEC ONLY	53	ARKANSAS LEADS, 28-25				
Missouri	51	Arkansas Leads, 27-24	16-9	10-15	1-0	A - L, 78-79 (02/12/19)
• SEC ONLY	13	Arkansas Leads. 8-6				
South Carolina	34	ARKANSAS LEADS, 20-14	11-4	6-8	3-2	A - L, 65-77 (02/09/19)
• SEC ONLY	34	Arkansas Leads, 20-14				
TENNESSEE	41	Arkansas Trails, 20-21	10-4	4-12	6-5	A - L, 87-106 (01/15/19)
• SEC ONLY	37	Arkansas Trails, 17-20				
Texas A&M	159	Arkansas Leads, 103-56	57-15	39-37	7-4	H - L, 80-87 (02/23/19)
SEC ONLY	12	Arkansas Leads 7-5				
VANDERBILT	37	Arkansas Leads, 25-12	15-3	6-8	4-1	H - W, 69-66 (02/05/19)
• SEC ONLY	35	ARKANSAS LEADS 24-11				

DID YOU KNOW...

IN 16 YEARS AS A HEAD COACH, MIKE ANDERSON'S **TEAMS HAVE:**

- RANKED AMONG THE NCAA TOP 30 IN STEALS 13 TIMES, INCLUDING FIRST FOUR TIMES AND 8 TIMES IN THE TOP 10.
- RANKED AMONG THE NCAA TOP 30 IN TURNOVER MARGIN 9 TIMES, INCLUDING FIVE TIMES IN THE TOP 5.
- RANKED AMONG THE NCAA TOP 30 IN ASSISTS PER GAME 7 TIMES, INCLUDING FIRST ONCE.
- RANKED AMONG THE NCAA TOP 30 IN SCORING OFFENSE 7 TIMES.
- RANKED AMONG THE NCAA TOP 30 IN BLOCKED SHOTS PER GAME 6 TIMES OVER THE 8 SEASONS.
- RANKED AMONG THE NCAA TOP 30 IN ASSIST-TO-TURNOVER RATIO 6 TIMES **OVER THE LAST 11 SEASONS.**

NOTE: NOT ALL ABOVE STATS WERE KEPT BY NCAA EVERY YEAR

#FASTEST40






O DESI SILLS

G, Fr., 6-2, 196 | Jonesboro, Ark. / Jonesboro HS

· Name is pronounced Dez-ee

2018-19 (Fr.) HIGHLIGHTS:

- Started last two games (Texas A&M and Kentucky) and started second half prior to that at
- In his two starts, ranks third on the team in scoring, getting seven versus Texas A&M and scoring a career high with 15 at Kentucky ... Is shooting 57.1 percent from 3-point range (4-of-7) and 50 percent from the field (7-of-14).
- Was the sub off the bench (solo or tied) in 13 of the first 25 games prior to getting starting role.
- Established then career-highs in scoring in four straight games: 7 vs FIU, 8 at Colorado State, 9 vs Western Kentucky and 9 again versus UTSA.
- · As part of his nine points versus Western Kentucky, scored six straight over two minutes in the second half to tie the game at 62-62 (8:35 mark) and made a free throw to tie game at 70-70 with 4:32 left.
- · Although he did not score in the win over Austin Peay, he was one of the top-graded players for the game ... Played a season-high 24 minutes, had five assists, two rebounds and tied a season-high with two steals ... Added three deflections.
- · Had break-out game in the win at Texas A&M, establishing a season-high 14 points ... 13 of those points came in the first half, including eight straight at one spell, to lead the Razorbacks to a 33-32 halftime lead.
- · Hit a 3-pointer to cut Arkansas deficit to two, 12-10, versus Georgia. It was his first 3-pointer made since he scored a career-high 14 at Texas A&M (Jan. 5), snapping an 0-for-7 drought from long-range.
- · Had five assists and no turnovers in 18 minutes versus LSU.
- · Versus Vanderbilt, had three assists.
- · Started the second half at Auburn ... Made (5) and took (8) career high free throws ... Had a career-high four rebonds ... Played 23 minutes, his most in SEC game ... Added a team-high three assists.
- Earned first carer start vs. Texas A&M (2/23) and scored seven points on 3-of-6 shooting, including the game's fist points a 3-pointer from the top of the key.
- · At Kentucky, scored career high with 15 points (making 3-of-5 3-pointers and 4-of-4 at the line ... Made back-to-back 3-pointers to start the second half and gave Arkansas its largest lead of the game (15 points).



HU DES		L5	2U R	B-19	G	1-5	11:	E
Opponent	Date	GS Min	FG FGA	Pct 3F0	3A Pct	FT FTA	Pct	0
vs Texas	11/09/18	16	1 2	.500	1 11.000	0 0	.000	0

<u>Opponent</u>	Date	GS	Min	FG I	GA		3FG	3A	Pct	FT	FTA	Pct	0	D	Tot	Avg		F0	A	T0	Blk	Stl	Pts	Avg
vs Texas	11/09/18		16	_1	2	.500	1	_11	1.000	0	0	.000	0	_1	_1	1.0	2	0	0	0	0	0	3	3.0
UC DAVIS	11/12/18		15	1	2	.500	0	0	.000	0	0	.000	0	1	1_	1.0	4	0	0	2	0	0	2	2.5
INDIANA	11/18/18		11	0	2	.000	0	_1	.000	2	2	1.000	0	_1	_1	1.0	_1	0	2	1	0	1	2	2.3
MONTANA STATE	11/21/18		16	2	5	.400	1	4	.250	0	_1	.000	0	_1	_1	1.0	3	0	5	1	0	2	5	3.0
UT ARLINGTON	11/23/18		15	1	3	.333	0	2	.000	1	3	.333	1	0	_1	1.0	_1	0	2	4	0	1	3	3.0
FIU	12/01/18		19	3	4	.750	0	_1	.000	1	2	.500	1	2	3	1.3	3	0	6	3	0	1	7	3.7
at Colorado State	12/05/18		16	2	3	.667	2	3	.667	2	2	.000	0	1	1	1.3	3	0	2	0	0	0	8	4.3
WESTERN KENTUCKY	12/08/18		16	4	6	.667	0	2	.000	1	2	.500	0	2	2	1.4	1	0	0	0	0	1	9	4.9
vs UTSA	12/15/18		18	2	4	.500	1	2	.500	4	4	.000	0	- 1	- 1	1.3	- 1	0	0	1	0	1	9	5.3
GEORGIA TECH	12/19/18		11	2	3	.667	2	21	1.000	0	0	.000	1	- 1	2	1.4	1	0	0	3	0	0	6	5.4
TEXAS STATE	12/22/18		16	0	0	.000	0	0	.000	0	0	.000	0	0	0	1.3	2	0	2	1	0	0	0	4.9
AUSTIN PEAY	12/28/18		24	0	3	.000	0	- 1	.000	0	- 1	.000	1	2	3	1.4	3	0	5	2	0	2	0	4.5
at Texas A&M	01/05/19		18	5	9	.556	3	6	.500	1	2	.500	1	0	1	1.4	3	0	1	3	0	0	14	5.2
FLORIDA	01/09/19		18	0	3	.000	0	2	.000	0	0	.000	0	0	0	1.3	3	0	0	2	0	0	0	4.9
LSU	01/12/19		18	0	4	.000	0	2	.000	0	- 1	.000	0	1	1	1.3	- 1	0	5	0	0	0	0	4.5
at Tennessee	01/15/19		10	1	1	1.000	0	0	.000	0	0	.000	0	0	0	1.2	1	0	1	0	0	0	2	4.4
at Ole Miss	01/19/19		7	0	0	.000	0	0	.000	2	2	.000	0	0	0	1.1	1	0	0	3	0	0	2	4.2
MISSOURI	01/23/19		20	3	5	.600	0	0	.000	2	3	.667	2	- 1	3	1.2	3	0	- 1	3	0	1	8	4.4
at Texas Tech	01/26/19		8	0	1	.000	0	1	.000	1	2	.500	0	2	2	1.3	1	0	0	2	0	0	1	4.3
GEORGIA	01/29/19		18	1	6	.167	1	4	.250	0	0	.000	0	1	1	1.3	2	0	1	0	0	1	3	4.2
at LSU	02/02/19	1	8	0	0	.000	0	0	.000	0	0	.000	0	1	1	1.2	2	0	1	2	0	0	0	4.0
VANDERBILT	02/05/19)	10	0	1	.000	0	0	.000	2	2	.000	0	0	0	1.2	0	0	3	1	0	0	2	3.9
at South Carolina	02/09/19		7	0	-1	.000	0	0	.000	0	0	.000	0	- 1	1	1.2	0	0	2	-1	0	0	0	3.7
at Missouri	02/12/19		16	0	1	.000	0	0	.000	3	4	.750	0	0	0	1.1	2	0	1	1	0	1	3	3.7
MISSISSIPPI STATE	02/16/19		9	0	1	.000	0	0	.000	0	0	.000	0	0	0	1.1	0	0	2	0	0	1	0	3.6
at Auburn	02/20/19		23	2	5	.400	0	- 1	.000	5	8	.625	2	2	4	1.2	2	0	3	1	0	0	9	3.8
TEXAS A&M	02/23/19	*	21	3	6	.500	1	2	.500	0	0	.000	1	0	1	1.2	3	0	0	2	0	0	7	3.9
at Kentucky	02/26/19	*	29	4	8	.500	3	5	.600	4	4	.000	0	0	0	1.1	1	0	0	1	0	1	15	4.3
Totals		2	433	37	89	.416	15	42	.357	31	45	.689	10	22	32	1.1	50	0	45	40	0	14	120	4.3

Assists/game: 1.6 Turnovers/game: 1.4 Assist/turnover ratio: 1.1 Steals/game: 0.5

Texas A&M (01/05/19)
ONLY Texas A&M (01/05/19)

3-POINT FG MADE
Season: 3 (2x) last at Kentucky (02/26/19)
Career:

SEC ONLY 3 (2x) last at Kentucky (02/26/19)

3-PT FG ATTEMPTS
Season: 6 at Texas A&M (01/05/19)
Career:

SEC ONLY 6 at Texas A&M (01/05/19)

FT	MA	DE	
Seaso	n: 5 at	Auburn	(02/21/19
Caree	r:		

5 at Auburn (02/21/19) **SEC ONLY** 8 at Auburn (02/21/19)

SEC ONLY

FT ATTEMPTED Season: 8 at Auburn (02/21/19) Career: -

SEC ONLY

REBOUNDS Season: 4 at Auburn (02/21/19) Career: --

4 at Auburn (02/21/19)

SEC ONLY

ASSISTS Season: 6 vs. FIU (12/01/18) Career: -

5 vs. LSU (01/12/19) **SEC ONLY**

STEALS

Season: 2 (2x), last vs. APSU (12/28/18) Career: -

1 (3x), last at Missouri (02/12/19)

BLOCKED SHOTS Season: -Career: --

MINUTES Season: 24 vs. Austin Peay (12/28/18)

SEC ONLY
23 at Auburn (02/21/19)

SEC ONLY

DESI SILLS CAREER STATISTICS	DESI	SILL	S CA	1814	R ST	ATS	TICS
------------------------------	------	------	------	------	------	-----	------

Year	GP	GS	Min	Avg	FG	FGA	Pct	3FG	3FGA	Pct	FT	FTA	Pct	Off	Def	Tot	Avg	PF	F0	Ast	T0	Blk	Stl	Pts	Avg
2018-19	28	2	433	15.5	37	89	.416	15	42	.357	31	45	.689	10	22	32	1.1	50	0	45	40	0	14	120	4.3



1 Isaiah Joe

G, Fr., 6-5, 167 | Fort Smith, Ark. / Fort Smith Northside HS

NAMED SEC PLAYER OF THE WEEK (Dec. 3) ... 34 points and made 10-of-13 3-pointers vs. FIU.

- 2nd Among ALL NCAA FRESHMEN IN 3's Made (3.50 avg. and 98 total) and Pct. (.426)
- LEADS THE SEC IN ALL 3-PT CATEGORIES Made/Game (3.50) Total (98) Percentage (.426)
- Scored double digits in each of the first 13 games and 23 of 28
- · Has led the team in scoring in seven times

34 vs FIU | 19 vs WKU | 21 vs UTSA | 23 at Tennessee | 23 vs. Missouri | 14 at Auburn | 19 at Kentucky

- HE PLAYS "D" TOO: Leads team in steals (41) and by taking 23 charges ... Has a steal in 22 of 28 gms
- Has made 3-plus 3's in a game 18 times this season.

IN THE NCAA / SEC

• 9th in NCAA 1st in SEC 1st in SEC · 12th in NCAA · 32nd in NCAA 1st in SEC · 28th in NCAA 1st in SEC 10th in SEC · 187th in NCAA

3-pt made (98 made) 3-pt FG made (3.50/gm) 3-pt FG% (.426) 3-pt FG attempts 230) Steals (1.46 spg)

Scoring (14.3 - 399 pts in 28 gms)

AMONG NCAA/SEC FROSH

2nd among NCAA Frosh (Antoine Davis - Detroit Mercy, 125) 2nd among NCAA Frosh (Antoine Davis - Detroit Mercy, NCAA-best 4.5) 2nd among NCAA Frosh (1st is Tyson Cameron - Idaho, .432)

2nd among SEC Frosh (UK's Ashton Hagans leads Fr, at 1.9)

2nd among SEC Frosh (Bama's Kira Lewis leads Fr. at 14.3 - 400 pts in 28 gms)

2018-19 (Fr.) HIGHLIGHTS:

13th in SEC

- · Scored 17 in his collegiate debut versus Texas, making 5-of-8 from 3-point range.
- · Struggled early versus UC Davis, but finished with 14 points with five rebounds and three steals.
- Versus Montana State, was just 2-of 10 from 3-pont range, he posted season-bests in assists (5) and steals (5).
- Named SEC Player of the Week (12/3) ... Scored 34 points 17 in each half and made 10-of-13 shots from 3-point range to lead the Razorbacks to a 121-89 victory over FIU ... The 34 points are second (tied) on the Arkansas all-time list for most points by a freshman ... Just the fourth Razorback (fifth in school history) and just 10th player in SEC history (11th in league history) to make at least 10 in a game. ... After FIU trimmed its deficit to four (24-20) at 8:29 in the first half, Joe drained a 3-pointer and scored 14 points over the next 4:37 to put Arkansas up 20 ... Made six straight and finished the game making 9-of-his-last-10 from long distance.
- Scored game-high 21 points versus UTSA, making 5-of-6 from 3-point range and was 6-of-6 at the line inside the final minute ... Only got one rebound, but it proved key ... On a missed Arkansas free throw, Joe got the rebound and was intentionally fouled ... Made those two free throws and two more on the ensuing possession to put the Razorbacks up 10 with 27 seconds left.
- Double-digit streak nearly ended vs. Texas State, but he was 7-of-8 from the free throw line with a 3-pointer to score 10 ... Was 6-of-7 at the line inside the final minute
- Got off to a hot start versus Austin Peay, making 4-of-5 from 3-point range and scoring 12 of his 15 points.
- Broke out of a 2-for-10 dry spell from 3-point range over two games to lead the Hogs with 23 points at #3 Tennessee, making 7-of-13 from 3-point range ... Added four rebounds and two steals.
- He and Missouri's Mark Smith (the two rank 1-2 in SEC 3-point shooting) did not disappoint ... Joe was 7-of-12 from 3-point range and Smith was 6-of-11, scoring 23 and 22 respectively. ... Joe added three steals.
- At #19 LSU, scored 18 in the win ... Only had three points in first half, scored 15 in the second ... Started 2nd half with a 3-pointer ... Stopped a 7-0 Tiger run by hitting back-to-back 3-pointers (11:31 left and 10:33) for a 17-point lead ... When LSU cut lead to single-digits with 7:08 left, Joe hit a jumper for 11-point lead ... After LSU took first lead of the 2nd half (85-84 with 3:39 left), Joe sank 2 FT to give Arkansas the lead again.
- Versus Vanderbilt, scored 18 (6-of-10 3PT FG) and tied career high with five assists ... Made 3-pointers on 4 of Arkansas' last 5 possessions of the first half to cut deficit to one, 35-34, at halftime.
- At Missouri, broke the school record for 3-pointers made in a season by making four (for 86 at the time previous record was 83) ... Finished with 17 points, adding four rebounds, two steals and a charge taken
- Scored 20 versus Texas A&M as he established career highs in rebounds (6), free throws made (8) and free throws attempted (9).
- · Led Arkansas with 19 points at #4 Kentucky, including 16 in the first half ... Drained 5-of-7 from 3-point range ... Tied season-high with seven deflections and had three assists with one steal

JOE 2018-19 GAME STATS GS Min Date FG FGA Pct | 3FG 3A Pct | FT FTA Pct | O D Tot Avg | PF FO **Opponent** A TO BIK Stl | Pts Avg 0 2 5 1 0 0 vs Texas 11/09/18 34 6 10 .600 5 8 .625 0.000 2.0 4 0 UC DAVIS 11/12/18 27 .571 5 .400 6 .667 1 0 14 15.5 INDIANA 11/18/18 33 5 15 .333 11 .273 0 0.000 0 0 MONTANA STATE 11/21/18 27 10 .200 0 0.000 3.0 4 13 .308 UT ARLINGTON 11/23/18 26 3 .333 5 .400 21.000 3 3.0 2 10 12.8 10 13 .769 12/01/18 11 14 FIU 28 .786 2 21.000 1 2.7 2 0 0 0 at Colorado State 12/05/18 23 5 12 .417 4 9 .444 0 0.000 3 0 WESTERN KENTUCK 12/08/18 * 6 13 5 10 .500 2 5 .400 0 0 12/15/18 30 5 .556 6 .833 61.000 vs UTSA 6 0 GEORGIA TECH 12/19/18 3 0.000 .250 0 0 17 .294 12 12/22/18 * TEXAS STATE 30 1 6 .167 5 .200 8 .875 3 2.5 2 0 0 0 0 3 **AUSTIN PEAY** 12/28/18 * 7 .571 0 2.3 .444 5 .600 at Texas A&M 01/05/19 27 3 8 .375 3 7 .429 2 4 .500 2 0 11 15.5 1 .000 FLORIDA 01/09/19 10 5 .200 .222 0 LSU 01/12/19 .400 1 .000 2 .500 01/15/19 7 15 7 13 .538 21.000 at Tennessee .467 1 0 .333 at Ole Miss 01/19/19 .364 4 0 0.000 11 5 2.8 0 0 01/23/19 * MISSOURI 8 .615 .583 0 0.000 23 14.9 01/26/19 * at Texas Tech 1 6 0 5 .000 3 31.000 0 0 2.5 01/29/19 * GEORGIA .250 3 .333 0 0.000 0 0 0 2.4 1 0 3 13.9 1 02/02/19 * 3 .667 34 8 .500 at LSU 6 13 .462 VANDERBILT 02/05/19 * 6 11 .545 6 10 .600 0 0 .000 18 14.2 at South Carolina 02/09/19 * 4 11 .364 9 .333 0 0.000 2 0 02/12/19 * 6 11 2 6 2 .500 0 at Missouri 1 1 0 .333 2 2.6 2 2.5 MISSISSIPPI STATE 02/16/19 28 5 .200 0 0.000 0 4 0 5 13 8 02/20/19 * 4 14 .286 0 0 .000 1 0 .278 14 13.8 at Auburn 37 2 8 .250 8 7 .714 2 2 TEXAS A&M 02/23/19 * 5 12 .417 9 .889 0 6 2.7 3 0 6 1 1 2.6 at Kentucky 02/26/19 * 6 10 .600 21.000 0 1 0 .426 | 98 230 .426 | 47 62 .758 | 16 57 73 2.6 | 52 0 | 48 35 28 843 127 298 Totals

Assists/game: 1.7 Turnovers/game: 1.3 Assist/turnover ratio: 1.4 Steals/game: 1.5 Blocks/game: 0.1

PERSONAL	BESTS •
POINTS Season: 34 vs. FIU (12/01/18) Career:	SEC ONLY 23 (2x), last vs. Mizzou (01/23/19
FG MADE Season: 11 vs. FIU (12/01/18) Career:	SEC ONLY 8 vs. Missouri (01/23/19)
FG ATTEMPTED Season: 18 at Auburn (0220/19) Career:	SEC ONLY 18 at Auburn (0220/19)
3-POINT FG MADE Season: 10 vs. FIU (12/01/18) Career:	SEC ONLY 7 (2x), last vs. Mizzou (01/23/19)
3-PT FG ATTEMPTS Season: 14 at Auburn (0220/19) Career:	SEC ONLY 14 at Auburn (0220/19)
FT MADE Season: 8 vs. Texas A&M (02/23/19) Career:	SEC ONLY 8 vs. Texas A&M (02/23/19)
FT ATTEMPTED Season: 9 vs. Texas A&M (02/23/19) Career:	SEC ONLY 9 vs. Texas A&M (02/23/19)
REBOUNDS Season: 6 vs. Texas A&M (02/23/19) Career:	SEC ONLY 6 vs. Texas A&M (02/23/19)
ASSISTS Season: 5 (2x), last vs. Vanderbilt (02/05/19) Career:	SEC ONLY 5 vs. Vanderbilt (02/05/19)
STEALS Season: 5 (2x), last vs. APSU (2/281/18) Career:	SEC ONLY 3 vs. Missouri (01/23/19)
BLOCKED SHOTS Season: 1 vs. Florida (01/09/19) Career:	SEC ONLY 1 vs. Florida (01/09/19)
MINUTES Season: 37 at Auburn (0220/19) Career:	SEC ONLY 37 at Auburn (0220/19)

ISAIAH JOE CAREER STATISTICS

Year	GP	GS	Min	Avg	FG	FGA	Pct	3FG	3FGA	Pct	FT	FTA	Pct	0ff	Def	Tot	Avg	PF	F0	Ast	T0	Blk	Stl	Pts	Avg
2018-19	28	28	843	301	127	298	426	98	230	426	⊿ 7	62	758	16	57	73	26	52	0	48	35	2	4 1	399	14 3





2 Adrio Bailey

F, Jr., 6-6, 222 | Campti, La. / Lakeview HS

- Name is pronounced A-Dree-O (with a long A ... Like HAY)
- Voted team tri-captain for the 2018-19 season
- Represents Arkansas on the SEC Men's Basketball Leadership Council
- Second on the team with 86 deflections, including eight at Colorado State, seven versus FIU, six versus Western Kentucky and five each versus UC Davis and UT Arlington.

2018-19 (Jr.) HIGHLIGHTS:

• Set a career-highs in points (20), free throws made (9) and free throws attempted (11) in the win over UC Davis ... Helped put the game out of reach, scoring eight (with six free throws) inside the final five minutes during a 22-1 run ... Also attempted and later made his first career 3-pointer.

- Was perfect from the field (5-for-5) versus Montana State in scoring 10 points.
- Had season-high and tied career high with three steals versus UTA, adding 14 pts (making 6-of-8 FT) and 5 rebs.
- Posted a career-high eight rebounds at Colorado State, adding three assists and two blocked shots.
- Only made two baskets in eight minutes versus Austin Peay, but both were dunks to start second half and set the stage for a high-energy period.
- Versus LSU, scored eight points and had three assists, tying a career high ... Had a big two-minute spurt in the second half
 when LSU threatened to take complete control of the game, Bailey scored six points and had two rebounds to keep the Tigers
 within striking distance with 11 minutes to left in regulation.
- Took a career-high nine shots at #3 Tennessee, making three and scoring seven points.
- Scored eight points (3-of-4 shooting from the field and 2-of-4 from FT line) at #13 Texas Tech.
- Hit a 3-pointer in LSU win, just his second of the season and second of his career –and added two steals.
- At South Carolina, scored six points and led the team in rebounds (6) and steals (3) ... Also set or tied SEC career highs in rebounds (6), steals (3), free throws made (2) and minutes (25).
- Perhaps had his best all-around game versus Mississippi State, especially versus SEC competition ... Was 4-of-6 from the field
 for eight points with four rebounds, in an SEC, career-high 27 minutes played.



#2 ADR	IO B	1		4	?	'01	8-] :	W	=	\Im	Δ	1	3								
Opponent	Date	GS	Min	FG F	GA	Pct	3FG	3A	Pct	FT	FTA	Pct	0	D	Tot	Avg	PF	F0	A	T0	Blk	Stl	Pts	Avg
vs Texas	11/09/18	*	35	4	5	.800	0	1	.000	0	2	.000	0	5	5	5.0	3	0	1	1	1	1	8	8.0
UC DAVIS	11/12/18	*	26	5	8	.625	1	2	.500	9	11	.818	0	4	4	4.5	2	0	2	0	0	2	20	14.0
INDIANA	11/18/18	*	25	2	7	.286	0	1	.000	0	0	.000	0	1	1	3.3	3	0	1	0	0	1	4	10.7
MONTANA STATE	11/21/18	*	19	5	5	1.000	0	0	.000	0	0		2	1	3	3.3	4	0	2	0	1	0	10	10.5
UT ARLINGTON	11/23/18	*	24	4	6	.667	0	0	.000	6	8	.750	2	3	5	3.6	2	0	1	_1	2	3	14	11.2
FIU	12/01/18	*	16	4	6	.667	0	0	.000	2	4	.500	0	5	5	3.8	5	1	1	0	4	1	10	11.0
at Colorado State	12/05/18	*	28	5	7	.714	0	0	.000	0	2	.000	2	6	8	4.4	1	0	3	2	2	1	10	10.9
WESTERN KENTUCKY	12/08/18	*	26	0	4	.000	0	0	.000	0	2	.000	1	4	5	4.5	4	0	0	1	1	0	0	9.5
vs UTSA	12/15/18	*	13	1	5	.200	0	0	.000	0	0	.000	0	3	3	4.3	4	0	0	2	2	0	2	8.7
GEORGIA TECH	12/19/18	*	11	0	4	.000	0	0	.000	0	0	.000	2	0	2	4.1	1	0	0	_1	0	1	0	7.8
TEXAS STATE	12/22/18		11	0	3	.000	0	_1	.000	0	0	.000	1	2	3	4.0	3	0	0	2	0	0	0	7.1
AUSTIN PEAY	12/28/18	*	8	2	3	.667	0	0	.000	1	2	.500	0	1	_1	3.8	3	0	0	1	0	0	5	6.9
at Texas A&M	01/05/19	*	25	2	7	.286	0	0	.000	1	3	.333	2	3	5	3.8	1	0	0	0	0	0	5	6.8
FLORIDA	01/09/19	*	21	2	8	.250	0	0	.000	0		.000	1	4	5	3.9	3	0	0	0	1	2	4	6.6
LSU	01/12/19	*	15	3	7	.429	0	0	.000	2		1.000	1	2	3	3.9	0	0	3	0	_1	0	8	6.7
at Tennessee	01/15/19	*	25	3	9	.333	0	0	.000	1	2	.500	1	1	2	3.8	5	1	0	5	0	0	7	6.7
at Ole Miss	01/19/19		10	2	4	.500	0	0	.000	0	0	.000	1	1	2	3.6	2	0	2	0	0	0	4	6.5
MISSOURI	01/23/19	*	8	0	2	.000	0	0	.000	1	2	.500	0	0	0	3.4	2	0	0	0	0	0	1	6.2
at Texas Tech	01/26/19	*	24	3	4	.750	0	0	.000	2	4	.500	0	2	2	3.4	0	0	1	1	0	2	8	6.3
GEORGIA	01/29/19	*	16	4	7	.571	0	0	.000	0	0	.000	0	2	2	3.3	4	0	0	0	0	0	8	6.4
at LSU	02/02/19	*	22	1	4	.250	1	- 11	1.000	2	2	1.000	0	_1	_1	3.2	4	0	0	2	0	2	5	6.3
VANDERBILT	02/05/19	*	19	2	5	.400	0	0	.000	0	0	.000	1	2	3	3.2	3	0	1	1	0	1	4	6.2
at South Carolina	02/09/19	*	25	2	4	.500	0	1	.000	2	2	1.000	3	3	6	3.3	4	0	1	0	1	3	6	6.2
at Missouri	02/12/19	*	14	2	4	.500	0	2	.000	0	0	.000	2	0	2	3.3	3	0	2	1	0	0	4	6.1
MISSISSIPPI STATE	02/16/19	*	27	4	6	.667	0	0	.000	0	0	.000	0	4	4	3.3	2	0	1	3	1	0	8	6.2
at Auburn	02/20/19	*	12	0	2	.000	0	0	.000	1	2	.500	1	1	2	3.2	1	0	0	0	0	0	1	6.0
TEXAS A&M	02/23/19		19	2	5	.400	0	0	.000	0	0	.000	2	0	2	3.2	3	0	0	0	2	1	4	5.9
at Kentucky	02/26/19		15	0	2	.000	0	1	.000	0	0	.000	1	4	5	3.3	4	0	0	0	0	0	0	5.7
Totals		24	539	64 14	43	.448	2	10	.200	30	50	.600	26	65	91	3.3	76	2	22	24	19	21	160	5.7

Assists/game: 0.8 Turnovers/game: 0.9 Assist/turnover ratio: 0.9 Steals/game: 0.8 Blocks/game: 0.7

• PEKSUNAI	r reziz 🗸
POINTS Season: 20 vs. UC Davis (11/12/18) Career: 20 vs. UC Davis (11/12/18)	SEC ONLY 8 (3x), last vs. Miss State (02/16/19) 10 at Mississippi State (01/02/18)
FG MADE Season: 5 (2x), Last vs. MSU (11/21/18) Career: 7 (2x), last vs. Samford (11/10/17)	SEC ONLY 4 (2x), last vs. Miss State (02/16/19) 5 at Mississippi State (01/02/18)
FG ATTEMPTED Season: 9 at Tennessee (01/15/19) Season: 9 at Tennessee (01/15/19)	SEC ONLY 9 at Tennessee (01/15/19) 9 at Tennessee (01/15/19)
3-POINT FG MADE Season: 1 (2x), last at LSU (02/02/19) Career: 1 (2x), last at LSU (02/02/19)	SEC ONLY 1 at LSU (02/0219) 1 at LSU (02/02/19)
3-PT FG ATTEMPTS Season: 2 vs. UC Davis (11/12/18) Career: 2 vs. UC Davis (11/12/18)	SEC ONLY
FT MADE Season: 9 vs. UC Davis (11/12/18) Career: 9 vs. UC Davis (11/12/18)	SEC ONLY 2 (3x), last at USC (02/09/19) 2 (4x), last at USC (02/09/19)
FT ATTEMPTED Season: 11 vs. UC Davis (11/12/18) Career: 11 vs. UC Davis (11/12/18)	SEC ONLY 3 at Texas A&M (01/05/19) 6 vs. South Carolina (03/08/18)
REBOUNDS Season: 8 at Colorado State (21/05/18) Career: 8 at Colorado State (21/05/18)	SEC ONLY 6 at South Carolina (02/09/19) 6 (2x), last at USC (02/09/19)
ASSISTS Season: 3 (2x), last vs. LSU (01/12/19) Career: 3 (3x), last at LSU (01/12/19)	SEC ONLY 3 vs. LSU (01/12/19) 3 (3x), last vs. LSU (01/12/19)
STEALS Season: 3 (2x), last at USC (02/09/19) Career: 3 (4x), last at USC (02/09/19)	SEC ONLY 3 at South Carolina (02/09/19) 3 at South Carolina (02/09/19)
BLOCKED SHOTS	SEC ONLY

ADRIO BAILEY CAREER STATISTICS

Year	GP	GS	Min	Avg	FG	FGA	Pct	3FG	3FGA	Pct	FT	FTA	Pct	Off	Def	Tot	Avg	PF F)	Ast	T0	Blk	Stl	Pts	Avg
2016-17	27	2	200	7.4	22	39	.564	0	0	.000	6	19	.316	13	22	35	1.3	29 (דכ	7	11	7	14	50	1.9
2017-18	31	16	439	14.2	53	98	.541	0	0	.000	20	33	.606	29	50	79	2.5	59	1	17	18	23	15	126	4.1
2018-19	28	24	539	19.3	64	143	.448	2	10	.200	30	50	.600	26	65	91	3.3	76	2	22	24	19	21	160	5.7
TOTAL	86	42	1178	13.7	139	280	.496	2	10	.200	56	102	.549	68	137	205	2.4	164	3	46	53	49	50	336	3.9

Season: 4 vs FIU (12/01/18)

Season: 35 vs Texas (11/09/18)

Career: 35 vs Texas (11/09/18)

MINUTES

Career: 5 vs. North Carolina (11/24/17)

1 (3x), last vs. Miss State (02/16/19)

27 vs. Mississippi State (02/16/19)

27 vs. Miss State (02/16/19)

2 vs. Vanderbilt (02/27/17)



5 Jalen Harris

G, RSo., 6-2, 166 | Wilson, N.C. / Word of God Christian Acad. / New Mexico

· Voted team tri-captain for the 2018-19 season.

IN THE NCAA/SEC

- 13th in NCAA 1st in the SEC in assist-to-turnover ratio (3.02) 154 assists vs 51 turnovers
- 36th in NCAA 3rd in the SEC in total assists (154)
- 38th in NCAA 4th in the SEC in assists per game (5.5)
- Has five games with double-digit assists; 16 with at least five
- · Has seven games with zero turnovers this season; six more with just one

2018-19 (RSo.) HIGHLIGHTS:

- In games 5-11 of the season, had 56 assists with just five turnovers with four double-digit assist games.
- Run started by getting a then career-high 11 assists versus Montana State (with just one turnover) ... Added 11 points against the Bobcats for his first career double-double.
- · Had 10 assists, with just one turnover, versus FIU.
- Dished out a career-high 12 assists at Colorado State (with just two turnovers) ... Also had career-high four steals.
- · Scored 14 versus UTA (making career-highs 8-of-11 FT.
- · Versus Western Kentucky, had seven assists and no turnovers in 37 minutes ... Added 13 points, four rebounds and two steals.
- Tallied second career double-double, getting 11 points and dishing out 10 assists with zero turnovers versus UTSA ... Made 7-of-8 from the free throw line.
- · Had seven assists and just one turnover vs. Austin Peay ... Made just his second 3-pointer of the season, but it was huge to give Arkansas a 9-poit lead with 1:48 left.
- Tied then career high with 15 points at Texas A&M ... Also his first time to lead the team in scoring ... Added nine assists with zero turnovers in 36 minutes of playing time.
- · Had his fifth game with no turnovers, playing 32 minutes versus Missouri ... Handed out six assists, scored 10 points and had three steals.
- At #13 Texas Tech, scored 11 points and had three steals ... Made a basket between mid-court and top of the key to give Arkansas a 33-30 lead at the break.
- Had a career-high two blocked shots versus Georgia as Arkansas blocked 14 as a team ... Added 13 points.
- Scored a career-high 17 points at South Carolina, making 7-of-10 at the free throw line.
- At Missouri, had 10 assists with just one turnover, adding four rebounds.

E	-	6 6		
Ŕ				
1	0	RAZORDACI	ks C	
	#	8		
		17	191	Ī

#5 JAL	= \\	1	1:1	RIS	20 '	18		9	G	41.	/ =	S	Ľ	П	3								
Opponent	Date	GS	Min	FG FGA	Pct	3FG	3A	Pct	FT	FTA	Pct	0	D	Tot	Avg	PF	F0	A	T0	Blk	Stl	Pts	Avg
vs Texas	11/09/18	*	39	3 12	.250	0	5	.000	5	6	.833	3	2	5	5.0	2	0	4	2	0	3	11	11.0
UC DAVIS	11/12/18	*	28	1 6	.167	0	_ 1	.000	0	0	.000	0	2	2	3.5	2	0	4	0	0	1	2	6.5
INDIANA	11/18/18	*	25	1 5	.200	1	3		2	2	1.000	0	2	2	3.0	3	0	4	2	0	1	5	6.0
MONTANA STATE	11/21/18	*	25	4 7	.571	1	3	.333	2	2	1.000	0	2	2	2.8	2	0	11	1	0	0	11	7.3
UT ARLINGTON	11/23/18	*	31	3 6	.500	0	1	.000	8	11	.727	0	3	3	2.8	1	0	6	_1	0	0	14	8.6
FIU	12/01/18	*	26	2 6	.333	0	_ 1	.000	5	6	.833	0	3	3	2.8	2	0	10	1	0	0	9	8.7
at Colorado State	12/05/18	*	32	4 8	.500	0		.000	0	0	.000	1	4	5	3.1	2	0	12	2	0	4	8	8.6
WESTERN KENTUCKY	12/08/18	*	37	6 15	.400	0	2	.000	1	2	.500	1	3	4	3.3	1	0	7	0	0	2	13	9.1
vs UTSA	12/15/18	*	34	2 9	.222	0	3	.000	7	8	.875	0	2	2	3.1	2	0	10	0	0	0	11	9.3
GEORGIA TECH	12/19/18	*	31	3 7	.429	0	3	.000	1	1	1.000	0	3	3	3.1	4	0	4	2	0	1	7	9.1
TEXAS STATE	12/22/18	*	26	5 9	.556	0	1	.000	0	0	.000	0	0	0	2.8	3	0	1_	2	_1	_1	10	9.2
AUSTIN PEAY	12/28/18	*	26	1 5	.200	1	2	.500	4	6	.667	1	2	3	2.8	2	0	7	1	0	2	7	9.0
at Texas A&M	01/05/19	*	36	4 9	.444	1	3	.333	6	11	.545	0	3	3	2.8	2	0	9	0	0	0	15	9.5
FLORIDA	01/09/19	*	35	1 5	.200	0	3	.000	0		.000	0	1	1	2.7	2	0	3	3	0	0	2	8.9
LSU	01/12/19	*	32	2 7	.286	1	4	.250	2	4	.500	0	_1	1	2.6	1	0	6	5	0	0	7	8.8
at Tennessee	01/15/19	*	28	3 7	.429	0	1	.000	0	2	.000	1	2	3	2.6	1	0	5	4	0	1	6	8.6
at Ole Miss	01/19/19	*	30	1 4	.250	1	3	.333	0	0	.000	1	5	6	2.8	1	0	7	4	0	1	3	8.3
MISSOURI	01/23/19	*	32	3 7	.429	0		.000	4	4	1.000	0	2	2	2.8	3	0	6	0	0	3	10	8.4
at Texas Tech	01/26/19	*	34	4 12	.333	1	3	.333	2	2	1.000	0	_1	1	2.7	2	0	2	3	1	3	11	8.5
GEORGIA	01/29/19	*	33	4 12	.333	0	2	.000	5	7	.714	1	2	3	2.7	3	0	- 1	0	2	1	13	8.8
at LSU	02/02/19	*	24	5 7	.714	1	3	.333	0	0	.000	0	1	1	2.6	5	1	5	2	0	1	11	8.9
VANDERBILT	02/05/19	*	30	1 6	.167	0	2	.000	0	_1	.000	1	4	5	2.7	3	0	3	0	0	0	2	8.5
at South Carolina	02/09/19	*	36	5 16	.313	0	2	.000	7	10	.700	1	2	3	2.7	1	0	2	5	0	2	17	8.9
at Missouri	02/12/19	*	29	1 6	.167	0	- 1	.000	4	4	1.000	0	4	4	2.8	3	0	10	1	0	0	6	8.8
MISSISSIPPI STATE	02/16/19	*	35	3 6	.500	0	1	.000	2	4	.500	2	2	4	2.8	4	0	7	3	0	1	8	8.8
at Auburn	02/20/19	*	23	1 5	.200	0	1	.000	3	4	.750	1	3	4	2.9	1	0	2	3	0	0	5	8.6
TEXAS A&M	02/23/19	*	34	1 5	.200	0	3	.000	0	2	.000	0	0	0	2.8	4	0	3	3	0	0	2	8.4
at Kentucky	02/26/19	*	30	0 9	.000	0	3	.000	1	3	.333	0	2	2	2.8	4	0	3	1	0	1	1	8.1
Totals		28	861	74 218	.339	8	64	.125	71	104	.683	14	63	77	2.8	66	1	154	51	4	29	227	8.1
· · · · · · · · · · · · · · · · · · ·																							

Assists/game: 5.5 Turnovers/game: 1.8 Assist/turnover ratio: 3.0 Steals/game: 1.0 Blocks/game: 0.1

• PERSONAL	DECTC A
POINTS Season: 17 at South Carolina (02/09/19) Career: 17 at South Carolina (02/09/19)	SEC ONLY 17 at South Carolina (02/09/19)
FG MADE Season: 6 vs Western Ky. (12/08/18) Career: 6 vs Western Ky. (12/08/18)	SEC ONLY 5 (2x)< last at USC (02/09/19)
FG ATTEMPTED Season: 16 at South Carolina (02/09/19) Career: 16 at South Carolina (02/09/19)	SEC ONLY 16 at South Carolina (02/09/19)
3-POINT FG MADE Season: 1 (6x) last at LSU (02/02/19) Career: 1 (13x), last at LSU (02/02/19)	SEC ONLY 1 (4x), last at LSU (02/02/19)
3-PT FG ATTEMPTS Season: 5 vs. Texas (11/09/18) Career: 5 vs. Texas (11/09/18)	SEC ONLY 3 at Texas A&M (01/05/19)
FT MADE Season: 8 vs. UTA (11/23/18) Career: 8 vs. UTA (01/23/18)	SEC ONLY 7 at South Carolina (02/09/19)
FT ATTEMPTED Season: 11 (2x)× last at TX A&M (01/05/19) Career: 11 (2x), last at TX A&M (01/05/19)	SEC ONLY 11 at Texas A&M (01/05/19)
REBOUNDS Season: 9 vs. FIU (12/01/18) Career: 9 (2x), last vs. FIU (12/01/18)	SEC ONLY 6 at Ole Miss (01/19/19)
ASSISTS Season: 12 at Colorado State (12/05/18) Career: 12 at Colorado State (12/05/18)	SEC ONLY 10 at Missouri (02/12/19)
STEALS Season: 4 at Colorado State (12/05/18) Career: 4 at Colorado State (12/05/18)	SEC ONLY 3 vs. Missouri (01/23/19)
BLOCKED SHOTS Season: 2 vs. Georgia (01/29/19) Career: 2 vs. Georgia (01/29/19)	SEC ONLY 2 vs. Georgia (01/29/19)
MINUTES Season: 39 vs. Texas (11/09/18)	SEC ONLY 36 at Texas A&M (01/05/19)

Career: 39 vs. Texas (11/09/18)

JALEN HARRIS CAREER STATISTICS

Year	GP	GS	Min	Avg	FG	FGA	Pct	3FG	3FGA	Pct	FT	FTA	Pct	Off	Def	Tot	Avg	PF	F0	Ast	TO	Blk	Stl	Pts	Avg
2016-17 *	31	18	639	20.6	47	107	.439	7	27	.259	38	51	.745	2	54	56	1.8	64	0	72	40	3	25	139	4.5
2017-18 -	Redshi	rted at	Arkan	sas																					
2018-19	28	28	861	30.8	74	218	.339	8	64	.125	71	104	.683	14	63	77	2.8	66	1	154	51	4	29	227	8.1
TOTAL*	59	46	1500	25.4	121	325	.372	15	91	.165	109	155	.703	16	117	133	2.3	130	1	226	91	7	54	366	6.2

^{* - 2016-17} stats from/including New Mexico

#FASTEST40



10 DANIEL GAFFORD

F, So., 6-11, 233 | El Dorado, Ark. / El Dorado HS

- KAREEM ABDUL-JABBAR AWARD TOP 10 FINALIST
- SPORTING NEWS MIDSEASON ALL-AMERICAN
- PRESEASON 1ST TEAM ALL-SEC (MEDIA AND COACHES)
- CONSENSUS NBA FIRST ROUND PICK IN 2019 MOCK DRAFTS
- Voted team tri-captain for 2018-19 ... Has 9 Double-Doubles and team is 7-2 in such games
- Team-best 138 deflections, including 10 at Colorado State, 9 vs. Austin Peay and 7 3 times.
- Only player to rank among SEC top 10 in rebs, scoring, blocks, FG%, off. rebs and def. rebs.

 7th NCAA • 1st SEC Field goal percentage (.655)

 53rd NCAA · 2nd SEC Double-Doubles (9)

• 47th NCAA • 1st SEC Offensive Rebounds per game (2.96)

• 92nd NCAA • 2nd SEC Defensive Rebounds per game (5.93)

 44th NCAA • 1st SEC Rebounding (8.9)

· 37th NCAA · 4th SEC Blocked shots per game (2.0)

· 176th NCAA · 5th SEC Scoring (16.5)

GAFFORD'S '18-19

DOUBLE-DOUBLES (9)

UPP	Pts	Keds
vs. Texas	20	12
Indiana	27	12
FIU	23	12
vs. UTSA	13	14
Texas State	19	10
Austin Peay	16	10
at Texas A&M	11	11
Missouri	13	10
Texas A&M	23	13

2018-19 (So.) HIGHLIGHTS:

- Had a double-double in the opener versus Texas with 20 points and 12 rebounds, which tied a career high at the time.
- · Named SEC Player of the Week thanks to his then-career high 27 points and then career-high 12 rebounds vs. Indiana ... Scored 19, second-half points while grabbing seven rebounds and getting two steals ... Was 9-for-10 shooting in the period while the rest of the team was just 5-of-23 and scored 16 points ... Three times in within the final 11 minutes, Indiana took a one-point lead and, each time, Gafford answered to put the Razorbacks back on top.
- Was 8-for-8 from the field versus Montana State (scoring 16 points) with seven rebounds ... Tied the school record for best FG% in a game (with 8 attempts being minimum),
- · Made then career-high nine free throws (tying then career-high with 10 att.) en route to 21 points vs. UTA.
- · Registered third double-double -21 points and 12 rebounds versus FIU, adding four blocked shots.
- Fourth double-double of the season came versus UTSA, scoring 13 points with a career-high 14 rebounds ... Had 11 points and eight boards in the second half ... Did not commit a foul and added two blocked shots and a steal.
- Fifth double-double consisted of 19 points and 10 rebounds versus Texas State ... Added two blocked shots ... Made nine free throws and set career high with 14 free throw attempts ... Also played a career-high 35 minutes.
- For second straight game, had a double-double vs. Austin Peay (16 pts and 10 rebs) while once again playing career-high 35 minutes ... Also tied carer high with three steals and added seven blocked shots ... Overall, had nine deflections.
- Battled foul trouble at Texas A&M< but still recorded his third straight double-double, getting 11 points and 11 rebounds.
- Scored a career-high 32 points vs. LSU on 14-of-19 shooting, including a dunk with 30 seconds left to force overtime.
- · Posted eighth double-double versus Missouri (13 and 10) ... Had an off-balanced shot at the buzzer to cut deficit to two at halftime that spurred second-half comeback ... Played 35 minutes with zero fouls.
- Went 7-for-7 from the field at #13 Texas Tech and led the team in scoring (16)) ... Battled foul trouble in the first half, played seven minutes with two points ... Played 19 minutes in second half and made all six F6.
- · Scored a game-high 23 points at LSU, making 11-of-15 from the field ... Added eight rebounds, two blocked shots and two steals ... Scored 15 in the first half to lead the Razorbacks to a 45-41 advantage at the break.
- · Had game-high 28 points vs Vandy, making 9-of-14 FG and career-high 10 free throws (12 attempts) ... Had three assists, career-high in SEC game ... Added nine rebounds ... Scored first five points of second half.
- At Missouri, scored team's first 10 points and finished with 26 on 12-of-17 shooting ... Added eight rebounds and two blocked shots.
- Posted ninth double-double with 23 points and 13 rebounds in home loss to Texas A&M ... Was 5-of-5 from the field in the 2nd half ... 13 rebound

· At #4 Kentucky, scored 14 points with eight rebonds and two blocked shots ... Battled foul trouble in the first half and had seven rebounds in t

#10 DANIEL GAFFORD 2018-19 GAME STATS Date GS Min | 11/09/18 * 33 3FG 3A Pct 0 0.000 D Tot Avg 10 12 12.0 PF F0 3 0 FG FGA Pct Pct | FT FTA Pct| 0 **Opponent** A TO BIK Stl | Pts Avo 9 .444 0 6 2 1 8 15 .533 4 vs Texas 20 20.0 UC DAVIS 11/12/18 3 1.000 0 0 .000 6 9 .667 0 4 4 8.0 2 0 INDIANA 11/18/18 15 .800 0.000 .375 12 0 8 8 1.000 0.000 0 2.000 MONTANA STATE 11/21/18 0 7 8.8 2 0 **UT ARLINGTON** 11/23/18 9 10 .900 4 0 23 6 10 .600 0 0.000 5 8.0 1 0 21 19.2 12/01/18 9 12 .750 0 0.000 8 .625 8.7 4 0 12/05/18 22 5 0.000 4 .500 9 2 0 12 18.7 at Colorado State 12 .417 0 8.7 32 29 0.000 31.000 WESTERN KENTUCK 12/08/18 .583 0 1 0 12 5 12 8.8 4 VS IITSA 12/15/18 6 .667 0 0.000 8 .625 14 93 0 0 **GEORGIA TECH** 12/19/18 32 6 9 .667 0 0.000 4 .500 8 9.2 5 1 14 17.5 TEXAS STATE 12/22/18 .556 0 000.0 14 .643 10 1 0 AUSTIN PEAY 12/28/18 2 .700 0 0.000 4 .500 10 9.3 3 0 16 17.5 10 01/05/19 at Texas A&M 25 5 11 .455 0 0.000 2 .500 11 9.5 4 0 0 11 17.0 27 FLORIDA 01/09/19 3 .750 0 0.000 6 .500 4 0 9 LSU 01/12/19 14 19 .737 0 000.0 4 444 9.5 4 0 17.5 at Tennessee 01/15/19 20 .667 0 000.0 4 .500 7 9.3 10 17.0 10 at Ole Miss 01/19/19 31 2 .333 0 0.000 6 .833 0 10 9.4 0 16.5 6 MISSOURI 01/23/19 .667 0 0.000 5 .200 10 9.4 0 1.000 0.000 .400 at Texas Tech 01/26/19 0 0 01/29/19 GEORGIA 22 .750 0 0.000 .714 0 02/02/19 * 32 11 15 .733 0 0.000 2 .500 4 4 8 8.9 5 VANDERBILT 02/05/19 33 9 14 .643 0 0 .000 10 12 .833 8.9 0 at South Carolina 02/09/19 * 4 0.000 22 5 .800 0 0 1 .000 5 8.7 4 0 0 8 16.5 02/12/19 * 12 17 7 000.0 4 .500 at Missouri .706 0 2 8.7 4 0 02/16/19 * 3 0 MISSISSIPPI STATE 5 .800 .286 0 0.000 11 8.8 8 16.6 02/20/19 * 5 .400 7 .714 at Auburn 27 5 .800 0 0 .000 2 1 8 8.8 3 0 0 2 1 2 10 16.3 .643 TEXAS A&M 02/23/19 * 29 9 14 0 000.0 .714 13 8.9 1 0 4 0 23 16.6 6 02/26/19 * 7 14 .500 0 0.000 0 1.000 6 4000 2 0 14 16.5 8 8.9 at Kentucky

Assists/game: 0.8 Turnovers/game: 2.6 Assist/turnover ratio: 0.3 Steals/game: 1.0 Blocks/game: 2.0

Totals

Year	GP	GS	Min	Avg	FG	FGA	Pct	3FG	3FGA	Pct	FT	FTA	Pct	Off	Def	Tot	Avg	PF	F0	Ast	T0	Blk	Stl	Pts	Avg
2017-18	35	26	790	22.6	164	271	.605	0	0	.000	85	161	.528	77	140	217	6.2	114	3	24	37	76	19	413	11.8
2018-19	28	28	801	28.6	182	278	.655	0	0	.000	97	164	.591	83	166	249	8.9	80	3	21	72	56	29	461	16.5
TOTAL	63	54	1591	25.3	346	549	.630	0	0	.000	182	325	.560	160	306	466	7.4	194	6	45	109	132	48	874	13.9

.655 | 0 | 0 .000 | 97 164 | .591 | 83 166 249 | 8.9 | 80 3 | 21 72 56 29 | 461 16.5

	s second-best career total. second half, including five offensive boo	ards.
	• PERSONAL	BESTS •
g 0	POINTS Season: 32 vs. LSU (01/12/19) Career: 32 vs. LSU (01/12/19)	SEC ONLY 32 vs. LSU (01/12/19) 32 vs. LSU (01/12/19)
0 7 8	FG MADE Season: 14 vs. LSU (01/12/19) Career: 14 vs. LSU (01/12/19)	SEC ONLY 14 vs. LSU (01/12/19) 14 vs. LSU (01/12/19)
2 8 7	FG ATTEMPTED Season: 19 vs. LSU (01/12/19) Career: 19 vs. LSU (01/12/19)	SEC ONLY 19 vs. LSU (01/12/19) 19 vs. LSU (01/12/19)
9 5 6	3-POINT FG MADE Season: Career:	SEC ONLY
5) 4	3-PT FG ATTEMPTS Season: Career:	SEC ONLY
5	FT MADE Season: 10 vs. Vanderbilt (02/05/19) Career: 10 vs. Vanderbilt (02/05/19)	SEC ONLY 10 vs. Vanderbilt (02/05/19) 10 vs. Vanderbilt (02/05/19)
3 1 1	FT ATTEMPTED Season: 14 vs Texas State (12/22/118) Career: 14 vs. Texas State (12/212/18)	SEC ONLY 12 vs. Vanderbilt (02/05/19) 12 10 vs. Vanderbilt (02/05/19)
	REBOUNDS Season: 14 vs. UTSA (12/15/18) Career: 14 vs. UTSA (12/15/18)	SEC ONLY 12 vs. Florida (01/05/19) 12 vs. Florida (01/05/19)
5 3	ASSISTS Season: 3 (2x), last vs. Vanderbilt (02/05/19) Career: 4 vs. Oral Roberts (12/19/17)	SEC ONLY 3 vs. Vanderbilt (02/05/19) 3 vs. Vanderbilt (02/05/19)
5	STEALS Season: 3 vs. Austin Peay (12/28/18) Career: 3 (2x), last vs. APSU (12/28/18)	SEC ONLY 2 (5x), last vs. Miss State (02/16/19/ 3 vs. Ole Miss (01/20/18)
	BLOCKED SHOTS Season: 4 (3x), last vs. Georgia (01/29/19) Career: 7 (2x), last vs. Auburn (02/27/18)	SEC ONLY 4 (2x), last vs. Miss State (02/16/19) 7 (2x), last vs. Auburn (02/27/18)
	MINUTES Season: 37 vs. LSU (01/12/19) Career: 37 vs. LSU (01/12/19)	SEC ONLY 37 vs. LSU (01/12/19) 37 vs. LSU (01/12/19)





11 Keyshawn Embery-Simpson

G, Fr., 6-3, 202 | Midwest City, Okla. / IMG (Fla.) Academy

- Among those without a start, leads team in minutes (15.2) and scoring (4.4) off the bench.
- At Texas Tech, was the first sub off the bench for the first time this season ... Including Texas Tech, has been first sub (solo or tied) in six of the last 10 games.
- Did not commit a turnover until game five (vs. UTA) ... Has team-low 18 for the season ... In fact, has more steals (22) and assists (19) than turnovers (18).
- Had career-highs in points twice (at Ole Miss and at LSU) ... Hit a clutch 3-pointer with 14 seconds left to lift Razorbacks to win over Vanderbilt.

2018-19 (Fr.) HIGHLIGHTS:

- Scored seven points versus UC Davis, including five in the second half.
- · Posted season highs versus FIU with three assists and three steals, while scoring seven points and adding three rebounds.
- Pumped in a then season-best 14 points at Colorado State, including eight in the first half to keep the Razorbacks in the lead while Daniel Gafford was on the bench in foul trouble ... Was 5-of-6 from the field, including 4-of-5 from 3-point range.
- · Matched his then season high with 14 points versus Austin Peay ... All came in the second half nine minutes of play ... More specifically, scored 12 points – including seven straight – during a 20-5 run to lead the Razorbacks to the win.
- At Ole Miss, scored a career-high 16 points 12 in the second half.
- Only made one basket versus Missouri, but the banked 3-pointer gave team its first lead of the game, 30-29, with 2:10 left in
- Tied his career high with 16 points at LSU with career highs for field goals made (6) and 3-pointers made (4) ... Scored 13 of those in the first half, going 5-of-6 from the field and 3-of-3 from 3-point range ... Only made one basket in the second half but it came five second off the bench after he sat four minutes due to an injury to give Arkansas a 12-point lead with 8:57 left.
- Only scored five points versus Vanderbilt, but one of his two field goals made was huge ... The Commodores were up two (66-64) with 40 seconds left, Arkansas called timeout ... Embery-Simpson, who had been sitting on the bench for over four minutes due to injury, checked into the game during the stoppage and, 20 seconds later, hit the biggest shot of his young career to put his squad up one with 14 seconds left.
- Earned first "second-half start" at Auburn ... Tied career high with 22 minutes played.
- Only played eight minutes, but had two steals, stying a season-best in SEC play.



#11 KEYSHAWN EMBERY-SIMI	IPSON 2018-19 GAME STATS
--------------------------	--------------------------

Opponent	Date	GS Min	FG FGA		3FG	3A	Pct	FT	FTA	Pct	0	D	Tot	Avg	PF	F0	A	TO	Blk	Stl	Pts	Avg
vs Texas	11/09/18	9	0 2	.000	0	0	.000	0	1	.000	1	_1	2	2.0	0	0	0	0	0	0	0	0.0
UC DAVIS	11/12/18	18	2 6	.333	1	4	.250	2		1.000	0	0	0	1.0	1	0	1	0	0	2	7	3.5
INDIANA	11/18/18	14	1 5	.200	0	2	.000	0	0	.000	0	2	2	1.3	3	0	1	0	_1	0	2	3.0
MONTANA STATE	11/21/18	17	2 5	.400	2	5	.400	0	0	.000	0	0	0	1.0	1	0	1	0	0	_1_	6	3.8
UT ARLINGTON	11/23/18	18	0 5	.000	0	4	.000	2	21	1.000	0	3	3	1.4	1	0	0	_1	0	0	2	3.4
FIU	12/01/18	18	3 5	.600	1	3	.333	0	2	.000	0	3	3	1.7	1	0	3	2	0	3	7	4.0
at Colorado State	12/05/18	16	5 6	.833	4	5	.800	0	0	.000	1	1	2	1.7	2	0	2	0	0	1	14	5.4
WESTERN KENTUCKY	12/08/18	8	0 2	.000	0	2	.000	0	0	.000	0	0	0	1.5	2	0	0	1	0	0	0	4.8
vs UTSA	12/15/18	11	0 2	.000	0	2	.000	2	4	.500	0	0	0	1.3	2	0	0	1	1	0	2	4.4
GEORGIA TECH	12/19/18	12	0 2	.000	0	2	.000	0	0	.000	0	0	0	1.2	1	0	0	2	0	1	0	4.0
TEXAS STATE	12/22/18	14	1 5	.200	0	0	.000	0	0	.000	1	_1	2	1.3	1	0	0	1	0	1	2	3.8
AUSTIN PEAY	12/28/18	13	5 8	.625	2	4	.500	2	21	1.000	0	1	1	1.3	0	0	0	0	0	0	14	4.7
at Texas A&M	01/05/19	14	0 4	.000	0	3	.000	0	0	.000	0	2	2	1.3	0	0	0	1	0	1	0	4.3
FLORIDA	01/09/19	11	0 4	.000	0	2	.000	0	0	.000	1	2	3	1.4	0	0	0	0	0	1	0	4.0
LSU	01/12/19	12	1 4	.250	0	3	.000	0	0	.000	0	0	0	1.3	3	0	2	0	0	2	2	3.9
at Tennessee	01/15/19	20	1 5	.200	1	4	.250	0	0	.000	0	0	0	1.3	3	0	3	1	0	1	3	3.8
at Ole Miss	01/19/19	20	5 8	.625	2	5	.400	4	5	.800	1	0	1	1.2	1	0	0	0	0	1	16	4.5
MISSOURI	01/23/19	14	1 4	.250	1	2	.500	2	21	1.000	0	-1	- 1	1.2	0	0	2	1	0	0	5	4.6
at Texas Tech	01/26/19	26	1 5	.200	0	3	.000	3	4	.750	0	1	1	1.2	3	0	1	1	0	2	5	4.6
GEORGIA	01/29/19	16	0 4	.000	0	3	.000	0	0	.000	0	3	3	1.3	0	0	1	0	0	0	0	4.4
at LSU	02/02/19	22	6 9	.667	4	6	.667	0	0	.000	0	2	2	1.3	_1	0	0	2	0	0	16	4.9
VANDERBILT	02/05/19		2 5	.400	1	2	.500	0	0	.000	0	_1	1_	1.3	1	0	0	0	0	0	5	4.9
at South Carolina	02/09/19	15	2 6	.333	0	3	.000	0	0	.000	0	_1	1_	1.3	2	0	0	0	0	_1_	4	4.9
at Missouri	02/12/19	18	1 3	.333	0	2	.000	1	2	.500	1	_1	2	1.3	1	0	0	0	0	_1_	3	4.8
MISSISSIPPI STATE	02/16/19	17	1 4	.250	1	3	.333	0	0	.000	0	0	0	1.3	1	0	0	_1	0	_1_	3	4.7
at Auburn	02/20/19		1 6	.167	0	3	.000	0	0	.000	1	_1	2	1.3	2	0	2	2	0	0	2	4.6
TEXAS A&M	02/23/19	9	1 2	.500	1	2	.500	0	0	.000	0	0	0	1.3	2	0	0	1	0	0	3	4.6
at Kentucky	02/26/19		0 1	.000	0	0	.000	0	0	.000	0	0	0	1.2	0	0	0	0	0	2	0	4.4
Totals		0 426	42 127	.331	21	79	.266	18	26	.692	7	27	34	1.2	35	0	19	18	2	22	123	4.4

Assists/game: 0.7 Turnovers/game: 0.6 Assist/turnover ratio: 1.1 Steals/game: 0.8 Blocks/game: 0.1

Year	GP	GS	Min	Avg	FG	FGA	Pct	3FG	3FGA	Pct	FT	FTA	Pct	0ff	Def	Tot	Avg	PF F0	Ast	TO	Blk	Stl	Pts	Avg
2018-19	28	0	426	15.2	42	127	.331	21	79	.266	18	26	.692	7	27	34	1.2	35 0	19	18	2	22	123	4.4

• PERSONAL	RESTS •
POINTS Season: 16 (2x), last at LSU (02/02/19) Career:	SEC ONLY 16 (2x), last at LSU (02/02/19)
FG MADE Season: 6 at LSU (02/02/19) Career:	SEC ONLY 6 at LSU (02/02/19)
FG ATTEMPTED Season: 9 at LSU (02/02/19) Career:	SEC ONLY 9 at LSU (02/02/19)
3-POINT FG MADE Season: 4 (2x), last at LSU (02/02/19) Career:	SEC ONLY 4 at LSU (02/02/19)
3-PT FG ATTEMPTS Season: 6 at LSU (02/02/19) Career:	SEC ONLY 6 at LSU (02/02/19)
FT MADE Season: 4 at Ole Miss (01/19/19) Career:	SEC ONLY 4 at Ole Miss (01/19/19)
FT ATTEMPTED Season: 5 at Ole Miss (01/19/19) Career:	SEC ONLY 5 at Ole Miss (01/19/19)
REBOUNDS Season: 3 (4x) last vs. Georgia (01/29/19) Career:	SEC ONLY 3 (2x) last vs. Georgia (01/29/19)
ASSISTS Season: 3 vs. FIU (12/01/18) Career:	SEC ONLY 2 (2x, Last vs Mizzou (01/23/19)
STEALS Season: 3 vs. FIU (12/01/18) Career:	SEC ONLY 2 (2x), last at Kentucky (02/26/19)
BLOCKED SHOTS Season: 1 (2x), last vs UTSA (12/15/18) Career:	SEC ONLY
MINUTES Season: 22 (2x), last at Auburn (02/20/19) Career:	SEC ONLY 22 (2x), last at Auburn (02/20/19)
ot Avg PF FO Ast TO	O Blk Stl Pts Avg





13 Mason Jones

G, So., 6-5, 207 | Desoto, Texas / Triple A Acad. / Connors State CC

Reached double figures in 18 of 25 games ... Has led the team in scoring 8 times:
 UC Davis - 21 | Montana St. - 18 | Colorado St. - 16 | Georgia Tech - 17
 Texas State - 21 | Florida - 30 | Georgia - 23 | Miss State - 30

· Has also led the team in assists 8 times:

Indiana - 7 | Ga Tech - 5 | Texas St - 4 | Florida - 3 | Tennessee - 6 UGA - 4 | at USC - 4 | Texas A&M -4

- Has led the team in scoring and assists in the same game 4 times.
- Second on the team in rebounding (3.9) and assists (83); third in scoring (13.7).
- ${f \cdot}$ Clutch in the final seconds in 3x ... Vs. Indiana, made ${\ \ }$ free throw with two seconds left for

73-72 win ... At LSU, Hit jumper in lane with 22 seconds left to give team 90-89 led (which was final score) ...Vs. Vandy and team up one, made two free throws with seven seconds left for 69-66 lead (which was final score).



2018-19 (So.) HIGHLIGHTS:

- Led the team in scoring (21) and rebounds (8) in the UC Davis win ... 15 of those points came in the first half (5-of-6 FG 4-5 3FG) ... 7 of his 8 boards came in the 2nd half.
- Hit (and then missed on purpose) the game-winning free throw versus Indiana with 2.5 seconds left ... Finished with 11 points, five rebounds and seven assists ... Was first Razorback since Jan. 2012 to play at least 35 minutes, have at least 7 assists and commit zero turnovers.
- Scored a team-best 18 points in the Montana State win, making 6-of-8 from the field (5-of-7 from 3-pt range) ... 16 of those points came in the first half.
- Posted first career double-double 19 points and 10 rebounds in the win over FIU ... Was 7-of-9 from free throw line.
- Led the team in scoring (16) at Colorado State ... Got Arkansas of to great start, hitting three, 3-pointers for a 12-2, finished with 16, first-half points,
- Led the team in scoring (17) and assists (5) versus Georgia Tech ... Added six rebounds, second-best on the team ... Tied his season-high with five 3-pointers made.
- Led the team in scoring (21) and assists (4) versus Texas State ... Also had a career-high three steals.
- At Texas A&M, missed his first seven 3-pointers (and was 1-of-his-last-17 over 2 games) but had the confidence to still shoot late in the game ... In fact, made three straight from long range to give Arkansas a lead it would not relinquish.
- Scored a **career-high 30 points versus Florida** (team scored 51), making four 3-pointers and sinking 12-of-13 at the line ... Also tied for the team lead with three assists ... With Arkansas down 15 with six to play, Jones scored 11 in a 15-2 to get the Razorbacks to within two (53-51).
- Continued strong play vs. LSU, scoring 22 points and adding six rebounds ... Was 8-of-9 at the free throw line.
- Pumped in 18 at #3 Tennessee while tying for the team lead in rebounds (7) and leading the team with six assists.
- At Ole Miss, suffered through a 1-of-10 performance from the field (0-for-6 from 3-pt range), but had a blocked shot, two steals and a team-best seven deflections.
- Led the team in scoring (23), rebounds (6) and assists (4) in the win over Georgia ... Had 15 of team's 1st-half 31 points, including a 3-pointer to tie game with 23 second left in half.
- Only scored 10 points at LSU but the final two led team to a win over he #19 Tigers ... Down one, Jones hit a jumper in the lane with 22 seconds left for a 90-89 lead, which was the final.
- · Sealed Vanderbilt win by making two free throws with seven seconds left to give Arkansas a 69-66 lead (which was final score).
- · Scored 15 points and had team-high four assists at South Carolina ... Was 3-of-6 from 3-point range, the first of which gave Arkansas a triple its 1,000th-straight game.
- Tied career-high with 30 points versus Mississippi State ... Tied career-high with five 3-pointer made

#13 MA	SUN	d	U	(IES	20	Щ	3 =	19		1	ù l∃	ξ.	<u>11</u>	1	\mathbf{S}							
Opponent	Date	GS	Min	FG FGA	Pct	3FG	3A	Pct	FT	FTA	Pct	0	D	Tot	Avg	PF	F0	A	TO I	Blk	Stl	Pts Avg
vs Texas	11/09/18	*	37	3 10	.300	2	6	.333	3	4	.750	0	6	6	6.0	4	0	3	4	1	0	11 11.0
UC DAVIS	11/12/18	*	31	6 10	.600	4	7	.571	5	7	.714	1	7	8	7.0	1	0	2	2	0	1	21 16.0
INDIANA	11/18/18	*	38	3 8	.375	1	4	.250	4	6	.667	0	5	5	6.3	2	0	7	0	0	1	11 14.3
MONTANA STATE	11/21/18	*	21	6 8	.750	5	7	.714	1	2	.500	0	3	3	5.5	2	0	3	3	0	2	18 15.3
UT ARLINGTON	11/23/18	*	25	0 5	.000	0	3	.000	4		.000	1	4	5	5.4	4	0	0	2	0	0	4 13.0
FIU	12/01/18	*	25	5 8	.625	2	4	.500	7	9	.778	1	9	10	6.2	3	0	3	3	0	2	19 14.0
at Colorado State	12/05/18	*	29	5 10	.500	4	8	.500	2		.000	0	4	4	5.9	2	0	4	0	0	_1_	16 14.3
WESTERN KENTUCKY	12/08/18	*	29	5 11	.455	3	8	.375	2	21	.000	1	2	3	5.5	2	0	1	1	0	1	15 14.4
vs UTSA	12/15/18	*	27	2 7	.286	0	2	.000	2	21	.000	0	4	4	5.3	5	1	3	3	0	0	6 13.4
GEORGIA TECH	12/19/18	*	35	5 15	.333	5	13	.385	2	21	.000	3	3	6	5.4	1	0	5	2	0	2	17 13.8
TEXAS STATE	12/22/18	*	33	5 7	.714	1	3	.333	10	13	.769	0	4	4	5.3	2	0	4	_1_	0	3	21 14.5
AUSTIN PEAY	12/28/18	*	30	1 10	.100	0	3	.000	0	0	.000	2	1	3	5.1	2	0	4	1	0	0	2 13.4
at Texas A&M	01/05/19	*	24	3 11	.273	3	11	.273	0	0	.000	0	5	5	5.1	3	0	3	_1_	0	0	9 13.1
FLORIDA	01/09/19	*	34	7 13	.538	4	9	.444	12	13	.923	0	2	2	4.9	0	0	3	4	1	0	30 14.3
LSU	01/12/19	*	38	6 10	.600	2	5	.400	8	9	.889	1	5	6	4.9	3	0	1	3	0	1	22 14.8
at Tennessee	01/15/19	*	33	7 16	.438	2	8	.250	2	3	.667	2	5	7	5.1	2	0	6	3	0	1	18 15.0
at Ole Miss	01/19/19	*	31	1 10	.100	0	6	.000	3	4	.750	1	_1	2	4.9	2	0	2	1	1	2	5 14.4
MISSOURI	01/23/19	*	26	2 10	.200	2	8	.250	0	0	.000	0	4	4	4.8	3	0	1	5	0	1	6 13.9
at Texas Tech	01/26/19	*	27	3 8	.375	2	6	.333	3	4	.750	0	3	3	4.7	5	1	1	0	0	1	11 13.8
GEORGIA	01/29/19	*	32	8 14	.571	2	7	.286	5	6	.833	0	6	6	4.8	4	0	4	0	1	1	23 14.3
at LSU	02/02/19	*	32	3 8	.375	2	5	.400	2	4	.500	0	1	1	4.6	1	0	5	1	0	1	10 14.0
VANDERBILT	02/05/19	*	32	2 7	.286	1	5	.200	2	3	.667	0	1	1	4.5	1	0	2	2	0	1	7 13.7
at South Carolina	02/09/19	*	34	4 9	.444	3	6	.500	4	5	.800	0	3	3	4.4	2	0	4	5	1	2	15 13.8
at Missouri	02/12/19	*	34	3 10	.300	1	4	.250	5	51	.000	1	2	3	4.3	1	0	2	1	0	0	12 13.7
MISSISSIPPI STATE	02/16/19	*	32	9 18	.500	5	11	.455	7		.778	0	2	2	4.2	3	0	2	2	0	0	30 14.4
at Auburn	02/20/19	*	20	1 9	.111	0	6	.000	2	21	.000	0	3	3	4.2	0	0	1	2	0	2	4 14.0
TEXAS A&M	02/23/19		26	4 13	.308	1	7	.143	2		.000	0	0	0	4.0	2	0	4	0	0	0	11 13.9
at Kentucky	02/26/19		25	3 9	.333	2	4	.500	1		.333	0	1	_1	3.9	3	0	3	0	0	1	9 13.7
Totals		26	840	112 284	.394	59	176	.335	100	125	.800	14	96	110	3.9	65	2	83	52	5	27	383 13.7

Assists/game: 3.0 Turnovers/game: 1.9 Assist/turnover ratio: 1.6 Steals/game: 1.0 Blocks/game: 0.2

	MASON JOI	IES CAR	REER ST	ATISTICS
--	-----------	---------	---------	----------

Year	GP	GS	Min	Avg	FG	FGA	Pct	3FG	3FGA	Pct	FT	FTA	Pct	Off	Def	Tot	Avg	PF	F0	Ast	T0	Blk	Stl	Pts	Avg
2018-19	28	26	840	30.0	112	284	.394	59	176	.335	100	125	.800	14	96	110	3.9	65	2	83	52	5	27	383	13.7

PERSONAL	BESTS •
POINTS Season: 30 (2x), last vs. Miss State (02/16/19) Career:	SEC ONLY 30 (2x), last vs. Miss State (02/16,
FG MADE Season: 9 vs Miss State (02/16/19) Career:	SEC ONLY 9 vs. Miss State (02/16/19)
FG ATTEMPTED Season: 18 vs Miss State (02/16/19) Career:	SEC ONLY 18 vs. Miss State (02/16/19)
3-POINT FG MADE Season: 5 (3x), last vs. Miss State (02/16/19) Career:	SEC ONLY 5 vs. Miss State (02/16/19)
3-PT FG ATTEMPTS Season: 13 vs GA Tech (12/19/18) Career:	SEC ONLY 11 (2x), last vs. Miss State (02/16/1
FT MADE Season: 12 vs. Florida (01/09/19) Career:	SEC ONLY 12 vs. Florida (01/09/19)
FT ATTEMPTED Season: 13 (2x), last vs. Fla (01/09/19) Career:	SEC ONLY 13 vs. Florida (01/09/19)
REBOUNDS Season: 10 vs. FIU (12/01/18) Career:	SEC ONLY 6 (2x), last vs. Georgia (01/29/19
ASSISTS Season: 7 vs. Indiana (11/18/18) Career:	SEC ONLY 5 at LSU (02/02/19)
STEALS Season: 3 vs. Texas State (21/22/18) Career:	SEC ONLY 1 (3x), last vs. Georgia (01/29/19
BLOCKED SHOTS Season: 1 (5x), last at USC (02/09/19) Career:	SEC ONLY 1 (4x), last at USC (02/02/19)
MINUTES Season: 38 (2x), last vs. LSU (01/12/19) Career:	SEC ONLY 38 vs. LSU (01/12/19)




15 JONATHAN HOLMES

G, Jr., 5-10, 190 | Columbia, III. / Columbia HS

2018-19 (Jr.) HIGHLIGHTS:

- Fan favorite.
- Put on scholarship on Feb. 7, 2019 with the Twitter video getting nearly 1,800 likes and 55,000 media vies the night it was posted.
- Was the only player on the roster that had made a 3-pointer in an Arkansas uniform to start the season, hitting two last season.



#15 JONATHAN HOLMES 2018-19 GAME STATS

Opponent	Date	GS	Min	FG F	GA	Pct	3FG	3A	Pct	FT	FTA	Pct	0	D	Tot	Avg	PF	F0	Α	T0 I	Blk	Stl	Pts	Avg
vs Texas	11/09/18		DNP																					
UC DAVIS	11/12/18		DNP																					
INDIANA	11/18/18		DNP																					
MONTANA STATE	11/21/18		3	0	3	.000	0	2	.000	0	0	.000	0	0	0	0.0	1	0	0	0	0	0	0	0.0
UT ARLINGTON	11/23/18		1	0	1	.000	0	0	.000	0	0	.000	0	0	0	0.0	0	0	0	0	0	0	0	0.0
FIU	12/01/18		3	0	1	.000	0	1	.000	0	0	.000	0	0	0	0.0	0	0	0	0	0	0	0	0.0
at Colorado State	12/05/18		DNP																					
WESTERN KENTUCKY	12/08/18		DNP																					
vs UTSA	12/15/18		DNP																					
GEORGIA TECH	12/19/18		DNP																					
TEXAS STATE	12/22/18		DNP																					
AUSTIN PEAY	12/28/18		DNP																					
at Texas A&M	01/05/19		DNP																					
FLORIDA	01/09/19		DNP																					
LSU	01/12/19		DNP																					
at Tennessee	01/15/19		DNP																					
at Ole Miss	01/19/19		DNP																					
MISSOURI	01/23/19		DNP																					
at Texas Tech	01/26/19		DNP																					
GEORGIA	01/29/19		DNP																					
at LSU	02/02/19)	DNP																					
VANDERBILT	02/05/19)	DNP																					
at South Carolina	02/09/19		DNP																					
at Missouri	02/12/19		DNP																					
MISSISSIPPI STATE	02/16/19		DNP																					
at Auburn	02/20/19)	DNP																					
TEXAS A&M	02/23/19	1	DNP																					
at Kentucky	02/26/19)	DNP																					
Totals		0	7	0	5	.000	0	3	.000	0	0	.000	0	0	0	0.0	1	0	0	0	0	0	0	0.0

Games played: 3 Minutes/game: 2.3 FG Pct: 0.0 3FG Pct: 0.0

		L B	

POINTS	SEC ONLY
Season: Career: 3, (2x), last vs. ORU (12/19/17)	 2 (2x), last vs. Vandy (02/10/18)
FG MADE	SEC ONLY
Season: Career: 1 (7x), last vs. Vandy (02/10/18)	 1 vs. Vanderbilt (02/10/18)
FG ATTEMPTED	SEC ONLY
Season: 3 vs Montana State (11/21/18)	-
Career: 3 vs Montana State (11/21/18)	1 (5x), last vs. TX A&M (02/14/18)
3-POINT FG MADE Season:	SEC ONLY
Career: 1 (2x), last vs. Troy (12/16/17)	-
3-PT FG ATTEMPTS	SEC ONLY
Season: 2 vs Montana State (11/21/18)	
Career: 2 vs. Austin Peay (12/03/16)	1 (2x), last vs. Ole MIss (02/18/17)
FT MADE Season:	SEC ONLY
Career: 1 vs. Samford (11/10/17)	-
	CEO ONLY
FT ATTEMPTED	SEC ONLY
Season:	SEC UNLY
Season: Career: 2 vs. Samford (11/10/17)	-
Season:	020 01121
Season: Career: 2 vs. Samford (11/10/17)	-
Season: - Career: 2 vs. Samford (11/10/17) REBOUNDS Season: - Career: 1 (4x), last vs. Vandy (02/10/18) ASSISTS	SEC ONLY
Season: - Career: 2 vs. Samford (11/10/17) REBOUNDS Season: - Career: 1 (4x), last vs. Vandy (02/10/18) ASSISTS Season: -	SEC ONLY 1 vs. Vanderbilt (02/10/18)
Season: - Career: 2 vs. Samford (11/10/17) REBOUNDS Season: - Career: 1 (4x), last vs. Vandy (02/10/18) ASSISTS	SEC ONLY 1 vs. Vanderbilt (02/10/18) SEC ONLY
Season: Career: 2 vs. Samford (11/10/17) REBOUNDS Season: Career: 1 (4x), last vs. Vandy (02/10/18) ASSISTS Season: Career: 1 vs. Samford (11/10/17) STEALS Season:	SEC ONLY 1 vs. Vanderbilt (02/10/18)
Season: - Career: 2 vs. Samford (11/10/17) REBOUNDS Season: - Career: 1 (4x), last vs. Vandy (02/10/18) ASSISTS Season: - Career: 1 vs. Samford (11/10/17) STEALS Season: - Career: 1 vs. Bucknell (11/12/17)	SEC ONLY 1 vs. Vanderbilt (02/10/18) SEC ONLY SEC ONLY
Season: - Career: 2 vs. Samford (11/10/17) REBOUNDS Season: - Career: 1 (4x), last vs. Vandy (02/10/18) ASSISTS Season: - Career: 1 vs. Samford (11/10/17) STEALS Season: - Career: 1 vs. Bucknell (11/12/17) BLOCKED SHOTS	SEC ONLY 1 vs. Vanderbilt (02/10/18) SEC ONLY
Season: - Career: 2 vs. Samford (11/10/17) REBOUNDS Season: - Career: 1 (4x), last vs. Vandy (02/10/18) ASSISTS Season: - Career: 1 vs. Samford (11/10/17) STEALS Season: - Career: 1 vs. Bucknell (11/12/17)	SEC ONLY 1 vs. Vanderbilt (02/10/18) SEC ONLY SEC ONLY
Season: - Career: 2 vs. Samford (11/10/17) REBOUNDS Season: - Career: 1 (4x), last vs. Vandy (02/10/18) ASSISTS Season: - Career: 1 vs. Samford (11/10/17) STEALS Season: - Career: 1 vs Bucknell (11/12/17) BLOCKED SHOTS Season: - Career: - MINUTES	SEC ONLY 1 vs. Vanderbilt (02/10/18) SEC ONLY SEC ONLY
Season: - Career: 2 vs. Samford (11/10/17) REBOUNDS Season: - Career: 1 (4x), last vs. Vandy (02/10/18) ASSISTS Season: - Career: 1 vs. Samford (11/10/17) STEALS Season: - Career: 1 vs Bucknell (11/12/17) BLOCKED SHOTS Season: - Career: Career:	SEC ONLY 1 vs. Vanderbilt (02/10/18) SEC ONLY SEC ONLY SEC ONLY

JONATHAN HOLMES CAREER STATISTICS

Year	GP	GS	Min	Avg	FG	FGA	Pct	3FG	3FGA	Pct	FT	FTA	Pct	0ff	Def	Tot	Avg	PF F	0	Ast	T0	Blk	Stl	Pts	Avg
2016-17	6	0	7	1.2	1	5	.200	0	4	.000	0	0	.000	0	1	1	0.2	1	0	0	0	0	0	2	0.3
2017-18	11	0	18	1.6	6	15	.400	2	6	.333	1	2	.500	2	1	3	0.3	1	0	1	2	0	1	15	1.4
2018-19	3	0	7	2.3	0	5	.000	0	3	.000	0	0	.000	0	0	0	0.0	1	0	0	0	0	0	0	0.0
TOTAL	20	0	32	1.6	7	25	.280	2	13	.154	1	2	.500	2	2	4	0.2	3	0	1	2	0	1	17	0.9

#FASTEST40



22 GABE OSABUOHIEN

F, So., 6-8, 221 | Toronto, Canada / Southwest Christian Acad. (Ark.)

- · Pronounced Oh-sah-BOY-en.
- After getting 1st career "second-half" start at Auburn, has started last two (Texas A&M and Kentucky) ... Versus the Aggies, was 4-of-4 from the field (8 pts), adding two assists and two steals but only played 16 minutes due to foul trouble ... At Kentucky, had five rebounds, four assists, a blocked shot and took a charge.
- In the first two SEC games this season, set career highs in rebounds first getting seven at Texas A&M and followed by getting eight versus Florida.
- · Scored a career-high 13 points at Ole Miss.
- Took three charges at LSU and is second on the team with 21 charges taken ... Also took three charges versus UT Arlington this season.
- First sub off the bench (solo or tied) in 17 of the first 26 games prior to his two starts.
- Has been praised by Coach Anderson for having a positive impact on the game in areas other than scoring ... High energy guy off the bench, gets deflections, takes charges and hits the boards.

2018-19 (So.) HIGHLIGHTS:

- Hit his first career 3-pointer versus Indiana (missing the five six of his career) at the first half drew to a close to give the Razorbacks a 38-35 lead.
- Took three charges versus UT Arlington.
- Perhaps best all-around game came versus Texas State ... In addition to drawing two charges and getting three deflections, hit his second career 3-pointer as the Hogs went on a 17-0 run ...
 Tied career high with five rebounds while handing out a career-high four assists.
- Set or tied then career highs in points (6), rebounds (7) and steals (2) at Texas A&M ... Also took a charge while playing 18 minutes, his most in an SEC game.
- · Grabbed a career-best eight boards versus Florida.
- Was 5-of-7 at the free throw line at #3 Tennessee, both career highs.
- Scored a career-high 13 points at Ole Miss while taking two charges.
- Hit his third career 3-pointer at #13 Texas Tech as part of 8-0 run in the first half.
- Despite foul trouble, had a well-rounded game in Georgia win ... Drained a 3-pointer, took a charge and had three rebonds, three assists (most in SEC game) and career-high two blocked shots.
- Took three charges and drained a 3-pointers in the win at #19 LSU.
- Battled foul trouble vs. Vandy, but had a key steal late in the game that Coach Anderson said "was one of the biggest plays of the game."
- Started the second half at Auburn ... Had a career-high three steals.

this second carear 3-pointer as the Hogs want on a 17-0 run

#22 GABE OSABUOHIEN 2018-19 GAME STATS

<u>Opponent</u>	Date	GS	Min	FG I	FGA	Pct	3FG	3A	Pct	FT	FTA	Pct	0	D	Tot	Avg	PF	FQ	A	T0	Blk	Stl	Pts	Avg
vs Texas	11/09/18		11	0	4	.000	0	_1	.000	1	2	.500	2	_1	3	3.0	_1	0	0	_1	_1	0	1	1.0
UC DAVIS	11/12/18		14	0	3	.000	0	_1	.000	0	2	.000	2	3	5	4.0	4	0	1	0	_1	_1_	0	0.5
INDIANA	11/18/18		10	2	3	.667	1	- 11	1.000	0	0	.000	0	0	0	2.7	2	0	2	4	0	1	5	2.0
MONTANA STATE	11/21/18		12	2	5	.400	0	2	.000	2	21	1.000	1	1	2	2.5	2	0	1	0	0	2	6	3.0
UT ARLINGTON	11/23/18		13	0	1	.000	0	0	.000	0	2	.000	1	1	2	2.4	5	1	2	2	1	0	0	2.4
FIU	12/01/18		19	1	4	.250	0	- 1	.000	1	4	.250	1	4	5	2.8	4	0	- 1	1	-1	1	3	2.5
at Colorado State	12/05/18		9	2	5	.400	0	0	.000	1	11	1.000	3	2	5	3.1	3	0	0	0	1	0	5	2.9
WESTERN KENTUCKY	12/08/18		7	0	2	.000	0	_ 1	.000	0	0	.000	0	1	1	2.9	2	0	0	1	0	0	0	2.5
vs UTSA	12/15/18		10	2	6	.333	0	1	.000	0	0	.000	4	0	4	3.0	2	0	0	1	0	0	4	2.7
GEORGIA TECH	12/19/18		10	0	0	.000	0	0	.000	2	21	1.000	1	1	2	2.9	2	0	0	0	0	0	2	2.6
TEXAS STATE	12/22/18		22	1	3	.333	1	- 11	1.000	1	4	.250	3	2	5	3.1	2	0	4	2	0	0	4	2.7
AUSTIN PEAY	12/28/18		10	0	2	.000	0	0	.000	1	2	.500	2	0	2	3.0	1	0	3	0	0	1	1	2.6
at Texas A&M	01/05/19		18	3	6	.500	0	2	.000	0	0	.000	3	4	7	3.3	4	0	_ 1	1	1	1	6	2.8
FLORIDA	01/09/19		14	0	1	.000	0	_1	.000	0	4	.000	3	5	8	3.6	5	1	0	2	1	0	0	2.6
LSU	01/12/19		12	0	2	.000	0	_1	.000	0	0	.000	0	0	0	3.4	3	0	_ 1	0	0	1	0	2.5
at Tennessee	01/15/19		10	0	0	.000	0	0	.000	5	7	.714	0	1	_1	3.3	5	1	0	2	0	0	5	2.6
at Ole Miss	01/19/19		26	5	9	.556	0	0	.000	3	4	.750	2	1	3	3.2	4	0	_ 1	4	0	1	13	3.2
MISSOURI	01/23/19		9	0	2	.000	0	_1	.000	0	0	.000	0	2	2	3.2	3	0	1	1	0	1	0	3.1
at Texas Tech	01/26/19		14	1	3	.333	1	_11	1.000	0	0	.000	1	1	2	3.1	1	0	0	3	0	0	3	3.1
GEORGIA	01/29/19		16	1	2	.500	1		.500	0	1	.000	0	3	3	3.1	1	0	3	0	2	2	3	3.1
at LSU	02/02/19		16	1	2	.500	1	_11	1.000	0	0	.000	0	3	3	3.1	5	1	6	1	0	1	3	3.0
VANDERBILT	02/05/19	1	10	0	0	.000	0	0	.000	0	0	.000	0	1	1	3.0	4	0	1	1	0	2	0	2.9
at South Carolina	02/09/19		20	0	3	.000	0	1	.000	0	0	.000	1	1_	2	3.0	2	0	1	0	0	1	0	2.8
at Missouri	02/12/19		10	3	6	.500	0	2	.000	1	2	.500	1	1	2	2.9	2	0	1	1	1	0	7	3.0
MISSISSIPPI STATE	02/16/19		8	0	_1	.000	0	0	.000	0	_	.000	2	0	2	2.9	3	0	0	3	0	0	0	2.8
at Auburn	02/20/19		19	3	4	.750	0	1	.000	1	2	.500	2	2	4	2.9	0	0	0	_1	_1	3	7	3.0
TEXAS A&M	02/23/19	*	16	4	4	1.000	0	0	.000	0	_1	.000	0	0	0	2.8	4	0	2	0	0	2	8	3.2
at Kentucky	02/26/19	*	19	0	3	.000	0	0	.000	0	0	.000	1	4	5	2.9	4	0	4	1	1	0	0	3.1
Totals		2	384	31	86	.360	5	22	.227	19	42	.452	36	45	81	2.9	80	4	36	33	12	21	86	3.1

Assists/game: 1.3 Turnovers/game: 1.2 Assist/turnover ratio: 1.1 Steals/game: 0.8 Blocks/game: 0.4

GABE OSABUOHIEN CAREER STATISTICS	
-----------------------------------	--

																								=
Year	GP	GS	Min	Avg	FG	FGA	Pct	3FG	3FGA	Pct	FT	FTA	Pct	0ff	Def	Tot	Avg	PF F0	Ast	T0	Blk	Stl	Pts	Avg
2017-18	20	0	136	6.8	10	25	.400	0	4	.000	2	10	.200	6	22	28	1.4	21 0	7	11	3	3	22	1.1
2018-19	28	2	384	13.7	31	86	.360	5	22	.227	19	42	.452	36	45	81	2.9	80 4	36	33	12	21	86	3.1
TOTAL	48	2	520	10.8	41	111	.369	5	26	.192	21	52	.404	42	67	109	2.3	101 4	43	44	15	24	108	2.3

• PERSONAL	BESTS •
POINTS Season: 13 at Ole Miss (01/19/19) Season: 13 at Ole Miss (01/19/19)	SEC ONLY 13 at Ole Miss (01/19/19) 13 at Ole Miss (01/19/19)
FG MADE Season: 5 at Ole Miss (01/19/19) Season: 5 at Ole Miss (01/19/19)	SEC ONLY 5 at Ole Miss (01/19/19) 5 at Ole Miss (01/19/19)
FG ATTEMPTED Season: 9 at Ole Miss (01/19/19) Season: 9 at Ole Miss (01/19/19)	SEC ONLY 9 at Ole Miss (01/19/19) 9 at Ole Miss (01/19/19)
3-POINT FG MADE Season: 1 (5x), last at LSU (02/02/19) Career: 1 (5x), last at LSU (02/02/19)	SEC ONLY 1 (2x), last at LSU (02/02/19) 1 (2x), last at LSU (02/02/19)
3-PT FG ATTEMPTS Season: 2 (4x), last at Missouri (02/12/19) Career: 2 (4x), last at Missouri (02/12/19	SEC ONLY 2 (3x), last at Missouri (02/12/19 2 (3x), last at Missouri (02/12/1
FT MADE Season: 5 at Tennessee (01/15/19) Season: 5 at Tennessee (01/15/19)	SEC ONLY 5 at Tennessee (01/15/19) 5 at Tennessee (01/15/19)
FT ATTEMPTED Season: 7 at Tennessee (01/15/19) Season: 7 at Tennessee (01/15/19)	SEC ONLY 7 at Tennessee (01/15/19) 7 at Tennessee (01/15/19)
REBOUNDS Season: 8 vs. Florida (01/09/19) Career: 8 vs. Florida (01/09/19)	SEC ONLY 8 vs. Florida (01/09/19) 8 vs. Florida (01/09/19)
ASSISTS Season: 6 at LSU (02/02/19) Career: 6 at LSU (02/02/19)	SEC ONLY 6 at LSU (02/02/19) 6 at LSU (02/02/19)
STEALS Season: 3 at Auburn (02/20/19) Career: 3 at Auburn (02/20/19)	SEC ONLY 3 at Auburn (02/20/19) 3 at Auburn (02/20/19)
BLOCKED SHOTS Season: 2 vs. Georgia (01/29/19)	SEC ONLY 2 vs. Georgia (01/29/19)
Career: 2 vs. Georgia (01/29/19)	2 vs. Georgia (01/29/19)






24 ETHAN HENDERSON

F, Fr., 6-8, 210 | Little Rock, Ark. / Parkview Magnet HS

2018-19 (Fr.) HIGHLIGHTS:

- Had two rebounds and a blocked shot in eight minutes versus Montana State.
- Grabbed two rebounds and dished out first career assist in UTA win.
- Scored first points versus FIU, making a basket and a free throw, and had first steal.
- Saw his first action in eight games at #3 Tennessee and responded well .. Scored on an offensive put-back and had two steals in four minutes of action.
- Only played the final minute at Auburn, but had a block to tie for the team lead in the category.



#24 ETHAN HENDERSON 2018-19 GAME STATS

Opponent	Date	GS	Min	FG	GA	Pct	3FG	3A	Pct	FT	FTA	Pct	0	D	Tot	Avg	PF	F0	A	T0	Blk	Stl	ı Pts	Avg
vs Texas	11/09/18		DNP																					
UC DAVIS	11/12/18		2	0	0	.000	0	0	.000	0	0	.000	0	0	0	0.0	1	0	0	1	0	0	0	0.0
INDIANA	11/18/18		DNP																					
MONTANA STATE	11/21/18		8	0	0	.000	0	0	.000	0	1	.000	1	1	2	1.0	1	0	0	2	1	0	0	0.0
UT ARLINGTON	11/23/18		2	0	0	.000	0	0	.000	0	0	.000	0	2	2	1.3	1	0	1	0	0	0	0	0.0
FIU	12/01/18		4	1	1	1.000	0	0	.000	1	2	.500	0	1	1	1.3	0	0	0	0	0	1	3	0.8
at Colorado State	12/05/18		2	0	0	.000	0	0	.000	0	0	.000	0	0	0	1.0	0	0	0	0	0	0	0	0.6
WESTERN KENTUCKY	12/08/18		DNP																					
vs UTSA	12/15/18		DNP																					
GEORGIA TECH	12/19/18		DNP																					
TEXAS STATE	12/22/18		DNP																					
AUSTIN PEAY	12/28/18		DNP																					
at Texas A&M	01/05/19		DNP																					
FLORIDA	01/09/19		DNP																					
LSU	01/12/19		DNP																					
at Tennessee	01/15/19		4	1	1	1.000	0	0	.000	0	0	.000	1	0	1	1.0	0	0	0	0	0	2	2	0.8
at Ole Miss	01/19/19		DNP																					
MISSOURI	01/23/19		DNP																					
at Texas Tech	01/26/19		DNP																					
GEORGIA	01/29/19		1	0	1	.000	0	0	.000	0	0	.000	0	0	0	0.9	1	0	0	0	0	0	0	0.7
at LSU	02/02/19		DNP																					
VANDERBILT	02/05/19		DNP																					
at South Carolina	02/09/19		DNP																					
at Missouri	02/12/19		DNP																					
MISSISSIPPI STATE	02/16/19		DNP																					
at Auburn	02/20/19		1	0	0	.000	0	0	.000	0	0	.000	0	0	0	0.8	0	0	0	0	1	0	0	0.6
TEXAS A&M	02/23/19		DNP																					
at Kentucky	02/26/19		DNP																					
Totals		0	24	2	3	.667	0	0	.000	1	3	.333	2	4	6	0.8	4	0	1	3	2	3	5	0.6

Assists/game: 0.1 Turnovers/game: 0.4 Assist/turnover ratio: 0.3 Steals/game: 0.4 Blocks/game: 0.3

PERSO	NAL BESTS •
POINTS	SEC ONLY
Season: 3 vs FIU (12.01/18)	2 at Tennessee (01/15/19)

Career: FG MADE SEC ONLY Season: 1 (2x), last at Tenn. (01/15/19) 1 at Tennessee (01/15/19) Career: -

FG ATTEMPTED SEC ONLY Season: 1 (3x), last Vs. Georgia (01/29/19) 1 (2x), last vs. Georgia (01295/19) Career:

3-POINT FG MADE SEC ONLY Season: --Career: -**3-PT FG ATTEMPTS** SEC ONLY Season: --Career: -

Season: 1 vs FIU (12.01/18) FT ATTEMPTED SEC ONLY

FT MADE

Season: 2 vs FIU (12.01/18) Career: --**REBOUNDS SEC ONLY** Season: 2 (2x), last vs. UTA (11/23/18) 1 at Tennessee (01/15/19) Career: **ASSISTS SEC ONLY**

Season: 1 vs UTA (11/23/18) Career: -STEALS SEC ONLY

2 at Tennessee (01/15/19) Season: 2 at Tennessee (01/15/19) Career: --**BLOCKED SHOTS SEC ONLY**

Career: -**MINUTES** SEC ONLY Season: 8 vs. Montana State (11/21/18) Career: --

Season: 1 vs. Montana State (11/21/18)

4 at Tennessee (01/15/19)

SEC ONLY

ETHAN HENDERSON CAREER STATISTICS

Year	GP	GS	Min	Avg	FG	FGA	Pct	3FG	3FGA	Pct	FT	FTA	Pct	Off	Def	Tot	Avg	PF	F0	Ast	T0	Blk	Stl	Pts	Avg
2018-19	7	0	23	3.3	2	3	.667	0	0	.000	1	3	.333	2	4	6	0.9	4	0	1	3	1	3	5	0.7



35 Reggie Chaney

F, Fr., 6-8, 222 | Tulsa, Okla. / Findlay Prep (Nev.)

- 14th in the SEC with 34 total blocked shots.
- Blocked a shot in 15 straight games (Games 2-16) ... Had a career-high five blocked shots in win over Georgia ... Has blocked four shots on three other occasions.
- · Earned starts versus Texas State and at Ole Miss.
- · Has been the fist sub (solo or tied) six times.
- · Second on the team with 86 deflections

2018-19 (Fr.) HIGHLIGHTS:

- Led the team with a season-best eight rebounds versus UT Arlington .. Matched that total at Colorado State.
- · Battled foul trouble versus Texas in debut, but still pulled down five rebounds and had a steal in just 11 minutes.
- · Was productive in his 13 minutes versus Indiana, getting four points, three rebounds and three blocked shots
- With Daniel Gafford on the bench at Colorado State in foul trouble in the first half, Chaney stepped up and played a key role in the Razorbacks maintaining the lead ... Had nine points and five rebounds in the half and finished with a season-best 1 points while tying his season-best with eight rebounds.
- · Had his best overall game versus UTSA ... Set or tied career highs in minutes (28), points (11 tied), assists (4), steals (4) and blocked shots (3 - tied) ... Added five rebounds ... "Started" the second half and he responded by going 5-of-5 from the field with two steals, three blocked shots and two assists.
- · Backed that up versus Georgia Tech by playing 27 minutes and earning his third "second-half start" of the season.
- Earned first career start versus Texas State ... Had some struggles as he only played 12 minutes and committed five turnovers ... However, he scored seven points (3-of-4 FG and 1-1 FT) and pulled down six rebounds while adding two blocked shots.
- Returned to the bench and his high-level of play by playing 25 minutes versus Austin Peay ... Scored a career-high 12 points, making a career-best 6-of-9 shots from the field.
- Struggled in his first two SEC games, but bounced back to play perhaps his best game vs. LSU ... Tied career-highs with 12 points and four steals, adding five rebounds and two blocked shots.
- Followed that by scoring 11 at #3 Tennessee (5-of-7 FG) with six rebounds (five offensive) in 20 minutes.
- Spurred a run in the first half (two layups and a steal) to get the team going in win over Missouri ... Finished with six points, six rebounds, two steals and tied career high with four assists.
- Blocked a career-high five shots in the win over Georgia as team had 14 (most ever by the hogs in SEC game) ... Tied for the team lead in rebounds (6) and had two assists.
- Was a season-best 3-of-3 at the free throw line versus Mississippi State.



#35 RE	F F E	CH	111	4/2	2 (1)	Ŀ	<u> 고</u>	9	G	1	ùΙ:	Ł	על	1	S							
Opponent	Date 0	S Min	FG FGA	Pct	3FG F	GA	Pct	FT	FTA	Pct	0	D	Tot	Avg	PF	F0	A	T0	Blk	Stl	_I Pts	Avg
vs Texas	11/09/18	11	0 1	.000	0	0 .	000	0	0 .0	000	2	3	5	5.0	4	0	0	3	0	1	0	0.0
UC DAVIS	11/12/18	11	1 4	.250	0	0 .	000	1	4 .	250	1	0	1	3.0	3	0	0	_1	_1	0	3	1.5
INDIANA	11/18/18	13	2 4	.500	0	0 .	000	0	1 .0	000	1	2	3	3.0	0	0	0	_1	3	0	4	2.3
MONTANA STATE	11/21/18	18	4 6	.667	0	0 .	000	0	0 .0	000	2	3	5	3.5	4	0	1	2	1	0	8	3.8
UT ARLINGTON	11/23/18	18	4 7	.571	0	0 .	000	0	2 .0	000	2	6	8	4.4	3	0	0	3	1	0	8	4.6
FIU	12/01/18	10	1 2	.500	0	0 .	000	0	0 .0	000	0	0	0	3.7	2	0	0	0	2	1	2	4.2
at Colorado State	12/05/18	19	5 8	.625	0	0 .0	000	1	3.	333	3	5	8	4.3	3	0	0	_1	3	0	11	5.1
WESTERN KENTUCKY	12/08/18	14	2 4	.500	0	0 .0	000	0		000	0	4	4	4.3	0	0	0	1	1	0	4	5.0
vs UTSA	12/15/18	28	5 7	.714	0	0 .0	000	1	2 .	500	1	4	5	4.3	2	0	4	0	3	4	11	5.7
GEORGIA TECH	12/19/18	27	3 6	.500	0	0 .0	000	0	0 .0	000	1	3	4	4.3	2	0	1	_1	3	1	6	5.7
TEXAS STATE	12/22/18	* 12	3 4	.750	0	0 .0	000	1	11.0	000	1	5	6	4.5	4	0	0	5	2	0	7	5.8
AUSTIN PEAY	12/28/18	25	6 9	.667	0	0 .0	000	0	0 .0	000	1	3	4	4.4	2	0	1	2	_1	0	12	6.3
at Texas A&M	01/05/19	11	1 4	.250	0	0 .0	000	0	0 .0	000	0	3	3	4.3	3	0	0	0	_1	0	2	6.0
FLORIDA	01/09/19	5	0 2	.000	0	0 .0	000	0	0 .0	000	0	_1	_1	4.1	1	0	0	_1	_1	0	0	5.6
LSU	01/12/19	27	6 8	.750	0	0 .0	000	0	1.(000	1	4	5	4.1	5	1	1	2	2	4	12	6.0
at Tennessee	01/15/19	20	5 7	.714	0	0 .0	000	1	2 .!	500	5	1	6	4.3	4	0	_1	_1	_1	0	11	6.3
at Ole Miss	01/19/19	* 12	2 3	.667	0	0 .0	000	0	0 .0	000	1	0	1	4.1	2	0	0	0	0	0	4	6.2
MISSOURI	01/23/19	23	3 7	.429	0	0 .0	000	0	0 .0	000	2	4	6	4.2	4	0	4	_1	0	2	6	6.2
at Texas Tech	01/26/19	12	1 2	.500	0		000	2	21.0		2	_1	3	4.1	3	0	0	2	0	0	4	6.1
GEORGIA	01/29/19	25	3 7	.429	0	0 .0	000	0	1.0	000	2	4	6	4.2	3	0	2	1	5	0	6	6.1
at LSU	02/02/19	10	2 2	1.000	0	0 .0	000	0		000	0	0	0	4.0	4	0	_1	_1	_1	0	4	6.0
VANDERBILT	02/05/19	18	1 2	.500	0	0 .0	000	1	2 .!	500	1	1	2	3.9	1	0	0	3	0	0	3	5.8
at South Carolina	02/09/19	12	1 2	.500	0	0 .0	000	2	21.0	000	0	3	3	3.9	1	0	0	_1	_1	0	4	5.7
at Missouri	02/12/19	15	0 2	.000	0	0 .0	000	0	0 .0	000	1	0	1	3.8	0	0	0	2	0	0	0	5.5
MISSISSIPPI STATE	02/16/19	10	1 3	.333	0	0 .0	000	3	31.0		0	2	2	3.7	3	0	0	2	0	0	5	5.5
at Auburn	02/20/19	16	2 4	.500	0	0 .0	000	0	1 .0	000	1	0	_1	3.6	3	0	0	2	0	2	4	5.4
TEXAS A&M	02/23/19	14	1 2	.500	0	0 .0	000	0		000	_1_	_1	2	3.5	2	0	2	0	_1	_1_	2	5.3
at Kentucky	02/26/19	17	3 5	.600	0	0 .0	000	2	21.0		0	2	2	3.5	2	0	1	1	0	1	8	5.4
Totals		2 453	68 124	.548	0	0 .0	000	15	29 .	.517	32	65	97	3.5	70	1	19	40	34	17	151	5.4

Assists/game: 0.7 Turnovers/game: 1.4 Assist/turnover ratio: 0.5 Steals/game: 0.6 Blocks/game: 1.2

DEC	PIE	ОША	NEV A	ADEED	CTATICTICS	
MEG	JIE	UHA	REY G	AKEEK	STATISTICS	

Year	GP	GS	Min	Avg	FG	FGA	Pct	3FG	3FGA	Pct	FT	FTA	Pct	Off	Def	Tot	Avg	PF F0	Ast	T0	Blk	Stl	Pts	Avg
2018-19	28	2	453	16.2	68	124	.548	0	0	.000	15	29	.517	32	65	97	3.5	70 1	19	40	34	17	151	5.4

• PERSONA	L RESTS •
POINTS	SEC ONLY
Season: 12 (2x), last vs. LSU (01/12/19)	12 vs. LSU (01/12/19)
Career:	
FG MADE	SEC ONLY
Season: 6 (2x), last vs. LSU (01/12/19)	6 vs. LSU (01/12/19)
Career:	
FG ATTEMPTED Season: 9 vs. Austin Peay (12/28/18) Career:	8 vs. LSU (01/12/19)
3-POINT FG MADE	SEC ONLY
Season:-	
Career:	
3-PT FG ATTEMPTS Season: Career:	SEC ONLY
FT MADE Season: 3 vs Miss State (02/16/19) Career:	SEC ONLY 3 vs Miss State (02/16/19)
FT ATTEMPTED Season: 4 vs. UC Davis (11/12/18) Career:	SEC ONLY 3 vs Miss State (02/16/19)
REBOUNDS Season: 8 (2x), last at CSU (12/05/18) Career:	SEC ONLY 6 (3x), last vs. Georgia (01/29/19)
ASSISTS	SEC ONLY
Season: 4 (2x), last vs. Mizzou (01/23/19)	4 vs. Missouri (01/23/19)
Career:	
STEALS	SEC ONLY
Season: 4 (2x), last vs. LSU (01/12/19)	4 vs. LSU (01/12/19)
Career:	
BLOCKED SHOTS	SEC ONLY
Season: 5 vs. Georgia (01/29/19)	5 vs. Georgia (01/29/19)
Career:	
MINUTES	SEC ONLY
Season: 28 vs. UTSA (12/15/18)	27 vs. LSU (01/12/19)
Career:	



2018-19 SEASON RESULTS & LEADERS

OVERALL HOME AWAY NEUTRAL RECORD: **ALL GAMES** 14-14 10-6 3-7 1-1 CONFERENCE 0-0 5-10 3-4 2-6 NON-CONFERENCE 7-2 9-4

11/09/18 6.00 pm	DATE	TIME (CT)		OPPONENT	TV	ı	RESULT	ATTEND	RECORD	(SEC)	HIGH POINTS	HIGH REBOUNDS
11/18/18 2:30 pm	11/09/18	6:00 pm	#	vs Texas	ESPN	(ot)	71-73 L					(12)Daniel Gafford
11/21/18	11/12/18	7:00 pm	+	UC DAVIS	SEC Network Plus	W	81-58	13444	1-1		(20)Mason Jones	(8)Mason Jones
11/23/18 7:00 pm + UT ARLINGTON SEC Network Plus W 78-60 T4403 4-1 (21)Daniel Gafford (8)Reggie Chaney 12/01/18 7:00 pm FIU SEC Network Plus W 121-89 13763 5-1 (34)Isaiah Joe (12)Daniel Gafford 12/05/18 9:00 pm at Colorado State C8S Sports Network W 98-74 3238 6-1 (16)Mason Jones (9)Daniel Gafford 12/05/18 7:00 pm at Colorado State C8S Sports Network W 98-74 3238 6-1 (16)Mason Jones (9)Daniel Gafford 12/05/18 7:00 pm V UTSA W 79-67 13728 7-2 (21)Isaiah Joe (4)Daniel Gafford 12/19/18 8:00 pm GEORGIA TECH SEC Network 65-69 L 14368 7-3 (17)Mason Jones (8)Daniel Gafford 12/22/18 1:00 pm TEXAS STATE SEC Network W 73-70 13463 8-3 (21)Mason Jones (10)Daniel Gafford 12/28/18 7:00 pm AUSTIN PEAY SEC Network W 73-71 100-49 10-3 1-0 (15)Jalen Harris (11)Daniel Gafford 10/05/19 5:00 pm * at Texas A&M SEC Network W 73-71 100-49 10-3 1-0 (15)Jalen Harris (11)Daniel Gafford 10/07/19 5:00 pm * at Texas A&M SEC Network W 73-71 100-49 10-3 1-0 (15)Jalen Harris (11)Daniel Gafford 10/19/19 5:00 pm * at Texas A&M SEC Network W 73-71 100-49 10-3 1-0 (15)Jalen Harris (11)Daniel Gafford 10/19/19 5:00 pm * at Texas A&M SEC Network W 73-71 100-49 10-3 1-0 (15)Jalen Harris (11)Daniel Gafford 10/19/19 5:00 pm * at Texas A&M SEC Network W 73-70 13463 8-3 (23)Jasiah Joe (7)Daniel Gafford 10/19/19 10-3 1-0 1-1 (30)Mason Jones (12)Daniel Gafford 10/19/19 1-1 10/19/	11/18/18	2:30 pm	+	INDIANA	ESPN	W	73-72	17456	2-1		(27)Daniel Gafford	(12)Daniel Gafford
12/01/18 7:00 m	11/21/18	7:00 pm	+	MONTANA STATE	SEC Network Plus	W	90-68	13698	3-1		(18)Mason Jones	(7)Daniel Gafford
12/05/18 9:00 pm at Colorado State CBS Sports Network W 98-74 3238 6-1 (16)Mason Jones (9)Daniel Gafford 12/05/18 2:30 pm WESTERN KENTUCKY SEC Network 77-78 L 14488 6-2 (19)Isaiah Joe (14)Daniel Gafford 12/15/18 7:00 pm L vs UTSA W 79-67 13728 7-2 (21)Isaiah Joe (14)Daniel Gafford 12/15/18 8:00 pm GEORGIA TECH SEC Network 65-69 L 14368 7-3 (17)Mason Jones (8)Daniel Gafford 12/22/18 1:00 pm EXAS STATE SEC Network W 73-70 13463 8-3 (21)Mason Jones (10)Daniel Gafford 12/22/18 7:00 pm AUSTIN PEAY SEC Network Plus W 76-65 14267 9-3 (16)Daniel Gafford (10)Daniel Gafford 10)Vaniel Gafford 10/05/19 5:00 pm * AUSTIN PEAY SEC Network Plus W 73-71 10049 10-3 1-0 (15)Jalen Harris (11)Daniel Gafford 10/05/19 5:00 pm * ELDI SEC Network W 73-71 10049 10-3 1-0 (15)Jalen Harris (11)Daniel Gafford 10/05/19 5:00 pm * BED	11/23/18	7:00 pm	+	UT ARLINGTON	SEC Network Plus	W	78-60	17403	4-1		(21)Daniel Gafford	(8)Reggie Chaney
12/08/18 2:30 pm	12/01/18	7:00 pm		FIU	SEC Network Plus	W	121-89	13763	5-1		(34)Isaiah Joe	(12)Daniel Gafford
12/15/18 7:00 pm	12/05/18	9:00 pm		at Colorado State	CBS Sports Network	W	98-74	3238	6-1		(16)Mason Jones	(9)Daniel Gafford
12/19/18 8:00 pm GEORGIA TECH SEC Network 65-69 L 14368 7-3 (17)Mason Jones (8)Daniel Gafford 12/22/18 1:00 pm TEXAS STATE SEC Network W 73-70 13463 8-3 (21)Mason Jones (10)Daniel Gafford 12/28/18 7:00 pm AUSTIN PEAY SEC Network Plus W 76-65 14267 9-3 (16)Daniel Gafford (10)Daniel G	12/08/18	2:30 pm		WESTERN KENTUCKY	SEC Network		77-78 L	14488	6-2		(19)Isaiah Joe	(9)Daniel Gafford
12/22/18 1:00 pm	12/15/18	7:00 pm	!	vs UTSA		W	79-67	13728	7-2		(21)Isaiah Joe	(14)Daniel Gafford
12/28/18 7:00 pm AUSTIN PEAY SEC Network Plus W 76-65 14267 9-3 (16)Daniel Gafford (10)Daniel Gafford 01/05/19 5:00 pm * at Texas A&M SEC Network W 73-71 10049 10-3 1-0 (15)Jalen Harris (11)Daniel Gafford 01/09/19 7:00 pm * FLORIDA SEC Network 51-57 L 17160 10-4 1-1 (30)Mason Jones (12)Daniel Gafford 01/12/19 5:00 pm * LSU SEC Network (0t) 88-94 L 17361 10-5 1-2 (32)Baniel Gafford (7)Daniel Gafford 01/15/19 6:00 pm * at #18 Ole Miss SEC Network 67-84 L 9500 10-7 1-4 (16)K. Embery-Simpson (10)Daniel Gafford 01/23/19 8:00 pm * MISSOURI SEC Network W 72-60 13881 11-7 2-4 (23)Isaiah Joe (10)Daniel Gafford 01/29/19 6:00 pm * at #13 Texas Tech ESPNU W 70-60 13970 12-8 3-4 (23)Mason Jones (6)Reggie Chaney	12/19/18	8:00 pm		GEORGIA TECH	SEC Network		65-69 L	14368	7-3		(17)Mason Jones	(8)Daniel Gafford
01/05/19 5:00 pm * at Texas A&M SEC Network W 73-71 10049 10-3 1-0 (15)Jalen Harris (11)Daniel Gafford 01/09/19 7:00 pm * FLORIDA SEC Network 51-57 L 17160 10-4 1-1 (30)Mason Jones (12)Daniel Gafford 01/12/19 5:00 pm * LSU SEC Network (0t) 88-94 L 17361 10-5 1-2 (32)Baniel Gafford (7)Daniel Gafford 01/15/19 6:00 pm * at #18 Ole Miss SEC Network 67-84 L 9500 10-7 1-4 (16)K. Embery-Simpson (10)Daniel Gafford 01/23/19 8:00 pm * MISSOURI SEC Network W 72-60 13881 11-7 2-4 (23)Isaiah Joe (10)Daniel Gafford 01/26/19 5:00 pm * at #13 Texas Tech ESPN2 64-67 L 14290 11-8 (16)Daniel Gafford (5)Daniel Gafford 01/29/19 6:00 pm * at #19 LSU SEC Network W 70-60 13970 12-8 3-4 (23)Mason Jones (6)Reggie Chane <	12/22/18	1:00 pm		TEXAS STATE	SEC Network	W	73-70	13463	8-3		(21)Mason Jones	(10)Daniel Gafford
01/09/19 7:00 pm * FLORIDA SEC Network 51-57 L 17160 10-4 1-1 (30)Mason Jones (12)Daniel Gafford 01/12/19 5:00 pm * LSU SEC Network (ot) 88-94 L 17361 10-5 1-2 (32)Daniel Gafford (7)Daniel Gafford 01/15/19 6:00 pm * at #3 Tennessee ESPN2 87-106 L 19282 10-6 1-3 (23)Isaiah Joe (7)Daniel Gafford 01/19/19 Noon * at #18 Ole Miss SEC Network 67-84 L 9500 10-7 1-4 (16)K. Embery-Simpson (10)Daniel Gafford 01/23/19 8:00 pm * MISSOURI SEC Network W 72-60 13881 11-7 2-4 (23)Isaiah Joe (10)Daniel Gafford 01/26/19 5:00 pm * at #13 Texas Tech ESPN2 64-67 L 14290 11-8 (16)Daniel Gafford (5)Daniel Gafford 01/29/19 6:00 pm * at #19 LSU SEC Network W 90-89 13311 13-8 4-4 (23)Daniel Gafford (8)Daniel Gafford	12/28/18	7:00 pm		AUSTIN PEAY	SEC Network Plus	W	76-65	14267	9-3		(16)Daniel Gafford	(10)Daniel Gafford
01/12/19 5:00 pm * LSU SEC Network (ot) 88-94 L 17361 10-5 1-2 (32)Daniel Gafford (7)Daniel Gafford 01/15/19 6:00 pm * at #3 Tennessee ESPN2 87-106 L 19282 10-6 1-3 (23)Isaiah Joe (7)Daniel Gafford (7)Mason Jones 01/19/19 Noon * at #18 Ole Miss SEC Network 67-84 L 9500 10-7 1-4 (16)K. Embery-Simpson (10)Daniel Gafford 01/23/19 8:00 pm * MISSOURI SEC Network W 72-60 13881 11-7 2-4 (23)Isaiah Joe (10)Daniel Gafford 01/26/19 5:00 pm % at #13 Texas Tech ESPN2 64-67 L 14290 11-8 (16)Daniel Gafford (5)Daniel Gafford 01/29/19 6:00 pm * GEORGIA ESPNU W 70-60 13970 12-8 3-4 (23)Mason Jones (6)Rason Jones 02/02/19 6:00 pm * at #19 LSU SEC Network W 90-89 13311 13-8 4-4 (23)Daniel Gafford (8)Daniel Gafford	01/05/19	5:00 pm	*	at Texas A&M	SEC Network	W	73-71	10049	10-3	1-0	(15)Jalen Harris	(11)Daniel Gafford
01/15/19 6:00 pm	01/09/19	7:00 pm	*	FLORIDA	SEC Network		51-57 L	17160	10-4	1-1	(30)Mason Jones	(12)Daniel Gafford
O1/9/19	01/12/19	5:00 pm	*	LSU	SEC Network	(ot)	88-94 L	17361	10-5	1-2	(32)Daniel Gafford	(7)Daniel Gafford
01/23/19 8:00 pm * MISSOURI SEC Network W 72-60 13881 11-7 2-4 (23)Isaiah Joe (10)Daniel Gafford 01/26/19 5:00 pm % at #13 Texas Tech ESPN2 64-67 L 14290 11-8 (16)Daniel Gafford (5)Daniel Gafford 01/29/19 6:00 pm * GEORGIA ESPNU W 70-60 13970 12-8 3-4 (23)Mason Jones (6)Mason Jones 02/02/19 5:00 pm * at #19 LSU SEC Network W 90-89 13311 13-8 4-4 (23)Daniel Gafford (8)Daniel Gafford 02/05/19 8:00 pm * VANDERBILT SEC Network W 69-66 13587 14-5 5-4 (28)Daniel Gafford (9)Daniel Gafford 02/09/19 2:30 pm * at South Carolina SEC Network 65-77 L 12374 14-9 5-5 (17)Jalen Harris (6)Adrio Bailey 02/12/19 8:00 pm * at Missouri ESPNU 78-79 L 9489 14-10 5-6 (26)Daniel Gafford (8)Daniel Gafford 02/16/19 7:	01/15/19	6:00 pm	*	at #3 Tennessee	ESPN2		87-106 L	19282	10-6	1-3	(23)Isaiah Joe	• • • • • • • •
01/26/19 5:00 pm % at #13 Texas Tech ESPN2 64-67 L 14290 11-8 (16)Daniel Gafford (5)Daniel Gafford 01/29/19 6:00 pm * GEORGIA ESPNU W 70-60 13970 12-8 3-4 (23)Mason Jones (6)Mason Jones (6)Reggie Chaney 02/02/19 5:00 pm * at #19 LSU SEC Network W 90-89 13311 13-8 4-4 (23)Daniel Gafford (8)Daniel Gafford 02/05/19 8:00 pm * VANDERBILT SEC Network W 69-66 13587 14-5 5-4 (28)Daniel Gafford (9)Daniel Gafford 02/09/19 2:30 pm * at South Carolina SEC Network 65-77 L 12374 14-9 5-5 (17)Jalen Harris (6)Adrio Bailey 02/12/19 8:00 pm * at Missouri ESPNU 78-79 L 9489 14-10 5-6 (26)Daniel Gafford (8)Daniel Gafford 02/16/19 7:30 pm * at Auburn SEC Network 67-77 L 17022 14-11 5-7 (30)Mason Jones (11)Daniel Gafford 02/20/19 <td< td=""><td>01/19/19</td><td>Noon</td><td>*</td><td>at #18 Ole Miss</td><td>SEC Network</td><td></td><td>67-84 L</td><td>9500</td><td>10-7</td><td>1-4</td><td>(16)K. Embery-Simpson</td><td>(10)Daniel Gafford</td></td<>	01/19/19	Noon	*	at #18 Ole Miss	SEC Network		67-84 L	9500	10-7	1-4	(16)K. Embery-Simpson	(10)Daniel Gafford
01/29/19 6:00 pm * GEORGIA ESPNU W 70-60 13970 12-8 3-4 (23)Mason Jones (6)Mason Jones (6)Reggie Chaney 02/02/19 5:00 pm * at #19 LSU SEC Network W 90-89 13311 13-8 4-4 (23)Daniel Gafford (8)Daniel Gafford 02/05/19 8:00 pm * VANDERBILT SEC Network W 69-66 13587 14-5 5-4 (28)Daniel Gafford (9)Daniel Gafford 02/09/19 2:30 pm * at South Carolina SEC Network 65-77 L 12374 14-9 5-5 (17)Jalen Harris (6)Adrio Bailey 02/12/19 8:00 pm * at Missouri ESPNU 78-79 L 9489 14-10 5-6 (26)Daniel Gafford (8)Daniel Gafford 02/16/19 7:30 pm * MISSISSIPPI STATE SEC Network 67-77 L 17022 14-11 5-7 (30)Mason Jones (11)Daniel Gafford 02/20/19 7:30 pm * at Auburn SEC Network 56-79 L 7493 14-12 5-8 (14)Isaiah Joe (8)Daniel Gafford 02/23/19 7:30 pm * TEXAS A&M SEC Network 80-87 L 16108 14-13 5-9 (23)Daniel Gafford (13)Daniel Gafford 02/26/19 8:00 pm * at #4 Kentucky SEC Network 66-70 L 21998 14-14 5-10 (19)Isaiah Joe (8)Daniel Gafford 03/02/19 Noon * OLE MISS SEC Network 03/09/19 5:00 pm * ALABAMA SEC Network	01/23/19	8:00 pm	*	MISSOURI	SEC Network	W	72-60	13881	11-7	2-4	(23)Isaiah Joe	(10)Daniel Gafford
O2/02/19 5:00 pm * at #19 LSU SEC Network W 90-89 13311 13-8 4-4 (23)Daniel Gafford (8)Daniel Gafford O2/05/19 8:00 pm * VANDERBILT SEC Network W 69-66 13587 14-5 5-4 (28)Daniel Gafford O9/Daniel Gafford O2/09/19 2:30 pm * at South Carolina SEC Network 65-77 L 12374 14-9 5-5 (17)Jalen Harris (6)Adrio Bailey O2/12/19 8:00 pm * at Missouri ESPNU 78-79 L 9489 14-10 5-6 (26)Daniel Gafford (8)Daniel Gafford O2/16/19 7:30 pm * MISSISSIPPI STATE SEC Network 67-77 L 17022 14-11 5-7 (30)Mason Jones (11)Daniel Gafford O2/20/19 7:30 pm * at Auburn SEC Network 56-79 L 7493 14-12 5-8 (14)Isaiah Joe (8)Daniel Gafford O2/23/19 7:30 pm * at Auburn SEC Network 80-87 L 16108 14-13 5-9 (23)Daniel Gafford (13)Daniel Gafford O2/26/19 8:00 pm * at #4 Kentucky SEC Network 66-70 L 21998 14-14 5-10 (19)Isaiah Joe (8)Daniel Gafford O3/02/19 Noon * OLE MISS SEC Network S	01/26/19	5:00 pm	%	at #13 Texas Tech	ESPN2		64-67 L	14290	11-8		(16)Daniel Gafford	(5)Daniel Gafford
02/05/19 8:00 pm * VANDERBILT SEC Network W 69-66 13587 14-5 5-4 (28)Daniel Gafford (9)Daniel Gafford 02/09/19 2:30 pm * at South Carolina SEC Network 65-77 L 12374 14-9 5-5 (17)Jalen Harris (6)Adrio Bailey 02/12/19 8:00 pm * at Missouri ESPNU 78-79 L 9489 14-10 5-6 (26)Daniel Gafford (8)Daniel Gafford 02/16/19 7:30 pm * MISSISSIPPI STATE SEC Network 67-77 L 17022 14-11 5-7 (30)Mason Jones (11)Daniel Gafford 02/20/19 7:30 pm * at Auburn SEC Network 56-79 L 7493 14-12 5-8 (14)Isaiah Joe (8)Daniel Gafford 02/23/19 7:30 pm * TEXAS A&M SEC Network 80-87 L 16108 14-13 5-9 (23)Daniel Gafford (13)Daniel Gafford 02/26/19 8:00 pm * at #4 Kentucky SEC Network 66-70 L 21998 14-14 5-10 (19)Isaiah Joe (8)Daniel Gafford 03/09/19 7:30 pm * at Vanderbilt SEC Network 5EC Network	01/29/19	6:00 pm	*	GEORGIA	ESPNU	W	70-60	13970	12-8	3-4	(23)Mason Jones	
02/09/19 2:30 pm * at South Carolina SEC Network 65-77 L 12374 14-9 5-5 (17) Jalen Harris (6) Adrio Bailey 02/12/19 8:00 pm * at Missouri ESPNU 78-79 L 9489 14-10 5-6 (26) Daniel Gafford (8) Daniel Gafford 02/16/19 7:30 pm * MISSISSIPPI STATE SEC Network 67-77 L 17022 14-11 5-7 (30) Mason Jones (11) Daniel Gafford 02/20/19 7:30 pm * at Auburn SEC Network 56-79 L 7493 14-12 5-8 (14) Isaiah Joe (8) Daniel Gafford 02/23/19 7:30 pm * TEXAS A&M SEC Network 80-87 L 16108 14-13 5-9 (23) Daniel Gafford (13) Daniel Gafford 02/26/19 8:00 pm * at #4 Kentucky SEC Network 66-70 L 21998 14-14 5-10 (19) Isaiah Joe (8) Daniel Gafford 03/02/19 Noon * OLE MISS SEC Network 03/09/19 5:00 pm * at Vanderbilt SEC Network	02/02/19	5:00 pm	*	at #19 LSU	SEC Network	W	90-89	13311	13-8	4-4	(23)Daniel Gafford	(8)Daniel Gafford
02/12/19 8:00 pm * at Missouri ESPNU 78-79 L 9489 14-10 5-6 (26)Daniel Gafford (8)Daniel Gafford 02/16/19 7:30 pm * MISSISSIPPI STATE SEC Network 67-77 L 17022 14-11 5-7 (30)Mason Jones (11)Daniel Gafford 02/20/19 7:30 pm * at Auburn SEC Network 56-79 L 7493 14-12 5-8 (14)Isaiah Joe (8)Daniel Gafford 02/23/19 7:30 pm * TEXAS A&M SEC Network 80-87 L 16108 14-13 5-9 (23)Daniel Gafford (13)Daniel Gafford 02/26/19 8:00 pm * at #4 Kentucky SEC Network 66-70 L 21998 14-14 5-10 (19)Isaiah Joe (8)Daniel Gafford 03/02/19 Noon * OLE MISS SEC Network 03/09/19 5:00 pm * at Vanderbilt SEC Network	02/05/19	8:00 pm	*	VANDERBILT	SEC Network	W	69-66	13587	14-5	5-4	(28)Daniel Gafford	(9)Daniel Gafford
02/16/19 7:30 pm * MISSISSIPPI STATE SEC Network 67-77 L 17022 14-11 5-7 (30)Mason Jones (11)Daniel Gafford 02/20/19 7:30 pm * at Auburn SEC Network 56-79 L 7493 14-12 5-8 (14)Isaiah Joe (8)Daniel Gafford 02/23/19 7:30 pm * TEXAS A&M SEC Network 80-87 L 16108 14-13 5-9 (23)Daniel Gafford (13)Daniel Gafford 02/26/19 8:00 pm * at #4 Kentucky SEC Network 66-70 L 21998 14-14 5-10 (19)Isaiah Joe (8)Daniel Gafford 03/02/19 Noon * OLE MISS SEC Network 03/09/19 7:30 pm * at Vanderbilt SEC Network 03/09/19 5:00 pm * ALABAMA SEC Network	02/09/19	2:30 pm	*	at South Carolina	SEC Network		65-77 L	12374	14-9	5-5	(17)Jalen Harris	(6)Adrio Bailey
02/20/19 7:30 pm * at Auburn SEC Network 56-79 L 7493 14-12 5-8 (14)Isaiah Joe (8)Daniel Gafford 02/23/19 7:30 pm * TEXAS A&M SEC Network 80-87 L 16108 14-13 5-9 (23)Daniel Gafford (13)Daniel Gafford 02/26/19 8:00 pm * at #4 Kentucky SEC Network 66-70 L 21998 14-14 5-10 (19)Isaiah Joe (8)Daniel Gafford 03/02/19 Noon * OLE MISS SEC Network 03/06/19 7:30 pm * at Vanderbilt SEC Network 03/09/19 5:00 pm * ALABAMA SEC Network	02/12/19	8:00 pm	*	at Missouri	ESPNU		78-79 L	9489	14-10	5-6	(26)Daniel Gafford	(8)Daniel Gafford
02/23/19 7:30 pm * TEXAS A&M SEC Network 80-87 L 16108 14-13 5-9 (23)Daniel Gafford (13)Daniel Gafford 02/26/19 8:00 pm * at #4 Kentucky SEC Network 66-70 L 21998 14-14 5-10 (19)Isaiah Joe (8)Daniel Gafford 03/02/19 Noon * OLE MISS SEC Network 03/06/19 7:30 pm * at Vanderbilt SEC Network 03/09/19 5:00 pm * ALABAMA SEC Network	02/16/19	7:30 pm	*	MISSISSIPPI STATE	SEC Network		67-77 L	17022	14-11	5-7	(30)Mason Jones	(11)Daniel Gafford
02/26/19 8:00 pm * at #4 Kentucky SEC Network 66-70 L 21998 14-14 5-10 (19)Isaiah Joe (8)Daniel Gafford 03/02/19 Noon * OLE MISS SEC Network 03/06/19 7:30 pm * at Vanderbilt SEC Network 03/09/19 5:00 pm * ALABAMA SEC Network	02/20/19	7:30 pm	*	at Auburn	SEC Network		56-79 L	7493	14-12	5-8	(14)Isaiah Joe	(8)Daniel Gafford
03/02/19 Noon * OLE MISS SEC Network 03/06/19 7:30 pm * at Vanderbilt SEC Network 03/09/19 5:00 pm * ALABAMA SEC Network	02/23/19	7:30 pm	*	TEXAS A&M	SEC Network		80-87 L	16108	14-13	5-9	(23)Daniel Gafford	(13)Daniel Gafford
03/06/19 7:30 pm * at Vanderbilt SEC Network 03/09/19 5:00 pm * ALABAMA SEC Network	02/26/19	8:00 pm	*	at #4 Kentucky	SEC Network		66-70 L	21998	14-14	5-10	(19)Isaiah Joe	(8)Daniel Gafford
03/09/19 5:00 pm * ALABAMA SEC Network	03/02/19	Noon	*	OLE MISS	SEC Network							
<u> </u>	03/06/19	7:30 pm	*	at Vanderbilt	SEC Network							
03/13-17/19 ^ SEC Tournament TBD	03/09/19	5:00 pm	*	ALABAMA	SEC Network							
	03/13-17/1	9	۸	SEC Tournament	TBD							

Home Games in CAPS | * - Conference game | # - ESPN Armed Forces Classic (Fort Bliss - El Paso, Texas) | + = Hardwood Classic ! - at Verizon Arena (North Little Rock, Ark.) | % - Big 12/SEC Challenge | ^ - SEC Tournament (Nashville, Tenn. - Bridgestone Arena)

ATTENDANCE SUMMARY	GAMES	TOTALS	AVG/GAME
HOME	16	241439	15090
AWAY	10	121024	12102
NEUTRAL	2	15128	7564
TOTAL	28	377591	13485



ARKANSAS RAZORBACKS 2018-19 SEASON STATISTICS • ALL GAMES

RECORD:	OVERALL	HOME	AWAY	NEUTRAL
ALL GAMES	14-14	10-6	3-7	1-1
CONFERENCE	5-10	3-4	2-6	0-0
NON-CONFERENCE	9-4	7-2	1-1	1-1

				• T	OTA	L •	•	3-P	TS •				• R	EBC	UND	S •								
##	Player	GP GS	Min Avg	FG	FGA	Pct	3FG	FGA	Pct	FT	FTA	Pct	Off	Def	Tot	Avg	PF	F0	Α	T0	Blk	Stl	Pts	Avg
10	Daniel Gafford	28 28	801 28.6	182	278	.655	0	0	.000	97	164	.591	83	166	249	8.9	80	3	21	72	56	29	461	16.5
01	Isaiah Joe	28 28	843 30.1	127	298	.426	98	230	.426	47	62	.758	16	57	73	2.6	52	0	48	35	2	41	399	14.3
13	Mason Jones	28 26	840 30.0	112	284	.394	59	176	.335	100	125	.800	14	96	110	3.9	65	2	83	52	5	27	383	13.7
05	Jalen Harris	28 28	861 30.8	74	218	.339	8	64	.125	71	104	.683	14	63	77	2.8	66	1	154	51	4	29	227	8.1
02	Adrio Bailey	28 24	539 19.3	64	143	.448	2	10	.200	30	50	.600	26	65	91	3.3	76	2	22	24	19	21	160	5.7
35	Reggie Chaney	28 2	453 16.2	68	124	.548	0	0	.000	15	29	.517	32	65	97	3.5	70	1	19	40	34	17	151	5.4
11	K. Embery-Simpson	28 0	426 15.2	42	127	.331	21	79	.266	18	26	.692	7	27	34	1.2	35	0	19	18	2	22	123	4.4
00	Desi Sills	28 2	433 15.5	37	89	.416	15	42	.357	31	45	.689	10	22	32	1.1	50	0	45	40	0	14	120	4.3
22	Gabe Osabuohien	28 2	384 13.7	31	86	.360	5	22	.227	19	42	.452	36	45	81	2.9	80	4	36	33	12	21	86	3.1
25	Jordan Phillips	7 0	38 5.4	3	20	.150	0	6	.000	4	4	1.000	1	4	5	0.7	6	0	1	2	0	1	10	1.4
24	Ethan Henderson	8 0	24 3.0	2	3	.667	0	0	.000	1	3	.333	2	4	6	0.8	4	0	1	3	2	3	5	0.6
15	Jonathan Holmes	3 0	7 2.3	0	5	.000	0	3	.000	0	0	.000	0	0	0	0.0	1	0	0	0	0	0	0	0.0
12	Ty Stevens	1 0	1 1.0	0	0	.000	0	0	.000	0	0	.000	0	0	0	0.0	0	0	0	0	0	0	0	0.0
TM	TEAM												51	52	103	3.7	1			10			0	
	ARKANSAS	28		742	1675	.443	208	632	.329	433	654	.662	292	666	958	34.2	586	13	449	380	136	225	2125	75.9
	Opponents	28		681	1596	.427	231	671	.344	473	681	.695	346	734	1080	38.6	625	-	366	465	93	174	2066	73.8

SCORE BY PERIODS: 2nd **0T** Total 15 23 Arkansas 1013 1097 2125 Opponents

DEADBALL REBOUNDS: 0FF DEF TOTAL 23 21 130 109 Arkansas 107 **Opponents**

ARKANSAS RAZORBACKS

2018-19 STATISTICS • SEC GAMES ONLY

RECORD: All games	OVERALL 5-10	HOME AWAY 3-4 2-6		JTRAL)-0																		
			• T	OTAL •	•	3-P	TS •				• R	EB0	UND	S •								
## Player	GP GS	Min Avg	FG	FGA Pct	3FG	FGA	Pct	FT	FTA	Pct	Off	Def	Tot	Avg	PF	F0	Α	T0	Blk	St	Pts	Avg
10 Daniel Gafford	15 15	429 28.6	95	150 .633	0	0	.000	45	76	.592	48	84	132	8.8	48	2	11	36	25	15	235	15.7
13 Mason Jones	15 13	453 30.2	63	167 .377	30	102	.294	55	68	.809	5	41	46	3.1	30	0	43	30	4	13	211	14.1
01 Isaiah Joe	15 15	473 31.5	67	158 .424	52	124	.419	18	25	.720	9	36	45	3.0	28	0	25	18	2	19	204	13.6
05 Jalen Harris	15 15	467 31.1	35	111 .315	4	34	.118	34	58	.586	8	34	42	2.8	38	1	72	34	2	11	108	7.2
35 Reggie Chaney	15 1	235 15.7	31	60 .517	0	0	.000	9	14	.643	15	26	41	2.7	38	1	12	18	13	10	71	4.7
02 Adrio Bailey	15 12	273 18.2	29	76 .382	1	5	.200	10	15	.667	16	28	44	2.9	41	1	10	12	6	9	69	4.6
00 Desi Sills	15 2	232 15.5	19	51 .373	8	22	.364	19	26	.731	6	7	13	0.9	24	0	21	20	0	5	65	4.3
11 K. Embery-Simps	on 15 0	232 15.5	22	69 .319	11	43	.256	7	9	.778	4	14	18	1.2	17	0	10	9	0	11	62	4.1
22 Gabe Osabuohier	15 2	223 14.9	20	45 .444	2	12	.167	10	21	.476	15	28	43	2.9	49	3	22	18	7	15	52	3.5
24 Ethan Henderson		6 2.0	1	2 .500	0	0	.000	0	0	.000	1	0	1	0.3	1	0	0	0	1	2	2	0.7
25 Jordan Phillips	1 0	2 2.0	0	1 .000	0	1	.000	0	0	.000	0	0	0	0.0	0	0	0	0	0	0	0	0.0
TM TEAM											27	22	49	3.3	1			8			0	
RAZORBACKS	15		382	890 .429	108	343	.315	207	312	.663	154	320	474	31.6	315	8	226	203	60	110	1079	71.9
Opponents	15		378	828 .457	124	332	.373	276	382	.723	181	399	580	38.7	323	-	205	242	57	99	1156	77.1

SCORE BY PERIODS: 2nd **0T** Total Arkansas 560 1079 13 **Opponents** 574 569 1156

DEADBALL REBOUNDS: DEF **TOTAL** 0FF 59 56 8 Arkansas **Opponents**



2018-19 RAZORBACK GAME-BY-GAME STATISTICS

				•	TOTAL	•	• 3-	-PTRS	•				•	REBO	UNDS	•							
<u>Opponent</u>	Date	Score	W/L	FG	FGA	Pct	3FG	FGA	Pct	FT	FTA	Pct	Off	Def	Tot	Avg	PF	Α	T0	Blk	Stl	Pts	Avg
vs Texas	11/09/18	71-73	Lot	25	61	.410	8	22	.364	13	24	.542	10	36	46	46.0	23	8	18	5	6	71	71.0
UC DAVIS	11/12/18	81-58	W	23	49	.469	8	20	.400	27	41	.659	5	26	31	38.5	21	14	15	6	10	81	76.0
INDIANA	11/18/18	73-72	W	28	64	.438	6	23	.261	11	19	.579	9	23	32	36.3	16	20	12	7	8	73	75.0
MONTANA STATE	11/21/18	90-68	W	37	70	.529	11	35	.314	5	10	.500	10	24	34	35.8	25	29	14	4	13	90	78.8
UT ARLINGTON	11/23/18	78-60	W	21	55	.382	2	16	.125	34	46	.739	14	32	46	37.8	25	15	16	4	7	78	78.6
FIU	12/01/18	121-89	W	42	69	.609	13	25	.520	24	39	.615	10	40	50	39.8	28	27	14	11	11	121	85.7
at Colorado State	12/05/18	98-74	W	38	73	.521	14		.500	8	14	.571	15	31	46	40.7	22	28	7	9	8	98	87.4
WESTERN KENTUCKY	12/08/18	77-78	L	30	69	.435	8	25	.320	9	16	.563	9	25	34	39.9	13	10	7	4	6	77	86.1
vs UTSA	12/15/18	79-67	W	23	55	.418	6	16	.375	27	34	.794	11	28	39	39.8	20	17	15	8	7	79	85.3
GEORGIA TECH	12/19/18	65-69	L	24	63	.381	10	32	.313	7	9	.778	13	18	31	38.9	17	16	16	6	7	65	83.3
TEXAS STATE	12/22/18	73-70	W	21	47	.447	3	11	.273	28	40	.700	9	25	34	38.5	20	12	15	5	8	73	82.4
AUSTIN PEAY	12/28/18	76-65	W	27	62	.435	7	17	.412	15	24	.625	14	20	34	38.1	21	21	11	5	14	76	81.8
at Texas A&M	01/05/19	73-71	W	26	70	.371	10	33	.303	11	22	.500	17	30	47	38.8	22	16	8	3	3	73	81.2
FLORIDA	01/09/19	51-57	L	15	50	.300	6	26	.231	15	26	.577	10	32	42	39.0	20	10	16	5	5	51	79.0
LSU	01/12/19	88-94	Lot	34	66	.515	3	16	.188	17	28	.607	11	20	31	38.5	24	21	16	5	9	88	79.6
at Tennessee	01/15/19	87-106	L	32	67	.478	10	26	.385	13	22	.591	16	17	33	38.1	28	16	19	1	9	87	80.1
at Ole Miss	01/19/19	67-84	L	22	55	.400	6	23	.261	17	21	.810	10	21	31	37.7	15	14	17	3	6	67	79.3
MISSOURI	01/23/19	72-60	W	26	59	.441	10	25	.400	10	16	.625	8	21	29	37.2	20	18	14	0	13	72	78.9
at Texas Tech	01/26/19	64-67	L	21	48	.438	4	19	.211	18	26	.692	9	18	27	36.7	20	6	17	2	10	64	78.1
GEORGIA	01/29/19	70-60	W	25	61	.410	5	21	.238	15	22	.682	6	26	32	36.5	22	14	4	14	6	70	77.7
at LSU	02/02/19		W	35	60	.583	13		.542	7	11	.636	4	16	20	35.7	29	20	18	3	8	90	78.3
VANDERBILT	02/05/19	69-66	W	23	51	.451	8	19	.421	15	20	.750	8	21	29	35.4	17	18	11	2	4	69	77.9
at South Carolina	02/09/19	65-77	L	22	57	.386	6	22	.273	15	20	.750	9	20	29	35.1	18	11	14	4	13	65	77.3
at Missouri	02/12/19	78-79	L	28	60	.467	5	20	.250	17	23	.739	13	20	33	35.0	17	16	12	3	5	78	77.3
MISSISSIPPI STATE	02/16/19	67-77	L	22	52	.423	7	20	.350	16	21	.762	9	22	31	34.8	23	16	20	5	7	67	76.9
at Auburn	02/20/19	56-79	L	19	58	.328	4	26	.154	14	24	.583	12	23	35	34.8	13	9	15	3	10	56	76.1
TEXAS A&M	02/23/19	80-87	L	30	63	.476	5	22	.227	15	21	.714	11	14	25	34.5	24	13	12	6	5	80	76.3
at Kentucky	02/26/19	66-70	L	23	61	.377	10	20	.500	10	15	.667	10	17	27	34.2	23	14	7	3	7	66	75.9
Arkansas		2125		742	1675	.443	208	632	.329	433	654	.662	292	666	958	34.2	586	449	380	136	225	2125	75.9
Opponents		2066		681	1596	.427	231	671	.344	473	681	.695	346	734	1080	38.6	625	366	465	93	174	2066	73.8

Assists/game: 16.0 Turnovers/game: 13.6 Assist/turnover ratio: 1.2 Steals/game: 8.0

Blocks/game: 4.9





2018-19 OPPONENT GAME-BY-GAME STATISTICS

					TOTAL	•	• 3	-PTRS	•				•	REBO	UNDS	•							
<u>Opponent</u>	Date	Score	W/L	FG	FGA	Pct	3FG	FGA	Pct	FT	FTA	Pct	Off	Def	Tot	Avg	PF	Α	T0	Blk	Stl	Pts	Avg
vs Texas	11/09/18	71-73	Lot	21	67	.313	10	31	.323	21	30	.700	16	32	48	48.0	25	10	14	5	8	73	73.0
UC DAVIS	11/12/18	81-58	W	18	56	.321	7	29	.241	15	18	.833	11	25	36	42.0	32	11	24	0	3	58	65.5
INDIANA	11/18/18	73-72	W	27	58	.466	8	20	.400	10	15	.667	8	32	40	41.3	20	13	18	1	4	72	67.7
MONTANA STATE	11/21/18	90-68	W	21	59	.356	11	34	.324	15	24	.625	18	22	40	41.0	17	12	24	0	5	68	67.8
UT ARLINGTON	11/23/18	78-60	W	18	55	.327	6	27	.222	18	27	.667	9	27	36	40.0	34	7	19	2	8	60	66.2
FIU	12/01/18	121-89	W	31	83	.373	6	37	.162	21	34	.618	20	23	43	40.5	27	16	14	2	8	89	70.0
at Colorado State	12/05/18	98-74	W	21	54	.389	11	23	.478	21	30	.700	8	24	32	39.3	15	16	9	1	4	74	70.6
WESTERN KENTUCKY	12/08/18	77-78	L	29	58	.500	9	22	.409	11	17	.647	8	29	37	39.0	15	18	14	8	4	78	71.5
vs UTSA	12/15/18	79-67	W	21	61	.344	8	29	.276	17	24	.708	14	22	36	38.7	29	8	12	3	7	67	71.0
GEORGIA TECH	12/19/18	65-69	L	25	55	.455	5	17	.294	14	20	.700	15	28	43	39.1	16	14	20	6	8	69	70.8
TEXAS STATE	12/22/18	73-70	W	25	60	.417	12	26	.462	8	21	.381	17	25	42	39.4	29	11	16	0	7	70	70.7
AUSTIN PEAY	12/28/18	76-65	W	24	59	.407	4	25	.160	13	20	.650	15	27	42	39.6	22	11	18	4	4	65	70.2
at Texas A&M	01/05/19	73-71	W	25	61	.410	5	24	.208	16	25	.640	11	31	42	39.8	22	14	8	6	2	71	70.3
FLORIDA	01/09/19	51-57	L	18	58	.310	6	26	.231	15	19	.789	10	29	39	39.7	25	9	12	2	4	57	69.4
LSU	01/12/19	88-94	Lot	33	64	.516	10	25	.400	18	22	.818	12	24	36	39.5	28	15	19	3	7	94	71.0
at Tennessee	01/15/19	87-106	L	30	57	.526	11	18	.611	35	39	.897	12	22	34	39.1	17	19	17	3	9	106	73.2
at Ole Miss	01/19/19	67-84	L	31	64	.484	7	22	.318	15	17	.882	13	27	40	39.2	18	19	13	3	13	84	73.8
MISSOURI	01/23/19	72-60	W	19	42	.452	10		.400	12	17	.706	4	26	30	38.7	21	9	24	0	2	60	73.1
at Texas Tech	01/26/19	64-67	L	22	43	.512	10	19	.526	13	19	.684	6	19	25	37.9	21	14	21	4	5	67	72.7
GEORGIA	01/29/19	70-60	W	19	65	.292	7	24	.292	15	29	.517	23	33	56	38.8	26	12	16	4	2	60	72.1
at LSU	02/02/19	90-89	W	26	59	.441	5	24	.208	32	38	.842	19	25	44	39.1	18	11	21	3	8	89	72.9
VANDERBILT	02/05/19	69-66	W	22	49	.449	9	21	.429	13	21	.619	11	21	32	38.8	23	12	14	4	5	66	72.6
at South Carolina	02/09/19	65-77	L	26	48	.542	10	15	.667	15	24	.625	8	28	36	38.7	19	15	21	5	4	77	72.8
at Missouri	02/12/19	78-79	L	28	61	.459	9	26	.346	14	18	.778	16	23	39	38.7	22	14	11	4	4	79	73.0
MISSISSIPPI STATE	02/16/19	67-77	L	26	56	.464	6	20	.300	19	27	.704	12	23	35	38.5	21	15	13	2	14	77	73.2
at Auburn	02/20/19	56-79	L	26	54	.481	17	33	.515	10	20	.500	9	33	42	38.7	24	16	20	6	11	79	73.4
TEXAS A&M	02/23/19	80-87	L	28	48	.583	6	16	.375	25	34	.735	12	23	35	38.5	20	13	18	5	10	87	73.9
at Kentucky	02/26/19	66-70	L	21	42	.500	6	13	.462	22	32	.688	9	31	40	38.6	19	12	15	7	4	70	73.8
Opponents		2066		681	1596	.427	231	671	.344		681	.695	346	734	1080	38.6	625	366	465	93		2066	73.8
Arkansas		2125		742	1675	.443	208	632	.329	433	654	.662	292	666	958	34.2	586	449	380	136	225	2125	75.9

Assists/game: 13.1 Turnovers/game: 16.6 Assist/turnover ratio: 0.8

Steals/game: 6.2 Blocks/game: 3.3



2018-19 GAME-BY-GAME POINTS-ASSISTS-REBOUNDS

				00	01	02	05	10	11	12	13	15	22	24	35	
Opponent	Date	Score	WL	SILLS	JOE	BAILEY	HARRIS	GAFFORD	EMBERY-SIMPSON	STEVENS	JONES	HOLMES	OSABUOHIEN	HENDERSON	CHANEY	
vs TEX	11/09/18	71-73	LOT	3-1-0	17-2-0	8-5-1	11-5-4	20-12-0	0-2-0	DNP	11-6-3	DNP	1-3-0	DNP	0-5-0	
UCD	11/12/18	81-58	W	2-1-0	14-5-2	20-4-2	2-2-4	12-4-2	7-0-1	DNP	21-8-2	DNP	0-5-1	0-0-0	3-1-0	
IND	11/18/18	73-72	W	2-1-2	13-2-3	4-1-1	5-2-4	27-12-0	2-2-1	DNP	11-5-7	DNP	5-0-2	DNP	4-3-0	
MSU	11/21/18	90-68	W	5-1-5	10-3-5	10-3-2	11-2-11	16-7-0	6-0-1	0-0-0	18-3-3	0-0-0	6-2-1	0-2-0	8-5-1	
UTA	11/23/18	78-60	W	3-1-2	10-3-3	14-5-1	14-3-6	21-5-0	2-3-0	DNP	4-5-0	0-0-0	0-2-2	0-2-1	8-8-0	
FIU	12/01/18	121-89	W	7-3-6	34-1-3	10-5-1	9-3-10	23-12-0	7-3-3	DNP	19-10-3	0-0-0	3-5-1	3-1-0	2-0-0	
at CSU	12/05/18	98-74	W	8-1-2	14-2-1	10-8-3	8-5-12	12-9-3	14-2-2	DNP	16-4-4	DNP	5-5-0	0-0-0	11-8-0	
WKU	12/08/18	77-78	L	9-2-0	19-3-1	0-5-0	13-4-7	17-9-1	0-0-0	DNP	15-3-1	DNP	0-1-0	DNP	4-4-0	
vs UTSA	12/15/18	79-67	W	9-1-0	21-1-0	2-3-0	11-2-10	13-14-0	2-0-0	DNP	6-4-3	DNP	4-4-0	DNP	11-5-4	
GT	12/19/18	65-69	L	6-2-0	13-3-3	0-2-0	7-3-4	14-8-3	0-0-0	DNP	17-6-5	DNP	2-2-0	DNP	6-4-1	
TXST	12/22/18	73-70	W	0-0-2	10-3-0	0-3-0	10-0-1	19-10-1	2-2-0	DNP	21-4-4	DNP	4-5-4	DNP	7-6-0	
APSU	12/28/18	76-65	W	0-3-5	15-0-1	5-1-0	7-3-7	16-10-0	14-1-0	DNP	2-3-4	DNP	1-2-3	DNP	12-4-1	
at TAMU	01/05/19	73-71	W	14-1-1	11-2-1	5-5-0	15-3-9	11-11-1	0-2-0	DNP	9-5-3	DNP	6-7-1	DNP	2-3-0	
UF	01/09/19	51-57	L	0-0-0	6-3-3	4-5-0	2-1-3	9-12-1	0-3-0	DNP	30-2-3	DNP	0-8-0	DNP	0-1-0	
LSU	01/12/19	88-94	LOT	0-1-5	5-5-2	8-3-3	7-1-6	32-7-0	2-0-2	DNP	22-6-1	DNP	0-0-1	DNP	12-5-1	
at UT	01/15/19	87-106	L	2-0-1	23-4-0	7-2-0	6-3-5	10-7-0	3-0-3	DNP	18-7-6	DNP	5-1-0	2-1-0	11-6-1	
at OM	01/19/19	67-84	L	2-0-0	11-5-1	4-2-2	3-6-7	9-10-1	16-1-0	DNP	5-2-2	DNP	13-3-1	DNP	4-1-0	
MIZ	01/23/19	72-60	W	8-3-1	23-1-2	1-0-0	10-2-6	13-10-1	5-1-2	DNP	6-4-1	DNP	0-2-1	DNP	6-6-4	
at TTU	01/26/19	64-67	L	1-2-0	5-0-1	8-2-1	11-1-2	16-5-0	5-1-1	DNP	11-3-1	DNP	3-2-0	DNP	4-3-0	
UGA	01/29/19	70-60	W	3-1-1	3-0-0	8-2-0	13-3-1	11-5-2	0-3-1	DNP	23-6-4	DNP	3-3-3	0-0-0	6-6-2	
at LSU	02/02/19	90-89	W	0-1-1	18-3-2	5-1-0	11-1-5	23-8-0	16-2-0	DNP	10-1-5	DNP	3-3-6	DNP	4-0-1	
VU	02/05/19	69-66	W	2-0-3	18-4-5	4-3-1	2-5-3	28-9-3	5-1-0	DNP	7-1-2	DNP	0-1-1	DNP	3-2-0	
at SC	02/09/19	65-77	L	0-1-2	11-3-0	6-6-1	17-3-2	8-5-1	4-1-0	DNP	15-3-4	DNP	0-2-1	DNP	4-3-0	
at MIZ	02/12/19	78-79	L	3-0-1	17-4-0	4-2-2	6-4-10	26-8-0	3-2-0	DNP	12-3-2	DNP	7-2-1	DNP	0-1-0	
MS	02/16/19	67-77	L	0-0-2	5-2-3	8-4-1	8-4-7	8-11-1	3-0-0	DNP	30-2-2	DNP	0-2-0	DNP	5-2-0	
at AU	02/20/19	56-79	L	9-4-3	14-2-1	1-2-0	5-4-2	10-8-0	2-2-2	DNP	4-3-1	DNP	7-4-0	0-0-0	4-1-0	
TAMU	02/23/19	80-87	L	7-1-0	20-6-2	4-2-0	2-0-3	23-13-0	3-0-0	DNP	11-0-4	DNP	8-0-2	DNP	2-2-2	
at UK	02/26/19	66-70	L	15-0-0	19-1-3	0-5-0	1-2-3	14-8-0	0-0-0	DNP	9-1-3	DNP	0-5-4	DNP	8-2-1	

ARKANSAS RAZORBACKS

2018-19 STARTING LINEUPS

Date	Opponent	GUARD	GUARD	GUARD	FORWARD	FORWARD	1st SUB	Outcome
Nov. 09	vs. Texas	Joe	Harris	Jones	Bailey	Gafford	Gabe	L, 71-73 ot
Nov. 12	UC Davis	Joe	Harris	Jones	Bailey	Gafford	Gabe/Desi	W, 81-58
Nov. 18	Indiana	Joe	Harris	Jones	Bailey	Gafford	Gabe	W, 73-72
Nov. 21	Montana State	Joe	Harris	Jones	Bailey	Gafford	Gabe	W, 90-68
Nov. 23	UT Arlington	Joe	Harris	Jones	Bailey	Gafford	Desi	W, 78-60
Dec. 01	FIU	Joe	Harris	Jones	Bailey	Gafford	Gabe/Desi	W, 121-89
Dec. 05	at Colorado State	Joe	Harris	Jones	Bailey	Gafford	Gabe	W, 98-74
Dec. 08	Western Kentucky	Joe	Harris	Jones	Bailey	Gafford	Gabe/Desi	L, 77-78
Dec. 15	vs. UTSA	Joe	Harris	Jones	Bailey	Gafford	Gabe/Desi	W, 79-67
Dec. 19	Georgia Tech	Joe	Harris	Jones	Bailey	Gafford	Reggie/Desi	L, 65-69
Dec. 22	Texas State	Joe	Harris	Jones	Chaney	Gafford	Gabe/Desi	W, 73-70
Dec. 28	vs. Austin Peay	Joe	Harris	Jones	Bailey	Gafford	Gabe/Desi	W, 76-65
Jan. 05	at Texas A&M	Joe	Harris	Jones	Bailey	Gafford	Gabe/Desi	W, 73-71
Jan. 09	Florida	Joe	Harris	Jones	Bailey	Gafford	Gabe	L, 51-57
Jan. 12	LSU	Joe	Harris	Jones	Bailey	Gafford	Gabe/Reggie	L, 88-94 ot
Jan. 15	at Tennessee	Joe	Harris	Jones	Bailey	Gafford	Desi/Reggie	L, 87-106
Jan. 19	at Ole Miss	Joe	Harris	Jones	Chaney	Gafford	Desi	L, 67-84
Jan. 23	Missouri	Joe	Harris	Jones	Bailey	Gafford	Gabe/Desi	W, 72-60
Jan. 26	at Texas Tech	Joe	Harris	Jones	Bailey	Gafford	Keyshawn	L, 64-67
Jan. 29	Georgia	Joe	Harris	Jones	Bailey	Gafford	Key/Reggie	W, 70-60
Feb. 2	at LSU	Joe	Harris	Jones	Bailey	Gafford	Gabe	W, 90-89
Feb. 5	Vanderbilt	Joe	Harris	Jones	Bailey	Gafford	Gabe	W, 69-66
Feb. 09	at South Carolina	Joe	Harris	Jones	Bailey	Gafford	Keyshawn	L, 65-77
Feb. 12	at Missouri	Joe	Harris	Jones	Bailey	Gafford	Desi/Reggie	L, 78-79
							Gabe/Keysha	
Feb. 16	Mississippi State	Joe	Harris	Jones	Bailey	Gafford	Keyshawn	L, 67-77
Feb. 20	at Auburn	Joe	Harris	Jones	Bailey	Gafford	Keyshawn	L, 56-79
Feb. 23	Texas A&M	Joe	Harris	Sills	Osabuohien		Reggie	L, 80-87
Feb. 26	at Kentucky	Joe	Harris	Sills	Osabuohien	Gafford	Adrio/Mason	L, 66-70

Harris	Jones	Bailey	Gafford	13-11	
Harris	Jones	Chaney	Gafford	1-1	
Harris	Sills	Osabuohien	Gafford	0-2	
	Harris Harris	Harris Jones	Harris Jones Chaney	Harris Jones Chaney Gafford	Harris Jones Chaney Gafford 1-1



2018-19 SPECIALTY STATS (ARKANSAS/OPPONENT)

	Pts in	Pts Off	2nd	Fast			Lead					
Opponent	Paint	TO	Chance	Break	Bench	Ties	Chng	Ark Largest Lead	Opp Largest Lead	Ark Led	Opp Led	Gm Tied
vs. Texas	20 / 20	14 / 13	6 / 10	2/2	4 / 25	6	10	8 15:02 1st	12 09:59 1st	14:56	26:52	3:12
UC Davis	26 / 18	26 / 8	5 / 11	4/3	12 / 17	0	0	24 00:10 2nd		39:02		0:58
Indiana	38 / 30	14 / 13	3 / 13	6/4	13 / 14	8	9	10 17:10 2nd	5 13:20 1st	26:13	8:31	5:16
Montana St.	46 / 16	29 / 9	7 / 20	20/3	25 / 9	0	0	29 04:56 2nd		39:55		0:05
UT Arlington	32 / 22	25 / 8	14 / 7	6/2	15 / 21	0	1	18 04:20 2nd	1 19:26 1st	38:47	0:49	0:24
FIU	52 / 50	15 / 21	12 / 21	18 / 18	26 / 29	0	0	35 00:18 2nd		39:52		0:08
at Colorado St.	40 / 20	16 / 10	22 / 5	17 / 14	38 / 7	0	0	26 01:22 2nd		38:57		0:34
Western Ky.	42 / 34	6 / 17	4 / 11	8 / 12	9 / 13	4	5	9 16:47 1st	8 12:43 2nd	23:30	15:31	0:59
vs. UTSA	30 / 24	17 / 16	11 / 9	15 / 5	26 / 12	4	6	12 00:12 2nd	5 15:45 1st	23:33	14:11	2:16
Georgia Tech	30 / 26	23 / 13	3 / 15	11 / 11	10 / 14	5	11	5 13:29 2nd	11 14:37 1st	11:45	23:28	4:37
Texas State	28 / 18	19 / 19	2 / 21	8/2	6 / 19	2	1	10 03:38 2nd	13 11:32 1st	26:59	11:59	1:01
Austin Peay	38 / 24	21 / 5	14 / 7	13 / 6	31 / 29	10	16	11 04:15 2nd	4 11:26 1st	18:26	13:46	7:20
at Texas A&M	26 / 38	10 / 6	18 / 16	5/8	22 / 13	11	16	8 14:09 1st	3 03:31 1st	23:19	7:00	9:41
Florida	18 / 18	12 / 7	2/5	2/2	0 / 10	1	1	4 18:06 1st	16 02:35 2nd	4:04	32:48	3:08
LSU	54 / 44	17 / 23	16 / 15	11 / 10	14 / 14	6	2	2 04:41 OT	13 17:17 2nd	0:30	40:11	4:19
at Tennessee	42 / 32	20 / 35	19 / 15	6 / 11	23 / 50	0	0		30 07:51 2nd		39:43	0:17
at Ole Miss	28 / 44	18 / 22	15 / 17	0/9	34 / 21	0	0		19 02:00 2nd		39:20	0:40
Missouri	30 / 16	27 / 13	10 / 9	8/4	19 / 15	0	5	12 01:26 2nd	13 11:12 1st	19:21	20:13	0:26
at Texas Tech	28 / 16	25 / 26	11 / 2	4/2	15 / 15	5	6	3 00:00 1st	12 08:28 2nd	1:37	35:54	2:39
Georgia	34 / 24	16 / 7	5 / 17	8/5	12 / 16	7	7	10 00:15 2nd	9 15:31 1st	18:09	18:12	3:39
at LSU	32 / 42	24 / 21	6 / 21	2/4	23 / 25	6	8	18 13:45 2nd	4 17:02 1st	32:58	05:13	1:49
Vanderbilt	26 / 24	14 / 11	6 / 10	13 / 11	10 / 23	4	12	10 10:17 2nd	10 03:57 1st	20:12	17:24	2:24
at USC	26 / 24	25 / 14	15 / 12	10 / 8	8 / 12	4	4	13 15:37 2nd	12 00:41 2nd	29:24	07:59	2:37
at Missouri	42 / 29	15 / 8	16 / 21	0/0	13 / 24	2	1	2 19:47 1st	14 10:42 1st	00:52	28:10	0:58
Miss State	22 / 36	22 / 27	9 / 14	17 / 20	15 / 8	5	5	8 19:47 2nd	16 10:15 2nd	18:09	19:15	2:36
at Auburn	26 / 18	18 / 24	11 / 11	10 / 10	22 / 19	0	0		32 15:52 2nd		29:50	0:10
Texas A&M	40 / 40	20 / 19	11 / 16	4 / 10	20 / 31	3	7	6 13:30 1st	11 2:28 2nd	12:56	25:17	1:47
at Kentucky	22 / 24	16 / 11	9/8	2/6	17 / 10	2	2	15 1:22 2nd	6 2:41 2nd	24:46	12:37	2:16



2018-19 GAME HIGHS IN...

Opponent	DATE	SCORE	RESULT	POINTS	REBOUNDS	ASSISTS	STEALS	BLOCKED SHOTS
vs Texas	11/09/18	71-73	LOT	20-Daniel Gafford	12-Daniel Gafford	4-Jalen Harris	3-Jalen Harris	2-Daniel Gafford
UC DAVIS	11/12/18	81-58	W	21-Mason Jones	8-Mason Jones	4-Jalen Harris	3-Isaiah Joe	4-Daniel Gafford
INDIANA	11/18/18	73-72	W	27-Daniel Gafford	12-Daniel Gafford	7-Mason Jones	2-Daniel Gafford	3-Reggie Chaney Daniel Gafford
MONTANA STATE	11/21/18		W	18-Mason Jones	7-Daniel Gafford	11-Jalen Harris	5-Isaiah Joe	1-Ethan Henderson Reggie Chaney Adrio Bailey Daniel Gafford
UT ARLINGTON	11/23/18		W	21-Daniel Gafford	8-Reggie Chaney	6-Jalen Harris	3-Adrio Bailey	2-Adrio Bailey
FIU	12/01/18	121-89	W	34-Isaiah Joe	12-Daniel Gafford	10-Jalen Harris	3-K. Embery-Simpson	4-Adrio Bailey Daniel Gafford
at Colorado State	12/05/18	98-74	W	16-Mason Jones	9-Daniel Gafford	12-Jalen Harris	4-Jalen Harris	3-Daniel Gafford Reggie Chaney
WESTERN KENTUCKY	12/08/18	77-78	L	19-Isaiah Joe	9-Daniel Gafford	7-Jalen Harris	2-Jalen Harris	2-Daniel Gafford
vs UTSA	12/15/18	79-67	W	21-Isaiah Joe	14-Daniel Gafford	10-Jalen Harris	4-Reggie Chaney	3-Reggie Chaney
GEORGIA TECH	12/19/18	65-69	L	17-Mason Jones	8-Daniel Gafford	5-Mason Jones	2-Mason Jones	3-Reggie Chaney Daniel Gafford
TEXAS STATE	12/22/18	73-70	W	21-Mason Jones	10-Daniel Gafford	4-Mason Jones Gabe Osabuohien	3-Isaiah Joe Mason Jones	2-Reggie Chaney Daniel Gafford
AUSTIN PEAY	12/28/18		W	16-Daniel Gafford	10-Daniel Gafford	7-Jalen Harris	5-Isaiah Joe	4-Daniel Gafford
at Texas A&M	01/05/19	73-71	W	15-Jalen Harris	11-Daniel Gafford	9-Jalen Harris	1-Gabe Osabuohien K. Embery-Simpson Isaiah Joe	1-Reggie Chaney Daniel Gafford Gabe Osabuohien
FLORIDA	01/09/19	51-57	L	30-Mason Jones	12-Daniel Gafford	3-Mason Jones Isaiah Joe Jalen Harris	2-Adrio Bailey	1-Isaiah Joe Adrio Bailey Reggie Chaney Mason Jones Gabe Osabuohien
LSU	01/12/19	88-94	LOT	32-Daniel Gafford	7-Daniel Gafford	6-Jalen Harris	4-Reggie Chaney	2-Daniel Gafford Reggie Chaney
at Tennessee	01/15/19	87-106	L	23-Isaiah Joe	7-Mason Jones Daniel Gafford	6-Mason Jones	2-Isaiah Joe Daniel Gafford Ethan Henderson	1-Reggie Chaney
at Ole Miss	01/19/19	67-84	L	16-K. Embery-Simpson	10-Daniel Gafford	7-Jalen Harris	2-Mason Jones	2-Daniel Gafford
MISSOURI	01/23/19	72-60	W	23-Isaiah Joe	10-Daniel Gafford	6-Jalen Harris	3-Isaiah Joe Jalen Harris	None
at Texas Tech	01/26/19	64-67	L	16-Daniel Gafford	5-Daniel Gafford	2-Jalen Harris	3-Jalen Harris	1-Daniel Gafford Jalen Harris
GEORGIA	01/29/19	70-60	W	23-Mason Jones	6-Reggie Chaney Mason Jones	4-Mason Jones	2-Gabe Osabuohien	5-Reggie Chaney
at LSU	02/02/19	9 90-89	W	23-Daniel Gafford	8-Daniel Gafford	6-Gabe Osabuohien	2-Adrio Bailey Daniel Gafford	2-Daniel Gafford
VANDERBILT	02/05/19	9 69-66	W	28-Daniel Gafford	9-Daniel Gafford	5-Isaiah Joe	2-Gabe Osabuohien	2-Daniel Gafford
at South Carolina	02/09/19		L	17-Jalen Harris	6-Adrio Bailey	4-Mason Jones	3-Adrio Bailey	1-Adrio Bailey Mason Jones Isaiah Joe Reggie Chaney
at Missouri	02/12/19		L	26-Daniel Gafford	8-Daniel Gafford	10-Jalen Harris	2-Isaiah Joe	2-Daniel Gafford
MISSISSIPPI STATE	02/16/19		L	30-Mason Jones	11-Daniel Gafford	7-Jalen Harris	2-Daniel Gafford Isaiah Joe	4-Daniel Gafford
at Auburn	02/20/19	9 56-79	L	14-Isaiah Joe	8-Daniel Gafford	3-Desi Sills	3-Gabe Osabuohien	1-Gabe Osabuohien Daniel Gafford Ethan Henderson
TEXAS A&M	02/23/19	80-87	L	23-Daniel Gafford	13-Daniel Gafford	4-Mason Jones	2-Gabe Osabuohien	3-Daniel Gafford
at Kentucky	02/26/19	66-70	L	19-Isaiah Joe	8-Daniel Gafford	4-Gabe Osabuohien	2-K. Embery-Simpson	2-Daniel Gafford

LED TEAM IN	POINTS	LED TEAM	IN REBS	LED TEAM IN	ASSISTS	LED TEAM IN STE	<u>ALS</u>	LED TEAM IN	BLKS
(including	ties)	(includin	ig ties)	(including	ties)	(including ties))	(including	ties)
Gafford	10	Gafford	24	Harris	17	Joe	9	Gafford	21
Jones	8	Jones	3	Jones	8	Osabuohien	5	Chaney	12
Joe	7	Chaney	2	Osabuohien	3	Harris	4	Bailey	5
Harris	2	Bailey	1	Joe	2	Bailey	4	Osabuohien	3
Embery-Simp	son 1			Sills	1	Gafford	4	Jones	2
						Jones	3	Joe	2
						Embery-Simpson	3	Henderson	2
						Henderson	1	Harris	1

GAME1 Arkansas vs. Texas

Arkansas	71	٠	0-1

			Total	3-Ptr		Re	boun	ds							
##	Player		FG-FGA	FG-FGA	FT-FTA	Off	Def	Tot	PF	TP	Α	TO	Blk	Stl	Min
02	Adrio Bailey	f	4-5	0-1	0-2	0	5	5	3	8	1	1	1	1	35
10	Daniel Gafford	f	8-15	0-0	4-9	2	10	12	3	20	0	6	2	1	33
01	Isaiah Joe	g	6-10	5-8	0-0	0	2	2	4	17	0	1	0	0	34
05	Jalen Harris	g	3-12	0-5	5-6	3	2	5	2	11	4	2	0	3	39
13	Mason Jones	g	3-10	2-6	3-4	0	6	6	4	11	3	4	1	0	37
00	Desi Sills		1-2	1-1	0-0	0	1	1	2	3	0	0	0	0	16
11	K. Embery-Simpson		0-2	0-0	0-1	1	1	2	0	0	0	0	0	0	9
22	Gabe Osabuohien		0-4	0-1	1-2	2	1	3	1	1	0	1	1	0	11
35	Reggie Chaney		0-1	0-0	0-0	2	3	5	4	0	0	3	0	1	11
	Team					0	5	5							
	Totals		25-61	8-22	13-24	10	36	46	23	71	8	18	5	6	225
	FG % 1st Half: 12-30 3FG % 1st Half: 4-9 FT % 1st Half: 2-5	44.4%	nd half:	3-9 33	.8% OT: .3% OT: .5% OT:			28.69 25.09 50.09	6	Game: Game: Game:	25-6 8-2 13-2	2	41.0% 36.4% 54.2%	, F	Deadball Rebounds 5

Texas 73 • 1-0

			Total	3-Ptr	Rebounds										
##	Player		FG-FGA	FG-FGA	FT-FTA	Off	Def	Tot	PF	TP	Α	TO	Blk	StI	Min
20	Jericho Sims	f	4-7	0-0	6-10	2	3	5	5	14	0	4	2	0	36
21	Dylan Osetkowski	f	2-9	1-4	6-10	6	7	13	4	11	1	6	0	3	39
02	Matt Coleman III	8	0-8	0-3	2-2	0	0	0	5	2	4	1	0	1	29
12	Kerwin Roach II	8	6-18	4-11	2-2	1	10	11	2	18	2	2	0	1	39
13	Jase Febres	8	1-6	1-5	0-0	1	0	1	0	3	0	0	0	1	21
03	Courtney Ramey		4-6	2-3	0-0	0	3	3	4	10	2	0	0	0	16
10	Jaxson Hayes		1-2	0-0	0-0	4	4	8	3	2	0	1	2	0	16
33	Kamaka Hepa		1-2	1-1	0-0	0	1	1	0	3	0	0	0	1	5
55	Elijah Mitrou-Long		2-9	1-4	5-6	0	2	2	2	10	1	0	1	1	24
	Team					2	2	4							
	Totals		21-67	10-31	21-30	16	32	48	25	73	10	14	5	8	225
	FG % 1st Half: 13-34	38.2%	2nd half: 5	-26 19	.2% OT:	3-7		42.99	6	Game:			31.3%		Deadball
	3FG % 1st Half: 7-19	36.8%	2nd half: 3	-10 30	.0% OT:	0-2		0.09	6	Game:	10-3	31	32.3%	, F	Rebounds
	FT % 1st Half: 3-4	75.0%	2nd half: 1	4-20 70	.0% OT:	4-6		66.79	6	Game:	21-3	30	70.0%	,	3

Officials: Jerry Pollard, Kip Kissinger, Keith Kimble Technical fouls: Arkansas-None. Texas-None. Attendance: 1400 2:10 in 1st half - Flagrant 1 foul on #3 (Texas) Ramey

Score by periods	1st	2nd	ОТ	Total
Arkansas	30	33	8	71
Texas	36	27	10	73

GAME3 Arkansas vs. Indiana

Nov. 18, 2018 • Hardwood Showcase • Fayetteville, Ark. - Bud Walton Arena • ESPN

IIIC	ildild /2 • 3-1																
				Total	3-Ptr			Re	boun	ds							
##	Player			FG-FGA	FG-FG/	A FT-F	TA	Off	Def	Tot	PF	TP	Α	TO	Blk	Stl	Min
03	SMITH, JUSTIN		f	1-6	0-2	1-	4	0	0	0	2	3	0	2	0	0	15
13	MORGAN, JUWAN		f	6-8	2-3	1-	2	3	4	7	4	15	2	2	0	0	23
00	LANGFORD,ROMEO		g	6-15	2-5	8-	9	2	8	10	3	22	5	4	1	1	38
01	DURHAM,ALJAMI		g	4-9	3-4	0-	0	1	2	3	3	11	3	5	0	0	36
10	PHINISEE,ROB		g	3-7	1-3	0-	0	0	2	2	4	7	1	0	0	0	21
20	DAVIS, DE'RON			5-6	0-0	0-	0	1	4	5	2	10	1	3	0	1	23
23	ANDERSON, DAMEZI			2-5	0-2	0-	0	0	3	3	2	4	1	1	0	1	26
55	FITZNER,EVAN			0-2	0-1	0-	0	0	5	5	0	0	0	0	0	1	18
	Team							1	4	5				1			
	Totals			27-58	8-20	10-	15	8	32	40	20	72	13	18	1	4	200
	FG % 1st Half: 13-28	46.4%	21	nd half: 14	1-30	16.7%	Gar	ne:	27-58	4	6.6%						Deadbal
	3FG % 1st Half: 3-9	33.3%				15.5%	Gar		8-20		0.0%					F	Rebound
	FT % 1st Half: 6-10	60.0%	21	nd half: 4	1-5 8	30.0%	Gar	ne:	10-15	6	6.7%						3,2

Arkansas 73 • 2-1

			Iotai	3-Ptr		. KE	poun	as .							
##	Player		FG-FGA	FG-FGA	FT-FTA	Off	Def	Tot	PF	TP	Α	TO	Blk	Stl	Min
02	Adrio Bailey	1	2-7	0-1	0-0	0	1	1	3	4	1	0	0	1	25
10	Daniel Gafford	1	12-15	0-0	3-8	5	7	12	2	27	0	3	3	2	31
01	Isaiah Joe	E	5-15	3-11	0-0	0	2	2	0	13	3	1	0	1	33
05	Jalen Harris		1-5	1-3	2-2	0	2	2	3	5	4	2	0	1	25
13	Mason Jones		3-8	1-4	4-6	0	5	5	2	11	7	0	0	1	38
00	Desi Sills		0-2	0-1	2-2	0	1	1	1	2	2	1	0	1	11
11	K. Embery-Simpson		1-5	0-2	0-0	0	2	2	3	2	1	0	1	0	14
22	Gabe Osabuohien		2-3	1-1	0-0	0	0	0	2	5	2	4	0	1	10
35	Reggie Chaney		2-4	0-0	0-1	1	2	3	0	4	0	1	3	0	13
	Team					3	1	4							
	Totals		28-64	6-23	11-19	9	23	32	16	73	20	12	7	8	200
	FG % 1st Half: 14-31	45.2%	2nd half: 1	4-33 42	.4% Ga	me:	28-64	4	3.8%						Deadbal
	3FG % 1st Half: 4-10	40.0%	2nd half: 2	-13 15	.4% Ga	ime:	6-23		6.1%					F	Rebound
	FT % 1st Half: 6-10	60.0%	2nd half: !	5-9 55	.6% Ga	me:	11-19	5	7.9%						1,2

FT % 1st Half: 6-10 60.0% 2nd half: 5-9 55.6% Game: 11-19 57.9%

Officials: Joe Lindsay, Keith Kimble, Gerald Williams Technical fouls: Indiana-None, Arkansas-None,

Attendance: 17456 Tickets Scanned: 12,979

Score by periods	1st	2nd	Total
Indiana	35	37	72
Arkansas	38	35	73

GAME 2 Arkansas vs. UC Davis

Total 3-Ptr

Nov. 12, 2018 • Hardwood Showcase • Fayetteville, Ark. - Bud Walton Arena • SEC+

Rebounds

UC Davis 58 • 0-3

			iotai	3-r ti		I/C	Douill	us .							
##	Player		FG-FGA	FG-FGA	FT-FTA	Off	Def	Tot	PF	TP	Α	TO	Blk	Stl	Min
25	John, AJ	f	1-7	1-6	0-0	0	1	1	5	3	1	0	0	1	21
44	Goode, Garrison	f	3-4	0-0	0-0	2	3	5	3	6	0	2	0	0	32
00	Shorts II, TJ	g	5-12	0-2	4-4	3	5	8	2	14	4	7	0	0	35
05	Schneider, Siler	g	3-9	2-6	0-0	1	1	2	5	8	4	5	0	1	30
22	Mooney, Joe	g	2-6	2-6	4-6	0	1	1	4	10	1	4	0	0	19
01	Squire, Damion		0-0	0-0	0-0	0	0	0	2	0	0	3	0	0	4
02	Gonzalez. Stefan		2-10	2-9	3-4	0	6	6	3	9	1	3	0	0	27
11	Fuller, Caleb		0-2	0-0	0-0	0	1	1	0	0	0	0	0	0	6
13	Neufeld, Matt		2-5	0-0	2-2	2	4	6	3	6	0	0	0	0	17
21	Russell, Colin		0-1	0-0	0-0	0	1	1	1	0	0	0	0	0	5
23	Printup, Rogers		0-0	0-0	2-2	1	0	1	3	2	0	0	0	1	4
	Team					2	2	4	1						
	Totals		18-56	7-29	15-18	11	25	36	32	58	11	24	0	3	200
	3FG % 1st Half: 4-12 3	3.3% 2	nd half: 3	-28 25. -17 17. -14 78.	6% Ga	me:	18-56 7-29 15-18	2	2.1% 4.1% 3.3%						Deadball Rebounds 1,2
	F1 /0 15t Hall. 4-4 10	0.076 21	iu iiaii. 11	-14 /0.	070 Ga	me.	13-10		13.370						,

Arl	kansas 81 • 1-1															
				Total	3-Ptr		Re	boun	ds							
nn	Player			FG-FGA	FG-FGA	FT-FTA	Off	Def	Tot	PF	TP	Α	TO	Blk	Stl	Min
02	Adrio Bailey		f	5-8	1-2	9-11	0	4	4	2	20	2	0	0	2	26
10	Daniel Gafford		f	3-3	0-0	6-9	0	4	4	2	12	2	6	4	0	28
01	Isaiah Joe		g	4-7	2-5	4-6	1	4	5	1	14	2	3	0	3	27
05	Jalen Harris		g	1-6	0-1	0-0	0	2	2	2	2	4	0	0	1	28
13	Mason Jones		g	6-10	4-7	5-7	1	7	8	1	21	2	2	0	1	31
00	Desi Sills			1-2	0-0	0-0	0	1	1	4	2	0	2	0	0	15
11	K. Embery-Simpson			2-6	1-4	2-2	0	0	0	1	7	1	0	0	2	18
22	Gabe Osabuohien			0-3	0-1	0-2	2	3	5	4	0	1	0	1	1	14
24	Ethan Henderson			0-0	0-0	0-0	0	0	0	1	0	0	1	0	0	2
35	Reggie Chaney			1-4	0-0	1-4	1	0	1	3	3	0	1	1	0	11
	Team						0	1	1							
	Totals			23-49	8-20	27-41	5	26	31	21	81	14	15	6	10	200
	FG % 1st Half: 13-28	46.4%					ame:	23-49		6.9%						Deadball
	3FG % 1st Half: 5-13 FT % 1st Half: 6-14	38.5% 42.9%					ame: ame:	8-20 27-41		0.0% 5.9%					F	Rebounds 8,3

Officials: Todd Austin, K.B. Burdett Jr., Hunter Allen Technical fouls: UC Davis-None. Arkansas-TEAM.

Attendance: 13444 Tickets Scanned: 6,373 Fouled Out UC Davis: #25, John (10:17 2H); #5, Schneider (3:39 2H)

Score by periods	1st	2nd	Total
UC Davis	30	28	58
Arkansas	37	44	81

GAME 4 Arkansas vs. Montana State

Nov. 21, 2018 • Hardwood Showcase • Fayetteville, Ark. - Bud Walton Arena • SEC+

Montana State 68 • 1-5

			Total	3-Ptr	Rebounds										
##	Player		FG-FGA	FG-FGA	FT-FTA	Off	Def	Tot	PF	TP	Α	TO	Blk	Stl	Min
02	BLEVINS, Keljin	f	2-6	0-1	4-8	2	2	4	3	8	0	5	0	0	20
11	RICKETTS, Ladan	f	5-10	3-7	2-2	3	1	4	1	15	0	2	0	2	26
31	KIRBY, Devin	f	2-4	0-0	1-5	4	1	5	3	5	1	2	0	1	28
03	HALL, Tyler	g	10-20	7-15	2-3	0	3	3	0	29	2	0	0	1	32
05	FREY, Harald	g	1-10	0-7	0-0	3	1	4	2	2	4	3	0	1	30
00	QUINLAN, Zeke		0-2	0-0	0-0	1	1	2	1	0	0	1	0	0	4
04	NEUMANN, Sam		0-1	0-1	4-4	2	3	5	2	4	2	3	0	0	21
12	GULIFORD, Quentin		1-1	1-1	0-0	0	2	2	0	3	0	1	0	0	4
13	NIKKARINEN, Lassi		0-1	0-1	0-0	0	0	0	0	0	0	3	0	0	10
20	DANIELS, Russell		0-4	0-1	0-0	2	3	5	2	0	3	4	0	0	17
21	HARUNA, Usman		0-0	0-0	0-0	0	1	1	0	0	0	0	0	0	4
32	SCHUECKER, Max		0-0	0-0	2-2	0	1	1	3	2	0	0	0	0	4
	Team					1	3	4							
	Totals		21-59	11-34	15-24	18	22	40	17	68	12	24	0	5	200
	FG % 1st Half: 12-33	36.4% 2	nd half: 9	-26 34	.6% Ga	me:	21-59	3	5.6%						Deadball
	3FG % 1st Half: 8-21						11-34		2.4%					F	Rebounds
	FT % 1st Half: 6-11	54.5% 2	nd half: 9	-13 69	.2% Ga	me:	15-24	6	2.5%						5,3

Arkansas 90 • 3-1

			Total	3-Ptr		Re	bound	ds							
##	Player		FG-FGA	FG-FGA	FT-FTA	Off	Def	Tot	PF	TP	Α	TO	Blk	Stl	Min
02	Adrio Bailey	f	5-5	0-0	0-0	2	1	3	4	10	2	0	1	0	19
10	Daniel Gafford	f	8-8	0-0	0-2	2	5	7	2	16	0	2	1	1	23
01	Isaiah Joe	g	4-13	2-10	0-0	1	2	3	1	10	5	2	0	5	27
05	Jalen Harris	g	4-7	1-3	2-2	0	2	2	2	11	11	1	0	0	25
13	Mason Jones	g	6-8	5-7	1-2	0	3	3	2	18	3	3	0	2	21
00	Desi Sills		2-5	1-4	0-1	0	1	1	3	5	5	1	0	2	16
11	K. Embery-Simpson		2-5	2-5	0-0	0	0	0	1	6	1	0	0	1	17
12	Ty Stevens		0-0	0-0	0-0	0	0	0	0	0	0	0	0	0	1
15	Jonathan Holmes		0-3	0-2	0-0	0	0	0	1	0	0	0	0	0	3
22	Gabe Osabuohien		2-5	0-2	2-2	1	1	2	2	6	1	0	0	2	12
24	Ethan Henderson		0-0	0-0	0-1	1	1	2	1	0	0	2	1	0	8
25	Jordan Philips		0-5	0-2	0-0	0	1	1	2	0	0	1	0	0	10
35	Reggie Chaney		4-6	0-0	0-0	2	3	5	4	8	1	2	1	0	18
	Team					1	4	5							
	Totals		37-70	11-35	5-10	10	24	34	25	90	29	14	4	13	200
FG % 1st Half: 21-34 61.8% 2nd half: 16-36 44.4% Game: 37-70 52.9% Deadball													Deadball		
	3FG % 1st Half: 9-19 4	7.4% 2r	nd half: 2	-16 12.	5% Ga	me:	11-35	3	1.4%					F	Rebounds
	FT % 1ct Half: 3-5 6	n n% 2	nd half: 1	-5 40	0% Ga	me.	5-10		n n%						3

Officials: Patrick Evans, Brian Shey, Robert Felder Technical fouls: Montana State-None. Arkansas-None. Attendance: 13698 Tickets Scanned: 8,682

			Total
Montana State	38	30	68
Arkansas	54	36	90

Last FG - MSU 2nd-00:21, AR 2nd-04:25. Largest lead - MSU None, AR by 29 2nd-04:56. MSU led for 00:00. AR led for 39:55. Game was tied for 00:05.

Score tied - 0 times. Lead changed - 0 times.



GAME 5 Arkansas vs. UT Arlington

Nov. 23, 2018 • Hardwood Showcase • Fayetteville, Ark. - Bud Walton Arena • SEC+

٠.	Allington 00 -	3-3															
					Total	3-Ptr		Re	boun	ds							
##	Player				FG-FGA	FG-FGA	FT-FTA	Off	Def	Tot	PF	TP	Α	TO	Blk	Stl	Min
13	NARCIS,JABA	RI		f	1-3	0-1	1-2	1	5	6	3	3	0	1	0	0	18
00	WARREN, BRI	AN		g	4-16	0-5	7-10	1	2	3	4	15	3	4	0	3	36
02	BRYANT,DJ			g	0-2	0-2	0-0	0	0	0	5	0	0	0	0	1	18
05	DENNIS,EDRI	C		g	5-14	4-9	5-6	0	5	5	4	19	0	3	0	1	20
10	DAVIS,RADSI	HAD		g	1-3	0-0	0-0	1	3	4	4	2	0	2	0	1	24
03	NOUHI,AYOU	JB			3-4	0-1	0-0	2	2	4	2	6	0	2	0	1	15
04	AZORE,DAVII	D			1-3	0-0	3-4	0	5	5	5	5	2	4	1	0	20
21	CASTRO,PED	RO			0-1	0-1	1-3	0	0	0	1	1	2	0	0	1	7
22	JACKSON-YO	UNG,TI	ANDR		2-5	2-5	0-0	0	2	2	1	6	0	0	1	0	26
23	MWAMBA,P.	ATRICK			1-4	0-3	1-2	1	2	3	4	3	0	1	0	0	16
	Team							3	1	4	1			2			
	Totals				18-55	6-27	18-27	9	27	36	34	60	7	19	2	8	200
	FG % 1st Half: 3FG % 1st Half:	8-28 4-17	28.6% 23.5%	2	nd half: 2	-10 20	.0% Ga	me:	18-55 6-27	2	12.7% 12.2%						Deadball tebounds 3.1
	FT % 1st Half:	6-11	54.5%	2	nd half: 12	2-16 75	.0% Ga	ıme:	18-27	6	6.7%						3,1

Arkansas 78 • 4-1

			lotai	3-Ptr		. ĸe	Doun	os .							
##	Player		FG-FGA	FG-FGA	FT-FTA	Off	Def	Tot	PF	TP	Α	TO	Blk	Stl	Min
02	Adrio Bailey	f	4-6	0-0	6-8	2	3	5	2	14	1	1	2	3	24
10	Daniel Gafford	f	6-10	0-0	9-10	2	3	5	4	21	0	1	0	2	23
01	Isaiah Joe	g	3-9	2-5	2-2	1	2	3	3	10	3	1	0	1	26
05	Jalen Harris	g	3-6	0-1	8-11	0	3	3	1	14	6	1	0	0	31
13	Mason Jones	g	0-5	0-3	4-4	1	4	5	4	4	0	2	0	0	25
00	Desi Sills		1-3	0-2	1-3	1	0	1	1	3	2	4	0	1	15
11	K. Embery-Simpson		0-5	0-4	2-2	0	3	3	1	2	0	1	0	0	18
15	Jonathan Holmes		0-1	0-0	0-0	0	0	0	0	0	0	0	0	0	1
22	Gabe Osabuohien		0-1	0-0	0-2	1	1	2	5	0	2	2	1	0	13
24	Ethan Henderson		0-0	0-0	0-0	0	2	2	1	0	1	0	0	0	2
25	Jordan Phillips		0-2	0-1	2-2	0	1	1	0	2	0	0	0	0	4
35	Reggie Chaney		4-7	0-0	0-2	2	6	8	3	8	0	3	1	0	18
	Team					4	4	8							
	Totals		21-55	2-16	34-46	14	32	46	25	78	15	16	4	7	200
	FG % 1st Half: 8-25 3FG % 1st Half: 1-9 FT % 1st Half: 14-21	11.1% 2	nd half: 1	1-7 14	.3% Ga	me:	21-55 2-16 34-46	1	8.2% 2.5% 3.9%						Deadball Rebounds 4,2

Officials: Steven Anderson, Wil Howard, Bart Lenox Technical fouls: UT Arting Attendance: 1740 Tickets Scanned: 8,317 Fouled out: *Artansas #22, Osabuohien (6:31 2H) UT Arlington #4, Azore (2:18 2H); #2, Bryant (1:47 2H)

Score by periods	1st	2nd	Total
UT Arlington	26	34	60
Arkansas	31	47	78

Last FG - UTA 2nd-03:58, AR 2nd-00:11. Largest lead - UTA by 1 1st-19:36, AR by 18 2nd-04:20. UTA led for 00:49. AR led for 38:47. Game was tied for 00:24.

Points	In Paint	Off T/O	2nd Chance	Fast Break	Bench
UTA	22	8	7	2	21
AR	32	25	14	6	15

Score tied - 0 times. Lead changed - 1 time.

GAME 6 Arkansas vs. FIU

	Dec.	i, Zoic	•	rayett	eville,	AI N.	PUU	110	LUII	AI G		JLU				
FIL	J 89 • 7-2															
				Total	3-Ptr		, F	ebour	nds							
##	Player			FG-FGA	FG-FGA	FT-FT/	A Of	f Def	Tot	PF	TP	Α	TO	Blk	Stl	Min
10	ANDREWS, Devon		f	2-7	0-1	0-0	- 1	L 2	. 3	4	4	1	1	0	1	16
22	DIENG, Elhadji		с	1-2	0-0	0-0		2 1	. 3	5	2	0	3	1	0	11
03	JACOB, Trejon		g	9-18	2-6	0-1		2 6	8	0	20	2	1	0	0	36
04	BEARD, JR., Brian		g	5-15	1-7	10-12	2	3 5	8	4	21	6	1	0	5	32
20	NUNEZ, JR., Willy		g	4-14	3-13	2-2	- () 2	. 2	0	13	0	0	0	0	28
01	BANKS, Isaiah			4-10	0-5	3-7		5 1	. 6	3	11	1	1	1	0	23
02	VEIRA, Cordell			0-3	0-2	0-0	- (0	0	1	0	2	1	0	1	10
05	DAYE, JR., Antonio			5-10	0-1	5-10		L 2	. 3	3	15	2	4	0	0	26
15	AMETEPE, James			1-1	0-0	0-0	- (0	0	2	2	0	0	0	0	3
31	DOUGLAS, Michael			0-3	0-2	1-2		1 3	4	5	1	2	2	0	1	15
	Team							5 1	. 6							
	Totals			31-83	6-37	21-34	1 2	23	43	27	89	16	14	2	8	200
	FG % 1st Half: 10-35 3FG % 1st Half: 3-18 FT % 1st Half: 12-17	28.6% 16.7% 70.6%	2	nd half: 3	-19 1	15.8%	Game: Game: Game:	31-8 6-37 21-3	1	37.3% 16.2% 51.8%						Deadbal Rebound 5,1

oc 1 2018 • Favetteville Ark - Rud Walton Arena • SEC+

Arkansas 121 • 5-1

			Total	3-Ptr		Re	boun	ds							
##	Player		FG-FGA	FG-FGA	FT-FTA	Off	Def	Tot	PF	TP	Α	TO	Blk	Stl	Min
02	Adrio Bailey	f	4-6	0-0	2-4	0	5	5	5	10	1	0	4	1	16
10	Daniel Gafford	f	9-12	0-0	5-8	4	8	12	4	23	0	3	4	1	23
01	Isaiah Joe	g	11-14	10-13	2-2	0	1	1	2	34	3	1	0	0	28
05	Jalen Harris	g	2-6	0-1	5-6	0	3	3	2	9	10	1	0	0	26
13	Mason Jones	g	5-8	2-4	7-9	1	9	10	3	19	3	3	0	2	25
00	Desi Sills		3-4	0-1	1-2	1	2	3	3	7	6	3	0	1	19
11	K. Embery-Simpson		3-5	1-3	0-2	0	3	3	1	7	3	2	0	3	18
15	Jonathan Holmes		0-1	0-1	0-0	0	0	0	0	0	0	0	0	0	3
22	Gabe Osabuohien		1-4	0-1	1-4	1	4	5	4	3	1	1	1	1	19
24	Ethan Henderson		1-1	0-0	1-2	0	1	1	0	3	0	0	0	1	4
25	Jordan Phillips		2-6	0-1	0-0	1	1	2	2	4	0	0	0	0	9
35	Reggie Chaney		1-2	0-0	0-0	0	0	0	2	2	0	0	2	1	10
	Team					2	3	5							
	Totals		42-69	13-25	24-39	10	40	50	28	121	27	14	11	11	200
	FG % 1st Half: 21-38	55.3% 2	nd half: 21	1-31 67	.7% Ga	me:	42-69	6	50.9%						Deadball
	2EC % 1ct Half: 7-15	46.7% 2	nd half- 6	-10 60	0% Ga	ma:	12-25		390 C						Rehound

3FG % 1st Half: 7-15 46.7% 2nd half: 6-10 FT % 1st Half: 9-14 64.3% 2nd half: 15-25

Officials: Pat Adams, Wil Howard, K.B. Burdett Jr. Technical fouls: Fil-None. Arkansas-None. Attendance: 13763 Tickets Scanned: 8,920 Fouled out: Fill UR2, Dieng (9:49 2H); #31, Douglas (7:19 2H) Arkansas #02, Bailey (5:25 2h)

Score by periods	1st	2nd	Total
FIU	35	54	89
Arkansas	58	63	121

Last FG - FIU 2nd-00:02, AR 2nd-00:18. Largest lead - FIU None, AR by 35 2nd-00:18. FIU led for 00:00. AR led for 39:52. Game was tied for 00:08.

2nd Fast Chance Break 21 23 12 18

Arkansas at Colorado State

Dec. 5, 2018 • Fort Colins, Colo. - Moby Arena • CBS Sports Network

Arkansas 98 • 6-1

			Total	3-Ptr		Re	boun	ds							
nn	Player		FG-FGA	FG-FGA	FT-FTA	Off	Def	Tot	PF	TP	Α	TO	Blk	Stl	Min
02	Adrio Bailey	f	5-7	0-0	0-2	2	6	8	1	10	3	2	2	1	28
10	Daniel Gafford	f	5-12	0-0	2-4	3	6	9	2	12	3	1	3	1	22
01	Isaiah Joe	g	5-12	4-9	0-0	1	1	2	3	14	1	1	0	0	23
05	Jalen Harris	g	4-8	0-2	0-0	1	4	5	2	8	12	2	0	4	32
13	Mason Jones	g	5-10	4-8	2-2	0	4	4	2	16	4	0	0	1	29
00	Desi Sills		2-3	2-3	2-2	0	1	1	3	8	2	0	0	0	16
11	K. Embery-Simpson		5-6	4-5	0-0	1	1	2	2	14	2	0	0	1	16
22	Gabe Osabuohien		2-5	0-0	1-1	3	2	5	3	5	0	0	1	0	9
24	Ethan Henderson		0-0	0-0	0-0	0	0	0	0	0	0	0	0	0	2
25	Jordan Phillips		0-2	0-1	0-0	0	1	1	1	0	1	0	0	0	4
35	Reggie Chaney		5-8	0-0	1-3	3	5	8	3	11	0	1	3	0	19
	Team					1	0	1							
	Totals		38-73	14-28	8-14	15	31	46	22	98	28	7	9	8	200

Colorado State 74 • 4-5

FG % 1st Half: 17-34 3FG % 1st Half: 6-14 FT % 1st Half: 4-6

50.0% 42.9% 66.7%

2nd half: 21-39 2nd half: 8-14 2nd half: 4-8

			Total	3-Ptr		Re	boun	ds							
nn	Player		FG-FGA	FG-FGA	FT-FTA	Off	Def	Tot	PF	TP	Α	TO	Blk	Stl	Min
31	THISTLEWOOD,Adam	f	3-6	2-4	2-2	0	2	2	4	10	1	1	0	1	26
32	CARVACHO,Nico	с	3-7	0-0	6-10	4	7	11	5	12	3	1	0	0	27
03	MOORE,Kendle	g	5-7	2-2	4-4	0	2	2	2	16	2	0	0	1	33
15	MASINTON-BONNER,A.	g	4-11	3-6	2-2	0	2	2	1	13	0	2	0	2	34
22	PAIGE,J.D.	g	4-10	4-7	4-4	0	5	5	0	16	1	2	0	0	26
01	TYSON,Zo		0-1	0-0	0-1	1	3	4	1	0	1	1	1	0	14
13	JENKINS,Lorenzo		0-2	0-0	0-0	0	0	0	0	0	0	0	0	0	5
30	MARTIN, Kris		2-10	0-4	3-7	0	3	3	2	7	8	2	0	0	35
	Team					3	0	3							
	Totals		21-54	11-23	21-30	8	24	32	15	74	16	9	1	4	200
	FG % 1st Half: 10-29 34.5%	2	nd half: 11	-25 44.	0% Ga	me:	21-54	3	8.9%						Deadball
	3FG % 1st Half: 6-14 42.9%						11-23		17.8%					F	Rebounds
	FT % 1st Half: 7-11 63.6%	2	nd half: 14	-19 73.	7% Ga	me:	21-30	7	0.0%						3

53.8% 57.1% 50.0%

Game: 38-73 Game: 14-28 Game: 8-14

Officials: Randy McCall, Verne Harris, D.G. Nelson Technical fouls: Arkansas-None. Colorado State-None. Attendance: 3238

Score by periods	1st	2nd	Total
Arkansas	44	54	98
Colorado State	33	41	74

Last FG - AR 2nd-00:36, CSU 2nd-00:56. Largest lead - AR by 26 2nd-01:22, CSU None. AR led for 38:57. CSU led for 00:00. Game was tied for 00:34.

	In	Off	2nd	Fast		
Points	Paint	T/O	Chance	Break	Bench	
AR	40	16	22	17	38	
CSU	20	10	5	14	7	

Score tied - 0 times. Lead changed - 0 times.

Arkansas vs. Western Kentuckv

Dec. 8, 2018 • Fayetteville, Ark. - Bud Walton Arena • SEC Network

Western Kentucky 78 • 5-4

			Total	3-Ptr		Re	boun	ds							
##	Player		FG-FGA	FG-FGA	FT-FTA	Off	Def	Tot	PF	TP	Α	TO	Blk	Stl	Min
14	NELSON, Marek	f	3-6	0-1	0-0	1	2	3	3	6	1	2	1	2	27
23	BASSEY, Charles	с	7-11	0-1	7-8	2	7	9	1	21	1	0	5	0	32
02	SAVAGE, Jared	g	7-12	5-7	1-2	0	3	3	3	20	0	0	0	0	34
11	HOLLINGSWORTH, T.	g	6-12	3-8	2-2	0	6	6	0	17	6	3	0	1	38
20	BANTON, Dalano	g	2-9	1-4	0-0	1	2	3	0	5	7	3	2	0	38
00	SMITH, Tolu		3-4	0-0	0-2	1	3	4	3	6	0	1	0	0	7
04	ANDERSON, Josh		1-2	0-1	1-3	0	2	2	2	3	2	2	0	1	13
13	MURRAY, Desean		0-2	0-0	0-0	1	2	3	3	0	1	1	0	0	11
	Team					2	2	4				2			
	Totals		29-58	9-22	11-17	8	29	37	15	78	18	14	8	4	200
	FG % 1st Half: 13-29	44.8% 2	nd half: 16	5-29 55	.2% Ga	me:	29-58	5	0.0%						Deadball
	3FG % 1st Half: 3-12	25.0% 2	nd half: 6	-10 60	.0% Ga	me:	9-22	4	0.9%					F	Rebounds
	ET % 1ct Half: A-7	57.1%	and half: 7	-10 70	0% Ga	ma:	11-17	-	1 7%						2.1

Arkansas 77 • 6-2

			Total	3-Ptr		Re	boun	ds							
nn	Player		FG-FGA	FG-FGA	FT-FTA	Off	Def	Tot	PF	TP	Α	TO	Blk	Stl	Min
02	Adrio Bailey	f	0-4	0-0	0-2	1	4	5	4	0	0	1	1	0	26
10	Daniel Gafford	f	7-12	0-0	3-3	4	5	9	1	17	1	2	2	1	32
01	Isaiah Joe	g	6-13	5-10	2-5	0	3	3	0	19	1	0	0	1	31
05	Jalen Harris	g	6-15	0-2	1-2	1	3	4	1	13	7	0	0	2	37
13	Mason Jones	g	5-11	3-8	2-2	1	2	3	2	15	1	1	0	1	29
00	Desi Sills		4-6	0-2	1-2	0	2	2	1	9	0	0	0	1	16
11	K. Embery-Simpson		0-2	0-2	0-0	0	0	0	2	0	0	1	0	0	8
22	Gabe Osabuohien		0-2	0-1	0-0	0	1	1	2	0	0	1	0	0	7
35	Reggie Chaney		2-4	0-0	0-0	0	4	4	0	4	0	1	1	0	14
	Team					2	1	3							
	Totals		30-69	8-25	9-16	9	25	34	13	77	10	7	4	6	200
	FG % 1st Half: 16-36 3FG % 1st Half: 4-15 FT % 1st Half: 5-11	26.7% 2	nd half: 4	-10 40	.0% Ga	me: me: me:	30-69 8-25 9-16	3	13.5% 12.0% 16.3%						Deadball Rebounds 7

Officials: Brian Shey, Wil Howard Technical fouls: Western Kentucky-None. Arkansas-None. Attendance: 14488

Tickets Scanned: 9,349 WKU #4 Anderson ejected (Flagrant 2) @ 2:04 H1

 1st
 2nd
 Total

 33
 45
 78

 41
 36
 77
 Western Kentucky

Last FG - WKU 2nd-00:19. AR 2nd-00:45. Largest lead - WKU by 8 2nd-12:43, AR by 9 1st-16:47. WKU led for 15:31. AR led for 23:30. Game was tied for 00:59. Off T/O 6 17 2nd Fast Chance Break 4 8 11 12

Score tied - 4 times Lead changed - 5 times.

ONE

GAME 9 Arkansas vs. UTSA

			Total	3-Ptr		Po	boun	de							
	Discourse		1			1			PF			то.	DII.	cul	
ип	Player		FG-FGA	FG-FGA	FT-FTA	Off	Def	Tot	PF	TP	Α	TO	Blk	Stl	Min
03	FROHNEN, Byron	f	2-5	0-0	0-0	6	6	12	2	4	1	1	1	2	30
25	ALLEN, Nick	f	2-5	1-2	0-0	1	3	4	5	5	0	1	0	0	22
02	JACKSON, Jhivvan	g	6-19	3-11	5-10	1	1	2	5	20	2	2	0	2	32
05	DE NICOLAO, Giovanni	g	3-9	0-2	2-2	0	3	3	5	8	2	3	0	2	34
22	WALLACE, Keaton	g	6-18	4-12	2-2	0	0	0	4	18	2	3	1	1	35
04	BYNUM, Tamir		0-0	0-0	0-0	0	0	0	0	0	0	0	0	0	0+
11	IYAYE, Adokiye		1-3	0-2	1-2	0	1	1	3	3	1	0	0	0	19
15	RODRIGUEZ, Adrian		1-2	0-0	2-2	2	0	2	4	4	0	1	0	0	8
23	BIOR, Atem		0-0	0-0	5-6	0	3	3	1	5	0	1	1	0	20
	Team					4	5	9							
	Totals		21-61	8-29	17-24	14	22	36	29	67	8	12	3	7	200
	FG % 1st Half: 10-27 37.0%	2	nd half: 1:	1-34 32	.4% Ga	me:	21-61	3	4.4%						Deadbal
	3FG % 1st Half: 3-11 27.3%					me:	8-29		7.6%					-	Rebound
	FT % 1st Half: 5-9 55.6%	2	nd half: 12	2-15 80	.0% Ga	me:	17-24	7	0.8%						3,1

Arkansas 79 • 7-2

		Total	3-Ptr		Re	boun	ds _							
uu	Player	FG-FGA	FG-FGA	FT-FTA	Off	Def	Tot	PF	TP	Α	TO	Blk	Stl	Min
02	Adrio Bailey f	1-5	0-0	0-0	0	3	3	4	2	0	2	2	0	13
10	Daniel Gafford f	4-6	0-0	5-8	2	12	14	0	13	0	4	2	1	29
01	Isaiah Joe g	5-9	5-6	6-6	1	0	1	2	21	0	3	0	1	30
05	Jalen Harris g	2-9	0-3	7-8	0	2	2	2	11	10	0	0	0	34
13	Mason Jones g	2-7	0-2	2-2	0	4	4	5	6	3	3	0	0	27
00	Desi Sills	2-4	1-2	4-4	0	1	1	1	9	0	1	0	1	18
11	K. Embery-Simpson	0-2	0-2	2-4	0	0	0	2	2	0	1	1	0	11
22	Gabe Osabuohien	2-6	0-1	0-0	4	0	4	2	4	0	1	0	0	10
35	Reggie Chaney	5-7	0-0	1-2	1	4	5	2	11	4	0	3	4	28
	Team				3	2	5							
	Totals	23-55	6-16	27-34	11	28	39	20	79	17	15	8	7	200

FG % 1st Half: 11-31 35.5% 2nd half: 12-24 3FG % 1st Half: 5-9 55.6% 2nd half: 1-7 FT % 1st Half: 8-10 80.0% 2nd half: 19-24

Officials: Brian Shey, Peter Juzenas, R.B. Clyburn Technical fouls: UTSA-None. Arkansas-None. Attendance: 13728 Titches: Scanned: 12,462 Tickets Scanned: 12,462 Fouled out: UTSA #25,Allen (2:42 2H);#2,Jackson(0:43.9 2H) #5, Giovanni (0:29.1.2H) Arkansas #13, Jones (0:43.9 2H)

Score by periods	1st	2nd	Total
UTSA	28	39	67
Arkansas	35	44	79

Last FG - UTSA 2nd-00:04, AR 2nd-00:12. Largest lead - UTSA by 5 1st-15:45, AR by 12 2nd-00:12. UTSA led for 14:11. AR led for 23:33. Game was tied for 02:16.

	In	Off	2nd	Fast	
Points	Paint	T/O	Chance	Break	Bench
UTSA	24	16	9	5	12
AR	30	17	11	15	26

Score tied - 4 times. Lead changed - 6 times.

GAME 10 Arkansas vs. Georgia Tech

Dec. 19, 2018 • Fayetteville, Ark. - Bud Walton Arena • SEC Network

Ge	orgia Tech 69 • 6-4														
			Total	3-Ptr		Re	bound	ds							
##	Player		FG-FGA	FG-FGA	FT-FTA	Off	Def	Tot	PF	TP	Α	TO	Blk	Stl	Min
05	WRIGHT, MOSES	f	1-6	0-1	2-4	1	3	4	0	4	1	0	1	0	17
12	MOORE, KHALID	f	3-7	0-1	4-6	0	3	3	2	10	3	1	0	0	34
01	BANKS III, JAMES	с	5-7	0-0	4-4	8	6	14	3	14	3	4	5	1	34
00	DEVOE, MICHAEL	g	3-10	1-4	4-5	1	2	3	1	11	2	2	0	2	33
10	ALVARADO, JOSE	g	9-15	2-5	0-1	0	9	9	1	20	1	4	0	2	40
04	ALSTON, BRANDON		1-2	0-1	0-0	0	0	0	3	2	1	4	0	0	17
13	HAYWOOD II, CURTIS		2-6	2-5	0-0	1	1	2	5	6	3	3	0	2	19
34	GUEYE, ABDOULAYE		1-2	0-0	0-0	1	1	2	1	2	0	0	0	1	6
	Team					3	3	6				2			
	Totals		25-55	5-17	14-20	15	28	43	16	69	14	20	6	8	200
	FG % 1st Half: 13-31 41.9 3FG % 1st Half: 1-8 12.5	% 2	nd half:	1-9 44	.4% Ga	me:	25-55 5-17	2	5.5% 9.4%						Deadball Rebounds
	FT % 1st Half: 4-7 57.1	% 2	nd half: 10	0-13 76	.9% Ga	me:	14-20	/	0.0%						1

Arkansas 65 • 7-3

			Total	3-Ptr		Re	boun	ds							
nn	Player		FG-FGA	FG-FGA	FT-FTA	Off	Def	Tot	PF	TP	Α	TO	Blk	Stl	Min
02	Adrio Bailey	f	0-4	0-0	0-0	2	0	2	1	0	0	1	0	1	11
10	Daniel Gafford	f	6-9	0-0	2-4	3	5	8	5	14	3	3	3	1	32
01	Isaiah Joe	g	5-17	3-12	0-0	1	2	3	0	13	3	2	0	0	31
05	Jalen Harris	g	3-7	0-3	1-1	0	3	3	4	7	4	2	0	1	31
13	Mason Jones	g	5-15	5-13	2-2	3	3	6	1	17	5	2	0	2	35
00	Desi Sills		2-3	2-2	0-0	1	1	2	1	6	0	3	0	0	11
11	K. Embery-Simpson		0-2	0-2	0-0	0	0	0	1	0	0	2	0	1	12
22	Gabe Osabuohien		0-0	0-0	2-2	1	1	2	2	2	0	0	0	0	10
35	Reggie Chaney		3-6	0-0	0-0	1	3	4	2	6	1	1	3	1	27
	Team					1	0	1							
	Totals		24-63	10-32	7-9	13	18	31	17	65	16	16	6	7	200
	FG % 1st Half: 11-25			3-38 34 -15 26			24-63 10-32		38.1% 31.3%						Deadball Rebounds

FT % 1st Half: 4-6 66.7% 2nd half: 4-15 26.7% Game: 10-32 Officials: Tony Greene, Bart Lenox, Steven Anderson

Technical fouls: Georgia Tech-None. Arkansas-None

Δustin Peav 65 • 8-5

Technical fouls: Georgia Tech-None. Arkansas-None. Attendance: 14368 Tickets scanned: 8,132 Fouled Out Georgia Tech: #13, Haywood (0:39.9 2H)

Fouled Out Arkansas: #10, Gafford (0:36.9 2H)

Score by periods	1st	2nd	lotai
Georgia Tech	31	38	69
Arkansas	32	33	65

Last FG - GT 2nd-01:30, AR 2nd-00:05. Largest lead - GT by 11 1st-14:37, AR by 5 2nd-13:29. GT led for 23:38. AR led for 11:45. Game was tied for 04:37.

2nd Fast Chance Break 15 11 3 11 Off T/O 13 23

Score tied - 5 times. Lead changed - 11 times.

GAME 11 Arkansas vs. Texas State

Dec. 22, 2018 • Fayetteville, Ark. - Bud Walton Arena • SEC Network

ıex	as State 70 • 10-2														
			Total	3-Ptr		Re	boun	ds .							
##	Player		FG-FGA	FG-FGA	FT-FTA	Off	Def	Tot	PF	TP	Α	TO	Blk	Stl	Min
23	Peacock, Alex	f	1-9	1-4	0-0	1	7	8	1	3	2	1	0	3	23
45	Terry, Eric	f	0-1	0-0	0-0	1	1	2	4	0	1	2	0	0	9
02	Nottingham, Tre	g	6-15	6-13	0-1	1	2	3	4	18	1	5	0	2	36
22	Pearson, Nijal	g	6-17	4-8	0-0	1	5	6	4	16	1	1	0	0	36
35	Shead, Jaylen	g	4-5	1-1	5-8	2	4	6	3	14	4	2	0	0	26
00	Gurley, Isaiah		0-0	0-0	0-0	0	0	0	1	0	0	1	0	0	4
03	Davis, Chandler		0-2	0-0	0-0	1	1	2	1	0	0	0	0	0	6
04	Adams, Shelby		0-0	0-0	0-2	0	0	0	1	0	0	0	0	0	7
12	Harrell, Mason		2-3	0-0	1-2	2	0	2	2	5	2	2	0	1	14
14	Scott, Quentin		4-4	0-0	0-6	1	0	1	5	8	0	1	0	0	13
25	Sule, Alonzo		2-4	0-0	2-2	5	3	8	3	6	0	1	0	1	26
	Team					2	2	4							
	Totals		25-60	12-26	8-21	17	25	42	29	70	11	16	0	7	200

FG % 1st Half: 9-28 3FG % 1st Half: 5-11 32.1% 2nd half: 16-32 50.0% 46.7% Deadball 45.5% 2nd half: 7-15 Game: 12-26 46.2% Rebounds FT % 1st Half: 4-9 44.4% 2nd half: 4-12 33.3% Game: 8-21 38.1%

Arkansas 73 • 8-3

			Lotal	3-Ptr		Re	boun	as							
##	Player		FG-FGA	FG-FGA	FT-FTA	Off	Def	Tot	PF	TP	Α	TO	Blk	Stl	Min
10	Daniel Gafford	f	5-9	0-0	9-14	2	8	10	1	19	1	1	2	0	35
35	Reggie Chaney	f	3-4	0-0	1-1	1	5	6	4	7	0	5	2	0	12
01	Isaiah Joe	g	1-6	1-5	7-8	1	2	3	2	10	0	0	0	3	30
05	Jalen Harris	g	5-9	0-1	0-0	0	0	0	3	10	1	2	1	1	26
13	Mason Jones	g	5-7	1-3	10-13	0	4	4	2	21	4	1	0	3	33
00	Desi Sills		0-0	0-0	0-0	0	0	0	2	0	2	1	0	0	16
02	Adrio Bailey		0-3	0-1	0-0	1	2	3	3	0	0	2	0	0	11
11	K. Embery-Simpson		1-5	0-0	0-0	1	1	2	1	2	0	1	0	1	14
22	Gabe Osabuohien		1-3	1-1	1-4	3	2	5	2	4	4	2	0	0	22
25	Jordan Phillips		0-1	0-0	0-0	0	0	0	0	0	0	0	0	0	1
	Team					0	1	1							
	Totals		21-47	3-11	28-40	9	25	34	20	73	12	15	5	8	200

FG % 1st Half: 12-23 52.2% 2nd half: 9-24 Deadball Rebounds 4,1 3FG % 1st Half: 2-5 40.0% 2nd half: 1-6 FT % 1st Half: 8-14 57.1% 2nd half: 20-26 3-11 28-40

Officials: Pat Adams, Owen Shortt, Josue Nieves Technical fouls: Texas State-None. Arkansas-None. Attendance: 13463 Tickets Scanned: 7,182

Fouled out: North Texas State: #14, Scott (0:12.1 2H)

Score by periods	1st	2nd	Total
Texas State	27	43	70
Arkansas	34	39	73

Last FG - TXST 2nd-00:01, AR 2nd-03:38. Largest lead - TXST by 13 1st-11:32, AR by 10 2nd-03:38. TXST led for 11:59. AR led for 26:59. Game was tied for 01:01.

Score tied - 2 times. Lead changed - 1 time.

GAME 12 Arkansas vs. Austin Peay

Dec. 28, 2018 • Fayetteville, Ark. - Bud Walton Arena • SEC+

Au	Sun reay 05 • 6-5														
			Total	3-Ptr		Re	bound	ds							
ип	Player		FG-FGA	FG-FGA	FT-FTA	Off	Def	Tot	PF	TP	Α	TO	Blk	Stl	Min
03	PORTER-BUNTON, Chris	f	1-5	1-3	1-2	2	6	8	3	4	2	7	0	0	31
21	TAYLOR, Terry	f	3-9	0-4	2-2	4	6	10	5	8	0	0	0	1	25
10	GIVENS, Jarrett	g	4-9	1-6	0-1	1	3	4	1	9	0	0	0	0	25
23	HARRIS, Steve	g	5-9	0-0	5-6	2	2	4	0	15	1	4	1	0	30
25	GLOTTA, Zach	g	0-7	0-7	0-0	0	3	3	3	0	2	1	0	0	25
01	BUTLER, Antwuan		2-4	0-1	3-3	1	0	1	4	7	5	2	0	0	15
04	GUMM, Dayton		4-10	2-4	0-0	1	3	4	3	10	1	0	0	1	25
15	McGHEE, Jabari		4-5	0-0	2-6	4	2	6	3	10	0	3	2	2	20
33	CUCAK, Ivan		1-1	0-0	0-0	0	0	0	0	2	0	0	1	0	4
	Team					0	2	2				1			
	Totals		24-59	4-25	13-20	15	27	42	22	65	11	18	4	4	200
	FG % 1st Half: 12-26 46.2%	21	nd half: 12	2-33 36	4% Ga	me:	24-59	4	0.7%						Deadball
	3FG % 1st Half: 3-9 33.3%					me:	4-25		6.0%					F	lebounds
	FT % 1st Half: 6-10 60.0%	21	nd half: 7	-10 70	0% Ga	me:	13-20	6	5.0%						4,1

Arkansas 76 • 9-3

			Total	3-Ptr		Re	bound	ds .							
nn	Player		FG-FGA	FG-FGA	FT-FTA	Off	Def	Tot	PF	TP	Α	TO	Blk	Stl	Min
02	Adrio Bailey	f	2-3	0-0	1-2	0	1	1	3	5	0	1	0	0	8
10	Daniel Gafford	f	7-10	0-0	2-4	4	6	10	3	16	0	2	4	3	35
01	Isaiah Joe	g	4-9	4-7	3-5	0	0	0	4	15	1	1	0	5	21
05	Jalen Harris	g	1-5	1-2	4-6	1	2	3	2	7	7	1	0	2	26
13	Mason Jones	g	1-10	0-3	0-0	2	1	3	2	2	4	1	0	0	30
00	Desi Sills		0-3	0-1	0-1	1	2	3	3	0	5	2	0	2	24
11	K. Embery-Simpson		5-8	2-4	2-2	0	1	1	0	14	0	0	0	0	13
22	Gabe Osabuohien		0-2	0-0	1-2	2	0	2	1	1	3	0	0	1	10
25	Jordan Phillips		1-3	0-0	2-2	0	0	0	1	4	0	1	0	1	8
35	Reggie Chaney		6-9	0-0	0-0	1	3	4	2	12	1	2	1	0	25
	Team					3	4	7							
	Totals		27-62	7-17	15-24	14	20	34	21	76	21	11	5	14	200
	FG % 1st Half: 13-33					me:	27-62		3.5%						Deadball
	3FG % 1st Half: 4-8					me:	7-17		1.2%					F	Rebounds
	FT % 1st Half: 4-8	50.0% 2	nd half: 1:	l-16 68	.8% Ga	me:	15-24	6	2.5%						2,3

Officials: Todd Austin, Rusty Phillips, Robert Felder Technical fouls: Austin Peay-None. Arkansas-None. Attendance: 14267

Tickets Scanned: 8,556

Fouled Out Austin Peay: #21, Taylor (0:53.2 2H)

Score by periods	1st	2nd	Total
Austin Peay	33	32	65
Arkansas	34	42	76

Last FG - APSU 2nd-01:02, AR 2nd-01:48. Largest lead - APSU by 4 1st-11:26, AR by 11 2nd-04:15. APSU led for 13:46. AR led for 18:26. Game was tied for 07:20.

Off 2nd Fast T/O Chance Break 5 14 6 21 7 13 Score tied - 10 times. Lead changed - 16 times.



GAME 13 Arkansas at Texas A&M

Jan. 5, 2019 • College Station, Texas - Reed Arena • SEC Network

			Total	3-Ptr		Re	boun	ds							
t II	Player		FG-FGA	FG-FGA	FT-FTA	Off	Def	Tot	PF	TP	Α	TO	Blk	Stl	Min
01	Isaiah Joe	*	3-8	3-7	2-4	0	2	2	2	11	1	1	0	1	27
02	Adrio Bailey		2-7	0-0	1-3	2	3	5	1	5	0	0	0	0	25
05	Jalen Harris		4-9	1-3	6-11	0	3	3	2	15	9	0	0	0	36
10	Daniel Gafford		5-11	0-0	1-2	6	5	11	4	11	1	1	1	0	25
13	Mason Jones		3-11	3-11	0-0	0	5	5	3	9	3	1	0	0	24
00	Desi Sills		5-9	3-6	1-2	1	0	1	3	14	1	3	0	0	18
11	K. Embery-Simpson		0-4	0-3	0-0	0	2	2	0	0	0	1	0	1	14
22	Gabe Osabuohien		3-6	0-2	0-0	3	4	7	4	6	1	1	1	1	18
25	Jordan Phillips		0-1	0-1	0-0	0	0	0	0	0	0	0	0	0	2
35	Reggie Chaney		1-4	0-0	0-0	0	3	3	3	2	0	0	1	0	11
	Team					5	3	8							
	Totals		26-70	10-33	11-22	17	30	47	22	73	16	8	3	3	200
							26-70 10-33		7.1% 0.3%						Deadba Reboun

55.6%

Game: 11-22

50.0%

FT % 1st Half: 1-4 Texas A&M 71 • 6-6, 0-1 SEC

25.0%

2nd half: 10-18

			Total	3-Ptr		Re	boun	ds .							
##	Player		FG-FGA	FG-FGA	FT-FTA	Off	Def	Tot	PF	TP	Α	TO	Blk	Stl	Min
01	Flagg,Savion		8-11	1-2	3-7	4	11	15	5	20	2	1	1	0	36
02	Starks,TJ		8-18	2-7	5-8	0	2	2	4	23	5	3	0	1	33
11	Mitchell, Wendell		2-11	0-7	3-4	1	1	2	4	7	2	1	0	0	33
13	Mahan,Brandon		2-5	2-5	0-0	0	3	3	3	6	1	0	0	0	24
21	Mekowulu,Christian		1-3	0-0	0-0	2	5	7	4	2	0	0	2	0	20
00	Chandler, Jay Jay		2-7	0-2	2-2	1	0	1	0	6	2	0	0	1	19
12	Collins,Chris		0-0	0-0	0-0	0	0	0	0	0	0	0	0	0	4
24	Walker, John		1-3	0-1	1-2	2	2	4	1	3	2	2	0	0	13
32	Nebo,Josh		1-3	0-0	2-2	1	5	6	1	4	0	1	3	0	18
	Team					0	2	2							
	Totals		25-61	5-24	16-25	11	31	42	22	71	14	8	6	2	200
	FG % 1st Half: 12-28 3FG % 1st Half: 1-9 FT % 1st Half: 6-9	11.1%	2nd half: 4	-15 26	.7% Ga	me:	25-61 5-24 16-25	2	1.0% !0.8% i4.0%						Deadball Rebounds 4

Officials: Bart Lenox, Vladimir Voyard-Tadal, Josue Nieves Technical fouls: Arkansas-None, Texas A&M-None Attendance: 10049

Score by periods	1st	2nd	Total
Arkansas	32	41	73
Texas A&M	31	40	71

Last FG - AR 2nd-01:34, TAMU 2nd-00:02. Largest lead - AR by 8 1st-14:09, TAMU by 3 1st-03:31. AR led for 23:19. TAMU led for 07:00. Game was tied for 09:41.

2nd Chance 18 16 Fast Break 5 8 Points AR TAMU

GAME 14 Arkansas vs. Florida

2019 • Fayetteville, Ark. - Bud Walton Arena • SEC Network

Flo	rida 57 • 9-5, 1-1 SEC														
			Total	3-Ptr		Re	eboun	ds .							
nn	Player		FG-FGA	FG-FGA	FT-FTA	Off	Def	Tot	PF	TP	Α	TO	Blk	Stl	Min
13	HAYES, KEVARRIUS	с	1-3	0-0	2-2	1	1	2	4	4	0	0	0	2	17
02	NEMBHARD, ANDREW	g	2-6	1-2	1-2	0	5	5	2	6	4	1	0	0	31
03	HUDSON, JALEN	g	4-15	1-5	0-2	1	5	6	3	9	0	1	0	0	23
05	ALLEN, KEVAUGHN	g	3-11	1-9	11-12	0	5	5	3	18	1	2	0	0	33
10	LOCKE, NOAH	g	4-8	2-5	0-0	2	3	5	4	10	1	1	0	1	25
00	OKAURU, MIKE		1-4	1-3	0-0	0	2	2	0	3	0	0	0	0	13
11	JOHNSON, KEYONTAE		0-2	0-0	0-0	0	3	3	2	0	1	0	0	0	12
21	BASSETT, DONTAY		3-5	0-0	1-1	3	2	5	3	7	1	1	1	0	23
24	BALLARD, DEAUNDRAE		0-2	0-1	0-0	0	0	0	1	0	0	1	0	0	10
25	STONE, KEITH		0-2	0-1	0-0	1	1	2	3	0	1	3	1	1	13
	Team					2	2	4				2			
	Totals		18-58	6-26	15-19	10	29	39	25	57	9	12	2	4	200
	FG % 1st Half: 10-32 31.3%	2	nd half: 8	-26 3	0.8%	iame:	18-58	3	1.0%						Deadball
	3FG % 1st Half: 3-16 18.8%					iame:	6-26		3.1%					F	Rebounds
	FT % 1st Half: 10-12 83.3%	2	nd half:	5-7 7	1.4%	iame:	15-19	7	8.9%						1,1

Δrkansas 51 • 10-4 1-1 SEC

			Total	3-Ptr		Re	bound	ds							
##	Player		FG-FGA	FG-FGA	FT-FTA	Off	Def	Tot	PF	TP	Α	TO	Blk	Stl	Min
02	Adrio Bailey	f	2-8	0-0	0-0	1	4	5	3	4	0	0	1	2	21
10	Daniel Gafford	f	3-4	0-0	3-6	2	10	12	4	9	1	0	0	1	27
01	Isaiah Joe	g	2-10	2-9	0-1	0	3	3	2	6	3	3	1	1	35
05	Jalen Harris	g	1-5	0-3	0-2	0	1	1	2	2	3	3	0	0	35
13	Mason Jones	g	7-13	4-9	12-13	0	2	2	0	30	3	4	1	0	34
00	Desi Sills		0-3	0-2	0-0	0	0	0	3	0	0	2	0	0	18
11	K. Embery-Simpson		0-4	0-2	0-0	1	2	3	0	0	0	0	0	1	11
22	Gabe Osabuohien		0-1	0-1	0-4	3	5	8	5	0	0	2	1	0	14
35	Reggie Chaney		0-2	0-0	0-0	0	1	1	1	0	0	1	1	0	5
	Team					3	4	7				1			
	Totals		15-50	6-26	15-26	10	32	42	20	51	10	16	5	5	200
	FG % 1st Half: 7-25	28.0% 2	nd half: 8	-25 32	.0% Ga	me:	15-50	3	0.0%						Deadball
l	3FG % 1st Half: 2-14	14.3% 2	nd half: 4	-12 33	.3% Ga	me:	6-26	2	3.1%					-	Rebounds
ı	FT % 1st Half: 6-10	60.0% 2	nd half: 9	-16 56	.3% Ga	me:	15-26	5	7.7%						6,1

3FG % 1st Half: 2-14 14.3% 2nd half: 4-12 33.3% Game: 6-26 23.1% FT % 1st Half: 6-10 60.0% 2nd half: 9-16 56.3% Game: 15-26 57.7% Officials: Ine Lindsey Mike Nance Patrick Evans

Omicials: Joe Lindsey, Mike Nance, Patrick Evans Technical fouls: Florida-None. Arkansas-None. Attendance: 17160 Tickets Scanned: 9,950 Fouled Out: Arkansas, #22, Osabuohien (6:57 2H)

Score by periods	1st	2nd	Total	
Florida	33	24	57	Points
Arkansas	22	29	51	UF AR

Last FG - UF 2nd-02:35, AR 2nd-02:13. Largest lead - UF by 16 2nd-09:13, AR by 4 1st-18:06. UF led for 32:48. AR led for 04:04. Game was tied for 03:08.

Score tied - 1 time. Lead changed - 1 time.

GAME 15 Arkansas vs. LSU

Jan. 12, 2019 • Fayetteville, Ark. - Bud Walton Arena • SEC Network

LSU	J 94 ● 12-3, 2-0 SEC														
			Total	3-Ptr		Re	boun	ds .							
nn	Player		FG-FGA	FG-FGA	FT-FTA	Off	Def	Tot	PF	TP	Α	TO	Blk	Stl	Min
00	REID, Naz	1	10-12	4-4	3-4	2	5	7	4	27	2	2	0	0	26
11	BIGBY-WILLIAMS, K.	1	0-2	0-0	0-1	0	0	0	5	0	0	0	1	0	18
03	WATERS, Tremont		6-15	1-6	4-4	0	2	2	3	17	11	7	0	3	42
04	MAYS, Skylar	E	5-13	2-6	3-4	0	4	4	1	15	1	2	0	2	41
14	TAYLOR, Marlon		7-8	1-2	6-6	4	3	7	3	21	1	1	0	1	37
01	SMART, Ja'vonte		2-7	2-4	2-2	0	2	2	5	8	0	4	0	0	23
22	DAYS, Darius		0-4	0-3	0-0	1	1	2	3	0	0	1	1	1	12
24	WILLIAMS, Emmitt		3-3	0-0	0-1	4	6	10	4	6	0	2	1	0	26
	Team					1	1	2							
	Totals		33-64	10-25	18-22	12	24	36	28	94	15	19	3	7	225
	FG % 1st Half: 18-30	60.0%	2nd half: 1	1-29 37	.9% OT:	4-5		80.09	6	Game:	33-	54	51.6%	5	Deadball
	3FG % 1st Half: 6-12				.2% OT:	2-2		100.09		Game:	10-		40.0%		Rebounds
	FT % 1st Half: 8-9	88.9%	2nd half:	7-10 70	.0% OT:	3-3		100.09	6	Game:	18-	22	81.8%	5	1,1

FT % 1st Half: 8-9 Arkansas 88 • 10-5. 1-2 SEC

			TOLAI	3-PU		re	Douii	us							
nn	Player		FG-FGA	FG-FGA	FT-FTA	Off	Def	Tot	PF	TP	Α	TO	Blk	Stl	Min
02	Adrio Bailey	1	3-7	0-0	2-2	1	2	3	0	8	3	0	1	0	15
10	Daniel Gafford	1	14-19	0-0	4-9	4	3	7	4	32	0	4	2	0	37
01	Isaiah Joe		2-5	0-1	1-2	2	3	5	4	5	2	2	0	1	34
05	Jalen Harris		2-7	1-4	2-4	0	1	1	1	7	6	5	0	0	32
13	Mason Jones		6-10	2-5	8-9	1	5	6	3	22	1	3	0	1	38
00	Desi Sills		0-4	0-2	0-1	0	1	1	1	0	5	0	0	0	18
11	K. Embery-Simpson		1-4	0-3	0-0	0	0	0	3	2	2	0	0	2	12
22	Gabe Osabuohien		0-2	0-1	0-0	0	0	0	3	0	1	0	0	1	12
35	Reggie Chaney		6-8	0-0	0-1	1	4	5	5	12	1	2	2	4	27
	Team					2	1	3							
	Totals		34-66	3-16	17-28	11	20	31	24	88	21	16	5	9	225
	FG % 1st Half: 17-32	53.1%	2nd half: 1	4-26 53	.8% OT:	3-8		37.59	%	Game:	34-6	56	51.5%		Deadball
	3FG % 1st Half: 1-7	14.3%	2nd half:	2-6 33	.3% OT:	0-3		0.09	%	Game:	3-1	.6	18.8%	é F	Rebounds
	FT % 1st Half: 7-11	63.6%	2nd half: 9	9-15 60	.0% OT:	1-2		50.09	%	Game:	17-2	28	60.7%	6	7,2

Officials: Terry Oglesby, Wil Howard, Brian Shey

Officials: Terry Oglesby, Will Howard, Brian Shey Technical folis: ISUR-REID, Naz. Arkansas-None. Attendance: 17361 Tickets Scanned: 11,525 Fouled out: ISU #11, Bigby-Williams (5:38 2H); #1, Smart (1:36 OT) Arkansas #35, Chaney (1:29 OT)

Score by periods	1st	2nd	ОТ	Total
LSU	50	31	13	94
Arkansas	42	39	7	88

Last FG - LSU OT-01:29, AR OT-00:05. Largest lead - LSU by 13 2nd-17:17, AR by 2 OT-04:41. LSU led for 40:11. AR led for 00:30. Game was tied for 04:19.

	In	Off	2nd	Fast	
Points	Paint	T/O	Chance	Break	Bench
LSU	44	23	15	10	14
AR	54	17	16	11	14

Score tied - 6 times. Lead changed - 2 times.

GAME 16 Arkansas at #3 Tennessee

Jan. 15, 2019 • Knoxville, Tenn. - Thompson-Boling Arena • ESPN2

Arkansas 87 • 10-6. 1-3 SEC Total 3-Ptr Rebounds FG-FGA FG-FGA Off Def Tot Adrio Bailey 3-9 0-0 1-2 0 0 25 10 Daniel Gafford 4-6 0-0 2-4 5 0 20 Isaiah Joe 7-13 1 1 2 2 1 1 0 1 2 3 2 5 7 5 0 Jalen Harris 3-7 0-1 0-2 28 Mason Jones 0 0 Desi Sills 1-1 0-0 0-0 0 1 1 0 0 10 K. Embery-Simpson 1-4 20 1-5 0-0 Gabe Osabuohien 0-0 0-0 5-7 0 1 5 0 0 0 10 0-0 0 0 Ethan Henderson 0-0 1-1 0 Reggie Chaney 5-7 0-0 1-2 4 11 1 1 1 0 20 Team 13-22 87 16 19 9 200 32-67 10-26 Totals 17 33 28

2nd half: 20-35 FG % 1st Half: 12-32 37.5% 57.1% Game: 32-67 47.8% Deadball 3FG % 1st Half: 4-13 FT % 1st Half: 6-11 2nd half: 2nd half: 46.2% 63.6%

Tennessee 106 • 15-1, 4-0 SEC

			Total	3-Ptr		Re	boun	ds .							
ни	Player		FG-FGA	FG-FGA	FT-FTA	Off	Def	Tot	PF	TP	Α	TO	Blk	Stl	Min
02	Williams, Grant	f	2-7	0-1	14-14	2	5	7	2	18	4	3	1	0	33
11	Alexander, Kyle	f	4-6	0-0	4-5	3	2	5	4	12	0	3	0	2	26
00	Bone, Jordan	g	2-10	0-1	4-4	1	1	2	1	8	8	2	0	2	30
05	Schofield, Admiral	g	7-11	3-4	0-0	2	3	5	2	17	2	4	0	0	24
35	Pons, Yves	g	0-2	0-2	1-2	1	1	2	0	1	0	0	0	0	21
01	Turner, Lamonte		6-8	3-4	6-6	0	2	2	3	21	2	2	0	1	19
10	Fulkerson, John		2-4	0-0	3-4	1	3	4	2	7	2	2	2	3	17
13	Johnson, Jalen		0-0	0-0	0-0	0	0	0	0	0	0	0	0	0	2
15	Walker, Derrick		1-1	0-0	1-2	1	1	2	0	3	0	0	0	0	3
23	Bowden, Jordan		6-7	5-6	2-2	0	1	1	3	19	1	1	0	1	24
34	Jancek, Brock		0-1	0-0	0-0	0	0	0	0	0	0	0	0	0	1
	Team					1	3	4							
	Totals		30-57	11-18	35-39	12	22	34	17	106	19	17	3	9	200
	FG % 1st Half: 15-30 50.0% 3FG % 1st Half: 5-8 62.5%						30-57 11-18		2.6%						Deadball ebounds

2nd half: 15-16

FG % 1st Half: 5-8 62.5% FT % 1st Half: 20-23 87.0% Officials: Joe Lindsay, Chuck Jones, Bart Leno Technical fouls: Arkansas-TEAM. Tennessee-None Attendance: 19282

Score by periods	1st	2nd	Total
Arkansas	34	53	87
Tennessee	55	51	106

Last FG - AR 2nd-00:01, UT 2nd-00:15. Largest lead - AR None, UT by 30 2nd-07:51. AR led for 00:00. UT led for 39:43. Game was tied for 00:17.

Score tied - 0 times. Lead changed - 0 times.

GAME 17 Arkansas at #18 Ole Miss

Jan. 19, 2019 • Oxford, Miss. - The Pavilion • SEC Network

Arkansas 67	• 10-7, 1-4 SEC

			Total	3-Ptr		Re	boun	ds							
##	Player		FG-FGA	FG-FGA	FT-FTA	Off	Def	Tot	PF	TP	Α	TO	Blk	Stl	Min
10	Daniel Gafford	f	2-6	0-0	5-6	0	10	10	2	9	1	5	2	1	31
35	Reggie Chaney	f	2-3	0-0	0-0	1	0	1	2	4	0	0	0	0	12
01	Isaiah Joe	g	4-11	3-9	0-0	2	3	5	0	11	1	0	0	0	33
05	Jalen Harris	g	1-4	1-3	0-0	1	5	6	1	3	7	4	0	1	30
13	Mason Jones	g	1-10	0-6	3-4	1	1	2	2	5	2	1	1	2	31
00	Desi Sills		0-0	0-0	2-2	0	0	0	1	2	0	3	0	0	7
02	Adrio Bailey		2-4	0-0	0-0	1	1	2	2	4	2	0	0	0	10
11	K. Embery-Simpson		5-8	2-5	4-5	1	0	1	1	16	0	0	0	1	20
22	Gabe Osabuohien		5-9	0-0	3-4	2	1	3	4	13	1	4	0	1	26
	Team					1	0	1							
	Totals		22-55	6-23	17-21	10	21	31	15	67	14	17	3	6	200

2nd half: 11-30 36.7% Game: 22-55 40.0% FG % 1st Half: 11-25 44.0% Deadball 3FG % 1st Half: 33.3% 2nd half: 3-14 21.4% Game: 6-23 26.1% Rebounds 0,1 FT % 1st Half: 10-13 76.9% 2nd half: 87.5% Game: 17-21 81.0%

Ole Miss 84 • 14-3, 4-1 SEC

	•														
			Total	3-Ptr		. Re	boun	ds .							
##	Player		FG-FGA	FG-FGA	FT-FTA	Off	Def	Tot	PF	TP	Α	TO	Blk	Stl	Min
00	Hinson,Blake	1	1-5	0-3	1-2	0	4	4	3	3	1	3	0	0	19
13	Olejniczak, Dominik	(5-7	0-0	3-3	1	4	5	2	13	1	1	2	0	22
03	Davis,Terence	8	6-11	2-5	4-5	2	7	9	4	18	7	3	0	5	32
04	Tyree,Breein	8	7-15	2-7	6-6	2	2	4	1	22	2	2	1	3	36
20	Davis, D.C.	8	3-5	0-1	1-1	1	1	2	2	7	4	0	0	1	27
01	Naylor,Zach		0-0	0-0	0-0	0	1	1	0	0	0	0	0	0	2
02	Shuler, Devontae		1-6	1-3	0-0	0	2	2	1	3	3	3	0	2	25
12	Stevens, Bruce		6-7	2-3	0-0	3	4	7	2	14	1	0	0	1	18
14	Buffen, KJ		2-8	0-0	0-0	2	2	4	3	4	0	1	0	1	19
	Team					2	0	2							
	Totals		31-64	7-22	15-17	13	27	40	18	84	19	13	3	13	200
	FG % 1st Half: 18-35						31-64		8.4%						Deadball
	3FG % 1st Half: 3-11					me:	7-22		1.8%						Rebounds
	FT % 1st Half: 7-8	87.5%	2nd half:	8-9 88	.9% Ga	me:	15-17	8	8.2%						U

Officials: Doug Shows, Tony Greene, R.B. Clyburn Technical fouls: Arkansas-None. Ole Miss-None. Attendance: 9500

Score by periods	1st	2nd	Total
Arkansas	35	32	67
Ole Miss	46	38	84

Last EG - AR 2nd-00:07, OM 2nd-00:16. Largest lead - AR None, OM by 19 2nd-02:00. AR led for 00:00. OM led for 39:20. Game was tied for 00:40.

Poin	In ts Paint	Off T/O	2nd Chance	Fast Break	Bench
AR	28	18	15	0	35
OM	44	22	17	9	21

Score tied - 0 times

GAME 18 Arkansas vs. Missouri

, 2019 • Fayetteville, Ark. - Bud Walton Arena • SEC Network

Mi	ssouri 60 • 10-7, 1-4 SE	c														
				Total	3-Ptr		Re	boun	ds							
nn	Player			FG-FGA	FG-FGA	FT-FTA	Off	Def	Tot	PF	TP	Α	TO	Blk	Stl	Min
23	TILMON, Jeremiah		f	4-5	0-0	1-3	2	3	5	5	9	2	4	0	0	27
24	PURYEAR, Kevin		f	2-8	1-5	2-2	1	3	4	1	7	0	1	0	0	26
04	PICKETT, Javon		g	0-1	0-1	0-0	0	0	0	1	0	0	2	0	0	10
13	SMITH, Mark		g	8-14	6-11	0-0	0	7	7	2	22	0	2	0	1	37
15	GEIST, Jordan		g	2-6	1-4	2-3	1	5	6	1	7	4	5	0	0	35
00	WATSON, Torrence			0-0	0-0	2-2	0	0	0	2	2	0	2	0	0	8
01	PINSON, Xavier			2-4	1-2	3-4	0	2	2	1	8	2	4	0	0	21
02	SANTOS, K.J.			0-1	0-0	0-1	0	4	4	2	0	0	1	0	0	20
03	SUGGS, Ronnie			1-3	1-2	2-2	0	1	1	2	5	0	2	0	0	12
14	NIKKO, Reed			0-0	0-0	0-0	0	0	0	4	0	1	0	0	1	4
	Team						0	1	1				1			
	Totals			19-42	10-25	12-17	4	26	30	21	60	9	24	0	2	200
	FG % 1st Half: 12-27	44.4%	21	nd half: 7	-15 46	.7% Ga	me:	19-42	4	5.2%						Deadball
	3FG % 1st Half: 5-15	33.3%	21	nd half: 5	-10 50	.0% Ga	me:	10-25	4	10.0%					F	Rebounds
	FT % 1st Half: 5-6	83.3%	21	nd half: 7	-11 63	.6% Ga	ame:	12-17	7	0.6%						2,3

Δrkansas 72 • 11-7, 2-4 SEC

			Total	3-Ptr		Re	boun	ds							
nn	Player		FG-FGA	FG-FGA	FT-FTA	Off	Def	Tot	PF	TP	Α	TO	Blk	Stl	Min
02	Adrio Bailey	f	0-2	0-0	1-2	0	0	0	2	1	0	0	0	0	8
10	Daniel Gafford	f	6-9	0-0	1-5	4	6	10	0	13	1	0	0	2	35
01	Isaiah Joe	g	8-13	7-12	0-0	0	1	1	2	23	2	2	0	3	33
05	Jalen Harris	g	3-7	0-2	4-4	0	2	2	3	10	6	0	0	3	32
13	Mason Jones	g	2-10	2-8	0-0	0	4	4	3	6	1	5	0	1	26
00	Desi Sills		3-5	0-0	2-3	2	1	3	3	8	1	3	0	1	20
11	K. Embery-Simpson		1-4	1-2	2-2	0	1	1	0	5	2	1	0	0	14
22	Gabe Osabuohien		0-2	0-1	0-0	0	2	2	3	0	1	1	0	1	9
35	Reggie Chaney		3-7	0-0	0-0	2	4	6	4	6	4	1	0	2	23
	Team					0	0	0				1			
	Totals		26-59	10-25	10-16	8	21	29	20	72	18	14	0	13	200
	FG % 1st Half: 12-32	37.5% 2	nd half: 14	I-27 51.	.9% Ga	me:	26-59	4	14.1%						Deadball

3FG % 1st Half: 3-12 FT % 1st Half: 5-8 25.0% 2nd half: 7-13 Game: 10-25 Game: 10-16 Rebounds 2,1 62.5% 2nd half: 5-8

Officials: Anthony Jordan Ted Valentine Patrick Evans Officials: Antrony Jordan, Ted Valentine, Patrick Technical fouls: Missouri-None. Arkansas-None. Attendance: 13881 Tickets Scanned: 7,198 Fouled out: Missouri #23, Tilmon (3:32 2H)

Last FG - MIZ 2nd-05:04, AR 2nd-02:28. Largest lead - MIZ by 13 1st-11:12, AR by 12 2nd-01:26. MIZ led for 20:13. AR led for 19:21. Game was tied for

Score tied - 0 times. Lead changed - 5 times.

GAME 19 Arkansas at #13 Texas Tech

Jan. 23, 2019 • Lubbock, Texas - United Supermarkets Arena • ESPN2

Arkansas 64 • 11-8

			Total	3-Ptr		Re	bound	ds .							
##	Player		FG-FGA	FG-FGA	FT-FTA	Off	Def	Tot	PF	TP	Α	TO	Blk	Stl	Min
01	Isaiah Joe		1-6	0-5	3-3	0	0	0	2	5	1	1	0	2	29
02	Adrio Bailey		3-4	0-0	2-4	0	2	2	0	8	1	1	0	2	24
05	Jalen Harris		4-12	1-3	2-2	0	1	1	2	11	2	3	1	3	34
10	Daniel Gafford		7-7	0-0	2-5	2	3	5	3	16	0	2	1	0	26
13	Mason Jones		3-8	2-6	3-4	0	3	3	5	11	1	0	0	1	27
00	Desi Sills		0-1	0-1	1-2	0	2	2	1	1	0	2	0	0	8
11	K. Embery-Simpson		1-5	0-3	3-4	0	1	1	3	5	1	1	0	2	26
22	Gabe Osabuohien		1-3	1-1	0-0	1	1	2	1	3	0	3	0	0	14
35	Reggie Chaney		1-2	0-0	2-2	2	1	3	3	4	0	2	0	0	12
	Team					4	4	8				2			
	Totals		21-48	4-19	18-26	9	18	27	20	64	6	17	2	10	200
	FG % 1st Half: 11-27	40.7% 2	nd half: 1	0-21 47	.6% Ga	me:	21-48	4	3.8%					[Deadball
	3FG % 1st Half: 3-10	30.0% 2	nd half:	1-9 11	.1% Ga	me:	4-19	2	1.1%					R	ebounds
	FT % 1st Half: 8-9	88.9% 2	nd half: 1	0-17 58	.8% Ga	me:	18-26	6	9.2%						7

Texas Tech 67 • 16-4

			lotal	3-Ptr		. Re	boun	ds .							
##	Player		FG-FGA	FG-FGA	FT-FTA	Off	Def	Tot	PF	TP	Α	TO	Blk	Stl	Min
11	Owens,Tariq		1-1	0-0	0-0	1	2	3	5	2	2	1	3	0	21
13	Mooney,Matt		4-8	1-2	3-4	2	1	3	0	12	2	5	0	0	29
23	Culver, Jarrett		5-12	4-5	1-4	0	3	3	3	15	4	4	0	3	36
25	Moretti,Davide		6-9	3-6	6-7	1	1	2	4	21	2	1	0	1	32
32	Odiase,Norense		1-1	0-0	0-0	1	6	7	4	2	1	4	1	0	23
00	Edwards,Kyler		2-5	0-1	3-4	0	2	2	1	7	1	2	0	1	16
01	Francis, Brandone		2-5	1-3	0-0	0	2	2	2	5	1	1	0	0	29
03	Corprew,Deshawn		1-2	1-2	0-0	0	2	2	2	3	1	0	0	0	13
24	Benson, Avery		0-0	0-0	0-0	0	0	0	0	0	0	0	0	0	1
	Team					1	0	1				3			
	Totals		22-43	10-19	13-19	6	19	25	21	67	14	21	4	5	200
	FG % 1st Half: 11-20	55.0% 2	nd half: 11-23 47.8%		8% Ga	me:	22-43	5	1.2%						Deadball
	3FG % 1st Half: 5-10						10-19	-	2.6%						Rebounds
	FT % 1st Half: 3-6	50.0% 2	nd half: 10)-13 76.	9% Ga	me:	13-19	6	8.4%						3

Officials: Ray Natili, Darron George, Marques Pettigrew Technical fouls: Arkansas-None, Texas Tech-None Attendance: 14290

Score by periods	1st	2nd	Total
Arkansas	33	31	64
Texas Tech	30	37	67

Last FG - AR 2nd-00:01, TTU 2nd-07:41. Largest lead - AR by 3 1st-00:01, TTU by 12 2nd-08:28. AR led for 01:37. TTU led for 35:54. Game was tied for 02:29.

	FG-FGA	FG-FGA	FT-FTA	Off	Def	Tot	PF	TP	Α	то	Blk	Stl	Min
*	1-6	0-5	3-3	0	0	0	2	5	1	1	0	2	29
	3-4	0-0	2-4	0	2	2	0	8	1	1	0	2	24
	4-12	1-3	2-2	0	1	1	2	11	2	3	1	3	34
	7-7	0-0	2-5	2	3	5	3	16	0	2	1	0	26
	3-8	2-6	3-4	0	3	3	5	11	1	0	0	1	27
	0-1	0-1	1-2	0	2	2	1	1	0	2	0	0	8
	1-5	0-3	3-4	0	1	1	3	5	1	1	0	2	26
	1-3	1-1	0-0	1	1	2	1	3	0	3	0	0	14
	1-2	0-0	2-2	2	1	3	3	4	0	2	0	0	12
4 4 8 2										2			
21-48 4-19 18-26 9 18 27 20 64 6 17											2	10	200
21	nd half: 10	1-21 47.	6% Ga	me:	21-48	4	3.8%						Deadhall

2nd half:	10-21	47.6%	Game:	21-48	43.8%	Deadba
2nd half:	1-9	11.1%	Game:	4-19	21.1%	Reboun
2nd half:	10-17	58.8%	Game:	18-26	69.2%	7

Score tied - 5 times. Lead changed - 6 times.

GAME 20 Arkansas vs. Georgia

Jan. 29, 2019 • Fayetteville, Ark. - Bud Walton Arena • ESPNU

			Total	3-Ptr		Re	boun	ds .							
u	Player		FG-FGA	FG-FGA	FT-FTA	Off	Def	Tot	PF	TP	Α	TO	Blk	Stl	Min
3	WILRIDGE, E'TORRION	f	0-8	0-1	2-2	6	4	10	2	2	3	0	0	1	30
0	HAMMONDS, RAYSHAUN	f	3-13	1-4	1-2	5	8	13	5	8	2	2	1	0	31
3	CLAXTON, NICOLAS	f	3-7	1-2	7-10	2	5	7	4	14	2	4	2	0	29
0	JACKSON II, WILLIAM	g	4-11	2-5	1-2	2	2	4	4	11	2	2	0	1	35
14	CRUMP, TYREE	g	3-13	3-11	0-0	2	1	3	4	9	0	0	0	0	28
)1	HIGHTOWER, TESHAUN		0-2	0-0	0-0	0	2	2	2	0	0	4	0	0	12
1	HARRISON, CHRISTIAN		0-0	0-0	0-0	0	1	1	1	0	2	2	0	0	6
14	FAGAN, TYE		0-0	0-0	0-0	0	2	2	0	0	0	0	0	0	4
25	NGUMEZI, AMANZE		0-2	0-1	2-2	1	0	1	2	2	0	0	1	0	3
34	OGBEIDE, DEREK		6-9	0-0	2-11	2	6	8	2	14	1	2	0	0	20
43	SARGIUNAS, IGNAS		0-0	0-0	0-0	0	0	0	0	0	0	0	0	0	2
	Team					3	2	5							
	Totals		19-65	7-24	15-29	23	33	56	26	60	12	16	4	2	200

FG % 1st Half: 8-26 30.8% 2nd half: 11-39 2nd half: 5-16 3FG % 1st Half: 25.0% 31.3% Game: 7-24 29.2% FT % 1st Half: 11-20 55.0% 2nd half: 4-9 44.4% Game: 15-29 51.7%

Arkansas 70 • 12-8, 3-4 SEC

		Total	3-Ptr		Re	boun	ds							
##	Player	FG-FGA	FG-FGA	FT-FTA	Off	Def	Tot	PF	TP	Α	TO	Blk	Stl	Min
02	Adrio Bailey	4-7	0-0	0-0	0	2	2	4	8	0	0	0	0	16
10	Daniel Gafford	3-4	0-0	5-7	1	4	5	3	11	2	3	4	0	22
01	Isaiah Joe	1-4	1-3	0-0	0	0	0	1	3	0	0	0	1	21
05	Jalen Harris	4-12	0-2	5-7	1	2	3	3	13	1	0	2	1	33
13	Mason Jones	8-14	2-7	5-6	0	6	6	4	23	4	0	1	1	32
00	Desi Sills	1-6	1-4	0-0	0	1	1	2	3	1	0	0	1	18
11	K. Embery-Simpson	0-4	0-3	0-0	0	3	3	0	0	1	0	0	0	16
22	Gabe Osabuohien	1-2	1-2	0-1	0	3	3	1	3	3	0	2	2	16
24	Ethan Henderson	0-1	0-0	0-0	0	0	0	1	0	0	0	0	0	1
35	Reggie Chaney	3-7	0-0	0-1	2	4	6	3	6	2	1	5	0	25
	Team				2	1	3							
	Totals	25-61	5-21	15-22	6	26	32	22	70	14	4	14	6	200

FG % 1st Half: 11-32 3FG % 1st Half: 2-11 FT % 1st Half: 7-8 34.4% 2nd half: 14-29 18.2% 2nd half: 3-10 87.5% 2nd half: 8-14 48.3% Game: 25-61 30.0% 57.1% 5-21 15-22

Officials: Ron Groover, Pat Adams, Steven Anderson Technical fouls: Georgia-None. Arkansas-None. Attendance: 13970 Tickets Scanned: 6738

Fouled Out: Georgia, #20, Hammonds (0:45.9, 2H)

Score by periods	1st	2nd	Total
Georgia	29	31	60
Arkansas	31	39	70

Last FG - UGA 2nd-00:49, AR 2nd-02:08. Largest lead - UGA by 9 1st-15:31, AR by 10 2nd-00:15. UGA led for 18:12. AR led for 18:09. Game was tied for 03:39.

Off T/O

Score tied - 7 times. Lead changed - 7 times

Deadball



GAME 21 Arkansas at #19 LSU

Feb. 2, 2019 • Baton Rouge, La. - Pete Maravich Assembly Center • SEC Network

Arkansas 90 • 13-8 (4-4)

			Total	3-Ptr		Re	boun	ds							
##	Player		FG-FGA	FG-FGA	FT-FTA	Off	Def	Tot	PF	TP	Α	TO	Blk	Stl	Min
02	Adrio Bailey		f 1-4	1-1	2-2	0	1	1	4	5	0	2	0	2	22
10	Daniel Gafford		f 11-15	0-0	1-2	4	4	8	5	23	0	4	2	2	32
01	Isaiah Joe		g 6-13	4-8	2-3	0	3	3	2	18	2	1	0	1	34
05	Jalen Harris		g 5-7	1-3	0-0	0	1	1	5	11	5	2	0	1	24
13	Mason Jones		g 3-8	2-5	2-4	0	1	1	1	10	5	1	0	1	32
00	Desi Sills		0-0	0-0	0-0	0	1	1	2	0	1	2	0	0	8
11	K. Embery-Simpson		6-9	4-6	0-0	0	2	2	1	16	0	2	0	0	22
22	Gabe Osabuohien		1-2	1-1	0-0	0	3	3	5	3	6	1	0	1	16
35	Reggie Chaney		2-2	0-0	0-0	0	0	0	4	4	1	1	1	0	10
	Team					0	0	0				2			
	Totals		35-60	13-24	7-11	4	16	20	29	90	20	18	3	8	200
	FG % 1st Half: 19-30	63.3%	2nd half:	16-30 53	.3% Ga	me:	35-60	5	8.3%					1	Deadball
	3FG % 1st Half: 6-11	54.5%					13-24		4.2%					R	Rebounds
	FT % 1st Half: 1-1	100.0%	2nd half:	6-10 60	.0% Ga	me:	7-11	6	3.6%						0

LSU 89 • 17-4 (7-1)

			Total	3-Ptr	1 1										
##	Player		FG-FGA	FG-FGA	FT-FTA	Off	Def	Tot	PF	TP	Α	TO	Blk	Stl	Min
00	REID, Naz	f	5-9	1-3	8-9	2	8	10	4	19	2	5	0	1	33
11	BIGBY-WILLIAMS, K.	f	4-5	0-0	2-4	4	0	4	1	10	1	1	0	0	17
03	WATERS, Tremont	g	3-12	1-6	5-6	0	8	8	1	12	6	5	0	2	34
04	MAYS, Skylar	g	5-12	2-7	5-5	0	2	2	3	17	1	4	1	3	37
14	TAYLOR, Marlon	g	2-3	0-0	2-2	2	1	3	4	6	0	2	2	0	18
01	SMART, Ja'vonte		5-12	1-5	7-8	1	2	3	2	18	1	1	0	2	31
22	DAYS, Darius		0-4	0-3	0-0	4	3	7	3	0	0	1	0	0	13
24	WILLIAMS, Emmitt		2-2	0-0	3-4	4	0	4	0	7	0	2	0	0	17
	Team					2	1	3							
	Totals		26-59	5-24	32-38	19	25	44	18	89	11	21	3	8	200
	FG % 1st Half: 13-27 3FG % 1st Half: 3-13 FT % 1st Half: 12-13	23.1% 2	nd half: 2	-11 18	2% Ga	me:	26-59 5-24 32-38	2	14.1% 10.8% 14.2%					-	Deadball ebounds 4

Officials: Joe Lindsay, Vladimir Voyard-Tadal, K.B. Burdett, Jr.

Technical fouls: Arkansas-None. LSU-None. Attendance: 13311

LSU

Score by periods 1st 2nd Total 45 45 **90** 41 48 **89**

	In	Off	2nd	Fast	
Points	Paint	T/O	Chance	Break	Bench
AR	32	24	6	2	23
LSU	42	21	21	4	25

Last FG - AR 2nd-00:22, LSU 2nd-03:39. Largest lead - AR by 18 2nd-13:45, LSU by 4 1st-17:03. AR led for 32:58. LSU led for 05:13. Game was tied for 01:49. Score tied - 6 times

GAME 22 Arkansas vs. Vanderbilt

Feb. 5, 2019 • Fayetteville, Ark. - Bud Walton Arena • SEC Network

Va	nderbilt 66 • 9-13, 0-9	SEC													
			Total	3-Ptr		Re	boun	ds							
##	Player		FG-FGA	FG-FGA	FT-FTA	Off	Def	Tot	PF	TP	Α	TO	Blk	Stl	Min
11	SHITTU, Simisola	f	4-7	0-0	4-5	5	3	8	3	12	2	4	1	0	27
15	BROWN, Clevon	f	3-5	0-1	0-3	2	5	7	4	6	0	0	0	1	24
24	NESMITH, Aaron	f	3-10	2-6	0-0	0	5	5	4	8	2	2	0	2	34
32	RYAN, Matt	f	1-5	1-5	3-3	0	2	2	2	6	2	1	0	0	21
00	LEE, Saben	g	3-3	2-2	3-4	0	1	1	5	11	4	3	1	0	23
01	WETZELL, Yanni		2-4	0-0	1-2	1	1	2	0	5	0	0	2	1	16
02	TOYE, Joe		6-11	4-6	2-4	2	2	4	2	18	0	2	0	1	28
03	EVANS, Maxwell		0-2	0-1	0-0	0	0	0	2	0	2	1	0	0	17
13	MOYER, Matthew		0-2	0-0	0-0	0	1	1	1	0	0	0	0	0	10
	Team					1	1	2				1			
	Totals		22-49	9-21	13-21	11	21	32	23	66	12	14	4	5	200
	FG % 1st Half: 13-25	52.0% 2	nd half: 9	-24 37	.5% Ga	me:	22-49	4	4.9%						Deadball
	3FG % 1st Half: 3-10					me:	9-21		2.9%					F	Rebounds
	FT % 1st Half: 6-9	66.7% 2	nd half: 7	-12 58	.3% Ga	me:	13-21	6	1.9%						3,2

Arkansas 69 • 14-8, 5-4 SEC

			Total	3-Ptr	Rebounds										
##	Player		FG-FGA	FG-FGA	FT-FTA	Off	Def	Tot	PF	TP	Α	TO	Blk	Stl	Min
02	Adrio Bailey	f	2-5	0-0	0-0	1	2	3	3	4	1	1	0	1	19
10	Daniel Gafford	f	9-14	0-0	10-12	2	7	9	2	28	3	2	2	0	33
01	Isaiah Joe	g	6-11	6-10	0-0	1	3	4	2	18	5	0	0	0	34
05	Jalen Harris	g	1-6	0-2	0-1	1	4	5	3	2	3	0	0	0	30
13	Mason Jones	g	2-7	1-5	2-3	0	1	1	1	7	2	2	0	1	32
00	Desi Sills		0-1	0-0	2-2	0	0	0	0	2	3	1	0	0	10
11	K. Embery-Simpson		2-5	1-2	0-0	0	1	1	1	5	0	0	0	0	14
22	Gabe Osabuohien		0-0	0-0	0-0	0	1	1	4	0	1	1	0	2	10
35	Reggie Chaney		1-2	0-0	1-2	1	1	2	1	3	0	3	0	0	18
	Team					2	1	3				1			
	Totals		23-51	8-19	15-20	8	21	29	17	69	18	11	2	4	200
	FG % 1st Half: 10-23	43.5% 2	nd half: 13	3-28 46.	4% Ga	me:	23-51	4	5.1%						Deadbal
	3FG % 1st Half: 6-13	46.2% 2	nd half:	2-6 33.	3% Ga	me:	8-19	4	2.1%						Rebound
	FT % 1st Half: 8-10	80.0% 2	nd half: 7	-10 70.	0% Ga	me:	15-20	7	5.0%						2

Officials: Doug Shows, Todd Austin, Mike Nance Attendance: 13587

Tickets Scanned: 6.347

Fouled out: Vanderbilt #0. Lee (0:08.2 2H)

Score by periods	1st	2nd	Total
Vanderbilt	35	31	66
A-I	34	25	69
Arkansas	34	35	09

Last FG - VU 2nd-00:40, AR 2nd-00:14. Largest lead - VU by 10 1st-03:57, AR by 10 2nd-10:17. VU led for 17:24. AR led for 20:12. Game was tied for 02:24.

Score tied - 4 times. Lead changed - 12 times.

AME 23 Arkansas at South Carolina

Feb. 9, 2019 • Columbia. S.C. - Colonial Life Arena • SEC Network

Arkansas 65 • 14-9, 5-5 SEC

~	unisus 05 - 14 5, 5 5 5 5															
				Total	3-Ptr		Re	boun	ds							
##	Player			FG-FGA	FG-FGA	FT-FTA	Off	Def	Tot	PF	TP	Α	TO	Blk	Stl	Min
02	Adrio Bailey		f	2-4	0-1	2-2	3	3	6	4	6	1	0	1	3	25
10	Daniel Gafford		f	4-5	0-0	0-1	2	3	5	4	8	1	2	0	2	22
01	Isaiah Joe		g	4-11	3-9	0-0	1	2	3	2	11	0	0	1	2	29
05	Jalen Harris		g	5-16	0-2	7-10	1	2	3	1	17	2	5	0	2	36
13	Mason Jones		g	4-9	3-6	4-5	0	3	3	2	15	4	5	1	2	34
00	Desi Sills			0-1	0-0	0-0	0	1	1	0	0	2	1	0	0	7
11	K. Embery-Simpson			2-6	0-3	0-0	0	1	1	2	4	0	0	0	1	15
22	Gabe Osabuohien			0-3	0-1	0-0	1	1	2	2	0	1	0	0	1	20
35	Reggie Chaney			1-2	0-0	2-2	0	3	3	1	4	0	1	1	0	12
	Team						1	1	2							
	Totals			22-57	6-22	15-20	9	20	29	18	65	11	14	4	13	200
	FG % 1st Half: 12-32	37.5%	21	nd half: 10	0-25 40	.0% Ga	me:	22-57	3	8.6%						Deadball
	3FG % 1st Half: 3-14	21.4%					me:	6-22		7.3%					-	Rebounds
	FT % 1st Half: 8-10	80.0%	21	nd half: 7	-10 70	.0% Ga	me:	15-20	7	75.0%						2

South Carolina 77 • 12-11. 7-3 SEC

			Total	3-Ptr		Re	boun	ds							
##	Player		FG-FGA	FG-FGA	FT-FTA	Off	Def	Tot	PF	TP	Α	TO	Blk	Stl	Min
21	KOTSAR, Maik	f	2-6	0-0	0-0	1	3	4	3	4	2	3	1	0	28
24	BRYANT, Keyshawn	f	7-11	1-2	2-7	1	2	3	1	17	1	5	1	2	35
30	SILVA, Chris	f	4-5	0-0	8-10	2	6	8	3	16	0	3	3	1	30
00	LAWSON, A.J.	g	8-12	4-5	4-5	1	6	7	2	24	3	4	0	0	33
04	CAMPBELL, Tre	g	1-6	1-3	1-2	0	1	1	4	4	3	1	0	0	18
02	GRAVETT, Hassani		3-6	3-4	0-0	0	5	5	3	9	3	3	0	1	31
13	HAASE, Felipe		1-2	1-1	0-0	0	5	5	1	3	3	1	0	0	20
20	FRINK, Alanzo		0-0	0-0	0-0	0	0	0	1	0	0	1	0	0	2
23	HINSON, Evan		0-0	0-0	0-0	0	0	0	1	0	0	0	0	0	3
	Team					3	0	3							
	Totals		26-48	10-15	15-24	8	28	36	19	77	15	21	5	4	200
	FG % 1st Half: 9-20						26-48		4.2%						Deadball

Officials: Pat Adams, Bart Lenox, Wil Howard Technical fouls: Arkansas-None. South Carolina-None. Attendance: 12374

FT % 1st Half: 8-14

Score by periods	1st	2nd	Total
Arkansas	35	30	65
South Carolina	31	46	77

57.1% 2nd half: 7-10

Last FG - AR 2nd-03:11, SC 2nd-00:51. Largest lead - AR by 13 2nd-15:37, SC by 12 2nd-00:41. AR led for 29:24. SC led for 07:59. Game was tied for 02:37.

Points	In Paint	Off T/O	2nd Chance	Fast Break	Bench
AR	26	25	15	10	8
SC	24	14	12	8	12

GAME 24 Arkansas at Missouri

12, 2019 • Columbia, Mo. - Mizzou Arena • ESPNU

			Total	3-Ptr		Re	boun	ds							
ı	Player		FG-FGA	FG-FGA	FT-FTA	Off	Def	Tot	PF	TP	Α	TO	Blk	Stl	Min
)1	Isaiah Joe	*	6-11	4-9	1-2	0	4	4	1	17	0	1	0	2	32
12	Adrio Bailey	*	2-4	0-2	0-0	2	0	2	3	4	2	1	0	0	14
)5	Jalen Harris	*	1-6	0-1	4-4	0	4	4	3	6	10	1	0	0	29
.0	Daniel Gafford		12-17	0-0	2-4	3	5	8	4	26	0	4	2	1	32
3	Mason Jones		3-10	1-4	5-5	1	2	3	1	12	2	1	0	0	34
00	Desi Sills		0-1	0-0	3-4	0	0	0	2	3	1	1	0	1	16
1	K. Embery-Simpson		1-3	0-2	1-2	1	1	2	1	3	0	0	0	1	18
!2	Gabe Osabuohien		3-6	0-2	1-2	1	1	2	2	7	1	1	1	0	10
35	Reggie Chaney		0-2	0-0	0-0	1	0	1	0	0	0	2	0	0	15
	Team					4	3	7							
	Totals		28-60	5-20	17-23	13	20	33	17	78	16	12	3	5	200

44.4%

Game: 5-20 Game: 17-23

75.0% Game: 14-18 77.8%

FT % 1st Half: 9-12 Missouri 79 • 12-11. 3-8 SEC

9.1%

2nd half: 8-11

			Total	3-Ptr	Rebounds										
##	Player		FG-FGA	FG-FGA	FT-FTA	Off	Def	Tot	PF	TP	Α	TO	Blk	Stl	Min
00	WATSON, Torrence	*	2-5	1-4	0-0	0	2	2	2	5	1	2	0	0	26
04	PICKETT, Javon	*	1-9	1-6	0-0	0	1	1	3	3	3	2	0	0	29
15	GEIST, Jordan	*	5-14	4-12	4-6	1	4	5	0	18	2	0	0	1	35
23	TILMON, Jeremiah	*	8-11	0-0	5-6	3	2	5	3	21	0	1	3	0	30
24	PURYEAR, Kevin	*	3-5	0-0	2-2	5	3	8	4	8	4	2	0	2	20
01	PINSON, Xavier		4-9	1-2	2-2	2	7	9	3	11	3	3	0	1	30
02	SANTOS, K.J.		0-1	0-0	1-2	1	0	1	3	1	0	0	0	0	7
03	SUGGS, Ronnie		2-2	1-1	0-0	1	0	1	1	5	0	0	0	0	6
05	SMITH, Mitchell		1-1	1-1	0-0	1	1	2	2	3	1	0	1	0	7
14	NIKKO, Reed		2-4	0-0	0-0	2	1	3	1	4	0	0	0	0	10
	Team					0	2	2				1			
	Totals		28-61	9-26	14-18	16	23	39	22	79	14	11	4	4	200
	FG % 1st Half: 16-37 43.2%	21	nd half: 12	-24 50.	0% Ga	me:	28-61	4	5.9%						Deadball
	3FG % 1st Half: 6-15 40.0%	21	nd half: 3-	·11 27.	3% Ga	me:	9-26	3	4.6%					F	Rebounds

Officials: Michael Stephens, Todd Austin, Keith Kimble Technical fouls: Arkansas-None. Missouri-TILMON, Jeremiah. Attendance: 9489

L	Score by periods	1st	2nd	Total
	Arkansas	36	42	78
	Missouri	46	33	79

FT % 1st Half: 8-10 80.0% 2nd half: 6-8

Last FG - AR 2nd-00:11, MIZ 2nd-01:12. Largest lead - AR by 2 1st-19:47, MIZ by 14 1st-10:42. AR led for 00:52. MIZ led for 38:10. Game was tied for 00:58.

15 8

Score tied - 2 times. Lead changed - 1 time.

3,1

GAME 25 Arkansas vs. Mississippi State

Feb. 16, 2019 • Fayetteville, Ark. - Bud Walton Arena • SEC Network

Mississippi State 77 • 18-7, 6-6 SEC

			Total	3-Ptr		Re	boun	ds							
##	Player		FG-FGA	FG-FGA	FT-FTA	Off	Def	Tot	PF	TP	Α	TO	Blk	Stl	Min
01	Reggie Perry	f	5-10	0-0	2-4	5	5	10	4	12	3	1	0	2	32
24	Abdul Ado	f	2-5	0-0	1-2	3	4	7	3	5	1	0	0	1	29
02	Lamar Peters	g	1-6	1-5	2-4	0	1	1	4	5	3	3	0	2	26
11	Q Weatherspoon	g	6-12	2-5	8-10	0	2	2	3	22	3	3	0	6	37
23	Tyson Carter	g	7-15	0-5	4-4	0	3	3	3	18	4	2	0	1	36
12	Robert Woodard II		3-6	2-4	2-2	0	4	4	2	10	1	1	1	0	24
35	Aric Holman		2-2	1-1	0-1	2	2	4	2	5	0	3	1	2	16
	Team					2	2	4							
	Totals		26-56	6-20	19-27	12	23	35	21	77	15	13	2	14	200

FG % 1st Half: 11-25 2nd half: 15-31 Game: 26-56 Deadball 3FG % 1st Half: 3-10 30.0% 2nd half: 3-10 30.0% Game: 6-20 30.0% FT % 1st Half: 7-10 70.0% 2nd half: 12-17 70.6% Game: 19-27 70.4%

Arkansas 67 • 14-11, 5-7 SEC

			Total 3-Ptr Rebounds												
##	Player		FG-FGA	FG-FGA	FT-FTA	Off	Def	Tot	PF	TP	Α	TO	Blk	Stl	Min
02	Adrio Bailey	f	4-6	0-0	0-0	0	4	4	2	8	1	3	1	0	27
10	Daniel Gafford	f	2-7	0-0	4-5	4	7	11	3	8	1	3	4	2	34
01	Isaiah Joe	g	2-6	1-5	0-0	0	2	2	4	5	3	3	0	2	28
05	Jalen Harris	g	3-6	0-1	2-4	2	2	4	4	8	7	3	0	1	35
13	Mason Jones	g	9-18	5-11	7-9	0	2	2	3	30	2	2	0	0	32
00	Desi Sills		0-1	0-0	0-0	0	0	0	0	0	2	0	0	1	9
11	K. Embery-Simpson		1-4	1-3	0-0	0	0	0	1	3	0	1	0	1	17
22	Gabe Osabuohien		0-1	0-0	0-0	2	0	2	3	0	0	3	0	0	8
35	Reggie Chaney		1-3	0-0	3-3	0	2	2	3	5	0	2	0	0	10
	Team					1	3	4							
	Totals		22-52	7-20	16-21	9	22	31	23	67	16	20	5	7	200
	FG % 1st Half: 14-24 3FG % 1st Half: 6-10					me: me:	22-52 7-20		2.3% 15.0%						Deadball Rebounds
	FT % 1st Half: 4-5	80.0% 2	nd half: 12	2-16 75.	0% Ga	me:	16-21	7	6.2%						3,1

Officials: Patrick Evans, Brian Shey, Darron George Technical fouls: Mississippi State-Reggie Perry. Arkansas-Reggie Chaney. Attendance: 17022 Tickets Scanned: 11.034

Score by periods	1st	2nd	Total
Mississippi State	32	45	77
Arkansas	38	29	67

Last FG - MS 2nd-01:32, AR 2nd-00:13. Largest lead - MS by 16 2nd-10:15, AR by 8 2nd-19:47. MS led for 19:15. AR led for 18:09. Game was tied for 02:36.

	In	Off	2nd	Fast	
Points	Paint	T/O	Chance	Break	Bench
MS	36	27	14	20	15
AR	22	22	9	17	8

Score tied - 5 times.

GAME 26 Arkansas at Auburn

Feb. 20, 2019 • Auburn, Ala. - Auburn Arena • SEC Network Arkansas 56 • 14-12. 5-8 SEC Total 3-Ptr Rebounds Player FG-FGA FG-FGA FT-FTA Off Def Tot PF TO Blk Min 0-2 1-2 0 0 12 27 1 Daniel Gafford 0 4-5 0-0 2-5 5-18 1-5 Isaiah Ioe 4-14 0-0 37 1 1 0 2 0 2 0 23 20 23 0 0 Jalen Harris Mason Jones 1-9 2 3 Desi Sills 2-5 0-1 5-8 1-6 3-4 0-0 K. Embery-Simpson Gabe Osabuohien 0-3 0-1 0-0 1-2 0 22 19 0 Ethan Henderson 0-0 0-0 0 16 Reggie Chaney 2-4 0-0 0-1 0 3 0 0 19-58 200 2nd half: 11-28 2nd half: 2-13 2nd half: 12-18 Deadball Rebounds FG % 1st Half: 8-30 39.3% Game: 19-58 32.8% 3FG % 1st Half: 15.4% 33.3% 15.4% 66.7%

FT % 1st Half: 2-6 Auburn 79 • 18-8, 7-6 SEC

			Total	3-Ptr		Rebounds									
##	Player		FG-FGA	FG-FGA	FT-FTA	Off	Def	Tot	PF	TP	Α	то	Blk	Stl	Min
04	DUNBAR, Malik	f	3-8	2-5	0-0	0	5	5	2	8	3	2	0	2	22
05	OKEKE, Chuma	f	4-8	3-5	0-0	0	4	4	1	11	5	2	3	1	29
24	MCLEMORE, Anfernee	f	5-7	2-3	1-2	2	4	6	4	13	1	2	2	0	17
01	HARPER, Jared	g	3-9	3-7	1-1	0	2	2	0	10	4	2	0	0	30
02	BROWN, Bryce	g	6-10	5-8	1-2	1	2	3	3	18	1	2	0	1	24
00	SPENCER, Horace		1-2	0-0	1-2	1	2	3	2	3	0	1	0	1	10
03	PURIFOY, Danjel		0-2	0-2	0-0	0	3	3	0	0	0	0	0	1	17
10	DOUGHTY, Samir		2-3	1-2	1-1	0	4	4	4	6	2	5	0	2	21
12	MCCORMICK, J'Von		1-2	1-1	3-6	1	1	2	3	6	0	2	0	2	12
14	COOK, Preston		0-1	0-0	0-0	1	0	1	0	0	0	0	0	0	1
20	PARKER, Myles		0-1	0-0	0-0	0	0	0	0	0	0	0	0	0	1
22	MACOY, Will		0-0	0-0	0-0	0	0	0	0	0	0	1	0	0	1
33	MAASDORP, Chase		0-0	0-0	0-0	0	0	0	0	0	0	1	0	0	1
41	BLACKSTOCK, Cole		0-0	0-0	0-0	0	0	0	1	0	0	0	0	0	1
50	WILEY, Austin		1-1	0-0	2-6	2	2	4	4	4	0	0	1	1	13
	Team					1	4	5							
	Totals		26-54	17-33	10-20	9	33	42	24	79	16	20	6	11	200
	FG % 1st Half: 14-29	48.3% 21	nd half: 12	2-25 48.	0% Ga	me:	26-54	4	8.1%						Deadball
					0% Ga	me:	17-33		1.5%					R	ebounds
	FT % 1st Half: 7-14	50.0% 21	nd half:	3-6 50.	0% Ga	me:	10-20	5	0.0%						6

Officials: Doug Sirmons, Chuck Jones, Mike Nance Technical fouls: Arkansas-Gabe Osabuohien. Auburn-None Attendance: 7493

Score by periods	1st	2nd	Total
Arkansas	20	36	56
Auburn	45	34	79

Last FG - AR 2nd-00:29, AU 2nd-01:50. Largest lead - AR None, AU by 32 2nd-15:54. AR led for 00:00. AU led for 39:50. Game wa

Arkansas vs. Texas A&M

2nd half: 16-24 2nd half: 4-7 2nd half: 13-18

Feb. 23, 2019 • Fayetteville, Ark. - Bud Walton Arena • SEC Network

ICA	as Activi 67 + 12-14, 3-3 3LC														
			Total	3-Ptr		Re	boun	ds							
nn	Player		FG-FGA	FG-FGA	FT-FTA	Off	Def	Tot	PF	TP	Α	TO	Blk	Stl	Min
01	Flagg,Savion	f	6-11	2-4	8-10	4	5	9	1	22	4	4	0	1	36
21	Mekowulu,Christian	f	2-2	0-0	0-1	2	3	5	4	4	0	3	3	0	16
11	Mitchell,Wendell	g	7-9	3-5	3-3	0	3	3	5	20	2	2	0	1	20
12	Collins,Chris	g	0-0	0-0	5-6	0	1	1	2	5	3	0	0	4	20
13	Mahan,Brandon	g	1-3	1-2	2-2	0	2	2	1	5	0	1	1	0	25
00	Chandler,Jay Jay		1-4	0-2	2-2	0	1	1	3	4	1	0	0	1	20
02	Starks,TJ		5-11	0-3	1-6	0	0	0	2	11	2	7	0	3	26
24	Walker, John		1-2	0-0	0-0	1	2	3	1	2	1	0	0	0	13
32	Nebo,Josh		5-6	0-0	4-4	2	4	6	1	14	0	1	1	0	24
	Team					3	2	5							
	Totals		28-48	6-16	25-34	12	23	35	20	87	13	18	5	10	200

66.7% 57.1% 72.2%

Game: 28-48 Game: 6-16 Game: 25-34

3FG % 1st Half: 2-9 FT % 1st Half: 12-16 75.0% Arkansas 80 • 14-13, 5-9 SEC

50.0%

			Total	3-Ptr	Rebounds										
un	Player		FG-FGA	FG-FGA	FT-FTA	Off	Def	Tot	PF	TP	Α	TO	Blk	Stl	Min
10	Daniel Gafford	f	9-14	0-0	5-7	6	7	13	1	23	0	4	3	0	29
22	Gabe Osabuohien	f	4-4	0-0	0-1	0	0	0	4	8	2	0	0	2	16
00	Desi Sills	g	3-6	1-2	0-0	1	0	1	3	7	0	2	0	0	21
01	Isaiah Joe	g	5-12	2-8	8-9	0	6	6	3	20	2	2	0	1	32
05	Jalen Harris	g	1-5	0-3	0-2	0	0	0	4	2	3	3	0	0	34
02	Adrio Bailey		2-5	0-0	0-0	2	0	2	3	4	0	0	2	1	19
11	K. Embery-Simpson		1-2	1-2	0-0	0	0	0	2	3	0	1	0	0	9
13	Mason Jones		4-13	1-7	2-2	0	0	0	2	11	4	0	0	0	26
35	Reggie Chaney		1-2	0-0	0-0	1	1	2	2	2	2	0	1	1	14
	Team					1	0	1							
	Totals		30-63	5-22	15-21	11	14	25	24	80	13	12	6	5	200
	FG % 1st Half: 13-30 3FG % 1st Half: 4-12						30-63 5-22		7.6%						Deadball Rebounds
	3FG % 1St Hall: 4-12	33.370 Z	no nan: 1	-10 10.	U% Ga	me:	5-22	- 4	2./76						repoullus

Officials: Patrick Evans, Brian Shey, Vladimir Voyard-Tadal Technical fouls: Texas A&M-None. Arkansas-None. Attendance: 16108
Tickets Scanned: 9,180
Fouled out: TAMU #11, Mitchell (1:03 2H)

FT % 1st Half: 7-12

Score by periods	1st	2nd	Total
Texas A&M	38	49	87
Arkansas	37	43	80

58.3%

2nd half:

Last FG - TAMU 2nd-01:50, AR 2nd-00:07. Largest lead - TAMU by 11 2nd-02:28, AR by 6 1st-13:50. TAMU led for 25:17. AR led for 12:56. Game was tied for 01:47.

0-0	2	0	2	3	4	0	0	2	1	19
0-0	0	0	0	2	3	0	1	0	0	9
2-2	0	0	0	2	11	4	0	0	0	26
0-0	1	1	2	2	2	2	0	1	1	14
	1	0	1							
5-21	11	14	25	24	80	13	12	6	5	200
Ga	me:	30-63 5-22 15-21	2	7.6% 2.7% 1.4%						Deadball Rebounds 5
Ga	ine.	15-21	,	1.470						

Chance Break 16 10 11 4 Points TAMU AR 31 20

Score tied - 3 times. Lead changed - 7 times.

GAME 28 Arkansas at #4 Kentucky

Feb. 26, 2019 • Lexington, Kv. - Rupp Arena • SEC Network

Ark	Arkansas 66 • 14-14, 5-10 SEC														
			Total	3-Ptr		Re	boun	ds							
##	Player		FG-FGA	FG-FGA	FT-FTA	Off	Def	Tot	PF	TP	Α	TO	Blk	Stl	Min
10	Daniel Gafford	f	7-14	0-0	0-1	6	2	8	4	14	0	0	2	0	23
22	Gabe Osabuohien	f	0-3	0-0	0-0	1	4	5	4	0	4	1	1	0	19
00	Desi Sills	g	4-8	3-5	4-4	0	0	0	1	15	0	1	0	1	29
01	Isaiah Joe	g	6-10	5-7	2-2	0	1	1	1	19	3	2	0	1	34
05	Jalen Harris	g	0-9	0-3	1-3	0	2	2	4	1	3	1	0	1	30
02	Adrio Bailey		0-2	0-1	0-0	1	4	5	4	0	0	0	0	0	15
11	K. Embery-Simpson		0-1	0-0	0-0	0	0	0	0	0	0	0	0	2	8
13	Mason Jones		3-9	2-4	1-3	0	1	1	3	9	3	0	0	1	25
35	Reggie Chaney		3-5	0-0	2-2	0	2	2	2	8	1	1	0	1	17
	Team					2	1	3				1			
	Totals		23-61	10-20	10-15	10	17	27	23	66	14	7	3	7	200

FG % 1st Half: 14-32 43.8% 2nd half: 9-29 31.0% Game: 23-61 2nd half: 2nd half: 3FG % 1st Half: FT % 1st Half: Game:

Rehounds

Kentucky 70 • 24-4, 13-2 SEC

		iotai	3-F LI		1/6	Douil	us							
##	Player	FG-FGA	FG-FGA	FT-FTA	Off	Def	Tot	PF	TP	Α	TO	Blk	Stl	Min
23	Montgomery, EJ	1-1	0-0	0-0	1	2	3	4	2	0	2	0	0	12
25	Washington, PJ	2-7	0-2	5-10	0	6	6	2	9	1	1	2	2	35
02	Hagans, Ashton	2-4	1-2	2-2	0	2	2	3	7	4	3	0	0	36
03	Johnson, Keldon	5-14	0-1	3-6	3	3	6	2	13	3	3	1	0	37
14	Herro, Tyler	9-10	5-6	6-6	0	4	4	1	29	3	1	1	2	36
04	Richards, Nick	2-4	0-0	3-4	5	10	15	4	7	0	2	3	0	25
05	Quickley, Immanuel	0-1	0-1	2-2	0	1	1	2	2	1	2	0	0	15
13	Baker, Jemarl	0-1	0-1	1-2	0	0	0	1	1	0	1	0	0	4
	Team				0	3	3							
	Totals	21-42	6-13	22-32	9	31	40	19	70	12	15	7	4	200

FG % 1st Half: 9-20 45.0% 2nd half: 12-22 54.5% Game: 21-42 50.0% Deadball 50.0% 75.0% 3FG % 1st Half: 42.9% 2nd half:

Officials: Mike Nance, Ted Valentine, Brian O'Connell Technical fouls: Arkansas-None. Kentucky-None. Attendance: 21998

Score by periods	1st	2nd	Total
Arkansas	39	27	66
Kentucky	28	42	70

Last FG - AR 2nd-00:12, UK 2nd-01:55. Largest lead - AR by 15 2nd-18:22, UK by 6 2nd-02:41. AR led for 24:46. UK led for 12:37. Game was tied for 02:16.

2nd Chance 9 8 T/O 16 11

> Score tied - 2 times Lead changed - 2 times



ST TIME AN ARKANSAS PLAYER...

• SCORING •

Scored 25 Points: 26 by Daniel Gafford at Missouri (02/12/19) Scored 30 Points: 30 by Mason JOnes vs. Mississippi State (02/16/19)

Scored 40 Points: 43 by Todd Day at LSU (01/11/92)

Scored 50 Points: 51 by Rotnei Clarke vs. Alcorn State (11/13/09) RECORD: 51 by Rotnei Clarke vs. Alcorn State (11/13/09)

• FIELD GOALS MADE •

Made 15 Field Goals: 15 (15-21) by Rotnei Clarke vs. Alcorn State (11/13/09) Made 20 Field Goals: 20 (2-30) by Dean Tolson vs. Texas A&M (03/02/74) RECORD: 20 (20-30) by Dean Tolson vs. Texas A&M (03/02/74)

FIELD GOALS ATTEMPTED •

Attempted 20 Field Goals: 20 (10-20) by Jaylen Barford vs. Georgia (01/23/18) Attempted 25 Field Goals: 26 (9-26) by Courtney Fortson at Mississippi State (01/14/10) RECORD: 30 (20-30) by Dean Tolson vs. Texas A&M (03/02/74)

FIELD GOAL PERCENTAGE

Shot 100% FG (Min. 7 att): Daniel Gafford (7-7) at Texas Tech (01/26/19) RECORD (min 8 att): 100% 8x - Best: Daryll Saulsberry (10-10) 1975

• 3-POINTERS MADE •

Made 7 3-pointers: 7 (7-12) by Isaiah Joe vs. Missouri (01/23/19) Made 10 3-pointers: 10 (10-13) by Isaiah Joe vs. FIU (12/01/18) Made 11-Plus 3-pointers: 13 (13-17) by Rotnei Clarke vs. Alcorn State (11/13/09) RECORD: 13 (13-17) by Rotnei Clarke vs. Alcorn State (11/13/09) (SEC record)

3-POINTERS ATTEMPTED •

Attempted 15 3-Pointers: 17 (13-17) by Rotnei Clarke vs. ETSU (11/27/09) Attempted 20 3-Pointers: 24 (10-24) by Pat Bradley vs. North Texas (12/30/98) RECORD: 24 (10-24) by Pat Bradley vs. North Texas (12/30/98) (SEC record)

• FREE THROWS MADE •

Made 10 Free Throws: 10 (10-12) by Daniel Gafford vs. Vanderbilt (02/05/19) Made 15 Free Throws: 17 (17-22) by Corliss Williamson vs. Ole Miss (02/18/95) Made 20 Plus Free Throws: 22 (22-24) by Martin Terry vs. Texas A&M (01/22/72) RECORD: 22 (22-24) by Martin Terry vs. Texas A&M (01/22/72)

• FREE THROWS ATTEMPTED •

Attempted 15 Free Throws: 15 (7-15) by Marshawn Powell vs. Vanderbilt (03/14/13) Attempted 20 Free Throws: 22 (17-22) by Corliss Williamson vs. Ole Miss (02/18/95) Attempted 24 Plus Free Throws: 24 (22-24) by Martin Terry vs. Texas A&M (01/22/72) RECORD: 24 (22-24) by Martin Terry vs. Texas A&M (01/22/72)

• FREE THROW PERCENTAGE •

Shot 100% FT (min 10 att): 14-14 by Daryl Macon vs. Texas (12/17/16) RECORD (min. 11 att): 8x - Best Tommy Boyer (18-18) in 1963

• REBOUNDS •

Grabbed 10-14 Rebounds: 13 by Daniel Gafford vs. Texas A&M (02/23/19)

Grabbed 15-29 Rebounds: 15 by Bobby Portis vs. Mississippi State (02/07/15) Grabbed 20-Plus Rebounds: 23 by Nick Davis vs. Jackson State (11/21/97) RECORD: 23 by Nick Davis vs. Jackson State (11/21/97)

- Grabbed 10 Offensive Rebounds: 10 by Bobby Portis vs. LSU (03/07/15)
- Grabbed 10 Defensive Rebounds: 10 by Daniel Gafford vs. Ole Miss (01/19/19)

• ASSISTS •

Had 10 Assists: 10 by Jalen Harris at Missouri (02/12/19)

Had 15 Assists: 15 by Dontell Jefferson vs. Portland State (11/18/05) RECORD: 15 by Dontell Jefferson vs. Portland State (11/18/05)

STEALS •

Had 5 Steals: 5 by Isaiah Joe vs. Austin Peay (12/28/18)

Had 6-7 Steals: 6 by Jabril Durham vs. Mississippi State (01/09/16) Had 8-9 Steals: 9 by Robert Shepard at Arizona (12/06/92)

RECORD: 9 by Robert Shepard at Arizona (12/06/92)

BLOCKED SHOTS

Had 5 Blocks: 5 by Reggie Chaney vs. Georgia (01/29/19) Had 6-9 Blocks: 7 by Daniel Gafford vs. Auburn (02/27/18)

Had 10 Blocks: 10 by Steven Hill vs. Texas State (12/06/05)

RECORD: 10 by Steven Hill vs. Texas St. (12/06/05) & Oliver Miller vs. Texas (02/04/90)

• TURNOVERS •

Committed 5-9 Turnovers: 6 by Daniel Gafford vs. UC Davis (11/12/18) Committed 10 Plus Turnovers: 10 by Courtney Fortson at South Carolina (02/21/09)

• MINUTES PLAYED •

Played 38 Minutes: Mason Jones vs. LSU (01/12/19) Played 39 Minutes; Jalen Harris (OT) vs. Texas (11/09/18)

Played 40 Minutes (Regulation): Julysses Nobles vs. Louisville (11/17/09)

Played 40 Minutes (OT): Dusty Hannahs (OT) vs. Texas Tech (01/30/16)

Played 45 Plus Minutes: 47 by BJ Young vs. Auburn (01/16/13)

MISCELLANEOUS

Scored 20 Or More Points In Back-To-Back Games: Daniel Gafford 23 at LSU (02/02/19) and 28 vs. Vanderbilt (02/05/19)

Scored 20 or More Points in Five-Plus Consecutive Games: (7) by Daryl Macon

20, 25, 22, 20, 22, 25, 21 (01/18/18 to 02/10/19)

Scored 20 or More Points in 10-Plus Consecutive Games: (11) by Todd Day 20, 23, 26, 26, 22, 31, 23, 21, 27, 21, 20 (12/01/90 to 01/12/91)

Scored 30 or More Points in Back-To-Back Games: Jannero Pargo 35 vs. Florida (01/26/02) and 33 at Alabama (01/30/02)

Most Points in Back-To-Back Games: 82 by Martin Terry 35 at TCU (02/20/73) and 47 vs. SMU (02/24/73)

Consecutive Free Throws Made: 48 by Ricky Medlock (20 gms; 12/21/74 to 03/04/75)

Double-Double: Pts/Rebs: Daniel Gafford (13 & 10) vs. Missouri (01/23/19) Double-Double: Pts/Assists: Jalen Harris (11 & 10) vs. UTSA (12/15/18)

Two Players with Double-Double in Same Game: vs. UTSA (12/15/18)

Daniel Gafford (13 pts, 14 rebs) and Jalen Harris (11 pts, 10 assists)

Had 5-Plus Assists in 5-Plus Consecutive Games: (6) by Jalen Harris 11, 6, 10, 12, 7, 10 (11/21/81 thru 12/15/18)

Had 10 or More Assists in Back-to-Back Games: Jalen Harris

10 vs. FIU (12/01/18) and 12 at Colorado State (12/05/18) Three-Plus Players with 5-Plus Assists in a Game: vs. Montana State (11/21/18)

Jalen Harris (11), Isaiah Joe (5) and Desi Sills (5) Had 5 or More Steals in Back-to-Back Games: Ronnie Brewer

5 vs. Western Illinois (01/01/06) and 5 vs. Mississippi State (01/07/06)

LAST TIME AN OPPONENT PLAYER...

SCORING •

Scored 25 Points: 29 by Tyler Herro at Kentucky (02/26/19)

Scored 30 Points: 31 by Prentiss Nixon vs. Colorado State (01/20/17)

Scored 40 Points: 45 by Jodie Meeks vs. Kentucky (02/14/09) Scored 50 Points: 56 by Oscar Robertson vs. Cincinnati (03/15/58) **(on record)**

FIELD GOALS MADE

Made 15 Field Goals: 17 (17-24) by Jodie Meeks vs. Kentucky (02/14/09) Made 20 Field Goals: 21 by Oscar Robertson vs. Cincinnati (03/15/58) (on record)

FIELD GOALS ATTEMPTED •

Attempted 20 Field Goals: 20 (10-20) by Tyler Hall vs. Montana State (11/21/18) Attempted 25 Field Goals: 28 (11-28) by Devan Downey vs. South Carolina (02/17/10)

• FIELD GOAL PERCENTAGE •

Shot 100% FG (Min. 7 att): Adam Wing (8-8) vs. Evansville (12/08/15)

3-POINTERS MADE

Made 7 3-pointers: 7 (7-15) by Tyler Hall vs. Montana State (11/21/18) Made 10 3-pointers: 10 (10-19) by Lance Weems at Auburn (01/06/96)

• 3-POINTERS ATTEMPTED •

Attempted 15 3-pointers: 15 (7-15) by Tyler Hall vs. Montana State (11/21/18) Attempted 20 3-pointers: 22 (5-22) by Jeff Fryer vs. Loyola Marymount (03/16/89)

FREE THROWS MADE

Made 10 Free Throws: 11 (11-12) by Kevaughn Allen vs. Florida (01/09/19) Made 15 Free Throws: 17 (17-19) by Mike Boynton vs. South Carolina (03/11/04)

FREE THROWS ATTEMPTED •

Attempted 15 Free Throws: 17 (11-17) by Tyler Davis vs. Texas A&M (02/17/18) Attempted 20 Free Throws: 24 (18-24) by Frank Williams vs. Illinois (12/08/01)

• FREE THROW PERCENTAGE •

Shot 100% FT (min 10 att): 14-14 by Grant Williams at Tennessee (01/15/19)

REBOUNDS •

Grabbed 10-14 Rebounds: 10 by Reggie Perry vs. Mississippi State (02/16/19) Grabbed 15-19 Rebounds: 15 by Nick Richards at Kentucky (02/26/19)

Grabbed 20 Rebounds: 20 by Antonio McDvess vs. Alabama (03/11/95)

• Grabbed 10 Offensive Rebounds: 11 by Tyler Davis at Texas A&M (01/30/18)

Grabbed 10 Defensive Rebounds: 10 by Nick Richards (10) at Kentucky (02/26/19)

ASSISTS •

Had 10 Assists: 11 by Tremont Waters vs. LSU (01/12/19)

Had 13 Assists: 13 by Chuck Evans at Mississippi State (01/27/93) (on record)

• STEALS •

Had 5 Steals: 6 by Quinndary Weatherspoon vs. Mississippi State (02/16/19) Had 8 Steals: 8 by Terry Conerway vs. Texas State (12/21/02)

BLOCKED SHOTS

Had 5 Blocks: 5 by James Banks III vs. Georiga Tech (12/19/18) Had 6-9 Blocks: 7 by Stefan Moody at Ole Miss (02/13/16)

Had 10 Plus Blocks: 10 by P.J. Roberson vs. Grambling State (11/26/11)

TURNOVERS

Committed 5-9 Turnovers: 5 by Tremont Waters & Naz Reid at LSU (02/02/19) Committed 10 Plus Turnovers: 12 by Devin Gibson vs. UTSA (12/12/07)

AST TIME ARKANSAS HIGHS...

• SCORING •

Scored 100 Points: 104 vs. Oral Roberts (12/19/17) Scored 120-Plus Points: 121 vs. FIU (12/01/18) Scored 50 Points in 1st Half: 58 vs. FIU (12/01/18) Scored 50 Points in 2nd Half: 53 at Tennessee (01/15/19) Scored 60 or More Points in a Half: 63 (2nd) vs. FIU (12/01/18)

Scored 70 or More Points in a Half: 71 (1st) vs. Alcorn (11/13/09)

Scored 80 or More Points in a Half: 88 (2nd) vs. U.S. International (12/09/89)

• FIELD GOALS MADE •

Made 30 Field Goals: 35 (35-60) at LSU (02/02/19) Made 40 Field Goals: 42 (42-69) vs. FIU (12/01/18) Made 50 Field Goals: 57 (57-99) vs. Troy (12/10/96) RECORD: 68 (68-101) vs. U.S. International (12/09/89)

• FIELD GOALS ATTEMPTED •

Attempted 70 Field Goals: 73 (38-73) at Colorado State (12/05/18) Attempted 80 Field Goals: 83 (34-83) vs. Iona (11/30/14)

Attempted 90 Field Goals: 99 (57-99) vs. Troy (12/10/96) Attempted 100 Field Goals: 101 (68-101) vs. US International (12/09/89)

RECORD: 101 (68-101) vs. U.S. International (12/09/89)

• FIELD GOALS PERCENTAGE •

Shot 60% FG: 60.9 (42-69) vs. FIU (12/01/18)

Shot 70% or Better FG: 72.7 (32-44) vs. Alabama State (12/21/83)

RECORD: 79.4 (27-34) vs. Texas Tech (1979)

• 3-POINTERS MADE •

Made 15 3-pointers: 16 (16-24) vs. Mississippi State (01/09/16) Made 20 3-pointers: 21 (21-37) vs. Troy (12/10/96) RECORD: 21 (21-37) vs. Troy (12/10/96)

• 3-POINTERS ATTEMPTED •

Attempted 25 3-pointers: 26 (4-26) at Auburn (02/20/19) Attempted 30 3-pointers: 33 (10-33) at Texas A&M (01/05/19) Attempted 35 3-pointers: 35 (11-35) vs. Montana State (11/21/18)

RECORD: 54 (19-54) vs. North Texas (12/30/98)

• 3-POINT PERCENTAGE •

Shot 50% 3PT FG (min. 15 att): 54.2 (13-24) at LSU (02/02/19) Shot 60% or Better 3PT FG (min. 15 att): 66.7 (16-24) vs. Mississippi State (01/09/16) RECORD (min. 15 att): 66.7 (16-24) vs. Mississippi State (01/09/16)

• FREE THROWS MADE •

Made 20 Free Throws: 28 (28-40) vs. Texas State (12/22/18) Made 30 Free Throws: 34 (34-46) vs. UT Arlington (11/23/18) Made 40 Free Throws: 41 (41-49) at Kentucky (01/25/92)

RECORD: 48 (48-53) vs. Ole Miss (01/17/04)

• FREE THROW ATTEMPTS •

Attempted 40 Free Throws: 46 (34-46) vs. UT Arlington (11/23/18) Attempted 50 Free Throws: 53 (35-53) vs. Northeastern Illinois (11/16/97) Attempted 60 Free Throws: 65 vs. TCU (1955)

RECORD: 65 vs. TCU (1955)

• FREE THROW PERCENTAGE •

Shot 80% FT (min. 10 att): .810 (17-21) at Ole Miss (01/19/19) Shot 90% or Better FT (min. 10 att): 93.5 (39-31) vs. Texas (12/17/16) RECORD (min 10 att): 100 3x - Best 16-16 at Kentucky (02/27/14)

REBOUNDS •

Grabbed 40 Rebounds: 47 at Texas A&M (01/05/19) Grabbed 50 Rebounds: 50 vs. FIU (12/01/18) Grabbed 55-Plus Rebounds: 55 vs. Utah Valley (01/03/15)

RECORD: 77 vs. Jackson State (01/22/02)

ASSISTS •

Had 25 Assists: 29 vs. Montana State (11/21/18)

Had 30 Assists: 32 vs. Jackson State (11/22/96) Had 40 Assists: 40 vs. Troy (12/10/96)

RECORD: 47 vs. U.S. International (12/09/89)

• STEALS •

Had 15 Steals: 15 vs Auburn (02/17/16) Had 20 Steals: 24 vs. Maryland-Eastern Shore (01/02/01)

Had 25 Steals: 26 vs. Louisiana-Monroe (11/25/00) RECORD: 26 vs. Louisiana-Monroe (11/25/00)

• BLOCKED SHOTS •

Had 10 Blocks: 14 vs. Georgia (01/29/19) - school record vs SEC opp Had 15 Blocks: 15 vs. South Alabama (12/30/91)

RECORD: 18 vs. Missouri (12/05/95)

MOST TURNOVERS

Had 20 Turnovers: 20 vs. Mississippi State (02/16/19)

Had 25 Turnovers: 25 at South Carolina (02/21/09) Had 30 Turnovers: 31 vs. Alcorn State (12/02/95)

RECORD: 32 vs. Providence (11/16/07)

• FOULS •

Committed 15 Fouls: 18 at South Carolina (02/09/19) Committed 20 Fouls: 23 at Kentucky (02/26/19) Committed 25 Fouls: 29 at LSU (02/02/19) Committed 30 Fouls: 31 at Kentucky (01/07/17) RECORD: 38 vs. Missouri (12/04/61)

LAST TIME ARKANSAS LOWS...

Held to 40-45 Points: 43 at Florida (01/22/11) Held to 46-49 Points: 46 at Mississippi State (02/09/16) Held to 50-55 Points: 51 vs. Florida (01/19/19) Held to 56-59 Points: 56 at Auburn (02/20/19)

Held to 19 Points or Less in a Half: 18 (1st half) vs. Vanderbilt (02/07/17)

• FIELD GOALS •

Held to Below 20 Field Goals Made: 15 (15-50) vs. Florida (01/19/19)

• FIELD GOAL PERCENTAGE •

Held to 20-29% FG: 27.9 (17-61) vs. South Carolina (02/03/15) Held to 30-35% FG: .300 (15-50) vs. Florida (01/09/19)

• 3-POINTERS •

Held to 1-4 3-PT FG Made: 4 (4-26) at Auburn (02/20/19)

Held to 5-10 3-PT FG Made: 7 (7-20) vs. Mississippi State (02/16/19)

Attempted Single-Digit 3-pointers: 8 (3-8) at LSU (02/03/18)

• 3-POINT PERCENTAGE •

Shot 10% or Worse 3PT FG: 10.0 (1-10) at Mississippi State (02/09/16) Shot 11-19% 3PT FG: 15.4 (4-26) at Auburn (02/20/19)

• FREE THROWS •

Made Single Digit Free Throws: 7 (7-11) at LSU (02/02/19)

Attempted Single Digit Free Throws: 9 (7-9) vs. Georgia Tech (12/19/18)

• FREE THROW PERCENTAGE •

Shot 40-49% FT: 40.0 (6-15) at Florida (01/17/18) Shot Below 40% FT: 26.7 (4-15) at Texas A&M (01/09/13)

• REBOUNDING •

Had 19 or Fewer Rebounds: 19 at Missouri (03/05/13) Had 20-25 Rebounds: 25 vs. Texas A&M (02/23/19)

• ASSISTS •

Held to Single Digit Assists: 6 at Texas Tech (01/26/19)

• STEALS •

Had No Steals: None on record Had 1 Steal: 1 vs. Florida (03/09/18)

Had 2-4 Steals: 3 at Texas A&M (01/05/19)

BLOCKED SHOTS

Had No Blocked Shots: 0 vs. Missouri (1/23/19)

• FEWEST TURNOVERS •

Had 1-4 Turnovers: 4 vs. Georgia (01/29/19) Had 5-10 Turnovers: 7 at Kentucky (02/26/19)

FOULS •

Had Single Digit Fouls: 9 vs. LSU (02/17/07)

ARKANSAS MISCELLANEOUS...

Played in an OT game:	01/12/19 vs LSU	L, 94-88 (0T)
Played in a 20T game:	01/23/18 at Georgia	W, 80-77 (2 0T)
Played in a 30T game:	02/09/80 vs. Houston	L, 90-84 (3 0T)
Beat AP team ranked 21-25: Beat AP team ranked 16-20: Beat AP team ranked 11-15: Beat AP team ranked 6-9: Beat AP team ranked 2-5: Beat AP team ranked #1: Beat AP Top 25 team on road: Beat AP Top 10 team on road:	03/09/18 vs. #23 Florida (SEC) 02/02/19 at #19 LSU 02/27/18 vs. #14 Auburn 12/30/17 vs. #9 Tennessee 01/27/16 vs. #5 Texas A&M 02/12/84 vs. #1 North Carolina (PB) 02/02/19 at #19 LSU 02/09/94 at #4 Kentucky	W, 80-72 W, 90-89 W, 91-82 W, 95-93 (OT) W, 74-71 W, 65-64 W, 90-89 W, 90-82



AST TIME AN OPPONENT HIGHS...

SCORING •

Scored 100 Points: 106 at Tennessee (01/15/19)

Scored 110 Points: 117 at Ole Miss (12/10/73

Scored 50 Points in 1st Half: 55 at Tennessee (01/15/19) Scored 50 Points in 2nd Half: 51 at Tennessee (01/15/19) Scored 60 or More Points in a Half: 60 (1st half) vs. Alabama (0228/96)

• FIELD GOALS MADE •

Made 30 Field Goals: 31 (31-64) by Ole Miss (01/19/19)

Made 40 Field Goals: 40 (40-68) by Texas (01/05/10) Made 45 Field Goals: 45 (45-80) vs. Pittsburgh (12/29/86)

• FIELD GOALS ATTEMPTED •

Attempted 70 Field Goals: 71 (32-71) by Tennessee (12/30/17) Attempted 80 Field Goals: 83 (31-83) by FIU (12/01/018)

• FIELD GOAL PERCENTAGE •

Shot 60% FG: 61.1 (15-23) vs. Auburn (02/17/16)

Shot 65% FG: 67.7 (4-65) vs. North Carolina (03/23/08) Shot 69% FG: 69.8 (37-53) at Auburn (01/14/95)

• 3-POINTERS MADE •

Made 15 3-pointers: 15 (15-30) at LSU (02/03/18)

Made 17 3-pointers: 17 (17-33) at Auburn (02/20/19)

• 3-POINTERS ATTEMPTED •

Attempted 25 3-pointers: 26 (9-26) at Missouri (02/12/19) Attempted 30 3-pointers: 33 (17-33) at Auburn (02/20/19)

Attempted 35 3-pointers: 37 (6-37) by FIU (12/01/18)

3-POINT PERCENTAGE •

Shot 50% 3PT FG (min 15 att): 51.5 (17-33) at Auburn (02/20/19)

Shot 60% or Better 3PT FG (min 15 att): 62.7 (10-15) at South Carolina (02/09/19)

• FREE THROWS •

Made 20 Free Throws: 26 (26-28) vs. Georgia (03/04/17) Made 30 Free Throws: 32 (32-38) at LSU (02/02/19)

Made 40 Free Throws: 40 (40-50) vs. UMass (11/25/94)

• FREE THROW ATTEMPTS •

Attempted 35 Free Throws: 38 (32-38) at LSU (02/02/19)

Attempted 40 Free Throws: 40 (24-40) at Mississippi State (01/02/18) Attempted 50 Free Throws: 50 (39-50) vs. South Carolina (03/11/04)

• FREE THROW PERCENTAGE •

Shot 80% FT (min. 10 att): .882 (15-17) at Ole Miss (01/19/19)

Shot 90% or Better FT (min. 10 att): 91.2 (31-34) vs. Auburn (02/27/18)

REBOUNDING

Grabbed 40 Rebounds: 40 at Kentucky (02/26/19)

Grabbed 50 Rebounds: 50 at LSU (02/11/17)

Grabbed 55-Plus Rebounds: 56 vs. Georgia (01/29/19)

• ASSISTS •

Had 25 Assists: 25 vs. Louisville (11/17/09)

Had 30 Assists: 30 at UAB (01/27/90)

• STEALS •

Had 15 Steals: 15 at LSU (02/24/10) Had 18 Steals: 18 vs. Alcorn State (12/02/95)

• BLOCKED SHOTS •

Had 10 Blocks: 10 at Tennessee (01/22/14)

Had 13 Blocks: 13 at Mississippi State (01/14/10)

• MOST TURNOVERS •

Had 20 Turnovers: 21 at LSU (02/02/19)

Had 25 Turnovers: 27 vs. Oral Roberts (12/19/17)

Had 30 Turnovers: 30 vs. Louisiana-Monroe (12/31/04)

• FOULS •

Committed 10-14 Fouls: 11 at LSU (02/02/19) Committed 15-19 Fouls: 19 at Kentucky (02/26/19)

Committed 20-29 Fouls: 20 vs. Texas A&M (02/23/19) Committed 30-44 Fouls: 34 vs. UT Arlington (11/23/18)

Committed 45 Fouls: 36 vs. Centenary (12/04/82)

LAST TIME AN OPPONENT LOWS

SCORING •

Held to 30-39 Points: 33 vs. Vanderbilt (01/12/13)

Held to 40-45 Points: 41 by Mississippi State (02/07/15)

Held to 46-49 Points: 46 by Utah Valley (01/03/15) Held to 50-55 Points: 54 vs. Vanderbilt (02/10/18)

Held to 56-59 Points: 57 vs. Florida (01/09/19)

Held to 19 Points or Less in a Half: 11 vs. Vanderbilt (01/12/13)

FIELD GOAL PERCENTAGE

Held to 21% or Worse FG: 20.97 (13-62) vs. Jackson State (11/22/02) Held to 20-29% FG: 29.2 (19-65) vs. Georgia (01/29/19)

Held to 30-35% FG: 31.0 (18-58) vs. Florida (01/09/19)

• 3-POINTERS •

Did not Make a 3-pointer: 0 (0-10) by Mississippi State (02/07/15) Held to 1-4 3-PT FG Made: 4 (4-25) vs. Austin Peay (12/28/18)

Held to 5-10 3-PT FG Made: 6 (6-16) vs. Texas A&M (02/23/19)

• 3-POINT PERCENTAGE •

Shot 10% or Worse 3PT FG: 7.1 (1-14) vs. Northwestern State (12/29/12)

Shot 11-19% 3PT FG: 16.0 (4-25) vs. Austin Peay (12/28/18)

• FREE THROWS •

Made 1-5 Free Throws: 3 (3-7) vs. Oral Roberts (12/19/17)

Made 6-9 Free Throws: 8 (8-21) vs. Texas State (12/22/18)

FREE THROW ATTEMPTS

Attempted Single Digit Free Throws: 7 (3-7) vs. Oral Roberts (12/19/17)

• FREE THROW PERCENTAGE •

Shot 40-49% FT: 47.4 (9-19) vs. Auburn (02/17/16)

Shot Below 40% FT: 38.1 (8-21) vs. Texas State (12/22/18)

REBOUNDING

Had 19 or Fewer Rebounds: 19 vs, Missouri-Kansas City (12/02/06)

Had 20-25 Rebounds: 25 at Texas Tech (01/26/19)

• ASSISTS •

Held to Single Digit Assists: 8 vs. UTSA (12/15/18)

STEALS •

Had No Steals: 0 by North Texas (01/03/04)

Had 1 Steal: 1 at Florida (01/17/18

Had 2-4 Steals: 4 at South Carolina (02/09/19)

BLOCKED SHOTS

Had No Blocked Shots: 0 vs. Missouri (01/23/19)

• FEWEST TURNOVERS •

Had Single Digit Turnovers: 8 at Texas A&M (01/05/19)

FOULS

Had Single Digit Fouls: 8 at Michigan (12/08/12)

ONE /

25th Anniversary 1994 NATIONAL CHAMPIONSH








Record: 31-3, 14-2 SEC **NCAA CHAMPION SEC CHAMPION**









	1995-94 KAZU	KRACK2
3	Alex Dillard	Bessemer, Ala
12	Clint McDaniel	Tulsa, Okla
13	John Engskov	Berryville, Ark
14	Corey Beck	Memphis, Tenn
15	Dwight Stewart	Memphis, Tenn
22	Davor Rimac	Zagreb, Croatia
23	Ken Biley	Pine Bluff, Ark
24	Ray Biggers	Houston, Texas
30	Scotty Thurman	Ruston, La
31	Roger Crawford	Birmingham, Ala
33	Lee Wilson	Waco, Texas
34	Corliss Williamson	Russellville, Ark
35	Reggie Merritt	Little Rock, Ark
40	Elmer Martin	Memphis, Tenn
44	Darnell Robinson	Oakland, Calif
	Nolan Richardson	Head Coach
	Nolan Richardson III	Assistant Coach
	Mike Anderson	Assistant Coach
	Brad Dunn	Assistant Coach
	Wayne Stehlik	Dir. of Operations
	Dave England	Athletic Trainer

