EIGHT NCAA TOURNAMENT APPEARANCES | 24 ALL-SEC SELECTIONS

2019 SCHEDULE/RESULTS

OVERALL: 34-15 | SEC: 8-10 H: 22-6 | A: 5-8 | N: 7-1 | L10: 8-2

DATE		Т	IME/RESULT		
F8	· · · · · · · · · · · · · · · · · · ·		W, 7-3		
F8	at McNeese (RV)!		W, 6-0		
F9	Samford!		W, 6-1		
F9	,		W, 5-0		
	Campbell!		W, 8-0 (6) W, 7-6		
	North Dakota State # #5 Washington #		w, 7-6 L, 3-2		
	Northern Colorado #		W, 11-0 (5)		
F16			W, 8-2		
	vs SEM0%		W, 7-1		
	vs SEMO%		L, 6-1		
	vs SIU-E%		W, 2-1		
	vs Drake (RV)%		L, 3-1		
	vs SIU-E%		W, 15-3 (5)		
F24	vs IUPUI%		W, 10-2 (5)		
F28	Omaha^		W, 2-0		
F28	Northwestern State*		W, 8-2		
M1	Omaha^		W, 9-0 (5)		
	Nevada^		W, 9-6		
M2	Boston University^ Boston Univeristy^		W, 4-2		
			W, 12-7		
	at Ole Miss*		W, 10-4		
	at Ole Miss*		L, 12-0 (5)		
	at Ole Miss*		L, 6-2		
	vs Tulsa		L, 2-1		
	vs #16 South Carolina* vs #16 South Carolina*		W, 3-2 W, 7-4		
	vs #16 South Carolina*		w, 7-4 L, 9-6		
	at #5 Tennessee*		L, 9-0 L, 6-4		
	at #5 Tennessee*		W, 1-0		
	at #5 Tennessee*		L, 5-2		
	at UT-Arlington		W, 4-1		
	at UT-Arlington		L, 7-4		
	vs #18 Kentucky*		W, 1-0		
M30	vs #18 Kentucky*		L, 16-2 (5)		
M31	vs #18 Kentucky*		W, 3-2		
A2	at Missouri State		W, 2-1		
A5	at #8 Florida*		L, 3-0		
	at #8 Florida*		L, 8-0 (5)		
	at #8 Florida*		L, 3-1		
	vs Wichita State (DH)		W, 9-1(6)		
	vs Wichita State		W, 4-3		
	vs Furman		W, 6-5 (12)		
	vs Furman (DH)		W, 11-0 (5)		
	vs Furman		W, 9-1 (5)		
	vs UAPB vs #9 LSU*		W, 10-0 (5) W, 8-5		
	vs #9 LSU*		W, 11-1 (5)		
A20			L, 3-1		
A27		SEC Network	8:00 PM		
A28		SEC Network	7:00 PM		
A29	at Texas A&M*	SEC Network	6:00 PM		
M3	vs #20 Auburn*	SECN+	6:00 PM		
M4	vs #20 Auburn*	-	5:00 PM		
M5	vs #20 Auburn*	SECN+	1:00 PM		
M8	SEC Tournament\$				
M17					
	NCAA Super Regionals@				
M30	M30 NCAA Women's College World Series				

- M30 NCAA Women's College World Series
- ! Cowgirl Classic | #Puerto Vallarta Challenge | %Razorback Invitational ^ Wooo Pig Classic | * SEC games |\$ SEC Tournament | @ NCAA Tournament

Home games played at Bogle Park | Times central/subject to change



FIRST LOOK - HEAD 2 HEAD	AGGIES
Record	25-21
Conference Record	3-15
Batting Average	.293
At Bats	1144
Runs	222
Hits	335
Doubles	47
Triples	6
Home Runs	28
Runs Batted In	200
Slugging Percentage	.418
Stolen Bases-Attempts	40-43
Walks	130
Strikeouts	154
On-Base Percentage	.371
Team ERA	4.07
Opponent ERA	4.33
Saves	1
Walks Allowed	156
Strikeouts	172
Batting Average Against	.267
Errors	46
	Record Conference Record Batting Average At Bats Runs Hits Doubles Triples Home Runs Runs Batted In Slugging Percentage Stolen Bases-Attempts Walks Strikeouts On-Base Percentage Team ERA Opponent ERA Saves Walks Allowed Strikeouts Batting Average Against

Tanini of			9800
		3	
		11/2	

WHERE CAN I FIND...

4

-5

6

-8

9-12

13-15

16-21

22

Quick Facts/Roster

Head Coach Courtney Deifel

Rankings/Series History The Last Time

Milestone Watch/What Happens When...

Bogle Park

Leaders/Stats

HR Tracker/Starters

TV/Headshot Roster

The Hitters & Pitchers

THÉ SEC

WEEKLY SCHEDULE (CT) Saturday, April 27 at 7:00 PM Sunday, April 28 at 8:00 PM Monday, April 29 at 6:00 PM

LOCATION College Station, Texas Davis Diamond (2018) Capacity 2,000

BROADCAST INFORMATION Game 1 - http://statb.us/v/ark/243510 Game 2 - http://statb.us/v/ark/243511 Game 3 - http://statb.us/v/ark/243512

All games available for online streaming only on the SEC Network+

FOLLOW ON SOCIAL Twitter @RazorbackSB Instagram @Razorback_SB

- Razorback Tid-Bits

 The Razorbacks' current .296 batting average is second highest in a single season, second only to the 2014 squad (.304).

 Danielle Gibson is only one of eight Razorbacks to ever record double-digit HRs and doubles in the same season (11, 11). The first since Nicole Schroeder achieved such in 2017 and only the 4th sophomore.
- Nicole Duncan's 16 HBP calls in 2019 ties the single–season high of 16, set by Kim Eiben in 2002. As a team, the Hogs have been hit 50 times at the plate, a
- as ingle—season high in program history. The previous high was 43, set by the 2012 squad.

 Kayla Green is only one of four SEC catchers to catch eight
- or more runners stealing of those four, Green has the least number of stolen bases allowed (5) and therefore the best SBA% (.431). Green's 23 career runners caught stealing is
- one away from ranking 10th for CSB in a career at Arkansas. Hannah McEwen's .357 career batting average is tied for first in the Arkansas record books tied with Devon Wallace (2012–2015). Autumn Storms' 1.14 walks per seven innings is second–best
- in a single season by a Razorback, she's behind only Tammy Kincaid (0.97, 1999 with 244.1 IP).

Last Time Out

The Razorbacks recorded an 8–5 victory over No.9 LSU on Thursday night (April 18). The win was the first of its kind since 2013. The Hogs followed with a statement 11–0 run-rule victory over

- the Tigers on Friday (April 19). » It marks the first time Arkansas has beat LSU in back-toback games, for only the second series win in program history
- » The 11 runs posted by the Razorbacks is the most against LSU by any opponent since 2014.

After winning eight of their last nine contests, the Razorbacks are holding steady in the polls, cruising into Week 11 sitting at 23rd in the NCAA Women's Softball RPI, and ranked #18 by USA Today/NFCA, #13 by Fastpitch News, #18 by FloSoftball, #21 by Softball America and #24 in the USA Softball/ESPN poll.

10 Years at Bogle The 2019 season marks the 10th season in Bogle Park – since its

opening, the Hogs have played 254 games inside the park, for a combined 143-111 record.

If The Tournament Happened Today
The Razorbacks are currently ranked 9th in the SEC (8–10, .444) and they would be set to face the 8th seeded team in the conference which is currently Auburn (9–9, .500). All 13 teams will be eligible for the SEC tournament this season, with the 1st-4th seeds earning a first-round bye.

Diaz Making Her Way Through the Record Books
Diaz recently surpassed former Razorback and current assistant
coach Shana Easley for career putouts and currently ranks 3rd
with 1,316 career putouts. Diaz is only one of two first baseman
to surpass the 1,200 career putout mark.

No Thursday, April 18th – Diaz recorded her 200th career hit
with a first-inning HR and tallied four RBI and a sacrifice fly.
She moved into second all—time for career RBI with 133 and
took the title of most SF in a career with 10.

Diaz is only one home runs from ranking fourth among Razor-

- » Diaz is only one home runs from ranking <u>fourth</u> among Razor-backs for career home runs (has 29, needs 30).

First Time to 12 Since 2000 Saturday's 12-inning victory over Furman was the first of its kind since April 15, 2000 when Arkansas defeated #19 South Carolina 4–3 on the road in 12 innings. HC Courtney Deifel is 3–3 at Arkansas when playing extras, the Razorbacks are 63– 47 all-time in extra-inning games, 14-13 when playing 10 or more innings.

Mary Haff Strikes Again, and Again, and 14 More Times
Not only was Haff's 16Ks against Furman on April 13th a career-high her performance also ties the single-game record by
an Arkansas pitcher, first set by Heather Schlictman in 2004.
Haff now has nine career performances in which she recorded 10
or more strikeouts, second only to Katy Henry who recorded 14
between 2005–2008. Haff is the only Arkansas player to tally nine such performances as just a sophomore.

Home Run Nuggets
Nine different Hogs have hit 44 home runs over the course of 29 different games this season, going 25–4 in those games. The Razorbacks have hit 29 of their 44 home runs at Bogle Park.

2019 TEAM QUICK FACTS

TEAM INFORMATION	
2018 Overall Record	47-12
2018 SEC Record	12-12
NCAA Postseason	Normal Super Regional
SEC Finish	7th
Home Record	27-2
Away Record	4-13
Neutral Record	11-2
Letterwinners Returning/Lost	14/7
Starters Returning/Lost	9/5
Newcomers	9
COACHING STAFF	

COACHING STAFF

Head Coach	Courtney Deifel (Fourth Season)
Record at Arkansas	124-95 (.567)
Career Record	161-122 (.569)
Assistant Coach	Yolanda McRae (Fourth Season)
Assistant Coach	Matt Meuchel (Third Season)
Volunteer Assistant	Shana Easley (First Season)
Director of Operations	_ Paige Williams (Fourth Season)

TEAM HISTORY

First Year of Program	1997
All-Time Record	647-729-1 (.470)
All-Time SEC Record	207-413 (.333)
SEC Championships/Last	None
NCAA Appearances/Last	Eight/2018
Highest Preseason Rank	12/14 (2018)
Highest Preseason SEC	5th (2018)
Highest In-Season Rank	10/12(Wk 1)

UNIVERSITY INFORMATION

Location	Fayetteville, Ark.
Founded	March 27, 1871
Enrollment	27,558
Nickname	Razorbacks
School Colors	Cardinal and White
Affiliation	NCAA Division I
Conference	Southeastern (SEC)
Chancellor	_ Dr. Joseph E. Steinmetz
Vice Chancellor/Director of Athle	eticsHunter Yurachek
Faculty Athletic Representative_	Gerald Jordan
University Website	www.uark.edu
Athletics Website	Arkansas Razorbacks.com

COMMUNICATIONS

Asst AD for Communications	Kyle Parkinson
Associate Director	Jeri Thorpe
Associate Director	
Assistant Director (SB Contact)	Jessica Roberson
Email	JR098@uark.edu
Office#	_ 479-555-7089
Cell#	479-200-2432
Assistant Director	Michael Minshew
Assistant Director	Jeff Smith
Assistant Director	John Thomas
Intern	Devan Lawson
Intern	Jordan Manning
Digital Strategist	
Graphic Designer	Trent Daniel
Assistant Graphic Designer	AJ Enloe
Secretary	

Mailing Address Razorback Commuications PO Box 7777 Fayetteville, AR 72702–7777

Overnight Address Razorback Communications 1240 W. Leroy Pond Dr. Fayetteville, AR 72701



#	NAME	POSITION	B/T	CLASS	HEIGHT	PREVIOUS	HOMETOWN
00	Carley Haizlip	0F	L/R	Senior	5-8	Midlothian	Midlothian, Texas
1	Maggie Hicks	INF/OF	R/R	Freshman	5-5	Sheridan HS	East End, Ark.
2	Valerie Ventura	INF	R/R	Freshman	5-6	Rio Mesa HS	Oxnard, Calif.
3	Larissa Cesena	0F	R/R	Freshman	5-7	Martin Luther King HS	Riverside, Calif.
4	Mary Haff	RHP	R/R	Sophomore	5-10	Lake Region HS	Winter Haven, Fla.
5	Ryan Jackson	0F	R/R	Junior	5-6	Bethune-Cookman	Chino Hills, Calif.
7	Sydney Parr	0F	L/R	Junior	5-7	North Little Rock	North Little Rock, Ark
9	Autumn Storms	RHP	R/R	Junior	5-10	Great Oak HS	Temecula, Calif.
10	Haydi Bugarin	INF/OF	R/R	Senior	5-3	East Central HS	San Antonio, Texas
11	Taylor Greene	С	R/R	Freshman	5-2	Cambridge HS	Milton, Ga.
13	Kayla Green	C	R/R	Sophomore	5-9	Great Oak HS	Temecula, Calif.
16	Keely Edwards	INF	R/R	Junior	5-6	Harrisburg	Harrisburg, Ark.
18	Ashley Diaz	INF	R/R	Senior	5-10	South El Monte	South El Monte, Calif.
21	Lauren Graves	RHP	R/R	Junior	5-8	Maryland	White Hall, Ark.
22	Linnie Malkin	INF	R/R	Sophomore	5-11	Broomfield	Broomfield, Colo.
23	Hannah McEwen	0F	L/R	Sophomore	5-7	Patrick Henry HS	San Diego, Calif.
24	Nicole Duncan	C	R/R	Sophomore	5-7	Centralia	Centralia, Mo.
25	Braxton Burnside	INF	R/R	Junior	5-6	Missouri	Paragould, Ark.
41	Danielle Gibson	INF	R/R	Sophomore	6-0	Arizona State	Murrieta, Calif.
28	Sydney Benz	INF	R/R	Senior	5-5	Louisville	Carol Stream, III.
42	Sam Torres	0F	L/L	Freshman	5-2	Chaparral HS	Temecula, Calif.
55	Katie Warrick	INF/RHP	R/R	Senior	6-0	UT Martin	Chapel Hill, Tenn.
66	Aly Manzo	INF	L/R	Junior	5-7	Roseville	Roseville, Calif.

COACHING/SUPPORT STAFF

Head Coach
Assistant Coach
Assistant Coach
Assistant Coach
Assistant Coach
Volunteer Assistant
Director of Operations

Courtney Deifel (Fourth Season)
Arabel (Fourth Season)
Matt Meuchel (Third Season)
Shana Easley (First Season)
Paige Williams (Fourth Season)

PRONUNCIATION GUIDE

Carley Haizlip	HAZE-lip
Larissa Cesena	Suh-SANE-ya
Haydi Bugarin	HY-dee B00-gair-in
Linnie Malkin	
Hannah McEwen	
Aly Manzo	
Courtney Deifel	DIE-ful
Matt Mouchol	Michael

HOME ATTENDANCE TOP 10


OVE	OVERALL					
#	Draw	Opponent	Date			
1	3,448	Ole Miss	4-28-2018			
2	2,858	#16 South Carolina	3-16-2019			
3	2,756	Missouri	3-24-2018			
4	2,142	Wichita State	5-20-2018			
5	2,023	Georgia	5-6-2017			
6	2,011	Wichita State	5-19-2018			
7	1,985	DePaul	5-18-2018			
8	1,811	#18 Kentucky	3-30-2019			
9	1,544	#14 Tennessee	3-18-2017			
10	1,531	#9 Oklahoma	4-20-2016			

HOME	OPENER
------	--------

#	Draw	Opponent	Date			
1	961	Drake	2-27-2016			
2	833*	Oklahoma	2-2-2001			
3	715	#19 LaLafayette	3-5-2010			
4	604	#24 Auburn	3-11-2011			
5	518*	Oregon	2-23-2002			
6	510	Ball State	2-27-2009			
7	505	Nebraska	3-3-2017			
8	401	Butler	2-13-2014			
9	373	Tennessee State	2-24-2012			
10	372	Tulsa	3-10-2015			
* -	* – at Lady Back Yard					

2019 TEAM HIGHS

At bats	46	vs Furman	4/13
Runs scored	15	vs SIU-Edwardsville	2/23
Hits	15	vs SIU–Edwardsville	2/23
RBI	14	vs SIU-Edwardsville	2/23
Doubles	6	vs Northern Colorado	2/15
Triples	2	vs SIU-Edwardsville	2/23
Home runs	4	vs SIU-Edwardsville	2/23
Walks	6	vs #18 Kentucky	3/31
Strikeouts	13	at #5 Tennessee	3/22
Sac hits	2	Three Times	J/ LL
Sac flies	2	Five Times	
Stolen bases	4	vs Sacramento State	2/16
Hit by pitch	4	vs South Carolina	3/17
Runners LOB	13	vs Washington	2/14
	11	vs Southeast Missouri	2/22
Putouts	36	vs Furman	4/13
Assists	14	Four Times	
Errors	5	vs Campbell	2/8
Passed Balls	2	vs #18 Kentucky	3/30
DPs turned	1	Five Times	
Innings	12	vs Furman	4/13
Runs allowed	16	vs #18 Kentucky	3/30
Earned allowed	10	vs #18 Kentucky	3/30
Walks allowed	4	at #8 Florida	4/6
Strikeouts	19	vs Furman	4/13
Hits allowed	13	vs #9 LSU	4/20
Doubles allowed	3	at Ole Miss	3/10
Triples allowed	1	Twice	3/10
HRs allowed	3	vs #18 Kentucky	3/30
ins unoncu	3	at #8 Florida	4/6
Wild pitches	3	at #8 Florida	4/6
Hit batters	4	at Ole Miss	3/9
int butters	-	at oil miss	3/ /





As part of the their 2019 schedule, the Razorbacks are set to play 32 home games at Bogle Park and will face 18 teams overall that played in last year's NCAA Tournament, including nine that advanced to the Super Regionals.

Storms Named SEC Pitcher of The Week
Junior Autumn Storms was selected as the SEC Pitcher of the
Week after a 3–0 performance last week, including a complete-game shutout of No. 18 Kentucky on Friday (March 29).
The weekly accolade is the second of Storms' career in the cardinal and white. Storms' shutout against No. 18 was the first for
the Wildcats this season. She went on to only allow two runs in
game three of the series, helping the now No. 14 Razorbacks to
their sixth-straight conference home series win.

Season Longs and Active Streaks
McEwen has earned a hit in all but six games this season, reaching base safely in all but four (44–for–48). Hannah McEwen capped off a 26–game reached–base streak at No.5 Tennessee on Sunday (March 24). McEwen also built a 14–game hit streak as well, the longest by any Hog this season. Six different Razor– backs have had on-base streaks of at least 10 or more games at some point in the season.

Lights Out in Knoxville
Mary Haff recorded a career-high 15 strikeouts against the Lady
Vols in game two of the series (March 23, 2019). Her K-count
was a then game-high among SEC pitchers this season. At that
point in the season she was ranked 4th in Division 1 for Strikeout-to-Walk Ratio (8.60) and as a team, the Hogs were ranked 3rd (5.84).

Stellar Comeback

The Razorbacks strung together seven–runs in the sixth inning of Saturday's game against #16 South Carolina, to erase a four–run deficit and defeat the Gamecocks and secure the series with a 7-4 victory. The seven runs is the most scored in an inning by the Hogs this season and was highlighted by back-to-back home runs, a go-ahead grand slam by Ashley Diaz and a solo by Aly Manzo.

What Doesn't Duncan Do?
When Nicole Duncan arrived in Fayetteville last year — she was under the impression she'd be seeing most of her PT from behind the plate, but Duncan has now started in 42 of the Hogs' 48 games, seeing PT as a catcher, second baseman, and third baseman. Since becoming a starter, Duncan has has scored 19 runs and tallied 15 hits, 13 RBI and 2 home runs. She's a target at the plate with 18 walks and team—high 16 HBP calls as well.

History Made
Sophomore Danielle Gibson made history on Saturday night (Feb. 23) when she rocketed four home runs in Bogle Park in the 15–3 win over SIUE. The four home runs tie an NCAA record reached only five times before, but what makes Gibson special is that she hit for the home run cycle – done only twice before EVER, and in only four innings... a feat special to Gibson alone. Her 4 dingers and 10 RBI stand as a single game record in Division I softball in 2019. in 2019.

Circle is Always Haff Full
Haff was an all-star on the mound for the Hogs during the Wooo
Pig Classic, walking only one in over 22 innings of work. Her
success in the circle has earned her SEC Pitcher of the Week
(March 4). Haff recorded 34 strikeouts in five appearances for a
cumulative .62 ERA. She gave up no free bases on balls in four of
five games, bringing her season total to nine appearances (seven
starts) without a walk. She allowed only eight hits and pitched a
complete, one-hitter against Omaha on Saturday (March 2). She
tallied her first save of the season against Nevada.

New Face in the Crowd Junior transfer Lauren Graves made her first appearance as a



Hog on Saturday (Feb. 23) against SIUE. She transferred to Arkansas after two years at Maryland. Graves has since recorded five Ks in 8.1 innings pitched.

Gibson Rakes in Awards with Stellar Weekend
Gibson's record-breaking weekend brought more than recognition, it also came with USA Softball Co-Player of the Week,
SEC Co-Player of the Week, and NCAA Play of the Week. The USA Softball award is the first for Arkansas since 2017.

Career Night for Storms
Junior right-hand pitcher, Autumn Starts pitched a complete
7-1 win over SEMO in the Hogs' season opener on Thursday
(Feb. 21). Storms recorded 13 strike outs in the victory, a season-high for the Razorbacks and a career-high for the California

May the Fourth Be with You

The Razorbacks have outscored opponents 53–24 in the fourth inning through 47 games – knocking seven of their long balls out in the fourth. Arkansas has been outscored in the 5th and 7th innings only (34–39). The Hogs have outscored all opponents, 250–154.

The Week 1 --> Week 2 Upgrade
The Hogs closed out week one with a .290 average at the plate, tallying 38 hits on 32 runs and gave up 21 strike outs. With slight changes, the team regrouped and in week two batted .371 (+.081), recorded 43 hits (+5), rattled off 14 extra-base hits (+2) and gave up only 15 Ks (-6).

Back in Bogle

Back in Bogie Arkansas returns to Bogle Park for the first time since hosting the Fayetteville Regional, 275 days ago. In 2018, the Razorbacks were 27–2 at home, winning every series and dropping one game to Missouri (Mar. 24) and Alabama (Apr. 13). Since her arrival in Fayetteville, Coach Deifel is 74–33 in Bogle Park.

Multi-Hit Monsters
Through 48 games, 12 different Razorbacks have recorded multi-hit games. Seven Hogs have recorded ten plus multi-hit games in their careers: Ashley Diaz, Hannah McEwen, Haydi Bugarin, Kayla Green, Katie Warrick, Danielle Gibson, and Sydney Parr. Diaz has accumulated 51 multi-hit games in the cardinal and white 13 this season and white, 13 this season.

Mexican Roundup
Arkansas made its first trip out of the country this past weekend, visiting beautiful Mexico for the Puerto Vallarta College Challenge. The Razorbacks claimed wins over North Dakota State, Northern Colorado and Sacramento Stats, while dropping a 3–2 heartbreaker to #5 Washington.

Puerto Vallarta All Tournament Selections
Cali-girls Autumn Storms and Kayla Green were both selected to the PV College Challenge All-Tournament team. Green finished with a .556 average at the plate, an improvement of over .350 points since a .200 average in week one. She tallied five hits while hitting three RBI and scoring two runs. Green also knocked out her first home run of the season against UNC. Storms appeared in three games for the Hogs, allowing not a single earned run and recording a save in Arkansas's win over Sacramento State. Against UNC, Storms secured an 11–0 run–rule win with only 47 pitches.

MAKING HISTORY... OVER AND OVER AGAIN
The Razorbacks made history in 2018 when they hosted an NCAA Regional and went on to earn the program's first trip to an NCAA Super Regional. Now, as they prepare for the 2019 season, the historical firsts keep rolling in, which include a preseason prediction of a fifth-place finish in the SEC. Arkansas also earned a program-best rank by USA Today/NFCA Coaches Poll and ESPN/USA Softball, where they were ranked 12th and 14th respectively.

THE MICHAEL JORDAN OF SEASON OPENERS
Friday (Feb. 8) marked the beginning of the 23rd season of
Razorback softball. Overall, the program is 11–12 in season opening games. Arkansas has never hosted a season-opener, and has only played two in the Pelican State, going 1–1 in those games. Since her arrival in Fayetteville, Deifel is 3–1 in season openers, dropping the 2016 season-opener to Texas (4–1).

MARY HAFF, BACK IN ACTION
The Winter Haven, Fla. native posted a 29–7 record on a 1.51
ERA last season as a freshman. She was named to the All–SEC
Second Team and All–SEC freshman team following last season; in addition to being named a Schutt Sports/NFCA Division
I National Freshman of the Year Top–Three Finalist. --- Flash
forward to 2019, and Haff has found herself among the best in
the nation, named to the top–50 watch list for the USA Softball
Collegiate Player of the Year.

Four Razorbacks Land in Top 100
Sophomores Mary Haff (18), Hannah McEwen (40) and Danielle Gibson (62) and junior Ryan Jackson (99) have all been named to Softball America's Top 100 Player Rankings. While 2019 marks the first year in cardinal and white for Gibson and Jackson, Haff and McEwen will be building off of two outstanding freshman campaigns. McEwen led the Razorbacks last year, yielding a .339 average at the plate and 57 RBI.

UNFAMILIAR GROUND



2019 SEC STANDINGS/SCHEDULE					
Team	SE	C	0ve	rall	Streak
Alabama	14-4	.778	46-4	.920	W8
LSU	14-7	.667	38-11	.776	W2
Ole Miss	11-6	.647	34-12	.739	W2
Tennessee	11-7	.611	36-10	.783	W2
Kentucky	12-9	.571	30-18	.625	W4
Missouri	10-8	.556	29-18	.617	W6
Florida	9-9	.500	37-12	.755	L3
Auburn	9-9	.500	34-13	.723	L3
Arkansas	8-10	.444	34-15	.694	L1
South Carolina	7-10	.412	34-12	.739	W5
Georgia	7-11	.389	34-15	.694	W2
Mississippi St	4-14	.222	27-19	.587	L1
Texas A&M	3-15	.167	25-21	.543	L6

AROUND TH	HE CONFERENCE – THROUGI	H 4/24
ARKANSAS		TEXAS A&M
9th	BATTING AVERAGE	10th
10th	SLUGGING PCT	13th
9th	ON BASE PCT	11th
9th	RUNS SCORED	13th
8th	HITS	13th
8th	RUNS BATTED IN	13th
10th	HOME RUNS	13th
10th	WALKS	11th
2nd	HIT BY PITCH	10th
1st	STRIKEOUTS	13th
7th	SAC BUNTS	2nd
2nd	SAC FLIES	1st
13th	STOLEN BASES	10th
13th	STEAL ATTEMPTS	11th
4th	EARNED RUN AVERAGE	13th
2nd	BATTERS SO	13th
1st	WALKS ALLOWED	12th
9th	RUNS ALLOWED	13th
13th	FIELDING PCT	7th
1st	ERRORS	6th
12th	FLD DPS	3rd
12th	FLD DPS	3rd

2019 SEC TOURNAMENT

May 8-11, 2019 Davis Diamond - College Station, Texas

ROUND ONE - MAY 8	OPPONENTS
Game 1	
Game 2	
Game 3	
Game 4	#8 vs #9
Game 5	#5 vs Game 1 Winner

ROUND TWO - MAY 9		OPPONENTS
Game 6	.#3	vs Game 2 Winner
Game 7	.#2	vs Game 3 Winner
Game 8	.#1	vs Game 4 Winner
Game 9	.#4	vs Game 5 Winner

SEMIFINALS - MAY 10				OPP	ONENTS	ò
Game 10	Winner	Game	6 v	s Winner	Game 7	7
Game 11	Winner	Game	8 v	s Winner	Game 9)

CHAMPIONSHIP - MAY 11 Game 12 Winner Game 10 vs Winner Game 11

YEAR	CHAMPION
2018	Florida Gators
2017	Ole Miss Rebels
2016	Auburn Tigers
2015	Auburn Tigers

2019 SEC PLAYERS OF THE WEEK

WEEK ONE Player: Kaylee Tow, Alabama Pitcher: Kelly Barnhill, Florida Freshman: Shelby Wickersham, LSU

Player: Cayla Drotar, South Carolina Pitcher: Kelly Barnhill, Florida Freshman: Montana Fouts, Alabama

WEEK THREE

Player: Jana Johns, South Carolina // Danielle Gibson, Arkansas Pitcher: Kelly Barnhill. Florida Freshman: Montana Fouts. Alabama

WEEK FOUR

Player: Kylan Becker. Ole Miss Pitcher: Mary Haff, Arkansas

Freshman: Lacey Fincher, Georgia // Kayla Kowalik, Kentucky

WEEK FIVE

Player: Amanda Sanchez, LSU Pitcher: Autumn Humes. Kentucky Freshman: Montana Fouts, Alabama

WEEK SIX

Player: Autumn Gillespie, Ole Miss Pitcher: Maribeth Gorsuch, LSU Freshman: Kayla Kowalik, Kentucky

WEEK SEVEN

Player: Kendyl Lindaman, Florida // Shelbi Sunseri, LSU

Pitcher: Matty Moss, Tennessee Freshman: Jazmyn Rollin, Missouri

WFFK SFVFN

Player: Amanda Sanchez, LSU Pitcher: Autumn Storms, Arkansas Freshman: Ashley Rogers, Tennessee

WEEK EIGHT


Player: Tannon Snow, Auburn Pitcher: Dixie Raley, South Carolina Freshman: Elizabeth Hightower, Florida

WEEK NINE

Player: Hannah Sipos, Florida Pitcher: Sarah Cornall, Alabama Freshman: Kaitlin Parsons, Tennessee

WEEK TEN

Player: Jenny Schaper, Kentucky Pitcher: Montana Fouts, Alabama Freshman: Karly Heath, South Carolina



Courtney Deifel became the fourth head coach in program history when she was hired June 11, 2015. In two seasons at Arkansas, she has orchestrated the Razorbacks' return to postseason play, capping the 2017 campaign by earning a spot in the SEC Tournament and selection to the NCAA Tournament.

In her third season, Arkansas wrapped up the year with a 42–17 record, the third most wins in program history; and the highest number since 2000. The team earned the program's first-ever NCAA national seed and hosted the Fayetteville Regional on its way to securing a spot in this weekend's Norman Super Regional. For their efforts, the coaching staff earned 2018 NFCA Division I South Region Staff of the Year. The team also finished 17th in the final NCAA RPI.

Two seasons removed from a one—win conference tally, the Razorbacks posted a 12–12 record in SEC and earned a No. 7 seed into the SEC Tournament where the team made a run to the semifinals for the first time since 2001. The Razorbacks finished the season with a 27–2 record on their home field, established a new program record for home wins in a single season. Part of Arkansas' home triumphs included the program's first three—game sweep of a ranked team (No. 20 Mississippi State) and its first—ever series win over Alabama.

In her second season in Fayetteville, Deifel guided Arkansas to a 31–24 record which marked a 17–win improvement from the previous season, marking the largest increase in the country among Power 5 programs. The Razorbacks also tallied seven wins in SEC play, equaling the combined total from the previous three seasons. In recognition of the team's performance, Deifel was named the 2017 D1SoftballNews Coach of the Year.

From year one to two under Deifel, Arkansas' pitching staff lowered its combined ERA by more than four runs (6.98 to 2.82) and added more than 20 points to its batting average (.260 to .284). The Razorbacks also led the SEC and tied for 17th in the NCAA with 59 home runs. During the year, Arkansas earned its first national ranking since 2013 when it was slotted at No. 24 in the March 7 release ESPN/USA Softball poll.

Individually, Deifel saw two Razorbacks earn NFCA All—South Region accolades with Nicole Schroeder and Autumn Storms earning second—team and third—team honors, respectively. Storms was also named to the SEC All—Freshman Team while A.J. Belans was voted to the All—SEC Second Team. Schroeder went on to be drafted by the Akron Racers as the program's second NPF selection.

Deifel's first win over a ranked team at Arkansas came during the 2016 season when the Razorbacks knocked off No. 23 Nebraska, 11–10, during the Easton Tournament in Fullerton, Calif.; the team added five ranked wins in 2017. The 2016 campaign also saw newcomer Ashley Diaz make an immediate impact as a member of the NFCA All–South Region Second Team. She also appeared on the NFCA National Freshman of the Year Top 25 Watch List.

During her playing and coaching careers prior to coming to Arkansas, Deifel advanced to 11 NCAA Tournaments including a four-year run to the Women's College World Series (WCWS) as an All-American catcher at California that was highlighted by winning the 2002 national title. The Bears also finished second (2003), fifth (2001) and seventh (2000) at the WCWS over her four-year run. Her postseason successes also featured a pair of Super Regionals as a graduate assistant at Oklahoma and five NCAA Regionals as an assistant at Maryland and Louisville.

As a first-year head coach, Deifel ushered in a culture of change for Maryland in 2015. Along with the program's 16-game improvement from the previous season, the Terrapins' offense show tremendous growth. Maryland finished 27th in the NCAA with 6.28 runs per game behind 339 runs scored, up more than 150 runs from 2014. Deifel also led her team to a .309 batting average, a 40-point jump from 2014 which also ranked 57th in the NCAA.

Individually, Deifel guided three players to all-conference accolades and a pair of NFCA all-region honors. Lindsey Schmeister was an All-Big Ten first team performer while Shannon Bustillos and Erin Pronobis landed on the All-Big Ten second team. Probonis and Corey Schwartz were also named to the NFCA All-Midwest Region Third Team. Under Deifel's watch, the trio helped Maryland to single-season school records in doubles, home runs, RBI and walks.

Prior to taking the head job at Maryland, Deifel spent four seasons as an assistant coach at Louisville in which she helped the Cardinals to four NCAA appearances, the 2014 American Athletic Conference Tournament title and an overall record of 176–60 (.746). Louisville averaged 44 wins in that time with a program-record 55 wins in 2012. Her student-athletes at Louisville racked up four NFCA All-America certificates and 29 all-conference selections.

Deifel played in 285 games in her career at California, missing just three games behind the plate over her four years. As a four-year starter behind the plate, she was a 2003 All-American, two-time All-Pac 10 selection and caught seven no-hitters. She is still the program's career leader with 1,969 putouts.

Aside from her accomplishments in collegiate softball, Deifel had a successful professional career following her days at Cal. In 2004, she helped the NY/NJ Juggernaut to the National Professional Fastpitch (NPF) league title. Defel also spent three years with LeoPalac21 in Japan that resulted in a runner-up showing and a pair of third-place finishes.

Deifel and husband Joe are the parents to two sons, Trip and Walt. The family resides in Fayetteville.

DEIFEL YEAR-BY-YEAR

Year	School	Overall	Conf.	Postseasor
2015	Maryland	27-27	9-14	
2016	Arkansas	17-39	1-23	
2017	Arkansas	31-24	7-17	NCAA Regiona
2018	Arkansas	42-17	12-12	Super Regional
2019	Arkansas	31-14	6-9	
4 seas	ons	161-122	28-62*	1 appearance

At Arkansas (2016-pres.): 124-95 (.567) At Maryland (2015): 27-27 (.500) *Conference record includes SEC games only

2019 AWARDS & HONORS

Mary Haff

Preseason All-SEC

Top-50 watch list for the USA Softball Collegiate Player of the Year Ranked 18th on Softball America's Top 100 Preseason Ranking SEC Pitcher of the Week (Wk 4)

Autumn Storms

Puerto Vallarta College Challenge All-Tournament Team SEC Pitcher of the Week (Wk 8)

Kayla Green

Puerto Vallarta College Challenge All-Tournament Team

Danielle Gibson

SEC Co-Player of the Week (Wk 3)
USA Softball Co-Player of the Week (Wk 3)



	STRIKEOUT PERFOR		Date	RECORD WATCH OVERALL	24 15
No. 16	Mary Haff	Opponent vs. Furman	Date 4/13/2019	RECORD WAICH OVERALL SEC	34-15 8-10
16	Heather Schlictman		4/9/04	Ashley Diaz SR INF	26-5
15	Heather Schlictman	Wichita State	3/3/01	Current record holder for sacrifice flies in a career (10) NON CUNFERENCE HOME	22-6
15	Heather Schlictman	vs. Auburn	3/13/04	Home Runs AWAY	5-8
15	Katy Henry	vs. LaMonroe	2/25/05	47 Devon Wallace 2012–15 NEUTRAL	7-1
15	Katy Henry	vs. UTSA	2/16/07	38 Nicole Schroeder 2013–17 VS RANKED OPPONENTS	7-9
15	Kimmy Beasley	Auburn	5/3/13	29 Ashley Diaz 2016-pres.	
15	Mary Haff	at Tennessee	3/23/2019	29 Sandra Smith 2006-10 24 Whitney Cloer 2006-09 GAME LENGTH	
14 14	Heather Schlictman Heather Schlictman		2/7/04 2/29/04	22 Amanda Geile 2011-14 FIVE INNINGS	8-3
14	Heather Schlictman		4/24/04	21 Chloe Oprzedek 2011–14 21 Jessica Bachkora 2007–10 SIX INNINGS	2-0
14	Katy Henry	UMKC	2/23/07	20 Dayna Huckabee 2005–08 SEVEN INNINGS	23-12
13	Rachel Talley	vs. Virginia Tech	2/18/01	Hits EXTRA INNINGS	1-0
13	Heather Schlictman		4/23/02	227 Jessica Bachkora 2007–10	
13	Katy Henry	Centenary	3/5/06	224 Danica White 1999-02 SITUATION	
13	Chelsea Cohen	Saint Louis	2/24/13	221 Stephanie Canfield 2013–17 219 Rachel LeMaster 2004–07 DAY GAME (BEFORE 6PM)	22-10
13	Mary Haff	at Saint Louis	4/10/18	218 Jennifer Cirigliano 1997–00 NIGHT GAME (6PM OR LATER)	12-5
13	Mary Haff	Lipscomb	2/10/19 ri 2/21/19	215 Dana Gulick 1997-00 VS RHP 203 Ashley Diaz 2016-pres.	32-13
13 12	Autumn Storms Tammy Kincaid	vs. Southeast Missour Alabama	3/21/19	201 Devon Wallace 2012–15 VS LHP	2-2
12	Rachel Talley	at Auburn	4/9/99	189 Blaire Perry 2002–06 ARKANSAS SCORES IN FIRST INN. 188 Miranda Dixon 2007–10 OPPONENT SCORES IN FIRST INN	21-1
12	Heather Schlictman		3/2/01	186 Autumn (Russell) Buczek 2015–18 OFFONENI SCORES IN FIRST INN.	5-5
12	Rachel Talley	vs. FAU	3/3/01	ARKANSAS SCORES FIRST	28-5
12	Rachel Talley	vs. Utah	2/16/02	RBI OPPONENT SCORES FIRST 147 Miranda Dixon 2007–10 ONE, PLIN CAME	6-10
12	Katy Henry	vs. Virginia	2/9/07	135 Ashley Diaz 2016-pres. ONE-RUN GAME	9-2
12	Katy Henry	Creighton	2/24/08	130 Devon Wallace 2012–15 TWO–RUN GAME	2-4
12	Miranda Dixon	vs. LaMonroe	4/2/08	120 Jennifer Cirigliano 1997–00 5+ RUN GAME 118 Nicole Schroeder 2013–17 LEADING AFTER SIX INNINGS	18-4
12	Hope McLemore	Louisiana Tech	3/13/10	118 Sandra Smith 2006–10 LEADING AFTER SIX INNINGS	21-1
12	Kim Jones	vs. Rhode Island	2/13/11	112 Clarisa Navarro 2012–14 TRAILING AFTER SIX INNINGS 105 Dayna Huckabee 2005–08 TIED AFTER SIX INNINGS	0-11
12	Kimmy Beasley	LSU	4/6/13	105 Dayna Huckabee 2005-08 TIED AFTER SIX INNINGS 2006-09	3-0
12	Kimmy Beasley	at Missouri	4/13/13 2/19/18	98 Kayla Johnson 2006–09 97 Chloe Oprzedek 2011–14 STATISTICS	
12 12	Mary Haff Mary Haff	Fordham vs. Northern Colorado	3/2/18		
12	Mary Haff	vs. Dartmouth	3/3/18	Putouts SCORES 0-2 RUNS SCORES 2-E PLINS	5-12 6-2
12	Mary Haff	vs. Omaha	2/28/19	1563 Kim Eiben 2000-03 SCORES 3-5 RUNS 1412 Jennifer Cirigliano 1997-00 SCORES 6-9 RUNS	6-2 15-1
12	Mary Haff	vs. Boston	3/2/19	1317 Ashley Diaz 2016-pres.	8-0
11	Katy Henry	Northwestern State	3/4/06	1302 Danica White 1999-02 SCORES 10+ RUNS 1233 Shana Easley 2003-06 OPP. SCORES 0-2 RUNS	6-0 24-1
11	Kimmy Beasley	LSU	4/7/13	1233 Shana Easley 2003-06 OPP. SCORES 0-2 RUNS 1150 Samantha Buckner 2005-08 OPP. SCORES 3-5 RUNS	7-6
11	Kimmy Beasley	Kentucky	4/19/13	1122 Whitney Cloer 2006-09	3-6
11	Grace Moll	at Southeast Missouri	4/6/16	1046	0-2
11	Autumn Storms	vs. Boston	3/2/19	677 Kayla Green 2018-pres. MADE NO ERRORS	11-2
10	Katy Henry	at Ole Miss	3/21/06	MARE OUR FROM	14-3
10	Katy Henry	at Florida	3/25/06	RECORD TO REACH CUR. REC. NEEDS MADE UNE ERRUR Autumn Storms JR RHP MADE 2+ ERRORS	9-10
10 10	Katy Henry Miranda Dixon	Kansas	4/5/06 2/16/07	Career Wins (No.4) 46 53 +7 MODE LITS THAN ODDONENT	28-2
10	Katy Henry	at Texas A&M Northern Iowa	3/3/07	Career SOs (No.6) 360 373 +13	4-11
10	Katy Henry	at Kansas	4/3/07	Games Started (No.5) 86 91 +5 HITS ARE TIED	2-2
	Miranda Dixon	at South Carolina	3/3/08		
10	Katy Henry	vs. LaMonroe	4/2/08	Mary Haff SO RHP Career Wins (No.4) 45 53 +8	
10	Katy Henry	at Kentucky	4/12/08	Career SOs (No.4) 415 609 +194 RY DAY	
10	Miranda Dixon	vs. Cleveland State	3/7/09	Career Shutouts (No.2) 17 20 +3 SUNDAY SUNDAY	5-4
10	Miranda Dixon	at Ole Miss	3/29/09	MONDAY	0-1
10	Hope McLemore	vs. Iowa	2/12/10	THESDAY	2-1
10	Hope McLemore	Drake	3/6/10	Career Multi-Hit Games Ashley Diaz51 WEDNESDAY	3-1
10	Hope McLemore	at Georgia	4/2/10	Hannah McEwen	5-1
10 10	Chelsea Cohen Kimmy Beasley	LaMonroe Jacksonville State	2/22/13 3/2/13	Katie Warrick 23 Kayla Green 15 FRIDAY	9-3
10	Hope McLemore	Kentucky	4/20/13	Sydney Parr	10-4
10	Kimmy Beasley	Butler	2/13/14	Haydi Bugarin	
	mining beasies	Datiei	2, 10, 11	Danielle Gibson	
				Linnie Malkin	14-3
TOT	AL BY PITCHER			Nicole Duncan	11-8
14	Katy Henry		2005-2008	Maggie Hicks	9-4
9	Mary Haff	2	2018-Present	Ryan Jackson	0-0
8					
7				Career Multi-RBI Games	
5				Ashley Diaz	
5				Hannah McEwen	
4				Kayla Green	
2 2		2		Danielle Gibson	
1				Sydney Parr	
1				Maggie Hicks	
1				Keely Edwards	
-				Aly Manzo	
				Sydney Seliz.	

USA TODAY/NFCA TOP 25 (Week 10)

#	Team	2019 Record	Last Wee
1	Oklahoma (26)	41-2	1
2	UCLA (6)	40-2	2
3	Alabama	45-4	5
4	Washington	38-7	3
5	Arizona	38-7	7
6	Florida State	41-8	4
7	Florida	37-12	6
8	Louisiana	42-4	10
9	Tennessee	34-10	8
10	LSU	37-11	9
11	Texas	36-12	11
12	Oklahoma State	33-11	13
13	Texas Tech	35-9	12
14	South Carolina	34-12	15
15	Georgia	33-15	16
16	Minnesota	32-10	18
17	Ole Miss	33-12	17
18	Arkansas	34-15	19
19	Auburn	34-12	14
20	James Madison	36-7	20
21	Northwestern	36-7	23
22	Michigan	33-11	22
23	Kentucky	28-18	24
24	Virginia Tech	40-8	21

Receiving Votes: North Carolina (32), Wisconsin (27), Boise State (18), Drake (10), Missouri (3), Ohio State (3), Louisville (2), Stanford (2), Tulsa (2), UNLV (1), USC Upstate (1).

33 - 7

25

Colorado State

25

ESPN.COM/USA SOFTBALL TOP 25 (Week 10)

#	Team	2019 Record	PVS
1	Oklahoma (16)	41-2	1
2	UCLA (4)	40-2	2
3	Alabama	45-4	7
4	Arizona	38-7	5
5	Washington	39-7	3
6	Florida State	41-8	4
7	LSU	37-11	6
8	Louisiana	42-4	11
9	Tennessee	34-10	8
10	Florida	37-12	9
11	Minnesota	32-10	12
12	Texas	36-12	10
13	Oklahoma State	33-11	13
14	Northwestern	36-7	18
15	James Madison	36-7	17
16	Texas Tech	35-9	15
17	Michigan	33-11	19
18	Ole Miss	33-12	16
19	Auburn	34-13	14
20	South Carolina	34-12	21
21	Georgia	33-15	22
22	Kentucky	29-18	23
23	Virginia Tech	40-8	20
24	Arkansas	34-15	25
25	Wisconsin	33-8	NR
25	Tulsa	31-15	NR

Dropped Out: No. 24 Stanford

Others Receiving Votes: South Florida, Stanford, Louisville, North Carolina, Boise State, Drake, Ohio State, Missouri

SERIES HISTORY

THE BASICS
Texas A&M* April 27–29
Head Coach: Jo Evans
2018 Record: 44-18, 1
3-11 SEC
Postseason: NCAA Super Regional
All-Time Series: 1-17
THE LAST TIME WE PLAYED - APRIL 16, 2017
Two-Out Hitting Secures Win Vs No. 5 Texas A&M
•

FAYETTEVILLE, Ark. - Sophomore Ashley Diaz picked the perfect time for her first hit of the weekend with a two-out RBI single to left field to send the Razorbacks to a 4–3 win Sunday afternoon over No. 5 Texas A&M. Arkansas scored twice in the final frame to rally past the Aggies for the program's first win in the series. The victory doubled as the Razorbacks' first win over a top-five opponent since the 2014 season.

Down a run entering the bottom of the seventh inning, Arkansas (26–16, 5–13 SEC) got things going with a one–out chopper up the middle by Madison Yannet–ti. A ground ball to short allowed pinch runner Haydi Bugarin to advance to second. Loren Krzysko drew her second walk of the day and the Razorbacks had runners on first and second with two outs.

Tori Cooper came to the plate and delivered her second RBI hit of the game, scoring Bugarin from second base and tying the score at 3–all. Another walk to A.J. Belans, her second of the game, loaded the bases for Diaz. After falling behind 0–2 to Texas A&M's Trinity Harrington, Diaz drove the 2–2 offering to the base of the wall in left field to plate the game—winning run in Krzysko.

Sunday's series finale was scoreless through four and a half innings before the Razorbacks broke through with two runs in the home half of the fourth. Nicole Schroeder led off the frame with a no-doubt solo home run to left field to give Arkansas the 1–0 advantage. It was her 13th home run, and the team's 42nd of the season. Yannetti followed with a base knock to left, and pinch runner Betina Beringhele came around to score on Cooper's first hit of the day.

The freshman tandem of Autumn Storms and Caroline Hedgcock kept Texas A&M (37–4, 11–3 SEC) scoreless through six innings before the visitors tied it up and eventually took the lead in the top of the seventh with the help of two sacrifice flies to left field. Storms started the game and was relieved by Hedgcock after one was retired in the second. Storms re–entered to start the fourth and went on to collect her 12th win of the year.


With her performance Sunday, Cooper now has seven multi-hit games of the season including three during SEC play. The two-hit day for Yannetti was her fifth of the year. Krzysko has reached base at least once in five of six games since earning a starting spot in the lineup.

On This DayNever Played

2-13-99	L, 2-0	Arlington, Texas
2-15-02	L, 2-0 (9)	Collége Statior
2-17-02	L, 2-0	College Statior
5-16-02		Norman, Okla
2-16-07		College Station (3)
2-17-07		College Station (3)
3-15-13		College Station (5)
3-16-13	L, 7-3	College Station (5)
3-17-13		College Station (5)
3-29-14	L, 8-7	Fayetteville (17)
3-29-14	L, 9-8	Fayetteville (17)
3-30-14	L, 11-7 (8)	Fayetteville (17)
4-1-16	L, 11-3 (6)	College Station (11)
4-2-16	L, 9-1 (5)	College Station (11)
4-3-16	L, 9-1 (5)	College Station (11)
4-14-17	L, 3-0	Fayetteville (5)
4-15-17	L, 3-2	Fayetteville (5)
4-16-17	W, 4-3	Fayetteville (5)

THE LAST TIME...

ARKANSAS – TEAM		OPPONENT-TEAM
	tof #0 LSU 11-1 in Favottovilla (April 10, 2010)	Scored 10 or more runs in a game
		Scored 15 or more runs in a game
		Had 10 or more hits in a game
		Had 15–19 hits in a game
		Shut out Arkansas (7-inning game)
		Shut out Arkansas (5-inning game)
		Shut out Arkansas (extra-inning)L, 1-0 (9 inn.) at at Georgia (March 12, 2018) Shut out Arkansas in consecutive gamesL, 3-0/8-0 at #8 Florida (April 6, 2019)
		Shut Out Arkansas in FayettevilleL, 3–0 vs Missouri (March 24, 2018) Conference opponent S/O Arkansas in FayettevilleL, 3–0 vs Missouri (March 24, 2018)
		Conference opponent S/O Arkansas in Fayetteville
		Won a non-conference series against Arkansas
		Won a conference series in Fayetteville
		Swept a three-game non-conference series against ArkansasTexas (March 14-16, 2015)
		Swept a three-game non-conference series in FayettevilleTexas (March 14–16, 2015) Swept a three game conference series in Fayettevillevs Georgia (May 5–7, 2017)
		Won a conference road series against Arkansas
, ,		
•	Libscomp/Campbell (Feb. 9–10, 2019)	
		Hit a grand slamAshley Diaz vs #16 South Carolina (March 16, 2019)
		Hit a walk-off grand slamW, 11–3 (5) Nicole Schroeder vs Lamar (March 16, 2017)
		Hit a walk-off home run
		Hit two home runs in a game
Was Shutout in Favottovilla	2_0 vs Missouri (Mar. 24, 2019)	Hit three home runs in a game
		Homered in consecutive games in a series
		Ashley Diaz, Game 1 and 2 vs LSU (April 18–19, 2019)
		Homered in three or more consecutive games
		(4) Nichole Schroeder in Games 12–15 (Feb. 26 – March 3, 2017)
		(3) Ashley Diaz in Games 27–29 (March 16–22, 2019)
		Hit an inside the park home run.
Swept a non-conference DH	vs Furman (April 14, 2019)	Hit for the home run cycle
Run ruled an opponent	11-1 (5) vs #9 LSU (April 19, 2019)	Had five or more at bats in a game
		Scored three or more runs in a game
Was run-ruled	L 8-0 (5) at #8 Florida (April 6, 2019)	Had four hits in a game
		4, Hannah McEwen vs LSU (April 19, 2019)
		Had two doubles in a game2, Hannah McEwen vs Boston (March 2, 2019)
		Had four RBI in a game Kayla Green vs NSU (Feb. 28, 2019)
		Had 5 or more RBI in a game (5) Danielle Gibson at Ole Miss (March 9, 2019)
		Had 10 or more RBI in a game(10) Danielle Gibson vs SIUE (Feb 23, 2019)
		Walked three times in a game(3) Ashley Diaz vs South Carolina (March 15, 2019)
		Stole three bases in a game(3) Shelby Hiers vs Marist (Feb. 21, 2015)
		Pitched a 5– inning complete game Autumn Storms (W, 11–1) vs LSU (April 19, 2019)
		Pitched a 7-inning complete gameMary Haff at #5 Tennessee (March 23, 2019
		Pitched a complete game shutout
		Autumn Storms vs #18 Kentucky (March 29, 2019
No-nit the opposition, 7 innings	vs Central Connecticut (March 3, 2018)	Had 10 or more strikeouts in a game(16) Mary Haff vs Furman (April 13, 2019)
		Gave up 10 or more hits in a game(10) Mary Haff at LSU (May 4, 2018)
		Gave up three or more home runs in a game(3) Mary Haff at #8 Florida (April 6, 2019) Threw a 7-inning no hitter
	The state of the s	
	•	Threw a 5-inning no hitter (6 Inn.) Mary Haff vs Northern Colorado (March 2, 2018) Had 4 or more consecutive Ks in a game(4) Mary Haff vs #5 Tennessee (March 24, 2019)
		Had five or more hits in a game
		Had three or more doubles in a game
		Scored five runs in a game.
		Hit for the cycle.





				Ctat	Londore and Mi	coellanoous State						
						scellaneous Stats						
Batting avg	2	80			ging pct	.669		base		_		.451
 Hannah McEwen Ashley Diaz 		68 868			elle Gibson ey Diaz	.597		nnah N hley Di		n		.431
3. Danielle Gibson		45			Warrick	.596		nie Ma				.410
4. Katie Warrick		42	4.	Hann	ah McEwen	.494	4. Ka	tie Wa	rrick			.407
5. Sydney Parr	.3	33	5.	Linni	e Malkin	.469	5. Sy	dney P	arr			.396
Runs scored				Hits			-	ıns ba		n		
1. Hannah McEwen		40			ah McEwen	60		hley Di				44
Danielle Gibson Sydney Parr		31 31			ey Diaz Warrick	53 50		ınielle (tie Wa		l		42 34
4. Katie Warrick		22			elle Gibson	49		yla Gre				25
5. Haydi Bugarin		21	5.	Sydn	ey Parr	40		nnah N		n		24
Doubles				Tripl			Но	me ru	ıns			
1. Danielle Gibson		11	1.		elle Gibson	1		nielle (1		11
Hannah McEwen Katie Warrick		10 10		,	lanzo Jackson	1 1		tie Wa hley Di				9 8
4. Ashley Diaz		9			ah McEwen	1		yla Gre				5
5. Kayla Green		7			ey Parr	1		ydi Bu				4
Total bases				Walk	(S		Hit	t by pi	itch			
1. Danielle Gibson		95			y Diaz	19		cole Du				16
2. Katie Warrick		87			e Duncan Green	18 17		yla Gre		n		10
 Ashley Diaz Hannah McEwen 		86 78	3.	,	ah McEwen	17		ınnah N ıydi Bu		11		6 4
5. Kayla Green		49	5.		Warrick	16		an Jacl				4
Sac bunts				Sac f	flies		St	olen b	ases			
1. Haydi Bugarin		4			y Diaz	4		dney P				5
Keely Edwards		4	2.		Warrick	3		ydi Bu				2
 Aly Manzo Nicole Duncan 		3 2			jie Hicks ah McEwen	3 3		iggie H ied at.				2 1
5. 5 tied at		1	5.		at	2	7. 7 (ica ac.	•			_
Multiple Hit Games	2	3	1	ET	Total	Multiple RBI Gai	mac	2	2	1	5+	Total
Hannah McEwen	11		4 2	<u>J∓</u> -	14	Ashley Diaz	11163	9	3	4 2	<u>J∓</u> -	14
Ashley Diaz	8	5	-	_	13	Katie Warrick		8	2	_	_	10
Danielle Gibson	7	4	1	_	12	Danielle Gibson		3	3	_	2	8
Katie Warrick	7	3	-	_	10	Kayla Green		5	1	1	-	7
Sydney Parr	7	2	-	-	9	Hannah McEwen		2	3	-	-	5
Kayla Green	6	-	-	-	6	Haydi Bugarin		1	2	-	-	3 3
Aly Manzo	3	-	-	-	3	Sydney Parr		2	1	-	-	
Haydi Bugarin	3	-	-	-	3	Keely Edwards		1	1	-	-	2
Nicole Duncan	2	-	-	-	2	Linnie Malkin		2	-	-	-	2
Maggie Hicks	1	-	-	-	1	Maggie Hicks		1	-	1	-	2
Ryan Jackson	1	-	-	-	1	Sydney Benz		1	-	-	-	1
Keely Edwards TEAM	<u>1</u> 57	- 15	3	- 0	<u>1</u> 75	Nicole Duncan TEAM		35	<u>1</u> 17	<u>-</u> 4		<u>1</u> 58

Hitting Streaks	Longest	Current	Reached Base Streaks	Longest	Current
Hannah McEwen	14	4	Hannah McEwen	26	11
Katie Warrick	12	-	Nicole Duncan	15	-
Maggie Hicks	9	2	Katie Warrick	15	-
Ashley Diaz	9	-	Ashley Diaz	14	3
Danielle Gibson	8	-	Kayla Green	11	10
Aly Manzo	6	-	Haydi Bugarin	11	2
Sydney Parr	6	-	Danielle Gibson	9	-
Haydi Bugarin	3	-	Maggie Hicks	9	2
Ryan Jackson	3	-	Sydney Parr	8	-
Kayla Green	3	-	Aly Manzo	6	-
Linnie Malkin	3	3	Ryan Jackson	6	-
Nicole Duncan	3	-	Keely Edwards	4	-
Keely Edwards	2	-	Linnie Malkin	3	3
Sam Torres	1	-	Taylor Greene	3	-
Sydney Benz	1	-	Sam Torres	1	-
Taylor Greene	1	-	Sydney Benz	1	-
			20	10 Anlana	C-44-11 C

Season Statistics (Overall)

Arkansas Razorback Softball Overall Statistics for Arkansas (as of Apr 19, 2019) (All games Sorted by Batting avg)

Record: 34-15 Home: 22-6 Away: 5-8 Neutral: 7-1 Conference: 8-10

Player	avg	gp-gs	ab	r	h	2b	3b	hr	rbi	tb	slg%	bb	hp	so g	gdp	ob%	sf	sh	sb-att	ро	а	<u>e</u>	fld%
Hannah McEwen	.380	49-49	158	40	60	10	1	2	24	78	.494	17	6	9	0	.451	3	0	0-0	38	2	5	.889
Ashley Diaz	.368	49-48	144	19	53	9	0	8	44	86	.597	19	0	14	1	.431	4	1	1-1	258	3	2	.992
Danielle Gibson	.345	46-46	142	31	49	11	1	11	42	95	.669	11	2	19	0	.395	2	0	0-0	70	7	2	.975
Katie Warrick	.342	49-49	146	22	50	10	0	9	34	87	.596	16	2	19	2	.407	3	0	1-1	15	0	2	.882
Sydney Parr	.333	46-45	120	31	40	1	1	0	14	43	.358	10	3	12	0	.396	1	1	5-6	54	0	4	.931
Aly Manzo	.298	27-11	47	6	14	3	1	1	4	22	.468	2	0	8	0	.327	0	3	0-0	14	23	5	.881
Maggie Hicks	.283	27-23	53	12	15	1	0	1	11	19	.358	2	1	9	0	.305	3	1	2-3	29	42	8	.899
Linnie Malkin	.281	27-5	32	2	9	3	0	1	9	15	.469	6	1	11	0	.410	0	0	0-0	0	1	1	.500
Keely Edwards	.259	40-16	27	17	7	2	0	0	6	9	.333	2	0	13	0	.300	1	4	0-0	18	34	5	.912
Kayla Green	.225	46-46	120	12	27	7	0	5	25	49	.408	17	10	38	3	.362	2	1	1-1	293	17	6	.981
Haydi Bugarin	.214	47-44	103	21	22	6	0	4	12	40	.388	13	4	25	1	.325	0	4	2-2	41	105	16	.901
Ryan Jackson	.200	23-7	30	4	6	0	1	0	1	8	.267	1	4	10	0	.314	0	0	0-0	4	0	0	1.000
Nicole Duncan	.165	46-43	91	19	15	3	0	2	13	24	.264	18	16	38	2	.389	1	2	0-0	64	67	7	.949
Sydney Benz	.125	14-1	8	3	1	1	0	0	3	2	.250	1	0	4	0	.200	1	0	0-0	0	1	0	1.000
Taylor Greene	.045	17-8	22	2	1	0	0	0	1	1	.045	7	3	10	0	.333	1	1	0-0	38	6	0	1.000
			i								i						ı						
Sam Torres	.250	33-0	4	11	1	0	0	0	0	1	.250	0	0	1	0	.250	0	0	1-1	7	0	0	1.000
Carley Haizlip	.000	27-0	1	10	0	0	0	0	0	0	.000	0	0	0	0	.000	0	0	0-0	0	0	0	.000
Totals	.296	49	1248	262	370	67	5	44	243	579	.464	142	52	240	9	.385	22	18	13-15	946	362	69	.950
Opponents	.227	49	1245	158	282	45	3	25	131	408	.328	66	34	327	4	.283	4	21	9-18	902	267	42	.965

LOB - Team (318), Opp (266). DPs turned - Team (5), Opp (13). IBB - Team (0), Opp (5).

(All games Sorted by Earned run avg)

Player	era	w-l	app gs	сg	sho	sv	ip	h	r	er	bb	so	2b	3b	hr	b/avg	wp	hp	bk s	sfa	sha_
Autumn Storms	1.73	18-5	36 26	12	3/1	2	166.1	157	75	41	27	151	26	2	7	.232	13	9	0	1	7
Mary Haff	2.12	16-10	35 23	9	6/0	4	135.2	100	59	41	27	166	18	1	14	.198	5	23	0	1	13
Lauren Graves	8.81	0-0	6 0	0	0/1	0	10.1	20	20	13	12	9	1	0	2	.400	6	0	0	1	1
Katie Warrick	9.33	0-0	3 0	0	0/0	0	3.0	5	4	4	0	1	0	0	2	.385	0	2	0	1	0
Totals	2.20	34-15	49 49	21	10/1	6	315.1	282	158	99	66	327	45	3	25	.227	24	34	0	4	21
Opponents	5.17	15-34	49 49	18	3/0	4	300.2	370	262	222	142	240	67	5	44	.296	18	52	0	22	18

PB - Team (7), Green 6, Greene 1, Opp (14). SBA/ATT - Green (5-13), Storms (6-12), Haff (3-5), Greene (2-3), Duncan (2-2), Graves (0-1).

2019 Conference Stats

Arkansas Razorback Softball Conference statistics for Arkansas (as of Apr 22, 2019) (Conference games only Sorted by Batting avg)

Record: 8-10 Home: 6-3 Away: 2-7 Conference: 8-10

Player	avg	gp-gs	ab	r	h	2b	3b	hr	rbi	tb	slg%	bb	hp	so g	jdp	ob%	sf	sh	sb-att	ро	а	е	fld%
Hannah McEwen	.375	18-18	56	11	21	1	0	0	6	22	.393	7	1	7	0	.446	1	0	0-0	18	2	3	.870
Katie Warrick	.296	18-18	54	3	16	3	0	3	8	28	.519	3	1	11	1	.345	0	0	0-0	4	0	1	.800
Ashley Diaz	.286	18-18	42	5	12	1	0	5	19	28	.667	12	0	6	0	.429	2	0	0-0	104	0	0	1.000
Linnie Malkin	.250	12-2	16	1	4	0	0	1	4	7	.438	0	0	9	0	.250	0	0	0-0	0	1	1	.500
Danielle Gibson	.239	15-15	46	6	11	1	0	4	12	24	.522	2	0	11	0	.265	1	0	0-0	23	0	0	1.000
Sydney Parr	.234	18-18	47	6	11	0	1	0	3	13	.277	2	0	7	0	.265	0	0	0-1	26	0	2	.929
Keely Edwards	.200	17-9	15	7	3	0	0	0	2	3	.200	0	0	10	0	.200	0	1	0-0	12	19	3	.912
Aly Manzo	.190	10-6	21	2	4	1	0	1	1	8	.381	1	0	4	0	.227	0	1	0-0	4	15	4	.826
Haydi Bugarin	.167	16-14	24	3	4	1	0	0	0	5	.208	6	0	7	0	.333	0	1	0-0	16	36	3	.945
Kayla Green	.154	16-16	39	3	6	1	0	2	4	13	.333	5	3	15	1	.298	0	0	0-0	77	5	4	.953
Nicole Duncan	.031	18-18	32	5	1	1	0	0	2	2	.063	8	9	22	1	.367	0	0	0-0	17	37	3	.947
Taylor Greene	.000	10-7	17	1	0	0	0	0	0	0	.000	5	2	8	0	.280	1	1	0-0	26	5	0	1.000
Ryan Jackson	.250	8-0	4	0	1	0	0	0	0	1	.250	0	1	2	0	.400	0	0	0-0	0	0	0	.000
Maggie Hicks	.000	7-3	6	2	0	0	0	0	0	0	.000	0	0	1	0	.000	0	0	0-0	2	8	3	.769
Sydney Benz	.000	2-0	2	0	0	0	0	0	0	0	.000	0	0	1	0	.000	0	0	0-0	0	0	0	.000
Carley Haizlip	.000	6-0	0	1	0	0	0	0	0	0	.000	0	0	0	0	.000	0	0	0-0	0	0	0	.000
Sam Torres	.000	15-0	0	6	0	0	0	0	0	0	.000	0	0	0	0	.000	0	0	0-0	3	0	0	1.000
Totals	.223	18	421	62	94	10	1	16	61	154	.366	51	17	121	3	.328	5	4	0-1	333	145	30	.941
Opponents	.268	18	463	89	124	19	2	14	76	189	.408	36	21	91	1	.346	3	6	3-7	337	91	5	.988

LOB - Team (99), Opp (107). DPs turned - Team (1), Opp (4). IBB - Team (0), Opp (5).

(Conference games only Sorted by Earned run avg)

Player	era	w-l	app gs	сg	sho	sv	ip	h	r	er	bb	so	2b	3b	hr	b/avg	wp	hp	bk s	sfa !	sha_
Autumn Storms	1.66	6-5	14 10	5	1/0	0	67.2	63	38	16	19	45	12	1	2	.231	6	6	0	1	2
Mary Haff	4.20	2-5	13 8	1	1/0	1	35.0	39	28	21	10	42	6	1	8	.269	2	13	0	0	3
Katie Warrick	9.33	0-0	3 0	0	0/0	0	3.0	5	4	4	0	1	0	0	2	.385	0	2	0	1	0
Lauren Graves	17.06	0-0	3 0	0	0/0	0	5.1	17	19	13	7	3	1	0	2	.531	4	0	0	1	1
Totals	3.41	8-10	18 18	6	2/0	1	111.0	124	89	54	36	91	19	2	14	.268	12	21	0	3	6
Opponents	3.43	10-8	18 18	8	3/0	3	112.1	94	62	55	51	121	10	1	16	.223	7	17	0	5	4

PB - Team (6), Green 5, Greene 1, Opp (3). SBA/ATT - Storms (3-6), Green (1-5), Greene (2-2), Haff (0-1).

2019 Team Game-by-Game

Arkansas Razorback Softball Team Game-by-Game for Arkansas (as of Apr 22, 2019) Batting (All games)

Date	Opponent	ab	r	h	rbi	2b	3b	hr	tb	bb	ibb	sb	CS	hbp	sac	sf	adp	k	po	а	е	lob	avg
Feb 08	vs Campbell	29	7	7	5	2	1	0	11	5	0	1	0	1	0	1	0	5	21	14	5	8	.241
Feb 08	at McNeese	30	6	9	6	2	0	2	17	1	0	0	0	1	0	0	0	3	21	3	1	5	.271
Feb 09	vs Samford	24	6	7	6	1	0	1	11	3	0	1	0	2	1	0	0	3	21	14	2	6	.277
Feb 09	vs Lipscomb	22	5	6	5	2	0	0	8	5	0	0	0	1	1	0	0	2	21	4	0	6	.276
Feb 10	vs Campbell	26	8	9	8	0	0	1	12	2	0	2	0	1	0	1	0	8	18	0	0	5	.290
Feb 14	vs North Dakota State	27	7	9	6	1	0	1	13	4	0	0	0	3	0	1	0	3	21	11	4	9	.297
Feb 14	vs Washington	33	2	10	2	2	0	0	12	2	0	0	0	1	0	0	0	5	19	4	2	13	.298
2/15/19	vs Northern Colorado	22	11	15	11	6	0	1	24	0	0	1	0	2	0	2	0	0	15	6	0	3	.338
02/16/19	vs Sacramento State	34	8	9	5	2	0	1	14	2	0	4	0	1	0	0	0	7	21	6	1	8	.328
Feb 21	SOUTHEAST MISSOUR		7	10	7	1	0	2	17	3	0	0	0	0	0	1	0	4	21	7	1	8	.330
Feb 22	SOUTHEAST MISSOUR		1	7	1	0	0	0	7	5	0	0	0	1	0	0	1	2	21	7	1	11	.323
Feb 22	SIUE	25	2	8	2	2	0	0	10	0	0	0	1	1	2	0	0	3	21	11	1	6	.323
Feb 23	DRAKE	23	1	3	1	1	0	0	4	2	0	0	0	2	1	1	0	11	21	11	3	7	.311
Feb 23	SIUE	26	15	15	14	2	2	4	33	4	0	0	0	0	0	2	0	2	15	4	0	5	.329
Feb 24	IUPUI	22	10	9	8	2	1	1	16	1	0	0	0	1	0	0	0	2	15	8	3	2	.333
Feb 28	OMAHA	21	2	6	2	1	0	0	7	4	0	0	0	1	1	1	0	5	21	0	1	8	.331
Feb 28	NSU	28	8	10	7	1	0	1	14	5	0	1	0	2	1	0	0	5	21	10	0	10	.333
Mar 01	OMAHA	18	9	8	9	1	0	3	18	4	0	0	0	1	1	0	1	0	15	5	0	3	.337
Mar 01	NEVADA	30	9	10	9	4	0	0	14	5	0	1	0	2	0	0	1	5	21	6	1	10	.337
Mar 02	BOSTON	26	4	8	4	2	0	1	13	1	0	0	0	0	0	0	1	5	21	1	1	5	.335
Mar 02	BOSTON	31	12	14	12	5	0	1	22	1	0	0	0	0	0	2	0	9	21	5	3	4	.342
*Mar 09	at Ole Miss	32	10	10	9	1	0	2	17	6	0	0	0	1	0	0	0	7	21	10	1	8	.340
*Mar 10	at Ole Miss	17	0	2	0	0	0	0	2	1	0	0	0	1	0	0	0	7	12	5	4	4	.334
*Mar 11	at Ole Miss	25	2	4	2	0	0	0	4	1	0	0	0	1	0	0	1	8	18	10	3	4	.327
Mar 13	TULSA	24	1	4	1	0	0	0	4	3	0	0	0	1	2	0	0	5	21	6	0	8	.321
*Mar 15	SOUTH CAROLINA	23	3	6	3	3	0	1	12	4	0	0	0	0	1	1	0	4	21	8	1	8	.319
*Mar 16	SOUTH CAROLINA	24	7	6	7	0	0	2	12	2	0	0	0	0	0	0	0	8	21	12	0	1	.317
*Mar 17	SOUTH CAROLINA	28	6	8	6	0	0	1	11	5	0	0	0	4	0	0	1	7	21	9	3	10	.315
*Mar 22	at Tennessee	25	4	5	4	1	0	1	9	3	0	0	0	1	0	1	0	13	18	11	1	5	.312
*Mar 23	at Tennessee	24	1	3	1	0	0	1	6	2	0	0	0	2	0	0	0	12	21	2	1	6	.306
*Mar 24	at Tennessee	24	2	5	2	1	1	0	8	3	0	0	0	0	0	1	0	7	18	4	2	5	.303
Mar 26	at UT Arlington	30	4	9	4	2	0	1	14	3	0	0	0	2	0	0	0	6	21	14	2	10	.303
Mar 26	at UT Arlington	30	4	9	3	0	0	2	15	4	0	0	0	1	0	0	0	2	18	9	2	10	.303
*Mar 29	KENTUCKY	22	1	4	1	0	0	1	7	2	0	0	0	1	0	0	0	9	21	11	2	6	.300
*Mar 30 *Mar 31	KENTUCKY	20 24	2	5	2	1	0	0	6	3 6	0	0	0	0	0	0	0	4	15 21	5 14	4	6	.299 .296
Apr 03	KENTUCKY at Missouri State		2	5 3	0	0	0	0	3	3	0	0	0	0	0	0	0	5 4	21	8	1	7	.290
*Apr 05	at Florida	26 23	0	3	0	0	0	0	3	0	0	0	0	1	0	0	1	7	18	10	2	3	.287
*Apr 06	at Florida	17	0	3	0	0	0	0	3	2	0	0	0	0	0	0	0	6	12	4	0	4	.286
*Apr 07	at Florida	23	1	2	1	1	0	1	6	1	0	0	0	2	0	0	0	8	18	10	2	4	.281
Apr 07	WICHITA STATE	26	9	12	7	4	0	0	16	3	0	0	0	1	1	2	0	3	18	11	0	7	.286
Apr 10	WICHITA STATE	22	4	4	4	1	0	1	8	5	0	0	0	1	1	0	0	4	21	7	2	7	.283
Apr 13	FURMAN	46	6	12	5	3	0	1	18	2	0	1	0	1	2	2	0	4	36	9	0	12	.282
Apr 14	FURMAN	24	11	12	9	2	0	0	14	5	0	0	0	2	0	0	0	1	15	9	1	8	.287
Apr 14	FURMAN	24	9	12	9	2	0	1	17	3	0	1	0	1	0	0	1	1	15	2	1	6	.292
Apr 16	UAPB	22	10	10	10	3	0	2	19	1	0	0	0	0	0	1	1	0	15	5	0	2	.295
*Apr 18	LSU	25	8	9	8	1	0	3	19	3	0	0	0	1	2	1	0	1	21	8	1	6	.296
*Apr 19	LSU	24	11	12	11	0	0	2	18	3	0	0	0	2	0	0	0	3	15	9	2	6	.300
*Apr 20	LSU	21	1	2	1	0	0	0	2	4	0	0	1	0	0	1	0	5	21	3	1	4	.296
Totals		1248	262	370		67	5	44	579	142	0	13	2		18		9	240	946	362	69	318	.296

				2019 Home Run Tracker				
#	Date	Player	Opponent	Site	# of Runs	Inning	Lineup Spot	Game Result
1	Feb 08	Warrick, Katie #	McNeese	Lake Charles, La.	1	4	3	W, 6-0
2	Feb 08	McEwen, Hannah	McNeese	Lake Charles, La.	3	5	1	W, 6-0
3	Feb 09	Gibson, Danielle	Samford	Lake Charles, La.	1	5	2	W, 6-1
4	Feb 10	Bugarin, Haydi #	Campbell	Lake Charles, La.	2	2	8	W, 8-0
5	Feb 14	Hicks, Maggie #	NDSU	Puerto Vallarta, Mexico	3	6	9	W, 7-6
6	Feb 15	Green, Kayla	Northern Colorado	Puerto Vallarta, Mexico	2	3	5	W, 11-0 (5)
7	Feb 16	Warrick, Katie	Sacramento State	Puerto Vallarta, Mexico	2	6	3	W, 8-2
8	Feb 21	! Bugarin, Haydi #	Southeast Missouri	Fayetteville, Ark.	1	4	7	W, 7-1
9	Feb 21	! Duncan, Nicole	Southeast Missouri	Fayetteville, Ark.	1	4	8	W, 7-1
10	Feb 23	Gibson, Danielle #	SIU-Edwardsville	Fayetteville, Ark.	2	1	2	W, 15-3 (5)
11	Feb 23	Gibson, Danielle	SIU-Edwardsville	Fayetteville, Ark.	3	2	2	W, 15-3 (5)
12	Feb 23	Gibson, Danielle	SIU-Edwardsville	Fayetteville, Ark.	4	3	2	W, 15-3 (5)
13	Feb 23	Gibson, Danielle	SIU-Edwardsville	Fayetteville, Ark.	1	4	2	W, 15-3 (5)
14	Feb 24	Green, Kayla	IUPUI	Fayetteville, Ark.	3	4	5	W, 10-2 (5)
15	Feb 28	Green, Kayla	NSU	Fayetteville, Ark.	4	1	5	W, 8-2
16	March 1	Warrick, Katie #	Omaha	Fayetteville, Ark.	2	1	3	W, 9-0 (5)
17	March 1	Gibson, Danielle	Omaha	Fayetteville, Ark.	1	3	2	W, 9-0 (5)
18	March 1	Diaz, Ashley	Omaha	Fayetteville, Ark.	1	3	4	W, 9-0 (5)
19	March 2	Duncan, Nicole	Boston University	Fayetteville, Ark.	3	1	6	W, 4-2
20	March 2	Warrick, Katie #	Boston University	Fayetteville, Ark.	2	1	3	W, 12-7
21	March 9	Green, Kayla #	Ole Miss	Oxford, Miss.	1	2	5	W, 10-4
22	March 9	Gibson, Danielle	Ole Miss	Oxford, Miss.	2	5	2	W, 10-4
23	March 15	Green, Kayla #	South Carolina	Fayetteville, Ark.	2	1	4	W, 3-2
24	March 16	! Diaz, Ashley #	South Carolina	Fayetteville, Ark.	4	6	5	W, 7-4
25	March 16	! Manzo, Aly	South Carolina	Fayetteville, Ark.	1	6	6	W, 7-4
26	March 17	Diaz, Ashley	South Carolina	Fayetteville, Ark.	2	6	5	L, 9-6
27	March 22	Diaz, Ashley #	Tennessee	Knoxville, Tenn.	2	4	4	L, 6-4
28	March 23	Warrick, Katie #\$	Tennessee	Knoxville, Tenn.	1	4	4	W, 1-0
29	March 26	Warrick, Katie #	UT Arlington	Arlington, Texas	2	5	4	W, 4-1
30	March 26	Diaz, Ashley	UT Arlington	Arlington, Texas	2	5	3	L, 7-4
31	March 26	Diaz, Ashley	UT Arlington	Arlington, Texas	1	7	3	L, 7-4
32	March 29	Gibson, Danielle #\$	Kentucky	Fayetteville, Ark.	1	5	2	W, 1-0
33	March 31	Gibson, Danielle	Kentucky	Fayetteville, Ark.	1	3	2	W, 3-2
34	April 7	Warrick, Katie #	Florida	Gainesville, Fla.	1	2	4	L, 3-1
35	April 10	Warrick, Katie #\$	Wichita State	Fayetteville, Ark.	3	3	4	W, 4-3
36	April 13	Gibson, Danielle	Furman	Fayetteville, Ark.	1	2	2	W, 6-5 (12)
37	April 14	Bugarin, Haydi	Furman	Fayetteville, Ark.	3	1	7 7	W, 9-1 (5)
38	April 16	Bugarin, Haydi	UAPB	Fayetteville, Ark.	2	2		W, 10-0 (5)
39	April 16	McEwen, Hannah	UAPB	Fayetteville, Ark.	3	3	1	W, 10-0 (5)
40	April 18	Diaz, Ashley #	LSU	Fayetteville, Ark.	3	1	3	W, 8-5
41	April 18	* Malkin, Linnie \$	LSU	Fayetteville, Ark.	2	5	4	W, 8-5
42	April 18	Warrick, Katie	LSU	Fayetteville, Ark.	1	6	9	W, 8-5
43	April 19	Daiz, Ashley \$	LSU	Fayetteville, Ark.	2 3	1 3	3 2	W, 11-1 (5)
44	April 19	Gibson, Danielle	LSU	Fayetteville, Ark.	3	3	۷	W, 11-1 (5)

^{! –} back-to-back | * – pinch hitter | # go ahead | $\$ game winner



Search Storms				Gar	ne by Game	Starters t	y Position					
Search Storms	DATE	OPPONENT	SP	С	1B	2B	3B	SS	LF	CF	RF	DP
Seminord Storms Green Diaz Gibson Bugarin Hicks Jackson McEwen Warrick	-8			Green							Warrick	Jackson
	8	at McNeese		Green	Diaz	Gibson			Parr	McEwen	Warrick	Jackson
Martin M	9	Samford	Storms	Green	Diaz	Gibson	Bugarin	Hicks	Jackson	McEwen	Warrick	Malkin
14	9	Lipscomb	Haff	Duncan	Diaz	Gibson	Bugarin	Hicks	Jackson	McEwen	Warrick	Malkin
Haff	10	Campbell	Haff	Green	Diaz	Gibson	Bugarin	Hicks	Jackson	McEwen	Warrick	Malkin
15	14	North Dakota State		Green	Diaz	Gibson	Bugarin	Hicks	Parr	McEwen	Warrick	Jackson
1-16		#3 Washington	Haff	Green	Diaz	Manzo	Bugarin	Hicks	Parr	McEwen	Warrick	Gibson
											Warrick	Gibson
Yes SEMO							•				Warrick	Gibson
Various Vari												Gibson
Variety Vari							•					Diaz
Yes SIU-E Haff Green Gibson Duncan Bugarin Hicks Parr McEwen Warrick Omaha Haff Green Gibson Duncan Bugarin Hicks Parr McEwen Warrick Warrick McCare Marken Warrick McCare McCare McCare McCare Warrick McCare Warrick McCare McCare Warrick McCare McCare Warrick Warr												Diaz
Storms							•					Diaz
Mana												Diaz
Northwestern State Storms Green Diaz Duncan Bugarin Manzo Parr McEwen Warrick McEwen Marrick McEwen Marrick McEwen Marrick McEwen Marrick McEwen							•					Diaz
Mil Nevada												Diaz
Mil Nevada							•					Gibson
MZ Boston University Storms Green Diaz Duncan Bugarin Manzo Parr McEwen Warrick MS Deston University Storms Green Diaz Duncan Bugarin Manzo Parr McEwen Warrick MS Deston University MS Deston MS Deston Duncan Bugarin Manzo Parr McEwen Warrick MS Deston MS Deston Duncan Bugarin Hicks Parr McEwen Warrick MS Deston MS Deston Duncan Bugarin Hicks Parr McEwen Warrick MS WS Tulsa Haff Green Gibson Duncan Greene Hicks Parr McEwen Warrick MS WS Tulsa Haff Greene Gibson Duncan Bugarin Manzo Parr McEwen Warrick MS WS Tulsa Haff Greene Diaz Duncan Bugarin Manzo Parr McEwen Warrick MS WS #16 South Carolina* Storms Greene Diaz Duncan Bugarin Manzo Parr McEwen Warrick MS WS #16 South Carolina* Storms Greene Diaz Duncan Bugarin Manzo Parr McEwen Warrick MS #16 South Carolina* Storms Greene Diaz Duncan Malkin Manzo Parr McEwen Warrick MS #16 South Carolina* Storms Greene Diaz Duncan Malkin Manzo Parr McEwen Warrick WS #16 South Carolina* Storms Greene Diaz Duncan Malkin Manzo Parr McEwen Warrick WS #16 South Carolina* Storms Greene Diaz Duncan Malkin Manzo Parr McEwen Warrick WS #16 South Carolina* Storms Green Diaz Duncan Bugarin Manzo Parr McEwen Warrick WS #16 South Carolina* Storms Green Diaz Duncan Bugarin Hicks Jackson McEwen Warrick WS #18 Kentucky* Storms Green Diaz Duncan Bugarin Hicks Park McEwen Warrick WS #18 Kentucky* Storms Green Diaz Bugarin Duncan Edwards McEwen Parr Marrick WS #18 Kentucky* Storms Green Diaz Bugarin Duncan Edwards McEwen Parr Warrick WS #18 Kentucky* Storms Green Diaz Bugarin Duncan Edwards McEwen Parr Warrick WS #18 Kentucky* Storms Green Diaz Bugarin Duncan Edwards McEwen Parr Warrick WS #18 Kentucky* Storms Green Diaz Bugarin Duncan Edwards McEwen Parr Warrick WS #18 Kentucky* Storms Green Diaz Bugarin Duncan Edwards McEwen Parr Warrick WS #18 Kentucky* Storms Green Diaz Bugarin Duncan Edwards McEwen Parr Warrick WS #18 Kentucky* Storms Green Diaz Bugarin Duncan Edwards McEwen Parr Warrick WS #18 Kentucky* St												Gibson
M2 Boston University Storms Green Diaz Duncan Bugarin Manzo Parr McEwen Warrick 1410 at 01e Miss* Haff Green Gibson Duncan Bugarin Hicks Parr McEwen Warrick 1411 at 01e Miss* Storms Green Gibson Duncan Greene Hicks Parr McEwen Warrick 1411 at 01e Miss* Storms Green Gibson Duncan Bugarin Hicks Parr McEwen Warrick 1411 at 01e Miss* Storms Green Gibson Duncan Bugarin Hicks Parr McEwen Warrick 1411 at 01e Miss* Storms Greene Diaz Duncan Bugarin Manzo Parr McEwen Warrick 1415 vs #1.6 South Carolina* Storms Greene Diaz Duncan Bugarin Manzo Parr McEwen Warrick 1417 vs #1.6 South Carolina* Storms Greene Diaz Duncan Bugarin Manzo Parr McEwen Warrick 1417 vs #1.6 South Carolina* Storms Greene Diaz Duncan Bugarin Manzo Parr McEwen Warrick 1417 vs #1.6 South Carolina* Storms Greene Diaz Duncan Malkin Manzo Parr McEwen Warrick 1422 at #1.5 Tennessee* Haff Green Diaz Duncan Malkin Manzo Parr McEwen Warrick 1418 at #1.5 Tennessee* Haff Green Diaz Duncan Malkin Manzo Parr McEwen Warrick 1424 at #1.5 Tennessee* Haff Green Diaz Duncan Bugarin Manzo Parr McEwen Warrick 1424 at #1.5 Tennessee* Haff Green Diaz Duncan Bugarin Manzo Parr McEwen Warrick 1425 at #1.5 Tennessee* Haff Green Diaz Duncan Bugarin Manzo Parr McEwen Warrick 1426 at UT-Arlington (61) Storms Green Diaz Duncan Bugarin Hicks Parr McEwen Warrick 1429 vs #1.8 Kentucky* Storms Green Diaz Bugarin Duncan Edwards McEwen Parr Warrick 1430 vs #1.8 Kentucky* Storms Green Diaz Bugarin Duncan Edwards McEwen Parr Warrick 1431 vs #1.8 Kentucky* Storms Green Diaz Bugarin Duncan Edwards McEwen Parr Warrick 1431 vs #1.8 Kentucky* Storms Green Diaz Bugarin Duncan Edwards McEwen Parr Warrick 1431 vs #1.8 Kentucky* Storms Green Diaz Bugarin Duncan Edwards McEwen Parr Warrick 1431 vs #1.8 Kentucky* Storms Green Diaz Bugarin Duncan Edwards McEwen Parr Warrick 1431 vs #1.8 Kentucky* Storms Green Diaz Bugarin Duncan Edwards McEwen Parr Warrick 1431 vs #1.8 Kentucky* Storms Green Diaz Bugarin Duncan Edwards McEwen Parr Warrick 1431 vs #1.8 McMarkey 1431 vs #1.8 McMarkey 1431 vs #1.8 McM							•					Gibson
## ## ## ## ## ## ## ## ## ## ## ## ##												Gibson
### ALTO ALTO DIAGN STEAD Haff Green Gibson Duncan Bugarin Hicks Parr McEwen Warrick ### ATT McEwen Warrick Warrick ### ATT McEwen Warrick ### ATT Warrick ### ATT Warrick Warrick		•					•					Gibson Diaz
M11 at Ole Miss* Storms Green Gibson Duncan Greene Hicks Parr McEwen Warrick M15 vs 1ulsa Haff Greene Gibson Duncan Benz Hicks Parr McEwen Warrick M15 vs 1l6 South Carolina* Storms Greene Diaz Duncan Bugarin Manzo Parr McEwen Warrick M16 vs 1l6 South Carolina* Haff Greene Diaz Duncan Bugarin Manzo Parr McEwen Warrick M17 vs 1l6 South Carolina* Storms Greene Diaz Duncan Bugarin Manzo Parr McEwen Warrick M22 at 1l5 Tennessee* Storms Greene Diaz Duncan Bugarin Manzo Parr McEwen Warrick M23 at 1l5 Tennessee* Haff Green Diaz Duncan Malkin Manzo Parr McEwen Warrick M24 at 1l5 Tennessee* Haff Green Diaz Duncan Malkin Manzo Parr McEwen Warrick M24 at 1l5 Tennessee* Haff Green Diaz Duncan Malkin Manzo Parr McEwen Warrick M26 at UT-Arlington (G1) Storms Greene Diaz Duncan Bugarin Hicks Jackson McEwen Warrick M26 at UT-Arlington (G2) Haff Green Diaz Duncan Bugarin Hicks Jackson McEwen Warrick M27 vs 1l8 Kentucky* Storms Green Diaz Bugarin Duncan Edwards McEwen Parr Warrick M29 vs 1l8 Kentucky* Haff Green Diaz Bugarin Duncan Edwards McEwen Parr Warrick M29 vs 1l8 Kentucky* Storms Green Diaz Bugarin Duncan Edwards McEwen Parr Warrick M20 vs 1l8 Kentucky* Storms Green Diaz Bugarin Duncan Edwards McEwen Parr Warrick M21 vs 1l8 Kentucky* Storms Green Diaz Bugarin Duncan Edwards McEwen Parr Warrick M24 at 1l8 Florida* Storms Green Diaz Bugarin Duncan Edwards McEwen Parr Warrick M24 at 1l8 Florida* Storms Green Diaz Bugarin Duncan Edwards McEwen Parr Warrick M24 at 1l8 Florida* Storms Green Diaz Bugarin Duncan Edwards McEwen Parr Warrick M24 at 1l8 Florida* Storms Green Diaz Bugarin Duncan Edwards McEwen Parr Warrick M24 at 1l8 Florida* Storms Green Diaz Bugarin Duncan Edwards McEwen Parr Warrick M24 us 1l7 Auburn* Storms Green Diaz Bugarin Duncan Edwards McEwen Parr Warrick M24 vs Furman (G2) Haff Green Diaz Bugarin Duncan Edwards McEwen Parr Warrick M24 vs Furman (G2) Haff Green Diaz Bugarin Duncan Edwards McEwen Parr Warrick M24 vs Furman (G2) Haff Green Diaz Bugarin Duncan Edwards McEwen Parr Warrick M24 vs Furman (G2) Haff												Diaz
H13 vs Tulsa Haff Greene Gibson Duncan Benz Hicks Parr McEwen Warrick H16 vs #16 South Carolina* Storms Greene Diaz Duncan Bugarin Manzo Parr McEwen Warrick H16 vs #16 South Carolina* Haff Greene Diaz Duncan Bugarin Manzo Parr McEwen Warrick H17 vs #16 South Carolina* Storms Greene Diaz Duncan Bugarin Manzo Parr McEwen Warrick M17 vs #16 South Carolina* Storms Greene Diaz Duncan Bugarin Manzo Parr McEwen Warrick M17 vs #16 South Carolina* Storms Greene Diaz Duncan Malkin Manzo Parr McEwen Warrick M22 at #15 Tennessee* Haff Green Diaz Duncan Malkin Manzo Parr McEwen Warrick M23 at #15 Tennessee* Haff Green Diaz Duncan Malkin Manzo Parr McEwen Warrick M24 at #15 Tennessee* Haff Green Diaz Duncan Bugarin Hicks Jackson McEwen Warrick M26 at UT-Arlington (G1) Storms Green Diaz Duncan Bugarin Hicks Parr McEwen Warrick M27 vs #18 Kentucky* Storms Green Diaz Duncan Bugarin Hicks Parr McEwen Warrick M29 vs #18 Kentucky* Haff Green Diaz Bugarin Duncan Edwards McEwen Parr Warrick M31 vs #18 Kentucky* Storms Green Diaz Bugarin Duncan Edwards McEwen Parr Warrick W21 at Missouri State Storms Green Diaz Bugarin Duncan Edwards McEwen Parr Warrick W21 at #15 Florida* Storms Green Diaz Bugarin Duncan Edwards McEwen Parr Warrick W21 at #15 Florida* Haff Green Diaz Bugarin Duncan Edwards McEwen Parr Warrick W21 at #15 Florida* Storms Green Diaz Bugarin Duncan Edwards McEwen Parr Warrick W21 at #15 Florida* Haff Green Diaz Bugarin Duncan Edwards McEwen Parr Warrick W21 at #15 Florida* Storms Green Diaz Bugarin Duncan Edwards McEwen Parr Warrick W21 at #15 Florida* Storms Green Diaz Bugarin Duncan Edwards McEwen Parr Warrick W21 at #15 Florida* Storms Green Diaz Bugarin Duncan Edwards McEwen Parr Warrick W21 at #15 Florida* Storms Green Diaz Bugarin Duncan Edwards McEwen Parr Warrick W21 at #15 Florida* Storms Green Diaz Bugarin Duncan Edwards McEwen Parr Warrick W21 at #15 Florida* Storms Green Diaz Bugarin Duncan Edwards McEwen Parr Warrick W21 at #15 Florida* Storms Green Diaz Bugarin Duncan Edwards McEwen Parr Warrick W21 at #15							•					Diaz
M15												Green
### Aff Green Diaz Duncan Bugarin Manzo Parr McEwen Warrick Marzo Art Marzo Ma												Green
### Action Marco M												Green
### Stennessee* Storms Green Diaz Duncan Malkin Manzo Parr McEwen Warrick Wa							•					Green
### Action Haff Green Diaz Duncan Malkin Manzo Parr McEwen Warrick Mz4 ## 5 Tennessee* Haff Green Diaz Duncan Green Manzo Parr McEwen Warrick Mz4 ## 5 Tennessee* Haff Green Diaz Duncan Bugarin Hicks Jackson McEwen Warrick Mz6 at UT-Arlington (G2) Haff Green Diaz Duncan Bugarin Hicks Parr McEwen Warrick Mz6 at UT-Arlington (G2) Haff Green Diaz Duncan Bugarin Hicks Parr McEwen Warrick Mz6 with a state Mz6 M							•					Gibson
M24 at #5 Tennessee* Haff Green Diaz Duncan Greene Manzo Parr McEwen Warrick M26 at UT-Arlington (G1) Storms Green Diaz Duncan Bugarin Hicks Jackson McEwen Warrick M26 at UT-Arlington (G2) Haff Green Diaz Duncan Bugarin Hicks Parr McEwen Warrick M29 vs #18 Kentucky* Storms Green Diaz Bugarin Duncan Edwards McEwen Parr Warrick M30 vs #18 Kentucky* Haff Green Diaz Bugarin Duncan Edwards McEwen Parr Warrick M31 vs #18 Kentucky* Storms Green Diaz Bugarin Duncan Edwards McEwen Parr Warrick M21 vs #18 Kentucky* Storms Green Diaz Bugarin Duncan Edwards McEwen Parr Warrick M22 at Missouri State Storms Green Diaz Bugarin Duncan Edwards McEwen Parr Warrick M23 at #5 Florida* Storms Green Diaz Burgain Duncan Edwards McEwen Parr Warrick M24 at #5 Florida* Storms Green Diaz Burgain Duncan Edwards McEwen Parr Warrick M24 at #5 Florida* Storms Green Diaz Burgain Duncan Edwards McEwen Parr Warrick M25 at #5 Florida* Storms Green Diaz Burgain Duncan Edwards McEwen Parr Warrick M26 at #5 Florida* Storms Green Diaz Burgain Duncan Edwards McEwen Parr Warrick M27 at #5 Florida* Storms Green Diaz Burgain Duncan Edwards McEwen Parr Warrick M20 vs Wichita State (G1) Storms Green Diaz Burgain Duncan Edwards McEwen Parr Warrick M20 vs Wichita State (G2) Haff Green Diaz Burgain Duncan Edwards McEwen Parr Warrick M20 vs Furman (G1) Storms Green Diaz Burgain Duncan Edwards McEwen Parr Warrick M21 vs Furman (G2) Haff Green Diaz Burgain Duncan Edwards McEwen Parr Warrick M21 vs Furman (G2) Haff Green Diaz Burgain Duncan Edwards McEwen Parr Warrick M21 vs Furman (G2) Haff Green Diaz Burgain Duncan Edwards McEwen Parr Warrick M22 vs #9 LSU* Storms Green Diaz Burgain Duncan Edwards McEwen Parr Warrick M22 vs #9 LSU* Storms Green Diaz Burgain Duncan Edwards McEwen Parr Warrick M22 vs #9 LSU* Storms Green Diaz Burgain Duncan Edwards McEwen Parr Warrick M22 vs #9 LSU* Storms Green Diaz Burgain Duncan Edwards McEwen Parr Warrick M22 vs #9 LSU* Storms Green Diaz Burgain Duncan Edwards M22 M22 vs #9 LSU* Storms Green Diaz Burgain Duncan Edwards M22 M												Gibson
M26 at UT-Arlington (G1)												Gibson
M26 at UT-Arlinýton (G2) M29 vs #18 Kentucky* Storms Green Diaz Bugarin Duncan Edwards McEwen Parr Warrick M30 vs #18 Kentucky* Haff Green Diaz Bugarin Duncan Edwards McEwen Parr Warrick M31 vs #18 Kentucky* Storms Green Diaz Bugarin Duncan Edwards McEwen Parr Warrick M31 vs #18 Kentucky* Storms Green Diaz Bugarin Duncan Edwards McEwen Parr Warrick M32 at #5 Florida* Storms Green Diaz Bugarin Duncan Edwards McEwen Parr Warrick M33 us #18 Florida* M34 us #18 Florida* M35 at #5 Florida* M36 at #5 Florida* M37 at #5 Florida* M38 Storms M39 Storms M30 vs #18 Kentucky* Storms M30 vs #18 Kentucky* Storms M31 vs #18 Kentucky* Storms M32 Bugarin Duncan Edwards McEwen Parr Warrick M33 us #18 Florida* M34 us #18 Florida* M35 Active Parr Marrick M36 at #5 Florida* M37 at #5 Florida* M38 Storms M39 Storms M30 vs Wichita State (G2) M30 Storms M30 Vs Wichita State (G3) M30 Vs Wichita State (G4) M31 Vs Wichita State (G5) M31 Vs Wichita State (G5) M32 Storms M31 Vs Wichita State (G5) M33 Vs Wichita State (G6) M34 Us Wichita State (G5) M35 Wichita State (G6) M36 Wichita State (G6) M37 Wichita State (G6) M38 Wichita State (G7) M39 Wichita State (G8) M30 Vs Wichita State (G8) M30 Vs Wichita State (G8) M30 Vs Wichita State (G8) M31 Vs Wichita State (G8) M31 Vs Wichita State (G8) M32 Wichita State (G8) M33 Wichita State (G8) M34 Wichita State (G8) M35 Wichita State (G8) M36 Wichita State (G8) M37 Wichita State (G8) M38 Wichita State (G8) M39 Wichita State (G8) M30 Wichita												Gibson
M29 vs #18 Kentucky* Haff Green Diaz Bugarin Duncan Edwards McEwen Parr Warrick vs #18 Kentucky* Haff Green Diaz Bugarin Duncan Edwards McEwen Parr Warrick M301 vs #18 Kentucky* Storms Greene Diaz Bugarin Duncan Edwards McEwen Parr Warrick M22 at Missouri State Storms Green Diaz Bugarin Duncan Edwards McEwen Parr Warrick M24 at #5 Florida* Storms Green Diaz Burgain Duncan Edwards McEwen Parr Warrick M25 at #5 Florida* Storms Green Diaz Burgain Duncan Edwards McEwen Parr Warrick M26 at #5 Florida* Storms Green Diaz Burgain Duncan Edwards McEwen Parr Warrick M27 at #5 Florida* Storms Green Diaz Burgain Duncan Edwards McEwen Parr Warrick M27 at #5 Florida* Storms Green Diaz Burgain Duncan Edwards McEwen Parr Warrick M27 at #5 Florida* Storms Green Diaz Burgain Duncan Edwards McEwen Parr Warrick M28 vs Furman M29 Storms Green Diaz Burgain Duncan Edwards McEwen Parr Warrick M29 vs Furman M29 Storms Green Diaz Burgain Duncan Edwards McEwen Parr Warrick M29 vs Furman M29 Storms Green Diaz Burgain Duncan Edwards McEwen Parr Warrick M29 vs Furman M29 Storms Green Diaz Burgain Duncan Edwards McEwen Parr Warrick M29 Storms Green Diaz Burgain Duncan Edwards McEwen Parr Warrick M29 Storms Green Diaz Burgain Duncan Edwards McEwen Parr Warrick M29 vs #9 LSU* Storms Green Diaz Burgain Duncan Edwards McEwen Parr Warrick M29 vs #9 LSU* Storms Green Diaz Burgain Duncan Edwards McEwen Parr Warrick M29 vs #17 Auburn* Ws #17 Auburn*		•					-					Gibson
M30 vs #18 Kentucký* Haff Green Diaz Bugarin Duncan Edwards McEwen Parr Warrick ws #18 Kentucky* Storms Greene Diaz Bugarin Duncan Edwards McEwen Parr Warrick A2 at Missouri State Storms Green Diaz Bugarin Duncan Edwards McEwen Parr Warrick A5 at #5 Florida* Storms Green Diaz Burgain Duncan Edwards McEwen Parr Warrick A6 at #5 Florida* Haff Green Diaz Burgain Duncan Edwards McEwen Parr Warrick A7 at #5 Florida* Storms Green Diaz Burgain Duncan Edwards McEwen Parr Warrick A7 at #5 Florida* Storms Green Diaz Burgain Duncan Edwards McEwen Parr Warrick A10 vs Wichita State (G1) Storms Green Diaz Burgain Duncan Edwards McEwen Parr Warrick Vs Wichita State (G2) Haff Green Diaz Burgain Duncan Edwards McEwen Parr Warrick A14 vs Furman (G1) Storms Green Diaz Burgain Duncan Edwards McEwen Parr Warrick A14 vs Furman (G2) Haff Green Diaz Burgain Duncan Edwards McEwen Parr Warrick A14 vs Furman (G2) Haff Green Diaz Burgain Duncan Edwards McEwen Parr Warrick A15 vs UAPB Storms Green Diaz Burgain Duncan Edwards McEwen Parr Warrick A18 vs #9 LSU* Storms Green Diaz Burgain Duncan Edwards McEwen Parr Warrick A20 vs #9 LSU* Storms Green Diaz Burgain Duncan Edwards McEwen Parr Warrick A20 vs #9 LSU* Storms Green Diaz Burgain Duncan Edwards McEwen Parr Warrick A20 vs #9 LSU* Haff Green Diaz Burgain Duncan Edwards McEwen Parr Warrick A20 vs #9 LSU* Storms Green Diaz Burgain Duncan Edwards McEwen Parr Warrick A20 vs #9 LSU* Haff Green Diaz Burgain Duncan Edwards McEwen Parr Warrick A20 vs #9 LSU* Haff Green Diaz Burgain Duncan Edwards McEwen Parr Warrick A20 vs #9 LSU* Haff Green Diaz Burgain Duncan Edwards McEwen Parr Warrick A20 vs #9 LSU* Haff Green Diaz Burgain Duncan Edwards McEwen Parr Warrick A20 vs #9 LSU* Haff Green Diaz Burgain Duncan Edwards McEwen Parr Warrick A20 vs #9 LSU* Haff Green Diaz Burgain Duncan Edwards McEwen Parr Warrick A20 vs #9 LSU* Haff Green Diaz Burgain Duncan Edwards McEwen Parr Warrick A20 vs #9 LSU* Haff Green Diaz Burgain Duncan Edwards McEwen Parr Warrick A20 vs #9 LSU* Haff Green Diaz Burgain Dunca		•					•					Gibson
M31 vs #18 Kentucky* Storms Greene Diaz Bugarin Duncan Edwards McEwen Parr Warrick A2 at Missouri State Storms Green Diaz Bugarin Duncan Edwards McEwen Parr Warrick A5 at #5 Florida* Storms Green Diaz Burgain Duncan Edwards McEwen Parr Warrick A6 at #5 Florida* Haff Green Diaz Burgain Duncan Edwards McEwen Parr Warrick A6 at #5 Florida* Storms Green Diaz Burgain Duncan Edwards McEwen Parr Warrick A6 at #5 Florida* Storms Green Diaz Burgain Duncan Edwards McEwen Parr Warrick Vs Wichita State (G1) Storms Green Diaz Burgain Duncan Edwards McEwen Parr Warrick A10 vs Wichita State (G2) Haff Green Diaz Burgain Duncan Edwards McEwen Parr Warrick Vs Wichita State (G2) Haff Green Diaz Burgain Duncan Edwards McEwen Parr Warrick Vs Furman (G1) Storms Green Diaz Burgain Duncan Edwards McEwen Parr Warrick Vs Furman (G2) Haff Green Diaz Burgain Duncan Edwards McEwen Parr Warrick Vs Furman (G2) Haff Green Diaz Burgain Duncan Edwards McEwen Parr Warrick Vs Furman (G2) Haff Green Diaz Burgain Duncan Edwards McEwen Parr Warrick Vs Furman (G2) Haff Green Diaz Burgain Duncan Edwards McEwen Parr Warrick Vs Human (G2) Haff Green Diaz Burgain Duncan Edwards McEwen Parr Warrick Vs Human (G2) Storms Green Diaz Burgain Duncan Edwards McEwen Parr Warrick Vs Human (G2) Storms Green Diaz Burgain Duncan Edwards McEwen Parr Warrick Vs Human (G2) Vs Human (G2) Storms Green Diaz Burgain Duncan Edwards McEwen Parr Warrick Vs Human (G2) Vs Human (G2) Warrick Vs H		•				•					Warrick	Gibson
at Missouri State at #5 Florida* Storms Green Diaz Burgain Duncan Edwards McEwen Parr Warrick A5 at #5 Florida* A6 at #5 Florida* A7 at #5 Florida* A8 Storms Green Diaz Burgain Duncan Edwards McEwen Parr Warrick A6 at #5 Florida* A7 at #5 Florida* Storms Green Diaz Burgain Duncan Edwards McEwen Parr Warrick A10 vs Wichita State (G1) Storms Green Diaz Burgain Duncan Edwards McEwen Parr Warrick A10 vs Wichita State (G2) Haff Green Diaz Burgain Duncan Edwards McEwen Parr Warrick A13 vs Furman Storms Green Diaz Burgain Duncan Edwards McEwen Parr Warrick A14 vs Furman (G1) Storms Green Diaz Burgain Duncan Edwards McEwen Parr Warrick A14 vs Furman (G2) Haff Green Diaz Burgain Duncan Edwards McEwen Parr Warrick A16 vs UAPB Storms Green Diaz Burgain Duncan Edwards McEwen Parr Warrick A18 vs #9 LSU* Storms Green Diaz Burgain Duncan Edwards McEwen Parr Warrick A20 vs #9 LSU* Storms Green Diaz Burgain Duncan Edwards McEwen Parr Warrick A20 vs #9 LSU* Haff Green Diaz Burgain Duncan Edwards McEwen Parr Warrick A20 vs #9 LSU* Burgain Duncan Edwards McEwen Parr Warrick A27 at #20 Texas A&M* A3 vs #17 Auburn* M4 vs #17 Auburn* M5 vs #17 Auburn* M6 M8 SEC Tournament M17 NCAA Regionals NCAA Super Regionals		•				•					Warrick	Gibson
A5 at #5 Florida* Storms Green Diaz Burgain Duncan Edwards McEwen Parr Warrick at #5 Florida* Haff Green Diaz Burgain Duncan Edwards McEwen Parr Warrick A7 at #5 Florida* Storms Green Diaz Burgain Duncan Edwards McEwen Parr Warrick A7 at #5 Florida* Storms Green Diaz Burgain Duncan Edwards McEwen Parr Warrick A7 ov Wichita State (G1) Storms Green Diaz Burgain Duncan Edwards McEwen Parr Warrick A7 ov Wichita State (G2) Haff Green Diaz Burgain Duncan Edwards McEwen Parr Warrick A7 vs Furman Storms Green Diaz Burgain Duncan Edwards McEwen Parr Warrick A7 vs Furman (G1) Storms Green Diaz Burgain Duncan Edwards McEwen Parr Warrick A7 vs Furman (G2) Haff Green Diaz Burgain Duncan Edwards McEwen Parr Warrick A7 vs Furman (G2) Haff Green Diaz Burgain Duncan Edwards McEwen Parr Warrick A7 vs PUSU* Storms Green Diaz Burgain Duncan Edwards McEwen Parr Warrick A7 vs #9 LSU* Storms Green Diaz Burgain Duncan Edwards McEwen Parr Warrick A7 vs #9 LSU* Storms Green Diaz Burgain Duncan Edwards McEwen Parr Warrick A7 vs #9 LSU* Storms Green Diaz Burgain Duncan Edwards McEwen Parr Warrick A7 vs #9 LSU* B1 Haff Green Diaz Burgain Duncan Edwards McEwen Parr Warrick A7 vs #1 Cavas A&M* at #20 Texas A&M*		•									Warrick	Gibson
A66 at #5 Florida*		at #5 Florida*	Storms	Green	Diaz	•		Edwards		Parr	Warrick	Gibson
NATO vs Wichita State (G1) Storms Green Diaz Burgain Duncan Edwards McEwen Parr Warrick Nation vs Wichita State (G2) Haff Green Diaz Burgain Duncan Edwards McEwen Parr Warrick Nation vs Wichita State (G2) Haff Green Diaz Burgain Duncan Edwards McEwen Parr Warrick Nation vs Furman (G1) Storms Green Diaz Burgain Duncan Edwards McEwen Parr Warrick Nation vs Furman (G2) Haff Green Diaz Burgain Duncan Edwards McEwen Parr Warrick Nation vs UAPB Storms Green Diaz Burgain Duncan Edwards McEwen Parr Warrick Nation vs #9 LSU* Storms Green Diaz Burgain Duncan Edwards McEwen Parr Warrick Nation vs #9 LSU* Storms Green Diaz Burgain Duncan Edwards McEwen Parr Warrick Nation vs #9 LSU* Storms Green Diaz Burgain Duncan Edwards McEwen Parr Warrick Nation vs #9 LSU* Haff Green Diaz Burgain Duncan Edwards McEwen Parr Warrick Nation vs #9 LSU* Haff Green Diaz Burgain Duncan Edwards McEwen Parr Warrick Nation vs #9 LSU* Haff Green Diaz Burgain Duncan Edwards McEwen Parr Warrick Nation vs #17 Auburn* M8 SEC Tournament NCAA Regionals NCAA Super Regionals		at #5 Florida*	Haff	Green	Diaz		Duncan	Edwards	McEwen	Parr	Warrick	Gibson
A10 vs Wichita State (G2) Haff Green Diaz Burgain Duncan Edwards McEwen Parr Warrick A13 vs Furman (G1) Storms Green Diaz Burgain Duncan Edwards McEwen Parr Warrick A14 vs Furman (G2) Haff Green Diaz Burgain Duncan Edwards McEwen Parr Warrick A16 vs UAPB Storms Green Diaz Burgain Duncan Edwards McEwen Parr Warrick A17 vs #9 LSU* Storms Green Diaz Burgain Duncan Edwards McEwen Parr Warrick A18 vs #9 LSU* Storms Green Diaz Burgain Duncan Edwards McEwen Parr Warrick A20 vs #9 LSU* Storms Green Diaz Burgain Duncan Edwards McEwen Parr Warrick A20 vs #9 LSU* Haff Green Diaz Burgain Duncan Edwards McEwen Parr Warrick A21 at #20 Texas A&M* A22 at #20 Texas A&M* A23 at #20 Texas A&M* A34 vs #17 Auburn* M55 vs #17 Auburn* M65 SEC Tournament M17 NCAA Regionals M23 NCAA Super Regionals	47	at #5 Florida*	Storms	Green	Diaz	Burgain	Duncan	Edwards	McEwen	Parr	Warrick	Gibson
A13 vs Furman Storms Green Diaz Burgain Duncan Edwards McEwen Parr Warrick vs Furman (G1) Storms Green Diaz Burgain Duncan Edwards McEwen Parr Warrick vs Furman (G2) Haff Green Diaz Burgain Duncan Edwards McEwen Parr Warrick vs UAPB Storms Green Diaz Burgain Duncan Edwards McEwen Parr Warrick vs #9 LSU* Storms Green Diaz Burgain Duncan Edwards McEwen Parr Warrick vs #9 LSU* Storms Green Diaz Burgain Duncan Edwards McEwen Parr Warrick vs #9 LSU* Storms Green Diaz Burgain Duncan Edwards McEwen Parr Warrick vs #9 LSU* Haff Green Diaz Burgain Duncan Edwards McEwen Parr Warrick A2O vs #9 LSU* Haff Green Diaz Burgain Duncan Edwards McEwen Parr Warrick vs #120 Texas A&M* vs #17 Auburn* vs #17 Auburn* vs #17 Auburn* vs #17 Auburn* NCAA Regionals NCAA Super Regionals	A10	vs Wichita State (G1)	Storms	Green	Diaz	Burgain	Duncan	Edwards	McEwen	Parr	Warrick	Gibson
A14 vs Furman (G1) Storms Green Diaz Burgain Duncan Edwards McEwen Parr Warrick A14 vs Furman (G2) Haff Green Diaz Burgain Duncan Edwards McEwen Parr Warrick A16 vs UAPB Storms Green Diaz Burgain Duncan Edwards McEwen Parr Warrick A18 vs #9 LSU* Storms Green Diaz Burgain Duncan Edwards McEwen Parr Warrick A20 vs #9 LSU* Storms Green Diaz Burgain Duncan Edwards McEwen Parr Warrick A20 vs #9 LSU* Burgain Duncan Edwards McEwen Parr Warrick A20 vs #9 LSU* Burgain Duncan Edwards McEwen Parr Warrick A20 at #20 Texas A&M* A29 at #20 Texas A&M* A29 at #20 Texas A&M* vs #17 Auburn* vs #17 Auburn* M8 SEC Tournament M17 NCAA Regionals NCAA Super Regionals	A10	vs Wichita State (G2)	Haff	Green	Diaz	Burgain	Duncan	Edwards	McEwen	Parr	Warrick	Gibson
A14 vs Furman (G2) Haff Green Diaz Burgain Duncan Edwards McEwen Parr Warrick A16 vs UAPB Storms Green Diaz Burgain Duncan Edwards McEwen Parr Warrick A18 vs #9 LSU* Storms Green Diaz Burgain Duncan Edwards McEwen Parr Warrick A19 vs #9 LSU* Storms Green Diaz Burgain Duncan Edwards McEwen Parr Warrick A20 vs #9 LSU* Haff Green Diaz Burgain Duncan Edwards McEwen Parr Warrick A20 vs #9 LSU* Haff Green Diaz Burgain Duncan Edwards McEwen Parr Warrick A20 at #20 Texas A&M* A28 at #20 Texas A&M* A29 at #20 Texas A&M* A3 vs #17 Auburn* A48 SEC Tournament A47 NCAA Regionals A28 NCAA Super Regionals	A13	vs Furman	Storms	Green	Diaz	Burgain	Duncan	Edwards	McEwen	Parr	Warrick	Gibson
A16 vs UAPB Storms Green Diaz Burgain Duncan Edwards McEwen Parr Warrick A18 vs #9 LSU* Storms Green Diaz Burgain Duncan Edwards McEwen Parr Warrick A19 vs #9 LSU* Storms Green Diaz Burgain Duncan Edwards McEwen Parr Warrick A20 vs #9 LSU* Haff Green Diaz Burgain Duncan Edwards McEwen Parr Warrick A27 at #20 Texas A&M* A28 at #20 Texas A&M* A29 at #20 Texas A&M* M3 vs #17 Auburn* M4 vs #17 Auburn* M5 vs #17 Auburn* M6 SEC Tournament M17 NCAA Regionals M23 NCAA Super Regionals	A14	vs Furman (G1)	Storms	Green	Diaz	Burgain	Duncan	Edwards	McEwen	Parr	Warrick	Gibson
A18 vs #9 LSU* Storms Green Diaz Burgain Duncan Edwards McEwen Parr Warrick A19 vs #9 LSU* Storms Green Diaz Burgain Duncan Edwards McEwen Parr Warrick A20 vs #9 LSU* Haff Green Diaz Burgain Duncan Edwards McEwen Parr Warrick A27 at #20 Texas A&M* A28 at #20 Texas A&M* A29 at #20 Texas A&M* M3 vs #17 Auburn* M4 vs #17 Auburn* M5 vs #17 Auburn* M6 SEC Tournament M17 NCAA Regionals M23 NCAA Super Regionals				Green	Diaz		Duncan	Edwards	McEwen	Parr	Warrick	Gibson
NATO VS #9 LSU* Storms Green Diaz Burgain Duncan Edwards McEwen Parr Warrick NATO VS #9 LSU* Haff Green Diaz Burgain Duncan Edwards McEwen Parr Warrick NATO ALEO Texas A&M* NATO Texas A&M*	A16	vs UAPB		Green	Diaz	Burgain	Duncan		McEwen	Parr	Warrick	Gibson
A2O vs #9 LSU* Haff Green Diaz Burgain Duncan Edwards McEwen Parr Warrick A27 at #20 Texas A&M* A28 at #20 Texas A&M* A29 at #20 Texas A&M* M3 vs #17 Auburn* M4 vs #17 Auburn* M5 vs #17 Auburn* M6 SEC Tournament M17 NCAA Regionals M23 NCAA Super Regionals				Green	Diaz	Burgain	Duncan	Edwards	McEwen	Parr	Warrick	Gibson
1.27 at #20 Texas A&M* 1.28 at #20 Texas A&M* 1.29 at #20 Texas A&M* 1.3 vs #17 Auburn* 1.4 vs #17 Auburn* 1.5 vs #17 Auburn* 1.6 SEC Tournament 1.7 NCAA Regionals 1.23 NCAA Super Regionals											Warrick	Gibson
at #20 Texas A&M* at #20 Texas A&M* vs #17 Auburn* vs #17 Auburn* vs #17 Auburn* REC Tournament NCAA Regionals NCAA Super Regionals			Haff	Green	Diaz	Burgain	Duncan	Edwards	McEwen	Parr	Warrick	Gibson
at #20 Texas A&M* vs #17 Auburn* vs #17 Auburn* vs #17 Auburn* SEC Tournament NCAA Regionals NCAA Super Regionals												
vs #17 Auburn* vs #17 Auburn* vs #17 Auburn* SEC Tournament NCAA Regionals NCAA Super Regionals												
vs #17 Auburn* vs #17 Auburn* SEC Tournament NCAA Regionals NCAA Super Regionals												
NS vs #17 Auburn* NS SEC Tournament NCAA Regionals NCAA Super Regionals												
M8 SEC Tournament M17 NCAA Regionals M23 NCAA Super Regionals												
M17 NCAA Regionals M23 NCAA Super Regionals												
M23 NCAA Super Regionals												
		•										
M30 NCAA Women's College World Series	noU	NOAA WOIHEILS COILEGE WOLIG SELIES										



Game by Game Starters by Lineup											
DATE	OPPONENT	1	2	3	4	5	6	7	8	9	FX
F8	Campbell	McEwen	Gibson	Warrick	Diaz	Green	Jackson	Bugarin	Parr	Hicks	Storms
F8	at McNeese	McEwen	Gibson	Warrick	Diaz	Green	Jackson	Bugarin	Parr	Hicks	Haff
F9	Samford	McEwen	Gibson	Warrick	Diaz	Green	Jackson	Malkin	Bugarin	Hicks	Storms
F9	Lipscomb	McEwen	Gibson	Warrick	Diaz	Jackson	Malkin	Duncan	Bugarin	Hicks	Haff
F10	Campbell	McEwen	Gibson	Warrick	Diaz	Green	Jackson	Malkin	Bugarin	Hicks	Haff
F14	North Dakota State	McEwen	Gibson	Warrick	Diaz	Green	Jackson	Bugarin	Parr	Hicks	Storms
F14	#5 Washington	McEwen	Gibson	Warrick	Diaz	Green	Manzo	Bugarin	Parr	Hicks	Haff
F15	Northern Colorado	McEwen	Gibson	Warrick	Diaz	Green	Hicks	Bugarin	Duncan	Parr	Storms
F16	Sacramento State	McEwen	Gibson	Warrick	Diaz	Green	Hicks	Bugarin	Duncan	Parr	Haff
F21	vs SEMO	McEwen	Gibson	Warrick	Diaz	Green	Hicks	Bugarin	Duncan	Parr	Storms
F22	vs SEMO	McEwen	Gibson	Warrick	Diaz	Green	Hicks	Bugarin	Duncan	Parr	Haff
F22	vs SIUE	McEwen	Gibson	Warrick	Diaz	Green	Hicks	Bugarin	Duncan	Parr	Storms
F23	vs Drake	McEwen	Gibson	Warrick	Diaz	Green	Hicks	Bugarin	Duncan	Parr	Haff
F23	vs SIU-E	McEwen	Gibson	Warrick	Diaz	Green	Hicks	Bugarin	Duncan	Parr	Haff
F24	vs IUPUI	McEwen	Gibson	Warrick	Diaz	Green	Hicks	Bugarin	Duncan	Parr	Storms
F28	Omaha	McEwen	Gibson	Warrick	Diaz	Green	Duncan	Parr	Bugarin	Hicks	Haff
F28	Northwestern State	McEwen	Gibson	Warrick	Diaz	Green	Duncan	Parr	Bugarin	Hicks	Storms
M1	Omaha	McEwen	Gibson	Warrick	Diaz	Green	Duncan	Manzo	Bugarin	Parr	Haff
M1	Nevada	McEwen	Gibson	Warrick	Diaz	Green	Duncan	Manzo	Bugarin	Parr	Storms
M2	Boston University	McEwen	Gibson	Warrick	Diaz	Green	Duncan	Manzo	Bugarin	Parr	Haff
M2	Boston Univeristy	McEwen	Gibson	Warrick	Diaz	Green	Duncan	Manzo	Bugarin	Parr	Storms
M9	at Ole Miss*	McEwen	Gibson	Warrick	Diaz	Green	Duncan	Parr	Bugarin	Hicks	Haff
M10	at Ole Miss*	McEwen	Gibson	Warrick	Diaz	Green	Duncan	Parr	Bugarin	Hicks	Haff
M11	at Ole Miss*	McEwen	Gibson	Warrick	Diaz	Green	Duncan	Parr	Greene	Hicks	Storms
M13	vs Tulsa	McEwen	Gibson	Warrick	Green	Greene	Duncan	Parr	Benz	Hicks	Haff
M15	vs #16 South Carolina*	McEwen	Greene	Warrick	Green	Diaz	Manzo	Duncan	Parr	Bugarin	Storms
M16	vs #16 South Carolina*	McEwen	Greene	Warrick	Green	Diaz	Manzo	Duncan	Parr	Bugarin	Haff
M17 M22	vs #16 South Carolina*	McEwen	Greene	Warrick	Green	Diaz	Manzo	Duncan	Parr	Bugarin	Storms
M23	at #5 Tennessee* at #5 Tennessee*	McEwen McEwen	Gibson	Warrick Diaz	Diaz Warrick	Manzo	Malkin	Parr Malkin	Duncan	Greene	Storms Haff
M24	at #5 Tennessee*	McEwen	Gibson			Manzo	Green		Duncan	Parr	Haff
M26		McEwen	Gibson Gibson	Diaz Diaz	Warrick Warrick	Green	Manzo	Greene Duncan	Duncan	Parr Hicks	Storms
M26	at UT-Arlington (G1) at UT-Arlington (G2)	McEwen	Gibson	Diaz	Warrick	Green Green	Jackson Parr	Duncan	Bugarin Bugarin	Hicks	Haff
M29	vs #13 Kentucky*	McEwen	Gibson	Diaz	Warrick	Parr	Green	Duncan	Bugarin	Edwards	Storms
M30	vs #13 Kentucky*	McEwen	Gibson	Diaz	Warrick	Green	Parr	Duncan	Bugarin	Edwards	Haff
M31	vs #13 Kentucky*	McEwen	Gibson	Diaz	Warrick	Bugarin	Parr	Duncan	Greene	Edwards	Storms
A2	at Missouri State	McEwen	Gibson	Diaz	Warrick	Green	Bugarin	Parr	Duncan	Edwards	Storms
A5	at #5 Florida*	McEwen	Gibson	Diaz	Warrick	Green	Parr	Duncan	Bugarin	Edwards	Storms
A6	at #5 Florida*	McEwen	Gibson	Diaz	Warrick	Green	Parr	Bugarin	Duncan	Edwards	Haff
A7	at #5 Florida*	McEwen	Gibson	Diaz	Warrick	Green	Parr	Bugarin	Duncan	Edwards	Storms
A10	vs Wichita State (G1)	McEwen	Gibson	Diaz	Warrick	Green	Parr	Bugarin	Duncan	Edwards	Storms
A10	vs Wichita State (G2)	McEwen	Gibson	Diaz	Warrick	Green	Parr	Bugarin	Duncan	Edwards	Haff
A13	vs Furman	McEwen	Gibson	Diaz	Warrick	Green	Parr	Bugarin	Duncan	Edwards	Storms
A14	vs Furman (G1)	McEwen	Gibson	Diaz	Warrick	Green	Parr	Bugarin	Duncan	Edwards	Storms
A14	vs Furman (G2)	McEwen	Gibson	Diaz	Warrick	Green	Parr	Bugarin	Duncan	Edwards	Haff
A16	vs UAPB	McEwen	Gibson	Diaz	Warrick	Green	Parr	Bugarin	Duncan	Edwards	Storms
A18	vs #9 LSU*	McEwen	Gibson	Diaz	Warrick	Green	Parr	Bugarin	Duncan	Edwards	Storms
A19	vs #9 LSU*	McEwen	Gibson	Diaz	Warrick	Green	Parr	Bugarin	Duncan	Edwards	Storms
A20	vs #9 LSU*	McEwen	Gibson	Diaz	Warrick	Green	Parr	Bugarin	Duncan	Edwards	Haff
A27	at #20 Texas A&M*										
A28	at #20 Texas A&M*										
A29	at #20 Texas A&M*										
M3	vs #17 Auburn*										
M4	vs #17 Auburn*										
M5	vs #17 Auburn*										
M8	SEC Tournament										
M17	NCAA Regionals										
M23	NCAA Super Regionals										
M30	NCAA WCWS										

#10 Haydi Bugarin

Senior | INF | 5-3 | R/R | San Antonio, Texas (East Central HS)

Seaso	n High	s												
Hits										. *2 vs	UAPB	Apri	116,	2019
RBI										. *3 vs	UAPB	Apri	116,	2019
Runs .										2 vs #	9 LSU	Apri	119,	2019
Walks								*2	vs #1	8 Kent	ucky	March	31,	2019
AB														
Year	Avg	GP	GS	AB	R	Н	2B	3B	HR	RBI	BB	S0	SB	ATT
2016	.138	29	8	29	9	4	1	0	1	4	6	11	0	0
2017	.222	38	16	45	12	10	2	0	2	4	4	20	1	2
2018	.246	56	56	134	28	33	5	2	4	19	14	30	2	3
2019	.214	47	44	103	21	22	6	0	4	12	13	25	2	2
ΤΩΤΔΙ	222	170	124	311	70	69	14	2	11	30	37	86	5	7

Career Highs	
	3 vs Manhattan Feb. 23, 2018
RBI	5 vs Manhattan Feb. 23, 2018
	*2 vs #9 LSU April 19, 2019
Walks	2 vs #18 Kentucky March 31, 2019
AB	5 vs Furman April 13, 2019

#18 Ashley Diaz

Junior | INF | 5-10 | R/R | South El Monte, Calif. (South El Monte)

<u>Seaso</u>	n High	S												
Hits									*	*3 vs #	9 LSU	Apri	l 19,	2019
RBI									*	*4 vs #	9 LSU	Apri	l 18,	2019
Runs.									*	2 vs F	urman	Apri	l 14,	2019
Walks								3	vs Sou	ıth Car	olina	March	ı 15,	2019
AB										6 vs F	urman	Apri	I 13,	2019
Year	Avq	GP	GS	AB	R	Н	2B	3B	HR	RBI	ВВ	SO	SB	ATT
2016	.331	53	53	160	22	53	3	0	12	41	15	32	1	1
2017	.283	55	55	159	12	45	6	1	3	21	10	24	0	0
2018	.313	58	57	166	18	52	6	0	6	29	16	16	0	0
2019	.368	49	48	144	19	53	9	0	8	44	19	14	1	1
TOTAL	.323	215	213	629	71	203	24	1	29	135	60	86	2	2

Career Highs	
Hits	*3 vs Furman April 14, 2019
	5 vs Saint Francis (Pa.) March 16, 2018
Runs	*2 vs Furman April 14, 2019
Walks	3 vs South Carolina March 15, 2019
	6 vs Furman April 13, 2019

#24 Nicole Duncan

Sophomore | C | -7 | R/R | Centralia, Mo. (Centralia HS)

<u>Seaso</u>	n High:	S												
Hits				• • • • • • • • •				*2 vs	South	east M	issour	i Feb	. 22,	2019
RBI										3 vs l	Boston	Mar	ch 2,	2019
Runs.										2 vs	0maha	Feb	. 28,	2019
Walks										*2 vs F	urman	Apri	114,	2019
AB				•••••						*4 vs F	urman	Apri	113,	2019
Year	Avg	GP	GS	AB	R	Н	2B	3B	HR	RBI	ВВ	S0	SB	ATT
2018	.000	6	0	1	1	0	-	-	-	-	-	-	-	-
2019	.165	46	43	91	19	15	3	0	2	13	18	38	0	0
TOTAL	.163	52	43	92	20	15	3	0	2	13	18	38	0	0

Hits	*2 vs Southeast Missouri Feb. 22, 2019
RBI	3 vs Boston March 2, 2019
	2 vs Omaha Feb. 28, 2019
	*2 vs Furman April 14, 2019
AB	*4 vs Furman April 13, 2019

#16 Keely Edwards

Junior | INF | 5-6 | R/R | Milton, Ga. (Cambridge HS)

Season	Highs	5												
Hits										2 vs #	9 LSU	Apri	119,	2019
RBI										3 vs F	urman	Apri	114,	2019
Runs										2 vs #	9 LSU	Apri	l 19,	2019
Walks									*	*1 vs F	urman	Apri	114,	2019
AB										3 vs F	urman	Apri	114,	2019
Year	Avg	GP	GS	AB	R	Н	2B	3B	HR	RBI	BB	SO	SB	ATT
2017		1	0	0	0	0	0	0	0	0	0	0	0	0

Hits	2 vs #9 LSU April 19, 2019
RBI	3 vs Furman April 14, 2019
Runs	2 vs #9 LSU April 19, 2019
	*1 vs Furman April 14, 2019
AB	3 vs Furman April 13, 2019

2018 2019

#41 Danielle Gibson

Sophomore | INF | 6-0 | R/R | Murrieta, Calif, (Arizona State)

Seaso	n High:	s												
Hits										4	vs SIU	E Fet	23,	2019
RBI										10	vs SIU	E Fet	23,	2019
Runs.										4	vs SIU	E Feb	23,	2019
Walks									*	2 vs F	urman	Apri	l 14,	2019
AB								•••••		5 vs F	urman	Apri	l 13,	2019
Year	Ava	GP	GS	AB	R	н	2B	3B	HR	RBI	BB	SO	SB	ATT
2019	.345	46	46	142	31	49	11		11	42	11		0	
TOTAL	.345	46	46	142	31	49	11	1	11	42	11	19	0	0

Career Highs	
Hits	4 vs SIUE Feb 23, 2019
RBI	10 vs SIUE Feb 23, 2019
Runs	4 vs SIUE Feb 23, 2019
	*2 vs Furman April 14, 2019
AB	5 vs Furman April 13, 2019

#13 Kayla Green

Sophomore | C | 5-9 | R/R | Temecula, Calif. (Great Oak HS)

Season Hi Hits RBI Runs Walks							*2 vs	South	4 '1 vs ‡ east M	vs NSI ‡9 LSU Iissour	J Feb Apri i Feb	. 28, l 19, . 22,	2019 2019 2019
Year Av 2018 .23 2019 .22 TOTAL .23	7 58 5 46	GS 58 46 104	AB 152 120 272	R 20 12 32	H 36 27 63	2B 12 7 19	3B 1 0	HR 6 5	RBI 26 25 51	BB 14 17 31	\$0 30 38 68	SB 0 1	ATT 0 1

Career Highs	
Hits	*2 vs Furman April 14, 2019
RBI	*4 vs NSU Feb. 28, 2019
	* 1 vs #9 LSU April 19, 2019
	*2 vs Southeast Missouri Feb. 22, 2019
AB	*4 vs #9 LSU April 18, 2019

#11 Taylor Greene

Freshman \mid C \mid 5-2 \mid R/R \mid Milton, Ga. (Cambridge HS)

Seaso	n High:	S												
Hits										. 1 vs	Tulsa	March	13, i	2019
RBI										. 1 vs	Tulsa	March	13, i	2019
Runs.								*1	vs Sou	ıth Car	olina	March	17,	2019
Walks									2 at	Tenne	ssee	March	122,	2019
AB								*3	vs Sou	ıth Car	olina	March	15, i	2019
Year	Avg	GP	GS	AB	R	H	2B	3B	HR	RBI	BB	S0	SB	ATT
2019	.045	17	8	22	2	1	0	0	0	1	7	10	0	0
TOTAL	0.45	17	Ω	22	2	1	Λ	Λ	Λ	1	7	10	Λ	Λ

Career Highs		
Hits	1 vs Tulsa	March 13, 2019
RBI	1 vs Tulsa	March 13, 2019
Runs	*1 vs South Carolina	March 17, 2019
Walks		
AB	*3 vs South Carolina	March 15, 2019

#1 Maggie Hicks

Freshman | INF | 5-5 | R/R | East End, Ark. (Sheridan HS)

Seaso	n High:	S												
Hits										2 vs	Samfo	rd Fe	b. 9,	2019
RBI								4 vs	North	Dakot	a State	e Feb	. 14,	2019
Walks	Walks									*1 at N	AcNee	se Fe	b. 8,	2019
AB								4 vs	South	east M	issour	i Feb	. 22,	2019
Year	Avg	GP	GS	AB	R	Н	2B	3B	HR	RBI	BB	S0	SB	ATT
2019	.283	27	23	53	12	15	1	0	1	11	2	9	2	3
TOTAL	283	27	23	53	12	15	1	Λ	1	11	2	۵	2	2

Career Highs	
Hits	2 vs Samford Feb. 9, 2019
	4 vs North Dakota State Feb. 14, 2019
Runs	*1 vs NSU Feb. 28, 2019
Walks	*1 at McNeese Feb. 8, 2019
AB	4 vs Southeast Missouri Feb. 22, 2019

#5 Ryan Jackson

Junior | OF | 5-11 | R/R | Chino Hills, Calif. (Bethune-Cookman)

Seaso	n High:	<u> </u>												
Hits						2 vs Lipscomb Feb. 9, 2019								
RBI								1	L vs Ca	mpbel	II Feb	. 10,	2019	
Runs*1 vs Furman April 13, 20													2019	
Walks										1 v	s NDSU	J Feb	. 14,	2019
AB								*	3 at U	IT Arlin	igton	March	1 26, i	2019
Year	Avg	GP	GS	AB	R	<u>H</u>	2B	<u>3B</u>	HR	RBI	BB	<u>S0</u>	SB	ATT
2019	.200	23	7	30	4	6	0	1	0	1	1	10	-	
TOTAL	.200	23	7	30	4	6	0	1	0	1	1	10	-	-

Career Highs	
Hits	2 vs Lipscomb Feb. 9, 2019
RBI	1 vs Campbell Feb. 10, 2019
Runs	*1 vs Furman April 13, 2019
Walks	1 vs NDSU Feb. 14, 2019
AB	*3 at UT Arlington March 26, 2019

#22 Linnie Malkin

Sophomore | INF | 5-11 | R/R | Broomfield, Colo. (Broomfield)

Seaso	n High:	S												
Hits										1 vs #	9 LSU	Apri	120,	2019
RBI										2 vs #	9 LSU	Apri	118,	2019
Runs.										1 vs #	9 LSU	Apri	118,	2019
Walks										2	vs NSl	J Feb	. 28,	2019
Year	Avg	GP	GS	AB	R	Н	2B	3B	HR	RBI	ВВ	S0	SB	ATT
2018	.279	23	14	43	8	12	2	0	3	8	10	12	-	-
2019	.281	27	5	32	2	9	3	0	1	9	6	11	-	_
TOTAL	200	EΛ	10	75	10	21		0	4	17	1.6	22		

Career Highs	
Hits	*2 vs McNeese Feb. 25, 2018
	3 vs Grand Canyon Feb. 17, 201
Runs	*2 vs Villanova Feb. 24, 2018
Walks	*2 vs NSU Feb. 28, 2019
AB	4 vs Marist Feb. 23, 2018

#66 Aly Manzo

Junior | INF | 5-7 | L/R | Roseville, Calif. (Roseville)

Hits RBI Runs . Walks	n High:							*1	vs Sou *1 vs \	ith Car 2 vs N Vichita	olina levada State	Marcl Mar Apri	n 16, ch 1, I 10,	2019 2019 2019
AB		• • • • • • • • •	•••••		• • • • • • • • • • • • • • • • • • • •	•••••	•••••	4	vs Sou	ith Car	olina	March	ı 17,	2019
Year	Avg	GP	GS	AB	R	Н	2B	3B	HR	RBI	BB	S0	SB	ATT
2017	.000	2	0	1	1	0	0	0	0	0	0	1	0	0
2018	.273	28	16	55	7	15	3	1	1	7	7	3	1	1
2019	.298	27	11	47	6	14	3	1	1	4	2	8	0	0
TOTAL	.282	57	24	103	14	29	6	2	2	11	9	12	1	1

Career Highs	
	. *2 vs South Carolina March 17, 2019
	. *1 vs South Carolina March 16, 2019
Runs	2 vs Nevada March 1, 2019
Walks	*1 vs Wichita State April 10, 2019
AB	4 vs South Carolina March 17, 2019

#23 Hannah McEwen

Sophomore | OF | 5-7 | L/R | San Diego, Calif. (Patrick Henry HS)

Seaso	n High	S												
Hits									*	4 vs ‡	‡9 LSU	Apri	119,	2019
RBI									*	3 vs ‡	‡9 LSU	Apri	119,	2019
Runs.										3 vs	UAPB	Apri	116,	2019
Walks									*	2 vs ‡	‡9 LSU	Apri	118,	2019
AB										6 vs F	urman	Apri	l 13,	2019
Year	Avg	GP	GS	AB	R	Н	2B	3B	HR	RBI	BB	S0	SB	ATT
2018	.339	59	59	189	45	64	8	1	12	57	22	13	-	-
2019	.380	49	49	158	40	60	10	1	2	24	17	9	-	
TOTAL	357	106	106	347	85	124	18	2	14	81	39	22	_	_

Career Highs	
Hits	*4 vs #9 LSU April 19, 2019
	5 vs Marist Feb. 23, 2018
Runs	*3 vs UAPB April 16, 2019
Walks	
AB	6 vs Furman April 13, 2019

#7 Sydney Parr Junior | 0F | 5-7 | L/R | North Little Rock, Ark. (North Little Rock)

Seaso	n High	s												
Hits									*3 vs \	Nichita	State	Apri	110,	2019
RBI										3 vs N	levada	Mar	ch 1,	2019
Runs.									k	3 vs E	oston	Mar	ch 2,	2019
Walks										1 vs ‡	‡9 LSU	 Apri	119,	2019
AB										5 vs F	urman	Apri	113,	2019
Year	Avg	GP	GS	AB	R	Н	2B	3B	HR	RBI	BB	S0	SB	ATT
2017	.000	36	0	0	10	0	0	0	0	0	2	0	1	1
2018	.275	43	15	40	15	11	1	1	0	5	5	4	4	4
2019	.333	46	45	120	31	40	1	1	0	14	10	12	5	6
TOTAL	.319	125	60	160	56	51	2	2	0	19	17	16	10	11

Career Highs	
Hits	*3 vs Wichita State April 10, 2019
	*3 vs Nevada March 1, 2019
Runs	*1 vs Furman April 13, 2019
Walks	2 vs Omaha March 17, 2018
AB	5 vs Furman April 13, 2019

#55 Katie Warrick Senior | RHP/INF | 6–0 | R/R | Chapel Hill, Tenn. (UT Martin)

Seaso	n High	S												
Hits								*3	vs #1	8 Kent	ucky	March	31,	2019
RBI									3 vs 1	Vichita	State	Apri	110,	2019
Runs.										2 vs F	urman	Apri	114,	2019
Walks										2	vs SIU	E Feb	22,	2019
AB										6 vs F	urman	Apri	113,	2019
Year	Avg	GP	GS	AB	R	Н	2B	3B	HR	RBI	ВВ	SO	SB	ATT
2017	.253	36	33	87	11	22	3	0	6	16	7	14	0	0
2018	.304	46	41	125	14	38	8	0	8	25	12	12	1	1
2019	.342	49	49	146	22	50	10	0	9	34	16	19	1	1
TOTAL	.307	131	123	358	47	110	21	0	23	75	35	45	2	2

Career Highs	
Hits	4 vs Iowa State March 16, 2018
RBI	*4 vs #20 Mississippi State April 1, 2018
Runs	*2 vs Furman April 14, 2019
Walks	2 vs SIUE Feb 22, 2019
AB	6 vs Furman April 13, 2019

#4 Mary Haff

Sophomore | RHP | 5-10 | R/R | Winter Haven, Fla. (Lake Region HS)

#21 Lauren Graves

Junior | RHP | 5-8 | R/R | White Hall, Ark. (Maryland)

Season Highs		Season Highs					
Innings	7.2 vs Furman April 13, 2019	Innings*2.1 vs #18 Kentucky March 30, 2019					
Strikeouts	16 vs Furman April 13, 2019	Strikeouts*4 vs UAPB April 16, 2019					
Walks	*3 at UT Arlington March 26, 2019	Walks*2 vs UAPB April 16, 2019					
Runs Allowed	7 (3 ER) at UT Arlington March 26, 2019	Runs Allowed 10 vs #18 Kentucky March 30, 2019					
No. of Pitches	119 vs #5 Tennessee March 23, 2019	No. of Pitches 43 at 0le Miss March 10, 2019					
Career Highs		Career Highs					
Innings	8.0 at #11 Georgia March 12, 2018	Innings					
Strikeouts	16 vs Furman April 13, 2019	Strikeouts					
Walks	4 vs Northern Colorado March 2, 2018	Walks					
Runs Allowed	7 (3 ER) at UT Arlington March 26, 2019	Runs Allowed					
No. of Pitches	132 vs #20 Mississippi State March 30, 2018	No. of Pitches					
Year ERA W L App GS CC 2018 1.51 29 7 45 31 19 2019 2.12 16 10 35 23 9 TOTAL 1.74 45 17 80 54 28	9 11 1 2 213.1 118 53 46 44 249 9 6 0 4 135.2 100 59 41 27 166	Year ERA W L App GS CG SHO CBO SV IP H R ER BB SQ 2019 8.81 - - 6 0 0 - - - 10.1 20 20 13 12 9 TOTAL 8.81 - - 6 0 0 - - - 10.1 20 20 13 12 9					

#9 Autumn Storms

Junior | RHP | 5-10 | R/R | Temecula, Calif. (Greak Oak HS)

#55 Katie Warrick

Senior | RHP/INF | 6-0 | R/R | Chapel Hill, Tenn. (UT Martin)

Season Highs	Season Highs					
Innings *7 vs #18 Kentucky March 31, 2019	Innings 2.0 vs #18 Kentucky March 30, 2019					
Strikeouts 13 vs Southeast Missouri Feb 21, 2019	Strikeouts1 at Ole Miss March 10, 2019					
Walks*2 vs #18 Kentucky March 31, 2019	Walks O at Ole Miss March 10, 20					
Runs Allowed 7 (1 ER) vs South Carolina March 17, 2019	Runs Allowed 3 vs #18 Kentucky March 31, 2019					
No. of Pitches 103 vs Boston March 2, 2019	No. of Pitches16 at Ole Miss March 10, 2019					
Career Highs	Career Highs					
Innings 8.1 at #9 Alabama March 12, 2017	Innings *4.2 vs Lamar March 4, 2017					
Strikeouts13 vs Southeast Missouri Feb 16, 2019	Strikeouts 4 vs Lamar March 4, 2017					
Walks 5 at #9 Alabama March 12, 2017	Walks 2 at #17 Kentucky March 25, 2017					
Runs Allowed 7 (1 ER) vs South Carolina March 17, 2019	Runs Allowed 4 (1 ER) vs #2 Florida April 1, 2017					
No. of Pitches 159 at #9 Alabama March 12, 2017	No. of Pitches 54 vs Lamar March 4, 2017					
Year ERA W L App GS CG SHO CBO SV IP H R ER BB SO	Year ERA W L App GS CG SHO CBO SV IP H R ER BB SO					
2017 2.28 16 15 38 33 13 1 3 2 172.0 174 81 56 35 96	2017 3.68 3 0 14 0 0 0 1 0 26.2 33 17 14 5 10					
2018 2.67 12 10 37 27 6 3 1 2 152.1 161 74 58 33 113	2018 5.53 0 0 5 0 0 0 0 0 6.1 14 7 5 2 2					
<u>2019 1.73 18 5 36 26 12 3 0 2 166.1 157 75 41 27 151</u>	<u>2019 9.33 0 0 3 0 0 0 0 0 3.0 5 4 4 0 1</u>					
TOTAL 2.21 46 30 111 86 31 7 4 6 490.2 492 230 155 95 360	TOTAL 4.47 3 0 19 0 0 0 1 0 36.0 52 28 23 7 12					



00 | CARLEY HAIZLIP Senior - OF Midlothian, Texas



1 | MAGGIE HICKS Freshman - INF East End, Ark.



2 | VALERIE VENTURA Freshman – INF Oxnard, Calif.



3 | LARISSA CESENA Freshman – OF Riverside, Calif.



4 | MARY HAFF Sophomore – RHP Winter Haven, Fla.



5 | RYAN JACKSON Junior - OF Chino Hills, Calif.



7 | SYDNEY PARR Junior - OF North Little Rock, Ark.



9 | AUTUMN STORMS Junior - RHP Temecula, Calif.



10 | HAYDI BUGARIN Senior – INF San Antonio, Texas



11 | TAYLOR GREENE Freshman - C Milton, Ga.



13 | KAYLA GREEN Sophomore – C Temecula, Calif.



16 | KEELY EDWARDS Junior – INF Harrisburg, Ark.



18 | ASHLEY DIAZ Senior - INF South El Monte, Calif.



21 | LAUREN GRAVES Junior – RHP White Hall, Ark.



22 | LINNIE MALKIN Sophomore - INF Broomfield, Colo.



23 | HANNAH MCEWEN Sophomore – OF San Diego, Calif.



24 | NICOLE DUNCAN Sophomore - C Centralia, Mo.



25 | BRAXTON BURNSIDE Junior – INF Paragould, Ark.



28 | SYDNEY BENZ Senior – INF Carol Stream, III.



41 | DANIELLE GIBSON Sophomore – INF Merrieta, Calif.



42 | SAM TORRES Freshman – OF Temecula, Calif.



55 | KATIE WARRICK Senior – INF Chapel Hill, Tenn.



66 | ALY MANZO Junior – INF Roseville, Calif.



NICOLE DEWITT Gradute Manager



SHELBY HIERSGraduate Assistant



COURTNEY DEIFEL
Head Coach
4th Season



YOLANDA McRAE Assistant Coach 4th Season



MATT MEUCHEL Assistant Coach 3rd Season



SHANA EASLEY Volunteer Assistant Coach 1st Season



PAIGE WILLIAMS
Director of Operations
4th Season