

**NCAA ATTENDANCE:** 

# S RAZORBAC

### 2018-19 YEAR IN REVIEW

#### THE NUMBERS **SAGARIN RATINGS:** 48 **KEN POM RATINGS:** 54 KEN POM SOS: 46 NCAA NET: 60 (Quad 1: 1-12 Quad 2: 6-1 Quad 3: 8-3 Quad 4: 3-0) **ESPN BPI:** 61 **BPI SOS:** 54 BPI SOR: 73 KDI. 69 **KPI SOS:** 42 WARREN NOLAN RPI: 95 WARREN NOLAN SOS: 60 **REAL TIME RPI:** 104 **REAL TIME SOS:** 60 NCAA TOUGHEST SCHED: 72 (Opp. W Pct 57%)

		ALL: 18-16		nd: 5-8	Neutral	:1-2	
	SEC:	8-10	Home: 5-4 Roa	nd: 3-6			
$\Gamma$	OV	EMBER	(4-1)				
9	Fri.	vs. Texas #	Ft. Bliss (El Paso, TX)	ESPN	(OT) L	71	73
12	Mon.	UC Davis +	<b>Bud Walton Arena</b>	SEC+	W	81	58
18	Sun.	Indiana +	<b>Bud Walton Arena</b>	ESPN	W	73	72
21	Wed.	Montana State +	<b>Bud Walton Arena</b>	SEC+	W	90	68
23	Fri.	UT Arlington +	<b>Bud Walton Arena</b>	SEC+	W	78	60
Г	<b>E</b> C	EMBER	(5-2)				
	Sat.		Bud Walton Arena	SEC+	W	121	89
5	Wed.	at Colorado State	Fort Collins, Colo. Cl	3S Sports N	et W	98	74
	Sat.	Western Kentucky		SEC	L		78
	Sat.	vs. UTSA!	North Little Rock	_	W	79	67
19	Wed.	Georgia Tech	<b>Bud Walton Arena</b>	SEC	L	65	69
	Sat.	Texas State	<b>Bud Walton Arena</b>	SEC	W	73	70
	Fri.	Austin Peay	Bud Walton Arena	SEC+	W	76	65
		UARY	(3-5)				
	Sat.	at Texas A&M *	College Station, Texas	SEC	W	73	71
-		Florida *	<b>Bud Walton Arena</b>	SEC	"L	51	57
	Sat.		Bud Walton Arena		(OT) L	88	94
		at #3 Tennessee *	Knoxville, Tenn.	ESPN2	, <u>-</u> [	87	
	Sat.	at #18 Ole Miss *	Oxford, Miss	SEC	Ĺ	67	84
		Missouri *	Bud Walton Arena	SEC	W	72	60
26	Sat.	at #13 Texas Tech %	Lubbock. Texas	ESPN2	L	64	67
29	Tues.	Georgia *	<b>Bud Walton Arena</b>	ESPNU	W	70	60
		RUARY	(2-6)				
	Sat.		Baton Rouge, La.	SEC	W	90	89
		Vanderbilt *	Bud Walton Arena	SEC	W	69	66
	Sat.	at South Carolina *		SEC	Ľ	65	77
		at Missouri *	Columbia, Mo.	ESPNU	Ī	78	79
	Sat.			SEC	Ĺ	67	77
20	Wed.	at Auburn *	Auburn, Ala.	SEC	Ĺ	56	79
	Sat.	Texas A&M *	Bud Walton Arena	SEC	Ĺ	80	87
		at #4 Kentucky *	Lexington, Ky.	SEC	L	66	70
	AR		(4-2)				
	Sat.		Bud Walton Arena	SEC	W	74	73
		at Vanderbilt *	Nashville, Tenn.	SEC	W	84	48
		Alabama *	Bud Walton Arena	SEC	W	82	70
		OURNAMENT					
		#8 seed Florida ^	Nashville, Tenn.	SEC	L	50	66
_	IT						
		#4 seed Providence \$	Providence, R.I.	ESPN2	W	84	72
	Sat.	#1 seed Indiana \$	Bloomington, Ind.	ESPN	L	60	63
ı T		<b>-</b>	,,		-		

**BOLD** - Home Game # - ESPN Armed Forces Classic (Fort Bliss) ! - Verizon Arena

\* - SEC Game + - Hardwood Showcase

% - Big 12/SEC Challenge

- 25th Anniversary of 1994 National Championship Celebration ^ - SEC Tournament Bridgestone Arena

\$ - National Invitation Tournament (campus)

## • THE SEASON •

#### **Musselman Era Begins**

- Eric Musselman was named Arkansas' 13th head men's basketball coach on April 7, 2019 and introduced to the fans on April 8. He has over 30 years of coaching experience, including four as a head coach at Nevada and 14 as a professional head coach.
- In his four years as Nevada head coach, Musselman won at least 24 games each season (24, 28, 29 and 29) to post a 110-34 record and .764 winning percentage - seventh-best among active Division I coaches. Prior to entering the collegiate head coaching ranks, Musselman was a head coach for seven professional teams, including two seasons with the Golden State Warriors (2002-04) and one with the Sacramento Kings (2006-07). He has won over 550 games as a professional head coach with an overall winning percentage of .624 (566-340).
- Nevada was 29-5 in 2019-18, won its third straight Mountain West regular-season title, earned a NCAA Tournament berth for the third straight year and ranked among the nation's top 25 all season, including 16 weeks inside the top 10. The Wolf Pack finished 20th in the AP poll and 23rd in the USA Today Coaches poll.

#### Anderson Era Ends

- On March 26, 2019, Arkansas announced a change in leadership for its men's basketball program as Mike Anderson was dismissed as the head men's basketball coach.
- Anderson was the head coach of the Razorback men's basketball team and for eight seasons (2011-19) and spent a total of 25 seasons overall as a member of the Razorback men's basketball program.
- Anderson became Arkansas' 12th head men's basketball coach in March of 2011 and was 169-102 in his eight seasons with the Razorbacks The Razorbacks made five postseason tournament berths in Anderson's eight years, including three in the NCAA (2015, 2017 and 2018) and two in the NIT (2014 and 2019).
- He owns a 17-year head coaching record of 369-200 with stops at UAB (2002-06) and Missouri (2006-11) before returning to Arkansas in 2011. He never experienced a losing season as a head coach, one of just four NCAA Division I coaches (active through 2018-19 season) with at least 15 years of experience to accomplish the feat.
- Anderson was on staff with the Razorbacks for 17 seasons (1985-2002), helping Arkansas win the 1994 NCAA Championship.

## **Gafford Earns All-America Honors**

- · Daniel Gafford picked up a pair of national honors as he was voted Associated Press All-America Honorable Mention and named to the CollegeInsider.com Lefty Driesell Defensive All-America Team.
- Gafford becomes the 29th Razorback to be named All-America 14th to make an AP All-America squad. Gafford is the first Razorback to be named to the Lefty Driesell Defensive All-America Team, an award that
- Gafford's honor comes after he was tabbed consensus first team All-SEC - just the sixth Razorback to be such honored - and being voted to the SEC All-Defensive Team, joining LSU's Tremont Waters as the only players to be both consensus first team All-SEC and be named to the SEC All-Defensive Team this season.
- Gafford finished fifth in the NCAA in field goal percentage (.660) and led the SEC in the category by 95 percentage points over Tennessee's Grant Williams (.565). Gafford was one of two players in the NCAA (Gonzaga's Brandon Clarke) to average at least 15.0 points, 8.0 rebounds and 2.0 blocked shots while shooting at least 60 percent from the field.
- In the SEC, Gafford was the only player to rank among the league's top five - much less top 10 - in scoring (4th; 16.9/game), rebounding (2nd; 8.7/game), field goal percentage (1st; .660), blocked shots (3rd, 2.0/ game), offensive rebounds (2nd; 2.8/game) and defensive rebounds (3rd; 5.8/game).

#### RAZORBACKS END SEASON WITH NIT 2ND-ROUND LOSS AT INDIANA:

#5 seed Arkansas...... #1 seed Indiana......63 March 23, 2019 - Assembly Hall

BLOOMINGTON, Ind. - For the second ime this season, Arkansas and Indiana battled to the end with the home team squeezing out a victory on each occasion.

In November, Arkansas won 73-72 in Bud Walton Arena on a Mason Jones free throw with 2.5 seconds left. On Saturday, the Hoosiers claimed a 63-60 victory in the second round of the National Invitation Tournament at Assembly Hall The Razorbacks, seeded fifth, ended the 2018-19 season with an 18-16 record while #1 seed Indiana improved to 19-15.

Arkansas was down seven with 4:25 left in the game but held Indiana scoreless until six seconds were left to play to set up the exciting finish.

Jones made two free throws for Arkansas with 6.3 seconds left to make it a one-point deficit, 61-60. Devonte Green was fouled and made two from the charity stripe with 6.1 seconds remaining for a 3-point Hoosier cushion (63-60) Jalen Harris took the ensuing inbounds pass and his jumper just inside midcourt missed as time expired.

Desi Sills scored a career-high 18 points, going 4-of-6 from 3-point range, for the Razorbacks and Isaiah Joe tied the SEC record for 3-pointers made in a season by a freshman (113) moving into a tie for fourth on the NCAA list among freshmen as well .loe finished with 12 points.

Green led the Hoosiers with 18 points and 11 rebounds. Juwon Morgan (15) and De'Ron Davis (10) each scored double fiaures.

## ARKANSAS NIT HISTORY:

• Overall: 6-5 (4 appearances) • Home: 5-0

Road: Neutral: 0-2

1st Rd		Arkansas State	(ot)	W,	67-64
		Arkansas State Nebraska		L,	, 71-78
1997 -	FI	NAL FOUR			
1ct Dd		Morthorn Arizon	11	W	101-75

ist ivu		NOI LITETTI ALTZUITA	W, 101 13
2nd Rd		Pittsburgh	W, 76-71
3rd Rd		UNLV	W, 86-73
Final 4	٧S	Michigan	L, 62-77
Consol	٧S	UConn	L, 64-74
2014			
1st Rd		Indiana State	W, 91-71

L. 64-75

2nd Rd at California

2019 W. 84-72 at Providence 1st Rd 2nd Rd at Indiana L, 60-63



		$\Lambda$ R	KA	$\mathcal{M}$	SAS	$\Pi$	Ш	15	No	M	V	SEC	STA	$\mathbf{\pi}$					
G		OPP		3'S	OPP				OFF	DEF	OPP	REB			TO	TO	A/TO		
ĺ	FG%	FG%	3PT%	/GM	3PT%	FT%	FOULS	REB	REB	REB	REB	MARGIN	<b>ASSISTS</b>	TO	FORCED	MARGIN	MARGIN	STEALS	BLKS
	.446	.424	.345	7.6	.333	.668	20.4	33.6	10.2	23.5	38.2	-4.6	16.0	13.2	16.3	+3.0	1.21	8.1	5.1
	166	93	169	187	119	306	330	273	163	300		328	22	206	14	28	74	22	12

OPP | SCORING

104 197 128

0./AVG. 75.3 72.3 +3.0







# **ERIC MUSSELMAN ARKANSAS HEAD COACH**

110-34 • 4 years as head collegiate coach 566-340 • 14 years as professional head coach

## **COLLEGIATE HEAD COACHING RECORD**

Year	Record	Mountain West	Postseason
2015-16	24-14	10-8 MW (T4th)	CBI Champion
2016-17	28-7	14-4 MW (1st) ^ *	NCAA 1st Round
2017-18	29-8	15-3 MW (1st) ^	NCAA Sweet 16
2018-19	29-5	15-3 MW (1st) ^	NCAA 1st Round
Totals	110-34	54-18	

#### ^ - Regular season champion / \* - Tournament champion

Eric Musselman was named Arkansas' 13th head men's basketball coach on April 7, 2019. He has over 30 years of coaching experience, including four as a head coach at Nevada and 14 as a professional head coach.

In his four years as Nevada head coach, Musselman won at least 24 games each season (24, 28, 29 and 29) to post a 110-34 record and .764 winning percentage - sixth-best among active Division I coaches. Prior to entering the collegiate head coaching ranks, Musselman was a head coach for seven professional teams, including two seasons with the Golden State Warriors (2002-04) and one with the Sacramento Kings (2006-07). He has won over 550 games as a professional head coach with an overall winning percentage of .624 (566-340).

Musselman is married to Danyelle Sargent Musselman who has worked at ESPN, Fox Sports and the NFL Network as a broadcaster. Musselman has two sons Michael (22) and Matthew (17) and the couple has a daughter

Musselman's father Bill was also an NBA head coach and they were the first father-son combination to become head coaches in the NBA.

At Nevada, Musselman led the Wolf Pack to Mountain West regular-season titles in each of the last three years. The Wolf Pack won the CBI (College Basketball Invitational) postseason tournament in his first year as head coach while adding a Mountain West tournament title in 2017 to secure the program's first NCAA Tournament appearance since 2007. The past two seasons, Nevada earned at-large berths to the NCAA Tournament as a seventh seed each time.

In addition to his teams' success, numerous individual honors have been bestowed upon his players. Caleb Martin was a twotime All-America selection (2018 and '19), a two-time district Player of the Year honoree and 2018 Mountain West Player of the Year. Overall, 13 All-Mountain West honors were earned by Wolf Pack players over Musselman's four seasons.

This past year, Nevada was ranked among the nation's top 20 all season - including 16 weeks inside the top 10 - and won 29 games for the second straight year, finishing 29-5, to tie the school record for most wins in season. He was one of 15 finalists for the Werner Ladder Naismith Men's College Coach of the Year Award. The team featured Martin, who was named first team All-Mountain West along with Jordan Caroline while Cody Martin was tabbed third team all-conference. All three were named to the MW All-Defensive team while Jazz Johnson was the league's Sixth Man of the Year

The previous season (2017-18), Musselman led the Nevada bas-ketball program to a place it had not been since 2004, winning 29 games (29-8) and reaching the NCAA Tournament Sweet 16 for just the second time in school history. The Wolf Pack upset No. 2 seed Cincinnati but fell just a point short of reaching the school's first Elite 8, falling 69-68 to Loyola Chicago.

Musselman earned four Coach of the Year honors in 2018 after the Pack's successful season, including MW coaches and media, USBWA District VIII and NABC District 17.

In addition to Musselman earning numerous honors several of his players hauled in top honors after the outstanding season. Caleb Martin garnered the first of his two All-America and District Player of the Year awards while adding MW Player of the Year, MW Newcomer of the Year and MW first team. Caroline was selected to the MW first team, USBWA District VIII team and NABC District 17 first team. Cody Martin earned MW Defensive Player of the Year honors, was selected the MW second team and the MW Defensive team. Kendall Stephens earned third-team MW honors after setting the conference and school record with 126 made 3-pointers. Lindsey Drew joined Caleb Martin on the MW

In year two at Nevada, Musselman led the Pack to a 28-5 ledger,

the program's first MW regular season and tournament titles as Musselman was named the USBWA District VIII Coach of the Year. Several Wolf Pack players earned postseason honors. Marcus Marshall was named to the All-MW first team and MW Newcomer of the Year after breaking the then Nevada single-season record with 115 3's made. Cameron Oliver earned first team honors, Caroline earned second team honors and D.J. Fenner earned second team honors.

In his first season at Nevada, Musselman transformed the culture of the men's basketball team. Musselman led the Wolf Pack to a 24-14 record and the CBI Championship, defeating Morehead State 85-82 in overtime. BleacherReport.com named him their Mountain West Coach of the Year as the Pack's 15-win improvement from nine wins to 24 ranked the team as the sixth-most

improved NCAA I squad in the country.
Three members of the Pack earned postseason honors. Mar queze Coleman was voted second team All-MW and NABC All-District. Tyron Criswell was selected as the MW Sixth Man of the Year by the conference media. Cameron Oliver set a school freshman mark and MW freshman record with his 99 blocks. Oliver was selected as the Freshman of the Year by the MW media, adding second team All-MW honors and being named to the league's All-Defensive team.

Prior to Nevada, Musselman spent three seasons as an assistant coach at Arizona State and LSU. In 2013 the Sun Devils advanced to the second round of the NIT and earned a trip to the NCAA Tournament in 2014. The 2015 Tiger squad also advanced to the NCAA Tournament.

The 2013 ASU squad improved by 12 wins and advanced to postseason play for the first time in three years. He was promoted to associate head coach prior to the 2013-14 season. While at ASU. Musselman coached 2013 second-round NBA selection Carrick Felix, 2012-13 Pac-12 co-Freshman of the Year Jahii Carson and Jordan Bachynski who led the nation in blocks in 2013-14.

In his only season at LSU, he coached two first team All-SEC selections in Jarrell Martin and Jordan Mickey. Mickey was also selected to the SEC All-Defensive team.

Musselman has been a head coach in the CBA, the United States Basketball League (USBL) and the NBADL along with the two NBA head coaching stops. His teams have collected six division titles and have advanced to the postseason seven times. He coached 24 players that went on to play in the NBA. Five times he was named CBA all-star coach. In addition to mentoring players to NBA careers, three of his former assistant coaches are current NBA head coaches, including Jim Boylan (Chicago Bulls), Scotty Brooks (Washington Wizards) and David Fitzdale (New York

# MUSSELMAN FILE

- Hometown: Ashland, Ohio
- Birth Date: November 19, 1964
- Wife: Danvelle
- Children: Michael, Matthew, Mariah
- Education: San Diego, 1987

Collegiate Head Coaching Honors: 2015-16 Bleacher Report MW Coach of the Year 2016-17 USBWA District VIII Coach of the Year 2017-18 MW Coach of the Year 2017-18 USBWA District VIII Coach of the Year

2017-18 NABC District 17 Coach of the Year

# **COACHING EXPERIENCE**

#### Professional Coaching Experience

- o 1989-90, 91-95: Head Coach, Rapid City Thrillers (CBA)
- o 1990-91: Assistant Coach, Minnesota Timberwolves
- o 1995-96: Head Coach, Florida Sharks (USBL)
- o 1996-97: Head Coach, Florida/W. Palm Beach Dogs (CBA)
- o 1998-00: Assistant Coach, Orlando Magic
- o 2000-02: Assistant Coach, Atlanta Hawks
- o 2002-04: Head Coach, Golden State Warriors (NBA)
- o 2004-06: Assistant Coach, Memphis Grizzlies
- o 2006-07: Head Coach, Sacramento Kings (NBA)
- o 2010-11: Head Coach, Reno Bighorns (NBADL)
- o 2011-12: Head Coach, Los Angeles D-Fenders (NBADL)

#### College Coaching Experience: 110-34 (as head coach)

- o 2012-13: Assistant Coach, Arizona State
- 2013-14: Associate Head Coach, Arizona State
- 2014-15: Associate Coach, LSU
- 2015-19: Head Coach, University of Nevada
- o 2019-pres: Head Coach, University of Arkansas

#### Professional Head Coaching Record: Overall: 566-340

- o NBA: 108-138 (.439) 3 years
- Golden State (2002-04), Sacramento (2006-07)
- o CBA: 270-122 (.689) 7 years
- Rapid City (1989-1995), Florida/West Palm (1995-97)
- o USBL: 53-3 (.946) 2 years
- Florida/Bradenton (1995-1996) o NBA-DL: 77-30 (.720) 2 years
- Reno (2010-11), Los Angeles (2011-12)

#### International Coaching Experience

- o 2009: China
- o 2010: USA
- o 2010-11: Dominican Republic
- o 2011-13: Venezuela

Musselman's first head coaching job came at the age of 23 when he was hired by the Rapid City Thrillers of the Continental Basketball Association in 1989. He was the youngest coach in CBA history and the fastest to win 100 games.

He led the USBL Florida Sharks to a 53-3 record in two seasons and a league championship which earned him USBL Coach of the Year honors.

After working as an assistant under Doc Rivers and Hall of Fame coach Chuck Daly, he was named the head coach of the Golden State Warriors in 2002. He led the Warriors to 38 wins, a teamhigh in more than 10 years, and was runner-up in the NBA Coach of Year voting. He also coached the Warriors during the 2003-04 season.

Following a year as an assistant with the Memphis Grizzlies under Mike Fratello, he coached the Sacramento Kings for the 2006-07 season

Musselman made his first stop in Reno for the 2010-11 season when he was head coach for the NBA D-League's Bighorns and led them to their first Western Conference title in franchise his-

Musselman worked as an analyst on radio and television prior to coaching the Reno Bighorns (2010-11) and LA D-Fenders (2011-12) of the NBADL. In 2012 he earned Coach of the Year honors.

While coaching the Reno Bighorns in NBADL he worked with Jeremy Lin, Danny Green and Steve Novak who were called up to the NBA. Gerald Green, Malcom Thomas, Darius Morris, Jamario Moon and Courtney Fortson earned trips to the NBA when he coached them with the D-Fenders.

Musselman has experience coaching international basketball having served as the head coach of the Dominican Republic National Team (2010-11), The US and Team China in the Adidas Global Experience (2009, 2010) and The Venezuela National Team



for the season), Gafford led the Razorbacks with 151

deflections on the defensive end - 36 more than the next

Gafford finished his two-year Razorback career with

955 points, averaging 7.4 rebounds, a .635 (second-best

in school history) and 141 blocked shots (sixth-best in

· The Naismith Memorial Basketball Hall of Fame

announced on Feb. 8 that Arkansas sophomore Daniel

Gafford was one of 10 candidates for the 2019 Kareem

The annual honor in its fifth year recognizes the top

Arkansas sophomore Daniel Gafford and freshman Isaiah

Joe were named All-District VII as voted on by the U.S.

Basketball Writers Association (USBWA). District VII includes Division I players from the states of Arkansas,

Gafford was additionally named to the NABC All-District

21 second team as well as the Basketball Times Midlands

· Arkansas sophomore Daniel Gafford and freshman Isaiah

Gafford was named first team All-SEC by both the

league's media and coaches while adding SEC All-

Joe was named to the SEC All-Freshman Team, as

**Bailey Named to SEC Community Service Team** 

Arkansas junior Adrio Bailey was named to the 2019

SEC Community Service Team in a continuing effort to

recognize the accomplishments of student-athletes

beyond the field of competition by the conference office.

This marks the 21st year for the SEC Community Service

Bailey has participated in a number of community

service projects sponsored through the University's student-athlete development office, as well as a number

of projects specific to the men's basketball team. His

service includes, Full Circle Food Pantry donation event,

Sweathogs (an elementary program focusing on health

and wellness), NWA Arkansas Children's Hospital visit, Arkansas Children's Hospital visit (Little Rock), Shopping

with the Razorbacks (raised \$100 from team to take low

income family shopping during holidays), Samaritans

Feet Shoe distribution event, Fort Bliss basketball clinic

for soldiers families, Hoops for Hope (providing food to local families), Martin Luther King Kr. Day of Service

project and donation events for flood victims. He also

speaks to various groups and individuals that are on campus for a wide variety of reasons, such as junior high

groups that are trying to generate interest in higher

Bailey is also a leader on the team as well as in the community. He was voted a captain this year, is a member of Arkansas' Student-Athletic Advisory Committee and serves SEC Men's Basketball Leadership Council.

education and the importance of education.

Joe each earned 2019 SEC postseason honors.

**Gafford Makes Kareem Abdul-Jabbar Top 10** 

Abdul-Jabbar Center of the Year Award.

**Gafford and Joe Named All-District** 

**Gafford and Joe Earn SEC Honors** 

determined by the league's coaches.

centers in men's college basketball.

closest on the team.

school history).

Texas and Louisiana.

All-District team.

Defensive Team honors.

Team for men's basketball.

#### 2018-19 RAZORBACKS Ht. Wt. No. Name Pos. Yr. Hometown High School/Previous School 0 Desi Sills G Fr. 6-2 196 Jonesboro, Ark. Jonesboro HS G Isaiah Joe Fr. 6-5 167 Fort Smith, Ark. Fort Smith Northside HS 1 2 Adrio Bailey F Jr. 6-6 222 Campti, La. Lakeview HS 5 Jalen Harris R-So. 6-2 166 Wilson, N.C. Word of God Christian Acad. / New Mexico 10 **Daniel Gafford** F So. 6-11 233 El Dorado, Ark. El Dorado HS IMG Academy (Fla.) Keyshawn Embery-Simpson G Fr. 6-3 202 Midwest City, Okla. 11 Republic, Mo. 12 Ty Stevens G So. 6-2 180 Republic HS 13 Mason Jones G So. 6-5 207 Desoto, Texas Triple A Academy / Connors State College Jonathan Holmes 5-10 190 Columbia, III. Columbia HS 15 Jr. 22 Gabe Osabuohien So. 6-8 221 Toronto, Canada Southwest Christian Academy (Ark.) 6-10 Maumelle HS 244 Maumelle, Ark. 23 Ihrahim Ali Fr. Ethan Henderson 6-8 210 Little Rock, Ark. Parkview Magnet HS 24 Fr. 35 Reggie Chaney Fr. 6-8 222 Tulsa, Okla, Findlay Prep (Nev.) Justice Hill (enrolled Jan. '19) G Fr. 5-11 170 Little Rock, Ark. Little Rock Christian Academy Little Rock, Ark. Khalil Garland (sat out 2018-19) 198 Parkview Magnet HS G R-Fr. 6-5 Emeka Obukwelu (sat out 2018-19) 6-8 222 Plano, Texas West Plano HS / UT-Tyler Jr. Tulsa 1982 8th year as Arkansas Head Coach **Head Coach:** Mike Anderson Associate Head Coach: Melvin Watkins Charlotte, 1977 8th year at Arkansas **Assistant Coach:** TJ Cleveland Arkansas, 2002 8th year at Arkansas Scotty Thurman Philander Smith College 2003 **Assistant Coach:** 9th year at Arkansas **Director of Basketball Operations:** Matt Zimmerman Arkansas, 1990 8th year at Arkansas Dir. of Student-Athlete Development: Montevallo, 1982 Jeff Daniels 8th year at Arkansas Special Assistant to Head Coach: Will Bartlett Missouri, 2009 8th year at Arkansas Video Coordinator: Rilev Hall Arkansas, 2016 3rd vear at Arkansas **Head Athletic Trainer:** David England Arkansas, 1980 36th year at Arkansas **Head Strength Coach:** Dave Richardson Louisiana-Monroe, 1989 1st year at Arkansas Arkansas, 2017 **Graduate Assistant** Velton Kennedy 2nd year at Arkansas **Graduate Assistant:** Trev Thompson Arkansas, 2018 1st year at Arkansas **ROSTER BY STATE**

PR	ON	UN	CIAT	ION	GUII	DE

23	Ibrahim (Ibby)	IB-ra-him (IB-ee)
	Ali	ALL-lee
2	Adrio Bailey	A-Dree-O
	Emeka	
	Obukwelu	Oh-Boo-KWEL-lu
22	Gabe Osabuohien	oh-sah-BOY-en
0	Desi Sills	Dez-ee

#### **ROSTER BY CLASS**

Juni	ors: 3 (2 active - 1 inactive)	
2	Adrio Bailey	Junior
15	Jonathan Holmes	Junior
4	Emeka Obukwelu (walk-on, ineligible 2018-19)	Junior

20hi	iomores: 5	
5	Jalen Harris	Redshirt Sophomore
10	Daniel Gafford	Sophomore
22	Gabe Osabuohien	Sophomore
13	Mason Jones	Sophomore
12	Ty Stevens	Sophomore

Fres	hmen: 8 (	(5	active	- 3	inactive	)
0	Desi Sills	S				

1163	illiell. O (Jactive Jillactive)	
0	Desi Sills	Freshman
1	Isaiah Joe	Freshman
11	Keyshawn Embery-Simpson	Freshman
24	Ethan Henderson	Freshman
35	Reggie Chaney	Freshman
	Justice Hill (practice player)	Freshman
3	Khalil Garland (did not play '18-19)	Redshirt Freshman
23	Ibrahim Ali (redshirted)	Freshman

Arkansas (7)

Desi Sills

Isaiah Joe

Khalil Garland

Daniel Gafford

Fthan Henderson

Gabe Osabuohien

Jonathan Holmes

Ibrahim Ali

Justice Hill

0

3

10

23

24

Canada (1)

Illinois (1)

Louisiana (1)

Missouri (1)

Texas (2)

Oklahoma (2)

13

2 Adrio Bailey

Ty Stevens

Jalen Harris

Emeka Obukwelu

Mason Jones

Reggie Chaney

North Carolina (1)

HOI MES

Jonathan / #15

Keyshawn Embery-Simpson













Jalen / #5



Fthan / #24

Holmes, Osabuohien Get SEC Academic Honors

- Jonathan Holmes and Gabe Osabuohien were each named to the 2018-19 SEC Winter Honor Roll.
- Holmes has a 3.0 cumulative GPA and is majoring in small business management with a minor in marketing... Holmes was also honored as a freshman, making the 2016-17 SEC First-Year Academic Honor Roll.
- Osabuohien carries a 3.036 cumulative GPA and is majoring in communications.

	Ibrahim (Ibby)	
	Ali	ALL-lee
2	Adrio Bailey	A-Dree-0
4	Emeka	Eh-MEHK-uh
	Obukwelu	Oh-Boo-KWEL-lu
22	Gabe Osabuohien	oh-sah-BOY-en
0	Desi Sills	Dez-ee

### Seniors: 0

Jonesboro

Fort Smith

Little Rock

El Dorado

Maumelle

Little Rock

Little Rock

Toronto

Columbia

Republic

Wilson

Plano

Tulsa

Desoto

Midwest City

em	01 S. U	
uni	ors: 3 (2 active - 1 inactive)	
2	Adrio Bailey	Junio
15	Jonathan Holmes	Junio
4	Emeka Obukwelu (walk-on, ineligible 2018-19)	Junio
nnl	nomores: 5	



**Justice** 





Isaiah / #1





Mason / #13



Emeka / #4











RAZORBACK	<b>DESI SILLS</b> G • Fr. • 6-2 • 196	Started last 8 gms – scored double-digits in 4x & shot 64.3% (18-28) from 3-PT Scored career-high 18 at Indiana and 15 at Kentucky Was 3-3 from "3" and had 4 assists at Vandy Started 2nd half at Auburn & had career highs in free throws (5-8) and rebs (4) Scored 14 at Texas A&M, including 13 in the	CAREER HIGHS  PTS: 18 at Indiana (03/23/19)  REB: 3 (3x) last vs. Missouri (01/23/19)
9	Year         GP         GS         Min         Avg         FG         FG/I           2018-19         34         8         576         16.9         55         125		<b>AST:</b> 6 vs. FIU (12/01/18) <b>STL:</b> 3 vs. Ole Miss (03/02/19)
9	SAIAH JOE	SEC All-Freshman & USBWA All-District SEC Player of the Week (12/3) — scored 34 points & made 10-of-3 3's vs. FIU Set school mark and tied SEC Frosh record for 3's made in a season (113) is 4th in NCAA history for 3's made by Frosh Among NCAA Frosh this year, 2nd in both 3's made & Pct Made 3-plus 3's 20x Led team in steals (51) & charges taken (27) Was the USA TODAY and Gatorade Arkansas Player of the Year.  Pct 3F6 3F6A Pct F1 F1A Pct 0ff Def 10t AVQ PF F0 Ast 10 Blk St1 Pts AVQ 413 113 273 .414 62 82 .756 21 73 94 2.8 64 0 58 42 5 51 471 13.9	PTS: 34 vs. FIU (12/01/18)  REB: 6 (2x), last vs. Alabama (03/09/19  AST: 5 (2x) last vs. Vanderbilt (02/05/1  STL: 6 vs. Alabama (03/9/19)  BLK: 2 vs. Ole Miss (03/02/19)
	ADRIO BAILEY  2		PTS: 20 vs. UC Davis (11/12/18) REB: 7 (2x) last vs Oklahoma (11/23/17) AST: 3 vs. Fresno State (11/17/17) STL: 3 (5x) last at S. Carolina (01/09/10 BLK: 5 vs. North Carolina (11/24/17)
	JALEN HARRIS  G • R-So. • 6-2 • 166 Wilson, N.C.  Year GP GS Min Avg FG FG 2018-19 34 34 1046 30.8 85 249 CAREER 65 52 1685 25.9 132 356		PTS: 17 at South Carolina (02/09/19) REB: 9 vs. Nevada (01/07/17) AST: 12 at Colorado State (12/05/18) STL: 4 at Colorado State (12/05/18) BLK: 2 vs. Georgia (01/29/19)
	DANIEL GAFFORD  10 F • So. • 6-11 • 233 El Dorado, Ark.  Year GP GS Min Avg FG FG 2018-19 32 32 919 28.7 214 324 CAREER 67 58 1709 25.5 378 595		PTS: 32 vs. LSU (01/12/19) REB: 16 vs. Alabama (03/09/19) AST: 4 vs. Oral Roberts (12/19/17) STL: 3 (2x) last vs. Austin Peay (12/28 BLK: 7 (2x) last vs. Auburn (02/27/18)
	KEYSHAWN EMBERY-SIMPSOI 11 G • Fr. • 6-3 • 202 Midwest City, Okla. Year GP 6S Min Avg FG FG/ 2018-19 33 0 483 14.6 47 136	Played his senior year at IMG Acad. (Fla) and tabbed 22nd-best point guard nationally As a junior at Midwest City HS, was ranked #1 player in the state.	PTS: 16 (2x) last at LSU (02/02/19) REB: 3 (3x) last vs. Georgia (01/29/19) AST: 3 (2x) last at Tennessee (01/16/1 STL: 3 vs. FIU (12/01/18) BLK: 1 (2x) last vs. UTSA (12/15/18)
	TY STEVENS  12 G • So. • 6-2 • 180  Republic, Mo.  Year GP GS Min Avq FG FG/2018-19 2 0 2 1.0 1	Made the team as a walk-on prior to the season Played in two games for a total of two minutes Lone points came on an old-fashion 3-point play at Vanderbilt.  Pct 3F6 3FGA Pct FT FTA Pct 0ff Def Tot Avg PF F0 Ast T0 Blk Stl Pts Avg 1.000 0 0 0.000 1 1 1.000 0 0 0 0.00 0 0 0	PTS: 3 at Vanderbilt (03/06/19) REB: AST: STL: BLK:
	MASON JONES  13 G • So. • 6-5 • 207  Desoto, Texas  Year GP GS Min Avg FG FG/ 2018-19 34 26 996 29.3 136 337	Career-high 30 pts vs. Florida and Miss State Scored game winner 2x this season (FT w/ 2 seconds left vs. Indiana and FG with 22 seconds left at #19 LSU) Led team in scoring 10x (team is 7-3), assists 9x & both points and assists in same game 4x 2nd on team rebounds, assists & steals / 3rd in scoring Career-high 7 assists with no turnovers versus Indiana Had double-double (19 and 10) vs. FIU.  Pct 3FG 3FGA Pct FI FIA Pct 0ff Def Tot Avg PF FO Ast TO BIK StI Pts Avg 404 76 208 .365 115 143 .804 18 114 132 3.9 77 2 96 61 5 31 463 13.6	REB: 10 vs. FIU (12/01/18)  AST: 7 vs. Indiana (11/18/18)
	JONATHAN HOLMES  15 G • Jr. • 5-10 • 190 Columbia, III.  Year GP GS Min Avg FG FG/2018-19 5 0 11 2.2 2 7 CAREER 22 0 36 1.6 9 27	Earned 2018-19 Winter SEC Academic Honor Roll recognition Fan favorite Given scholarship on Feb. 7, 2019 Hit 3-pointers at Vandy and vs. Alabama for team's final points in both wins Last season saw action in 11 games and scored 15 points As a freshman, SEC First-Year Academic Honor Roll Played in six games as a walk-on.  Pct 3F6 3F6A Pct F1 F1A Pct 0ff Def Tot Avg PF F0 Ast T0 Blk Stl Pts Avg 286 2 5 400 0 0 0.000 0 0 0.0 1 0 0 1 0 0 6 1.2 333 4 15 .267 1 2 .500 2 2 4 0.2 3 0 1 3 0 1 23 1.0	PTS: 3 (4x) last vs. Alabama (03/09/1 REB: 1 (4x) last vs Vanderbilt (02/10/ AST: 1 vs. Samford (11/10/17) STL: 1 vs. Bucknell (11/12/17) BLK:
	GABE OSABUOHIEN  F • So. • 6-8 • 221  Toronto, Canada  Year GP GS Min Avg FG FG  2018-19 34 8 515 15.1 38 116  CAREER 54 8 651 12.1 48 14		PTS: 13 at Ole Miss (01/19/19) REB: 8 (2x) last at Providence (03/19, AST: 6 at LSU (02/02/19) STL: 3 (2x) last vs. Ole Miss (03/02/19 BLK: 3 at Indiana (03/23/19)
000	ETHAN HENDERSON  24 F • Fr. • 6-8 • 210 Little Rock, Ark.  Year GP GS Min Avg FG FGF	Had career game at Providence in NIT 1st Rd, playing 18 minutes with 6 pts and 5 rebs (entered with 28 minutes, 5 pts, 6 rebs for season) Had two steals and a put-back basket at Tennessee Rated the top player in Arkansas by 247Sports.com, ESPN.com and Future150.com Named to the USA TODAY All-Arkansas first team Helped Parkview HS win the 2018 and 2016 5A state championships.  Pct 3F6 3F6A Pct F1 F1A Pct 0ff Def Tot Avg PF F0 Ast T0 Blk St1 Pts Avg 500 0 0 .000 1 3 .333 3 9 12 1.0 6 0 1 3 2 3 11 0.9	PTS: 6 at Providence (03/19/19) REB: 5 at Providence (03/19/19) AST: STL: 2 at Tennessee (01/15/19) BLK: 1 (2x) last at Auburn (02/20/19)
	REGGIE CHANEY  5 F • Fr. • 6-8 • 222  Tulsa, Okla.  Year GP GS Min Avg FG FG. 2018-19 34 2 555 16.3 83 15	Career-high 14 pts and 10 deflections at Providence 2nd on the team with 115 deflections Had career-high 7 BLKS at Providence, added 5 BLKS vs UGA and 4 games with 3 Had a BLK in 15 straight gms (Gms 2-16) Started vs. Austin Peay & at Ole Miss On the USA TODAY All-Nevada second team (Findley Prep) As junior, rated #3 overall prospect from TX (Frisco Liberty HS).  Pct 3FG 3FGA Pct FT FTA Pct Off Def Tot Avg PF FO Ast TO BJK St Pts Avg 1.553 0 0 0.000 17 33 .515 40 78 118 3.5 82 2 25 46 46 21 183 5.4	REB: 8 (2x) last at Colorado St. (12/05  AST: 4 (2x) last vs. Missouri (01/23/19  STI: 4 (2x) last vs. I SI (01/12/19)



#### **Gafford Declares for NBA Draft**

 Arkansas sophomore Daniel Gafford announced on Mar. 18 (prior to the NIT first round game) he will forego his remaining eligibility and declared for the 2019 NBA Draft.

#### **Moncrief Elected To Naismith Basketball HOF**

- University of Arkansas great Sidney Moncrief was one of 12 honorees named to the Naismith Memorial Basketball Hall of Fame, it was announced on April 6 in Minneapolis during the Final Four. The Class of 2019 to be inducted September 5-7, 2019 during this enshrinement festivities in Springfield, Mass.
- Moncrief earns his second Hall of Fame honor in as many years as he was inducted into the National Collegiate Basketball Hall of Fame this past year.
- One of the Arkansas' famed "Triplets", Moncrief ended his career as Arkansas's leader in scoring (he ranks second now behind Todd Day) with 2,066 points from 1976-79. He helped lead Arkansas to two Elite Eight appearances and the 1978 Final Four. Moncrief received a total of 14 All-American honors over three seasons and his name is scattered all through Arkansas' record book. He was named All-Southwest Conference his last three years.
- Moncrief was drafted fifth overall in the 1979 NBA Draft to the Milwaukee Bucks. While in Milwaukee, Moncrief earned All-NBA first team honors once (1983) and second team honors four times (1982-85 and 1986). In addition to being a five-time All-Star, Moncrief was named to the NBA's All-Defensive first team four years (1983-86) and second team in 1982 while earning NBA Defensive Player of the Year honors two seasons (1982-83 and 1983-84).

### Razorbacks to Play on Nolan Richardson Court in 2019-20

- The court at Bud Walton Arena will bear the name of Hall of Fame and legendary University of Arkansas men's basketball coach Nolan Richardson during the 2019-20 season. A resolution submitted by Chancellor Joseph Steinmetz to the University of Arkansas System Board of Trustees to name the court was adopted at a March 28, 2019 Board of Trustees meeting in Hot Springs, Arkansas.
- While the head basketball coach, Richardson led the Razorbacks to an overall record of 389-169, setting a school record for wins and a .697 winning percentage. He led Arkansas to 13 NCAA Tournament appearances including six Sweet 16's (1990, 1991, 1993, 1994, 1995, 1996), four Elite Eights (1990, 1991, 1994, 1995), three Final Fours (1990, 1994, 1995) a national runner-up finish (1995) and the 1994 NCAA Championship, the first in school history.
- He also coached Arkansas to five conference championships including three in the Southwest Conference (1988-89, 1989-90, 1990-91) along with SWC tournament championships in the same seasons. Richardson also guided the Razorbacks to two Southeastern Conference championships (1991-92, 1993-94), an SEC Western Division title (1994-95), and three trips to the SEC tournament championship including an SEC tournament title in 2000.
- In Richardson's 22 combined years as a head coach at the collegiate level at Western Texas Junior College, the
  University of Tulsa and the University of Arkansas he compiled a record of 508-206 (.711) and became the only
  head coach in college basketball history to win a National Junior College Championship, NIT Championship and NCAA
  Championship.
- Coach Richardson was elected to the National Collegiate Basketball Hall of Fame in 2008, the Naismith Memorial Basketball Hall of Fame in 2014, the University of Arkansas Sports Hall of Honor in 1996 and the Arkansas Sports Hall of Fame in 1998. He was also honored with a banner in Bud Walton Arena in 2015.

#### 3-Ball Streak Continues

- Mason Jones made a 3-pointer at 18:43 to mark the 1,000th-straight game Arkansas has made at least one triple
- Arkansas ranks fourth-tied on the NCAA active list of teams that have made at least one 3-pointer.

1. UNLV 1,070 consecutive games
2. Vanderbilt 1,063 consecutive games
3. Duke 1,059 consecutive games
4. ARKANSAS 1,111 CONSECUTIVE GAMES
5. Western Kentucky 1,010 consecutive games

UNLV, Vanderbilt and Princeton have made a 3-pointer in every game since the NCAA adopted the rule in 1986-87.
 (Princeton have only played 935 games). Kentucky is the only other team to make a 3-pointer in over 1,000 games.
 However, the Wildcats' streak ended March 2018 at 1,047 games (0-for-6 vs. Davidson in NCAA first round).

### Arkansas Among NCAA Top 15 in Attendance Again

- For the sixth consecutive year, Arkansas has finished among the NCAA top 15 in attendance, placing 13th with an average of 15.278.
- Arkansas just completed its 26th season in Bud Walton Arena and the program has finished among the NCAA top 30
  in attendance all 26 years.
- This past year, the fan total eclipsed 7,000,000 at Bud Walton Arena during the Missouri win (Jan. 23). Through 26 seasons, attendance at Bud Walton Arena stands at 7,105,784.

#### **30-Point Club**


- Mason Jones scored 30 points twice in 2018-19 while Isaiah Joe scored 34 once and Daniel Gafford scored 32 once.
- A Razorback has now scored at least 30 points in a game on 121 occasions by 47 players.
- Jones and Gafford scored at least 30 in back-to-back games with Jones scoring 30 versus Florida (Jan. 9) and Gafford scoring 32 versus LSU (Jan. 12).
- Joe was the first Razorback this season to reach the plateau, scoring 34 in a win over FIU. He made 10-of-13 from 3-point range and scored 17 points in each half. Joe was named SEC Player of the Week for his effort, becoming just the second Razorback freshman to be he league's overall Player of the Week.
- Jones nearly single-handedly led Arkansas to a win over Florida as he scored 30 points in a 57-51 loss to the Gators. Jones made four 2-pointers and was 7-of-13 from the field but did most of his damage at the free throw line, making 12-of-13.
- Three days later, Gafford joined the 30-point club, scoring 32 in an overtime loss to LSU. Gafford was 14-of-19 from the field and 4-of-9 from the free throw line in scoring his career high as a Razorback. Gafford only missed one shot in the second half and overtime (combined 6-of-7) with five rebounds. For good measure, Jone pumped in 22, going 8-of-9

# **2018-19 HONORS**

### DANIEL GAFFORD

2019 AP ALL-AMERICA (Honorable Mention) 2019 CollegeInsider.com LEFTY DRIESELL **DEFENSIVE ALL-AMERICA TEAM** 2019 KAREEM ABDUL-JABBAR AWARD **TOP 10 FINALIST** 2019 USBWA ALL-DISTRICT VII 2019 NABC ALL-DISTRICT 21 (2nd Team) 2019 BASKETBALL TIMES MIDLANDS ALL-DISTRICT 2019 COACHES ALL-SEC (1st Team) 2019 MEDIA FIRST TEAM ALL-SEC (1st Team) 2019 SEC ALL-DEFENSIVE TEAM SEC PLAYER OF THE WEEK (Nov. 19, 2018) SEC PLAYER OF THE WEEK (Mar. 11, 2019) 2019 SPORTING NEWS MIDSEASON ALL-AMERICAN (3rd Team) 2018-19 PRESEASON COACHES ALL-SEC (1st Team) 2018-19 PRESEASON MEDIA ALL-SEC (1st Team) 2018-19 JOHN R. WOODEN AWARD (Preseason Top 50 Watch List) 2018-19 CITIZEN NAISMITH TROPHY (Preseason Top 50 Watch List) 2018-19 LUTE OLSON AWARD (Preseason Top 40 Watch List)

2018-19 KAREEM ABDUL-JABBAR AWARD



# · ISAIAH JOE

2019 USBWA ALL-DISTRICT VII 2019 SEC ALL-FRESHMAN TEAM SEC PLAYER OF THE WEEK (Dec. 3, 2018)





#### ISCELLANEOUS STATS •

Double-Figure Scoring Games						
16-17	17-18	18-19	Career			
NA	22	28	50			
NA	NA	28	28			
NA	NA	22	22			
2	NA	11	13			
1	3	5	9			
NA	NA	6	6			
NA	NA	5	5			
ı NA	NA	4	4			
NA	0	2	2			
	16-17 NA NA NA 2 1 NA NA	16-17   17-18   NA   22   NA   NA   NA   2   NA   1   3   NA   NA   NA   NA   NA   NA   NA	16-17         17-18         18-19           NA         22         28           NA         NA         28           NA         NA         22           2         NA         11           1         3         5           NA         NA         6           NA         NA         5           NA         NA         4			

#### 20+ Point Scoring Games

Player	16-17	17-18	18-19	Career
Gafford	NA	2	11	13
Jones	NA	NA	7	7
Joe	NA	NA	5	5
Bailey	0	0	1	1

#### 30+ Point Scoring Games

16-17	17-18	18-19	Career
NA	NA	2	2
NA	0	1	1
NA	NA	1	1
	NA NA	NA NA NA O	NA NA 2 NA 0 1

#### 3+ Three-Pointers in a Game

Player	16-17	17-18	18-19	Career
Joe	NA	NA	20	20
Jones	NA	NA	12	12
Sills	NA	NA	4	4
<b>Embery-Simpson</b>	NA	NA	2	2

#### 5+ Three-Pointers in a Game

Player	16-17	17-18	18-19	Career
Joe	NA	NA	8	8
Jones	NA	NA	4	4

#### **Double Figure Rebounding Games**

Player	16-17	17-18	18-19	Career
Gafford	NA	4	13	17
Jones	NA	NA	1	1

#### **Double Figure Assists Games**

Player	16-17	17-18	18-19	Career
Harris	0	NA	5	5

#### **Double-Doubles**

6-1 <i>1</i> 1	1-18 I	18-19	<u>Career</u>
NA	3	10	13
0	NA	2	2
NA	NA	1	1
	NA O	NA 3 0 NA	NA 3 10 0 NA 2

#### 5+ Assist Games

Player	16-17	17-18	18-19	Career
Harris	1	NA	19	20
Jones	NA	NA	5	5
Sills	NA	NA	4	4
Joe	NA	NA	2	2
Osabuohien	NA	0	1	1

## 3+ Steals in a Game

Player	16-17	17-18	18-19	Career
Joe	NA	NA	6	6
Bailey	0	1	3	4
Jones	NA	NA	3	3
Chaney	NA	NA	2	2
Harris	2	NA	4	6
Osabuohien	NA	0	2	2
Gafford	NA	1	1	2
<b>Embery-Simpson</b>	NA	NA	1	1
Sills	NA	NA	1	1

#### 3+ Blocks in a Game

Player	16-17	17-18	18-19	Career
Gafford	NA	13	9	22
Chaney	NA	NA	5	5
Bailey '	0	1	2	3
Osabuohien	NA	0	1	1

at the free throw line.

Jones became the only Razorback to reach the plateau twice in 2018-19 when he scored 30 of Arkansas' 67 points versus Mississippi State. He was 9-of-18 overall and made five 3-pointers while sinking 7-of-9 at the charity stripe.

#### SEC Season Leaders

- Daniel Gafford led the SEC in field goal percentage at .660 ... 95 percentage points better than second (Tennessee's Grant Williams .565).
- ^ He was the second Razorback to led the SEC in FG% as Derek Hood shot a league-best .565 in 1999.
- ^ Gafford will have the highest FG% in the league since Florida's Dwayne Davis shot 72.2 percent in 1989.
- Isaiah Joe led the SEC in 3-point field goal percentage at .417.
- ^ He was the fifth Razorback to lead the SEC in 3PT FG%, joining Scotty Thurman (.427 in 1995), Rotnei Clarke (.427 in 2010), Madracus Wade (.476 in 2012) and Jaylen Barford (.433 in 2018).

#### **New Line, No Problem**

- · The 3-point line was moved back nearly two feet for the NIT, but Arkansas was not affected. In fact, the Razorbacks shot nearly 40 percentage points better in its two NIT games from 3-point range (.383) compared to the rest of the
- The Razorbacks made their first five 3-point attempts at Providence and finished the game making 10-of-21 47.6%.
- Overall, the Razorbacks have shot the ball well over its last seven games, including five times making over 45 percent from 3-point range, including:

^ at Kentucky	10-20	50.0%
^ vs. Ole Miss	9-18	50.0%
^ at Vanderbilt	11-18	61.1%
^ vs. Alabama	9-20	45.0%
^ at Providence	10-21	47.6%

Arkansas was 4-of-16 (.250) from deep vs. Florida (SEC Tourney) and 8-of-26 (.308) at Indiana.

### **Putting Joe's Year in Perspective**

- · Later in the these notes, it will thoroughly breakdown the season Isaiah Joe had.
- · Short version, he set school records for 3-pointers made in a season (113), ranks fourth on the NCAA all-time list for 3's by a freshman in a season and tied the SEC freshman record for 3's in a season.
- Here is the kicker. With 113 3-pointers made this season, Joe only needs to make 40 more 3's to enter the ARKANSAS ALL-TIME list for triples made.

#### Valuing the Ball

- · Arkansas forced at least 20 turnovers nine times this season and ranked 14th in the NCAA by forcing 16.26 turnovers per game. Arkansas ranked second in the SEC by forcing 553 turnovers this season.
- On the flip side and for the 13th time over the last 15 games, Arkansas committed 15 or fewer turnovers (183 total).
- ^ The streak started when Arkansas committed just four turnovers versus Georgia.
- ^ The Hogs committed just seven versus at Kentucky including one in the first half
- ^ The Hogs committed 11 total at Vanderbilt including one in the second half.
- ^ The Hogs committed 8 total versus Alabama.
- The Razorbacks rank second in the SEC (28th in the NCAA) in turnover margin at +3.0 and third in the SEC in assist-to-turnover ratio (1.21).

### Block Party; 12th in NCAA

- The Razorbacks blocked a season-high 14 shots a the win over Georgia (including five by Reggie Chaney) and added 10 in the win at Providence (including seven by Chaney).
- The Razorbacks blocked at least three shots in 30 of their 34 games this season. (Had 1 at Tennessee, 0 versus Missouri, 2 at Texas Tech and 2 versus Vanderbilt.)
- The Razorbacks blocked 32 shots over the last five games of the season (6.4 avg.) including 10 at Providence, 7 at Vandy, 6 at Indiana and 6 vs. Alabama.
- · Arkansas ranked 12th in the NCAA, third in the SEC in blocked shots (5.1).

#### Helping Hand; 22nd in the NCAA/2nd in SEC

- · Arkansas dished out at least 20 assists in a game eight times this season and had eight games with over 70 percent of its made baskets off assists.
- Arkansas ranked 22nd in the NCAA and second in the SEC in assists (16.0).
- · Games of note with high assist-to-made-basket ratio:

20 assists	28 FG made	71.4%
29 assists	37 FG made	78.4%
15 assists	21 FG made	71.4%
28 assists	42 FG made	66.7%
29 assists	38 FG made	76.3%
17 assists	23 FG made	73.9%
21 assists	27 FG made	77.8%
21 assists	34 FG made	61.8%
18 assists	26 FG made	69.2%
20 assists	35 FG Made	57.1%
18 assists	23 FG Made	78.3%
20 assists	27 FG Made	74.1%
19 assists	29 FG Made	65.5%
	29 assists 15 assists 28 assists 29 assists 17 assists 21 assists 21 assists 20 assists 18 assists 20 assists	29 assists 37 FG made 15 assists 21 FG made 28 assists 42 FG made 29 assists 38 FG made 17 assists 23 FG made 21 assists 34 FG made 21 assists 34 FG made 18 assists 26 FG made 20 assists 35 FG Made 20 assists 27 FG Made 20 assists 27 FG Made



#### **Deflecting Credit**

- · Arkansas' defense had a season-high 36 deflections in the Vanderbilt win (Mar. 6), including season-high seven from Gabe Osabuohien and six each from Adrio Bailey and Daniel Gafford.
- The Razorbacks added 34 deflections in the win over Alabama and Providence.
- ^ Vs. Alabama: Desi Sills and Isaiah Joe had 7 and there were five each from Adrio Bailey and Gabe Osabuohien.
- ^ At Providence: Reggie Chaney tied a season-high with 10 while Isaiah Joe and Gabe Osabuohien each had six.
- Arkansas tallied at least 30 deflections 11 times this season and average over 26.2 per game for the season.

### CHARGE!! - 2.1 per game

- · Arkansas did not draw a charge in the regular-season finale win over Alabama ... although Isaiah Joe and Gabe Osabuohien tried but did not get the whistle. Prior to Alabama, Arkansas had taken at least one charge in 18 straight
- The streak resumed in the SEC Tournament and continued through the two NIT games.
- · Arkansas took six charges in a home win over Vanderbilt, including two by Isaiah Joe. It was the second time this season the Razorbacks took six in a game – UT Arlington being the other.
- · Isaiah Joe led the team with 27 charges taken this season. Gabe Osabuohien was second with 24.
- · Gabe Osabuohien took three charges at LSU. It was the second time this season he has taken three in a game (also versus UT Arlington) and the third time a Razorback has done so as Isaiah Joe took three versus UT Arlington.
- In 2017-18, Daniel Gafford led the team by taking nine charges and Osabuohien tied for second with eight.
- Overall, the Razorbacks took just 47 charges last season and drew 71 this season.

**Specialty Stat Team Leaders** 

• DEFLECTIONS SEASON	(892 / 26.2 avg)	MOST IN A GAME 2018-19
Daniel Gafford	151	10 Reggie Chaney vs. UTSA AND Providence
Reggie Chaney	115	10 Daniel Gafford at Colorado State
Adrio Bailey	110	9 Daniel Gafford vs. Austin Peay
Isaiah Joe	110	8 Adrio Bailey at Colorado State
Gabe Osabuohien	105	8 Mason Jones at Ole Miss
Jalen Harris	92	7 Daniel Gafford vs. Indiana, UTSA <b>AND</b> Vandy
Mason Jones	84	7 Isaiah Joe vs. UC Davis <b>AND</b> at Kentucky
Desi Sills	60	7 Adrio Bailey vs. FIU
Keyshawn Embery-Simpson	55	7 Reggie Chaney vs. Ga Tech
		7 Gabe Osabuohien at Vanderbilt
		7 Desi Sills vs. Alabama
• CHARGES TAKEN SEASON	(71 / 2.1 avg.)	MOST IN A GAME 2018-19
Isaiah Joe	27	3 Gabe Osabuohien vs. UT Arlington AND at LSU
Gabe Osabuohien	24	3 Isaiah Joe vs. UT Arlington
Keyshawn Embery-Simpson	6	2 Gabe Osabuohien vs. UC Davis, Texas St AND at Ole Miss
Jalen Harris	4	2 Isaiah Joe vs. Florida, LSU, at Vandy AND at Providence

#### Arkansas Was Not Just Young, But Inexperienced Too

· Arkansas was not only one of the youngest teams in the nation, but also one of the most inexperienced.

,,	, ,	
9 TEAMS WITH NO SENIORS	MOST FR/SO ON SCHOLARSHIP	FEWEST UPPERCLASSMEN ON SCHOLARSHIP
ARKANSAS	12 - Duquesne	1 - ARKANSAS
Mount St. Mary's Univ.	11 - ARKANSAS	1 - Duquesne
Seattle / Cal Northridge	11 - Mount St. Mary's Univ.	
Duquesne / North Florida	·	

#### MOST SCHOLARSHIP NEWCOMERS FEWEST RETURNING SCHOLARSHIP PLAYERS

13 - Detroit Mercy	1 - Chattanooga
12 - FAU	2 - Duquesne
12 - Seattle	2 - Drake
12 - UT Arlington	3 - ARKANSAS
11 - Missouri State	3 - USF
11 - Duquesne	3 - MTSU
10 - Mount St. Mary's Univ	3 - Missouri State
10 - Belmont	3 - Mount Saint Mary's Univ.
10 - New Mexico	3 - UTA
9 - ARKANSAS	3 - Detroit Mercy
9 - Pepperdine	3 - FAU
9 - MTSU	3 - UT Arlington

### The Percentages Were Not in Arkansas' Favor; Looks Better for 2019-20

To further breakdown the numbers above...

Virginia / Cal / UT Arlington

Returning for 2018-19	Returning 2019-20 +
Total / Pct.	Total / Pct.
576 / 20.4% *	1872 / 73.2% #
2 / 0.1%	236 / 91.1%
108 / 20.0%	378 / 73.5%
	823 / 72.0% #
	498 / 91.7%
97 / 59.5% *	105 / 61.0% #
•	221 / 80.1%
	Total / Pct. 576 / 20.4% * 2 / 0.1% 108 / 20.0% 327 / 27.1% * 49 / 9.8% 97 / 59.5% *

\* Returner Daniel Gafford scored 413 points (3rd best for '17-18) and had team-bests in rebs. (217) and blocks (76).

# Non-Returner Daniel Gafford had team-bests in points (542), rebounds (277) and blocked shots (65).

+ as of 4/1/19, those with stats not returning include Daniel Gafford. Keyshawn Embery-Simpson and Jordan Phillips.

#### ABOUT ARKANS

ABOUT ARKANSAS	
Location	Fayetteville, Ark.
Enrollment	27,558
Founded	1871
Colors	Cardinal (PMS 201) and White
Nickname	Razorbacks
Conference	Southeastern (SEC)
Arena (Capacity)	Bud Walton Arena (19,200)
ADMINISTRATION	

System President	Dr. Donald R. Bobbitt
Chancellor	Dr. Joseph E. Steinmetz
Athletic Director	Hunter Yurachek
Faculty Representative	Gerald Jordan

#### COMMUNICATIONS

1411 0 1
Mike Cawood
tmcawood@uark.edu
479-236-2090
479-575-3114
479-575-7481
ArkansasRazorbacks.com
479-575-5151

HISTORY (THROUGH 2018-19)	
First Year	1923-24
All-Time Record1,688-955 (.	639) • 96 yrs
All-Time SEC Record243-219 (.	526) • 28 yrs
Overall Conference Championships 24 (2	SEC, 22 SWC)
SEC Overall Championships2	2 (1992, 1994)
SEC Division Championships 4 (1992, 199	3, 1994, 1995)
SEC Tournament Championships	1 (2000)
NCAA Tournament Appearances	33*
National Championships	1 (1994)
National Runner-Up	1 (1995)
NCAA Final Fours6 (1941, 1945, 1978, 1990	
NCAA Elite Eight	10
NCAA Sweet 16	10
NIT Record (App.)	6-5 (4)

\* - Arkansas received a bid in 1944 but was unable to participate due to a car accident. Total number of bids is 33 and total number of appearances is 32.

	● BUD WALTON ARENA ●				
Year	Record	SEC Record	Attendance	Average	Natl Rk
1994	16-0 (1.000)	8-0 (1.000)	322,146	20,134	4th
1995	14-1 (.933)	7-1 (.875)	301,212	20,081	4th
1996	14-4 (.778)	6-2 (.750)	346,698	19,261	5th
1997	15-3 (.833)	6-2 (.750)	329,540	18,308	5th*
1998	15-0 (1.000)	8-0 (1.000)	291,089	19,406	4th
1999	14-2 (.875)	6-2 (.750)	292,704	18,294	5th
2000	9-5 (.643)	5-3 (.625)	249,300	17,807	6th
2001	16-2 (.889)	7-1 (.875)	292,057	16,225	9th
2002	11-5 (.688)	5-3 (.625)	241,033	15,065	13th
2003	8-8 (.563)	3-5 (.375)	236,638	14,790	14th
2004	10-6 (.625)	4-4 (.500)	236,676	14,792	13th
2005	13-3 (.813)	5-3 (.625)	252,608	15,788	9th
2006	15-1 (.938)	7-1 (.875)	239,336	14,958	12th
2007	13-3 (.813)	5-3 (.625)	267,520	16,720	9th
2008	15-1 (.938)	7-1 (.875)	274,360	17,148	8th
2009	12-6 (.667)	2-6 (.250)	288,781	16,043	11th
2010	12-9 (.571)	5-3 (.625)	276,821	13,182	25th
2011	15-3 (.833)	5-3 (.625)	216,398	12,022	29th
2012	17-3 (.850)	5-3 (.625)	262,329	13,116	23rd
2013	17-1 (.944)	9-0 (1.000)	251,968	13,998	20th
2014	17-2 (.894)	7-2 (.778)	269,838	14,202	21st
2015	16-2 (.889)	7-2 (.778)	283,485	15,750	11th
2016	13-4 (.764)	6-3 (.667)	258,705	15,218	12th
2017	15-3 (.833)	6-3 (.667)	274,446	15,247	12th
2018	15-2 (.882)	7-2 (.778)	275,084	16,181	10th
2019	12-6 (.667)	5-4 (.556)	275,012	15,278	13th
Totals	359-85 (.809)	153-62 (.712)	7,105,784	16,000	

26 straight years in top 30 in national attendance \*National rank based on regular-season average of 19.321



## 2019 SEC POSTSEASON HONORS

#### FIRST TEAM ALL-SEC - COACHES

#### **Daniel Gafford, Arkansas**

PJ Washington, Kentucky Tremont Waters, LSU Breein Tyree, Ole Miss Quinndary Weatherspoon, Mississippi St. Chris Silva, South Carolina Admiral Schofield, Tennessee Grant Williams, Tennessee

#### **SECOND TEAM ALL-SEC - COACHES**

Bryce Brown, Auburn Jared Harper, Auburn Nicolas Claxton, Georgia Tyler Herro, Kentucky Keldon Johnson, Kentucky Skylar Mays, LSU Terence Davis, Ole Miss Jordan Bone, Tennessee

#### **SEC ALL-FRESHMAN - COACHES**

Kira Lewis Jr., Alabama

### Isaiah Joe, Arkansas

Andrew Nembhard, Florida Tyler Herro, Kentucky Keldon Johnson, Kentucky Naz Reid, LSU Reggie Perry, Mississippi State A.J. Lawson, South Carolina

#### **SEC ALL-DEFENSIVE - COACHES**

Donta Hall, Alabama

#### **Daniel Gafford, Arkansas**

Ashton Hagans, Kentucky Tremont Waters, LSU Chris Silva, South Carolina

### "OF THE YEAR" HONORS - COACHES

Coach of the Year: Kermit Davis, Ole Miss Player of the Year: Grant Williams, Tennessee Scholar-Athlete of the Year: Skylar Mays, LSU Freshman of the Year: Keldon Johnson, Kentucky Sixth-Man of the Year: Hassani Gravett, South Carolina Co-Defensive Players of the Year: Tremont Waters, LSU and Ashton Hagans, Kentucky

### **SEC COMMUNITY SERVICE TEAM**

Galin Smith, Alabama

#### Adrio Bailey, Arkansas

Horace Spencer, Auburn Kevarrius Hayes, Florida William "Turtle" Jackson II, Georgia Jonny David, Kentucky Skylar Mays, LSU Terence Davis, Ole Miss Aric Holman, Mississippi State Jordan Geist, Missouri Hassani Gravett, South Carolina Grant Williams, Tennessee Chris Collins, Texas A&M Isaiah Rice, Vanderbilt

#### **RAZORBACKS ON THE SEC WINTER ACADEMIC HONOR ROLL**

Jonathan Holmes, Arkansas Gabe Osabuohien, Arkansas

#### FIRST TEAM ALL-SEC - AP

Daniel Gafford, Arkansas

PJ Washington, Kentucky Tremont Waters, LSU

Quinndary Weatherspoon, Mississippi State u-Grant Williams, Tennessee.

#### **SECOND TEAM ALL-SEC - AP**

Jordan Bone, Tennessee Jared Harper, Auburn Admiral Schofield, Tennessee Breein Tyree, Mississippi Chris Silva, South Carolina

### <u> "OF THE YEAR" HONORS - AP</u>

Player of the year - Grant Williams, Tennessee Coach of the year - Kermit Davis, Ole Miss Newcomer of the year - Tyler Herro, Kentucky u-unanimous selection

#### **Close Calls**

- Arkansas played in 14 games that were decided by 10 points or less, including 12 that were five points or less. The Razorbacks have won five of those 12 games,
- Five losses were one-possession games and two others were 4-point losses.
- Even with a 19-point loss at then #3 Tennessee, a 17-point loss at then #18 Ole Miss and a 23-point loss at Auburn, Arkansas' margin of defeat this season was 8.4 points.

### Hey Joe, Where You Going with That Ball in Your Hand?

The answer ... Isaiah Joe is going into the record books. He set four school records, set an SEC freshman record, tied an SEC freshman record and ranked fourth in NCAA history for 3's made by a freshman in a season.

**√RECORD WATCH 1:** Joe set the Arkansas freshman record for 3-pointers made in a season at Missouri (making seven in the game on Feb. 12). He finished with 113 3-pointers, breaking the previous rookie mark of 83 by Rotnei Clarke in 2009.

**√RECORD WATCH 2:** Joe broke the Arkansas record for 3-pointers made in SEC games only vs. Ole Miss (Mar. 2), making two in the win. He made 60 3-pointers in league action this season. The previous mark was 52 set by Anthlon Bell (2016) and Janero Pargo (2002).

**√RECORD WATCH 3:** Joe made four 3-pointers at Vanderbilt (Mar. 6) to break the school's single-season record. He finished with 113 triples for the season, breaking Scotty Thurman's mark of 102 3's made in 1995.

/RECORD WATCH 4: Joe attempted 273 3-pointers - WHILE LEADING THE SEC IN 3-PT % - to break Pat Bradley's mark of 249 attempts in 1999.

**√RECORD WATCH 5:** Joe made 113 3-pointers in his rookie season to tie the SEC freshman record for 3-pointers made in a season. Kentucky' Jamal Murray made 113 in 2015-16.

**√RECORD WATCH 6:** Joe made made 3.32 3-pointers per game in 2018-19 to set the SEC record for 3's made per game in a season by a freshman.

RECORD WATCH 7: Joe's 113 3-pointers ranks fourth (tied) on the NCAA list for triples in a season by a NCAA freshman. Fellow 2018-19 freshman Antoine Davis of Detroit Mercy made 132 treys to break the NCAA freshman record previously held by Stephen Curry's (122).

### JOE 2ND AMONG ALL NCAA FROSH in 3's - Led SEC in 3PT%

- · Joe leads all SEC players in 3-point percentage (.414) and ranked second in 3-pointers made (3.32 avg and 113 total).
- · Nationally, Joe ranked second among the freshman in makes while ranking third in percentage.
- AMONG NCAA FRESHMEN:
- 2nd in 3-pt FG made (113)
- 3rd in 3-pt FG pct. (.414)
- 2nd in 3-pt FG made per game (3.32) NCAA FR Leader (Detroit Mercy's Antoine Davis 4.40)

NCAA FR Leader & NCAA FR record (Detroit Mercy's Antoine Davis - 132)

NCAA Frosh Leader was .429 (Idaho's Cameron Tyson)

#### **No Ordinary Joe**

- · Isaiah Joe made at least one 3-pointer in 32 of 34 games (was 0-for-1 vs. LSU and 0-for-5 at Texas Tech) and made at least three 3-pointers in a game 20 times this season.
- Overall, he RANKED 18TH THE NCAA in 3-pointers made per game (3.32).
- · More impressively, not only did he rank second the SEC in 3-attempted (273), he led the SEC, ranking 36th nationally, in 3-point FG% (.414).
- Joe was one of eight players in the NCAA to make at least 110 3-poiners and shoot at least 41% from long

#### Joe Scores 34; Has 10 Triples vs FIU

- · Isaiah Joe scored 34 points. making 10-of-13 from 3-point range, in a win over FIU.
- · It was the seventh time a Razorback freshman eclipsed 30points in a game. He tied Scotty Thurman (who scored 34 twice as a rookie) for second-most points in a game by a freshman, trailing Bobby Portis' 35 versus Alabama in 2014.
- The 10 triples ranks third-most by a Razorback in a game and the most by a player in the SEC in 2018-19.

#### **Joe Played Defense Too**

- · Isaiah Joe led the team in steals (51) and charges taken (27) while tallying 110 deflections.
- Joe had a career-high six steals versus Alabama which ranks third on the school's single-game list in an SEC game. (TJ Cleveland and Todd Day own the record with seven.)

#### **Harris Helper**

- Jalen Harris had seven games this season with no turnovers and nine more game with just one turnover. With that, he ranked 15TH IN THE NCAA and second in the SEC in assist-to-turnover ratio (2.86). He was 4th in the SEC in assists per game (5.6).
- Harris hit a game-winning layup with 5.9 seconds left for a 74-73 win over Ole Miss, adding nine assists and one turnover (called for a charge) versus the Rebels.

#### MASON-ry

- Mason Jones led the team in both scoring and assists in the same game four times this season (Georgia Tech, Texas State, Florida and Georgia), Overall, he led the team in scoring 10 times, while leading the team in assists nine times and rebounding three times.
- Jones ranked second on the team in rebounding (3.9), assists (96) and steals (31) while ranking third in scoring (13.6 - eight points shy of second).
- · He scored a career-high 30 points twice this season .... versus Mississippi State, making five 3-pointers, and in a home loss to Florida.
- · He led the team in scoring (23), rebounding (6) and assists (4) in the win over Georgia.
- While he only scored 10 points at #19 LSU, those final two points a jumper in the lane with 22 seconds left gave Arkansas a 90-89 lead to propel the Razorbacks to the win.



2019

2011

• In the Vandy home win, he only scored seven points, but sank two free throws with seven seconds left to give Arkansas a 69-66 lead.

#### **Signnee Justice Hill Joined Team in January**

- On Nov. 14, 2018, Arkansas men's head basketball coach Mike Anderson announced Justice Hill signed a National Letter of Intent. Hill graduated high school in December 2018 and, on Jan. 3, 2019, Hill began practicing with the Razorback basketball team. He did not see game action nor did he dress for any game, but practiced with the team.
- Through his junior season, Hill was rated the #3 overall prospect in Arkansas and #36-best point guard in the nation by 247Sports.com ... Also a three-star recruit by Rivals.com, which has him as the 48th-best point guard in the nation.
- Named to the 2018 5A All-State basketball team as a junior as he averaged 19.5 points, six assists, four steals and four rebounds ... As a sophomore, averaged 15 points, four rebounds, three assist and two steals.
- A standout quarterback for the Little Rock Christian football team and received several FBS football scholarship offers as well ... Named the 2018-19 Gatorade Arkansas Football Player of the Year Passed for 3,034 yards with 37 touchdowns and 4 interceptions and rushed for 1,000 yards and 21 touchdowns ... In the playoffs, accounted for seven touchdowns in the both the quarterfinals and semifinals ... Was the game MVP in leading the Warriors to their first state championship beating four-time defending champion Pulaski Academy ... In the title game, accounted for 330 yards and four touchdowns, including two passing and two rushing ... Completed 12-of-25 passes for 218 yards ... On the ground, he had 112 yards on 15 carries.
- Finished second in the 2018 5A state championship in the high jump (6-2) and placed fifth at the state meet in the long jump (21-1.75).
- High school head coach was Clarence Finley ... Arkansas Hawks AAU coach was Bill Ingram.
- Son of Dr. Fitz Hill, who was an assistant football coach at Arkansas under Jack Crowe, Danny Ford and Houston Nutt from 1992-2000 and went on to be the head coach at San Jose State (2001-04).

#### **Gafford Named SEC Player of the Week**

- After posting career highs and leading the Razorbacks to a win over Indiana, Daniel Gafford was been named the SEC Men's Basketball Player of the Week.
- Gafford scored a career-high 27 points and tied his career high with 12 rebounds while adding three blocked shots and two steals. Gafford was most effective in the second half, scoring 19 points, grabbing seven rebounds and getting two steals. In fact, he was 9-for-10 shooting from the field in the period while the rest of the team was just 5-of-23 from the field and scored 16 points.
- Three times in within the final 11 minutes, Indiana took a one-point lead and, each time, Gafford answered to put the Razorbacks back on top. He additionally broke a 63-63 tie with 5:46 left with one of his four dunks on the evening. In the final seconds, Gafford tipped the ball out after a missed shot that led to a Mason Jones rebound and eventual game-winning free throw with 2.5 seconds left.

#### **Gafford Gets 2nd SEC Player of the Week**

- Daniel Gafford was named the SEC co-Player of the Week after leading the Razorbacks to two wins and having perhaps his best career game. He shared the honor with South Carolina's Chris Silva.
- Gafford averaged a double-double (24.5 points and 10 rebounds) and led Arkansas to wins at Vanderbilt and versus Alabama to move the Razorbacks up to the ninth seed at next week's SEC Tournament.
- The El Dorado native scored a game-high 20 points at Vanderbilt and game-high 29 versus Alabama. The 36-point win at Vandy marked the second-largest SEC win in Arkansas history. Versus Alabama, Gafford recorded his 10th double-double as he grabbed a career-high 16 rebounds and he scored 29 points, his second-best career output.
- En route to scoring 20 points at Vanderbilt, Gafford only missed three shots (8-of-11) and added four blocked shots.
- Versus Alabama. not only did Gafford have a double-double (11 points and 12 rebounds) in the first half alone, Gafford became just the third player in the NCAA this season to have as many as 29 points, 15 rebounds, two steals and two assists in a game. Gafford's 16 rebounds ties for sixth-most by a Razorback versus SEC competition. He was responsible for Arkansas' first 11 points (scored six and assisted on five) and later scored 10-straight points for Arkansas in the second half.
- With his 16-rebound effort, Gafford reclaimed the SEC lead in rebounds (8.7 average). By shooting 68 percent from the field in the two wins, Gafford not only leads the SEC in field goal percentage (.660) but leads by 91 percentage points over Tennessee's Grant Williams.

#### Joe Named SEC Player of the Week

- Isaiah Joe was named the Southeastern Conference Men's Basketball Player of the Week. Joe scored 34 points 17 in each half and made 10-of-13 shots from 3-point range to lead the Razorbacks to a 121-89 victory over FIU.
- · Joe joins Courtney Fortson (Dec. 15, 2009) as the only Razorback freshman to be named SEC Player of the Week.
- The 34 points are second (tied) on the Arkansas all-time list for most points by a freshman in a game. Bobby Portis scored 35 as a freshman versus Alabama in 2014. Scotty Thurman scored 34 twice as a freshman. This was just the seventh time a Razorback freshman has ever scored at least 30 points in a game.
- He is just the fourth Razorback (fifth time in school history) to make at least 10 3-pointers in a game and just the 10th player in SEC history (11th time in league history) to make at least 10 in a game. (Arkansas' Rotnei Clarke had at least 10, 3's twice in his career).
- Joe was 10-for-13 from 3-point range and that .764 percentage ties for the best percentage in SEC history for those that made at least 10 in a game. (Alabama's John Petty was also 10-of-13 last season.)
- After FIU trimmed its deficit to four (24-20) at 8:29 in the first half, Joe drained a 3-pointer and scored 14 points over the next 4:37 to put Arkansas up 20.
- Joe started the game going 1-for-3 from 3-point range. He then made six straight attempts and finished the game making 9-of-his-last-10 from long distance.

# **SEASON RECORD WATCH**

Arkansas Record - Assists in a Season				
1.	219	Kareem Reid	1996	
6.	191	Alvin Robertson	1984	
7.	189	JALEN HARRIS	2019	
Ar	kansas	s Record - 3's Made		
1.	113	ISAIAH JOE	2019	
2.	102	Scotty Thurman	1995	
3.	100	Rotnei Clarke	2010	
	kanaa	Decord - 2/c Attempted		
		s Record - 3's Attempted	2010	
	273	ISAIAH JOE	2019	
2.	249	Pat Bradley	1999	
8.	211	Rotnei Clarke	2009	

### Arkansas Record - 3's Made SEC ONLY

**MASON JONES** 

Rotnei Clarke

9. 208

208

1.	60	ISAIAH JOE	2019
2.	52	Anthion Bell	2016
	52	Jannero Pargo	2002

#### Arkansas Record - 3's Attempted SEC ONLY

1.	141	ISAIAH JOE	2019
2.	121	Rotnei Clark	2009
3.	120	<b>MASON JONES</b>	2019
	120	Rotnei Clarke	2010

#### Arkansas Record - 3's Made by a FRESHMAN

1.	113	ISAIAH JOE	2019
2.	83	Rotnei Clarke	2009

## SEC Single-Season Record for Three-Point Field Goals Made by Frosh

Player, School - Year		Made
1. Isaiah Joe, Arkansas - 2019	34	113 *
Jamal Murray, Kentucky - 2016	36	113

<sup>\* -</sup> Joe set the SEC freshman record for 3-pointers made per game in a season (3.32)

## SEC Single-Season Record for Three-Point Field Goals Made

Third I dill I lold Could Made		
141		
114		
113		
113		

## NCAA Single-Season Record for Three-Point Field Goals Made by Frosh

Player, School - Year	Gms	<u>Made</u>
1. Antoine Davis, Detroit Mercy - 2019	30	132
2. Stephen Curry, Davidson - 2007	34	122
3. Trae Young, Oklahoma - 2018	32	118
4. Isaiah Joe, Arkansas - 2019	34	113
Jamal Murray, Kentucky - 2016	36	113

#### • 2018-19 RECORD BREAKDOWN • **RECORD BREAKDOWN** 12-6 At Home On The Road 5-8 1-2 Neutral White Uniforms 11-6 White 1994 Throwback Uniforms 2-0 **Cardinal Uniforms** 5-8 Anthracite Uniforms 0-1 Cardinal/Camo Armed Forces Classic Uniform 0-1 **GENERAL** 12-6 When Arkansas controls the tip 6-10 When opponent controls the tip When Arkansas scores first 10-7 When opponent scores first 8-9 **LEADS AND DEFICITS** Leading at the half - home 11-2 Leading at the half - road/neutral 5-3 Tied at the half - home 0-0 Tied at the half - road/neutral 0-0 Trailing at the half - home 2-4 Trailing at the half - road/neutral 0-7 Games decided by 5 points or fewer 5-7 Games decided by 10 points or fewer 5-9 Leading with 5:00 left in regulation 13-2 Leading with 2:00 left in regulation 13-2 0-2 Overtime games **OFFENSE** Scoring less than 70 points 1-10 9-3 Scoring 70-79 points Scoring 80-89 points 4-3 Scoring 90-99 points 3-0 Scoring 100+ points 1-0 2 Players Or Less in Double Figures 1-4 3 Players in Double Figures 3-8 4 Players in Double Figures 9-3 5 Players in Double Figures 2-0 6 Players in Double Figures 1-0 1 Player Scores 20+ Points 6-2 2 Players Score 20+ Points 2-2 When shooting 50 percent or higher 7-1 When shooting less than 50 percent 11-15 **REBOUNDING/TURNOVERS** 5-2 When out-rebounding opponent When out-rebounded 12-14 When rebounds are even 1-0 8-9 When grabbing 10+ offensive reb When forcing 15+ turnovers 10-8 When committing less than 15 turnovers 12-7 When committing 15+ turnovers 6-9 When Top Scorer Is (Includes Ties) Career: 11-7 **Daniel Gafford** Season: 7-6 Mason Jones Season: 7-3 Career: 7-3 Isaiah Joe Season: 3-4 Career: 2-4 Jalen Harris Career: 1-1 Season: 1-1 Career: 0-1 K. Emery-Simpson Season: 0-1 Desi Sills Season: 0-1 Career: 0-1 When Top Rebounder Is (Includes Ties) Career: 27-18 Daniel Gafford Season: 13-13 Career: 2-2 Mason Jones Season: 2-2 Reggie Chaney Season: 2-0 Career: 2-0 Adrio Bailey Season: 1-1 Career: 2-1 Career: 1-1 Gabe Osabuohien Season: 1-1 Months In November 4-1 In December 5-2 In January 3-5 In February 2-6

<b>DUNKS BY PLAYER</b>	CAREER	<b>'18-19</b>
Daniel Gafford	163	88
Adrio Bailey	39	18
Reggie Chaney	17	17
Jalen Harris	12	12
Gabe Osabuohien	8	5
Isaiah Joe	2	2
Ethan Henderson	2	2
Desi Sills	1	1
TOTALS	241	141

#### **MOST DUNKS IN A HALF 2018-19**

6	1st	Montana State (11/21/18)
5	2nd	FIU (12/01/18)
		Austin Peay (12/28/18)

#### **RECORD BY DUNKS 2018-19**

5+ Dunks	9-4
4 Dunks	3-5
2-3 Dunks	6-5
1 Dunk	0-2
0 Dunks	0-0

### • DUNKS IN A GAME • (ANDERSON ERA)

Dunks	Opponent	Year
12	Samford	2017-18
10	MONTANA STATE	2018-19
9	FIU	2018-19
8	Auburn	2017-18
8	Mississippi State	2012-13
9	FIU	2018-19
7	LSU	2018-19
7	Troy	2017-18
7	Fresno State	2017-18
7	Minnesota	2012-13
7	Alabama A&M	2012-13
7	Northwestern State	2015-16
7	Northwestern State	2014-15
7	Vanderbilt	2014-15

#### DUNKS IN A SEASON (ANDERSON ERA)

Dunks	Year
146	2018-19
124	2017-18
100	2014-15

## 146 DUNKS IN 34 GAMES (4.3 avg)



## Of Gafford's career 372 field goals made, 43 percent (161 total) have been dunks.



In March

4-2



#### **2018-19 SEC STANDINGS FINAL** HOME ROAD NEUTRAL **SEC** PCT. **HOME AWAY** OVERALL PCT. **STRK** 15-2 16-2 .889 7-2 9-0 .800 9-1 1. LSU 28-7 4-4 L1 2. Kentucky 15-3 .833 8-1 7-2 30-7 .811 17-1 8-2 3-4 L1 **Tennessee** 15-3 .833 9-0 6-3 31-6 .838 18-0 7-3 6-3 L1 4. South Carolina 11-7 7-2 4-5 16-16 .500 11-6 4-8 1-2 L1 .611 Auburn 11-7 .611 7-2 4-5 30-10 .750 15-2 5-6 10-2 L1 6. Mississippi State 10-8 .556 6-3 4-5 23-11 .676 14-3 5-5 4-3 L1 .556 Ole Miss 10-8 5-4 5-4 20-13 .606 11-5 6-5 3-3 L1 9-9 8. Florida .500 4-5 5-4 20-16 .556 9-6 5-6 6-4 L1 .444 9. Arkansas 8-10 5-4 3-6 18-16 .529 12-6 5-8 1-2 L1 .529 4-2 Alabama 8-10 .444 5-4 3-6 18-16 10-6 4-8 L2 11. Texas A&M 6-12 .333 3-6 3-6 14-18 .438 9-8 4-7 1-3 L1 12. Missouri 5-13 .278 3-6 2-7 15-17 .469 9-7 2-8 4-2 L1 2-9 .344 8-9 13. Georgia 2-16 .111 1-8 1-8 11-21 1-3 L4 0-18 .000 0-9 0-9 9-23 .281 0-2 L20 14. Vanderbilt 8-10 1-11

	AP (Final -	Mar. 18	COACHES (Final - Apr. 9)							
1	Duke (58)	29-5	1,592	1	Virginia (32)	35-3	800			
2	Virginia (5)	29-3	1,497	2	TEXAS TECH	31-7	767			
3	North Carolina	27-6	1,453	3	Michigan State	32-7	722			
4	Gonzaga (1)	30-3	1,398	4	Duke	32-6	667			
5	Michigan State	28-6	1,382	5	AUBURN	30-10	655			
6	TENNESSEE	29-5	1,270	6	Gonzaga	33-4	633			
7	KENTUCKY	27-6	1,232	7	KENTUCKY	30-7	590			
8	Michigan	28-6	1,146	8	Purdue	26-10	563			
9	TEXAS TECH	26-6	1,033	9	North Carolina	29-7	552			
10	Florida State	27-7	1,017	10	TENNESSEE	31-6	535			
11	Houston	31-3	933	11	Michigan	30-7	485			
12	LSU	26-6	886	12	Houston	33-4	470			
13	Purdue	23-9	727	13	Florida State	29-8	409			
14	AUBURN	26-9	665	14	Virginia Tech	26-9	384			
15	Buffalo	31-3	608	15	LSU	28-7	313			
16	Virginia Tech	24-8	595	16	Kansas	26-10	241			
17	Kansas	25-9	590	17	Buffalo	32-4	232			
18	Kansas State	25-8	529	18	Wofford	30-5	205			
19	Wofford	29-4	385	19	Kansas State	25-9	171			
20	Nevada	29-4	361	20	Villanova	26-10	127			
21	Wisconsin	23-10	339	21	Oregon	25-13	117			
22	Cincinnati	28-6	335	22	Maryland	23-11	110			
	Villanova	25-9	306		Nevada	29-5	105			
	Iowa State	23-11	245		Wisconsin	23-11	93			
25	Utah State	28-6	73	25	Iowa State	23-12	85			

**RECEIVING VOTES:** Marquette 63, **RECEIVING VOTES:** UCF 79, Cincin-Maryland 55, MISSISSIPPI ST. 35, Murray St. 12, New Mexico St. 11, UCF 9, Louisville 8, VCU 4, Seton Hall 3, Old Dominion 2, Liberty 1.

nati 62, Murray State 39, Marquette 31, Washington 26, Baylor 21, Iowa 18, Utah State 14, UC Irvine 11, Oklahoma 11, Louisville 8, Liberty 8, Ohio State 7, Arizona State 6, Seton Hall 6, MISSISSIPPI STATE 6, FLORIDA 2,

Minnesota 2, Texas 2.

**ARKANSAS IN THE RANKINGS** 

WEEK	AP	COACH	NET
Preseasor	ı		NA
Nov. 12			NA
Nov. 19	RV (1)		59
Nov. 26	RV (6)	RV (1)	53
Dec. 3	RV (3)		36
Dec. 10			60
Dec. 17			64
Dec. 24			95
Dec. 31			84
Jan. 7			71
Jan. 14			75
Jan. 21			84
Jan. 28			69
Feb. 4			57
Feb. 11			62
Feb. 18			71
Feb. 25			77
Mar. 4			73
Mar. 11			64
Mar. 18			65
Apr. 9	NA		60

		me Arkansas 1 in the AP
Poll		
Top 25:	#22	01/01/18
Top 15:	#15	11/14/00
Top 10:	#6	1995 Final Poll
Top 5:	#5	03/07/95

No. 1: #1 '94-95 Preseason

#### **SEC POSTSEASON RESULTS**

NCAA 7	TOURNAMENT	•		
1st RD	#3 LSU	79	#14 Yale	74
	#5 Auburn	78	#12 New Mexico State	77
	#10 Florida	70	#7 Nevada	61
	#2 Kentucky	79	#15 Abilene Christian	44
	#9 Oklahoma	95	#8 Ole Miss	72
	#2 Tennessee	77	#15 Colgate	70
	#12 Liberty	80	#5 Mississippi State	76
2nd Rd	#3 LSU	69	#6 Maryland	67
	#2 Kentucky	62	#7 Wofford	56
	#2 Michigan	64	#10 Florida	49
	#5 Auburn	89	#4 Kansas	75
	#2 Tennessee (	ot) 83	#10 Iowa	77
Sweet 16	#3 Purdue (	ot) 99	#2 Tennessee	94
	#2 Michigan Stat	e 80	#3 LSU	63
	#5 Auburn	97	#1 North Carolina	80
	#2 Kentucky	62	#3 Houston	58
Elite 8	#5 Auburn	77	#2 Kentucky	71
Final 4	#1 Virginia	63	#5 Auburn	62

#### NATIONAL INVITATION TOURNAMENT

1st Rd	#5 ARKANSAS #8 Norfolk St.		at #4 Providence at #1 Alabama	72 79
2nd Rd	at #1 Indiana	63	#5 ARKANSAS	60

<b>37</b>
-----------

» Arkansas has had 37 all-time NBA Draft selections from 35 different players in program history.



» The Razorbacks have 16 All-Star game appearances by Joe Johnson (7), Sidney Moncrief (5) and Alvin Robertson (4).

» Arkansas has 12 first round NBA Draft picks in program history with Sidney Moncrief going No. 5 overall in 1979.

#### **#PROHOGS**

Arkansas has had 29 former players go on to play in the NBA and three are currently on active rosters. Also, Corliss Williamson, currently with Phoenix, is in his sixth season as an assistant coach in the NBA.

Player	Team	Yrs	Draft Class
Patrick Beverley	Clippers	7th	2009 - 42nd (LAC)
Daryl Macon *	Mavericks	1st	2018-FA
Bobby Portis	Wizards	4th	2015 - 22nd (CHI)
Dusty Hannahs	Grizzlies	1st	2017-FA

<sup>\* -</sup> signed two-way contract with the Mavericks and their G League affiliate Texas Legends.

#### G League

Jaylen Barford Greensboro Swarm 1st Year Michael Qualls Wisconsin Herd 2nd Year



# 



TEAM IN THE NCAA/SEC	NCAA	SEC	NO.
3-pt Field Goal Attempts (351 ranked)	151	5	751
Assist Turnover Ratio (351 ranked)	75	3	1.21
Assists Per Game (351 ranked)	22	2	16
Blocked Shots Per Game (350 ranked)	12	3	5.1
Defensive Rebounds per Game (351 ranked)	300	12	23.47
Fewest Fouls (351 ranked)	333	13	694
Fewest Turnovers (351 ranked)	245	7	450
Field-Goal Percentage (351 ranked)	166	7	44.6
Field-Goal Percentage Defense (351 ranked)	95	6	42.4
Free Throw Attempts (351 ranked)	36	3	769
Free Throws Made (351 ranked)	64	5	514
Free-Throw Percentage (351 ranked)	306	13	66.8
Offensive Rebounds Per Game (351 ranked)	164	13	10.15
Personal Fouls Per Game (351 ranked)	330	14	20.4
Rebound Margin (351 ranked)	328	14	-4.6
Scoring Defense (351 ranked)	197	10	72.3
Scoring Margin (351 ranked)	128	8	3
Scoring Offense (350 ranked)	104	7	75.3
Steals Per Game (350 ranked)	22	3	8.1
Three Pt FG Defense (351 ranked)	119	6	33.3
Three-Point Field Goals Per Game (351 ranked)	187	6	7.6
Three-Point Field-Goal Percentage (351 ranked)	167	8	34.5
Total 3-point FGM (351 ranked)	166	7	259
Total Assists (351 ranked)	24	3	543
Total Blocks (350 ranked)	11	4	172
Total Rebounds (351 ranked)	194	11	1,143
Total Rebounds Per Game (351 ranked)	274	13	33.62
Total Steals (351 ranked)	27	3	276
Turnover Margin (348 ranked)	28	2	3
Turnovers Forced (351 ranked)	14	2	16.26
Turnovers Per Game (351 ranked)	205	7	13.2
Won-Lost Percentage (351 ranked)	156	8	52.9

non Eost rerectituge (oor rainteu)	150	·		JL.,
RAZORBACKS IN THE NCAA/SEC	PLAYER	NCAA	SEC	NO.
3-pt Field Goal Attempts (249 ranked)	Isaiah Joe	28	2	273
,	Mason Jones	146	6	208
Assist Turnover Ratio (250 ranked)	Jalen Harris	15	2	2.86
Assists Per Game (250 ranked)	Jalen Harris	34	4	5.6
Blocked Shots Per Game (248 ranked)	Daniel Gafford	37	3	2.03
	Reggie Chaney	124	12	1.35
Defensive Rebounds per Game (249 ranked)	Daniel Gafford	96	3	5.81
Double Doubles (210 ranked)	Daniel Gafford	59	3	10
Field-Goal Percentage (250 ranked)	Daniel Gafford	5	1	66
Free Throw Attempts (249 ranked)	Daniel Gafford	78	4	193
	Mason Jones	249	13	143
Free Throws Made (246 ranked)	Mason Jones	179	10	115
	Daniel Gafford	186	11	114
Free-Throw Percentage (249 ranked)	Mason Jones	150	9	80.4
Minutes Per Game (250 ranked)				
Offensive Rebounds Per Game (249 ranked)	Daniel Gafford	63	2	2.84
Points Per Game (250 ranked)	Daniel Gafford	144	4	16.9
Rebounds Per Game (248 ranked)	Daniel Gafford	53	2	8.7
Steals Per Game (249 ranked)	Isaiah Joe	151	10	1.5
Three-Point Field Goals Per Game (247 ranked)		18	2	3.32
	Mason Jones	203	6	2.24
Three-Point Field-Goal Percentage (123 ranked)		36	1	41.4
Total 3-point FGM (247 ranked)	Isaiah Joe	15	2	113
	Mason Jones	165	6	76
Total Assists (250 ranked)	Jalen Harris	30	5	189
Total Blocks (237 ranked)	Daniel Gafford	42	5	65
	Reggie Chaney	113	13	46
Total Field Goal Attempts (250 ranked)				
Total Field Goals Made (243 ranked)	Daniel Gafford	79	3	214
Total Minutes (250 ranked)			_	
Total Points (248 ranked)	Daniel Gafford	165	7	542

# Versus 2018-19 Opponents

## NON-CONFERENCE

SCHOOL	GMS PLAYED	SERIES RECORD	Н	Α	N	LAST MEETING
AUSTIN PEAY	4	ARKANSAS LEADS, 4-0	4-0	-	-	H - W, 76-65 (12/28/18)
UC DAVIS	2	ARKANSAS LEADS, 2-0	2-0	-	-	H - W, 81-58 (11/12/18)
COLORADO STATE	2	ARKANSAS LEADS, 2-0	1-0	1-0	-	A - W, 98-74 (12/05/18)
FIU	1	ARKANSAS LEADS, 1-0	1-0	-	-	H - W, 121-89 (12/01/18)
GEORGIA TECH	6	ARKANSAS TRAILS, 1-5	0-1	0-2	1-2	H - L, 65-69 (12/19/18)
Indiana	4	SERIES TIED, 2-2	1-0	0-2	1-0	A - L, 60-63 (03/23/19)
Montana State	1	ARKANSAS LEADS, 1-0	1-0	-	-	H - W, 90-68 (11/21/18)
Providence	4	SERIES TIED, 2-2	1-0	1-1	0-1	A - W, 84-72 (03/19/9)
TEXAS	155	ARKANSAS LEADS, 87-68	46-21	27-43	14-4	N - L, 73-71 or (11/09/18)
<b>UT A</b> RLINGTON	8	ARKANSAS LEADS, 8-0	6-0	1-0	1-0	H - W, 78-60 (11/23/18)
UT SAN ANTONIO	6	ARKANSAS LEADS, 6-0	3-0	1-0	2-0	H - W, 79-67 (12/15/18)
TEXAS STATE	4	ARKANSAS LEADS, 4-0	4-0	-	-	H - W, 73-70 (12/22/18)
TEXAS TECH	79	ARKANSAS TRAILS, 39-40	24-11	11-24	4-5	A - L, 64-67 (01/26/19)
Western Kentucky	7	ARKANSAS LEADS, 4-3	0-2	0-1	4-0	H - L, 77-78 (12/08/18)

### **SOUTHEASTERN CONFERENCE**

SCHOOL	GMS PLAYED	SERIES RECORD	Н	A	N	Last Meeting
ALABAMA	62	ARKANSAS LEADS, 34-28	19-6	7-20	8-2	H - W, 82-70 (03/09/19)
• SEC ONLY	52	ARKANSAS LEADS, 27-25				
AUBURN	53	ARKANSAS LEADS, 34-19	21-5	12-14	1-1	A - L, 56-79 (02/20/19)
• SEC ONLY	52	ARKANSAS LEADS, 34-18				
FLORIDA	37	ARKANSAS TRAILS, 12-25	8-7	2-13	2-5	N - L, 50-66 (03/14/19)
• SEC ONLY	37	Arkansas Trails, 12-25				
GEORGIA	38	ARKANSAS LEADS, 23-15	11-3	6-9	6-3	H - W, 70-60 (01/29/19)
• SEC ONLY	38	ARKANSAS LEADS, 23-15				
Кентиску	43	ARKANSAS TRAILS, 11-32	7-7	3-15 1	I-10	A - L, 66-70 (02/27/19)
• SEC ONLY	38	Arkansas Trails, 11-27				
LSU	67	ARKANSAS LEADS, 36-31	19-8	12-17	5-6	A - W, 90-89 (02/02/19)
• SEC ONLY	58	ARKANSAS LEADS, 32-26				
OLE MISS	81	ARKANSAS LEADS, 48-33	16-11	8-20 2	24-2	H - W, 74-73 (03/02/19)
• SEC ONLY	53	Arkansas Trails. 26-27				
MISSISSIPPI STATE	62	ARKANSAS LEADS, 33-29	21-7	7-21	5-1	H - L, 67-77 (02/16/18)
• SEC ONLY	53	ARKANSAS LEADS, 28-25				
Missouri	51	ARKANSAS LEADS, 27-24	16-9	10-15	1-0	A - L, 78-79 (02/12/19)
• SEC ONLY	13	Arkansas Leads. 8-6				
SOUTH CAROLINA	34	ARKANSAS LEADS, 20-14	11-4	6-8	3-2	A - L, 65-77 (02/09/19)
• SEC ONLY	34	ARKANSAS LEADS, 20-14				
TENNESSEE	41	ARKANSAS TRAILS, 20-21	10-4	4-12	6-5	A - L, 87-106 (01/15/19)
• SEC ONLY	37	Arkansas Trails, 17-20				
Texas A&M	159	ARKANSAS LEADS, 103-56	57-15	39-37	7-4	H - L, 80-87 (02/23/19)
• SEC ONLY	12	ARKANSAS LEADS 7-5				
VANDERBILT	38	ARKANSAS LEADS, 26-12	15-3	7-8	4-1	A - W, 84-48 (03/06/19)
• SEC ONLY	36	ARKANSAS LEADS 25-11				

Total Rebounds (246 ranked)

Total Steals (231 ranked)

58

133

277

51

**Daniel Gafford** 

Isaiah Joe





# O DESI SILLS

## G, Fr., 6-2, 196 | Jonesboro, Ark. / Jonesboro HS

#### 2018-19 (Fr )

Started the last eight games and started second half prior to that at Auburn to solidify his spot as a starter over the last eight ... In his eight starts, scored double figures four times (five times all season), including a career-high 18 at Indiana in the NIT, a then career-high 15 points at Kentucky, 11 at Vanderbilt and 11 versus Alabama ... Made a career-high four 3-pointers at Indiana and three each at Kentucky, at Vanderbilt and versus Alabama ... Had a career-high three steals vs. Ole Miss ... Played a career-high 29 minutes at Kentucky ... At Auburn, had a career-high four rebounds ... Over the last eight games, shot a team-best 64.3 percent from 3-point range (18-

of-28), 50 percent from the field (25-of-50) while averaging 10.1 points per game ... Prior to starting role, was 1-of-10 from 3-point range over a 13-game span ... Was the first sub off the bench (solo or tied) in 13 of the first 25 games prior to getting starting role ... Established then career-highs in scoring in four straight games: seven vs FIU, eight at Colorado State, nine vs Western Kentucky and nine again versus UTSA ... Handed out a career-high six assist versus FIU ... As part of his nine points versus West-



ern Kentucky, scored six straight over two minutes in the second half to tie the game at 62-62 (8:35 mark) and made a free throw to tie the game at 70-70 with 4:32 left ... Although he did not score in the win over Austin Peay, he was one of the top-graded players for the game ... Played a season-high 24 minutes, had five assists, two rebounds and tied a season-high with two steals ... Added three deflections ... Had a break-out game in his SEC debut – a win at Texas A&M – with 14 points ... 13 of those points came in the first half, including eight straight at one spell, as the Razorbacks led 33-32 at halftime ... Had five assists and no turnovers in 18 minutes in the overtime loss versus LSU ... Started the second half at Auburn ... Made (5) and took (8) career-high free throws ... Added a career-high four rebounds ... Played 23 minutes and led the team with three assists ... Earned first carer start versus Texas A&M (2/23) and scored seven points on 3-of-6 shooting, including the game's first points – a 3-pointer from the top of the key ... At Kentucky, scored a then career-high with 15 points (making 3-of-5 3-pointers and 4-of-4 at the line) ... Made back-to-back 3-pointers to start the second half and gave Arkansas its largest lead of the game (15 points) ... In the Ole Miss win, had a career-high three steals as well as a career-high five deflections ... At Vandy, made 3-of-3 from 3-point range, scored 11 points and had four assists ... Followed that with another 11-point performance in the regular-season finale win versus Alabama, making 3-of-5 from 3-point range ... At Providence, hit the Razorbacks' first 3-pointer from the NIT experimental FIBA distance as Arkansas started the game 5-of-5 from long range ... Finished 2-of-4 from distance and played second-most career minutes (27) ... Closed the season with a career-high 18 point at Indiana, making a career-high four 3-pointers.

#0 DES	I SIL	ĮŞ	Y	20	18	7	9	G	1 1	2	S	1/\	ΙĒ	3										
Opponent	Date G	GS N	/lin	FG F	GA	Pct	3FG	3A	Pct	FT	FTA	Pct	0	D	Tot	Avg	PF	F0	A	TO	Blk	Stl	Pts	Avg
vs Texas	11/09/18		16	1	2	.500	1	1	1.000	0	0	.000	0	1	1	1.0	2	0	0	0	0	0	3	3.0
UC DAVIS	11/12/18		15	1	2	.500	0	0	.000	0	0	.000	0	1	1	1.0	4	0	0	2	0	0	2	2.5
INDIANA	11/18/18		11	0	2	.000	0	1	.000	2	2	1.000	0	1	1	1.0	1	0	2	1	0	1	2	2.3
MONTANA STATE	11/21/18		16	2	5	.400	1	4	.250	0	_1	.000	0	1	1	1.0	3	0	5	1	0	2	5	3.0
UT ARLINGTON	11/23/18		15	1	3	.333	0	2	.000	1	3	.333	1	0	1	1.0	_1	0	2	4	0	1	3	3.0
FIU	12/01/18		19	3	4	.750	0	_1	.000	1	2	.500	1	2	3	1.3	3	0	6	3	0	_1_	7	3.7
at Colorado State	12/05/18		16	2	3	.667	2	3	.667	2		1.000	0	_1	1	1.3	3	0	2	0	0	0	8	4.3
WESTERN KENTUCKY	12/08/18		16	4	6	.667	0	2	.000	1	2	.500	0	2	2	1.4	1	0	0	0	0	_1_	9	4.9
vs UTSA	12/15/18		18	2	4	.500	1	2	.500	4	4	1.000	0	_1	1_	1.3	1_	0	0	_1_	0	_1_	9	5.3
GEORGIA TECH	12/19/18		11	2	3	.667	2	2	1.000	0	0	.000	1	_1	2	1.4	1	0	0	3	0	0	6	5.4
TEXAS STATE	12/22/18		16	0	0	.000	0	0	.000	0	0	.000	0	0	0	1.3	2	0	2	_1_	0	0	0	4.9
AUSTIN PEAY	12/28/18		24	0	3	.000	0	1	.000	0	_1	.000	1	2	3	1.4	3	0	5	2	0	2	0	4.5
at Texas A&M	01/05/19		18	5	9	.556	3	6	.500	1	2	.500	1	0	1_	1.4	3	0	1_	3	0	0	14	5.2
FLORIDA	01/09/19		18	0	3	.000	0	2	.000	0	0	.000	0	0	0	1.3	3	0	0	2	0	0	0	4.9
LSU	01/12/19		18	0	4	.000	0	2	.000	0	_1	.000	0	_1	1_	1.3	1_	0	5	0	0	0	0	4.5
at Tennessee	01/15/19		10	1	1	1.000	0	0	.000	0	0	.000	0	0	0	1.2	1	0	1_	0	0	0	2	4.4
at Ole Miss	01/19/19		7	0	0	.000	0	0	.000	2	2	1.000	0	0	0	1.1	_1	0	0	3	0	0	2	4.2
MISSOURI	01/23/19		20	3	5	.600	0	0	.000	2	3	.667	2	_1	3	1.2	3	0	1_	3	0	1	8	4.4
at Texas Tech	01/26/19		8	0	1	.000	0	1	.000	1	2	.500	0	2	2	1.3	1	0	0	2	0	0	1	4.3
GEORGIA	01/29/19		18	1	6	.167	1	4	.250	0	0	.000	0	_1	1_	1.3	2	0	_1_	0	0	_1_	3	4.2
at LSU	02/02/19		8	0	0	.000	0	0	.000	0	0	.000	0	_1	_1	1.2	2	0	1_	2	0	0	0	4.0
VANDERBILT	02/05/19		10	0	1	.000	0	0	.000	2		1.000	0	0	0	1.2	0	0	3	1	0	0	2	3.9
at South Carolina	02/09/19		7	0	_1	.000	0	0	.000	0	0	.000	0	_1	1_	1.2	0	0	2	_1_	0	0	0	3.7
at Missouri	02/12/19		16	0	1	.000	0	0	.000	3	4	.750	0	0	0	1.1	2	0	1	1	0	1	3	3.7
MISSISSIPPI STATE	02/16/19		9	0	_1_	.000	0	0	.000	0	0	.000	0	0	0	1.1	0	0	2	0	0	_1_	0	3.6
at Auburn	02/20/19		23	2	5	.400	0	1	.000	5	8	.625	2	2	4	1.2	2	0	3	1	0	0	9	3.8
TEXAS A&M	02/23/19		21	3	6	.500	1	2	.500	0	0	.000	1	0	1	1.2	3	0	0	2	0	0	7	3.9
at Kentucky	02/26/19		29	4	8	.500	3	5	.600	4	_	1.000	0	0	0	1.1	1_	0	0	1	0	1	15	4.3
OLE MISS	03/02/19		22	2	6	.333	1	2	.500	0	0	.000	0	2	2	1.2	2	0	_1_	2	0	3	5	4.3
at Vanderbilt	03/06/19		23	3	5	.600	3	_	1.000	2	4	.500	1	_1	2	1.2	1_	0	4	2	0	_1_	11	4.5
ALABAMA	03/09/19		24	4	7	.571	3	5		0	0	.000	0	3	3	1.3	2	0	2	_1_	0	0	11	4.7
vs Florida	03/14/19	*	21	_1_	2	.500	1	1	1.000	3	4	.750	1	0	1_	1.3	5	1	_1_	2	0	_1_	6	4.8
at Providence	03/19/19		27	2	5	.400	2	4	.500	2		1.000	0	0	0	1.2	3	0	3	3	0	1	8	4.9
at Indiana	03/23/19		26	6	11	.545	4	6	.667	2		1.000	0	3	3	1.3	5	1	2	3	0	_1_	18	5.3
<u>Totals</u>	3.	4/8 5	76	55	125	.440	29	63	.460	40	57	.702	12	31	43	1.3	68	2	58	53	0	21	179	5.3

• PERSONAI	L BESTS •
POINTS	<b>SEC ONLY</b>
Season: 18 at Indiana (03/23/19)	15 at Kentucky (02/26/19)
Career:	
FG MADE	<b>SEC ONLY</b>
Season: 6 at Indiana (03/23/19)	5 at Texas A&M (01/05/19)
Career:	
FG ATTEMPTED	<b>SEC ONLY</b>
Season: 11 at Indiana (03/23/19)	9 at Texas A&M (01/05/19)
Career:	
3-POINT FG MADE	<b>SEC ONLY</b>
Season: 4 at Indiana (03/23/19)	3 (3x) last at Alabama (03/09/19)
Career:	
<b>3-PT FG ATTEMPTS</b> Season: 6 (2x), last at Indiana (03/23/19) Career:	<b>SEC ONLY</b> 6 at Texas A&M (01/05/19)
FT MADE	<b>SEC ONLY</b>
Season: 5 at Auburn (02/21/19)	45 at Auburn (02/21/19)
Career:	
FT ATTEMPTED	<b>SEC ONLY</b>
Season: 8 at Auburn (02/21/19)	8 at Auburn (02/21/19)
Career:	
REBOUNDS	<b>SEC ONLY</b>
Season: 4 at Auburn (02/21/19)	4 at Auburn (02/21/19)
Career:	
ASSISTS	<b>SEC ONLY</b>
Season: 6 vs. FIU (12/01/18)	5 vs. LSU (01/12/19)
Career:	
STEALS	<b>SEC ONLY</b>
Season: 3 vs. Ole Miss (02/02/19)	3 vs. Ole Miss (02/02/19)
Career:	
BLOCKED SHOTS	SEC ONLY
Season: -	
Career:	
MINUTES Season: 29 at Kentucky (02/26/19) Career:	<b>SEC ONLY</b> 29 at Kentucky (02/26/19)

DESI SILLS CAREER STATISTICS	DES	I SI	LLS	CAR	EER	ST	ATI	STI	CS
------------------------------	-----	------	-----	-----	-----	----	-----	-----	----

Year	GP	GS	Min	Avg	FG	FGA	Pct	3FG	3FGA	Pct	FT	FTA	Pct	Off	Def	Tot	Avg	PF	F0	Ast	TO	Blk	Stl	Pts	Avg
2018-19	34	8	576	16.9	55	125	.440	29	63	.460	40	57	.702	12	31	43	1.3	68	2	58	53	0	21	179	5.3





# 1 Isaiah Joe

#### G, Fr., 6-5, 167 | Fort Smith, Ark. / Fort Smith Northside HS

• SEC ALL-FRESHMAN TEAM - USBWA ALL-DISTRICT VII

- SET ARKANSAS RECORDS FOR 3-POINTERS MADE IN A SEASON (113): 3-POINTERS ATTEMPTED IN A SEASON (273) AND 3-POINTERS MADE IN A SEASON VERSUS SEC TEAMS (60)
- ONLY NEEDS 40 MORE 3-POINTERS MADE TO ENTER ARKANSAS ALL-TIME TOP 10 FOR 3'S MADE
- SET SEC FRESHMAN RECORD FOR 3-POINTERS MADE PER GAME (3.32)

- TIED SEC RECORD FOR 3-POINTERS MADE IN A SEASON BY A FRESHMAN (113)
   4TH IN NCAA HISTORY FOR 3-POINTERS MADE IN A SEASON BY FROSH (113)
   NAMED SEC PLAYER OF THE WEEK (Dec. 3) scoring 34 points and making 10-of-13 3-pointers vs. FIU.
   Even though he was second in the SEC in 3-point attempts, was JUST THE 4TH FRESHMAN TO LEAD THE SEC IN 3PT% (.414) ... Was one of just seven players in the NCAA to make at least 110 3's and shoot at least 41 percent.
- Ranked second in the SEC in 3's MADE (3.32 avg. & 113 total).
- Ranked 15th in the SEC second among SEC freshmen in scoring 13.9 (SEC frosh leader was UK's Tyler Herro at 14.0 ppg)
- Led the team in scoring in seven times: 34 vs FIU | 19 vs WKU | 21 vs UTSA | 23 at Tennessee | 23 vs. Missouri | 14 at Auburn | 19 at Kentucky
- On the defensive end, led the team in steals (51) and by taking 27 charges ... Had a steal in 26 of 34 games and ranked 10th in the SEC in steals (1.5).

   Made 3-plus 3's in a game 20 times this season and at least one in 32 of 34 games.

#### IN THE NCAA / SEC

**AMONG NCAA/SEC FROSH** 

• 13th in NCAA 2nd in SEC 3-pt made (113 made) • 18th in NCAA 2nd in SEC 3-pt FG made (3.32/gm) 36nd in NCAA 1st in SEC

3-pt FG% (.414)

3-pt FG attempts (273) 2nd in SEC

· 26th in NCAA • 152nd in NCAA 10th in SEC Steals (1.50 spg)

15th in SEC Scoring (13.85)

2nd among NCAA Frosh (Antoine Davis - Detroit Mercy, 132 - NCAA FROSH RECORD) 2nd among NCAA Frosh (Antoine Davis - Detroit Mercy, 4.40) 3rd among NCAA Frosh (Tyson Cameron - Idaho, .429)

1st among NCAA Frosh 2nd among SEC Frosh (UK's Ashton Hagans leads SEC Fr, at 1.65)

2nd among SEC Frosh (UK's Tyler Herro leads SEC Fr, at 14.03)



#### 2018-19 (Fr.):

Scored 17 in his collegiate debut versus Texas, making 5-of-8 from 3-point range ... Struggled early versus UC Davis, but finished with 14 points with five rebounds and three steals ... Versus Montana State, was just 2-of 10 from 3-point range but had five assists and five steals ... Named SEC Player of the Week (12/3) as he scored career-high 34 points - 17 in each half - and made 10-of-13 shots from 3-point range to lead the Razorbacks to a 121-89 victory over FIU ... The 34 points are second (tied) on the Arkansa's all-time list for most points by a freshman ... Just the fourth Razorback (fifth in school history) and just 10th player in SEC history (11th in league history) to make at least 10 triples in a game. ... After FIU trimmed its deficit to four (24-20) at 8:29 in the first half, Joe scored 14 points over the next 4:37 to put Arkansas up 20 ... Made six straight and finished the game making 9-of-his-last-10 from long distance ... Scored game-high 21 points versus UTSA, making 5-of-6 from 3-point range and was 6-of-6 at the line inside the final minute ... Only got one rebound vs. UTSA, but it proved key ... On a missed Arkansas free throw, Joe got the rebound and was intentionally fouled ... Made those two free throws and two more on the ensuing possession to put the Razorbacks up 10 with 27 seconds left ... Double-digit scoring streak nearly ended vs. Texas State, but he was 7-of-8 from the free throw line with a 3-pointer to get 10 ... Was 6-of-7 at the line inside the final minute ... Got off to a hot start versus Austin Peay, making 4-of-5 from 3-point range and scoring 12 of his 15 points ... Added five steals vs. the Governors ... Broke out of a 2-for-10 dry spell from 3-point range over two games to lead the Hogs with 23 points at #3 Tennessee, making 7-of-13 from 3-point range ... Added four rebounds and two steals ... In the win over Missouri, was 7-of-12 from 3-point range, scored 23 and added three steals ... At #19 LSU, scored 18 in the win ... Only had three points in 17-01-3 from 3-point range ... Added rour lebounds and two steals ... in the will over inssour, was 17-12 from 3-point range, screed 25 and added time esteals ... it in 12-05, screed to in the will ... only not annee points in the first half, scored 15 in the second ... Started the second half with a 3-pointer and Stopped a 7-0 Tiger run by hitting back-to-back 3-pointers (11:31 left and 10:33) for a 17-point lead ... When LSU cut lead to single-digits with 7-08 left, Joe sank two free throws to give Arkansas the lead again ... Versus Made 3-pointers on four of Arkansas' last five possessions of the first half to cut the deficit to one, 35-34, at halftime ... At Missouri, broke the school record for 3-pointers made in a season by a freshman, making four (to give him 86 at the time - the previous record was 83) ... Finished with 17 points, adding four rebounds, two steals and a charge taken ... Scored 20 versus Texas A&M (2/23) as he established career highs in rebounds (6), free throws made (8) and free throws attempted (9) ... Led Arkansas with 19 points at #4 Kentucky, including 16 in the first half ... Drained 5-of-7 from 3-point range ... Tied season-high with seven deflections and had three assists with one steal ... Had a career-high two blocked shots in the Ole Miss win ... Added two assists and a steal ... Battled foul trouble at Vanderbilt, but made four 3's to become school's single-season leader in the category, with 104 at the time (passing Scotty Thurman's mark of 102 set in 1995) ... Hit 3's on back-to-back possessions to tie and set the record in the second half ... Versus Alabama, had a career-high six steals and tied career-high with six rebounds ... The six steals ties for third on the school's single-game list vs. SEC competition ... Had 13 points and five rebounds at Providence ... Made three 3's at Indiana (12 points) to give him 113 for the season to tie SEC freshman record and rank fourth in NCAA history for most 3's made by a freshman in a season.

#1 ISAL	AH J	O	2	20	$\mathbf{H}$	3=1	9	G	$\Lambda V$	12	3	<b>i</b> /:	V	<b>S</b>										
Opponent	Date	GS	Min	FG	FGA	Pct	3FG	3A	Pct	FT	FTA	Pct	0	D	Tot	Avg	PF	FO	Α	TO I	Blk	Stli	Pts	Avq
vs Texas	11/09/18	*	34	6	10	.600	5	8	.625	0	0	.000	0	2	2	2.0	4	0	0	1	0	0	17	17.0
UC DAVIS	11/12/18	*	27	4	7	.571	2	5	.400	4	6	.667	1	4	5	3.5	1	0	2	3	0	3	14	15.5
INDIANA	11/18/18	*	33	5	15	.333	3	11	.273	0	0	.000	0	2	2	3.0	0	0	3	1	0	1	13	14.7
MONTANA STATE	11/21/18	*	27	4	13	.308	2	10	.200	0	0	.000	1	2	3	3.0	1	0	5	2	0	5	10	13.5
UT ARLINGTON	11/23/18	*	26	3	9	.333	2	5	.400	2	2	1.000	1	2	3	3.0	3	0	3	1	0	1	10	12.8
FIU	12/01/18	*	28	11	14	.786	10	13	.769	2	2	1.000	0	1	1	2.7	2	0	3	1	0	0	34	16.3
at Colorado State	12/05/18	*	23	5	12	.417	4	9	.444	0	0	.000	1	1	2	2.6	3	0	1	1	0	0	14	16.0
WESTERN KENTUCKY	12/08/18	*	31	6	13	.462	5	10	.500	2	5	.400	0	3	3	2.6	0	0	- 1	0	0	1	19	16.4
vs UTSA	12/15/18	*	30	5	9	.556	5	6	.833	6	6	1.000	1	0	1	2.4	2	0	0	3	0	1	21	16.9
GEORGIA TECH	12/19/18	*	31	5	17	.294	3	12	.250	0	0	.000	1	2	3	2.5	0	0	3	2	0	0	13	16.5
TEXAS STATE	12/22/18	*	30	1	6	.167	1	5	.200	7	8	.875	1	2	3	2.5	2	0	0	0	0	3	10	15.9
AUSTIN PEAY	12/28/18	*	21	4	9	.444	4	7	.571	3	5	.600	0	0	0	2.3	4	0	1	1	0	5	15	15.8
at Texas A&M	01/05/19	*	27	3	8	.375	3	7	.429	2	4	.500	0	2	2	2.3	2	0	_1	1	0	1	11	15.5
FLORIDA	01/09/19	*	35	2	10	.200	2	9	.222	0	_1	.000	0	3	3	2.4	2	0	3	3	1	1	6	14.8
LSU	01/12/19	*	34	2	5	.400	0	1	.000	1	2	.500	2	3	5	2.5	4	0	2	2	0	1	5	14.1
at Tennessee	01/15/19	*	30	7	15	.467	7	13	.538	2	2	1.000	2	2	4	2.6	1	0	0	0	0	2	23	14.7
at Ole Miss	01/19/19	*	33	4	11	.364	3	9	.333	0	0	.000	2	3	5	2.8	0	0	1	0	0	0	11	14.5
MISSOURI	01/23/19	*	33	8	13	.615	7	12	.583	0	0	.000	0	1	1	2.7	2	0	2	2	0	3	23	14.9
at Texas Tech	01/26/19	*	29	1	6	.167	0	5	.000	3	3	1.000	0	0	0	2.5	2	0	1	_1_	0	2	5	14.4
GEORGIA	01/29/19	*	21	1	4	.250	1	3	.333	0	0	.000	0	0	0	2.4	1	0	0	0	0	1	3	13.9
at LSU	02/02/19	*	34	6	13	.462	4	8	.500	2	3	.667	0	3	3	2.4	2	0	2	_1_	0	1	18	14.0
VANDERBILT	02/05/19	*	34	6	11	.545	6	10	.600	0	0	.000	1	3	4	2.5	2	0	5	0	0	0	18	14.2
at South Carolina	02/09/19	*	29	4	11_	.364	3	9	.333	0	0	.000	1	2	3	2.5	2	0	0	0	_1	2	11	14.1
at Missouri	02/12/19	*	32	6	11	.545	4	9	.444	1	2	.500	0	4	4	2.6	1	0	0	_1_	0	2	17	14.2
MISSISSIPPI STATE	02/16/19	*	28	2	6	.333	1	5	.200	0	0	.000	0	2	2	2.6	4	0	3	3	0	2	5	13.8
at Auburn	02/20/19	*	37	5	18	.278	4	14	.286	0	0	.000	1	_1	2	2.5	1	0	_1	_1_	0	1	14	13.8
TEXAS A&M	02/23/19	*	32	5	12	.417	2	8	.250	8	9	.889	0	6	6	2.7	3	0	2	2	0	1	20	14.1
at Kentucky	02/26/19	*	34	6	10	.600	5	7	.714	2	2	1.000	0	_1	_1	2.6	1	0	3	2	0	1	19	14.3
OLE MISS	03/02/19	*	32	3	8	.375	2	6	.333	1	_1	1.000	0	2	2	2.6	2	0	2	0	2	1	9	14.1
at Vanderbilt	03/06/19	*	20	4	7	.571	4	6	.667	0	0	.000	0	2	2	2.6	3	0	1	1	0	1	12	14.0
ALABAMA	03/09/19	*	29	5	11_	.455	2	5	.400	3	3	1.000	3	3	6	2.7	0	0	2	_1_	0	6	15	14.0
vs Florida	03/14/19	*	34	3	11	.273	2	9	.222	4	5	.800	1	1	2	2.7	2	0	3	2	0	2	12	14.0
at Providence	03/19/19	*	33	3	11	.273	2	8	.250	4	7	.571	1	4	5	2.7	1	0	2	1	1	0	12	13.9
at Indiana	03/23/19	*	33	3	12	.250	3	9	.333	3	4	.750	0	4	4	2.8	4	0	0	2	0	0	12	13.9
Totals	34	1/34	1024	148	358	.413	113	273	.414	62	82	.756	21	73	94	2.8	64	0	58	42	5	51	471	13.9

career:	-
FG MADE	<b>SEC ONLY</b>
Season: 11 vs. FIU (12/01/18)	8 vs. Missouri (01/23/19)
Career:	
FG ATTEMPTED	<b>SEC ONLY</b>
Season: 18 at Auburn (0220/19)	18 at Auburn (0220/19)
Career:	
<b>3-POINT FG MADE</b>	<b>SEC ONLY</b>
Season: 10 vs. FIU (12/01/18)	7 (2x), last vs. Mizzou (01/23/19)
Career:	
3-PT FG ATTEMPTS	<b>SEC ONLY</b>
Season: 14 at Auburn (0220/19)	14 at Auburn (0220/19)
Career:	
<b>FT MADE</b>	<b>SEC ONLY</b>
Season: 8 vs. Texas A&M (02/23/19)	8 vs. Texas A&M (02/23/19)
Career:	
FT ATTEMPTED	<b>SEC ONLY</b>
Season: 9 vs. Texas A&M (02/23/19)	9 vs. Texas A&M (02/23/19)
Career:	
REBOUNDS Season: 6 (2x), last vs. Alabama (03/09/19) Career:	<b>SEC ONLY</b> 6 (2x), last vs. Alabama (03/09/
ASSISTS Season: 5 (2x), last vs. Vanderbilt (02/05/19) Career:	SEC ONLY 5 vs. Vanderbilt (02/05/19)
STEALS	<b>SEC ONLY</b>
Season: 6 vs Alabama (03/09/19)	6 vs Alabama (03/09/19)
Career:	
BLOCKED SHOTS Season: 2 vs. Ole Miss (03/02/19) Career:	<b>SEC ONLY</b> 2 vs. Ole Miss (03/02/19)
MINUTES Season: 37 at Auburn (0220/19) Career:	<b>SEC ONLY</b> 37 at Auburn (0220/19)

64 0

58 42 5

PERSONAL BESTS

**POINTS** Season: 34 vs. FIU (12/01/18)

Career: --

SEC ONLY

23 (2x), last vs. Mizzou (01/23/19)

471 13.9

Min

1024

ISAIAH JOE CAREER STATISTICS

30.1

FG FGA

148 358

Pct

.413

3FG 3FGA Pct

113 273

Year

2018-19

GP GS Pct

.756

FTA

62

Off Def

21 73 94 2.8





2017-18

2018-19

TOTAL

31

34 26

16

44

439

634

1273

14.2

18.6

13.8

53 98 .541

76 171 .444

151

308

# 2 Adrio Bailey

#### F, Jr., 6-6, 222 | Campti, La. / Lakeview HS

Represents Arkansas on the SEC Men's Basketball Leadership Council

#### 2018-19 (Jr.):

SEC COMMUNITY SERVICE TEAM ... Voted team tri-captain for the 2018-19 season ... Played in all 34 games, starting 26 ... Had 25 assists, 25 blocked shots and 25 steals for the season ... Was second on the team with 110 deflections, including 38 over the last 10 games ... Season high in deflections include eight at Colorado State, seven versus FIU, six versus Western Kentucky and six at Vanderbilt ... Scored in double figures in five of the first seven games of the season ... Set a career-highs in points (20), free throws made (9) and free throws attempted (11) in the

win over UC Davis ... Helped put the game out of reach, scoring eight (with six free throws) inside the final five minutes during a 22-1 run ... Also attempted and later made his first career 3-pointer ... Was perfect from the field (5-for-5) versus Montana State in scoring 10 points ... Had season-high and tied career high with three steals versus UTA, adding 14 points (making 6-of-8 FT) and 5 rebounds ... Posted a season-high four blocked shots versus FIU ... Nearly had his first career double-double as he posted a career-high eight rebounds with 10 points at Colorado State, adding three assists and two blocked shots ... Only made two baskets in eight minutes versus Austin Peay, but both were dunks to start second half and set the stage for a high-energy period ... Versus LSU, scored eight points and had three assists, tying a career high ... Had a big two-minute spurt in the second half when LSU threatened to take complete control of the game, Bailey scored six points and had two rebounds to keep the Tigers within striking distance with 11 minutes to left in regulation ... Took a career-high nine shots at #3 Tennessee, making



three and scoring seven points .... Scored eight points (3-of-4 shooting from the field and 2-of-4 from FT line) at #13 Texas Tech ... Hit his second carer 3-pointer in the LSU win and added two steals ... At South Carolina, scored six points and led the team in rebounds (6) and steals (3, tying a career high) ... Also set or tied SEC career highs in rebounds (6), steals (3), free throws made (2) and minutes (25) ... Perhaps had his best all-around game versus Mississippi State, especially versus SEC competition ... Was 4-of-6 from the field for eight points with four rebounds, in an SEC career-high 27 minutes played ... Led the team with four rebounds in the Ole Miss win ... Was 3-of-4 from the free throw line versus Alabama, marking career bests for makes versus SEC competition ... Set tone early with an "and-one" to start game at Providence ... Had a highlight-reel dunk versus Indiana, adding four rebounds and two blocked shots.

#### PERSONAL BESTS **2018-19 GAME STAT** ADRIO BAILEY G/GS \* Pct 3FG 3A Pct Avg PF FO Min FG FGA Pct TO BIK StI | Pts **Opponent** Date Tot vs Texas 11/09/18 35 5 .800 0 1 .000 0 2 .000 0 5 5.0 UC DAVIS 11/12/18 26 .625 .500 .818 0 0 0 INDIANA 11/18/18 25 .286 1 .000 .000 3.3 3 0 MONTANA STATE 19 4 0 2 0 11/21/18 1.000 0 0.000 0 0 .000 3.3 UT ARLINGTON 11/23/18 24 6 .667 0 0 .000 6 8 .750 3.6 3 14 11.2 12/01/18 0 0 .000 .500 at Colorado State 0 .000 12/05/18 28 .714 .000 4.4 10 WESTERN KENTUCKY 12/08/18 0 26 .000 0 .000 .000 0 vs UTSA 12/15/18 13 .200 0 0 .000 0 0 .000 4.3 4 0 GEORGIA TECH 12/19/18 11 .000 .000 .000 TEXAS STATE 12/22/18 11 .000 0 .000 0 .000 4.0 0.000 AUSTIN PEAY 12/28/18 667 0 .500 3.8 0 at Texas A&M 01/05/19 25 .286 0 0 .000 .333 FLORIDA 01/09/19 21 0 .000 0 .000 0 2 1.000 15 .429 0 .000 01/12/19 3.9 8 0 01/15/19 0 at Tennessee 25 .333 0.000 .500 3.8 6.7 at Ole Miss 4 .500 0 0 0 .000 4 MISSOURI 01/23/19 .000 .000 at Texas Tech 01/26/19 24 .750 0 0 .000 4 .500 0 3.4 0 8 6.3 0.000 01/29/19 16 .571 0 .000 GEORGIA 0 0 3.3 4 0 at LSU 02/02/19 22 .250 1 1.000 2 1.000 3.2 VANDERBILT 02/05/19 0 .000 0 0 .000 at South Carolina 02/09/19 .500 25 1 .000 2 1.000 4 0 6.2 0 .500 at Missouri 02/12/19 0 .000 0 .000 MISSISSIPPI STATE 02/16/19 27 .667 0 0 .000 0 0 .000 8 at Auburn 02/20/19 .000 0 0 .000 .500 02/23/19 0 TEXAS A&M 19 0 .000 .000 5.9 .400 0 0 3.2 3 0 at Kentucky 02/26/19 15 0 .000 0 .000 0 0 .000 **OLE MISS** 03/02/19 0 .000 .600 .000 at Vanderbilt 03/06/19 11 0 0.000 0.000 0 3.2 ALABAMA 03/09/19 .167 0 16 0 1 .000 4 .750 0 0 3.1 10 vs Florida 03/14/19 1.000 0 0.000 0 .000 0 0 3.0 3 0 at Providence 03/19/19 18 5 .400 0 0.000 1 1.000 0 2 2.9 3 0 0 0 5.5 0 4 at Indiana 03/23/19 .375 0 1 .000 2 1.000 3.0 1 0 2 12 .167 36 57 .632 27 74 101 3.0 89 2 25 27 25 25 190 5.6 34/26 634 76 171 .444 Totals ADRIO BAILEY CAREER STATISTICS Year GP GS Min Avg FG FGA Pct 3FG 3FGA Pct FT FTA Pct Off Def Tot Avg PF F0 2016-17 27 2 200 7.4 22 39 .564 0 0 .000 6 19 .316 13 22 35 1.3 29 0

0 0 .000

2 12 .167

2 12 .167

.490

20 33

36 57

62

109

.606

.632

.569

29

27

69 146 215

50 79 2.5

74

101 3.0

2.3

POINTS	SEC ONLY
Season: 20 vs. UC Davis (11/12/18)	8 (3x), last vs. Miss State (02/16/19)
Career: 20 vs. UC Davis (11/12/18)	10 at Mississippi State (01/02/18)
FG MADE	SEC ONLY
Season: 5 (2x), Last vs. MSU (11/21/18)	4 (2x), last vs. Miss State (02/16/19)
Career: 7 (2x), last vs. Samford (11/10/17)	5 at Mississippi State (01/02/18)
FG ATTEMPTED	SEC ONLY
Season: 9 at Tennessee (01/15/19)	9 at Tennessee (01/15/19)
Season: 9 at Tennessee (01/15/19)	9 at Tennessee (01/15/19)
3-POINT FG MADE	SEC ONLY
Season: 1 (2x), last at LSU (02/02/19)	1 at LSU (02/0219)
Career: 1 (2x), last at LSU (02/02/19)	1 at LSU (02/02/19)
3-PT FG ATTEMPTS	SEC ONLY
Season: 2 vs. UC Davis (11/12/18)	
Career: 2 vs. UC Davis (11/12/18)	-
FT MADE	SEC ONLY
Season: 9 vs. UC Davis (11/12/18)	3 vs Alabama (03/09/19)
Career: 9 vs. UC Davis (11/12/18)	3 vs Alabama (03/09/19)
FT ATTEMPTED	SEC ONLY
Season: 11 vs. UC Davis (11/12/18)	4 vs Alabama (03/09/19)
Career: 11 vs. UC Davis (11/12/18)	6 vs. South Carolina (03/08/18)
	o vo. coutin curcinia (co/co/10)
REBOUNDS	SEC ONLY
Season: 8 at Colorado State (21/05/18)	SEC ONLY 6 at South Carolina (02/09/19)
	SEC ONLY
Season: 8 at Colorado State (21/05/18) Career: 8 at Colorado State (21/05/18) ASSISTS	SEC ONLY 6 at South Carolina (02/09/19) 6 (2x), last at USC (02/09/19) SEC ONLY
Season: 8 at Colorado State (21/05/18) Career: 8 at Colorado State (21/05/18)  ASSISTS Season: 3 (2x), last vs. LSU (01/12/19)	SEC ONLY 6 at South Carolina (02/09/19) 6 (2x), last at USC (02/09/19) SEC ONLY 3 vs. LSU (01/12/19)
Season: 8 at Colorado State (21/05/18) Career: 8 at Colorado State (21/05/18) ASSISTS	SEC ONLY 6 at South Carolina (02/09/19) 6 (2x), last at USC (02/09/19) SEC ONLY
Season: 8 at Colorado State (21/05/18) Career: 8 at Colorado State (21/05/18)  ASSISTS Season: 3 (2x), last vs. LSU (01/12/19)	SEC ONLY 6 at South Carolina (02/09/19) 6 (2x), last at USC (02/09/19) SEC ONLY 3 vs. LSU (01/12/19)
Season: 8 at Colorado State (21/05/18) Career: 8 at Colorado State (21/05/18)  ASSISTS Season: 3 (2x), last vs. LSU (01/12/19) Career: 3 (3x), last at LSU (01/12/19)  STEALS Season: 3 (2x), last at USC (02/09/19)	SEC ONLY 6 at South Carolina (02/09/19) 6 (2x), last at USC (02/09/19)  SEC ONLY 3 vs. LSU (01/12/19) 3 (3x), last vs. LSU (01/12/19)  SEC ONLY 3 at South Carolina (02/09/19)
Season: 8 at Colorado State (21/05/18) Career: 8 at Colorado State (21/05/18)  ASSISTS Season: 3 (2x), last vs. LSU (01/12/19) Career: 3 (3x), last at LSU (01/12/19)  STEALS	SEC ONLY 6 at South Carolina (02/09/19) 6 (2x), last at USC (02/09/19)  SEC ONLY 3 vs. LSU (01/12/19) 3 (3x), last vs. LSU (01/12/19)  SEC ONLY
Season: 8 at Colorado State (21/05/18) Career: 8 at Colorado State (21/05/18)  ASSISTS Season: 3 (2x), last vs. LSU (01/12/19) Career: 3 (3x), last at LSU (01/12/19)  STEALS Season: 3 (2x), last at USC (02/09/19) Career: 3 (4x), last at USC (02/09/19)  BLOCKED SHOTS	SEC ONLY 6 at South Carolina (02/09/19) 6 (2x), last at USC (02/09/19)  SEC ONLY 3 vs. LSU (01/12/19) 3 (3x), last vs. LSU (01/12/19)  SEC ONLY 3 at South Carolina (02/09/19) 3 at South Carolina (02/09/19)  SEC ONLY
Season: 8 at Colorado State (21/05/18) Career: 8 at Colorado State (21/05/18)  ASSISTS Season: 3 (2x), last vs. LSU (01/12/19) Career: 3 (3x), last at LSU (01/12/19)  STEALS Season: 3 (2x), last at USC (02/09/19) Career: 3 (4x), last at USC (02/09/19)  BLOCKED SHOTS Season: 4 vs FIU (12/01/18)	SEC ONLY 6 at South Carolina (02/09/19) 6 (2x), last at USC (02/09/19)  SEC ONLY 3 vs. LSU (01/12/19)  SEC ONLY 3 at South Carolina (02/09/19) 3 at South Carolina (02/09/19) 3 at South Carolina (02/09/19)  SEC ONLY 2 at Vanderbilt (03/06/19)
Season: 8 at Colorado State (21/05/18) Career: 8 at Colorado State (21/05/18)  ASSISTS Season: 3 (2x), last vs. LSU (01/12/19) Career: 3 (3x), last at LSU (01/12/19)  STEALS Season: 3 (2x), last at USC (02/09/19) Career: 3 (4x), last at USC (02/09/19)  BLOCKED SHOTS	SEC ONLY 6 at South Carolina (02/09/19) 6 (2x), last at USC (02/09/19)  SEC ONLY 3 vs. LSU (01/12/19) 3 (3x), last vs. LSU (01/12/19)  SEC ONLY 3 at South Carolina (02/09/19) 3 at South Carolina (02/09/19)  SEC ONLY
Season: 8 at Colorado State (21/05/18) Career: 8 at Colorado State (21/05/18)  ASSISTS Season: 3 (2x), last vs. LSU (01/12/19) Career: 3 (3x), last at LSU (01/12/19)  STEALS Season: 3 (2x), last at USC (02/09/19) Career: 3 (4x), last at USC (02/09/19)  BLOCKED SHOTS Season: 4 vs FIU (12/01/18)	SEC ONLY 6 at South Carolina (02/09/19) 6 (2x), last at USC (02/09/19)  SEC ONLY 3 vs. LSU (01/12/19)  SEC ONLY 3 at South Carolina (02/09/19) 3 at South Carolina (02/09/19) 3 at South Carolina (02/09/19)  SEC ONLY 2 at Vanderbilt (03/06/19)
Season: 8 at Colorado State (21/05/18) Career: 8 at Colorado State (21/05/18)  ASSISTS Season: 3 (2x), last vs. LSU (01/12/19) Career: 3 (3x), last at LSU (01/12/19)  STEALS Season: 3 (2x), last at USC (02/09/19) Career: 3 (4x), last at USC (02/09/19)  BLOCKED SHOTS Season: 4 vs FIU (12/01/18) Career: 5 vs. North Carolina (11/24/17)  MINUTES Season: 35 vs Texas (11/09/18)	SEC ONLY 6 at South Carolina (02/09/19) 6 (2x), last at USC (02/09/19)  SEC ONLY 3 vs. LSU (01/12/19) 3 (3x), last vs. LSU (01/12/19)  SEC ONLY 3 at South Carolina (02/09/19) 3 at South Carolina (02/09/19)  SEC ONLY 2 at Vanderbilt (03/06/19) 2 (2x), last at Vandv (03/06/19)  SEC ONLY 27 vs. Mississippi State (02/16/19)
Season: 8 at Colorado State (21/05/18) Career: 8 at Colorado State (21/05/18)  ASSISTS Season: 3 (2x), last vs. LSU (01/12/19) Career: 3 (3x), last at LSU (01/12/19)  STEALS Season: 3 (2x), last at USC (02/09/19) Career: 3 (4x), last at USC (02/09/19)  BLOCKED SHOTS Season: 4 vs FIU (12/01/18) Career: 5 vs. North Carolina (11/24/17)  MINUTES	SEC ONLY 6 at South Carolina (02/09/19) 6 (2x), last at USC (02/09/19)  SEC ONLY 3 vs. LSU (01/12/19) 3 (3x), last vs. LSU (01/12/19)  SEC ONLY 3 at South Carolina (02/09/19) 3 at South Carolina (02/09/19)  SEC ONLY 2 at Vanderbilt (03/06/19) 2 (2x), last at Vandv (03/06/19)  SEC ONLY

3 49

1 17

59

89 2 25 27 25 25

177

Ast TO Blk Stl

7 11 7 14

> 18 23 15

4.1


Pts Avg

50 1.9

126

190 5.6





# 5 Jalen Harris

### G, RSo., 6-2, 166 | Wilson, N.C. / Word of God Christian Acad. / New Mexico

- · Voted team tri-captain for the 2018-19 season.
- 7th on the school's single-season list with 189 assists

#### IN THE NCAA/SEC

- 15th in NCAA 2nd in the SEC in assist-to-turnover ratio (2.86) 189 assists vs 67 turnovers
- 37th in NCAA 3rd in the SEC in assists per game (5.6)
- 29th in NCAA 5th in the SEC in total assists (189)
- · Had five games with double-digit assists; 18 with at least five
- Had 16 games with 1 or fewer turnovers (seven with zero nine with just one)

#### 2018-19 (RSo.):

After having just 12 total assists in the first three games of the season, had 11 helpers with just one turnover in game four (Montana State) ... Including that performance versus Montana State, had double-digit assists four times in a six-game span ... Run started by getting a then career-high 11 assists versus Montana State (with just one turnover) ... Added 11 points against the Bobcats for his first career double-double .... Had 10 assists, with just one turnover, versus FIU ... Dished out a career-high 12 assists at Colorado State (with just two turnovers) ... Also had career-high four steals ... Scored 14 versus UTA, making (8) and taking (11) career highs in free throws ... Versus Western Kentucky, had seven assists and no turnovers in 37 minutes ... Added 13 points, four rebounds and two steals ... Tallied second career double-double, getting 11 points and dishing out 10 assists - with zero turnovers - versus UTSA ... Made 7-of-8 from the free throw line ... Had seven assists and just one turnover versus Austin



Peay ... Made just his second 3-pointer of the season, but it was huge to give Arkansas a nine-point lead with 1:48 left ... Tied a then career high with 15 points at Texas A&M ... Also his first time to lead the team in scoring ... Added nine assists with zero turnovers in 36 minutes of playing time versus the Aggies ... Had his fifth game with no turnovers, playing 32 minutes versus Missouri ... Handed out six assists, scored 10 points and had three steals ... At #13 Texas Tech, scored 11 points and had three steals ... Made a basket at the buzzer between mid-court and top of the key to give Arkansas a 33-30 lead at the break ... Had a career-high two blocked shots versus Georgia as Arkansas blocked 14 as a team ... Added 13 points ... Scored a career-high 17 points at South Carolina, making 7-of-10 at the free throw line ... At Missouri, had 10 assists - most versus SEC competition - with just one turnover, adding four rebounds ... Hit game-winning lav-up with 5.9 seconds left in a 74-73 win over Ole Miss ... Scored 10 points (3-4 FG and 4-5 FT) versus the Rebels and added nine assists with one turnover (called for a charge) ... At Providence, had six assists and three steals with a blocked shot ... At Indiana, handed out seven assists with one turnover and two steals.

#5 JAL	<b>=</b> \	1	R	:H	3	20	18	1	9 (	G		<b>=</b>	S	1	V	3								
Opponent	Date	G/GS	Min	FG	FGA	Pct	3FG	3A	Pct	FT	FTA	Pct	0	D	Tot	Aval	PF	FO	Α	T0	Blk	Stli	Pts	Ava
vs Texas	11/09/18	*	39	3	12	.250	0	5	.000	5	6	.833	3	2	5	5.0	2	0	4	2	0	3	11	11.0
UC DAVIS	11/12/18	*	28	1	6	.167	0	1	.000	0	0	.000	0	2	2	3.5	2	0	4	0	0	1	2	6.5
INDIANA	11/18/18	*	25	1	5	.200	1	3	.333	2	2	1.000	0	2	2	3.0	3	0	4	2	0	1	5	6.0
MONTANA STATE	11/21/18	*	25	4	7	.571	1	3	.333	2	2	1.000	0	2	2	2.8	2	0	11	1	0	0	11	7.3
UT ARLINGTON	11/23/18	*	31	3	6	.500	0	1	.000	8	11	.727	0	3	3	2.8	1	0	6	1	0	0	14	8.6
FIU	12/01/18	*	26	2	6	.333	0	1	.000	5	6	.833	0	3	3	2.8	2	0	10	1	0	0	9	8.7
at Colorado State	12/05/18	} *	32	4	8	.500	0	2	.000	0	0	.000	1	4	5	3.1	2	0	12	2	0	4	8	8.6
WESTERN KENTUCKY	12/08/18	} *	37	6	15	.400	0	2	.000	1	2	.500	1	3	4	3.3	1	0	7	0	0	2	13	9.1
vs UTSA	12/15/18	*	34	2	9	.222	0	3	.000	7	8	.875	0	2	2	3.1	2	0	10	0	0	0	11	9.3
GEORGIA TECH	12/19/18	*	31	3	7	.429	0	3	.000	1	1	1.000	0	3	3	3.1	4	0	4	2	0	1	7	9.1
TEXAS STATE	12/22/18		26	5	9	.556	0	1	.000	0	0	.000	0	0	0	2.8	3	0	- 1	2	1	1	10	9.2
AUSTIN PEAY	12/28/18	*	26	1	5	.200	1	2	.500	4	6	.667	1	2	3	2.8	2	0	7	-1	0	2	7	9.0
at Texas A&M	01/05/19	) *	36	4	9	.444	1	3	.333	6	11	.545	0	3	3	2.8	2	0	9	0	0	0	15	9.5
FLORIDA	01/09/19	*	35	- 1	5	.200	0	3	.000	0	2	.000	0	- 1	-1	2.7	2	0	3	3	0	0	2	8.9
LSU	01/12/19	*	32	2	7	.286	1	4	.250	2	4	.500	0	- 1	1	2.6	1	0	6	5	0	0	7	8.8
at Tennessee	01/15/19	*	28	3	7	.429	0	-1	.000	0	2	.000	1	2	3	2.6	- 1	0	5	4	0	1	6	8.6
at Ole Miss	01/19/19	*	30	1	4	.250	1	3	.333	0	0	.000	1	5	6	2.8	1	0	7	4	0	1	3	8.3
MISSOURI	01/23/19	*	32	3	7	.429	0	2	.000	4	4	1.000	0	2	2	2.8	3	0	6	0	0	3	10	8.4
at Texas Tech	01/26/19	*	34	4	12	.333	1	3	.333	2	2	1.000	0	1	1	2.7	2	0	2	3	-1	3	11	8.5
GEORGIA	01/29/19	*	33	4	12	.333	0	2	.000	5	7	.714	1	2	3	2.7	3	0	1	0	2	1	13	8.8
at LSU	02/02/1	9 *	24	5	7	.714	1	3	.333	0	0	.000	0	1	1	2.6	5	1	5	2	0	1	11	8.9
VANDERBILT	02/05/19	9 *	30	1	6	.167	0	2	.000	0	_1	.000	1	4	5	2.7	3	0	3	0	0	0	2	8.5
at South Carolina	02/09/1		36	5	16	.313	0	2	.000	7	10	.700	1	2	3	2.7	1	0	2	5	0	2	17	8.9
at Missouri	02/12/19	) *	29	1	6	.167	0	1	.000	4	4	1.000	0	4	4	2.8	3	0	10	1	0	0	6	8.8
MISSISSIPPI STATE	02/16/19		35	3	6	.500	0	_1	.000	2	4	.500	2	2	4	2.8	4	0	7	3	0	1	8	8.8
at Auburn	02/20/1		23	1	5	.200	0	_1	.000	3	4	.750	1	3	4	2.9	1	0	2	3	0	0	5	8.6
TEXAS A&M	02/23/1		34	1	5	.200	0	3	.000	0	2	.000	0	0	0	2.8	4	0	3	3	0	0	2	8.4
at Kentucky	02/26/1		30	0	9	.000	0	3	.000	1	3	.333	0	2	2	2.8	4	0	3	_1	0	1	1	8.1
OLE MISS	03/02/1		28	3	4	.750	0	0	.000	4	5	.800	0	_1	_1	2.7	3	0	9	_1	0	0	10	8.2
at Vanderbilt	03/06/1		28	2	6	.333	0	0	.000	0	0	.000	1	3	4	2.7	1_	0	4	_1	0	0	4	8.0
ALABAMA	03/09/1		31	0	3	.000	0	_1	.000	2		1.000	0	3	3	2.7	1	0	4	2	_1	1	2	7.8
vs Florida	3/14/19	*	37	1	6	.167	0	_1	.000	0	0	.000	1	3	4	2.8	1	0	5	5	0	3	2	7.7
at Providence	3/19/19	*	27	2	6	.333	0	1	.000	3	4	.750	1	4	5	2.8	2	0	6	5	1	3	7	7.6
at Indiana	03/23/19		34	3	6	.500	0	2	.000	2	4	.500	1	3	4	2.9	1	0	7	1	0	2	8	7.6
Totals		34/34	1046	85	249	.341	8	69	.116	82	119	.689	18	80	98	2.9	75	1	189	66	6	38	260	7.6
JALEN	HAR	R	S	CI	<b>I</b> R	3 3	R	S	A		S		S											
Year G	P GS	I	Min	A	va I	FG	FG	A	Pct	ı	3FG	3F	GA	Pct		F	ī F	TA		Pc	t	0f	f [	)ef

										_															=
Year	GP	GS	Min	Avg	FG	FGA	Pct	3FG	3FGA	Pct	FT	FTA	Pct	Off	Def	Tot	Avg	PF	F0	Ast	T0	Blk	Stl	Pts	Avg
2016-17 *	31	18	639	20.6	47	107	.439	7	27	.259	38	51	.745	2	54	56	1.8	64	0	72	40	3	25	139	4.5
2017-18 -	Redshi	rted a	t Arkan	sas																					
2018-19	34	34	1046	30.8	85	249	.341	8	69	.116	82	119	.689	18	80	98	2.9	75	1	189	66	6	38	260	7.6
TOTAL*	65	52	1685	25.9	132	356	.371	15	96	.156	120	170	.706	20	134	154	2.4	139	1	261	106	9	63	399	6.1
+ 2017 17	- 4 - 4 - C	/	C M	14																					

2016-17 stats from/including New Mexico

PERSONAl POINTS Season: 17 at South Carolina (02/09/19) Career: 17 at South Carolina (02/09/19) FG MADE Season: 6 vs Western Ky. (12/08/18) Career: 6 vs Western Ky. (12/08/18) FG ATTEMPTED Season: 16 at South Carolina (02/09/19) Career: 16 at South Carolina (02/09/19) 3-POINT FG MADE Season: 1 (6x) last at LSU (02/02/19)	SEC ONLY 17 at South Carolina (02/09/19) SEC ONLY 5 (2x)k last at USC (02/09/19) SEC ONLY 16 at South Carolina (02/09/19)
Season: 17 at South Carolina (02/09/19) Career: 17 at South Carolina (02/09/19) FG MADE Season: 6 vs Western Ky. (12/08/18) Career: 6 vs Western Ky. (12/08/18) FG ATTEMPTED Season: 16 at South Carolina (02/09/19) Career: 16 at South Carolina (02/09/19) 3-POINT FG MADE	17 at South Carolina (02/09/19) SEC ONLY 5 (2x)\cdot last at USC (02/09/19) SEC ONLY
Season: 6 vs Western Ky. (12/08/18) Career: 6 vs Western Ky. (12/08/18)  FG ATTEMPTED Season: 16 at South Carolina (02/09/19) Career: 16 at South Carolina (02/09/19)  3-POINT FG MADE	5 (2x)< last at USC (02/09/19)  SEC ONLY
Season: 16 at South Carolina (02/09/19) Career: 16 at South Carolina (02/09/19)  3-POINT FG MADE	· · · · · · · · · · · · · · · · · ·
	-
Career: 1 (13x), last at LSU (02/02/19)	<b>SEC ONLY</b> 1 (4x), last at LSU (02/02/19) 
<b>3-PT FG ATTEMPTS</b> Season: 5 vs. Texas (11/09/18) Career: 5 vs. Texas (11/09/18)	<b>SEC ONLY</b> 3 at Texas A&M (01/05/19)
FT MADE Season: 8 vs. UTA (11/23/18) Career: 8 vs. UTA (01/23/18)	SEC ONLY 7 at South Carolina (02/09/19) 
FT ATTEMPTED Season: 11 (2x): last at TX A&M (01/05/19) Career: 11 (2x), last at TX A&M (01/05/19)	SEC ONLY 11 at Texas A&M (01/05/19) 
<b>REBOUNDS</b> Season: 9 vs. FIU (12/01/18) Career: 9 (2x), last vs. FIU (12/01/18)	<b>SEC ONLY</b> 6 at Ole Miss (01/19/19)
ASSISTS Season: 12 at Colorado State (12/05/18) Career: 12 at Colorado State (12/05/18)	<b>SEC ONLY</b> 10 at Missouri (02/12/19) 
STEALS Season: 4 at Colorado State (12/05/18) Career: 4 at Colorado State (12/05/18)	<b>SEC ONLY</b> 3 vs. Missouri (01/23/19) 
BLOCKED SHOTS Season: 2 vs. Georgia (01/29/19) Career: 2 vs. Georgia (01/29/19)	<b>SEC ONLY</b> 2 vs. Georgia (01/29/19) 
MINUTES Season: 39 vs. Texas (11/09/18) Career: 39 vs. Texas (11/09/18)	<b>SEC ONLY</b> 36 at Texas A&M (01/05/19)
ot Avg   PF FO   Ast T	



# **10 DANIEL GAFFORD**

### F, So., 6-11, 233 | El Dorado, Ark. / El Dorado HS

- 2019 AP ALL-AMERICA HONORABLE MENTION
- 2019 COLLEGEINSIDER.COM LEFTY DRIESELL DEFENSIVE ALL-AMERICA TEAM
- 2019 FIRST TEAM ALL-SEC (Coaches and Media, just 6th Razorback to be consensus 1st Team)
- 2019 SEC ALL-DEFENSIVE TEAM (just 2nd Razorback to be 1st Team All-SEC and SEC All-Defensive)
- 2019 ALL-DISTRICT USBWA District VII (1st) | NABC District 21 (2nd) | BASKETBALL TIMES Midlands
- 2019 KAREEM ABDUL-JABBAR AWARD TOP 10 FINALIST
- 2019 2x SEC PLAYER OF THE WEEK
- 2019 SPORTING NEWS MIDSEASON ALL-AMERICAN
- 2019 PRESEASON 1ST TEAM ALL-SEC (Coaches and Media)
- 2019 PRESEASON PLAYER OF THE YEAR CANDIDATE: Wooden Award
   Citizen Naismith Trophy
   Lute Olson Award

Opp

vs. Texas

Indiana

- 2018 SEC ALL-FRESHMAN TEAM
- 2018 3x SEC FRESHMAN OF THE WEEK

#### **CAREER HIGHLIGHTS:**

- Career field goal percentage of .635 is second-best in school history.
- · Career blocked shots total of 141 is sixth-best in school history.
- Of Gafford's career 378 field goals made, 43 percent (163 total) were dunks.
- · A captain for the 2018-19 season.

#### 2018-19 (SO.) HIGHLIGHTS:

- · Voted AP All-America Honorable Mention and selected to the CollegeInsider.com Lefty Driesell Defensive All-America Team.
- Named first team All-SEC by the Coaches and Media to become just the sixth Razorback to be a consensus first team pick.
- · Named SEC All-Defensive Team to become just the second Razorback to be named first team All-SEC and SEC All-Defensive in the same season.
- Named All-District by USBWA (1st Team) and NABC (2nd Team).
- · A top 10 finalist for the Kareem Abdul-Jabbar Award (top center in the nation).
- Scored in double figures 28 times and pulled down double digits in rebounds 13 times.
- Ranks sixth in the NCAA and first in the SEC in field goal percentage (.660) .... 95 percentage points better that second place (Tennessee's Grant Williams).
- One of two players in the NCAA to shoot at least 60 percent and average at least 15.0 points, 8.0 rebounds and 2.0 blocked shots ... Also, one of five players in the NCAA to shoot over 60 percent while averaging over 15 points and 8 rebounds.
- Gafford was the only player in the SEC to rank among the league's top 5 (or top 10 for that matter) in scoring (4th, 16.9), rebounding (2nd, 8.7), blocked shots (3rd, 2.03), offensive rebounds (2nd, 2.84) and defensive rebounds (3rd, 5.81) ... Was the only player to rank among the league's top seven in both offensive and defensive rebounds.
- Twice earned SEC Player of the Week honors (Nov. 19 and Mar. 11).

FIRST: Had a then-career high 27 points and then career-high 12 rebounds vs. Indiana ... Scored 19, second-half points while grabbing seven rebounds and getting two steals ... Was 9-for-10 shooting in the period while the rest of the team was just 5-of-23 and scored 16 points ... Three times in within the final 11 minutes, Indiana took a one-point lead and, each time, Gafford answered to put the Razorbacks back on top.

SECOND: (shared honor with USC's Chris Silva) ... Led the Razorbacks to 2-0 record and had perhaps his best career game ... Averaged a double-double (24.5 points and 10 rebounds for the wek) ... Scored a game-high 20 points at Vanderbilt, missing just three shots and blocking four shots, and game-high 29 versus Alabama ... Versus Alabama, recorded his 10th double-double as he grabbed a career-high 16 rebounds and he scored 29 points, his second-best career output ... Had a double-double (11 points and 12 rebounds) in the first half alone and became just the third player in the NCAA this season to have as many as 29 points, 15 rebounds, two steals and two assists in a game. Was responsible for Arkansas' first 11 points (scored six and assisted on five) and later scored 10-straight points in the second half.

- · Team-best 151 deflections, including 10 at Colorado State, nine vs. Austin Peay and seven on three occasions.
- · Had a double-double in the opener versus Texas with 20 points and 12 rebounds, which tied a career high at the time.
- · Was 8-for-8 from the field versus Montana State (scoring 16 points) with seven rebounds ... Tied his own and others school record for best FG% in a game (8 attempts minimum),
- Registered third double-double -21 points and 12 rebounds versus FIU, adding four blocked shots.

HIEL GAFFORD CAREER STATISTICS

- Fourth double-double came versus UTSA, scoring 13 points with a then career-high 14 rebounds ... Had 11 points and eight boards in the second half ... Added two blocked shots.
- · Fifth double-double consisted of 19 points and 10 rebounds versus Texas State ... Added two blocked shots ... Made nine free throws and set career high with 14 free throw attempts ... Also played a career-high 35 minutes.
- For second straight game, had a double-double vs. Austin Peay (16 pts and 10 rebs) while once again playing career-high 35 minutes ... Also tied carer high with three steals and added four blocked shots ... Overall, had nine deflections.
- Battled foul trouble at Texas A&M< but still recorded his third straight double-double, getting 11 points and 11 rebounds.</li>
- · Scored a career-high 32 points vs. LSU on 14-of-19 shooting, including a dunk with 30 seconds left to force overtime.
- · Posted eighth double-double versus Missouri (13 and 10) ... Had an off-balanced shot at the buzzer to cut deficit to two at halftime that spurred second-half comeback ... Played 35 minutes with zero fouls.
- Went 7-for-7 from the field at #13 Texas Tech and led the team in scoring (16)) ... Battled foul trouble in the first half, play seven minutes with two points ... Played 19 minutes in second half and made all six FG.

#### 23 12 FIU vs. UTSA 13 14 **Texas State** 19 10 10

**DOUBLE-DOUBLES** 

2018-19 (So.) • 10

Pts

20 12

27 12

11

10

13

16

16 **Austin Peay** 11 at Texas A&M Missouri 13 Texas A&M 23 29 Alabama

### 2017-19 /Er \ a 2

Opp	Pts	Rebs
at Florida	14	11
Auburn	21	10
vs. Florida	16	12

#### IN THE NCAA/SEC 2018-19 (So.) 5th NCAA 1st SEC Field goal percentage (.660)

37th NCAA 3rd SEC Blocked shots / gm (2.03)

 53rd NCAA 2nd SEC Rebounds / am (8.7) 59th NCAA 3rd SEC Double-Doubles (10)

• 63rd NCAA 2nd SEC Offensive Rebounds / gm (2.84)

• 96th NCAA 3rd SEC Defensive Rebounds / gm (5.81) • 144th NCAA 4th SEC Points / gm (16.9)

 Only player to rank among SEC Top 5 - much less the Top 10 - in rebounding, scoring, blocked shots, FG percentage, offensive rebounds and defensive rehounds

#### IN THE NCAA/SEC 2017-18 (Fr.)

22nd NCAA 2nd SEC Blocked shots (76)
 29th NCAA 3rd SEC Blocked shots / gm (2.17)

209th NCAA 11th SEC Offensive Rebounds / gm (2.20)



• CAREER	HIGHS ●
<b>POINTS</b>	<b>SEC ONLY</b>
32 vs. LSU (01/12/19)	32 vs. LSU (01/12/19)
<b>FG MADE</b>	<b>SEC ONLY</b>
Career: 14 vs. LSU (01/12/19)	14 vs. LSU (01/12/19)
FG ATTEMPTED	<b>SEC ONLY</b>
Career: 19 vs. LSU (01/12/19)	19 vs. LSU (01/12/19)
3-POINT FG MADE	SEC ONLY
Career:	
3-PT FG ATTEMPTS	SEC ONLY
Career:	
FT MADE	<b>SEC ONLY</b>
Career: 10 vs. Vanderbilt (02/05/19)	10 vs. Vanderbilt (02/05/19)
FT ATTEMPTED Career: 14 vs. Texas State (12/212/18)	<b>SEC ONLY</b> 12 10 vs. Vanderbilt (02/05/19)
REBOUNDS	<b>SEC ONLY</b>
Career: 16 vs Alabama (03/09/19)	16 vs Alabama (03/09/19)
ASSISTS	SEC ONLY
Career: 4 vs. Oral Roberts (12/19/17)	3 vs. Vanderbilt (02/05/19)
STEALS	SEC ONLY

uı	Career: 3 (2x), last vs. Austin Peay (12/28/18)	3 vs. Ole Miss (01/20/18)
/ed	BLOCKED SHOTS	SEC ONLY
	Career: 7 (2x), last vs. Auburn (02/27/18)	7 (2x), last vs. Auburn (0)

7 (2x), last vs. Auburn (02/27/18)

MINUTES	SEC ONLY
Career: 37 vs. LSU (01/12/19)	37 vs. LSU (01/12/19)

Year	GP	GS	Min	Avg	FG	FGA	Pct	3FG	3FGA	Pct	FT	FTA	Pct	0ff	Def	Tot	Avg	PF	F0	Ast	T0	Blk	Stl	Pts	Avg
2017-18	35	26	790	22.6	164	271	.605	0	0	.000	85	161	.528	77	140	217	6.2	114	3	24	37	76	19	413	11.8
2018-19	32	32	919	28.7	214	324	.660	0	0	.000	114	193	.591	91	186	277	8.7	88	3	23	76	65	30	542	16.9
TOTAL	67	58	1709	25.5	378	595	.635	0	0	.000	199	354	.562	168	326	494	7.4	202	6	47	113	141	49	955	14.3



- Scored a game-high 23 points at LSU, making 11-of-15 from the field ... Added eight rebounds, two blocked shots and two steals ... Scored 15 in the first half to lead the Razorbacks to a 45-41 advantage at the break.
- · Had game-high 28 points vs Vandy, making 9-of-14 FG and career-high 10 free throws (12 attempts) ... Had three assists, career-high in SEC game ... Added nine rebounds ... Scored first five points of second half.
- · At Missouri, scored team's first 10 points and finished with 26 on 12-of-17 shooting ... Added eight rebounds and two blocked shots.
- · Posted ninth double-double with 23 points and 13 rebounds in home loss to Texas A&M ... Was 5-of-5 from the field in the 2nd half ... 13 rebounds is second-best career total.
- At #4 Kentucky, scored 14 points with eight rebonds and two blocked shots ... Battled foul trouble in the first half and had seven rebounds in the second half, including five offensive.
- Led team with 15 points (6-of-9 shooting) and six rebounds versus Florida in the SEC Tournament.

#### 2017-18 (FR.) HIGHLIGHTS:

- · Named to **SEC All-Freshman Team** by league coaches
- · Was the first Arkansas freshman in program history to record 400 points, 200 rebounds and 60 blocks in a season (@ HogStats).
- · Ranked 22nd nationally and second in the SEC with 76 blocked shots.
- · Shot 60.5 percent from the field, which would have ranked 14th nationally and tops in the SEC but he did not meet the NCAA minimum of making five shots per game (averaged 4.7).
- · Named SEC Freshman of the Week three times ... Was only SEC freshman to receive the weekly honor three times and became just the third Razorback to earn the honor multiple times (Bobby Portis and Patrick Beverley).

FIRST (Dec. 11): Combined to make 13-of-17 field goals versus Colorado State (5-of-9 for 14 points) and Minnesota (8of-8 for 16 points) with a total of 13 rebounds.

SECOND (Jan. 22): Posted 14 points and 11 rebounds in loss at Florida, before scoring 15 points with nine rebounds, three steals and three blocks in a win over Ole Miss.

THIRD (Feb. 19): In wins at Ole Miss (6-of-7 FG and 7-of-10 FT for 19 points and six rebounds) and versus Texas A&M (7-of-8 shooting for 18 points and six rebounds).

- Threw down 75 dunks in 35 games which was more than six other SEC teams and one shy of another league member.
- Tallied three double-doubles, including 16 and 12 versus Florida in the SEC Tournament, 21 and 10 versus No. 14 Auburn and 14 and 11 at Florida.
- · Just missed a triple-double against Vanderbilt, recording 16 points, nine rebounds and seven blocked shots.
- The 21 points versus Auburn was his best output in a league game as he had season highs in both field goals made (10) and attempted (15) ... Also tied his career-high seven blocks versus Auburn, which are tied for most rejections in a regular season SEC game in school history.
- · Had 12 rebounds, including a season-best 10 on the defensive end, versus Cal State Bakersfield.
- Poured in a season-high 25 points (9-of-11 shooting from the field and 7-of-10 from the line) vs. Fresno State.
- · Scored double digits in each of his first four collegiate games and had a total of 22 games in double digits in his rookie campaign.

### PRIOR TO ARKANSAS:

· Ranked as the top player in the state of Arkansas and the No. 11 power forward in the nation by 247 Sports.com ... Rated as a four-star player by ESPN, 247Sports.com, Rivals.com, Scout.com and Future150.com ... A consensus top 50 player, rated as high as No. 33 in the 2017 class by Rivals.com ... Two-time All-State selection ... Led the Wildcats to a 28-5 record and a trip to the 6A State title game as a senior ... Averaged 17.4 points, 16 rebounds, 7.7 blocks, 2.5 steals and 1.4 assists per game as a senior ... Tallied 11 triple-doubles and 18 double-doubles in his final year at El Dorado ... Had 10-plus blocks in 11 games ... Pulled down 10-plus rebounds in 31 games, including seven games of 20 or more boards and one 30-rebound performance.





# **IN THE RECORD BOOKS**

#### FG% IN A GAME (Min. 8 Att.)

1. <b>1.000</b>	DANIEL GAFFORD VS. MONTANA STATE (8-8)	11/21/18
1.000	DANIEL GAFFORD VS. MINNESOTA (8-8)	12/09/17
1.000	Bobby Portis vs. UTSA (8-8)	01/04/13
1.000	Daryll Saulsberry vs. MacMurray (10-10)	01/04/75
1.000	Lee Wilson vs. Montevallo (9-9)	02/25/95
1.000	Steve Schall vs. Weber St. (9-9)	03/11/79
1.000	Darrell Hawkins vs. Missouri St. (8-8)	12/17/92
1.000	Coty Clarke at Florida (8-8)	02/23/13
1.000	Joe Kleine vs. St. Peter's (8-8)	12/28/83

#### **FG% IN A SEASON**

1.	.704	Oliver Miller (254-361)	1991
2.	.699	Leroy Sutton (79-113)	1983
3.	.691	Charles Balentine (47-68)	1983
4.	.678	Steven Hill (59-87)	2008
5.	.674	Lee Wilson (58-86)	1995
6.	.665	Sidney Moncrief (149-224)	1976
7.	.662	Leroy Sutton (100-151)	1984
8.	.660	DANIEL GAFFORD (214-324)	2019

#### FG% IN A SEASON - SEC ONLY

1.	.652	Corliss Williamson (129-198)	1994
2.	.647	DANIEL GAFFORD (121-187)	2019
3.	.625	Darian Townes (70-112)	2008
4.	.594	Oliver Miller (82-138)	1992

#### **FG% IN A CAREER**

2.	.635	DANIEL GAFFORD (378-595)	2018-19
1.	.636	Oliver Miller (680-1,069)	1989-92

#### FG% IN A CAREER - SEC ONLY

1.	.621	DANIEL GAFFORD (213-343) 2018-19
1.	.589	Corliss Williamson (318-540) 1993-95
2.	.540	Corey Beck (116-215) 1993-95
3.	.530	Bobby Portis (219-413) 2014-15

#### FG MADE IN A SEASON - SEC ONLY

		III A SEASON SES SILE	
1.	136	Bobby Portis	2015
2.	129	Corliss Williamson	1994
3.	128	Todd Day	1992
4.	121	DANIEL GAFFORD	2019
5.	119	Corliss Williamson	1995

### **REBOUND AVERAGE CAREER**

6.	7.4	DANIEL GAFFORD (494 IN 67 GMS)	2018-19
5.	7.6	Derek Hood (1,002 in 131 gms)	1996-99
4.	7.9	Bobby Portis (551 in 70 gms)	2014-15
	8.3	Sidney Moncrief (1,015 in 122 gms)	1976-79
2.		Joe Kleine (806 in 97 gms)	1982-85
1.		Dean Tolson (845 in 72 gms)	1972-74

#### DEBUIND AVEDAGE CADEED - SEC ONLY

		MATERIAL CARREST COLO CARE
1.	8.1	Bobby Portis (291 in 36 gms) 2014-15
2.	7.4	DANIEL GAFFORD (266 IN 36 GMS) 2018-19
3.	7.3	Derek Hood (468 in 64 gms) 1996-99

#### **BLOCKED SHOTS CAREER**

6.	141	DANIEL GAFFORD	2018-19				
5.	194	Darian Townes	2005-08				
4.	252	Andrew Lang	1985-88				
3.	256	Moses Kingsley	2014-17				
2.	318	Steven Hill	2005-08				
1.	345	Oliver Miller	1989-92				

### SEC FG% SEASON

9	.0 . 0	/U SEASOII	
1.	72.6	Donta Hall, UA (151-208)	2018
2.	72.2	Dwayne Davis, UF (179-248)	1989
3.	67.1	Cameron Burns, MS (167-249)	1989
4.	66.4	Bobby Lee Hurt, UA (168-255)	1984
5.	66.0	DANIEL GAFFORD, ARKANSAS (214-32-	4) 2019

#### **SEC FG% CAREER**

1.	64.1	Dwayne Davis, UF (572-892) 1987-91
2.	63.5	DANIEL GAFFORD, ARKANSAS (378-595)2018-19
3.	63.1	Bobby Lee Hurt, UA (646-1,024)1982-85



# #10 DANIEL GAFFORD 2017-18 GAME STATS

Opponent	Date	G/GS	Min	FG	FGA	Pct	3FG	FGA	Prt	FT	FTA	Pct	0	D.	Tot	Ava	PF FO	A TO	Blk	Stl	Pts	Ava
SAMFORD	11/10/17	0/00	17	4	6	.667	0	0	.000	2	5	.400	2	7	4	4.0	5 1	2 0	3	0	10	10.0
BUCKNELL	11/12/17		16	5	7	.714	0	0	.000	5	5	1.000	2	1	3	3.5	5 1	0 0	0	0	15	12.5
FRESNO STATE	11/17/17		30	9	11	.818	0	0	.000	7	10	.700	0	8	8	5.0	3 0	1 1	3	2	25	16.7
vs Oklahoma	11/23/17		25	4	6	.667	0	0	.000	5	6	.833	0	8	8	5.8	4 0	2 3	1	2	13	15.8
vs North Carolina	11/24/17		15	2	4	.500	0	0	.000	1	2	.500	2	4	6	5.8	4 0	0 0	2	1	5	13.6
vs UCONN	11/26/17		14	3	4	.750	0	0	.000	3	6	.500	1	4	5	5.7	5 1	0 3	0	0	9	12.8
at Houston	12/02/17	'	18	1	4	.250	0	0	.000	3	4	.750	3	3	6	5.7	2 0	1 1	0	1	5	11.7
COLORADO STATE	12/05/17	7	16	5	9	.556	0	0	.000	4	7	.571	2	4	6	5.8	2 0	0 0	2	1	14	12.0
MINNESOTA	12/09/17	*	21	8	8	1.000	0	0	.000	0	3	.000	2	5	7	5.9	4 0	1 1	6	0	16	12.4
vs Troy	12/16/17	*	24	4	6	.667	0	0	.000	2	6	.333	1	5	6	5.9	4 0	1 0	3	0	10	12.2
ORAL ROBERTS	12/19/17	*	22	5	7	.714	0	0	.000	2	3	.667	2	2	4	5.7	1 0	4 1	2	0	12	12.2
CSU BAKERSFIELD	12/27/17	*	22	2	7	.286	0	0	.000	2	4	.500	2	10	12	6.3	4 0	0 1	1_	2	6	11.7
TENNESSEE	12/30/17		33	6	8	.750	0	0	.000	3	9	.333	3	5	8	6.4	4 0	0 1	5	0	15	11.9
at Mississippi State	01/02/18		32	8	11	.727	0	0	.000	1	3	.333	1	4	5	6.3	3 0	2 3	_1	0	17	12.3
at Auburn	01/06/18		17	3	7	.429	0	0	.000	2	5	.400	2	2	4	6.1	4 0	0 0	_1	0	8	12.0
LSU	01/10/18		24	3	5	.600	0	0	.000	2	5	.400	1	4	5	6.1	3 0	2 2	3	1	8	11.8
MISSOURI	01/13/18	*	25	6	11	.545	0	0	.000	3	4	.750	4	2	6	6.1	3 0	0 1	_1	0	15	11.9
at Florida	01/17/18	*	25	6	12	.500	0	0	.000	2	5	.400	5	6	11	6.3	20	0 0	1	0	14	12.1
OLE MISS	01/20/18		28	6	11	.545	0	0	.000	3	4	.750	3	6	9	6.5	4 0	0 2	3	3	15	12.2
at Georgia	01/23/18		27	0	3	.000	0	0	.000	0	0	.000	0	3	3	6.3	3 0	1 0	0	1	0	11.6
OKLAHOMA STATE	01/27/18		14	3	7	.429	0	0	.000	0	2	.000	2	2	4	6.2	4 0	0 1	_1	0	6	11.3
at Texas A&M	01/30/18		20	2	4	.500	0	0	.000	1	2	.500	2	2	4	6.1	4 0	0 0	1	0	5	11.0
at LSU	02/03/1		21	4	7	.571	0	0	.000	2	6	.333	3	_1	4	6.0	4 0	0 2	_1	_1_	10	11.0
SOUTH CAROLINA	02/06/1	-	19	5	7	.714	0	0	.000	1	3	.333	0	6	6	6.0	3 0	0 0	3	0	11	11.0
VANDERBILT	02/10/18		24	7	12	.583	0	0	.000	2	5	.400	3	6	9	6.1	4 0	0 3	7	2	16	11.2
at Ole Miss	02/13/18		20	6	7	.857	0	0	.000	7	10	.700	3	3	6	6.1	20	0 0	0	0	19	11.5
TEXAS A&M	02/17/18		28	7	8	.875	0	0	.000	4	6	.667	4	2	6	6.1	4 0	2 2	2	1	18	11.7
KENTUCKY	02/20/1		23	2	6	.333	0	0	.000	5	9	.556	2	3	5	6.1	2 0	1 1	4	0	9	11.6
at Alabama	02/24/1		20	4	12	.333	0	0	.000	3	4	.750	5	2	7	6.1	4 0	1 0	0	0	11	11.6
AUBURN	02/27/18		27	10	15	.667	0	0	.000	1	4	.250	4	6	10	6.2	1 0	2 3	7	0	21	11.9
at Missouri	03/03/1		25	7	10	.700	0	0	.000	2	4	.500	_1	3	4	6.2	3 0	0 1	4	_1_	16	12.1
vs South Carolina	03/08/1		25	4	5	.800	0	0	.000	0	0	.000	2	2	4	6.1	4 0	0 1	4	0	8	11.9
vs Florida	03/09/1		28	8	11	.727	0	0	.000	0	0	.000	5	_7	12	6.3	3 0	1 1	_1	0	16	12.1
vs Tennessee	03/10/18		24	3	4	.750	0	0	.000	2	6	.333	_1_	4	5_	6.2	10	0 2	0	0	8	11.9
vs Butler	03/16/18		21	2	9	.222	0	0	.000	3	4	.750	2	3	5	6.2	2 0	0 0	3	0	7	11.8
Totals		35/26	790	164	271	.605	0	0	.000	85	161	.528	77	140	217	6.2	114 3	24 37	76	19	413	11.8



Opponent	Date	G/GS	Min		FGA		βFG	3A	Pct	FT	FTA	Pct		D	Tot	Avg	PF FO	A	TO	Blk	Stl	Pts	Avg
vs Texas	11/09/18	*	33	8	15	.533	0	0	.000	4	9	.444	2	10	12	12.0	3 0	0	6	2	1	20	20.0
UC DAVIS	11/12/18	*	28	3	3	1.000	0	0	.000	6	9	.667	0	4	4	8.0	2 0	2	6	4	0	12	16.0
INDIANA	11/18/18	*	31	12	15	.800	0	0	.000	3	8	.375	5	7	12	9.3	2 0	0	3	3	2	27	19.7
MONTANA STATE	11/21/18	*	23	8	8	1.000	0	0	.000	0	2	.000	2	5	7	8.8	2 0	0	2	1	1	16	18.8
UT ARLINGTON	11/23/18	*	23	6	10	.600	0	0	.000	9	10	.900	2	3	5	8.0	4 0	0	1	0	2	21	19.2
FIU	12/01/18	*	23	9	12	.750	0	0	.000	5	8	.625	4	8	12	8.7	4 0	0	3	4	1	23	19.8
at Colorado State	12/05/1	8 *	22	5	12	.417	0	0	.000	2	4	.500	3	6	9	8.7	2 0	3	1	3	1	12	18.7
WESTERN KENTUCKY	12/08/1	8 *	32	7	12	.583	0	0	.000	3	3	1.000	4	5	9	8.8	1 0	1	2	2	1	17	18.5
vs UTSA	12/15/18	*	29	4	6	.667	0	0	.000	5	8	.625	2	12	14	9.3	0 0	0	4	2	1	13	17.9
GEORGIA TECH	12/19/18	*	32	6	9	.667	0	0	.000	2	4	.500	3	5	8	9.2	5 1	3	3	3	1	14	17.5
TEXAS STATE	12/22/18	3 *	35	5	9	.556	0	0	.000	9	14	.643	2	8	10	9.3	1 0	1	1	2	0	19	17.6
AUSTIN PEAY	12/28/18	3 *	35	7	10	.700	0	0	.000	2	4	.500	4	6	10	9.3	3 0	0	2	4	3	16	17.5
at Texas A&M	01/05/1	9 *	25	5	11	.455	0	0	.000	1	2	.500	6	5	11	9.5	4 0	1	1	1	0	11	17.0
FLORIDA	01/09/19	9 *	27	3	4	.750	0	0	.000	3	6	.500	2	10	12	9.6	4 0	1	0	0	1	9	16.4
LSU	01/12/19	*	37	14	19	.737	0	0	.000	4	9	.444	4	3	7	9.5	4 0	0	4	2	0	32	17.5
at Tennessee	01/15/19	*	20	4	6	.667	0	0	.000	2	4	.500	3	4	7	9.3	5 1	0	2	0	2	10	17.0
at Ole Miss	01/19/19	*	31	2	6	.333	0	0	.000	5	6	.833	0	10	10	9.4	2 0	1	5	2	1	9	16.5
MISSOURI	01/23/19	9 *	35	6	9	.667	0	0	.000	1	5	.200	4	6	10	9.4	0 0	1	0	0	2	13	16.3
at Texas Tech	01/26/19	9 *	26	7	7	1.000	0	0	.000	2	5	.400	2	3	5	9.2	3 0	0	2	1	0	16	16.3
GEORGIA	01/29/19	*	22	3	4	.750	0	0	.000	5	7	.714	1	4	5	9.0	3 0	2	3	4	0	11	16.1
at LSU	02/02/1	9 *	32	11	15	.733	0	0	.000	1	2	.500	4	4	8	8.9	5 1	0	4	2	2	23	16.4
VANDERBILT	02/05/1	9 *	33	9	14	.643	0	0	.000	10	12	.833	2	7	9	8.9	2 0	3	2	2	0	28	16.9
at South Carolina	02/09/1	9 *	22	4	5	.800	0	0	.000	0	1	.000	2	3	5	8.7	4 0	1	2	0	2	8	16.5
at Missouri	02/12/1	9 *	32	12	17	.706	0	0	.000	2	4	.500	3	5	8	8.7	4 0	0	4	2	1	26	16.9
MISSISSIPPI STATE	02/16/1	9 *	34	2	7	.286	0	0	.000	4	5	.800	4	7	11	8.8	3 0	1	3	4	2	8	16.6
at Auburn	02/20/1	9 *	27	4	5	.800	0	0	.000	2	5	.400	1	7	8	8.8	3 0	0	2	1	2	10	16.3
TEXAS A&M	02/23/1	9 *	29	9	14	.643	0	0	.000	5	7	.714	6	7	13	8.9	1 0	0	4	3	0	23	16.6
at Kentucky	02/26/1	9 *	23	7	14	.500	0	0	.000	0	1	.000	6	2	8	8.9	4 0	0	0	2	0	14	16.5
OLE MISS	03/02/1	9 *	28	7	9	.778	0	0	.000	3	8	.375	0	2	2	8.7	1 0	0	1	2	0	17	16.5
at Vanderbilt	03/06/1	9 *	27	8	11	.727	0	0	.000	4	7	.571	0	4	4	8.5	2 0	0	1	4	0	20	16.6
ALABAMA	03/09/1	9 *	30	11	17	.647	0	0	.000	7	9	.778	6	10	16	8.7	3 0	2	1	2	1	29	17.0
vs Florida	03/14/19	9 *	33	6	9	.667	0	0	.000	3	5	.600	2	4	6	8.7	2 0	0	1	1	0	15	16.9
Totals		32/32	919	214	324	.660	0	0	.000	114	193	.591	91	186	277	8.7	88 3	23	76	65	30	542	16.9








# 11 Keyshawn Embery-Simpson

G, Fr., 6-3, 202 | Midwest City, Okla. / IMG (Fla.) Academy

Played in 33 games, missing the SEC Tournament game versus Florida due to an ankle injury ... At Texas Tech, was the first sub off the bench for the first time and was been first sub (solo or tied) in seven of the next 11 games ... Had career-highs in points with 16 on two occasions (at Ole Miss and at LSU) ... Hit a clutch 3-pointer with 14 seconds left to lift Razorbacks to win over Vanderbilt at home ... Scored seven points versus UC Davis, including five in the second half ... Posted season highs versus FIU with three assists and three steals, while scoring seven points and adding three rebounds .... Pumped in a then season-best 14 points at Colorado State,

including eight in the first half to keep the Razorbacks in the lead while Daniel Gafford was on the bench in foul trouble ... Was 5-of-6 from the field, including 4-of-5 from 3-point range ... Matched his then season high with 14 points versus Austin Peay ... All came in the second half (nine minutes of play) ... More specifically, scored 12 points - including seven straight - during a 20-5 run to lead the Razorbacks to the win ... At Ole Miss, scored a career-high 16 points - 12 in the second half ... Tied his career high with 16 points at LSU with career highs for field goals made (6) and 3-pointers made (4) ... Scored 13 of those in the first half, going 5-of-6 from the field and 3-of-3 from 3-point range ... Made two field goals versus Vanderbilt, but one of his two field goals made was huge ... The Commodores were up two (66-64) with 40 seconds left, Arkansas called timeout ... Embery-Simpson, who had been sitting on the bench for over four minutes due to injury, checked into the game during the stoppage and, 20 seconds later, hit the biggest shot of his young career to put his squad up one with 14 seconds left ... Earned first "second-half start" at Auburn and tied career high with 22 minutes played ... Only played eight minutes at Kentucky, but had two steals, tying a season-best in SEC play ... After spraining his ankle in practice prior to Florida at SEC Tournament and missing that game, returned to the floor at Providence and played six minutes (three each half) ... However, the first time he touched the ball, drained a 3-pointer as part of an 8-0 run for an 11-point lead seven minutes into the game.



		<u>'E)</u>	R	Ţ		Ņ	1.	Г	١,		1	Ŀ	7,	Z	9	V.	Ç		7	9	Υī	ĭ	R	5	9	F	ī	'.		3	9	Ī	T	Ç
	<b>I</b>	1	L, 1		- 1			•	¬ \.	1 I '	1.	٦١.			١,	1 M	Γ,	Α'.	1 L	•	٦.	4	ניו			•		1 1	4 I '	-	٠,	1.		Γ,

Opponent	Date G/GS	Min	FG	FGA	Pct	3FG	3A	Pct	FT	FTA	Pct	0	D	Tot	Avg	PF	F0	A	TO I	Blk	Stl	<sub>I</sub> Pts	Avg
vs Texas	11/09/18	9	0	2	.000	0	0	.000	0	1	.000	1	1	2	2.0	0	0	0	0	0	0	0	0.0
UC DAVIS	11/12/18	18	2	6	.333	1	4	.250	2	2	1.000	0	0	0	1.0	- 1	0	1	0	0	2	7	3.5
INDIANA	11/18/18	14	1	5	.200	0	2	.000	0	0	.000	0	2	2	1.3	3	0	1	0	1	0	2	3.0
MONTANA STATE	11/21/18	17	2	5	.400	2	5	.400	0	0	.000	0	0	0	1.0	1	0	1	0	0	1	6	3.8
UT ARLINGTON	11/23/18	18	0	5	.000	0	4	.000	2	2	1.000	0	3	3	1.4	1	0	0	1	0	0	2	3.4
FIU	12/01/18	18	3	5	.600	1	3	.333	0	2	.000	0	3	3	1.7	1	0	3	2	0	3	7	4.0
at Colorado State	12/05/18	16	5	6	.833	4	5	.800	0	0	.000	1	1	2	1.7	2	0	2	0	0	1	14	5.4
WESTERN KENTUCKY	12/08/18	8	0	2	.000	0	2	.000	0	0	.000	0	0	0	1.5	2	0	0	1	0	0	0	4.8
vs UTSA	12/15/18	11	0	2	.000	0	2	.000	2	4	.500	0	0	0	1.3	2	0	0	1	1	0	2	4.4
GEORGIA TECH	12/19/18	12	0	2	.000	0	2	.000	0	0	.000	0	0	0	1.2	1	0	0	2	0	1	0	4.0
TEXAS STATE	12/22/18	14	1	5	.200	0	0	.000	0	0	.000	1	1	2	1.3	1	0	0	1	0	1	2	3.8
AUSTIN PEAY	12/28/18	13	5	8	.625	2	4	.500	2	2	1.000	0	1	1	1.3	0	0	0	0	0	0	14	4.7
at Texas A&M	01/05/19	14	0	4	.000	0	3	.000	0	0	.000	0	2	2	1.3	0	0	0	1	0	1	0	4.3
FLORIDA	01/09/19	11	0	4	.000	0	2	.000	0	0	.000	1	2	3	1.4	0	0	0	0	0	1	0	4.0
LSU	01/12/19	12	1	4	.250	0	3	.000	0	0	.000	0	0	0	1.3	3	0	2	0	0	2	2	3.9
at Tennessee	01/15/19	20	1	5	.200	1	4	.250	0	0	.000	0	0	0	1.3	3	0	3	1	0	1	3	3.8
at Ole Miss	01/19/19	20	5	8	.625	2	5	.400	4	5	.800	1	0	1	1.2	- 1	0	0	0	0	1	16	4.5
MISSOURI	01/23/19	14	1	4	.250	1	2	.500	2	2	1.000	0	1	1	1.2	0	0	2	1	0	0	5	4.6
at Texas Tech	01/26/19	26	1	5	.200	0	3	.000	3	4	.750	0	1	1	1.2	3	0	1	1	0	2	5	4.6
GEORGIA	01/29/19	16	0	4	.000	0	3	.000	0	0	.000	0	3	3	1.3	0	0	1	0	0	0	0	4.4
at LSU	02/02/19	22	6	9	.667	4	6	.667	0	0	.000	0	2	2	1.3	1	0	0	2	0	0	16	4.9
VANDERBILT	02/05/19	14	2	5	.400	1	2	.500	0	0	.000	0	1	1	1.3	1	0	0	0	0	0	5	4.9
at South Carolina	02/09/19	15	2	6	.333	0	3	.000	0	0	.000	0	1	1	1.3	2	0	0	0	0	1	4	4.9
at Missouri	02/12/19	18	1	3	.333	0	2	.000	1	2	.500	1	1	2	1.3	1	0	0	0	0	1	3	4.8
MISSISSIPPI STATE	02/16/19	17	1	4	.250	1	3	.333	0	0	.000	0	0	0	1.3	1	0	0	1	0	1	3	4.7
at Auburn	02/20/19	22	1	6	.167	0	3	.000	0	0	.000	1	1	2	1.3	2	0	2	2	0	0	2	4.6
TEXAS A&M	02/23/19	9	1	2	.500	1	2	.500	0	0	.000	0	0	0	1.3	2	0	0	1	0	0	3	4.6
at Kentucky	02/26/19	8	0	1	.000	0	0	.000	0	0	.000	0	0	0	1.2	0	0	0	0	0	2	0	4.4
OLE MISS	03/02/19	10	0	2	.000	0	2	.000	0	0	.000	2	0	2	1.2	2	0	0	3	0	0	0	4.2
at Vanderbilt	03/06/19	20	2	3	.667	0	1	.000	0	0	.000	0	0	0	1.2	1	0	1	1	0	2	4	4.2
ALABAMA	03/09/19	19	2	3	.667	1	2	.500	0	0	.000	0	1	1	1.2	1	0	1	0	0	0	5	4.3
vs Florida	03/14/19	DNP-Ini																					
at Providence	03/19/19	6	1	1	1.000	1	1	1.000	0	0	.000	0	1	1	1.2	1	0	0	0	0	0	3	4.2
at Indiana	03/23/19	2	0	0	.000	0	0	.000	0	0	.000	0	0	0	1.2	2	0	0	0	0	0	0	4.1
Totals	33/0	483	47	136	.346	23	85	.271	18	26	.692	9	29	38	1.2	42	0	21	22	2	24	135	4.1

Year	GP	GS	Min	Avg	FG	FGA	Pct	3FG	3FGA	Pct	FT	FTA	Pct	0ff	Def	Tot	Avg	PF	F0	Ast	TO	Blk	Stl	Pts	Avg
2018-19	33	0	483	14.6	47	136	.346	23	85	.271	18	26	.692	9	29	38	1.2	42	0	21	22	2	24	135	4.1

• PERSONAL	RESTS •
<b>POINTS</b> Season: 16 (2x), last at LSU (02/02/19) Career:	SEC ONLY 16 (2x), last at LSU (02/02/19) 
FG MADE Season: 6 at LSU (02/02/19) Career:	<b>SEC ONLY</b> 6 at LSU (02/02/19) 
FG ATTEMPTED Season: 9 at LSU (02/02/19) Career:	<b>SEC ONLY</b> 9 at LSU (02/02/19) 
3-POINT FG MADE Season: 4 (2x), last at LSU (02/02/19) Career:	<b>SEC ONLY</b> 4 at LSU (02/02/19) 
3-PT FG ATTEMPTS Season: 6 at LSU (02/02/19) Career:	<b>SEC ONLY</b> 6 at LSU (02/02/19) 
FT MADE Season: 4 at Ole Miss (01/19/19) Career:	<b>SEC ONLY</b> 4 at Ole Miss (01/19/19)
FT ATTEMPTED Season: 5 at Ole Miss (01/19/19) Career:	<b>SEC ONLY</b> 5 at Ole Miss (01/19/19) 
REBOUNDS Season: 3 (4x) last vs. Georgia (01/29/19) Career:	<b>SEC ONLY</b> 3 (2x) last vs. Georgia (01/29/19)
ASSISTS Season: 3 vs. FIU (12/01/18) Career:	<b>SEC ONLY</b> 2 (2x, Last vs Mizzou (01/23/19)
STEALS Season: 3 vs. FIU (12/01/18) Career:	<b>SEC ONLY</b> 2 (3x), last at Vandy (03/06/19)
BLOCKED SHOTS Season: 1 (2x), last vs UTSA (12/15/18) Career:	SEC ONLY  
MINUTES Season: 22 (2x), last at Auburn (02/20/19) Career:	<b>SEC ONLY</b> 22 (2x), last at Auburn (02/20/19)





# 13 Mason Jones

G, So., 6-5, 207 | Desoto, Texas / Triple A Acad. / Connors State CC

#### 2018-19 (So.)

Played in all 34 games and started 26 ... For the season, was second on the team in rebounding (3.9), assists (96) and steals (31) while ranking third in scoring (13.6; eight points shy of second on the team) ... Ranked sixth in SEC in 3-pointers made (76 total, ninth in free throw percentage (.804) and 10th in free throws made (115) ... Came off the bench in the last eight games of the year to provide more balance ... In those eight games, shot 46.5 percent (20-of-43) from 3-point range while handing out 20 assists ... Reached double figures in scoring 20 times ... Led the team in scoring 10 times (team was 7-3): UC Davis - 21 | Montana State - 18 | Colorado State

- 16 | Georgia Tech - 17 | Texas State - 21 | Florida - 30 | Georgia - 23 | Mississippi State - 30 | Ole Miss - 22 | at Providence - 18 ... Led the team in assists nine times: Indiana - 7 | Georgia Tech - 5 | Texas State - 4 | Florida - 3 | Tennessee - 6 | Georgia - 4 | at South Carolina - 4 | Texas A&M -4 | at Vanderbilt - 5 ... Led the team in scoring and assists in the same



game four times ... Clutch in the final seconds three times ... First, versus Indiana, made free throw with two seconds left for 73-72 win ... Second, at LSU, hit jumper in lane with 22 seconds left to give team 90-89 lead (which was final score) ... Third, versus Vanderbilt and team up one, made two free throws with seven seconds left for 69-66 lead (which was final score) ... Led the team in scoring (21) and rebounds (8) in the UC Davis win ... 15 of those points came in the first half (5-of-6 FG - 4-5 3FG) ... Seven of his eight boards came in the 2nd half ... Hit (and then missed on purpose) the game-winning free throw versus Indiana with 2.5 seconds left ... Finished with 11 points, five rebounds and seven assists ... Was first Razorback since Jan. 2012 to play at least 35 minutes, have at least seven assists and commit zero turnovers ... Scored a team-best 18 points in the Montana State win, making 6-of-8 from the field (5-of-7 from 3-pt range) ... 16 of those points came in the first half ... Posted first career double-double versus FIU - 19 points and 10 rebounds ... Was 7-of-9 from free throw line ... Led the team in scoring (16) at Colorado State ... Got Arkansas off to great start, hitting three, 3-pointers for a 12-2 lead and finished with 16, first-half points ... Led the team in scoring (17) and assists (5) versus Georgia Tech ... Added six rebounds, second-best on the team ... Tied his season-high with five 3-pointers made ... Led the team in scoring (21) and assists (4) versus **Texas State** ... Also had a career-high three steals ... At Texas A&M, missed his first seven 3-pointers (and was 1-of-his-last-17 over two games) but had the confidence to still shoot late in the game ... In fact, made three straight from long range in the second half to give Arkansas a lead it would not relinquish ... Scored a career-high 30 points versus Florida (team scored 51), making four 3-pointers and sinking 12-of-13 at the line ... Also tied for the team lead with three assists ... With Arkansas down 15 with six to play, Jones scored 11 in a 15-2 to get the Razorbacks to within two (53-51) ... Continued strong play vs. LSU, scoring 22 points and adding six rebounds ... Was 8-of-9 at the free throw line ... Pumped in 18 at #3 Tennessee while tying for the team lead in rebounds (7) and leading the team with six assists ... At Ole Miss, suffered through a 1-of-10 performance from the field (0-for-6 from 3-pt range), but had a blocked shot, two steals and a team-best seven deflections ... Led the team in scoring (23), rebounds (6) and assists (4) in the win over Georgia ... Had 15 of team's 1st-half 31 points, including a 3-pointer to tie game with 23 second left in half ... Only scored 10 points at LSU but the final two led team to a win over he #19 Tigers ... Down one, Jones hit a jumper in the lane with 22 seconds left for a 90-89 lead, which was the final ... Sealed Vanderbilt win by making two free throws with seven seconds left to give Arkansas a 69-66 lead (which was final score) ... Scored 15 points and had team-high four assists at South Carolina ... Was 3-of-6 from 3-point range, the first of which gave Arkansas a triple its 1,000th-straight game ... Tied career-high with 30 points versus Mississippi State ... Tied career-high with five 3-pointers made ... In the Ole Miss win, had a game-high 22 points, making 7-of-10 FG and 6-of-8 3-pointers ... 16 of those 22 points came in the second half (5-of-7 FG - 4-of-5 3-pointers) ... Scored 16 at Vandy and set or tied SEC-bests with six rebounds, five assists and three steals ... Tied for team high honors with six rebonds versus Florida in SEC Tournament ... Led the team with 18 points at Providence, making 4-of-6 from 3-point range, adding four rebounds and four assists.

#13 MA	SON	J	0	\  =	S	<b>2</b> 0	$\mathbf{H}$	}=	19	G	1	\[   =	E	16	Λ	S								
Opponent	Date (	G/GS	Min	FG	FGA	Pct	3FG	3A	Pct	FT	FTA	Pct	0	D	Tot	Avg	PF	F0	Α	TO 1	Blk	Stl	Pts	Avg
vs Texas	11/09/18	*	37	3	10	.300	2	6	.333	3	4	.750	0	6	6	6.0	4	0	3	4	1	0	11	11.0
UC DAVIS	11/12/18	*	31	6	10	.600	4	7	.571	5	7	.714	1	7	8	7.0	1	0	2	2	0	1	21	16.0
INDIANA	11/18/18	*	38	3	8	.375	1	4	.250	4	6	.667	0	5	5	6.3	2	0	7	0	0	1	11	14.3
MONTANA STATE	11/21/18	*	21	6	8	.750	5	7	.714	1	2	.500	0	3	3	5.5	2	0	3	3	0	2		15.3
UT ARLINGTON	11/23/18	*	25	0	5	.000	0	3	.000	4	4	1.000	1	4	5	5.4	4	0	0	2	0	0		13.0
FIU	12/01/18	*	25	5	8	.625	2	4	.500	7	9	.778	1	9	10	6.2	3	0	3	3	0	2	19	14.0
at Colorado State	12/05/18	*	29	5	10	.500	4	8	.500	2	2	1.000	0	4	4	5.9	2	0	4	0	0	1	16	14.3
WESTERN KENTUCKY	12/08/18	*	29	5	11	.455	3	8	.375	2	2	1.000	1	2	3	5.5	2	0	1	1	0	1	15	14.4
vs UTSA	12/15/18	*	27	2	7	.286	0	2	.000	2		1.000	0	4	4	5.3	5	1	3	3	0	0	6	13.4
GEORGIA TECH	12/19/18	*	35	5	15	.333	5	13	.385	2	2	1.000	3	3	6	5.4	1	0	5	2	0	2	17	13.8
TEXAS STATE	12/22/18	*	33	5	7	.714	1	3	.333	10	13	.769	0	4	4	5.3	2	0	4	_1_	0	3	21	14.5
AUSTIN PEAY	12/28/18	*	30	1_	10	.100	0	3	.000	0	0	.000	2	1	3	5.1	2	0	4	1	0	0	2	13.4
at Texas A&M	01/05/19	*	24	3	11	.273	3	11	.273	0	0	.000	0	5	5	5.1	3	0	3	_1_	0	0	9	13.1
FLORIDA	01/09/19	*	34	7	13	.538	4	9	.444	12	13	.923	0	2	2	4.9	0	0	3	4	1	0	30	14.3
LSU	01/12/19	*	38	6	10	.600	2	5	.400	8	9	.889	1	5	6	4.9	3	0	_1	3	0	1	22	14.8
at Tennessee	01/15/19	*	33	7	16	.438	2	8	.250	2	3	.667	2	5	7	5.1	2	0	6	3	0	1	18	15.0
at Ole Miss	01/19/19	*	31	1	10	.100	0	6	.000	3	4	.750	1	1	2	4.9	2	0	2	_1_	1	2	5	14.4
MISSOURI	01/23/19	*	26	2	10	.200	2	8	.250	0	0	.000	0	4	4	4.8	3	0	_1	5	0	1	6	13.9
at Texas Tech	01/26/19	*	27	3	8	.375	2	6	.333	3	4	.750	0	3	3	4.7	5	1	1	0	0	1	11	13.8
GEORGIA	01/29/19	*	32	8	14	.571	2	7	.286	5	6	.833	0	6	6	4.8	4	0	4	0	1	1		14.3
at LSU	02/02/19	*	32	3	8	.375	2	5	.400	2	4	.500	0	1	1	4.6	1	0	5	_1_	0	1		14.0
VANDERBILT	02/05/19	*	32	2	7	.286	1	5	.200	2	3	.667	0	1	1	4.5	1	0	2	2	0	1	7	13.7
at South Carolina	02/09/19	*	34	4	9	.444	3	6	.500	4	5	.800	0	3	3	4.4	2	0	4	5	1	2		13.8
at Missouri	02/12/19	*	34	3	10	.300	1	4	.250	5		1.000	1	2	3	4.3	1	0	2	1	0	0	12	13.7
MISSISSIPPI STATE	02/16/19	*	32	9	18	.500	5	11	.455	7	9	.778	0	2	2	4.2	3	0	2	2	0	0	30	14.4
at Auburn	02/20/19	*	20	1_	9	.111	0	6	.000	2		1.000	0	3	3	4.2	0	0	1	2	0	2	4	14.0
TEXAS A&M	02/23/19		26	4	13	.308	1	7	.143	2	2	1.000	0	0	0	4.0	2	0	4	0	0	0	11	13.9
at Kentucky	02/26/19		25	3	9	.333	2	4	.500	1	3	.333	0	1	1	3.9	3	0	3	0	0	1	9	13.7
OLE MISS	03/02/19		29	7	10	.700	6	8	.750	2	4	.500	0	3	3	3.9	2	0	2	4	0	0		14.0
at Vanderbilt	03/06/19		25	4	10	.400	3	6	.500	5	6	.833	2	4	6	4.0	1	0	5	2	0	3	16	14.0
ALABAMA	03/09/19		21	3	7	.429	2	4	.500	0	0	.000	0	0	0	3.8	3	0	_1	0	0	0	8	13.8
vs Florida	03/14/19		30	3	10	.300	1	3	.333	0	0	.000	1	5	6	3.9	4	0	1	_1_	0	1	7	13.6
at Providence	03/19/19		26	5	8	.625	4	6	.667	4	4	1.000	1	3	4	3.9	2	0	4	1	0	0	18	13.8
at Indiana	03/23/19		25	2	8	.250	1	5	.200	4		1.000	0	3	3	3.9	0	0	0	1	0	0	9	13.6
Totals	34	4/26	996	136	337	.404	76	208	.365	115	143	.804	18	114	132	3.9	77	2	96	61	5	31	463	13.6

JONES CAREER STATISTICS

FG

FGA

136 337 .404

Ava

996 29.3

Pct

3FG 3FGA Pct

.365

76 208

FT FTA

115

Pct

.804

GS

Year

2018-19

<ul><li>PERSONAL</li></ul>	BESTS •
POINTS Season: 30 (2x), last vs. Miss State (02/16/19) Career:	<b>SEC ONLY</b> 30 (2x), last vs. Miss State (02/16/19)
FG MADE Season: 9 vs Miss State (02/16/19) Career:	<b>SEC ONLY</b> 9 vs. Miss State (02/16/19) 
FG ATTEMPTED Season: 18 vs Miss State (02/16/19) Career:	<b>SEC ONLY</b> 18 vs. Miss State (02/16/19) 
3-POINT FG MADE Season: 6 vs. Ole Miss (03/02/19) Career:	<b>SEC ONLY</b> 6 vs Ole Miss (03/02/19)
3-PT FG ATTEMPTS Season: 13 vs GA Tech (12/19/18) Career:	<b>SEC ONLY</b> 11 (2x), last vs. Miss State (02/16/19)
FT MADE Season: 12 vs. Florida (01/09/19) Career:	<b>SEC ONLY</b> 12 vs. Florida (01/09/19) 
FT ATTEMPTED Season: 13 (2x), last vs. Fla (01/09/19) Career:	<b>SEC ONLY</b> 13 vs. Florida (01/09/19) 
REBOUNDS Season: 10 vs. FIU (12/01/18) Career:	<b>SEC ONLY</b> 6 (3x), last at Vandy (03/06/19)
ASSISTS Season: 7 vs. Indiana (11/18/18) Career:	<b>SEC ONLY</b> 5 (3x), last at Vandy (03/06/19)
STEALS Season: 3 (2x), last at Vandy (03/06/19) Career:	SEC ONLY 3 at Vanderbilt (03/06/19) 
BLOCKED SHOTS Season: 1 (5x), last at USC (02/09/19) Career:	<b>SEC ONLY</b> 1 (4x), last at USC (02/02/19) 
MINUTES Season: 38 (2x), last vs. LSU (01/12/19) Career:	<b>SEC ONLY</b> 38 vs. LSU (01/12/19) 

Ast

PF F0

77 2

Def

Tot Avg

3.9

114 132

Off

18

Pts Ava





# 15 JONATHAN HOLMES

G, Jr., 5-10, 190 | Columbia, III. / Columbia HS

#### 2018-19 (Jr.):

- SEC WINTER ACADEMIC HONOR ROLL
- · Fan favorite.
- Put on scholarship on Feb. 7, 2019 with the Twitter video getting nearly 1,800 likes and 55,000 media views the night it was posted.
- Was the only player on the roster that had made a 3-pointer in an Arkansas uniform to start the season, hitting two last season.

• In each of the last two games (at Vanderbilt and versus Alabama), hit a 3-pointer for Arkansas' final points ... Banked a 3-pointer at Vandy with 2 seconds left ... Swished a 3-pointer with 41 seconds left versus Alabama.



## **JONATHAN HOLMES 2018-19 GAME** CS Min | FC FCA | Det | 3FC 3A | Det | FT FTA | Det | 0

Opponent	Date	GS MIN	FG	FGA	PCT	316	3A	PCT	Н	ŀΙΑ	PCT	U	U	IOT	Avg	11	10	Α	10	RIK	Sti	Pts	Avg
vs Texas	11/09/18	DNP																					
UC DAVIS	11/12/18	DNP																					
INDIANA	11/18/18	DNP																					
MONTANA STATE	11/21/18	3	0	3	.000	0	2	.000	0	0	.000	0	0	0	0.0	1	0	0	0	0	0	0	0.0
UT ARLINGTON	11/23/18	1	0	- 1	.000	0	0	.000	0	0	.000	0	0	0	0.0	0		0	0	0	0	0	0.0
FIU	12/01/18	3	0	1	.000	0	_1	.000	0	0	.000	0	0	0	0.0	0	0	0	0	0	0	0	0.0
at Colorado State	12/05/18	DNP																					
WESTERN KENTUCKY	12/08/18	DNP																					
vs UTSA	12/15/18	DNP																					
GEORGIA TECH	12/19/18	DNP																					
TEXAS STATE	12/22/18	DNP																					
AUSTIN PEAY	12/28/18	DNP																					
at Texas A&M	01/05/19	DNP																					
FLORIDA	01/09/19	DNP																					
LSU	01/12/19	DNP																					
at Tennessee	01/15/19	DNP																					
at Ole Miss	01/19/19	DNP																					
MISSOURI	01/23/19	DNP																					
at Texas Tech	01/26/19	DNP																					
GEORGIA	01/29/19	DNP																					
at LSU	02/02/19	DNP																					
VANDERBILT	02/05/19	DNP																					
at South Carolina	02/09/19	DNP																					
at Missouri	02/12/19	DNP																					
MISSISSIPPI STATE	02/16/19	DNP																					
at Auburn	02/20/19	DNP																					
TEXAS A&M	02/23/19	DNP																					
at Kentucky	02/26/19	DNP																					
OLE MISS	03/02/19	DNP																					
at Vanderbilt	03/06/19	3	1	- 1	1.000	1	- 1	1.000	0	0	.000	0	0	0	0.0	0	0	0	0	0	0	3	0.8
ALABAMA	03/09/19	1	1	1	1.000	1	1	1.000	0	0	.000	0	0	0	0.0	0	0	0	1	0	0	3	1.2
vs Florida	03/14/19	DNP																					
at Providence	03/19/19	DNP																					
at Indiana	03/23/19	DNP																					
Totals	·	5/0 11	2	7	.286	2	5	.400	0	0	.000	0	0	0	0.0	1	0	0	1	0	0	6	1.2

### PERSONAL BESTS

POINTS	SEC ONLY
Season: 3 at Vanderbilt (03/06/19)	3 at Vanderbilt (03/06
Career: 3 (3x), last Vandy (03/02/18)	3 at Vanderbilt (03/0

### FG MADE

Season: 1 at Vanderbilt (03/06/19) Career: 1 (8x), last at Vandy (03/06/19)

### **FG ATTEMPTED**

Season: 3 vs Montana State (11/21/18) Career: 3 vs Montana State (11/21/18)

# 3-POINT FG MADE

Season: 1 at Vanderbilt (03/06/19) Career: 1 (8x), last at Vandy (03/06/19)

#### 3-PT FG ATTEMPTS Season: 2 vs Montana State (11/21/18)

Career: 2 vs. Austin Peay (12/03/16) FT MADE Season:

### Career: 1 vs. Samford (11/10/17) FT ATTEMPTED

Season: -Career: 2 vs. Samford (11/10/17)

## REBOUNDS Career: 1 (4x), last vs. Vandy (02/10/18)

ASSISTS Season: -Career: 1 vs. Samford (11/10/17)

#### STEALS Season: -

**BLOCKED SHOTS** Season: -

#### MINUTES

Car

# )6/19) **'06/19)**

#### SEC ONLY 1 at Vanderbilt (03/06/19) 1 (2x), last at Vandy (03/06/19)

# **SEC ONLY**

#### 1 (5x), last vs. TX A&M (02/14/18) SEC ONLY

# 1 at Vanderbilt (03/06/19) 1 at Vanderbilt (03/06/19)

# **SEC ONLY**

## 1(2x), last at Vandy (03/06/19) SEC ONLY

# **SEC ONLY**

# SEC ONLY

# 1 vs. Vanderbilt (02/10/18)

# SEC ONLY

## **SEC ONLY** Career::1 vs Bucknell (11/12/17)

# SEC ONLY Career: --

# SEC ONLY

eason: 3 (3x) last at Vandy (03/02/19)	3 at Vanderbilt (03/06/19)
areer: 4 vs. UConn (11/26/17)	3 at Vanderbilt (03/06/19)

# **JONATHAN HOLMES CAREER STATISTICS**

Year	GP	GS	Min	Avg	FG	FGA	Pct	3FG	3FGA	\ Pct	FT	FTA	Pct	Off	Def	Tot	Avg	PF	F0	Ast	T0	Blk	Stl	Pts	Avg
2016-17	6	0	7	1.2	1	5	.200	0	4	.000	0	0	.000	0	1	1	0.2	1	0	0	0	0	0	2	0.3
2017-18	11	0	18	1.6	6	15	.400	2	6	.333	1	2	.500	2	1	3	0.3	1	0	1	2	0	1	15	1.4
2018-19	5	0	11	2.2	2	7	.286	2	5	.400	0	0	.000	0	0	0	0.0	1	0	0	1	0	0	6	1.2
TOTAL	22	0	36	1.6	9	27	.333	4	15	.267	1	2	.500	2	2	4	0.2	3	0	1	3	0	1	23	1.0

D Tot Ava | DF FO | A TO RIK Sti | Dts Ava





# 22 GABE OSABUOHIEN

F, So., 6-8, 221 | Toronto, Canada / Southwest Christian Acad. (Ark.)

Pronounced Oh-sah-BOY-en.

#### 2018-19 (So.):

SEC WINTER ACADEMIC HONOR ROLL ... Played in all 34 games, starting eight ... After getting 1st career "second-half" start at Auburn, started each of the last eight games ... Had 42 deflections and drew five charges in his eight starts while compiling 32 rebounds, 16 assists and 12 steals ... In his first start, versus Texas A&M, was 4-of-4 from the field (8 points), adding two assists and two steals but only played 16 minutes due to foul trouble ... At Kentucky, had five rebounds, four assists, a blocked shot and took a charge ... Had four assists and three

steals (two in the final 23 seconds to clinch victory) with six deflections in Ole Miss win ... Scoreless at Vandy but led team in rebounds (7) and deflections (7) ... Tied career-high with eight boards at Providence ... Led the team with five rebounds at Indiana ... Had six deflections in each of the NIT games ... Top deflections games included seven at Vanderbilt and six each versus Texas A&M, versus Ole Miss, at Providence and at Indiana ... Took three charges in a game twice – once in the win at #19 LSU and once versus UT Arlington ... Was second on the team with 24 charges taken and finished with 105 deflections, averaging just 15.1 minutes per game ... First sub off the bench (solo or tied) in 17 of the first 26 games prior to becoming a starter ... Hit his first career 3-pointer



versus **Indiana** (missing the first six of his career) as the first half drew to a close to give the Razorbacks a 38-35 lead ... Perhaps best all-around game came versus **Texas State** ... In addition to drawing two charges and getting three deflections, hit his second career 3-pointer as the Hogs went on a 17-0 run ... Tied then career high with five rebounds while handing out a then career-high four assists ... Set or tied then career highs in points (6), rebounds (7) and steals (2) at **Texas A&M** ... Grabbed a **career-hest eight boards versus Florida** ... Was 5-of-7 at the free throw line at #3 Tennessee, both career highs ... **Scored a career-high 13 points at Ole Miss** while taking two charges ... Hit his third career 3-pointer at **#13 Texas Tech** as part of 8-0 run in the first half ... Despite foul trouble, had a well-rounded game in **Georgia** win ... Drained a 3-pointer, took a charge and had three rebounds, three assists (most in SEC game) and career-high two blocked shots ... Took three charges and drained a 3-pointer in the win at **#19 LSU** ... Battled foul trouble **in home win over Vanderbilt**, but had a key steal late in the game that Coach Anderson said "was one of the biggest plays of the game" ... Started the second half at **Auburn** , which would earn him his starting role over to end the season, and had a career-high three steals ... In **Ole Miss win**, tied career high with three steals, including two in the final minute to lift Arkansas to the win ... First led to jump ball and eventually Harris' game-winning layup with 5.9 seconds left ... Second steal came two seconds later to seal the win ... Added four assists and six deflections ... Did not score **at Vandy** but once impacted the game ... First time in his career, led the team in rebounds (7) and had a team-best seven deflections, with three assists and two steals ... **At Providence**, had a steal on the opening possession and finished with six deflections as part of a solid defensive effort ... Finished with 11 points (4-of-6 shooting) and

#22 GA	BE	DSA	311	$\Pi$ : (c	<b>37</b>	201	<b>R-1</b> 9	) <b>G</b>	A M =	ß	M	3					•	PER	SONAL	BES	TS •		
	Date	GS Min					FT FTA			Avg		A TO BIK	C+I D	to Ava		DINTS				SEC 0			
Opponent vs Texas	11/09/18	<u>65 Min</u> 11	_	4 .000	0	1 .000		500 2				0 1 1		ts Avg 1 1.0		ison: 13 at					e Miss (01,		
UC DAVIS	11/12/18	14		3 .000	0	1 .000		000 2			4 0	1 0 1		0 0.5	Sea	ason: 13 a	at Ole M	iss (O1	/19/19)	13 at 0	le Miss (	)1/19/19	<u>)                                    </u>
INDIANA	11/18/18	10		3 .667		1 1.000		000 0				2 4 0		5 2.0		3 MAI				SEC 0			
MONTANA STATE	11/21/18	12	2	5 .400		2 .000	2 2 1.		1 1 2	2.5	2 0	1 0 0		6 3.0		ison: 5 at					Miss (01/		
UT ARLINGTON	11/23/18	13		1 .000		.000.		000	1 1 2	2.4		2 2 1		0 2.4	Sea	ason: 5 a	t Ole Mi	ss (01/	(19/19)	5 at 01	e Miss (O	1/19/19)	
FIU	12/01/18	19		4 .250	0	1 .000		250 1	1 4 5	2.8	4 0	1 1 1	1	3 2.5	FC	3 ATT	EMP	TED		SEC 0			
at Colorado State	12/05/18	9	2	5 .400	0 0	.000	1 11.	000 3	3 2 5	3.1	3 0	0 0 1	0	5 2.9		ison: 9 at					Miss (01/		
WESTERN KENTUCKY	12/08/18	7	0	2 .000	0	1 .000		000 0	) 1 1	2.9	2 0	0 1 0	0	0 2.5	Sea	ason: 9 a	t Ole Mi	ss (01/	(19/19)	9 at 01	e Miss (O	<u>1/19/19)</u>	
vs UTSA	12/15/18	10		6 .333		1 .000		000 4				0 1 0		4 2.7	3-	POIN	T FG	MA	DE	SEC 0	NLY		_
GEORGIA TECH	12/19/18	10	0	0 .000	0 0		2 2 1.		1 1 2			0 0 0	_	2 2.6					nce (03/19/19)				
TEXAS STATE	12/22/18	22		3 .333		1 1.000		250 3				4 2 0	0	4 2.7	Car	eer: 1 (6x	), last at	PC (03	/19/19)	1 (2x), la	ast at LSU	(02/02/	9)
AUSTIN PEAY	12/28/18	10	0	2 .000		.000		500 2		3.0		3 0 0	1	1 2.6	3-	·PT F	G AT	TEM	PTS	SEC 0	NLY		_
at Texas A&M	01/05/19			6 .500		.000		000 3		3.3	4 0	1 1 1		6 2.8					i (02/12/19)		st at Miss	ouri (02/	12/19
FLORIDA	01/09/19	14		1 .000		1 .000		000 3				0 2 1	_	0 2.6					ıri (02/12/19				
LSU	01/12/19	12		2 .000		1 .000		000 0			3 0	1 0 0		0 2.5	=	г маг	)E			SEC 0	NIV		_
at Tennessee	01/15/19	10		0 .000		000. (		.714 0		3.3	9 1	0 2 0		5 2.6		son: 5 at		e (01/15	/19)		nessee (0	/15/19)	
at Ole Miss	01/19/19	26		9 .556	0 (	.000.		750 2		3.2	4 0	1 4 0		13 3.2 0 3.1		ison: 5 at					inessee (C		
MISSOURI at Texas Tech	01/23/19 01/26/19	9 14		2 .000	1 1	1 .000		000 0	) <u>2 2</u> 1 1 2	3.2		0 3 0		0 3.1 3 3.1		г атт			., .,	SEC 0		• • •	_
GEORGIA	01/29/19	16		2 .500		2 .500		000 0				3 0 2		3 3.1		son: 7 at 1			/19)		nessee (0	/15/19)	
at LSU	02/02/19			2 .500		1 1.000		000 0				6 1 0	_	3 3.0	Sea	ison: 7 at	Tennesse	ee (01/1	5/19)	7 at Ten	nessee (C	1/15/19)	
VANDERBILT	02/05/19		0	0 .000		.000		000 0	, , ,	3.0	4 0	1 1 0		0 2.9		EBOU			,	SEC 0		,,,	_
at South Carolina	02/09/19		0	3 .000	0	1 .000		000 1	1 1 2	3.0	2 0	1 0 0		0 2.8				Drovida	nce (03/19/19			0/101	
at Missouri	02/12/19		3	6 .500		2 .000		500 1	1 1 2		2 0	1 1 1		7 3.0					03/19/19)		orida (01/01		
MISSISSIPPI STATE	02/16/19		0	1 .000		.000		000 2	2 0 2	2.9		0 3 0	0	0 2.8			••	2010(	30/12/12/			07/17/	_
at Auburn	02/20/19		3	4 .750	0	1 .000		500 2				0 1 1	3	7 3.0		SSIST son: 6 at 1		12/101		SEC 0	INLY 1 (02/02/19	١	
TEXAS A&M	02/23/19	* 16	4	4 1.000	0 0	.000	0 1.	000 0	0 0	2.8	4 0	2 0 0	2	8 3.2		eer: 6 at 1					J (02/02/19		
at Kentucky	02/26/19		0	3 .000	0 0		0 0 .	000	1 4 5	2.9		4 1 1	0	0 3.1				UL/17)				7)	_
OLE MISS	03/02/19		1	4 .250	0 0			000 0	) 1 1	2.8	2 0	4 1 0	3	2 3.0		TEALS		01- M:-	- (02/02/10)	SEC O		u: /00/	20/10
at Vanderbilt	03/06/19		0	5 .000	0	1 .000		000 3	3 4 7	3.0		3 1 0		0 2.9					is (03/02/19) is (03/02/19)		est vs. Ole		
ALABAMA	03/09/19		1	5 .200	0	1 .000		000 2		2.9		2 1 0		2 2.9								MI22 (03)	02/19)
vs Florida	3/14/19	* 26	0	4 .000		.000	2 2 1.		123	2.9		0 1 0		2 2.9		LOCK				SEC 0		- 1	
at Providence	3/19/19	* 17	4	6 .667		1 1.000		.667 3			4 0	1 0 1		11 3.1		son: 3 at I				2 vs. Ge	orgia (01/2	9/19)	
<u>at Indiana</u>	03/23/19		1	6 .167		.000		250 2				0 2 3		3 3.1	Car	eer: 3 at I	ndiana (C	)3/23/19	9)		orģia (01/2	(9/19)	
<u>Totals</u>		34/8 515	38	116 .328	6 30	.200	24 51	.471   47	7 61 108	3.2	95 4 4	6 39 16	31 10	06 3.1		INUTI			t	SEC 0			
GABE O	SAB		ПН	V P	ADE	FD	STA	TIC	TIP	C						ison: 27 a					e Miss (01		
GADE U	بالزاح		1114	1 6	1/1-	1-11/									cal	reer: 27 a	ıı IIIUIdN	ia (U3/	(لاا (د)	20 dí (	le Miss (	לו /לו /וט	<u> </u>
Year G	P GS	Min	Avç	j <sub>i</sub> FG	FGA	Pct	3FG	3FGA	Pct	<sub>I</sub> FT	FTA	Pct	Off	Def	Tot	Avg	PF	FO L	Ast TO	Blk	Stl	Pts	Avg
2017-18 2	0 0	136	6.8	3 10	25	.400	0	4	.000	2	10	.200	6	22	28	1.4	21	0	7 1	3	3	22	1.1
	84 8	515	15.			.328	6	30	.200	24	51	.471	47		108	3.2	95	4	46 39	16	31	106	3.1
	4 8	651	12.			.340	6	34	.176	26	61	.426	53	83	136	2.5	116	4	53 50		34	128	2.4
		- 031				10 10		_ • '						_ 00	.00		- 110				_ · ·	-120	






# **24 ETHAN HENDERSON**

## F, Fr., 6-8, 210 | Little Rock, Ark. / Parkview Magnet HS

#### 2018-19 (Fr.):

• Played in 12 games and scored 11 points ... Had a breakout game at Providence in the first round of the NIT ... In the first 32 games of the season, Henderson played 28 minutes, was 2-of-3 from the field, scored five points and had six rebounds ... At Providence (Game 33) alone, played 18 minutes, was 3-of-6 from the field, scored six points and had five rebounds ... Had two rebounds and a blocked shot in eight minutes versus Montana State ... Grabbed two rebounds and dished out first career assist in UTA win ... Scored first carer points versus FIU, making a basket and a free throw while getting his first steal ... Saw his first action in eight games at #3

Tennessee and responded well .. Scored on an offensive put-back and had two steals in four minutes of action ... Only played the final minute at Auburn, but had a blocked shot ... At Providence, set career highs in minutes (18), field goals made and attempted (3-of-6), points (6) and rebounds (5) ... Added two dunks ... Entered game the earliest of his career (15:44 in the first half) and scored at 14:16 to start an 8-0 to put Arkansas up 11.



<u>Opponent</u>	Date	GS Min	FG	FGA	Pct	3FG	3A	Pct	FT I	FTA	Pct	0	D	Tot	Avg	PF	F0	A	TO	Blk	Stl	Pts	Avg
vs Texas	11/09/18	DNP																					
UC DAVIS	11/12/18	2	0	0	.000	0	0	.000	0	0	.000	0	0	0	0.0	1	0	0	1	0	0	0	0.0
INDIANA	11/18/18	DNP																					
MONTANA STATE	11/21/18	8	0	0	.000	0	0	.000	0	1	.000	1	1	2	1.0	1	0	0	2	_1	0	0	0.0
UT ARLINGTON	11/23/18	2	0	0	.000	0	0	.000	0	0	.000	0	2	2	1.3	1	0	1	0	0	0	0	0.0
FIU	12/01/18	4	1	1	1.000	0	0	.000	1	2	.500	0	1	1	1.3	0	0	0	0	0	1	3	0.8
at Colorado State	12/05/18	2	0	0	.000	0	0	.000	0	0	.000	0	0	0	1.0	0	0	0	0	0	0	0	0.6
WESTERN KENTUCKY	12/08/18	DNP																					
vs UTSA	12/15/18	DNP																					
GEORGIA TECH	12/19/18	DNP																					
TEXAS STATE	12/22/18	DNP																					
AUSTIN PEAY	12/28/18	DNP																					
at Texas A&M	01/05/19	DNP																					
FLORIDA	01/09/19	DNP																					
LSU	01/12/19	DNP																					
at Tennessee	01/15/19	4	1	1	1.000	0	0	.000	0	0	.000	1	0	_1	1.0	0	0	0	0	0	2	2	0.8
at Ole Miss	01/19/19	DNP																					
MISSOURI	01/23/19	DNP																					
at Texas Tech	01/26/19	DNP																					
GEORGIA	01/29/19	1	0	1	.000	0	0	.000	0	0	.000	0	0	0	0.9	1	0	0	0	0	0	0	0.7
at LSU	02/02/19	DNP																					
VANDERBILT	02/05/19	DNP																					
at South Carolina	02/09/19	DNP																					
at Missouri	02/12/19	DNP																					
MISSISSIPPI STATE	02/16/19	DNP																					
at Auburn	02/20/19	1	0	0	.000	0	0	.000	0	0	.000	0	0	0	0.8	0	0	0	0	1	0	0	0.6
TEXAS A&M	02/23/19	DNP																					
at Kentucky	02/26/19	DNP																					
OLE MISS	03/02/19	DNP																					
at Vanderbilt	03/06/19	3	0	0	.000	0	0	.000	0	0	.000	0	0	0	0.7	0	0	0	0	0	0	0	0.6
ALABAMA	03/09/19	1	0	0	.000	0	0	.000	0	0	.000	0	0	0	0.6	0	0	0	0	0	0	0	0.5
vs Florida	03/14/19	DNP																					
at Providence	03/19/19	18	3	6	.500	0	0	.000	0	0	.000	1	4	5	1.0	0	0	0	0	0	0	6	1.0
at Indiana	03/23/19	5	0	1	.000	0	0	.000	0	0	.000	0	1	1	1.0	2	0	0	0	0	0	0	0.9
Totals	1	2/0 51	5	10	.500	0	0	.000	1	3	.333	3	9	12	1.0	6	0	1	3	2	3	11	0.9

• PERSONAL	L BESTS •
POINTS Season: 6 at Providence (03/19/19) Career:	SEC ONLY 2 at Tennessee (01/15/19)
FG MADE Season:3 at Providence (03/19/19) Career:	SEC ONLY 1 at Tennessee (01/15/19) 
FG ATTEMPTED Season: 6 at Providence (03/19/19) Career:	<b>SEC ONLY</b> 1 (2x), last vs. Georgia (01295/19) 
3-POINT FG MADE Season: Career:	SEC ONLY  
3-PT FG ATTEMPTS Season: Career:	SEC ONLY  
FT MADE Season: 1 vs FIU (12.01/18) Career:	SEC ONLY  
FT ATTEMPTED Season: 2 vs FIU (12.01/18) Career:	SEC ONLY  
REBOUNDS Season: 5 at Providence (03/19/19) Career:	SEC ONLY 1 at Tennessee (01/15/19) 
ASSISTS Season: 1 vs UTA (11/23/18) Career:	SEC ONLY  
STEALS Season: 2 at Tennessee (01/15/19) Career:	SEC ONLY 2 at Tennessee (01/15/19)
BLOCKED SHOTS Season: 1 (2x), last at Auburn (02/20/19) Career:	<b>SEC ONLY</b> 1 at Auburn (02/20/19) 
MINUTES Season: 18 at Providence (03/19/19) Career:	SEC ONLY 4 at Tennessee (01/15/19)

# **ETHAN HENDERSON CAREER STATISTICS**

Year	GP	GS	Min	Avg	FG	FGA	Pct	3FG	3FGA	Pct	FT	FTA	Pct	Off	Def	Tot	Avg	PF F0	Ast	T0	Blk	Stl	Pts	Avg
2018-19	12	0	51	4.3	5	10	.500	0	0	.000	1	3	.333	3	9	12	1.0	6 0	1	3	2	3	11	0.9





# 35 Reggie Chaney

F, Fr., 6-8, 222 | Tulsa, Okla. / Findlay Prep (Nev.)

#### 2018-19 (Fr.):

Played all 34 games and earned starts versus Texas State and at Ole Miss ... Was third on the team in rebounding (top off the bench) and ranked second on the team with 115 deflections ... Had a team season-high 10 deflections twice (at Providence and versus UTSA) ... Ranked 13th in the SEC with 46 total blocked shots ... Blocked a shot in 15 straight games (Games 2-16) ... Had a career-high seven blocked shots at Providence and five blocked shots in win over Georgia ... Blocked three shots in a game on four other occasions and had at least one blocked shot in 25 of 34 games ... Battled foul trouble versus Texas in his collegiate debut, but still pulled

down five rebounds and had a steal in just 11 minutes ... Was productive in his 13 minutes versus Indiana, getting four points, three rebounds and three blocked shots ... Got first career "second-half start" in the Montana State game ... Led the team with a season-best eight rebounds versus UT Arlington .. Matched that total at Colorado State ... With Daniel Gafford on the bench at Colorado State in foul trouble in the first half, Chaney stepped up and played a key role in the Razorbacks maintaining the lead ... Had nine points and five rebounds in the half and finished with a season-best 11 points while tying his season-best with eight rebounds ... Was impressive versus UTSA ... Set or tied career highs in minutes (28), points (11 - tied), assists (4), steals (4) and blocked shots (3 - tied) ... Added five rebounds and 10 deflections ... "Started" the second half versus the Roadrunners and he responded by going 5-of-5 from the field with two steals, three blocked shots and two assists ... Backed that up versus Georgia Tech by playing 27 minutes and earning his third "second-half start" of the season ... Earned first career start versus Texas



State ... Had some struggles as he only played 12 minutes and committed five turnovers ... However, he scored seven points (3-of-4 FG and 1-1 FT) and pulled down six rebounds while adding two blocked shots ... Returned to the bench – and his high-level of play – by playing 25 minutes versus Austin Peay ... Scored a career-high 12 points, making a career-best 6-of-9 shots from the field ... Played perhaps his best game in the overtime loss to LSU ... Tied then career-highs with 12 points and four steals, adding five rebounds and two blocked shots ... Followed that by scoring 11 at #3 Tennessee (5-of-7 FG) with six rebounds (five offensive) in 20 minutes ... Spurred a run in the first half (two layups and a steal) to get the team going in win over Missouri ... Finished with six points, six rebounds, two steals and tied career high with four assists ... Blocked a then career-high five shots in the win over Georgia as the team had 14 (most ever by the hogs in SEC game) ... Tied for the team lead in rebounds (6) and had two assists ... Scored eight at Kentucky, including an ally-oop, fast-break dunk he started with a steal ... Played a key role in Arkansas' one-point halftime lead as Daniel Gafford battled foul trouble ... In the Ole Miss win, only had one basket – a dunk – but had two assists, two rebounds, a steal and four deflections ... Scored a career-high with 10 deflections, adding five rebounds and two assists.

5 G I E	Ŀ	1	ijΞ		7	11	<u>;;□</u>	٤	t	<u> </u>	ùΕ	Ł	$\mathbf{L}_{\mathbf{C}}$	1	$\mathbf{S}$							
	S Min	FG	FGA		3FG	FGA		FT	FTA		0	D	Tot		PF	F0	A	T0	Blk	StI	Pts	Avo
11/09/18	11	0	1_	.000	0	0	.000	0	0	.000	2	3	5	5.0	4	0	0	3	0	1	0	0.0
11/12/18	11	1	4	.250	0	0	.000	1	4	.250	1	0	- 1	3.0	3	0	0	- 1	- 1	0	3	1.5
11/18/18	13	2	4	.500	0	0	.000	0	- 1	.000	1	2	3	3.0	0	0	0	- 1	3	0	4	2.3
11/21/18	18	4	6	.667	0	0	.000	0	0	.000	2	3	5	3.5	4	0	1	2	1	0	8	3.8
11/23/18	18	4	7	.571	0	0	.000	0	2	.000	2	6	8	4.4	3	0	0	3	1	0	8	4.6
12/01/18	10	1	2	.500	0	0	.000	0	0	.000	0	0	0	3.7	2	0	0	0	2	1	2	4.2
12/05/18	19	5	8	.625	0	0	.000	1	3	.333	3	5	8	4.3	3	0	0	1	3	0	11	5.
12/08/18	14	2	4	.500	0	0	.000	0	0	.000	0	4	4	4.3	0	0	0	-1	- 1	0	4	5.0
12/15/18	28	5	7	.714	0	0	.000	1	2	.500	1	4	5	4.3	2	0	4	0	3	4	11	5.
12/19/18	27	3	6	.500	0	0	.000	0	0	.000	1	3	4	4.3	2	0	1	1	3	1	6	5.7
12/22/18	* 12	3	4	.750	0	0	.000	1	1	1.000	1	5	6	4.5	4	0	0	5	2	0	7	5.8
12/28/18	25	6	9	.667	0	0	.000	0	0	.000	1	3	4	4.4	2	0	1	2	- 1	0	12	6.3
01/05/19	11	1	4	.250	0	0	.000	0	0	.000	0	3	3	4.3	3	0	0	0	1	0	2	6.0
01/09/19	5	0	2	.000	0	0	.000	0	0	.000	0	1	1	4.1	1	0	0	1	1	0	0	5.6
01/12/19	27	6	8	.750	0	0	.000	0	1	.000	1	4	5	4.1	5	1	1	2	2	4	12	6.0
01/15/19	20	5	7	.714	0	0	.000	1	2	.500	5	1	6	4.3	4	0	1	1	1	0	11	6.3
01/19/19	* 12	2	3	.667	0	0	.000	0	0	.000	1	0	1	4.1	2	0	0	0	0	0	4	6.2
01/23/19	23	3	7	.429	0	0	.000	0	0	.000	2	4	6	4.2	4	0	4	1	0	2	6	6.7
01/26/19	12	1	2	.500	0	0	.000	2	2	1.000	2	1	3	4.1	3	0	0	2	0	0	4	6.
01/29/19	25	3	7	.429	0	0	.000	0	1	.000	2	4	6	4.2	3	0	2	1	5	0	6	6.
02/02/19	10	2	2	1.000	0	0	.000	0	0	.000	0	0	0	4.0	4	0	1	1	1	0	4	6.0
02/05/19	18	1	2	.500	0	0	.000	1	2	.500	1	1	2	3.9	1	0	0	3	0	0	3	5.8
02/09/19	12	1	2	.500	0	0	.000	2	2	1.000	0	3	3	3.9	1	0	0	1	1	0	4	5.7
02/12/19	15	0	2	.000	0	0	.000	0	0	.000	1	0	1	3.8	0	0	0	2	0	0	0	5.5
02/16/19	10	1	3	.333	0	0	.000	3	3	1.000	0	2	2	3.7	3	0	0	2	0	0	5	5.5
02/20/19	16	2	4	.500	0	0	.000	0	1	.000	1	0	1	3.6	3	0	0	2	0	2	4	5.4
02/23/19	14	1	2	.500	0	0	.000	0	0	.000	1	1	2	3.5	2	0	2	0	1	1	2	5.3
02/26/19	17	3	5	.600	0	0	.000	2	2	1.000	0	2	2	3.5	2	0	1	1	0	1	8	5.4
03/02/19	16	1	1	1.000	0	0	.000	1	2	.500	1	1	2	3.4	0	0	2	0	0	1	3	5.3
03/06/19	15	3	5	.600	0	0	.000	1	2	.500	1	3	4	3.4	2	0	0	1	1	0	7	5.4
	10	1	5	.200	0	0	.000	0	0	.000	2	2	4	3.5		0	0	1	2	1	2	5.3
		2	3	.667	0	0	.000	0	0	.000	1	2	3			0	1	1	1	1	4	5.2
03/19/19	28	7	9	.778	0	0	.000	0	0	.000	2	3	5	3.5	5	1	2	2	7	0	14	5.5
	19	1	3		0	0	.000	-	0		1	2	3			0	1	1	1	1	2	5.4
		83	150	.553	0	0	.000	17	33	.515	40	78	118	3.5	82	2	25	46	46	21	183	5.4
	Date 0 11/09/18 11/12/18 11/12/18 11/12/18 11/12/18 11/12/18 11/12/18 11/12/18 11/12/18 11/12/18 11/12/18 11/12/18 11/12/18 11/12/19/18 11/12/05/18 11/12/05/18 11/12/05/18 11/12/05/18 11/12/05/18 11/12/05/18 11/12/05/18 11/12/05/18 11/12/05/19 01/12/19 01	Date         GS         Min           11/09/18         11           11/12/18         11           11/12/18         13           11/12/18         18           11/23/18         18           12/05/18         19           12/05/18         19           12/05/18         19           12/05/18         14           12/15/18         28           12/19/18         27           12/22/18         12           12/22/18         25           01/05/19         11           01/05/19         1           01/09/19         5           01/12/19         27           01/15/19         20           01/15/19         20           01/12/19         23           01/23/19         23           01/26/19         12           02/02/19         10           02/02/19         10           02/05/19         12           02/10/19         15           02/16/19         10           02/12/19         16           02/23/19         14           02/26/19         17	Date         GS         Min         FG           11/09/18         11         0           11/12/18         11         1           11/12/18         11         1           11/12/18         18         4           11/23/18         18         4           12/01/18         10         1           12/05/18         19         5           12/05/18         28         5           12/19/18         27         3           12/22/18         * 12         3           12/22/18         * 12         3           12/22/18         * 25         6           01/05/19         11         1           01/05/19         11         1           01/05/19         27         6           01/12/19         27         6           01/12/19         27         6           01/12/19         20         5           01/12/19         21         1           01/23/19         23         3           01/26/19         12         1           01/29/19         25         3           02/05/19         12         1	Date         GS         Min         FG         FGA           11/09/18         11         0         1           11/12/18         11         1         4           11/12/18         18         4         6           11/23/18         18         4         7           12/01/18         10         1         2           12/05/18         19         5         8           12/05/18         19         5         8           12/05/18         19         5         8           12/05/18         28         5         7           12/19/18         27         3         6           12/19/18         27         3         6           12/19/18         27         3         6           12/19/18         27         3         6           12/19/18         27         3         6           12/19/18         27         3         6           12/19/18         27         3         6           12/12/18         27         3         6           12/12/19         1         1         4           01/105/19         11	Date         GS         Min         FG         FGA         Pct           11/09/18         11         0         1         .000           11/12/18         11         1         4         .250           11/12/18         13         2         4         .500           11/12/18         18         4         7         .571           12/20/18         10         1         2         .500           12/205/18         19         5         8         .625           12/08/18         14         2         4         .500           12/15/18         28         5         7         .714           12/19/18         27         3         6         .500           12/19/18         27         3         6         .500           12/19/18         27         3         6         .500           12/22/18         25         6         9         .667           01/05/19         11         1         4         .250           01/105/19         27         6         8         .750           01/15/19         20         5         7         .714           0	Date         GS         Min         FG         FGA         PCt         3FG           11/09/18         11         0         1         .000         0           11/12/18         11         1         4         .250         0           11/12/18         13         2         4         .500         0           11/12/18         18         4         7         .571         0           11/23/18         18         4         7         .571         0           12/05/18         10         1         2         .500         0           12/05/18         19         5         8         .625         0           12/05/18         14         2         4         .500         0           12/15/18         28         5         7         .714         0           12/19/18         27         3         6         .500         0           12/15/18         28         5         7         .714         0           12/22/18         25         6         9         .667         0           12/19/18         27         3         6         .500         0 <t< td=""><td>  Date</td><td>Date         GS         Min         FG         FGA         Pct         3FG         FGA         Pct         3FG         FGA         Pct         3FG         FGA         Pct         3FG         FGA         Pct         111/9/18         11         0         1         .000         0         0         0         .000           11/12/18         11         1         4         .250         0         0         .000           11/12/18         18         4         6         .667         0         0         .000           11/23/18         18         4         7         .571         0         0         .000           12/20/1/18         19         5         8         .625         0         0         .000           12/20/8/18         14         2         4         .500         0         0         .000           12/19/18         27         3         6         .500         0         .000           12/19/18         27         3         6         .500         0         .000           12/28/18         25         6         9         .667         0         0         .000</td><td>  Date</td><td>  Date</td><td>  Date</td><td>  Date</td><td>  Date</td><td>  Date</td><td>  Date</td><td>  Date</td><td>  11/09/18</td><td>  Date</td><td>  Date</td><td>  Date   GS   Min   FG   FGA   Pct   3FG   FGA   Pct   FT   FTA   Pct   O   D   Tot   Avg   PF   FO   A   TO   Blk   II/09/18   II   O   1   .000   O   0.000   O   0.000   2   3   5   5.0   4   O   O   3   O   II/12/18   II   1   4   .250   O   0.000   O   1   .000   O   1   3.0   3   O   O   I   II/18/18   II   1   4   .250   O   0.000   O   0.000   O   0   O   O   O   O   O   O   O</td><td>  Date   GS   Min   FG   FGA   PCT   3FG   FGA   PCT   FT   FTA   PCT   O   D   Tot   Avg   PF   FO   A   TO   Blk   ST    </td><td>  Date   GS   Min   FG   FGA   Pct   3FG   FGA   Pct   FT   FTA   Pct   O   D   Tot   Avg   PF   FO   A   TO   B K   St    Pt   St    I1/09/18   I1   O   1   .000   O   0   .000   O   0   .000   C   3   5   5.0   4   O   O   3   O   1   O   I1/12/18   I1   1   4   .250   O   0   .000   O   1   4   .250   I   O   1   3.0   3   O   O   I   1   O   3   I1/18/18   I1   I   4   .250   O   0   .000   O   I   4   .250   I   O   I   3.0   3   O   O   O   I   I   O   3   I1/18/18   I1   I   4   .250   O   0   .000   O   0   .000   O   2   3   5   3.5   4   O   I   2   3   O   0   I   I   O   4   I1/18/18   I1   I   4   .250   O   0   .000   O   0   .000   O   2   .35   3.5   4   O   I   2   3   O   0   I   O   4   I1/18/18   I1/12/18   I1   4   4   6   667   O   0 .000   O   0   .000   O   2   68   8   44   3   O   O   3   I   O   8   I1/23/18   I1   4   7   .571   O   O   .000   O   0   .000   O   0   0   0   3.7   2   O   O   O   O   2   I   2   I2/12/18   I1   I1/18/18   I1/18/18/18   I1/18/18   I1/18/18/18   I1/18/18   I1/18/18/18   I1/18/18   I1/18/18/18   I1/18/18/18   I1/18/18/18   I1/18/18   I1/18/18/18   I1/18/18/18/18   I1/18/18/18/18   I1/18/18/18/18/18/18/18/18/18/18/18/18/18</td></t<>	Date	Date         GS         Min         FG         FGA         Pct         3FG         FGA         Pct         3FG         FGA         Pct         3FG         FGA         Pct         3FG         FGA         Pct         111/9/18         11         0         1         .000         0         0         0         .000           11/12/18         11         1         4         .250         0         0         .000           11/12/18         18         4         6         .667         0         0         .000           11/23/18         18         4         7         .571         0         0         .000           12/20/1/18         19         5         8         .625         0         0         .000           12/20/8/18         14         2         4         .500         0         0         .000           12/19/18         27         3         6         .500         0         .000           12/19/18         27         3         6         .500         0         .000           12/28/18         25         6         9         .667         0         0         .000	Date	Date	Date	Date	Date	Date	Date	Date	11/09/18	Date	Date	Date   GS   Min   FG   FGA   Pct   3FG   FGA   Pct   FT   FTA   Pct   O   D   Tot   Avg   PF   FO   A   TO   Blk   II/09/18   II   O   1   .000   O   0.000   O   0.000   2   3   5   5.0   4   O   O   3   O   II/12/18   II   1   4   .250   O   0.000   O   1   .000   O   1   3.0   3   O   O   I   II/18/18   II   1   4   .250   O   0.000   O   0.000   O   0   O   O   O   O   O   O   O	Date   GS   Min   FG   FGA   PCT   3FG   FGA   PCT   FT   FTA   PCT   O   D   Tot   Avg   PF   FO   A   TO   Blk   ST	Date   GS   Min   FG   FGA   Pct   3FG   FGA   Pct   FT   FTA   Pct   O   D   Tot   Avg   PF   FO   A   TO   B K   St    Pt   St    I1/09/18   I1   O   1   .000   O   0   .000   O   0   .000   C   3   5   5.0   4   O   O   3   O   1   O   I1/12/18   I1   1   4   .250   O   0   .000   O   1   4   .250   I   O   1   3.0   3   O   O   I   1   O   3   I1/18/18   I1   I   4   .250   O   0   .000   O   I   4   .250   I   O   I   3.0   3   O   O   O   I   I   O   3   I1/18/18   I1   I   4   .250   O   0   .000   O   0   .000   O   2   3   5   3.5   4   O   I   2   3   O   0   I   I   O   4   I1/18/18   I1   I   4   .250   O   0   .000   O   0   .000   O   2   .35   3.5   4   O   I   2   3   O   0   I   O   4   I1/18/18   I1/12/18   I1   4   4   6   667   O   0 .000   O   0   .000   O   2   68   8   44   3   O   O   3   I   O   8   I1/23/18   I1   4   7   .571   O   O   .000   O   0   .000   O   0   0   0   3.7   2   O   O   O   O   2   I   2   I2/12/18   I1   I1/18/18   I1/18/18/18   I1/18/18   I1/18/18/18   I1/18/18   I1/18/18/18   I1/18/18   I1/18/18/18   I1/18/18/18   I1/18/18/18   I1/18/18   I1/18/18/18   I1/18/18/18/18   I1/18/18/18/18   I1/18/18/18/18/18/18/18/18/18/18/18/18/18

FG FGA

555

16.3

83 150 .553

Year 2018-19 Pct

Season: 14 at Providence (03/129/19) Career:	12 vs. LSU (01/12/19) 
FG MADE Season: 7 at Providence (03/129/19) Career:	<b>SEC ONLY</b> 6 vs. LSU (01/12/19)
FG ATTEMPTED Season: 9 (2x), last at Providence (03/19/19) Career:	8 vs. LSU (01/12/19) 
<b>3-POINT FG MADE</b> Season: - Career:	SEC ONLY  
<b>3-PT FG ATTEMPTS</b> Season: Career:	SEC ONLY  
FT MADE Season: 3 vs Miss State (02/16/19) Career:	<b>SEC ONLY</b> 3 vs Miss State (02/16/19)
FT ATTEMPTED Season: 4 vs. UC Davis (11/12/18) Career:	<b>SEC ONLY</b> 3 vs Miss State (02/16/19)
REBOUNDS Season: 8 (2x), last at CSU (12/05/18) Career:	<b>SEC ONLY</b> 6 (3x), last vs. Georgia (01/29/1
ASSISTS Season: 4 (2x), last vs. Mizzou (01/23/19) Career:	<b>SEC ONLY</b> 4 vs. Missouri (01/23/19)
STEALS Season: 4 (2x), last vs. LSU (01/12/19) Career:	<b>SEC ONLY</b> 4 vs. LSU (01/12/19)
BLOCKED SHOTS Season: 7 at Providence (03/19/19) Career:	<b>SEC ONLY</b> 5 vs. Georgia (01/29/19)
MINUTES Season: 28 (2x), last at Providence (03/19/19) Career:	<b>SEC ONLY</b> 27 vs. LSU (01/12/19)

PERSONAL BESTS

SEC ONLY

3FG	3FGA	Pct	FT	FTA	Pct	Off	Def	Tot	Avg	PF F0	Ast	T0	Blk	Stl	Pts	Avg
0	0. 0	000	17	33	.515	40	78	118	3.5	82 2	25	46	46	21	183	5.4
													_			



# **2018-19 SEASON RESULTS & LEADERS**

AWAY NEUTRAL OVERALL HOME RECORD: 12-6 5-4 ALL GAMES 18-16 5-8 1-2 CONFERENCE 8-10 0-0 3-6 NON-CONFERENCE 7-2 10-6

11/09/18   6:00 pm	DATE	TIME (CT)	OPPONENT	TV	F	RESULT	ATTEND	RECORD	(SEC)	HIGH POINTS	HIGH REBOUNDS
11/18/18   2:30 pm	11/09/18	6:00 pm #	vs Texas	ESPN	(ot)	71-73 L	1400	0-1		(20)Daniel Gafford	(12)Daniel Gafford
	11/12/18	7:00 pm +	UC DAVIS	SEC Network Plus	W	81-58	13444	1-1		(20)Mason Jones	(8)Mason Jones
17/23/18   7:00 pm   + UT ARLINGTON   SEC Network Plus   W 78-60   17403   4-1   (21)Daniel Gafford   (8)Reggie Chaney   2/01/18   7:00 pm   FIU   SEC Network Plus   W 121-89   13763   5-1   (34)Isaiah Joe   (12)Daniel Gafford   12/05/18   9:00 pm   at Colorado State   CBS Sports Network   W 98-74   3238   6-1   (16)Mason Jones   (9)Daniel Gafford   12/15/18   7:00 pm   VESTERN KENTUCKY   SEC Network   77-78   L   14488   6-2   (19)Jisaiah Joe   (9)Daniel Gafford   12/15/18   7:00 pm   VESTERN KENTUCKY   SEC Network   77-78   L   14488   6-2   (21)Jisaiah Joe   (14)Daniel Gafford   12/15/18   7:00 pm   VESTERN KENTUCKY   SEC Network   W 79-67   13728   7-2   (21)Jisaiah Joe   (14)Daniel Gafford   12/15/18   7:00 pm   TEXAS STATE   SEC Network   W 73-70   13463   8-3   (21)Mason Jones   (10)Daniel Gafford   12/12/28/18   7:00 pm   AUSTIN PEAY   SEC Network   W 73-70   13463   8-3   (21)Mason Jones   (10)Daniel Gafford   10/15/19   7:00 pm   * at Texas A&M   SEC Network   W 73-71   10049   10-3   1-0   (15)Jisale Harris   (11)Daniel Gafford   10/15/19   5:00 pm * at Texas A&M   SEC Network   SEC	11/18/18	2:30 pm +	· INDIANA	ESPN	W	73-72	17456	2-1		(27)Daniel Gafford	(12)Daniel Gafford
	11/21/18	7:00 pm +	MONTANA STATE	SEC Network Plus	W	90-68	13698	3-1		(18)Mason Jones	(7)Daniel Gafford
12/05/18   9:00 pm	11/23/18	7:00 pm +	· UT ARLINGTON	SEC Network Plus	W	78-60	17403	4-1		(21)Daniel Gafford	(8)Reggie Chaney
12/08/18   2:30 pm	12/01/18	7:00 pm	FIU	SEC Network Plus	W	121-89	13763	5-1		(34)Isaiah Joe	(12)Daniel Gafford
12/15/18   7:00 pm   1 vs UTSA	12/05/18	9:00 pm	at Colorado State	CBS Sports Network	W	98-74	3238	6-1		(16)Mason Jones	(9)Daniel Gafford
12/19/18   8:00 pm	12/08/18	2:30 pm	WESTERN KENTUCKY	SEC Network		77-78 L	14488	6-2		(19)Isaiah Joe	(9)Daniel Gafford
12/22/18   1:00 pm	12/15/18	7:00 pm !	vs UTSA		W	79-67	13728	7-2		(21)Isaiah Joe	(14)Daniel Gafford
12/28/18   7:00 pm	12/19/18	8:00 pm	GEORGIA TECH	SEC Network		65-69 L	14368	7-3		(17)Mason Jones	(8)Daniel Gafford
01/05/19   5:00 pm	12/22/18	1:00 pm	TEXAS STATE	SEC Network	W	73-70	13463	8-3		(21)Mason Jones	(10)Daniel Gafford
O1/09/19   7:00 pm	12/28/18	7:00 pm	AUSTIN PEAY	SEC Network Plus	W	76-65	14267	9-3		(16)Daniel Gafford	(10)Daniel Gafford
O1/12/19   5:00 pm	01/05/19	5:00 pm *	at Texas A&M	SEC Network	W	73-71	10049	10-3	1-0	(15)Jalen Harris	(11)Daniel Gafford
19282   10-6   1-3   1	01/09/19	7:00 pm *	FLORIDA	SEC Network		51-57 L	17160	10-4	1-1	(30)Mason Jones	(12)Daniel Gafford
Commons   Comm	01/12/19	5:00 pm *	LSU	SEC Network	(ot)	88-94 L	17361	10-5	1-2	(32)Daniel Gafford	(7)Daniel Gafford
01/23/19         8:00 pm         * MISSOURI         SEC Network         W 72-60         13881         11-7         2-4         (23)Isaiah Joe         (10)Daniel Gafford           01/26/19         5:00 pm         % at #13 Texas Tech         ESPN2         64-67 L         14290         11-8         (16)Daniel Gafford         (5)Daniel Gafford           01/29/19         6:00 pm         * GEORGIA         ESPNU         W 70-60         13970         12-8         3-4         (23)Mason Jones         (6)Mason Jones (6)Reggie Chaney           02/02/19         5:00 pm         * at #19 LSU         SEC Network         W 90-89         13311         13-8         4-4         (23)Daniel Gafford         (8)Daniel Gafford           02/05/19         8:00 pm         * VANDERBILT         SEC Network         W 69-66         13587         14-5         5-4         (28)Daniel Gafford         (9)Daniel Gafford           02/09/19         2:30 pm         * at South Carolina         SEC Network         65-77 L         12374         14-9         5-5         (17)Jalen Harris         (6)Adrio Bailey           02/12/19         8:00 pm         * at Missouri         ESPNU         78-79 L         9489         14-10         5-6         (26)Daniel Gafford         (8)Daniel Gafford           02/16/1	01/15/19	6:00 pm *	at #3 Tennessee	ESPN2		87-106 L	19282	10-6	1-3	(23)Isaiah Joe	• •
01/26/19         5:00 pm         % at #13 Texas Tech         ESPN2         64-67 L         14290         11-8         (16)Daniel Gafford         (5)Daniel Gafford           01/29/19         6:00 pm         * GEORGIA         ESPNU         W 70-60         13970         12-8         3-4         (23)Mason Jones (6)Mason Jones (6)Reggie Chaney           02/02/19         5:00 pm         * at #19 LSU         SEC Network         W 90-89         13311         13-8         4-4         (23)Daniel Gafford         (8)Daniel Gafford           02/05/19         8:00 pm         * VANDERBILT         SEC Network         W 69-66         13587         14-5         5-4         (28)Daniel Gafford         (9)Daniel Gafford           02/09/19         2:30 pm         * at South Carolina         SEC Network         65-77 L         12374         14-9         5-5         (17)Jalen Harris         (6)Adrio Bailey           02/12/19         8:00 pm         * at Missouri         ESPNU         78-79 L         9489         14-10         5-6         (26)Daniel Gafford         (8)Daniel Gafford           02/16/19         7:30 pm         * at Muburn         SEC Network         67-77 L         17022         14-11         5-7         (30)Mason Jones         (11)Daniel Gafford           02/20/19	01/19/19	Noon *	at #18 Ole Miss	SEC Network		67-84 L	9500	10-7	1-4	(16)K. Embery-Simpson	(10)Daniel Gafford
01/29/19   6:00 pm	01/23/19	8:00 pm *	MISSOURI	SEC Network	W	72-60	13881	11-7	2-4	(23)Isaiah Joe	(10)Daniel Gafford
O2/02/19   5:00 pm	01/26/19	5:00 pm %	6 at #13 Texas Tech	ESPN2		64-67 L	14290	11-8		(16)Daniel Gafford	(5)Daniel Gafford
02/05/19         8:00 pm         * VANDERBILT         SEC Network         W 69-66         13587         14-5         5-4         (28)Daniel Gafford         (9)Daniel Gafford           02/09/19         2:30 pm         * at South Carolina         SEC Network         65-77 L         12374         14-9         5-5         (17)Jalen Harris         (6)Adrio Bailey           02/12/19         8:00 pm         * at Missouri         ESPNU         78-79 L         9489         14-10         5-6         (26)Daniel Gafford         (8)Daniel Gafford           02/16/19         7:30 pm         * MISSISSIPPI STATE         SEC Network         67-77 L         17022         14-11         5-7         (30)Mason Jones         (11)Daniel Gafford           02/20/19         7:30 pm         * at Auburn         SEC Network         56-79 L         7493         14-12         5-8         (14)Isaiah Joe         (8)Daniel Gafford           02/23/19         7:30 pm         * TEXAS A&M         SEC Network         80-87 L         16108         14-13         5-9         (23)Daniel Gafford         (13)Daniel Gafford           02/26/19         8:00 pm         * at #4 Kentucky         SEC Network         66-70 L         21998         14-14         5-10         (19)Isaiah Joe         (8)Daniel Gafford      <	01/29/19	6:00 pm *	GEORGIA	ESPNU	W	70-60	13970	12-8	3-4	(23)Mason Jones	
02/09/19         2:30 pm         * at South Carolina         SEC Network         65-77 L         12374         14-9         5-5 (17) Jalen Harris         (6) Adrio Bailey           02/12/19         8:00 pm         * at Missouri         ESPNU         78-79 L         9489         14-10         5-6 (26) Daniel Gafford         (8) Daniel Gafford           02/16/19         7:30 pm         * MISSISSIPPI STATE         SEC Network         67-77 L         17022         14-11         5-7 (30) Mason Jones         (11) Daniel Gafford           02/20/19         7:30 pm         * at Auburn         SEC Network         56-79 L         7493         14-12         5-8 (14) Isaiah Joe         (8) Daniel Gafford           02/23/19         7:30 pm         * TEXAS A&M         SEC Network         80-87 L         16108         14-13         5-9 (23) Daniel Gafford         (13) Daniel Gafford           02/26/19         8:00 pm         * at #4 Kentucky         SEC Network         66-70 L         21998         14-14         5-10 (19) Isaiah Joe         (8) Daniel Gafford           03/02/19         Noon         * OLE MISS         SEC Network         W 74-73         17320         15-14         6-10 (22) Mason Jones         (4) Adrio Bailey           03/09/19         5:00 pm         * ALABAMA         SEC Network	02/02/19	5:00 pm *	at #19 LSU	SEC Network	W	90-89	13311	13-8	4-4	(23)Daniel Gafford	(8)Daniel Gafford
02/12/19       8:00 pm       * at Missouri       ESPNU       78-79 L       9489       14-10       5-6       (26)Daniel Gafford       (8)Daniel Gafford         02/16/19       7:30 pm       * MISSISSIPPI STATE       SEC Network       67-77 L       17022       14-11       5-7       (30)Mason Jones       (11)Daniel Gafford         02/20/19       7:30 pm       * at Auburn       SEC Network       56-79 L       7493       14-12       5-8       (14)Isaiah Joe       (8)Daniel Gafford         02/23/19       7:30 pm       * TEXAS A&M       SEC Network       80-87 L       16108       14-13       5-9       (23)Daniel Gafford       (13)Daniel Gafford         02/26/19       8:00 pm       * at #4 Kentucky       SEC Network       66-70 L       21998       14-14       5-10       (19)Isaiah Joe       (8)Daniel Gafford         03/02/19       Noon       * OLE MISS       SEC Network       W 74-73       17320       15-14       6-10       (22)Mason Jones       (4)Adrio Bailey         03/06/19       7:30 pm       * at Vanderbilt       SEC Network       W 84-48       8517       16-14       7-10       (20)Daniel Gafford       (7)Gabe Osabuohien         03/09/19       5:00 pm       * ALABAMA       SEC Network       W 82-70	02/05/19	8:00 pm *	VANDERBILT	SEC Network	W	69-66	13587	14-5	5-4	(28)Daniel Gafford	(9)Daniel Gafford
02/16/19         7:30 pm         * MISSISSIPPI STATE         SEC Network         67-77 L         17022         14-11         5-7 (30)Mason Jones         (11)Daniel Gafford           02/20/19         7:30 pm         * at Auburn         SEC Network         56-79 L         7493         14-12         5-8 (14)Isaiah Joe         (8)Daniel Gafford           02/23/19         7:30 pm         * TEXAS A&M         SEC Network         80-87 L         16108         14-13         5-9 (23)Daniel Gafford         (13)Daniel Gafford           02/26/19         8:00 pm         * at #4 Kentucky         SEC Network         66-70 L         21998         14-14         5-10 (19)Isaiah Joe         (8)Daniel Gafford           03/02/19         Noon         * OLE MISS         SEC Network         W 74-73         17320         15-14         6-10 (22)Mason Jones         (4)Adrio Bailey           03/06/19         7:30 pm         * at Vanderbilt         SEC Network         W 84-48         8517         16-14         7-10 (20)Daniel Gafford         (7)Gabe Osabuohien           03/09/19         5:00 pm         * ALABAMA         SEC Network         W 82-70         16253         17-14         8-10 (29)Daniel Gafford         (16)Daniel Gafford           03/14/19         Noon         * #8 seed Florida         SEC Network	02/09/19	2:30 pm *	at South Carolina	SEC Network		65-77 L	12374	14-9	5-5	(17)Jalen Harris	(6)Adrio Bailey
02/20/19         7:30 pm         * at Auburn         SEC Network         56-79 L         7493         14-12         5-8 (14)Isaiah Joe         (8)Daniel Gafford           02/23/19         7:30 pm         * TEXAS A&M         SEC Network         80-87 L         16108         14-13         5-9 (23)Daniel Gafford         (13)Daniel Gafford           02/26/19         8:00 pm         * at #4 Kentucky         SEC Network         66-70 L         21998         14-14         5-10 (19)Isaiah Joe         (8)Daniel Gafford           03/02/19         Noon         * OLE MISS         SEC Network         W 74-73         17320         15-14         6-10 (22)Mason Jones         (4)Adrio Bailey           03/06/19         7:30 pm         * at Vanderbilt         SEC Network         W 84-48         8517         16-14         7-10 (20)Daniel Gafford         (7)Gabe Osabuohien           03/09/19         5:00 pm         * ALABAMA         SEC Network         W 82-70         16253         17-14         8-10 (29)Daniel Gafford         (16)Daniel Gafford           03/14/19         Noon         * #8 seed Florida         SEC Network         50-66 L         12720         17-15         (15)Daniel Gafford         (6)Mason Jones           03/19/19         8:00 pm         \$ at #5 seed Providence         ESPN2	02/12/19	8:00 pm *	at Missouri	ESPNU		78-79 L	9489	14-10	5-6	(26)Daniel Gafford	(8)Daniel Gafford
02/23/19         7:30 pm         * TEXAS A&M         SEC Network         80-87 L         16108         14-13         5-9         (23)Daniel Gafford         (13)Daniel Gafford           02/26/19         8:00 pm         * at #4 Kentucky         SEC Network         66-70 L         21998         14-14         5-10         (19)Isaiah Joe         (8)Daniel Gafford           03/02/19         Noon         * OLE MISS         SEC Network         W 74-73         17320         15-14         6-10         (22)Mason Jones         (4)Adrio Bailey           03/06/19         7:30 pm         * at Vanderbilt         SEC Network         W 84-48         8517         16-14         7-10         (20)Daniel Gafford         (7)Gabe Osabuohien           03/09/19         5:00 pm         * ALABAMA         SEC Network         W 82-70         16253         17-14         8-10         (29)Daniel Gafford         (16)Daniel Gafford           03/14/19         Noon         ^ #8 seed Florida         SEC Network         50-66 L         12720         17-15          (15)Daniel Gafford         (6)Mason Jones           03/19/19         8:00 pm         \$ at #5 seed Providence         ESPN2         W 84-72         3057         18-15          (18)Mason Jones         (8)Gabe Osabuohien <td>02/16/19</td> <td>7:30 pm *</td> <td>MISSISSIPPI STATE</td> <td>SEC Network</td> <td></td> <td>67-77 L</td> <td>17022</td> <td>14-11</td> <td>5-7</td> <td>(30)Mason Jones</td> <td>(11)Daniel Gafford</td>	02/16/19	7:30 pm *	MISSISSIPPI STATE	SEC Network		67-77 L	17022	14-11	5-7	(30)Mason Jones	(11)Daniel Gafford
02/26/19         8:00 pm         * at #4 Kentucky         SEC Network         66-70 L         21998         14-14         5-10 (19)Isaiah Joe         (8)Daniel Gafford           03/02/19         Noon         * OLE MISS         SEC Network         W 74-73         17320         15-14         6-10 (22)Mason Jones         (4)Adrio Bailey           03/06/19         7:30 pm         * at Vanderbilt         SEC Network         W 84-48         8517         16-14         7-10 (20)Daniel Gafford         (7)Gabe Osabuohien           03/09/19         5:00 pm         * ALABAMA         SEC Network         W 82-70         16253         17-14         8-10 (29)Daniel Gafford         (16)Daniel Gafford           03/14/19         Noon         * #8 seed Florida         SEC Network         50-66 L         12720         17-15         (15)Daniel Gafford         (6)Daniel Gafford           03/19/19         8:00 pm         \$ at #5 seed Providence         ESPN2         W 84-72         3057         18-15         (18)Mason Jones         (8)Gabe Osabuohien	02/20/19	7:30 pm *	at Auburn	SEC Network		56-79 L	7493	14-12	5-8	(14)Isaiah Joe	(8)Daniel Gafford
03/02/19         Noon         * OLE MISS         SEC Network         W 74-73         17320         15-14         6-10         (22)Mason Jones         (4)Adrio Bailey           03/06/19         7:30 pm         * at Vanderbilt         SEC Network         W 84-48         8517         16-14         7-10         (20)Daniel Gafford         (7)Gabe Osabuohien           03/09/19         5:00 pm         * ALABAMA         SEC Network         W 82-70         16253         17-14         8-10         (29)Daniel Gafford         (16)Daniel Gafford           03/14/19         Noon         ^ #8 seed Florida         SEC Network         50-66 L         12720         17-15          (15)Daniel Gafford         (6)Mason Jones           03/19/19         8:00 pm         \$ at #5 seed Providence         ESPN2         W 84-72         3057         18-15          (18)Mason Jones         (8)Gabe Osabuohien	02/23/19	7:30 pm *	TEXAS A&M	SEC Network		80-87 L	16108	14-13	5-9	(23)Daniel Gafford	(13)Daniel Gafford
03/06/19         7:30 pm         * at Vanderbilt         SEC Network         W 84-48         8517         16-14         7-10         (20)Daniel Gafford         (7)Gabe Osabuohien           03/09/19         5:00 pm         * ALABAMA         SEC Network         W 82-70         16253         17-14         8-10         (29)Daniel Gafford         (16)Daniel Gafford           03/14/19         Noon         ^ #8 seed Florida         SEC Network         50-66 L         12720         17-15          (15)Daniel Gafford         (6)Mason Jones           03/19/19         8:00 pm         \$ at #5 seed Providence         ESPN2         W 84-72         3057         18-15          (18)Mason Jones         (8)Gabe Osabuohien	02/26/19	8:00 pm *	at #4 Kentucky	SEC Network		66-70 L	21998	14-14	5-10	(19)Isaiah Joe	(8)Daniel Gafford
03/09/19         5:00 pm         * ALABAMA         SEC Network         W 82-70         16253         17-14         8-10         (29)Daniel Gafford         (16)Daniel Gafford           03/14/19         Noon         ^ #8 seed Florida         SEC Network         50-66 L         12720         17-15          (15)Daniel Gafford         (6)Daniel Gafford           03/19/19         8:00 pm         \$ at #5 seed Providence         ESPN2         W 84-72         3057         18-15          (18)Mason Jones         (8)Gabe Osabuohien	03/02/19	Noon *	OLE MISS	SEC Network	W	74-73	17320	15-14	6-10	(22)Mason Jones	(4)Adrio Bailey
03/14/19         Noon         ^ #8 seed Florida         SEC Network         50-66 L         12720         17-15         (15)Daniel Gafford (6)Mason Jones           03/19/19         8:00 pm         \$ at #5 seed Providence         ESPN2         W 84-72         3057         18-15         (18)Mason Jones         (8)Gabe Osabuohien	03/06/19	7:30 pm *	at Vanderbilt	SEC Network	W	84-48	8517	16-14	7-10	(20)Daniel Gafford	(7)Gabe Osabuohien
03/19/19 8:00 pm \$ at #5 seed Providence ESPN2 W 84-72 3057 18-15 (18)Mason Jones (8)Gabe Osabuohien	03/09/19	5:00 pm *	ALABAMA	SEC Network	W	82-70	16253	17-14	8-10	(29)Daniel Gafford	(16)Daniel Gafford
<u> </u>	03/14/19	Noon ^	#8 seed Florida	SEC Network		50-66 L	12720	17-15		(15)Daniel Gafford	
03/23/19 11:00 am \$ at #1 seed Indiana ESPN 60-63 L 12225 18-16 (18)Desi Sills (6)Gabe Osabuohien	03/19/19	8:00 pm \$	at #5 seed Providence	ESPN2	W	84-72	3057	18-15		(18)Mason Jones	(8)Gabe Osabuohien
	03/23/19	11:00 am \$	at #1 seed Indiana	ESPN		60-63 L	12225	18-16		(18)Desi Sills	(6)Gabe Osabuohien

Home Games in CAPS | \* - Conference game | # - ESPN Armed Forces Classic (Fort Bliss - El Paso, Texas) | + = Hardwood Classic ! - at Verizon Arena (North Little Rock, Ark.) | % - Big 12/SEC Challenge | ^ - SEC Tournament (Nashville, Tenn. - Bridgestone Arena) | \$ - NIT (campus locations)

ATTENDANCE SUMMARY	GAMES	TOTALS	AVG/GAME
HOME	18	275012	15278
AWAY	13	144823	11140
NEUTRAL	3	28128	9376
TOTAL	34	447963	13175



# **ARKANSAS RAZORBACKS** 2018-19 SEASON STATISTICS • ALL GAMES

RECORD: ALL GAMES CONFERENCE NON-CONFERENCE	0VERALL 18-16 8-10 10-6	HOME 12-6 5-4 7-2	AWAY 5-8 3-6 2-2	NEUT 1-2 0-0 1-2	)																			
				• T	0 T A	L •	•	3-P	TS •				• R	EBO	UND	S •								
## Player	GP GS	Min	Avg	FG	FGA	Pct		FGA	Pct	FT	FTA	Pct	Off	Def	Tot	Avg	PF	F0	Α	T0	Blk	Stl	Pts	Avg
10 Daniel Gafford	32 32	919	28.7	214	324	.660	0	0	.000	114	193	.591	91	186	277	8.7	88	3	23	76	65	30	542	16.9
01 Isaiah Joe	34 34	1024	30.1	148	358	.413	113	273	.414	62	82	.756	21	73	94	2.8	64	0	58	42	5	51	471	13.9
13 Mason Jones	34 26	996	29.3	136	337	.404	76	208	.365	115	143	.804	18	114	132	3.9	77	2	96	61	5	31	463	13.6
05 Jalen Harris	34 34	1046	30.8	85	249	.341	8	69	.116	82	119	.689	18	80	98	2.9	75	1	189	66	6	38	260	7.6
02 Adrio Bailey	34 26	634	18.6	76	171	.444	2	12	.167	36	57	.632	27	74	101	3.0	89	2	25	27	25	25	190	5.6
35 Reggie Chaney	34 2	555	16.3	83	150	.553	0	0	.000	17	33	.515	40	78	118	3.5	82	2	25	46	46	21	183	5.4
00 Desi Sills	34 8	576	16.9	55	125	.440	29	63	.460	40	57	.702	12	31	43	1.3	68	2	58	53	0	21	179	5.3
11 K. Embery-Simps	on 33 0	483	14.6	47	136	.346	23	85	.271	18	26	.692	9	29	38	1.2	42	0	21	22	2	24	135	4.1
22 Gabe Osabuohien	34 8	515	15.1	38	116	.328	6	30	.200	24	51	.471	47	61	108	3.2	95	4	46	39	16	31	106	3.1
12 Ty Stevens	2 0	2	1.0	1	1	1.000	0	0	.000	1	11	1.000	0	0	0	0.0	0	0	0	0	0	0	3	1.5
25 Jordan Phillips	7 0	38	5.4	3	20	.150	0	6	.000	4	4	1.000	1	4	5	0.7	6	0	1	2	0	1	10	1.4
15 Jonathan Holmes	5 0	11	2.2	2	7	.286	2	5	.400	0	0	.000	0	0	0	0.0	1	0	0	1	0	0	6	1.2
24 Ethan Henderson	12 0	51	4.3	5	10	.500	0	0	.000	1	3	.333	3	9	12	1.0	6	0	1	3	2	3	11	0.9
TM TEAM													58	59	117	3.4	1			12			0	
ARKANSAS	34			893 2	2004	.446	259	751	.345	514	769	.668	345	798	1143	33.6	694	16	543	450	172	276	2559	75.3
Opponents	34			817	1929	.424	270	811	.333	554	804	.689	426	872	1298	38.2	731	-	441	553	113	212	2458	72.3
SCORE BY PERIODS: Arkansas Opponents DEADBALL REBOUNDS: Arkansas Opponents	1st 1210 1171 OFF 125 111	2nd 1334 1264 DEF 27 24	0T 15 23 TOTAL 152 135	Tota 255 245	9																			

# **ARKANSAS RAZORBACKS**

# 2018-19 STATISTICS • SEC GAMES ONLY

RECORD: SEC ONLY	OVERALL 8-10	H0ME 5-4	AWAY 3-6	,																				
				• T	ОТА	L •	•	3-P	TS •				• R	EBO	UND	S •								
## Player	GP GS	Min	Avg	FG	FGA	Pct	3FG		Pct	FT	FTA	Pct	Off	Def	Tot	Avg	PF	F0	Α	T0	Blk	St	Pts	Avg
10 Daniel Gafford	18 18	514	28.6	121	187	.647	0	0	.000	59	100	.590	54	100	154	8.6	54	2	13	39	33	16	301	16.7
13 Mason Jones	18 13	528	29.3	77	194	.397	41	120	.342	62	78	.795	7	48	55	3.1	36	0	51	36	4	16	257	14.3
01 Isaiah Joe	18 18	554	30.8	79	184	.429	60	141	.426	22	29	.759	12	43	55	3.1	33	0	30	20	4	27	240	13.3
05 Jalen Harris	18 18	554	30.8	40	124	.323	4	35	.114	40	65	.615	9	41	50	2.8	43	1	89	38	3	12	124	6.9
00 Desi Sills	18 5	301	16.7	28	69	.406	15	32	.469	21	30	.700	7	13	20	1.1	29	0	28	25	0	9	92	5.1
02 Adrio Bailey	18 12	316	17.6	35	90	.389	1	6	.167	13	19	.684	17	31	48	2.7	47	1	11	13	9	13	84	4.7
35 Reggie Chaney	18 1	276	15.3	36	71	.507	0	0	.000	11	18	.611	19	32	51	2.8	40	1	14	20	16	12	83	4.6
11 K. Embery-Simp	son 18 0	281	15.6	26	77	.338	12	48	.250	7	9	.778	6	15	21	1.2	21	0	12	13	0	13	71	3.9
22 Gabe Osabuohie	n 18 5	284	15.8	22	59	.373	2	14	.143	10	21	.476	20	33	53	2.9	56	3	31	21	7	21	56	3.1
15 Jonathan Holme	es 20	4	2.0	2	2	1.000	2	2	1.000	0	0	.000	0	0	0	0.0	0	0	0	1	0	0	6	3.0
12 Ty Stevens	1 0	1	1.0	1	1	1.000	0	0	.000	1	1	1.000	0	0	0	0.0	0	0	0	0	0	0	3	3.0
24 Ethan Henderso	n 50	10	2.0	1	2	.500	0	0	.000	0	0	.000	1	0	1	0.2	1	0	0	0	1	2	2	0.4
25 Jordan Phillips	1 0	2	2.0	0	1	.000	0	1	.000	0	0	.000	0	0	0	0.0	0	0	0	0	0	0	0	0.0
TM TEAM													29	26	55	3.1	1			9			0	
RAZORBACKS	18			468	1061	.441	137	399	.343	246	370	.665	181	382	563	31.3	361	8	279	235	77	141	1319	73.3
Opponents	18			448	993	.451	146	405	.360	305	429	.711	220	465	685	38.1	374	-	240	296	64	112	1347	74.8
SCORE BY PERIODS:	1st	2nd	OT	Tot																				
Arkansas	611	701 669	7 13	131 134																				
Opponents	665	609	13	134	+1																			

DEADBALL REBOUNDS:

Arkansas

Opponents

0FF

60 57

DEF

10

11

TOTAL

70

68



## 2019 STATISTICS • SEC TOURNEY ONLY

RECORD: OVERALL HOME AWAY NEUTRAL SEC TOURNAMENT 0-1 0-0 0-0 0-1

			• T	OTAL •	•	3-PTS •			• R	EB0	UND	S •						
## Player	GP GS	Min Avg	FG	FGA Pct		FGA Pct	FT	FTA Pct		Def	Tot	Avg	PF FO	Α	TO	Blk	Stl	Pts Avg
10 Daniel Gafford	1 1	33 33.0	6	9 .667	0	0 .000	3	5 .600	2	4	6	6.0	2 0	0	1	1	0	15 15.0
01 Isaiah Joe	1 1	34 34.0	3	11 .273	2	9 .222	4	5 .800	1	1	2	2.0	2 0	3	2	0	2	12 12.0
13 Mason Jones	1 0	30 30.0	3	10 .300	1	3 .333	0	0 .000	1	5	6	6.0	4 0	1	1	0	1	7 7.0
00 Desi Sills	1 1	21 21.0	1	2 .500	1	11.000	3	4 .750	1	0	1	1.0	5 1	1	2	0	1	6 6.0
35 Reggie Chaney	1 0	14 14.0	2	3 .667	0	0 .000	0	0.000	1	2	3	3.0	2 0	1	1	1	1	4 4.0
02 Adrio Bailey	1 0	5 5.0	1	11.000	0	0 .000	0	0.000	0	0	0	0.0	3 0	0	0	1	0	2 2.0
22 Gabe Osabuohien	1 1	26 26.0	0	4 .000	0	2 .000	2	2 1.000	1	2	3	3.0	2 0	0	1	0	1	2 2.0
05 Jalen Harris	1 1	37 37.0	1	6 .167	0	1 .000	0	0.000	1	3	4	4.0	1 0	5	5	0	3	2 2.0
TM TEAM									1	0	1	1.0	0		0			0
ARKANSAS	1		17	46 .370	4	16 .250	12	16 .750	9	17	26	26.0	21 1	11	13	3	9	50 50.0
Opponents	1		21	55 .382	8	22 .364	16	22 .727	19	22	41	41.0	18 -	11	12	2	8	66 66.0

SCORE BY PERIODS: 1st 2nd Total 22 36 Arkansas 28 50 Opponents 30 66 DEADBALL REBOUNDS: 0FF DEF TOTAL Arkansas Opponents 2 4

# **ARKANSAS RAZORBACKS**

# 2019 STATISTICS • NIT ONLY

NEUTRAL RECORD: OVERALL HOME AWAY NIT 1-1 0-0 0-0

				• T	OTAL •	•	3-PTS •			• R	EB0	UNDS	•							
## Pla	ayer	GP GS	Min Avg	FG	FGA Pct	3FG	FGA Pct	FT	FTA Pct	0ff	Def	Tot A	Avg	PF FO	Α	TO	Blk	St	Pts	Avg
13 Ma	ason Jones	2 0	51 25.5	7	16 .438	5	11 .455	8	8 1.000	1	6	7	3.5	2 0	4	2	0	0	27	13.5
00 De	esi Sills	2 2	53 26.5	8	16 .500	6	10 .600	4	4 1.000	0	3	3	1.5	8 1	5	6	0	2	26	13.0
01 Isa	aiah Joe	2 2	66 33.0	6	23 .261	5	17 .294	7	11 .636	1	8	9 .	4.5	5 0	2	3	1	0	24	12.0
35 Re	eggie Chaney	2 0	47 23.5	8	12 .667	0	0 .000	0	0.000	3	5	8 -	4.0	8 1	3	3	8	1	16	8.0
05 Jal	ılen Harris	2 2	61 30.5	5	12 .417	0	3 .000	5	8 .625	2	7	9 .	4.5	3 0	13	6	1	5	15	7.5
22 Ga	abe Osabuohien	2 2	44 22.0	5	12 .417	1	4 .250	3	7 .429	5	9	14	7.0	6 0	1	2	4	3	14	7.0
02 Ad	Irio Bailey	2 2	47 23.5	5	13 .385	0	1 .000	3	3 1.000	0	6	6	3.0	4 0	2	2	2	0	13	6.5
24 Eth	han Henderson	2 0	23 11.5	3	7 .429	0	0 .000	0	0.000	1	5	6	3.0	2 0	0	0	0	0	6	3.0
11 K.	<b>Embery-Simpson</b>	2 0	8 4.0	1	11.000	1	11.000	0	0 .000	0	1	1 (	0.5	3 0	0	0	0	0	3	1.5
TM TE	AM									4	3	7	3.5	0		1			0	
AR	RKANSAS	2		48	112 .429	18	47 .383	30	41 .732	17	53	70 3	5.0	41 2	30	25	16	11	144	72.0
0р	ponents	2		45	113 .398	9	45 .200	36	54 .667	22	50	72 3	6.0	37 -	29	22	11	17	135	67.5

SCORE BY PERIODS: 1st 2nd Total 42 41 84 72 Arkansas Opponents 31 0FF 2 7 DEF 0 0 TOTAL 2 7 DEADBALL REBOUNDS: Arkansas **Opponents** 



# **ARKANSAS RAZORBACKS** 2019 STATISTICS • ALL POSTSEASON (SEC & NIT)

RECORD: ALL POSTSEASON OVERALL HOME AWAY NEUTRAL 1-2 0-0 1-1 0-1

			• T	OTAL •	•	3-PTS •			• R	F B O	UND	s •							
## Player	GP GS	Min Avg	FG	FGA Pct		FGA Pct	FT	FTA Pct	Off	Def	Tot	Avg	PF FO	Α	T0	Blk	Stl	Pts	Avg
10 Daniel Gafford	1 1	33 33.0	6	9 .667	0	0 .000	3	5 .600	2	4	6	6.0	2 0	0	1	1	0	15	15.0
01 Isaiah Joe	3 3	100 33.3	9	34 .265	7	26 .269	11	16 .688	2	9	11	3.7	7 0	5	5	1	2	36	12.0
13 Mason Jones	3 0	81 27.0	10	26 .385	6	14 .429	8	8 1.000	2	11	13	4.3	6 0	5	3	0	1	34	11.3
00 Desi Sills	3 3	74 24.7	9	18 .500	7	11 .636	7	8 .875	1	3	4	1.3	13 2	6	8	0	3	32	10.7
35 Reggie Chaney	3 0	61 20.3	10	15 .667	0	0 .000	0	000.0	4	7	11	3.7	10 1	4	4	9	2	20	6.7
05 Jalen Harris	3 3	98 32.7	6	18 .333	0	4 .000	5	8 .625	3	10	13	4.3	4 0	18	11	1	8	17	5.7
22 Gabe Osabuohien	3 3	70 23.3	5	16 .313	1	6 .167	5	9 .556	6	11	17	5.7	8 0	1	3	4	4	16	5.3
02 Adrio Bailey	3 2	52 17.3	6	14 .429	0	1 .000	3	3 1.000	0	6	6	2.0	7 0	2	2	3	0	15	5.0
24 Ethan Henderson	2 0	23 11.5	3	7 .429	0	0 .000	0	0.000	1	5	6	3.0	2 0	0	0	0	0	6	3.0
11 K. Embery-Simpson	2 0	8 4.0	1	11.000	1	11.000	0	000.0	0	1	1	0.5	3 0	0	0	0	0	3	1.5
TM TEAM									5	3	8	2.7	0		1			0	
ARKANSAS	3		65	158 .411	22	63 .349	42	57 .737	26	70	96	32.0	62 3	41	38	19	20	194	64.7
Opponents	3		66	168 .393	17	67 .254	52	76 .684	41	72	113	37.7	55 -	40	34	13	25	201	67.0

SCORE BY PERIODS: 2nd Total 96 110 194 201 Arkansas Opponents 0FF 9 13 DEADBALL REBOUNDS: **TOTAL** Arkansas 11 Opponents 14



# **2018-19 RAZORBACK GAME-BY-GAME STATISTICS**

				•	TOTAL	•	• 3-	PTRS	•				•	REBO	UNDS	•							
<u>Opponent</u>	Date	Score	W/L	FG	FGA	Pct	3FG	FGA	Pct	FT	FTA	Pct	0ff	Def	Tot	Avg	PF	A	T0	Blk	Stl	Pts	Avg
vs Texas	11/09/18	71-73	Lot	25	61	.410	8	22	.364	13	24	.542	10	36	46	46.0	23	8	18	5	6	71	71.0
UC DAVIS	11/12/18	81-58	W	23	49	.469	8	20	.400	27	41	.659	5	26	31	38.5	21	14	15	6	10	81	76.0
INDIANA	11/18/18	73-72	W	28	64	.438	6	23	.261	11	19	.579	9	23	32	36.3	16	20	12	7	8	73	75.0
MONTANA STATE	11/21/18	90-68	W	37	70	.529	11	35	.314	5	10	.500	10	24	34	35.8	25	29	14	4	13	90	78.8
UT ARLINGTON	11/23/18	78-60	W	21	55	.382	2	16	.125	34	46	.739	14	32	46	37.8	25	15	16	4	7	78	78.6
FIU	12/01/18	121-89	W	42	69	.609	13	25	.520	24	39	.615	10	40	50	39.8	28	27	14	11	11	121	85.7
at Colorado State	12/05/18	98-74	W	38	73	.521	14	28	.500	8	14	.571	15	31	46	40.7	22	28	7	9	8	98	87.4
WESTERN KENTUCKY	12/08/18	77-78	L	30	69	.435	8	25	.320	9	16	.563	9	25	34	39.9	13	10	7	4	6	77	86.1
vs UTSA	12/15/18	79-67	W	23	55	.418	6	16	.375	27	34	.794	11	28	39	39.8	20	17	15	8	7	79	85.3
GEORGIA TECH	12/19/18	65-69	L	24	63	.381	10	32	.313	7	9	.778	13	18	31	38.9	17	16	16	6	7	65	83.3
TEXAS STATE	12/22/18	73-70	W	21	47	.447	3	11	.273	28	40	.700	9	25	34	38.5	20	12	15	5	8	73	82.4
AUSTIN PEAY	12/28/18	76-65	W	27	62	.435	7	17	.412	15	24	.625	14	20	34	38.1	21	21	11	5	14	76	81.8
at Texas A&M	01/05/19	73-71	W	26	70	.371	10	33	.303	11	22	.500	17	30	47	38.8	22	16	8	3	3	73	81.2
FLORIDA	01/09/19	51-57	L	15	50	.300	6	26	.231	15	26	.577	10	32	42	39.0	20	10	16	5	5	51	79.0
LSU	01/12/19	88-94	Lot	34	66	.515	3	16	.188	17	28	.607	11	20	31	38.5	24	21	16	5	9	88	79.6
at Tennessee	01/15/19	87-106	L	32	67	.478	10	26	.385	13	22	.591	16	17	33	38.1	28	16	19	1	9	87	80.1
at Ole Miss	01/19/19	67-84	L	22	55	.400	6	23	.261	17	21	.810	10	21	31	37.7	15	14	17	3	6	67	79.3
MISSOURI	01/23/19	72-60	W	26	59	.441	10	25	.400	10	16	.625	8	21	29	37.2	20	18	14	0	13	72	78.9
at Texas Tech	01/26/19	64-67	L	21	48	.438	4	19	.211	18	26	.692	9	18	27	36.7	20	6	17	2	10	64	78.1
GEORGIA	01/29/19	70-60	W	25	61	.410	5	21	.238	15	22	.682	6	26	32	36.5	22	14	4	14	6	70	77.7
at LSU	02/02/19	90-89	W	35	60	.583	13		.542	7	11	.636	4	16	20	35.7	29	20	18	3	8	90	78.3
VANDERBILT	02/05/19	69-66	W	23	51	.451	8	19	.421	15	20	.750	8	21	29	35.4	17	18	11	2	4	69	77.9
at South Carolina	02/09/19	65-77	L	22	57	.386	6	22	.273	15	20	.750	9	20	29	35.1	18	11	14	4	13	65	77.3
at Missouri	02/12/19	78-79	L	28	60	.467	5	20	.250	17	23	.739	13	20	33	35.0	17	16	12	3	5	78	77.3
MISSISSIPPI STATE	02/16/19	67-77	L	22	52	.423	7	20	.350	16	21	.762	9	22	31	34.8	23	16	20	5	7	67	76.9
at Auburn	02/20/19	56-79	L	19	58	.328	4	26	.154	14	24	.583	12	23	35	34.8	13	9	15	3	10	56	76.1
TEXAS A&M	02/23/19	80-87	L	30	63	.476	5	22	.227	15	21	.714	11	14	25	34.5	24	13	12	6	5	80	76.3
at Kentucky	02/26/19	66-70	L	23	61	.377	10		.500	10	15	.667	10	17	27	34.2	23	14	7	3	7	66	75.9
OLE MISS	03/02/19	74-73	W	27	49	.551	9		.500	11	20	.550	4	17	21	33.8	15	20	13	4	10	74	75.8
at Vanderbilt	03/06/19	84-48	W	30	57	.526	11	18	.611	13	20	.650	10	22	32	33.7	17	18	11	7	10	84	76.1
ALABAMA	03/09/19	82-70	W	29	65	.446	9	20	.450	15	18	.833	13	23	36	33.8	14	15	8	6	11	82	76.3
vs Florida	3/14/19	50-66	L	17	46	.370	4	16	.250	12	16	.750	9	17	26	33.5	21	11	13	3	9	50	75.5
at Providence	3/19/19	84-72	W	29	57	.509	10	21	.476	16	21	.762	9	27	36	33.6	21	19	14	10	5	84	75.7
at Indiana	03/23/19	60-63	L	19	55	.345	8	26	.308	14	20	.700	8	26	34	33.6	20	11	11	6	6	60	75.3
Arkansas		2559		893	2004	.446	259	751	.345	514	769	.668	345	798	1143	33.6	694	543	450	172	276	2559	75.3
Opponents		2458		817	1929	.424	270	811	.333	554	804	.689	426	872	1298	38.2	731	441	553	113	212	2458	72.3

Games played: 34 Points/game: 75.3 FG Pct: 44.6 3FG Pct: 34.5 FT Pct: 66.8

Rebounds/game: 33.6 Assists/game: 16.0 Turnovers/game: 13.2 Assist/turnover ratio: 1.2

Steals/game: 8.1 Blocks/game: 5.1



# **2018-19 OPPONENT GAME-BY-GAME STATISTICS**

				•	TOTAL	•	• 3	-PTRS	•				•	REBO	UNDS	•							
<u>Opponent</u>	Date	Score	W/L	FG	FGA	Pct	3FG	FGA	Pct	FT	FTA	Pct	Off	Def	Tot	Avg	PF	Α	T0	Blk	Stl	Pts	Avg
vs Texas	11/09/18	71-73	Lot	21	67	.313	10	31	.323	21	30	.700	16	32	48	48.0	25	10	14	5	8	73	73.0
UC DAVIS	11/12/18	81-58	W	18	56	.321	7	29	.241	15	18	.833	11	25	36	42.0	32	11	24	0	3	58	65.5
INDIANA	11/18/18	73-72	W	27	58	.466	8	20	.400	10	15	.667	8	32	40	41.3	20	13	18	1	4	72	67.7
MONTANA STATE	11/21/18	90-68	W	21	59	.356	11		.324	15	24	.625	18	22	40	41.0	17	12	24	0	5	68	67.8
UT ARLINGTON	11/23/18	78-60	W	18	55	.327	6		.222	18	27	.667	9	27	36	40.0	34	7	19	2	8	60	66.2
FIU	12/01/18	121-89	W	31	83	.373	6	37	.162	21	34	.618	20	23	43	40.5	27	16	14	2	8	89	70.0
at Colorado State	12/05/18	98-74	W	21	54	.389	11	23	.478	21	30	.700	8	24	32	39.3	15	16	9	1	4	74	70.6
WESTERN KENTUCKY	12/08/18	77-78	L	29	58	.500	9		.409	11	17	.647	8	29	37	39.0	15	18	14	8	4	78	71.5
vs UTSA	12/15/18	79-67	W	21	61	.344	8	29	.276	17	24	.708	14	22	36	38.7	29	8	12	3	7	67	71.0
GEORGIA TECH	12/19/18	65-69	L	25	55	.455	5		.294	14		.700	15	28	43	39.1	16	14	20	6	8	69	70.8
TEXAS STATE	12/22/18	73-70	W	25	60	.417	12		.462	8	21	.381	17	25	42	39.4	29	11	16	0	7	70	70.7
AUSTIN PEAY	12/28/18	76-65	W	24	59	.407	4	25	.160	13	20	.650	15	27	42	39.6	22	11	18	4	4	65	70.2
at Texas A&M	01/05/19	73-71	W	25	61	.410	5		.208	16	25	.640	11	31	42	39.8	22	14	8	6	2	71	70.3
FLORIDA	01/09/19	51-57	L	18	58	.310	6	26	.231	15	19	.789	10	29	39	39.7	25	9	12	2	4	57	69.4
LSU	01/12/19	88-94	Lot	33	64	.516	10		.400	18	22	.818	12	24	36	39.5	28	15	19	3	7	94	71.0
at Tennessee	01/15/19	87-106	L	30	57	.526	11	18	.611	35	39	.897	12	22	34	39.1	17	19	17	3	9	106	73.2
at Ole Miss	01/19/19	67-84	L	31	64	.484	7	22	.318	15	17	.882	13	27	40	39.2	18	19	13	3	13	84	73.8
MISSOURI	01/23/19	72-60	W	19	42	.452	10		.400	12	17	.706	4	26	30	38.7	21	9	24	0	2	60	73.1
at Texas Tech	01/26/19	64-67	L	22	43	.512	10		.526	13	19	.684	6	19	25	37.9	21	14	21	4	5	67	72.7
GEORGIA	01/29/19	70-60	W	19	65	.292	7		.292	15	29	.517	23	33	56	38.8	26	12	16	4	2	60	72.1
at LSU	02/02/19	90-89	W	26	59	.441	5		.208	32	38	.842	19	25	44	39.1	18	11	21	3	8	89	72.9
VANDERBILT	02/05/19	69-66	W	22	49	.449	9		.429	13	21	.619	11	21	32	38.8	23	12	14	4	5	66	72.6
at South Carolina	02/09/19	65-77	L	26	48	.542	10	15	.667	15	24	.625	8	28	36	38.7	19	15	21	5	4	77	72.8
at Missouri	02/12/19	78-79	L	28	61	.459	9		.346	14	18	.778	16	23	39	38.7	22	14	11	4	4	79	73.0
MISSISSIPPI STATE	02/16/19	67-77	L	26	56	.464	6		.300	19	27	.704	12	23	35	38.5	21	15	13	2	14	77	73.2
at Auburn	02/20/19	56-79	L	26	54	.481	17	33	.515	10		.500	9	33	42	38.7	24	16	20	6	11	79	73.4
TEXAS A&M	02/23/19	80-87	L	28	48	.583	6		.375	25	34	.735	12	23	35	38.5	20	13	18	5	10	87	73.9
at Kentucky	02/26/19	66-70	L	21	42	.500	6		.462	22	32	.688	9	31	40	38.6	19	12	15	7	4	70	73.8
OLE MISS	03/02/19	74-73	W	29	54	.537	6	22	.273	9	11	.818	8	22	30	38.3	18	15	16	1	6	73	73.8
at Vanderbilt	03/06/19	84-48	W	16	54	.296	6		.222	10	16	.625	19	20	39	38.3	19	11	23	3	3	48	72.9
ALABAMA	03/09/19	82-70	W	25	57	.439	10	24	.417	10	20	.500	12	24	36	38.2	14	9	15	3	4	70	72.8
vs Florida	3/14/19	50-66	L	21	55	.382	8		.364	16	22	.727	19	22	41	38.3	18	11	12	2	8	66	72.6
at Providence	3/19/19	84-72	W	24	62	.387	3	23	.130	21	30	.700	13	22	35	38.2	20	16	9	7	11	72	72.6
at Indiana	03/23/19	60-63	L	21	51	.412	6		.273	15	24	.625	9	28	37	38.2	17	13	13	4	6	63	72.3
Opponents		2458			1929	.424	270	811	.333	554		.689	426	872	1298	38.2	731	441	553	113		2458	72.3
Arkansas		2559		893	2004	.446	259	751	.345	514	769	.668	345	798	1143	33.6	694	543	450	172	276	2559	75.3

Games played: 34 Points/game: 72.3 FG Pct: 42.4 3FG Pct: 33.3 FT Pct: 68.9

Rebounds/game: 38.2 Assists/game: 13.0 Turnovers/game: 16.3 Assist/turnover ratio: 0.8

Steals/game: 6.2 Blocks/game: 3.3



# 2018-19 GAME-BY-GAME POINTS-ASSISTS-REBOUNDS

				00	01	02	05	10	11	12	13	15	22	24	35	
Opponent	Date	Score	WL	SILLS	JOE	BAILEY	HARRIS	GAFFORD	EMBERY-SIMPSON	STEVENS	JONES	HOLMES	OSABUOHIEN	HENDERSON	CHANEY	
vs TEX	11/09/18	71-73	LOT	3-1-0	17-2-0	8-5-1	11-5-4	20-12-0	0-2-0	DNP	11-6-3	DNP	1-3-0	DNP	0-5-0	
UCD	11/12/18	81-58	W	2-1-0	14-5-2	20-4-2	2-2-4	12-4-2	7-0-1	DNP	21-8-2	DNP	0-5-1	0-0-0	3-1-0	
IND	11/18/18	73-72	W	2-1-2	13-2-3	4-1-1	5-2-4	27-12-0	2-2-1	DNP	11-5-7	DNP	5-0-2	DNP	4-3-0	
MSU	11/21/18	90-68	W	5-1-5	10-3-5	10-3-2	11-2-11	16-7-0	6-0-1	0-0-0	18-3-3	0-0-0	6-2-1	0-2-0	8-5-1	
UTA	11/23/18	78-60	W	3-1-2	10-3-3	14-5-1	14-3-6	21-5-0	2-3-0	DNP	4-5-0	0-0-0	0-2-2	0-2-1	8-8-0	
FIU	12/01/18	121-89	W	7-3-6	34-1-3	10-5-1	9-3-10	23-12-0	7-3-3	DNP	19-10-3	0-0-0	3-5-1	3-1-0	2-0-0	
at CSU	12/05/18	98-74	W	8-1-2	14-2-1	10-8-3	8-5-12	12-9-3	14-2-2	DNP	16-4-4	DNP	5-5-0	0-0-0	11-8-0	
WKU	12/08/18	77-78	L	9-2-0	19-3-1	0-5-0	13-4-7	17-9-1	0-0-0	DNP	15-3-1	DNP	0-1-0	DNP	4-4-0	
vs UTSA	12/15/18	79-67	W	9-1-0	21-1-0	2-3-0	11-2-10	13-14-0	2-0-0	DNP	6-4-3	DNP	4-4-0	DNP	11-5-4	
GT	12/19/18	65-69	L	6-2-0	13-3-3	0-2-0	7-3-4	14-8-3	0-0-0	DNP	17-6-5	DNP	2-2-0	DNP	6-4-1	
TXST	12/22/18	73-70	W	0-0-2	10-3-0	0-3-0	10-0-1	19-10-1	2-2-0	DNP	21-4-4	DNP	4-5-4	DNP	7-6-0	
APSU	12/28/18	76-65	W	0-3-5	15-0-1	5-1-0	7-3-7	16-10-0	14-1-0	DNP	2-3-4	DNP	1-2-3	DNP	12-4-1	
at TAMU	01/05/19	73-71	W	14-1-1	11-2-1	5-5-0	15-3-9	11-11-1	0-2-0	DNP	9-5-3	DNP	6-7-1	DNP	2-3-0	
UF	01/09/19	51-57	L	0-0-0	6-3-3	4-5-0	2-1-3	9-12-1	0-3-0	DNP	30-2-3	DNP	0-8-0	DNP	0-1-0	
LSU	01/12/19	88-94	LOT	0-1-5	5-5-2	8-3-3	7-1-6	32-7-0	2-0-2	DNP	22-6-1	DNP	0-0-1	DNP	12-5-1	
at UT	01/15/19	87-106	L	2-0-1	23-4-0	7-2-0	6-3-5	10-7-0	3-0-3	DNP	18-7-6	DNP	5-1-0	2-1-0	11-6-1	
at OM	01/19/19	67-84	L	2-0-0	11-5-1	4-2-2	3-6-7	9-10-1	16-1-0	DNP	5-2-2	DNP	13-3-1	DNP	4-1-0	
MIZ	01/23/19	72-60	W	8-3-1	23-1-2	1-0-0	10-2-6	13-10-1	5-1-2	DNP	6-4-1	DNP	0-2-1	DNP	6-6-4	
at TTU	01/26/19	64-67	L	1-2-0	5-0-1	8-2-1	11-1-2	16-5-0	5-1-1	DNP	11-3-1	DNP	3-2-0	DNP	4-3-0	
UGA	01/29/19	70-60	W	3-1-1	3-0-0	8-2-0	13-3-1	11-5-2	0-3-1	DNP	23-6-4	DNP	3-3-3	0-0-0	6-6-2	
at LSU	02/02/19	90-89	W	0-1-1	18-3-2	5-1-0	11-1-5	23-8-0	16-2-0	DNP	10-1-5	DNP	3-3-6	DNP	4-0-1	
VU	02/05/19	69-66	W	2-0-3	18-4-5	4-3-1	2-5-3	28-9-3	5-1-0	DNP	7-1-2	DNP	0-1-1	DNP	3-2-0	
at SC		65-77	L	0-1-2	11-3-0	6-6-1	17-3-2	8-5-1	4-1-0	DNP	15-3-4	DNP	0-2-1	DNP	4-3-0	
at MIZ	02/12/19	78-79	L	3-0-1	17-4-0	4-2-2	6-4-10	26-8-0	3-2-0	DNP	12-3-2	DNP	7-2-1	DNP	0-1-0	
MS	02/16/19	67-77	L	0-0-2	5-2-3	8-4-1	8-4-7	8-11-1	3-0-0	DNP	30-2-2	DNP	0-2-0	DNP	5-2-0	
at AU		56-79	L	9-4-3	14-2-1	1-2-0	5-4-2	10-8-0	2-2-2	DNP	4-3-1	DNP	7-4-0	0-0-0	4-1-0	
TAMU	02/23/19	80-87	L	7-1-0	20-6-2	4-2-0	2-0-3	23-13-0	3-0-0	DNP	11-0-4	DNP	8-0-2	DNP	2-2-2	
at UK	02/26/19	66-70	L	15-0-0	19-1-3	0-5-0	1-2-3	14-8-0	0-0-0	DNP	9-1-3	DNP	0-5-4	DNP	8-2-1	
OM		74-73	W	5-2-1	9-2-2	6-4-0	10-1-9	17-2-0	0-2-0	DNP	22-3-2	DNP	2-1-4	DNP	3-2-2	
at VU	03/06/19		W	11-2-4	12-2-1	4-0-0	4-4-4	20-4-0	4-0-1	3-0-0	16-6-5	3-0-0	0-7-3	0-0-0	7-4-0	
UA	03/09/19	82-70	W	11-3-2	15-6-2	5-0-1	2-3-4	29-16-2	5-1-1	DNP	8-0-1	3-0-0	2-2-2	0-0-0	2-4-0	
vs UF		50-66	L	6-1-1	12-2-3	2-0-0	2-4-5	15-6-0	DNP	DNP	7-6-1	DNP	2-3-0	DNP	4-3-1	
at PC		84-72	W	8-0-3	12-5-2	5-2-1	7-5-6		3-1-0	DNP	18-4-4	DNP	11-8-1	6-5-0	14-5-2	
at IND	03/23/19	60-63	L	18-3-2	12-4-0	8-4-1	8-4-7		0-0-0	DNP	9-3-0	DNP	3-6-0	0-1-0	2-3-1	

# **ARKANSAS RAZORBACKS**

### **2018-19 STARTING LINEUPS**

Date	Opponent	GUARD	GUARD	GUARD	FORWARD	FORWARD	1st SUB	Outcome
Nov. 09	vs. Texas	Joe	Harris	Jones	Bailey	Gafford	Gabe	L, 71-73 ot
Nov. 12	UC Davis	Joe	Harris	Jones	Bailey	Gafford	Gabe/Desi	W, 81-58
Nov. 18	Indiana	Joe	Harris	Jones	Bailey	Gafford	Gabe	W, 73-72
Nov. 21	Montana State	Joe	Harris	Jones	Bailey	Gafford	Gabe	W, 90-68
Nov. 23	UT Arlington	Joe	Harris	Jones	Bailey	Gafford	Desi	W, 78-60
Dec. 01	FIU	Joe	Harris	Jones	Bailey	Gafford	Gabe/Desi	W, 121-89
Dec. 05	at Colorado State	Joe	Harris	Jones	Bailey	Gafford	Gabe	W, 98-74
Dec. 08	Western Kentucky	Joe	Harris	Jones	Bailey	Gafford	Gabe/Desi	L, 77-78
Dec. 15	vs. UTSA	Joe	Harris	Jones	Bailey	Gafford	Gabe/Desi	W, 79-67
Dec. 19	Georgia Tech	Joe	Harris	Jones	Bailey	Gafford	Reggie/Desi	L, 65-69
Dec. 22	Texas State	Joe	Harris	Jones	Chaney	Gafford	Gabe/Desi	W, 73-70
Dec. 28	vs. Austin Peay	Joe	Harris	Jones	Bailey	Gafford	Gabe/Desi	W, 76-65
Jan. 05	at Texas A&M	Joe	Harris	Jones	Bailey	Gafford	Gabe/Desi	W, 73-71
Jan. 09	Florida	Joe	Harris	Jones	Bailey	Gafford	Gabe	L, 51-57
Jan. 12	LSU	Joe	Harris	Jones	Bailey	Gafford	Gabe/Reggie	L, 88-94 ot
Jan. 15	at Tennessee	Joe	Harris	Jones	Bailey	Gafford	Desi/Reggie	L, 87-106
Jan. 19	at Ole Miss	Joe	Harris	Jones	Chaney	Gafford	Desi	L, 67-84
Jan. 23	Missouri	Joe	Harris	Jones	Bailey	Gafford	Gabe/Desi	W, 72-60
Jan. 26	at Texas Tech	Joe	Harris	Jones	Bailey	Gafford	Keyshawn	L, 64-67
Jan. 29	Georgia	Joe	Harris	Jones	Bailey	Gafford	Key/Reggie	W, 70-60
Feb. 2	at LSU	Joe	Harris	Jones	Bailey	Gafford	Gabe	W, 90-89
Feb. 5	Vanderbilt	Joe	Harris	Jones	Bailey	Gafford	Gabe	W, 69-66
Feb. 09	at South Carolina	Joe	Harris	Jones	Bailey	Gafford	Keyshawn	L, 65-77
Feb. 12	at Missouri	Joe	Harris	Jones	Bailey	Gafford	Desi/Reggie	L, 78-79
							Gabe/Keysh	awn
Feb. 16	Mississippi State	Joe	Harris	Jones	Bailey	Gafford	Keyshawn	L, 67-77
Feb. 20	at Auburn	Joe	Harris	Jones	Bailey	Gafford	Keyshawn	L, 56-79
Feb. 23	Texas A&M	Joe	Harris	Sills	Osabuohien	Gafford	Reggie	L, 80-87
Feb. 26	at Kentucky	Joe	Harris	Sills	Osabuohien	Gafford	Adrio/Mason	L, 66-70
Mar. 2	Ole Miss	Joe	Harris	Sills	Osabuohien	Gafford	Adrio/Mason	W, 74-73

Mar. 6	at Vanderbilt	Joe	Harris	Sills	Osabuohien	Gafford	Adrio/Mason	W, 74-73
							Keyshawn	
Mar. 9	Alabama	Joe	Harris	Sills	Osabuohien		Adrio	W, 82-70
Mar. 14	vs. Florida	Joe	Harris	Sills	Osabuohien	Gafford	Adrio/Mason	L, 50-66
Mar. 19	at Providence	Joe	Harris	Sills	Osabuohien		Reggie	W, 84-72
Mar. 23	at Indiana	Joe	Harris	Sills	Osabuohien	Bailey	Reggie	L, 60-63
RECORD	BY LINEUP:							
Joe	Harris	Jones	Е	Bailey	Gaffor	rd	13-11	
Joe	Harris	Jones		Chaney	Gaffor	rd	1-1	
Joe	Harris	Sills	(	)sabuohie	n Gaffor	d d	3-3	
Joe	Harris	Sills	(	)sabuohie	n Bailey		1-1	

Date Opponent GUARD GUARD FORWARD FORWARD 1st SUB Outcome



# **2018-19 SPECIALTY STATS (ARKANSAS/OPPONENT)**

	Pts in	Pts Off	2nd	Fast			Lead				
Opponent	Paint	TO	Chance	Break	Bench	Ties	Chng	Ark Largest Lead	Opp Largest Lead Ark L	ed Opp Led	<b>Gm Tied</b>
vs. Texas	20 / 20	14 / 13	6 / 10	2/2	4 / 25	6	10	8 15:02 1st	12 09:59 1st 14:5	6 26:52	3:12
UC Davis	26 / 18	26 / 8	5 / 11	4/3	12 / 17	0	0	24 00:10 2nd	39:0	2	0:58
Indiana	38 / 30	14 / 13	3 / 13	6/4	13 / 14	8	9	10 17:10 2nd	5 13:20 1st 26:1	3 8:31	5:16
Montana St.	46 / 16	29/9	7 / 20	20/3	25 / 9	0	0	29 04:56 2nd	39:5	5	0:05
UT Arlington	32 / 22	25 / 8	14 / 7	6/2	15 / 21	0	1	18 04:20 2nd	1 19:26 1st 38:4	7 0:49	0:24
FIU	52 / 50	15 / 21	12 / 21	18 / 18	26 / 29	0	0	35 00:18 2nd	39:5	2	0:08
at Colorado St.	40 / 20	16 / 10	22 / 5	17 / 14	38 / 7	0	0	26 01:22 2nd	38:5	7	0:34
Western Ky.	42 / 34	6 / 17	4 / 11	8 / 12	9 / 13	4	5	9 16:47 1st	8 12:43 2nd 23:3	0 15:31	0:59
vs. UTSA	30 / 24	17 / 16	11 / 9	15 / 5	26 / 12	4	6	12 00:12 2nd	5 15:45 1st 23:3	3 14:11	2:16
Georgia Tech	30 / 26	23 / 13	3 / 15	11 / 11	10 / 14	5	11	5 13:29 2nd	11 14:37 1st 11:4	23:28	4:37
Texas State	28 / 18	19 / 19	2 / 21	8/2	6 / 19	2	1	10 03:38 2nd	13 11:32 1st 26:5	9 11:59	1:01
Austin Peay	38 / 24	21/5	14 / 7	13 / 6	31 / 29	10	16	11 04:15 2nd	4 11:26 1st 18:2	6 13:46	7:20
at Texas A&M	26 / 38	10 / 6	18 / 16	5/8	22 / 13	11	16	8 14:09 1st	3 03:31 1st 23:1	7:00	9:41
Florida	18 / 18	12 / 7	2/5	2/2	0 / 10	1	1	4 18:06 1st	16 02:35 2nd 4:0	32:48	3:08
LSU	54 / 44	17 / 23	16 / 15	11 / 10	14 / 14	6	2	2 04:41 OT	13 17:17 2nd 0:3	40:11	4:19
at Tennessee	42 / 32	20 / 35	19 / 15	6 / 11	23 / 50	0	0		30 07:51 2nd	39:43	0:17
at Ole Miss	28 / 44	18 / 22	15 / 17	0/9	34 / 21	0	0		19 02:00 2nd	39:20	0:40
Missouri	30 / 16	27 / 13	10 / 9	8/4	19 / 15	0	5	12 01:26 2nd	13 11:12 1st 19:2	1 20:13	0:26
at Texas Tech	28 / 16	25 / 26	11 / 2	4/2	15 / 15	5	6	3 00:00 1st	12 08:28 2nd 1:3°	35:54	2:39
Georgia	34 / 24	16 / 7	5 / 17	8/5	12 / 16	7	7	10 00:15 2nd	9 15:31 1st 18:0	9 18:12	3:39
at LSU	32 / 42	24 / 21	6 / 21	2/4	23 / 25	6	8	18 13:45 2nd	4 17:02 1st 32:5	8 05:13	1:49
Vanderbilt	26 / 24	14 / 11	6 / 10	13 / 11	10 / 23	4	12	10 10:17 2nd	10 03:57 1st 20:1	2 17:24	2:24
at USC	26 / 24	25 / 14	15 / 12	10 / 8	8 / 12	4	4	13 15:37 2nd	12 00:41 2nd 29:2	4 07:59	2:37
at Missouri	42 / 29	15 / 8	16 / 21	0/0	13 / 24	2	1	2 19:47 1st	14 10:42 1st 00:5	2 28:10	0:58
Miss State	22 / 36	22 / 27	9 / 14	17 / 20	15 / 8	5	5	8 19:47 2nd	16 10:15 2nd 18:0	9 19:15	2:36
at Auburn	26 / 18	18 / 24	11 / 11	10 / 10	22 / 19	0	0		32 15:52 2nd	29:50	0:10
Texas A&M	40 / 40	20 / 19	11 / 16	4 / 10	20 / 31	3	7	6 13:30 1st	11 02:28 2nd 12:5	6 25:17	1:47
at Kentucky	22 / 24	16 / 11	9/8	2/6	17 / 10	2	2	15 01:22 2nd	6 02:41 2nd 24:4	6 12:37	2:16
Ole Miss	34 / 34	13 / 12	8 / 13	8/8	31 / 22	4	21	4 08:17 2nd	8 09:49 1st 11:3	3 27:00	1:25
at Vanderbilt	28 / 20	33 / 8	7 / 11	10 / 4	37 / 19	2	1	38 00:24 2nd	10 13:17 1st 26:1	4 11:18	2:28
Alabama	32 / 26	19 / 6	20 / 10	5/9	23 / 26	6	7	18 03:08 2nd	7 10:29 1st 29:2	2 09:38	2:31
vs Florida	22 / 24	10 / 11	6 / 18	4/4	13 / 8	4	2	8 11:05 1st	16 00:39 2nd 104	5 24:35	4:39
at Providence	36 / 38	12 / 18	12 / 10	9 / 10	41 / 16	0	0	18 09:12 2nd	39:3	5	0:25
at Indiana	10 / 30	12 / 10	11 / 14	12 / 16	11 / 17	5	9	9 11:42 1st	7 4:25 2nd 19:5	2 15:20	5:08



# **2018-19 GAME HIGHS IN...**

Opponent	DATE		RESULT	POINTS	REBOUNDS	ASSISTS	STEALS	BLOCKED SHOTS
vs Texas	11/09/18	71-73	LOT W	20-Daniel Gafford	12-Daniel Gafford	4-Jalen Harris	3-Jalen Harris	2-Daniel Gafford
JC DAVIS NDIANA	11/12/18 11/18/18	81-58 73-72	W	21-Mason Jones 27-Daniel Gafford	8-Mason Jones 12-Daniel Gafford	4-Jalen Harris 7-Mason Jones	3-Isaiah Joe 2-Daniel Gafford	4-Daniel Gafford  3-Reggie Chaney
MONTANA STATE	11/21/18	90-68	W	18-Mason Jones	7-Daniel Gafford	11-Jalen Harris	5-Isaiah Joe	Daniel Gafford 1-Ethan Henderson Reggie Chaney Adrio Bailey Daniel Gafford
JT ARLINGTON	11/23/18	78-60	W	21-Daniel Gafford	8-Reggie Chaney	6-Jalen Harris	3-Adrio Bailey	2-Adrio Bailey
FIU	12/01/18	121-89	W	34-Isaiah Joe	12-Daniel Gafford	10-Jalen Harris	3-K. Embery-Simpson	4-Adrio Bailey Daniel Gafford
at Colorado State	12/05/18	98-74	W	16-Mason Jones	9-Daniel Gafford	12-Jalen Harris	4-Jalen Harris	3-Daniel Gafford Reggie Chaney
WESTERN KENTUCKY	12/08/18	77-78	L	19-Isaiah Joe	9-Daniel Gafford	7-Jalen Harris	2-Jalen Harris	2-Daniel Gafford
rs UTSA	12/15/18	79-67	W	21-Isaiah Joe	14-Daniel Gafford	10-Jalen Harris	4-Reggie Chaney	3-Reggie Chaney
GEORGIA TECH	12/19/18	65-69	L	17-Mason Jones	8-Daniel Gafford	5-Mason Jones	2-Mason Jones	3-Reggie Chaney Daniel Gafford
TEXAS STATE	12/22/18	73-70	W	21-Mason Jones	10-Daniel Gafford	4-Mason Jones Gabe Osabuohien	3-Isaiah Joe Mason Jones	2-Reggie Chaney Daniel Gafford
AUSTIN PEAY	12/28/18	76-65	W	16-Daniel Gafford	10-Daniel Gafford	7-Jalen Harris	5-Isaiah Joe	4-Daniel Gafford
at Texas A&M	01/05/19	73-71	W	15-Jalen Harris	11-Daniel Gafford	9-Jalen Harris	1-Gabe Osabuohien K. Embery-Simpson Isaiah Joe	1-Reggie Chaney Daniel Gafford Gabe Osabuohien
FLORIDA	01/09/19	51-57	L	30-Mason Jones	12-Daniel Gafford	3-Mason Jones Isaiah Joe Jalen Harris	2-Adrio Bailey	1-Isaiah Joe Adrio Bailey Reggie Chaney Mason Jones Gabe Osabuohien
LSU	01/12/19	88-94	LOT	32-Daniel Gafford	7-Daniel Gafford	6-Jalen Harris	4-Reggie Chaney	2-Daniel Gafford Reggie Chaney
at Tennessee	01/15/19	87-106	L	23-Isaiah Joe	7-Mason Jones Daniel Gafford	6-Mason Jones	2-Isaiah Joe Daniel Gafford Ethan Henderson	1-Reggie Chaney
at Ole Miss	01/19/19	67-84	L	16-K. Embery-Simpson	10-Daniel Gafford	7-Jalen Harris	2-Mason Jones	2-Daniel Gafford
MISSOURI	01/23/19	72-60	W	23-Isaiah Joe	10-Daniel Gafford	6-Jalen Harris	3-Isaiah Joe Jalen Harris	None
at Texas Tech	01/26/19	64-67	L	16-Daniel Gafford	5-Daniel Gafford	2-Jalen Harris	3-Jalen Harris	1-Daniel Gafford Jalen Harris
GEORGIA	01/29/19	70-60	W	23-Mason Jones	6-Reggie Chaney Mason Jones	4-Mason Jones	2-Gabe Osabuohien	5-Reggie Chaney
at LSU	02/02/19	90-89	W	23-Daniel Gafford	8-Daniel Gafford	6-Gabe Osabuohien	2-Adrio Bailey Daniel Gafford	2-Daniel Gafford
VANDERBILT at South Carolina	02/05/19 02/09/19	69-66 65-77	<u>W</u> L	28-Daniel Gafford 17-Jalen Harris	9-Daniel Gafford 6-Adrio Bailey	5-Isaiah Joe 4-Mason Jones	2-Gabe Osabuohien 3-Adrio Bailey	2-Daniel Gafford 1-Adrio Bailey Mason Jones Isaiah Joe Reggie Chaney
at Missouri	02/12/19	78-79	L	26-Daniel Gafford	8-Daniel Gafford	10-Jalen Harris	2-Isaiah Joe	2-Daniel Gafford
MISSISSIPPI STATE	02/16/19	67-77	L	30-Mason Jones	11-Daniel Gafford	7-Jalen Harris	2-Daniel Gafford Isaiah Joe	4-Daniel Gafford
at Auburn	02/20/19	56-79	L	14-Isaiah Joe	8-Daniel Gafford	3-Desi Sills	3-Gabe Osabuohien	1-Gabe Osabuohien Daniel Gafford Ethan Henderson
EXAS A&M	02/23/19	80-87	L	23-Daniel Gafford	13-Daniel Gafford	4-Mason Jones	2-Gabe Osabuohien	3-Daniel Gafford
it Kentucky	02/26/19	66-70	L	19-Isaiah Joe	8-Daniel Gafford	4-Gabe Osabuohien	2-K. Embery-Simpson	2-Daniel Gafford
OLE MISS	03/02/19	74-73	W	22-Mason Jones	4-Adrio Bailey	9-Jalen Harris	3-Desi Sills Gabe Osabuohien	2-Isaiah Joe Daniel Gafford
at Vanderbilt ALABAMA	03/06/19 03/09/19	84-48 82-70	W	20-Daniel Gafford 29-Daniel Gafford	7-Gabe Osabuohien 16-Daniel Gafford	5-Mason Jones 4-Jalen Harris	3-Mason Jones 6-Isaiah Joe	4-Daniel Gafford 2-Daniel Gafford Reggie Chaney
rs Florida	3/14/19	50-66	L	15-Daniel Gafford	6-Mason Jones Daniel Gafford	5-Jalen Harris	3-Jalen Harris	1-Reggie Chaney Daniel Gafford Adrio Bailey
nt Providence	3/19/19	84-72	W	18-Mason Jones	8-Gabe Osabuohien	6-Jalen Harris	3-Jalen Harris	7-Reggie Chaney
t Indiana	03/23/19	60-63	L	18-Desi Sills	6-Gabe Osabuohien	7-Jalen Harris	2-Gabe Osabuohien Jalen Harris	3-Gabe Osabuohien
				LED TEAM IN POINTS (including ties) Gafford 13 Jones 10 Joe 7 Harris 2 Sils 1 Embery-Simpson 1	LED TEAM IN REBS (including ties)  Gafford 26 Jones 4 Chaney 2 Osabuohien 3 Bailey 2	LED TEAM IN ASSISTS (including ties) Harris 22 Jones 9 Osabuohien 3 Joe 2 Sills 1	LED TEAM IN STEALS (including ties) Joe 10 Osabuohien 7 Harris 7 Bailey 4 Gafford 4 Jones 4 Embery-Simpson 3 Sills 1 Henderson 1	LED TEAM IN BLKS (including ties) Gafford 25 Chaney 15 Bailey 6 Osabuohien 4 Jones 2 Joe 2 Henderson 2 Harris



# **2018-19 SEASON CATEGORY LEADERS**

POINTS	G	Pts	Pts/G
Daniel Gafford	32	542	16.9
Isaiah Joe	34	471	13.9
Mason Jones	34	463	13.6
Jalen Harris	34	260	7.6
Adrio Bailey	34	190	5.6
Reggie Chaney	34	183	5.4
Desi Sills	34	179	5.3
K. Embery-Simpson	33	135	4.1
Gabe Osabuohien	34	106	3.1
Ethan Henderson	12	11	0.9
Jordan Phillips Jonathan Holmes	7 5	10 6	1.4
Journal Houses	5	0	1.2
SCORING AVERAGE	<u>G</u>	Pts	Avg/G
Daniel Gafford	32	542	16.9
Isaiah Joe	34	471	13.9
Mason Jones	34	463	13.6
Jalen Harris Adrio Bailev	34 34	260	7.6
,	34 34	190	5.6
Reggie Chaney Desi Sills	34 34	183 179	5.4 5.3
K. Embery-Simpson	33	135	3.3 4.1
Gabe Osabuohien	34	106	3.1
Ty Stevens	2	3	1.5
Jordan Phillips	7	10	1.4
Jonathan Holmes	5	6	1.7
		_	
FG PERCENTAGE	FG	ATT	Pct
Daniel Gafford	214	324	.660
Reggie Chaney	83	150	.553
Adrio Bailey Desi Sills	76 55	171 125	.444
Isaiah Joe	55 148	125 358	.440 .413
Mason Jones	136	337	.404
K. Embery-Simpson	47	136	.346
Jalen Harris	85	249	.341
Gabe Osabuohien	38	116	.328
Jonathan Holmes	2	7	.286
		•	
FIELD GOAL ATTEMP	<u>TS G</u> 34	Att 358	<b>Att/G</b> 10.5
Mason Jones	34	337	9.9
Daniel Gafford	32	324	10.1
Jalen Harris	34	249	7.3
Adrio Bailey	34	171	5.0
FIELD GOALS MADE	G	Made	Made/G
Daniel Gafford	32	214	6.7
Isaiah Joe	34	148	4.4
Mason Jones	34	136	4.0
Jalen Harris	34	85	2.5
Reggie Chaney	34	83	2.4
3-POINT PERCENTAG	E 3FG	ATT	Pct
Desi Sills	29	63	.460
Isaiah Joe	113	273	.414
Mason Jones	76	208	.365
K. Embery-Simpson	23	85	.271
Gabe Osabuohien	6	30	.200
Adrio Bailey	2	12	.167
Jalen Harris	8	69	.116

2018-19 SEASON	CAIL	OURT L	LAVER
3-POINT FG ATTEMPTS	5 G	Att	Att/G
Isaiah Joe	34	273	8.0
Mason Jones	34	208	6.1
K. Embery-Simpson	33	85	2.6
Jalen Harris	34	69	2.0
Desi Sills	34	63	1.9
	_		
3-POINT FGS MADE		Made	Made/G
Isaiah Joe	34	113	3.3
Mason Jones Desi Sills	34	76	2.2
	34 33	29 23	0.9
K. Embery-Simpson Jalen Harris	33 34	23 8	0.7 0.2
Jaien nams	34	0	0.2
FT PERCENTAGE	FT	ATT	Pct
Mason Jones	115	143	.804
Isaiah Joe	62	82	.756
Desi Sills	40	57	.702
K. Embery-Simpson	18	26	.692
Jalen Harris	82	119	.689
Adrio Bailey	36	57	.632
Daniel Gafford	114	193	.591
Reggie Chaney	17	33	.515
Gabe Osabuohien	24	51	.471
dabe osabuoilleli	24	JI	.471
FREE THROW ATTEMPT	S G	Att	Att/G
Daniel Gafford	32	193	6.0
Mason Jones	34	143	4.2
Jalen Harris	34	119	3.5
Isaiah Joe	34	82	2.4
Adrio Ballev	34	57	1.7
Adrio Bailey Desi Sills	34 34	57 57	1.7 1.7
Desi Sills	34	57	1.7
Desi Sills  FREE THROWS MADE	34 <b>G</b>	57 <b>Made</b>	1.7 <b>Made/G</b>
Desi Sills  FREE THROWS MADE  Mason Jones	34 <b>G</b> 34	57 <b>Made</b> 115	1.7 <b>Made/G</b> 3.4
PREE THROWS MADE  Mason Jones Daniel Gafford	34 <b>G</b> 34 32	57 <b>Made</b> 115 114	1.7 Made/G 3.4 3.6
PREE THROWS MADE  Mason Jones Daniel Gafford Jalen Harris	34 <b>G</b> 34 32 34	57 <b>Made</b> 115 114 82	1.7 Made/G 3.4 3.6 2.4
FREE THROWS MADE  Mason Jones Daniel Gafford Jalen Harris Isaiah Joe	34 34 32 34 34 34	57 <b>Made</b> 115 114 82 62	1.7 <b>Made/G</b> 3.4 3.6 2.4 1.8
PREE THROWS MADE  Mason Jones Daniel Gafford Jalen Harris	34 <b>G</b> 34 32 34	57 <b>Made</b> 115 114 82	1.7 Made/G 3.4 3.6 2.4
FREE THROWS MADE  Mason Jones Daniel Gafford Jalen Harris Isaiah Joe Desi Sills	34 34 32 34 34 34 34	57 Made 115 114 82 62 40	1.7 Made/G 3.4 3.6 2.4 1.8 1.2
PREE THROWS MADE  Mason Jones Daniel Gafford Jalen Harris Isaiah Joe Desi Sills  REBOUNDS	34 34 32 34 34 34 34	57  Made 115 114 82 62 40  Reb	1.7  Made/G 3.4 3.6 2.4 1.8 1.2  Reb/G
PREE THROWS MADE  Mason Jones Daniel Gafford Jalen Harris Isaiah Joe Desi Sills  REBOUNDS  Daniel Gafford	34 34 32 34 34 34 34 36 <b>G</b>	57  Made 115 114 82 62 40  Reb 277	1.7  Made/G 3.4 3.6 2.4 1.8 1.2  Reb/G 8.7
PREE THROWS MADE  Mason Jones Daniel Gafford Jalen Harris Isaiah Joe Desi Sills  REBOUNDS  Daniel Gafford Mason Jones	34 34 32 34 34 34 34 6 32 34	57  Made 115 114 82 62 40  Reb 277 132	1.7  Made/G 3.4 3.6 2.4 1.8 1.2  Reb/G 8.7 3.9
PREE THROWS MADE  Mason Jones Daniel Gafford Jalen Harris Isaiah Joe Desi Sills  REBOUNDS  Daniel Gafford Mason Jones Reggie Chaney	34 34 32 34 34 34 34 36 32 34 34 34	57  Made 115 114 82 62 40  Reb 277 132 118	1.7  Made/G 3.4 3.6 2.4 1.8 1.2  Reb/G 8.7 3.9 3.5
PREE THROWS MADE  Mason Jones Daniel Gafford Jalen Harris Isaiah Joe Desi Sills  REBOUNDS  Daniel Gafford Mason Jones Reggie Chaney Gabe Osabuohien	34 34 32 34 34 34 34 6 32 34	57  Made 115 114 82 62 40  Reb 277 132	1.7  Made/G 3.4 3.6 2.4 1.8 1.2  Reb/G 8.7 3.9 3.5 3.2
PREE THROWS MADE  Mason Jones Daniel Gafford Jalen Harris Isaiah Joe Desi Sills  REBOUNDS  Daniel Gafford Mason Jones Reggie Chaney	34 34 32 34 34 34 34 36 32 34 34 34 34 34	57  Made  115 114 82 62 40  Reb  277 132 118 108	1.7  Made/G 3.4 3.6 2.4 1.8 1.2  Reb/G 8.7 3.9 3.5
PREE THROWS MADE  Mason Jones Daniel Gafford Jalen Harris Isaiah Joe Desi Sills  REBOUNDS  Daniel Gafford Mason Jones Reggie Chaney Gabe Osabuohien	34 34 32 34 34 34 34 36 32 34 34 34 34 34	57  Made  115 114 82 62 40  Reb  277 132 118 108	1.7  Made/G 3.4 3.6 2.4 1.8 1.2  Reb/G 8.7 3.9 3.5 3.2
PREE THROWS MADE  Mason Jones Daniel Gafford Jalen Harris Isaiah Joe Desi Sills  REBOUNDS  Daniel Gafford Mason Jones Reggie Chaney Gabe Osabuohien Adrio Bailey	34 34 32 34 34 34 34 34 34 34 34 34	57  Made  115 114 82 62 40  Reb  277 132 118 108 101	1.7  Made/G 3.4 3.6 2.4 1.8 1.2  Reb/G 8.7 3.9 3.5 3.2 3.0
PREE THROWS MADE  Mason Jones Daniel Gafford Jalen Harris Isaiah Joe Desi Sills  REBOUNDS  Daniel Gafford Mason Jones Reggie Chaney Gabe Osabuohien Adrio Bailey  REBOUND AVERAGE	34 34 32 34 34 34 34 34 34 34 34 34	57  Made  115 114 82 62 40  Reb  277 132 118 108 101	1.7  Made/G 3.4 3.6 2.4 1.8 1.2  Reb/G 8.7 3.9 3.5 3.2 3.0  Avg/G
PREE THROWS MADE  Mason Jones Daniel Gafford Jalen Harris Isaiah Joe Desi Sills  REBOUNDS  Daniel Gafford Mason Jones Reggie Chaney Gabe Osabuohien Adrio Bailey  REBOUND AVERAGE Daniel Gafford	34 34 32 34 34 34 34 34 34 34 34 34 34 34	57  Made  115 114 82 62 40  Reb  277 132 118 108 101  Reb  277	1.7  Made/G 3.4 3.6 2.4 1.8 1.2  Reb/G 8.7 3.9 3.5 3.2 3.0  Avg/G 8.7
PREE THROWS MADE  Mason Jones Daniel Gafford Jalen Harris Isaiah Joe Desi Sills  REBOUNDS  Daniel Gafford Mason Jones Reggie Chaney Gabe Osabuohien Adrio Bailey  REBOUND AVERAGE Daniel Gafford Mason Jones	34 34 32 34 34 34 34 34 34 34 34 34 34 34 34	57  Made  115 114 82 62 40  Reb  277 132 118 108 101  Reb  277 132	1.7  Made/G 3.4 3.6 2.4 1.8 1.2  Reb/G 8.7 3.9 3.5 3.2 3.0  Avg/G 8.7 3.9
PREE THROWS MADE  Mason Jones Daniel Gafford Jalen Harris Isaiah Joe Desi Sills  REBOUNDS  Daniel Gafford Mason Jones Reggie Chaney Gabe Osabuohien Adrio Bailey  REBOUND AVERAGE  Daniel Gafford Mason Jones Reggie Chaney Cabe Osabuohien Chaney Cabe Osabuohien Chaney Cabe Osabuohien Chaney Cabe Osabuohien Chaney  REBOUND AVERAGE Chaney  REBOUND AVERAGE Chaney	34 34 32 34 34 34 34 34 34 34 34 34 34 34 34	57  Made  115 114 82 62 40  Reb  277 132 118 108 101  Reb  277 132 118	1.7  Made/G 3.4 3.6 2.4 1.8 1.2  Reb/G 8.7 3.9 3.5 3.2 3.0  Avg/G 8.7 3.9 3.5
PREE THROWS MADE  Mason Jones Daniel Gafford Jalen Harris Isaiah Joe Desi Sills  REBOUNDS  Daniel Gafford Mason Jones Reggie Chaney Gabe Osabuohien Adrio Bailey  REBOUND AVERAGE  Daniel Gafford Mason Jones Reggie Chaney Gabe Osabuohien Adrio Bailey	34 34 32 34 34 34 34 34 34 34 34 34 34 34 34 34	57  Made  115 114 82 62 40  Reb  277 132 118 108 101  Reb  277 132 118 108 101	1.7  Made/G 3.4 3.6 2.4 1.8 1.2  Reb/G 8.7 3.9 3.5 3.2 3.0  Avg/G 8.7 3.9 3.5 3.2 3.0
PREE THROWS MADE  Mason Jones Daniel Gafford Jalen Harris Isaiah Joe Desi Sills  REBOUNDS  Daniel Gafford Mason Jones Reggie Chaney Gabe Osabuohien Adrio Bailey  REBOUND AVERAGE Daniel Gafford Mason Jones Reggie Chaney Gabe Osabuohien Adrio Bailey	34 34 32 34 34 34 34 34 34 34 34 34 34 34 34 34	57  Made  115 114 82 62 40  Reb 277 132 118 108 101  Reb 277 132 118 108 101	1.7  Made/G 3.4 3.6 2.4 1.8 1.2  Reb/G 8.7 3.9 3.5 3.2 3.0  Avg/G 8.7 3.9 3.5 3.2 3.0
PREE THROWS MADE  Mason Jones Daniel Gafford Jalen Harris Isaiah Joe Desi Sills  REBOUNDS  Daniel Gafford Mason Jones Reggie Chaney Gabe Osabuohien Adrio Bailey  REBOUND AVERAGE Daniel Gafford Mason Jones Reggie Chaney Gabe Osabuohien Adrio Bailey  ASSISTS Jalen Harris	34 34 32 34 34 34 34 34 34 34 34 34 34 34 34 34	57  Made  115 114 82 62 40  Reb 277 132 118 108 101  Reb 277 132 118 108 101  No. 189	1.7  Made/G 3.4 3.6 2.4 1.8 1.2  Reb/G 8.7 3.9 3.5 3.2 3.0  Avg/G 8.7 3.9 3.5 3.2 3.0
PREE THROWS MADE  Mason Jones Daniel Gafford Jalen Harris Isaiah Joe Desi Sills  REBOUNDS  Daniel Gafford Mason Jones Reggie Chaney Gabe Osabuohien Adrio Bailey  REBOUND AVERAGE Daniel Gafford Mason Jones Reggie Chaney Gabe Osabuohien Adrio Bailey  ASSISTS Jalen Harris Mason Jones	34 34 32 34 34 34 34 34 34 34 34 34 34 34 34 34	57  Made  115 114 82 62 40  Reb 277 132 118 108 101  Reb 277 132 118 108 101  No. 189 96	1.7  Made/G 3.4 3.6 2.4 1.8 1.2  Reb/G 8.7 3.9 3.5 3.2 3.0  Avg/G 8.7 3.9 3.5 3.2 3.0
PREE THROWS MADE  Mason Jones Daniel Gafford Jalen Harris Isaiah Joe Desi Sills  REBOUNDS  Daniel Gafford Mason Jones Reggie Chaney Gabe Osabuohien Adrio Bailey  REBOUND AVERAGE Daniel Gafford Mason Jones Reggie Chaney Gabe Osabuohien Adrio Bailey  ASSISTS  Jalen Harris Mason Jones Isaiah Joe	34 34 32 34 34 34 34 34 34 34 34 34 34 34 34 34	57  Made  115 114 82 62 40  Reb 277 132 118 108 101  Reb 277 132 118 108 101  No. 189 96 58	1.7  Made/G 3.4 3.6 2.4 1.8 1.2  Reb/G 8.7 3.9 3.5 3.2 3.0  Avg/G 8.7 3.9 3.5 3.2 3.0  A/G 5.6 2.8 1.7
PREE THROWS MADE  Mason Jones Daniel Gafford Jalen Harris Isaiah Joe Desi Sills  REBOUNDS  Daniel Gafford Mason Jones Reggie Chaney Gabe Osabuohien Adrio Bailey  REBOUND AVERAGE Daniel Gafford Mason Jones Reggie Chaney Gabe Osabuohien Adrio Bailey  ASSISTS Jalen Harris Mason Jones	34 34 32 34 34 34 34 34 34 34 34 34 34 34 34 34	57  Made  115 114 82 62 40  Reb 277 132 118 108 101  Reb 277 132 118 108 101  No. 189 96	1.7  Made/G 3.4 3.6 2.4 1.8 1.2  Reb/G 8.7 3.9 3.5 3.2 3.0  Avg/G 8.7 3.9 3.5 3.2 3.0

STEALS	G	No.	S/G
Isaiah Joe	34	51	1.5
Jalen Harris	34	38	1.1
Mason Jones	34	31	0.9
Gabe Osabuohien	34	31	0.9
Daniel Gafford	32	30	0.9
OFFENSIVE REBOUND	S G	No.	Avg/G
Daniel Gafford	32	91	2.8
Gabe Osabuohien	34	47	1.4
Reggie Chaney	34	40	1.2
Adrio Bailey	34	27	0.8
Isaiah Joe	34	21	0.6
DEFENSIVE REBOUND		No.	Avg/G
Daniel Gafford	32	186	5.8
Mason Jones	34	114	3.4
Jalen Harris Reggie Chaney	34 34	80 78	2.4 2.3
Adrio Bailey	34	74	2.2
BLOCKED SHOTS	G	No.	Blk/G
Daniel Gafford	32	65	2.0
Reggie Chaney	34 34	46 25	1.4
Adrio Bailey Gabe Osabuohien	34 34	25 16	0.7 0.5
oabe osabaomen	JŦ	10	0.5
MINUTES	G	No.	Min/G
Jalen Harris	34	1046	30.8
Isaiah Joe	34	1024	30.1
Mason Jones	34	996	29.3
Daniel Gafford	32	919	28.7
Adrio Bailey	34	634	18.6
FOULS	G	No.	Per/G
Gabe Osabuohien	34	95	2.8
Adrio Bailey	34	89	2.6
Daniel Gafford	32	88	2.8
Reggie Chaney	34	82	2.4
Mason Jones	34	77	2.3
FOULOUTS	G	No.	
Gabe Osabuohien	34	4	
Daniel Gafford	32	3	
Mason Jones	34	2	
Adrio Bailey	34	2	
Reggie Chaney	34	2	
Desi Sills	34	2	
TURNOVERS	G	No.	TO/G
Daniel Gafford	32	76	2.4
Jalen Harris	34	66	1.9
Mason Jones	34	61	1.8
Desi Sills	34	53	1.6
Reggie Chaney	34	46	1.4

# **ARKANSAS GAME HIGHS**

ARRANSAS	UMMIL	
POINTS	121	FIU (12/01/18)
	98	at Colorado State (12/05/18)
	90	at LSU (02/02/19)
	90	MONTANA STATE (11/21/18)
FIELD GOALS MADE	42	FIU (12/01/18)
TILED GOTTES WITHE	38	at Colorado State (12/05/18)
FIELD GOAL ATTEMPTS	73	at Colorado State (12/05/18)
	70	at Texas A&M (01/05/19)
	70	MONTANA STATE (11/21/18)
FIELD GOAL PERCENTAGE	.609 (42-69)	FIU (12/01/18)
	.583 (35-60)	at LSU (02/02/19)
3 PT FIELD GOALS MADE	14	at Colorado State (12/05/18)
	13	at LSU (02/02/19)
	13	FIU (12/01/18)
3 PT FG ATTEMPTS	35	MONTANA STATE (11/21/18)
	33	at Texas A&M (01/05/19)
3 PT FG PERCENTAGE	.611 (11-18)	at Vanderbilt (03/06/19)
	.542 (13-24)	at LSU (02/02/19)
FREE THROWS MADE	34	UT ARLINGTON (11/23/18)
	28	TEXAS STATE (12/22/18)
FREE THROW ATTEMPTS	46	UT ARLINGTON (11/23/18)
	41	UC DAVIS (11/12/18)
FREE THROW PERCENTAGE	.833 (15-18)	ALABAMA (03/09/19)
	.810 (17-21)	at Ole Miss (01/19/19)
REBOUNDS	50	FIU (12/01/18)
	47	at Texas A&M (01/05/19)
ASSISTS	29	MONTANA STATE (11/21/18)
	28	at Colorado State (12/05/18)
STEALS	14	AUSTIN PEAY (12/28/18)
	13	at South Carolina (02/09/19)
	13	MISSOURI (01/23/19)
	13	MONTANA STATE (11/21/18)
BLOCKED SHOTS	14	GEORGIA (01/29/19)
	11	FIU (12/01/18)
TURNOVERS	20	MISSISSIPPI STATE (02/16/19)
	19	at Tennessee (01/15/19)
FOULS	29	at LSU (02/02/19)
	28	at Tennessee (01/15/19)
	28	FIU (12/01/18)

# **OPPONENT TEAM GAME HIGHS**

POINTS	106	at Tennessee (01/15/19)
	94	LSU (01/12/19)
	89	at LSU (02/02/19)
	89	FIU (12/01/18)
FIELD GOALS MADE	33	LSU (01/12/19)
	31	at Ole Miss (01/19/19)
	31	FIU (12/01/18)
FIELD GOAL ATTEMPTS	83	FIU (12/01/18)
	67	vs Texas (11/09/18)
FIELD GOAL PERCENTAGE	.583 (28-48)	TEXAS A&M (02/23/19)
	.542 (26-48)	at South Carolina (02/09/19)
3 PT FIELD GOALS MADE	17	at Auburn (02/20/19)
	12	TEXAS STATE (12/22/18)
3 PT FG ATTEMPTS	37	FIU (12/01/18)
	34	MONTANA STATE (11/21/18)
3 PT FG PERCENTAGE	.667 (10-15)	at South Carolina (02/09/19)
	.611 (11-18)	at Tennessee (01/15/19)
FREE THROWS MADE	35	at Tennessee (01/15/19)
	32	at LSU (02/02/19)
FREE THROW ATTEMPTS	39	at Tennessee (01/15/19)
	38	at LSU (02/02/19)
FREE THROW PERCENTAGE	.897 (35-39)	at Tennessee (01/15/19)
	.882 (15-17)	at Ole Miss (01/19/19)
REBOUNDS	56	GEORGIA (01/29/19)
	48	vs Texas (11/09/18)
ASSISTS	19	at Ole Miss (01/19/19)
	19	at Tennessee (01/15/19)
STEALS	14	MISSISSIPPI STATE (02/16/19)
	13	at Ole Miss (01/19/19)
BLOCKED SHOTS	8	WESTERN KENTUCKY (12/08/18)
	7	at Providence (03/19/19)
	7	at Kentucky (02/26/19)
TURNOVERS	24	MISSOURI (01/23/19)
	24	MONTANA STATE (11/21/18)
	24	UC DAVIS (11/12/18)
FOULS	34	UT ARLINGTON (11/23/18)
	32	UC DAVIS (11/12/18)

# **ARKANSAS GAME LOWS**

POINTS	50	vs Florida (03/14/19)
	51	FLORIDA (01/09/19)
	56	at Auburn (02/20/19)
	60	at Indiana (03/23/19)
FIELD GOALS MADE	15	FLORIDA (01/09/19)
	17	vs Florida (03/14/19)
FIELD GOAL ATTEMPTS	46	vs Florida (03/14/19)
	47	TEXAS STATE (12/22/18)
FIELD GOAL PERCENTAGE	.300 (15-50)	FLORIDA (01/09/19)
	.328 (19-58)	at Auburn (02/20/19)
3 PT FIELD GOALS MADE	2	UT ARLINGTON (11/23/18)
	3	TEXAS STATE (12/22/18)
	3	LSU (01/12/19)
3 PT FG ATTEMPTS	11	TEXAS STATE (12/22/18)
	16	FOUR TIMES
3 PT FG PERCENTAGE	.125 (2-16)	UT ARLINGTON (11/23/18)
	.154 (4-26)	at Auburn (02/20/19)
FREE THROWS MADE	5	MONTANA STATE (11/21/18)
	7	GEORGIA TECH (12/19/18)
	7	at LSU (02/02/19)
FREE THROW ATTEMPTS	9	GEORGIA TECH (12/19/18)
	10	MONTANA STATE (11/21/18)
FREE THROW PERCENTAGE	.500 (5-10)	MONTANA STATE (11/21/18)
	.500 (11-22)	at Texas A&M (01/05/19)
REBOUNDS	20	at LSU (02/02/19)
	21	OLE MISS (03/02/19)
ASSISTS	6	at Texas Tech (01/26/19)
	8	vs Texas (11/09/18)
STEALS	3	at Texas A&M (01/05/19)
	4	VANDERBILT (02/05/19)
BLOCKED SHOTS	0	MISSOURI (01/23/19)
	1	at Tennessee (01/15/19)
TURNOVERS	4	GEORGIA (01/29/19)
	7	at Colorado State (12/05/18)
	7	WESTERN KENTUCKY (12/08/18)
	7	at Kentucky (02/26/19)
FOULS	13	WESTERN KENTUCKY (12/08/18)
	13	at Auburn (02/20/19)

# **OPPONENT TEAM GAME LOWS**

OF F CHENT	I LAW VA	INL LONS
POINTS	48	at Vanderbilt (03/06/19)
	57	FLORIDA (01/09/19)
	58	UC DAVIS (11/12/18)
FIELD GOALS MADE	16	at Vanderbilt (03/06/19)
	18	UC DAVIS (11/12/18)
	18	UT ARLINGTON (11/23/18)
	18	FLORIDA (01/09/19)
FIELD GOAL ATTEMPTS	42	MISSOURI (01/23/19)
	42	at Kentucky (02/26/19)
FIELD GOAL PERCENTAGE	.292 (19-65)	GEORGIA (01/29/19)
	.296 (16-54)	at Vanderbilt (03/06/19)
3 PT FIELD GOALS MADE	3	at Providence (03/19/19)
	4	AUSTIN PEAY (12/28/18)
3 PT FG ATTEMPTS	13	at Kentucky (02/26/19)
	15	at South Carolina (02/09/19)
3 PT FG PERCENTAGE	.130 (3-23)	at Providence (03/19/19)
	.160 (4-25)	AUSTIN PEAY (12/28/18)
FREE THROWS MADE	8	TEXAS STATE (12/22/18)
	9	OLE MISS (03/02/19)
FREE THROW ATTEMPTS	11	OLE MISS (03/02/19)
	15	INDIANA (11/18/18)
FREE THROW PERCENTAGE	.381 (8-21)	TEXAS STATE (12/22/18)
	.500 (10-20)	at Auburn (02/20/19)
	.500 (10-20)	ALABAMA (03/09/19)
REBOUNDS	25	at Texas Tech (01/26/19)
	30	MISSOURI (01/23/19)
	30	OLE MISS (03/02/19)
ASSISTS	7	UT ARLINGTON (11/23/18)
	8	vs UTSA (12/15/18)
STEALS	2	at Texas A&M (01/05/19)
	2	MISSOURI (01/23/19)
	2	GEORGIA (01/29/19)
BLOCKED SHOTS	0	FOUR TIMES
TURNOVERS	8	at Texas A&M (01/05/19)
	9	at Colorado State (12/05/18)
	9	at Providence (03/19/19)
FOULS	14	ALABAMA (03/09/19)
	15	at Colorado State (12/05/18)
	15	WESTERN KENTUCKY (12/08/18)



# **RAZORBACK GAME HIGHS**

Dist.	IL OAN	
Points	34 32	lsaiah Joe vs FIU (12/01/18) Daniel Gafford vs LSU (01/12/19)
	30	Mason Jones vs Mississippi State (02/16/19)
	30	Mason Jones vs Florida (01/09/19)
	29	Daniel Gafford vs Alabama (03/09/19)
Field Goals Made	14	Daniel Gafford vs LSU (01/12/19)
	12	Daniel Gafford at Missouri (02/12/19)
	12	Daniel Gafford vs Indiana (11/18/18)
Field Goal Att.	19	Daniel Gafford vs LSU (01/12/19)
	18	Isaiah Joe at Auburn (02/20/19)
FG Pct (min 6 made)	18 1.000 (8-8)	Mason Jones vs Mississippi State (02/16/19) Daniel Gafford vs Montana State (11/21/18)
TO Let (IIIII o Illade)	1.000 (0 0)	Daniel Gafford at Texas Tech (01/26/19)
	.800 (12-15)	Daniel Gafford vs Indiana (11/18/18)
	.786 (11-14)	Isaiah Joe vs FIU (12/01/18)
	.778 (7-9)	Reggie Chaney at Providence (03/19/19)
	.778 (7-9)	Daniel Gafford vs Ole Miss (03/02/19)
3-Point FG Made	10	Isaiah Joe vs FIU (12/01/18)
	7	Isaiah Joe vs Missouri (01/23/19)
2 De:=1 EC AH	7	Isaiah Joe at Tennessee (01/15/19)
3-Point FG Att.	14 13	Isaiah Joe at Auburn (02/20/19) Isaiah Joe at Tennessee (01/15/19)
	13	Mason Jones vs Georgia Tech (12/19/18)
	13	Isaiah Joe vs FIU (12/01/18)
3-Pt FG Pct (min 4 made)	.833 (5-6)	Isaiah Joe vs UTSA (12/15/18)
	.800 (4-5)	K. Embery-Simpson at Colorado State (12/05/18)
	.769 (10-13)	Isaiah Joe vs FIU (12/01/18)
	.750 (6-8)	Mason Jones vs Ole Miss (03/02/19)
	.714 (5-7)	Isaiah Joe at Kentucky (02/26/19)
For a Thomas Mode	.714 (5-7)	Mason Jones vs Montana State (11/21/18)
Free Throws Made	12	Mason Jones vs Florida (01/09/19)
	10 10	Daniel Gafford vs Vanderbilt (02/05/19) Mason Jones vs Texas State (12/22/18)
Free Throw Att.	14	Daniel Gafford vs Texas State (12/22/18)
Tree mow Att.	13	Mason Jones vs Florida (01/09/19)
	13	Mason Jones vs Texas State (12/22/18)
	12	Daniel Gafford vs Florida (01/09/19)
	12	Daniel Gafford vs FIU (12/01/18)
	12	Daniel Gafford vs Indiana (11/18/18)
FT Det (min 0 mede)	12	Daniel Gafford vs Texas (11/09/18)
FT Pct (min 8 made)	.923 (12-13) .900 (9-10)	Mason Jones vs Florida (01/09/19) Daniel Gafford vs UT Arlington (11/23/18)
	.889 (8-9)	Isaiah Joe vs Texas A&M (02/23/19)
	.889 (8-9)	Mason Jones vs LSU (01/12/19)
Rebounds	16	Daniel Gafford vs Alabama (03/09/19)
	14	Daniel Gafford vs UTSA (12/15/18)
Assists	12	Jalen Harris at Colorado State (12/05/18)
	11	Jalen Harris vs Montana State (11/21/18)
	10	Jalen Harris at Missouri (02/12/19)
	10	Jalen Harris vs UTSA (12/15/18)
Steals	<u>10</u> 6	Jalen Harris vs FIU (12/01/18) Isaiah Joe vs Alabama (03/09/19)
0.0010	5	Isaiah Joe vs Austin Peay (12/28/18)
	5	Isaiah Joe vs Montana State (11/21/18)
Blocked Shots	7	Reggie Chaney at Providence (03/19/19)
	5	Reggie Chaney vs Georgia (01/29/19)
Turnovers	6	Daniel Gafford vs UC Davis (11/12/18)
Fouls	<u>6</u>	Daniel Gafford vs Texas (11/09/18)
Fouls	5	Desi Sills Two Times Reggie Chaney Two Times
	5 5	Gabe Osabuohien Four Times
	5	Daniel Gafford Three Times
	5	Jalen Harris One Time
	5	Mason Jones Two Times
	5	Adrio Bailey Two Times
Minutes	39	Jalen Harris vs Texas (11/09/18)
	38	Mason Jones vs LSU (01/12/19)
	38	Mason Jones vs Indiana (11/18/18)
	37 37	Jalen Harris vs Florida (03/14/19)
	37 37	Isaiah Joe at Auburn (02/20/19) Daniel Gafford vs LSU (01/12/19)
	37	Jalen Harris vs Western Kentucky (12/08/18)
	37	Mason Jones vs Texas (11/09/18)
	01	assii soiles vs lexus (11/07/10)

# **OPPONENT PLAYER GAME HIGHS**

<b></b>		
Points	29	Tyler Herro at Kentucky (02/26/19)
	29	Tyler Hall vs Montana State (11/21/18)
	27	Naz Reid vs LSU (01/12/19)
	24	A.J. Lawson at South Carolina (02/09/19)
	23	TJ Starks at Texas A&M (01/05/19)
Field Goals Made	10	Naz Reid vs LSU (01/12/19)
	10	Tyler Hall vs Montana State (11/21/18)
Field Goal Att.	20	Tyler Hall vs Montana State (11/21/18)
	19	Jhivvan Jackson vs UTSA (12/15/18)
FG Pct (min 5 made)	.900 (9-10)	Tyler Herro at Kentucky (02/26/19)
	.875 (7-8)	Marlon Taylor vs LSU (01/12/19)
	.857 (6-7)	Bruce Stevens at Ole Miss (01/19/19)
	.857 (6-7)	Jordan Bowden at Tennessee (01/15/19)
	.833 (10-12)	Naz Reid vs LSU (01/12/19)
3-Point FG Made	7	Tyler Hall vs Montana State (11/21/18)
o i ome i o mado	6	Mark Smith vs Missouri (01/23/19)
	6	Tre Nottingham vs Texas State (12/22/18)
3-Point FG Att.	15	Tyler Hall vs Montana State (11/21/18)
o rome ro nee.	13	Tre Nottingham vs Texas State (12/22/18)
	13	Willy Nunez Jr. vs FIU (12/01/18)
3-Pt FG Pct (min 4 made)	1.000 (4-4)	Naz Reid vs LSU (01/12/19)
311101ct (IIIII 4 IIIdde)	.833 (5-6)	Tyler Herro at Kentucky (02/26/19)
	.833 (5-6)	Jordan Bowden at Tennessee (01/15/19)
	.800 (4-5)	A.J. Lawson at South Carolina (02/09/19)
	.800 (4-5)	Jarrett Culver at Texas Tech (01/26/19)
Free Throws Made	14	Grant Williams at Tennessee (01/15/19)
Tree Tillows Made	11	KeVaughn Allen vs Florida (01/09/19)
Free Throw Att.	14	Grant Williams at Tennessee (01/15/19)
riee illiow Att.	12	KeVaughn Allen vs Florida (01/09/19)
	12	Brian Beard Jr. vs FIU (12/01/18)
FT Pct (min 5 made)	1.000 (14-14)	Grant Williams at Tennessee (01/15/19)
FT FCL (IIIIII 5 IIIdue)	1.000 (14-14)	Matthew Moyer at Vanderbilt (03/06/19)
	1.000 (6-6)	Tyler Herro at Kentucky (02/26/19) Breein Tyree at Ole Miss (01/19/19)
	1.000 (6-6)	Lamonte Turner at Tennessee (01/15/19)
	1.000 (6-6)	
	1.000 (6-6)	Marlon Taylor vs LSU (01/12/19)
	1.000 (5-5)	Nate Watson at Providence (03/19/19)
Daharrada	1.000 (5-5)	Skylar Mays at LSU (02/02/19)
Rebounds	15 15	Nick Richards at Kentucky (02/26/19)
	15	Savion Flagg at Texas A&M (01/05/19)
	14	James Banks III vs Georgia Tech (12/19/18)
	13	Rayshaun Hammonds vs Georgia (01/29/19)
A1-1-	13	Dylan Osetkowski vs Texas (11/09/18)
Assists	11	Tremont Waters vs LSU (01/12/19)
	8	Andrew Nembhard vs Florida (03/14/19)
	8	Jordan Bone at Tennessee (01/15/19)
	8	Kris Martin at Colorado State (12/05/18)
Steals	6	Alpha Diallo at Providence (03/19/19)
	6	Q. Weatherspoon vs Mississippi State (02/16/19)
Blocked Shots	5	James Banks III vs Georgia Tech (12/19/18)
<del>_</del>	5	Charles Bassey vs Western Kentucky (12/08/18)
Turnovers	7	Simisola Shittu at Vanderbilt (03/06/19)
	7	TJ Starks vs Texas A&M (02/23/19)
	7	Tremont Waters vs LSU (01/12/19)
	7	Chris Prter-Bunton vs Austin Peay (12/28/18)
Fouls	7 5	TJ Shorts II vs UC Davis (11/12/18) 25 TIMES

# Arkansas vs. Texas

#### Nov. 9, 2018 • Armed Forces Classic • Fort Bliss - El Paso, Texas • ESPI

#### Arkansas 71 • 0-1

			Total	3-Ptr		Rel	boun	ds							
##	Player		FG-FGA	FG-FGA	FT-FTA	Off	Def	Tot	PF	TP	Α	TO	Blk	Stl	Min
02	Adrio Bailey	f	4-5	0-1	0-2	0	5	5	3	8	1	1	1	1	35
10	Daniel Gafford	f	8-15	0-0	4-9	2	10	12	3	20	0	6	2	1	33
01	Isaiah Joe	g	6-10	5-8	0-0	0	2	2	4	17	0	1	0	0	34
05	Jalen Harris	g	3-12	0-5	5-6	3	2	5	2	11	4	2	0	3	39
13	Mason Jones	g	3-10	2-6	3-4	0	6	6	4	11	3	4	1	0	37
00	Desi Sills		1-2	1-1	0-0	0	1	1	2	3	0	0	0	0	16
11	K. Embery-Simpson		0-2	0-0	0-1	1	1	2	0	0	0	0	0	0	9
22	Gabe Osabuohien		0-4	0-1	1-2	2	1	3	1	1	0	1	1	0	11
35	Reggie Chaney		0-1	0-0	0-0	2	3	5	4	0	0	3	0	1	11
	Team					0	5	5							
	Totals		25-61	8-22	13-24	10	36	46	23	71	8	18	5	6	225
	FG % 1st Half: 12-30	40.0% 2	nd half: 1	1-24 45.	8% OT:	2-7		28.69	6	Game:	25-6	51	41.0%	5	Deadball
	3FG % 1st Half: 4-9	44.4% 2	nd half:	3-9 33.	.3% OT:	1-4		25.09	6	Game:	8-2	-	36.4%	, 1	Rebounds
	FT % 1st Half: 2-5	40.0% 2	nd half: 8	-13 61.	5% OT:	3-6		50.09	6	Game:	13-2	24	54.2%	5	5

#### Texas 73 • 1-0

			Total	3-Ptr		Re	boun	ds							
##	Player		FG-FGA	FG-FGA	FT-FTA	Off	Def	Tot	PF	TP	Α	TO	Blk	Stl	Min
20	Jericho Sims	f	4-7	0-0	6-10	2	3	5	5	14	0	4	2	0	36
21	Dylan Osetkowski	f	2-9	1-4	6-10	6	7	13	4	11	1	6	0	3	39
02	Matt Coleman III	8	0-8	0-3	2-2	0	0	0	5	2	4	1	0	1	29
12	Kerwin Roach II	8	6-18	4-11	2-2	1	10	11	2	18	2	2	0	1	39
13	Jase Febres	8	1-6	1-5	0-0	1	0	1	0	3	0	0	0	1	21
03	Courtney Ramey		4-6	2-3	0-0	0	3	3	4	10	2	0	0	0	16
10	Jaxson Hayes		1-2	0-0	0-0	4	4	8	3	2	0	1	2	0	16
33	Kamaka Hepa		1-2	1-1	0-0	0	1	1	0	3	0	0	0	1	5
55	Elijah Mitrou-Long		2-9	1-4	5-6	0	2	2	2	10	1	0	1	1	24
	Team					2	2	4							
	Totals		21-67	10-31	21-30	16	32	48	25	73	10	14	5	8	225
	FG % 1st Half: 13-34	38.2%	2nd half:	5-26 19	.2% OT:	3-7		42.99	6	Game:	21-6	57	31.3%		Deadball
	3FG % 1st Half: 7-19	36.8%	2nd half:	3-10 30	.0% OT:	0-2		0.09	6	Game:	10-3	31	32.3%	, R	tebounds
	FT % 1st Half: 3-4	75.0%	2nd half: 1	4-20 70	.0% OT:	4-6		66.79	6	Game:	21-3	30	70.0%	,	3

Officials: Jerry Pollard, Kip Kissinger, Keith Kimble Technical fouls: Arkansas-None. Texas-None. Attendance: 1400 2:10 in 1st half - Flagrant 1 foul on #3 (Texas) Ramey

Score by periods	1st	2nd	ОТ	Total
Arkansas	30	33	8	71
Texas	36	27	10	73

# **GAME 3** Arkansas vs. Indiana

### Nov. 18, 2018 • Hardwood Showcase • Fayetteville, Ark. - Bud Walton Arena • ESPN

#### Indiana 72 • 3-1

			Total	3-Ptr		Re	boun	ds							
##	Player		FG-FGA	FG-FGA	FT-FTA	Off	Def	Tot	PF	TP	Α	TO	Blk	Stl	Min
03	SMITH, JUSTIN	f	1-6	0-2	1-4	0	0	0	2	3	0	2	0	0	15
13	MORGAN, JUWAN	f	6-8	2-3	1-2	3	4	7	4	15	2	2	0	0	23
00	LANGFORD,ROMEO	g	6-15	2-5	8-9	2	8	10	3	22	5	4	1	1	38
01	DURHAM,ALJAMI	g	4-9	3-4	0-0	1	2	3	3	11	3	5	0	0	36
10	PHINISEE,ROB	g	3-7	1-3	0-0	0	2	2	4	7	1	0	0	0	21
20	DAVIS,DE'RON		5-6	0-0	0-0	1	4	5	2	10	1	3	0	1	23
23	ANDERSON, DAMEZI		2-5	0-2	0-0	0	3	3	2	4	1	1	0	1	26
55	FITZNER,EVAN		0-2	0-1	0-0	0	5	5	0	0	0	0	0	1	18
	Team					1	4	5				1			
	Totals		27-58	8-20	10-15	8	32	40	20	72	13	18	1	4	200
	FG % 1st Half: 13-28 3FG % 1st Half: 3-9 FT % 1st Half: 6-10	33.3% 2	nd half: 5	I-30 46. -11 45. I-5 80.	5% Ga	me: me: me:	27-58 8-20 10-15	4	6.6% 0.0% 6.7%						Deadbal tebound 3,2

#### Arkansas 73 • 2-1

			Iotai	3-Ptr		. KE	poun	as .							
##	Player		FG-FGA	FG-FGA	FT-FTA	Off	Def	Tot	PF	TP	Α	TO	Blk	Stl	Min
02	Adrio Bailey	1	2-7	0-1	0-0	0	1	1	3	4	1	0	0	1	25
10	Daniel Gafford	1	12-15	0-0	3-8	5	7	12	2	27	0	3	3	2	31
01	Isaiah Joe	E	5-15	3-11	0-0	0	2	2	0	13	3	1	0	1	33
05	Jalen Harris		1-5	1-3	2-2	0	2	2	3	5	4	2	0	1	25
13	Mason Jones		3-8	1-4	4-6	0	5	5	2	11	7	0	0	1	38
00	Desi Sills		0-2	0-1	2-2	0	1	1	1	2	2	1	0	1	11
11	K. Embery-Simpson		1-5	0-2	0-0	0	2	2	3	2	1	0	1	0	14
22	Gabe Osabuohien		2-3	1-1	0-0	0	0	0	2	5	2	4	0	1	10
35	Reggie Chaney		2-4	0-0	0-1	1	2	3	0	4	0	1	3	0	13
	Team					3	1	4							
	Totals		28-64	6-23	11-19	9	23	32	16	73	20	12	7	8	200
	FG % 1st Half: 14-31	45.2%	2nd half: 1	4-33 42	.4% Ga	me:	28-64	4	3.8%						Deadbal
	3FG % 1st Half: 4-10	40.0%	2nd half: 2	-13 15	.4% Ga	ime:	6-23		6.1%					F	Rebound
	FT % 1st Half: 6-10	60.0%	2nd half: !	5-9 55	.6% Ga	me:	11-19	5	7.9%						1,2

Officials: Joe Lindsay, Keith Kimble, Gerald Williams Technical fouls: Indiana-None, Arkansas-None,

Attendance: 17456 Tickets Scanned: 12,979

Score by periods	1st	2nd	Total
Indiana	35	37	72
Arkansas	38	35	73

# **GAME 2** Arkansas vs. UC Davis

### Nov. 12, 2018 • Hardwood Showcase • Fayetteville, Ark. - Bud Walton Arena • SEC+

oc	Davis 30 + 0-3														
			Total	3-Ptr		Re	bound	ds							
##	Player		FG-FGA	FG-FGA	FT-FTA	Off	Def	Tot	PF	TP	Α	TO	Blk	Stl	Min
25	John, AJ	f	1-7	1-6	0-0	0	1	1	5	3	1	0	0	1	21
44	Goode, Garrison	f	3-4	0-0	0-0	2	3	5	3	6	0	2	0	0	32
00	Shorts II, TJ	g	5-12	0-2	4-4	3	5	8	2	14	4	7	0	0	35
05	Schneider, Siler	g	3-9	2-6	0-0	1	1	2	5	8	4	5	0	1	30
22	Mooney, Joe	g	2-6	2-6	4-6	0	1	1	4	10	1	4	0	0	19
01	Squire, Damion		0-0	0-0	0-0	0	0	0	2	0	0	3	0	0	4
02	Gonzalez. Stefan		2-10	2-9	3-4	0	6	6	3	9	1	3	0	0	27
11	Fuller, Caleb		0-2	0-0	0-0	0	1	1	0	0	0	0	0	0	6
13	Neufeld, Matt		2-5	0-0	2-2	2	4	6	3	6	0	0	0	0	17
21	Russell, Colin		0-1	0-0	0-0	0	1	1	1	0	0	0	0	0	5
23	Printup, Rogers		0-0	0-0	2-2	1	0	1	3	2	0	0	0	1	4
	Team					2	2	4	1						
	Totals		18-56	7-29	15-18	11	25	36	32	58	11	24	0	3	200

FG % 1st Half: 11-28 39.3% 2nd half: 7-28 25.0% Game: 18-56 32.1% 3FG % 1st Half: 4-12 33.3% 2nd half: 3-17 17.6% Game: 7-29 24.1% FT % 1st Half: 4-4 100.0% 2nd half: 11-14 78.6% Game: 15-18 83.3%

Ar	kansas 81 • 1-1															
				Total	3-Ptr		Re	boun	ds							
nn	Player			FG-FGA	FG-FGA	FT-FTA	Off	Def	Tot	PF	TP	Α	TO	Blk	Stl	Min
02	Adrio Bailey		f	5-8	1-2	9-11	0	4	4	2	20	2	0	0	2	26
10	Daniel Gafford		f	3-3	0-0	6-9	0	4	4	2	12	2	6	4	0	28
01	Isaiah Joe		g	4-7	2-5	4-6	1	4	5	1	14	2	3	0	3	27
05	Jalen Harris		g	1-6	0-1	0-0	0	2	2	2	2	4	0	0	1	28
13	Mason Jones		g	6-10	4-7	5-7	1	7	8	1	21	2	2	0	1	31
00	Desi Sills			1-2	0-0	0-0	0	1	1	4	2	0	2	0	0	15
11	K. Embery-Simpson			2-6	1-4	2-2	0	0	0	1	7	1	0	0	2	18
22	Gabe Osabuohien			0-3	0-1	0-2	2	3	5	4	0	1	0	1	1	14
24	Ethan Henderson			0-0	0-0	0-0	0	0	0	1	0	0	1	0	0	2
35	Reggie Chaney			1-4	0-0	1-4	1	0	1	3	3	0	1	1	0	11
	Team						0	1	1							
	Totals			23-49	8-20	27-41	5	26	31	21	81	14	15	6	10	200
	FG % 1st Half: 13-28	46.4%	21	nd half: 10	0-21 47	.6% Ga	ime:	23-49	4	6.9%						Deadball
	3FG % 1st Half: 5-13	38.5%					me:	8-20		0.0%					F	Rebounds
	FT % 1st Half: 6-14	42.9%	21	nd half: 21	L-27 77	.8% Ga	ıme:	27-41	6	5.9%						8,3

Officials: Todd Austin, K.B. Burdett Jr., Hunter Allen Technical fouls: UC Davis-None. Arkansas-TEAM.

Attendance: 13444 Tickets Scanned: 6,373 Fouled Out UC Davis: #25, John (10:17 2H); #5, Schneider (3:39 2H)

Score by periods	1st	2nd	Total
UC Davis	30	28	58
Arkansas	37	44	81

# **GAME 4** Arkansas vs. Montana State

### Nov. 21, 2018 • Hardwood Showcase • Fayetteville, Ark. - Bud Walton Arena • SEC+

### Montana State 68 • 1-5

			Total	3-Ptr		Re	bound	ds							
##	Player		FG-FGA	FG-FGA	FT-FTA	Off	Def	Tot	PF	TP	Α	TO	Blk	Stl	Min
02	BLEVINS, Keljin	f	2-6	0-1	4-8	2	2	4	3	8	0	5	0	0	20
11	RICKETTS, Ladan	f	5-10	3-7	2-2	3	1	4	1	15	0	2	0	2	26
31	KIRBY, Devin	f	2-4	0-0	1-5	4	1	5	3	5	1	2	0	1	28
03	HALL, Tyler	g	10-20	7-15	2-3	0	3	3	0	29	2	0	0	1	32
05	FREY, Harald	g	1-10	0-7	0-0	3	1	4	2	2	4	3	0	1	30
00	QUINLAN, Zeke		0-2	0-0	0-0	1	1	2	1	0	0	1	0	0	4
04	NEUMANN, Sam		0-1	0-1	4-4	2	3	5	2	4	2	3	0	0	21
12	GULIFORD, Quentin		1-1	1-1	0-0	0	2	2	0	3	0	1	0	0	4
13	NIKKARINEN, Lassi		0-1	0-1	0-0	0	0	0	0	0	0	3	0	0	10
20	DANIELS, Russell		0-4	0-1	0-0	2	3	5	2	0	3	4	0	0	17
21	HARUNA, Usman		0-0	0-0	0-0	0	1	1	0	0	0	0	0	0	4
32	SCHUECKER, Max		0-0	0-0	2-2	0	1	1	3	2	0	0	0	0	4
	Team					1	3	4							
	Totals		21-59	11-34	15-24	18	22	40	17	68	12	24	0	5	200
	FG % 1st Half: 12-33	36.4% 2	nd half:	9-26 34	.6% Ga	me:	21-59	3	85.6%						Deadball
	3FG % 1st Half: 8-21						11-34		32.4%					-	Rebound:
	FT % 1st Half: 6-11	54.5% 2	nd half:	9-13 69	.2% Ga	me:	15-24	6	52.5%						5,3

#### Arkansas 90 • 3-1

			Total	3-Ptr		Rel	bound	ds							
##	Player		FG-FGA	FG-FGA	FT-FTA	Off	Def	Tot	PF	TP	Α	TO	Blk	Stl	Min
02	Adrio Bailey	f	5-5	0-0	0-0	2	1	3	4	10	2	0	1	0	19
10	Daniel Gafford	f	8-8	0-0	0-2	2	5	7	2	16	0	2	1	1	23
01	Isaiah Joe	g	4-13	2-10	0-0	1	2	3	1	10	5	2	0	5	27
05	Jalen Harris	g	4-7	1-3	2-2	0	2	2	2	11	11	1	0	0	25
13	Mason Jones	g	6-8	5-7	1-2	0	3	3	2	18	3	3	0	2	21
00	Desi Sills		2-5	1-4	0-1	0	1	1	3	5	5	1	0	2	16
11	K. Embery-Simpson		2-5	2-5	0-0	0	0	0	1	6	1	0	0	1	17
12	Ty Stevens		0-0	0-0	0-0	0	0	0	0	0	0	0	0	0	1
15	Jonathan Holmes		0-3	0-2	0-0	0	0	0	1	0	0	0	0	0	3
22	Gabe Osabuohien		2-5	0-2	2-2	1	1	2	2	6	1	0	0	2	12
24	Ethan Henderson		0-0	0-0	0-1	1	1	2	1	0	0	2	1	0	8
25	Jordan Philips		0-5	0-2	0-0	0	1	1	2	0	0	1	0	0	10
35	Reggie Chaney		4-6	0-0	0-0	2	3	5	4	8	1	2	1	0	18
	Team					1	4	5							
	Totals		37-70	11-35	5-10	10	24	34	25	90	29	14	4	13	200
	FG % 1st Half: 21-34	61.8% 2r	nd half: 16	5-36 44.	4% Ga	me:	37-70	5	2.9%						Deadball
	3FG % 1st Half: 9-19	47.4% 2r				me:	11-35		1.4%					F	Rebounds
	FT % 1st Half: 3-5	60.0% 2r	nd half: 2	2-5 40.	0% Ga	me:	5-10	5	0.0%						3

Officials: Patrick Evans, Brian Shey, Robert Felder Technical fouls: Montana State-None. Arkansas-None. Attendance: 13698 Tickets Scanned: 8,682

Score by periods	1st	2nd	Total
Montana State	38	30	68
Arkansas	54	36	90

Last FG - MSU 2nd-00:21, AR 2nd-04:25. Largest lead - MSU None, AR by 29 2nd-04:56. MSU led for 00:00. AR led for 39:55. Game was tied for 00:05.

Score tied - 0 times. Lead changed - 0 times.

FT % 1st Half: 6-10 60.0% 2nd half: 5-9 55.6% Game: 11-19 57.9%



# **GAME 5** Arkansas vs. UT Arlington

### Nov. 23, 2018 • Hardwood Showcase • Fayetteville, Ark. - Bud Walton Arena • SEC+

LIT Arlington 60 ● 3-3

٠.	, ii iii geoir oo	-															
					Total	3-Ptr		Re	boun	ds							
##	Player				FG-FGA	FG-FGA	FT-FTA	Off	Def	Tot	PF	TP	Α	TO	Blk	Stl	Min
13	NARCIS,JABA	RI		f	1-3	0-1	1-2	1	5	6	3	3	0	1	0	0	18
00	WARREN, BRI	AN		g	4-16	0-5	7-10	1	2	3	4	15	3	4	0	3	36
02	BRYANT,DJ			g	0-2	0-2	0-0	0	0	0	5	0	0	0	0	1	18
05	DENNIS,EDRI	С		g	5-14	4-9	5-6	0	5	5	4	19	0	3	0	1	20
10	DAVIS,RADSH	HAD		g	1-3	0-0	0-0	1	3	4	4	2	0	2	0	1	24
03	NOUHI,AYOU	JB			3-4	0-1	0-0	2	2	4	2	6	0	2	0	1	15
04	AZORE,DAVII	)			1-3	0-0	3-4	0	5	5	5	5	2	4	1	0	20
21	CASTRO,PED	RO			0-1	0-1	1-3	0	0	0	1	1	2	0	0	1	7
22	JACKSON-YO	UNG,TI	ANDR		2-5	2-5	0-0	0	2	2	1	6	0	0	1	0	26
23	MWAMBA,P	ATRICK			1-4	0-3	1-2	1	2	3	4	3	0	1	0	0	16
	Team							3	1	4	1			2			
	Totals				18-55	6-27	18-27	9	27	36	34	60	7	19	2	8	200
	FG % 1st Half: 3FG % 1st Half:	8-28 4-17	28.6% 23.5%					ime:	18-55 6-27		12.7% 12.2%						Deadball Rebounds
	FT % 1st Half:	6-11	54.5%	21	nd half: 1	2-16 75	.0% Ga	me:	18-27	ε	6.7%						3,1

Arkansas 78 • 4-1

			lotal	3-Ptr		. Re	boun	ds .							
##	Player		FG-FGA	FG-FGA	FT-FTA	Off	Def	Tot	PF	TP	Α	TO	Blk	Stl	Min
02	Adrio Bailey	f	4-6	0-0	6-8	2	3	5	2	14	1	1	2	3	24
10	Daniel Gafford	f	6-10	0-0	9-10	2	3	5	4	21	0	1	0	2	23
01	Isaiah Joe	g	3-9	2-5	2-2	1	2	3	3	10	3	1	0	1	26
05	Jalen Harris	g	3-6	0-1	8-11	0	3	3	1	14	6	1	0	0	31
13	Mason Jones	g	0-5	0-3	4-4	1	4	5	4	4	0	2	0	0	25
00	Desi Sills		1-3	0-2	1-3	1	0	1	1	3	2	4	0	1	15
11	K. Embery-Simpson		0-5	0-4	2-2	0	3	3	1	2	0	1	0	0	18
15	Jonathan Holmes		0-1	0-0	0-0	0	0	0	0	0	0	0	0	0	1
22	Gabe Osabuohien		0-1	0-0	0-2	1	1	2	5	0	2	2	1	0	13
24	Ethan Henderson		0-0	0-0	0-0	0	2	2	1	0	1	0	0	0	2
25	Jordan Phillips		0-2	0-1	2-2	0	1	1	0	2	0	0	0	0	4
35	Reggie Chaney		4-7	0-0	0-2	2	6	8	3	8	0	3	1	0	18
	Team					4	4	8							
	Totals		21-55	2-16	34-46	14	32	46	25	78	15	16	4	7	200
	FG % 1st Half: 8-25 3FG % 1st Half: 1-9 FT % 1st Half: 14-21	11.1% 2	nd half: 1	1-7 14	.3% Ga	me:	21-55 2-16 34-46	1	18.2% 12.5% 13.9%						Deadball Rebounds 4,2

Officials: Steven Anderson, Wil Howard, Bart Lenox Technical fouls: UT Artingard. TEAM. Arkansas-Reggie Chaney. Attendance: 17403 Tickets Scanned: 8,317 Fouled out: \*Arkansas #22, Osabuohien (6:31 2H) UT Arlington #4, Azore (2:18 2H); #2, Bryant (1:47 2H)

Score by periods	1st	2nd	Total
UT Arlington	26	34	60
Arkansas	31	47	78

Last FG - UTA 2nd-03:58, AR 2nd-00:11. Largest lead - UTA by 1 1st-19:36, AR by 18 2nd-04:20. UTA led for 00:49. AR led for 38:47. Game was tied for 00:24.

	In	Off	2nd	Fast	
Points	Paint	T/O	Chance	Break	Bench
UTA	22	8	7	2	21
AR	32	25	14	6	15

Score tied - 0 times. Lead changed - 1 time.

## **GAME 6** Arkansas vs. FIU

Dec. 1, 2018 • Fayetteville, Ark. - Bud Walton Arena • SEC+

FIU	89 • 7-2																
				Total	3-Ptr			Re	bound	ds .							
##	Player			FG-FGA	FG-FGA	A FT-	FTA	Off	Def	Tot	PF	TP	Α	TO	Blk	Stl	Min
10	ANDREWS, Devon		f	2-7	0-1	0	-0	1	2	3	4	4	1	1	0	1	16
22	DIENG, Elhadji		c	1-2	0-0	0	-0	2	1	3	5	2	0	3	1	0	11
03	JACOB, Trejon		g	9-18	2-6	0	-1	2	6	8	0	20	2	1	0	0	36
04	BEARD, JR., Brian		g	5-15	1-7	10	-12	3	5	8	4	21	6	1	0	5	32
20	NUNEZ, JR., Willy		g	4-14	3-13	2	-2	0	2	2	0	13	0	0	0	0	28
01	BANKS, Isaiah			4-10	0-5	3	-7	5	1	6	3	11	1	1	1	0	23
02	VEIRA, Cordell			0-3	0-2	0	-0	0	0	0	1	0	2	1	0	1	10
05	DAYE, JR., Antonio			5-10	0-1	5-	10	1	2	3	3	15	2	4	0	0	26
15	AMETEPE, James			1-1	0-0	0	-0	0	0	0	2	2	0	0	0	0	3
31	DOUGLAS, Michael			0-3	0-2	1	-2	1	3	4	5	1	2	2	0	1	15
	Team		$\perp$					5	1	6							
	Totals			31-83	6-37	21	-34	20	23	43	27	89	16	14	2	8	200
	FG % 1st Half: 10-35 3FG % 1st Half: 3-18 FT % 1st Half: 12-17	28.6% 16.7% 70.6%	2nd	half: 3	-19 1	13.8% 15.8% 52.9%	Gar Gar Gar	ne:	31-83 6-37 21-34	1	7.3% 6.2% 1.8%						Deadball Rebounds 5,1

Arkansas 121 • 5-1

			Total	3-Ptr		Re	boun	ds							
##	Player		FG-FGA	FG-FGA	FT-FTA	Off	Def	Tot	PF	TP	А	то	Blk	Stl	Min
02	Adrio Bailey	f	4-6	0-0	2-4	0	5	5	5	10	1	0	4	1	16
10	Daniel Gafford	f	9-12	0-0	5-8	4	8	12	4	23	0	3	4	1	23
01	Isaiah Joe	g	11-14	10-13	2-2	0	1	1	2	34	3	1	0	0	28
05	Jalen Harris	g	2-6	0-1	5-6	0	3	3	2	9	10	1	0	0	26
13	Mason Jones	g	5-8	2-4	7-9	1	9	10	3	19	3	3	0	2	25
00	Desi Sills		3-4	0-1	1-2	1	2	3	3	7	6	3	0	1	19
11	K. Embery-Simpson		3-5	1-3	0-2	0	3	3	1	7	3	2	0	3	18
15	Jonathan Holmes		0-1	0-1	0-0	0	0	0	0	0	0	0	0	0	3
22	Gabe Osabuohien		1-4	0-1	1-4	1	4	5	4	3	1	1	1	1	19
24	Ethan Henderson		1-1	0-0	1-2	0	1	1	0	3	0	0	0	1	4
25	Jordan Phillips		2-6	0-1	0-0	1	1	2	2	4	0	0	0	0	9
35	Reggie Chaney		1-2	0-0	0-0	0	0	0	2	2	0	0	2	1	10
	Team					2	3	5							
	Totals		42-69	13-25	24-39	10	40	50	28	121	27	14	11	11	200
	FG % 1st Half: 21-38	55.3% 2	nd half: 21	1-31 67	.7% Ga	me:	42-69		60.9%						Deadball
	3FG % 1ct Half: 7-15	46.7% 2	nd half· 6	-10 60	0% Ga	me:	13-25		52.0%					- 1	Rebound

3FG % 1st Half: 7-15 46.7% 2nd half: 6-10 FT % 1st Half: 9-14 64.3% 2nd half: 15-25

Officials: Pat Adams, Wil Howard, K.B. Burdett Jr. Technical fouls: Fil-None. Arkansas-None. Attendance: 13763 Tickets Scanned: 8,920 Fouled out: Fill UR2, Dieng (9.49 2H); #31, Douglas (7:19 2H) Arkansas #02, Bailey (5:25 2h)

Score by periods	1st	2nd	Total		In	Off	2nd	Fast	
FIU	35	54	89	Points	Paint	T/O	Chance	Break	Bench
Arkansas	58	63	121	FIU AR	50 52	15	12	23 18	29 26

Last FG - FIU 2nd-00:02, AR 2nd-00:18. Largest lead - FIU None, AR by 35 2nd-00:18. FIU led for 00:00. AR led for 39:52. Game was tied for 00:08.

# Arkansas at Colorado State

### Dec. 5, 2018 • Fort Colins, Colo. - Moby Arena • CBS Sports Network

Arkansas 98 • 6-1

			IUtai	3-F LI		. IVC	Douill	us .							
##	Player		FG-FGA	FG-FGA	FT-FTA	Off	Def	Tot	PF	TP	Α	TO	Blk	Stl	Min
02	Adrio Bailey	f	5-7	0-0	0-2	2	6	8	1	10	3	2	2	1	28
10	Daniel Gafford	f	5-12	0-0	2-4	3	6	9	2	12	3	1	3	1	22
01	Isaiah Joe	g	5-12	4-9	0-0	1	1	2	3	14	1	1	0	0	23
05	Jalen Harris	g	4-8	0-2	0-0	1	4	5	2	8	12	2	0	4	32
13	Mason Jones	g	5-10	4-8	2-2	0	4	4	2	16	4	0	0	1	29
00	Desi Sills		2-3	2-3	2-2	0	1	1	3	8	2	0	0	0	16
11	K. Embery-Simpson		5-6	4-5	0-0	1	1	2	2	14	2	0	0	1	16
22	Gabe Osabuohien		2-5	0-0	1-1	3	2	5	3	5	0	0	1	0	9
24	Ethan Henderson		0-0	0-0	0-0	0	0	0	0	0	0	0	0	0	2
25	Jordan Phillips		0-2	0-1	0-0	0	1	1	1	0	1	0	0	0	4
35	Reggie Chaney		5-8	0-0	1-3	3	5	8	3	11	0	1	3	0	19
	Team					1	0	1							
	Totals		38-73	14-28	8-14	15	31	46	22	98	28	7	9	8	200
	FG % 1st Half: 17-34						38-73		2.1%						Deadball
	3FG % 1st Half: 6-14	42.9%	2nd half: 8	-14 57	.1% Ga	me:	14-28	5	0.0%					F	Rebounds
	FT % 1st Half: 4-6	66.7%	2nd half: 4	1-8 50	.0% Ga	me:	8-14	5	7.1%						2

Colorado State 74 • 4-5

			Total	3-Ptr		Re	boun	ds							
nn	Player		FG-FGA	FG-FGA	FT-FTA	Off	Def	Tot	PF	TP	Α	TO	Blk	Stl	Min
31	THISTLEWOOD,Adam	f	3-6	2-4	2-2	0	2	2	4	10	1	1	0	1	26
32	CARVACHO,Nico	с	3-7	0-0	6-10	4	7	11	5	12	3	1	0	0	27
03	MOORE,Kendle	g	5-7	2-2	4-4	0	2	2	2	16	2	0	0	1	33
15	MASINTON-BONNER,A.	g	4-11	3-6	2-2	0	2	2	1	13	0	2	0	2	34
22	PAIGE,J.D.	g	4-10	4-7	4-4	0	5	5	0	16	1	2	0	0	26
01	TYSON,Zo		0-1	0-0	0-1	1	3	4	1	0	1	1	1	0	14
13	JENKINS,Lorenzo		0-2	0-0	0-0	0	0	0	0	0	0	0	0	0	5
30	MARTIN, Kris		2-10	0-4	3-7	0	3	3	2	7	8	2	0	0	35
	Team					3	0	3							
	Totals		21-54	11-23	21-30	8	24	32	15	74	16	9	1	4	200
	FG % 1st Half: 10-29 34.5%			1-25 44.			21-54		8.9%						Deadball
	3FG % 1st Half: 6-14 42.9%			5-9 55.			11-23		17.8%					F	Rebounds
	FT % 1st Half: 7-11 63.6%	2	nd half: 14	l-19 73.	7% Ga	me:	21-30	7	0.0%						3

Officials: Randy McCall, Verne Harris, D.G. Nelson Technical fouls: Arkansas-None. Colorado State-None. Attendance: 3238

core by periods	1st	2nd	Total		In
Arkansas	44	54	98	Points	Paint
5.1	22	41	74	AR	40
Colorado State	33	41	/4	CSU	20

Last FG - AR 2nd-00:36, CSU 2nd-00:56. Largest lead - AR by 26 2nd-01:22, CSU None. AR led for 38:57. CSU led for 00:00. Game was tied for 00:34.

2nd Fast Chance Break 22 17 5 14 Bench 38 7

Score tied - 0 times. Lead changed - 0 times.

## Arkansas vs. Western Kentuckv

### Dec. 8, 2018 • Fayetteville, Ark. - Bud Walton Arena • SEC Network

Western Kentucky 78 • 5-4

			Total	3-Ptr		Re	boun	ds							
uu	Player		FG-FGA	FG-FGA	FT-FTA	Off	Def	Tot	PF	TP	Α	TO	Blk	Stl	Min
14	NELSON, Marek	f	3-6	0-1	0-0	1	2	3	3	6	1	2	1	2	27
23	BASSEY, Charles	с	7-11	0-1	7-8	2	7	9	1	21	1	0	5	0	32
02	SAVAGE, Jared	g	7-12	5-7	1-2	0	3	3	3	20	0	0	0	0	34
11	HOLLINGSWORTH, T.	g	6-12	3-8	2-2	0	6	6	0	17	6	3	0	1	38
20	BANTON, Dalano	g	2-9	1-4	0-0	1	2	3	0	5	7	3	2	0	38
00	SMITH, Tolu		3-4	0-0	0-2	1	3	4	3	6	0	1	0	0	7
04	ANDERSON, Josh		1-2	0-1	1-3	0	2	2	2	3	2	2	0	1	13
13	MURRAY, Desean		0-2	0-0	0-0	1	2	3	3	0	1	1	0	0	11
	Team					2	2	4				2			
	Totals		29-58	9-22	11-17	8	29	37	15	78	18	14	8	4	200
	FG % 1st Half: 13-29 4	4.8% 21	nd half: 16	-29 55	.2% Ga	me:	29-58	5	0.0%						Deadball
						me:	9-22		0.9%					R	tebounds
	FT % 1st Half: 4-7 5	7 1% 2	nd half 7	10 70	0% Ga	me.	11-17	6	4 7%						2,1

							Dodiii	٠.							
##	Player		FG-FGA	FG-FGA	FT-FTA	Off	Def	Tot	PF	TP	Α	TO	Blk	Stl	Min
02	Adrio Bailey	f	0-4	0-0	0-2	1	4	5	4	0	0	1	1	0	26
10	Daniel Gafford	f	7-12	0-0	3-3	4	5	9	1	17	1	2	2	1	32
01	Isaiah Joe	g	6-13	5-10	2-5	0	3	3	0	19	1	0	0	1	31
05	Jalen Harris	g	6-15	0-2	1-2	1	3	4	1	13	7	0	0	2	37
13	Mason Jones	g	5-11	3-8	2-2	1	2	3	2	15	1	1	0	1	29
00	Desi Sills		4-6	0-2	1-2	0	2	2	1	9	0	0	0	1	16
11	K. Embery-Simpson		0-2	0-2	0-0	0	0	0	2	0	0	1	0	0	8
22	Gabe Osabuohien		0-2	0-1	0-0	0	1	1	2	0	0	1	0	0	7
35	Reggie Chaney		2-4	0-0	0-0	0	4	4	0	4	0	1	1	0	14
	Team					2	1	3							
	Totals		30-69	8-25	9-16	9	25	34	13	77	10	7	4	6	200
	FG % 1st Half: 16-36 3FG % 1st Half: 4-15 FT % 1st Half: 5-11	26.7% 2	2nd half: 4	-10 40	.0% Ga	me: me: me:	30-69 8-25 9-16	3	13.5% 12.0% 16.3%						Deadball Rebounds 7

Rebounds

Total 3-Ptr

Officials: Brian Shey, Wil Howard Technical fouls: Western Kentucky-None. Arkansas-None. Attendance: 14488

Tickets Scanned: 9,349 WKU #4 Anderson ejected (Flagrant 2) @ 2:04 H1

 
 1st
 2nd
 Total

 33
 45
 78

 41
 36
 77
 Western Kentucky

Last FG - WKU 2nd-00:19, AR 2nd-00:45. Largest lead - WKU by 8 2nd-12:43, AR by 9 1st-16:47. WKU led for 15:31. AR led for 23:30. Game was tied for 00:59. Off 2nd Fast T/O Chance Break 6 4 8 17 11 12

Score tied - 4 times. Lead changed - 5 times.

# GAME 9 Arkansas vs. UTSA

#### Dec. 15, 2018 • North Little Rock, Ark. - Verizon Arena

UT	SA 67 • 3-7														
			Total	3-Ptr		Re	boun	ds							
nn	Player		FG-FGA	FG-FGA	FT-FTA	Off	Def	Tot	PF	TP	Α	TO	Blk	Stl	Min
03	FROHNEN, Byron	f	2-5	0-0	0-0	6	6	12	2	4	1	1	1	2	30
25	ALLEN, Nick	f	2-5	1-2	0-0	1	3	4	5	5	0	1	0	0	22
02	JACKSON, Jhivvan	g	6-19	3-11	5-10	1	1	2	5	20	2	2	0	2	32
05	DE NICOLAO, Giovanni	g	3-9	0-2	2-2	0	3	3	5	8	2	3	0	2	34
22	WALLACE, Keaton	g	6-18	4-12	2-2	0	0	0	4	18	2	3	1	1	35
04	BYNUM, Tamir		0-0	0-0	0-0	0	0	0	0	0	0	0	0	0	0+
11	IYAYE, Adokiye		1-3	0-2	1-2	0	1	1	3	3	1	0	0	0	19
15	RODRIGUEZ, Adrian		1-2	0-0	2-2	2	0	2	4	4	0	1	0	0	8
23	BIOR, Atem		0-0	0-0	5-6	0	3	3	1	5	0	1	1	0	20
	Team					4	5	9							
	Totals		21-61	8-29	17-24	14	22	36	29	67	8	12	3	7	200
	FG % 1st Half: 10-27 37.0%	_					21-61		4.4%						Deadball
	3FG % 1st Half: 3-11 27.3%					me:	8-29		7.6%					F	Rebounds
	FT % 1st Half: 5-9 55.6%	2	nd half: 12	2-15 80	.0% Ga	me:	17-24	7	0.8%						3,1

#### Arkansas 79 • 7-2

		Total	3-Ptr		Re	boun	ds _							
##	Player	FG-FGA	FG-FGA	FT-FTA	Off	Def	Tot	PF	TP	Α	TO	Blk	Stl	Min
02	Adrio Bailey f	1-5	0-0	0-0	0	3	3	4	2	0	2	2	0	13
10	Daniel Gafford f	4-6	0-0	5-8	2	12	14	0	13	0	4	2	1	29
01	Isaiah Joe g	5-9	5-6	6-6	1	0	1	2	21	0	3	0	1	30
05	Jalen Harris g	2-9	0-3	7-8	0	2	2	2	11	10	0	0	0	34
13	Mason Jones g	2-7	0-2	2-2	0	4	4	5	6	3	3	0	0	27
00	Desi Sills	2-4	1-2	4-4	0	1	1	1	9	0	1	0	1	18
11	K. Embery-Simpson	0-2	0-2	2-4	0	0	0	2	2	0	1	1	0	11
22	Gabe Osabuohien	2-6	0-1	0-0	4	0	4	2	4	0	1	0	0	10
35	Reggie Chaney	5-7	0-0	1-2	1	4	5	2	11	4	0	3	4	28
	Team				3	2	5							
	Totals	23-55	6-16	27-34	11	28	39	20	79	17	15	8	7	200

FG % 1st Half: 11-31 35.5% 2nd half: 12-24 3FG % 1st Half: 5-9 55.6% 2nd half: 1-7 FT % 1st Half: 8-10 80.0% 2nd half: 19-24

Officials: Brian Shey, Peter Juzenas, R.B. Clyburn Technical fouls: UTSA-None. Arkansas-None. Technical fouls: UTSA-None. Arkansas-None.
Attendance: 13728
Tickets Scanned: 12,462
Fouled out: UTSA #25,4lien (2:42 2H);#2,Jackson(0:43.9 2H)
#5, Giovanni (0:29.1 2H)
Arkansas #13, Jones (0:43.9 2H)

Score by periods	1st	2nd	Total
UTSA	28	39	67
Arkansas	35	44	79

Last FG - UTSA 2nd-00:04, AR 2nd-00:12. Largest lead - UTSA by 5 1st-15:45, AR by 12 2nd-00:12. UTSA led for 14:11. AR led for 23:33. Game was tied for 02:16.

Points	In Paint	Off T/O	2nd Chance	Fast Break	Bench
UTSA	24	16	9	5	12
AR	30	17	11	15	26

Score tied - 4 times. Lead changed - 6 times.

# GAME 10 Arkansas vs. Georgia Tech

### Dec. 19, 2018 • Fayetteville, Ark. - Bud Walton Arena • SEC Network

Ge	orgia Tech 69 • 6-4														
			Total	3-Ptr		Re	boun	ds .							
##	Player		FG-FGA	FG-FGA	FT-FTA	Off	Def	Tot	PF	TP	Α	TO	Blk	Stl	Min
05	WRIGHT, MOSES	f	1-6	0-1	2-4	1	3	4	0	4	1	0	1	0	17
12	MOORE, KHALID	f	3-7	0-1	4-6	0	3	3	2	10	3	1	0	0	34
01	BANKS III, JAMES	с	5-7	0-0	4-4	8	6	14	3	14	3	4	5	1	34
00	DEVOE, MICHAEL	g	3-10	1-4	4-5	1	2	3	1	11	2	2	0	2	33
10	ALVARADO, JOSE	g	9-15	2-5	0-1	0	9	9	1	20	1	4	0	2	40
04	ALSTON, BRANDON		1-2	0-1	0-0	0	0	0	3	2	1	4	0	0	17
13	HAYWOOD II, CURTIS		2-6	2-5	0-0	1	1	2	5	6	3	3	0	2	19
34	GUEYE, ABDOULAYE		1-2	0-0	0-0	1	1	2	1	2	0	0	0	1	6
	Team					3	3	6				2			
	Totals		25-55	5-17	14-20	15	28	43	16	69	14	20	6	8	200
	FG % 1st Half: 13-31 41.95 3FG % 1st Half: 1-8 12.55 FT % 1st Half: 4-7 57.15	6 2	nd half: 4	1-9 44	.4% Ga	me:	25-55 5-17 14-20	2	5.5% 9.4% 0.0%						Deadball Rebounds 1

#### Arkansas 65 • 7-3

			Total	3-Ptr		Re	boun	ds							
nn	Player		FG-FGA	FG-FGA	FT-FTA	Off	Def	Tot	PF	TP	Α	TO	Blk	Stl	Min
02	Adrio Bailey	f	0-4	0-0	0-0	2	0	2	1	0	0	1	0	1	11
10	Daniel Gafford	f	6-9	0-0	2-4	3	5	8	5	14	3	3	3	1	32
01	Isaiah Joe	g	5-17	3-12	0-0	1	2	3	0	13	3	2	0	0	31
05	Jalen Harris	g	3-7	0-3	1-1	0	3	3	4	7	4	2	0	1	31
13	Mason Jones	g	5-15	5-13	2-2	3	3	6	1	17	5	2	0	2	35
00	Desi Sills		2-3	2-2	0-0	1	1	2	1	6	0	3	0	0	11
11	K. Embery-Simpson		0-2	0-2	0-0	0	0	0	1	0	0	2	0	1	12
22	Gabe Osabuohien		0-0	0-0	2-2	1	1	2	2	2	0	0	0	0	10
35	Reggie Chaney		3-6	0-0	0-0	1	3	4	2	6	1	1	3	1	27
	Team					1	0	1							
	Totals		24-63	10-32	7-9	13	18	31	17	65	16	16	6	7	200
	FG % 1st Half: 11-25	44.0% 2	nd half: 13	3-38 34	2% Ga	me:	24-63	3	8.1%						Deadball

3FG % 1st Half: 6-17 35.3% 2nd half: 4-15 26.7% Game: 10-32 FT % 1st Half: 4-6 66.7% 2nd half: 3-3 100.0%

Officials: Tony Greene, Bart Lenox, Steven Anderson Technical fouls: Georgia Tech-None. Arkansas-No

Technical Touls: Georgia Tech-None. Arkansas-None. Attendance: 14368
Tickets scanned: 8,132
Fouled Out Georgia Tech: #13, Haywood (0:39.9 2H) Fouled Out Arkansas: #10, Gafford (0:36.9 2H)

Score by periods 1st 2nd Total Georgia Tech 31 38 **69** 32 33 **65** 

Last FG - GT 2nd-01:30, AR 2nd-00:05. Largest lead - GT by 11 1st-14:37, AR by 5 2nd-13:29. GT led for 23:38. AR led for 11:45. Game was tied for 04:37.

Off T/O 13 23 Fast Break 11 11 15 3

Deadball Rebounds 4,1

Score tied - 5 times. Lead changed - 11 times.

# GAME 11 Arkansas vs. Texas State

### Dec. 22, 2018 • Fayetteville, Ark. - Bud Walton Arena • SEC Network

ıex	as State 70 • 10-2														
			Total	3-Ptr		Re	boun	ds .							
##	Player		FG-FGA	FG-FGA	FT-FTA	Off	Def	Tot	PF	TP	Α	TO	Blk	Stl	Min
23	Peacock, Alex	f	1-9	1-4	0-0	1	7	8	1	3	2	1	0	3	23
45	Terry, Eric	f	0-1	0-0	0-0	1	1	2	4	0	1	2	0	0	9
02	Nottingham, Tre	g	6-15	6-13	0-1	1	2	3	4	18	1	5	0	2	36
22	Pearson, Nijal	g	6-17	4-8	0-0	1	5	6	4	16	1	1	0	0	36
35	Shead, Jaylen	g	4-5	1-1	5-8	2	4	6	3	14	4	2	0	0	26
00	Gurley, Isaiah		0-0	0-0	0-0	0	0	0	1	0	0	1	0	0	4
03	Davis, Chandler		0-2	0-0	0-0	1	1	2	1	0	0	0	0	0	6
04	Adams, Shelby		0-0	0-0	0-2	0	0	0	1	0	0	0	0	0	7
12	Harrell, Mason		2-3	0-0	1-2	2	0	2	2	5	2	2	0	1	14
14	Scott, Quentin		4-4	0-0	0-6	1	0	1	5	8	0	1	0	0	13
25	Sule, Alonzo		2-4	0-0	2-2	5	3	8	3	6	0	1	0	1	26
	Team					2	2	4							
	Totals		25-60	12-26	8-21	17	25	42	29	70	11	16	0	7	200

FG % 1st Half: 9-28 32.1% 2nd half: 16-32 50.0% 46.7% Deadball 3FG % 1st Half: 5-11 45.5% 2nd half: 7-15 Game: 12-26 46.2% Rebounds FT % 1st Half: 4-9 44.4% 2nd half: 4-12 33.3% Game: 8-21 38.1%

#### Arkansas 73 • 8-3

			Total	3-Ptr		Rebounds									
uu	Player	F	G-FGA	FG-FGA	FT-FTA	Off	Def	Tot	PF	TP	Α	TO	Blk	Stl	Min
10	Daniel Gafford	f	5-9	0-0	9-14	2	8	10	1	19	1	1	2	0	35
35	Reggie Chaney	f	3-4	0-0	1-1	1	5	6	4	7	0	5	2	0	12
01	Isaiah Joe	g	1-6	1-5	7-8	1	2	3	2	10	0	0	0	3	30
05	Jalen Harris	g	5-9	0-1	0-0	0	0	0	3	10	1	2	1	1	26
13	Mason Jones	g	5-7	1-3	10-13	0	4	4	2	21	4	1	0	3	33
00	Desi Sills		0-0	0-0	0-0	0	0	0	2	0	2	1	0	0	16
02	Adrio Bailey		0-3	0-1	0-0	1	2	3	3	0	0	2	0	0	11
11	K. Embery-Simpson		1-5	0-0	0-0	1	1	2	1	2	0	1	0	1	14
22	Gabe Osabuohien		1-3	1-1	1-4	3	2	5	2	4	4	2	0	0	22
25	Jordan Phillips		0-1	0-0	0-0	0	0	0	0	0	0	0	0	0	1
	Team					0	1	1							
	Totals	7	21-47	3-11	28-40	9	25	34	20	73	12	15	5	8	200

Deadball Rebounds 4,1 FG % 1st Half: 12-23 52.2% 2nd half: 9-24 3FG % 1st Half: 2-5 40.0% 2nd half: 1-6 FT % 1st Half: 8-14 57.1% 2nd half: 20-26 16.7% 76.9%

Officials: Pat Adams, Owen Shortt, Josue Nieves Technical fouls: Texas State-None. Arkansas-None. Attendance: 13463 Tickets Scanned: 7,182

Fouled out: North Texas State: #14, Scott (0:12.1 2H)

Score by periods	1st	2nd	Total
Texas State	27	43	70
Arkansas	34	39	73

Last FG - TXST 2nd-00:01, AR 2nd-03:38. Largest lead - TXST by 13 1st-11:32, AR by 10 2nd-03:38. TXST led for 11:59. AR led for 26:59. Game was tied for 01:01.

Score tied - 2 times. Lead changed - 1 time.

# GAME 12 Arkansas vs. Austin Peay

## 28, 2018 • Favetteville, Ark. - Bud Walton Arena • SEC+

Aus	tin Peay 65 • 8-5														
			Total	3-Ptr		Re	boun	ds .							
nn	Player		FG-FGA	FG-FGA	FT-FTA	Off	Def	Tot	PF	TP	Α	TO	Blk	Stl	Min
03	PORTER-BUNTON, Chris	f	1-5	1-3	1-2	2	6	8	3	4	2	7	0	0	31
21	TAYLOR, Terry	f	3-9	0-4	2-2	4	6	10	5	8	0	0	0	1	25
10	GIVENS, Jarrett	g	4-9	1-6	0-1	1	3	4	1	9	0	0	0	0	25
23	HARRIS, Steve	g	5-9	0-0	5-6	2	2	4	0	15	1	4	1	0	30
25	GLOTTA, Zach	g	0-7	0-7	0-0	0	3	3	3	0	2	1	0	0	25
01	BUTLER, Antwuan		2-4	0-1	3-3	1	0	1	4	7	5	2	0	0	15
04	GUMM, Dayton		4-10	2-4	0-0	1	3	4	3	10	1	0	0	1	25
15	McGHEE, Jabari		4-5	0-0	2-6	4	2	6	3	10	0	3	2	2	20
33	CUCAK, Ivan		1-1	0-0	0-0	0	0	0	0	2	0	0	1	0	4
	Team					0	2	2				1			
	Totals		24-59	4-25	13-20	15	27	42	22	65	11	18	4	4	200

36.4%

6.3%

70.0%

Game: 24-59

Game: 4-25 Game: 13-20

40.7%

16.0%

65.0%

#### Arkansas 76 • 9-3

FG % 1st Half: 12-26

3FG % 1st Half: 3-9 FT % 1st Half: 6-10

46.2%

33.3%

2nd half: 12-33

2nd half: 1-16 2nd half: 7-10

			Total	3-Ptr		Re	bound	ds							
uu	Player		FG-FGA	FG-FGA	FT-FTA	Off	Def	Tot	PF	TP	Α	TO	Blk	Stl	Min
02	Adrio Bailey	f	2-3	0-0	1-2	0	1	1	3	5	0	1	0	0	8
10	Daniel Gafford	- 1	7-10	0-0	2-4	4	6	10	3	16	0	2	4	3	35
01	Isaiah Joe	E	4-9	4-7	3-5	0	0	0	4	15	1	1	0	5	21
05	Jalen Harris	E	1-5	1-2	4-6	1	2	3	2	7	7	1	0	2	26
13	Mason Jones	E	1-10	0-3	0-0	2	1	3	2	2	4	1	0	0	30
00	Desi Sills		0-3	0-1	0-1	1	2	3	3	0	5	2	0	2	24
11	K. Embery-Simpson		5-8	2-4	2-2	0	1	1	0	14	0	0	0	0	13
22	Gabe Osabuohien		0-2	0-0	1-2	2	0	2	1	1	3	0	0	1	10
25	Jordan Phillips		1-3	0-0	2-2	0	0	0	1	4	0	1	0	1	8
35	Reggie Chaney		6-9	0-0	0-0	1	3	4	2	12	1	2	1	0	25
	Team					3	4	7							
	Totals		27-62	7-17	15-24	14	20	34	21	76	21	11	5	14	200
	FG % 1st Half: 13-33			1-29 48.			27-62		3.5%						Deadball tehounds
	3FG % 1st Half: 4-8 FT % 1st Half: 4-8			3-9 33. 1-16 68.		me: me:	7-17 15-24		1.2%					h	2,3

Officials: Todd Austin, Rusty Phillips, Robert Felder Technical fouls: Austin Peay-None. Arkansas-None. Attendance: 14267

Tickets Scanned: 8,556

Fouled Out Austin Peay: #21, Taylor (0:53.2 2H)

Score by periods	1st	2nd	Total
Austin Peay	33	32	65
Arkansas	34	42	76

Last FG - APSU 2nd-01:02, AR 2nd-01:48. Largest lead - APSU by 4 1st-11:26, AR by 11 2nd-04:15. APSU led for 13:46. AR led for 18:26. Game was tied for 07:20.

2nd Fast Chance Break 14 6 7 13

Score tied - 10 times. Lead changed - 16 times.



## GAME 13 Arkansas at Texas A&M

	kansas 73 • 10-3, 1-0 Si			Total	3-Ptr		D.o.	boun	de							
					1	1					- 1				- 1	
##	Player			FG-FGA	FG-FGA	FT-FTA	Off	Def	Tot	PF	TP	Α	TO	Blk	Stl	Min
01	Isaiah Joe		*	3-8	3-7	2-4	0	2	2	2	11	1	1	0	1	27
02	Adrio Bailey		*	2-7	0-0	1-3	2	3	5	1	5	0	0	0	0	25
05	Jalen Harris		*	4-9	1-3	6-11	0	3	3	2	15	9	0	0	0	36
10	Daniel Gafford		*	5-11	0-0	1-2	6	5	11	4	11	1	1	1	0	25
13	Mason Jones		*	3-11	3-11	0-0	0	5	5	3	9	3	1	0	0	24
00	Desi Sills			5-9	3-6	1-2	1	0	1	3	14	1	3	0	0	18
11	K. Embery-Simpson			0-4	0-3	0-0	0	2	2	0	0	0	1	0	1	14
22	Gabe Osabuohien			3-6	0-2	0-0	3	4	7	4	6	1	1	1	1	18
25	Jordan Phillips			0-1	0-1	0-0	0	0	0	0	0	0	0	0	0	2
35	Reggie Chaney			1-4	0-0	0-0	0	3	3	3	2	0	0	1	0	11
	Team						5	3	8							
	Totals			26-70	10-33	11-22	17	30	47	22	73	16	8	3	3	200
	FG % 1st Half: 13-36	36.1%	21	nd half: 13	3-34 38	.2% Ga	me:	26-70	3	7.1%						Deadball
	3FG % 1st Half: 5-14	35.7%	21	nd half: 5	-19 26	.3% Ga	me:	10-33	3	0.3%						Rebounds
	FT % 1st Half: 1-4	25.0%	21	nd half: 10	)-18 55	.6% Ga	me:	11-22	5	0.0%						7

#### Texas A&M 71 • 6-6, 0-1 SEC

			Total	3-Ptr		Re	boun	ds .							
##	Player		FG-FGA	FG-FGA	FT-FTA	Off	Def	Tot	PF	TP	Α	TO	Blk	Stl	Min
01	Flagg,Savion		8-11	1-2	3-7	4	11	15	5	20	2	1	1	0	36
02	Starks,TJ		8-18	2-7	5-8	0	2	2	4	23	5	3	0	1	33
11	Mitchell, Wendell		2-11	0-7	3-4	1	1	2	4	7	2	1	0	0	33
13	Mahan, Brandon		2-5	2-5	0-0	0	3	3	3	6	1	0	0	0	24
21	Mekowulu,Christian		1-3	0-0	0-0	2	5	7	4	2	0	0	2	0	20
00	Chandler, Jay Jay		2-7	0-2	2-2	1	0	1	0	6	2	0	0	1	19
12	Collins,Chris		0-0	0-0	0-0	0	0	0	0	0	0	0	0	0	4
24	Walker, John		1-3	0-1	1-2	2	2	4	1	3	2	2	0	0	13
32	Nebo,Josh		1-3	0-0	2-2	1	5	6	1	4	0	1	3	0	18
	Team					0	2	2							
	Totals		25-61	5-24	16-25	11	31	42	22	71	14	8	6	2	200
	FG % 1st Half: 12-28 3FG % 1st Half: 1-9 FT % 1st Half: 6-9	11.1% 2	nd half: 4		7% Ga	me:	25-61 5-24 16-25	2	1.0% 10.8% 54.0%						Deadball ebounds 4

Officials: Bart Lenox, Vladimir Voyard-Tadal, Josue Nieves Technical fouls: Arkansas-None, Texas A&M-None Attendance: 10049

Score by periods	1st	2nd	Total		In	Of
Arkansas	32	41	73	Points	Paint	T/0
Texas A&M	31	40	71	AR TAMU	26 38	10

Last FG - AR 2nd-01:34, TAMU 2nd-00:02. Largest lead - AR by 8 1st-14:09, TAMU by 3 1st-03:31. AR led for 23:19. TAMU led for 07:00. Game was tied for 09:41.

# Fast Break

Score tied - 11 times. Lead changed - 16 times.

## GAME 14 Arkansas vs. Florida

#### 2019 • Fayetteville, Ark. - Bud Walton Arena • SEC Network

			Total	3-Ptr		Re	bound	ds							
пп	Player		FG-FGA	FG-FGA	FT-FTA	Off	Def	Tot	PF	TP	Α	то	Blk	Stl	Min
13	HAYES, KEVARRIUS	с	1-3	0-0	2-2	1	1	2	4	4	0	0	0	2	17
02	NEMBHARD, ANDREW	g	2-6	1-2	1-2	0	5	5	2	6	4	1	0	0	31
03	HUDSON, JALEN	g	4-15	1-5	0-2	1	5	6	3	9	0	1	0	0	23
05	ALLEN, KEVAUGHN	g	3-11	1-9	11-12	0	5	5	3	18	1	2	0	0	33
10	LOCKE, NOAH	g	4-8	2-5	0-0	2	3	5	4	10	1	1	0	1	25
00	OKAURU, MIKE		1-4	1-3	0-0	0	2	2	0	3	0	0	0	0	13
11	JOHNSON, KEYONTAE		0-2	0-0	0-0	0	3	3	2	0	1	0	0	0	12
21	BASSETT, DONTAY		3-5	0-0	1-1	3	2	5	3	7	1	1	1	0	23
24	BALLARD, DEAUNDRAE		0-2	0-1	0-0	0	0	0	1	0	0	1	0	0	10
25	STONE, KEITH		0-2	0-1	0-0	1	1	2	3	0	1	3	1	1	13
	Team					2	2	4				2			
	Totals		18-58	6-26	15-19	10	29	39	25	57	9	12	2	4	200
	FG % 1st Half: 10-32 31.39	6 2	nd half: 8	-26 30	.8% Ga	me:	18-58	3	1.0%						Deadbal
	3FG % 1st Half: 3-16 18.89					me:	6-26		3.1%						Rebound
	FT % 1st Half: 10-12 83.39	6 2	nd half:	5-7 71	.4% Ga	me:	15-19	7	8.9%						1,1

#### Δrkansas 51 • 10-4, 1-1 SEC

			Total	3-Ptr		Re	boun	ds							
##	Player		FG-FGA	FG-FGA	FT-FTA	Off	Def	Tot	PF	TP	Α	TO	Blk	Stl	Min
02	Adrio Bailey	f	2-8	0-0	0-0	1	4	5	3	4	0	0	1	2	21
10	Daniel Gafford	f	3-4	0-0	3-6	2	10	12	4	9	1	0	0	1	27
01	Isaiah Joe	g	2-10	2-9	0-1	0	3	3	2	6	3	3	1	1	35
05	Jalen Harris	g	1-5	0-3	0-2	0	1	1	2	2	3	3	0	0	35
13	Mason Jones	g	7-13	4-9	12-13	0	2	2	0	30	3	4	1	0	34
00	Desi Sills		0-3	0-2	0-0	0	0	0	3	0	0	2	0	0	18
11	K. Embery-Simpson		0-4	0-2	0-0	1	2	3	0	0	0	0	0	1	11
22	Gabe Osabuohien		0-1	0-1	0-4	3	5	8	5	0	0	2	1	0	14
35	Reggie Chaney		0-2	0-0	0-0	0	1	1	1	0	0	1	1	0	5
	Team					3	4	7				1			
	Totals		15-50	6-26	15-26	10	32	42	20	51	10	16	5	5	200
	FG % 1st Half: 7-25					me:	15-50		30.0%						Deadball
	3FG % 1st Half: 2-14					me:	6-26		23.1%					F	Rebounds
I	FT % 1st Half: 6-10	60.0% 2	nd half: 9	-16 56	.3% Ga	me:	15-26		57.7%						6,1

Officials: Ine Lindsey Mike Nance Patrick Evans Omicials: Joe Lindsey, Mike Nance, Patrick Evans Technical fouls: Florida-None. Arkansas-None. Attendance: 17160 Tickets Scanned: 9,950 Fouled Out: Arkansas, #22, Osabuohien (6:57 2H)

Score by periods	1st	2nd	Total		In	
Florida	33	24	57	Points UF	Paint	
Arkansas	22	29	51	AR	18 18	

Last FG - UF 2nd-02:35, AR 2nd-02:13. Largest lead - UF by 16 2nd-09:13, AR by 4 1st-18:06. UF led for 32:48. AR led for 04:04. Game was tied for 03:08.

Off 2nd Fast T/O Chance Break 7 5 2 12 2 2 Score tied - 1 time. Lead changed - 1 time.

# GAME 15 Arkansas vs. LSU

#### Jan. 12, 2019 • Favetteville, Ark. - Bud Walton Arena • SEC Network

			Total	3-Ptr		Re	boun	ds							
ш	Player		FG-FGA	FG-FGA	FT-FTA	Off	Def	Tot	PF	TP	Α	TO	Blk	Stl	Min
0	REID, Naz	f	10-12	4-4	3-4	2	5	7	4	27	2	2	0	0	26
1	BIGBY-WILLIAMS, K.	f	0-2	0-0	0-1	0	0	0	5	0	0	0	1	0	18
3	WATERS, Tremont	g	6-15	1-6	4-4	0	2	2	3	17	11	7	0	3	42
4	MAYS, Skylar	g	5-13	2-6	3-4	0	4	4	1	15	1	2	0	2	41
4	TAYLOR, Marlon	g	7-8	1-2	6-6	4	3	7	3	21	1	1	0	1	37
1	SMART, Ja'vonte		2-7	2-4	2-2	0	2	2	5	8	0	4	0	0	23
!2	DAYS, Darius		0-4	0-3	0-0	1	1	2	3	0	0	1	1	1	12
4	WILLIAMS, Emmitt		3-3	0-0	0-1	4	6	10	4	6	0	2	1	0	26
	Team					1	1	2							
	Totals		33-64	10-25	18-22	12	24	36	28	94	15	19	3	7	225

37.9% 18.2% 2nd half: OT: 2-2 3FG % 1st Half: 6-12 50.0% 2-11 100.0% Game: 10-25 40.0% 81.8% FT % 1st Half: 8-9 88.9% 2nd half: 7-10 70.0% 3-3 100.0% 18-22

Rehounds

Total 3-Ptr

#### Arkansas 88 • 10-5. 1-2 SEC

nn	Player		FG-FGA	FG-FGA	FT-FTA	Off	Def	Tot	PF	TP	Α	то	Blk	Stl	Min
02	Adrio Bailey	f	3-7	0-0	2-2	1	2	3	0	8	3	0	1	0	15
10	Daniel Gafford	f	14-19	0-0	4-9	4	3	7	4	32	0	4	2	0	37
01	Isaiah Joe	g	2-5	0-1	1-2	2	3	5	4	5	2	2	0	1	34
05	Jalen Harris	g	2-7	1-4	2-4	0	1	1	1	7	6	5	0	0	32
13	Mason Jones	g	6-10	2-5	8-9	1	5	6	3	22	1	3	0	1	38
00	Desi Sills		0-4	0-2	0-1	0	1	1	1	0	5	0	0	0	18
11	K. Embery-Simpson		1-4	0-3	0-0	0	0	0	3	2	2	0	0	2	12
22	Gabe Osabuohien		0-2	0-1	0-0	0	0	0	3	0	1	0	0	1	12
35	Reggie Chaney		6-8	0-0	0-1	1	4	5	5	12	1	2	2	4	27
	Team					2	1	3							
	Totals		34-66	3-16	17-28	11	20	31	24	88	21	16	5	9	225
	FG % 1st Half: 17-32 3FG % 1st Half: 1-7 FT % 1st Half: 7-11	14.3% 2	nd half: 2	2-6 33.	8% OT: 3% OT: 0% OT:	3-8 0-3 1-2		37.59 0.09 50.09	6	Game: Game: Game:	34-6 3-1 17-7	6	51.5% 18.8% 60.7%	F	Deadball Rebounds 7,2

Officials: Terry Oglesby, Wil Howard, Brian Shey

Officials: Terry Oglesby, Will Howard, Brian Shey Technical folis: ISUR-REID, Naz. Arkansas-None. Attendance: 17361 Tickets Scanned: 11,525 Fouled out: ISU #11, Bigby-Williams (5:38 2H); #1, Smart (1:36 OT) Arkansas #35, Chaney (1:29 OT)

Score by periods	1st	2nd	OT	Total
LSU	50	31	13	94
Arkansas	42	39	7	88

Last FG - LSU OT-01:29, AR OT-00:05. Largest lead - LSU by 13 2nd-17:17, AR by 2 OT-04:41. LSU led for 40:11. AR led for 00:30. Game was tied for 04:19.

Bench 14 14

Score tied - 6 times. Lead changed - 2 times.

# GAME 16 Arkansas at #3 Tennessee

2nd half: 2nd half:

### Jan. 15, 2019 • Knoxville, Tenn. - Thompson-Boling Arena • ESPN2

#### Arkansas 87 • 10-6. 1-3 SEC Total 3-Ptr Rebounds FG-FGA FG-FGA Off Def Tot Adrio Bailey 3-9 0-0 1-2 0 0 25 10 Daniel Gafford 4-6 0-0 2-4 5 0 0 20 Isaiah Joe 1 1 2 3 7 0 Jalen Harris 3-7 0-1 0-2 1 5 28 Mason Jones Desi Sills 1-1 0-0 0-0 0 0 0 1 1 0 0 0 10 K. Embery-Simpson 1-4 0 20 1-5 0-0 11 Gabe Osabuohien 0-0 0-0 5-7 0 1 5 0 2 0 0 10 0-0 0 0 Ethan Henderson 0-0 1-1 0 Reggie Chaney 5-7 0-0 1-2 4 11 1 1 1 0 20 Team 13-22 9 200 32-67 10-26 87 16 19 Totals 17 33 28 2nd half: 20-35 FG % 1st Half: 12-32 37.5% 57.1% Game: 32-67 47.8% Deadball

46.2% 63.6%

### 3FG % 1st Half: 4-13 FT % 1st Half: 6-11 Tennessee 106 • 15-1, 4-0 SEC

			Total	3-Ptr		Re	boun	ds							
nn	Player		FG-FGA	FG-FGA	FT-FTA	Off	Def	Tot	PF	TP	Α	TO	Blk	Stl	Min
02	Williams, Grant	f	2-7	0-1	14-14	2	5	7	2	18	4	3	1	0	33
11	Alexander, Kyle	f	4-6	0-0	4-5	3	2	5	4	12	0	3	0	2	26
00	Bone, Jordan	g	2-10	0-1	4-4	1	1	2	1	8	8	2	0	2	30
05	Schofield, Admiral	g	7-11	3-4	0-0	2	3	5	2	17	2	4	0	0	24
35	Pons, Yves	g	0-2	0-2	1-2	1	1	2	0	1	0	0	0	0	21
01	Turner, Lamonte		6-8	3-4	6-6	0	2	2	3	21	2	2	0	1	19
10	Fulkerson, John		2-4	0-0	3-4	1	3	4	2	7	2	2	2	3	17
13	Johnson, Jalen		0-0	0-0	0-0	0	0	0	0	0	0	0	0	0	2
15	Walker, Derrick		1-1	0-0	1-2	1	1	2	0	3	0	0	0	0	3
23	Bowden, Jordan		6-7	5-6	2-2	0	1	1	3	19	1	1	0	1	24
34	Jancek, Brock		0-1	0-0	0-0	0	0	0	0	0	0	0	0	0	1
	Team					1	3	4							
	Totals		30-57	11-18	35-39	12	22	34	17	106	19	17	3	9	200
	FG % 1st Half: 15-30 3FG % 1st Half: 5-8 FT % 1st Half: 20-23	62.5% 2	nd half: 6	-10 60.	0% Ga	me:	30-57 11-18 35-39	6	2.6% 51.1% 19.7%						Deadball Rebounds 2

Officials: Joe Lindsay, Chuck Jones, Bart Lenox Technical fouls: Arkansas-TEAM. Tennessee-None Attendance: 19282

Arkansas 3			
	54	53	87
Tennessee 5	55	51	106

Last FG - AR 2nd-00:01, UT 2nd-00:15. Largest lead - AR None, UT by 30 2nd-07:51. AR led for 00:00. UT led for 39:43. Game was tied for 00:17.

	In	Off	2nd	Fast	
Points	Paint	T/O	Chance	Break	Bench
AR	42	20	19	6	23
UT	32	35	15	11	50

Score tied - 0 times. Lead changed - 0 times.

# GAME 17 Arkansas at #18 Ole Miss

#### Jan. 19, 2019 • Oxford, Miss. - The Pavilion • SEC Network

Arkansas	67	•	10-7,	1-4	SEC
----------	----	---	-------	-----	-----

			Total	3-Ptr		Rebounds									
##	Player		FG-FGA	FG-FGA	FT-FTA	Off	Def	Tot	PF	TP	Α	TO	Blk	Stl	Min
10	Daniel Gafford	f	2-6	0-0	5-6	0	10	10	2	9	1	5	2	1	31
35	Reggie Chaney	f	2-3	0-0	0-0	1	0	1	2	4	0	0	0	0	12
01	Isaiah Joe	g	4-11	3-9	0-0	2	3	5	0	11	1	0	0	0	33
05	Jalen Harris	g	1-4	1-3	0-0	1	5	6	1	3	7	4	0	1	30
13	Mason Jones	g	1-10	0-6	3-4	1	1	2	2	5	2	1	1	2	31
00	Desi Sills		0-0	0-0	2-2	0	0	0	1	2	0	3	0	0	7
02	Adrio Bailey		2-4	0-0	0-0	1	1	2	2	4	2	0	0	0	10
11	K. Embery-Simpson		5-8	2-5	4-5	1	0	1	1	16	0	0	0	1	20
22	Gabe Osabuohien		5-9	0-0	3-4	2	1	3	4	13	1	4	0	1	26
	Team					1	0	1							
	Totals		22-55	6-23	17-21	10	21	31	15	67	14	17	3	6	200

2nd half: 11-30 36.7% Game: 22-55 40.0% FG % 1st Half: 11-25 44.0% Deadball 2nd half: 3-14 7-8 3FG % 1st Half: 33.3% 21.4% Game: 6-23 26.1% Rebounds 0,1 FT % 1st Half: 10-13 76.9% 87.5% Game: 17-21

. .

#### Ole Miss 84 • 14-3, 4-1 SEC

			lotal	3-Ptr		. Re	bound	ds .							
##	Player		FG-FGA	FG-FGA	FT-FTA	Off	Def	Tot	PF	TP	Α	TO	Blk	Stl	Min
00	Hinson,Blake	f	1-5	0-3	1-2	0	4	4	3	3	1	3	0	0	19
13	Olejniczak, Dominik	С	5-7	0-0	3-3	1	4	5	2	13	1	1	2	0	22
03	Davis,Terence	g	6-11	2-5	4-5	2	7	9	4	18	7	3	0	5	32
04	Tyree,Breein	g	7-15	2-7	6-6	2	2	4	1	22	2	2	1	3	36
20	Davis, D.C.	g	3-5	0-1	1-1	1	1	2	2	7	4	0	0	1	27
01	Naylor,Zach		0-0	0-0	0-0	0	1	1	0	0	0	0	0	0	2
02	Shuler, Devontae		1-6	1-3	0-0	0	2	2	1	3	3	3	0	2	25
12	Stevens, Bruce		6-7	2-3	0-0	3	4	7	2	14	1	0	0	1	18
14	Buffen, KJ		2-8	0-0	0-0	2	2	4	3	4	0	1	0	1	19
	Team					2	0	2							
	Totals		31-64	7-22	15-17	13	27	40	18	84	19	13	3	13	200
	FG % 1st Half: 18-35 51.4						31-64		8.4%						Deadball
	3FG % 1st Half: 3-11 27.3					me:	7-22		1.8%						Rebounds 0
	FT % 1st Half: 7-8 87.59	% 2ı	nd half: 8	3-9 88.	9% Ga	me:	15-17	8	8.2%						U

Officials: Doug Shows, Tony Greene, R.B. Clyburn Technical fouls: Arkansas-None. Ole Miss-None. Attendance: 9500

Score by periods	1st	2nd	Total
Arkansas	35	32	67
Ole Miss	46	38	84

Last EG - AR 2nd-00:07, OM 2nd-00:16. Largest lead - AR None, OM by 19 2nd-02:00. AR led for 00:00. OM led for 39:20. Game was tied for 00:40.

#### T/O 18 22 Chance 15 17 35 21

Score tied - 0 times

# **GAME 18** Arkansas vs. Missouri

### 2019 • Fayetteville, Ark. - Bud Walton Arena • SEC Network

Mi	ssouri 60 • 10-7, 1-4 SE	:C															
				Total	3-Pti	r .		Re	boun	ds							
uu	Player			FG-FGA	FG-FG	ia	FT-FTA	Off	Def	Tot	PF	TP	Α	TO	Blk	Stl	Min
23	TILMON, Jeremiah		f	4-5	0-0	$\neg$	1-3	2	3	5	5	9	2	4	0	0	27
24	PURYEAR, Kevin		f	2-8	1-5		2-2	1	3	4	1	7	0	1	0	0	26
04	PICKETT, Javon		g	0-1	0-1		0-0	0	0	0	1	0	0	2	0	0	10
13	SMITH, Mark		g	8-14	6-11	ιl	0-0	0	7	7	2	22	0	2	0	1	37
15	GEIST, Jordan		g	2-6	1-4		2-3	1	5	6	1	7	4	5	0	0	35
00	WATSON, Torrence			0-0	0-0		2-2	0	0	0	2	2	0	2	0	0	8
01	PINSON, Xavier			2-4	1-2		3-4	0	2	2	1	8	2	4	0	0	21
02	SANTOS, K.J.			0-1	0-0		0-1	0	4	4	2	0	0	1	0	0	20
03	SUGGS, Ronnie			1-3	1-2		2-2	0	1	1	2	5	0	2	0	0	12
14	NIKKO, Reed			0-0	0-0		0-0	0	0	0	4	0	1	0	0	1	4
	Team							0	1	1				1			
	Totals			19-42	10-2	5	12-17	4	26	30	21	60	9	24	0	2	200
	FG % 1st Half: 12-27	44.4%	21	nd half:	7-15	46.7	'% Ga	me:	19-42	4	5.2%						Deadball
	3FG % 1st Half: 5-15	33.3%			5-10	50.0		me:	10-25		0.0%					F	Rebounds
	FT % 1st Half: 5-6	83.3%	21	nd half:	7-11	63.6	i% Ga	me:	12-17	7	0.6%						2,3

#### Δrkansas 72 • 11-7, 2-4 SEC

		Total	3-Ptr		ке	boun	as							
nn	Player	FG-FGA	FG-FGA	FT-FTA	Off	Def	Tot	PF	TP	Α	TO	Blk	Stl	Min
02	Adrio Bailey f	0-2	0-0	1-2	0	0	0	2	1	0	0	0	0	8
10	Daniel Gafford f	6-9	0-0	1-5	4	6	10	0	13	1	0	0	2	35
01	Isaiah Joe	8-13	7-12	0-0	0	1	1	2	23	2	2	0	3	33
05	Jalen Harris	3-7	0-2	4-4	0	2	2	3	10	6	0	0	3	32
13	Mason Jones g	2-10	2-8	0-0	0	4	4	3	6	1	5	0	1	26
00	Desi Sills	3-5	0-0	2-3	2	1	3	3	8	1	3	0	1	20
11	K. Embery-Simpson	1-4	1-2	2-2	0	1	1	0	5	2	1	0	0	14
22	Gabe Osabuohien	0-2	0-1	0-0	0	2	2	3	0	1	1	0	1	9
35	Reggie Chaney	3-7	0-0	0-0	2	4	6	4	6	4	1	0	2	23
	Team				0	0	0				1			
	Totals	26-59	10-25	10-16	8	21	29	20	72	18	14	0	13	200
	500/4													

FG % 1st Half: 12-32 Deadball 3FG % 1st Half: 3-12 FT % 1st Half: 5-8 25.0% 2nd half: 7-13 62.5% 2nd half: 5-8 53.8% 62.5% Game: 10-25 Game: 10-16 Rebounds 2,1

Officials: Anthony Jordan Ted Valentine Patrick Evans Officials: Antrony Jordan, Ted Valentine, Patrick Technical fouls: Missouri-None. Arkansas-None. Attendance: 13881 Tickets Scanned: 7,198 Fouled out: Missouri #23, Tilmon (3:32 2H)

Score by periods	1st	2nd	Total
Missouri	34	26	60
Arkansas	32	40	72

Last FG - MIZ 2nd-05:04, AR 2nd-02:28. Largest lead - MIZ by 13 1st-11:12, AR by 12 2nd-01:26. MIZ led for 20:13. AR led for 19:21. Game was tied for 00:26.

Score tied - 0 times. Lead changed - 5 times.

# GAME 19 Arkansas at #13 Texas Tech

### Jan. 23, 2019 • Lubbock, Texas - United Supermarkets Arena • ESPN2

#### Arkansas 64 • 11-8

			Total	3-Ptr		Re	boun	ds							
##	Player		FG-FGA	FG-FGA	FT-FTA	Off	Def	Tot	PF	TP	Α	TO	Blk	Stl	Min
01	Isaiah Joe		1-6	0-5	3-3	0	0	0	2	5	1	1	0	2	29
02	Adrio Bailey		3-4	0-0	2-4	0	2	2	0	8	1	1	0	2	24
05	Jalen Harris		4-12	1-3	2-2	0	1	1	2	11	2	3	1	3	34
10	Daniel Gafford		7-7	0-0	2-5	2	3	5	3	16	0	2	1	0	26
13	Mason Jones		3-8	2-6	3-4	0	3	3	5	11	1	0	0	1	27
00	Desi Sills		0-1	0-1	1-2	0	2	2	1	1	0	2	0	0	8
11	K. Embery-Simpson		1-5	0-3	3-4	0	1	1	3	5	1	1	0	2	26
22	Gabe Osabuohien		1-3	1-1	0-0	1	1	2	1	3	0	3	0	0	14
35	Reggie Chaney		1-2	0-0	2-2	2	1	3	3	4	0	2	0	0	12
	Team					4	4	8				2			
	Totals		21-48	4-19	18-26	9	18	27	20	64	6	17	2	10	200
	FG % 1st Half: 11-27						21-48		3.8%						Deadball
	3FG % 1st Half: 3-10					me:	4-19		1.1%						Rebounds
	FT % 1st Half: 8-9	88.9% 2	nd half: 10	)-17 58	.8% Ga	me:	18-26	е	9.2%						,

#### Texas Tech 67 • 16-4

			Total 3-Ptr Rebounds												
##	Player		FG-FGA	FG-FGA	FT-FTA	Off	Def	Tot	PF	TP	Α	TO	Blk	Stl	Min
11	Owens,Tariq		1-1	0-0	0-0	1	2	3	5	2	2	1	3	0	21
13	Mooney,Matt		4-8	1-2	3-4	2	1	3	0	12	2	5	0	0	29
23	Culver, Jarrett		5-12	4-5	1-4	0	3	3	3	15	4	4	0	3	36
25	Moretti,Davide		6-9	3-6	6-7	1	1	2	4	21	2	1	0	1	32
32	Odiase,Norense		1-1	0-0	0-0	1	6	7	4	2	1	4	1	0	23
00	Edwards,Kyler		2-5	0-1	3-4	0	2	2	1	7	1	2	0	1	16
01	Francis, Brandone		2-5	1-3	0-0	0	2	2	2	5	1	1	0	0	29
03	Corprew, Deshawn		1-2	1-2	0-0	0	2	2	2	3	1	0	0	0	13
24	Benson,Avery		0-0	0-0	0-0	0	0	0	0	0	0	0	0	0	1
	Team					1	0	1				3			
	Totals		22-43	10-19	13-19	6	19	25	21	67	14	21	4	5	200
	FG % 1st Half: 11-20 55.0%	2	nd half: 11	23 47.	8% Ga	me:	22-43	5	1.2%					·	Deadball

Officials: Ray Natili, Darron George, Marques Pettigrew Technical fouls: Arkansas-None, Texas Tech-None, Attendance: 14290

FT % 1st Half: 3-6

Score by periods	15	t 2nd	Total
Arkansas	33	31	64
Texas Tech	30	37	67

50.0%

Last FG - AR 2nd-00:01, TTU 2nd-07:41. Largest lead - AR by 3 1st-00:01, TTU by 12 2nd-08:28. AR led for 01:37. TTU led for 35:54. Game was tied for 02:29.

-0	0	2	- 2	2	3	1	U	0	U	13
-0	0	0	0	0	0	0	0	0	0	1
	1	0	1				3			
-19	6	19	25	21	67	14	21	4	5	200
Gai	me:	22-43 10-19 13-19	5	i1.2% i2.6% i8.4%						Deadball Rebounds 3

Score tied - 5 times. Lead changed - 6 times.

# GAME 20 Arkansas vs. Georgia

2nd half: 4-9

### Jan. 29, 2019 • Fayetteville, Ark. - Bud Walton Arena • ESPNU

			Total	3-Ptr		Re	boun	ds .							
***	Player		FG-FGA	FG-FGA	FT-FTA	Off	Def	Tot	PF	TP	Α	TO	Blk	Stl	Min
13	WILRIDGE, E'TORRION	f	0-8	0-1	2-2	6	4	10	2	2	3	0	0	1	30
20	HAMMONDS, RAYSHAUN	f	3-13	1-4	1-2	5	8	13	5	8	2	2	1	0	31
33	CLAXTON, NICOLAS	f	3-7	1-2	7-10	2	5	7	4	14	2	4	2	0	29
00	JACKSON II, WILLIAM	g	4-11	2-5	1-2	2	2	4	4	11	2	2	0	1	35
04	CRUMP, TYREE	g	3-13	3-11	0-0	2	1	3	4	9	0	0	0	0	28
01	HIGHTOWER, TESHAUN		0-2	0-0	0-0	0	2	2	2	0	0	4	0	0	12
11	HARRISON, CHRISTIAN		0-0	0-0	0-0	0	1	1	1	0	2	2	0	0	6
14	FAGAN, TYE		0-0	0-0	0-0	0	2	2	0	0	0	0	0	0	4
25	NGUMEZI, AMANZE		0-2	0-1	2-2	1	0	1	2	2	0	0	1	0	3
34	OGBEIDE, DEREK		6-9	0-0	2-11	2	6	8	2	14	1	2	0	0	20
43	SARGIUNAS, IGNAS		0-0	0-0	0-0	0	0	0	0	0	0	0	0	0	2
	Team					3	2	5							
	Totals		19-65	7-24	15-29	23	33	56	26	60	12	16	4	2	200
	FG % 1st Half: 8-26 30.8%	2	nd half: 11	-39 28.	2% Ga	me:	19-65	2	9.2%						Deadbal
	250.0/ 4-4 11-15: 2.0 25.00/		and handle or	10 21	20/ 0-		7 24	-	0.20/						

44.4%

Game: 15-29

51.7%

#### Arkansas 70 • 12-8, 3-4 SEC

FT % 1st Half: 11-20 55.0%

			Total	3-Ptr	Rebounds										
##	Player		FG-FGA	FG-FGA	FT-FTA	Off	Def	Tot	PF	TP	Α	TO	Blk	Stl	Min
02	Adrio Bailey	f	4-7	0-0	0-0	0	2	2	4	8	0	0	0	0	16
10	Daniel Gafford	f	3-4	0-0	5-7	1	4	5	3	11	2	3	4	0	22
01	Isaiah Joe	g	1-4	1-3	0-0	0	0	0	1	3	0	0	0	1	21
05	Jalen Harris	g	4-12	0-2	5-7	1	2	3	3	13	1	0	2	1	33
13	Mason Jones		8-14	2-7	5-6	0	6	6	4	23	4	0	1	1	32
00	Desi Sills		1-6	1-4	0-0	0	1	1	2	3	1	0	0	1	18
11	K. Embery-Simpson		0-4	0-3	0-0	0	3	3	0	0	1	0	0	0	16
22	Gabe Osabuohien		1-2	1-2	0-1	0	3	3	1	3	3	0	2	2	16
24	Ethan Henderson		0-1	0-0	0-0	0	0	0	1	0	0	0	0	0	1
35	Reggie Chaney		3-7	0-0	0-1	2	4	6	3	6	2	1	5	0	25
	Team					2	1	3							
	Totals		25-61	5-21	15-22	6	26	32	22	70	14	4	14	6	200
	FG % 1st Half: 11-32 3FG % 1st Half: 2-11 FT % 1st Half: 7-8	18.2% 2	nd half: 14-29 48.3% nd half: 3-10 30.0% nd half: 8-14 57.1%		0% Ga	me:	25-61 5-21 15-22	2	1.0% 3.8% 8.2%						Deadball Rebounds 3.1
	F1 70 15t Hall. 7=0	07.370 2	nu nan. o	-14 3/.	170 Ga	me.	13.77	U	0.270						-,-

Officials: Ron Groover, Pat Adams, Steven Anderson Technical fouls: Georgia-None. Arkansas-None. Attendance: 13970 Tickets Scanned: 6738

Fouled Out: Georgia, #20, Hammonds (0:45.9, 2H)

Score by periods	1st	2nd	lotai
Georgia	29	31	60
Arkansas	31	39	70

Last FG - UGA 2nd-00:49, AR 2nd-02:08. Largest lead - UGA by 9 1st-15:31, AR by 10 2nd-00:15. UGA led for 18:12. AR led for 18:09. Game was tied for 03:39.

Score tied - 7 times. Lead changed - 7 times.

2nd half: 10-13



# **GAME 21** Arkansas at #19 LSU

#### Arkansas 90 • 13-8 (4-4)

				Total	3-Ptr	1 1			ds							
##	Player			FG-FGA	FG-FGA	FT-FTA	Off	Def	Tot	PF	TP	Α	TO	Blk	Stl	Min
02	Adrio Bailey		f	1-4	1-1	2-2	0	1	1	4	5	0	2	0	2	22
10	Daniel Gafford		f	11-15	0-0	1-2	4	4	8	5	23	0	4	2	2	32
01	Isaiah Joe		g	6-13	4-8	2-3	0	3	3	2	18	2	1	0	1	34
05	Jalen Harris		g	5-7	1-3	0-0	0	1	1	5	11	5	2	0	1	24
13	Mason Jones		g	3-8	2-5	2-4	0	1	1	1	10	5	1	0	1	32
00	Desi Sills			0-0	0-0	0-0	0	1	1	2	0	1	2	0	0	8
11	K. Embery-Simpson			6-9	4-6	0-0	0	2	2	1	16	0	2	0	0	22
22	Gabe Osabuohien			1-2	1-1	0-0	0	3	3	5	3	6	1	0	1	16
35	Reggie Chaney			2-2	0-0	0-0	0	0	0	4	4	1	1	1	0	10
	Team						0	0	0				2			
	Totals			35-60	13-24	7-11	4	16	20	29	90	20	18	3	8	200
	FG % 1st Half: 19-30	63.3%	21	nd half: 16	5-30 53.	3% Ga	me:	35-60	5	8.3%						Deadball
	3FG % 1st Half: 6-11	54.5%						13-24		4.2%					F	Rebounds
	FT % 1st Half: 1-1	100.0%	.0% 2nd half: 6-10 6			0% Ga	me:	7-11	6	3.6%						0

#### LSU 89 • 17-4 (7-1)

			Total	3-Ptr	r Rebounds										
##	Player		FG-FGA	FG-FGA	FT-FTA	Off	Def	Tot	PF	TP	Α	TO	Blk	Stl	Min
00	REID, Naz	f	5-9	1-3	8-9	2	8	10	4	19	2	5	0	1	33
11	BIGBY-WILLIAMS, K.	f	4-5	0-0	2-4	4	0	4	1	10	1	1	0	0	17
03	WATERS, Tremont	g	3-12	1-6	5-6	0	8	8	1	12	6	5	0	2	34
04	MAYS, Skylar	g	5-12	2-7	5-5	0	2	2	3	17	1	4	1	3	37
14	TAYLOR, Marlon	g	2-3	0-0	2-2	2	1	3	4	6	0	2	2	0	18
01	SMART, Ja'vonte		5-12	1-5	7-8	1	2	3	2	18	1	1	0	2	31
22	DAYS, Darius		0-4	0-3	0-0	4	3	7	3	0	0	1	0	0	13
24	WILLIAMS, Emmitt		2-2	0-0	3-4	4	0	4	0	7	0	2	0	0	17
	Team					2	1	3							
	Totals		26-59	5-24	32-38	19	25	44	18	89	11	21	3	8	200
	3FG % 1st Half: 3-13 23.1% 2nd		nd half: 2	-11 18	.2% Ga	me:	26-59 5-24 32-38	2	14.1% 10.8% 14.2%						Deadball ebounds 4

Officials: Joe Lindsay, Vladimir Voyard-Tadal, K.B. Burdett, Jr. Technical fouls: Arkansas-None. LSU-None.

Attendance: 13311

Score by periods	1st	2nd	Total
Arkansas	45	45	90
LSU	41	48	89

Last FG - AR 2nd-00:22, LSU 2nd-03:39. Largest lead - AR by 18 2nd-13:45, LSU by 4 1st-17:03. AR led for 32:58. LSU led for 05:13. Game was tied for 01:49.

#### Off T/O 24 21 Points AR LSU Bench 23 25 Chance Break 6 21

Score tied - 6 times Lead changed - 8 times.

# **GAME 22** Arkansas vs. Vanderbilt

### Feb. 5, 2019 • Fayetteville, Ark. - Bud Walton Arena • SEC Network

Vanderbilt 66 • 9-13, 0-9 SEC

			Total	3-Ptr	r Rebounds										
##	Player		FG-FGA	FG-FGA	FT-FTA	Off	Def	Tot	PF	TP	Α	TO	Blk	Stl	Min
11	SHITTU, Simisola	f	4-7	0-0	4-5	5	3	8	3	12	2	4	1	0	27
15	BROWN, Clevon	f	3-5	0-1	0-3	2	5	7	4	6	0	0	0	1	24
24	NESMITH, Aaron	f	3-10	2-6	0-0	0	5	5	4	8	2	2	0	2	34
32	RYAN, Matt	f	1-5	1-5	3-3	0	2	2	2	6	2	1	0	0	21
00	LEE, Saben	g	3-3	2-2	3-4	0	1	1	5	11	4	3	1	0	23
01	WETZELL, Yanni		2-4	0-0	1-2	1	1	2	0	5	0	0	2	1	16
02	TOYE, Joe		6-11	4-6	2-4	2	2	4	2	18	0	2	0	1	28
03	EVANS, Maxwell		0-2	0-1	0-0	0	0	0	2	0	2	1	0	0	17
13	MOYER, Matthew		0-2	0-0	0-0	0	1	1	1	0	0	0	0	0	10
	Team					1	1	2				1			
	Totals		22-49	9-21	13-21	11	21	32	23	66	12	14	4	5	200
	FG % 1st Half: 13-25	52.0% 2	nd half: 9	-24 37	.5% Ga	me:	22-49	4	4.9%					,	Deadball
	3FG % 1st Half: 3-10					me:	9-21		2.9%					F	ebounds
	FT % 1st Half: 6-9	66.7% 2	nd half: 7	-12 58	.3% Ga	me:	13-21	6	1.9%						3,2

#### Arkansas 69 • 14-8, 5-4 SEC

			Total	3-Ptr		Re	bound	ds							
nn	Player		FG-FGA	FG-FGA	FT-FTA	Off	Def	Tot	PF	TP	Α	TO	Blk	Stl	Min
02	Adrio Bailey	f	2-5	0-0	0-0	1	2	3	3	4	1	1	0	1	19
10	Daniel Gafford	f	9-14	0-0	10-12	2	7	9	2	28	3	2	2	0	33
01	Isaiah Joe	g	6-11	6-10	0-0	1	3	4	2	18	5	0	0	0	34
05	Jalen Harris	g	1-6	0-2	0-1	1	4	5	3	2	3	0	0	0	30
13	Mason Jones	g	2-7	1-5	2-3	0	1	1	1	7	2	2	0	1	32
00	Desi Sills		0-1	0-0	2-2	0	0	0	0	2	3	1	0	0	10
11	K. Embery-Simpson		2-5	1-2	0-0	0	1	1	1	5	0	0	0	0	14
22	Gabe Osabuohien		0-0	0-0	0-0	0	1	1	4	0	1	1	0	2	10
35	Reggie Chaney		1-2	0-0	1-2	1	1	2	1	3	0	3	0	0	18
	Team					2	1	3				1			
	Totals		23-51	8-19	15-20	8	21	29	17	69	18	11	2	4	200
	FG % 1st Half: 10-23	43.5% 2	nd half: 13	3-28 46.	4% Ga	me:	23-51	4	5.1%						Deadball
	3FG % 1st Half: 6-13						8-19		2.1%					F	Rebounds
	FT % 1st Half: 8-10	80.0% 2	nd half: 7	-10 70.	0% Ga	me:	15-20	7	5.0%						2

Officials: Doug Shows, Todd Austin, Mike Nance

Attendance: 13587

Tickets Scanned: 6,347
Fouled out: Vanderbilt #0, Lee (0:08.2 2H)

Score by periods	1st	2nd	Total		In	Off	2nd	Fast	
Vanderbilt	35	31	66	Points	Paint	T/O	Chance	Break	
Arkansas	34	35	69	VU AR	24 26	11	10	11	

Last FG - VU 2nd-00:40, AR 2nd-00:14. Largest lead - VU by 10 1st-03:57, AR by 10 2nd-10:17. VU led for 17:24. AR led for 20:12. Game was tied for 02:24.

Score tied - 4 times. Lead changed - 12 times.

# ME 23 Arkansas at South Carolina

Arkansas	65	•	14-9,	5-5	SEC

A Railsus 05 - 14 5,5 5 5 5 5															
			Total	3-Ptr		Re	boun	ds							
##	Player		FG-FGA	FG-FGA	FT-FTA	Off	Def	Tot	PF	TP	Α	TO	Blk	Stl	Min
02	Adrio Bailey		f 2-4	0-1	2-2	3	3	6	4	6	1	0	1	3	25
10	Daniel Gafford		f 4-5	0-0	0-1	2	3	5	4	8	1	2	0	2	22
01	Isaiah Joe		4-11	3-9	0-0	1	2	3	2	11	0	0	1	2	29
05	Jalen Harris		5-16	0-2	7-10	1	2	3	1	17	2	5	0	2	36
13	Mason Jones		4-9	3-6	4-5	0	3	3	2	15	4	5	1	2	34
00	Desi Sills		0-1	0-0	0-0	0	1	1	0	0	2	1	0	0	7
11	K. Embery-Simpson		2-6	0-3	0-0	0	1	1	2	4	0	0	0	1	15
22	Gabe Osabuohien		0-3	0-1	0-0	1	1	2	2	0	1	0	0	1	20
35	Reggie Chaney		1-2	0-0	2-2	0	3	3	1	4	0	1	1	0	12
	Team					1	1	2							
	Totals		22-57	6-22	15-20	9	20	29	18	65	11	14	4	13	200
	FG % 1st Half: 12-32	37.5%	2nd half: 1	0-25 40	.0% Ga	me:	22-57	3	8.6%						Deadball
	3FG % 1st Half: 3-14	21.4%				me:	6-22		7.3%					F	ebounds
	FT % 1st Half: 8-10	80.0%	2nd half:	7-10 70	.0% Ga	me:	15-20	7	5.0%						2

#### South Carolina 77 • 12-11, 7-3 SEC

			Total	3-Ptr											
##	Player		FG-FGA	FG-FGA	FT-FTA	Off	Def	Tot	PF	TP	Α	TO	Blk	Stl	Min
21	KOTSAR, Maik	f	2-6	0-0	0-0	1	3	4	3	4	2	3	1	0	28
24	BRYANT, Keyshawn	f	7-11	1-2	2-7	1	2	3	1	17	1	5	1	2	35
30	SILVA, Chris	f	4-5	0-0	8-10	2	6	8	3	16	0	3	3	1	30
00	LAWSON, A.J.	g	8-12	4-5	4-5	1	6	7	2	24	3	4	0	0	33
04	CAMPBELL, Tre	g	1-6	1-3	1-2	0	1	1	4	4	3	1	0	0	18
02	GRAVETT, Hassani		3-6	3-4	0-0	0	5	5	3	9	3	3	0	1	31
13	HAASE, Felipe		1-2	1-1	0-0	0	5	5	1	3	3	1	0	0	20
20	FRINK, Alanzo		0-0	0-0	0-0	0	0	0	1	0	0	1	0	0	2
23	HINSON, Evan		0-0	0-0	0-0	0	0	0	1	0	0	0	0	0	3
	Team					3	0	3							
	Totals		26-48	10-15	15-24	8	28	36	19	77	15	21	5	4	200
	FG % 1st Half: 9-20 3FG % 1st Half: 5-7						26-48 10-15		64.2% 66.7%						Deadball Rebounds

Officials: Pat Adams, Bart Lenox, Wil Howard Technical fouls: Arkansas-None. South Carolina-None. Attendance: 12374

Score by periods	1st	2nd	Total
Arkansas	35	30	65
South Carolina	31	46	77

Last FG - AR 2nd-03:11, SC 2nd-00:51. Largest lead - AR by 13 2nd-15:37, SC by 12 2nd-00:41. AR led for 29:24. SC led for 07:59. Game was tied for 02:37.

3,1

# GAME 24 Arkansas at Missouri

#### Feb. 12, 2019 • Columbia. Mo. - Mizzou Arena • ESPNU

ıs	78	•	14-10,	5-6 SEC	

Arı	kansas /8 • 14-10, 5-6	SEC														
				Total	3-Ptr		Re	boun	ds							
##	Player			FG-FGA	FG-FGA	FT-FTA	Off	Def	Tot	PF	TP	Α	TO	Blk	Stl	Min
01	Isaiah Joe		*	6-11	4-9	1-2	0	4	4	1	17	0	1	0	2	32
02	Adrio Bailey		*	2-4	0-2	0-0	2	0	2	3	4	2	1	0	0	14
05	Jalen Harris		*	1-6	0-1	4-4	0	4	4	3	6	10	1	0	0	29
10	Daniel Gafford		*	12-17	0-0	2-4	3	5	8	4	26	0	4	2	1	32
13	Mason Jones		*	3-10	1-4	5-5	1	2	3	1	12	2	1	0	0	34
00	Desi Sills			0-1	0-0	3-4	0	0	0	2	3	1	1	0	1	16
11	K. Embery-Simpson			1-3	0-2	1-2	1	1	2	1	3	0	0	0	1	18
22	Gabe Osabuohien			3-6	0-2	1-2	1	1	2	2	7	1	1	1	0	10
35	Reggie Chaney			0-2	0-0	0-0	1	0	1	0	0	0	2	0	0	15
	Team						4	3	7							
	Totals			28-60	5-20	17-23	13	20	33	17	78	16	12	3	5	200
	FG % 1st Half: 13-29	44.8%	21	nd half: 15	5-31 4	3.4% Ga	me:	28-60	4	6.7%						Deadball
	3FG % 1st Half: 1-11	9.1%					me:	5-20		5.0%						Rebounds
	FT % 1st Half: 9-12	75.0%	21	nd half: 8	-11 7	2.7% Ga	me:	17-23	7	3.9%						2

#### Missouri 79 • 12-11. 3-8 SEC

			Total	3-Ptr		Re	bound	ds							
nn	Player		FG-FGA	FG-FGA	FT-FTA	Off	Def	Tot	PF	TP	Α	TO	Blk	Stl	Min
00	WATSON, Torrence		2-5	1-4	0-0	0	2	2	2	5	1	2	0	0	26
04	PICKETT, Javon		1-9	1-6	0-0	0	1	1	3	3	3	2	0	0	29
15	GEIST, Jordan		5-14	4-12	4-6	1	4	5	0	18	2	0	0	1	35
23	TILMON, Jeremiah		8-11	0-0	5-6	3	2	5	3	21	0	1	3	0	30
24	PURYEAR, Kevin		3-5	0-0	2-2	5	3	8	4	8	4	2	0	2	20
01	PINSON, Xavier		4-9	1-2	2-2	2	7	9	3	11	3	3	0	1	30
02	SANTOS, K.J.		0-1	0-0	1-2	1	0	1	3	1	0	0	0	0	7
03	SUGGS, Ronnie		2-2	1-1	0-0	1	0	1	1	5	0	0	0	0	6
05	SMITH, Mitchell		1-1	1-1	0-0	1	1	2	2	3	1	0	1	0	7
14	NIKKO, Reed		2-4	0-0	0-0	2	1	3	1	4	0	0	0	0	10
	Team					0	2	2				1			
	Totals		28-61	9-26	14-18	16	23	39	22	79	14	11	4	4	200
	FG % 1st Half: 16-37	43.2% 2	nd half: 12	2-24 50.	0% Ga	me:	28-61	4	5.9%						Deadball
	3FG % 1st Half: 6-15	40.0% 2	nd half: 3	-11 27.	3% Ga	me:	9-26	3	4.6%					F	Rebounds
	FT % 1st Half: 8-10	80.0% 2	nd half: 6	5-8 75.	0% Ga	me:	14-18	7	7.8%						1

Officials: Michael Stephens, Todd Austin, Keith Kimble Technical fouls: Arkansas-None. Missouri-TILMON, Jeremiah. Attendance: 9489

Score by periods	1st	2nd	Total	
Arkansas	36	42	78	
Missouri	46	33	79	

Last FG - AR 2nd-00:11, MIZ 2nd-01:12. Largest lead - AR by 2 1st-19:47, MIZ by 14 1st-10:42. AR led for 00:52. MIZ led for 38:10. Game was tied for 00:58.

Off T/O 15 8

Score tied - 2 times. Lead changed - 1 time.

# GAME 25 Arkansas vs. Mississippi State

Feb. 16, 2019 • Fayetteville, Ark. - Bud Walton Arena • SEC Network

Mississippi State 77 • 18-7, 6-6 SEC

			Total	3-Ptr		Re	boun	ds							
##	Player		FG-FGA	FG-FGA	FT-FTA	Off	Def	Tot	PF	TP	Α	TO	Blk	Stl	Min
01	Reggie Perry	f	5-10	0-0	2-4	5	5	10	4	12	3	1	0	2	32
24	Abdul Ado	f	2-5	0-0	1-2	3	4	7	3	5	1	0	0	1	29
02	Lamar Peters	g	1-6	1-5	2-4	0	1	1	4	5	3	3	0	2	26
11	Q Weatherspoon	g	6-12	2-5	8-10	0	2	2	3	22	3	3	0	6	37
23	Tyson Carter	g	7-15	0-5	4-4	0	3	3	3	18	4	2	0	1	36
12	Robert Woodard II		3-6	2-4	2-2	0	4	4	2	10	1	1	1	0	24
35	Aric Holman		2-2	1-1	0-1	2	2	4	2	5	0	3	1	2	16
	Team					2	2	4							
	Totals		26-56	6-20	19-27	12	23	35	21	77	15	13	2	14	200
	FG % 1st Half: 11-25	44.0% 2	nd half: 15	5-31 48.	4% Ga	me:	26-56	4	6.4%					i	Deadball

30.0%

70.6%

Game: 6-20

Game: 19-27

30.0%

70.4%

3FG % 1st Half: 3-10 Arkansas 67 • 14-11, 5-7 SEC

FT % 1st Half: 7-10 70.0%

30.0%

2nd half: 3-10

2nd half: 12-17

			Total	3-Ptr		Re	boun	ds							
##	Player		FG-FGA	FG-FGA	FT-FTA	Off	Def	Tot	PF	TP	Α	TO	Blk	Stl	Min
02	Adrio Bailey	f	4-6	0-0	0-0	0	4	4	2	8	1	3	1	0	27
10	Daniel Gafford	f	2-7	0-0	4-5	4	7	11	3	8	1	3	4	2	34
01	Isaiah Joe	g	2-6	1-5	0-0	0	2	2	4	5	3	3	0	2	28
05	Jalen Harris	g	3-6	0-1	2-4	2	2	4	4	8	7	3	0	1	35
13	Mason Jones	g	9-18	5-11	7-9	0	2	2	3	30	2	2	0	0	32
00	Desi Sills		0-1	0-0	0-0	0	0	0	0	0	2	0	0	1	9
11	K. Embery-Simpson		1-4	1-3	0-0	0	0	0	1	3	0	1	0	1	17
22	Gabe Osabuohien		0-1	0-0	0-0	2	0	2	3	0	0	3	0	0	8
35	Reggie Chaney		1-3	0-0	3-3	0	2	2	3	5	0	2	0	0	10
	Team					1	3	4							
	Totals		22-52	7-20	16-21	9	22	31	23	67	16	20	5	7	200
	FG % 1st Half: 14-24 3FG % 1st Half: 6-10 FT % 1st Half: 4-5	60.0% 2	nd half: 1	-10 10	.0% Ga	me:	22-52 7-20 16-21	3	12.3% 35.0% 76.2%						Deadball Rebound: 3,1

Officials: Patrick Evans, Brian Shey, Darron George Technical fouls: Mississippi State-Reggie Perry. Arkansas-Reggie Chaney.
Attendance: 17022 Tickets Scanned: 11.034

Score by periods	1st	2nd	Total
Mississippi State	32	45	77
Arkansas	38	29	67

Last FG - MS 2nd-01:32, AR 2nd-00:13. Largest lead - MS by 16 2nd-10:15, AR by 8 2nd-19:47. MS led for 19:15. AR led for 18:09. Game was tied for 02:36.

	In	Off	2nd	Fast	
Points	Paint	T/O	Chance	Break	Bench
MS	36	27	14	20	15
AR	22	22	9	17	8

Score tied - 5 times.

# **GAME 26** Arkansas at Auburn

Feb. 20, 2019 • Auburn, Ala. - Auburn Arena • SEC Network

Arl	kansas 56 • 14-12, 5-8	SEC													
			Total	3-Ptr		Re	boun	ds .							
##	Player		FG-FGA	FG-FGA	FT-FTA	Off	Def	Tot	PF	TP	Α	TO	Blk	Stl	Min
02	Adrio Bailey	f	0-2	0-0	1-2	1	1	2	1	1	0	0	0	0	12
10	Daniel Gafford	f	4-5	0-0	2-5	1	7	8	3	10	0	2	1	2	27
01	Isaiah Joe	g	5-18	4-14	0-0	1	1	2	1	14	1	1	0	1	37
05	Jalen Harris	g	1-5	0-1	3-4	1	3	4	1	5	2	3	0	0	23
13	Mason Jones	g	1-9	0-6	2-2	0	3	3	0	4	1	2	0	2	20
00	Desi Sills		2-5	0-1	5-8	2	2	4	2	9	3	1	0	0	23
11	K. Embery-Simpson		1-6	0-3	0-0	1	1	2	2	2	2	2	0	0	22
22	Gabe Osabuohien		3-4	0-1	1-2	2	2	4	0	7	0	1	1	3	19
24	Ethan Henderson		0-0	0-0	0-0	0	0	0	0	0	0	0	1	0	1
35	Reggie Chaney		2-4	0-0	0-1	1	0	1	3	4	0	2	0	2	16
	Team					2	3	5				1			
	Totals		19-58	4-26	14-24	12	23	35	13	56	9	15	3	10	200
	FG % 1st Half: 8-30						19-58		2.8%						Deadball
	3FG % 1st Half: 2-13						4-26		5.4%						Rebounds 4
	FT % 1st Half: 2-6	33.3% 2	nd half: 12	2-18 66	.7% Ga	me:	14-24	5	8.3%						4

Auburn 79 • 18-8, 7-6 SEC

Rebounds

			Total	3-Ptr		Re	boun	ds _							
nn.	Player		FG-FGA	FG-FGA	FT-FTA	Off	Def	Tot	PF	TP	Α	TO	Blk	Stl	Min
04	DUNBAR, Malik	f	3-8	2-5	0-0	0	5	5	2	8	3	2	0	2	22
05	OKEKE, Chuma	f	4-8	3-5	0-0	0	4	4	1	11	5	2	3	1	29
24	MCLEMORE, Anfernee	f	5-7	2-3	1-2	2	4	6	4	13	1	2	2	0	17
01	HARPER, Jared	g	3-9	3-7	1-1	0	2	2	0	10	4	2	0	0	30
02	BROWN, Bryce	g	6-10	5-8	1-2	1	2	3	3	18	1	2	0	1	24
00	SPENCER, Horace		1-2	0-0	1-2	1	2	3	2	3	0	1	0	1	10
03	PURIFOY, Danjel		0-2	0-2	0-0	0	3	3	0	0	0	0	0	1	17
10	DOUGHTY, Samir		2-3	1-2	1-1	0	4	4	4	6	2	5	0	2	21
12	MCCORMICK, J'Von		1-2	1-1	3-6	1	1	2	3	6	0	2	0	2	12
14	COOK, Preston		0-1	0-0	0-0	1	0	1	0	0	0	0	0	0	1
20	PARKER, Myles		0-1	0-0	0-0	0	0	0	0	0	0	0	0	0	1
22	MACOY, Will		0-0	0-0	0-0	0	0	0	0	0	0	1	0	0	1
33	MAASDORP, Chase		0-0	0-0	0-0	0	0	0	0	0	0	1	0	0	1
41	BLACKSTOCK, Cole		0-0	0-0	0-0	0	0	0	1	0	0	0	0	0	1
50	WILEY, Austin		1-1	0-0	2-6	2	2	4	4	4	0	0	1	1	13
	Team					1	4	5							
	Totals		26-54	17-33	10-20	9	33	42	24	79	16	20	6	11	200
	FG % 1st Half: 14-29	48.3% 21	nd half: 12	2-25 48.	0% Ga	me:	26-54	4	8.1%						Deadball
	3FG % 1st Half: 10-19						17-33		1.5%					F	Rebounds
	FT % 1st Half: 7-14	50.0% 21	nd half· 3	8-6 50	0% Ga	me.	10-20		O 0%						6

Officials: Doug Sirmons, Chuck Jones, Mike Nance Technical fouls: Arkansas-Gabe Osabuohien. Auburn-None. Attendance: 7493

core by periods	1st	2nd	Total		In	Off
Arkansas	20	36	56	Points	Paint	T/O
Auburn	45	34	79	AR AU	26 18	18 24

Last FG - AR 2nd-00:29, AU 2nd-01:50. Largest lead - AR None, AU by 32 2nd-15:54. AR led for 00:00. AU led for 39:50. Game wa

Score tied - 0 times. Lead changed - 0 times.

# GAME 27 Arkansas vs. Texas A&M

Feb. 23, 2019 • Fayetteville, Ark. - Bud Walton Arena • SEC Network Texas A&M 87 • 12-14, 5-9 SEC

			Total	3-Ptr		Re	boun	ds							
**	Player		FG-FGA	FG-FGA	FT-FTA	Off	Def	Tot	PF	TP	Α	TO	Blk	Stl	Min
01	Flagg,Savion	f	6-11	2-4	8-10	4	5	9	1	22	4	4	0	1	36
21	Mekowulu,Christian	f	2-2	0-0	0-1	2	3	5	4	4	0	3	3	0	16
11	Mitchell, Wendell	g	7-9	3-5	3-3	0	3	3	5	20	2	2	0	1	20
12	Collins,Chris	g	0-0	0-0	5-6	0	1	1	2	5	3	0	0	4	20
13	Mahan,Brandon	g	1-3	1-2	2-2	0	2	2	1	5	0	1	1	0	25
00	Chandler, Jay Jay		1-4	0-2	2-2	0	1	1	3	4	1	0	0	1	20
02	Starks,TJ		5-11	0-3	1-6	0	0	0	2	11	2	7	0	3	26
24	Walker, John		1-2	0-0	0-0	1	2	3	1	2	1	0	0	0	13
32	Nebo,Josh		5-6	0-0	4-4	2	4	6	1	14	0	1	1	0	24
	Team					3	2	5							
	Totals		28-48	6-16	25-34	12	23	35	20	87	13	18	5	10	200
	FG % 1st Half: 12-24 5	0.0% 2	nd half: 16	5-24 66.	7% Ga	me:	28-48	5	8.3%						Deadball
						me:	6-16		7.5%					F	Rebounds
	FT % 1st Half: 12-16 7	5.0% 2	nd half: 13	3-18 72.	2% Ga	me:	25-34	7	3.5%						3

Arkansas 80 • 14-13, 5-9 SEC

			Total	3-Ptr		Re	bound	ds							
nn	Player		FG-FGA	FG-FGA	FT-FTA	Off	Def	Tot	PF	TP	Α	TO	Blk	Stl	Min
10	Daniel Gafford	f	9-14	0-0	5-7	6	7	13	1	23	0	4	3	0	29
22	Gabe Osabuohien	f	4-4	0-0	0-1	0	0	0	4	8	2	0	0	2	16
00	Desi Sills	g	3-6	1-2	0-0	1	0	1	3	7	0	2	0	0	21
01	Isaiah Joe	g	5-12	2-8	8-9	0	6	6	3	20	2	2	0	1	32
05	Jalen Harris	g	1-5	0-3	0-2	0	0	0	4	2	3	3	0	0	34
02	Adrio Bailey		2-5	0-0	0-0	2	0	2	3	4	0	0	2	1	19
11	K. Embery-Simpson		1-2	1-2	0-0	0	0	0	2	3	0	1	0	0	9
13	Mason Jones		4-13	1-7	2-2	0	0	0	2	11	4	0	0	0	26
35	Reggie Chaney		1-2	0-0	0-0	1	1	2	2	2	2	0	1	1	14
	Team					1	0	1							
	Totals		30-63	5-22	15-21	11	14	25	24	80	13	12	6	5	200
	FG % 1st Half: 13-30						30-63		7.6%						Deadball
	3FG % 1st Half: 4-12					me:	5-22		2.7%						Rebounds
	FT % 1st Half: 7-12	58.3% 2	nd half: 8	8-9 88.	9% Ga	me:	15-21	7	1.4%						5

Officials: Patrick Evans, Brian Shey, Vladimir Voyard-Tadal Technical fouls: Texas A&M-None. Arkansas-None. Attendance: 16108 Tickets Scanned: 9,180 Fouled out: TAMU #11, Mitchell (1:03 2H)

Score by periods	1st	2nd	Total
Texas A&M	38	49	87
Arkansas	37	43	80

Last FG - TAMU 2nd-01:50, AR 2nd-00:07. Largest lead - TAMU by 11 2nd-02:28, AR by 6 1st-13:50. TAMU led for 25:17. AR led for 12:56. Game was tied for 01:47.

	In	Off	2nd	Fast	
Points	Paint	T/O	Chance	Break	Bench
TAMU	40	19	16	10	31
AR	40	20	11	4	20

Score tied - 3 times. Lead changed - 7 times.

# GAME 28 Arkansas at #4 Kentucky

Ark	ansas 66 • 14-14, 5-10 SEC														
			Total	3-Ptr		Re	boun	ds							
##	Player		FG-FGA	FG-FGA	FT-FTA	Off	Def	Tot	PF	TP	Α	TO	Blk	Stl	Min
10	Daniel Gafford	f	7-14	0-0	0-1	6	2	8	4	14	0	0	2	0	23
22	Gabe Osabuohien	f	0-3	0-0	0-0	1	4	5	4	0	4	1	1	0	19
00	Desi Sills	g	4-8	3-5	4-4	0	0	0	1	15	0	1	0	1	29
01	Isaiah Joe	g	6-10	5-7	2-2	0	1	1	1	19	3	2	0	1	34
05	Jalen Harris	g	0-9	0-3	1-3	0	2	2	4	1	3	1	0	1	30
02	Adrio Bailey		0-2	0-1	0-0	1	4	5	4	0	0	0	0	0	15
11	K. Embery-Simpson		0-1	0-0	0-0	0	0	0	0	0	0	0	0	2	8
13	Mason Jones		3-9	2-4	1-3	0	1	1	3	9	3	0	0	1	25
35	Reggie Chaney		3-5	0-0	2-2	0	2	2	2	8	1	1	0	1	17
	Team					2	1	3				1			
	Totals		23-61	10-20	10-15	10	17	27	23	66	14	7	3	7	200

31.0% 50.0% 50.0% Game: 23-61 Game: 10-20 Game: 10-15 FG % 1st Half: 14-32 43.8% 2nd half: 9-29 3FG % 1st Half: 5-10 FT % 1st Half: 6-7 2nd half: 2nd half:

Kentucky 70 • 24-4, 13-2 SEC

		· IULai	J-F LI		. 110	Douin	μ٥.							
##	Player	FG-FGA	FG-FGA	FT-FTA	Off	Def	Tot	PF	TP	Α	TO	Blk	Stl	Min
23	Montgomery, EJ f	1-1	0-0	0-0	1	2	3	4	2	0	2	0	0	12
25	Washington, PJ f	2-7	0-2	5-10	0	6	6	2	9	1	1	2	2	35
02	Hagans, Ashton g	2-4	1-2	2-2	0	2	2	3	7	4	3	0	0	36
03	Johnson, Keldon g	5-14	0-1	3-6	3	3	6	2	13	3	3	1	0	37
14	Herro, Tyler g	9-10	5-6	6-6	0	4	4	1	29	3	1	1	2	36
04	Richards, Nick	2-4	0-0	3-4	5	10	15	4	7	0	2	3	0	25
05	Quickley, Immanuel	0-1	0-1	2-2	0	1	1	2	2	1	2	0	0	15
13	Baker, Jemarl	0-1	0-1	1-2	0	0	0	1	1	0	1	0	0	4
	Team				0	3	3							
	Totals	21-42	6-13	22-32	9	31	40	19	70	12	15	7	4	200

Rehounds

FG % 1st Half: 9-20 3FG % 1st Half: 3-7 FT % 1st Half: 7-12 45.0% 2nd half: 12-22 54.5% Game: 21-42 Deadball 50.0% 75.0% 42.9% 2nd half:

Officials: Mike Nance, Ted Valentine, Brian O'Connell Technical fouls: Arkansas-None. Kentucky-None. Attendance: 21998

Score by periods	1st	2nd	Total
Arkansas	39	27	66
Kentucky	28	42	70

Last FG - AR 2nd-00:12, UK 2nd-01:55. Largest lead - AR by 15 2nd-18:22, UK by 6 2nd-02:41. AR led for 24:46. UK led for 12:37. Game was tied for 02:16.

Score tied - 2 times Lead changed - 2 times.



# **GAME 29** Arkansas vs. Ole Miss

Ole	Miss 73 • 19-10,9-7 SEC														
			Total	3-Ptr		Re	boun	ds							
##	Player		FG-FGA	FG-FGA	FT-FTA	Off	Def	Tot	PF	TP	Α	TO	Blk	Stl	Min
00	Hinson,Blake	f	3-7	1-5	0-0	0	4	4	2	7	2	1	0	0	21
12	Stevens, Bruce	f	5-6	1-2	1-2	0	2	2	5	12	0	1	1	2	23
02	Shuler, Devontae	g	4-7	0-1	4-4	1	5	6	0	12	4	4	0	3	31
04	Tyree,Breein	g	8-14	2-6	2-2	0	2	2	3	20	5	3	0	0	30
20	Davis, D.C.	g	0-3	0-2	0-0	0	1	1	2	0	1	1	0	0	18
03	Davis,Terence		4-8	2-6	2-2	0	5	5	2	12	3	2	0	1	32
13	Olejniczak, Dominik		3-4	0-0	0-1	1	0	1	2	6	0	1	0	0	17
14	Buffen, KJ		2-5	0-0	0-0	2	2	4	2	4	0	1	0	0	23
15	Rodriguez, Luis		0-0	0-0	0-0	0	0	0	0	0	0	0	0	0	5
	Team					4	1	5				2			
	Totals		29-54	6-22	9-11	8	22	30	18	73	15	16	1	6	200
	FG % 1st Half: 13-26 50.0 3FG % 1st Half: 4-14 28.6 FT % 1st Half: 5-7 71.4	% 21	nd half: 2	5-28 57. 2-8 25. 1-4 100.	0% Ga	me: me: me:	29-54 6-22 9-11	2	3.7% 7.3% 11.8%						Deadball Rebounds 1,2

#### Arkansas 74 • 15-14, 6-10 SEC

			Total	3-Ptr		Re	bound	ds							
##	Player		FG-FGA	FG-FGA	FT-FTA	Off	Def	Tot	PF	TP	Α	TO	Blk	Stl	Min
10	Daniel Gafford	f	7-9	0-0	3-8	0	2	2	1	17	0	1	2	0	28
22	Gabe Osabuohien	f	1-4	0-0	0-0	0	1	1	2	2	4	1	0	3	19
00	Desi Sills	g	2-6	1-2	0-0	0	2	2	2	5	1	2	0	3	22
01	Isaiah Joe	g	3-8	2-6	1-1	0	2	2	2	9	2	0	2	1	32
05	Jalen Harris	g	3-4	0-0	4-5	0	1	1	3	10	9	1	0	0	28
02	Adrio Bailey		3-5	0-0	0-0	1	3	4	1	6	0	1	0	2	16
11	K. Embery-Simpson		0-2	0-2	0-0	2	0	2	2	0	0	3	0	0	10
13	Mason Jones		7-10	6-8	2-4	0	3	3	2	22	2	4	0	0	29
35	Reggie Chaney		1-1	0-0	1-2	1	1	2	0	3	2	0	0	1	16
	Team					0	2	2							
	Totals		27-49	9-18	11-20	4	17	21	15	74	20	13	4	10	200
	FG % 1st Half: 13-24	54.2% 2	nd half: 14	1-25 56	.0% Ga	me:	27-49	5	5.1%						Deadball
	3FG % 1st Half: 4-8	50.0% 2	nd half: 5	-10 50	.0% Ga	me:	9-18	5	0.0%						Rebounds
	FT % 1st Half: 4-11	36.4%	nd half	7-9 77	8% Ga	me.	11-20		5 0%						3,1

Officials: Todd Austin. Rob Rorke, Gerald Williams Technical fouls: Ole Miss-None. Arkansas-None Attendance: 17320
Tickets Scanned: 9,942
Fouled out: Ole Miss #12, Stevens (3:22 2H)

Score by periods	1st	2nd	Total
Ole Miss	35	38	73
Arkansas	34	40	74

Last FG - OM 2nd-01:07, AR 2nd-00:05. Largest lead - OM by 8 1st-09:49, AR by 4 2nd-08:17. OM led for 27:00. AR led for 11:33. Game was tied for 01:25.

	In	Off	2nd	Fast	
Points	Paint	T/O	Chance	Break	Bench
OM	34	12	13	8	22
AR	34	13	8	8	31

Score tied - 4 times Lead changed - 21 times.

# **GAME 30** Arkansas at Vanderbilt

	Mai. 0, 20	NA - NA	3II	iville, i	eiiii	MEIIIOI	ai v	yıllı	lasi	ulli	91	, ME	LW	JΙΝ		
Arl	kansas 84 • 16-14, 7-10	) SEC														
				Total	3-Ptr		Re	boun	ds							
nn	Player			FG-FGA	FG-FGA	FT-FTA	Off	Def	Tot	PF	TP	Α	TO	Blk	Stl	Min
10	Daniel Gafford		f	8-11	0-0	4-7	0	4	4	2	20	0	1	4	0	27
22	Gabe Osabuohien		f	0-5	0-1	0-0	3	4	7	2	0	3	1	0	2	24
00	Desi Sills		g	3-5	3-3	2-4	1	1	2	1	11	4	2	0	1	23
01	Isaiah Joe		g	4-7	4-6	0-0	0	2	2	3	12	1	1	0	1	20
05	Jalen Harris		g	2-6	0-0	0-0	1	3	4	1	4	4	1	0	0	28
02	Adrio Bailey			2-3	0-0	0-0	0	0	0	4	4	0	0	2	1	11
11	K. Embery-Simpson			2-3	0-1	0-0	0	0	0	1	4	1	1	0	2	20
12	Ty Stevens			1-1	0-0	1-1	0	0	0	0	3	0	0	0	0	1
13	Mason Jones			4-10	3-6	5-6	2	4	6	1	16	5	2	0	3	25
15	Jonathan Holmes			1-1	1-1	0-0	0	0	0	0	3	0	0	0	0	3
24	Ethan Henderson			0-0	0-0	0-0	0	0	0	0	0	0	0	0	0	3
35	Reggie Chaney			3-5	0-0	1-2	1	3	4	2	7	0	1	1	0	15
	Team						2	1	3				1			
	Totals			30-57	11-18	13-20	10	22	32	17	84	18	11	7	10	200
	FG % 1st Half: 9-25 3FG % 1st Half: 3-8	36.0% 37.5%					ime:	30-57 11-18		2.6%						Deadball Rebounds
	FT % 1st Half: 8-12	66.7%	2r	nd half:	5-8 62	.5% Ga	me:	13-20	6	5.0%						4

#### Vanderbilt 48 • 9-21, 0-17 SEC

			Total	3-Ptr		Re	boun	ds							
***	Player		FG-FGA	FG-FGA	FT-FTA	Off	Def	Tot	PF	TP	Α	TO	Blk	Stl	Min
11	SHITTU, Simisola	f	4-7	0-0	0-2	1	2	3	2	8	2	7	0	0	23
15	BROWN, Clevon	f	0-1	0-0	0-0	3	1	4	5	0	1	2	0	0	15
24	NESMITH, Aaron	f	4-13	1-8	2-2	2	4	6	3	11	0	3	1	0	36
00	LEE, Saben	g	2-8	0-2	0-4	1	2	3	3	4	4	4	0	1	37
02	TOYE, Joe	g	2-14	2-10	0-0	0	0	0	1	6	0	1	2	0	33
01	WETZELL, Yanni		2-6	1-2	2-2	7	4	11	4	7	1	4	0	1	29
03	EVANS, Maxwell		2-4	2-4	0-0	0	0	0	1	6	3	0	0	1	12
13	MOYER, Matthew		0-1	0-1	6-6	1	4	5	0	6	0	0	0	0	13
14	RICE, Isaiah		0-0	0-0	0-0	0	0	0	0	0	0	0	0	0	1
30	HUNT, Mac		0-0	0-0	0-0	0	0	0	0	0	0	0	0	0	1
	Team					4	3	7				2			
	Totals		16-54	6-27	10-16	19	20	39	19	48	11	23	3	3	200
	FG % 1st Half: 6-28 3FG % 1st Half: 3-15					me: me:	16-54 6-27		9.6%						Deadball Rebounds

0.0%

Officials: Terry Oglesby, Steven Anderson, Patrick Evans Technical fouls: Arkansas-None. Vanderbilt-None. Attendance: 8517

FT % 1st Half: 10-13 76.9% 2nd half: 0-3

Score by periods	1st	2nd	Total
Arkansas	29	55	84
Vanderbilt	25	23	48

Game: 10-16 62.5%

Last FG - AR 2nd-00:24, VU 2nd-00:07. Largest lead - AR by 38 2nd-00:24, VU by 10 1st-13:17. AR led for 26:14. VU led for 11:18. Game was tied for 0

# GAME 31 Arkansas vs. Alabama

### 2019 • Fayetteville, Ark. - Bud Walton Arena • SEC Network

Ala	abama 70 • 17-14, 8-10	SEC													
			Total	3-Ptr		Re	boun	ds							
nn	Player		FG-FGA	FG-FGA	FT-FTA	Off	Def	Tot	PF	TP	Α	TO	Blk	Stl	Min
00	Hall, Donta	f	1-3	0-0	1-2	1	7	8	1	3	1	1	0	0	23
34	Mack, Tevin	f	4-9	3-5	3-6	1	1	2	4	14	0	2	0	0	26
02	Lewis Jr., Kira	g	5-11	1-3	1-1	1	2	3	2	12	2	2	1	0	30
10	Jones, Herbert	g	3-8	0-3	1-3	1	1	2	3	7	1	3	0	1	24
23	Petty, John	g	3-8	2-4	0-0	2	2	4	0	8	2	2	0	0	22
01	Norris, Riley		2-3	1-2	0-0	0	5	5	0	5	0	0	0	2	17
03	Reese, Alex		3-6	2-4	1-2	2	3	5	2	9	2	2	1	0	21
05	Johnson Jr, Avery		2-5	1-2	0-0	0	0	0	1	5	1	0	0	0	13
24	Schaffer, Lawson		0-2	0-1	0-0	0	0	0	0	0	0	0	0	1	1
30	Smith, Galin		2-2	0-0	3-6	2	0	2	1	7	0	3	1	0	23
	Team					2	3	5							
	Totals		25-57	10-24	10-20	12	24	36	14	70	9	15	3	4	200
	FG % 1st Half: 12-29	41.4% 2	nd half: 13			me:	25-57		3.9%						Deadball
	3FG % 1st Half: 4-13						10-24		1.7%					F	Rebounds
	FT % 1st Half: 3-6	50.0% 2	nd half: 7	-14 50	.0% Ga	me:	10-20	5	0.0%						6

#### Arkansas 82 • 17-14, 8-10 SEC

	,														
			Total	3-Ptr		Re	boun	ds							
##	Player		FG-FGA	FG-FGA	FT-FTA	Off	Def	Tot	PF	TP	Α	TO	Blk	Stl	Min
10	Daniel Gafford	f	11-17	0-0	7-9	6	10	16	3	29	2	1	2	1	30
22	Gabe Osabuohien	f	1-5	0-1	0-0	2	0	2	3	2	2	1	0	1	18
00	Desi Sills	g	4-7	3-5	0-0	0	3	3	2	11	2	1	0	0	24
01	Isaiah Joe	g	5-11	2-5	3-3	3	3	6	0	15	2	1	0	6	29
05	Jalen Harris	g	0-3	0-1	2-2	0	3	3	1	2	4	2	1	1	31
02	Adrio Bailey		1-6	0-1	3-4	0	0	0	1	5	1	0	1	1	16
11	K. Embery-Simpson		2-3	1-2	0-0	0	1	1	1	5	1	0	0	0	19
13	Mason Jones		3-7	2-4	0-0	0	0	0	3	8	1	0	0	0	21
15	Jonathan Holmes		1-1	1-1	0-0	0	0	0	0	3	0	1	0	0	1
24	Ethan Henderson		0-0	0-0	0-0	0	0	0	0	0	0	0	0	0	1
35	Reggie Chaney		1-5	0-0	0-0	2	2	4	0	2	0	1	2	1	10
	Team					0	1	1							
	Totals		29-65	9-20	15-18	13	23	36	14	82	15	8	6	11	200
	FG % 1st Half: 14-35 3FG % 1st Half: 3-9					me:	29-65 9-20		14.6% 15.0%						Deadball Rebounds
	FT % 1st Half: 5-6	83.3% 2	nd half: 1	0-12 83	.3% Ga	me:	15-18	8	33.3%						2,1

Officials: Doug Shows, Wil Howard, Robert Felder Technical fouls: Alabama-None. Arkansas-None. Attendance: 16253 Tickets Scanned: 9,815

Score by periods	1st	2nd	Total
Alabama	31	39	70
Arkansas	36	46	82

Last FG - UA 2nd-00:22, AR 2nd-00:41. Largest lead - UA by 7 1st-10:29, AR by 18 2nd-03:08. UA led for 09:38. AR led for 29:22. Game was tied for 02:31.

0	0	0	0	3	8	1	0	0	0	21
0	0	0	0	0	3	0	1	0	0	1
0	0	0	0	0	0	0	0	0	0	1
0	2	2	4	0	2	0	1	2	1	10
	0	1	1							
18	13	23	36	14	82	15	8	6	11	200
Ga	me:	29-65 9-20 15-18	4	14.6% 15.0% 33.3%						Deadball Rebounds 2,1

Score tied - 6 times. Lead changed - 7 times.

# GAME 32 #9 seed Arkansas vs. #8 seed Florida

#### Mar. 14, 2019 • SEC Tournament • Nashville, Tenn. - Bridgestone Arena • SEC Network

#### Arkansas 50 • 17-15

			Total	3-Ptr		Re	bound	ds .							
##	Player		FG-FGA	FG-FGA	FT-FTA	Off	Def	Tot	PF	TP	Α	TO	Blk	Stl	Min
10	Daniel Gafford	f	6-9	0-0	3-5	2	4	6	2	15	0	1	1	0	33
22	Gabe Osabuohien	f	0-4	0-2	2-2	1	2	3	2	2	0	1	0	1	26
00	Desi Sills	g	1-2	1-1	3-4	1	0	1	5	6	1	2	0	1	21
01	Isaiah Joe	g	3-11	2-9	4-5	1	1	2	2	12	3	2	0	2	34
05	Jalen Harris	g	1-6	0-1	0-0	1	3	4	1	2	5	5	0	3	37
02	Adrio Bailey		1-1	0-0	0-0	0	0	0	3	2	0	0	1	0	5
13	Mason Jones		3-10	1-3	0-0	1	5	6	4	7	1	1	0	1	30
35	Reggie Chaney		2-3	0-0	0-0	1	2	3	2	4	1	1	1	1	14
	Team					1	0	1							
	Totals		17-46	4-16	12-16	9	17	26	21	50	11	13	3	9	200
	FG % 1st Half: 11-22	50.0% 2	nd half: 6	-24 25	.0% Ga	me:	17-46	3	7.0%						Deadball
	3FG % 1st Half: 3-10	30.0% 2	nd half:	1-6 16	.7% Ga	me:	4-16	2	5.0%					F	Rebounds
	FT % 1st Half: 3-5	60.0% 2	nd half: 9	-11 81	.8% Ga	me:	12-16	7	5.0%						1,1

### Florida 66 • 18-14

			Total	3-Ptr		Re	bound	ds							
##	Player		FG-FGA	FG-FGA	FT-FTA	Off	Def	Tot	PF	TP	Α	TO	Blk	Stl	Min
11	JOHNSON, KEYONTAE	f	8-14	3-5	1-5	6	6	12	3	20	0	1	0	0	32
13	HAYES, KEVARRIUS	С	3-4	0-0	2-3	4	3	7	3	8	1	2	1	1	32
02	NEMBHARD, ANDREW	g	1-6	1-3	3-4	1	3	4	1	6	8	1	0	2	38
03	HUDSON, JALEN	g	1-5	1-4	4-4	0	6	6	4	7	0	4	0	1	23
05	ALLEN, KEVAUGHN	g	6-14	3-7	2-2	0	0	0	3	17	0	1	1	1	33
00	OKAURU, MIKE		0-1	0-0	0-0	0	1	1	1	0	0	0	0	0	5
10	LOCKE, NOAH		1-9	0-3	0-0	3	1	4	1	2	1	1	0	3	24
15	STOKES, ISAIAH		0-1	0-0	0-0	0	0	0	0	0	0	1	0	0	2
21	BASSETT, DONTAY		1-1	0-0	4-4	3	1	4	2	6	1	1	0	0	11
24	BALLARD, DEAUNDRAE		0-0	0-0	0-0	0	0	0	0	0	0	0	0	0	0+
	Team					2	1	3							
	Totals		21-55	8-22	16-22	19	22	41	18	66	11	12	2	8	200
	FG % 1st Half: 12-32 37.5%			-23 39.			21-55		8.2%						Deadball
	3FG % 1st Half: 4-12 33.3%			10 40.			8-22	-	6.4%					R	ebounds
	FT % 1st Half: 2-4 50.0%	21	nd half: 14	-18 77.	8% Ga	me:	16-22	7	2.7%						3,1

Officials: Todd Austin, Steven Anderson, Rob Rorke Technical fouls: Arkansas-None. Florida-None. Attendance: 13000

Score by periods	1st	2nd	Total
Arkansas	28	22	50
Florida	30	36	66

Last FG - AR 2nd-07:54, UF 2nd-00:39. Largest lead - AR by 8 1st-11:05, UF by 16 2nd-00:39. AR led for 10:46. UF led for 24:35. Game was tied for 04:39.

Points	Paint	T/O	Chance	Break	Bench
AR	22	10	6	4	13
UF	24	12	18	4	8

Score tied - 4 times. Lead changed - 2 times.



# **GAME 33** Arkansas at Providence

### Mar. 19, 2019 • NIT • Providence, R.I. - Dunkin' Donts Center • ESPN2

#### Arkansas 84 e 18-15

iley abuohien e rris	f f g g	2-5 4-6 2-5 3-11 2-6	FG-FGA 0-0 1-1 2-4 2-8	1-1 2-3 2-2 4-7	Off 0 3 0 1	Def 2 5 0 4	Tot 2 8 0 5	9F 3 4 3	TP 5 11 8	1 1 3	TO 2 0 3	0 1 0	0 1 1	Mir 18 17 27
abuohien e rris	g	4-6 2-5 3-11	1-1 2-4 2-8	2-3 2-2 4-7	3	5 0	8	4	11 8	3	-	1	0 1 1	17
e rris	g	2-5 3-11	2-4 2-8	2-2 4-7	0	0	0	3	8	3	-	_	1	
e rris	g	3-11	2-8	4-7	-			-		-	3	0	1	27
rris	_				1	4								
	g	2-6				4	기	1	12	2	1	1	0	33
C'			0-1	3-4	1	4	5	2	7	6	5	1	3	27
y-Simpson		1-1	1-1	0-0	0	1	1	1	3	0	0	0	0	6
ones		5-8	4-6	4-4	1	3	4	2	18	4	1	0	0	26
enderson		3-6	0-0	0-0	1	4	5	0	6	0	0	0	0	18
haney		7-9	0-0	0-0	2	3	5	5	14	2	2	7	0	28
					0	1	1							
		29-57	10-21	16-21	9	27	36	21	84	19	14	10	5	200
	enderson haney	haney	7-9 29-57	haney 7-9 0-0 29-57 10-21	7-9 0-0 0-0 29-57 10-21 16-21	haney 7-9 0-0 0-0 2 0 29-57 10-21 16-21 9	haney 7-9 0-0 0-0 2 3 0 1 29-57 10-21 16-21 9 27	haney 7-9 0-0 0-0 2 3 5 0 1 1 1 29-57 10-21 16-21 9 27 36	haney 7-9 0-0 0-0 2 3 5 5 7 0 1 1 29-57 10-21 16-21 9 27 36 21	haney 7-9 0-0 0-0 2 3 5 5 14 0 1 1 1 29-57 10-21 16-21 9 27 36 21 84	haney 7-9 0-0 0-0 2 3 5 5 14 2 2 0 1 10-21 16-21 9 27 36 21 84 19	haney 7-9 0-0 0-0 2 3 5 5 14 2 2 2 0 1 1 1 1 2 1 1 1 1 1 1 1 1 1 1 1	haney 7-9 0-0 0-0 2 3 5 5 14 2 2 7 7 0 1 16-21 9 27 36 21 84 19 14 10	haney 7-9 0-0 0-0 2 3 5 5 14 2 2 7 0 0 0 1 1 1 2 2 5 7 0 2 16-21 9 27 36 21 84 19 14 10 5

#### Providence 72 • 18-16

			Total	Total 3-Ptr Rebounds											
nn	Player		FG-FGA	FG-FGA	FT-FTA	Off	Def	Tot	PF	TP	Α	TO	Blk	Stl	Min
00	WATSON, Nate		5-8	0-0	5-5	4	4	8	3	15	0	0	1	0	21
03	DUKE, David	8	3-7	0-1	1-2	0	3	3	0	7	2	1	1	0	22
04	WHITE, Maliek	8	5-9	2-4	7-8	2	0	2	4	19	1	3	1	1	28
10	REEVES, A.J.	ε	1-6	0-4	1-4	1	3	4	3	3	0	1	0	0	18
11	DIALLO, Alpha	8	4-13	0-4	4-8	3	8	11	2	12	4	1	1	6	36
01	ASHTON-LANGFORD, N	1ak	0-1	0-1	0-0	0	0	0	0	0	3	2	1	0	9
02	MONROE, Kris		0-1	0-1	0-0	0	0	0	0	0	1	0	0	0	4
05	NICHOLS, Jimmy		0-1	0-1	2-2	1	1	2	1	2	0	0	1	0	9
13	YOUNG, Kalif		3-5	0-1	0-0	2	1	3	3	6	1	0	1	1	19
25	EDWARDS, Drew		2-4	1-2	0-0	0	1	1	1	5	0	0	0	0	10
44	JACKSON, Isaiah		1-7	0-4	1-1	0	1	1	3	3	4	1	0	3	24
	Team					0	0	0							
	Totals		24-62	3-23	21-30	13	22	35	20	72	16	9	7	11	200
						me:	24-62		8.7%						Deadball
	3FG % 1st Half: 0-11					me:	3-23		3.0%					F	Rebounds
	FT % 1st Half: 5-10	50.0%	2nd half: 1	6-20 80	.0% Ga	me:	21-30	7	0.0%						,

Officials: Jamie Luckie, William Covington, Randy Heimerman Technical fouls: Arkansas-None. Providence-None. Attendance: 3057 NIT First Round

Score by periods	1st	2nd	Total		In	Off	2nd	Fast	
Arkansas	42	42	84	Points	Paint	T/O	Chance	Break	Bench
Providence	31	41	72	AR PC	36 38	12 18	12 10	9 10	41 16

Last FG - AR 2nd-00:27, PC 2nd-00:19. Largest lead - AR by 18 2nd-09:12, PC None. AR led for 39:35. PC led for 00:00. Game was tied for 00:25.

Score tied - 0 times. Lead changed - 0 times.

## **GAME 34** Arkansas at Indiana

### Mar. 23, 2019 • NIT • Bloomington, Ind. - Simon Skjodt Assembly Hall • ESPN

Arkansas	60	•	18-16
----------	----	---	-------

		lotal	3-Ptr		. Re	boun	ds .							
##	Player	FG-FGA	FG-FGA	FT-FTA	Off	Def	Tot	PF	TP	Α	TO	Blk	Stl	Min
02	BAILEY, Adrio f	3-8	0-1	2-2	0	4	4	1	8	1	0	2	0	29
22	OSABUOHIEN, Gabe f	1-6	0-3	1-4	2	4	6	2	3	0	2	3	2	27
00	SILLS, Desi g	6-11	4-6	2-2	0	3	3	5	18	2	3	0	1	26
01	JOE, Isaiah g	3-12	3-9	3-4	0	4	4	4	12	0	2	0	0	33
05	HARRIS, Jalen g	3-6	0-2	2-4	1	3	4	1	8	7	1	0	2	34
11	EMBERY-SIMPSON, K.	0-0	0-0	0-0	0	0	0	2	0	0	0	0	0	2
13	JONES, Mason	2-8	1-5	4-4	0	3	3	0	9	0	1	0	0	25
24	HENDERSON, Ethan	0-1	0-0	0-0	0	1	1	2	0	0	0	0	0	5
35	CHANEY, Reggie	1-3	0-0	0-0	1	2	3	3	2	1	1	1	1	19
	Team				4	2	6				1			
	Totals	19-55	8-26	14-20	8	26	34	20	60	11	11	6	6	200

FG % 1st Half: 10-29 34.5% 2nd half: 9-26 34.6% 3FG % 1st Half: 4-13 30.8% 2nd half: 4-13 30.8% FT % 1st Half: 4-4 100.0% 2nd half: 10-16 62.5% Game: 19-55 34.5% Game: 8-26 30.8% Game: 14-20 70.0% Deadball Rebounds 6,1

#### Indiana 63 • 19-15

			Total	3-Ptr		Re	boun	ds .							
##	Player		FG-FGA	FG-FGA	FT-FTA	Off	Def	Tot	PF	TP	Α	TO	Blk	Stl	Min
03	SMITH,JUSTIN	f	0-3	0-1	0-0	0	1	1	2	0	0	2	0	0	12
13	MORGAN, JUWAN	f	5-9	0-0	5-6	3	4	7	3	15	1	3	1	1	35
01	DURHAM,ALJAMI	g	2-12	1-8	1-2	1	1	2	3	6	2	0	0	0	36
10	PHINISEE,ROB	g	2-5	0-1	3-4	2	5	7	2	7	5	2	0	2	37
11	Devonte Green	g	6-12	4-9	2-2	0	11	11	2	18	3	4	1	3	37
15	Zach McRoberts		1-1	0-0	0-0	1	2	3	2	2	0	0	1	0	10
20	DAVIS, DE'RON		3-5	0-0	4-10	0	3	3	2	10	1	1	1	0	21
55	FITZNER,EVAN		2-4	1-3	0-0	1	0	1	1	5	1	0	0	0	12
	Team					1	1	2				1			
	Totals		21-51	6-22	15-24	9	28	37	17	63	13	13	4	6	200
	FG % 1st Half: 9-24 3FG % 1st Half: 4-12 FT % 1st Half: 8-14	33.3% 2	nd half: 2	-10 20	.0% Ga	me:	21-51 6-22 15-24	2	1.2% ?7.3% i2.5%						Deadball Rebounds 3

Officials: Jason Baker, Matt Potter, Courtney Green Technical fouls: Arkansas-None. Indiana-None. Attendance: 12225

2018-19 Men's Basketball. Round: 0. Arkansas vs Indiana. Played at .

Score by periods	1st	2nd	Total		In	Off	2nd	Fast	
Arkansas	28	32	60	Points ARK	Paint	T/O	Chance	Break 12	Ber
Indiana	30	33	63	IND	14	5	8	8	1

Last FG - ARK 2nd-15:57. IND 2nd-17:10. Largest lead - ARK by 9 1st-11:42, IND by 4 2nd-18:42. ARK led for 30:45. IND led for 04:32. Game was tied for 04:09. Score tied - 4 times Lead changed - 4 times.



### LAST TIME AN ARKANSAS PLAYER...

#### • SCORING •

Scored 25 Points: 29 by Daniel Gafford vs Alabama (03/09/19) Scored 30 Points: 30 by Mason JOnes vs. Mississippi State (02/16/19)

Scored 40 Points: 43 by Todd Day at LSU (01/11/92)

Scored 50 Points: 51 by Rotnei Clarke vs. Alcorn State (11/13/09) RECORD: 51 by Rotnei Clarke vs. Alcorn State (11/13/09)

#### • FIELD GOALS MADE •

Made 15 Field Goals: 15 (15-21) by Rotnei Clarke vs. Alcorn State (11/13/09) Made 20 Field Goals: 20 (2-30) by Dean Tolson vs. Texas A&M (03/02/74) RECORD: 20 (20-30) by Dean Tolson vs. Texas A&M (03/02/74)

### FIELD GOALS ATTEMPTED •

Attempted 20 Field Goals: 20 (10-20) by Jaylen Barford vs. Georgia (01/23/18) Attempted 25 Field Goals: 26 (9-26) by Courtney Fortson at Mississippi State (01/14/10) RECORD: 30 (20-30) by Dean Tolson vs. Texas A&M (03/02/74)

#### FIELD GOAL PERCENTAGE

Shot 100% FG (Min. 7 att): Daniel Gafford (7-7) at Texas Tech (01/26/19) RECORD (min 8 att): 100% 8x - Best: Daryll Saulsberry (10-10) 1975

#### • 3-POINTERS MADE •

Made 7 3-pointers: 7 (7-12) by Isaiah Joe vs. Missouri (01/23/19)
Made 10 3-pointers: 10 (10-13) by Isaiah Joe vs. FIU (12/01/18)
Made 11-Plus 3-pointers: 13 (13-17) by Rotnei Clarke vs. Alcorn State (11/13/09)

RECORD: 13 (13-17) by Rotnei Clarke vs. Alcorn State (11/13/09) (SEC record)

#### • 3-POINTERS ATTEMPTED •

Attempted 15 3-Pointers: 17 (13-17) by Rotnei Clarke vs. ETSU (11/27/09)
Attempted 20 3-Pointers: 24 (10-24) by Pat Bradley vs. North Texas (12/30/98)
RECORD: 24 (10-24) by Pat Bradley vs. North Texas (12/30/98) (SEC record)

#### • FREE THROWS MADE •

Made 10 Free Throws: 10 (10-12) by Daniel Gafford vs. Vanderbilt (02/05/19) Made 15 Free Throws: 17 (17-22) by Corliss Williamson vs. Ole Miss (02/18/95) Made 20 Plus Free Throws: 22 (22-24) by Martin Terry vs. Texas A&M (01/22/72) RECORD: 22 (22-24) by Martin Terry vs. Texas A&M (01/22/72)

### • FREE THROWS ATTEMPTED •

Attempted 15 Free Throws: 15 (7-15) by Marshawn Powell vs. Vanderbilt (03/14/13) Attempted 20 Free Throws: 22 (17-22) by Corliss Williamson vs. Ole Miss (02/18/95) Attempted 24 Plus Free Throws: 24 (22-24) by Martin Terry vs. Texas A&M (01/22/72) RECORD: 24 (22-24) by Martin Terry vs. Texas A&M (01/22/72)

### • FREE THROW PERCENTAGE •

Shot 100% FT (min 10 att): 14-14 by Daryl Macon vs. Texas (12/17/16) RECORD (min. 11 att): 8x - Best Tommy Boyer (18-18) in 1963

#### • REBOUNDS •

Grabbed 10-14 Rebounds: 13 by Daniel Gafford vs. Texas A&M (02/23/19) Grabbed 15-29 Rebounds: 16 by Daniel Gafford vs. Alabama (03/09/19) Grabbed 20-Plus Rebounds: 23 by Nick Davis vs. Jackson State (11/21/97)

RECORD: 23 by Nick Davis vs. Jackson State (11/21/97)

• Grabbed 10 Offensive Rebounds: 10 by Bobby Portis vs. LSU (03/07/15)

• Grabbed 10 Defensive Rebounds: 10 by Daniel Gafford vs. Alabama (03/09/19)

#### • ASSISTS •

Had 10 Assists: 10 by Jalen Harris at Missouri (02/12/19)
Had 15 Assists: 15 by Dontell Jefferson vs. Portland State (11/18/05)
RECORD: 15 by Dontell Jefferson vs. Portland State (11/18/05)

#### • STEALS •

Had 5 Steals: 5 by Isaiah Joe vs. Austin Peay (12/28/18)
Had 6-7 Steals: 6 by Jabril Durham vs. Mississippi State (01/09/16)
Had 8-9 Steals: 9 by Robert Shepard at Arizona (12/06/92)
RECORD: 9 by Robert Shepard at Arizona (12/06/92)

### BLOCKED SHOTS

Had 5 Blocks: 5 by Reggie Chaney vs. Georgia (01/29/19) Had 6-9 Blocks: 7 by Reggie Chaney at Providence (03/19/19) Had 10 Blocks: 10 by Steven Hill vs. Texas State (12/06/05)

RECORD: 10 by Steven Hill vs. Texas St. (12/06/05) & Oliver Miller vs. Texas (02/04/90)

#### • TURNOVERS •

Committed 5-9 Turnovers: 5 by Jalen Harris at Providence (03/19/19) Committed 10 Plus Turnovers: 10 by Courtney Fortson at South Carolina (02/21/09)

### • MINUTES PLAYED •

Played 38 Minutes: Mason Jones vs. LSU (01/12/19)
Played 39 Minutes; Jalen Harris (0T) vs. Texas (11/09/18)
Played 40 Minutes (Regulation): Julysses Nobles vs. Louisville (11/17/09)
Played 40 Minutes (0T): Dusty Hannahs (0T) vs. Texas Tech (01/30/16)
Played 45 Plus Minutes: 47 by BJ Young vs. Auburn (01/16/13)

#### MISCELLANEOUS

Scored 20 Or More Points In Back-To-Back Games: Daniel Gafford 20 at Vanderbilt (03/06/19) and 29 vs. Alabama (03/09/19) Scored 20 or More Points in Five-Plus Consecutive Games: (7) by Daryl Macon

20, 25, 22, 20, 22, 25, 21 (01/18/18 to 02/10/19)

Scored 20 or More Points in 10-Plus Consecutive Games: (11) by Todd Day 20, 23, 26, 26, 22, 31, 23, 21, 27, 21, 20 (12/01/90 to 01/12/91)

Scored 30 or More Points in Back-To-Back Games: Jannero Pargo 35 vs. Florida (01/26/02) and 33 at Alabama (01/30/02)

Two Players Scored 30 or More Points in Back-To-Back Games: Mason Jones 30 vs. Florida (01/09/19) and Daniel Gafford 32 vs. LSU (01/12/19)

Most Points in Back-To-Back Games: 82 by Martin Terry 35 at TCU (02/20/73) and 47 vs. SMU (02/24/73)

Consecutive Free Throws Made: 48 by Ricky Medlock (20 gms; 12/21/74 to 03/04/75)

Double-Double: Pts/Rebs: Daniel Gafford (29 & 16) vs. Alabama (03/09/19) Double-Double: Pts/Assists: Jalen Harris (11 & 10) vs. UTSA (12/15/18)

Two Players with Double-Double in Same Game: vs. UTSA (12/15/18)
Daniel Gafford (13 pts, 14 rebs) and Jalen Harris (11 pts, 10 assists)

Had 5-Plus Assists in 5-Plus Consecutive Games: (6) by Jalen Harris 11, 6, 10, 12, 7, 10 (11/21/81 thru 12/15/18)

Had 10 or More Assists in Back-to-Back Games: Jalen Harris 10 vs. FIU (12/01/18) and 12 at Colorado State (12/05/18)

Three-Plus Players with 5-Plus Assists in a Game: vs. Montana State (11/21/18) Jalen Harris (11), Isaiah Joe (5) and Desi Sills (5)

Had 5 or More Steals in Back-to-Back Games: Ronnie Brewer 5 vs. Western Illinois (01/01/06) and 5 vs. Mississippi State (01/07/06)

### LAST TIME AN OPPONENT PLAYER...

#### • SCORING •

Scored 30 Points: 31 by Prentiss Nixon vs. Colorado State (01/20/17) Scored 40 Points: 45 by Jodie Meeks vs. Kentucky (02/14/09)

### Scored 50 Points: 56 by Oscar Robertson vs. Cincinnati (03/15/58) (on record)

● **FIELD GOALS MADE** ●
Made 15 Field Goals: 17 (17-24) by Jodie Meeks vs. Kentucky (02/14/09)
Made 20 Field Goals: 21 by Oscar Robertson vs. Cincinnati (03/15/58) (on record)

#### FIELD GOALS ATTEMPTED •

Attempted 20 Field Goals: 20 (10-20) by Tyler Hall vs. Montana State (11/21/18) Attempted 25 Field Goals: 28 (11-28) by Devan Downey vs. South Carolina (02/17/10)

### • FIELD GOAL PERCENTAGE •

Shot 100% FG (Min. 7 att): Adam Wing (8-8) vs. Evansville (12/08/15)

### • 3-POINTERS MADE •

Made 7 3-pointers: 7 (7-15) by Tyler Hall vs. Montana State (11/21/18) Made 10 3-pointers: 10 (10-19) by Lance Weems at Auburn (01/06/96)

#### • 3-POINTERS ATTEMPTED •

Attempted 15 3-pointers: 15 (7-15) by Tyler Hall vs. Montana State (11/21/18) Attempted 20 3-pointers: 22 (5-22) by Jeff Fryer vs. Loyola Marymount (03/16/89)

### • FREE THROWS MADE •

Made 10 Free Throws: 11 (11-12) by Kevaughn Allen vs. Florida (01/09/19) Made 15 Free Throws: 17 (17-19) by Mike Boynton vs. South Carolina (03/11/04)

#### • FREE THROWS ATTEMPTED •

Attempted 15 Free Throws: 17 (11-17) by Tyler Davis vs. Texas A&M (02/17/18) Attempted 20 Free Throws: 24 (18-24) by Frank Williams vs. Illinois (12/08/01)

#### • FREE THROW PERCENTAGE •

Shot 100% FT (min 10 att): 14-14 by Grant Williams at Tennessee (01/15/19)

#### • REBOUNDS •

Grabbed 10-14 Rebounds: 11 by Alpha Diallo at Providence (03/19/19) Grabbed 15-19 Rebounds: 15 by Nick Richards at Kentucky (02/26/19)

Grabbed 20 Rebounds: 20 by Antonio McDyess vs. Alabama (03/11/95)
Grabbed 10 Offensive Rebounds: 11 by Tyler Davis at Texas A&M (01/30/18)

• Grabbed 10 Defensive Rebounds: 11 by Devonte Green at Indiana (03/23/19)

#### • ASSISTS •

Had 10 Assists: 11 by Tremont Waters vs. LSU (01/12/19)

Had 13 Assists: 13 by Chuck Evans at Mississippi State (01/27/93) (on record)

#### • STEALS •

Had 5 Steals: 6 by Alpha Diallo at Providence (03/19/19) Had 8 Steals: 8 by Terry Conerway vs. Texas State (12/21/02)

#### • BLOCKED SHOTS •

Had 5 Blocks: 5 by James Banks III vs. Georiga Tech (12/19/18) Had 6-9 Blocks: 7 by Stefan Moody at Ole Miss (02/13/16) Had 10 Plus Blocks: 10 by P.J. Roberson vs. Grambling State (11/26/11)

#### TURNOVERS

Committed 5-9 Turnovers: 5 by Tremont Waters & Naz Reid at LSU (02/02/19) Committed 10 Plus Turnovers: 12 by Devin Gibson vs. UTSA (12/12/07)



### ST TIME ARKANSAS HIGHS...

#### SCORING •

Scored 100 Points: 104 vs. Oral Roberts (12/19/17) Scored 120-Plus Points: 121 vs. FIU (12/01/18) Scored 50 Points in 1st Half: 58 vs. FIU (12/01/18)

Scored 50 Points in 2nd Half: 55 at Vanderbilt (03/06/19) Scored 60 or More Points in a Half: 63 (2nd) vs. FIU (12/01/18) Scored 70 or More Points in a Half: 71 (1st) vs. Alcorn (11/13/09)

Scored 80 or More Points in a Half: 88 (2nd) vs. U.S. International (12/09/89)

### • FIELD GOALS MADE •

Made 30 Field Goals: 30 (30-57) at Vanderbilt (03/06/19) Made 40 Field Goals: 42 (42-69) vs. FIU (12/01/18) Made 50 Field Goals: 57 (57-99) vs. Troy (12/10/96) RECORD: 68 (68-101) vs. U.S. International (12/09/89)

### FIELD GOALS ATTEMPTED •

Attempted 70 Field Goals: 73 (38-73) at Colorado State (12/05/18) Attempted 80 Field Goals: 83 (34-83) vs. Iona (11/30/14)

Attempted 90 Field Goals: 99 (57-99) vs. Troy (12/10/96)

Attempted 100 Field Goals: 101 (68-101) vs. US International (12/09/89)

RECORD: 101 (68-101) vs. U.S. International (12/09/89)

#### • FIELD GOALS PERCENTAGE •

Shot 60% FG: 60.9 (42-69) vs. FIU (12/01/18)

Shot 70% or Better FG: 72.7 (32-44) vs. Alabama State (12/21/83)

RECORD: 79.4 (27-34) vs. Texas Tech (1979)

#### • 3-POINTERS MADE •

Made 15 3-pointers: 16 (16-24) vs. Mississippi State (01/09/16) Made 20 3-pointers: 21 (21-37) vs. Troy (12/10/96) RECORD: 21 (21-37) vs. Troy (12/10/96)

#### • 3-POINTERS ATTEMPTED •

Attempted 25 3-pointers: 26 (8-26) at Indiana (03/23/19) Attempted 30 3-pointers: 33 (10-33) at Texas A&M (01/05/19) Attempted 35 3-pointers: 35 (11-35) vs. Montana State (11/21/18)

RECORD: 54 (19-54) vs. North Texas (12/30/98)

#### 3-POINT PERCENTAGE

Shot 50% 3PT FG (min. 15 att): 50.0 (9-18) vs. Ole Miss (03/02/19) Shot 60% or Better 3PT FG (min. 15 att): 61.1 (11-18) at Vanderbilt (03/06/19)

RECORD (min. 15 att): 66.7 (16-24) vs. Mississippi State (01/09/16)

#### • FREE THROWS MADE •

Made 20 Free Throws: 28 (28-40) vs. Texas State (12/22/18) Made 30 Free Throws: 34 (34-46) vs. UT Arlington (11/23/18)

Made 40 Free Throws: 41 (41-49) at Kentucky (01/25/92)

RECORD: 48 (48-53) vs. Ole Miss (01/17/04)

#### • FREE THROW ATTEMPTS •

Attempted 40 Free Throws: 46 (34-46) vs. UT Arlington (11/23/18)

Attempted 50 Free Throws: 53 (35-53) vs. Northeastern Illinois (11/16/97)

Attempted 60 Free Throws: 65 vs. TCU (1955)

RECORD: 65 vs. TCU (1955)

#### • FREE THROW PERCENTAGE •

Shot 80% FT (min. 10 att): .83.3 (15-18) vs. Alabama (03/09/19) Shot 90% or Better FT (min. 10 att): 93.5 (39-31) vs. Texas (12/17/16)

RECORD (min 10 att): 100 3x - Best 16-16 at Kentucky (02/27/14)

#### REBOUNDS •

Grabbed 40 Rebounds: 47 at Texas A&M (01/05/19) Grabbed 50 Rebounds: 50 vs. FIU (12/01/18) Grabbed 55-Plus Rebounds: 55 vs. Utah Valley (01/03/15)

RECORD: 77 vs. Jackson State (01/22/02)

#### ASSISTS •

Had 25 Assists: 29 vs. Montana State (11/21/18)

Had 30 Assists: 32 vs. Jackson State (11/22/96) Had 40 Assists: 40 vs. Troy (12/10/96)

RECORD: 47 vs. U.S. International (12/09/89)

### • STEALS •

Had 15 Steals: 15 vs Auburn (02/17/16)

Had 20 Steals: 24 vs. Maryland-Eastern Shore (01/02/01) Had 25 Steals: 26 vs. Louisiana-Monroe (11/25/00)

RECORD: 26 vs. Louisiana-Monroe (11/25/00)

#### • BLOCKED SHOTS •

Had 10 Blocks: 10 at Providence (03/19/19) - school record vs SEC opp Had 13 Blocks: 14 vs. Georgia (01/29/19) - school record vs SEC opp

Had 15 Blocks: 15 vs. South Alabama (12/30/91) RECORD: 18 vs. Missouri (12/05/95)

#### MOST TURNOVERS

Had 20 Turnovers: 20 vs. Mississippi State (02/16/19)

Had 25 Turnovers: 25 at South Carolina (02/21/09) Had 30 Turnovers: 32 vs. Providence (11/16/07) RECORD: 32 vs. Providence (11/16/07)

#### FOULS •

Committed 20 Fouls: 20 at Indiana (03/23/19) Committed 25 Fouls: 29 at LSU (02/02/19) Committed 30 Fouls: 31 at Kentucky (01/07/17) RECORD: 38 vs. Missouri (12/04/61)

### LAST TIME ARKANSAS LOWS...

#### SCORING •

Held to 40-45 Points: 43 at Florida (01/22/11)

Held to 46-49 Points: 46 at Mississippi State (02/09/16) Held to 50-55 Points: 50 vs. Florida (03/14/19) Held to 56-59 Points: 56 at Auburn (02/20/19)

Held to 19 Points or Less in a Half: 18 (1st half) vs. Vanderbilt (02/07/17)

#### • FIELD GOALS •

Held to Below 20 Field Goals Made: 19 (19-55) at Indiana (03/23/19)

#### FIELD GOAL PERCENTAGE

Held to 20-29% FG: 27.9 (17-61) vs. South Carolina (02/03/15) Held to 30-35% FG: .300 (15-50) vs. Florida (01/09/19)

#### 3-POINTERS

Did not Make a 3-pointer: 0 (0-2) at Texas (01/07/89) Held to 1-4 3-PT FG Made: 4 (4-16) vs. Florida (03/1/19) Held to 5-10 3-PT FG Made: 8 (8-26) at Indiana (03/23/19) Attempted Single-Digit 3-pointers: 8 (3-8) at LSU (02/03/18)

#### • 3-POINT PERCENTAGE •

Shot 10% or Worse 3PT FG: 10.0 (1-10) at Mississippi State (02/09/16)

Shot 11-19% 3PT FG: 15.4 (4-26) at Auburn (02/20/19)

#### • FREE THROWS •

Made Single Digit Free Throws: 7 (7-11) at LSU (02/02/19)

Attempted Single Digit Free Throws: 9 (7-9) vs. Georgia Tech (12/19/18)

#### FREE THROW PERCENTAGE

Shot 40-49% FT: 40.0 (6-15) at Florida (01/17/18)

Shot Below 40% FT: 26.7 (4-15) at Texas A&M (01/09/13)

### REBOUNDING

Had 19 or Fewer Rebounds: 19 at Missouri (03/05/13) Had 20-25 Rebounds: 21 vs. Ole Miss (03/02/19)

#### ASSISTS •

Held to Single Digit Assists: 6 at Texas Tech (01/26/19)

#### STEALS •

Had No Steals: None on record Had 1 Steal: 1 vs. Florida (03/09/18)

Had 2-4 Steals: 3 at Texas A&M (01/05/19)

#### BLOCKED SHOTS •

Had No Blocked Shots: 0 vs. Missouri (1/23/19)

#### • FEWEST TURNOVERS •

Had 1-4 Turnovers: 4 vs. Georgia (01/29/19) Had 5-10 Turnovers: 8 vs. Alabama (03/09/19)

#### FOULS

Had Single Digit Fouls: 9 vs. LSU (02/17/07)

### ARKANSAS MISCELLANEOUS...

Played in an OT game: Played in a 20T game: Played in a 30T game:	<b>01/12/19 vs LSU</b> 01/23/18 at Georgia 02/09/80 vs. Houston	<b>L, 94-88 (0T)</b> W, 80-77 (2 0T) L, 90-84 (3 0T)
Beat AP team ranked 21-25: Beat AP team ranked 16-20:	03/09/18 vs. #23 Florida (SEC) 02/02/19 at #19 LSU	W, 80-72 <b>W, 90-89</b>
Beat AP team ranked 11-15: Beat AP team ranked 6-9:	02/27/18 vs. #14 Auburn 12/30/17 vs. #9 Tennessee	W, 91-82 W. 95-93 (OT)
Beat AP team ranked 2-5:	01/27/16 vs. #5 Texas A&M	W, 74-71
Beat AP team ranked #1:  Beat AP Top 25 team on road:	02/12/84 vs. #1 North Carolina (PB) 02/02/19 at #19 LSU	W, 65-64 <b>W, 90-89</b>
Beat AP Top 10 team on road:	02/09/94 at #4 Kentucky	W, 90-82



### LAST TIME AN OPPONENT HIGHS...

#### SCORING •

Scored 100 Points: 106 at Tennessee (01/15/19)

Scored 110 Points: 117 at Ole Miss (12/10/73

Scored 50 Points in 1st Half: 55 at Tennessee (01/15/19) Scored 50 Points in 2nd Half: 51 at Tennessee (01/15/19)

Scored 60 or More Points in a Half: 60 (1st half) vs. Alabama (0228/96)

#### • FIELD GOALS MADE •

Made 30 Field Goals: 31 (31-64) by Ole Miss (01/19/19) Made 40 Field Goals: 40 (40-68) by Texas (01/05/10)

Made 45 Field Goals: 45 (45-80) vs. Pittsburgh (12/29/86)

### • FIELD GOALS ATTEMPTED •

Attempted 70 Field Goals: 71 (32-71) by Tennessee (12/30/17) Attempted 80 Field Goals: 83 (31-83) by FIU (12/01/018)

#### • FIELD GOAL PERCENTAGE •

Shot 60% FG: 61.1 (15-23) vs. Auburn (02/17/16)

Shot 65% FG: 67.7 (4-65) vs. North Carolina (03/23/08)

Shot 69% FG: 69.8 (37-53) at Auburn (01/14/95)

#### • 3-POINTERS MADE •

Made 15 3-pointers: 15 (15-30) at LSU (02/03/18)

Made 17 3-pointers: 17 (17-33) at Auburn (02/20/19)

#### • 3-POINTERS ATTEMPTED •

Attempted 25 3-pointers: 27 (6-27) at Vanderbilt (03/06/19) Attempted 30 3-pointers: 33 (17-33) at Auburn (02/20/19)

Attempted 35 3-pointers: 37 (6-37) by FIU (12/01/18)

#### 3-POINT PERCENTAGE •

Shot 50% 3PT FG (min 15 att): 51.5 (17-33) at Auburn (02/20/19)

Shot 60% or Better 3PT FG (min 15 att): 62.7 (10-15) at South Carolina (02/09/19)

### • FREE THROWS •

Made 20 Free Throws: 26 (26-28) vs. Georgia (03/04/17) Made 30 Free Throws: 32 (32-38) at LSU (02/02/19)

Made 40 Free Throws: 40 (40-50) vs. UMass (11/25/94)

#### • FREE THROW ATTEMPTS •

Attempted 35 Free Throws: 38 (32-38) at LSU (02/02/19)

Attempted 40 Free Throws: 40 (24-40) at Mississippi State (01/02/18) Attempted 50 Free Throws: 50 (39-50) vs. South Carolina (03/11/04)

#### • FREE THROW PERCENTAGE •

Shot 80% FT (min. 10 att): .882 (15-17) at Ole Miss (01/19/19)

Shot 90% or Better FT (min. 10 att): 91.2 (31-34) vs. Auburn (02/27/18)

#### REBOUNDING

Grabbed 40 Rebounds: 41 vs. Florida (03/14/19)

Grabbed 50 Rebounds: 50 at LSU (02/11/17)

Grabbed 55-Plus Rebounds: 56 vs. Georgia (01/29/19)

#### • ASSISTS •

Had 25 Assists: 25 vs. Louisville (11/17/09)

Had 30 Assists: 30 at UAB (01/27/90)

### • STEALS •

Had 15 Steals: 15 at LSU (02/24/10)

Had 18 Steals: 18 vs. Alcorn State (12/02/95)

#### • BLOCKED SHOTS •

Had 10 Blocks: 10 at Tennessee (01/22/14)

Had 13 Blocks: 13 at Mississippi State (01/14/10)

### • MOST TURNOVERS •

Had 20 Turnovers: 23 at Vanderbilt (03/06/19)

Had 25 Turnovers: 27 vs. Oral Roberts (12/19/17)

Had 30 Turnovers: 30 vs. Louisiana-Monroe (12/31/04)

### • FOULS •

Committed 10-14 Fouls: 14 vs. Alabama (03/09/19)

Committed 15-19 Fouls: 17 at Indiana (03/23/19) Committed 20-29 Fouls: 20 at Providence (03/19/19)

Committed 30-44 Fouls: 34 vs. UT Arlington (11/23/18)

Committed 45 Fouls: 36 vs. Centenary (12/04/82)

### LAST TIME AN OPPONENT LOWS

#### SCORING •

Held to 30-39 Points: 33 vs. Vanderbilt (01/12/13)

Held to 40-45 Points: 41 by Mississippi State (02/07/15)

Held to 46-49 Points: 48 at Vanderbilt (03/06/19) Held to 50-55 Points: 54 vs. Vanderbilt (02/10/18)

Held to 56-59 Points: 57 vs. Florida (01/09/19)

Held to 19 Points or Less in a Half: 11 vs. Vanderbilt (01/12/13)

#### FIELD GOAL PERCENTAGE

Held to 21% or Worse FG: 20.97 (13-62) vs. Jackson State (11/22/02)

Held to 20-29% FG: 29.2 (19-65) vs. Georgia (01/29/19)

Held to 30-35% FG: 31.0 (18-58) vs. Florida (01/09/19)

#### • 3-POINTERS •

Did not Make a 3-pointer: 0 (0-10) by Mississippi State (02/07/15) Held to 1-4 3-PT FG Made: 3 (3-23) at Providence (03/19/19) Held to 5-10 3-PT FG Made: 6 (6-22) at Indiana (03/23/19)

#### • 3-POINT PERCENTAGE •

Shot 10% or Worse 3PT FG: 7.1 (1-14) vs. Northwestern State (12/29/12)

Shot 11-19% 3PT FG: 13.0 (3-23) at Providence (03/19/18)

#### • FREE THROWS •

Made 1-5 Free Throws: 3 (3-7) vs. Oral Roberts (12/19/17)

Made 6-9 Free Throws: 9 (9-11) vs. Ole Miss (03/02/19)

#### FREE THROW ATTEMPTS

Attempted Single Digit Free Throws: 7 (3-7) vs. Oral Roberts (12/19/17)

#### • FREE THROW PERCENTAGE •

Shot 40-49% FT: 47.4 (9-19) vs. Auburn (02/17/16)

Shot Below 40% FT: 38.1 (8-21) vs. Texas State (12/22/18)

#### REBOUNDING

Had 19 or Fewer Rebounds: 19 vs, Missouri-Kansas City (12/02/06)

Had 20-25 Rebounds: 25 at Texas Tech (01/26/19)

#### • ASSISTS •

Held to Single Digit Assists: 9 vs. Alabama 03/09/19)

### STEALS •

Had No Steals: 0 by North Texas (01/03/04)

Had 1 Steal: 1 at Florida (01/17/18

Had 2-4 Steals: 4 vs. Alabama (03/09/19)

### BLOCKED SHOTS •

Had No Blocked Shots: 0 vs. Missouri (01/23/19)

#### • FEWEST TURNOVERS •

Had Single Digit Turnovers: 9 at Providence (03/19/19)

### FOULS

Had Single Digit Fouls: 8 at Michigan (12/08/12)