HOW TO FOLLOW



SEC NETWORK PLUS

Brett Dolan (PxP) Kikko Haydar (Analyst)





RAZORBACK SPORTS NETWORK

Chuck Barrett (PxP) Matt Zimmerman (Analyst)



SATELLITE RADIO Sirius/XM -Online Channel - 984



LIVE STATS / WATCH SEC+ ONLINE

www.Arkansas.StatBroadcast.com

https://www.espn.com/watch?id=c0f46297-17b7-44fc-89ab-d7305ca5418d

2019-20 SCHEDULE

(all time	es CENTRAL)
Nov. 5 IR RICE TUESDAY OWLS	FAYETTEVILLE 97:00 PM BUD WALTON ARENA
Nov. 12 North Texas Tuesday Mean Green	FAYETTEVILLE BUD WALTON ARENA 7:00 PM
Nov. 16 Montana + Saturday Grizzlies	FAYETTEVILLE BUD WALTON ARENA 4:00 PM
Nov. 19 Texas Southern +	FAYETTEVILLE FAYETTEVILLE FOR THE TOTAL PM
Nov.22 South Dakota + FRIDAY COYOTES	FAYETTEVILLE ## 8:00 PM Bud Walton Arena
Nov. 25 AT GEORGIA TECH MONDAY YELLOW JACKETS	ATLANTA, GA. McCamish Pavilion 6:00 PM
Nov.30 Northern Kentucky +	FAYETTEVILLE BUD WALTON ARENA 4:00 PM
Dec. 3	FAYETTEVILLE FAYETTEVILLE FOR THE PROPERTY OF
Dec. 7 SATURDAY AT WESTERN KENTUCKY HILLTOPPERS	
DEC. 14 TULSA SATURDAY GOLDEN HURRICANE	FAYETTEVILLE 12:30 PM BUD WALTON ARENA
Dec. 21 vs Valparaiso Saturday Crusaders	NORTH LITTLE ROCK NOTV 7:00 PM SIMMONS BANK ARENA
DEC. 29 III AT INDIANA SUNDAY HOOSIERS	BLOOMINGTON, IND. SIMON SKJOOT ASSEMBLY HALL
JAN. 4 TEXAS A&M * SATURDAY AGGIES	FAYETTEVILLE BUD WALTON ARENA 6:00 PM
JAN. 8 LSU * WEDNESDAY TIGERS	BATON ROUGE, LA. ESPN2/U 8:00 PM MARAVICH ASSEMBLY CENTER
JAN. 11	Oxford, Miss.
Jan. 15 * Vanderbilt * Wednesday Commodores	FAYETTEVILLE BUD WALTON ARENA 7:30 PM
Jan. 18 KENTUCKY * SATURDAY WILDCATS	FAYETTEVILLE ESPN/2 3:00 PM BUD WALTON ARENA
Jan. 22 ** AT Mississippi State * Bulldogs	STARKVILLE, MISS. 6:00 PM HUMPHREY COLISEUM
JAN. 25 TCU % SATURDAY HORNED FROGS	FAYETTEVILLE ESPN/2/U 3:00 PM
Jan.29 South Carolina *	FAYETTEVILLE ## 7:30 PM BUD WALTON ARENA
FEB. 1	Tuscaloosa, Ala. 65:00 PM
FEB. 4 WAUBURN * TUESDAY	FAYETTEVILLE BUD WALTON ARENA 6:00 PM
FEB. 8	COLUMBIA, Mo. @ 2:30 PM
FEB. 11 AT TENNESSEE * TUESDAY VOLUNTEERS	KNOXVILLE, TENN. ESPN/2/U 6:00 PM THOMPSON-BOLING ARENA
FEB. 15 SATURDAY MISSISSIPPI STATE *	FAYETTEVILLE BUD WALTON ARENA 12:00 PM
FEB. 18	GAINESVILLE, FLA. ESPN/2/U 6:00 PM STEPHEN C. O'CONNELL CENTER
FEB. 22 MISSOURI *	FAYETTEVILLE BUD WALTON ARENA 12:00 PM
FEB. 26 TENNESSEE * WEDNESDAY VOLUNTEERS	FAYETTEVILLE BUD WALTON ARENA 7:30 PM
FEB. 29 GAT GEORGIA * SATURDAY BULLDOGS	ATHENS, GA. STEGEMAN COLISEUM 5:00 PM
MAR. 4 LSU * WEDNESDAY TIGERS	FAYETTEVILLE BUD WALTON ARENA 6:00 PM
MAR. 7 SATURDAY AT TEXAS A&M *	COLLEGE STATION, TEXAS (1330 PM)
Mar. 11-15 AT SEC TOURNAMENT	Nashville, Tenn. Bridgestone Arena

BOLD - Home Game

* - SEC Game

- Collegiate Hoops Roadshow Razorback Regional
- % Big 12/SEC Challenge
- SFC Tournament

Arkansas SID: Mike Cawood • tmcawood@uark.edu • 479-236-2090

www.ArkansasRazorbacks.com www.CoachMuss.com







NOVEMBER 5. 2019 • TUESDAY • 7 PM • FAYETTEVILLE. ARK. NOLAN RICHARDSON COURT / BUD WALTON ARENA (19,200)

ARKANSAS RAZORBACKS Overall: 0-0 0-0 SEC

Head Coach: Eric Musselman (San Diego '87) At Arkansas: 0-0 (1st Yr) • Collegiate HC Record: 110-34 (5th Yr)



RICE SERIES: Arkansas leads 102-41 Home: Awav. Neutral: .7-1

Head Coach: Scott Pera (Penn State '89) At Rice: 20-43 (3rd Yr) • Overall: Same

RICE OWLS

Overall: 0-0

Versus Rice Rice is one of Arkansas' oldest rivals. In fact, the Owls are one of three teams on this year's schedule that Arkansas played in its first season of basketball (1923-24) along with Texas A&M and TCU.

0-0 C-USA

- The Arkansas and Rice rivalry dates back to the Razorbacks' first season of basketball, 1923-24. The two squads played twice that year - both at Rice and it was Arkansas' second-to-last series of the year.
- · Arkansas owns a 102-41 advantage in the series, including a 54-11 mark in games played in Fayetteville.
- Arkansas has won 15 straight in the series and 40 of the last 43. Rice is one of three teams Arkansas has beaten at least 100 times along with TCU (104) and Texas A&M (103).
- With 143 games played, Rice is Arkansas' fourth-most common opponent. The leaders being Texas A&M (158; 102-56), Texas (155; 87-68), SMU (155; 96-59), Rice (143; 102-41), Baylor (143; 95-48) and TCU (142; 104-38).
- However, the Razorbacks and Owls have only played once since Arkansas left the Southwest Conference to join the SEC for the 1991-92 season. That lone meeting was on Dec. 17, 2005 in Little Rock, a game Arkansas won 80-61.

For Openers

- Arkansas opens its 97th season of basketball in 2019-20 and the first under head coach Eric Musselman.
- · Arkansas is 77-19 all-time in season openers and has opened the year in the win column in 45 of the last 48 seasons.
- The Razorbacks have won 44 straight home openers, including a 26-0 record in openers inside Bud Walton Arena.
- The Razorbacks had a streak of 23 consecutive season openers end last year with an overtime loss to Texas in the ESPN Armed Forces Classic in El Paso.
- Eric Musselman is 4-0 in both home and season openers. Over the last three seasons, his season opener was also his home opener. In his first year as a collegiate head coach, Nevada opened the season with a win in Hawaii and returned to Reno to win its home opener.

Exhibition Games

Versus UALR

- · On a day the University unveiled Nolan Richardson Court at Bud Walton Arena, the 2019-20 Razorbacks honored the Hall of Fame coach with a 79-64 exhibition victory over Little Rock
- Arkansas used a 19-3 run to start the game and a 21-6 run to start the second half to set the stage for the win.

Versus SWOSU

Adrio Bailey was 7-of-7 from the field and Mason Jones scored a game-high 22 points to lead Arkansas to a 78-51 exhibition victory over Southwestern Oklahoma State at Bud Walton Arena.

ı	Combined Stats	FG	3FG	FT	Reb	Α	T0	ST	BLK	PTS
	0 Cylla	7-20	1-10	4-5	10	1	5	2	0	19
	1 Joe	8-23	8-21	1-1	6	4	5	3	1	25
	2 Bailey	9-9	0-0	5-6	8	4	5	3	1	23
	3 Sills	9-21	3-13	1-2	8	8	3	3	1	22
	5 Harris	1-4	1-2	4-5	4	3	6	3	0	7
•	12 Stevens	0-0	0-0	0-0	0	0	0	0	0	0
	13 Obukwelu	0-1	0-0	0-2	1	0	0	0	0	0
	15 Jones	9-18	5-12	3-5	9	4	5	5	0	26
	24 Henderson	0-3	0-0	2-4	7	2	0	1	2	2
	33 Whitt	8-19	0-0	1-2	13	3	3	1	0	17
,	35 Chaney	5-8	0-0	6-0	14	0	4	2	1	16

ARKAN	154	SV	(RICE
02/22/24	L	22-19	Α	02/08/5818/-
	w	20.22	٨	02/24/58
02/23/24	W	73.77	А	UL/L4/30

W 37-19 H 01/10/59

W 29-9 H 02/09/59

02/01/25

02/02/25

1 63-59

L 61-59 A

W 72-61

L 68-62 A

02/12/26	W	54-15 A	01/16/60	W 74-63 H
02/13/26	W	25-17 A	02/22/60	W 94-74 A
01/07/27	W		01/14/61	W 80-55 H
01/08/27	W		02/11/61	W 84-72 A
02/17/28	W		01/30/62	W 104-84 H
02/18/28			02/13/62	L 63-55 A
02/15/29	W		01/12/63	L 85-70 A
02/16/29	W		02/12/63	L 69-65 H
02/24/30	W		02/14/64	L 76-63 H
02/25/30	L		02/18/64	L 77-69 A
01/12/31	W		01/12/65	W 79-61 H
01/13/31	W		02/27/65	W 77-64 A
02/26/32	W		02/0866	W 76-71 A
02/27/32	W		02/15/66	W 73-67 H
01/20/33	W		01/31/67	L 60-56 A
01/21/33	W		02/18/67	W 66-63 H
02/16/34	W		01/16/68	L 73-61 A
02/17/34	L		02/24/68	W 78-65 H
01/10/35	W		01/17/69	W 67-62 A
01/11/35	W		02/22/69	L 74-67 H
01/14/36	W		02/03/70	L 76-69 H
01/15/36	L		02/17/70	L 85-78 A
02/19/37	W		01/16/71	L 85-82 H
02/20/37	W		02/27/71	L 97-93 A
01/20/38	W		02/05/72	W 103-95 H
01/21/38	W		03/04/72	W 113-108A
03/01/39	W		02/03/73	W 90-69 H
03/02/39			03/03/73	W 105-79 A
02/19/40 02/20/40			01/20/74	L 77-69 A W 106-81 H
02/20/40	L W		02/09/74 01/28/75	
02/12/41	W		02/25/75	W 74-67 A W 86-51 H
	"L		01/14/76	W 80-62 A
01/16/42	W		1. 1.	W 111-68 H
01/17/42 01/15/43	W		02/11/76 01/15/77 17/-	W 72-45 A
01/16/73	"L		02/12/77 11/-	W 78-51 N
01/14/44	W		01/12/78 3/-	W 69-60 A
01/15/44	"L		02/04/78 2/-	W 69-48 H
01/26/45	Ĺ		01/10/79 10/-	W 79-66 H
01/27/45	Ĺ		02/03/79 14/-	W 68-50 A
02/04/46	W		01/26/80	W 73-64 H
02/15/46	W		02/16/80	W 77-73 A
01/10/47	W		01/26/81	W 57-52 A
01/11/47	W		02/21/81	W 75-59 H
02/27/48	ïL		01/29/82 12/-	W 60-54 H
02/28/48			02/20/82 17/-	Wot 72-65 A
01/21/49	L		02/02/83 9/-	W 70-43 H
02/26/49	Ĺ		03/05/83 5/-	W 82-55 A
03/09/4920/-	W		01/27/84 16/-	L 65-62 A
01/14/50	W		02/29/84 12/-	W 79-54 H
02/21/50	W		01/23/85	W 67-56 H
02/05/51	W		02/24/85	L 71-68 A
02/27/51	W		01/18/86	W 58-50 A
01/19/52	ï		02/19/86	W 60-59 H
02/09/52	Ĺ		01/14/87	W 62-54 H
01/17/53	W		02/14/87	W 88-68 A
02/09/53	Ľ		01/27/88	W 80-61 A
01/18/54			02/27/88	W 112-87 H
02/20/54			01/28/89	W 81-77 H
12/27/54	W		03/01/89	W 83-70 A
01/10/55	W		03/10/89	W 108-72 N
02/12/55	W		01/31/90 3/-	W 70-66 A
01/13/56	W		03/03/90 12/-	W 104-80 H
02/11/56	L		01/02/91 2/-	W 86-62 A
12/28/56	W		02/02/91 2/-	W 100-87 H
01/07/57	L		03/09/91 5/-	W 109-80 N
02/19/57	L		12/17/05	W 80-61 N
12/27/57	L	50-49 N		





ERIC MUSSELMAN ARKANSAS HEAD COACH

110-34 • 4 years as head collegiate coach 503-291 • 14 seasons as professional head coach

COLLEGIATE HEAD COACHING RECORD

Year	Record	Mountain West	Postseason
2015-16	24-14	10-8 MW (T4th)	CBI Champion
2016-17	28-7	14-4 MW (1st) ^ *	NCAA 1st Round
2017-18	29-8	15-3 MW (1st) ^	NCAA Sweet 16
2018-19	29-5	15-3 MW (1st) ^	NCAA 1st Round
2019-20	0-0		
Totals	110-34	54-18	

^{^ -} Regular season champion / * - Tournament champion

Eric Musselman was named Arkansas' 13th head men's basketball coach on April 7, 2019. He has over 30 years of coaching experience, including four as a head coach at Nevada and 14 as a professional head coach.

In his four years as Nevada head coach, Musselman won at least 24 games each season (24, 28, 29 and 29) to post a 110-34 record and .764 winning percentage - sixth-best among active Division I coaches. Prior to entering the collegiate head coaching ranks, Musselman was a head coach for seven professional teams, including two seasons with the Golden State Warriors (2002-04) and one with the Sacramento Kings (2006-07). He has won over 550 games as a professional head coach with a combined winning percentage of .626 (553-330).

Musselman is married to Danyelle Sargent Musselman who has worked at ESPN, Fox Sports and the NFL Network as a broadcaster. Musselman has two sons Michael and Matthew and the couple has a daughter Mariah.

Musselman's father Bill was also an NBA head coach and they were the first father-son combination to become head coaches in the NBA.

High School/Previous School

MUSSELMAN FILE

- Hometown: Ashland, Ohio
- · Birth Date: November 19, 1964

RAZORBACK ACTIVE ROSTER

· Wife: Danyelle · Children: Michael, Matthew, Mariah



#2 • Adrio BAILEY Recreation & Sport MGMT



#35 • Reggie CHANEY Recreation & Sport MGMT





#5 • Jalen HARRIS Communications



#24 • Ethan HENDERSON Recreation & Sport MGMT



#1 • Isaiah JOE Recreation & Sport MGMT



#15 • Mason JONES



#13 • Emeka OBUKWELU Biology



#3 • Desi SILLS Recreation & Sport MGMT



#12 • Ty STEVENS Rusiness Finance



#33 • Jimmy WHITT Jr.



CHRIS CRUTCHFIELD Associate Head Coach Nebraska-Omaha '92



COREY WILLIAMS Assistant Coach Oklahoma State '02



CLAY MOSER **Assistant Coach** Wisconsin-La Crosse '87

PRONUNCIATION GUIDE 2 Adrio BaileyGENE-tall...SILL-uh 4 Jeantal Cylla 22 Abayomi lyiola..... AB-bah-YUM-ee ... EE-EE-oh-la 13 Emeka Obukwelu.... Eh-MEHK-uh...O-Boo-Quay-Lu 3 Desi Sills Dez-ee Anthony Ruta.

ROSTER BY STATE

Arkansas (4)	
24 Ethan Henderson	Little Rock
1 Isaiah Joe	Fort Smith
3 Desi Sills	Jonesboro
24 Connor Vanover	Little Rock
Florida (1)	
0 Jeantal Cylla	Lake Worth
Georgia (2)	
22 Abayomi Iyiola	Atlanta
11 JD Notae	Covington
Louisiana (1)	
2 Adrio Bailey	Clarence
2 Adrio Bailey Missouri (2)	Clarence
Missouri (2) 12 Ty Stevens	Republic
Missouri (2)	
Missouri (2) 12 Ty Stevens	Republic
Missouri (2) 12 Ty Stevens 33 Jimmy Whitt Jr.	Republic
Missouri (2) 12 Ty Stevens 33 Jimmy Whitt Jr. North Carolina (1)	Republic Columbia
Missouri (2) 12 Ty Stevens 33 Jimmy Whitt Jr. North Carolina (1) 5 Jalen Harris	Republic Columbia

Oklahoma (1)

35 Reggie Chaney

	ROSTER BY CLA	SS
	Graduate Senior (2)	
Rock	0 Jeantal Cylla	Forward
Smith	33 Jimmy Whitt Jr.	Guard
esboro	Senior (1)	
e Rock	2 Adrio Bailey	Forward
	Redshirt Junior (1)	
Worth	4 Emeka Obukwelu	Forward
	Junior (5)	
tlanta	5 Jalen Harris	Guard
ington	22 Abayomi Iyiola	Forward
	15 Mason Jones	Guard
arence	11 JD Notae	Guard
	12 Ty Stevens	Guard
public	Spohomore (5)	
umbia	35 Reggie Chaney	Forward
	24 Ethan Henderson	Forward
Wilson	1 Isaiah Joe	Guard
	3 Desi Sills	Guard
esoto	24 Connor Vanover	Formwad
Plano	Freshmen (0)	
	- NONE -	
Tulsa		

0	Jeantal Cylla	F	Gr.Sr.	6-7	215	Lake Worth, Fla.	Lake Worth Christian / UNC Wilmington
1	Isaiah Joe	G	So.	6-5	180	Fort Smith, Ark.	Fort Smith Northside HS
2	Adrio Bailey	F	Sr.	6-6	222	Clarence, La.	Lakeview HS
3	Desi Sills	G	So.	6-1	196	Jonesboro, Ark.	Jonesboro HS
5	Jalen Harris	G	Jr.	6-2	172	Wilson, N.C.	Word of God Christian Acad. / New Mexico
12	Ty Stevens	G	Jr.	6-2	187	Republic, Mo.	Republic HS
13	Emeka Obukwelu	F	R-Jr.	6-8	230	Plano, Texas	West Plano HS (UT Tyler)
15	Mason Jones	G	Jr.	6-5	207	Desoto, Texas	Triple A Academy / Connors State College
24	Ethan Henderson	F	So.	6-8	210	Little Rock, Ark.	Parkview Magnet HS
33	Jimmy Whitt Jr.	G	Gr.Sr.	6-3	175	Columbia, Mo.	Hickman HS / SMU
35	Reggie Chaney	F	So.	6-8	222	Tulsa, Okla.	Findlay Prep (Henderson, Nev.)
11	JD Notae	G	Jr.	6-2	185	Covington, Ga.	Newton HS / Jacksonville
22	Abayomi (Bay-Bey) Iyiola	F	Jr.	6-9	210	Atlanta, Ga.	Greenforest-McCalep Christian Acad. / Stetson
23	Connor Vanover	F	So.	7-3	225	Little Rock, Ark.	Findlay Prep (Nev.) / California

2019-20 RAZORBACKS

Pos. Yr. Ht. Wt. Hometown

Head Coach Associate Head Coach Assistant Coach Assistant Coach Director of Operations Special Assistant to Head Coach **Video Coordinator Director of Recruiting Recruiting Coordinator Head Athletic Trainer** Head Strength Coach **Graduate Assistants**

Eric Musselman San Diego, 1987 1st Season at Arkansas Chris Crutchfield Nebraska-Omaha, 1992 1st Season at Arkansas Corey Williams Oklahoma State, 2002 1st Season at Arkansas Clay Moser Wisconsin-La Crosse, 1987 1st Season at Arkansas Arizona State, 2012 1st Season at Arkansas Anthony Ruta Hays Myers LSU. 2016 1st Season at Arkansas Riley Hall Arkansas, 2016 4th Season at Arkansas Michael Musselman San Diego, 2018 1st Season at Arkansas Detroit Mercy, 2016 1st Season at Arkansas Patrick Ackerman Mark O'Neal 1st Season at Arkansas Arkansas 1989 Dave Richardson Louisiana-Monroe, 1989 2nd Season at Arkansas Velton Kennedy (Arkansas, 2017) Trey Thompson (Arkansas, 2018) Sean Bair (Dickinson College, 2012) Alec Kobre (Pacific, 2016 Alex Dellett (Arkansas, 2018) Jeremiah Bonsu (Dayton, 2017)

Bilal Rabbani (Emerson, 2017)

Student Assistant: Khalil Garland

Managers: Clay Cunningham • Jacob Leonard • Tyson Hicks • Jack Hutchinson • Ethan Westerman Michael Justus • Greg Croll • Luke Loveless • Jarod Simmons * Zeb WilsoN

Max Pendery (Ohio, 2014)

No. Name

MUSSELMAN CAREER HEAD COACHING RECORD

* - Professional basketball **DOES NOT** count postseason in overall W-L records

2003 NBA Coach of the Year Runner-Up
2012 NBA D-League Coach of the Year
2016 Bleacher Report Mountain West Coach of the Year
2017 USBWA District VIII Coach of the Year
2018 USBWA District VIII • NABC District 17 • Mountain West Coach of the Year

COLLEGIATE		5th Season	110-34	7-4 Postseason	
	Nevada	4 years	110-34	7-4 Postseason	
	Arkansas	1st year	0-0	-	
PROFESSION	IAL	14 Seasons	503-291	50-39 Postseason *	(553-330)
	CBA	7 years	270-122	39-34 Postseason *	
	Rapid City	5 years	191-89	27-25 Postseason *	
	Florida	2 years	79-33	12-9 Postseason *	
	USBL	2 years	53-3	4-0 Postseason *	
	Florida	2 years	53-3	4-0 Postseason *	_
	NBA	3 years	108-138		
	Golden State	2 years	75-89		_
	Sacramento	1 year	33-49		
	D-League	2 years	72-28	7-5 Postseason *	
	Reno	1 year	34-16	2-3 Postseason *	
	Los Angeles	1 year	28-12	5-2 Postseason *	
INTERNATIO	NAL	3 Years	24-14		
	Dominican	1 years	5-1		
	Venezuelan	2 vears	19-13		

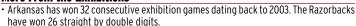
MUSSELMAN BY YEAR AS HEAD COACH

					Reg. Season			
Year	Team	League	Record	Note for the Season	Div,/Conf. Finish	Postseason		
1989-90	Rapid City	CBA	42-14	MOST WINS IN CBA	1st National Conf.	Finals (8-8)		
1991-92	Rapid City	CBA	37-19	2nd-most wins in CBA	1st National Conf.	Finals (9-7)		
1992-93	Rapid City	CBA	44-12	MOST WINS IN CBA	1st National Conf.	Conf. Finals (5-3)		
1993-94	Rapid City	CBA	37-19	MOST WINS IN CBA	1st National Conf.	Conf. Finals (5-5)		
1994-95	Rapid City	CBA	31-25	6th-most wins in CBA	5th National Conf.	Conf. 1st Rd (0-2)		
1995-96	Florida	CBA	41-15	MOST WINS IN CBA	1st National Conf.	Conf. Finals (5-3)		
1996-97	Florida	CBA	38-18	2nd-most wins in CBA	1st American Conf.	Finals (7-6)		
1995	Florida	USBL	25-2	MOST WINS IN USBL	1st Overall	Champion (1-0)		
1996	Florida	USBL	28-1	MOST WINS IN USBL	1st Southern Div.	Champion (3-0)		
2002-03	Golden State	NBA	38-44	6th Pacific Division	11th Western Conf.			
2003-04	Golden State	NBA	37-45	T4th Pacific Division	11th Western Conf.			
2006-07	Sacramento	NBA	33-49	5th Pacific Division	11th Western Conf.			
2010-11	Reno	D-League	34-16	2nd-most wins in NBADL	1st Western Conf.	Semifinals (2-3)		
2011-12	Los Angeles	D-League	38-12	MOST WINS IN NBADL	1st Western Conf.	Finals (5-2)		
2015-16	Nevada	NCAA	24-14	T49th - Most wins NCAA	T4th Mountain West	CBI Champion (5-1)		
2016-17	Nevada	NCAA	28-7	T16th - Most wins NCAA	1st Mountain West	NCAA 1st Rd (0-1)		
2017-18	Nevada	NCAA	29-8	T11th - Most wins NCAA	1st Mountain West	NCAA Sweet 16 (2-1)		
2018-19	Nevada	NCAA	29-5	T15th - Most wins NCAA	1st Mountain West	NCAA 1st Rd (0-1)		
2019-20	Arkansas	NCAA	-					
2010	Dominican Te	am	5-1	Silver Medal Centrobasket Championship				
2011	Venezuelan Te	eam	12-9	5th FIBA Americas Championship				
2012	Venezuelan Team 7		7-4	Silver Medal FIBA South American Championship				

MUSSELMAN COACHING BY YEAR

	-		•••				
1989-90	Head Coach	Rapid City Thrillers	CBA	2004-05	Asst. Coach	Memphis Grizzlies	NBA
1990-91	Asst. Coach	Minnesota Timberwolves	NBA	2005-06	Asst. Coach	Memphis Grizzlies	NBA
1991-92	Head Coach	Rapid City Thrillers	CBA	2006-07	Head Coach	Sacramento Kings	NBA
1992-93	Head Coach	Rapid City Thrillers	CBA	2007-10	DID N	OT COACH	
1993-94	Head Coach	Rapid City Thrillers	CBA	2010-11	Head Coach	Reno Bighorns	NBADL
1994-95	Head Coach	Rapid City Thrillers	CBA	2011-12	Head Coach	Los Angeles Defenders	NBADL
Spring '95	Head Coach	Florida Sharks	USBL	2012-13	Asst. Coach	Arizona State Sun Devils	NCAA
1995-96	Head Coach	Florida Beachdogs	CBA	2013-14	Assoc HC	Arizona State Sun Devils	NCAA
Spring '96	Head Coach	Florida Sharks	USBL	2014-15	Assoc. HC	LSU Tigers	NCAA
1996-97	Head Coach	Florida Beachdogs	CBA	2015-16	Head Coach	Nevada Wolf Pack	NCAA
1998-99	Asst. Coach	Orlando Magic	NBA	2016-17	Head Coach	Nevada Wolf Pack	NCAA
1999-00	Asst. Coach	Orlando Magic	NBA	2017-18	Head Coach	Nevada Wolf Pack	NCAA
2000-01	Asst. Coach	Atlanta Hawks	NBA	2018-19	Head Coach	Nevada Wolf Pack	NCAA
2001-02	Asst. Coach	Atlanta Hawks	NBA	2019-20	Head Coach	Arkansas Razorbacks	NCAA
2002-03	Head Coach	Golden State Warriors	NBA				
2003-04	Head Coach	Golden State Warriors	NBA				

More From the Exhibitions



DESI SILLS was the only Razorback to score in double figures in both exhibitions, getting 12 versus Little Rock and 10 versus Southwestern Oklahoma.

DESI SILLS was also the only Razorback to have a plus/minus over +20 in both games. He was +20 versus Little Rock and +29 versus SW Oklahoma.

 TEAM LEADERS 	PTS	REB	Α	ST	BLK
UALR	25 - Joe	9 - Whitt	3 - Sills/Bailey	3 - Jones	1 - by 3
SWOSU	22 - Jones	9 - Chaney	5 - Sills	2 - by 6	1 - by 3

· Arkansas scored at least 20 points off turnovers in both exhibition games.

Arkansas led for 37 minutes and 30 seconds versus UALR and 37:36 versus SWOSU.

Razorback Coaches in Their Debut

- Arkansas coaches are a combined 10-2 when coaching their first game as Razorback head coach.
- The last five Arkansas head coaches Mike Anderson, John Pelphrey, Stan Heath, Nolan Richardson and Edie Sutton – each won their debut on the Razorback sideline.
- Larry Van Eman (1970-71 seasons) and Duddy Waller (1966-67 seasons) are the only Razorback coaches to lose their debuts.
- Note: Glen Rose won his first-ever game coached at Arkansas in 1933-34. However, when he returned after a 10-year absence, Rose lost his first game to start his second stint.

November to Remember

- For the first time ever, Arkansas will play seven games in the month of November this season. Also, Nov. 5 is the earliest Arkansas has opened a season.
- Arkansas has played as many as six times in the month on 10 occasions.
- Arkansas is 119-40 (.748) all-time in the month of November.
- Arkansas did not play in the month of November until the 1969-70 season and only played seven total games in the month over the next 10 years.
- Arkansas has played at least once in November dating back to the 1993-94 championship season when they beat Murray State, 93-62, on Nov. 29.

Cyllla and Whitt Almost Have More Points Than 8 Returning Razorbacks

- Jeantal Cylla (984 career points) and Jimmy Whitt Jr. (910 career points) have combined for 1,894 points.
- The eight returning Razorbacks -Adrio Bailey (366), Jalen Harris (399), Mason Jones (463), Ty Stevens (3), Reggie Chaney (183), Ethan Henderson (11), Isaiah Joe (417) and Desi Sills (179) - have combined for 2,021 points. If you take away Jalen Harris' 139 points scored at New Mexico, the eight returning Razorbacks have only scored 1,882 points in a Razorback uniform.

Isaiah Joe On Jerry West Award Watch List

Arkansas sophomore Isaiah Joe was named to the 2020 Jerry West Shooting Guard of the Year Award watch list, the Naismith Memorial Basketball Hall of Fame announced

•FANS CAN VOTE FOR THEIR FAVORITE PLAYER AT: http://www.hoophallawards.com/men/vote.php

- Named after Class of 1980 Hall of Famer and 1959 NCAA Final Four Most Valuable Player Jerry West, the annual honor in its sixth year recognizes the top shooting guards in Division I men's college basketball. A national committee of top college basketball personnel determined the watch list of 20 candidates.
- . Joe is coming off a record-setting freshman campaign as he drained 113 3-pointers for the Razorbacks. The Fort Smith native set the school record for 3-pointers made, set the SEC freshman record for 3-pointers made per game (3.32), tied the SEC freshman record for 3-pointers made and ranks fourth in NCAA history for 3-pointers made by a freshman in a season. Joe additionally was just the fourth SEC freshman to lead the league in 3-point field goal percentage for a season (.414). Joe was additionally just one of seven players in the NCAA to make at least 110 3-pointers and shoot at least 41 percent from long range.
- Joe is one of seven SEC players to make the 20-person watch list, joining Anthony Edwards (Georgia), Tyrese Maxey (Kentucky), Skylar Mays (LSU), Breein Tyree (Ole Miss), A.J. Lawson (South Carolina) and Jordan Bowden (Tennessee).

Joe Picked SEC Preseason 2nd Team: Razorbacks 11th

- · University of Arkansas sophomore Isaiah Joe was named to the media's 2019-20 preseason AI-SEC team while the Razorbacks were predicted to finish 11th this season, it was announced today by the league office.
- Joe, who was named second team All-SEC last season, is one of the top returning scorers in the SEC. The Fort Smith product averaged 13.85 points per game last season and ranks third among returning players in the league trailing Ole Miss' Breein Tyree (17.91 ppg) and Texas A&M's Savion Flagg (13.88 ppg).
- Joe set several records by making 113 3-pointers last season setting an Arkansas single-season mark and tying an SEC freshman record. His 113 triples were the fourthmost ever by an NCAA freshman in a season and his 3.32 3-pointers made per game set an SEC single-season record by a freshman. Joe additionally led the SEC in 3-point field goal percentage, becoming just the fourth SEC freshman to accomplish the feat.
- Joe not only made a name for himself on the offensive end, but he ranked 10th in the







MISCELLANEOUS STATS •

DOUBLE-F	IGURE S	SCORII	NG GAN	MES		
Player	15-16	16-17	17-18	18-19	19-20	Career
Cylla	14	11	NA	22	-	47
Whitt Jr.	9	NA	16	19	-	44
Joe	NA	NA	NA	28	-	28
Jones	NA	NA	NA	22	-	22
Harris	NA	2	NA	11	-	13
Bailey	NA	1	3	5	-	9
Chanéy	NA	NA	NA	6	-	6
Sills	NA	NA	NA	5	-	5

20+ POINT SCORING GAMES 15-16 16-17 17-18

2U+ PUINT SCUKING GAMES								
Player	15-16	16-17	17-18	18-19	19-20	Career		
Cylla	3	0		7	-	10		
Whitt Jr.	1	NΑ	1	6	-	8		
Jones	NA	NΑ	NA	7	-	7		
Joe	NA	NΑ	NA	5	-	5		
Bailey	NΑ	0	0	1	-	1		
Jones Joe	NA	NA		6 7 5 1	- - -	8 7 5 1		

30+ POINT SCORING GAMES

Player	15-16	16-17	17-18	18-19	19-20	Career
Jones	NA	NA	NA	2	-	2
Joe	NA	NA	NA	1	-	1

3+ THREE-POINTERS IN A GAME

riayer	15-16	16-11	11-18	18-19	19-20	career
Joe Joe	NA	NA	NA	20	-	20
Jones	NA	NA	NA	12	-	12
Sills	NA	NA	NA	4	-	4
Cylla	3	2	NA	3	-	8

5+ THREE-POINTERS IN A GAME

Player	15-16	16-17	17-18	18-19	19-20	Career
Joe	NA	NA	NA	8	-	8
Jones	NA	NA	NA	4	-	4
Cylla	1	0	NA	1	-	2

DOUBLE FIGURE REBOUNDING GAMES

Player	15-16	16-17	17-18	18-19	19-20	Career
Whitt Jr.	0	NA	2	5	-	7
Cylla	1	1	NA	1	-	3
Jónes	NA	NA	NΑ	1	-	1

DOUBLE FIGURE ASSISTS GAMES

Player	15-16	16-17	17-18	18-19	19-20	Career
Harris	NA	0	NA	5	-	5

DOUBLE-DOUBLES

15-16	16-11	11-18	18-19	19-20	rareer
0	NA	0	5	-	5
1	1	NA	1	-	3
NA	0	NA	2	-	2
NA	NA	NA	1	-	1
	0 1 NA	0 NA 1 1 NA 0	0 NA 0 1 1 NA NA 0 NA	0 NA 0 5 1 1 NA 1 NA 0 NA 2	0 NA 0 5 - 1 1 NA 1 - NA 0 NA 2 -

TRIPLE-DOUBLES

Player	15-16	16-17	17-18	18-19	19-20	Career
Whitt Jr.	0	NA	0	1	-	1

5+ ASSIST GAMES

Player	15-16	16-17	17-18	18-19	19-20	Career
Harris	NA	1	NA	19	-	20
Whitt Jr.	0	NA	8	11	-	19
Jones	NA	NA	NA	5	-	5
Sills	NA	NA	NA	4	-	4
Joe	NA	NA	NA	2	-	2

3+ STEALS IN A GAME

JT JIEALJ	III A	UAME				
Player	15-16	16-17	17-18	18-19	19-20	Career
Whitt Jr.	0	NA	8	7	-	15
Joe	NΑ	NA	NΑ	6	-	6
Harris	NΑ	2	NΑ	4	-	6
Bailey	NΑ	0	1	3	-	4
Joneś	NΑ	NA	NA	3	-	3
Chaney	NΑ	NA	NΑ	2	-	2
Sills	NΑ	NA	NA	1	-	1
Cylla	0	1	NA	0	-	1

3+ BLOCKS IN A GAME

Player	15-16	16-17	17-18	18-19	19-20	Career
Chaney Bailey Whitt Jr	NA	NA	NA	5	-	5
Bailey'	NA	0	1	2	-	3
Whitt'.lr	0	NΔ	1	1	-	2

SEC in steals (1.50), led the Razorbacks by taking 27 charges and recorded 110 deflections.

- Arkansas is embarking on the first year with Eric Musselman as Razorback head coach. Last year, Arkansas had one of the youngest teams in the NCAA, having no seniors. This year, Arkansas will have a veteran squad featuring three seniors - including two graduate transfers that have combined for nearly 2,000 points, four returning starters and eight returning lettermen with no freshmen. Also, despite losing NBA draft pick and last year's leading scorer/ rebounder Daniel Gafford, Arkansas still returns 68.8 percent of its scoring, 62.6 percent of its rebounding, 88.0 percent of its 3-pointers made, 83.2 percent of its assists and 68.8 percent of its steals.
- · While the Hogs are picked 11th, Arkansas has exceeded its preseason predictions in each of the last six years.

Non-Conference Road Trips

- (HogStats): This season will be just the second time in the 21st century that the Razorbacks have had 3+ true road non-conference games in the regular season (i.e. excluding NIT games).
- 2019-20 at Georgia Tech, Western Kentucky and Indiana
- 2014-15 at SMU, Iowa State and Clemson
- Arkansas, Oklahoma and Boston College are the only Power 5 teams to play three true non-conference road games this season.
- ^ Oklahoma will play its three games consecutively in early December (North Texas, Wichita State and Creighton).

Rare Trips to ACC & Big 10 for Hogs

- · This year will mark just the first time Arkansas has played at Georgia Tech since Jan. 28, 1966 and the first time Arkansas has played a regular-season game at Indiana since the 1949-50 season. (NOTE: Arkansas played at Indiana in the second round of last year's NIT.)
- · Arkansas will be traveling to an ACC gym for just the ninth time and first time since the 2015-16 season. This will be just the eighth time Arkansas has played at a Big 10 opponent.

• Arkansas at ACC opponent 2-7		
12/04/15	L, 85-88	
12/07/14	L, 65-68 ot	
12/23/98	W, 75-59	
01/21/91	W, 103-92	
11/30/88	L, 65-75	
12/30/87	L, 61-88	
01/27/85	L, 52-54	
01/28/66	L, 75-88	
01/29/65	L, 83-93	
opponent	0-7	
03/23/19	L, 60-63	
11/22/16	L, 71-85	
12/08/12	L, 67-80	
12/01/84	L, 84-85	
12/06/80	L, 65-75	
1949-50	L, 50-72	
	12/04/15 12/07/14 12/23/98 01/21/91 11/30/88 12/30/87 01/27/85 01/28/66 03/23/19 11/22/16 12/08/12 12/01/84 12/06/80	

1949-50

Non-Conference Opponents

Arkansas owns a 271-111 record versus its 2019-20 non-conference opponents.

L. 53-65

- Arkansas will be facing Montana, Northern Kentucky and Valparaiso for the first time.
- Arkansas is a combined 25-0 versus Austin Peay (4-0), North Texas (14-0), South Dakota (1-0) and Texas Southern (6-0).

New Arc, No Problem

- at Illinois

- The 3-point arc has been moved back nearly two feet for the 2019-20 season. However, Arkansas has experience with the new arc as it was used during last year's NIT.
- The Razorbacks shot nearly 40 percentage points better in its two NIT games from 3-point range (.383) compared to the rest of the season (.342).
- The Razorbacks made their first five 3-point attempts at Providence and finished the game making 10-of-21 47.6%.
- · Overall, the Razorbacks ended the season shooting the ball well from long range. Over their last seven games, the Razorbacks made over 45 percent from 3-point range five times, including:

^ at Kentucky	10-20	50.0%
^ vs. Ole Miss	9-18	50.0%
^ at Vanderbilt	11-18	61.1%
^ vs. Alabama	9-20	45.0%
^ at Providence (NIT)	10-21	47.6%

3-Ball Streak Continues

• Mason Jones made a 3-pointer at 18:43 to mark the 1,000th-straight game Arkansas has made at least one triple

• Arkansas ranks fourth-tied on the NCAA active list of teams that have made at least one 3-pointer.

1. UNLV 1,070 consecutive games 2. Vanderbilt 1,063 consecutive games 3. Duke 1.059 consecutive games 4. ARKANSAS 1,011 CONSECUTIVE GAMES 5. Western Kentucky 1,010 consecutive games

· UNLV, Vanderbilt and Princeton have made a 3-pointer in every game since the NCAA adopted the rule in 1986-87. (Princeton has only played 935 games). Kentucky is the only other team to make a 3-pointer in over 1,000 games. However, the Wildcats' streak ended March 2018 at 1,047 games (0-for-6 vs. Davidson in NCAA first round).

Best in the NCAA Returning

- · Isaiah Joe and Jalen Harris are among the top returning players in the NCAA in their respective stat categories.
- ^ ISAIAH JOE ranks sixth among returning players after making 113 3-pointers last season.
- ^ JALEN HARRIS ranks ninth among returning players after posting 2.86 assist-to-turnover ratio.

Fire Power Returning

Arkansas is the only SEC team to have two of the league's top 20 scorers returning for 2019-20.
 SEC TOP RETURNING SCORERS

Player, School	'18-19 ppg	'18-19 SEC Rank
Breein Tyree, Ole Miss	17.91	3rd
Savion Flagg, Texas A&M	13.88	14th
ISAIAH JOE, ARKANSAS	13.85	15th
MASON JONES, ARKANSAS	13.62	16th
Kira Lewis, Alabama	13.47	18th

Putting Joe's Freshman Year in Perspective

- Isaiah Joe set school records for 3-pointers made in a season (113), ranks fourth on the NCAA all-time list for 3's by a freshman in a season and tied the SEC freshman record for 3's in a season.
- Here is the kicker. With 113 3-pointers made last season, Joe only needs to make 40 more 3's to enter the ARKANSAS ALL-TIME list for triples made.

Percentages Not in Arkansas' Favor in '18-19; Looks Better for 2019-20

- Arkansas was one of the youngest, most inexperienced teams in the nation last season. Arkansas:
- ^ was one of nine teams with no seniors..
- ^ had 11 FR/SO on scholarship 2nd most in NCAA.
- ^ had 1 upperclassmen on scholly T-fewest in NCAA.
- ^ had three returning players on scholly 4th fewest in NCAA.
- · This year will be decidedly different. Arkansas:
- ^ returns eight lettermen and four starters.
- ^ brought in two graduate transfers each with over 900 career points. Also brought in three transfers that will sit out the 2019-20 season, one that scored 929 points in his first two years in college.
- ^ has no freshmen on the roster.

To further breakdown the numbers above...

RETURNING	18-19	′19-20 +
	Total / Pct.	Total / Pct.
Points	576 / 20.4% *	1760 / 68.8% #
• 3-Pointers Made	2 / 0.1%	228 / 88.0%
 FT Made 	108 / 20.0%	354 / 68.9%
Rebounding	327 / 27.1% *	715 / 62.6% #
Assists	49 / 9.8%	452 / 83.2%
Blocked Shots	97 / 59.5% *	89 / 51.7% #
Steals	38 / 17.4%	190 / 68.8%

- * Returner Daniel Gafford scored 413 points (3rd best for '17-18) and had team-bests in rebs.(217) and blocks (76).
- # Non-Returner Daniel Gafford had team-bests in points (542), rebounds (277) and blocked shots (65).
- + does not include graduate transfers nor three other transfers that will sit out 2019-20.

No Frosh But Five Added; Five Newcomers

- Arkansas does not have any freshmen but did add five players to the roster two graduate transfers and two transfers that will sit out 2019-20.
- Of the four added, three are newcomers as one of the four Jimmy Whitt Jr., began his career at Arkansas.
- ^ **JEANTAL CYLLA** is a graduate transfer from UNC Wilmington and member of the Haitian national team. He played his first two years at Florida Atlantic before transferring to UNCW. In his three-year collegiate career, Cylla has scored 984 points in 96 career games.
- ^ **JIMMY WHITT JR.** played his freshman season at Arkansas and played his last two seasons at SMU. Whitt has scored 910 points in his 92 career games.
- ^ CONNOR VANOVER will have to sit the 2019-20 season per NCAA transfer rules. Vanover played his freshman campaign last season at Cal. Vanover is a native of Little Rock and played with current Razorback sophomore Reggie Chaney at Findley (Nev.) Prep.
- A JD NOTAE will have to sit the 2019-20 season per NCAA transfer rules. Notae played two seasons at Jacksonville University where he tallied 929 points (15.5 avg.), 328 rebounds (5.5 avg.), 163 assists (2.7 avg.) and 101 steals (1.7 avg.).
- * ABAYOMI IYIOLA will have to sit the 2019-20 season per NCAA transfer rules. Iyiola played two seasons at Stetson University where he tallied 656 points (10.4 avg.), 434 rebounds (6.9 avg.) and 58 blocked shots while adding 12 double-doubles.

No Ordinary Joe

- Isaiah Joe set four school records, set an SEC freshman record, tied an SEC freshman record and ranked fourth in NCAA history for 3's made by a freshman in a season.
- Joe was one of eight players in the NCAA to make at least 110 3-poiners and shoot at least 41% from long range.
- ✓RECORD 1: Joe set the Arkansas freshman record for 3-pointers made in a season at Missouri (making seven in the game on Feb. 12). He finished with 113 3-pointers, breaking the previous rookie mark of 83 by Rotnei Clarke in 2009.
- **√RECORD 2:** Joe broke the Arkansas record for 3-pointers made in SEC games only vs. Ole Miss (Mar. 2), making two in the win. He made 60 3-pointers in league action this season. The previous mark was 52 set by Anthlon Bell (2016) and Janero Pargo (2002).
- **√RECORD 3:** Joe made four 3-pointers at Vanderbilt (Mar. 6) to break the school's single-season record. He finished with 113 triples for the season, breaking Scotty Thurman's mark of 102 3's made in 1995.
- ✓RECORD 4: Joe attempted 273 3-pointers WHILE LEADING THE SEC IN 3-PT % to break Pat Bradley's mark of 249 attempts in 1999.
- ✓ RECORD 5: Joe made 113 3-pointers to tie the SEC freshman record for 3-pointers made in a season. Jamal Murray (UK) made 113 in 2015-16.
- **√RECORD 6:** Joe made 3.32 3-pointers per game in 2018-19 to set the SEC record for 3's made per game in a season by a freshman
- · RECORD WATCH 7: Joe's 113 3-pointers ranks fourth (tied) on the NCAA list for triples in a season by a NCAA freshman.



• ABO	UT ARKANSAS ●
Location	Fayetteville, Ark.
	27,778
	1871
Colors	Cardinal (PMS 201) and White
Nickname	Razorbacks
Conference	Southeastern (SEC)
System President	Dr. Donald R. Bobbitt (Arkansas, 1980)
ChancellorDr.	Joseph E. Steinmetz (C. Michigan, 1977)
Vice Chancellor / AD	Hunter Yurachek (Guilford, 1990)
Faculty Representative	Gerald Jordan (Arkansas, 1970)
Arena (Capacity)	Bud Walton Arena (19,200)

HISTORY	
First Year of Basketball	1923-24
Seasons	97th
Overall Conference Championships24 (2	SEC, 22 SWC)
NCAA Tournament Bids	33
NCAA Tournament Record	42-32 (.568)
National Championships	1 (1994)
National Runner-Up	
NCAA Final Fours 6 (1941, 1945, 1978, 199	0, 1994, 1995)
NCAA Elite Eight6 (1978, 1979, 199	0, 1994, 1995)
NCAA Sweet 16	
NIT Record (App.)	

NII RECOIU (APP.)0-3 (4)
BASKETBALL STAFF
Head CoachEric Musselman
• Alma Mater/YearSan Diego, 1987
• at Arkansas0-0 (1st vear)
• As Collegiate Head Coach110-34 (.764 - 5th year)
 As Professional Head Coach508-392 (.634 - 14 seasons)
• SEC Record1st Season
• In Bud Walton Arena1st Season
Assoc HC Chris Crutchfield (Nebraska-Omaha, 1992 • 1st yr)
Asst CoachCorey Williams (Oklahoma State, 2002 • 1st yr)
Asst CoachClay Moser (Wisconsin-La Crosse, 1987 • 1st yr)
Dir. of OpsAnthony Ruta (Arizona State, 2012 • 1st yr)
Special Asst to HCHays Myers (LSU, 2016 • 1st yr)
Video CoordRiley Hall (Arkansas, 2016 • 4th yr)
Dir. of Recruiting Michael Musselman (San Diego, 2018 • 1st yr)
Recruiting CoordPatrick Ackerman (Detroit Mercy, 2016 • 1st yr)
Dir. of S-Á DevelEarl Boykins (Eastern Michigan, 1998 • 1st yr)

Eric Muselman Live

Once again, there will be 12 Arkansas basketball radio shows at the two Sassy's locations in Fayetteville. The first six will be at Sassy's BBQ & Grille on Steamboat Drive (off Wedington Drive). The last six will be at Sassy's Red House on College Avenue.

Dir. of Multimedia...Martina Wood (North Carolina, 2010 • 1st yr)

SASSY'S BBQ & GRILLE	SASSY'S RED HOUSE
November 4	January 6
November 11	January 20
November 18	January 27
December 2	February 3
December 9	February 24
December 16	March 2 [°]





RAZORBACK		
• 2019-20	RECORD BREAKD	• NWO
RECORD BREAKD	OWN	
At Home		0-0
On The Road		0-0
Neutral White Uniforms		0-0 0-0
Cardinal Uniforms		0-0
GENERAL When Arkansas co	ntrals that in	0-0
When opponent co		0-0
When Arkansas sc		0-0
When opponent sc	ores first	0-0
LEADS AND DEFIC	CITS	
Leading at the hal		0-0
Leading at the hal	f – road/neutral	0-0
Tied at the half - h		0-0
Tied at the half – r Trailing at the half		0-0 0-0
Trailing at the half		0-0
Games decided by	5 points or fewer	0-0
Games decided by 1	0 points or fewer	0-0
Leading with 5:00 Leading with 2:00	left in regulation	0-0 0-0
Overtime games	iert iii reguiation	0-0
•		0 0
OFFENSE	70 nainta	0.0
Scoring less than 7 Scoring 70-79 point		0-0 0-0
Scoring 80-89 poir		0-0
Scoring 90-99 poir	nts	0-0
Scoring 100+ point		0-0
2 Players Or Less i		0-0 0-0
3 Players in Double Figures 4 Players in Double Figures		0-0
5 Players in Double		0-0
6 Players in Double Figures		0-0
1 Player Scores 20-		0-0
2 Players Score 20+ Points When shooting 50 percent or higher		0-0 0-0
When shooting less than 50 percent		0-0
REBOUNDING/TU When out-rebound		0-0
When out-rebound		0-0
When rebounds ar	e even	0-0
When grabbing 10+		0-0
When forcing 15+ turnovers When committing less than 15 turnovers		0-0 0-0
When committing	15+ turnovers	0-0
When Top Scorer Mason Jones	Is (Includes Ties) Season: 0-0	Career: 7-3
Isaiah Joe	Season: 0-0	Career: 2-4
Jalen Harris	Season: 0-0	Career: 1-1
Desi Sills	Season: 0-0	Career: 0-1
Jimmy Whitt Jr.	Season: 0-0	Career: 5-7
Jeantal Cylla	Season: 0-0	Career: 3-8
	der Is (Includes Ties)	
Mason Jones	Season: 0-0	Career: 2-2
Reggie Chaney	Season: 0-0 Season: 0-0	Career: 2-0 Career: 2-1
Adrio Bailey Jimmy Whitt Jr.	Season: 0-0	Career: 6-9
Jeantal Cylla	Season: 0-0	Career: 0-4
Months In November		0-0
In December		0-0
In January		0-0
In Fohruary		0-0

Fellow 2018-19 freshman Antoine Davis of Detroit Mercy made 132 treys to break the NCAA freshman record previously held by Stephen Curry's (122).

Musselman Did You Knows

 Among active NCAA DIVI: 	sion i i	nead coad	cnes, Eric
Musselman ranks seventh in	winning	g percenta	ge.
Mark Few, Gonzaga	.823	568-122	20 years
Roy Williams, North Carolina	.788	871-234	31 years
Chris Jans, New Mexico State	.775	79-23	3 years
John Calipari, Kentucky	.780	750-211	27 years
Rick Croy, Cal Baptist (1 yr as I	OI) .771	148-44	6 years
Mike Krzyzewski, Duke	.767	1132-344	44 years
Eric Musselman, Arkansas	.76389	110-34	4 years
Bill Self, Kansas	.76319	680-211	26 years
Sean Miller, Arizona	.73846	384-136	15 years
Chris Beard, Texas Tech	.73812	172-61	7 years
Nathan Davis, Bucknell	.732	230-84	10 years
Jim Boeheim, Syracuse	.731	1047-385	43 years
· With a win over Colorado	State	on Jan.	23, 2019,

Musselman won his 100th game in 130 games coached. He was the 27th-fastest to 100 win in NCAA history. (Ironically, former Nevada head coach Mark Fox accomplished the feat in 128 games).

Over the last 50 seasons, only nine NCAA Division I head coaches have reached 100 wins faster than Musselman. Of those, only Jerry Tarkanian inherited a losing program as Long Beach State was 12-13 prior to Tarkanian's arrival and "Tark" won his 100th career game in his 117th game as head coach. All other coaches on the list inherited 20-win programs.

^ Nevada was 9-22 the year prior to Musselman taking over.

Musselman's teams:

^ Have ranked among the NCAA top 30 in both free throws made and attempted in each of his four years as a head coach - ranking first in free throws made and second in attempts in 2015-16.

^ went from ranking 200-plus in both assist-to-turnover ratio and turnovers per game to ranking inside the NCAA top 26 each of the last three years.

- In year one, Musselman's squad went from 232nd in assist-to-turnover ratio to 13th in year two and second in year three.

- In year one, Musselman's squad went from 208th in turnovers per game to 26th in year two and fourth in

Musselman's teams have ranked either first or second in his conference total assists in each of his four seasons as head coach.

#PACE&SPACE **RECORD WATCH**

Arkansas	Career -	· 3's	Made
Al Nullous	oui cci		muuc

1.	366	Pat Bradley	1996-99
2.	274	Rotnei Clarke	2009-11
3.	267	Scotty Thurman	1993-95
4.	237	Anthlon Bell	2013-16
5.	226	Todd Day	1989-92
6.	218	Lee Mayberry	1989-92
7.	168	Jannero Pargo	2001-02
8.	160	Eric Ferguson	2003-06
9.	155	Dusty Hannahs	2016-17
10.	153	Jonathon Modica	2003-06
	113	ISAIAH JOE	2019-PRES.
	76	MASON JONES	2019-PRES.

Arkansas Career - 3's Attempted

1.	915	Pat Bradley	1996-99
2.	653	Rotnei Clarke	2009-11
3.	642	Anthlon Bell	2013-16
4.	618	Scotty Thurman	1993-95
5.	588	Todd Day	1989-92
6.	514	Lee Mayberry	1989-92
7.	480	Eric Ferguson	2003-06
8.	452	Stef Welsh	2007-10
9.	431	Brandon Dean	1999-02
10.	427	Jonathon Modica	2003-06
	273	ISAIAH JOE	2019-PRES.
	208	MASON JONES	2019-PRES.

Arkansas Career 3's Made SEC GAMES ONLY

1.	366	Pat Bradley	1996-99
2.	274	Rotnei Clarke	2009-11
3.	267	Scotty Thurman	1993-95
4.	237	Anthlon Bell	2013-16
5.	226	Todd Day	1989-92
6.	218	Lee Mayberry	1989-92
7.	168	Jannero Pargo	2001-02
8.	160	Eric Ferguson	2003-06
9.	155	Dusty Hannahs	2016-17
_10.	153	Jonathon Modica	2003-06
	60	ISAIAH JOE	2019-PRES.

Arkansas Career 3's Att. SEC GAMES ONLY

	141	ISAIAH JOE	2019-PRES.
10.	210	Dusty Hannahs	2016-17
9.	217	Stef Welsh	2007-10
8.	221	Jannero Pargo	2001-02
7.	223	Brandon Dean	1999-02
6.	263	Jonathon Modica	2003-06
5.	266	Eric Ferguson	2003-06
4.	303	Scotty Thurman	1993-95
3.	326	Anthlon Bell	2013-16
2.	336	Rotnei Clarke	2009-11
1.	429	Pat Bradley	1996-99

In February

In March

0-0

0-0





Austria	
Anton Beard	UBSC Graz
Canada	_
Olu Famutimi	Guelph
Marvell Waithe	London
Chile	_
Rashad Madden	CD Valdivia
China	_
Courtney Fortson	Guangsha L.
Sonny Weems	Guangdong S
ECBL (USA)	_
Kareem Reed	Rowan County
<u>Finland</u>	_
Dustin Thomas	Ura Basket
G League (USA)	_
Dusty Hannahs	Memphis
Germany	
Marshawn Powell	Hamburg
Greece	_
Moses Kingsley	Peristeri GS

	1,000
Hungary	
Alandise Harris	ZTE KK
Anthlon Bell	Nidaros Jets
<u>Italy</u>	
Jaylen Barford	Pesaro
Charles Thomas	Basket RAV
Kazakhstan	
Coty Clarke	Astana
Latvia	
Jabril Durham	Vostak 65
Philippines	
Michael Qualls	North Port
Saudi Arabia	
Arlando Cook	Abha
<u>Slovakia</u>	
Delvon Johnson	Prievidza
South Korea	<u> </u>
JaCorey Williams	Mobis Phoebus
Turkey	
Darian Townes	Samsun

Versus 2019-20 Opponents

NON-CONFERENCE


School	GMS PLAYED	SERIES RECORD	Н	A	N	LAST MEETING
AUSTIN PEAY	4	ARKANSAS LEADS, 4-0	4-0	0-0	0-0	H - W, 76-65 (12/28/18)
Georgia Tech	6	ARKANSAS TRAILS, 1-5	0-1	0-2	1-2	H - L, 65-69 (12/19/18)
Indiana	4	SERIES TIED, 2-2	1-0	0-2	1-0	A - L, 60-63 (03/23/19)
Montana		 FIRST MEETING • 				
North Texas	14	ARKANSAS LEADS, 14-0	8-0	1-0	5-0	H - W, 89-73 (11/28/14)
Northern Kentuch	ſΥ	 FIRST MEETING • 				
Rice	141	ARKANSAS LEADS, 101-40	55-11	40-28	6-1	N - W, 80-61 (12/17/05)
South Dakota	1	ARKANSAS LEADS, 1-0	0-0	1-0	0-0	A - W, 33-27 1932-33
TCU	142	ARKANSAS LEADS, 104-28	54-15	46-21	4-2	A - W, 79-70 (02/16/91)
Texas Southern	6	ARKANSAS LEADS, 6-0	4-0	0-0	2-0	H - W., 77-49 (12/30/11)
Tulsa	60	ARKANSAS LEADS, 36-24	24-8	9-15	3-1	H - W, 68-59 (01/02/07)
Western Kentucky	7	ARKANSAS LEADS, 4-3	0-2	0-1	4-0	H - L, 77-78 (12/08/18)
V ALPARAISO		• FIRST MEETING •				

SOUTHEASTERN CONFERENCE

School	GMS PLAYED	SERIES RECORD	Н	A N	Last Meeting
ALABAMA	62	ARKANSAS LEADS, 34-28	19-6	7-20 8-2	H - W, 82-70 (03/09/19)
• SEC Only	52	Arkansas Leads, 27-25			
AUBURN	53	ARKANSAS LEADS, 34-19	21-5	12-14 1-1	A - L, 56-79 (02/20/19)
• SEC Only	52	Arkansas Leads, 34-18			
Florida	37	Arkansas Trails, 12-25	8-7	2-13 2-5	N - L, 50-66 (03/14/19)
• SEC Only	37	Arkansas Trails, 12-25			
GEORGIA	38	Arkansas Leads, 23-15	11-3	6-9 6-3	H - W, 70-60 (01/29/19)
• SEC Only	38	Arkansas Leads, 23-15			
KENTUCKY	43	Arkansas Trails, 11-32	7-7	3-15 1-10	A - L, 66-70 (02/27/19)
• SEC Only	38	Arkansas Trails, 11-27			
LSU	67	Arkansas Leads, 36-31	19-8	12-17 5-6	A - W, 90-89 (02/02/19)
• SEC Only	58	Arkansas Leads, 32-26			((
OLE MISS	81	Arkansas Leads, 48-33	16-11	8-20 24-2	H - W, 74-73 (03/02/19)
• SEC Only	53	Arkansas Trails. 26-27			
Mississippi State	62	Arkansas Leads, 33-29	21-7	7-21 5-1	H - L, 67-77 (02/16/18)
• SEC Only	53	Arkansas Leads, 28-25			/ / /
Missouri	51	Arkansas Leads, 27-24	16-9	10-15 1-0	A - L, 78-79 (02/12/19)
• SEC Only	13	Arkansas Leads. 8-6			
South Carolina	34	Arkansas Leads, 20-14	11-4	6-8 3-2	A - L, 65-77 (02/09/19)
• SEC Only	34	Arkansas Leads, 20-14	40.4	440 4 5	
Tennessee	41	Arkansas Trails, 20-21	10-4	4-12 6-5	A - L, 87-106 (01/15/19)
• SEC Only	37	Arkansas Trails, 17-20			
Texas A&M	158	Arkansas Leads, 102-56	57-15	38-37 7-4	H - L, 80-87 (02/23/19)
• SEC Only	12	Arkansas Leads 7-5			
VANDERBILT	38	Arkansas Leads, 26-12	15-3	7-8 4-1	A - W, 84-48 (03/06/19)
 SEC Only 	36	Arkansas Leads 25-11			

Nolan Richardson Court

- Last March, the University of Arkansas System Board of Trustees unanimously approved a resolution to name the court at Bud Walton Arena for Hall of Fame coach Nolan Richardson.
- The University unveiled Nolan Richardson Court at Bud Walton Arena on October 20 prior to exhibition game with Little Rock. Arkansas won the game 79-64 on the newly-named court.
- Richardson was 389-169 in 17 seasons as Arkansas head coach and set a school record for wins. Among his many honors are NABC and Naismith Coach of the Year (1994), USBWA Most Courageous Award (1995), University of Arkansas Sports Hall of Honor (1996), Arkansas Sports Hall of Fame (1998), College Basketball Hall of Fame (2008) and the Naismith Memorial Basketball Hall of Fame (2014). He was honored with a banner in the rafters of Bud Walton Arena in 2015.
- He led the Razorbacks to 13 NCAA Tournament appearances including six Sweet 16's (1990, 1991, 1993, 1994, 1995, 1996), four Elite Eights (1990, 1991, 1994, 1995), three Final Fours (1990, 1994, 1995) a national runner-up finish (1995) and the 1994 NCAA Championship.
- In Richardson's 22 combined years as a head coach at the collegiate level at Western Texas Junior College, the University of Tulsa and the University of Arkansas he compiled a record of 508-206 (.711) and became the only head coach in college basketball history to win a National Junior College Championship, NIT Championship and NCAA Championship.



ONE 1

	1				
Overall:					110-34
- At Arkansas					0-0
Home: Away:					
Neutral:					
Conference - At Arkansas	Oanic				0-0
Home:		31-5		0-0 at A	rkansas
Away:		.23-13		0-0 at A	rkansas
Against Ran - At Arkansas	ked T	eams:			1-3
- At Arkansas		•••••			0-0
Home:		0-0		0-0 at A	rkansas
Away:		0-1		0-0 at A	rkansas
Neutral:					
Record by M November:	ontn)E /		0.0 at 4	rkanasa
December:		23 -4 21-7		Λ 15 Ο-Ο Δ 1c Ω-Ω	rkancac
January:					
February:		23-6		0-0 at A	rkansas
March:					
April:		1-0		0-0 at A	rkansas
When Leadir	ıg at	Halftime:			83-4
at Ark	ansas		•••••	•••••	0-0
When Trailin at Ark	g at I	Halftime:			25-29
at Ark	ansas		•••••	•••••	0-0
When Tied a	t Hali	ftime:			2-1
Out Data	diisas		•••••	•••••	70.10
Out-Reboun	aing (Opp:			70-10
Doing Out-D	alisas		••••••	•••••	U-U
Being Out-R at Ark	ancac	ilueu.			0-0
D - 6 4 - A -	F				74
at Ark	ansas	en: 			0-0
at Ark	ansas	st: 			0-0
When Oppon	ent S	cores First	::		44-18
When Oppon	ansas				0-0
	•				
at Ark	ansas	James:			0-0
Overtime Ga					
at Ark	ansas				0-0
Games Decided at Ark	ded b	y 1-5 Pts o	r Less:		24-14
at Ark	ansas				0-0
Games Decided at Ark	ded b	y 6-10 Pts:			25-8
Games Deci	ded b	y 11-19 Pts:	:		33-8
at Ark	ansas			•••••	0-0
Games Decided at Ark	ded b	y 20-plus i	ts:		28-4
at Ark	ansas	1 D-4	L	•••••	0-0
Shooting 50 at Ark	perc	ent or Bet	ter:		3X-I
at Ark	ansas				
Chaotina Da	4 Dad	ther Then O		•••••	0-0
Shooting Pc	t. Bet	ter Than O	pp:	••••••	89-5
Shooting Pc at Ark	t. Bet ansas	ter Than O	pp:		89-5 0-0
Shooting Pc at Ark Shooting Pc at Ark	t. Bet ansas	ter Than O	pp:		89-5 0-0
Shooting Pc at Ark	t. Bet ansas t. Wo ansas	rse Than 0	pp: pp:		89-5 0-0 20-28 0-0
Shooting Pc at Ark	t. Bet ansas t. Wo ansas	rse Than 0	pp: pp:		89-5 0-0 20-28 0-0
Shooting Pc at Ark Shooting Pc at Ark	t. Bet ansas t. Wo ansas t. Sar ansas	rse Than O	pp: pp:		89-5 0-0 20-28 0-0 1-1
Shooting Pc at Ark Shooting Pc at Ark	t. Bet ansas t. Wo ansas t. Sar ansas	rse Than O	pp: pp:		89-5 0-0 20-28 0-0 1-1
Shooting Pc at Ark Shooting Pc at Ark Out-Scoring at Ark	t. Bet ansas t. Wo ansas t. Sar ansas Opp ansas	rse Than O rse Than O ne as Opp: Bench:	pp: pp:		89-5 0-0 20-28 0-0 1-1 0-0 53-1 0-0
Shooting Pc at Ark Shooting Pc at Ark Out-Scoring at Ark Out-Scored at Ark	t. Bet ansas t. Wo ansas t. Sar ansas Opp ansas By Og ansas	rse Than O	pp:		89-5 0-0 20-28 0-0 1-1 0-0 53-1 0-0 53-24
Shooting Pc at Ark Shooting Pc at Ark Out-Scoring at Ark Out-Scored at Ark	t. Bet ansas t. Wo ansas t. Sar ansas Opp ansas By Og ansas	rse Than O	pp:		89-5 0-0 20-28 0-0 1-1 0-0 53-1 0-0 53-24
Shooting Pc at Ark Shooting Pc at Ark Out-Scoring at Ark	t. Bet ansas t. Wo ansas t. Sar ansas Opp ansas By Og ansas	rse Than O	pp:		89-5 0-0 20-28 0-0 1-1 0-0 53-1 0-0 53-24
Shooting Pc at Ark Shooting Pc at Ark Out-Scoring at Ark Out-Scored at Ark Bench Scori	t. Bet ansas t. Wo ansas t. Sar ansas Opp ansas By Op ansas ng Ev ansas	rse Than O ne as Opp: Bench: pp Bench:	pp:		89-5 0-0 20-28 0-0 1-1 0-0 53-1 0-0 4-0 0-0
Shooting Pc at Ark Shooting Pc at Ark Out-Scoring at Ark Out-Scored at Ark Bench Scori at Ark	t. Bet ansas t. Wo ansas t. Sar ansas Opp ansas By Op ansas ng Ev ansas	rse Than O ne as Opp: Bench: op Bench: en:	pp: pp:	FERENCES	89-5 0-0 20-28 0-0 1-1 0-0 53-1 0-0 4-0 0-0
Shooting Pc at Ark Shooting Pc at Ark Out-Scoring at Ark Out-Scored at Ark Bench Scori at Ark MUSS American Athletic	t. Betansas t. Woo ansas t. Sar ansas Opp ansas By Op ansas ng Ev ansas	rse Than O rse Than O me as Opp: Bench: op Bench: en:	pp: pp: S CON	FERENCE (Ohio Valley	89-5 0-0 20-28 0-0 1-1 0-0 53-1 0-0 4-0 0-0
Shooting Pc at Ark Shooting Pc at Ark Out-Scoring at Ark Out-Scored at Ark Bench Scori at Ark MUSS American Athletic American East	t. Betansas t. Woansas t. Saransas Oppansas By Opansas ng Evansas	rse Than O rse Than O me as Opp: Bench: op Bench: en: CAA C-USA	pp: pp: S CON 1-0 0-0	ERRING S Ohio Valley Pac-12	89-5 0-0 20-28 0-0 1-1 0-0 53-0-0 53-24 0-0 4-0 0-0
Shooting Pc at Ark Shooting Pc at Ark Out-Scoring at Ark Out-Scored at Ark Bench Scori at Ark MUSS American Athletic American East ACC	t. Bet ansas t. Wo ansas t. Sar ansas Opp ansas By Op ansas g Ev ansas	rse Than O me as Opp: Bench: op Bench: en: CAA C-USA Horizon League	pp: pp: S CON 1-0 0-0 1-0	■ IRENCE SE Ohio Valley Pac-12 Patriot League	89-5 0-0 20-28 0-0 1-1 0-0 53-1 53-24 0-0 4-0 0-0
Shooting Pc at Ark Shooting Pc at Ark Out-Scoring at Ark Out-Scored at Ark Bench Scori at Ark MUSS American Athletic American East ACC Atlantic Sun	t. Bet ansas t. Wo ansas t. Sar ansas Opp ansas By Op ansas By Op ansas 2-0 1	me as Opp: Bench: DP Bench: CAA C-USA Horizon League Ind./Non D1	S GON 1-0 0-0 1-0 2-0/2-0	■ TRIENCE SEC	89-5 0-0 20-28 0-0 1-1 0-0 53-24 0-0 4-0 0-0
Shooting Pc at Ark Shooting Pc at Ark Out-Scoring at Ark Out-Scored at Ark Bench Scori at Ark MUSS American Athletic American East ACC Atlantic Sun Atlantic 10	t. Bet ansas t. Wo ansas t. Sar ansas Opp ansas By Op ansas Ev ansas 2-0 1-0 0-0 0-0 3-0	me as Opp: Bench: DP Bench: CAA C-USA Horizon League Ind./Non D1 Ivy League	S CON 1-0 0-0 1-0 2-0/2-0 0-0	Ohio Valley Pac-12 Patriot League SEC SoCon	89-5 0-0 20-28 0-0 1-1 53-0 53-24 0-0 4-0 4-0 5-1 0-0 0-1
Shooting Pc at Ark Shooting Pc at Ark Out-Scoring at Ark Out-Scored at Ark Bench Scori at Ark MUSS American Athletic American East ACC Atlantic Sun Atlantic 10 Big East	t. Bet ansas t. Wo ansas t. Sar ansas Opp ansas By Op ansas By Op ansas 2-0 1-0 0-0 0-0 3-0 0-0	rse Than O me as Opp: Bench: pp Bench: en: CAA C-USA Horizon League Ind./Non D1 lvy League MAAC	PP: PP: S CON 1-0 0-0 1-0 2-0/2-0 0-0 1-1	Dhio Valley Pac-12 Patriot League SEC SoCon Southland	89-5 0-0 20-28 0-0 1-1 53-0 53-24 0-0 4-0 4-0 2-1 5-1 0-0 0-1 0-0
Shooting Pc at Ark Shooting Pc at Ark Out-Scoring at Ark Out-Scorid at Ark Bench Scori at Ark MUSS American Athletic American East ACC Atlantic Sun Atlantic 10 Big East Big Sky	t. Bet ansas t. Wo ansas t. Sar ansas Opp ansas By Op ansas ELW 2-0 1-0 0-0 0-0 0-0 5-0	me as Opp: Bench: Dp Bench: CAA C-USA Horizon League Ind./Non D1 Ivy League MAAC Mid-American	S GON 1-0 0-0 1-0 2-0/2-0 0-0 1-1 1-0	Dhio Valley Pac-12 Patriot League SEC SoCon Southland SWAC	89-5 0-0 20-28 0-0 1-1 53-0 53-24 0-0 4-0 4-0 5-1 0-0 0-1 0-0 0-0
Shooting Pc at Ark Shooting Pc at Ark Out-Scoring at Ark Out-Scored at Ark Bench Scorin at Ark Bench Scorin at Ark MUSS American Athletic American East ACC Atlantic Sun Atlantic 10 Big East Big Sky Big South	t. Bet ansas t. Wo ansas t. Sar ansas Opp ansas By Op ansas ELW 2-0 1-0 0-0 0-0 0-0 5-0	me as Opp: Bench: DP Bench: CAA C-USA Horizon League Ind./Non D1 Ivy League MAAC Mid-American MEAC	PP: PP: S CON 1-0 0-0 1-0 2-0/2-0 0-0 1-1	Dhio Valley Pac-12 Patriot League SEC SoCon Southland SWAC Summit League	89-5 0-0 20-28 0-0 1-1 53-0 53-24 0-0 4-0 4-0 2-1 5-1 0-0 0-1 0-0
Shooting Pc at Ark Shooting Pc at Ark Out-Scoring at Ark Out-Scorid at Ark Bench Scori at Ark MUSS American Athletic American East ACC Atlantic Sun Atlantic 10 Big East Big Sky	t. Bet ansas t. Wo ansas t. Sar ansas Opp ansas By Op ansas ELW 2-0 1-0 0-0 0-0 0-0 5-0	rse Than O me as Opp: Bench: Dp Bench: en: CAA C-USA Horizon League Ind./Non D1 Ivy League MAAC Mid-American MEAC Missouri Valley	S GON 1-0 0-0 1-0 2-0/2-0 0-0 1-1 1-0	Dhio Valley Pac-12 Patriot League SEC SoCon Southland SWAC	89-5 0-0 20-28 0-0 1-1 53-0 53-24 0-0 4-0 4-0 5-1 0-0 0-1 0-0 0-0
Shooting Pc at Ark Shooting Pc at Ark Out-Scoring at Ark Out-Scoring at Ark Bench Scori at Ark MUSS American Athletic American East ACC Atlantic Sun Atlantic 10 Big East Big Sky Big South	t. Bet ansas t. Wo ansas t. Sar ansas Opp ansas By Op ansas rg Ev ansas 2-0 1-0 0-0 0-0 0-0 2-0 2-0 2-0 2-0 2-0 2-0 2	me as Opp: Bench: DP Bench: CAA C-USA Horizon League Ind,/Non D1 Ivy League MAAC Mid-American MEAC	S CON 1-0 0-0 1-0 2-0/2-0 0-0 1-1 1-0 0-0	Dhio Valley Pac-12 Patriot League SEC SoCon Southland SWAC Summit League	89-5 0-0 20-28 0-0 1-1 53-0 53-24 0-0 4-0 2-1 5-1 0-0 0-1 0-0 0-0 1-0
Shooting Pc at Ark Shooting Pc at Ark Out-Scoring at Ark Out-Scoring at Ark Bench Scori at Ark MUSS American Athletic American East ACC Atlantic Sun Atlantic 10 Big East Big Sky Big South Big Ten	t. Bet ansas t. Wo ansas t. Sar ansas Opp ansas By Op ansas 2-0 1-0 0-0 0-0 3-0 0-0 5-0 2-0 0-0 1-3	rse Than O me as Opp: Bench: Dp Bench: en: CAA C-USA Horizon League Ind./Non D1 Ivy League MAAC Mid-American MEAC Missouri Valley	S CON 1-0 0-0 1-0 2-0/2-0 0-0 1-1 1-0 0-0 5-2	Ohio Valley Pac-12 Patriot League SEC SoCon Southland SWAC Summit League Sun Belt	89-5 0-0 20-28 0-0 1-1 53-0 53-24 0-0 4-0 6-1 0-0 0-1 0-0 0-0 1-0 2-1

MUSS	<u>elman miscellan</u>	EOUS STATS
Scorina Bel	ow 50 Points:	0-0
- At Arkansa	s	0-0
Home:	0-0	0-0 at Arkansas
Away:	0-0	0-0 at Arkansas
Neutral:	0-0	0-0 at Arkansas
Scoring 50	-59 Points:	0-8
- At Arkansa	s:	0-0
	0-1	
Away:	0-5	0-0 at Arkansas
	0-2	0-0 at Arkansas
Scoring 60	-69 Points:	8-11
- At Arkansa	S	0-0
	3-2	
	2-6	
	3-3	
Scoring 70-		37-11
- At Arkansa	s	0-0
	20-2	
	12-6	
Neutral:	5-3	0-0 at Arkansas
Scoring 80		42-2
	S	
	23-0	
Awdy:	12-1	O O at Arkansas
	7-1	
	-99 Points:	15-1 0-0
	s 8-0.	
	6-1	
	1-0	
		8-1
	or More Points:	
- At Arkdusa	s 5-0	0-0 at Arkaneae
	2-1	
	1-0	
reatial	I V	0 0 at Athalisas

#PACE&SPACE

	ores Below 50 Points:	2-0
 At Arkansas. 	•••••	0-0
Home:	1-0	0-0 at Arkansas
Away:	1-0	0-0 at Arkansas
Neutral:	0-0	0-0 at Arkansas
Opponent Sco	ores 50-59 Points:	18-1
- At Arkdiisds.	11-1	N-N at Arkansas
	6-0	
	1-0	
- At Arkansas.	ores 60-69 Points:	0-0
Home:	24-0	0-0 at Arkansas
Away:	11-2	0-0 at Arkansas
Neutral:	8-4	0-0 at Arkansas
Opponent Sco	ores 70-79 Points:	32-12
- At Arkansas.	•••••	0-0
Home:	17-2	0-0 at Arkansas
Away:	10-8	0-0 at Arkansas
Neutral:	5-2	0-0 at Arkansas
Opponent Sc	ores 80-89 Points:	13-10
 At Arkansas. 		0-0
	5-2	
	5-7	
	3-1	
	ores 90-99 Points:	1-3
	1-2	
Away:	0-0	0-0 at Arkansas
Neutral:	0-1	0-0 at Arkansas
Opponent Sco	ores 100 or More Poin	ts: 1-2
- At Arkansas.		0-0
	0-0	
	1-2	
wenttal:	0-0	U-U at Arkansas

MU	SSELV	AN VERSUS ALL OP	PONENTS
-1	_		

MUSSELMAN VERSUS ALL OPPONENTS									
Opponent	Overall	at Nevada	at Arkansas	Last Meeting	Opponent	Overall	at Nevada	at Arkansas	Last Meeting
Air Force	7-0	7-0	0-0	03/05/19	New Mexico	5-3	5-3	0-0	02/09/19
Akron	1-0	1-0	0-0	12/22/18	North Texas		rst Meet		02/07/17
Alabama	• Fi	rst Meet	ina •	.2,22,.0	Northern Kentucky		rst Meet		
Arizona State	1-0	1-0	0-0	12/07/18	Oakland	1-0	1-0	0-0	11/23/16
Arkansas-Little Rock	1-0	1-0	0-0	11/16/18	Oregon State	1-1	1-1	0-0	11/18/16
Auburn	• Fi	rst Meet	ing •		Pacific	4-0	4-0	0-0	11/09/18
Boise State	7-2	7-2	0-0	02/02/19	Portland State	1-0	1-0	0-0	11/25/15
Bradley	1-0	1-0	0-0	12/03/16	Radford	1-0	1-0	0-0	12/17/17
Buffalo	1-0	1-0	0-0	11/25/16	Rhode Island	1-0	1-0	0-0	11/13/17
BYU	1-0	1-0	0-0	11/06/18	Rice	• Fi	rst Meet	ing •	
Cal State Fullerton	0-1	0-1	0-0	11/28/15	Saint Mary's	0-1	0-1	0-0	11/11/16
California Baptist	1-0	1-0	0-0	11/19/18	San Diego State	3-7	3-7	0-0	03/0/19
Cincinnati	1-0	1-0	0-0	03/18/18	San Francisco	0-1	0-1	0-0	12/23/17
Coastal Carolina	1-0	1-0	0-0	11/13/15	San Jose State	6-0	6-0	0-0	01/09/19
Colorado State	7-1	7-1	0-0	02/02/19	Santa Clara	2-0	2-0	0-0	11/15/17
Davidson	1-0	1-0	0-0	11/21/17	South Carolina	• Fi	rst Meet	ing •	
Drake	1-0	1-0	0-0	12/12/15	South Dakota	• Fi	rst Meet	ing •	
Eastern Washington	1-0	1-0	0-0	03/21/16	South Dakota State	1-0	1-0	0-0	12/15/18
Florida	0-1	0-1	0-0	03/21/19	Southern Cal	1-0	1-0	0-0	12/01/18
Fresno Pacific	1-0	1-0	0-0	12/09/15	Southern Illinois	1-0	1-0	0-0	12/22/17
Fresno State	6-3	6-3	0-0	02/23/19	Tennessee	• Fi	rst Meet	ing •	
Georgia	• Fi	irst Meet	ing •		Texas	1-0	1-0	0-0	03/16/18
Georgia Tech	• Fi	irst Meet	ing •		Texas A&M	• Fi	rst Meet	ing •	
Grand Canyon	1-0	1-0	0-0	12/09/18	TCU	0-1	0-1	0-0	12/08/17
Hawai'i	1-1	1-1	0-0	11/24/17	Texas Southern	• Fi	rst Meet	ing •	
Holy Names	1-0	1-0	0-0	11/30/15	Texas Tech	0-1	0-1	0-0	12/05/17
Idaho	1-0	1-0	0-0	11/10/17	Towson	1-0	1-0	0-0	12/21/16
Illinois State	1-0	1-0	0-0	11/29/17	Tulsa	1-0	1-0	0-0	11/22/18
Indiana	• Fi	irst Meet	ing •		UC Davis	1-0	1-0	0-0	12/19/17
lona	1-1	1-1	0-0	11/26/16	UC Irvine	2-0	2-0	0-0	12/02/17
Iowa State	0-1	0-1	0-0	03/16/17	UC Santa Barbara	1-0	1-0	0-0	12/22/16
Kentucky	• Fi	irst Meet	ing •		UMass	1-0	1-0	0-0	11/23/18
LSU		irst Meet	ing •		UNLV	7-2	7-2	0-0	02/27/19
Loyola-Chicago	1-1	1-1	0-0	11/28/18	Utah	1-0	1-0	0-0	12/29/18
Loyola Marymount	1-0	1-0	0-0	11/14/16	Utah State	7-2	7-2	0-0	03/02/19
Ole Miss		irst Meet			Valparaiso		rst Meet	ing •	
Mississippi State		irst Meet	•		Vermont	1-0	1-0	0-0	03/23/16
Missouri	• Fi	irst Meet	ing •		Washington	1-0	1-0	0-0	12/11/16
Montana	1-0	1-0	0-0	03/16/16	Wichita State	0-1	0-1	0-0	12/22/15
Montana State	1-0	1-0	0-0	11/15/15	<u>Wyoming</u>	5-1	5-1	0-0	02/16/9
Morehead State	2-1	2-1	0-0	04/01/16	Totals	110-34	110-34	0-0	

EXHIBITION GAMES BOX SCORES



Little	Rock - 64	Re	ecord: 0	<i>-</i> 0													
			FG	3P	FT	Re	bou	ınds	Fo	uls	ТР	46	то	СТ	Blo	cks	+/-
NO.	. Name	Min	M-A	M-A	M-A	OR	DR	TOT	PF	FD	IP	AS	10	31	BS	BA	-/-
25	Nikola Maric F	28:43	6-9	0-3	2-7	3	6	9	3	4	14	0	2	1	1	0	-1
32	Kris Bankston F	09:55	1-3	0-0	0-4	0	6	6	1	2	2	0	1	0	0	0	-22
0	Ben Coupet Jr.	3 18:15	0-5	0-2	2-4	2	1	3	2	2	2	2	3	0	0	1	-26
1	Marcus Nowell G	32:26	3-11	1-3	2-2	1	1	2	5	3	9	4	5	3	0	1	-19
2	Alsean Evans G	3 28:32	3-10	0-3	0-2	0	0	0	1	1	6	2	3	2	0	1	-22
20	Kamani Johnson	24:24	3-7	0-0	7-9	4	7	11	1	8	13	3	5	1	0	0	-12
3	lsaiah Palermo	12:30	0-0	0-0	0-0	2	3	5	0	2	0	2	1	0	0	0	6
44	Ruot Monyyong	11:56	3-5	1-3	0-0	1	1	2	2	0	7	0	1	0	0	0	1
11	Jaizec Lottie	23:28	4-5	1-1	0-2	0	1	1	0	4	9	3	1	1	0	0	18
33	Jovan Stulic	09:51	1-1	0-0	0-0	0	1	1	1	0	2	0	0	0	0	0	2
Tear	n					0	2	2			0		0				
Tota	als		24-56	3-15	13-30	13	29	42	16	26	64	16	22	8	1	3	-15

Shootii	ng By Pe	eriod
1st FG%	10-30	33.3%
3РТ%	1-8	12.5%
FT%	5-16	31.3%
2 nd FG%	14-26	53.8%
3PT%	2-7	28.6%
FT%	8-14	57.1%
GM FG%	24-56	42.9%
3PT%	3-15	20.0%
FT%	13-30	43.3%

Dead Ball Rebounds: 6, 1

Record: 0-0

	-		FG	3P	FT	Re	bοι	ınds	Fo	Fouls		Λς.	то	ет	Blo	cks	+/-
NO.	Name	Min	M-A	M-A	M-A	OR	DR	TOT	PF	FD	TP	AS	10	31	BS	BA	-/-
0	Jeantal Cylla F	22:12	5-11	1-5	2-3	1	5	6	3	4	13	1	3	1	0	0	21
2	Adrio Bailey F	18:14	2-2	0-0	4-4	2	2	4	3	3	8	3	2	1	0	0	24
1	Isaiah Joe G	30:16	8-18	8-17	1-1	1	2	3	2	1	25	1	2	1	1	0	17
3	Desi Sills G	26:26	5-11	2-7	0-0	0	4	4	0	2	12	3	0	1	0	0	20
33	Jimmy Whitt Jr. G	31:01	3-9	0-0	1-2	1	8	9	1	1	7	2	2	1	0	1	12
5	Jalen Harris	19:59	1-2	1-1	2-2	0	0	О	5	1	5	1	3	1	0	0	-1
15	Mason Jones	19:51	1-6	1-5	1-2	0	3	3	5	1	4	2	3	3	0	0	-5
35	Reggie Chaney	14:46	1-2	0-0	2-2	3	2	5	5	2	4	0	3	0	1	0	-1
24	Ethan Henderson	16:09	0-1	0-0	1-2	0	2	2	2	1	1	1	0	1	1	0	-12
12	Ty Stevens	00:33	0-0	0-0	0-0	0	0	0	0	0	0	0	0	0	0	0	0
13	Emeka Obukwelu	00:33	0-0	0-0	0-0	0	0	О	0	0	0	0	0	0	0	0	0
Tear	n					0	1	1			0		0				
Tota	als		26-62	13-35	14-18	8	29	37	26	16	79	14	18	10	3	1	15

Sh	ooti	ng By P	eriod
1 st FC	%	13-33	39.4%
3P	Т%	8-20	40.0%
FT	%	1-1	100%
2 nd FC	%	13-29	44.8%
3P	Т%	5-15	33.3%
FT	%	13-17	76.5%
GM FG	%	26-62	41.9%
3P	Т%	13-35	37.1%
FT	%	14-18	77.8%

Dead Ball Rebounds: 2, 1

	LR	AR
Biggest lead	2 (1 st 18:48)	26 (2 nd 14:46)
Best Scoring Run	8 (1 st 10:02)	15 (2 nd 16:50)
Lead Changes		1
Times Tied		1
Time with Lead	00:38	37:30

Points from	LR	AR
Turnovers	8	22
Paint	36	22
Second Chance	13	12
Fast Breaks	6	12
Bench	31	14

Perio	d by I	Period	Scoring
	1st	2nd	TOT
LR	26	38	64
AR	35	44	79

Technical Fouls: NONE

Technical Fouls: NONE

South	western Okla 51	R	ecord: 0	-0													
	-		FG	3P	FT	Re	bou	ınds	Fo	uls	ТР	46	то	ST	Blo	cks	+/-
NO.	Name	Min	M-A	M-A	M-A	OR	DR	TOT	PF	FD	16	Α3	10	31	BS	BA	-/-
2	Anthony Love F	14:08	0-3	0-1	1-2	0	2	2	5	1	1	0	3	0	0	0	-21
32	Jaylan Williams	29:25	4-10	3-7	2-2	1	3	4	2	2	13	2	1	0	0	0	-27
4	Dominique Primer C	21:01	1-4	0-3	0-0	0	0	0	1	1	2	1	3	1	0	0	-32
10	Bralyn James C	26:55	3-8	1-5	1-2	0	2	2	3	2	8	0	3	0	0	1	-27
12	Damion Thornton C	22:28	3-6	0-0	6-10	1	2	3	5	8	12	1	4	2	1	1	-8
3	Marquis Johnson	19:34	3-6	1-3	2-2	0	2	2	0	3	9	0	2	2	0	0	-3
1	Kamden Gipson	25:55	0-4	0-2	1-2	1	3	4	0	2	1	4	2	3	0	0	-4
11	Livingston Cleare	19:33	1-5	1-3	1-2	0	7	7	1	3	4	0	1	2	0	1	2
24	Shane Didiuk	10:48	0-0	0-0	0-0	0	1	1	0	0	0	0	0	0	0	0	-5
20	Kellen Hines	06:18	0-1	0-1	1-2	0	0	0	1	1	1	0	1	0	0	0	-6
23	Trent Ambrose	00:51	0-0	0-0	0-0	0	0	0	0	0	0	0	0	0	0	0	1
21	Mason Hart	03:04	0-1	0-1	0-0	0	0	0	1	0	0	0	0	0	0	0	-5
Tear	Team 1 0 1 0 0																
Tota	ls		15-48	6-26	15-24	4	22	26	19	23	51	8	20	10	1	3	-27
												Т	echr	nical	Fou	ls: N	ONE

Shootii	ng By Pe	eriod
1 st FG%	10-26	38.5%
3PT%	4-13	30.8%
FT%	3-6	50%
2 nd FG%	5-22	22.7%
3PT%	2-13	15.4%
FT%	12-18	66.7%
GM FG%	15 - 48	31.3%
3PT%	6-26	23.1%
FT%	15-24	62.5%

Dead Ball Rebounds: 3, 2

Record: 0-0

4rkar	15as - 78		T.E	ecora: u														
				FG	3P	FT	Re	Rebounds		Fo	uls	TP	Λς.	то	ST	Blo	cks	+/-
NO.	Name		Min	M-A	M-A	M-A	OR	DR	TOT	PF	FD	-	?	2	31	BS	BA	-/-
2	Adrio Bailey	F	16:59	7-7	0-0	1-2	2	2	4	3	2	15	1	3	2	1	0	11
1	Isaiah Joe	G	17:45	0-5	0-4	0-0	1	2	3	4	1	0	3	3	2	0	0	8
3	Desi Sills	G	36:11	4-10	1-6	1-2	2	2	4	3	2	10	5	3	2	1	0	29
15	Mason Jones	G	29:18	8-12	4-7	2-3	1	5	6	0	4	22	2	2	2	0	0	28
33	Jimmy Whitt Jr.	G	16:27	5-10	0-0	0-0	3	1	4	2	0	10	1	1	0	0	0	12
0	Jeantal Cylla		23:21	2-9	0-5	2-2	0	4	4	3	2	6	0	2	1	0	0	8
5	Jalen Harris		21:17	0-2	0-1	2-3	0	4	4	2	3	2	2	3	2	0	0	13
35	Reggie Chaney		22:17	4-6	0-0	4-4	3	6	9	3	3	12	0	1	2	0	1	16
24	Ethan Henderson		10:14	0-2	0-0	1-2	1	4	5	3	1	1	1	0	0	1	0	6
13	Emeka Obukwe l u		03:54	0-1	0-0	0-2	0	1	1	0	1	0	0	0	0	0	0	2
12	Ty Stevens		02:17	0-0	0-0	0-0	0	0	0	0	0	0	0	0	0	0	0	2
Team 2 3 5 0 0																		
Tota	ıls			30-64	5-23	13-20	15	34	49	23	19	78	15	18	13	3	1	27
													T	echr	nical	Fou	s: N	ONE

	Shooti	ng By Pe	eriod
1 St	FG%	17-35	48.6%
	3PT%	4-17	23.5%
	FT%	2-3	66.7%
2 nd	FG%	13-29	44.8%
	3PT%	1-6	16.7%
	FT%	11-17	64.7%
GМ	FG%	30-64	46.9%
	3PT%	5-23	21.7%
	FT%	13-20	65.0%

Dead Ball Rebounds: 2, 1

	SWOSU	AR
Biggest lead	3 (1 st 19:22)	30 (2 nd 8:13)
Best Scoring Run	9 (2 nd 5:41)	9 (1 st 4:27)
Lead Changes	:	3
Times Tied		1
Time with Lead	01:22	37:36

Points from	SWOSU	AR
Turnovers	13	20
Paint	16	44
Second Chance	5	16
Fast Breaks	18	12
Bench	15	21

Period by Period Scoring											
	1st	2nd	TOT								
swosu	27	24	51								
AR	40	38	78								

2018-19 SEC STANDINGS FINAL												
	SEC	PCT.	HOME	AWAY	OVERALL	PCT.	HOME	ROAD	NEUTRAL	STRK		
1. LSU	16-2	.889	7-2	9-0	28-7	.800	15-2	9-1	4-4	L1		
2. Kentucky	15-3	.833	8-1	7-2	30-7	.811	17-1	8-2	3-4	L1		
Tennessee	15-3	.833	9-0	6-3	31-6	.838	18-0	7-3	6-3	L1		
4. South Carolina	11-7	.611	7-2	4-5	16-16	.500	11-6	4-8	1-2	L1		
Auburn	11-7	.611	7-2	4-5	30-10	.750	15-2	5-6	10-2	L1		
6. Mississippi State	10-8	.556	6-3	4-5	23-11	.676	14-3	5-5	4-3	L1		
Ole Miss	10-8	.556	5-4	5-4	20-13	.606	11-5	6-5	3-3	L1		
8. Florida	9-9	.500	4-5	5-4	20-16	.556	9-6	5-6	6-4	L1		
9. Arkansas	8-10	.444	5-4	3-6	18-16	.529	12-6	5-8	1-2	L1		
Alabama	8-10	.444	5-4	3-6	18-16	.529	10-6	4-8	4-2	L2		
11. Texas A&M	6-12	.333	3-6	3-6	14-18	.438	9-8	4-7	1-3	L1		
12. Missouri	5-13	.278	3-6	2-7	15-17	.469	9-7	2-8	4-2	L1		
13. Georgia	2-16	.111	1-8	1-8	11-21	.344	8-9	2-9	1-3	L4		
14. Vanderbilt	0-18	.000	0-9	0-9	9-23	.281	8-10	1-11	0-2	L20		

	AP (Preseason	- Oct.	21)
1	Michigan State (60	0) 1,619	32-7
2	KENTUCKY (2)	1,497	30-7
3	Kansas (3)	1,457	26-10
4	Duke	1,399	32-6
5	Louisville	1,386	20-14
6	FLORIDA	1,313	20-16
7	Maryland	1,134	23-11
8	Gonzaga	1,096	33-4
9	North Carolina	1,060	29-7
10	Villanova	1,048	26-10
11	Virginia	1,007	35-3
12	Seton Hall	863	20-14
13	Texas Tech	837	31-7
14	Memphis	773	22-14
15	Oregon	742	25-13
16	Baylor	523	20-14
17	Utah State	491	28-7
18	Ohio State	407	20-15
19	Xavier	356	19-16
20	Saint Mary's (Cal)	330	22-12
21	Arizona	265	17-15
22	LSU	234	28-7
23	Purdue	230	26-10
24	AUBURN	210	30-10
25	VCU	193	25-8

RECEIVING VOTES: Washington 164, Colorado 152, TENNESSEE 78, Marguette 68, Florida St. 36, Davidson 34, Harvard 24, Illinois 14, MISSOURI 13, MISSISSIPPI STATE 13, Houston 11, Georgetown 11, Cincinnati 8, Notre Dame 7, Creighton 4, Syracuse 3, NC State 3, Vermont 2, ALABAMA 2, Southern Cal 2, Liberty 2, Michigan 2, Dayton 1, Colgate 1, Providence 1.

	1	Michigan State (30)	192	
	2	KENTUCKY	734	
	3	Kansas (1)	687	
	4	Duke (1)	683	
	5	Louisville	670	
ı	6	FLORIDA	619	
	7	Gonzaga	544	
	8	Maryland	536	
	9	Virginia	532	
ı	10	Villanova	531	
	11	North Carolina	503	
		Texas Tech	417	
		Seton Hall	403	
		Oregon	344	
ı	15	Memphis	331	
		Ohio State	280	
		Arizona	229	
		Baylor	228	
ı		Utah State	218	
ı	20	Saint Mary's	163	
		Xavier	149	
		Purdue	123	
		AUBURN	105	
		LSU	86	
ı	25	TENNESSEE	78	

COACHES (Preseason - Oct. 23)

1 Michigan State (30) 792

RECEIVING VOTES: VCU 76; Marquette 62; Washington 59; Florida State 47; Michigan 28; Colorado 28; Houston 17; Creighton 13; Davidson 11; Southern California 9; Providence 8; MISSISSIPPI STATE 7; Wisconsin 6; UCLA 6; Texas 6; Syracuse 6; Georgetown 6; Liberty 5; Dayton 5; Harvard 4; Oklahoma 3; Illinois 2; NC State 1.

ARKANSAS IN THE RANKINGS

WEEK	AP	COACH	NET
Preseason			NA
Nov. 11			
Nov. 18			
Nov. 25			
Dec. 2			
Dec. 9			
Dec. 16			
Dec. 23			
Dec. 30			
Jan. 6			
Jan. 13			
Jan. 20			
Jan. 27			
Feb. 3			
Feb. 10			
Feb. 17			
Feb. 24			
Mar. 2			
Mar. 9			
Mar. 16			

The last time Arkansas was ranked in the AP Poll...

FINAL

01/01/18 Top 25: #22 Top 15: #15 11/14/00 Top 10: #6 1995 Final Poll Top 5: #5 03/07/95 #1 '94-95 Preseaso

	u O.	
Tuesday, February 19	TV	СТ
North Florida at Florida	SEC	6:00 p.m.
Western Carolina at Georgia	SECN+	6:00 p.m.
UNC Asheville at Tennessee	SECN+	6:00 p.m.
Penn at Alabama	SECN+	7:00 p.m.
RICE AT ARKANSAS	SECN+	7:00 P.M.
Fla International at Miss State	SECN+	7:00 p.m.
Georgia Southern at Auburn	SEC	8:00 p.m.
Kentucky vs. Michigan St. (New York)	ESPN	8:30 p.m.
Wednesday, November 6	TV	СТ
North Alabama at South Carolina	SECN+	6:00 p.m.
Incarnate Word at Missouri	SECN+	7:00 p.m.
SE Missouri St. at Vanderbilt	SECN+	7:00 p.m.
Northwestern St. at Texas A&M	SECN+	7:00 p.m.
Friday, November 8	TV	СТ
	TV CBS Net	CT 5:00 p.m.
Auburn vs. Davidson (Annapolis)	CBS Net	5:00 p.m.
Auburn vs. Davidson (Annapolis) Eastern Kentucky at Kentucky Arkansas St. at Ole Miss Bowling Green at LSU	CBS Net SEC	5:00 p.m. 6:00 p.m.
Auburn vs. Davidson (Annapolis) Eastern Kentucky at Kentucky Arkansas St. at Ole Miss	CBS Net SEC SECN+	5:00 p.m. 6:00 p.m. 6:00 p.m.
Auburn vs. Davidson (Annapolis) Eastern Kentucky at Kentucky Arkansas St. at Ole Miss Bowling Green at LSU	CBS Net SEC SECN+ SECN+	5:00 p.m. 6:00 p.m. 6:00 p.m. 7:00 p.m.
Auburn vs. Davidson (Annapolis) Eastern Kentucky at Kentucky Arkansas St. at Ole Miss Bowling Green at LSU Sam Houston St. at Mississippi State	CBS Net SEC SECN+ SECN+ SECN+	5:00 p.m. 6:00 p.m. 6:00 p.m. 7:00 p.m. 7:00 p.m.
Auburn vs. Davidson (Annapolis) Eastern Kentucky at Kentucky Arkansas St. at Ole Miss Bowling Green at LSU Sam Houston St. at Mississippi State Northern Kentucky at Missouri Sunday, November 10	CBS Net SEC SECN+ SECN+ SECN+ SECN+	5:00 p.m. 6:00 p.m. 6:00 p.m. 7:00 p.m. 7:00 p.m. 7:00 p.m.
Auburn vs. Davidson (Annapolis) Eastern Kentucky at Kentucky Arkansas St. at Ole Miss Bowling Green at LSU Sam Houston St. at Mississippi State Northern Kentucky at Missouri	CBS Net SEC SECN+ SECN+ SECN+ SECN+	5:00 p.m. 6:00 p.m. 6:00 p.m. 7:00 p.m. 7:00 p.m. 7:00 p.m.
Auburn vs. Davidson (Annapolis) Eastern Kentucky at Kentucky Arkansas St. at Ole Miss Bowling Green at LSU Sam Houston St. at Mississippi State Northern Kentucky at Missouri Sunday, November 10 Wyoming at South Carolina	CBS Net SEC SECN+ SECN+ SECN+ SECN+ TV SEC	5:00 p.m. 6:00 p.m. 6:00 p.m. 7:00 p.m. 7:00 p.m. 7:00 p.m. CT
Auburn vs. Davidson (Annapolis) Eastern Kentucky at Kentucky Arkansas St. at Ole Miss Bowling Green at LSU Sam Houston St. at Mississippi State Northern Kentucky at Missouri Sunday, November 10 Wyoming at South Carolina Florida St. at Florida	CBS Net SEC SECN+ SECN+ SECN+ SECN+ TV SEC ESPN	5:00 p.m. 6:00 p.m. 6:00 p.m. 7:00 p.m. 7:00 p.m. 7:00 p.m. CT 11:00 a.m. 12:00 p.m.
Auburn vs. Davidson (Annapolis) Eastern Kentucky at Kentucky Arkansas St. at Ole Miss Bowling Green at LSU Sam Houston St. at Mississippi State Northern Kentucky at Missouri Sunday, November 10 Wyoming at South Carolina Florida St. at Florida Monday, November 11	CBS Net SEC SECN+ SECN+ SECN+ SECN+ SECN+ TV SEC ESPN	5:00 p.m. 6:00 p.m. 6:00 p.m. 7:00 p.m. 7:00 p.m. 7:00 p.m. CT 11:00 a.m. 12:00 p.m.

PR§HO

» Arkansas has had 38 all-time NBA Draft selections from 36 different players in program history.

» The Razorbacks have 16 All-Star game appearances by Joe Johnson (7), Sidney Moncrief (5) and Alvin Robertson (4).

» Arkansas has 12 first round NBA Draft picks in program history with Sidney Moncrief going No. 5 overall in 1979.

#PROHOGS

Arkansas has had 29 former players go on to play in the NBA and four are currently on active rosters.

Player	Team Yr	s in NE	BA Draft Class
Patrick Beverley	Clippers	8th	2009 - 42nd (LAC)
Daryl Macon *	Heat	2nd	2018-FA
Bobby Portis	Knicks	5th	2015 - 22nd (CHI)
Daniel Gafford	Bulls	1st	2019 - 38th (CHI)

* - signed two-way contract

G League

Dusty Hannahs Memphis Hustle 2nd Year



 ${\it GENE-tall SILL-uh } \ldots {\it Played one season at UNC Wilmington after beginning } his career \ at$ Florida Atlantic. In addition to his collegiate experience ... Member of the Haitian National

Received his B.A. in Communication Studies from UNCW in May 2019 ... Is pursuing an M.Ed. in Adult and Lifelong Learning at Arkansas.

In his three-year collegiate career, averaged 10.25 points (984 total) and 3.78 rebounds (363 total), making 40.3 percent of his field goals (336-833), 31.2 percent of his 3-pointers (100-321) and 78.5 percent of his free throws (212-270) with 47 assists, 48 steals and 42 blocked shots.

JEANTAL CYLLA 2019-20 GAME STATS

DOUBLE-DO	UBLES	(3)
2018-19 (Jr. @	UNCW)	• 1
opp at Mercer	19	Rebs 10
2016-17 (So.	a FAU)	•1
Opp	Pts	Rebs
Webber	10	10
2015-16 (Fr.		•1
Орр	Pts	Rebs
UTŠA	24	12

	BESTS •
POINTS Season:	SEC ONLY
Career: 25 at UTEP (01/21/16)	
FG MADE	SEC ONLY
Season: Career: 9 at UTEP (01/21/16)	
FG ATTEMPTED	SEC ONLY
Season: Career: 18 at Hofstra (01/17/19)	
3-POINT FG MADE	SEC ONLY
Season: Career: 5 (2x) last vs Gardner-Webb (11/24/18)	-
3-PT FG ATTEMPTS	SEC ONLY
Season: Career: 8 at Rice (02/18/16)	
FT MADE	SEC ONLY
Season: Career: 9 at Elon (02/21/9)	
FT ATTEMPTED	SEC ONLY
Season: Career: 11 at Elon (02/21/9)	
REBOUNDS	SEC ONLY
Season: Career: 10 (2x) last at Mercer (12/21/18)	
ASSISTS	SEC ONLY
Season: Career: 3 vs UNC Greensboro (11/13/18)	
	SEC ONLY
STEALS	
STEALS Season: Career: 4 vs Webber (12/21/16)	
Season: Career: 4 vs Webber (12/21/16) BLOCKED SHOTS	SEC ONLY
Season: Career: 4 vs Webber (12/21/16) BLOCKED SHOTS Season:	SEC ONLY
Season: Career: 4 vs Webber (12/21/16)	SEC ONLY SEC ONLY
Career: 3 vs UNC Greensboro (11/13/18)	SEC ONLY

1 RAZORBACKS

Opponent	Date	GS	Min	FG	FGA	Pct	3FG	3A	Pct	FT FTA	Pct	0	D	Tot	Avg	PF	F0	Α	TO B	lk :	Stl	Pts	Avg
Rice																							

Year	GP	GS	Min	Avg	FG	FGA	Pct	3FG	3FGA	Pct	FT	FTA	Pct	Off	Def	Tot	Avg	PF I	F0	Ast	TO	Blk	Stl	Pts	Avg
2015-16 (FAU)	33	24	870	26.4	105	272	.386	44	128	.344	65	89	.730	25	89	114	3.5	85	4	16	44	15	17	319	9.7
2016-17 (FAU)	30	30	660	22.0	75	196	.383	23	87	.264	41	56	.732	28	70	98	3.3	58	0	13	29	10	13	214	7.1
2017-18 - RE	DSHI	RTED	AT UN	CW																					
2018-19 (UNC	w) 33	32	930	28.2	156	365	.427	33	106	.311	106	125	.848	48	103	151	4.6	86	2	18	46	17	17	451	13.7
2019-20 (ARK))																								
TOTAL	96	86	2460	25.6	336	833	.403	100	321	.312	212	270	785	101	262	363	3.8	229	6	47	119	42	47	984	10.3

ONE / ISAIAH JOE G • So. • 6-5 • 167 Fort Smith, Ark. || Fort Smith Northside HS

- JERRY WEST SHOOTING GUARD OF THE YEAR WATCH LIST VOTE: http://www.hoophallawards.com/men/vote.php
- 2019-20 Preseason All-SEC (2nd Team Media)
- 2019 SEC ALL-FRESHMAN TEAM and 2019 USBWA ALL-DISTRICT VII
- Set Arkansas records for 3-pointers made in a season (113); 3-pointers attempted in a season (273) and 3-pointers made in a season Versus SEC Teams (60) ... Only needs 40 more 3's to enter Arkansas Career top 10
- SET SEC FRESHMAN RECORD FOR 3-POINTERS MADE PER GAME (3.32)
- TIED SEC RECORD FOR TOTAL 3-POINTERS MADE IN A SEASON BY A FRESHMAN (113)
- RANKS 4th IN NCAA HISTORY FOR 3-POINTERS MADE IN A SEASON BY FROSH (113)
- WAS JUST THE 4TH FRESHMAN TO LEAD THE SEC IN 3PT% (.414) FOR A SEASON

ISAIAH JOE 2019-20 GAME STATS

Opponent	Date	GS	Min	FG FGA	Pct	3FG	3A	Pct	FT FTA	Pct	0	D	Tot Avo	PF F0	Α	TO Blk	Stl	Pts	Avg
Rice																			

• PERSONAL	BESTS •
POINTS	SEC ONLY
Season: Career: 34 vs. FIU (12/01/18)	23 (2x), last vs. Mizzou (01/23/19
FG MADE	SEC ONLY
Season: Career: 11 vs. FIU (12/01/18)	8 vs. Missouri (01/23/19)
FG ATTEMPTED	SEC ONLY
Season: Career: 18 at Auburn (0220/19)	18 at Auburn (0220/19)
3-POINT FG MADE	SEC ONLY
Season: Career: 10 vs. FIU (12/01/18)	7 (2x), last vs. Mizzou (01/23/19)
3-PT FG ATTEMPTS	SEC ONLY
Season: Career: 14 at Auburn (0220/19)	14 at Auburn (0220/19)
FT MADE	SEC ONLY
Season: Career: 8 vs. Texas A&M (02/23/19)	8 vs. Texas A&M (02/23/19)
FT ATTEMPTED	SEC ONLY
Season: Career: 9 vs. Texas A&M (02/23/19)	9 vs. Texas A&M (02/23/19)
REBOUNDS	SEC ONLY
Season: Career: 6 (2x), last vs. Alabama (03/09/19)	6 (2x), last vs. Alabama (03/09/1
ASSISTS	SEC ONLY
Season: Career: 5 (2x), last vs. Vanderbilt (02/05/19)	5 vs. Vanderbilt (02/05/19)
STEALS	SEC ONLY
Season: Career: 6 vs Alabama (03/09/19)	6 vs Alabama (03/09/19)
BLOCKED SHOTS	SEC ONLY
Season: Career: 2 vs. Ole Miss (03/02/19)	2 vs. Ole Miss (03/02/19)
MINUTES	SEC ONLY
Season:	



		D] - I - I - D	™ d (~	6 d l	
ISAIA					

Year	GP	GS	Min	Avg	FG	FGA	Pct	3FG	3FGA	Pct	FT	FTA	Pct	Off	Def	Tot	Avg	PF F) [Ast	T0	Blk	Stl	Pts	Avg
2018-19	34	34	1024	30.1	148	358	.413	113	273	.414	62	82	.756	21	73	94	2.8	64	וו	58	42	5	51	471	13.9
2019-20																									
TOTAL																									



• Represents Arkansas on the SEC Men's Basketball Leadership Council and member of the Arkansas Student-Athlete Advisory Committee ... Named to the 2019 SEC Community Service Team ... Voted team tri-captain for the 2018-19 season.

• PERSONAl	L BESTS • SEC ONLY
Season:	
Career: 20 vs. UC Davis (11/12/18)	10 at Mississippi State (01/02/18)
FG MADE Season:	SEC ONLY
Career: 7 (2x), last vs. Samford (11/10/17)	5 at Mississippi State (01/02/18)
FG ATTEMPTED	SEC ONLY
Season: Season: 9 at Tennessee (01/15/19)	9 at Tennessee (01/15/19)
3-POINT FG MADE	SEC ONLY
Season: Career: 1 (2x), last at LSU (02/02/19)	1 at LSU (02/02/19)
3-PT FG ATTEMPTS	SEC ONLY
Season: Career: 2 vs. UC Davis (11/12/18)	
FT MADE	SEC ONLY
Season: Career: 9 vs. UC Davis (11/12/18)	3 vs Alabama (03/09/19)
FT ATTEMPTED	SEC ONLY
Season: Career: 11 vs. UC Davis (11/12/18)	6 vs. South Carolina (03/08/18)
REBOUNDS	SEC ONLY
Season: Career: 8 at Colorado State (21/05/18)	6 (2x), last at USC (02/09/19)
ASSISTS	SEC ONLY
Season: Career: 3 (3x), last at LSU (01/12/19)	3 (3x), last vs. LSU (01/12/19)
STEALS	SEC ONLY
Season: Career: 3 (4x), last at USC (02/09/19)	3 at South Carolina (02/09/19)
BLOCKED SHOTS	SEC ONLY
Season: Career: 5 vs. North Carolina (11/24/17)	2 (2x), last at Vandv (03/06/19)
MINUTES Season:	SEC ONLY

RAZORBACKS

ADRIO BAILEY 2019-20 GAME STATS

Opponent	Date	GS	Min	FG FGA	Pct	3FG	3A I	Pct	FT FTA	Pct	0	D	Tot	Avg	PF F0	Α	TO Blk	Stl	Pts	Avg
Rice																				

ADRIO BAILEY CAREER STATISTICS

Year	GP	GS	Min	Avg	FG	FGA	Pct	3FG	3FGA	Pct	FT	FTA	Pct	0ff	Def	Tot	Avg	PF F	F0	Ast	TO	Blk	Stl	Pts	Avg
2016-17	27	2	200	7.4	22	39	.564	0	0	.000	6	19	.316	13	22	35	1.3	29	0	7	11	7	14	50	1.9
2017-18	31	16	439	14.2	53	98	.541	0	0	.000	20	33	.606	29	50	79	2.5	59	1	17	18	23	15	126	4.1
2018-19	34	26	634	18.6	76	171	.444	2	12	.167	36	57	.632	27	74	101	3.0	89	2	25	27	25	25	190	5.6
2019-20																									
TOTAL	92	44	1273	13.8	151	308	.490	2	12	.167	62	109	.569	69	146	215	2.3	177	3	49	56	55	54	366	4.0



Was the only Razorback to score in double figures in both exhibitions, getting 12 versus Little Rock and 10 versus Southwestern Oklahoma ... Was also the only Razorback to have a plus/minus over +20 in both games. He was +20 versus Little Rock and +29 versus SW Oklahoma.


Although he did not have enough attempts to qualify for NCAA/SEC last season, led the team in 3PT% (.460).

POINTS	SEC ONLY
Season: Career: 18 at Indiana (03/23/19)	15 at Kentucky (02/26/19)
FG MADE	SEC ONLY
Season: Career: 6 at Indiana (03/23/19)	5 at Texas A&M (01/05/19)
FG ATTEMPTED	SEC ONLY
Season: Career: 11 at Indiana (03/23/19)	9 at Texas A&M (01/05/19)
3-POINT FG MADE	SEC ONLY
Season: Career: 4 at Indiana (03/23/19)	3 (3x) last at Alabama (03/09/19)
3-PT FG ATTEMPTS	SEC ONLY
Season: Career: 6 (2x), last at Indiana (03/23/19)	6 at Texas A&M (01/05/19)
FT MADE	SEC ONLY
Season: Career: 5 at Auburn (02/21/19)	5 at Auburn (02/21/19)
FT ATTEMPTED	SEC ONLY
Season: Career: 8 at Auburn (02/21/19)	8 at Auburn (02/21/19)
REBOUNDS	SEC ONLY
Season: Career: 4 at Auburn (02/21/19)	4 at Auburn (02/21/19)
ASSISTS	SEC ONLY
Season: Career: 6 vs. FIU (12/01/18)	5 vs. LSU (01/12/19)
STEALS	SEC ONLY
Season: Career: 3 vs. Ole Miss (02/02/19)	3 vs. Ole Miss (02/02/19)
BLOCKED SHOTS	SEC ONLY
Season: Career:	
MINUTES	SEC ONLY
Season: Career: 29 at Kentucky (02/26/19)	29 at Kentucky (02/26/19)

• PERSONAL BESTS •

DESI SILLS 2019-20 GAME STATS

Opponent	Date	GS Min	FG FGA	Pct 3F	G 3A	Pct	FT FTA	Pct	0	D	Tot	Avg	PF FO	Α.	TO BIK	Stl	Pts	Avg
Rice																		



DESI SILLS CAREER STATISTICS

Year	GP	GS	Min	Avg	FG	FGA	Pct	3FG	3FGA	Pct	FT	FTA	Pct	Off	Def	Tot	Avg	PF FC	Ast	T0	Blk	Stl	Pts	Avg
2018-19	34	8	576	16.9	55	125	.440	29	63	.460	40	57	.702	12	31	43	1.3	68 2	58	53	0	21	179	5.3
2019-20																								
TOTAL																								



Played his freshman season at the University of New Mexico.

DOUBLE-DOUBLES (2)

2018-19 (RS	So.) • 2	2
Орр	Pts	Ass
Montana State	11	11
vs IITSA	11	10

2018-19 (R-So.)

- 15th in NCAA 2nd in the SEC in assist-to-turnover ratio (2.86) 189 assists vs 67 turnovers
- 37th in NCAA 3rd in the SEC in assists per game (5.6)
- 29th in NCAA 5th in the SEC in total assists (189)


Voted team tri-captain ... Had 189 assists to rank seventh on the school's single-season list ... The 189 assists are the most in a season by a Razorback sophomore.

|--|

Opponent	Date	GS	Min	FG FGA	Pct	3FG	3A	Pct	FT FTA	Pct	0	D T	ot Av	g	PF FO	Α	T0 I	Blk :	StI	Pts	Avg
Rice																					



PERSONA	L BESTS •
POINTS Season:	SEC ONLY
Career: 17 at South Carolina (02/09/19)	17 at South Carolina (02/09/19)
FG MADE	SEC ONLY
Season: Career: 6 vs Western Ky. (12/08/18)	5 (2x), last at USC (02/09/19)
FG ATTEMPTED	SEC ONLY
Season: Career: 16 at South Carolina (02/09/19)	16 at South Carolina (02/09/19)
3-POINT FG MADE	SEC ONLY
Season: Career: 1 (13x), last at LSU (02/02/19)	1 (4x), last at LSU (02/02/19)
3-PT FG ATTEMPTS	SEC ONLY
Season: Career: 5 vs. Texas (11/09/18)	3 at Texas A&M (01/05/19)
FT MADE	SEC ONLY
Season: Career: 8 vs. UTA (01/23/18)	7 at South Carolina (02/09/19)
FT ATTEMPTED	SEC ONLY
Season: Career: 11 (2x), last at TX A&M (01/05/19)	11 at Texas A&M (01/05/19)
REBOUNDS	SEC ONLY
Season: Career: 9 (2x), last vs. FIU (12/01/18)	6 at Ole Miss (01/19/19)
ASSISTS	SEC ONLY
Season: Career: 12 at Colorado State (12/05/18)	10 at Missouri (02/12/19)
STEALS	SEC ONLY
Season: Career: 4 at Colorado State (12/05/18)	3 vs. Missouri (01/23/19)
BLOCKED SHOTS	SEC ONLY
Season: Career: 2 vs. Georgia (01/29/19)	2 vs. Georgia (01/29/19)
MINUTES	SEC ONLY
Season: Career: 39 vs. Texas (11/09/18)	36 at Texas A&M (01/05/19)



	м	-	١,	ч	$^{\prime}$			1	(<		Λ		٦ (-		•	.	٠.	4	(<	ш	. <	
IJ	٠,١	 -	l v	ш	٠	1.1	1.1	u	\sim		4	1 1	-	-	١.	3	7 ^	ч.	ш	\sim	ш	 ~]	

Year	GP	GS	Min	Avg	FG	FGA	Pct	3FG	3FGA	Pct	FT	FTA	Pct	Off	Def	Tot	Avg	PF F	- 0	Ast	T0	Blk	Stl	Pts	Avg
2016-17 (UNW) 31	18	639	20.6	47	107	.439	7	27	.259	38	51	.745	2	54	56	1.8	64	0	72	40	3	25	139	4.5
2017-18 - RE	DSHI	RTED	AT ARK	ANSAS																					
2018-19 (ARK)	34	34	1046	30.8	85	249	.341	8	69	.116	82	119	.689	18	80	98	2.9	75	1	189	66	6	38	260	7.6
2019-20 (ARK	()																								
TOTAL	65	52	1685	25.9	132	356	.371	15	96	.156	120	170	.706	20	134	154	2.4	139	1	261	106	9	63	399	6.1



Second year walk-on ... Played in two games for a total of two minutes last season ... Lone points came on an old-fashion 3-point play at Vanderbilt.

STEVENS 2019-20 GAME STATS

Opponent	Date	GS Min	FG FGA	Pct 3FG 3	A Pct	FT FTA	Pct	0	D Tot Av	g PF FO	A TO BIK StI	Pts Avg	
Rice													

• PERSONA	AL BESTS •
POINTS Season:	SEC ONLY
Career: 3 at Vanderbilt (03/06/19)	3 at Vanderbilt (03/06/19)
FG MADE	SEC ONLY
Season: Career: 1 at Vanderbilt (03/06/19)	1 at Vanderbilt (03/06/19)
FG ATTEMPTED	SEC ONLY
Season: Career: 1 at Vanderbilt (03/06/19)	1 at Vanderbilt (03/06/19)
3-POINT FG MADE	SEC ONLY
Season: Career:	
3-PT FG ATTEMPTS	SEC ONLY
Season: Career:	
FT MADE	SEC ONLY
Season: Career: 1 at Vanderbilt (03/06/19)	1 at Vanderbilt (03/06/19)
FT ATTEMPTED	SEC ONLY
Season: Career: 1 at Vanderbilt (03/06/19)	1 at Vanderbilt (03/06/19)
REBOUNDS	SEC ONLY
Season: Career:	
ASSISTS	SEC ONLY
Season: Career:	
STEALS	SEC ONLY
Season: Career:	-
BLOCKED SHOTS	SEC ONLY
Season: Career:	-
MINUTES	SEC ONLY
Season: Career:	_



V G	•	W		G (ĿΛ	D	Э	- 17	C 1	7.	•	U.C.
		-	- 1	\sim			_		_			ו ידי ו

Year	GP	GS	Min	Avg	FG	FGA	Pct	3FG	3FGA	Pct	FT	FTA	Pct	Off	Def	Tot	Avg	PF F	0	Ast	T0	Blk	Stl	Pts	Avg
2018-19	2	0	2	1.0	1	1	1.000	0	0	.000	1	1	1.000	0	0	0	0.0	0	0	0	0	0	0	3	1.5
2019-20																									
TOTAL																									



Pronounced eh-MECK-uh Oh-Boo-QUAY-Lu ... Played two seasons at Texas-Tyler before transferring to Arkansas ... Second year walk-on.

DOUBLE-DOUBLES 2017-18 (So 1 o 9

LUII IU (UU.	, - ,	
Орр	Pts	Rebs
at Texas Lutheran	28	13
at Southwestern (TX)	26	13
at Austin	27	12
Rhodes	43	17
Colorado College	19	14
at Howard Payne	14	11
Louisiana College	25	13
at UT Dallas	19	10
LeTourneau	33	11

PERSONAL BESTS POINTS **SEC ONLY** Season: Career: 43 vs Rhodes (12/03/17) FG MADE SEC ONLY Season: Career: 20 vs Rhodes (12/03/17) FG ATTEMPTED SEC ONLY Season: Career: 26 at LeTourneau (02/01/18) 3-POINT FG MADE SEC ONLY Season: Career: --3-PT FG ATTEMPTS SEC ONLY Career: 1 (2x) last at Hardin-Simmons (12/07/17) --FT MADE SEC ONLY Season: Career: 6 (2x) last at Louisiana Coll. (02/17/18) --FT ATTEMPTED SEC ONLY Season: Career: 10 at Willamette (11/18/16) REBOUNDS SEC ONLY Season: Career: 20 vs Rhodes (12/03/17)

SEC ONLY

SEC ONLY

SEC ONLY

SEC ONLY

ASSISTS

Career: 4 at Rust (01/19/17) STEALS

Career: 4 vs Belhaven (01/13/18)

Career: 42 vs Louisiana College (01/11/18)

Career: 2 (2x) last at Louisiana Coll. (02/17/18) --BLOCKED SHOTS

Season:

Season:

Season:

Season:

MINUTES

EMEKA OBUKWELU 2019-20 GAME STATS

Opponent	Date	GS	Min	FG FGA	Pct	3FG	3A	Pct	FT FTA	Pct	0	D	Tot Avg	PF F0	A TO	- Blk	StI	Pts	Avg
Rice													-						

Re	RAZORI	SACKS .	
,			9

	EMEKA (DBUKWELU	CAREER STA	ATISTICS
--	---------	----------	------------	----------

Year	GP	GS	Min	Avg	FG	FGA	Pct	3FG	3FGA	Pct	FT	FTA	Pct	0ff	Def	Tot	Avg	PF	F0	Ast	T0	Blk	Stl	Pts	Avg
2016-17 (ит-т)	26	15	462	17.8	79	131	.603	0	0	.000	20	45	.444	33	66	99	3.8	79	1	25	23	4	2	178	6.9
2017-18 (ит-т)	26	26	751	28.9	227	335	.677	0	2	.000	56	87	.644	55	147	202	7.8	79	5	38	56	9	8	510	19.6
2017-18 - RE	DSH	RTED	AT ARE	(ANSA	\$																				
2018-19 (ARK)																									
TOTAL	52	41	1213	23.3	306	466	.657	0	2	.000	76	132	.576	88	213	301	5.8	150	6	63	79	13	10	688	13.2



Last season, was second on the team in rebounding (3.9), assists (96) and steals (31) while ranking third in scoring (13.6; eight points shy of second on the team) ... Ranked sixth in SEC in 3-pointers made (76 total, ninth in free throw percentage (.804) and 10th in free throws made (115).

Reached double figures in scoring 20 times ... Led the team in scoring 10 times (team was 7-3): UC Davis - 21 | Montana State - 18 | Colorado State - 16 | Georgia Tech - 17 | Texas State - 21 | Florida - 30 | Georgia - 23 | Mississippi State - 30 | Ole Miss - 22 | at Providence - 18.

Led the team in assists nine times: Indiana - 7 | Georgia Tech - 5 | Texas State - 4 | Florida - 3 | Tennessee - 6 | Georgia - 4 | at South Carolina - 4 | Texas A&M -4 | at Vanderbilt - 5

Led the team in scoring and assists in the same game four times.

MASON JONES 2019-20 GAME STATS

Opponent	Date	GS Min	FG FGA	Pct	3FG 3A	Pct	FT FTA	Pct	0	D	Tot Avg	PF F0	A TO BIK	Stl	Pts	Avg
Rice											_					

• PERSONAL	BESTS •
POINTS	SEC ONLY
Season: Career: 30 (2x), last vs. Miss State (02/16/19)	30 (2x), last vs. Miss State (02/16/19)
FG MADE	SEC ONLY
Season: Career: 9 vs Miss State (02/16/19)	9 vs. Miss State (02/16/19)
FG ATTEMPTED	SEC ONLY
Season: Career: 18 vs Miss State (02/16/19)	18 vs. Miss State (02/16/19)
3-POINT FG MADE Season:	SEC ONLY
Career: 6 vs. Ole Miss (03/02/19)	6 vs Ole Miss (03/02/19)
3-PT FG ATTEMPTS Season:	SEC ONLY
Career: 13 vs GA Tech (12/19/18)	11 (2x), last vs. Miss State (02/16/19)
FT MADE Season:	SEC ONLY
Career: 12 vs. Florida (01/09/19)	12 vs. Florida (01/09/19)
FT ATTEMPTED Season:	SEC ONLY
Career: 13 (2x), last vs. Fla (01/09/19)	13 vs. Florida (01/09/19)
REBOUNDS Season:	SEC ONLY
Career: 10 vs. FIU (12/01/18)	6 (3x), last at Vandy (03/06/19)
ASSISTS Season:	SEC ONLY
Career: 7 vs. Indiana (11/18/18)	5 (3x), last at Vandy (03/06/19)
STEALS Season:	SEC ONLY
Career: 3 (2x), last at Vandy (03/06/19)	3 at Vanderbilt (03/06/19)
BLOCKED SHOTS Season:	SEC ONLY
Career: 1 (5x), last at USC (02/09/19)	1 (4x), last at USC (02/02/19)
MINUTES Season:	SEC ONLY
Career: 38 (2x), last vs. LSU (01/12/19)	38 vs. LSU (01/12/19)



MASON JONES CAREER STATISTICS

Year	GP	GS	Min	Avg	FG	FGA	Pct	3FG	3FGA	Pct	FT	FTA	Pct	Off	Def	Tot	Avg	PF	F0	Ast	T0	Blk	Stl	Pts	Avg
2018-19	34	26	996	29.3	136	337	.404	76	208	.365	115	143	.804	18	114	132	3.9	77	2	96	61	5	31	463	13.6
2019-20																									
TOTAL																									



Played in 12 games and scored 11 points ... Had a breakout game at Providence in the first round of the NIT ... In the first 32 games of the season, Henderson played 28 minutes, was 2-of-3 from the field, scored five points and had six rebounds ... At Providence (Game 33) alone, played 18 minutes, was 3-of-6 from the field, scored six points and had five rebounds.

	RAZORBACK
• PERSONAL	BESTS •
POINTS	SEC ONLY
Season: Career: 6 at Providence (03/19/19)	2 at Tennessee (01/15/19)
FG MADE	SEC ONLY
Season:	
Career:3 at Providence (03/19/19)	1 at Tennessee (01/15/19)
FG ATTEMPTED Season:	SEC ONLY
Career: 6 at Providence (03/19/19)	1 (2x), last vs. Georgia (01295/19)
3-POINT FG MADE	SEC ONLY
Season: Career:	_
3-PT FG ATTEMPTS	SEC ONLY
Season:	525 5.1.2.
Career:	
FT MADE Season:	SEC ONLY
Career: 1 vs FIU (12.01/18)	
FT ATTEMPTED	SEC ONLY
Season: Career: 2 vs FIU (12.01/18)	_
REBOUNDS	SEC ONLY
Season:	1 1 7 (01/45/40)
Career: 5 at Providence (03/19/19)	1 at Tennessee (01/15/19)
ASSISTS Season:	SEC ONLY
Career: 1 vs UTA (11/23/18)	-
STEALS	SEC ONLY
Season: Career: 2 at Tennessee (01/15/19)	2 at Tennessee (01/15/19)
BLOCKED SHOTS	SEC ONLY
BLOCKED SHOTS Season:	
BLOCKED SHOTS Season: Career: 1 (2x), last at Auburn (02/20/19)	1 at Auburn (02/20/19)
BLOCKED SHOTS	

ETHAN HENDERSON 2019-20 GAME STATS

Opponent	Date	Min	FG FGA	Pct	3FG	3A	Pct	FT FTA	Pct	0	D	Tot	Avg	PF I	FO .	A TO	Blk	Stl	Pts	Avg
Rice																				



ETHAN HENDERSON CAREER STATISTICS

Year	GP	GS	Min	Avg	FG	FGA	Pct	3FG	3FGA	Pct	FT	FTA	Pct	Off	Def	Tot	Avg	PF	F0	Ast	TO	Blk	Stl	Pts	Avg
2018-19	12	0	51	4.3	5	10	.500	0	0	.000	1	3	.333	3	9	12	1.0	6	0	1	3	2	3	11	0.9
2019-20																									
TOTAL																									



JIMMY WHITT JR. G • Gr. Sr. • 6-3 • 175 Columbia, Mo. || Hickman HS

Began his career at Arkansas before transferring to SMU, returns to the Razorbacks for the 2019-20 season as a graduate transfer ... Received his B.S. in Sport Management from SMU in May 2019 ... Is pursuing an M.Ed. in Adult and Lifelong Learning.

For his three-year collegiate career, Whitt has played in 95 games, starting 73, while scoring 910 points (9.6 avg.) with 417 rebounds (4.4 avg.), 268 assists (2.8 avg.) and 123 steals (1.3 avg.).

Eric Musselman says of Whitt, "He may be the best rebounding point guard in the nation."

TRIPLE-DOUBLES

		•, •	
Орр	Pts	Rebs	Asst
McNeese St.	12	10	10

DOUBLE-DOUBLES 2018-19 (Jr.) • 5

Opp	Pts	Rebs
vs. Bradley	12	13
McNeese St. *	12	10
at Tulane	11	11
at UConn	20	10
Tulsa	10	10
* - part of a triple-double		

• PERSONAL BESTS • POINTS SEC ONLY

3-POINT FG MADE	SEC ONLY
Season: Career: 19 (2x) last vs Cincinnati (03/05/19)	12 at Mississippi State (02/09/16)
FG ATTEMPTED	SEC ONLY
Season: Career: 12 vs Cincinnati (03/15/19)	15 at Missouri (01/12/16)
FG MADE	SEC ONLY
Season: Career: 24 vs Cincinnati (03/15/19)	15 at Missouri (01/12/16)

3-POINT FG MADE	SEC ONLY
Season: Career: 2 (3x) last at UCF (03/04/18)	2 (2x), last vs LSU (02/23/16)
3-PT FG ATTEMPTS	SEC ONLY
Season:	

Career: 6 at UCF (03/04/18) 3 vs LSU (02/23/16) FT MADE SEC ONLY Career: 7 vs Wichita State (02/24/18) 4 (2x) last vs USC (03/05/16) Season:

FT ATTEMPTED SEC ONLY Career: 8 vs Wichita State (02/24/18) 6 (2x) last vs USC (03/05/16) Season: SEC ONLY

REBOUNDS Season: Career: 13 (2x) last vs Bradley (11/20/!8) 4 at Mississippi State (02/09/16) SEC ONLY **ASSISTS**

Season: Career: 10 vs McNeese (11/29/18) 2 (4x) last vs Auburn (0217/16) SEC ONLY STEALS


Season: Career: 5 (3x) vs Memphis (21/14/18) 1 (8x) las at Tennessee (02/27/16) BLOCKED SHOTS SEC ONLY

Season: Career: 3 (2x) at Memphis (01/19/19) 2 vs Vanderbilt (01/15/16) MINUTES SEC ONLY Season:

Career: 40 (11x) last vs Cincinnati (03/05/19) 20 (3x) last at Miss State (02/09/16)

JIMMY WHITT JR. 2019-20 GAME STATS

Opponent	Date	GS	Min	FG FGA	Pct	3FG	3A	Pct	FT FTA	Pct	0	D	Tot	Avg	PF	F0	Α	TO BIK	Stl	Pts	Avg
Rice																					



JIMMY WHITT JR. CAREER STATISTICS

Year	GP	GS	Min	Avg	FG	FGA	Pct	3FG	3FGA	Pct	FT	FTA	Pct	Off	Def	Tot	Avg	PF I	F0	Ast	T0	Blk	Stl	Pts	Avg
2015-16 (ARK)	32	10	552	17.2	75	194	.387	6	16	.375	38	48	.792	11	42	53	1.7	66	0	35	31	6	20	194	6.1
2016-17 - RE	DSHI	RTED	AT SMU	J																					
2017-18 (SMU)	33	33	1096	33.2	140	287	.488	6	21	.286	60	101	.594	50	121	171	5.2	76	1	114	54	16	60	346	10.5
2018-19 (SMU)	30	30	1053	35.1	162	332	.488	4	28	.143	42	74	.568	62	131	193	6.4	71	1	119	44	13	43	370	12.3
2019-20 (ARK))																								
TOTAL	92	73	2701	29.4	377	813	.464	16	65	.246	140	223	.628	123	294	417	4.5	213	2	268	129	335	123	910	9.9






Played all 34 games last season and earned starts versus Texas State and at Ole Miss ... Was third on the team in rebounding (top off the bench) and ranked second on the team with 115 deflections ... Had a team season-high 10 deflections twice (at Providence and versus UTSA) ... Ranked 13th in the SEC with 46 total blocked shots ... Blocked a shot in 15 straight games (Games 2-16) ... Had a career-high seven blocked shots at Providence and five blocked shots in the win over Georgia ... Blocked three shots in a game on four other occasions and had at least one blocked shot in 25 of 34 games.

REGGIE CHANEY 2019-20 GAME STATS

Opponent	Date	GS Min	FG FGA	Pct 3FG 3	BA Pct	FT FTA	Pct	0 [D Tot Avg	PF F0	A TO BIK StI	Pts	Avg
Rice									•				

. BESTS •
SEC ONLY
12 vs. LSU (01/12/19)
SEC ONLY
6 vs. LSU (01/12/19)
8 vs. LSU (01/12/19)
SEC ONLY
-
SEC ONLY
-
SEC ONLY
3 vs Miss State (02/16/19)
SEC ONLY
3 vs Miss State (02/16/19)
SEC ONLY
6 (3x), last vs. Georgia (01/29/19)
SEC ONLY
4 vs. Missouri (01/23/19)
SEC ONLY
4 vs. LSU (01/12/19)
SEC ONLY
5 vs. Georgia (01/29/19)
SEC ONLY
27 vs. LSU (01/12/19)



R	1=(G	E	CH	A	JE1	/ C	AR	1337	SI		SI	ric:	S
---	-----	---	---	----	---	-----	-----	----	------	----	--	----	------	---

Year	GP	GS	Min	Avg	FG	FGA	Pct	3FG	3FGA	Pct	FT	FTA	Pct	Off	Def	Tot	Avg	PF	F0	Ast	T0	Blk	Stl	Pts	Avg
2018-19	34	2	555	16.3	83	150	.553	0	0	.000	17	33	.515	40	78	118	3.5	82	2	25	46	46	21	183	5.4
2019-20																									
TOTAL																									



ARKANSAS RAZORBACKS

2018-19 SEASON RESULTS & LEADERS

OVERALL HOME AWAY NEUTRAL RECORD: **ALL GAMES** 18-16 12-6 5-8 1-2 CONFERENCE 8-10 5-4 0-0 3-6 NON-CONFERENCE 7-2 10-6

11/09/18 6:00 pm # vs treas	DATE	TIME (CT)		OPPONENT	TV		RESULT	ATTEND	RECORD	(SEC)	HIGH POINTS	HIGH REBOUNDS
11/16/18 2:30 pm			#									
11/21/18	11/12/18	7:00 pm	+	UC DAVIS	SEC Network Plus	W	81-58	13444	1-1		(20)Mason Jones	(8)Mason Jones
17/23/18 7:00 pm	11/18/18	2:30 pm	+	INDIANA	ESPN	W	73-72	17456	2-1		(27)Daniel Gafford	(12)Daniel Gafford
	11/21/18	7:00 pm	+	MONTANA STATE	SEC Network Plus	W	90-68	13698	3-1		(18)Mason Jones	(7)Daniel Gafford
12/05/18 9:00 m	11/23/18	7:00 pm	+	UT ARLINGTON	SEC Network Plus	W	78-60	17403	4-1		(21)Daniel Gafford	(8)Reggie Chaney
12/08/18 2:30 pm	12/01/18	7:00 pm		FIU	SEC Network Plus	W	121-89	13763	5-1		(34)Isaiah Joe	(12)Daniel Gafford
12/15/18 7:00 pm 1 vs UTSA	12/05/18	9:00 pm		at Colorado State	CBS Sports Network	W	98-74	3238	6-1		(16)Mason Jones	(9)Daniel Gafford
12/19/18 8:00 pm	12/08/18	2:30 pm		WESTERN KENTUCKY	SEC Network		77-78 L	14488	6-2		(19)Isaiah Joe	(9)Daniel Gafford
12/22/18 1:00 pm	12/15/18	7:00 pm	!	vs UTSA		W	79-67	13728	7-2		(21)Isaiah Joe	(14)Daniel Gafford
12/28/18 7:00 pm	12/19/18	8:00 pm		GEORGIA TECH	SEC Network		65-69 L	14368	7-3		(17)Mason Jones	(8)Daniel Gafford
Ol/O5/19 5:00 pm	12/22/18	1:00 pm		TEXAS STATE	SEC Network	W	73-70	13463	8-3		(21)Mason Jones	(10)Daniel Gafford
Olyo/19 7:00 pm	12/28/18	7:00 pm		AUSTIN PEAY	SEC Network Plus	W	76-65	14267	9-3		(16)Daniel Gafford	(10)Daniel Gafford
O1/12/19 5:00 pm	01/05/19	5:00 pm	*	at Texas A&M	SEC Network	W	73-71	10049	10-3	1-0	(15)Jalen Harris	(11)Daniel Gafford
	01/09/19	7:00 pm	*	FLORIDA	SEC Network		51-57 L	17160	10-4	1-1	(30)Mason Jones	(12)Daniel Gafford
Company Comp	01/12/19	5:00 pm	*	LSU	SEC Network	(ot)	88-94 L	17361	10-5	1-2	(32)Daniel Gafford	(7)Daniel Gafford
01/23/19 8:00 pm * MISSOURI SEC Network W 72-60 13881 11-7 2-4 (23)Isaiah Joe (10)Daniel Gafford 01/26/19 5:00 pm % at #13 Texas Tech ESPN2 64-67 L 14290 11-8 (16)Daniel Gafford (5)Daniel Gafford 01/29/19 6:00 pm * GEORGIA ESPNU W 70-60 13970 12-8 3-4 (23)Mason Jones (6)Mason Jones 02/02/19 5:00 pm * at #19 LSU SEC Network W 90-89 13311 13-8 4-4 (23)Daniel Gafford (8)Daniel Gafford 02/05/19 8:00 pm * VANDERBILT SEC Network W 69-66 13587 14-5 5-4 (28)Daniel Gafford (9)Daniel Gafford 02/09/19 2:30 pm * at South Carolina SEC Network 65-77 L 12374 14-9 5-5 (17)Jalen Harris (6)Adrio Bailey 02/12/19 8:00 pm * at Missouri ESPNU 78-79 L 9489 14-10 5-6 (26)Daniel Gafford (8)Daniel Gafford 02/16/1	01/15/19	6:00 pm	*	at #3 Tennessee	ESPN2		87-106 L	19282	10-6	1-3	(23)Isaiah Joe	• •
01/26/19 5:00 pm % at #13 Texas Tech ESPN2 64-67 L 14290 11-8 (16)Daniel Gafford (5)Daniel Gafford 01/29/19 6:00 pm * GEORGIA ESPNU W 70-60 13970 12-8 3-4 (23)Mason Jones (6)Mason Jones (6)Reggie Chaney 02/02/19 5:00 pm * at #19 LSU SEC Network W 90-89 13311 13-8 4-4 (23)Daniel Gafford (8)Daniel Gafford 02/05/19 8:00 pm * VANDERBILT SEC Network W 69-66 13587 14-5 5-4 (28)Daniel Gafford (9)Daniel Gafford 02/09/19 2:30 pm * at South Carolina SEC Network 65-77 L 12374 14-9 5-5 (17)Jalen Harris (6)Adrio Bailey 02/12/19 8:00 pm * at Missouri ESPNU 78-79 L 9489 14-10 5-6 (26)Daniel Gafford (8)Daniel Gafford 02/16/19 7:30 pm * at Muburn SEC Network 67-77 L 17022 14-11 5-7 (30)Mason Jones (11)Daniel Gafford 02/20/19	01/19/19	Noon	*	at #18 Ole Miss	SEC Network		67-84 L	9500	10-7	1-4	(16)K. Embery-Simpson	(10)Daniel Gafford
01/29/19 6:00 pm * GEORGIA ESPNU W 70-60 13970 12-8 3-4 (23)Mason Jones (6)Mason Jones 02/02/19 5:00 pm * at #19 LSU SEC Network W 90-89 13311 13-8 4-4 (23)Daniel Gafford (8)Daniel Gafford 02/05/19 8:00 pm * VANDERBILT SEC Network W 69-66 13587 14-5 5-4 (28)Daniel Gafford (9)Daniel Gafford 02/09/19 2:30 pm * at South Carolina SEC Network 65-77 L 12374 14-9 5-5 (17)Jalen Harris (6)Adrio Bailey 02/12/19 8:00 pm * at Missouri ESPNU 78-79 L 9489 14-10 5-6 (26)Daniel Gafford (8)Daniel Gafford 02/12/19 7:30 pm * at Muscurs SEC Network 67-77 L 17022 14-11 5-7 (30)Mason Jones (11)Daniel Gafford 02/20/19 7:30 pm * at Auburn SEC Network 56-79 L 7493 14-12 5-8 (14)Isaiah Joe (8)Daniel Gafford 02/23/19<	01/23/19	8:00 pm	*	MISSOURI	SEC Network	W	72-60	13881	11-7	2-4	(23)Isaiah Joe	(10)Daniel Gafford
O2/02/19 5:00 pm	01/26/19	5:00 pm	%	at #13 Texas Tech	ESPN2		64-67 L	14290	11-8		(16)Daniel Gafford	(5)Daniel Gafford
02/05/19 8:00 pm * VANDERBILT SEC Network W 69-66 13587 14-5 5-4 (28)Daniel Gafford (9)Daniel Gafford 02/09/19 2:30 pm * at South Carolina SEC Network 65-77 L 12374 14-9 5-5 (17)Jalen Harris (6)Adrio Bailey 02/12/19 8:00 pm * at Missouri ESPNU 78-79 L 9489 14-10 5-6 (26)Daniel Gafford (8)Daniel Gafford 02/16/19 7:30 pm * MISSISSIPPI STATE SEC Network 67-77 L 17022 14-11 5-7 (30)Mason Jones (11)Daniel Gafford 02/20/19 7:30 pm * at Auburn SEC Network 56-79 L 7493 14-12 5-8 (14)Isaiah Joe (8)Daniel Gafford 02/23/19 7:30 pm * TEXAS A&M SEC Network 80-87 L 16108 14-13 5-9 (23)Daniel Gafford (13)Daniel Gafford 02/26/19 8:00 pm * at #4 Kentucky SEC Network 66-70 L 21998 14-14 5-10 (19)Isaiah Joe (8)Daniel Gafford <	01/29/19	6:00 pm	*	GEORGIA	ESPNU	W	70-60	13970	12-8	3-4	(23)Mason Jones	• •
02/09/19 2:30 pm * at South Carolina SEC Network 65-77 L 12374 14-9 5-5 (17) Jalen Harris (6) Adrio Bailey 02/12/19 8:00 pm * at Missouri ESPNU 78-79 L 9489 14-10 5-6 (26) Daniel Gafford (8) Daniel Gafford 02/16/19 7:30 pm * MISSISSIPPI STATE SEC Network 67-77 L 17022 14-11 5-7 (30) Mason Jones (11) Daniel Gafford 02/20/19 7:30 pm * at Auburn SEC Network 56-79 L 7493 14-12 5-8 (14) Isaiah Joe (8) Daniel Gafford 02/23/19 7:30 pm * TEXAS A&M SEC Network 80-87 L 16108 14-13 5-9 (23) Daniel Gafford (13) Daniel Gafford 02/26/19 8:00 pm * at #4 Kentucky SEC Network 66-70 L 21998 14-14 5-10 (19) Isaiah Joe (8) Daniel Gafford 03/02/19 Noon * OLE MISS SEC Network W 74-73 17320 15-14 6-10 (22) Mason Jones (4) Adrio Bailey 03/06/19 7:30 pm * at Vanderbilt SEC Network </td <td>02/02/19</td> <td>5:00 pm</td> <td>*</td> <td>at #19 LSU</td> <td>SEC Network</td> <td>W</td> <td>90-89</td> <td>13311</td> <td>13-8</td> <td>4-4</td> <td>(23)Daniel Gafford</td> <td>(8)Daniel Gafford</td>	02/02/19	5:00 pm	*	at #19 LSU	SEC Network	W	90-89	13311	13-8	4-4	(23)Daniel Gafford	(8)Daniel Gafford
02/12/19 8:00 pm * at Missouri ESPNU 78-79 L 9489 14-10 5-6 (26)Daniel Gafford (8)Daniel Gafford 02/16/19 7:30 pm * MISSISSIPPI STATE SEC Network 67-77 L 17022 14-11 5-7 (30)Mason Jones (11)Daniel Gafford 02/20/19 7:30 pm * at Auburn SEC Network 56-79 L 7493 14-12 5-8 (14)Isaiah Joe (8)Daniel Gafford 02/23/19 7:30 pm * TEXAS A&M SEC Network 80-87 L 16108 14-13 5-9 (23)Daniel Gafford (13)Daniel Gafford 02/26/19 8:00 pm * at #4 Kentucky SEC Network 66-70 L 21998 14-14 5-10 (19)Isaiah Joe (8)Daniel Gafford 03/02/19 Noon * OLE MISS SEC Network W 74-73 17320 15-14 6-10 (22)Mason Jones (4)Adrio Bailey 03/06/19 7:30 pm * at Vanderbilt SEC Network W 84-48 8517 16-14 7-10 (20)Daniel Gafford (7)Gabe Osabuohien	02/05/19	8:00 pm	*	VANDERBILT	SEC Network	W	69-66	13587	14-5	5-4	(28)Daniel Gafford	(9)Daniel Gafford
02/16/19 7:30 pm * MISSISSIPPI STATE SEC Network 67-77 L 17022 14-11 5-7 (30)Mason Jones (11)Daniel Gafford 02/20/19 7:30 pm * at Auburn SEC Network 56-79 L 7493 14-12 5-8 (14)Isaiah Joe (8)Daniel Gafford 02/23/19 7:30 pm * TEXAS A&M SEC Network 80-87 L 16108 14-13 5-9 (23)Daniel Gafford (13)Daniel Gafford 02/26/19 8:00 pm * at #4 Kentucky SEC Network 66-70 L 21998 14-14 5-10 (19)Isaiah Joe (8)Daniel Gafford 03/02/19 Noon * OLE MISS SEC Network W 74-73 17320 15-14 6-10 (22)Mason Jones (4)Adrio Bailey 03/06/19 7:30 pm * at Vanderbilt SEC Network W 84-48 8517 16-14 7-10 (20)Daniel Gafford (7)Gabe Osabuohien 03/09/19 5:00 pm * ALABAMA SEC Network W 82-70 16253 17-14 8-10 (29)Daniel Gafford (16)Daniel Gafford 03/14/19 Noon ^ #8 seed Florida SEC Network	02/09/19	2:30 pm	*	at South Carolina	SEC Network		65-77 L	12374	14-9	5-5	(17)Jalen Harris	(6)Adrio Bailey
02/20/19 7:30 pm * at Auburn SEC Network 56-79 L 7493 14-12 5-8 (14)Isaiah Joe (8)Daniel Gafford 02/23/19 7:30 pm * TEXAS A&M SEC Network 80-87 L 16108 14-13 5-9 (23)Daniel Gafford (13)Daniel Gafford 02/26/19 8:00 pm * at #4 Kentucky SEC Network 66-70 L 21998 14-14 5-10 (19)Isaiah Joe (8)Daniel Gafford 03/02/19 Noon * OLE MISS SEC Network W 74-73 17320 15-14 6-10 (22)Mason Jones (4)Adrio Bailey 03/06/19 7:30 pm * at Vanderbilt SEC Network W 84-48 8517 16-14 7-10 (20)Daniel Gafford (7)Gabe Osabuohien 03/09/19 5:00 pm * ALABAMA SEC Network W 82-70 16253 17-14 8-10 (29)Daniel Gafford (16)Daniel Gafford 03/14/19 Noon * #8 seed Florida SEC Network 50-66 L 12720 17-15 (15)Daniel Gafford (6)Mason Jones 03/19/19 8:00 pm \$ at #5 seed Providence ESPN2 W 84-72 3057 18-15 (18)Mason Jones (8)Gabe Osabuohien	02/12/19	8:00 pm	*	at Missouri	ESPNU		78-79 L	9489	14-10	5-6	(26)Daniel Gafford	(8)Daniel Gafford
02/23/19 7:30 pm * TEXAS A&M SEC Network 80-87 L 16108 14-13 5-9 (23)Daniel Gafford (13)Daniel Gafford 02/26/19 8:00 pm * at #4 Kentucky SEC Network 66-70 L 21998 14-14 5-10 (19)Isaiah Joe (8)Daniel Gafford 03/02/19 Noon * OLE MISS SEC Network W 74-73 17320 15-14 6-10 (22)Mason Jones (4)Adrio Bailey 03/06/19 7:30 pm * at Vanderbilt SEC Network W 84-48 8517 16-14 7-10 (20)Daniel Gafford (7)Gabe Osabuohien 03/09/19 5:00 pm * ALABAMA SEC Network W 82-70 16253 17-14 8-10 (29)Daniel Gafford (16)Daniel Gafford 03/14/19 Noon ^ #8 seed Florida SEC Network 50-66 L 12720 17-15 (15)Daniel Gafford (6)Mason Jones 03/19/19 8:00 pm \$ at #5 seed Providence ESPN2 W 84-72 3057 18-15 (18)Mason Jones (8)Gabe Osabuohien	02/16/19	7:30 pm	*	MISSISSIPPI STATE	SEC Network		67-77 L	17022	14-11	5-7	(30)Mason Jones	(11)Daniel Gafford
02/26/19 8:00 pm * at #4 Kentucky SEC Network 66-70 L 21998 14-14 5-10 (19)Isaiah Joe (8)Daniel Gafford 03/02/19 Noon * OLE MISS SEC Network W 74-73 17320 15-14 6-10 (22)Mason Jones (4)Adrio Bailey 03/06/19 7:30 pm * at Vanderbilt SEC Network W 84-48 8517 16-14 7-10 (20)Daniel Gafford (7)Gabe Osabuohien 03/09/19 5:00 pm * ALABAMA SEC Network W 82-70 16253 17-14 8-10 (29)Daniel Gafford (16)Daniel Gafford 03/14/19 Noon * #8 seed Florida SEC Network 50-66 L 12720 17-15 (15)Daniel Gafford (6)Mason Jones 03/19/19 8:00 pm \$ at #5 seed Providence ESPN2 W 84-72 3057 18-15 (18)Mason Jones (8)Gabe Osabuohien	02/20/19	7:30 pm	*	at Auburn	SEC Network		56-79 L	7493	14-12	5-8	(14)Isaiah Joe	(8)Daniel Gafford
03/02/19 Noon * OLE MISS SEC Network W 74-73 17320 15-14 6-10 (22)Mason Jones (4)Adrio Bailey 03/06/19 7:30 pm * at Vanderbilt SEC Network W 84-48 8517 16-14 7-10 (20)Daniel Gafford (7)Gabe Osabuohien 03/09/19 5:00 pm * ALABAMA SEC Network W 82-70 16253 17-14 8-10 (29)Daniel Gafford (16)Daniel Gafford 03/14/19 Noon ^ #8 seed Florida SEC Network 50-66 L 12720 17-15 (15)Daniel Gafford (6)Mason Jones 03/19/19 8:00 pm \$ at #5 seed Providence ESPN2 W 84-72 3057 18-15 (18)Mason Jones (8)Gabe Osabuohien	02/23/19	7:30 pm	*	TEXAS A&M	SEC Network		80-87 L	16108	14-13	5-9	(23)Daniel Gafford	(13)Daniel Gafford
03/06/19 7:30 pm * at Vanderbilt SEC Network W 84-48 8517 16-14 7-10 (20)Daniel Gafford (7)Gabe Osabuohien 03/09/19 5:00 pm * ALABAMA SEC Network W 82-70 16253 17-14 8-10 (29)Daniel Gafford (16)Daniel Gafford 03/14/19 Noon ^ #8 seed Florida SEC Network 50-66 L 12720 17-15 (15)Daniel Gafford (6)Daniel Gafford (6)Mason Jones 03/19/19 8:00 pm \$ at #5 seed Providence ESPN2 W 84-72 3057 18-15 (18)Mason Jones (8)Gabe Osabuohien	02/26/19	8:00 pm	*	at #4 Kentucky	SEC Network		66-70 L	21998	14-14	5-10	(19)Isaiah Joe	(8)Daniel Gafford
03/09/19 5:00 pm * ALABAMA SEC Network W 82-70 16253 17-14 8-10 (29)Daniel Gafford (16)Daniel Gafford 03/14/19 Noon ^ #8 seed Florida SEC Network 50-66 L 12720 17-15 (15)Daniel Gafford (6)Daniel Gafford 03/19/19 8:00 pm \$ at #5 seed Providence ESPN2 W 84-72 3057 18-15 (18)Mason Jones (8)Gabe Osabuohien	03/02/19	Noon	*	OLE MISS	SEC Network	W	74-73	17320	15-14	6-10	(22)Mason Jones	(4)Adrio Bailey
03/14/19 Noon ^ #8 seed Florida SEC Network 50-66 L 12720 17-15 (15)Daniel Gafford (6)Mason Jones 03/19/19 8:00 pm \$ at #5 seed Providence ESPN2 W 84-72 3057 18-15 (18)Mason Jones (8)Gabe Osabuohien	03/06/19	7:30 pm	*	at Vanderbilt	SEC Network	W	84-48	8517	16-14	7-10	(20)Daniel Gafford	(7)Gabe Osabuohien
03/19/19 8:00 pm \$ at #5 seed Providence ESPN2 W 84-72 3057 18-15 (18)Mason Jones (8)Gabe Osabuohien	03/09/19	5:00 pm	*	ALABAMA	SEC Network	W	82-70	16253	17-14	8-10	(29)Daniel Gafford	(16)Daniel Gafford
·	03/14/19	Noon	۸	#8 seed Florida	SEC Network		50-66 L	12720	17-15		(15)Daniel Gafford	
03/23/19 11:00 am \$ at #1 seed Indiana ESPN 60-63 L 12225 18-16 (18)Desi Sills (6)Gabe Osabuohien	03/19/19	8:00 pm	\$	at #5 seed Providence	ESPN2	W	84-72	3057	18-15		(18)Mason Jones	(8)Gabe Osabuohien
	03/23/19	11:00 am	\$	at #1 seed Indiana	ESPN		60-63 L	12225	18-16		(18)Desi Sills	(6)Gabe Osabuohien

Home Games in CAPS | * - Conference game | # - ESPN Armed Forces Classic (Fort Bliss - El Paso, Texas) | + = Hardwood Classic ! - at Verizon Arena (North Little Rock, Ark.) | % - Big 12/SEC Challenge | ^ - SEC Tournament (Nashville, Tenn. - Bridgestone Arena) | \$ - NIT (campus locations)

ATTENDANCE SUMMARY	GAMES	TOTALS	AVG/GAME
HOME	18	275012	15278
AWAY	13	144823	11140
NEUTRAL	3	28128	9376
TOTAL	34	447963	13175



ARKANSAS RAZORBACKS 2018-19 SEASON STATISTICS • ALL GAMES

RECORD:	OVERALL	HOME	AWAY	NEUTRAL
ALL GAMES	18-16	12-6	5-8	1-2
CONFERENCE	8-10	5-4	3-6	0-0
NON-CONFERENCE	10-6	7-2	2-2	1-2

## P					•	OTA	∟ •	•	3-P	TS •				• K	FRO	UND	15 •								
	Player	GP GS	Min	Avg	FG	FGA	Pct	3FG	FGA	Pct	FT	FTA	Pct	Off	Def	Tot	Avg	PF	F0	Α	T0	Blk	Stl	Pts	Avg
10 D	Daniel Gafford	32 32	919	28.7	214	324	.660	0	0	.000	114	193	.591	91	186	277	8.7	88	3	23	76	65	30	542	16.9
01 Is	saiah Joe	34 34	1024	30.1	148	358	.413	113	273	.414	62	82	.756	21	73	94	2.8	64	0	58	42	5	51	471	13.9
13 M	Mason Jones	34 26	996	29.3	136	337	.404	76	208	.365	115	143	.804	18	114	132	3.9	77	2	96	61	5	31	463	13.6
05 J	Jalen Harris	34 34	1046	30.8	85	249	.341	8	69	.116	82	119	.689	18	80	98	2.9	75	1	189	66	6	38	260	7.6
02 A	Adrio Bailey	34 26	634	18.6	76	171	.444	2	12	.167	36	57	.632	27	74	101	3.0	89	2	25	27	25	25	190	5.6
35 R	Reggie Chaney	34 2	555	16.3	83	150	.553	0	0	.000	17	33	.515	40	78	118	3.5	82	2	25	46	46	21	183	5.4
00 D	Desi Sills	34 8	576	16.9	55	125	.440	29	63	.460	40	57	.702	12	31	43	1.3	68	2	58	53	0	21	179	5.3
11 K	(. Embery-Simpson	33 0	483	14.6	47	136	.346	23	85	.271	18	26	.692	9	29	38	1.2	42	0	21	22	2	24	135	4.1
22 G	Gabe Osabuohien	34 8	515	15.1	38	116	.328	6	30	.200	24	51	.471	47	61	108	3.2	95	4	46	39	16	31	106	3.1
12 T	Ty Stevens	2 0	2	1.0	1	1	1.000	0	0	.000	1	1	1.000	0	0	0	0.0	0	0	0	0	0	0	3	1.5
25 J	Jordan Phillips	7 0	38	5.4	3	20	.150	0	6	.000	4	4	1.000	1	4	5	0.7	6	0	1	2	0	1	10	1.4
15 J	Jonathan Holmes	5 0	11	2.2	2	7	.286	2	5	.400	0	0	.000	0	0	0	0.0	1	0	0	1	0	0	6	1.2
24 E	Ethan Henderson	12 0	51	4.3	5	10	.500	0	0	.000	1	3	.333	3	9	12	1.0	6	0	1	3	2	3	11	0.9
TM T	ΓΕΑΜ													58	59	117	3.4	1			12			0	
Α	ARKANSAS	34			893 2	2004	.446	259	751	.345	514	769	.668	345	798	1143	33.6	694	16	543	450	172	276	2559	75.3
0	Opponents	34			817	1929	.424	270	811	.333	554	804	.689	426	872	1298	38.2	731	-	441	553	113	212	2458	72.3

SCORE BY PERIODS: 2nd **0T** Total 1334 1264 15 23 2559 2458 Arkansas 1210 Opponents

DEADBALL REBOUNDS: 0FF DEF **TOTAL** 27 24 152 135 Arkansas 125 **Opponents**

ARKANSAS RAZORBACKS

2018-19 STATISTICS • SEC GAMES ONLY

13 Mason Jones 18 13 528 29.3 77 194 .397 41 120 .342 62 78 .795 7 48 55 3.1 36 0 51 36 4 16 257 01 Isaiah Joe 18 18 554 30.8 79 184 .429 60 141 .426 22 29 .759 12 43 55 3.1 33 0 30 20 4 27 240 05 Jalen Harris 18 18 554 30.8 40 124 .323 4 35 .114 40 65 .615 9 41 50 2.8 43 1 89 38 3 12 124 00 Desi Sills 18 5 301 16.7 28 69 .406 15 32 .469 21 30 .700 7 13 20 1.1 29 0 28 25 0 9 92 02 Adrio Bailey 18 12 316 17.6 35 90 .389 1 6 .167 13 19 .684 17 31 48 2.7 47 1 11 13 9 13 84 35 Reggie Chaney 18 1 276 15.3 36 71 .507 0 0 0.000 11 18 .611 19 32 51 2.8 40 1 14 20 16 12 83 11 K. Embery-Simpson 18 0 281 15.6 26 77 .338 12 48 .250 7 9 .778 6 15 21 1.2 21 0 12 13 0 13 71 22 Gabe Osabuohien 18 5 284 15.8 22 59 .373 2 14 .143 10 21 .476 20 33 53 2.9 56 3 31 21 7 21 56 15 Jonathan Holmes 2 0 4 2.0 2 2 1.000 2 2 1.000 0 0.000 1 1 1.000 0 0 0 0 0 0 0 0	RECORD: SEC ONLY	OVERALL 8-10	HOME AWAY 5-4 3-6	,																			
10 Daniel Gafford 18 18 514 28.6 121 187 .647 0 0 .000 59 100 .590 54 100 154 8.6 54 2 13 39 33 16 301 13 Mason Jones 18 13 528 29.3 77 194 .397 41 120 .342 62 78 .795 7 48 55 3.1 36 0 51 36 4 16 257 01 Isaiah Joe 18 18 554 30.8 79 184 .429 60 141 .426 22 29 .759 12 43 55 3.1 33 0 30 20 4 27 240 05 Jalen Harris 18 18 554 30.8 40 124 .323 4 35 .114 40 65 .615 9 41 50 2.8 43 1 89 38 3 12 124 00 Desi Sills 18 5 301 16.7 28 69 .406 15 32 .469 21 30 .700 7 13 20 1.1 29 0 28 25 0 9 92 02 Adrio Bailey 18 12 316 17.6 35 90 .389 1 6 .167 13 19 .684 17 31 48 2.7 47 1 11 13 9 13 84 35 Reggie Chaney 18 1 276 15.3 36 71 .507 0 0 .000 11 18 .611 19 32 51 2.8 40 1 14 20 16 12 83 11 K. Embery-Simpson 18 0 281 15.6 26 77 .338 12 48 .250 7 9 .778 6 15 21 1.2 21 0 12 13 0 13 71 22 Gabe Osabuohien 18 5 284 15.8 22 59 .373 2 14 .143 10 21 .476 20 33 53 2.9 56 3 31 21 7 21 56 15 Jonathan Holmes 2 0 4 2.0 2 2 1.000 2 2 1.000 0 0 .000 0 0 0 0 0 0 0 0 0 0 0 0				• 1	OTAL •	•	3-P	TS •				• R	EBO	UND	S •								
13 Mason Jones 18 13 528 29.3 77 194 .397 41 120 .342 62 78 .795 7 48 55 3.1 36 0 51 36 4 16 257 01 Isaiah Joe 18 18 554 30.8 79 184 .429 60 141 .426 22 29 .759 12 43 55 3.1 33 0 30 20 4 27 240 05 Jalen Harris 18 18 554 30.8 40 124 .323 4 35 .114 40 65 .615 9 41 50 2.8 43 1 89 38 3 12 124 00 Desi Sills 18 5 301 16.7 28 69 .406 15 32 .469 21 30 .700 7 13 20 1.1 29 0 28 25 0 9 92 02 Adrio Bailey 18 12 316 17.6 35 90 .389 1 6 .167 13 19 .684 17 31 48 2.7 47 1 11 13 9 13 84 35 Reggie Chaney 18 1 276 15.3 36 71 .507 0 0 0.000 11 18 .611 19 32 51 2.8 40 1 14 20 16 12 83 11 K. Embery-Simpson 18 0 281 15.6 26 77 .338 12 48 .250 7 9 .778 6 15 21 1.2 21 0 12 13 0 13 71 22 Gabe Osabuohien 18 5 284 15.8 22 59 .373 2 14 .143 10 21 .476 20 33 53 2.9 56 3 31 21 7 21 56 15 Jonathan Holmes 2 0 4 2.0 2 2 1.000 2 2 1.000 0 0.000 1 1 1.000 0 0 0 0 0 0 0 0	## Player	GP GS	Min Avg	FG	FGA Pc	3FG	FGA	Pct	FT	FTA	Pct	Off	Def	Tot	Avg	PF	F0	Α	T0	Blk	St	Pts	Avg
01 Isaiah Joe 18 18 554 30.8 79 184 .429 60 141 .426 22 29 .759 12 43 55 3.1 33 0 30 20 4 27 240 05 Jalen Harris 18 18 554 30.8 40 124 .323 4 35 .114 40 65 .615 9 41 50 2.8 43 1 89 38 3 12 124 00 Desi Sills 18 5 301 16.7 28 69 .406 15 32 .469 21 30 .700 7 13 20 1.1 29 0 28 25 0 9 92 02 Adrio Bailey 18 12 316 17.6 35 90 .389 1 6 .167 13 19 .684 17 31 48 2.7 47 1 11 13 9 13 84 35 Reggie Chaney 18 1 276 15.3 36 71 .507 0 0 .000 11 18 .611 19 32 51 2.8 40 1 14 20 16 12 83 11 K. Embery-Simpson 18 0 281 15.6 26 77 .338 12 48 .250 7 9 .778 6 15 21 1.2 21 0 12 13 0 13 71 22 Gabe Osabuohien 18 5 284 15.8 22 59 .373 2 14 .143 10 21 .476 20 33 53 2.9 56 3 31 21 7 21 56 15 Jonathan Holmes 2 0 4 2.0 2 2 1.000 2 2 1.000 0 0 .000 1 1 1.000 0 0 0 0 0 0 0	10 Daniel Gafford	18 18	514 28.6	121	187 .647	0	0	.000	59	100	.590	54	100	154	8.6	54	2	13	39	33	16	301	16.7
05 Jalen Harris 18 18 554 30.8 40 124 .323 4 35 .114 40 65 .615 9 41 50 2.8 43 1 89 38 3 12 124 00 Desi Sills 18 5 301 16.7 28 69 .406 15 32 .469 21 30 .700 7 13 20 1.1 29 0 28 25 0 9 92 02 Adrio Bailey 18 12 316 17.6 35 90 .389 1 6 .167 13 19 .684 17 31 48 2.7 47 1 11 13 9 13 84 35 Reggie Chaney 18 1 276 15.3 36 71 .507 0 0 .000 11 18 .611 19 32 51 2.8 40 1 14 20 16 12 83 11 K. Embery-Simpson 18 0 281 15.6 26 77 .338 12 48 .250 7 9 .778 6 15 21 1.2 21 0 12 13 0 13 71 22 Gabe Osabuohien 18 5 284 15.8 22 59 .373 2 14 .143 10 21 .476 20 33 53 2.9 56 3 31 21 7 21 56 15 Jonathan Holmes 2 0 4 2.0 2 2 1.000 2 2 1.000 0 0 .000 1 1 1.00 0 0 0 0 0 0 0 0	13 Mason Jones	18 13	528 29.3	77	194 .397	41	120	.342	62	78	.795	7	48	55	3.1	36	0	51	36	4	16	257	14.3
00 Desi Sills 18 5 301 16.7 28 69 .406 15 32 .469 21 30 .700 7 13 20 1.1 29 0 28 25 0 9 92 02 Adrio Bailey 18 12 316 17.6 35 90 .389 1 6 .167 13 19 .684 17 31 48 2.7 47 1 11 13 9 13 84 35 Reggie Chaney 18 1 276 15.3 36 71 .507 0 0 0.000 11 18 .611 19 32 51 2.8 40 1 14 20 16 12 83 11 K. Embery-Simpson 18 0 281 15.6 26 77 .338 12 48 .250 7 9 .778 6 15 21 1.2 21 0 12 13 0 13 71 22 Gabe Osabuohien 18 5 284 15.8 22 59 .373 2 14 .143 10 21 .476 20 33 53 2.9 56 3 31 21 7 21 56 15 Jonathan Holmes 2 0 4 2.0 2 2 1.000 2 2 1.000 0 0.000 0 0 0 0 0 0 0 0 0 0 0 0 0	01 Isaiah Joe	18 18	554 30.8	79	184 .429	60	141	.426	22	29	.759	12	43	55	3.1	33	0	30	20	4	27	240	13.3
02 Adrio Bailey 18 12 316 17.6 35 90 .389 1 6 .167 13 19 .684 17 31 48 2.7 47 1 11 13 9 13 84 35 Reggie Chaney 18 1 276 15.3 36 71 .507 0 0 .000 11 18 .611 19 32 51 2.8 40 1 14 20 16 12 83 11 K. Embery-Simpson 18 0 281 15.6 26 77 .338 12 48 .250 7 9 .778 6 15 21 1.2 21 0 12 13 0 13 71 22 Gabe Osabuohien 18 5 284 15.8 22 59 .373 2 14 .143 10 21 .476 20 33 53 2.9 56 3 31 21 7 21 56 15 Jonathan Holmes 2 0 4 2.0 2 2 1.000 2 2 1.000 0 0 .000 0 0 0 0 0 0 0 0 0 0 0 0	05 Jalen Harris	18 18	554 30.8	40	124 .323	4	35	.114	40	65	.615	9	41	50	2.8	43	1	89	38	3	12	124	6.9
35 Reggie Chaney 18 1 276 15.3 36 71 .507 0 0 .000 11 18 .611 19 32 51 2.8 40 1 14 20 16 12 83 11 K. Embery-Simpson 18 0 281 15.6 26 77 .338 12 48 .250 7 9 .778 6 15 21 1.2 21 0 12 13 0 13 71 22 Gabe Osabuohien 18 5 284 15.8 22 59 .373 2 14 .143 10 21 .476 20 33 53 2.9 56 3 31 21 7 21 56 15 Jonathan Holmes 2 0 4 2.0 2 2 1.000 2 2 1.000 0 0 0.000 0 0 0 0 0 0 0 0 0 0 0 0	00 Desi Sills	18 5	301 16.7	28	69 .406	15	32	.469	21	30	.700	7	13	20	1.1	29	0	28	25	0	9	92	5.1
11 K. Embery-Simpson 18 0 281 15.6 26 77 .338 12 48 .250 7 9 .778 6 15 21 1.2 21 0 12 13 0 13 71 22 Gabe Osabuohien 18 5 284 15.8 22 59 .373 2 14 .143 10 21 .476 20 33 53 2.9 56 3 31 21 7 21 56 15 Jonathan Holmes 2 0 4 2.0 2 2 1.000 0 0 0.000 0	02 Adrio Bailey	18 12	316 17.6	35	90 .389	1	6	.167	13	19	.684	17	31	48	2.7	47	1	11	13	9	13	84	4.7
22 Gabe Osabuohien 18 5 284 15.8 22 59 .373 2 14 .143 10 21 .476 20 33 53 2.9 56 3 31 21 7 21 56 15 Jonathan Holmes 2 0 4 2.0 2 2 1.000 2 2 1.000 0	35 Reggie Chaney	18 1	276 15.3	36	71 .507	0	0	.000	11	18	.611	19	32	51	2.8	40	1	14	20	16	12	83	4.6
15 Jonathan Holmes 2 0 4 2.0 2 2 1.000 2 2 1.000 0 0.000 0 0 0 0.0 0 0 0 0 0 0 6 12 Ty Stevens 1 0 1 1.0 1 1 1.000 0 0 0.000 1 1 1.000 0 0 0	11 K. Embery-Simpso	son 18 0	281 15.6	26	77 .338	12	48	.250	7	9	.778	6	15	21	1.2	21	0	12	13	0	13	71	3.9
12 Ty Stevens 1 0 1 1.0 1 1 1.000 0 0 .000 1 1 1.000 0 0 0	22 Gabe Osabuohien	n 18 5	284 15.8	22	59 .373	2	14	.143	10	21	.476	20	33	53	2.9	56	3	31	21	7	21	56	3.1
	15 Jonathan Holmes	s 2 0	4 2.0	2	2 1.000	2	2	1.000	0	0	.000	0	0	0	0.0	0	0	0	1	0	0	6	3.0
24 FU U L F O 10 20 1 2 FOO O 0 000 0 0 000 1 0 1 0 2 10 0 0 1 2 2	12 Ty Stevens	1 0	1 1.0	1	1 1.000	0	0	.000	1	1	1.000	0	0	0	0.0	0	0	0	0	0	0	3	3.0
24 Ethan Henderson 5 0 10 2.0 1 2 .500 0 0 .000 0 0 .000 1 0 1 0.2 1 0 0 0 1 2 2	24 Ethan Henderson	n 50	10 2.0	1	2 .500	0	0	.000	0	0	.000	1	0	1	0.2	1	0	0	0	1	2	2	0.4
25 Jordan Phillips 1 0 2 2.0 0 1 .000 0 1 .000 0 0 .000 0 0 0 0 0	25 Jordan Phillips	1 0	2 2.0	0	1 .000	0	1	.000	0	0	.000	0	0	0	0.0	0	0	0	0	0	0	0	0.0
TM TEAM 29 26 55 3.1 1 9 0	TM TEAM											29	26	55	3.1	1			9			0	
RAZORBACKS 18 468 1061 .441 137 399 .343 246 370 .665 181 382 563 31.3 361 8 279 235 77 141 1319 7	RAZORBACKS	18		468	1061 .44	137	399	.343	246	370	.665	181	382	563	31.3	361	8	279	235	77	141	1319	73.3
Opponents 18 448 993 .451 146 405 .360 305 429 .711 220 465 685 38.1 374 - 240 296 64 112 1347 7	Opponents	18		448	993 .45	146	405	.360	305	429	.711	220	465	685	38.1	374	-	240	296	64	112	1347	74.8

SCORE BY PERIODS: **0T** 1st 2nd Total 7 701 1319 Arkansas 611 669 1347 Opponents 665

DEADBALL REBOUNDS: 0FF DEF **TOTAL** 60 57 10 11 70 68 Arkansas **Opponents**



2018-19 RAZORBACK GAME-BY-GAME STATISTICS

				•	TOTAL	•	• 3-	PTRS	•				•	REBO	UNDS	•							
<u>Opponent</u>	Date	Score	W/L	FG	FGA	Pct	3FG	FGA	Pct	FT	FTA	Pct	0ff	Def	Tot	Avg	PF	A	T0	Blk	Stl	Pts	Avg
vs Texas	11/09/18	71-73	Lot	25	61	.410	8	22	.364	13	24	.542	10	36	46	46.0	23	8	18	5	6	71	71.0
UC DAVIS	11/12/18	81-58	W	23	49	.469	8	20	.400	27	41	.659	5	26	31	38.5	21	14	15	6	10	81	76.0
INDIANA	11/18/18	73-72	W	28	64	.438	6	23	.261	11	19	.579	9	23	32	36.3	16	20	12	7	8	73	75.0
MONTANA STATE	11/21/18	90-68	W	37	70	.529	11	35	.314	5	10	.500	10	24	34	35.8	25	29	14	4	13	90	78.8
UT ARLINGTON	11/23/18	78-60	W	21	55	.382	2	16	.125	34	46	.739	14	32	46	37.8	25	15	16	4	7	78	78.6
FIU	12/01/18	121-89	W	42	69	.609	13		.520	24	39	.615	10	40	50	39.8	28	27	14	11	11	121	85.7
at Colorado State	12/05/18	98-74	W	38	73	.521	14		.500	8	14	.571	15	31	46	40.7	22	28	7	9	8	98	87.4
WESTERN KENTUCKY	12/08/18	77-78	L	30	69	.435	8		.320	9	16	.563	9	25	34	39.9	13	10	7	4	6	77	86.1
vs UTSA	12/15/18	79-67	W	23	55	.418	6	16	.375	27	34	.794	11	28	39	39.8	20	17	15	8	7	79	85.3
GEORGIA TECH	12/19/18	65-69	L	24	63	.381	10	32	.313	7	9	.778	13	18	31	38.9	17	16	16	6	7	65	83.3
TEXAS STATE	12/22/18	73-70	W	21	47	.447	3	11	.273	28	40	.700	9	25	34	38.5	20	12	15	5	8	73	82.4
AUSTIN PEAY	12/28/18	76-65	W	27	62	.435	7	17	.412	15	24	.625	14	20	34	38.1	21	21	11	5	14	76	81.8
at Texas A&M	01/05/19	73-71	W	26	70	.371	10	33	.303	11	22	.500	17	30	47	38.8	22	16	8	3	3	73	81.2
FLORIDA	01/09/19	51-57	L	15	50	.300	6	26	.231	15	26	.577	10	32	42	39.0	20	10	16	5	5	51	79.0
LSU	01/12/19	88-94	Lot	34	66	.515	3	16	.188	17	28	.607	11	20	31	38.5	24	21	16	5	9	88	79.6
at Tennessee	01/15/19	87-106	L	32	67	.478	10		.385	13	22	.591	16	17	33	38.1	28	16	19	1	9	87	80.1
at Ole Miss	01/19/19	67-84	L	22	55	.400	6	23	.261	17	21	.810	10	21	31	37.7	15	14	17	3	6	67	79.3
MISSOURI	01/23/19	72-60	W	26	59	.441	10	25	.400	10	16	.625	8	21	29	37.2	20	18	14	0	13	72	78.9
at Texas Tech	01/26/19	64-67	L	21	48	.438	4	19	.211	18	26	.692	9	18	27	36.7	20	6	17	2	10	64	78.1
GEORGIA	01/29/19	70-60	W	25	61	.410	5		.238	15	22	.682	6	26	32	36.5	22	14	4	14	6	70	77.7
at LSU	02/02/19	90-89	W	35	60	.583	13	24	.542	7	11	.636	4	16	20	35.7	29	20	18	3	8	90	78.3
VANDERBILT	02/05/19	69-66	W	23	51	.451	8	19	.421	15	20	.750	8	21	29	35.4	17	18	11	2	4	69	77.9
at South Carolina	02/09/19	65-77	L	22	57	.386	6	22	.273	15	20	.750	9	20	29	35.1	18	11	14	4	13	65	77.3
at Missouri	02/12/19	78-79	L	28	60	.467	5		.250	17	23	.739	13	20	33	35.0	17	16	12	3	5	78	77.3
MISSISSIPPI STATE	02/16/19	67-77	L	22	52	.423	7	20	.350	16	21	.762	9	22	31	34.8	23	16	20	5	7	67	76.9
at Auburn	02/20/19	56-79	L	19	58	.328	4	26	.154	14	24	.583	12	23	35	34.8	13	9	15	3	10	56	76.1
TEXAS A&M	02/23/19	80-87	L	30	63	.476	5	22	.227	15	21	.714	11	14	25	34.5	24	13	12	6	5	80	76.3
at Kentucky	02/26/19	66-70	L	23	61	.377	10		.500	10	15	.667	10	17	27	34.2	23	14	7	3	7	66	75.9
OLE MISS	03/02/19	74-73	W	27	49	.551	9		.500	11	20	.550	4	17	21	33.8	15	20	13	4	10	74	75.8
at Vanderbilt	03/06/19	84-48	W	30	57	.526	11	18	.611	13	20	.650	10	22	32	33.7	17	18	11	7	10	84	76.1
ALABAMA	03/09/19	82-70	W	29	65	.446	9	20	.450	15	18	.833	13	23	36	33.8	14	15	8	6	11	82	76.3
vs Florida	3/14/19	50-66	L	17	46	.370	4	16	.250	12	16	.750	9	17	26	33.5	21	11	13	3	9	50	75.5
at Providence	3/19/19	84-72	W	29	57	.509	10	21	.476	16	21	.762	9	27	36	33.6	21	19	14	10	5	84	75.7
at Indiana	03/23/19	60-63	L	19	55	.345	8		.308	14	20	.700	8	26	34	33.6	20	11	11	6	6	60	75.3
Arkansas		2559		893	2004	.446	259	751	.345	-	769	.668	345	798	1143		694	543	450			2559	75.3
Opponents		2458		817	1929	.424	270	811	.333	554	804	.689	426	872	1298	38.2	731	441	553	113	212	2458	72.3

Games played: 34 Points/game: 75.3 FG Pct: 44.6 3FG Pct: 34.5 FT Pct: 66.8

Rebounds/game: 33.6 Assists/game: 16.0 Turnovers/game: 13.2 Assist/turnover ratio: 1.2

Steals/game: 8.1 Blocks/game: 5.1





2018-19 OPPONENT GAME-BY-GAME STATISTICS

				•	TOTAL	•	• 3	-PTRS	•				•	REBO	OUNDS	•							
<u>Opponent</u>	Date	Score	W/L	FG	FGA	Pct	3FG	FGA	Pct	FT	FTA	Pct	Off	Def	Tot	Avg	PF	A	T0	Blk	Stl	Pts	Avg
vs Texas	11/09/18	71-73	Lot	21	67	.313	10	31	.323	21	30	.700	16	32	48	48.0	25	10	14	5	8	73	73.0
UC DAVIS	11/12/18	81-58	W	18	56	.321	7	29	.241	15	18	.833	11	25	36	42.0	32	11	24	0	3	58	65.5
INDIANA	11/18/18	73-72	W	27	58	.466	8	20	.400	10	15	.667	8	32	40	41.3	20	13	18	1	4	72	67.7
MONTANA STATE	11/21/18	90-68	W	21	59	.356	11	34	.324	15	24	.625	18	22	40	41.0	17	12	24	0	5	68	67.8
UT ARLINGTON	11/23/18	78-60	W	18	55	.327	6	27	.222	18	27	.667	9	27	36	40.0	34	7	19	2	8	60	66.2
FIU	12/01/18	121-89	W	31	83	.373	6	37	.162	21	34	.618	20	23	43	40.5	27	16	14	2	8	89	70.0
at Colorado State	12/05/18	98-74	W	21	54	.389	11	23	.478	21	30	.700	8	24	32	39.3	15	16	9	1	4	74	70.6
WESTERN KENTUCKY	12/08/18	77-78	L	29	58	.500	9	22	.409	11	17	.647	8	29	37	39.0	15	18	14	8	4	78	71.5
vs UTSA	12/15/18	79-67	W	21	61	.344	8	29	.276	17	24	.708	14	22	36	38.7	29	8	12	3	7	67	71.0
GEORGIA TECH	12/19/18	65-69	L	25	55	.455	5	17	.294	14	20	.700	15	28	43	39.1	16	14	20	6	8	69	70.8
TEXAS STATE	12/22/18	73-70	W	25	60	.417	12	26	.462	8	21	.381	17	25	42	39.4	29	11	16	0	7	70	70.7
AUSTIN PEAY	12/28/18	76-65	W	24	59	.407	4	25	.160	13	20	.650	15	27	42	39.6	22	11	18	4	4	65	70.2
at Texas A&M	01/05/19	73-71	W	25	61	.410	5	24	.208	16	25	.640	11	31	42	39.8	22	14	8	6	2	71	70.3
FLORIDA	01/09/19	51-57	L	18	58	.310	6	26	.231	15	19	.789	10	29	39	39.7	25	9	12	2	4	57	69.4
LSU	01/12/19	88-94	Lot	33	64	.516	10	25	.400	18	22	.818	12	24	36	39.5	28	15	19	3	7	94	71.0
at Tennessee	01/15/19	87-106	L	30	57	.526	11	18	.611	35	39	.897	12	22	34	39.1	17	19	17	3	9	106	73.2
at Ole Miss	01/19/19	67-84	L	31	64	.484	7	22	.318	15	17	.882	13	27	40	39.2	18	19	13	3	13	84	73.8
MISSOURI	01/23/19	72-60	W	19	42	.452	10	25	.400	12	17	.706	4	26	30	38.7	21	9	24	0	2	60	73.1
at Texas Tech	01/26/19	64-67	L	22	43	.512	10	19	.526	13	19	.684	6	19	25	37.9	21	14	21	4	5	67	72.7
GEORGIA	01/29/19	70-60	W	19	65	.292	7	24	.292	15	29	.517	23	33	56	38.8	26	12	16	4	2	60	72.1
at LSU	02/02/19	90-89	W	26	59	.441	5	24	.208	32	38	.842	19	25	44	39.1	18	11	21	3	8	89	72.9
VANDERBILT	02/05/19	69-66	W	22	49	.449	9	21	.429	13	21	.619	11	21	32	38.8	23	12	14	4	5	66	72.6
at South Carolina	02/09/19	65-77	L	26	48	.542	10	15	.667	15	24	.625	8	28	36	38.7	19	15	21	5	4	77	72.8
at Missouri	02/12/19	78-79	L	28	61	.459	9	26	.346	14	18	.778	16	23	39	38.7	22	14	11	4	4	79	73.0
MISSISSIPPI STATE	02/16/19	67-77	L	26	56	.464	6	20	.300	19	27	.704	12	23	35	38.5	21	15	13	2	14	77	73.2
at Auburn	02/20/19	56-79	L	26	54	.481	17	33	.515	10	20	.500	9	33	42	38.7	24	16	20	6	11	79	73.4
TEXAS A&M	02/23/19	80-87	L	28	48	.583	6	16	.375	25	34	.735	12	23	35	38.5	20	13	18	5	10	87	73.9
at Kentucky	02/26/19	66-70	L	21	42	.500	6	13	.462	22	32	.688	9	31	40	38.6	19	12	15	7	4	70	73.8
OLE MISS	03/02/19	74-73	W	29	54	.537	6	22	.273	9	11	.818	8	22	30	38.3	18	15	16	1	6	73	73.8
at Vanderbilt	03/06/19	84-48	W	16	54	.296	6	27	.222	10	16	.625	19	20	39	38.3	19	11	23	3	3	48	72.9
ALABAMA	03/09/19	82-70	W	25	57	.439	10	24	.417	10	20	.500	12	24	36	38.2	14	9	15	3	4	70	72.8
vs Florida	3/14/19	50-66	L	21	55	.382	8	22	.364	16	22	.727	19	22	41	38.3	18	11	12	2	8	66	72.6
at Providence	3/19/19	84-72	W	24	62	.387	3	23	.130	21	30	.700	13	22	35	38.2	20	16	9	7	11	72	72.6
at Indiana	03/23/19	60-63	L	21	51	.412	6	22	.273	15	24	.625	9	28	37	38.2	17	13	13	4	6	63	72.3
Opponents		2458		817	1929	.424	270	811	.333	554	804	.689	426	872	1298	38.2	731	441	553	113	212	2458	72.3
Arkansas		2559		893	2004	.446	259	751	.345	514	769	.668	345	798	1143	33.6	694	543	450	172	276	2559	75.3

Games played: 34 Points/game: 72.3 FG Pct: 42.4 3FG Pct: 33.3 FT Pct: 68.9

Rebounds/game: 38.2 Assists/game: 13.0 Turnovers/game: 16.3 Assist/turnover ratio: 0.8

Steals/game: 6.2 Blocks/game: 3.3



ARKANSAS RAZORBACKS

2018-19 GAME-BY-GAME POINTS-ASSISTS-REBOUNDS

				00	01	02	05	10	11	12	13	15	22	24	35
Opponent	Date	Score	WL	SILLS	JOE	BAILEY	HARRIS	GAFFORD	EMBERY-SIMPSON	STEVENS	JONES	HOLMES	OSABUOHIEN	HENDERSON	CHANEY
vs TEX	11/09/18	71-73	LOT	3-1-0	17-2-0	8-5-1	11-5-4	20-12-0	0-2-0	DNP	11-6-3	DNP	1-3-0	DNP	0-5-0
UCD	11/12/18	81-58	W	2-1-0	14-5-2	20-4-2	2-2-4	12-4-2	7-0-1	DNP	21-8-2	DNP	0-5-1	0-0-0	3-1-0
IND	11/18/18	73-72	W	2-1-2	13-2-3	4-1-1	5-2-4	27-12-0	2-2-1	DNP	11-5-7	DNP	5-0-2	DNP	4-3-0
MSU	11/21/18	90-68	W	5-1-5	10-3-5	10-3-2	11-2-11	16-7-0	6-0-1	0-0-0	18-3-3	0-0-0	6-2-1	0-2-0	8-5-1
UTA	11/23/18	78-60	W	3-1-2	10-3-3	14-5-1	14-3-6	21-5-0	2-3-0	DNP	4-5-0	0-0-0	0-2-2	0-2-1	8-8-0
FIU	12/01/18	121-89	W	7-3-6	34-1-3	10-5-1	9-3-10	23-12-0	7-3-3	DNP	19-10-3	0-0-0	3-5-1	3-1-0	2-0-0
at CSU	12/05/18	98-74	W	8-1-2	14-2-1	10-8-3	8-5-12	12-9-3	14-2-2	DNP	16-4-4	DNP	5-5-0	0-0-0	11-8-0
WKU	12/08/18	77-78	L	9-2-0	19-3-1	0-5-0	13-4-7	17-9-1	0-0-0	DNP	15-3-1	DNP	0-1-0	DNP	4-4-0
vs UTSA	12/15/18	79-67	W	9-1-0	21-1-0	2-3-0	11-2-10	13-14-0	2-0-0	DNP	6-4-3	DNP	4-4-0	DNP	11-5-4
GT	12/19/18	65-69	L	6-2-0	13-3-3	0-2-0	7-3-4	14-8-3	0-0-0	DNP	17-6-5	DNP	2-2-0	DNP	6-4-1
TXST	12/22/18	73-70	W	0-0-2	10-3-0	0-3-0	10-0-1	19-10-1	2-2-0	DNP	21-4-4	DNP	4-5-4	DNP	7-6-0
APSU	12/28/18	76-65	W	0-3-5	15-0-1	5-1-0	7-3-7	16-10-0	14-1-0	DNP	2-3-4	DNP	1-2-3	DNP	12-4-1
at TAMU	01/05/19	73-71	W	14-1-1	11-2-1	5-5-0	15-3-9	11-11-1	0-2-0	DNP	9-5-3	DNP	6-7-1	DNP	2-3-0
UF	01/09/19	51-57	L	0-0-0	6-3-3	4-5-0	2-1-3	9-12-1	0-3-0	DNP	30-2-3	DNP	0-8-0	DNP	0-1-0
LSU	01/12/19	88-94	LOT	0-1-5	5-5-2	8-3-3	7-1-6	32-7-0	2-0-2	DNP	22-6-1	DNP	0-0-1	DNP	12-5-1
at UT	01/15/19	87-106	L	2-0-1	23-4-0	7-2-0	6-3-5	10-7-0	3-0-3	DNP	18-7-6	DNP	5-1-0	2-1-0	11-6-1
at OM	01/19/19	67-84	L	2-0-0	11-5-1	4-2-2	3-6-7	9-10-1	16-1-0	DNP	5-2-2	DNP	13-3-1	DNP	4-1-0
MIZ	01/23/19	72-60	W	8-3-1	23-1-2	1-0-0	10-2-6	13-10-1	5-1-2	DNP	6-4-1	DNP	0-2-1	DNP	6-6-4
at TTU	01/26/19	64-67	L	1-2-0	5-0-1	8-2-1	11-1-2	16-5-0	5-1-1	DNP	11-3-1	DNP	3-2-0	DNP	4-3-0
UGA	01/29/19	70-60	W	3-1-1	3-0-0	8-2-0	13-3-1	11-5-2	0-3-1	DNP	23-6-4	DNP	3-3-3	0-0-0	6-6-2
at LSU	02/02/19	90-89	W	0-1-1	18-3-2	5-1-0	11-1-5	23-8-0	16-2-0	DNP	10-1-5	DNP	3-3-6	DNP	4-0-1
VU	02/05/19	69-66	W	2-0-3	18-4-5	4-3-1	2-5-3	28-9-3	5-1-0	DNP	7-1-2	DNP	0-1-1	DNP	3-2-0
at SC	02/09/19	65-77	L	0-1-2	11-3-0	6-6-1	17-3-2	8-5-1	4-1-0	DNP	15-3-4	DNP	0-2-1	DNP	4-3-0
at MIZ	02/12/19	78-79	L	3-0-1	17-4-0	4-2-2	6-4-10	26-8-0	3-2-0	DNP	12-3-2	DNP	7-2-1	DNP	0-1-0
MS	02/16/19	67-77	L	0-0-2	5-2-3	8-4-1	8-4-7	8-11-1	3-0-0	DNP	30-2-2	DNP	0-2-0	DNP	5-2-0
at AU	02/20/19	56-79	L	9-4-3	14-2-1	1-2-0	5-4-2	10-8-0	2-2-2	DNP	4-3-1	DNP	7-4-0	0-0-0	4-1-0
TAMU	02/23/19	80-87	L	7-1-0	20-6-2	4-2-0	2-0-3	23-13-0	3-0-0	DNP	11-0-4	DNP	8-0-2	DNP	2-2-2
at UK	02/26/19	66-70	L	15-0-0	19-1-3	0-5-0	1-2-3	14-8-0	0-0-0	DNP	9-1-3	DNP	0-5-4	DNP	8-2-1
OM	03/02/19	74-73	W	5-2-1	9-2-2	6-4-0	10-1-9	17-2-0	0-2-0	DNP	22-3-2	DNP	2-1-4	DNP	3-2-2
at VU	03/06/19	84-48	W	11-2-4	12-2-1	4-0-0	4-4-4	20-4-0	4-0-1	3-0-0	16-6-5	3-0-0	0-7-3	0-0-0	7-4-0
UA	03/09/19	82-70	W	11-3-2	15-6-2	5-0-1	2-3-4	29-16-2	5-1-1	DNP	8-0-1	3-0-0	2-2-2	0-0-0	2-4-0
vs UF	3/14/19	50-66	L	6-1-1	12-2-3	2-0-0	2-4-5	15-6-0	DNP-Inj	DNP	7-6-1	DNP	2-3-0	DNP	4-3-1
at PC	3/19/19	84-72	W	8-0-3	12-5-2	5-2-1	7-5-6		3-1-0	DNP	18-4-4	DNP	11-8-1	6-5-0	14-5-2
at IND	03/23/19	60-63	L	18-3-2	12-4-0	8-4-1	8-4-7		0-0-0	DNP	9-3-0	DNP	3-6-0	0-1-0	2-3-1

AST TIME AN ARKANSAS PLAYER...

• SCORING •

Scored 25 Points: 29 by Daniel Gafford vs Alabama (03/09/19) Scored 30 Points: 30 by Mason JOnes vs. Mississippi State (02/16/19) Scored 40 Points: 43 by Todd Day at LSU (01/11/92)

Scored 50 Points: 51 by Rotnei Clarke vs. Alcorn State (11/13/09)

RECORD: 51 by Rotnei Clarke vs. Alcorn State (11/13/09)

• FIELD GOALS MADE •

Made 15 Field Goals: 15 (15-21) by Rotnei Clarke vs. Alcorn State (11/13/09) Made 20 Field Goals: 20 (2-30) by Dean Tolson vs. Texas A&M (03/02/74) RECORD: 20 (20-30) by Dean Tolson vs. Texas A&M (03/02/74)

FIELD GOALS ATTEMPTED •

Attempted 20 Field Goals: 20 (10-20) by Jaylen Barford vs. Georgia (01/23/18) Attempted 25 Field Goals: 26 (9-26) by Courtney Fortson at Mississippi State (01/14/10) RECORD: 30 (20-30) by Dean Tolson vs. Texas A&M (03/02/74)

FIELD GOAL PERCENTAGE

Shot 100% FG (Min. 7 att): Daniel Gafford (7-7) at Texas Tech (01/26/19) RECORD (min 8 att): 100% 8x - Best: Daryll Saulsberry (10-10) 1975

• 3-POINTERS MADE •

Made 7 3-pointers: 7 (7-12) by Isaiah Joe vs. Missouri (01/23/19) Made 10 3-pointers: 10 (10-13) by Isaiah Joe vs. FIU (12/01/18)

Made 11-Plus 3-pointers: 13 (13-17) by Rotnei Clarke vs. Alcorn State (11/13/09)

RECORD: 13 (13-17) by Rotnei Clarke vs. Alcorn State (11/13/09) (SEC record)

3-POINTERS ATTEMPTED •

Attempted 15 3-Pointers: 17 (13-17) by Rotnei Clarke vs. ETSU (11/27/09) Attempted 20 3-Pointers: 24 (10-24) by Pat Bradley vs. North Texas (12/30/98) RECORD: 24 (10-24) by Pat Bradley vs. North Texas (12/30/98) (SEC record)

• FREE THROWS MADE •

Made 10 Free Throws: 10 (10-12) by Daniel Gafford vs. Vanderbilt (02/05/19) Made 15 Free Throws: 17 (17-22) by Corliss Williamson vs. Ole Miss (02/18/95) Made 20 Plus Free Throws: 22 (22-24) by Martin Terry vs. Texas A&M (01/22/72) RECORD: 22 (22-24) by Martin Terry vs. Texas A&M (01/22/72)

• FREE THROWS ATTEMPTED •

Attempted 15 Free Throws: 15 (7-15) by Marshawn Powell vs. Vanderbilt (03/14/13) Attempted 20 Free Throws: 22 (17-22) by Corliss Williamson vs. Ole Miss (02/18/95) Attempted 24 Plus Free Throws: 24 (22-24) by Martin Terry vs. Texas A&M (01/22/72) RECORD: 24 (22-24) by Martin Terry vs. Texas A&M (01/22/72)

• FREE THROW PERCENTAGE •

Shot 100% FT (min 10 att): 14-14 by Daryl Macon vs. Texas (12/17/16) RECORD (min. 11 att): 8x - Best Tommy Boyer (18-18) in 1963

• REBOUNDS •

Grabbed 10-14 Rebounds: 13 by Daniel Gafford vs. Texas A&M (02/23/19) Grabbed 15-29 Rebounds: 16 by Daniel Gafford vs. Alabama (03/09/19) Grabbed 20-Plus Rebounds: 23 by Nick Davis vs. Jackson State (11/21/97)

RECORD: 23 by Nick Davis vs. Jackson State (11/21/97)

· Grabbed 10 Offensive Rebounds: 10 by Bobby Portis vs. LSU (03/07/15)

Grabbed 10 Defensive Rebounds: 10 by Daniel Gafford vs. Alabama (03/09/19)

ASSISTS •

Had 10 Assists: 10 by Jalen Harris at Missouri (02/12/19) Had 15 Assists: 15 by Dontell Jefferson vs. Portland State (11/18/05) RECORD: 15 by Dontell Jefferson vs. Portland State (11/18/05)

STEALS •

Had 5 Steals: 5 by Isaiah Joe vs. Austin Peay (12/28/18) Had 6-7 Steals: 6 by Jabril Durham vs. Mississippi State (01/09/16) Had 8-9 Steals: 9 by Robert Shepard at Arizona (12/06/92) RECORD: 9 by Robert Shepard at Arizona (12/06/92)

BLOCKED SHOTS

Had 5 Blocks: 5 by Reggie Chaney vs. Georgia (01/29/19) Had 6-9 Blocks: 7 by Reggie Chaney at Providence (03/19/19) Had 10 Blocks: 10 by Steven Hill vs. Texas State (12/06/05)

RECORD: 10 by Steven Hill vs. Texas St. (12/06/05) & Oliver Miller vs. Texas (02/04/90)

• TURNOVERS •

Committed 5-9 Turnovers: 5 by Jalen Harris at Providence (03/19/19) Committed 10 Plus Turnovers: 10 by Courtney Fortson at South Carolina (02/21/09)

• MINUTES PLAYED •

Played 38 Minutes: Mason Jones vs. LSU (01/12/19)

Played 39 Minutes; Jalen Harris (0T) vs. Texas (11/09/18) Played 40 Minutes (Regulation): Julysses Nobles vs. Louisville (11/17/09)

Played 40 Minutes (OT): Dusty Hannahs (OT) vs. Texas Tech (01/30/16)

Played 45 Plus Minutes: 47 by BJ Young vs. Auburn (01/16/13)

MISCELLANEOUS

Scored 20 Or More Points In Back-To-Back Games: Daniel Gafford 20 at Vanderbilt (03/06/19) and 29 vs. Alabama (03/09/19)

Scored 20 or More Points in Five-Plus Consecutive Games: (7) by Daryl Macon 20, 25, 22, 20, 22, 25, 21 (01/18/18 to 02/10/19)

Scored 20 or More Points in 10-Plus Consecutive Games: (11) by Todd Day 20, 23, 26, 26, 22, 31, 23, 21, 27, 21, 20 (12/01/90 to 01/12/91)

Scored 30 or More Points in Back-To-Back Games: Jannero Pargo 35 vs. Florida (01/26/02) and 33 at Alabama (01/30/02)

Most Points in Back-To-Back Games: 82 by Martin Terry 35 at TCU (02/20/73) and 47 vs. SMU (02/24/73)

Consecutive Free Throws Made: 48 by Ricky Medlock (20 gms; 12/21/74 to 03/04/75) Double-Double: Pts/Rebs: Daniel Gafford (29 & 16) vs. Alabama (03/09/19)

Double-Double: Pts/Assists: Jalen Harris (11 & 10) vs. UTSA (12/15/18)

Two Players with Double-Double in Same Game: vs. UTSA (12/15/18) Daniel Gafford (13 pts, 14 rebs) and Jalen Harris (11 pts, 10 assists)

Had 5-Plus Assists in 5-Plus Consecutive Games: (6) by Jalen Harris 11, 6, 10, 12, 7, 10 (11/21/81 thru 12/15/18)

Had 10 or More Assists in Back-to-Back Games: Jalen Harris

10 vs. FIU (12/01/18) and 12 at Colorado State (12/05/18) Three-Plus Players with 5-Plus Assists in a Game: vs. Montana State (11/21/18)

Jalen Harris (11), Isaiah Joe (5) and Desi Sills (5) Had 5 or More Steals in Back-to-Back Games: Ronnie Brewer

5 vs. Western Illinois (01/01/06) and 5 vs. Mississippi State (01/07/06)

LAST TIME AN OPPONENT PLAYER...

SCORING •

Scored 25 Points: 29 by Tyler Herro at Kentucky (02/26/19) Scored 30 Points: 31 by Prentiss Nixon vs. Colorado State (01/20/17) Scored 40 Points: 45 by Jodie Meeks vs. Kentucky (02/14/09) Scored 50 Points: 56 by Oscar Robertson vs. Cincinnati (03/15/58) **(on record)**

FIELD GOALS MADE

Made 15 Field Goals: 17 (17-24) by Jodie Meeks vs. Kentucky (02/14/09) Made 20 Field Goals: 21 by Oscar Robertson vs. Cincinnati (03/15/58) (on record)

FIELD GOALS ATTEMPTED •

Attempted 20 Field Goals: 20 (10-20) by Tyler Hall vs. Montana State (11/21/18) Attempted 25 Field Goals: 28 (11-28) by Devan Downey vs. South Carolina (02/17/10)

• FIELD GOAL PERCENTAGE •

Shot 100% FG (Min. 7 att): Adam Wing (8-8) vs. Evansville (12/08/15)

3-POINTERS MADE •

Made 7 3-pointers: 7 (7-15) by Tyler Hall vs. Montana State (11/21/18) Made 10 3-pointers: 10 (10-19) by Lance Weems at Auburn (01/06/96)

• 3-POINTERS ATTEMPTED •

Attempted 15 3-pointers: 15 (7-15) by Tyler Hall vs. Montana State (11/21/18) Attempted 20 3-pointers: 22 (5-22) by Jeff Fryer vs. Loyola Marymount (03/16/89)

FREE THROWS MADE

Made 10 Free Throws: 11 (11-12) by Kevaughn Allen vs. Florida (01/09/19) Made 15 Free Throws: 17 (17-19) by Mike Boynton vs. South Carolina (03/11/04)

FREE THROWS ATTEMPTED •

Attempted 15 Free Throws: 17 (11-17) by Tyler Davis vs. Texas A&M (02/17/18) Attempted 20 Free Throws: 24 (18-24) by Frank Williams vs. Illinois (12/08/01)

FREE THROW PERCENTAGE

Shot 100% FT (min 10 att): 14-14 by Grant Williams at Tennessee (01/15/19)

REBOUNDS •

Grabbed 10-14 Rebounds: 11 by Alpha Diallo at Providence (03/19/19) Grabbed 15-19 Rebounds: 15 by Nick Richards at Kentucky (02/26/19) Grabbed 20 Rebounds: 20 by Antonio McDvess vs. Alabama (03/11/95)

• Grabbed 10 Offensive Rebounds: 11 by Tyler Davis at Texas A&M (01/30/18)

Grabbed 10 Defensive Rebounds: 10 by Nick Richards (10) at Kentucky (02/26/19)

Had 10 Assists: 11 by Tremont Waters vs. LSU (01/12/19) Had 13 Assists: 13 by Chuck Evans at Mississippi State (01/27/93) (on record)

STEALS •

Had 5 Steals: 6 by Alpha Diallo at Providence (03/19/19) Had 8 Steals: 8 by Terry Conerway vs. Texas State (12/21/02)

BLOCKED SHOTS

Had 5 Blocks: 5 by James Banks III vs. Georiga Tech (12/19/18) Had 6-9 Blocks: 7 by Stefan Moody at Ole Miss (02/13/16) Had 10 Plus Blocks: 10 by P.J. Roberson vs. Grambling State (11/26/11)

TURNOVERS

Committed 5-9 Turnovers: 5 by Tremont Waters & Naz Reid at LSU (02/02/19) Committed 10 Plus Turnovers: 12 by Devin Gibson vs. UTSA (12/12/07)





ST TIME ARKANSAS HIGHS...

SCORING •

Scored 100 Points: 104 vs. Oral Roberts (12/19/17) Scored 120-Plus Points: 121 vs. FIU (12/01/18) Scored 50 Points in 1st Half: 58 vs. FIU (12/01/18)

Scored 50 Points in 2nd Half: 55 at Vanderbilt (03/06/19) Scored 60 or More Points in a Half: 63 (2nd) vs. FIU (12/01/18) Scored 70 or More Points in a Half: 71 (1st) vs. Alcorn (11/13/09)

Scored 80 or More Points in a Half: 88 (2nd) vs. U.S. International (12/09/89)

• FIELD GOALS MADE •

Made 30 Field Goals: 30 (30-57) at Vanderbilt (03/06/19) Made 40 Field Goals: 42 (42-69) vs. FIU (12/01/18) Made 50 Field Goals: 57 (57-99) vs. Troy (12/10/96) RECORD: 68 (68-101) vs. U.S. International (12/09/89)

FIELD GOALS ATTEMPTED •

Attempted 70 Field Goals: 73 (38-73) at Colorado State (12/05/18) Attempted 80 Field Goals: 83 (34-83) vs. Iona (11/30/14) Attempted 90 Field Goals: 99 (57-99) vs. Troy (12/10/96)

Attempted 100 Field Goals: 101 (68-101) vs. US International (12/09/89)

RECORD: 101 (68-101) vs. U.S. International (12/09/89)

• FIELD GOALS PERCENTAGE •

Shot 60% FG: 60.9 (42-69) vs. FIU (12/01/18)

Shot 70% or Better FG: 72.7 (32-44) vs. Alabama State (12/21/83)

RECORD: 79.4 (27-34) vs. Texas Tech (1979)

• 3-POINTERS MADE •

Made 15 3-pointers: 16 (16-24) vs. Mississippi State (01/09/16) Made 20 3-pointers: 21 (21-37) vs. Troy (12/10/96) RECORD: 21 (21-37) vs. Troy (12/10/96)

• 3-POINTERS ATTEMPTED •

Attempted 25 3-pointers: 26 (4-26) at Auburn (02/20/19) Attempted 30 3-pointers: 33 (10-33) at Texas A&M (01/05/19) Attempted 35 3-pointers: 35 (11-35) vs. Montana State (11/21/18)

RECORD: 54 (19-54) vs. North Texas (12/30/98)

3-POINT PERCENTAGE •

Shot 50% 3PT FG (min. 15 att): 50.0 (9-18) vs. Ole Miss (03/02/19) Shot 60% or Better 3PT FG (min. 15 att): 61.1 (11-18) at Vanderbilt (03/06/19) RECORD (min. 15 att): 66.7 (16-24) vs. Mississippi State (01/09/16)

• FREE THROWS MADE •

Made 20 Free Throws: 28 (28-40) vs. Texas State (12/22/18) Made 30 Free Throws: 34 (34-46) vs. UT Arlington (11/23/18) Made 40 Free Throws: 41 (41-49) at Kentucky (01/25/92)

RECORD: 48 (48-53) vs. Ole Miss (01/17/04)

• FREE THROW ATTEMPTS •

Attempted 40 Free Throws: 46 (34-46) vs. UT Arlington (11/23/18) Attempted 50 Free Throws: 53 (35-53) vs. Northeastern Illinois (11/16/97) Attempted 60 Free Throws: 65 vs. TCU (1955)

RECORD: 65 vs. TCU (1955)

• FREE THROW PERCENTAGE •

Shot 80% FT (min. 10 att): .83.3 (15-18) vs. Alabama (03/09/19) Shot 90% or Better FT (min. 10 att): 93.5 (39-31) vs. Texas (12/17/16) RECORD (min 10 att): 100 3x - Best 16-16 at Kentucky (02/27/14)

REBOUNDS •

Grabbed 40 Rebounds: 47 at Texas A&M (01/05/19) Grabbed 50 Rebounds: 50 vs. FIU (12/01/18)

Grabbed 55-Plus Rebounds: 55 vs. Utah Valley (01/03/15)

RECORD: 77 vs. Jackson State (01/22/02)

ASSISTS •

Had 25 Assists: 29 vs. Montana State (11/21/18) Had 30 Assists: 32 vs. Jackson State (11/22/96) Had 40 Assists: 40 vs. Troy (12/10/96)

RECORD: 47 vs. U.S. International (12/09/89)

STEALS •

Had 15 Steals: 15 vs Auburn (02/17/16)

Had 20 Steals: 24 vs. Maryland-Eastern Shore (01/02/01) Had 25 Steals: 26 vs. Louisiana-Monroe (11/25/00)

RECORD: 26 vs. Louisiana-Monroe (11/25/00)

• BLOCKED SHOTS •

Had 10 Blocks: 10 at Providence (03/19/19) Had 13 Blocks: 14 vs. Georgia (01/29/19) Had 15 Blocks: 15 vs. South Alabama (12/30/91) RECORD: 18 vs. Missouri (12/05/95)

MOST TURNOVERS

Had 20 Turnovers: 20 vs. Mississippi State (02/16/19) Had 25 Turnovers: 25 at South Carolina (02/21/09) Had 30 Turnovers: 32 vs. Providence (11/16/07) RECORD: 32 vs. Providence (11/16/07)

FOULS

Committed 21 Fouls: 21 at Providence (03/19/19) Committed 25 Fouls: 29 at LSU (02/02/19) Committed 30 Fouls: 31 at Kentucky (01/07/17) RECORD: 38 vs. Missouri (12/04/61)

LAST TIME ARKANSAS LOWS...

• SCORING •

Held to 40-45 Points: 43 at Florida (01/22/11)

Held to 46-49 Points: 46 at Mississippi State (02/09/16)

Held to 50-55 Points: 50 vs. Florida (03/14/19) Held to 56-59 Points: 56 at Auburn (02/20/19)

Held to 19 Points or Less in a Half: 18 (1st half) vs. Vanderbilt (02/07/17)

• FIELD GOALS •

Held to Below 20 Field Goals Made: 17 (17-46) vs. Florida (03/14/19)

FIELD GOAL PERCENTAGE

Held to 20-29% FG: 27.9 (17-61) vs. South Carolina (02/03/15) Held to 30-35% FG: .300 (15-50) vs. Florida (01/09/19)

3-POINTERS

Did not Make a 3-pointer: 0 (0-2) at Texas (01/07/89) Held to 1-4 3-PT FG Made: 4 (4-16) vs. Florida (03/1/19) Held to 5-10 3-PT FG Made: 9 (9-18) vs. Ole Miss (03/02/19) Attempted Single-Digit 3-pointers: 8 (3-8) at LSU (02/03/18)

• 3-POINT PERCENTAGE •

Shot 10% or Worse 3PT FG: 10.0 (1-10) at Mississippi State (02/09/16)

Shot 11-19% 3PT FG: 15.4 (4-26) at Auburn (02/20/19)

FREE THROWS

Made Single Digit Free Throws: 7 (7-11) at LSU (02/02/19) Attempted Single Digit Free Throws: 9 (7-9) vs. Georgia Tech (12/19/18)

FREE THROW PERCENTAGE

Shot 40-49% FT: 40.0 (6-15) at Florida (01/17/18) Shot Below 40% FT: 26.7 (4-15) at Texas A&M (01/09/13)

REBOUNDING

Had 19 or Fewer Rebounds: 19 at Missouri (03/05/13) Had 20-25 Rebounds: 21 vs. Ole Miss (03/02/19)

ASSISTS

Held to Single Digit Assists: 6 at Texas Tech (01/26/19)

• STEALS •

Had No Steals: None on record Had 1 Steal: 1 vs. Florida (03/09/18) Had 2-4 Steals: 3 at Texas A&M (01/05/19)

BLOCKED SHOTS

Had No Blocked Shots: 0 vs. Missouri (1/23/19)

FEWEST TURNOVERS

Had 1-4 Turnovers: 4 vs. Georgia (01/29/19) Had 5-10 Turnovers: 8 vs. Alabama (03/09/19)

FOULS •

Had Single Digit Fouls: 9 vs. LSU (02/17/07)

ARKANSAS MISCELLANEOUS...

Played in an OT game:	01/12/19 vs LSU	L, 94-88 (0T)
Played in a 20T game:	01/23/18 at Georgia	W, 80-77 (2 0T)
Played in a 30T game:	02/09/80 vs. Houston	L, 90-84 (3 0T)
Beat AP team ranked 21-25:	03/09/18 vs. #23 Florida (SEC)	W, 80-72
Beat AP team ranked 16-20:	02/02/19 at #19 LSU	W, 90-89
Beat AP team ranked 11-15:	02/27/18 vs. #14 Auburn	W, 91-82
Beat AP team ranked 6-9:	12/30/17 vs. #9 Tennessee	W, 95-93 (OT)
Beat AP team ranked 2-5:	01/27/16 vs. #5 Texas A&M	W, 74-71
Beat AP team ranked #1:	02/12/84 vs. #1 North Carolina (PB)	W, 65-64
Beat AP Top 25 team on road:	02/02/19 at #19 LSU	W, 90-89
Beat AP Top 10 team on road:	02/09/94 at #4 Kentucky	W, 90-82

LAST TIME AN OPPONENT HIGHS...

• SCORING •

Scored 100 Points: 106 at Tennessee (01/15/19) Scored 110 Points: 117 at Ole Miss (12/10/73

Scored 50 Points in 1st Half: 55 at Tennessee (01/15/19) Scored 50 Points in 2nd Half: 51 at Tennessee (01/15/19)

Scored 60 or More Points in a Half: 60 (1st half) vs. Alabama (0228/96)

• FIELD GOALS MADE •

Made 30 Field Goals: 31 (31-64) by Ole Miss (01/19/19) Made 40 Field Goals: 40 (40-68) by Texas (01/05/10) Made 45 Field Goals: 45 (45-80) vs. Pittsburgh (12/29/86)

• FIELD GOALS ATTEMPTED •

Attempted 70 Field Goals: 71 (32-71) by Tennessee (12/30/17) Attempted 80 Field Goals: 83 (31-83) by FIU (12/01/018)

• FIELD GOAL PERCENTAGE •

Shot 60% FG: 61.1 (15-23) vs. Auburn (02/17/16) Shot 65% FG: 67.7 (4-65) vs. North Carolina (03/23/08) Shot 69% FG: 69.8 (37-53) at Auburn (01/14/95)

• 3-POINTERS MADE •

Made 15 3-pointers: 15 (15-30) at LSU (02/03/18) Made 17 3-pointers: 17 (17-33) at Auburn (02/20/19)

• 3-POINTERS ATTEMPTED •

Attempted 25 3-pointers: 27 (6-27) at Vanderbilt (03/06/19) Attempted 30 3-pointers: 33 (17-33) at Auburn (02/20/19) Attempted 35 3-pointers: 37 (6-37) by FIU (12/01/18)

3-POINT PERCENTAGE

Shot 50% 3PT FG (min 15 att): 51.5 (17-33) at Auburn (02/20/19) Shot 60% or Better 3PT FG (min 15 att): 62.7 (10-15) at South Carolina (02/09/19)

• FREE THROWS •

Made 20 Free Throws: 26 (26-28) vs. Georgia (03/04/17) Made 30 Free Throws: 32 (32-38) at LSU (02/02/19) Made 40 Free Throws: 40 (40-50) vs. UMass (11/25/94)

• FREE THROW ATTEMPTS •

Attempted 35 Free Throws: 38 (32-38) at LSU (02/02/19) Attempted 40 Free Throws: 40 (24-40) at Mississippi State (01/02/18) Attempted 50 Free Throws: 50 (39-50) vs. South Carolina (03/11/04)

• FREE THROW PERCENTAGE •

Shot 80% FT (min. 10 att): .882 (15-17) at Ole Miss (01/19/19) Shot 90% or Better FT (min. 10 att): 91.2 (31-34) vs. Auburn (02/27/18)

REBOUNDING

Grabbed 40 Rebounds: 41 vs. Florida (03/14/19) Grabbed 50 Rebounds: 50 at LSU (02/11/17) Grabbed 55-Plus Rebounds: 56 vs. Georgia (01/29/19)

• ASSISTS •

Had 25 Assists: 25 vs. Louisville (11/17/09) Had 30 Assists: 30 at UAB (01/27/90)

• STEALS •

Had 15 Steals: 15 at LSU (02/24/10) Had 18 Steals: 18 vs. Alcorn State (12/02/95)

• BLOCKED SHOTS •

Had 10 Blocks: 10 at Tennessee (01/22/14) Had 13 Blocks: 13 at Mississippi State (01/14/10)

MOST TURNOVERS

Had 20 Turnovers: 23 at Vanderbilt (03/06/19) Had 25 Turnovers: 27 vs. Oral Roberts (12/19/17) Had 30 Turnovers: 30 vs. Louisiana-Monroe (12/31/04)

• FOULS •

Committed 10-14 Fouls: 14 vs. Alabama (03/09/19) Committed 15-19 Fouls: 18 vs. Florida (03/14/19) Committed 20-29 Fouls: 20 at Providence (03/19/19) Committed 30-44 Fouls: 34 vs. UT Arlington (11/23/18) Committed 45 Fouls: 36 vs. Centenary (12/04/82)

LAST TIME AN OPPONENT LOWS

SCORING •

Held to 30-39 Points: 33 vs. Vanderbilt (01/12/13) Held to 40-45 Points: 41 by Mississippi State (02/07/15) Held to 46-49 Points: 48 at Vanderbilt (03/06/19) Held to 50-55 Points: 54 vs. Vanderbilt (02/10/18) Held to 56-59 Points: 57 vs. Florida (01/09/19) Held to 19 Points or Less in a Half: 11 vs. Vanderbilt (01/12/13)

• FIELD GOAL PERCENTAGE •

Held to 21% or Worse FG: 20.97 (13-62) vs. Jackson State (11/22/02) Held to 20-29% FG: 29.2 (19-65) vs. Georgia (01/29/19) Held to 30-35% FG: 31.0 (18-58) vs. Florida (01/09/19)

• 3-POINTERS •

Did not Make a 3-pointer: 0 (0-10) by Mississippi State (02/07/15) Held to 1-4 3-PT FG Made: 3 (3-23) at Providence (03/19/19) Held to 5-10 3-PT FG Made: 6 (6-27) at Vanderbilt (03/06/19)

• 3-POINT PERCENTAGE •

Shot 10% or Worse 3PT FG: 7.1 (1-14) vs. Northwestern State (12/29/12) Shot 11-19% 3PT FG: 13.0 (3-23) at Providence (03/19/18)

• FREE THROWS •

Made 1-5 Free Throws: 3 (3-7) vs. Oral Roberts (12/19/17) Made 6-9 Free Throws: 9 (9-11) vs. Ole Miss (03/02/19)

FREE THROW ATTEMPTS

Attempted Single Digit Free Throws: 7 (3-7) vs. Oral Roberts (12/19/17)

• FREE THROW PERCENTAGE •

Shot 40-49% FT: 47.4 (9-19) vs. Auburn (02/17/16) Shot Below 40% FT: 38.1 (8-21) vs. Texas State (12/22/18)

REBOUNDING

Had 19 or Fewer Rebounds: 19 vs, Missouri-Kansas City (12/02/06) Had 20-25 Rebounds: 25 at Texas Tech (01/26/19)

• ASSISTS •

Held to Single Digit Assists: 9 vs. Alabama 03/09/19)

• STEALS •

Had No Steals: 0 by North Texas (01/03/04) Had 1 Steal: 1 at Florida (01/17/18) Had 2-4 Steals: 4 vs. Alabama (03/09/19)

BLOCKED SHOTS

Had No Blocked Shots: 0 vs. Missouri (01/23/19)

• FEWEST TURNOVERS •

Had Single Digit Turnovers: 9 at Providence (03/19/19)

FOULS

Had Single Digit Fouls: 8 at Michigan (12/08/12)



Played at Arkansas as FR, transferred to SMU, returned to Hogs for final year ... B.S. in Sport Management from SMU in May '19 ... Pursuing M.Ed. in Adult & Lifelong Learning ... Coach Muss says he is "the best re-



JIMMY WHITT JR.

bounding guard in the nation" ... 5 career Double-Doubles including 1 Triple-Double.

FG FGA Pct 3FG 3FGA Pct FT FTA Pct Off Def Tot Avg PF FO Ast 123 294



REGGIE CHANEY F • So. • 6-8 • 222 Tulsa, Okla.

Was third on the team in rebounding (top off the bench) and ranked second on the team with 115 deflections Had 10 deflections twice (at Providence and versus UTSA) ... Ranked 13th in the SEC with 46 total blocked shots ... Blocked a shot in 15 straight games (Games 2-16) ... Had a career-high seven blocked shots at Providence and five blocked shots in win over Georgia FG FGA Pct 3FG 3FGA Pct FT FTA Pct Off Def

Tot Ava

PF FO Ast



ERIC MUSSELMAN

University of Arkansas Head Coach • 1st Year San Diego, 1987 As Pro Head Coach: 503-291 (14 seasons)

Ava

83 150

In 18 seasons as a head coach, finished 1st in his conf./division 13 times ... In 14 seasons as a pro head coach, led league in wins 7x (2nd-most wins 3x) ... In 4 years in college, won 3 conf. titles, played in 3 NCAA tourneys and won CBI championship ... Only needed 130 games as collegiate head coach to record 100 wins ... First coach in pro basketball history to win 100 games by the age of 28 ... In seven years as head coach in CBA, a As Collegiate Head Coach: 110-34 (5th yr) league-best 24 of his players were called up to the NBA and he coached five All-Star games.

40 78 118 3.5



PTS: 24 vs Cincinnati (03/15/19)

PTS: 14 at Providence (03/19/19)

STL: 4 (2x) last vs. LSU (01/12/19)

BLK: 7 at Providence (03/19/19)

REB: 13 (2x) last vs Bradley (11/20/18) **AST:** 10 vs McNeese State (11/29/18()

STL: 5 (3x) last vs Memphis (02/14/18) BLK: 3 (2x) last at Memphis (01/19/19)

CAREER HIGHS

REB: 8 (2x) last at Colorado St. (12/05/18)

AST: 4 (2x) last vs. Missouri (01/23/19)