

NOTES AND STATS

- Has over 600 wins in 18 seasons as a head coach
- Has been a collegiate head coach, international head coach and a professional head coach
- In 18 seasons as a head coach (professional and collegiate), has finished first in his conference/division 13 times
- In 14 seasons as a professional head coach, led his league in wins seven times and had the second-most wins three times
- As a collegiate head coach, won three conference titles, played in three NCAA tournaments and won a postseason championship
- Only needed 130 games as collegiate head coach to record 100 wins the ninth fastest to reach the milestone in the last 50 years
- First coach in professional basketball history to win 100 games by the age of 28
- In seven years as head coach in CBA, a league-best 24 of his players were called up to the NBA and he coached five All-Star games

JERRY AND GENE JONES FAMILY

STUDENT-ATHLETE SUCCESS CENTER

There is no debate about the most influential newcomer to Razorback Athletics in 2015-16. Opened for the start of the academic year, the Jerry and Gene Jones Family Student-Athlete Success Center, was officially dedicated on September 19 with members of the Jones Family, Vice Chancellor and Director of Athletics Jeff Long, Arkansas Governor Asa Hutchinson, Southeastern Conference Commissioner Greg Sankey and hundreds of Razorback student-athletes looking on.

The 55,000 square-foot facility dedicated to the development of more than 460 Razorback student-athletes was made possible by a \$10.65 million gift from the Jones family. The Jones Success Center addresses the academic, nutritional, personal and professional development of our student-athletes and creates an integrated academic support program focused on the graduation of all student-athletes at the University of Arkansas.

The Student-Athlete Success Center is the home of the Bogle Academic Center and provides student-athletes with multiple learning environments including academic advising and course preparation, leadership training through the Razorback Leadership Academy and career planning and service learning. It also houses the Sports Nutrition Center, serving the fueling needs of student-athletes competing in 19 sports.









BASKETBALL PERFORMANCE CENTER

The 66,000 square-foot Basketball Performance Center opened in the fall of 2015 and is the home of the Razorback Basketball program. In May 2019, the University of Arkansas System Board of Trustees adopted a resolution to name the men's facility the **EDDIE SUTTON MEN'S BASKETBALL PRACTICE GYM** after the Hall of Fame coach.

The facility includes two full-court gymnasiums, locker rooms, a weight room, an athletic training room, coaches' offices, team meeting rooms, a student-athlete lounge, study areas and an equipment room.

The largest components of the facility are two identical practice gyms, which are approximately 12,280 square feet each. Each gym has six wall mounted goals and two portable goals that are identical to the goals used in Bud Walton Arena.

A state-of-the-art video coaching system is available in each gym with a large format video display for the team's use in reviewing video footage recorded during practice through the remotely operated cameras mounted on the ceiling.

The Performance Center's training room is approximately 1,720 square feet and contains a large treadmill treatment pool, cold plunge pool, hot plunge pool and a dual extremity pool.

The weight room is 4,030 square feet with a dedicated plyometric training area, private massage rooms and strength coach offices.










I was blown away with our facilities when I made my first visit.

ERIC MUSSELMAN



BUD WALTON ARENA

- Since 2011-12, Arkansas is eighth in the NCAA for most home wins, posting a record of 122-21 in Bud Walton Arena over the last eight years.
- The Razorbacks have ranked in the top 30 in national attendance in all 26 years playing in Bud Walton Arena, including ninth in 2018-19.
- Starting with the 2019-20 season, Razorback games will be played on **NOLAN RICHARDSON COURT.**

















TRADITION

BY THE NUMBERS

33 NCAA Selections


32 NCAA Appearances


22 Conference Championships

Sweet Sixteens

6 Final Fours

National Championship





Naismith Memorial Basketball Hall of Fame

- Nolan Richardson (Class of 2014)
- Sidney Moncrief (Class of 2019)

National Collegiate Basketball Hall of Fame

- Nolan Richardson (Class of 2008)
- Edie Sutton (Class of 2011)
- Sidney Moncrief (Class of 2018)





#PROHOGS



RAZORBACKS IN THE NBA

38 NBA Draft Selections

16 All-Star Game Appearances

12 NBA First Round Draft Picks

3 NBA Champions

RAZORBACK BASKETBALL	
The Muss Bus	1
Jerry & Gene Jones Success Center	
Basketball Performance Center	
Bud Walton Arena Fayetteville, Arkansas	
Tradition	
#ProHogs	
Table of Contents/Quick Facts	
COACHING STAFF	
Eric Musselman	
Chris Crutchfield	
Clay Moser	
Anthony Ruta	
Hays Myers / Riley Hal	
Earl Boykins	24
Michael Musselman / Patrick Ackerman	
Dave Richardson Mark O'Neal	
Martina Wood / Daniel Reeves	
Terry Mercer / Graduate Assistants	
Support Staff / Managers	31
Nike Ad	32
THE PLAYERS Roster	24
TV/Radio Speed Chart	
SENIORS	
Adrio Bailey	36-37
Jeantal Cylla	38-39
Jimmy Whitt Jr	40-41
JUNIORS	42.42
Jalen Harris Abayomi Iyiola	
Mason Jones	
JD Notae	
Emeka Obukwelu	
Ty Stevens	52-53
SOPHOMORES	5455
Reggie ChaneyEthan Henderson	
Isaiah Joe	
Desi Sills	
Connor Vanover	62-63
Player Career Game-By-Game Stats	64-70
2010 10 VE15	
2018-19 YEAR-IN-REVIEW Season Notes	72-72
Results	
Player Overall Season & SEC Statistics	
Team Game-By-Game Stats	
Opponent Game-By-Game Stats	
Player Game-By-Game (Pts-Rebs-Assists)	
Starting Lineups	
Game Stat Leaders	
SEC Standings, Awards & Razorback Honors	
Arkansas in the SEC/NCAA Stats	
HISTORY	
Bud Walton Arena/Nolan Richardson Court	
Bud Walton Arena Record By Year / Crowds	
Barnhill Arena Record By Year	
Bud Walton Arena Records History & Memorable Games	
All-Americans	
Honors & Awards	110-113
All-Time Final Rankings	
Razorbacks In The NBA	
LetterwinnersArkansas Sports Hall of Fame/ University Hall of H	
	or 120

1,000-Point Scorers 122-124 30-Point Games 12 Scoring Records 128-124 Field Goal Records 130-134 Free Throw Records 133-134 Rebounding Records 136-13 Three-Point Field Goal Records 138-144 Assist Records 14 Block Records 14 Class Records 14 Team Records 145-144 Year-By-Year Comparison 150-15 100-Point Games 15 Miscellaneous Records 155-15 All-Time Series Records 157-16 All-Time Series Records 16 Coaching Records 16 Coaching Records 16	RECORDS	
Scoring Records 128-12* Field Goal Records 130-13* Free Throw Records 133-13* Rebounding Records 136-13* Three-Point Field Goal Records 138-14* Assist Records 14 Block Records 14 Steal Records 14 Class Records 14 Team Records 145-14* Year-By-Year Comparison 150-15* 100-Point Games 15 Miscellaneous Records 15 Postseason Records 155-15* All-Time Series Records 157-16* Year-By-Year Records 16	1,000-Point Scorers	122-126
Field Goal Records 130-13 Free Throw Records 133-13 Rebounding Records 136-13 Three-Point Field Goal Records 138-14 Assist Records 14 Block Records 14 Steal Records 14 Class Records 14 Team Records 145-14 Year-By-Year Comparison 150-15 100-Point Games 15 Miscellaneous Records 15 Postseason Records 155-15 All-Time Series Records 157-16 Year-By-Year Records 16	30-Point Games	127
Free Throw Records 133-13 Rebounding Records 136-13 Three-Point Field Goal Records 138-14 Assist Records 14 Block Records 14 Steal Records 14 Class Records 14 Team Records 145-14 Year-By-Year Comparison 150-15 100-Point Games 15 Miscellaneous Records 15 Postseason Records 155-15 All-Time Series Records 157-16 Year-By-Year Records 16	Scoring Records	128-129
Rebounding Records 136-13 Three-Point Field Goal Records 138-14 Assist Records 14 Block Records 14 Steal Records 14 Class Records 14 Team Records 145-14 Year-By-Year Comparison 150-15 100-Point Games 15 Miscellaneous Records 15 Postseason Records 155-15 All-Time Series Records 157-16 Year-By-Year Records 16	Field Goal Records	130-132
Three-Point Field Goal Records 138-14 Assist Records 14 Block Records 14 Steal Records 14 Class Records 14 Team Records 145-14 Year-By-Year Comparison 150-15 100-Point Games 15 Miscellaneous Records 15 Postseason Records 155-15 All-Time Series Records 157-16 Year-By-Year Records 16	Free Throw Records	133-135
Assist Records 14 Block Records 14 Steal Records 14 Class Records 14 Team Records 145-14 Year-By-Year Comparison 150-15 100-Point Games 15 Miscellaneous Records 15 Postseason Records 155-15 All-Time Series Records 157-16 Year-By-Year Records 160	Rebounding Records	136-137
Block Records 14 Steal Records 14 Class Records 14 Team Records 145-14 Year-By-Year Comparison 150-15 100-Point Games 15 Miscellaneous Records 15 Postseason Records 155-15 All-Time Series Records 157-16 Year-By-Year Records 160	Three-Point Field Goal Records	138-140
Steal Records 14. Class Records 14. Team Records 145-14* Year-By-Year Comparison 150-15. 100-Point Games 15. Miscellaneous Records 15-15. Postseason Records 155-15. All-Time Series Records 157-16. Year-By-Year Records 160-16.	Assist Records	141
Class Records 14 Team Records 145-14* Year-By-Year Comparison 150-15 100-Point Games 15 Miscellaneous Records 15 Postseason Records 155-15 All-Time Series Records 157-16 Year-By-Year Records 16	Block Records	142
Team Records 145-14' Year-By-Year Comparison 150-15. 100-Point Games 15. Miscellaneous Records 15-15. Postseason Records 155-15. All-Time Series Records 157-16. Year-By-Year Records 160-16.	Steal Records	143
Year-By-Year Comparison 150-15 100-Point Games 15 Miscellaneous Records 15 Postseason Records 155-15 All-Time Series Records 157-16 Year-By-Year Records 16	Class Records	144
100-Point Games 15 Miscellaneous Records 15 Postseason Records 155-15 All-Time Series Records 157-16 Year-By-Year Records 16	Team Records	145-149
Miscellaneous Records 15- Postseason Records 155-15- All-Time Series Records 157-16- Year-By-Year Records 16-	Year-By-Year Comparison	150-152
Postseason Records 155-15 All-Time Series Records 157-16 Year-By-Year Records 160	100-Point Games	153
All-Time Series Records	Miscellaneous Records	154
Year-By-Year Records16	Postseason Records	155-156
Coaching Records 16	Year-By-Year Records	166
	Coaching Records	
Year-By-Year Results168-18	Year-By-Year Results	168-182

UNIVERSITY OF ARKANSAS Media Information Razorback Radio Network185 The Southeastern Conference SEC Tournament.......187 University of Arkansas......188-191 Chancellor Dr. Joseph E. Steinmetz......192 Faculty Athletic Rep Gerald Jordan.....192 University Leadership193 Director of Athletics Hunter Yurachek194-195 Senior Staff......196 Head Coaches197 The SEC, It Just Means More.....200

MEDIA GUIDE CREDITS

EDITOR

Mike Cawood

OTHER CONTRIBUTORS Justin Gloor, Trent Daniel, Victoria Guerra and all

previous Arkansas Basketball SIDs. Fayetteville Chamber of Commerce, Southeastern Conference, UA University Relations, Razorback Foundation.

PRINTING

JUST-US Printers, Inc., Springdale, Ark.

PRIMARY PHOTOGRAPHERS

Walt Beazley, Gunnar Rathbun

CONTRIBUTING PHOTOGRAPHY

Brooklyn Nets. Charlotte Hornets, Chicago Bulls, Detroit Pistons, Hawgs Illustrated, Wesley Hitt, Houston Rockets, Jason Ivester, Milwaukee Bucks, New York Knicks, NBA/Getty Images, Phoenix Suns, Portland Trail Blazers, Los Angeles Clippers, San Antonio Spurs, Sports Illustrated, Utah Jazz.

UNIVERSITY INFORMATION

Location: Fayetteville, Ark. Enrollment: 27,788 Founded: 1871

Colors: Cardinal (PMS 201) and White

Nickname: Razorbacks

Conference: Southeastern (SEC)

Arena (Capacity): Bud Walton Arena (19,200)

ADMINISTRATION

System President: Dr. Donald R. Bobbitt Chancellor: Dr. Joseph E. Steinmetz Vice Chancellor and Director of Athletics: Hunter Yurachek Faculty Representative: Gerald Jordan

HEAD COACH ERIC MUSSELMAN

Record at Arkansas: 1st Season Record as College Head Coach: 110-34 (5th Season) Record at Professional Head Coach: 508-392 (14 years) SEC Record: 1st Season

Record In Bud Walton Arena: 1st Season

BASKETBALL STAFF

Associate Head Coach: Chris Crutchfield (1st Year) Assistant Coach: Corey Williams (1st Year) Assistant Coach: Clay Moser (1st Year) Director of Operations: Anthony Ruta (1st Year) Special Asst. to the Head Coach: Hays Myers (1st Year) Director of SA Development: Earl Boykins (1st Year) Video Coordinator: Riley Hall (4th Year) Director of Recruiting: Michael Musselman (1st Year) Recruiting Coordinator: Patrick Ackerman (1st Year) Director of Multimedia Services: Martina Wood (1st Year) Head Strength Coach: Dave Richardson (2nd Year) Head Athletic Trainer: Mark O'Neal (1st Year) Graduate Assistants: Velton Kenned, Trey Thompson, Sean Bair, Jeremiah Bonsu, Alex Dellett, Max Pendry, Bilal Rabbani, Alec Kobre

TEAM INFORMATION

2018-19 Record: 18-16 2018-19 SEC Record: 8-10 BWA Record: 112-6 • Road Record: 5-8 • Neutral Record: 1-2 NLR Record: 1-0

ALL-TIME RECORDS

Seasons: 97th Years: 1923-24 - Present Overall Record: 1,688-955 (.639) All-Time Conference Record: 828-548 (.602) All-Time SEC Record: 243-219 (.526) NCAA Tournament Record: 42-32 (.568)

BUD WALTON ARENA

Year Opened: 1994-95 All-Time Record: 359-85 (.809) All-Time SEC Record in BWA: 153-62 (.712) Total Attendance: 7,105,784 Average Attendance: 16,004

NCAA TOURNAMENT HISTORY

National Championships: 1 (1994) National Runner-Up: 1 (1995) NCAA Final Fours: 6 NCAA Elite Eight: 10 NCAA Sweet Sixteen: 10 NCAA Tournament Berths: 33* NIT Record (App.): 6-5 (4)

* - Received a bid in 1944 but was unable to participate due to a car accident. Total number of appearances is 32.