

2019-20 NORTHERN KENTUCKY **MEN'S BASKETBALL GAME NOTES**

NORTHERN KENTUCKY AT RV/RV ARKANSAS



Nov. 30, 2019 | 5:00 p.m. (ET)/6:00 p.m. (CT) Fayetteville, Ark. | Bud Walton Arena (19,200) TV/Broadcast: SEC+

Radio: 55KRC (550 AM) Jim Kelch (PxP) | Rick Broering (Color)



6-0 OVERALL, O-O SEC

LAST GAME STARTERS











Date

October

November

Oct. 30

Nov. 5

Nov. 8

Nov. 12

Nov. 17

Nov. 20

Nov. 23

Nov. 25

Nov. 30

Dec. 8

Dec. 15

Dec. 21 Dec. 28

Dec. 30

January

Jan. 3

Jan. 5

Jan. 10

Jan. 12

Jan. 16

Jan. 18

Jan. 24

December Dec. 3

Silas Adheke R-Jr. 6.3 PPG 5.9 RPG 67.7 FG%

Bryson Langdon 8.4 PPG 2.0 RPG 3.9 APG

Trevon Faulkner So. 12.6 PPG 4.0 RPG

Tyler Sharpe 12.9 PPG 3.1 RPG 2.1 APG

Dantez Walton Sr. 14.7 PPG 6.6 RPG

FASTBREAK POINTS

Northern Kentucky Points

• NKU defeated Midway (Ky.) 86-56 on Monday night to move to 5-2 on the year.

NKU travels to Arkansas for a Saturday evening tilt at Bud Walton Arena, marking the second SEC foe of the year for the Norse. They fell at Mizzou, 71-56, on Nov. 8.

• The Norse are in search of their first win against a Power 5 or BIG EAST program in the DI era, as they sit at 0-17. Including the DII era, NKU is 2-22 all-time versus teams currently in those six conferences. The two wins came against Xavier in the late 1970s.

• The Norse have ripped off 69 steals so far, a total that ranks 15th in the nation. The team's 9.9 steals per game also rank 29th. • Offensively, the Norse are letting it rain from long range this year. The team ranks 12th in the country in 3-point field-goal attempts (208th) and 16th in made threes (69).

• NKU is in the first year of the Darrin Horn era, as the Kentucky native is just the sixth head coach in the

49th season of the program. In his 10th year as a head coach, Horn has a career record of 176-113.

NKU is coming off of its second trip to the NCAA Tournament in the last three years, where it fell 72-57

to No. 3 Texas Tech, which finished as the national runner-up.

• NKU has been the most-dominant team in the Horizon League over the last three seasons, amassing a 46-15 mark against league foes while winning four of the combined six league championships (regular season and tournament).

• With a DI-era record 26 wins last year, NKU secured a third-straight 20-win season for the first time in

the DI era and just the third time in program history.

• Since the start of the 2016-17 season, NKU is a combined 77-32 (.706), has won the Horizon League regular season twice (2018, 2019) and league tourney twice (2017, 2019), and has played in both the NCAA Tournament (2017, 2019) and NIT (2018). No other team in DI history has registered this level of accomplishments in its first three years with active status.

• Over the last three games against DI competition, F Dantez Walton has averaged 25.0 points and 8.3 rebounds per game.

- A senior for the Norse, Walton is currently averaging 14.7 points and 6.6 rebounds per game.
 Walton registered a career-high 33 points and 10 rebounds for his second career double-double in the loss against Texas Southern. The effort earned him his first Horizon League Player of the Week nod.
- Walton's career night put him into the top-50 all-time scorers at NKU. He has 772 points to rank No. 47. • G Trevon Faulkner is one of four returning starters for NKU this year. The sophomore guard is averag-

ing 12.6 points, 4.0 rebounds, 2.1 assists and 1.6 steals per game.

Faulkner used 9-of-16 shooting to tally a career-best 24 points versus Texas Southern.
W Karl Harris registered his first career double-double with 21 points and 10 boards versus Midway(Ky.).
G Bryson Langdon has started the last four games for Northern Kentucky and averaged 6.0 assists in

• Langdon netted 17 points on 7-for-9 shooting against Midway.

- G Tyler Sharpe, a Preseason All-Horizon League Second-Team honoree, is averaging 12.9 points per game for the Norse.
- Though early in his third season as a Norse, Sharpe moved into the top-50 all-time scorers at NKU with his 18-point showing at Missouri. He now ranks 44th with 803
- F Silas Adheke hauled in 12 boards against Texas Southern and is averaging 5.9 rebounds per game.



SCHEDULE

Opponent

Transylvania (Ex.)

@ Coastal Carolina

UC Clermont

Coppin State^

Texas Southern^

Midway (Ky.)^

@ Miami (Ohio)

Eastern Kentucky

@ Detroity Mercy*

Youngstown State*

Cleveland State* @ Wright State*

@ Arkansas

Illinois State @ UNC Greensboro

Milwaukee*

Green Bay*

@ Oakland*

@ UIC*

@ IUPUI*

@ Ball State

@ Missouri

Time (ET)/Result

W, 71-45

W, 105-55

L, 56-71 W, 69-68

W. 82-70

W, 59-57 L, 96-98 (2 OT)

W, 86-56

5:00 p.m.

7:00 p.m.

7:00 p.m. 2:00 p.m.

7:00 p.m.

1:00 p.m.

7:00 p.m.

7:00 p.m.

3:00 p.m.

7:00 p.m.

2:00 p.m. 7:00 p.m.

7:00 p.m.

ATHLETIC COMMUNICATIONS

Assistant AD for Communications:

Bryan McEldowney

Email: mceldowneb1@nku.edu

Office Phone: (859) 572-5470 Cell Phone: (937) 478-5027 (859) 572-7956 Best Time to Reach Coach:

Contact Bryan McEldowney

Director of Comm. (Video): Brad Pope Asst. Athletic Comm. Dir.: Chloe Smith Athletic Comm. GA: Robby Johnson



NORTHERN KENTUCKY MEN'S BASKETBALL ROSTER AND PRONUNCIATION GUIDE

Numerica	al					
No.	Name	Pos.	Ht.	Wt.	Yr.	Hometown/High School/Previous School
0	Silas Adheke	F	6-8	245	R-Jr.	Lagos, Nigeria/Hamilton Heights (Tenn.)/Evansville/Eastern Fla. State
1	Adham Eleeda	W	6-5	200	Jr.	Toronto, Canada/Trinity CC/Sheridan CC
2	Paul Djoko	G	6-4	200	R-So.	Strasbourg, France/Champagne Chalons Reims
3	Tre Cobbs	G	6-0	190	R-Jr.	Lima, Ohio/Lima Central Catholic
4	Adrian Nelson	F	6-7	220	So.	Pickerington, Ohio/Pickerington Central
5	Bryson Langdon	G	5-9	190	So.	Chicago, Ill./Kenwood HS/Arizona Western
10	John Harge	F	6-8	220	Fr.	Aurora, Colo./Smoky Hill/Hillcrest Prep
11	Jalen Tate	G	6-6	170	R-Jr.	Pickerington, Ohio/Pickerington Central
12	Trevon Faulkner	G	6-3	195	So.	Harrodsburg, Ky./Mercer County
14	Karl Harris	W	6-5	185	Gr.	Chicago, III./De La Salle/La Salle/Northern Arizona
15	Tyler Sharpe	G	6-0	195	Sr.	Mt. Washington, Ky./Bullitt East/Louisville
30	Bryant Mocaby	W	6-6	210	So.	Derby, Kansas/Derby
32	Dantez Walton	F	6-6	215	Sr.	Lima, Ohio/Lima Central Catholic
44	David Wassler	С	6-10	235	So.	Cincinnati, Ohio/St. Xavier

Staff

Head Coach
Assistant Coach
Assistant Coach
Assistant Coach
Dir. of Basketball Ops.
Video Coordinator
Graduate Assistants
Strength & Conditioning Coach
Assistant Athletic Trainer

Darrin Horn (1st Season/10th overall, Western Kentucky '95)
Eric Haut (1st Season, Kent State '04)
David Harris (1st Season, Ashland '13)
Simon McCormack (1st Season, American '12)
Matt Rea (1st Season, Middlebury '14)
Joey Kizel (1st Season, Michigan State '14)
Jay Slone, Isiah Price
Brian Boos
Adhar

Zach Malecki

School

PRONUNCIATION GUIDE	
Silas Adheke	sigh-liss uh-deck-ee
Tre Cobbs	tray
Paul Djoko	joe-coe
Adham Eleeda	ad-em uh-lee-duh
Trevon Faulkner	
Bryant Mocaby	mock-uh-bee
Dantez Walton	dan-tez

A - f. N - . . 10 2010

2019-20 HORIZON LEAGUE STANDINGS

School	Conterence	Overall
Wright State	0-0	6-2
Northern Kentucky	y 0-0	5-2
Milwaukee	0-0	5-3
Oakland	0-0	4-3
Youngstown State	0-0	4-3
Cleveland State	0-0	3-4
Green Bay	0-0	2-4
IUPUI	0-0	2-5
UIC	0-0	2-5
Detroit Mercy	0-0	1-4
*As of games played	d Nov. 27	

ALL-HORIZON LEAGUE HONORS

So.	G	Detroit Mercy
R-Jr.	F١	Northern Kentucky
Sr.	G	Oakland
Sr.	G	UIC
Jr.	С	Wright State
R-Sr.	G	Green Bay
Sr.	G١	Northern Kentucky
Sr.	G	UIČ
Sr.	F	Wright State
So.	G	Youngstown State
	R-Jr. Sr. Sr. Jr. R-Sr. Sr. Sr. Sr.	R-Jr. F N Sr. G Sr. G Jr. C R-Sr. G Sr. G Sr. G Sr. G Sr. F

<u>Preseason Player of the Year</u> Antoine Davis, Detroit Mercy

HORIZON LEAGUE PRESEASON POLL	
Rank (1st Place Votes)	Pts
1. Wright State (28)	350
2. Northern Kentucky (5)	295
3. UIC (1)	280
4. Oakland (1)	229
5. Green Bay	207
6. Youngstown State	186
7. Milwaukee	146
8. Detroit Mercy	133
9. IUPUI	92
10. Cleveland State (1)	62

THE OTHER TOP-25 (MID-MAJOR MADNESS)

As of: Nov. 18, 2019

KK.	ım.	Rca.	Change
1	Gonzaga	6-0	-
2	VCU	5-0	-
2	Utah State	7-0	-
4	Dayton	3-0	1
5	Saint Mary's	5-1	1
6	San Diego State	5-0	1
7	Vermont	5-2	-3
8	ETSU	5-1	-
9	Western Kentucky	5-1	-
10	New Mexico	5-1	3
11	Furman	5-1	-1
12	Rhode Island	4-2	-
13	Bowling Green	5-1	NR
14		3-2	-3
15	UTEP	4-0	NR
16	Richmond	4-0	7
17	Liberty	8-0	3
	Northern Iowa	6-0	1
19	Belmont	4-2	-4

6-0

2-3

4-1

6-0

4-2

NR

-7

-4

2

NR

NR

Receiving Votes:

20 Duquesne

22 Harvard

25 Buffalo

21 New Mexico St

23 Louisiana Tech

24 San Francisco

COLLEGEINSIDER.COM MID-MAJOR TOP-25

As of: Nov. 18, 2019			
Rk. Tm.	Rcd.	Pts.	Prev.
1. Gonzaga (30)	6-0	771	1
2. Liberty (1)	8-0	720	4
3. ETSU	5-1	691	2
4. Saint Mary's	5-1	679	5
5. Vermont	5-2	617	2 5 3 8
Bowling Green	5-1	578	8
7. Northern Iowa	6-0	547	14
8. Furman	5-1	535	6
9. Belmont	4-2	454	9
10. BYU	3-2	403	7
11. Harvard	4-2	370	13
12. Wright State	4-1	364	17
13. New Mexico State	3-3	322	12
14. Kent State	5-0	299	22
15. Penn	3-2	284	15
16. Murray State	3-1	274	20
17. Colgate	3-3	236	16
18. Toledo	4-2	232	18
19. Delaware	6-0	185	24
20. San Francisco	6-0	175	NR
21. Charleston	3-2	157	19
22. Hofstra	4-2	113	NR
23. Evansville	4-3	93	10
24. Buffalo	4-2	92	NR
25. UNCG	5-2	81	NR
Receiving Votes: Drake	80, Sou	ıth Dak	ota

73, Missouri State 66, UC Irvine 59, Bradley 41, Rider 36, Santa Clara 32, UCSB 32, Sacramento State 31, Akron 28, Arkansas State 26, Stephen F. Austin 26, Eastern Michigan 24, South Dakota State 20, North Dakota State 19, South Alabama 18, UTA 15, Illinois State 14, Pepperdine 14, Southern Utah 14, Eastern Washington 13, Central Michigan 12, Ball State 11, Montanta State 11, Northeastern 11, Northern Kentucky 10, Winthrop 10, Loyola Chicago 9, Radford 8, Yale 7, William & Mary 5, Brown 4, Manhattan 4, Hawaii 2, Iona 2, Lafayette 2, UMKC 2, Bethune-Cookman 1, Portland 1, Sam Houston State 1, Western Carolina 1, Western Michigan 1.

NOTES

LAST GAME: MIDWAY (KY.)

Karl Harris registered his first career double-double with 21 points and 10 rebounds, the latter of which is a new career mark for boards, as Northern Kentucky dispatched Midway on Mon-day night at BB&T Arena. **Bryson Langdon** contributed 17 points and five dimes, while Adham **Eleeda** dropped a career-best 12 points and corralled five boards. All 12 Norse that saw the court scored in the game that was dominated by NKU, which never trailed in the game.

SCOUTING: RV/RV ARKANSAS

Arkansas is receiving votes in both major polls, AP Top-25 and Coaches Poll, thanks to a perfect 6-0 mark. The Razorbacks are also a perfect 5-0 at Bud Walton Arena. Mason Jones leads a trio of player that provide the offensive firepower. He shoots nearly 51 percent (34-of-67) from the floor and averages 18.5 points per game. Jones is also a 92 percent (32-of-37) free-throw shooter. Isaiah Joe contributes 16.7 points per game and Jimmy Whitt, Jr. adds 12.7. Arkansas scores at a clip of 73.7 points per game, but hangs its hat on stifling defense. Opponents are making defense. ing a meager 14.1 percent of 3-point attempts against the Razorbacks, an average that tops the country. They also only allow teams to score 50.0 points per game, which is third-best nationally, and the 21.3 turnovers forced each outing are fourth-best.

SERIES STUFF

Arkansas is one of eight first-time opponents for the Norse this season, joining Ball State, Coppin State, Illinois State, Midway, Mizzou, Texas Southern and UNC Greensboro. NKU dropped its decisions against Missouri (71-56) and Texas Southern (98-96 in double overtime), but defeated Coppin State (82-70) Ball State (59-57) and Midway (86-56) to sit at 3-2 against first-time opponents. NKU is 0-4 all-time against the SEC, while sitting at 2-22 against teams currently in the Power-5 and BIG EAST, but 0-17 versus those opponents in the DI era.

A NEW ERA

The 2019-20 Norse embark on a new era of basketball, as Darrin Horn takes over the reins as the sixth head coach in program history. Horn is no stranger to the Bluegrass State. Not only is he a product of Lexington's Tates Creek HS, where he led the program to its only state championship game, Horn played for Western Kentucky, scoring 1,115 career points and leading the Hilltoppers to three-straight NCAA Tournaments between 1993-95, including a Sweet 16 appearance in 1993, and the 1992 NIT. Horn later served as head coach of WKU from 2003-08, amassing a 111-48 record across the five seasons and guiding the Hilltopper to a pair of NIT appearances along with an NCAA Tournament bid in which Western Kentucky reached the Sweet 16. In his 10th year as a héad coach, Horn's career record sits at 176-113 taking into account a 60-63 mark as head coach at South Carolina and 5-2 record with the Norse.

HOME SWEET HOME

Northern Kentucky has turned BB&T Arena into a tough venue for opponents. The Norse ...

• are 3-1 at BB&T Arena this year

- are 44-6 (.880) at home since the 2016-17 season

The Norse had 17 home wins last year, which

tied for the most in a single season in program history. NKU posted a perfect 17-0 mark in the 1982-83 campaign.

Northern Kentucky also sold a program-record 1,403 season tickets this year, eclipsing last year's mark and prior record of 1,322.

GRAND THEFT NORSE

NKU ranks among the nation's leaders in steals through the first two weeks of the season. The Norse have ripped off 69 steals so far, a total that ranks 15th in the country. The team's 9.9 steals per game also ranks 29th. The Norse register a steal in 10.6 percent of its opponents' possessions, a mark that is 90th-best nationally. **Tyler Sharpe** has a team-high 13 steals, which ranks 81st in the nation, and Trevon Faulkner has 11 to rank 176th. Including Sharpe (1.9 spg) and Faulkner (1.6), four Norse who've competed in all six games this year are averaging at least a steal per game. Both Dantez Walton and Karl Harris swipe 1.3 and 1.0 spg, respectively.

LET IT RAIN

The Norse have not been bashful when it comes to shooting the 3-ball. NKU has attempted 208 threes on the season, which equates to 47.4 percent of its field-goal attempts. Northern Kentucky is making 33 percent of those attempts, which has an effective field-goal percent of 50. Currently, the Norse are averaging 9.9 made treys a game. Both **Dantez Walton** and **Tyler Sharpe** lead the team with 16 made 3-pointers, while Bryson Langdon has made 10 and Karl Harris 9.

MAY I HELP YOU?

NKU averaged 16.9 assists per game, which ranked No. 11 in the country, last year. The Norse handed out at least 20 assists 10 times last season, which includes a whopping 33 dimes on 37 made field goals against Detroit Mercy (Feb. 7). The 33 tied for the most in a single game last year between two Division I teams. Michigan State had 33 assists on 41 made field goals against FGCU. Four Norse averaged at least 2.0 assists per game, led by **Jalen Tate**'s 4.1 apg. Drew McDonald and Dantez Walton distributed 2.8 apg, while Zaynah Robinson came in at 2.5

So far this year, NKU is averaging 16.1 assists per game (64th in nation) and have had two games with at least 20 assists to its credit. The team's 60.9 assist rate ranks 32nd in the nation and its 113 total assists are the 31st most. Tate leads the way at 6.3 apg. **Bryson Langdon** is second on the team at 3.9 apg, while **Trevon Faulkner** and Tyler Sharpe both average 2.1 apg. Dantez Walton also dishes 1.9 dimes per game.

PRESEASON HONORS

Jalen Tate and Tyler Sharpe each made appearances on the Preseason All-Horizon League Teams. Tate was named to the preseason first team after averaging 13.7 points, 4.4 rebounds and 4.2 assists per game a year ago. Tate made an appearance on the preseason second team last year. For Sharpe, this marks the first preseason superlative, as the sharpshooting guard earned a spot on the second team. Sharpe closed the 2018-19 campaign averaging 14.4 points on the strength of 90 made threes, which ranked 73rd-most in the nation.

Northern Kentucky was picked to finish second in the preseason poll for the third-straight year.

DEFYING PRESEASON PROGNOS-TICATIONS

Northern Kentucky is making a habit of defying the preseason rankings, finishing better than its predicted place in each of its first four seasons in the Horizon League. Including this year, NKU has been tabbed second in the Horizon League preseason poll by League coaches, sports information directors and media members three-straight years. The Norse won the regular-season championship outright in 2017-18 and earned a share in 2018-19.

Year	Prediction	Finish	Record
2019-20	2nd	TBD	TBD
2018-19	2nd	t-1st	13-5
2017-18	2nd	1st	15-3
2016-17	7th	t-3rd	12-6
2015-16	10th	7th	5-13

UNPRECEDENTED SUCCESS

Northern Kentucky has been an NCAA Division I member for eight years, but is in just its fourth season with active status. The Norse have strung together a level of success never before seen in a program's first three seasons as active DI members. After its first two seasons, NKU was the only team in NCAA DI history to have won a regular-season league title (2018), league tournament title (2017), played in the NCAA tournament (2017) and NIT (2018) - or a second NCAA tournament for that matter. All Northern Kentucky did in season No. 3 was add to all totals, winning another regular-season league title, league tourney title and made a second NCAA appearance.

NKU's unprecedented success the last three

- years:

 2 NCAA Tournament Appearances ('17, '19) 1 NIT Appearance ('18)
- 2 Horizon League Regular-Season Titles ('18, '19)
- 2 Horizon League Tournament Titles ('17,

Four other schools have come close to matching

- North Dakota State won a regular-season crown, league tournament championship and went to the NCAA tournament in its first season (2009), but failed to post a winning record in its next two seasons.
- Beginning in 1970, Long Beach State won four-consecutive Pacific Coast Athletic Association (now the Big West) regular-season titles and earned appearances in the NCAA tournament, but the Big West did not spon-
- sor a league tourney until the mid-1970s. FGCU won the Atlantic Sun Tournament and made the NCAA tourney in its second season (2013), when it reached the Sweet 16, but only won one regular-season crown (2014) during that time.
- Seattle played in the 1952 NIT, which was one season before being recognized with active Division I status. It then played in the 1953 NCAA Tournament. However, Seattle did not have membership in a conference at that time.

KINGS OF THE HORIZON

Northern Kentucky earned a share of the 2019 Horizon League regular-season championship with a 13-5 league mark, tied with Wright State.

NOTES

The championship is the second-straight regularseason title for the Norse, who took the 2018 crown with a 15-3 league mark. Between the six combined regular-season and tournament titles available the last three years, NKU has won four of the championships.

Since the start of the 2016-17 season, NKU has been the class of the Horizon League and owns a 46-15 record (.754) against league foes. The total includes a 15-6 mark during the 2016-17 campaign and 15-4 mark in 2017-18. In that same span, Wright State (43-18) and Oakland (37-22) are 3.0 and 8.0 games behind, respectively.

POLLING

Over the course of the last three years, Northern Kentucky has become a fixture in the two mid-major polls, the College Insider Mid-Major Top-25 Poll and The Other Top-25 Poll, which is presented by Mid-Major Madness. NKU finished the 2018-19 campaign 23rd in College Insider's poll and receiving votes in Mid-Major Madness's. At the start of this season, NKU finds itself in the receiving votes category of the College Insider poll for the fourth-straight week.

The Norse reached a program-record No. 10 on Dec. 4, 2017 in College Insider's poll, while a No. 18 ranking in the Mid-Major Madness poll on Nov. 20, 2017 is the program-best in that poll.

MILESTONE TRACKER

Career rankings at NKU ...

Scori	na	
42.	Terry Hairston	845
43.	Scott Bibbins	829
44.	Tyler Sharpe	803
46.	Ken Noll	793
t47.		772
NR	Jalen Tate	670
3-Poi	nt Field Goals Made	
13.	Greg Phelia	156
14.	Tyler Sharpe	152
22.		112
Pobo	unds	
29.	Denny Egan	421
30.	Dantez Walton	415
5 0.	Dantez Walton	415
Assis		
23.		240
t24.		225
37.		162
t38.	Dantez Walton, Ken Noll	154
Block	ed Shots	
t18.		46
+25	Jackson	42
t25.	Jalen Tate, Chris Wall	43
Steal	5	
t25.	Jalen Tate, Ethan Faulkner	95
28.	Tyler Sharpe	91
t39.	Dantez Walton, Jesse Rupe	72
Cam	an Played	
Jaille	es Played	

TAKEN BY TATE

t42. Dantez Walton

Redshirt-junior **Jalen Tate** did not suffer a sophomore slump last year. The team's defensive stalwart in the backcourt as a freshman earned both Horizon League All-Defensive and All-Freshman Team accolades. While he had 37 steals as a sophomore and earned a second-straight nod to the all-defensive team, he demonstrated an

increased role in all other areas as well. Tate averaged 13.7 points, 4.4 rebounds and 4.1 assists per game, significant improvements over his freshman marks of 5.7 ppg, 2.3 rpg and 2.0 apg. He also converted 53.9 percent (159-of-295) of his shots, which was the 54th-best in the country.

Tate closed the 2018-19 regular-season with a bang, earning his first Horizon League Player of the Week honor on March 4, 2019, after averaging 24 points, 5.5 rebounds and 4.5 assists in a pair of road wins at Milwaukee and Green Bay. Those wins provided the Norse with a share of the regular-season title. In the regular-season finale at Green Bay, Tate exploded for 30 points on 11-for-19 shooting, including a 4-for-5 effort from three.

Tate is averaging 8.3 points, 5.7 rebounds and 6.3 assists per game for the Norse.

TATE & LOU HENSON

Jalen Tate is on the Lou Henson Award Preseason Watch List. The Lou Henson Award is presented annually to the nation's best midmajor player. Tate's inclusion marks the third-straight year NKU has had representation on the award's preseason watch list. In each of the last two years, Drew McDonald's name was called. McDonald was named a Lou Henson All-American both seasons as well. Will Tate have a similar fate?

SHARPE AS STEAL

After **Tyler Sharpe** was one of the nation's best walk-ons two years ago (2017-18), amassing 209 points (second only to Hawaii's Brocke Stepteau's 265 points), he earned a scholarship for the Norse as a junior.

Sharpe quickly made a name for himself as a 3-point shooter, but has also shown a knack for being equally disruptive on the defensive end. The guard hounded opposing backcourt players and swiped 52 steals, 119th-best in the country last season. Sharpe averaged 14.4 points per game, with seven 20-point showings that included a stellar 23-point outburst against Texas Tech in the NCAA Tournament. Sharpe converted 8-of-13 field goals and 4-of-7 threes versus the Red Raiders. His 90 made threes on the year were 70th-most in the country.

The walk-on turned starter entered NKU's list of top-50 scorers all-time this year, moving into the list following his 18-point out at Mizzou. He is currently No. 44 and has 803 career points. Sharpe is averaging 12.9 points per game.

WALTON'S WALTZIN'

103

Dantez Walton danced his way into the starting lineup for the final four games of the 2017-18 season and hasn't looked back. In his four starts to close his sophomore year, Walton averaged 8.3 points and 5.5 rebounds per game, significant improvements on his season averages of 5.3 ppg and 3.4 rpg.

Walton continued that ascent through his junior campaign, where he averaged 11.1 points, 5.5 rebounds and 2.8 assists per game. Walton had a career-high 20-point performance at IUPUI, where he made 9-of-11 field-goal attempts, while adding seven rebounds and three assists. But, Walton had arguably the best game of his career with his first career double-double, a 15-point, 14-rebound effort, in the Horizon League Championship game against Wright State. That effort delivered NKU its second Hori-

zon League Tournament Title.

The senior hit the century mark in games played as a Norse this year and has now appeared in 103 contests. NKU has amassed a 77-32 record during Walton's four seasons. He recently went for a career-high 24 points against Coppin State, only to follow with 33 versus Texas Southern, establishing a new career mark twice in a three game span. He added 10 boards against TSU for his second career double-double. Walton is averaging 14.7 points, 6.6 rebounds and 1.9 assists per game.

ON TREVON

As a freshman, **Trevon Faulkner** was a steady presence for the Norse, averaging 4.7 ppg behind 59.1 percent shooting (68-of-115).

In NKU's Motor City Madness quarterfinal game, Faulkner poured in a then-career-high 20 points on the strength of 8-of-13 shooting. He was also tasked with guarding Detroit Mercy's scoring sensation Antoine Davis. While Davis still scored 30 points, it took 29 shots for the nation's third-leading scorer to hit the 30-point plateau with Faulkner in his pocket.

Faulkner has started his sophomore campaign averaging 12.6 points, 4.0 rebounds, 2.1 assists and 1.6 steals per game. Faulkner went for a career-high 24 points behind 9-of-16 shooting against Texas Southern.

LANGDON DROPPING DIMES

Guard **Bryson Langdon** entered the starting lineup four games ago and has averaged 6.0 assists per game in those contests. On the season, he's handing out 3.9 assists per outing while also contributing 8.4 points per game.

WELCOME ABOARD

Norse head coach **Darrin Horn** signed two players during the NCAA's signing period in November. Guards **Trey Robinson** (Hamilton, Ohio/Hamilton HS) and **Marques Warrick** (Lexington, Ky./Henry Clay HS) inked their National Letters of Intent on Wednesday, Nov. 13. At 6-6, Robinson adds positional size for the Norse. He was a second-team all-conference honoree after averaging 11.6 points and 6.5 rebounds per game as a junior. Warrick is 6-3 and brings a high basketball IQ as well as great shooting ability. He averaged 22.0 points and 5.0 assists per game last year.

WHO ARE THE NORSE?

As one of just two athletics programs across any division in any collegiate association in the country bearing the nickname Norse, Northern Kentucky boasts one of the most unique nicknames in college athletics. So, who are the Norse? The Norse were the people who occupied the Northern Scandinavian region between the 8th and 11th centuries. Today, Norse are frequently confused with Vikings, a term used in the Middle Ages to refer to the profession of raiding and pillaging practiced by some, but not all, Norse NKU selected the nickname shortly after beginning collegiate athletics in 1971. It was selected in a campus-wide vote because NKU is located at the highest point in Northern Kentucky. The term Norse is both singular and plural and can be used as either an adjective or noun.

2019-20 NKU RECORDS

SCORING/REBOUNDING/ASSISTS

Double-Figure Scoring Games (23): Trevon Faulkner (5), Tyler Sharpe (5), Karl Harris (4), Dantez Walton (3), Silas Adheke (2), Bryson Langdon (2), Jalen Tate (1), Adham Eleeda (1) **Double-Figure Rebounding Games (4):** Silas Adheke (2), Dantez Walton (1), Karl Harris (1) Double-Figure Assist Games (0): 20+ Scoring Games (7): Dantez Walton (2), Karl Harris (2), Bryson Langdon (1), Tyler Sharpe (1), Trevon Faulkner (1)

30+ Scoring Games (1): Dantez Walton (1)
Double-Doubles/Pts.-Reb. (2): Dantez Walton (1), Karl Harris (1)

Triple-Doubles (0):

SEASON BREAKDOWN

Leading at the half:	4-0
Trailing at the half:	1-2
Tied at the half:	0-0
In Overtime:	0-1
	-
NKU Shooting 50% or better:	2-0
NKU Shooting between 40-49.9%	2-1
NKU Shooting less than 40%:	1-1
Opponents shoot 50% or better:	0-0
Opponents shoot between 40-49.9%	2-2
Opponents shoot less than 40%:	3-0
Opponents shoot less than 40%.	<u>J-0</u>
NKU outrebounds its opponent:	4-0
Opponent outrebounds NKU:	1-2
Teams are tied in rebounds:	0-0
reallis are tied in repoditus.	0-0
NKU Scoring 50 points or less:	0-0
NKU Scoring 51-59 points:	1-1
NKU Scoring 60-69 points:	1-0
NICL Cooring 70.70 in sinter	
NKU Scoring 70-79 points: NKU Scoring 80-89 points:	0-0
NKU Scoring 80-89 points:	2-0
NKU Scoring 90-99 points:	0-1
NKU Scoring 100 or more points:	1-0
All : 50 :	0.0
Allowing 50 points or less:	0-0
Allowing 51-59 points:	3-0
Allowing 60-69 points:	1-0
Allowing 70-79 points: Allowing 80-89 points:	1-1
Allowing 80-89 points:	0-0
Allowing 90 points or more:	0-1
Game is decided by 1-4 points: Game is decided by 5-10 points:	2-1
Game is decided by 5-10 points:	0-0
Game is decided by 11-20 points:	1-1
Game is decided by 21 points or more:	2-0
Playing at night:	5-2
Playing in the morning or afternoon:	0-0
One Norse scores in double figures	0-0
Two Norse score in double figures:	0-0
Three Norse score in double figures:	4-2
Four Norse score in double figures:	0-0
Five or More Norse score in double figures:	1-0
In November:	5-2
In December:	0-0
In January:	0-0
In February:	0-0
In March:	0-0
On Sunday:	1-0
On Monday	1-0
On Tuesday:	2-0
On Wednesday:	1-0
On Thursday:	0-0
On Friday:	0-1
On Saturday:	0-1
On outdrady.	<u> </u>

LAST TIME THAT...

NKU scored 100 points or more: Nov. 5, 2019 - NKU 105, UC Clermont 55 at Highland Heights, Ky. NKU allowed 100 points or more: Nov. 13, 2015 - No. 23 West Virginia 107, NKU 61 at Morgantown, W.Va. NKU scored 90-99 points: Nov. 23, 2019 - NKU 96, Texas Southern 98 (2 OT) at Highland Heights, Ky. NKU allowed 90-99 points: Nov. 23, 2019 - NKU 96, Texas Southern 98 (2 OT) at Highland Heights, Ky. NKU scored 80-89 points: Nov. 25, 2019 - NKU 86, Midway 56 at Highland Heights, Ky. NKU allowed 80-89 points: March 6, 2019 - NKU 99, Detroit Mercy 88 at Highland Heights, Ky.

NKU shot better than 50 percent from the field: Nov. 25, 2019 - 52.5 percent (32-of-61) vs. Midway; NKU 86, Midway 56

NKU shot better than 60 percent from the field: Nov. 27, 2018 - 62.7 percent (37-of-59) at Morehead State; NKU 93, Morehead State 71

NKU shot better than 60 percent in a half: Feb. 15, 2019 - 61.3 percent (19-of-31) first half at Wright State; NKU 77, Wright State 81

NKU shot better than 70 percent in a half: Dec. 10, 2017 - 71.4 percent (25-of-35) second half vs. Eastern Kentucky; NKU 91, Eastern Kentucky 63 NKU made at least 15 3-pointers: 15-for-40 on Nov. 23, 2019 (NKU 96, Texas Southern 98 at Highland Heights,

NKU did not make a 3-pointer: Jan. 2, 2009 against Bellarmine at Louisville, Ky. (0-for-12)

NKU won the rebounding battle in five or more games in a row: 8, Nov. 30, 2016 - Dec. 29, 2016 NKU made 10 or more shots in a row: 10 at Morehead State, Nov. 27, 2018 (NKU 93, Morehead State 71)

NKU handed out 20 or more assists in a game: 21 vs. Coppin State, Nov. 17, 2019 (NKU 82, Coppin State 70)

NKU handed out 20 or more assists in consecutive games: 21 at Oakland, Jan. 3, 2019 (NKU 74, Oakland 76) and 23 at Detroit Mercy, Jan. 5, 2019 (NKU 95, Detroit Mercy 73) NKU handed out 30 or more assists in a game: 33 vs. Detroit Mercy, Feb. 7, 2019 (NKU 97, Detroit Mercy 65)

NKU won 15 or more games in a row: 1994-95, a school-record 16-consecutive wins
NKU won 10 or more games in a row: 13, Nov. 12, 2011 - Jan. 12, 2013
NKU won 5 or more games in a row: 5, Feb. 28, 2019 - March 12, 2019
NKU lost 10 or more games in a row: 1989-90, 14-consecutive losses
NKU won an overtime game: Nov. 6, 2018 - NKU 88, Northern Illinois 85 (20T) at DeKalb, Ill.
NKU lost an overtime game: Nov. 23, 2019 - Northern Kentucky 96, Texas Southern 98 at Highland Heights, Ky.
NKU won a double-overtime game: Nov. 6, 2018 - NKU 88, Northern Illinois 85 (20T) at DeKalb, Ill. NKU won a double-overtime game: Nov. 6, 2018 - NKU 88, Northern Illinois 85 (20T) at DeKalb, Ill. NKU lost a double-overtime game: Nov. 23, 2019 – Northern Kentucky 96, Texas Southern 98 at Highland

Heights, Ky. NKU won a triple-overtime game: Feb. 14, 2004 – NKU 93, Lewis 90 at Highland Heights, Ky. NKU lost a game despite scoring at least 100 points: March 1, 1997 – Southern Indiana 116, NKU 111 in overtime at Evansville, Ind

NKU won a game despite allowing at least 100 points: March 8, 2001 – NKU 106, Grand Valley State 102 at Owensboro, Ky.

NKU won a game after trailing by double figures in the second half: Nov. 9, 2018 - NKU 88, Northern Illinois (Northern Illinois led 39-28 w/ 17:12 remaining.)

NKU played a nationally-ranked team: March 22, 2019 - No. 7/10 Texas Tech 72, NKU 57 at Tulsa, Okla., NCAA

NKU placed six players in double figures: Jan. 5, 2019 against Detroit Mercy at Detroit, Mich. NKU placed five players in double figures: Nov. 5, 2019 vs. UC Clermont at Highland Heights, Ky.

NKU had a player score at least 40 points in a game: Jan. 2, 2004 – Mike Kelsey, 50 points vs. Indianapolis NKU had a player score at least 30 points in a game: Nov. 17, 2019 - Dantez Walton, 33 points versus Texas Southern (NKU 96, Texas Southern 98 at Highland Heights, Ky.)

NKU had two players score at least 30 points in one game: March 4, 1989 - Derek Fields (35 points), Chris Wall (30 points) (NKU 124, Indianapolis 118 at Highland Heights, Ky.)

NKU had two players score at least 25 points in one game: March 8, 2001 - Craig Sanders (32 points), Adam Norwell (28 points) (NKU 106, Grand Valley State 102 at Owensboro, Ky, in NCAA Tournament)

NKU had two players score at least 20 points in one game: Nov. 23, 2019 – Dantez Walton (33 points), Trevon

Faulkner (24 points) (NKU 96, Texas Southern 98 at Highland Heights, Ky.)

NKU had same two players score at least 20 points in the same contest in back-to-back games: Dec. 10 and 17, 2017 – Drew McDonald (23 points), Carson Williams (21 points) (NKU 91, Eastern Kentucky 63 at Highland Heights, Ky.); Drew McDonald (24 points), Carson Williams (21 points) (NKU 75, UMBC 76 at Baltimore, Md.) NKŪ had the same player score at least 20 points in five-straight games: Drew McDonald, Nov. 18-30 (21 vs.

Austin Peay, 28 vs. Delaware, 23 at Miami (Ohio), 20 vs. NC Central, 32 at Morehead State) NKU gave up at least 30 points to two players in the same game: Jan. 7, 1993 – Cedric Fuller (37 points) and Jermaine Couch (33 points) of Kentucky State (Kentucky State won, 107-95 at Highland Heights, Ky.)

NKU had a player record a double-double (Pts/Rebs): Nov. 25, 2019 – Karl Harris (21 points, 10 rebounds) (NKU 86, Midway (56) at Highland Heights, Ky.)

NKU had a player record a double-double (Pts/Asts): Nov. 27, 2018 – Drew McDonald (12 points, 14 rebounds, 11 assists) (NKU 93, Morehead State 71 at Morehead, Ky.)

NKU had two players record double-doubles in same game: Jan. 26, 2019 – Drew McDonald (30 points, 13 rebounds) and Jalen Tate (13 points, 10 rebounds) (NKU 73, Milwaukee 60 at Highland Heights, Ky.)

NKU had three players record double-doubles in same game: Dec. 8, 2009 – Dennis Gagai (22 points, 10

rebounds), Chris Knight (10 points, 10 rebounds), David Palmer (17 points, 10 rebounds) (NKU 77, Indiana-East 66 at Highland Heights, Ky.)


NKU had a player record a double-double in consecutive games: Jan. 11 and 17, 2019 - Drew McDonald versus Wright State (22 points, 12 rebounds) and Cleveland State (19 points, 15 rebounds)

NKU had a player record a double-double in four-consecutive games: Dec. 16, 20, 28 and 30, 2018 - Drew McDonald versus Miami (21 points, 10 rebounds), Northern Illinois (15 points, 12 rebounds), IUPUI (24 points, 12 rebounds) and UIC (19 points, 20 rebounds)

NKU had a player record a triple-double: Nov. 27, 2018 – Drew McDonald (12 points, 14 rebounds, 11 assists) (NKU 93, Morehead State 71 at Morehead, Ky.)

NKU surrendered a triple-double to an opposing player: Dec. 15, 2015 – Caris LaVert of Michigan (13 points, 10 rebounds, 10 assists)

NKU had a player grab at least 20 rebounds in a game: Dec. 30, 2018 – Drew McDonald, 20 rebounds vs. UIC NKU had a player dish out at least 10 assists in a game: March 6, 2019 – Jalen Tate, 10 assists vs. Detroit Mercy



SILAS ADHEKE

2019-20

- Averaging 6.3 points per game, converting 68 percent (21-of-31) of field-goal attempts, as well as 5.9 rebounds per outing
- Registered 12 rebounds against Coppin State and Texas Southern
- Opened season with career-high 13 points on 6-for-7 shooting against UC Clermont

2018-19

- Saw 100 minutes of action across 20 games, averaging 2.0 points and 1.7 rebounds per game
- Started NKU career with a 10-point, 14-rebound double-double against Wilmington

PRIOR TO NKU

- Transferred from Eastern Florida State after leading the Titans to a 30-5 overall record, third-place finish in the NJCAA National Championship Tournament and No. 6 ranking in the national poll
- Started 18 games for EFSU, earning first team all-conference after averaging 7.1 points per game behind 54.6 percent shooting (100-of-183) from the floor and 44.2 percent from 3-point range (23-of-52)
- Redshirted the 2016-17 season at Evansville before transferring to Eastern Florida State
- Played high school basketball at the renowned Hamilton Heights Christian Academy in Chattanooga, Tenn., averaging 8.0 points and 6.2 rebounds per game while helping the team to a No. 19 national ranking by MaxPreps

PERSONAL

- Native of Ikeja, Lagos, Nigeria
- Parents are Jonah and Dorcas Adheke, Marissa Brower ... five siblings, Purity, Matthais, Mao, Decency,
- Majoring in Mathematics



2019-20

Scored eight points on 3-of-5 shooting against Midway

Earned medical redshirt following knee injury

2017-18


- Saw action in 15 games, averaging 2.2 points per contest
- Scored a career-high 11 points versus Berea
- Made 10-of-14 field goal attempts (71.4 percent), including 2-of-4 from deep

2016-17

- Saw action in nine games, scoring three points in games against Miami (Ohio) and West Virginia
- Tallied first career basket with a three at Miami (Ohio)

PRIOR TO NKU

- Won two state championships (2013-14 and 2015-16) and finished runner-up once (2014-15) at Lima Central Catholic in Lima, Ohio, playing alongside fellow Norse Dantez Walton
- Was tabbed first-team all-state as a senior after averaging 19.7 points per game
- Scored over 1,000 points during his prep career



OHIO • LIMA CENTRAL CAT

PAUL DJOKO

2019-20

- Pulled down a career-best six boards in NKU's 59-57 win at Ball State
- Collected a then career-high five rebounds in season-opener versus UC Clermont

2018-19

- Played in all 35 games, averaging 1.7 points and 1.1 rebounds while posting a 1.55 assist-to turnover ratio
- Tallied career-high seven points on 3-of-3 shooting in win at Green Bay, helping NKU clinch a share of the league regular-season title
- Dished out career-best seven assists against Detroit Mercy (Feb. 7)
- Scored six points and blocked a career-high three shots at Morehead State
- Earned first career start at UCF
- Posted six points and three assists in his collegiate debut against Wilmington


2017-18


Redshirted 2017-18 campaign

Represented France and won the 2016 FIBA 3x3 U18 European Cup

Invited to the French Senior National Team training camp ahead of the FIBA 3x3 World Cup 2017

- Son of Claire Barbeau and Henri Djoko
- Has two siblings, Hugues and Clara





ADHAM ELEEDA

2019-20

- Tallied a career-high (as DI player) 12 points against Midway Scored six points against Missouri in NKU debut
- Grabbed a career-high five rebounds in 59-57 win at Ball State

PRIOR TO NKU

- Earned 29 starts across 33 games played as Sheridan Community College went 31-4 overall in 2018-19 Averaged 13.3 points behind 41.9 percent field-goal shooting and 40.8 percent 3-point shooting for Sheridan ... also made 78 percent of his attempts at the charity stripe Posted 22 double-digit scoring efforts, including six efforts with at least 20 points in the scoring column Poured in a career-high 30 points in a victory over Western Wyoming CC in which he buried 10 3-point
- field goals
- 11 games where the sharpshooter made at least five threes and one of four contests that he made at least
- eight treys 129 made threes ranked third nationally in NJCAA Division I Played at Trinity Valley CC (Athens, Texas) as a freshman, competing in eight games on a team that went 28-5 on the season



TREVON FAULKNER

2019-20

- Third on the team in scoring at 12.6 ppg, while adding 4.0 rpg, 2.1 apg and 1.6 spg Poured in 17 points thanks to 5-for-10 shooting from the floor and perfect 6-for-6 at the line against Ball
- Dropped career-high 24 points behind 9-of-16 shooting against Texas Southern

- Played in all 35 games, starting the final 28 contests and averaged 4.7 points and 2.5 rebounds per game After averaging just 3.9 points per game with 13 assists and 13 turnovers in 13 nonconference games, upped his scoring to 5.1 ppg behind 70.4 percent (38-of-54) shooting in league play with 21 assists Started each of the last 27 games for the Norse Made 8-of-13 shots en route to career-high 20 points against Detroit Mercy in #HLMBB Quarterfinals

PRIOR TO NKU

- 2018 Kentucky Mr. Basketball who has also garnered recognition as a three-time all-state honoree by both
- the Courier Journal (Louisville) and Lexington Herald Finished high school career as one of only seven boys in KHSAA history to post 3,000 (3,022) points and 1,100 rebounds (1,103)
- Averaged 26.5 points and 9.2 rebounds per contest as a senior, leading Mercer County to a 27-6 overall record and the 12th Region Tournament final 2018 Kentucky-Ohio and Kentucky-Indiana All-Star ... Ranked a 3-star prospect by 247sports.com
- Two-sport star in high school, recéiving all-state accolades and top-50 prospect in Kentucky as a corner

PERSONAL

- Son of Sidney Alcorn and Lanal Faulkner
- Has five siblings, Kyrie, Marcus, Destiny, Tyrone and Jacoby

6-5 • 185 LBS GRADUATE WING CHICAGO, ILL. • NORTHERN ARIZONA

KARL HARRIS

2019-20

- Averaging 11.1 points, behind 56 percent shooting (28-of-50), including 47 percent (9-of-19) from three, and 5.6 rebounds per game
- Registered first career double-double with 21 points and career-best 10 boards against Midway (Ky.)
- Posted 14 points and career-best three blocks versus Coppin State
 Used 7-for-12 shooting, including 5-of-7 from three, en route to 22 points at Coastal Carolina ... also added seven rebounds
- In NKU debut, posted 14 points by way of 5-for-6 shooting and added eight rebounds versus UC
- Suiting up for the Norse as a graduate student, majoring in Health Sciences

PRIOR TO NKU

- Played 2017-18 and 2018-19 seasons at Northern Arizona, redshirting last season after appearing
- in all 32 games in 2017-18
 Averaged 8.2 points and 2.2 rebounds, shooting .383 from the field (90-of-235) and .819 (68-of-83) from the free throw line, which ranked sixth among Big Sky Conference leaders in 2017-18 ... Posted double-figure points in 13 games
- Scored career-high 23 points vs. Idaho State (Feb. 1, 2019)
- Originally signed with LaSalle for 2015-16 campaign, before transferring to NAU who spent one season at LaSalle (2015-16) and one at Indiana Hills Community College (Iowa) (2016-17)
- Appeared in 25 games off the bench at La Salle, averaging 2.6 ppg and 1.4 rpg



BRYSON LANGDON

2019-20

- Started each of the last four games for NKU and is averaging 6.0 assists per game across his starts Converted 7-of-9 from the floor and 3-of-4 from 3-point land in a 17-point effort versus Midway (Ky.)

- Earned first career-start at NKU against Coppin State and dished out a then-career-best six assists Dished out a career-high nine assists versus Texas Southern

 Made 7-of-10 field goals, including 5-of-7 from 3-point range, en route to 20 points against UC Clermont ... chipped in five rebounds

PRIOR TO NKU

- Averaged 16.3 points, 3.2 rebounds and 3.8 assists per game as a freshman at Arizona Western
- Led the Matadors to a 25-9 overall mark and the first round of the NJCAA Men's Basketball Championship
- Converted 46.3 percent of his field-goal attempts, including 40.2 percent from 3-point territory Started 30-of-34 games for AWC, reaching double figures in the scoring column 29 times
- Posted 20-or-more points 11 times, including a career-high 33 against Tohono O'odham in which he converted 12-of-14 shots and 7-of-8 from long range



BRYANT MOCABY

2019-20

Scored six points on 2-for-3 shooting from deep in 15 minutes of action against Texas Southern

2018-19

- Played 18 games, earning two starts, averaging 2.5 points per game
- Poured in 11 points on the strength of 3-of-5 shooting from 3-point territory at home versus Detroit
- Earnéd first two career starts in NKU's wins over UNC Asheville and Manhattan

PRIOR TO NKU

- 2018 Sports in Kansas All-State All-Class Second Team, Sports in Kansas First Team All-State (6A), KBCA First Team All-State, Topeka Capital Journal Second-Team All-State (6A), All-Metro and Ark Valley Chisholm Trail League First Team selection following senior campaign at Derby Named to the 2018 KBCA All-Star Team and 2017 Sports in Kansas Second Team All-State (5A)
- Played freshman, sophomore and junior seasons at Goddard High School, racking up more than
- 1,200 career points, including an average of 18.2 points per game as a junior Was also a standout on the football field, helping Goddard reach the state championship game as
- a junior

PERSONAL

- Son of Ward and Tara Mocaby ... Has one brother, Jared
- Majoring in Psychology

ADRIAN NELSON

2019-20

Posted five points and eight boards in win over Midway (Ky.)

2018-19


- Saw action in 30 games, averaging 2.8 points and 2.5 rebounds Went 3-for-3 en route to six points and career-high eight rebounds against eventual National Runner-Up Texas Tech in the first round of the NCAA Tournament.
- Made 21-of-40 (52.5 percent) field-goal attempts in Horizon League play, averaging 3.1 points Was a perfect 4-for-4 from the floor en route to 10 points in collegiate debut against Wilmington
- Notched second double-figure scoring output of the season with 10 points in win against IUPUI, going 3-of-4 from the floor and 4-of-4 at the line

- Averaged 14 points and nine rebounds per game as a senior at Pickerington Central, garnering First Team All-OCC and District 11 honors
- Earned the No. 4 play on ESPN SportsCenter's Top-10 after breaking a rim against Groveport Madison in December of his sénior year
- Posted 21 points and nine rebounds in the 2018 Ohio State Championship Semifinals against Solon, which was ranked No. 1 in the state
- Was named to honor roll every year in high school

PERSONAL

- Son of Woody and Lisa Nelson ... Has one brother Chad, who played basketball at Ohio Dominican from 2012-16, scoring 1,154 points for the Panthers
- Majoring in Sports Business





TYLER SHARPE

Preseason All-Horizon League Second Team (2019)

2019-20

- Averaging 12.9 points, as well as 3.1 rebounds and 2.1 assists per game
- Moved into top-50 all-time in scoring at NKU with 18 points at Missouri ... currently ranks 44th all-time with 803 points as a Norse ... Also scored two (2) points during walk-on season at Louisville
- Used 8-for-17 shooting, including 6-for-12 from three, en route to 23 points versus Coppin State

2018-19

- Averaged a career-best 14.4 points per game and 90 made 3-point field goals ranked 73rd in the nation Dropped 23 points behind 8-of-13 shooting, including 4-for-7 from three, in Northern Kentucky's first round game of the NCAA Tournament against evenutal National Runner-Up Texas Tech

 Made a career-high six 3-pointers in a 25-point effort against Detroit Mercy in the Motor City Madness Quar-
- Poured in career-high 28 points at Morehead State, making 8-of-14 shots and 5-of-8 from 3-point range
- Dropped 20 points on the strength of 5-of-11 shooting from long range at Detroit Mercy Went off for 23 points behind 7-for-9 shooting, including 5-of-6 from three, at Cleveland State

- Played in 31 games, averaging 6.7 points per game Second in the nation among walk-ons with 209 points

PRIOR TO NKU

- Was a walk-on guard at Louisville during 2016-17 season Scored 1,606 career points for the Chargers and finished third on Bullitt East's all-time assists list

Son of Rena and Craig Sharpe ... has one older sister, Kaleigh



JALEN TATE

2x Horizon League All-Defensive Team (2018, 2019) Preseason All-Horizon League First Team (2019) Preseason All-Horizon League Second Team (2018) Horizon League All-Tournament Team (2019) Horizon League All-Freshman Team (2018) Horizon League Player of the Week (March 4, 2019) KEMI Northern Kentucky Basketball Classic All-Tournament Team

Stuffed the stat sheet with 13 points, seven rebounds, seven assists and two steals at Coastal Carolina

- Named to Horizon League All-Defensive Team Averaged 13.7 points, 4.4 rebounds and 4.1 assists per game ... 53.9 percent (159-of-295) shooting ranked 44th in nation
- Led NKU with 17 points behind 7-for-10 shooting, while adding five rebounds, four assists, two blocks and a steal, in the Horizon League Championship game against Wright State, earning all-tourney team status Dropped career-high 30 points in regular-season title clinching win at Green Bay, making 11-of-19 shots,
- garnering Horizon League Player of the Week honors when coupled with performance at Milwaukee Registered first career double-double with 13 points and 10 rebounds at home versus Milwaukee

Horizon League All-Freshman Team member; Horizon League All-Defensive Team member

- Son of Jermaine and Jenice Tate ... Siblings are Jae'Sean (played at Ohio State), Jada and Jocci Father Jermaine Tate played for Ohio State and Cincinnati prior to a 13-year professional career overseas



DANTEZ WALTON

Horizon League Player of the Week (Nov. 25, 2019)

2019-20

Averaging a team-high 14.7 points as well as 6.7 rebounds per game

- Earned first career Horizon League Player of the Week after averaging 25.5 points and 8.0 rebounds in games against Ball State (road) and Texas Southern
- Posted second career double-double with a career-best 33 points on 11-of-21 shooting and 10 rebounds against Texas Southern
- Poured in a then-career-high 24 points behind 9-of-14 shooting, including 5-for-8 from three, while adding nine rebounds, four assists and a pair of steals against Coppin State ... Game was also his
- Tallied 18 points and six rebounds in hard-fought, 59-57, road win over Ball State

2018-19

- Averaged career highs in scoring (11.1 ppg), rebounding (5.5 rpg) and assists (2.7 apg) In league tournament championship against Wright State, posted first career double-double with 15 points and career-high 14 rebounds Tallied a then-career-high 20 points on 9-for-11 shooting at IUPUI

PRIOR TO NKU

- Ohio's Division III Co-Player of the Year and AP First Team All-State honoree Averaged 19 points, nine rebounds and four assists per game as a senior
- Led Lima Central Catholic to two Ohio Division III State Championships (2016, 2014) and one runnerup (2015) in final three years
- Ranked a 3-star recruit by Scout.com

PERSONAL

Son of Lisa and Daniel Walton ... Siblings are Danyel, Amber, Dannisha


JOHN HARGE

Prior to NKU

- Played 2018-19 season for Hillcrest Prep, averaging 19.9 points, 7.7 rebounds, 4.1 assists and 1.8 blocks per game
- Converted 48 percent from the floor, including 41 percent from long range Hillcrest Prep posted a 29-7 record

PERSONAL

- Son of Rebecca Harge and Joe Harge
- Grandfather Ira Harge was the 11th pick in the 1964 NBA Draft
- Father Joe played professional basketball for nine years
- Plans to major in business



DAVID WASSLER

2019-20

- Secured an offensive rebound and scored on the putback in NKU's win against UC Clermont
- Tallied two points and a rebound against Midway (Ky.)


Made collegiate debut with two minutes played against Wilmington, scoring two points

PRIOR TO NKU

- Went to St. Xavier High School (Cincinnati), averaging 4.6 points and 3 rebounds per game as a senior following a junior campaign in which he posted averages of 4.9 points and 2.7 rebounds.
- Named the Bombers' Most Improved Player following junior season

PERSONAL

- Son of Dave and Annette Wassler ... one of six children, including siblings Samantha, Jackson, Joey, Jacob and Josh
 - Majoring in Computer Science at NKU





DARRIN HORN

Darrin Horn was named the sixth men's basketball coach in NKU history by Director of Athletics Ken Bothof on April 23, 2019. Horn was most recently the Associate Head Coach at Texas under Shaka Smart.

Prior to being promoted to associate head coach, Horn was an assistant at Texas for three seasons. During his four years with the Longhorns, Horn helped develop Texas' frontcourt players, which included Mohamed Bamba, who was drafted No. 6 overall in the 2018 NBA Draft and Jarrett Allen, who was drafted No. 22 overall in the 2017 NBA Draft. In his four years at Texas, Horn helped the team to two NCAA Tournament appearances and an NIT championship.

Horn also has head coaching experience. From 2008-12, he was the head coach at South Carolina. In his first season at South Carolina, he led the team to a 21-10 record, which included an SEC Eastern Division Co-Championship and an NIT appearance. The 2009-10 South Carolina team upset No. 1 Kentucky, which was the Gamecocks first win over a top-ranked opponent in the team's history. Horn finished his tenure at South Carolina with a 60-63 record.

Before taking over at South Carolina, Horn was the head coach at Western Kentucky, his alma mater. In his five seasons at WKU, Horn accumulated a 111-48 (.698) record and led the team to two NIT appearances and an NCAA Tournament berth. His 2007-08 team finished the season with a 29-7 record, and earned a spot in the NCAA Tournament Sweet 16. As a No. 12 seed, the Hilltoppers defeated No. 5 seed Drake and No. 13 seed San Diego, before falling to top-seeded UCLA in the Sweet 16.

Horn was a standout player at Western Kentucky. A four-time letterwinner and three-year starter at guard for the Hilltoppers, Horn amassed 1,115 points and 139 steals. He helped WKU reach national postseason play in four-straight seasons. After an NIT berth in 1992, Horn helped the Hilltoppers earn NCAA Tournament berths over the next three years. During his sophomore season (1992-93), WKU recorded a 26-6 overall record and advanced to the Sweet 16. Horn was an All-Sun Belt selection in his senior year (1994-95), and the Hilltoppers went 27-4, including a 17-1 mark in Sun Belt play. WKU won the Sun Belt regular-season and tournament titles to advance to the NCAA Tournament, where the Hilltoppers defeated Michigan in the First Round.

Horn is a native of Lexington, Kentucky. He and his wife Carla have a daughter, Caroline, and a son, Walker.

COACHING TIMELINE

University of Texas Associate Head Coach (2018-19) University of Texas Assistant Coach (2015-2018) University of South Carolina Head Coach (2008-2012) Western Kentucky University Head Coach (2003-2008) Marquette University Assistant Coach (1999-2003) Morehead State University Assistant Coach (1997-1999) Western Kentucky University Assistant Coach (1995-1997)

FORMER PLAYERS IN THE NBA								
Player Jaxson Hayes Jarrett Allen Mo Bamba Travis Diener Jeremy Evans Courtney Lee Steve Novak Isaiah Taylor Dwyane Wade	College Texas Texas Texas Marquette Western Ky. Western Ky Marquette Texas Marquette	Drafted By Atlanta Hawks Brooklyn Nets Orlando Magic Orlando Magic Utah Jazz Orlando Magic Houston Rockets Houston Rockets Miami Heat	Draft Position/Year 8th Overall/2019 Draft 22nd Overall/2017 Draft 6th Overall/2018 Draft 38th Overall/2005 Draft 55th Overall/2010 Draft 22nd Overall/2008 Draft 32nd Overall/2006 Draft Undrafted 5th Overall/2003 Draft	Years in NBA 1 Year 3 Years 2 Years 5 Years 7 Years 12 Years 11 Years 2 Years 16 Years				

HORN'S HEAD COACHING CAREER Overall Conference Reg. Season Postseason									
Year	School	W	L	Pct.	W	L	Pct.	Finish	Finish
2019-20 (Horizon)	Northern Kentucky (HC)	5	2	.714	-	-	-	-	-
2011-12 (SEC)	South Carolina (HČ)	10	21	.323	2	14	.125	12th	-
2010-11 (SEC)	South Carolina (HC)	14	16	.467	5	11	.313	6th East	-
2009-10 (SEC)	South Carolina (HC)	15	16	.484	6	10	.375	5th East	-
2008-09 (SEC)	South Carolina (HC)	21	10	.677	10	6	.625	2nd East	NIT First Rd.
2007-08 (Sun Belt)	Western Kentucky (HC)	29	7	.806	16	2	.889	T-1st East	NCAA Sweet 16
2006-07 (Sun Belt)	Western Kentucký (HC)	22	11	.667	12	6	.667	2nd East	-
2005-06 (Sun Belt)	Western Kentucky (HC)	23	8	.742	12	2	.857	1st East	NIT First Rd.
2004-05 (Sun Belt)	Western Kentucky (HC)	22	9	.710	9	5	.643	2nd East	NIT Second Rd.
2003-04 (Sun Belt)	Western Kentucký (hC)	15	13	.536	8	6	.571	5th	-
Total as Head Coach		176	113	.609	80	62	.563		
Total at NKU		5	2	.714					
Horizon League					-	-	-		



O-SILAS ADHEKE •6-8 •245 •R-Jr. •F Lagos, Nigeria • Eastern Florida State



1-ADHAM ELEEDA •6-5 •200 •Jr. •W Toronto, Canada • Sheridan



2-PAUL DJOKO•6-4 •200 •R-So. •G
Strasbourg, France •
Champaign Chalons Reims



3-TRE COBBS

-6-0 •190 •R-Jr. •G
Lima, Ohio • Lima Central
Catholic



4-ADRIAN NELSON
•6-7 •220 •So. •F
Pickerington, Ohio •
Pickerington Central



5-BRYSON LANGDON
•5-9 •160 •So. •G
Chicago, III. • Arizona
Western



10-JOHN HARGE •6-8 •220 •Fr. •F Aurora, Colo. •Hillcrest Prep



11-JALEN TATE
•6-6 •170 •R-Jr. •G
Pickerington, Ohio •
Pickerington Central



12-TREVON FAULKNER•6-3 •195 •So. •G
Harrodsburg, Ky. • Mercer



14-KARL HARRIS

•6-5 •185 •Gr. •W
Chicago, Ill. • Northern
Arizona



15-TYLER SHARPE•6-0 •200 •Sr. •G
Louisville, Ky. • Louisville



30-BRYANT MOCABY•6-5 •200 •So. • W
Derby, Kansas • Derby



32-DANTEZ WALTON•6-6 •215 •Sr. •F
Lima, Ohio • Lima Central
Catholic



44-DAVID WASSLER•6-10 •235 •So. •C
Cincinnati, Ohio • St. Xavier



HC-DARRIN HORN
•1st Season at NKU; 10th
Season Overall
Western Kentucky ('95)



AC-ERIC HAUT
•1st Season
Kent State ('04)



AC-DAVID HARRIS•1st Season
Ashlnad ('13)



AC-SIMON MCCORMACK
•1st Season
American ('12)



JOEY KIZEL
Video Coordinator
Middlebury ('14)









Official Basketball Box Score - Final UC Clermont at Northern Ky. 11/05/19 BB&T Arena, Highland Height 2019-20 Men's Basketball

100% 33.3% 38.5% 33.3% 36.8% 32.0% 55.6%

Officials: Ed Phillips. Keith Lewis, Ron Tyburski

UC C	lermont - 55	Re	cord: 0	-1															
			FG	3P	FT	Re	eboι	ınds	Fo	uls	TD	40	то	ет	Blo	cks	+/-	Shoo	ting By Pe
NO.	Name	Min	M-A	M-A	M-A	OR	DR	TOT	PF	FD	IIP	AS	10	51	BS	BA	+/-	1st FG%	12-30
0	Clay Spivey	25:08	4-8	1-4	0-0	0	1	1	2	2	9	1	1	0	0	0	-34	3PT%	
1	Greg Marsh	20:44	0-2	0-1	2-2	0	1	1	3	2	2	4	6	1	0	0	-24	FT%	3-3
2	David Hunter	22:55	3-8	0-1	0-0	1	1	2	5	1	6	1	3	1	0	3	-20	2 nd FG%	9-27
4	Noah Pedelity	28:58	6-14	3-6	3-6	1	5	6	3	4	18	3	2	1	1	0	-32	3PT%	
14	Kort Justice	33:13	6-13	3-7	0-0	0	4	4	1	0	15	3	5	1	0	1	-42	FT%	2-6
22	John Aicholtz	14:53	0-3	0-1	0-0	0	2	2	3	1	0	0	1	0	0	0	-19	GM FG%	
21	Tyler Mtchell	21:01	1-3	1-3	0-0	0	4	4	4	2	3	0	4	0	0	0	-24	3PT%	
23	Jackson Gregory	09:45	0-1	0-0	0-0	0	0	0	1	0	0	0	0	0	0	0	-19	FT%	5-9
33	Tyler Stewart	04:13	0-1	0-1	0-0	1	0	1	2	1	0	0	1	1	0	0	-9	Dea	d Ball Rebo
5	English Dowery	07:27	0-0	0-0	0-0	0	1	1	0	0	0	1	0	0	0	0	-13		
10	Kali Dia	06:32	1-3	0-0	0-1	1	0	1	1	1	2	0	1	0	0	1	-8		
12	Jay Tiemeyer	02:13	0-1	0-1	0-0	0	2	2	0	0	0	0	0	0	0	0	-2		
24	CJ Anunike	01:29	0-0	0-0	0-0	0	0	0	1	0	0	0	0	0	0	0	-2		
32	Afdhal Amiduo	01:29	0-0	0-0	0-0	0	1	1	0	0	0	0	0	0	0	0	-2		
Tear	n					1	1	2			0		2						
Tota	als		21-57	8-25	5.9	5	23	28	26	14	55	13	26	5	1	5	-50		

0		2					
55	13	26	5	1	5	-50	
		Tech	nica	Fo	uls: N	ONE	

North	ern Ky 105	R	ecord:	1-0													
			FG	3P	FT	Re	bou	nds	Fo	uls	TP	۸0	то	от	Blo	cks	+,
NO.	Name	Min	M-A	M-A	M-A	OR	DR	TOT	PF	FD	15	~	10	31	BS	BA	Ψ,
00	Silas Adheke F	12:27	6-7	0-0	1-2	4	0	4	4	1	13	0	0	1	0	0	15
11	Jalen Tate F	23:23	2-4	0-2	4-8	1	4	5	1	8	8	4	1	4	0	0	28
32	Dantez Walton F	24:29	4-9	1-6	0-0	3	6	9	0	0	9	3	0	2	0	0	31
12	Trevon Faulkner G	25:16	5-11	0-3	4-4	0	3	3	1	4	14	3	2	2	2	1	26
15	Tyler Sharpe G	30:48	7-14	3-9	2-2	1	4	5	0	2	19	3	1	2	0	0	34
5	Bryson Langdon	21:41	7-10	5-7	1-2	2	3	5	2	3	20	2	3	0	0	0	26
14	Karl Harris	16:28	5-6	0-1	4-6	3	5	8	1	4	14	0	3	3	1	0	33
4	Adrian Nelson	10:33	0-0	0-0	1-4	0	1	1	0	2	1	1	1	0	2	0	2
2	Paul Djoko	13:36	0-2	0-1	0-2	3	2	5	1	1	0	2	0	1	0	0	21
30	Bryant Mocaby	11:36	1-7	1-7	0-0	1	1	2	2	0	3	2	1	1	0	0	17
3	Tre Cobbs	06:46	1-2	0-0	0-0	0	2	2	1	0	2	1	0	1	0	0	12
44	David Wassler	02:57	1-1	0-0	0-2	1	2	3	1	1	2	0	1	0	0	0	5
Tear	n					1	1	2			0		0				_
Tota	ls		39-73	10-36	17-32	20	34	54	14	26	105	21	13	17	5	1	50

cks	.,		Shooti	ng By Pe	eriod
BA	T/-	1st I	FG%	20-34	58.8%
0	15		3PT%	4-15	26.7%
0	28		FT%	11-19	57.9%
0	31	2 nd I	FG%	19-39	48.7%
1	26		3PT%	6-21	28.6%
0	34		FT%	6-13	46.2%
0	26		FG%	39-73	53.4%
0	33		3PT%	10-36	27.8%
0	2	ш	FT%	17-32	53,1%
0	21		Dead	Ball Rebo	unds: 6, 0
0	17				

Shooting By Period

	UCC	NKU
Biggest lead	2 (1 st 17:53)	50 (2 nd 0:51)
Best Scoring Run	5 (1 st 11:13)	12 (1 st 13:18)
Lead Changes		4
Times Tied		3
Time with Lead	01:57	36:21

oints from	UCC	NKU	Period	by Pe	riod S	coring
urnovers	19	31		1st	2nd	TOT
aint	24	56	ucc			
econd Chance	3	20	ucc	30	25	55
ast Breaks	11	38	NKU	55	50	105
lonch	-	42	NKU	သ	50	105

Official Basketball Box Score -- Game Totals -- Final Statistics Northern Kentucky vs Mizzou 11/08/19 7 PM at Mizzou Arena

Northern Kentucky 56 • 1-1

		lotal	3-Ptr		Re	bour	ıds į							
##	Player	FG-FGA	FG-FGA	FT-FTA	Off	Def	Tot	PF	TP	Α	TO	Blk	Stl	Min
00	ADHEKE, Silas *	5-6	0-0	0-0	0	3	3	3	10	0	1	0	0	20
11	TATE, Jalen *	1-4	0-0	2-4	0	5	5	3	4	8	5	0	1	35
12	FAULKNER, Trevon *	4-14	2-6	0-0	3	3	6	3	10	0	0	0	2	34
15	SHARPE, Tyler *	6-13	4-7	2-2	0	2	2	3	18	4	3	0	0	37
32	WALTON, Dantez *	4-11	0-6	0-0	2	3	5	3	8	0	0	1	1	33
01	ELEEDA, ADHAM	2-9	2-9	0-0	0	1	1	2	6	1	0	0	0	27
02	DJOKO, Paul	0-0	0-0	0-0	0	0	0	0	0	0	0	0	0	1
05	LANGDON, Bryson	0-1	0-1	0-0	0	0	0	1	0	0	1	0	1	6
14	HARRIS, Karl	0-1	0-0	0-0	0	2	2	1	0	0	0	0	1	7
	Team				2	2	4				1			
	Totals	22-59	8-29	4-6	7	21	28	19	56	13	11	1	6	200

FG % 1st Half: 12-31 38.7% 2nd half: 10-28 35.7% Game: 22-59 37.3% 3FG % 1st Half: 5-16 31.3% 2nd half: 3-13 23.1% Game: 8-29 27.6% FT% 1st Half: 0-0 0.0% 2nd half: 4-6 66.7% Game: 4-6 66.7% Deadball Rebounds 2,1

Mizzou 71 • 2-0

			Total	3-Ptr		Rel	bour	ds							
##	Player		FG-FGA	FG-FGA	FT-FTA	Off	Def	Tot	PF	TP	Α	TO	Blk	Stl	Min
04	PICKETT, Javon	*	1-3	0-0	0-0	0	4	4	1	2	1	0	0	1	31
12	SMITH, Dru	*	2-9	0-2	5-5	0	1	1	3	9	3	4	0	2	27
13	SMITH, Mark	*	6-10	4-7	3-4	0	6	6	0	19	1	0	0	0	31
23	TILMON, Jeremiah	*	5-6	0-0	3-4	2	3	5	2	13	0	2	2	0	27
24	BROWN, Kobe	*	4-7	0-2	2-2	2	3	5	1	10	2	4	0	1	20
00	WATSON, Torrence		0-4	0-3	0-0	1	3	4	1	0	0	0	1	0	11
01	PINSON, Xavier		3-7	0-2	2-2	1	2	3	4	8	6	1	0	1	24
02	JACKSON, Tray		0-2	0-1	0-0	1	2	3	0	0	0	1	0	1	12
05	SMITH, Mitchell		4-6	2-2	0-0	2	5	7	2	10	1	0	0	0	16
42	BRAUN, Parker		0-1	0-0	0-0	0	0	0	0	0	0	0	0	0	1
	Team					0	1	1							
	Totals	1	25-55	6-19	15-17	9	30	39	14	71	14	12	3	6	200

FG % 1st Half: 13-27 48.1% 2nd half: 12-28 42.9% Game: 25-55 45.5% 3FG % 1st Half: 4-10 40.0% 2nd half: 2-9 22.2% Game: 6-19 31.6% FT % 1st Half: 6-6 100.0 2nd half: 9-11 81.8% Game: 15-17 88.2%

Officials: Tony Greene, Randy Heimerman, Byron Jarrett Technical fouls: Northern Kentucky-None. Mizzou-None. Attendance: 8486

Score by periods	1st	2nd	Total
Northern Kentucky	29	27	56
Mizzou	36	35	71

Last FG - NKU 2nd-00:42, MIZ 2nd-03:06. Largest lead - NKU None, MIZ by 21 2nd-09:23. NKU led for 00:00. MIZ led for 38:07. Game was tied for 01:53.

	In	Off	2nd	Fast	
Points	Paint	T/O	Chance	Break	Bench
NKU	22	16	10	2	6
MIZ	30	q	11	5	18

Score tied - 2 times. Lead changed - 0 times.

NORTHERN KENTUCKY



Coastal Carolina - 68

Official Basketball Box Score - Final Northern Ky. at Coastal Carolina

Officials: Jose Carrion, Rob Rorke, Tony Dawkins

	FG 3P FT Rebounds Fouls TP AS TO		от.	Blocks		+/-											
NO.	Name	Min	M-A	M-A	M-A	OR	DR	TOT	PF	FD	IP	AS	10	31	BS	BA	+/-
00	Silas Adheke F	13:56	1-1	0-0	0-0	0	2	2	3	0	2	0	2	0	1	0	-14
11	Jalen Tate F	35:13	6-13	1-2	0-2	1	6	7	3	4	13	7	2	2	1	0	-8
32	Dantez Walton F	20:56	3-9	2-7	1-2	2	3	5	5	3	9	0	2	1	1	0	6
12	Trevon Faulkner G	36:45	4-6	1-2	4-5	1	2	3	0	5	13	5	3	3	0	0	5
15	Tyler Sharpe G	39:31	2-10	0-6	1-1	0	3	3	3	0	5	2	2	2	0	1	4
14	Karl Harris	29:21	7-12	5-7	3-4	3	4	7	4	4	22	0	1	2	0	0	21
5	Bryson Langdon	10:21	1-1	1-1	0-0	0	1	1	1	0	3	1	1	0	0	0	-4
4	Adrian Nelson	08:55	0-0	0-0	0-2	0	1	1	3	1	0	1	1	0	0	0	2
1	Adham Eleeda	01:48	0-1	0-1	0-0	0	0	0	0	0	0	0	0	0	0	0	-4
2	Paul Djoko	03:14	1-1	0-0	0-0	0	0	0	1	0	2	0	0	0	0	0	-3
Tear	n					2	1	3			0		0				
Tota	ls		25-54	10-26	9-16	9	23	32	23	17	69	16	14	10	3	1	1

Record: 2-1

Record: 1-2

+/-	15	t FG%	12-30	40.0%
-14		3PT%	6-17	35.3%
-8		FT%	4-9	44.4%
6	2 ⁿ	d FG%	13-24	54.2%
5		3PT%	4-9	44.4%
4		FT%	5-7	71.4%
21	GI	M FG%	25-54	46.3%
-4		3PT%	10-26	38.5%
2		FT%	9-16	56.3%
-4	_	Dead	Ball Rebo	unds: 3, 0
-3				

Technical Fouls: NONE

			FG	3P	FT	Re	bou	nds	Fo	uls	Ŧ	AS	τ0	от.	Blo	cks		Г	Shootin	ng By Pe	riod
VO.	Name	Min	M-A	M-A	M-A	OR	DR	TOT	PF	FD	IP	AS	10	31	BS	BA	+/-	15	t FG%	12-30	40.0%
00	Silas Adheke F	13:56	1-1	0-0	0-0	0	2	2	3	0	2	0	2	0	1	0	-14		3PT%	6-17	35.3%
11	Jalen Tate F	35:13	6-13	1-2	0-2	1	6	7	3	4	13	7	2	2	1	0	-8		FT%	4-9	44.4%
32	Dantez Walton F	20:56	3-9	2-7	1-2	2	3	5	5	3	9	0	2	1	1	0	6	2r	d FG%	13-24	54.2%
12	Trevon Faulkner G	36:45	4-6	1-2	4-5	1	2	3	0	5	13	5	3	3	0	0	5		3PT%	4-9	44.4%
15	Tyler Sharpe G	39:31	2-10	0-6	1-1	0	3	3	3	0	5	2	2	2	0	1	4		FT%	5-7	71.4%
14	Karl Harris	29:21	7-12	5-7	3-4	3	4	7	4	4	22	0	1	2	0	0	21	G	M FG%	25-54	46.3%
5	Bryson Langdon	10:21	1-1	1-1	0-0	0	1	1	1	0	3	1	1	0	0	0	-4		3PT%	10-26	38.5%
4	Adrian Nelson	08:55	0-0	0-0	0-2	0	1	1	3	1	0	1	1	0	0	0	2		FT%	9-16	56.3%
1	Adham Eleeda	01:48	0-1	0-1	0-0	0	0	0	0	0	0	0	0	0	0	0	-4	-	Dead I	Ball Rebo	unds: 3, 0
2	Paul Djoko	03:14	1-1	0-0	0-0	0	0	0	1	0	2	0	0	0	0	0	-3				
ear	n					2	1	3			0		0								

			FG	3P	FT	Re	bοι	ınds	Fo	uls	TP	40	то	от	Blo	cks	+/-
NO.	Name	Min	M-A	M-A	M-A	OR	DR	TOT	PF	FD	11	AS	10	31	BS	BA	+/-
33	Tommy Burton F	25:44	2-8	0-0	3-6	3	7	10	4	5	7	0	3	1	0	0	7
00	Ebrima Dibba G	34:47	4-10	0-0	2-2	2	2	4	1	2	10	3	2	0	0	0	-3
2	Garrick Green G	32:05	3-8	0-1	2-5	4	3	7	0	3	8	1	0	0	0	1	1
3	DeVante Jones G	30:51	5-8	2-3	5-5	1	1	2	3	5	17	5	1	1	0	1	13
4	Keishawn Brewton G	22:24	4-11	3-10	2-2	0	2	2	2	3	13	0	3	0	0	0	-3
10	Tyrell Gumbs-Frater	20:56	1-4	0-3	5-6	0	1	1	2	4	7	0	2	2	0	0	-1
32	Levi Cook	09:08	1-2	0-0	2-2	0	2	2	3	1	4	0	1	0	1	0	1
11	Tim Ceaser	09:33	0-1	0-0	0-0	0	1	-1	2	0	0	0	0	1	0	1	-3
14	Malik LeGania	09:24	0-0	0-0	0-0	0	0	0	0	0	0	0	0	0	0	0	-8
12	Hosana Kitenge	05:08	1-2	0-0	0-0	1	2	3	0	0	2	0	0	0	0	0	-9
Tear	n	•	•			2	3	5			0		1				
Tota	ls		21-54	5-17	21-28	13	24	37	17	23	68	9	13	5	1	3	-1

0	0	7	3PT% 2-10
0	0	-3	FT% 6-6
0	1	1	2 nd FG% 12-24
0	1	13	3PT% 3-7
0	0	-3	FT% 15-22
0	0	-1	GM FG% 21-54
1	0	1	3PT% 5-17
0	1	-3	FT% 21-28
0	0	-8	Dead Ball Rebo
0	0	-9	

Shooting By Period												
1 st FG%	9-30	30.0%										
3PT%	2-10	20.0%										
FT%	6-6	100%										
2 nd FG%	12-24	50.0%										
3PT%	3-7	42.9%										
FT%	68.2%											
1st FG% 9-30 30.0 3PT% 2-10 20.0 FT% 6-6 100 2nd FG% 12-24 50.0 3PT% 3-7 42.9 FT% 15-22 68.2 GM FG% 21-54 38.9 3PT% 5-17 29.4												
3PT%	5-17	29.4%										
FT%	21-28	75.0%										
Dead	Ball Rebo	unds: 4, 0										

Technical Fouls:Cook 2nd11:54

NKU	CCU	Dointo from	MIZII	CCII				
to a bao.	E (40) 4 40)		_		Period	by Pe	eriod S	coring
9 (2" 7:21)	5 (1511:19)	Turnovers	15	17		1st	2nd	TOT
11(1 st 1:49)	11(2 nd 16:13)	Paint	30	28				
	11	Second Chance	7	6	NKU	34	35	69
	5	Fast Breaks	17	2	0011	00	40	68
23:00	12:11	Bench	27	13	CCU	20	42	66
	(2 nd 7:21) 1(1 st 1:49)	(2 nd 7:21) 5 (1 st 11:19) 1(1 st 1:49) 11(2 nd 16:13) 11 5	(2 nd 7:21) 5 (1 st 11:19) Turnovers Turnovers Paint 11 Second Chance Fast Breaks	(2 nd 7.21) 5 (1 st 11:19) Turnovers 15 1(1 st 1:49) 11(2 nd 16:13) Paint 30 11 5 Fast Breaks 17	(2 nd 7:21) 5 (1 st 11:19) Points from NKU CCU Turnovers 15 17 Paint 30 28 11 11 5 Second Chance 7 6 Fast Breaks 17 2	Condition Points from NKU CCU Period	2014 7:21 5 (15t 1:11)	(2 rd 7:21) 5(1 rd 11:19) Foints from NKU CCU Period by Period S 17 1(1 rd 14:49) 11(2 rd 16:13) Foint 30 28 Second Chance 7 6 Fast Breaks 17 2 CCU 30 42



Official Basketball Box Score - Final Coppin St. at Northern Ky. 11/17/19 BB&T Arena, Hghland Heights 2019-20 Men's Basketbal

Shooting By Pe

st FG% 11-33
3PT% 3-12
FT% 3-4
end FG% 15-33
3PT% 2-14
FT% 10-16
GM FG% 26-66
3PT% 5-26
FT% 13-20

33.3% 25.0% 75% 45.5% 14.3% 62.5% 39.4% 19.2% 65.0%

Coppin St. - 70 6-10 3-8 6-17 5-8 4-12 0-6 2-5 3P FT Rebounds Fouls TP AS TO ST Blocks BS BA NO. Name Min 10 Koby Thomas 35 Brendan Medley-Bacon F 28:47 C 25:45 2 Kamar McKnight
13 Dejuan Clayton
14 Andrew Robinson
00 Aaron Robinson
1 Ibn Williams G 38:17 G 36:05 32:49 25:13

													Т	echr	ical	Fou	s: N	ONE			
orth	ern Ky 82		Re	cord: 3	-1																
				Ð	3P	FT	Re	bou	nds	Fo	us	TD	40	то	-5	Blo	cks	+/-	Shootii	ng By Pe	riod
NO.	Name	N	lin	M-A	M-A	M-A	OR	DR	TOT	PF	FD	115	AS	10	31	BS	BA	-/-	1st FG%	12-31	38.7%
00	Silas Adheke	F 18	:54	2-5	9	0-1	5	7	12	4	1	4	1	1	1	0	0	9	3PT%	8-20	40.0%
32	Dantez Walton	F 27	:43	9-14	5-8	1-2	1	8	9	3	1	24	4	1	2	0	0	9	FT%	2-4	50%
5	Bryson Langdon (31	:19	2-7	0-4	0-1	1	1	2	2	3	4	6	5	0	0	0	4	2 nd FG%	18-32	56.3%
12	Trevon Faulkner (30	:23	2-6	0-3	5-8	1	5	6	4	6	9	4	5	1	1	0	18	3PT%	6-15	40.0%
15	Tyler Sharpe 0	37	:04	8-17	6-12	1-2	1	4	5	1	5	23	2	2	3	0	0	8	FT%	6-12	50%
14	Karl Harris	24	:00	6-9	2-4	0-0	2	3	5	1	0	14	0	0	0	3	1	8	GM FG%	30-63	47.6%
2	Paul Djoko	21	:14	1-2	1-2	1-2	0	1	1	0	1	4	3	1	1	0	0	6	3PT%	14-35	40.0%
1	Adham Eleeda	07	:31	0-2	0-2	0-0	1	1	2	1	1	0	0	0	0	0	0	1	FT%	8-16	50.0%
4			:52	0-1	0-0	0-0	0	0	0	0	0	0	1	0	0	0	1	-3	Dead	sall Kebo	unds: 3, 0
Tear	am						1	1	2			0		1							
Tota	ale			30-63	14-35	8-16	13	31	44	16	18	82	21	16	8	4	2	12			

1st FC	3%	12-31	38.7%
3F	νт%	8-20	40.0%
FI	r%	2-4	50%
2 nd F0	3%	18-32	56.3%
3F	РΤ%	6-15	40.0%
FI	r%	6-12	50%
GM F	3%	30-63	47.6%
3F	РΤ%	14-35	40.0%
FI	۲%	8-16	50.0%
- [Dead	Ball Reb	ounds: 3, 0

						16	crimica	rou	s. wa	KOII Z
	CSU	NKU	Points from	CSII	NKU	г	Dania d	b D.		Scoring
Biggest lead	1 (1st 18:04)	14 (2 nd 11:58)	Turnovers	11	15	ŀ	Period	1st	2nd	TOT
Best Scoring Run	7 (2 nd 9:08)	6 (1 st 16:57)	Paint	34	28	ł				
_ead Changes		2	Second Chance	11	13		CSU	28	42	70
Times Tied		0	Fast Breaks	14	14	İ	NKU	34	48	82
Time with Lead	00:39	38:01	Bench	8	18	L	NKU	34	48	82

NORTHERN KENTUCKY



Official Basketball Box Score - Fina **Northern Ky. at Ball St.** 11/21/19 Worthen Arena, Muncie 2019-20 Men's Basketball

Game Time: 12:00 AM Game Duration: 2:10 Attendance: 3,722

\$\frac{\text{shooting By Pe}}{3PT\times 0.9}\$
\$\frac{\text{spread}}{3PT\times 0.9}\$
\$\frac{\text{spread}}{4.10}\$
\$\frac{\text{spread}}{3PT\times 4.9}\$
\$\frac{\text{spread}}{5.16}\$
\$\frac{\text{spread}}{3PT\times 4.18}\$
\$\frac{\text{spread}}{3PT\times 4.18}\$
\$\frac{\text{spread}}{3PT\times 4.18}\$
\$\text{spread}\$
\$\tex

34.6% 0.0% 40% 46.4% 44.4% 31.3% 40.7% 22.2% 34.6%

North	ern Ky 59	Re	cord: 4-	4																
			FG	3P	FT	Re	bou	ınds	Fo	uls	ΤP	۸.	то	ст	Blo	cks	+/-	Shootii	ng By Pe	eriod
NO.	Name	Min	M-A	M-A	M-A	OR	DR	TOT	PF	FD	"	AS	10	31	BS	BA	+/-	1 st FG%	7-25	28.0%
0	Silas Adheke	08:40	1-2	0-0	0-0	1	1	2	2	0	2	0	1	1	0	0	-4	3PT%	2-13	15.4%
32	Dantez Walton	36:43	6-17	2-7	4-7	0	6	6	4	4	18	3	1	0	2	1	3	FT%	5-7	71.4%
5	Bryson Langdon (34:50	3-4	0-0	0-0	0	2	2	4	0	6	4	2	0	0	0	-3	2 nd FG%	12-26	46.2%
12	Trevon Faulkner (29:33	5-10	1-3	6-6	1	5	6	2	3	17	0	5	1	0	0	10	3PT%	2-5	40.0%
15	Tyler Sharpe (38:52	3-9	1-4	3-8	0	4	4	2	6	10	1	3	3	0	0	2	FT%	12-18	66.7%
2	Paul Djoko	14:12	0-2	0-1	0-0	2	4	6	0	0	0	1	1	0	1	0	-11	GM FG%	19-51	37.3%
14	Karl Harris	17:24	1-4	0-0	2-2	3	2	5	5	1	4	0	1	0	0	1	7	3PT%	4-18	22.2%
1	Adham Eleeda	19:46	0-3	0-3	2-2	0	5	5	4	1	2	0	1	1	0	0	6	FT%	17-25	68.0%
Tear	n				•	2	0	2			0		2					Dead	Ball Rebo	ounds: 4, 1
Tota	de		10 E1	4 10	17 OF	0	20	20	22	15	EO	٥	17	6	2	2	2			

Ball S	St 57		Re	cord: 3-	2													
				FG	3P	FT	Re	bou	nds	Fo	uls	TP	AS	то	ст	Blo	cks	+/-
NO.	Name		Min	M-A	M-A	M-A	OR	DR	TOT	PF	FD	11-	АЗ	10	31	BS	BA	+/-
14	Kyle Mallers	T	31:48	5-10	4-7	3-3	1	3	4	1	3	17	0	1	0	1	1	1
25	Tahjai Teague	F	35:08	5-9	0-0	0-3	4	8	12	5	2	10	5	3	1	1	0	10
1	K.J. Walton	G	32:07	4-11	0-0	4-11	3	6	9	3	9	12	1	0	3	0	2	-1
3	Josh Thompson	G	22:34	1-5	0-3	0-2	1	1	2	2	2	2	2	3	4	0	0	6
5	Ishmael El-Amin	G	35:56	6-9	0-2	1-3	1	3	4	1	3	13	2	2	3	0	0	-1
2	Luke Bumbalough		17:03	0-5	0-5	0-2	0	0	0	0	1	0	0	2	0	0	0	-10
12	Brachen Hazen		08:54	1-2	0-0	1-2	0	2	2	1	1	3	0	2	0	0	0	-8
11	Jarron Coleman		10:40	0-3	0-1	0-0	0	0	0	2	1	0	1	1	0	0	0	-7
4	Lucas Kroft		05:50	0-0	0-0	0-0	0	1	1	0	1	0	0	0	0	0	0	0
Tear	n			•	•		1	2	3			0		1				
Tota	ls			22-54	4-18	9-26	11	26	37	16	23	57	11	15	11	2	3	-2

NKU BSU 4 (2nd 0:21) 9 (2nd 14:54)

18:37

Best Scoring Run 7(2nd 11:21) 6(2nd 9:23)

4-18	9-26	11	26 3	37	16	23	57	11	15	11	2	3
						1	ech	nical	Fou	ıls:E	lench 2	2nd
oints	from		NKU	В	SU	Pe	eriod	by I	Peri	od S	coring	1
Turno	vers		18	١.	13	Г		1s	t 2	nd	TOT	1
aint			24	1	32	Ι.	iku		Τ.			1
Secon	d Cha	ınce	7	г	12	ľ	iKU	21	1	38	59	
ast B	reaks		11	Г	5		SSU	22		35	57	1
Danah			6	Т	2		JOU	1 22		ວວ	3/	1



Official Basketball Box Score - Final **Texas Southern at Northern Ky.** 11/23/19 BB&T Arena, Hghland Haights Northern Kentucky vs. Texas Southern

52.0% 50.0% 57.1% 50.0% 38.5% 61.5% 33.3% 0.0% 90% 46.7% 33.3% 70.0%

\$\text{Shooting By Pe}\$
1st FG% 13-25
3PT% 24
FT% 4-7
2nd FG% 16-32
3PT% 5-13
FT% 8-13
OT FG% 6-18
3PT% 0-4
FT% 9-10
GM FG% 35-75
3PT% 7-21
FT% 21-30
Dead Ball Rebot

Shooting By Period 1st FG% 11:28 33:3% 3PT% 5-16 31:3% FT% 4-6 65:7% 2st FG% 16:35 45;7% 3PT% 6-15 40:0% FT% 8-10 30:3% 3PT% 6-15 33:3% 3PT% 4-9 44;4% FT% 5-8 62:5% GM FG% 32:78 41:0% 3PT% 15-40 77:5% FT% 17:24 70:8% Dead Ball Rebonds 3:2.9

Texa:	s Southern - 98	Re	ecord: 1	-4														
			FG	3P	FT	Re	bou	nds	Fo	u <u>s</u>	TD	40	то	ет.	Blo	cks	+/-	ı
NO.	Name	Min	M-A	M-A	M-A	OR	DR	TOT	PF	FD	115	AS	10	31	BS	BA	T/-	
0	Yahuza Rasas F	44:16	8-10	0-0	2-6	4	10	14	3	5	18	5	3	0	0	0	-6	
24	John Walker ■ F	18:10	1-2	0-0	1-2	1	3	4	5	1	3	1	5	0	0	0	-2	- 1
15	Justin Hopkins G	37:38	3-6	1-2	4-6	1	3	4	5	5	11	1	5	0	0	0	1	١
20	Tyrik Armstrong G	46:05	9-18	3-5	4-4	1	7	8	4	3	25	4	4	5	0	0	6	١
32	Divonte Lumpkin G	24:51	2-8	0-1	0-0	1	4	5	3	1	4	1	1	1	0	0	1	١
4	Bryson Etienne	34:04	6-17	3-10	4-6	0	3	3	3	6	19	1	1	2	0	1	2	۱
2	Ja'Mare Redus	03:55	0-0	0-0	0-0	0	0	0	1	0	0	1	0	0	0	0	-4	
25	Jordan Andrews	06:13	0-2	0-2	0-0	0	0	0	0	1	0	1	0	0	0	0	3	١
42	Jethro Tshisumpa	03:55	0-0	0-0	0-0	0	1	1	1	0	0	0	1	0	0	0	5	١
14	Chris Baldwin	18:40	3-8	0-1	4-4	5	3	8	0	4	10	2	0	0	0	0	13	١
3	Eden Ewing	12:13	3-4	0-0	2-2	1	1	2	1	2	8	0	2	0	0	0	-9	L
Tean	n					2	2	4			0		2					
Tota	s		35-75	7-21	21-30	16	37	53	26	28	98	17	24	8	0	1	2	
												Т	echr	nical	Fou	s: N	ONE	

ern Ky 96		R	ecord: 4	1-2													
			FG	3P	FT	Re	bou	nds	Fo	uls	тп	۸0	то	ет	Blo	cks	+/-
Name		Min	M-A	M-A	M-A	OR	DR	TOT	PF	FD	15	~	10	31	BS	BA	-/-
Silas Adheke	F	28:12	2-5	0-1	0-0	6	6	12	5	1	4	2	1	0	1	0	-17
Dantez Walton	F	33:37	11-21	6-11	5-7	1	9	10	5	7	33	3	3	3	0	0	11
Bryson Langdon	G	42:25	3-10	1-3	2-4	2	0	2	2	3	9	9	4	1	0	0	0
Trevon Faulkner	G	35:53	9-16	3-6	3-3	0	3	3	5	6	24	2	5	2	0	0	9
Tyler Sharpe	G	47:26	3-14	2-9	6-7	0	3	3	2	6	14	2	4	3	0	0	3
Paul Djoko		05:25	0-0	0-0	0-1	0	0	0	1	1	0	0	2	0	0	0	-14
Adrian Nelson		05:37	0-0	0-0	0-0	1	1	2	2	0	0	0	1	0	0	0	2
Karl Harris		28:14	1-6	0-4	1-2	0	2	2	4	2	3	1	1	0	0	0	1
Adham Eleeda		08:32	1-3	1-3	0-0	0	0	0	2	0	3	0	1	1	0	0	-4
Bryant Mocaby		14:39	2-3	2-3	0-0	0	0	0	0	0	6	0	0	0	0	0	-1
m						3	0	3			0		0				•
otals 32-78 15-40 1							24	37	28	26	96	19	22	10	1	0	-2
	Name Silas Adheke Dantez Walton Bryson Langdon Trevon Faulkner Tyler Sharpe Paul Djoko Adrian Nelson Karl Harris Adham Elseda Bryant Mocaby	Name Silas Adheke F Dantez Walton F Bryson Langdon G Trevon Faufkner G Tyler Sharpe G Paul Djöko Adrian Nelson Karl Harris Adham Eleeda Bryant Mocaby	Name Min Slas Adheke F 28:12 Dantez Walton F 33:37 Bryson Langdon G 42:25 Trevon Faukher G 35:53 Tyber Sharpe G 47:26 Paul Djoko 05:25 Adrian Nelson 05:27 Karl Harris 28:14 34:39 Adham Ebeda 08:32 Bryant Mocaby 14:39	Name	Name Min FG 3P Slas Acheke F 2812 2-5 0-1 Dantez Wider F 3837 11-26 6-1 Bryson Largdon G 42-25 3-10 1-3 Trevon Fauther G 35-53 3-14 3-5 Paul Djoko 05-25 0-0 0-0 0-0 Adrian Nelson 05-37 0-0 0-0 Karl Harris 28:14 1-6 0-4 Arbam Elbeda 03-22 1-3 1-3 Bryant Mocaby 14:39 2-3 2-3	Name Min FG 3P FT Slas Atheke F 2812 2-5 0-1 0-0 Dantez Walch F 3327 11-22 6-1 0-0 Payson Langdon G 42-25 3-10 1-3 2-4 Trevon Fauther G 35:58 3-16 3-6 3-3 Tyer Starpe G 47:28 3-14 2-9 6-7 Paul Djoko 05:25 7-0 0-0 0-0 0-0 Karl Harris 28:14 1-6 0-4 1-2 Arbam Elbeda 08:32 1-3 1-3 0-0 Bryant Mocaby 14:39 2-3 2-3 0-0	Name Min FG 3P FT Res Silas Afbeke F 2812 2-5 0-1 0-0 6 Dantez Walden F 3871 12-2 6-11 5-7 1 Bryson Largdon G 42-25 3-10 1-3 2-4 2 Trevon Faulther G 35:53 8-16 8-8 3-3 4-2 2 Tyer Sharp G 47:25 3-14 2-9 3-7 0 Paud Djoko 05:25 0-0 0-0 0-1 1-1 Adrian Nelson 05:37 0-0 0-0 0-0 1-1 Karl Harris 28:14 1-6 0-4 1-2 0-0 Arbam Elbed 08:22 1-3 1-3 0-0 0 Bryant Mocaby 14:39 2-3 2-3 0-0 0	Name Min FG 3P FT Rebox Silas Atheke F 28:12 2.5 0.1 0.0 6 6R Dantez Walden F 33:71 1-2:1 6-11 5.7 1 9 Bryson Langdon G 42:25 3-10 1-3 2-4 2 0 Trevor Faulmer G 35:53 9-16 9-8 3-3 0 0 6-7 0 3 Paul Ojoko 05:25 0-0 0-0 0-1 0 0 1 1 6-7 0 0 0 1 1 6-7 0 3 0 0 0 0 1 1 6 0 0 0 1 1 0 0 0 0 1 1 0 0 0 0 0 0 1 1 0 0 0 0 0 0 0 0 0 0	Name Min FG 3P FF Rebounds Siks Aftheke F 28:12 2.5 0.1 0.0 6 12 Dantez Walden F 38:37 14:21 6-1 5.7 1 9 1 10 1 6 6 12 12 1 1 1 1 1 1 1 1 1 1 1 1 1 1 1 1 1 1 1 2 1 2 2 2 2 2 2 2 2 3 3 3 3 3 3 3 3 3 3 3 3 3 3 4 2 0 2 2 0 0 0 0 0 0 0 0 0 0 0 0 0 0 0 0 0 0 0 0 0 0 0 0 0	Name Min FG BP FT Rebounds F0 Silas Afbeke F 2812 2.5 0.1 0.0 6 6 12 5 Silas Afbeke F 8812 2.5 0.1 0.0 0 6 12 5 Bryson Langdon G 4225 3-10 1-3 2-4 2 0 2 2 Trevon Fauther G 3553 9-16 3-6 3-8 3 3 3 2 2 2 2 Paul Djoko 0525 0-40 0-0 0-1 0 0 0 0 0 0 0 0 0 0 0 0 0 0 0 0 0 0 0 0 0 0 0 0 0 0 0 0 0 0 0 0 0 0 0 0 0 0 0 0 0 0 0 0 0 0 0 0	Name	Name	Name Min FG 3P FT Rebounds Foulth FD 4B Slas Afbeke F 2812 2.5 0.1 0.0 6 6 12 5 1 4 2 Dantez Walder F 3337 14.21 6-1 5.7 1 9 1 5 7 3 3 3 3 3 3 3 3 3 3 3 3 3 3 3 3 3 2 6 42 2 0 2 2 3 3 3 3 3 3 6 44 2 0 2 2 3 3 3 6 44 2 0 2 2 3 3 3 6 6 12 2 2 4 2 0 2 2 2 2 2 2 2 2 2 2 2 2 2	Name	Name	Name	Name

								ecm	iicai r	ouis	INOIN
	TSU	NKU	Points from	TSII	NKU	D		D	11	C	
gest lead	7 (2 nd 12:41)	8 (2 nd 2:54)	Turnovers	23	16	Per			eriod OT1		
st Scoring Run				46	32		1st	2na	011	012	101
ad Changes	7 (1 0.50)	12 (2 4.50)	Second Chance		12	TSU	32	45	12	9	98
nes Tied	1	3	Fast Breaks	7	21						
ne with Lead	24:42	17:32	Bench	37	12	NKU	31	46	12	7	96
in min Lead	47.44	11.02	50.101	- 01	12	<u> </u>	_	-		\vdash	_

<u>a Livestats</u>

Biggest lead

Lead Changes Time with Lead 18:02



Official Basketball Box Score - Final Midway at Northern Ky. 11/25/19 BB&T Arena, Hghland Haights 2019-20 Mer/s Basketbal

50.0% 12.5% 57.1% 43.1% 13.3% 36.4%

57.1% 33.3% 56.3% 48.5% 33.3% 71.4% 52.5% 33.3% 60.9%

Shooting By Per
1st FG% 11-30
3PT% 1-7
FT% 0-4
2nd FG% 14-28
3PT% 1-8
FT% 4-7
GM FG% 25-58
3PT% 2-15
FT% 4-11
Dead Ball Reb

Shooting By Peri
at FG% 16-28
3PT% 5-15
FT% 9-16
2nd FG% 16-33
3PT% 3-9
FT% 5-7
GM FG% 32-61
3PT% 8-24
FT% 14-23
Dead Ball Rebx

			FG	3P	FT	Re	bou	nds	Fo	uls	TP	۸6	то	ет	Blo	cks	+/-
NO.	Name	Min	M-A	M-A	M-A	OR	DR	TOT	PF	FD	-	ę	2	5	BS	BA	/
0	Kwon Evans	31:28	9-18	0-3	0-3	0	6	6	3	5	18	2	4	1	1	1	-29
3	DJ Lujan	27:34	5-9	0-2	0-0	2	1	3	0	1	10	1	0	1	0	1	-20
4	Kalleb Britt	25:01	3-7	0-2	0-1	1	3	4	2	2	6	2	4	1	0	0	-24
15	Jason Gammage	25:33	1-4	0-0	0-0	0	4	4	0	3	2	3	4	2	0	0	-23
32	Luke Thorburg	16:14	2-4	1-1	0-0	1	1	2	3	1	5	0	0	0	0	1	-12
11	Donnie Miller	23:25	2-5	1-3	4-6	2	1	3	2	6	9	0	3	0	0	0	-18
5	zaya Sims	12:27	0-0	0-0	0-1	0	2	2	4	1	0	0	0	0	1	0	-14
14	Recardo Travis	13:48	1-6	0-2	0-0	0	0	0	2	0	2	0	2	3	0	0	-6
2	Krize Mitche	14:28	0-2	0-2	0-0	0	1	1	1	0	0	0	2	1	0	0	-14
12	Ridge Hall	03:30	1-2	0-0	0-0	0	1	1	0	0	2	0	0	1	0	1	5
30	Derrick Strong	03:30	0-0	0-0	0-0	0	1	1	0	0	0	0	2	0	0	0	5
13	Teewan Wiggington	01:11	0-0	0-0	0-0	0	0	0	0	0	0	0	0	0	0	0	0
51	Travis Hensley	01:11	1-1	0-0	0-0	0	0	0	0	0	2	0	0	0	0	0	0
33	Patrick Meyer-Kayzer	00:40	0-0	3	3	0	0	0	0	0	0	0	0	0	0	0	0
Tear	n	1 2 3 0 0															
Tota	is		25-58	2-15	4-11	7	23	30	17	19	56	8	21	10	2	4	-30

lorth	ern Ky 86		Re	ecord: 5	-2													
				FG	3P	FT	Re	bou	nds	Fo	uls	Ŧ	40	то	ет	Blo	cks	+/
NO.	Name		Min	M-A	M-A	M-A	OR	DR	TOT	PF	FD	115	AS	10	31	BS	BA	Τ/-
00	Silas Adheke	F	15:39	4-5	9-0	1-2	2	4	6	1	1	9	0	1	3	1	1	13
32	Dantez Walton	F	05:11	1-3	0-1	0-0	0	2	2	2	0	2	0	1	0	0	0	2
5	Bryson Langdon	G	20:45	7-9	3-4	0-1	1	1	2	0	2	17	5	1	5	0	0	24
12	Trevon Faulkner	G	08:49	0-1	0-1	1-2	0	1	1	0	2	1	1	1	0	0	0	16
15	Tyler Sharpe	G	05:08	0-0	0-0	1-2	0	0	0	0	1	1	1	0	0	0	0	3
4	Adrian Nelson		19:07	2-3	0-0	1-2	1	7	8	1	1	5	0	1	0	1	0	23
14	Karl Harris		27:31	8-12	2-3	3-3	2	8	10	4	3	21	2	4	1	0	0	24
30	Bryant Mocaby		25:24	1-6	1-6	0-0	2	1	3	2	0	3	2	2	1	0	0	22
3	Tre Cobbs		14:57	3-5	0-0	2-4	0	0	0	5	2	8	2	2	0	0	0	10
1	Adham Eleeda		29:17	3-10	2-7	4-5	1	4	5	1	3	12	0	1	1	0	0	9
2	Paul Djoko		24:42	2-4	0-1	1-2	0	2	2	3	2	5	1	2	1	2	1	9
44	David Wassler		03:30	1-3	0-1	0-0	0	1	1	0	0	2	0	1	0	0	0	-5
Tear	n						1	2	3			0		0				
Tota	ls			32-61	8-24	14-23	10	33	43	19	17	86	14	17	12	4	2	30
_													Т	echr	nical	Foul	s: N	ON

							Tech	nical F	ouls: N
	MID	NKU	Points from	MID	NKU	Period	by Pe	eriod S	corina
		36 (2 nd 4:48)		14	22		1st	2nd	тот
Best Scoring Run	8 (2 nd 15:25)	9 (2 nd 19:04)	Paint	34	46				
Lead Changes		Ö	Second Chance	6	15	MID	23	33	56
Times Tied		1	Fast Breaks	17	6	NKU	46	40	86
Time with Lead	00:00	39:15	Bench	15	56	NKU	40	40	00

NORTHERN KENTUCKY

NORTHERN KENTUCKY



2019-20 Northern Ky. Men's Basketball Combined Team Statistics All games

Page 1/1 as of Nov 29, 2019

Game Records

Record	Overall	Home	Away	Neutral
ALL GAMES	5-2	3-1	2-1	0-0
CONFERENCE	0-0	0-0	0-0	0-0
NON-CONFERENCE	5-2	3-1	2-1	0-0

Score by Periods

Team	1st	2nd	ОТ	тот
Northern Ky.	250	284	19	553
Opponents	197	257	21	475

Team Box Score

NI.	Diavas				Tota	I	3-Poi	nt	F-Thr	ow		Reb	ounds	5								
NO.	Player	GP-GS	MIN	AVG	FG-FGA	FG%	3FG-FGA	3FG%	FT-FTA	FT%	OFF	DEF	TOT	AVG	PF	DQ	Α	то	BLK	STL	PTS	AVG
32	WALTON, Dantez	7-7	181:39	26.0	38-84	.452	16-46	.348	11-18	.611	9	37	46	6.6	22	2	13	8	4	9	103	14.7
15	SHARPE, Tyler	7-7	235:49	33.7	29-77	.377	16-47	.340	16-24	.667	2	20	22	3.1	11	0	15	15	0	13	90	12.9
12	FAULKNER, Trevon	7-7	200:01	28.6	29-64	.453	7-24	.292	23-28	.821	6	22	28	4.0	15	1	15	21	3	11	88	12.6
14	HARRIS, Karl	7-0	149:58	21.4	28-50	.560	9-19	.474	13-17	.765	13	26	39	5.6	20	1	3	10	4	7	78	11.1
5	LANGDON, Bryson	7-4	167:21	23.9	23-42	.548	10-20	.500	3-8	.375	6	8	14	2.0	12	0	27	17	0	7	59	8.4
11	TATE, Jalen	3-3	93:36	31.2	9-21	.429	1-4	.250	6-14	.429	2	15	17	5.7	7	0	19	8	1	7	25	8.3
00	ADHEKE, Silas	7-7	117:19	16.8	21-31	.677	0-1	.000	2-5	.400	18	23	41	5.9	22	1	3	7	3	6	44	6.3
3	COBBS, Tre	2-0	21:43	10.9	4-7	.571	0-0	.000	2-4	.500	0	2	2	1.0	6	1	3	2	0	1	10	5.0
30	MOCABY, Bryant	3-0	51:39	17.2	4-16	.250	4-16	.250	0-0	.000	3	2	5	1.7	4	0	4	3	0	2	12	4.0
1	ELEEDA, Adham	6-0	94:24	15.7	6-28	.214	5-25	.200	6-7	.857	2	11	13	2.2	10	0	1	3	0	3	23	3.8
44	WASSLER, David	2-0	06:27	3.2	2-4	.500	0-1	.000	0-2	.000	1	3	4	2.0	1	0	0	2	0	0	4	2.0
2	DJOKO, Paul	7-0	83:22	11.9	4-11	.364	1-5	.200	2-7	.286	5	9	14	2.0	6	0	7	6	3	3	11	1.6
4	NELSON, Adrian	5-0	46:42	9.3	2-4	.500	0-0	.000	2-8	.250	2	10	12	2.4	6	0	3	4	3	0	6	1.2
Tea	am										12	7	19					4				
Tot	tal	7	1450		199-439	.453	69-208	.332	86-142	.606	81	195	276	39.4	142	6	113	110	21	69	553	79.0
Op	ponents	7	1450		175-419	.418	37-141	.262	88-141	.624	75	188	263	37.6	133	-	80	125	11	51	475	67.9

Team Statistics

	NKU	OPP
Scoring	553	475
Points per game	79.0	67.9
Scoring margin	+11.1	-
Field goals-att	199-439	175-419
Field goal pct	.453	.418
3 point fg-att	69-208	37-141
3-point FG pct	.332	.262
3-pt FG made per game	9.9	5.3
Free throws-att	86-142	88-141
Free throw pct	.606	.624
F-Throws made per game	12.3	12.6
Rebounds	276	263
Rebounds per game	39.4	37.6
Rebounding margin	+1.9	-
Assists	113	80
Assists per game	16.1	11.4
Turnovers	110	125
Turnovers per game	15.7	17.9
Turnover margin	+2.1	-
Assist/turnover ratio	1.0	0.6
Steals	69	51
Steals per game	9.9	7.3
Blocks	21	11
Blocks per game	3.0	1.6
Winning streak	1	
Home win streak	1	-
Attendance	11260	13223
Home games-Avg/Game	4-2815	3-4408
Neutral site-Avg/Game	-	0-0

Team Results

Date	Opponent		Score	Att.
11/05/2019	UC Clermont	W	105-55	2857
11/08/2019	at Missouri	L	56-71	8486
11/12/2019	at Coastal Carolina	W	69-68	1015
11/17/2019	Coppin St.	W	82-70	2807
11/20/2019	at Ball St.	W	59-57	3722
11/23/2019	Texas Southern	L	96-98	3118
11/25/2019	Midway	W	86-56	2478





2019-20 Northern Ky. Men's Basketball Season/Career Statistics All games

Page 1/1 as of Nov 29, 2019

Summary

				Seasor	ı Stati	istics								Career	Statis	stics				
Player	GP-GS	MIN/G	FG%	3FG%	FT%	R/G	A/G	STL	BLK	PTS/G	GP-GS	MIN/G	FG%	3FG%	FT%	R/G	A/G	STL	BLK	PTS/G
ADHEKE, Silas	7-7	16.8	.677	.000	.400	5.9	0.4	6	3	6.3	27-7	8.1	.691	.500	.500	2.8	0.3	8	4	3.1
COBBS, Tre	2-0	10.9	.571	.000	.500	1.0	1.5	1	0	5.0	26-0	4.7	.667	.600	.696	0.3	0.5	4	0	2.0
DJOKO, Paul	7-0	11.9	.364	.200	.286	2.0	1.0	3	3	1.6	42-1	15.0	.417	.067	.487	1.3	1.2	17	25	1.7
ELEEDA, Adham	6-0	15.7	.214	.200	.857	2.2	0.2	3	0	3.8	6-0	15.7	.214	.200	.857	2.2	0.2	3	0	3.8
FAULKNER, Trevon	7-7	28.6	.453	.292	.821	4.0	2.1	11	3	12.6	42-35	21.8	.542	.320	.677	2.8	1.3	28	15	6.0
HARRIS, Karl	7-0	21.4	.560	.474	.765	5.6	0.4	7	4	11.1	7-0	21.4	.560	.474	.765	5.6	0.4	7	4	11.1
LANGDON, Bryson	7-4	23.9	.548	.500	.375	2.0	3.9	7	0	8.4	7-4	23.9	.548	.500	.375	2.0	3.9	7	0	8.4
MOCABY, Bryant	3-0	17.2	.250	.250	.000	1.7	1.3	2	0	4.0	21-2	10.1	.254	.246	.846	0.7	0.5	3	0	2.7
NELSON, Adrian	5-0	9.3	.500	.000	.250	2.4	0.6	0	3	1.2	35-0	8.5	.590	.000	.531	2.5	0.4	5	5	2.5
SHARPE, Tyler	7-7	33.7	.377	.340	.667	3.1	2.1	13	0	12.9	73-40	24.9	.418	.377	.758	2.2	1.3	91	6	11.0
TATE, Jalen	3-3	31.2	.429	.250	.429	5.7	6.3	7	1	8.3	74-65	24.5	.505	.317	.576	3.3	3.0	95	43	9.1
WALTON, Dantez	7-7	26.0	.452	.348	.611	6.6	1.9	9	4	14.7	103-46	19.4	.436	.299	.633	4.0	1.5	72	46	7.5
WASSLER, David	2-0	3.2	.500	.000	.000	2.0	0.0	0	0	2.0	8-0	2.0	.600	.000	.000	0.5	0.0	0	0	0.8

			Seas	on Stat	istics						Care	er Stat	istics			
Player	FG-FGA	FG%	3FG-3FGA	3FG%	FT-FTA	FT%	PTS	PTS/G	FG-FGA	FG%	3FG-3FGA	3FG%	FT-FTA	FT%	PTS	PTS/G
ADHEKE, Silas	21-31	.677	0-1	.000	2-5	.400	44	6.3	38-55	.691	3-6	.500	5-10	.500	84	3.1
COBBS, Tre	4-7	.571	0-0	.000	2-4	.500	10	5.0	16-24	.667	3-5	.600	16-23	.696	51	2.0
DJOKO, Paul	4-11	.364	1-5	.200	2-7	.286	11	1.6	25-60	.417	1-15	.067	19-39	.487	70	1.7
ELEEDA, Adham	6-28	.214	5-25	.200	6-7	.857	23	3.8	6-28	.214	5-25	.200	6-7	.857	23	3.8
FAULKNER, Trevon	29-64	.453	7-24	.292	23-28	.821	88	12.6	97-179	.542	16-50	.320	44-65	.677	254	6.0
HARRIS, Karl	28-50	.560	9-19	.474	13-17	.765	78	11.1	28-50	.560	9-19	.474	13-17	.765	78	11.1
LANGDON, Bryson	23-42	.548	10-20	.500	3-8	.375	59	8.4	23-42	.548	10-20	.500	3-8	.375	59	8.4
MOCABY, Bryant	4-16	.250	4-16	.250	0-0	.000	12	4.0	16-63	.254	14-57	.246	11-13	.846	57	2.7
NELSON, Adrian	2-4	.500	0-0	.000	2-8	.250	6	1.2	36-61	.590	0-0	.000	17-32	.531	89	2.5
SHARPE, Tyler	29-77	.377	16-47	.340	16-24	.667	90	12.9	247-591	.418	152-403	.377	157-207	.758	803	11.0
TATE, Jalen	9-21	.429	1-4	.250	6-14	.429	25	8.3	253-501	.505	32-101	.317	132-229	.576	670	9.1
WALTON, Dantez	38-84	.452	16-46	.348	11-18	.611	103	14.7	292-670	.436	112-374	.299	76-120	.633	772	7.5
WASSLER, David	2-4	.500	0-1	.000	0-2	.000	4	2.0	3-5	.600	0-1	.000	0-2	.000	6	0.8

Totals

			S	eason S	tatistic	s			Career Statistics										
Player	O-REB	D-REB	TOTAL	PF	FO	Α	то	A/TO	O-REB	D-REB	TOTAL	PF	FO	Α	то	A/TO			
ADHEKE, Silas	18	23	41	22	1	3	7	0.4	28	47	75	44	1	9	15	0.6			
COBBS, Tre	0	2	2	6	1	3	2	1.5	0	7	7	26	1	13	14	0.9			
DJOKO, Paul	5	9	14	6	0	7	6	1.2	11	42	53	43	0	52	35	1.5			
ELEEDA, Adham	2	11	13	10	0	1	3	0.3	2	11	13	10	0	1	3	0.3			
FAULKNER, Trevon	6	22	28	15	1	15	21	0.7	46	71	117	99	3	54	54	1.0			
HARRIS, Karl	13	26	39	20	1	3	10	0.3	13	26	39	20	1	3	10	0.3			
LANGDON, Bryson	6	8	14	12	0	27	17	1.6	6	8	14	12	0	27	17	1.6			
MOCABY, Bryant	3	2	5	4	0	4	3	1.3	5	10	15	20	0	11	10	1.1			
NELSON, Adrian	2	10	12	6	0	3	4	0.8	30	56	86	33	0	13	24	0.5			
SHARPE, Tyler	2	20	22	11	0	15	15	1.0	25	137	162	139	0	98	73	1.3			
TATE, Jalen	2	15	17	7	0	19	8	2.4	45	196	241	225	5	225	131	1.7			
WALTON, Dantez	9	37	46	22	2	13	8	1.6	146	269	415	217	7	154	109	1.4			
WASSLER, David	1	3	4	1	0	0	2	0.0	1	3	4	3	0	0	2	0.0			





Page 1/1 **as of Nov 29, 2019**

				Tota	I	3-Point	ers	Free th	rows		Reb	ounds	5							
Opponent	Date	Score		FG-FGA	PCT	3FG-FGA	PCT	FT-FTA	PCT	OFF	DEF	TOT	AVG	PF	Α	то	BLK	STL	PTS	AVG
UC Clermont	11/05/2019	105-55	W	39-73	.534	10-36	.278	17-32	.531	20	34	54	54.0	14	21	13	5	17	105	105.0
at Missouri	11/08/2019	56-71	L	22-59	.373	8-29	.276	4-6	.667	7	21	28	41.0	19	13	11	1	6	56	80.5
at Coastal Carolina	11/12/2019	69-68	W	25-54	.463	10-26	.385	9-16	.563	9	23	32	38.0	23	16	14	3	10	69	76.7
Coppin St.	11/17/2019	82-70	W	30-63	.476	14-35	.400	8-16	.500	13	31	44	39.5	16	21	16	4	8	82	78.0
at Ball St.	11/20/2019	59-57	W	19-51	.373	4-18	.222	17-25	.680	9	29	38	39.2	23	9	17	3	6	59	74.2
Texas Southern	11/23/2019	96-98	Lot1	32-78	.410	15-40	.375	17-24	.708	13	24	37	38.8	28	19	22	1	10	96	77.8
Midway	11/25/2019	86-56	W	32-61	.525	8-24	.333	14-23	.609	10	33	43	39.4	19	14	17	4	12	86	79.0
Total		553		199-439	.453	69-208	.332	86-142	.606	81	195	276	39.4	142	113	110	21	69	553	79.0
Opponents		475		175-419	.418	37-141	.262	88-141	.624	75	188	263	37.6	133	80	125	11	51	475	67.9

Northern Ky. Averages

Games Played	Points/ game	FG Pct	3FG Pct	FT Pct	Rebounds/ game	Assists/ game	Turnovers/ game	Assist/Turnover ratio	Steals/ game	Blocks/ game
7	79.0	45.3	33.2	60.6	39.4	16.1	15.7	1.0	9.9	3.0





2019-20 Northern Ky. Men's Basketball Opponents Game-by-Game All games

Page 1/1 **as of Nov 29, 2019**

				Tota	l	3-Point	ers	Free th	rows		Reb	ounds	5							
Opponent	Date	Score		FG-FGA	PCT	3FG-FGA	PCT	FT-FTA	PCT	OFF	DEF	TOT	AVG	PF	Α	то	BLK	STL	PTS	AVG
UC Clermont	11/05/2019	105-55	W	21-57	.368	8-25	.320	5-9	.556	5	23	28	28.0	26	13	26	1	5	55	55.0
at Missouri	11/08/2019	56-71	L	25-55	.455	6-19	.316	15-17	.882	9	30	39	33.5	14	14	12	3	6	71	63.0
at Coastal Carolina	11/12/2019	69-68	W	21-54	.389	5-17	.294	21-28	.750	13	24	37	34.7	17	9	13	1	5	68	64.7
Coppin St.	11/17/2019	82-70	W	26-66	.394	5-26	.192	13-20	.650	14	25	39	35.8	18	8	14	2	6	70	66.0
at Ball St.	11/20/2019	59-57	W	22-54	.407	4-18	.222	9-26	.346	11	26	37	36.0	15	11	15	2	11	57	64.2
Texas Southern	11/23/2019	96-98	Lot1	35-75	.467	7-21	.333	21-30	.700	16	37	53	38.8	26	17	24	0	8	98	69.8
Midway	11/25/2019	86-56	W	25-58	.431	2-15	.133	4-11	.364	7	23	30	37.6	17	8	21	2	10	56	67.9
Total		475		175-419	.418	37-141	.262	88-141	.624	75	188	263	37.6	133	80	125	11	51	475	67.9
Northern Ky.		553		199-439	.453	69-208	.332	86-142	.606	81	195	276	39.4	142	113	110	21	69	553	79.0

Opponents Averages

Games Played	Points/ game	FG Pct	3FG Pct	FT Pct	Rebounds/ game	Assists/ game	Turnovers/ game	Assist/Turnover ratio	Steals/ game	Blocks/ game
7	67.9	41.8	26.2	62.4	37.6	11.4	17.9	0.6	7.3	1.6





Page 1/4 as of Nov 29, 2019

Northern Ky. - Game Highs

Northern Ky Game Highs			
POINTS	105		UC Clermont (11/05/2019)
	96		Texas Southern (11/23/2019)
	86		Midway (11/25/2019)
	82		Coppin St. (11/17/2019)
	69		at Coastal Carolina (11/12/2019)
FIELD GOALS MADE	39		UC Clermont (11/05/2019)
	32		Midway (11/25/2019)
	32		Texas Southern (11/23/2019)
FIELD GOAL ATTEMPTS	78		Texas Southern (11/23/2019)
	73		UC Clermont (11/05/2019)
FIELD GOAL PERCENTAGE	.534	(39-73)	UC Clermont (11/05/2019)
	.525	(32-61)	Midway (11/25/2019)
3 PT FG MADE	15		Texas Southern (11/23/2019)
	14		Coppin St. (11/17/2019)
3 PT FG ATTEMPTS	40		Texas Southern (11/23/2019)
	36		UC Clermont (11/05/2019)
3 PT FG PERCENTAGE	.400	(14-35)	Coppin St. (11/17/2019)
	.385	(10-26)	at Coastal Carolina (11/12/2019)
FREE THROWS MADE	17		Texas Southern (11/23/2019)
	17		at Ball St. (11/20/2019)
	17		UC Clermont (11/05/2019)
FREE THROW ATTEMPTS	32		UC Clermont (11/05/2019)
	25		at Ball St. (11/20/2019)
FREE THROW PERCENTAGE	.708	(17-24)	Texas Southern (11/23/2019)
	.680	(17-25)	at Ball St. (11/20/2019)
REBOUNDS	54		UC Clermont (11/05/2019)
	44		Coppin St. (11/17/2019)
ASSISTS	21		Coppin St. (11/17/2019)
	21		UC Clermont (11/05/2019)
STEALS	17		UC Clermont (11/05/2019)
	12		Midway (11/25/2019)
BLOCKED SHOTS	5		UC Clermont (11/05/2019)
	4		Midway (11/25/2019)
	4		Coppin St. (11/17/2019)
TURNOVERS	22		Texas Southern (11/23/2019)
	17		Midway (11/25/2019)
	17		at Ball St. (11/20/2019)
FOULS	28		Texas Southern (11/23/2019)
	23		at Ball St. (11/20/2019)
	23		at Coastal Carolina (11/12/2019)





Page 2/4 as of Nov 29, 2019

Opponent - Game Highs

Opponent - dame nighs			
POINTS	98		Texas Southern (11/23/2019)
	71		at Missouri (11/08/2019)
	70		Coppin St. (11/17/2019)
	68		at Coastal Carolina (11/12/2019)
	57		at Ball St. (11/20/2019)
FIELD GOALS MADE	35		Texas Southern (11/23/2019)
	26		Coppin St. (11/17/2019)
FIELD GOAL ATTEMPTS	75		Texas Southern (11/23/2019)
	66		Coppin St. (11/17/2019)
FIELD GOAL PERCENTAGE	.467	(35-75)	Texas Southern (11/23/2019)
	.455	(25-55)	at Missouri (11/08/2019)
3 PT FG MADE	8		UC Clermont (11/05/2019)
	7		Texas Southern (11/23/2019)
3 PT FG ATTEMPTS	26		Coppin St. (11/17/2019)
	25		UC Clermont (11/05/2019)
3 PT FG PERCENTAGE	.333	(7-21)	Texas Southern (11/23/2019)
	.320	(8-25)	UC Clermont (11/05/2019)
FREE THROWS MADE	21		Texas Southern (11/23/2019)
	21		at Coastal Carolina (11/12/2019)
FREE THROW ATTEMPTS	30		Texas Southern (11/23/2019)
	28		at Coastal Carolina (11/12/2019)
FREE THROW PERCENTAGE	.882		at Missouri (11/08/2019)
	.750	(21-28)	at Coastal Carolina (11/12/2019)
REBOUNDS	53		Texas Southern (11/23/2019)
	39		Coppin St. (11/17/2019)
	39		at Missouri (11/08/2019)
ASSISTS	17		Texas Southern (11/23/2019)
	14		at Missouri (11/08/2019)
STEALS	11		at Ball St. (11/20/2019)
	10		Midway (11/25/2019)
BLOCKED SHOTS	3		at Missouri (11/08/2019)
	2		Midway (11/25/2019)
	2		at Ball St. (11/20/2019)
	2		Coppin St. (11/17/2019)
TURNOVERS	26		UC Clermont (11/05/2019)
	24		Texas Southern (11/23/2019)
FOULS	26		Texas Southern (11/23/2019)
	26		UC Clermont (11/05/2019)





Page 3/4 as of Nov 29, 2019

Northern Ky. - Game Lows

Northern Ky Game Lows			
POINTS	56		at Missouri (11/08/2019)
	59		at Ball St. (11/20/2019)
	69		at Coastal Carolina (11/12/2019)
	82		Coppin St. (11/17/2019)
	86		Midway (11/25/2019)
FIELD GOALS MADE	19		at Ball St. (11/20/2019)
	22		at Missouri (11/08/2019)
FIELD GOAL ATTEMPTS	51		at Ball St. (11/20/2019)
	54		at Coastal Carolina (11/12/2019)
FIELD GOAL PERCENTAGE	.373	(19-51)	at Ball St. (11/20/2019)
	.373	(22-59)	at Missouri (11/08/2019)
3 PT FG MADE	4		at Ball St. (11/20/2019)
	8		Midway (11/25/2019)
	8		at Missouri (11/08/2019)
3 PT FG ATTEMPTS	18		at Ball St. (11/20/2019)
	24		Midway (11/25/2019)
3 PT FG PERCENTAGE	.222		at Ball St. (11/20/2019)
	.276	(8-29)	at Missouri (11/08/2019)
FREE THROWS MADE	4		at Missouri (11/08/2019)
	8		Coppin St. (11/17/2019)
FREE THROW ATTEMPTS	6		at Missouri (11/08/2019)
	16		Coppin St. (11/17/2019)
	16		at Coastal Carolina (11/12/2019)
FREE THROW PERCENTAGE	.500	(8-16)	Coppin St. (11/17/2019)
	.531	(17-32)	UC Clermont (11/05/2019)
REBOUNDS	28		at Missouri (11/08/2019)
	32		at Coastal Carolina (11/12/2019)
ASSISTS	9		at Ball St. (11/20/2019)
	13		at Missouri (11/08/2019)
STEALS	6		at Ball St. (11/20/2019)
	6		at Missouri (11/08/2019)
BLOCKED SHOTS	1		Texas Southern (11/23/2019)
	1		at Missouri (11/08/2019)
TURNOVERS	11		at Missouri (11/08/2019)
	13		UC Clermont (11/05/2019)
FOULS	14		UC Clermont (11/05/2019)
	16		Coppin St. (11/17/2019)





Page 4/4 **as of Nov 29, 2019**

Opponent - Game Lows

Opponent - Game Lows			
POINTS	55		UC Clermont (11/05/2019)
	56		Midway (11/25/2019)
	57		at Ball St. (11/20/2019)
	68		at Coastal Carolina (11/12/2019)
	70		Coppin St. (11/17/2019)
FIELD GOALS MADE	21		at Coastal Carolina (11/12/2019)
	21		UC Clermont (11/05/2019)
FIELD GOAL ATTEMPTS	54		at Ball St. (11/20/2019)
	54		at Coastal Carolina (11/12/2019)
FIELD GOAL PERCENTAGE	.368	(21-57)	UC Clermont (11/05/2019)
	.389	(21-54)	at Coastal Carolina (11/12/2019)
3 PT FG MADE	2		Midway (11/25/2019)
	4		at Ball St. (11/20/2019)
3 PT FG ATTEMPTS	15		Midway (11/25/2019)
	17		at Coastal Carolina (11/12/2019)
3 PT FG PERCENTAGE	.133	(2-15)	Midway (11/25/2019)
	.192	(5-26)	Coppin St. (11/17/2019)
FREE THROWS MADE	4		Midway (11/25/2019)
	5		UC Clermont (11/05/2019)
FREE THROW ATTEMPTS	9		UC Clermont (11/05/2019)
	11		Midway (11/25/2019)
FREE THROW PERCENTAGE	.346	(9-26)	at Ball St. (11/20/2019)
	.364	(4-11)	Midway (11/25/2019)
REBOUNDS	28		UC Clermont (11/05/2019)
	30		Midway (11/25/2019)
ASSISTS	8		Midway (11/25/2019)
	8		Coppin St. (11/17/2019)
STEALS	5		at Coastal Carolina (11/12/2019)
	5		UC Clermont (11/05/2019)
BLOCKED SHOTS	0		Texas Southern (11/23/2019)
	1		at Coastal Carolina (11/12/2019)
	1		UC Clermont (11/05/2019)
TURNOVERS	12		at Missouri (11/08/2019)
	13		at Coastal Carolina (11/12/2019)
FOULS	14		at Missouri (11/08/2019)
	16		at Ball St. (11/20/2019)
			•





2019-20 Northern Ky. Men's Basketball Player Highs Analysis All games

Page 1/2 as of Nov 29, 2019

Northern Ky. - Individual Game Highs

Northern Ky Individual Game Highs			
POINTS	33		Dantez Walton vs Texas Southern (11/23/2019)
	24		Trevon Faulkner vs Texas Southern (11/23/2019)
	24		Dantez Walton vs Coppin St. (11/17/2019)
	23		Tyler Sharpe vs Coppin St. (11/17/2019)
	22		Karl Harris at Coastal Carolina (11/12/2019)
FIELD GOALS MADE	11		Dantez Walton vs Texas Southern (11/23/2019)
	9		Trevon Faulkner vs Texas Southern (11/23/2019)
	9		Dantez Walton vs Coppin St. (11/17/2019)
FIELD GOAL ATTEMPTS	21		Dantez Walton vs Texas Southern (11/23/2019)
	17		Dantez Walton at Ball St. (11/20/2019)
	17		Tyler Sharpe vs Coppin St. (11/17/2019)
FIELD GOAL PERCENTAGE (min 5 made)	.857	(6-7)	Silas Adheke vs UC Clermont (11/05/2019)
	.833	(5-6)	Silas Adheke at Missouri (11/08/2019)
	.833	(5-6)	Karl Harris vs UC Clermont (11/05/2019)
3 PT FG MADE	6		Dantez Walton vs Texas Southern (11/23/2019)
	6		Tyler Sharpe vs Coppin St. (11/17/2019)
3 PT FG ATTEMPTS	12		Tyler Sharpe vs Coppin St. (11/17/2019)
	11		Dantez Walton vs Texas Southern (11/23/2019)
3 PT FG PERCENTAGE (min 2 made)	.750	(3-4)	Bryson Langdon vs Midway (11/25/2019)
	.714	(5-7)	Karl Harris at Coastal Carolina (11/12/2019)
	.714	(5-7)	Bryson Langdon vs UC Clermont (11/05/2019)
FREE THROWS MADE	6		Tyler Sharpe vs Texas Southern (11/23/2019)
	6		Trevon Faulkner at Ball St. (11/20/2019)
FREE THROW ATTEMPTS	8		Tyler Sharpe at Ball St. (11/20/2019)
	8		Trevon Faulkner vs Coppin St. (11/17/2019)
	8		Jalen Tate vs UC Clermont (11/05/2019)
FREE THROW PERCENTAGE (min 3 made)	1.000	(6-6)	Trevon Faulkner at Ball St. (11/20/2019)
·	1.000	(4-4)	Trevon Faulkner vs UC Clermont (11/05/2019)
	1.000	(3-3)	Karl Harris vs Midway (11/25/2019)
	1.000	(3-3)	Trevon Faulkner vs Texas Southern (11/23/2019)
REBOUNDS	12		Silas Adheke vs Texas Southern (11/23/2019)
	12		Silas Adheke vs Coppin St. (11/17/2019)
ASSISTS	9		Bryson Langdon vs Texas Southern (11/23/2019)
	8		Jalen Tate at Missouri (11/08/2019)
STEALS	5		Bryson Langdon vs Midway (11/25/2019)
	4		Jalen Tate vs UC Clermont (11/05/2019)
BLOCKED SHOTS	3		Karl Harris vs Coppin St. (11/17/2019)
	2		Paul Djoko vs Midway (11/25/2019)
	2		Dantez Walton at Ball St. (11/20/2019)
	2		Adrian Nelson vs UC Clermont (11/05/2019)
	2		Trevon Faulkner vs UC Clermont (11/05/2019)
TURNOVERS	5		Trevon Faulkner vs Texas Southern (11/23/2019)
	5		Trevon Faulkner at Ball St. (11/20/2019)
	5		Bryson Langdon vs Coppin St. (11/17/2019)
	5		Trevon Faulkner vs Coppin St. (11/17/2019)
	5		Jalen Tate at Missouri (11/08/2019)
FOULS	5		Tre Cobbs vs Midway (11/25/2019)
	5		Dantez Walton vs Texas Southern (11/23/2019)
			Trevon Faulkner vs Texas Southern (11/23/2019)
	5		i ilevoiri daikilei va ilexaa addileiii (11/23/2013)
	5 5		Silas Adheke vs Texas Southern (11/23/2019)





2019-20 Northern Ky. Men's Basketball Player Highs Analysis All games

Page 2/2 as of Nov 29, 2019

Opponent - Individual Game Highs

Opponent - Individual Game Highs			
POINTS	25		Tyrik Armstrong vs Texas Southern (11/23/2019)
	19		Bryson Etienne vs Texas Southern (11/23/2019)
	19		Mark Smith at Missouri (11/08/2019)
	18		Kwon Evans vs Midway (11/25/2019)
	18		Yahuza Rasas vs Texas Southern (11/23/2019)
	18		Kamar McKnight vs Coppin St. (11/17/2019)
	18		Noah Pedelty vs UC Clermont (11/05/2019)
FIELD GOALS MADE	9		Kwon Evans vs Midway (11/25/2019)
	9		Tyrik Armstrong vs Texas Southern (11/23/2019)
FIELD GOAL ATTEMPTS	18		Kwon Evans vs Midway (11/25/2019)
TIELD GOAL ATTEMITS	18		Tyrik Armstrong vs Texas Southern (11/23/2019)
FIELD GOAL PERCENTAGE (min 5 made)	.833	(5-6)	Jeremiah Tilmon at Missouri (11/08/2019)
FIELD GOAL PERCENTAGE (IIIIII 5 IIIaue)	.800	(8-10)	Yahuza Rasas vs Texas Southern (11/23/2019)
3 PT FG MADE		(0-10)	
3 PT FG MADE	4		Kyle Mallers at Ball St. (11/20/2019)
	4		Mark Smith at Missouri (11/08/2019)
3 PT FG ATTEMPTS	10		Bryson Etienne vs Texas Southern (11/23/2019)
	10		Keishawn Brewton at Coastal Carolina (11/12/2019)
3 PT FG PERCENTAGE (min 2 made)	1.000	(2-2)	Mitchell Smith at Missouri (11/08/2019)
	.667	(2-3)	DeVante Jones at Coastal Carolina (11/12/2019)
FREE THROWS MADE	5		DeVante Jones at Coastal Carolina (11/12/2019)
	5		Tyrell Gumbs-Frater at Coastal Carolina (11/12/2019)
	5		Dru Smith at Missouri (11/08/2019)
FREE THROW ATTEMPTS	11		K.J. Walton at Ball St. (11/20/2019)
	6		Donnie Miller vs Midway (11/25/2019)
	6		Bryson Etienne vs Texas Southern (11/23/2019)
	6		Yahuza Rasas vs Texas Southern (11/23/2019)
	6		Justin Hopkins vs Texas Southern (11/23/2019)
	6		Dejuan Clayton vs Coppin St. (11/17/2019)
	6		Tommy Burton at Coastal Carolina (11/12/2019)
	6		Tyrell Gumbs-Frater at Coastal Carolina (11/12/2019)
	6		Noah Pedelty vs UC Clermont (11/05/2019)
FREE THROW PERCENTAGE (min 3 made)	1.000	(5-5)	DeVante Jones at Coastal Carolina (11/12/2019)
THE THEORY I ENGLISHED (MINIS MAUS)	1.000	(5-5)	Dru Smith at Missouri (11/08/2019)
	1.000	(4-4)	Tyrik Armstrong vs Texas Southern (11/23/2019)
	1.000	(4-4)	Chris Baldwin vs Texas Southern (11/23/2019)
	1.000	(3-3)	Kyle Mallers at Ball St. (11/20/2019)
REBOUNDS	1.000	(3-3)	Yahuza Rasas vs Texas Southern (11/23/2019)
REBOUNDS	12		Tahjai Teague at Ball St. (11/20/2019)
ACCICTC	6		
ASSISTS			Xavier Pinson at Missouri (11/08/2019)
	5		Yahuza Rasas vs Texas Southern (11/23/2019)
	5		Tahjai Teague at Ball St. (11/20/2019)
OTTAL O	5		DeVante Jones at Coastal Carolina (11/12/2019)
STEALS	5		Tyrik Armstrong vs Texas Southern (11/23/2019)
	4		Josh Thompson at Ball St. (11/20/2019)
BLOCKED SHOTS	2		Brendan Medley-Bacon vs Coppin St. (11/17/2019)
	2		Jeremiah Tilmon at Missouri (11/08/2019)
TURNOVERS	6		Greg Marsh vs UC Clermont (11/05/2019)
	5		John Walker III vs Texas Southern (11/23/2019)
	5		Justin Hopkins vs Texas Southern (11/23/2019)
	5		Kort Justice vs UC Clermont (11/05/2019)
FOULS	5		Justin Hopkins vs Texas Southern (11/23/2019)
	5		John Walker III vs Texas Southern (11/23/2019)
	5		Tahjai Teague at Ball St. (11/20/2019)
	5		Aaron Robinson vs Coppin St. (11/17/2019)
	5		David Hunter vs UC Clermont (11/05/2019)
_ INFOTATO			





Page 1/13 as of Nov 29, 2019

#00 ADHEKE, Silas

				Tot	al	3-Point	ers	Free th	rows	l	Rebo	und	5							
Opponent	Date	GS	MIN	FG-FGA	PCT	3FG-3FGA	PCT	FT-FTA	PCT	OFF	DEF	тот	AVG	PF	Α	T/O	BLK	STL	PTS	AVG
UC Clermont	11/05/2019	*	12	6-7	.857	0-0	.000	1-2	.500	4	0	4	4.0	4	0	0	0	1	13	13.0
at Missouri	11/08/2019	*	20	5-6	.833	0-0	.000	0-0	.000	0	3	3	3.5	3	0	1	0	0	10	11.5
at Coastal Carolina	11/12/2019	*	14	1-1	1.000	0-0	.000	0-0	.000	0	2	2	3.0	3	0	2	1	0	2	8.3
Coppin St.	11/17/2019	*	18	2-5	.400	0-0	.000	0-1	.000	5	7	12	5.3	4	1	1	0	1	4	7.3
at Ball St.	11/20/2019	*	9	1-2	.500	0-0	.000	0-0	.000	1	1	2	4.6	2	0	1	0	1	2	6.2
Texas Southern	11/23/2019	*	28	2-5	.400	0-1	.000	0-0	.000	6	6	12	5.8	5	2	1	1	0	4	5.8
Midway	11/25/2019	*	16	4-5	.800	0-0	.000	1-2	.500	2	4	6	5.9	1	0	1	1	3	9	6.3
Totals		7	117	21-31	.677	0-1	.000	2-5	.400	18	23	41	5.9	22	3	7	3	6	44	6.3

Games Played	Minutes/ game	Points/ game	FG Pct	3FG Pct	FT Pct	Rebounds/ game	Assists/ game	Turnovers/ game	Assist/Turnover ratio	Steals/ game	Blocks/ game
7	16.8	6.3	67.7	67.7	40.0	5.9	0.4	1.0	0.4	0.9	0.4





Page 2/13 **as of Nov 29, 2019**

#1 ELEEDA, Adham

			Tota	al	3-Pointe	ers	Free t	hrows		Rebo	unds	5							
Opponent	Date	GS MIN	FG-FGA	PCT	3FG-3FGA	PCT	FT-FTA	PCT	OFF	DEF	тот	AVG	PF	Α.	T/O	BLK	STL	PTS	AVG
at Missouri	11/08/2019	27	2-9	.222	2-9	.222	0-0	.000	0	1	1	1.0	2	1	0	0	0	6	6.0
at Coastal Carolina	11/12/2019	2	0-1	.000	0-1	.000	0-0	.000	0	0	0	0.5	0	0	0	0	0	0	3.0
Coppin St.	11/17/2019	8	0-2	.000	0-2	.000	0-0	.000	1	1	2	1.0	1	0	0	0	0	0	2.0
at Ball St.	11/20/2019	20	0-3	.000	0-3	.000	2-2	1.000	0	5	5	2.0	4	0	1	0	1	2	2.0
Texas Southern	11/23/2019	9	1-3	.333	1-3	.333	0-0	.000	0	0	0	1.6	2	0	1	0	1	3	2.2
Midway	11/25/2019	29	3-10	.300	2-7	.286	4-5	.800	1	4	5	2.2	1	0	1	0	1	12	3.8
Totals		0 94	6-28	.214	5-25	.200	6-7	.857	2	11	13	2.2	10	1	3	0	3	23	3.8

Games Played	Minutes/ game	Points/ game	FG Pct	3FG Pct	FT Pct	Rebounds/ game	Assists/ game	Turnovers/ game	Assist/Turnover ratio	Steals/ game	Blocks/ game
6	15.7	3.8	21.4	21.4	85.7	2.2	0.2	0.5	0.3	0.5	0.0





Page 3/13 **as of Nov 29, 2019**

#2 DJOKO, Paul

			Tot	al	3-Point	ers	Free th	rows	I	Rebo	unds	5							
Opponent	Date	GS MIN	FG-FGA	PCT	3FG-3FGA	PCT	FT-FTA	PCT	OFF	DEF	тот	AVG	PF	Α	T/O	BLK	STL	TS &	٩VG
UC Clermont	11/05/2019	14	0-2	.000	0-1	.000	0-2	.000	3	2	5	5.0	1	2	0	0	1	0	0.0
at Missouri	11/08/2019	1	0-0	.000	0-0	.000	0-0	.000	0	0	0	2.5	0	0	0	0	0	0	0.0
at Coastal Carolina	11/12/2019	3	1-1	1.000	0-0	.000	0-0	.000	0	0	0	1.7	1	0	0	0	0	2	0.7
Coppin St.	11/17/2019	21	1-2	.500	1-2	.500	1-2	.500	0	1	1	1.5	0	3	1	0	1	4	1.5
at Ball St.	11/20/2019	14	0-2	.000	0-1	.000	0-0	.000	2	4	6	2.4	0	1	1	1	0	0	1.2
Texas Southern	11/23/2019	5	0-0	.000	0-0	.000	0-1	.000	0	0	0	2.0	1	0	2	0	0	0	1.0
Midway	11/25/2019	25	2-4	.500	0-1	.000	1-2	.500	0	2	2	2.0	3	1	2	2	1	5	1.6
Totals		0 83	4-11	.364	1-5	.200	2-7	.286	5	9	14	2.0	6	7	6	3	3	11	1.6

Games Played	Minutes/ game	Points/ game	FG Pct	3FG Pct	FT Pct	Rebounds/ game	Assists/ game	Turnovers/ game	Assist/Turnover ratio	Steals/ game	Blocks/ game
7	11.9	1.6	36.4	36.4	28.6	2.0	1.0	0.9	1.2	0.4	0.4





Page 4/13 as of Nov 29, 2019

#3 COBBS, Tre

			Tota	al	3-Pointe	ers	Free th	rows	F	Rebo	unds	5					
Opponent	Date	GS MIN	FG-FGA	PCT	3FG-3FGA	PCT	FT-FTA	PCT	OFF	DEF	тот	AVG	PF /	4 T/O	BLK	STL	PTS AVG
UC Clermont	11/05/2019	7	1-2	.500	0-0	.000	0-0	.000	0	2	2	2.0	1	1 0	0	1	2 2.0
Midway	11/25/2019	15	3-5	.600	0-0	.000	2-4	.500	0	0	0	1.0	5	2 2	0	0	8 5.0
Totals		0 22	4-7	.571	0-0	.000	2-4	.500	0	2	2	1.0	6	3 2	0	1	10 5.0

Games Played	Minutes/ game	Points/ game	FG Pct	3FG Pct	FT Pct	Rebounds/ game	Assists/ game	Turnovers/ game	Assist/Turnover ratio	Steals/ game	Blocks/ game
2	10.9	5.0	57.1	57.1	50.0	1.0	1.5	1.0	1.5	0.5	0.0





Page 5/13 **as of Nov 29, 2019**

#4 NELSON, Adrian

			Tota	al	3-Point	ers	Free th	rows	ı	Rebo	unds					
Opponent	Date	GS MIN	FG-FGA	PCT	3FG-3FGA	PCT	FT-FTA	PCT	OFF	DEF	TOT AVG	PF A	A T/O	BLK	STL	PTS AVO
UC Clermont	11/05/2019	11	0-0	.000	0-0	.000	1-4	.250	0	1	1 1.0	0	1 1	2	0	1 1.0
at Coastal Carolina	11/12/2019	9	0-0	.000	0-0	.000	0-2	.000	0	1	1 1.0	3	1 1	0	0	0 0.5
Coppin St.	11/17/2019	3	0-1	.000	0-0	.000	0-0	.000	0	0	0 0.7	0	1 0	0	0	0 0.3
Texas Southern	11/23/2019	6	0-0	.000	0-0	.000	0-0	.000	1	1	2 1.0	2	0 1	0	0	0 0.3
Midway	11/25/2019	19	2-3	.667	0-0	.000	1-2	.500	1	7	8 2.4	1	0 1	1	0	5 1.2
Totals		0 47	2-4	.500	0-0	.000	2-8	.250	2	10	12 2.4	6	3 4	3	0	6 1.2

Games Played	Minutes/ game	Points/ game	FG Pct	3FG Pct	FT Pct	Rebounds/ game	Assists/ game	Turnovers/ game	Assist/Turnover ratio	Steals/ game	Blocks/ game
5	9.3	1.2	50.0	50.0	25.0	2.4	0.6	8.0	0.8	0.0	0.6





Page 6/13 as of Nov 29, 2019

#5 LANGDON, Bryson

				Tot	al	3-Point	ers	Free th	rows	F	Rebo	unds	5							
Opponent	Date	GS	MIN	FG-FGA	PCT	3FG-3FGA	PCT	FT-FTA	PCT	OFF	DEF	тот	AVG	PF	A	T/O	BLK S	STL	PTS	AVG
UC Clermont	11/05/2019		22	7-10	.700	5-7	.714	1-2	.500	2	3	5	5.0	2	2	3	0	0	20	20.0
at Missouri	11/08/2019		6	0-1	.000	0-1	.000	0-0	.000	0	0	0	2.5	1	0	1	0	1	0	10.0
at Coastal Carolina	11/12/2019		10	1-1	1.000	1-1	1.000	0-0	.000	0	1	1	2.0	1	1	1	0	0	3	7.7
Coppin St.	11/17/2019	*	31	2-7	.286	0-4	.000	0-1	.000	1	1	2	2.0	2	6	5	0	0	4	6.8
at Ball St.	11/20/2019	*	35	3-4	.750	0-0	.000	0-0	.000	0	2	2	2.0	4	4	2	0	0	6	6.6
Texas Southern	11/23/2019	*	42	3-10	.300	1-3	.333	2-4	.500	2	0	2	2.0	2	9	4	0	1	9	7.0
Midway	11/25/2019	*	21	7-9	.778	3-4	.750	0-1	.000	1	1	2	2.0	0	5	1	0	5	17	8.4
Totals		4	167	23-42	.548	10-20	.500	3-8	.375	6	8	14	2.0	12	27	17	0	7	59	8.4

Games Played	Minutes/ game	Points/ game	FG Pct	3FG Pct	FT Pct	Rebounds/ game	Assists/ game	Turnovers/ game	Assist/Turnover ratio	Steals/ game	Blocks/ game
7	23.9	8.4	54.8	54.8	37.5	2.0	3.9	2.4	1.6	1.0	0.0





Page 7/13 **as of Nov 29, 2019**

#11 TATE, Jalen

				Tota	al	3-Point	ers	Free th	rows	Re	bound	S					
Opponent	Date	GS	MIN	FG-FGA	PCT	3FG-3FGA	PCT	FT-FTA	PCT	OFF DE	F TOT	AVG	PF A	T/C	BLK	STL	PTS AVG
UC Clermont	11/05/2019	*	23	2-4	.500	0-2	.000	4-8	.500	1	4 5	5.0	1 .	4 1	0	4	8 8.0
at Missouri	11/08/2019	*	35	1-4	.250	0-0	.000	2-4	.500	0	5 5	5.0	3	3 5	0	1	4 6.0
at Coastal Carolina	11/12/2019	*	35	6-13	.462	1-2	.500	0-2	.000	1	6 7	5.7	3	7 2	1	2	13 8.3
Totals		3	94	9-21	.429	1-4	.250	6-14	.429	2 1	5 17	5.7	7 19	8 (1	7	25 8.3

Games Played	Minutes/ game	Points/ game	FG Pct	3FG Pct	FT Pct	Rebounds/ game	Assists/ game	Turnovers/ game	Assist/Turnover ratio	Steals/ game	Blocks/ game
3	31.2	8.3	42.9	42.9	42.9	5.7	6.3	2.7	2.4	2.3	0.3





Page 8/13 **as of Nov 29, 2019**

#12 FAULKNER, Trevon

				Tota	al	3-Pointe	ers	Free ti	irows		Rebo	und	5							
Opponent	Date	GS	MIN	FG-FGA	PCT	3FG-3FGA	PCT	FT-FTA	PCT	OFF	DEF	TOT	AVG	PF	Α	T/O	BLK	STL	PTS	AVG
UC Clermont	11/05/2019	*	25	5-11	.455	0-3	.000	4-4	1.000	0	3	3	3.0	1	3	2	2	2	14	14.0
at Missouri	11/08/2019	*	34	4-14	.286	2-6	.333	0-0	.000	3	3	6	4.5	3	0	0	0	2	10	12.0
at Coastal Carolina	11/12/2019	*	37	4-6	.667	1-2	.500	4-5	.800	1	2	3	4.0	0	5	3	0	3	13	12.3
Coppin St.	11/17/2019	*	30	2-6	.333	0-3	.000	5-8	.625	1	5	6	4.5	4	4	5	1	1	9	11.5
at Ball St.	11/20/2019	*	30	5-10	.500	1-3	.333	6-6	1.000	1	5	6	4.8	2	0	5	0	1	17	12.6
Texas Southern	11/23/2019	*	36	9-16	.563	3-6	.500	3-3	1.000	0	3	3	4.5	5	2	5	0	2	24	14.5
Midway	11/25/2019	*	9	0-1	.000	0-1	.000	1-2	.500	0	1	1	4.0	0	1	1	0	0	1	12.6
Totals		7	200	29-64	.453	7-24	.292	23-28	.821	6	22	28	4.0	15	15	21	3	11	88	12.6

Games Played	Minutes/ game	Points/ game	FG Pct	3FG Pct	FT Pct	Rebounds/ game	Assists/ game	Turnovers/ game	Assist/Turnover ratio	Steals/ game	Blocks/ game
7	28.6	12.6	45.3	45.3	82.1	4.0	2.1	3.0	0.7	1.6	0.4





Page 9/13 **as of Nov 29, 2019**

#14 HARRIS, Karl

				Tota	al	3-Pointe	ers	Free ti	irows	ı	Rebo	und	5							
Opponent	Date	GS	MIN	FG-FGA	PCT	3FG-3FGA	PCT	FT-FTA	PCT	OFF	DEF	тот	AVG	PF	A	T/O	BLK	STL	PTS	AVG
UC Clermont	11/05/2019		16	5-6	.833	0-1	.000	4-6	.667	3	5	8	8.0	1	0	3	1	3	14	14.0
at Missouri	11/08/2019		7	0-1	.000	0-0	.000	0-0	.000	0	2	2	5.0	1	0	0	0	1	0	7.0
at Coastal Carolina	11/12/2019		29	7-12	.583	5-7	.714	3-4	.750	3	4	7	5.7	4	0	1	0	2	22	12.0
Coppin St.	11/17/2019		24	6-9	.667	2-4	.500	0-0	.000	2	3	5	5.5	1	0	0	3	0	14	12.5
at Ball St.	11/20/2019		17	1-4	.250	0-0	.000	2-2	1.000	3	2	5	5.4	5	0	1	0	0	4	10.8
Texas Southern	11/23/2019		28	1-6	.167	0-4	.000	1-2	.500	0	2	2	4.8	4	1	1	0	0	3	9.5
Midway	11/25/2019		28	8-12	.667	2-3	.667	3-3	1.000	2	8	10	5.6	4	2	4	0	1	21	11.1
Totals		0	150	28-50	.560	9-19	.474	13-17	.765	13	26	39	5.6	20	3	10	4	7	78	11.1

Games Played	Minutes/ game	Points/ game	FG Pct	3FG Pct	FT Pct	Rebounds/ game	Assists/ game	Turnovers/ game	Assist/Turnover ratio	Steals/ game	Blocks/ game
7	21.4	11.1	56.0	56.0	76.5	5.6	0.4	1.4	0.3	1.0	0.6





Page 10/13 **as of Nov 29, 2019**

#15 SHARPE, Tyler

				Tota	al	3-Pointe	ers	Free ti	irows	ı	Rebo	und	5							
Opponent	Date	GS	MIN	FG-FGA	PCT	3FG-3FGA	PCT	FT-FTA	PCT	OFF	DEF	тот	AVG	PF	Α	T/O	BLK :	STL	PTS	AVG
UC Clermont	11/05/2019	*	31	7-14	.500	3-9	.333	2-2	1.000	1	4	5	5.0	0	3	1	0	2	19	19.0
at Missouri	11/08/2019	*	37	6-13	.462	4-7	.571	2-2	1.000	0	2	2	3.5	3	4	3	0	0	18	18.5
at Coastal Carolina	11/12/2019	*	40	2-10	.200	0-6	.000	1-1	1.000	0	3	3	3.3	3	2	2	0	2	5	14.0
Coppin St.	11/17/2019	*	37	8-17	.471	6-12	.500	1-2	.500	1	4	5	3.8	1	2	2	0	3	23	16.3
at Ball St.	11/20/2019	*	39	3-9	.333	1-4	.250	3-8	.375	0	4	4	3.8	2	1	3	0	3	10	15.0
Texas Southern	11/23/2019	*	47	3-14	.214	2-9	.222	6-7	.857	0	3	3	3.7	2	2	4	0	3	14	14.8
Midway	11/25/2019	*	5	0-0	.000	0-0	.000	1-2	.500	0	0	0	3.1	0	1	0	0	0	1	12.9
Totals		7	236	29-77	.377	16-47	.340	16-24	.667	2	20	22	3.1	11	15	15	0	13	90	12.9

Games Played	Minutes/ game	Points/ game	FG Pct	3FG Pct	FT Pct	Rebounds/ game	Assists/ game	Turnovers/ game	Assist/Turnover ratio	Steals/ game	Blocks/ game
7	33.7	12.9	37.7	37.7	66.7	3.1	2.1	2.1	1.0	1.9	0.0





Page 11/13 **as of Nov 29, 2019**

#30 MOCABY, Bryant

			Tot	al	3-Pointe	ers	Free th	rows	F	Rebour	ıds					
Opponent	Date	GS MI	N FG-FGA	PCT	3FG-3FGA	PCT	FT-FTA	PCT	OFF	DEF TO	T AV	PF	A T/	O BLK	STL P	TS AVG
UC Clermont	11/05/2019	12	2 1-7	.143	1-7	.143	0-0	.000	1	1	2 2.0) 2	2	1 0	1	3 3.0
Texas Southern	11/23/2019	1!	5 2-3	.667	2-3	.667	0-0	.000	0	0	0 1.0	0	0	0 0	0	6 4.5
Midway	11/25/2019	2!	1-6	.167	1-6	.167	0-0	.000	2	1	3 1.7	2	2	2 0	1	3 4.0
Totals		0 52	4-16	.250	4-16	.250	0-0	.000	3	2	5 1.7	4	4	3 0	2	12 4.0

Games Played	Minutes/ game	Points/ game	FG Pct	3FG Pct	FT Pct	Rebounds/ game	Assists/ game	Turnovers/ game	Assist/Turnover ratio	Steals/ game	Blocks/ game
3	17.2	4.0	25.0	25.0	0.0	1.7	1.3	1.0	1.3	0.7	0.0





Page 12/13 **as of Nov 29, 2019**

#32 WALTON, Dantez

				Tota	ıl	3-Pointe	ers	Free th	rows		Rebo	unds	5							
Opponent	Date	GS	MIN	FG-FGA	PCT	3FG-3FGA	PCT	FT-FTA	PCT	OFF	DEF	тот	AVG	PF	Α	T/O I	BLK	STL	PTS	AVG
UC Clermont	11/05/2019	*	24	4-9	.444	1-6	.167	0-0	.000	3	6	9	9.0	0	3	0	0	2	9	9.0
at Missouri	11/08/2019	*	33	4-11	.364	0-6	.000	0-0	.000	2	3	5	7.0	3	0	0	1	1	8	8.5
at Coastal Carolina	11/12/2019	*	21	3-9	.333	2-7	.286	1-2	.500	2	3	5	6.3	5	0	2	1	1	9	8.7
Coppin St.	11/17/2019	*	28	9-14	.643	5-8	.625	1-2	.500	1	8	9	7.0	3	4	1	0	2	24	12.5
at Ball St.	11/20/2019	*	37	6-17	.353	2-7	.286	4-7	.571	0	6	6	6.8	4	3	1	2	0	18	13.6
Texas Southern	11/23/2019	*	34	11-21	.524	6-11	.545	5-7	.714	1	9	10	7.3	5	3	3	0	3	33	16.8
Midway	11/25/2019	*	5	1-3	.333	0-1	.000	0-0	.000	0	2	2	6.6	2	0	1	0	0	2	14.7
Totals		7	182	38-84	.452	16-46	.348	11-18	.611	9	37	46	6.6	22	13	8	4	9	103	14.7

Games Played	Minutes/ game	Points/ game	FG Pct	3FG Pct	FT Pct	Rebounds/ game	Assists/ game	Turnovers/ game	Assist/Turnover ratio	Steals/ game	Blocks/ game
7	26.0	14.7	45.2	45.2	61.1	6.6	1.9	1.1	1.6	1.3	0.6





Page 13/13 as of Nov 29, 2019

#44 WASSLER, David

				Tot	al	3-Pointe	ers	Free th	rows	R	lebo	unds	5						
Opponent	Date	GS	MIN	FG-FGA	PCT	3FG-3FGA	PCT	FT-FTA	PCT	OFF I	DEF	тот	AVG	PF	A T/0	BLK	STL F	PTS	AVG
UC Clermont	11/05/2019		3	1-1	1.000	0-0	.000	0-2	.000	1	2	3	3.0	1	0 1	. 0	0	2	2.0
Midway	11/25/2019		4	1-3	.333	0-1	.000	0-0	.000	0	1	1	2.0	0	0 1	. 0	0	2	2.0
Totals		0	6	2-4	.500	0-1	.000	0-2	.000	1	3	4	2.0	1	0 2	2 0	0	4	2.0

 ,											
mes yed	Minutes/ game	Points/ game	FG Pct	3FG Pct	FT Pct	Rebounds/ game	Assists/ game	Turnovers/ game	Assist/Turnover ratio	Steals/ game	Blocks/ game
2	3.2	2.0	50.0	50.0	0.0	2.0	0.0	1.0	0.0	0.0	0.0





ADHEKE, Silas

			Field G	ioals	3-Poi	nt	F-Thr	ows	1	Rebo	unds	5						Scori	ng
SEASON TEAM	GP-GS	MIN/AVG	FG-FGA	FG%	3FG-FGA	3FG%	FT-FTA	FT%	OFF	DEF	тот	AVG	PF-FO	AST	то	BLK	STL	PTS A	١٧G
2018-19 NKU	20-0	101/5.0	17-24	.708	3-5	.600	3-5	.600	10	24	34	1.7	22-0	6	8	1	2	40 2	2.0
2019-20 NKU	7-7	117/16.8	21-31	.677	0-1	.000	2-5	.400	18	23	41	5.9	22-1	3	7	3	6	44 (6.3
TOTAL	27-7	218/8.1	38-55	.691	3-6	.500	5-10	.500	28	47	75	2.8	44-1	9	15	4	8	84 3	3.1

Single Game Highs

Statistic	Value	
Points	13	vs UC Clermont 11/05/19
Rebounds	14	vs Wilmington (OH) 11/06/18
Assists	2	vs Texas Southern 11/23/19
Steals	3	vs Midway 11/25/19
Blocks	1	4 times
FG Made	6	vs UC Clermont 11/05/19
FG Attempts	7	vs UC Clermont 11/05/19
3FG Made	2	vs Wabash 11/11/18
3FG Attempts	4	vs Wabash 11/11/18
FT Made	2	vs Wilmington (OH) 11/06/18
FT Attempts	4	vs Wilmington (OH) 11/06/18

COBBS, Tre

				Field G	ioals	3-Poi	nt	F-Thr	ows	F	Rebou	ınds	;						Sco	ring
SEASON	TEAM	GP-GS	MIN/AVG	FG-FGA	FG%	3FG-FGA	3FG%	FT-FTA	FT%	OFF	DEF 1	ГОТ	AVG	PF-FO	AST	то	BLK	STL	PTS	AVG
2016-17	NKU	9-0	15/1.7	2-3	.667	1-1	1.000	3-4	.750	0	0	0	0.0	5-0	1	4	0	1	8	0.9
2017-18	NKU	15-0	86/5.7	10-14	.714	2-4	.500	11-15	.733	0	5	5	0.3	15-0	9	8	0	2	33	2.2
2019-20	NKU	2-0	22/10.9	4-7	.571	0-0	.000	2-4	.500	0	2	2	1.0	6-1	3	2	0	1	10	5.0
TOTA	AL	26-0	123/4.7	16-24	.667	3-5	.600	16-23	.696	0	7	7	0.3	26-1	13	14	0	4	51	2.0

Single daille nig	113	
Statistic	Value	
Points	11	vs Berea 11/29/17
Rebounds	3	vs Berea 11/29/17
Assists	4	vs Wilmington (OH) 11/12/17
Steals	1	4 times
FG Made	3	vs Berea 11/29/17, vs Midway 11/25/19
FG Attempts	5	vs Midway 11/25/19
3FG Made	1	vs Wilmington (OH) 11/12/17, vs Morehead St. 12/02/17, at Miami (OH) 11/20/16
3FG Attempts	1	5 times
FT Made	5	vs Berea 11/29/17
FT Attempts	7	vs Berea 11/29/17





DJOKO, Paul

				Field G	ioals	3-Po	int	F-Thr	ows	l	Rebo	unds	5						Sco	ring
SEASON	TEAM	GP-GS	MIN/AVG	FG-FGA	FG%	3FG-FGA	3FG%	FT-FTA	FT%	OFF	DEF	тот	AVG	PF-FO	AST	TO	BLK	STL	PTS	AVG
2018-19	NKU	35-1	546/15.6	21-49	.429	0-10	.000	17-32	.531	6	33	39	1.1	37-0	45	29	22	14	59	1.7
2019-20	NKU	7-0	83/11.9	4-11	.364	1-5	.200	2-7	.286	5	9	14	2.0	6-0	7	6	3	3	11	1.6
тот	TOTAL		629/15.0	25-60	.417	1-15	.067	19-39	.487	11	42	53	1.3	43-0	52	35	25	17	70	1.7

Single Game Highs

Statistic	Value	
Points	7	at Green Bay 03/02/19
Rebounds	6	at Ball St. 11/20/19
Assists	7	vs Detroit Mercy 02/07/19
Steals	2	at Green Bay 03/02/19, vs Detroit Mercy 02/07/19, vs UMBC 11/30/18
Blocks	3	at Morehead St. 11/27/18
FG Made	3	at Green Bay 03/02/19, at Morehead St. 11/27/18
FG Attempts	6	vs Wabash 11/11/18
3FG Made	1	vs Coppin St. 11/17/19
3FG Attempts	3	vs Wabash 11/11/18
FT Made	4	vs Wilmington (OH) 11/06/18, at Youngstown St. 01/19/19
FT Attempts	7	at Youngstown St. 01/19/19

ELEEDA, Adham

					ioals	3-Po	int	F-Thr	ows	F	Rebo	unds	5						Sco	ring
SEASON	TEAM	GP-GS	MIN/AVG	FG-FGA	FG%	3FG-FGA	3FG%	FT-FTA	FT%	OFF	DEF	тот	AVG	PF-FO	AST	то в	LK S	STL	PTS	AVG
2019-20	NKU	6-0	94/15.7	6-28	.214	5-25	.200	6-7	.857	2	11	13	2.2	10-0	1	3	0	3	23	3.8
TOTA	AL	6-0	94/15.7	6-28	.214	5-25	.200	6-7	.857	2	11	13	2.2	10-0	1	3	0	3	23	3.8

Statistic	Value	
Points	12	vs Midway 11/25/19
Rebounds	5	at Ball St. 11/20/19, vs Midway 11/25/19
Assists	1	at Missouri 11/08/19
Steals	1	at Ball St. 11/20/19, vs Texas Southern 11/23/19, vs Midway 11/25/19
FG Made	3	vs Midway 11/25/19
FG Attempts	10	vs Midway 11/25/19
3FG Made	2	at Missouri 11/08/19, vs Midway 11/25/19
3FG Attempts	9	at Missouri 11/08/19
FT Made	4	vs Midway 11/25/19
FT Attempts	5	vs Midway 11/25/19





FAULKNER, Trevon

			Field G	ioals	3-Poi	nt	F-Thr	ows		Rebo	ounds	5						Sco	ring
SEASON TEAM	GP-GS	MIN/AVG	FG-FGA	FG%	3FG-FGA	3FG%	FT-FTA	FT%	OFF	DEF	TOT	AVG	PF-FO	AST	ΤO	BLK	STL	PTS	AVG
2018-19 NKU	35-28	717/20.5	68-115	.591	9-26	.346	21-37	.568	40	49	89	2.5	84-2	39	33	12	17	166	4.7
2019-20 NKU	7-7	200/28.6	29-64	.453	7-24	.292	23-28	.821	6	22	28	4.0	15-1	15	21	3	11	88	12.6
TOTAL	42-35	917/21.8	97-179	.542	16-50	.320	44-65	.677	46	71	117	2.8	99-3	54	54	15	28	254	6.0

Single Game Highs

Single Gaine High	<u> </u>	
Statistic	Value	
Points	24	vs Texas Southern 11/23/19
Rebounds	6	4 times
Assists	6	vs IUPUI 12/28/18
Steals	3	at Coastal Carolina 11/12/19
Blocks	2	at Detroit Mercy 01/05/19, vs Oakland 03/11/19, vs UC Clermont 11/05/19
FG Made	9	vs Texas Southern 11/23/19
FG Attempts	16	vs Texas Southern 11/23/19
3FG Made	3	vs Texas Southern 11/23/19
3FG Attempts	6	at Missouri 11/08/19, vs Texas Southern 11/23/19
FT Made	6	at Ball St. 11/20/19
FT Attempts	8	vs Coppin St. 11/17/19

HARRIS, Karl

				Field G	oals	3-Poi	nt	F-Thre	ows		Rebo	unds							Sco	ring
SEASON	TEAM	GP-GS	MIN/AVG	FG-FGA	FG%	3FG-FGA	3FG%	FT-FTA	FT%	OFF	DEF	TOT	AVG	PF-FO	AST	то	BLK	STL	PTS	AVG
2017-18	NAU	32-10	584/18.3	90-235	.383	13-58	.224	68-83	.819	15	56	71	2.2	74-3	21	43	3	17	261	8.2
2019-20	NKU	7-0	150/21.4	28-50	.560	9-19	.474	13-17	.765	13	26	39	5.6	20-1	3	10	4	7	78	11.1
TOTAL FO	R NKU	7-0	150/21.4	28-50	.560	9-19	.474	13-17	.765	13	26	39	5.6	20-1	3	10	4	7	78	11.1
TOTA	۱L	39-10	734/18.8	118-285	.414	22-77	.286	81-100	.810	28	82	110	2.8	94-4	24	53	7	24	339	8.7

Statistic	Value	
Points	23	vs Idaho St. 02/01/18
Rebounds	10	vs Midway 11/25/19
Assists	2	6 times
Steals	3	vs UC Clermont 11/05/19
Blocks	3	vs Coppin St. 11/17/19
FG Made	8	vs Idaho St. 02/01/18, vs Midway 11/25/19
FG Attempts	18	vs Idaho St. 02/01/18
3FG Made	5	at Coastal Carolina 11/12/19
3FG Attempts	7	at Coastal Carolina 11/12/19
FT Made	6	vs Idaho St. 02/01/18, vs San Diego Christian 12/06/17
FT Attempts	9	vs Idaho St. 02/01/18





Page 4/7 **as of Nov 26, 2019**

LANGDON, Bryson

				Field G	ioals	3-Point		F-Throws			Rebo	unds	5						Sco	ring
SEASON	TEAM	GP-GS	MIN/AVG	FG-FGA	FG%	3FG-FGA	3FG%	FT-FTA	FT%	OFF	DEF	тот	AVG	PF-FO	AST	то	BLK	STL	PTS	AVG
2019-20	NKU	7-4	167/23.9	23-42	.548	10-20	.500	3-8	.375	6	8	14	2.0	12-0	27	17	0	7	59	8.4
TOTA	AL	7-4	167/23.9	23-42	.548	10-20	.500	3-8	.375	6	8	14	2.0	12-0	27	17	0	7	59	8.4

Single Game Highs

Siligle Gaille Highs		
Statistic	Value	
Points	20	vs UC Clermont 11/05/19
Rebounds	5	vs UC Clermont 11/05/19
Assists	9	vs Texas Southern 11/23/19
Steals	5	vs Midway 11/25/19
FG Made	7	vs UC Clermont 11/05/19, vs Midway 11/25/19
FG Attempts	10	vs UC Clermont 11/05/19, vs Texas Southern 11/23/19
3FG Made	5	vs UC Clermont 11/05/19
3FG Attempts	7	vs UC Clermont 11/05/19
FT Made	2	vs Texas Southern 11/23/19
FT Attempts	4	vs Texas Southern 11/23/19

MOCABY, Bryant

. 10 0 . 1 . 1 . 1 . 1 . 1 . 1 . 1 . 1 .																				
				Field G	oals	3-Poi	nt	F-Thr	ows		Rebo	unds	5						Sco	ring
SEASON	TEAM	GP-GS	MIN/AVG	FG-FGA	FG%	3FG-FGA	3FG%	FT-FTA	FT%	OFF	DEF	тот	AVG	PF-FO	AST	то	BLK	STL	PTS	AVG
2018-19	NKU	18-2	160/8.9	12-47	.255	10-41	.244	11-13	.846	2	8	10	0.6	16-0	7	7	0	1	45	2.5
2019-20	NKU	3-0	52/17.2	4-16	.250	4-16	.250	0-0	.000	3	2	5	1.7	4-0	4	3	0	2	12	4.0
тот	AL	21-2	211/10.1	16-63	.254	14-57	.246	11-13	.846	5	10	15	0.7	20-0	11	10	0	3	57	2.7

Statistic	Value	
Points	11	vs Detroit Mercy 02/07/19
Rebounds	3	vs Wilmington (OH) 11/06/18, vs Midway 11/25/19
Assists	2	4 times
Steals	1	at Eastern Ky. 12/08/18, vs UC Clermont 11/05/19, vs Midway 11/25/19
FG Made	3	vs Wilmington (OH) 11/06/18, vs Wabash 11/11/18, vs Detroit Mercy 02/07/19
FG Attempts	7	vs Wilmington (OH) 11/06/18, vs UNC Asheville 11/16/18, vs UC Clermont 11/05/19
3FG Made	3	vs Wabash 11/11/18, vs Detroit Mercy 02/07/19
3FG Attempts	7	vs UC Clermont 11/05/19
FT Made	4	vs UNC Asheville 11/16/18
FT Attempts	4	vs UNC Asheville 11/16/18





NELSON, Adrian

				Field G	ioals	3-Point		F-Throws		Rebounds									Sco	ring
SEASON	TEAM	GP-GS	MIN/AVG	FG-FGA	FG%	3FG-FGA	3FG%	FT-FTA	FT%	OFF	DEF	тот	AVG	PF-FO	AST	то	BLK	STL	PTS	AVG
2018-19	NKU	30-0	252/8.4	34-57	.596	0-0	.000	15-24	.625	28	46	74	2.5	27-0	10	20	2	5	83	2.8
2019-20	NKU	5-0	47/9.3	2-4	.500	0-0	.000	2-8	.250	2	10	12	2.4	6-0	3	4	3	0	6	1.2
TOTA	AL	35-0	299/8.5	36-61	.590	0-0	.000	17-32	.531	30	56	86	2.5	33-0	13	24	5	5	89	2.5

Single Game Highs

Statistic	Value	
Points	10	vs Wilmington (OH) 11/06/18, vs IUPUI 12/28/18
Rebounds	8	vs Cleveland St. 02/23/19, vs Texas Tech 03/22/19, vs Midway 11/25/19
Assists	2	vs Detroit Mercy 02/07/19
Steals	1	5 times
Blocks	2	vs UC Clermont 11/05/19
FG Made	4	vs Wilmington (OH) 11/06/18, vs Detroit Mercy 02/07/19
FG Attempts	7	vs Detroit Mercy 02/07/19
FT Made	4	vs IUPUI 12/28/18
FT Attempts	5	vs Wilmington (OH) 11/06/18

SHARPE, Tyler

			Field G	oals	3-Poi	oint F-Throws				Rebo	unds							Sco	ring
SEASON TEAM	GP-GS	MIN/AVG	FG-FGA	FG%	3FG-FGA	3FG%	FT-FTA	FT%	OFF	DEF	TOT	AVG	PF-FO	AST	то	BLK	STL	PTS	AVG
2017-18 NKU	31-1	459/14.8	64-151	.424	46-121	.380	35-47	.745	6	29	35	1.1	44-0	19	16	3	26	209	6.7
2018-19 NKU	35-32	1124/32.1	154-363	.424	90-235	.383	106-136	.779	17	88	105	3.0	84-0	64	42	3	52	504	14.4
2019-20 NKU	7-7	236/33.7	29-77	.377	16-47	.340	16-24	.667	2	20	22	3.1	11-0	15	15	0	13	90	12.9
TOTAL	73-40	1818/24.9	247-591	.418	152-403	.377	157-207	.758	25	137	162	2.2	139-0	98	73	6	91	803	11.0

Single Game ing.		
Statistic	Value	
Points	28	at Morehead St. 11/27/18
Rebounds	9	at Green Bay 03/02/19
Assists	6	vs Detroit Mercy 02/07/19
Steals	5	vs Wabash 11/11/18
Blocks	2	vs Youngstown St. 02/19/18
FG Made	8	at Morehead St. 11/27/18, vs Texas Tech 03/22/19, vs Coppin St. 11/17/19
FG Attempts	17	vs Northern III. 12/20/18, vs Coppin St. 11/17/19
3FG Made	6	vs Detroit Mercy 03/06/19, vs Coppin St. 11/17/19
3FG Attempts	12	vs Detroit Mercy 03/06/19, vs Coppin St. 11/17/19
FT Made	9	vs Youngstown St. 02/21/19
FT Attempts	10	vs Wright St. 01/11/19





Page 6/7 **as of Nov 26, 2019**

TATE, Jalen

			Field G	oals	3-Poi	nt	F-Thro	ws		Rebo	unds							Sco	ring	
SEASON	I TEAM	GP-GS	MIN/AVG	FG-FGA	FG%	3FG-FGA	3FG%	FT-FTA	FT%	OFF	DEF	TOT	AVG	PF-FO	AST	TO	BLK	STL	PTS	AVG
2016-17	NKU	8-8	150/18.8	14-34	.412	1-10	.100	8-24	.333	4	12	16	2.0	24-1	13	10	2	7	37	4.6
2017-18	NKU	32-31	731/22.8	71-151	.470	6-28	.214	35-55	.636	9	63	72	2.3	102-3	65	37	19	44	183	5.7
2018-19	NKU	31-23	837/27.0	159-295	.539	24-59	.407	83-136	.610	30	106	136	4.4	92-1	128	76	21	37	425	13.7
2019-20	NKU	3-3	94/31.2	9-21	.429	1-4	.250	6-14	.429	2	15	17	5.7	7-0	19	8	1	7	25	8.3
тот	AL	74-65	1812/24.5	253-501	.505	32-101	.317	132-229	.576	45	196	241	3.3	225-5	225	131	43	95	670	9.1

Single Game Hig	J113	
Statistic	Value	
Points	30	at Green Bay 03/02/19
Rebounds	10	vs Milwaukee 01/26/19
Assists	10	vs Detroit Mercy 03/06/19
Steals	5	vs Oakland 03/11/19
Blocks	3	at Detroit Mercy 01/05/19, vs James Madison 11/17/17, at Detroit Mercy 01/07/18
FG Made	11	at Green Bay 03/02/19
FG Attempts	19	at Green Bay 03/02/19
3FG Made	4	at Green Bay 03/02/19
3FG Attempts	5	at Green Bay 03/02/19
FT Made	8	vs Coastal Carolina 11/18/18, vs Detroit Mercy 03/06/19
FT Attempts	12	vs Coastal Carolina 11/18/18, vs Oakland 02/09/19, vs UIC 12/30/18





WALTON, Dantez

				Field G	oals	3-Poi	nt	F-Thro	ows		Rebo	unds	ınds						Sco	ring
SEASON	TEAM	GP-GS	MIN/AVG	FG-FGA	FG%	3FG-FGA	3FG%	FT-FTA	FT%	OFF	DEF	TOT	AVG	PF-FO	AST	то	BLK	STL	PTS	AVG
2016-17	NKU	29-0	303/10.4	39-104	.375	20-69	.290	15-21	.714	22	46	68	2.3	36-1	13	14	5	10	113	3.9
2017-18	NKU	32-4	524/16.4	68-152	.447	14-68	.206	19-31	.613	45	63	108	3.4	61-2	34	26	14	21	169	5.3
2018-19	NKU	35-35	991/28.3	147-330	.445	62-191	.325	31-50	.620	70	123	193	5.5	98-2	94	61	23	32	387	11.1
2019-20	NKU	7-7	182/26.0	38-84	.452	16-46	.348	11-18	.611	9	37	46	6.6	22-2	13	8	4	9	103	14.7
тоти	AL	103-46	2000/19.4	292-670	.436	112-374	.299	76-120	.633	146	269	415	4.0	217-7	154	109	46	72	772	7.5

Single Game Highs

Single Game Highs							
Statistic	Value						
Points	33	vs Texas Southern 11/23/19					
Rebounds	14	vs Wright St. 03/12/19					
Assists	6	vs Green Bay 01/24/19					
Steals	4	vs Wilmington (OH) 11/12/17					
Blocks	3	vs Coastal Carolina 11/18/18, vs IUPUI 12/28/17					
FG Made	11	vs Texas Southern 11/23/19					
FG Attempts	21	vs Texas Southern 11/23/19					
3FG Made	6	vs Texas Southern 11/23/19					
3FG Attempts	11	vs Texas Southern 11/23/19					
FT Made	5	vs Texas Southern 11/23/19					
FT Attempts	7	at Ball St. 11/20/19, vs Texas Southern 11/23/19					

WASSLER, David

			Field Goals		3-Point		F-Throws		Rebounds							Scoring			
SEASON	TEAM	GP-GS	MIN/AVG	FG-FGA	FG%	3FG-FGA	3FG%	FT-FTA	FT%	OFF	DEF	TOT AV	PF-FO	AST	то	BLK	STL	PTS	AVG
2018-19	NKU	6-0	9/1.5	1-1	1.000	0-0	.000	0-0	.000	0	0	0.0	2-0	0	0	0	0	2	0.3
2019-20	NKU	2-0	6/3.2	2-4	.500	0-1	.000	0-2	.000	1	3	4 2.0	1-0	0	2	0	0	4	2.0
TOT	AL	8-0	16/2.0	3-5	.600	0-1	.000	0-2	.000	1	3	4 0.5	3-0	0	2	0	0	6	0.8

migre came riigiis							
Statistic	Value						
Points	2	vs Wilmington (OH) 11/06/18, vs UC Clermont 11/05/19, vs Midway 11/25/19					
Rebounds	3	vs UC Clermont 11/05/19					
FG Made	1	vs Wilmington (OH) 11/06/18, vs UC Clermont 11/05/19, vs Midway 11/25/19					
FG Attempts	3	vs Midway 11/25/19					
3FG Attempts	1	vs Midway 11/25/19					
FT Attempts	2	vs UC Clermont 11/05/19					

