11 SEC CHAMPIONSHIPS | 26 ALL-AMERICANS | 13 SEC PLAYERS OF THE YEAR | 49 NBA DRAFT PICKS

THE MATCHUP

TENNESSEE VOLUNTEERS

13-10, 5-5 SEC

Head Coach: Rick Barnes

Record at Tennessee: 101-60 (.627) / 5th year **Career Record:** 705-374 (.653) / 33rd year

vs. Arkansas: 5-5

VS

ARKANSAS RAZORBACKS

16-7, 4-6 SEC

Head Coach: Eric Musselman

Record at Arkansas: 16-7 (.696) / 1st year **Career Record:** 126-41 (.754) / 5th year

vs. Tennessee: First meeting

GAME 24 | TENNESSEE vs. ARKANSAS - Feb. 11, 2020 | 7:01 p.m. ET | Thompson-Boling Arena (21,678)



BROADGAST INFORMATION

TV | SEC Network

Kevin Fitzgerald, PxP Joe Kleine, analyst Andy Bock, producer

VIDEO STREAM

WatchESPN and ESPN app

RADIO | Vol Network

Bob Kesling, PxP Bert Bertelkamp, analyst Tim Berry, engineer

SATELLITE RADIO | SiriusXM

XM: 381 | Internet: 971



ARKANSASRAZORBACKS.COM

PROBABLE STARTERS

Tennessee			Ht.	Wt.	Yr.	Hometown	PPG	RPG	Other
G	25	Santiago Vescovi	6-3	188	Fr.	Montevideo, Uruguay	10.8	4.0	.364 3FG%
G	23	Jordan Bowden	6-5	193	Sr.	Knoxville, Tenn.	13.1	4.0	2.4 apg
G/F	35	Yves Pons	6-6	215	Jr.	Fuveau, France	11.1	5.0	2.7 bpg
F	10	John Fulkerson	6-9	212	RS-Jr.	Kingsport, Tenn.	12.2	6.0	.632 FG%
F	34	Uroš Plavšić	7-0	240	RS-Fr.	Ivanjica, Serbia	4.3	1.4	.438 FG%
Arkansas									
Arka	nsas		Ht.	Wt.	Yr.	Hometown	PPG	RPG	Other
Arka G	nsas 33	Jimmy Whitt Jr.	Ht. 6-3	Wt. 175	Yr. Grad.	Hometown Columbia, Mo.	PPG 14.7	RPG 4.9	Other .502 FG%
		Jimmy Whitt Jr. Desi Sills							
G	33		6-3	175	Grad.	Columbia, Mo.	14.7	4.9	.502 FG%
G G	33 3	Desi Sills	6-3 6-1	175 196	Grad. So.	Columbia, Mo. Jonesboro, Ark.	14.7 9.8	4.9 2.9	.502 FG% 1.2 spg

110 YEARS | 178 MILES | 228 MEETINGS

THE SERIES

- Tennessee leads its all-time series with Arkansas, 21-20, dating to 1936
- The Vols have a 12-4 edge when the series is played in Knoxville.
- UT scored 106 points when these team met last season. See note on page 4.
- Tennessee plays the Razorbacks in Fayetteville on Feb. 26.

A WIN WOULD...

- Give the Vols a three-game win streak in the series.
- Mean that Rick Barnes has logged a head-to-head victory against all but one active SEC head coach (Buzz Williams).
- Give the Vols victories in 17 of their last 18 TV appearances on the linear SEC Network. Tennessee had won 16 straight SEC Network games before its loss to Texas A&M on Jan. 28.

STORYLINES

- Tennessee ranks fourth nationally in average home attendance, drawing 18,934 fans per game this season.
- In SEC home games, junior forward John Fulkerson leads the Vols in scoring (14.0 ppg), rebounding (7.6 rpg) and fieldgoal percentage (.610).
- With 171 career 3-point makes, senior Jordan Bowden ranks tied for 10th on Tennessee's all-time list.
- Vols freshman Josiah-Jordan James has missed Tennessee's last three games with a groin injury. He had started every game prior to this setback, and his current status is day-to-day.
- Tennessee averaged 14.3 turnovers through its first 17 games but has averaged only 10.5 turnovers in its last six outings.
- The Vols have committed the exact same amount of turnovers as their opponents this season (306).

LAYUP LINES

- During SEC play, Tennessee leads the leagues in blocks (6.2 bpg) and owns the conference's secondbest scoring defense (65.9 ppg).
- Junior forward Yves Pons has blocked at least one shot in every game this season. He leads the SEC and ranks 18th nationally with 2.7 bpg. His 3.0 bpg during SEC play also leads the league.
- Freshman point guard **Santiago Vescovi** has made at least one 3-pointer in every game in which he's appeared (11), averaging 2.2 made threes per game.
- For each of the last three games, Tennessee's starting lineup has featured four different nationalities (American, French, Serbian, Uruguayan).
- VFL and NBA rookie **Grant Williams** is averaging 15.7 minutes per game in 49 appearances for the Boston Celtics this season. The Celtics are undefeated when Williams plays at least 26 minutes.

2019-20 SCHEDULE

RECORD	13-10
SEC	
NON-CONFERENCE	8-5
HOME	8-5
AWAY	3-4
NEUTRAL	2-1

NEU	JTRAL	2-1
DATE	OPPONENT (TV) TIMI	E/RESUL
N5	UNC Asheville (SEC Network+)	W, 78-6
N12	Murray State (SEC Network)	W, 82-6
N16	1-vs. #20 Washington (ESPN+/TSN)	W, 75-6
N20	Alabama State (SEC Network+)	W, 76-4
N25	Chattanooga (SEC Network)	W, 58-4
N29	2-vs. Florida State (CBS Sports)	L, 60-5
N30	2-vs. #20 VCU	W, 72-6
D4	Florida A&M (SEC Network)	W, 72-4
D14	#13 Memphis (ESPN)	L, 51-4
D18	at Cincinnati (ESPN2)	L, 78-6
D21	Jacksonville State (SEC Network+)	W, 75-5
D28	Wisconsin (CBS)	L, 68-4
J4	LSU* (ESPNU)	L, 78-6
J7	at Missouri* (SEC Network)	W, 69-5
J11	South Carolina* (SEC Network)	W, 56-5
J15	at Georgia* (ESPNU)	L, 80-6
J18	at Vanderbilt* (SEC Network)	W, 66-4
J21	Ole Miss* (SEC Network)	W, 73-4
J25	3-at #3 Kansas (ESPN)	L, 74-6
J28	Texas A&M* (SEC Network)	L, 63-5
F1	at Mississippi State* (ESPNU)	L, 86-7
F4	at Alabama* (ESPNU)	W, 69-6
F8	#15 Kentucky* (CBS)	L, 77-6
F11	Arkansas* (SEC Network)	7 p.n
F15	at South Carolina* (SEC Network	() 6 p.n
F18	Vanderbilt* (SEC Network)	6:30 p.n
F22	at Auburn* (CBS)	Noo
F26	at Arkansas* (SEC Network)	8:30 p.n
F29	Florida* (ESPN/ESPN2)	2 p.n
M3	at Kentucky* (ESPN/ESPN2)	9 p.n
M7	Auburn* (ESPN/ESPN2)	Noo
M11-15	SEC Tournament (SEC Network)	

Schedule Key

1-James Naismith Classic (Toronto, Ontario) 2-Emerald Coast Classic (Niceville, Fla.) 3-Big 12/SEC Challenge

*SEC Game

All Times Eastern; Opponent Rankings are AP



Are you viewing these game notes on a wifi-enabled mobile device? If so, click on any game's score above to view the video highlights from that contest.

JOINING THE ELITE

Rick Barnes has orchestrated an impressive ascension over the last two-plus seasons. Since the 2017-18 campaign began, Tennessee owns a 70-25 record. The Vols' 57-15 record spanning the 2017-18 and 2018-19 campaigns led the SEC both in terms of wins and winning percentage.

OUICK FACTS

THE BASICS

Location: Knoxville, Tenn. Founded: 1794 Conference: Southeastern Enrollment: 29,460 Colors: Orange & White Nickname: Volunteers Mascot: Smokey Band: Pride of the Southland

Interim University President: Randy Boyd Knoxville Chancellor: Dr. Donde Plowman Faculty Representative: Dr. Donald Bruce Director of Athletics: Phillip Fulmer Athletic Department Phone: 865-974-1220 Ticket Office Phone: 1-800-332-VOLS (8657)

COURT FACTS

THOMPSON-BOLING ARENA

Capacity: 21.678 Record in Arena: 393-134 (.746), 33rd season Record on Current Court: 62-16 (.795), 5th season Largest Crowd: 25,610 vs. Kentucky (1/21/89) Largest Crowd at Current Capacity: 22,326 vs. Gonzaga (1/7/09)

MEDIA INFORMATION

CREDENTIALS

Outlets interested in obtaining credentials to cover Tennessee basketball home games must apply for credentials via Sports Systems:

www.sportssystems.com/clients/seccredentials/

Applications for single-game credentials should be submitted at least one week in advance of the game(s) one plans to cover.

COVERING PRACTICE

Only select Tennessee basketball practices are open to the media. Contact Associate AD Tom Satkowiak (tomsid@tennessee.edu) for dates and times. See Page 281 of the Tennessee Media Guide for specific coverage guidelines.

WEEKLY PRESS CONFERENCES

During SEC play, Rick Barnes hosts weekly media press conferences in the Ray and Lucy Hand Digital Studio. Lunch for attendees is provided in the Media Relations office.

SEC COACHES TELECONFERENCE

This year's SEC coaches teleconferences are scheduled to occur Jan. 2 and 23 as well as March 9. The postseason call takes place March 16. All SEC teleconferences can be listened to online at SECsports.com shortly after conclusion

Order of Appearance (All Times Eastern)

11:00 a.m.	Jerry Stackhouse, Vanderbilt
11:07 a.m.	Michael White, Florida
11:14 a.m.	Frank Martin, South Carolina
11:21 a.m.	Tom Crean, Georgia
11:28 a.m.	Will Wade, LSU
11:35 a.m.	John Calipari, Kentucky
11:42 a.m.	Rick Barnes, Tennessee
11:49 a.m.	Eric Musselman, Arkansas
11:56 a.m.	Nate Oats, Alabama
12:03 p.m.	Bruce Pearl, Auburn
12:10 pm.	Kermit Davis, Ole Miss
12:17 p.m.	Ben Howland, Mississippi State
12:24 p.m.	Cuonzo Martin, Missouri
12:31 p.m.	Buzz Williams, Texas A&M



TENNESSEE ROSTER

No.	Name	Pos.	Ht.	Wt.	CI.	Hometown (Previous School)
12	Victor Bailey Jr.	G	6-4	186	Jr.	Austin, Texas (University of Oregon)
23	Jordan Bowden	G	6-5	193	Sr.	Knoxville, Tenn. (22 Feet Academy [S.C.])
4^	Jacob Fleschman	G	6-3	176	RS-Jr.	Austin, Texas (Westlake High School)
10	John Fulkerson	F	6-9	212	RS-Jr.	Kingsport, Tenn. (The Christ School [N.C.])
0	Davonte Gaines	G	6-7	178	Fr.	Buffalo, N.Y. (Hargrave Military Academy [Va.])
5	Josiah-Jordan James	G	6-6	208	Fr.	Charleston, S.C. (Porter-Gaud School)
30^	Brock Jancek	F	6-8	222	So.	Knoxville, Tenn. (Knoxville Catholic HS)
13	Jalen Johnson	G	6-6	196	RS-Jr.	Durham, N.C. (Wesleyan Christian Academy)
24^	Kofi Maze	G	6-3	183	Jr.	Bowie, Md. (Independence CC [Kan.])
21	Olivier Nkamhoua	F	6-8	224	Fr.	Helsinki, Finland (Bishop Walsh School)
3	Drew Pember	F	6-9	207	Fr.	Knoxville, Tenn. (Bearden HS)
34	Uroš Plavšić	F	7-0	240	RS-Fr.	Ivanjica, Serbia (Arizona State University)
35	Yves Pons	G/F	6-6	215	Jr.	Fuveau, France (INSEP Academy)
1	Lamonté Turner	G	6-2	187	RS-Sr.	Florence, Ala. (IMG Academy [Fla.])
25	Santiago Vescovi	G	6-3	188	Fr.	Montevideo, Uruguay (NBA Global Academy)

[^]walk-on

STAFF

Head Coach: Rick Barnes

Record at Tennessee: 101-60 (5th Year) Overall Record: 705-374 (33rd Year) Associate Head Coach: Michael Schwartz Assistant Coach: Desmond Oliver Assistant Coach: Kim English

Sports Performance Coach: Garrett Medenwald

Athletic Trainer: Chad Newman

Director of Player Development/Video Coord.: Bryan Lentz Director of Basketball Operations: Mary-Carter Eggert Director of Student-Athlete Development: Aubin Goporo Assistant to the Head Coach: IJ. Poole

Graduate Managers: Lucas Campbell, Luke Schapker,

Brad Woodson

PRONUNCIATION GUIDE

Jordan Bowden	BAU-din (like old FSU coach)
Davonte Gaines	duh-VAHN-tay
Aubin Goporo	aw-bin guh-POR-oh
Brock Jancek	JAN-sik
Kofi Maze	CO-fee
Garrett Medenwald	MAY-dihn-wald
Olivier Nkamhoua	OH-liv-ee-AY KAHM-wuh
Uroš Plavšić	Ü-rōsh PLÄV-chich
Yves Pons	EEV POHNS
Lamonté Turner	luh-MAHN-tay
Santiago Vescovi	sahn-tee-AH-go vess-CO-vee

TENNESSEE BASKETBALL MEDIA RELATIONS



TOM SATKOWIAK Associate AD for Communications Cell: 865-696-2897 Email: TomSID@tennessee.edu

Twitter: @TomSatkowiak



DOM PALUMBO Media Relations Graduate Assistant Cell: 703-967-0776

Email: dpalumb1@vols.utk.edu Twitter: @Dom_Palumbo9

SOCIAL















BY THE NUMBERS



There are only six active NCAA head coaches who have more career Division I wins to their credit than **Rick Barnes** (705).



Three Tennessee players were selected in the 2019 NBA Draft. No school in the country produced more.



Tennessee ranks <u>sixth</u> among Division I teams in assist percentage, having assisted on 63.7 percent of its field goals this season.

NOTEWORTHY

TENACIOUS D

- Even when the Vols have struggled to produce offense, their smothering defense has kept them afloat.
- Tennessee has allowed only six of 23 opponents to score 70 points, and the Vols rank among the top 35 nationally in both scoring defense (25th, 62.2 ppg) and field-goal percentage defense (31st, .395).
- The Vols also rank eighth nationally—and first in the SEC—with 5.9 blocks per game.

YVES' OFFENSIVE EVOLUTION

- Yves Pons totaled 94 points while appearing in 59 games during his first two seasons as a Vol.
- In his first eight *games* as a junior, he scored 101 points (12.6 ppg).
- Now Tennessee's third-leading scorer with 11.1 ppg, Pons is shooting .483 from the field this year and has scored 10 or more points 13 times.
- In the ESPN 2021 NBA Mock Draft released Jan. 22, Pons was projected as the 52nd overall pick, going to Philadelphia.

PONS RIDING BLOCK STREAK

- Yves Pons, the SEC's leading shot-blocker, has blocked at least one shot in every game this season.
- His streak of 23 straight games with at least one block is the longest such streak by a Vol since at least the 1988-89 season (research is ongoing).
- Pons has blocked three or more shots in 14 games this season, including a program-record-tying six-block effort against Jacksonville State on Dec. 21.
- With eight regular-season games left to play, he already ranks tied for third on UT's single-season blocks list. The record is 73, by C.J. Black in 1997-98.

RANK	PLAYER, SEASON	BLOCKS	GAMES	BPG
1	C.J. Black, 1997-98	73	29	2.52
2	Kyle Alexander, 2018-19	64	37	1.73
T-3	Yves Pons, 2019-20	61	23	2.65
T-3	Grant Williams, 2016-17	61	32	1.91
5	Doug Roth, 1988-89	60	30	2.00
6	Kyle Alexander, 2017-18	57	34	1.68
T-7	Grant Williams, 2018-19	55	37	1.49
T-7	C.J. Black, 1999-00	55	32	1.72
9	Armani Moore, 2015-16	54	33	1.64
10	Dyron Nix, 1986-87	53	29	1.83
10	Dyron Nix, 1986-87	55	29	1.83

BOWDEN A FINISHER

 In Tennessee's last five games, senior guard Jordan Bowden has scored 78 percent of his points in the second half. He has averaged 16.0 points during that span, while his second-half scoring average stands at 12.4 points.

GAME	1st	2nd	TOTAL
at Kansas	0	19	19
Texas A&M	3	10	13
at Miss. State	0	12	12
at Alabama	4	16	20
Kentucky	11	5	16
TOTAL	18	62	80

SO MANY ROSTER MOVES!

- The biggest storyline of of Tennessee's season has been the unusual abundance of roster moves the team had to work through. A timeline follows...
- Preseason The Vols received word that transfer big man Uroš Plavšic's waiver for immediate eligibility was denied; it was also denied on appeal shortly thereafter.
- Nov. 20 It was announced that redshirt sophomore forward Zach Kent decided to step away from the program indefinitely.
- Dec. 11 Kent entered the NCAA Transfer Portal (he has since transferred to Delaware State).
- Dec. 21 Fifth-year guard Lamonté Turner announced that he was ending his UT playing career immediately due to thoracic outlet syndrome.
- Dec. 28 18-year-old, Uruguayan guard Santiago Vescovi arrived in Knoxville and joined the team. He started in his college debut seven days later.
- Jan. 14 The NCAA's Committee for Legislative Relief informed UT that Plavšic's final appeal resulted in a reversal of the NCAA's initial decision. Plavsic became eligible to compete immediately (after being forced to sit out the team's first 15 games).

FRONTCOURT EFFICIENCY

- Through 23 games, starting forwards John Fulkerson and Yves Pons have combined to shoot 198-of-351 (.564) from the field.
- Fulkerson is averaging a team-best 1.63 points per shot this season.
- Fulkerson (+5.6) and Pons (+3.4) rank first and third among active players on the team in plus/minus average, respectively.

MINUTE DISTRIBUTION SHOWS YOUTH

- During SEC play, freshmen account for 39.3 percent of Tennessee's total minutes played.
- The Vols regularly start two true freshmen in guards Josiah-Jordan James and Santiago Vescovi. They average 32.1 and 29.0 minutes, respectively, in SEC games.
- During James' three-game injury absence the past week, freshman **Uroš Plavšic** has started in his place. Plavsic averages 12.3 minutes per game in SEC play.


WIN/LOSS COMPARISON

• Several statistical differences stand out in a comparison of Tennessee's wins vs. its losses.

WINS	STATISTIC	LOSSES
70.8	Points Per Game	60.8
55.0	Points Allowed Per Game	71.5
.355	FG Pct. Defense	.449
+5.9	Rebound Margin	-5.3
+1.0	Turnover Margin	-1.3
14.6	Jordan Bowden PPG	11.1
14.1	John Fulkerson PPG	9.8
.301 (22-73)	Jordan Bowden 3FG Pct.	.214 (12-56)

INTERNATIONAL LINEUP

 It hasn't happend yet, but this year's Vols could potentially play a lineup that features five different nationalities: American (multiple Vols), Finnish (Nkamhoua), French (Pons), Serbian (Plavšić) and Uruguayan (Vescovi).



SPECIALTY STAT TRACKER

UNC Asheville Murray State vs. #20 Washington Alabama State Chattanooga	Paint 48 26 26 40 18 14 30 40 20 30	13 18 11 21 3 11 4 21	2nd Chance 16 9 5 16 11 5 9 22	24 18 3 23 5 2 13 20
Murray State vs. #20 Washington Alabama State Chattanooga	26 26 40 18 14 30 40 20	18 11 21 3 11 4 21	9 5 16 11 5 9	18 3 23 5 2 13
vs. #20 Washington Alabama State Chattanooga	40 18 14 30 40 20	21 3 11 4 21	5 16 11 5 9	3 23 5 2 13
Alabama State Chattanooga	40 18 14 30 40 20	3 11 4 21 11	11 5 9 22	5 2 13
Chattanooga	14 30 40 20	3 11 4 21 11	5 9 22	5 2 13
vs. Florida State	30 40 20	4 21 11	9 22	13
	40 20	21	22	
vs. #20 VCU	20	11		20
Florida A&M			10	
#13 Memphis	30		10	8
at Cincinnati		18	8	8
Jacksonville State	36	19	6	11
Wisconsin	18	7	8	17
LSU	18	9	10	4
at Missouri	16	13	5	11
South Carolina	28	14	11	8
at Georgia	28	6	16	19
at Vanderbilt	42	20	4	10
Ole Miss	30	15	5	24
at #3 Kansas	32	8	11	1
Texas A&M	30	18	3	3
at Miss. State	20	11	17	17
at Alabama	30	21	20	17 2 3
Kentucky	18	6	19	3
Arkansas				
at South Carolina				
Vanderbilt				
at Auburn				
at Arkansas				
Florida				
at Kentucky				
Auburn				
SEC Tournament				
	ven 48	-1 21 (2x)	+42) 22 2	-96 4 (2x)

FAST BREAK

The Volunteers under head coach **Rick Barnes** are 5-1 at home against bitter rival Kentucky, defeating the Wildcats in Thompson-Boling Arena in 2016, 2017, 2018 and 2019.

THE OPPONENT

NOTING THE RAZORBACKS



STAT LEADERS

SCORING	G-GS	Pts.	PPG
Mason Jones	22-22	452	20.5
Jimmy Whitt Jr.	23-23	339	14.7
REBOUNDING	G-GS	Rebs.	RPG
Mason Jones	22-22	135	6.1
Jimmy Whitt Jr.	23-23	113	4.9
ASSISTS	G-GS	Asts.	APG
Mason Jones	22-22	75	3.4
Jimmy Whitt Jr.	23-23	39	1.7
BLOCKS	G-GS	Blks.	BPG
Adrio Bailey	23-22	37	1.6
Reggie Chaney	20-5	15	0.8
STEALS	G-GS	Stls.	SPG

ABOUT ARKANSAS

Mason Jones

Jimmy Whitt Jr.

- Following a near flawless non-conference campaign, Arkansas has seen an up-and-down first 10 games of SEC play. After beginning the year 12-1, the Razorbacks currently sit at 16-7 overall and 4-6 in league play.
- The Razorbacks are coming off back-to-back overtime losses, at home against Auburn (79-76) and on the road at Missouri (83-79).
- Arkansas is led by first-year head coach Eric Musselman who comes to Fayetteville following a four-year stint at Nevada, where he won 110 games, three consecutive Mountain West regular-season titles, the 2016 CBI championship and made three consecutive trips to the NCAA Tournament. The most notable of those NCAA berths came in 2018, when the Wolfpack overcame two double-digit deficits (against Texas and Cincinnati) to advance to the Sweet Sixteen.
- Not only has Musselman brought a new staff to Arkansas, but he also added five transfers to the Razorback roster.
- Among those transfers is grad transfer guard Jimmy Whitt Jr. Whitt Jr., along with returner Mason Jones, sit atop four statistical categories for the Razorbacks. The backcourt tandem ranks first and second in scoring, rebounding, assists and steals, with Jones (20.5 ppg, 6.1 rpg, 3.4 apg and 1.8 spg) leading each category and Whitt Jr. (14.7 ppg, 4.9 rpg, 1.7 apg and 1.3 spg) following right behind him. Jones's 20.5 ppg also leads the SEC.
- Notable alumni of the University of Arkansas include current Dallas Cowboys owner, Jerry Jones. Jones graduated from Arkansas in 1965 and was a captain on the 1964 National Champion Razorback football team.

LAST TIME VS. ARKANSAS

- Behind a 31-point contribution from the bench in the first half, No. 3 Tennessee jumped on the Arkansas Razorbacks early, guiding the Vols to a 106-87 win in Thompson-Boling Arena on Jan. 15, 2019.
- The Vols' 106 points scored against the Razorbacks marked the most against a conference opponent since Feb. 9, 2000, when they defeated Georgia, 110-83. It was also the first time since Feb. 5, 2008 (104-82 over Florida), that Tennessee scored more than 100 points against an SEC foe.
- UT had a double-digit lead for 34 minutes in the game as it took advantage of its opportunities at the free-throw line to help extend the lead to as much as 30 points. Tennessee knocked down 35-of-39 shots at the charity stripe on the night.
- Jordan Bowden and Lamonté Turner teamed up for 40 points off the bench, leading the team to a season-high 50 points from non-starters. Bowden was perfect from the field until his final shot of the game, finishing the night 6-of-7 from the field and 5-of-6 from behind the 3-point arc.
- Turner had a season and team-high 21 in the game, finishing the night 6-of-8 from the field, including a trio of 3-pointers.
- After being held without a point in the first half, Admiral Schofield exploded to open the second half. The senior netted the Vols' first 14 points in the half to help extend the lead to 27 points with 14:06 to play in the game. That stretch tied Schofield for fifth all-time in consecutive points scored by a Vol.
- Arkansas entered the game as the SEC's No. 2 team in assist-to-turnover ratio (1.32). The Vols were able to hold Arkansas to only 16 assists while forcing 19 turnovers.

BOWDEN ON TARGET VS. ARKANSAS

• In four previous games against Arkansas, **Jordan Bowden** averages 7.0 points while shooting .750 from the field (9 for 12) and .833 from 3-point range (5 of 6).

MEMORABLE VOL PERFORMANCES AGAINST ARKANSAS

- Bristol, Tennessee, native **Bobby Hogsett** scored eight points and added 10 rebounds as Tennessee won its first-ever game against Arkansas, 77-57, on Dec. 27, 1963, in Shreveport, Louisiana.
- In front of 21,237 orange-clad fans, UT knocked off Nolan Richardson's fifth-ranked Razorbacks, 83-81, in Knoxville on Feb. 5, 1992. Lang Wiseman and Allan Houston both scored 26 points.
- The Vols upset No. 13 Arkansas in Fayetteville, 101-91, on Feb. 16, 1993, thanks to a double-double by LaMarcus Golden (22 points, 11 rebounds).
- Cleveland, Tennessee, native JaJuan Smith dropped 32 points on the Hogs during a 93-71 win over Arkansas in Knoxville on Feb. 5, 2008.
- Jordan McRae powered Tennessee to an 81-74 win over Arkansas on Jan. 22, 2014, exploding for 34 points—including UT's final 13—at Thompson-Boling Arena.

MUSSELMAN'S SEASON AT LSU SAW TIGERS SPLIT WITH THE VOLS

- Arkansas head coach Eric Musselman was an assistant coach on Johnny Jones' staff at LSU during the 2014-15 season.
- The Vols and Tigers met twice that year. LSU defeated UT, 73-55, in Knoxville. Less than three weeks later, Tennessee went to Baton Rouge and managed a 78-63 road win.
- Top performers on that LSU squad were forwards Jarell Martin and Jordan Mickey.
- **Donnie Tyndall** was Tennessee's head coach in 2014-15, and **Rick Barnes** was hired shortly after the conclusion of the season.

PRESEASON & IN-SEASON HONORS



Jordan Bowden

Naismith Memorial Basketball Hall of Fame

• Jerry West Award Watch List

Street & Smith's Superlatives

• SEC All-Sharpshooter Team

NCAA March Madness (Andy Katz)

• Top 11 Breakout Candidates

Preseason All-SEC

Coaches (2nd)

SEC Player of the Week (Nov. 18, 2019)



Josiah-Jordan James

Athlon Sports Superlatives

• No. 9 Impact Freshman ESPN.com

• No. 10 Impact Freshman



Lamonté Turner

Naismith Memorial Basketball Hall of Fame

Bob Cousy Award Watch List


Preseason All-SEC

• Blue Ribbon, Coaches (2nd)

Street & Smith's Superlatives

• SEC All-Defense Team

James Naismith Classic Game MVP (Nov. 16, 2019) Emerald Coast Classic All-Tournament Team



JOHNSON'S BEEN BIG OFF THE BENCH

- Redshirt junior wing Jalen Johnson has quietly been giving the Vols significant contributions off the bench in SEC play.
- In UT's 12 games before conference play began, Johnson averaged 2.6 points in 11.0 minutes per game.
- But during SEC play, the Durham, North Carolina, native is averaging 4.6 points in 20.9 minutes.
 Johnson also is shooting .355 from 3-point range and .900 at the free-throw line in SEC games while boasting a 3.6 assist/turnover ratio.
- In Tennessee's first eight SEC games, Johnson set new career-highs for points, assists, blocks, steals, field goals made, 3-pointers made and minutes played.

TURNOVER WOES UNUSUAL

- Well past the midway point of the season, this is the most turnover-prone team of Rick Barnes' tenure at Tennessee
- These Vols average 13.3 turnovers per game (13.0 in SEC play). Tennessee's previous high under Barnes was the 2016-17 squad, which averaged 12.5 tpg. It's the highest average for any Barnes team since his 2012-13 Texas squad averaged 14.8 tpg.
- Upperclassmen are responsible for 52.6 percent of those turnovers (27.0 percent by seniors and 29.0 percent by juniors).
- Freshmen have committed 45.7 percent of the team's turnovers.
- To add some context, upperclassmen account for 64.3 of the team's total minutes played. Freshmen own 35.3 percent of the team's minutes.

UTROSTER FEATURES SEVEN LEFTIES

- While most studies estimate that 10 percent of the population ils left-handed, lefties make up nearly half of this Tennessee basketball team. Seven current Vols are "southpaws."
- UT's left-handers include: Victor Bailey Jr., John Fulkerson, Davonte Gaines, Josiah-Jordan James, Jalen Johnson, Yves Pons and Santiago Vescovi.
- Tennessee has more left-handed players than any other team in the SEC this season.
- During the season-opening win vs. UNC Asheville (11/5/19), UT had five lefties on the court for a stretch.

INITIATE LOCKDOWN SEQUENCE

- History indicates that teams are likely to experience a lengthy scoring drought when they face the Vols.
- 12 times this season, Tennessee has held an opponent scoreless or without a field goal for a span exceeding five minutes of game action.

OPPONENT	DETAILS
Memphis	One field goal (1-13)
Alabama State	No field goals (0-11)
VCU	No field goals (0-11)
Murray State	Scoreless (0-10)
Florida State	No field goals (0-6)
Chattanooga	Scoreless (0-9)
South Carolina	No field goals (0-10)
Florida A&M	No field goals (0-6)
Kansas	No field goals (0-2)
UNC Asheville	No field goals (0-5)
Vanderbilt	No field goals (0-3)
Texas A&M	No field goals (0-8)
	Memphis Alabama State VCU Murray State Florida State Chattanooga South Carolina Florida A&M Kansas UNC Asheville Vanderbilt

TENNESSEE WAS SEC'S WINNINGEST PROGRAM THE LAST TWO YEARS

 Tennessee was the SEC's winningest program over the last two seasons (2017-18 and 2018-19)—both in terms of total victories and win percentage.

TEAM	RECORD	WIN PCT.
Tennessee	57-15	.792
Kentucky	56-18	.757
Auburn	56-18	.757
LSU	46-22	.677
Mississippi State	48-23	.676

GUARDS HITTING THE GLASS

- Did you know that Vols senior Jordan Bowden has the eighth-most career rebounds among all active players in the SEC? He has 430 boards in his career.
- True freshman Josiah-Jordan James ranks second on the team with 5.7 rpg. He stands as one of the league's top-rebounding freshmen.
- James pulled down 13 rebounds in UT's win over Alabama State on Nov. 20 and has totaled 10+ rebounds twice this year.

WINDICATORS

- Tennessee under Rick Barnes is 48-6 when holding its opponent below a .390 field-goal percentage.
- Tennessee under **Rick Barnes** is 43-3 when it takes a double-digit lead into halftime.
- The Vols are 7-1 this season when they total 16 or more assists as a team.
- The Vols are 5-1 during **Josiah-Jordan James** career when he records five or more assists.

NATIONAL POLLS

ASSOCIATED PRESS POLL

Updat	ted: Feb. 10		
Rank	School	Record	Points
1	Baylor (48)	21-1	1583
2 3 4 5 6 7 8 9	Gonzaga (15)	25-1	1546
3	Kansas (1)	20-3	1450
4	San Diego State	24-0	1422
5	Louisville	21-3	1331
6	Dayton	21-2	1255
7	Duke	20-3	1211
8	Florida State	20-3	1170
9	Maryland	19-4	1057
10	Seton Hall	18-5	1013
11	Auburn	21-2	998
12	Kentucky	18-5	853
13	Penn State	18-5	787
14	West Virginia	18-5	721
15	Villanova	17-6	581
16	Colorado	19-5	567
17	Oregon	18-6	497
18	Marquette	17-6	425
19	Butler	18-6	414
20	Houston	19-5	402
21	lowa	17-7	374
22	Illinois	16-7	235
23	Creighton	18-6	213
24	Texas Tech	15-8	169
25	LSU	17-6	160

Receiving votes: Michigan State 124, Rhode Island 57, Northern Iowa 44, BYU 43, Arizona 34, Purdue 27, Ohio State 14, Cincinnati 6, Stephen F. Austin 6, Michigan 3, Rutgers 2, ETSU 2, Virginia 2, Winthrop 1, Wright State 1 Dropped from rankings: Michigan State 16, Arizona 23

USA TODAY COACHES' POLL

Undated: Ech 10

Upgai	lea: Feb. 10		
Rank	School	Record	Points
1	Baylor (19)	21-1	786
$\frac{\frac{1}{2}}{\frac{3}{4}}$	Gonzaga (13)	25-1	776
3	Kansas	20-3	715
4	San Diego State	24-0	712
<u>5</u>	Louisville	21-3	667
6	Dayton	21-2	640
7	Duke	20-3	611
7 8 9	Florida State	20-3	560
9	Maryland	19-4	548
10	Seton Hall	18-5	502
11	Auburn	21-2	498
12	Kentucky	18-5	404
13	Penn State	18-5	392
14	West Virginia	18-5	380
15	Colorado	19-5	277
16	Villanova	17-6	265
17	lowa	17-7	218
18	Oregon	18-6	210
19	Houston	19-5	209
20	Butler	18-6	173
21	Creighton	18-6	170
22	Marquette	17-6	141
23	Illinois	16-7	115
24	Texas Tech	15-8	92
25	Michigan State	16-8	88

Receiving Votes: LSU 81; Arizona 53; Ohio State 20; Northern Iowa 20; Rhode Island 18; BYU 17; Purdue 14; Rutgers 9; St. Mary's 7; Michigan 6; Cincinnati 2; Yale 1; Tulsa 1; Oklahoma 1; FTS I 1

Dropped from rankings: LSU 18, Arizona 23

TRACKING TENNESSEE

	AP	Coaches
Pre	RV	25
11/11	RV	no poll
11/18	20	17
11/25	17	16
12/2	21	20
12/9	19	T-17
12/16	21	21
12/23	RV	RV
12/30	NR	NR
1/6	NR	NR
1/13	NR	NR
1/20	NR	NR
1/27	NR	NR
2/3	NR	NR
2/10	NR	NR
2/17	-	-
2/24	-	-
3/2	-	-
3/9	-	-
Final	-	-

Ratings Tracker(through Feb. 9)ESPN.com BPI57KenPom.com68NCAA NET Rankings68Sagarin61

Tennessee's "Best" NET Wins: 35 VCU, 42 Alabama, 60 Washington

2019-20 SEC STANDINGS (through Feb. 10)

	SEC	Pct.	Н	Α	ALL	Pct.	Н		Α	N	Postseason
Auburn	8-2	.800	5-0	3-2	21-2	.913	13	-0	4-2	4-0	W6
Kentucky	8-2	.800	5-0	3-2	18-5	.782	13	-1	4-2	1-2	W2
LSU	8-2	.800	5-0	3-2	17-6	.739	12	-1	4-3	1-2	L2
Florida	6-4	.600	4-1	2-3	14-9	.609	8-	3	2-5	4-1	L1
Mississippi State	6-4	.600	5-1	1-3	15-8	.652	11-	2	2-4	2-2	W1
South Carolina	6-4	.600	4-1	2-3	14-9	.609	9-	4	5-3	0-2	W1
Alabama	5-5	.500	3-2	2-3	13-10	.565	8-	3	3-5	2-2	W1
Tennessee	5-5	.500	2-3	3-2	13-10	.565	8-	5	3-4	2-1	L1
Texas A&M	5-5	.500	2-2	3-3	11-11	.500	8-	4	3-3	0-4	L1
Arkansas	4-6	.400	2-3	2-3	16-7	.696	12	-3	4-4	0-0	L2
Ole Miss	3-7	.300	2-3	1-4	12-11	.522	9-	4	1-6	2-1	W2
Missouri	3-7	.300	3-2	0-5	11-12	.478	9-	3	1-7	1-2	W1
Georgia	2-8	.200	2-3	0-5	12-11	.522	10	-3	1-6	1-2	L2
Vanderbilt	1-9	.100	1-4	0-5	9-14	.391	9-	7	0-6	0-1	L1



TEAM NOTES

BOWDEN'S HS JERSEY RETIRED

- On Thursday, Dec. 19, Knoxville's Carter High School retired **Jordan Bowden's** No. 3 jersey.
- All of Bowden's Tennessee teammates attended the ceremony, joining Bowden and his family on the court.

VOLS SIGN NATION'S #4 CLASS

- Nov. 13, 2019, was an historic day for the Tennessee basketball program, as the Volunteers received signed National Letters of Intent from three elite prospects who comprise one of the most outstanding recruiting classes in program history.
- Five-star prospects Keon Johnson and Jaden Springer and four-star prospect Corey Walker Jr. give Tennessee a signing class that is ranked as high as No. 4 nationally by 247Sports, Rivals and ESPN. All three of those services also list Tennessee's three signees among the top 40 prospects in the Class of 2020.
- All three signees are expected to enroll in the summer of 2020 and will be freshmen next season.
- All three also were named to the Atlanta Tipoff Club's watch list for the 2020 Jersey Mike's Naismith High School Trophy for Boys Player of the Year Award.
- Springer is a 2020 McDonald's All-American.
- Including current freshman Josiah-Jordan James, Tennessee has now signed four national top 50 recruits during the Barnes era.

FUTURE FOES

- Tennessee next season will finish up home-and-home series with Cincinnati (in Knoxville) and Wisconsin (in Madison). Both series began this season.
- And as the third and final game of the current contract, Tennessee will face in-state foe Memphis next season in Nashville at Bridgestone Arena.

TENNESSEE SET TO PLAY IN 2020 CHARLESTON CLASSIC

- Tennessee is set to join the eight-team field at the 2020 Charleston Classic, which takes place Nov. 19-22, 2020, in beautiful and historic Charleston, South Carolina.
- The tournament field also includes Florida State, Houston, Oklahoma State, Penn State, Seton Hall, VCU and host College of Charleston.
- Games will take place at CofC's 5,100-seat TD Arena.

DIPLOMA CULTURE

- Having graduated last May, senior **Lamontè Turner** is taking graduate-level courses this season.
- Junior guard Jalen Johnson graduated Dec. 13, while fellow juniors Jacob Fleschman and John Fulkerson project to complete their degrees in May.

SEVEN EARN VOLSCHOLAR STATUS

- Seven members of Tennessee's roster are wearing the VOLScholar patch on their jersey this semester: Jacob Fleschman, John Fulkerson, Davonte Gaines, Brock Jancek, Kofi Maze, Drew Pember and Uroš Plavšic.
- To be eligible to wear the patch, UT student-athletes must achieve a 3.0 GPA in either of the two previous semesters, or they must own a cumulative 3.0 GPA.

WE LOVE A PACKED HOUSE

- Dating to the start of last season, Tennessee has played 19 games in front of sold-out—and sometimes over-capacity—crowds.
- That includes seven home games as well as games at Memphis, Florida, Vanderbilt, South Carolina, Kentucky, LSU, Ole Miss, Auburn, the 2019 Emerald Coast Classic (two games), Cincinnati and Kansas.

VOLS' SIX FRESHMEN AVERAGE 6-7^{1/2}

- Tennessee's six scholarship freshmen have an average height of 6-71/2.
- Santiago Vescovi is the shortest of the bunch at 6-3.
 The others, in ascending order, are Josiah-Jordan James (6-6), Davonte Gaines (6-7), Olivier Nkamhoua (6-8), Drew Pember (6-9) and Uroš Plavšic (7-0).
- The full team boasts an average height of 6-6.

COMPREHENSIVE EXCELLENCE

- Seven Tennessee athletics teams are currently ranked in the top 25 of their respective sports—including one ranked No. 4.
- Those teams include women's swimming (No. 4, TYR/CSCAA), softball (No. 11, ESPN preseason), men's swimming (No. 12, TYR/CSCAA), men's tennis (No. 17, ITA), men's track & field (No. 18, USTFCCCA), women's tennis (No. 20, ITA) and women's basketball (No. 25, AP).

ONE-LOSS VOL MANAGERS RANKED NO. 1 IN THE COUNTRY

- Tennessee's manager team is 7-1 this season and has stood atop the @ManagerGames_ national rankings since the poll debuted earlier this year.
- The Vol managers have a +8.8 scoring margin, with victories over Memphis (73-70), Wisconsin (87-53), LSU (72-61), Missouri (74-64), Ole Miss (76-74), Texas A&M (70-50) and Mississippi State (63-58).
- The Tennessee managers' lone loss came on the road at Alabama on Feb. 3. It was a miserable shooting performance by the cagers in orange, who fell, 61-46.

"QUOTES"

COMMENTS THAT TELL A STORY

"What he's done is turn himself from being college basketball's apex athletic freak into a very legitimate NBA prospect. He's one of the best defenders you'll find in the collegiate ranks. He's built like D.K. Metcalf, he can move like a ballet dancer and he has the vertical of someone that can win an NBA dunk contest. Players like that don't come around too often."

- Rob Dauster (NBC Sports) on Yves Pons

"He's adjusting way easier than I would if I went to Uruguay. He's tough. He's a competitor, and he has a lot of fight in him. I love that about him."

- Jordan Bowden on Santiago Vescovi

"I grew up coming to all the games when I was younger with my mom and seeing all of the tradition and all of the fans. It's something that I wanted to be a part of, so coming here to play basketball was a dream come true."

- Jordan Bowden, Knoxville native

"I want to play more than I have in past seasons. I want to be solid, be able to bring something to the table every day and be consistent, not just a one-trick pony. I want to do all things—make shots but finish some in transition, rebound, a steal here, a block there, a deflection—just be an all-around player. I want to focus on that role and be able to expand on it if called to do so."

- Jalen Johnson

"I was not always the tall kid. In high school I was 6-foot. I had always been a guard. I played guard all through middle school, freshmen year. So then freshmen to sophomore year I went from 6-foot to 6-6. You can see it on my learner's permit. So I went from 6-foot to 6-6, then 6-6 to 6-8 and then 6-8 to 6-10."

- Drew Pember

"Coach Barnes coaches the walk-ons, everybody the same, the same treatment. You would think, 'Coach, why you spending time coaching him? That doesn't make sense. Why?' But he has a motive for everything. I've seen it with me. He coached me (tough) my sit-out year. The next year, I knew everything. So he has a reason why he does stuff. I talk to VJ (Bailey) a lot about that."

- Lamonté Turner

255 WEEKS IN THE TOP 25 RANKINGS

 During his 33 seasons as a head coach, Rick Barnes has guided his teams to a total of 255 weeks in the Associated Press Top 25 rankings. That includes 118 total weeks in the top 10.

SCHOOL	WEEKS IN TOP 25	WEEKS IN TOP 10
George Mason	0	0
Providence	2	0
Clemson	34	14
Texas	180	84
Tennessee	39	20
TOTAL	255	118

VOLS SEE NATION'S LONGEST HOME WIN STREAK HALTED AT 31

- Tennessee's Dec. 14 loss to 13th-ranked Memphis ended a 31-game home win streak for the Vols. It was the longest active streak in the nation at the time.
- The streak dated to the 2017-18 season. The Vols won their final eight games at Thompson-Boling Arena that year before going 18-0 at home last season.
- Tennessee's most recent previous loss in Knoxville was a 94-84 loss to Auburn on Jan. 2, 2018.

TENNESSEE LOST 70 PERCENT OF ITS SCORING, TOP THREE SCORERS

- After losing four of the five starters from last year's squad and eight total players, the Vols have gone from one of the most experienced rosters in college basketball to one of the greenest.
- Of its 3,035 total points scored last season, Tennessee returns just 922 points—30 percent of its total scoring.
- UT's top three scorers from a year ago in Grant Williams (18.8 ppg), Admiral Schofield (16.5 ppg) and Jordan Bone (13.5 ppg) either graduated or elected to forgo their senior season to pursue a professional playing career.
- In addition to scoring, Tennessee also lost the majority of its production from last season in blocks (71.9%), assists (66.0%) and rebounding (65.1%).

BAILEY ON THE BENCH THIS YEAR

- After transferring from Oregon this past summer, guard Victor Bailey Jr. is sitting out this season and will have two years of remaining eligibility starting next year.
- Bailey played in 73 games at Oregon, including eight starts, and averaged 7.0 points in 17.9 minutes per game. As a sophomore last season, he scored in double figures 13 times and dropped a season-high 20 points on UCLA.
- Residents of Austin, Texas, the Bailey family is very familiar with Rick Barnes. Bailey's mother, 1996 Olympic bronze medalist Tonja Buford-Bailey, was an assistant track coach at the University of Texas while Barnes was leading the Longhorns' hoops program.
- Bailey Jr.'s father, **Victor Bailey Sr.**, was a second-round NFL Draft pick out of Missouri in 1993 (wide receiver).

SCHWARTZ PROMOTED; RISING STAR ENGLISH JOINS STAFF

- After former lead assistant Rob Lanier accepted the head coaching job at Georgia State last spring, Rick Barnes promoted Mike Schwartz to associate head coach (the same title Lanier held).
- The vacancy created by Lanier's departure was very quickly filled, as Barnes immediately hired rising star Kim English as an assistant coach. A former All-Big 12 performer at Missouri and NBA Draft pick, English had previously worked as an assistant at Tulsa and most recently Colorado.
- Immensely confident in each of his assistants, Barnes often publicly asserts that each of them, **Desmond Oliver** included, is ready to take the reins as a Division I coach now.

SHORTENING THE BENCH

- For just the second time during his four-plus-year tenure as Tennessee's head coach, Rick Barnes used only seven players during UT's neutral-site win over 20th-ranked Washington on Nov. 16.
- The only other time a Barnes-coached Tennessee team used fewer than eight players in a game was a 2016 SEC Tournament win over Vanderbilt.
- As the season progresses, it will be interesting to see how deep Tennessee's bench will be in tight games.

VOLS' ROSTER BOASTS INTERNATIONAL FLAVOR

- •Tennessee head coach **Rick Barnes** has vastly expanded the program's recruiting pipelines since arriving on Rocky Top, including internationally. Since his hiring in 2015, Barnes has now signed six international players.
- Junior wing **Yves Pons**, from Fuveau, France, has seen his role increase significantly this season.
- Pons—who was born in Port-au-Prince, Haiti—attended the INSEP (National Institute of Sport and Physical Education) Academy in Paris. Other notable INSEP basketball alums include Boris Diaw, Tony Parker and Ronny Turiaf.
- The Vols' other international team members this season are forwards Olivier Nkamhoua, from Helsinki, Finland, Uroš Plavšic, from Ivanjica, Serbia, and Santiago Vescovi, from Montevideo, Uruguay.
- Nkamhoua competed for Finland (as a 6-4 point guard) in 2016 FIBA U16 European Championships divisional play. He is a true freshman this season.
- Plavšic, a redshirt freshman, has competed against fellow Serbian and NBA All-Star Nikola Jokic of the Denver Nuggets, as well as Croatian NBA center Ivica 7uhac
- Vescovi is a mid-year enrollee who joined the team in December of 2019. The true freshman guard came to UT from the NBA Global Academy in Canberra, Australia.
- All four players are the first from their respective countries to play for the Vols. Overall, Tennessee has signed 11 international players in its program history.

PONS LOGGED FIBA MINUTES IN FRANCE

- Junior **Yves Pons** spent the summer training with the U20 French National Team and then competing in the FIBA U20 European Championships July 13-21 in Israel.
- Pons started all seven games for France, averaging 2.6 points per game.
- The French team fell to Germany in the third-place game.

EGGERT'S EFFICIENCY AN ASSET

- Mary-Carter Eggert is one of only two women who serve as the Director of Basketball Operations with a men's program at the "major-conference" level (Cal employs the other).
- Now in her fifth year in that vitally important role, Eggert keeps the program organized, efficient and running smoothly like a well-oiled machine.
- Vols freshman Josiah-Jordan James: "MC is really
 the mastermind behind it all. She's our coach off
 the court. She plays a big role in all of the players'
 lives by checking on us daily, making sure we have
 everything we need, and she always keep our
 spirits up. She brightens every room she's in, and
 Tennessee basketball wouldn't be as great as it is
 without her."

"BLACKJACK" EARNS SCHOLARSHIP

- Redshirt junior guard Jacob Fleschman, known to his coaches and teammates as "Blackjack," has been placed on scholarship after spending his first three and a half years with the program as a walk-on.
- Coach Rick Barnes made the surprise announcement in the locker room following Tennessee's win at Vanderbilt on Jan. 20.

TEAM STAT RANKINGS (SEC & NCAA)

Category Stat	SEC	NCAA	SEC*
Scoring Offense 66.5	12	297	65.5 11
Scoring Defense 62.2	1	25	65.9 2
Scoring Margin +4.3	9	125	-0.4 9
FG Pct. .425	12	245	.419 9
FG Pct. Defense .395	4	31	.399 4
3FG Pct. .304	12	307	.305 10
3FG Pct. Defense .316	9	104	.309 8
Free Throw Pct. .751	4	48	.765 6
Rebounds Per Game 35.3	10	192	32.7 12
Rebound Defense 34.3	T-5	-	36.1 9
Rebound Margin +1.0	8	151	-3.4 12
Off. Rebs Per Game 10.0	10	186	9.6 11
Def. Rebs Per Game 25.3	9	201	23.1 12
Assists Per Game 14.7	1	59	13.7 2
Assist/Turnover 1.1	1	91	1.1 4
Turnovers Per Game 13.3	T-7	174	13.0 9
Turnover Margin 0.0	9	-	+0.3 7
Blocks Per Game 5.9	1	8	6.2 1
Steals Per Game 6.0	T-11	207	6.0 7
Fouls Per Game 17.4		172	19.2 -
SEC thru Feb. 10 NCAA thru Feb.	9	* Confere	nce games <u>only</u>

GAMES STARTED

	Streak	2019-20	Career	SEC
Victor Bailey Jr.	-	-	8	-
Jordan Bowden	23	23	91	46
John Fulkerson	23	23	30	10
Davonte Gaines	-	1	1	-
Josiah-Jordan James	-	20	20	67
Jalen Johnson	-	-	-	-
Olivier Nkamhoua	-	-	-	-
Drew Pember	-	-	-	-
Uroš Plavšić	3	3	3	3
Yves Pons	23	23	36	16
Lamonté Turner	-	11	35	17
Santiago Vescovi	11	11	11	10

NON-CONFERENCE BREAKDOWN

Team	Current Record	Result
UNC Asheville	10-12	W, 78-63
Murray State	18-6	W, 82-63
Washington	12-12_	W, 75-62
Alabama State	6-17	W, 76-41
Chattanooga	15-10	W, 56-48
Florida State	20-3_	L, 60-57
VCU	17-6	W, 72-69
Florida A&M	8-13	W, 72-43
Memphis	17-6_	L, 51-47
Cincinnati	15-8	L, 78-66
Jacksonville State	e 10-15	W, 75-53
Wisconsin	14-10_	L, 68-48
Kansas	20-3	L, 74-68
		through Feb. 9



THOMPSON-BOLING ARENA



CAPACITY: 21,678 | OVERALL RECORD IN 33 YEARS AT THOMPSON-BOLING ARENA: 393-134

FACILITIES NOTES

15-YEAR STREAK OF TOP-20 ATTENDANCE

- Tennessee finished fourth nationally in average regularseason home attendance last year, drawing an average of 19,034 fans to 18 games at Thompson-Boling Arena.
- Last season's average home attendance of 19,034 was Tennessee's highest since the 2009-10 campaign, during which it drew an average of 19,168 fans per game at Thompson-Boling Arena.
- The Vols have ranked among the top 20 in men's college basketball attendance for 15 consecutive years, including seven seasons ranked in the top five nationally.

2018-19 AVERAGE HOME ATTENDANCE LEADERS

1. Syracuse	21,992	6. Creighton	17,108
2. Kentucky	21,695	7. Kansas	16,236
3. North Carolina	19,715	8. Indiana	16,187
4. Tennessee	19,034	9. Louisville	15,748
5. Wisconsin	17,170	10. Nebraska	15,649

SEASON-TICKET SALES STAGGERING

- Tennessee has sold 15,291 season tickets this season, marking the program's highest total since 2008-09 (16.645).
- Before selling any single-game tickets, UT's season-ticket total by itself would be high enough to ensure a top-12 finish in average home attendance.
- The total of Tennessee's season-tickets sold is more than the <u>capacity</u> of most (close to 300) Division I basketball venues, including 48 of the 65 "Power Five" arenas.

HOME HOOPS DURING THE BARNES ERA

- The Volunteers own a 62-16 record at Thompson-Boling Arena under the direction of head coach Rick Barnes.
- With Barnes on the bench, Tennessee is 28-12 at home against SEC opposition.
- The Vols' recent 31-game home win streak was longest of the Barnes era and also was the third-longest home win streak in program history (it ended Dec. 14).
- Barnes has led the Vols to a 4-5 home record against AP top-25 opponents.

AVERAGE HOME ATTENDANCE DURING THE BARNES ERA

Season	Average	NCAA Rank
2015-16	14,233	17th
2016-17	13,637	20th
2017-18	16,210	8th
2018-19	19,034	4th
2019-20	18,934	4th

VOL FANS EAGER TO PACK TBA

- Four of Tennessee's home games this season sold out before the end of October: Memphis (Dec. 14), Kentucky (Feb. 8), Florida (Feb. 29) and Auburn (March 7).
- A fifth home game, against Wisconsin (Dec. 28), sold out on Nov. 11.
- · Last season, Tennessee also had five sellouts.
- The Vols and Lady Vols combined for a total attendance of 476,317 last season—the most of any school in the country.

20,000 STRONG

- Since Rick Barnes was named head coach prior to the 2015-16 campaign, Tennessee has played in front of 14 home crowds of 20,000 or larger. That includes eight games last season and three this season.
- Tennessee has played in front of 64 home crowds larger than 20,000 over the last 13 seasons.

LARGEST VENUES & LEGENDS IN THE RAFTERS

LARGEST COLLEGE ARENAS

The Carrier Dome (Syracuse)	35,446
2. Rupp Arena (Kentucky)	23,500
3. KFC Yum! Center (Louisville)	22,090
4. Dean Smith Center (North Carolina)	21,750
5. Thompson Boling Arena (Tennessee)	21,678
6. Bud Walton Arena (Arkansas)	19,368
7. Marriott Center (BYU)	19,000
8. Value City Arena (Ohio State)	18,809
T9. Thomas and Mack Center (UNLV)	18,000
T9. Colonial Life Arena (South Carolina)	18,000
•	

LEGENDS IN THE RAFTERS

RETIRED NUMBERS

Dale Ellis

Name	No.	Retired on	
Ray Mears (coach)	*	March 1, 2006	
John Ward (broadcaster)	*	March 1, 2006	
Bernard King	53	Feb. 13, 2007	
Ernie Grunfeld	22	March 2, 2008	
Allan Houston	20	March 6, 2011	
RETIRED JERSEYS			

March 1, 2014

* Honored with a personalized banner bearing the "Power T" logo

COMMITMENT TO BASKETBALL

- Prior to the 2007-08 season, UT added a basketball-only practice facility, Pratt Pavilion, which houses two full-size gyms as well as an athletic training room, weight room and film-study room.
- Construction of Pratt Pavilion also marked the beginning of the "first phase" of renovations to Thompson-Boling Arena. This \$19 million phase included the addition of 32 luxury suites located in the north balcony, a loge area just below the suites that includes 166 side court seats, new seats for the entire arena, a \$3 million center-hung scoreboard and concourse refurbishments, such as graphics and other amenities.
- In the "second phase" of Thompson-Boling Arena renovations, the athletics department overhauled the men's and women's basketball offices during the 2010-11 campaign, creating a new and impressive "front door" for both programs.
- New to Thompson-Boling Arena for the 2013-14 season was a 360-degree LED ribbon board that runs along the bottom of the upper deck.
- In March of 2014, Thompson-Boling Arena became the third college basketball arena to install an LED lighting system, which features fixtures that are smaller, brighter, and up to 85 percent more efficient than conventional arena metal halide lights.
- The weight room in Pratt Pavilion was renovated and expanded to 4,350 square feet in the summer of 2016. Additions include a full-court-length stretch of synthetic turf, a custom rubber floor, a 40-foot, steel-reinforced throwing wall, six Keiser Functional Trainers, four TRUEStretch Cages, three custom, 10foot Power Lift pulley units (ideal for taller student-athletes), seven sets of 90-pound PowerBlocks and a zoned, high-powered stereo system.
- In September 2018, work concluded on a \$5 million locker-room renovation at Thompson-Boling Arena. In addition to the beautifully revamped spaces for the men's and women's teams, the Larry Pratt Basketball Locker Room Complex also includes an athletic training facility featuring world-class hydrotherapy systems.

MISC NOTES

VOLS WELL REPRESENTED IN THE NBA

- Multiple Tennessee alums have a presence in the NBA in 2019-20—highlighted by a pair of veteran starters with the Philadelphia 76ers in forward Tobias Harris (2010-11) and guard Josh Richardson (2011-15).
- Three VFLs had their names called in June's NBA Draft.
 Grant Williams was drafted in the first round (22nd overall) by the Boston Celtics. Admiral Schofield was selected 42nd overall, and Jordan Bone was taken with the 57th pick. Draft-day trades sent Schofield to Washington and Bone to Detroit.
- Tennessee was one of five schools to have three players selected in the NBA Draft, and UT was the first school to have three upperclassmen selected in the same draft since Vanderbilt in 2012.
- Harris is in his ninth NBA season. He started all 82 regular-season games last year (55 with the Los Angeles Clippers and 27 with the 76ers). He averaged a career-best 20.0 points per game, and his 18.2 ppg with the Sixers ranked second on the team. For his career, Harris averages 15.4 points, 6.0 rebounds and 1.9 assists while shooting .364 from 3-point range.
- Richardson is playing his fifth NBA season—the previous four with Miami. The 26-year-old has started 154 games over the last two seasons and averages 12.1 points, 3.2 rebounds and 2.9 assists during his NBA career. He also shoots at a .368 clip from 3-point range.
- Shooting guard Jordan McRae (2010-14), now in his sixth season as a pro, was traded from the Washington Wizards to the Denver Nuggets on Feb. 6. He was averaging 12.8 ppg with the Wizards.
- New York Knicks Assistant GM Allan Houston (1989-93) continues to play a key insider's role with the franchise he once starred for. He also serves as GM of the NBA G-League's Westchester Knicks.

VFLs KNOCKING ON NBA'S DOOR

- Tennessee has two alums on two-way NBA contracts and another on an NBA G League roster.
- Rookie point guard Jordan Bone (2016-19) is on a twoway contract with the Detroit Pistons and is putting up big numbers with the Grand Rapids Drive this season.
- Rookie big man Kyle Alexander (2015-19) has a twoway contract with the Miami Heat and is starring for the Sioux Falls Skyforce.
- NBA teams may carry no more than two players on two-way contracts. Those players spend the majority of their time in the G League but can spend up to 45 days of the season with the NBA team.
- Veteran guard Devon Baulkman (2014-16) is playing for the G-League's Grand Rapids Drive this season.

PONS ON NBA MOCK DRAFT BOARD

- Junior forward **Yves Pons** currently appears on ESPN's latest 2021 NBA Mock Draft, released Jan. 22.
- ESPN projects Pons to go to the Philadelphia 76ers as the 52nd overall pick.

HISTORIC NIGHT FOR TURNER

- Lamonté Turner's 14-assist performance in the Nov. 12 win over Murray State made him one of only seven Vols to ever dish out 14 or more in a single game.
- It was the most assists by a Vol since **LaMarcus Golden** had 14 at South Carolina on Jan. 19, 1994.

TURNER SHUTS IT DOWN

- After battling through shoulder problems since the 2017-18 season, redshirt senior guard Lamonté Turner announced on Dec. 21 that he was ending his UT playing career due to thoracic outlet syndrome.
- He underwent surgery Dec. 30.
- Turner graduated in May of 2019 (Communication Studies). He scored 1,086 career points and ranks tied for 10th in program history with 171 made 3-pointers.
- It was a significant blow to this UT roster, as Turner was the team's unquestioned leader. Jordan Bowden is now the team's lone active senior.

TURNER 10th ON UT's 3-POINT LIST

- Senior guard Lamontè Turner finished his UT career tied for 10th in Tennessee history with 171 career 3-pointers.
- When he made the decision to shut it down after UT's game on Dec. 21, he had the second-most makes among all active players in the SEC (trailing only **Tyson** Carter of Mississippi State).
- Fellow senior Jordan Bowden also has made 171 career 3-pointers and is tied with his longtime teammate for 10th of UT's career list.

UTK 225: LIGHTING THE WAY

- UT is celebrating 225 years of service to the state of Tennessee with a "Lighting the Way" celebration throughout this 2019–20 academic year.
- UT was the first public college chartered west of the Appalachian Divide. The state's flagship campus and premier public institution began as Blount College on Sept. 10, 1794, two years before Tennessee became a state. UT is now a land-grant university with a commitment to teaching, research, and service.
- A timeline of the university's history from 1794 to present can be found online at the university's 225th anniversary website, 225.utk.edu.





LAST THREE GAMES

					Tota	l	3-Poi	nt	F-Thre	ow	F	Rebou	ınds									
##	Player	gp-gs	min	avg	fg-fga	fg%	3fg-fga	3fg%	ft-fta	ft%	off	def	tot	avg	pf	dq	а	to	blk	stl	pts	avg
23	Bowden, Jordan	3-3	111	37.0	15-37	.405	2-13	.154	16-19	.842	4	14	18	6.0	5	0	6	6	1	6	48	16.0
10	Fulkerson, John	3-3	94	31.3	13-28	.464	0-0	.000	18-22	.818	7	8	15	5.0	9	0	3	2	3	3	44	14.7
25	Santiago Vescovi	3-3	108	36.0	13-42	.310	9-25	.360	7-9	.778	5	10	15	5.0	7	0	12	7	0	5	42	14.0
35	Pons,Yves	3-3	109	36.3	11-25	.440	4-11	.364	3-7	.429	10	8	18	6.0	8	0	4	7	8	2	29	9.7
34	Plavsic, Uros	3-3	46	15.3	8-20	.400	0-0	.000	5-8	.625	5	2	7	2.3	10	0	2	1	0	1	21	7.0
13	Johnson, Jalen	3-0	73	24.3	5-13	.385	4-12	.333	2-2	1.000	1	5	6	2.0	9	0	9	2	1	4	16	5.3
03	Pember,Drew	3-0	21	7.0	2-6	.333	0-4	.000	0-0	.000	2	1	3	1.0	0	0	1	1	0	0	4	1.3
21	Nkamhoua, Olivier	3-0	11	3.7	1-1	1.000	0-0	.000	0-0	.000	0	2	2	0.7	2	0	0	0	0	0	2	0.7
00	Gaines, Davonte	3-0	27	9.0	0-3	.000	0-1	.000	0-2	.000	0	4	4	1.3	6	0	0	1	0	3	0	0.0
	Team										5	2	7									
	Total	3	600		68-175	.389	19-66	.288	51-69	.739	39	56	95	31.7	56	0	37	27	13	24	206	68.7
	Opponents	3	600		79-152	.520	21-49	.429	52-63	.825	25	77	102	34.0	61	-	40	42	10	17	231	77.0



CAREER RECORDS

Overall Record: 705-374

Conference Games (regular season): 317-225 Non-Conference Games (regular season): 322-89

Conference Tournament: 37-31 NCAA Tournament: 24-24 Overtime Games: 32-39 One-Point Games: 19-24 vs. AP Top 25: 104-176

VS. CURRENT SEC HEAD COACHES

COACH	All	Tenn	Tex	Clem	Prov	GMU
Calipari, John	8-7	6-5	2-2	-	-	-
Crean, Tom	1-1	1-1	-	-	-	-
Davis, Kermit	2-0	2-0	-	-	-	-
Howland, Ben	9-3	6-2	3-1	-	-	-
Martin, Cuonzo	4-1	3-1	1-0	-	-	-
Martin, Frank	9-7	6-3	3-4	-	-	-
Musselman, Eric	-	-	-	-	-	-
Oats, Nate	1-0	1-0	-	-	-	-
Pearl, Bruce	4-6	3-4	1-2	-	-	-
Stackhouse, Jerry	1-0	1-0	-	-	-	-
Wade, Will	1-2	1-2	-	-	-	-
White, Mike	4-1	4-1	-	-	-	-
Williams, Buzz	0-1	0-1	-	-	-	-
TOTAL	44-29	34-20	10-9			

vs. BARNES...

Calipari, John	was 1-2 at Memphis; 5-6 at Kentucky
Crean, Tom	is 1-1 at Georgia
Davis, Kermit	is 0-2 at Ole Miss
Howland, Ben	was 1-3 at UCLA; 2-5 at Miss. State
Martin, Cuonzo	is 1-3 at Missouri; was 0-1 at Cal
Martin, Frank	was 4-3 at K-State; 3-6 at SC
Musselman, Eric	no meetings
Oats, Nate	is 0-1 at Alabama
Pearl, Bruce	was 2-1 at Tennessee, 3-4 at Auburn
Stackhouse, Jerry	is 0-1 at Vanderbilt
Wade, Will	is 2-1 at LSU
White, Mike	is 1-4 at Florida
Williams, Buzz	is 1-0 at Texas A&M

► COACH BARNES: CAREER BREAKDOWN Overall

Conference

Finish

Postseason

Ranking

RPI

Year

School

1987-88	George Mason	20-10	.667	9-5	.643	T-2nd		-/-	103
Totals	One Season	20-10	.667	9-5	.643				
1988-89	Providence	18-11	.621	7-9	.438	T-6th	NCAA Tournament First Round	-/-	29
1989-90	Providence	17-12	.586	8-8	.500	T-6th	NCAA Tournament First Round	-/-	36
1990-91	Providence	19-13	.594	7-9	.438	T-7th	NIT Quarterfinals	-/-	53
1991-92	Providence	14-17	.452	6-12	.333	9th		-/-	119
1992-93	Providence	20-13	.606	9-9	.500	T-4th	NIT Semifinals	-/-	41
1993-94	Providence	20-10	.667	10-8	.556	T-4th	NCAA Tournament First Round	-/-	23
Totals	Six Seasons	108-76	.587	47-55	.461				50.2
1004.05	CI	15 17	F7.0	F 11	717	T CII	NIT E' L D	,	77
1994-95	Clemson	15-13	.536	5-11	.313	T-6th	NIT First Round	-/-	33
1995-96	Clemson	18-11	.621	7-9	.438	6th	NCAA Tournament First Round	-/-	44
1996-97	Clemson	23-10	.697	9-7	.563	4th	NCAA Tournament Sweet Sixteen	14/8	39
1997-98	Clemson	18-14	.563	7-9	.438	T-4th	NCAA Tournament First Round	-/-	25
Totals	Four Seasons	74-48	.607	28-36	.438				35.3
1998-99	Texas	19-13	.594	13-3	.813	1st	NCAA Tournament First Round	-/-	45
1999-00	Texas	24-9	.727	13-3	.813	2nd	NCAA Tournament Second Round	15/21	8
2000-01	Texas	25-9	.735	12-4	.750	T-2nd	NCAA Tournament First Round	18/-	13
2001-02	Texas	22-12	.647	10-6	.625	T-3rd	NCAA Tournament Sweet Sixteen	-/T18	15
2002-03	Texas	26-7	.788	13-3	.813	2nd	NCAA Tournament Final Four	5/3	5
2003-04	Texas	25-8	.758	12-4	.750	T-2nd	NCAA Tournament Sweet Sixteen	12/10	9
2003-04	Texas	20-11	.645	9-7	.563	T-5th	NCAA Tournament First Round	-/-	38
2005-06	Texas	30-7	.811	13-3	.813	T-1st	NCAA Tournament Elite Eight	9/9	10
2006-07	Texas	25-10	.714	12-4	.750	3rd	NCAA Tournament Second Round	11/16	26
2007-08	Texas	31-7	.816	13-3	.813	T-1st	NCAA Tournament Elite Eight	7/5	6
2008-09	Texas	23-12	.657	9-7	.563	T-4th	NCAA Tournament Second Round	-/23	38
2009-10	Texas	24-10		9-7	.563	T-6th	NCAA Tournament First Round	-/-	35
2010-11	Texas	28-8	.778	13-3	.813	2nd	NCAA Tournament Third Round	8/16	11
2011-12	Texas	20-14	.588	9-9	.500	6th	NCAA Tournament Second Round	-/-	57
2012-13	Texas	16-18	.471	7-11	.389	7th	CBI Opening Round	-/-	121
2012-13	Texas	24-11	.686	11-7	.611	T-3rd	NCAA Tournament Third Round	-/-	41
2014-15	Texas	20-14	.588	8-10	.444	T-6th	NCAA Tournament Second Round	-/-	51
Totals	17 Seasons	402-180		186-94	.664	1 001	NEAA TOUTHURENE SECONG NOUTH		31.1
2015-16	Tennessee	15-19	.441	6-12	.333	12th		-/-	142
2016-17	Tennessee	16-16	.500	8-10	.444			-/-	80
2017-18	Tennessee	26-9	.743	13-5	.722	T-1st	NCAA Tournament Second Round	13/16	10
2018-19	Tennessee	31-6	.838	15-3	.833	T-2nd	NCAA Tournament Sweet Sixteen	6/5	9
2019-20	Tennessee	13-10	.565	5-5	.500				
Totals	5 Seasons	101-60	.627	47-35	.573				60.3
OVERALL	72 Cancer	705 77 1	657	716 225	FC 4				41.1
OVERALL	32 Seasons	705-374	.653	316-225	.584				41.1

■ 20-WIN SEASONS - ACTIVE HEAD COACHES										
RANK	COACH	20-WIN SEASONS								
1	Mike Krzyzewski	35								
2	Jim Boeheim	33								
3	Roy Williams	29								
4	Bob Huggins	28								
5	John Calipari	27								
6	Bill Self	22								
T-7	Rick Barnes	21								
T-7	Tubby Smith	20								

through 2018-19 season

	ISION I WINS - AC	TIVE HEAD COACHES	
RANK	COACH	SCHOOL	WINS
1	Mike Krzyzewski	Duke	1,152
2	Jim Boeheim	Syracuse	960
3	Roy Williams	North Carolina	881
4	Bob Huggins	West Virginia	807
<u>4</u> 5	Cliff Ellis	Coastal Carolina	778
6	John Calipari	Kentucky	726
7	Rick Barnes	Tennessee	705
8	Bill Self	Kansas	700
9	Dana Altman	Oregon	664
10	Lon Kruger	Oklahoma	654
11	Jim Larranaga	Miami (Fla.)	629
12	Tom Izzo	Michigan State	622
13	Tubby Smith	High Point	620
14	Bob McKillop	Davidson	589
through	Feb. 9		

■ NCAA TOURNAMENTS - ACTIVE SEC COACHES

<u>1</u>	Rick Barnes John Calipari	Tennessee Kentucky	24
2	<u> </u>	Kontucky	
		Rentucky	18
3	Ben Howland	Mississippi St.	11
4	Bruce Pearl	Auburn	10
5	Tom Crean	Georgia	9
6	Buzz Williams	Texas A&M	8
7	Kermit Davis	Ole Miss	6
8	Frank Martin	South Carolina	5
T-9	Eric Musselman	Arkansas	3
T-9	Cuonzo Martin	Missouri	3 3 3
T-9	Will Wade	LSU	3
T-9	Michael White	Florida	3
T-9	Nate Oats	Alabama	3
14	Jerry Stackhouse	Vanderbilt	0

through 2018-19 season

RANK	COACH	SCHOOL	WINS
1	John Calipari	Kentucky	46
2	Rick Barnes	Tennessee	24
3	Ben Howland	Mississippi State	19
4	Bruce Pearl	Auburn	15
5	Tom Crean	Georgia	11
T-6	Frank Martin	South Carolina	10
T-6	Buzz Williams	Texas A&M	10
8	Michael White	Florida	5
9	Cuonzo Martin	Missouri	3
T-10	Kermit Davis	Ole Miss	2
T-10	Eric Musselman	Arkansas	2
T-10	Nate Oats	Alabama	2
13	Will Wade	LSU	1
14	Jerry Stackhouse	Vanderbilt	0

■ NCAA TOURNAMENT WINS - ACTIVE SEC COACHES

through 2018-19 season

BARNES 22nd ON DIVISION I WINS LIST

- When the Vols defeated Jacksonville State on Dec. 21, **Rick Barnes** became the seventh active head coach (and the 22nd all-time) to log 700 Division I victories
- Barnes currently ranks 22nd on the all-time Division I list with 705 wins.
- He is now chasing Phog Allen and Don Haskins, each of whom totaled 719 career wins and are tied for 20th.

UNDER BARNES, VOLS ARE 55-17 AS AN AP-RANKED TEAM

Tennessee has played 72 games as a ranked team (AP poll) under head coach **Rick Barnes**, and the Vols are 55-17 (.764) in those contests.

TOP SPOT: BARNES IS ONE OF SIX

- Rick Barnes led Texas to the No. 1 ranking for two weeks in January 2010. He most recently guided Tennessee to four straight weeks at No. 1 last year.
- He is one of six coaches ever to lead multiple schools to a No. 1 ranking: John Calipari, Frank McGuire, Rick Pitino, Eddie Sutton and Roy Williams.

LAST YEAR'S SWEET SIXTEEN PUT RICK BARNES IN RARE COMPANY

- Rick Barnes last season became one of only a dozen head coaches ever to lead at least three different schools to an NCAA Tournament Round of 16 appearance (Clemson, Texas, Tennessee).
- The 12 coaches who have led at least three different schools to the Round of 16 are: Lon Kruger (has done it with four schools), Barnes, Gene Bartow, John Calipari, Frank McGuire, Ralph Miller, Rick Pitino, Bruce Pearl, Bill Self, Eddie Sutton, Tubby Smith and Bruce Weber.

BARNES CLAIMS TWO 2019 NATIONAL COACH OF THE YEAR AWARDS

- Rick Barnes last season earned his first two career National Coach of the Year awards, as he received the Werner Ladder Naismith Trophy for Men's College Coach of the Year Award and the USBWA's Henry Iba National Coach of the Year Award.
- One year removed from leading Tennessee to the SEC Championship and a 26-9 overall record, Barnes guided the Volunteers to a 31-5 mark. That impressive record included a school-record 19-game winning streak and three victories over top-five opponents.
- The Vols spent four weeks atop the Associated Press Top 25 rankings. And for the first time in program history, Tennessee spent the entire season ranked among the top 10.



Keep up with the Vols on Twitter:

@vbailey_ballisl - Victor Bailey Jr., Guard
@jordybow3 - Jordan Bowden, Guard
@jfleschman4 - Jacob Fleschman, Guard
@fulkerson_john - John Fulkerson, Forward
@therealticket0 - Davonte Gaines, Guard
@jjjames30 - Josiah-Jordan James, Guard
@brockjancek - Brock Jancek, Forward
@the_jalen_ - Jalen Johnson, Guard
@olivier_rn - Olivier Nkamhoua, Forward
@drewpember7 - Drew Pember, Forward
@urosp34 - Uroš Plavšic, Forward
@airpons - Yyes Pons, Guard/Forward
@lturn1 - Lamonté Turner, Guard



FOLLOW THE BEAT

Here is a list of reporters who regularly cover the Tennessee basketball beat and tweet about the Vols:

@vincesports - Vince Ferrara, The Sports Animal
@genehenley3 - Gene Henley, Chattanooga Times Free Press
@volquest_rob - Rob Lewis, VolQuest.com
@jimmyhyams - Jimmy Hyams, Sports Animal WNML
@stevemegargee - Steve Megargee, Associated Press
@troy_provost - Troy Provost-Heron, Maryville Daily Times
@grantramey - Grant Ramey, GoVols247.com
@wesrucker247 - Wes Rucker, GoVols247.com
@corysanning - Cory Sanning, Maven/Sports Illustrated
@davidubben - David Ubben, The Athletic
@rschump00 - Ryan Schumpert, The Daily Beacon
@bynoahtaylor - Noah Taylor, The Daily Beacon
@treywallace_ - Trey Wallace, FOX Sports Knoxville
@josh_ward - Josh Ward, Sports Animal WNML
@bymikewilson - Mike Wilson, Knoxville News Sentinel

▶ BARNES vs. THE SEC

vs. Southeastern Conference: 106-64

OPPONENT	All	Tenn	Tex	Clem	Prov	GMU
Alabama	3-3	3-2	-	-	0-1	-
Arkansas	5-5	2-4	3-1	-	-	-
Auburn	3-4	3-4	-	-	-	-
Florida	4-1	4-1	-	-	-	-
Georgia	3-7	2-5	1-1	0-1	-	-
Kentucky	7-7	6-5	0-1	1-1	-	-
LSU	3-7	2-4	1-3	-	-	-
Ole Miss	5-2	4-2	-	-	-	-
Mississippi State	9-2	6-2	3-0	-	-	-
Missouri	15-9	4-2	10-7	1-0	-	-
South Carolina	11-3	6-3	-	4-0	1-0	-
Tennessee	2-2	-	2-2	-	-	-
Texas A&M	28-9	3-2	23-7	2-0	-	-
Vanderbilt	8-3	7-3	1-0	-	-	-



ON THE BENCH



MICHAEL SCHWARTZ

Associate Head Coach • Texas. 1999

- Fourth season at Tennessee; played two years under Barnes at Texas and was a member of the 1999 Big 12 Championship team (then became a GA on Texas' staff).
- Spent the 2015-16 season as an assistant coach and recruiting coordinator at Tulsa, helping the Golden Hurricane advance to the NCAA Tournament.
- Prior to that, he spent four seasons as the lead assistant under Rodney Terry (another Barnes pupil) at Fresno State, including one year as associate head coach.
- · No stranger to the Southeast and East Coast, Schwartz spent six years on staff at Miami (Fla.) in the ACC.



DESMOND OLIVER

Assistant Coach • Dominican College, 1992

- Fifth season at Tennessee; before joining the Vols, he spent five seasons as an assistant coach at Charlotte.
- This is his 24th season in the Division I coaching ranks; he has experience in the Atlantic 10, Big 12, Ivy League and Metro Atlantic Athletic Conference.
- Also boasts five years of previous SEC coaching experience at Georgia from 2004-09.
- · A native of Buffalo, New York.



KIM ENGLISH

Assistant Coach • Missouri, 2012

- Joined the Tennessee staff in April 2019 after two years as an assistant coach under Tad Boyle at Colorado and was an assistant at Tulsa during the 2016-17 season.
- In May 2018, the NABC included English on its 2017-18 Under Armour 30-under-30 listing, one of only five selections from "Power Five" programs.
- The Pistons selected English with the 44th overall pick in the 2012 NBA Draft, and he appeared in 41 games during the 2012-13 season.
- Was a four-year letterman at Missouri (2008-12), earning All-Big 12 honors; Mizzou won 107 games durng his career (winningest player in program history).



GARRETT MEDENWALD

Director of Sports Performance • Wisconsin-Whitewater, 2013

- Fifth season at Tennessee; he had three previous years of experience working alongside head coach Rick Barnes at Texas from 2012-15.
- As a football running back at UW-Whitewater, he helped lead the Warhawks to back-to-back national championships in 2010 and 2011.
- An elite powerlifter, Medenwald was a national qualifier in Olympic weightlifting and was a coach and co-founder of the UW-Whitewater Olympic Lifting Club.
- Native of Green Bay, Wisconsin (lifelong Green Bay Packers fan).



CHAD NEWMAN

Athletic Trainer • Tennessee, 1994

- 24th season with the Tennessee basketball program.
- Under his care, the Vols have advanced to postseason play 15 times, including 11 NCAA Tournament berths and six Sweet Sixteen appearances.
- 2009 Tennessee Athletic Trainer's Society (TATS) Athletic Trainer of the Year.
- Native of Chattanooga, Tennessee

3

BRYAN LENTZ

Director of Player Development/ Video Coordinator • Lenoir-Rhyne, 2000

- Second season at Tennessee; is a North Carolina native.
- Had four previous years of experience as a member of Rick Barnes' basketball staff at Texas.
- His father, John Lentz, was a legendary head coach at Lenoir-Rhyne and was Barnes' roommate during college.
- Spent the 2014-18 seasons as an assistant coach at Appalachian State University in Boone, N.C.



MARY-CARTER EGGERT

Director of Basketball Operations • Tennessee, 2011

- A two-time Tennessee graduate, Eggert is in her fifth season working in a basketball operations role.
- One of only two women currently holding the role of director of basketball operations with a men's program at a major-conference school.
- Spent three years on UT's media relations staff, working closely with the Tennessee football program from 2012 to 2014.
- Native of Richmond, Virginia



AUBIN GOPORO

Director of Student-Athlete Development • Florida Tech. 1996

- A native of the Central African Republic, Goporo is in his third season as a part of the basketball staff
- Coordinates community outreach and service efforts and also serves as a student-athlete mentor for personal and professional development.
- Served as the Director of Student-Athlete Development last season at the University of Louisiana at Lafayette.
- Spent 15 years at the helm of the boys basketball program at Florida Air Academy in Melbourne, Florida.



I.J. POOLE

Assistant to the Head Coach • Texas, 2015

- In April 2019, Poole returned for his second stint on Rick Barnes' Tennessee staff.
- He previously was a graduate manager at Tennessee from 2015-17; this is his fifth overall year working with Barnes, as he was a two-year student manager at Texas.
- Prior to returning to Tennessee, Poole worked for two seasons on the full-time staff at Appalachian State.
- In 2017-18, he served as App State's director of basketball operations. He then was promoted to assistant coach for the 2018-19 campaign.



12 VICTOR BAILEY JR.

JR Guard | 6-4 | 186 | Political Science Austin, Texas | University of Oregon



SEASON/CAREER BESTS

POINTS

Season ·

Career 23 vs. Rider (3/13/18)

REBOUNDS

Season -

Career 6 vs. Omaha (12/8/18)

ASSISTS

Season -

Career 4 vs. Cal (2/6/19)

BLOCKS

Season

Career 2 vs. Ball State (11/19/17)

STEALS

Season -

Career 3 (2x), last vs. Washington State (3/13/19)

MINUTES

Season ·

Career 33 (2x), last vs. UCLA (1/10/19)

FIELD GOALS MADE

Season -

Career 8 vs. Rider (3/13/18)

FIELD GOALS ATTEMPTED

Season

Career 18 vs. UCLA (1/10/19)

3-PT. FIELD GOALS MADE

Season -

Career 7 vs. Rider (3/13/18)

3-PT. FIELD GOALS ATTEMPTED

Season -

Career 10 vs. UCLA (1/10/19)

FREE THROWS MADE

Season -

Career 4 (3x), last vs. UCLA (1/10/19)

FREE THROWS ATTEMPTED

Season

Career 7 vs. Alabama State (11/17/17)

VBAILEY_BALLISL

- Sitting out this season after transferring from Oregon in June.
- Received a travel waiver to join his teammates on road trips this season.
- Has a running series of 1-on-1 games against assistant coach Kim English; the series is intensely spirited.
- He appeared in 73 games with the Ducks over the last two seasons, making eight starts and averaging 7.0 ppg.
 Finished as Oregon's fifth-leading scorer (7.4 ppg) and most accurate 3-point (.398) and free-throw shooter (.911) last season.
- Is adjusting to Tennessee's defensive system after playing primarily under zone defensive principles at Oregon.
- Has been a valuable member of the scout team, preparing his teammates for opponent schemes and game plans.
- His mother, Tonja attended Illinois and was the bronze medalist in the 400 meter hurdles at the 1996 Summer Olympics in Atlanta.
- His mother knew Rick Barnes from her time as an assistant track & field coach with the Longhorns.
- His father, Victor Sr. played wide receiver at Missouri and was a second-round NFL Draft pick (50th overall selection) in 1993.

St MIN EG-EGA PCT 3EG-EGA PCT ET-ETA PCT OFF DEF TOT PE A T/O RIK STI PTS

2019-20 GAME-BY-GAME STATS

ODDONENT

OPPONENT	DAIL	Sτ	MIN	FG-FGA	PCI	3FG-FG	A PCI	FI-FIA PCI	OFF DE	:F 101	PF	Α	1/0	BLK	SIL PIS
UNC Asheville	11/5/19							INACTIVE							
Murray State	11/12/19							INACTIVE							
vs. Washington	11/16/19							INACTIVE							
Alabama State	11/20/19							INACTIVE							
Chattanooga	11/25/19							INACTIVE							
vs. Florida State	11/29/19							INACTIVE							
vs. VCU	11/30/19							INACTIVE							
Florida A&M	12/4/19							INACTIVE							
Memphis	12/14/19							INACTIVE							
at Cincinnati	12/18/19							INACTIVE							
Jacksonville State	12/21/19							INACTIVE							
Wisconsin	12/28/19							INACTIVE							
LSU	1/4/20							INACTIVE							
at Missouri	1/7/20							INACTIVE							
South Carolina	1/11/20							INACTIVE							
at Georgia	1/15/20							INACTIVE							
at Vanderbilt	1/18/20							INACTIVE							
Ole Miss	1/21/20							INACTIVE							
at Kansas	1/25/20							INACTIVE							
Texas A&M	1/28/20							INACTIVE							
at Mississippi St.	2/1/20							INACTIVE							
at Alabama	2/4/20							INACTIVE							
Kentucky	2/8/20							INACTIVE							
Arkansas	2/11/20														
at South Carolina	2/15/20														
Vanderbilt	2/18/20														
at Auburn	2/22/20														
at Arkansas	2/26/20														
Florida	2/29/20														
at Kentucky	3/3/20														
Auburn	3/7/20														
SEC Tournament															

PRODUCTION TRACKER

	Last Season	This Season	Career
Scored 10+ Points	13	-	24
Scored 20+ Points	1	-	2
Had 5+ Assists	-	-	-
Had Multiple Steals	4	-	9
Had 3+ Steals	2	-	3
Made Multiple 3-Pointers	12	-	21
Made 4+ 3-Pointers	3	-	4
Had a Positive Assist/TO Ratio	13	-	22



	GP-GS	Min	Avg	FG-A	Pct	3FG-A	Pct	FT-A	Pct	Off-Def-Rebs	Avg	PF-FO	Ast	TO	Blk	Stl	Pts	Avg
2017-18	36-0	597	16.6	81-194	.418	32-88	.364	47-54	.870	21-41-62	1.7	42-1	31	29	4	15	241	6.7
2018-19	37-8	708	19.1	92-223	.413	47-118	.398	41-45	.911	16-58-74	2.0	41-0	34	31	0	24	272	7.4
2019-20	-	-	-	-	-	-	-	-	-	-	-	-	-	-	-	-	-	-
TOTAL	73-8	1305	17.9	173-417	.415	79-206	.383	88-99	.889	37-99-136	1.9	83-1	65	60	4	39	513	7.0

23 Jordan Bowden

SR Guard | 6-5 | 193 | Africana Studies Knoxville, Tennessee | 22 Feet Academy (S.C.)



SEASON/CAREER BESTS

POINTS

Season 26 vs. Murray State (11/12/19)

Career Same

REBOUNDS

Season 12 vs. Chattanooga (11/25/19)

Career Same

ASSISTS

Season 6 (2x), last vs. LSU (1/4/20) Career 7 vs. Georgia (3/3/18)

BLOCKS

Season 2 (2x), last vs. South Carolina (1/11/20) Career 2 (4x), last vs. South Carolina (1/11/20)

STEALS

Season 6 at Alabama (2/4/20)

Career Same

MINUTES Season 40 at Mis

Season 40 at Missouri (1/7/20)

Career Same

FIELD GOALS MADE

Season 8 vs. Murray State (11/12/19) Career 8 (2x), last vs. Murray State (11/12/19)

FIELD GOALS ATTEMPTED

Season 17 (2x), last at Alabama (2/4/20)

Career Same

3-PT. FIELD GOALS MADE

Season 6 vs. Murray State (11/12/19)

Career Same

3-PT. FIELD GOALS ATTEMPTED

Season 12 vs. South Carolina (1/11/20)

Career Same

FREE THROWS MADE

Season 10 at Alabama (2/4/20)

Career Same

FREE THROWS ATTEMPTED

Season 11 at Alabama (2/4/20)

Career Same

@JORDYBOW3

Last name pronounced: BAU-din (like the former Florida State football coach)

- On track to complete his degree in Africana Studies in May.
- Tied with Lamonté Turner and Greg Bell for 10th place on UT's career list for 3-point makes (171).
- The Vols are a perfect 7-0 when he scores 20+ points; averaging 18.0 ppg in UT's last four road contests.
- Leads the Vols and ranks eighth in the SEC in minutes played, averaging 33.7 per game.
- Leads the Vols in steals (1.4 spg) and shares the team lead in scoring (12.7 ppg) during SEC play.
- Ranks third among active SEC players in career points (1,242) and steals (123) and fifth in 3-point makes (171).
- At Alabama (2/4/20), he scored 20 points, knocking down a career-high 10 attempts from the foul line and tallied a career-high six steals in UT's conference road triumph.
- Scored 19 second-half points, making three 3-pointers, to lead UT's second-half charge at #3 Kansas (1/25/20).
- Scored 16 points in UT's win over Alabama State (11/20/19), joining Tennessee's 1,000-Point Club.
- Poured in a career-high 26 points, draining six-of-eight shots from behind the 3-point arc in UT's 82-63 win over Murray State (11/12/19); he scored one point per minute, as foul trouble limited him to 26 minutes.

SHIMIN EGEGA DOT REGEGA DOT ETETA DOT OFF DEFINITION DE A TIO DIVISTI DES

• Knoxville's Carter High School retired his No. 3 jersey on Dec. 19.

2019-20 GAME-BY-GAME STATS

ODDONENT

OPPONENT	DATE	St	MIN	FG-FGA	PCT	3FG-FGA	PCT	FT-FTA	PCT	OFF	DEF	TOT	PF	Α	T/O	BLK	STL	PTS
UNC Asheville	11/5/19	g	32	5-10	.500	0-1	.000	0-0	.000	0	4	4	1	3	4	0	0	10
Murray State	11/12/19	g	26	8 -15	.533	6-8	.750	4-5	.800	0	2	2	3	1	0	0	0	26
vs. Washington	11/16/19	g	39	6-13	.462	3-5	.600	3-5	.600	0	6	6	0	3	0	0	2	18
Alabama State	11/20/19	g	30	5-12	.416	3-7	.428	3-4	.750	0	2	2	2	1	2	1	4	16
Chattanooga	11/25/19	g	39	6-15	.400	1-5	.200	0-0	.000	0	12	12	2	3	0	2	0	13
vs. Florida State	11/29/19	g	37	3-10	.300	2-7	.286	3-3	1.000	1	4	5	3	0	2	0	1	11
vs. VCU	11/30/19	g	27	4-6	.667	0-1	.000	6-6	1.000	1	5	6	3	1	3	0	0	14
Florida A&M	12/4/19	g	26	1-7	.143	1-4	.250	0-0	.000	0	2	2	2	4	1	0	1	3
Memphis	12/14/19	g	34	2-10	.200	1-6	.167	0-0	.000	0	1	1	2	2	1	0	0	5
at Cincinnati	12/18/19	g	37	4-12	.333	1-5	.200	4-4	1.000	0	2	2	2	6	1	1	0	13
Jacksonville State	12/21/19	g	34	7-15	.466	4-10	.400	1-1	1.000	0	3	3	1	2	1	0	3	19
Wisconsin	12/28/19	g	38	2-13	.154	1-8	.125	2-2	1.000	2	4	6	1	3	3	1	0	7
LSU	1/4/20	g	37	1-12	.083	1-6	.167	0-0	.000	0	3	3	3	6	0	0	1	3
at Missouri	1/7/20	g	40	5-12	.416	2-7	.286	1-2	.500	0	4	4	1	3	1	0	0	13
South Carolina	1/11/20	g	33	1-17	.059	1-12	.083	3-4	.750	2	3	5	1	2	3	2	2	6
at Georgia	1/15/20	g	28	5-12	.416	0-5	.000	2-3	.667	1	2	3	4	1	1	0	1	12
at Vanderbilt	1/18/20	g	29	7-11	.636	0-2	.000	7-8	.875	0	2	2	3	2	2	0	3	21
Ole Miss	1/21/20	g	35	3-8	.375	1-5	.200	4-6	.667	0	3	3	1	2	1	0	0	11
at Kansas	1/25/20	g	27	6-13	.462	3-5	.600	4-5	.800	0	1	1	4	3	2	0	1	19
Texas A&M	1/28/20	g	36	4-12	.333	1-7	.143	4-7	.571	0	3	3	3	2	3	0	1	13
at Mississippi St.	2/1/20	g	34	5-8	.625	1-3	.333	1-2	.500	0	2	2	3	2	2	0	0	12
at Alabama	2/4/20	g	39	5-17	.294	0-6	.000	10-11	.909	2	5	7	0	2	2	0	6	20
Kentucky	2/8/20	g	38	5-12	.417	1-4	.250	5-6	.833	2	7	9	2	2	2	1	0	16
Arkansas	2/11/20																	
at South Carolina	2/15/20																	
Vanderbilt	2/18/20																	
at Auburn	2/22/20																	
at Arkansas	2/26/20																	
Florida	2/29/20																	
at Kentucky	3/3/20																	
Auburn	3/7/20																	
SEC Tournament																		

PRODUCTION TRACKER

	Last Season	This Season	Career
Scored 10+ Points	21	18	62
Scored 20+ Points	2	3	7
Had 5+ Assists	4	2	8
Led the Vols in Assists	2	2	11
Had Multiple Steals	7	6	31
Had 3+ Steals	-	4	12
Led the Vols in Steals	6	9	39
Had Multiple Blocks	-	2	4
Made Multiple 3-Pointers	15	6	46
Made 4+ 3-Pointers	3	2	11
Had a Positive Assist/TO Ratio	19	10	61



	GP-GS	Min	Avg	FG-A	Pct	3FG-A	Pct	FT-A	Pct	Off-Def-Rebs	Avg	PF-FO	Ast	то	Blk	Stl	Pts	Avg
2016-17	30-28	683	22.8	75-202	.371	35-111	.315	53-63	.841	24-63-87	2.9	62-1	40	22	5	27	238	7.9
2017-18	35-35	978	27.9	98-249	.394	51-129	.395	73-99	.737	32-93-125	3.6	86-3	66	39	11	39	320	9.1
2018-19	36-5	1002	27.8	128-279	.459	51-135	.378	76-93	.817	21-104-125	3.5	74-1	70	35	11	31	383	10.6
2019-20	23-23	775	33.7	100-272	.368	34-129	.264	67-84	.798	11-82-93	4.0	47-0	56	37	8	26	301	13.1
TOTAL	124-91	3438	27.7	401-1002	.400	171-504	.339	269-339	.794	88-342-430	3.5	269-5	232	133	35	123	1242	10.0

4 JACOB FLESCHMAN

JR Guard | 6-3 | 176 | Business Finance Austin, Texas | Westlake High School



SEASON/CAREER BESTS

POINTS

Season 3 vs. Alabama State (11/20/19) Career 3 (2x), last vs. Alabama State (11/20/19)

REBOUNDS

Season -

Career 1 vs. Tennessee Tech (12/29/18)

ASSISTS

Season 1 vs. Jacksonville State (12/21/19) Career 1(2x), last vs. Jacksonville State (12/21/19)

BLOCKS

Season -Career -

STEALS

Season -Career -

MINUTES
Season 2 (3x), last vs. Jacksonville State (12/21/19)
Career 4 vs. Tennessee Tech (12/29/18)

FIELD GOALS MADE

Season 1 vs. Alabama State (11/20/19) Career 1 (2x), last vs. Alabama State (11/20/19)

FIELD GOALS ATTEMPTED

Season 1 (2x), last vs. Florida A&M (12/4/19) Career 2 (2x), last vs. Tennessee Tech (12/29/18)

3-PT. FIELD GOALS MADE

Season 1 vs. Alabama State (11/20/19) Career 1 (2x), last vs. Alabama State (11/20/19)

3-PT. FIELD GOALS ATTEMPTED

Season 1 (2x), last vs. Florida A&M (12/4/19) Career 2 (2x), last vs. Tennessee Tech (12/29/18)

FREE THROWS MADE

Season -Career -

FREE THROWS ATTEMPTED

Season -

Career -

@JFLESCHMAN4

- Former walk-on was surprised in the locker room following UT's win at Vanderbilt (1/18/20) when coach Rick Barnes announced to the team that Fleschman was being placed on scholarship (VIDEO).
- On track to complete his degree in Business Finance in May.
- Earned the VOLScholar patch on his jersey after posting a GPA of 3.0 or higher during the previous two semesters.
- Has appeared in 11 career games, including four this season.
- Scored his first points of 2019-20 on a 3-pointer in two minutes of action in UT's win over Alabama State (11/20/19).
- Is an extremely accurate shooter.
- Known to his teammates by his nickname, "Blackjack" (given to him at 8-years-old by Kevin Durant).
- For each of the past two summers, he has interned with Austin Ventures, a private equity firm in his hometown of Austin, Texas.
- His high school has produced several high-profile athletes, including NFL quarterbacks Drew Brees and Nick Foles and MLB pitcher Huston Street.

2019-20 GAME-BY-GAME STATS

OPPONENT UNC Asheville	DATE 11/5/19	St	MIN	FG-FGA	PCT	3FG-FGA	PCT	FT-FTA DNP	PCT	OFF	DEF	тот	PF	Α	T/O	BLK	STL	PTS
Murray State	11/12/19							DNP										
vs. Washington	11/16/19							DNP										
Alabama State	11/20/19	_	2	1-1	1.000	1-1	1.000	0-0	.000	0	0	0	0	0	0	0	0	3
Chattanooga	11/25/19	_		1-1	1.000	1-1	1.000	DNP	.000	- 0	- 0		- 0	- 0	- 0	- 0	- 0	
vs. Florida State	11/29/19							DNP										
vs. VCU	11/30/19							DNP										
Florida A&M	12/4/19	_	2	0-1	.000	0-1	.000	0-0	.000	0	0	0	0	0	1	0	0	0
Memphis	12/14/19	_		0-1	.000	0-1	.000	DNP	.000	- 0	- 0		- 0	- 0		- 0	- 0	
at Cincinnati	12/18/19							DNP										
Jacksonville State	12/21/19	_	2	0-1	.000	0-1	.000	0-0	.000	0	0	0	0	1	0	0	0	0
Wisconsin	12/28/19	_		0-1	.000	0-1	.000	DNP	.000	- 0	- 0	- 0	0	- '	0	- 0	- 0	
LSU	1/4/20							DNP										
at Missouri	1/7/20							DNP										
South Carolina	1/11/20							DNP										
at Georgia	1/15/20							DNP										
at Vanderbilt	1/18/20							DNP										
Ole Miss	1/21/20	_	1	0-0	.000	0-0	.000	0-0	.000	0	0	0	0	0	0	0	0	0
at Kansas	1/25/20			0 0	.000	0 0	.000	DNP	.000									
Texas A&M	1/28/20							DNP										
at Mississippi St.	2/1/20							DNP										
at Alabama	2/4/20							DNP										
Kentucky	2/8/20							DNP										
Arkansas	2/11/20							DIN										
at South Carolina	2/15/20																	
Vanderbilt	2/18/20																	
at Auburn	2/22/20																	
at Arkansas	2/26/20																	
Florida	2/29/20																	
at Kentucky	3/3/20																	
Auburn	3/7/20																	
SEC Tournament	-/ // 20																	
- Carriament																		



	GP-GS	Min	Avg	FG-A	Pct	3FG-A	Pct	FT-A	Pct	Off-Def-Rebs	Avg	PF-FO	Ast	TO	Blk	Stl	Pts	Avg
2016-17								REDSHI	RT									
2017-18	2-0	5	2.5	0-0	.000	0-0	.000	0-0	.000	0-0-0	0.0	0-0	0	0	0	0	0	0.0
2018-19	5-0	12	2.4	1-4	.250	1-3	.333	0-0	.000	0-1-1	0.2	2-0	1	3	0	0	3	0.6
2019-20	4-0	7	1.8	1-3	.333	1-3	.333	0-0	.000	0-0-0	0.0	0-0	1	1	0	0	3	0.8
TOTAL	11-0	24	2.2	2-7	.286	2-6	.333	0-0	.000	0-1-1	0.1	2-0	2	4	0	0	6	0.5

10 John Fulkerson

JR Forward | 6-9 | 212 | Recreation and Sport Management Kingsport, Tennessee | The Christ School (N.C.)



SEASON/CAREER BESTS

POINTS

Season 22 at Alabama (2/4/20)

Career Same

REBOUNDS

Season 12 at Kansas (1/25/20)

Career Same

ASSISTS

Season 3 (4x), last vs. LSU (1/4/20) Career 5 vs. Presbyterian (11/10/17)

BLOCKS

Season 3 (2x), last at Alabama (2/4/20) Career 5 vs. Oregon (11/22/16)

STEALS

Season 4 at Cincinnati (12/18/19)

Career Same

MINUTES

Season 37 vs. South Carolina (1/11/20) Career 37 (2x), last vs. South Carolina (1/11/20)

FIELD GOALS MADE

Season 8 (2x), last at Alabama (2/4/20) Career Same

FIELD GOALS ATTEMPTED

Season 12 vs. Florida A&M (12/4/19)

Career Same

3-PT. FIELD GOALS MADE

Season -

Career -

3-PT. FIELD GOALS ATTEMPTED

Season -

Career -

FREE THROWS MADE

Season 10 vs Kentucky (2/8/20)

Career Same

FREE THROWS ATTEMPTED

Season 12 vs. Kentucky (2/8/20)

Career 12 (2x), last vs. Kentucky (2/8/20)

@FULKERSON_JOHN

- On track to complete his degree in Recreation and Sport Management in May.
- Owns a team-best .632 field-goal percentage while scoring in double figures 16 times.
- During SEC play, he leads the team in rebounding (6.4 rpg) and shares the team lead in scoring (12.7 ppg).
- Ranks seventh in the SEC in free-throw percentage during league games (.841, 37-44).
- Leads the Vols in rebounding during league games and ranks 14th in the SEC (6.4 rpg).
- Knocked down a career-high 10 attempts from the foul line against Kentucky (2/8/20), finishing with 16
 points and seven rebounds.
- At Alabama (2/4/20), he posted a career-high 22 points on 8-of-9 shooting and also blocked three shots.
- At #3 Kansas (1/25/20), he notched his third double-double in five games, tallying 15 points and a career-high 12 rebounds (seven of them offensive).
- Scored 18 points and grabbed a career-high 10 rebounds in UT's win over Ole Miss (1/21/20).
- Serves on the SEC Men's Basketball Leadership Council.
- Also serves on UT's Student-Athlete Advisory Committee (SAAC), along with fellow team rep Jalen Johnson.

2019-20 GAME-BY-GAME STATS

UNC Asheville 11/5/19 f 27 5-6 833 0-0 .000 0-0 .000 4 5 9 3 3 3 3 1 1 10 10 Murray State 11/12/19 f 17 3-4 750 0-0 .000 3-5 600 2 7 9 4 3 2 0 2 9 4 1 12 2 14 Alabama State 11/20/19 f 30 4-8 .500 0-0 .000 6-6 1.000 2 4 6 3 2 1 2 2 14 Alabama State 11/20/19 f 28 5-6 833 0-0 .000 0-0 .000 6-6 1.000 2 4 6 3 2 1 2 2 12 14 Alabama State 11/25/19 f 33 4-4 1.000 0-0 .000 6-9 .667 1 3 4 2 0 2 1 1 2 10 Chattanooga 11/25/19 f 33 4-4 1.000 0-0 .000 6-9 .667 1 3 4 2 0 2 1 1 0 14 vs. Florida State 11/29/19 f 29 1-2 .500 0-0 .000 0-0 .000 1 1 2 5 2 1 1 1 0 14 vs. Florida State 11/29/19 f 26 7-10 .700 0-0 .000 3-4 .750 1 6 7 3 1 1 1 0 0 17 Florida Alama 12/4/19 f 26 7-12 .583 0-0 .000 3-4 .750 1 6 7 3 1 1 1 0 1 0 17 Florida Alama 12/4/19 f 26 7-12 .583 0-0 .000 3-4 .750 1 6 7 3 1 1 1 0 0 17 Florida Alama 12/4/19 f 34 3-8 .375 0-0 .000 3-5 .600 2 5 7 4 3 1 1 3 2 9 4 Clincinnati 12/18/19 f 33 6-8 .750 0-0 .000 3-5 .600 2 5 7 4 3 1 1 3 2 9 4 Clincinnati 12/18/19 f 35 6-8 .750 0-0 .000 3-5 .600 2 5 7 4 3 1 1 3 0 2 16 Wisconsin 12/28/19 f 25 8-11 .727 0-0 .000 0-0 .000 1 2 3 2 1 3 0 2 1 6 Wisconsin 12/28/19 f 25 8-11 .727 0-0 .000 0-0 .000 1 2 3 2 1 3 0 2 1 6 Wisconsin 12/28/19 f 25 8-11 .727 0-0 .000 0-0 .000 2 2 2 4 1 1 3 1 1 1 6 4 Alamascuri V7/20 f 36 3-7 .429 0-0 .000 0-0 .000 2 2 2 4 1 1 3 1 1 1 6 4 Almissouri V7/20 f 36 3-7 .429 0-0 .000 0-0 .55 .600 1 2 3 4 0 1 0 1 0 1 5 4 Alamascuri V7/20 f 37 5-7 .714 0-0 .000 0-5 6 .833 3 3 6 3 1 5 0 2 1 0 15 4 Alamascuri V7/20 f 37 5-7 .714 0-0 .000 0-5 5 .500 0 2 8 10 3 0 2 2 1 0 0 6 Alamascuri V7/20 f 33 5-7 .74 5-7 .700 0-000 0-000 2 2 1 .000 1 7 8 3 2 2 2 1 2 2 2 2 2 2 2 2 2 2 2 2 2 2 2	OPPONENT	DATE	St	MIN	FG-FGA	PCT	3FG-FGA	PCT	FT-FTA	PCT	OFF	DEF	TOT	PF	Α	T/O	BLK	STL	PTS
vs. Washington II/16/19 f 30 4-8 5.00 0-0 0.00 6-6 1.000 2 4 6 6 3 2 1 2 2 14 Alabama State II/20/19 f 28 5-6 8.33 0-0 0.00 0-2 0.000 2 2 4 1 1 1 2 1 2 10 Chattanooga II/25/19 f 33 4-4 1.000 0-0 0.00 6-9 .667 1 3 4 2 0 2 1 0 14 vs. Florida State II/29/19 f 29 1-2 .500 0-0 0.000 0-0 0.000 1 1 2 5 2 1 1 1 1 2 vs. Florida State II/29/19 f 26 7-10 .700 0-0 0.000 3-4 .750 1 6 7 3 1 1 1 1 0 17 Florida A&M 12/4/19 f 26 7-12 .583 0-0 0.000 1-2 .500 2 3 5 2 0 0 0 1 15 Memphis 12/14/19 f 34 3-8 .375 0-0 0.000 3-5 .600 2 5 7 4 3 1 3 2 9 at Cincinnati II/28/19 f 33 6-8 .750 0-0 0.000 3-5 .600 2 5 7 4 3 1 3 2 9 at Cincinnati II/28/19 f 25 8-11 .727 0-0 0.000 0-0 .000 1 2 3 2 1 3 0 2 16 Wisconsin 12/28/19 f 25 3-3 1.000 0-0 .000 3-5 .600 1 2 3 4 0 1 0 1 9 LSU 14/20 f 36 3-7 .429 0-0 .000 0-5 .600 1 2 3 4 0 1 0 1 9 LSU 14/20 f 36 3-7 .429 0-0 .000 0-5 .6 .833 3 3 6 3 1 5 0 2 11 at Georgia II/15/20 f 29 3-6 .500 0-0 .000 5-5 .600 1 2 3 4 0 1 0 1 9 LSU 14/20 f 37 5-7 .714 0-0 .000 5-6 .833 3 3 6 3 1 5 0 2 11 at Georgia II/15/20 f 22 2-2 1.000 0-0 .000 2-2 1.000 1 7 8 3 2 2 1 2 1 Ole Miss II/2/20 f 37 7-8 .875 0-0 .000 3-5 .500 1 9 10 1 2 2 0 3 1 At Kansas II/28/20 f 33 5-10 .500 0-0 .000 2-2 1.000 1 7 8 3 2 2 1 2 1 Ole Miss II/2/20 f 36 .7-7 .714 0-0 .000 5-5 1.000 2 8 10 3 0 2 1 0 15 at Georgia II/15/20 f 32 3-10 .500 0-0 .000 2-2 1.000 1 7 8 3 2 2 1 2 12 Ole Miss II/2/20 f 37 7-8 .875 0-0 .000 1-1 1.000 7 5 12 4 2 4 1 0 15 Exas A&M II/28/20 f 33 5-10 .500 0-0 .000 2-2 1.000 1 7 8 3 2 2 1 2 12 Ole Miss II/28/20 f 33 3-10 .300 0-0 .000 1-2 .500 3 4 7 4 1 1 1 1 0 15 At Mississippi St. 2/I/20 f 32 3-10 .300 0-0 .000 1-2 .500 3 4 7 4 1 1 1 1 0 15 At Mississippi St. 2/I/20 f 32 3-10 .300 0-0 .000 1-2 .500 3 4 7 4 1 1 1 1 0 15 Exas A&M II/28/20 f 33 3-10 .300 0-0 .000 1-2 .500 3 4 7 4 1 1 1 1 0 15 At Mississippi St. 2/I/20 f 32 3-10 .300 0-0 .000 1-2 .500 3 4 7 4 1 1 1 1 0 15 At Mississippi St. 2/I/20 f 32 3-10 .300 0-0 .000 1-2 .500 3 4 7 4 2 0 0 0 1 16 At Alabama 2/4/20 f 33 3-9 .899 0-0 .000 1-2 .500 3 4 7 4 1 1 1 1 0	UNC Asheville	11/5/19	f	27	5-6	.833	0-0	.000	0-0	.000	4	5	9	3	3	3	1	1	10
Alabama State	Murray State	11/12/19	f	17	3-4	.750	0-0	.000	3-5	.600	2	7	9	4	3	2	0	2	9
Chattanooga 11/25/19 f 33 4-4 1.000 0-0 .000 6-9 .667 1 3 4 2 0 2 1 0 14 vs. Florida State 11/29/19 f 29 1-2 .500 0-0 .000 0-0 .000 1 1 2 5 2 1 1 1 1 2 2 vs. VCU 11/30/19 f 26 7-10 .700 0-0 .000 3-4 .750 1 6 7 3 1 1 1 1 0 17 Florida A8M 12/4/19 f 26 7-12 .583 0-0 .000 1-2 .500 2 3 5 2 0 0 0 1 15 Memphis 12/4/19 f 34 3-8 .375 0-0 .000 3-5 .600 2 5 7 4 3 1 3 2 9 at Cincinnati 12/18/19 f 33 6-8 .750 0-0 .000 3-5 .600 2 5 7 4 3 1 3 2 9 at Cincinnati 12/18/19 f 25 8-11 .727 0-0 .000 0-0 .000 1 1 2 3 1 3 1 3 1 4 14 Jacksonville State 12/21/19 f 25 8-11 .727 0-0 .000 0-0 .000 1 2 3 4 0 1 0 1 0 1 9 LSU 11/40 f 36 3-7 .429 0-0 .000 0-0 .000 1 2 3 4 0 1 1 0 1 0 1 9 LSU 11/40 f 36 3-7 .429 0-0 .000 0-0 .000 2 2 4 1 3 1 1 1 1 6 Missonri 17/70 f 29 3-6 .500 0-0 .000 0-5 .6 .833 3 3 6 3 1 5 0 2 1 1 South Carolina 17/11/20 f 27 7-8 .500 0-0 .000 0-5 .6 .833 3 3 6 3 1 5 0 2 1 1 South Carolina 17/11/20 f 27 7-8 .875 0-0 .000 0-0 .000 2 2 1.000 1 7 8 3 2 2 1 0 15 at Kansas 1/25/20 f 33 5-10 .500 0-0 .000 1-1 1.000 7 5 12 4 2 4 1 0 15 Texas A&M 1/28/20 f 33 8-9 .889 0-0 .000 1-1 2.500 3 4 7 4 1 1 1 0 0 15 Texas A&M 1/28/20 f 33 3 3 3 3 3 4 7 4 2 0 0 1 16 Texas A&M 1/28/20 f 33 3 3 3 3 3 3 4 7 4 1 1 1 1 0 15 Texas Akm 1/28/20 f 33 3 3 3 3 3 3 4 7 4 2 0 0 1 16 Texas Akm 1/28/20 f 33 3 3 3 3 3 3 4 7 4 1 1 1 1 0 15 Texas A&M 1/28/20 f 33 3 3 3 3 3 3 4 7 4 1 1 1 1 0 15 Texas A&M 1/28/20 f 33 3 3 3 3 3 3 4 7 4 2 0 0 1 16 Texas A&M 1/28/20 f 33 3 3 3 3 3 3 3 4 7 4 2 0 0 1 16 Texas A&M 1/28/20 f 33 3 3 3 3 3 3 3 3 3 4 7 4 2 0 0 1 16 Texas A&M 1/28/20 f 33 3 3 3 3 3 3 3 3 3 3 3 3 3 3 3 3 3	vs. Washington	11/16/19	f	30	4-8	.500	0-0	.000	6-6	1.000	2	4	6	3	2	1	2	2	14
vs. Florida State 11/29/19 f 29 1-2 .500 0-0 .000 0-0 .000 1 1 2 5 2 1 1 1 1 2 vs. VCU 11/30/19 f 26 7-10 .700 0-0 .000 3-4 .750 1 6 7 3 1 1 1 1 0 17 Florida A&M 12/4/19 f 26 7-12 .583 0-0 .000 1-2 .500 2 3 5 2 0 0 0 0 1 15 Memphis 12/14/19 f 34 3-8 .375 0-0 .000 3-5 .600 2 5 7 4 3 1 3 2 9 at Clincinnati 12/18/19 f 33 6-8 .750 0-0 .000 3-5 .600 2 5 7 4 3 1 3 2 9 at Clincinnati 12/18/19 f 25 8-11 .727 0-0 .000 0-0 .000 1 2 3 2 1 3 0 2 16 Wisconsin 12/28/19 f 25 8-11 .727 0-0 .000 0-0 .000 1 2 3 2 1 3 0 2 16 Wisconsin 12/28/19 f 25 3-3 1.000 0-0 .000 3-5 .600 1 2 3 4 0 1 0 1 0 1 9 LSU 1/4/20 f 36 3-7 .429 0-0 .000 0-0 .000 2 2 4 1 3 1 1 1 1 6 at Missouri 17/20 f 29 3-6 .500 0-0 .000 5-6 .833 3 3 3 6 3 1 5 0 2 1 1 6 at Georgia 1/15/20 f 22 2-2 1.000 0-0 .000 5-5 1.000 2 8 10 3 0 2 1 0 0 15 at Georgia 1/15/20 f 22 2-2 1.000 0-0 .000 2-2 1.000 0 1 7 8 3 2 2 1 0 15 at Georgia 1/15/20 f 27 7-8 .875 0-0 .000 0-0 .000 2-2 1.000 0 1 7 8 3 2 2 1 2 1 2 12 12 12 12 12 12 12 12 12	Alabama State	11/20/19	f	28	5-6	.833	0-0	.000	0-2	.000	2	2	4	1	1	2	1	2	
vs. VCU 11/30/19 f 26 7-10 .700 0-0 .000 3-4 .750 1 6 7 3 1 1 1 0 17 Florida A&M 12/4/19 f 26 7-12 .583 0-0 .000 1-2 .500 2 3 5 2 0 0 0 0 1 15 Memphis 12/14/19 f 34 3-8 .375 0-0 .000 3-5 .600 2 5 7 4 3 1 3 2 9 at Cincinnati 12/18/19 f 33 6-8 .750 0-0 .000 3-5 .600 2 5 7 4 3 1 3 1 3 2 9 at Cincinnati 12/18/19 f 33 6-8 .750 0-0 .000 3-5 .600 2 5 7 4 3 1 3 1 4 14 Acksonville State 12/21/19 f 25 8-11 .727 0-0 .000 0-0 .000 1 2 3 2 1 3 0 2 16 Wisconsin 12/28/19 f 25 8-31 1.000 0-0 .000 3-5 .600 1 2 3 2 1 3 0 2 16 At Missouri 12/28/19 f 25 3-3 1.000 0-0 .000 3-5 .600 1 2 3 4 0 1 0 1 9 LSU 14/20 f 36 3-7 .429 0-0 .000 0-0 .000 2 2 4 1 3 1 1 1 6 at Missouri 17/20 f 29 3-6 .500 0-0 .000 5-6 .833 3 3 6 3 1 5 0 2 11 South Carolina 1/11/20 f 37 5-7 .714 0-0 .000 5-5 1.000 2 8 10 3 0 2 1 0 15 at Georgia 1/15/20 f 22 2-2 1.000 0-0 .000 2-2 1.000 0 4 4 4 2 0 0 0 6 at Vanderbilt 1/18/20 f 31 5-10 .500 0-0 .000 2-2 1.000 1 7 8 3 2 2 1 2 Ole Miss 1/22/20 f 37 5-7 8 .875 0-0 .000 4-5 .800 1 9 10 1 2 2 0 0 3 18 at Kansas 1/25/20 f 33 7-12 .583 0-0 .000 1-1 1.000 7 5 12 4 2 4 1 0 15 Texas A&M 1/28/20 f 36 7-9 .778 0-0 .000 1-1 1.000 7 5 12 4 2 4 1 0 15 at Mississippi St. 2/1/20 f 29 2-9 .222 0-0 .000 2-2 1.000 2 3 5 4 1 0 0 0 1 6 at Alabama 2/4/20 f 33 8-9 .889 0-0 .000 1-2 .500 3 4 7 4 1 1 1 1 0 15 at Mississippi St. 2/1/20 f 29 3-9 .222 0-0 .000 1-2 .833 4 3 7 4 2 0 0 0 1 6 at Alabama 2/4/20 f 33 8-9 .889 0-0 .000 6-8 .750 1 2 3 1 0 2 3 1 22 Arkansas 2/11/20 at South Carolina 2/15/20 Vanderbilt 2/18/20 at Auburn 3/3/20	Chattanooga	11/25/19	f	33	4-4	1.000	0-0	.000	6-9	.667	1	3	4	2	0	2	1	0	14
Florida A&M 12/4/19	vs. Florida State	11/29/19	f	29	1-2	.500	0-0	.000	0-0	.000	1	1	2	5	2	1	1	1	
Memphis 12/14/19 f 34 3-8 3.75 0-0 0.00 3-5 6.00 2 5 7 4 3 1 3 2 9 at Cincinnati 12/18/19 f 33 6-8 .750 0-0 .000 2-2 1.000 1 1 2 3 1 3 1 4 14 Jacksonville State 12/28/19 f 25 8-11 .727 0-0 .000 0-0 .000 1 2 3 2 1 3 0 2 16 Wisconsin 12/28/19 f 25 3-3 1.000 0-0 .000 3-5 .600 1 2 3 4 0 1 0 1 0 1 0 1 0 1 0 1 0 0 1 1 1 3 1 1 4 4 4 0 0 0<	vs. VCU	11/30/19	f	26	7 -10	.700	0-0	.000	3-4	.750	1	6	7	3	1	1	1	0	17
at Cincinnati 12/18/19 f 33 6-8 .750 0-0 .000 2-2 1.000 1 1 2 3 1 3 1 4 14 Jacksonville State 12/21/19 f 25 8-11 .727 0-0 .000 0-0 .000 1 2 3 2 1 3 0 2 16 Wisconsin 12/28/19 f 25 3-3 1.000 0-0 .000 3-5 .600 1 2 3 4 0 1 0 1 9 15 1 1 6 at Missouri 17/120 f 29 3-6 .500 0-0 .000 5-6 .833 3 3 6 3 1 5 0 2 11 South Carolina 1/11/20 f 37 5-7 .714 0-0 .000 5-6 .833 3 3 6 3 1 5 0 2 11 South Carolina 1/11/20 f 37 5-7 .714 0-0 .000 5-5 1.000 2 8 10 3 0 2 1 0 15 at Georgia 1/15/20 f 22 2-2 1.000 0-0 .000 2-2 1.000 0 4 4 4 2 0 0 0 6 at Vanderbilt 1/18/20 f 31 5-10 .500 0-0 .000 2-2 1.000 0 4 4 4 2 0 0 0 6 at Vanderbilt 1/18/20 f 37 5-7 .8 .875 0-0 .000 4-5 .800 1 9 10 1 2 2 0 3 18 at Kansas 1/25/20 f 33 7-12 .583 0-0 .000 1-1 1.000 7 5 12 4 2 4 1 0 15 at Mississippi St. 2/1/20 f 29 2-9 .222 0-0 .000 1-1 1.000 7 5 12 4 2 4 1 0 15 at Mississippi St. 2/1/20 f 29 2-9 .222 0-0 .000 1-2 .500 3 4 7 4 1 1 1 0 0 15 at Mississippi St. 2/1/20 f 33 3-10 .300 0-0 .000 1-2 .500 3 4 7 4 1 1 1 0 0 15 at Mississippi St. 2/1/20 f 33 3-10 .300 0-0 .000 1-2 .500 3 4 7 4 1 1 1 0 0 15 at Mississippi St. 2/1/20 f 33 3-10 .300 0-0 .000 1-2 .500 3 4 7 4 1 0 0 1 16 Arkansas 2/1/20 at Xanderbilt 2/18/20 at Xanderbilt 3/18/20 at Xanderbilt 3/18/20	Florida A&M	12/4/19	f	26	7 -12	.583	0-0	.000	1-2	.500	2	3	5	2	0	0	0	1	
Jacksonville State 12/21/19 f 25 8-11 .727 0-0 .000 0-0 .000 1 2 3 2 1 3 0 2 16 Wisconsin 12/28/19 f 25 3-3 1.000 0-0 .000 3-5 .600 1 2 3 4 0 1 0 1 9 LSU 1/4/20 f 36 3-7 .429 0-0 .000 0-0 .000 2 2 4 1 3 1 1 1 1 6 at Missouri 1/7/20 f 29 3-6 .500 0-0 .000 5-6 .833 3 3 6 3 1 5 0 2 11 South Carolina 1/11/20 f 37 5-7 .714 0-0 .000 5-6 .833 3 3 6 3 1 5 0 2 11 South Carolina 1/11/20 f 37 5-7 .714 0-0 .000 5-5 1.000 2 8 10 3 0 2 1 0 15 at Georgia 1/15/20 f 22 2-2 1.000 0-0 .000 2-2 1.000 0 4 4 4 2 0 0 0 6 at Vanderbilt 1/18/20 f 31 5-10 .500 0-0 .000 2-2 1.000 1 7 8 3 2 2 1 2 12 Ole Miss 1/21/20 f 27 7-8 .875 0-0 .000 4-5 .800 1 9 10 1 2 2 0 3 18 at Kansas 1/25/20 f 33 7-12 .583 0-0 .000 1-1 1.000 7 5 12 4 2 4 1 0 15 Texas A&M 1/28/20 f 36 7-9 .778 0-0 .000 1-2 .500 3 4 7 4 1 1 1 0 15 at Mississippi St. 2/1/20 f 29 2-9 .222 0-0 .000 1-2 .500 3 4 7 4 1 1 1 0 0 15 at Mississippi St. 2/1/20 f 32 3-10 .300 0-0 .000 1-2 .803 4 3 7 4 2 0 0 1 6 at Alabama 2/4/20 f 33 8-9 .889 0-0 .000 6-8 .750 1 2 3 1 0 2 3 1 22 Kentucky 2/8/20 f 32 3-10 .300 0-0 .000 10-12 .833 4 3 7 4 2 0 0 1 16 Arkansas 2/12/20 at Auburn 2/22/20 at Auburn 3/7/20	Memphis	12/14/19	f	34	3-8	.375	0-0	.000	3-5	.600	2	5	7	4	3	1	3	2	
Wisconsin 12/28/19 f 25 3-3 1.000 0-0 .000 3-5 .600 1 2 3 4 0 1 0 1 9 LSU 1/4/20 f 36 3-7 .429 0-0 .000 0-0 .000 2 2 4 1 3 1 1 1 6 at Missouri 1/7/20 f 29 3-6 .500 0-0 .000 5-6 .833 3 3 6 3 1 5 0 2 11 South Carolina 1/11/20 f 37 5-7 .714 0-0 .000 5-5 1.000 2 8 10 3 0 2 1 0 15 at Georgia 1/15/20 f 22 2-2 1.000 0-0 .000 2-2 1.000 0 4 4 4 2 0 0 0 6 at Vanderbilt 1/18/20 f 31 5-10 .500 0-0 .000 2-2 1.000 1 7 8 3 2 2 1 2 12 Ole Miss 1/21/20 f 27 7-8 .875 0-0 .000 4-5 .800 1 9 10 1 2 2 0 3 18 at Kansas 1/25/20 f 33 7-12 .583 0-0 .000 1-1 1.000 7 5 12 4 2 4 1 0 15 Texas A&M 1/28/20 f 36 7-9 .778 0-0 .000 1-2 .500 3 4 7 4 1 1 1 0 15 at Mississippi St. 2/1/20 f 29 2-9 .222 0-0 .000 2-2 1.000 2 3 5 4 1 0 0 0 1 6 at Alabama 2/4/20 f 33 8-9 .889 0-0 .000 1-2 .500 3 4 7 4 1 1 1 0 0 15 at Mississippi St. 2/1/20 at Xansas 2/18/20 Arkansas 2/18/20 at Auburn 2/22/20 at Awburn 3/7/20		12/18/19	f	33	6-8	.750	0-0	.000	2-2	1.000	1	1	2		1	3	1	4	
LSU 1/4/20 f 36 3-7 .429 0-0 .000 0-0 .000 2 2 4 1 3 1 1 1 1 6 at Missouri 1/7/20 f 29 3-6 .500 0-0 .000 5-6 .833 3 3 6 3 1 5 0 2 11 South Carolina 1/11/20 f 37 5-7 .714 0-0 .000 5-6 .833 3 3 6 3 1 5 0 2 11 South Carolina 1/11/20 f 37 5-7 .714 0-0 .000 5-5 1.000 2 8 10 3 0 2 1 0 15 at Georgia 1/15/20 f 22 2-2 1.000 0-0 .000 2-2 1.000 0 4 4 4 2 0 0 0 6 at Vanderbitt 1/18/20 f 31 5-10 .500 0-0 .000 2-2 1.000 1 7 8 3 2 2 1 2 12 Ole Miss 1/21/20 f 27 7-8 .875 0-0 .000 4-5 .800 1 9 10 1 2 2 0 0 3 18 at Kansas 1/25/20 f 33 7-12 .583 0-0 .000 1-1 1.000 7 5 12 4 2 4 1 0 15 Texas A&M 1/28/20 f 36 7-9 .778 0-0 .000 1-1 1.000 7 5 12 4 2 4 1 1 1 1 0 15 at Mississippi St. 2/1/20 f 29 2-9 .222 0-0 .000 2-2 1.000 2 3 5 4 1 0 0 0 1 6 at Alabama 2/4/20 f 33 8-9 .889 0-0 .000 6-8 .750 1 2 3 1 0 2 3 1 22 Kentucky 2/8/20 f 32 3-10 .300 0-0 .000 10-12 .833 4 3 7 4 2 0 0 1 16 Arkansas 2/11/20 at Auburn 2/22/20 at Auburn 2/22/20 at Kentucky 3/3/20 Auburn 3/7/20	Jacksonville State	12/21/19	f				0-0	.000		.000	1	2		2	1	3	0	2	16
at Missouri	Wisconsin	12/28/19	f	25	3-3	1.000	0-0	.000	3-5	.600	1	2	3	4	0	1	0	1	
South Carolina 1/11/20 f 37 5-7 .714 0-0 .000 5-5 1.000 2 8 10 3 0 2 1 0 15 at Georgia 1/15/20 f 22 2-2 1.000 0-0 .000 2-2 1.000 0 4 4 4 2 0 0 0 6 at Vanderbilt 1/18/20 f 31 5-10 .500 0-0 .000 2-2 1.000 1 7 8 3 2 2 1 2 12 Ole Miss 1/21/20 f 27 7-8 .875 0-0 .000 4-5 .800 1 9 10 1 2 2 0 3 18 at Kansas 1/25/20 f 33 7-12 .583 0-0 .000 1-1 1.000 7 5 12 4 2 4 1 0	LSU	1/4/20	f	36	3-7	.429	0-0	.000	0-0	.000	2	2	4	1	3	1	1	1	6
at Georgia 1/15/20 f 22 2-2 1.000 0-0 .000 2-2 1.000 0 4 4 4 2 0 0 0 0 6 at Vanderbilt 1/18/20 f 31 5-10 .500 0-0 .000 2-2 1.000 1 7 8 3 2 2 1 2 12 12 12 12 14 12 12 14 15 12 12 14 15 14 15 15 14 15 15 14 15 15 15 15 15 15 15 15 15 15 15 15 15	at Missouri	1/7/20	f	29	3-6	.500	0-0	.000	5-6	.833	3	3	6	3	1	5	0	2	11
at Vanderbilt 1/18/20 f 31 5-10 .500 0-0 .000 2-2 1.000 1 7 8 3 2 2 1 2 12 Ole Miss 1/21/20 f 27 7-8 .875 0-0 .000 4-5 .800 1 9 10 1 2 2 0 3 18 at Kansas 1/25/20 f 33 7-12 .583 0-0 .000 1-1 1.000 7 5 12 4 2 4 1 0 15 Texas A&M 1/28/20 f 36 7-9 .778 0-0 .000 1-2 .500 3 4 7 4 1 1 1 1 0 15 at Mississippi St. 2/1/20 f 29 2-9 .222 0-0 .000 1-2 .500 3 4 7 4 1 1 1 1 0 0 5 at Alabama 2/4/20 f 33 8-9 .889 0-0 .000 6-8 .750 1 2 3 1 0 2 3 1 22 Kentucky 2/8/20 f 32 3-10 .300 0-0 .000 10-12 .833 4 3 7 4 2 0 0 1 16 Arkansas 2/11/20 at South Carolina 2/15/20 at Auburn 2/22/20 at Kentucky 3/3/20 Auburn 3/7/20	South Carolina	1/11/20	f	37	5-7	.714	0-0	.000	5-5	1.000	2	8	10	3	0	2	1	0	
Ole Miss 1/21/20 f 27 7-8 .875 0-0 .000 4-5 .800 1 9 10 1 2 2 0 3 18 at Kansas 1/25/20 f 33 7-12 .583 0-0 .000 1-1 1.000 7 5 12 4 2 4 1 0 15 Texas A&M 1/28/20 f 36 7-9 .778 0-0 .000 1-2 .500 3 4 7 4 1 1 1 1 0 15 at Mississippi St. 2/1/20 f 29 2-9 .222 0-0 .000 2-2 1.000 2 3 5 4 1 0 0 1 6 at Alabama 2/4/20 f 33 8-9 .889 0-0 .000 6-8 .750 1 2 3 1 0 2 3 1 22 Kentucky 2/8/20 f 32 3-10 .300 0-0 .000 10-12 .833 4 3 7 4 2 0 0 1 16 Arkansas 2/11/20 at South Carolina 2/15/20 Vanderbilt 2/18/20 at Auburn 2/22/20 at Kentucky 3/3/20 Auburn 3/7/20	at Georgia	1/15/20	f	22	2-2	1.000	0-0	.000	2-2	1.000	0	4	4	4	2	0	0	0	
at Kansas 1/25/20 f 33 7-12 .583 0-0 .000 1-1 1.000 7 5 12 4 2 4 1 0 15 Texas A&M 1/28/20 f 36 7-9 .778 0-0 .000 1-2 .500 3 4 7 4 1 1 1 1 0 15 at Mississippi St. 2/1/20 f 29 2-9 .222 0-0 .000 2-2 1.000 2 3 5 4 1 0 0 1 6 at Alabama 2/4/20 f 33 8-9 .889 0-0 .000 6-8 .750 1 2 3 1 0 2 3 1 22 Kentucky 2/8/20 f 32 3-10 .300 0-0 .000 10-12 .833 4 3 7 4 2 0 0 1 16 Arkansas 2/11/20 at South Carolina 2/15/20 Vanderbilt 2/18/20 at Arkansas 2/26/20 Florida 2/29/20 at Kentucky 3/3/20 Auburn 3/7/20	at Vanderbilt	1/18/20	f	31	5-10	.500	0-0	.000	2-2	1.000	1	7	8	3	2	2	1	2	12
Texas A&M 1/28/20 f 36 7-9 .778 0-0 .000 1-2 .500 3 4 7 4 1 1 1 0 15 at Mississippi St. 2/1/20 f 29 2-9 .222 0-0 .000 2-2 1.000 2 3 5 4 1 0 0 1 6 at Alabama 2/4/20 f 33 8-9 .889 0-0 .000 6-8 .750 1 2 3 1 0 2 3 1 22 Kentucky 2/8/20 f 32 3-10 .300 0-0 .000 10-12 .833 4 3 7 4 2 0 0 1 16 Arkansas 2/11/20 at South Carolina 2/15/20 Vanderbilt 2/18/20 at Awburn 2/22/20 at Awburn 2/29/20 at Kentucky 3/3/20 Auburn 3/7/20	Ole Miss	1/21/20	f	27			0-0	.000			1			1		2	0	3	
at Mississippi St. 2/1/20	at Kansas	1/25/20	f		7-12	.583	0-0	.000				5		4	2	4	1	0	
at Alabama 2/4/20 f 33 8-9 .889 0-0 .000 6-8 .750 1 2 3 1 0 2 3 1 22 Kentucky 2/8/20 f 32 3-10 .300 0-0 .000 10-12 .833 4 3 7 4 2 0 0 1 16 Arkansas 2/11/20 at South Carolina 2/15/20 Vanderbilt 2/18/20 at Arkansas 2/26/20 at Auburn 2/22/20 at Kentucky 3/3/20 Auburn 3/7/20	Texas A&M	1/28/20	f	36	7-9	.778	0-0	.000	1-2		3			4	1	1	1	0	
Kentucky 2/8/20 f 32 3-10 .300 0-0 .000 10-12 .833 4 3 7 4 2 0 0 1 16 Arkansas 2/11/20 at South Carolina 2/15/20 Vanderbilt 2/18/20 at Auburn 2/22/20 at Arkansas 2/26/20 Florida 2/29/20 at Kentucky 3/3/20 Auburn 3/7/20	at Mississippi St.	2/1/20	f	29	2-9	.222	0-0	,000	2-2	1.000	2	3	5	4	1	0	0	1	
Arkansas 2/11/20 at South Carolina 2/15/20 Vanderbilt 2/18/20 at Auburn 2/22/20 at Arkansas 2/26/20 Florida 2/29/20 at Kentucky 3/3/20 Auburn 3/7/20	at Alabama	2/4/20	f	33	8 -9	.889	0-0	.000	6-8	.750	1	2	3	1	0	2	3	1	
at South Carolina 2/15/20 Vanderbilt 2/18/20 at Auburn 2/22/20 at Arkansas 2/26/20 Florida 2/29/20 at Kentucky 3/3/20 Auburn 3/7/20	Kentucky	2/8/20	f	32	3-10	.300	0-0	.000	10 -12	.833	4	3	7	4	2	0	0	1	16
Vanderbilt 2/18/20 at Auburn 2/22/20 at Arkansas 2/26/20 Florida 2/29/20 at Kentucky 3/3/20 Auburn 3/7/20	Arkansas	2/11/20																	
at Auburn 2/22/20 at Arkansas 2/26/20 Florida 2/29/20 at Kentucky 3/3/20 Auburn 3/7/20	at South Carolina	2/15/20																	
at Arkansas 2/26/20 Florida 2/29/20 at Kentucky 3/3/20 Auburn 3/7/20	Vanderbilt	2/18/20																	
Florida 2/29/20 at Kentucky 3/3/20 Auburn 3/7/20	at Auburn	2/22/20																	
at Kentucky 3/3/20 Auburn 3/7/20	at Arkansas	2/26/20																	
Auburn 3/7/20	Florida	2/29/20																	
4.7	at Kentucky	3/3/20																	
SEC Tournament	Auburn	3/7/20																	
	SEC Tournament																		

PRODUCTION TRACKER

	Last Season	This Season	Career
Scored 10+ Points	2	16	20
Led the Vols in Scoring	-	8	8
Had 5+ Rebounds	5	14	24
Had 10+ Rebounds	-	2	3
Led the Vols in Rebounds	-	8	11
Had a Double-Double	-	2	3
Had Multiple Assists	8	10	24
Had Multiple Steals	5	9	21
Had Multiple Blocks	6	3	12
Led the Vols in Blocks	7	4	16
Had a Positive Assist/TO Ratio	o 9	8	27



	GP-GS	Min	Avg	FG-A	Pct	3FG-A	Pct	FT-A	Pct	Off-Def-Rebs	Avg	PF-FO	Ast	TO	Blk	Stl	Pts	Avg
2016-17	10-6	160	16.0	17-30	.567	0-0	.000	13-20	.650	14-32-46	4.6	23-0	10	8	9	11	47	4.7
2017-18	30-1	279	9.3	18-42	.429	0-0	.000	16-22	.727	18-31-49	1.6	36-0	16	22	9	16	52	1.7
2018-19	36-0	434	12.1	42-72	.583	0-0	.000	29-45	.644	39-56-95	2.6	67-0	24	21	25	18	113	3.1
2019-20	23-23	678	29.5	108-171	.632	0-0	.000	65-85	.765	46-91-137	6.0	68-1	33	39	19	29	281	12.2
TOTAL	99-30	1551	15.7	185-315	587	0-0	000	123-172	715	117-210-327	3 3	194-1	83	90	62	74	493	5.0

ODAVONTE GAINES

FR Guard | 6-7 | 178 | Recreation and Sport Management Buffalo, New York | Hargrave Military Academy (Va.)



SEASON/CAREER BESTS

POINTS

Season 9 vs. UNC Asheville (11/5/19)

Career Same

REBOUNDS

Season 6 vs. Alabama State (11/20/19) Career Same

ASSISTS

Season 3 vs. Jacksonville State (12/21/19)

Career Same

BLOCKS

Season 1 (4x), last vs. Wisconsin (12/28/19)

Career Same

STEALS

Season 3 vs. Cincinnati (12/18/19)

Career Same

MINUTES

Season 26 vs. Wisconsin (12/28/19)

Career Same

FIELD GOALS MADE

Season 4 vs. UNC Asheville (11/5/19)

Career Same

FIELD GOALS ATTEMPTED

Season 8 vs. Wisconsin (12/28/19)

Career Same

3-PT. FIELD GOALS MADE

Season 1(3x), last vs. Jacksonville State (12/21/19)

Career Same

3-PT. FIELD GOALS ATTEMPTED

Season 3 vs. Jacksonville State (12/21/19)

Career Same

FREE THROWS MADE

Season 4 (4x), last vs. Jacksonville State (12/21/19)

Career Same

FREE THROWS ATTEMPTED

Season 6 vs. Florida A&M (12/4/19)

Career Same

@THEREALTICKET11

First name pronounced: duh-VAHN-tav

- True freshman is averaging 9.3 minutes off the bench, appearing in all but two games thus far.
- Provided a burst of energy off the bench at Alabama (2/4/20), nabbing two steals in 15 impactful minutes.
- Was productive off the bench against Ole Miss (1/21/20), tallying two points and three defensive rebounds.
- Earned his first career start in Tennessee's matchup with Wisconsin (12/28/19).
- Dished off a season-high three assists and scored seven points in the UT's win over Jacksonville State (12/21/19).
- Recorded a season-high three steals, along with four points and three rebounds against Cincinnati (12/18/19).
- Played a strong 20 minutes off the bench in UT's win over Florida A&M (12/4/19), scoring seven points, pulling in four rebounds, dishing off two assists, nabbing two steals and recording a block.
- Pulled in a season-high six rebounds in 14 minutes of action in UT's victory over Alabama State (11/20/19).
- Tallied nine points and three boards in his collegiate debut against UNC Asheville (11/5/19).

2019-20 GAME-BY-GAME STATS

OPPONENT	DATE	St	MIN	FG-FGA	PCT	3FG-FGA	PCT	FT-FTA	PCT	OFF	DEF	TOT	PF	Α	T/O	BLK	STL	PTS
UNC Asheville	11/5/19	-	10	4-7	.571	1-1	1.000	0-0	.000	2	1	3	1	1	0	0	1	9
Murray State	11/12/19	-	2	0-0	.000	0-0	.000	0-0	.000	0	0	0	1	0	1	0	0	0
vs. Washington	11/16/19							DNP										
Alabama State	11/20/19	-	14	2-2	1.000	0-0	.000	0-1	.000	1	5	6	0	2	0	0	1	4
Chattanooga	11/25/19	-	3	0-1	.000	0-0	.000	0-0	.000	0	0	0	0	0	0	0	0	0
vs. Florida State	11/29/19	-	15	0-1	.000	0-1	.000	2-3	.667	0	1	1	0	0	0	0	1	2
vs. VCU	11/30/19	-	13	0-2	.000	0-2	.000	4-4	1.000	0	1	1	1	0	0	1	0	
Florida A&M	12/4/19	-	20	1-3	.333	1-2	.500	4-6	.667	1	3	4	2	2	1	1	2	7
Memphis	12/14/19	-	5	0-1	.000	0-1	.000	2-2	1.000	0	1	1	1	0	1	0	0	2
at Cincinnati	12/18/19	-	17	0-2	.000	0-1	.000	4-4	1.000	1	2	3	1	1	0	1	3	4
Jacksonville State	12/21/19	-	13	1-3	.333	1-3	.333	4-4	1.000	0	0	0	2	3	0	0	0	7
Wisconsin	12/28/19	g	26	2-8	.250	0-1	.000	2-2	1.000	1	3	4	1	1	2	1	2	6
LSU	1/4/20	-	3	0-1	.000	0-0	.000	0-0	.000	0	0	0	1	0	0	0	0	0
at Missouri	1/7/20	-	4	0-0	.000	0-0	.000	0-0	.000	0	2	2	0	0	0	0	0	0
South Carolina	1/11/20	-	7	0-1	.000	0-1	.000	0-0	.000	0	0	0	0	0	1	0	1	0
at Georgia	1/15/20	-	2	1-2	.500	0-1	.000	0-0	.000	1	0	1	0	0	0	0	0	2
at Vanderbilt	1/18/20	-	2	0-0	.000	0-0	.000	0-0	.000	0	0	0	0	0	0	0	0	0
Ole Miss	1/21/20	-	4	1-1	1.000	0-0	.000	0-0	.000	0	3	3	1	0	0	0	0	2
at Kansas	1/25/20	-	8	0-0	.000	0-0	.000	0-0	.000	0	0	0	1	0	0	0	0	0
Texas A&M	1/28/20							DNP										
at Mississippi St.	2/1/20	-	7	0-0	.000	0-0	.000	0-0	.000	0	2	2	1	0	0	0	0	0
at Alabama	2/4/20	-	15	0-3	.000	0-1	.000	0-0	.000	0	1	1	4	0	0	0	2	0
Kentucky	2/8/20	-	5	0-0	.000	0-0	.000	0-2	.000	0	1	1	1	0	1	0	1	0
Arkansas	2/11/20																	
at South Carolina	2/15/20																	
Vanderbilt	2/18/20																	
at Auburn	2/22/20																	
at Arkansas	2/26/20																	
Florida	2/29/20																	
at Kentucky	3/3/20																	
Auburn	3/7/20																	
SEC Tournament																		

This Season Scored 5+ Points 4 Scored 10+ Points Made Multiple 3-Pointers Had 5+ Rebounds 1 Had 3+ Assists 1 Had Multiple Steals 4 Led the Vols in Steals 2 Had a Positive Assist/TO Ratio 5 Played 10+ Minutes 9 Had Multiple Dunks



	GP-GS	Min	Avg	FG-A	Pct	3FG-A	Pct	FT-A	Pct	Off-Def-Rebs	Avg	PF-FO	Ast	то	Blk	Stl	Pts	Avg
2019-20	21-1	195	9.3	12-38	.316	3-15	.200	22-28	.786	7-26-33	1.6	19-0	10	7	4	14	49	2.3
TOTAL	21-1	195	93	12-38	316	3-15	200	22-28	786	7-26-33	16	19-0	10	7	4	14	49	23

5 JOSIAH-JORDAN JAMES

FR Guard | 6-6 | 208 | Communication Studies Charleston, S.C. | Porter-Gaud School



SEASON/CAREER BESTS

POINTS

Season 15 vs. LSU (1/4/20)

Career Same

REBOUNDS

Season 13 vs. Alabama State (11/20/19)

Career Same

ASSISTS

Season 6(2x), last vs. Ole Miss (1/21/20)

Career Same

BLOCKS

Season 3 at Vanderbilt (1/18/20)

Career Same

STEALS

Season 3 vs. Memphis (12/14/19)

Career Same

MINUTES

Season 39 vs. LSU (1/4/20)

Career Same

FIELD GOALS MADE

Season 5 vs. LSU (1/4/20)

Career Same

FIELD GOALS ATTEMPTED

Season 11 (2x), last vs. LSU (1/4/20)

Career Same

3-PT. FIELD GOALS MADE

Season 3 (4x), last at Georgia (1/15/20)

Career Same

3-PT. FIELD GOALS ATTEMPTED

Season 6 (3x), last at Georgia (1/15/20)

Career Same

FREE THROWS MADE

Season 5 vs. Florida State (11/29/19)

Career Same

FREE THROWS ATTEMPTED

Season 5 (2x), last vs. Ole Miss (1/21/20)

Career Same

CAREER STATS

@JJJAMES30

- True freshman has started every game in which he's appeared this season.
- Missed the last three games with a groin injury suffered vs. Texas A&M (1/28/20).
- Ranks first on the team in 3-point percentage (.367) and second in rebounding (5.7 rpg) and assists (2.9 apg).
- Ranks second on the team with 3.0 assists per game during league play.
- Dished off a season-high-tying six assists and scored 11 points in UT's win over Ole Miss (1/21/20).
- Scored 11 points, pulled down a team-high seven rebounds, dished off four assists and recorded the second multiblock game of his career in Tennessee's victory over Missouri (1/7/20).
- Played a career-high 39 minutes and poured in a career-high 15 points while knocking down three 3-pointers in UT's matchup with LSU (1/4/20).
- Poured in a then-season-high 14 points, finishing 3-of-6 from 3-point land against Memphis (12/14/19).

2019-20 GAME-BY-GAME STATS

OPPONENT	DATE	St	MIN	FG-FGA	PCT	3FG-FGA	PCT	FT-FTA	PCT	OFF	DEF	тот	PF	Α	T/O	BLK	STL	PTS
UNC Asheville	11/5/19	g	24	1-5	.200	0-1	.000	0-0	.000	0	6	6	4	2	3	1	0	2
Murray State	11/12/19	g	32	1-4	.250	1-1	1.000	2-2	1.000	0	2	2	0	1	1	1	0	5
vs. Washington	11/16/19	g	36	4-4	1.000	1-1	1.000	0-0	.000	0	4	4	3	5	3	0	2	9
Alabama State	11/20/19	g	31	1-7	.143	0-3	.000	1-1	1.000	2	11	13	3	5	3	0	0	3
Chattanooga	11/25/19	g	23	2-6	.333	0-1	.000	0-2	.000	4	7	11	3	0	1	1	1	4
vs. Florida State	11/29/19	g	29	2-6	.333	0-3	.000	5-5	1.000	2	5	7	4	1	5	2	0	9
vs. VCU	11/30/19	g	30	3-5	.600	1-1	1.000	0-0	.000	2	5	7	1	2	2	0	0	7
Florida A&M	12/4/19	g	27	3-8	.375	0-2	.000	4-4	1.000	2	2	4	2	2	5	0	0	10
Memphis	12/14/19	g	36	4-11	.364	3 -6	.500	3-4	.750	2	3	5	3	1	2	1	3	14
at Cincinnati	12/18/19	g	33	3-8	.375	1-5	.200	1-1	1.000	0	4	4	5	2	1	0	1	8
Jacksonville State	12/21/19	g	30	4-10	.400	1-6	.167	1-1	1.000	1	5	6	1	6	1	0	0	10
Wisconsin	12/28/19	g	32	1-6	.167	1-2	.500	1-2	.500	0	3	3	1	5	3	0	1	4
LSU	1/4/20	g	39	5-11	.455	3 -5	.600	2-2	1.000	2	3	5	1	1	0	0	1	15
at Missouri	1/7/20	g	35	4-7	.571	3 -6	.500	0-1	.000	1	6	7	4	4	4	2	1	11
South Carolina	1/11/20	g	29	4-7	.571	2-2	1.000	0-0	.000	0	6	6	5	0	3	1	1	10
at Georgia	1/15/20	g	31	3-9	.333	3 -6	.500	2-2	1.000	1	3	4	2	3	1	0	2	11
at Vanderbilt	1/18/20	g	37	2-8	.250	0-2	.000	2-2	1.000	0	9	9	0	5	3	3	0	6
Ole Miss	1/21/20	g	31	3-10	.300	1-4	.250	4-5	.800	0	1	1	2	6	0	0	1	11
at Kansas	1/25/20	g	26	0-6	.000	0-0	.000	0-0	.000	1	6	7	1	4	6	1	0	0
Texas A&M	1/28/20	g	23	3-5	.600	1-3	.333	0-0	.000	0	3	3	5	2	4	1	2	7
at Mississippi St.	2/1/20							INJ										
at Alabama	2/4/20							INJ										
Kentucky	2/8/20							INJ										
Arkansas	2/11/20																	
at South Carolina	2/15/20																	
Vanderbilt	2/18/20																	
at Auburn	2/22/20																	
at Arkansas	2/26/20																	
Florida	2/29/20																	
at Kentucky	3/3/20																	
Auburn	3/7/20																	
SEC Tournament																		

PRODUCTION TRACKER

	This Season
Scored 10+ Points	8
Scored 15+ Points	1
Led the Vols in Scoring	1
Had 10+ Assists	-
Led the Vols in Assists	6
Had a Double-Double	-
Had 3+ Steals	1
Led the Vols in Steals	3
Made Multiple 3-Pointers	5
Had a Positive Assist/TO Ratio	9
Had Multiple Dunks	-



	GP-GS	Min	Avg	FG-A	Pct	3FG-A	Pct	FT-A	Pct	Off-Def-Rebs	Avg	PF-FO	Ast	то	Blk	Stl	Pts	Avg
2019-20	20-20	614	30.7	53-143	.371	22-60	.367	28-34	.824	20-94-114	5.7	50-3	57	51	14	16	156	7.8
TOTAL	20-20	614	30.7	53-143	371	22-60	367	28-34	824	20-94-114	5.7	50-3	57	51	14	16	156	7.8

30 BROCK JANCEK

SO Forward | 6-8 | 222 | Civil Engineering Knoxville, Tennessee | Knoxville Catholic High School



SEASON/CAREER BESTS

POINTS

Season -

Career -

REBOUNDS

Season -

Career 1 (2x), last vs. Georgia (1/5/19)

ASSISTS

Season -

Career -

BLOCKS

Season

Career 1 vs. Georgia (1/5/19)

STEALS

Season -

Career -

MINUTES

Season 2 (2x), last vs. Jacksonville State (12/21/19) Career 2 (5x), last vs. Jacksonville State (12/21/19)

FIELD GOALS MADE

Season -Career -

FIELD GOALS ATTEMPTED

Season 1 vs. Ole Miss (1/21/20)

Career 1 (4x), last vs. Ole Miss (1/21/20)

3-PT. FIELD GOALS MADE

Season -

Career

3-PT. FIELD GOALS ATTEMPTED

Season -

Career -

FREE THROWS MADE

Season -Career -

FREE THROWS ATTEMPTED

Season -

Career -

BROCKJANCEK

- Has seen action in four games this season.
- Earned the VOLScholar patch on his jersey after posting a GPA of 3.0 or higher for the Fall semester.
- Scored two points and grabbed a rebound during UT's exhibition win over Eastern New Mexico (10/30/19).
- Appeared in six games last season, wearing jersey No. 34.
- Recorded a rebound and a block in last year's home win over Georgia (1/5/19).
- One of two walk-ons on the team, along with junior guard Kofi Maze; has arguably the best hair on the team.
- Graduated from Knoxville Catholic High School, where he earned TSWA All-State honors as a senior after averaging 21.0 points and eight rebounds per game.
- His father was the Tennessee football program's defensive coordinator from 2013-15 and held that same title at Colorado State in 2018 and 2019.
- His older brother, Zac, was a quarterback on the Tennessee football team and completed his eligibility in 2018; Zac is now a defensive graduate assistant at Colorado State.

SHIMIN EG-EGA DOT REG-EGA DOT ET-ETA DOT GEE DEE TOT DE A T/O RIV STI DES

• Brock also has a younger brother, Jack, who plays quarterback for his high school.

2019-20 GAME-BY-GAME STATS

ODDONENT

OPPONENT	DATE	St	MIN	FG-FGA	PCT	3FG-FGA	PCT	FT-FTA	PCT	OFF	DEF	TOT	PF	Α	T/O	BLK	STL	PTS
UNC Asheville	11/5/19							DNP										
Murray State	11/12/19							DNP										
vs. Washington	11/16/19							DNP										
Alabama State	11/20/19	-	1	0-0	.000	0-0	.000	0-0	.000	0	0	0	0	0	0	0	0	0
Chattanooga	11/25/19							DNP										
vs. Florida State	11/29/19							DNP										
vs. VCU	11/30/19							DNP										
Florida A&M	12/4/19	-	2	0-0	.000	0-0	.000	0-0	.000	0	0	0	0	0	0	0	0	0
Memphis	12/14/19							DNP										
at Cincinnati	12/18/19							DNP										
Jacksonville State	12/21/19	-	2	0-0	.000	0-0	.000	0-0	.000	0	0	0	0	0	0	0	0	0
Wisconsin	12/28/19							DNP										
LSU	1/4/20							DNP										
at Missouri	1/7/20							DNP										
South Carolina	1/11/20							DNP										
at Georgia	1/15/20							DNP										
at Vanderbilt	1/18/20							DNP										
Ole Miss	1/21/20	-	1	0-1	.000	0-0	.000	0-0	.000	0	0	0	0	0	0	0	0	0
at Kansas	1/25/20							DNP										
Texas A&M	1/28/20							DNP										
at Mississippi St.	2/1/20							DNP										
at Alabama	2/4/20							DNP										
Kentucky	2/8/20							DNP										
Arkansas	2/11/20																	
at South Carolina	2/15/20																	
Vanderbilt	2/18/20																	
at Auburn	2/22/20																	
at Arkansas	2/26/20																	
Florida	2/29/20																	
at Kentucky	3/3/20																	
Auburn	3/7/20																	
SEC Tournament																		



	GP-GS	Min	Avg	FG-A	Pct	3FG-A	Pct	FT-A	Pct	Off-Def-Rebs	Avg	PF-FO	Ast	TO	Blk	Stl	Pts	Avg
2018-19	6-0	9	1.5	0-3	.000	0-0	.000	0-0	.000	0-2-2	0.3	0-0	0	0	1	0	0	0.0
2019-20	4-0	6	1.5	0-1	.000	0-0	.000	0-0	.000	0-0-0	0.0	0-0	0	0	0	0	0	0.0
TOTAL	10-0	15	15	0-4	000	0-0	000	0-0	000	0-2-2	0.2	0-0	0	0	1	0	0	0.0

13 Jalen Johnson

JR Guard | 6-6 | 196 | Communication Studies Durham, North Carolina | Wesleyan Christian Academy





POINTS

Season 13 at Mississippi State (2/1/20)

Career Same

REBOUNDS

Season 6 (2x), last vs. Wisconsin (12/28/19) Career 6 (2x), last vs. Wisconsin (12/28/19)

Season 5 at Mississippi State (2/1/20)

Career Same

BLOCKS

Season 3 vs. Texas A&M (1/28/20)

Career Same

Season 4 at Mississippi State (2/1/20)

Career Same

MINUTES

Season 29 (2x), last at Mississippi State (2/1/20) Career 29 (2x), last at Mississippi State (2/1/20)

FIELD GOALS MADE

Season 4 at Mississippi State (2/1/20)

Career Same

FIELD GOALS ATTEMPTED

Season 7 at Mississippi State (2/1/20)

Career Same

3-PT. FIELD GOALS MADE

Season 3 (2x), last at Mississippi State (2/1/20) Career 3 (2x), last at Mississippi State (2/1/20)

3-PT. FIELD GOALS ATTEMPTED

Season 6 at Mississippi State (2/1/20)

Career Same

FREE THROWS MADE

Season 2 (5x), last at Mississippi State (2/1/20) Career 2 (5x), last at Mississippi State (2/1/20)

FREE THROWS ATTEMPTED

Season 2 (7x), last at Mississippi State (2/1/20) Career 2 (9x), last at Mississippi State (2/1/20)

@THE_JALEN_

- Completed his degree in Communication Studies in December and now wears the "SEC Graduate" patch.
- Has recorded just five turnovers in 209 minutes of action in SEC play.
- · Owns a 3.6 assist/turnover ratio in SEC games.
- Posted a career day at Mississippi State (2/1/20), tallying career-highs in points (13), assists (5), made field goals (4) and steals (4), while knocking down a career-high-tying three 3-pointers in 29 minutes of action off the bench.
- Against Texas A&M (1/28/20), he rejected a career-high three shots in 22 minutes off the bench.
- Scored eight points and pulled in four rebounds in 21 minutes in UT's victory over Ole Miss (1/21/20).
- · Played 29 minutes, scored 11 points and knocked down three 3-point attempts to propel UT's first-half run in its victory at Missouri (1/7/20).
- Serves on UT's Student-Athlete Advisory Committee (SAAC), along with fellow team rep John Fulkerson.
- Enrolled in UT's VOLeaders Academy, an intensive, year-long leadership curriculum.
- Was part of Athletes in Action collegiate contingent that traveled to Israel this past summer, and he was baptized in the Jordan River.

SHIMIN EGEGA DOT REGEGA DOT ETETA DOT OFF DEFINITION DE A TIO DIVISTI DES

2019-20 GAME-BY-GAME STATS

ODDONENT

OPPONENT	DATE	St	MIN	FG-FGA	PCT	3FG-FGA	PCT	FT-FTA	PCT	OFF	DEF	TOT	PF	Α	T/O	BLK	STL	PTS
UNC Asheville	11/5/19	-	23	2-5	.400	2-4	.500	2-2	1.000	1	5	6	1	2	0	1	0	8
Murray State	11/12/19	-	19	3 -6	.500	1-4	.250	0-0	.000	0	2	2	0	1	0	0	0	7
vs. Washington	11/16/19	-	6	0-1	.000	0-0	.000	0-0	.000	0	0	0	0	1	0	0	0	0
Alabama State	11/20/19	-	10	0-3	.000	0-3	.000	0-0	.000	1	0	1	1	0	0	0	0	0
Chattanooga	11/25/19	-	10	0-0	.000	0-0	.000	0-0	.000	0	1	1	1	0	1	0	0	0
vs. Florida State	11/29/19	-	2	0-0	.000	0-0	.000	0-0	.000	0	0	0	0	0	2	1	0	0
vs. VCU	11/30/19	-	14	2-2	1.000	1-1	1.000	0-0	.000	1	3	4	2	0	1	0	0	5
Florida A&M	12/4/19	-	11	1-1	1.000	0-0	.000	0-0	.000	0	0	0	0	0	1	0	0	2
Memphis	12/14/19	-	2	0-1	.000	0-1	.000	0-0	.000	0	1	1	0	0	0	0	0	0
at Cincinnati	12/18/19	-	4	0-1	.000	0-0	.000	0-0	.000	0	0	0	0	0	0	0	0	0
Jacksonville State	12/21/19	-	9	0-3	.000	0-3	.000	0-0	.000	0	1	1	1	0	0	0	0	0
Wisconsin	12/28/19	-	22	3 -6	.500	2-3	.667	1-1	1.000	1	5	6	0	2	1	0	0	9
LSU	1/4/20	-	9	0-1	.000	0-1	.000	0-0	.000	2	2	4	0	2	0	0	0	0
at Missouri	1/7/20	-	29	3 -5	.600	3 -5	.600	2-2	1.000	0	3	3	1	1	1	1	1	11
South Carolina	1/11/20	-	19	0-5	.000	0-4	.000	1-2	.500	1	0	1	3	3	0	2	0	1
at Georgia	1/15/20	-	20	1-4	.250	1-3	.333	2-2	1.000	1	1	2	2	1	0	0	1	5
at Vanderbilt	1/18/20	-	16	1-2	.500	0-1	.000	0-0	.000	1	3	4	5	0	1	0	0	2
Ole Miss	1/21/20	-	21	2-3	.667	2-3	.667	2-2	1.000	1	3	4	1	1	0	0	0	8
at Kansas	1/25/20	-	23	0-1	.000	0-1	.000	1-2	.500	0	1	1	1	0	0	1	0	1
Texas A&M	1/28/20	-	22	1-2	.500	1-2	.500	0-0	.000	0	1	1	4	1	1	3	0	3
at Mississippi St.	2/1/20	-	29	4 -7	.571	3 -6	.500	2-2	1.000	1	2	3	3	5	0	0	4	13
at Alabama	2/4/20	-	16	0-1	.000	0-1	.000	0-0	.000	0	2	2	2	1	2	0	0	0
Kentucky	2/8/20	-	28	1-5	.200	1-5	.200	0-0	.000	0	1	1	4	3	0	1	0	3
Arkansas	2/11/20																	
at South Carolina	2/15/20																	
Vanderbilt	2/18/20																	
at Auburn	2/22/20																	
at Arkansas	2/26/20																	
Florida	2/29/20																	
at Kentucky	3/3/20																	
Auburn	3/7/20																	
SEC Tournament																		

PRODUCTION TRACKER

Last Season	This Season	Career
3	8	12
-	2	2
3	6	9
-	3	3
-	1	1
-	1	1
1	1	3
-	2	2
2	5	8
5	8	15
-	-	-
	3 - 3 - - - 1 - 2	- 2 3 6 - 3 - 1 - 1 1 1 - 2 2 5



	GP-GS	Min	Avg	FG-A	Pct	3FG-A	Pct	FT-A	Pct	Off-Def-Rebs	S Avg	PF-FO	Ast	TO	Blk	Stl	Pts	Avg
2016-17									REDSH	IRT								
2017-18	13-0	66	5.1	6-11	.545	3-6	.500	1-2	.500	3-7-10	8.0	0-0	5	2	2	2	16	1.2
2018-19	26-0	150	5.8	14-29	.483	9-20	.450	2-3	.667	7-12-19	0.7	17-0	8	6	1	2	39	1.5
2019-20	23-0	364	15.8	24-65	.369	17-51	.333	13-15	.867	11-37-48	2.1	32-1	24	11	10	6	78	3.4
TOTAL	62-0	580	9.4	44-105	419	29-77	377	16-20	800	21-56-77	1.2	49-1	37	19	13	10	133	2.1



JR Guard | 6-3 | 183 | Communications Studies Glendale, Md. | Independence Community College (Kan.)



SEASON/CAREER BESTS

POINTS

Season -

Career -

REBOUNDS

Season -

Career -

ASSISTS

Season -

Career -

BLOCKS

Season -Career -

STEALS

Season -Career -

MINUTES

Season -Career -

FIELD GOALS MADE

Season -Career -

FIELD GOALS ATTEMPTED

Season -

Career -

3-PT. FIELD GOALS MADE

Season -

Career

3-PT. FIELD GOALS ATTEMPTED

Season -Career -

Career

FREE THROWS MADE

Season -Career -

FREE THROWS ATTEMPTED

Season -

Career -

@THEMAZE_

- Joined the program in the fall as a walk-on and practices with the team daily.
- Earned the VOLScholar patch on his jersey after posting a GPA of 3.0 or higher during the Fall semester.
- Dressed for the first time when UT hosted Alabama State (11/20/19).
- One of two walk-ons on the team, along with sophomore forward Brock Jancek.
- Graduated from Independence Community College in Independence, Kansas, in May 2019 with an associate's degree in Liberal Studies.
- During his two seasons with the Pirates, he appeared in 51 games.
- Graduated from DuVal High School in Lanham, Maryland, in 2016.
- His older brother, Bobby Maze, lettered for the Vols for two seasons from 2008-10 and was the starting point guard on UT's 2010 Elite Eight team.

OPPONENT	DATE	St	MIN	FG-FG	iΑ	PCT	3FG	-FGA	PCT	 FT-FT/	N P	СТ	OFF	DE	F TO	T F	PF	Α	T/O	BLK	STL	PTS
UNC Asheville	11/5/19																					
Murray State	11/12/19																					
vs. Washington	11/16/19																					
Alabama State	11/20/19									DNP												
Chattanooga	11/25/19									DNP												
vs. Florida State	11/29/19									DNP												
vs. VCU	11/30/19									DNP												
Florida A&M	12/4/19									DNP												
Memphis	12/14/19									DNP												
at Cincinnati	12/18/19									DNP												
Jacksonville State	12/21/19									DNP												
Wisconsin	12/28/19									DNP												
LSU	1/4/20									DNP												
at Missouri	1/7/20									DNP												
South Carolina	1/11/20									DNP												
at Georgia	1/15/20									DNP												
at Vanderbilt	1/18/20									DNP												
Ole Miss	1/21/20									DNP												
at Kansas	1/25/20									DNP												
Texas A&M	1/28/20									DNP												
at Mississippi St.	2/1/20									DNP												
at Alabama	2/4/20									DNP												
Kentucky	2/8/20									DNP												
Arkansas	2/11/20																					
at South Carolina	2/15/20																					
Vanderbilt	2/18/20																					
at Auburn	2/22/20																					
at Arkansas	2/26/20																					
Florida	2/29/20																					
at Kentucky	3/3/20																					
Auburn	3/7/20																					
SEC Tournament																						



CAREER STATS

GP-GS Min Avg FG-A Pct 3FG-A Pct FT-A Pct Off-Def-Rebs Avg PF-FO Ast TO Blk Stl Pts Avg

2019-20

TOTAL

21 OLIVIER NKAMHOUA

FR Forward | 6-8 | 224 | Business Management Helsinki, Finland | Bishop Walsh School



POINTS

Season 11 vs. Florida A&M (12/4/19)

Career Same

REBOUNDS

Season 13 vs. Florida A&M (12/4/19)

Career Same

ASSISTS

Season 1 (7x), last at Kansas (1/25/20)

Career Same

BLOCKS

Season 3 vs. Texas A&M (1/28/20)

Career Same

STEALS

Season 1 (3x), last vs. Cincinnati (12/18/19)

Career Same

MINUTES

Season 23 vs. Florida A&M (12/4/19)

Career Same

FIELD GOALS MADE

Season 5 vs. Florida A&M (12/4/19)

Career Same

FIELD GOALS ATTEMPTED

Season 9 vs. Florida A&M (12/4/19)

Career Same

3-PT. FIELD GOALS MADE

Season 1 vs. Chattanooga (11/25/19)

Career Same

3-PT. FIELD GOALS ATTEMPTED

Season 2 vs. Chattanooga (11/25/19)

Career Same

FREE THROWS MADE

Season 4 vs. Ole Miss (1/21/20)

Career Same

FREE THROWS ATTEMPTED

Season 4 (3x), last vs. Ole Miss (1/21/20)

Career Same

@OLIVIER_RN

Name pronounced: OH-liv-ee-AY KAHM-wuh

- True freshman has appeared in all 23 games for the Vols, scoring in 17 contests and averaging 12.7 mpg.
- In limited action in a reserve role, he is shooting .786 (11-of-14) during SEC play
- Went 3-for-3 from the field in UT's win over Ole Miss (1/21/20) and knocked down all four of his free-throw attempts, finishing with 10 points and four rebounds in 19 minutes.
- Scored four points and grabbed four rebounds in 13 minutes off the bench at Vanderbilt (1/18/20).
- Had 10 rebounds against Wisconsin (12/28/19); the second time he's posted double-digit boards.
- Put together his best performance of the season in UT's win over Florida A&M (12/4/19), recording his first career double-double with 11 points and 13 rebounds, while adding two blocks and a steal.
- Shot an efficient 4-of-8 from the field, netting a season-high-tying eight points, while also pulling down five rebounds in Tennessee's win over Alabama State (11/20/19).
- Played 15 solid minutes off the bench, tallying seven points, while pulling in seven rebounds in his collegiate debut against UNC Asheville (11/5/19).

2019-20 GAME-BY-GAME STATS

OPPONENT	DATE	St	MIN	FG-FGA	PCT	3FG-FGA	PCT	FT-FTA	PCT	OFF	DEF	TOT	PF	Α	T/O	BLK	STL	PTS
UNC Asheville	11/5/19	-	15	3-7	.428	0-0	.000	1-2	.500	4	3	7	3	0	1	1	0	7
Murray State	11/12/19	-	19	3-5	.600	0-0	.000	2-4	.500	3	4	7	3	0	1	0	0	8
vs. Washington	11/16/19	-	16	1-2	.500	0-0	.000	1-2	.500	0	0	0	3	0	1	2	1	3
Alabama State	11/20/19	-	19	4-8	.500	0-0	.000	0-0	.000	1	4	5	4	1	0	1	0	8
Chattanooga	11/25/19	-	15	2-4	.500	1-2	.000	0-0	.000	1	2	3	0	0	1	0	0	5
vs. Florida State	11/29/19	-	8	0-0	.000	0-0	.000	0-0	.000	1	2	3	2	0	2	0	0	0
vs. VCU	11/30/19	-	14	2-4	.500	0-0	.000	0-0	.000	1	0	1	0	0	1	0	0	4
Florida A&M	12/4/19	-	23	5-9	.556	0-0	.000	1-2	.500	7	6	13	3	0	3	2	1	11
Memphis	12/14/19	-	12	1-4	.250	0-2	.000	0-0	.000	1	4	5	3	1	1	0	0	2
at Cincinnati	12/18/19	-	10	1-1	1.000	0-0	.000	0-0	.000	1	1	2	1	0	1	0	1	2
Jacksonville State	12/21/19	-	16	2-4	.500	0-0	.000	0-0	.000	1	2	3	1	0	0	0	0	4
Wisconsin	12/28/19	-	21	2-4	.500	0-0	.000	1-4	.250	3	7	10	2	1	2	0	0	5
LSU	1/4/20	-	10	2-3	.667	0-0	.000	0-0	.000	0	0	0	3	1	3	0	0	4
at Missouri	1/7/20	-	7	0-0	.000	0-0	.000	0-0	.000	0	0	0	2	1	2	1	0	0
South Carolina	1/11/20	-	13	1-2	.500	0-0	.000	0-1	.000	1	1	2	1	0	0	0	0	2
at Georgia	1/15/20	-	13	2-3	.667	0-0	.000	0-0	.000	2	1	3	1	0	3	1	0	4
at Vanderbilt	1/18/20	-	13	2-2	1.000	0-0	.000	0-0	.000	2	2	4	2	0	2	0	0	4
Ole Miss	1/21/20	-	19	3-3	1.000	0-0	.000	4-4	1.000	0	4	4	1	1	1	2	0	10
at Kansas	1/25/20	-	9	0-0	.000	0-0	.000	0-0	.000	0	0	0	2	1	3	1	0	0
Texas A&M	1/28/20	-	8	0-0	.000	0-0	.000	0-0	.000	0	2	2	2	0	0	3	0	0
at Mississippi St.	2/1/20	-	4	1-1	1.000	0-0	.000	0-0	.000	0	0	0	2	0	0	0	0	2
at Alabama	2/4/20	-	2	0-0	.000	0-0	.000	0-0	.000	0	0	0	0	0	0	0	0	0
Kentucky	2/8/20	-	5	0-0	.000	0-0	.000	0-0	.000	0	2	2	0	0	0	0	0	0
Arkansas	2/11/20																	
at South Carolina	2/15/20																	
Vanderbilt	2/18/20																	
at Auburn	2/22/20																	
at Arkansas	2/26/20																	
Florida	2/29/20																	
at Kentucky	3/3/20																	
Auburn	3/7/20																	
SEC Tournament																		

PRODUCTION TRACKER

	This Season
Scored 5+ Points	7
Scored 10+ Points	2
Led the Vols in Scoring	-
Had 5+ Rebounds	6
Had 10+ Rebounds	2
Led the Vols in Rebounding	2
Had a Double-Double	1
Had Multiple Steals	-
Had Multiple Blocks	4
Had Multiple Dunks	1



	GP-GS	Min	Avg	FG-A	Pct	3FG-A	Pct	FT-A	Pct	Off-Def-Rebs	Avg	PF-FO	Ast	то	Blk	Stl	Pts	Avg
2019-2	0 23-0	291	12.7	37-66	.561	1-4	.250	10-19	.526	29-47-76	3.3	41-0	7	28	14	3	85	3.7
TOTAL	23-0	201	12 7	37-66	561	1-4	250	10-19	526	29-47-76	7.7	41-0	7	28	14	3	85	3.7

3 DREW PEMBER

FR Forward | 6-9 | 207 | Recreation and Sport Management Knoxville, Tenn. | Bearden High School



SEASON/CAREER BESTS

POINTS

Season 8 vs. Alabama State (11/20/19

Career Same

REBOUNDS

Season 5 vs. Alabama State (11/20/19) Career Same

.

ASSISTS

Season 1(5x), last at Mississippi State (2/1/20)

Career Same

BLOCKS

Season 2 vs. Alabama State (11/20/19)

Career Same

STEALS

Season 1 vs. Chattanooga (11/25/19)

Career Same

MINUTES

Season 15 vs. Florida A&M (12/4/19)

Career Same

FIELD GOALS MADE

Season 1 (8x), last at Alabama (2/4/20)

Career Same

FIELD GOALS ATTEMPTED

Season 4 (2x) at Alabama (2/4/20)

Career Same

3-PT. FIELD GOALS MADE

Season 1 (3x), last at Georgia (1/15/20)

Career Same

3-PT. FIELD GOALS ATTEMPTED

Season 3 at Alabama (2/4/20)

Career Same

FREE THROWS MADE

Season 6 vs. Alabama State (11/20/19)

Career Same

FREE THROWS ATTEMPTED

Season 10 vs. Alabama State (11/20/19)

Career Same

@DREWPEMBER7

- Earned the VOLScholar patch on his jersey after posting a GPA of 3.0 or higher during the Fall semester.
- Provided a spark for the Vols in nine minutes off the bench during the win at Alabama (2/4/20).
- Came up big for UT in its home win over South Carolina (1/11/20), scoring five points in 10 important minutes off the bench.
- Made his first career 3-pointer when the Vols hosted Wisconsin (12/28/19).
- Made an instant impact off the bench in UT's game against #13 Memphis (12/14/19), finishing with four points, four rebounds and an assist.
- Played a season-high 15 minutes off the bench in UT's win over Florida A&M (12/4/19), recording three rebounds and an assist.
- Saw his first significant action of the season in UT's win over Alabama State (11/20/19), scoring eight points, pulling down five rebounds, sending back two blocks and dishing off his first career assist.
- Made his collegiate debut in Tennessee's 82-63 win over Murray State (11/12/19).

2019-20 GAME-BY-GAME STATS

OPPONENT UNC Asheville	DATE 11/5/19	St	MIN	FG-FGA	PCT	3FG-FGA	PCT	FT-FTA INJ	PCT	OFF	DEF	тот	PF	Α	T/O	BLK	STL	PTS
Murray State	11/12/19	-	2	0-0	.000	0-0	.000	0-0	.000	1	0	1	1	0	0	0	0	0
vs. Washington	11/16/19							DNP										
Alabama State	11/20/19	-	8	1-2	.500	0-1	.000	6-10	.600	2	3	5	1	1	0	2	0	8
Chattanooga	11/25/19	-	10	0-0	.000	0-0	.000	0-0	.000	1	1	2	0	0	0	0	1	0
vs. Florida State	11/29/19	-	6	0-1	.000	0-1	.000	0-0	.000	0	1	1	2	0	0	0	0	0
vs. VCU	11/30/19							DNP										
Florida A&M	12/4/19	-	15	0-1	.000	0-1	.000	0-0	.000	1	2	3	0	1	0	0	0	0
Memphis	12/14/19	-	13	1-4	.250	0-2	.000	2-2	1.000	2	2	4	0	1	0	0	0	4
at Cincinnati	12/18/19	-	4	1-2	.500	0-0	.000	0-0	.000	1	0	1	0	0	1	0	0	2
Jacksonville State	12/21/19	-	4	0-2	.000	0-1	.000	0-0	.000	0	0	0	1	0	0	0	0	0
Wisconsin	12/28/19	-	9	1-2	.500	1-2	.500	0-0	.000	0	0	0	1	0	2	0	0	3
LSU	1/4/20							DNP										
at Missouri	1/7/20	-	2	0-0	.000	0-0	.000	0-0	.000	0	0	0	2	0	0	0	0	0
South Carolina	1/11/20	-	10	1-2	.500	1-1	1.000	2-2	1.000	0	2	2	2	0	0	0	0	5
at Georgia	1/15/20	-	6	1-2	.500	1-2	.500	0-0	.000	0	0	0	1	0	1	0	0	3
at Vanderbilt	1/18/20	-	1	0-0	.000	0-0	.000	0-0	.000	0	0	0	2	0	0	0	0	0
Ole Miss	1/21/20	-	2	0-0	.000	0-0	.000	0-0	.000	0	0	0	0	1	0	0	0	0
at Kansas	1/25/20	-	1	0-0	.000	0-0	.000	0-0	.000	0	0	0	0	0	0	0	0	0
Texas A&M	1/28/20							DNP										
at Mississippi St.	2/1/20	-	9	1-1	1.000	0-0	.000	0-0	.000	1	0	1	0	1	0	0	0	2
at Alabama	2/4/20	-	9	1-4	.250	0-3	.000	0-0	.000	1	1	2	0	0	1	0	0	2
Kentucky	2/8/20	-	3	0-1	.000	0-1	.000	0-0	.000	0	0	0	0	0	0	0	0	0
Arkansas	2/11/20																	
at South Carolina	2/15/20																	
Vanderbilt	2/18/20																	
at Auburn	2/22/20																	
at Arkansas	2/26/20																	
Florida	2/29/20																	
at Kentucky	3/3/20																	
Auburn	3/7/20																	
SEC Tournament																		

PRODUCTION TRACKER

	This Season
Scored 5+ Points	2
Scored 10+ Points	-
Had 3+ Assists	-
Had 5+ Rebounds	1
Had Multiple Steals	-
Had 3+ Steals	-
Led the Vols in Steals	-
Made Multiple 3-Pointers	-
Had a Positive Assist/TO Ratio	5
Had Multiple Dunks	-



	GP-GS	Min	Avg	FG-A	Pct	3FG-A	Pct	FT-A	Pct	Off-Def-Rebs	Avg	PF-FO	Ast	то	Blk	Stl	Pts	Avg
2019-20	18-0	114	6.3	8-24	.333	3-15	.200	10-14	.714	10-12-22	1.2	13-0	5	5	2	1	29	1.6
ΤΟΤΔΙ	18-0	114	6.3	8-24	777	7-15	200	10-14	714	10-12-22	12	13-0	5	5	2	1	20	16

34 UROŠ PLAVŠIĆ

RS-FR Forward | 7-0 | 240 | Recreation and Sport Management Ivanjica, Serbia | Arizona State University



SEASON/CAREER BESTS

POINTS

Season 16 at Mississippi State (2/1/20)

Career Same

REBOUNDS

Season 3 (3x), last at Alabama (2/4/20) Career Same

ASSISTS

Season 2 at Mississippi State (2/1/20)

Career Same

BLOCKS

Season -Career -

Season 1(2x), last at Alabama (2/4/20)

Career Same

MINUTES

Season 26 at Mississippi State (2/1/20)

Career Same

FIELD GOALS MADE

Season 6 at Mississippi State (2/1/20)

Career Same

FIELD GOALS ATTEMPTED

Season 12 at Mississippi State (2/1/20)

Career Same

3-PT. FIELD GOALS MADE

Season -

3-PT. FIELD GOALS ATTEMPTED

Season -

Career -

FREE THROWS MADE

Season 4 at Mississippi State (2/1/20)

Career Same

FREE THROWS ATTEMPTED

Season 6 at Mississippi State (2/1/20)

Career Same

CAREER STATS

@UROSP34

Name pronounced: Ü-rōsh PLÄV-shich

- · Arizona State transfer was inactive for UT's first 15 games, as his NCAA waiver for immediate eligibility was denied.
- Was finally ruled eligible by the NCAA's Committee for Legislative Relief on Jan. 14.
- Earned his first career start against Mississippi State (2/1/20), totaling season-highs in points (16), minutes played (26) and field goals made (6), while finishing 4-of-6 from the foul line and pulling in three rebounds.
- Tallied four points in 11 minutes of action in his home debut against Ole Miss (1/21/20).
- Scored four points and tallied his first career steal in 10 minutes off the bench at Vanderbilt (1/18/20).
- Played 17 minutes off the bench in his collegiate debut at Georgia (1/15/20), totaling five points and three rebounds.
- Graduated from Hamilton Heights Christian Academy in Chattanooga before redshirting last season at ASU.
- Just the sixth 7-footer in program history and the first since Steve Hamer (1992-96).
- Earned the VOLScholar patch on his jersey after posting a GPA of 3.0 or higher during the Fall semester.
- Has competed against fellow Serbian and NBA All-Star Nikola Jokić, as well as Croatian NBA center Ivica Zubac.
- One of four international players on the roster, joining Yves Pons (France), Olivier Nkamhoua (Finland) and Santiago Vescovi (Uruguay).

2019-20 GAME-BY-GAME STATS

OPPONENT	DATE	St	MIN	FG-FGA	PCT	3FG-FGA	PCT	FT-FTA		OFF	DEF	тот	PF	Α	T/O	BLK	STL	PTS
UNC Asheville	11/5/19							INACTIV	E									
Murray State	11/12/19							INACTIV	E									
vs. Washington	11/16/19							INACTIV	E									
Alabama State	11/20/19							INACTIV	E									
Chattanooga	11/25/19							INACTIV	E									
vs. Florida State	11/29/19							INACTIV	E									
vs. VCU	11/30/19							INACTIV	E									
Florida A&M	12/4/19							INACTIV	E									
Memphis	12/14/19							INACTIV	E									
at Cincinnati	12/18/19							INACTIV	E									
Jacksonville State	12/21/19							INACTIV	E									
Wisconsin	12/28/19							INACTIV	E									
LSU	1/4/20							INACTIV	E									
at Missouri	1/7/20							INACTIV	E									
South Carolina	1/11/20							INACTIV	E									
at Georgia	1/15/20	-	17	2-6	.333	0-0	.000	1-3	.333	1	2	3	2	0	1	0	0	5
at Vanderbilt	1/18/20	-	10	2-3	.667	0-0	.000	0-0	.000	1	0	1	3	0	1	0	1	4
Ole Miss	1/21/20	-	11	2-3	.667	0-0	.000	0-0	.000	0	0	0	1	0	1	0	0	4
at Kansas	1/25/20	-	4	0-0	.000	0-0	.000	0-0	.000	0	0	0	1	0	0	0	0	0
Texas A&M	1/28/20	-	2	0-0	.000	0-0	.000	0-0	.000	0	0	0	1	0	0	0	0	0
at Mississippi St.	2/1/20	f	26	6-12	.500	0-0	.000	4-6	.667	2	1	3	3	2	0	0	0	16
at Alabama	2/4/20	f	9	1-5	.200	0-0	.000	1-2	.500	2	1	3	4	0	0	0	1	3
Kentucky	2/8/20	f	11	1-3	.333	0-0	.000	0-0	.000	1	0	1	3	0	1	0	0	2
Arkansas	2/11/20																	
at South Carolina	2/15/20																	
Vanderbilt	2/18/20																	
at Auburn	2/22/20																	
at Arkansas	2/26/20																	
Florida	2/29/20																	
at Kentucky	3/3/20																	
Auburn	3/7/20																	

PRODUCTION TRACKER

	This Season
Scored 5+ Points	2
Scored 10+ Points	1
Led the Vols in Scoring	1
Had 10+ Rebounds	-
Led the Vols in Rebounding	-
Had a Double-Double	-
Had 3+ Blocks	-
Led the Vols in Blocks	-
Made Multiple 3-Pointers	-
Had a Positive Assist/TO Ratio	1
Had Multiple Dunks	-



	GP-GS	Min	Avg	FG-A	Pct	3FG-A	Pct	FT-A	Pct	Off-Def-Rebs	Avg	PF-FO	Ast	то	Blk	Stl	Pts	Avg
2019-20	8-3	90	11.3	14-32	.438	0-0	.000	6-11	.545	7-4-11	1.4	18-0	2	4	0	2	34	4.3
TOTAL	8-3	90	11.3	14-32	438	0-0	000	6-11	545	7-4-11	1.4	18-0	2	4	0	2	34	4.3

JR Guard/Forward | 6-6 | 215 | Recreation and Sport Management Fuveau, France | INSEP Academy



SEASON/CAREER BESTS

POINTS

Season 24 at Kansas (1/25/20)

Career Same

REBOUNDS

Season 14 at Alabama (2/4/20)

Career Same

ASSISTS

Season 3 (3x), last vs Kentucky (2/8/20)

Career 4 vs. Samford (12/19/18)

BLOCKS

Season 6 vs. Jacksonville State (12/21/19)

Career Same

STEALS

Season 2 (2x), last vs. Kentucky (2/8/20) Career 2 (3x), last vs. Kentucky (2/8/20)

Season 40 vs. VCU (11/30/19)

Career Same

FIELD GOALS MADE

Season 8 (2x), last at Kansas (1/25/20) Career 8 (2x), last at Kansas (1/25/20)

FIELD GOALS ATTEMPTED

Season 14 at Kansas (1/25/20)

Career Same

3-PT. FIELD GOALS MADE

Season 3 (2x), last vs. LSU (1/4/20) Career 3 (2x), last vs. LSU (1/4/20)

3-PT. FIELD GOALS ATTEMPTED

Season 6 vs. Florida State (11/29/19)

Career Same

FREE THROWS MADE

Season 6 (2x), last at Kansas (1/25/20) Career 6 (2x), last at Kansas (1/25/20)

FREE THROWS ATTEMPTED

Season 8 vs. Florida A&M (12/4/19)

Career Same

@AIRPONS

Name Pronounced: EEV PAHNS

- Has scored 10+ points 14 times this season after doing so only once in his first two years combined.
- Has become a true scoring threat as a junior, ranking third on the team with 11.1 ppg.
- · Leads the SEC and ranks 18th in Division I with 2.7 blocks per game; leads the SEC with 3.0 bpg in league play.
- Needs just 13 blocks to set UT's single-season blocks record.
- Has recorded at least one block in each of the team's first 23 games this season.
- · Has blocked three or more shots on 14 different occasions and has blocked four or more shots five times.
- Recorded his second career double-double at Alabama (2/4/20) with 14 points and a career-high 14 rebounds; eight of his rebounds came on the offensive glass, marking a new Tennessee Barnes-era high.
- Scored a career-high 24 points at #3 Kansas (1/25/20), knocking down a career-high-tying eight field goals, and was an efficient 6-of-7 from the foul line.
- Scored 18 points, knocking down a career-high-tying three 3-pointers, and blocked three shots in UT's SEC opener against LSU (1/4/20).
- Blocked a program-record-tying six shots in UT's win over Jacksonville State (12/21/19).

2019-20 GAME-BY-GAME STATS

UNC Asheville Il/S/19	OPPONENT	DATE	St	MIN	FG-FGA	PCT	3FG-FGA	PCT	FT-FTA	PCT	OFF	DEF	TOT	PF	Α	T/O	BLK	STL	PTS
vs. Washington 17/16/19 f 34 7-13 5-38 1-2 5-50 0-0 0.00 1 2 3 3 0 1 1 0 15 Alabama State 17/20/19 f 30 3-5 6.00 1-2 5.50 4-4 1.000 1 4 5 1 1 2 3 0 11 Chattanooga 17/25/19 f 31 1-5 2.00 0-2 0.00 3-4 7.50 2 2 4 2 2 3 3 1 5 vs. Florida State 17/29/19 f 38 4-8 5.50 2-6 3.33 3-4 7.50 2 0 1 2 0 1 3 0 13 vs. VCU 17/30/19 f 40 3-11 2.73 1-5 2.00 2-2 1.000 0 4 4 3 1 0 1 0 1 0 9 Florida A&M 12/4/19 f 27 4-7 5.71 0-2 0.00 6-8 7.50 2 5 7 2 0 1 1 2 14 Memphis 12/4/19 f 25 3-10 3.00 0-3 0.00 0-1 0.00 2 3 5 3 0 0 1 1 0 6 at Cincinnati 12/18/19 f 33 5-9 5.56 1-3 3.33 0-0 0.00 0 1 3 4 0 1 1 0 17 Jacksonville State 12/27/19 f 33 5-9 5.56 1-2 5.00 0-2 0.00 0 9 9 2 1 0 6 1 11 Wisconsin 12/28/19 f 37 4-712 5.83 3-5 6.00 1-3 3.33 1 2 3 3 1 1 3 0 18 at Missouri 17/120 f 35 5-9 5.56 1-3 3.33 0 1 0.00 0 0 2 2 4 2 3 3 3 1 1 5 South Carolina 1/11/20 f 33 5-9 5.56 1-3 3.33 0 1 0.00 0 0 2 2 4 2 3 3 3 1 1 2 0 18 at Missouri 17/120 f 35 5-9 5.56 1-3 3.33 0 0 1 0.00 0 2 2 4 2 3 3 3 1 1 5 South Carolina 1/11/20 f 36 4-13 3.08 0-5 0.00 0-0 0.00 0 2 2 4 2 3 3 3 1 1 2 0 18 at Missouri 17/120 f 36 4-13 3.08 0-5 0.00 0-0 0.00 0 2 2 4 2 3 3 3 1 1 2 0 18 at Missouri 17/120 f 36 4-13 3.08 0-5 0.00 0-0 0.00 2 2 6 8 1 1 1 1 2 0 8 at Vanderbilt 1/18/20 f 36 4-13 3.08 0-5 0.00 0-0 0.00 1 2 3 3 3 1 1 3 0 6 at Kansas 1/25/20 f 36 4-13 3.08 0-5 0.00 0-0 0.00 1 2 3 3 3 1 1 3 0 6 at Kansas 1/25/20 f 37 8-14 5.71 2-4 5.00 0-0 0.00 0 2 2 1.00 1 0 1 4 3 2 2 4 0 12 Vanderbilt 2/18/20 g 39 5-8 6.625 1-2 5.00 0-0 0.00 0 1 2 3 3 3 1 1 1 0 5 0 6 at Alabama 2/4/20 g 39 5-8 6.625 1-2 5.00 0-0 0.00 0 1 0 1 0 1 4 3 1 4 2 9 Vanderbilt 2/18/20 at Awhurn 2/22/20 at Awhurn 3/7/20	UNC Asheville	11/5/19	f	29	6-8	.750	1-2	.500	2-3	.666	5	2	7	1	2	0	3	1	
Alabama State 11/20/19 f 30 3-5 .600 1-2 .500 4-4 1.000 1 4 5 1 1 2 3 0 1 1 Chattanooga 11/25/19 f 31 1-5 .200 0-2 .000 3-4 .750 2 2 4 2 2 3 3 1 5 vs. Florida State 11/29/19 f 38 4-8 .500 2-6 .333 3-4 .750 1 9 10 2 0 1 3 0 13 vs. VV. U 11/30/19 f 40 3-11 .273 1-5 .200 0-2 .1000 0 4 4 3 1 0 1 0 9 Florida A&M 12/4/19 f 27 4-7 .571 0-2 .000 6-8 .750 2 5 7 2 0 1 1 2 14 Memphis 12/14/19 f 25 3-10 .300 0-3 .000 0-1 .000 2 3 5 3 0 0 1 1 0 6 at Cincinnati 12/18/19 f 33 5-9 .556 1-3 .333 0-0 .000 0-1 .33 4 4 0 0 1 1 0 1 Jacksonville State 12/21/19 f 33 5-9 .556 1-3 .333 0-0 .000 0 1 3 4 4 0 0 1 1 0 1 Jacksonville State 12/21/19 f 33 5-9 .556 1-3 .333 0-0 .000 0-1 .334 4 0 0 3 1 1 5 LSU 14/20 f 34 7-12 .583 3-5 .600 1-3 .333 1 2 3 3 1 1 3 0 18 at Missouri 17/120 f 35 5-9 .556 1-3 .3333 0-1 .000 0 2 2 4 2 3 3 3 1 1 5 South Carolina 11/120 f 30 0-7 .000 0-5 .000 4-6 .667 3 4 7 3 2 3 5 0 4 at Georgia 11/15/20 f 36 5-7 .714 0-0 .000 2-2 1.000 1 0 1 4 3 2 4 2 3 3 1 1 1 2 0 8 at Georgia 11/15/20 f 36 5-7 .714 0-0 .000 2-2 1.000 1 0 1 4 3 2 4 0 12 0 12 0 12 0 12 0 12 0 12 0 12	Murray State	11/12/19	f	38	8 -10	.800	3 -4	.750	0-0	.000	1	3	4	1	1	2	4	0	19
Chattanooga 11/25/19 f 31 1-5 200 0-2 000 3-4 750 2 2 4 2 2 3 3 1 5 vs. Florida State 11/29/19 f 38 4-8 500 2-6 3333 3-4 750 1 9 10 2 0 1 3 0 13 vs. VCU 11/30/19 f 40 3-11 273 1-5 200 2-2 1000 0 4 4 3 1 0 1 0 9 Plorida A&M 12/4/19 f 27 4-7 571 0-2 000 6-8 750 2 5 7 2 0 1 1 2 14 Memphis 12/14/19 f 25 3-10 300 0-3 000 0-1 0.000 2 3 5 3 0 0 1 0 6 at Clincinnati 12/18/19 f 34 5-9 556 1-3 333 0-0 0.00 0-1 0.000 2 3 5 3 0 0 1 0 0 6 at Clincinnati 12/18/19 f 33 5-9 556 1-3 333 0-0 0.00 0 1 3 4 4 0 1 1 0 1 1 0 1 1 Jacksonville State 12/21/19 f 33 5-9 556 1-2 500 0-0 0.000 0 9 9 2 2 1 0 6 1 1 1 Wisconsin 12/28/19 f 27 2-4 500 1-2 500 0-3 0.000 2 1 3 4 0 3 1 1 5 5 LSU 11/4/20 f 34 7-12 583 3-5 600 1-3 3333 1 2 3 3 1 1 3 3 0 18 at Missouri 17/20 f 35 5-9 556 1-3 333 0-1 0.000 0 2 2 2 4 2 3 3 3 1 1 5 5 LSU 11/4/20 f 36 4-13 3.08 0-5 0.000 0-6 66 667 3 4 7 3 2 3 5 1 1 1 3 0 18 at Missouri 17/20 f 36 4-13 3.08 0-5 0.000 0-0 0.000 2 6 8 1 1 1 1 2 0 8 at Wanderbilt 17/18/20 f 36 5-7 7/14 0-0 0.000 2-2 1.000 1 0 1 4 3 2 2 4 0 12 0 8 at Wanderbilt 17/18/20 f 36 5-7 7/14 0-0 0.000 2-2 1.000 1 0 1 4 3 2 2 4 0 12 0 8 at Wanderbilt 17/18/20 f 36 5-7 7/14 0-0 0.000 2-2 1.000 1 0 1 4 3 0 2 4 0 12 0 10 at Mississippi St. 2/1/20 g 31 2-6 3333 2-4 500 0-0 0.000 1 2 3 3 3 1 1 3 0 6 6 1 1 1 0 0 6 at Kansas 17/25/20 f 36 4-8 500 2-4 500 0-0 0.000 1 2 3 3 3 1 1 1 0 0 6 at Alabama 2/4/20 g 39 5-8 625 1-2 500 3-7 429 8 6 14 1 0 5 5 3 0 14 Kentucky 2/8/20 g 39 5-8 625 1-2 500 3-7 429 8 6 14 1 0 5 5 3 0 14 Kentucky 2/8/20 g 39 4-11 364 1-5 200 0-0 0.000 1 0 1 0 1 4 3 1 4 2 9 0 10 at Mississippi St. 2/1/20 g 31 2-6 3333 2-4 500 0-0 0.000 1 0 1 0 1 4 3 1 4 2 9 0 10 at Mississippi St. 2/1/20 g 31 2-6 3333 2-4 500 0-0 0.000 1 0 1 0 1 4 3 1 4 2 9 0 10 at Mississippi St. 2/1/20 g 31 2-6 3333 2-4 500 0-0 0.000 1 0 1 0 1 4 3 1 4 2 9 0 10 at Mississippi St. 2/1/20 g 39 5-8 625 1-2 500 3-7 429 8 6 14 1 0 5 5 3 0 14 Kentucky 2/8/20 g 39 4-11 364 1-5 200 0-0 0.000 1 0 1 0 1 4 3 1 4 2 9 0 10 at Mississippi St. 2/1/20 g 31 2-6 3333 2-4 500 0-0 0.000 1 0 1 0 1	vs. Washington	11/16/19	f	34	7-13	.538	1-2	.500	0-0	.000	1	2	3	3	0	1	1	0	15
vs. Florida State 11/29/19 f 38 4-8 .500 2-6 .333 3-4 .750 1 9 10 2 0 1 3 0 13 vs. VCU 11/30/19 f 40 3-11 .273 1-5 .200 2-2 1.000 0 4 4 3 3 1 0 1 0 2 9 Florida A&M 12/4/19 f 27 4-7 .571 0-2 .000 6-8 .750 2 5 7 2 0 1 1 2 14 Memphis 12/14/19 f 27 3-10 .300 0-3 .000 0-1 .000 2 3 5 3 0 0 1 0 6 1 0 0 1 1 0 1 1 Jacksonville State 12/14/19 f 33 5-9 .556 1-3 .333 0-0 .000 0-1 .000 1 3 4 4 0 1 1 0 0 1 1 Jacksonville State 12/21/19 f 33 5-9 .556 1-2 .500 0-0 .000 0 9 9 2 1 0 6 1 1 1 0 11 Jacksonville State 12/21/19 f 33 5-9 .556 1-2 .500 0-0 .000 0 9 9 2 1 0 6 1 1 1 5 LSU 1/4/20 f 34 7-12 .583 3-5 .600 1-3 .333 1 2 3 3 1 1 3 3 0 18 at Missouri 17/120 f 35 5-9 .556 1-3 .333 0-1 .000 0 2 2 4 2 3 3 1 1 3 3 0 18 at Missouri 17/120 f 35 5-9 .556 1-3 .333 0-1 .000 0 2 2 4 2 3 3 3 1 1 3 3 0 18 at Missouri 17/120 f 36 4-13 .308 0-5 .500 0-4 .6667 3 4 7 3 2 3 5 0 4 at Georgia 1/15/20 f 36 4-13 .308 0-5 .000 0-0 .000 2 6 8 1 1 1 1 2 0 8 at Kansas 1/25/20 f 36 4-13 .308 0-5 .000 0-0 .000 2 6 8 1 1 1 1 2 0 8 at Kansas 1/25/20 f 36 4-8 .500 2-4 .500 0-0 .000 1 2 3 3 3 1 1 3 3 0 6 4 1 1 1 0 6 at Alabama 2/4/20 g 39 5-8 .625 1-2 .500 0-0 .000 0-0 .000 1 2 3 3 1 1 1 0 6 at Alabama 2/4/20 g 39 5-8 .625 1-2 .500 0-0 .000 0-1 .000 1 2 3 3 1 1 1 0 6 at Alabama 2/4/20 g 39 5-8 .625 1-2 .500 0-0 .000 0-1 .000 1 2 3 3 1 1 1 0 6 at Alabama 2/4/20 g 39 5-8 .625 1-2 .500 0-0 .000 0-1 .000 1 0 1 4 3 1 4 2 9 9 Arkansas 2/11/20 at Alabum 2/22/20 at Akransas 2/11/20 at Alabum 2/22/20 at Akransas 2/11/20 at Alabum 3/1/20	Alabama State	11/20/19	f	30	3-5	.600	1-2	.500	4-4	1.000	1	4	5	1	1	2	-	0	
vs. VCU 11/30/19 f 40 3-11 273 1-5 200 2-2 1.000 0 4 4 3 1 0 1 0 9 Florida A&M 12/4/19 f 27 4-7 .571 0-2 .000 6-8 .750 2 5 7 2 0 1 1 2 14 Memphis 12/14/19 f 25 3-10 300 0-3 .000 0-1 .000 2 3 5 3 0 0 1 1 0 6 at Cincinnati 12/18/19 f 34 5-9 .556 1-3 .333 0-0 .000 1 3 4 4 0 1 1 0 1 Jacksonville State 12/21/19 f 33 5-9 .556 1-2 .500 0-0 .000 1 3 4 4 0 1 1 0 1 Jacksonville State 12/21/19 f 33 5-9 .556 1-2 .500 0-0 .000 0 9 9 2 1 0 6 1 1 Jacksonville State 12/21/19 f 33 5-9 .556 1-2 .500 0-0 .000 0 9 9 2 1 0 6 1 1 Jacksonville State 12/21/19 f 33 5-9 .556 1-2 .500 0-0 .000 0 2 1 3 4 0 3 1 1 5 LSU 1/4/20 f 34 7-12 .583 3-5 .600 1-3 .333 1 2 3 3 1 1 3 0 18 at Missouri 1/7/20 f 35 5-9 .556 1-3 .333 0-1 .000 0 2 2 4 4 2 3 3 1 1 3 South Carolina 1/11/20 f 30 0-7 .000 0-5 .000 4-6 .667 3 4 7 3 2 3 5 0 4 at Georgia 1/15/20 f 36 4-13 .308 0-5 .000 0-0 .000 2 6 8 1 1 1 2 0 8 at Vanderbilt 1/18/20 f 36 5-7 .714 0-0 .000 2-2 1.000 1 0 1 4 3 2 4 0 12 Ole Miss 1/21/20 f 26 2-7 .286 0-0 .000 2-2 1.000 1 0 1 4 3 2 4 0 12 Ole Miss 1/21/20 f 26 2-7 .286 0-0 .000 2-2 1.000 1 0 1 4 3 2 4 0 12 Ole Miss 1/21/20 f 36 4-8 .500 2-4 .500 0-0 .000 1 2 3 3 1 1 3 0 6 at Kansas 1/25/20 f 37 8-14 .571 2-4 .500 6-7 .857 2 5 7 4 1 0 3 3 0 24 Texas A&M 1/28/20 f 36 4-8 .500 2-4 .500 0-0 .000 1 2 3 3 1 1 1 0 6 at Alabama 2/4/20 g 39 5-8 .625 1-2 .500 0-0 .000 1 2 3 3 1 1 1 0 6 at Alabama 2/4/20 g 39 5-8 .625 1-2 .500 0-0 .000 1 2 3 3 1 1 1 0 6 at Alabama 2/2/20 g 39 4-11 .364 1-5 .200 0-0 .000 1 0 1 4 3 1 4 2 9 Arkansas 2/11/20 at South Carolina 2/28/20 at Auburn 2/28/20 at Auburn 3/7/20	Chattanooga	11/25/19	f	31	1-5	.200	0-2	.000	3-4	.750	2	2	4	2	2	3		1	
Florida A&M 12/4/19 f 27 4-7 .571 0-2 .000 6-8 .750 2 5 7 2 0 1 1 2 14 Memphis 12/14/19 f 25 3-10 .300 0-3 .000 0-1 .000 2 3 5 3 0 0 1 1 0 6 at Cincinnati 12/18/19 f 34 5-9 .556 1-3 .333 0-0 .000 1 3 4 4 0 1 1 0 11 Jacksonville State 12/21/19 f 33 5-9 .556 1-2 .500 0-0 .000 0 9 9 2 1 0 6 1 11 Wisconsin 12/28/19 f 27 2-4 .500 1-2 .500 0-3 .000 2 1 3 4 0 3 1 1 5 LSU 14/20 f 34 7-12 .583 3-5 .600 1-3 .333 0-1 .000 0 2 2 4 0 3 1 1 5 LSU 14/20 f 35 5-9 .556 1-3 .333 0-1 .000 0 2 2 4 4 2 3 3 1 1 3 0 18 at Missouri 17/120 f 35 5-9 .556 1-3 .333 0-1 .000 0 2 2 4 4 2 3 3 3 1 11 South Carolina 1/11/20 f 30 0-7 .000 0-5 .000 4-6 .667 3 4 7 3 2 2 3 5 0 4 at Georgia 1/15/20 f 36 4-13 .308 0-5 .000 0-0 .000 2 6 8 1 1 1 2 2 0 8 at Vanderbilt 1/18/20 f 36 5-7 .714 0-0 .000 2-2 1.000 1 0 1 4 3 2 4 0 12 Ole Miss 1/21/20 f 36 4-8 .500 2-4 .500 6-7 .857 2 5 7 4 1 0 3 0 3 0 24 Texas A&M 1/28/20 f 36 4-8 .500 2-4 .500 0-0 .000 1 2 3 3 1 1 1 3 0 6 at Kansas 1/25/20 f 36 4-8 .500 2-4 .500 0-0 .000 1 2 3 3 1 1 1 0 6 at Mississippi St. 2/1/20 g 31 2-6 .333 2-4 .500 0-0 .000 1 2 3 3 1 1 1 0 6 at Alabama 2/4/20 g 39 5-8 .625 1-2 .500 3-7 .429 8 6 14 1 0 5 3 0 14 Kentucky 2/8/20 g 39 5-8 .625 1-2 .500 3-7 .429 8 6 14 1 0 5 3 0 14 Kentucky 2/8/20 g 39 5-8 .625 1-2 .500 3-7 .429 8 6 14 1 0 5 5 3 0 14 Kentucky 2/8/20 g 39 5-8 .625 1-2 .500 3-7 .429 8 6 14 1 0 5 5 3 0 14 Kentucky 3/3/20 Auburn 3/7/20	vs. Florida State	11/29/19	f	38	4-8	.500	2-6	.333	3-4	.750	1	9	10		0	1	3	0	
Memphis 12/14/19 f 25 3-10 300 0-3 .000 0-1 .000 2 3 5 3 0 0 1 0 6 at Cincinnati 12/18/19 f 34 5-9 .556 1-3 .333 0-0 .000 1 3 4 4 0 1 1 0 11 Jacksonville State 12/21/19 f 33 5-9 .556 1-2 .500 0-0 .000 0 9 9 2 1 0 6 1 11 Wisconsin 12/28/19 f 27 2-4 .500 1-2 .500 0-3 .000 2 1 3 4 0 3 1 1 5	vs. VCU	11/30/19	f	40	3-11	.273	1-5	.200	2-2	1.000	0	4	4	3	1	0	1	0	
at Cincinnati 12/18/19 f 34 5-9 .556 1-3 .333 0-0 .000 1 3 4 4 0 1 1 0 11 Jacksonville State 12/21/19 f 33 5-9 .556 1-2 .500 0-0 .000 0 9 9 2 1 0 6 1 11 Wisconsin 12/28/19 f 27 2-4 .500 1-2 .500 0-3 .000 2 1 3 4 0 3 1 1 5 LSU 1/4/20 f 34 7-12 .583 3-5 .600 1-3 .333 1 2 3 3 1 1 3 0 18 at Missouri 1/7/20 f 35 5-9 .556 1-3 .333 0-1 .000 0 2 2 4 2 3 3 1 1 3 0 18 at Missouri 1/7/20 f 35 5-9 .556 1-3 .333 0-1 .000 0 2 2 4 2 3 3 1 1 1 South Carolina 1/11/20 f 30 0-7 .000 0-5 .000 4-6 .667 3 4 7 3 2 3 5 0 4 at Georgia 1/15/20 f 36 4-13 .308 0-5 .000 0-0 .000 2 6 8 1 1 1 2 0 8 at Vanderbilt 1/18/20 f 36 5-7 .714 0-0 .000 2-2 1.000 1 0 1 4 3 2 4 0 12 Ole Miss 1/21/20 f 26 2-7 .286 0-0 .000 2-2 1.000 1 0 1 4 3 2 4 0 12 Ole Miss 1/21/20 f 26 2-7 .286 0-0 .000 2-2 1.000 1 2 3 3 1 1 3 0 6 at Kansas 1/25/20 f 37 8-14 .571 2-4 .500 6-7 .857 2 5 7 4 1 0 0 3 0 24 Texas A&M 1/28/20 f 36 4-8 .500 2-4 .500 0-0 .000 0 3 3 0 3 1 2 0 10 at Mississippi St. 2/1/20 g 31 2-6 .333 2-4 .500 0-0 .000 1 2 3 3 1 1 1 0 6 at Alabama 2/4/20 g 3 39 5-8 .625 1-2 .500 3-7 .429 8 6 14 1 0 5 5 3 0 14 Kentucky 2/8/20 g 39 4-11 .364 1-5 .200 0-0 .000 1 0 1 4 3 1 4 2 9 Arkansas 2/10/20 Arkansas 2/22/20 at Kouth Carolina 2/15/20 Vanderbilt 2/18/20 At Kentucky 3/3/20 Auburn 3/7/20	Florida A&M	12/4/19	f	27	4-7	.571	0-2	.000	6-8	.750	2	5	7	2	0	1	1	2	
Jacksonville State 12/21/19 f 33 5-9 .556 1-2 .500 0-0 .000 0 9 9 2 1 0 6 1 11 Wisconsin 12/28/19 f 27 2-4 .500 1-2 .500 0-3 .000 2 1 3 4 0 3 1 1 5 LSU 1/4/20 f 34 7-12 .583 3-5 .600 1-3 .333 1 2 3 3 1 1 3 0 18 at Missouri 1/7/20 f 35 5-9 .556 1-3 .333 0-1 .000 0 2 2 4 2 3 3 1 1 3 0 18 at Missouri 1/1/20 f 30 0-7 .000 0-5 .000 4-6 .667 3 4 7 3 2 3 5 0 4 at Georgia 1/15/20 f 36 4-13 .308 0-5 .000 0-0 .000 2 6 8 1 1 1 2 0 8 at Vanderbilt 1/18/20 f 36 4-13 .308 0-5 .000 0-0 .000 2 6 8 1 1 1 2 0 8 at Wanderbilt 1/18/20 f 36 5-7 .714 0-0 .000 2-2 1.000 1 0 1 4 3 2 4 0 12 Ole Miss 1/21/20 f 26 2-7 .286 0-0 .000 2-2 1.000 1 0 1 4 3 2 4 0 12 Ole Miss 1/25/20 f 37 8-14 .571 2-4 .500 6-7 .857 2 5 7 4 1 0 3 0 24 Texas A&M 1/28/20 f 36 4-8 .500 2-4 .500 0-0 .000 0 3 3 0 3 1 2 0 10 at Mississippi St. 2/1/20 g 31 2-6 .333 2-4 .500 0-0 .000 1 2 3 3 1 1 1 0 6 at Alabama 2/4/20 g 39 5-8 .625 1-2 .500 3-7 .429 8 6 14 1 0 5 3 0 14 Kentucky 2/8/20 g 39 4-11 .364 1-5 .200 0-0 .000 1 0 1 4 3 1 4 2 9 Arkansas 2/17/20 at Arkansas 2/26/20 Florida 2/29/20 at Kentucky 3/3/20 Auburn 3/7/20	Memphis	12/14/19	f	25	3-10	.300	0-3	.000	0-1	.000	2	3	5	3	0	0	1	0	6
Wisconsin 12/28/19 f 27 2-4 .500 1-2 .500 0-3 .000 2 1 3 4 0 3 1 1 5 LSU 1/4/20 f 34 7-12 .583 3-5 .600 1-3 .333 1 2 3 3 1 1 3 0 18 at Missouri 1/7/20 f 35 5-9 .556 1-3 .333 0-1 .000 0 2 2 2 4 2 3 3 1 1 1 South Carolina 1/11/20 f 30 0-7 .000 0-5 .000 4-6 .667 3 4 7 3 2 3 5 0 4 at Georgia 1/15/20 f 36 4-13 .308 0-5 .000 0-0 .000 2 6 8 1 1 1 2 0 8 at Wanderbilt 1/18/20 f 36 5-7 .714 0-0 .000 2-2 1.000 1 0 1 4 3 2 4 0 12 Ole Miss 1/21/20 f 36 5-7 .714 0-0 .000 2-2 1.000 1 0 1 4 3 2 4 0 12 Ole Miss 1/21/20 f 36 2-7 .286 0-0 .000 2-2 1.000 1 2 3 3 1 1 3 0 6 at Kansas 1/25/20 f 37 8-14 .571 2-4 .500 6-7 .857 2 5 7 4 1 0 3 0 24 Texas A&M 1/28/20 f 36 4-8 .500 2-4 .500 0-0 .000 0 3 3 0 3 1 2 0 10 at Mississippi St. 2/1/20 g 31 2-6 .333 2-4 .500 0-0 .000 1 2 3 3 1 1 1 0 5 6 at Alabama 2/4/20 g 39 5-8 .625 1-2 .500 3-7 .429 8 6 14 1 0 5 3 0 14 Kentucky 2/8/20 g 39 4-11 .364 1-5 .200 0-0 .000 1 0 1 4 3 1 4 2 9 Arkansas 2/11/20 at Arkansas 2/26/20 Florida 2/29/20 at Kentucky 3/3/20 Auburn 3/7/20	at Cincinnati	12/18/19	f	34	5-9	.556	1-3	.333	0-0	.000	1	3	4	4	0	1	1	0	11
LSU 1/4/20 f 34 7-12 .583 3-5 .600 1-3 .333 1 2 3 3 1 1 3 0 18 at Missouri 1/7/20 f 35 5-9 .556 1-3 .333 0-1 .000 0 2 2 4 2 3 3 1 1 1 3 0 18 South Carolina 1/11/20 f 30 0-7 .000 0-5 .000 4-6 .667 3 4 7 3 2 3 5 0 4 at Georgia 1/15/20 f 36 4-13 .308 0-5 .000 0-0 .000 2 6 8 1 1 1 2 0 8 at Wanderbilt 1/18/20 f 36 5-7 .714 0-0 .000 2-2 1.000 1 0 1 4 3 2 4 0 12 Ole Miss 1/21/20 f 26 2-7 .286 0-0 .000 2-2 1.000 1 0 1 4 3 2 4 0 12 Ole Miss 1/25/20 f 37 8-14 .571 2-4 .500 6-7 .857 2 5 7 4 1 0 3 0 24 Texas A&M 1/28/20 f 36 4-8 .500 2-4 .500 0-0 .000 0 3 3 0 3 1 2 0 10 at Mississippi St. 2/1/20 g 31 2-6 .333 2-4 .500 0-0 .000 1 2 3 3 1 1 1 0 5 3 0 14 Kentucky 2/8/20 g 39 4-11 .364 1-5 .200 0-0 .000 1 0 1 4 3 1 4 2 9 Arkansas 2/11/20 at Arkansas 2/26/20 Texas A&M 2/28/20 at Kentucky 3/3/20 Auburn 3/7/20	Jacksonville State	12/21/19	f	33	5-9	.556	1-2	.500	0-0	.000	0	9	9	2	1	0	6	1	
at Missouri 1/7/20 f 35 5-9 .556 1-3 .333 0-1 .000 0 2 2 4 2 3 3 1 11 South Carolina 1/11/20 f 30 0-7 .000 0-5 .000 4-6 .667 3 4 7 3 2 3 5 0 4 at Georgia 1/15/20 f 36 4-13 .308 0-5 .000 0-0 .000 2 6 8 1 1 1 1 2 0 8 at Vanderbilt 1/18/20 f 36 5-7 .714 0-0 .000 2-2 1.000 1 0 1 4 3 2 4 0 12 Ole Miss 1/21/20 f 26 2-7 .286 0-0 .000 2-2 1.000 1 0 1 4 3 2 4 0 12 Ole Miss 1/21/20 f 37 8-14 .571 2-4 .500 6-7 .857 2 5 7 4 1 0 3 0 2 4 Texas A&M 1/28/20 f 36 4-8 .500 2-4 .500 0-0 .000 0 3 3 0 3 1 2 0 10 at Mississippi St. 2/1/20 g 31 2-6 .333 2-4 .500 0-0 .000 1 2 3 3 3 1 1 1 0 6 at Alabama 2/4/20 g 39 5-8 .625 1-2 .500 3-7 .429 8 6 14 1 0 5 3 0 14 Kentucky 2/8/20 g 39 4-11 .364 1-5 .200 0-0 .000 1 0 1 4 3 1 4 2 9 Arkansas 2/11/20 at South Carolina 2/15/20 Vanderbilt 2/18/20 at Alabama 2/22/20 at Kentucky 3/3/20 Auburn 3/7/20	Wisconsin	12/28/19	f	27	2-4	.500	1-2	.500	0-3	.000	2	1	3	4	0	3	1	1	5
South Carolina V11/20 f 30 0-7 .000 0-5 .000 4-6 .667 3 4 7 3 2 3 5 0 4 at Georgia V/15/20 f 36 4-13 .308 0-5 .000 0-0 .000 2 6 8 1 1 1 2 0 8 at Vanderbilt 1/18/20 f 36 5-7 .714 0-0 .000 2-2 1.000 1 0 1 4 3 2 4 0 12 Ole Miss 1/21/20 f 26 2-7 .286 0-0 .000 2-2 1.000 1 2 3 3 1 1 3 0 6 at Kansas 1/25/20 f 37 8-14 .571 2-4 .500 6-7 .857 2 5 7 4 1 0 3 0 <t< td=""><td>LSU</td><td>1/4/20</td><td>f</td><td>34</td><td>7-12</td><td>.583</td><td>3-5</td><td>.600</td><td>1-3</td><td>.333</td><td>1</td><td>2</td><td>3</td><td>3</td><td>1</td><td>1</td><td>3</td><td>0</td><td>18</td></t<>	LSU	1/4/20	f	34	7-12	.583	3 -5	.600	1-3	.333	1	2	3	3	1	1	3	0	18
at Georgia V15/20 f 36 4-13 308 0-5 000 0-0 000 2 6 8 1 1 1 1 2 0 8 at Vanderbilt V18/20 f 36 5-7 .714 0-0 .000 2-2 1.000 1 0 1 4 3 2 4 0 12 Ole Miss V21/20 f 26 2-7 .286 0-0 .000 2-2 1.000 1 2 3 3 1 1 3 0 6 at Kansas V25/20 f 37 8-14 .571 2-4 .500 6-7 .857 2 5 7 4 1 0 3 0 24 Texas A&M V28/20 f 36 4-8 .500 2-4 .500 0-0 .000 0 3 3 0 3 1 2 0 10 at Mississippi St. 2/1/20 g 31 2-6 .333 2-4 .500 0-0 .000 1 2 3 3 1 1 1 0 6 at Alabama 2/4/20 g 39 5-8 .625 1-2 .500 3-7 .429 8 6 14 1 0 5 3 0 14 Kentucky 2/8/20 g 39 4-11 .364 1-5 .200 0-0 .000 1 0 1 4 3 1 4 2 9 Arkansas 2/11/20 at Arkansas 2/18/20 at Alabama 2/22/20 at Kentucky 3/3/20 Auburn 3/7/20	at Missouri	1/7/20	f	35	5-9	.556	1-3	.333	0-1	.000	0	2	2	4	2	3	3	1	11
at Vanderbilt 1/18/20 f 36 5-7 .714 0-0 .000 2-2 1.000 1 0 1 4 3 2 4 0 12 Ole Miss 1/21/20 f 26 2-7 .286 0-0 .000 2-2 1.000 1 2 3 3 1 1 3 0 6 at Kansas 1/25/20 f 37 8-14 .571 2-4 .500 6-7 .857 2 5 7 4 1 0 3 0 24 Texas A&M 1/28/20 f 36 4-8 .500 2-4 .500 0-0 .000 0 3 3 0 3 1 2 0 10 at Mississippi St. 2/1/20 g 31 2-6 .333 2-4 .500 0-0 .000 1 2 3 3 1 1 1 0 6 at Alabama 2/4/20 g 39 5-8 .625 1-2 .500 3-7 .429 8 6 14 1 0 5 3 0 14 Kentucky 2/8/20 g 39 4-11 .364 1-5 .200 0-0 .000 1 0 1 4 3 1 4 2 9 Arkansas 2/11/20 at South Carolina 2/15/20 Vanderbilt 2/18/20 at Auburn 2/22/20 at Kentucky 3/3/20 Auburn 3/7/20	South Carolina	1/11/20	f	30	0-7	.000	0-5	.000	4-6	.667	3	4	7	3	2	3	5	0	4
Ole Miss 1/2//20 f 26 2-7 .286 0-0 .000 2-2 1.000 1 2 3 3 1 1 3 0 6 at Kansas 1/25/20 f 37 8-14 .571 2-4 .500 6-7 .857 2 5 7 4 1 0 3 0 24 Texas A&M 1/28/20 f 36 4-8 .500 2-4 .500 0-0 .000 0 3 3 0 3 1 2 0 10 at Mississippi St. 2/1/20 g 31 2-6 .333 2-4 .500 0-0 .000 1 2 3 3 1 1 1 0 6 at Alabama 2/4/20 g 39 5-8 .625 1-2 .500 3-7 .429 8 6 1.4 1 0 5 3 0 <t< td=""><td>at Georgia</td><td>1/15/20</td><td>f</td><td>36</td><td>4-13</td><td>.308</td><td>0-5</td><td>.000</td><td>0-0</td><td>.000</td><td>2</td><td>6</td><td>8</td><td>1</td><td>1</td><td>1</td><td>2</td><td>0</td><td></td></t<>	at Georgia	1/15/20	f	36	4-13	.308	0-5	.000	0-0	.000	2	6	8	1	1	1	2	0	
at Kansas 1/25/20 f 37 8-14 .571 2-4 .500 6-7 .857 2 5 7 4 1 0 3 0 24 Texas A&M 1/28/20 f 36 4-8 .500 2-4 .500 0-0 .000 0 3 3 0 3 1 2 0 10 at Mississippi St. 2/1/20 g 31 2-6 .333 2-4 .500 0-0 .000 1 2 3 3 1 1 1 1 0 6 at Alabama 2/4/20 g 39 5-8 .625 1-2 .500 3-7 .429 8 6 14 1 0 5 3 0 14 Kentucky 2/8/20 g 39 4-11 .364 1-5 .200 0-0 .000 1 0 1 4 3 1 4 2 9 Arkansas 2/11/20 at South Carolina 2/15/20 Vanderbilt 2/18/20 at Arkansas 2/26/20 florida 2/29/20 at Kentucky 3/3/20 Auburn 3/7/20	at Vanderbilt	1/18/20	f	36	5-7	.714	0-0	.000	2-2	1.000	1	0	1	4	3	2	4	0	12
Texas A&M	Ole Miss	1/21/20	f	26	2-7	.286	0-0	.000	2-2	1.000	1	2	3	3	1	1	-	0	
at Mississippi St. 2/1/20 g 31 2-6 .333 2-4 .500 0-0 .000 1 2 3 3 1 1 1 0 6 at Alabama 2/4/20 g 39 5-8 .625 1-2 .500 3-7 .429 8 6 14 1 0 5 3 0 14 Kentucky 2/8/20 g 39 4-11 .364 1-5 .200 0-0 .000 1 0 1 4 3 1 4 2 9 Arkansas 2/11/20 at South Carolina 2/15/20 Vanderbilt 2/18/20 at Arkansas 2/26/20 Florida 2/29/20 at Kentucky 3/3/20 Auburn 3/7/20	at Kansas	1/25/20	f	37	8 -14	.571	2-4	.500	6 -7	.857	2	5	7	4	1	0	3	0	24
at Alabama 2/4/20 g 39 5-8 .625 1-2 .500 3-7 .429 8 6 14 1 0 5 3 0 14 Kentucky 2/8/20 g 39 4-11 .364 1-5 .200 0-0 .000 1 0 1 4 3 1 4 2 9 Arkansas 2/11/20 at South Carolina 2/15/20 Vanderbilt 2/18/20 at Auburn 2/22/20 at Arkansas 2/26/20 Florida 2/29/20 at Kentucky 3/3/20 Auburn 3/7/20	Texas A&M	1/28/20	f	36	4-8	.500	2-4	.500	0-0	.000	0	3		0	3	1	2	0	
Kentucky 2/8/20 g 39 4-11 .364 1-5 .200 0-0 .000 1 0 1 4 3 1 4 2 9 Arkansas 2/11/20 at South Carolina 2/15/20 Vanderbilt 2/18/20 at Auburn 2/22/20 at Arkansas 2/26/20 Florida 2/29/20 at Kentucky 3/3/20 Auburn 3/7/20	at Mississippi St.	2/1/20	g	31	2-6	.333	2-4	.500	0-0	.000	1	2	3	3	1	1	1	0	6
Arkansas 2/Tl/20 at South Carolina 2/15/20 Vanderbilt 2/18/20 at Auburn 2/22/20 at Arkansas 2/26/20 Florida 2/29/20 at Kentucky 3/3/20 Auburn 3/7/20	at Alabama	2/4/20	g	39	5-8	.625	1-2	.500	3-7	.429	8	6	14	1	0	5	3	0	14
at South Carolina 2/15/20 Vanderbilt 2/18/20 at Auburn 2/22/20 at Arkansas 2/26/20 Florida 2/29/20 at Kentucky 3/3/20 Auburn 3/7/20	Kentucky	2/8/20	g	39	4-11	.364	1-5	.200	0-0	.000	1	0	1	4	3	1	4	2	9
Vanderbilt 2/18/20 at Auburn 2/22/20 at Arkansas 2/26/20 Florida 2/29/20 at Kentucky 3/3/20 Auburn 3/7/20	Arkansas	2/11/20																	
at Auburn 2/22/20 at Arkansas 2/26/20 Florida 2/29/20 at Kentucky 3/3/20 Auburn 3/7/20	at South Carolina	2/15/20																	
at Arkansas 2/26/20 Florida 2/29/20 at Kentucky 3/3/20 Auburn 3/7/20	Vanderbilt	2/18/20																	
Florida 2/29/20 at Kentucky 3/3/20 Auburn 3/7/20	at Auburn	2/22/20																	
at Kentucky 3/3/20 Auburn 3/7/20	at Arkansas	2/26/20																	
Auburn 3/7/20	Florida	2/29/20																	
4.1	at Kentucky	3/3/20																	
SEC Tournament	Auburn	3/7/20																	
	SEC Tournament																		

PRODUCTION TRACKER

	Last Season	inis season	Career
Scored 10+ Points	1	14	15
Scored 15+ Points	-	5	5
Had 5+ Rebounds	5	10	15
Had Multiple Blocks	3	16	19
Led the Vols in Blocks	2	19	21
Made Multiple 3-Pointers	1	6	7
Had Multiple Steals	1	2	3
Led the Vols in Steals	1	2	5
Had a Positive Assist/TO Ratio	6	7	16
Had Multiple Dunks	4	4	9



	GP-GS	Min	Avg	FG-A	Pct	3FG-A	Pct	FT-A	Pct	Off-Def-Rebs	Avg	PF-FO	Ast	TO	Blk	Stl	Pts	Avg
2017-18	24-0	124	5.2	7-14	.500	2-3	.667	1-2	.500	4-11-15	0.6	17-0	5	5	2	3	17	0.7
2018-19	35-13	411	11.7	32-62	.516	7-25	.280	6-15	.400	17-45-62	1.8	42-0	17	22	15	9	77	2.2
2019-20	23-23	765	33.3	97-201	.483	24-72	.333	38-57	.667	37-78-115	5.0	58-0	26	34	61	9	256	11.1
TOTAL	82-36	1300	15.9	136-277	.491	33-100	.330	45-74	.608	58-134-192	2.3	117-0	48	61	78	21	350	4.3

1 LAMONTÉ TURNER

SR Guard | 6-2 | 187 | Graduate-Level Courses (A.L.E.C. Program) Florence, Alabama | IMG Academy (Fla.)





POINTS

Season 20 vs. Florida State (11/29/19) Career 25 (2x), last at South Carolina (1/20/18)

Season 7 vs. Washington (11/16/19) Career 9 vs. North Carolina (12/17/17))

Season 14 vs. Murray State (11/12/19) Career 14 vs. Murray State (11/12/19)

BLOCKS

Season 1 (2x), last vs. Washington (11/16/19) Career 1 (12x), last vs. Washington (11/16/19)

STEALS

Season 3 (2x), last vs. Florida A&M (12/4/19) Career 4 (2x), last Mississippi State (3/15/19)

Season 39 (2x) vs. Washington (11/16/19) Career 41 (2x), last vs. Purdue (3/28/19)

FIELD GOALS MADE

Season 7 vs. UNC Asheville (11/5/19) Career 8 (4x), last at Ole Miss (2/27/19)

FIELD GOALS ATTEMPTED

Season 17 vs. UNC Asheville (11/5/19) Career Same

3-PT. FIELD GOALS MADE

Season 3 vs. Chattanooga (11/25/19) Career 7 vs. Presbyterian (12/6/16)

3-PT. FIELD GOALS ATTEMPTED

Season 8 (2x) vs. Chattanooga (11/25/19) Career 11 vs. Presbyterian (12/6/16)

FREE THROWS MADE

Season 11 vs. Florida State (11/29/19) Career 13 vs. Auburn (1/2/18)

FREE THROWS ATTEMPTED

Season 14 (2x), last vs. VCU (11/30/19) Career 14 (2x), last vs. VCU (11/30/19)

@LTURN1

First name pronounced: luh-MAHN-tay

- Graduated in May 2019 (Communication Studies) and is taking graduate-level courses this year.
- Announced following UT's win over Jacksonville State (12/21/19) that he will miss the rest of the season due to thoracic outlet syndrome, thus ending his Tennessee career; he had surgery on Dec. 30.
- Is one of only five Vols ever to total 1,000 points, 300 rebounds and 300 assists.
- At the time he shut it down, his 7.1 assists per game ranked second in the SEC and 11th in Division I.
- Recorded at least one steal in each of the 11 games in which he appeared, tallying multiple steals seven times.
- Preseason Bob Cousy Award candidate finished his career with 347 assists (12th-most in program history).
- His 171 career 3-pointers are tied for 10th-most in program history.
- Drained a game-winning, buzzer-beating 3-pointer to lift Tennessee past 20th-ranked VCU (11/30/19).
- Scored 13 points in UT's win over Alabama State (11/20/19), becoming the 52nd member of UT's 1,000-point club.
- Tallied his first and only career double-double in UT's win over Chattanooga (11/25/19), pouring in 17 points, while dishing off 12 assists with just a single turnover.
- Dished out a career-high 14 assists, with no turnovers, in UT's victory over Murray State (11/12/19).

2019-20 GAME-BY-GAME STATS

OPPONENT	DATE	St	MIN	FG-FGA	PCT	3FG-FGA	PCT	FT-FTA	PCT	OFF	DEF	TOT	PF	Α	T/O	BLK	STL	PTS
UNC Asheville	11/5/19	g	36	7-17	.412	2-8	.250	1-5	.200	0	2	2	3	6	5	0	2	17
Murray State	11/12/19	g	39	2-12	.166	0-3	.000	1-2	.500	2	3	5	1	14	0	1	2	5
vs. Washington	11/16/19	g	39	3-12	.250	1-5	.200	9-11	.818	1	6	7	2	8	6	1	2	16
Alabama State	11/20/19	g	27	5-13	.385	1-4	.250	2-3	.667	1	2	3	1	6	3	0	2	13
Chattanooga	11/25/19	g	36	4-16	.250	3-8	.375	6-8	.750	1	2	3	1	12	1	0	1	17
vs. Florida State	11/29/19	g	36	4-14	.286	1-4	.250	11-14	.786	0	3	3	2	2	8	0	1	20
vs. VCU	11/30/19	g	36	5-14	.357	2-5	.400	0-0	.000	0	5	5	3	7	5	0	3	12
Florida A&M	12/4/19	g	21	2-6	.333	1-4	.250	5-6	.833	0	2	2	1	6	2	0	3	10
Memphis	12/14/19	g	39	1-11	.090	0-5	.000	3-4	.750	1	4	5	2	3	3	0	2	5
at Cincinnati	12/18/19	g	28	3-8	.375	0-1	.000	6-6	1.000	0	1	1	2	3	4	0	1	12
Jacksonville State	12/21/19	g	32	4-6	.667	0-0	.000	0-0	.000	1	2	3	3	11	5	0	1	8
Wisconsin	12/28/19							INACTIV	Έ									
LSU	1/4/20							INACTIV	Έ									
at Missouri	1/7/20							INACTIV	Έ									
South Carolina	1/11/20							INACTIV	Έ									
at Georgia	1/15/20							INACTIV	Έ									
at Vanderbilt	1/18/20							INACTIV	Έ									
Ole Miss	1/21/20							INACTIV	Έ									
at Kansas	1/25/20							INACTIV	Έ									
Texas A&M	1/28/20							INACTIV	Έ									
at Mississippi St.	2/1/20							INACTIV										
at Alabama	2/4/20							INACTIV										
Kentucky	2/8/20							INACTIV	Έ									
Arkansas	2/11/20																	
at South Carolina	2/15/20																	
Vanderbilt	2/18/20																	
at Auburn	2/22/20																	
at Arkansas	2/26/20																	
Florida	2/29/20																	
at Kentucky	3/3/20																	
Auburn	3/7/20																	
SEC Tournament																		

PRODUCTION TRACKER

	Last Season	This Season	Career
Scored 15+ Points	7	4	25
Scored 20+ Points	3	1	9
Led the Vols in Scoring	3	3	19
Had 5+ Assists	9	7	24
Led the Vols in Assists	7	9	31
Had Multiple Steals	10	7	25
Had 3+ Steals	3	2	8
Led the Vols in Steals	10	5	28
Made Multiple 3-Pointers	16	3	49
Made 4+ 3-Pointers	1	-	9
Had a Positive Assist/TO Ratio	21	6	63



	(GP-GS	Min	Avg	FG-A	Pct	3FG-A	Pct	FT-A	Pct	Off-Def-Rebs	Avg	PF-FO	Ast	TO	Blk	Stl	Pts	Avg
201	5-16								REDSHIR	Г									
201	6-17 3	32-6	663	20.7	76-214	.355	41-125	.328	70-91	.769	10-71-81	2.5	67-0	86	55	6	19	263	8.2
201	7-18 3	35-0	885	25.3	118-296	.399	70-177	.395	75-85	.882	19-92-111	3.2	70-2	78	43	2	24	381	10.9
201	8-19 2	28-19	867	31.0	109-258	.422	49-153	.320	40-51	.784	9-68-77	2.8	70-1	105	42	3	35	307	11.0
201	9-20 1	11-11	369	33.5	40-129	.310	11-47	.234	44-59	.746	7-32-39	3.5	21-0	78	42	2	20	135	12.3
TO	ΓAL 1	106-36	2784	26.3	343-897	.382	171-502	.341	229-286	.801	45-263-308	2.9	228-3	347	182	13	98	1086	10.2

25 SANTIAGO VESCOVI

FR Guard | 6-3 | 188 | Business

Montevideo, Uruguay | NBA Global Academy (Canberra, Australia)



SEASON/CAREER BESTS

POINTS

Season 18 (2x), last vs. Kentucky (2/8/20)

Career Same

REBOUNDS

Season 8 at Alabama (2/4/20) Career Same

ASSISTS

Season 6 vs. Texas A&M (1/28/20)

Career Same

BLOCKS

Season 1 at Missouri (1/7/20)

Career Same

STEALS

Season 3 at Alabama (2/4/20)

Career Same

MINUTES

Season 39 vs Kentucky (2/8/20)

Career Same

FIELD GOALS MADE

Season 6 (2x), last at Mississippi State (2/1/20)

Career Same

FIELD GOALS ATTEMPTED

Season 15 at Alabama (2/4/20)

Career Same

3-PT. FIELD GOALS MADE

Season 6 vs. LSU (1/4/20)

Career Same

3-PT. FIELD GOALS ATTEMPTED

Season 9 (2x), last at Mississippi State (2/1/20)

Career Same

FREE THROWS MADE

Season 7 vs. South Carolina (1/11/20)

Career Same

FREE THROWS ATTEMPTED

Season 8 vs. South Carolina (1/11/20)

Career Same

CAREER STATS

Name pronounced: sahn-tee-AH-go vess-CO-vee

- Mid-year enrollee arrived in Knoxville on Dec. 28 and received official NCAA clearence on Jan. 3, one day before the Vols opened SEC play, where he started against LSU (after practicing only four times).
- Ranks seventh in the SEC in 3-point makes, with 23 3-point baskets during league play (2.3 per game).
- Leads the Vols and ranks ninth in the SEC in assists during league play with 3.6 per game.
- Scored a season-high-tying 18 points against Kentucky (2/8/20), connecting on four 3-point attempts.
- At Mississippi State (2/1/20), he poured in 16 points on a season-high-tying six made field goals.
- Against Texas A&M (1/28/20) he dished off a season-high six assists and scored 10 points.
- Tallied nine points, five rebounds, three assists and committed no turnovers at #3 Kansas (1/25/20).
- Scored 12 points in the final 5:20 to propel the Vols' late run in their win at Missouri (1/7/20).
- Was electric in his debut, totaling 18 points (on six 3-pointers), six rebounds and four assists vs. LSU (1/4/20).

SH MIN EGJEGA DOT JEGJEGA DOT ETJETA DOT DEE TOT DE A TIO RIK

- His six 3-pointers against LSU were the most-ever makes by a Vol in his debut game.
- His 10 made 3-pointers in his first three games as a Vol were the most since the SEC's all-time 3-point king, Chris Lofton, totaled 10 makes in his first three games in 2004-05.

2019-20 GAME-BY-GAME STATS

ODDONENT

OPPONENT	DATE	St	MIN	FG-FGA	PCT	3FG-FGA	PCT	FT-FTA	PCT	OFF	DEF	TOT	PF	Α	T/O	BLK	STL	PTS
UNC Asheville	11/5/19																	
Murray State	11/12/19																	
vs. Washington	11/16/19																	
Alabama State	11/20/19																	
Chattanooga	11/25/19																	
vs. Florida State	11/29/19																	
vs. VCU	11/30/19																	
Florida A&M	12/4/19																	
Memphis	12/14/19																	
at Cincinnati	12/18/19																	
Jacksonville State	12/21/19																	
Wisconsin	12/28/19																	
LSU	1/4/20	g	32	6-13	.462	6-9	.667	0-0	.000	1	5	6	3	4	9	0	1	18
at Missouri	1/7/20	g	19	3-4	.750	2-3	.667	4-4	1.000	1	3	4	3	2	5	1	1	12
South Carolina	1/11/20	g	22	2-6	.333	2-6	.333	7-8	.875	0	3	3	4	3	7	0	1	13
at Georgia	1/15/20	g	25	3-7	.429	1-4	.250	0-0	.000	1	2	3	1	3	2	0	0	7
at Vanderbilt	1/18/20	g	25	2-6	.333	1-3	.333	0-0	.000	0	4	4	3	2	5	0	0	5
Ole Miss	1/21/20	g	22	1-5	.200	1-5	.200	0-0	.000	1	3	4	3	4	2	0	2	3
at Kansas	1/25/20	g	32	4-9	.444	1-5	.200	0-1	.000	0	5	5	5	3	0	0	1	9
Texas A&M	1/28/20	g	37	2-9	.222	1-6	.167	5-6	.833	0	0	0	3	6	2	0	2	10
at Mississippi St.	2/1/20	g	31	6-14	.429	4-9	.444	0-1	.000	1	3	4	3	5	3	0	1	16
at Alabama	2/4/20	g	38	2-15	.133	1-5	.200	3-4	.750	3	5	8	2	5	1	0	3	8
Kentucky	2/8/20	g	39	5-13	.385	4-11	.364	4-4	1.000	1	2	3	2	2	3	0	1	18
Arkansas	2/11/20																	
at South Carolina	2/15/20																	
Vanderbilt	2/18/20																	
at Auburn	2/22/20																	
at Arkansas	2/26/20																	
Florida	2/29/20																	
at Kentucky	3/3/20																	
Auburn	3/7/20																	
SEC Tournament																		

PRODUCTION TRACKER

	This Season
Scored 10+ Points	6
Scored 20+ Points	-
Led the Vols in Scoring	3
Made Multiple 3-Pointers	5
Had 5+ Rebounds	3
Had 5+ Assists	3
Had 10+ Assists	-
Led the Vols in Assists	4
Had Multiple Steals	3
Led the Vols in Steals	3
Had a Positive Assist/TO Ratio	6



	GP-GS	Min	Avg	FG-A	Pct	3FG-A	Pct	FT-A	Pct	Off-Def-Rebs	Avg	PF-FO	Ast	то	Blk	Stl	Pts	Avg
2019-20	11-11	322	29.3	36-101	.356	24-66	.364	23-28	.821	9-35-44	4.0	32-1	39	39	1	13	119	10.8
TOTAL	11-11	322	29.3	36-101	.356	24-66	.364	23-28	.821	9-35-44	4.0	32-1	39	39	1	13	119	10.8

THE LAST TIME...

LAST TIME A TENNESSEE PLAYER...

- **Scored 40 Points:** 43 by Grant Williams at Vanderbilt (1/23/19)
- **Scored 35 Points:** 43 by Grant Williams at Vanderbilt (1/23/19)
- Scored 30 Points: 43 by Grant Williams at Vanderbilt (1/23/19)
- Scored 25 Points: 26 by Jordan Bowden vs. Murray State (11/12/19)
- Scored 30 Or More Points In Back-To-Back Games: Chris Lofton with 34 vs. Memphis (12/6/06) and 32 vs. Western Kentucky (12/16/06)
- Scored 25 or More Points in Back-To-Back Games: Admiral Schofield with 30 vs. #1 Gonzaga (12/9/18) and 29 at Memphis (12/15/18)
- Scored 20 or More Points in Five Consecutive Games:
 Seven Games: Kevin Punter Jr. with 24 vs. Gardner-Webb (11/22/15), 26 vs. Army West Point (11/24/15), 24 vs. George Washington (12/27/15), 23 vs. Nebraska (11/28/15), 27 at Butler (12/12/15), 24 vs. Florida Atlantic (12/16/15) and 23 vs. Gonzaga (12/19/15)
- **Grabbed 20 Rebounds:** 20 by Jeronne Maymon vs. Memphis (11/22/11)
- **Grabbed 15 Rebounds:** 17 by Kyle Alexander at Missouri (1/8/19)
- **Grabbed 10 Offensive Rebounds:** 10 by Jeronne Maymon vs. NC State (12/18/13)
- **Made 15 Field Goals:** 15 (15-19) by Dyron Nix vs. Tennessee Tech (11/25/88)
- Made 10 Field Goals: 11 (11-15) by Jordan Bone vs. Kentucky (3/2/19)
- Attempted 25 Field Goals: 27 (14-27) by Allan Houston vs. LSU (2/10/90)
- Attempted 20 Field Goals: 22 (11-22) by Admiral Schofield at LSU (2/23/19)
- **Made 8 3-pointers:** 8 (8-11) by Jordan McRae at Georgia (3/2/13)
- Made 7 3-pointers: 7 (7-11) by Lamonté Turner vs. Presbyterian (12/6/16)
- **Made 6 3-pointers:** 6 (6-9) by Santiago Vescovi vs. LSU (1/4/20)
- **Attempted 15 3-pointers:** 15 (6-15) by Chris Lofton at Vanderbilt (2/26/08)
- Attempted 10 3-pointers: 11 (4-11) by Santiago Vescovi vs. Kentucky (2/8/20)
- **Made 15 Free Throws:** 23 (23-23) by Grant Williams at Vanderbilt (1/23/19)
- Made 10 Free Throws: 10 (10-12) by John Fulkerson vs. Kentucky (2/8/20)
- Attempted 20 Free Throws: 23 (23-23) by Grant Williams at Vanderbilt (1/23/19)
- Attempted 15 Free Throws: 23 (23-23) by Grant Williams at Vanderbilt (1/23/19)
- Had 15 Assists: 15 by Fred Jenkins vs. Georgia (2/28/87) Had 10 Assists: 11 by Lamonté Turner vs. Jacksonville State (12/21/19)
- **Had 6 Steals:** 6 by Jordan Bowden at Alabama (2/4/20) **Had 5 Steals:** 6 by Jordan Bowden at Alabama (2/4/20)
- Had 5 Blocks: 5 by Yves Pons vs. South Carolina (1/11/20)
- **Played Every Minute Of A Game:** 40 minutes by Jordan Bowden at Missouri (1/7/20)
- **Converted A 4-Point Play:** Jordan Bowden vs. Purdue (3/28/19)

Hit A Shot At The Buzzer To Send A Game To Overtime:

Robert Hubbs III hit a driving layup as time expired to tie the game 67-67. Tennessee won 76-73 in overtime at Vanderbilt (2/11/15).

- Hit A Shot In The Closing Seconds To Send A Game To Overtime: Grant Williams made a driving layup with 33 seconds left in regulation, tying the game at 71. Tennessee went on to lose, 82-80, in overtime (2/23/19)
- Hit A Shot At The Buzzer To Win A Game: With 1.7 seconds to play, Josiah-Jordan James inbounded the ball to Lamonté Turner, who hit a game-winning 3-pointer from the corner after coming off a John Fulkerson screen; the Vols beat VCU, 72-69 at the Emerald Coast Classic (11/30/19)
- **Hit A Closing-Seconds Shot To Win A Game:** Grant Williams made a go-ahead driving layup with 3 seconds left to play in UT's 73-71 victory at Ole Miss (2/27/19)
- Scored 20 or more points in a first half: Jordan McRae (20 of his 24) vs. South Carolina (2/8/14)
- Scored 20 or more points in a second half: Grant Williams (25 of his 43) at Vanderbilt (1/23/19)
- Had A Triple-Double: Tyler Smith (12 points, 10 rebounds, 10 assists) vs. UNC Asheville (12/3/08)

 The only triple-double in Tennessee basketball history

LAST TIME TENNESSEE...

Scored 110 Points: 124 vs. UNC Asheville (11/17/09) Scored 105 Points: 106 vs. Arkansas (1/15/19) Scored 100 Points: 106 vs. Arkansas (1/15/19)

Allowed 100 Points: 105 vs. Texas (12/23/06, OT)

- Scored 60 Points in a Half: 62 (2nd half) vs. East Carolina (11/20/09)
- **Did Not Score 20+ Points in a Half:** 18 (1st half) vs. Vanderbilt (2/22/17)
- Grabbed 55 Rebounds: 58 vs. UT Martin (11/18/08) Grabbed 50 Rebounds: 50 vs. Eastern Kentucky (11/28/18)
- Made 40 Field Goals: 40 (40-62) at Texas A&M (2/2/19)
- Attempted 90 Field Goals: 91 (38-91) vs. LSU (2/10/90) Attempted 80 Field Goals: 80 (29-80) vs. Purdue (11/22/17) Attempted 70 Field Goals: 72 (29-72) vs. Gonzaga (12/9/18)
- **Made 15 3-pointers:** 16 (16-33) vs. Presbyterian (12/6/16) **Made 10 3-pointers:** 10 (10-22) at Mississippi State (2/1/20)
- **Attempted 35 3-pointers:** 39 (13-39) vs. Chattanooga (1/2/12) **Attempted 30 3-pointers:** 31 (6-31) vs. South Carolina (1/11/20)
- **Made 45 Free Throws:** 45 (45-60) vs. George Washington (12/28/00)
- Made 40 Free Throws: 45 (45-60) vs. George Washington (12/28/00)
- **Did Not Miss a Free Throw:** 6-6 vs. Jacksonville State (12/21/19)
- **Attempted 55 Free Throws:** 60 (45-60) vs. George Washington (12/28/00)

Had 30 Assists: 30 vs. Tusculum (1/4/14) Had 25 Assists: 25 vs. Jacksonville State (12/21/19) Had 20 Steals: 21 vs. North Carolina A&T (12/23/09) Had 15 Steals: 15 at Vanderbilt (2/22/11) Had 12 Blocks: 12 vs. Tennessee Tech (12/29/18)

- **Never trailed in a game:** vs. lowa (3/24/19)
- Faced a 25-Point Deficit: Trailed 80-54 in second half at Georgia (1/15/20); lost 80-63
- Faced a 20-Point Deficit: Trailed 80-59 in second half at Georgia (1/15/20): lost 80-63
- **Faced a 15-Point Deficit:** Trailed 39-22 in first half at Alabama (2/4/20); won 69-68
- Overcame a 20-Point Deficit To Win: Trailed 13-34 in first half, won 84-77 vs. Kentucky (2/2/16)
- Overcame a 15-Point Deficit To Win: Trailed 39-22 in first half at Alabama (2/4/20); won 69-68
- **Overcame a 10-Point Deficit To Win:** Trailed 39-22 in first half at Alabama (2/4/20); won 69-68
- Overcame a 15-Point Halftime Deficit To Win: Trailed 35-50 at halftime, won 111-105 in overtime vs. Texas (12/23/06)
- Overcame a 10-Point Halftime Deficit To Win: Trailed 45-35 at halftime, won 92-84 at Vanderbilt (1/9/18)
- **Did Not Make A 3-Pointer:** 0 (0-8) vs. Duke (11/21/11) *Active 3-point streak: 294 games*
- Played a Half Without a Committing a Turnover: Second half vs. George Washington (11/27/15)
- Had Six Players Score In Double Figures in Same Game:
 Jordan Bowden (13), Santiago Vescovi (12), John
 Fulkerson (11), Josiah-Jordan James (11), Jalen Johnson
 (11) and Yves Pons (11) at Missouri (1/7/20
- Had Seven Players Score In Double Figures in Same Game: Vincent Yarbrough (18), Charles Hathaway (12), Harris Walker (12), Marcus Haislip (12), Isiah Victor (11), Tony Harris (11), Terrence Woods (11) vs. East Tennessee State (11/19/00)
- Had Two Players Record Double-Doubles in Same Game:
 Jordan Bowden (13 pts, 12 rebs) and Lamonté Turner
 (17 pts, 12 assts) vs. Chattanooga (11/25/19)
- Tennessee Did Not Have A Player Score in Double Figures: vs. Wisconsin (12/28/19)
- Opponent Did Not Have A Player Score in Double Figures: vs. Chattanooga (11/25/18)
- Had Three Players Score 20+ Points in Same Game: Jordan McRae (21), Josh Richardson (20) and Jarnell Stokes (20) vs. Virginia (12/30/13)
- Had Two Players Score 25+ Points in Same Game: Armani Moore (29) and Kevin Punter Jr. (26) vs. Army West Point (11/24/15)
- **Tennessee Player Made SportCenter's Top 10 Plays:**Admiral Schofield vs. Mississippi State (3/15/19).
 Vicious, driving, one-handed jam over a defender with
- no regard for the defender or his family (No. 1 play)

 Tennessee Player was Called for a Technical Foul: Uros
- Plavsic at Alabama (2/4/20) **Tennessee Player was Ejected:** Yemi Makanjuola (type-2 flagrant foul) at Vanderbilt (1/24/12)
- Tennessee Head Coach was Called for a Technical Foul:
 Rick Barnes at Missouri (1/8/19)
- **Tennessee Head Coach was Ejected:** Bruce Pearl vs. College of Charleston (12/31/10)
- Opposing Player was Ejected: Trayvon Reed of Auburn (technical foul and a type-1 flagrant foul, 1/31/15)
 Opposing Head Coach was Ejected: Mark Fox of Georgi
- Opposing Head Coach was Ejected: Mark Fox of Georgia (2/4/12)

RECORD & RESULTS

Record:	Overall	Home	Away	Neutral
All Games	13-10	8-5	3-4	2-1
Conference	5-5	2-3	3-2	0-0
Non-Conference	8-5	6-2	0-2	2-1

Date	Time	Opponent	Score	Attendance	Hi	gh Points	High Rebounds	High Assists
Nov. 5	7 p.m.	UNC Asheville (SEC Network+)	W, 78-63	19,273	17	Lamonté Turner	9 John Fulkerson	6 Lamonté Turner
Nov. 12	9 p.m.	Murray State (SEC Network+)	W, 82-63	16,913	26	Jordan Bowden	9 John Fulkerson	14 Lamonté Turner
Nov. 16	5 p.m.	1-vs. #20 Washington (ESPN+/TSN)	W, 75-62	6,802	18	Jordan Bowden	7 Lamonté Turner	8 Lamonté Turner
Nov. 20	7 p.m.	Alabama State (SEC Network+)	W, 76-41	18,176	16	Jordan Bowden	13 Josiah-Jordan James	6 Lamonté Turner
Nov. 25	7 p.m.	Chattanooga (SEC Network)	W, 56-48	18,556	17	Lamonté Turner	12 Jordan Bowden	12 Lamonté Turner
Nov. 29	7 p.m.	2-vs. Florida State (CBS Sports Network)	L, 60-57	2,500	20	Lamonté Turner	10 Yves Pons	2 John Fulkerson
								2 Lamonté Turner
Nov. 30	4 p.m.	2-vs. #20 VCU	W, 72-69	2,500	17	John Fulkerson	7 John Fulkerson	7 Lamonté Turner
							7 Josiah-Jordan James	
Dec. 4	7 p.m.	Florida A&M (SEC Network)	W, 72-43	· · · · · · · · · · · · · · · · · · ·	15		13 Olivier Nkamhoua	6 Lamonté Turner
Dec. 14	3 p.m.	#13 Memphis (ESPN)	L, 51-47	21,868	14	Josiah-Jordan James	7 John Fulkerson	3 John Fulkerson3 Lamonté Turner
Dec. 18	7 p.m.	at Cincinnati (ESPN2)	L, 78-66	12,012	14	John Fulkerson	4 Josiah-Jordan James	6 Jordan Bowden
Dec. 10	7 μ	at Ciricimiati (ESFN2)	L, 70 00	12,012	17	John Falkerson	4 Yves Pons	o sordan bowden
Dec. 21	1 p.m.	Jacksonville State (SEC Network+)	W, 75-53	18,247	19	Jordan Bowden	9 Yves Pons	11 Lamonté Turner
Dec. 28	1:30 p.m.	Wisconsin (CBS)	L, 68-48	21,678	9	John Fulkerson	10 Olivier Nkamhoua	5 Josiah-Jordan James
					9	Jalen Johnson		
Jan. 4	Noon	LSU* (ESPNU)	L, 78-64	18,653	18	Yves Pons	6 Santiago Vescovi	6 Jordan Bowden
					18	Santiago Vescovi		
Jan. 7	7 p.m.	at Missouri* (SEC Network)	W, 69-59	8,663	13	Jordan Bowden	7 Josiah-Jordan James	4 Josiah-Jordan James
Jan. 11	1 p.m.	South Carolina* (SEC Network)	W, 56-55	19,603	15	John Fulkerson	10 John Fulkerson	3 Jalen Johnson
								3 Santiago Vescovi
Jan. 15	7 p.m.	at Georgia* (ESPNU)	L, 80-63	10,313	12	Jordan Bowden	8 Yves Pons	3 Josiah-Jordan James
								3 Santiago Vescovi
Jan. 18	6 p.m.	at Vanderbilt* (SEC Network)	W, 66-45	12,693	21	Jordan Bowden	9 Josiah-Jordan James	5 Josiah-Jordan James
Jan. 21	9 p.m.	Ole Miss* (SEC Network)	W, 73-48	17,031	18	John Fulkerson	10 John Fulkerson	6 Josiah-Jordan James
Jan. 25	4 p.m.	3-at #3 Kansas (ESPN)	L, 74-68	16,300	24	Yves Pons	12 John Fulkerson	4 Josiah-Jordan James
Jan. 28	6:30 p.m.	Texas A&M* (SEC Network)	L, 63-58	17,722	15	John Fulkerson	7 John Fulkerson	6 Santiago Vescovi
Feb. 1	2 p.m.	at Mississippi State* (ESPNU)	L, 86-73	8,113	16	Uroš Plavšić	5 John Fulkerson	5 Jalen Johnson
					16	Santiago Vescovi		5 Santiago Vescovi
Feb. 4	7 p.m.	at Alabama* (ESPNU)	W, 69-68	9,651	22	John Fulkerson	14 Yves Pons	5 Santiago Vescovi
Feb. 8	1 p.m.	#15 Kentucky* (CBS)	L, 77-64	21,232	18	Santiago Vescovi	9 Jordan Bowden	3 Jalen Johnson
								3 Yves Pons
Feb. 11	7 p.m.	Arkansas* (ESPN/ESPN2/ESPNU)						
Feb. 15	6 p.m.	at South Carolina* (SEC Network)						
Feb. 18	6:30 p.m.	Vanderbilt* (SEC Network)						
Feb. 22	Noon	at Auburn* (CBS)						
Feb. 26	8:30 p.m.	at Arkansas* (SEC Network)						_
Feb. 29	2 p.m.	Florida* (ESPN/ESPN2)						
March 3	9 p.m.	at Kentucky* (ESPN/ESPN2)						
March 7	Noon	Auburn* (ESPN/ESPN2)						
March 11 or	r 12	SEC Tournament (SEC Network)						

¹⁻James Naismith Classic (Toronto, Ontario, Canada) 2-Emerald Coast Classic (Niceville, Fla.) 3-Big 12/SEC Challenge *-Southeastern Conference Game

Rankings listed are Associated Press All Times Eastern

TENNESSEE BASKETBALL

GAME-BY-GAME COMPARISON

									Rebounds								Pts. at
1010 4 1 111	Date	Result	FG-A	Pct	3FG-A		FT-A	Pct	O-D-Total	PF	Pts	A	TO	Blk	Stl	Min	Half
UNC Asheville		\\\ 70 67	24-64		5-21	.238	10-14	.714	11-18-29	18	63	4	14	3	13	200	28
at Tennessee	Nov. 5	W, 78-63	33-65	.508	6-17	.353	6-12	.500	17-32-49	17	78	19	17	7	5	200	36
Murray State	Na. 12	W 00 C7	23-56	.411	9-23	.391	8-11	.727	9-25-34	19	63	17	13	4	4	200	44
at Tennessee	Nov. 12	W, 82-63			12-22	.545	12-18	.667	9-26-35	15	82	21	9	6	4	200	35
vs. #20 Washington Tennessee	Nov. 16	W, 75-62	26-65 25-53	.400 .472	5-18 6-13	.278 .462	5-10 19-24	.500 .792	15-27-42 6-26-32	21 14	62 75	15 19	17 14	4 6	8 9	200 200	28 40
Alabama State	NOV. 10	VV, 75-02	14-50	.280	4-20	.200	9-13	.692	4-26-30	22	41	4	19	0	7	200	23
at #20 Tennessee	Nov. 20	W, 76-41	27-59	.458	6-21	.286	16-25	.640	12-33-45	14	76	18	12	8	9	200	34
Chattanooga	1100. 20	VV, 70-41	19-56	.339	6-19	.316	2-4	.500	6-24-30	20	46	6	9	0	4	200	18
at #17 Tennessee	Nov. 25	W, 56-48	19-51	.373	5-18	.278	15-23	.652	13-30-43	11	58	17	10	7	4	200	28
vs. Florida State	1404. 23	VV, 30 40	19-54	.352	3-11	.273	19-29	.655	8-23-31	21	60	7	13	2	13	200	29
#17 Tennessee	Nov. 29	L, 60-57	14-42	.333	5-22	.227	24-29	.828	7-26-33	20	57	5	21	7	4	200	24
vs. #20 VCU	1101. 23	L, 00 07	22-57	.386	7-15	.467	18-23	.783	9-19-28	18	69	10	5	5	6	200	26
#17 Tennessee	Nov. 30	W, 72-69	26-54	.481	5-15	.333	15-16	.938	7-30-37	16	72	12	13	3	3	200	37
Florida A&M		,	16-45	.356	2-6	.333	9-16	.563	5-20-25	23	43	9	20	2	9	200	18
at #21 Tennessee	Dec. 4	W, 72-43	24-55	.436	3-16	.188	21-28	.750	16-27-43	14	72	15	15	4	10	200	39
#13 Memphis		,	19-56	.339	5-13	.385	8-13	.615	13-36-49	17	51	5	17	6	6	200	25
at #19 Tennessee	Dec. 14	L, 51-47	15-60	.250	4-26	.154	13-18	.722	12-27-39	18	47	11	9	5	7	200	24
at Cincinnati			31-55	.564	5-15	.333	11-16	.688	11-21-32	16	78	17	15	2	2	200	38
#21 Tennessee	Dec. 18	L, 78-66	23-51	.451	3-15	.200	17-17	1.000	6-15-21	18	66	13	14	4	10	200	34
Jacksonville State			20-54	.370	6-20	.300	7-15	.467	9-24-33	11	53	11	16	5	6	200	26
at #21 Tennessee	Dec. 21	W, 75-53	31-64	.484	7-26	.269	6-6	1.000	8-27-35	14	75	25	10	6	7	200	30
Wisconsin			25-57	.439	11-26	.423	7-9	.778	6-26-32	20	68	13	9	2	7	200	38
at Tennessee	Dec. 28	L, 68-48	16-46	.348	6-18	.333	10-19	.526	10-27-37	14	48	12	17	3	5	200	24
LSU			28-60	.467	10-21	.476	12-14	.857	11-22-33	13	78	12	8	4	8	200	38
at Tennessee	Jan. 4	L, 78-64	24-60		13-26	.500	3-5	.600	13-21-34	15	64	18	14	4	4	200	37
at Missouri			19-54	.352	9-25	.360	12-18	.667	11-18-29	19	59	14	13	2	6	200	28
Tennessee	Jan. 7	W, 69-59	23-43	.535	11-24	.458	12-17	.706	5-28-33	20	69	14	21	8	6	200	32
South Carolina			20-61	.328	2-13	.154	13-22	.591	18-29-47	29	55	9	19	8	12	200	26
at Tennessee	Jan. 11	W, 56-55	14-54	.259	6-31	.194	22-28	.786	13-29-42	22	56	10	19	11	5	200	25
at Georgia	. 15		27-57	.474	10-23	.435	16-21	.762	10-27-37	13	80	12	10	1	9	200	47
Tennessee	Jan. 15	L, 80-63	24-60	.400	6-26	.231	9-12	.750	11-23-34	18	63	11	10	3	4	200	28
at Vanderbilt	lan 10	W CC 4E	12-51	.235	0-25	.000	21-26	.808.	12-17-29	16	45	3	17	2	7	200	20
Tennessee	Jan. 18	W, 66-45	26-49	.531	1-8	.125	13-14	.929	7-28-35 14-24-38	25	66	14 6	18	8	6	200	21 23
Ole Miss at Tennessee	Jan. 21	W, 73-48	19-63 24-49	.302 .490	5-25 5-17	.200	5-11 20-24	.455	4-29-33	22 14	48 73	18	10 8	5	6	200 200	42
at #3 Kansas	Jan. Zi	VV, 73-40	25-54	.463	4-17	.235	20-24	.606	10-22-32	16	74	12	6	5	9	200	37
Tennessee	Jan. 25	L, 74-68	25-55	.455	6-15	.400	12-16	.750	11-25-36	23	68	14	15	7	2	200	30
Texas A&M	Jan. 25	L, 74-00	17-56	.304	7-26	.269	22-29	.759	23-23-46	17	63	7	14	2	8	200	25
Tennessee	Jan. 28	L, 63-58	21-45	.467	6-22	.273	10-15	.667	4-17-21	22	58	15	13	10	5	200	24
at Mississippi State	3011. 20	L, 03 30	28-49	.571	5-12	.417	25-30	.833	9-27-36	14	86	16	8	3	2	200	28
Tennessee	Feb. 1	L, 86-73	27-58	.466	10-22	.455	9-13	.692	8-16-24	22	73	17	6	1	6	200	34
at Alabama		_,	26-57	.456	11-27	.407	5-8	.625	9-24-33	26	68	14	20	4	9	200	40
Tennessee	Feb. 4	W. 69-68	22-62		2-18	.111	23-32		19-23-42	14	69	8	13	6	13	200	32
#15 Kentucky		,	25-46		5-10	.500	22-25	.880	7-26-33	21	77	10	14	3	6	200	37
at Tennessee	Feb. 8	W, 77-64	19-55		7-26	.269	19-24		12-17-29	20	64	12	8	6	5	200	30
Arkansas																	
at Tennessee	Feb. 11																
at South Carolina																	
Tennessee	Feb. 15																
Vanderbilt																	
at Tennessee	Feb. 18																
at Auburn																	
Tennessee	Feb. 22																
at Arkansas																	
Tennessee	Feb. 26																
Florida	E 1 00																
at Tennessee	Feb. 29																
at Kentucky	Mauric 7																
Tennessee	March 3																
Auburn	March 7																
at Tennessee	March 7																

Rankings listed are Associated Press

GAME-BY-GAME POINTS, REBOUNDS & ASSISTS

	Jordan Bowden	Jacob Fleschman	John Fulkerson	Davonte Gaines	Josiah-J. James	Brock Jancek	Jalen Johnson	Zach Kent	Olivier Nkamhoua	Drew Pember	Uroš Plavšić	Yves Pons	Lamonté Turner	Santiago Vescovi
UNC Asheville	10-4-3	DNP	10-9-3	9-3-1	2-6-2	DNP	8-6-2	0-0-0	7-7-0	INJ	INACTIVE	15-7-2	17-2-6	
Murray State	26-2-1	DNP	9-9-3	0-0-0	5-2-1	DNP	7-2-1	3-2-0	8-7-0	0-1-0	INACTIVE	19-4-1	5-5-14	
vs. #20 Washington	18-6-3	DNP	14-6-2	DNP	9-4-5	DNP	0-0-1	DNP	3-0-0	DNP	INACTIVE	15-3-0	16-7-8	
Alabama State	16-2-1	3-0-0	10-4-1	4-6-2	3-13-15	0-0-0	0-1-0	DNP	8-5-1	8-5-1	INACTIVE	11-5-1	13-3-6	
Chattanooga	13-12-3	DNP	14-4-0	0-0-0	4-11-0	DNP	0-1-0	DNP	5-3-0	0-2-0	INACTIVE	5-4-2	17-3-12	
vs. Florida State	11-5-0	DNP	2-2-2	2-1-0	9-7-1	DNP	0-0-0	DNP	0-3-0	0-1-0	INACTIVE	13-10-0	20-3-2	
vs. #20 VCU	14-6-1	DNP	17-7-1	4-1-0	7-7-2	DNP	5-4-0	DNP	4-1-0	DNP	INACTIVE	9-4-1	12-5-7	
Florida A&M	3-2-4	0-0-0	15-5-0	7-4-2	10-4-2	0-0-0	2-0-0	DNP	11-13-0	0-3-1	INACTIVE	14-7-0	10-2-6	
#13 Memphis	5-2-2	DNP	9-7-3	2-1-0	14-5-1	DNP	0-1-0		2-5-1	4-4-1	INACTIVE	6-3-0	5-5-3	
at Cincinnati	13-2-6	DNP	14-2-1	4-3-1	8-4-2	DNP	0-0-0		2-2-0	2-1-0	INACTIVE	11-4-0	12-1-3	
Jacksonville State	19-3-2	0-0-1	16-3-1	7-0-3	10-6-6	0-0-0	0-1-0		4-3-0	0-0-0	INACTIVE	11-9-1	8-3-11	
Wisconsin	7-6-3	DNP	9-3-0	6-4-1	4-3-5	DNP	9-6-2		5-10-1	3-0-0	INACTIVE	5-3-0	INJ	
LSU	3-3-6	DNP	6-4-3	0-0-0	15-5-1	DNP	0-4-2		4-0-1	DNP	INACTIVE	18-3-1	INJ	18-6-4
at Missouri	13-4-3	DNP	11-6-1	0-2-0	11-7-4	DNP	11-3-1		0-0-1	0-0-0	INACTIVE	11-2-2	INJ	12-4-2
South Carolina	6-5-2	DNP	15-10-0	0-0-0	10-6-0	DNP	1-1-3		2-2-0	5-2-0	INACTIVE	4-7-2	INJ	13-3-3
at Georgia	12-3-1	DNP	6-4-2	2-1-0	11-4-3	DNP	5-2-1		4-3-0	3-0-0	5-3-0	8-8-1	INJ	7-3-3
at Vanderbilt	21-2-2	DNP	12-8-2	0-0-0	6-9-5	DNP	2-4-0		4-4-0	0-0-0	4-1-0	12-1-3	INJ	5-4-2
Ole Miss	11-3-2	0-0-0	18-10-2	2-3-0	11-1-6	0-0-0	8-4-1		10-4-1	0-0-1	4-0-0	6-3-1	INJ	3-4-4
at #3 Kansas	19-1-3	DNP	15-12-2	0-0-0	0-7-4	DNP	1-1-0		0-0-1	0-0-0	0-0-0	24-7-1	INJ	9-5-3
Texas A&M	13-5-2	DNP	15-7-1	DNP	7-3-2	DNP	3-1-1		0-2-0	DNP	0-0-0	10-3-3	INJ	10-0-6
at Mississippi State	12-2-2	DNP	6-5-1	0-2-0	INJ	DNP	13-3-5		2-0-0	2-1-1	16-3-2	6-3-1	INJ	16-4-5
at Alabama	20-7-2	DNP	22-3-0	0-1-0	INJ	DNP	0-2-1		0-0-0	2-2-0	3-3-0	14-14-0	INJ	8-8-5
#15 Kentucky	16-9-2	DNP	12-7-2	0-1-0	INJ	DNP	3-1-3		0-2-0	0-0-0	2-1-0	9-1-3	INJ	18-3-2

Arkansas

at South Carolina

Vanderbilt

at Auburn

at Arkansas

Florida

at Kentucky

Auburn

SEC Tournament

Rankings listed are Associated Press

GAME-BY-GA	AME ST	ARTERS									
OPPONENT	1	2	3	4	5	OPPONENT	1	2	3	4	5
UNC Asheville	Turner	Bowden	James	Pons	Fulkerson	at Mississippi State	Vescovi	Bowden	Pons	Fulkerson	Plavšić
Murray State	Turner	Bowden	James	Pons	Fulkerson	at Alabama	Vescovi	Bowden	Pons	Fulkerson	Plavšić
vs. #20 Washingto	n Turner	Bowden	James	Pons	Fulkerson	#15 Kentucky	Vescovi	Bowden	Pons	Fulkerson	Plavšić
Alabama State	Turner	Bowden	James	Pons	Fulkerson	Arkansas					
Chattanooga	Turner	Bowden	James	Pons	Fulkerson	at South Carolina					
vs. Florida State	Turner	Bowden	James	Pons	Fulkerson	Vanderbilt					
vs. #20 VCU	Turner	Bowden	James	Pons	Fulkerson	at Auburn					
Florida A&M	Turner	Bowden	James	Pons	Fulkerson	at Arkansas					
#13 Memphis	Turner	Bowden	James	Pons	Fulkerson	Florida					
at Cincinnati	Turner	Bowden	James	Pons	Fulkerson	at Kentucky					
Jacksonville State	Turner	Bowden	James	Pons	Fulkerson	Auburn					
Wisconsin	James	Bowden	Gaines	Pons	Fulkerson	SEC Tournament					
LSU	Vescovi	Bowden	James	Pons	Fulkerson						
at Missouri	Vescovi	Bowden	James	Pons	Fulkerson						
South Carolina	Vescovi	Bowden	James	Pons	Fulkerson						
at Georgia	Vescovi	Bowden	James	Pons	Fulkerson						
at Vanderbilt	Vescovi	Bowden	James	Pons	Fulkerson						
Ole Miss	Vescovi	Bowden	James	Pons	Fulkerson						
at #3 Kansas	Vescovi	Bowden	James	Pons	Fulkerson						
Texas A&M	Vescovi	Bowden	James	Pons	Fulkerson						

TENNESSEE BASKETBALL

HIGHS & LOWS

Individual Category	Tennessee	Opponent
Points	26 by Jordan Bowden vs. Murray State (11/12/19)	26 by Anthony Edwards, Georgia (1/15/20)
Points (Half)	19 (2nd Half) by J. Bowden vs. Murray St. (11/12/19) and at Kansas (1/25/20)	20 by Anthony Edwards, Georgia (1st Half, 1/15/20)
Field Goals Made	8 several times; last by John Fulkerson at Alabama (2/4/20)	9 by LJ Thorpe, UNC Asheville (11/5/19)
Field Goals Attempted	17 several times, last by Jordan Bowden at Alabama (2/4/20)	22 by Breein Tyree, Ole Miss (1/21/20)
Field Goal Percentage (min. 5 made)	.889 (8-9) by John Fulkerson vs. Ole Miss (1/21/20)	1.000 (5-5) by Nick Richards, Kentucky (2/8/20)
3-Pointers Made	6 by J. Bowden vs. Murray St. (11/12/19) and S. Vescovi vs. LSU (1/4/20)	5 (3x), last by Anthony Edwards, Georgia (1/15/20)
3-Pointers Attempted	12 by Jordan Bowden vs. South Carolina (1/11/20)	14 by Wendell Mitchell, Texas A&M (1/28/20)
3-Point Percentage (min. 2 made)	.750 (6-8) by Jordan Bowden vs. Murray State (11/12/19)	1.000 (3-3) by Rayshaun Hammonds, Georgia (1/15/20)
Free Throws Made	11 by Lamonté Turner vs. Florida State (11/29/19)	12 by Reggie Perry, Mississippi State (2/1/20)
Free Throws Attempted	14 by Lamonté Turner vs. Florida State (11/29/19)	15 by Reggie Perry, Mississippi State (2/1/20)
Free Throw Percentage (min. 3 made)	1.000 several times; last by Olivier Nkamhoua (4-4) vs. Ole Miss (1/21/20)	
Offensive Rebounds	8 by Yves Pons at Alabama (2/4/20)	7 by Jonathan Aku, Texas A&M (1/28/20)
Defensive Rebounds	12 by Jordan Bowden vs. Chattanooga (11/25/19)	10 several times, last by John Petty Jr., Alabama (2/4/20)
Total Rebounds	14 by Yves Pons at Alabama (2/4/20)	13 by Precious Achiuwa, Memphis (12/14/19)
Assists	14 by Lamonté Turner vs. Murray State (11/12/19)	9 by Nick Weatherspoon, Mississippi State (2/1/20)
Blocks	6 by Yves Pons vs. Jacksonville State (12/21/19)	4 by Udoka Azubuike, Kansas (1/25/20)
Steals	6 by Jordan Bowden at Alabama (2/4/20)	5 by L. Batts Jr. and LJ Thorpe, UNC Asheville (11/5/19)
Minutes Played	40:00 by Y. Pons vs. VCU (11/30/19) and J. Bowden at Missouri (1/7/20)	38:39 by Devon Dotson, Kansas (1/25/20)
	_	
Team Category	Tennessee	Opponent
Points	82 vs. Murray State (11/12/19)	86 by Mississippi State (2/1/20)
Low	47 vs. Memphis (12/14/19)	41 by Alabama State (11/20/19)
Points (Half)	47 (2nd Half) vs. Murray State (11/12/19)	58 (2nd Half) by Mississippi State (2/1/20)
Low	20 (1st Half) at Vanderbilt (1/18/20)	18 (2nd Half) by Alabama State (11/20/19)
		18 (1st Half) by Chattanooga (11/25/19)
Field Cools Made	77 vs. UNC Ashavilla (11/F/10)	18 (1st Half) by Florida A&M (12/4/19)
Field Goals Made	33 vs. UNC Asheville (11/5/19)	31 by Cincinnati (12/18/19)
Low Field Goals Attempted	14 vs. Florida State (11/29/19) 65 vs. UNC Asheville (11/5/19)	12 by Vanderbilt (1/18/20) 65 by Washington (11/16/19)
•	42 vs. Florida State (11/29/19)	45 by Florida A&M (12/4/19)
Low Field Goal Percentage	.535 (23-43) at Missouri (1/7/20)	.571 (28-49) by Mississippi State (2/1/20)
Low	.250 (15-60) vs. Memphis (12/14/19)	.371 (20-49) by Phississippi State (2/1/20)
3-Pointers Made	13 vs. LSU (1/4/20)	11 by Wisconsin (12/28/19) and Alabama (2/4/20)
Low	1 at Vanderbilt (1/18/20)	0 by Vanderbilt (1/18/20)
3-Pointers Attempted	31 vs. South Carolina (1/15/20)	27 by Alabama (2/4/20)
Low	8 at Vanderbilt (1/18/20)	6 by Florida A&M (12/4/19)
3-Point Percentage	.545 (12-22) vs. Murray State (11/12/19)	.500 (5-10) by Kentucky (2/8/20)
Low	.111 (2-18) at Alabama (2/4/20)	.000 (0-25) by Vanderbilt (1/18/20)
Free Throws Made	24 vs. Florida State (11/29/19)	25 by Mississippi State (2/1/20)
Low	3 vs. LSU (1/4/20)	2 by Chattanooga (11/25/19)
Free Throws Attempted	32 at Alabama (2/4/20)	33 by Kansas (1/25/20)
Low	5 vs. LSU (1/4/20)	4 by Chattanooga (11/25/19)
Free Throw Percentage	1.000 (17-17) at Cincinnati (12/18/19) and (6-6) vs. JSU (12/21/19)	.880 (22-25) by Kentucky (2/8/20)
Low	.500 (6-12) vs. UNC Asheville (11/5/19)	.455 (5-11) by Ole Miss (1/21/20)
Personal Fouls	25 at Vanderbilt (1/18/20)	29 by South Carolina (1/11/20)
Low	11 vs. Chattanooga (11/25/19)	11 by Jacksonville State (12/21/19)
Total Rebounds	49 vs. UNC Asheville (11/5/19)	49 by Memphis (12/14/19)
Low	21 at Cincinnati (12/18/19)	25 by Florida A&M (12/4/19)
Offensive Rebounds	19 at Alabama (2/4/20)	23 by Texas A&M (1/28/20)
Low	4 vs. Ole Miss (1/21/20)	4 by Alabama State (11/20/19)
Assists	25 vs. Jacksonville State (12/21/19) 5 vs. Florida State (11/29/19)	17 by Murray State (11/12/19) and by Cincinnati (12/18/19)
Low Turnovers	5 vs. Florida State (11/29/19) 21 vs. Florida State (11/29/19) and at Missouri (1/7/20)	3 by Vanderbilt (1/18/20) 20 by Florida A&M (12/4/19) and Alabama (2/4/20)
	6 at Mississippi State (2/1/20)	5 by VCU (11/30/19)
Low Blocks	11 vs. South Carolina (1/11/20)	8 by South Carolina (1/11/20)
Low	1 at Mississippi State (2/1/20)	0 by Alabama State (11/20/19) and Chattanooga (11/25/19)
Steals	13 at Alabama (2/4/20)	13 by UNC Asheville (11/5/19) and by FSU (11/29/19)
Low	2 at Kansas (1/25/20)	2 by Cincinnati (12/18/19) and Mississippi State (2/1/20)
Dunks	6 vs. UNC Asheville (11/5/19)	2 23 Smonnaci (12/10/10/10/10/10/10/10/10/10/10/10/10/10/
Low	0 vs. vs. Chattanooga (11/25/19) and vs. Memphis (12/14/19)	
	5 .55. Shattanooga (11, 25, 15, and 45. Hempins (12, 17, 15)	

SUPERLATIVES

ATTENDANCE	SUMMARY		
	Games	Totals	Average
Home	13	246,139	18,934
Away	7	77,745	11,106
Neutral	3	11,802	3,934
Total	23	335,686	14,595
TENNEOG			

TENNESSEE'S RECORD WHEN
Leading at halftime 10-0 Trailing at halftime 3-10 Tied at halftime 0-0
Leading with 10:00 remaining
Leading with 5:00 remaining 12-1 Trailing with 5:00 remaining 1-9 Tied with 5:00 remaining 0-0
In Overtime0-0
Tennessee out-rebounds opponent
Tennessee commits more turnovers
Tennessee shoots 50 percent or better4-0 Opponent shoots 50 percent or better0-3
Tennessee shoots less than 50 percent9-10 Opponent shoots less than 50 percent13-7
Tennessee shoots better than opponent
Tennessee has more free-throw attempts8-3 Opponent has more free-throw attempts5-6 Same amount of free-throw attempts0-1
Tennessee bench outscores opponent bench5-2 Opponent bench outscores Tennessee bench8-8 Benches score the same0-0
Tennessee scores less than 50 0-2 Tennessee scores between 50-59 2-2 Tennessee scores between 60-69 3-4 Tennessee scores between 70-79 7-2 Tennessee scores between 80-89 1-0 Tennessee scores between 90-99 0-0 Tennessee scores 100 or more 0-0
Opponent scores less than 50
In November 6-1 In December 2-3 In January 4-4 In February 1-2 In March 0-0
On Monday 1-0 On Tuesday 5-1 On Wednesday 2-2 On Thursday 0-0 On Friday 0-1 On Saturday 5-6 On Sunday 0-0

Starting	Lineups	(listed i	n ord	er of p	oositio	ns, 1-5)
W-L	- .			_			
8-3 0-1	Turner, I James, I						
4-4	Vescovi						
1-2	Vescovi						
	, , ,	, 2011 41	, .	01.0, 1		o.,,	
Margin of				_	_	_	_
\	1 2	3	4	5	6	7	8
Wins Losses	2 -	1 1	1	1	1	-	-
LUSSES		1	'	- 1	ı	-	-
Most First	Half Poin						
Tennessee					n (11/16	(19)	
Opponent	s 47	Geo	rgia ((1/15/2	20)		
Fewest Fi				.1. 11. 7	1/10/0/	21	
Tennessee					1/18/20		4 /10)
Opponent	s 18	UIC	(11/2:	o/19) a	nd FAM	10 (12/	4/19)
Largest H	alftima I a	he					
Tennessee			Iorid	la Δ&1	4 (12/4	/19)	
Opponent				(1/15/2	, ,	, 13)	
Орропспі	.5 15	000	i giu i	(1/ 15/ 2	20)		
			_			_	_
Jump Ball					eader*		
Tennessee		9 14			Bowder kerson		13 8
Opponent	.5	14			Turne		o 19
How Score	ed First Po	oints			Vesco		3
Jump Sho		13		es Por		2	2
3-Pointer		7		siah Ja		1	1
Lay-up		2			hnson	1	1
Tip-in		1	Uro	os Pla	vsic	1	1
Free Throv	W	-	_			_	_
Dunk	Chlala	-		b. Lea		Sea	
Hook/Ove	r Snoulde	r -		nn Fui siah Ja	kerson	1 9 5	13 5
Scored UT	'e Firet De	nints		es Por		5	6
Jordan Bo		6			ıs Bowder		9
Yves Pons		6			lkamho	. –	2
John Fulke	erson	4			Turne		6
Josiah Jan	nes	4	Sai	ntiago	Vesco	ovi 1	1
Davonte G		1					
Lamonté 1		1			.eader		
Santiago \	Vescovi	1			Turne		33
Final Off I	IT Danah^			siah Ja		6	6
First Off U		14		_	Vesco hnson	vi 5	5 3
Ulivier NK		14			nnson	-	5 12

Jalen Johnson

Drew Pember ^ includes multiple subs

Dunks

Yves Pons

Josiah James Davonte Gaines 2

Uros Plavsic Lamonté Turner -

Davonte Gaines

John Fulkerson 23 42

Olivier Nkamhoua 8 8 Jordan Bowden 4 31

Jalen Johnson 2 5

Lamonte ranner		0
Santiago Vescovi	1	1
Assists Leader* S	ea	Car
Lamonté Turner	10	33
Josiah James	6	6
Santiago Vescovi	5	5
Jalen Johnson	3	3
Jordan Bowden	2	12
John Fulkerson	2	5
Yves Pons	1	1
Steals Leader* S	ea	Car
Jordan Bowden	8	39

Steals Leader* S	ea	Car
Jordan Bowden	8	39
John Fulkerson	6	21
Lamonté Turner	6	31
Josiah James	5	5
Santiago Vescovi	3	3
Davonte Gaines	2	2
Yves Pons	2	5
Jalen Johnson	1	3
Drew Pember	1	1

Most Second Half Points

11-15

3

4

10 1

Tennessee	47	vs. Murray State (11/12/19)
Opponents	58	Mississippi State (2/1/20)

16-19

1

1

20-24

2

1

25+

3

Fewest Second Half Points

Tennessee	23	vs. Memphis (12/14/19)
Opponents	18	Alabama State (11/2019)

Largest Margin of Victory

Tennessee	35	vs. Alabama State (11/20/19)
Opponents	20	Wisconsin (12/28/19)

Blocks Leader* S	ea	Car
Yves Pons	19	22
John Fulkerson	5	17
Davonte Gaines	3	3
Olivier Nkamhoua	3	3
Jordan Bowden	2	9
Jalen Johnson	1	1
Lamonté Turner	-	1
10 : Dointe C		C

10+ Points	Sea	Car
Jordan Bowden	18	62
John Fulkerson	16	20
Yves Pons	14	15
Josiah James	8	8
Lamonté Turner	8	52
Santiago Vescov	i 6	6
Jalen Johnson	2	2
Olivier Nkamhou	ıa 2	2
Uros Plavsic	1	1

20+ Points	Sea	Car
Jordan Bowden	3	7
John Fulkerson	1	1
Yves Pons	1	1
Lamonté Turner	1	9

30+ Points Sea Car

10+ Rebounds	Sea	Car
John Fulkerson	3	4
Josiah James	2	2
Olivier Nkamhou	ıa 2	2
Yves Pons	2	2
Jordan Bowden	1	2

10+ Assists	Sea	Ca
Lamonté Turner	3	3

Double-Doubles Se	ea	Cal
John Fulkerson	3	4
Yves Pons	2	2
Jordan Bowden	1	
Olivier Nkamhoua	1	
Lamonté Turner	1	

Charges Drawn S	ea	Ca
John Fulkerson	5	7
Yves Pons	5	8
Jordan Bowden	1	1
Davonte Gaines	1	1
Josiah James	1	1
Jalen Johnson	1	1
Lamonté Turner	1	7
Santiago Vescovi	1	1

Floor Burns

(Diving Efforts)	Sea	Ca
John Fulkerson	18	42
Jordan Bowden	8	38
Davonte Gaines	8	8
Lamonté Turner	8	26
Yves Pons	6	13
Josiah James	5	5
Santiago Vescov	'i 5	5
Jalen Johnson	4	4
Drew Pember	3	3
Olivier Nkamhou	ıa 2	2

Free Throws in Final Four Minutes[^]

Final Four Minutes	
Josiah James	6-6
Davonte Gaines	2-2
Santiago Vescovi	10-11
Lamonté Turner	15-17
Jalen Johnson	8-9
John Fulkerson	10-12
Yves Pons	6-7
Jordan Bowden	12-16
Drew Pember	1-2
Olivier Nkamhoua	0-2

^{*} Includes all ties

9

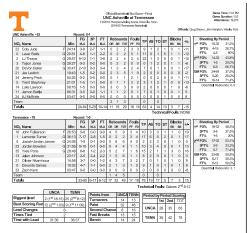
Sea Car

17 35

1

2

[^] also includes all of OT



- Behind four double-figure scorers, Tennessee grabbed a 78-63 opening-night victory over UNC Asheville on Nov. 5, 2019, in Thompson-Boling Arena.
 After the Bulldogs (0-1) scored on their first possession of the second half, the Vols
- (1-0) proceeded to go on a 15-1 run to extend their lead to 20 points. UNC Asheville was
- held without a field goal for 5:31, as they were 0-0f-5 from the field during the stretch.

 Lamonté Turner helped Tennessee close out its first win of the season with 10 of his game-high 17 points coming in the second half while also leading the Vols with six assists on the night.
- Fellow upperclassman Yves Pons posted a career-high 15 points on 6-of-8 shooting while also tying his career-high with three blocks. He helped Tennessee control the glass, as he snagged seven rebounds.
- Pons was one of five Vols who collected six or more rebounds in the game, as the team finished with 49 boards, including 17 offensive rebounds. John Fulkerson tallied a game-high nine rebounds, as he nearly finished with a double-double (10 points).
- One of those players who finished with six or more rebounds was **Jalen Johnson**, who like Pons had a career night against the Bulldogs. Johnson finished the game with a career-high eight points, career-high six rebounds and he tied his career-high with a pair of assists.
- Freshmen Josiah-Jordan James, Olivier Nkamhoua and Dayonte Gaines all made their

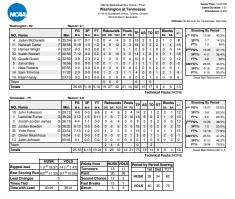
						M 11/12/1	urra 9 Tho	y St	etel ate Boh	at Te	nn a, Kr	ess or/	ee o, Tor	rs.			omi	Sels:	Terry Oblesby, B	Game Atten	Time: 9:07 Duration: 1 dance: 16;5 Gerald Willia
Aum	ay State - 63		R	ecord: 1	1-1																
NO.	. Name		Min	FG M-A	3P M-A			oun		Foul		ΓP	AS	то	ST	Blic BS	eks BA	+/-	Shoot 1st FG%	ing By P 15-30	eriod 50,0%
23	KJ Williams	F	28:22	4-6	2-3	0-0	1	4	5	0 .	1	10	3	0	0	2	0	-12	3PT%	8-14	57,1%
24	Anthony Smith) F	24:43	3-7	0-0	0-0	4	3	7	2	ш	6	0	3	0	0	2	-8	FT%	6-7	85,7%
1	DeQuan Smitt		31:20	3-7	0-4	0-0	0	1	1	2 :		6	3	2	1	0	0	-20	2nd FG%	8-26	30.8%
10	Tevin Brown	G	34:55	6-15	5-10		0	5	5	3 :		17	6	3	1	0	3	-15	3PT%	149	11.1%
14	Jaiveon Eaves	G	28:08	4-10	2-5	3-4	1	2	3	1 :		13	1	2	0	0	1	-6	FT%	2-4	50%
32	Damel Cowar	1	18:38	2-7	0-0	5-5	1	4	5	3 .	d	9	1	2	0	1	0	-17	GM FG%	23-56	41,1%
2	Chico Carter.		08:08	0.2	0.0	0.0		2	2	1 1		o l	2	õ	0	n	n	1	3PT%	9-23	39.1%
45	Jason Holliday		15:40	0-1	0-1			1	1	4		0	1	0	1	1	0	-16	FT%	8-11	72.7%
13	Devin Gilmore		10:08	1.1	0.0	0-0		1	2	3 .		2	ó	0	1	0	0	-2	Dead	Ball Reb	ounds: 1, 0
Tear			1.200		,			2	3	-		0	-	1	<u> </u>	_	_	_	1		
Tota				23-56	9-23					19 1			17	13	4	4	6	-19	1		
NO.	Name		Min	FG M-A	3P M-A	FT M-A		ppor	TOT	Fo	RD RD	TP	AS	то	ST	PS.	ocks AA	+/-	ant EG%	ing By P	46.4%
	John Fulkerson																				
10		n F	17:41	3-4	0-0	3-5	2	7	9	4	4	9	3	2	2	0	0	23	3PT%	7-14	50.0%
10	Lamonte Turn			3-4	0-0	3-5 1-2	2 2	7				9	3	2	2			23 18	3PT% FT%		
		er G							9	4	4					0	0		FT% 2 nd FG%	7-14 2-3 16-30	50.0% 66.7% 53.3%
1 5	Lamonte Turn	er G James G	39:22	2-12	0-3	1-2	2	3	9 5	4	4 5	5	14	0	2	0	0	18 17 21	FT% 2nd FG% 3PT%	7-14 2-3 16-30 5-8	50.0% 66.7% 53.3% 62.5%
1 5	Lamonte Turn Josiah-Jordan	er G James G	39:22 32:17	2-12	0-3	1-2	0	3 2	9 5 2	4 1 0	4 5 3	5	14	0	2	1 1	0	18 17 21 22	FT% 2 nd FG% 3PT% FT%	7-14 2-3 16-30 5-8 10-15	50,0% 66,7% 53,3% 62,5% 66,7%
1 5 23	Lamonte Turni Josiah-Jordan Jordan Bowde	er G James G n G	39:22 32:17 25:33	2-12 1-4 8-15	0-3 1-1 6-8	1-2 2-2 4-5	0 0	3 2 2	9 5 2 2	4 1 0 3	4 5 3 4	5 5 26 19 8	14	0 1 0	0 0	0 1 1	0 0 1	18 17 21	FT% 2 nd FG% 3PT% FT% GM FG%	7-14 2-3 16-30 5-8 10-15 29-58	50.0% 66.7% 53.3% 62.5% 66.7% 50.0%
1 5 23 35	Lamonte Turn Josiah-Jordan Jordan Bowde Yves Pons	er G James G in G oua	39:22 32:17 25:33 38:20 18:18 18:24	2-12 1-4 8-15 8-10 3-5 3-6	0-3 1-1 6-8 3-4 0-0 1-4	1-2 2-2 4-5 0-0 2-4 0-0	0 0 1 3 0	3 2 2 3 4 2	9 5 2 2 4 7	4 1 0 3 1 3 0	4 5 3 4 0 2 1	5 5 26 19 8 7	14 1 1 1 0 1	0 1 0 2 1 0	0 0 0	0 1 1 0 4 0 0	0 0 1 1 1 1 0	18 17 21 22	FT% 2nd FG% 3PT% FT% GM FG% 3PT%	7-14 2-3 16-30 5-8 10-15 29-58 12-22	50,0% 68,7% 53,3% 62,5% 68,7% 50,0% 54,5%
1 5 23 35 21 13 0	Lamonte Turn Josiah-Jordan Jordan Bowde Yves Pons Olivier Nkamh Jalan Johnson Davonte Gaine	er G James G in G oua	39:22 32:17 25:33 38:20 18:18 18:24 02:00	2-12 1-4 8-15 8-10 3-5 3-6 0-0	0-3 1-1 6-8 3-4 0-0 1-4 0-0	1-2 2-2 4-5 0-0 2-4 0-0 0-0	2 0 0 1 3 0	3 2 2 3 4 2 0	9 5 2 2 4 7 2 0	4 1 0 3 1 3 0	4 5 3 4 0 2 1	5 5 26 19 8 7 0	14 1 1 1 0 1 0	0 1 0 2 1 0 1	0 0 0 0 0	0 1 1 0 4 0 0	0 0 1 1 1 0 0	18 17 21 22 -2 5 -4	FT% 2nd FG% 3PT% FT% GM FG% 3PT% FT%	7-14 2-3 16-30 5-8 10-15 29-58 12-22 12-18	50,0% 68,7% 53,3% 62,5% 60,7% 50,0% 54,5% 66,7%
1 5 23 35 21 13 0 33	Lamonte Turn Josiah-Jordan Jordan Bowde Yves Pons Olivier Nkamh Jalen Johnson Davonte Gaine Zach Kent	er G James G in G oua	39:22 32:17 25:33 38:20 18:18 18:24 02:00 05:41	2-12 1-4 8-15 8-10 3-5 3-6 0-0 1-2	0-3 1-1 6-8 3-4 0-0 1-4 0-0 1-2	1-2 2-2 4-5 0-0 2-4 0-0 0-0 0-0	0 0 1 3 0 0	3 2 2 3 4 2 0 2	9 5 2 2 4 7	4 1 0 3 1 3 0 1	4 5 3 4 0 2 1 0 0	5 5 26 19 8 7 0 3	14 1 1 1 0 1 0	0 1 0 2 1 0 1 1	0 0 0 0 0	0 1 1 0 4 0 0 0	0 0 1 1 1 0 0 1	18 17 21 22 -2 5 -4 -5	FT% 2nd FG% 3PT% FT% GM FG% 3PT% FT%	7-14 2-3 16-30 5-8 10-15 29-58 12-22 12-18	50,0% 68,7% 53,3% 62,5% 68,7% 50,0% 54,5%
1 5 23 35 21 13 0	Lamonte Turn Josiah-Jordan Jordan Bowde Yves Pons Olivier Nkamh Jalan Johnson Davonte Gaine	er G James G in G oua	39:22 32:17 25:33 38:20 18:18 18:24 02:00	2-12 1-4 8-15 8-10 3-5 3-6 0-0	0-3 1-1 6-8 3-4 0-0 1-4 0-0	1-2 2-2 4-5 0-0 2-4 0-0 0-0	2 0 1 3 0 0 1	3 2 2 3 4 2 0	9 5 2 2 4 7 2 0	4 1 0 3 1 3 0	4 5 3 4 0 2 1	5 5 26 19 8 7 0 3	14 1 1 1 0 1 0	0 1 0 2 1 0 1	0 0 0 0 0	0 1 1 0 4 0 0	0 0 1 1 1 0 0	18 17 21 22 -2 5 -4	FT% 2nd FG% 3PT% FT% GM FG% 3PT% FT%	7-14 2-3 16-30 5-8 10-15 29-58 12-22 12-18	50,0% 68,7% 53,3% 62,5% 60,7% 50,0% 54,5% 66,7%
1 5 23 35 21 13 0 33 3	Lamonte Turn Josiah-Jordan Jordan Bowde Yves Pons Olivier Nkamh Jalan Johnson Davonte Gaine Zach Kent Drew Pember	er G James G in G oua	39:22 32:17 25:33 38:20 18:18 18:24 02:00 05:41	2-12 1-4 8-15 8-10 3-5 3-6 0-0 1-2	0-3 1-1 6-8 3-4 0-0 1-4 0-0 1-2	1-2 2-2 4-5 0-0 2-4 0-0 0-0 0-0	2 0 1 3 0 0 1	3 2 2 3 4 2 0 2	9 5 2 4 7 2 0 2 1	4 1 0 3 1 3 0 1	4 5 3 4 0 2 1 0 0	5 5 26 19 8 7 0 3	14 1 1 1 0 1 0	0 1 0 2 1 0 1 1	0 0 0 0 0	0 1 1 0 4 0 0 0	0 0 1 1 1 0 0 1	18 17 21 22 -2 5 -4 -5	FT% 2nd FG% 3PT% FT% GM FG% 3PT% FT%	7-14 2-3 16-30 5-8 10-15 29-58 12-22 12-18	50,0% 68,7% 53,3% 62,5% 60,7% 50,0% 54,5% 66,7%
1 5 23 35 21 13 0 33 3 Tean	Lamonte Turn Josiah-Jordan Jordan Bowde Yes Pons Olivier Nkamih Jalan Johnson Davonte Gaine Zach Kent Drew Pember	er G James G in G oua	39:22 32:17 25:33 38:20 18:18 18:24 02:00 05:41	2-12 1-4 8-15 8-10 3-5 3-6 0-0 1-2	0-3 1-1 6-8 3-4 0-0 1-4 0-0 1-2	1-2 2-2 4-5 0-0 2-4 0-0 0-0 0-0	2 0 1 3 0 0 1	3 2 2 3 4 2 0 2 0	9 5 2 4 7 2 0 2	4 1 0 3 1 3 0 1 1 1	4 5 3 4 0 2 1 0 0	5 5 26 19 8 7 0 3	14 1 1 1 0 1 0 0 0	0 1 0 2 1 0 1 1 0 1	0 0 0 0 0	0 1 1 0 4 0 0 0 0	0 0 1 1 1 0 0 1 0	18 17 21 22 -2 5 -4 -5 0	FT% 2nd FG% 3PT% FT% GM FG% 3PT% FT% Dood	7-14 2-3 16-30 5-8 10-15 29-58 12-22 12-18	50,0% 68,7% 53,3% 62,5% 60,7% 50,0% 54,5% 66,7%
1 5 23 35 21 13 0 33	Lamonte Turn Josiah-Jordan Jordan Bowde Yes Pons Olivier Nkamih Jalan Johnson Davonte Gaine Zach Kent Drew Pember	er G James G In G oua	39:22 32:17 25:33 38:20 18:18 18:24 02:00 05:41 02:24	2-12 1-4 8-15 8-10 3-5 3-6 0-0 1-2 0-0 29-58	0-3 1-1 6-8 3-4 0-0 1-4 0-0 1-2 0-0	1-2 2-2 4-5 0-0 2-4 0-0 0-0 0-0	2 0 1 3 0 0 1	3 2 2 3 4 2 0 2 0	9 5 2 4 7 2 0 2 1	4 1 0 3 1 3 0 1 1 1	4 5 3 4 0 2 1 0 0	5 5 26 19 8 7 0 3 0	14 1 1 1 0 1 0 0 0	0 1 0 2 1 0 1 1 0 1	0 0 0 0 0	0 1 1 0 4 0 0 0 0	0 0 1 1 1 0 0 1	18 17 21 22 -2 5 -4 -5 0	FT% 2nd FG% 3PT% FT% GM FG% 3PT% FT% Dood	7-14 2-3 16-30 5-8 10-15 29-58 12-22 12-18	50,0% 68,7% 53,3% 62,5% 60,7% 50,0% 54,5% 66,7%
1 5 23 35 21 13 0 33 3 Tear	Lamonte Turn Josiah Jordan Jordan Bowde Yves Pons Olivier Nsamh Jalen Johnson Davonte Gaine Zach Kent Drew Pember n	er G James G In G OUB 15	39:22 32:17 25:33 38:20 18:18 18:24 02:00 05:41 02:24	2-12 1-4 8-15 8-10 3-6 3-6 0-0 1-2 0-0 29-58	0-3 1-1 6-8 3-4 0-0 1-4 0-0 1-2 0-0	1-2 2-2 4-5 0-0 2-4 0-0 0-0 0-0	2 0 0 1 3 0 0 0 1 0 0 9	3 2 2 3 4 2 0 2 0 1 25	9 5 2 4 7 2 0 2 1	4 1 0 3 1 3 0 1 1 1 1	4 5 3 4 0 2 1 0 0	5 5 26 19 8 7 0 3 0 0 82	14 1 1 1 0 1 0 0 0	0 1 0 2 1 0 1 1 0 1 1 9	0 0 0 0 0 0 0 4	0 1 1 0 4 0 0 0 0 0	0 0 1 1 1 0 0 1 0	18 17 21 22 -2 5 -4 -5 0	FT% 2nd FG% 3PT% FT% GM FG% 3PT% FT% Dood	7-14 2-3 16-30 5-8 10-15 29-58 12-22 12-18	50,0% 68,7% 53,3% 62,5% 60,7% 50,0% 54,5% 66,7%
1 5 23 35 21 13 0 33 3 Team	Lamonte Turn Josiah-Jordan Jordan Bowde Yws Pons Olivier Nkamih Jalen Johnson Davonte Gane Zach Kent Drew Pember n Jest lead	er G James G n G oua s MURR 12 (1 st 1:41)	39:22 32:17 25:33 38:20 18:18 18:24 02:00 05:41 02:24 TEN	2-12 1-4 8-15 8-10 3-5 3-6 0-0 1-2 0-0 29-58	0-3 1-1 6-8 3-4 0-0 1-4 0-0 1-2 0-0 12-22 Point	1-2 2-2 4-5 0-0 2-4 0-0 0-0 0-0 12-18	2 0 0 1 3 0 0 0 1 0 0 9	3 2 2 3 4 2 0 2 0 1 26	9 5 2 2 4 7 2 0 2 1 1 35	4 1 0 3 1 3 0 1 1 1 1 1 1 1 1 1 1 1 1 1 1	4 5 3 4 0 2 1 0 0	5 5 26 19 8 7 0 3 0 0 82	14 1 1 1 0 1 0 0 0	0 1 0 2 1 0 1 1 1 0 1 9	2 0 0 0 0 0 0 0 0 0	0 1 1 0 4 0 0 0 0 0	0 0 0 1 1 1 1 0 0 1 0	18 17 21 22 -2 -5 -4 -5 0	FT% 2nd FG% 3PT% FT% GM FG% 3PT% FT% Dood	7-14 2-3 16-30 5-8 10-15 29-58 12-22 12-18	50,0% 68,7% 53,3% 62,5% 60,7% 50,0% 54,5% 66,7%
1 5 23 35 21 13 0 33 3 Team	Lamonte Turn Josish-Jordan Jordan Baylan Jordan Baylan Jordan Baylan Johnson Davonte Gaine Zach Kent Drew Pember n jest lead t Scoring Run	er G James G n G oua s MURR 12 (1 st 1:41)	39:22 32:17 25:33 38:20 18:18 18:24 02:00 05:41 02:24	2-12 1-4 8-15 8-10 3-5 3-6 0-0 1-2 0-0 29-58	0-3 1-1 6-8 3-4 0-0 1-4 0-0 1-2 0-0 12-22 Point Turns Paint	1-2 2-2 4-5 0-0 2-4 0-0 0-0 0-0 12-18	2 0 0 1 3 0 0 0 1 1 0 9	3 2 2 3 4 2 0 2 0 1 26	9 5 2 2 4 7 2 0 2 1 1 35	4 1 0 3 1 3 0 1 1 1 1 1 1 1 1 1 1 1 1 1 1	4 5 3 4 0 2 1 0 0	5 5 26 19 8 7 0 3 0 0 82	14 1 1 1 0 1 0 0 0 0	0 1 0 2 1 0 1 1 1 9 echi	2 0 0 0 0 0 0 0 0 0	0 1 1 0 4 0 0 0 0 0 0 0 0	0 0 0 1 1 1 1 0 0 1 0 4 des: N	18 17 21 22 5 4 -5 0	FT% 2nd FG% 3PT% FT% GM FG% 3PT% FT% Dood	7-14 2-3 16-30 5-8 10-15 29-58 12-22 12-18	50,0% 68,7% 53,3% 62,5% 60,7% 50,0% 54,5% 66,7%
1 5 23 35 21 13 0 33 3 Tear Tota	Lamonte Turn Josish-Jordan Jordan Bowde Yws Pons Olivier Namh Jalen Johnson Davonte Gaine Zach Kent Drew Pember n Jest lead t Scoring Run d Changes	or G James G n G oua as MURR 12 (1 st 1:41) 8 (1 st 7:38)	39:22 32:17 25:33 38:20 18:18 18:24 02:00 05:41 02:24 TEN 19 (2 nd	2-12 1-4 8-15 8-10 3-5 3-6 0-0 1-2 0-0 29-58	0-3 1-1 6-8 3-4 0-0 1-2 0-0 12-22 Point Turn Paint Seco	1-2 2-2 4-5 0-0 2-4 0-0 0-0 0-0 12-18 s from	2 0 0 1 3 0 0 0 1 1 0 0 0 0 0 1 9	3 2 2 3 4 2 0 2 0 1 26	9 5 2 2 4 7 2 0 2 1 1 35	4 1 0 3 1 3 0 1 1 1 1 1 1 1 1 1 1 1 1 1 1	4 5 3 4 0 2 1 0 0	5 5 26 19 8 7 0 3 0 0 82	14 1 1 1 0 1 0 0 0	0 1 0 2 1 0 1 1 1 9 echi	2 0 0 0 0 0 0 0 0 0	0 1 1 0 4 0 0 0 0 0 0	0 0 0 1 1 1 0 0 1 0 4	18 17 21 22 5 4 -5 0	FT% 2nd FG% 3PT% FT% GM FG% 3PT% FT% Dood	7-14 2-3 16-30 5-8 10-15 29-58 12-22 12-18	50,0% 68,7% 53,3% 62,5% 60,7% 50,0% 54,5% 66,7%
1 5 23 35 21 13 0 33 3 Tear Tota	Lamonte Turn Josish-Jordan Jordan Baylan Jordan Baylan Jordan Baylan Johnson Davonte Gaine Zach Kent Drew Pember n jest lead t Scoring Run	or G James G n G oua ss MURR 12 (1 st 1:41) 8 (1 st 7:38)	39:22 32:17 25:33 38:20 18:18 18:24 02:00 05:41 02:24 TEN 19 (2 nd	2-12 1-4 8-15 8-10 3-5 3-6 0-0 1-2 0-0 29-58	0-3 1-1 6-8 3-4 0-0 1-2 0-0 12-22 Point Turn Paint Seco	1-2 2-2 4-5 0-0 2-4 0-0 0-0 0-0 12-18	2 0 0 1 3 0 0 0 1 1 0 0 0 0 0 1 9	3 2 2 3 4 2 0 2 0 1 26	9 5 2 2 4 7 2 0 2 1 1 35	4 1 0 3 1 3 0 1 1 1 1 1 1 1 1 1 1 1 1 1 1	4 5 3 4 0 2 1 0 0	5 5 26 19 8 7 0 3 0 0 82	14 1 1 1 1 0 0 0 0 0	0 1 0 2 1 0 1 1 1 0 1 1 1 9 echi	2 0 0 0 0 0 0 0 0 0 0 0 0 0 0 0 0 0 0 0	0 1 1 0 4 0 0 0 0 0 0 0 0 0 0 0 0	0 0 0 1 1 1 1 0 0 1 0 4 4 corin	18 17 21 22 5 4 -5 0	FT% 2nd FG% 3PT% FT% GM FG% 3PT% FT% Dood	7-14 2-3 16-30 5-8 10-15 29-58 12-22 12-18	50,0% 68,7% 53,3% 62,5% 60,7% 50,0% 54,5% 66,7%
1 5 23 35 21 13 0 33 3 Tear Tot:	Lamonte Turn Josish-Jordan Jordan Bowde Yws Pons Olivier Namh Jalen Johnson Davonte Gaine Zach Kent Drew Pember n Jest lead t Scoring Run d Changes	or G James G n G oua as MURR 12 (1 st 1:41) 8 (1 st 7:38)	39:22 32:17 25:33 38:20 18:18 18:24 02:00 05:41 02:24 TEN 19 (2 nd	2-12 1-4 8-15 8-10 3-6 3-6 0-0 1-2 0-0 29-58 IN 0:34) 0:34)	0-3 1-1 6-8 3-4 0-0 1-2 0-0 12-22 Point Turn Paint Seco	1-2 2-2 4-5 0-0 0-0 0-0 0-0 12-18 s from overs	2 0 0 1 3 0 0 0 1 1 0 0 0 0 0 1 9	3 2 2 3 4 2 0 2 0 1 26	9 5 2 2 4 7 2 0 2 1 1 35	4 1 0 3 1 3 0 1 1 1 1 1 1 1 1 1 1 1 1 1 1	4 5 3 4 0 2 1 0 0	5 5 26 19 8 7 0 3 0 0 82	14 1 1 1 0 1 0 0 0 0	0 1 0 2 1 0 1 1 1 0 0 1 1 1 9 0 chi	2 0 0 0 0 0 0 0 0 0 0 0 0 0 0 0 0 0 0 0	0 1 1 0 4 0 0 0 0 0 0 0 0	0 0 0 1 1 1 1 0 0 1 0 4 des: N	18 17 21 22 5 4 -5 0	FT% 2nd FG% 3PT% FT% GM FG% 3PT% FT% Dood	7-14 2-3 16-30 5-8 10-15 29-58 12-22 12-18	50,0% 68,7% 53,3% 62,5% 68,7% 50,0% 54,5% 66,7%

- Behind a career-high 26 points from Jordan Bowden. Tennessee extended its nation leading home win streak to 28 games with an 82-63 win over Murray State on Nov. 12.
- Jobbs with order with state to 25 gains with an 02-03 with over Hurray State of Hov. 12, 2019, at Thompson-Boling Arena.

 In addition to his career-best scoring output, Bowden hit a career-high six 3-pointers, finishing 6-for-8 from beyond the arc. The Knoxville native scored 19 of his 26 points in the second half (Murray State's entire team totaled 19 second-half points).
- For the second consecutive game, Vols junior Yves Pons set a career-high in points
- Senior guard Lamonté Turner dished out a career-high 14 assists and committed zero turnovers. Turner's 14 assists were the most by a Vol in a single game since Jan. 19, 1994 (LaMarcus Golden)
- Junior forward **John Fulkerson**, for the second straight game, narrowly missed out on a double-double with nine points and nine rebounds
- Tennessee (2-0) trailed by as many as 12 points in the first half and faced a nine-point deficit heading into halftime. After the Vols and Racers battled evenly to start the second half, the Tennessee offense came alive with a 14-4 run, capped by a three-point play from Fulkerson that put the Vols in front, 64-58.
- Fulkerson's three-point play was preceded by a 3-pointer from Bowden, which gave Tennessee its first lead since the 18:53 mark of the first half.

 Following the run that put the Vols in front for good, Tennessee went on to close the
- game on a 16-0 run holding Murray State (1-1) scoreless over the final 7:21.

 In the opening frame, Murray State led for more than 18 minutes and took a 44-35 lead into the break. It marked only the fourth time since the start of the 2017-18 season that Tennessee had trailed at the break at home.
- Pons led all scorers in the first half with 13 points

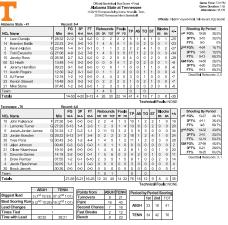


- A balanced effort on both sides of the floor, along with double-digit scoring outputs from four different players, pushed Tennessee to a 75-62 victory over 20th-ranked Washington on Nov. 16, 2019, in the James Naismith Classic at Scotiabank Arena in Toronto.

 • The game marked the first time any University of Tennessee athletic team had competed
- The Vols improved to 3-0 for the third consecutive season, while Washington fell to 2-1.
- UT was led by senior **Jordan Bowden**, who poured in a game-high-tying 18 points, with 15 coming in the game's first half. His point total left him just five shy of becoming the 51st member of Tennessee's 1.000-Point Club.
- Junior John Fulkerson was a force in the paint, scoring 14 points and grabbing six rebounds. Fulkerson was also integral in putting Washington forward Isaiah Stewart into foul trouble early in the first half.
- Fellow Vols iunior Yves Pons put together another solid performance, tallying 15 points or reach that total for the third consecutive game.

 Freshman Josiah-Jordan James had a perfect shooting night, making all four of his
- shots from the field. His performance was good enough for season-highs in both points (9) and assists (5).
- An 11-2 scoring run early in the first half, gave UT a 16-7 lead, and it maintained its lead
- for the duration of the game.

 The Vols were lights-out from the field in the first half, shooting 55 percent overall and 62.5 percent from behind the 3-point arc, knocking down five of their eight attempts from long range.
- The Vols assisted on all 15 of their made field goals in the first half
- In the second half, the Orange & White fended off shooting struggles, holding the Huskies to a 37-percent shooting mark in the half, never allowing the lead to slip to fewer than seven points.
- Tennessee closed the contest netting its final 12 points from the free-throw line, with senior Lamonte Turner going 9-for-10 from the line down the stretch. Turner finished the night with 16 points, a game-high eight assists and a season-high seven rebounds. He was named the game's Most Valuable Player.
- The Huskies were led by Nahziah Carter who tallied a double-double with 18 points



- Lamonté Turner and Jordan Bowden both passed career milestones in the Vols' 76-41 victory over Alabama State Nov. 20, 2019, in Thompson-Boling Arena.
- For the second consecutive season, Tennessee had two players join the 1000-Point Club in the same game. Last season, Grant Williams and Admiral Schofield reached the milestone against Louisville (Nov. 21, 2018). This season, it was Turner and Bowden, becoming the 51st and 52nd Vols to score 1,000 career points.
- Bowden finished with a game-high 16 points, while Turner added 13 points to go along with a game-high six assists. Turner has had six or more assists in every game this season and came into the contest ranked second in the country with 9.3 assists per game.
- Josiah-Jordan James snagged a game-high 13 rebounds, the first time a Tennessee player has had 10 or more boards this season. The Vols finished with a +15 rebounding margin in the game.
- James became the first Tennessee freshman guard to grab 10 or more rebounds since
- Armani Moore had 11 on Jan. 19, 2013, in a win over Mississippi State.

 When Oliver Nkamhoua subbed in for junior John Fulkerson with 3:50 remaining in the game, it marked the first time this season UT's entire four-man freshman class was on the floor simultaneously. In the 3:14 that they were on the floor together, Tennessee went on
- a 12-1 run, including nine points from freshmen.

 Tennessee's defensive effort helped it build the lead out to as much as 37 points as the Big Orange closed the game with a 24-6 run.
- With the victory. Tennessee extended its home winning streak to 29 games, the longest active streak in Division I.



- Led by double-double performances from Lamonté Turner and Jordan Bowden, No. 17 Tennessee claimed to a 58-46 victory over Chattanooga on Nov. 25, 2019, in Thompson-
- Boling Arena.

 With the win over the Mocs, the Vols extended their nation-leading home win streak to 30 games.
- The double-double was the first for Turner in his collegiate career. He finished the night with a game-high 12 assists to go along with a game-high 17 points. It was the first double-double for any Tennessee player this season, and he accomplished the feat at the 17:13 mark of the second half.
- Less than 10 minutes later. Bowden recorded his first collegiate double-double with his 10th rebound at the 8:07 mark in the second half. He finished the game with 13 points and 12 rebounds.
- It was the second time in the Rick Barnes era that two Vols recorded a double-double
- The second united in the NACE ballings and the Vols recorded a double-double in the same game.
 For the second consecutive game, freshman guard Josiah-Jordan James pulled down double-digit rebounds. He totaled 11 rebounds in the triumph, including a game-high four on the offensive glass.
- Despite the stellar performances from the Vols' backcourt trio, Chattanooga kept the game within three buckets until midway through the second half.
 Tennessee held the Mocs without a point for a stretch of 4:28 to extend its lead to 16
- points with 5:33 remaining in the game. It was UT's largest lead of the night. From then
- points with 13.5 elementing in the game. It was 01's largest lead of the hight. From their on, UT led by double digits.

 David Jean-Baptiste and Matt Ryan led the Mocs with nine points each as Chattanooga failed to have a player score in double figures



Florida State 60 (6-1 ## Player
00 Rayquan Evar
01 Raiquan Gray
02 Anthony Polite
03 Trent Forrest
04 Patrick William
05 Balsa Koprivic
10 Malik Osborne
15 Dominik Olejn
23 M.J. Walker
24 Devin Vassell
31 Wyatt Wikes
31 Wyatt Wikes 1-3 1-5 3-11 4-6 2-2 1-1 1-3 3-10 2-9 0-0 0-3 0-0 0-0 1-1 0-0 1-3 1-4 0-0 0-0 3-5 0-1 4-4 1-4 0-0 3-5 8-10 0-0 9 8 8 4 2 10 13 0 Balsa Koprivica Malik Osborne Dominik Olejni M.J. Walker Devin Vassell Wyatt V TEAM FG % 1st: 12-25 48.0% 3FG % 1st: 1-5 20.0% FT % 1st: 4-7 57.1% 2nd: 7-29 24.1% 2nd: 2-6 33.3% 2nd: 15-22 68.2% 4-14 0-1 2-6 1-2 0-0 0-0 3-10 4-8 20 0 9 2 0 0 11 1-4 0-1 0-3 0-0 0-0 0-0 2-7 2-6 11-14 0-0 5-5 0-0 0-0 0-0 3-3 3-4 36 6 29 29 2 8 37 38 FG % 1st: 7-22 31.8% 3FG % 1st: 2-10 20.0% FT % 1st: 8-10 80.0% 2nd: 7-20 35.0% 2nd: 3-12 25.0% 2nd: 16-19.84.2%

Last FG - FSU 2nd-08:38, TENN 2nd-00:02.

- A poor shooting night and an early 12-point deficit brought the Tennessee basketball team its first loss of the season in a 60-57 result against Florida State at the Emerald
- team its uses on Nov. 29, 2019.

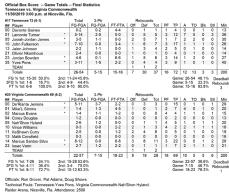
 Tennessee junior **Yves Pons** put in a solid performance in his sixth straight start, tallying 13 points and a career-high 10 rebounds for his first career double-double. Pons also recorded three blocks, marking his fifth multi-block game of the season and keeping his six-game block streak alive.

 Senior Lamonté Turner was big from the charity stripe, knocking down 11 of his 14
- free throw attempts. Turner finished the night with a game- and season-high 20 points. Freshman Josiah-Jordan James added a season-high-tying nine points while also
- pulling down seven rebounds.

 The Seminoles jumped out to an early lead, using a 10-0 run in the first half to put the Vols in a 12-point hole. The run was ceased by a dunk from Pons, who cut down the middle of the lane on a dish from James.

 Over the next seven minutes of play, the Vols fought their way back, outscoring FSU 15-8
- to cut the deficit to 22-17 with 7:06 remaining in the opening half.
- Following an evenly matched end to the half, UT fended off the Seminoles' offense in the final minute to hold the score at 29-24 in favor of Florida State as both teams headed to the locker rooms.
- Florida State came out of the halftime break in the same fashion they opened the first stanza. The Seminoles came out quick, outscoring UT 11-5 in the first five minutes of the second frame, extending their lead to 40-29.

 • The final 15 minutes of action provided a lot of back-and-forth basketball, with the Vols
- cutting the Seminole lead to as few as three points. However, several key buckets and stops from FSU in the game's latter stages cemented the final outcome



| In Off 2nd Fast | Points | Paint T/O Chance Break Bench TENN 30 4 9 0 13 | VCU 28 12 8 0 14 | Last FG - TENN 2nd-00:01,VCU 2nd-00:05. Largest lead - TENN by 13 2nd-19:52, VCU by 2 1st-15:12 FENN led for 31:45. VCU led for 03:13. Game was tied for 05:00

- With 1.7 seconds remaining and the score tied at 69-69, Tennessee senior Lamonté Turner buried a 3-pointer from the corner to lift the Volunteers to a 72-69 victory over VCU on Nov. 30, 2019, at the Emerald Coast Classic.
- Turner's buzzer-beater capped his 12-point, seven-assist performance, which also featured with three steals. He was named to the six-man Emerald Coast Classic All-Tournament Team.
- Vols junior John Fulkerson scored a career-high 17 points and racked up seven rebounds
- Senior **Jordan Bowden** was incredibly efficient from the field, knocking down four of his six shots from the field while draining all six of his attempts from the foul line to finish with 14 points
- Off the bench, junior **Jalen Johnson** was critical to the Vols' early first-half run, knocking
- down two big buckets to help give Tennessee its 11-point halftime advantage.

 With less than a minute remaining and UT holding a 67-66 edge, Fulkerson blocked
- With resident a fundamental minimum entraining and or footing a 50-96 edge, runerson blocked Deviante Jenkins' layup attempt and grabbed the ensuing rebound.
 After getting fouled, Fulkerson knocked down both free throws before Jenkins came right back down the floor to hit a three to tie things up at 69 apiece.
- With the game tied, Turner knocked down his second three of the night and sealed
- the win.

 Forward Marcus Santos-Silva led the Rams with 22 points, 11 rebounds and a pair of steals



- defensive battle to No. 13 Memphis at a sold-out Thompson-Boling Arena, 51-47, on Dec
- Tennessee's 25 percent (15-for-60) shooting mark from the field was the lowest of the Rick Barnes era.
- Despite the Vols' scoring struggles as a team, freshman Josiah-Jordan James posted a career-high 14 points that led all scorers in the loss.
- The Vols (7-2) and Tigers battled evenly to begin the second half after Memphis (9-1) took a one-point lead into halftime. Memphis gained a bit of separation at the 12:03 mark after **Tyler Harris** and **D.J. Jeffries** made back-to-back threes to put the Tigers in front,

After a 3-pointer from **Jordan Bowden** and a conversion on a contested layup from John Fulkerson, Tennessee took its first lead in more than eight minutes of game time at 43-42 on a **Yves Pons'** turnaround jumper in the lane with 5:56 remaining.

Over the course of the game's next four minutes, the lead changed hands four times

- before Memphis' **Damion Baugsh** hit a corner 3-pointer at the 1:43 mark.

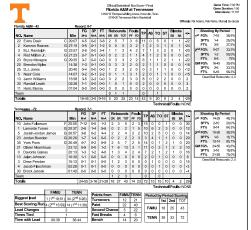
 With Tennessee trailing 49-47 with 20 seconds remaining, Pons missed the front end of a one-and-one, and the Tigers grabbed the rebound. **Alex Lomax** then made two free throws to seal the game.
- Despite a sluggish start from the field, Tennessee built a 17-5 lead over the game's first 12 minutes. During that stretch, the Vols held Memphis to a 1-for-13 shooting mark, as the Tigers went more than 11 minutes between field goals.
- James paced the Vols early on, scoring Tennessee's first eight points and 11 of its first
- 15. In the first six minutes of action, he also grabbed three rebounds and had two steals.
 After the Vols' initial spurt, Memphis fought back for the remainder of the first half,
- eventually taking a 25-24 lead into the break on a Harris layup as the clock expired.

 Three Tennessee true freshmen James, **Drew Pember** and **Davonte Gaines** combined to score 17 of the Vols' 24 first-half points

						Jac	ksc me t	al Basi Invilli horpsc 3-20 Ta	Sta n Bold	ate a	et T	enn	ess No. To			Offi	iciala: I	KBL BL	ndulli, Jr., Glarric		Durati
lade	sorrville State -	53	R	cord: 4																	
				FG	3P	FT		pour		Fou		TP	20	TO	eT.		ocks	+/-		ing By P	
NO.	Name		Min	M-A	M-A	M-A		DR	TOT		FD		2	9	31	88	BA	F	151 FG%	11-26	42.
11	Kayne Henry	F	26:15	3-9	0-1	0-1	3	7	10		2	6	4	0	1	2	2	-11	3PT%	3-11	27.
24	Martin Roub	F	23:34	2-6	1-5	0-0	0	4	4	3	1	5	1	0	0	2	0	-17	FT%	1-4	- :
00	Derrick Cook	0	14:11	1-2	0-0	0-0	0	1	1	1	0	2	1	4	0	0	1	-15	2nd FG%	9-28	32.
4	Ty Hudson	0	32:00	4-6	3-3	0-2	0	2	2	2	2	11	3	3	1	0	0	-24	3PT%	3-9	33.
13	Elas Harden		18:48	2-4	1-2	0-1	0	0	0	1	2	5	1	3	1	0	0	-21	FT%	6-11	54,
2	Jacara Cross		21:42	3-8	0-0	3-4	2	3	5	1	3	9	0	2	0	0	2	-12	GM FG%	20-54	37.
3	Maros Zelzna	k	01:42	0-1	0-0	0-0	0	0	0	0	0	0	0	0	0	0	0	0	3PT%		30.
15	Derek St. Hila	ire	21:47	1-4	0-2	1-2	1	2	3	1	1	3	1	1	0	0	0	-6	FT%	7-15	46,
33	De'Torrion Wa	are	21:31	2-9	1-5	3-5	1	3	4	0	2	8	0	1	2	1	0	-1	Deac	Ball Rab	ounts
1	Cam Jones		11:43	2-4	0-1	0-0	0	1	1	0	1	4	0	2	0	0	1	1			
31	Marek Welsch		06:00	0-1	0-1	0+0	0	1	1	0	n	0	0	0	1	0	0	-4			
10	Jawan Perdue		01:47	0-0	0-0	0-0	0	0	0	0	n	0	0	0	0	0	0	0			
Teac	m				-		2	0	2	_	-	0	Ė	0	Ť		_	_			
Tota	de .			20-54	6-20	7.15	9	24	33	11	14	53	11	18	8	5	6	-22			
	essee - 75		R	cord: 8		ET.			-	-			_					ONE	Phone	tere Div D	
Term NO.	Name		Min	FG M-A	3P M-A	FT MA	OR		ror		FD	TP	AS	то	ST	B86	ocks BA	+/-	1st FG%	ing By P 12-32	37.
NO.	Name John Fulkersc		Min 25:21	FG M-A 8-11	3P M-A 0-0	M-A 0-0	OR 1	DR 1	or 3	PF 2	FD 4	16	AS 1	то	ST 2	B8 0	BA 1	+ <u>f</u>	161 FG% 3PT%	12-32	37. 23.
NO.	Name John Fulkerso Lamonte Turr	er C	Min 25:21 31:28	FG MA 8-11 4-8	3P M-A 0-0 0-0	M-A 0-0 0-0	0R 1 1	2 2	3 3	PF 2 3	FD 4	16	AS 1	TO 3 5	ST 2 1	BBs O O	BA 1	*f- 30 21	1 ⁶¹ FG% 3PT% FT%	12-32 3-13 3-3	37. 23. 10
NO. 10 1 5	Name John Fulkerso Lamonte Turr Josiah-Jordan	er C	Min 25:21 31:28 30:08	FG M-A 8-11 4-8 4-10	3P M-A 0-0 0-0 1-6	0-0 0-0 1-1	1 1 1	2 2 5	3 3 6	2 3 1	FD 4 1 2	16 8 10	AS 1 11 6	TO 3 5 1	ST 2 1 0	88 0 0 0	BA 1 0	*f= 30 21 24	1 ⁶¹ FG% 3PT% FT% 2 ⁶⁴ FG%	12-32 3-13 3-3 19-32	37. 23. 10 59.
10 1 5 23	Name John Fulkerso Lamonte Turr Josiah-Jordan Jordan Bowde	er C James C an C	Min 25 21 31 26 3 30 08 3 34 28	FG MA 8-11 4-8 4-10 7-15	3P M-A 0-0 0-0 1-6 4-10	0.0 0.0 1.1 1.1	0R 1 1 1 0	2 2 5 3	3 3 6 3	2 3 1	4 1 2 2	16 8 10 19	AS 1	TO 3 5 1 1	ST 2 1 0 3	88 0 0 0	BA 1	30 21 24 14	1 ⁶⁷ FG% 3PT% FT% 2 ⁶⁸ FG% 3PT%	12-32 3-13 3-3 19-32 4-13	37, 23, 10 59, 30,
NO. 10 1 5	Name John Fulkerso Lamonte Turr Josiah-Jordan Jordan Bowde Yves Pons	er C James C an C	Min 25.21 31.26 30.08 34.28 32.49	FG M-A 8-11 4-8 4-10 7-15 5-9	3P M-A 0-0 0-0 1-6 4-10 1-2	MA 0-0 0-0 1-1 1-1 0-0	0R 1 1 1 0 0	2 2 5 3 9	3 3 6 3	2 3 1 1 2	4 1 2 0	16 8 10 19	1 11 6 2 1	TO 3 5 1 1 0	ST 2 1 0 3 1	88 0 0 0 0 6	0 0 0 1	90 21 24 14 20	1 ⁶¹ FG% 3PT% FT% 2 ⁶⁰ FG% 3PT% FT%	12-32 3-13 3-3 19-32 4-13 3-3	37, 23, 10 59, 30,
10 1 5 23	Name John Fulkerso Lamonte Turr Josish-Jordar Jordan Bowde Yves Pons Jelen Johnson	er G	Min 25 21 31 26 3 30 08 3 34 28	FG MA 8-11 4-8 4-10 7-15	3P M-A 0-0 0-0 1-6 4-10	0.0 0.0 1.1 1.1	0R 1 1 1 0	2 2 5 3 9	3 3 6 3	2 3 1 1 2	4 1 2 0 0	16 8 10 19	1 11 6 2	TO 3 5 1 1	ST 2 1 0 3	88 0 0 0	0 0 1	30 21 24 14	1 ⁶¹ FG% 3PT% FT% 2 nd FG% 3PT% FT% GM FG%	12-32 3-13 3-3 19-32 4-13 3-3 31-64	37, 23, 10 59, 30, 10 48,
NO. 10 1 5 23 35	Name John Fulkerso Lamonte Turr Josiah-Jordan Jordan Bowde Yves Pons	er G	Min 25.21 31.26 30.08 34.28 32.49	FG M-A 8-11 4-8 4-10 7-15 5-9	3P M-A 0-0 0-0 1-6 4-10 1-2	MA 0-0 0-0 1-1 1-1 0-0	0R 1 1 1 0 0	2 2 5 3 9	3 3 6 3 9 1 3	2 3 1 1 2 1	4 1 2 0 0 0	16 8 10 19 11 0 4	1 11 6 2 1 0 0	TO 3 5 1 1 0 0	ST 2 1 0 3 1 0 0	88 0 0 0 0 6	0 0 0 1	30 21 24 14 20 0	161 FG% 3PT% FT% 2nd FG% 3PT% FT% GM FG% 3PT%	12-32 3-13 3-3 19-32 4-13 3-3 31-64 7-26	37. 23. 10 56. 30. 10 46. 26.
NO. 10 1 5 23 35 13	Name John Fulkerso Lamonte Turr Josish-Jordar Jordan Bowde Yves Pons Jelen Johnson	er G Lidames G an G	Min 25 21 31 26 30 08 34 28 32 49 09 31	FG M-A 8-11 4-8 4-10 7-15 5-9 0-3	3P MA 0-0 0-0 1-6 4-10 1-2 0-3	0.0 0.0 1.1 1.1 0.0 0.0	1 1 1 0 0	2 2 5 3 9	3 3 6 3 9 1 3	2 3 1 1 2	4 1 2 0 0	16 8 10 19 11 0	1 11 6 2 1 0	TO 3 5 1 1 0 0	ST 2 1 0 3 1 0	88 0 0 0 0 0 6 0	0 0 1 1 0 0	30 21 24 14 20 0	1 ⁶¹ FG% 3PT% FT% 2 ⁶⁰ FG% 3PT% FT% GM FG% 3PT% FT%	12-32 3-13 3-3 19-32 4-13 3-3 31-64 7-26 6-6	37, 23, 10, 59, 30, 10, 48, 26, 100,
NO. 10 1 5 23 35 13 21	Name John Fulkersc Lamonte Turr Josish-Jordan Jordan Bowde Yves Pons Jelen Johnson Olivier Nkamh	er C I James C an C i i i i i i i i i i i i i i i i	Min 25.21 31.28 30.08 34.28 32.49 09.31 15.48	FG M-A 8-11 4-8 4-10 7-15 5-9 0-3 2-4	3P M-A 0-0 0-0 1-6 4-10 1-2 0-3 0-0	0.0 0.0 1.1 1.1 0.0 0.0 0.0	0R 1 1 0 0 0 1	2 2 5 3 9 1 2	3 3 6 3 9 1 3	2 3 1 1 2 1 1 2	4 1 2 0 0 0	16 8 10 19 11 0 4	1 11 6 2 1 0 0	TO 3 5 1 1 0 0	ST 2 1 0 3 1 0 0	88 0 0 0 0 0 0	0 0 0 1 1 1 0	30 21 24 14 20 0	1 ⁶¹ FG% 3PT% FT% 2 ⁶⁰ FG% 3PT% FT% GM FG% 3PT% FT%	12-32 3-13 3-3 19-32 4-13 3-3 31-64 7-26	37. 23. 10 59. 30. 10 48. 26. 100.
NO. 10 1 5 23 35 13 21 0	Name John Fulkersc Lamonte Turr Josiah-Jordan Jordan Bowde Yves Pons Jelen Johnson Olivier Nikamh Davonte Gain	er C James C an C in cous	Min 25 21 31 28 30 08 34 28 32 49 09 31 15 48 12 40	FG M-A 8-11 4-8 4-10 7-15 5-9 0-3 2-4 1-3	3P MA 0-0 0-0 1-6 4-10 1-2 0-3 0-0 1-3	84 00 00 11 11 00 00 44	0R 1 1 0 0 0 1	DR 2 2 5 3 9 1 2	3 3 6 3 9 1 3 0 0	2 3 1 1 2 1 1 2 1	4 1 2 2 0 0 0 2	16 8 10 19 11 0 4 7	1 11 6 2 1 0 0 3	TO 3 5 1 1 0 0 0	ST 2 1 0 3 1 0 0 0	88 0 0 0 0 0 0 0	0 0 0 1 1 0 1 0 0	+6 30 21 24 14 20 0 0	1 ⁶¹ FG% 3PT% FT% 2 ⁶⁰ FG% 3PT% FT% GM FG% 3PT% FT%	12-32 3-13 3-3 19-32 4-13 3-3 31-64 7-26 6-6	37. 23. 10 59. 30. 10 48. 26. 100.
NO. 10 1 5 23 35 13 21 0 3	Name John Fulkersc Lamonte Turr Josishi-Jordan Jordan Bowde Yves Pons Jelen Johnson Olivier Namm Davonte Gain Draw Pember	er C James C an C in cous	Min 25:21 31:28 30:08 34:28 32:49 09:31 15:48 12:40 04:17	FG M-A 8-11 4-8 4-10 7-15 5-9 0-3 2-4 1-3 0-2	3P M-A 0-0 0-0 1-6 4-10 1-2 0-3 0-0 1-3 0-1	0.0 0.0 1.1 1.1 0.0 0.0 4.4 0.0	0R 1 1 0 0 0 1 0	DR 2 2 5 3 9 1 2 0	3 3 6 3 9 1 3 0 0 0 0	2 3 1 1 2 1 1 2 1 0	FD 4 1 2 2 0 0 0 2 0 0	16 8 10 19 11 0 4 7	1 11 6 2 1 0 0 3	TO 3 5 1 1 0 0 0 0 0 0 0	ST 2 1 0 3 1 0 0 0 0	88 0 0 0 0 0 0 0 0	0 0 1 1 0 0 1 1 0 1 1 0 1 1 0 1 1 0 1 1 0 1 1 0 1 1 0 1 1 0 1 1 0 1 1 0 1 1 0 1 1 0 1 1 0 1 1 0 1 1 1 0 1 1 1 1 0 1	90 21 24 14 20 0 0 7	1 ⁶¹ FG% 3PT% FT% 2 ⁶⁰ FG% 3PT% FT% GM FG% 3PT% FT%	12-32 3-13 3-3 19-32 4-13 3-3 31-64 7-26 6-6	37. 23. 10 59. 30. 10 48. 26. 100.
NO. 10 10 5 23 35 13 21 0 3 4	Name John Fulkers Lamonte Turn Josish-Jordan Jordan Bowde Yves Pons Jelen Johnson Olivier Nikamh Davonte Gain Draw Pember Jacob Flesch Brock Jancek	er C James C an C in cous	Min 25.21 31.28 30.08 34.28 32.49 09.31 15.48 12.40 04:17 01:47	FG M-A 8-11 4-8 4-10 7-15 5-9 0-3 2-4 1-3 0-2 0-1	3P M-A 0-0 0-0 1-6 4-10 1-2 0-3 0-0 1-3 0-1	0.0 0.0 1.1 1.1 0.0 0.0 4.4 0.0 0.0	0R 1 1 0 0 0 1 0 0	2 2 5 3 9 1 2 0 0	3 3 6 3 9 1 3 0 0 0 0	2 3 1 1 2 1 1 2 1 0	FD 4 1 2 2 0 0 0 2 0 0 0	16 8 10 19 11 0 4 7 0	AS 1 11 6 2 1 0 0 3 0 1	TO 3 5 1 1 0 0 0 0 0 0 0 0	ST 2 1 0 3 1 0 0 0 0 0 0 0	0 0 0 0 0 0 0 0	0 0 1 1 0 1 0 1 0 0 1 0 0 1 0 0 0 0 0 0	30 21 24 14 20 0 7 6	1 ⁶¹ FG% 3PT% FT% 2 ⁶⁰ FG% 3PT% FT% GM FG% 3PT% FT%	12-32 3-13 3-3 19-32 4-13 3-3 31-64 7-26 6-6	37. 23. 10 59. 30. 10 48. 26. 100.
NO. 10 1 5 23 35 13 21 0 3 4 30	Name John Fulkerso Lamonte Turn Josish-Jordan Bowde Yess Pons Olivier Nikami Davonte Gain Draw Pembei Jacob Flesch Brock Jancek	er C James C an C in cous	Min 25.21 31.28 30.08 34.28 32.49 09.31 15.48 12.40 04:17 01:47	FG M-A 8-11 4-8 4-10 7-15 5-9 0-3 2-4 1-3 0-2 0-1	3P M-A 0-0 0-0 1-6 4-10 1-2 0-3 0-0 1-3 0-1 0-1 0-0	0.0 0.0 1.1 1.1 0.0 0.0 4.4 0.0 0.0	0R 1 1 1 0 0 0 1 0 0 0 0	DR 1 2 2 5 3 9 1 2 0 0 0 0 0	3 3 6 3 9 1 3 0 0 0 7	2 3 1 1 2 1 1 2 1 0	FD 4 1 2 2 0 0 0 2 0 0 0 0 0 0	16 8 10 19 11 0 4 7 0 0	AS 1 11 6 2 1 0 0 3 0 1	TO 3 5 1 1 0 0 0 0 0 0 0 0 0 0	ST 2 1 0 3 1 0 0 0 0 0 0 0	0 0 0 0 0 0 0 0	0 0 1 1 0 1 0 1 0 0 1 0 0 1 0 0 0 0 0 0	30 21 24 14 20 0 7 6	1 ⁶¹ FG% 3PT% FT% 2 ⁶⁰ FG% 3PT% FT% GM FG% 3PT% FT%	12-32 3-13 3-3 19-32 4-13 3-3 31-64 7-26 6-6	37. 23. 10 59. 30. 10 48. 26. 100.
NO. 10 1 5 23 35 13 21 0 3 4 30 Tear	Name John Fulkerso Lamonte Turn Josish-Jordan Bowde Yess Pons Olivier Nikami Davonte Gain Draw Pembei Jacob Flesch Brock Jancek	er C James C an C in cous	Min 25.21 31.28 30.08 34.28 32.49 09.31 15.48 12.40 04:17 01:47	FG M-A 8-11 4-8 4-10 7-15 5-9 0-3 2-4 1-3 0-2 0-1 0-0	3P M-A 0-0 0-0 1-6 4-10 1-2 0-3 0-0 1-3 0-1 0-1 0-0	MA 00 00 11 11 00 00 44 00 00 00 00 00 00 00 00 00 00	0R 1 1 1 0 0 0 1 0 0 0 4	DR 1 2 2 5 3 9 1 2 0 0 0 0 0	3 3 6 3 9 1 3 0 0 0 7	2 3 1 1 2 1 1 2 1 0 0	FD 4 1 2 2 0 0 0 2 0 0 0 0 0 0	16 8 10 19 11 0 4 7 0 0	AS 1 11 6 2 1 0 0 3 0 1 0 25	TO 3 5 1 1 0 0 0 0 0 0 0 0 0 0 10	ST 2 1 0 3 1 0 0 0 0 0 0 0 7	88 0 0 0 0 0 0 0 0 0 0 0	0 0 1 1 0 0 1 0 0 0 0 5	30 21 24 14 20 0 0 7 6 0 0	1 ⁶¹ FG% 3PT% FT% 2 ⁶⁰ FG% 3PT% FT% GM FG% 3PT% FT%	12-32 3-13 3-3 19-32 4-13 3-3 31-64 7-26 6-6	37. 23. 10 59. 30. 10 48. 26. 100.
NO. 10 1 5 23 35 13 21 0 3 4 30 Tear	Name John Fulkerso Lamonte Turn Josish-Jordan Bowde Yess Pons Olivier Nikami Davonte Gain Draw Pembei Jacob Flesch Brock Jancek	er C James C an C in cous	Min 25.21 31.28 30.08 34.28 32.49 09.31 15.48 12.40 04:17 01:47	FG M-A 8-11 4-8 4-10 7-15 5-9 0-3 2-4 1-3 0-2 0-1 0-0	3P M-A 0-0 0-0 1-6 4-10 1-2 0-3 0-0 1-3 0-1 0-1 0-1 0-0	M-A 0-0 0-0 1-1 1-1 0-0 0-0 4-4 0-0 0-0 0-0 0-0 0-0 0-0 0-0	0R 1 1 1 0 0 0 1 0 0 4 8	DR ' 2 2 5 3 9 1 2 0 0 0 3 27	3 3 3 6 3 9 1 3 3 0 0 0 0 7 35	9F 2 3 1 1 2 1 1 2 1 0 0	FD 4 1 2 2 0 0 0 0 0 0 0 11	16 8 10 19 11 0 4 7 0 0 0 0 7 5	AS 1 11 6 2 1 0 0 3 0 1 0 25	TO 3 5 1 1 0 0 0 0 0 0 0 0 0 0 0 0 0 0 0 0 0	ST 2 1 0 3 1 0 0 0 0 0 0 7 mice	6 0 0 0 0 0 0 0 0 0 0 0 0 0 0 0 0 0 0 0	0 0 1 1 0 0 1 0 0 0 0 0 0 0 0 0 0 0 0 0	30 21 24 14 20 0 7 6 0 0 22 ENDE	1 ⁶¹ FG% 3PT% FT% 2 ⁶⁰ FG% 3PT% FT% GM FG% 3PT% FT%	12-32 3-13 3-3 19-32 4-13 3-3 31-64 7-26 6-6	37. 23. 10 59. 30. 10 48. 26. 100.
NO. 10 1 5 23 35 13 21 0 3 4 30 Tear	Name John Fulkerso Lamonte Turn Josish-Jordan Bowde Yess Pons Olivier Nikami Davonte Gain Draw Pembei Jacob Flesch Brock Jancek	er Cildres Cin	Min 25 21 3 31 26 3 30 08 3 34 28 3 32 49 09 31 15 46 12 40 04:17 01:47	FG M-A 8-11 4-8 4-10 7-15 5-9 0-3 2-4 1-3 0-2 0-1 0-0	3P M-A 0-0 0-0 1-6 4-10 1-2 0-3 0-0 1-3 0-1 0-1 0-0 7-26	M.A 0.0 0.0 0.0 1.1 1.1 0.0 0.0 0.0 4.4 0.0 0.0 0.0 0.0 0.0 0.0	0R 1 1 1 0 0 0 0 0 4 8	2 2 2 5 3 9 1 2 0 0 0 0 3 27	3 3 6 3 9 1 3 0 0 0 0 7 3 5 U	PF 2 3 1 1 2 1 1 2 1 0 0 0 14	FD 4 1 2 2 0 0 0 0 0 0 0 11	16 8 10 19 11 0 4 7 0 0 0 0 7 5	AS 1 11 6 2 1 0 0 3 0 1 0 25	TO 3 5 1 1 0 0 0 0 0 0 0 0 0 0 0 0 0 0 0 0 0	8T 2 1 0 3 1 0 0 0 0 0 0 0 7 mice	88 0 0 0 0 0 0 0 0 0 0 0 0 0 0	0 0 1 1 0 0 1 0 0 0 0 0 0 0 0 0 0 0 0 0	30 21 24 14 20 0 7 6 0 0 22 ENDE	1 ⁶¹ FG% 3PT% FT% 2 ⁶⁰ FG% 3PT% FT% GM FG% 3PT% FT%	12-32 3-13 3-3 19-32 4-13 3-3 31-64 7-26 6-6	37, 23, 10, 59, 30, 10, 48, 26, 100,
NO. 10 1 5 23 35 13 21 0 3 4 30 Tear Tota	Name John Fulkersc Lamonte Turr Josish-Jordan Jordan Bowdd Yvss Pons Jelen Johnson Olivier Namm Davonte Gain Draw Pensil Jacob Flesch Brock Jancek m Jest lead	ur Con	Min 25 21 31 28 3 30 08 3 34 28 3 32 49 09 31 15 48 12 40 04 17 01 47 01 47 TEN	FG M-A 8-11 4-6 4-10 7-15 5-9 0-3 2-4 1-3 0-2 0-1 0-0 31-64	3P M-A 0-0 0-0 1-6 4-10 1-2 0-3 0-0 1-3 0-1 0-1 0-1 0-0 7-26	M.A 0.0 0.0 0.0 1.1 1.1 0.0 0.0 0.0 4.4 0.0 0.0 0.0 0.0 0.0 0.0	0R 1 1 1 0 0 0 0 0 4 8	2 2 5 5 3 9 1 2 0 0 0 0 3 27	3 3 3 6 3 9 1 3 3 0 0 0 0 7 3 3 5	PF 2 3 1 1 2 1 1 2 1 0 0 0 14 ENF 19	FD 4 1 2 2 0 0 0 0 0 0 0 11	16 8 10 19 11 0 4 7 0 0 0 0 7 5	AS 1 11 6 2 1 0 0 3 0 1 0 25	TO 3 5 1 1 0 0 0 0 0 0 0 0 0 0 0 0 0 0 0 0 0	8T 2 1 0 3 1 0 0 0 0 0 0 0 0 0 0 0 0 0 0 0 0	88 0 0 0 0 0 0 0 0 0 0 0 0 0 0	0 0 1 1 0 0 1 0 0 0 0 0 0 0 0 0 0 0 0 0	30 21 24 14 20 0 7 6 0 0 22 ENDE	1 ⁶¹ FG% 3PT% FT% 2 ⁶⁰ FG% 3PT% FT% GM FG% 3PT% FT%	12-32 3-13 3-3 19-32 4-13 3-3 31-64 7-26 6-6	37, 23, 10, 59, 30, 10, 48, 26, 100,
NO. 10 1 5 23 35 13 21 0 3 4 30 Team Total	Name John Fulkarec Lamonte Turr Jossish-Jordan Jossish-Jordan Jossish-Jordan Jossish-Jordan Jossish-Jordan Davide Jacob Flesch Jacob Flesch Jacob Flesch Jacob Flesch Strock Jancek m Jest Lead ds Scoring Run t Scoring Run	usu	Min 25 21 31 28 3 30 08 3 34 28 3 32 49 09 31 15 48 12 40 04 17 01 47 01 47 TEN 25 (2 rd 10 (2	FG M-A 8-11 4-6 4-10 7-15 5-9 0-3 2-4 1-3 0-2 0-1 0-0 31-64	3P M-A 0-0 0-0 1-6 4-10 1-2 0-3 0-0 1-3 0-1 0-1 0-1 0-0 7-26	M.A 0.0 0.0 0.0 1-1 1.1 0.0 0.0 4-4 0.0 0.0 0.0 0.0 0.0 0.0 0.0 0.0 0.0 0.	0R 1 1 1 0 0 0 0 0 4 8	DR 2 2 2 5 5 3 9 1 2 0 0 0 0 3 27 JS	7 3 3 3 6 3 9 1 3 3 0 0 0 7 3 3 5 1 1 1 1 1 1 1 1 1 1 1 1 1 1 1 1 1	PF 2 3 1 1 2 1 1 2 1 1 0 0 0 14 19 36	FD 4 1 2 2 0 0 0 0 0 0 0 11	16 8 10 19 11 0 4 7 0 0 0 0 75	AS 1 11 6 2 1 0 0 3 0 1 0 25	TO 3 5 1 1 0 0 0 0 0 0 0 0 0 0 0 0 0 0 0 0 0	8T 2 1 0 3 1 0 0 0 0 0 0 0 7 mice	88 0 0 0 0 0 0 0 0 0 0 0 0 0 0 0 0 0 0	0 0 1 1 0 0 1 0 0 0 0 0 0 0 0 0 0 0 0 0	30 21 24 14 20 0 7 6 0 0 22 ENDE	1 ⁶¹ FG% 3PT% FT% 2 ⁶⁰ FG% 3PT% FT% GM FG% 3PT% FT%	12-32 3-13 3-3 19-32 4-13 3-3 31-64 7-26 6-6	37, 23, 10, 59, 30, 10, 48, 26, 100,
NO. 10 1 5 23 35 13 21 0 3 4 30 Tear Tota Begg Bess	Name John Fulkersc Lamorte Turr Josiah-Jordan Jordan Boude Yves Pores Jalen Johnson Devonte Gain Devonte Gain Devonte Gain Devonte Gain Brock Jancek m des Serok Janc	Usu 3 (1516:48) 10 (156:48)	Min 25 21 31 28 3 30 08 3 34 28 3 32 49 09 31 15 48 12 40 04 17 01 47 01 47 TEN 25 (2 rd 10 (2	FG M-A 8-11 4-6 4-10 7-15 5-9 0-3 2-4 1-3 0-2 0-1 0-0 31-64	3P M-A 0-0 0-0 1-6 4-10 1-2 0-3 0-0 1-3 0-1 0-1 0-1 0-0 7-26 Point Turns Paint Seco	MA 0-0 0-0 1-1 1-1 1-1 0-0 0-0 0-0 0-0 0-0	0R 1 1 1 0 0 0 1 0 0 0 4 8	08 2 2 2 5 3 9 1 2 0 0 0 0 3 3 27 27	7 3 3 3 6 3 9 1 3 3 0 0 0 0 7 3 3 5 3 5 5 5 6 6 6 6 6 6 6 6 6 6 6 6 6	PF 2 3 1 1 2 1 1 2 1 1 0 0 0 1 1 4 1 1 1 1 1 1 1 1 1 1 1 1	FD 4 1 2 2 0 0 0 0 0 0 0 11	16 8 10 19 11 0 4 7 0 0 0 0 75	AS 1 11 6 2 1 0 0 3 0 1 0 0 25 1 0 0 0 0 0 0 0 0 0 0 0 0 0 0 0 0 0 0	TO 3 5 1 1 0 0 0 0 0 0 0 0 0 0 0 0 0 0 0 0 0	ST 2 1 0 3 1 0 0 0 0 0 0 7 micel errioc	88 0 0 0 0 0 0 0 0 0 0 0 0 0 0 0 0 0 0	0 0 0 1 1 0 0 0 0 0 0 0 0 0 0 0 0 0 0 0	30 21 24 14 20 0 7 6 0 0 22 ENDE	1 ⁶¹ FG% 3PT% FT% 2 ⁶⁰ FG% 3PT% FT% GM FG% 3PT% FT%	12-32 3-13 3-3 19-32 4-13 3-3 31-64 7-26 6-6	37, 23, 10, 59, 30, 10, 48, 26, 100,
NO. 10 1 5 23 35 13 21 0 3 4 30 Tear Tota Bess Lead	Name John Fulkarec Lamonte Turr Jossish-Jordan Jossish-Jordan Jossish-Jordan Jossish-Jordan Jossish-Jordan Davide Jacob Flesch Jacob Flesch Jacob Flesch Jacob Flesch Strock Jancek m Jest Lead ds Scoring Run t Scoring Run	usu	Min 25 21 31 28 3 30 08 3 34 28 3 32 49 09 31 15 48 12 40 04 17 01 47 01 47 TEN 25 (2 rd 10 (2	FG MA 8-11 4-8 4-10 7-15 5-9 0-3 2-4 1-3 0-2 0-1 0-0 31-64 N	3P M-A 0-0 0-0 1-6 4-10 1-2 0-3 0-0 1-3 0-1 0-1 0-1 0-0 7-26	MA 0-0 0-0 0-0 1-1 1-1 1-1 0-0 0-0 0-0 0-0	0R 1 1 1 0 0 0 1 0 0 0 4 8	DR 2 2 2 5 5 3 9 1 2 0 0 0 0 3 27 JS	3 3 6 3 9 1 1 3 0 0 0 7 7 35 W 7 3 3	PF 2 3 1 1 2 1 1 2 1 1 0 0 0 14 19 36	FD 4 1 2 2 0 0 0 0 0 0 0 11	16 8 10 19 11 0 4 7 0 0 0 75	AS 1 11 6 2 1 0 0 3 0 1 0 0 25 1 0 0 0 0 0 0 0 0 0 0 0 0 0 0 0 0 0 0	TO 3 5 1 1 0 0 0 0 0 0 0 0 0 0 0 0 0 0 0 0 0	ST 2 1 0 3 1 0 0 0 0 0 0 7 micel errioc	6 For	0 0 0 1 1 0 0 0 0 0 0 0 0 0 0 0 0 0 0 0	30 21 24 14 20 0 7 6 0 0 22 ENDE	1 ⁶¹ FG% 3PT% FT% 2 ⁶⁰ FG% 3PT% FT% GM FG% 3PT% FT%	12-32 3-13 3-3 19-32 4-13 3-3 31-64 7-26 6-6	37, 23, 10 59, 30, 10 48, 26, 100,

- A second-half offensive outburst propelled No. 21 Tennessee to a 75-53 win over Jacksonville State on Dec. 21, 2019, at Thompson-Boling Arena.
- The win stands as the 700th in Tennessee head coach Rick Barnes' stellar 33-year
- Jordan Bowden led the Vols in scoring with 19 points, as John Fulkerson (16), Yves Pons (11) and Josiah-Jordan James (10) also scored in double figures
- (1) and Josani-Josen and Josense (1) and Josense (1) and Josense (1) and Josense (2) and Lamonte Turner dished out 11 assists, marking his third game this season with double-digit assists. He became just the third player in program history to dish 11 assists or more in three games in the same season, joining Rodney Woods (1974-75) and Johnny Darden (1976-77 & 1977-78).
- After the game, Turner—who had been battling lingering shoulder problems— announced his decision to step away from the court for medical reasons. A redshirt senior from Florence, Alabama, Turner graduated in May. In 106 career games, Turner scored 1,086 points and averaged 10.2 points and 3.3 assists per game.

 • As a team, Tennessee totaled 25 assists—its most in a single game this season. James
- also contributed a season-high six assists.
- On the defensive end. Pons tied a program-record with six blocked shots, becoming just
- A brief second-half run by the Gamecocks cut their deficit to eight, but Tennessee responded with a 10-0 spurt to push the lead to 19 points and take full control. Tennessee scored 45 points in the second half—the second-most points it had scored in any half this season to that point.
- Following an evenly contested first half, the Vols led the Gamecocks 30-26 at halftime

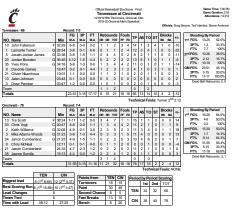


- Behind a staunch defensive effort. No. 21 Tennessee moved past Florida A&M. 72-43. on. Dec. 4, 2019, in Thompson-Boling Arena

 • It was the third time this season the Vols (7-1) held an opponent to fewer than 50 points.
- The Vols limited the Rattlers to just 35.6 percent shooting from the field, as only two
- Florida A&M players shot better than 50 percent on the night. Tennessee's 29-point margin of victory was its second-highest margin thus far in the season.

 Freshman **Olivier Nkamhoua** had a breakout performance, recording his first career double-double and the fourth for any Tennessee player this season.
- The Helsinki, Finland, native nearly doubled his season-high with 13 rebounds--with seven coming on the offensive glass. He also posted a season-high 11 points on 5-of-9 shooting while adding a team-high two blocks.
- Fellow Vols freshman Josiah-Jordan James finished with a season-high in points with 10, while freshman **Davonte Gaines** added seven. The first-year trio accounted for nearly 40 percent of the Vols' scoring.
- Their efforts helped push the nation's longest active home winning streak to 31 games,
- the third-longest in program history.

 In total, Tennessee had five players finish with double-digit points. John Fulkerson tallied a game-high 15 points on 7-of-12 shooting. It was just two points off his career
- high and was the sixth time in eight games this season he has scored in double-figures. Yves Pons posted 14 points to go along with seven rebounds, two steals and a block.
 The 6-6 junior extended his streak of consecutive games with a block to eight. Lamonté
 Turner was the final Vol with double-digit points, all 10 of which came in the first half.
- The win was the 699th of Rick Barnes' head coaching career.



- Despite four Vols scoring in double digits and a perfect shooting night from the free row line, a late Cincinnati run pushed the Bearcats past Tennessee, 78-66, on Dec. 18, 2019, at Fifth Third Arena.
- · Vols senior Lamonté Turner fought through early foul trouble to pour in 12 points, six of which came from the foul line
- Senior **Jordan Bowden** had a solid night, scoring 13 points and dishing off a seasonhigh six assists.
- Junior Yves Pons dropped 11 points, breaking into double digits for the seventh time this season. Coming into the year, he had scored double-digit points just once. Pons also recorded a block for the 10th consecutive contest, marking the longest streak since **Grant** Williams logged at least one block in 10 straight games last season
- Thinlain bogget at reason was efficient from the field once again, tallying a team-high 14 points nd knocking down six of his eight attempts from the field.

 The Bearcats jumped out to an early 8-0 advantage, but a 12-2 run by the Vols, during
- which five different players scored, gave UT it's first lead with just over 14 minutes remaining in the first half.

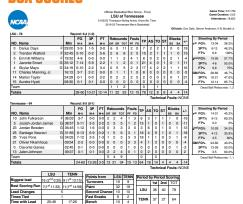
 The sides closed the final 14 minutes of the opening half trading baskets, with the
- largest lead for either team being six points. Heading into the locker room Cincinnati held a slim 38-34 lead.
- Down 46-42 near the mid-point of the second half, a 3-pointer at the top of the arc from Pons, followed by a turnaround jumper from Bowden, gave Tennessee its first lead since the 3:49 mark of the first half.
- From there, the squads continued to trade baskets and the lead. Then, with 6:20 remaining, and Cincinnati holding a 58-57 lead, the Bearcats went on a 9-0 run to increase their advantage to 67-57 with just over three minutes to play.



- Offensive struggles troubled Tennessee, as Wisconsin's hot shooting led the Badgers to a 68-48 win on Dec. 28, 2019, at Thompson-Boling Arena.
- Juniors John Fulkerson and Jalen Johnson led the Vols with nine points apiece. Johnson's nine points set a career-high, while his six rebounds tied his career-best. Making his first start, freshman wing **Davonte Gaines** scored six points and grabbed four rebounds.
- Wisconsin, fueled by a combined 38 points from **D'Mitrik Trice** (21) and **Brevin Pritzl**
- (17), made 11 3-pointers Saturday, including seven in the first half.

 After taking a 14-point lead into halftime, Wisconsin began the second half on a 9-0 run to extend its lead to 23. The Badgers held Tennessee scoreless for the first 6:24 of the second period.
- The Badgers led by as many as 28 points, while the Vols did not get closer than 17 for the remainder of the game.
- Wisconsin took a 14-point halftime lead at 38-24, its largest lead of the game at that point. The Badgers got off to a hot start offensively, building a 15-4 lead after making six of their first eight field goals. After Wisconsin's initial surge, Tennessee cut the lead to six points on two occasions but never drew any closer.
- During the first half. Wisconsin made seven of 12 three-pointers. Pritzl led UW with 12
- points, powered by three made threes.

 Fulkerson had six first-half points, while **Yves Pons** and **Jordan Bowden** each had five in the opening frame for Tennessee.
- Tennessee had no players score in double figures for the first time since a Nov. 30



- Despite 18 points from Yves Pons and an impressive debut from freshman point guard Santiago Vescovi, Tennessee fell to LSU, 78-64, in its conference opener on Jan. 4, 2020
- at Thompson-Boling Arena.

 After arriving in the United States and joining the team just seven days ago, Vescovi started and scored 18 points on six 3-pointers, grabbed six rebounds and dished out four assists. Pons also had 18 points, one shy of his career-high.

 Josiah-Jordan James had a career-high 15 points.

 As a team, Tennessee made a season-high 13 3-pointers.

- LSU took a one-point lead into halftime and controlled the game out the gates in the second half. The Tigers scored 21 points in the first eight minutes of the half to Tennessee's 12, extending their lead to 59-49.
- . Tennessee cut that lead to seven points, but never drew any closer the rest of the way. A trio of scorers – Javonte Smart (21), Skylar Mays (17) and Trendon Watford (15) – paced LSU in its win.

 • After trailing for the majority of the opening 20 minutes, LSU regained the lead just
- before halftime and took a 38-37 advantage into the break.

 To start the game, the Tigers claimed a quick 7-2 lead, but Tennessee responded with a 18-4 run that put the Vols in front by nine. After making the start at point guard, Vescovi drained his first two shots both from beyond the arc. John Fulkerson, making his first career SEC start, had two fast-break alley-oop dunks, while James had eight points during
- In the first half as a whole, Tennessee shot 9-for-13 from 3-point range its most makes in any half this season.
- · James and Pons both reached double-figure scoring in the first half for the Vols with 11 and 10 points, respectively. Vescovi chipped in nine points behind three made 3-pointers.

 Jordan Bowden dished out six assists, all in the first 12 minutes of action.
- Pons blocked three shots, extending his streak to 13 games of recording at least one

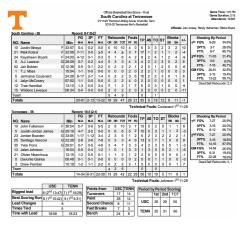
Official Basketball Box Score -- O Tennessee vs Mizzou 01/07/20 6 PM at Mizzou Arena Tennessee 69 • 9-5 (1-1) 35 29 40 19 35 4 2 29 7 0-0 2-7 2-3 1-3 0-0 0-0 3-5 0-0 5-6 1-2 4-4 3-6 5-12 3-4 5-9 0-0 0-0 3-5 0-0 11 13 12 11 0 0 0-1 0-0 0-0 2-2 0-0 23-43 11-24 12-16 FG % 1st Half: 11-23 47.8% 2nd half: 12-20 60.0% Game: 23-43 53.5% 3FG % 1st Half: 4-11 36.4% 2nd half: 7-13 53.8% Game: 11-24 45.8% FT% 1st Half: 6-6 10.00 2nd half: 6-10 60.0% Game: 12-16 75.0% Game: 12-16 75 ou 59 • 8-6 (0-2) Player SMITH, Mitchell SMITH, Dru SMITH, Mark NIKKO, Reed BROWN, Kobe WATSON, Torre PINSON, Xavier JACKSON, Tray PICKETT, Javon MCKINNEY, JR., BRAUN, Parker Team Min 30 21 30 20 17 18 23 9 26 2 19-54 9-25 12-18 11 18 29 19 FG % 1st Half: 10-28 35.7% 2nd half: 9-26 34.6% Game: 19-54 35.2% 3FG % 1st Half: 5-15 33.3% 2nd half: 4-10 40.0% Game: 9-25 36.0% FT% 1st Half: 3-4 75.0% 2nd half: 9-14 64.3% Game: 12-18 66.7% Officials: Chuck Jones, Michael Roberts, Bart Lenox Technical fouls: Tennessee-None. Mizzou-SMITH, Mit Attendance: 8663 Score by periods

- Six double-digit scorers, a career-high 11 points from junior Jalen Johnson and a gritty defensive effort led Tennessee past Missouri, 69-59, on Jan. 7, 2020, at Mizzou Arena.

 Johnson enjoyed his best performance of the season, scoring 11 points and knocking down a career-high three attempts from 3-point range.
- · Senior Jordan Bowden added a game-high 13 points and had four rebounds to cap several critical defensive stops.

 Junior John Fulkerson and freshman Josiah-Jordan James each turned in quality nights
- with both players scoring 11 points. James added a game-high-tying seven rebounds, while Fulkerson hauled in six hoards of his own
- Freshman Santiago Vescovi, in his second appearance for the Vols, scored double-digit points for the second straight game, totaling 12 points, all in the second half, to help the Vols close out their first road victory of the season.
- Out of the break, 3-pointers from freshman James and junior Yves Pons increased the Tennessee lead to 38-28 less than two minutes into the second half.
 The Tigers responded with a 12-2 scoring run to knot the score at 40 apiece. During that
- five-minute stretch, Missouri forced two shot-clock violations to help hold UT scoreless
- for more than three minutes.

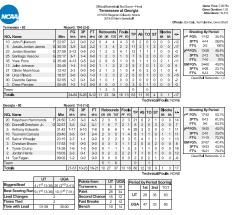
 Following the Tigers' run, James knocked down two buckets in three possessions to match Missouri to keep the score even at 45-45 with 11:32 remaining in the game.
- The back-and-orth action continued, with the teams trading baskets over the next five minutes. With the score tied at 53-53, Vescovi knocked down two clutch 3-pointers and made a layup on three straight possessions to give the Vols a 61-53 lead with just over four minutes remaining.
- In the game's final moments, Tennessee used solid shooting from the foul line and some timely baskets to secure the victory.



- A strong defensive effort and a drawn charge by John Fulkerson in the closing seconds propelled Tennessee to a 56-55 win over South Carolina on Jan. 11, 2020, at Thompson-Boling Arena.
- With Tennessee leading by one with six seconds remaining. South Carolina guard A.J. Lawson grabbed the rebound off a UT missed 3-pointer and raced the length of the court to attempt a go-ahead shot. As Lawson drove down the lane, Fulkerson stepped in front and drew a charge with 1.4 seconds remaining, giving the Vols possession and securing
- Fulkerson led the Vols in scoring with 15 points and also grabbed 10 rebounds. nieving the second double-double of his career and first of the season. Freshmer Santiago Vescovi and Josiah-Jordan James also scored in double figures with 13 and 10. respectively.
- Defensively, Tennessee held its opponent to less than 60 points for the seventh time this season and recorded a season-high 11 blocked shots.

 Maik Kotsar had 17 points and Jermaine Couisnard had 15 to pace South Carolina.
- After coming out of halftime with a one-point lead, South Carolina opened the second half on a 13-6 run, as Tennessee converted on just two of its first nine attempts from
- With the Gamecocks holding their largest lead of the game at 39-31, the Vols came alive on the offencious and with a 20-5 run, capped by back-to-back threes from the freshman duo of **Drew Pember** and James. The run put Tennessee in front, 51-44, a lead it would not relinquish for the remainder of the game despite South Carolina threatening on multiple occasions.
- Over the course of the run. Tennessee held South Carolina without a field goal for more than six minutes, as the Gamecocks missed 10 consecutive shots.

 South Carolina took a 26-25 lead into halftime in a first half marred by scoring droughts
- and shooting struggles. The Vols shot just 7-for-27 (.259) from the field during the game's



- Two first-half runs and a hot-shooting touch from 3-point range in the opening half from Georgia were the difference on Jan. 15, 2020, as the Tennessee men's baske team fell, 80-63, in Athens
- Senior **Jordan Bowden** paced the Vols in scoring, tallying 12 points on 5-of-12 shooting from the field.
- Freshman Josiah-Jordan James finished with 11 points, marking his fourth consecutive double-digit scoring output.

 Junior **Yves Pons** was effective on the glass, pulling in a game-high eight rebounds while
- also adding eight points to the scoresheet.
- The bright spot of the night for Tennessee was the debut of redshirt freshman transfer Uros Plavsic, who had sat out the previous 15 games after the NCAA repeatedly denied his waiver for immediate eligibility. The Serbian 7-footer finished with five points and three rebounds off the bench
- Georgia came out of the gates quickly, taking an early 8-3 lead. The Vols responded with a 9-0 run, during which four different players scored to give UT a 12-8 advantage with just under 14 minutes remaining in the half.
- Georgia took the punch and came back with a 12-3 run of its own, spearheaded by freshman Anthony Edwards and graduate transfer Donnell Gresham Jr., who tallied six points apiece.
- Holding a 20-15 lead, the Bulldogs extended their advantage with two 3-point buckets from Rayshaun Hammonds and layups from freshman Sahvir Wheeler and Edwards to take a 32-19 lead with under eight minutes to play in the half.

 Georgia closed the half on a 13-5 run to take a 47-28 lead into the locker room.
- Out of the break, Georgia held steady. Despite multiple comeback efforts from the Vols, the Bulldogs never let their lead dip below 17 points for the remainder of the night.

NC	744						Ter	20 Mee	isee i nortal C -20 Mai	at \	and	derb	ilt			0	mosi	s: Doug	Sirmons, Olan	Attend	ne: 11:00 F iration: 1: snce: 12,6 losse Niev
Tenn	essee - 66		Re	cord: 11	-6 (3-2	2)															
				FG	3P	FT		bou		Fo		TP	AS	то	ST		icks	4/-		ng By P	
	. Name	_	Min	M-A	M-A	M-A		DR		PF	FD					85	DA		1st FG%	10-25	40.0%
10		F	30:59	5-10	0-0	2-2	1	7	8	3	2	12	2	2	2	1	0	17	3PT%	0-6	0.0%
5	Josiah-Jordan James	G	36:33	2-8	0-2	2-2	0	9	9	0	2	6	5	3	0	3	1	20	FT%	1-2	50%
23	Jordan Bowden	G	29:00	7-11	0-2	7-8	0	2	2	3	6	21	2	2	3	0	1	17	2nd FG%	16-24	66.7%
25	Santiago Vescovi	G	24:45	2-6	1-3	0.0	0	4	4	3	1	5	2	5	0	0	0	14	3PT%	1-2	50.0%
35	Yves Pons	G	36:52	5-7	0.0	2-2	1	0	1	4	3	12	3	2	0	4	0	23	FT%	12-12	100%
21	Olivier Nkamhoua		12:26	2.2	0.0	0.0	2	2	4	2	0	4	0	2	0	0	0	8	GM FG%	26-49	53.1%
34			09:46	2-3	0.0	0.0	1	0	1	3	1	4	0	1	1	0	0	1	3PT%	1-8	12.5%
13	Jalen Johnson		16:00	1-2	0-1	0-0	1	3	4	5	1	2	0	1	0	0	0	5	FT%	13-14	92.9%
3	Drew Pember		01:30	0.0	0.0	0-0	0	0	0	2	0	0	0	0	0	0	0	-2	Dead	Ball Reb	ounds:0,
00	Davonte Gaines		02:09	0.0	0.0	0-0	0	0	0	0	0	0	0	0	0	0	0	2			
Tear	m						1	1	2			0		0							
												66	14	18							
	erbilt - 45		Re	cord: 8-	9 (0-4)	13-14	7	28	35	25	16	00	-	echn	6 lcal			21 ONE			
	lerbilt - 45			cord: 8-	9 (0-4) 3P	FT	Ri	ebou	ınds	Fo	uls	TP	Те		ical	Fou	ls::N			ng By P	
/and	ierbilt - 45		Min	FG M-A	9 (0-4) 3P M-A	FT B-A	Ri	ebou DR	inds	Fo	uls	TP	AS	TO	ST	Fou Blo	cks	one	1st FG%	6-27	22.2%
/and NO.	ierbitt - 45 Name Dylan Disu	F	Min 34:03	FG MA 2:13	9 (0-4) 3P M-A 0-8	FT M-A	Ri on	ebou DR	inds TOT	Fo pr	uls ro	TP	AS 0	TO 2	ST 1	Blo ps 2	cks na	+/- -21	1st FG% 3PT%	6-27 0-10	22.2%
NO.	lerbilt - 45 Name Dylan Disu Ejike Obinna	C	Min 34:03 26:22	FG M-A 2-13 1-1	9 (0-4) 3P M-A 0-8 0-0	FT M-A 0-0 0-2	Ri on 0	ebou 5 2	inds TOT 5	Fo pr 2 3	uls ro	TP 4 2	AS 0 0	TO 2	ST 1 3	Blo Bs 2 0	cks na 1	+/+ -21 -8	1# FG% 3PT% FT%	6-27 0-10 8-11	22.2% 0.0% 72.7%
NO. 1 50 2	Name Dylan Disu Ejike Obinna Scotty Pippen Jr.	G	Min 34:03 26:22 29:25	FG M-A 2-13 1-1 3-6	0 (0-4) 3P M-A 0-8 0-0 0-2	FT M-A 0-0 0-2 10-10	0 2 1	ebou 5 2	nds TOT 5 4	F0 pr 2 3 4	ro 1 2 9	TP 4 2 16	AS 0 0 1	TO 2 1 6	ST 1 3 2	Blo BS 2 0 0	cks BA 1 0	+/- -21 -8 -15	1st FG% 3PT% FT% 2 nd FG%	6-27 0-10 8-11 6-24	22.2% 0.0% 72.7% 25.0%
NO. 1 50 2 3	Name Dylan Disu Ejike Obinna Scotty Pippen Jr. Maxwell Evans	G	Min 34:03 26:22 29:25 34:01	PG M-A 2-13 1-1 3-6 1-9	9 (0-4) 3P M-A 0-8 0-0 0-2 0-5	FT M-A 0-0 0-2 10-10 1-2	Bi 08 0 2 1	5 2 1 5	nds TOT 5 4 2	F0 pr 2 3 4	uls ro 1 2 9	TP 4 2 16 3	AS 0 0 1 1 1	TO 2 1 6 1	ST 1 3 2 0	Blo BS 2 0 0	cks na 1 0 0 3	+/- -21 -8 -15 -14	1 st FG% 3PT% FT% 2 nd FG% 3PT%	6-27 0-10 8-11 6-24 0-15	22.2% 0.0% 72.7% 25.0% 0.0%
NO. 1 50 2	Name Dylan Disu Ejike Obinna Scotty Pippen Jr.	G	Min 34:03 26:22 29:25	FG M-A 2-13 1-1 3-6	0 (0-4) 3P M-A 0-8 0-0 0-2	FT M-A 0-0 0-2 10-10 1-2 0-0	0 2 1 2 1	ebou 5 2	nds TOT 5 4	F0 pr 2 3 4	ro 1 2 9	TP 4 2 16	AS 0 0 1	TO 2 1 6 1 1	ST 1 3 2	Blo ns 2 0 0 0	cks BA 1 0	+/- -21 -8 -15 -14 -12	1 st FG% 3PT% FT% 2 nd FG% 3PT% FT%	6-27 0-10 8-11 6-24 0-15 13-15	22.29 0.09 72.79 25.09 0.09 86.79
NO. 1 50 2 3 11 0	erbilt - 45 Name Dylan Disu Ejike Obinna Scotty Pippen Jr. Maxwell Evans Braelee Albert Saben Lee	G	Min 34:03 26:22 29:25 34:01 13:48 32:40	FG M-A 2-13 1-1 3-6 1-9 0-1 4-12	9 (0-4) 3P M-A 0-8 0-0 0-2 0-5 0-1 0-5	FT M-A 0-0 0-2 10-10 1-2 0-0 6-7	Ri 08 0 2 1 2 1 0	5 2 1 5 0	10T 5 4 2 7 1 0	Fo 2 3 4 1 2 1	uls 10 12 9 10 7	TP 4 2 16 3 0 14	AS 0 0 1 1 0 0 0	TO 2 1 6 1 1 2	ST 1 3 2 0 0 1	Blo BS 2 0 0 0 0	cks BA 1 0 0 3	+/- -21 -8 -15 -14 -12 -16	1 st FG% 3PT% FT% 2 nd FG% 3PT% FT% GM FG%	6-27 0-10 8-11 6-24 0-15 13-15 12-51	22.2% 0.0% 72.7% 25.0% 0.0% 88.7% 23.5%
NO. 1 50 2 3 11 0 4	Arbilt - 45 Name Dylan Disu Ejike Obinna Scotty Pipen Jr. Maxwell Evans Braelee Albert Saben Lee Jordan Wright	G	Min 34:03 26:22 29:25 34:01 13:48	FG M-A 2-13 1-1 3-6 1-9 0-1	9 (0-4) 3P M-A 0-8 0-0 0-2 0-5 0-1	FT M-A 0-0 0-2 10-10 1-2 0-0 6-7 2-2	Ri 0R 0 2 1 2 1 0 2	5 2 1 5 0	5 4 2 7	F0 pr 2 3 4 1	uls 1 2 9 1 0 7	TP 4 2 16 3 0 14 4	AS 0 0 1 1 0 0 1	TO 2 1 6 1 1 2 1	ST 1 3 2 0 0 1 0	Blo as 2 0 0 0 0	0 0 3 0 2	+/- 21 -8 -15 -14 -12 -16 -10	1 st FG% 3PT% FT% 2 nd FG% 3PT% FT%	6-27 0-10 8-11 6-24 0-15 13-15	22.2% 0.0% 72.7% 25.0% 0.0% 88.7% 23.5% 0.0%
NO. 1 50 2 3 11 0 4 13	Name Dylan Disu Ejike Obinna Scotty Pippen Jr. Maxwell Evans Braclee Albort Saben Lee Jordan Wright Mathew Moyer	G	Min 34:03 26:22 29:25 34:01 13:48 32:40 19:39 04:35	PG M-A 2-13 1-1 3-6 1-9 0-1 4-12 1-6 0-3	9 (0-4) 3P MA 0-8 0-0 0-2 0-5 0-1 0-5 0-3 0-1	FT MA 0-0 0-2 10-10 1-2 0-0 6-7 2-2 0-0	Ri 08 0 2 1 2 1 0 2 0	5 2 1 5 0 0 3	5 4 2 7 1 0 5	F0 pr 2 3 4 1 2 1 2	uls 1 2 9 1 0 7 2	TP 4 2 16 3 0 14 4 0	AS 0 0 1 1 0 0 1 0 0 1 0 0 1	TO 2 1 6 1 1 2 1 0	ST 1 3 2 0 0 1 0 0 0	Blo BS 2 0 0 0 0 0	0 0 3 0 2 1 1	+/- 21 -8 -15 -14 -12 -16 -10 -4	1 st FG% 3PT% FT% 2 nd FG% 3PT% FT% GM FG% 3PT% FT%	6-27 0-10 8-11 6-24 0-15 13-15 12-51 0-25 21-26	22.2% 0.0% 72.7% 25.0% 0.0% 86.7% 23.5% 0.0% 80.8%
NO. 1 50 2 3 11 0 4 13 55	Name Dylan Disu Ejike Obinna Scotty Pippen Jr. Maxwell Evans Braelee Albert Saben Lee Jordan Wright Mathew Moyer Oten Jankovic	G	Min 34:03 26:22 29:25 34:01 13:48 32:40 19:39	FG M-A 2-13 1-1 3-6 1-9 0-1 4-12 1-6	0 (0-4) 3P M-A 0-8 0-0 0-2 0-5 0-1 0-5 0-3	FT M-A 0-0 0-2 10-10 1-2 0-0 6-7 2-2	Ri 0R 0 2 1 2 1 0 2	5 2 1 5 0 0	5 4 2 7 1 0 5	F0 pr 2 3 4 1 2 1 2	uls 1 2 9 1 0 7	TP 4 2 16 3 0 14 4	AS 0 0 1 1 0 0 1	TO 2 1 6 1 1 2 1	ST 1 3 2 0 0 1 0	Blo as 2 0 0 0 0	0 0 3 0 2 1	+/- 21 -8 -15 -14 -12 -16 -10	1 st FG% 3PT% FT% 2 nd FG% 3PT% FT% GM FG% 3PT% FT%	6-27 0-10 8-11 6-24 0-15 13-15 12-51 0-25 21-26	22.25 0.05 72.75 25.05 0.05 88.75 23.55 0.05 80.85
NO. 1 50 2 3 11 0 4 13 55 Tear	Name Dylan Disu Ejike Obinna Scotty Pippen Jr. Maxwell Evans Bradee Albert Saben Lee Jordan Wright Matthew Moyer Oten Jankovic m	G	Min 34:03 26:22 29:25 34:01 13:48 32:40 19:39 04:35	PG M-A 2-13 1-1 3-6 1-9 0-1 4-12 1-6 0-3	9 (0-4) 3P M-A 0-8 0-0 0-2 0-5 0-1 0-5 0-3 0-1 0-0	FT M-A 0-0 0-2 10-10 1-2 0-0 6-7 2-2 0-0 2-3	Ri 0R 0 2 1 2 1 0 2 0 1	5 2 1 5 0 0 3 0	5 4 2 7 1 0 5 0	Fo pr 2 3 4 1 2 1 2 1 0	uls 1 2 9 1 0 7 2	TP 4 2 16 3 0 14 4 0 2	AS 0 0 1 1 0 0 1 0 0 1 0 0 1	TO 2 1 6 1 1 2 1 0 0	ST 1 3 2 0 0 1 0 0 0	Blo BS 2 0 0 0 0 0	0 0 3 0 2 1 1	+/- 21 -8 -15 -14 -12 -16 -10 -4	1 st FG% 3PT% FT% 2 nd FG% 3PT% FT% GM FG% 3PT% FT%	6-27 0-10 8-11 6-24 0-15 13-15 12-51 0-25 21-26	22.2% 0.0% 72.7% 25.0% 0.0% 86.7% 23.5% 0.0% 80.8%
NO. 1 50 2 3 11 0 4 13	Name Dylan Disu Ejike Obinna Scotty Pippen Jr. Maxwell Evans Bradee Albert Saben Lee Jordan Wright Matthew Moyer Oten Jankovic m	G	Min 34:03 26:22 29:25 34:01 13:48 32:40 19:39 04:35	PG MA 2-13 1-1 3-6 1-9 0-1 4-12 1-6 0-3 0-0	9 (0-4) 3P M-A 0-8 0-0 0-2 0-5 0-1 0-5 0-3 0-1 0-0	FT M-A 0-0 0-2 10-10 1-2 0-0 6-7 2-2 0-0 2-3	Ri 0 2 1 2 1 0 2 0 1 3	5 2 1 5 0 0 3 0	7 1 0 5 0 1 4	F0 pr 2 3 4 1 2 1 2 1 0	uls FD 1 2 9 1 0 7 2 0 3	TP 4 2 16 3 0 14 4 0 2 0	AS 0 0 1 1 0 0 1 0 0 0 3	TO 2 1 6 1 1 2 1 0 0 3 17	ST 1 3 2 0 0 1 0 0 0 7	Bio 85 2 0 0 0 0 0 0	cks BA 1 0 0 3 0 2 1 1 0	+/21 -8 -15 -14 -12 -16 -10 -4 -5	1 st FG% 3PT% FT% 2 nd FG% 3PT% FT% GM FG% 3PT% FT%	6-27 0-10 8-11 6-24 0-15 13-15 12-51 0-25 21-26	22.2% 0.0% 72.7% 25.0% 0.0% 86.7% 23.5% 0.0% 80.8%
NO. 1 50 2 3 111 0 4 13 55 Tear	Name Dylan Disu Ejike Obinna Scotty Pippen Jr. Maxwell Evans Bradee Albert Saben Lee Jordan Wright Matthew Moyer Oten Jankovic m	G	Min 34:03 26:22 29:25 34:01 13:48 32:40 19:39 04:35	eord: 8- FG M-A 2-13 1-1 3-6 1-9 0-1 4-12 1-6 0-3 0-0	9 (0-4) 3P M-A 0-8 0-0 0-2 0-5 0-1 0-0 0-3 0-1 0-0 0-25	FT M-A 0-0 0-2 10-10 1-2 0-0 6-7 2-2 0-0 2-3	Ri 0 2 1 2 1 0 2 0 1 3	5 2 1 5 0 0 3 0 0 1	nds TOT 5 4 2 7 1 0 5 0 1 4 29	Fo pr 2 3 4 1 2 1 2 1 0	uls ro 1 2 9 1 0 7 2 0 3	TP 4 2 16 3 0 14 4 0 2 0 45	AS 0 0 0 1 1 0 0 0 1 0 0 0 3 Te	TO 2 1 6 1 1 2 1 0 0 3 17 sechn	ST 1 3 2 0 0 1 0 0 0 7 ical	Bio 2 0 0 0 0 0 0 0 0	0 0 3 0 2 1 1 0 0 8 1s::N	+/21 -8 -15 -14 -12 -16 -10 -4 -5	1 st FG% 3PT% FT% 2 nd FG% 3PT% FT% GM FG% 3PT% FT%	6-27 0-10 8-11 6-24 0-15 13-15 12-51 0-25 21-26	22.2% 0.0% 72.7% 25.0% 0.0% 86.7% 23.5% 0.0% 80.8%
7and NO. 1 50 2 3 11 0 4 13 55 Tear	Name Dylan Disu Ejke Obinna Scotty Pippen Jr. Maxwell Evans Braclee Albort Saben Lee Jordan Wright Mathew Moyer Cton Jankovic m	G G G	Min 34:03 26:22 29:25 34:01 13:48 32:40 19:39 04:35 05:27	eord: 8- FG M-A 2-13 1-1 3-6 1-9 0-1 4-12 1-6 0-3 0-0	0 (0-4) 3P M-A 0-8 0-0 0-2 0-5 0-1 0-0 0-2 0-5 0-1 0-0 0-2 0-5 0-1 0-0 0-2 0-5 0-1 0-0 0-1 0-0 0-1 0-0 0-0 0-0	FT M-A 0-0 0-2 10-10 1-2 0-0 6-7 2-2 0-0 2-3 21-26	Ri 0 2 1 2 1 0 2 0 1 3	5 2 1 5 0 0 3 0	101 5 4 2 7 1 0 5 0 1 4 29	Fo pr 2 3 4 1 2 1 2 1 0	uls ro 1 2 9 1 0 7 2 0 3	TP 4 2 16 3 0 14 4 0 2 0 45	AS 0 0 0 1 1 0 0 0 1 0 0 0 0 0 0 0 0 0 0	TO 2 1 6 1 1 2 1 0 0 3 17 echn	ST 1 3 2 0 0 1 0 0 7 ical	Blo BS 2 0 0 0 0 0 0 0 0 0 0 0 0 Four corin	s::N cks na 1 0 0 3 0 2 1 1 0 8 8	+/21 -8 -15 -14 -12 -16 -10 -4 -5	1 st FG% 3PT% FT% 2 nd FG% 3PT% FT% GM FG% 3PT% FT%	6-27 0-10 8-11 6-24 0-15 13-15 12-51 0-25 21-26	22.2% 0.0% 72.7% 25.0% 0.0% 86.7% 23.5% 0.0% 80.8%
1 50 2 3 11 0 4 13 55 Tear	whiti- 45 Name Dyan Disu Ejiko Chirna Scotiy Pippon Jr. Maxwell Evans Bradee Albort Saben Lee Jordan Wegit Mathew Meyer Oten Jarkovic TEN	G G G	Min 34:03 26:22 29:25 34:01 13:48 32:40 19:39 04:35 05:27	2-13 1-1 3-6 1-9 0-1 4-12 1-6 0-3 0-0 12-51	9 (0-4) 3P M-A 0-8 0-0 0-2 0-5 0-1 0-0 0-3 0-1 0-0 0-25	FT M-A 0-0 0-2 10-10 1-2 0-0 6-7 2-2 0-0 2-3 21-26	Ri 0 2 1 2 1 0 2 0 1 3	5 2 1 5 0 0 3 0 0 1 1 17	101 5 4 2 7 1 0 5 0 1 4 29 N VA	Fo pr 2 3 4 1 2 1 2 1 0	uls FD 1 2 9 1 0 7 2 0 3	TP 4 2 16 3 0 14 4 0 2 0 45	AS 0 0 0 1 1 0 0 0 1 0 0 0 To by Ft	TO 2 1 6 1 1 2 1 0 0 3 17 sechn	1 3 2 0 0 1 0 0 0 7 kcal d Si	Bio	s::N cks na 1 0 0 3 0 2 1 1 0 8 8	+/21 -8 -15 -14 -12 -16 -10 -4 -5	1 st FG% 3PT% FT% 2 nd FG% 3PT% FT% GM FG% 3PT% FT%	6-27 0-10 8-11 6-24 0-15 13-15 12-51 0-25 21-26	22.2% 0.0% 72.7% 25.0% 0.0% 86.7% 23.5% 0.0% 80.8%
/and NO. 1 50 2 3 11 0 4 13 55 Tear Tota Bigg	whitii - 45 Name Dyan Disu Ejika Obinna Ejika Obinna Ejika Obinna Scotty Pippon Jr. Maxwel Evans Bradee Abort Saben Lee Jordan Wright Mathew Moyer Chon Jarkovic m Jordan Vingta TEN geet lead 22 (2 nd 3	G G G	Min 34:03 26:22 29:25 34:01 13:48 32:40 19:39 04:35 05:27	PG MA 2-13 1-1 3-6 1-9 0-1 4-12 1-6 0-3 0-0 12-51	0 (0-4) 3P MA 0-8 0-0 0-2 0-5 0-1 0-0 0-2 0-5 0-1 0-0 0-2 0-2 0-7 0-7 0-7 0-7 0-7 0-7 0-7 0-7	FT M-A 0-0 0-2 10-10 1-2 0-0 6-7 2-2 0-0 2-3 21-26	Record 0 2 1 2 1 0 2 0 1 3 12	5 2 1 5 0 0 3 0 0 1 1 17	101 5 4 2 7 1 0 5 0 1 4 29 N VA	Fo pr 2 3 4 1 2 1 0 16	uls FD 1 2 9 1 0 7 2 0 3	TP 4 2 16 3 0 14 4 0 2 0 45	AS 0 0 0 1 1 0 0 0 1 0 0 0 0 0 0 0 0 0 0	TO 2 1 6 1 1 2 1 0 0 3 17 echn	1 3 2 0 0 1 0 0 0 7 kcal	Blo BS 2 0 0 0 0 0 0 0 0 0 0 0 0 Four corin	s::N cks na 1 0 0 3 0 2 1 1 0 8 8	+/21 -8 -15 -14 -12 -16 -10 -4 -5	1 st FG% 3PT% FT% 2 nd FG% 3PT% FT% GM FG% 3PT% FT%	6-27 0-10 8-11 6-24 0-15 13-15 12-51 0-25 21-26	22.2% 0.0% 72.7% 25.0% 0.0% 86.7% 23.5% 0.0% 80.8%
/and NO. 1 50 2 3 11 0 4 13 55 Tear Tota	whiti - 45 Name Dyan Disu Ejke Cprina Enable Abert Saben Lee Jordan Wright Mathew Moyer Cton Jankovic TEN 22 (2 ¹⁰ 3 5 5 coring Run 10 5 5 5 5 5 5 5 5 5 5 5 5 5 5 5 5 5 5	G G G G	Min 34:03 26:22 29:25 34:01 13:48 32:40 19:39 04:35 05:27	PG MA 2-13 1-1 3-6 1-9 0-1 1-6 0-3 0-0 12-51	9 (6-4) 3P M-A 0-8 0-0 0-2 0-5 0-1 0-0 0-25 Point Turno Paint Second	FT MA 0-0 0-2 10-10 1-2 0-0 6-7 2-2 0-0 2-3 21-26	Record 0 2 1 2 1 0 2 0 1 3 12	5 2 1 5 0 0 3 0 0 1 1 17	7 1 0 5 0 1 4 29 NN VA	Fo pr 2 3 4 1 2 1 0 16	uls ro 1 2 9 1 0 7 2 0 3	TP 4 2 16 3 0 14 4 0 2 0 45	AS 0 0 0 1 1 0 0 0 1 0 0 0 To by Ft	TO 2 1 6 1 1 2 1 0 0 3 17 sechn	ST 1 3 2 0 0 1 0 0 0 7 1 local di Se id 5	Bio	s::N cks na 1 0 0 3 0 2 1 1 0 8 8	+/21 -8 -15 -14 -12 -16 -10 -4 -5	1 st FG% 3PT% FT% 2 nd FG% 3PT% FT% GM FG% 3PT% FT%	6-27 0-10 8-11 6-24 0-15 13-15 12-51 0-25 21-26	22.2% 0.0% 72.7% 25.0% 0.0%

- A dominant defensive effort and a 21-5 run to begin the second half allowed the Tennessee basketball team to push past Vanderbilt, 66-45, on Jan. 18, 2020, inside
- Remoral Gym.

 The Vols held Vanderbilt to an 0-25 night from 3-point range. It was the first time since the 3-point shot was introduced in the 1986-87 season (spanning 1,080 games) that the
- Commodores failed to knock down at least one 3-point attempt.

 Senior **Jordan Bowden** led the Tennessee offense, finishing with 21 points while shooting 7-of-11 from the field and 7-of-8 from the foul line.
- Juniors John Fulkerson and Yves Pons each added 12 points for the Vols
- Fulkerson also pulled down eight rebounds, while Pons rejected four shot attempts, marking his fifth consecutive multi-block game.
- Freshman Josiah-Jordan James also was tough on the boards for the Big Orange, grabbing a game-high nine rebounds. James also dished off a game-high five assists.

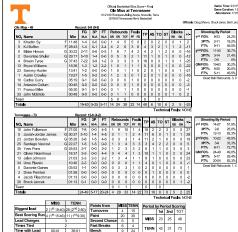
 • Both offenses started slow, with the squads shooting a combined 37 percent (7-of-19) from the field in the contest's opening eight minutes, good for a 9-9 score line.
- Shortly after the under-12 media timeout, Vanderbilt took a 13-11 lead. But over the next four minutes, the Vols locked down the Commodores defensively and used a 10-0 run to take a 21-13 lead with just more than six minutes remaining in the first half.

 • Vanderbilt responded to the Vols' run with a 7-0 spurt of its own to close the opening
- half. However, UT held onto a slim 21-20 lead heading into the locker room
- nam. Notweet, O'l neith of which a similar year lead neading into the locker footh.

 Out of the break, Tennessee broke things open with a 10-0 run, during which eight points came inside the paint, to increase its lead to 31-20.

 As the half wore on, the Vols continued to stretch their lead and their run to begin the
- second half, taking a 42-25 lead with 1224 remaining in the contest.

 During the game's final 10 minutes, Tennessee continued to stifle the Vanderbilt offense while maintaining its efficient shooting mark on the other side of the floor, increasing its lead to as many as 22 points.
- Tennessee's win gave Bowden—UT's lone active senior—a perfect 4-0 career record in Vanderbilt's Memorial Gym.
- With



- A dominant offensive performance, highlighted by John Fulkerson's double-double resulted in a Tennessee 73-48 victory over 01e Miss on Jan. 21, 2020, at Thompson-Boling Arena. The win marked **Rick Barnes**' 100th victory as Tennessee's head coach.

 • Fulkerson had a hot hand from the start Tuesday, scoring 16 points alone in the first
- half--giving him the highest-scoring half of his career. The Kingsport native finished with a career-high 18 points, and 10 rebounds gave him his third career double-double.

 Freshman Josiah-Jordan James surpassed his season scoring average and concluded
- the evening with 11 points and a game-high six assists.
- Tennessee was dominant during the first half. Ole Miss head coach **Kermit Davis** called two timeouts to try and squelch UT's momentum, but the Vols-aided by 11 points off turnovers-maintained a double-digit lead for the final 10 minutes of the half.
- The first half closed with Ole Miss scoreless for the final three minutes. After shooting
- just 23 percent, the Rebels trailed, 42-23, at the break.

 Recently granted eligibility by the NCAA, redshirt freshman big man **Uros Plavsic** received a warm welcome from a crowd of 17,031 in Thompson-Boling Arena. Plavsic netted four points in nearly 11 minutes off the bench in his home debut.



Despite a career-high 24 points from junior Yves Pons and a third double-double in five games from junior John Fulkerson, solid late free-throw shooting led third-ranked Kansas

1st 2nd TOT TEN 30 38 68

- pants Tennessee, 74-68, on Jan. 25, 2020, at historic Allen Fieldhouse.

 The matchup was part of the 2020 Big 12/SEC Challenge.

 Pons's 24 points were the most points scored by a Vol in UT's all-time series with Kansas. He finished the afternoon 8-of-14 from the field and 6-of-7 from the free-throw line
- Fulkerson's 12 rebounds were both a career-high and the most-ever by a Tennessee player against Kansas. He added 15 points to his ledger to finish with a double-double.
- Vols senior Jordan Bowden also had an effective evening for the Vols, scoring 19 noints—all after halftime—to lead UT's second-half charge.
- Freshman **Santiago Vescovi** added nine points, five rebounds, three assists and no turnovers.
- A slow start for both squads through the opening 10 minutes saw the Javhawks build an early 11-9 advantage despite the teams combining for a 36-percent shooting mark from the field (9-of-25).
- Over the next two minutes, the Vols broke open a 12-2 run, knocking down four consecutive field goals—spearheaded by two 3-point baskets from Pons—to take a 20-13
- lead with 8:02 remaining in the opening half.

 The Jayhawks responded, outscoring UT 13-6 over the next four minutes to knot the score at 26-26.
- In the closing minutes of the opening frame. Kansas established its largest lead of the
- afternoon, holding a 37-30 advantage as the teams headed into the locker room.

 Out of the break, an evenly matched start to the second half saw Kansas hold on to its seven-point advantage as both squads went bucket-for-bucket to increase the score line
- 49-42, in favor of the Jayhawks at the under-16 media timeout.
 As the second half wore on, the Vols held steady against the Kansas attack, knocking their deficit to just six points as the Jayhawks led 62-56 with less than eight minutes.
- In the game's final minutes, the Vols fought incredibly hard, knocking KU's lead to as few as three points. However, solid free-throw shooting from Kansas cemented the outcome.

NO, Name	ord: 10-9 (FG 3P MA M-J 2-8 0-1 1-1 0-1 2-11 0-2 2-11 0-2 3-9 2-3 0-0 0-1 0-1 0-1 0-1 0-1 0-1 0-1 0-1 0-1 0-1 0-1 0-1 0-1 0-1 0-1 0-1 0-1	FT MA	OR 4 2 2 1 0 0 0 7 0 0 7 23	8 3 4 0 2 1 0 0 0 5 23	12 5 6 1 2 1 0 7 0 0 12 46 mds	For PF 0 4 4 3 0 5 0 1 0 0 17 For PF	5 1 4 5 0 5 0 2 0 0 22	7 4 7 23 9 11 0 2 0 0 0 63	0 1 3 1 1 1 0 0 0	3 2 2 2 3 1 0 0 1 1 0 0 0 14 echr	2 0 0 2 0 4 0 0 0		8A 3 0 1 2 1 2 0 0 0 1 1 1 2 0 1 1 2 0 1		2 nd	FG% SPT% FT% FG% SPT% FG% SPT% Dead	929 3-13 4-7 8-27 4-13 18-22 17-56 22-29 Ball Rebo	31,0° 23,1° 57,1° 29,6° 30,8° 81,8° 30,4° 26,9° 75,9° bunds: 5
NO, Name	MA MA 2-8 0-1 1-1 0-2 2-11 0-4 2-11 0-4 3-9 2-4 0-0 0-0 0-1 0-1 0-1	A MAA 1 3-7 2 2-2 1 3-5 4 9-9 2 0-0 1 3-6 0 2-2 0 0-0 1 0-0 6 22-29 4-3 4 MAA 1 1-2	OR 4 2 2 1 0 0 0 7 0 0 7 23 Re OR 3	8 3 4 0 2 1 1 0 0 0 5 23 bou	TOT 12 5 6 1 2 1 0 7 0 0 12 46	9F 0 4 4 3 0 5 0 1 0 0	5 1 4 5 0 5 0 2 0 0 22	7 4 7 23 9 11 0 2 0 0	0 1 3 1 1 1 0 0 0	3 2 2 2 3 1 0 1 0 0	2 0 0 2 0 4 0 0 0	88 0 1 0 0 0 0 0 1 0 0 0 7	8A 3 0 1 2 1 2 0 0 0 1 1 1 2 0 1 1 2 0 1	1 6 8 11 5 4 0 1 3 5 ONE	2 nd	FG% SPT% FT% FG% SPT% FG% SPT% Dead	9-29 3-13 4-7 8-27 4-13 18-22 17-56 7-26 22-29 Ball Rebo	31,0° 23,1° 57,1° 29,6° 30,8° 81,8° 30,4° 26,9° 75,9° bunds: 5
\$ Emand Maler 5 000 2 0 000 1	2-8 0-1 1-1 0-0 2-11 0-0 5-20 4-1 4-7 1-0 3-9 2-2 0-0 0-0 0-1 0-0 0-1 0-1 0-1 0-1 0	1 3-7 2 2-2 4 3-5 4 9-9 2 0-0 4 3-4 0 0-0 0 2-2 0 0-0 1 0-0 6 22-29 4-3 6 7 7 8 8-8 8 8-8 1 0-0 1	4 2 2 1 0 0 0 7 0 0 7 23 Re or 3	8 3 4 0 2 1 0 0 0 0 5 23	12 5 6 1 2 1 0 7 0 0 12 46	0 4 4 3 0 5 0 1 0 0	5 1 4 5 0 5 0 2 0 0	7 23 9 11 0 2 0 0	1 3 1 1 1 0 0 0	2 2 2 3 1 0 1 0 0 0	0 0 2 0 4 0 0 0	0 1 0 0 0 0 1 0 0	3 0 1 2 1 2 0 0 0 1	6 8 11 5 4 0 1 0 3	2 nd GM	SPT% FF% SPT% FF% SPT% FF% Dead	3-13 4-7 8-27 4-13 18-22 17-56 7-26 23-29 Bull Patte	23.1° 57.1° 29.6° 30.8° 81.8° 30.4° 26.9° 75.9° bunds: 5
22 20th Nation 2004 2004 2004 2005	1-1 0-2 2-11 0-4 5-20 4-1 4-7 1-5 3-9 2-4 0-0 0-0 0-1 0-0 0-1 0-1 0-1 0-1 0	2 2 2 3 4 3 4 9 9 2 0 0 0 1 2 2 2 0 0 0 1 0 0 0 0 0 0 0 0	2 2 1 0 0 7 0 0 7 23	3 4 0 2 1 0 0 0 0 5 23	5 6 1 2 1 0 7 0 0 12 46	4 4 3 0 5 0 1 0 0	1 4 5 0 5 0 2 0 0	7 23 9 11 0 2 0 0	1 3 1 1 1 0 0 0	2 2 2 3 1 0 1 0 0 0	0 0 2 0 4 0 0 0	1 0 0 0 0 0 1 0 0 0 0 0 0 0 0 0 0 0 0 0	0 1 2 1 2 0 0 0 1	6 8 11 5 4 0 1 0 3	Z nd	FT% FG% SPT% FT% FG% SPT% Dead	47 8-27 4-13 18-22 17-56 7-26 23-29 Bull Plebs	57,11 29,61 30,81 81,81 30,41 26,91 75,91 bunds: 5
Sound Plays G 2021	2-11 0-4 5-20 4-1 4-7 1-5 3-9 2-4 0-0 0-4 0-1 0-5 0-1 0-1 0-1 0-1 0	4 3-5 4 9-9 2 0-0 4 3-4 0 0-0 0 2-2 0 0-0 1 0-0 6 22-29 4-3 FT A M-A 0 1-2	2 1 0 0 7 0 0 7 23	4 0 2 1 0 0 0 0 5 23	6 1 2 1 0 7 0 0 12 46	4 3 0 5 0 1 0 0	4 5 0 5 0 2 0 0	7 23 9 11 0 2 0 0	3 1 1 1 0 0 0	2 2 3 1 0 1 0 0 0	0 2 0 4 0 0 0	0 0 0 0 1 0 0	1 2 1 2 0 0 0 1	6 11 5 4 0 1 0 3	GM	FG% 3PT% FG% 3PT% FT% Dead	8-27 4-13 18-22 17-56 7-26 23-29 Ball Packs	29.6° 30.8° 81.8° 30.4° 20.9° 75.9° bunds: 5
11 Weeds Meehal	5-20 4-1 4-7 1-5 3-9 2-4 0-0 0-1 0-1 0-1 0-	4 9.9 2 0-0 4 3.4 0 0-0 0 2-2 0 0-0 1 0-0 6 22-29 4.3 FT A M-A	1 0 0 0 7 0 0 7 23 Re OR 3	0 2 1 0 0 0 0 5 23	1 2 1 0 7 0 0 12 46 ands	3 0 5 0 1 0 0	5 0 5 0 2 0 0	23 9 11 0 2 0 0	1 1 0 0 0 0 0	2 3 1 0 1 0 0 0	2 0 4 0 0 0 0	0 0 0 1 0 0	2 1 2 0 0 1 1	11 5 4 0 1 0 3	GM	SPT% FT% SPT% SPT% Dead	4-13 18-22 17-56 7-26 22-29 Ball Plato	30.81 81,81 30.41 20.91 75.91 bunds: 5
20 André Octobre C 2006 2 3 Comerni Auderio C 2007 2 3 S' Year C Gelletin C 2017 0 3 S' Year C Gelletin C 2017 0 3 S' Year C Gelletin C 2017 0 2 2 Zen'halver C 2020 0 2 2 Zen	4-7 1-5 3-9 2-2 0-0 0-0 0-1 0-0 0-1 0-1 0-1 0-1 17-56 7-2 ord: 12-8 (FG 3F M-A M-7-9 0-0	2 0-0 4 3-4 0 0-0 0 2-2 0 0-0 1 0-0 6 22-29 4-3 7 FT A M-A	0 0 0 7 0 0 7 23	2 1 0 0 0 0 5 23	2 1 0 7 0 0 12 46	0 5 0 1 0 0	0 5 0 2 0 0	9 11 0 2 0 0	1 1 0 0 0 0 0	3 1 0 1 0 0 0	0 0 0 0 0	0 0 1 0 0	1 2 0 0 1 1	5 4 0 1 0 3	GM	FG% 3PT% FT% Dead	17-56 7-26 22-29 Bell Rebo	30.4° 26.9° 75.9° ounds: 5
3 Oceanion Juckson 20202 3 Oceanion Juckson 2051 15 Jeconstan Alux 11779 0 15 Jeconstan Alux 11779 0 15 Jeconstan Alux 11779 0 0 15 Jeconstan Alux 11779 0 0 15 Jeconstan Alux 11779 0 0 15 Jeconstan Alux 1179 0 0 0 1 1 1 1 1 1 1	3.9 2.4 0.0 0.4 0.1 0.4 0.0 0.4 0.1	4 3.4 0 0.0 0 2.2 0 0.0 1 0.0 6 22.29 4-3 7 FT A M-A	0 0 7 0 0 7 23 Re OR	1 0 0 0 0 5 23	1 0 7 0 0 12 46	5 0 1 0 0	5 0 2 0 0	11 0 2 0 0	1 0 0 0	1 0 1 0 0 0	4 0 0 0 0	0 0 1 0 0	2 0 0 0 1	4 0 1 0 3		SPT% FT% Dead	17-56 7-26 22-29 Bell Rebo	30.4° 26.9° 75.9° ounds: 5
35 Yanux Gallatin 1719 10 1717 171	0-0 0-0 0-1 0-0 0-0 0-1 0-1 0-1 0-1 0-1 0-1 0-1 0-1 0-1 0-1 0-1 0-1 0-1 0-1 0-1 0-1 0-1 0-1	0 0 0 0 0 0 0 0 0 0 0 0 0 0 0 0 0 0 0	0 7 0 7 23 Re or 3	0 0 0 0 5 23	0 7 0 0 12 46	0 1 0 0	0 2 0 0	0 2 0 0	0 0 0	0 1 0 0 0	0 0 0 0	0 1 0 0	0 0 1 1 10	0 -1 0 3 5 ONE		SPT% FT% Dead	22-29 Bell Rebo	26,91 75,95 ounds: 5
15. Journam Aku 31 Lide WcChee 0122 0 22 22 Zeb Walser 0223 0 0 0 0 0 0 0 0 0 0 0 0 0 0 0 0 0	0-1 0-0 0-0 0-1 0-1 0-1 17-56 7-2 ord: 12-8 (FG 3F M-A M-) 7-9 0-0	2 2 2 0 0 0 0 1 0 0 0 0 0 0 0 0 0 0 0 0	7 0 0 7 23 Re or	0 0 5 23 bou	7 0 0 12 46	1 0 0	2 0 0	0 0	0 0 0	1 0 0	0 0 0	1 0 0	0 0 1	1 0 3 5 ONE		Dead	Bed Plebs	ounds: 5
31 Lieb ArChee 0127 0 127 0 127 0 128	0-0 0-0 0-1 0-1 17-56 7-2 ord: 12-8 (FG 3F M-A M-) 7-9 0-0	0 0 0 0 1 0 0 0 0 0 0 0 0 0 0 0 0 0 0 0	0 0 7 23 Re or 3	0 5 23 bou	0 0 12 46	0 0 17	0 0 22	0	0 0	0 0	0 0 8	0 0 2 Fou	0 1 10 s: N	0 3 5 ONE				
21 Zach Waler	0-1 0-1 17-56 7-2 ord: 12-8 (FG 3F M-A M-) 7-9 0-0	6 22-29 4-3) FT A M-A	0 7 23 Re or 3	0 5 23 bou	0 12 46 inds	17 For	22	0	7	0	0 8 ical	0 2 Fou	1 10 5: N	3 5 ONE				
Totals	17-56 7-2 ord: 12-8 (FG 3F M-A M-) 7-9 0-0	6 22-29 4-3 FT A M-A	7 23 Re or 3	5 23 bou	12 46 inds	17 For	22	0	7	0	8 ical	2 Fou	10 s: N	5 ONE			- 0-0	
Totals	ord: 12-8 (FG 3F M-A M-) 7-9 0-0	(4-3) FT A M-A	Re on	23 bou	46 inds	For				14	ical	Fou	s: N	ONE			- D-D	
No. Name	ord: 12-8 (FG 3F M-A M-) 7-9 0-0	(4-3) FT A M-A	Re OR	bou	inds	For		63			ical	Fou	s: N	ONE			- D- D	
NO. Name	FG 3F M-A M-3 7-9 0-0	FT A M-A	OR 3	DR			ilis		Т	echr							D-D	
NO. Name	FG 3F M-A M-3 7-9 0-0	FT A M-A	OR 3	DR			AS			_	_		eter l			There ex	- D-D	
NO. Name Min % 10. John Fukarson F 55.38 7 5. Jesiak-Jordan James G 23.13 3 23. Jordan Bowdon G 36.73 6 25. Sartiago Vescovi G 36.84 2 35. Yvas Pora G 35.54 3 31. Jalen Johnson 22.10 1 22.10 1 21. Opkar Namhous 06.82 0 05.22 0 34. Uros Pilvsic 01.592 0 <td< th=""><th>7-9 0-0</th><th>M-A 1-2</th><th>OR 3</th><th>DR</th><th></th><th></th><th></th><th></th><th></th><th></th><th></th><th></th><th></th><th></th><th></th><th></th><th></th><th></th></td<>	7-9 0-0	M-A 1-2	OR 3	DR														
10 John Fulkarson F 35:36 5 35:31 3 3 35:47 4 23:13 3 36:47 4 25:53:47 4 25:54:7 4 25:54:7 4 25:54:7 4 35:47 4 35:47 4 35:47 4 35:48 4 35:48 4 35:48 4 35:54 <th>7-9 0-0</th> <th>1-2</th> <th>3</th> <th></th> <th></th> <th></th> <th></th> <th>TP</th> <th>AS</th> <th>то</th> <th>ST</th> <th>Blo BS</th> <th>BA</th> <th>+/-</th> <th></th> <th>FG%</th> <th>10-20</th> <th>50 05</th>	7-9 0-0	1-2	3					TP	AS	то	ST	Blo BS	BA	+/-		FG%	10-20	50 05
5 Josiah Jordan James G 23:13 3 23 Jordan Bowden G 35:47 4 25 Santisgo Vescovi G 36:36 2 35 Yves Pons G 35:54 4 13 Jalen Johnson 22:10 1 21 Citiver Namhoua 06:52 0 34 Uros Playeic 01:52 0					7	4	6	15		1	0	1	0	0		IPT%	3.11	27.30
23 Jordan Bowden G 35:47 4 25 Santiago Vescovi G 36:38 2 35 Yvse Pons G 35:54 4 3 Jalen Johnson 22:10 1 21 Olt/Jor Niamhoua 08:52 0 34 Uros Plavsic 01:52 0				3	3	5	0	7	1 2	4	2	1	0	4		FT%	14	299
25 Santiago Vescovi G 38:36 2 35 Yves Pons G 35:54 4 3 Jalen Johnson 22:10 1 21 Olivier Niamhoua 08:52 0 34 Uros Plavsic 01:52 0	4-12 1-7	7 4-7	0	3	3	3	5	13	2	3	1	0	0	-8	and		11-25	44.05
35 Yves Pons G 35:54 4 13 Jalen Johnson 22:10 1 21 Olivier Niamhoua 08:52 0 34 Uros Plaveic 01:52 0	2.9 1.6		0	0	0	3	4	10	8	2	2	0	2	-8		IPT%	3.11	27.30
13 Jelen Johnson 22:10 1 21 Olivier Nikamhoua 08:52 0 34 Uros Plavsic 01:52 0	4-8 2-4		0	3	3	0	2	10	3	1	0		0	-13		FT%	9-11	81.89
21 Olivier Nikamhoua 08:52 0 34 Uros Plavsic 01:52 0	1-2 1-3		0	1	1	4	0	3	1	1	0	3	0	6	GM		2145	46.7
34 Uros Plavsic 01:52 0	0.0 0.0		0	2	2		0	3	0	0	0	3	0			SPT%	6-22	27.35
	0-0 0-0		0	0	0	2			0		0	0	0	1		FT%	10-15	66.73
	0-0 0-0	0-0	1	1	2	1	0	0	0	0	0	0	0	0	_	Dead	Ball Rebo	ounds: 1
Team Totals 21	1 45 6-2	0 100 10		17	21	22		58	15	13	5	10	2	-5				
I Octaes 21	1-45 6-2	2 10-15	4	17	21	22	17	58		echr								
	_								ъ	echr	ııca	rou	s:N	ONE				
TAMU TENN	Poir	nts from		TA	MU 1	ENI	V I	Per	iod t	by Pe	rioc	So	orino	1				
Biggest lead 8 (2 rd 0:12) 8 (1 st 11:13		novers		2	3	18	11	_		181	2	d .	гот	٩				
Best Scoring Run 8 (1st 9:16) 8 (2nd 18:15				- 1		30] [-	MU	25	3		63	1				
Lead Changes 7 Times Tied 7		ond Ch	ance	1		3												

- Despite four Vols scoring in double figures, Tennessee fell to Texas A&M, 63-58, on Jan. 28, 2020, in Thompson-Boling Arena. The contest featured seven lead changes and 10 blocks by UT.
- Junior John Fulkerson led the Vols with 15 points and a team-high six rebounds. It
 marked the sixth time in seven games that Fulkerson has scored in double digits. Senior Jordan Bowden was right behind him with 13, followed by Yves Pons and Santiago Vescovi, who each scored 10.

 The Aggies were paced by freshman Wendell Mitchell, who recorded 23 points on the
- night. The Big Orange held Texas A&M to a 30.4 percent shooting percentage and forced 14 turnovers, but the Aggies' 46-21 advantage in rebounding and 16 second-chance points were enough for them to overcome any offensive shortcomings.

 • Both teams started slow offensively, but Tennessee went on a 5-0 run to gain its largest
- lead of the opening half at 14-6. The Aggies then went on an 8-0 run to tie the game at 14-14, but the Vols responded with back-to-back dunks from Pons and James to put the
- Big Orange up by four, 18-14.

 But A&M closed the first half strong and managed to take a 25-24 lead into the break The Big Orange scored the first eight points of the second half with three free throws from Vescovi, a 3-pointer from Pons and a lay-in from Fulkerson to put Tennessee on top again, 32-25.
- Fulkerson scored the next seven points for UT, but the Aggies kept things close
- Texas A&M went on their second 8-0 run of the night later in the second half, taking the lead, 40-39, with slightly more than 10 minutes left to play. Bowden ended a UT scoring drought with a momentum-shifting dunk, giving Tennessee the lead back yet again.
- With less than a minute left in regulation, Bowden delivered a clutch 3-pointer, tying the game at 53-53.
- But the Aggies responded with a triple of their own when Mitchell hit from beyond the arc--a shot that proved to be the game-winner.

2019-20 Men's Baskettali	Official	Game Time: 7:01 PM Game Duration: 2:02 Attendance: 8,113 Pat Adams. Olandis Poole. R.B. Chibum
Tennessee - 73 Record: 12-9 (4-4)	Omorae.	Pili Pulatini, Criatini Puliti, Piliti Cignotti
FC OD FT Debuggle Fouls	cks	Shooting By Period
NO. Name Min M-A M-A M-A OR DR TOT PF FD TP AS TO ST BS	DA +/-	1 st FG% 14-27 51.9%
10 John Fulkerson F 29:00 2-9 0-0 2-2 2 3 5 4 2 6 1 0 1 0	1 -5	3PT% 5-9 55.6%
34 Uros Plavsic F 26:37 6-12 0-0 4-6 2 1 3 3 4 16 2 0 0 0	0 3	FT% 1-2 50%
23 Jordan Bowden G 33:54 5-8 1-3 1-2 0 2 2 3 0 12 2 2 0 0	1 -20	9 nd FQ% 13-31 41.9%
25 Santiago Vescovi G 30:53 6:14 4:9 0:1 1 3 4 3 2 16 5 3 1 0	1 -10	3PT% 5.13 38.5%
35 Yves Pons G 31:00 2-6 2-4 0-0 1 2 3 3 2 6 1 1 0 1	0 -17	FT% 8-11 72.7%
21 Olivier Nkamhoua 03:48 1-1 0-0 0-0 0 0 0 2 1 2 0 0 0 0	0 -8	OM FO% 27-58 46.6%
13 Jalen Johnson 28:58 4-7 3-6 2-2 1 2 3 3 2 13 5 0 4 0	0 -9	3PT% 10.22 45.5%
3 Drew Pember 08:43 1-1 0-0 0-0 1 0 1 0 1 2 1 0 0 0	0 -4	FT% 9-13 69.2%
00 Dayorte Gaines 07:07 0-0 0-0 0-0 0 2 2 1 0 0 0 0 0 0	0 5	Dead Ball Rebounds: 0. 0
Team 0 1 1 0 0	-,-	Dead dan Hebbarda. U, U
Totals 27-58 10-22 9-13 8 16 24 22 14 73 17 6 6 1	3 -13	
Technical Four		J
	SCINONE	
Mississippi St 85 Record: 14-7 (5-3)		
	cks +/-	Shooting By Period
NO. Name Min N-A N-A N-A OR DR TOT PF FD 20 10 11 Es	DA	1st FG% 10-23 43.5%
1 Reggie Perry F 32:29 6:12 0:1 12:15 2 10 12 3 10 24 2 1 0 1	0 22	3PT% 1-7 14.3%
24 Abdul Ado F 21:05 2-3 0-0 2-2 4 2 6 4 1 6 2 1 0 0	0 16	
		FT% 7-10 70%
0 Nick Weatherspoon G 34:37 4-5 1-2 2-2 1 7 8 4 3 11 9 2 1 1	0 13	PT% 7-10 70% 2nd FG% 18-26 69.2%
3 D.J. Stewart Jr. G 38:16 6-9 4-5 4-4 2 2 4 2 4 20 1 2 0 0	0 16	2nd FQ% 18-26 69.2% 3PT% 4-5 80.0%
3 D.J. Stewart Jr. G 38:16 6-9 4-5 4-4 2 2 4 2 4 20 1 2 0 0 12 Robert Woodard II G 34:19 7-10 0-1 0-1 0 2 2 0 1 14 0 2 1 1		2nd FG% 18-26 69.2%
3 D.J. Stewart Jr. G 38:16 6-9 4-5 4-4 2 2 4 2 4 20 1 2 0 0 1 12 Robert Woodard II G 34:19 7-10 0-1 0-1 0 2 2 0 1 1 14 0 2 1 0 0 0 1 2 Typen Carter 24:45 2-8 0-3 4-4 0 3 3 1 2 8 2 0 0 0 0	0 16	2nd FQ% 18-26 69.2% 3PT% 4-5 80.0%
3 D.J. Stewart Jr. G 38:16 69 4-5 4-4 2 2 4 2 4 20 1 2 0 0 0 12 Robert Woodard II G 34:19 7-10 0-1 0-1 0-2 2 0 1 14 0 2 1 1 1 5 Prince Oduro 5:10 0-1 0-1 0 0 0 0 0 0 0 0 0 0 0 0 0 0 0	0 16	2nd FQ% 18-26 69.2% 3PT% 4-5 80.0% FT% 18-20 90%
3 D.J. Stewart Jr. G 38:16 6-9 4-5 4-4 2 2 4 2 4 20 1 2 0 0 1 12 Robert Woodard II G 34:19 7-10 0-1 0-1 0 2 2 0 1 1 14 0 2 1 0 0 0 1 2 Typen Carter 24:45 2-8 0-3 4-4 0 3 3 1 2 8 2 0 0 0 0	0 16 0 17 1 1	2nd FG% 18-28 69.2% 3PT% 4-5 80.0% FT% 18-20 90% GM FG% 28-49 57.1%
3 D.J. Stewart Jr. G 38:16 69 4-5 4-4 2 2 4 2 4 20 1 2 0 0 0 12 Robert Woodard II G 34:19 7-10 0-1 0-1 0-2 2 0 1 14 0 2 1 1 1 5 Prince Oduro 5:10 0-1 0-1 0 0 0 0 0 0 0 0 0 0 0 0 0 0 0	0 16 0 17 1 1 0 -9	2nd FG% 18-26 69.2% 3PT% 4-5 80.0% FT% 18-20 90% GM FG% 28-40 57.1% 3PT% 5-12 41.7%
3 D.J. Seward Jr. G 38:16 6-9 4-5 4-4 2 2 2 4 2 4 20 1 2 2 0 0 0 1 2 Robert Woodwill G 34:19 7-10 0-1 0-1 0 2 2 0 1 1 14 0 2 1 1 2 0 0 0 1 2 1 1 2 3 Tyson Carter 24:46 2-8 0-3 4-4 0 3 3 1 2 8 2 0 0 0 0 0 0 15 Pince Odavo 05:12 0-1 00 0-0 0 0 0 0 0 0 0 0 0 0 0 0 0 0	0 16 0 17 1 1 0 -9 0 -4	2nd FO% 18-26 69.2% 3PT% 4-5 80.0% FT% 18-20 90% OM FO% 28-40 57.1% 3PT% 5-12 41.7% FT% 25-30 83.3%
3 D.J. Seward Jr. G 38:16 69 46 44 2 2 4 2 4 20 1 1 2 0 0 1 1 2 Robert Woodard II G 34:19 7:10 0-1 0 1 0 2 2 0 1 2 2 0 1 1 4 0 2 1 1 1 2 3 7 year Carter I 24:45 28 0.0 1 2 2 0 0 0 0 0 0 0 0 0 0 0 0 0 0 0 0	0 16 0 17 1 1 0 -9 0 -4 0 -5	2nd FO% 18-26 69.2% 3PT% 4-5 80.0% FT% 18-20 90% OM FO% 28-40 57.1% 3PT% 5-12 41.7% FT% 25-30 83.3%
3 D.J. Sewart Jr. G 3185 69 45 544 2 2 4 2 3 0 1 2 0 0 1 2 0 0 1 2 0 0 1 2 0 0 0 0 0 0 0 0 0	0 16 0 17 1 1 0 -9 0 -4 0 -5	2nd FO% 18-26 69.2% 3PT% 4-5 80.0% FT% 18-20 90% OM FO% 28-40 57.1% 3PT% 5-12 41.7% FT% 25-30 83.3%
3 D.J. Schwart Jr. G Set 69 45 54 2 2 4 2 1 1 0 0 1 2 0 0 1 2 0 0 1 2 0 0 1 2 0 0 1 2 0 0 0 0 0 0 0 0 0	0 16 0 17 1 1 0 9 0 4 0 5 0 2	2nd FO% 18-26 69.2% 3PT% 4-5 80.0% FT% 18-20 90% OM FO% 28-40 57.1% 3PT% 5-12 41.7% FT% 25-30 83.3%
B OL Sewart At. G Stats 69 45 44 2 4 2 4 2 1 2 0 0 28 Flore Wicked B 69 45 1 0 2 2 4 2 1 1 0 0 29 Flore State B 60 60 60 60 60 60 60 20 Flore State B 60 60 60 60 60 60 60 20 Flore State B 60 60 60 60 60 60 60 20 Flore State B 60 60 60 60 60 60 60	0 16 0 17 1 1 0 9 0 4 0 5 0 2	2nd FO% 18-26 69.2% 3PT% 4-5 80.0% FT% 18-20 90% OM FO% 28-40 57.1% 3PT% 5-12 41.7% FT% 25-30 83.3%
3 D.J. Sewart Jr. G 3814 59 4 54 4 2 4 2 4 2 4 1 20 1 2 0 0 1 2 3 7 5 5 5 5 5 5 5 5 5 5 5 5 5 5 5 5 5 5	0 16 0 17 1 1 0 -9 0 -4 0 -5 0 -2 1 13	2nd FO% 18-26 69.2% 3PT% 4-5 80.0% FT% 18-20 90% OM FO% 28-40 57.1% 3PT% 5-12 41.7% FT% 25-30 83.3%
3 D.J. Sewart Jr. G State 69 45 44 22 4 24 14 0 2 0 0 28 TREAT Windows 69 45 0 1 0 2 0 0 29 TREAT Windows 60 60 60 60 60 60 60 20 TREAT Windows 60 60 60 60 60 60 20 Key Sham Fazzel 60 60 60 60 60 60 20 Key Sham Fazzel 60 60 60 60 60 60 60 20 Key Sham Fazzel 60 60 60 60 60 60 60 6	0 16 0 17 1 1 0 9 0 4 0 5 0 5 1 13 s::NONE	2nd FO% 18-26 69.2% 3PT% 4-5 80.0% FT% 18-20 90% OM FO% 28-40 57.1% 3PT% 5-12 41.7% FT% 25-30 83.3%
3 D.J. Sewart Jr. □ State 50 d 50 d	0 16 0 17 1 1 0 -9 0 -4 0 -5 0 -2 1 13 s::NONE	2nd FO% 18-26 69.2% 3PT% 4-5 80.0% FT% 18-20 90% OM FO% 28-40 57.1% 3PT% 5-12 41.7% FT% 25-30 83.3%
3 D.J. Sewart Jr. G State 69 45 44 22 4 24 14 0 2 0 0 28 TREAT Windows 69 45 0 1 0 2 0 0 29 TREAT Windows 60 60 60 60 60 60 60 20 TREAT Windows 60 60 60 60 60 60 20 Key Sham Fazzel 60 60 60 60 60 60 20 Key Sham Fazzel 60 60 60 60 60 60 60 20 Key Sham Fazzel 60 60 60 60 60 60 60 6	0 16 0 17 1 1 0 -9 0 -4 0 -5 0 -2 1 13 s::NONE	2nd FO% 18-26 69.2% 3PT% 4-5 80.0% FT% 18-20 90% OM FO% 28-40 57.1% 3PT% 5-12 41.7% FT% 25-30 83.3%
3 D.J. Sewart Jr. G 8814 598 45 44 2 2 4 2 4 2 10 10 2 0 10 10 2 2 10 10 10 10 10 10 10 10 10 10 10 10 10	0 16 0 17 1 1 0 -9 0 -4 0 -5 0 -2 1 13 is::NONE	2nd FO% 18-26 69.2% 3PT% 4-5 80.0% FT% 18-20 90% OM FO% 28-40 57.1% 3PT% 5-12 41.7% FT% 25-30 83.3%

- Despite a season-high 16 points from freshman Uros Plavsic and a caree from junior **Jalen Johnson**, Tennessee fell, 86-73, at Mississippi State on Feb. 1, 2020, in Starkville.
- For the first time in program history, Tennessee started a lineup featuring four different nationalities (American, French, Serbian and Uruguayan).

 The Bulldogs were paced by **Reggie Perry** and **D.J. Stewart Jr.** who finished with 24
- and 20 points respectively.
- The Vols were led by career-best scoring outputs from Plavsic and Johnson, along with freshman Santiago Vescovi, who scored 16 of his own.
 Tennessee senior Jordan Bowden scored all 12 of his points in the second half.
- A balanced opening 12 minutes that saw five different Vols (and five different nationalities) pen their names on the score sheet, and a 12-4 run spanning a period of five minutes gave UT a 21-17 lead at the under-eight media timeout.
- Mississippi State responded with six straight points before the Orange & White used a
- 13-5 run to close the half and head into the locker room with a 34-28 advantage.

 Out of the break, the Bulldogs came out firing, taking a 45-40 lead less than six minutes into the half. Their charge was spearheaded by a 10-0 run over two minutes.
- Over the next six minutes, MSU continued to control the game, stretching its lead to
- 63-52 with 7:50 remaining.

 MSU stifled each of UT's late comeback bids, increasing its lead to as many as 17 points to cement the final score and close the afternoon



- 20-point outputs from senior Jordan Bowden and junior John Fulkerson, along with junior **Yves Pons**' second career double-double, propelled the Tennessee basketball team past Alabama, 69-68, on Feb. 4, 2020, in Tuscaloosa.

 • The win ended Tennessee's three-game losing skid and was the first time the Vols
- overcame a 15-point deficit to win a game since knocking off Alabama in March of 2017.

 Coming into the game, Alabama was the SEC's highest-scoring offense. The Vols held the Crimson Tide under 70 points for just the second time during league play this year.
- The Vols were led by Fulkerson's career-high 22 points, with 14 coming in the first half.
- Fulkerson also added a season-high-tying three blocks.

 Bowden's 20 points were the third time he's reached 20 this season, with 16 coming in the second half. Bowden was also huge on the defensive end, nabbing a career-high six steals.
- Pons added 12 points and pulled in a career-high 14 rebounds. Eight of his 14 rebounds came on the offensive glass, helping to keep alive multiple key possessions in the second
- The contest was the first time the Vols had multiple 20-point scorers since last season's
- weet Sixteen showdown against Purdue.

 To get things going, the Crimson Tide knocked down six of their first 12 attempts from the field to take a 16-10 advantage at the 11:25 mark of the first half.
- As the half progressed, Alabama stretched its lead to as many as 15 points. However, a late run--spearheaded by six consecutive points from Fulkerson--meant the Crimson Tide took a 40-32 lead into the locker room.
- Out of the break, both squads went bucket-for-bucket, allowing Alabama to hold a
- 50-43 lead as the second frame neared its midpoint.

 Over the next three minutes, the Vols used an 11-3 run to take their first lead since the 18:44 mark of the first half, holding a slim 54-53 advantage with 8:22 remaining.
- The next four minutes saw the teams trade the lead four times, with the largest lead. during that stretch being three points in favor of the Crimson Tide.

 In the final minutes, two timely buckets, steady free-throw shooting and a clutch
- rejection from Pons as time was expiring put a lid on the road triumph.

						02/08/	Ker	ituc	ketbal ky ar xr-8dir messi	Te	nne	conf	e le, Te	ns.		om	into:	Michael	Stephe	ns, Mcha	Garne Atten	Time: 1:03 F Duration: 21 dance: 21,2 i, Civen Sho
Gents.	cky - 77		Re	cord: 1		2)																
NO.	Name		Min	FG M-A	3P M-A	FT M-A			nds TOT	Fo	(BS	ΤP	ĄS	то	ST	Bk	cks BA	*		FG%	19 By P 14-25	96,0%
4	Nick Richards	F	31:33	5-5	0-0	5-6	1	6	7	3	6	15	0	0	0	0	0	23		SPT%	3-7	42,9%
23	EJ Montgomery	F	15:20	1-2	0-0	0-0	0	3	3	2	0	2	2	1	2	3	0	4		FT%	6-7	85.7%
0	Ashton Hagans	G	38:29	2-8	0-1	6-6	0	4	4	1	3	10	3	5	1	0	1	9	2 ^{rxd}	FG%	11-21	52,4%
3	Tyrese Maxey	G	30:45	6-13	0-3	3-4	0	5	5	3	4	15	4	2	2	0	2	11		SPT%	2-3	86.7%
5	Immanuel Quickle	y G	29:17	5-9	2-3	6-7	0	0	0	2	5	18	0	1	0	0	2	12		FT%	16-18	88.9%
1	Nate Sestina		07:08	0-0	0-0	0-0	0	1	1	4	0	0	0	1	0	0	0	3		FG%	25-46	54.3%
12	Keion Brooks Jr.		25:59	2-5	0-0	0-0	3	6	9	4	0	4	0	1	0	0	1	4		3PT% FT%	5-10 22-25	90.0% 88.0%
10	Johnny Juzang		23:29	4-4	3-3	2-2	1	0	1	2	2	13	1	1	1	0	0	7	_			
Tear	n						2	1	3	П		0	г	2						Dead	Sell Reb	ounds: 0, 0
Tota	ia.			25-48	5-10	22-25	7	26	33	21	20	77	10	14	6	3	6	13				
													т	echi	nica	Fou	69: N	ONE				
enn	18800 - 64		Re	cord: 1		5-6)																
				FG	3P	FT			inds	Fo		то	40	то	от	Blo					ng By P	
NO.	Name		Min	FG M-A	3P M-A	FT M-A		DR	TOT	Fo	RD	ΤP	Į.	то	ST	Blo BS	cks BA	+/-	15t	FG%	8-25	32.0%
NO.	Name John Fulkerson	F	Min 32:24	FG M-A 3-10	3P M-A 0-0	FT M-A 10-12	OR 4	DR 3	TOT 7	4	12	16	2	0	1	0	BA 1		1 ⁵²	FG% 3PT%	8-25 2-11	32,0% 18,2%
NO.	Name John Fulkerson Uros Plavsic	F	Min 32:24 10:49	FG MA 3-10 1-3	3P M-A	FT M-A 10-12 0-0	0R	3 0	7 1	4 3	12 0	16	2	0	1 0	0 0	ВА	+/-	1 ⁵²	FG% 3PT% FT%	8-25 2-11 12-16	32,0% 18,2% 75%
NO. 10 34 23	Name John Fulkerson Uros Pjavsic Jordan Bowden	F G	Min 32:24 10:49 38:21	FG MA 3-10 1-3 5-12	3P M-A 0-0 0-0 1-4	FT M-A 10-12 0-0 5-6	4 1 2	3 0 7	7 1 9	4 3 2	12 0 5	16 2 16	2 0 2	0 1 2	1 0	0 0 1	1 1 1	*/- 17 -4 -15	1 ⁵²	FG% 3PT% FT% FG%	8-25 2-11 12-16 11-30	32.0% 18.2% 75% 36.7%
NO. 10 34 23	Name John Fulkerson Uros Plavsic	F G	Min 32:24 10:49 38:21 38:26	FG MA 3-10 1-3	3P MA 0.0 0.0 1.4 4.11	FT M.A 10-12 0-0 5-6 4-4	0R 4 1 2	3 0 7 2	7 1 9 3	4 3	12 0 5 3	16 2 16 18	2 0 2 2	0	1 0 0 1	0 0 1 0	1 1 1 0	+/- 17 -4 -15 -11	1 st 2 nd	FG% 3PT% FT% FG% 3PT%	8 25 2 11 12 16 11 30 5 15	32.0% 18.2% 75% 36.7% 33.3%
NO. 10 34 23 25 35	Name John Fulkerson Uros Plavsic Jordan Bowden Santiago Vescovi Yves Pons	F G	Min 32:24 10:49 38:21 38:26 39:27	FG MA 3-10 1-3 5-12 5-13 4-11	3P MA 0-0 0-0 1-4 4-11 1-5	FT M-A 10-12 0-0 5-6 4-4 0-0	0R 4 1 2 1	3 0 7 2 0	7 1 9 3 1	4 3 2 2 4	12 0 5 3	16 2 16 18	2 0 2 2 3	0 1 2 3 1	1 0 0 1 2	0 0 1 0 4	1 1 1 0 0	*/- 17 -4 -15 -11 -12	1 st 2 nd	FG% 3PT% FT% FG% 3PT% FT%	825 211 1216 1130 515 78	32,0% 18,2% 75% 36,7% 33,3% 87,5%
NO. 10 34 23 25	Name John Fulkerson Uros Plavsic Jordan Bowden Santiago Viscovi	F G	Min 32:24 10:49 38:21 38:26	FG MA 3-10 1-3 5-12 5-13	3P MA 0.0 0.0 1.4 4.11 1.5 1.5	FT M-A 10-12 0-0 5-6 4-4 0-0 0-0	0R 4 1 2	3 0 7 2	7 1 9 3	4 3 2 2	12 0 5 3	16 2 16 18 9 3	2 0 2 2 3 3	0 1 2 3	1 0 0 1	0 0 1 0 4 1	1 1 1 0 0	17 4 15 11 12 4	1 st 2 nd GM	FG% 3PT% FT% FG% 3PT% FT% FG%	8-25 2-11 12-16 11-30 5-15 7-8 19-56	32.0% 18.2% 75% 36.7% 33.3% 87.5% 34.5%
NO. 10 34 23 25 35 13 0	Name John Fulkerson Uros Plavaic Jordan Bowden Sentlago Vescovi Yves Pons Jalan Johnson Davorte Gaines	F G	Min 32:24 10:49 38:21 38:26 39:27 28:20 04:45	FG M-A 3-10 1-3 5-12 5-13 4-11 1-5 0-0	3P M-A 0-0 0-0 1-4 4-11 1-5 1-5 0-0	FT M-A 10-12 0-0 5-6 4-4 0-0 0-0 0-2	0R 4 1 2 1 1 0 0	3 0 7 2 0 1	7 1 9 3 1 1 1 1	4 3 2 2 4 4	12 0 5 3 0 1	16 2 16 18 9 3 0	2 0 2 2 3 3 0	0 1 2 3 1 0	1 0 0 1 2 0 1	0 0 1 0 4 1 0	BA 1 1 1 0 0 0 0 0 0	17 4 15 11 12 4 2	1 st 2 nd GM	FG% 3PT% FT% FG% 3PT% FT% FG% 3PT%	8 25 2 11 12 16 11 30 5 15 7 8 19 56 7 26	32,0% 18,2% 75% 35,7% 33,3% 87,5% 34,5% 26,9%
NO. 10 34 23 25 35 13 0 3	Name John Fukerson Uros Plavsic Jordan Bowden Sentiago Vescovi Yves Pons Jalan Johnson Davorte Gaines Drew Pember	F G G	Min 32:24 10:49 38:21 38:26 39:27 28:20 04:45 02:48	FG M-A 3-10 1-3 5-12 5-13 4-11 1-5 0-0 0-1	3P MA 0.0 0.0 1.4 4.11 1.5 1.5 0.0 0.1	FT M-A 10-12 0-0 5-6 4-4 0-0 0-2 0-0	0R 4 1 2 1 1 0 0	3 0 7 2 0 1 1	7 1 9 3 1 1 1 1 0	4 3 2 2 4 4 1 0	12 0 5 3 0 1 0	16 2 16 18 9 3 0	2 0 2 2 3 3 0 0	0 1 2 3 1 0 1	1 0 0 1 2 0 1 0	0 0 1 0 4 1 0	1 1 1 0 0 0 0	+/- 17 4 15 11 12 4 2 3	1 st 2 nd GM	FG% 3PT% FT% FG% 3PT% FT% FG% 3PT% FT%	8 25 2 11 12 16 11 30 5 15 7 8 19 56 7 26 19 24	32,0% 18,2% 75% 36,7% 33,3% 87,5% 34,5% 26,9% 79,2%
NO. 10 34 23 25 35 13 0 3 21	Name John Fukerson Uros Plavsic Jordan Bowden Santiago Vascovi Yves Pons Jalan Johnson Davorte Geines Draw Pember Olivier Nkamhous	F G G	Min 32:24 10:49 38:21 38:26 39:27 28:20 04:45	FG M-A 3-10 1-3 5-12 5-13 4-11 1-5 0-0	3P M-A 0-0 0-0 1-4 4-11 1-5 1-5 0-0	FT M-A 10-12 0-0 5-6 4-4 0-0 0-0 0-2	0R 4 1 2 1 1 0 0 0	DR 3 0 7 2 0 1 1 0 2	7 1 9 3 1 1 1 1 0 2	4 3 2 2 4 4	12 0 5 3 0 1	16 2 16 18 9 3 0 0	2 0 2 2 3 3 0	0 1 2 3 1 0 1 0	1 0 0 1 2 0 1	0 0 1 0 4 1 0	BA 1 1 1 0 0 0 0 0 0	17 4 15 11 12 4 2	1 st 2 nd GM	FG% 3PT% FT% FG% 3PT% FT% FG% 3PT% FT%	8 25 2 11 12 16 11 30 5 15 7 8 19 56 7 26 19 24	32,0% 18,2% 75% 35,7% 33,3% 87,5% 34,5% 26,9%
NO. 10 34 23 25 35 13 0 3 21 Tear	Name John Fulkerson Uros Pjavsic Jordan Bowden Santiago Vescovi Yves Pons Jalan Johnson Davorte Gaines Drew Pember Olivier Nikamhous	F G G	Min 32:24 10:49 38:21 38:26 39:27 28:20 04:45 02:48	FG M-A 3-10 1-3 5-12 5-13 4-11 1-5 0-0 0-1 0-0	3P M-A 0-0 0-0 1-4 4-11 1-5 1-5 0-0 0-1 0-0	FT M-A 10-12 0-0 5-6 4-4 0-0 0-2 0-0 0-0	0R 4 1 2 1 1 0 0 0 0	DR 3 0 7 2 0 1 1 0 2 1	7 1 9 3 1 1 1 0 2 4	9F 4 3 2 2 4 4 1 0 0	12 0 5 3 0 1 0	16 2 16 18 9 3 0 0 0	2 0 2 3 3 0 0 0	0 1 2 3 1 0 1 0 0	1 0 0 1 2 0 1 0 0	0 0 1 0 4 1 0 0 0	1 1 1 0 0 0 0 0	+1 -4 -15 -11 -12 -4 -2 -3 -3 -3	1 st 2 nd GM	FG% 3PT% FT% FG% 3PT% FT% FG% 3PT% FT%	8 25 2 11 12 16 11 30 5 15 7 8 19 56 7 26 19 24	32,0% 18,2% 75% 36,7% 33,3% 87,5% 34,5% 26,9% 79,2%
NO. 10 34 23 25 35 13 0 3 21 Tear	Name John Fulkerson Uros Pjavsic Jordan Bowden Santiago Vescovi Yves Pons Jalan Johnson Davorte Gaines Drew Pember Olivier Nikamhous	F G G	Min 32:24 10:49 38:21 38:26 39:27 28:20 04:45 02:48	FG M-A 3-10 1-3 5-12 5-13 4-11 1-5 0-0 0-1	3P M-A 0-0 0-0 1-4 4-11 1-5 1-5 0-0 0-1 0-0	FT M-A 10-12 0-0 5-6 4-4 0-0 0-2 0-0 0-0	0R 4 1 2 1 1 0 0 0	DR 3 0 7 2 0 1 1 0 2 1	7 1 9 3 1 1 1 1 0 2	4 3 2 2 4 4 1 0	12 0 5 3 0 1 0	16 2 16 18 9 3 0 0	2 0 2 2 3 3 0 0	0 1 2 3 1 0 1 0 0 0	1 0 0 1 2 0 1 0	0 0 1 0 4 1 0 0 0	BA 1 1 1 0 0 0 0 0 0 0 0 0 0 0	17 4 15 11 12 4 2 3 3	1 st 2 nd GM	FG% 3PT% FT% FG% 3PT% FT% FG% 3PT% FT%	8 25 2 11 12 16 11 30 5 15 7 8 19 56 7 26 19 24	32,0% 18,2% 75% 36,7% 33,3% 87,5% 34,5% 26,9% 79,2%
NO. 10 34 23 25 35 13 0 3 21 Tear	Name John Fulkerson Uros Pjavsic Jordan Bowden Santiago Vescovi Yves Pons Jalan Johnson Davorte Gaines Drew Pember Olivier Nikamhous	G G G	Min 32:24 10:49 38:21 38:26 39:27 28:20 04:45 02:48 04:40	FG M-A 3-10 1-3 5-12 5-13 4-11 1-5 0-0 0-1 0-0	3P M-A 0-0 0-0 1-4 4-11 1-5 1-5 0-0 0-1 0-0	FT M-A 10-12 0-0 5-6 4-4 0-0 0-2 0-0 0-0	0R 4 1 2 1 1 0 0 0 0	DR 3 0 7 2 0 1 1 0 2 1	7 1 9 3 1 1 1 0 2 4	9F 4 3 2 2 4 4 1 0 0	12 0 5 3 0 1 0	16 2 16 18 9 3 0 0 0	2 0 2 2 3 3 0 0	0 1 2 3 1 0 1 0 0 0	1 0 0 1 2 0 1 0	0 0 1 0 4 1 0 0 0	BA 1 1 1 0 0 0 0 0 0 0 0 0 0 0	+1 -4 -15 -11 -12 -4 -2 -3 -3 -3	1 st 2 nd GM	FG% 3PT% FT% FG% 3PT% FT% FG% 3PT% FT%	8 25 2 11 12 16 11 30 5 15 7 8 19 56 7 26 19 24	32,0% 18,2% 75% 36,7% 33,3% 87,5% 34,5% 26,9% 79,2%
NO. 10 34 23 25 35 13 0 3 21 Tear	Name John Fukerson Uros Pjavaic Jordan Bowden Santiago Vescovi Yves Pons Jakin Johnson Davorte Gaines Draw Pambor Olivier Nixamhous	G G G	Min 32:24 10:49 38:21 38:25 39:27 28:20 04:45 02:48 04:40	FG M-A 3-10 1-3 5-12 5-13 4-11 1-5 0-0 0-1 0-0	3P M-A 0-0 0-0 1-4 4-11 1-5 1-5 0-0 0-1 0-0 7-26	FT M-A 10-12 0-0 5-6 4-4 0-0 0-2 0-0 0-0 19-24	0R 4 1 2 1 1 0 0 0 3	0R 3 0 7 2 0 1 1 0 2 1 17	7 1 9 3 1 1 1 0 2 4 29	9F 4 3 2 2 4 4 1 0 0	12 0 5 3 0 0 1 0 0	16 2 16 18 9 3 0 0 0	2 0 2 2 3 3 0 0 0	0 1 2 3 1 0 1 0 0 0 8	1 0 0 1 2 0 1 0 0 0 5 mice	0 0 1 0 4 1 0 0 0 0 Fou	8A 1 1 1 1 0 0 0 0 0 0 0	17 4 15 11 12 4 2 3 3 13	1 st 2 nd GM	FG% 3PT% FT% FG% 3PT% FT% FG% 3PT% FT%	8 25 2 11 12 16 11 30 5 15 7 8 19 56 7 26 19 24	32,0% 18,2% 75% 36,7% 33,3% 87,5% 34,5% 26,9% 79,2%
NO. 10 34 23 25 35 13 0 3 21 Tear Tota	Name John Fukerson Uros Pjavaic Jordan Bowden Santiago Vescovi Yves Pons Jalan Johnson Davorte Gaines Drew Pambar Ojivier Nkamhoua t set lead 13	F G G G G G G (C)	Min 32:24 10:49 38:21 38:26 39:27 28:20 04:45 02:48 04:40 TEN 2 (1 ⁸¹ 1)	FG M-A 3-10 1-3 5-12 5-13 4-11 1-5 0-0 0-1 0-0 19-55 N	3P M-A 0-0 0-0 1-4 4-11 1-5 1-5 0-0 0-1 0-0 7-26	FT M-A 10-12 0-0 5-6 4-4 0-0 0-2 0-0 0-0 19-24 ts from	0R 4 1 2 1 1 0 0 0 3	0R 3 0 7 2 0 1 1 0 2 1 17	7 1 9 3 1 1 1 0 2 4 29 EN T	9F 4 3 2 2 4 4 1 0 0 20	12 0 5 3 0 0 1 0 0	16 2 16 18 9 3 0 0 0 0	2 0 2 2 3 3 0 0 0	0 1 2 3 1 0 1 0 0 0 8	1 0 0 1 2 0 1 0 0 0 5 micel	0 0 1 0 4 1 0 0 0 0 Fou	BA 1 1 1 0 0 0 0 0 0 0 0 0 0 0 0 0 0 0 0	17 4 15 11 12 4 2 3 3 13	1 st 2 nd GM	FG% 3PT% FT% FG% 3PT% FT% FG% 3PT% FT%	8 25 2 11 12 16 11 30 5 15 7 8 19 56 7 26 19 24	32,0% 18,2% 75% 36,7% 33,3% 87,5% 34,5% 26,9% 79,2%
NO. 10 34 23 35 13 0 3 21 Tear Tota	Name John Fukerson Urca Pjävaic Jordan Bonden Santiago Vescovi Yves Pons Jalan Johnson Darvorde Gaines Derew Peamber Olivier Nitamhous n ts social and a santiago Scoring Run g, 3	KEN (2 rd 0.44) (1 ^{rl} 6.23)	Min 32:24 10:49 38:21 38:26 39:27 28:20 04:45 02:48 04:40 TEN 2 (1 ⁸¹ 1)	FG M-A 3-10 1-3 5-12 5-13 4-11 1-5 0-0 0-1 0-0 19-55 N	3P M-A 0-0 0-0 1-4 4-11 1-5 1-5 0-0 0-1 0-0 7-26	FT M-A 10-12 0-0 5-6 4-4 0-0 0-2 0-0 0-0 19-24 ts from	0R 4 1 2 1 1 0 0 0 0 3	3 0 7 2 0 1 1 0 2 1 17	7 1 9 3 1 1 1 0 2 4 29 EN T 7 8	9F 4 3 2 2 4 4 1 0 0	12 0 5 3 0 0 1 0 0	16 2 16 18 9 3 0 0 0 0	2 0 2 2 3 3 0 0 0	0 1 2 3 1 0 1 0 0 0 8	1 0 0 1 2 0 1 0 0 0 5 mice	0 0 1 0 4 1 0 0 0 Fou	8A 1 1 1 1 0 0 0 0 0 0 0	17 4 15 11 12 4 2 3 3 13	1 st 2 nd GM	FG% 3PT% FT% FG% 3PT% FT% FG% 3PT% FT%	8 25 2 11 12 16 11 30 5 15 7 8 19 56 7 26 19 24	32,0% 18,2% 75% 36,7% 33,3% 87,5% 34,5% 26,9% 79,2%
NO. 10 34 23 25 35 13 0 3 21 Tear Tota Bigg	Name John Fukerson Uros Pjavaic Jordan Bowden Santiago Vescovi Yves Pons Jalan Johnson Davorte Gaines Drew Pambar Ojivier Nkamhoua t set lead 13	F G G G G G G (C)	Min 32:24 10:49 38:21 38:26 39:27 28:20 04:45 02:48 04:40 TEN 2 (1 ⁸¹ 1)	FG M-A 3-10 1-3 5-12 5-13 4-11 1-5 0-0 0-1 0-0 19-55 N	3P MA 0-0 0-0 1-4 4-11 1-5 1-5 0-0 0-1 0-0 7-26 Point Turn Paint Seco	FT M-A 10-12 0-0 5-6 4-4 0-0 0-2 0-0 0-0 19-24 ts from	0R 4 1 2 1 1 0 0 0 3 12	3 0 7 2 0 1 1 1 0 2 1 1 17	7 1 9 3 1 1 1 0 2 4 29 EN T 7 8	9F 4 3 2 2 4 4 1 0 0 20 ENI	12 0 5 3 0 0 1 0 0	16 2 16 18 9 3 0 0 0 0 64 Peri	2 0 2 2 3 3 0 0 0	0 1 2 3 1 0 1 0 0 8 echi	1 0 0 1 2 0 1 0 0 5 mics	0 0 1 0 0 0 0 Fou	BA 1 1 1 1 0 0 0 0 0 0 0 0 0 0 0 0 0 0 0	17 4 15 11 12 4 2 3 3 13	1 st 2 nd GM	FG% 3PT% FT% FG% 3PT% FT% FG% 3PT% FT%	8 25 2 11 12 16 11 30 5 15 7 8 19 56 7 26 19 24	32,0% 18,2% 75% 36,7% 33,3% 87,5% 34,5% 26,9% 79,2%

- Tennessee had no answer for 15th-ranked Kentucky on Feb. 8, 2020, falling to the Wildcats, 77-64, at Thompson-Boling Arena.
- In his first-ever taste of the heated border rivalry, freshman **Santiago Vescovi** led the Vols offensively, tying his career-high for points with 18.

 Senior **Jordan Bowden** and junior **John Fulkerson** both added 16 points for the Big
- Orange, as Bowden finished with a team-high nine rebounds.
- Tennessee junior Yves Pons finished the game with four blocks, extending his streak of consecutive games with at least one block to 23.
- Immanuel Quickley led Kentucky with 18 points.
- In the first half LIK went on an 8-0 run to build an 11-point lead. The Vols responded with
- In the first fail, VK well of all 8-0 full to build all repoint lead. The vois responded with their own 5-0 scoring streak to make it a six-point game, 26-20.
 The Wildcats hung tough and built on their lead, but Fulkerson closed out the first half with a pair of free throws to cut Kentucky's halftime lead to seven, 37-30.
- **At the break, Fulkerson led the Vols with 12 points, eight of which came at the foul line.

 The junior also recorded four rebounds in the first 20 minutes.

 Coming out of the break, Fulkerson scored Tennessee's first three points of the second
- half, and Vescovi followed with one of his four 3-pointers of the afternoon
- With just more than nine minutes left in the contest, Vescovi hit his third triple of the half to bring the Vols within four points, but Kentucky had an answer for every charge Tennessee attempted to mount down the stretch.

2019-20 Tennessee Basketball Tennessee Combined Team Statistics (as of Feb 08, 2020) All games



RECORD:	OVERALL	HOME	AWAY	NEUTRAL
ALL GAMES	13-10	8-5	3-4	2-1
CONFERENCE	5-5	2-3	3-2	0-0
NON-CONFERENCE	8-5	6-2	0-2	2-1

					Total		3-Poir	nt	F-Thro	W		Rebou	ınds									
##	Player	gp-gs	min	avg	fg-fga	fg%	3fg-fga	3fg%	ft-fta	ft%	off	def	tot	avg	pf	dq	a	to	blk	stl	pts	avg
23	Bowden, Jordan	23-23	775	33.7	100-272	.368	34-129	.264	67-84	.798	11	82	93	4.0	47	0	56	37	8	26	301	13.1
01	Turner,Lamonte	11-11	369	33.5	40-129	.310	11-47	.234	44-59	.746	7	32	39	3.5	21	0	78	42	2	20	135	12.3
10	Fulkerson, John	23-23	678	29.5	108-171	.632	0-0	.000	65-85	.765	46	91	137	6.0	68	1	33	39	19	29	281	12.2
35	Pons, Yves	23-23	765	33.3	97-201	.483	24-72	.333	38-57	.667	37	78	115	5.0	58	0	26	34	61	9	256	11.1
25	Santiago Vescovi	11-11	322	29.3	36-101	.356	24-66	.364	23-28	.821	9	35	44	4.0	32	1	39	39	1	13	119	10.8
05	James, Josiah-Jordan	20-20	614	30.7	53-143	.371	22-60	.367	28-34	.824	20	94	114	5.7	50	3	57	51	14	16	156	7.8
34	Plavsic, Uros	8-3	90	11.3	14-32	.438	0-0	.000	6-11	.545	7	4	11	1.4	18	0	2	4	0	2	34	4.3
21	Nkamhoua, Olivier	23-0	291	12.7	37-66	.561	1-4	.250	10-19	.526	29	47	76	3.3	41	0	7	28	14	3	85	3.7
13	Johnson, Jalen	23-0	364	15.8	24-65	.369	17-51	.333	13-15	.867	11	37	48	2.1	32	1	24	11	10	6	78	3.4
00	Gaines, Davonte	21-1	195	9.3	12-38	.316	3-15	.200	22-28	.786	7	26	33	1.6	19	0	10	7	4	14	49	2.3
03	Pember, Drew	18-0	114	6.3	8-24	.333	3-15	.200	10-14	.714	10	12	22	1.2	13	0	5	5	2	1	29	1.6
33	Kent,Zach	2-0	10	5.0	1-2	.500	1-2	.500	0-0	.000	0	2	2	1.0	1	0	0	1	0	0	3	1.5
04	Fleschman, Jacob	4-0	7	1.8	1-3	.333	1-3	.333	0-0	.000	0	0	0	0.0	0	0	1	1	0	0	3	0.8
30	Jancek, Brock	4-0	6	1.5	0-1	.000	0-0	.000	0-0	.000	0	0	0	0.0	0	0	0	0	0	0	0	0.0
	Team										36	42	78					7				
	Total	23	4600		531-1248	.425	141-464	.304	326-434	.751	230	582	812	35.3	400	6	338	306	135	139	1529	66.5
	Opponents	23	4600		504-1277	.395	136-430	.316	286-410	.698	240	548	788	34.3	432	-	233	306	71	167	1430	62.2

TEAM STATISTICS	UT	OPP
SCORING	1529	1430
Points per game	66.5	62.2
Scoring margin	+4.3	-
FIELD ĞOALŠ-ATT	531-1248	504-1277
Field goal pct	.425	.395
3 POINT FG-ATT	141-464	136-430
3-point FG pct	.304	.316
3-pt FG made per game	6.1	5.9
FREE THROWS-ATT	326-434	286-410
Free throw pct	.751	.698
F-Throws made per game	14.2	12.4
REBOUNDS	812	788
Rebounds per game	35.3	34.3
Rebounding margin	+1.0	-
ASSISTS	338	233
Assists per game	14.7	10.1
TURNOVERS	306	306
Turnovers per game	13.3	13.3
Turnover margin	+0.0	-
Assist/turnover ratio	1.1	0.8
STEALS	139	167
Steals per game	6.0	7.3
BLOCKS	135	71
Blocks per game	5.9	3.1
ATTENDANČE	246139	89547
Home games-Avg/Game	13-18934	7-11106
Neutral site-Avg/Game	-	3-3934

Score by Periods	1st	2nd	Totals
Tennessee	720	809	1529
Opponents	690	740	1430

	Date	Opponent		Score	Att.
_	11/05/19	UNC ASHEVILLE	W	78-63	19273
	11/12/19	MURRAY STATE	W	82-63	16913
1	11/16/19	vs Washington	W	75-62	6802
	11/20/19	ALABAMA STATE	W	76-41	18176
	11/25/19	CHATTANOOGA	W	58-46	18556
2	11/29/19	vs Florida State	L	57-60	2500
2	11/30/19	vs VCU	W	72-69	2500
	12/04/19	FLORIDA A&M	W	72-43	17187
	12/14/19	MEMPHIS	L	47-51	21868
	12/18/19	at Cincinnati	L	66-78	12012
	12/21/19	JACKSONVILLE STATE	W	75-53	18247
	12/28/19	WISCONSIN	L	48-68	21678
*	01/04/20	LSU	L	64-78	18653
*	01/07/20	at Missouri	W	69-59	8663
*	01/11/20	SOUTH CAROLINA	W	56-55	19603
*	01/15/20	at Georgia	L	63-80	10313
*	01/18/20	at Vanderbilt	W	66-45	12693
*	01/21/20	OLE MISS	W	73-48	17031
3	01/25/20	at Kansas	L	68-74	16300
*	01/28/20	TEXAS A&M	1	58-63	17722
*	02/01/20	at Mississippi St.	i i	73-86	8113
*	02/04/20	at Alabama	W	69-68	9651
*	02/08/20	KENTUCKY	L	64-77	21232

^{1 =} James Naismith Classic (Toronto, Ont.) 2 = Emerald Coast Classic (Niceville, Fla.) 3 = Big 12/SEC Challenge * = Southeastern Conference game

2019-20 Tennessee Basketball Tennessee Combined Team Statistics (as of Feb 08, 2020) Conference games only



RECORD:	OVERALL	HOME	AWAY	NEUTRAL
ALL GAMES	5-5	2-3	3-2	0-0
CONFERENCE	5-5	2-3	3-2	0-0
NON-CONFERENCE	0-0	0-0	0-0	0-0

					Total		3-Poi	nt	F-Thro	W		Rebou	ınds									
##	Player	gp-gs	min	avg	fg-fga	fg%	3fg-fga	3fg%	ft-fta	ft%	off	def	tot	avg	pf	dq	a	to	blk	stl	pts	avg
23	Bowden, Jordan	10-10	349	34.9	41-121	.339	8-57	.140	37-49	.755	7	34	41	4.1	21	0	24	17	3	14	127	12.7
10	Fulkerson, John	10-10	312	31.2	45-77	.584	0-0	.000	37-44	.841	19	45	64	6.4	28	0	14	15	7	11	127	12.7
25	Santiago Vescovi	10-10	290	29.0	32-92	.348	23-61	.377	23-27	.852	9	30	39	3.9	27	0	36	39	1	12	110	11.0
05	James, Josiah-Jordan	7-7	225	32.1	24-57	.421	13-28	.464	10-12	.833	4	31	35	5.0	19	2	21	15	7	8	71	10.1
35	Pons, Yves	10-10	342	34.2	38-88	.432	10-33	.303	12-21	.571	18	27	45	4.5	26	0	17	19	30	3	98	9.8
34	Plavsic, Uros	7-3	86	12.3	14-32	.438	0-0	.000	6-11	.545	7	4	11	1.6	17	0	2	4	0	2	34	4.9
13	Johnson, Jalen	10-0	209	20.9	13-35	.371	11-31	.355	9-10	.900	7	18	25	2.5	25	1	18	5	7	6	46	4.6
21	Nkamhoua, Olivier	10-0	94	9.4	11-14	.786	0-0	.000	4-5	.800	5	12	17	1.7	14	0	3	11	7	0	26	2.6
03	Pember, Drew	8-0	42	5.3	4-10	.400	2-7	.286	2-2	1.000	2	3	5	0.6	7	0	2	2	0	0	12	1.5
00	Gaines, Davonte	9-0	49	5.4	2-8	.250	0-3	.000	0-2	.000	1	9	10	1.1	8	0	0	2	0	4	4	0.4
04	Fleschman, Jacob	1-0	1	1.0	0-0	.000	0-0	.000	0-0	.000	0	0	0	0.0	0	0	0	0	0	0	0	0.0
30	Jancek, Brock	1-0	1	1.0	0-1	.000	0-0	.000	0-0	.000	0	0	0	0.0	0	0	0	0	0	0	0	0.0
	Team										17	18	35					1				
	Total	10	2000		224-535	.419	67-220	.305	140-183	.765	96	231	327	32.7	192	3	137	130	62	60	655	65.5
	Opponents	10	2000		221-554	.399	64-207	.309	153-204	.750	124	237	361	36.1	190	-	103	133	31	73	659	65.9

TEAM STATISTICS	UT	OPP
SCORING	655	659
Points per game	65.5	65.9
Scoring margin	-0.4	-
FIELD GOALS-ATT	224-535	221-554
Field goal pct	.419	.399
3 POINT FG-ATT	67-220	64-207
3-point FG pct	.305	.309
3-pt FG made per game	6.7	6.4
FREE THROWS-ATT	140-183	153-204
Free throw pct	.765	.750
F-Throws made per game	14.0	15.3
REBOUNDS	327	361
Rebounds per game	32.7	36.1
Rebounding margin	-3.4	-
ASSISTS	137	103
Assists per game	13.7	10.3
TURNOVERS	130	133
Turnovers per game	13.0	13.3
Turnover margin	+0.3	-
Assist/turnover ratio	1.1	0.8
STEALS	60	73
Steals per game	6.0	7.3
BLOCKS	62	31
Blocks per game	6.2	3.1
ATTENDANČE	94241	49433
Home games-Avg/Game	5-18848	5-9887
Neutral site-Avg/Game	-	0-0

Score by Periods	1st	2nd	Totals
Tennessee	305	350	655
Opponents	312	347	659

	Date	Opponent		Score	Att.
*	01/04/20	LSU	L	64-78	18653
*	01/07/20	at Missouri	W	69-59	8663
*	01/11/20	SOUTH CAROLINA	W	56-55	19603
*	01/15/20	at Georgia	L	63-80	10313
*	01/18/20	at Vanderbilt	W	66-45	12693
*	01/21/20	OLE MISS	W	73-48	17031
*	01/28/20	TEXAS A&M	L	58-63	17722
*	02/01/20	at Mississippi St.	L	73-86	8113
*	02/04/20	at Alabama	W	69-68	9651
*	02/08/20	KENTUCKY	L	64-77	21232

^{1 =} James Naismith Classic (Toronto, Ont.) 2 = Emerald Coast Classic (Niceville, Fla.) 3 = Big 12/SEC Challenge * = Southeastern Conference game





DAVONTE GAINES duh-VON-tav Fr. • G • 6-7 • 178 • Buffalo, N.Y./Hargrave Military Academy (Va.) GP/GS PPG APG RPG FG% 3FG% FT%

Career Highs Pts: 9 Reb: 6 Ast: 3 Stl: 3 Min: 26

• True freshman has appeared in all but two games thus far, averaging 9.3 minutes per game • Has provided a positive spark off the bench for the Vols in each of their last three games

• Earned his first career start and played a season-high 26 minutes against Wisconsin (12/28/19)

• Provided a huge spark off the bench at Alabama (2/4/20), recording two steals and a rebound.

• Played 20 minutes off the bench against Florida A&M (12/4/19), scoring seven points















		PPG		APG	FG%	3FG%	FT%
19-20	11/11	12.3	3.5	7.1	.310	.234	.746
Career	106/36	10.2	2.9	3.3	.382	.341	.801
Caree	r Highs	Pts: 25	Reb: 9	Ast	: 14	Stl: 4	Min: 41

• Announced following UT's win on Dec. 21 that he was ending his UT career due to thoracic outlet syndrome

• At that time, his 7.1 apg ranked second in the SEC and 11th nationally

• Preseason All-SEC pick and Cousy Award candidate finished 12th in program history with 347 career assists

• His 171 career 3-pointers rank tied for 10th-most in program history • He is one of only five Vols ever to total 1,000 points, 300 rebounds and 300 assists in their career

• The 2018 SEC Co-Sixth Man of the Year graduated in May of 2019 with a degree in Communication Studies





DREW PEMBER Fr. • F • 6-9 • 207 • Knoxville, Tenn./Bearden High School GP/GS PPG RPG APG FG% 3FG% FT%

Career Highs Pts: 8 Reb: 5 Ast: 1 Stl: 1 Min: 15

• Played an effective 10 minutes off the bench against South Carolina (1/11/20), tallying five points and two rebounds

• True freshman from Knoxville has seen action in 18 games, averaging 6.3 minutes off the bench

• Provided an instant impact against Memphis (12/14/19), logging four points, four rebounds and an assist • Tallied first collegiate points (8), blocks (2) and assist (1), while also pulling in five rebounds in UT's victory over Alabama State (11/20/19)





JACOB FLESCHMAN

Jr. • G • 6-3 • 176 • Austin, Texas/Westlake High School

	GP/GS	PPG	RPG	APG	FG%	3FG%	FT%
19-20	4/0	0.8	-	0.3	.333	.333	-
Career	11/0	0.5	0.1	0.2	.286	.333	-

Career Highs Pts: 3 Reb: 1 Asst: 1 Stl: -

• Rick Barnes surprised him following the Vols' victory at Vanderbilt (1/18/20) by announcing to the team that he was being placed on scholarship

- Extremely accurate shooter is on track to complete his degree in Business Finance in May
- Scored three points in two minutes of action in UT's victory over Alabama State (11/20/19)
- After redshirting his first year in the program (2016-17), he has appeared in 11 career games
- Known to his teammates by his nickname, "Blackjack" (given to him as an 8-year-old by Kevin Durant)







INSIAH-INRDAN IAMES

Fr. • G • 6-6 • 208 • Charleston, S.C./Porter-Gaud School

			,				
	GP/GS	PPG	RPG	APG	FG%	3FG%	FT%
9-20	20/20	7.8	5.7	2.9	.371	.367	.824

Career Highs Pts: 15 Reb: 13 Ast: 6 Stl: 3 Min: 39

• Is day-to-day after missing UT's last three games with a groin injury

- Leads the Vols in 3-point percentage (.367) and is second in rebounding (5.7 rpg) and assists (2.9 apg)
- · Ranks second on the team with 3.0 assists per game during SEC play
- Logged career-highs for points (15) and minutes (39) in his SEC debut vs. LSU (1/4/20)
- Has totaled 10+ rebounds twice this season, with a high of 13 vs. Alabama State (11/20/19)



JOHN FULKERSON

Jr. • F • 6-9 • 212 • Kingsport, Tenn./The Christ School (N.C.)

	GP/GS	PPG	RPG	APG	SPG	FG%	FT%
19-20	23/23	12.2	6.0	1.4	1.3	.632	.765
Career	99/30	5.0	3.3	0.8	0.7	.587	.715

Career Highs Pts: 22 Reb: 12 Asst: 5 Stl: 4 Min: 37

- On track to complete his degree in Recreation and Sport Management in May
- During SEC play, he leads the team in rebounding (6.4 rpg) and shares the team lead in scoring (12.7 ppg)
- Ranks seventh in the SEC in free-throw percentage during league games with a mark of .841 (37 of 44)
- Leads the Vols in rebounding during league play and ranks 14th in the SEC (6.4 rpg)
- Poured in a career-high 22 points at Alabama (2/4/20), finishing 8-of-9 from the field
- Serves on the SEC Men's Basketball Leadership Council and UT's Student-Athlete Advisory Committee





JALEN JOHNSON

JI. * 6 * 6-6 * 196 * DUITIAIII, N.G./ WESIEYAII GIIIISIIAII AGAUEIIIY											
	GP/GS	PPG	RPG	APG	FG%	3FG%	FT%				
19-20	23/0	3.4	2.1	1.1	.369	.333	.867				
Career	62/0	2.1	1.2	0.6	.419	.377	.800				

Career Highs Pts: 13 Reb: 6 Asst: 5 Blk: 3 Min: 29

• Completed his degree in Communication Studies in December; now wears the "SEC Graduate" pa	tch
Owns a 3.6 assist/turnover ratio in league action	

- At Mississippi State (2/1/20), he recorded career-highs in points (13), assists (5) and steals (4)
- Scored a then-career-high 11 points in a career-high 29 minutes off the bench at Missouri (1/7/20)
- Is enrolled in UT's VOLeaders Academy, an intensive, year-long leadership curriculum
- Serves on UT's Student-Athlete Advisory Committee (SAAC), along with fellow team rep John Fulkerson





OLIVIER NKAMHOUA OH-liv-ee-AY KAHM-wuh Fr. • F • 6-8 • 224 • Helsinki, Finland/ishop Walsh School (Md.)

			,	uu,	,		·····
	GP/GS	PPG	RPG	APG	FG%	3FG%	FT%
19-20	23/0	3.7	3.3	0.3	.561	.250	.526

Career Highs Pts: 11 Reb: 13 Blk: 3 StI: 1 Min: 23

- True freshman has been the first Vol off the bench in 12 games this season, averaging 12.7 mpg
- In limited action in a reserve role, he is shooting .786 (11-of-14) during SEC play
- Against Texas A&M (1/28/20), he blocked a season-high three shots
- Scored 10 points, pulled in four rebounds and rejected two shot attempts against Ole Miss (1/21/20)
- Had 10 rebounds against Wisconsin (12/28/19), marking his second 10+ rebound effort of the season
- Recorded his first career double-double (11 pts, 13 rebs) in UT's win over Florida A&M (12/4/19)







JORDAN BOWDEN RAI I-din Sr. • G • G-5 • 193 • Knoxville, Tenn /22 Feet Academy (S.C.)

,,, ,	0 0 100	moximo, romm, EE root Addading (did)					
	GP/GS	PPG	RPG	APG	FG%	3FG%	FT%
9-20	23/23	13.1	4.0	2.4	.368	.264	.798
Career	124/91	10.0	3.5	1.9	.400	.339	.794

Career Highs Pts: 26 Reb: 12 Asst: 7 Stl: 6 Min: 40

sahn-tee-AH-go vess-CO-vee

Career Highs Pts: 18 Reb: 8 Ast: 6 Stl: 3 Min: 39

3.5 .356 .364

On track to complete his degree in Africana Studies in May

- Ranks third among active SEC players in points (1,242) and steals (123) and fifth in 3-point makes (171)
- Tied with teammate Lamonté Turner and VFL Greg Bell for 10th on UT's career 3-point makes list (171)
- At Alabama (2/4/20), he scored 20 points (16 in the second half) and tallied a career-high six steals
- Scored a career-high 26 points while draining a career best six 3-pointers against Murray State (11/12/19)
- Knoxville's Carter High School retired his No. 3 jersey on Dec. 19







SANTIAGO VESCOVI Fr. • G • 6-3 • 188 • Montevideo, Uruguay/NBA Global Academy GP/GS PPG RPG APG FG% 3FG% FT%

- A mid-year addition to the roster, the 18-year-old guard arrived in Knoxville on Dec. 28
- Leads the Vols and ranks ninth in the SEC in assists with 3.6 assists per game during league play • Ranks seventh in the SEC in 3-point makes during league play, with 23 (2.3 3FG per game)
- At Mississippi State (2/1/20) he scored 16 points on a season-high-tying six made field goals
- Scored 10 points and dished off a season-high six assists against Texas A&M (1/28/20) • His six 3-pointers vs. LSU were the most makes ever by a Vol in his debut game





UROŠ PLAVŠIĆ Ü-rōsh PLÄV-chich RS-Fr. • F • 7-0 • 240 • Fuveau, France/INSEP Academy GP/GS PPG RPG BPG FG% 3FG%

Career Highs Pts: 16 Reb: 3 Blk: -

0.0 .438

- Arizona State transfer was inactive for UT's first 15 games, as his NCAA waiver for immediate eligibility was denied; was finally ruled eligible by the NCAA's Committee for Legislative Relief on Jan. 14
- Earned his first career start at Mississippi State (2/1/20), scoring 16 points on 6-of-12 shooting from the field in a season-high 26 minutes Tallied five points and three rebounds in 17 minutes of action in his collegiate debut at UGA (1/15/20)
- Stl: 1 Min: 26 Just the sixth 7-footer in program history and the first since Steve Hamer (1992-96)
- Jr. G/F 6-6 209 Fuveau, France/INSEP Academy GP/GS PPG RPG BPG FG% 3FG% FT% 19-20 Career 82/36 0.9 .491 .330 .608
- Career Highs Pts: 24 Reb: 14 Blk: 6 Stl: 2 Min: 40
- Leads the SEC and ranks 18th nationally with 2.7 blocks per game
- Needs just 13 blocks to set UT's single-season blocks record
- · Averaging 3.0 blocks per game in SEC play (30 total), which leads the league • Has had 3+ blocks in 14 games this season and has recorded at least one block in every game
- Recorded a double-double at Alabama (2/4/20), tallying 14 points and a career-high 14 rebounds • Scored a career-high 24 points, pulled in seven boards and blocked three shots at #3 Kansas (1/25/20)





YVES PONS

EEV PAHNS