# HOW TO FOLLOW



**SEC METWORK** 

Dave Neal (PxP) Debbie Antonelli (Analyst)



# RAZORBACK SPORTS NETWORK

Chuck Barrett (PxP) Matt Zimmerman (Analyst)



**SATELLITE RADIO** Sirius: -- • XM: 381 Online Channel: 971

# LIVE STATS / WATCH SEC NETWORK ONLINE www.Arkansas.StatBroadcast.com

w esnn com/watch?id=h718e8d4-60a8-4h4a-h622-a37142e035h0

http://www.espn.com/watch?id		
2019-20 RAZORBA Schedule/Resul	OVERALL: 18 SEC: 6-9	-10
Nov. 5 Rice Tuesday Owls	FAYETTEVILLE BUD WALTON ARENA	91 43
Nov. 12 North Texas Tuesday Mean Green	FAYETTEVILLE BUD WALTON ARENA	<b>◎</b> W 66 43
Nov. 16 SATURDAY GRIZZLIES  MONTANA +  GRIZZLIES	FAYETTEVILLE BUD WALTON ARENA	<b>◎</b> W 64 46
Nov. 19 Texas Southern +	FAYETTEVILLE BUD WALTON ARENA	<b>◎</b> W 82 51
Nov. 22 South Dakota +	FAYETTEVILLE BUD WALTON ARENA	<b>®</b> ₩ 77 56
Nov. 25 Monday  AT GEORGIA TECH YELLOW JACKETS	ATLANTA, GA. McCamish Pavilion	ACCN WOT 62 61
Nov.30 Northern Kentucky +	FAYETTEVILLE BUD WALTON ARENA	<b>9339 W</b> 66 60
Dec. 3	FAYETTEVILLE BUD WALTON ARENA	<b>99 69 61</b> €
DEC. 7 SATURDAY  AT WESTERN KENTUCKY HILLTOPPERS		
DEC. 14 TULSA SATURDAY GOLDEN HURRICANE	FAYETTEVILLE BUD WALTON ARENA	<b>□</b> W 98 79
DEC. 21 VS VALPARAISO  SATURDAY  CRUSADERS	NORTH LITTLE ROCK SIMMONS BANK ARENA	W 72 68
DEC. 29 I AT INDIANA SUNDAY HOOSIERS	BLOOMINGTON, IND. SIMON SKJODT ASSEMBLY HAL	
Jan. 4 TEXAS A&M *  SATURDAY  AGGIES	FAYETTEVILLE BUD WALTON ARENA	<b>®</b> ₩ 69 59
JAN. 8 LEW AT LSU * TIGERS	BATON ROUGE, LA. MARAVICH ASSEMBLY CENTE	L 77 79
JAN. 11	OXFORD, MISS. The Pavilion	<b>®</b> ₩ 76 72
Jan. 15 * Vanderbilt * Commodores	FAYETTEVILLE BUD WALTON ARENA	<b>®</b> ₩ 75 55
JAN. 18 #10/12 KENTUCKY * SATURDAY WILDCATS	FAYETTEVILLE BUD WALTON ARENA	ESP77 L 66 73
JAN. 22 AT MISSISSIPPI STATE *	STARKVILLE, MISS. HUMPHREY COLISEUM	<b>⊕</b> L 70 77
JAN. 25 TCU % SATURDAY HORNED FROGS	FAYETTEVILLE BUD WALTON ARENA	===== W 78 67
Jan. 29 South Carolina *  Wednesday Gamecocks	FAYETTEVILLE Bud Walton Arena	<b>®</b> L 77 79
FEB. 1	TUSCALOOSA, ALA. COLEMAN COLISEUM	<b>®</b> ₩ 82 78
Feb. 4 ***********************************	FAYETTEVILLE BUD WALTON ARENA	<b>® 1 76 79</b>
FEB. 8 SATURDAY TIGERS *	COLUMBIA, MO. MIZZOU ARENA	<b>® 1 79 83</b>
FEB. 11 T AT TENNESSEE * VOLUNTEERS	KNOXVILLE, TENN. THOMPSON-BOLING ARENA	
Feb. 15 Saturday Mississippi State * Bulldogs	FAYETTEVILLE BUD WALTON ARENA	⊕ L 77 78
FEB. 18	GAINESVILLE, FLA. Exactech Arena	L 59 73
Feb. 22 SATURDAY MISSOURI *	FAYETTEVILLE BUD WALTON ARENA	<b>®</b> ₩ 78 68
FEB. 26 TENNESSEE * VOLUNTEERS	FAYETTEVILLE BUD WALTON ARENA	<b>®</b> ₩ 86 69
Feb. 29 G AT GEORGIA *  SATURDAY BULLDOGS	ATHENS, GA. STEGEMAN COLISEUM	<u>та</u> 5:00 рм
MAR. 4 LSU * WEDNESDAY TIGERS	FAYETTEVILLE BUD WALTON ARENA	6:00 PM
Mar. 7 Saturday  Aggies  Aggies	College Station, Texas Reed Arena	<u>та</u> 3:30 рм
Mar. 11-15  at SEC Tournament Wed - Sun	NASHVILLE, TENN. Bridgestone Arena	

**BOLD** - Home Game

\* - SEC Game

· Collegiate Hoops Roadshow - Razorback Regional

% - Big 12/SEC Challenge

SFC Tournament

Arkansas SID: Mike Cawood • tmcawood@uark.edu • 479-236-2090

www.ArkansasRazorbacks.com www.CoachMuss.com







# **ARKAN**

FEBRUARY 29, 2020 • SATURDAY • 6:00 PM (ET) || 5:00 P. M(CT) ATHENS, GA. • STEGEMAN COLISEUM (10.523)

# ARKANSAS RAZORBACKS Overall: 18-10 6-9 SEC

Head Coach: Eric Musselman (San Diego '87)

At Arkansas: 18-10 (1st Yr) • Collegiate HC Record: 128-44 (5th Yr)

# GEORGIA BULLDOGS Overall: 14-14 4-11 SEC

Head Coach: Tom Crean (Central Michigan '89) At UGA: 25-35 (2nd Yr) • Overall: 2381-266 (20th Yr)



# **Versus Georgia**

· This will be the 39th meeting between Arkansas and Georgia, all coming since the Razorbacks joined the SEC for the 1991-92 season. · Arkansas has won three straight and six-of-the-last-seven to take a 23-15 advantage in the series. However, Georgia owns a 9-6 advantage in games played in Stegeman Coliseum.

### LAST TIME THEY MET:

FAYETTEVILLE • Jan. 29, 2019 - With the game tied 52-52 and 6:23 left in the game, Isaiah Joe and Mason Jones hit back-to-back 3-pointers and the Razorbacks never looked back in a 70-60 victory over Georgia.

• The 3-pointer by Joe was his only made field goal in the game. Jones not only led the team with 23 points, but he tied for the team lead with six rebounds and led the team with four assists.

• The Razorbacks only committed four turnovers - the third-lowest total ever by the Razorbacks - and blocked 14 shots - the most by the Razorbacks in an SEC game and fourth-most all-time.

· Arkansas got a basket at the buzzer by Jalen Harris to take a two-point lead at halftime (31-29). Arkansas rode that momentum to start the second half, leading by five (36-31) after a Gabe Osabuohien 3-pointer.

• The Bulldogs fought back and took a one-point lead, 41-40, after a Nicolas Claxton 3-pointer at the 13:47 mark. The Razorbacks answered with a run of their own and led by seven (52-45) courtesy of a Daniel Gafford Dunk with 8:32 left. However, Georgia rallied to tie the game at 52-52 on a 3-pointer by William Jackson III.

• From that point, Joe and Jones took over. Georgia temporarily got to within four, but Harris had a layup and Reggie Chaney blocked a shot on one end before racing down to convert a layup on the other to give Arkansas a 62-54 lead with 2:08 remaining. Arkansas made 7-of-10 free throws inside the final 1:34 to secure the win.

· Harris scored 13 points and had two blocked shots while Gafford added 11 points and four rejections. Chaney contributed six points, six rebounds and a career-high five blocked shots..

# **Jones and Joe Up for National Awards**

· Mason Jones was one of 30 players named to the midseason list for the 2020 Citizen Naismith Trophy, the Atlanta Tipoff Club.

^ Also making the 30-player list from the SEC were Anthony Edwards (UGA) and Nick Richards (UK).

· Isaiah Joe was named 1 of 10 finalists for the Jerry West Shooting Guard of the Year Award, given by the Naismith Memorial Basketball

^ Also making the 10-player list were fellow SEC players - Anthony Edwards (Georgia), Tyrese Maxey (Kentucky) and Skylar Mays (LSU).

# Joe Returns; Scores 21 and 22

· Isaiah Joe returned to the Razorback lineup versus Missouri after missing five games due to knee surgery. The Razorbacks were 0-5  $\,$ with Joe out of the lineup including two overtime losses (vs Auburn

and at Missouri) and a loss at the buzzer versus Mississippi State. • Joe finished with a game-high 21 points in his return (5-of-10 from 3PT) with three rebounds, three assists, one steal and one charge taken.

Joe followed that with a 22-point performance in a win over Tennessee. He was 12-of-12 from the free throw line, took two charges and had two steals.

· Arkansas had five players score in double figures versus Missouri. Isaiah Joe 21. Desi Sills 17. Jimmy Whit Jr. 14. Mason Jones 12 and Adrio Bailey 10. The only other time Arkansas had five players score in double digits in a game was .... an overtime loss at Missouri.

# VERSUS GEORGIA: .23-15 Arkansas Leads ARK Leads. ARK Trails.. .6-9

02/18/92 10/- L 87-78 03/13/92 6/- W 73-60 N (Birminghar 01/30/93 16/- W 97-79 03/12/93 14/- W 65-60 N (Lexingto 02/22/94 1/- W 74-65 03/11/94 1/- W 95-83 N (Memphi 1/18/95 9/- W 84-82	H n)
01/30/93 16/- W 97-79 03/12/93 14/- W 65-60 N (Lexingto 02/22/94 1/- W 74-65 03/11/94 1/- W 95-83 N (Memphi	H n) A s) H
03/12/93 14/- W 65-60 N (Lexingto 02/22/94 1/- W 74-65 03/11/94 1/- W 95-83 N (Memphi	n) A S) H
02/22/94 1/- W 74-65 03/11/94 1/- W 95-83 N (Memphi	A s) H
03/11/94 1/- W 95-83 N (Memphi	s) H A
	H
1/10/0E 0/- W 04-02	A
1/18/95 9/- W 84-82	•
02/25/96 L 71-59	Н
02/15/97 W 79-74	
03/07/97 L 65-63 N (Memphi	S)
02/10/98 12/- L 86-70	A
01/16/99 24/- W 82-79	Н
01/12/00 W 74-54	A
03/09/00 W 71-64 N (Atlant	a)
03/03/01 W 82-67	Н
01/23/02 -/15 L 81-67	A
01/18/03 -/20 L 81-64	Н
01/31/04 L 71-50	A
02/09/05 W 62-47	Н
03/05/06 W 74-57	A
03/09/06 W 80-67 N (Nashvill	e)
01/17/07 L 67-64	Н
01/19/08 L 82-69	A
03/16/08 L 66-57 N (Atlant	a)
03/01/09 W 89-67	Н
02/03/10 W 72-68	A
03/11/10 L 77-64 N (Nashvill	e)
02/02/11 L 60-59	Н
02/08/12 L 81-59	A
02/21/13 W 62-60	Н
01/18/14 L 66-61 (0T)	A
03/01/14 W 87-75	H
01/06/15 23/- W 79-75	A
03/14/15 21/- W 60-49 N (Nashvill	e)
01/23/16 L 76-73 (OT)	A
03/04/17 W 85-67	Н
01/23/18 W 80-77 (20T)	A
01/29/19 W 70-60	Н





Joe is 1 of 0 Finalists: Jerry West Award







# ERIC MUSSELMAN ARKANSAS HEAD COACH

127-44 • 5th year as head collegiate coach 503-291 • 14 seasons as professional head coach

# COLLEGIATE HEAD COACHING RECORD

Year	Record	Conference	Postseason
2015-16	24-14	10-8 MW (T4th)	CBI Champion
2016-17	28-7	14-4 MW (1st) ^ *	NCAA 1st Round
2017-18	29-8	15-3 MW (1st) ^	NCAA Sweet 16
2018-19	29-5	15-3 MW (1st) ^	NCAA 1st Round
2019-20	18-10	6-0 SFC	

Totals 128-4 60-27

2019-20 RAZORBACKS

Lake Worth, Fla. Fort Smith, Ark.

Jonesboro, Ark.

Clarence, La.

Wilson, N.C.

Republic, Mo.

Plano, Texas

Desoto, Texas

Columbia, Mo.

Covington, Ga.

Little Rock, Ark.

Tulsa, Okla.

Atlanta, Ga.

Little Rock, Ark.

Junction City, Ark.

Hometown

Yr. Ht.

Gr.Sr. 6-7

So. 6-5

So. 6-1

Jr. 6-2

R-Jr. 6-8

GrSr. 6-5

Jr. 6-5

So. 6-8

Gr.Sr. 6-3

So.

Jr. 6-2 185

Jr. 6-9

So. 7-3

6-8 222

Pos.

F

G

F Sr. 6-6

G

G Jr. 6-2 172

G

G

F

G

Wt.

215

180

222

196

187

230

250

207

210

175

210

225

Eric Musselman

Eric Musselman was named Arkansas' 13th head men's basketball coach on April 7, 2019. He has over 30 years of coaching experience, including four as a head coach at Nevada and 14 as a professiona head coach.

In his four years as Nevada head coach, Musselman won at least 24 games each season (24, 28, 29 and 29) to post a 110-34 record and .764 winning percentage - sixth-best among active Division I coaches. Prior to entering the collegiate head coaching ranks, Musselman was a head coach for seven professional teams, including two seasons with the Golden State Warriors (2002-04) and one with the Sacramento Kings (2006-07). He has won over 550 games as a professional head coach with a combined winning percentage of .626 (553-330).

Musselman is married to Danyelle Sargent Musselman who has worked at ESPN, Fox Sports and the NFL Network as a broadcaster. Musselman has two sons Michael and Matthew and the couple has a daughter Mariah.

Musselman's father Bill was also an NBA head coach and they were the first father-son combination to become head coaches in the NBA

High School/Previous School

Fort Smith Northside HS

West Plano HS (UT Tyler)

Findlay Prep (Henderson, Nev.)

Findlay Prep (Nev.) / California

Lakeview HS

Jonesboro HS

Republic HS

**Junction City HS** 

Parkview Magnet HS

Newton HS / Jacksonville

Hickman HS / SMU

1st Season at Arkansas

4th Season at Arkansas

1st Season at Arkansas

1st Season at Arkansas

1st Season at Arkansas

Lake Worth Christian / UNC Wilmington

Word of God Christian Acad. / New Mexico

Triple A Academy / Connors State College

Greenforest-McCalep Christian Acad. / Stetson

# **MUSSELMAN FILE**

- · Hometown: Ashland, Ohio
- · Birth Date: November 19, 1964
- · Wife: Danyelle · Children: Michael, Matthew, Mariah

# RAZORBACK ACTIVE ROSTER



#2 • Adrio BAILEY Recreation & Sport MGMT



#14 • Jamario BELL



#35 • Reggie CHANEY Recreation & Sport MGMT



#0 • Jeantal CYLLA Adult & Lifelong Learnin



**Communications** 



#24 • Ethan HENDERSON Recreation & Sport MGMT



#1 • Isaiah JOE Recreation & Sport MGMT



#15 • Mason JONES



#13 • Emeka OBUKWELU Biology



#3 • Desi SILLS Recreation & Sport MGMT



#12 • Ty STEVENS **Business Finance** 



#33 • Jimmy WHITT Jr. Adult & Lifelong Learning



CHRIS CRUTCHFIELD Associate Head Coach Nebraska-Omaha '92



Assistant Coach Oklahoma State '02



CLAY MOSER Assistant Coach Wisconsin-La Crosse '87

# PRONUNCIATION GUIDE

2 Adrio Bailey ..... O Jeantal Cylla . 22 Abayomi lyiola ..... AB-bah-YUM-ee ... EE-EE-oh-la 13 Emeka Obukwelu.... Eh-MEHK-uh...O-Boo-Quay-Lu 3 Desi Sills Anthony Ruta....

# **ROSTER BY STATE**

Arkansas (5)	
14 Jamario Bell	Junction City
24 Ethan Henderson	Little Rock
1 Isaiah Joe	Fort Smith
3 Desi Sills	Jonesboro
24 Connor Vanover	Little Rock
Florida (1)	
O Jeantal Cylla	Lake Worth
Georgia (2)	
22 Abayomi Iyiola	Atlanta
11 JD Notae	Covington
Louisiana (1)	
2 Adrio Bailey	Clarence
Missouri (2)	
12 Ty Stevens	Republic
33 Jimmy Whitt Jr.	Columbia
North Carolina (1)	
5 Jalen Harris	Wilson
Texas (2)	
15 Mason Jones	Desoto
4 Emeka Obukwelu	Plano
Oklahoma (1)	

35 Reggie Chaney

### DOCTED DV CLACC

	KAZIEK BA CTW	99
	Graduate Senior (3)	
n City	Jeantal Cylla	Forward
e Rock	14 Jamario Bell	Froward
Smith	33 Jimmy Whitt Jr.	Guard
sboro	Senior (1)	
e Rock	2 Adrio Bailey	Forward
Worth	Redshirt Junior (1)	
	4 Emeka Obukwelu	Forward
tlanta	Junior (5)	
ington	5 Jalen Harris	Guard
-	22 Abayomi Iyiola	Forward
arence	15 Mason Jones	Guard
	11 JD Notae	Guard
public	12 Ty Stevens	Guard
umbia	Spohomore (5)	
	35 Reggie Chaney	Forward
Wilson	24 Ethan Henderson	Forward
	1 Isaiah Joe	Guard
Desoto	3 Desi Sills	Guard
Plano	24 Connor Vanover	Formwad
	Freshmen (0)	
Tulsa	– NONE –	

**Assistant Coach Director of Operations** Special Assistant to Head Coach **Video Coordinator** Director of Recruiting **Recruiting Coordinator** 

**Head Athletic Trainer** Head Strength Coach **Graduate Assistants** 

No. Name

0

2

3

5

12

13

14

15

24

33

35

11

Head Coach

Jeantal Cylla

Isaiah Joe

Desi Sills

Adrio Bailev

Jalen Harris

Jamario Bell

Mason Jones

Emeka Obukwelu

Ethan Henderson

Jimmy Whitt Jr.

Abayomi (Bay-Bey) Iyiola

Reggie Chaney

Connor Vanover

**Associate Head Coach** 

**Assistant Coach** 

JD Notae

Ty Stevens

Chris Crutchfield Nebraska-Omaha, 1992 Corey Williams Oklahoma State, 2002 Clay Moser Wisconsin-La Crosse, 1987 Anthony Ruta Arizona State, 2012 Hays Myers LSU, 2016 Riley Hall Arkansas, 2016 San Diego, 2018 Michael Musselman Patrick Ackerman Detroit Mercy, 2016 Mark O'Neal Arkansas, 1989 Dave Richardson Louisiana-Monroe, 1989 2nd Season at Arkansas Velton Kennedy (Arkansas, 2017)

San Diego, 1987

Sean Bair (Dickinson College, 2012) Jeremiah Bonsu (Dayton, 2017) Max Pendery (Ohio, 2014)

Trey Thompson (Arkansas, 2018) Alec Kobre (Pacific, 2016 Alex Dellett (Arkansas, 2018) Bilal Rabbani (Emerson, 2017)

Student Assistant: Khalil Garland

Managers: Clay Cunningham • Jacob Leonard • Tyson Hicks • Jack Hutchinson • Ethan Westerman Michael Justus • Greg Croll • Luke Loveless • Jarod Summons • Zeb Wilson

<sup>-</sup> Regular season champion / \* - Tournament champion

# MUSSELMAN CAREER HEAD COACHING RECORD

\* - Professional basketball **DOES NOT** count postseason in overall W-L records

2003 NBA Coach of the Year Runner-Up
2012 NBA D-League Coach of the Year
2016 Bleacher Report Mountain West Coach of the Year
2017 USBWA District VIII Coach of the Year
2018 USBWA District VIII • NABC District 17 • Mountain West Coach of the Year

COLLEGIATE		5th Season	128-44	7-4 Postseason
	Nevada	4 years	110-34	7-4 Postseason
	Arkansas	1st year	18-10	-
<b>PROFESSION</b>	IAL	<b>14 Seasons</b>	503-291	50-39 Postseason * (553-330)
	CBA	7 years	270-122	39-34 Postseason *
	Rapid City	5 years	191-89	27-25 Postseason *
	Florida	2 years	79-33	12-9 Postseason *
	USBL	2 years	53-3	4-0 Postseason *
	Florida	2 years	53-3	4-0 Postseason *
	NBA	3 years	108-138	
	Golden State	2 years	75-89	
	Sacramento	1 year	33-49	
	D-League	2 years	72-28	7-5 Postseason *
	Reno	1 year	34-16	2-3 Postseason *
	Los Angeles	1 year	28-12	5-2 Postseason *
INTERNATIO	NAL	3 Years	24-14	-
	Dominican	1 years	5-1	
	Venezuelan	2 years	19-13	

# **MUSSELMAN AS HEAD COACH BY YEAR**

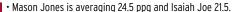
					Reg. Season	
Year	Team	League	Record	Note for the Season	Div,/Conf. Finish	Postseason
1989-90	Rapid City	CBA	42-14	MOST WINS IN CBA	1st National Conf.	Finals (8-8)
1991-92	Rapid City	CBA	37-19	2nd-most wins in CBA	1st National Conf.	Finals (9-7)
1992-93	Rapid City	CBA	44-12	MOST WINS IN CBA	1st National Conf.	Conf. Finals (5-3)
1993-94	Rapid City	CBA	37-19	MOST WINS IN CBA	1st National Conf.	Conf. Finals (5-5)
1994-95	Rapid City	CBA	31-25	6th-most wins in CBA	5th National Conf.	Conf. 1st Rd (0-2)
1995-96	Florida	CBA	41-15	MOST WINS IN CBA	1st National Conf.	Conf. Finals (5-3)
1996-97	Florida	CBA	38-18	2nd-most wins in CBA	1st American Conf.	Finals (7-6)
1995	Florida	USBL	25-2	MOST WINS IN USBL	1st Overall	Champion (1-0)
1996	Florida	USBL	28-1	MOST WINS IN USBL	<b>1st</b> Southern Div.	Champion (3-0)
2002-03	Golden State	NBA	38-44	6th Pacific Division	11th Western Conf.	
2003-04	Golden State	NBA	37-45	T4th Pacific Division	11th Western Conf.	
2006-07	Sacramento	NBA	33-49	5th Pacific Division	11th Western Conf.	
2010-11	Reno	D-League	34-16	2nd-most wins in NBADL	1st Western Conf.	Semifinals (2-3)
2011-12	Los Angeles	D-League	38-12	MOST WINS IN NBADL	1st Western Conf.	Finals (5-2)
2015-16	Nevada	NCAA	24-14	T49th - Most wins NCAA	T4th Mountain West	CBI Champion (5-1)
2016-17	Nevada	NCAA	28-7	T16th - Most wins NCAA	1st Mountain West	NCAA 1st Rd (0-1)
2017-18	Nevada	NCAA	29-8	T11th - Most wins NCAA	1st Mountain West	NCAA Sweet 16 (2-1)
2018-19	Nevada	NCAA	29-5	T15th - Most wins NCAA	1st Mountain West	NCAA 1st Rd (0-1)
2019-20	Arkansas	NCAA	18-10			
2010	Dominican Te	am	5-1	Silver Medal Centrobasket	Championship	
2011	Venezuelan Te	Venezuelan Team 12-9 5th FIBA Americas Championship				

# **MUSSELMAN COACHING JOBS BY YEAR**

7-4 Silver Medal FIBA South American Championship

2012

1989-90	Head Coach	Rapid City Thrillers	CBA	2004-05	Asst. Coach	Memphis Grizzlies	NBA
1990-91	Asst. Coach	Minnesota Timberwolves	NBA	2005-06	Asst. Coach	Memphis Grizzlies	NBA
1991-92	Head Coach	Rapid City Thrillers	CBA	2006-07	Head Coach	Sacramento Kings	NBA
1992-93	Head Coach	Rapid City Thrillers	CBA	2007-10	DID N	OT COACH	
1993-94	<b>Head Coach</b>	Rapid City Thrillers	CBA	2010-11	<b>Head Coach</b>	Reno Bighorns	NBADL
1994-95	Head Coach	Rapid City Thrillers	CBA	2011-12	Head Coach	Los Angeles Defenders	NBADL
Spring '95	<b>Head Coach</b>	Florida Sharks	USBL	2012-13	Asst. Coach	Arizona State Sun Devils	NCAA
1995-96	Head Coach	Florida Beachdogs	CBA	2013-14	Assoc HC	Arizona State Sun Devils	NCAA
Spring '96	<b>Head Coach</b>	Florida Sharks	USBL	2014-15	Assoc. HC	LSU Tigers	NCAA
1996-97	Head Coach	Florida Beachdogs	CBA	2015-16	Head Coach	Nevada Wolf Pack	NCAA
1998-99	Asst. Coach	Orlando Magic	NBA	2016-17	<b>Head Coach</b>	Nevada Wolf Pack	NCAA
1999-00	Asst. Coach	Orlando Magic	NBA	2017-18	Head Coach	Nevada Wolf Pack	NCAA
2000-01	Asst. Coach	Atlanta Hawks	NBA	2018-19	<b>Head Coach</b>	Nevada Wolf Pack	NCAA
2001-02	Asst. Coach	Atlanta Hawks	NBA	2019-20	<b>Head Coach</b>	Arkansas Razorbacks	NCAA
2002-03	<b>Head Coach</b>	Golden State Warriors	NBA				
2003-04	Head Coach	Golden State Warriors	NBA				



- Desi Sills (63.6%) and Isaiah Joe (38.9%) have each made 7 3-pointers.
- Jones (7) and Joe (4) has 11 of the team's 22 assists.
- Arkansas is shooting 43.8% from 3-point range ... Opponents 21.1%.
- Arkansas has committed single-digit turnovers twice (8 vs Mizzou and 7 vs Tenn).

# HOGS #1 IN NCAA IN DEFENDING 3:

# **How Hogs Create Possessions**

• The Razorbacks have held opponents to shooting 29 percent or worse from 3-point range 19 times. In SEC play, Arkansas held Texas A&M to 28.6% (1/4), LSU to 26.7% (1/8), Ole Miss to 23.1%, Vandy to 25%, Alabama to 25.8%, Auburn to 25.8%, Missouri to 18.3% (2/8). Missouri to 19.0% (2/22) and Tennessee to 23.5%.

### ^ Arkansas' 25.4% 3-point defense ranks 1st NCAA / 1st SEC

Arkansas only commits 11.8 turnovers/gm for the season and just 10.3 in SEC play both are the fewest in SEC - while forcing a league-best 16.5 turnovers/gm. Overall, Arkansas has committed single-digit turnovers eight times this year (8 vs South Dakota, 8 vs Tulsa, 9 versus Texas A&M, 7 at LSU, 7 vs Vandy, 7 at Mississippi State, 8 vs Mizzou and 7 vs Tennessee).

# ^ Arkansas' +4.7 turnover margin ranks 9th NCAA / 1st SEC

Arkansas has **SEC-best** 233 steals for the season and 113 in SEC games – one shy of South Carolina for the lead. Arkansas has double-digit steals eight times this year – 14 vs Rice. 13 vs Texas Southern, 11 vs North Texas, 11 vs Montana, 15 at Georgia Tech, 12 vs Tulsa, 11 at Alabama and 14 vs Auburn.

# ^ Arkansas' 8.3 steals per game ranks 28th NCAA / 1st SEC

# ^ Arkansas' 233 total steals rank 31st NCAA / 1st SEC

The Razorbacks have forced at least 15 turnovers 19 times this season, including a season-high 27 in the season opener versus Rice. TCU had 19. Auburn had 18 turnovers; Texas A&M, Alabama and Missouri into 17 turnovers; Ole Miss, Vanderbilt, Kentucky, South Carolina and Miss State (2/15) each had 16 and Florida into 15.

# ^ The 16.46 turnovers forced ranks 21st NCAA / 1st SEC.

In the last two games, Arkansas only committed 8 turnovers vs Mizzou and 7 vs Tennessee. The Hogs committed just 10 turnovers at Alabama and versus Auburn. Overall, the Hogs have committed 10 or less turnovers 13 times this season.

^ The 11.8 turnovers committed ranks 55th-fewest in the NCAA / 1st SEC

^ The 329 turnovers committed ranks 57th-fewest NCAA / 1st SEC.

# **Turnover Margin Leader**

- OVERALL: Arkansas ranks 9th in the NCAA and leads the SEC in turnover margin at +4.7.
- ^ The next closest in the SEC is South Carolina at +2.4.
- ^ Arkansas is forcing an SEC-best 16.5 turnovers per game.
- ^ Arkansas (461), South Carolina (442), Texas A&M (408) and Missouri (400) are the only teams in the SEC to force over 400 turnovers this season.
- ^ Arkansas leads in the SEC in fewest turnovers (329 total 11.8 avg).
- IN SEC PLAY, Arkansas leads the league in turnover margin at +4.5.
- ^ The next closest in the SEC is South Carolina at +2.5.
- ^ Arkansas is forcing 14.8 turnovers per game.
- ^ Arkansas has an SEC-low 10.3 turnovers per game.
- ^ Arkansas has committed 155. The next closest is LSU with 175.
- Arkansas has been up and down this year when it comes to committing turnovers.
- ^ Arkansas started the season by committing 18 in each exhibition game and 21 in the season opener versus Rice - tying for the most by an Eric Musselman-coached **team.** After the season opener, Arkansas ranked **280th** of 305 DI teams for turnovers.
- Thanks to its improvement since SEC play began, Arkansas was as low as 44th in the NCAA in turnovers.

### COACH MUSSELMAN HAS A HISTORY OF SHOWING IMPROVEMENT IN LIMITING **TURNOVERS:**

^ Nevada went from ranking 200-plus in turnovers per game in year one to ranking inside the NCAA top 26::

Year 1: 208th (13.0) in NCAA >> Year 2: 26th (11.0) in NCAA >> Year 3: 4th (9.6) in NCAA ^ Nevada went from ranking 200-plus in assist-to-turnover ratio to ranking inside the NCAA top 26:

Year 1: 232nd (0.97) in NCAA >> Year 2: 13th (1.45) in NCAA >> Year 3: 2nd (1.68) in NCAA

# **Nothing But NET**

- Arkansas is 1-of-4 SEC teams and 1-of-10 teams nationally who have played two or fewer games against teams ranked above 200 in the NET.
- ^ Other SEC teams include Mississippi State, Alabama and Florida.
- ^ Others nationally include West Virginia, Cal, Duke, Georgia Tech, Minnesota and Oregon.
- ^ West Virginia has played only one game versus a team with a 200-plus NET ranking.

# DID YOU KNOW?

^ Arkansas has served as a "QUAD 1" game for its opponents in 18 of 28 contests this season. Arkansas will serve as a "QUAD 1" game in its finale home game (LSU).

# ^ Arkansas is 14-4 when being a "QUAD 1" game for an opponent

- ^ Three of the four losses include: in OT to Auburn; a one-point to Mississippi State and two-points to South Carolina.
- Arkansas is 2-6 when playing a "QUAD 1" opponent with road wins at Indiana and Alabama and Josses at LSU, vs Auburn, vs. Kentucky, vs Mississippi State, at Tennessee and at Florida.





# **MISCELLANEOUS STATS •**

DOUBLE-I	FIGURE	SCORII	NG GAN	ИES		
Player	15-16	16-17	17-18	18-19	19-20	Caree
Whitt Jr.	9	NA	16	19	21	65
Cylla	14	11	NA	22	-	47
Jóe	NA	NΑ	NA	28	18	46
Jones	NA	NA	NA	22	23	45
Sills	NA	NA	NA	5	14	19
Harris	NA	2	NA	11	2	15
Bailey	NA	1	3	5	7	16
Chanéy	NA	NA	NA	6	3	9
•						

# **20+ POINT SCORING GAMES**

riayer	15-16	16-17	11-18	18-19	19-20	rareer
Jones	NA	NA	NA	7	13	20
Whitt Jr.	1	NA	1	6	7	13
Joe	NA	NA	NA	5	7	12
Cylla	3	0		7	-	10
Bailey	ΝA	0	0	1	-	1
Sills	NA	ΝA	ΝA	0	1	1

# **30+ POINT SCORING GAMES**

riayer	15-16	16-17	11-18	18-19	19-20	career
Jones	NA	NΑ	NA	2	7	9
Joe	NA	NA	NA	1	2	3
Whitt Jr.	0	NA	0	0	1	1

### 3+ THREE-POINTERS IN A GAME

Player	15-16	16-17	17-18	18-19	19-20	Career
Joe	NA	NΑ	NA	20	15	35
Jones	NA	NA	NA	12	9	21
Sills	NA	NA	NA	4	5	9
Cylla	3	2	NA	3	-	8

### 5+ THREE-POINTERS IN A GAME

Player	15-16	16-17	17-18	18-19	19-20	Career
Joe	NA	NA	NA	8	8	16
Jones	NA	NA	NA	4	2	6
Cvlla	1	0	NA	1	-	2

# **DOUBLE FIGURE REBOUNDING GAMES**

Player	15-16	16-17	17-18	18-19	19-20	Career
Whitt Jr.	0	NA	2	5	2	9
Cylla Bailey	1	1	NA	1	-	3
Bailey	NA	0	0	0	1	1
Joneś	NA	NA	NA	1	1	2
Chaney	NA	NA	NΑ	0	3	3

# **DOUBLE FIGURE ASSISTS GAMES**

Player	15-16	16-17	17-18	18-19	19-20	Career
Harris	NA	0	NA	5	-	5

# **DOUBLE-DOUBLES**

Player	15-16	16-17	17-18	18-19	19-20	Career
Whitt Jr.	0	NA	0	5	2	7
Cylla	1	1	NΑ	1	-	3
Jónes	NA	NΑ	NΑ	1	1	2
Harris	NA	0	NΑ	2	-	2
Bailey	NA	0	0	0	1	1
Chanéy	NA	NA	NA	0	1	1

# **TRIPLE-DOUBLES**

Player	15-16	16-17	17-18	18-19	19-20	Career
Whitt Jr.	0	NA	0	1	-	1

# 5+ ASSIST GAMES

Player	15-16	16-17	17-18	18-19	19-20	Career
Harris	NA	1	NA	19	3	23
Whitt Jr.	0	NΑ	8	11	1	20
Jones	NA	NA	NA	5	4	9
Sills	NA	NA	NA	4	-	4
Joe	NA	NA	NA	2	2	4
Chaney	NA	NA	NA	0	1	1

# 3+ STEALS IN A GAME

Player	15-16	16-17	17-18	18-19	19-20	Career
Whitt Jr.	0	NA	8	7	6	21
Joe	NA	NA	NA	6	4	10
Bailey	NΑ	0	1	3	5	9
Joneś	NΑ	NA	NΑ	3	6	9
Harris	NA	2	NA	4	3	9
Chaney	NA	NA	NA	2	1	3
Sills	NA	NA	NA	1	1	2
Cylla	0	1	NΑ	0	-	1

# 3+ BLOCKS IN A GAME

Player	15-16	16-17	17-18	18-19	19-20	Career
Chaney	NA	NA	NA	5	2	7
Bailey'	NA	0	1	2	3	6
Bailey' Whitt Jr.	0	NA	1	1	-	2
Henderson	NA	NA	NA	0	2	2

# RAZORBACK THAT SCORES FIRST

Mason Jones Jimmy Whitt Jr. Desi Sills Adrio Bailey Isaiah Joe Jalen Harris	FOR UA: 11 (7-4) FOR UA: 8 (6-2) FOR UA: 4 (2-2) FOR UA: 2 (2-0) FOR UA: 1 (0-1) FOR UA: 1 (1-0)	OVERALL: 6 (5-1) OVERALL: 4 (3-1) OVERALL: 2 (1-1) OVERALL: 1 (1-0) OVERALL: 0 (0-0) OVERALL: 0 (0-0)
Jalen Harris	FOR UA: 1 (1-0)	OVERALL: 0 (0-0)
Reggis Chaney	FOR UA: 1 (0-1)	OVERALL: 9 (0-0)

# **Recapping Non-Conference**

- · Now that all the non-conference games are wrapped up, here is a quick review of Arkansas' non-conference season:
  - ^ The NCAA NET has Arkansas' non-conference Strength of Schedule at 11 2nd-best in the SEC (LSU is 8).
  - ^ WarrenNolan.com has Arkansas' non-conference RPI as #4 and non-conference SOS is #14.
  - ^ Was 3-0 versus Power 5 Conferences (won at Georgia Tech and Indiana; defeated TCU).
  - ^ Arkansas' 12-1 non-conference record was second-best in the SEC behind Auburn (13-0).
  - ^ Of the 13 non-conference teams Arkansas played, seven are in first or within 1.5 games of first.
  - ^ North Texas (12-2, 1st): Montana (13-3 1st), Austin Peay (13-3, 1st); Tulsa (11-4, 1st.); Western Kentucky (11-4 2nd 1.5 games out of 1st behind North Texas), Northern Kentucky (13-4-1 game out of 1st), Texas Southern (10-4-2nd).

# 30-30-30

- A Razorback has scored at least 30 points 10 times this season. That is the most since having 10 in 1972-73 (all 10 that season were by Martin Terry).
- ^ Mason Jones has seven. 30-point games:
- 41 vs Tulsa 40 vs Auburn 38 vs Miss State 37 vs Tennesse 34 vs USC 32 vs Rice 30 at Bama
- ^ Isaiah Joe has two, 30-points games including 34 at Ole Miss 33 vs Texas Southern
- ^ Jimmy Whitt Jr., scored a career-high 30 points versus Vanderbilt
- Arkansas also had three players score at least 30 last season, including Daniel Gafford (32 vs LSU)
   Mason Jones (30 vs Florida 30 vs Miss State) • Isaiah Joe (34 vs FIU).

- 30 7x ... IN THE NCAA THIS YEAR / SEC IN THE LAST 20 YEARS
   Mason Jones ranks third (tied) in the NCAA for most 30-point games this season with 7.
- ^13 by Markus Howard (Marquette) 10 by Jhivvan Jackson (UTSA) 7 by Jermaine Morrow (Hampton)
- · Mason Jones is one of three SEC players over the last 20 years to have seven games with at least 30 points in a season. ^ Jodie Meeks (UK) and Marcus Thornton (LSU) each had 7, 30-pooint games in 2008-09).

# 30, 30, 30 - 40-40

- Mason Jones is the first Razorback to score 30-plus in three straight games (34 vs USC, 30 at Bama and 40 vs Auburn).
- Mason Jones is the first Razorback to have multiple 40-point games in a season since Dean Tolson had two in 1973-74.

# FREE MASON: Jones Leads NCAA Free Throws

- Arkansas junior Mason Jones made 18-of-21 from the free throw line versus Mississippi State on Feb. 15 to take the NCAA lead in both free throws made and attempted. He ha maintained the lead after going: ^ 7-of-10 at Florida • 7-of-8 vs Missouri • 12-of-15 vs Tennessee.
- For the season, Jones has made 198 free throws and attempted 241.
- The 18 makes vs Miss State are an Arkansas single-game record in an SEC game while ranking third (tied) overall. The 21 attempts are the second-most by a Razorback in an SEC game behind Corliss Williamson's 22 in 1995 and ties for fifth-most overall.
- Jones has made a school-record 121 FT in SEC games this season, surpassing Corliss Williamson (109 in 1994-95) for the school record
- · Overall, Jones' 198 made FT ranks 6th and just 14 shy of the Arkansas single-season record (212 by Sydney Moncrief).
- DID YOU KNOW, Jones has made more FT (198) than FG (159) but ranks in the SEC top 10 in both (1st for FT made and 7th for FG made)

# Jones' Record Watch; Tops 1,000 Career Points

- Jones scored 37 points in the win over Tennessee to give the junior 1,032 for his two-year career. His 1,000th point was a free throw at the 15:58 mark of the 1st half.
- He is the 44th Razorback to reach 1,000 career points and ranks 42nd on the school's all-time scoring list
- · Jones is just the 8th to score 1,000 points in his first two years as a Razorback, joining Tod Day, Scotty Thurman, Dusty Hannahs, Bobby Portis, Jaylen Barford, Daryl Macon and Martin Terry.
- Jones is the fifth-fastest to Razorback to reach 1,000 points, doing so in 61 career games. The five fastest were Martin Terry (41 games), Corliss Williamson (56 games), George Kok (58 games), Scotty Thurman (60 games).
- Jones has scored 332 points versus SEC competition this season to rank 5th on the school's single-season list. Todd Day owns the record with 368 in 1991-92.
- Jones is averaging 21.1 ppg for the season, which currently ranks 7th on the school's single-season list. Only nine Razorbacks have finished the season averaging at least 20 ppg.

  Jones is averaging 22.1 ppg in SEC play, which currently ranks 2nd. Only three Razorbacks have finished the season
- averaging at least 20 points in SEC play.

# MASONRY: Building an Impressive Resume for Player of the Year

- Mason Jones **LEADS THE SEC IN SCORING** (21.1 ppg). Arkansas has never had a player lead the SEC in scoring at
- Jones not only ranks 16th in the NCAA in scoring, AMONG PLAYERS FROM THE NCAA TOP-6 RPI CONFERENCES. Jones ranks 4th in scoring.
- Jones is **THE ONLY PLAYER IN THE SEC** to lead his team in scoring, rebounds, assists and steals.
- · For that matter, Jones is THE ONLY PLAYER IN THE SEC to lead his team in rebounding and assists. 1 OF 2 PLAYERS IN THE SEC (with Reggie Perry) to lead his team in scoring and rebounds.
- Jones is THE ONLY PLAYER IN THE SEC to rank among the league's top 20 in:
- ^ Scoring (1st; 21.1) Rebounds (20th; 5.8) Steals (8th; 1.56) Assists (11th; 3.4).
- ^ Also ranks 7th in FT% (82.3%), 6th in defensive rebounds (5.12 avg), 7th in FG Made (148), 8th in 3PT FG made (1.9) and 11th in FG% (42.5%).
- Mason Jones is ONE OF THREE SEC PLAYERS IN THE LAST 30 YEARS to have multiple 40-point games. Jodie Meeks (UK •3), Mason Jones (ARK • 2) and Shaquille O'Neal (LSU • 2)
- IN THE SEC OVER THE LAST 20 YEARS, a player has scored 100-plus points overs three straight games five times, including Jodie Meeks 107 Pts (2009), Mason Jones 104 Pts (2020), Jodie Meeks 103 Pts (2009), Breein Tyree 101 Pts (2020), Marcus Thornton 101 Pts (2008).

# **BEST SCORING DUO IN SEC**

· Arkansas is the only team in the SEC to feature two players in the league's top 10 for scoring. ^ Mason Jones (1st / 21.1) • Isaiah Joe (8th / 16.5)

# Joe & Jones: The Dynamic Duo

 Last year, Isaiah Joe and Mason Jones rarely had good games on the same day. Their best games together include FIU (Joe 34 & Jones 19) and Tennessee (Joe 23 & Jones 18).

• The Dynamic Duo have scored in double figures in 14 of the 21 games they have played together:

^ RICE: Joe: 24 / Jones: 32

^ NORTH TEXAS: Joe: 16 / Jones: 16 (tied for team high)

^ @ GA TECH Joe: 13 / Jones: 24 ^ AUSTIN PEAY: Joe: 16 / Jones: 16

over a 3-game span, Joe and Jones each scored at least 20 (last time that happed was 1994-95 with Corliss Williamson and Scotty Thurman).

^ 12/14/19 Tulsa Joe: 20 / Jones: 41 ^ 12/21/19 vs Valpo Joe: 21 / Jones: 20 ^ 12/29/19 @ Indiana Joe: 24 / Jones: 21 ^ TEXAS A&M: Joe: 17 / Jones: 17 Joe: 13 / Jones: 24 ^ @ LSU: ^ @ OLE MISS: Joe: 34 / Jones: 13 ^ KENTUCKY: Joe: 13 / Jones: 19 ^ SOUTH CAROLINA: Joe: 16 / Jones: 34 ^ MISSOURI: Joe: 21 / Jones: 12 ^ TENNESSEE: Joe: 22 / Jones: 37

Joe Named Finalist for Jerry West Award; Has Surgery on the Same Day

- Joe missed five straight games due to surgery (six total with the injury) and returned versus Missouri Feb. 22.
- Joe originally had inflammation after draining seven 3's and scoring 34 in an 11-point, come-from-behind win at Ole Miss (Jan. 11). He played the next three games, but only scored a combined 30 points as he tweaked it again at Mississippi State. **After sitting out versus TCU**, Joe returned at Alabama (Feb. 1) but played sparingly and was 0-of-3 from the field.
- Joe is one of four SEC players Anthony Edwards (Georgia), Tyrese Maxey (Kentucky) and Skylar Mays (LSU) to make the 10-person finalist for the Jerry West Award given by the Naismith Memorial Basketball Hall of Fame.
- · Among active NCAA Division I players, Joe ranks third by making 3.43 3-pointers per game for his career.
- The sophomore has made 192 3-pointers in just 56 career games and already ranks 7th on the school's all-time list. He tied an SEC freshman record and made the 4th-most triples by a freshman in NCAA history last year with 113 made.

# No Ordinary Joe; Incredible to Think.....

- Just a reminder of the value Isaiah Joe.
- ^ Joe ranks 7th in the SEC in scoring (16.5 ppg).
- ^ Joe leads the SEC and ranks 3rd in the NCAA by making 3.59 3-pointers per game.
- ^ Joe has missed a total of six games, five straight since having his surgery. In those last five games, Arkansas was 0-5 with overtime losses to Auburn and Missouri and a loss at the buzzer to Mississippi State.
- DESPITE MISSING SIX GAMES, Joe is still 2ND THE SEC and 32ND IN THE NCAA in 3-pointers made (79).
- ^ The SEC leader in total 3's made is John Petty Jr. (Alabama) with 85 in 28 games. (Joe has made 79 in 22 games).
- ^ Joe's 79 3's are just 8 shy of 10th on the school's single-season list.
- ^ By comparison, Joe's 79 triples to date is better than 16 of Arkansas' single-season leaders since the shot was added in 1986-87.

# **Joe Free Throw Success Since Return**

- Isaiah Joe has made 16 straight free throws since his return, going 4-of-4 at the line versus Mizzou and 12-of-12 versus Tennessee.
- Joe is now shooting 86.3% from the stripe this season to rank 36th nationally and 3rd in the SEC.
- By going 12-of-12 at the free throw line versus Tennessee:
- ^He is the first Razorback since Daryl Macon (14-of-14 vs. Texas Dec. 17, 2016) and ninth Razorback to go perfect at the line with at least 11 attempts.
- ^ Joe's 12-of-12 is **the best by a Razorback in an SEC game**, becoming the fourth player with at least 10 attempts to be perfect at the line.

# **Comeback Kids**

- · Arkansas erased several double-digit deficits this season, winning four.
- ^ Arkansas faced a 19-point deficit at Florida and got to within two twice but did not ever overcome the deficit.
- Arkansas was down 11 at Indiana, 11 at Ole Miss, 12 versus Kentucky, 12 versus Alabama, 17 versus Mississippi State and 13 versus Missouri.
- WON AT INDIANA after going down 11, Arkansas closed out the game on a 32-14 run, including a 19-3 run over the game's final 8:08.
- ^ At one point, the Hoosiers missed eight consecutive shots. In fact, Arkansas' defense held the Hoosiers scoreless from the field for nearly eight minutes (8:08 mark of the 2nd half until 21.3 seconds left), interrupted only by one made free throw (at 3:17)
- ^ After Isaiah Joe drained three 3-pointers to cut an 11-point deficit a 2-point game, Indiana went on a run to go up nine, 61-52 at the 9:01 mark. It was from that point Arkansas went on its 19-3 run to end the game and get the win.
- WON AT OLE MISS after going down 11 with 14:20 to go Arkansas went on an 11-4 run with seven points coming from Isaiah Joe (including a 4-point play) with 10:33 to play.
- ^ Down nine with 7:11 to play, Arkansas went on an 11-2 run to tie the game at 64 with 5:33 left. The run was **bolstered by a 5-point play** (Joe made a 3-pointer and Adrio Bailey was fouled under the basket. Bailey made both free throws. ^ Down four with 4:33 to play, Arkansas closed the game on a 12-4 run, including eight points from Joe, who had two steals inside the final 2:33.
- ^ INSIDE THE FINAL 7 MINUTES: Arkansas out-scored Ole Miss 25-10 ... Arkansas forced 5 turnovers and blocked three shots ... Ole Miss was 3-of-12 FG / Breein Tyree was 1-of-4 FG (a layup with 12 seconds left).
- WON AT ALABAMA after the Crimson Tide scored the first 12 points of the game.
- ^ Arkansas went on an 8-6 run to tie the game, 18-18.
- ^ The Razorbacks took their first lead. 23-22 with 7:15 left in the first half, but trailed three (39-36) at the half.



◆ ABOUT ARKANSAS    ◆
LocationFayetteville, Ark.
Enrollment27,559
Founded
Colors
Nickname
System PresidentDr. Donald R. Bobbitt (Arkansas, 1980)
Chancellor
Vice Chancellor / ADHunter Yurachek (Guilford, 1990)
Faculty RepresentativeGerald Jordan (Arkansas, 1970)
Arena (Capacity)Bud Walton Arena (19,200)
HISTORY
First Year of Basketball1923-24
Seasons97th
Overall Conference Championships24 (2 SEC, 22 SWC)
NCAA Tournament Bids
National Championships
National Runner-Up
NCAA Final Fours6 (1941, 1945, 1978, 1990, 1994, 1995)
NCAA Elite Eight6 (1978, 1979, 1990, 1994, 1995)
NCAA Sweet 1610
NIT Record (App.)6-5 (4)
BASKETBALL STAFF

DASKLIDALL SIALI	
Head Coach	Eric Musselman
Alma Mater/Year	San Diego, 1987
• at Arkansas	18-10 (1st year)
^ SEC Record	6-9 (1st year)
^ In Bud Walton Arena	
As Collegiate Head Coach	128-44 (5th year)
<ul> <li>As Professional Head Coach</li> </ul>	
Assoc HC Chris Crutchfield (Ne	braska-Omaha, 1992 • 1st yr)
Asst Coach Corey Williams (0	klahoma State, 2002 • 1st ýr)
Asst Coach Clay Moser (Wisco	nsin-La Crosse 1987 • 1st vr)

Asst Coach ........Clay Moser (Wisconsin-La Crosse, 1987 - 1st yr)

Dir. of Ops.........Anthony Ruta (Arizona State, 2012 - 1st yr)

Special Asst to HC........Hays Myers (LSU, 2016 - 1st yr)

Video Coord......Riley Hall (Arkansas, 2016 - 4th yr)

Dir. of Recruiting ...Michael Musselman (San Diego, 2018 - 1st yr)

Recruiting Coord. ...Patrick Ackerman (Detroit Mercy, 2016 · 1st yr) Dir. of S-A Devel. ...Earl Boykins (Eastern Michigan, 1998 · 1st yr) Dir. of Multimedia...Martina Wood (North Carolina, 2010 · 1st yr)



SASSY'S RED HOUSE

March 2



**SUNDAYS • JAN 5 THROUGH MAR 8** 

KATV - Sunday - 10:30PM KFSM - Sunday - 10:30PM KXNW - Sunday - 9:30PM

Cox Sports Television - Tuesday - 6:00PM Fox Sports Southwest - Tuesday - 4:30PM

NAZUNDACK I	
• 2019-20 RECORD BREAK	DOWN •
RECORD BREAKDOWN	
At Home	13-4
On The Road	4-6
Neutral	1-0
White Uniforms	5-0
White '94 Throwback Uniforms	7-2
White "Hog" Uniforms	1-2
Cardinal Uniforms	4-5
Anthracite Uniforms	0-1
GENERAL	
When Arkansas controls the tip	11-3
When opponent controls the tip	7-7
When Arkansas scores first	9-4
When opponent scores first	9-6
LEADS AND DEFICITS	

Leading at the half	14-1
•	home: 13-0   road/neutral 1-1
Tied at the half	0-0
	home: 0-0   road/neutral 0-0
Trailing at the half	4-9
•	home: 0-4   road/neutral 4-5
Games decided by 5 points	nts or fewer 4-5
Games decided by 10 poin	
With 5:00 left Leading	g: 14-3   Trailing: 4-5   Tied: 0-0

With 2:00 left Leading: 17-4 | Trailing: 1-4 | Tied: 0-1

1-3

OFFENSE
0

Overtime games

OI I ENSE	
Scoring less than 70 points	6-3
Scoring 70-79 points	7-7
Scoring 80-89 points	3-0
Scoring 90-99 points	2-0
Scoring 100+ points	0-0
2 Players Or Less in Double Figures	2-2
3 Players in Double Figures	12-7
4 Players in Double Figures	3-0
5 Players in Double Figures	1-1
6 Players in Double Figures	0-0
1 Player Scores 20+ Points	6-4
2+ Players Score 20+ Points	7-2
When shooting 50 percent or higher	3-0
When shooting less than 50 percent	15-10

# REBOUNDING/TURNOVERS

When out-rebounding opponent	4-0
When out-rebounded	14-10
When rebounds are even	0-1
When grabbing 10+ offensive reb	4-4
When forcing 15+ turnovers	12-7
When committing less than 15 turnovers	15-8
When committing 15+ turnovers	3-2

# When Top Scorer Is (Includes Ties)

Mason Jones	Season: 9-8	Career: 16-11
Isaiah Joe	Season: 7-0	Career: 9-4
Jalen Harris	Season: 0-0	Career: 1-1
Desi Sills	Season: 1-0	Career: 1-1
Jimmy Whitt Jr.	Season: 5-2	Career: 10-9
Jeantal Cylla	Season: 0-0	Career: 3-8
Reggie Chaney	Season: 0-1	Career: 0-1
neggie onancy	0000011.01	ourcer. o r

### When Top Rebounder Is (Includes Ties)

Mason Jones	Season: 6-4	Career: 8-6
Adrio Bailey	Season: 4-3	Career: 6-3
Jimmy Whitt Jr.	Season: 3-3	Career: 9-12
Reggie Chaney	Season: 3-2	Career: 5-2
Jeantal Cylla	Season: 0-0	Career: 0-4
Desi Sills	Season: 1-0	Career: 1-0
Isaiah Joe	Season: 2-1	Career: 2-1
Ethan Henderson	Season: 1-0	Career: 1-0

# Months

months	
In November	7-0
In December	4-1
In January	4-3
In February	3-5
In March	0-0

^ Arkansas trailed by as many as 8 (48-40) in the second half (17:19). The Hogs used a 17-9 run to lead by two (59-57) with 10:50 left and held the advantage the rest of the way.

- LOST VS KENTUCKY after going down 11 with 18:47 to go Arkansas went on an 20-6 run with nine points coming from Mason Jones to take a 3-point lead (47-44) with 8:19 left.
- ^ Kentucky went on a 15-0 run to lead by 12 (61-49) with 2:42 left.
- ^ Arkansas made a final push. Down 12 with 1:57 left, the Hogs went on a 13-6 run to cut the deficit to five (69-64) with 22 ticks left. The Wildcats made all four free throws inside the final 19 seconds to secure the win.
- LOST VS MISS STATE (Feb. 15). Arkansas was down 17 with 14:37 left.
- ^ The Hogs went on a 17-4 run to get to within five (60-56).
- ^ Tied the game, 72-72, on two Mason Jones free throws wit 2:31 left and went up three (75-72) on a Desi Sills triple.
- ^ The Bulldogs scored four straight to go up one, 76-75, with 1:15 left. Mason Jones answered with two free throws with 59 ticks left to put Arkansas back up one, 77-76. Neither team scored on their ensuing possessions.
- ^ With 11 seconds left, the Bulldogs grabbed a defensive rebound and Tyson Carter drove the lane, missing a layup with one second left only to see Abdul Ado score his only basket, a tip-in with six-tenths of a second left for the win.
- LOST AT FLORIDA. Arkansas was down 19 with 7:37 left.
- ^ Arkansas outscored the Gators 22-6, thanks to 12 points from Adrio Bailey, to close the first half and open the second half. The Hogs got to within two, 42-40 with 14:44 to play and 44-42 with 12:45 left to play.
- ^ The Razorbacks were only down four, 56-52, after a Bailey basket with seven minutes left to play. From that point, Florida went on a 10-0 run to lead 66-52 with 3:39 remaining to secure the win.
- WON VS MISSOURI. Arkansas was down 13 with 9:59 left in the first half.
- ^ The Hogs outscored the Tigers 22-7 to take its first lead (33-31) with 1:22 left before the break and never relinquished the lead.

# Using His Whitt to Be Master of the Midrange

- · Whitt ranks 6th in the SEC in field goals made (161) while ranking 4th in the SEC in FG% (.491).
- Whitt ranks 23rd in the NCAA /1st in the SEC among guards in FG% (.491).
- · (@HogStats) In the 3-point era, Razorback guards have scored 20-plus points in a game without making a 3-pointer nine times. Whitt has accomplished the feat seven of those nine times while Corey Beck and Robert Shepherd each did it once.

# Sills Deals With Coming off the Bench

- Desi Sills has come off the bench in each of the last two wins (vs. Mizzou and Tennessee).
- ^ Scored double figures in both games (17 vs Mizzou and 13 vs Tennessee)
- ^ Averaged 15.0 points and has shot 63.6% (7-of-11) from 3-pont range.

  SILLS IS HEATING UP OVER THE LAST 10 GAMES.

SILLS IS HEATING OF	OVER THE E	ASI IO GAMES.			
^ 1st 18 games:	9.2 ppg	62-154 FG (.403)	16-75 3PT FG (.213)	26-39 FT (.667)	29.8 min/gm
^ LAST 10 GAMES:	11 6 ppg	37-88 FG (420)	21-49 3PT FG ( 429)	21-31 FT ( 677)	34.5 min/am

- The following are big games by Sills over the last 10
  - 7-8 FG 3-3 3PT with 2 steals ^ Sills scored 18 vs TCU
- ^ Sills scored 14 vs Auburn 4-10 FG • 4-6 3PT with career-high four steals
- ^ Sills scored 12 at Missouri made two of the team's three 3-pointers with four rebounds
- ^ Sills scored 11 at Tennessee made two 3-pointers and had four rebounds
- ^ Sills scored 15 vs Miss State 15 tied then career-high in an SEC game
- ^ Sills scored 17 vs Missouri 17 is an SEC career high, was 4-of-6 from 3-point range.
- ^ Sills scored 13 vs Tennessee 3-of-5 from 3-point range

# Bailev's 6-Game Run Ends vs Tennessee

- Adrio Bailey fouled out in just 11:56 played with two points and two rebounds in the win versus Tennessee to end a six-game stretch of impressive basketball.
- After scoring ZERO points with one rebound in six minutes at Alabama, Adrio Bailey went on a six-game run.

scored 11 points with 7 rebs - both then SEC CAREER HIGHS - with 2 steals and blocked shot ^ Vs Auburn ^ At Missouri scored 10 points (3-of-3 FG, 1-1 3 PT) with two steals and a blocked shot

drained two 3-pointers and had two steals ^ At Tennessee

^ Vs Miss State scored 10 points, making 2-of-3 from 3-point range

had SEC career highs in points (16) and rebounds (8), making 2-of-5 from 3-point range. ^ At Florida

^ Vs Missouri had 11 points and five rebounds with two steals, was 4-of-8 FG / 1-3 3 PT / 2-3 FT

Over those six games, he averaged 10.7 points and 5.0 rebounds ... Was 25-of-43 (58.1%) from the field, including 9-of-17 (52.9%) from 3-point range, with 10 steals.

# Whitt: 40-Minute Man

- Jimmy Whitt Jr., played a complete game at LSU ... figuratively and literally as he scored a then SEC career-high in points (22) .... and he played ALL 40 MINUTES VS THE TIGERS.
- Whitt then played all 40 minutes in the win over TCU. Not only did he score 20 points, he completely shut down TCU's top scorer Desmond Bane by face-guarding him the whole game. Bane was just 3-of-6 and scored just six points.
- Whitt is the first Razorback to play all 40 minutes of a regulation game since Julysses Nobles (Louisville 11/17/09).
  - ^ At Georgia Tech, Whitt played 43:47 in an overtime win.
  - ^ At Western Kentucky, Whitt played 43:28 in an overtime loss.
- ^ Vs Auburn, Whitt played 40:21 in the overtime loss.
- ^ At Missouri, Whitt played 40 minutes in the overtime loss, including 35 minutes in the 2nd half and OT.
- ^ At Tennessee, Whitt played 39:35, including all 20 minutes in the second half.
- ^ Vs Miss State, Whitt played 39:52, including all 20 minutes of the second half.
- ^ Vs Missouri, Whitt played 39:16, including all 20 minutes of the second half.

# **Just A Minute**

Thanks to 4 overtime games, Jimmy Whitt Jr., Isaiah Joe and Mason Jones rank among the SEC top 7 in minutes played.

^ Jimmy Whitt Jr. 17th NCAA / 2nd SEC 37:12 minutes per game ^ Isaiah Joe 47th NCAA / 3rd SEC 35:54 minutes per game 33:38 minutes per game 192nd NCAA / 9th SEC ^ Mason Jones

Desi Sills averages 31.5 minutes per game.

This is not a new phenomenon for Coach Musselman. At Nevada, three players ranked among the Mountain West top 10 in minutes played (each over 34) last season while two players were among the top four in minutes played in 2016-17



Record Book Update / Watch List					
Season Scoring Average:	Mason Jones	21.1 ppg / currently 7th (record is 28.27)			
SEC Season Scoring Average:	Mason Jones	22.1 ppg / currently 2nd (record is 23.00)			
SEC Season Points Scored:	Mason Jones	332 / currently 5th (record is 368)			
SEC Game - FG Made	Jimmy Whitt Jr.	14 vs Vandy / currently 2nd			
	Mason Jones	12 vs Auburn / currently 5th SEC			
SEC Season FG Made:	Mason Jones	91 / 8 shy of top 10 (99)			
	Jimmy Whitt Jr.	82 / 17 shy of top 10 (99)			
SEC Season FG Attempts:	Mason Jones	226 / currently 6th (record is 261)			
FT Made in a Game	Mason Jones	18 vs Miss State / currently 3rd-t			
	Mason Jones	15 vs South Carolina / currently 8th			
FT Made in an SEC Game	Mason Jones	18 vs Miss State / 1st			
	Mason Jones	15 vs South Carolina / currently 3rd			
FT Attempts in a Game	Mason Jones	21 vs Miss State / currently 5th-t			
SEC Game - FT Att	Mason Jones	21 vs Miss State / 2nd			
Season Free Throws Made:	Mason Jones	198 / currently 6th (record is 212)			
SEC Season FT Made:	Mason Jones	121 / 1st (previous, Corliss Williamson 109 in '95)			
Season Free Throws Atts:	Mason Jones	241 / currently 7th (record is 304)			
SEC Season FT Attempts:	Mason Jones	154 / currently 2nd (record is 158)			
Season 3-Pointers Made:	Isaiah Joe	79 / 8 shy of top 10 (87)			
Season 3-Pointers Att:	Isaiah Joe	230 / currently 6th-tied (record is 273 by Joe)			
0 D (( 0 ) 1 0 ) ()					

# 3-Ball Streak Continues

- LAST YEAR: Mason Jones made a 3-pointer at 18:43 of the first half at South Carolina (Feb. 9, 2019) to mark the 1,000th-straight game Arkansas made at least one triple.
- Arkańsas fans were getting nervous the streak might end versus Texas Southern. The Razorbacks were 0-of-13 from
  distance in the first half. However, Isaiah Joe opened the second half with a triple and would make six in the period en
  route to 29 second-half points 33 total.
- Arkansas ranks fourth-tied on the NCAA active list of teams that have made at least one 3-pointer.

1. UNLV 1,100 consecutive games (thru 2/26 - next 2/29)
2. Duke 1,086 consecutive games (thru 2/25 - next 2/29)
3. ARKANSAS 1,039 CONSECUTIVE GAMES

- 4. Western Kentucky 1.038 consecutive games (thru 2/27 next 3/1)
- UNLV and Princeton have made a 3-pointer in every game since the NCAA adopted the rule in 1986-87. Kentucky and Vanderbilt are the only other teams to make a 3-pointer in over 1.000 games.
- ^ The Wildcats' streak ended March 2018 at 1,047 games (0-for-6 vs. Davidson in NCAA first round).
- ^ The Commodores' streak ended Jan. 15, 2020 at 1,080 games (0-for-25 vs. Tennessee).
- The last game Arkansas did not make a 3-pointer was when the Razorbacks went 0-for-2 at Texas on Jan. 07, 1989.

# Joe Named SEC co-Player of the Week vs Indiana

- Arkansas sophomore Isaiah Joe was selected the SEC Co-Player of the Week after leading the 11-1 Razorbacks to a win at Indiana. Joe shared the honor with Kentucky's Nick Richards.
- Joe scored 24 points and added five rebounds as Arkansas claimed its first-ever road win at a Big Ten member (1-7).
   ^ Joe played all 20 minutes of the second half and scored 18 points in the period. He helped Arkansas overcome a
- 38-33 halftime deficit, an 11-point deficit with 16 minutes to play and a 9-point deficit with eight minutes remaining.
- ^ With Arkansas down 11, Joe scored 15 or Arkansas' final 32 points as the Razorbacks closed the game on a 32-14 run, including a 19-3 run over the final eight minutes.
- ^ First, Joe made three 3-pointers to trim Arkansas' 11-point deficit to two.
- ^ Later, with Arkansas down nine, Joe hit a turnaround jumper on the right elbow to tie the game, 61-61.
- ^ Joe sealed the win by going 4-of-4 at the free throw line over the final 27 seconds.

# **Jones: 3-Time SEC Player Of The Week**

- Arkansas junior guard Mason Jones has been named the SEC Player of the Week twice this season.
- FIRST: Scored a then career-high 32 points in the season-opening win over Rice. He not only set a career high for points, but he established career highs in field goals made (12), field goals attempted (18) and steals (5). He had seven rebounds (his 3rd-best career total), was 4-of-8 from 3-point range and 4-of-4 from the free throw line.
- The 32 points by Jones were the second-most by a Razorback in a season opener and marked the third, 30-point game in Jones' career. His 17 first-half points nearly matched that of the Rice team (19).
- SÉCOND: Scored a career-high 41 points and added six rebounds, while leading the team in assists (4) and steals (4). He tied career highs by going 12-of-18 from the field (7-of-7 from 2-point range) while going 5-of-11 from 3-point range and 12-of-13 at the free throw line.
- 41 points ties for 6th-most in the NCAA this season and ties for 7th-most in Arkansas history.
- In the first half, Jones scored 20 points, including a long 3-pointer at the buzzer for a 16-point halftime lead. He also had three steals, two assists and a blocked shot.
- In the second half, after Tulsa worked its 16-point deficit to nine (68-59 with 11:49 left), Jones scored 15 straight for the Razorbacks during an 18-5 run to give Arkansas a 22-point lead (86-64) with 6:00 left.
- THIRD: Jones had a pair of 30-point games and was rewarded by being named the SEC Men's Basketball Player of the Week for a league-best third time. Jones shared the honor with Mississippi State's Reggie Perry.
- For the week, Jones averaged 32 points, 8.5 rebounds, 2.5 assists and 1.5 steals.
- Versus South Carolina, Jones scored 34 points while grabbing a career-high 12 rebounds to record his second double-double of the season. He was the first Razorback to have at least 34 points and 12 rebounds in a game since 1989. Jones scored 26 of his 34 in the second half on the strength of making 13-of-14 from the free throw line.
- At Alabama, Jones scored 30 points with five rebounds and two steals. He helped Arkansas overcome a 12-0 deficit to start the game. Jones made 10-of-20 FG while going 4-of-7 from 3-point range. He scored 17 of his 30 points in the first half. Jones made three free throws inside the final 31 seconds to secure the win.

# **RECORD WATCH**

	K	ECUKP WAI	<b>UN</b>
ARI		S SEASON FT MADE	
1.	212	Sidney Moncrief	1979
2.	207	Martin Terry	1973
	207	Martin Terry	1972
4.	203	Corliss Williamson	1995
	203	Sidney Moncrief	1978
6.	198	MASON JONES	2020
		SEASON FT MADE SEC	
1.	121	MASON JONES	2020
2.	109	Corliss Williamson	1995
		SEASON POINTS SEC	
1.	368	Todd Day	1992
2.	348	Corliss Williamson	1995
3.	335	Bobby Portis	2015
4.	333	Corliss Williamson	1994
5.	332	MASON JONES	2020
		Career - 1,000 POINTS	
34.	1087	Jalen Barford	2017-18
35.	1070	Daryl Macon	2017-18
36.	1067	Tommy Boyer	1961-63
37.	1065	Mike Washington	2007-10
38.	1047	Eric Ferguson	2003-06
	1047	Bobby Portis	2014-15
	1047	Dusty Hannahs	2016-17
41.	1042	Jerry Carlton	1960-62
42	1032	MASON JONES	2019-PRES.
43.	1007 1006	Clint McDaniel	1992-95
44.		Robert McKenzie	1968-70
		Career - 3's Made	1007.00
1.	366	Pat Bradley	1996-99
2. 3.	274	Rotnei Clarke Scotty Thurman	2009-11 1993-95
3. 4.	267 237	Anthlon Bell	2013-16
4. 5.	226	Todd Day	1989-92
6.	218	Lee Mayberry	1989-92
7.	192	ISAIAH JOE	2019-PRES.
8.	168	Jannero Pargo	2001-02
9.	160	Eric Ferguson	2003-06
10.	155	Dusty Hannahs	2016-17
	129	MASON JONES	2019-PRES.
Ark		Career - 3's Attempted	
1.	915	Pat Bradley	1996-99
5.	588	Todd Day	1989-92
6.	514	Lee Mayberry	1989-92
7	503	ISAIAH JOE	2019-PRES.
8.	480	Eric Ferguson	2003-06
9.	452	Stef Welsh	2007-10
10.	431	Brandon Dean	1999-02
Ark		Career 3's Made <b>SEC G</b>	
1.	366	Pat Bradley	1996-99
2.	274	Rotnei Clarke	2009-11
9.	155	Dusty Hannahs	2016-17
10.	153	Jonathon Modica	2003-06
	94	ISAIAH JOE	2019-PRES.
Ark		Career 3's Att. SEC GA	MES ONLY
1.	429	Pat Bradley	1996-99
5.	266	Eric Ferguson	2003-06
6.	263	Jonathon Modica	2003-06
7	240	ISAIAH JOE	2019-PRES.

Second   S	Home: 71-9	128-44 18-10	Scoring Below 5 - At Arkansas Home: Away: Neutral: Scoring 50-59 P - At Arkansas: Home: Away: Neutral: Scoring 60-69 P - At Arkansas Home: Away: Neutral: Scoring 70-79 Pc - At Arkansas Home: Away: Neutral: Scoring 80-89 P - At Arkansas Home: Away: Neutral: Scoring 90-99 P - At Arkansas Home: Away: Neutral: Scoring 100 or N - At Arkansas Home: Away: Neutral: Scoring 100 or N - At Arkansas Home: Away: Neutral: Scoring 100 or N - At Arkansas Home: Away: Neutral: Scoring 100 or N - At Arkansas Home: Away: Neutral:	0 Points:	MIL	0-0 &	0-0 at Arkansas	- At Arkansas Home: Away: Neutral: Opponent Score - At Arkansas Home: Away: Neutral:		nts:  ints:  int	3-0 a3-0 a	t Arkans
Comparison   Com	Home: 71-9	at Arkansas at Ark	Home: Away: Neutral: Scoring 50-59 P - At Arkansas: Home: Away: Neutral: Scoring 60-69 P - At Arkansas Home: Away: Neutral: Scoring 70-79 Pc - At Arkansas Home: Away: Neutral: Scoring 80-89 P - At Arkansas Home: Away: Neutral: Scoring 90-99 P - At Arkansas Home: Away: Neutral: Scoring 100 or N - At Arkansas Home: Away: Neutral: Scoring 100 or N - At Arkansas Home: Away: Neutral: Scoring 100 or N - At Arkansas Home: Away: Neutral: Scoring 100 or N - At Arkansas Home: Away: Neutral: Scoring 100 or N - At Arkansas Home: Away: Neutral:	0-0	MIL at Nevada		at Arkansas at Arkansas at Arkansas O-8 O-0 at Arkansas	Home: Away: Neutral: Opponent Score - At Arkansas Home: Away: Neutral:	4-0	nts:  ints:  int	3-0 a3-0 a	t Arkans
September   Sept	Away:	at Arkansas at Arkansas 60-27 6-9 6-9 6-9 6-15 6-12 6-12 6-12 6-13 6-13 6-13 6-13 6-13 6-13 6-14 6-15 6-15 6-16 6-16 6-16 6-16 6-17 6-18 6-18 6-18 6-18 6-18 6-18 6-18 6-18	Away: Neutral: Scoring 50-59 P - At Arkansas: Home: Away: Neutral: Scoring 60-69 P - At Arkansas. Home: Away: Neutral: Scoring 70-79 Pc - At Arkansas. Home: Away: Neutral: Scoring 80-89 P - At Arkansas. Home: Away: Neutral: Scoring 90-99 P - At Arkansas. Home: Away: Neutral: Scoring 100 or N - At Arkansas. Home: Away: Neutral: Scoring 100 or N - At Arkansas. Home: Away: Neutral: Neutral: Scoring 100 or N - At Arkansas. Home: Away: Neutral: Scoring 100 or N - At Arkansas. Home: Away: Neutral:	0-0	MI	0-0 a	at Arkansas at Arkansas O-8 O-0 at Arkansas	Away: Neutral: Opponent Score - At Arkansas Home: Away: Neutral: Opponent Score - At Arkansas Home: Away: Neutral: Opponent Score - At Arkansas Home: - Away: Neutral: Opponent Score - At Arkansas Home: - Away: Neutral: Opponent Score - At Arkansas Home: - Away: Neutral: Opponent Score - At Arkansas Home: - Away: Neutral: Opponent Score - At Arkansas Home: - Away: Neutral: Opponent Score - At Arkansas Home: - Away: Neutral: Opponent Score - At Arkansas Home: - Away: Neutral: Opponent Score - At Arkansas Home: - Away: Neutral:	1-0	nts:  nts:  nts:  nts:	0-0 a 0-0	t Arkans t Arkans 22 4 t Arkans
Post	Neutral:   19-10	at Arkansas 60-27	Neutral: Scoring 50-59 P - At Arkansas: Home: Away: Neutral: Scoring 60-69 P - At Arkansas Home: Away: Neutral: Scoring 70-79 Pc - At Arkansas Home: Away: Neutral: Scoring 80-89 P - At Arkansas Home: Away: Neutral: Scoring 90-99 P - At Arkansas Home: Away: Neutral: Scoring 100 or N - At Arkansas Home: Away: Neutral: Scoring 100 or N - At Arkansas Home: Away: Neutral: Scoring 100 or N - At Arkansas Home: Away: Neutral: Scoring 100 or N - At Arkansas Home: Away: Neutral:		MI	0-0 a 0-0 a 0-0 a 0-0 a 5-1 a 1-1 a 0-0 a 1-0 a	at Arkansas O-8 O-0 at Arkansas at Arkansas at Arkansas 14-13	Neutral: Opponent Score - At Arkansas Home: Away: Neutral:		nts:  nts:  nts:	0-0 a 4-0 a 6-0 a 6-0 a 1-0 a 1-4 a 2-2 a 0-0 a	t Arkans
Onference Games: 60-27  All Arkaness 6-9	Conference Games:	60-27	Scoring 50-59 P - At Arkansas: Home: Away: Neutral: Scoring 60-69 P - At Arkansas Home: Away: Neutral: Scoring 70-79 Pc - At Arkansas Home: Away: Neutral: Scoring 80-89 P - At Arkansas Home: Away: Neutral: Scoring 90-99 P - At Arkansas Home: Away: Neutral: Scoring 100 or N - At Arkansas Home: Away: Neutral: Neutral: Scoring 100 or N - At Arkansas Home: Away: Neutral: Neutral: Scoring 100 or N - At Arkansas Home: Away: Neutral: Away: Neutral: Neutral:	0ints:  0-1.  0-5.  0-2.  0ints:  8-3.  3-7.  3-3.  0ints:  24-4.  14-9.  6-3.  10-1.  10-0.  6-1.  1-0.  More Points:  0verall  7-0	MIL at Nevada		0-80-0 at Arkansas at Arkansas at Arkansas 14-136-2 at Arkansas	Opponent Score - At Arkansas Home: Away: Neutral:	s 50-59 Poir  15-1	nts:  nts:  nts:  nts:	4-0 a6-0 a6-0 a1-0 a1-4 a1-4 a1-4 a0-0 a0	t Arkans
At Arkansas 5-9 - 4-8 in Arkansas 1-9 - 2-9 in Control 1-9 in Cont	At Arkansas	6-9 at Arkansas at Arkansas 1-5 0-2 at Arkansas at Ark	- At Arkansas: Home: Away: Neutral: Scoring 60-69 P - At Arkansas Home: Away: Neutral: Scoring 70-79 Pc - At Arkansas Home: Away: Neutral: Scoring 80-89 P - At Arkansas Home: Away: Neutral: Scoring 90-99 P - At Arkansas Home: Away: Neutral: Scoring 100 or N - At Arkansas Home: Away: Neutral: Scoring 100 or N - At Arkansas Home: Away: Neutral: Scoring 100 or N - At Arkansas Home: Away: Neutral: Neutral: Away: Neutral: Away: Neutral: Away: Neutral: Away: Neutral: Away: Away: Neutral: Away: Neutral: Away: Away: Neutral: Away: Away: Neutral: Away:	0-1	MIL at Nevada		at Arkansas	- At Arkansas Home: Away: Neutral: Opponent Score - At Arkansas Home: Away: Neutral:	15-1	nts: nts: nts:	4-0 a6-0 a6-0 a1-1 a1-1 a1-1 a1-2 a0-0 a0	t Arkans
Second   S	ome: 35-9 4-4 way: 25-18 2-5 gainst Ranked Teams:  At Arkansas 0-1 0-2 0-2 way: 0-1 0-0 eutral: 1-2 0-0 eutral: 1-2 0-0 eccord by Month: ovember: 32-4 7-0 ecember: 25-8 4-1 anuary: 28-10 4-4 ebruary: 25-11 3-5 larch: 16-11 0-0 pril: 1-0 0-0 When Leading at Halftime:	at Arkansas at Arkansas 1-5 0-2 at Arkansas at Arkansas at Arkansas at Arkansas at Arkansas at Arkansas at Arkansas at Arkansas at Arkansas at Arkansas 797-5 14-1 29-38 2-1 2-1 2-1 7-2 14-9 7-2 14-9 7-2 14-9 7-2 15-20 16-12 1-4 7-6	Home: Away: Neutral: Scoring 60-69 P - At Arkansas Neutral: Scoring 70-79 PC - At Arkansas Home: Away: Neutral: Scoring 80-89 P - At Arkansas Home: Away: Neutral: Scoring 90-99 P - At Arkansas Neutral: Scoring 100 or N - At Arkansas Home: Away: Neutral: Scoring 100 or N - At Arkansas Home: Away: Neutral: Scoring 100 or N - At Arkansas Home: Away: Neutral: Scoring 100 or N - At Arkansas Home: Away: Neutral:	0-1	MIL at Nevada		at Arkansas	Home: Away: Neutral: Opponent Score - At Arkansas Home: Away: Neutral: Neutral: Neutral:		nts:  nts:  nts:	4-0 a	t Arkans
Second   Common   C	At Arkansas	1-5	Neutral: Scoring 60-69 P - At Arkansas Home: Away: Neutral: Scoring 70-79 Pc - At Arkansas Home: Away: Neutral: Scoring 80-89 P - At Arkansas Home: Away: Neutral: Scoring 90-99 P - At Arkansas Home: Away: Neutral: Scoring 100 or N - At Arkansas Home: Away: Neutral: Scoring 100 or N - At Arkansas Home: Away: Neutral: Scoring 100 or N - At Arkansas Home: Away: Neutral: Scoring 100 or N - At Arkansas Home: Away: Neutral:	0-2	MIL	0-0 a 5-1 a 1-1 a 1-1 a 1-1 a 1-0 a 2-0 a 1-0 a	at Arkansas  14-13	Neutral: Opponent Score - At Arkansas Home: Away: Neutral: Opponent Score - At Arkansas Home: - Away: Neutral: Opponent Score - At Arkansas Home: - Away: Neutral: Opponent Score - At Arkansas Home: - Away: Neutral: Opponent Score - At Arkansas Home: - Away: Neutral:	1-0. s 60-69 Poin31-0	nts:  nts:  nts:	0-0 a6-0 a1-0 a1-1 a1-1 a1-2 a0-0 a0-0 a0-0 a0-0 a0-0 a0-0 a	t Arkans
Markanas   0,0	Description   Description   Description	at Arkansas at Arkansas at Arkansas at Arkansas at Arkansas at Arkansas at Arkansas at Arkansas at Arkansas at Arkansas 	Scoring 60-69 P - At Arkansas Home: Away: Neutral: Scoring 70-79 Po - At Arkansas Home: Away: Neutral: Scoring 80-89 P - At Arkansas Home: Away: Neutral: Scoring 90-99 P - At Arkansas Home: Away: Neutral: Scoring 100 or N - At Arkansas Home: Away: Neutral: Scoring 100 or N - At Arkansas Home: Away: Neutral: Scoring 100 or N - At Arkansas Home: Away: Neutral: Scoring 100 or N - At Arkansas Home: Away: Neutral:	8-3	MIL		14-13	Opponent Score - At Arkansas Home: Away: Neutral:	s 60-69 Poir 31-012-29-4. s 70-79 Poin 18-512-95-2. s 80-89 Poir 5-103-1. s 90-99 Poir 1-20-00-1. s 100 or Mor 0-01-20-0.	nts:  nts:  re Points	6-0 a1-0 a1-4 a2-2 a0-0	t Arkans
A Arkansas	ome:	at Arkansas at Arkansas at Arkansas at Arkansas at Arkansas at Arkansas at Arkansas at Arkansas at Arkansas at Arkansas 	Home: Away: Neutral: Scoring 70-79 Pc - At Arkansas Home: Away: Neutral: Scoring 80-89 P - At Arkansas Home: Away: Neutral: Scoring 90-99 P - At Arkansas Home: Away: Neutral: Scoring 100 or N - At Arkansas Home: Away: Neutral: Scoring 100 or N - At Arkansas Home: Away: Neutral: Scoring 100 or N - At Arkansas Home: Away: Neutral:	8-3. 3-7. 3-3. 3-7. 3-3. soints:  24-4. 14-9. 6-3. Points:  25-0. 13-1. 7-1. Points:  10-0. 6-1. 1-0.  More Points:  5-0. 2-1. 1-0.  0verall 7-0	MI at Nevada	5-1 i	at Arkansas at Arkansas at Arkansas 44-16	Home: Away: Neutral: Opponent Score - At Arkansas Home: Away: Neutral: Neutral:		nts:	6-0 a1-0 a1-0 a1-0 a0-0 a	t Arkans
Part	way: 0-1 0-0 eutral: 1-2 0-0 ecord by Month:  ovember: 32-4 7-0 ecember: 25-8 4-1 anuary: 28-10 4-4 ebruary: 25-11 3-5 arch: 16-11 0-0 orii: 1-0 0-0 //hen Leading at Halftime:	at Arkansas at Arkansas at Arkansas at Arkansas at Arkansas at Arkansas at Arkansas at Arkansas at Arkansas 97-5 29-38 4-9 2-1 0-0 74-10 47-31 14-9 7-2 0-1 75-20 9-4 53-24 9-6 16-12 1-4 7-6	Home: Away: Neutral: Scoring 70-79 Pc - At Arkansas Home: Away: Neutral: Scoring 80-89 P - At Arkansas Home: Away: Neutral: Scoring 90-99 P - At Arkansas Home: Away: Neutral: Scoring 100 or N - At Arkansas Home: Away: Neutral: Scoring 100 or N - At Arkansas Home: Away: Neutral: Scoring 100 or N - At Arkansas Home: Away: Neutral:	8-3. 3-7. 3-3. 3-7. 3-3. soints:  24-4. 14-9. 6-3. Points:  25-0. 13-1. 7-1. Points:  10-0. 6-1. 1-0.  More Points:  5-0. 2-1. 1-0.  0verall 7-0	MI at Nevada	5-1 i	at Arkansas at Arkansas at Arkansas 44-16	Home: Away: Neutral: Opponent Score - At Arkansas Home: Away: Neutral: Neutral:		nts:	6-0 a1-0 a1-0 a1-0 a0-0 a	t Arkans
Additional Content	eutral: 1-2 0-0 ecord by Month:  December: 32-4 7-0 ecember: 25-8 4-1 anuary: 28-10 4-4 ebruary: 25-11 3-5 arch: 16-11 0-0 oril: 1-0 0-0 linen Leading at Halftime:	at Arkansas 4-7-5 4-10 4-0 4-11 75-20 7-1 75-20 9-4 53-24 9-6 16-12 1-4 7-6	Away: Neutral: Scoring 70-79 Pc - At Arkansas Home: Away: Neutral: Scoring 80-89 P - At Arkansas Home: Away: Neutral: Scoring 90-99 P - At Arkansas Home: Away: Neutral: Scoring 100 or N - At Arkansas Home: Away: Neutral: Scoring 100 or N - At Arkansas Home: Away: Neutral: Scoring 100 or N - At Arkansas Home: Away: Neutral: Away: Neutral: Away: Neutral: Away: Neutral:	3-7. 3-3. 3-7. 3-3. soints:  24-4	MIL at Nevada	1-1 &	at Arkansas 44-16	Away: Neutral: Opponent Score - At Arkansas Home: - Away: Neutral: Opponent Score - At Arkansas Home: - Away: Neutral: Opponent Score - At Arkansas Home: - Away: Neutral: Opponent Score - At Arkansas Home: - Away: Neutral: Opponent Score - At Arkansas Home: - Away: Neutral: Neutral:		nts:	1-0 a1-0 a1-0 a1-0 a1-4 a2-2 a0-0 a0	t Arkans t Arkans 35- 35- 4 Arkans t Arkans
Second by Months	ecord by Month:  ovember:	at Arkansas at Ark	Neutral: Scoring 70-79 Pc - At Arkansas Home: Away: Neutral: Scoring 80-89 P - At Arkansas Home: Away: Neutral: Scoring 90-99 P - At Arkansas Home: Away: Neutral: Scoring 100 or N - At Arkansas Home: Away: Neutral: Scoring 100 or N - At Arkansas Home: Away: Neutral: Scoring 100 or N - At Arkansas Home: Away: Neutral:	3-3. points:  24-4	MIL at Nevada	0-0 à 4-2 à 2-3 à 1-0 à 1-0 à 0-0 à 0-0 à 0-0 à 0-0 à 0-0 à 1-0 à	at Arkansas  44-167-5 at Arkansas at Arkansas at Arkansas 45-23-0 at Arkansas	Neutral:  Opponent Score - At Arkansas Home: Away: Neutral: Opponent Score - At Arkansas Home: Away: Neutral: Opponent Score - At Arkansas Home: - At Arkansas Home: - Away: Neutral: Opponent Score - At Arkansas Home: - Away: Neutral: Neutral: Neutral:	9-4. s 70-79 Poin  18-5. 12-9. 5-2. s 80-89 Poin  5-2. 5-10. 3-1. s 90-99 Poin  1-2. 0-0. 0-1. s 100 or Mor  0-0. 1-2. 0-0.	nts:	1-0 a1-0 a1-4 a2-2 a0-0 a0-0 a0-0 a0-0 a0-0 a	t Arkans  t Arkans t Arkans t Arkans t Arkans t Arkans t Arkans t Arkans t Arkans t Arkans t Arkans t Arkans t Arkans t Arkans t Arkans t Arkans t Arkans
Section   Properties   Proper	25	at Arkansas at Ark	Scoring 70-79 Pc - At Arkansas Home: Away: Neutral: Scoring 80-89 P - At Arkansas Neutral: Scoring 90-99 P - At Arkansas Home: Away: Neutral: Scoring 100 or N - At Arkansas Home: Away: Neutral: Scoring 100 or N - At Arkansas Home: Away: Neutral: Scoring 100 or N - At Arkansas Home: Away: Neutral:	24-4	MIL at Nevada		44-167-5 at Arkansas	Opponent Score - At Arkansas Home: Away: Neutral: Opponent Score - At Arkansas Home: Away: Neutral: Opponent Score - At Arkansas Home: - Away: Neutral: Opponent Score - At Arkansas Home: Away: Neutral: Opponent Score - At Arkansas Home: - Away: Neutral: Neutral:	s 70-79 Poin 18-5	nts:	1-4 a 2-2 a0-0 a	35- 3 t Arkans
The content of the	25-8	at Arkansas at Ark	- At Arkansas Home: Away: Neutral: Scoring 80-89 P - At Arkansas Neutral: Scoring 90-99 P - At Arkansas Home: Away: Neutral: Scoring 100 or N - At Arkansas Home: Away: Neutral: Scoring 100 or N - At Arkansas Home: Away: Neutral: Scoring 100 or N - At Arkansas Home: Away: Neutral:	24-4	MU at Nevada	2-0 a	at Arkansas at Arkansas at Arkansas 45-2	Home: Away: Neutral: Opponent Score - At Arkansas Home: Away: Neutral:	18-5	nts: nts:	1-4 a2-2 a0-0 a0-	t Arkans t Arkans t Arkans 13- 0 t Arkans
A	bruary: 25-11 3-5 arch: 16-11 0-0 oril: 1-0 0-0 hen Leading at Halftime: at Arkansas hen Trailing at Halftime: at Arkansas hen Tied at Halftime: at Arkansas ut-Rebounding Opp: at Arkansas eing Out-Rebounded: at Arkansas ebounds Are Even: at Arkansas hen Scoring First: at Arkansas hen Opponent Scores First: at Arkansas hen Opponent Scores First: at Arkansas me-Possession Games: at Arkansas at Arkansas ames Decided by 1-5 Pts or Less: at Arkansas ames Decided by 1-19 Pts: at Arkansas ames Decided by 11-19 Pts: at Arkansas ames Decided by 20-plus Pts: at Arkansas	at Arkansas at Arkansas at Arkansas 97-5 14-1 29-38 4-9 2-1 0-0 74-10 47-31 14-9 7-2 0-1 75-20 9-4 53-24 9-6 16-12 1-4 7-6	Home: Away: Neutral: Scoring 80-89 P - At Arkansas Home: Away: Neutral: Scoring 90-99 P - At Arkansas Home: Away: Neutral: Scoring 100 or N - At Arkansas Home: Away: Neutral: Scoring 100 or N - At Arkansas Home: Away: Neutral:	24-4	MU at Nevada	2-0 a	at Arkansas at Arkansas at Arkansas 45-2	Away: Neutral: Opponent Score - At Arkansas Home: Away: Neutral: Opponent Score - At Arkansas Home: Away: Neutral: Opponent Score - At Arkansas Neutral: Opponent Score - At Arkansas Home: Away: Neutral: Neutral:		nts:	2-2 a 0-0 a	t Arkans t Arkans 13- 0 t Arkans
Section   Sect	arch: 16-11 0-0  bril: 1-0 0-0  hen Leading at Halftime:  at Arkansas  hen Trailing at Halftime:  at Arkansas  hen Tied at Halftime:  at Arkansas  ut-Rebounding Opp:  at Arkansas  eing Out-Rebounded:  at Arkansas  ebounds Are Even:  at Arkansas  hen Scoring First:  at Arkansas  hen Opponent Scores First:  at Arkansas  ne-Possession Games:  at Arkansas  art Arkansas  art Arkansas  ames Decided by 1-5 Pts or Less:  at Arkansas  ames Decided by 11-19 Pts:  at Arkansas  ames Decided by 11-19 Pts:  at Arkansas  ames Decided by 20-plus Pts:  at Arkansas  ames Decided by 20-plus Pts:  at Arkansas	97-5 14-1 29-38 29-38 2-1 0-0 74-10 47-31 14-9 7-2 0-1 75-20 9-4 53-24 9-6 16-12 1-4 7-6	Neutral: Scoring 80-89 P - At Arkansas Home: Away: Neutral: Scoring 90-99 P - At Arkansas Home: Away: Neutral: Scoring 100 or N - At Arkansas Home: Away: Neutral: Scoring 100 or N - At Arkansas Home: Away: Neutral:		MI at Nevada	1-0 &	at Arkansas  45-2  3-0  at Arkansas at Arkansas 17-1  2-0 at Arkansas Arkansas at Arkansas	Neutral: Opponent Score - At Arkansas Home: Away: Neutral: Opponent Score - At Arkansas Home: Away: Neutral: Opponent Score - At Arkansas Neutral: Opponent Score - At Arkansas Home: Away: Neutral:	5-2 s 80-89 Poin  5-2  5-10  3-1  s 90-99 Poin  1-2  0-0  0-1  s 100 or Mor	nts:	0-0 a 0-0 a 0-0 a 0-0 a 0-0 a 0-0 a	t Arkans 13- 0 t Arkans
Post	hen Leading at Halftime:  at Arkansas hen Trailing at Halftime: at Arkansas hen Tied at Halftime: at Arkansas hen Tied at Halftime: at Arkansas  ut-Rebounding Opp: at Arkansas eing Out-Rebounded: at Arkansas hen Scoring First: at Arkansas hen Scoring First: at Arkansas hen Opponent Scores First: at Arkansas her Opponent Scores First: at Arkansas her Possession Games: at Arkansas	97-5	Scoring 80-89 P - At Arkansas Home: Away: Neutral: Scoring 90-99 P - At Arkansas Home: Away: Neutral: Scoring 100 or N - At Arkansas Home: Away: Neutral: Opponent Air Force Akron	25-0	MIL at Nevada	2-0 a2-0 a	45-2 3-0 at Arkansas at Arkansas 17-1 2-0 at Arkansas at Arkansas at Arkansas at Arkansas at Arkansas Arkansas at Arkansas at Arkansas	Opponent Score - At Arkansas Home: Away: Neutral:	5-25-10	nts:	0-0 a	t Arkans
At Arianass   Ariana	hen Leading at Halftime:  at Arkansas hen Trailing at Halftime: at Arkansas hen Tied at Halftime: at Arkansas  ut-Rebounding Opp: at Arkansas eing Out-Rebounded: at Arkansas hen Scoring First: at Arkansas hen Scoring First: at Arkansas hen Opponent Scores First: at Arkansas her Opponent Scores First: at Arkansas her Possession Games: at Arkansas her Games: at Arkansas her Decided by 1-5 Pts or Less: at Arkansas her Decided by 1-19 Pts: at Arkansas her Decided by 11-19 Pts: at Arkansas her Decided by 20-plus Pts: at Arkansas	97-514-1 29-384-9 2-10-0 74-104-0 47-3114-9 7-21-1 75-209-6 16-121-4 7-61-3	- At Arkansas Home: Away: Neutral: Scoring 90-99 P - At Arkansas Home: Away: Neutral: Scoring 100 or N - At Arkansas Home: Away: Neutral: Opponent Air Force Akron		MIL at Nevada	2-0 a2-0 a	at Arkansas Arkansas at Arkansas at Arkansas at Arkansas	- At Arkansas Home: Away: Neutral: Opponent Score - At Arkansas Home: Away: Neutral: Opponent Score - At Arkansas Home: - At Arkansas Home: - Away: Neutral:		nts: re Points	0-0 a	t Arkans
Second   Color   Col	at Arkansas	14-1 29-38 4-9 2-1 0-0 74-10 47-31 14-9 7-2 0-1 75-20 9-4 53-24 9-6 16-12 1-3	Home: Away: Neutral: Scoring 90-99 P - At Arkansas Home: Away: Neutral: Scoring 100 or N - At Arkansas Home: Away: Neutral: Opponent Air Force Akron		MI at Nevada	2-0 a 2-0 a 0-0 a	at Arkansas at Arkansas 17-1 2-0 at Arkansas at Arkansas at Arkansas 8-1 0-0 at Arkansas at Arkansas at Arkansas at Arkansas	Home: Away: Neutral: Opponent Score - At Arkansas Home: Away: Neutral: Opponent Score - At Arkansas Home: Away: Neutral: Neutral:		nts: re Points	0-0 a	t Arkans t Arkans t Arkans 1 0 t Arkans
New Year   19   19   19   19   19   19   19   1	hen Trailing at Halftime: at Arkansas hen Tied at Halftime: at Arkansas ut-Rebounding Opp: at Arkansas eing Out-Rebounded: at Arkansas hen Scoring First: at Arkansas hen Scoring First: at Arkansas hen Opponent Scores First: at Arkansas hen Opponent Scores First: at Arkansas hen Possession Games: at Arkansas here Possession Games: at Arkansas here Scorided by 1-5 Pts or Less: at Arkansas heres Decided by 6-10 Pts: at Arkansas heres Decided by 11-19 Pts: at Arkansas heres Decided by 11-19 Pts: at Arkansas heres Decided by 20-plus Pts: at Arkansas	29-384-9 2-10-0 74-10 47-3114-9 7-20-1 75-209-4 53-249-6 16-121-4 7-61-3	Away:		MI at Nevada	1-0 a2-0 a0-0 a	at Arkansas 17-1 2-0 at Arkansas at Arkansas at Arkansas 8-1 0-0 at Arkansas Arkansas at Arkansas at Arkansas at Arkansas	Away:		nts: -e Points	0-0 a	t Arkans t Arkans 1 0 t Arkans
The Name	hen Tied at Halftime:  at Arkansas	2-1 	Neutral: Scoring 90-99 P - At Arkansas Home: Away: Neutral: Scoring 100 or N - At Arkansas Home: Away: Neutral: Opponent Air Force Akron	7-1	MI at Nevada	0-0 c	at Arkansas 17-1 2-0 at Arkansas at Arkansas 8-1 0-0 at Arkansas at Arkansas at Arkansas at Arkansas	Neutral:  Opponent Score - At Arkansas Home: Away: Neutral: Opponent Score - At Arkansas Home: Away: Neutral:	3-1s 90-99 Poin 1-2	nts: -e Points	0-0 a 0-0 a 0-0 a 0-0 a 0-0 a	t Arkans  1 Arkans t Arkans t Arkans Arkans t Arkans t Arkans t Arkans
No.   Continue   Con	nen Tied at Halftime: at Arkansas at Arkansas at Arkansas at Arkansas at Arkansas abounds Are Even: at Arkansas	2-1 	Home: Away: Neutral: Scoring 100 or N - At Arkansas Home: Away: Neutral:  Opponent Air Force Akron		MI at Nevada	2-0 a2-0 a2-0 a0-0 a	at Arkansas at Arkansas 8-1 0-0 at Arkansas at Arkansas at Arkansas	Opponent Score - At Arkansas Home: Away: Neutral: Opponent Score - At Arkansas Home: Away: Neutral:	. 1-2	nts:	0-0 a 0-0 a 0-0 a 0-0 a	t Arkans
Continue	at Arkansas  ut-Rebounding Opp: at Arkansas  sing Out-Rebounded: at Arkansas  sibounds Are Even: at Arkansas  nen Scoring First: at Arkansas  nen Opponent Scores First: at Arkansas  ner-Possession Games: at Arkansas  ut-Rebounded by 1-5 Pts or Less: at Arkansas  at Arkansas  nes Decided by 1-19 Pts: at Arkansas  nes Decided by 11-19 Pts: at Arkansas  nes Decided by 11-19 Pts: at Arkansas  nes Decided by 20-plus Pts: at Arkansas		Home: Away: Neutral: Scoring 100 or N - At Arkansas Home: Away: Neutral:  Opponent Air Force Akron		MI at Nevada	2-0 a2-0 a2-0 a0-0 a	at Arkansas at Arkansas 8-1 0-0 at Arkansas at Arkansas at Arkansas	Home: Away: Neutral: Opponent Score - At Arkansas Home: Away: Neutral:	1-2	e Points	0-0 a 0-0 a 0-0 a 0-0 a	t Arkans t Arkans t Arkans 1 0 t Arkans t Arkans t Arkans
The Hounding Opp:   74-10   at Arkanass   4-6	at Arkansas eing Out-Rebounded: at Arkansas ebounds Are Even: at Arkansas enen Scoring First: at Arkansas enen Opponent Scores First: at Arkansas eretime Games: at Arkansas eretime Games: at Arkansas emes Decided by 1-5 Pts or Less: at Arkansas emes Decided by 6-10 Pts: at Arkansas emes Decided by 11-19 Pts: at Arkansas emes Decided by 11-19 Pts: at Arkansas emes Decided by 20-plus Pts: at Arkansas	47-31 47-31 14-9 7-2 	Home: Away: Neutral: Scoring 100 or N - At Arkansas Home: Away: Neutral:  Opponent Air Force Akron		MI at Nevada	2-0 a2-0 a2-0 a0-0 a	at Arkansas at Arkansas 8-1 0-0 at Arkansas at Arkansas at Arkansas	Away:	0-0s 100 or Mor 0-0	e Points	0-0 a 0-0 a 0-0 a	t Arkans t Arkans 1 0 t Arkans t Arkans t Arkans
Ing Out-Rebounded: 47-31 at Arkanasa	at Arkansas eing Out-Rebounded: at Arkansas ebounds Are Even: at Arkansas enen Scoring First: at Arkansas enen Opponent Scores First: at Arkansas eretime Games: at Arkansas eretime Games: at Arkansas emes Decided by 1-5 Pts or Less: at Arkansas emes Decided by 6-10 Pts: at Arkansas emes Decided by 11-19 Pts: at Arkansas emes Decided by 11-19 Pts: at Arkansas emes Decided by 20-plus Pts: at Arkansas	47-31 47-31 14-9 7-2 	Neutral:	1-0	M at Nevada	0-0 a	at Arkansas 8-10-0 at Arkansas at Arkansas at Arkansas Arkansas	Neutral:  Opponent Score - At Arkansas Home: Away: Neutral:	0-1	e Points	0-0 a <sup>-</sup>	t Arkan: 1 0 t Arkan: t Arkan: t Arkan:
Specified Prince   14-9   Specified   Sp	bounds Are Even: at Arkansas hen Scoring First: at Arkansas hen Opponent Scores First: at Arkansas hen Possession Games: at Arkansas hertime Games: at Arkansas hertime Games: at Arkansas hers Decided by 1-5 Pts or Less: at Arkansas hers Decided by 6-10 Pts: at Arkansas hers Decided by 11-19 Pts: at Arkansas hers Decided by 20-plus Pts: at Arkansas	7-2 0-1 75-20 9-4 53-24 9-6 16-12 1-4 7-6 1-3	Scoring 100 or N - At Arkansas Home: Away: Neutral: Opponent Air Force Akron	S-0	MIL at Nevada	0-0 a 0-0 a 0-0 a	8-1 0-0 at Arkansas at Arkansas at Arkansas	Opponent Score - At Arkansas Home: Away: Neutral:	0-0 1-20-0	e Points	0-0 a 0-0 a	t Arkan t Arkan t Arkan t Arkan
At Arkansas	bounds Are Even: at Arkansas  nen Scoring First: at Arkansas  nen Opponent Scores First: at Arkansas  ner-Possession Games: at Arkansas  nertime Games: at Arkansas  nertime Gomes: at Arkansas  nes Decided by 1-5 Pts or Less: at Arkansas  nes Decided by 6-10 Pts: at Arkansas  nes Decided by 11-19 Pts: at Arkansas  nes Decided by 20-plus Pts: at Arkansas	7-2 0-1 75-20 9-4 53-24 9-6 16-12 1-4 7-6 1-3	- At Arkansas Home: Away: Neutral: Opponent Air Force Akron	5-0	ML at Nevada	0-0 a 0-0 a 0-0 a	at Arkansas at Arkansas at Arkansas at Arkansas	- At Arkansas Home: Away: Neutral:	0-01-20-0.		0-0 a	t Arkan t Arkan t Arkan
Part	at Arkansas nen Scoring First: at Arkansas nen Opponent Scores First: at Arkansas ne-Possession Games: at Arkansas nertime Games: at Arkansas nes Decided by 1-5 Pts or Less: at Arkansas nes Decided by 6-10 Pts: at Arkansas nes Decided by 11-19 Pts: at Arkansas nes Decided by 11-19 Pts: at Arkansas nes Decided by 20-plus Pts: at Arkansas	0-1 75-20 9-4 53-24 9-6 16-12 1-4 7-6	Away: Neutral:  Opponent Air Force Akron	5-0	at Nevada	0-0 a 0-0 a 0-0 a 0-0 a	at Arkansas at Arkansas at Arkansas	Home: Away: Neutral:	0-0 1-2 0-0		0-0 a	t Arkan t Arkan t Arkan
New	hen Scoring First:  at Arkansas hen Opponent Scores First: at Arkansas ne-Possession Games: at Arkansas vertime Games: at Arkansas ames Decided by 1-5 Pts or Less: at Arkansas ames Decided by 6-10 Pts: at Arkansas ames Decided by 11-19 Pts: at Arkansas ames Decided by 20-plus Pts: at Arkansas ames Decided by 20-plus Pts: at Arkansas	75-20 9-4 53-24 9-6 16-12 1-4 7-6 1-3	Away:	2-1 1-0 Overall 7-0	at Nevada	0-0 a	at Arkansas at Arkansas MAN VERS	Away: Neutral:	1-2 0-0		0-0 a	t Arkan: t Arkan:
Beutral:   1-0   0-0 at Arkansas   0-0   0-0 at Arkansas	at Arkansas nen Opponent Scores First: at Arkansas ne-Possession Games: at Arkansas rertime Games: at Arkansas nes Decided by 1-5 Pts or Less: at Arkansas nes Decided by 6-10 Pts: at Arkansas nes Decided by 11-19 Pts: at Arkansas nes Decided by 20-plus Pts: at Arkansas	9-4 53-24 9-6 16-12 1-4 7-6 1-3	<b>Opponent</b> Air Force Akron	<b>Overall</b> 7-0	M at Nevada	SSELN at	MAN VERS	Neutral:	0-0			t Arkan
A FAMSIANS   Second	nen Opponent Scores First: at Arkansas e-Possession Games: at Arkansas ertime Games: at Arkansas mes Decided by 1-5 Pts or Less: at Arkansas mes Decided by 6-10 Pts: at Arkansas mes Decided by 11-19 Pts: at Arkansas mes Decided by 20-plus Pts: at Arkansas	53-24 9-6 16-12 1-4 7-6 1-3	Air Force Akron	7-0	at Nevada	at		US ALL OPPONEN	TS			
Possession Games:   16-12	e-Possession Games: at Arkansas ertime Games: at Arkansas mes Decided by 1-5 Pts or Less: at Arkansas mes Decided by 6-10 Pts: at Arkansas mes Decided by 11-19 Pts: at Arkansas mes Decided by 20-plus Pts: at Arkansas	16-12 1-4 7-6 1-3	Air Force Akron	7-0	at Nevada	at						
Air Force	at Arkansas ertime Games: at Arkansas mes Decided by 1-5 Pts or Less: at Arkansas mes Decided by 6-10 Pts: at Arkansas mes Decided by 11-19 Pts: at Arkansas mes Decided by 20-plus Pts: at Arkansas	7-6 1-3	Air Force Akron	7-0				1				Last Meetin
Marian   M	mes Decided by 1-5 Pts or Less: at Arkansas mes Decided by 6-10 Pts: at Arkansas mes Decided by 11-19 Pts: at Arkansas mes Decided by 20-plus Pts: at Arkansas	1-3			1-0	0-0	03/05/19	North Texas	1-0	0-0	1-0	11/12/1
Mark   Arkansas   A-5   Arkansas   A-7	ames Decided by 1-5 Pts or Less: at Arkansas ames Decided by 6-10 Pts: at Arkansas ames Decided by 11-19 Pts: at Arkansas ames Decided by 20-plus Pts: at Arkansas	20 40	- Aluvuilla									11/23/16
Arkansas	at Arkansas ames Decided by 6-10 Pts: at Arkansas ames Decided by 11-19 Pts: at Arkansas ames Decided by 20-plus Pts: at Arkansas	28-19										11/18/16
Second   Color   Col	ames Decided by 11-19 Pts:  at Arkansasames Decided by 20-plus Pts: at Arkansasat Arkansas	4-5	Arkansas-Little Rock				11/16/18	Pacific	4-0			11/09/18
Boise State   72   72   72   70   70   70   70   70	mes Decided by 11-19 Pts: at Arkansas mes Decided by 20-plus Pts: at Arkansas	20-11										11/25/1
at Arkansas   3-5	at Arkansas imes Decided by 20-plus Pts: at Arkansas	5-3										
Burling   Same   Section   Same	ames Decided by 20-plus Pts: at Arkansas	31-9										
South   Sout	at Arkansas									0-1		11/11/16
Nooting Pet. Better   Than Opp:   103-8   at Arkansas     14-3   at Arkansas												03/0/1
Tarkansas	nooting 50 percent or Better:											12/23/1
A Triansas   1-1	at Arkansas											
A TAYRANSAS	nooting Pct. Better Than Opp:	103-8										01/29/2
Nooting Pct. Worse Than Opp: 23-35   at Arkansas   3-7   nooting Pct. Same as Opp: 1-1-1   at Arkansas   3-7   nooting Pct. Same as Opp: 1-1-1   at Arkansas   3-7   nooting Pct. Same as Opp: 1-1-1   at Arkansas   3-7   nooting Pct. Same as Opp: 1-1-1   at Arkansas   3-7   nooting Pct. Same as Opp: 1-1-1   at Arkansas   3-7   nooting Pct. Same as Opp: 1-1-1   noting Pct. Same as Opp: 1-1-1	at Arkansas	14-3										11/22/1
Conting Pct.   Same as Opp:   1-1   Eastern Washington   1-0   1-0   0-0   03/21/16   Southern Illinois   1-0   1-0   0-0   12/22   Tennessee   1-1   0-0   1-1   02/26   Conting Opp Bench:   60-1   at Arkansas   7-0   at Arkansas   7-0   at Arkansas   10-10   6-3   6-3   6-3   0-0   02/23/99   Texas Southern   1-0   0-0   1-0   01/04   TCU   1-1   0-1   1-0   0-0   03/66   Terson Otatic   Ters			Davidson	1-0	1-0	0-0	11/21/17	South Dakota State	1-0	1-0	0-0	12/15/1
Florida   O-2   O-1   O-2   O-1   O-2   O-1   O-2   O-1   O-2   O-2   O-1   O-2	at Arkansas	3-7										12/01/1
tr-Scoring Opp Bench:	nooting Pct. Same as Opp:	1-1										12/22/1
th-Scored By Opp Bench: 63-3-4	at Arkansas	0-0										
at Arkansas	at Arkansas	5U-1 7-0										01/04/
Hawaii	at Airalisas	62-24										01/25/
Hawair   1-1   1-1   0-0   11/24/17   Towson   1-0   1-0   1-0   12/24   Towson   1-	at Arkansas	10-10	Georgia Tech	1-0	0-0	1-0					1-0	11/19/1
MUSSELMAN VERSUS CONFERENCES   Idaho	nch Scorina Even:	5-0										12/05/
MUSSELMAN VERSUS CONFERENCES   Idaho	at Arkansas	1-0										
MUSSELMAN VERSUS CONFERENCES   Trican Athletic   3-0   CAA   1-0   Ohio Valley   3-1   Ona   Ohio Valley   3-1   Ohio Valley   3-1   Ohio Valley   Ohio Va												12/14/
Indiana   1-0   0-0   1-0   12/29/19   UC Santa Barbara   1-0   1-0   0-0   12/22   12/20   11/26/16   UMass   1-0   1-0   0-0   11/23   10/20   11/26/16   UMass   1-0   1-0   0-0   11/23   10/20   11/26/16   UMass   1-0   1-0   0-0   11/23   10/20   11/20   UIAh   1-0   1-0   0-0   0.2/27   10/20   UIAh   1-0   1-0   0-0   11/28   10/20	MILOOFI MAN MEDONO CONTENTO	OFO.										12/02/
Particle			Indiana	1-0	0-0	1-0	12/29/19	UC Santa Barbara	1-0	1-0	0-0	12/22/1
Note   Control		ey 3-1										11/23/1
Horizon League   2-0   Horizon League   2-0   Horizon League   2-0   SEC   6-10   Loyola-Chicago   1-1   1-1   0-0   11/28/18   Valparaiso   1-0   0-0   1-0   12/21, Valparaiso   1-0   0-0   1-0   0-1/11/20, Valparaiso   1-0   0-0   0-1   0-0   0-1/21/20, Valparaiso   1-0   0-0   0-1/21/20, Valparaiso   1	rican East 1-0   C-USA 2-1   Pac-12	5-1										02/27/
ntic Sun 0-0   Ind/Non D1   2-0   SEC   6-10   Loyola-Chicago   1-1   1-1   0-0   11/28/18   Valparaiso   1-0   0-0   1-0   01/11/20   Vanderbilt   1-0   0-0   11/14/16   Vanderbilt   1-0   0-0   0-1   01/11/20   Vanderbilt   1-0   0-0   0-1   0-		eague 0-0	,									
ntic 10 3-0   Ivy League 0-0   SoCon 0-0   Loyola Marymount 1-0 1-0 0-0   11/14/16   Vanderbilt 1-0 0-0 0-0 03/23   Sky 6-0   Mid-American 1-0   SWAC 1-0   SWAC 1-0   SWAC 1-0   Missouri   1-1 0-0 1-1 0-2/21/20   Missouri   1-1 0-0 1-1 0-2/21/20   Missouri   1-1 0-0 1-1 0-2/21/20   Missouri   1-1 0-0 1-1 0-1 1/16/19   Western Kentucky 0-1 0-0 0-1 12/07   Montana 2-0 1-0 1-0 11/15/15   Mountain West 60-21   WCC 8-2   Morehead State 2-1 2-1 0-0 04/01/16   Mortheast 0-0 0-0 02/09/19   Mortheast 0-0 0-0 02/09/19   Mac 2-0 New Mexico 5-3 5-3 0-0 02/09/19   Mortheast 1-0 0-0 02/09/19   Mortheast 0-0 0-0 0-1 0-0 02/09/19   Mortheast 0-0 0-0 0-0 0-1 0-0 0-1 0-0 02/09/19   Mortheast 0-0 0-0 0-1 0-0 0-1 0-0 02/09/19   Mortheast 0-0 0-0 0-1 0-0 0-1 0-0 02/09/19   Mortheast 0-0 0-0 0-0 0-1 0-0 0-1 0-0 02/09/19   Mortheast 0-0 0-0 0-1 0-0 0-1 0-0 0-1 0-0 02/09/19   Mortheast 0-0 0-0 0-1 0-0 0-1 0-0 0-1 0-0 02/09/19   Mortheast 0-0 0-0 0-1 0-0 0-1 0-0 0-1 0-0 0-1 0-0 02/09/19   Mortheast 0-0 0-0 0-1 0-1		<i>'</i>					1. 1.					12/21/
East 0-0 MAAC 1-1 Southland 0-0 Ole Mis 1-0 0-0 1-0 01/11/20 Washington 1-0 1-0 0-0 03/23 Washington 1-0 1-0 0-0 12/11/20 Washington 1-0 0-0 0-1 12/07 Washington 1-0 0-0		0-0					11/14/16					01/15/2
Sky         6-0 Mid-American         Mid-American         1-0 SWAC         1-0 Missouris League         Mid-American         1-0 SWAC         1-0 Missouris League         Missouri         1-1 O-0 I-1/1/16/19         Washington         1-0 I-0 O-0 I-0 I-0 O-0 I-2/10/10         Western Kentucky         0-1 O-0 O-1 I-1/10/11/16/19         Western Kentucky         0-1 O-0 I-1/10/11/16/19         Wichita State         0-1 O-0 I-1/15/15         Western Kentucky         0-1 O-0 I-1/10/11/16/19         Wichita State         0-1 O-0 I-1/10/11/16/19         Western Kentucky         0-1 O-0 I-1/10/16/11/16/19         Wichita State         0-1 O-0 I-1/10/11/16/19         Wichita State         0-1 O-0 I-1/10/11/16/19         Wichita State         0-1 O-0 I-1/10/11/16/19         Wordhead State         2-1 O-0 O-0/11/15/15/19         Wordhead State         2-1 O-0 O-0/11/15/15/19         Wordhead State         2-1 O-0 O-0/11/15/15/19         Totals         Totals         128-44         110-34         18-10	East 0-0 MAAC 1-1 Southland	1 0-0										03/23/
South 2-0 MEAC 0-0 Summit League 2-0 Montain West 60-21 Mortheast 0-0 Mo	Sky 6-0 Mid-American 1-0 SWAC	1-0										12/11/1
Ten 1-0 Missouri Valley 6-2 Sun Belt 2-0 Montain West 60-21 WCC 8-2 Morehead State 1-0 1-0 0-0 11/15/15 Totals 128-44 110-34 18-10 New Mexico 5-3 5-3 0-0 02/09/19	· I	eague 2-0					5.5					
12 2-3 Mountain West 60-21 WCC 8-2 Morehead State 2-1 2-1 0-0 04/01/16 Northeast 0-0 WAC 2-0 New Mexico 5-3 5-3 0-0 02/09/19 Totals 128-44 110-34 18-10	I I	,										02/16/
West 5-2 Northeast 0-0 NAC 2-0 New Mexico 5-3 5-3 0-0 02/09/19	,											VL/ 10/
		2-0	New Mexico	5-3	5-3	0-0						
		<u> </u>	l					<u> </u>				
			040 00 = 1 = 2 = 2	, p. 6::===			·		· · · · · · · · · · · · · · · · · · ·			

# UNDER MUSSELMAN

# **BEST WINNING PERCENTAGE** among active NCAA Division I head coaches

(stats.NCAA.org/head\_coaches • Thru Feb 26, 2020)

1	Mark Few, Gonzaga	.828	595-124	21st yr
2	Roy Williams, North Carolina	.778	882-251	32nd yr
3	Chris Jans, New Mexico State	.777	101-29	4th yr
4	John Calipari, Kentucky	.774	731-214	28th yr
5	Mike Krzyzewski, Duke	.768	1155-349	45th yr
6	Bill Self, Kansas	.767	705-214	27th yr
7	Rick Croy, Cal Baptist (2nd in DI)	.764	168-52	7th yr
8	Steve Forbes, ETSU	.744	126-43	5th yr
8	ERIC MUSSELMAN, ARKANSAS	.744	128-44	5th yr
10	Sean Miller, Arizona	.737	403-144	16th yr



- Named General Manager of CBA's Rapid City Thrillers at age of 22. The next year, became head coach of the Thrillers at he age of 23, the youngest coach in CBA history.
- From 1990-1997, had 24 players called up to the NBA, the highest number in the league during that span ... The only person in CBA history to coach in five league All-Star Games (1990, 1992, 1993, 1994,
- The first coach in professional basketball history to win 100 games by the age of 28.
- At the age of 37, named head coach of the Golden State Warriors ... He and his father, Bill, were first father-son combination to both become head coaches in NBA history.
- In 2003, was runner-up to San Antonio's Gregg Popovich for NBA Coach of the Year Award voting (231 points, including 26 first-place votes).
- Only needed 130 games to win his 100th game as a collegiate head coach.

# INDIVID

# **Most Points:**

at Nevada: Jordan Caroline at New Mexico 01/07/17 Jordan Caroline at Colorado St 02/06/19 D.J. Fenner v UNLV 02/08/17 37 34 Marqueze Coleman at Hawai'i 11/16/15 Caleb Martin at Utah 12/29/18 33 Marcus Marshall at Wyoming 01/14/17 32 32 Marcus Marshall at Washington 12/11/16 32 Tyron Criswell v E. Washington 03/21/16 30 at Arkansas: Mason Jones vs Tulsa 12/14/19 Mason Jones vs Auburn 02/04/20 40 38 Mason Jones vs Miss State 02/15/20 37 Mason Jones vs Tennessee 02/26/20 Mason Jones vs South Carolina 01/29/20 34 Isaiah Joe at Ole Miss 01/11/20

Isaiah Joe vs Texas Southern 11/19/19 Mason Jones vs Rice 11/05/19 Mason Jones at Alabama 02/01/20 30 Jimmy Whitt Jr. vs Vanderbilt 01/15/20

SEC Game 40 Mason Jones vs Auburn 02/04/20

SEC Tourney NCAA Tourney

at Nevada:

Bud Walton: 41 Mason Jones vs Tulsa 12/14/19 Road Game: 34 Isaiah Joe at Ole Miss 01/11/20 Neutral Site: 21 Isaiah Joe vs Valpo 12/21/19 Ranked Opp: 40 Mason Jones vs Auburn 02/04/20 Frosh:

Soph: 34 Isaiah Joe at Ole Miss 01/11/20 Junior: 41 Mason Jones vs Tulsa 12/14//19 Senior: 30 Jimmy Whitt Jr. vs Vanderbilt 01/15/20 Season Opener: 32 Mason Jones vs Rice 11/05/19 SEC Opener 17 Isaiah Joe & Mason Jones vs TX A&M 01/04/20

# Most Field Goals Made:

17 Jordan Caroline at New Mexico 01/07/17 13 Cody Martin v Utah State 02/17/18 Jordan Caroline at LINLV 02/25/17 12 Cameron Oliver v E. Washington 03/21/16 12 D.J. Fenner v UNLV 02/08/17 at Arkansas: Jimmy Whitt Jr. vs Vanderbilt 01/15/20

12 Mason Jones vs Auburn 02/04/20 12 Mason Jones vs Tulsa 12/14/19 12 Mason Jones vs Rice 11/05/19 11 Mason Jones vs Tennessee 02/26/20 Isaiah Joe at Ole Miss 01/11/20

Jimmy Whitt Jr. vs South Dakota 11/19/19 Jimmy Whitt Jr. at Alabama 02/01/20

# Most 3-Pointers Made:

Marcus Marshall at UNLV 02/25/17 at Arkansas: Isaiah Joe at Ole Miss 01/11/20 Isaiah Joe at Indiana 12/29/19 Isaiah Joe vs Texas Southern 11/19/19

# Most Free Throws Made:

Marcus Marshall v Boise State 02/22/17 at Nevada: Marqueze Coleman v UNLV 01/23/16 15 Marqueze Coleman at Hawai'i 11/16/15 Jordan Caroline v Rhode Island 11/13/17 14 Marcus Marshall at Wyoming 01/14/17 at Arkansas: 18 Mason Jones vs Miss State 02/15/20 15

Mason Jones vs South Carolina 01/29/20 Isaiah Joe vs Tennessee 02/26/20

Mason Jones vs

12 Mason Jones vs Tulsa 12/14/19 11 Jimmy Whitt Jr. at Tennessee 02/11/20 11 Mason Jones at Missouri 02/08/20 Mason Jones vs Auburn 02/04/20 11

# **Most Rebounds:**

at Nevada: 24 Cameron Oliver v Fresno State 02/1/16 21 Cameron Oliver at UNLV 02/20/16 17 Cameron Oliver v Colorado State 03/04/17

12 Mason Jones vs South Carolina 01/29/20 12 Jimmy Whitt Jr. at Western Ky 12/07/19 11 Reggie Chaney at Missouri 02/08/20)

Reggie Chaney at Alabama 02/01/20 11 Reggie Chaney vs Northern Ky 11/30/19 Adrio Bailey vs Montana 11/16/19

SEC Game 12 Mason Jones vs South Carolina 01/29/20 SEC Tourney

NCAA Tourney

at Arkansas

Bud Walton: 12 Mason Jones vs South Carolina 01/29/20 Road Game: 12 Jimmy Whitt Jr. at Western Ky 12/07/19 Neutral Site: 9 Mason Jones vs Valpo 12/21/19 Ranked Opp: 7 Whitt and Bailey vs Auburn 02/04/20 Frosh:

Soph: 11 (3x) Reggie Chaney (N. Ky, at Bama at Mizzou) Junior: 12 Mason Jones vs South Carolina 01/29/20 Senior 12 Jimmy Whitt Jr. at Western Ky 12/07/19 Season Opener: 9 Adrio Bailey vs Rice 11/05/19 SEC Opener 6 Mason Jones vs Texas A&M 01/04/20

# Most OFFENSIVE Rebounds:

at Nevada: AJ West at Pacific 11/21/15 Cameron Oliver v Fresno State 02/1/16 at Arkansas: Reggie Chaney at Missouri 02/08/20) Reggie Chaney at Alabama 02/01/20 Adrio Bailey vs Montana 11/16/19

# Most DEFENSIVE Rebounds:

Cameron Oliver v Fresno State 02/1/16 Cameron Oliver v Colorado State 03/04/17 Cameron Oliver at Wyoming 0/14/17 Cameron Oliver v Colorado State 03/11/17 Cameron Oliver at Air Force 02/15/17 Mason Jones vs South Carolina 01/29/20 at Arkansas: Jimmy Whitt Jr. at Western Ky 12/07/19 Reggie Chaney vs Northern Ky 11/30/19 Isaiah Joe at Georgia Tech 11/25/19

### **Most Assists:**

Cody Martin v BYU 11/06/18 at Nevada: Cody Martin v Colorado State 02/25/18 Marqueze Coleman v Holy Names 11/30/15 Cody Martin v Little Rock 11/16/18) Cody Martin v Pacific 11/09/18 Marcus Marshall v Colorado State 03/04/17 at Arkansas: Mason Jones at Ole Miss 01/11/20 Mason Jones vs Vanderbilt 01/15/20

Isaiah Joe vs Rice 11/05/19

SEC Game 9 Mason Jones at Ole Miss 01/11/20

**SEC Tourney** NCAA Tourney

Bud Walton: 8 Mason Jones vs Vanderbilt 01/15/20 Road Game: 9 Mason Jones at Ole Miss 01/11/20

Neutral Site 4 2x Ranked Opp: 2 3x Frosh:

Soph: 7 Isaiah Joe vs Rice 11/05/19 Junior: 9 Mason Jones at Ole Miss 01/11/20 Senior: 5 Jimmy Whitt Jr. vs Rice 11/05/19 Season Opener: 7 Isaiah Joe vs Rice 11/05/19 SEC Opener 5 Jalen Harris vs Texas A&M 01/04/20

### Most Steals:

Caleb Martin v California Baptist 11/19/18 at Nevada: Jordan Caroline at San Diego St 02/12/17 Marqueze Coleman at New Mexico 12/30/15 17 times at Arkansas: Mason Jones at Georgia Tech 11/25/19

Isaiah Joe vs Texas Southern 11/19/19 Mason Jones vs Rice 11/05/19

SEC Game 4 Jimmy Whitt Jr. at Alabama 02/01/20 4 Desi Sills vs Auburn 02/04/20

**SEC Tourney** NCAA Tourney

Bud Walton: 5 Mason Jones vs Rice 11/05/19 Road Game: 5 Mason Jones at Georgia Tech 11/25/19 Neutral Site: 3 Adrio Bailey & Jimmy Whitt vs Valpo 12/21/19

Ranked Opp: 4 Desi Sills vs Auburn 02/04/20 Frosh:

Sonh: 5 Isaiah Joe vs Texas Southern 11/19/19

Junior: 5 Mason Jones (2x)

Senior: 42x

Season Opener: 5 Mason Jones vs Rice 11/05/19 SEC Opener 3 Mason Jones vs Texas A&M 01/04/20

### Most Blocked Shots:

Cameron Oliver v Morehead State 04/01/16

at Arkansas: Adrio Bailey vs Valpo 12/21/19 Adrio Bailey vs Texas Southern 11/19/19

Adrio Bailey at LSU 01/07820 Ethan Henderson vs Tennessee 02/26/20

Reggie Chaney at Western Ky 12/07/19 Reggie Chaney vs South Dakota 11/22/19

SEC Game 4 Adrio Bailey at LSU 01/08/20

SEC Tourney NCAA Tourney

Bud Walton: 5 Adrio Bailey vs Texas Southern 11/19/19 Road Game: 3 Reggie Chaney at Western Ky 12/07/19 Neutral Site: 5 Adrio Bailey vs Valpo 12/21/19

Ranked Opp Frosh:

Soph: 3 3x

Junior: 2 Mason Jones vs Texas Southern 11/19/19

Senior: 5 Adrio Bailey 2x Season Opener: 1 by 5 players

SEC Opener 1 Adrio Bailey & Jimmy Whitt vs TX A&M 01/04/20



14. Vanderbilt

### **2019-20 SEC STANDINGS** THRU WED - Feb. 26, 2020 **HOME ROAD NEUTRAL SEC** PCT. **HOME AWAY** OVERALL PCT. **STRK** 13-2 .867 W7 1. Kentucky 7-0 6-2 23-5 .821 15-1 7-2 1-2 3-4 16-0 4-4 2. Auburn 11-4 .733 8-0 24-4 .857 4-0 W2 3. Florida 10-5 .667 7-1 3-4 18-10 .643 11-3 3-6 4-1 W1 10-5 19-9 LSU .667 6-1 4-4 .679 13-2 5-5 1-2 L1 W1 5. Mississippi State 9-6 .600 7-1 2-5 18-10 .643 13-2 3-6 2-2 9-6 6-2 3-4 6-4 0-2 South Carolina .600 17-11 .607 11-5 W4 .533 4-4 7. Texas A&M 8-7 4-3 14-13 .519 10-6 4-3 0-4 L1 7-8 4-3 3-5 .536 9-4 2-2 8. Alabama .467 15-13 4-7 L1 **Tennessee** 7-8 .467 4-3 3-5 15-13 .536 10-5 3-7 2-1 L2 2-5 .643 W2 10. Arkansas 6-9 .400 4-4 18-10 13-4 4-6 1-0 .500 Missouri 6-9 .400 5-2 1-7 14-14 11-3 2-9 1-2 W1 .500 12. Georgia 4-11 .267 3-4 1-7 14-14 11-4 2-8 1-2 L1 1-9 .267 3-4 1-7 13-15 .464 10-5 2-1 L4 Ole Miss 4-11

	AP (Feb.	24)			COACHES (F	eb. 24)	
1	Kansas (62)	24-3	1,598	1	Kansas (30)	24-3	798
2	Baylor (2)	24-2	1,532	2	Baylor (2)	24-2	760
3	Gonzaga	27-2	1,442	3	Dayton	25-2	723
4	Dayton	25-2	1,413	4	Gonzaga	27-2	704
5	San Diego State	26-1	1,287	5	San Diego State	26-1	631
6	Florida State	23-4	1,247	6	Florida State	23-4	597
7	Duke	23-4	1,186	7	Duke	23-4	579
8	KENTUCKY	22-5	1,130	8	Maryland	22-5	553
9	Maryland	22-5	1,124	9	KENTUCKY	22-5	543
10	Creighton	22-6	986	10	Louisville	23-5	531
11	Louisville	23-5	966	11	Creighton	22-6	462
12	Villanova	21-6	928	12	Villanova	21-6	449
13	Seton Hall	20-7	842	13	Seton Hall	20-7	423
14	Oregon	21-7	653	14	Penn State	20-7	318
15	AUBURN	23-4	643	15	AUBURN	23-4	316
16	Penn State	20-7	618	16	Oregon	21-7	276
17	BYU	23-7	598	17	Iowa	19-8	264
18	lowa	19-8	489	18	Brigham Young	23-7	240
19	Michigan	18-9	329	19	West Virginia	19-8	194
20	West Virginia	19-8	313	20	Colorado	21-7	155
21	Colorado	21-7	291	21	Texas Tech	18-9	153
	Texas Tech	18-9	226	22	Michigan	18-9	139
	Ohio State	18-9	210	23	Ohio State	18-9	132
24	Michigan State	18-9	160	24	Michigan State	18-9	118
25	Houston	21-7	102		Arizona	19-8	118

1-14

.067

1-7

0-7

9-19

.321

9-10 0-8

95, Illinois 82, Arizona 71, Butler 51, Virginia 50, Marquette 41, Stephen Marquette 19; Virginia 13; **LSU 12**; F. Austin 29, LSU 24, East Tennessee State 13, Utah State 9, FLORIDA **8**, Wisconsin 7, New Mexico State 2, Northern Iowa 3. Northern Iowa 2, Liberty 2, UCLA 1.

**RECEIVING VOTES:** Arizona State **RECEIVING VOTES:** Houston 58; Butler 48; Arizona State 27; Illinois 25; Saint Mary's 7; East Tennessee State. 6; Wisconsin 3; Stephen F. Austin 3;

# **ARKANSAS IN THE RANKINGS**

0-1

L6

WEEK	AP	COACH	NET
Preseason			N/A
Nov. 11	RV/11	N/A	N/A
Nov. 18	RV/3	RV/9	N/A
Nov. 25	RV/13	RV/12	N/A
Dec. 2	RV/17	RV/8	N/A
Dec. 9		RV/1	N/A
Dec. 16	RV/1	RV/10	23
Dec. 23		RV/2	34
Dec. 30	RV/19	RV/14	26
Jan. 6	RV/38	RV/16	24
Jan. 13	RV/65	RV/44	24
Jan. 20	RV/19	RV/12	32
Jan. 27	RV/3	RV/6	28
Feb. 3			34
Feb. 10			38
Feb. 17			48
Feb. 24			45
Mar. 2			
Mar. 9			
Mar. 16			

The last time Arkansas was ranked in the AP Poll... Top 25: #22

FINAL

01/01/18 Top 15: #15 11/14/00 Top 10: #6 1995 Final Poll #5 03/07/95 Top 5: #1 '94-95 Preseason

Saturday, February 29		
*Texas A&M at LSU	ESPN2	11:00 a.m.
*Vanderbilt at Ole Miss	SEC	12:00 p.m.
*Florida at Tennessee	ESPN2	1:00 p.m.
*Mississippi State at Missouri	SEC	2:30 p.m.
*Auburn at Kentucky	CBS	2:45 p.m.
*ARKANSAS AT GEÓRGIA	SEC	5:00 P.M.
*South Carolina at Alabama	SEC	7:30 p.m.
T ( W ( )		,
Tuesday, March 3		
*Mississippi St at South Carolina	SEC	5:30 p.m.
*Vanderbilt at Alabama	SEC	7:30 p.m.
*Tennessee at Kentucky	ESPN	8:00 p.m.
Wednesday, March 4		
*Florida at Georgia	ESPNU	6:00 p.m.
*Texas A&M at Auburn	ESPN2	6:00 p.m.
*LSU AT ARKANSAS	SEC	6:00 P.M.
*Missouri at Ole Miss	SEC	7:00 p.m.
		,
Saturday, March 7		
*Auburn at Tennessee	ESPN/2	11:00 a.m.
*South Carolina at Vanderbilt	SEC	11:30 a.m.
*Kentucky at Florida	CBS	12:00 p.m.
*Georgia at LSU	ESPN2	1:00 p.m.

SEC TOURNAMENT Mar. 11-15

\*Alabama at Missouri

\*ARKANSAS AT TEXAS A&M

\*Ole Miss at Mississippi State

# **ARKANSAS & OPPONENTS IN THE NET/RPI RANKINGS**

WHEN CAME WAS DIAVED | CHIDDENT

SEC

SEC

SEC

1:30 p.m.

3:30 P.M.

5:30 p.m.

	WHEN GAME	WAS PLAYED	CURRENT
Opponent	ARK NET/RPI	OPP NET/RPI	OPP NET/RPI
Rice		/	218/206
North Texas	/ 2	/ 55	92/93
Montana	/ 2	/ 55	131/100
Texas Southern	/ 70	/ 75	246/162
South Dakota	/ 70	/ 51	184/168
@ Georgia Tech	/ 20	/ 14	79/81
Northern Kentucky	/ 20	/ 143	151/139
Austin Peay	/ 14	/ 258	15/144
@ Western Kentucky		/ 75	128/82
Tulsa	/ 15	/ 183	82/83
vs Valpo	23 / 12	136 / 105	134/134
@ Indiana	34 / 20	29 / 27	52/45
Texas A&M	26 / 10	197 / 225	117/137
@ LSU	24 / 10	30 / 63	30/19
@ Ole Miss	24 / 10	68 / 99	94/149
Vanderbilt	24 / 9	133 /2 00	145/208
Kentucky	24 / 9	26 / 53	21/18
@ Mississippi State	32 / 14	57 / 60	57/51
TCU	32 / 14	65 / 79	93/104
South Carolina	28 / 14	89 / 94	63/72
@ Alabama	28 / 14	41 / 43	40/55
Auburn	34 / 21	19 / 4	28/4
@ Missouri	34 / 21	95 / 129	89/124
@ Tennessee	38 / 26	68 / 72	64/70
Mississippi State	38 / 26	41 / 48	57/51
@ Florida	48 / 42	35 / 41	33/38
Missouri	48 / 42	88 / 123	89/124
Tennessee	45 / 46	64 / 70	64/70
@ Georgia	45 / 46	90 / 97	90/97
LSU			30/19
@ Texas A&M			117/137

# Versus 2019-20 Opponents

# NON-CONFERENCE

School	GMS PLAYED	SERIES RECORD	Н	A	N	Last Meeting
AUSTIN PEAY	5	ARKANSAS LEADS, 5-0	5-0	0-0	0-0	H - W, 69-61 (12/03/19)
Georgia Tech	7	ARKANSAS TRAILS, 2-5	0-1	1-2	1-2	A - W, 62-61 or (11/25/19)
Indiana	5	ARKANSAS LEADS, 3-2	1-0	1-2	1-0	A - W, 71-64 (12/22/19)
Montana	1	Arkansas Leads, 1-0	1-0	0-0 (	0-0	H - W, 64-46 (11/16/19)
NORTH TEXAS	15	ARKANSAS LEADS, 15-0	9-0	1-0 !	5-0	H - W, 66-43 (11/12/19)
NORTHERN KENTUCK	y 1	ARKANSAS LEADS, 1-0	1-0	0-0	0-0	H - W, 66-60 (11/30/19)
RICE	144	ARKANSAS LEADS, 103-41	55-11	41-29	7-1	H - W, 91-43 (11/05/19)
SOUTH DAKOTA	2	ARKANSAS LEADS, 2-0	1-0	1-0	0-0	H - W, 77-56 (11/22/19)
TCU	143	ARKANSAS LEADS, 105-28	55-15	46-21	4-2	H - W, 78-67 (01/25/20)
Texas Southern	1	ARKANSAS LEADS, 7-0	5-0	0-0	2-0	H - W, 82-51 (11/19/19)
Tulsa	61	ARKANSAS LEADS, 37-24	25-8	9-15	3-1	H - W, 98-79 (12/14/119)
WESTERN KENTUCKY	8	SERIES TIED, 4-1	0-2	0-2	4-0	A - L, 79-86 ot (12/07/19)
Valparais0	1	Arkansas Leads, 1-0	0-0	0-0	1-0	N - W, 72-68 (12/21/19)

# **SOUTHEASTERN CONFERENCE**

School	GMS PLAYED	SERIES RECORD	Н	Α	N	Last Meeting
ALABAMA	63	Arkansas Leads, 35-28	19-6	8-20	8-2	A - W, 82-78 (02/01/20)
• SEC Only	53	Arkansas Leads, 28-25	19-6	8-18	1-1	
AUBURN	54	ARKANSAS LEADS, 34-20	21-6	12-14	1-1	H - L, 76-79 ot (02/04/20)
<ul> <li>SEC Only</li> </ul>	53	Arkansas Leads, 34-19	21-5	12-14	1-0	
FLORIDA	38	Arkansas Trails, 12-26	8-7	2-14	2-5	A - L, 59-73 (02/18/20)
• SEC Only	38	Arkansas Trails, 12-26	8-7	2-14	2-5	
GEORGIA	38	ARKANSAS LEADS, 23-15	11-3	6-9	6-3	H - W, 70-60 (01/29/19)
• SEC Only	38	Arkansas Leads, 23-15	11-3	6-9	6-3	
KENTUCKY	44	Arkansas Trails, 11-33	7-8	3-15	1-10	H - L, 66-73 (01/18/20)
• SEC Only	39	Arkansas Trails, 11-28	7-8	3-13	1-8	
LSU	68	ARKANSAS LEADS, 36-32	19-8	12-18	5-6	A - L, 77-79 (01/08/20)
<ul> <li>SEC Only</li> </ul>	59	Arkansas Leads, 32-27	19-8	11-17	2-2	
OLE MISS	82	Arkansas Leads, 49-33	16-11	9-20	24-2	A - W, 76-72 (01/11/20)
<ul> <li>SEC Only</li> </ul>	53	Series Tied. 27-27	16-10	9-18	1-0	
Mississippi State	64	Arkansas Leads, 33-31	21-8	7-22	5-1	H - L, 77-78 (02/15/20)
<ul> <li>SEC Only</li> </ul>	55	Arkansas Leads, 28-27	20-7	6-20	2-0	
Missouri	53	Arkansas Leads, 28-25	17-9	10-16	1-0	H - W, 78-68 (02/22/20)
<ul> <li>SEC Only</li> </ul>	16	Arkansas Leads. 9-7	7-1	2-6	0-0	
South Carolina	35	Arkansas Leads, 20-15	11-5	7-8	2-2	H - L, 77-79 (01/29/20)
<ul> <li>SEC Only</li> </ul>	35	Arkansas Leads, 20-15	11-5	6-8	3-2	
TENNESSEE	43	Arkansas Trails, 21-22	11-4	4-13	6-5	H - W, 86-69 (02/26/20)
<ul> <li>SEC Only</li> </ul>	39	Arkansas Trails, 18-21	11-4	4-13	3-4	
Texas A&M	159	ARKANSAS LEADS, 103-56	58-15	38-37	7-4	H - W, 69-59 (01/04/20)
<ul> <li>SEC Only</li> </ul>	13	Arkansas Leads 8-5	6-1	2-4	0-0	
VANDERBILT	39	Arkansas Leads, 27-12	16-3	7-8	4-1	H - W, 75-55 (01/15/20)
• SEC Only	37	Arkansas Leads 26-11	15-3	7-7	4-1	

# **RAZORBACK SPORTS NETWORK RADIO AFFILIATES**

https://tunein.com/radio/Arkansas-Basketball-s308162/? branch match id=730822869045812831

iittps://tuiitiii.com/tuulo/nikulisus busketuuli 300010L/; blulitii illuttii lu-1000LL00/04001L001									
Batesville (Games)	KWOZ-FM - 103.3	Glenwood	KHGZ-AM - 670						
Camden	KAMD-FM - 97.1	Hot Springs / Mena	KTTG-FM - 6.3						
Crossett	KAGH-FM - 104.9	Jonesboro	KEGI-FM - 100.5						
Crossett	KAGH-AM - AM 800	Little Rock	KABZ-FM - 103.7						
DeQueen	KDQN-FM - 92.1	Magnolia	KZHE-FM - 100.5						
DeWitt	KDEW-FM - 97.3	Marshall	KBCN-FM - 104.3						
El Dorado	KAGL-FM - 93.3	Mena	KENA-FM - 104.1						
Fayetteville	KQSM-FM - 92.1	Monett, MO	KKBL-FM - 95.9						
Fayetteville (Games)	KYNG-AM - AM 1590	Monticello	KGPQ-FM - 99.9						
Fayetteville	KAKS-FM - 99.5	Morrilton	KCON-FM - 99.3						
Fayetteville	KUOA-AM - 1290	Mountain Home	KOMT-FM - 93.5						
Fayetteville	KUOA-FM - 95.3	Ozark	KDYN-FM - 96.7						
Fayetteville	KBVA-FM - HD3 106.5	Ozark	KDYN-AM - AM 1540						
Forrest City	KBFC-FM - 93.5	Searcy	KRZS-FM - 99.1						
Fort Smith	KERX-FM - 95.3	Texarkana	KKTK-AM - 1400						
Glenwood	KHGZ-FM - 98.9	Wynne	KWYN-FM - 92.5						
		I							

# ARKANSAS IN THE 2019-20 NCAA/SEC 🧫 🟤

(Through Games of Feb. 26, 2020)





TEAM IN THE NCAA/SEC	NCAA	SEC	NO.
3-pt Field Goal Attempts (350 ranked)	148	6	623
Assist Turnover Ratio (350 ranked)	175	6	0.98
Assists Per Game (350 ranked)	293	11	11.6
Blocked Shots Per Game (350 ranked)	106	9	3.7
Defensive Rebounds per Game (350 ranked)	289	12	24
Fewest Fouls (350 ranked)	305	11	553
Fewest Turnovers (350 ranked)	57	1	329
Field-Goal Percentage (350 ranked)	168	7	43.9
Field-Goal Percentage Defense (350 ranked)	135	9	42.1
Free Throw Attempts (350 ranked)	21	2	648
Free Throws Made (350 ranked)	14	3	474
Free-Throw Percentage (350 ranked)	94	6	73.1
Offensive Rebounds Per Game (350 ranked)	322	14	7.64
Personal Fouls Per Game (350 ranked)	307	11	19.8
Rebound Margin (350 ranked)	341	14	-6.6
Scoring Defense (350 ranked)	124	6	67.5
Scoring Margin (350 ranked)	63	3	6.9
Scoring Offense (350 ranked)	95	6	74.4
Steals Per Game (350 ranked)	28	1	8.3
Three Pt FG Defense (350 ranked)	<u>. 1</u>	- 1	25.4
Three-Point Field Goals Per Game (350 ranked)	185	4	7.2
Three-Point Field-Goal Percentage (350 ranked)	234	7	32.3
Total 3-point FGM (350 ranked)	179	4	201
Total Assists (350 ranked)	283	11	324
Total Blocks (350 ranked)	104	9	103
Total Rebounds (350 ranked)	316	14	886
Total Rebounds Per Game (350 ranked)	332	14	31.64
Total Steals (350 ranked)	31	- !	233
Turnover Margin (343 ranked)	9	- 1	4.7
Turnovers Forced (350 ranked)	21	- ! -	16.46
Turnovers Per Game (350 ranked)	55	- 1	11.8
Won-Lost Percentage (350 ranked)	85	4	64.3

PLAYER	NCAA	SEC	NO.
Isaiah Joe	15	1	230
Mason Jones	158	6	165
			3.4
			1.39
Mason Jones	201	8	5
limmy White In	06		40.1
			<b>49.1</b> 43.3
			43.3 <b>241</b>
			198
Isaiah Joe	36		86.3
Mason Jones	113	7	82.2
		2	37:12
			35:54
Mason Jones	192	9	33:38
	44		04.4
			21.1
isaian Joe	144	ı	16.5
Macon Iones	152	Q	1.56
			1.55
			1.43
	4	1	3.59
Isaiah Joe	79	4	34.3
Isaiah Joe			79
			91
			39
			<b>367</b> 328
		9	320 161
		7	159
		2	1041:41
Mason Jones	21	ī	569
		-	
Mason Jones	153	8	42
			40
Adrio Bailey	242	12	38
	Mason Jones	Isaiah Joe	Isaiah Joe





# **Hogs Sign Davonte Davis**

- · Arkansas head coach Eric Musselman announced on Nov. 19 that Davonte Davis, a fourstar recruit from Jacksonville, signed a National Letter of Intent with the Razorbacks.
- Davis (6-4, 175) is rated 80th on the ESPN Top 100 while ESPN has him the 18th-best shooting guard, the 18th-best player in the region and the second-best player in the state of Arkansas.
- · "Our coaching staff is so excited to announce the signing of Davonte "Devo" Davis," Musselman said. "Devo will bring tremendous toughness and versatility to our Arkansas Razorbacks team. We love Devo's ability to be both a playmaker and a scorer at all three levels. He is an elite free throw attempt player and does a great job finishing through contact. From a defensive perspective, Devo will add a long, athletic defender that can guard multiple positions. He is an exhilarating, exciting point guard that Hog fans will love to watch and teammates will love to play with him."
- In other recruiting services, Davis is 100th on the 247S ports Composite and 16th among point guards. Rivals has him ranked 128th nationally and 29th at his position while 247Sports puts him 139th nationally and 21st among point guards. He is also #3 in the state by 247Sports.
- · Davis was named to the 2019 USA TODAY All-Arkansas first team as a junior as he averaged 18.5 points, 5.3 rebounds and six assists per game. He played for Woodz Elite
- · He is a three-time Arkansas Activities Association All-State selection, making the 2019 5A team with Jacksonville HS and the 2A teams in 2017 and 2018 while playing at Jacksonville Lighthouse.
- · As a sophomore, Davis averaged 18.4 points, 8 assists, 7 rebounds and 2 steals. As a freshman, Davis averaged 16 points and seven rebounds in leading Lighthouse to conference and regional championships as well as the Class 2A state semifinal.

# PR 🛊 H

» Arkansas has had 38 all-time NBA Draft selections from 36 different players in program history.

» The Razorbacks have 16 All-Star game appearances by Joe Johnson (7), Sidney Moncrief (5) and Alvin Robertson (4).

» Arkansas has 12 first round NBA Draft picks in program history with Sidney Moncrief going No. 5 overall in 1979.

# 2019-20 PROHOGS PATRICK BEVERLEY CLIPPERS

· 8th Year to Play in NBA · 2009 - 2nd RD/42nd overall

### DANIEL GAFFORD BULLS

• 1st Year to Play in NBA • 2019 - 2nd RD/38th overall

### **DUSTY HANNAHS GRIZZLIES**

- signed 10-day contract 2/21/20
- 2nd Year to Play in NBA
- · 2019 Free Agent

### DARYL MACON HEAT

- signed 2-way contract
- · 2nd Year to Play in NBA
- · 2019 Free Agent

### **BOBBY PORTIS KNICKS**

- · 5th Year to Play in NBA
- · 2015 1st RD/2nd overall

Austria	
Anton Beard	UBSC Raiffeisen Graz
Canada	
Olu Famutimi	Guelph
Marvell Waithe	London
China	_
Courtney Fortson	Sichuan
Sonny Weems	Guangdong ST
ECBL (USA)	_
Kareem Reid	Rowan County
Finland	
Dustin Thomas	Ura Basket
G League (USA)	
Dusty Hannahs	Memphis
Daryl Macon	Sioux Falls
Greece	
Moses Kingsley	Peristeri GS
JaCorey Williams	PAOK Thessaloniki
Iran	
Willy Kouassi	Shahrdari BA

Israel	
Rashad Madden	Netanya
Italy	
Jaylen Barford	Pesaro
Charles Thomas	Basket RAV
Latvia	
Jabril Durham	Vostak 65
Lebanon	
Darian Townes	Al Riyadi
Norway	,
Anthlon Bell	Nidaros Jets
Puerto Rico	
Coty Clarke	Piratas de Quebradillas
Saudi Arabia	
Arlando Cook	Abha
Michael Qualls	Al Fateh Al Hasa
Slovakia	
Alandise Harris	 Levice
Delvon Johnson	Prievidza
Spain	
Marshawn Powell	Cafes Candelas Breogan

# **Nolan Richardson Court**

- · Last March, the University of Arkansas System Board of Trustees unanimously approved a resolution to name the court at Bud Walton Arena for Hall of Fame coach Nolan Richardson.
- The University unveiled Nolan Richardson Court at Bud Walton Arena on October 20 prior to exhibition game with Little Rock. Arkansas won the game 79-64 on the newly-named court.
- Richardson was 389-169 in 17 seasons as Arkansas head coach and set a school record for wins. Among his many honors are NABC and Naismith Coach of the Year (1994), USBWA Most Courageous Award (1995), University of Arkansas Sports Hall of Honor (1996), Arkansas Sports Hall of Fame (1998), College Basketball Hall of Fame (2008) and the Naismith Memorial Basketball Hall of Fame (2014). He was honored with a banner in the rafters of Bud Walton Arena in 2015.
- He led the Razorbacks to 13 NCAA Tournament appearances including six Sweet 16's (1990, 1991, 1993, 1994, 1995, 1996), four Elite Eights (1990, 1991, 1994, 1995), three Final Fours (1990, 1994, 1995) a national runner-up finish (1995) and the 1994 NCAA Championship.
- $\cdot$  In Richardson's 22 combined years as a head coach at the collegiate level at Western Texas Junior College, the University of Tulsa and the University of Arkansas – he compiled a record of 508-206 (.711) and became the only head coach in college basketball history to win a National Junior College Championship, NIT Championship and NCAA Championship.





GENE-tall SILL-uh ... Played one season at UNC Wilmington after beginning his career at Florida Atlantic. In addition to his collegiate experience ... Member of the Haitian National Team.

Received his B.A. in Communication Studies from UNCW in May 2019 ... Is pursuing an M.Ed. in Adult and Lifelong Learning at Arkansas.

# **DOUBLE-DOUBLES (3)** 2018-19 (Jr. @ UNCW) Pts Rebs

Opp at Mercer 19 10

2016-17 (So. @ FAU) **Opp** Webber Pts Rebs

**2015-16 (Fr. @ FAU)** 

# Pts Rebs

# Career: 25 at UTEP (01/21/16) FG MADE

PERSONAL BESTS

POINTS

SEC ONLY Season: 7 vs South Dakota (11/22/19) 5 at Miss State (01/22/20) 5 at Miss State (01/22/20)

SEC ONLY

Season: 3 vs South Dakota (11/22/19) 2 at Miss State (01/22/20) Career: 9 at UTEP (01/21/16) 2 at Miss State (01/22/20)

**FG ATTEMPTED** SEC ONLY Season: 7 (2x) last vs S Dakota (11/22/19) 2 (3x) last at Florida (02/18/20) 2 (3x) last at Florida (02/18/20) Career: 18 at Hofstra (01/17/19)

3-POINT FG MADE SEC ONLY Season: 1 vs South Dakota (11/22/19) 1 at Miss State (01/22/20) Career: 5 (2x) last vs Gardner-Webb (11/24/18) 1 at Miss State (01/22/20)

3-PT FG ATTEMPTS SEC ONLY Season: 2 vs South Dakota (11/22/19) 1 at Miss State (01/22/20) Career: 8 at Rice (02/18/16) 1 at Miss State (01/22/20)

FT MADE SEC ONLY 2 at Tennessee (02/11/20) Season: 2 at Tennessee (02/11/20) Career: 9 at Elon (02/21/9) 2 at Tennessee (02/11/20)

SEC ONLY FT ATTEMPTED 4 at Ole Miss (01/11/20) Season: 4 at Ole Miss (01/11/20) Career: 11 at Elon (02/21/9) 4 at Ole Miss (01/11/20)

REBOUNDS SEC ONLY Season: 6 vs Rice (11/05/19) 5 at Ole Miss (01/11/20)

Career: 10 (2x) last at Mercer (12/21/18) 5 at Ole Miss (01/11/20) SEC ONLY **ASSISTS** 

1 (3x) last at Tennessee (02/11/20) 1 (3x) last at Tenn. (02/11/20) Season: 1 (4x) last at Tennessee (02/11/20) Career: 3 vs UNC Greensboro (11/13/18)

**STEALS** SEC ONLY Season: 1 (3x) last at Florida (02/18/20) 1 (3x) last at Florida (02/18/20) 1 (3x) last at Florida (02/18/20) Career: 4 vs Webber (12/21/16)

**BLOCKED SHOTS** SEC ONLY Season: 1 (4x) last vs TCU (01/25/20)

Career: 2 (6x) last vs JMU (02/02/19) MINUTES SEC ONLY Season: 21:36 vs Rice (11/05/19) 18:20 at Tennessee (02/11/20) Career: 38 at Ohio State (12/06/16) 18:20 at Tennessee (02/11/20)

# 1 RAZORBACKS

# 2019-20 HIGHLIGHTS:

- Pulled down six boards in the season-opening win over Rice.
- Scored his 1,000th career point (in his 101st game) versus South Dakota ... Added season-high seven points, including his first 3-pointer of the season, with four rebounds.
- · Got first start as a Razorback vs Northern Kentucky.
- Only played briefly versus Texas A&M, but came through with a big hustle play that led to Desi Sills' 3-pointer as time expired in the first half.
- · Had only played 11 minutes over a seven-game span prior to Ole Miss ... However, was the first Razorbacks off the bench versus the Rebels and he played 11 first-half minutes and led the team with grabbed five rebounds.
- · Made both is shots, including a 3-pointer, in scoring five points at Mississippi State ... Added two rebounds and an assist ... His layup at 12:07 in the first half was his first made field goal since the South Dakota game on Nov. 22 ... Played 16:42 (had only played 19 minutes the previous 11 games).
- Grabbed four rebounds with an assist and blocked shot in 13 in the win over TCU
- Played an SEC-high 18:20 at Tennessee, getting a dunk and making 2-of-3 from the line.

# EANTAL CYLLA 2019-20 GAME STATS

RICE 11/05/19 21 2 7 .286 0 1 .000 1 2 .500 1 5 6 6.0 2 0 0 2 1 0 5 5.0 NORTH TEXAS 11/12/19 18 1 4 .250 0 3 .000 0 0 .000 0 2 2 4.0 2 0 0 1 0 0 2 3.5 MONTANA 11/16/19 19 0 0 .000 0 0 .000 0 0 .000 1 1 2 3.3 2 0 0 3 0 0 0 2.3 5 MONTANA 11/16/19 19 0 0 .000 0 0 .000 0 0 .000 1 1 2 3.3 2 0 0 3 0 0 0 2.3 5 MONTANA 11/16/19 19 10 1 3 .333 0 2 .000 0 0 .000 0 1 1 2 2 3.3 2 0 0 3 0 0 0 2 2 3 5 5 0 0 0 1 1 1 2 3 3 2 0 0 0 1 0 0 2 2 3 5 0 0 1 1 1 2 3 3 2 0 0 0 1 0 0 2 2 3 5 0 0 1 1 1 2 3 3 2 0 0 0 1 0 0 2 2 3 5 0 0 1 1 1 2 3 3 5 0 1 1 1 1 2 5 1 1 2 5 0 1 1 1 2 5 0 1 1 1 2 5 1 1 2 5 0 1 1 1 2 5 1 1 2 5 1 1 1 2 5 1 1 1 2 5 1 1 2 5 1 1 1 2 5 1 1 1 2 5 1 1 1 1	<u>Opponent</u>	Date	GS Min	FG	FGA Pct		3A	Pct	FT		0	D	Tot	Avg	PF	F0	A	TO	Blk	Stl	Pts	Avg
MONTANA				2			1		1		1	5	6		_	0	0	2	1	0	_	
TEXAS SOUTHERN 11/15/19 10 1 3 3.333 0 2 0.00 0 0 0.000 0 1 1 2.8 1 0 0 0 1 0 2 2.3 SOUTH DAKOTA 11/22/19 14 3 7 .429 1 2 .500 0 0 0.000 1 3 4 3.0 2 0 0 0 1 0 7 3.2 at Georgia Tech 11/25/19 8 0 2 0.00 0 2 0.000 0 0 0.000 0 1 1 2.7 2 0 0 0 0 1 0 7 3.2 at Georgia Tech 11/25/19 8 0 2 0.00 0 0 0.000 0 0 0.000 0 1 1 2.7 2 0 0 0 0 0 0 0 0 2.7 NORTHERN KY 11/30/19 8 6 0 0 0.000 0 0 0.000 0 0 0.000 0 0 0 2.3 0 0 0 0 0 0 0 0 0 2.3 AUSTIN PEAY 12/03/19 2 0 1 0.000 0 0 0.000 0 0 0.000 0 0 0 2.3 0 0 0 0 0 0 0 0 0 2.3 AUSTIN PEAY 12/03/19 0 0 0 0.000 0 0 0.000 0 0 0.000 0 0 0	NORTH TEXAS			1	4 .250	0	3	.000	0	0 .000	0	2	2		2	0	0	_1	0	0	2	
SOUTH DAKOTA 11/22/19 14 3 7 .429 1 2 .500 0 0 .000 1 3 4 3.0 2 0 0 0 1 0 7 3.2 at Georgia Tech 11/25/19 8 0 2 .000 0 2 .000 0 0 .000 0 1 1 2.7 2 0 0 0 0 1 0 7 3.2 at Georgia Tech 11/25/19 8 0 2 .000 0 2 .000 0 0 .000 0 1 1 2.7 2 0 0 0 0 0 0 0 2.7 NORTHERN KY 11/30/19 * 6 0 0 .000 0 0 .000 0 0 .000 0 0 0 0 2.3 0 0 0 0 0 0 0 0 0 2.3 AUSTIN PEAY 12/03/19 2 0 1 .000 0 0 .000 0 0 .000 0 0 0 0 0 0	MONTANA	11/16/19	19	0	0 .000	0	0	.000	0	0.000	1	1	2	3.3	2	0	0	3	0	0	0	2.3
at Georgia Tech 11/25/19 8 0 2 .000 0 2 .000 0 0 .000 0 1 1 2.7 2 0 0 0 0 0 0 2.7 NORTHERN KY 11/30/19 * 6 0 0 .000 0 0 .000 0 0 .000 0 0 .000 0 0 2.3 0 0 0 0 0 0 0 0 2.3 AUSTIN PEAY 12/03/19 2 0 1 .000 0 0 .000 0 0 .000 0 0 .000 0 0 2.0 1 0 0 0 0 0 0 0 2.3 AUSTIN PEAY 12/03/19 2 0 1 .000 0 0 .000 0 0 .000 0 0 .000 0 0 .000 0 0 0 .00 0 0 0 0 0 0 0 0 0 0 0 0 0 0 0 0 0 0 0	TEXAS SOUTHERN	11/19/19	10	1	3 .333	0	2	.000	0	0 .000	0	1	1	2.8	1	0	0	0	1	0	2	2.3
NORTHÉRN KY 11/30/19 * 6 0 0 0.000 0 0 0.000 0 0 0.000 0 0 0.23 0 0 0 0 0 0 0 0 2.3 AUSTIN PEAY 12/03/19 2 0 1 0.000 0 0 0.000 0 0 0.000 0 0 0.000 0 0 0.20 1 0 0 0 0 0 0 0 0 0 0 0 0 0 0 0 0 0 0	SOUTH DAKOTA	11/22/19	14	3	7 .429	1	2	.500	0	0.000	1	3	4	3.0	2	0	0	0	1	0	7	
AUSTIN PEAY 12/03/19 2 0 1 .000 0 0 .000 0 0 .000 0 0 0 2.0 1 0 0 0 0 0 0 2.0 at Western Kentucky 12/07/19 0 0 0 .000 0 0 .000 0 0 .000 0 0 0 .000 0 0 1.8 0 0 0 0 0 0 0 1.8 TULSA 12/14/19 4 0 0 .000 0 0 .000 0 0 .000 0 0 0 .000 0 0 0 1.8 0 0 0 0 0 0 0 1.8 TULSA 12/21/19 4 0 0 .000 0 0 .000 0 0 .000 0 0 0 .000 0 0 0 1.6 0 0 0 0 0 0 0 0 1.6 vs Valparaiso 12/21/19 4 0 0 .000 0 0 .000 0 0 .000 0 0 2 2 1.6 1 0 0 1 0 0 0 1.5 at Indiana 12/29/19 DNP  TEXAS A&M 01/04/20 1 0 0 .000 0 0 .000 0 0 .000 1 0 1 1.6 0 0 0 0 0 0 0 1.3 at LSU 01/08/20 DNP  at Ole Miss 01/11/20 11 0 2 .000 0 0 .000 1 4 .250 1 4 5 1.8 2 0 0 1 0 0 1 .3 VANDERBILT 01/15/20 1 0 0 .000 0 0 .000 1 4 .250 1 4 5 1.8 2 0 0 1 0 0 1 .3 VANDERBILT 01/15/20 1 0 0 .000 0 0 .000 0 0 .000 0 0 .000 0 0 .1.7 0 0 0 1 0 0 1.2 KENTUCKY 01/18/20 DNP  at Mississispipi St. 01/22/20 17 2 2 1.000 1 11.000 0 0 .000 0 2 2 1.7 2 0 1 0 0 0 5 1.5 TCU 01/25/20 13 0 1 .000 0 0 .000 0 0 .000 1 3 4 1.9 1 0 1 2 1 0 0 1.4 SOUTH CAROLINA 01/29/20 3 0 2 .000 0 1 .000 0 0 .000 0 0 .000 0 2 2 1.8 0 0 0 0 0 1 .2 AUBURN 02/04/20 2 0 0 .000 0 0 .000 0 0 .000 0 0 2 2 1.7 3 0 1 0 0 0 1 .2 at Missouri 02/08/20 5 0 0 .000 0 0 .000 0 0 .000 0 2 2 1.7 3 0 1 0 0 0 1 1.2 at Missouri 02/08/20 5 0 0 .000 0 0 .000 2 3 .667 1 0 1 1.7 3 0 1 0 0 0 4 1.2	at Georgia Tech		8	0	2 .000	0	2	.000	0	0.000	0	1	1	2.7	2	0	0	0	0	0	0	2.7
at Western Kentucky 12/07/19	NORTHERN KY	11/30/19	* 6	0	0 .000	0	0	.000	0	0 .000	0	0	0	2.3	0	0	0	0	0	0	0	2.3
TULSA 12/14/19 4 0 0 0.000 0 0 0.000 0 0 0.000 0 0 1.6 0 0 0 0 0 0 0 0 1.6 vs Valparaiso 12/21/19 4 0 0 0.000 0 0 0.000 0 0 0.000 0 0 2 2 1.6 1 0 0 1 0 0 0 0 1.5 at Indiana 12/29/19 DNP  TEXAS ASM 01/04/20 1 0 0 0.000 0 0 0.000 0 0 0.000 1 0 1	AUSTIN PEAY	12/03/19	2	0	1 .000	0	0	.000	0	0 .000	0	0	0	2.0	1	0	0	0	0	0	0	2.0
vs Valparaiso 12/21/19 4 0 0 0.000 0 0.000 0 0.000 0 2 2 1.6 1 0 0 1 0 0 0 0.5 at Indiana 12/29/19 DNP  TEXAS A&M 01/04/20 1 0 0.000 0 0.000 0 0.000 1 0 1 1.6 0 0 0 0 0 0 0 0 1.3 at LSU 01/08/20 DNP	at Western Kentucky	12/07/19	0	0	0 .000	0	0	.000	0	0.000	0	0	0	1.8	0	0	0	0	0	0	0	1.8
at Indiana 12/29/19 DNP TEXAS A&M 01/04/20 1 0 0.000 0 0.000 0 0.000 1 0 1.6 0 0 0 0 0 0 0 0 1.3 at LSU 01/08/20 DNP at 01e Miss 01/11/20 11 0 2.000 0 0.000 1 4.250 1 4 5 1.8 2 0 0 1 0 0 1 1.3 VANDERBILT 01/15/20 1 0 0.000 0 0.000 0 0.000 0 0.17 0 0 1 0 0 1 1.3 VANDERBILT 01/15/20 DNP at Mississippi St. 01/22/20 17 2 2 1.000 1 11.000 0 0.000 0 2 2 1.7 2 0 1 0 0 0 5 1.5 TCU 01/25/20 13 0 1.000 0 0.000 0 0.000 0 2 2 1.7 2 0 1 0 0 0 5 1.5 TCU 01/25/20 13 0 1.000 0 0.000 0 0.000 1 3 4 1.9 1 0 1 2 1 0 0 1.4 SOUTH CAROLINA 01/29/20 3 0 2.000 0 1.000 0 0.000 0 0 0.000 1 3 4 1.9 1 0 1 2 1 0 0 1.3 at Alabama 02/01/20 1 0 0.000 0 0.000 0 0.000 0 0 2 2 1.8 0 0 0 0 0 1 0 1.3 at Alabama 02/01/20 1 0 0.000 0 0.000 0 0.000 0 0 2 2 1.7 1 0 0 0 0 1.2 AUBURN 02/04/20 2 0 0.000 0 0.000 0 0.000 0 0 2 2 1.7 3 0 1 0 0 0 1 1.2 at Missouri 02/08/20 5 0 0.000 0 0.000 0 0.000 0 2 2 1.7 3 0 1 0 0 0 0 1.1 at Tennessee 02/11/20 19 1 1 1.000 0 0.000 2 3 .667 1 0 1 1.7 3 0 1 0 0 0 4 1.2	TULSA	12/14/19	4	0	0 .000	0	0	.000	0	0 .000	0	0	0	1.6	0	0	0	0	0	0	0	1.6
TEXAS A&M 01/04/20 1 0 0.000 0 0.000 0 0.000 1 0 1.6 0 0 0 0 0 0 0 0 1.3 at LSU 01/08/20 DNP at 010 Miss Sissippi St. 01/22/20 17 2 2 1.000 1 11.000 0 0.000 0 0 2 2 1.7 2 0 1 0 0 0 5 1.5 TCU 01/25/20 13 0 1.000 0 0.000 0 0.000 0 0.000 0 0 0.000 1 3 4 1.9 1 0 1 2 1 0 0 1.4 SOUTH CAROLINA 01/29/20 3 0 2.000 0 1.000 0 0.000 0 0 0.000 0 0 0 1.8 0 0 0 0 0 1 0 1 0 1.3 at Alabama 02/01/20 1 0 0.000 0 0.000 0 0.000 0 0 0.000 0 0 0 1.8 0 0 0 0 0 1 0 1.3 at Alabama 02/01/20 2 0 0.000 0 0.000 0 0.000 0 0 0.000 0 0 0 0 0 0 0 0 0 0 0 0 0 0 0 0 0 0	vs Valparaiso	12/21/19	4	0	0 .000	0	0	.000	0	0.000	0	2	2	1.6	1	0	0	1	0	0	0	1.5
at LSU 01/08/20 DNP at Ole Miss 01/11/20 11 0 2 .000 0 0 .000 1 4 .250 1 4 5 1.8 2 0 0 1 0 0 0 1 1.3   VANDERBILT 01/15/20 1 0 0 .000 0 0 .000 0 0 .000 0 0 0 1.7 0 0 0 1 0 0 0 1.2   KENTUCKY 01/18/20 DNP at Mississippi St. 01/22/20 17 2 2 1.000 1 11.000 0 0 .000 0 2 2 1.7 2 0 1 0 0 0 5 1.5   TCU 01/25/20 13 0 1 .000 0 0 .000 0 0 .000 1 3 4 1.9 1 0 1 2 1 0 0 1.4   SOUTH CAROLINA 01/29/20 3 0 2 .000 0 1 .000 0 0 .000 0 0 0 1.8 0 0 0 0 1 1 0 1 1.3   AUBURN 02/04/20 2 0 0 .000 0 0 .000 0 0 .000 0 0 2 2 1.7 1 0 0 0 0 1.2   AUBURN 02/04/20 2 0 0 .000 0 0 .000 0 0 .000 0 0 0 1.7 1 0 0 0 0 1 0 1.2   at Missouri 02/08/20 5 0 0 .000 0 0 .000 0 0 .000 0 2 2 1.7 3 0 1 0 0 0 1 1.2   at Tennessee 02/11/20 19 1 1 1.000 0 0 .000 2 3 .667 1 0 1 1.7 3 0 1 0 0 0 4 1.2	at Indiana	12/29/19	DNP																			
at Ole Miss	TEXAS A&M	01/04/20	1	0	0 .000	0	0	.000	0	0 .000	1	0	1	1.6	0	0	0	0	0	0	0	1.3
VANDERBILT         01/15/20         1         0         0.000         0         0.000         0         0.000         0         0.000         0         0.17         0         0         1         0         0         1.2           KENTUCKY         01/18/20         DNP         0         0         0.000         0<	at LSU	01/08/20	DNP																			
KENTUCKY         01/18/20         DNP         Value	at Ole Miss	01/11/20	11	0	2 .000	0	0	.000	1	4 .250	1	4	5	1.8	2	0	0	1	0	0	1	1.3
at Mississippi St. 01/22/20 17 2 2 1.000 1 11.000 0 0.000 0 2 2 1.7 2 0 1 0 0 0 5 1.5 TCU 01/25/20 13 0 1.000 0 0.000 0 0.000 1 3 4 1.9 1 0 1 2 1 0 0 1.4 SOUTH CAROLINA 01/29/20 3 0 2.000 0 1.000 0 0.000 0 0 0.000 0 0 1.8 0 0 0 0 0 1 0 1.3 at Alabama 02/01/20 1 0 0.000 0 0.000 0 0.000 0 0 2 2 1.8 0 0 0 0 0 0 1 0.3 at Alabama 02/04/20 2 0 0.000 0 0.000 0 0.000 0 0 2 2 1.8 0 0 0 0 0 0 1.2 at Missouri 02/08/20 5 0 0.000 0 0.000 0 0.000 0 0 0.000 0 2 2 1.7 1 0 0 0 0 1 0 1.2 at Missouri 02/08/20 5 0 0.000 0 0.000 0 0.000 0 0 2 2 1.7 3 0 1 0 0 0 0 1.1 at Tennessee 02/11/20 19 1 1 1.000 0 0.000 2 3 .667 1 0 1 1.7 3 0 1 0 0 0 4 1.2	VANDERBILT	01/15/20	1	0	0 .000	0	0	.000	0	0 .000	0	0	0	1.7	0	0	0	1	0	0	0	1.2
TCU 01/25/20 13 0 1 .000 0 0 .000 0 0 .000 1 3 4 1.9 1 0 1 2 1 0 0 1.4 SOUTH CAROLINA 01/29/20 3 0 2 .000 0 1 .000 0 0 .000 0 0 0 1.8 0 0 0 0 0 1 0 1.3 at Alabama 02/01/20 1 0 0 .000 0 0 .000 0 0 .000 0 2 2 1.8 0 0 0 0 0 0 1 0 1.3 at Missouri 02/08/20 2 0 0 .000 0 0 .000 0 0 .000 0 0 2 2 1.7 1 0 0 0 0 1 1.2 at Missouri 02/08/20 5 0 0 .000 0 0 .000 0 0 .000 0 2 2 1.7 1 0 0 0 0 1 1.2 at Tennessee 02/11/20 19 1 1 1.000 0 0 .000 2 3 .667 1 0 1 1.7 3 0 1 0 0 0 4 1.2	KENTUCKY	01/18/20	DNP																			
TCU 01/25/20 13 0 1 .000 0 0 .000 0 0 .000 1 3 4 1.9 1 0 1 2 1 0 0 1.4 SOUTH CAROLINA 01/29/20 3 0 2 .000 0 1 .000 0 0 .000 0 0 0 1.8 0 0 0 0 0 1 0 1.3 at Alabama 02/01/20 1 0 0 .000 0 0 .000 0 0 .000 0 2 2 1.8 0 0 0 0 0 0 1 0 1.3 at Missouri 02/08/20 2 0 0 .000 0 0 .000 0 0 .000 0 0 2 2 1.7 1 0 0 0 0 1 1.2 at Missouri 02/08/20 5 0 0 .000 0 0 .000 0 0 .000 0 2 2 1.7 1 0 0 0 0 1 1.2 at Tennessee 02/11/20 19 1 1 1.000 0 0 .000 2 3 .667 1 0 1 1.7 3 0 1 0 0 0 4 1.2	at Mississippi St.	01/22/20	17	2	2 1.000	1	- 1	1.000	0	0 .000	0	2	2	1.7	2	0	1	0	0	0	5	1.5
at Alabama 02/01/20 1 0 0.000 0 0.000 0 0.000 0 2 2 1.8 0 0 0 0 0 0 0 1.2 AUBURN 02/04/20 2 0 0.000 0 0.000 0 0.000 0 0 0.00 0 0 0.7 1 0 0 0 0 1 0 1.2 at Missouri 02/08/20 5 0 0.000 0 0.000 0 0.000 0 0 2 2 1.7 3 0 1 0 0 0 0 1.1 at Tennessee 02/11/20 19 1 1 1.000 0 0.000 2 3 .667 1 0 1 1.7 3 0 1 0 0 0 4 1.2		01/25/20	13	0	1 .000	0	0	.000	0	0 .000	1	3	4	1.9	1	0	1	2	1	0	0	1.4
AUBURN 02/04/20 2 0 0 .000 0 0 .000 0 0 .000 0 0 0 1.7 1 0 0 0 0 1 0 1.2 at Missouri 02/08/20 5 0 0 .000 0 0 .000 0 0 .000 0 0 2 2 1.7 3 0 1 0 0 0 0 1.1 at Tennessee 02/11/20 19 1 1 1.000 0 0 .000 2 3 .667 1 0 1 1.7 3 0 1 0 0 0 4 1.2	SOUTH CAROLINA	01/29/20	3	0	2 .000	0	- 1	.000	0	0 .000	0	0	0	1.8	0	0	0	0	0	1	0	1.3
at Missouri 02/08/20 5 0 0 .000 0 0 .000 0 0 .000 0 2 2 1.7 3 0 1 0 0 0 0 1.1 at Tennessee 02/11/20 19 1 1 1.000 0 0 .000 2 3 .667 1 0 1 1.7 3 0 1 0 0 0 4 1.2	at Alabama	02/01/20	1	0	0 .000	0	0	.000	0	0 .000	0	2	2	1.8	0	0	0	0	0	0	0	1.2
at Tennessee 02/11/20 19 1 1 1.000 0 0.000 2 3 .667 1 0 1 1.7 3 0 1 0 0 0 4 1.2	AUBURN	02/04/20	) 2	0	0 .000	0	0	.000	0	0 .000	0	0	0	1.7	1	0	0	0	0	1	0	1.2
	at Missouri	02/08/20	) 5	0	0 .000	0	0	.000	0	0.000	0	2	2	1.7	3	0	1	0	0	0	0	1.1
MISSISSIPPLST 02/15/20 7 0 1 000 0 0 000 0 0 0 1 1 16 3 0 0 0 0 0 12	at Tennessee	02/11/20	19	1	1 1.000	0	0	.000	2	3 .667	1	0	1	1.7	3	0	1	0	0	0	4	
	MISSISSIPPI ST.	02/15/20	7	0	1 .000	0	0	.000	0	0.000	0	1	1	1.6	3	0	0	0	0	0	0	1.2
at Florida 02/18/20 10 0 2 .000 0 1 .000 2 21.000 1 1 2 1.7 2 0 0 1 0 1 2 1.2	at Florida	02/18/20	10	0	2 .000	0	1	.000	2	21.000	1	1	2	1.7	2	0	0	1	0	1	2	1.2
MISSOURI 02/22/20 2 0 0.000 0 0.000 0 0.000 0 0 0 1.6 0 0 0 0 0 0 1.2	MISSOURI	02/22/20	) 2	0	0 .000	0	0	.000	0	0 .000	0	0	0	1.6	0	0	0	0	0	0	0	1.2
TENNESSEE 02/26/20 1 0 0.000 0 0.000 0 0.000 0 0 0 1.5 0 0 0 0 0 0 1.1	TENNESSEE	02/26/20	) 1	0	0 .000	0	0	.000	0	0 .000	0	0	0	1.5	0	0	0	0	0	0	0	1.1
Totals 1 199 10 35 .286 2 13 .154 6 11 .545 8 30 38 1.5 30 0 4 12 4 3 28 1.1	Totals	·	1 199	10	35 .286	2	13	.154	6	11 .545	8	30	38	1.5	30	0	4	12	4	3	28	1.1

# JEANTAL CYLLA CAREER STATISTICS

Year		GP	GS	Min	Avg	FG	FGA	Pct	3FG	3FGA	Pct	FT	FTA	Pct	Off	Def	Tot	Avg	PF	F0	Ast	T0	Blk	Stl	Pts	Avg
2015-16	(FAU)	33	24	870	26.4	105	272	.386	44	128	.344	65	89	.730	25	89	114	3.5	85	4	16	44	15	17	319	9.7
2016-17	(FAU)	30	30	660	22.0	75	196	.383	23	87	.264	41	56	.732	28	70	98	3.3	58	0	13	29	10	13	214	7.1
2017-18	- RED	SHII	RTED	AT UN	CW																					
2018-19	(UNCW)	33	32	930	28.2	156	365	.427	33	106	.311	106	125	.848	48	103	151	4.6	86	2	18	46	17	17	451	13.7
2019-20	(ARK)	25	1	199	8.0	10	35	.286	2	13	.154	6	11	.545	8	30	38	1.5	30	0	4	12	4	3	28	1.1
TOTAL		121	87	2659	22.0	346	868	.399	102	334	.305	218	281	.776	109	292	401	3.3	259	6	51	131	46	50	1012	8.4

# G • So. • 6-5 • 167

Fort Smith, Ark. | Fort Smith Northside HS

**30-PT GAMES (3)** 12/01/18 • FIU 11/19/19 • TEXAS SOUTHERN 33 01/11/20 • at Ole Miss

- 2019-20 Preseason All-SEC (2nd Team Coaches and Media)
- Set Arkansas season record with 113 3's made last season ... HAS 192, CAREER TREYS, 7TH ON THE SCHOOL'S ALL-TIME TOP 10.
- SEC PLAYER OF THE WEEK (Dec. 30): 24 pts 5 rebs / Scored 14 of team's final 32 pts in come-from-behind win at Indiana.
- AMONG ACTIVE NCAA DI PLAYERS, RANKS 3RD IN CAREER 3-POINTERS MADE PER GAME (3.43)

• 3PT FGM/GM 3.59 4th NCAA 1st SEC • 3PT Made 79 32nd NCAA 2nd SEC • 3PT Att 230 15th NCAA 1st SEC • FT Pct. 36th NCAA 3rd SFC 863 · 3PT Pct .343 79th NCAA 4th SEC · Minutes/GM 35:54 47th NCAA 3rd SEC 1.55 Steals/Gm 161st NCAA Points/Gm 16.5 144th NCAA 7th SEC

- Games in double figure points: 46 for career 18 for 2019-20 .... Games Making 3+ 3's: 35 for career 15 for 2019-20
- Made at least one 3-pointer in 53 of his 56 career games ... Had a streak of 34 gms with at least 1 trey snapped at Alabama (Feb. 2)
- Had successful right knee arthroscopic debridement surgery prior to Auburn (Feb. 4) due to recurring inflammation
- ^ Missed five games after the surgery ... Returned by scoring 21 vs Missouri (Feb. 22) and 22 vs Tennessee (Feb. 26). ^ Despite missing a total of six games due to injury ... Still ranks 32nd in the NCAA/2nd SEC in 3-pointers made (79)
- Was 12-of-12 FT vs Tennessee ... The 9th Hog to shoot 100% in a game with at least 11 attempts ... Best in an SEC game.
- Has team-high 14 charges drawn this season ... Led the team with 27 charges drawn last season.

JOE 2019-20 GAME STATS

· 33 steals this season and had a team-best 51 last season.

Joe's 12-of-12 is the best by a Razorback in an SEC game.

Nate

02/18/20

02/22/20 \*

DNP - Inj

6

.500

12 .333

### 2019-20 HIGHLIGHTS:

Onnonent

• Scored 24 in the season opener versus Rice with a career-high seven assists • Tied Mason Jones with a team-high 16 points versus North Texas ... Was 4-of-6 from 3-point range, making his last four • After a slow start vs Texas Southern, had 33 points and five steals - both were one shy of career highs ... In the first half, was 0-of-4 from 3-point range (team was 0-of-13) with four points ... Opened second half with a trey and had 29 points with four steals in the period, making 6-of-9 from 3-point range ... Also was 9-of-11 at the free throw line - both career bests • Had a career-high nine rebounds and tied a career-high with six steals in the win at Georgia Tech ... One of his steals was huge in overtime ... After missing a 3 in the deep right corner, Joe sprinted down the court and intercepted a pass in the lane that would have been an easy layup for Tech • Led the team with six rebounds versus Austin Peay • Scored eight early points for a 12-5 lead versus Tulsa and finished with 20 points, making 4-of-10 3-pointers • Had a team-high 21 points in the win versus Valpo, making 5 3-pointers and grabbing seven rebounds ... In come-from-beind win, scored five inside final 4:14 during 12-2 run with a key steal and assist • Named SEC PLAYER OF THE WEEK as he scored 24 in the come-from-behind win at Indiana ... Scored 18 in the second half, including 14 of the teams' final 32 to erase an 11-point deficit ... Hit six triples, including three straight to start rally • Scored 17 versus Texas A&M ... In fact, he scored 11 as part of a 19-11 run to end the game ... Added five rebounds • Tied a career high with 34 points in the come-from-behind win at Ole Miss ... Scored 26 in the second half (8-10 FG; 5-7 3PT, 5-5 FT) with two keys steals inside the final two minutes ... Also had two blocks, one in the second half that led to a fast-break layup ... Down four with 4:49 to play, Arkansas finished the game on a 12-4 run with Joe scoring eight points with two steals • Only scored 5 points on 2-of-13 shooting (1-of-8 3FG) but had an SEC career-best seven rebounds with three assists • After missing five games, returned versus Missouri (Feb. 22) and scored a game-high 21 points (making 5-of-10 from 3PT) with three rebounds, three assists, one steal and one charge taken ... Made his first field goal a 3-pointer - with 6:05 in the first half to cut an eight-point deficit to five ... Hit his second triple at 1:22 before halftime to give Arkansas its first lead - one it would not relinquish ... With Arkansas up two with 2:14 to play, Joe drained a 3-pointer ... A minute later with Arkansas up three, Joe hit a triple from the top of the key to secure the win

Had 22 points with two steals and two charges taken in win vs Tennessee ... Was career-best 12-of-12 at the free throw line to become ninth Razorback to go perfect at the line with at least 11 attempts.

GS Min | FG FGA Prt | 3FG 3A Prt | FT FTA Prt | O D Tot Avg | PF FO | A TO BIK St | Pts Avg

# RAZORBAC

Cuonzo Martin - Missouri Head Coach "Not many guys can shoot the ball like that. He can stroke it -- probably the best in America."

орронени	Date	სა	MIIII	ΓU	ΓUΑ	rtt	) JFG	ЭA	rtt	ГΙ	ГΙΆ	rtt	U	U	ΙΟΙ	Avy	rr	ΓU	Α	IV E	DIK 3	งแ	PLS AVY
RICE	11/05/19	*	32	10	18	.556	4	11	.364	0	0	.000	0	5	5	5.0	- 1	0	7	5	0	0	24 24.0
NORTH TEXAS	11/12/19	*	38	5	9	.556	4	6	.667	2	2	1.000	0	3	3	4.0	0	0	2	3	1	3	16 20.0
MONTANA	11/16/19	*	37	2	13	.154	2	9	.222	3	5	.600	0	5	5	4.3	1	0	2	0	0	0	9 16.3
TEXAS SOUTHERN	11/19/19	*	37	9	20	.450	6	13	.462	9	11	.818	3	1	4	4.3	2	0	1	1	0	5	33 20.5
SOUTH DAKOTA	11/22/19	*	35	2	10	.200	1	6	.167	0	0	.000	2	3	5	4.4	2	0	5	1	0	0	5 17.4
at Georgia Tech	11/25/19	*	43	4	15	.267	3	11	.273	2	2	1.000	0	9	9	5.2	3	0	1	1	0	6	13 16.7
NORTHERN KY	11/30/19	*	39	2	11	.182	2	10	.200	4	5	.800	0	0	0	4.4	1	0	4	3	0	0	10 15.7
AUSTIN PEAY	12/03/19	*	39	4	14	.286	3	10	.300	5	5	1.000	2	4	6	4.6	1	0	1	3	0	2	16 15.8
at Western Kentucky	12/07/19	*	42	6	15	.400	5	14	.357	1	3	.333	1	3	4	4.6	1	0	2	5	1	0	18 16.0
TULSA	12/14/19	*	28	8	14	.571	4	10	.400	0	0	.000	0	3	3	4.4	4	0	1	0	1	3	20 16.4
vs Valparaiso	12/21/19	*	38	5	16	.313	5	14	.357	6	7	.857	0	7	7	4.6	2	0	1	1	1	1	21 16.8
at Indiana	12/29/19	*	39	7	20	.350	6	17	.353	4	4	1.000	1	4	5	4.7	0	0	0	2	0	0	24 17.4
TEXAS A&M	01/04/20	* (	39	6	14	.429	5	12	.417	0	0	.000	1	4	5	4.7	2	0	2	1	0	2	17 17.4
at LSU	01/08/20	* (	31	4	13	.308	2	9	.222	3	4	.750	1	2	3	4.6	2	0	1	1	0	2	13 17.1
at Ole Miss	01/11/20	*	39	11	18	.611	7	13	.538	5	5	1.000	0	4	4	4.5	0	0	2	2	2	2	34 18.2
VANDERBILT	01/15/20	*	32	4	12	.333	4	11	.364	0	0	.000	0	4	4	4.5	1	0	3	0	0	1	12 17.8
KENTUCKY	01/18/20	*	37	4	14	.286	3	11	.273	2	2	1.000	2	3	5	4.5	2	0	0	1	0	2	13 17.5
at Mississippi St.	01/22/20	* (	36	2	13	.154	1	8	.125	0	0	.000	0	7	7	4.7	4	0	3	3	0	1	5 16.8
TCU	01/25/20	)	DNP	- Inj																			
SOUTH CAROLINA	01/29/20	)	36	5	16	.313	5	14	.357	1	2	.500	0	1	1	4.5	1	0	0	2	0	1	16 16.8
at Alabama	02/01/20	*	21	0	3	.000	0	3	.000	0	0	.000	0	1	1	4.3	2	0	0	0	0	0	0 16.0
AUBURN	02/04/20	)	DNP	- Inj																			
at Missouri	02/08/20	)	DNP	- Inj																			
at Tennessee	02/11/20		DNP	- Inj																			
MISSISSIPPI ST	02/15/20	)	DNP	- Ini																			

5 10 .500 2 8 .250

BESTS •
<b>SEC ONLY</b> 34 at Ole Miss (01/11/20) 34 at Ole Miss (01/11/20)
<b>SEC ONLY</b> 11 at Ole Miss (01/11/20) 11 at Ole Miss (01/11/20)
<b>SEC ONLY</b> 18 at Ole Miss (01/11/20) 18 (2x) last at Ole Miss (01/11/20)
<b>SEC ONLY</b> 7 at Ole Miss (01/11/20) 7 (2x) last at Ole Miss (01/11/20)
SEC ONLY 14 vs South Carolina (01/29/20) 14 (2x) last vs USC (01/20/20)
SEC ONLY 12 vs Tennessee (12/26/20) 12 vs Tennessee (02/26/20)
SEC ONLY 12 vs Tennessee (12/26/20) 12 vs Tennessee (02/26/20)
<b>SEC ONLY</b> 7 at Miss State (01/22/20) 7 at Miss State (01/22/20)
<b>SEC ONLY</b> 3 (2x) last at Miss State (01/22/20) 5 vs Vanderbilt (02/05/19)
<b>SEC ONLY</b> 2 (4x) last vs Kentucky (01/18/20) 6 vs Alabama (03/09/19)
SEC ONLY 2 at Ole Miss (01/11/20) 2 (2x) last at Ole Miss (01/11/20)
<b>SEC ONLY</b> 38:59 vs Texas A&M (01/04/20)

ISAIA	H	JOE	CA	REE	R S	TA	rist	'IC	5							Seas	on: 43:07 e <mark>er: 43:07</mark>	at Geor			9) 3		Texas A8	&M (01/04/ <mark>A&amp;M (01/0</mark>	
Year	GP	GS	Min	Avg	FG	FGA	Pct	3FG	3FGA	Pct	FT	FTA	Pct	Off	Def	Tot	Avg	PF	F0	Ast	TO	Blk	Stl	Pts	Avg
2018-19	34	34	1024	30.1	148	358	.413	113	273	.414	62	82	.756	21	73	94	2.8	64	0	58	42	5	51	471	13.9
2019-20	22	21	789	35.9	110	302	.364	79	230	.343	63	73	.863	13	79	92	4.2	36	0	42	39	6	33	362	16.5
TOTAL	56	55	1813	32.4	258	660	.391	192	503	.382	125	155	.806	34	152	186	3.3	100	0	100	81	11	84	833	14.9

3 4.2 3 4.2

3 0

at Florida

MISSOURI

Totals

TENNESSEE

4 1.000 0

21 789 110 302 .364 79 230 .343 63 73 .863 13 79 92 4.2 36 0 42 39 6 33 362 16.5

8 .250 12 12 1.000 0

# ADRIO BAILEY F • Sr. • 6-6 • 217 Clarence, La. || Lakeview HS

# **DOUBLE-DOUBLES (1)**

11/16/19 • MONTANA 12 pts 11 reb

• Represents Arkansas on the SEC Men's Basketball Leadership Council and member of the Arkansas Student-Athlete Advisory Committee ... Named to the 2019 SEC Community Service Team.

100th NCAA 6th SEC · Blocks/Gm 106th NCAA

• 12th in the SEC in steals (38 total)

• Has at least one blocked shot in 23-of-28 games this season and at least one steal 20 times.

• Leads the team in deflections with 123 deflections (9 vs Valpo & Auburn / 8 vs South Dakota & @ LSU)

· Was 2-of-12 from 3-point range last season (and career) ... Is 15-of-35 (.429) from deep this season.

• For his career in SEC play, has made 12 3-pointers .... 11 in 2020 (1-of-6 in 2019 and 11-of-25 -44% - in 2020)

^1 each at LSU '19, at LSU '20, vs Kentucky '20, vs Auburn '20 at Mizzou '20, vs Mizzou '20

^ 2 each at Tennessee '20, vs Miss State '20 and at Florida '20

After going 0-of-3 with one rebound in 5:35 at Alabama, had impressive six-game streak (snapped vs Tenn. Feb. 26):
 6 GAMES: 10.7 ppg • 5.0 rpg • 10 steals • 9-of-17 from 3PT (52.9%).

^5 games in double figures, including SEC career-high 16 at Florida ... 11 vs Mizzou & Auburn ... 10 at Mizzou & vs Miss State

^ Had SEC career-high eight rebonds at Florida, adding 7 vs Auburn and 5 vs Mizzou.



# **2019-20 HIGHLIGHTS:**

• Pulled down a then career-high nine rebounds and tied then career-high with three steals versus Rice • Had a career-high four steals versus North Texas • Recorded first career double-double with 12 points and career-high 11 rebounds in the win over Montana • Accounted for five of Arkansas' 10 blocked shots vs. Texas Southern ... The five rejections tied a career high • For the four games of the Collegiate Hoops Roadshow, averaged 6.8 points and 5.3 rebounds ... Led the team with seven blocked shots and hit two free throws with 11 seconds left versus Northern Kentucky to put the Hogs up four and seal the win Scored 10 points vs Valpo, making 2-of-3 from 3-pt range ... Had five rebounds, three steals and nine deflections ... Tied a career high with five blocked shots, including a one to secure the win with 43 seconds left Played 33 minutes at Indiana ... Only scored three points, but had a team-best eight rebounds and team-best six deflections with a steal and two blocked shots ... Held big man Trayce Jackson-Davis, who scored 20 points, to just four second-half points zero field goal attempts the final nine minutes ... "Give them credit to for the adjustment. They switched to No. 2 (Bailey) to quard me. He was a lot bigger and stronger. It was a good adjustment," Jackson-Davis said • Had four blocked shots at LSU and played over 30 minutes - both career-highs in SEC play • Versus Kentucky, registered three steals and two blocked shots with five rebounds and an early 3-pointer • Bounced backs from a tough outing at Alabama (0 pts, 1 reb) to have perhaps his best game versus SEC competition vs Auburn ... Had then SEC career highs in points (11) and rebounds (7) with an assist, blocked shot and two steals • Just missed SEC career high with 10 points at Mizzou, going 3-of-3 from the field and 1-1 for 3PT • Was 2-of-3 from 3-point range in back-to-back games (at Tennessee and vs Miss State) • At Florida, had SEC career-highs in points (16), rebounds (8), FG made (7), FG attempts (14), 3FG made (2) and 3FG attempts (5) ... Scored 12 points in a 22-6 run to help Arkansas trim a 19-point deficit to two Had 11 points and five boards vs Mizzou, adding a blocked shot and two steals.

<b>ADRIO</b> E	BAIL	=	Y	20	19	)-2	0	G	ΑV	]	$\mathcal{E}$	1	V	5										
Opponent	Date	GS	Min	FG	FGA	Pct	3FG	3A	Pct	FT	FTA	Pct	0	D	Tot	Avg	PF	F0	Α	T0	Blk	StI	Pts	Avg
RICE	11/05/19	*	21	4	7	.571	0	0	.000	0	0	.000	2	7	9	9.0	3	0	1	3	1	3	8	8.0
NORTH TEXAS	11/12/19	*	28	3	4	.750	1	2	.500	1	2	.500	2	3	5	7.0	1	0	0	1	1	4	8	8.0
MONTANA	11/16/19	*	31	4	7	.571	0	1	.000	4	6	.667	5	6	11	8.3	4	0	1	1	1	0	12	9.3
TEXAS SOUTHERN	11/19/19	*	17	2	6	.333	0	- 1	.000	0	0	.000	1	3	4	7.3	3	0	3	0	5	1	4	8.0
SOUTH DAKOTA	11/22/19	*	21	3	7	.429	1	- 11	1.000	0	0	.000	0	3	3	6.4	4	0	0	1	1	3	7	7.8
at Georgia Tech	11/25/19	*	32	3	5	.600	0	0	.000	2	2	1.000	0	2	2	5.7	3	0	3	3	_1	2	8	7.8
NORTHERN KY	11/30/19	*	19	1	5	.200	0	_1	.000	2	3	.667	1	2	3	5.3	0	0	1	3	0	_1	4	7.3
AUSTIN PEAY	12/03/19	*	18	1	1	1.000	0	0	.000	2		1.000	0	2	2	4.9	2	0	2	0	2	2	4	6.9
<u>at Western Kentucky</u>		*	30	3	6	.500	0	1	.000	1		.500	2	2	4	4.8	4	0	0	0	_1	0	7	6.9
TULSA	12/14/19	*	19	3	5	.600	0	0	.000	2		.500	1	2	3	4.6	3	0	0	2	2	2	8	7.0
vs Valparaiso	12/21/19	*	27	3	5	.600	2	3	.667	2		.400	1	4	5	4.6	1	0	0	_1	5	3	10	7.3
at Indiana	12/29/19	*	32	1	6	.167	0	0	.000	1		.500	3	5	8	4.9	2	0	0	_1	2	1	3	6.9
TEXAS A&M	01/04/20		18	1	2	.500	0	0	.000	0	0	.000	0	1	1	4.6	4	0	0	_1	_1	0	2	6.5
at LSU	01/08/20		29	3	5	.600	1	2	.500	1		1.000	1	6	7	4.8	4	0	0	1	4	1	8	6.6
at Ole Miss	01/11/20	*	25	3	6	.500	0	_1	.000	2		1.000	0	5	5	4.8	4	0	1	0	2	0	8	6.7
VANDERBILT	01/15/20	*	18	0	3	.000	0	0	.000	3	7	.429	1	4	5	4.8	5	1	0	1	1	0	3	6.5
KENTUCKY	01/18/20	*	24	2	5	.400	1	3	.333	1	6	.167	1	4	5	4.8	3	0	2	0	2	3	6	6.5
at Mississippi St.	01/22/20		20	3	5	.600	0	1	.000	0		.000	1	3	4	4.8	4	0	0	_1	1	0	6	6.4
TCU	01/25/20		34	3	5	.600	0	0	.000	1		1.000	2	4	6	4.8	4	0	0	_1	_1	_1	7	6.5
SOUTH CAROLINA	01/29/20		13	2	4	.500	0	0	.000	0		.000	0	2	2	4.7	4	0	0	3	_1	0	4	6.4
at Alabama	02/01/20		6	0	3	.000	0	0	.000	0	0	.000	1	0	_1	4.5	0	0	0	_1	0	0	0	6.0
AUBURN	02/04/20	_	35	5	6	.833	1		.500	0		.000	1	6		4.6	4	0	1	_1	_1	2	11	6.3
at Missouri	02/08/20		29	3		1.000	1		1.000	3		.600	1	2	3	4.6	5	1	1	4	_1	2	10	6.4
at Tennessee	02/11/20	*	20	2	4	.500	2	3	.667	0	_	.000	0	3	3	4.5	5	1_	0	_1	0	2	6	6.4
MISSISSIPPI ST.	02/15/20		28	4	8	.500	2	3	.667	0	0	.000	2	2	_ 4	4.5	3	0	1	4	_1	1	10	6.6
at Florida	02/18/20		30	7	14	.500	2	5	.400	0	0	.000	2	6	8	4.6	4	0	0	_1_	0	1	16	6.9
MISSOURI	02/22/20		31	4	8	.500	1	3	.333	2	3	.667	1	4	5	4.6	5	1	0	0	1	2	11	7.1
TENNESSEE	02/26/20		11	1	2	.500	0	1	.000	0	0	.000	0	2	2	4.5	5	1_	0	0	0	1	2	6.9
Totals		27	666	74	147	.503	15	35	.429	30	57	.526	32	95	127	4.5	93	5	17	36	39	38	193	6.9

<ul><li>PERSONAL</li></ul>	
POINTS	SEC ONLY
Season: 16 at Florida (02/18/20)	16 at Florida (02/18/20)
Career: 20 vs. UC Davis (11/12/18)	16 at Florida (02/18/20)
FG MADE	SEC ONLY
Season: 7 at Florida (02/18/20)	7 at Florida (02/18/20)
Career: 7 (3x), last at Florida (02/18/20)	7 at Florida (02/18/20)
FG ATTEMPTED	SEC ONLY
Season: 14 at Florida (02/18/20)	14 at Florida (02/18/20)
Career: 14 at Florida (02/18/20)	14 at Florida (02/18/20)
3-POINT FG MADE	SEC ONLY
Season: 2 (4x) last at Florida (02/18/20)	2 (3x) last at Florida (02/18/20)
Career: 2 (4x) last at Florida (02/18/20)	2 (3x) last at Florida (02/18/20)
3-PT FG ATTEMPTS	SEC ONLY
Season: 5 at Florida (02/18/20)	5 at Florida (02/18/20)
Career: 5 at Florida (02/18/20)	5 at Florida (02/18/20)
FT MADE	SEC ONLY
Season: 4 vs Montana (11/16/19)	3 (2x) last at Missouri (02/08/20)
Career: 9 vs. UC Davis (11/12/18)	3 (3x) last at Missouri (01/08/20)
FT ATTEMPTED	SEC ONLY
Season: 6 (2x) last vs Kentucky (01/18/20)	7 vs Vanderbilt (01/15/20)
Career: 11 vs. UC Davis (11/12/18)	7 vs Vanderbilt (01/15/20)
REBOUNDS	SEC ONLY
Season: 11 vs Montana (11/16/19)	8 at Florida (02/18/20)
Career: 11 vs Montana (11/16/19)	8 at Florida (02/18/20)
ASSISTS	SEC ONLY
Season: 3 at Georgia Tech (11/25/19)	2 vs Kentucky (01/18/20)
Career: 3 (4x), last at Ga Tech (11/25/19)	3 (3x), last vs. LSU (01/12/19)
STEALS	SEC ONLY
Season: 4 vs North Texas (11/12/19)	3 vs Kentucky (01/18/20)
Career: 4 vs North Texas (11/12/19)	3 (2x) last vs Kentucky (01/18/20)
BLOCKED SHOTS	SEC ONLY
Season: 5 (2x) last vs Valpo (12/21/19)	4 at LSU (01/08/20)
Career: 5 (3x) last vs Valpo (12/21/19)	4 at LSU (01/08/20)
MINUTES	SEC ONLY
Season: 34:57 vs Auburn (02/04/20)	34:57 vs Auburn (02/04/20)
Career: 35:00 vs Texas (11/09/18)	34:57 vs Auburn (02/04/20)
Garcer, 55.00 13 renas (11/07/10)	
ot Avg   PF FO   Ast TO	) Blk Stl   Pts Avo
25 12 20 0 7 1	

																curc	CI. 33.00	V3 TCAUS	(11/07)	10)	_	7.JI V	3 Aubui i	(02/04/2	.0)
Year	GP	GS	Min	Avg	FG	FGA	Pct	3FG	3FGA	\ Pct	FT	FTA	Pct	Off	Def	Tot	Avg	PF	F0	Ast	T0	Blk	StI	Pts	Avg
2016-17	27	2	200	7.4	22	39	.564	0	0	.000	6	19	.316	13	22	35	1.3	29	0	7	11	7	14	50	1.9
2017-18	31	16	439	14.2	53	98	.541	0	0	.000	20	33	.606	29	50	79	2.5	59	1	17	18	23	15	126	4.1
2018-19	34	26	634	18.6	76	171	.444	2	12	.167	36	57	.632	27	74	101	3.0	89	2	25	27	25	25	190	5.6
2019-20	28	27	666	23.8	74	147	.503	15	35	.429	30	57	.526	32	95	127	4.5	93	5	17	36	39	38	193	6.9
TOTAL	120	71	1939	16.2	225	455	.495	17	47	.362	92	166	.554	101	241	342	2.9	270	8	66	92	94	92	559	4.7

1

RAZORBACKS



- Although he did not have enough attempts to qualify for NCAA/SEC last season, led the team in 3PT% (.460).
- Despite shooting 29.8% from 3-pt for the season, SHOOTING A TEAM-BEST 42.9% (21-of-49) FROM "3" OVER THE LAST 10.
- · Played well in Isaiah Joe's absence and has continued in Joe's return ... However, was 0-of-7 at Florida BUT, has scored in double figures 7 times in the last 10 games ... In those seven games: 14.3 ppg / 52.6% 3PT / 34.4 minutes

18 pts / 7-8 FG / 3-3 3PT / 2 Steals 12 pts / 4-10 FG / 2-6 3PT / 0 steals at Missouri: vs Miss State: 15 pts / 5-10 FG / 2-4 3PT / 1 steal vs Tennessee 13 pts / 5=9 FG / 3-5 3PT / 4 rebs.

14 pts / 4-10 FG / 4-6 3PT / 4 steals 11 pts / 2-14 FG / 2-8 3PT / 0 steals 17 pts / 6-6 FG / 4-6 3 PT / 1 steal Auburn: at Tennessee: vs Missouri:

 Named Collegiate Hoops Roadshow All-Tournament ... Scored 17 points in the finale versus Northern Kentucky and had five steals over the four games.

### 2019-20 HIGHLIGHTS:

- Tied for the team lead with six rebounds versus North Texas ... Added his first career blocked shot.
- Scored 10 points, including eight in the first half, vs. Texas Southern.
- Had 11 points at Georgia Tech, including three shots at the rim over one of the nation's top shot blockers James Banks III ... Led team with season-high four assists while grabbing four rebounds.
   Led the team for the first time in his career in scoring as he pumped in a career-high 20 points at Western Kentucky ... Was 7-of-11 from the field, making three 3's ... Scored 18 of his 20 in
- the second half (6-of-6 from the field, 3-of-3 from 3PT and 3-of-3 at the free throw line).
- Scored 10 at Indiana, hitting a key trey late in the game to get the Hogs to within two (61-59) ... Added five rebounds.
- Scored 13 versus Texas A&M 11 in the first half ... Added four rebounds and two steals ... Hit a trey as time expired in the first half ... Singled out by Aggie head coach Buzz Williams for his "pesky" play.
- Scored nine in playing a regulation career-high 35:23 at Ole Miss ... Hit a shot in the lane with 3:56 left to tied the game (68-688) ... Drew seven fouls in the game.
- Grabbed a career-high seven rebounds versus Vanderbilt, adding 13 points, two assists and two steals.
- · With Isaiah Joe out with injury, had best game versus TCU ... Scored 18 points in his first game coming off the bench this season ... Was 7-of-8 from the field, including 3-of-3 from 3-point range
- With Isaiah Joe out with injury, had **best game versus ICU** ... Scored I8 points in fils first game coming on the bench this season ... was ror o nomine here, including 3 of 3 hours point range ... Added two steals ... Was team's Player of the Game.

   Had a sneaky really good game at Alabama, playing an SEC career-high 39:07 minutes and tying a career-high with three steals ... Only scored seven points, but the were all big ... Down 12-0, he got Arkansas on the board with a layup at 16:34 ... Drained a 3-pointer at 7:41 to Arkansas to within one, 22-21 at 7:41 ... Got a steal that led to two made free throws for a six-point lead (30-24 at 4:22) ... In the second half, had a steal at 13:46 and one at 9:01 as Arkansas would go up seven (64-57).

   Stepped up big again with Isaiah Joe's absence ... Had **best career SEC game** versus Auburn ... 14 points with career-highs in 3's made (4), steals (4) and minutes (40:50).

   Tied then SEC career-high with 15 points vs Miss State (2-of-4 from 3PT and 3-of-3 FT) ... HIt a 3-pointer to give Arkansas a 75-72 lead to cap a 36-16 run in erasing a 17-point, second-half deficit.

   Set **SEC career-high with 17 points** vs Mizzou, making 4-of-6 from 3PT ... Made three clutch triples down the stretch up two with 7:45 to put Hogs up five; up to with 6:14 left to go back up five and with 1:33 left made trev to go up eight and secured win

- five and with 1:33 left made trey to go up eight and secured win.
- · Continued strong play off the bench, scoring 13 with four rebounds, in the win over Tennessee ... Made back-to-back 3's in the first half to give Arkansas a 15-point lead ... Hit a trey in a 9-0 run to turn two-point lead into and 11-point cushion.

DESI SI	LLS	2	M	<b>)</b> -	2(	C	À	V	= 8	1	1	S												
Opponent	Date	GS	Min	FG	FGA	Pct	3FG	3A	Pct	FT	FTA	Pct	0	D	Tot	Avg	PF	FO,	A	T0	Blk	Stl	Pts	Avg
RICE	11/05/19	*	29	4	8	.500	0	3	.000	0	0	.000	0	1	1	1.0	3	0	2	3	0	1	8	8.0
NORTH TEXAS	11/12/19	*	34	3	8	.375	0	4	.000	3	5	.600	0	6	6	3.5	2	0	1	2	1	1	9	8.5
MONTANA	11/16/19	*	25	2	8	.250	0	4	.000	1	2	.500	1	2	3	3.3	4	0	0	3	0	2	5	7.3
TEXAS SOUTHERN	11/19/19	*	30	4	15	.267	0	5	.000	2	2	1.000	2	0	2	3.0	2	0	2	1	0	1	10	8.0
SOUTH DAKOTA	11/22/19	*	24	2	8	.250	1	6	.167	1		1.000	0	4	4	3.2	2	0	_1	3	0	0	6	7.6
at Georgia Tech	11/25/19	*	39	5	9	.556	1	3	.333	0			2	2	4	3.3	4	0	4	2	0	1	11	8.2
NORTHERN KY	11/30/19	*	39	7	15	.467	0	5	.000	3	_		0	4	4	3.4	3	0	_1	2	_1	2	17	9.4
AUSTIN PEAY	12/03/19	*	24	3	6	.500	2	5	.400	0		.000	0	_1	1	3.1	4	0	_1	_1	0	2	8	9.3
at Western Kentucky	12/07/19	*	36	7	11	.636	3	7	.429	3	3	1.000	0	_1	1	2.9	4	0	0	3	0	2	20	10.4
TULSA	12/14/19	*	30	3	10	.300	2	8	.250	1	4	.250	0	0	0	2.6	2	0	3	_1	_1	0	9	10.3
vs Valparaiso	12/21/19	*	20	1	4	.250	1	3	.333	1	2		1	4	5	2.8	0	0	0	_1	_1	1	4	9.7
at Indiana	12/29/19	*	31	3	9	.333	2	4	.500	2	_	1.000	0	5	5	3.0	5	1	_1	0	0	1	10	9.8
TEXAS A&M	01/04/20		30	4	9	.444	1	4	.250	4	6	.667	1	3	4	3.1	3	0	_1	0	0	2	13	10.0
at LSU	01/08/20		32	2	7	.286	1	6	.167	3		1.000	1	_1	2	3.0	1	0	_1	_1	0	1	8	9.9
at Ole Miss	01/11/20	*	33	4	8	.500	0	1	.000	1		.500	1	2	3	3.0	2	0	0	0	0	0	9	9.8
VANDERBILT	01/15/20		36	6	9	.667	1		.500	0	0	.000	0	7	7	3.3	3	0	2	0	0	2	13	10.0
KENTUCKY	01/18/20		26	1	6	.167	1	3	.333	1		.500	1	_1	2	3.2	5	1	_1	_1	0	0	4	9.6
at Mississippi St.	01/22/20		18	1	4	.250	0	2	.000	0	0	.000	0	_1	1	3.1	2	0	2	0	0	0	2	9.2
TCU	01/25/20		34	7	8	.875	3	_	1.000	1		.500	0	2	2	3.0	4	0	_1	2	0	2	18	9.7
SOUTH CAROLINA	01/29/20		29	2	6	.333	0	3	.000	5	8	.625	0	3	3	3.0	4	0	_1_	_1_	0	0	9	9.7
at Alabama	02/01/20		39	2	6	.333	1	4	.250	2		1.000	0	_1	_1	2.9	3	0	2	3	0	3	7	9.5
AUBURN	02/04/2	-	40	4	10	.400	4	6	.667	2		.500	0	_1	1_	2.8	5	1	2	2	0	4	14	9.7
at Missouri	02/08/2		33	4	10	.400	2	6	.333	2	3		1	3	4	2.9	4	0	_1	_1	0	0	12	9.8
at Tennessee	02/11/20		34	2	14	.143	2	8	.250	5	8	.625	2	2	4	2.9	4	0	0	3	0	0	11	9.9
MISSISSIPPI ST.	02/15/20		36	5	10	.500	2		.500	3		1.000	1	2	3	2.9	1	0	2	2	0	1	15	10.1
at Florida	02/18/20		36	0	7	.000	0	4	.000	0	0		1	2	3	2.9	2	0	0	_1_	0	0	0	9.7
MISSOURI	02/22/2	-	33	6	8	.750	4	_6	.667	1	_	1.000	0	3	3	2.9	3	0	_1	0	0	1		10.0
TENNESSEE	02/26/20		31	5	9	.556	3	5	.600	0	0	.000	1	3	4	3.0	3	0	0	0	0	0	13	10.1
<u>Totals</u>		24	881	99	242	.409	37	124	.298	47	70	.671	16	67	83	3.0	84	3	33	39	4	30	282	10.1

<ul><li>PERSONAL</li></ul>	RESTS •
POINTS Season: 20 at Western Kentucky (12/07/19) Career: 20 at Western Kentucky (12/07/19)	<b>SEC ONLY</b> 17 vs Missouri (02/22/20)
FG MADE Season: 7 (3x) last vs TCU (01/20/20) Career: 7 (3x) last vs TCU (01/20/20)	<b>SEC ONLY</b> 6 (2x ) last vs Mizzou (02/22/20) 6 (2x) last vs Mizzou (02/22/2)
FG ATTEMPTED Season: 15 (2x) last v Northern Ky (11/30/19) Career: 15 (2x) last v Northern Ky (11/30/19)	
<b>3-POINT FG MADE</b> Season: 4 (2x) last vs Mizzou (02/22/20) Career: 4 (3x) last vs Mizzou (02/22/20)	SEC ONLY 4 (2x) last vs Mizzou (02/22/20 4 (2x) last vs Mizzou (02/22/2
<b>3-PT FG ATTEMPTS</b> Season: 8 (2x) last at Tennessee (02/11/20) Career: 8 (2x) last at Tenn (02/11/20)	<b>SEC ONLY</b> 8 at Tennessee (02/11/20) 8 at Tennessee (02/11/20)
FT MADE Season: 5 (2x) last at Tennessee (02/11/20) Career: 5 (3x) last at Tenn (02/11/20)	<b>SEC ONLY</b> 5 (2x) last at Tennessee (02/11/2) 5 (3x) last at Tenn (02/11/20)
FT ATTEMPTED Season: 8 (2x) last at Tennessee (02/11/20) Career: 8 (3x) last at Tenn (02/11/20)	<b>SEC ONLY</b> 8 (2x) last at Tennessee (02/11/2) 8 (3x) last at Tenn (02/11/20)
REBOUNDS Season: 7 vs Vanderbilt (01/15/20) Career: 7 vs Vanderbilt (01/15/20)	<b>SEC ONLY</b> 7 vs Vanderbilt (01/15/20) 7 vs Vanderbilt (01/15/20)
<b>ASSISTS</b> Season: 4 at Georgia Tech (11/25/19) Career: 6 vs. FIU (12/01/18)	<b>SEC ONLY</b> 2 (3x) last vs Miss State (02/15/2 5 vs. LSU (01/12/19)
STEALS Season: 4 vs Auburn (02/04/20) Career: 4 vs Auburn (02/04/20)	SEC ONLY 4 vs Auburn (02/04/20) 4 vs Auburn (02/04/20)
BLOCKED SHOTS Season: 1 (4x) last vs Valpo (12/21/19) Career: 1 (4x) last vs Valpo (12/21/19)	SEC ONLY  
MINUTES Season: 40:50 vs Auburn (02/04/20) Career: 40:50 vs Auburn (02/04/20)	SEC ONLY 40:50 vs Auburn (02/04/20) 40:50 vs Auburn (02/04/20)

51

576

881

GS

34 8

28 24

DESI SILLS CAREER STATISTICS

Avg

16.9

31.5

23.5

FG

99 242

55 125

367

.440

409

.420

Year 2018-19

2019-20

TOTAL

.298

3FGA Pct

187

29 63 .460

37 124

66

FTA

70

40 57

47

87 127 Pct

.702

.671

.685

Off Def

12 31

16

28 98

67

126

152 5 91 92

2.0

**LAST SEASON** 

sophomore.

2019-20 HIGHLIGHTS:

35 minutes off the bench vs NKU.

rebounds, two steals and 4-of-4 at the free throw line.



and 5 vs Vanderbilt ... Streak ended with two turnovers versus Kentucky.

• Has 256 assists as a Razorback ... 20th on the school's all-time list.

Played his freshman season at the University of New Mexico, sat out as transfer at Arkansas in 2017-18.

has 1 turnover or fewer (31 at ARK, 20 at UNM) including 21 with zero (14 at ARK, 7 at UNM)).

• 15th in NCAA • 2nd in the SEC in assist-to-turnover ratio (2.86) - 189 assists vs 67 turnovers

• In 93 career games, has two with double-digit assists and 25 with at least 5 (20 at ARK, 1 at UNM) ... 51 of his 93 career games

• DID NOT COMMIT A TURNOVER IN THE FIRST FOUR SEC GAMES (81:26 minutes) with 12 assists, including 5 vs Texas A&M

Overall, has not committed a turnover in 6 of 15 SEC games and logged 371 minutes in SEC play with just 17 turnovers.

• His 189 assists ranked seventh on the school's single-season list ... The 189 assists are the most in a season by a Razorback

• Only made eight 3's in 2018-19, but was 2-of-2 from beyond the arc in the season-opening win versus Rice ... Added three steals.

• Led the team with five assists vs Texas Southern and Northern Kentucky ... Adding five rebounds vs TX SOU and played over

• Part of the 5-guard lineup over the last eight minutes vs Texas A&M ... For the game, had five assists, zero turnovers, four

• Got first start of the season versus TCU and responded with a season-high six assists with seven points and four rebounds.

• Scored a season-high 11 points at Alabama ... Of the 11, scored five straight as part of an 11-1 run that saw the Hogs go from

down three top up seven with 1:20 left ... His personal 5-0 run consisted of two free throws for tie and go up one, then hit a

• In the four games of the Collegiate Hoops Roadshow, tied for the team lead with 12 assists and six steals.

3-pointer ... Also, clinging to a 3-point lead with 21 seconds left, drained two free throws for a 5-point cushion.

**DOUBLE-DOUBLES (2)** 

11/21/18 • MONTANA ST 11 pts 11 asst 12/15/18 • vs UTSA 11 pts 10 asst PERSONAL BESTS

**SEC ONLY** 

11 at Alabama (02/01/20) 17 at South Carolina (02/09/19)

Career: 17 at South Carolina (02/09/19) FG MADE

Season: 11 at Alabama (02/01/20)

**POINTS** 

Season: 3 (2x) last at Alabama (02/01/20) Career: 6 vs Western Ky. (12/08/18)

SEC ONLY 3 at Alabama (02/01/20)) 5 (2x), last at USC (02/09/19)

**FG ATTEMPTED** Season: 6 vs Kentucky (01/18/20)

SEC ONLY 6 vs Kentucky (01/18/20) 16 at South Carolina (02/09/19)

Career: 16 at South Carolina (02/09/19) 3-POINT FG MADE

SEC ONLY 2 vs Kentucky (01/18/20) Season: 2 (3x) last vs Kentucky (01/18/20) Career: 2 (3x) last vs Kentucky (01/18/20) 2 vs Kentucky (01/18/20)

3-PT FG ATTEMPTS

SEC ONLY 5 vs Auburn (02/04/20) Career: 5 (2x) last vs Auburn (02/04/20) 5 vs Auburn (02/04/20)

FT MADE

Season: 4 (3x) last at Alabama (02/01/20)

**SEC ONLY** 4 (2x) last at Alabama (02/01/20)

Career: 8 vs. UTA (01/23/18)

7 at South Carolina (02/09/19) SEC ONLY

FT ATTEMPTED Season: 5 at Alabama (01/04/20)

Season: 5 vs Auburn (02/04/20)

Career: 11 (2x), last at TX A&M (01/05/19)

5 at Alabama (01/04/20) 11 at Texas A&M (01/05/19)

SEC ONLY

SEC ONLY

**SEC ONLY** 

REBOUNDS

Season: 5 vs Texas Southern (11/19/19/) Career: 9 (2x), last vs. FIU (12/01/18)

4 (2x) last at Missouri (02/08/20) 6 at Ole Miss (01/19/19)

**ASSISTS** Season: 6 vs TCU (01/25/20) Career: 12 at Colorado State (12/05/18)

5 vs Texas A&M (01/04/20) 10 at Missouri (02/12/19)

STEALS

Season: 4 vs Montana (11/12/19) Career: 4 (2x) last vs Montana (11/16/19)

2 (2x) last at LSU (01/08/20) 3 vs. Missouri (01/23/19)

**BLOCKED SHOTS** Season: 1 (7x) last vs Mizzou (02/22/20) Career: 2 vs. Georgia (01/29/19)

SEC ONLY 1(2x) last vs Mizzou (02/22/20) 2 vs. Georgia (01/29/19)


**MINUTES** Season: 35:15 vs Northern Ky (11/30/19)

Career: 39 vs. Texas (11/09/18)

SEC ONLY 32:53 vs Auburn (02/04/20) 36 at Texas A&M (01/05/19)

# JALEN HARRIS 2019-20 GAME STATS

Opponent	Date	GS Min	FG	FGA Pct	3FG	3A	Pct	FT	FTA	Pct	0	D	Tot	Avg	PF FC	), A	T0	Blk	Stl	Pts	Avg
RICE	11/05/19	22	3	4 .750	2	2	1.000	2	4	.500	0	4	4	4.0	4 0	1	2	1	3	10	10.0
NORTH TEXAS	11/12/19	18	0	2 .000	0	2	.000	2	2	1.000	0	0	0	2.0	4 0	1	- 1	- 1	0	2	6.0
MONTANA	11/16/19	25	1	1 1.000	1	1	1.000	2	2	1.000	1	0	1	1.7	2 0	0	0	0	4	5	5.7
TEXAS SOUTHERN	11/19/19	24	1	4 .250	0	3	.000	0	0	.000	0	5	5	2.5	3 0	5	3	0	1	2	4.8
SOUTH DAKOTA	11/22/19	23	2	5 .400	0	2	.000	4	4	1.000	0	1	1	2.2	1 0	2	0	0	0	8	5.4
at Georgia Tech	11/25/19	8	0	2 .000	0	1	.000	0	0	.000	0	0	0	1.8	1 0	1	1	0	0	0	4.5
NORTHÉRN KY	11/30/19	35	1	4 .250	1	2	.500	2	2	1.000	0	4	4	2.1	1 0	5	2	0	1	5	4.6
AUSTIN PEAY	12/03/19	32	2	4 .500	2	4	.500	0	0	.000	1	3	4	2.4	1 0	3	6	- 1	0	6	4.8
at Western Kentucky	12/07/19	23	3	8 .375	1	4	.250	2	3	.667	0	1	1	2.2	3 0	2	1	0	1	9	5.2
TULSA	12/14/19	23	1	1 1.000	0	0	.000	2	2	1.000	1	2	3	2.3	4 0	3	2	- 1	1	4	5.1
vs Valparaiso	12/21/19	32	2	4 .500	0	2	.000	0	1	.000	1	5	6	2.6	2 0	3	2	1	1	4	5.0
at Indiana	12/29/19	18	0	1 .000	0	1	.000	0	1	.000	0	1	1	2.5	3 0	1	1	0	1	0	4.6
TEXAS A&M	01/04/20	31	1	4 .250	0	2	.000	4	4	1.000	0	4	4	2.6	2 0	5	0	0	2	6	4.7
at LSU	01/08/20	20	1	5 .200	0	1	.000	0	0	.000	0	1	1	2.5	3 0	2	0	0	2	2	4.5
at Ole Miss	01/11/20	10	0	1 .000	0	1	.000	0	0	.000	1	1	2	2.5	4 0	1	0	0	0	0	4.2
VANDERBILT	01/15/20	19	1	3 .333	0	1	.000	0	0	.000	1	1	2	2.4	1 0	4	0	0	0	2	4.1
KENTUCKY	01/18/20	28	2	6 .333	2	4	.500	0	0	.000	0	2	2	2.4	3 0	1	2	0	0	6	4.2
at Mississippi St.	01/22/20	23	2	3 .667	0	1	.000	0	0	.000	0	0	0	2.3	4 0	2	0	1	1	4	4.2
TCU	01/25/20	* 33	2	4 .500	1	2	.500	2	2	1.000	2	2	4	2.4	3 0	6	2	0	0	7	4.3
SOUTH CAROLINA	01/29/20	* 26	1	2 .500	1	2	.500	1	4	.250	1	4	5	2.5	5 1	3	2	0	0	4	4.3
at Alabama	02/01/20	31	3	4 .750	1	2	.500	4	5	.800	0	2	2	2.5	3 0	2	1	0	1	11	4.6
AUBURN	02/04/20	33	2	9 .222	0	5	.000	3	4	.750	0	2	2	2.5	1 0	2	0	0	1	7	4.7
at Missouri	02/08/20	40	2	5 .400	0	1	.000	3	4	.750	1	3	4	2.5	5 1	4	3	0	2	7	4.8
at Tennessee	02/11/20	* 18	0	1 .000	0	0	.000	0	0	.000	0	2	2	2.5	1 0	0	3	0	2	0	4.6
MISSISSIPPI ST.	02/15/20	26	0	2 .000	0	2	.000	0	0	.000	0	1	1	2.4	3 0	2	1	0	0	0	4.4
at Florida	02/18/20	32	1	2 .500	1	2	.500	0	0	.000	0	2	2	2.4	2 0	2	1	0	1	3	4.4
MISSOURI	02/22/20	* 23	1	3 .333	1	2	.500	0	0	.000	0	0	0	2.3	3 0	3	3	1	0	3	4.3
TENNESSEE	02/26/20	11	1	1 1.000	1	1	1.000	1	3	.333	0	0	0	2.3	1 0	1	1	0	0	4	4.3
Totals		4 687	36	95 .379	15	53	.283	34	47	.723	10	53	63	2.3	73 2	67	40	7	25	121	4.3



# **JALEN HARRIS CAREER STATISTICS**

Year	GP	GS	Min	Avg	FG	FGA	Pct	3FG	3FGA	Pct	FT	FTA	Pct	Off	Def	Tot	Avg	PF	F0	Ast	T0	Blk	StI	Pts	Avg
2016-17 (UNW)	31	18	639	20.6	47	107	.439	7	27	.259	38	51	.745	2	54	56	1.8	64	0	72	40	3	25	139	4.5
2017-18 - RE	EDSH	IIRTE	D AT	ARKAI	NSAS																				
2018-19 (ARK)	34	34	1046	30.8	85	249	.341	8	69	.116	82	119	.689	18	80	98	2.9	75	1	189	66	6	38	260	7.6
2019-20 (ARK)	28	4	687	24.5	36	95	.379	15	53	.283	34	47	.723	10	53	63	2.3	73	2	67	40	7	25	121	4.3
TOTAL	93	56	2372	25.5	168	451	.373	30	149	.201	154	217	.710	30	187	217	2.3	212	3	328	146	16	88	520	5.6



# <u>EVENS 2019-20 GAME STATS</u>

NORTH TEXAS 11/12/19 DNP	Opponent	Date	GS	Min	_	FGA		3FG	3A	Pct		FTA	Pct	0	D		Avg			<u> A</u>		Blk		Pts	Avg
MONTANA 11/16/19 DNP TEXAS SOUTHERN 11/19/19 1 0 1 .000 0 0 .000 0 0 .000 0 0 0 0 0	RICE	11/05/19		2	0	0	.000	0	0	.000	0	_1	.000	0	0	0	0.0	0	0	0	0	0	0	0	0.0
TEXAS SOUTHERN 11/19/19 1 0 1.000 0 0.000 0 0.000 0 0 0.0 0 0 0																									
SOUTH DAKOTA 11/22/19 DNP at Georgia Tech 11/25/19 DNP DNP AUSTIN PEAY 12/03/19 DNP AUSTIN PEAY 12/03/19 DNP TULSA 12/14/19 1 0 0 .000 0 0 .000 0 2 .000 0 0 0 .0 0 0 0				DNP																					
at Georgia Tech 11/25/19 DNP	TEXAS SOUTHERN			1	0	1	.000	0	0	.000	0	0	.000	0	0	0	0.0	0	0	0	0	0	0	0	0.0
NORTHÉRN KY 11/30/19 DNP	SOUTH DAKOTA			DNP																					
AUSTIN PEAY 12/03/19 DNP	at Georgia Tech			DNP																					
At Western Kentucky 12/07/19 DNP  TULSA 12/14/19 1 0 0 .000 0 0 .000 0 2 .000 0 0 0 .0 0 0 0	NORTHERN KY	11/30/19		DNP																					
TULSA 12/14/19 1 0 0 0.000 0 0 0.000 0 0 0 0 0 0 0 0 0	AUSTIN PEAY	12/03/19		DNP																					
VS Valparaiso   12/21/19   DNP	at Western Kentucky	12/07/19		DNP																					
at Indiana 12/29/19 DNP TEXAS A&M 01/04/20 DNP at LSU 01/08/20 DNP at LSU 01/12/20 DNP TEXAS A&M 01/12/20 DNP TEXA	TULSA	12/14/19		1	0	0	.000	0	0	.000	0	2	.000	0	0	0	0.0	0	0	0	0	0	0	0	0.0
TEXAS A&M	vs Valparaiso	12/21/19		DNP																					
at LSU 0/08/20 DNP	at Indiana	12/29/19		DNP																					
at Ole Miss	TEXAS A&M	01/04/20	)	DNP																					
VANDERBILT 01/15/20 0+ 0 0 0.000 0 0 0.000 0 0 0.00 0 0 0	at LSU	01/08/20	)	DNP																					
KENTUCKY 0/18/20 DNP at Mississippi St. 01/22/20 DNP TCU 01/25/20 DNP SOUTH CAROLINA 01/29/20 DNP AUBURN 02/01/20 DNP at Missouri 02/08/20 0+ 0 0.000 0 0.000 0 0.000 0 0.00 0 0 0.0 0 0 0 0 0 0 0 0 0 0 0 0 0 0 0 0 0 0 0	at Ole Miss	01/11/20		DNP																					
at Mississippi St. 01/22/20 DNP	VANDERBILT	01/15/20		0+	0	0	.000	0	0	.000	0	0	.000	0	0	0	0.0	0	0	0	0	0	0	0	0.0
TCU 01/25/20 DNP	KENTUCKY	01/18/20		DNP																					
SOUTH CAROLINA 01/29/20 DNP at Alabama 02/01/20 DNP AUBURN 02/04/20 DNP at Tennessee 02/11/20 1 0 0.000 0 0.000 0 0.000 0 0.000 0 0 0.00 0 0 0 0 0 0 0 0 0 0 0 0 0 0 0 0 0 0 0	at Mississippi St.	01/22/20	)	DNP																					
at Alabama	TCU	01/25/20		DNP																					
AUBURN 02/04/20 DNP at Missouri 02/08/20 0+ 0 0.000 0 0.000 0 0.000 0 0.000 0 0.0 0 0 0 0 0 0 0 0 0 0 0 0 0 0 0 0 0 0 0	SOUTH CAROLINA	01/29/20		DNP																					
at Missouri 02/08/20 0+ 0 0.000 0 0.000 0 0.000 0 0 0.00 0 0 0 0 0 0 0 0 0 0 0 0 0 0 0 0 0 0 0	at Alabama	02/01/20	)	DNP																					
at Tennessee 02/11/20 1 0 0.000 0 0.000 0 0.000 0 0 0.00 0 0 0 0 0 0 0 0 0 0 0 0 0 0 0 0 0 0 0	AUBURN	02/04/20	)	DNP																					
MISSISSIPPI ST. 02/15/20 DNP  at Florida 02/18/20 DNP  MISSOURI 02/22/20 DNP  TENNESSEE 02/26/20 DNP	at Missouri	02/08/20	)	0+	0	0	.000	0	0	.000	0	0	.000	0	0	0	0.0	0	0	0	0	0	0	0	0.0
at Florida 02/18/20 DNP	at Tennessee	02/11/20		1	0	0	.000	0	0	.000	0	0	.000	0	0	0	0.0	0	0	0	0	0	0	0	0.0
MISSOURI 02/22/20 DNP TENNESSEE 02/26/20 DNP	MISSISSIPPI ST.	02/15/20	)	DNP																					
TENNESSEE 02/26/20 DNP	at Florida	02/18/20		DNP																					
	MISSOURI	02/22/20	)	DNP																					
				DNP																					
101013 0 3 0 1 .000 0 0 .000 0 0 0 0 0 0 0 0 0 0 0	Totals		0	5	0	1	.000	0	0	.000	0	3	.000	0	0	0	0.0	0	0	0	0	0	0	0	0.0

		K	
15	5	(	

# EMEKA **OBUKWELU**

F • RJr. • 6-8 • 222 Plano, Texas || Plano West HS

# **EMEKA OBUKWELU 2019-20 GAME STATS**

Opponent	Date	GS	Min	FG	FGA	Pct	3FG	3A	Pct	FT	FTA	Pct	0	D	Tot	Avg			A	TO	Blk	Stl	Pts	Avg
RICE	11/05/19		1_	0	0	.000	0	0	.000	0	0	.000	1	2	3	3.0	0	0	0	0	0	0	0	0.0
NORTH TEXAS	11/12/19		DNP																					
MONTANA	11/16/19		DNP																					
TEXAS SOUTHERN	11/19/19		DNP																					
SOUTH DAKOTA	11/22/19		DNP																					
at Georgia Tech	11/25/19		DNP																					
NORTHERN KY	11/30/19		DNP																					
AUSTIN PEAY	12/03/19		DNP																					
at Western Kentucky	12/07/19		DNP																					
TULSA	12/14/19		1	0	1	.000	0	1	.000	0	0	.000	0	0	0	1.5	0	0	0	0	0	0	0	0.0
vs Valparaiso	12/21/19		DNP																					
at Indiana	12/29/19		DNP																					
TEXAS A&M	01/04/20	)	DNP																					
at LSU	01/08/20	)	DNP																					
at Ole Miss	01/11/20		DNP																					
VANDERBILT	01/15/20		1	0	0	.000	0	0	.000	0	0	.000	0	0	0	1.0	0	0	0	0	0	0	0	0.0
KENTUCKY	01/18/20		DNP																					
at Mississippi St.	01/22/20	)	DNP																					
TCU	01/25/20	)	DNP																					
SOUTH CAROLINA	01/29/20		DNP																					
at Alabama	02/01/20	)	DNP																					
AUBURN	02/04/20		DNP																					
at Missouri	02/08/20	)	DNP																					
at Tennessee	02/11/20		2	0	0	.000	0	0	.000	0	0	.000	1	1	2	1.3	0	0	0	0	0	0	0	0.0
MISSISSIPPI ST.	02/15/20	)	DNP																					
at Florida	02/18/20	)	0	0	0	.000	0	0	.000	0	0	.000	0	0	0	1.0	0	0	0	0	0	0	0	0.0
MISSOURI	02/22/20	)	DNP																					
TENNESSEE	02/26/20	)	1	0	1	.000	0	1	.000	0	0	.000	0	0	0	0.8	0	0	0	0	0	0	0	0.0
Totals		0	6	0	2	.000	0	2	.000	0	0	.000	2	3	5	0.8	0	0	0	0	0	0	0	0.0

# #PACE&SPACE

- 5556	DE000 -
<ul><li>PERSONAL</li></ul>	
POINTS	SEC ONLY
Season: Career: 3 at Vanderbilt (03/06/19)	3 at Vanderbilt (03/06/19)
FG MADE	SEC ONLY
Season:	4 1 1 1 1 1 1 1 1 1 1 1 1 1 1 1 1 1 1 1
Career: 1 at Vanderbilt (03/06/19)	1 at Vanderbilt (03/06/19)
FG ATTEMPTED Season: 1 vs Texas Southern (11/19/19)	SEC ONLY
Career: 1 (2x) last vs TX Southern (11/19/19	1 at Vanderbilt (03/06/19)
3-POINT FG MADE	SEC ONLY
Season:	
Career:	CEO ONLY
3-PT FG ATTEMPTS Season:	SEC ONLY
Career:	-
FT MADE	SEC ONLY
Season: Career: 1 at Vanderbilt (03/06/19)	1 at Vanderbilt (03/06/19)
FT ATTEMPTED	SEC ONLY
Season: 1 vs Rice (11/05/19)	JLC UNLI
Career: 2 vs Tulsa (12/14/19)	1 at Vanderbilt (03/06/19)
REBOUNDS	SEC ONLY
Season: Career:	_
ASSISTS	SEC ONLY
Season:	
Career:	-
STEALS Season:	SEC ONLY
Career:	
BLOCKED SHOTS	SEC ONLY
Season:	
Career:	-
MINUTES Season: 1:38 vs Rice (11/05/19)	<b>SEC ONLY</b> 0:35 at Tennesse (02/11/20)
	0.55 at 101111035 (0L/11/L0)

• PERSONAL	BESTS ●
POINTS Season: Career: 43 vs Rhodes (12/03/17)	SEC ONLY
FG MADE Season: Career: 20 vs Rhodes (12/03/17)	SEC ONLY
FG ATTEMPTED Season: 1 (2x) last vs Tennessee (2/26/20) Career: 26 at LeTourneau (02/01/18)	SEC ONLY 1 vs Tennessee (2/26/20) 1 vs Tennessee (2/26/20)
<b>3-POINT FG MADE</b> Season: Career:	SEC ONLY
3-PT FG ATTEMPTS Season: 1 vs Tennessee (2/26/20) Career: 1 (3x) last vs Tennessee (02/26/20)	<b>SEC ONLY</b> 1 vs Tennessee (2/26/20) 1 vs Tennessee (2/26/20)
FT MADE Season: Career: 6 (2x) last at Louisiana Coll. (02/17/18)	SEC ONLY
FT ATTEMPTED Season: Career: 10 at Willamette (11/18/16)	SEC ONLY
<b>REBOUNDS</b> Season: 3 vs Rice (11/05/19) Career: 20 vs Rhodes (12/03/17)	<b>SEC ONLY</b> 2 at Tennessee (02/11/20) 2 at Tennessee (02/11/20)
ASSISTS Season: Career: 4 at Rust (01/19/17)	SEC ONLY
STEALS Season: Career: 2 (2x) last at Louisiana Coll. (02/17/18)	SEC ONLY
BLOCKED SHOTS Season: Career: 4 vs Belhaven (01/13/18)	SEC ONLY

**SEC ONLY** 

Season: 1:05 vs Rice (11/05/19) 1:50 at Tennessee (02/11/20) 1:50 at Tennessee (02/11/20)

**MINUTES** 



- · After playing his final football game as a Razorback (at Little Rock versus Missouri on Nov. 29), joined the basketball team for the Northern Kentucky game (Nov. 30).
- Graduated Dec. 22, 2019 (Sport & Recreation Management).

### 2019-20 BASKETBALL HIGHLIGHTS:

- First game action came vs Tulsa and he blocked a shot.
- Grabbed a rebound in his 33 seconds of game action vs Vanderbilt.
- Played 5:21 at Tennessee ... Recorded two blocked shots and a rebound.

# HIGH SCHOOL BASKETBALL BIO

· Not only was Bell a highly recruited football player, was a highly touted basketball player ... Named to the 2015 USA TODAY All-Arkansas second team with the likes of Malik Monk (Kentucky), KeVaughn Allen (Florida), Mitchell Smith (Missouri) and Javon Franklin (Auburn) making the 10-member team ... A two-time All-State selection, led Junction City to the 2A state championship game twice and was named to the 2015 2A All-State Tournament team ... Also helped the Dragons to the state semifinals as a sophomore ... His backboard-shattering dunk as a senior went viral on the internet (Also shattered a backboard in Arkansas' intramural gym) ... Played on the AAU circuit with the Arkansas Wings.

# ARKANSAS FOOTBALL CAREER

- · Bell came to Arkansas as a wide receiver ... Moved from defensive end, to tight end, to linebacker and back to defensive end during his career ... Finished with 37 tackles in two seasons, including 6.5 TFL, and had 4.5 sacks - all in 2019.
- 2019 (SR): Played in 10 games at defensive end and started the final game versus Missouri ... Finished with 17 tackles and ranked second on the team with 4.5 sacks. • 2018 (JR): Played in 11 of 12 games during his junior season with the Razorbacks ... Recorded 20 tackles, 11 solo.
- 2017 (SO): Missed the first 10 weeks of the season due to a foot injury sustained during fall camp ... Saw action on special teams in the last two games.
- 2016 (RFR): Moved from tight end to linebacker during 2017 spring workouts ... Did not see any game action.
- 2015 (FR): Transitioned from defensive line to tight end during 2016 spring workouts ... Redshirted.
- HIGH SCHOOL FOOTBALL: A consensus four-star prospect ... Named to the Associated Press Arkansas Super Team at defensive end in 2014 ... Helped lead Junction City to the Arkansas class 2A state championship in 2014.
- OTHER: Won the 2015 2A state championships in the shot put and discus ... Placed third in both events as a junior.

# **FOOTBALL CAREER HIGHS**

Tackles:4 (2x) last at LSU (10/10/18) Solo: 2 (7x) last vs Missouri (11/29/19) TFL: 2.0 (2x) last vs Texas A&M (9/28/19) Sacks: 2.0 vs Texas A&M (9/28/19) **QBH:** 1 (3x) last vs Western Ky (11/19/19)

PBU: --FR: --

FF: 1 (2x) last vs San Jose State (9/21/19)


NOTE: 4.5 sacks in 2019 / 17th in SEC

<ul><li>PERSONAL</li></ul>	BESTS •
POINTS	SEC ONLY
Season: Career:	
FG MADE	SEC ONLY
Season: Career:	
FG ATTEMPTED	SEC ONLY
Season: Career:	
3-POINT FG MADE	SEC ONLY
Season: Career:	
3-PT FG ATTEMPTS	SEC ONLY
Season:	
Career: FT MADE	SEC ONLY
Season:	JEG GIVE!
Career: FT ATTEMPTED	SEC ONLY
Season:	SEC UNLY
Career:	
REBOUNDS Season: 1 (2x) last at Tennessee (02/11/20)	SEC ONLY 1 (2x) last at Tennessee (02/11/20
Career: 1 (2x) last a Tenn (02/11/20)	1 (2x) last at Tenn (02/11/20)
ASSISTS	SEC ONLY
Season: Career:	
STEALS	SEC ONLY
Season: Career:	
BLOCKED SHOTS	SEC ONLY
Season: 2 at Tennessee (02/11/20) Career: 2 at Tennessee (02/11/20)	2 at Tennessee (02/11/20) 2 at Tennessee (02/11/20)
ourcer. Lat rennessee (OLJ nJ LO)	L at iciliessee (UL/II/LU)

SEC ONLY

**MINUTES** Season: 5:21 at Tennessee (02/11/20) 5:21 at Tennessee (02/11/20)

5:21 at Tennessee (02/11/20) 5:21 at Tennessee (02/11/20)



# **JAMARIO BELL 2019-20 GAME STATS**

<u>Opponent</u>	Date	GS	Min	FG	FGA	Pct	3FG	3A	Pct	FT	FTA	Pct	0	D	Tot	Avg	PF	F0	A	TO	Blk	Stl	Pts	Avg
RICE	11/05/19																							
NORTH TEXAS	11/12/19																							
MONTANA	11/16/19																							
TEXAS SOUTHERN	11/19/19																							
SOUTH DAKOTA	11/22/19																							
at Georgia Tech	11/25/19																							
NORTHERN KY	11/30/19		DNP																					
AUSTIN PEAY	12/03/19		DNP																					
at Western Kentucky	12/07/19		DNP																					
TULSA	12/14/19		1	0	0	.000	0	0	.000	0	0	.000	0	0	0	0.0	1	0	0	0	1	0	0	0.0
vs Valparaiso	12/21/19		DNP																					
at Indiana	12/29/19		DNP																					
TEXAS A&M	01/04/20	)	DNP																					
at LSU	01/08/20	)	DNP																					
at Ole Miss	01/11/20		DNP																					
VANDERBILT	01/15/20		1	0	0	.000	0	0	.000	0	0	.000	0	1	- 1	0.5	0	0	0	0	0	0	0	0.0
KENTUCKY	01/18/20		DNP																					
at Mississippi St.	01/22/20	)	DNP																					
TCU	01/25/20	)	DNP																					
SOUTH CAROLINA	01/29/20		DNP																					
at Alabama	02/01/20	)	DNP																					
AUBURN	02/04/20	)	DNP																					
at Missouri	02/08/20	)	DNP																					
at Tennessee	02/11/20		5	0	0	.000	0	0	.000	0	0	.000	0	1	- 1	0.7	2	0	0	0	2	0	0	0.0
MISSISSIPPI ST.	02/15/20	)	1	0	0	.000	0	0	.000	0	0	.000	0	0	0	0.5	0	0	0	0	0	0	0	0.0
at Florida	02/18/20	)	DNP																					
MISSOURI	02/22/20	)	DNP																					
TENNESSEE	02/26/20	)	DNP																					
Totals		0	8	0	0	.000	0	0	.000	0	0	.000	0	2	2	0.5	3	0	0	0	3	0	0	0.0

# **JAMARIO BELL CAREER STATISTICS**

BASKETBALL	L GP	GS	M	lin Avg	FG	FGA Pct	3F	FG 3FG	A Pct	FT	FTA	Pct	t C	Off	Def T	Tot	Avg	PF	F0	Ast	TO	Blk	k Stl	Pts Avg
2019-20	4	0		8 2.0	0	0 .000		0 0	.000	0	0	.000	) 📗	0	2	2	0.5	3	0	0	0	;	3 0	0 0.0
<b>FOOTBALL</b>	GP	GS		Solo	Ast	Total Tack	es	TFL	Yds	Sacks	Yds		Int	Yds	PBU	P	PD (	Qbh	FR	Yds	FF		Blkd Kic	ck Saf
2016 (RFr.)		-		•									-						·		-			
2017 (So.)	2	0		. /					. /															
2018 (Jr.)	11	0		11	9	20		1.0	- 5									1	1		1			
2019 (Sr.)	10	1		10	7	17		5.5	- 27	4.5	- 23							2			1		/	
CAREER	22			21	16	37		6.5	-32	4.5	-23							3			2			



1 of 30 players named to the midseason list for the 2020 Citizen Naismith Trophy – given to the Men's Player of the Year, the Atlanta Tipoff Club announced on Feb. 13.





ONLY PLAYER IN SEC TO LEAD HIS TEAM in PPG (21.1), RPG (5.8), Assists (91) & Steals (42)

THE ONLY PLAYER IN THE SEC to rank among the TOP 20 in scoring (1st), rebounds (20th), steals (8th) and assists (11th).

# **BRUCE PEARL - AUBURN HEAD COACH**

"How good is Mason Jones? Wow. What a story. He is just a great lesson for young people. It's not where you start. It's where you finish. Bettering yourself. He's as good as there is in the league."

# MIKE WHITE - FLORIDA HEAD COACH

"Mason Jones is one of the most versatile scorers I've seen in this league, and I've been associated with this league a long time. His ability to score in transition, off the catch, off the bounce, his ability to draw fouls, his offensive motor. He is always in attack mode. He's terrific."

# BEN HOWLAND - MISSISSIPPI STATE HEAD COACH

"One of the best players in all of college basketball. (He) is absolutely incredible. I just love his story. All the effort and work he has put into his game; his understanding and fell is incredible."

• FT Made	186	1st NCAA	1st SEC	• FT Att	226	1st NCAA	1st SEC
<ul> <li>Points/Gm</li> </ul>	20.5	21st NCAA	2nd SEC	<ul> <li>FT Pct</li> </ul>	82.3%	112th NCAA	7th SEC
<ul> <li>Def Reb/Gm</li> </ul>	5.12	178th NCAA	6th SEC	<ul> <li>Steals/Gm</li> </ul>	1.58	143rd NCAA	8th SEC
<ul> <li>Minutes/Gm</li> </ul>	33:31	217th NCAA	11th SEC	<ul> <li>Assists/Gm</li> </ul>	3.4	233rd NCAA	11th SEC
<ul> <li>3PT Made/GM</li> </ul>	1.90		8th SEC	<ul> <li>FG Pct</li> </ul>	42.5%	245th NCAA	11th SEC
• 3PT FG Att.	158	190th NCAA	7th SEC	<ul> <li>FG Made</li> </ul>	148	210st NCAA	7th SEC

# •Has 5+ rebounds in 21 of his 27 games

43 for career ● 23 for 2019-20 • Games in double figure pts: · Led team in scoring: 27 for career ● 17 for 2019-20

 Made 3+ 3's: 20-POINT GMS: 21 for career ● 9 for 2019-20

20 FOR CAREER • 13 FOR 2019-20

- SEC PLAYER OF THE WEEK (Nov. 11): 32 pts 7 rebs 5 steals in season-opening win over Rice.
- SEC PLAYER OF THE WEEK (Dec. 16): 41 pts 6 rebs 4 steals season-high 4 assists versus Tulsa.
- SEC co-PLAYER OF THE WEEK (Feb. 3): Avg. 32.0 pts & 8.5 rebs 34 pts & 12 rebs vs USC 30 pts and 5 rebs at Bama.
- 1st Razorback since Jannero Pargo (2002) to score at least 30 pts in back-to-back games; ONLY HOG TO SCORE 30-PLUS IN 3 STRAIGHT GAMES.
- Scored his 1,000th career point with a free throw at 15:58 of the first half versus Tennessee ... 44th Razorback to eclipse 1,000 career points 8th to do so in his first two years with the program ... Was fifth-fastest Razorback to reach 1.000 career points (61 games).
- Only Razorback to have at least 10 FG made and 10 FT made in an SEC game ... HAS DONE IT TWICE THIS YEAR
- ^ Was 12-of-24 FG and 11-of-16 FT vs Auburn ... Was 11-of-19 FG and 12-of-15 FT vs Tennessee.

# **ELITE COMPANY....**

- Joins Jodie Meeks (UK 3) and Shaquille O'Neal (LSU 2) as only players in SEC over the last 30 years with at least two 40-point games in a season.
- Joins Marcus Thornton (LSU) and Jodie Meeks as only SEC players over the last 20 seasons to have scored 30-plus points seven times in a season.
- ^ THIS YEAR, ranks 3rd (tied) in the NCAA for most 30-point games 13 by Markus Howard (Marquette) 10 by Jhivvan Jackson (UTSA) 7 by Jermaine Morrow (Hampton)
- In the last 20 seasons, an SEC player has scored 100-plus points in 3-straight games only five times, including Mason Jones' 104 this season.
- ^ Jodie Meeks 107 Pts (2009), Mason Jones 104 Pts (2020), Jodie Meeks 103 Pts (2009), Breein Tyree 101 Pts (2020), Marcus Thornton 101 Pts (2008)
- Mason Jones is the 3rd player in Arkansas history to make 300+ free throws and 125+ three-pointers in a career (has 313 FT and 129 3PT) ... The others were Todd Day and Jonathon Modica. It took Day 3 seasons to get there and Modica 4 seasons.

# **2019-20 HIGHLIGHTS:**

• Named SEC PLAYER OF THE WEEK as he scored then career-high 32 in the season opener versus Rice – the 2nd-highest point production by a Razorback in a season opener ... Also had career highs in FG made (12), FG att (18) and steals (5) • Led the team in scoring (16), rebounds (6) and assists (2) in the in over North Texas • Led the team in scoring (19), assists (4), steals (4) and blocked shots (1) in the win over Montana • Made a game-winning 3-pointer with 0.1 seconds left in overtime (Arkansas' only points in OT) at Georgia Tech for a 62-61 win ... Scored 24 points with seven rebounds and five steals • Missed the Northern Kentucky game due to an injured shoulder ... Came back versus Austin Peay and scored 16 points while taking just six shots ... Made two 3's and was 6-of-6 at the free throw line • Named SEC PLAYER OF THE WEEK as he scored career-high 41 points and added six rebounds, while leading the team in assists (4) and steals (4) ... Tied career highs going 12-of-18 from the field (7-of-7 from 2-point range) ... 41 points ties for 7th-most in Arkansas history ... In the first half, scored 20 points, including a long 3-pointer at the buzzer for a 16-point halftime lead ... After Tulsa worked its 16-point deficit to nine (68-59 with 11:49 left), Jones scored 15 straight for the Razorbacks during an 18-5 run to give Arkansas a 22-point lead (86-64) • Missed his first 3 treys, but made two inside the final minute en route to 20 points in come-from-behind win vs Tulsa ... Tied season-high with nine rebounds and had game-high four assists ... With Hogs' down 5 with 4:14, scored 8 - hit 3's at 1:24 to tie game and 0:53 left for 3-pt lead ... Sealed win with two free throws with 25 seconds left Also hit back-to-back treys late at Indiana to give the Hogs a 5-pt lead (67-62 with 2:01 left) ... Finished with 21 points, making four triples, with six rebounds and six assists • Tied Isaiah Joe with a team-best 17 points vs Texas A&M while leading the team in rebounds, (6) and steals (3) • At LSU, led team in points (24), assists (4) and steals (2) ... Added five rebounds • Had a career-high nine assists at Ole Miss ... Also led the team in rebonds (6) and steals (3) ... Scored 13, making 6-of-6 at the free throw line • Only scored one point versus Vanderbilt, but had eight assists (one shy of career high) with seven rebounds • Led the team in scoring (19), rebounds (6) and assists (2) versus Kentucky ... Scored nine points during a 20-6 run as the Hogs went from 11 down to up 3 with 8:19 to play • Had 18 of his 20 pts at Mississippi State in the second half ... Tied SEC career-best with seven rebounds to lead the team ... Also led the team with four assists • Scored 19 of his 20 pts in the TCU win in the second half, making 10-of-15 free throws ... Added five rebonds and four assists • Named SEC PLAYER OF THE WEEK ... FIRST, posted second career double-double vs South Carolina with 34 points (then SEC career-high) and a career-high 12 rebounds ... Led the team with four assists ... Was 15-of-16 at the free throw line ... Had 26 and 9 in the second half, making 13-of-14 FT • SECOND, led Hogs to come-from-behind win at Alabama, scoring 30 points, grabbing five rebonds and getting two steals ... Had SEC career-high in FG (10) and a career-high FGA (20) • Dropped an SEC career-high 40 on Auburn with a team-best five assists, adding two steals ... Career-highs in FG made (12), FGA (24), FTA (16) and minutes (4-:50) Posted his sixth 30-point game of the year with 38 vs Miss State, adding a team-best six rebounds ... Was 18-of-21 at the free throw line ... The 18 FT made are an Arkansas single-game record in an SEC game, ranking third (tied) overall ... The 21 attempts are the second-most by a Razorback in an SEC game behind Corliss Williamson's 22 in 1995 and ties for fifth-most overall • Led the team with 21 points and five assists at Florida, playing all but 28 seconds • Turned in his seventh 30-point game of the season with 37 in win over Tennessee, breaking the 1,000-point barrier in the process ... He scored 11 of Arkansas' first 16 points ... In the second half after UT got to within nine (60-51), scored 12 points in an 18-8 run to put the game out of reach.



- NCAA LEADER IN FT MADE (198)
- NCAA LEADER IN FT ATT (241)
- SEC SCORING LEADER (21.1 ppg)
- 18 FT Made vs Miss State is 3rd in NCAA in 2019-20 (16 FT Made vs USC is 13th in NCAA in 2019-20)
- 44th Razorback with 1,000 (61 career gms) (8th to accomplish feat in 1st two years)
- School season record for FT Made in SEC gms (121) (Corliss Williamson had 109 in 1994-95)
- 14 FT made from school single season record (Sidney Moncrief had 212 in 1978-79)

# Jones Makes Midseason Citizen Naismith Plaver of the Year List

- Arkansas junior Mason Jones is one of 30 players named to the midseason list for the 2020 Citizen Naismith Trophy, the Atlanta Tipoff Club (announced Feb. 13, 2020).
- Ten semifinalists for the 2020 Citizen Naismith Trophy for Men's Player of the Year will be announced on March 5 and the finalists will be revealed on March 17. The winner will be announced on April 5 at the Naismith Awards Brunch in Atlanta.
- Leads the SEC in scoring (21.1 ppg)
- Leads the NCAA in free throws made (198) and attempts (241)
- The only player in the SEC to lead his team in scoring, rebounding (5.8 avg.). assists (3.4) and steals (1.56). Also, the only player to lead his team in rebounding and assists and 1 of 2 SEC players to lead his team in soring and rebounding.
- **IN FACT,** Jones is the only player in the SEC to rank among the league's top 20 in scoring (1st), rebounding (20th), steals (8th) and assists (11th).
- Additionally ranks among the SEC leaders in free throw percentage (7th; 82.2%). defensive rebounds (8th; 50 avg.), field goals made (7th; 159), 3-point field goals made per game (9th, 2.0 avg.) and field goal percentage (9th; 43.3%).
- · A three-time SEC Player of the Week in 2019-20 the only player to be suck honored three times this season
- Has scored at least 30 points seven times this season, including 41 points versus Tulsa and 40 versus Alabama.
- He is just the third SEC player over the last 30 years to have multiple 40-point games. Others include Kentucky Jodie Meeks (3) and LSU's Shaquille O'Neal (2).
- He is just the third SEC player over the last 20 years to have seven 30-point games in a season, others are Jodie Meeks and Marcus Thornton.
- Scored 104 points over three straight games and is 1 of 5 such occurrences in SEC players over the last 20 seasons.
- ^ THE LIST: Jodie Meeks 107 Pts (2009), Mason Jones 104 Pts (2020), Jodie Meeks 103 Pts (2009), Breein Tyree 101 Pts (2020), Marcus Thornton 101 Pts (2008)

	\-/
2018-19 (1)	
12/01/18 • FIU 19	pts 10 reb
2018-19 (1)	
01/29/20 • USC 34	pts 12 reb
30-PT GAMI	ES (9)
2018-19 (2)	
01/12/19 • LSU	30
02/16/19 • MISSISSIPF	PLISTATE 30
2019-20 (7)	
11/05/19 • RICE	32
12/14/19 • TULSA	41
01/29/20 • SOUTH CAR	ROLINA 34
02/01/20 • @ Alabama	a 30
02/04/20 • AUBURN	40
02/15/20 • MISSISSIPI	
02/26/20 • TENNESSE	E 37

**DOUBLE-DOU** 

# **RAZORBACKS TO SCORE** 1.000 PTS IN 1ST 2 YEARS

PLAYER	PTS	Gms	Yrs
Martin Tery	1368	52	72-73
Todd Day	1109	67	89-90
<b>Scotty Thurman</b>	1079	65	93-94
Jaylen Barford	1087	77	17-18
Daryl Macon	1070	71	17-18
Bobby Portis	1047	70	14-15
Dusty Hannahs	1047	68	16-17
MASON JONES	1032	61	19-20

# **JONES 2019-20 GAME STATS**

Opponent	Date	GS	Min	FG	FGA	Pct	3FG	3A	Pct	FT	FTA	Pct	0	D	Tot	Avg	PF	FO.	Α	TO	Blk	Stl	Pts Avg
RICE	11/05/19	*	33	12	18	.667	4	8	.500	4	4	1.000	1	6	7	7.0	0	0	3	3	0	5	32 32.0
NORTH TEXAS	11/12/19	*	29	3	8	.375	1	5	.200	9	9	1.000	2	4	6	6.5	2	0	2	1	0	0	16 24.0
MONTANA	11/16/19	*	35	5	13	.385	1	5	.200	8	8	1.000	3	2	5	6.0	2	0	4	2	1	4	19 22.3
TEXAS SOUTHERN	11/19/19	*	20	2	4	.500	0	2	.000	2	2	1.000	0	2	2	5.0	2	0	1	4	2	1	6 18.3
SOUTH DAKOTA	11/22/19	*	33	5	12	.417	0	3	.000	4	4	1.000	1	6	7	5.4	4	0	0	3	0	1	14 17.4
at Georgia Tech	11/25/19	*	39	7	13	.538	3	8	.375	7	10	.700	0	7	7	5.7	4	0	3	6	0	5	24 18.5
NORTHERN KY	11/30/19		DNP	- Inj																			
AUSTIN PEAY	12/03/19	*	27	4	6	.667	2	4	.500	6	6	1.000	0	4	4	5.4	4	0	2	6	0	0	16 18.1
at Western Kentucky	12/07/19	*	36	1	9	.111	0	4	.000	6	6	1.000	1	8	9	5.9	3	0	1	3	0	0	8 16.9
TULSA	12/14/19	*	39	12	18	.667	5	11	.455	12	13	.923	1	5	6	5.9	2	0	4	1	1	4	41 19.6
vs Valparaiso	12/21/19	*	29	5	12	.417	2	5	.400	8	9	.889	1	8	9	6.2	4	0	4	7	0	0	20 19.6
at Indiana	12/29/19	*	31	8	17	.471	4	9	.444	1	- 1	1.000	0	6	6	6.2	4	0	6	4	0	0	21 19.7
TEXAS A&M	01/04/20	* (	37	5	17	.294	4	11	.364	3	5	.600	3	3	6	6.2	2	0	3	1	0	3	17 19.5
at LSU	01/08/20	* (	39	7	15	.467	4	7	.571	6	6	1.000	0	5	5	6.1	5	1	4	2	0	2	24 19.8
at Ole Miss	01/11/20	*	38	3	12	.250	1	4	.250	6	6	1.000	0	6	6	6.1	2	0	9	4	0	3	13 19.4
VANDERBILT	01/15/20	*	31	0	7	.000	0	5	.000	1	2	.500	1	6	7	6.1	4	0	8	2	0	1	1 18.1
KENTUCKY	01/18/20	*	35	5	15	.333	1	5	.200	8	12	.667	1	5	6	6.1	5	1	2	4	0	2	19 18.2
at Mississippi St.	01/22/20	* (	30	7	16	.438	2	7	.286	4	4	1.000	1	6	7	6.2	3	0	4	3	1	1	20 18.3
TCU	01/25/20	*	29	4	11	.364	2	4	.500	10	15	.667	1	4	5	6.1	2	0	4	2	0	1	20 18.4
SOUTH CAROLINA	01/29/20	*	34	9	15	.600	1	6	.167	15	16	.938	1	11	12	6.4	4	0	4	7	0	1	34 19.2
at Alabama	02/01/20	* (	38	10	20	.500	4	7	.571	6	13	.462	0	5	5	6.4	4	0	1	2	0	2	30 19.8
AUBURN	02/04/20	) *	45	12	24	.500	5	12	.417	11	16	.688	1	2	3	6.2	2	0	5	4	0	2	40 20.7
at Missouri	02/08/20	) *	36	3	14	.214	0	6	.000	11	14	.786	0	5	5	6.1	5	1	1	4	0	1	17 20.5
at Tennessee	02/11/20		24	- 1	10	.100	1	5	.200	6	6	1.000	0	2	2	6.0	3	0	2	3	0	0	9 20.0
MISSISSIPPI ST.	02/15/20	* (	35	9	17	.529	2	7	.286	18	21	.857	0	6	6	6.0	4	0	2	2	0	1	38 20.8
at Florida	02/18/20	* (	40	7	16	.438	0	4	.000	7	10	.700	1	2	3	5.8	4	0	5	4	0	0	21 20.8
MISSOURI	02/22/20	) *	29	2	9	.222	1	4	.250	7	8	.875	1	7	8	5.9	3	0	4	1	0	1	12 20.5
TENNESSEE	02/26/20	) *	37	11	19	.579	3	7	.429	12	15	.800	0	2	2	5.8	4	0	3	2	0	1	37 21.1
Totals		26	908	159	367	.433	53	165	.321	198	241	.822	21	135	156	5.8	87	3	91	87	5	42	569 21.1

# PERSONAL BESTS

POINTS	SEC ONLY
Season: 41 vs Tulsa (12/14/19)	40 vs Auburn (02/04/20)
Career: 41 vs Tulsa (12/14/19)	40 vs Auburn (02/04/20)

# **FG MADE**

Season: 12 (3x) last vs Auburn (02/04/20) 12 vs Auburn (02/04/20) Career: 12 (3x) last vs Auburn (02/04/20) 12 vs Auburn (02/04/20)

# FG ATTEMPTED

Season: 24 vs Auburn (02/04/20) 24 vs Auburn (02/04/20) Career: 24 vs Auburn (02/04/20) 24 vs Auburn (02/04/20) SEC ONLY

### **3-POINT FG MADE** Season: 5 (2x) last vs Auburn (02/04/20)

5 vs Auburn (02/04/20) Career: 6 vs. Ole Miss (03/02/19) 6 vs Ole Miss (03/02/19)

# 3-PT FG ATTEMPTS

Season: 12 vs Auburn (02/04/20) Career: 13 vs Georgia Tech (12/19/18) SEC ONLY 12 vs Auburn (02/04/20) 12 vs Auburn (02/04/20)

# FT MADE

Season: 18 vs Mississippi St (02/15/20) Career: 18 vs Mississippi St (02/15/20) SEC ONLY 18 vs Mississippi St (02/15/20) 18 vs Mississippi St (02/15/20)

SEC ONLY

SEC ONLY

### FT ATTEMPTED

Season: 21 vs Mississippi St (02/15/20) Career: 21 vs Mississippi St (02/15/20)

SEC ONLY 21 vs Mississippi St (02/15/20) 21 vs Mississippi St (02/15/20)

# REBOUNDS

Season: 12 vs South Carolina (01/29/20) Career: 12 vs South Carolina (01/20/29)

SEC ONLY 12 vs South Carolina (01/29/20) 12 vs South Carolina (01/20/29)

# ASSISTS

Season: 9 at Ole Miss (01/11/20)

# SEC ONLY

9 at Ole Miss (01/11/20) Career: 9 at Ole Miss (01/11/20) 9 at Ole Miss (01/11/20)

# **STEALS**

Season: 5 (2x) last at Ga Tech (11/25/19) Career: 5 (2x) last at Ga Tech (11/25/19)

### SEC ONLY 3 (2x) last vs Vandy (01/15/20)

3 (2x) last vs Vandy (01/15/20) **BLOCKED SHOTS** SEC ONLY

# Season: 2 vs Texas Southern (11/19/19)

Career: 2 vs Texas Southern (11/19/19)

Season: 44:35 vs Auburn (02/04/20)

Career: 44:35 vs Auburn (02/04/20)

# 1 (4x), last at USC (02/02/19)

SEC ONLY 44:35 vs Auburn (02/04/20) 44:35 vs Auburn (02/04/20)

MASON.	JONES	CAREER	STATIS	STICS
--------	-------	--------	--------	-------

Year	GP	GS	Min	Avg	FG	FGA	Pct	3FG	3FGA	Pct	FT	FTA	Pct	Off	Def	Tot	Avg	PF	F0	Ast	T0	Blk	Stl	Pts	Avg
2018-19	34	26	996	29.3	136	337	.404						.804												
2019-20	27	26	908	33.6	159	367	.433	53	165	.321	198	241	.822	21	135	156	5.8	87	3	91	87	5	42	569	21.1
TOTAL	61	52	1904	31.2	295	704	.419	129	373	.346	313	384	.815	39	249	288	4.7	164	5	187	148	10	73	1032	16.9





- Of his 32 rebounds for the season, 19 have come in the last four games (4 at Tenn; 3 vs Miss State; 3 at Florida; 9 vs Tenn).
- Had career game in win over Tennessee (Feb. 26)
- ^ Got his second career start and first at Bud Walton Arena,
- ^ Played a career-high 29:53, had a career-high nine rebounds and tied his career-high with three blocked shots
- ^ Entering the game, Henderson had only pulled down 12 rebounds with two blocked shot in his previous 14 career SEC games.

- · Named team's "Level 5" Player of the Game as he provided a huge spark off the bench in the first half versus Austin Peay ... During a 9-0 run - putting the Hogs up 25-18 - he had a dunk, three blocked shots and three rebounds ... The three rejections were a career high and he finished with four rebonds in 7:26 played.
- · Grabbed three rebounds in three minutes versus Tulsa.
- Played an SEC career-high 16:37 minutes at Tennessee, getting a SEC career-high four rebounds ... Has scored two points in SEC games in his carer, both at Tennessee.
- · First career start came at Florida ... Scored a career-high seven points (entered the game with 11 points for the season) ... Made a career-high three field goals, including two dunks ... Had the team's lone blocked shot ... Only played 10:31 before fouling out.
- Had career game in win over Tennessee (Feb. 26) ... Got his second career start and first at Bud Walton Arena ... Played a career-high 29:53, had a career-high nine rebounds and tied his career-high with three blocked shots ... Had four rebounds in the first seven minutes (tying his previous season high) and finished the half with six boards, which surpassed his previous career high.

# 2019-20

Opponent .	Date		lin <sub>I</sub>	FG	FGA	Pct	3FG	3A	Pct	∟ FT_	FTA	Pct	0	D	Tot	Avg			Α	TO	Blk	Stl	Pts	Avg
RICE	11/05/19		12	_1_	_1	1.000	0	0	.000	0	0	.000	0	3	3	3.0	3	0	0	1	1	1	2	2.0
NORTH TEXAS	11/12/19	DN	NP																					
MONTANA	11/16/19	D١	NP																					
TEXAS SOUTHERN	11/19/19		8	1	_1	1.000	0	0	.000	0	0	.000	0	2	2	2.5	0	0	0	1	1	0	2	2.0
SOUTH DAKOTA	11/22/19	D١	NP																					
at Georgia Tech	11/25/19	DN	NP																					
NORTHERN KY	11/30/19	D١	NP																					
AUSTIN PEAY	12/03/19		7	1	_1	1.000	0	0	.000	0	0	.000	1	3	4	3.0	3	0	0	0	3	0	2	2.0
at Western Kentucky	12/07/19		1	0	0	.000	0	0	.000	0	0	.000	0	0	0	2.3	0	0	0	0	0	0	0	1.5
TULSA	12/14/19		3	0	_1	.000	0	0	.000	0	0	.000	2	_1	3	2.4	0	0	1	0	0	0	0	1.2
vs Valparaiso	12/21/19	D١	NP																					
at Indiana	12/29/19	D١	NP																					
TEXAS A&M	01/04/20	DN	NP																					
at LSU	01/08/20		2	0	0	.000	0	0	.000	0	0	.000	0	0	0	2.0	0	0	0	0	0	0	0	1.0
at Ole Miss	01/11/20	DN	NP																					
VANDERBILT	01/15/20		1	0	0	.000	0	0	.000	0	0	.000	0	0	0	1.7	0	0	0	0	0	0	0	0.9
KENTUCKY	01/18/20	D١	NP																					
at Mississippi St.	01/22/20	DN	NP.																					
TCU	01/25/20		3	0	0	.000	0	0	.000	0	- 1	.000	0	0	0	1.5	1	0	0	0	0	0	0	0.8
SOUTH CAROLINA	01/29/20		1	0	0	.000	0	0	.000	0	0	.000	0	0	0	1.3	0	0	0	0	0	0	0	0.7
at Alabama	02/01/20	DN	NP																					
AUBURN	02/04/20	)	4	0	_1	.000	0	0	.000	0	0	.000	1	0	1	1.3	2	0	0	0	0	0	0	0.6
at Missouri	02/08/20	)	6	0	0	.000	0	0	.000	1	2	.500	0	0	0	1.2	1	0	0	0	0	1	1	0.6
at Tennessee	02/11/20		17	1	2	.500	0	0	.000	0	0	.000	1	3	4	1.4	3	0	0	0	0	1	2	0.8
MISSISSIPPI ST.	02/15/20		9	1	3	.333	0	0	.000	0	0	.000	2	-1	3	1.5	1	0	0	0	0	0	2	0.8
at Florida	02/18/20	*	10	3	4	.750	0	0	.000	1	3	.333	2	1	3	1.6	5	1	0	0	1	0	7	1.3
MISSOURI	02/22/20		1	0	1	.000	0	0	.000	0	0	.000	0	0	0	1.5	0	0	0	0	0	0	0	1.2
TENNESSEE	02/26/20		30	1	2	.500	0	0	.000	0	0	.000	4	5	9	2.0	3	0	0	0	3	0	2	1.3
Totals		2 1	15	9	17	.529	0	0	.000	2	6	.333	13	19	32	2.0	22	1	1	2	9	3	20	1.3

# • PERSONAL BESTS •

**POINTS** SEC ONLY

Season: 7 at Florida (02/18/20) 7 at Florida (02/18/20) Career: 7 at Florida (02/18/20) 7 at Florida (02/18/20)

SEC ONLY FG MADE

Season: 3 at Florida (02/18/20) 3 at Florida (02/18/20) Career: 3 (2x) last at Florida (02/18/20) 3 at Florida (02/18/20)

**FG ATTEMPTED** Season: 4 at Florida (02/18/20) Career: 6 at Providence (03/19/19) **SEC ONLY** 4 at Florida (02/18/20) 4 at Florida (02/18/20)

**3-POINT FG MADE** 

Season: --

Career: -

Career:

**3-PT FG ATTEMPTS** Season: -

SEC ONLY

**SEC ONLY** 

**FT MADE** 

**SEC ONLY** 

Season: 1 (2x) last at Florida (02/18/20) Career: 1 (3x) last at Florida (02/18/20

1 (2x) last at Florida (02/18/20) 1 (2x) last at Florida (02/18/20)

FT ATTEMPTED

Season: 3 at Florida (02/18/20)

SEC ONLY 3 at Florida (02/18/20)

Career: 3 at Florida (02/18/20)

3 at Florida (02/18/20) **REBOUNDS** 

**SEC ONLY** 

Season: 9 vs Tennessee (02/26/20) Career: 9 vs Tennessee (02/26/20) 9 vs Tennessee (02/26/20) 9 vs Tennessee (02/26/20)

**ASSISTS** Season: 1 vs Tulsa (12/14/19) SEC ONLY

Career: 1 (2x) last Tulsa (12/14/19)

**SEC ONLY** 

STEALS Season: 1 (3x) last at Mizzou (02/08/20) Career: 2 at Tennessee (01/15/19)

1 (2x) last at Tennessee (02/11/20) 2 at Tennessee (01/15/19)

**BLOCKED SHOTS** Season: 3 vs Austin Peay (12/03/19) Career: 3 vs Austin Peay (12/03/19) **SEC ONLY** 1 at Florida (02/18/20) 1 (2x) last at Florida (02/18/20)

MINUTES

Season: 29:53 vs Tennessee (02/26/20) Career: 29:53 vs Tennessee (02/26/20 SEC ONLY

29:53 vs Tennessee (02/26/20) 29:53 vs Tennessee (02/26/20)



# ETHAN HENDERSON CAREER STATISTICS

Year	GP	GS	Min	Avg	FG	FGA	Pct	3FG	3FG <i>F</i>	A Pct	FT	FTA	Pct	Off	Def	Tot	Avg	PF	F0	Ast	TO	Blk	Stl	Pts	Avg
2018-19	12	0	51	4.3	5	10	.500	0	0	.000	1	3	.333	3	9	12	1.0	6	0	1	3	2	3	11	0.9
2019-20	16	2	115	7.2	9	17	.529	0	0	.000	2	6	.333	13	19	32	2.0	22	1	1	2	9	3	20	1.3
TOTAL	28	2	166	5.9	14	27	.519	0	0	.000	3	9	.333	16	28	44	1.6	28	1	2	5	11	6	31	1.1

# JIMMY**WHITT JR.** G • Gr. Sr. • 6-3 • 175 Columbia, Mo. || Hickman HS

 Began career at Arkansas, transferred to SMU, returned to the Razorbacks as a graduate transfer ... B.S. in Sport Management from SMU in May 2019 ... Pursuing an M.Ed. in Adult and Lifelong Learning ... His brother, Marcus, was a GA on Coach Musselman's staff at Nevada.

- · Has 14 steals over the last 7 games.
- Since going scoreless vs Auburn (with 7 rebounds), averaging 13.2 pts. including 19 at UT.
- Games in double figure points: 65 for career 21 for 2019-20
- Ranks 15th in the NCAA / 2nd in the SEC in Minutes/Game (37:15)
- 13th SEC • FG% 49.2% 101st NCAA 5th SEC Scoring 14.4 ppg Steals 1.52 168th NCAA 9th SEC • FG Made 159 131st NCAA 6th SEC

# TRIPLE-DOUBLES (1)

11/29/18 • McNeese St. 12-10-10

DOUBLE-DOUBLES (7)

11/20/18 • Bradley 12 pts 13 reb 11/29/18 • McNeese St.\* 12 pts 10 reb 01/04/19 • at Tulane + 11 pts 11 reb 01/10/19 • at UConn + 20 pts 10 reb + 10 pts 10 reb 01/12/19 • Tulsa 11/19/19 • TX Southern 17 pts 10 reb 17/07/19 • at Western Ky 17 pts 12 reb \* - part of a triple-double + - consecutive games



2019-20 HIGHLIGHTS: Named MVP of the Collegiate Hoops Roadshow - Razorback Regional ... Averaged 19.8 points and 8.3 rebounds while shoot-

ing 63% from the field ... Had 14 points and seven rebounds versus Montana ... Record sixth career double-double - first as a Razorback - vs. Texas Southern with 17 points and 10 rebounds ... Tied a then carer high with 24 points vs South Dakota ... Was 11-of-14 from the field ... SET AN ARKANSAS RECORD for most points by a guard in the 3-point era without attempting a 3-pointer (@HogStats.com) ... Tied his then career high a second time in three games with 24 points versus Northern Kentucky with nine rebounds ... Scored 1,000th career point on an old fashion 3-point play vs the Norse Only scored six points on 3-of-12 shooting, but played great defense versus Michael Devoé, getting two blocked shots and holding Devoe to 4-of-16 shooting • Scored 10 points and tied for team highs in both assists (4) and steals (3) vs. Valpo • Played all 40 minutes at LSU, the first Razorback to play all 40 minutes in a regulation game since 2009) ... Scored 22 points – his most versus SEC opponent ... Also had SEC highs in FG (9), FGA (13), FT (4) and FTA (4) Made 7-of-8 from the free throw line, including two with eight seconds left, to seal come-from-behind win at Ole Miss ... Finished with 11 points and two steals In the win over Vanderbilt, scored a career-high 30 points while leading the team in rebonds (8) and blocked shots (2) ... Was 14-of-24, including his first 3-point attempt of the year (a desperation shot as buzzer sounded for halftime) ... The 14 made field goals SET AN ARKANSAS RECORD for most by a Razorback guard in the 3-point era • Career-best 8-of-8 from the free throw line in scoring 14 vs Kentucky . Added two blocked shots, two assists and a steal • Tied for team-high honors with 20 points at Mississippi State • Played all 40 minutes in the win over TCU ... Scored 20 ... Locked down TCU leading scorer Desmond Bane to just 3-of-6 FG and 8 points • Played key role in come-from-behind win at Alabama ... Scored 26 (11-of-19) and was 4-of-4 FT while adding 4 rebounds and SEC career-high four steals ... Had 18 of his 26 in the second half (7-of-10 FG; 4-4 FT) ... Had six points in an 11-1 run from 3:54-1:20 to turn 3-point deficit to a 7-point lead Scored 15 in his return to his hometown Columbia • Led the team with 19 points at Tennessee, going a career-best 11-of-16 at the FT line • Grabbed a team-high six rebounds and handed out an SEC career-high three assists vs Mississippi State • In the Tennessee win, had his third game where he dominated on the defensive end ... While he scored six points, had six rebounds and dished out four assists, Whitt shutdown UT guard Santiago Vescovi and took Tennesse out of its offense ... In the last meeting at Tennessee, Vescovi scored 20 points, making 3-of-4 from 3-point range and 5-of-6 at the line, with eight assists ... In the return game, Whitt held Vescovi to six points (3-of-8 from the field and 0-of-4 from 3-point range) with zero assists and five turnovers.

# JIMMY WHITT JR. 2019-20 GAME STATS

0	)pponent	Date	GS	Min	FG	FGA	Pct	3FG	3A	Pct	FT	FTA	Pct	0	D	Tot	Avg	PF	F0 <sub>1</sub>	Α	TO	Blk	Stl	Pts	Avg
F	RICE	11/05/19	*	28	1	4	.250	0	0	.000	0	0	.000	2	2	4	4.0	0	0	5	2	1	1	2	2.0
١	IORTH TEXAS	11/12/19	*	35	5	10	.500	0	0	.000	3	4	.750	0	- 1	1	2.5	4	0	2	1	1	3	13	7.5
N	IONTANA	11/16/19	*	28	6	12	.500	0	0	.000	2	3	.667	2	5	7	4.0	3	0	2	4	0	1	14	9.7
Ţ	EXAS SOUTHERN	11/19/19	*	34	8	13	.615	0	0	.000	1	2	.500	2	8	10	5.5	_1	0	1	0	0	0	17	11.5
S	OUTH DAKOTA	11/22/19	*	35	11	14	.786	0	0	.000	2	3	.667	1	6	7	5.8	1	0	1	0	1	3	24	14.0
а	t Georgia Tech	11/25/19	*	44	3	12	.250	0	0	.000	0	2	.000	0	4	4	5.5	3	0	2	0	2	0	6	12.7
١	IORTHERN KY	11/30/19	*	38	9	15	.600	0	0	.000	6	7	.857	3	6	9	6.0	4	0	2	1	0	1	24	14.3
A	USTIN PEAY	12/03/19	*	37	7	13	.538	0	0	.000	3	4	.750	1	_1	2	5.5	0	0	1	2	0	1	17	14.6
а	t Western Kentucky	12/07/19	*	44	8	18	.444	0	0	.000	1	3	.333	3	9	12	6.2	5	1	4	1	0	1	17	14.9
T	ULSA	12/14/19	*	33	5	8	.625	0	0	.000	1	2	.500	0	5	5	6.1	3	0	4	1	0	1	11	14.5
٧	s Valparaiso	12/21/19	*	37	5	10	.500	0	0	.000	0	1	.000	2	1	3	5.8	2	0	4	3	0	3	10	14.1
а	t Indiana	12/29/19	*	32	3	5	.600	0	0	.000	1	2	.500	0	3	3	5.6	3	0	3	3	1	2	7	13.5
Ţ	EXAS A&M	01/04/20	* (	37	6	11	.545	0	0	.000	0	0	.000	1	3	4	5.5	2	0	1	3	1	0	12	13.4
а	t LSU	01/08/20	* (	40	9	13	.692	0	0	.000	4	4	1.000	0	3	3	5.3	3	0	0	1	0	0	22	14.0
а	t Ole Miss	01/11/20	*	40	2	9	.222	0	0	.000	7	8	.875	2	1	3	5.1	3	0	0	2	0	2	11	13.8
٧	'ANDERBILT	01/15/20	*	38	14	24	.583	0	- 1	.000	2	4	.500	3	5	8	5.3	3	0	0	1	2	1	30	14.8
K	ENTUCKY	01/18/20	*	35	3	9	.333	0	0	.000	8	8	1.000	1	4	5	5.3	2	0	2	2	2	1	14	14.8
а	t Mississippi St.	01/22/20	*	39	9	15	.600	0	0	.000	2	5	.400	1	3	4	5.2	2	0	0	0	- 1	- 1	20	15.1
	CU	01/25/20	*	40	8	15	.533	0	0	.000	4	41	.000	0	2	2	5.1	0	0	2	1	0	1	20	15.3
S	OUTH CAROLINA	01/29/20	*	36	2	7	.286	0	0	.000	3	6	.500	2	- 1	3	5.0	- 1	0	0	0	0	1	7	14.9
а	t Alabama	02/01/20	*	39	11	19	.579	0	0	.000	4	41	.000	2	2	4	4.9	2	0	2	1	0	4	26	15.4
A	UBURN	02/04/20	) *	40	0	7	.000	0	0	.000	0	0	.000	1	6	7	5.0	3	0	1	1	0	3	0	14.7
а	t Missouri	02/08/20	) *	40	6	18	.333	0	0	.000	3	4	.750	0	3	3	4.9	4	0	0	1	0	0	15	14.7
а	t Tennessee	02/11/20	*	40	4	13	.308	0	0	.000	11	16	.688	0	2	2	4.8	1	0	1	1	0	3	19	14.9
N	MISSISSIPPI ST.	02/15/20	*	40	4	8	.500	0	0	.000	0	0	.000	0	6	6	4.8	1	0	3	2	0	0	8	14.6
а	t Florida	02/18/20	*	37	4	9	.444	0	0	.000	2	4	.500	3	0	3	4.8	3	0	2	2	0	3	10	14.5
N	MISSOURI	02/22/20	*	39	6	12	.500	0	0	.000	2	21	.000	0	3	3	4.7	2	0	2	1	0	1	14	14.4
Ţ	ENNESSEE	02/26/20	) *	36	2	5	.400	0	0	.000	2	3	.667	2	4	6	4.8	1	0	4	1	0	2	6	14.1
Ī	otals		28	1041	161	328	.491	0	1	.000	74	105	.705	34	99	133	4.8	62	1	51	38	12	40	396	14.1

FT MADE Season: 11 at Tennessee (02/11/20) Career: 11 at Tennessee (02/11/20)	SEC ONLY 11 at Tennessee (02/11/20) 11 at Tennessee (02/11/20)
3-PT FG ATTEMPTS	SEC ONLY
Season: 1 vs Vanderbilt (01/15/20)	1 vs Vanderbilt (01/15/20)
Career: 6 at UCF (03/04/18)	3 vs LSU (02/23/16)
3-POINT FG MADE	<b>SEC ONLY</b>
Season:	
Career: 2 (3x) last at UCF (03/04/18)	2 (2x), last vs LSU (02/23/16)
FG ATTEMPTED	<b>SEC ONLY</b>
Season: 24 vs Vanderbilt (01/15/20)	24 vs Vanderbilt (01/15/20)
Career: 24 vs Vanderbilt (01/15/20)	24 vs Vanderbilt (01/15/20)
FG MADE	<b>SEC ONLY</b>
Season: 14 vs Vanderbilt (01/15/20)	14 vs Vanderbilt (01/15/20)
Career: 14 vs Vanderbilt (01/15/20)	14 vs Vanderbilt (01/15/20)
<b>POINTS</b> Season: 30 vs Vanderbilt (01/15/20) Career: 30 vs Vanderbilt (01/15/20)	<b>SEC ONLY</b> 30 vs Vanderbilt (01/15/20) 30 vs Vanderbilt (01/15/20)

FT ATTEMPTED Season: 16 at Tennessee (02/11/20) Career: 16 at Tennessee (02/11/20)

SEC ONLY 16 at Tennessee (02/11/20) 16 at Tennessee (02/11/20)

REBOUNDS Season: 12 at Western Kentucky (12/07/19) Career: 13 (2x) last vs Bradley (11/20/18)

SEC ONLY 8 vs Vanderbilt (01/15/20) 8 vs Vanderbilt (01/15/20)

Season: 5 vs Rice (11/05/19) Career: 10 vs McNeese (11/29/18) STEALS

MINUTES

**ASSISTS** 

SEC ONLY 3 vs Miss State (02/15/20) 3 vs Miss State (02/15/20) SEC ONLY

Season: 4 at Alabama (02/01/20) Career: 5 (3x) vs Memphis (21/14/18) **BLOCKED SHOTS** 

4 at Alabama (02/01/20) 4 at Alabama (02/01/20)

SEC ONLY

SEC ONLY

Season: 2 (3x) last vs Kentucky (01/18/20) Career: 3 (2x) at Memphis (01/19/19)

2 (2x) last vs Kentucky (01/18/20) 2 (3x) last vs Kentucky (01/18/20)

JIMMY	WHITT.	JR. CAR	EER STAT	ISTICS
-------	--------	---------	----------	--------

JIMM	Y V	VHI	TT J	IR. (	CAR	1==	R S	TAT	ISI	ICS						Seas	on: 43:47 er: 43:47	at Georg	jia Tec <mark>gia Tec</mark>	h (11/25/1 : <mark>h (11/25</mark>	19) 4		t LSU (01	/08/20) I <mark>/08/20)</mark>	
Year	GP	GS	Min	Avg	FG	FGA	Pct	3FG	3FGA	Pct	FT	FTA	Pct	Off	Def	Tot	Avg	PF	F0	Ast	T0	Blk	Stl	Pts	Avg
2015-16 (ARK)		10	552	17.2	75	194	.387	6	16	.375	38	48	.792	11	42	53	1.7	66	0	35	31	6	20	194	6.1
2016-17 - <b>RE</b>	DSHI	RTED	AT SMU	J																					
2017-18 (ѕми)	33	33	1096	33.2	140	287	.488	6	21	.286	60	101	.594	50	121	171	5.2	76	1	114	54	16	60	346	10.5
2018-19 (SMU)	30	30	1053	35.1	162	332	.488	4	28	.143	42	74	.568	62	131	193	6.4	71	1	119	44	13	43	370	12.3
2019-20 (ARK	28	28	1041	37.2	161	328	.491	0	1	.000	74	105	.705	34	99	133	4.8	62	1	51	38	12	40	396	14.1
TOTAL	123	101	3742	30.4	538	1141	.472	16	66	.242	214	328	.652	157	393	550	4.5	275	3	319	167	47	163	1306	10.6

**SEC ONLY** 



# REGGIE CHANEY F • So. • 6-8 • 222 Tulsa, Okla. || Findlay Prep (Nev.)

- Over four game span, posted SEC career-highs in rebounds three times ^ 7 vs South Carolina ... then 11 at Alabama ... then 11 again at Missouri
- · Has a blocked shot in 33 of his 58 career games, including 8 with at least 3 rejections (2 in 2019-20)

### 2019-20 HIGHLIGHTS:

- · Missed the first three games ... In his debut (vs Texas Southern) was very efficient in his 19 minutes played ... Tied a career high with four steals ... Was 3-of-4 from the field for six points with two rebounds and a blocked shot.
- Was 3-of-3 from the field all dunks while adding three blocked shots.
- Posted career highs in rebounds (11) and assists (5) versus Northern Kentucky.
- Blocked three shots and had six rebounds in just 13 minutes at Western Kentucky.
- · Led the team with seven rebounds vs Tulsa.
- Scored six with four rebounds at Indiana ... Helped hold Travce Jackson-Davis, who scored 20 in the game, to just four in the second had and no shot attempts over the final eight minutes.
- · After playing single-digit minutes with zero rebounds over his previous three games, played a near perfect game versus Vanderbilt ... Was 6-of-6 from the field (including two dunks) and 2-of-2 at the free throw line ... Tied a then career-high with 14 points – was his most in an SEC game ... Added three rebounds and two assists.
- Was 4-of-5 from the field at Mississippi State in scoring eight points with two rebounds, a blocked shot and a steal.
- Got first start of the season versus TCU ... Was 0-of-3 in the first half but was 3-of-3 in the second .... The three field goals were on consecutive trips as Arkansas went from a 3-point lead to a 9-point lead.
- · Pulled down a then SEC career-high seven rebounds vs South Carolina only to get 11 boards, tying overall career-high, in the next game at Alabama ... Added two blocked shots at Bama and was a career-best 4-of-5 at the free throw line ... Scored four in a 6-0 as Hogs went from down one to up five ... Helped spur an 11-1 run inside the final four minutes, blocked a shot and got the rebound as the Hogs went from down one to up seven.
- · Had a BEST CAREER-GAME at Missouri ... Career-high 17 points (6-of-12 FG & 5-of-7 FT) while tying his career-high with 11 rebounds ... Had a career-high six offensive boards ... Played a career-high 36 minutes ... Added two blocks, two steals and team-hest six deflections
- Was 4-of-4 from the field at Tennessee and made 2-of-3 at the line for 10 points ... Added six boards and two assists.

# REGGIE CHANEY 2019-20 GAME STATS

<u>Opponent</u>	Date	GS	Min	FG	FGA	Pct	3FG	3A	Pct	FT	FTA	Pct	0	D	Tot	Avg	PF	F0	A	TO	Blk	Stl	Pts	Avg
RICE	11/05/19		DNP																					
NORTH TEXAS	11/12/19		DNP																					
MONTANA	11/16/19		DNP																					
TEXAS SOUTHERN	11/19/19		19	3	4	.750	0	0	.000	0	_1	.000	1	1	2	2.0	0	0	0	0	1	4	6	6.0
SOUTH DAKOTA	11/22/19		15	3	3 1	.000	0	0	.000	0	0	.000	1	1	2	2.0	4	0	2	0	3	1	6	6.0
at Georgia Tech	11/25/19		12	0	1	.000	0	0	.000	0	0	.000	1	1_	2	2.0	2	0	0	1	1	1	0	4.0
NORTHERN KY	11/30/19		24	3		.600	0	0	.000	0	0	.000	2	9	11	4.3	5	1	5	_1	0	0	6	4.5
AUSTIN PEAY	12/03/19		14	0	0	.000	0	0	.000	0	1	.000	0	2	2	3.8	3	0	1	2	0	2	0	3.6
<u>at Western Kentucky</u>			13	0	0	.000	0	0	.000	0		.000	2	4	6	4.2	3	0	_1	2	3	0	0	3.0
TULSA	12/14/19		18	2	2 1	.000	0	0	.000	1		.500	0	7	7	4.6	3	0	2	_1	0	1	5	3.3
vs Valparaiso	12/21/19		13	0	1_	.000	0	0	.000	3		.500	0	2	2	4.3	2	0	2	2	0	0	3	3.3
at Indiana	12/29/19		17	3	4	.750	0	0	.000	0	0	.000	3	1_	4	4.2	_1	0	0	0	0	0	6	3.6
TEXAS A&M	01/04/20	)	7	1_	_ 1 '	1.000	0	0	.000	0	0	.000	0	0	0	3.8	2	0	0	3	0	0	2	3.4
at LSU	01/08/20	)	7	0	0	.000	0	0	.000	0	0	.000	0	0	0	3.5	4	0	1	0	0	0	0	3.1
at Ole Miss	01/11/20		4	0	0	.000	0	0	.000	0	0	.000	0	0	0	3.2	_1	0	0	_1	0	0	0	2.8
VANDERBILT	01/15/20		21	6	6	1.000	0	0	.000	2	2	1.000	2	1_	3	3.2	2	0	2	2	0	0	14	3.7
KENTUCKY	01/18/20		15	2	2	1.000	0	0	.000	0	0	.000	1	2	3	3.1	2	0	0	_1	_1	0	4	3.7
at Mississippi St.	01/22/20	)	17	4	5	.800	0	0	.000	0	0	.000	2	0	2	3.1	2	0	0	0	1	1	8	4.0
TCU	01/25/20		14	3	6	.500	0	0	.000	0	0	.000	1	0	_1	2.9	1	0	0	2	0	0	6	4.1
SOUTH CAROLINA	01/29/20		22	1	2	.500	0	0	.000	1	4	.250	2	5	7	3.2	4	0	0	1	0	1	3	4.1
at Alabama	02/01/20	* (	25	2	4	.500	0	0	.000	4	5	.800	5	6	11	3.6	5	1	0	_1	2	1	8	4.3
AUBURN	02/04/20	0 *	26	2		.000	0	0	.000	0	0	.000	2	4	6	3.7	4	0	0	2	1	1	4	4.3
at Missouri	02/08/20	0 *	36	6	12	.500	0	0	.000	5	7	.714	6	5	11	4.1	5	1	0	0	2	2	17	4.9
at Tennessee	02/11/20		20	4	41	.000	0	0	.000	2	3	.667	4	2	6	4.2	4	0	2	2	0	1	10	5.1
MISSISSIPPI ST.	02/15/20	) *	18	1	3	.333	0	0	.000	2	2	1.000	2	0	2	4.1	2	0	0	2	0	1	4	5.1
at Florida	02/18/20	)	5	0	1	.000	0	0	.000	0	0	.000	0	- 1	_1	4.0	0	0	0	0	0	0	0	4.9
MISSOURI	02/22/20	0	5	0	0	.000	0	0	.000	0	2	.000	0	0	0	3.8	0	0	0	1	0	0	0	4.7
TENNESSEE	02/26/20	)	8	0	1	.000	0	0	.000	0	0	.000	0	0	0	3.6	2	0	0	1	0	1	0	4.5
Totals		7	395	46	69	.667	0	0	.000	20	35	.571	37	54	91	3.6	63	3	18	28	15	19	112	4.5

# **DOUBLE-DOUBLES (1)**

02/08/20 • Missouri 17 pts 11 rebs

# **DOUBLE-DIGIT REBS (3)**

11/30/19 • NORTHERN KY 02/01/20 · Alabama 11 02/08/20 • Missouri

### PERSONAL BESTS **POINTS** SEC ONLY

Season: 17 at Missouri (02/08/20) 17 at Missouri (02/08/20) Career: 17 at Missouri (02/08/20) 17 at Missouri (02/08/20)

### FG MADE SEC ONLY

Season: 6 (2x) last at Missouri (02/08/20) 6 (2x) last at Missouri (02/08/20) Career: 7 at Providence (03/19/19) 6 (3x) last at Mizzou (02/08/20)

# FG ATTEMPTED

12 at Missouri (02/08/20) 12 at Missouri (02/08/20) Season: 12 at Missouri (02/08/20) Career: 12 at Missouri (02/08/20)

# 3-POINT FG MADE

Season: --Career:

SEC ONLY

# **3-PT FG ATTEMPTS**

### FT MADE SEC ONLY Season: 4 at Alabama (02/01/20)

4 at Alabama (02/01/20) 4 at Alabama (02/01/20) Career: 4 at Alabama (02/01/20)

### FT ATTEMPTED SEC ONLY

5 (2x) at Missouri (02/08/20) Season: 6 vs Valpo (12/21/19) Career: 6 vs Valpo (12/21/19) 5 (2x) last at Mizzou (02/08/20) SEC ONLY

# REBOUNDS

Season: 11 (3x) last at Missouri (02/08/20) 11 (2x) at Missouri (02/08/20) Career: 11 (3x) last at Mizzou (02/08/20) 11 (2x) last at Mizzou (02/08/20)

### **ASSISTS**

Season: 5 vs Northern Kentucky (11/30/19)

# SEC ONLY

Career: 5 vs Northern Ky (11/30/19)

# 2 (2x) last at Tennessee (02/11/20) 4 vs. Missouri (01/23/19)

**SEC ONLY STEALS** Season: 4 vs Texas Southern (11/19/19) 2 at Missouri (02/08/20) Career: 4 (3x), last vs TX SOU (11/19/19) 4 vs. LSU (01/12/19)

# **BLOCKED SHOTS**


Season: 3 (2x) last at Western Ky (12/07/19) Career: 7 at Providence (03/19/19)

# SEC ONLY 2 (2x) last at Mizzou (02/08/20)

5 vs. Georgia (01/29/19) **MINUTES** 

# SEC ONLY

Season: 36 at Missouri (02/08/20) Career: 36 at Missouri (02/08/20) 36 at Missouri (02/08/20) 36 at Missouri (02/08/20)



# **REGGIE CHANEY CAREER STATISTICS**

Year	GP	GS	Min	Avg	FG	FGA	Pct	3FG	3FGA	Pct	FT	FTA	Pct	Off	Def	Tot	Avg	PF	F0	Ast	T0	Blk	Stl	Pts	Avg
2018-19	34	2	555	16.3	83	150	.553	0	0	.000	17	33	.515	40	78	118	3.5	82	2	25	46	46	21	183	5.4
2019-20	25	7	395	15.8	46	69	.667	0	0	.000	20	35	.571	37	54	91	3.6	63	3	18	28	15	19	112	4.5
TOTAL	59	9	950	16.1	129	219	.589	0	0	.000	37	68	.544	77	132	209	3.5	145	5	43	74	61	40	295	5.0



# **2019-20 COMBINED REPORT**

RECORD:	OVERALL	HOME	AWAY	NEUTRAL
ALL GAMES	18-10	13-4	4-6	1-0
CONFERENCE	6-9	4-4	2-5	0-0
NON-CONFERENCE	12-1	9-0	2-1	1-0

						• T	OTA	L •	•	3-P	TS •				• R	EB0	UND	S •								
##	Player	GP	GS	Min	Avg	FG	FGA	Pct	3FG	FGA	Pct	FT	FTA	Pct	0ff	Def	Tot	Avg	PF	F0	A	TO	Blk	Stl	Pts	Avg
15	Mason Jones	27	26	908	33.6	159	367	.433	53	165	.321	198	241	.822	21	135	156	5.8	87	3	91	87	5	42	569	21.1
1	Isaiah Joe	22	21	789	35.9	110	302	.364	79	230	.343	63	73	.863	13	79	92	4.2	36	0	42	39	6	33	362	16.5
33	Jimmy Whitt Jr.	28	28	1041	37.2	161	328	.491	0	1	.000	74	105	.705	34	99	133	4.8	62	1	51	38	12	40	396	14.1
3	Desi Sills	28	24	881	31.5	99	242	.409	37	124	.298	47	70	.671	16	67	83	3.0	84	3	33	39	4	30	282	10.1
2	Adrio Bailey	28	27	666	23.8	74	147	.503	15	35	.429	30	57	.526	32	95	127	4.5	93	5	17	36	39	38	193	6.9
35	Reggie Chaney	25	7	395	15.8	46	69	.667	0	0	.000	20	35	.571	37	54	91	3.6	63	3	18	28	15	19	112	4.5
5	Jalen Harris	28	4	687	24.5	36	95	.379	15	53	.283	34	47	.723	10	53	63	2.3	73	2	67	40	7	25	121	4.3
24	Ethan Henderson	16	2	115	7.2	9	17	.529	0	0	.000	2	6	.333	13	19	32	2.0	22	1	1	2	9	3	20	1.3
0	Jeantal Cylla	25	1	199	8.0	10	35	.286	2	13	.154	6	11	.545	8	30	38	1.5	30	0	4	12	4	3	28	1.1
14	Jamario Bell	4	0	8	2.0	0	0	.000	0	0	.000	0	0	.000	0	2	2	0.5	3	0	0	0	3	0	0	0.0
12	Ty Stevens	6	0	5	0.8	0	1	.000	0	0	.000	0	3	.000	0	0	0	0.0	0	0	0	0	0	0	0	0.0
13	Emeka Obukwelu	6	0	6	1.0	0	2	.000	0	2	.000	0	0	.000	2	3	5	0.8	0	0	0	0	0	0	0	0.0
	TEAM														28	36	64	2.4	0			8			0	
	ARKANSAS	28				704	1605	.439	201	623	.323	474	648	.731	214	672	886	31.6	553	18	324	329	104	233	2083	74.4
	Opponents	28				656	1558	.421	129	508	.254	448	637	.703	301	770	1071	38.2	590	-	279	461	87	141	1889	67.5

Team Statistics		ARK	0PP	
SCORING		2083	1889	
Points per game		74.4	67.5	
Scoring margin		+6.9	-	
FIELD GOALS-ATT		704-1605	656-15	58
Field goal pct		.439	.421	
3 POINT FG-ATT		201-623	129-50	8
3-point FG pct		.323	.254	
3-pt FG made per game		7.2	4.6	
FREE THROWS-ATT		474-648	448-63	37
Free throw pct		.731	.703	
F-Throws made per game		16.9	16.0	
REBOUNDS		886	1071	
Rebounds per game		31.6	38.2	
Rebounding margin		-6.6	-	
ASSISTS		324	279	
Assists per game		11.6	10.0	
TURNOVERS		329	461	
Turnovers per game		11.8	16.5	
Turnover margin		+4.7	-	
Assist/turnover ratio		1.0	0.6	
STEALS		233	141	
Steals per game		8.3	5.0	
BLOCKS		104	87	
Blocks per game		3.7	3.1	
ATTENDANCE		263463	11730	В
Home games-Avg/Game		17-15498	10-1016	8
Neutral site-Avg/Game		-	1-1563	0
SCORE BY PERIODS:	1st	2nd		<u>Total</u>
Arkansas	932	1123		2083
Opponents	874	974	41	1889

	Date	Opponent	Result	Score	Attend
_	11/05/19	RICE	W	91-43	17274
	11/12/19	NORTH TEXAS	W	66-43	12001
+	11/16/19	MONTANA	W	64-46	13058
+	11/19/19	TEXAS SOUTHERN	W	82-51	11182
+	11/22/19	SOUTH DAKOTA	W	77-56	12581
	11/25/19	at Georgia Tech	WOT	62-61	6547
+	11/30/19	NORTHERN KENTUCKY	W	66-60	14080
	12/03/19	AUSTIN PEAY	W	69-61	11995
	12/07/19	at Western Kentucky	LOT	79-86	6862
	12/14/19	TULSA	W	98-79	15589
!	12/21/19	vs Valparaiso	W	72-68	15630
	12/29/19	at Indiana	W	71-64	14892
*	01/04/20	TEXAS A&M	W	69-59	19200
*	01/08/20	at LSU	L	77-79	8662
*	01/11/20	at Ole Miss	W	76-72	8233
*	01/15/20	VANDERBILT	W	75-55	14321
*	01/18/20	#10/12 KENTUCKY	L	66-73	19200
*	01/22/20	at Mississippi State	L	70-77	6337
%	01/25/20	TCU	W	78-67	19200
*	01/29/20	SOUTH CAROLINA	L	77-79	14085
*	02/01/20	at Alabama	W	82-78	12461
*	,,	AUBURN	LOT	76-79	17196
*	02/08/20	at Missouri	LOT	79-83	11439
*	02/11/20	at Tennessee	L	61-82	17222
*	02/15/20	MISSISSIPPI ST.	L	77-78	19200
*	02/18/20	at Florida	L	59-73	9023
*	02/22/20	MISSOURI	W	78-68	19200
*	02/26/20	TENNESSEE	W	86-69	14101

<sup>+ =</sup> Collegiate Hoops Roadshow (Razorback Regional)

<sup>! =</sup> played at Simmons Bank Arena (North Little Rock, Ark.)

<sup>\* =</sup> SEC game

<sup>% =</sup> Big 12/SEC Challenge



# **2019-20 SEASON RESULTS & LEADERS**

RECORD:	OVERALL	HOME	AWAY	NEUTRAL
ALL GAMES	18-10	13-4	4-6	1-0
CONFERENCE	6-9	4-4	2-5	0-0
NON-CONFERENCE	12-1	9-0	2-1	1-0

	- LILLING -	121									
DATE	TIME (CT)	OPPONENT	TV	F	RESUL	.T .	ATTEND	RECORD	(SEC)	HIGH POINTS	HIGH REBOUNDS
11/05/19	7:00 pm	RICE	SEC Network Plus	W	91-43		17274	1-0		(32)Mason Jones	(9)Adrio Bailey
11/12/19	7:00 pm	NORTH TEXAS	SEC Network Plus	W	66-43		12001	2-0		(16)Mason Jones (16)Isaiah Joe	(6)Mason Jones (6)Desi Sills
11/16/19	4:00 pm +	· MONTANA	SEC Network Plus	W	64-46		13058	3-0		(19)Mason Jones	(11)Adrio Bailey
11/19/19	7:00 pm +	· TEXAS SOUTHERN	SEC Network Plus	W	82-51		11182	4-0		(33)Isaiah Joe	(10)Jimmy Whitt Jr.
11/22/19	8:00 pm +	· SOUTH DAKOTA	SEC Network	W	77-56		12581	5-0		(24)Jimmy Whitt Jr.	(7)Jimmy Whitt Jr. (7)Mason Jones
11/25/19	6:00 pm	at Georgia Tech	ACC Network	W (OT)	62-61		6547	6-0		(24)Mason Jones	(9)Isaiah Joe
11/30/19		NORTHERN KENTUCKY	SEC Network Plus	W	66-60		14080	7-0		(24)Jimmy Whitt Jr.	(11)Reggie Chaney
12/03/19	7:00 pm	AUSTIN PEAY	SEC Network Plus	W	69-61		11995	8-0		(17) Jimmy Whitt Jr.	(6)Isaiah Joe
12/07/19	6:30 pm	at Western Kentucky	<b>CBS Sports Network</b>		79-86	L (OT)	6862	8-1		(20)Desi Sills	(12)Jimmy Whitt Jr.
12/14/19	12:30 pm	TULSA	ESPNU	W	98-79		15589	9-1		(41)Mason Jones	(7)Reggie Chaney
12/21/19	7:00 pm !	vs Valparaiso		W	72-68		15630	10-1		(21)Isaiah Joe	(9)Mason Jones
12/29/19	TBA	at Indiana	Big Ten Network	W	71-64		14892	11-1		(24)Isaiah Joe	(8)Adrio Bailey
01/04/20	6:00 pm *	TEXAS A&M	SEC Network	W	69-59	1	9200	12-1	1-0	(17)Isaiah Joe (17)Mason Jones	(6)Mason Jones
01/08/20	8:00 pm *	at LSU	ESPNU		77-79	L	8662	12-2	1-1	(24)Mason Jones	(7)Adrio Bailey
01/11/20	5:00 pm *	at Ole Miss	SEC Network	W	76-72		8233	13-2	2-1	(34)Isaiah Joe	(6)Mason Jones
01/15/20	7:30 pm *	VANDERBILT	SEC Network	W	75-55		14321	14-2	3-1	(30)Jimmy Whitt Jr.	(8)Jimmy Whitt Jr.
01/18/20	3:00 pm *	#10/12 KENTUCKY	ESPN		66-73	L 1	9200	14-3	3-2	(19)Mason Jones	(6)Mason Jones
01/22/20	6:00 pm *	at Mississippi State	SEC Network		70-77	L	6337	14-4	3-3	(20)Jimmy Whitt Jr. (20)Mason Jones	(7)Mason Jones (7)Isaiah Joe
01/25/20	3:00 pm %	6 TCU	ESPN2	W	78-67	1	9200	15-4		(20)Jimmy Whitt Jr. (20)Mason Jones	(6)Adrio Bailey
01/29/20	7:30 pm *	SOUTH CAROLINA	SEC Network		77-79	L	14085	15-5	3-4	(34)Mason Jones	(12)Mason Jones
02/01/20	5:00 pm *	at Alabama	SEC Network	W	82-78		12461	16-5	4-4	(30)Mason Jones	(11)Reggie Chaney
02/04/20	6:00 pm *	AUBURN	SEC Network		76-79	L (OT)	17196	16-6	4-5	(40)Mason Jones	(7)Jimmy Whitt Jr. (7)Adrio Bailey
02/08/20	2:30 pm *	at Missouri	SEC Network		79-83	L (OT)	11439	16-7	4-6	(17)Mason Jones (17)Reggie Chaney	(11)Reggie Chaney
02/11/20	6:00 pm *	at Tennessee	SEC Network		61-82	L	17222	16-8	4-7	(19)Jimmy Whitt Jr.	(6)Reggie Chaney
02/15/20	Noon *	MISSISSIPPI STATE	SEC Network		77-78	L 1	9200	16-9	4-8	(38)Mason Jones	(6)Mason Jones (6)Jimmy Whitt Jr.
02/18/20	6:00 pm *	at Florida	ESPNU		59-73	L	9023	16-10	4-9	(21)Mason Jones	(8)Adrio Bailey
02/22/20	Noon *	MISSOURI	SEC Network	W	78-68	1	9200	17-10	5-9	(21)Isaiah Joe	(8)Mason Jones
02/26/20	7:30 pm *	TENNESSEE	SEC Network	W	86-69		14101	18-10	6-9	(37)Mason Jones	(9)Ethan Henderson
02/29/20	5:00 pm *	at Georgia	SEC Network								
03/04/20	6:00 pm *	LSU	SEC Network								
	3:30 pm *	at Texas A&M	SEC Network								
03/11-15/2		SEC Tournament									

Home Games in CAPS | \* - Southeastern Conference game | + = College Hoops Roadshow presented by AtmosAir - Razorback Regional ! - at Simmons Bank Arena (North Little Rock, Ark.) | % - Big 12/SEC Challenge | ^ - SEC Tournament (Nashville, Tenn. - Bridgestone Arena)

ATTENDANCE SUMMARY	GAMES	TOTALS	AVG/GAME
HOME	17	263463	15498
AWAY	10	101678	10168
NEUTRAL	1	15630	15630
TOTAL	28	380771	13599



# **ARKANSAS RAZORBACKS** 2019-20 SEASON STATISTICS • ALL GAMES

RECORD:	OVERALL	HOME	AWAY	NEUTRAL
ALL GAMES	18-10	13-4	4-6	1-0
CONFERENCE	6-9	4-4	2-5	0-0
NON-CONFERENCE	12-1	9-0	2-1	1-0

					• T	0 T A	L •	•	3 - P	TS •				• R	EB0	UND	S •								
##	Player	GP GS	Min	Avg	FG	FGA	Pct	3FG	FGA	Pct	FT	FTA	Pct	0ff	Def	Tot	Avg	PF	F0	Α	TO	Blk	Stl	Pts	Avg
15	Mason Jones	27 26	908 3	33.6	159	367	.433	53	165	.321	198	241	.822	21	135	156	5.8	87	3	91	87	5	42	569	21.1
1	Isaiah Joe	22 21	789 3	35.9	110	302	.364	79	230	.343	63	73	.863	13	79	92	4.2	36	0	42	39	6	33	362	16.5
33	Jimmy Whitt Jr.	28 28	1041	37.2	161	328	.491	0	1	.000	74	105	.705	34	99	133	4.8	62	1	51	38	12	40	396	14.1
3	Desi Sills	28 24	881	31.5	99	242	.409	37	124	.298	47	70	.671	16	67	83	3.0	84	3	33	39	4	30	282	10.1
2	Adrio Bailey	28 27	666 2	23.8	74	147	.503	15	35	.429	30	57	.526	32	95	127	4.5	93	5	17	36	39	38	193	6.9
35	Reggie Chaney	25 7	395	15.8	46	69	.667	0	0	.000	20	35	.571	37	54	91	3.6	63	3	18	28	15	19	112	4.5
_ 5	Jalen Harris	28 4	687 2	24.5	36	95	.379	15	53	.283	34	47	.723	10	53	63	2.3	73	2	67	40	7	25	121	4.3
24	Ethan Henderson	16 2	115	7.2	9	17	.529	0	0	.000	2	6	.333	13	19	32	2.0	22	1	1	2	9	3	20	1.3
0	Jeantal Cylla	25 1	199	8.0	10	35	.286	2	13	.154	6	11	.545	8	30	38	1.5	30	0	4	12	4	3	28	1.1
14	Jamario Bell	4 0	8	2.0	0	0	.000	0	0	.000	0	0	.000	0	2	2	0.5	3	0	0	0	3	0	0	0.0
12	Ty Stevens	6 0	5	0.8	0	1	.000	0	0	.000	0	3	.000	0	0	0	0.0	0	0	0	0	0	0	0	0.0
13	Emeka Obukwelu	6 0	6	1.0	0	2	.000	0	2	.000	0	0	.000	2	3	5	0.8	0	0	0	0	0	0	0	0.0
	TEAM													28	36	64	2.4	0			8			0	
	ARKANSAS	28			704	1605	.439	201	623	.323	474	648	.731	214	672	886	31.6	553	18 3	324	329	104	233	2083	74.4
	Opponents	28			656	1558	.421	129	508	.254	448	637	.703	301	770	1071	38.2	590	- 2	279	461	87	141	1889	67.5

2nd 1123 974 Total 2083 1889 SCORE BY PERIODS: 1st OT 932 874 28 41 Arkansas **Opponents** DEF 23 17 TOTAL 96 111 DEADBALL REBOUNDS: Arkansas

**Opponents** 

# **ARKANSAS RAZORBACKS**

# 2019-20 STATISTICS • SEC GAMES ONLY

RECORD: SEC ONLY	OVERALL 6-9	H0ME 4-4	AWAY 2-5																					
				• T	0 T A	L •	•	3-P	TS •				• R	EB0	UND	S •								
## Player	GP GS	Min	Avg	FG	FGA	Pct	3FG	FGA	Pct	FT	FTA	Pct	0ff	Def	Tot	Avg	PF	F0	A	T0	Blk	St	Pts	A۷
15 Mason Jones	15 14	528	35.2	91	226	.403	29	97	.299	121	154	.786	10	73	83	5.5	54	3	57	45	1	21	332	22.
1 Isaiah Joe	10 9	342	34.2	46	127	.362	34	99	.343	27	29	.931	4	32	36	3.6	18	0	15	14	2	13	153	15.
33 Jimmy Whitt Jr.	15 15	576	38.4	82	179	.458	0	1	.000	50	68	.735	18	46	64	4.3	33	0	18	19	6	22	214	14.
3 Desi Sills	15 12	486	32.4	48	123	.390	22	64	.344	29	42	.690	10	35	45	3.0	45	2	16	15	0	14	147	9.
2 Adrio Bailey	15 14	337	22.5	40	78	.513	11	25	.440	12	28	.429	12	50	62	4.1	59	5	6	19	16	15	103	6.
35 Reggie Chaney	15 6	236	15.7	29	43	.674	0	0	.000	16	25	.640	26	26	52	3.5	39	2	5	17	7	10	74	4.
5 Jalen Harris	15 3	371	24.7	18	51	.353	7	27	.259	16	24	.667	4	25	29	1.9	41	2	34	17	2	12	59	3.
24 Ethan Henderson	10 2	81	8.1	6	13	.462	0	0	.000	2	5	.400	10	10	20	2.0	15	1	0	0	4	2	14	1.4
O Jeantal Cylla	13 0	80	6.2	3	10	.300	1	3	.333	5	9	.556	4	12	16	1.2	16	0	3	3	0	3	12	0.
14 Jamario Bell	3 0	7	2.3	0	0	.000	0	0	.000	0	0	.000	0	2	2	0.7	2	0	0	0	2	0	0	0.0
12 Ty Stevens	3 0	2	0.7	0	0	.000	0	0	.000	0	0	.000	0	0	0	0.0	0	0	0	0	0	0	0	0.0
13 Emeka Obukwelu	4 0	4	1.0	0	1	.000	0	1	.000	0	0	.000	1	1	2	0.5	0	0	0	0	0	0	0	0.0
TEAM													15	15	30	2.1	0			6			0	
RAZORBACKS	15			363	851	.427	104	317	.328	278	384	.724	114	327	441	29.4	322	15	154	155	40	112	1108	73.
Opponents	15			365	816	.447	75	270	.278	299	409	.731	163	426	589	39.3	330	-	154	222	56	67	1104	73.

SCORE BY PERIODS: 2nd Total Arkansas 607 1108 26 **Opponents** 1104 **DEADBALL REBOUNDS:** 0FF DEF TOTAL Arkansas 43 13 56 **Opponents** 10 68



# 2019-20 RAZORBACK GAME-BY-GAME STATISTICS

				•	TOTAL	•	• 3	-PTRS	•				•	REBO	UNDS	•							
<u>Opponent</u>	Date	Score	W/L	FG	FGA	Pct	3FG	FGA	Pct	FT	FTA	Pct	Off	Def	Tot	Avg	PF	A	T0	Blk	Stl	Pts	Avg
RICE	11/05/19	91-43	W	37	67	.552	10	25	.400	7	11	.636	10	35	45	45.0	16	19	21	5	14	91	91.0
NORTH TEXAS	11/12/19	66-43	W	20	45	.444	6	22	.273	20	24	.833	4	20	24	34.5	15	8	10	5	11	66	78.5
MONTANA	11/16/19	64-46	W	20	54	.370	4	20	.200	20	26	.769	14	23	37	35.3	18	9	13	2	11	64	73.7
TEXAS SOUTHERN	11/19/19	82-51	W	31	71	.437	6	26	.231	14	18	.778	11	25	36	35.5	14	13	10	10	13	82	75.8
SOUTH DAKOTA	11/22/19	77-56	W	31	66	.470	4	20	.200	11	12	.917	7	29	36	35.6	20	11	8	6	8	77	76.0
at Georgia Tech	11/25/19	62-61	Wot	22	59	.373	7	25	.280	11	16	.688	3	27	30	34.7	22	14	14	4	15	62	73.7
NORTHERN KY	11/30/19	66-60	W	23	55	.418	3	18	.167	17	22	.773	8	29	37	35.0	14	18	12	1	5	66	72.6
AUSTIN PEAY	12/03/19	69-61	W	22	46	.478	9	23	.391	16	18	.889	5	22	27	34.0	19	11	20	6	9	69	72.1
at Western Kentucky	12/07/19	79-86	Lot	28	67	.418	9	30	.300	14	20	.700	10	29	39	34.6	23	10	16	5	4	79	72.9
TULSA	12/14/19	98-79	W	34	60	.567	11	30	.367	19	29	.655	5	26	31	34.2	22	18	8	7	12	98	75.4
vs Valparaiso	12/21/19	72-68	W	21	52	.404	10	27	.370	20	31	.645	6	36	42	34.9	14	14	19	8	9	72	75.1
at Indiana	12/29/19	71-64	W	25	62	.403	12	31	.387	9	12	.750	9	26	35	34.9	18	11	11	3	5	71	74.8
TEXAS A&M	01/04/20	69-59	W	24	58	.414	10	29	.345	11	15	.733	8	19	27	34.3	17	12	9	2	9	69	74.3
at LSU	01/08/20	77-79	L	26	58	.448	8	25	.320	17	18	.944	3	21	24	33.6	22	9	7	4	8	77	74.5
at Ole Miss	01/11/20	76-72	W	23	56	.411	8	20	.400	22	27	.815	5	23	28	33.2	18	13	10	4	7	76	74.6
VANDERBILT	01/15/20	75-55	W	31	64	.484	5	20	.250	8	15	.533	9	29	38	33.5	19	19	7	3	5	75	74.6
KENTUCKY	01/18/20	66-73	L	19	57	.333	8	26	.308	20	30	.667	8	21	29	33.2	22	8	11	5	8	66	74.1
at Mississippi St.	01/22/20	70-77	L	30	63	.476	4	20	.200	6	11	.545	7	24	31	33.1	23	12	7	5	5	70	73.9
TCU	01/25/20	78-67	W	27	50	.540	6	9	.667	18	25	.720	8	18	26	32.7	16	14	12	2	5	78	74.1
SOUTH CAROLINA	01/29/20	77-79	L	22	54	.407	7	26	.269	26	40	.650	7	29	36	32.9	23	8	16	1	5	77	74.2
at Alabama			W	28	59	.475	6	16	.375	20	29	.690	11	23	34	33.0	19	7	10	2	11	82	74.6
AUBURN	02/04/20	76-79	Lot	25	59	.424	10	25	.400	16	26	.615	6	21	27	32.7	22	11	10	2	14	76	74.7
at Missouri	02/08/20	79-83	Lot	24	62	.387	3	14	.214	28	39	.718	11	24	35	32.8	32	8	14	3	8	79	74.9
at Tennessee	02/11/20	61-82	L	15	49	.306	5	16	.313	26	36	.722	11	18	29	32.6	26	6	14	2	9	61	74.3
MISSISSIPPI ST.	02/15/20	77-78	L	24	52	.462	6	16	.375	23	26	.885	7	19	26	32.4	18	10	13	1	4	77	74.4
at Florida	02/18/20	59-73	L	22	55	.400	3	16	.188	12	19	.632	11	15	26	32.1	22	9	12	1	6	59	73.8
MISSOURI	02/22/20	78-68	W	25	53	.472	12	25	.480	16	20	.800	2	21	23	31.8	17	13	8	2	6	78	74.0
TENNESSEE	02/26/20	86-69	W	25	52	.481	9	23	.391	27	33	.818	8	20	28	31.6	22	9	7	3	7	86	74.4
Arkansas		2083		704	1605	.439	201	623	.323	474	648	.731	214	672	886	31.6	553	324	329	104	233	2083	74.4
Opponents		1889		656	1558	.421	129	508	.254	448	637	.703	301	770	1071	38.2	590	279	461	87	141	1889	67.5

Games played: 28 Points/game: 74.4 FG Pct: 43.9 3FG Pct: 32.3 FT Pct: 73.1

Rebounds/game: 31.6 Assists/game: 11.6 Turnovers/game: 11.8 Assist/turnover ratio: 1.0 Steals/game: 8.3

Blocks/game: 3.7





# **2019-20 OPPONENT GAME-BY-GAME STATISTICS**

					TOTAL	•	• 3	-PTRS	; •				•	REB0	UNDS	•							
Opponent	Date	Score	W/L	FG	FGA	Pct	3FG	FGA	Pct	FT	FTA	Pct	Off	Def	Tot	Avg	PF	A	T0	Blk	Stl	Pts	Avg
RICE	11/05/19	91-43	W	16	56	.286	2	25	.080	9	15	.600	6	21	27	27.0	16	7	27	2	9	43	43.0
NORTH TEXAS	11/12/19	66-43	W	17	51	.333	2	17	.118	7	12	.583	14	23	37	32.0	22	8	18	0	3	43	43.0
MONTANA	11/16/19	64-46	W	18	56	.321	2	16	.125	8	14	.571	15	24	39	34.3	22	10	23	5	5	46	44.0
TEXAS SOUTHERN	11/19/19	82-51	W	19	55	.345	2	11	.182	11	19	.579	12	27	39	35.5	20	8	24	6	4	51	45.8
SOUTH DAKOTA	11/22/19	77-56	W	22	55	.400	3	12	.250	9	14	.643	6	24	30	34.4	15	11	13	1	5	56	47.8
at Georgia Tech	11/25/19	62-61	Wot	22	53	.415	2	12	.167	15	22	.682	10	37	47	36.5	16	7	24	1	6	61	50.0
NORTHERN KY	11/30/19	66-60	W	20	51	.392	8	24	.333	12	15	.800	5	27	32	35.9	19	9	12	4	10	60	51.4
AUSTIN PEAY	12/03/19	69-61	W	22	53	.415	6	19	.316	11	13	.846	10	20	30	35.1	21	8	21	0	4	61	52.6
at Western Kentucky	12/07/19	79-86	Lot	31	67	.463	5	19	.263	19	28	.679	12	32	44	36.1	19	11	15	4	7	86	56.3
TULSA	12/14/19	98-79	W	28	64	.438	4	18	.222	19	27	.704	14	25	39	36.4	23	10	13	1	5	79	58.6
vs Valparaiso	12/21/19	72-68	W	27	72	.375	7	25	.280	7	11	.636	9	34	43	37.0	27	13	16	1	9	68	59.5
at Indiana	12/29/19	71-64	W	25	59	.424	5	21	.238	9	18	.500	12	29	41	37.3	17	12	14	3	4	64	59.8
TEXAS A&M	01/04/20	69-59	W	21	45	.467	4	14	.286	13	20	.650	8	26	34	37.1	15	8	17	1	6	59	59.8
at LSU	01/08/20	77-79	L	27	66	.409	4	15	.267	21		.750	23	30	53	38.2	16	8	13	5	1	79	61.1
at Ole Miss	01/11/20	76-72	W	22	54	.407	3	13	.231	25	26	.962	10	30	40	38.3	24	6	16	4	5	72	61.9
VANDERBILT	01/15/20	75-55	W	19	48	.396	5	20	.250	12	22	.545	4	26	30	37.8	17	12	16	1	0	55	61.4
KENTUCKY	01/18/20	66-73	L	24	54	.444	5	14	.357	20	27	.741	12	35	47	38.4	24	12	16	5	5	73	62.1
at Mississippi St.	01/22/20	70-77	L	22	57	.386	6	19	.316	27	31	.871	11	30	41	38.5	15	12	9	4	4	77	62.9
TCU	01/25/20	78-67	W	24	50	.480	6	19	.316	13	20	.650	13	21	34	38.3	23	11	19	3	3	67	63.2
SOUTH CAROLINA	01/29/20	77-79	L	28	55	.509	6	20	.300	17	33	.515	5	31	36	38.2	33	14	16	2	4	79	64.0
at Alabama	02/01/20		W	27	60	.450	8	31	.258	16	24	.667	15	26	41	38.3	25	11	17	6	7	78	64.6
AUBURN	02/04/20		Lot	25	57	.439	8	31	.258	21		.700	15	29	44	38.5	23	11	18	4	3	79	65.3
at Missouri	02/08/20		Lot	23	60	.383	3	16	.188	34	44	.773	16	36	52	39.1	27	6	17	2	8	83	66.0
at Tennessee	02/11/20	61-82	L	26	53	.491	6	16	.375	24	30	.800	11	29	40	39.2	26	17	11	6	7	82	66.7
MISSISSIPPI ST.	02/15/20	77-78	L	30	51	.588	3	7	.429	15	22	.682	4	24	28	38.7	23	9	16	6	5	78	67.2
at Florida	02/18/20	59-73	L	23	46	.500	6	16	.375	21	25	.840	8	28	36	38.6	18	7	15	5	5	73	67.4
MISSOURI	02/22/20		W	24	56	.429	4	21	.190	16	20	.800	10	26	36	38.5	20	13	13	3	4	68	67.4
TENNESSEE	02/26/20		W	24	54	.444	4	17	.235	17	27	.630	11	20	31	38.2	24	8	12	2	3	69	67.5
Opponents		1889		656	1558	.421	129	508	.254	448		.703	301	770	1071	38.2	590	279	461	87	141	1889	67.5
Arkansas		2083		704	1605	.439	201	623	.323	474	648	.731	214	672	886	31.6	553	324	329	104	233	2083	74.4

Games played: 28 Points/game: 67.5 FG Pct: 42.1 3FG Pct: 25.4 FT Pct: 70.3

Rebounds/game: 38.2 Assists/game: 10.0 Turnovers/game: 16.5 Assist/turnover ratio: 0.6

Steals/game: 5.0 Blocks/game: 3.1



# 2019-20 GAME-BY-GAME POINTS-ASSISTS-REBOUNDS

				0	1	2	3	5	12	13	14	15	24	33	35
Opponent	Date Sco	ore	WL	CYLLA	JOE	BAILEY	SILLS	HARRIS	STEVENS	OBUKWELU	BELL	JONES	HENDERSON	WHITT	CHANEY
RICE	11/05/19 91-	-43	W	5-6-0	24-5-7	8-9-1	8-1-2	10-4-1	0-0-0	0-3-0		32-7-3	2-3-0	2-4-5	DNP
N TX	11/12/19 66-	-43	W	2-2-0	16-3-2	8-5-0	9-6-1	2-0-1	DNP	DNP		16-6-2	DNP	13-1-2	DNP
MONT	11/16/19 64-	-46	W	0-2-0	9-5-2	12-11-1	5-3-0	5-1-0	DNP	DNP		19-5-4	DNP	14-7-2	DNP
TX SOU	11/19/19 82-	-51	W	2-1-0	33-4-1	4-4-3	10-2-2	2-5-5	0-0-0	DNP		6-2-1	2-2-0	17-10-1	6-2-0
SD	11/22/19 77-	-56	W	7-4-0	5-5-5	7-3-0	6-4-1	8-1-2	DNP	DNP		14-7-0	DNP	24-7-1	6-2-2
at GA TECH	11/25/19 62-	-61	WOT	0-1-0	13-9-1	8-3-3	11-5-4	0-0-1	DNP	DNP		24-6-3	DNP	6-4-2	0-1-0
NKU	11/30/19 66-	-60	W	0-0-0	10-0-4	4-3-1	17-4-1	5-4-5	DNP	DNP	DNP	DNP-Inj	DNP	24-9-2	6-11-5
APSU	12/03/19 69-	-61	W	0-0-0	16-6-1	4-2-2	8-1-1	6-4-3	DNP	DNP	DNP	16-4-2	2-4-0	17-2-1	0-2-1
at WKU	12/07/19 79-	-86	LOT	0-0-0	18-4-2	7-4-0	20-1-0	9-1-2	DNP	DNP	DNP	8-9-1	0-0-0	17-12-4	0-6-1
TULSA	12/14/19 98-	-79	W	0-0-0	20-3-1	8-3-0	9-0-3	4-3-3	0-0-0	0-0-0	0-0-0	41-6-4	0-3-1	11-5-4	5-7-2
vs VALPO	12/21/19 72-	-68	W	0-2-0	21-7-1	10-5-0	4-5-0	4-6-3	DNP	DNP	DNP	20-9-4	DNP	10-3-4	3-2-2
at IND	12/29/19 71-	64	W	DNP	24-5-0	3-8-0	10-5-1	0-1-1	DNP	DNP	DNP	21-6-6	DNP	7-3-3	6-4-0
TX A&M	01/04/20 69-	-59	W	0-1-0	17-5-2	2-1-0	13-4-1	6-4-5	DNP	DNP	DNP	17-6-3	DNP	12-4-1	2-0-0
at LSU	01/08/20 77-	-79	L	DNP	13-3-1	8-7-0	8-2-1	2-1-2	DNP	DNP	DNP	24-5-4	0-0-0	22-3-0	0-0-1
at OM	01/11/20 76-	-72	W	1-5-0	34-4-2	8-5-1	9-3-0	0-2-1	DNP	DNP	DNP	13-6-9	DNP	11-3-0	0-0-0
VANDY	01/15/20 75-	-55	W	0-0-0	12-4-3	3-5-0	13-7-2	2-2-4	0-0-0	0-0-0	0-1-0	1-7-8	0-0-0	30-8-0	14-3-2
UK	01/18/20 66-	-73	L	DNP	13-5-0	6-5-2	4-2-1	6-2-1	DNP	DNP	DNP	19-6-2	DNP	14-5-2	4-3-0
at MSU	01/22/20 70-	-77	L	5-2-1	5-7-3	6-4-0	2-1-2	4-0-2	DNP	DNP	DNP	20-7-4	DNP	20-4-0	8-2-0
TCU	01/25/20 78-	-67	W	0-4-1	DNP-Inj	7-6-0	18-2-1	7-4-6	DNP	DNP	DNP	20-5-4	0-0-0	20-2-2	6-1-0
USC	01/29/20 77-	-79	L	0-0-0	16-1-0	4-2-0	9-3-1	4-5-3	DNP	DNP	DNP	34-12-4	0-0-0	7-3-0	3-7-0
at BAMA	02/01/20 82-	-78	W	0-2-0	0-1-0	0-1-0	7-1-2	11-2-2	DNP	DNP	DNP	30-5-1	DNP	26-4-2	8-11-0
AUB	02/04/20 76-	-79	LOT	0-0-0	DNP-Inj	11-7-1	14-1-2	7-2-2	DNP	DNP	DNP	40-3-5	0-1-0	0-7-1	4-6-0
at MIZ	02/08/20 79-	-83	LOT	0-2-1	DNP-Inj	10-3-1	12-4-1	7-4-4	0-0-0	DNP	DNP	17-5-1	1-0-0	15-3-0	17-11-0
at UT	02/11/20 61-	82	L	4-1-1	DNP-Inj	6-3-0	11-4-0	0-2-0	0-0-0	0-2-0	0-1-0	9-2-2	2-4-0	19-2-1	10-6-2
MSU	02/15/20 77-	-78	L	0-1-0	DNP-Inj	10-4-1	15-3-2	0-1-2	DNP	DNP	0-0-0	38-6-2	2-3-0	8-6-3	4-2-0
at UF	02/18/20 59-	-73	L	2-2-0	DNP-Inj	16-8-0	0-3-0	3-2-2	DNP	0-0-0	DNP	21-3-5	7-3-0	10-3-2	0-1-0
MIZ	02/22/20 78-	-68	W	0-0-0	21-3-3	11-5-0	17-3-1	3-0-3	DNP	DNP	DNP	12-8-4	0-0-0	14-3-2	0-0-0
UT	02/26/20 86-	-69	W	0-0-0	22-3-1	2-2-0	13-4-0	4-0-1	DNP	0-0-0	DNP	37-2-3	2-9-0	6-6-4	0-0-0

# **ARKANSAS RAZORBACKS**

# **2019-20 STARTING LINEUPS**

Date	Opponent						1st SUB	Outcome
Nov. 05	Rice	Whitt	Sills	Joe	Jones	Bailey	Cylla	W, 91-43
Nov. 12	North Texas	Whitt	Sills	Joe	Jones	Bailey	Harris	W, 66-43
Nov. 16	Montana	Whitt	Sills	Joe	Jones	Bailey	Cylla / Harris	W, 64-46
Nov. 19	Texas Southern	Whitt	Sills	Joe	Jones	Bailey	Harris	W, 82-51
Nov. 22	South Dakota	Whitt	Sills	Joe	Jones	Bailey	Cylla	W, 77-56
Nov. 25	@ Ga Tech	Whitt	Sills	Joe	Jones	Bailey	Chaney	W, 62-61 ot
Nov. 30	Northern Ky	Whitt	Sills	Joe	Cylla	Bailey	Chaney / Harris	W, 66-60
Dec. 03	Austin Peay	Whitt	Sills	Joe	Jones	Bailey	Chaney / Harris	W, 69-61
Dec. 07	@ Western Ky	Whitt	Sills	Joe	Jones	Bailey	Chaney	L, 79-86 ot
Dec. 14	Tulsa	Whitt	Sills	Joe	Jones	Bailey	Harris	W, 98-79
Dec. 22	vs Valpo	Whitt	Sills	Joe	Jones	Bailey	Harris	W, 72-68
Dec. 29	at Indiana	Whitt	Sills	Joe	Jones	Bailey	Chaney	W, 71-64
Jan. 04	Texas A&M	Whitt	Sills	Joe	Jones	Bailey	Harris	W, 69-59
Jan. 08	@ LSU	Whitt	Sills	Joe	Jones	Bailey	Chaney	L, 77-79
Jan. 11	@ Ole Miss	Whitt	Sills	Joe	Jones	Bailey	Cylla	W, 76-72
Jan. 15	Vanderbilt	Whitt	Sills	Joe	Jones	Bailey	Chaney	W, 75-55
Jan. 18	Kentucky	Whitt	Sills	Joe	Jones	Bailey	Chaney/Harris	L, 66-73
Jan. 22	@ Miss State	Whitt	Sills	Joe	Jones	Bailey	Harris	L, 70-77
Jan. 25	TCU	Whitt	Harris	Chaney	Jones	Bailey	Sills	W, 78-67
Jan. 29	South Carolina	Whitt	Harris	Chaney	Jones	Bailey	Joe	L, 77-79
Feb. 1	@ Alabama	Whitt	Sills	Joe	Jones	Chaney	Harris	W, 82-78
Feb. 4	Auburn	Whitt	Sills	Chaney	Jones	Bailey	Harris	L, 76-79 ot
Feb. 8	@ Missouri	Whitt	Sills	Chaney	Jones	Bailey	Harris	L, 79-83 ot
Feb. 11	@ Tennessee	Whitt	Sills	Chaney	Harris	Bailey	Jones	L, 61-82
Feb. 15	Mississippi State	Whitt	Sills	Chaney	Jones	Bailey	Cylla	L, 77-78
Feb. 18	@ Florida	Whitt	Sills	Henderson	Bailey	Jones	Cylla	L, 59-73
Feb. 21	Missouri	Whitt	Harris	Joe	Jones	Bailey	Sills/Chaney	W, 78-68
Feb. 26	Tennessee	Whitt	Henderson	Joe	Jones	Bailey	Sills	W, 86-69

RECORD B	Y LINEUP:					RECORD BY		SUB
Whitt Whitt Whitt	Joe Joe Harris	Sills Sills Chaney	Jones Cylla Jones	Bailey Bailey Bailey	13-4 1-0 1-1	Harris Chaney Cylla		9-4 6-3 4-2
Whitt Whitt Whitt Whitt Whitt	Joe Chaney Chaney Henderson Joe	Sills Sills Sills Sills Harris	Jones Jones Harris Jones Jones	Chaney Bailey Bailey Bailey Bailey	1-0 0-3 0-1 0-1 1-0	Sills Joe Jones		3-0 0-1 0-1
Whitt	Joe	Henderson	Jones	Bailey	1-0	RECORD BY Whitt Bailey Jones Sills Joe Chaney Harris Henderson Cylla	(28) (27) (26) (24) (21) (7) (4) (2) (1)	18-10 17-10 17-9 15-9 17-4 2-5 2-2 1-1



# **2019-20 SPECIALTY STATS (ARKANSAS/OPPONENT)**

	Pts in	Pts Off	2nd	Fast			Lead				Best Ark				Best Opp	Ark	Орр	
Opponent	Paint	TO	Chance	Break	Bench	Ties	Chng	<b>Ark Lar</b>	gest	Lead	Run	Opp L	argest	Lead	Run	Led	Opp	<b>Gm Tied</b>
RÍČÉ	42 / 26	29 / 19	7/0	30 / 15	17 / 16	1	2	48	03:25	2nd	12 pts	Ź	16:57	1st	8 pts	37:35	0:45	1:40
NORTH TEXAS	20 / 28	22 / 7	7 / 12	14 / 9	4/7	0	0	23	0:03	2nd	9 pts (2x)	-	-	-	7 pts	38:41		1:19
MONTANA	26 / 28	23 / 12	16 / 11	14 / 6	5/10	1	0	20	1:35	2nd	8 pts	-	-	-	6 pts	38:30		1:30
TEXAS SOUTHERN	44 / 28	25 / 6	12 / 7	24 / 18	12 / 21	0	2	31	0:58	2nd	12 pts	1	17:44	1st	8 pts	38:13	0:18	1:29
SOUTH DAKOTA	44 / 32	12 / 12	16 / 11	11 / 9	21 / 7	0	0	23	3:04	2nd	13 pts (2x)		-	-	6 pts	39:42		0:18
@ Georgia Tech	20 / 34	18 / 11	0 / 12	19 / 12	0 / 10	5	9		16:07	2nd	11 pts	3	9:02	1st	7 pts	32:08	3:15	9:36
NORTHÉRN KY	38 / 18	19 / 11	7/5	15 / 7	11 / 0	1	2		8:49	2nd	10 pts	9	15:01	1st	8 pts	22:43	16:16	1:01
AUSTIN PEAY	24 / 24	21 / 18	9 / 17	14 / 7	8 / 11	5	5		2:42	2nd	9 pts	5	19:43	1st	6 pts	31:43	4:13	4:11
@ Western Ky	26 / 46	17 / 23	8 / 15	13 / 15	9 / 19	12	11		13:38	2nd	7 pts	7	19:34	2nd	9 pts	16:11	21:45	7:03
Tulsa	30 / 42	23 / 8	5 / 14	27 / 8	9 / 10	0	2		2:30	2nd	12 pts	1	17:40	1st	6 pts	38:48	0:15	0:57
vs Valpo	16 / 30	16 / 30	4 / 12	18 / 11	7 / 20	7	11	13	12:32	1st	8 pts	8	7:27	2nd	8 pts	22:10	14:53	2:57
at Indiana	20 / 34	9/6	12 / 9	15 / 4	6 / 14	5	12	7	0:27	2nd	9 pts	11	16:04	2nd	7 pts	7:09	28:26	4:25
TEXAS A&M	22 / 26	17 / 7	7/9	8/7	8/6	7	7		3x	2nd	6 pts	3	19:29	1st	4 pts	30:05	6:08	3:47
@ LSU	24 / 34	15 / 10	0 / 26	16 / 4	2/4	13	19		4:06	1st	12 pts	8	19:20	2nd	8 pts	18:46	16:28	4:57
@ Ole Miss	22 / 32	19 / 6	3/9	15 / 6	1/2	7	9		16:14	1st	10 pts	11	14:20	2nd	9 [ts	15:01	22:27	2:32
VANDERBILT	42 / 26	18 / 4	7/2	12 / 5	16 / 18	3	4		0:39	2nd	8 pts	3	11:02	1st	7 pts	34:41	3:39	1:40
KENTUCKY	22 / 32	11 / 8	9 / 14	10 / 12	10 / 18	4	4		16:23	1st	7 pts	12	1:57	2nd	15 pts	5:28	31:24	3:08
@ Miss State	46 / 24	9 / 10	8 / 11	17 / 15	17 / 18	3	6		9:37	1st	9 pts	11	2:21	2nd	9 pts	5:02	32:00	2:56
TCU	34 / 34	15 / 11	12 / 15	18 / 6	18 / 10	4	3	15	7:53	2nd	9 pts	4	18:51	1st	6 pts	33:11	4:02	2:47
SOUTH CAROLINA	28 / 36	11 / 8	9/7	5 / 17	25 / 37	1	0	-	-	-	9 pts	11	10:09	1st	6 pts		37:43	2:17
@ Alabama	28 / 36	27 / 13	11 / 17	16 / 6	11 / 5	3	11		8:35	2nd	9 pts	12	17:19	1st	12 pts	12:54	25:12	1:54
Auburn	28 / 34	20 / 14	6 / 16	15 / 16	7 / 16	11	12		5:59	2nd	10 pts	5	1:42	OT	11 pts	22:47	15:47	6:26
@ Mizzouri	32 / 38	24 / 14	11 / 16	8/4	19 / 8	7	8		4:44	2nd	9 pts	9	10:11	1st	9 pts	4:06	37:21	3:33
@ Tennessee	16 / 40	10 / 8	8 / 13	10 / 5	15 / 16	1	1		19:34	1st	8 pts	27	9:46	2nd	8 pts	0:23	37:55	1:42
MISSISSIPPI ST	28 / 36	18 / 13	7 / 12	15 / 26	2/34	5	7	5	18:45	1st	9 pts	17	14:37	2md	10 pts	8:58	28:37	2:25
@ Flordia	32 / 26	12 / 18	11 / 11	14 / 8	5 / 12	1	2		17:41	1st	10 pts	19	7:30	1st	10 pts	0:27	38:16	1:17
MISSOURI	24 / 30	19 / 7	2/5	10 / 6	17 / 11	1	1		12:59	2nd	10 pts	13	9:59	1st	8 pts	20:47	17:49	1:23
TENNESSEE	20 / 28	24 / 9	7 / 18	14 / 0	17 / 17	0	1	19	3:24	2nd	14 pts	1	19:17	1st	11 pts	37:57	1:20	0:43

# **DEFLECTIONS** (Arkansas career Only)

Player	16-17	17-18	18-19	19-20	Career
Bailey	45	106	110	123	384
Bell	-	-	-	3	3
Chaney	-	-	115	61	176
Cylla	-	-	-	17	17
Harris	-	-	92	46	138
Henderson	-	-	7	15	22
Joe	-	-	110	45	155
Jones	-	-	84	93	177
Sills	-	-	60	73	133
Whitt	-	-	-	99	99

# **MOST IN A GAME 2019-20:**

10 Jones (Montana)

9 Bailey (VAL ● AUB)

8 Bailey (S DAK ● @LSU)

7 Bailey (Rice ● TXSOU) | Jones (TAM)

6 Chaney (TXSOU ● @MIZ) | Whitt (GT ● VAL) Bailey (WKU ● IND) | Jones (Tulsa) | Sills 6

# CHARGES DRAWN (Arkansas career Only)

Player	16-17	17-18	18-19	19-20	Career
Bailey	4	4	3	4	33
Chaney	-	-	0	-	0
Cylla	-	-	-	-	0
Harris	-	-	4	5	9
Henderson	-	-	0	1	1
Joe	-	-	27*	14	41
Jones	-	-	0	4	4
Sills	-	-	3	5	8
Whitt	-	-	-	5	5

<sup>\* -</sup> led team

# **DUNKS** (Arkansas career Only)

Player	16-17	17-18	18-19	19-20	Career
Bailey	6	16	18	21	61
Chaney	-	-	17	12	29
Cylla	-	-	-	2	2
Harris	-	-	12	4	16
Henderson	-	-	2	5	7
Joe	-	-	2	3	5
Jones	-	-	0	1	1
Sills	-	-	1	2	3
Whitt	-	-	-	11	11



# 2019-20 GAME HIGHS IN...

Opponent	DATE	SCORE	RESULT	POINTS	REBOUNDS	ASSISTS	STEALS	BLOCKED SHOTS
RICE	11/05/19	91-43	W	32-Mason Jones	9-Adrio Bailey	7-Isaiah Joe	5-Mason Jones	1-Whitt • Bailey Cylla • Harris Henderson
NORTH TEXAS	11/12/19	66-43	W	16-Isaiah Joe	6-Mason Jones	2-Mason Jones Isaiah Joe	4-Adrio Bailey	1-Joe • Whitt Jr. Harris • Bailey Sills
MONTANA	11/16/19	64-46	W	19-Mason Jones	11-Adrio Bailey	4-Mason Jones	4-Jalen Harris Mason Jones	1-Mason Jones Adrio Bailey
TEXAS SOUTHERN	11/19/19	82-51	W	33-Isaiah Joe	10-Jimmy Whitt Jr.	5-Jalen Harris	5-Isaiah Joe	5-Adrio Bailey
SOUTH DAKOTA	11/22/19	77-56	W	24-Jimmy Whitt Jr.	7-Mason Jones Jimmy Whitt Jr.	5-Isaiah Joe	3-Jimmy Whitt Jr. Adrio Bailey	3-Reggie Chaney
at Georgia Tech	11/25/19	62-61	W ot	24-Mason Jones	9-Isaiah Joe	4-Desi Sills	6-Isaiah Joe	2-Jimmy Whitt Jr.
NORTHERN KENTUCKY	11/30/19	66-60	W	24-Jimmy Whitt Jr.	11-Reggie Chaney	5-Jalen Harris Reggie Chaney	2-Desi Sills	1-Desi Sills
AUSTIN PEAY	12/03/19	69-61	W	17-Jimmy Whitt Jr.	6-Isaiah Joe	3-Jalen Harris	2-Joe • Bailey Sills • Chaney	3-Ethan Henderson
at Western Kentucky	12/07/19	79-86	L ot	20-Desi Sills	12-Jimmy Whitt Jr.	4-Jimmy Whitt Jr.	2-Desi Sills	3-Reggie Chaney
TULSA	12/14/19	98-79	W	41-Mason Jones	7-Reggie Chaney	4-Jimmy Whitt Jr. Mason Jones	4-Mason Jones	2-Adrio Bailey
vs Valparaiso	12/21/19	72-68	W	21-Isaiah Joe	9-Mason Jones	4-Jimmy Whitt Jr. Mason Jones	3-Adrio Bailey Jimmy Whitt Jr.	5-Adrio Bailey
at Indiana	12/29/19	71-64	W	24-Isaiah Joe	8-Adrio Bailey	6-Mason Jones	2-Jimmy Whitt Jr.	2-Adrio Bailey
TEXAS A&M	01/04/20	69-59	W	17-Mason Jones Isaiah Joe	6-Mason Jones	5-Jalen Harris	3-Mason Jones	1-Jimmy Whitt Jr. Adrio Bailey
at LSU	01/08/20	77-79	L	24-Mason Jones	7-Adrio Bailey	4-Mason Jones	2-Mason Jones Jalen Harris Isaiah Joe	4-Adrio Bailey
at Ole Miss	01/11/20	76-72	W	34-Isaiah Joe	6-Mason Jones	9-Mason Jones	3-Mason Jones	2-Isaiah Joe Adrio Bailey
VANDERBILT	01/15/20	75-55	W	30-Jimmy Whitt Jr.	8-Jimmy Whitt Jr.	8-Mason Jones	2-Desi Sills	2-Jimmy Whitt Jr.
KENTUCKY	01/18/20	66-73	L	19-Mason Jones	6-Mason Jones	2-Jimmy Whitt Jr. Adrio Bailey Mason Jones	3-Adrio Bailey	2-Adrio Bailey Jimmy Whitt Jr.
at Mississippi St.	01/22/20	70-77	L	20-Mason Jones Jimmy Whitt Jr.	7-Isaiah Joe Mason Jones	4-Mason Jones	1- Joe • Chaney Whitt • Harris Jones	1-Chaney • Harris Whitt • Bailey Jones
TCU	01/25/20	78-67	W	20-Mason Jones Jimmy Whitt Jr.	6-Adrio Bailey	6-Jalen Harris	2-Desi Sills	1-Jeantal Cylla Adrio Bailey
SOUTH CAROLINA	01/29/20	77-79	L	34-Mason Jones	12-Mason Jones	4-Mason Jones	1-Cylla • Jones Whitt • Chaney Joe	1-Adrio Bailey
at Alabama	02/01/20	82-78	W	30-Mason Jones	11-Reggie Chaney	2-Jalen Harris Desi Sills	4-Jimmy Whitt Jr.	2-Reggie Chaney
AUBURN	02/04/20	76-79	LOT	40-Mason Jones	7-Adrio Bailey Jimmy Whitt Jr.	5-Mason Jones	4-Desi Sills	1-Reggie Chaney Adrio Bailey
at Missouri	02/08/20	79-83	LOT	17-Reggie Chaney Mason Jones	11-Reggie Chaney	4-Jalen Harris	2-Adrio Bailey Reggie Chaney Jalen Harris	2-Reggie Chaney
at Tennessee	02/11/20	61-82	L	19-Jimmy Whitt Jr.	6-Reggie Chaney	2-Reggie Chaney Mason Jones	3-Jimmy Whitt Jr.	2-Jamario Bell
MISSISSIPPI ST.	02/15/20	77-78	L	38-Mason Jones	6-Jimmy Whitt Jr. Mason Jones	3-Jimmy Whitt Jr.	1-Sills • Chaney Jones • Bailey	1-Adrio Bailey
at Florida	02/18/20	59-73	L	21-Mason Jones	8-Adrio Bailey	5-Mason Jones	3-Jimmy Whitt Jr.	1-Ethan Henderson
MISSOURI	02/22/20	78-68	W	21-Isaiah Joe	8-Mason Jones	4-Mason Jones	2-Adrio Bailey	1-Jalen Harris Adrio Bailey
TENNESSEE	02/26/20	86-69	W	37-Mason Jones	9-Ethan Henderson	4-Jimmy Whitt Jr.	2-Jimmy Whitt Jr. Isaiah Joe	3-Ethan Henderson

LED TEAM IN PO	OINTS	LED TEAM IN REBS		LED TEAM I	N ASSISTS	LED TEAM	N STEALS	LED TEAM IN	BLKS
(including t	luding ties) (including tie		ties)	(includi	ng ties)	(includi	ng ties)	(including	ties)
Jones	17	Jones	10	Jones	15	Jones	9	Bailey	17
Whitt	7	Bailey	7	Harris	7	Whitt	9	Whitt	7
Joe	7	Whitt	6	Whitt	7	Bailey	8	Chaney	5
Sills	1	Chaney	5	Joe	3	Sills	7	Harris	4
Chaney	1	Joe	3	Sills	2	Joe	7	Henderson	4
		Henderson	1	Chaney	2	Chaney	5	Joe	2
		Sills	1	Bailey	2	Harris	4	Sills	2
						Cylla	1	Jones	2
								Cylla	2
								Bell	1





43 Rice ARKANSAS

19 24 91 39 52 Nov. 5, 2019 • Fayetteville, Ark. • Bud Walton Arena





**ARKANSAS** 

North Texas

16 17 43 28 38 66

Nov. 12, 2019 • Fayetteville, Ark. • Bud Walton Arena





### Rice 43 • 0-1

			Total	3-Ptr		Re	boun	ds							
##	Player		FG-FGA	FG-FGA	FT-FTA	Off	Def	Tot	PF	TP	Α	TO	Blk	Stl	Min
10	Robert Martin	f	1-7	0-2	3-4	1	2	3	3	5	0	4	0	0	29
02	Trey Murphy III	g	3-10	0-5	1-2	1	1	2	2	7	0	3	1	0	30
03	Ako Adams	g	4-10	2-7	3-3	0	1	1	3	13	1	6	0	1	19
23	Drew Peterson	g	0-5	0-3	0-0	0	8	8	0	0	2	4	0	0	23
24	Chris Mullins	g	1-7	0-2	0-2	1	2	3	1	2	1	1	1	2	24
00	Payton Moore		1-3	0-2	0-0	0	0	0	1	2	1	4	0	4	15
01	Josh Parrish		2-4	0-0	0-0	0	1	1	2	4	0	0	0	1	15
04	Quincy Olivari		2-6	0-4	2-4	0	2	2	3	6	1	0	0	1	14
05	Addison Owen		0-0	0-0	0-0	0	0	0	0	0	0	0	0	0	2
13	Tommy McCarthy		0-1	0-0	0-0	0	0	0	0	0	0	0	0	0	3
14	Reed Myers		0-0	0-0	0-0	0	0	0	0	0	0	0	0	0	2
15	Max Fiedler		2-3	0-0	0-0	0	2	2	0	4	0	0	0	0	7
20	Zach Crisler		0-0	0-0	0-0	0	0	0	1	0	1	2	0	0	12
35	Tim Harrison		0-0	0-0	0-0	1	1	2	0	0	0	0	0	0	5
	Team					2	1	3				3			
	Totals		16-56	2-25	9-15	6	21	27	16	43	7	27	2	9	200
	FG % 1st Half: 8-25 3FG % 1st Half: 2-13	15.4% 2	nd half: 0	-12 0.	.0% Ga	me: me:	16-56 2-25		8.6% 8.0%						Deadball tebounds 3.1
	FT % 1st Half: 1-4	25.0% 2	nd half: 8	-11 72.	.7% Ga	me:	9-15	6	0.0%						3,1

### Arkansas 91 • 1-0

			Total	3-Ptr		Re	bound	ds							
##	Player		FG-FGA	FG-FGA	FT-FTA	Off	Def	Tot	PF	TP	Α	TO	Blk	Stl	Min
02	Adrio Bailey	f	4-7	0-0	0-0	2	7	9	3	8	1	3	1	3	21
01	Isaiah Joe	8	10-18	4-11	0-0	0	5	5	1	24	7	5	0	0	32
03	Desi Sills	8	4-8	0-3	0-0	0	1	1	3	8	2	3	0	1	29
15	Mason Jones	8	12-18	4-8	4-4	1	6	7	0	32	3	3	0	5	33
33	Jimmy Whitt Jr.	8	1-4	0-0	0-0	2	2	4	0	2	5	2	1	1	28
00	Jeantal Cylla		2-7	0-1	1-2	1	5	6	2	5	0	2	1	0	21
05	Jalen Harris		3-4	2-2	2-4	0	4	4	4	10	1	2	1	3	22
12	Ty Stevens		0-0	0-0	0-1	0	0	0	0	0	0	0	0	0	1
13	Emeka Obukwelu		0-0	0-0	0-0	1	2	3	0	0	0	0	0	0	1
24	Ethan Henderson		1-1	0-0	0-0	0	3	3	3	2	0	1	1	1	12
	Team					3	0	3							
	Totals		37-67	10-25	7-11	10	35	45	16	91	19	21	5	14	200
	FG % 1st Half: 16-33						37-67		5.2%						Deadball
	3FG % 1st Half: 4-12						10-25		10.0%					R	Rebounds
	FT % 1st Half: 3-4	75.0%	2nd half: 4	1-7 57	.1% Ga	me:	7-11	6	3.6%						2,1

Officials: Robert Felder, Gerald Williams, K.B. Burdett Jr.

Technical fouls: Rice-None. Arkansas-None Attendance: 17274

Score by periods	1st	2nd	Total
Rice	19	24	43
Arkansas	 39	52	91

Last FG - RICE 2nd-00:36, ARK 2nd-00:24. Largest lead - RICE by 2 1st-16:57, ARK by 48 2nd-03:25. RICE led for 00:45. ARK led for 37:35. Game was tied for 01:40.

+

Score tied - 1 time. Lead changed - 2 times.



### Montana 46 • 1-2

**GAME 3** 

			Total	3-Ptr		Re	boun	ds .							
##	Player		FG-FGA	FG-FGA	FT-FTA	Off	Def	Tot	PF	TP	Α	TO	Blk	Stl	Min
00	Kyle Owens		f 0-2	0-0	0-0	1	1	2	3	0	1	0	0	0	13
23	Mack Anderson		f 4-7	0-0	1-1	3	4	7	4	9	1	3	2	0	25
02	Kendal Manuel		g 5-16	2-7	0-0	0	5	5	2	12	0	1	0	1	32
03	Josh Vazquez		g 0-7	0-4	2-2	1	1	2	3	2	2	3	0	2	21
04	Sayeed Pridgett		g 5-12	0-1	3-5	3	4	7	3	13	2	7	1	1	38
01	Timmy Falls		1-4	0-2	0-2	0	2	2	4	2	3	5	1	1	31
10	Eddy Egun		0-3	0-2	0-0	0	2	2	1	0	1	2	0	0	14
35	Derrick Carter-Holli		3-5	0-0	2-4	2	3	5	2	8	0	1	1	0	26
	Team					5	2	7				1			
	Totals		18-56	2-16	8-14	15	24	39	22	46	10	23	5	5	200
	FG % 1st Half: 8-31	25.8%	2nd half: 1	0-25 40.	.0% Ga	me:	18-56	3	2.1%					-	Deadball
	3FG % 1st Half: 0-6	0.0%				me:	2-16		2.5%					F	Rebounds
	FT % 1st Half: 2-3	66.7%	2nd half: 6	5-11 54.	.5% Ga	me:	8-14	5	7.1%						4

### Arkansas 64 • 3-0

			Total	3-Ptr		Re	boun	ds							
##	Player		FG-FGA	FG-FGA	FT-FTA	Off	Def	Tot	PF	TP	Α	TO	Blk	Stl	Min
02	Adrio Bailey	f	4-7	0-1	4-6	5	6	11	4	12	1	1	1	0	31
01	Isaiah Joe	g	2-13	2-9	3-5	0	5	5	1	9	2	0	0	0	37
03	Desi Sills	g	2-8	0-4	1-2	1	2	3	4	5	0	3	0	2	25
15	Mason Jones	g	5-13	1-5	8-8	3	2	5	2	19	4	2	1	4	35
33	Jimmy Whitt Jr.	g	6-12	0-0	2-3	2	5	7	3	14	2	4	0	1	28
00	Jeantal Cylla		0-0	0-0	0-0	1	1	2	2	0	0	3	0	0	19
05	Jalen Harris		1-1	1-1	2-2	1	0	1	2	5	0	0	0	4	25
	Team					1	2	3							
	Totals		20-54	4-20	20-26	14	23	37	18	64	9	13	2	11	200
	FG % 1st Half: 10-28 3FG % 1st Half: 3-13 FT % 1st Half: 8-11	23.1% 2	nd half:	L-7 14.	3% Ga	me:	20-54 4-20 20-26	2	37.0% 20.0% 76.9%						Deadball Rebounds 2,2

Officials: Troy Mathis.Randy Heimerman, Vladimir Voyard=Tadal Technical fouls: Montana-None. Arkansas-None. Attendance: 13058

Score by periods	1st	2nd	Total
Montana	18	28	46
Arkansas	31	33	64

Last FG - MONT 2nd-03:49. ARK 2nd-02:20. Largest lead - MONT None, ARK by 20 2nd-01:35.
MONT led for 00:00. ARK led for 38:03. Game was tied for 01:30.

2nd Chance 10 14 Off T/O 12 23 Fast Break 6 14

Score tied - 1 time Lead changed - 0 times.

Morth	Toyor	40	•	1

			Total	3-Ptr		Re	boun	ds							
##	Player		FG-FGA	FG-FGA	FT-FTA	Off	Def	Tot	PF	TP	Α	TO	Blk	Stl	Min
23	Deng Geu	f	4-6	1-2	1-2	0	6	6	3	10	0	2	0	0	25
24	Zachary Simmons	f	3-7	0-0	0-1	4	5	9	4	6	1	0	0	0	17
00	James Reese	g	1-5	0-3	2-2	1	2	3	1	4	2	0	0	1	22
01	Umoja Gibson	g	3-11	1-5	0-2	0	2	2	1	7	1	0	0	0	32
03	Javion Hamlet	g	3-9	0-2	3-3	1	0	1	0	9	1	5	0	0	27
02	Roosevelt Smart		1-4	0-3	1-2	0	0	0	1	3	0	2	0	1	17
04	Jalen Jackson		0-2	0-0	0-0	1	1	2	3	0	2	2	0	1	8
10	Jahmiah Simmons		0-0	0-0	0-0	0	1	1	3	0	0	1	0	0	7
13	Thomas Bell		0-3	0-1	0-0	0	4	4	1	0	1	1	0	0	22
22	Larry Wise		2-4	0-1	0-0	2	1	3	0	4	0	2	0	0	11
55	DJ Draper		0-0	0-0	0-0	0	0	0	5	0	0	1	0	0	12
	Team					5	1	6				2			
	Totals		17-51	2-17	7-12	14	23	37	22	43	8	18	0	3	200
	FG % 1st Half: 7-26	26.9%	2nd half: 10	0-25 40	.0% Ga	me:	17-51	3	3.3%						Deadball
	3FG % 1st Half: 0-9					me:	2-17		1.8%					-	Rebounds
	FT % 1st Half: 2-2	100.0%	2nd half: 5	5-10 50	.0% Ga	me:	7-12	5	8.3%						2,1

### Arkansas 66 • 2-0

			Total	3-Ptr		Re	boun	ds							
##	Player		FG-FGA	FG-FGA	FT-FTA	Off	Def	Tot	PF	TP	Α	TO	Blk	Stl	Min
02	Adrio Bailey	f	3-4	1-2	1-2	2	3	5	1	8	0	1	1	4	28
01	Isaiah Joe	g	5-9	4-6	2-2	0	3	3	0	16	2	3	1	3	38
03	Desi Sills	g	3-8	0-4	3-5	0	6	6	2	9	1	2	1	1	34
15	Mason Jones	g	3-8	1-5	9-9	2	4	6	2	16	2	1	0	0	29
33	Jimmy Whitt Jr.	g	5-10	0-0	3-4	0	1	1	4	13	2	1	1	3	35
00	Jeantal Cylla		1-4	0-3	0-0	0	2	2	2	2	0	1	0	0	18
05	Jalen Harris		0-2	0-2	2-2	0	0	0	4	2	1	1	1	0	18
	Team					0	1	1							
	Totals		20-45	6-22	20-24	4	20	24	15	66	8	10	5	11	200
	FG % 1st Half: 11-23 3FG % 1st Half: 3-10 FT % 1st Half: 3-4	30.0% 2	nd half: 3	-12 25.	0% Ga	me:	20-45 6-22 20-24	2	4.4% 7.3% 3.3%						Deadball Rebounds 1,3

Officials: Wes;ley Ford,Josue Nieves,Steven Anderson Technical fouls: North Texas-None. Arkansas-Adrio Bailey. Attendance: 12001

ore by periods	1st	2nd	Total		In	Off	2nd	Fast
orth Texas	16	27	43	Points	Paint	T/O	Chance	Break
rkansas	28	38	66	UNT ARK	28 20	7 22	12 5	9 14

Last FG - UNT 2nd-01:32, ARK 2nd-00:03. Largest lead - UNT None, ARK by 23 2nd-00:03. UNT led for 00:00. ARK led for 38:41. Game was tied for 01:19.

Score tied - 0 times. Lead changed - 0 times





Texas Southern **ARKANSAS** Nov. 19, 2019 • Fayetteville, Ark. • Bud Walton Arena

24 27 37 45 51 82



# Texas Southern 51 • 0-4

			Total	3-Ptr		Re	boun	ds							
##	Player		FG-FGA	FG-FGA	FT-FTA	Off	Def	Tot	PF	TP	Α	TO	Blk	Stl	Min
00	Yahuza Rasas	f	2-4	0-0	1-2	0	5	5	0	5	0	1	0	0	22
24	John Walker III	f	2-6	0-0	0-0	0	2	2	0	4	0	0	2	1	17
12	John Jones	g	2-4	1-2	0-0	0	1	1	2	5	2	3	0	0	23
15	Justin Hopkins	g	0-3	0-0	1-2	1	3	4	0	1	0	2	0	0	20
20	Tyrik Armstrong	g	6-12	1-2	2-3	0	3	3	2	15	5	3	0	1	28
02	Ja'Mare Redus		1-4	0-0	2-2	1	0	1	1	4	0	2	0	0	12
03	Eden Ewing		3-4	0-0	3-6	3	3	6	3	9	1	4	0	1	22
04	Bryson Etienne		1-7	0-3	1-2	1	4	5	0	3	0	2	0	0	16
13	Quinton Brigham		1-2	0-0	0-0	0	1	1	3	2	0	1	0	0	8
14	Chris Baldwin		1-5	0-2	1-2	3	2	5	1	3	0	2	0	0	9
23	Ashton McClelland		0-0	0-0	0-0	0	0	0	0	0	0	0	0	0	1
25	Jordan Andrews		0-2	0-2	0-0	0	0	0	4	0	0	2	0	1	9
30	Kevin Granger		0-2	0-0	0-0	0	0	0	0	0	0	0	0	0	3
32	Divonte Lumpkin		0-0	0-0	0-0	0	0	0	0	0	0	0	0	0	3
42	Jethro Tshisumpa		0-0	0-0	0-0	0	0	0	4	0	0	2	4	0	7
	Team					3	3	6							
	Totals		19-55	2-11	11-19	12	27	39	20	51	8	24	6	4	200
	FG % 1st Half: 9-30 30.0% 3FG % 1st Half: 1-7 14.3% FT % 1st Half: 5-11 45.5%	5 2	nd half: 1	-4 25.	.0% Ga	me:	19-55 2-11 11-19	1	84.5% 18.2% 57.9%						Deadball Rebounds 7,1

### Arkansas 82 • 4-0

			Total	3-Ptr		Re	boun	ds							
##	Player		FG-FGA	FG-FGA	FT-FTA	Off	Def	Tot	PF	TP	Α	TO	Blk	Stl	Min
02	Adrio Bailey	f	2-6	0-1	0-0	1	3	4	3	4	3	0	5	1	17
01	Isaiah Joe	g	9-20	6-13	9-11	3	1	4	2	33	1	1	0	5	37
03	Desi Sills	g	4-15	0-5	2-2	2	0	2	2	10	2	1	0	1	30
15	Mason Jones	g	2-4	0-2	2-2	0	2	2	2	6	1	4	2	1	20
33	Jimmy Whitt Jr.	g	8-13	0-0	1-2	2	8	10	1	17	1	0	0	0	34
00	Jeantal Cylla		1-3	0-2	0-0	0	1	1	1	2	0	0	1	0	10
05	Jalen Harris		1-4	0-3	0-0	0	5	5	3	2	5	3	0	1	24
12	Ty Stevens		0-1	0-0	0-0	0	0	0	0	0	0	0	0	0	1
24	Ethan Henderson		1-1	0-0	0-0	0	2	2	0	2	0	1	1	0	8
35	Reggie Chaney		3-4	0-0	0-1	1	1	2	0	6	0	0	1	4	19
	Team					2	2	4							
	Totals		31-71	6-26	14-18	11	25	36	14	82	13	10	10	13	200
	FG % 1st Half: 15-34	44.1% 2	nd half: 16	5-37 43.	2% Ga	me:	31-71	4	13.7%						Deadball
	3FG % 1st Half: 0-13					me:	6-26		23.1%					R	tebounds
	FT % 1st Half: 7-9	77.8% 2	nd half:	7-9 77.	.8% Ga	me:	14-18	7	77.8%						5

Officials: Chris Ford, John Hampton, Anthony Jordan Technical fouls: Texas Southern-None. Arkansas-TEAM. Attendance: 11182

Score by periods	1st	2nd	Total
Texas Southern	24	27	51
Arkansas	37	45	82

Last FG - TSU 2nd-02:09, ARK 2nd-00:58. Largest lead - TSU by 1 1st-17:44, ARK by 31 2nd-00:58. TSU led for 00:18. ARK led for 38:13. Game was tied for 01:29.

Off 2nd T/O Chance 6 7 28 9





16.7%

42.9%

2nd half: 2-6

2nd half: 6-7

South Dakota 56 ARKANSAS Nov. 22, 2019 • Fayetteville, Ark. • Bud Walton Arena

77

24 32

39 38





Rebounds 2,2



Nov. 25, 2019 • Atlanta,

**ARKANSAS** 30 Georgia Tech 29

2 61

South Dakota 56 • 5-1

			Total	3-Ptr		Re	boun	ds							
##	Player		FG-FGA	FG-FGA	FT-FTA	Off	Def	Tot	PF	TP	Α	TO	Blk	Stl	Min
25	Tyler Hagedorn	f	5-12	0-2	5-6	2	5	7	2	15	3	2	0	0	32
00	Stanley Umude	g	5-14	1-1	2-2	1	7	8	0	13	0	1	1	0	32
03	Triston Simpson	g	3-6	0-1	0-0	0	1	1	0	6	3	3	0	1	39
10	Cody Kelley	g	4-9	2-6	0-2	0	3	3	4	10	2	3	0	1	34
22	Tyler Peterson	g	2-5	0-0	1-2	2	1	3	4	5	3	2	0	2	31
01	Ty Chisom		2-4	0-0	1-2	0	4	4	3	5	0	1	0	1	15
05	Kruz Perrott-Hunt		0-1	0-1	0-0	0	1	1	1	0	0	1	0	0	4
20	Brandon Armstrong		1-4	0-1	0-0	0	1	1	1	2	0	0	0	0	13
	Team					1	1	2							
	Totals		22-55	3-12	9-14	6	24	30	15	56	11	13	1	5	200
	FG % 1st Half: 10-30	33.3% 2	nd half: 12	2-25 48.	.0% Ga	me:	22-55	4	0.0%						Deadball

33.3%

Game: 3-12

Game: 9-14

25.0%

64.3%

# FT % 1st Half: Arkansas 77 • 5-0

3FG % 1st Half: 1-6

			Total	3-Ptr		Re	boun	ds							
##	Player		FG-FGA	FG-FGA	FT-FTA	Off	Def	Tot	PF	TP	Α	TO	Blk	Stl	Min
02	Adrio Bailey	f	3-7	1-1	0-0	0	3	3	4	7	0	1	1	3	21
01	Isaiah Joe	g	2-10	1-6	0-0	2	3	5	2	5	5	1	0	0	35
03	Desi Sills	g	2-8	1-6	1-1	0	4	4	2	6	1	3	0	0	24
15	Mason Jones	g	5-12	0-3	4-4	1	6	7	4	14	0	3	0	1	33
33	Jimmy Whitt Jr.	g	11-14	0-0	2-3	1	6	7	1	24	1	0	1	3	35
00	Jeantal Cylla		3-7	1-2	0-0	1	3	4	2	7	0	0	1	0	14
05	Jalen Harris		2-5	0-2	4-4	0	1	1	1	8	2	0	0	0	23
35	Reggie Chaney		3-3	0-0	0-0	1	1	2	4	6	2	0	3	1	15
	Team					1	2	3							
	Totals		31-66	4-20	11-12	7	29	36	20	77	11	8	6	8	200

FG % 1st Half: 15-35 2nd half: 16-31 51.6% Game: 31-66 47.0% Deadball 3FG % 1st Half: 4-14 28.6% 2nd half: 0-6 0.0% Game: 4-20 20.0% Rebounds 3,1 FT % 1st Half: 5-6 83.3% 2nd half: 100.0% 11-12 91.7%

Officials: Nathan Bemis, R.B. Clyburn, Owen Shortt Technical fouls: South Dakota-None, Arkansas-None, Attendance: 12581

Score by periods	1st	2nd	Total
South Dakota	24	32	56
Arkansas	39	38	77

Last FG - SD 2nd-02:11, ARK 2nd-01:14. Largest lead - SD None, ARK by 23 2nd-03:04. SD led for 00:00. ARK led for 39:42. Game was tied for 00:18.

Points	In Paint	Off T/O	2nd Chance	Fast Break	Bench
SD	32	12	4	9	7
ARK	44	12	12	11	21

Score tied - 0 times. Lead changed - 0 times





60 Northern Kentucky ARKANSAS

28 32 33 33 60 66







Total

FG-FGA

2-5

9-16

1-1

2-5

5-19

2-6

0-0

1-1

22-53

2nd half: 12-28

2nd half: 4-11

40.0%

25.0% 88.9%

**Austin Peay** ARKANSAS

3-Ptr

FG-FGA

0-0

1-5

1-1

1-2

0-5

2-5

0-0

1-1

6-19

42.9%

36.4% 75.0%

FT-FTA

2-2 3 8 11 3

0-0 0 1

6-8

0-0

0-0

0-0 0 0 0 1 0 0 0 0

2-2 1 0 1 1 5 0 0 0 0 5

11-13 10

30 31 34 35 Dec. 3, 2019 • Fayetteville, Ark. • Bud Walton Arena

Rebounds

1 4

1

Game: 22-53

2

0

20

6-19 11-13

Off Def Tot

Points ARK GATECH

69 61 69

> 2 4 0

1 3 0

3

1 3

8 21

5

3 0

A TO Blk Stl

0

0

0

0

1



Min

16

38

39

28

4 200

Rebounds

1,1

# Northern Kentucky 60 • 5-3

			Total	3-Ptr		Re	bound	ds							
##	Player		FG-FGA	FG-FGA	FT-FTA	Off	Def	Tot	PF	TP	Α	TO	Blk	Stl	Min
00	Silas Adheke	f	0-0	0-0	0-0	0	4	4	0	0	0	1	0	1	10
32	Dantez Walton	f	10-14	4-6	6-8	1	9	10	3	30	2	5	4	4	38
05	Bryson Langdon	g	2-7	1-3	1-1	1	2	3	4	6	0	2	0	1	36
12	Trevon Faulkner	g	4-13	1-4	5-6	0	2	2	2	14	4	1	0	2	39
15	Tyler Sharpe	g	4-11	2-6	0-0	0	3	3	5	10	2	2	0	1	37
01	Adham Eleeda		0-4	0-4	0-0	0	5	5	2	0	1	1	0	1	25
14	Karl Harris		0-1	0-0	0-0	0	0	0	3	0	0	0	0	0	7
30	Bryant Mocaby		0-1	0-1	0-0	0	0	0	0	0	0	0	0	0	8
	Team					3	2	5							
	Totals		20-51	8-24	12-15	5	27	32	19	60	9	12	4	10	200
	FG % 1st Half: 10-26 3FG % 1st Half: 5-13 FT % 1st Half: 3-4	38.5% 2	nd half: 3	0-25 40. -11 27. -11 81.	3% Ga	me:	20-51 8-24 12-15	3	39.2% 33.3% 30.0%						Deadball tebounds 0

# Arkansas 66 • 7-0

			Total	3-Ptr		Re	boun	ds							
##	Player		FG-FGA	FG-FGA	FT-FTA	Off	Def	Tot	PF	TP	Α	TO	Blk	Stl	Min
00	Jeantal Cylla	f	0-0	0-0	0-0	0	0	0	0	0	0	0	0	0	6
02	Adrio Bailey	f	1-5	0-1	2-3	1	2	3	0	4	1	3	0	1	19
01	Isaiah Joe	g	2-11	2-10	4-5	0	0	0	1	10	4	3	0	0	39
03	Desi Sills	g	7-15	0-5	3-5	0	4	4	3	17	1	2	1	2	39
33	Jimmy Whitt Jr.	g	9-15	0-0	6-7	3	6	9	4	24	2	1	0	1	38
05	Jalen Harris		1-4	1-2	2-2	0	4	4	1	5	5	2	0	1	35
35	Reggie Chaney		3-5	0-0	0-0	2	9	11	5	6	5	1	0	0	24
	Team					2	4	6							
Т	Totals		23-55	3-18	17-22	8	29	37	14	66	18	12	1	5	200
	FG % 1st Half: 14-31	45.2% 2	nd half: 9	-24 37.	.5% Ga	me:	23-55	4	1.8%						Deadball
	3FG % 1st Half: 2-10	20.0% 2	nd half:	1-8 12.	.5% Ga	me:	3-18	1	6.7%					F	Rebounds
	FT % 1st Half: 3-6	50.0% 2	nd half: 14	4-16 87.	.5% Ga	me:	17-22	7	7.3%						2

Officials: Wil Howard, Patrick Evans, Tony Greene Technical fouls: Northern Kentucky-None. Arkansas-None. Attendance: 14080

FT % 1st Half: 3-6

Score by periods	1st	2nd	Total
Northern Kentucky	28	32	60
Arkansas	33	33	66

Last FG - NKII 2nd-00:24 ARK 2nd-02:45 Largest lead - NKU by 9 1st-15:01, ARK by 12 2nd-08:49.
NKU led for 16:16. ARK led for 22:43. Game was tied for 01:01.

Points	In Paint	Off T/O	2nd Chance	Fast Break	Bench
NKU	18	11	3	7	0
ARK	38	19	7	15	11

Score tied - 1 time Lead changed - 2 times.

# Arkansas 62 • 6-0

			Total	2.01			l	4.							
			Total	3-Ptr		, ке	boun	as		- 1					
##	Player		FG-FGA	FG-FGA	FT-FTA	Off	Def	Tot	PF	TP	Α	TO	Blk	Stl	Min
02	Adrio Bailey	f	3-5	0-0	2-2	0	2	2	3	8	3	3	1	2	32
01	Isaiah Joe	g	4-15	3-11	2-2	0	9	9	3	13	1	1	0	6	43
03	Desi Sills	g	5-9	1-3	0-0	2	2	4	4	11	4	2	0	1	39
15	Mason Jones	g	7-13	3-8	7-10	0	7	7	4	24	3	6	0	5	39
33	Jimmy Whitt Jr.	g	3-12	0-0	0-2	0	4	4	3	6	2	0	2	0	44
00	Jeantal Cylla		0-2	0-2	0-0	0	1	1	2	0	0	0	0	0	8
05	Jalen Harris		0-2	0-1	0-0	0	0	0	1	0	1	1	0	0	8
35	Reggie Chaney		0-1	0-0	0-0	1	1	2	2	0	0	1	1	1	12
	Team					0	1	1							
	Totals		22-59	7-25	11-16	3	27	30	22	62	14	14	4	15	225
	FG % 1st Half: 12-31	38.7% 2	nd half: 9	-23 39.	.1% OT:	1-5	i	20.09	6	Game:	22-5	59	37.39	%	Deadball
	3FG % 1st Half: 5-15	33.3% 2	nd half:	1-7 14.	.3% OT:	1-3		33.39	6	Game:	7-2	5	28.09	%	Rebounds
	FT % 1st Half: 4-7	57.1% 2	nd half:	7-8 87.	5% OT:	0-1		0.09	6	Game:	11-1	16	68.89	%	2

### Georgia Tech 61 • 2-2

			Total	3-Ptr		Re	boun	ds							
##	Player		FG-FGA	FG-FGA	FT-FTA	Off	Def	Tot	PF	TP	Α	TO	Blk	Stl	Min
05	Moses Wright	f	3-4	0-0	0-0	0	4	4	2	6	1	5	0	0	22
12	Khalid Moore	f	1-5	0-1	1-3	1	6	7	2	3	0	4	0	1	37
01	James Banks III	С	6-10	0-0	8-10	4	10	14	4	20	1	4	1	1	38
00	Michael Devoe	g	4-16	0-2	4-6	1	5	6	5	12	3	1	0	2	43
11	Bubba Parham	g	3-7	2-4	2-2	2	2	4	1	10	2	5	0	0	40
02	Shembari Phillips		0-1	0-1	0-0	0	0	0	0	0	0	0	0	0	1
03	Evan Cole		4-6	0-1	0-1	1	8	9	2	8	0	4	0	1	20
23	Asanti Price		1-4	0-3	0-0	1	1	2	0	2	0	1	0	1	24
	Team					0	1	1							
	Totals		22-53	2-12	15-22	10	37	47	16	61	7	24	1	6	225

FG % 1st Half: 10-21 47.6% 2nd half: 11-27 40.7% OT: 1-5 20.0% Game: 22-53 41 5% 22.2% Game: 2-12 16.7% FT % 1st Half: 8-11 72.7% 2nd half: 7-11 63.6% OT: 0-0 0.0% Game: 15-22 68.2%

Officials: Bill Covington, Jr., Michael Stephens, Ted Valentine Technical fouls: Arkansas-None. Georgia Tech-TEAM.
Attendance: 6547

Score by periods	1st	2nd	OT	Total
Arkansas	33	26	3	62
Georgia Tech	30	29	2	61

Last EG - ARK OT-00:01. GATECH OT-00:21. Largest lead - ARK by 9 2nd-16:07, GATECH by 3 1st-09:02 ARK led for 32:08. GATECH led for 03:15. Game was tied f was tied for 09:36

Score tied - 5 times

Off T/O 18 13

20 34

PF TP

> 4 20 0

1 4 4

3

30 21

41.5%

31.6%

11

10

61

5 3

2nd Chance Fast Break 19 12

0 12

# Arkansas 69 • 8-0

Austin Peay 61 • 3-4

Player

14

04

05

Eli Abaev

Terry Taylor

Evan Hinson

Antwuan Butler

Matheus Silveira

FG % 1st Half: 10-25

2-8 8-9

3FG % 1st Half: FT % 1st Half:

Jordyn Adams

Carlos Paez

41 Sam DeVault

Team

Totals

		Total	3-Ptr		Re	boun	ds							
##	Player	FG-FGA	FG-FGA	FT-FTA	Off	Def	Tot	PF	TP	Α	TO	Blk	Stl	Min
02	Adrio Bailey	1-1	0-0	2-2	0	2	2	2	4	2	0	2	2	18
01	Isaiah Joe	4-14	3-10	5-5	2	4	6	1	16	1	3	0	2	39
03	Desi Sills	3-6	2-5	0-0	0	1	1	4	8	1	1	0	2	24
15	Mason Jones	4-6	2-4	6-6	0	4	4	4	16	2	6	0	0	27
33	Jimmy Whitt Jr.	7-13	0-0	3-4	1	1	2	0	17	1	2	0	1	37
00	Jeantal Cylla	0-1	0-0	0-0	0	0	0	1	0	0	0	0	0	2
05	Jalen Harris	2-4	2-4	0-0	1	3	4	1	6	3	6	1	0	32
24	Ethan Henderson	1-1	0-0	0-0	1	3	4	3	2	0	0	3	0	7
35	Reggie Chaney	0-0	0-0	0-1	0	2	2	3	0	1	2	0	2	14
	Team				0	2	2							
	Totals	22-46	9-23	16-18	5	22	27	19	69	11	20	6	9	200
	FG % 1st Half: 12-21 57.1%	2nd half:	.0-25 40	.0% Ga	me:	22-46	4	17.8%						Deadball

25.0%

Officials: Stephhen Orkus Jr., Jerry Heater, Mike Nance Technical fouls: Austin Peay-None. Arkansas-None Attendance: 11995

3FG % 1st Half: 6-11

Score by periods	1st	2nd	Total
Austin Peay	30	31	61
Arkansas	34	35	69

54 5%

2nd half:

Last FG - APSU 2nd-00:28, ARK 2nd-02:08. Largest lead - APSU by 5 1st-18:43, ARK by 13 2nd-02:42. APSU led for 04:13. ARK led for 31:36. Game was tied for 04:11.

Points APSU ARK T/O 16 21 Chance 13 7

Score tied - 5 times. Lead changed - 5 times



25.0%

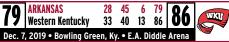
2nd half: 11-12

28 45 6 79 33 40 13 86 **86 ARKANSAS** Western Kentucky

50.0%

Game: 14-20

70.0%







Tulsa

**ARKANSAS** 

34 45 50 48



### Arkansas 79 • 8-1

			Total	3-Ptr		Re	boun	ds							
##	Player		FG-FGA	FG-FGA	FT-FTA	Off	Def	Tot	PF	TP	Α	TO	Blk	Stl	Min
02	Adrio Bailey	f	3-6	0-1	1-2	2	2	4	4	7	0	0	1	0	30
01	Isaiah Joe	g	6-15	5-14	1-3	1	3	4	1	18	2	5	1	0	42
03	Desi Sills	g	7-11	3-7	3-3	0	1	1	4	20	0	3	0	2	36
15	Mason Jones	g	1-9	0-4	6-6	1	8	9	3	8	1	3	0	0	36
33	Jimmy Whitt Jr.	g	8-18	0-0	1-3	3	9	12	5	17	4	1	0	1	44
00	Jeantal Cylla		0-0	0-0	0-0	0	0	0	0	0	0	0	0	0	0+
05	Jalen Harris		3-8	1-4	2-3	0	1	1	3	9	2	1	0	1	23
24	Ethan Henderson		0-0	0-0	0-0	0	0	0	0	0	0	0	0	0	1
35	Reggie Chaney		0-0	0-0	0-0	2	4	6	3	0	1	2	3	0	13
	Team					1	1	2				1			
	Totals		28-67	9-30	14-20	10	29	39	23	79	10	16	5	4	225
	FG % 1st Half: 12-27	44.4% 2	nd half: 14	1-33 42.	4% OT:	2-7		28.69	6	Game:	28-	67	41.89	6	Deadball
	3FG % 1st Half: 3-11	27.3% 2	nd half: 6	-16 37.	.5% OT:	0-3		0.09	6	Game:	9-3	0	30.09	6 1	Rebounds

91.7% OT: 2-4

# FT % 1st Half: 1-4 Western Kentucky 86 • 7-3

			Total	3-Ptr		Rel	boun	ds .							
##	Player		FG-FGA	FG-FGA	FT-FTA	Off	Def	Tot	PF	TP	Α	TO	Blk	Stl	Min
02	Jared Savage		f 4-10	3-8	3-3	0	6	6	0	14	0	2	0	2	39
22	Carson Williams		f 3-6	0-0	2-3	1	6	7	2	8	1	1	2	0	33
23	Charles Bassey		c 4-6	0-0	2-2	4	2	6	3	10	1	4	1	0	23
05	Camron Justice		g 5-12	1-5	1-2	0	4	4	4	12	1	4	0	2	31
11	Taveion Hollingswort		g 8-14	1-3	6-8	2	7	9	4	23	6	2	0	2	43
03	Jordan Rawls		1-7	0-1	0-2	0	0	0	1	2	1	1	0	1	18
04	Josh Anderson		5-8	0-2	5-8	1	5	6	4	15	1	1	1	0	32
10	Jeremiah Gambrell		0-1	0-0	0-0	0	0	0	0	0	0	0	0	0	2
14	Matt Horton		1-3	0-0	0-0	2	0	2	1	2	0	0	0	0	4
	Team					2	2	4							
	Totals		31-67	5-19	19-28	12	32	44	19	86	11	15	4	7	225
	FG % 1st Half: 13-32	40.6%		4-29 48	.3% OT:	4-6		66.79	6	Game:	31-6	57	46.3%		Deadball
	3FG % 1st Half: 3-11	27.3%	2nd half:	2-7 28	.6% OT:	0-1		0.09	6	Game:	5-1	9	26.3%	, F	Rebounds
	FT % 1st Half: 4-9	44.4%	2nd half: 1	0-13 76	.9% OT:	5-6		83.39	6	Game:	19-2	28	67.9%	5	4

Officials: Kevin Mathis, Joe DeRosa, Antinio Petty

Technical fouls: Arkansas-None. Western Kentucky-None

Attendance: 6862
------------------

Score by periods	1st	2nd	OT	Total	
Arkansas	28	45	6	79	F
Western Kentucky	33	40	13	86	, ,

Last FG - ARK OT-03:12, WKU OT-00:06. Largest lead - ARK by 6 2nd-13:38, WKU by 7 2nd-19:34. ARK led for 16:12. WKU led for 21:45. Game was tied for 07:03.

2nd Chance 8 15





<u>68</u> Valparaiso **ARKANSAS** 

34 34 32 40 68 72

ons Bank Arena







### Valparaiso 68 • 7-6

**GAME 11** 

			Total	3-Ptr		Re	boun	ds							
##	Player		FG-FGA	FG-FGA	FT-FTA	Off	Def	Tot	PF	TP	Α	TO	Blk	Stl	Min
05	Donovan Clay	f	1-3	1-1	0-0	0	2	2	4	3	0	3	0	0	16
22	Mileek McMillan	f	6-10	1-4	1-1	2	7	9	5	14	1	1	0	0	24
33	John Kiser	f	4-6	0-1	0-0	0	5	5	3	8	1	0	0	0	29
00	Javon Freeman-Libert	g	7-21	3-9	4-8	0	7	7	4	21	6	5	0	4	38
04	Daniel Sackey	g	1-12	0-3	0-0	1	4	5	3	2	4	4	0	3	36
02	Zion Morgan		2-6	0-2	0-0	2	7	9	2	4	1	0	1	0	13
10	Eron Gordon		4-10	2-5	0-0	1	0	1	4	10	0	3	0	1	28
23	Ben Krikke		2-4	0-0	2-2	2	1	3	2	6	0	0	0	1	16
	Team					1	1	2							
	Totals		27-72	7-25	7-11	9	34	43	27	68	13	16	1	9	200
	3FG % 1st Half: 2-10 20	.0% 2	nd half: 5	-15 33.	3% Ga	me: me: me:	27-72 7-25 7-11	2	37.5% 28.0% 53.6%						Deadball Rebounds 3

### Arkansas 72 • 10-1

			Total	3-Ptr		Re	bound	ds							
##	Player		FG-FGA	FG-FGA	FT-FTA	Off	Def	Tot	PF	TP	Α	TO	Blk	Stl	Min
02	Adrio Bailey	f	3-5	2-3	2-5	1	4	5	1	10	0	1	5	3	27
01	Isaiah Joe	g	5-16	5-14	6-7	0	7	7	2	21	1	1	1	1	38
03	Desi Sills	g	1-4	1-3	1-2	1	4	5	0	4	0	1	1	1	20
15	Mason Jones	g	5-12	2-5	8-9	1	8	9	4	20	4	7	0	0	29
33	Jimmy Whitt Jr.	g	5-10	0-0	0-1	2	1	3	2	10	4	3	0	3	37
00	Jeantal Cylla		0-0	0-0	0-0	0	2	2	1	0	0	1	0	0	4
05	Jalen Harris		2-4	0-2	0-1	1	5	6	2	4	3	2	1	1	32
35	Reggie Chaney		0-1	0-0	3-6	0	2	2	2	3	2	2	0	0	13
	Team					0	3	3				1			
	Totals		21-52	10-27	20-31	6	36	42	14	72	14	19	8	9	200
	FG % 1st Half: 12-28	42.9% 2	nd half: 9	-24 37	.5% Ga	me:	21-52	4	10.4%						Deadball
	3FG % 1st Half: 4-13	30.8% 2	nd half: 6	-14 42	.9% Ga	me:	10-27	3	37.0%					F	Rebounds
	FT % 1st Half: 4-10	40.0% 2	nd half: 16	5-21 76	2% Ga	me:	20-31	6	64.5%						2,1

Officials: Chris Ford, John Hampton, Steven Anderson Technical fouls: Valparaiso-Eron Gordon. Arkansas-TEAM. Attendance: 15630

Score by periods	1st	2nd	Total
Valparaiso	34	34	68
Arkansas	32	40	72

FT % 1st Half: 4-10 40.0% 2nd half: 16-21 76.2%

Last FG - VALPO 2nd-00:26, ARK 2nd-00:53. Largest lead - VALPO by 8 2nd-07:27, ARK by 13 1st-12:32. VALPO led for 14:53. ARK led for 22:10. Game was tied for 02:57.

Points VALPO ARK T/0 11 Chance 11 Break 13 20 18

Score tied - 7 times. Lead changed - 11 times



Dec. 14, 2019 • Fayetteville, Ark. • Bud Walton Arena

98



9 • 8-

		Total 3-Ptr Rebounds												
##	Player	FG-FGA	FG-FGA	FT-FTA	Off	Def	Tot	PF	TP	Α	TO	Blk	Stl	Min
01	Martins Igbanu f	6-10	0-1	6-9	2	3	5	3	18	0	3	0	1	29
00	Brandon Rachal	6-14	0-3	2-4	2	6	8	1	14	0	3	1	0	32
03	Elijah Joiner	5-7	1-2	8-11	0	4	4	2	19	2	1	0	1	32
11	Darien Jackson	4-7	0-0	2-2	2	2	4	4	10	2	1	0	3	26
22	Reggie Jones	3-6	1-3	1-1	0	1	1	3	8	2	1	0	0	18
04	Isaiah Hill	2-7	2-5	0-0	1	1	2	3	6	3	1	0	0	19
05	Lawson Korita	1-8	0-4	0-0	0	5	5	2	2	0	1	0	0	24
12	Emmanuel Ugboh	0-1	0-0	0-0	1	0	1	2	0	1	2	0	0	5
13	George Christopoulos	0-0	0-0	0-0	0	0	0	1	0	0	0	0	0	1
15	Josh Earley	1-3	0-0	0-0	2	1	3	2	2	0	0	0	0	9
41	Jeriah Horne	0-1	0-0	0-0	0	0	0	0	0	0	0	0	0	5
	Team				4	2	6							
	Totals	28-64	4-18	19-27	14	25	39	23	79	10	13	1	5	200
	FG % 1st Half: 12-29 41.4%	2nd half: 1	6-35 45	.7% Ga	me:	28-64	4	3.8%						Deadball

AII	(dii)d5 30 • 3-1														
			Total	3-Ptr		Re	bound	ds							
##	Player		FG-FGA	FG-FGA	FT-FTA	Off	Def	Tot	PF	TP	Α	TO	Blk	Stl	Min
02	Adrio Bailey	f	3-5	0-0	2-4	1	2	3	3	8	0	2	2	2	19
01	Isaiah Joe	g	8-14	4-10	0-0	0	3	3	4	20	1	0	1	3	28
03	Desi Sills	g	3-10	2-8	1-4	0	0	0	2	9	3	1	1	0	30
15	Mason Jones	g	12-18	5-11	12-13	1	5	6	2	41	4	1	1	4	39
33	Jimmy Whitt Jr.	g	5-8	0-0	1-2	0	5	5	3	11	4	1	0	1	33
00	Jeantal Cylla		0-0	0-0	0-0	0	0	0	0	0	0	0	0	0	4
05	Jalen Harris		1-1	0-0	2-2	1	2	3	4	4	3	2	1	1	23
12	Ty Stevens		0-0	0-0	0-2	0	0	0	0	0	0	0	0	0	1
13	Emeka Obukwelu		0-1	0-1	0-0	0	0	0	0	0	0	0	0	0	1
14	Jamario Bell		0-0	0-0	0-0	0	0	0	1	0	0	0	1	0	1
24	Ethan Henderson		0-1	0-0	0-0	2	1	3	0	0	1	0	0	0	3
35	Reggie Chaney		2-2	0-0	1-2	0	7	7	3	5	2	1	0	1	18
	Team					0	1	1							
	Totals		34-60	11-30	19-29	5	26	31	22	98	18	8	7	12	200
	FG % 1st Half: 17-31	54.8% 2	nd half: 17	-29 58.	.6% Ga	me:	34-60		56.7%						Deadball
	3FG % 1st Half: 6-15						11-30		36.7%					- 1	Rebounds
	FT % 1st Half: 10-16	62.5% 2	nd half: 9	-13 69	2% Ga	me:	19-29	- 6	55.5%						5

Officials: R.B. Clyburn,Randy Heimermann,Chuck Jones Technical fouls: Tulsa-Darien Jackson. Arkansas-Adrio Bailey. Attendance: 15589

Score by periods	1st	2nd	Total
Tulsa	34	45	79
Arkansas	50	48	98

Last FG - TULSA 2nd-00:51, ARK 2nd-01:09. Largest lead - TULSA by 1 1st-17:40, ARK by 23 2nd-02:30. TULSA led for 00:15. ARK led for 38:48. Game was tied for 00:57

8 23 Score tied - 0 times. Lead changed - 2 times.

GAME 12 BIGNEN



Indiana

**ARKANSAS** 33 38 38 26

71 64



# Arkansas 71 • 11-1

			Total	3-Ptr		Re	boun	ds							
##	Player		FG-FGA	FG-FGA	FT-FTA	Off	Def	Tot	PF	TP	Α	TO	Blk	Stl	Min
02	Adrio Bailey	f	1-6	0-0	1-2	3	5	8	2	3	0	1	2	1	32
01	Isaiah Joe	g	7-20	6-17	4-4	1	4	5	0	24	0	2	0	0	39
03	Desi Sills	g	3-9	2-4	2-2	0	5	5	5	10	1	0	0	1	31
15	Mason Jones	g	8-17	4-9	1-1	0	6	6	4	21	6	4	0	0	31
33	Jimmy Whitt Jr.	g	3-5	0-0	1-2	0	3	3	3	7	3	3	1	2	32
05	Jalen Harris		0-1	0-1	0-1	0	1	1	3	0	1	1	0	1	18
35	Reggie Chaney		3-4	0-0	0-0	3	1	4	1	6	0	0	0	0	17
	Team					2	1	3							
	Totals		25-62	12-31	9-12	9	26	35	18	71	11	11	3	5	200
	FG % 1st Half: 12-35	34.3% 2	nd half: 13	3-27 48.	1% Ga	me:	25-62	4	0.3%						Deadball
	3FG % 1st Half: 4-14	28.6% 21	nd half: 8	-17 47.	1% Ga	me:	12-31	3	8.7%					F	Rebounds
	FT % 1st Half: 5-8	62.5% 21	nd half: 4	1-4 100.	.0% Ga	me:	9-12	7	5.0%						2,1

## Indiana 64 • 11-2

			Total	3-Ptr		Re	bound	ds							
##	Player		FG-FGA	FG-FGA	FT-FTA	Off	Def	Tot	PF	TP	Α	TO	Blk	Stl	Min
03	Justin Smith	f	2-4	0-0	2-2	2	6	8	4	6	0	0	0	0	24
04	Trayce Jackson-Davis	f	8-11	0-0	4-9	4	2	6	0	20	0	1	2	0	34
50	Joey Brunk	С	4-8	0-0	0-0	2	9	11	2	8	2	1	0	0	27
01	Aljami Durham	g	1-2	0-0	0-0	0	1	1	2	2	2	1	0	0	5
11	Devonte Green	g	5-16	4-12	0-0	0	1	1	1	14	3	3	0	1	30
02	Armaan Franklin		2-8	0-4	1-3	0	2	2	1	5	1	2	0	1	22
10	Rob Phinisee		1-3	1-2	2-4	0	2	2	2	5	1	3	0	0	23
20	De'Ron Davis		0-1	0-0	0-0	0	0	0	2	0	1	1	0	0	2
23	Damezi Anderson		0-3	0-2	0-0	3	2	5	2	0	1	1	1	1	21
25	Race Thompson		2-3	0-1	0-0	0	3	3	1	4	1	1	0	1	12
	Team					1	1	2							
	Totals		25-59	5-21	9-18	12	29	41	17	64	12	14	3	4	200
	3FG % 1st Half: 2-8 25	.0% 2	nd half: 3	-13 23.	1% Ga	me: me: me:	25-59 5-21 9-18	2	2.4% 3.8% 0.0%						Deadball tebounds 4

Officials: Kelly Pfeifer, Bo Boroski, Terry Oglesby Technical fouls: Arkansas-Mason Jones, Indiana-None Attendance: 14892

Score by periods	1st	2nd	Total
Arkansas	33	38	71
Indiana	38	26	64

Last FG - ARK 2nd-02:04, IND 2nd-00:21.
Largest lead - ARK by 7 2nd-00:27, IND by 11 2nd-16:04.
ARK led for 07:09. IND led for 28:26. Game was tied for 04:25.

T/O 9 6 Chance 12 9 Break 15 4 Score tied - 5 times. Lead changed - 12 times.







69

33 26

42 27





LSU Jan. 8, 2020 • Baton Roi

**ARKANSAS** 37 42 79

La. • Maravich Assembly Cente

### Texas A&M 59 • 6-6, 0-1 SEC

			Total	3-Ptr		Re	boun	ds							
##	Player		FG-FGA	FG-FGA	FT-FTA	Off	Def	Tot	PF	TP	Α	TO	Blk	Stl	Min
05	Emanuel Miller	f	2-4	0-0	2-4	1	2	3	2	6	0	2	0	0	28
32	Josh Nebo	f	3-4	0-0	4-7	3	10	13	1	10	1	3	0	0	31
01	Savion Flagg	g	4-7	1-2	0-0	1	3	4	1	9	1	3	0	1	31
11	Wendell Mitchell	g	3-10	1-6	6-6	1	4	5	4	13	2	2	0	1	25
20	Andre Gordon	g	7-12	1-2	0-1	0	2	2	0	15	3	2	0	2	28
00	Jay Jay Chandler		0-1	0-1	0-0	0	0	0	4	0	0	0	1	1	13
03	Quenton Jackson		1-3	1-2	1-2	0	1	1	1	4	0	3	0	1	24
12	Mark French		0-2	0-1	0-0	0	1	1	0	0	1	0	0	0	11
15	Jonathan Aku		1-1	0-0	0-0	1	0	1	0	2	0	0	0	0	2
35	Yavuz Gultekin		0-1	0-0	0-0	1	2	3	2	0	0	1	0	0	7
	Team					0	1	1				1			
	Totals		21-45	4-14	13-20	8	26	34	15	59	8	17	1	6	200
	FG % 1st Half: 11-26 3FG % 1st Half: 3-11					me: me:	21-45 4-14		16.7% 28.6%						Deadball Rebounds
	FT % 1st Half: 8-11	72.7% 2	nd half:	5-9 55	.6% Ga	me:	13-20	6	55.0%						4,1

### Arkansas 69 • 12-1. 1-0 SEC

			Total	3-Ptr		Re	bound	ds .							
##	Player		FG-FGA	FG-FGA	FT-FTA	Off	Def	Tot	PF	TP	Α	TO	Blk	Stl	Min
02	Adrio Bailey	f	1-2	0-0	0-0	0	1	1	4	2	0	1	1	0	18
01	Isaiah Joe	g	6-14	5-12	0-0	1	4	5	2	17	2	1	0	2	39
03	Desi Sills	g	4-9	1-4	4-6	1	3	4	3	13	1	0	0	2	30
15	Mason Jones	g	5-17	4-11	3-5	3	3	6	2	17	3	1	0	3	37
33	Jimmy Whitt Jr.	g	6-11	0-0	0-0	1	3	4	2	12	1	3	1	0	37
00	Jeantal Cylla		0-0	0-0	0-0	1	0	1	0	0	0	0	0	0	1
05	Jalen Harris		1-4	0-2	4-4	0	4	4	2	6	5	0	0	2	31
35	Reggie Chaney		1-1	0-0	0-0	0	0	0	2	2	0	3	0	0	7
	Team					1	1	2							
	Totals		24-58	10-29	11-15	8	19	27	17	69	12	9	2	9	200
	FG % 1st Half: 13-24 3FG % 1st Half: 6-15 FT % 1st Half: 10-13	40.0% 2	nd half: 4	14 28.	.6% Ga	me:	24-58 10-29 11-15	3	11.4% 84.5% 73.3%						Deadball ebounds 3

Officials: Gerald Williams Garrick Shannon Chuck Jones Technical fouls: Texas A&M-None. Arkansas-None Attendance: 19200

Score by periods	1st	2nd	Total
Texas A&M	33	26	59
Arkansas	42	27	69

Last FG - TA&M 2nd-03:36, ARK 2nd-01:41. Largest lead - TA&M by 3 1st-19:29, ARK by 10 2nd-19:05. TA&M led for 06:08. ARK led for 30:05. Game was tied for 03:47.

	In	Off	2nd	Fast	
Points	Paint	T/O	Chance	Break	Bench
TA&M	26	7	9	7	6
ARK	22	18	8	8	8

Score tied - 7 times. Lead changed - 7 times







27 49 33 39 Jan. 1, 2020 • Oxford, Miss. • The Pavilion









# Arkansas 76 • 13-2, 2-1 SEC

**GAME 15** 

				Total	3-Ptr		Re	boun	ds							
##	Player			FG-FGA	FG-FGA	FT-FTA	Off	Def	Tot	PF	TP	Α	TO	Blk	Stl	Min
02	Adrio Bailey		f	3-6	0-1	2-2	0	5	5	4	8	1	0	2	0	25
01	Isaiah Joe		g	11-18	7-13	5-5	0	4	4	0	34	2	2	2	2	39
03	Desi Sills		g	4-8	0-1	1-2	1	2	3	2	9	0	0	0	0	33
15	Mason Jones		g	3-12	1-4	6-6	0	6	6	2	13	9	4	0	3	38
33	Jimmy Whitt Jr		g	2-9	0-0	7-8	2	1	3	3	11	0	2	0	2	40
00	Jeantal Cylla			0-2	0-0	1-4	1	4	5	2	1	0	1	0	0	11
05	Jalen Harris			0-1	0-1	0-0	1	1	2	4	0	1	0	0	0	10
35	Reggie Chaney			0-0	0-0	0-0	0	0	0	1	0	0	1	0	0	4
	Team						0	0	0							
	Totals			23-56	8-20	22-27	5	23	28	18	76	13	10	4	7	200
		3-30 26.79 3-12 25.09					me: me:	23-56 8-20		1.1%						Deadball Rebounds
	FT % 1st Half: 8	3-13 61.59	5 21	nd half: 14	4-14 100.	.0% Ga	me:	22-27	8	1.5%						2

### Ole Miss 72 • 9-6. 0-2 SEC

			Total	3-Ptr		Re	boun	ds							
##	Player		FG-FGA	FG-FGA	FT-FTA	Off	Def	Tot	PF	TP	Α	TO	Blk	Stl	Min
03	Khadim Sy	f	1-2	0-0	6-6	2	6	8	1	8	1	4	1	0	19
05	KJ Buffen	f	4-6	0-0	4-4	4	6	10	5	12	0	2	2	0	28
00	Blake Hinson	g	4-10	1-5	4-4	1	4	5	4	13	0	3	0	0	32
02	Devontae Shuler	g	4-11	0-4	2-2	2	9	11	3	10	2	2	1	2	35
04	Breein Tyree	g	8-20	2-3	9-10	0	3	3	3	27	1	1	0	2	40
01	Austin Crowley		0-1	0-0	0-0	0	1	1	2	0	2	0	0	1	14
11	Franco Miller		0-1	0-1	0-0	0	0	0	4	0	0	3	0	0	24
23	Sammy Hunter		1-3	0-0	0-0	0	0	0	2	2	0	0	0	0	8
	Team					1	1	2				1			
	Totals		22-54	3-13	25-26	10	30	40	24	72	6	16	4	5	200
	FG % 1st Half: 10-26 3FG % 1st Half: 3-8 FT % 1st Half: 10-11	37.5% 2	nd half: 0		0% Ga	me:	22-54 3-13 25-26	2	0.7% 3.1% 6.2%						Deadball tebounds 0,1

Officials: Olandis Poole, WII Howard, Doug Shows Technical fouls: Arkansas-None. Ole Miss-None. Attendance: 8233

Score by periods	1st	2nd	Total
Arkansas	27	49	76
Ole Miss	33	39	72

Last EG - ARK 2nd-02:15 OM 2nd-00:11 Largest lead - ARK by 8 1st-16:14, OM by 11 2nd-15:14.

ARK led for 15:01. OM led for 22:27. Game was tied for 02:32.

Fast Break 15 6 Chance 3 10 T/O 19

> Score tied - 7 times Lead changed - 9 times.

# Arkansas 77 • 12-2, 1-1 SEC

			Total	3-Ptr		Re	boun	ds							
##	Player		FG-FGA	FG-FGA	FT-FTA	Off	Def	Tot	PF	TP	Α	TO	Blk	Stl	Min
02	Adrio Bailey	f	3-5	1-2	1-1	1	6	7	4	8	0	1	4	1	29
01	Isaiah Joe	g	4-13	2-9	3-4	1	2	3	2	13	1	1	0	2	31
03	Desi Sills	g	2-7	1-6	3-3	1	1	2	1	8	1	1	0	1	32
15	Mason Jones	g	7-15	4-7	6-6	0	5	5	5	24	4	2	0	2	39
33	Jimmy Whitt Jr.	g	9-13	0-0	4-4	0	3	3	3	22	0	1	0	0	40
05	Jalen Harris		1-5	0-1	0-0	0	1	1	3	2	2	0	0	2	20
24	Ethan Henderson		0-0	0-0	0-0	0	0	0	0	0	0	0	0	0	2
35	Reggie Chaney		0-0	0-0	0-0	0	0	0	4	0	1	0	0	0	7
	Team					0	3	3				1			
	Totals		26-58	8-25	17-18	3	21	24	22	77	9	7	4	8	200
	FG % 1st Half: 16-31 51.6% 3FG % 1st Half: 5-13 38.5%						26-58 8-25		14.8% 32.0%						Deadball Rebounds

### LSU 79 • 10-4, 2-0 SEC

			Total	3-Ptr		Re	boun	ds							
##	Player		FG-FGA	FG-FGA	FT-FTA	Off	Def	Tot	PF	TP	Α	TO	Blk	Stl	Min
00	Darius Days	f	6-8	2-3	2-5	9	7	16	2	16	0	1	0	0	28
02	Trendon Watford	f	7-15	0-2	7-8	4	5	9	2	21	0	3	0	0	33
05	Emmitt Williams	f	2-5	0-0	5-6	2	2	4	3	9	3	3	2	0	24
01	Javonte Smart	g	4-14	0-4	2-2	1	4	5	2	10	1	2	0	0	32
04	Skylar Mays	g	6-15	2-3	5-5	1	3	4	3	19	1	1	0	1	36
11	Charles Manning, Jr.		1-2	0-1	0-2	1	5	6	1	2	3	0	2	0	25
14	Marlon Taylor		0-2	0-0	0-0	1	1	2	3	0	0	2	0	0	10
15	Aundre Hyatt		1-5	0-2	0-0	0	3	3	0	2	0	0	1	0	12
	Team					4	0	4				1			
	Totals		27-66	4-15	21-28	23	30	53	16	79	8	13	5	1	200

FG % 1st Half: 13-33 39.4% 2nd half: 14-33 42.4% Game: 27-66 40.9% 30.0% 20.0% 4-15 26.7% 3FG % 1st Half: 3-10 2nd half: 1-5 Game: FT % 1st Half: 8-12 66.7% 2nd half: 13-16 81.3% Game: 21-28 75.0%

Officials: Jason Baker, Vladimir Voyard-Tadal, Michael Stephens Technical fouls: Arkansas-Reggie Chaney. LSU-None. Attendance: 8662

Score by periods	1st	2nd	Total		In
Arkansas	40	37	77	Points ARK	Pair
LSU	37	42	79	ISII	24

Last FG - ARK 2nd-00:21, LSU 2nd-00:08. Largest lead - ARK by 11 1st-04:06, LSU by 7 2nd-15:37. ARK led for 18:43. LSU led for 16:20. Game was tied for 04:57.

T/O 15 10 Score tied - 13 times. Lead changed - 19 times

28 27 55

# GAME 16



55 Vanderbilt ARKANSAS

32 41

54.5%



Chance 0 26



Bench

Fast Break 16 4

### Vanderbilt 55 • 8-8, 0-3 SEC

			Total	3-Ptr		Re	boun	ds							
uu	Player		FG-FGA	FG-FGA	FT-FTA	Off	Def	Tot	PF	TP	Α	TO	Blk	Stl	Min
01	Dylan Disu	f	2-4	1-2	0-0	1	9	10	2	5	0	1	1	0	34
50	Ejike Obinna	c	1-4	0-0	0-2	1	3	4	4	2	0	4	0	0	21
02	Scotty Pippen Jr.	g	3-7	0-0	5-8	1	5	6	1	11	5	3	0	0	35
03	Maxwell Evans	g	6-13	2-6	2-5	0	3	3	2	16	2	0	0	0	37
11	Braelee Albert	g	1-4	1-4	0-0	0	1	1	1	3	0	0	0	0	19
00	Saben Lee		6-11	1-3	4-5	0	1	1	4	17	5	5	0	0	32
04	Jordan Wright		0-4	0-4	1-2	0	2	2	2	1	0	2	0	0	15
13	Matthew Moyer		0-1	0-1	0-0	0	1	1	0	0	0	0	0	0	3
55	Oton Jankovic		0-0	0-0	0-0	0	0	0	1	0	0	1	0	0	4
	Team					1	1	2							
	Totals		19-48	5-20	12-22	4	26	30	17	55	12	16	1	0	200
	FG % 1st Half: 10-25 3FG % 1st Half: 3-11					me: me:	19-48 5-20		9.6%						Deadball tebounds

53.8%

Game: 12-22

FT % 1st Half: 5-9 55.6% 2nd half: 7-13 Δrkansas 75 • 14-2, 3-1 SEC

3-Ptr FG-FGA FT-FTA 0-0 3-7	Rebounds Off Def Tot	PF TP	l a	то	Blk	اب	
		PF TP	Δ	TO	DIII.	CAL	
0-0 3-7			, ,	10	BIK	Stl	Min
	1 4 5	5 3	0	1	1	0	18
4-11 0-0	0 4 4	1 12	3	0	0	1	32
1-2 0-0	0 7 7	3 13	2	0	0	2	36
0-5 1-2	1 6 7	4 1	8	2	0	1	31
0-1 2-4	3 5 8	3 30	0	1	2	1	38
0-0 0-0	0 0 0	0 0	0	1	0	0	1
0-1 0-0	1 1 2	1 2	4	0	0	0	19
0-0 0-0	0 0 0	0 0	0	0	0	0	1
0-0 0-0	0 0 0	0 0	0	0	0	0	1
0-0 0-0	0 1 1	0 0	0	0	0	0	1
0-0 0-0	0 0 0	0 0	0	0	0	0	1
0-0 2-2	2 1 3	2 14	2	2	0	0	21
	1 0 1						
5-20 8-15	9 29 38	19 75	19	7	3	5	200
30 56.7% Ga 9 44.4% Ga	me: 31-64	18.4%					Deadball
30	0-0 0-0 0-0 0-0 0-0 0-0 0-0 2-2 5-20 8-15	0-0 0-0 0 0 0 0 0-0 0-0 0 1 1 0-0 0-0 0 0 0 0 0-0 2-2 2 1 3 0-0 8-15 9 29 38	0-0 0-0 0 0 0 0 0 0 0 0 0 0 0 0 0 0 0 0	0-0 0-0 0 0 0 0 0 0 0 0 0 0 0 0 0 0 0 0	0-0 0-0 0 0 0 0 0 0 0 0 0 0 0 0 0 0 0 0	0-0 0-0 0 0 0 0 0 0 0 0 0 0 0 0 0 0 0 0	0-0 0-0 0 0 0 0 0 0 0 0 0 0 0 0 0 0 0 0

Officials: Gerald Williams, Terry Ogelsby, Joe Lindsey Technical fouls: Vanderbilt-None. Arkansas-None Attendance: 14321

Score by periods	1st	2nd	Total
Vanderbilt	28	27	55
Arkansas	34	41	75

Last FG - VANDY 2nd-01:57, ARK 2nd-00:39. Largest lead - VANDY by 3 1st-12:46, ARK by 20 2nd-00:39. VANDY led for 03:39. ARK led for 34:41. Game was tied for 01:40.

Score tied - 3 times. Lead changed - 4 times.





#10/12 Kentucky **ARKANSAS** 

36 37 27 39 Jan. 18, 2020 • Fayetteville, Ark. • Bud Walton Arena





**ARKANSAS** 

Mississippi State

30 47

Jan. 22, 2020 • Starkville, Miss. • Humphrey Colise



Rebounds

### Kentucky 73 • 13-4, 4-1 SEC

			Total	3-Ptr		Re	boun	ds							
##	Player		FG-FGA	FG-FGA	FT-FTA	Off	Def	Tot	PF	TP	Α	TO	Blk	Stl	Min
04	Nick Richards		6-8	0-0	5-6	3	6	9	2	17	0	3	2	0	28
23	EJ Montgomery		0-1	0-0	1-2	0	2	2	5	1	1	3	1	0	17
00	Ashton Hagans		4-11	2-4	3-5	0	6	6	5	13	6	1	0	1	34
03	Tyrese Maxey		5-7	0-1	1-1	1	5	6	3	11	2	2	1	2	25
05	Immanuel Quickley		3-14	1-5	6-7	4	6	10	2	13	2	2	0	0	40
01	Nate Sestina		1-4	1-2	0-0	2	1	3	4	3	1	1	0	1	21
02	Kahlil Whitney		0-0	0-0	0-0	0	0	0	0	0	0	0	0	0	1
10	Johnny Juzang		2-5	1-2	0-0	0	1	1	1	5	0	0	0	0	17
12	Keion Brooks Jr.		3-4	0-0	4-6	1	6	7	2	10	0	3	1	1	17
	Team					1	2	3				1			
	Totals		24-54	5-14	20-27	12	35	47	24	73	12	16	5	5	200
	FG % 1st Half: 14-32 3FG % 1st Half: 4-7 FT % 1st Half: 4-7	43.8% 57.1% 57.1%	2nd half:	1-7 14	.3% Ga	me:	24-54 5-14 20-27	3	14.4% 85.7% 74.1%						Deadball tebounds 4,1

### Arkansas 66 • 14-3, 3-2 SEC

			Total	3-Ptr		Re	boun	ds							
##	Player		FG-FGA	FG-FGA	FT-FTA	Off	Def	Tot	PF	TP	Α	TO	Blk	Stl	Min
02	Adrio Bailey	f	2-5	1-3	1-6	1	4	5	3	6	2	0	2	3	24
01	Isaiah Joe	g	4-14	3-11	2-2	2	3	5	2	13	0	1	0	1	37
03	Desi Sills	g	1-6	1-3	1-2	1	1	2	5	4	1	1	0	0	26
15	Mason Jones	g	5-15	1-5	8-12	1	5	6	5	19	2	4	0	2	35
33	Jimmy Whitt Jr.	g	3-9	0-0	8-8	1	4	5	2	14	2	2	2	1	35
05	Jalen Harris		2-6	2-4	0-0	0	2	2	3	6	1	2	0	0	28
35	Reggie Chaney		2-2	0-0	0-0	1	2	3	2	4	0	1	1	1	15
	Team					1	0	1							
	Totals		19-57	8-26	20-30	8	21	29	22	66	8	11	5	8	200
	FG % 1st Half: 9-23 3FG % 1st Half: 6-10 FT % 1st Half: 3-8	60.0% 2	nd half: 2	-16 12	5% Ga	me:	19-57 8-26 20-30	3	33.3% 30.8% 56.7%						Deadball Rebound: 3

Officials: Brian Shey, Patrick Evans, Anthony Jordan Technical fouls: Kentucky-TEAM 2. Arkansas-None. Attendance: 19200

Kentucky Coach Calipari received 2 technical fouls at 8:19 in the 2nd half

Score by periods	1st	2nd	Total
Kentucky	36	37	73
Arkansas	27	39	66

Last FG - UK 2nd-01:57, ARK 2nd-00:14. Largest lead - UK by 12 2nd-02:42, ARK by 4 1st-16:23. UK led for 31:24. ARK led for 05:28. Game was tied for 03:08.

Points	Paint	T/O	Chance	Brea
UK	32	8	14	12
ARK	22	15	7	10

Off



25.0%

2nd half: 4-11









78





Rebounds





2nd half: 13-24

South Carolina ARKANSAS

38 41 32 45 Jan. 29, 2020 • Fayetteville, Ark. • Bud Walton Arena

Points ARK MSU

79 77



Break 17 15 Chance

8 11

### TCU 67 • 13-6

**GAME 19** 

			Total	3-Ptr		Re	boun	ds							
##	Player		FG-FGA	FG-FGA	FT-FTA	Off	Def	Tot	PF	TP	Α	TO	Blk	Stl	Min
10	Diante Smith	f	2-4	2-3	2-3	1	2	3	3	8	1	0	0	0	22
21	Kevin Samuel	С	9-12	0-0	6-9	7	11	18	1	24	0	3	2	0	34
01	Desmond Bane	g	3-6	2-3	0-0	1	1	2	4	8	5	1	0	0	37
02	Edric Dennis	g	3-11	0-4	0-0	0	0	0	3	6	2	2	0	0	24
22	RJ Nembhard	g	3-7	0-4	5-8	0	5	5	1	11	2	7	0	1	27
03	Francisco Farabello		1-3	1-2	0-0	0	0	0	3	3	0	2	0	0	15
04	PJ Fuller		0-2	0-0	0-0	0	0	0	4	0	1	1	1	1	19
05	Jaire Grayer		2-4	1-3	0-0	1	0	1	2	5	0	1	0	0	16
23	Jaedon LeDee		1-1	0-0	0-0	1	0	1	2	2	0	2	0	1	6
	Team					2	2	4							
	Totals		24-50	6-19	13-20	13	21	34	23	67	11	19	3	3	200
	FG % 1st Half: 11-24	45.8% 21	nd half: 13	1-26 50	∩% Ga	me.	24-50	4	8 N%						Deadhall

36.4% 61.5%

6-19

31.6%

Game: 6-19 Game: 13-20

# 3FG % 1st Half: FT % 1st Half: Arkansas 78 • 15-4

			Total	3-Ptr		Re	boun	ds							
##	Player		FG-FGA	FG-FGA	FT-FTA	Off	Def	Tot	PF	TP	Α	TO	Blk	Stl	Min
02	Adrio Bailey	f	3-5	0-0	1-1	2	4	6	4	7	0	1	1	1	34
35	Reggie Chaney	f	3-6	0-0	0-0	1	0	1	1	6	0	2	0	0	14
05	Jalen Harris	g	2-4	1-2	2-2	2	2	4	3	7	6	2	0	0	33
15	Mason Jones	g	4-11	2-4	10-15	1	4	5	2	20	4	2	0	1	29
33	Jimmy Whitt Jr.	g	8-15	0-0	4-4	0	2	2	0	20	2	1	0	1	40
00	Jeantal Cylla		0-1	0-0	0-0	1	3	4	1	0	1	2	1	0	13
03	Desi Sills		7-8	3-3	1-2	0	2	2	4	18	1	2	0	2	34
24	Ethan Henderson		0-0	0-0	0-1	0	0	0	1	0	0	0	0	0	3
	Team					1	1	2							
	Totals		27-50	6-9	18-25	8	18	26	16	78	14	12	2	5	200

FG % 1st Half: 13-26 3FG % 1st Half: 3-4 FT % 1st Half: 4-7 50.0% 75.0% 57.1% Game: 27-50 Game: 6-9 2nd half: 14-24 58.3% 3-5 14-18 60.0% 77.8% 6-9 18-25 2nd half: Game:

Officials: Mike Nance, Tony Greene, Joe Linday Technical fouls: TCU-None. Arkansas-None. Attendance: 19200

Score by periods	1st	2nd	Total
тси	29	38	67
Arkansas	33	45	78

Last FG - TCU 2nd-00:17, ARK 2nd-03:51. Largest lead - TCU by 4 1st-18:51, ARK by 15 2nd-07:53. TCU led for 04:02. ARK led for 33:08. Game was tied for 02:47.

Points TCU ARK T/O 11 16 Chance 15 11

Score tied - 4 times. Lead changed - 3 times.

### Arkansas 70 • 14-4, 3-3 SEC

			Total	3-Ptr		Re	boun	ds							
##	Player		FG-FGA	FG-FGA	FT-FTA	Off	Def	Tot	PF	TP	Α	TO	Blk	Stl	Min
02	Adrio Bailey	f	3-5	0-1	0-2	1	3	4	4	6	0	1	1	0	20
01	Isaiah Joe	g	2-13	1-8	0-0	0	7	7	4	5	3	3	0	1	36
03	Desi Sills	g	1-4	0-2	0-0	0	1	1	2	2	2	0	0	0	18
15	Mason Jones	g	7-16	2-7	4-4	1	6	7	3	20	4	3	1	1	30
33	Jimmy Whitt Jr.	g	9-15	0-0	2-5	1	3	4	2	20	0	0	1	1	39
00	Jeantal Cylla		2-2	1-1	0-0	0	2	2	2	5	1	0	0	0	17
05	Jalen Harris		2-3	0-1	0-0	0	0	0	4	4	2	0	1	1	23
35	Reggie Chaney		4-5	0-0	0-0	2	0	2	2	8	0	0	1	1	17
	Team					2	2	4							
	Totals		30-63	4-20	6-11	7	24	31	23	70	12	7	5	5	200

51.4%

20.0% 60.0%

Game: 30-63

Game:

4-20 6-11 20.0% 54.5%

47.6%

Mississippi St. 77 • 12-6, 3-3 SEC

42.9%

20.0% 0.0%

2nd half: 18-35

2nd half: 6-10

FG % 1st Half: 12-28

3FG % 1st Half: 2-10 FT % 1st Half: 0-1

01         Reggie Perry         f         6-13         0-1         14-15         4         9         13         4         26         3         2         2         0         33           24         Abdul Ado         f         1-2         0-0         0-0         0-0         3         2         5         1         2         0         2         0         0         23           00         Nick Weatherspoon         g         2-7         1-2         6-7         1         5         6         2         11         6         0         0         1         33           03         D.J. Stewart Jr.         g         4-11         1-5         5-6         0         4         4         2         14         0         2         2         1         33           12         Robert Woodard II         g         3-7         0-2         0-1         1         6         7         3         6         1         1         0         1         32           12         Tyson Carter         3-12         2-6         2-2         0         4         4         1         10         2         0         0         1																
01         Reggie Perry         f         6-13         0-1         14-15         4         9         13         4         26         3         2         2         0         33           24         Abdul Ado         f         1-2         0-0         0-0         0-0         3         2         5         1         2         0         2         0         0         2         3           30         Nick Weatherspoon         g         2-7         1-2         6-67         1         5         6         2         11         6         0         0         1         33           30         D.J. Stewart Jr.         g         4-11         1-5         5-6         0         4         4         2         14         0         2         2         1         33           12         Robert Woodard II         g         3-7         0-2         0-1         1         6         7         3         6         1         1         0         1         33           12         Tyson Carter         3-12         2-6         2-2         0         0         0         2         8         0         1         0				Total	3-Ptr		Re	boun	ds							
24         Abdul Ado         f         1-2         0-0         0-0         3         2         5         1         2         0         2         0         0         23           00         Nick Weatherspoon         g         2-7         1-2         6-67         1         5         6         2         11         6         0         0         1         33           03         D.J. Stewart Jr.         g         4-11         1-5         5-6         0         4         4         2         14         0         2         2         1         3           12         Robert Woodard II         g         3-7         0-2         0-1         1         6         7         3         6         1         1         0         1         3           12         Robert Woodard II         g         3-7         0-2         0-1         1         6         7         3         6         1         1         0         1         3           12         Tyson Carter         3-12         2-6         2-2         0         4         4         1         10         2         0         0         1         3	##	Player		FG-FGA	FG-FGA	FT-FTA	Off	Def	Tot	PF	TP	Α	TO	Blk	Stl	Min
00         Nick Weatherspoon         g         2.7         1-2         6-7         1         5         6         2         11         6         0         0         1         33           03         D.J. Stewart Jr.         g         4-11         1-5         5-6         0         4         4         2         14         0         2         2         1         35           12         Robert Woodard II         g         3-7         0-2         0-1         1         6         7         3         6         1         1         0         1         3         6         1         1         0         1         3         8         1         0         1         3         8         1         0         0         1         3         8         1         0         0         1         3         8         1         0         0         0         2         8         0         1         0         0         0         2         8         0         1         0         0         0         2         8         0         1         0         0         0         2         8         0         1	01	Reggie Perry	f	6-13	0-1	14-15	4	9	13	4	26	3	2	2	0	33
03         D.J. Stewart Jr.         g 8 4-11 1 1-5 5 5-6 0 0 4 4 2 14 0 2 2 1 35           12         Robert Woodard II	24	Abdul Ado	f	1-2	0-0	0-0	3	2	5	1	2	0	2	0	0	23
12 Robert Woodard II	00	Nick Weatherspoon	g	2-7	1-2	6-7	1	5	6	2	11	6	0	0	1	33
05         Iverson Molinar         3-5         2-3         0-0         0         0         0         2         8         0         1         0         0         13           23         Tyson Carter         3-12         2-6         2-2         0         4         4         1         10         2         0         1         3           Team         22-57         6-19         27-31         11         30         41         15         77         12         9         4         200           F6% 1st Half:         10-33         30.3%         2nd half:         12-24         50.0%         Game:         22-57         38.6%         Deadbal           3F6% 1st Half:         4-11         36.6%         2nd half:         2-8         25.0%         Game:         6-19         31.6%         Refound	03	D.J. Stewart Jr.	g	4-11	1-5	5-6	0	4	4	2	14	0	2	2	1	35
23 Tyson Carter 3-12 2-6 2-2 0 4 4 1 10 2 0 0 1 31  Team 22-57 6-19 27-31 11 30 41 15 77 12 9 4 4 200  FG % 1st Half: 10-33 30.3% 2nd half: 12-24 50.0% Game: 22-57 38.6% 3FG % 1st Half: 4-11 36.4% 2nd half: 2-8 25.0% Game: 6-19 31.6% Deadbal Rebound	12	Robert Woodard II	g	3-7	0-2	0-1	1	6	7	3	6	1	1	0	1	32
Team Totals  2 0 2  1 1  Totals  2 0 2  1 1  Totals  2 0 2  1 0 2  1 0 2  1 0 0 2  1 0 0 0 0 0 0 0 0 0 0 0 0 0 0 0 0 0 0	05	Iverson Molinar		3-5	2-3	0-0	0	0	0	2	8	0	1	0	0	13
Totals	23	Tyson Carter		3-12	2-6	2-2	0	4	4	1	10	2	0	0	1	31
FG % 1st Half: 10-33 30.3% 2nd half: 12-24 50.0% Game: 22-57 38.6% Deadbal 3FG % 1st Half: 4-11 36.4% 2nd half: 2-8 25.0% Game: 6-19 31.6% Rebound		Team					2	0	2				1			
3FG % 1st Half: 4-11 36.4% 2nd half: 2-8 25.0% Game: 6-19 31.6% Rebound		Totals		22-57	6-19	27-31	11	30	41	15	77	12	9	4	4	200
		3FG % 1st Half: 4-11	36.4% 2	nd half:	2-8 25.	.0% Ga	me:	6-19	3	31.6%						

Officials: Olandis Poole.Pat Adams.Doug Shows Technical fouls: Arkansas-None. Mississippi St.-None Attendance: 6337

Score by periods	1st	2nd	Total
Arkansas	26	44	70
Mississippi St.	30	47	77

Last FG - ARK 2nd-00:06, MSU 2nd-02:21. Largest lead - ARK by 5 1st-09:37, MSU by 11 2nd-03:29. ARK led for 05:02. MSU led for 32:00. Game was tied for 02:58.

Score tied - 3 times. Lead changed - 6 times

Off T/O 11 10

46 24

# South Carolina 79 • 12-8, 4-3 SEC

			Total	3-Ptr		Re	boun	ds							
nn	Player		FG-FGA	FG-FGA	FT-FTA	Off	Def	Tot	PF	TP	Α	TO	Blk	Stl	Min
10	Justin Minaya	f	1-4	1-3	1-2	0	2	2	3	4	0	0	0	0	27
21	Maik Kotsar	f	5-9	0-0	0-1	2	7	9	5	10	1	2	1	2	29
24	Keyshawn Bryant	f	1-3	0-1	2-2	0	5	5	2	4	2	1	1	0	17
00	A.J. Lawson	g	8-13	3-7	0-2	0	5	5	2	19	2	1	0	1	38
05	Jermaine Couisnard	g	1-6	0-4	3-4	0	1	1	4	5	4	2	0	0	27
01	T.J. Moss		0-0	0-0	0-2	0	0	0	0	0	0	0	0	0	2
04	Jalyn McCreary		2-3	0-0	2-3	1	2	3	4	6	0	2	0	0	13
12	Trae Hannibal		4-7	0-0	3-6	0	3	3	2	11	1	4	0	0	16
15	Wildens Leveque		3-3	0-0	2-4	2	3	5	5	8	0	0	0	0	8
20	Alanzo Frink		0-0	0-0	0-2	0	0	0	2	0	1	2	0	0	5
52	Jair Bolden		3-7	2-5	4-5	0	3	3	4	12	3	2	0	1	18
	Team					0	0	0							
	Totals		28-55	6-20	17-33	5	31	36	33	79	14	16	2	4	200
	FG % 1st Half: 16-28 5	7.1% 2r	nd half: 12	27 44.	.4% Ga	me:	28-55		0.9%						Deadba

36.4%

54.2%

Game: 17-33

FT % 1st Half: 4-9 Arkansas 77 • 15-5, 3-4 SEC

			Total	3-Ptr		Re	boun	ds							
nn	Player		FG-FGA	FG-FGA	FT-FTA	Off	Def	Tot	PF	TP	Α	TO	Blk	Stl	Min
02	Adrio Bailey	f	2-4	0-0	0-0	0	2	2	4	4	0	3	1	0	13
35	Reggie Chaney	f	1-2	0-0	1-4	2	5	7	4	3	0	1	0	1	22
05	Jalen Harris	g	1-2	1-2	1-4	1	4	5	5	4	3	2	0	0	26
15	Mason Jones	g	9-15	1-6	15-16	1	11	12	4	34	4	7	0	1	34
33	Jimmy Whitt Jr.	g	2-7	0-0	3-6	2	1	3	1	7	0	0	0	1	36
00	Jeantal Cylla		0-2	0-1	0-0	0	0	0	0	0	0	0	0	1	3
01	Isaiah Joe		5-16	5-14	1-2	0	1	1	1	16	0	2	0	1	36
03	Desi Sills		2-6	0-3	5-8	0	3	3	4	9	1	1	0	0	29
24	Ethan Henderson		0-0	0-0	0-0	0	0	0	0	0	0	0	0	0	1
	Team					1	2	3							
	Totals		22-54	7-26	26-40	7	29	36	23	77	8	16	1	5	200
	FG % 1st Half: 10-31 32.3% 2nd half: 12-23 52.2% Game: 22-54 40.7% Deadball														

Officials: Robert Felder, Owen Scott, Anthony Jordan Technical fouls: South Carolina-None. Arkansas-TEAM Attendance: 14085

Score by periods	1st	2nd	Total
South Carolina	38	41	79
Arkansas	32	45	77

Last FG - USC 2nd-02:08, ARK 2nd-01:52. Largest lead - USC by 11 1st-10:09, ARK None. USC led for 37:43. ARK led for 00:00. Game was tied for 02:17.

T/O 7 11

Score tied - 1 time. Lead changed - 0 times.

6.1







82 ARKANSA: ARKANSAS 78

36 46

39 39

Ala. • Coleman Coliseu





79 #10/11 Auburn

34

#PACE&SPACE

### Arkansas 82 • 16-5, 4-4 SEC

			Total	3-Ptr		Re	boun	ds							
##	Player		FG-FGA	FG-FGA	FT-FTA	Off	Def	Tot	PF	TP	Α	TO	Blk	Stl	Min
35	Reggie Chaney	f	2-4	0-0	4-5	5	6	11	5	8	0	1	2	1	25
01	Isaiah Joe	g	0-3	0-3	0-0	0	1	1	2	0	0	0	0	0	21
03	Desi Sills	g	2-6	1-4	2-2	0	1	1	3	7	2	3	0	3	39
15	Mason Jones	g	10-20	4-7	6-13	0	5	5	4	30	1	2	0	2	38
33	Jimmy Whitt Jr.	g	11-19	0-0	4-4	2	2	4	2	26	2	1	0	4	39
00	Jeantal Cylla		0-0	0-0	0-0	0	2	2	0	0	0	0	0	0	1
02	Adrio Bailey		0-3	0-0	0-0	1	0	1	0	0	0	1	0	0	6
05	Jalen Harris		3-4	1-2	4-5	0	2	2	3	11	2	1	0	1	31
	Team					3	4	7				1			
	Totals		28-59	6-16	20-29	11	23	34	19	82	7	10	2	11	200

2nd half: 14-27 51.9% FG % 1st Half: 14-32 43.8% Game: 28-59 47.5% 2nd half: 3-5 2nd half: 15-20 60.0% 75.0% Game: 6-16 Game: 20-29 3FG % 1st Half: 3-11 FT % 1st Half: 5-9 Rebounds 3 69.0% 55.6%

### Alabama 78 • 12-9, 4-4 SEC

			Total	3-Ptr		Re	boun	ds							
##	Player		FG-FGA	FG-FGA	FT-FTA	Off	Def	Tot	PF	TP	Α	TO	Blk	Stl	Min
00	Javian Davis	f	3-3	0-0	5-8	0	2	2	3	11	1	0	3	0	20
03	Alex Reese	f	4-7	2-5	4-6	1	6	7	5	14	1	2	2	1	27
02	Kira Lewis Jr.	g	4-13	0-5	4-4	1	0	1	4	12	3	7	0	3	40
05	Jaden Shackelford	g	11-22	5-13	1-1	4	3	7	4	28	3	1	0	0	38
23	John Petty Jr.	g	3-8	1-5	1-2	2	7	9	2	8	3	4	0	3	37
12	Jaylen Forbes		1-5	0-3	1-2	4	5	9	4	3	0	0	0	0	18
30	Galin Smith		1-2	0-0	0-1	3	1	4	3	2	0	3	1	0	20
	Team					0	2	2							
	Totals		27-60	8-31	16-24	15	26	41	25	78	11	17	6	7	200

FG % 1st Half: 14-30 46.7% 2nd half: 13-30 43.3% Game: 27-60 45.0% 3FG % 1st Half: 4-15 FT % 1st Half: 7-7 2nd half: 4-16 2nd half: 9-17 26.7% 25.0% Game: 8-31 25.8% 100.0% 52.9%

Officials: Josue Nieves, Jason Baker, Tony Greene Technical fouls: Arkansas-None. Alabama-None. Attendance: 12461

Score by periods	1st	2nd	Total
Arkansas	36	46	82
Alabama	39	39	78

Last FG - ARK 2nd-01:20, BAMA 2nd-00:00. Largest lead - ARK by 7 2nd-08:35, BAMA by 12 1st-17:19. ARK led for 12:54, BAMA led for 25:12. Game was tied for 01:54.

Points ARK BAMA T/O Break Chance 27 13 11 17 16 6 11 5

Deadball

Rebounds

Lead changed - 11 times.





**ARKANSAS** Missouri

30 37 12 36 31 16





# Arkansas 79 • 16-7, 4-6 SEC

			Total	3-Ptr	1 1 1										
##	Player		FG-FGA	FG-FGA	FT-FTA	Off	Def	Tot	PF	TP	Α	TO	Blk	Stl	Min
02	Adrio Bailey		3-3	1-1	3-5	1	2	3	5	10	1	4	1	2	29
03	Desi Sills		4-10	2-6	2-3	1	3	4	4	12	1	1	0	0	33
15	Mason Jones		3-14	0-6	11-14	0	5	5	5	17	1	4	0	1	36
33	Jimmy Whitt Jr.		6-18	0-0	3-4	0	3	3	4	15	0	1	0	0	40
35	Reggie Chaney		6-12	0-0	5-7	6	5	11	5	17	0	0	2	2	36
00	Jeantal Cylla		0-0	0-0	0-0	0	2	2	3	0	1	0	0	0	5
05	Jalen Harris		2-5	0-1	3-4	1	3	4	5	7	4	3	0	2	40-
12	Ty Stevens		0-0	0-0	0-0	0	0	0	0	0	0	0	0	0	0+
24	Ethan Henderson		0-0	0-0	1-2	0	0	0	1	1	0	0	0	1	6
	Team					2	1	3				1			
	Totals		24-62	3-14	28-39	11	24	35	32	79	8	14	3	8	225
	FG % 1st Half: 8-25	32.0% 2	nd half: 11	-26 42.	3% OT:	5-11		45.59	6	Game:	24-6	52	38.7%		Deadball
	3FG % 1st Half: 2-8				0% OT:	1-2		50.09		Game:	3-1		21.4%		Rebounds
	FT % 1st Half: 12-16	75.0% 2	nd half: 15	i-21 71.	4% OT:	1-2		50.09	6	Game:	28-3	39	71.8%		2,2

# Missouri 83 • 11-12, 3-7 SEC

			Total	. 3-Ptr		Ret	ooun	ds .							
##	Player		FG-FGA	FG-FGA	FT-FTA	Off	Def	Tot	PF	TP	Α	TO	Blk	Stl	Min
01	PINSON, Xavier		5-15	2-4	12-13	1	6	7	3	24	3	2	0	1	41
04	PICKETT, Javon		5-12	0-3	4-7	3	3	6	3	14	0	2	0	1	39
12	SMITH, Dru		3-10	0-3	5-6	0	4	4	5	11	2	3	0	4	39
14	NIKKO, Reed		3-7	0-0	5-6	7	4	11	5	11	0	3	0	0	20
24	BROWN, Kobe		1-3	1-1	1-2	1	4	5	3	4	0	3	1	1	18
00	WATSON, Torrence		0-2	0-2	0-0	0	1	1	2	0	1	1	0	0	15
02	JACKSON, Tray		4-5	0-1	1-3	1	3	4	1	9	0	1	1	0	15
05	SMITH, Mitchell		1-4	0-1	6-7	2	9	11	4	8	0	0	0	1	35
10	YERKES, Evan		0-1	0-1	0-0	0	0	0	0	0	0	0	0	0	1
42	BRAUN, Parker		1-1	0-0	0-0	1	0	1	1	2	0	0	0	0	2
	Team					0	2	2				2			
	Totals		23-60	3-16	34-44	16	36	52	27	83	6	17	2	8	225
	FG % 1st Half: 10-31				7% OT:	3-5		60.09		Game:	23-6		38.39		Deadball
	3FG % 1st Half: 1-8				.0% OT:	0-0		0.09		Game:	3-1		18.89		Rebounds
	FT % 1st Half: 15-18	83.3% 2	nd half: 9	-13 69.	2% OT:	10-1	3	76.99	6	Game:	34-4	14	77.39	6	5

Officials: Terry Oglesby, Vladimir Voyard-Tadal, R.B. Clyburn Technical fouls: Arkansas-None. Missouri-None Attendance: 11439

Score by periods	1st	2nd	ОТ	Total
Arkansas	30	37	12	79
Missouri	36	31	16	83

Last FG - ARK OT-00:17, MIZ OT-00:22. Largest lead - ARK by 3 2nd-05:44, MIZ by 9 1st-10:11. ARK led for 04:06. MIZ led for 37:21. Game was tied for 03:33. T/O 24 14 Chance 11 16

Score tied - 7 times. Lead changed - 8 times.

ARKANSAS

32 37 Feb. 4, 2020 • Fayetteville, Ark. • Bud Walton Aren

### Auburn 79 • 20-2, 7-2 SEC

			Total	3-Ptr		Re	boun	ds .							
##	Player		FG-FGA	FG-FGA	FT-FTA	Off	Def	Tot	PF	TP	Α	TO	Blk	Stl	Min
03	Danjel Purifoy	f	2-10	1-6	5-6	3	6	9	2	10	3	3	0	0	37
23	Isaac Okoro	f	6-10	2-5	0-1	4	3	7	3	14	2	1	1	2	35
50	Austin Wiley	с	0-0	0-0	0-2	0	2	2	3	0	0	4	1	0	11
05	J'Von McCormick	g	4-10	2-5	6-9	1	5	6	3	16	3	2	0	0	39
10	Samir Doughty	g	8-13	3-7	4-4	2	1	3	2	23	2	2	0	0	39
01	Jamal Johnson		0-2	0-2	2-3	0	0	0	2	2	0	0	0	0	11
22	Allen Flanigan		1-5	0-4	1-1	0	1	1	3	3	1	2	0	0	14
24	Anfernee McLemore		4-6	0-1	3-4	2	8	10	5	11	0	3	1	1	34
35	Devan Cambridge		0-1	0-1	0-0	1	0	1	0	0	0	1	1	0	5
	Team					2	3	5							
	Totals		25-57	8-31	21-30	15	29	44	23	79	11	18	4	3	225

FG % 1st Half: 11-28 39.3% 2nd half: 13-24 54.2% OT: 20.0% Game: 25-57 3FG % 1st Half: 4-16 FT % 1st Half: 8-11 2nd half: 2nd half: 4-13 5-10 30.8% 50.0% Game: Game: 8-31 21-30 0-2 8-9 42

### Arkansas 76 • 16-6, 4-5 SEC

			Total	3-Ptr		Rebounds									
#	Player		FG-FGA	FG-FGA	FT-FTA	Off	Def	Tot	PF	TP	Α	TO	Blk	Stl	Mi
12	Adrio Bailey	f	5-6	1-2	0-2	1	6	7	4	11	1	1	1	2	3
5	Reggie Chaney	f	2-2	0-0	0-0	2	4	6	4	4	0	2	1	1	2
3	Desi Sills	g	4-10	4-6	2-4	0	1	1	5	14	2	2	0	4	4
5	Mason Jones	g	12-24	5-12	11-16	1	2	3	2	40	5	4	0	2	4
3	Jimmy Whitt Jr.	g	0-7	0-0	0-0	1	6	7	3	0	1	1	0	3	4
10	Jeantal Cylla		0-0	0-0	0-0	0	0	0	1	0	0	0	0	1	
5	Jalen Harris		2-9	0-5	3-4	0	2	2	1	7	2	0	0	1	3
4	Ethan Henderson		0-1	0-0	0-0	1	0	1	2	0	0	0	0	0	
	Team					0	0	0							1
	Totals		25-59	10-25	16-26	6	21	27	22	76	11	10	2	14	22
FG % 1st Half: 12-29 41.4% 2nd half: 11-24 45.8% OT: 2-6 33.3% Game: 25-59 42.4% Dead											Dead				

68.8% OT: 3-5 60.0%

Officials: Gerald Williams Bart Lenox Ron Groover Technical fouls: Auburn-None. Arkansas-None. Attendance: 17196

FT % 1st Half: 2-5

Score by periods	1st	2nd	OT	Total
Auburn	34	35	10	79
Arkaneae	22	27	7	76

40.0% 2nd half: 11-16

Last FG - AUB OT-02:29, ARK OT-00:12. Largest lead - AUB by 5 1st-12:04, ARK by 11 2nd-07:39. AUB led for 15:47. ARK led for 22:47. Game was tied for 06:26.

Score tied - 11 times. Lead changed - 12 times

Game: 16-26

Chance 16 4

**GAME 24** 

**ARKANSAS** 61 Tennessee

23 38 40 42 Feb. 1, 2020 • Knoxville, Tenn. • Thompson-Boling Arena

61 82 **82** 



61.5%

Break 16 15

Bench 16

### Arkansas 61 • 16-8, 4-7 SEC

			Total	3-Ptr		Re	boun	ds							
uu	Player		FG-FGA	FG-FGA	FT-FTA	Off	Def	Tot	PF	TP	Α	TO	Blk	Stl	Min
02	Adrio Bailey	f	2-4	2-3	0-0	0	3	3	5	6	0	1	0	2	20
35	Reggie Chaney	f	4-4	0-0	2-3	4	2	6	4	10	2	2	0	1	20
03	Desi Sills	g	2-14	2-8	5-8	2	2	4	4	11	0	3	0	0	34
05	Jalen Harris	g	0-1	0-0	0-0	0	2	2	1	0	0	3	0	2	18
33	Jimmy Whitt Jr.	g	4-13	0-0	11-16	0	2	2	1	19	1	1	0	3	40
00	Jeantal Cylla		1-1	0-0	2-3	1	0	1	3	4	1	0	0	0	19
12	Ty Stevens		0-0	0-0	0-0	0	0	0	0	0	0	0	0	0	1
13	Emeka Obukwelu		0-0	0-0	0-0	1	1	2	0	0	0	0	0	0	2
14	Jamario Bell		0-0	0-0	0-0	0	1	1	2	0	0	0	2	0	5
15	Mason Jones		1-10	1-5	6-6	0	2	2	3	9	2	3	0	0	24
24	Ethan Henderson		1-2	0-0	0-0	1	3	4	3	2	0	0	0	1	17
	Team					2	0	2				1			
	Totals		15-49	5-16	26-36	11	18	29	26	61	6	14	2	9	200

FG % 1st Half: 7-25 2nd half: 8-24 2nd half: 2-6 33.3% 33.3% Game: 15-49 Game: 5-16 3FG % 1st Half: 3-10 30.0% 85.7% 31.3% FT % 1st Half: 6-7 2nd half: 20-29 69.0%

### Tennessee 82 • 14-10. 6-5 SEC

			Total	3-Ptr		Rebound									
uu	Player		FG-FGA	FG-FGA	FT-FTA	Off	Def	Tot	PF	TP	Α	TO	Blk	Stl	Min
10	John Fulkerson	f	4-6	0-1	6-8	2	6	8	4	14	0	1	1	1	28
13	Jalen Johnson	g	1-3	0-2	2-2	0	3	3	5	4	1	3	2	2	20
23	Jordan Bowden	g	7-16	2-7	0-0	0	6	6	1	16	3	2	0	0	38
25	Santiago Vescovi	g	6-10	3-4	5-6	0	1	1	5	20	8	3	0	1	30
35	Yves Pons	g	5-8	1-1	1-1	1	3	4	3	12	1	1	1	0	31
00	Davonte Gaines		1-5	0-1	4-5	2	5	7	3	6	1	0	1	3	26
03	Drew Pember		0-0	0-0	0-0	0	0	0	0	0	0	0	0	0	2
04	Jacob Fleschman		0-0	0-0	0-0	1	0	1	1	0	1	0	0	0	1
21	Olivier Nkamhoua		2-2	0-0	6-8	3	3	6	4	10	2	1	1	0	19
30	Brock Jancek		0-1	0-0	0-0	1	0	1	0	0	0	0	0	0	1
34	Uros Plavsic		0-2	0-0	0-0	0	1	1	0	0	0	0	0	0	4
	Team					1	1	2							
	Totals		26-53	6-16	24-30	11	29	40	26	82	17	11	6	7	200

FG % 1st Half: 11-23 47.8% 3FG % 1st Half: 4-9 44.4% FT % 1st Half: 14-18 77.8% 50.0% 28.6% 83.3% Game: 26-53 Game: 6-16 Game: 24-30 2nd half: 15-30 49.1% 2nd half: 2-7 2nd half: 10-12

Officials: Wil Howard, Keith Kimble, Joe Lindsa Technical fouls: Arkansas-None. Tennessee-Attendance: 17222

Score by periods	1st	2nd	Total
Arkansas	23	38	61
Tennessee	40	42	82

Last FG - ARK 2nd-03:30, UT 2nd-00:47. Largest lead - ARK by 3 1st-19:34, UT by 27 2nd-09:46. ARK led for 00:23. UT led for 37:55. Game was tied for 01:42.

Score tied - 1 time. Lead changed - 1 time.





Mississippi State **ARKANSAS** 

40 38 32 45 77 Feb. 15, 2020 • Fayetteville, Ark. • Bud Walton Arena



Mississippi St. 78 • 16-9, 7-5 SEC

			Total	3-Ptr	tr Rebounds										
##	Player		FG-FGA	FG-FGA	FT-FTA	Off	Def	Tot	PF	TP	Α	TO	Blk	Stl	Min
01	Reggie Perry	f	6-9	0-0	5-7	1	7	8	4	17	1	5	0	0	36
24	Abdul Ado	f	1-2	0-0	0-0	3	4	7	3	2	0	0	2	0	24
00	Nick Weatherspoon	g	5-9	0-0	0-0	0	0	0	4	10	3	5	2	1	22
03	D.J. Stewart Jr.	g	4-5	1-1	1-1	0	3	3	4	10	0	1	0	2	37
12	Robert Woodard II	g	2-7	0-1	1-4	0	5	5	2	5	2	1	2	1	36
05	Iverson Molinar		4-4	0-0	0-0	0	1	1	2	8	1	0	0	0	11
22	KeyShawn Feazell		0-1	0-1	0-0	0	1	1	1	0	0	0	0	0	5
23	Tyson Carter		8-14	2-4	8-10	0	1	1	3	26	2	4	0	1	29
	Team					0	2	2							
	Totals		30-51	3-7	15-22	4	24	28	23	78	9	16	6	5	200
	FG % 1st Half: 18-29 3FG % 1st Half: 1-2 FT % 1st Half: 3-5	50.0% 2	nd half:	2-5 40	.0% Ga	me:	30-51 3-7 15-22	4	8.8% 2.9% 8.2%						Deadball Rebounds
	F I 76 15t FdII: 3-3	00.0% 2	nu nan. I	2-1/ /0	.0% Ud	me:	12-57	- 0	0.270						_

### Arkansas 77 • 16-9, 4-8 SEC

			Total	3-Ptr	tr Rebounds										
##	Player		FG-FGA	FG-FGA	FT-FTA	Off	Def	Tot	PF	TP	Α	TO	Blk	Stl	Min
02	Adrio Bailey	f	4-8	2-3	0-0	2	2	4	3	10	1	4	1	1	28
35	Reggie Chaney	f	1-3	0-0	2-2	2	0	2	2	4	0	2	0	1	18
03	Desi Sills	g	5-10	2-4	3-3	1	2	3	1	15	2	2	0	1	36
15	Mason Jones	g	9-17	2-7	18-21	0	6	6	4	38	2	2	0	1	35
33	Jimmy Whitt Jr.	g	4-8	0-0	0-0	0	6	6	1	8	3	2	0	0	40
00	Jeantal Cylla		0-1	0-0	0-0	0	1	1	3	0	0	0	0	0	7
05	Jalen Harris		0-2	0-2	0-0	0	1	1	3	0	2	1	0	0	26
14	Jamario Bell		0-0	0-0	0-0	0	0	0	0	0	0	0	0	0	1
24	Ethan Henderson		1-3	0-0	0-0	2	1	3	1	2	0	0	0	0	9
	Team					0	0	0							
	Totals		24-52	6-16	23-26	7	19	26	18	77	10	13	1	4	200
	FG % 1st Half: 11-27 3FG % 1st Half: 3-8 FT % 1st Half: 7-7	37.5% 2	nd half:	nalf: 3-8 37.5		me:	24-52 6-16 23-26	3	6.2% 7.5% 8.5%						Deadball tebounds 0

Officials: Brian Shey, Jason Baker, Mike Nance Technical fouls: Mississippi St.-None. Arkansas-None. Attendance: 19200

Score by periods	1st	2nd	Total
Mississippi St.	40	38	78
Arkansas	22	45	77
Arkdrisds	32	43	"

Last FG - MSU 2nd-00:01, ARK 2nd-01:45. Largest lead - MSU by 17 2nd-14:37, ARK by 5 1st-18:45. MSU led for 28:38. ARK led for 08:57. Game was tied for 02:25.

Lead changed - 7 times.






<u>68</u> Missouri ARKANSAS

33 35 35 43 68 78







# Missouri 68 • 13-14, 5-9 SEC

			Total	3-Ptr	tr Rebounds										
##	Player		FG-FGA	FG-FGA	FT-FTA	Off	Def	Tot	PF	TP	Α	TO	Blk	StI	Min
14	Reed Nikko	f	3-4	0-0	0-0	0	0	0	2	6	0	1	1	0	19
24	Kobe Brown	f	5-10	2-6	5-6	2	8	10	2	17	0	1	0	1	28
01	Xavier Pinson	g	5-13	1-8	4-6	2	4	6	3	15	7	5	0	0	31
04	Javon Pickett	g	2-7	0-1	0-0	1	1	2	5	4	2	1	0	1	28
12	Dru Smith	g	6-14	0-2	3-4	1	7	8	3	15	2	3	0	1	38
00	Torrence Watson		2-6	1-3	2-2	1	1	2	2	7	0	2	1	0	21
02	Tray Jackson		1-2	0-1	0-0	0	1	1	0	2	0	0	0	0	4
05	Mitchell Smith		0-0	0-0	2-2	2	2	4	3	2	2	0	0	0	21
42	Parker Braun		0-0	0-0	0-0	0	1	1	0	0	0	0	1	1	10
	Team					1	1	2							
	Totals		24-56	4-21	16-20	10	26	36	20	68	13	13	3	4	200
	FG % 1st Half: 14-26	53.8%	2nd half: 1	0-30 33	.3% Ga	me:	24-56	4	12.9%						Deadball
	3FG % 1st Half: 3-11					me:	4-21		19.0%					F	Rebounds
	FT % 1st Half 2-4	50.0%	nd half 1.	1-16 87	5% Ga	me:	16-20		RO 0%						3,1

### Arkansas 78 • 17-10, 5-9 SEC

			Total	3-Ptr		Re	boun	ds							
##	Player		FG-FGA	FG-FGA	FT-FTA	Off	Def	Tot	PF	TP	Α	TO	Blk	Stl	Min
02	Adrio Bailey	f	4-8	1-3	2-3	1	4	5	5	11	0	0	1	2	31
01	Isaiah Joe	g	6-12	5-10	4-4	0	3	3	1	21	3	2	0	1	37
05	Jalen Harris	g	1-3	1-2	0-0	0	0	0	3	3	3	3	1	0	23
15	Mason Jones	g	2-9	1-4	7-8	1	7	8	3	12	4	1	0	1	29
33	Jimmy Whitt Jr.	g	6-12	0-0	2-2	0	3	3	2	14	2	1	0	1	39
00	Jeantal Cylla		0-0	0-0	0-0	0	0	0	0	0	0	0	0	0	2
03	Desi Sills		6-8	4-6	1-1	0	3	3	3	17	1	0	0	1	33
24	Ethan Henderson		0-1	0-0	0-0	0	0	0	0	0	0	0	0	0	1
35	Reggie Chaney		0-0	0-0	0-2	0	0	0	0	0	0	1	0	0	5
	Team					0	1	1							
	Totals		25-53	12-25	16-20	2	21	23	17	78	13	8	2	6	200
	FG % 1st Half: 12-24 50.0%	21	nd half: 13	-29 44.	.8% Ga	me:	25-53	4	7.2%						Deadball

Deadball Rebounds 3FG % 1st Half: 5-10 50.0% 2nd half: 46.7% 12-25 FT % 1st Half: 2nd half: 10-12 83.3% 80.0% 3,2

Officials: Wil Howard,Steven Anderson,Chuck Jones Technical fouls: Missouri-None. Arkansas-None Attendance: 19200

Score by periods	1st	2nd	Total	
Missouri	33	35	68	Points
Arkansas	35	43	78	MIZZOL ARK

Last FG - MIZZOU 2nd-01:17, ARK 2nd-01:10. Largest lead - MIZZOU by 13 1st-09:59, ARK by 10 2nd-12:59. MIZZOU led for 17:49. ARK led for 20:48. Game was tied for 01:23.

Score tied - 1 time. Lead changed - 1 time.

# 2527



**ARKANSAS** Florida

26 33 33 40

73 Feb. 18, 2020 • Gainesville, Fla. • Exactech Arena

Arkansas 59 • 16-10, 4-9 SEC

			Total	3-Ptr	Rebounds			ds							
##	Player		FG-FGA	FG-FGA	FT-FTA	Off	Def	Tot	PF	TP	Α	TO	Blk	Stl	Min
02	Adrio Bailey	f	7-14	2-5	0-0	2	6	8	4	16	0	1	0	1	30
24	Ethan Henderson	f	3-4	0-0	1-3	2	1	3	5	7	0	0	1	0	10
03	Desi Sills	g	0-7	0-4	0-0	1	2	3	2	0	0	1	0	0	36
15	Mason Jones	g	7-16	0-4	7-10	1	2	3	4	21	5	4	0	0	40
33	Jimmy Whitt Jr.	g	4-9	0-0	2-4	3	0	3	3	10	2	2	0	3	37
00	Jeantal Cylla		0-2	0-1	2-2	1	1	2	2	2	0	1	0	1	10
05	Jalen Harris		1-2	1-2	0-0	0	2	2	2	3	2	1	0	1	32
13	Emeka Obukwelu		0-0	0-0	0-0	0	0	0	0	0	0	0	0	0	0+
35	Reggie Chaney		0-1	0-0	0-0	0	1	1	0	0	0	0	0	0	5
	Team					1	0	1				2			
	Totals		22-55	3-16	12-19	11	15	26	22	59	9	12	1	6	200
	FG % 1st Half: 9-28 3FG % 1st Half: 1-9					me: me:	22-55 3-16		10.0% 18.8%						Deadba
	FT % 1st Half: 7-10	70.0% 21	nd half:	5-9 55	.6% Ga	me:	12-19	6	3.2%						1

### Florida 73 • 17-9, 9-4 SEC

			Total	3-Ptr	1 1 1										
##	Player		FG-FGA	FG-FGA	FT-FTA	Off	Def	Tot	PF	TP	Α	TO	Blk	Stl	Min
11	Keyontae Johnson	f	4-7	1-3	15-17	2	8	10	4	24	0	1	0	1	30
24	Kerry Blackshear	f	1-3	0-0	0-0	2	3	5	4	2	0	6	0	0	12
02	Andrew Nembhard	g	7-10	0-1	3-4	0	7	7	0	17	4	5	1	0	36
10	Noah Locke	g	4-6	3-4	0-0	0	1	1	2	11	1	2	0	1	30
23	Scottie Lewis	g	3-5	1-3	0-0	2	5	7	2	7	1	1	1	2	38
00	Ques Glover		0-2	0-1	2-2	0	0	0	0	2	1	0	0	0	4
01	Tre Mann		3-7	1-4	0-0	0	1	1	2	7	0	0	0	0	22
05	Omar Payne		0-2	0-0	1-2	1	0	1	1	1	0	0	2	1	12
33	Jason Jitoboh		1-4	0-0	0-0	0	3	3	3	2	0	0	1	0	16
	Team					1	0	1							
	Totals		23-46	6-16	21-25	8	28	36	18	73	7	15	5	5	200
	FG % 1st Half: 11-27	40.7% 2	nd half: 1	2-19 63	.2% Ga	me:	23-46	5	50.0%						Deadball
	3FG % 1st Half: 5-12	41.7% 2	nd half:	1-4 25	.0% Ga	me:	6-16	3	37.5%					F	Rebound
	FT % 1st Half: 6-8	75.0% 2	nd half: 1	5-17 88	.2% Ga	me:	21-25	8	34.0%						4

Officials: K.B. Burdett Jr., Brian O'Connell, Doug Shows Technical fouls: Arkansas-None. Florida-Noah Locke. Attendance: 9023

				-				
Score by periods	1st	2nd	Total		In	Off	2nd	Fast
Arkansas	26	33	59	Points	Paint	T/O	Chance	Break
Florida	33	40	73	ARK	32	12	11	14
i ioriua	33	70	,,,	UF	26	18	11	8

Tennessee

ARKANSAS

Last FG - ARK 2nd-02:57, UF 2nd-00:31. Largest lead - ARK by 1 1st-17:41, UF by 19 1st-07:30. ARK led for 00:27. UF led for 38:16. Game was tied for 01:17.

Score tied - 1 time. Lead changed - 2 times

27 42

40 46

69 86

Feb. 26, 2020 • Fayetteville, Ark. • Bud Walton Arena

Tennessee 69 • 15-13, 7-8 SEC

GAME 28

			Total	3-Ptr		Re	boun	ds							
##	Player		FG-FGA	FG-FGA	FT-FTA	Off	Def	Tot	PF	TP	Α	TO	Blk	Stl	Min
10	John Fulkerson	f	5-12	0-0	5-7	1	4	5	3	15	0	1	1	0	30
05	Josiah-Jordan James	g	0-6	0-2	0-0	0	2	2	3	0	3	1	0	0	25
23	Jordan Bowden	g	7-16	4-10	1-2	1	1	2	5	19	2	2	0	0	34
25	Santiago Vescovi	g	3-8	0-4	0-0	0	1	1	4	6	0	5	0	0	37
35	Yves Pons	g	4-5	0-0	4-8	2	7	9	4	12	2	1	1	1	35
00	Davonte Gaines		3-4	0-0	1-4	2	3	5	2	7	1	1	0	1	20
13	Jalen Johnson		0-1	0-1	0-0	1	0	1	2	0	0	0	0	0	9
21	Olivier Nkamhoua		0-0	0-0	2-2	1	1	2	0	2	0	1	0	0	4
34	Uros Plavsic		2-2	0-0	4-4	1	0	1	1	8	0	0	0	1	6
	Team					2	1	3							
	Totals		24-54	4-17	17-27	11	20	31	24	69	8	12	2	3	200
	FG % 1st Half: 10-27 37.0%	21	nd half: 14	l-27 51.	9% Ga	me:	24-54	4	4.4%						Deadball

16.7%

Game: 4-17 Game: 17-27

# 3FG % 1st Half: 3-11 FT % 1st Half: 4-7 Arkansas 86 • 18-10, 6-9 SEC

27.3%

2nd half:

2nd half: 13-20

	•		Total	3-Ptr		Re	bound	ds							
##	Player		FG-FGA	FG-FGA	FT-FTA	Off	Def	Tot	PF	TP	Α	TO	Blk	Stl	Min
02	Adrio Bailey	f	1-2	0-1	0-0	0	2	2	5	2	0	0	0	1	11
24	Ethan Henderson	f	1-2	0-0	0-0	4	5	9	3	2	0	0	3	0	30
01	Isaiah Joe	g	4-12	2-8	12-12	0	3	3	3	22	1	2	0	2	34
15	Mason Jones	g	11-19	3-7	12-15	0	2	2	4	37	3	2	0	1	37
33	Jimmy Whitt Jr.	g	2-5	0-0	2-3	2	4	6	1	6	4	1	0	2	36
00	Jeantal Cylla		0-0	0-0	0-0	0	0	0	0	0	0	0	0	0	1
03	Desi Sills		5-9	3-5	0-0	1	3	4	3	13	0	0	0	0	31
05	Jalen Harris		1-1	1-1	1-3	0	0	0	1	4	1	1	0	0	11
13	Emeka Obukwelu		0-1	0-1	0-0	0	0	0	0	0	0	0	0	0	1
35	Reggie Chaney		0-1	0-0	0-0	0	0	0	2	0	0	1	0	1	8
	Team					1	1	2							
Т	Totals		25-52	9-23	27-33	8	20	28	22	86	9	7	3	7	200
	FG % 1st Half: 12-26 3FG % 1st Half: 5-15 FT % 1st Half: 11-16	33.3% 2	nd half: 4	1-8 50.	0% Ga	me:	25-52 9-23 27-33	3	8.1% 9.1% 1.8%						Deadball tebounds 3,2

Officials: Patrick Evans.Gerry Pollard.Pat Adams Technical fouls: Tennessee-None. Arkansas-None. Attendance: 14101

Score by periods	1st	2nd	Total
Tennessee	27	42	69
Arkansas	40	46	86

Last FG - UT 2nd-02:07, ARK 2nd-04:59. Largest lead - UT by 1 1st-19:17, ARK by 19 2nd-03:24. UT led for 01:20. ARK led for 37:57. Game was tied for 00:43.

Off T/O Chance Break 15 0 10 14

Score tied - 0 times. Lead changed - 1 time.

# ST TIME AN ARKANSAS PLAYER...

# SCORING •

Scored 25 Points: 29 Daniel Gafford vs Alabama (03/09/19) Scored 30 Points: 37 Mason Jones vs Tennessee (02/26/20) Scored 40 Points: 40 Mason Jones vs Auburn (02/04/20) Scored 50 Points: 51 Rotnei Clarke vs. Alcorn State (11/13/09) RECORD: 51 Rotnei Clarke vs. Alcorn State (11/13/09)

# • FIELD GOALS MADE •

Made 15 Field Goals: 15 (15-21) Rotnei Clarke vs. Alcorn State (11/13/09) Made 20 Field Goals: 20 (2-30) Dean Tolson vs. Texas A&M (03/02/74) RECORD: 20 (20-30) Dean Tolson vs. Texas A&M (03/02/74)

# FIELD GOALS ATTEMPTED •

Attempted 20 Field Goals: 24 (12-24) Mason Jones vs Auburn (02/04/20) Attempted 25 Field Goals: 26 (9-26) Courtney Fortson at Mississippi State (01/14/10) RECORD: 30 (20-30) Dean Tolson vs. Texas A&M (03/02/74)

# FIELD GOAL PERCENTAGE

Shot 100% FG (Min. 7 att): Daniel Gafford (7-7) at Texas Tech (01/26/19) RECORD (min 8 att): 100% 8x - Best: Daryll Saulsberry (10-10) 1975

# • 3-POINTERS MADE •

Made 7 3-pointers: 7 (7-13) by Isaiah Joe at Ole Miss (01/11/20) Made 10 3-pointers: 10 (10-13) by Isaiah Joe vs. FIU (12/01/18)

Made 11-Plus 3-pointers: 13 (13-17) by Rotnei Clarke vs. Alcorn State (11/13/09) RECORD: 13 (13-17) by Rotnei Clarke vs. Alcorn State (11/13/09) (SEC record)

# 3-POINTERS ATTEMPTED •

Attempted 15 3-Pointers: 17 (6-17) Isaiah Joe at Indiana (12/22/19) Attempted 20 3-Pointers: 24 (10-24) Pat Bradley vs. North Texas (12/30/98) RECORD: 24 (10-24) Pat Bradley vs. North Texas (12/30/98) (SEC record)

# FREE THROWS MADE

Made 10 Free Throws: 12 Joe (12-12) and Jones (12-15) vs Tennessee (02/26/20) Made 15 Free Throws: 18 (18-21) Mason Jones vs Mississippi State (02/15/20) Made 20 Plus Free Throws: 22 (22-24) Martin Terry vs. Texas A&M (01/22/72) RECORD: 22 (22-24) by Martin Terry vs. Texas A&M (01/22/72)

# FREE THROWS ATTEMPTED •

Attempted 15 Free Throws: 15 (12-15) Mason Jones vs Tennessee (02/26/20) Attempted 20 Free Throws: 21 (18-21) Mason Jones vs Miss State (02/15/20) Attempted 24 Plus Free Throws: 24 (22-24) Martin Terry vs. Texas A&M (01/22/72) RECORD: 24 (22-24) Martin Terry vs. Texas A&M (01/22/72)

# FREE THROW PERCENTAGE

Shot 100% FT (min 10 att): 12-12 Isaiah Joe vs Tennessee (02/26/20) RECORD (min. 11 att): 9x - Best: Tommy Boyer (18-18) in 1963

# REBOUNDS •

Grabbed 10-14 Rebounds: 11 Reggie Chaney at Missouri (02/08/20)

Grabbed 15-20 Rebounds: 16 Daniel Gafford vs. Alabama (03/09/19) Grabbed 20-Plus Rebounds: 23 Nick Davis vs. Jackson State (11/21/97)

RECORD: 23 by Nick Davis vs. Jackson State (11/21/97)

Grabbed 10 Offensive Rebounds: 10 Bobby Portis vs. LSU (03/07/15)

• Grabbed 10 Defensive Rebounds: 11 Mason Jones vs South Carolina (01/29/20)

Had 10 Assists: 10 by Jalen Harris at Missouri (02/12/19) Had 15 Assists: 15 by Dontell Jefferson vs. Portland State (11/18/05) RECORD: 15 by Dontell Jefferson vs. Portland State (11/18/05)

# • STEALS •

Had 5 Steals: 5 Isaiah Joe vs Texas Southern (11/19/19) Had 6-7 Steals: 6 Isaiah Joe at Georgia Tech (11/25/19) Had 8-9 Steals: 9 Robert Shepard at Arizona (12/06/92) RECORD: 9 by Robert Shepard at Arizona (12/06/92)

# BLOCKED SHOTS •

Had 5 Blocks: 5 Adrio Bailey vs Valpo (12/21/19) Had 6-9 Blocks: 7 Reggie Chaney at Providence (03/19/19) Had 10 Blocks: 10 Steven Hill vs. Texas State (12/06/05)

RECORD: 10 Steven Hill vs. Texas St. (12/06/05) & Oliver Miller vs. Texas (02/04/90)

# • TURNOVERS •

Committed 5-9 Turnovers: 7 Mason Jones vs South Carolina (01/29/20) Committed 10 Plus Turnovers: 10 Courtney Fortson at South Carolina (02/21/09)

# MINUTES PLAYED •

38 Minutes (Regulation): 38:00 Mason Jones at Alabama (02/01/20) 39 Minutes (Regulation): 39:16 Jimmy Whitt Jr. vs Missouri (02/22/20)

40 Minutes (Regulation): Jimmy Whitt Jr. at LSU (01/08/20) & vs TCU (01/25/20)

40 Minutes (OT): 40:00 Jimmy Whitt Jr., at Missouri (02/08/20)

45 Plus Minutes: 47 by BJ Young vs. Auburn (01/16/13)

# MISCELLANEOUS •

2 Players Scored 20+ Pts In Same Game: Mason Jones (37) & Isaiah Joe (22) vs Tennessee (02/26/20)

2 Players Scored 20+ Pts In Back-To-Back Gms: Jones (20/20) & Whitt (20/20) at Miss State (01/22/20) and vs TCU (01/25/20)

2 Players Scored 20+ Pts In 3 Straight: Jones (41/20/21) & Joe (20/21/24) vs Tulsa (12/14/19), Valpo (12/21/19) and Indiana (12/29/19)

3 Players Scored 20+ Pts in Same Game: vs Ole Miss (01/17/15)

Bobby Portis (23), Michael Qualls (22) & Rashad Madden (22)

Scored 20 or More Points in Five-Plus Consecutive Games: (5) by Mason Jones

Scored 20 or More Points in Five-Plus Consecutive Games: (5) by Mason Jones 20, 20, 34, 30, 40 (01/12/20 to 02/04/20)

Scored 20 or More Points in 10-Plus Consecutive Games: (11) by Todd Day 20, 23, 26, 26, 22, 31, 23, 21, 27, 21, 20 (12/01/90 to 01/12/91)

Scored 30 or More Points in 3 Straight Games: Mason Jones 34 vs. S. Carolina (01/29/20), 30 at Alabama (02/01/20), 40 vs Auburn (02/04/20)

Most Points in Back-To-Back Games: 82 by Martin Terry 35 at TCU (02/20/73) and 47 vs. SMU (02/24/73)

Consecutive Free Throws Made: 48 by Ricky Medlock (20 gms; 12/21/74 to 03/04/75)

Double-Double: Pts/Rebs: Reggie Chaney (17 & 11) at Missouri (02/08/20)

Double-Double: Pts/Assists: Jalen Harris (11 & 10) vs. UTSA (12/15/18)

Two Players with Double-Double in Same Game: vs. UTSA (12/15/18)

Daniel Gafford (13 pts, 14 rebs) and Jalen Harris (11 pts, 10 assists)

Had 5-Plus Assists in 5-Plus Consecutive Games: (6) by Jalen Harris

Had 5-Plus Assists in 5-Plus Consecutive Games: (6) by Jalen Harris 11, 6, 10, 12, 7, 10 (11/21/81 thru 12/15/18)

Had 10 or More Assists in Back-to-Back Games: Jalen Harris 10 vs. FIU (12/01/18) and 12 at Colorado State (12/05/18)

Three-Plus Players with 5-Plus Assists in a Game: vs. Montana State (11/21/18)

Jalen Harris (11), Isaiah Joe (5) and Desi Sills (5) Had 5 or More Steals in Back-to-Back Games: Ronnie Brewer

5 vs. Western Illinois (01/01/06) and 5 vs. Mississippi State (01/07/06)

# LAST TIME AN OPPONENT PLAYER...

# SCORING •

Scored 25 Points: 26 Tyson Carter vs Mississippi State (02/15/20) Scored 30 Points: 30 Dantez Walton vs Northern Kentucky (11/29/19)

Scored 40 Points: 45 Jodie Meeks vs. Kentucky (02/14/09)

Scored 50 Points: 56 Oscar Robertson vs. Cincinnati (03/15/58) (on record)

# FIELD GOALS MADE

Made 15 Field Goals: 17 (17-24) Jodie Meeks vs. Kentucky (02/14/09) Made 20 Field Goals: 21 Oscar Robertson vs. Cincinnati (03/15/58) (on record)

# FIELD GOALS ATTEMPTED •

Attempted 20 Field Goals: 22 (11-22) Braden Shackelford at Alabama (02/01/20) Attempted 25 Field Goals: 28 (11-28) Devan Downey vs. South Carolina (02/17/10)

# FIELD GOAL PERCENTAGE

Shot 100% FG (Min. 7 att): Adam Wing (8-8) vs. Evansville (12/08/15)

# 3-POINTERS MADE

Made 7 3-pointers: 7 (7-15) Tyler Hall vs. Montana State (11/21/18) Made 10 3-pointers: 10 (10-19) Lance Weems at Auburn (01/06/96)

# 3-POINTERS ATTEMPTED •

Attempted 15 3-pointers: 15 (7-15) Tyler Hall vs. Montana State (11/21/18) Attempted 20 3-pointers: 22 (5-22) Jeff Fryer vs. Loyola Marymount (03/16/89)

# FREE THROWS MADE

Made 10 Free Throws: 12 (12-13) Xavier Pinson at Missouri (02/08/20) Made 15 Free Throws: 15 (15-17) Keyontae Johnson at Florida (02/18/20)

# FREE THROWS ATTEMPTED •

Attempted 15 Free Throws: 17 (15-17) Keyontae Johnson at Florida (02/18/20) Attempted 20 Free Throws: 24 (18-24) Frank Williams vs. Illinois (12/08/01)

# FREE THROW PERCENTAGE

Shot 100% FT (min 10 att): 14-14 Grant Williams at Tennessee (01/15/19)

# REBOUNDS •

**Grabbed 15-19 Rebounds: 18 Kevin Samuel vs TCU (01/25/20)**Grabbed 20 Rebounds: 20 Antonio McDyess vs. Alabama (03/11/95)

• Grabbed 10 Offensive Rebounds: 11 Tyler Davis at Texas A&M (01/30/18)

• Grabbed 10 Defensive Rebounds: 11 Kevin Samuel vs TCU (01/25/20)

# ASSISTS •

Had 10 Assists: 11 Tremont Waters vs. LSU (01/12/19)

Had 13 Assists: 13 Chuck Evans at Mississippi State (01/27/93) (on record)

### STEALS •

Had 5 Steals: 6 Alpha Diallo at Providence (03/19/19)

Had 8 Steals: 8 Terry Conerway vs. Texas State (12/21/02)

### BLOCKED SHOTS

Had 6-9 Blocks: 7 Stefan Moody at Ole Miss (02/13/16)

Had 10 Plus Blocks: 10 P.J. Roberson vs. Grambling State (11/26/11)

# • TURNOVERS •

Committed 5-9 Turnovers: 5 Santiago Vescovi vs Tennessee (02/26/20)

Committed 10 Plus Turnovers: 12 Devin Gibson vs. UTSA (12/12/07)

# AST TIME ARKANSAS HIGHS...

# • SCORING •

Scored 100 Points: 104 vs. Oral Roberts (12/19/17) Scored 120-Plus Points: 121 vs. FIU (12/01/18)

Scored 50 Points in 1st Half: 50 vs Tulsa (12/14/19) Scored 50 Points in 2nd Half: 52 vs Rice (11/05/19)

Scored 60 or More Points in a Half: 63 (2nd) vs. FIU (12/01/18) Scored 70 or More Points in a Half: 71 (1st) vs. Alcorn (11/13/09)

Scored 80 or More Points in a Half: 88 (2nd) vs. U.S. International (12/09/89)

# FIELD GOALS MADE

Made 30 Field Goals: 31 (31-54) vs Vanderbilt (01/15/20) Made 40 Field Goals: 42 (42-69) vs. FIU (12/01/18) Made 50 Field Goals: 57 (57-99) vs. Troy (12/10/96) RECORD: 68 (68-101) vs. U.S. International (12/09/89)

# FIELD GOALS ATTEMPTED •

Attempted 70 Field Goals: 71 (31-71) vs Texas Southern (11/19/19)

Attempted 80 Field Goals: 83 (34-83) vs. Iona (11/30/14) Attempted 90 Field Goals: 99 (57-99) vs. Troy (12/10/96) Attempted 100 Field Goals: 101 (68-101) vs. US International (12/09/89) RECORD: 101 (68-101) vs. U.S. International (12/09/89)

# • FIELD GOALS PERCENTAGE •

Shot 60% FG: 60.9 (42-69) vs. FIU (12/01/18) Shot 70% or Better FG: 72.7 (32-44) vs. Alabama State (12/21/83) RECORD: 79.4 (27-34) vs. Texas Tech (1979)

# • 3-POINTERS MADE •

Made 15 3-pointers: 16 (16-24) vs. Mississippi State (01/09/16) Made 20 3-pointers: 21 (21-37) vs. Troy (12/10/96) RECORD: 21 (21-37) vs. Troy (12/10/96)

# 3-POINTERS ATTEMPTED •

Attempted 25 3-pointers: 25 (12-25) vs Missouri (02/22/20) Attempted 30 3-pointers: 31 (12-31) at Indiana (12/29/19) Attempted 35 3-pointers: 35 (11-35) vs. Montana State (11/21/18)

RECORD: 54 (19-54) vs. North Texas (12/30/98)

# 3-POINT PERCENTAGE •

Shot 50% 3PT FG (min. 15 att): 50.0 (9-18) vs. Ole Miss (03/02/19) Shot 60% or Better 3PT FG (min. 15 att): 61.1 (11-18) at Vanderbilt (03/06/19) RECORD (min. 15 att): 66.7 (16-24) vs. Mississippi State (01/09/16)

# • FREE THROWS MADE •

Made 20 Free Throws: 27 (27-33) vs Tennessee (02/26/20) Made 30 Free Throws: 34 (34-46) vs. UT Arlington (11/23/18) Made 40 Free Throws: 41 (41-49) at Kentucky (01/25/92) RECORD: 48 (48-53) vs. Ole Miss (01/17/04)

# • FREE THROW ATTEMPTS •

Attempted 40 Free Throws: 40 (26-40) vs South Carolina (01/29/20) Attempted 50 Free Throws: 53 (35-53) vs. Northeastern Illinois (11/16/97) Attempted 60 Free Throws: 65 vs. TCU (1955) **RECORD: 65 vs. TCU (1955)** 

# • FREE THROW PERCENTAGE •

Shot 80% FT (min. 10 att): 81.8 (27-33) vs Tennessee (02/26/20) Shot 90% or Better FT (min. 10 att): 94.4 (17-18) at LSU (01/08/20) RECORD (min 10 att): 100 3x - Best 16-16 at Kentucky (02/27/14)

# REBOUNDS •

Grabbed 40 Rebounds: 45 vs Rice (11/05/19)

Grabbed 50 Rebounds: 50 vs. FIU (12/01/18) Grabbed 55-Plus Rebounds: 55 vs. Utah Valley (01/03/15)

RECORD: 77 vs. Jackson State (01/22/02)

# • ASSISTS •

Had 25 Assists: 29 vs. Montana State (11/21/18) Had 30 Assists: 32 vs. Jackson State (11/22/96) Had 40 Assists: 40 vs. Troy (12/10/96) RECORD: 47 vs. U.S. International (12/09/89)

# STEALS •

Had 15 Steals: 15 at Georgia Tech (11/25/19)

Had 20 Steals: 24 vs. Maryland-Eastern Shore (01/02/01) Had 25 Steals: 26 vs. Louisiana-Monroe (11/25/00)

RECORD: 26 vs. Louisiana-Monroe (11/25/00)

# • BLOCKED SHOTS •

Had 10 Blocks: 10 vs Texas Southern (11/19/19) Had 13 Blocks: 14 vs. Georgia (01/29/19) Had 15 Blocks: 15 vs. South Alabama (12/30/91) RECORD: 18 vs. Missouri (12/05/95)

# MOST TURNOVERS

Had 20 Turnovers: 20 vs Austin Peay (12/03/19) Had 25 Turnovers: 25 at South Carolina (02/21/09) Had 30 Turnovers: 32 vs. Providence (11/16/07) RECORD: 32 vs. Providence (11/16/07)

# • FOULS •

Committed 25 Fouls: 26 at Tennessee (02/11/20) Committed 30 Fouls: 32 at Missouri (02/08/20)

RECORD: 38 vs. Missouri (12/04/61)

# .AST TIME ARKANSAS LOWS...

Held to 40-45 Points: 43 at Florida (01/22/11) Held to 46-49 Points: 46 at Mississippi State (02/09/16) Held to 50-55 Points: 50 vs. Florida (03/14/19) Held to 56-59 Points: 59 at Florida (02/18/20)

Held to 19 Points or Less in a Half: 18 (1st half) vs. Vanderbilt (02/07/17)

# • FIELD GOALS •

Held to Below 20 Field Goals Made: 15 (15-49) at Tennessee (02/11/20)

# • FIELD GOAL PERCENTAGE •

Held to 20-29% FG: 27.9 (17-61) vs. South Carolina (02/03/15) Held to 30-35% FG: .333 (19-57) vs Kentucky (01/18/20)

# • 3-POINTERS •

Did not Make a 3-pointer: 0 (0-2) at Texas (01/07/89) Held to 1-4 3-PT FG Made: 3 (3-16) at Florida (02/18/20) Held to 5-9 3-PT FG Made: 5 (5-16) at Tennessee (02/11/20) Attempted Single-Digit 3-pointers: 9 (6-9) vs TCU (01//25/20)

# • 3-POINT PERCENTAGE •

Shot 10% or Worse 3PT FG: 10.0 (1-10) at Mississippi State (02/09/16) Shot 11-19% 3PT FG: 16.7 (3-18) vs Northern Kentucky (11/29/19)

# • FREE THROWS •

Made Single Digit Free Throws: 6 (6-11) at Miss State (01/22/20) Attempted Single Digit Free Throws: 9 (7-9) vs. Georgia Tech (12/19/18)

# • FREE THROW PERCENTAGE •

Shot 40-49% FT: 40.0 (6-15) at Florida (01/17/18) Shot Below 40% FT: 26.7 (4-15) at Texas A&M (01/09/13)

### REBOUNDING

Had 19 or Fewer Rebounds: 19 at Missouri (03/05/13) Had 20-25 Rebounds: 23 vs Missouri (02/22/20)

# ASSISTS •

Held to 6 Assists or less: 6 at Tennessee (02/11/20)

### • STEALS •

Had No Steals: None on record Had 1 Steal: 1 vs. Florida (03/09/18)

Had 2-4 Steals: 4 vs Mississippi State (02/15/20)

# • BLOCKED SHOTS •

Had No Blocked Shots: 0 vs. Missouri (1/23/19)

# FEWEST TURNOVERS

Had 1-4 Turnovers: 4 vs. Georgia (01/29/19) Had 5-9 Turnovers: 7 vs Tennessee (02/26/20)

# FOULS •

Had Single Digit Fouls: 9 vs. LSU (02/17/07)

# ARKANSAS MISCELLANEOUS...

Played in an OT game:	<b>02/08/20 at Missouri</b>	<b>L, 79-83 (OT)</b>
Played in a 20T game:	01/23/18 at Georgia	W, 80-77 (2 OT)
Played in a 30T game:	02/09/80 vs. Houston	L, 90-84 (3 OT)
Beat AP team ranked 21-25: Beat AP team ranked 16-20: Beat AP team ranked 11-15: Beat AP team ranked 6-9: Beat AP team ranked 2-5: Beat AP team ranked #1: Beat AP Top 25 team on road: Beat AP Top 10 team on road:	03/09/18 vs. #23 Florida (SEC) 02/02/19 at #19 LSU 02/27/18 vs. #14 Auburn 12/30/17 vs. #9 Tennessee 01/27/64 vs. #1 North Carolina (PB) 02/02/19 at #19 LSU 02/09/94 at #4 Kentucky	W, 80-72 W, 90-89 W, 91-82 W, 95-93 (OT) W, 74-71 W, 65-64 W, 90-89 W, 90-82





# AST TIME AN OPPONENT HIGHS...

# • SCORING •

Scored 100 Points: 106 at Tennessee (01/15/19) Scored 110 Points: 117 at Ole Miss (12/10/73

Scored 50 Points in 1st Half: 55 at Tennessee (01/15/19) Scored 50 Points in 2nd Half: 51 at Tennessee (01/15/19)

Scored 60 or More Points in a Half: 60 (1st half) vs. Alabama (0228/96)

# • FIELD GOALS MADE •

Made 30 Field Goals: 30 (30-51) vs Mississippi State (02/15/20)

Made 40 Field Goals: 40 (40-68) by Texas (01/05/10) Made 45 Field Goals: 45 (45-80) vs. Pittsburgh (12/29/86)

# • FIELD GOALS ATTEMPTED •

Attempted 70 Field Goals: 70 (27-72) vs Valpo (12/21/19) Attempted 80 Field Goals: 83 (31-83) by FIU (12/01/018)

# • FIELD GOAL PERCENTAGE •

Shot 60% FG: 61.1 (15-23) vs. Auburn (02/17/16) Shot 65% FG: 67.7 (4-65) vs. North Carolina (03/23/08) Shot 69% FG: 69.8 (37-53) at Auburn (01/14/95)

# • 3-POINTERS MADE •

Made 15 3-pointers: 15 (15-30) at LSU (02/03/18) Made 17 3-pointers: 17 (17-33) at Auburn (02/20/19)

# • 3-POINTERS ATTEMPTED •

Attempted 25 3-pointers: 25 (7-25) vs Valpo (12/21/19) Attempted 30 3-pointers: 31 (8-31) vs Auburn (02/04/20) Attempted 35 3-pointers: 37 (6-37) by FIU (12/01/18)

# 3-POINT PERCENTAGE

Shot 50% 3PT FG (min 15 att): 51.5 (17-33) at Auburn (02/20/19) Shot 60% or Better 3PT FG (min 15 att): 62.7 (10-15) at South Carolina (02/09/19)

# • FREE THROWS •

Made 20 Free Throws: 21 (21-25) at Florida (02/18/20) Made 30 Free Throws: 34 (34-44) at Missouri (02/08/19) Made 40 Free Throws: 40 (40-50) vs. UMass (11/25/94)

# • FREE THROW ATTEMPTS •

Attempted 35 Free Throws: 38 (32-38) at LSU (02/02/19) Attempted 40 Free Throws: 44 (34-44) at Missouri (02/08/18) Attempted 50 Free Throws: 50 (39-50) vs. South Carolina (03/11/04)

# • FREE THROW PERCENTAGE •

Shot 80% FT (min. 10 att): .840 (21-25) at Florida (02/18/20) Shot 90% or Better FT (min. 10 att): .962 (25-26) at Ole Miss (01/11/20)

# REBOUNDING

Grabbed 45 Rebounds: 47 vs Kentucky (01/218/19) Grabbed 50 Rebounds: 52 at Missouri (02/08/20) Grabbed 55-Plus Rebounds: 56 vs. Georgia (01/29/19) • Grabbed 20 Offensive Rebounds: 23 at LSU (01/08/20)

# ASSISTS •

Had 25 Assists: 25 vs. Louisville (11/17/09) Had 30 Assists: 30 at UAB (01/27/90)

# STEALS •

Had 15 Steals: 15 at LSU (02/24/10) Had 18 Steals: 18 vs. Alcorn State (12/02/95)

# BLOCKED SHOTS •

Had 10 Blocks: 10 at Tennessee (01/22/14) Had 13 Blocks: 13 at Mississippi State (01/14/10)

# MOST TURNOVERS

Had 20 Turnovers: 21 vs Austin Peay (12/03/19) Had 25 Turnovers: 27 vs Rice (11/05/19) Had 30 Turnovers: 30 vs. Louisiana-Monroe (12/31/04)

# • FOULS •

Committed 10-14 Fouls: 15 at Miss State (01/22/20) Committed 15-19 Fouls: 18 vs Mississippi State (02/15/20) Committed 20-29 Fouls: 22 vs Tennessee (02/26/20) Committed 30-44 Fouls: 33 vs South Carolina (01/29/20)

# Committed 45 Fouls: 36 vs. Centenary (12/04/82)

# LAST TIME AN OPPONENT LOWS

# SCORING •

Held to 30-39 Points: 33 vs. Vanderbilt (01/12/13) Held to 40-45 Points: 43 vs North Texas (11/12/19) Held to 46-49 Points: 46 vs Montana (11/16/19) Held to 50-55 Points: 51 vs Texas Southern (11/19/19) Held to 56-59 Points: 55 vs Vanderbilt (01/15/20) Held to 19 Points or Less in a Half: 18 vs Montana (11/16/19)

# • FIELD GOAL PERCENTAGE •

Held to 21% or Worse FG: 20.97 (13-62) vs. Jackson State (11/22/02) Held to 20-29% FG: 28.6 (16-56) vs Rice (11/05/19) Held to 30-35% FG: 34.5 (19-55) vs Texas Southern (11/19/19)

# • 3-POINTERS •

Did not Make a 3-pointer: 0 (0-10) by Mississippi State (02/07/15) Held to 1-4 3-PT FG Made: 4 (4-17) vs Tennessee (02/26/20) Held to 5-9 3-PT FG Made: 6 (6-16) at Florida (02/18/20)

# • 3-POINT PERCENTAGE •

Shot 10% or Worse 3PT FG: 8.0 (2-25) vs Rice (11/05/19) Shot 11-19% 3PT FG: 19.0 (4-21) vs Missouri (02/22/20)

# • FREE THROWS •

Made 1-5 Free Throws: 3 (3-7) vs. Oral Roberts (12/19/17) Made 6-9 Free Throws: 7 (7-11) vs Valpo (12/21/19)

# FREE THROW ATTEMPTS

Attempted Single Digit Free Throws: 7 (3-7) vs. Oral Roberts (12/19/17)

# • FREE THROW PERCENTAGE •

Shot 40-49% FT: 47.4 (9-19) vs. Auburn (02/17/16) Shot Below 40% FT: 38.1 (8-21) vs. Texas State (12/22/18)

# REBOUNDING

Had 19 or Fewer Rebounds: 19 vs, Missouri-Kansas City (12/02/06) Had 20-25 Rebounds: 25 at Texas Tech (01/26/19)

# • ASSISTS •

Held to Single Digit Assists: 8 vs Tennessee (02/26/20)

### STEALS •

Had No Steals: 0 vs Vanderbilt (01/15/20) Had 1 Steal: 1 at Florida (01/17/18) Had 2-5 Steals: 3 vs Tennessee (02/26/20)

# BLOCKED SHOTS

Had No Blocked Shots: 0 vs Austin Peay (12/03/19)

# • FEWEST TURNOVERS •

Had Single Digit Turnovers: 9 at Providence (03/19/19)

# FOULS

Had Single Digit Fouls: 8 at Michigan (12/08/12)



Played 2 yrs at FAU and 1 at UNCW ... B.A. in Communication Studies from UNCW in May '19 ... Pursuing M.Ed.

in Adult & Lifelong Learning ... Member of Haitian National Team ... 3 career double-doubles ... Scored his 1,000th career point vs Dakóta ... Got 1st start with Arkansas vs Northern Kentucky ... 5 rebounds at Ole Miss ... 5 pts, 2 rebs, 1 assist at Miss State ... 4 rebounds and blocked shot vs TCU

FG FGA Pct 3FG 3FGA Pct FT FTA Pct Off Def Tot Avg PF FO Ast TO BIK Stl Pts Avg

51 131 46 50 1012

259 6

PF FO

152 5

212 3

66

2.9 270 8 PTS: 25 at UTEP (01/12/16) REB: 10 (2x) last at Mercer (12/21/18) AST: 3 vs UNC Greensboro (11/13/18)

**CAREER HIGHS** 

STL: 4 vs Webber (12/21/16) BLK: 2 (6x) last vs JMU (02/02/19)



G • So. • 6-5 • 180

87 2659 22.0

868 .399

455 .495

102 334 305

Pct 3FG 3FGA Pct

218 281

190 495 .384 113 143 .790 34 149 183

FT FTA

87 127 .685

1 of 10 Finalist for Jerry West Shooting Guard of the Year & Preseason 2nd Team All-SEC ... Made at least one 3 in 53 of 56 career gms (career-long streak of 34 gms) ... 192 career 3's is 7th on Arkansas' career top 10 ... SEC Player of the Week: 24 pts at Indiana ... 34 at Ole Miss (26 in 2nd half 8-of-10 FG) w/ 2 game-winning steals ... 33 points and five steals vs TX SOU ... Career-high 6 steals at GT ... Team-best 10 charges this season & had team-best 27 last year FGA Pct 3FG 3FGA Pct FT FTA Pct Off Def Tot Avg PF FO Ast TO BIK Stl Pts Avg

109 292 401 3.3

**CAREER HIGHS** 

PTS: 34 (2x) last at Ole Miss (01/11/20) **REB:** 9 at Georgia Tech (11/25/19) **AST:** 7 vs Rice (11/05/19)

STL: 6 (2x) last at Ga Tech (11/25/19) **BLK:** 2 (2x) last at 0le Miss (01/11/20)



55 54 1779 32.3 CARFFR ADRIO BAILEY

Clarence, La.

71

Jonesboro, Ark.

GP GS Min

2019 SEC Community Service Team ... On the SEC Men's Basketball Leadership Council & member of Arkansas SAAC ... 6th in SEC in BLKS (1.44) ... Had SEC career highs in pts (16) and rebs (8) at Florida ... Leads team w/ 123 deflections, including 9 vs Valpo & Auburn ... Five blocks vs Valpo including one to secure win w/ 36 seconds left ... Posted 1st career double-double w/ 12 pts & career-high 11 rebs vs Montana.

Pct Off Def Tot Avg

101 241 342

**CAREER HIGHS** 

PTS: 20 vs UC Davis (11/12/18) **REB:** 11 vs Montana (11/16/19) **AST:** 3 (4x) last at Ga Tech (11/25/19) STL: 4 vs North Texas (11/12/19)

BLK: 5 (3x) last vs Valpo (12/21/19)



**DESI SILLS** G • So. • 6-1 • 196 Did not have enough attempts to qualify for NCAA/SEC but led the team in 3PT% (.460) last season ... Shooting 42.9% from 3PT over last 10 ...SEC career-high 17 pts vs Mizzou ... 14 pts w/ career-high 4 steals vs Auburn ... 18 pts vs TCU (7-8 FG, 3-3 3PT)... Had 17 pts vs NKU and career-high 20 at WKU ... Pulled down career-high seven rebs vs Vandy ... Six reb vs North Teaxas and five boards vs both Valpo and Indiana.

Pct 3FG 3FGA Pct FT FTA Pct Off Def Tot Avg PF FO Ast TO BIK Stl Pts Avg

**CAREER HIGHS** 

PTS: 20 at Western Kentucky (12/07/19) **REB:** 7 vs Vanderbilt (01/15/20) **AST:** 6 vs FIU (12/01/18)

STL: 4 vs Auburn (02/04/20) BLK: 1 (2x) last vs Northern Ky (11/25/19)



JALEN HARRIS

Wilson, N.C.

93 56 2372 25.5

G • Jr. • 6-2 • 180

Republic, Mo.

2 career double-doubles ... Has five games with double-digit assists and 21 with at least 5 ... 31 games as Razorback with 1 or fewer TO (16 with zero) ... Has zero turnovers in 6 SEC games in 2020 .... Scored 11 in win at Bama, including a key 5-0 run ... Tied career-high with 4 steals vs Montana ... Led team in assists 6x this season ... Has made 12 treys this season (30%) after making just 8 all of last year (11.6%). Pct 3FG 3FGA Pct FT FTA Pct Off Def Tot Avg PF FO Ast TO BIK Stl

30 187 217

28 98

**CAREER HIGHS** 

PTS: 17 at South Carolina (02/09/19) **REB:** 9 vs Nevada (01/07/17) AST: 12 at Colorado State (12/05/18) STL: 4 (2x) last vs Montana (11/16/19) **520 5.6 BLK:** 2 vs Georgia (01/29/19)

OBUKWELU'S CAREER HIGHS



TY STEVENS

CAREER

STEVENS' CAREER HIGHS

PTS: 3 at Vanderbilt (03/06/19)

451 .373

REB: --AST: --

STL: --BLK:

2.3

328 146 EMEKA OBUKWELU • Jr. • 6-8 • 222

Plano, Texas

PTS: 43 vs Rhodes (12/03/17) REB: 20 vs Rhodes (12/03/17)

AST: 4 at Rust (01/19/17)

STL: 2 (2x) last at Louisiana Col (02/17/18) BLK: 4 vs Belhaven (01/13/18)



JAMARIO BELL • Sr. • 6-5 • 250 Junction City, Ark.



219

**BELL'S CAREER HIGHS** 

30 149 .201 154 217 .710

**REB:** 1 (2x) last at Tennessee (02/11/20)

AST: STL:

BLK: 2 at Tennessee (2/11/20)

STEVENS: 2nd year walk-on ... Played in 8 career games; 6 this season ... Only career points was an old fashion 3-point play at Vandy last year.

121

16 88

OBUKWELU: 2nd year walk-on ... Played 1st two seasons at Texas-Tyler ... Played in 6 games ... Had 3 rebounds in 1 minute vs Rice ... Pulled down 2 boards in 1:50 at Tennessee

BELL: Graduated Dec. 2019 (Rec & Sport Mgmt) ... 4-yr football letterman ... Joined hoops team Nov. 30 (NKU) ... 1st action came vs Tulsa, blocked a shot ... Got rebound vs Vandy ... Blocked two shots at Tennessee.



MASON JONES Desoto, Texas

CAREER

1 of 30 on Citizen Naismith Player of the Year Midseason Team ... LEADS SEC IN SCORING ... 9 career 30-pt gms (41 vs Tulsa • 40 vs AUB • 38 vs Miss St • 37 vs UT • 34 vs USC • 32 vs Rice • 30 at Bama • 30 vs Fla • vs Miss State) . Led team in scoring 27x in career ... Leads team in pts, reb, assists & steals ... 5+ rebs 21x this yr ... 3x SEC Player of the Week: 32 pts, vs Rice • 41 pts vs Tulsa • Back-to-back 30-pt gms vs USC and at Bama ... Two career double-doubles. FGA Pct 3FG 3FGA Pct FT FTA Pct Off Def Tot Avg PFFO Ast TO BIK Stl Pts Avg CAREER HIGHS

PTS: 41 vs Tulsa (12/14/19) REB: 12 vs South Carolina (01/28/20)

**AST:** 9 at Ole Miss (01/11/20) STL: 5 (2x) last at Ga Tech (11/25/19)



**ETHAN HENDERSON** 

61 52 1904 31.2

Got 1st career start at Florida and scored a career-high seven points ... 2nd career start vs Tennessee (2/26) and had career-highs with 9 rebs and 3 Blkd shots ... Threw down a dunk and blocked a shot in season opener vs Rice ... Had a put-back, two rebounds and a blocked shot vs Texas Southern ... Provided big spark in 9-0 run versus Austin Peav with a dunk, three rebounds (finished with four boards) and 3 blocked shots

295 704 .419 129 373 .346 313 384 .815 39 249 288 4.7 164 5 187 148 10 73 1032 16.9

BLK: 2 (7x) last vs TX Southern (11/19/19) CAREER HIGHS



Little Rock, Ark.

GP GS Min

FGA PCT 3FG 3FGA PCT FT FTA PCT Off Def Tot Avg PF FO Ast TO BIK Stl

PTS: 7 at Florida (02/18/20) **REB:** 9 vs Tennessee (02/26/20)

**AST:** 1 UT Arlington (11/23/18) STL: 2 at Tennessee (01/15/19) BLK: 3 (2x) last vs Tennessee (12/26/19)



Gr.Sr. • 6-3 • 175

Played at Arkansas as FR, transferred to SMU ... B.S. in Sport Management from SMU in May '19 ... Pursuing M.Ed. in Adult & Lifelong Learning ... 4th in FG% (.491), 6th in SEC in FG Made (161), 2nd in minutes ,(37:12) & 14th in ppg (14.1) ... Career-high 30 pts vs Vandy (14-24) w/ team-best 8 rebs & 2 blks... 7 career Double-Doubles w/ 1 Triple-Double ... 2 Double-doubles this yr: TX SOU (17 & 11) & WKU (17 & 12)

CAREER HIGHS

FGA Pct 3FG 3FGA Pct FT FTA Pct Off Def Tot Avg PF FO Ast TO BIK SI 1141 .472 214 328 .652 157 393 550 4.5 275 3 319 167 47 163 1306 10.6 Career-high 17 pts and tied carer-high w/ 11 rebs for 1st career double-double at Mizzou ... Also had 11

**REB:** 13 (2x) last vs Bradley (11/20/18) **AST:** 10 vs McNeese State (11/29/18) STL: 5 (3x) last vs Memphis (02/14/18)

PTS: 30 vs Vanderbilt (01/15/20)

**BLK:** 3 (2x) last at Memphis (01/19/19)



REGGIE CHANEY • So. • 6-8 • 222 Tulsa, Okla.

career highs in rebounds (11) and assists (5) vs Northern Ky ... Led team with 7 rebounds vs Tulsa ... Had 3 rejections vs South Dakota and at WKU ... Has 8 career games with at least 3 rejections FGA Pct 3FG 3FGA Pct FT FTA Pct Off Def Tot Avg PF FO Ast

rebs at Alabama and vs N. Ky. ... Tied career high w/ four steals in his season debut (TX SOU) ... Established

# **CAREER HIGHS**

PTS: 17 at Missouri (02/08/20) **REB:** 11 (3x) last at Missouri (02/08/20)

AST: 5 vs Northern Kentucky (11/30/19) STL: 4 (3x) last vs TX Southern (11/19/19)

**BLK:** 7 at Providence (03/19/19)



# **ERIC MUSSELMAN**

University of Arkansas Head Coach San Diego, 1987 As Arkansas Head Coach: 18-10 (1st yr) As Collegiate Head Coach: 128-44 (5th vr)

In 18 seasons as a head coach, finished 1st in his conf./division 13 times ... In 14 seasons as a pro head coach, led league in wins 7x (2nd-most wins 3x) ... In 4 years in college, won 3 conf. titles, played in 3 NCAA tourneys and won CBI championship ... Only needed 130 games as collegiate head coach to record 100 wins ... First coach in pro basketball history to win 100 games by the age of 28 ... In seven years as head coach in CBA, a As Pro Head Coach: 503-291 (14 seasons) league-best 24 of his players were called up to the NBA and he coached five All-Star games.

77 132 209

