11 SEC CHAMPIONSHIPS | 26 ALL-AMERICANS | 13 SEC PLAYERS OF THE YEAR | 49 NBA DRAFT PICKS

THE MATCHUP

TENNESSEE VOLUNTEERS

15-12, 7-7 SEC

Head Coach: Rick Barnes

Record at Tennessee: 103-62 (.624) / 5th year **Career Record:** 707-376 (.653) / 33rd year

vs. Arkansas: 6-5

vs

ARKANSAS RAZORBACKS

17-10, 5-9 SEC

Head Coach: Eric Musselman **Record at Arkansas:** 17-10 (.630) / 1st year

Career Record: 127-44 (.743) / 5th year

vs. Tennessee: 0-1

GAME 28 | TENNESSEE at ARKANSAS - Feb. 26, 2020 | 8:35 p.m. ET / 7:35 p.m. CT | Bud Walton Arena (19,200)



BROADCAST INFORMATION

TV | SEC Network

Mike Morgan, PxP Jon Sundvold, analyst Bill Palladino, producer

VIDEO STREAM

WatchESPN and ESPN app

RADIO | Vol Network

Bob Kesling, PxP Bill Justus, analyst Tim Berry, engineer

SATELLITE RADIO | SiriusXM

Sirius: 387 | XM: 977



ARKANSASRAZORBACKS.COM

PROBABLE STARTERS

Ten	Tennessee			Wt.	Yr.	Hometown	PPG	RPG	Other
G	25	Santiago Vescovi	6-3	188	Fr.	Montevideo, Uruguay	11.3	3.6	.372 3FG%
G	23	Jordan Bowden	6-5	193	Sr.	Knoxville, Tenn.	13.6	4.1	2.7 apg
G	5	Josiah-Jordan James	6-6	208	Fr.	Charleston, S.C.	7.3	5.6	2.8 apg
F	35	Yves Pons	6-6	215	Jr.	Fuveau, France	11.0	5.3	2.5 bpg
F	10	John Fulkerson	6-9	212	RS-Jr.	Kingsport, Tenn.	12.7	6.0	.621 FG%
Arkansas									
Arka	ansas		Ht.	Wt.	Yr.	Hometown	PPG	RPG	Other
Arka G	ansas 33	Jimmy Whitt Jr.	Ht. 6-3	Wt. 175	Yr. Grad.	Hometown Columbia, Mo.	PPG 14.4	RPG 4.7	Other .492 FG%
		Jimmy Whitt Jr. Jalen Harris							
G	33		6-3	175	Grad.	Columbia, Mo.	14.4	4.7	.492 FG%
G G	33	Jalen Harris	6-3 6-2	175 166	Grad. Jr.	Columbia, Mo. Wilson, N.C.	14.4 4.3	4.7 2.3	.492 FG% 2.4 apg

COME FLY WITH US

THE SERIES

- Tennessee leads its all-time series with Arkansas, 22-20, dating to 1936
- The Razorbacks have a 10-4 edge when the series is played in Fayetteville. Tennessee's only wins there came in 1993, 2003, 2007 and 2009
- Tennessee defeated Arkansas, 82-61, in Knoxville on Feb. 11.

A WIN WOULD...

- Give the Vols a four-game win streak in the series.
- Complete the season home-andhome sweep of the Razorbacks.
- Be Tennessee's 50th regularseason SEC victory under head coach Rick Barnes.

STORYLINES

- In Tennessee's home win over Arkansas on Feb. 11, true freshman Santiago Vescovi posted seasonhigh with 20 points and eight assists.
- In UT's last three games, **Jordan Bowden** is averaging a team-best 16.7 points while shooting .417 from 3-point range and posting a 2.6 assist/turnover ratio.
- However, Tennessee also is averaging 19.7 turnovers over its last three games and own a -7.3 turnover margin during that span.
- With 178 career 3-point makes, Jordan Bowden ranks ninth on Tennessee's all-time list. VFLs Jordan McRae and Vincent Yarbrough are tied for eighth with 179 3-pointers.
- In SEC road games, Jordan Bowden and John Fulkerson lead the Vols in scoring with 15.9 ppg and 12.6 ppg, respectively.
- During SEC play, freshmen account for 39.9 percent of Tennessee's total minutes played.

LAYUP LINES

- Tennessee ranks fourth nationally in average home attendance, drawing 18,795 fans per game this season.
- During SEC play, Tennessee leads the league in blocks (6.1 bpg) and owns the conference's best scoring defense (65.5 ppg).
- SEC Defensive Player of the Year candidate Yves Pons has blocked at least one shot in every game this season. He leads the SEC and ranks 20th nationally with 2.5 bpg. His 2.6 bpg during SEC play also leads the league.
- Freshman point guard Santiago Vescovi has made at least one 3-pointer in every game in which he's appeared (15).
- Barring injury or illness, senior guard Jordan Bowden will finish his career in the top five on Tennessee's list for career games played. Wednesday will be the 129th game in which he's appeared.

2019-20 SCHEDULE

8-5
10-5
3-6
2-1

NEU	ITRAL	2-1
DATE		E/RESUL
N5	UNC Asheville (SEC Network+)	W, 78-6
N12	Murray State (SEC Network)	W, 82-6
N16	1-vs. #20 Washington (ESPN+/TSN)	W, 75-6
N20	Alabama State (SEC Network+)	W, 76-4
N25	Chattanooga (SEC Network)	W, 58-4
N29	2-vs. Florida State (CBS Sports)	L, 60-5
N30	2-vs. #20 VCU	W, 72-6
D4	Florida A&M (SEC Network)	W, 72-4
D14	#13 Memphis (ESPN)	L, 51-4
D18	at Cincinnati (ESPN2)	L, 78-6
D21	Jacksonville State (SEC Network+)	W, 75-5
D28	Wisconsin (CBS)	L, 68-4
J4	LSU* (ESPNU)	L, 78-6
J7	at Missouri* (SEC Network)	W, 69-5
J11	South Carolina* (SEC Network)	W, 56-5
J15	at Georgia* (ESPNU)	L, 80-6
J18	at Vanderbilt* (SEC Network)	W, 66-4
J21	Ole Miss* (SEC Network)	W, 73-4
J25	3-at #3 Kansas (ESPN)	L, 74-6
J28	Texas A&M* (SEC Network)	L, 63-5
F1	at Mississippi State* (ESPNU)	L, 86-7
F4	at Alabama* (ESPNU)	W, 69-6
F8	#15 Kentucky* (CBS)	L, 77-6
F11	Arkansas* (SEC Network)	W, 82-6
F15	at South Carolina* (SEC Network)	L, 63-6
F18	Vanderbilt* (SEC Network)	W, 65-6
F22	at #13 Auburn* (CBS)	L, 73-6
F26	at Arkansas* (SEC Network)	8:30 p.n
F29	Florida* (ESPN2)	2 p.n
M3	at Kentucky* (ESPN)	9 p.n
M7	Auburn* (ESPN/ESPN2)	Noo
M11-15	SEC Tournament (SEC Network)	

Schedule Key

1-James Naismith Classic (Toronto, Ontario) 2-Emerald Coast Classic (Niceville, Fla.) 3-Big 12/SEC Challenge

*SEC Game

All Times Eastern; Opponent Rankings are AP



Are you viewing these game notes on a wifi-enabled mobile device? If so, click on any game's score above to view the video highlights from that contest.

JOINING THE ELITE

Rick Barnes has orchestrated an impressive ascension over the last two-plus seasons. Since the 2017-18 campaign began, Tennessee owns a 72-27 record. The Vols' 57-15 record spanning the 2017-18 and 2018-19 campaigns led the SEC both in terms of wins and winning percentage.

OUICK FACTS

THE BASICS

Location: Knoxville, Tenn. Founded: 1794 Conference: Southeastern Enrollment: 29,460 Colors: Orange & White Nickname: Volunteers Mascot: Smokey Band: Pride of the Southland

Interim University President: Randy Boyd Knoxville Chancellor: Dr. Donde Plowman Faculty Representative: Dr. Donald Bruce Director of Athletics: Phillip Fulmer Athletic Department Phone: 865-974-1220 Ticket Office Phone: 1-800-332-VOLS (8657)

COURT FACTS

THOMPSON-BOLING ARENA

Capacity: 21.678 Record in Arena: 395-134 (.747), 33rd season Record on Current Court: 64-16 (.800), 5th season Largest Crowd: 25,610 vs. Kentucky (1/21/89) Largest Crowd at Current Capacity: 22,326 vs. Gonzaga (1/7/09)

MEDIA INFORMATION

CREDENTIALS

Outlets interested in obtaining credentials to cover Tennessee basketball home games must apply for credentials via Sports Systems:

www.sportssystems.com/clients/seccredentials/

Applications for single-game credentials should be submitted at least one week in advance of the game(s) one plans to cover.

COVERING PRACTICE

Only select Tennessee basketball practices are open to the media. Contact Associate AD Tom Satkowiak (tomsid@tennessee.edu) for dates and times. See Page 281 of the Tennessee Media Guide for specific coverage guidelines.

WEEKLY PRESS CONFERENCES


During SEC play, Rick Barnes hosts weekly media press conferences in the Ray and Lucy Hand Digital Studio. Lunch for attendees is provided in the Media Relations office.

SEC COACHES TELECONFERENCE

This year's SEC coaches teleconferences are scheduled to occur Jan. 2 and 23 as well as March 9. The postseason call takes place March 16. All SEC teleconferences can be listened to online at SECsports.com shortly after conclusion

Order of Annearance (All Times Fastern)

Order of Appears	nice (All Tilles Easterly
11:00 a.m.	Jerry Stackhouse, Vanderbilt
11:07 a.m.	Michael White, Florida
11:14 a.m.	Frank Martin, South Carolina
11:21 a.m.	Tom Crean, Georgia
11:28 a.m.	Will Wade, LSU
11:35 a.m.	John Calipari, Kentucky
11:42 a.m.	Rick Barnes, Tennessee
11:49 a.m.	Eric Musselman, Arkansas
11:56 a.m.	Nate Oats, Alabama
12:03 p.m.	Bruce Pearl, Auburn
12:10 pm.	Kermit Davis, Ole Miss
12:17 p.m.	Ben Howland, Mississippi State
12:24 p.m.	Cuonzo Martin, Missouri
12:31 p.m.	Buzz Williams, Texas A&M



TENNESSEE ROSTER

No.	Name	Pos.	Ht.	Wt.	CI.	Hometown (Previous School)
12	Victor Bailey Jr.	G	6-4	186	Jr.	Austin, Texas (University of Oregon)
23	Jordan Bowden	G	6-5	193	Sr.	Knoxville, Tenn. (22 Feet Academy [S.C.])
4^	Jacob Fleschman	G	6-3	176	RS-Jr.	Austin, Texas (Westlake High School)
10	John Fulkerson	F	6-9	212	RS-Jr.	Kingsport, Tenn. (The Christ School [N.C.])
0	Davonte Gaines	G	6-7	178	Fr.	Buffalo, N.Y. (Hargrave Military Academy [Va.])
5	Josiah-Jordan James	G	6-6	208	Fr.	Charleston, S.C. (Porter-Gaud School)
30^	Brock Jancek	F	6-8	222	So.	Knoxville, Tenn. (Knoxville Catholic HS)
13	Jalen Johnson	G	6-6	196	RS-Jr.	Durham, N.C. (Wesleyan Christian Academy)
24^	Kofi Maze	G	6-3	183	Jr.	Bowie, Md. (Independence CC [Kan.])
21	Olivier Nkamhoua	F	6-8	224	Fr.	Helsinki, Finland (Bishop Walsh School)
3	Drew Pember	F	6-9	207	Fr.	Knoxville, Tenn. (Bearden HS)
34	Uroš Plavšić	F	7-0	240	RS-Fr.	Ivanjica, Serbia (Arizona State University)
35	Yves Pons	G/F	6-6	215	Jr.	Fuveau, France (INSEP Academy)
1	Lamonté Turner	G	6-2	187	RS-Sr.	Florence, Ala. (IMG Academy [Fla.])
25	Santiago Vescovi	G	6-3	188	Fr.	Montevideo, Uruguay (NBA Global Academy)

[^]walk-on

STAFF

Head Coach: Rick Barnes

Record at Tennessee: 103-62 (5th Year) Overall Record: 707-376 (33rd Year) Associate Head Coach: Michael Schwartz Assistant Coach: Desmond Oliver Assistant Coach: Kim English

Sports Performance Coach: Garrett Medenwald

Athletic Trainer: Chad Newman

Director of Player Development/Video Coord.: Bryan Lentz Director of Basketball Operations: Mary-Carter Eggert Director of Student-Athlete Development: Aubin Goporo Assistant to the Head Coach: IJ. Poole

Graduate Managers: Lucas Campbell, Luke Schapker,

Brad Woodson

PRONUNCIATION GUIDE

Jordan Bowden	BAU-din (like old FSU coach)
Davonte Gaines	duh-VAHN-tay
Aubin Goporo	aw-bin guh-POR-oh
Brock Jancek	JAN-sik
Kofi Maze	CO-fee
Garrett Medenwald	MAY-dihn-wald
Olivier Nkamhoua	OH-liv-ee-AY KAHM-wuh
Uroš Plavšić	Ü-rōsh PLÄV-chich
Yves Pons	EEV POHNS
Lamonté Turner	luh-MAHN-tay
Santiago Vescovi	sahn-tee-AH-go vess-CO-vee

TENNESSEE BASKETBALL MEDIA RELATIONS



TOM SATKOWIAK Associate AD for Communications Cell: 865-696-2897 Email: TomSID@tennessee.edu

Twitter: @TomSatkowiak



Media Relations Graduate Assistant Cell: 703-967-0776 Email: dpalumb1@vols.utk.edu

DOM PALUMBO

Twitter: @Dom_Palumbo9

SOCIAL















BY THE NUMBERS



There are only six active NCAA head coaches who have more career Division I wins to their credit than **Rick Barnes** (707).



Three Tennessee players were selected in the 2019 NBA Draft. No school in the country produced more.



Tennessee ranks <u>second</u> among Division I teams in assist percentage, having assisted on 64.7 percent of its field goals this season.

NOTEWORTHY

SECOND TIME'S A CHARM

- Over the last three seasons, Rick Barnes and his staff guided the Volunteers to an 11-1 record in regularseason rematch games (SEC Tournament games not included).
- The lone loss came this season at South Carolina.

ROAD WARRIORS

- Dating to the start of the 2017-18 season, Tennessee has won more than half of its true road games, going 18-13 (.581).
- That includes victories at Kentucky, Iowa State, Georgia Tech, Wake Forest, Memphis, Alabama and Florida.

TENACIOUS D

- Even when the Vols have struggled to produce offense, their smothering defense has kept them afloat.
- Tennessee has allowed only seven of 27 opponents to score 70 points, and the Vols rank among the top 25 nationally in both scoring defense (22nd, 62.5 ppg) and field-goal percentage defense (23rd, .392).
- The Vols also rank eighth nationally—and first in the SEC—with 5.9 blocks per game.

BOWDEN AMONG SEC'S BEST

- Senior guard **Jordan Bowden** ranks among the SEC's active career leaders in several statistical categories.
- He ranks third in points (1,308), fourth in steals (126), eighth in assists (248) and ninth in rebounds (447).
- Only Breein Tyree (Ole Miss) and Skylar Mays (LSU) have scored more career points among active players.

VESCOVI LOCKED IN FROM DEEP

- In his first 15 collegiate games, Vols true freshman **Santiago Vescovi** is shooting a team-best .372 (32 for 86) from 3-point range.
- After only four practices with his new teammates, he earned a starting nod in his debut Jan. 4 vs. LSU (seven days after arriving in the U.S.) and scored 18 points on six 3-pointers.
- Josiah-Jordan James on Vescovi's lefty release: "He has a slower jump shot. But if he gets it off, it's going in. It is so methodical."

YVES' OFFENSIVE EVOLUTION

- Yves Pons totaled 94 points while appearing in 59 games during his first two seasons as a Vol.
- In his first eight *games* as a junior, he scored 101 points (12.6 ppg).
- Now Tennessee's fourth-leading scorer with 11.0 ppg, Pons is shooting .483 from the field this year and has scored 10 or more points 15 times.
- In the ESPN 2021 NBA Mock Draft released Jan. 22, Pons was projected as the 52nd overall pick, going to Philadelphia.

PONS RIDING BLOCK STREAK

- Yves Pons, the SEC's leading shot-blocker, has blocked at least one shot in every game this season.
- His streak of 27 straight games with at least one block is the longest such streak by a Vol since at least the 1988-89 season (research is ongoing).
- Pons has blocked three or more shots in 15 games this season, including a program-record-tying six-block effort against Jacksonville State on Dec. 21.
- With four regular-season games left to play, he already ranks second on UT's single-season blocks list. The record is 73, by C.J. Black in 1997-98.

RANK	(PLAYER, SEASON	BLOCKS	GAMES	BPG
1	C.J. Black, 1997-98	73	29	2.52
2	Yves Pons, 2019-20	67	27	2.48
3	Kyle Alexander, 2018-19	64	37	1.73
4	Grant Williams, 2016-17	61	32	1.91
5	Doug Roth, 1988-89	60	30	2.00
6	Kyle Alexander, 2017-18	57	34	1.68
T-7	Grant Williams, 2018-19	55	37	1.49
T-7	C.J. Black, 1999-00	55	32	1.72
9	Armani Moore, 2015-16	54	33	1.64
10	Dyron Nix, 1986-87	53	29	1.83

VOLS ADJUSTING TO NEW, DEEPER 3-POINT LINE

- Per legislation passed in June of 2019, the NCAA this season extended the 3-point line from 20 feet 9 inches to match the international distance of 22 feet 13/4 inches.
- During Rick Barnes' previous four seasons at Tennessee, with the shorter distance in play, the Vols shot .351 (975 of 2,778) from beyond the arc.
- This season, with the line extended, Tennessee is shooting .306 (161 of 527) from 3-point range.

FRONTCOURT EFFICIENCY

- Through 27 games, starting forwards John Fulkerson and Yves Pons have combined to shoot 241-of-441 (.546) from the field.
- Fulkerson is averaging a team-best 1.69 points per shot this season.
- Fulkerson (+5.6) and Pons (+3.2) rank first and fourth among active Vols in plus/minus average, respectively.

WIN/LOSS COMPARISON

• Several statistical differences stand out in a comparison of Tennessee's wins vs. its losses.

WINS	STATISTIC	LOSSES
71.2	Points Per Game	61.2
55.8	Points Allowed Per Game	70.9
.352	FG Pct. Defense	.442
+6.3	Rebound Margin	-3.8
+0.9	-2.7	
14.9	Jordan Bowden PPG	12.0
14.3	John Fulkerson PPG	10.8
.306 (26-85)	Jordan Bowden 3FG Pct.	.238 (15-63)



SPECIALTY STAT TRACKER

Opponent	In Paint	Off TOs	2nd Chanc	e Bench
UNC Asheville	48	13	16	24
Murray State	26	18	9	18
vs. #20 Washingto	n 26	11	5	3
Alabama State	40	21	16	23
Chattanooga	18	3	11	<u>5</u> 2
vs. Florida State	14	11	5	2
vs. #20 VCU	30	4	9	13
Florida A&M	40	21	22	20
#13 Memphis	20	11	10	8
at Cincinnati	30	18	8	8
Jacksonville State		19	6	11
Wisconsin	18	7	8	17
LSU	18	9	10	4
at Missouri	16	13	5	11
South Carolina	28	14	11	8
at Georgia	28	6	16	19
at Vanderbilt	42	20	4	10
Ole Miss	30	15	5	24
at #3 Kansas	32	8	11	1
Texas A&M	30	18	3	3
at Miss. State	20	11	17	17
at Alabama	30	21	20	2 3
Kentucky	18	6	19	
Arkansas	40	8	13	16
at South Carolina	28	16	3	11
Vanderbilt	32	13	8	9
at Auburn	22	15	7	11
at Arkansas				
Florida				
at Kentucky				
Auburn				
SEC Tournament				
Total +/-	+26	-25	+26	-143
Season Highs	48	21 (2x)) 22 2	24 (2x)

FAST BREAK

The Volunteers under head coach **Rick Barnes** are 5-1 at home against bitter rival Kentucky, defeating the Wildcats in Thompson-Boling Arena in 2016, 2017, 2018 and 2019.

THE OPPONENT

NOTING THE RAZORBACKS



STAT LEADERS

SCOPING

SCOKING	0-03	rts.	FFO
Mason Jones	26-25	532	20.5
Isaiah Joe	21-20	340	16.2
REBOUNDING	G-GS	Rebs.	RPG
Mason Jones	26-25	154	5.9
Jimmy Whitt Jr.	27-27	127	4.7
ASSISTS	G-GS	Asts.	APG
Mason Jones	26-25	88	3.4
Jalen Harris	27-4	66	2.4
BLOCKS	G-GS	Blks.	BPG
Adrio Bailev	27-26	39	1.4

G-GS

DDG

0.4

STEALS	G-GS	Stls.	SPG
Mason Jones	26-25	41	1.6
Jimmy Whitt Jr.	27-27	38	1.4

12

27-27

ABOUT ARKANSAS

Jimmy Whitt Jr.

- After falling in five consecutive SEC contests, Arkansas bounced back on Saturday, taking down Missouri, 78-68, inside Bud Walton Arena. The Razorbacks were led by sophomore guard Isaiah Joe, who poured in a game-high 21 points while knocking down five 3-point field goals in his first game back from injury.
- First-year head coach Eric Musselman has led the Razorbacks to a 17-10 overall record thus far in 2019-20. His win total in year one leaves Arkansas just one win away from equaling its win total of 18 from a year ago.
- Joining Joe in the backcourt is junior guard Mason Jones. Jones is currently the SEC's second-leading scorer, averaging 20.5 points per contest. His average trails only Ole Miss's Breein Tyree. In conference play, Jones has stuffed the stat sheet even further, upping his average to 21.1 points per game. Jones has also shown great efficiency on the defensive end of the floor, leading the Razorbacks and ranking eighth in the SEC with 1.6 steals per game.
- The Razorbacks have also seen solid production from graduate transfer guard Jimmy Whitt Jr. Whitt Jr. is Arkansas' third-leading scorer, with 14.4 points per game and its second-leading rebounder, pulling in 4.7 boards per contest. He has also been huge on the defensive end for the Razorbacks, ranking second in both blocks (0.4 bpg) and steals (1.4 spg).
- One of the university's oldest traditions includes the Arkansas Senior Walk. The Senior Walk is a stretch of more than four miles of campus sidewalk that is etched with the names of every Arkansas graduate since 1871.

LAST TIME VS. ARKANSAS

- Tennessee freshman **Santiago Vescovi** logged season-highs with 20 points and eight assists as the Vols limited Arkansas to its fewest points in SEC play this season and posted a convincing 82-61 victory on Feb. 11, 2020, in Thompson-Boling Arena.
- The bounce-back win for Tennessee saw five Vols score in double digits, with Jordan Bowden tallying 16 points, six rebounds and three assists.
- **Jimmy Whitt Jr.** led the Razorbacks with 19 points on the night.
- Entering the clash, Arkansas averaged a conferencelow 10 turnovers per game in SEC play. The Vols logged 14 takeaways in the victory.
- Prior to the game, Arkansas' seven losses on the season were by a combined 32 points. The 21-point drubbing marked the Razorbacks' first double-digit loss of the year. They were one of nine teams in the nation to have not suffered a 10+ point loss coming into Tuesday night.
- The Big Orange lit up the nation's top 3-point defense, connecting on 37.5 percent of their 3-point attempts. It served as the best shooting percentage from the perimeter against the Hogs this season. The Razorbacks entered the game limiting opponents to just 24.6 percent from 3-point range.
- During an early 8-0 run by the Vols, highlighted by a nifty finger roll by Vescovi, the Razorbacks went nearly six first-half minutes without a point, turning the ball over six times in that span.
- Tennessee's suffocating defense surrendered a mere 23 first-half points to the Razorbacks, Arkansas' fewest points in a first half this season.
- Tennessee redshirt junior Jalen Johnson recorded his first career start in the win, his 63rd appearance in a Vol uniform. His steal and dunk early in the second half set the tone for the remainder of the contest.

MEMORABLE VOL PERFORMANCES AGAINST ARKANSAS

- Bristol, Tennessee, native Bobby Hogsett scored eight points and added 10 rebounds as Tennessee won its first-ever game against Arkansas, 77-57, on Dec. 27, 1963, in Shreveport, Louisiana.
- In front of 21,237 orange-clad fans, UT knocked off **Nolan Richardson's** fifth-ranked Razorbacks, 83-81, in Knoxville on Feb. 5, 1992. **Lang Wiseman** and **Allan Houston** both scored 26 points.
- The Vols upset No. 13 Arkansas in Fayetteville, 101-91, on Feb. 16, 1993, thanks to a double-double by **LaMarcus Golden** (22 points, 11 rebounds).
- Cleveland, Tennessee, native JaJuan Smith dropped 32 points on the Hogs during a 93-71 win over Arkansas in Knoxville on Feb. 5, 2008.
- Jordan McRae powered Tennessee to an 81-74 win over Arkansas on Jan. 22, 2014, exploding for 34 points—including UT's final 13—at Thompson-Boling Arena.

MUSSELMAN'S SEASON AT LSU SAW TIGERS SPLIT WITH THE VOLS

- Arkansas head coach Eric Musselman was an assistant coach on Johnny Jones' staff at LSU during the 2014-15 season.
- The Vols and Tigers met twice that year. LSU defeated UT, 73-55, in Knoxville. Less than three weeks later, Tennessee went to Baton Rouge and managed a 78-63 road win.
- Top performers on that LSU squad were forwards **Jarell Martin** and **Jordan Mickey**.
- **Donnie Tyndall** was Tennessee's head coach in 2014-15, and **Rick Barnes** was hired shortly after the conclusion of the season.

PRESEASON & IN-SEASON HONORS



Jordan Bowden

Naismith Memorial Basketball Hall of Fame

• Jerry West Award Watch List

Street & Smith's Superlatives

• SEC All-Sharpshooter Team

NCAA March Madness (Andy Katz)

• Top 11 Breakout Candidates

Preseason All-SEC

Coaches (2nd)

SEC Player of the Week (Nov. 18, 2019)



Josiah-Jordan James

Athlon Sports Superlatives

• No. 9 Impact Freshman ESPN.com

• No. 10 Impact Freshman



Lamonté Turner

Naismith Memorial Basketball Hall of Fame

Bob Cousy Award Watch List


Preseason All-SEC

• Blue Ribbon, Coaches (2nd)

Street & Smith's Superlatives

• SEC All-Defense Team

James Naismith Classic Game MVP (Nov. 16, 2019) Emerald Coast Classic All-Tournament Team



SO MANY ROSTER MOVES!

- The biggest storyline of of Tennessee's season has been the unusual abundance of roster moves the team had to work through. A timeline follows...
- Preseason The Vols received word that transfer big man Uroš Plavšic's waiver for immediate eligibility was denied; it was also denied on appeal shortly thereafter.
- Nov. 20 It was announced that redshirt sophomore forward Zach Kent decided to step away from the program indefinitely.
- Dec. 11 Kent entered the NCAA Transfer Portal (he has since transferred to Delaware State).
- Dec. 21 Fifth-year guard **Lamonté Turner** announced that he was ending his UT playing career immediately due to thoracic outlet syndrome.
- Dec. 28 18-year-old, Uruguayan guard Santiago Vescovi arrived in Knoxville and joined the team. He started in his college debut seven days later.
- Jan. 14 The NCAA's Committee for Legislative Relief informed UT that Plavšic's final appeal resulted in a reversal of the NCAA's initial decision. Plavsic became eligible to compete immediately (after being forced to sit out the team's first 15 games).
- Feb. 1-11 Starting guard **Josiah-Jordan James** misses four straight games with a groin injury.

WINDICATORS

- Tennessee under Rick Barnes is 50-6 when holding its opponent below a .390 field-goal percentage.
- Tennessee under **Rick Barnes** is 44-3 when it takes a double-digit lead into halftime.
- The Vols are 9-1 this season when they total 16 or more assists as a team.
- The Vols are 5-2 during Josiah-Jordan James career when he records five or more assists.

GUARDS HITTING THE GLASS

- Did you know that Vols senior Jordan Bowden has the ninth-most career rebounds among all active players in the SEC? He has 447 boards in his career.
- True freshman Josiah-Jordan James ranks second on the team with 5.6 rpg. He stands as one of the league's top-rebounding freshmen.
- James pulled down 13 rebounds in UT's win over Alabama State on Nov. 20 and has totaled 10+ rebounds twice this year.

INITIATE LOCKDOWN SEQUENCE

- History indicates that teams are likely to experience a lengthy scoring drought when they face the Vols.
- <u>15</u> times this season, Tennessee has held an opponent scoreless or without a field goal for a span exceeding five minutes of game action.

DURATION	OPPONENT	DETAILS
12:02	Memphis	One field goal (1-13)
9:39	Alabama State	No field goals (0-11)
8:40	VCU	No field goals (0-11)
7:21	Murray State	Scoreless (0-10)
6:58	Auburn (A)	No field goals (0-7)
6:38	Florida State	No field goals (0-6)
6:14	Chattanooga	Scoreless (0-9)
6:11	South Carolina (H)	No field goals (0-10)
5:52	Arkansas (H)	Scoreless (0-3)
5:41	Florida A&M	No field goals (0-6)
5:35	Kansas	No field goals (0-2)
5:34	Vanderbilt (H)	Scoreless (0-7)
5:31	UNC Asheville	No field goals (0-5)
5:05	Vanderbilt (A)	No field goals (0-3)
5:00	Texas A&M	No field goals (0-8)

TURNOVER WOES UNUSUAL

- Approaching the end of the regular season, this is the most turnover-prone team of Rick Barnes' tenure at Tennessee.
- These Vols average 13.9 turnovers per game (14.3 in SEC play). Tennessee's previous high under Barnes was the 2016-17 squad, which averaged 12.5 tpg. It's the highest average for any Barnes team since his 2012-13 Texas squad averaged 14.8 tpg.
- Upperclassmen are responsible for 52.7 percent of those turnovers (22.9 percent by seniors and 29.8 percent by juniors).
- Freshmen have committed 44.7 percent of the team's turnovers.
- To add some context, upperclassmen account for 63.4 of the team's total minutes played. Freshmen own 36.2 percent of the team's minutes.

UTROSTER FEATURES SEVEN LEFTIES

- While most studies estimate that 10 percent of the population ils left-handed, lefties make up nearly half of this Tennessee basketball team. Seven current Vols are "southpaws."
- UT's left-handers include: Victor Bailey Jr., John Fulkerson, Davonte Gaines, Josiah-Jordan James, Jalen Johnson, Yves Pons and Santiago Vescovi.
- Tennessee has more left-handed players than any other team in the SEC this season.
- During the season-opening win vs. UNC Asheville (11/5/19), UT had five lefties on the court for a stretch.

NATIONAL POLLS

ASSOCIATED PRESS POLL

upgai	ed: Feb. 24		
Rank	School	Record	Points
1	Kansas (62)	24-3	1598
2 3 4 5 6 7 8	Baylor (2)	24-2	1532
3	Gonzaga	27-2	1442
4	Dayton	25-2	1413
5	San Diego State	26-1	1287
6	Florida State	23-4	1247
7	Duke	23-4	1186
8	Kentucky	22-5	1130
9	Maryland	22-5	1124
10	Creighton	22-6	986
11	Louisville	23-5	966
12	Villanova	21-6	928
13	Seton Hall	20-7	842
14	Oregon	21-7	653
15	Auburn	23-4	643
16	Penn State	20-7	618
17	BYU	23-7	598
18	lowa	19-8	489
19	Michigan	18-9	329
20	West Virginia	19-8	313
21	Colorado	21-7	291
22	Texas Tech	18-9	226
23	Ohio State	18-9	210
24	Michigan State	18-9	160
25	Houston	21-7	102

Receiving votes: Arizona State 95, Illinois 82, Arizona 71, Butler 51, Virginia 50, Marquette 41, Stephen F. Austin 29, LSU 24, ETSU 13, Utah State 9, Florida 8, Wisconsin 7, New Mexico State 2, Liberty 2, Northern Iowa 2, UCLA 1

Dropped from rankings: Marquette 19, Butler 21, Arizona 24

USA TODAY COACHES' POLL

Updated: Feb. 24

Rank	School	Record	Points
1	Kansas (30)	24-3	798
	Baylor (2)	24-2	760
3	Dayton	25-2	723
4	Gonzaga	27-2	704
2 3 4 5 6 7	San Diego State	26-1	631
6	Florida State	23-4	597
7	Duke	23-4	579
8	Maryland	22-5	553
<u>8</u>	Kentucky	22-5	543
10	Louisville	23-5	531
11	Creighton	22-6	462
12	Villanova	21-6	449
13	Seton Hall	20-7	423
14	Penn State	20-7	318
15	Auburn	23-4	316
16	Oregon	21-7	276
17	lowa	19-8	264
18	BYU	23-7	240
19	West Virginia	19-8	194
20	Colorado	21-7	155
21	Texas Tech	18-9	153
22	Michigan	18-9	139
23	Ohio State	18-9	132
T-24	Arizona	19-8	118
T-24	Michigan State	18-9	118

Receiving Votes: Houston 58, Butler 48, Arizona State 27, Illinois 25, Marquette 19, Virginia 13, LSU 12, Saint Mary's 7, ETSU 6, Northern Iowa 3, Wisconsin 3, Stephen F. Austin 3 Dropped from rankings: Marquette 19, Houston 22, Butler 23

TRACKING TENNESSEE

	AP	Coaches
Pre	RV	25
11/11	RV	no poll
11/18	20	17
11/25	17	16
12/2	21	20
12/9	19	T-17
12/16	21	21
12/23	RV	RV
12/30	NR	NR
1/6	NR	NR
1/13	NR	NR
1/20	NR	NR
1/27	NR	NR
2/3	NR	NR
2/10	NR	NR
2/17	NR	NR
2/24	NR	NR
3/2	-	-
3/9	-	-
Final	-	-

Ratings Tracker (through Feb. 23)
ESPN.com BPI 53
KenPom.com 66
NCAA NET Rankings 64
Sagarin 58

Tennessee's "Best" NET Wins: 40 Alabama, 45 Arkansas, 58 VCU, 63 South Carolina

2019-20 SEC STANDINGS (through Feb. 24)

	SEC	Pct.	Н	Α	ALL	Pct.	Н	Α	N	Postseason
Kentucky	12-2	.857	7-0	5-2	22-5	.815	15-1	62	1-2	W6
Auburn	10-4	.714	7-0	3-4	23-4	.852	15-0	4-4	4-0	W1
LSU	10-4	.714	6-1	4-3	19-8	.704	13-2	5-4	1-2	W1
Florida	9-5	.643	6-1	3-4	17-10	.630	10-3	3-6	4-1	L1
Mississippi State	8-6	.571	6-1	2-5	17-10	.630	12-2	3-6	2-2	L!
South Carolina	8-6	.571	5-2	3-4	16-11	.593	10-5	6-4	0-2	L2
Texas A&M	8-6	.571	4-3	4-3	14-12	.539	10-5	4-3	0-4	W3
Alabama	7-7	.500	4-3	3-4	15-12	.556	9-4	4-6	2-2	W1
Tennessee	7-7	.500	4-3	3-4	15-12	.556	10-5	3-6	2-1	L1
Arkansas	5-9	.357	3-4	2-5	17-10	.630	13-4	4-6	0-0	W1
Missouri	5-9	.357	5-2	0-7	13-14	.482	11-3	1-9	1-2	L1
Georgia	4-10	.286	3-4	1-6	14-13	.519	11-4	2-7	1-2	W2
Ole Miss	4-10	.286	3-4	1-6	13-14	.482	10-5	1-8	2-1	L3
Vanderbilt	1-13	.071	1-6	0-7	9-18	.333	9-9	0-8	0-1	L5



TEAM NOTES

BOWDEN'S HS JERSEY RETIRED

- On Thursday, Dec. 19, Knoxville's Carter High School retired Jordan Bowden's No. 3 jersey.
- All of Bowden's Tennessee teammates attended the ceremony, joining Bowden and his family on the court.

VOLS SIGN NATION'S #4 CLASS

- Nov. 13, 2019, was an historic day for the Tennessee basketball program, as the Volunteers received signed National Letters of Intent from three elite prospects who comprise one of the most outstanding recruiting classes in program history.
- Five-star prospects Keon Johnson and Jaden Springer and four-star prospect Corey Walker Jr. give Tennessee a signing class that is ranked as high as No. 4 nationally by 247Sports, Rivals and ESPN. All three of those services also list Tennessee's three signees among the top 40 prospects in the Class of 2020.
- All three signees are expected to enroll in the summer of 2020 and will be freshmen next season.
- All three also were named to the Atlanta Tipoff Club's watch list for the 2020 Jersey Mike's Naismith High School Trophy for Boys Player of the Year Award.
- Springer is a 2020 McDonald's All-American.
- Including current freshman Josiah-Jordan James, Tennessee has now signed four national top 50 recruits during the Barnes era.

FUTURE FOES

- Tennessee next season will finish up home-and-home series with Cincinnati (in Knoxville) and Wisconsin (in Madison). Both series began this season.
- And as the third and final game of the current contract, Tennessee will face in-state foe Memphis next season in Nashville at Bridgestone Arena.

TENNESSEE SET TO PLAY IN 2020 CHARLESTON CLASSIC

- Tennessee is set to join the eight-team field at the 2020 Charleston Classic, which takes place Nov. 19-22, 2020, in beautiful and historic Charleston. South Carolina.
- The tournament field also includes Florida State, Houston, Oklahoma State, Penn State, Seton Hall, VCU and host College of Charleston.
- Games will take place at CofC's 5,100-seat TD Arena.

DIPLOMA CULTURE

- Having graduated last May, senior **Lamontè Turner** is taking graduate-level courses this season.
- Junior guard Jalen Johnson graduated Dec. 13, while fellow juniors Jacob Fleschman and John Fulkerson project to complete their degrees in May.

SEVEN EARN VOLSCHOLAR STATUS

- Seven members of Tennessee's roster are wearing the VOLScholar patch on their jersey this semester: Jacob Fleschman, John Fulkerson, Davonte Gaines, Brock Jancek, Kofi Maze, Drew Pember and Uroš Plavšic.
- To be eligible to wear the patch, UT student-athletes must achieve a 3.0 GPA in either of the two previous semesters, or they must own a cumulative 3.0 GPA.

WE LOVE A PACKED HOUSE

- Dating to the start of last season, Tennessee has played 20 games in front of sold-out—and sometimes over-capacity—crowds.
- That includes seven home games as well as games at Memphis, Florida, Vanderbilt, South Carolina, Kentucky, LSU, Ole Miss, Auburn (twice), the 2019 Emerald Coast Classic (two games), Cincinnati and Kansas.

VOLS' SIX FRESHMEN AVERAGE 6-71/2

- Tennessee's six scholarship freshmen have an average height of 6-71/2.
- Santiago Vescovi is the shortest of the bunch at 6-3. The others, in ascending order, are Josiah-Jordan James (6-6), Davonte Gaines (6-7), Olivier Nkamhoua (6-8), Drew Pember (6-9) and Uroš Plavšic (7-0).
- The full team boasts an average height of 6-6.

COMPREHENSIVE EXCELLENCE

- Six Tennessee athletics teams are currently ranked in the top 25 of their respective sports—including one ranked No. 3.
- Those teams include women's swimming (No. 3, TYR/CSCAA), men's track & field (No. 9, USTFCCCA), men's tennis (No. 10, ITA), softball (No. 12, ESPN), men's swimming (No. 12, TYR/CSCAA) and baseball (No. 24, D1Baseball.com).
- Women's tennis is ranked just outisde the top 25, landing at No. 26 (ITA).

ONE-LOSS VOL MANAGERS RANKED NO. 3 IN THE COUNTRY

- Tennessee's manager team is 8-1 this season and has ranked No. 3 the @ManagerGames_national rankings.
- The Vol managers—who spent much of the season ranked No.1 in the country—own a +9.7 scoring margin, with victories over Memphis (73-70), Wisconsin (87-53), LSU (72-61), Missouri (74-64), Ole Miss (76-74), Texas A&M (70-50), Mississippi State (63-58) and South Carolina (77-60).
- The Tennessee managers' lone loss came on the road at Alabama on Feb. 3. It was a miserable shooting performance by the cagers in orange, who fell, 61-46.

"QUOTES"

COMMENTS THAT TELL A STORY

"What he's done is turn himself from being college basketball's apex athletic freak into a very legitimate NBA prospect. He's one of the best defenders you'll find in the collegiate ranks. He's built like D.K. Metcalf, he can move like a ballet dancer and he has the vertical of someone that can win an NBA dunk contest. Players like that don't come around too often."

- Rob Dauster (NBC Sports) on Yves Pons

"He's adjusting way easier than I would if I went to Uruguay. He's tough. He's a competitor, and he has a lot of fight in him. I love that about him."

- Jordan Bowden on Santiago Vescovi

"I grew up coming to all the games when I was younger with my mom and seeing all of the tradition and all of the fans. It's something that I wanted to be a part of, so coming here to play basketball was a dream come true."

- Jordan Bowden, Knoxville native

"I want to play more than I have in past seasons. I want to be solid, be able to bring something to the table every day and be consistent, not just a one-trick pony. I want to do all things—make shots but finish some in transition, rebound, a steal here, a block there, a deflection—just be an all-around player. I want to focus on that role and be able to expand on it if called to do so."

- Jalen Johnson

"I was not always the tall kid. In high school I was 6-foot. I had always been a guard. I played guard all through middle school, freshmen year. So then freshmen to sophomore year I went from 6-foot to 6-6. You can see it on my learner's permit. So I went from 6-foot to 6-6, then 6-6 to 6-8 and then 6-8 to 6-10."

- Drew Pember

"Coach Barnes coaches the walk-ons, everybody the same, the same treatment. You would think, 'Coach, why you spending time coaching him? That doesn't make sense. Why?' But he has a motive for everything. I've seen it with me. He coached me (tough) my sit-out year. The next year, I knew everything. So he has a reason why he does stuff. I talk to VJ (Bailey) a lot about that."

- Lamonté Turner

255 WEEKS IN THE TOP 25 RANKINGS

 During his 33 seasons as a head coach, Rick Barnes has guided his teams to a total of 255 weeks in the Associated Press Top 25 rankings. That includes 118 total weeks in the top 10.

SCHOOL	WEEKS IN TOP 25	WEEKS IN TOP 10
George Mason	0	0
Providence	2	0
Clemson	34	14
Texas	180	84
Tennessee	39	20
TOTAL	255	118

VOLS SEE NATION'S LONGEST HOME WIN STREAK HALTED AT 31

- Tennessee's Dec. 14 loss to 13th-ranked Memphis ended a 31-game home win streak for the Vols. It was the longest active streak in the nation at the time.
- The streak dated to the 2017-18 season. The Vols won their final eight games at Thompson-Boling Arena that year before going 18-0 at home last season.
- Tennessee's most recent previous loss in Knoxville was a 94-84 loss to Auburn on Jan. 2, 2018.

TENNESSEE LOST 70 PERCENT OF ITS SCORING, TOP THREE SCORERS

- After losing four of the five starters from last year's squad and eight total players, the Vols have gone from one of the most experienced rosters in college basketball to one of the greenest.
- Of its 3,035 total points scored last season, Tennessee returned just 922 points—30 percent of its total scoring.
- UT's top three scorers from a year ago in Grant Williams (18.8 ppg), Admiral Schofield (16.5 ppg) and Jordan Bone (13.5 ppg) either graduated or elected to forgo their senior season to pursue a professional playing career.
- In addition to scoring, Tennessee also lost the majority of its production from last season in blocks (71.9%), assists (66.0%) and rebounding (65.1%).

BAILEY ON THE BENCH THIS YEAR

- After transferring from Oregon this past summer, guard Victor Bailey Jr. is sitting out this season and will have two years of remaining eligibility starting next year.
- Bailey played in 73 games at Oregon, including eight starts, and averaged 7.0 points in 17.9 minutes per game. As a sophomore last season, he scored in double figures 13 times and dropped a season-high 20 points on UCLA.
- Residents of Austin, Texas, the Bailey family is very familiar with Rick Barnes. Bailey's mother, 1996 Olympic bronze medalist Tonja Buford-Bailey, was an assistant track coach at the University of Texas while Barnes was leading the Longhorns' hoops program.
- Bailey Jr.'s father, Victor Bailey Sr., was a second-round NFL Draft pick out of Missouri in 1993 (wide receiver).

SCHWARTZ PROMOTED; RISING STAR ENGLISH JOINS STAFF

- After former lead assistant Rob Lanier accepted the head coaching job at Georgia State last spring, Rick Barnes promoted Mike Schwartz to associate head coach (the same title Lanier held).
- The vacancy created by Lanier's departure was very quickly filled, as Barnes immediately hired rising star Kim English as an assistant coach. A former All-Big 12 performer at Missouri and NBA Draft pick, English had previously worked as an assistant at Tulsa and most recently Colorado.
- Immensely confident in each of his assistants, Barnes often publicly asserts that each of them, **Desmond Oliver** included, is ready to take the reins as a Division I coach now.

VOLS' ROSTER BOASTS INTERNATIONAL FLAVOR

- •Tennessee head coach **Rick Barnes** has vastly expanded the program's recruiting pipelines since arriving on Rocky Top, including internationally. Since his hiring in 2015, Barnes has now signed six international players.
- Junior wing **Yves Pons**, from Fuveau, France, has seen his role increase significantly this season.
- Pons—who was born in Port-au-Prince, Haiti—attended the INSEP (National Institute of Sport and Physical Education) Academy in Paris. Other notable INSEP basketball alums include Boris Diaw, Tony Parker and Ronny Turiaf.
- The Vols' other international team members this season are forwards Olivier Nkamhoua, from Helsinki, Finland, Uroš Plavšic, from Ivanjica, Serbia, and Santiago Vescovi, from Montevideo, Uruguay.
- Nkamhoua competed for Finland (as a 6-4 point guard) in 2016 FIBA U16 European Championships divisional play. He is a true freshman this season.
- Plavšic, a redshirt freshman, has competed against fellow Serbian and NBA All-Star Nikola Jokic of the Denver Nuggets, as well as Croatian NBA center Ivica Zubac
- Vescovi is a mid-year enrollee who joined the team in December of 2019. The true freshman guard came to UT from the NBA Global Academy in Canberra, Australia.
- All four players are the first from their respective countries to play for the Vols. Overall, Tennessee has signed 11 international players in its program history.

INTERNATIONAL LINEUP

- It hasn't happend yet, but this year's Vols could potentially play a lineup that features five different nationalities: American (multiple Vols), Finnish (Nkamhoua), French (Pons), Serbian (Plavšić) and Uruguayan (Vescovi).
- For three straight games in February, four nationalities were represented in UT's starting lineup. That was a first in program history.

PONS LOGGED FIBA MINUTES IN FRANCE

- Junior Yves Pons spent the summer training with the U20 French National Team and then competing in the FIBA U20 European Championships July 13-21 in Israel.
- Pons started all seven games for France, averaging 2.6 points per game.
- The French team fell to Germany in the third-place game.

EGGERT'S EFFICIENCY AN ASSET

- Mary-Carter Eggert is one of only two women who serve as the Director of Basketball Operations with a men's program at the "major-conference" level (Cal employs the other).
- Now in her fifth year in that vitally important role, Eggert keeps the program organized, efficient and running smoothly like a well-oiled machine.
- Vols freshman Josiah-Jordan James: "MC is really
 the mastermind behind it all. She's our coach off
 the court. She plays a big role in all of the players'
 lives by checking on us daily, making sure we have
 everything we need, and she always keep our
 spirits up. She brightens every room she's in, and
 Tennessee basketball wouldn't be as great as it is
 without her."

"BLACKJACK" EARNS SCHOLARSHIP

- Redshirt junior guard **Jacob Fleschman**, known to his coaches and teammates as "Blackjack," has been placed on scholarship after spending his first three and a half years with the program as a walk-on.
- Coach Rick Barnes made the surprise announcement in the locker room following Tennessee's win at Vanderbilt on Jan. 20.

TEAM STAT RANKINGS (SEC & NGAA)

Category Stat	SEC	NCAA	SEC*
Scoring Offense 66.8	13	295	66.4 13
Scoring Defense 62.5	1	22	65.5 1
Scoring Margin +4.3	9	119	+0.9 8
FG Pct. .428	12	224	.426 8
FG Pct. Defense .392	3	23	.392 2
3FG Pct. .306	11	305	.307 11
3FG Pct. Defense .316	7	98	.311 7
Free Throw Pct. .757	4	35	.771 5
Rebounds Per Game 35.4	9	173	33.7 10
Rebound Defense 33.7	T-5	-	34.4 5
Rebound Margin +1.8	8	128	-0.7 8
Off. Rebs Per Game 10.1	10	165	10.0 T-9
Def. Rebs Per Game 25.3	T-7	195	23.7 10
Assists Per Game 14.9	1	47	14.3 T-2
Assist/Turnover 1.1	2	113	1.0 5
Turnovers Per Game 13.9	9	237	14.3 13
Turnover Margin -0.7	10	245	-1.1 10
Blocks Per Game 5.9	1	8	6.1 1
Steals Per Game 6.3	11	184	6.5 T-6
Fouls Per Game 18.1		219	20.0 -
SEC thru Feb. 23 NCAA thru Feb. 2	23	* Conferer	nce games <u>only</u>

GAMES STARTED

Streak	2019-20	Career	SEC
-	-	8	-
27	27	95	50
27	27	34	14
-	1	1	-
2	22	22	69
-	2	2	2
-	-	-	-
-	-	-	-
-	3	3	3
27	27	40	20
-	11	35	17
15	15	15	14
	- 27 27 - 2 - - - - - - - - -	27 27 27 27 27 27 2 22 - 2 - 3 27 27 27 - 11	27 27 95 27 27 34 - 1 1 2 22 22 - 2 2 3 3 27 27 40 - 11 35

NON-CONFERENCE BREAKDOWN

Team	Current Record	Result
UNC Asheville	13-14	W, 78-63
Murray State	20-8	W, 82-63
Washington	13-15_	W, 75-62
Alabama State	8-18	W, 76-41
Chattanooga	17-12	W, 56-48
Florida State	23-4_	L, 60-57
VCU	17-10	W, 72-69
Florida A&M	11-14	W, 72-43
Memphis	19-8_	L, 51-47
Cincinnati	18-9	L, 78-66
Jacksonville State	e 12-17	W, 75-53
Wisconsin	17-10_	L, 68-48
Kansas	24-3	L, 74-68
		through Feb. 23



THOMPSON-BOLING ARENA



CAPACITY: 21,678 | OVERALL RECORD IN 33 YEARS AT THOMPSON-BOLING ARENA: 395-134

FACILITIES NOTES

15-YEAR STREAK OF TOP-20 ATTENDANCE

- Tennessee finished fourth nationally in average regularseason home attendance last year, drawing an average of 19,034 fans to 18 games at Thompson-Boling Arena.
- Last season's average home attendance of 19,034 was Tennessee's highest since the 2009-10 campaign, during which it drew an average of 19,168 fans per game at Thompson-Boling Arena.
- The Vols have ranked among the top 20 in men's college basketball attendance for 15 consecutive years, including seven seasons ranked in the top five nationally.

2018-19 AVERAGE HOME ATTENDANCE LEADERS

1. Syracuse	21,992	6. Creighton	17,108
2. Kentucky	21,695	7. Kansas	16,236
3. North Carolina	19,715	8. Indiana	16,187
4. Tennessee	19,034	9. Louisville	15,748
5. Wisconsin	17,170	10. Nebraska	15,649

SEASON-TICKET SALES STAGGERING

- Tennessee has sold 15,291 season tickets this season, marking the program's highest total since 2008-09 (16.645).
- Before selling any single-game tickets, UT's season-ticket total by itself would be high enough to ensure a top-12 finish in average home attendance.
- The total of Tennessee's season-tickets sold is more than the <u>capacity</u> of most (close to 300) Division I basketball venues, including 48 of the 65 "Power Five" arenas.

HOME HOOPS DURING THE BARNES ERA

- The Volunteers own a 64-16 record at Thompson-Boling Arena under the direction of head coach Rick Barnes.
- With Barnes on the bench, Tennessee is 30-12 at home against SEC opposition.
- The Vols' recent 31-game home win streak was longest of the Barnes era and also was the third-longest home win streak in program history (it ended Dec. 14).
- Barnes has led the Vols to a 4-5 home record against AP top-25 opponents.

AVERAGE HOME ATTENDANCE DURING THE BARNES ERA

Season	Average	NCAA Rank
2015-16	14,233	17th
2016-17	13,637	20th
2017-18	16,210	8th
2018-19	19,034	4th
2019-20	18,795	4th

VOL FANS EAGER TO PACK TBA

- Four of Tennessee's home games this season sold out before the end of October: Memphis (Dec. 14), Kentucky (Feb. 8), Florida (Feb. 29) and Auburn (March 7).
- A fifth home game, against Wisconsin (Dec. 28), sold out on Nov. 11.
- · Last season, Tennessee also had five sellouts.
- The Vols and Lady Vols combined for a total attendance of 476,317 last season—the most of any school in the country.

20,000 STRONG

- Since Rick Barnes was named head coach prior to the 2015-16 campaign, Tennessee has played in front of 14 home crowds of 20,000 or larger. That includes eight games last season and three this season.
- Tennessee has played in front of 64 home crowds larger than 20,000 over the last 13 seasons.

LARGEST VENUES & LEGENDS IN THE RAFTERS

LARGEST COLLEGE ARENAS

1. The Carrier Dome (Syracuse)	35,446	
2. Rupp Arena (Kentucky)	23,500	
3. KFC Yum! Center (Louisville)	22,090	Т
4. Dean Smith Center (North Carolina)	21,750	Т
5. Thompson Boling Arena (Tennessee)	21,678	
6. Bud Walton Arena (Arkansas)	19,368	
7. Marriott Center (BYU)	19,000	
8. Value City Arena (Ohio State)	18,809	Т
T9. Thomas and Mack Center (UNLV)	18,000	Т
T9. Colonial Life Arena (South Carolina)	18,000	

LEGENDS IN THE RAFTERS

RETIRED NUMBERS

Dale Ellis

March 1, 2006 March 1, 2006 Feb. 13, 2007
Eab 17 2007
1arch 2, 2008
March 6, 2011

March 1, 2014

* Honored with a personalized banner bearing the "Power T" logo

COMMITMENT TO BASKETBALL

- Prior to the 2007-08 season, UT added a basketball-only practice facility, Pratt Pavilion, which houses two full-size gyms as well as an athletic training room, weight room and film-study room.
- Construction of Pratt Pavilion also marked the beginning of the "first phase" of renovations to Thompson-Boling Arena. This \$19 million phase included the addition of 32 luxury suites located in the north balcony, a loge area just below the suites that includes 166 side court seats, new seats for the entire arena, a \$3 million center-hung scoreboard and concourse refurbishments, such as graphics and other amenities.
- In the "second phase" of Thompson-Boling Arena renovations, the athletics department overhauled the men's and women's basketball offices during the 2010-11 campaign, creating a new and impressive "front door" for both programs.
- New to Thompson-Boling Arena for the 2013-14 season was a 360-degree LED ribbon board that runs along the bottom of the upper deck.
- In March of 2014, Thompson-Boling Arena became the third college basketball arena to install an LED lighting system, which features fixtures that are smaller, brighter, and up to 85 percent more efficient than conventional arena metal halide lights.
- The weight room in Pratt Pavilion was renovated and expanded to 4,350 square feet in the summer of 2016. Additions include a full-court-length stretch of synthetic turf, a custom rubber floor, a 40-foot, steel-reinforced throwing wall, six Keiser Functional Trainers, four TRUEStretch Cages, three custom, 10foot Power Lift pulley units (ideal for taller student-athletes), seven sets of 90-pound PowerBlocks and a zoned, high-powered stereo system.
- In September 2018, work concluded on a \$5 million locker-room renovation at Thompson-Boling Arena. In addition to the beautifully revamped spaces for the men's and women's teams, the Larry Pratt Basketball Locker Room Complex also includes an athletic training facility featuring world-class hydrotherapy systems.

MISC NOTES

VOLS WELL REPRESENTED IN THE NBA

- Multiple Tennessee alums have a presence in the NBA in 2019-20—highlighted by a pair of veteran starters with the Philadelphia 76ers in forward Tobias Harris (2010-11) and guard Josh Richardson (2011-15).
- Three VFLs had their names called in June's NBA Draft.
 Grant Williams was drafted in the first round (22nd overall) by the Boston Celtics. Admiral Schofield was selected 42nd overall, and Jordan Bone was taken with the 57th pick. Draft-day trades sent Schofield to Washington and Bone to Detroit.
- Tennessee was one of five schools to have three players selected in the NBA Draft, and UT was the first school to have three upperclassmen selected in the same draft since Vanderbilt in 2012.
- Harris is in his ninth NBA season. He started all 82 regular-season games last year (55 with the Los Angeles Clippers and 27 with the 76ers). He averaged a career-best 20.0 points per game, and his 18.2 ppg with the Sixers ranked second on the team. For his career, Harris averages 15.4 points, 6.0 rebounds and 1.9 assists while shooting .364 from 3-point range.
- Richardson is playing his fifth NBA season—the previous four with Miami. The 26-year-old has started 154 games over the last two seasons and averages 12.1 points, 3.2 rebounds and 2.9 assists during his NBA career. He also shoots at a .368 clip from 3-point range.
- Shooting guard Jordan McRae (2010-14), now in his sixth season as a pro, was traded from the Washington Wizards to the Denver Nuggets on Feb. 6. He was averaging 12.8 ppg with the Wizards.
- New York Knicks Assistant GM Allan Houston (1989-93) continues to play a key insider's role with the franchise he once starred for. He also serves as GM of the NBA G-League's Westchester Knicks.

VFLs KNOCKING ON NBA'S DOOR

- Tennessee has two alums on two-way NBA contracts and another on an NBA G League roster.
- Rookie point guard Jordan Bone (2016-19) is on a twoway contract with the Detroit Pistons and is putting up big numbers with the Grand Rapids Drive this season.
- Rookie big man Kyle Alexander (2015-19) has a twoway contract with the Miami Heat and is starring for the Sioux Falls Skyforce.
- NBA teams may carry no more than two players on two-way contracts. Those players spend the majority of their time in the G League but can spend up to 45 days of the season with the NBA team.
- Veteran guard Devon Baulkman (2014-16) is playing for the G-League's Grand Rapids Drive this season.

YVES PONS vs. DEONTAY WILDER: AN INTERESTING COMPARISON

 Before he added 19 pounds for his Feb. 22 title bout against Tyson Fury, heavyweight boxing champion Deontay Wilder shared several physical similarities with Vols junior Yves Pons.

PONS	MEASURABLE	WILDER
6-6	Height	6-7
215	Weight	213
84.5	Wingspan/Reach (Inches)	83

PONS ON NBA MOCK DRAFT BOARD

- Junior forward Yves Pons currently appears on ESPN's latest 2021 NBA Mock Draft, released Jan. 22.
- ESPN projects Pons to go to the Philadelphia 76ers as the 52nd overall pick.

HISTORIC NIGHT FOR TURNER

- Lamonté Turner's 14-assist performance in the Nov. 12 win over Murray State made him one of only seven Vols to ever dish out 14 or more in a single game.
- It was the most assists by a Vol since **LaMarcus Golden** had 14 at South Carolina on Jan. 19, 1994.

TURNER SHUTS IT DOWN

- After battling through shoulder problems since the 2017-18 season, redshirt senior guard Lamonté Turner announced on Dec. 21 that he was ending his UT playing career due to thoracic outlet syndrome.
- He underwent surgery Dec. 30.
- Turner graduated in May of 2019 (Communication Studies). He scored 1,086 career points and ranks tied for 10th in program history with 171 made 3-pointers.
- It was a significant blow to this UT roster, as Turner was the team's unquestioned leader. Jordan Bowden is now the team's lone active senior.

TURNER 10th ON UT's 3-POINT LIST

- Senior guard Lamontè Turner finished his UT career tied for 10th in Tennessee history with 171 career 3-pointers and now ranks tied for 11th.
- When he made the decision to shut it down after UT's game on Dec. 21, he had the second-most makes among all active players in the SEC (trailing only **Tyson** Carter of Mississippi State).
- Fellow senior **Jordan Bowden** has now made 178 career 3-pointers and ranks ninh on UT's career list.





LAST THREE GAMES

					Tota	I	3-Poi	nt	F-Thre	ow	I	Rebou	nds									
##	Player	gp-gs	min	avg	fg-fga	fg%	3fg-fga	3fg%	ft-fta	ft%	off	def	tot	avg	pf	dq	а	to	blk	stl	pts	avg
23	Bowden, Jordan	3-3	107	35.7	14-29	.483	5-12	.417	17-17	1.000	1	10	11	3.7	9	0	13	5	1	3	50	16.7
10	Fulkerson, John	3-3	89	29.7	14-26	.538	0-0	.000	20-27	.741	7	11	18	6.0	8	0	3	12	5	2	48	16.0
25	Santiago Vescovi	3-3	87	29.0	10-29	.345	5-16	.313	6-8	.750	1	8	9	3.0	10	0	15	15	0	7	31	10.3
35	Pons,Yves	3-3	105	35.0	13-29	.448	1-7	.143	1-3	.333	10	13	23	7.7	9	1	1	8	5	3	28	9.3
05	James, Josiah-Jordan	3-2	73	24.3	5-12	.417	2-5	.400	1-2	.500	4	11	15	5.0	8	0	7	9	6	3	13	4.3
13	Johnson, Jalen	3-1	49	16.3	4-10	.400	1-4	.250	2-2	1.000	2	7	9	3.0	4	0	4	2	1	2	11	3.7
00	Gaines, Davonte	3-0	49	16.3	3-7	.429	0-2	.000	4-6	.667	3	6	9	3.0	10	0	2	3	0	3	10	3.3
21	Nkamhoua,Olivier	3-0	25	8.3	0-2	.000	0-1	.000	1-2	.500	0	5	5	1.7	1	0	1	0	0	1	1	0.3
03	Pember,Drew	3-0	5	1.7	0-0	.000	0-0	.000	0-0	.000	0	0	0	0.0	1	0	0	0	0	0	0	0.0
34	Plavsic, Uros	3-0	11	3.7	0-2	.000	0-0	.000	0-0	.000	0	1	1	0.3	2	0	0	3	0	0	0	0.0
	Team										5	0	5					2				
	Total	3	600		63-146	.432	14-47	.298	52-67	.776	33	72	105	35.0	62	1	46	59	18	24	192	64.0
	Opponents	3	600		65-165	.394	19-60	.317	48-72	.667	36	56	92	30.7	64	-	27	37	9	34	197	65.7



CAREER RECORDS

Overall Record: 707-376

Conference Games (regular season): 319-227 Non-Conference Games (regular season): 322-89

Year

School

Conference Tournament: 37-31 NCAA Tournament: 24-24 Overtime Games: 32-39 One-Point Games: 19-24 vs. AP Top 25: 104-177

VS. CURRENT SEC HEAD COACHES

COACH	All	Tenn	Tex	Clem	Prov	GMU
Calipari, John	8-7	6-5	2-2	-	-	-
Crean, Tom	1-1	1-1	-	-	-	-
Davis, Kermit	2-0	2-0	-	-	-	-
Howland, Ben	9-3	6-2	3-1	-	-	-
Martin, Cuonzo	4-1	3-1	1-0	-	-	-
Martin, Frank	9-8	6-4	3-4	-	-	-
Musselman, Eric	1-0	1-0	-	-	-	-
Oats, Nate	1-0	1-0	-	-	-	-
Pearl, Bruce	4-7	3-5	1-2	-	-	-
Stackhouse, Jerry	2-0	2-0	-	-	-	-
Wade, Will	1-2	1-2	-	-	-	-
White, Mike	4-1	4-1	-	-	-	-
Williams, Buzz	0-1	0-1	-	-	-	-
TOTAL	46-31	36-22	10-9			

vs. BARNES...

Calipari, John	was 1-2 at Memphis; 5-6 at Kentucky
Crean, Tom	is 1-1 at Georgia
Davis, Kermit	is 0-2 at Ole Miss
Howland, Ben	was 1-3 at UCLA; 2-5 at Miss. State
Martin, Cuonzo	is 1-3 at Missouri; was 0-1 at Cal
Martin, Frank	was 4-3 at K-State; 4-6 at SC
Musselman, Eric	is 0-1 at Arkansas
Oats, Nate	is 0-1 at Alabama
Pearl, Bruce	was 2-1 at Tennessee, 4-4 at Auburn
Stackhouse, Jerry	is 0-2 at Vanderbilt
Wade, Will	is 2-1 at LSU
White, Mike	is 1-4 at Florida
Williams, Buzz	is 1-0 at Texas A&M

► COACH BARNES: CAREER BREAKDOWN Overall

1987-88	George Mason	20-10	.66/	9-5	.643	T-2nd		-/-	103
Totals	One Season	20-10	.667	9-5	.643				
1988-89	Providence	18-11	.621	7-9	.438	T-6th	NCAA Tournament First Round	-/-	29
1989-90	Providence	17-12	.586	8-8	.500	T-6th	NCAA Tournament First Round	-/-	36
1990-91	Providence	19-13		7-9	.438	T-7th	NIT Quarterfinals	-/-	53
1991-92	Providence	14-17	.452	6-12	.333	9th		-/-	119
1992-93	Providence	20-13	.606	9-9	.500	T-4th	NIT Semifinals	-/-	41
1993-94	Providence	20-10	.667	10-8	.556	T-4th	NCAA Tournament First Round	-/-	23
Totals	Six Seasons	108-76	.587	47-55	.461				50.2
1994-95	Clemson	15-13	.536	5-11	.313	T-6th	NIT First Round	-/-	33
1995-96	Clemson	18-11	.621	7-9	.438	6th	NCAA Tournament First Round	-/-	44
1996-97	Clemson	23-10	.697	9-7	.563	4th	NCAA Tournament Sweet Sixteen	14/8	39
1997-98	Clemson	18-14	.563	7-9	.438	T-4th	NCAA Tournament First Round	-/-	25
Totals	Four Seasons	74-48	.607	28-36	.438				35.3
1998-99	Texas	19-13	.594	13-3	.813	1st	NCAA Tournament First Round	-/-	45
1999-00	Texas	24-9	.727	13-3	.813	2nd	NCAA Tournament Second Round	15/21	8
2000-01							NCAA Tournament First Round		
2000-01	Texas	25-9 22-12	.735	12-4	.750 .625	T-2nd T-3rd		18/- /T10	13 15
2001-02	Texas Texas	26-7	.788	13-3	.813	2nd	NCAA Tournament Sweet Sixteen NCAA Tournament Final Four	-/T18 5/3	5
									9
2003-04	Texas	25-8	.758	12-4	.750	T-2nd	NCAA Tournament Sweet Sixteen	12/10	
2004-05	Texas	20-11	.645	9-7	.563	T-5th	NCAA Tournament First Round	-/-	38
2005-06	Texas	30-7	.811	13-3	.813	T-1st	NCAA Tournament Elite Eight	9/9	10
2006-07	Texas	25-10	.714	12-4	.750	3rd	NCAA Tournament Second Round	11/16	26
2007-08	Texas	31-7	.816	13-3	.813	T-1st	NCAA Tournament Elite Eight	7/5	6
2008-09	Texas	23-12	.657	9-7	.563	T-4th	NCAA Tournament Second Round	-/23	38
2009-10	Texas	24-10		9-7	.563	T-6th	NCAA Tournament First Round	-/-	35
2010-11	Texas	28-8	.778	13-3	.813	2nd	NCAA Tournament Third Round	8/16	11
2011-12	Texas	20-14	.588	9-9	.500	6th	NCAA Tournament Second Round	-/-	57
2012-13	Texas	16-18	.471	7-11	.389	7th	CBI Opening Round	-/-	121
2013-14	Texas	24-11	.686	11-7	.611	T-3rd	NCAA Tournament Third Round	-/-	41
2014-15	Texas	20-14	.588	8-10	.444	T-6th	NCAA Tournament Second Round	-/-	51
Totals	17 Seasons	402-180	.691	186-94	.664				31.1
2015-16	Tennessee	15-19	.441	6-12	.333	12th		-/-	142
2016-17	Tennessee	16-16		8-10	.444	1201		-/-	80
2010-17	Tennessee	26-9	.743	13-5	.722	T-1st	NCAA Tournament Second Round	13/16	10
2018-19	Tennessee	31-6	.838	15-3	.833	T-2nd	NCAA Tournament Sweet Sixteen	6/5	9
2019-20	Tennessee	15-12	.556	7-7	.500	1 2110	TO BY TOURISHING OFFICE SIXTEEN	0,0	
Totals	5 Seasons	103-62		49-37	.570				60.3
OVERALL	33 Seasons	707-376	.653	318-227	.583				41.1

Conference Finish

Postseason

Ranking

RPI

■ 20-WIN SEASONS - ACTIVE HEAD COACHES											
RANK	ANK COACH 20-WIN SEASONS										
1	Mike Krzyzewski	35									
2	Jim Boeheim	33									
3	Roy Williams	29									
4	Bob Huggins	28									
5	John Calipari	27									
6	Bill Self	22									
T-7	Rick Barnes	21									
T-7	Tubby Smith	20									

through 2018-19 season

	ISION I WINS - AC	TIVE HEAD COACHES	
RANK	COACH	SCHOOL	WINS
1	Mike Krzyzewski	Duke	1,155
2	Jim Boeheim	Syracuse	961
3	Roy Williams	North Carolina	881
4	Bob Huggins	West Virginia	808
<u>4</u> 5	Cliff Ellis	Coastal Carolina	779
6	John Calipari	Kentucky	730
7	Rick Barnes	Tennessee	707
8	Bill Self	Kansas	704
9	Dana Altman	Oregon	667
10	Lon Kruger	Oklahoma	655
11	Jim Larranaga	Miami (Fla.)	632
12	Tom Izzo	Michigan State	624
13	Tubby Smith	High Point	622
14	Bob McKillop	Davidson	592
through	Feb. 23		

RANK	COACH	SCHOOL	BERTHS		
1	Rick Barnes	Tennessee	24		
2	John Calipari	Kentucky	18		
3	Ben Howland	Mississippi St.	11		
4	Bruce Pearl	Auburn	10		
5	Tom Crean	Georgia	9		
6	Buzz Williams	Texas A&M	8		
7	Kermit Davis	Ole Miss	6		
8	Frank Martin	South Carolina	5		

Arkansas

Missouri

Florida

Alabama

Vanderbilt

LSU

■ NCAA TOURNAMENTS - ACTIVE SEC COACHES

Jerry Stackhouse through 2018-19 season

Eric Musselman

Cuonzo Martin

Michael White

Will Wade

Nate Oats

T-9

T-9

T-9

T-9

T-9

14

■ NC	AA TOURNAMENT \	WINS - ACTIVE SEC	COACHES
RANK	COACH	SCHOOL	WINS
1	John Calipari	Kentucky	46
2	Rick Barnes	Tennessee	24
3	Ben Howland	Mississippi State	19
4	Bruce Pearl	Auburn	15
5	Tom Crean	Georgia	11
T-6	Frank Martin	South Carolina	10
T-6	Buzz Williams	Texas A&M	10
8	Michael White	Florida	5
9	Cuonzo Martin	Missouri	3
T-10	Kermit Davis	Ole Miss	2
T-10	Eric Musselman	Arkansas	2
T-10	Nate Oats	Alabama	2
13	Will Wade	LSU	1
14	Jerry Stackhouse	Vanderbilt	0
through	2018-19 season		

BARNES 22nd ON DIVISION I WINS LIST

- When the Vols defeated Jacksonville State on Dec. 21, Rick Barnes became the seventh active head coach (and the 22nd all-time) to log 700 Division I victories
- Barnes currently ranks 22nd on the all-time Division I list with 705 wins.
- He is now chasing Phog Allen and Don Haskins, each of whom totaled 719 career wins and are tied for 20th.

UNDER BARNES, VOLS ARE 55-17 AS AN AP-RANKED TEAM

• Tennessee has played 72 games as a ranked team (AP poll) under head coach Rick Barnes, and the Vols are 55-17 (.764) in those contests.

TOP SPOT: BARNES IS ONE OF SIX

- Rick Barnes led Texas to the No. 1 ranking for two weeks in January 2010. He most recently guided Tennessee to four straight weeks at No. 1 last year.
- He is one of six coaches ever to lead multiple schools to a No. 1 ranking: John Calipari, Frank McGuire, Rick Pitino, Eddie Sutton and Roy Williams.

LAST YEAR'S SWEET SIXTEEN PUT RICK BARNES IN RARE COMPANY

- Rick Barnes last season became one of only a dozen head coaches ever to lead at least three different schools to an NCAA Tournament Round of 16 appearance (Clemson, Texas, Tennessee).
- The 12 coaches who have led at least three different schools to the Round of 16 are: Lon Kruger (has done it with four schools), Barnes, Gene Bartow, John Calipari, Frank McGuire, Ralph Miller, Rick Pitino, Bruce Pearl, Bill Self, Eddie Sutton, Tubby Smith and Bruce Weber.

BARNES CLAIMS TWO 2019 NATIONAL COACH OF THE YEAR AWARDS

- · Rick Barnes last season earned his first two career National Coach of the Year awards, as he received the Werner Ladder Naismith Trophy for Men's College Coach of the Year Award and the USBWA's Henry Iba National Coach of the Year Award.
- · One year removed from leading Tennessee to the SEC Championship and a 26-9 overall record, Barnes guided the Volunteers to a 31-5 mark. That impressive record included a school-record 19-game winning streak and three victories over top-five opponents.
- The Vols spent four weeks atop the Associated Press Top 25 rankings. And for the first time in program history, Tennessee spent the entire season ranked among the top 10.



Keep up with the Vols on Twitter:

@vbailey ballisl - Victor Bailey Jr., Guard @jordybow3 - Jordan Bowden, Guard @jfleschman4 - Jacob Fleschman, Guard @fulkerson john - John Fulkerson, Forward @therealticket0 - Davonte Gaines, Guard @jjjames30 - Josiah-Jordan James, Guard @brockjancek - Brock Jancek, Forward @the_jalen_ - Jalen Johnson, Guard @olivier rn - Olivier Nkamhoua, Forward @drewpember7 - Drew Pember, Forward @urosp34 - Uroš Plavšic, Forward @airpons - Yves Pons, Guard/Forward @lturn1 - Lamonté Turner, Guard



Here is a list of reporters who regularly cover the Tennessee basketball beat and tweet about the Vols:

@vincesports - Vince Ferrara, The Sports Animal @genehenley3 - Gene Henley, Chattanooga Times Free Press @volquest_rob - Rob Lewis, VolQuest.com @jimmyhyams - Jimmy Hyams, Sports Animal WNML @stevemegargee - Steve Megargee, Associated Press @troy_provost - Troy Provost-Heron, Maryville Daily Times @grantramey - Grant Ramey, GoVols247.com @wesrucker247 - Wes Rucker, GoVols247.com @corysanning - Cory Sanning, Maven/Sports Illustrated @davidubben - David Ubben, The Athletic @rschump00 - Ryan Schumpert, The Daily Beacon @bynoahtaylor - Noah Taylor, The Daily Beacon @treywallace_ - Trey Wallace, FOX Sports Knoxville @josh_ward - Josh Ward, Sports Animal WNML @bymikewilson - Mike Wilson, Knoxville News Sentinel



0

BARNES vs. THE SEC

vs. Southeastern Conference: 108-66

OPPONENT	All	Tenn	Tex	Clem	Prov	GMU
Alabama	3-3	3-2	-	-	0-1	-
Arkansas	6-5	3-4	3-1	-	-	-
Auburn	3-5	3-5	-	-	-	-
Florida	4-1	4-1	-	-	-	-
Georgia	3-7	2-5	1-1	0-1	-	-
Kentucky	7-7	6-5	0-1	1-1	-	-
LSU	3-7	2-4	1-3	-	-	-
Ole Miss	5-2	4-2	-	-	-	-
Mississippi State	9-2	6-2	3-0	-	-	-
Missouri	15-9	4-2	10-7	1-0	-	-
South Carolina	11-4	6-4	-	4-0	1-0	-
Tennessee	2-2	-	2-2	-	-	-
Texas A&M	28-9	3-2	23-7	2-0	-	-
Vanderbilt	9-3	8-3	1-0	-	-	-

ON THE BENCH



MICHAEL SCHWARTZ

Associate Head Coach • Texas. 1999

- Fourth season at Tennessee; played two years under Barnes at Texas and was a member of the 1999 Big 12 Championship team (then became a GA on Texas' staff).
- Spent the 2015-16 season as an assistant coach and recruiting coordinator at Tulsa, helping the Golden Hurricane advance to the NCAA Tournament.
- Prior to that, he spent four seasons as the lead assistant under Rodney Terry (another Barnes pupil) at Fresno State, including one year as associate head coach.
- · No stranger to the Southeast and East Coast, Schwartz spent six years on staff at Miami (Fla.) in the ACC.



DESMOND OLIVER

Assistant Coach • Dominican College, 1992

- Fifth season at Tennessee; before joining the Vols, he spent five seasons as an assistant coach at Charlotte.
- This is his 24th season in the Division I coaching ranks; he has experience in the Atlantic 10, Big 12, Ivy League and Metro Atlantic Athletic Conference.
- Also boasts five years of previous SEC coaching experience at Georgia from 2004-09.
- · A native of Buffalo, New York.



KIM ENGLISH

Assistant Coach • Missouri, 2012

- Joined the Tennessee staff in April 2019 after two years as an assistant coach under Tad Boyle at Colorado and was an assistant at Tulsa during the 2016-17 season.
- In May 2018, the NABC included English on its 2017-18 Under Armour 30-under-30 listing, one of only five selections from "Power Five" programs.
- The Pistons selected English with the 44th overall pick in the 2012 NBA Draft, and he appeared in 41 games during the 2012-13 season.
- Was a four-year letterman at Missouri (2008-12), earning All-Big 12 honors; Mizzou won 107 games durng his career (winningest player in program history).



GARRETT MEDENWALD

Director of Sports Performance • Wisconsin-Whitewater, 2013

- Fifth season at Tennessee; he had three previous years of experience working alongside head coach Rick Barnes at Texas from 2012-15.
- As a football running back at UW-Whitewater, he helped lead the Warhawks to back-to-back national championships in 2010 and 2011.
- An elite powerlifter, Medenwald was a national qualifier in Olympic weightlifting and was a coach and co-founder of the UW-Whitewater Olympic Lifting Club.
- Native of Green Bay, Wisconsin (lifelong Green Bay Packers fan).



CHAD NEWMAN

Athletic Trainer • Tennessee, 1994

- 24th season with the Tennessee basketball program.
- Under his care, the Vols have advanced to postseason play 15 times, including 11 NCAA Tournament berths and six Sweet Sixteen appearances.
- 2009 Tennessee Athletic Trainer's Society (TATS) Athletic Trainer of the Year.
- Native of Chattanooga, Tennessee

3

BRYAN LENTZ

Director of Player Development/ Video Coordinator • Lenoir-Rhyne, 2000

- Second season at Tennessee; is a North Carolina native.
- Had four previous years of experience as a member of Rick Barnes' basketball staff at Texas.
- His father, John Lentz, was a legendary head coach at Lenoir-Rhyne and was Barnes' roommate during college.
- Spent the 2014-18 seasons as an assistant coach at Appalachian State University in Boone, N.C.



MARY-CARTER EGGERT

Director of Basketball Operations • Tennessee, 2011

- A two-time Tennessee graduate, Eggert is in her fifth season working in a basketball operations role.
- One of only two women currently holding the role of director of basketball operations with a men's program at a major-conference school.
- Spent three years on UT's media relations staff, working closely with the Tennessee football program from 2012 to 2014.
- Native of Richmond, Virginia



AUBIN GOPORO

Director of Student-Athlete Development • Florida Tech. 1996

- A native of the Central African Republic, Goporo is in his third season as a part of the basketball staff
- Coordinates community outreach and service efforts and also serves as a student-athlete mentor for personal and professional development.
- Served as the Director of Student-Athlete Development last season at the University of Louisiana at Lafayette.
- Spent 15 years at the helm of the boys basketball program at Florida Air Academy in Melbourne, Florida.



I.J. POOLE

Assistant to the Head Coach • Texas, 2015

- In April 2019, Poole returned for his second stint on Rick Barnes' Tennessee staff.
- He previously was a graduate manager at Tennessee from 2015-17; this is his fifth overall year working with Barnes, as he was a two-year student manager at Texas.
- Prior to returning to Tennessee, Poole worked for two seasons on the full-time staff at Appalachian State.
- In 2017-18, he served as App State's director of basketball operations. He then was promoted to assistant coach for the 2018-19 campaign.



12 VICTOR BAILEY JR.

JR Guard | 6-4 | 186 | Political Science Austin, Texas | University of Oregon



SEASON/CAREER BESTS

POINTS

Season ·

Career 23 vs. Rider (3/13/18)

REBOUNDS

Season -

Career 6 vs. Omaha (12/8/18)

ASSISTS

Season -

Career 4 vs. Cal (2/6/19)

BLOCKS

Season -

Career 2 vs. Ball State (11/19/17)

STEALS

Season ·

Career 3 (2x), last vs. Washington State (3/13/19)

MINUTES

Season ·

Career 33 (2x), last vs. UCLA (1/10/19)

FIELD GOALS MADE

Season -

Career 8 vs. Rider (3/13/18)

FIELD GOALS ATTEMPTED

Season

Career 18 vs. UCLA (1/10/19)

3-PT. FIELD GOALS MADE

Season -

Career 7 vs. Rider (3/13/18)

3-PT. FIELD GOALS ATTEMPTED

Season -

Career 10 vs. UCLA (1/10/19)

FREE THROWS MADE

Season -

Career 4 (3x), last vs. UCLA (1/10/19)

FREE THROWS ATTEMPTED

Season

Career 7 vs. Alabama State (11/17/17)

VBAILEY_BALLISL

- Sitting out this season after transferring from Oregon in June.
- Received a travel waiver to join his teammates on road trips this season.
- Has a running series of 1-on-1 games against assistant coach Kim English; the series is intensely spirited.
- He appeared in 73 games with the Ducks over the last two seasons, making eight starts and averaging 7.0 ppg.
 Finished as Oregon's fifth-leading scorer (7.4 ppg) and most accurate 3-point (.398) and free-throw shooter (.911) last season.
- Is adjusting to Tennessee's defensive system after playing primarily under zone defensive principles at Oregon.
- Has been a valuable member of the scout team, preparing his teammates for opponent schemes and game plans.
- His mother, Tonja attended Illinois and was the bronze medalist in the 400 meter hurdles at the 1996 Summer Olympics in Atlanta.
- His mother knew Rick Barnes from her time as an assistant track & field coach with the Longhorns.
- His father, Victor Sr. played wide receiver at Missouri and was a second-round NFL Draft pick (50th overall selection) in 1993.

ST MIN EG-EGA PCT 3EG-EGA PCT ET-ETA PCT OFF DEF TOT PE A T/O RIK STI PTS

2019-20 GAME-BY-GAME STATS

ODDONENT

OPPONENT	DAIL	Sξ	MIN	FG-FGA	PCI	3FG-F	GA	PCI	FI-FIA PCI	OFF	DEF IOI	PF	Α	1/0	RLK	SIL PIS
UNC Asheville	11/5/19								INACTIVE							
Murray State	11/12/19								INACTIVE							
vs. Washington	11/16/19								INACTIVE							
Alabama State	11/20/19								INACTIVE							
Chattanooga	11/25/19								INACTIVE							
vs. Florida State	11/29/19								INACTIVE							
vs. VCU	11/30/19								INACTIVE							
Florida A&M	12/4/19								INACTIVE							
Memphis	12/14/19								INACTIVE							
at Cincinnati	12/18/19								INACTIVE							
Jacksonville State	12/21/19								INACTIVE							
Wisconsin	12/28/19								INACTIVE							
LSU	1/4/20								INACTIVE							
at Missouri	1/7/20								INACTIVE							
South Carolina	1/11/20								INACTIVE							
at Georgia	1/15/20								INACTIVE							
at Vanderbilt	1/18/20								INACTIVE							
Ole Miss	1/21/20								INACTIVE							
at Kansas	1/25/20								INACTIVE							
Texas A&M	1/28/20								INACTIVE							
at Mississippi St.	2/1/20								INACTIVE							
at Alabama	2/4/20								INACTIVE							
Kentucky	2/8/20								INACTIVE							
Arkansas	2/11/20								INACTIVE							
at South Carolina	2/15/20								INACTIVE							
Vanderbilt	2/18/20								INACTIVE							
at Auburn	2/22/20								INACTIVE							
at Arkansas	2/26/20															
Florida	2/29/20															
at Kentucky	3/3/20															
Auburn	3/7/20															
SEC Tournament																

PRODUCTION TRACKER

	Last Season	This Season	Career
Scored 10+ Points	13	-	24
Scored 20+ Points	1	-	2
Had 5+ Assists	-	-	-
Had Multiple Steals	4	-	9
Had 3+ Steals	2	-	3
Made Multiple 3-Pointers	12	-	21
Made 4+ 3-Pointers	3	-	4
Had a Positive Assist/TO Ratio	13	-	22



	GP-GS	Min	Avg	FG-A	Pct	3FG-A	Pct	FT-A	Pct	Off-Def-Rebs	Avg	PF-FO	Ast	TO	Blk	Stl	Pts	Avg
2017-18	36-0	597	16.6	81-194	.418	32-88	.364	47-54	.870	21-41-62	1.7	42-1	31	29	4	15	241	6.7
2018-19	37-8	708	19.1	92-223	.413	47-118	.398	41-45	.911	16-58-74	2.0	41-0	34	31	0	24	272	7.4
2019-20	-	-	-	-	-	-	-	-	-	-	-	-	-	-	-	-	-	-
TOTAL	73-8	1305	17.9	173-417	.415	79-206	.383	88-99	.889	37-99-136	1.9	83-1	65	60	4	39	513	7.0

23 JORDAN BOWDEN

SR Guard | 6-5 | 193 | Africana Studies Knoxville, Tennessee | 22 Feet Academy (S.C.)



SEASON/CAREER BESTS

POINTS

Season 28 at Auburn (2/22/20)

Career Same

REBOUNDS

Season 12 vs. Chattanooga (11/25/19)

Career Same

ASSISTS

Season 6 (3x), last at Auburn (2/22/20)

Career 7 vs. Georgia (3/3/18)

BLOCKS

Season 2 (2x), last vs. South Carolina (1/11/20) Career 2 (4x), last vs. South Carolina (1/11/20)

STEALS

Season 6 at Alabama (2/4/20)

Career Same

MINUTES

Season 40 at Missouri (1/7/20)

Career Same

FIELD GOALS MADE

Season 9 at Auburn (2/22/20)

Career Same

FIELD GOALS ATTEMPTED

Season 17 (2x), last at Alabama (2/4/20)

Career Same

3-PT. FIELD GOALS MADE

Season 6 vs. Murray State (11/12/19)

Career Same

3-PT. FIELD GOALS ATTEMPTED

Season 12 vs. South Carolina (1/11/20)

Career Same

FREE THROWS MADE

Season 10 at Alabama (2/4/20)

Career Same

FREE THROWS ATTEMPTED

Season 11 at Alabama (2/4/20)

Career Same

@JORDYBOW3

Last name pronounced: BAU-din (like the former Florida State football coach)

- On track to complete his degree in Africana Studies in May.
- Ranks ninth all-time in program history with 178 career 3-point makes.
- Leads the Vols in scoring and ranks 20th in the SEC during league play with 13.8 ppg.
- Averaging 17.0 ppg during the Vols' last six contests, scoring 20+ points twice during that stretch.
- Ranks third among active SEC players in career points (1,308) and fourth in steals (126) and 3-point makes (178).
- Scored a career-high 28 points at Auburn (2/22/20), finishing 9-of-12 from the field, knocking down all seven attempts from the foul line and dishing off six assists.
- Put in a complete performance in UT's home win over Vanderbilt (2/18/20), scoring 17 points, dishing off five assists and pulling in four rebounds while finishing a perfect 7-of-7 from the foul line.
- Scored 16 points in UT's win over Alabama State (11/20/19), joining Tennessee's 1,000-Point Club.
- Poured in a career-high 26 points, draining six-of-eight shots from behind the 3-point arc in UT's 82-63 win over Murray State (11/12/19); he scored one point per minute, as foul trouble limited him to 26 minutes.
- Knoxville's Carter High School retired his No. 3 jersey on Dec. 19.

2019-20 GAME-BY-GAME STATS

Murray State vs. Washington Alabama State Chattanooga vs. Florida State vs. VCU Florida A&M	11/5/19 11/12/19 11/16/19 11/20/19 11/25/19 11/29/19 11/30/19 12/4/19 12/14/19 12/14/19 12/14/19	g g g g g g g	32 26 39 30 39 37 27 26 34	5-10 8-15 6-13 5-12 6-15 3-10 4-6 1-7 2-10	.500 .533 .462 .416 .400 .300 .667	0-1 6-8 3-5 3-7 1-5 2-7 0-1 1-4	.000 .750 .600 .428 .200 .286	0-0 4-5 3-5 3-4 0-0 3-3	.000 .800 .600 .750 .000	0 0 0 0	4 2 6 2	4 2 6 2	1 3 0 2 2	3 1 3 1 3	4 0 0 2 0	0 0 0 1 2	0 0 2 4 0	10 26 18 16 13
vs. Washington Alabama State Chattanooga vs. Florida State vs. VCU Florida A&M	11/16/19 11/20/19 11/25/19 11/25/19 11/29/19 11/30/19 12/4/19 12/14/19 12/18/19 12/21/19	g g g g g	39 30 39 37 27 26 34	6-13 5-12 6-15 3-10 4-6 1-7	.462 .416 .400 .300 .667	3-5 3-7 1-5 2-7 0-1	.600 .428 .200 .286	3-5 3-4 0-0	.600 .750 .000	0 0	6	6	0	3	0	0	2	18 16
Alabama State Chattanooga vs. Florida State vs. VCU Florida A&M	11/20/19 11/25/19 11/25/19 11/29/19 11/30/19 12/4/19 12/14/19 12/18/19 12/21/19	g g g g g	30 39 37 27 26 34	5-12 6-15 3-10 4-6 1-7	.416 .400 .300 .667	3-7 1-5 2-7 0-1	.428 .200 .286	3-4 0-0	.750	0	2	2	2	1	2	1	4	16
Chattanooga vs. Florida State vs. VCU Florida A&M	11/25/19 11/29/19 11/30/19 12/4/19 12/14/19 12/18/19 12/21/19	g g g g	39 37 27 26 34	6-15 3-10 4-6 1-7	.400 .300 .667	1-5 2-7 0-1	.200	0-0	.000	0								
vs. Florida State vs. VCU Florida A&M	11/29/19 11/30/19 12/4/19 12/14/19 12/18/19 12/21/19	g g g	37 27 26 34	3-10 4-6 1-7	.300	2-7 0-1	.286				12	12	2	3	0	2	0	13
vs. VCU Florida A&M	11/30/19 12/4/19 12/14/19 12/18/19 12/21/19	g g g	27 26 34	4-6 1-7	.667	0-1		3-3	1000									
Florida A&M	12/4/19 12/14/19 12/18/19 12/21/19	g g	26 34	1-7			000		1.000	1	4	5	3	0	2	0	1	11
	12/14/19 12/18/19 12/21/19	g	34		.143	1 /	.500	6-6	1.000	1	5	6	3	1	3	0	0	14
Memphis	12/18/19 12/21/19			2-10		1-4	.250	0-0	.000	0	2	2	2	4	1	0	1	3
	12/21/19	g	77	2 10	.200	1-6	.167	0-0	.000	0	1	1	2	2	1	0	0	5
at Cincinnati	, , .		37	4-12	.333	1-5	.200	4-4	1.000	0	2	2	2	6	1	1	0	13
Jacksonville State		g	34	7-15	.466	4-10	.400	1-1	1.000	0	3	3	1	2	1	0	3	19
Wisconsin	12/28/19	g	38	2-13	.154	1-8	.125	2-2	1.000	2	4	6	1	3	3	1	0	7
_SU	1/4/20	g	37	1-12	.083	1-6	.167	0-0	.000	0	3	3	3	6	0	0	1	3
at Missouri	1/7/20	g	40	5-12	.416	2-7	.286	1-2	.500	0	4	4	1	3	1	0	0	13
South Carolina	1/11/20	g	33	1-17	.059	1-12	.083	3-4	.750	2	3	5	1	2	3	2	2	6
at Georgia	1/15/20	g	28	5-12	.416	0-5	.000	2-3	.667	1	2	3	4	1	1	0	1	12
at Vanderbilt	1/18/20	g	29	7-11	.636	0-2	.000	7-8	.875	0	2	2	3	2	2	0	3	21
Ole Miss	1/21/20	g	35	3-8	.375	1-5	.200	4-6	.667	0	3	3	1	2	1	0	0	11
at Kansas	1/25/20	g	27	6-13	.462	3-5	.600	4-5	.800	0	1	1	4	3	2	0	1	19
Texas A&M	1/28/20	g	36	4-12	.333	1-7	.143	4-7	.571	0	3	3	3	2	3	0	1	13
at Mississippi St.	2/1/20	g	34	5-8	.625	1-3	.333	1-2	.500	0	2	2	3	2	2	0	0	12
at Alabama	2/4/20	g	39	5-17	.294	0-6	.000	10-11	.909	2	5	7	0	2	2	0	6	20
Kentucky	2/8/20	g	38	5-12	.417	1-4	.250	5-6	.833	2	7	9	2	2	2	1	0	16
Arkansas	2/11/20	g	38	7-16	.438	2-7	.286	0-0	.000	0	6	6	1	3	2	0	0	16
at South Carolina	2/15/20	g	31	1-7	.143	0-3	.000	3-3	1.000	1	2	3	4	2	2	0	2	5
Vanderbilt	2/18/20	g	37	4-10	.400	2-5	,400	7-7	1.000	0	4	4	3	5	1	1	1	17
at Auburn	2/22/20	g	39	9-12	.750	3-4	.750	7-7	1.000	0	4	4	2	6	2	0	0	28
at Arkansas	2/26/20																	
-lorida	2/29/20																	
at Kentucky	3/3/20																	
Auburn	3/7/20																	
SEC Tournament																		

PRODUCTION TRACKER

	Last Season	This Season	Career
Scored 10+ Points	21	21	65
Scored 20+ Points	2	4	8
Had 5+ Assists	4	4	10
Led the Vols in Assists	2	3	12
Had Multiple Steals	7	7	32
Had 3+ Steals	-	4	12
Led the Vols in Steals	6	9	39
Had Multiple Blocks	-	2	4
Made Multiple 3-Pointers	15	9	49
Made 4+ 3-Pointers	3	2	11
Had a Positive Assist/TO Ratio	19	13	64



	GP-GS	Min	Avg	FG-A	Pct	3FG-A	Pct	FT-A	Pct	Off-Def-Rebs	Avg	PF-FO	Ast	TO	Blk	Stl	Pts	Avg
2016-17	30-28	683	22.8	75-202	.371	35-111	.315	53-63	.841	24-63-87	2.9	62-1	40	22	5	27	238	7.9
2017-18	35-35	978	27.9	98-249	.394	51-129	.395	73-99	.737	32-93-125	3.6	86-3	66	39	11	39	320	9.1
2018-19	36-5	1002	27.8	128-279	.459	51-135	.378	76-93	.817	21-104-125	3.5	74-1	70	35	11	31	383	10.6
2019-20	27-27	920	34.1	121-317	.382	41-148	.277	84-101	.832	12-98-110	4.1	57-0	72	44	9	29	367	13.6
TOTAL	128-95	3583	28.0	422-104	7 403	178-523	340	286-356	203	89-358-447	7.5	279-5	2/18	140	36	126	1308	10.2

4 JACOB FLESCHMAN

JR Guard | 6-3 | 176 | Business Finance Austin, Texas | Westlake High School



SEASON/CAREER BESTS

POINTS

Season 3 vs. Alabama State (11/20/19) Career 3 (2x), last vs. Alabama State (11/20/19)

REBOUNDS

Season 1 vs. Arkansas (2/11/20) Career 1 (2x), last vs. Arkansas (2/11/20)

ASSISTS

Season 1 (2x), last vs. Arkansas (2/11/20) Career 1 (3x), last vs. Arkansas (2/11/20)

BLOCKS

Season -Career -

STEALS

Season -Career -

MINUTES

Season 2 (3x), last vs. Jacksonville State (12/21/19) Career 4 vs. Tennessee Tech (12/29/18)

FIELD GOALS MADE

Season 1 vs. Alabama State (11/20/19) Career 1 (2x), last vs. Alabama State (11/20/19)

FIELD GOALS ATTEMPTED

Season 1 (2x), last vs. Florida A&M (12/4/19) Career 2 (2x), last vs. Tennessee Tech (12/29/18)

3-PT. FIELD GOALS MADE

Season 1 vs. Alabama State (11/20/19) Career 1 (2x), last vs. Alabama State (11/20/19)

3-PT. FIELD GOALS ATTEMPTED

Season 1 (2x), last vs. Florida A&M (12/4/19) Career 2 (2x), last vs. Tennessee Tech (12/29/18)

FREE THROWS MADE

Career -

FREE THROWS ATTEMPTED

Season -Career -

@JFLESCHMAN4

- Former walk-on was surprised in the locker room following UT's win at Vanderbilt (1/18/20) when coach Rick Barnes announced to the team that Fleschman was being placed on scholarship (VIDEO).
- On track to complete his degree in Business Finance in May.
- Earned the VOLScholar patch on his jersey after posting a GPA of 3.0 or higher during the previous two semesters.
- Has appeared in 12 career games, including five this season.
- Against Arkansas (2/11/20) he grabbed an offensive rebound and dished off an assist in UT's 82-61 victory.
- Scored his first points of 2019-20 on a 3-pointer in two minutes of action in UT's win over Alabama State (11/20/19).
- Is an extremely accurate shooter.
- Known to his teammates by his nickname, "Blackjack" (given to him at 8-years-old by Kevin Durant).
- For each of the past two summers, he has interned with Austin Ventures, a private equity firm in his hometown of Austin. Texas.
- His high school has produced several high-profile athletes, including NFL quarterbacks Drew Brees and Nick Foles and MLB pitcher Huston Street.

2019-20 GAME-BY-GAME STATS

OPPONENT	DATE	St	MIN	FG-FGA	PCT	3FG-FGA	PCT	FT-FTA	PCT	OFF	DEF	TOT	PF	Α	T/O	BLK	STL	PTS
UNC Asheville	11/5/19							DNP										
Murray State	11/12/19							DNP										
vs. Washington	11/16/19							DNP										
Alabama State	11/20/19	-	2	1-1	1.000	1-1	1.000	0-0	.000	0	0	0	0	0	0	0	0	3
Chattanooga	11/25/19							DNP										
vs. Florida State	11/29/19							DNP										
vs. VCU	11/30/19							DNP										
Florida A&M	12/4/19	-	2	0-1	.000	0-1	.000	0-0	.000	0	0	0	0	0	1	0	0	0
Memphis	12/14/19							DNP										
at Cincinnati	12/18/19							DNP										
Jacksonville State	12/21/19	-	2	0-1	.000	0-1	.000	0-0	.000	0	0	0	0	1	0	0	0	0
Wisconsin	12/28/19							DNP										
LSU	1/4/20							DNP										
at Missouri	1/7/20							DNP										
South Carolina	1/11/20							DNP										
at Georgia	1/15/20							DNP										
at Vanderbilt	1/18/20							DNP										
Ole Miss	1/21/20	-	1	0-0	.000	0-0	.000	0-0	.000	0	0	0	0	0	0	0	0	0
at Kansas	1/25/20							DNP										
Texas A&M	1/28/20							DNP										
at Mississippi St.	2/1/20							DNP										
at Alabama	2/4/20							DNP										
Kentucky	2/8/20							DNP										
Arkansas	2/11/20	-	1	0-0	.000	0-0	.000	0-0	.000	1	0	1	1	1	0	0	0	0
at South Carolina	2/15/20							DNP										
Vanderbilt	2/18/20							DNP										
at Auburn	2/22/20							DNP										
at Arkansas	2/26/20																	
Florida	2/29/20																	
at Kentucky	3/3/20																	
Auburn	3/7/20																	
SEC Tournament																		
																		_



	GP-GS	Min	Avg	FG-A	Pct	3FG-A	Pct	FT-A	Pct	Off-Def-Rebs	Avg	PF-FO	Ast	TO	Blk	Stl	Pts	Avg
2016-17								REDSHI	RT									
2017-18	2-0	5	2.5	0-0	.000	0-0	.000	0-0	.000	0-0-0	0.0	0-0	0	0	0	0	0	0.0
2018-19	5-0	12	2.4	1-4	.250	1-3	.333	0-0	.000	0-1-1	0.2	2-0	1	3	0	0	3	0.6
2019-20	5-0	8	1.6	1-3	.333	1-3	.333	0-0	.000	1-0-1	0.2	1-0	2	1	0	0	3	0.6
TOTAL	12-0	25	21	2-7	286	2-6	333	0-0	000	1-1-2	0.2	3-0	3	4	0	0	6	0.5

10 John Fulkerson

JR Forward | 6-9 | 212 | Recreation and Sport Management Kingsport, Tennessee | The Christ School (N.C.)

VOLScholar

SEASON/CAREER BESTS

POINTS

Season 25 at South Carolina (2/15/20)

Career Same

REBOUNDS

Season 12 at Kansas (1/25/20)

Career Same

ASSISTS

Season 3 (4x), last vs. LSU (1/4/20) Career 5 vs. Presbyterian (11/10/17)

BLOCKS

Season 3 (3x), last vs. Vanderbilt (2/18/20) Career 5 vs. Oregon (11/22/16)

STEALS

Season 4 at Cincinnati (12/18/19)

Career Same

MINUTES

Season 37 vs. South Carolina (1/11/20) Career 37 (2x), last vs. South Carolina (1/11/20)

FIELD GOALS MADE

Season 8 (3x), last at South Carolina (2/15/20)

Career Same

FIELD GOALS ATTEMPTED

Season 12 (2x), last at South Carolina (2/15/20)

Career Same

3-PT. FIELD GOALS MADE

Season -

Career -

3-PT. FIELD GOALS ATTEMPTED

Season 1 vs. Arkansas (2/11/20)

Career Same

FREE THROWS MADE

Season 10 vs Kentucky (2/8/20)

Career Same

FREE THROWS ATTEMPTED

Season 14 at South Carolina (2/15/20)

Career Same

@FULKERSON_JOHN

- On track to complete his degree in Recreation and Sport Management in May.
- Averaging 16.7 ppg over the team's last six games, scoring 20+ twice and 15+ four times during that stretch.
- During SEC play, he leads the team in rebounding and ranks 13th in the SEC (6.4 rpg).
- Overall, he ranks second on the Vols in scoring (12.7 ppg) and first in rebounding (6.0 rpg).
- In UT's home win over Vanderbilt (2/18/20) he poured in 17 points, finishing 9 of 11 from the charity stripe, while bringing in seven rebounds.
- At South Carolina (2/15/20), he knotched a career-high 25 points on a career-high-tying eight made field goals and brought down a game-high nine rebounds.
- Battled through flu-like symptoms vs. Arkansas (2/11/20), tallying 14 points and a game-high eight boards.
- At Alabama (2/4/20), he posted a career-high 22 points on 8-of-9 shooting and also blocked three shots.
- Serves on the SEC Men's Basketball Leadership Council.
- Also serves on UT's Student-Athlete Advisory Committee (SAAC), along with fellow team rep Jalen Johnson.

2019-20 GAME-BY-GAME STATS

OPPONENT	DATE	St	MIN	FG-FGA	PCT	3FG-FGA	PCT	FT-FTA	PCT	OFF	DEF	TOT	PF	Α	T/O	BLK	STL	PTS
UNC Asheville	11/5/19	f	27	5-6	.833	0-0	.000	0-0	.000	4	5	9	3	3	3	1	1	10
Murray State	11/12/19	f	17	3-4	.750	0-0	.000	3-5	.600	2	7	9	4	3	2	0	2	9
vs. Washington	11/16/19	f	30	4-8	.500	0-0	.000	6-6	1.000	2	4	6	3	2	1	2	2	14
Alabama State	11/20/19	f	28	5-6	.833	0-0	.000	0-2	.000	2	2	4	1	1	2	1	2	10
Chattanooga	11/25/19	f	33	4-4	1.000	0-0	.000	6-9	.667	1	3	4	2	0	2	1	0	14
vs. Florida State	11/29/19	f	29	1-2	.500	0-0	.000	0-0	.000	1	1	2	5	2	1	1	1	2
vs. VCU	11/30/19	f	26	7 -10	.700	0-0	.000	3-4	.750	1	6	7	3	1	1	1	0	17
Florida A&M	12/4/19	f	26	7 -12	.583	0-0	.000	1-2	.500	2	3	5	2	0	0	0	1	15
Memphis	12/14/19	f	34	3-8	.375	0-0	.000	3-5	.600	2	5	7	4	3	1	3	2	9
at Cincinnati	12/18/19	f	33	6-8	.750	0-0	.000	2-2	1.000	1	1	2	3	1	3	1	4	14
Jacksonville State	12/21/19	f	25	8-11	.727	0-0	.000	0-0	.000	1	2	3	2	1	3	0	2	16
Wisconsin	12/28/19	f	25	3-3	1.000	0-0	.000	3-5	.600	1	2	3	4	0	1	0	1	9
LSU	1/4/20	f	36	3-7	.429	0-0	.000	0-0	.000	2	2	4	1	3	1	1	1	6
at Missouri	1/7/20	f	29	3-6	.500	0-0	.000	5-6	.833	3	3	6	3	1	5	0	2	11
South Carolina	1/11/20	f	37	5-7	.714	0-0	.000	5-5	1.000	2	8	10	3	0	2	1	0	15
at Georgia	1/15/20	f	22	2-2	1.000	0-0	.000	2-2	1.000	0	4	4	4	2	0	0	0	6
at Vanderbilt	1/18/20	f	31	5-10	.500	0-0	.000	2-2	1.000	1	7	8	3	2	2	1	2	12
Ole Miss	1/21/20	f	27	7-8	.875	0-0	.000	4-5	.800	1	9	10	1	2	2	0	3	18
at Kansas	1/25/20	f	33	7-12	.583	0-0	.000	1-1	1.000	7	5	12	4	2	4	1	0	15
Texas A&M	1/28/20	f	36	7-9	.778	0-0	.000	1-2	.500	3	4	7	4	1	1	1	0	15
at Mississippi St.	2/1/20	f	29	2-9	.222	0-0	,000	2-2	1.000	2	3	5	4	1	0	0	1	6
at Alabama	2/4/20	f	33	8-9	.889	0-0	.000	6-8	.750	1	2	3	1	0	2	3	1	22
Kentucky	2/8/20	f	32	3-10	.300	0-0	.000	10-12	.833	4	3	7	4	2	0	0	1	16
Arkansas	2/11/20	f	28	4-6	.667	0-1	.000	6-8	.750	2	6	8	4	0	1	1	1	14
at South Carolina	2/15/20	f	35	8-12	.667	0-0	.000	9-14	.643	4	5	9	4	1	6	1	1	25
Vanderbilt	2/18/20	f	31	4-8	.500	0-0	.000	9-11	.818	3	4	7	2	1	2	3	1	17
at Auburn	2/22/20	f	23	2-6	.333	0-0	.000	2-2	1.000	0	2	2	2	1	4	1	0	6
at Arkansas	2/26/20																	
Florida	2/29/20																	
at Kentucky	3/3/20																	
Auburn	3/7/20																	
SEC Tournament																		

PRODUCTION TRACKER

	Last Season	This Season	Career
Scored 10+ Points	2	19	23
Led the Vols in Scoring	-	10	10
Had 5+ Rebounds	5	17	27
Had 10+ Rebounds	-	3	4
Led the Vols in Rebounds	-	11	14
Had a Double-Double	-	2	3
Had Multiple Assists	8	10	24
Had Multiple Steals	5	9	21
Had Multiple Blocks	6	4	13
Led the Vols in Blocks	7	5	17
Had a Positive Assist/TO Ratio	9	8	27



	GP-GS	Min	Avg	FG-A	Pct	3FG-A	Pct	FT-A	Pct	Off-Def-Rebs	Avg	PF-FO	Ast	TO	Blk	Stl	Pts	Avg
2016-17	10-6	160	16.0	17-30	.567	0-0	.000	13-20	.650	14-32-46	4.6	23-0	10	8	9	11	47	4.7
2017-18	30-1	279	9.3	18-42	.429	0-0	.000	16-22	.727	18-31-49	1.6	36-0	16	22	9	16	52	1.7
2018-19	36-0	434	12.1	42-72	.583	0-0	.000	29-45	.644	39-56-95	2.6	67-0	24	21	25	18	113	3.1
2019-20	27-27	795	29.4	126-203	.621	0-1	.000	91-120	.758	55-108-163	6.0	80-1	36	52	25	32	343	12.7
TOTAL	103-34	1668	16.2	203-347	.585	0-1	.000	149-207	.720	126-227-353	3.4	206-1	86	103	68	77	555	5.4

DAVONTE GAINES

FR Guard | 6-7 | 178 | Recreation and Sport Management Buffalo, New York | Hargrave Military Academy (Va.)



SEASON/CAREER BESTS

POINTS

Season 9 vs. UNC Asheville (11/5/19)

Career Same

REBOUNDS

Season 7 vs. Arkansas (2/11/20) Career Same

ASSISTS

Season 3 vs. Jacksonville State (12/21/19)

Career Same

BLOCKS

Season 1 (4x), last vs. Wisconsin (12/28/19)

Career Same

Season 3 (2x) vs. Arkansas (2/21/20)

Career Same

MINUTES

Season 26 (2x) vs. Arkansas (2/11/20)

Career Same

FIELD GOALS MADE

Season 4 vs. UNC Asheville (11/5/19)

Career Same

FIELD GOALS ATTEMPTED

Season 8 vs. Wisconsin (12/28/19)

Career Same

3-PT. FIELD GOALS MADE

Season 1(3x), last vs. Jacksonville State (12/21/19)

Career Same

3-PT. FIELD GOALS ATTEMPTED

Season 3 vs. Jacksonville State (12/21/19)

Career Same

FREE THROWS MADE

Season 4 (5x), last vs. Arkansas (2/11/20)

Career Same

FREE THROWS ATTEMPTED

Season 6 vs. Florida A&M (12/4/19)

Career Same

@THEREALTICKET11

First name pronounced: duh-VAHN-tav

- The coaching staff loves his effort and intensity level, particularly on the defensive end of the floor.
- True freshman is averaging 10.8 minutes off the bench, appearing in all but two games thus far.
- Was big for the Vols against Arkansas (2/11/20), pulling in a season-high seven rebounds, nabbing three steals and knocking down 4-of-5 attempts from the foul line in a season-high-tying 26 minutes of action.
- Provided a burst of energy off the bench at Alabama (2/4/20), nabbing two steals in 15 impactful minutes.
- Was productive off the bench against Ole Miss (1/21/20), tallying two points and three defensive rebounds.
- Earned his first career start in Tennessee's matchup with Wisconsin (12/28/19).

SH MIN EG-EGA DCT ZEG-EGA DCT

- Dished off a season-high three assists and scored seven points in the UT's win over Jacksonville State (12/21/19).
- Recorded a season-high three steals, along with four points and three rebounds against Cincinnati (12/18/19). • Played a strong 20 minutes off the bench in UT's win over Florida A&M (12/4/19), scoring seven points, pulling
- in four rebounds, dishing off two assists, nabbing two steals and recording a block.
- Pulled in a season-high six rebounds in 14 minutes of action in UT's victory over Alabama State (11/20/19).
- Tallied nine points and three boards in his collegiate debut against UNC Asheville (11/5/19).

2019-20 GAME-BY-GAME STATS

ODDONENT

OPPONENT	DATE	St	MIN	FG-FGA	PCT	3FG-FGA	PCT	FT-FTA	PCT	OFF	DEF	TOT	PF	Α	T/O	BLK	STL	PTS
UNC Asheville	11/5/19	-	10	4-7	.571	1-1	1.000	0-0	.000	2	1	3	1	1	0	0	1	9
Murray State	11/12/19	-	2	0-0	.000	0-0	.000	0-0	.000	0	0	0	1	0	1	0	0	0
vs. Washington	11/16/19							DNP										
Alabama State	11/20/19	-	14	2-2	1.000	0-0	.000	0-1	.000	1	5	6	0	2	0	0	1	4
Chattanooga	11/25/19	-	3	0-1	.000	0-0	.000	0-0	.000	0	0	0	0	0	0	0	0	0
vs. Florida State	11/29/19	-	15	0-1	.000	0-1	.000	2-3	.667	0	1	1	0	0	0	0	1	2
vs. VCU	11/30/19	-	13	0-2	.000	0-2	.000	4-4	1.000	0	1	1	1	0	0	1	0	4
Florida A&M	12/4/19	-	20	1-3	.333	1-2	.500	4-6	.667	1	3	4	2	2	1	1	2	7
Memphis	12/14/19	-	5	0-1	.000	0-1	.000	2-2	1.000	0	1	1	1	0	1	0	0	2
at Cincinnati	12/18/19	-	17	0-2	.000	0-1	.000	4-4	1.000	1	2	3	1	1	0	1	3	4
Jacksonville State	12/21/19	-	13	1-3	.333	1-3	.333	4-4	1.000	0	0	0	2	3	0	0	0	7
Wisconsin	12/28/19	g	26	2-8	.250	0-1	.000	2-2	1.000	1	3	4	1	1	2	1	2	6
LSU	1/4/20	-	3	0-1	.000	0-0	.000	0-0	.000	0	0	0	1	0	0	0	0	0
at Missouri	1/7/20	-	4	0-0	.000	0-0	.000	0-0	.000	0	2	2	0	0	0	0	0	0
South Carolina	1/11/20	-	7	0-1	.000	0-1	.000	0-0	.000	0	0	0	0	0	1	0	1	0
at Georgia	1/15/20	-	2	1-2	.500	0-1	.000	0-0	.000	1	0	1	0	0	0	0	0	2
at Vanderbilt	1/18/20	-	2	0-0	.000	0-0	.000	0-0	.000	0	0	0	0	0	0	0	0	0
Ole Miss	1/21/20	-	4	1-1	1.000	0-0	.000	0-0	.000	0	3	3	1	0	0	0	0	2
at Kansas	1/25/20	-	8	0-0	.000	0-0	.000	0-0	.000	0	0	0	1	0	0	0	0	0
Texas A&M	1/28/20							DNP										
at Mississippi St.	2/1/20	-	7	0-0	.000	0-0	.000	0-0	.000	0	2	2	1	0	0	0	0	0
at Alabama	2/4/20	-	15	0-3	.000	0-1	.000	0-0	.000	0	1	1	4	0	0	0	2	0
Kentucky	2/8/20	-	5	0-0	.000	0-0	.000	0-2	.000	0	1	1	1	0	1	0	1	0
Arkansas	2/11/20	-	26	1-5	.200	0-1	.000	4-5	.800	2	5	7	3	1	0	1	3	6
at South Carolina	2/15/20	-	15	0-0	.000	0-0	.000	2-4	.500	0	1	1	4	1	2	0	1	2
Vanderbilt	2/18/20	-	14	2-3	.667	0-1	.000	0-0	.000	1	1	2	2	0	0	0	2	4
at Auburn	2/22/20	-	20	1-4	.250	0-1	.000	2-2	1.000	2	4	6	4	1	1	0	0	4
at Arkansas	2/26/20																	
Florida	2/29/20																	
at Kentucky	3/3/20																	
Auburn	3/7/20																	
SEC Tournament																		

	This Season
Scored 5+ Points	4
Scored 10+ Points	-
Made Multiple 3-Pointers	-
Had 5+ Rebounds	1
Had 3+ Assists	1
Had Multiple Steals	5
Led the Vols in Steals	3
Had a Positive Assist/TO Ratio	5
Played 10+ Minutes	13
Had Multiple Dunks	-



	GP-GS	Min	Avg	FG-A	Pct	3FG-A	Pct	FT-A	Pct	Off-Def-Rebs	Avg	PF-FO	Ast	то	Blk	Stl	Pts	Avg
2019-20	25-1	270	10.8	16-50	.320	3-18	.167	30-39	.769	12-37-49	2.0	32-0	13	10	5	20	65	2.6
TOTAL	25-1	270	10.8	16-50	320	3-18	167	30-30	769	12-37-49	2.0	32 - 0	17	10	5	20	65	2.6

5 JOSIAH-JORDAN JAMES

FR Guard | 6-6 | 208 | Communication Studies Charleston, S.C. | Porter-Gaud School



SEASON/CAREER BESTS

POINTS

Season 15 vs. LSU (1/4/20)

Career Same

REBOUNDS

Season 13 vs. Alabama State (11/20/19)

Career Same

ASSISTS

Season 6 (2x), last vs. Ole Miss (1/21/20)

Career Same

BLOCKS

Season 3 at Vanderbilt (1/18/20)

Career Same

STEALS

Season 3 vs. Memphis (12/14/19)

Career Same

MINUTES

Season 39 vs. LSU (1/4/20)

Career Same

FIELD GOALS MADE

Season 5 vs. LSU (1/4/20)

Career Same

FIELD GOALS ATTEMPTED

Season 11 (2x), last vs. LSU (1/4/20)

Career Same

3-PT. FIELD GOALS MADE

Season 3 (4x), last at Georgia (1/15/20)

Career Same

3-PT. FIELD GOALS ATTEMPTED

Season 6 (3x), last at Georgia (1/15/20)

Career Same

FREE THROWS MADE

Season 5 vs. Florida State (11/29/19)

Career Same

FREE THROWS ATTEMPTED

Season 5 (2x), last vs. Ole Miss (1/21/20)

Career Same

CAREER STATS

@JJJAMES30

- True freshman has started all but one game in which he's appeared this season.
- Missed four games in February with a groin injury suffered vs. Texas A&M (1/28/20).
- Ranks second on the team in 3-point percentage (.369), rebounding (5.6 rpg) and assists (2.8 apg).
- Ranks third on the team with 2.8 assists per game during league play.
- In his first appearance back from injury at South Carolina (2/15/20), he played 30 solid minutes, scoring nine points and dishing off five assists.
- Dished off a season-high-tying six assists and scored 11 points in UT's win over Ole Miss (1/21/20).
- Scored 11 points, pulled down a team-high seven rebounds, dished off four assists and recorded the second multiblock game of his career in Tennessee's victory over Missouri (1/7/20).
- Played a career-high 39 minutes and poured in a career-high 15 points while knocking down three 3-pointers in UT's matchup with LSU (1/4/20).
- Poured in a then-season-high 14 points, finishing 3-of-6 from 3-point land against Memphis (12/14/19).

2019-20 GAME-BY-GAME STATS

OPPONENT	DATE	St	MIN	FG-FGA	PCT	3FG-FGA	PCT	FT-FTA	PCT	OFF	DEF	TOT	PF	Α	T/O	BLK	STL	PTS
UNC Asheville	11/5/19	g	24	1-5	.200	0-1	.000	0-0	.000	0	6	6	4	2	3	1	0	2
Murray State	11/12/19	g	32	1-4	.250	1-1	1.000	2-2	1.000	0	2	2	0	1	1	1	0	5
vs. Washington	11/16/19	g	36	4-4	1.000	1-1	1.000	0-0	.000	0	4	4	3	5	3	0	2	9
Alabama State	11/20/19	g	31	1-7	.143	0-3	.000	1-1	1.000	2	11	13	3	5	3	0	0	3
Chattanooga	11/25/19	g	23	2-6	.333	0-1	.000	0-2	.000	4	7	11	3	0	1	1	1	4
vs. Florida State	11/29/19	g	29	2-6	.333	0-3	.000	5-5	1.000	2	5	7	4	1	5	2	0	9
vs. VCU	11/30/19	g	30	3-5	.600	1-1	1.000	0-0	.000	2	5	7	1	2	2	0	0	7
Florida A&M	12/4/19	g	27	3-8	.375	0-2	.000	4-4	1.000	2	2	4	2	2	5	0	0	10
Memphis	12/14/19	g	36	4-11	.364	3 -6	.500	3-4	.750	2	3	5	3	1	2	1	3	14
at Cincinnati	12/18/19	g	33	3-8	.375	1-5	.200	1-1	1.000	0	4	4	5	2	1	0	1	8
Jacksonville State	12/21/19	g	30	4-10	.400	1-6	.167	1-1	1.000	1	5	6	1	6	1	0	0	10
Wisconsin	12/28/19	g	32	1-6	.167	1-2	.500	1-2	.500	0	3	3	1	5	3	0	1	4
LSU	1/4/20	g	39	5-11	.455	3 -5	.600	2-2	1.000	2	3	5	1	1	0	0	1	15
at Missouri	1/7/20	g	35	4-7	.571	3 -6	.500	0-1	.000	1	6	7	4	4	4	2	1	11
South Carolina	1/11/20	g	29	4-7	.571	2-2	1.000	0-0	.000	0	6	6	5	0	3	1	1	10
at Georgia	1/15/20	g	31	3-9	.333	3 -6	.500	2-2	1.000	1	3	4	2	3	1	0	2	11
at Vanderbilt	1/18/20	g	37	2-8	.250	0-2	.000	2-2	1.000	0	9	9	0	5	3	3	0	6
Ole Miss	1/21/20	g	31	3-10	.300	1-4	.250	4-5	.800	0	1	1	2	6	0	0	1	11
at Kansas	1/25/20	g	26	0-6	.000	0-0	.000	0-0	.000	1	6	7	1	4	6	1	0	0
Texas A&M	1/28/20	g	23	3-5	.600	1-3	.333	0-0	.000	0	3	3	5	2	4	1	2	7
at Mississippi St.	2/1/20							INJ										
at Alabama	2/4/20							INJ										
Kentucky	2/8/20							INJ										
Arkansas	2/11/20							INJ										
at South Carolina	2/15/20	-	30	3-8	.375	2-3	.667	1-2	.500	1	2	3	3	5	1	2	1	9
Vanderbilt	2/18/20	g	13	0-2	.000	0-2	.000	0-0	.000	1	4	5	4	1	2	2	0	0
at Auburn	2/22/20	g	30	2-2	1.000	0-0	.000	0-0	.000	2	5	7	1	1	6	2	2	4
at Arkansas	2/26/20																	
Florida	2/29/20																	
at Kentucky	3/3/20																	
Auburn	3/7/20																	
SEC Tournament																		

PRODUCTION TRACKER

	This Season
Scored 10+ Points	8
Scored 15+ Points	1
Led the Vols in Scoring	1
Had 10+ Assists	-
Led the Vols in Assists	7
Had a Double-Double	-
Had 3+ Steals	1
Led the Vols in Steals	4
Made Multiple 3-Pointers	6
Had a Positive Assist/TO Ratio	10
Had Multiple Dunks	-



	GP-GS	Min	Avg	FG-A	Pct	3FG-A	Pct	FT-A	Pct	Off-Def-Rebs	Avg	PF-FO	Ast	то	Blk	Stl	Pts	Avg
2019-20	23-22	687	29.9	58-155	.374	24-65	.369	29-36	.806	24-105-129	5.6	583	64	60	20	19	169	7.3
TOTAL	23-22	687	29.9	58-155	.374	24-65	.369	29-36	.806	24-105-129	5.6	58-3	64	60	20	19	169	7.3

30 BROCK JANGEK

SO Forward | 6-8 | 222 | Civil Engineering Knoxville, Tennessee | Knoxville Catholic High School



SEASON/CAREER BESTS

POINTS

Season -

Career -

REBOUNDS

Season 1 vs. Arkansas (2/11/20) Career 1 (3x), last vs. Arkansas (2/11/20)

ASSISTS

Season -

Career -

BLOCKS

Season

Career 1 vs. Georgia (1/5/19)

STEALS

Season -

Career -

MINUTES

Season 2(2x), last vs. Jacksonville State (12/21/19) Career 2(5x), last vs. Jacksonville State (12/21/19)

FIELD GOALS MADE

Season -Career -

FIFI D COAL C ATTEMP

FIELD GOALS ATTEMPTED
Season 1 vs. Ole Miss (1/21/20)
Career 1 (4x), last vs. Ole Miss (1/21/20)

3-PT. FIELD GOALS MADE

Season -

Career

3-PT. FIELD GOALS ATTEMPTED

Season -

Career -

FREE THROWS MADE

Season -Career -

FREE THROWS ATTEMPTED

Season -

Career -

BROCKJANCEK

- Has seen action in five games this season.
- Earned the VOLScholar patch on his jersey after posting a GPA of 3.0 or higher for the Fall semester.
- Scored two points and grabbed a rebound during UT's exhibition win over Eastern New Mexico (10/30/19).
- Appeared in six games last season, wearing jersey No. 34.
- Recorded a rebound and a block in last year's home win over Georgia (1/5/19).
- One of two walk-ons on the team, along with junior guard Kofi Maze; has arguably the best hair on the team.
- Graduated from Knoxville Catholic High School, where he earned TSWA All-State honors as a senior after averaging 21.0 points and eight rebounds per game.
- His father was the Tennessee football program's defensive coordinator from 2013-15 and held that same title at Colorado State in 2018 and 2019.
- His older brother, Zac, was a quarterback on the Tennessee football team and completed his eligibility in 2018; Zac is now a defensive graduate assistant at Colorado State.
- Brock also has a younger brother, Jack, who plays quarterback for his high school.

2019-20 GAME-BY-GAME STATS

OPPONENT	DATE	St	MIN	FG-FGA	PCT	3FG-FGA	PCT	FT-FTA	PCT	OFF	DEF	TOT	PF	Α	T/O	BLK	STL	PTS
UNC Asheville	11/5/19							DNP										
Murray State	11/12/19							DNP										
vs. Washington	11/16/19							DNP										
Alabama State	11/20/19	-	1	0-0	.000	0-0	.000	0-0	.000	0	0	0	0	0	0	0	0	0
Chattanooga	11/25/19							DNP										
vs. Florida State	11/29/19							DNP										
vs. VCU	11/30/19							DNP										
Florida A&M	12/4/19	-	2	0-0	.000	0-0	.000	0-0	.000	0	0	0	0	0	0	0	0	0
Memphis	12/14/19							DNP										
at Cincinnati	12/18/19							DNP										
Jacksonville State	12/21/19	-	2	0-0	.000	0-0	.000	0-0	.000	0	0	0	0	0	0	0	0	0
Wisconsin	12/28/19							DNP										
LSU	1/4/20							DNP										
at Missouri	1/7/20							DNP										
South Carolina	1/11/20							DNP										
at Georgia	1/15/20							DNP										
at Vanderbilt	1/18/20							DNP										
Ole Miss	1/21/20	-	1	0-1	.000	0-0	.000	0-0	.000	0	0	0	0	0	0	0	0	0
at Kansas	1/25/20							DNP										
Texas A&M	1/28/20							DNP										
at Mississippi St.	2/1/20							DNP										
at Alabama	2/4/20							DNP										
Kentucky	2/8/20							DNP										
Arkansas	2/11/20	-	1	0-1	.000	0-0	.000	0-0	.000	1	0	1	0	0	0	0	0	0
at South Carolina	2/15/20							DNP										
Vanderbilt	2/18/20							DNP										
at Auburn	2/22/20							DNP										
at Arkansas	2/26/20																	
Florida	2/29/20																	
at Kentucky	3/3/20																	
Auburn	3/7/20																	
SEC Tournament																		



	GP-GS	Min	Avg	FG-A	Pct	3FG-A	Pct	FT-A	Pct	Off-Def-Rebs	Avg	PF-FO	Ast	TO	Blk	Stl	Pts	Avg
2018-19	6-0	9	1.5	0-3	.000	0-0	.000	0-0	.000	0-2-2	0.3	0-0	0	0	1	0	0	0.0
2019-20	5-0	7	1.4	0-2	.000	0-0	.000	0-0	.000	1-0-1	0.2	0-0	0	0	0	0	0	0.0
TOTAL	11-0	16	1.5	0-5	.000	0-0	000	0-0	.000	1-2-3	0.3	0-0	0	0	1	0	0	0.0

13 Jalen Johnson

JR Guard | 6-6 | 196 | Communication Studies Durham, North Carolina | Wesleyan Christian Academy





POINTS

Season 13 at Mississippi State (2/1/20)

Career Same

REBOUNDS

Season 6 (2x), last vs. Wisconsin (12/28/19) Career 6 (2x), last vs. Wisconsin (12/28/19)

Season 5 at Mississippi State (2/1/20)

Career Same

BLOCKS

Season 3 vs. Texas A&M (1/28/20) Career Same

Season 4 at Mississippi State (2/1/20)

Career Same

MINUTES

Season 29 (2x), last at Mississippi State (2/1/20) Career 29 (2x), last at Mississippi State (2/1/20)

FIELD GOALS MADE

Season 4 at Mississippi State (2/1/20)

Career Same

FIELD GOALS ATTEMPTED

Season 7 at Mississippi State (2/1/20)

Career Same

3-PT. FIELD GOALS MADE

Season 3 (2x), last at Mississippi State (2/1/20) Career 3 (2x), last at Mississippi State (2/1/20)

3-PT. FIELD GOALS ATTEMPTED

Season 6 at Mississippi State (2/1/20)

Career Same

FREE THROWS MADE

Season 2 (6x), last at Auburn (2/22/20) Career 2 (6x), last at Auburn (2/22/20)

FREE THROWS ATTEMPTED

Season 2 (8x), last at Auburn (2/22/20) Career 2 (10x), last at Auburn (2/22/20)

@THE_JALEN_

- Completed his degree in Communication Studies in December and now wears the "SEC Graduate" patch.
- Earned his first career start against Arkansas (2/11/20), finishing with four points, two blocks and two steals.
- Posted a career day at Mississippi State (2/1/20), tallying career-highs in points (13), assists (5), made field goals (4) and steals (4), while knocking down a career-high-tying three 3-pointers in 29 minutes of action off the bench.
- Against Texas A&M (1/28/20), he rejected a career-high three shots in 22 minutes off the bench.
- Scored eight points and pulled in four rebounds in 21 minutes in UT's victory over Ole Miss (1/21/20).
- · Played 29 minutes, scored 11 points and knocked down three 3-point attempts to propel UT's first-half run in its victory at Missouri (1/7/20).
- Serves on UT's Student-Athlete Advisory Committee (SAAC), along with fellow team rep John Fulkerson.
- Enrolled in UT's VOLeaders Academy, an intensive, year-long leadership curriculum.
- Was part of Athletes in Action collegiate contingent that traveled to Israel this past summer, and he was baptized in the Jordan River.

2019-20 GAME-BY-GAME STATS

OPPONENT	DATE	St	MIN	FG-FGA	PCT	3FG-FGA	PCT	FT-FTA	PCT	OFF	DEF	TOT	PF	Α	T/O	BLK	STL	PTS
UNC Asheville	11/5/19	-	23	2-5	.400	2-4	.500	2-2	1.000	1	5	6	1	2	0	1	0	8
Murray State	11/12/19	-	19	3 -6	.500	1-4	.250	0-0	.000	0	2	2	0	1	0	0	0	7
vs. Washington	11/16/19	-	6	0-1	.000	0-0	.000	0-0	.000	0	0	0	0	1	0	0	0	0
Alabama State	11/20/19	-	10	0-3	.000	0-3	.000	0-0	.000	1	0	1	1	0	0	0	0	0
Chattanooga	11/25/19	-	10	0-0	.000	0-0	.000	0-0	.000	0	1	1	1	0	1	0	0	0
vs. Florida State	11/29/19	-	2	0-0	.000	0-0	.000	0-0	.000	0	0	0	0	0	2	1	0	0
vs. VCU	11/30/19	-	14	2-2	1.000	1-1	1.000	0-0	.000	1	3	4	2	0	1	0	0	5
Florida A&M	12/4/19	-	11	1-1	1.000	0-0	.000	0-0	.000	0	0	0	0	0	1	0	0	2
Memphis	12/14/19	-	2	0-1	.000	0-1	.000	0-0	.000	0	1	1	0	0	0	0	0	0
at Cincinnati	12/18/19	-	4	0-1	.000	0-0	.000	0-0	.000	0	0	0	0	0	0	0	0	0
Jacksonville State	12/21/19	-	9	0-3	.000	0-3	.000	0-0	.000	0	1	1	1	0	0	0	0	0
Wisconsin	12/28/19	-	22	3 -6	.500	2-3	.667	1-1	1.000	1	5	6	0	2	1	0	0	9
LSU	1/4/20	-	9	0-1	.000	0-1	.000	0-0	.000	2	2	4	0	2	0	0	0	0
at Missouri	1/7/20	-	29	3 -5	.600	3 -5	.600	2-2	1.000	0	3	3	1	1	1	1	1	11
South Carolina	1/11/20	-	19	0-5	.000	0-4	.000	1-2	.500	1	0	1	3	3	0	2	0	1
at Georgia	1/15/20	-	20	1-4	.250	1-3	.333	2-2	1.000	1	1	2	2	1	0	0	1	5
at Vanderbilt	1/18/20	-	16	1-2	.500	0-1	.000	0-0	.000	1	3	4	5	0	1	0	0	2
Ole Miss	1/21/20	-	21	2-3	.667	2-3	.667	2-2	1.000	1	3	4	1	1	0	0	0	8
at Kansas	1/25/20	-	23	0-1	.000	0-1	.000	1-2	.500	0	1	1	1	0	0	1	0	1
Texas A&M	1/28/20	-	22	1-2	.500	1-2	.500	0-0	.000	0	1	1	4	1	1	3	0	3
at Mississippi St.	2/1/20	-	29	4 -7	.571	3 -6	.500	2-2	1.000	1	2	3	3	5	0	0	4	13
at Alabama	2/4/20	-	16	0-1	.000	0-1	.000	0-0	.000	0	2	2	2	1	2	0	0	0
Kentucky	2/8/20	-	28	1-5	.200	1-5	.200	0-0	.000	0	1	1	4	3	0	1	0	3
Arkansas	2/11/20	g	20	1-3	.333	0-2	.000	2-2	1.000	0	3	3	5	1	3	2	2	4
at South Carolina	2/15/20	g	13	0-1	.000	0-1	.000	0-0	.000	0	1	1	2	1	0	0	0	0
Vanderbilt	2/18/20	-	19	2-5	.400	0-0	.000	0-0	.000	0	4	4	1	3	1	0	1	4
at Auburn	2/22/20	-	17	2-4	.500	1-3	.333	2-2	1.000	2	2	4	1	0	1	1	1	7
at Arkansas	2/26/20																	
Florida	2/29/20																	
at Kentucky	3/3/20																	
Auburn	3/7/20																	
SEC Tournament																		

PRODUCTION TRACKER

	Last Season	This Season	Career
Scored 5+ Points	3	9	13
Scored 10+ Points	-	2	2
Had Multiple Assists	3	7	10
Led the Vols in Assists	-	3	3
Had Multiple Steals	-	1	1
Had 3+ Steals	-	1	1
Led the Vols in Steals	1	1	3
Had Multiple Blocks	-	3	3
Made Multiple 3-Pointers	2	5	8
Had a Positive Assist/TO Ratio	5	9	16
Had Multiple Dunks	-	-	-



	GP-GS	Min	Avg	FG-A	Pct	3FG-A	Pct	FT-A	Pct	Off-Def-Rebs	Avg	PF-FO	Ast	TO	Blk	Stl	Pts	Avg
2016-17									REDSH	IRT								
2017-18	13-0	66	5.1	6-11	.545	3-6	.500	1-2	.500	3-7-10	8.0	0-0	5	2	2	2	16	1.2
2018-19	26-0	150	5.8	14-29	.483	9-20	.450	2-3	.667	7-12-19	0.7	17-0	8	6	1	2	39	1.5
2019-20	27-2	433	16.0	29-78	.372	18-57	.316	17-19	.895	13-47-60	2.2	41-2	29	16	13	10	93	3.4
TOTAL	66-2	649	9.8	49-118	.415	30-83	.361	20-24	.833	23-66-89	1.3	58-2	42	24	16	14	148	2.2



JR Guard | 6-3 | 183 | Communications Studies Glendale, Md. | Independence Community College (Kan.)



SEASON/CAREER BESTS

POINTS

- Season -
- Career -

REBOUNDS

- Season -
- Career -

ASSISTS

- Season -
- Career -

BLOCKS

Season -Career -

STEALS

Season -Career -

MINUTES

Season -Career -

FIELD GOALS MADE

Season -Career -

FIELD GOALS ATTEMPTED

Season -Career -

3-PT. FIELD GOALS MADE

Season -

Career

3-PT. FIELD GOALS ATTEMPTED

Season -

Career -

FREE THROWS MADE

Season -Career -

FREE THROWS ATTEMPTED

Season -

Career -

@THEMAZE_

- Joined the program in the fall as a walk-on and practices with the team daily.
- Earned the VOLScholar patch on his jersey after posting a GPA of 3.0 or higher during the Fall semester.
- Dressed for the first time when UT hosted Alabama State (11/20/19).
- Impressed assistant coach Kim English prior to UT's matchup with Vanderbilt (2/18/20), by taking down fellow junior guard Victor Bailey Jr., in a hotly contested game of 1-on-1.
- One of two walk-ons on the team, along with sophomore forward Brock Jancek.
- Graduated from Independence Community College in Independence, Kansas, in May 2019 with an associate's degree in Liberal Studies.
- During his two seasons with the Pirates, he appeared in 51 games.
- Graduated from DuVal High School in Lanham, Maryland, in 2016.
- His older brother, Bobby Maze, lettered for the Vols for two seasons from 2008-10 and was the starting point guard on UT's 2010 Elite Eight team.

OPPONENT	DATE	St	MIN	FG-FGA	РСТ	3FG-FGA	PCT	FT-FTA	PCT	OFF D	EF TOT	PF	Α	T/O	BLK	STL PT	ſS
UNC Asheville	11/5/19																
Murray State	11/12/19																_
vs. Washington	11/16/19																_
Alabama State	11/20/19							DNP									_
Chattanooga	11/25/19							DNP									_
vs. Florida State	11/29/19							DNP									_
vs. VCU	11/30/19							DNP									_
Florida A&M	12/4/19							DNP									_
Memphis	12/14/19							DNP									_
at Cincinnati	12/18/19							DNP									
Jacksonville State	12/21/19							DNP									
Wisconsin	12/28/19							DNP									
LSU	1/4/20							DNP									
at Missouri	1/7/20							DNP									
South Carolina	1/11/20							DNP									
at Georgia	1/15/20							DNP									_
at Vanderbilt	1/18/20							DNP									
Ole Miss	1/21/20							DNP									
at Kansas	1/25/20							DNP									
Texas A&M	1/28/20							DNP									
at Mississippi St.	2/1/20							DNP									
at Alabama	2/4/20							DNP									
Kentucky	2/8/20							DNP									
Arkansas	2/11/20							DNP									
at South Carolina	2/15/20							DNP									
Vanderbilt	2/18/20							DNP									
at Auburn	2/22/20							DNP									
at Arkansas	2/26/20																
Florida	2/29/20																
at Kentucky	3/3/20																_
Auburn	3/7/20																_
SEC Tournament																	_



CAREER STATS

GP-GS Min Avg FG-A Pct 3FG-A Pct FT-A Pct Off-Def-Rebs Avg PF-FO Ast TO Blk Stl Pts Avg

2019-20

TOTAL

OLIVIER NKAMHOUA

FR Forward | 6-8 | 224 | Business Management Helsinki, Finland | Bishop Walsh School



SEASON/CAREER BESTS

POINTS

Season 11 vs. Florida A&M (12/4/19)

Career Same

REBOUNDS

Season 13 vs. Florida A&M (12/4/19)

Career Same

ASSISTS

Season 2 vs. Arkansas (2/11/20)

Career Same

BLOCKS

Season 3 vs. Texas A&M (1/28/20)

Career Same

Season 1 (4x), last at Auburn (2/22/20)

Career Same

MINUTES

Season 23 vs. Florida A&M (12/4/19)

Career Same

FIELD GOALS MADE

Season 5 vs. Florida A&M (12/4/19)

Career Same

FIELD GOALS ATTEMPTED

Season 9 vs. Florida A&M (12/4/19)

Career Same

3-PT. FIELD GOALS MADE

Season 1 vs. Chattanooga (11/25/19)

Career Same

3-PT. FIELD GOALS ATTEMPTED

Season 2 vs. Chattanooga (11/25/19)

Career Same

FREE THROWS MADE

Season 6 vs. Arkansas (2/11/20)

Career Same

FREE THROWS ATTEMPTED

Season 8 vs. Arkansas (2/11/20)

Career Same

@OLIVIER_RN

Name pronounced: OH-liv-ee-AY KAHM-wuh

- True freshman has appeared in all 27 games for the Vols, scoring in 19 contests and averaging 12.4 minutes.
- In limited action in a reserve role, he is shooting .722 (13-of-18) during SEC play
- Scored 10 points off the bench in UT's home victory over Arkansas (2/11/20).
- Went 3-for-3 from the field in UT's win over Ole Miss (1/21/20) and knocked down all four of his free-throw attempts, finishing with 10 points and four rebounds in 19 minutes.
- Scored four points and grabbed four rebounds in 13 minutes off the bench at Vanderbilt (1/18/20).
- Had 10 rebounds against Wisconsin (12/28/19); the second time he's posted double-digit boards.
- Put together his best performance of the season in UT's win over Florida A&M (12/4/19), recording his first career double-double with 11 points and 13 rebounds, while adding two blocks and a steal.
- Shot an efficient 4-of-8 from the field, netting a season-high-tying eight points, while also pulling down five rebounds in Tennessee's win over Alabama State (11/20/19).
- Played 15 solid minutes off the bench, tallying seven points, while pulling in seven rebounds in his collegiate debut against UNC Asheville (11/5/19).

2019-20 GAME-BY-GAME STATS

OPPONENT	DATE	St	MIN	FG-FGA	PCT	3FG-FGA	PCT	FT-FTA	PCT	OFF	DEF	TOT	PF	Α	T/O	BLK	STL	PTS
UNC Asheville	11/5/19	-	15	3-7	.428	0-0	.000	1-2	.500	4	3	7	3	0	1	1	0	7
Murray State	11/12/19	-	19	3-5	.600	0-0	.000	2-4	.500	3	4	7	3	0	1	0	0	8
vs. Washington	11/16/19	-	16	1-2	.500	0-0	.000	1-2	.500	0	0	0	3	0	1	2	1	3
Alabama State	11/20/19	-	19	4-8	.500	0-0	.000	0-0	.000	1	4	5	4	1	0	1	0	8
Chattanooga	11/25/19	-	15	2-4	.500	1-2	.000	0-0	.000	1	2	3	0	0	1	0	0	5
vs. Florida State	11/29/19	-	8	0-0	.000	0-0	.000	0-0	.000	1	2	3	2	0	2	0	0	0
vs. VCU	11/30/19	-	14	2-4	.500	0-0	.000	0-0	.000	1	0	1	0	0	1	0	0	4
Florida A&M	12/4/19	-	23	5 -9	.556	0-0	.000	1-2	.500	7	6	13	3	0	3	2	1	11
Memphis	12/14/19	-	12	1-4	.250	0-2	.000	0-0	.000	1	4	5	3	1	1	0	0	2
at Cincinnati	12/18/19	-	10	1-1	1.000	0-0	.000	0-0	.000	1	1	2	1	0	1	0	1	2
Jacksonville State	12/21/19	-	16	2-4	.500	0-0	.000	0-0	.000	1	2	3	1	0	0	0	0	4
Wisconsin	12/28/19	-	21	2-4	.500	0-0	.000	1-4	.250	3	7	10	2	1	2	0	0	5
LSU	1/4/20	-	10	2-3	.667	0-0	.000	0-0	.000	0	0	0	3	1	3	0	0	4
at Missouri	1/7/20	-	7	0-0	.000	0-0	.000	0-0	.000	0	0	0	2	1	2	1	0	0
South Carolina	1/11/20	-	13	1-2	.500	0-0	.000	0-1	.000	1	1	2	1	0	0	0	0	2
at Georgia	1/15/20	-	13	2-3	.667	0-0	.000	0-0	.000	2	1	3	1	0	3	1	0	4
at Vanderbilt	1/18/20	-	13	2-2	1.000	0-0	.000	0-0	.000	2	2	4	2	0	2	0	0	4
Ole Miss	1/21/20	-	19	3-3	1.000	0-0	.000	4-4	1.000	0	4	4	1	1	1	2	0	10
at Kansas	1/25/20	-	9	0-0	.000	0-0	.000	0-0	.000	0	0	0	2	1	3	1	0	0
Texas A&M	1/28/20	-	8	0-0	.000	0-0	.000	0-0	.000	0	2	2	2	0	0	3	0	0
at Mississippi St.	2/1/20	-	4	1-1	1.000	0-0	.000	0-0	.000	0	0	0	2	0	0	0	0	2
at Alabama	2/4/20	-	2	0-0	.000	0-0	.000	0-0	.000	0	0	0	0	0	0	0	0	0
Kentucky	2/8/20	-	5	0-0	.000	0-0	.000	0-0	.000	0	2	2	0	0	0	0	0	0
Arkansas	2/11/20	-	19	2-2	1.000	0-0	.000	6-8	.750	3	3	6	4	2	1	1	0	10
at South Carolina	2/15/20	-	9	0-1	.000	0-1	.000	0-0	.000	0	2	2	1	0	0	0	0	0
Vanderbilt	2/18/20	-	6	0-1	.000	0-0	.000	1-2	.500	0	2	2	0	0	0	0	0	1
at Auburn	2/22/20	-	10	0-0	.000	0-0	.000	0-0	.000	0	1	1	0	1	0	0	1	0
at Arkansas	2/26/20																	
Florida	2/29/20																	
at Kentucky	3/3/20																	
Auburn	3/7/20																	
SEC Tournament																		

PRODUCTION TRACKER

	This Season
Scored 5+ Points	8
Scored 10+ Points	3
Led the Vols in Scoring	-
Had 5+ Rebounds	7
Had 10+ Rebounds	2
Led the Vols in Rebounding	2
Had a Double-Double	1
Had Multiple Steals	-
Had Multiple Blocks	4
Had Multiple Dunks	1



		GP-GS	Min	Avg	FG-A	Pct	3FG-A	Pct	FT-A	Pct	Off-Def-Rebs	Avg	PF-FO	Ast	то	Blk	Stl	Pts	Avg
2	2019-20	27-0	335	12.4	39-70	.557	1-5	.200	17-29	.586	32-55-87	3.2	46-0	10	29	15	4	96	3.6
1	ΙΔΤΩΙ	27-0	335	12 4	39-70	557	1-5	200	17-29	586	32-55-87	3.2	46-0	10	29	15	1	96	3.6

DREW PEMBER

FR Forward | 6-9 | 207 | Recreation and Sport Management Knoxville, Tenn. | Bearden High School



SEASON/CAREER BESTS

POINTS

Season 8 vs. Alabama State (11/20/19

Career Same

REBOUNDS

Season 5 vs. Alabama State (11/20/19) Career Same

ASSISTS

Season 1(5x), last at Mississippi State (2/1/20)

Career Same

BLOCKS

Season 2 vs. Alabama State (11/20/19) Career Same

Season 1 vs. Chattanooga (11/25/19)

Career Same

MINUTES

Season 15 vs. Florida A&M (12/4/19)

Career Same

FIELD GOALS MADE

Season 1(8x), last at Alabama (2/4/20)

Career Same

FIELD GOALS ATTEMPTED

Season 4 (2x) at Alabama (2/4/20)

Career Same

3-PT. FIELD GOALS MADE

Season 1 (3x), last at Georgia (1/15/20)

Career Same

3-PT. FIELD GOALS ATTEMPTED

Season 3 at Alabama (2/4/20)

Career Same

FREE THROWS MADE

Season 6 vs. Alabama State (11/20/19)

Career Same

FREE THROWS ATTEMPTED

Season 10 vs. Alabama State (11/20/19)

Career Same

@DREWPEMBER7

- Earned the VOLScholar patch on his jersey after posting a GPA of 3.0 or higher during the Fall semester.
- Provided a spark for the Vols in nine minutes off the bench during the win at Alabama (2/4/20).
- Came up big for UT in its home win over South Carolina (1/11/20), scoring five points in 10 important minutes
- Made his first career 3-pointer when the Vols hosted Wisconsin (12/28/19).
- Made an instant impact off the bench in UT's game against #13 Memphis (12/14/19), finishing with four points, four rebounds and an assist.
- Played a season-high 15 minutes off the bench in UT's win over Florida A&M (12/4/19), recording three rebounds and an assist.
- Saw his first significant action of the season in UT's win over Alabama State (11/20/19), scoring eight points, pulling down five rebounds, sending back two blocks and dishing off his first career assist.
- Made his collegiate debut in Tennessee's 82-63 win over Murray State (11/12/19).

2019-20 GAME-BY-GAME STATS

OPPONENT	DATE	St	MIN	FG-FGA	PCT	3FG-FGA	PCT	FT-FT/	PCT	OFF	DEF	TOT	PF	Α	T/O	BLK	STL	PTS
UNC Asheville	11/5/19							INJ										
Murray State	11/12/19	-	2	0-0	.000	0-0	.000	0-0	.000	1	0	1	1	0	0	0	0	0
vs. Washington	11/16/19							DNP										
Alabama State	11/20/19	-	8	1-2	.500	0-1	.000	6-10	.600	2	3	5	1	1	0	2	0	8
Chattanooga	11/25/19	-	10	0-0	.000	0-0	.000	0-0	.000	1	1	2	0	0	0	0	1	0
vs. Florida State	11/29/19	-	6	0-1	.000	0-1	.000	0-0	.000	0	1	1	2	0	0	0	0	0
vs. VCU	11/30/19							DNP										
Florida A&M	12/4/19	-	15	0-1	.000	0-1	.000	0-0	.000	1	2	3	0	1	0	0	0	0
Memphis	12/14/19	-	13	1-4	.250	0-2	.000	2-2	1.000	2	2	4	0	1	0	0	0	4
at Cincinnati	12/18/19	-	4	1-2	.500	0-0	.000	0-0	.000	1	0	1	0	0	1	0	0	2
Jacksonville State	12/21/19	-	4	0-2	.000	0-1	.000	0-0	.000	0	0	0	1	0	0	0	0	0
Wisconsin	12/28/19	-	9	1-2	.500	1-2	.500	0-0	.000	0	0	0	1	0	2	0	0	3
LSU	1/4/20							DNP										
at Missouri	1/7/20	-	2	0-0	.000	0-0	.000	0-0	.000	0	0	0	2	0	0	0	0	0
South Carolina	1/11/20	-	10	1-2	.500	1-1	1.000	2-2	1.000	0	2	2	2	0	0	0	0	5
at Georgia	1/15/20	-	6	1-2	.500	1-2	.500	0-0	.000	0	0	0	1	0	1	0	0	3
at Vanderbilt	1/18/20	-	1	0-0	.000	0-0	.000	0-0	.000	0	0	0	2	0	0	0	0	0
Ole Miss	1/21/20	-	2	0-0	.000	0-0	.000	0-0	.000	0	0	0	0	1	0	0	0	0
at Kansas	1/25/20	-	1	0-0	.000	0-0	.000	0-0	.000	0	0	0	0	0	0	0	0	0
Texas A&M	1/28/20							DNP										
at Mississippi St.	2/1/20	-	9	1-1	1.000	0-0	.000	0-0	.000	1	0	1	0	1	0	0	0	2
at Alabama	2/4/20	-	9	1-4	.250	0-3	.000	0-0	.000	1	1	2	0	0	1	0	0	2
Kentucky	2/8/20	-	3	0-1	.000	0-1	.000	0-0	.000	0	0	0	0	0	0	0	0	0
Arkansas	2/11/20	-	2	0-0	.000	0-0	.000	0-0	.000	0	0	0	0	0	0	0	0	0
at South Carolina	2/15/20	-	5	0-0	.000	0-0	.000	0-0	.000	0	0	0	1	0	0	0	0	0
Vanderbilt	2/18/20	-	0+	0-0	.000	0-0	.000	0-0	.000	0	0	0	0	0	0	0	0	0
at Auburn	2/22/20	-	0+	0-0	.000	0-0	.000	0-0	.000	0	0	0	0	0	0	0	0	0
at Arkansas	2/26/20																	
Florida	2/29/20																	
at Kentucky	3/3/20																	
Auburn	3/7/20																	
SEC Tournament																		

PRODUCTION TRACKER

	This Season
Scored 5+ Points	2
Scored 10+ Points	-
Had 3+ Assists	-
Had 5+ Rebounds	1
Had Multiple Steals	-
Had 3+ Steals	-
Led the Vols in Steals	-
Made Multiple 3-Pointers	-
Had a Positive Assist/TO Ratio	5
Had Multiple Dunks	-



	GP-GS	Min	Avg	FG-A	Pct	3FG-A	Pct	FT-A	Pct	Off-Def-Rebs	Avg	PF-FO	Ast	то	Blk	Stl	Pts	Avg
2019-20	22-0	121	5.5	8-24	.333	3-15	.200	10-14	.714	10-12-22	1.0	14-0	5	5	2	1	29	1.3
ΤΟΤΔΙ	22-0	121	5.5	8-24	777	7-15	200	10-14	714	10-12-22	10	14-0	5	5	2	1	20	1 7

34 UROŠ PLAVŠIĆ

RS-FR Forward | 7-0 | 240 | Recreation and Sport Management Ivanjica, Serbia | Arizona State University



SEASON/CAREER BESTS

POINTS

Season 16 at Mississippi State (2/1/20)

Career Same

REBOUNDS

Season 3 (3x), last at Alabama (2/4/20) Career Same

ASSISTS

Season 2 at Mississippi State (2/1/20)

Career Same

BLOCKS

Season -Career -

STEALS

Season 1(2x), last at Alabama (2/4/20)

Career Same

MINUTES

Season 26 at Mississippi State (2/1/20)

Career Same

FIELD GOALS MADE

Season 6 at Mississippi State (2/1/20)

Career Same

FIELD GOALS ATTEMPTED

Season 12 at Mississippi State (2/1/20)

Career Same

3-PT. FIELD GOALS MADE

Season -

Career -

3-PT. FIELD GOALS ATTEMPTED

Season -

Career -

FREE THROWS MADE

Season 4 at Mississippi State (2/1/20)

Career Same

FREE THROWS ATTEMPTED

Season 6 at Mississippi State (2/1/20)

Career Same

CAREER STATS

@UROSP34

Name pronounced: Ü-rōsh PLÄV-shich

- Arizona State transfer was inactive for UT's first 15 games, as his NCAA waiver for immediate eligibility was denied.
- Was finally ruled eligible by the NCAA's Committee for Legislative Relief on Jan. 14.
- Earned his first career start against Mississippi State (2/1/20), totaling season-highs in points (16), minutes played (26) and field goals made (6), while finishing 4-of-6 from the foul line and pulling in three rebounds.
- Tallied four points in 11 minutes of action in his home debut against Ole Miss (1/21/20).
- Scored four points and tallied his first career steal in 10 minutes off the bench at Vanderbilt (1/18/20).
- Played 17 minutes off the bench in his collegiate debut at Georgia (1/15/20), totaling five points and three rebounds.
- Graduated from Hamilton Heights Christian Academy in Chattanooga before redshirting last season at ASU.
- Just the sixth 7-footer in program history and the first since Steve Hamer (1992-96).
- Earned the VOLScholar patch on his jersey after posting a GPA of 3.0 or higher during the Fall semester.
- Has competed against fellow Serbian and NBA All-Star Nikola Jokić, as well as Croatian NBA center Ivica Zubac.
- One of four international players on the roster, joining Yves Pons (France), Olivier Nkamhoua (Finland) and Santiago Vescovi (Uruguay).

2019-20 GAME-BY-GAME STATS

OPPONENT	DATE	St	MIN	FG-FGA	PCT	3FG-FGA	PCT	FT-FTA	PCT	OFF	DEF	TOT	PF	Α	T/O	BLK	STL	PTS
UNC Asheville	11/5/19							INACTIV	Æ									
Murray State	11/12/19							INACTIV	Æ									
vs. Washington	11/16/19							INACTIV	Æ									
Alabama State	11/20/19							INACTIV	Æ									
Chattanooga	11/25/19							INACTIV	Æ									
vs. Florida State	11/29/19							INACTIV	Æ									
vs. VCU	11/30/19							INACTIV	Æ									
Florida A&M	12/4/19							INACTIV	Æ									
Memphis	12/14/19							INACTIV	Æ									
at Cincinnati	12/18/19							INACTIV	Æ									
Jacksonville State	12/21/19							INACTIV	Æ									
Wisconsin	12/28/19							INACTIV	Æ									
LSU	1/4/20							INACTIV	Æ									
at Missouri	1/7/20							INACTIV	Æ									
South Carolina	1/11/20							INACTIV	Æ									
at Georgia	1/15/20	-	17	2-6	.333	0-0	.000	1-3	.333	1	2	3	2	0	1	0	0	5
at Vanderbilt	1/18/20	-	10	2-3	.667	0-0	.000	0-0	.000	1	0	1	3	0	1	0	1	4
Ole Miss	1/21/20	-	11	2-3	.667	0-0	.000	0-0	.000	0	0	0	1	0	1	0	0	4
at Kansas	1/25/20	-	4	0-0	.000	0-0	.000	0-0	.000	0	0	0	1	0	0	0	0	0
Texas A&M	1/28/20	-	2	0-0	.000	0-0	.000	0-0	.000	0	0	0	1	0	0	0	0	0
at Mississippi St.	2/1/20	f	26	6-12	.500	0-0	.000	4-6	.667	2	1	3	3	2	0	0	0	16
at Alabama	2/4/20	f	9	1-5	.200	0-0	.000	1-2	.500	2	1	3	4	0	0	0	1	3
Kentucky	2/8/20	f	11	1-3	.333	0-0	.000	0-0	.000	1	0	1	3	0	1	0	0	2
Arkansas	2/11/20	-	4	0-2	.000	0-0	.000	0-0	.000	0	1	1	0	0	0	0	0	0
at South Carolina	2/15/20	-	2	0-0	.000	0-0	.000	0-0	.000	0	0	0	2	0	3	0	0	0
Vanderbilt	2/18/20	-	4	0-2	.000	0-0	.000	0-0	.000	0	1	1	0	0	0	0	0	0
at Auburn	2/22/20	-	5	0-0	.000	0-0	.000	0-0	.000	0	0	0	0	0	0	0	0	0
at Arkansas	2/26/20																	
Florida	2/29/20																	
at Kentucky	3/3/20																	
Auburn	3/7/20																	
SEC Tournament																		

PRODUCTION TRACKER

	This Season
Scored 5+ Points	2
Scored 10+ Points	1
Led the Vols in Scoring	1
Had 10+ Rebounds	-
Led the Vols in Rebounding	-
Had a Double-Double	-
Had 3+ Blocks	-
Led the Vols in Blocks	-
Made Multiple 3-Pointers	-
Had a Positive Assist/TO Ratio	1
Had Multiple Dunks	-



	GP-GS	Min	Avg	FG-A	Pct	3FG-A	Pct	FT-A	Pct	Off-Def-Rebs	Avg	PF-FO	Ast	то	Blk	Stl	Pts	Avg
2019-20	12-3	105	8.8	14-36	.389	0-0	.000	6-11	.545	7-6-13	1.1	20-0	2	7	0	2	34	2.8
TOTAL	12-3	105	8.8	14-36	389	0-0	000	6-11	545	7-6-13	1.1	20-0	2	7	0	2	34	2.8

JR Guard/Forward | 6-6 | 215 | Recreation and Sport Management Fuveau, France | INSEP Academy



SEASON/CAREER BESTS

POINTS

Season 24 at Kansas (1/25/20)

Career Same

REBOUNDS

Season 14 at Alabama (2/4/20)

Career Same

ASSISTS

Season 3 (3x), last vs Kentucky (2/8/20)

Career 4 vs. Samford (12/19/18)

BLOCKS

Season 6 vs. Jacksonville State (12/21/19) Career Same

STEALS

Season 2 (3x), last vs. Vanderbilt (2/18/20) Career 2 (4x), last vs. Vanderbilt (2/18/20)

Season 40 vs. VCU (11/30/19)

Career Same

FIELD GOALS MADE

Season 8 (2x), last at Kansas (1/25/20) Career 8 (2x), last at Kansas (1/25/20)

FIELD GOALS ATTEMPTED

Season 14 at Kansas (1/25/20)

Career Same

3-PT. FIELD GOALS MADE

Season 3 (2x), last vs. LSU (1/4/20) Career 3 (2x), last vs. LSU (1/4/20)

3-PT. FIELD GOALS ATTEMPTED

Season 6 vs. Florida State (11/29/19)

Career Same

FREE THROWS MADE

Season 6 (2x), last at Kansas (1/25/20) Career 6 (2x), last at Kansas (1/25/20)

FREE THROWS ATTEMPTED

Season 8 vs. Florida A&M (12/4/19)

Career Same

@AIRPONS

Name Pronounced: EEV PAHNS

- Has scored 10+ points 16 times this season after doing so only once in his first two years combined.
- Has become a true scoring threat as a junior, ranking fourth on the team with 11.0 ppg.
- Leads the SEC and ranks 20th in Division I with 2.5 blocks per game; leads the SEC with 2.6 bpg in league play.
- Needs just seven blocks to break UT's single-season blocks record (has blocked a shot in every game this year).
- · Has blocked three or more shots on 15 different occasions and has blocked four or more shots five times.
- Scored 13 points at South Carolina (2/15/20) and also blocked three shots.
- Recorded his second career double-double at Alabama (2/4/20) with 14 points and a career-high 14 rebounds; eight of his rebounds came on the offensive glass, marking a new Tennessee Barnes-era high.
- Scored a career-high 24 points at #3 Kansas (1/25/20), knocking down a career-high-tying eight field goals, and was an efficient 6-of-7 from the foul line.
- Scored 18 points, knocking down a career-high-tying three 3-pointers, and blocked three shots in UT's SEC opener against LSU (1/4/20).
- Blocked a program-record-tying six shots in UT's win over Jacksonville State (12/21/19).

2019-20 GAME-BY-GAME STATS

OPPONENT	DATE	St	MIN	FG-FGA	PCT	3FG-FGA	PCT	FT-FTA	PCT	OFF	DEF	TOT	PF	Α	T/O	BLK	STL	PTS
UNC Asheville	11/5/19	f	29	6-8	.750	1-2	.500	2-3	.666	5	2	7	1	2	0	3	1	15
Murray State	11/12/19	f	38	8 -10	.800	3 -4	.750	0-0	.000	1	3	4	1	1	2	4	0	19
vs. Washington	11/16/19	f	34	7-13	.538	1-2	.500	0-0	.000	1	2	3	3	0	1	1	0	15
Alabama State	11/20/19	f	30	3-5	.600	1-2	.500	4-4	1.000	1	4	5	1	1	2	3	0	11
Chattanooga	11/25/19	f	31	1-5	.200	0-2	.000	3-4	.750	2	2	4	2	2	3	3	1	5
vs. Florida State	11/29/19	f	38	4-8	.500	2-6	.333	3-4	.750	1	9	10	2	0	1	3	0	13
vs. VCU	11/30/19	f	40	3-11	.273	1-5	.200	2-2	1.000	0	4	4	3	1	0	1	0	9
Florida A&M	12/4/19	f	27	4-7	.571	0-2	.000	6-8	.750	2	5	7	2	0	1	1	2	14
Memphis	12/14/19	f	25	3-10	.300	0-3	.000	0-1	.000	2	3	5	3	0	0	1	0	6
at Cincinnati	12/18/19	f	34	5-9	.556	1-3	.333	0-0	.000	1	3	4	4	0	1	1	0	11
Jacksonville State	12/21/19	f	33	5-9	.556	1-2	.500	0-0	.000	0	9	9	2	1	0	6	1	11
Wisconsin	12/28/19	f	27	2-4	.500	1-2	.500	0-3	.000	2	1	3	4	0	3	1	1	5
LSU	1/4/20	f	34	7-12	.583	3 -5	.600	1-3	.333	1	2	3	3	1	1	3	0	18
at Missouri	1/7/20	f	35	5-9	.556	1-3	.333	0-1	.000	0	2	2	4	2	3	3	1	11
South Carolina	1/11/20	f	30	0-7	.000	0-5	.000	4-6	.667	3	4	7	3	2	3	5	0	4
at Georgia	1/15/20	f	36	4-13	.308	0-5	.000	0-0	.000	2	6	8	1	1	1	2	0	8
at Vanderbilt	1/18/20	f	36	5-7	.714	0-0	.000	2-2	1.000	1	0	1	4	3	2	4	0	12
Ole Miss	1/21/20	f	26	2-7	.286	0-0	.000	2-2	1.000	1	2	3	3	1	1	3	0	6
at Kansas	1/25/20	f	37	8 -14	.571	2-4	.500	6 -7	.857	2	5	7	4	1	0	3	0	24
Texas A&M	1/28/20	f	36	4-8	.500	2-4	.500	0-0	.000	0	3	3	0	3	1	2	0	10
at Mississippi St.	2/1/20	g	31	2-6	.333	2-4	.500	0-0	.000	1	2	3	3	1	1	1	0	6
at Alabama	2/4/20	g	39	5-8	.625	1-2	.500	3-7	.429	8	6	14	1	0	5	3	0	14
Kentucky	2/8/20	g	39	4-11	.364	1-5	.200	0-0	.000	1	0	1	4	3	1	4	2	9
Arkansas	2/11/20	f	31	5-8	.625	1-1	1.000	1-1	1.000	1	3	4	3	1	1	1	0	12
at South Carolina	2/15/20	f	29	6-10	.600	0-1	.000	1-2	.500	3	4	7	3	0	2	3	0	13
Vanderbilt	2/18/20	f	38	4-8	.500	0-2	.000	0-0	.000	2	4	6	1	0	3	1	2	8
at Auburn	2/22/20	f	38	3-11	.273	1-4	.250	0-1	.000	5	5	10	5	1	3	1	1	7
at Arkansas	2/26/20																	
Florida	2/29/20																	
at Kentucky	3/3/20																	
Auburn	3/7/20																	
SEC Tournament																		

PRODUCTION TRACKER

	Last Season	inis Season	Career
Scored 10+ Points	1	16	17
Scored 15+ Points	-	5	5
Had 5+ Rebounds	5	12	17
Had Multiple Blocks	3	17	20
Led the Vols in Blocks	2	20	22
Made Multiple 3-Pointers	1	6	7
Had Multiple Steals	1	3	4
Led the Vols in Steals	1	3	6
Had a Positive Assist/TO Ratio	6	7	16
Had Multiple Dunks	4	7	12



	GP-GS	Min	Avg	FG-A	Pct	3FG-A	Pct	FT-A	Pct	Off-Def-Rebs	Avg	PF-FO	Ast	TO	Blk	Stl	Pts	Avg
2017-18	24-0	124	5.2	7-14	.500	2-3	.667	1-2	.500	4-11-15	0.6	17-0	5	5	2	3	17	0.7
2018-19	35-13	411	11.7	32-62	.516	7-25	.280	6-15	.400	17-45-62	1.8	42-0	17	22	15	9	77	2.2
2019-20	27-27	901	33.4	115-238	.483	26-80	.325	40-61	.656	48-94-142	5.3	70-1	28	43	67	12	296	11.0
TOTAL	86-40	1436	16.7	154-314	.490	35-108	.324	47-78	.603	69-150-219	2.5	129-1	50	70	84	24	390	4.5

1 LAMONTÉ TURNER

SR Guard | 6-2 | 187 | Graduate-Level Courses (A.L.E.C. Program) Florence, Alabama | IMG Academy (Fla.)





POINTS

Season 20 vs. Florida State (11/29/19) Career 25 (2x), last at South Carolina (1/20/18)

Season 7 vs. Washington (11/16/19) Career 9 vs. North Carolina (12/17/17))

Season 14 vs. Murray State (11/12/19) Career 14 vs. Murray State (11/12/19)

BLOCKS

Season 1 (2x), last vs. Washington (11/16/19) Career 1 (12x), last vs. Washington (11/16/19)

STEALS

Season 3 (2x), last vs. Florida A&M (12/4/19) Career 4 (2x), last Mississippi State (3/15/19)

Season 39 (2x) vs. Washington (11/16/19) Career 41 (2x), last vs. Purdue (3/28/19)

FIELD GOALS MADE

Season 7 vs. UNC Asheville (11/5/19) Career 8 (4x), last at Ole Miss (2/27/19)

FIELD GOALS ATTEMPTED

Season 17 vs. UNC Asheville (11/5/19) Career Same

3-PT. FIELD GOALS MADE

Season 3 vs. Chattanooga (11/25/19) Career 7 vs. Presbyterian (12/6/16)

3-PT. FIELD GOALS ATTEMPTED

Season 8 (2x) vs. Chattanooga (11/25/19) Career 11 vs. Presbyterian (12/6/16)

FREE THROWS MADE

Season 11 vs. Florida State (11/29/19) Career 13 vs. Auburn (1/2/18)

FREE THROWS ATTEMPTED

Season 14 (2x), last vs. VCU (11/30/19) Career 14 (2x), last vs. VCU (11/30/19)

@LTURN1

First name pronounced: luh-MAHN-tay

- Graduated in May 2019 (Communication Studies) and is taking graduate-level courses this year.
- Announced following UT's win over Jacksonville State (12/21/19) that he will miss the rest of the season due to thoracic outlet syndrome, thus ending his Tennessee career; he had surgery on Dec. 30.
- Is one of only five Vols ever to total 1,000 points, 300 rebounds and 300 assists.
- At the time he shut it down, his 7.1 assists per game ranked second in the SEC and 11th in Division I.
- Recorded at least one steal in each of the 11 games in which he appeared, tallying multiple steals seven times.
- Preseason Bob Cousy Award candidate finished his career with 347 assists (12th-most in program history).
- His 171 career 3-pointers are tied for 11th-most in program history.
- Drained a game-winning, buzzer-beating 3-pointer to lift Tennessee past 20th-ranked VCU (11/30/19).
- Scored 13 points in UT's win over Alabama State (11/20/19), becoming the 52nd member of UT's 1,000-point club.
- Tallied his first and only career double-double in UT's win over Chattanooga (11/25/19), pouring in 17 points, while dishing off 12 assists with just a single turnover.
- Dished out a career-high 14 assists, with no turnovers, in UT's victory over Murray State (11/12/19).

2019-20 GAME-BY-GAME STATS

OPPONENT	DATE	St	MIN	FG-FGA	PCT	3FG-FGA	PCT	FT-FTA	PCT	OFF	DEF	тот	PF	Α	T/O	BLK	STL	PTS
UNC Asheville	11/5/19	g	36	7-17	.412	2-8	.250	1-5	.200	0	2	2	3	6	5	0	2	17
Murray State	11/12/19	g	39	2-12	.166	0-3	.000	1-2	.500	2	3	5	1	14	0	1	2	5
vs. Washington	11/16/19	g	39	3-12	.250	1-5	.200	9-11	.818	1	6	7	2	8	6	1	2	16
Alabama State	11/20/19	g	27	5-13	.385	1-4	.250	2-3	.667	1	2	3	1	6	3	0	2	13
Chattanooga	11/25/19	g	36	4-16	.250	3-8	.375	6-8	.750	1	2	3	1	12	1	0	1	17
vs. Florida State	11/29/19	g	36	4-14	.286	1-4	.250	11-14	.786	0	3	3	2	2	8	0	1	20
vs. VCU	11/30/19	g	36	5-14	.357	2-5	.400	0-0	.000	0	5	5	3	7	5	0	3	12
Florida A&M	12/4/19	g	21	2-6	.333	1-4	.250	5-6	.833	0	2	2	1	6	2	0	3	10
Memphis	12/14/19	g	39	1-11	.090	0-5	.000	3-4	.750	1	4	5	2	3	3	0	2	5
at Cincinnati	12/18/19	g	28	3-8	.375	0-1	.000	6-6	1.000	0	1	1	2	3	4	0	1	12
Jacksonville State	12/21/19	g	32	4-6	.667	0-0	.000	0-0	.000	1	2	3	3	11	5	0	1	8
Wisconsin	12/28/19							INACTIV	Έ									
LSU	1/4/20							INACTIV	Έ									
at Missouri	1/7/20	• •																
South Carolina	1/11/20	11/20 INACTIVE																
at Georgia	1/15/20	15/20 INACTIVE																
at Vanderbilt	1/18/20							INACTIV	Έ									
Ole Miss	1/21/20							INACTIV	Έ									
at Kansas	1/25/20							INACTIV	Έ									
Texas A&M	1/28/20							INACTIV										
at Mississippi St.	2/1/20							INACTIV	Έ									
at Alabama	2/4/20							INACTIV	Έ									
Kentucky	2/8/20							INACTIV										
Arkansas	2/11/20							INACTIV										
at South Carolina	2/15/20							INACTIV										
Vanderbilt	2/18/20							INACTIV										
at Auburn	2/22/20							INACTIV	Έ									
at Arkansas	2/26/20																	
Florida	2/29/20																	
at Kentucky	3/3/20																	
Auburn	3/7/20																	
SEC Tournament																		

PRODUCTION TRACKER

	Last Season	This Season	Career
Scored 15+ Points	7	4	25
Scored 20+ Points	3	1	9
Led the Vols in Scoring	3	3	19
Had 5+ Assists	9	7	24
Led the Vols in Assists	7	9	31
Had Multiple Steals	10	7	25
Had 3+ Steals	3	2	8
Led the Vols in Steals	10	5	28
Made Multiple 3-Pointers	16	3	49
Made 4+ 3-Pointers	1	-	9
Had a Positive Assist/TO Ratio	21	6	63



	(GP-GS	Min	Avg	FG-A	Pct	3FG-A	Pct	FT-A	Pct	Off-Def-Rebs	Avg	PF-FO	Ast	TO	Blk	Stl	Pts	Avg
201	5-16								REDSHIR	Г									
201	6-17 3	32-6	663	20.7	76-214	.355	41-125	.328	70-91	.769	10-71-81	2.5	67-0	86	55	6	19	263	8.2
201	7-18 3	35-0	885	25.3	118-296	.399	70-177	.395	75-85	.882	19-92-111	3.2	70-2	78	43	2	24	381	10.9
201	8-19 2	28-19	867	31.0	109-258	.422	49-153	.320	40-51	.784	9-68-77	2.8	70-1	105	42	3	35	307	11.0
201	9-20 1	11-11	369	33.5	40-129	.310	11-47	.234	44-59	.746	7-32-39	3.5	21-0	78	42	2	20	135	12.3
TO	ΓAL 1	106-36	2784	26.3	343-897	.382	171-502	.341	229-286	.801	45-263-308	2.9	228-3	347	182	13	98	1086	10.2

25 SANTIAGO VESCOVI

FR Guard | 6-3 | 188 | Business

Montevideo, Uruguay | NBA Global Academy (Canberra, Australia)



SEASON/CAREER BESTS

POINTS

Season 20 vs. Arkansas (2/11/20)

Career Same

REBOUNDS

Season 8 at Alabama (2/4/20) Career Same

ASSISTS

Season 8 vs. Arkansas (2/11/20)

Career Same

BLOCKS

Season 1 at Missouri (1/7/20)

Career Same

STEALS

Season 3 (2x), last at South Carolina (2/15/20)

Career Same

MINUTES

Season 39 vs Kentucky (2/8/20)

Career Same

FIELD GOALS MADE

Season 6 (3x), last vs. Arkansas (2/11/20)

Career Same

FIELD GOALS ATTEMPTED

Season 15 at Alabama (2/4/20)

Career Same

3-PT. FIELD GOALS MADE

Season 6 vs. LSU (1/4/20)

Career Same

3-PT. FIELD GOALS ATTEMPTED

Season 9 (2x), last at Mississippi State (2/1/20)

Career Same

FREE THROWS MADE

Season 7 vs. South Carolina (1/11/20)

Career Same

FREE THROWS ATTEMPTED

Season 8 vs. South Carolina (1/11/20)

Career Same

CAREER STATS

• Mid-year enrollee arrived in Knoxville on Dec. 28 and received official NCAA clearence on Jan. 3, one day before the Vols opened SEC play, where he started against LSU (after practicing only four times).

• Ranks sixth in the SEC in 3-point makes, with 31 3-point baskets during league play (2.2 per game).

• Leads the Vols in assists and ranks fifth in the SEC during league play with 4.2 per game.

- Has dished out 5+ assists in six of the Vols' last eight games, averaging 5.1 per game during that stretch.
- In the home win vs. Arkansas (2/11/20), he posted season-highs for points (20) and assists (8).
- Scored a season-high-tying 18 points against Kentucky (2/8/20), connecting on four 3-point attempts.
- At Mississippi State (2/1/20), he poured in 16 points on a season-high-tying six made field goals.
- Against Texas A&M (1/28/20) he dished off a season-high six assists and scored 10 points.
- Tallied nine points, five rebounds, three assists and committed no turnovers at #3 Kansas (1/25/20).
 His six 3-pointers against LSU were the most-ever makes by a Vol in his debut game.
- His 10 made 3-pointers in his first three games as a Vol were the most since the SEC's all-time 3-point king, Chris Lofton, totaled 10 makes in his first three games in 2004-05.

2019-20 GAME-BY-GAME STATS

OPPONENT	DATE	St	MIN	FG-FGA	PCT	3FG-FGA	PCT	FT-FTA	PCT	OFF	DEF	TOT	PF	Α	T/O	BLK	STL	PTS
UNC Asheville	11/5/19																	
Murray State	11/12/19																	
vs. Washington	11/16/19																	
Alabama State	11/20/19																	
Chattanooga	11/25/19																	
vs. Florida State	11/29/19																	
vs. VCU	11/30/19																	
Florida A&M	12/4/19																	
Memphis	12/14/19																	
at Cincinnati	12/18/19																	
Jacksonville State	12/21/19																	
Wisconsin	12/28/19																	
LSU	1/4/20	g	32	6-13	.462	6-9	.667	0-0	.000	1	5	6	3	4	9	0	1	18
at Missouri	1/7/20	g	19	3-4	.750	2-3	.667	4-4	1.000	1	3	4	3	2	5	1	1	12
South Carolina	1/11/20	g	22	2-6	.333	2-6	.333	7-8	.875	0	3	3	4	3	7	0	1	13
at Georgia	1/15/20	g	25	3-7	.429	1-4	.250	0-0	.000	1	2	3	1	3	2	0	0	7
at Vanderbilt	1/18/20	g	25	2-6	.333	1-3	.333	0-0	.000	0	4	4	3	2	5	0	0	5
Ole Miss	1/21/20	g	22	1-5	.200	1-5	.200	0-0	.000	1	3	4	3	4	2	0	2	3
at Kansas	1/25/20	g	32	4-9	.444	1-5	.200	0-1	.000	0	5	5	5	3	0	0	1	9
Texas A&M	1/28/20	g	37	2-9	.222	1-6	.167	5-6	.833	0	0	0	3	6	2	0	2	10
at Mississippi St.	2/1/20	g	31	6-14	.429	4-9	.444	0-1	.000	1	3	4	3	5	3	0	1	16
at Alabama	2/4/20	g	38	2-15	.133	1-5	.200	3-4	.750	3	5	8	2	5	1	0	3	8
Kentucky	2/8/20	g	39	5-13	.385	4-11	.364	4-4	1.000	1	2	3	2	2	3	0	1	18
Arkansas	2/11/20	g	30	6-10	.600	3-4	.750	5-6	.833	0	1	1	5	8	3	0	1	20
at South Carolina	2/15/20	g	31	2-8	.250	2-5	.400	1-3	.333	0	4	4	4	5	4	0	3	7
Vanderbilt	2/18/20	g	38	5-11	.455	2-6	.333	2-2	1.000	0	4	4	2	7	6	0	2	14
at Auburn	2/22/20	g	18	3-10	.300	1-5	.200	3-3	1.000	1	0	1	4	3	5	0	2	10
at Arkansas	2/26/20																	
Florida	2/29/20																	
at Kentucky	3/3/20																	
Auburn	3/7/20																	
SEC Tournament																		

PRODUCTION TRACKER

	This Season
Scored 10+ Points	9
Scored 20+ Points	1
Led the Vols in Scoring	4
Made Multiple 3-Pointers	8
Had 5+ Rebounds	3
Had 5+ Assists	6
Had 10+ Assists	-
Led the Vols in Assists	7
Had Multiple Steals	6
Led the Vols in Steals	6
Had a Positive Assist/TO Ratio	9



	GP-GS	Min	Avg	FG-A	Pct	3FG-A	Pct	FT-A	Pct	Off-Def-Rebs	Avg	PF-FO	Ast	то	Blk	Stl	Pts	Avg
2019-20	15-15	439	29.3	52-140	.371	32-86	.372	34-42	.810	10-44-54	3.6	47-2	62	57	1	21	170	11.3
TOTAL	15-15	439	29.3	52-140	.371	32-86	.372	34-42	.810	10-44-54	3.6	47-2	62	57	1	21	170	11.3

THE LAST TIME...

LAST TIME A TENNESSEE PLAYER...

- Scored 40 Points: 43 by Grant Williams at Vanderbilt (1/23/19)
- Scored 35 Points: 43 by Grant Williams at Vanderbilt (1/23/19)
- Scored 30 Points: 43 by Grant Williams at Vanderbilt (1/23/19)
- Scored 25 Points: 28 by Jordan Bowden at Auburn (2/22/20)
- Scored 30 Or More Points In Back-To-Back Games: Chris Lofton with 34 vs. Memphis (12/6/06) and 32 vs. Western Kentucky (12/16/06)
- Scored 25 or More Points in Back-To-Back Games: Admiral Schofield with 30 vs. #1 Gonzaga (12/9/18) and 29 at Memphis (12/15/18)
- Scored 20 or More Points in Five Consecutive Games: Seven Games: Kevin Punter Jr. with 24 vs. Gardner-Webb (11/22/15), 26 vs. Army West Point (11/24/15). 24 vs. George Washington (12/27/15), 23 vs. Nebraska (11/28/15), 27 at Butler (12/12/15), 24 vs. Florida Atlantic (12/16/15) and 23 vs. Gonzaga (12/19/15)
- Grabbed 20 Rebounds: 20 by Jeronne Maymon vs. Memphis (11/22/11)
- Grabbed 15 Rebounds: 17 by Kyle Alexander at Missouri (1/8/19)
- Grabbed 10 Offensive Rebounds: 10 by Jeronne Maymon vs. NC State (12/18/13)
- Made 15 Field Goals: 15 (15-19) by Dyron Nix vs. Tennessee Tech (11/25/88)
- Made 10 Field Goals: 11 (11-15) by Jordan Bone vs. Kentucky (3/2/19)
- Attempted 25 Field Goals: 27 (14-27) by Allan Houston vs. LSU (2/10/90)
- Attempted 20 Field Goals: 22 (11-22) by Admiral Schofield at LSU (2/23/19)
- Made 8 3-pointers: 8 (8-11) by Jordan McRae at Georgia (3/2/13)
- Made 7 3-pointers: 7 (7-11) by Lamonté Turner vs. Presbyterian (12/6/16)
- Made 6 3-pointers: 6 (6-9) by Santiago Vescovi vs. LSU (1/4/20)
- Attempted 15 3-pointers: 15 (6-15) by Chris Lofton at Vanderbilt (2/26/08)
- Attempted 10 3-pointers: 11 (4-11) by Santiago Vescovi vs. Kentucky (2/8/20)
- Made 15 Free Throws: 23 (23-23) by Grant Williams at Vanderbilt (1/23/19)
- Made 10 Free Throws: 10 (10-12) by John Fulkerson vs. Kentucky (2/8/20)
- Attempted 20 Free Throws: 23 (23-23) by Grant Williams at Vanderbilt (1/23/19)
- Attempted 15 Free Throws: 23 (23-23) by Grant Williams at Vanderbilt (1/23/19)
- Had 15 Assists: 15 by Fred Jenkins vs. Georgia (2/28/87) Had 10 Assists: 11 by Lamonté Turner vs. Jacksonville State (12/21/19)
- Had 6 Steals: 6 by Jordan Bowden at Alabama (2/4/20) Had 5 Steals: 6 by Jordan Bowden at Alabama (2/4/20)
- Had 5 Blocks: 5 by Yves Pons vs. South Carolina (1/11/20)
- Played Every Minute Of A Game: 40 minutes by Jordan Bowden at Missouri (1/7/20)
- Converted A 4-Point Play: Yves Pons vs. Arkansas (2/11/20)

Hit A Shot At The Buzzer To Send A Game To Overtime:

Robert Hubbs III hit a driving layup as time expired to tie the game 67-67. Tennessee won 76-73 in overtime at Vanderbilt (2/11/15).

- Hit A Shot In The Closing Seconds To Send A Game To Overtime: Grant Williams made a driving layup with 33 seconds left in regulation, tying the game at 71. Tennessee went on to lose, 82-80, in overtime (2/23/19)
- Hit A Shot At The Buzzer To Win A Game: With 1.7 seconds to play, Josiah-Jordan James inbounded the ball to Lamonté Turner, who hit a game-winning 3-pointer from the corner after coming off a John Fulkerson screen; the Vols beat VCU, 72-69 at the Emerald Coast Classic (11/30/19)
- Hit A Closing-Seconds Shot To Win A Game: Grant Williams made a go-ahead driving layup with 3 seconds left to play in UT's 73-71 victory at Ole Miss (2/27/19)
- Scored 20 or more points in a first half: Jordan McRae (20 of his 24) vs. South Carolina (2/8/14)
- Scored 20 or more points in a second half: Grant Williams (25 of his 43) at Vanderbilt (1/23/19)
- Had A Triple-Double: Tyler Smith (12 points, 10 rebounds, 10 assists) vs. UNC Asheville (12/3/08) The only triple-double in Tennessee basketball history

LAST TIME TENNESSEE...

Scored 110 Points: 124 vs. UNC Asheville (11/17/09) Scored 105 Points: 106 vs. Arkansas (1/15/19) Scored 100 Points: 106 vs. Arkansas (1/15/19)

Allowed 100 Points: 105 vs. Texas (12/23/06, OT)

- Scored 60 Points in a Half: 62 (2nd half) vs. East Carolina (11/20/09)
- Did Not Score 20+ Points in a Half: 18 (1st half) vs. Vanderbilt (2/22/17)
- Grabbed 55 Rebounds: 58 vs. UT Martin (11/18/08) **Grabbed 50 Rebounds:** 50 vs. Eastern Kentucky (11/28/18)
- Made 40 Field Goals: 40 (40-62) at Texas A&M (2/2/19)
- **Attempted 90 Field Goals:** 91 (38-91) vs. LSU (2/10/90) Attempted 80 Field Goals: 80 (29-80) vs. Purdue (11/22/17) Attempted 70 Field Goals: 72 (29-72) vs. Gonzaga (12/9/18)
- Made 15 3-pointers: 16 (16-33) vs. Presbyterian (12/6/16) Made 10 3-pointers: 10 (10-22) at Mississippi State (2/1/20)
- Attempted 35 3-pointers: 39 (13-39) vs. Chattanooga (1/2/12) Attempted 30 3-pointers: 31 (6-31) vs. South Carolina (1/11/20)
- Made 45 Free Throws: 45 (45-60) vs. George Washington (12/28/00)
- Made 40 Free Throws: 45 (45-60) vs. George Washington (12/28/00)
- Did Not Miss a Free Throw: 6-6 vs. Jacksonville State (12/21/19)
- Attempted 55 Free Throws: 60 (45-60) vs. George Washington (12/28/00)

Had 30 Assists: 30 vs. Tusculum (1/4/14) Had 25 Assists: 25 vs. Jacksonville State (12/21/19) Had 20 Steals: 21 vs. North Carolina A&T (12/23/09) Had 15 Steals: 15 at Vanderbilt (2/22/11)

Had 12 Blocks: 12 vs. Tennessee Tech (12/29/18)

- **Never trailed in a game:** vs. lowa (3/24/19)
- Faced a 25-Point Deficit: Trailed 80-54 in second half at Georgia (1/15/20); lost 80-63
- Faced a 20-Point Deficit: Trailed 80-59 in second half at Georgia (1/15/20); lost 80-63
- Faced a 15-Point Deficit: Trailed 39-22 in first half at Alabama (2/4/20); won 69-68
- Overcame a 20-Point Deficit To Win: Trailed 13-34 in first half, won 84-77 vs. Kentucky (2/2/16)
- Overcame a 15-Point Deficit To Win: Trailed 39-22 in first half at Alabama (2/4/20); won 69-68
- Overcame a 10-Point Deficit To Win: Trailed 39-22 in first half at Alabama (2/4/20); won 69-68
- Overcame a 15-Point Halftime Deficit To Win: Trailed 35-50 at halftime, won 111-105 in overtime vs. Texas
- Overcame a 10-Point Halftime Deficit To Win: Trailed 45-35 at halftime, won 92-84 at Vanderbilt (1/9/18)
- Did Not Make A 3-Pointer: 0 (0-8) vs. Duke (11/21/11) Active 3-point streak: 298 games
- Played a Half Without a Committing a Turnover: Second half vs. George Washington (11/27/15)
- Had Six Players Score In Double Figures in Same Game: Jordan Bowden (13), Santiago Vescovi (12), John Fulkerson (11), Josiah-Jordan James (11), Jalen Johnson (11) and Yves Pons (11) at Missouri (1/7/20
- Had Seven Players Score In Double Figures in Same Game: Vincent Yarbrough (18), Charles Hathaway (12), Harris Walker (12), Marcus Haislip (12), Isiah Victor (11), Tony Harris (11), Terrence Woods (11) vs. East Tennessee State (11/19/00)
- Had Two Players Record Double-Doubles in Same Game: Jordan Bowden (13 pts, 12 rebs) and Lamonté Turner (17 pts, 12 assts) vs. Chattanooga (11/25/19)
- Tennessee Did Not Have A Player Score in Double Figures: vs. Wisconsin (12/28/19)
- Opponent Did Not Have A Player Score in Double Figures: vs. Chattanooga (11/25/18)
- Had Three Players Score 20+ Points in Same Game: Jordan McRae (21), Josh Richardson (20) and Jarnell Stokes (20) vs. Virginia (12/30/13)
- Had Two Players Score 25+ Points in Same Game: Armani Moore (29) and Kevin Punter Jr. (26) vs. Army West Point (11/24/15)
- Tennessee Player Made SportCenter's Top 10 Plays: Admiral Schofield vs. Mississippi State (3/15/19).
- Vicious, driving, one-handed jam over a defender with no regard for the defender or his family (No. 1 play)
- Tennessee Player was Called for a Technical Foul: Uros Playsic at Alabama (2/4/20)
- Tennessee Player was Ejected: Yemi Makanjuola (type-2 flagrant foul) at Vanderbilt (1/24/12)
- Tennessee Head Coach was Called for a Technical Foul: Rick Barnes at Auburn (2/22/20)
- Tennessee Head Coach was Ejected: Bruce Pearl vs. College of Charleston (12/31/10)
- Opposing Player was Ejected: Trayvon Reed of Auburn (technical foul and a type-1 flagrant foul, 1/31/15)
- Opposing Head Coach was Ejected: Mark Fox of Georgia (2/4/12)

TENNESSEE BASKETBALL

RECORD & RESULTS

Record:	Overall	Home	Away	Neutral
All Games	15-12	10-5	3-6	2-1
Conference	7-7	4-3	3-4	0-0
Non-Conference	8-5	6-2	0-2	2-1

Date	Time	Opponent	Score	Attendance		gh Points	High Rebounds	High Assists
Nov. 5	7 p.m.	UNC Asheville (SEC Network+)	W, 78-63			Lamonté Turner	9 John Fulkerson	6 Lamonté Turner
Nov. 12	9 p.m.	Murray State (SEC Network+)	W, 82-63		26	Jordan Bowden	9 John Fulkerson	14 Lamonté Turner
Nov. 16	5 p.m.	1-vs. #20 Washington (ESPN+/TSN)				Jordan Bowden	7 Lamonté Turner	8 Lamonté Turner
Nov. 20	7 p.m.	Alabama State (SEC Network+)	W, 76-41	18,176		Jordan Bowden	13 Josiah-Jordan James	6 Lamonté Turner
Nov. 25	7 p.m.	Chattanooga (SEC Network)	W, 56-48			Lamonté Turner	12 Jordan Bowden	12 Lamonté Turner
Nov. 29	7 p.m.	2-vs. Florida State (CBS Sports Network)	L, 60-57	2,500	20	Lamonté Turner	10 Yves Pons	2 John Fulkerson2 Lamonté Turner
Nov. 30	4 p.m.	2-vs. #20 VCU	W, 72-69	2,500	17	John Fulkerson	7 John Fulkerson 7 Josiah-Jordan James	7 Lamonté Turner
Dec. 4	7 p.m.	Florida A&M (SEC Network)	W, 72-43	17,187	15	John Fulkerson	13 Olivier Nkamhoua	6 Lamonté Turner
Dec. 14	3 p.m.	#13 Memphis (ESPN)	L, 51-47	21,868	14	Josiah-Jordan James	7 John Fulkerson	3 John Fulkerson
200	o p		_, 0	2.,000			, , , , , , , , , , , , , , , , , , , ,	3 Lamonté Turner
Dec. 18	7 p.m.	at Cincinnati (ESPN2)	L, 78-66	12,012	14	John Fulkerson	4 Josiah-Jordan James 4 Yves Pons	6 Jordan Bowden
Dec. 21	1 p.m.	Jacksonville State (SEC Network+)	W. 75-53	18,247	19	Jordan Bowden	9 Yves Pons	11 Lamonté Turner
Dec. 28	1:30 p.m.	Wisconsin (CBS)	L, 68-48	21,678	9	John Fulkerson	10 Olivier Nkamhoua	5 Josiah-Jordan James
			,	,	9	Jalen Johnson		
Jan. 4	Noon	LSU* (ESPNU)	L. 78-64	18,653		Yves Pons	6 Santiago Vescovi	6 Jordan Bowden
		200 (23.110)	2, 70 0 .	.0,000		Santiago Vescovi	o camago recorn	o oordan borraon
Jan. 7	7 p.m.	at Missouri* (SEC Network)	W, 69-59	8.663		Jordan Bowden	7 Josiah-Jordan James	4 Josiah-Jordan James
Jan. 11	1 p.m.	South Carolina* (SEC Network)	W, 56-55			John Fulkerson	10 John Fulkerson	3 Jalen Johnson
		Country (Secretary)	, 00 00	.0,000			io comin amorodii	3 Santiago Vescovi
Jan. 15	7 p.m.	at Georgia* (ESPNU)	L, 80-63	10,313	12	Jordan Bowden	8 Yves Pons	3 Josiah-Jordan James
		3 . (,	2,2				3 Santiago Vescovi
Jan. 18	6 p.m.	at Vanderbilt* (SEC Network)	W, 66-45	12,693	21	Jordan Bowden	9 Josiah-Jordan James	5 Josiah-Jordan James
Jan. 21	9 p.m.	Ole Miss* (SEC Network)	W, 73-48	,	18	John Fulkerson	10 John Fulkerson	6 Josiah-Jordan James
Jan. 25	4 p.m.	3-at #3 Kansas (ESPN)	L, 74-68	16,300	24	Yves Pons	12 John Fulkerson	4 Josiah-Jordan James
Jan. 28	6:30 p.m.	Texas A&M* (SEC Network)	L. 63-58	17.722		John Fulkerson	7 John Fulkerson	6 Santiago Vescovi
Feb. 1	2 p.m.	at Mississippi State* (ESPNU)	L, 86-73	8,113		Uroš Plavšić	5 John Fulkerson	5 Jalen Johnson
	_ [_,	2,2		Santiago Vescovi		5 Santiago Vescovi
Feb. 4	7 p.m.	at Alabama* (ESPNU)	W, 69-68	9,651		John Fulkerson	14 Yves Pons	5 Santiago Vescovi
Feb. 8	1 p.m.	#15 Kentucky* (CBS)	L, 77-64	21,232		Santiago Vescovi	9 Jordan Bowden	3 Jalen Johnson 3 Yves Pons
Feb. 11	7 p.m.	Arkansas* (SEC Network)	W, 82-61	17,222	20	Santiago Vescovi	8 John Fulkerson	8 Santiago Vescovi
Feb. 15	6 p.m.	at South Carolina* (SEC Network)	L, 63-61	15,085		John Fulkerson	9 John Fulkerson	5 Josiah-Jordan James
1 CD. 15	о р.т.	at South Caronna (SEC NEWORK)	L, 05 01	13,003	23	John Laurenson	3 John Lawer Son	5 Santiago Vescovi
Feb. 18	6:30 p.m.	Vanderbilt* (SEC Network)	W, 65-61	18,562		Jordan Bowden John Fulkerson	7 John Fulkerson	7 Santiago Vescovi
Feb. 22	Noon	at #13 Auburn* (CBS)	L, 73-66	9,121		Jordan Bowden	10 Yves Pons	6 Jordan Bowden
Feb. 26	8:30 p.m.	at Arkansas* (SEC Network)	_, . 5 00	5,121				5 00.00 50110011
Feb. 29	2 p.m.	Florida* (ESPN2)						
March 3	9 p.m.	at Kentucky* (ESPN)						
March 7	Noon	Auburn* (ESPN/ESPN2)						
March 11 or		SEC Tournament (SEC Network)						
1 101 01 11 01	14	SEC FOURTHAINTERE (SEC NEEWORK)						

¹⁻James Naismith Classic (Toronto, Ontario, Canada) 2-Emerald Coast Classic (Niceville, Fla.) 3-Big 12/SEC Challenge *-Southeastern Conference Game

Rankings listed are Associated Press All Times Eastern

TENNESSEE BASKETBALL

GAME-BY-GAME COMPARISON

	Date	Result	FG-A	Pct	3FG-A	Pct	FT-A	Pct	Rebounds O-D-Total	PF	Pts	Α	то	Blk	Stl	Min	Pts. at Half
UNC Asheville	Date	Result	24-64		5-21	.238	10-14	.714	11-18-29	18	63	4	14	3	13	200	28
at Tennessee	Nov. 5	W. 78-63	33-65	.508	6-17	.353	6-12	.500	17-32-49	17	78	19	17	7	5	200	36
Murray State	1101.5	11, 70 00	23-56	.411	9-23	.391	8-11	.727	9-25-34	19	63	17	13	4	4	200	44
at Tennessee	Nov. 12	W, 82-63		.500	12-22	.545	12-18	.667	9-26-35	15	82	21	9	6	4	200	35
vs. #20 Washington		11, 02 00	26-65	.400	5-18	.278	5-10	.500	15-27-42	21	62	15	17	4	8	200	28
Tennessee	Nov. 16	W. 75-62	25-53	.472	6-13	.462	19-24	.792	6-26-32	14	75	19	14	6	9	200	40
Alabama State		,	14-50	.280	4-20	.200	9-13	.692	4-26-30	22	41	4	19	0	7	200	23
at #20 Tennessee	Nov. 20	W. 76-41	27-59	.458	6-21	.286	16-25	.640	12-33-45	14	76	18	12	8	9	200	34
Chattanooga		,	19-56	.339	6-19	.316	2-4	.500	6-24-30	20	46	6	9	0	4	200	18
at #17 Tennessee	Nov. 25	W, 56-48	19-51	.373	5-18	.278	15-23	.652	13-30-43	11	58	17	10	7	4	200	28
vs. Florida State		,	19-54	.352	3-11	.273	19-29	.655	8-23-31	21	60	7	13	2	13	200	29
#17 Tennessee	Nov. 29	L, 60-57	14-42	.333	5-22	.227	24-29	.828	7-26-33	20	57	5	21	7	4	200	24
vs. #20 VCU		,	22-57	.386	7-15	.467	18-23	.783	9-19-28	18	69	10	5	5	6	200	26
#17 Tennessee	Nov. 30	W. 72-69	26-54	.481	5-15	.333	15-16	.938	7-30-37	16	72	12	13	3	3	200	37
Florida A&M			16-45	.356	2-6	.333	9-16	.563	5-20-25	23	43	9	20	2	9	200	18
at #21 Tennessee	Dec. 4	W, 72-43	24-55	.436	3-16	.188	21-28	.750	16-27-43	14	72	15	15	4	10	200	39
#13 Memphis		,	19-56	.339	5-13	.385	8-13	.615	13-36-49	17	51	5	17	6	6	200	25
at #19 Tennessee	Dec. 14	L, 51-47	15-60	.250	4-26	.154	13-18	.722	12-27-39	18	47	11	9	5	7	200	24
at Cincinnati		, -	31-55	.564	5-15	.333	11-16	.688	11-21-32	16	78	17	15	2	2	200	38
#21 Tennessee	Dec. 18	L, 78-66	23-51	.451	3-15	.200	17-17	1.000	6-15-21	18	66	13	14	4	10	200	34
Jacksonville State		_,	20-54	.370	6-20	.300	7-15	.467	9-24-33	11	53	11	16	5	6	200	26
at #21 Tennessee	Dec. 21	W. 75-53	31-64	.484	7-26	.269	6-6	1.000	8-27-35	14	75	25	10	6	7	200	30
Wisconsin		,	25-57	.439	11-26	.423	7-9	.778	6-26-32	20	68	13	9	2	7	200	38
at Tennessee	Dec. 28	L, 68-48	16-46	.348	6-18	.333	10-19	.526	10-27-37	14	48	12	17	3	5	200	24
LSU		_,	28-60	.467	10-21	.476	12-14	.857	11-22-33	13	78	12	8	4	8	200	38
at Tennessee	Jan. 4	L, 78-64	24-60		13-26	.500	3-5	.600	13-21-34	15	64	18	14	4	4	200	37
at Missouri		_,	19-54	.352	9-25	.360	12-18	.667	11-18-29	19	59	14	13	2	6	200	28
Tennessee	Jan. 7	W. 69-59	23-43	.535	11-24	.458	12-17	.706	5-28-33	20	69	14	21	8	6	200	32
South Carolina	00.117	, 00 00	20-61	.328	2-13	.154	13-22	.591	18-29-47	29	55	9	19	8	12	200	26
at Tennessee	Jan. 11	W. 56-55	14-54	.259	6-31	.194	22-28	.786	13-29-42	22	56	10	19	11	5	200	25
at Georgia	00	, 00 00	27-57	.474	10-23	.435	16-21	.762	10-27-37	13	80	12	10	1	9	200	47
Tennessee	Jan. 15	L, 80-63	24-60	.400	6-26	.231	9-12	.750	11-23-34	18	63	11	10	3	4	200	28
at Vanderbilt		_, -,	12-51	.235	0-25	.000	21-26	.808	12-17-29	16	45	3	17	2	7	200	20
Tennessee	Jan. 18	W. 66-45	26-49	.531	1-8	.125	13-14	.929	7-28-35	25	66	14	18	8	6	200	21
Ole Miss		,	19-63	.302	5-25	.200	5-11	.455	14-24-38	22	48	6	10	2	6	200	23
at Tennessee	Jan. 21	W. 73-48	24-49	.490	5-17	.294	20-24		4-29-33	14	73	18	8	5	6	200	42
at #3 Kansas		,	25-54	.463	4-17	.235	20-33	.606	10-22-32	16	74	12	6	5	9	200	37
Tennessee	Jan. 25	L, 74-68	25-55	.455	6-15	.400	12-16	.750	11-25-36	23	68	14	15	7	2	200	30
Texas A&M		_,	17-56	.304	7-26	.269	22-29	.759	23-23-46	17	63	7	14	2	8	200	25
Tennessee	Jan. 28	L, 63-58	21-45	.467	6-22	.273	10-15	.667	4-17-21	22	58	15	13	10	5	200	24
at Mississippi State		,	28-49	.571	5-12	.417	25-30	.833	9-27-36	14	86	16	8	3	2	200	28
Tennessee	Feb. 1	L, 86-73	27-58	.466	10-22	.455	9-13	.692	8-16-24	22	73	17	6	1	6	200	34
at Alabama		,	26-57	.456	11-27	.407	5-8	.625	9-24-33	26	68	14	20	4	9	200	40
Tennessee	Feb. 4	W. 69-68	22-62		2-18	.111	23-32		19-23-42	14	69	8	13	6	13	200	32
#15 Kentucky			25-46		5-10	.500	22-25		7-26-33	21	77	10	14	3	6	200	37
at Tennessee	Feb. 8	W, 77-64	19-55		7-26	.269	19-24		12-17-29	20	64	12	8	6	5	200	30
Arkansas			15-49		5-16	.313	26-36		11-18-29	26	61	6	14	2	9	200	23
at Tennessee	Feb. 11	W, 82-61	26-53		6-16	.375	24-30		11-29-40	26	82	17	11	6	7	200	40
at South Carolina			20-50		4-13	.308	19-32		11-22-33	24	63	6	14	5	5	200	30
Tennessee	Feb. 15	L, 63-61	20-47		4-14	.286	17-28	.607	10-21-31	28	61	15	20	6	8	200	29
Vanderbilt		,		.362	8-27	.296	11-13	.846	10-21-31	21	61	8	12	2	11	200	28
at Tennessee	Feb. 18	W, 65-61	21-50		4-16	.250		.864	9-28-37	15	65	17	15	7	9	200	28
at #13 Auburn			24-57		7-20	.350	18-27	.667	15-13-28	19	73	13	11	2	18	200	33
Tennessee	Feb. 22	L, 73-66	22-49		6-17	.353	16-17	.941	14-23-37	20	66	14	24	5	7	200	41
at Arkansas																	
Tennessee	Feb. 26																
Florida																	
at Tennessee	Feb. 29																
at Kentucky	. 55. 25																
Tennessee	March 3																
Auburn																	
at Tennessee	March 7																

Rankings listed are Associated Press

GAME-BY-GAME POINTS, REBOUNDS & ASSISTS

	Jordan Bowden	Jacob Fleschman	John Fulkerson	Davonte Gaines	Josiah-J. James	Brock Jancek	Jalen Johnson	Zach Kent	Olivier Nkamhoua	Drew Pember	Uroš Plavšić	Yves Pons	Lamonté Turner	Santiago Vescovi
UNC Asheville	10-4-3	DNP	10-9-3	9-3-1	2-6-2	DNP	8-6-2	0-0-0	7-7-0	INJ	INACTIVE	15-7-2	17-2-6	
Murray State	26-2-1	DNP	9-9-3	0-0-0	5-2-1	DNP	7-2-1	3-2-0	8-7-0	0-1-0	INACTIVE	19-4-1	5-5-14	
vs. #20 Washington	18-6-3	DNP	14-6-2	DNP	9-4-5	DNP	0-0-1	DNP	3-0-0	DNP	INACTIVE	15-3-0	16-7-8	
Alabama State	16-2-1	3-0-0	10-4-1	4-6-2	3-13-15	0-0-0	0-1-0	DNP	8-5-1	8-5-1	INACTIVE	11-5-1	13-3-6	
Chattanooga	13-12-3	DNP	14-4-0	0-0-0	4-11-0	DNP	0-1-0	DNP	5-3-0	0-2-0	INACTIVE	5-4-2	17-3-12	
vs. Florida State	11-5-0	DNP	2-2-2	2-1-0	9-7-1	DNP	0-0-0	DNP	0-3-0	0-1-0	INACTIVE	13-10-0	20-3-2	
vs. #20 VCU	14-6-1	DNP	17-7-1	4-1-0	7-7-2	DNP	5-4-0	DNP	4-1-0	DNP	INACTIVE	9-4-1	12-5-7	
Florida A&M	3-2-4	0-0-0	15-5-0	7-4-2	10-4-2	0-0-0	2-0-0	DNP	11-13-0	0-3-1	INACTIVE	14-7-0	10-2-6	
#13 Memphis	5-2-2	DNP	9-7-3	2-1-0	14-5-1	DNP	0-1-0		2-5-1	4-4-1	INACTIVE	6-3-0	5-5-3	
at Cincinnati	13-2-6	DNP	14-2-1	4-3-1	8-4-2	DNP	0-0-0		2-2-0	2-1-0	INACTIVE	11-4-0	12-1-3	
Jacksonville State	19-3-2	0-0-1	16-3-1	7-0-3	10-6-6	0-0-0	0-1-0		4-3-0	0-0-0	INACTIVE	11-9-1	8-3-11	
Wisconsin	7-6-3	DNP	9-3-0	6-4-1	4-3-5	DNP	9-6-2		5-10-1	3-0-0	INACTIVE	5-3-0	INJ	
LSU	3-3-6	DNP	6-4-3	0-0-0	15-5-1	DNP	0-4-2		4-0-1	DNP	INACTIVE	18-3-1	INJ	18-6-4
at Missouri	13-4-3	DNP	11-6-1	0-2-0	11-7-4	DNP	11-3-1		0-0-1	0-0-0	INACTIVE	11-2-2	INJ	12-4-2
South Carolina	6-5-2	DNP	15-10-0	0-0-0	10-6-0	DNP	1-1-3		2-2-0	5-2-0	INACTIVE	4-7-2	INJ	13-3-3
at Georgia	12-3-1	DNP	6-4-2	2-1-0	11-4-3	DNP	5-2-1		4-3-0	3-0-0	5-3-0	8-8-1	INJ	7-3-3
at Vanderbilt	21-2-2	DNP	12-8-2	0-0-0	6-9-5	DNP	2-4-0		4-4-0	0-0-0	4-1-0	12-1-3	INJ	5-4-2
Ole Miss	11-3-2	0-0-0	18-10-2	2-3-0	11-1-6	0-0-0	8-4-1		10-4-1	0-0-1	4-0-0	6-3-1	INJ	3-4-4
at #3 Kansas	19-1-3	DNP	15-12-2	0-0-0	0-7-4	DNP	1-1-0		0-0-1	0-0-0	0-0-0	24-7-1	INJ	9-5-3
Texas A&M	13-5-2	DNP	15-7-1	DNP	7-3-2	DNP	3-1-1		0-2-0	DNP	0-0-0	10-3-3	INJ	10-0-6
at Mississippi State	12-2-2	DNP	6-5-1	0-2-0	INJ	DNP	13-3-5		2-0-0	2-1-1	16-3-2	6-3-1	INJ	16-4-5
at Alabama	20-7-2	DNP	22-3-0	0-1-0	INJ	DNP	0-2-1		0-0-0	2-2-0	3-3-0	14-14-0	INJ	8-8-5
#15 Kentucky	16-9-2	DNP	12-7-2	0-1-0	INJ	DNP	3-1-3		0-2-0	0-0-0	2-1-0	9-1-3	INJ	18-3-2
Arkansas	16-6-3	0-1-1	14-8-0	6-7-1	INJ	0-1-0	4-3-1		10-6-2	0-0-0	0-1-0	12-4-1	INJ	20-1-8
at South Carolina	5-3-2	DNP	25-9-1	2-1-1	9-3-5	DNP	0-1-1		0-2-0	0-0-0	0-0-0	13-7-0	INJ	7-4-5
Vanderbilt	17-5-5	DNP	17-7-1	4-2-0	0-5-1	DNP	4-4-3		1-2-0	0-0-0	0-1-0	8-6-0	INJ	14-4-7
at #13 Auburn	28-4-6	DNP	6-2-1	4-6-1	4-7-1	DNP	7-4-0		0-1-1	0-0-0	0-0-0	7-10-1	INJ	10-1-3

at Arkansas

Florida

at Kentucky

Auburn

SEC Tournament

Rankings listed are Associated Press

GAME-BY-GA	AME ST	ARTERS									
OPPONENT	1	2	3	4	5	OPPONENT	1	2	3	4	5
UNC Asheville	Turner	Bowden	James	Pons	Fulkerson	at Mississippi State	Vescovi	Bowden	Pons	Fulkerson	Plavšić
Murray State	Turner	Bowden	James	Pons	Fulkerson	at Alabama	Vescovi	Bowden	Pons	Fulkerson	Plavšić
vs. #20 Washington	n Turner	Bowden	James	Pons	Fulkerson	#15 Kentucky	Vescovi	Bowden	Pons	Fulkerson	Plavšić
Alabama State	Turner	Bowden	James	Pons	Fulkerson	Arkansas	Vescovi	Bowden	Johnson	Pons	Fulkerson
Chattanooga	Turner	Bowden	James	Pons	Fulkerson	at South Carolina	Vescovi	Bowden	Johnson	Pons	Fulkerson
vs. Florida State	Turner	Bowden	James	Pons	Fulkerson	Vanderbilt	Vescovi	Bowden	James	Pons	Fulkerson
vs. #20 VCU	Turner	Bowden	James	Pons	Fulkerson	at #13 Auburn	Vescovi	Bowden	James	Pons	Fulkerson
Florida A&M	Turner	Bowden	James	Pons	Fulkerson	at Arkansas					
#13 Memphis	Turner	Bowden	James	Pons	Fulkerson	Florida					
at Cincinnati	Turner	Bowden	James	Pons	Fulkerson	at Kentucky					
Jacksonville State	Turner	Bowden	James	Pons	Fulkerson	Auburn					
Wisconsin	James	Bowden	Gaines	Pons	Fulkerson	SEC Tournament					
LSU	Vescovi	Bowden	James	Pons	Fulkerson						
at Missouri	Vescovi	Bowden	James	Pons	Fulkerson						
South Carolina	Vescovi	Bowden	James	Pons	Fulkerson						
at Georgia	Vescovi	Bowden	James	Pons	Fulkerson						
at Vanderbilt	Vescovi	Bowden	James	Pons	Fulkerson						
Ole Miss	Vescovi	Bowden	James	Pons	Fulkerson						
at #3 Kansas	Vescovi	Bowden	James	Pons	Fulkerson						
Texas A&M	Vescovi	Bowden	James	Pons	Fulkerson						

TENNESSEE BASKETBALL

HIGHS & LOWS

Team Category Tennessee Opponent Points 82 vs. Murray State (11/12/19) and vs. Arkansas (2/11/20) 86 by Mississippi State (2/1/20) Low 47 vs. Memphis (12/14/19) 41 by Alabama State (11/20/19) Points (Half) 47 (2nd Half) vs. Murray State (11/12/19) 58 (2nd Half) by Mississippi State (2/1/20) Low 20 (1st Half) at Vanderbilt (1/18/20) 18 (2nd Half) by Alabama State (11/20/19) B (1st Half) by Chattanooga (11/25/19) 18 (1st Half) by Florida A&M (12/4/19) Field Goals Made 33 vs. UNC Asheville (11/5/19) 31 by Cincinnati (12/18/19) Low 14 vs. Florida State (11/29/19) 12 by Vanderbilt (1/18/20) Field Goals Attempted 65 vs. UNC Asheville (11/5/19) 65 by Washington (11/16/19) Low 42 vs. Florida State (11/29/19) 45 by Florida A&M (12/4/19) Field Goal Percentage .535 (23-43) at Missouri (1/7/20) .571 (28-49) by Mississippi State (2/1/20) Low .250 (15-60) vs. Memphis (12/14/19) .235 (12-51) by Vanderbilt (1/18/20) 3-Pointers Made 13 vs. LSU (1/4/20) 11 by Wisconsin (12/28/19) and Alabama (2/4/20) Low 13 vs. South Carolina (1/15/20) 27 by Alabama (2/4/20) and Vanderbilt (1/18/20)	Individual Category	Tennessee	Opponent
Field Coath Afferder	Points	28 by Jordan Bowden at Auburn (2/22/20)	26 by Anthony Edwards, Georgia (1/15/20)
Field Goal Percentage (min. 5 made)	Points (Half)	19 (2nd Half) by J. Bowden vs. Murray St. (11/12/19) and at Kansas (1/25/20)	20 by Anthony Edwards, Georgia (1st Half, 1/15/20)
Field Goal Percentage (min. 5 mode) 889 (6-19) by John Fullescorum vo 10e Miss (1/2/20) 5-doniters Middle 6 by J. Bouder v. Merry S. (1/10/20) and S. Vectoria v. S. (1/10/20) 5-doniters Middle 6 by J. Bouder v. Merry S. (1/10/20) 5-doniters Attempted 12 by Jordan Bowdon's South Cardiolis (1/17/20) 14 by Verdon's History (1/10/20) 15 by Regula Permannanchi, Georgia (1/17/20) 15 by Regula Permannanchi, Georgia (1/17/20) 16 by Regula Permannanchi, Georgia (1/17/20) 17 by Regula Permannanchi, Georgia (1/17/20) 18 by Verdon's History (1/17/20) 19 by Neck Verdon's (1/17/20) 10 by Verdon's Andron's (1/17/20) 19 by Neck Verdon's (1/17/2	Field Goals Made	9 by Jordan Bowden at Auburn (2/22/20)	9 by LJ Thorpe, UNC Asheville (11/5/19)
3-Pointers Marder	Field Goals Attempted	17 several times, last by Jordan Bowden at Alabama (2/4/20)	22 by Breein Tyree, Ole Miss (1/21/20)
S-Pointers Marder	· · · · · · · · · · · · · · · · · · ·	* ***	
S-Pointer National			
February			
Fixer Throws Maries 1 by Lamorale Turner vs. Firtinal State (17/29/9) 1 by Reggie Perry, Mississpoil State (27/20) Firer Throws Attempted 4 by L Turner vs. Harinal St. (17/29/8) and J. Fallessan at S. Carlaina (27/20) 1 for Orderose Rebounds 5 by Yives Ports at Alabama (27/20) 7 by Jonnahan Aku, Torses ARM (17/28/20) 8 by Yives Ports at Alabama (27/20) 8 by Yives Mississippi State (27/20) 8 by Yives Markers and Alabama (27/20) 8 by Mississippi State (
Free Throws Attempted			
Free Throw Percentage (min. 3 made) 1.000 several times; last by Jordan Bowden (7-7) at Aubum (2/22/20) 1.000 (10-10) by Scotty Pippen Jr., Vandarbillt (7/8/20) 7 hy Jornathan Aka, Traxas ARM (7/8/20) 7 hy Jornathan Aka, Traxas ARM (7/8/20) 1.000 (10-10) by Scotty Pippen Jr., Vandarbillt (7/8/20) 1.000 (10-10) by Scott		• • • • • • • • • • • • • • • • • • • •	
Offensive Rebounds	·		
Defensive Rebounds			
Total Rebounds 14 by Yves Pors at Alabama (2/4/20) 15 by Precious Achiuwa, Memphis (12/14/79) 4 by Nick Weatherspoon, Mississipp State (21/20) 8 issists 16 by Lamonite Turner vs. Murray State (11/12/19) 4 by Nick Weatherspoon, Mississipp State (21/20) 8 several times; last by JVon McCormick, Aubum (2/22/20) 8 several times; last by JVon McCormick, Aubum (2/22/20) 8 several times; last by JVon McCormick, Aubum (2/22/20) 8 several times; last by JVon McCormick, Aubum (2/22/20) 8 several times; last by JVon McCormick, Aubum (2/22/20) 8 common of the State (11/12/19) and J. Bowden at Missouri (17/20) 9 sponent 8 2 vs. Murray State (11/12/19) and J. Bowden at Missouri (17/20) 18 cyll Hall by Alabama State (11/20) 19 cyll Hall by Namary State (11/20) 29 cyll Hall by N		* '' '' '	• • • • • • • • • • • • • • • • • • • •
Assists 14 by Lamonté Turner vs. Murray State (17/12/19) 9 by Nick Weatherspoon, Mississippi State (27/120) 1 blicks 6 by Yves Pons vs. Jacksonville State (127/19) 4 by Udola Azubulke, Kansas (125/20) 1 Several times last by Jvron McCormick, Aubum (27/270) 1 several times last by Jvron McCormick, Aubum (27/270) 1 several times last by Jvron McCormick, Aubum (27/270) 1 several times last by Jvron McCormick, Aubum (27/270) 1 several times last by Jvron McCormick, Aubum (27/270) 1 several times last by Jvron McCormick, Aubum (27/270) 1 several times last by Jvron McCormick, Aubum (27/270) 1 several times last by Jvron McCormick, Aubum (27/270) 1 several times last by Jvron McCormick, Aubum (27/270) 1 several times last by Jvron McCormick, Aubum (27/270) 1 several times last by By Mississippi State (27/120) 1 several times last by By Mississippi State (27/120) 1 several times last by By Mississippi State (27/120) 1 several times last several times last by Mississippi State (27/120) 1 several times last several several times last several times last several times last severa			
Biocks			
Steals 6 by Jordan Bowden at Alabama (2/4/20) 5 several times; last by JVon McCormick, Aubum (2/22/20) Minutes Played 40.00 by Y. Pons vs. VCU (IV30/P9) and J. Bowden at Missouri (1/7/20) 39:35 by Jimmy Whitt Jr., Arkensas (2/II/20) Tenmessee Opponent Sev. Murray State (II/12/P9) and vs. Arkansas (2/II/20) 41 by Alabama State (1/12/0) 42 by Andrehib (1/16/20) 43 by Alabama State (1/12/0) 44 by Alabama State (1/12/0) 45 by Andrehib (1/16/20) 45 by Florida ABM (1/14/19) 45 by Florida ABM (1/14		• • • • • • • • • • • • • • • • • • • •	
Minutes Played	Blocks	• • • • • • • • • • • • • • • • • • • •	, , , , ,
Tennesse 2 vs. Murray State (11/12/19) and vs. Arkansas (2/11/20)	Steals	6 by Jordan Bowden at Alabama (2/4/20)	5 several times; last by J'Von McCormick, Auburn (2/22/20)
Points 82 vs. Murray State (1/12/9) and vs. Arkansas (2/11/20) 86 by Mississippi State (2/1/20) Low 47 vs. Memphis (12/14/19) 41 by Alabama State (1/12/07) Points (Half) 47 (2nd Half) vs. Murray State (1/12/19) 58 (2nd Half) by Mississippi State (2/1/20) Low 20 (st Half) at Vanderbilt (1/18/20) 18 (2nd Half) by Mississippi State (2/1/20/19) Field Goals Made 33 vs. UNC Asheville (1/15/19) 31 by Cincinnati (12/18/19) Low 14 vs. Florida State (1/129/19) 12 by Vanderbilt (1/18/20) Field Goals Attempted 65 vs. UNC Asheville (1/15/19) 65 by Worshington (1/16/19) Low 42 vs. Florida State (1/129/19) 45 by Florida A&M (12/4/19) Field Goals Attempted 65 vs. UNC Asheville (1/15/19) 45 by Florida A&M (12/4/19) Low 250 (15-60) vs. Memphis (12/14/19) 255 (12-51) by Vanderbilt (1/18/20) Low 250 (15-60) vs. Memphis (12/14/19) 255 (12-51) by Vanderbilt (1/18/20) Low 13 vs. South Carolina (1/15/20) 25 (12-28/19) and Malabama (2/4/20) Low 14 vs. Florida State (1/12/19) 500 (5-10) by Kentucky (2/8/20) Low 11 (2-18) at Alabama (2/14/20) 500 (5-10) by Kentucky (2/8/20)	Minutes Played	40:00 by Y. Pons vs. VCU (11/30/19) and J. Bowden at Missouri (1/7/20)	39:35 by Jimmy Whitt Jr., Arkansas (2/11/20)
Points 82 vs. Murray State (1/12/9) and vs. Arkansas (2/11/20) 86 by Mississippi State (2/1/20) Low 47 vs. Memphis (12/14/19) 41 by Alabama State (1/12/07) Points (Half) 47 (2nd Half) vs. Murray State (1/12/19) 58 (2nd Half) by Mississippi State (2/1/20) Low 20 (st Half) at Vanderbilt (1/18/20) 18 (2nd Half) by Mississippi State (2/1/20/19) Field Goals Made 33 vs. UNC Asheville (1/15/19) 31 by Cincinnati (12/18/19) Low 14 vs. Florida State (1/129/19) 12 by Vanderbilt (1/18/20) Field Goals Attempted 65 vs. UNC Asheville (1/15/19) 65 by Worshington (1/16/19) Low 42 vs. Florida State (1/129/19) 45 by Florida A&M (12/4/19) Field Goals Attempted 65 vs. UNC Asheville (1/15/19) 45 by Florida A&M (12/4/19) Low 250 (15-60) vs. Memphis (12/14/19) 255 (12-51) by Vanderbilt (1/18/20) Low 250 (15-60) vs. Memphis (12/14/19) 255 (12-51) by Vanderbilt (1/18/20) Low 13 vs. South Carolina (1/15/20) 25 (12-28/19) and Malabama (2/4/20) Low 14 vs. Florida State (1/12/19) 500 (5-10) by Kentucky (2/8/20) Low 11 (2-18) at Alabama (2/14/20) 500 (5-10) by Kentucky (2/8/20)	Tooms Cohomous	T	Ommanust
Low	• •		• •
Points (Half)		• • • • • • • • • • • • • • • • • • • •	
Low 20 (Ist Half) at Vanderbilt (V18/20) 18 (Cat Half) by Alabama State (II/20/19) 18 (Ist Half) by Florida ABM (IZ/4/19) 18 (Ist Half) by Florida ABM (IZ/4/19) 18 (Ist Half) by Florida ABM (IZ/4/19) 18 (Ist Half) by Florida State (II/29/19) 19 (Izb V Anderbilt (V18/20) 19 (IZB/19) 12 by Vanderbilt (V18/20) 19 (IZB/19) 10 (IZB/19) 12 by Vanderbilt (V18/20) 19 (IZB/19) 10 (IZB/19) 12 by Vanderbilt (V18/20) 19 (IZB/19) 10 (IZB/19) 10 (IZB/19) 15 by Washington (IZB/19) 10 (IZB/19) 10 (IZB/19) 15			
Field Goals Made		· · · · · · · · · · · · · · · · · · ·	
Field Goals Made	LOW	20 (ISC Hall) at Validerblic (I) loy 20)	
Field Goals Made Low 14 vs. Florida State (11/29/19) 31 by Cincinnati (12/18/19) Low 14 vs. Florida State (11/29/19) 12 by Vanderliit (17/87/0) Field Goals Attempted 65 vs. UNC Asheville (11/5/19) 65 by Washington (11/6/19) Low 42 vs. Florida State (11/29/19) 45 by Florida A&M (12/4/19) Field Goal Percentage .535 (23-43) at Missouri (17/20) .571 (28-49) by Mississippi State (27/20) Low .250 (15-60) vs. Memphis (12/14/19) .255 (12-51) by Vanderbiit (1/18/20) 3-Pointers Made .13 vs. LSU (1/4/20) .11 by Wisconsin (12/28/19) and Alabama (2/4/20) Low .14 Vanderbiit (1/18/20) .0 by Vanderbiit (1/18/20) 3-Pointers Attempted .31 vs. South Carolina (1/15/20) .27 by Alabama (2/4/20) and Vanderbiit (2/18/20) Low .8 at Vanderbiit (1/18/20) .500 (5-10) by Kentucky (2/8/20) Low .8 at Vanderbiit (1/18/20) .500 (5-10) by Kentucky (2/8/20) Low .8 at Vanderbiit (1/18/20) .500 (5-10) by Kentucky (2/8/20) Low .8 at Vanderbiit (1/18/20) .500 (5-10) by Kentucky (2/8/20) Low .8 at Vanderbiit (1/18/20) .500 (5-10) by Kentucky (2/8/20) Low .111 (2-18) at Alabama (2/4/20) .000 (0-25) by Vanderbiit (1/18/20) Free Throws Made .24 vs. Florida State (11/29/19) and vs. Arkansas (2/11/20) .26 by Arkansas (2/11/20) Low .3 vs. LSU (1/4/20) .36 by Arkansas (2/11/20) Low .5 vs. LSU (1/4/20) .36 by Arkansas (2/11/20) Low .5 vs. LSU (1/4/20) .36 by Arkansas (2/11/20) Low .5 vs. LSU (1/4/20) .36 by Arkansas (2/11/20) Low .5 vs. LSU (1/4/20) .36 by Arkansas (2/11/20) Low .5 vs. LSU (1/4/20) .36 by Arkansas (2/11/20) Low .5 vs. LSU (1/4/20) .36 by Arkansas (2/11/20) Low .5 vs. LSU (1/4/20) .36 by Arkansas (2/11/20) Low .5 vs. LSU (1/4/20) .36 by Arkansas (2/11/20) Low .5 vs. LSU (1/4/20) .36 by Arkansas (2/11/20) Low .5 vs. LSU (1/4/20) .36 by Arkansas (2/11/20) Low .5 vs. LSU (1/4/20) .36 by Arkansas (2/11/20) Low .5 vs. LSU (1/4/20) .36 by Arkansas (2/11/20) Low .5 vs. LSU (1/4/20) .36 by Arkansas (2/11/20) Low .5 vs. LSU (1/4/20) .37 by Arkansas (2/11/20) Low .5 vs. LSU (1/4/20) .37 by Arkansas (2/11/20) Low .5 vs. LSU (1/4/20) .37 by Arkansas (2/1			
Field Goals Attempted	Field Goals Made	33 vs. UNC Asheville (11/5/19)	
Low	Low	14 vs. Florida State (11/29/19)	12 by Vanderbilt (1/18/20)
Field Goal Percentage Low 250 (15-60) vs. Memphis (12/14/19) 235 (12-51) by Vanderbilit (1/18/20) 13 vs. LSU (1/4/20) 11 by Wisconsin (12/28/19) and Alabama (2/4/20) Low 1 at Vanderbilt (1/18/20) 3 Pointers Attempted 3 1 vs. LSU (1/4/20) 3 Pointers Attempted 3 1 vs. South Carolina (1/15/20) 3 Pointers Attempted 3 1 vs. South Carolina (1/15/20) 3 Pointers Attempted 3 1 vs. South Carolina (1/15/20) 3 Pointers Attempted 5 3 vs. South Carolina (1/15/20) 3 Pointers Attempted 5 4 Vanderbilt (1/18/20) 5 6 by Florida A&M (12/4/19) 3 Point Percentage 5 45 (12-22) vs. Murray State (11/12/19) 5 Low 111 (2-18) at Alabama (2/4/20) 5 (50 (5-10) by Kentucky (2/8/20) 5 Low 111 (2-18) at Alabama (2/4/20) 5 (50 by Arkansas (2/11/20) 5 by Arkansas (2/11/20) 5 by Arkansas (2/11/20) 5 by Chattanooga (11/25/19) 5 rece Throws Attempted 3 2 at Alabama (2/4/20) 5 vs. LSU (1/4/20)	Field Goals Attempted	65 vs. UNC Asheville (11/5/19)	65 by Washington (11/16/19)
Low .250 (15-60) vs. Memphis (12/14/19) .235 (12-51) by Vanderbilt (1/18/20) 3-Pointers Made .13 vs. LSU (1/4/20) .1b y Wisconsin (12/28/19) and Alabama (2/4/20) 3-Pointers Attempted .31 vs. South Carolina (1/15/20) .27 by Alabama (2/4/20) and Vanderbilt (2/18/20) Low .8 at Vanderbilt (1/18/20) .6 by Florida A&M (12/4/19) 3-Point Percentage .545 (12-22) vs. Murray State (11/12/19) .500 (5-10) by Kentucky (2/8/20) Low .111 (2-18) at Alabama (2/4/20) .000 (0-25) by Vanderbilt (1/18/20) 5-Pree Throws Made .24 vs. Florida State (11/29/19) and vs. Arkansas (2/11/20) .26 by Arkansas (2/11/20) Low .3 vs. LSU (1/4/20) .2 by Chattanooga (11/25/19) Free Throws Attempted .32 at Alabama (2/4/20) .36 by Arkansas (2/11/20) Low .5 vs. LSU (1/4/20) .36 by Arkansas (2/11/20) Low .5 vs. LSU (1/4/20) .36 by Arkansas (2/11/20) Low .5 vs. LSU (1/4/20) .36 by Arkansas (2/11/20) Low .5 vs. LSU (1/4/20) .36 by Arkansas (2/11/20) Low .5 vs. LSU (1/4/20) .36 by Arkansas (2/11/20) Low .5 vs. LSU (1/4/20) .36 by Arkansas (2/11/20) Low .5 vs. LSU (1/4/20) .36 by Arkansas (2/11/20) Low .5 vs. LSU (1/4/20) .36 by Arkansas (2/11/20) Low .5 vs. LSU (1/4/20) .36 by Arkansas (2/11/20) Low .5 vs. LSU (1/4/20) .36 by Arkansas (2/11/20) Low .5 vs. LSU (1/4/20) .38 by C22-25) by Kentucky (2/8/20) Low .5 vs. LSU (1/4/20) .38 by C32-25) by Kentucky (2/8/20) Low .5 vs. LSU (1/4/20) .38 by C32-25) by Kentucky (2/8/20) Low .1 vs. Chattanooga (11/25/19) .1 by Jacksonville State (12/21/19) Clotal Rebounds .4 vs. Ole Miss (1/25/20) .29 by South Carolina (1/11/20) Low .1 at Cincinnati (12/18/19) .25 by Florida A&M (12/4/19) Clotal Rebounds .9 at Alabama (2/4/20) .23 by Texas A&M (1/24/19) Clow .5 vs. Florida State (11/29/19) .3 by Vanderbilt (1/18/20) Turnovers .2 at At Murru (2/22/20) .20 by Florida A&M (12/4/19) and Alabama (2/4/20) Low .5 vs. Florida State (11/20/19) .5 by VCU (11/30/19) Clow .5 at Mississippi State (2/1/20) .5 by VCU (11/30/19) and Chattanooga (11/25/19) Clow .2 at Kansas (1/25/20) .5 by Cucinnati (12/18/19) and Mississippi State (2/1/2	Low	42 vs. Florida State (11/29/19)	45 by Florida A&M (12/4/19)
3-Pointers Made	Field Goal Percentage		.571 (28-49) by Mississippi State (2/1/20)
Low 1 at Vanderbilt (1/18/20) 0 by Vanderbilt (1/18/20) 3-Pointers Attempted 31 vs. South Carolina (1/15/20) 27 by Alabama (2/4/20) and Vanderbilt (2/18/20) Low 8 at Vanderbilt (1/18/20) 6 by Florida A&M (12/4/19) 3-Point Percentage 5.4\$ (12-22) vs. Murray State (11/12/19) 5.500 (5-10) by Kentucky (2/8/20) Low 111 (2-18) at Alabama (2/4/20) 0.000 (0-25) by Vanderbilt (1/18/20) 5.000 (0-25) by Vanderbilt (1/18/20)			
3-Pointers Attempted			•
Low			<u> </u>
3-Point Percentage Low 111 (2-18) at Alabama (2/4/20) Low 111 (2-18) at Alabama (2/4/20) Low 111 (2-18) at Alabama (2/4/20) 26 by Arkansas (2/11/20) 26 by Arkansas (2/11/20) 27 by Chattanooga (11/25/19) 28 by Arkansas (2/11/20) 29 by Chattanooga (11/25/19) 29 by Chattanooga (11/25/19) 29 by Arkansas (2/11/20) 20 by Arkansas (2/11/20) 20 by Arkansas (2/11/20) 21 by Chattanooga (11/25/19) 21 by Chattanooga (11/25/19) 22 by Chattanooga (11/25/19) 23 by Arkansas (2/11/20) 24 by Chattanooga (11/25/19) 25 by Arkansas (2/11/20) 26 by Arkansas (2/11/20) 27 by Arkansas (2/11/20) 28 by Arkansas (2/11/20) 29 by Arkansas (2/11/20) 29 by Arkansas (2/11/20) 29 by Kentucky (2/8/20) 29 by Arkansas (2/11/20) 29 by Kentucky (2/8/20) 29 by Arkansas (2/11/20) 29 by Kentucky (2/8/20) 29 by Arkansas (2/11/20) 29 by Arkansas (2/11/20) 29 by Arkansas (2/11/20) 29 by Kentucky (2/8/20) 29 by Arkansas (2/11/20) 29 by Arkansas (2/11/20) 29 by Arkansas (2/11/20) 29 by Kentucky (2/8/20) 29 by Arkansas (2/11/20) 29 by Arkansas (2/11/20) 29 by Arkansas (2/11/20) 29 by Kentucky (2/8/20) 29 by Arkansas (2/11/20) 29 by Arkansas (2/11/20) 29 by Arkansas (2/11/20) 29 by Arkansas (2/11/20) 29 by South Carolina (11/20) 29 by South Carolina (11/20) 29 by South Carolina (11/20) 21 by Horida A&M (12/4/19) 21 by Jacksonville State (11/20/19) 21 by Jacksonville State (11/20/19) 22 by Florida A&M (12/4/19) 23 by Florida A&M (12/4/19) 24 by Alabama State (11/20/19) 25 by Florida A&M (12/4/19) 26 by Florida A&M (12/4/19) and Alabama (2/4/20) 27 by Florida A&M (12/4/19) and Alabama (2/4/20) 28 by Florida A&M (12/4/19) and Alabama (2/4/20) 29 by Florida A&M (12/4/19) and Alabama (2/4/20) 20 by Florida A&M (12/4/19) and Alabama (2/4/20) 20 by Florida A&M (12/4/19) and Alabama (2/4/20) 20 by Florida A&M (12/4/19) and Alabama (2/4/20) 21 at Kansas (1/20) 22 by Cincinnati (12/18/19) and Mississippi State (2/1/20) 23 by Auburn (2/22/20) 24 by Cincinnati (12/18/19) and Mississippi State (2/1/20) 25 by Cincinnati (12/18/19) and Mississippi State (2/1/20) 27 by Cinci	•		
Low		*****	<u> </u>
Free Throws Made 24 vs. Florida State (11/29/19) and vs. Arkansas (2/11/20) 26 by Arkansas (2/11/20) Low 3 vs. LSU (1/4/20) 2 by Chattanooga (11/25/19) Free Throws Attempted 32 at Alabama (2/4/20) 36 by Arkansas (2/11/20) Low 5 vs. LSU (1/4/20) 4 by Chattanooga (11/25/19) Free Throw Percentage 1.000 (17-17) at Cincinnati (12/18/19) and (6-6) vs. JSU (12/21/19) .880 (22-25) by Kentucky (2/8/20) Low .500 (6-12) vs. UNC Asheville (11/5/19) .455 (5-11) by Ole Miss (1/21/20) Personal Fouls 28 at South Carolina (2/15/20) 29 by South Carolina (1/11/20) Low 11 vs. Chattanooga (11/25/19) 11 by Jacksonville State (12/21/19) Total Rebounds 49 vs. UNC Asheville (11/5/19) 49 by Memphis (12/14/19) Low 21 at Cincinnati (12/18/19) 25 by Florida A8M (12/4/19) Offensive Rebounds 19 at Alabama (2/4/20) 23 by Texas A8M (1/28/20) Low 4 vs. Ole Miss (1/21/20) 4 by Alabama State (11/20/19) Assists 25 vs. Jacksonville State (12/21/19) 17 by Murray State (11/12/19) and by Cincinnati (12/18/19) Low 5 vs. Florida State (11/29/19) 3 by Vanderbilt (1/18/20) <t< td=""><td>•</td><td>• • • • • • • • • • • • • • • • • • • •</td><td></td></t<>	•	• • • • • • • • • • • • • • • • • • • •	
Low 3 vs. LSU (1/4/20) 2 by Chattanooga (11/25/19) Free Throws Attempted 32 at Alabama (2/4/20) 36 by Arkansas (2/11/20) Low 5 vs. LSU (1/4/20) 4 by Chattanooga (11/25/19) Free Throw Percentage 1.000 (17-17) at Cincinnati (12/18/19) and (6-6) vs. JSU (12/21/19) .880 (22-25) by Kentucky (2/8/20) Low .500 (6-12) vs. UNC Asheville (11/5/19) .455 (5-11) by Ole Miss (1/21/20) Personal Fouls .28 at South Carolina (2/15/20) .29 by South Carolina (1/11/20) Low .11 vs. Chattanooga (11/25/19) .11 by Jacksonville State (12/21/19) Total Rebounds .49 vs. UNC Asheville (11/5/19) .49 by Memphis (12/14/19) Low .21 at Cincinnati (12/18/19) .25 by Florida A&M (12/4/19) Offensive Rebounds .19 at Alabama (2/4/20) .23 by Texas A&M (1/28/20) Low .4 vs. Ole Miss (1/21/20) .23 by Texas A&M (1/28/20) Assists .25 vs. Jacksonville State (11/29/19) .17 by Murray State (11/20/19) and by Cincinnati (12/18/19) Low .5 vs. Florida State (11/29/19) .3 by Vanderbilt (1/18/20) Turnovers .24 at Auburn (2/22/20) .20 by Florida A&M (12/4/19) and Alabama (2/4/20) Low			
Free Throws Attempted 32 at Alabama (2/4/20) 36 by Arkansas (2/11/20) Low 5 vs. LSU (1/4/20) 4 by Chattanooga (11/25/19) Free Throw Percentage 1.000 (17-17) at Cincinnati (12/18/19) and (6-6) vs. JSU (12/21/19) 880 (22-25) by Kentucky (2/8/20) Low .500 (6-12) vs. UNC Asheville (11/5/19) .455 (5-11) by Ole Miss (1/21/20) Personal Fouls 28 at South Carolina (2/15/20) 29 by South Carolina (1/11/20) Low .11 vs. Chattanooga (11/25/19) 11 by Jacksonville State (12/21/19) Total Rebounds .49 vs. UNC Asheville (11/5/19) 49 by Memphis (12/14/19) Low .21 at Cincinnati (12/18/19) 25 by Florida A&M (12/4/19) Offensive Rebounds .19 at Alabama (2/4/20) 23 by Texas A&M (1/28/20) Low .4 vs. Ole Miss (1/21/20) 4 by Alabama State (11/20/19) Assists .25 vs. Jacksonville State (12/21/19) 17 by Murray State (11/12/19) and by Cincinnati (12/18/19) Low .5 vs. Florida State (11/29/19) 3 by Vanderbilt (1/18/20) Turnovers .24 at Auburn (2/22/20) 20 by Florida A&M (12/4/19) and Alabama (2/4/20) Low .6 at Mississippi State (2/1/20) 5 by VCU (11/30/19) Blocks .11 vs. South Carolina (1/11/20) 8 by South Carolina (1/11/20) Low .1 at Mississippi State (2/1/20) 0 by Alabama State (11/20/19) and Chattanooga (11/25/19) Steals .13 at Alabama (2/4/20) 18 by Auburn (2/22/20) Low .2 at Kansas (1/25/20) 2 by Cincinnati (12/18/19) and Mississippi State (2/1/20) Dunks .6 vs. UNC Asheville (11/5/19)			
Free Throw Percentage Low	Free Throws Attempted		3 1 1 1
Low .500 (6-12) vs. UNC Asheville (11/5/19) .455 (5-11) by Ole Miss (1/21/20) Personal Fouls 28 at South Carolina (2/15/20) 29 by South Carolina (1/11/20) Low 11 vs. Chattanooga (11/25/19) 11 by Jacksonville State (12/21/19) Total Rebounds 49 vs. UNC Asheville (11/5/19) 49 by Memphis (12/14/19) Low 21 at Cincinnati (12/18/19) 25 by Florida A&M (1/28/20) Low 4 vs. Ole Miss (1/21/20) 23 by Texas A&M (1/28/20) Low 4 vs. Ole Miss (1/21/20) 4 by Alabama State (11/20/19) and by Cincinnati (12/18/19) Assists 25 vs. Jacksonville State (12/21/19) 17 by Murray State (11/12/19) and by Cincinnati (12/18/19) Low 5 vs. Florida State (11/29/19) 3 by Vanderbilt (1/18/20) Turnovers 24 at Auburn (2/22/20) 20 by Florida A&M (12/4/19) and Alabama (2/4/20) Low 6 at Mississippi State (2/1/20) 5 by VCU (11/30/19) Blocks 11 vs. South Carolina (1/11/20) 8 by South Carolina (1/11/20) Low 1 at Mississippi State (2/1/20) 0 by Alabama State (11/20/19) and Chattanooga (11/25/19) Steals 13 at Alabama (2/4/20) 18 by Auburn (2/22/20) Low 2 at	Low	5 vs. LSU (1/4/20)	4 by Chattanooga (11/25/19)
Personal Fouls 28 at South Carolina (2/15/20) 29 by South Carolina (1/11/20) Low 11 vs. Chattanooga (11/25/19) 11 by Jacksonville State (12/21/19) Total Rebounds 49 vs. UNC Asheville (11/5/19) 49 by Memphis (12/14/19) Low 21 at Cincinnati (12/18/19) 25 by Florida A&M (12/4/19) Offensive Rebounds 19 at Alabama (2/4/20) 23 by Texas A&M (1/28/20) Low 4 vs. Ole Miss (1/21/20) 4 by Alabama State (11/20/19) Assists 25 vs. Jacksonville State (12/21/19) 17 by Murray State (11/12/19) and by Cincinnati (12/18/19) Low 5 vs. Florida State (11/29/19) 3 by Vanderbilt (1/18/20) Turnovers 24 at Auburn (2/22/20) 20 by Florida A&M (12/4/19) and Alabama (2/4/20) Low 6 at Mississippi State (2/1/20) 5 by VCU (11/30/19) Blocks 11 vs. South Carolina (1/11/20) 8 by South Carolina (1/11/20) Low 1 at Mississippi State (2/1/20) 0 by Alabama State (11/20/19) and Chattanooga (11/25/19) Steals 13 at Alabama (2/4/20) 18 by Auburn (2/22/20) Low 2 at Kansas (1/25/20) 2 by Cincinnati (12/18/19) and Mississippi State (2/1/20) Dunks 6 vs. UNC Asheville (11/5/19)	Free Throw Percentage	1.000 (17-17) at Cincinnati (12/18/19) and (6-6) vs. JSU (12/21/19)	.880 (22-25) by Kentucky (2/8/20)
Low 11 vs. Chattanooga (11/25/19) 11 by Jacksonville State (12/21/19) Total Rebounds 49 vs. UNC Asheville (11/5/19) 49 by Memphis (12/14/19) Low 21 at Cincinnati (12/18/19) 25 by Florida A&M (12/4/19) Offensive Rebounds 19 at Alabama (2/4/20) 23 by Texas A&M (1/28/20) Low 4 vs. Ole Miss (1/21/20) 4 by Alabama State (11/20/19) Assists 25 vs. Jacksonville State (12/21/19) 17 by Murray State (11/12/19) and by Cincinnati (12/18/19) Low 5 vs. Florida State (11/29/19) 3 by Vanderbilt (1/18/20) Turnovers 24 at Auburn (2/22/20) 20 by Florida A&M (12/4/19) and Alabama (2/4/20) Low 6 at Mississippi State (2/1/20) 5 by VCU (11/30/19) Blocks 11 vs. South Carolina (1/11/20) 8 by South Carolina (1/11/20) Low 1 at Mississippi State (2/1/20) 0 by Alabama State (11/20/19) and Chattanooga (11/25/19) Steals 13 at Alabama (2/4/20) 18 by Auburn (2/22/20) Low 2 at Kansas (1/25/20) 2 by Cincinnati (12/18/19) and Mississippi State (2/1/20) Dunks 6 vs. UNC Asheville (11/5/19)	Low	.500 (6-12) vs. UNC Asheville (11/5/19)	.455 (5-11) by Ole Miss (1/21/20)
Total Rebounds 49 vs. UNC Asheville (11/5/19) 49 by Memphis (12/14/19) Low 21 at Cincinnati (12/18/19) 25 by Florida A&M (12/4/19) Offensive Rebounds 19 at Alabama (2/4/20) 23 by Texas A&M (1/28/20) Low 4 vs. Ole Miss (1/21/20) 4 by Alabama State (11/20/19) Assists 25 vs. Jacksonville State (12/21/19) 17 by Murray State (11/12/19) and by Cincinnati (12/18/19) Low 5 vs. Florida State (11/29/19) 3 by Vanderbilt (1/18/20) Turnovers 24 at Auburn (2/22/20) 20 by Florida A&M (12/4/19) and Alabama (2/4/20) Low 6 at Mississippi State (2/1/20) 5 by VCU (11/30/19) Blocks 11 vs. South Carolina (1/11/20) 8 by South Carolina (1/11/20) Low 1 at Mississippi State (2/1/20) 0 by Alabama State (11/20/19) and Chattanooga (11/25/19) Steals 13 at Alabama (2/4/20) 18 by Auburn (2/22/20) Low 2 at Kansas (1/25/20) 2 by Cincinnati (12/18/19) and Mississippi State (2/1/20) Dunks 6 vs. UNC Asheville (11/5/19)	Personal Fouls	* * * * *	
Low 21 at Cincinnati (12/18/19) 25 by Florida A&M (12/4/19) Offensive Rebounds 19 at Alabama (2/4/20) 23 by Texas A&M (1/28/20) Low 4 vs. Ole Miss (1/21/20) 4 by Alabama State (11/20/19) Assists 25 vs. Jacksonville State (12/21/19) 17 by Murray State (11/12/19) and by Cincinnati (12/18/19) Low 5 vs. Florida State (11/29/19) 3 by Vanderbilt (1/18/20) Turnovers 24 at Auburn (2/22/20) 20 by Florida A&M (12/4/19) and Alabama (2/4/20) Low 6 at Mississippi State (2/1/20) 5 by VCU (11/30/19) Blocks 11 vs. South Carolina (1/11/20) 8 by South Carolina (1/11/20) Low 1 at Mississippi State (2/1/20) 0 by Alabama State (11/20/19) and Chattanooga (11/25/19) Steals 13 at Alabama (2/4/20) 18 by Auburn (2/22/20) Low 2 at Kansas (1/25/20) 2 by Cincinnati (12/18/19) and Mississippi State (2/1/20) Dunks 6 vs. UNC Asheville (11/5/19)			
Offensive Rebounds 19 at Alabama (2/4/20) 23 by Texas A&M (1/28/20) Low 4 vs. Ole Miss (1/21/20) 4 by Alabama State (11/20/19) Assists 25 vs. Jacksonville State (12/21/19) 17 by Murray State (11/12/19) and by Cincinnati (12/18/19) Low 5 vs. Florida State (11/29/19) 3 by Vanderbilt (1/18/20) Turnovers 24 at Auburn (2/22/20) 20 by Florida A&M (12/4/19) and Alabama (2/4/20) Low 6 at Mississippi State (2/1/20) 5 by VCU (11/30/19) Blocks 11 vs. South Carolina (1/11/20) 8 by South Carolina (1/11/20) Low 1 at Mississippi State (2/1/20) 0 by Alabama State (11/20/19) and Chattanooga (11/25/19) Steals 13 at Alabama (2/4/20) 18 by Auburn (2/22/20) Low 2 at Kansas (1/25/20) 2 by Cincinnati (12/18/19) and Mississippi State (2/1/20) Dunks 6 vs. UNC Asheville (11/5/19)			
Low 4 vs. Ole Miss (1/21/20) 4 by Alabama State (11/20/19) Assists 25 vs. Jacksonville State (12/21/19) 17 by Murray State (11/12/19) and by Cincinnati (12/18/19) Low 5 vs. Florida State (11/29/19) 3 by Vanderbilt (1/18/20) Turnovers 24 at Auburn (2/22/20) 20 by Florida A&M (12/4/19) and Alabama (2/4/20) Low 6 at Mississippi State (2/1/20) 5 by VCU (11/30/19) Blocks 11 vs. South Carolina (1/11/20) 8 by South Carolina (1/11/20) Low 1 at Mississippi State (2/1/20) 0 by Alabama State (11/20/19) and Chattanooga (11/25/19) Steals 13 at Alabama (2/4/20) 18 by Auburn (2/22/20) Low 2 at Kansas (1/25/20) 2 by Cincinnati (12/18/19) and Mississippi State (2/1/20) Dunks 6 vs. UNC Asheville (11/5/19)			<u> </u>
Assists 25 vs. Jacksonville State (12/21/19) 17 by Murray State (11/12/19) and by Cincinnati (12/18/19) Low 5 vs. Florida State (11/29/19) 3 by Vanderbilt (1/18/20) Turnovers 24 at Auburn (2/22/20) 20 by Florida A&M (12/4/19) and Alabama (2/4/20) 5 by VCU (11/30/19) Blocks 11 vs. South Carolina (1/11/20) 8 by South Carolina (1/11/20) 6 by Alabama State (11/20/19) and Chattanooga (11/25/19) Steals 13 at Alabama (2/4/20) 18 by Auburn (2/22/20) 2 by Cincinnati (12/18/19) and Mississippi State (2/1/20) Dunks 6 vs. UNC Asheville (11/5/19)			•
Low 5 vs. Florida State (11/29/19) 3 by Vanderbilt (1/18/20) Turnovers 24 at Auburn (2/22/20) 20 by Florida A&M (12/4/19) and Alabama (2/4/20) Low 6 at Mississippi State (2/1/20) 5 by VCU (11/30/19) Blocks 11 vs. South Carolina (1/11/20) 8 by South Carolina (1/11/20) Low 1 at Mississippi State (2/1/20) 0 by Alabama State (11/20/19) and Chattanooga (11/25/19) Steals 13 at Alabama (2/4/20) 18 by Auburn (2/22/20) Low 2 at Kansas (1/25/20) 2 by Cincinnati (12/18/19) and Mississippi State (2/1/20) Dunks 6 vs. UNC Asheville (11/5/19)			
Turnovers 24 at Auburn (2/22/20) 20 by Florida A&M (12/4/19) and Alabama (2/4/20) Low 6 at Mississippi State (2/1/20) 5 by VCU (11/30/19) Blocks 11 vs. South Carolina (1/11/20) 8 by South Carolina (1/11/20) Low 1 at Mississippi State (2/1/20) 0 by Alabama State (11/20/19) and Chattanooga (11/25/19) Steals 13 at Alabama (2/4/20) 18 by Auburn (2/22/20) Low 2 at Kansas (1/25/20) 2 by Cincinnati (12/18/19) and Mississippi State (2/1/20) Dunks 6 vs. UNC Asheville (11/5/19)			
Low 6 at Mississippi State (2/1/20) 5 by VCU (11/30/19) Blocks 11 vs. South Carolina (1/11/20) 8 by South Carolina (1/11/20) Low 1 at Mississippi State (2/1/20) 0 by Alabama State (11/20/19) and Chattanooga (11/25/19) Steals 13 at Alabama (2/4/20) 18 by Auburn (2/22/20) Low 2 at Kansas (1/25/20) 2 by Cincinnati (12/18/19) and Mississippi State (2/1/20) Dunks 6 vs. UNC Asheville (11/5/19)			
Blocks 11 vs. South Carolina (1/11/20) 8 by South Carolina (1/11/20) Low 1 at Mississippi State (2/1/20) 0 by Alabama State (11/20/19) and Chattanooga (11/25/19) Steals 13 at Alabama (2/4/20) 18 by Auburn (2/22/20) Low 2 at Kansas (1/25/20) 2 by Cincinnati (12/18/19) and Mississippi State (2/1/20) Dunks 6 vs. UNC Asheville (11/5/19)			
Low 1 at Mississippi State (2/1/20) 0 by Alabama State (11/20/19) and Chattanooga (11/25/19) Steals 13 at Alabama (2/4/20) 18 by Auburn (2/22/20) Low 2 at Kansas (1/25/20) 2 by Cincinnati (12/18/19) and Mississippi State (2/1/20) Dunks 6 vs. UNC Asheville (11/5/19)		***	· · · · · · · · · · · · · · · · · · ·
Low 2 at Kansas (1/25/20) 2 by Cincinnati (12/18/19) and Mississippi State (2/1/20) Dunks 6 vs. UNC Asheville (11/5/19)			
Dunks 6 vs. UNC Asheville (11/5/19)	Steals	13 at Alabama (2/4/20)	
	Low	2 at Kansas (1/25/20)	2 by Cincinnati (12/18/19) and Mississippi State (2/1/20)
Low 0 vs. vs. Chattanooga (11/25/19) and vs. Memphis (12/14/19)	Dunks		
	Low	0 vs. vs. Chattanooga (11/25/19) and vs. Memphis (12/14/19)	

SUPERLATIVES

ATTENDANCE SUMMARY											
	Games	Totals	Average								
Home	15	281,923	18,795								
Away	9	101,951	11,328								
Neutral	3	11,802	3,934								
Total	27	395,676	14,655								

TENNESSEE'S RECORD WHEN
Leading at halftime
Leading with 10:00 remaining12-3Trailing with 10:00 remaining1-9Tied with 10:00 remaining2-0
Leading with 5:00 remaining
In Overtime0-0
Tennessee out-rebounds opponent
Tennessee commits more turnovers
Tennessee shoots 50 percent or better4-0 Opponent shoots 50 percent or better0-3
Tennessee shoots less than 50 percent11-12 Opponent shoots less than 50 percent15-9
Tennessee shoots better than opponent
Tennessee has more free-throw attempts
Tennessee bench outscores opponent bench6-2 Opponent bench outscores Tennessee bench9-10 Benches score the same0-0
Tennessee scores less than 50
Opponent scores less than 50
In November 6-1 In December 2-3 In January 4-4 In February 3-4 In March 0-0
On Monday 1-0 On Tuesday 7-1 On Wednesday 2-2 On Thursday 0-0 On Friday 0-1 On Saturday 5-8 On Sunday 0-0

Starting Lineups (I W-L	istec
8-3 Turner, Bi 0-1 James, B 5-5 Vescovi, I 1-2 Vescovi, I 1-1 Vescovi, I	owd Bow Bow
Margin of Victory/D 1 2 Wins 2 - Losses - 1	efea 3 1
Most First Half Points Tennessee 41 Opponents 47	at Ge
Fewest First Half Point Tennessee 21 Opponents 18	nts at UT
Largest Halftime Lea Tennessee 21 Opponents 19	d VS Ge
Jump Balls Controlle Tennessee Opponents	d 11 16
How Scored First Poi Jump Shot 3-Pointer Lay-up Tip-in Free Throw Dunk Hook/Over Shoulder	14 8 3 1 1
Scored UT's First Poi Jordan Bowden Yves Pons John Fulkerson Josiah James Santiago Vescovi Davonte Gaines Lamonté Turner	7 7 5 4 2 1 1
First Off UT Bench [^] Olivier Nkamhoua Jalen Johnson Davonte Gaines Josiah James Drew Pember [^] includes multiple su	16 9 4 1 1 bs
DunksSeaJohn Fulkerson26Yves Pons24Olivier Nkamhoua8Jordan Bowden6Josiah James4Jalen Johnson4Davonte Gaines2Uros Plavsic1Lamonté Turner-	45 42 8 33 4 7 2 1 3

Starting Lineup	S (liste	ed in or	der of	position	s, 1-5)							
W-L													
8-3 Turne	er, Bow	den, Ja	mes, F	Pons, Fu	ılkers	son							
0-1 Jame	s, Bow	den, Ga	aines,	Pons, F	ulker	son							
				Pons, F									
				ulkerso									
1-1 Vesco	ovi, Bov	wden, J	Johnso	n, Pons	, Full	kersor	1						
Margin of Victor			_		_	_							
	2 3 - 1	-	5	6	7	8	9	10	11-15	16-			
***************************************	1 1		1	1	1	-	-	1 -	3 4	1		3 -	
Most First Half Po			(0./	20 (00)					ond Half Po			(11 /10 /10)	
Tennessee 41	-	t Aubu						nnessee			Murray State (
Opponents 47	(Georgia	(1/15/	20)			O	pponent	ts 58	Miss	sissippi State	(2/1/20)	
Fewest First Half	Points						Fe	ewest Se	econd Half	Points			
Tennessee 21	ā	t Vand	erbilt (1/18/20)		Te	nnesse	e 23	vs. l	Memphis (12/1	14/19)	
Opponents 18	l	JTC (11/2	25/19) a	and FAM	U (12/	4/19)	0	pponent	ts 18	Alal	oama State (1	1/2019)	
Largest Halftime	l ead						ı.	araest M	largin of V	ictory			
Tennessee 21		s Flori	da Δ&I	M (12/4/	/19)			nnesse	-	-	Alabama State	<u> </u>	a,
Opponents 19		Georgia			15)			pponent			consin (12/28)		٥,
Jump Balls Conti Tennessee	rolled			eader* Ikerson				ocks Le /es Pons	eader* Sea		Double-Dou		
Opponents	16	5 Jo	ordan E	Bowden	9	15		hn Fulk			Yves Pons	2	
How Scored First	Dointe			o Vescov é Turner		4 19		avonte (Gaines 3 kamhoua 3	-	Jordan Bov Olivier Nka		
Jump Shot	14		ves Po		2	2		ordan Bo			Lamonté Tu		
3-Pointer	-1		siah J		1			ilen Joh		-	Lamonte	arrici i	
Lay-up	3			hnson	1	1		siah Jar		_	Charges Dr	awn Sea	
Tip-in			ros Pla		1	1		monté			John Fulker		
Free Throw		ilő				•	-			•	Yves Pons	5	
Dunk			eb. Lea	der*	Sea	Car	10	+ Point	s Sea	Car	Davonte Ga		
Hook/Over Shoul	der ·	- Jo	ohn Fu	lkerson	12	16	Jo	rdan Bo	owden 21	65	Jordan Bov	vden 1	
		Jo	siah J	ames	5	5	Jo	hn Fulk	erson 19	23	Josiah Jam	es 1	
Scored UT's First	Points	Y\	ves Po	ns	6	7	Y۱	es Pons	s 16	17	Jalen Johns	son 1	
Jordan Bowden				Bowden		-			Vescovi 9		Lamonté Tu		
Yves Pons	7			Ikamho		2		siah Jar			Santiago V	escovi 1	
John Fulkerson				é Turner		6		monté		52			
Josiah James	4	l Sa	antiago	Vesco	vi 1	1		len Joh			Floor Burn		_
Santiago Vescovi			aalet- '	٠٠	C	C	1		amhoua 3		(Diving Effor		
Davonte Gaines				Leader*			U	ros Plav	sic 1	1	John Fulker		
Lamonté Turner				é Turner o Vescov		33 8	20)+ Point	te Saa	Car	Davonte Ga Jordan Bov		
First Off UT Bend	h^		anuago Siah J		vi 8	7	1	ordan Bo			Yves Pons	vaen 9 8	
Olivier Nkamhou				arries Bowden		13		hn Fulk			Lamonté Tu		
Jalen Johnson				hnson	3	3		es Pons			Santiago V		
Davonte Gaines	2			lkerson	2	5		monté			Josiah Jam		
Josiah James			oc Do		- 1	1			Vaccovi 1	-	Jalan Jahn		

1 1

6 6

4

1 3

1 1

5

4

7

Yves Pons

Josiah James

Yves Pons

Jalen Johnson

Drew Pember

Steals Leader* Sea Car

Jordan Bowden 8 39 John Fulkerson 6 21

Lamonté Turner 6 31

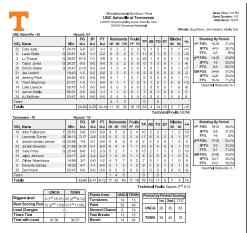
Santiago Vescovi 5

Davonte Gaines 4

rts) Sea Car erson 21 45 iaines 13 13 wden 9 39 8 15 Turner 8 26 /escovi 7 7 6 Josiah James 6 Lamonté Turner Santiago Vescovi 1 1 6 6 Jalen Johnson Drew Pember 3 2 30+ Points Sea Car Olivier Nkamhoua 2

10+ Rebounds Sea Car	Free Throws in
John Fulkerson 3 4	Final Four Minutes [^]
Yves Pons 3 3	Davonte Gaines 2-2
Josiah James 2 2	Santiago Vescovi 14-15
Olivier Nkamhoua 2 2	Lamonté Turner 15-17
Jordan Bowden 1 2	Jalen Johnson 8-9
	Josiah James 7-8
10+ Assists Sea Car	John Fulkerson 11-14
Lamonté Turner 3 3	Jordan Bowden 16-20
	Yves Pons 6-8
	Drew Pember 1-2
	Olivier Nkamhoua 0-2

* Includes all ties ^ also includes all of OT



- Behind four double-figure scorers, Tennessee grabbed a 78-63 opening-night victory over UNC Asheville on Nov. 5, 2019, in Thompson-Boling Arena.
 After the Bulldogs (0-1) scored on their first possession of the second half, the Vols
- (1-0) proceeded to go on a 15-1 run to extend their lead to 20 points. UNC Asheville was
- held without a field goal for 5:31, as they were 0-0f-5 from the field during the stretch.

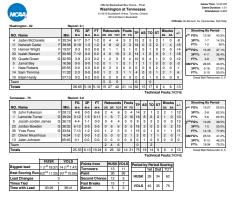
 Lamonté Turner helped Tennessee close out its first win of the season with 10 of his game-high 17 points coming in the second half while also leading the Vols with six assists on the night.
- Fellow upperclassman Yves Pons posted a career-high 15 points on 6-of-8 shooting while also tying his career-high with three blocks. He helped Tennessee control the glass, as he snagged seven rebounds.
- Pons was one of five Vols who collected six or more rebounds in the game, as the team finished with 49 boards, including 17 offensive rebounds. John Fulkerson tallied a game-high nine rebounds, as he nearly finished with a double-double (10 points).
- One of those players who finished with six or more rebounds was **Jalen Johnson**, who like Pons had a career night against the Bulldogs. Johnson finished the game with a career-high eight points, career-high six rebounds and he tied his career-high with a pair of assists.
- Freshmen Josiah-Jordan James, Olivier Nkamhoua and Dayonte Gaines all made their

						M 11/12/1	urra 9 Tho	y St	etel ate Boh	at Te	nn a, Kr	ess or/	ee o, Tor	rs.			omi	Sels:	Terry Oblesby, B	Game Atten	Time: 9:07 Duration: 1 dance: 16;5 Gerald Willia
Aum	ay State - 63		R	ecord: 1	1-1																
NO.	. Name		Min	FG M-A	3P M-A			oun		Foul		ΓP	AS	то	ST	Blic BS	eks BA	+/-	Shoot 1st FG%	ing By P 15-30	eriod 50,0%
23	KJ Williams	F	28:22	4-6	2-3	0-0	1	4	5	0 .	1	10	3	0	0	2	0	-12	3PT%	8-14	57,1%
24	Anthony Smith) F	24:43	3-7	0-0	0-0	4	3	7	2	ш	6	0	3	0	0	2	-8	FT%	6-7	85,7%
1	DeQuan Smitt		31:20	3-7	0-4	0-0	0	1	1	2 :		6	3	2	1	0	0	-20	2nd FG%	8-26	30.8%
10	Tevin Brown	G	34:55	6-15	5-10		0	5	5	3 :		17	6	3	1	0	3	-15	3PT%	149	11.1%
14	Jaiveon Eaves	G	28:08	4-10	2-5	3-4	1	2	3	1 :		13	1	2	0	0	1	-6	FT%	2-4	50%
32	Damel Cowar	1	18:38	2-7	0-0	5-5	1	4	5	3 .	d	9	1	2	0	1	0	-17	GM FG%	23-56	41,1%
2	Chico Carter.		08:08	0.2	0.0	0.0		2	2	1 1		o l	2	õ	0	n	n	1	3PT%	9-23	39.1%
45	Jason Holliday		15:40	0-1	0-1			1	1	4		0	1	0	1	1	0	-16	FT%	8-11	72.7%
13	Devin Gilmore		10:08	1.1	0.0	0-0		1	2	3 .		2	ó	0	1	0	0	-2	Dead	Ball Reb	ounds: 1, 0
Tear			1.200		,			2	3	-		0	-	1	<u> </u>	_	_	_	1		
Tota				23-56	9-23					19 1			17	13	4	4	6	-19	1		
NO.	Name		Min	FG M-A	3P M-A	FT M-A		ppor	TOT	Fo	RD RD	TP	AS	то	ST	PS.	ocks AA	+/-	ant EG%	ing By P	46.4%
	John Fulkerson																				
10		n F	17:41	3-4	0-0	3-5	2	7	9	4	4	9	3	2	2	0	0	23	3PT%	7-14	50.0%
10	Lamonte Turn			3-4	0-0	3-5 1-2	2 2	7				9	3	2	2			23 18	3PT% FT%		
		er G							9	4	4					0	0		FT% 2 nd FG%	7-14 2-3 16-30	50.0% 66.7% 53.3%
1 5	Lamonte Turn	er G James G	39:22	2-12	0-3	1-2	2	3	9 5	4	4 5	5	14	0	2	0	0	18 17 21	FT% 2nd FG% 3PT%	7-14 2-3 16-30 5-8	50.0% 66.7% 53.3% 62.5%
1 5	Lamonte Turn Josiah-Jordan	er G James G	39:22 32:17	2-12	0-3	1-2	0	3 2	9 5 2	4 1 0	4 5 3	5	14	0	2	1 1	0	18 17 21 22	FT% 2 nd FG% 3PT% FT%	7-14 2-3 16-30 5-8 10-15	50,0% 66,7% 53,3% 62,5% 66,7%
1 5 23	Lamonte Turni Josiah-Jordan Jordan Bowde	er G James G n G	39:22 32:17 25:33	2-12 1-4 8-15	0-3 1-1 6-8	1-2 2-2 4-5	0 0	3 2 2	9 5 2 2	4 1 0 3	4 5 3 4	5 5 26 19 8	14	0 1 0	0 0	0 1 1	0 0 1	18 17 21	FT% 2 nd FG% 3PT% FT% GM FG%	7-14 2-3 16-30 5-8 10-15 29-58	50.0% 66.7% 53.3% 62.5% 66.7% 50.0%
1 5 23 35	Lamonte Turn Josiah-Jordan Jordan Bowde Yves Pons	er G James G in G oua	39:22 32:17 25:33 38:20 18:18 18:24	2-12 1-4 8-15 8-10 3-5 3-6	0-3 1-1 6-8 3-4 0-0 1-4	1-2 2-2 4-5 0-0 2-4 0-0	0 0 1 3 0	3 2 2 3 4 2	9 5 2 2 4 7	4 1 0 3 1 3 0	4 5 3 4 0 2 1	5 5 26 19 8 7	14 1 1 1 0 1	0 1 0 2 1 0	0 0 0	0 1 1 0 4 0 0	0 0 1 1 1 1 0	18 17 21 22	FT% 2nd FG% 3PT% FT% GM FG% 3PT%	7-14 2-3 16-30 5-8 10-15 29-58 12-22	50,0% 68,7% 53,3% 62,5% 68,7% 50,0% 54,5%
1 5 23 35 21 13 0	Lamonte Turn Josiah-Jordan Jordan Bowde Yves Pons Olivier Nkamh Jalan Johnson Davonte Gaine	er G James G in G oua	39:22 32:17 25:33 38:20 18:18 18:24 02:00	2-12 1-4 8-15 8-10 3-5 3-6 0-0	0-3 1-1 6-8 3-4 0-0 1-4 0-0	1-2 2-2 4-5 0-0 2-4 0-0 0-0	2 0 0 1 3 0	3 2 2 3 4 2 0	9 5 2 2 4 7 2 0	4 1 0 3 1 3 0	4 5 3 4 0 2 1	5 5 26 19 8 7 0	14 1 1 1 0 1 0	0 1 0 2 1 0 1	0 0 0 0	0 1 1 0 4 0 0	0 0 1 1 1 0 0	18 17 21 22 -2 5 -4	FT% 2nd FG% 3PT% FT% GM FG% 3PT% FT%	7-14 2-3 16-30 5-8 10-15 29-58 12-22 12-18	50,0% 68,7% 53,3% 62,5% 60,7% 50,0% 54,5% 66,7%
1 5 23 35 21 13 0 33	Lamonte Turn Josiah-Jordan Jordan Bowde Yves Pons Olivier Nkamh Jalen Johnson Davonte Gaine Zach Kent	er G James G in G oua	39:22 32:17 25:33 38:20 18:18 18:24 02:00 05:41	2-12 1-4 8-15 8-10 3-5 3-6 0-0 1-2	0-3 1-1 6-8 3-4 0-0 1-4 0-0 1-2	1-2 2-2 4-5 0-0 2-4 0-0 0-0 0-0	0 0 1 3 0 0	3 2 2 3 4 2 0 2	9 5 2 2 4 7	4 1 0 3 1 3 0 1	4 5 3 4 0 2 1 0 0	5 5 26 19 8 7 0 3	14 1 1 1 0 1 0	0 1 0 2 1 0 1 1	0 0 0 0 0	0 1 1 0 4 0 0 0	0 0 1 1 1 0 0 1	18 17 21 22 -2 5 -4 -5	FT% 2nd FG% 3PT% FT% GM FG% 3PT% FT%	7-14 2-3 16-30 5-8 10-15 29-58 12-22 12-18	50,0% 68,7% 53,3% 62,5% 68,7% 50,0% 54,5%
1 5 23 35 21 13 0	Lamonte Turn Josiah-Jordan Jordan Bowde Yves Pons Olivier Nkamh Jalan Johnson Davonte Gaine	er G James G in G oua	39:22 32:17 25:33 38:20 18:18 18:24 02:00	2-12 1-4 8-15 8-10 3-5 3-6 0-0	0-3 1-1 6-8 3-4 0-0 1-4 0-0	1-2 2-2 4-5 0-0 2-4 0-0 0-0	2 0 1 3 0 0 1	3 2 2 3 4 2 0	9 5 2 2 4 7 2 0	4 1 0 3 1 3 0	4 5 3 4 0 2 1	5 5 26 19 8 7 0 3	14 1 1 1 0 1 0	0 1 0 2 1 0 1	0 0 0 0	0 1 1 0 4 0 0	0 0 1 1 1 0 0	18 17 21 22 -2 5 -4	FT% 2nd FG% 3PT% FT% GM FG% 3PT% FT%	7-14 2-3 16-30 5-8 10-15 29-58 12-22 12-18	50,0% 68,7% 53,3% 62,5% 60,7% 50,0% 54,5% 66,7%
1 5 23 35 21 13 0 33 3	Lamonte Turn Josiah-Jordan Jordan Bowde Yves Pons Olivier Nkamh Jalan Johnson Davonte Gaine Zach Kent Drew Pember	er G James G in G oua	39:22 32:17 25:33 38:20 18:18 18:24 02:00 05:41	2-12 1-4 8-15 8-10 3-5 3-6 0-0 1-2	0-3 1-1 6-8 3-4 0-0 1-4 0-0 1-2	1-2 2-2 4-5 0-0 2-4 0-0 0-0 0-0	2 0 1 3 0 0 1	3 2 2 3 4 2 0 2	9 5 2 4 7 2 0 2 1	4 1 0 3 1 3 0 1	4 5 3 4 0 2 1 0 0	5 5 26 19 8 7 0 3	14 1 1 1 0 1 0	0 1 0 2 1 0 1 1	0 0 0 0 0	0 1 1 0 4 0 0 0	0 0 1 1 1 0 0 1	18 17 21 22 -2 5 -4 -5	FT% 2nd FG% 3PT% FT% GM FG% 3PT% FT%	7-14 2-3 16-30 5-8 10-15 29-58 12-22 12-18	50,0% 68,7% 53,3% 62,5% 60,7% 50,0% 54,5% 66,7%
1 5 23 35 21 13 0 33 3 Tean	Lamonte Turn Josiah-Jordan Jordan Bowde Yes Pons Olivier Nkamih Jalan Johnson Davonte Gaine Zach Kent Drew Pember	er G James G in G oua	39:22 32:17 25:33 38:20 18:18 18:24 02:00 05:41	2-12 1-4 8-15 8-10 3-5 3-6 0-0 1-2	0-3 1-1 6-8 3-4 0-0 1-4 0-0 1-2	1-2 2-2 4-5 0-0 2-4 0-0 0-0 0-0	2 0 1 3 0 0 1	3 2 2 3 4 2 0 2 0	9 5 2 4 7 2 0 2	4 1 0 3 1 3 0 1 1 1	4 5 3 4 0 2 1 0 0	5 5 26 19 8 7 0 3	14 1 1 1 0 1 0 0 0	0 1 0 2 1 0 1 1 0 1	0 0 0 0 0	0 1 1 0 4 0 0 0 0	0 0 1 1 1 0 0 1 0	18 17 21 22 -2 5 -4 -5 0	FT% 2nd FG% 3PT% FT% GM FG% 3PT% FT% Dood	7-14 2-3 16-30 5-8 10-15 29-58 12-22 12-18	50,0% 68,7% 53,3% 62,5% 60,7% 50,0% 54,5% 66,7%
1 5 23 35 21 13 0 33	Lamonte Turn Josiah-Jordan Jordan Bowde Yes Pons Olivier Nkamih Jalan Johnson Davonte Gaine Zach Kent Drew Pember	er G James G In G oua	39:22 32:17 25:33 38:20 18:18 18:24 02:00 05:41 02:24	2-12 1-4 8-15 8-10 3-5 3-6 0-0 1-2 0-0 29-58	0-3 1-1 6-8 3-4 0-0 1-4 0-0 1-2 0-0	1-2 2-2 4-5 0-0 2-4 0-0 0-0 0-0	2 0 1 3 0 0 1	3 2 2 3 4 2 0 2 0	9 5 2 4 7 2 0 2 1	4 1 0 3 1 3 0 1 1 1	4 5 3 4 0 2 1 0 0	5 5 26 19 8 7 0 3 0	14 1 1 1 0 1 0 0 0	0 1 0 2 1 0 1 1 0 1	0 0 0 0 0	0 1 1 0 4 0 0 0 0	0 0 1 1 1 0 0 1	18 17 21 22 -2 5 -4 -5 0	FT% 2nd FG% 3PT% FT% GM FG% 3PT% FT% Dood	7-14 2-3 16-30 5-8 10-15 29-58 12-22 12-18	50,0% 68,7% 53,3% 62,5% 60,7% 50,0% 54,5% 66,7%
1 5 23 35 21 13 0 33 3 Tear	Lamonte Turn Josiah Jordan Jordan Bowde Yves Pons Olivier Nsamh Jalen Johnson Davonte Gaine Zach Kent Drew Pember n	er G James G In G OUB 15	39:22 32:17 25:33 38:20 18:18 18:24 02:00 05:41 02:24	2-12 1-4 8-15 8-10 3-6 3-6 0-0 1-2 0-0 29-58	0-3 1-1 6-8 3-4 0-0 1-4 0-0 1-2 0-0	1-2 2-2 4-5 0-0 2-4 0-0 0-0 0-0	2 0 0 1 3 0 0 0 1 0 0 9	3 2 2 3 4 2 0 2 0 1 25	9 5 2 4 7 2 0 2 1	4 1 0 3 1 3 0 1 1 1 1	4 5 3 4 0 2 1 0 0	5 5 26 19 8 7 0 3 0 0 82	14 1 1 1 0 1 0 0 0	0 1 0 2 1 0 1 1 0 1 1 9	0 0 0 0 0 0 0 4	0 1 1 0 4 0 0 0 0 0	0 0 1 1 1 0 0 1 0	18 17 21 22 -2 5 -4 -5 0	FT% 2nd FG% 3PT% FT% GM FG% 3PT% FT% Dood	7-14 2-3 16-30 5-8 10-15 29-58 12-22 12-18	50,0% 68,7% 53,3% 62,5% 60,7% 50,0% 54,5% 66,7%
1 5 23 35 21 13 0 33 3 Team	Lamonte Turn Josiah-Jordan Jordan Bowde Yws Pons Olivier Nkamb Jalen Johnson Davonte Gane Zach Kent Drew Pember n Jest lead	er G James G n G oua s MURR 12 (1 st 1:41)	39:22 32:17 25:33 38:20 18:18 18:24 02:00 05:41 02:24 TEN	2-12 1-4 8-15 8-10 3-5 3-6 0-0 1-2 0-0 29-58	0-3 1-1 6-8 3-4 0-0 1-4 0-0 1-2 0-0 12-22 Point	1-2 2-2 4-5 0-0 2-4 0-0 0-0 0-0 12-18	2 0 0 1 3 0 0 0 1 0 0 9	3 2 2 3 4 2 0 2 0 1 26	9 5 2 2 4 7 2 0 2 1 1 35	4 1 0 3 1 3 0 1 1 1 1 1 1 1 1 1 1 1 1 1 1	4 5 3 4 0 2 1 0 0	5 5 26 19 8 7 0 3 0 0 82	14 1 1 1 0 1 0 0 0	0 1 0 2 1 0 1 1 1 0 1 9	2 0 0 0 0 0 0 0 0 4	0 1 1 0 4 0 0 0 0 0	0 0 0 1 1 1 1 0 0 1 0	18 17 21 22 -2 5 -4 -5 0	FT% 2nd FG% 3PT% FT% GM FG% 3PT% FT% Dood	7-14 2-3 16-30 5-8 10-15 29-58 12-22 12-18	50,0% 68,7% 53,3% 62,5% 60,7% 50,0% 54,5% 66,7%
1 5 23 35 21 13 0 33 3 Team	Lamonte Turn Josish-Jordan Jordan Baylan Jordan Baylan Jordan Baylan Johnson Davonte Gaine Zach Kent Drew Pember n jest lead t Scoring Run	er G James G n G oua s MURR 12 (1 st 1:41)	39:22 32:17 25:33 38:20 18:18 18:24 02:00 05:41 02:24	2-12 1-4 8-15 8-10 3-5 3-6 0-0 1-2 0-0 29-58	0-3 1-1 6-8 3-4 0-0 1-4 0-0 1-2 0-0 12-22 Point Turns Paint	1-2 2-2 4-5 0-0 2-4 0-0 0-0 0-0 12-18	2 0 0 1 3 0 0 0 1 1 0 9	3 2 2 3 4 2 0 2 0 1 26	9 5 2 2 4 7 2 0 2 1 1 35	4 1 0 3 1 3 0 1 1 1 1 1 1 1 1 1 1 1 1 1 1	4 5 3 4 0 2 1 0 0	5 5 26 19 8 7 0 3 0 0 82	14 1 1 1 0 1 0 0 0 0	0 1 0 2 1 0 1 1 1 9 echi	2 0 0 0 0 0 0 0 0 0	0 1 1 0 4 0 0 0 0 0 0 0 0	0 0 0 1 1 1 1 0 0 1 0 4 des: N	18 17 21 22 5 4 -5 0	FT% 2nd FG% 3PT% FT% GM FG% 3PT% FT% Dood	7-14 2-3 16-30 5-8 10-15 29-58 12-22 12-18	50,0% 68,7% 53,3% 62,5% 60,7% 50,0% 54,5% 66,7%
1 5 23 35 21 13 0 33 3 Tear Tota	Lamonte Turn Josish-Jordan Jordan Bowde Yws Pons Olivier Namh Jalen Johnson Davonte Gaine Zach Kent Drew Pember n Jest lead t Scoring Run d Changes	or G James G n G oua as MURR 12 (1 st 1:41) 8 (1 st 7:38)	39:22 32:17 25:33 38:20 18:18 18:24 02:00 05:41 02:24 TEN 19 (2 nd	2-12 1-4 8-15 8-10 3-5 3-6 0-0 1-2 0-0 29-58	0-3 1-1 6-8 3-4 0-0 1-2 0-0 12-22 Point Turns Paint Seco	1-2 2-2 4-5 0-0 2-4 0-0 0-0 0-0 12-18 s from	2 0 0 1 3 0 0 0 1 1 0 0 0 0 0 1 9	3 2 2 3 4 2 0 2 0 1 26	9 5 2 2 4 7 2 0 2 1 1 35	4 1 0 3 1 3 0 1 1 1 1 1 1 1 1 1 1 1 1 1 1	4 5 3 4 0 2 1 0 0	5 5 26 19 8 7 0 3 0 0 82	14 1 1 1 0 1 0 0 0	0 1 0 2 1 0 1 1 1 9 echi	2 0 0 0 0 0 0 0 0 0	0 1 1 0 4 0 0 0 0 0 0	0 0 0 1 1 1 0 0 1 0 4	18 17 21 22 5 4 -5 0	FT% 2nd FG% 3PT% FT% GM FG% 3PT% FT% Dood	7-14 2-3 16-30 5-8 10-15 29-58 12-22 12-18	50,0% 68,7% 53,3% 62,5% 60,7% 50,0% 54,5% 66,7%
1 5 23 35 21 13 0 33 3 Tear Tota	Lamonte Turn Josish-Jordan Jordan Baylan Jordan Baylan Jordan Baylan Johnson Davonte Gaine Zach Kent Drew Pember n jest lead t Scoring Run	or G James G n G oua ss MURR 12 (1 st 1:41) 8 (1 st 7:38)	39:22 32:17 25:33 38:20 18:18 18:24 02:00 05:41 02:24 TEN 19 (2 nd	2-12 1-4 8-15 8-10 3-5 3-6 0-0 1-2 0-0 29-58	0-3 1-1 6-8 3-4 0-0 1-2 0-0 12-22 Point Turns Paint Seco	1-2 2-2 4-5 0-0 2-4 0-0 0-0 0-0 12-18	2 0 0 1 3 0 0 0 1 1 0 0 0 0 0 0 0 0 0 0 0	3 2 2 3 4 2 0 2 0 1 26	9 5 2 2 4 7 2 0 2 1 1 35	4 1 0 3 1 3 0 1 1 1 1 1 1 1 1 1 1 1 1 1 1	4 5 3 4 0 2 1 0 0	5 5 26 19 8 7 0 3 0 0 82	14 1 1 1 1 0 0 0 0 0	0 1 0 2 1 0 1 1 1 0 1 1 1 9 echi	2 0 0 0 0 0 0 0 0 0 0 0 0 0 0 0 0 0 0 0	0 1 1 0 4 0 0 0 0 0 0 0 0 0 0 0 0	0 0 0 1 1 1 1 0 0 1 0 4 4 corin	18 17 21 22 5 4 -5 0	FT% 2nd FG% 3PT% FT% GM FG% 3PT% FT% Dood	7-14 2-3 16-30 5-8 10-15 29-58 12-22 12-18	50,0% 68,7% 53,3% 62,5% 60,7% 50,0% 54,5% 66,7%
1 5 23 35 21 13 0 33 3 Tear Tot:	Lamonte Turn Josish-Jordan Jordan Bowde Yws Pons Olivier Namh Jalen Johnson Davonte Gaine Zach Kent Drew Pember n Jest lead t Scoring Run d Changes	or G James G n G oua as MURR 12 (1 st 1:41) 8 (1 st 7:38)	39:22 32:17 25:33 38:20 18:18 18:24 02:00 05:41 02:24 TEN 19 (2 nd	2-12 1-4 8-15 8-10 3-6 3-6 0-0 1-2 0-0 29-58 IN 0:34) 0:34)	0-3 1-1 6-8 3-4 0-0 1-2 0-0 12-22 Point Turns Paint Seco	1-2 2-2 4-5 0-0 0-0 0-0 0-0 12-18 s from overs	2 0 0 1 3 0 0 0 1 1 0 0 0 0 0 0 0 0 0 0 0	3 2 2 3 4 2 0 2 0 1 26	9 5 2 2 4 7 2 0 2 1 1 35	4 1 0 3 1 3 0 1 1 1 1 1 1 1 1 1 1 1 1 1 1	4 5 3 4 0 2 1 0 0	5 5 26 19 8 7 0 3 0 0 82	14 1 1 1 0 1 0 0 0 0	0 1 0 2 1 0 1 1 1 0 0 1 1 1 9 0 chi	2 0 0 0 0 0 0 0 0 0 0 0 0 0 0 0 0 0 0 0	0 1 1 0 4 0 0 0 0 0 0 0 0	0 0 0 1 1 1 1 0 0 1 0 4 des: N	18 17 21 22 5 4 -5 0	FT% 2nd FG% 3PT% FT% GM FG% 3PT% FT% Dood	7-14 2-3 16-30 5-8 10-15 29-58 12-22 12-18	50,0% 68,7% 53,3% 62,5% 68,7% 50,0% 54,5% 66,7%

- Behind a career-high 26 points from Jordan Bowden. Tennessee extended its nation leading home win streak to 28 games with an 82-63 win over Murray State on Nov. 12.
- Jobbs with order with state of the Country of the C second half (Murray State's entire team totaled 19 second-half points).
- For the second consecutive game, Vols junior Yves Pons set a career-high in points
- Senior guard Lamonté Turner dished out a career-high 14 assists and committed zero turnovers. Turner's 14 assists were the most by a Vol in a single game since Jan. 19, 1994 (LaMarcus Golden)
- Junior forward **John Fulkerson**, for the second straight game, narrowly missed out on a double-double with nine points and nine rebounds
- Tennessee (2-0) trailed by as many as 12 points in the first half and faced a nine-point deficit heading into halftime. After the Vols and Racers battled evenly to start the second half, the Tennessee offense came alive with a 14-4 run, capped by a three-point play from Fulkerson that put the Vols in front, 64-58.
- Fulkerson's three-point play was preceded by a 3-pointer from Bowden, which gave Tennessee its first lead since the 18:53 mark of the first half.

 Following the run that put the Vols in front for good, Tennessee went on to close the
- game on a 16-0 run holding Murray State (1-1) scoreless over the final 7:21.

 In the opening frame, Murray State led for more than 18 minutes and took a 44-35 lead into the break. It marked only the fourth time since the start of the 2017-18 season that Tennessee had trailed at the break at home.
- Pons led all scorers in the first half with 13 points

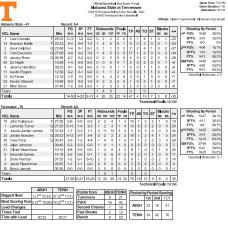


- A balanced effort on both sides of the floor, along with double-digit scoring outputs from four different players, pushed Tennessee to a 75-62 victory over 20th-ranked Washington on Nov. 16, 2019, in the James Naismith Classic at Scotiabank Arena in Toronto.

 • The game marked the first time any University of Tennessee athletic team had competed
- The Vols improved to 3-0 for the third consecutive season, while Washington fell to 2-1.
- UT was led by senior **Jordan Bowden**, who poured in a game-high-tying 18 points, with 15 coming in the game's first half. His point total left him just five shy of becoming the 51st member of Tennessee's 1.000-Point Club.
- Junior John Fulkerson was a force in the paint, scoring 14 points and grabbing six rebounds. Fulkerson was also integral in putting Washington forward Isaiah Stewart into foul trouble early in the first half.
- Fellow Vols iunior Yves Pons put together another solid performance, tallying 15 points or reach that total for the third consecutive game.

 Freshman Josiah-Jordan James had a perfect shooting night, making all four of his
- shots from the field. His performance was good enough for season-highs in both points (9) and assists (5).
- An 11-2 scoring run early in the first half, gave UT a 16-7 lead, and it maintained its lead
- for the duration of the game.

 The Vols were lights-out from the field in the first half, shooting 55 percent overall and 62.5 percent from behind the 3-point arc, knocking down five of their eight attempts from long range.
- The Vols assisted on all 15 of their made field goals in the first half
- In the second half, the Orange & White fended off shooting struggles, holding the Huskies to a 37-percent shooting mark in the half, never allowing the lead to slip to fewer than seven points.
- Tennessee closed the contest netting its final 12 points from the free-throw line, with senior Lamonte Turner going 9-for-10 from the line down the stretch. Turner finished the night with 16 points, a game-high eight assists and a season-high seven rebounds. He was named the game's Most Valuable Player.
- The Huskies were led by Nahziah Carter who tallied a double-double with 18 points



- Lamonté Turner and Jordan Bowden both passed career milestones in the Vols' 76-41 victory over Alabama State Nov. 20, 2019, in Thompson-Boling Arena.
- For the second consecutive season, Tennessee had two players join the 1000-Point Club in the same game. Last season, Grant Williams and Admiral Schofield reached the milestone against Louisville (Nov. 21, 2018). This season, it was Turner and Bowden, becoming the 51st and 52nd Vols to score 1,000 career points.
- Bowden finished with a game-high 16 points, while Turner added 13 points to go along with a game-high six assists. Turner has had six or more assists in every game this season and came into the contest ranked second in the country with 9.3 assists per game.
- Josiah-Jordan James snagged a game-high 13 rebounds, the first time a Tennessee player has had 10 or more boards this season. The Vols finished with a +15 rebounding margin in the game.
- James became the first Tennessee freshman guard to grab 10 or more rebounds since
- Armani Moore had 11 on Jan. 19, 2013, in a win over Mississippi State.

 When Oliver Nkamhoua subbed in for junior John Fulkerson with 3:50 remaining in the game, it marked the first time this season UT's entire four-man freshman class was on the floor simultaneously. In the 3:14 that they were on the floor together, Tennessee went on
- a 12-1 run, including nine points from freshmen.

 Tennessee's defensive effort helped it build the lead out to as much as 37 points as the Big Orange closed the game with a 24-6 run.
- With the victory. Tennessee extended its home winning streak to 29 games, the longest active streak in Division I.



- Led by double-double performances from Lamonté Turner and Jordan Bowden, No. 17 Tennessee claimed to a 58-46 victory over Chattanooga on Nov. 25, 2019, in Thompson-
- Boling Arena.

 With the win over the Mocs, the Vols extended their nation-leading home win streak to 30 games.
- The double-double was the first for Turner in his collegiate career. He finished the night with a game-high 12 assists to go along with a game-high 17 points. It was the first double-double for any Tennessee player this season, and he accomplished the feat at the 17:13 mark of the second half.
- Less than 10 minutes later. Bowden recorded his first collegiate double-double with his 10th rebound at the 8:07 mark in the second half. He finished the game with 13 points and 12 rebounds.
- It was the second time in the Rick Barnes era that two Vols recorded a double-double
- The second united in the NACE ballings and the Vols recorded a double-double in the same game.
 For the second consecutive game, freshman guard Josiah-Jordan James pulled down double-digit rebounds. He totaled 11 rebounds in the triumph, including a game-high four on the offensive glass.
- Despite the stellar performances from the Vols' backcourt trio, Chattanooga kept the game within three buckets until midway through the second half.
 Tennessee held the Mocs without a point for a stretch of 4:28 to extend its lead to 16
- points with 5:33 remaining in the game. It was UT's largest lead of the night. From then
- points with 13.5 elementing in the game. It was 01's largest lead of the hight. From their on, UT led by double digits.

 David Jean-Baptiste and Matt Ryan led the Mocs with nine points each as Chattanooga failed to have a player score in double figures



Last FG - FSU 2nd-06:38, TENN 2nd-00:02.

A poor shooting night and an early 12-point deficit brought the Tennessee basketball team its first loss of the season in a 60-57 result against Florida State at the Emerald

team its uses on Nov. 29, 2019.

• Tennessee junior **Yves Pons** put in a solid performance in his sixth straight start, tallying 13 points and a career-high 10 rebounds for his first career double-double. Pons also recorded three blocks, marking his fifth multi-block game of the season and keeping his six-game block streak alive.

Senior Lamonté Turner was big from the charity stripe, knocking down 11 of his 14

free throw attempts. Turner finished the night with a game- and season-high 20 points. Freshman Josiah-Jordan James added a season-high-tying nine points while also

pulling down seven rebounds.

• The Seminoles jumped out to an early lead, using a 10-0 run in the first half to put the Vols in a 12-point hole. The run was ceased by a dunk from Pons, who cut down the middle of the lane on a dish from James.

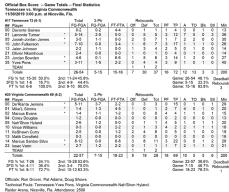
Over the next seven minutes of play, the Vols fought their way back, outscoring FSU 15-8

to cut the deficit to 22-17 with 7:06 remaining in the opening half.

Following an evenly matched end to the half, UT fended off the Seminoles' offense in the final minute to hold the score at 29-24 in favor of Florida State as both teams headed to the locker rooms.

- Florida State came out of the halftime break in the same fashion they opened the first stanza. The Seminoles came out quick, outscoring UT 11-5 in the first five minutes of the second frame, extending their lead to 40-29.

 • The final 15 minutes of action provided a lot of back-and-forth basketball, with the Vols
- cutting the Seminole lead to as few as three points. However, several key buckets and stops from FSU in the game's latter stages cemented the final outcome

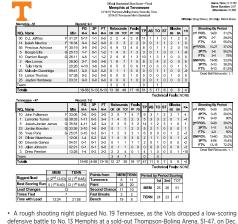


| In Off 2nd Fast | Points | Paint T/O Chance Break Bench TENN 30 4 9 0 13 | VCU 28 12 8 0 14 | Last FG - TENN 2nd-00:01,VCU 2nd-00:05. Largest lead - TENN by 13 2nd-19:52, VCU by 2 1st-15:12 FENN led for 31:45. VCU led for 03:13. Game was tied for 05:00

- With 1.7 seconds remaining and the score tied at 69-69, Tennessee senior Lamonté Turner buried a 3-pointer from the corner to lift the Volunteers to a 72-69 victory over VCU on Nov. 30, 2019, at the Emerald Coast Classic.
- Turner's buzzer-beater capped his 12-point, seven-assist performance, which also featured with three steals. He was named to the six-man Emerald Coast Classic All-Tournament Team.
- Vols junior John Fulkerson scored a career-high 17 points and racked up seven rebounds
- Senior **Jordan Bowden** was incredibly efficient from the field, knocking down four of his six shots from the field while draining all six of his attempts from the foul line to finish with 14 points
- Off the bench, junior **Jalen Johnson** was critical to the Vols' early first-half run, knocking
- down two big buckets to help give Tennessee its 11-point halftime advantage.

 With less than a minute remaining and UT holding a 67-66 edge, Fulkerson blocked
- With resident a fundamental minimum entraining and or footing a 50-96 edge, runerson blocked Deviante Jenkins' layup attempt and grabbed the ensuing rebound.
 After getting fouled, Fulkerson knocked down both free throws before Jenkins came right back down the floor to hit a three to tie things up at 69 apiece.
- With the game tied, Turner knocked down his second three of the night and sealed
- the win.

 Forward Marcus Santos-Silva led the Rams with 22 points, 11 rebounds and a pair of steals



- defensive battle to No. 13 Memphis at a sold-out Thompson-Boling Arena, 51-47, on Dec
- Tennessee's 25 percent (15-for-60) shooting mark from the field was the lowest of the Rick Barnes era.
- Despite the Vols' scoring struggles as a team, freshman Josiah-Jordan James posted a career-high 14 points that led all scorers in the loss.
- The Vols (7-2) and Tigers battled evenly to begin the second half after Memphis (9-1) took a one-point lead into halftime. Memphis gained a bit of separation at the 12:03 mark after **Tyler Harris** and **D.J. Jeffries** made back-to-back threes to put the Tigers in front,

After a 3-pointer from **Jordan Bowden** and a conversion on a contested layup from John Fulkerson, Tennessee took its first lead in more than eight minutes of game time at 43-42 on a **Yves Pons'** turnaround jumper in the lane with 5:56 remaining.

Over the course of the game's next four minutes, the lead changed hands four times

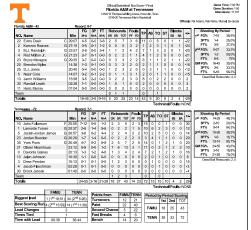
- before Memphis' **Damion Baugsh** hit a corner 3-pointer at the 1:43 mark.

 With Tennessee trailing 49-47 with 20 seconds remaining, Pons missed the front end of a one-and-one, and the Tigers grabbed the rebound. **Alex Lomax** then made two free throws to seal the game.
- Despite a sluggish start from the field, Tennessee built a 17-5 lead over the game's first 12 minutes. During that stretch, the Vols held Memphis to a 1-for-13 shooting mark, as the Tigers went more than 11 minutes between field goals.
- James paced the Vols early on, scoring Tennessee's first eight points and 11 of its first
- 15. In the first six minutes of action, he also grabbed three rebounds and had two steals.
 After the Vols' initial spurt, Memphis fought back for the remainder of the first half, eventually taking a 25-24 lead into the break on a Harris layup as the clock expired.
- Three Tennessee true freshmen James, Drew Pember and Davonte Gaines combined to score 17 of the Vols' 24 first-half points

						Jac	ksc me t	al Basi Invilli horpsc 3-20 Ta	Sta n Bold	ate a	et T	enn	ess No. To			Offi	iciala: I	KBL BL	ndulli, Jr., Glarric		Durati
lade	sorrville State -	53	R	cord: 4																	
				FG	3P	FT		pour		Fou		TP	20	TO	eT.		ocks	+/-		ing By P	
NO.	Name		Min	M-A	M-A	M-A		DR	TOT		FD		2	9	31	88	BA	F	151 FG%	11-26	42.
11	Kayne Henry	F	26:15	3-9	0-1	0-1	3	7	10		2	6	4	0	1	2	2	-11	3PT%	3-11	27.
24	Martin Roub	F	23:34	2-6	1-5	0-0	0	4	4	3	1	5	1	0	0	2	0	-17	FT%	1-4	- 3
00	Derrick Cook	0	14:11	1-2	0-0	0-0	0	1	1	1	0	2	1	4	0	0	1	-15	2nd FG%	9-28	32.
4	Ty Hudson	0	32:00	4-6	3-3	0-2	0	2	2	2	2	11	3	3	1	0	0	-24	3PT%	3-9	33.
13	Elas Harden		18:48	2-4	1-2	0-1	0	0	0	1	2	5	1	3	1	0	0	-21	FT%	6-11	54,
2	Jacara Cross		21:42	3-8	0-0	3-4	2	3	5	1	3	9	0	2	0	0	2	-12	GM FG%	20-54	37.
3	Maros Zelzna	k	01:42	0-1	0-0	0-0	0	0	0	0	0	0	0	0	0	0	0	0	3PT%		30.
15	Derek St. Hila	ire	21:47	1-4	0-2	1-2	1	2	3	1	1	3	1	1	0	0	0	-6	FT%	7-15	46,
33	De'Torrion Wa	are	21:31	2-9	1-5	3-5	1	3	4	0	2	8	0	1	2	1	0	-1	Deac	Ball Rab	ounts
1	Cam Jones		11:43	2-4	0-1	0-0	0	1	1	0	1	4	0	2	0	0	1	1			
31	Marek Welsch		06:00	0-1	0-1	0+0	0	1	1	0	n	0	0	0	1	0	0	-4			
10	Jawan Perdue		01:47	0-0	0-0	0-0	0	0	0	0	n	0	0	0	0	0	0	0			
Teac	m				-		2	0	2	_	-	0	Ė	0	Ť		_	_			
Tota	de .			20-54	6-20	7.15	9	24	33	11	14	53	11	18	8	5	6	-22			
	essee - 75		R	cord: 8		ET.			-	-			_					ONE	Phone	tere Div D	
Term NO.	Name		Min	FG M-A	3P M-A	FT MA	OR		ror		FD	TP	AS	то	ST	B86	ocks BA	+/-	1st FG%	ing By P 12-32	37.
NO.	Name John Fulkersc		Min 25:21	FG M-A 8-11	3P M-A 0-0	M-A 0-0	OR 1	DR 1	or 3	PF 2	FD 4	16	AS 1	то	ST 2	B8 0	BA 1	+ <u>f</u>	161 FG% 3PT%	12-32	37. 23.
NO.	Name John Fulkerso Lamonte Turr	er C	Min 25:21 31:28	FG MA 8-11 4-8	3P M-A 0-0 0-0	M-A 0-0 0-0	0R 1 1	2 2	3 3	PF 2 3	FD 4	16	AS 1	TO 3 5	ST 2 1	BBs O O	BA 1	*£	1 ⁶¹ FG% 3PT% FT%	12-32 3-13 3-3	37. 23. 10
NO. 10 1 5	Name John Fulkerso Lamonte Turr Josiah-Jordan	er C	Min 25:21 31:28 30:08	FG M-A 8-11 4-8 4-10	3P M-A 0-0 0-0 1-6	0-0 0-0 1-1	1 1 1	2 2 5	3 3 6	2 3 1	FD 4 1 2	16 8 10	AS 1 11 6	TO 3 5 1	ST 2 1 0	88 0 0 0	BA 1 0	*f= 30 21 24	1 ⁶¹ FG% 3PT% FT% 2 ⁶⁴ FG%	12-32 3-13 3-3 19-32	37. 23. 10 59.
10 1 5 23	Name John Fulkerso Lamonte Turr Josiah-Jordan Jordan Bowde	er C James C an C	Min 25 21 31 26 3 30 08 3 34 28	FG MA 8-11 4-8 4-10 7-15	3P M-A 0-0 0-0 1-6 4-10	0.0 0.0 1.1 1.1	0R 1 1 1 0	2 2 5 3	3 3 6 3	2 3 1	4 1 2 2	16 8 10 19	AS 1	TO 3 5 1 1	ST 2 1 0 3	88 0 0 0	BA 1	30 21 24 14	1 ⁶⁷ FG% 3PT% FT% 2 ⁶⁸ FG% 3PT%	12-32 3-13 3-3 19-32 4-13	37, 23, 10 59, 30,
NO. 10 1 5	Name John Fulkerso Lamonte Turr Josiah-Jordan Jordan Bowde Yves Pons	er C James C an C	Min 25.21 31.26 30.08 34.28 32.49	FG M-A 8-11 4-8 4-10 7-15 5-9	3P M-A 0-0 0-0 1-6 4-10 1-2	MA 0-0 0-0 1-1 1-1 0-0	0R 1 1 1 0 0	2 2 5 3 9	3 3 6 3	2 3 1 1 2	4 1 2 0	16 8 10 19	1 11 6 2 1	TO 3 5 1 1 0	ST 2 1 0 3 1	88 0 0 0 6	0 0 0 1	90 21 24 14 20	1 ⁶¹ FG% 3PT% FT% 2 ⁶⁴ FG% 3PT% FT%	12-32 3-13 3-3 19-32 4-13 3-3	37, 23, 10 59, 30,
10 1 5 23	Name John Fulkerso Lamonte Turr Josish-Jordar Jordan Bowde Yves Pons Jelen Johnson	er G	Min 25 21 31 26 3 30 08 3 34 28	FG MA 8-11 4-8 4-10 7-15	3P M-A 0-0 0-0 1-6 4-10	0.0 0.0 1.1 1.1	0R 1 1 1 0	2 2 5 3 9	3 3 6 3	2 3 1 1 2	4 1 2 0 0	16 8 10 19	1 11 6 2	TO 3 5 1 1	ST 2 1 0 3	88 0 0 0	0 0 1	30 21 24 14	1 ⁶¹ FG% 3PT% FT% 2 nd FG% 3PT% FT% GM FG%	12-32 3-13 3-3 19-32 4-13 3-3 31-64	37, 23, 10 59, 30, 10 48,
NO. 10 1 5 23 35	Name John Fulkerso Lamonte Turr Josiah-Jordan Jordan Bowde Yves Pons	er G	Min 25.21 31.26 30.08 34.28 32.49	FG M-A 8-11 4-8 4-10 7-15 5-9	3P M-A 0-0 0-0 1-6 4-10 1-2	MA 0-0 0-0 1-1 1-1 0-0	0R 1 1 1 0 0	2 2 5 3 9	3 3 6 3 9 1 3	2 3 1 1 2 1	4 1 2 0 0 0	16 8 10 19 11 0 4	1 11 6 2 1 0 0	TO 3 5 1 1 0 0	ST 2 1 0 3 1 0 0	88 0 0 0 6	0 0 0 1	30 21 24 14 20 0	161 FG% 3PT% FT% 2nd FG% 3PT% FT% GM FG% 3PT%	12-32 3-13 3-3 19-32 4-13 3-3 31-64 7-26	37. 23. 10 56. 30. 10 46. 26.
NO. 10 1 5 23 35 13	Name John Fulkerso Lamonte Turr Josish-Jordar Jordan Bowde Yves Pons Jelen Johnson	er G Lidames G an G	Min 25 21 31 26 30 08 34 28 32 49 09 31	FG M-A 8-11 4-8 4-10 7-15 5-9 0-3	3P MA 0-0 0-0 1-6 4-10 1-2 0-3	0.0 0.0 1.1 1.1 0.0 0.0	1 1 1 0 0	2 2 5 3 9	3 3 6 3 9 1 3	2 3 1 1 2	4 1 2 0 0	16 8 10 19 11 0	1 11 6 2 1 0	TO 3 5 1 1 0 0	ST 2 1 0 3 1 0	88 0 0 0 0 0 6 0	0 0 1 1 0 0	30 21 24 14 20 0	1 ⁶¹ FG% 3PT% FT% 2 ⁶⁰ FG% 3PT% FT% GM FG% 3PT% FT%	12-32 3-13 3-3 19-32 4-13 3-3 31-64 7-26 6-6	37, 23, 10, 59, 30, 10, 48, 26, 100,
NO. 10 1 5 23 35 13 21	Name John Fulkersc Lamonte Turr Josish-Jordan Jordan Bowde Yves Pons Jelen Johnson Olivier Nkamh	er C I James C an C in Incus	Min 25.21 31.28 30.08 34.28 32.49 09.31 15.48	FG M-A 8-11 4-8 4-10 7-15 5-9 0-3 2-4	3P M-A 0-0 0-0 1-6 4-10 1-2 0-3 0-0	0.0 0.0 1.1 1.1 0.0 0.0 0.0	0R 1 1 0 0 0 1	2 2 5 3 9 1 2	3 3 6 3 9 1 3	2 3 1 1 2 1 1 2	4 1 2 0 0 0	16 8 10 19 11 0 4	1 11 6 2 1 0 0	TO 3 5 1 1 0 0	ST 2 1 0 3 1 0 0	88 0 0 0 0 0 0	0 0 0 1 1 1 0	30 21 24 14 20 0	1 ⁶¹ FG% 3PT% FT% 2 ⁶⁰ FG% 3PT% FT% GM FG% 3PT% FT%	12-32 3-13 3-3 19-32 4-13 3-3 31-64 7-26	37, 23, 10 59, 30, 10 48, 26, 100,
NO. 10 1 5 23 35 13 21 0	Name John Fulkersc Lamonte Turr Josiah-Jordan Jordan Bowde Yves Pons Jelen Johnson Olivier Nikamh Davonte Gain	er C James C an C in cous	Min 25 21 31 28 30 08 34 28 32 49 09 31 15 48 12 40	FG M-A 8-11 4-8 4-10 7-15 5-9 0-3 2-4 1-3	3P MA 0-0 0-0 1-6 4-10 1-2 0-3 0-0 1-3	84 00 00 11 11 00 00 44	0R 1 1 0 0 0 1	DR 2 2 5 3 9 1 2	3 3 6 3 9 1 3 0 0	2 3 1 1 2 1 1 2 1	4 1 2 2 0 0 0 2	16 8 10 19 11 0 4 7	1 11 6 2 1 0 0 3	TO 3 5 1 1 0 0 0	ST 2 1 0 3 1 0 0 0	88 0 0 0 0 0 0 0	0 0 0 1 1 0 1 1 0	+6 30 21 24 14 20 0 0	1 ⁶¹ FG% 3PT% FT% 2 ⁶⁰ FG% 3PT% FT% GM FG% 3PT% FT%	12-32 3-13 3-3 19-32 4-13 3-3 31-64 7-26 6-6	37, 23, 10 59, 30, 10 48, 26, 100,
NO. 10 1 5 23 35 13 21 0 3	Name John Fulkersc Lamonte Turr Josishi-Jordan Jordan Bowde Yves Pons Jelen Johnson Olivier Namm Davonte Gain Draw Pember	er C James C an C in cous	Min 25:21 31:28 30:08 34:28 32:49 09:31 15:48 12:40 04:17	FG M-A 8-11 4-8 4-10 7-15 5-9 0-3 2-4 1-3 0-2	3P M-A 0-0 0-0 1-6 4-10 1-2 0-3 0-0 1-3 0-1	0.0 0.0 1.1 1.1 0.0 0.0 4.4 0.0	0R 1 1 0 0 0 1 0	DR 2 2 5 3 9 1 2 0	3 3 6 3 9 1 3 0 0 0 0	2 3 1 1 2 1 1 2 1 0	FD 4 1 2 2 0 0 0 2 0 0	16 8 10 19 11 0 4 7	1 11 6 2 1 0 0 3	TO 3 5 1 1 0 0 0 0 0 0 0	ST 2 1 0 3 1 0 0 0 0	88 0 0 0 0 0 0 0 0 0	0 0 1 1 0 0 1 1 0 1 1 0 1 1 0 1 1 0 1 1 0 1 1 0 1 1 0 1 1 0 1 1 0 1 1 0 1 1 0 1 1 0 1 1 0 1 1 0 1 1 1 0 1 1 1 1 0 1	90 21 24 14 20 0 0 7	1 ⁶¹ FG% 3PT% FT% 2 ⁶⁰ FG% 3PT% FT% GM FG% 3PT% FT%	12-32 3-13 3-3 19-32 4-13 3-3 31-64 7-26 6-6	37, 23, 10 59, 30, 10 48, 26, 100,
NO. 10 1 5 23 35 13 21 0 3 4	Name John Fulkers Lamonte Turn Josish-Jordan Jordan Bowde Yves Pons Jelen Johnson Olivier Nikamh Davonte Gain Draw Pember Jacob Flesch Brock Jancek	er C James C an C in cous	Min 25.21 31.28 30.08 34.28 32.49 09.31 15.48 12.40 04:17 01:47	FG M-A 8-11 4-8 4-10 7-15 5-9 0-3 2-4 1-3 0-2 0-1	3P M-A 0-0 0-0 1-6 4-10 1-2 0-3 0-0 1-3 0-1	0.0 0.0 1.1 1.1 0.0 0.0 4.4 0.0 0.0	0R 1 1 0 0 0 1 0 0	2 2 5 3 9 1 2 0 0	3 3 6 3 9 1 3 0 0 0 0	2 3 1 1 2 1 1 2 1 0	FD 4 1 2 2 0 0 0 2 0 0 0	16 8 10 19 11 0 4 7 0	AS 1 11 6 2 1 0 0 3 0 1	TO 3 5 1 1 0 0 0 0 0 0 0 0	ST 2 1 0 3 1 0 0 0 0 0 0 0	0 0 0 0 0 0 0 0	0 0 1 1 0 1 0 1 0 0 1 0 0 1 0 0 0 0 0 0	30 21 24 14 20 0 7 6	1 ⁶¹ FG% 3PT% FT% 2 ⁶⁰ FG% 3PT% FT% GM FG% 3PT% FT%	12-32 3-13 3-3 19-32 4-13 3-3 31-64 7-26 6-6	37, 23, 10 59, 30, 10 48, 26, 100,
NO. 10 1 5 23 35 13 21 0 3 4 30	Name John Fulkerso Lamonte Turn Josish-Jordan Jordan Bowde Yviss Pons Olivier Nikami Davonte Gain Draw Pembei Jacob Flesch Brock Jancek	er C James C an C in cous	Min 25.21 31.28 30.08 34.28 32.49 09.31 15.48 12.40 04:17 01:47	FG M-A 8-11 4-8 4-10 7-15 5-9 0-3 2-4 1-3 0-2 0-1	3P M-A 0-0 0-0 1-6 4-10 1-2 0-3 0-0 1-3 0-1 0-1 0-0	0.0 0.0 1.1 1.1 0.0 0.0 4.4 0.0 0.0	0R 1 1 1 0 0 0 1 0 0 0 0	DR 1 2 2 5 3 9 1 2 0 0 0 0 0	3 3 6 3 9 1 3 0 0 0 7	2 3 1 1 2 1 1 2 1 0	FD 4 1 2 2 0 0 0 2 0 0 0 0 0 0	16 8 10 19 11 0 4 7 0 0	AS 1 11 6 2 1 0 0 3 0 1	TO 3 5 1 1 0 0 0 0 0 0 0 0 0 0	ST 2 1 0 3 1 0 0 0 0 0 0 0	0 0 0 0 0 0 0 0	0 0 1 1 0 1 0 1 0 0 1 0 0 1 0 0 0 0 0 0	30 21 24 14 20 0 7 6	1 ⁶¹ FG% 3PT% FT% 2 ⁶⁰ FG% 3PT% FT% GM FG% 3PT% FT%	12-32 3-13 3-3 19-32 4-13 3-3 31-64 7-26 6-6	37, 23, 10 59, 30, 10 48, 26, 100,
NO. 10 1 5 23 35 13 21 0 3 4 30 Tear	Name John Fulkerso Lamonte Turn Josish-Jordan Jordan Bowde Yviss Pons Olivier Nikami Davonte Gain Draw Pembei Jacob Flesch Brock Jancek	er C James C an C in cous	Min 25.21 31.28 30.08 34.28 32.49 09.31 15.48 12.40 04:17 01:47	FG M-A 8-11 4-8 4-10 7-15 5-9 0-3 2-4 1-3 0-2 0-1 0-0	3P M-A 0-0 0-0 1-6 4-10 1-2 0-3 0-0 1-3 0-1 0-1 0-0	MA 00 00 11 11 00 00 44 00 00 00 00 00 00 00 00 00 00	0R 1 1 1 0 0 0 1 0 0 0 4	DR 1 2 2 5 3 9 1 2 0 0 0 0 0	3 3 6 3 9 1 3 0 0 0 7	2 3 1 1 2 1 1 2 1 0 0	FD 4 1 2 2 0 0 0 2 0 0 0 0 0 0	16 8 10 19 11 0 4 7 0 0	AS 1 11 6 2 1 0 0 3 0 1 0 25	TO 3 5 1 1 0 0 0 0 0 0 0 0 0 0 10	ST 2 1 0 3 1 0 0 0 0 0 0 0 7	88 0 0 0 0 0 0 0 0 0 0 0	0 0 1 1 0 0 1 0 0 0 0 5	30 21 24 14 20 0 0 7 6 0 0	1 ⁶¹ FG% 3PT% FT% 2 ⁶⁰ FG% 3PT% FT% GM FG% 3PT% FT%	12-32 3-13 3-3 19-32 4-13 3-3 31-64 7-26 6-6	37, 23, 10 59, 30, 10 48, 26, 100,
NO. 10 1 5 23 35 13 21 0 3 4 30 Tear	Name John Fulkerso Lamonte Turn Josish-Jordan Jordan Bowde Yviss Pons Olivier Nikami Davonte Gain Draw Pembei Jacob Flesch Brock Jancek	er C James C an C in cous	Min 25.21 31.28 30.08 34.28 32.49 09.31 15.48 12.40 04:17 01:47	FG M-A 8-11 4-8 4-10 7-15 5-9 0-3 2-4 1-3 0-2 0-1 0-0	3P M-A 0-0 0-0 1-6 4-10 1-2 0-3 0-0 1-3 0-1 0-1 0-1 0-0	M-A 0-0 0-0 1-1 1-1 0-0 0-0 4-4 0-0 0-0 0-0 0-0 0-0 0-0 0-0	0R 1 1 1 0 0 0 1 0 0 4 8	DR ' 2 2 5 3 9 1 2 0 0 0 3 27	3 3 3 6 3 9 1 3 3 0 0 0 0 7 35	9F 2 3 1 1 2 1 1 2 1 0 0	FD 4 1 2 2 0 0 0 0 0 0 0 11	16 8 10 19 11 0 4 7 0 0 0 0 7 5	AS 1 11 6 2 1 0 0 3 0 1 0 25	TO 3 5 1 1 0 0 0 0 0 0 0 0 0 0 0 0 0 0 0 0 0	ST 2 1 0 3 1 0 0 0 0 0 0 7 mice	6 0 0 0 0 0 0 0 0 0 0 0 0 0 0 0 0 0 0 0	0 0 1 1 0 0 1 0 0 0 0 0 0 0 0 0 0 0 0 0	30 21 24 14 20 0 7 6 0 0	1 ⁶¹ FG% 3PT% FT% 2 ⁶⁰ FG% 3PT% FT% GM FG% 3PT% FT%	12-32 3-13 3-3 19-32 4-13 3-3 31-64 7-26 6-6	37, 23, 10 59, 30, 10 48, 26, 100,
NO. 10 1 5 23 35 13 21 0 3 4 30 Tear	Name John Fulkerso Lamonte Turn Josish-Jordan Jordan Bowde Yviss Pons Olivier Nikami Davonte Gain Draw Pembei Jacob Flesch Brock Jancek	er Cildres Cin	Min 25 21 3 31 26 3 30 08 3 34 28 3 32 49 09 31 15 46 12 40 04:17 01:47	FG M-A 8-11 4-8 4-10 7-15 5-9 0-3 2-4 1-3 0-2 0-1 0-0	3P M-A 0-0 0-0 1-6 4-10 1-2 0-3 0-0 1-3 0-1 0-1 0-0 7-26	M.A 0.0 0.0 0.0 1.1 1.1 0.0 0.0 0.0 4.4 0.0 0.0 0.0 0.0 0.0 0.0	0R 1 1 1 0 0 0 0 0 4 8	2 2 2 5 3 9 1 2 0 0 0 0 3 27	3 3 6 3 9 1 3 0 0 0 0 7 3 5 U	PF 2 3 1 1 2 1 1 2 1 0 0 0 14	FD 4 1 2 2 0 0 0 0 0 0 0 11	16 8 10 19 11 0 4 7 0 0 0 0 7 5	AS 1 11 6 2 1 0 0 3 0 1 0 25	TO 3 5 1 1 0 0 0 0 0 0 0 0 0 0 0 0 0 0 0 0 0	8T 2 1 0 3 1 0 0 0 0 0 0 0 7 mice	88 0 0 0 0 0 0 0 0 0 0 0 0 0 0	0 0 1 1 0 0 1 0 0 0 0 0 0 0 0 0 0 0 0 0	30 21 24 14 20 0 7 6 0 0	1 ⁶¹ FG% 3PT% FT% 2 ⁶⁰ FG% 3PT% FT% GM FG% 3PT% FT%	12-32 3-13 3-3 19-32 4-13 3-3 31-64 7-26 6-6	37, 23, 10, 59, 30, 10, 48, 26, 100,
NO. 10 1 5 23 35 13 21 0 3 4 30 Tear Tota	Name John Fulkersc Lamonte Turr Josish-Jordan Jordan Bowdd Yvss Pons Jelen Johnson Olivier Namm Davonte Gain Draw Pensil Jacob Flesch Brock Jancek m Jest lead	ur Con	Min 25 21 31 28 3 30 08 3 34 28 3 32 49 09 31 15 48 12 40 04 17 01 47 01 47 TEN	FG M-A 8-11 4-8 4-10 7-15 5-9 0-3 2-4 1-3 0-2 0-1 0-0 31-64	3P M-A 0-0 0-0 1-6 4-10 1-2 0-3 0-0 1-3 0-1 0-1 0-1 0-0 7-26	M.A 0.0 0.0 0.0 1.1 1.1 0.0 0.0 0.0 4.4 0.0 0.0 0.0 0.0 0.0 0.0	0R 1 1 1 0 0 0 0 0 4 8	2 2 5 5 3 9 1 2 0 0 0 0 3 27	3 3 3 6 3 9 1 3 3 0 0 0 0 7 3 3 5	PF 2 3 1 1 2 1 1 0 0 0 14 ENF 19	FD 4 1 2 2 0 0 0 0 0 0 0 11	16 8 10 19 11 0 4 7 0 0 0 0 7 5	AS 1 11 6 2 1 0 0 3 0 1 0 25	TO 3 5 1 1 0 0 0 0 0 0 0 0 0 0 0 0 0 0 0 0 0	8T 2 1 0 3 1 0 0 0 0 0 0 0 0 0 0 0 0 0 0 0 0	88 0 0 0 0 0 0 0 0 0 0 0 0 0 0	0 0 1 1 0 0 1 0 0 0 0 0 0 0 0 0 0 0 0 0	30 21 24 14 20 0 7 6 0 0	1 ⁶¹ FG% 3PT% FT% 2 ⁶⁰ FG% 3PT% FT% GM FG% 3PT% FT%	12-32 3-13 3-3 19-32 4-13 3-3 31-64 7-26 6-6	37, 23, 10, 59, 30, 10, 48, 26, 100,
NO. 10 1 5 23 35 13 21 0 3 4 30 Team Total	Name John Fulkarec Lamonte Turr Jossish-Jordan Jossish-Jordan Jossish-Jordan Jossish-Jordan Jossish-Jordan Davide Jacob Flesch Jacob Flesch Jacob Flesch Jacob Flesch Strock Jancek m Jest Lead ds Scoring Run t Scoring Run	usu	Min 25 21 31 28 3 30 08 3 34 28 3 32 49 09 31 15 48 12 40 04 17 01 47 01 47 TEN 25 (2 rd 10 (2	FG M-A 8-11 4-8 4-10 7-15 5-9 0-3 2-4 1-3 0-2 0-1 0-0 31-64	3P M-A 0-0 0-0 1-6 4-10 1-2 0-3 0-0 1-3 0-1 0-1 0-1 0-0 7-26	M.A 0.0 0.0 0.0 1-1 1.1 0.0 0.0 4-4 0.0 0.0 0.0 0.0 0.0 0.0 0.0 0.0 0.0 0.	0R 1 1 1 0 0 0 0 0 4 8	DR 2 2 2 5 5 3 9 1 2 0 0 0 0 3 27 JS	7 3 3 3 6 3 9 1 3 3 0 0 0 7 3 3 5 1 1 1 1 1 1 1 1 1 1 1 1 1 1 1 1 1	PF 2 3 1 1 2 1 1 2 1 1 0 0 0 14 19 36	FD 4 1 2 2 0 0 0 0 0 0 0 11	16 8 10 19 11 0 4 7 0 0 0 0 75	AS 1 11 6 2 1 0 0 3 0 1 0 25	TO 3 5 1 1 0 0 0 0 0 0 0 0 0 0 0 0 0 0 0 0 0	8T 2 1 0 3 1 0 0 0 0 0 0 0 7 mice	88 0 0 0 0 0 0 0 0 0 0 0 0 0 0 0 0 0 0	0 0 1 1 0 0 1 0 0 0 0 0 0 0 0 0 0 0 0 0	30 21 24 14 20 0 7 6 0 0	1 ⁶¹ FG% 3PT% FT% 2 ⁶⁰ FG% 3PT% FT% GM FG% 3PT% FT%	12-32 3-13 3-3 19-32 4-13 3-3 31-64 7-26 6-6	37, 23, 10, 59, 30, 10, 48, 26, 100,
NO. 10 1 5 23 35 13 21 0 3 4 30 Tear Tota Begg Bess	Name John Fulkersc Lamorte Turr Josiah-Jordan Jordan Boude Yves Pores Jalen Johnson Devonte Gain Devonte Gain Devonte Gain Devonte Gain Brock Jancek m des Serok Janc	Usu 3 (1516:48) 10 (156:48)	Min 25 21 31 28 3 30 08 3 34 28 3 32 49 09 31 15 48 12 40 04 17 01 47 01 47 TEN 25 (2 rd 10 (2	FG M-A 8-11 4-6 4-10 7-15 5-9 0-3 2-4 1-3 0-2 0-1 0-0 31-64	3P M-A 0-0 0-0 1-6 4-10 1-2 0-3 0-0 1-3 0-1 0-1 0-1 0-0 7-26 Point Turns Paint Seco	MA 0-0 0-0 1-1 1-1 1-1 0-0 0-0 0-0 0-0 0-0	0R 1 1 1 0 0 0 1 0 0 0 4 8	08 2 2 2 5 3 9 1 2 0 0 0 0 3 3 27 27	7 3 3 3 6 3 9 1 3 3 0 0 0 0 7 3 3 5 3 5 5 5 6 6 6 6 6 6 6 6 6 6 6 6 6	PF 2 3 1 1 2 1 1 2 1 1 0 0 0 1 1 4 1 1 1 1 1 1 1 1 1 1 1 1	FD 4 1 2 2 0 0 0 0 0 0 0 11	16 8 10 19 11 0 4 7 0 0 0 0 75	AS 1 11 6 2 1 0 0 3 0 1 0 0 25 1 0 0 0 0 0 0 0 0 0 0 0 0 0 0 0 0 0 0	TO 3 5 1 1 0 0 0 0 0 0 0 0 0 0 0 0 0 0 0 0 0	ST 2 1 0 3 1 0 0 0 0 0 0 7 micel errioc	88 0 0 0 0 0 0 0 0 0 0 0 0 0 0 0 0 0 0	0 0 0 1 1 0 0 0 0 0 0 0 0 0 0 0 0 0 0 0	30 21 24 14 20 0 7 6 0 0	1 ⁶¹ FG% 3PT% FT% 2 ⁶⁰ FG% 3PT% FT% GM FG% 3PT% FT%	12-32 3-13 3-3 19-32 4-13 3-3 31-64 7-26 6-6	37, 23, 10, 59, 30, 10, 48, 26, 100,
NO. 10 1 5 23 35 13 21 0 3 4 30 Tear Tota Bess Lead	Name John Fulkarec Lamonte Turr Jossish-Jordan Jossish-Jordan Jossish-Jordan Jossish-Jordan Jossish-Jordan Davide Jacob Flesch Jacob Flesch Jacob Flesch Jacob Flesch Strock Jancek m Jest Lead ds Scoring Run t Scoring Run	usu	Min 25 21 31 28 3 30 08 3 34 28 3 32 49 09 31 15 48 12 40 04 17 01 47 01 47 TEN 25 (2 rd 10 (2	FG MA 8-11 4-8 4-10 7-15 5-9 0-3 2-4 1-3 0-2 0-1 0-0 31-64 N	3P M-A 0-0 0-0 1-6 4-10 1-2 0-3 0-0 1-3 0-1 0-1 0-1 0-0 7-26	MA 0-0 0-0 0-0 1-1 1-1 1-1 0-0 0-0 0-0 0-0	0R 1 1 1 0 0 0 1 0 0 0 4 8	DR 2 2 2 5 5 3 9 1 2 0 0 0 0 3 27 JS	3 3 6 3 9 1 1 3 0 0 0 7 7 35 W 7 3 3	PF 2 3 1 1 2 1 1 2 1 1 0 0 0 14 19 36	FD 4 1 2 2 0 0 0 0 0 0 0 11	16 8 10 19 11 0 4 7 0 0 0 75	AS 1 11 6 2 1 0 0 3 0 1 0 0 25 1 0 0 0 0 0 0 0 0 0 0 0 0 0 0 0 0 0 0	TO 3 5 1 1 0 0 0 0 0 0 0 0 0 0 0 0 0 0 0 0 0	ST 2 1 0 3 1 0 0 0 0 0 0 7 micel errioc	6 For	0 0 0 1 1 0 0 0 0 0 0 0 0 0 0 0 0 0 0 0	30 21 24 14 20 0 7 6 0 0	1 ⁶¹ FG% 3PT% FT% 2 ⁶⁰ FG% 3PT% FT% GM FG% 3PT% FT%	12-32 3-13 3-3 19-32 4-13 3-3 31-64 7-26 6-6	37, 23, 10 59, 30, 10 48, 26, 100,

- A second-half offensive outburst propelled No. 21 Tennessee to a 75-53 win over Jacksonville State on Dec. 21, 2019, at Thompson-Boling Arena.
- The win stands as the 700th in Tennessee head coach Rick Barnes' stellar 33-year
- Jordan Bowden led the Vols in scoring with 19 points, as John Fulkerson (16), Yves Pons (11) and Josiah-Jordan James (10) also scored in double figures
- (1) and Josani-Josen and Josense (1) and Josense (1) and Josense (1) and Josense (2) and Lamonte Turner dished out 11 assists, marking his third game this season with double-digit assists. He became just the third player in program history to dish 11 assists or more in three games in the same season, joining Rodney Woods (1974-75) and Johnny Darden (1976-77 & 1977-78).
- After the game, Turner—who had been battling lingering shoulder problems— announced his decision to step away from the court for medical reasons. A redshirt senior from Florence, Alabama, Turner graduated in May. In 106 career games, Turner scored 1,086 points and averaged 10.2 points and 3.3 assists per game.

 • As a team, Tennessee totaled 25 assists—its most in a single game this season. James
- also contributed a season-high six assists.
- On the defensive end. Pons tied a program-record with six blocked shots, becoming just
- A brief second-half run by the Gamecocks cut their deficit to eight, but Tennessee responded with a 10-0 spurt to push the lead to 19 points and take full control. Tennessee scored 45 points in the second half—the second-most points it had scored in any half this season to that point.
- Following an evenly contested first half, the Vols led the Gamecocks 30-26 at halftime



- Behind a staunch defensive effort. No. 21 Tennessee moved past Florida A&M. 72-43. on. Dec. 4, 2019, in Thompson-Boling Arena

 • It was the third time this season the Vols (7-1) held an opponent to fewer than 50 points.
- The Vols limited the Rattlers to just 35.6 percent shooting from the field, as only two Florida A&M players shot better than 50 percent on the night. Tennessee's 29-point margin of victory was its second-highest margin thus far in the season.

 • Freshman **Olivier Nkamhoua** had a breakout performance, recording his first career
- double-double and the fourth for any Tennessee player this season.
- The Helsinki, Finland, native nearly doubled his season-high with 13 rebounds--with seven coming on the offensive glass. He also posted a season-high 11 points on 5-of-9 shooting while adding a team-high two blocks.
- Fellow Vols freshman Josiah-Jordan James finished with a season-high in points with 10, while freshman **Davonte Gaines** added seven. The first-year trio accounted for nearly 40 percent of the Vols' scoring.
- Their efforts helped push the nation's longest active home winning streak to 31 games,
- the third-longest in program history.

 In total, Tennessee had five players finish with double-digit points. John Fulkerson tallied a game-high 15 points on 7-of-12 shooting. It was just two points off his career
- high and was the sixth time in eight games this season he has scored in double-figures. Yves Pons posted 14 points to go along with seven rebounds, two steals and a block.
 The 6-6 junior extended his streak of consecutive games with a block to eight. Lamonté
 Turner was the final Vol with double-digit points, all 10 of which came in the first half.
- The win was the 699th of Rick Barnes' head coaching career.

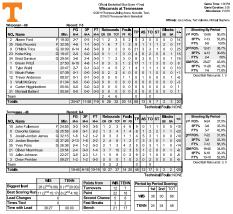
	Ë					12	Ten	nes	Third Ar	t Cir	cinn cinn cime cime	ati Ohio			OH	icials:	Doug	Simo	ns, Ted Va	Atten	Duration: 2 dance: 12,0 oven Anden
enn	essee - 66		R	ecord: 7																	
NO.	. Name		Min	FG M-A	3P M-A	FT M-A		bou DR		Foul		AS	то	ST	Blo BS	cks BA	+/-	12	Shooti t FG%	ing By P 13-25	eriod 52.0%
10	John Fulkerson	n I	32:29	6-8	0-0	2-2	1	1	2	3 4	14	1	3	4	1	0	-10		3PT%	1-3	33.3%
1	Lamonte Turno	or C	28:34	3-8	0-1	6-6	0	1	1	2 .	12	3	4	1	0	0	-22	Ш	FT%	7-7	100%
5	Josiah-Jordan	James C	33:38	3-8	1-5	1-1	0	4	4	5 :	8 2	2	1	1	0	0	-11	2"	d FG%	10-26	38.5%
23	Jordan Bowde	n (36:45	4-12	1-5	4-4	0	2	2	2 :	13	6	1	0	1	1	-6		3PT%	2-12	16.7%
35	Yves Pons		34:16	5-9	1-3	0.0	1	3	4	4 3	11	0	1	0	1	1	-14		FT%	10-10	100%
0	Dayonte Gaine	s	16:47	0-2	0-1	4-4	1	2	3	1 :	4	1	0	3	1	0	1	GI	M FG%	23-51	45.1%
21	Olivier Nkambo	oua	10:01	1-1	0-0	0.0	1	1	2	1 1	2	0	1	1	0	0	3		3PT%	3-15	20.0%
13	Jalen Johnson		03:43	0-1	0-0	0-0	0	0	0	0 (0	0	0	0	0	0	2	L	FT%	17-17	100.0%
3	Drew Pember		03:47	1,2	0.0	0.0	1	0	1	0 0	2	0	1	0	0	0	-3		Dead	Ball Reb	ounds:0,0
ear	m						1	1	2		0	Ť	2	Ť		_					
l'ot:				23-51	3,15	17,17	6	15	21	18 1	6 66	13	14	10	4	2	-12				
							_				-1			-	÷						
inci	innati - 78		R	ecord: 7	4						Tech	nica	POL	ds: T	urne	r 2 nd	2:12				
inci	innati - 78		R	ecord: 7	-4 3P	FT	Re	bou	nds	Foul			_			r 2 nd	_	_	Shooti	ng By P	eriod
	innati - 78 . Name		Min			FT M-A		bou			5 TO	AS	_				2:12 +/-	13	Shooti	ng By P 16-25	eriod 64.0%
NO.			Min	FG	3P					Foul	S TP		_		Blo	cks	_	18	t FG% 3PT%	16-25 4-8	64.0% 50.0%
13	. Name	1	Min 38:24	FG M-A	3P M-A	M-A	OR	DR	TOT	Foul	S TF	AS	то	ST	Blo	cks BA	+j.	ľ	FG% 3PT% FT%	16-25 4-8 2-2	64.0% 50.0% 100%
13	Name Tre Scott		Min 38:24 20:47	FG M-A 7-11	3P M-A 1-2	M-A 0-0	OR 3	DR 4	TOT 7	Foul	5 TF	AS 1	TO	ST 0	Blo BS	cks BA	+j.	ľ	t FG% 3PT%	16-25 4-8	64.0% 50.0%
NO. 13 33	Name Tre Scott Chris Vogt	d	Min 38:24 20:47 32:06	FG M-A 7-11 5-8	3P M-A 1-2 0-0	M-A 0-0 1-1	3	DR 4 3	7 4	Foul	5 TP 1 15 2 11 3 11	AS 1 2	TO 1	ST 0 0	Blo BS 0 1	BA 0 1	+ <i>j</i> - 14 9	ľ	FG% FT% FG% 3PT%	16-25 4-8 2-2 15-30 1-7	64.0% 50.0% 100% 50.0% 14.3%
13 33 2 3	Name Tre Scott Chris Vogt Keith Williams	/oods 0	Min 38:24 20:47 32:06 31:23	FG M-A 7-11 5-8 4-9	3P M-A 1-2 0-0 0-1	M-A 0-0 1-1 3-6	3 1 2	# 4 3 3 3	7 4 5	Foul PF F 1 : 4 : 2 :	S TF D 15 2 11 3 11 5 11	AS 1 2 3	1 1 1 4	ST 0 0 0 0	Blo 88 0 1	ecks BA 0 1	+/- 14 9 18	2"	FG% 3PT% FT% d FG% 3PT% FT%	16-25 4-8 2-2 15-30 1-7 9-14	64.0% 50.0% 100% 50.0% 14.3% 64.3%
13 33 2 3	. Name Tre Scott Chris Vogt Keith Williams Mika Adams-W	/oods 0	Min 38:24 20:47 32:06 31:23	FG M-A 7-11 5-8 4-9 3-6	3P M-A 1-2 0-0 0-1 1-3	M-A 0-0 1-1 3-6 4-4	3 1 2 0	4 3 3 3	7 4 5 3	Foul PF F 1 2 2 2 1 1 5 5 1	S TF D 15 2 11 3 11 5 11	AS 1 2 3 4	1 1 4 0	0 0 0	Blo 88 0 1 1	0 1 1 0	+/- 14 9 18 13	2"	FG% 3PT% FT% d FG% 3PT% FT% M FG%	16-25 4-8 2-2 15-30 1-7 9-14 31-55	64.0% 50.0% 100% 50.0% 14.3% 64.3%
13 33 2 3 34 0	. Name Tre Scott Chris Vogt Keith Williams Mka Adams-W Jarron Cumber	/oods 0	Min 38:24 20:47 32:06 31:23 21:23	FG M-A 7-11 5-8 4-9 3-6 4-9	3P M-A 1-2 0-0 0-1 1-3 1-5	M-A 0-0 1-1 3-6 4-4 1-1	3 1 2 0	4 3 3 3 2	7 4 5 3	Foul PF F 1 2 2 2 1 1 5 5 1	S TF D 15 2 11 3 11 5 11 3 10 0 0	1 2 3 4 4	1 1 4 0 6	0 0 0 0 0	Blo 88 0 1 1 0 0	0 1 1 0	+/- 14 9 18 13 7	2"	FG% 3PT% FT% d FG% 3PT% FT% M FG% 3PT%	16-25 4-8 2-2 15-30 1-7 9-14 31-55 5-15	64.0% 50.0% 100% 50.0% 14.3% 64.3% 56.4% 33.3%
13 33 2 3 34 0 21	Name Tre Scott Chris Vogt Keith Williams Mika Adams-W Jarron Cumber Chris McNeal	/oods C rland C	Min 38:24 20:47 32:06 31:23 21:23 12:11	FG M-A 7-11 5-8 4-9 3-6 4-9 0-1	3P M-A 1-2 0-0 0-1 1-3 1-5 0-1	M-A 0-0 1-1 3-6 4-4 1-1 0-0	3 1 2 0 0	# 4 3 3 3 3 2 1	7 4 5 3 2	Foul PF F 1 2 2 2 1 1 5 2 1	S TF D TF 1 15 11 8 11 8 10 0 0	1 2 3 4 4 0	1 1 4 0 6	0 0 0 0 2	Blc 88 0 1 1 0 0	0 1 1 0 1 0	+/- 14 9 18 13 7 -4	2"	FG% 3PT% FT% 4FG% 3PT% FG% 3PT% FT%	16-25 4-8 2-2 15-30 1-7 9-14 31-55 5-15 11-16	64.0% 50.0% 100% 50.0% 14.3% 64.3% 56.4% 33.3% 68.8%
13 33 2 3 34 0 21 35	Name Tre Scott Chris Vogt Kelth Williams Mika Adams-W Jarron Cumber Chris McNeal Jaevin Cumber Jaume Sorolla	/oods C rland C	Min 38:24 20:47 32:06 31:23 21:23 12:11 24:33	FG M-A 7-11 5-8 4-9 3-6 4-9 0-1 4-7	3P M-A 1-2 0-0 0-1 1-3 1-5 0-1 2-3	M-A 0-0 1-1 3-6 4-4 1-1 0-0 1-2	3 1 2 0 0 0	DR 4 3 3 3 2 1 2	TOT 7 4 5 3 2 1 2	Foul PF F 1 2 2 2 1 1 1 5 2 1 0 2 1	S TF D TF 1 15 11 8 11 8 10 0 0	1 2 3 4 4 0 2	1 1 4 0 6	0 0 0 0 2 0	Blc es 0 1 1 0 0 0	0 1 1 0 1 0 1	+/- 14 9 18 13 7 -4 0	2"	FG% 3PT% FT% 4FG% 3PT% FG% 3PT% FT%	16-25 4-8 2-2 15-30 1-7 9-14 31-55 5-15 11-16	64.0% 50.0% 100% 50.0% 14.3% 64.3% 56.4% 33.3%
NO. 13 33 2 3 34 0 21	Name Tre Scott Chris Vogt Keith Williams Mika Adams-W Jarron Cumber Chris McNeal Javin Cumber Jaume Sorolla	/oods C rland C	Min 38:24 20:47 32:06 31:23 21:23 12:11 24:33	FG M-A 7-11 5-8 4-9 3-6 4-9 0-1 4-7 4-4	3P M-A 1-2 0-0 0-1 1-3 1-5 0-1 2-3	M-A 0-0 1-1 3-6 4-4 1-1 0-0 1-2	3 1 2 0 0 0 0 2	DR 4 3 3 3 2 1 2 2 1 1	7 4 5 3 2 1 2 4	Foul PF F 1 2 2 2 1 1 1 5 2 1 0 2 1	S TF D 152 11 B 11 B 10 D 0 D 0 2 11 2 9	1 2 3 4 4 0 2	1 1 4 0 6 1 1	0 0 0 0 2 0	Blc es 0 1 1 0 0 0	0 1 1 0 1 0 1	+/- 14 9 18 13 7 -4 0	2"	FG% 3PT% FT% 4FG% 3PT% FG% 3PT% FT%	16-25 4-8 2-2 15-30 1-7 9-14 31-55 5-15 11-16	64.0% 50.0% 100% 50.0% 14.3% 64.3% 56.4% 33.3% 68.8%
NO. 13 33 2 3 34 0 21 35	Name Tre Scott Chris Vogt Keith Williams Mika Adams-W Jarron Cumber Chris McNeal Javin Cumber Jaume Sorolla	/oods C rland C	Min 38:24 20:47 32:06 31:23 21:23 12:11 24:33	FG M-A 7-11 5-8 4-9 3-6 4-9 0-1 4-7 4-4	3P M-A 1-2 0-0 0-1 1-3 1-5 0-1 2-3 0-0	M-A 0-0 1-1 3-6 4-4 1-1 0-0 1-2 1-2	3 1 2 0 0 0 2 3	DR 4 3 3 3 2 1 2 2 1 1	TOT 7 4 5 3 2 1 2 4 4 4	Foul PF F 1 2 2 1 1 5 2 1 0 1 1 1 1 1 1 1 1 1 1 1 1 1 1 1 1 1	S TF D 152 11 B 11 B 10 D 0 D 0 2 11 2 9	AS 1 2 3 4 4 0 2 1 1	1 1 4 0 6 1 1 1	ST 0 0 0 0 0 2 0 0 0 0 0 2	Blc 88 0 1 1 0 0 0 0 0	0 1 1 0 1 0 1 0	+/- 14 9 18 13 7 -4 0 3	2"	FG% 3PT% FT% 4FG% 3PT% FG% 3PT% FT%	16-25 4-8 2-2 15-30 1-7 9-14 31-55 5-15 11-16	64.0% 50.0% 100% 50.0% 14.3% 64.3% 56.4% 33.3% 68.8%
13 33 2 3 34 0 21 35 Tear	Name Tre Scott Chris Vogt Keith Williams Mixa Adams-W. Jarron Cumbee Jaume Sorolla m als	/oods (orland (orland	Min 38:24 20:47 32:06 31:23 21:23 12:11 24:33 19:13	FG M-A 7-11 5-8 4-9 3-6 4-9 0-1 4-7 4-4 31-55	3P M-A 1-2 0-0 0-1 1-3 1-5 0-1 2-3 0-0 5-15	M-A 0-0 1-1 3-6 4-4 1-1 0-0 1-2 1-2	0R 3 1 2 0 0 0 0 2 3 11	9 4 3 3 3 2 1 2 2 1 21 21	7 4 5 3 2 1 2 4 4 32	Foul PF F 1 2 2 1 1 5 2 1 0 1 1 1 1 1 1 1 1 1 1 1 1 1 1 1 1 1	S TP D TP 1 152 111 8 111 8 100 0 0 0 2 111 9 0 8 78	AS 1 2 3 4 4 0 2 1 1 17 T	TO 1 1 4 0 6 1 1 1 1 0 6 5 echi	ST 0 0 0 0 0 2 0 0 0 0 0 0 0 0 0 0 0 0 0	Bic BS 0 1 1 0 0 0 0	0 1 1 0 1 0 1 0 1 0 4	+/- 14 9 18 13 7 -4 0 3	2"	FG% 3PT% FT% 4FG% 3PT% FG% 3PT% FT%	16-25 4-8 2-2 15-30 1-7 9-14 31-55 5-15 11-16	64.0% 50.0% 100% 50.0% 14.3% 64.3% 56.4% 33.3% 68.8%
13 33 2 3 34 0 21 35 Tear	Name Tre Scott Chris Vogt Keith Williams Mixa Adams-W. Jarron Cumbee Jaume Sorolla m als	/oods (orland (orland	Min 38:24 20:47 32:06 31:23 21:23 12:11 24:33 19:13	FG M-A 7-11 5-8 4-9 3-6 4-9 0-1 4-7 4-4 31-55	3P M-A 1-2 0-0 0-1 1-3 1-5 0-1 2-3 0-0 5-15	M-A 0-0 1-1 3-6 4-4 1-1 0-0 1-2 1-2	0R 3 1 2 0 0 0 0 2 3 11	DR 4 3 3 3 2 1 2 2 1 1	7 4 5 3 2 1 2 4 4 32 N C	Foul PF F 1 : 4 : 2 : 1 ! ! 5 : 2 ! 1 ! 1 ! 1 ! 1 ! 1 ! 1 ! 1 ! 1 ! 1 !	S TF D 152 11 B 11 B 10 D 0 D 0 2 11 2 9	AS 1 2 3 4 4 0 2 1 17 T od b	TO 1 1 4 0 6 1 1 1 0 15 echi	ST 0 0 0 0 0 2 0 0 0 0 0 0 0 0 0 0 0 0 0	Bic BS 0 1 1 0 0 0 0 0 0	0 1 1 0 1 0 4 ls: N	+/- 14 9 18 13 7 -4 0 3	2"	FG% 3PT% FT% 4FG% 3PT% FG% 3PT% FT%	16-25 4-8 2-2 15-30 1-7 9-14 31-55 5-15 11-16	64.0% 50.0% 100% 50.0% 14.3% 64.3% 56.4% 33.3% 68.8%
NO. 13 33 2 3 34 0 21 35 Tear	Name Tre Scott Chris Vogt Keith Williams Mixa Adams-W Jarron Cumbe Chris McNeal Jaevin Cumbe Jaevin Cumbe as Sorolla m gest lead	/cods (cods) (co	Min 38:24 20:47 32:06 31:23 21:23 12:11 24:33 19:13	FG M-A 7-11 5-8 4-9 3-6 4-9 0-1 4-7 4-4 31-55	3P M-A 1-2 0-0 0-1 1-3 1-5 0-1 2-3 0-0 5-15	M-A 0-0 1-1 3-6 4-4 1-1 0-0 1-2 1-2 11-16 ts from	0R 3 1 2 0 0 0 0 2 3 11	98 4 3 3 3 2 1 2 2 1 1 21 TE	7 4 5 3 2 1 2 4 4 32 SN C	Foul PF F 1 1 2 1 1 1 5 1 2 1 1 1 1 1 1 1 1 1 1 1	S TF 1 15 1 15 1 15 1 11 3 11 3 10 0 0 2 1 11 0 0 Peri	AS 1 2 3 4 4 0 2 1 1 17 T od b	TO 1 1 4 0 6 1 1 1 1 0 15 echi	ST 0 0 0 0 0 0 0 0 0 0 0 0 0 0 0 0 0 0 0	Bic 685 0 1 1 0 0 0 0 0 0 0 0 0 0 0 0 0 0 0 0	0 1 1 0 1 0 1 1 0 1 1 0 1 1 0 1 1 0 1 1 0 1 1 0 1 1 0 1 1 0 1 1 0 1 1 1 0 1	+/- 14 9 18 13 7 -4 0 3	2"	FG% 3PT% FT% 4FG% 3PT% FG% 3PT% FT%	16-25 4-8 2-2 15-30 1-7 9-14 31-55 5-15 11-16	64.0% 50.0% 100% 50.0% 14.3% 64.3% 56.4% 33.3% 68.8%
13 33 2 3 34 0 21 35 6ar Fot:	Name Tre Scott Chris Vogt Keith Williams Mika Adams-W Jarron Cumber Chris McNeal Jasvin Cumber Jasvin Cumber Jasvin Sorolla m als gest lead t Scoring Run d Changes	/oods () /oods () /land () rland TEN 6 (1 st 8:49) 6 (1 st 15:59)	Min 38:24 20:47 32:06 31:23 12:11 24:33 19:13 CIP 12 (2 nd	FG M-A 7-11 5-8 4-9 3-6 4-9 0-1 4-7 4-4 31-55	3P M-A 1-2 0-0 0-1 1-3 1-5 0-1 2-3 0-0 5-15 Point Turn Paint Seco	M-A 0-0 1-1 3-6 4-4 1-1 0-0 1-2 1-2 11-16 ts from novers	0 0 0 0 0 2 3 111	DR 4 3 3 3 2 1 2 2 1 21 TE 11 3 3 0 8	7 4 5 3 2 1 2 4 4 32 EN C	Foul PF F 1 2 3 1 1 5 3 2 1 1 1 1 1 1 1 1 1 1 1 1 1 1 1 1 1 1	S TP D TP 1 152 111 8 111 8 100 0 0 0 2 111 9 0 8 78	AS 1 2 3 4 4 0 2 1 1 17 T od b	TO 1 1 4 0 6 1 1 1 0 15 echi	ST 0 0 0 0 0 2 0 0 0 0 0 0 0 0 0 0 0 0 0	Bic BS 0 1 1 0 0 0 0 0 0	0 1 1 0 1 0 1 1 0 1 1 0 1 1 0 1 1 0 1 1 0 1 1 0 1 1 0 1 1 0 1 1 1 0 1	+/- 14 9 18 13 7 -4 0 3	2"	FG% 3PT% FT% 4FG% 3PT% FG% 3PT% FT%	16-25 4-8 2-2 15-30 1-7 9-14 31-55 5-15 11-16	64.0% 50.0% 100% 50.0% 14.3% 64.3% 56.4% 33.3% 68.8%
13 33 2 3 34 0 21 35 Tota Bigg	Name Tre Scott Chris Vogt Ketth Williams Mixa Adams-W Jarron Cumbe Chris McNeal Jaevin Cumbe Jaume Sorolla m als gest lead & Scoring Run	/cods () /cods () rland () rland TEN 6 (1 st 8:49) 6 (1 st 15:59)	Min 38:24 20:47 32:06 31:23 12:11 24:33 19:13 CIP 12 (2 nd	FG MA 7-11 5-8 4-9 3-6 4-9 0-1 4-7 4-4 31-55	3P M-A 1-2 0-0 0-1 1-3 1-5 0-1 2-3 0-0 5-15 Point Turn Paint Seco	M-A 0-0 1-1 3-6 4-4 1-1 0-0 1-2 1-2 11-16 ts from overs	0 0 0 0 0 2 3 111	0R 4 3 3 3 2 1 2 2 1 21	TOT 7 4 5 3 2 1 2 4 4 32 SEN CC	Foul PF F 1 1 2 1 1 1 1 1 1 1 1 1 1 1 1 1 1 1	S TF 1 15 1 15 1 15 1 11 3 11 3 10 0 0 2 1 11 0 0 Peri	AS 1 2 3 4 4 0 2 1 1 17 T od b	TO 1 1 4 0 6 1 1 1 1 0 15 echi	ST 0 0 0 0 0 0 0 0 0 0 0 0 0 0 0 0 0 0 0	Bic 685 0 1 1 0 0 0 0 0 0 0 0 0 0 0 0 0 0 0 0	0 1 1 0 1 0 1 1 0 1 1 0 0 1 0 1 0 0 0 1 0 0 0 1 0 0 0 1 0 0 0 1 0 0 0 0 1 0	+/- 14 9 18 13 7 -4 0 3	2"	FG% 3PT% FT% 4FG% 3PT% FG% 3PT% FT%	16-25 4-8 2-2 15-30 1-7 9-14 31-55 5-15 11-16	64.0% 50.0% 100% 50.0% 14.3% 64.3% 56.4% 33.3% 68.8%

- Despite four Vols scoring in double digits and a perfect shooting night from the free Despite rour vois scoring in double digits and a perfect shooting night from the free-throw line, a late Cincinnati run pushed the Bearcats past Tennessee, 78-66, on Dec. 18, 2019, at Fifth Third Arena.
- · Vols senior Lamonté Turner fought through early foul trouble to pour in 12 points, six of which came from the foul line
- Senior **Jordan Bowden** had a solid night, scoring 13 points and dishing off a seasonhigh six assists.
- Junior Yves Pons dropped 11 points, breaking into double digits for the seventh time this season. Coming into the year, he had scored double-digit points just once. Pons also recorded a block for the 10th consecutive contest, marking the longest streak since **Grant** Williams logged at least one block in 10 straight games last season
- Thinlains logged at least one lock at its 3 stanging gaines also season.

 John Fulkerson was efficient from the field once again, tallying a team-high 14 points nd knocking down six of his eight attempts from the field.

 The Bearcats jumped out to an early 8-0 advantage, but a 12-2 run by the Vols, during
- which five different players scored, gave UT it's first lead with just over 14 minutes remaining in the first half.

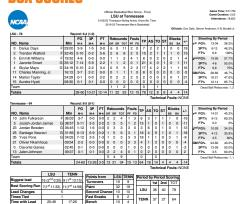
 The sides closed the final 14 minutes of the opening half trading baskets, with the
- largest lead for either team being six points. Heading into the locker room Cincinnati held a slim 38-34 lead.
- Down 46-42 near the mid-point of the second half, a 3-pointer at the top of the arc from Pons, followed by a turnaround jumper from Bowden, gave Tennessee its first lead since the 3:49 mark of the first half.
- From there, the squads continued to trade baskets and the lead. Then, with 6:20 remaining, and Cincinnati holding a 58-57 lead, the Bearcats went on a 9-0 run to increase their advantage to 67-57 with just over three minutes to play.



- Offensive struggles troubled Tennessee, as Wisconsin's hot shooting led the Badgers to a 68-48 win on Dec. 28, 2019, at Thompson-Boling Arena.
- Juniors John Fulkerson and Jalen Johnson led the Vols with nine points apiece. Johnson's nine points set a career-high, while his six rebounds tied his career-best. Making his first start, freshman wing **Davonte Gaines** scored six points and grabbed four rebounds.
- Wisconsin, fueled by a combined 38 points from **D'Mitrik Trice** (21) and **Brevin Pritzl** (17), made 11 3-pointers Saturday, including seven in the first half.

 • After taking a 14-point lead into halftime, Wisconsin began the second half on a 9-0
- run to extend its lead to 23. The Badgers held Tennessee scoreless for the first 6:24 of the second period.
- The Badgers led by as many as 28 points, while the Vols did not get closer than 17 for the remainder of the game.
- Wisconsin took a 14-point halftime lead at 38-24, its largest lead of the game at that point. The Badgers got off to a hot start offensively, building a 15-4 lead after making six of their first eight field goals. After Wisconsin's initial surge, Tennessee cut the lead to six points on two occasions but never drew any closer.
- During the first half. Wisconsin made seven of 12 three-pointers. Pritzl led UW with 12
- points, powered by three made threes.

 Fulkerson had six first-half points, while **Yves Pons** and **Jordan Bowden** each had five in the opening frame for Tennessee.
- Tennessee had no players score in double figures for the first time since a Nov. 30



- Despite 18 points from Yves Pons and an impressive debut from freshman point guard Santiago Vescovi, Tennessee fell to LSU, 78-64, in its conference opener on Jan. 4, 2020
- at Thompson-Boling Arena.

 After arriving in the United States and joining the team just seven days ago, Vescovi started and scored 18 points on six 3-pointers, grabbed six rebounds and dished out four assists. Pons also had 18 points, one shy of his career-high.

 Josiah-Jordan James had a career-high 15 points.

 As a team, Tennessee made a season-high 13 3-pointers.

- LSU took a one-point lead into halftime and controlled the game out the gates in the second half. The Tigers scored 21 points in the first eight minutes of the half to Tennessee's 12, extending their lead to 59-49.
- . Tennessee cut that lead to seven points, but never drew any closer the rest of the way. A trio of scorers – Javonte Smart (21), Skylar Mays (17) and Trendon Watford (15) – paced LSU in its win.

 • After trailing for the majority of the opening 20 minutes, LSU regained the lead just
- before halftime and took a 38-37 advantage into the break.

 To start the game, the Tigers claimed a quick 7-2 lead, but Tennessee responded with a 18-4 run that put the Vols in front by nine. After making the start at point guard, Vescovi drained his first two shots both from beyond the arc. John Fulkerson, making his first career SEC start, had two fast-break alley-oop dunks, while James had eight points during
- In the first half as a whole, Tennessee shot 9-for-13 from 3-point range its most makes in any half this season.
- · James and Pons both reached double-figure scoring in the first half for the Vols with 11 and 10 points, respectively. Vescovi chipped in nine points behind three made 3-pointers.

 Jordan Bowden dished out six assists, all in the first 12 minutes of action.
- Pons blocked three shots, extending his streak to 13 games of recording at least one

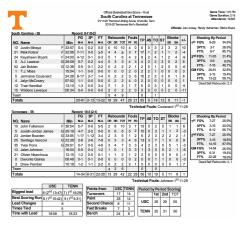
Official Basketball Box Score -- O Tennessee vs Mizzou 01/07/20 6 PM at Mizzou Arena Tennessee 69 • 9-5 (1-1) 35 29 40 19 35 4 2 29 7 0-0 2-7 2-3 1-3 0-0 0-0 3-5 0-0 5-6 1-2 4-4 3-6 5-12 3-4 5-9 0-0 0-0 3-5 0-0 11 13 12 11 0 0 0-1 0-0 0-0 2-2 0-0 23-43 11-24 12-16 FG % 1st Half: 11-23 47.8% 2nd half: 12-20 60.0% Game: 23-43 53.5% 3FG % 1st Half: 4-11 36.4% 2nd half: 7-13 53.8% Game: 11-24 45.8% FT% 1st Half: 6-6 10.00 2nd half: 6-10 60.0% Game: 12-16 75.0% Game: 12-16 75 ou 59 • 8-6 (0-2) Player SMITH, Mitchell SMITH, Dru SMITH, Mark NIKKO, Reed BROWN, Kobe WATSON, Torre PINSON, Xavier JACKSON, Tray PICKETT, Javon MCKINNEY, JR., BRAUN, Parker Team Min 30 21 30 20 17 18 23 9 26 2 19-54 9-25 12-18 11 18 29 19 FG % 1st Half: 10-28 35.7% 2nd half: 9-26 34.6% Game: 19-54 35.2% 3FG % 1st Half: 5-15 33.3% 2nd half: 4-10 40.0% Game: 9-25 36.0% FT% 1st Half: 3-4 75.0% 2nd half: 9-14 64.3% Game: 12-18 66.7% Officials: Chuck Jones, Michael Roberts, Bart Lenox Technical fouls: Tennessee-None. Mizzou-SMITH, Mit Attendance: 8663 Score by periods

- Six double-digit scorers, a career-high 11 points from junior Jalen Johnson and a gritty defensive effort led Tennessee past Missouri, 69-59, on Jan. 7, 2020, at Mizzou Arena.

 Johnson enjoyed his best performance of the season, scoring 11 points and knocking down a career-high three attempts from 3-point range.
- · Senior Jordan Bowden added a game-high 13 points and had four rebounds to cap several critical defensive stops.

 Junior John Fulkerson and freshman Josiah-Jordan James each turned in quality nights
- with both players scoring 11 points. James added a game-high-tying seven rebounds, while Fulkerson hauled in six hoards of his own
- Freshman Santiago Vescovi, in his second appearance for the Vols, scored double-digit points for the second straight game, totaling 12 points, all in the second half, to help the Vols close out their first road victory of the season.
- Out of the break, 3-pointers from freshman James and junior Yves Pons increased the Tennessee lead to 38-28 less than two minutes into the second half.
 The Tigers responded with a 12-2 scoring run to knot the score at 40 apiece. During that
- five-minute stretch, Missouri forced two shot-clock violations to help hold UT scoreless
- for more than three minutes.

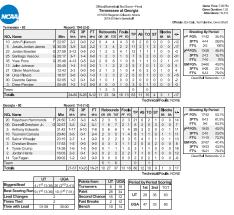
 Following the Tigers' run, James knocked down two buckets in three possessions to match Missouri to keep the score even at 45-45 with 11:32 remaining in the game.
- The back-and-orth action continued, with the teams trading baskets over the next five minutes. With the score tied at 53-53, Vescovi knocked down two clutch 3-pointers and made a layup on three straight possessions to give the Vols a 61-53 lead with just over four minutes remaining.
- In the game's final moments, Tennessee used solid shooting from the foul line and some timely baskets to secure the victory.



- A strong defensive effort and a drawn charge by John Fulkerson in the closing seconds propelled Tennessee to a 56-55 win over South Carolina on Jan. 11, 2020, at Thompson-Boling Arena.
- With Tennessee leading by one with six seconds remaining. South Carolina guard A.J. Lawson grabbed the rebound off a UT missed 3-pointer and raced the length of the court to attempt a go-ahead shot. As Lawson drove down the lane, Fulkerson stepped in front and drew a charge with 1.4 seconds remaining, giving the Vols possession and securing
- Fulkerson led the Vols in scoring with 15 points and also grabbed 10 rebounds. nieving the second double-double of his career and first of the season. Freshmer Santiago Vescovi and Josiah-Jordan James also scored in double figures with 13 and 10. respectively.
- Defensively, Tennessee held its opponent to less than 60 points for the seventh time this season and recorded a season-high 11 blocked shots.

 Maik Kotsar had 17 points and Jermaine Couisnard had 15 to pace South Carolina.
- After coming out of halftime with a one-point lead, South Carolina opened the second half on a 13-6 run, as Tennessee converted on just two of its first nine attempts from
- With the Gamecocks holding their largest lead of the game at 39-31, the Vols came alive on the offencious and with a 20-5 run, capped by back-to-back threes from the freshman duo of **Drew Pember** and James. The run put Tennessee in front, 51-44, a lead it would not relinquish for the remainder of the game despite South Carolina threatening on multiple occasions.
- Over the course of the run. Tennessee held South Carolina without a field goal for more than six minutes, as the Gamecocks missed 10 consecutive shots.

 South Carolina took a 26-25 lead into halftime in a first half marred by scoring droughts
- and shooting struggles. The Vols shot just 7-for-27 (.259) from the field during the game's



- Two first-half runs and a hot-shooting touch from 3-point range in the opening half from Georgia were the difference on Jan. 15, 2020, as the Tennessee men's baske team fell, 80-63, in Athens
- Senior **Jordan Bowden** paced the Vols in scoring, tallying 12 points on 5-of-12 shooting from the field.
- Freshman Josiah-Jordan James finished with 11 points, marking his fourth consecutive double-digit scoring output.

 Junior **Yves Pons** was effective on the glass, pulling in a game-high eight rebounds while
- also adding eight points to the scoresheet.
- The bright spot of the night for Tennessee was the debut of redshirt freshman transfer Uros Plavsic, who had sat out the previous 15 games after the NCAA repeatedly denied his waiver for immediate eligibility. The Serbian 7-footer finished with five points and three rebounds off the bench
- Georgia came out of the gates quickly, taking an early 8-3 lead. The Vols responded with a 9-0 run, during which four different players scored to give UT a 12-8 advantage with just under 14 minutes remaining in the half.
- Georgia took the punch and came back with a 12-3 run of its own, spearheaded by freshman Anthony Edwards and graduate transfer Donnell Gresham Jr., who tallied six points apiece.
- Holding a 20-15 lead, the Bulldogs extended their advantage with two 3-point buckets from Rayshaun Hammonds and layups from freshman Sahvir Wheeler and Edwards to take a 32-19 lead with under eight minutes to play in the half.

 Georgia closed the half on a 13-5 run to take a 47-28 lead into the locker room.
- Out of the break, Georgia held steady. Despite multiple comeback efforts from the Vols, the Bulldogs never let their lead dip below 17 points for the remainder of the night.

NC	ZAA,						Ten	ne	sketss ssee mortal 0 i-20 Me	at \	ani asiun	n, Nas	ilt				mosi	sc Dour	Sirmons, Olan	Attendo	eration: 1: ence: 12,6
[enn	essee - 66		Re	cord: 11	1-6 (3-)	2)															
				FG	3P	FT			nds	Fo		TP	ΔS	τo	ST		ocks	+/-		ng By P	
	. Name		Min	M-A	M-A	M-A			TOT		FD				ï	85	DA		1st FG%	10-25	40.0%
10	John Fulkerson	F		5-10	0.0	2-2	1	7	8	3	2	12	2	2	2	1	0	17	3PT%	0-6	0.09
5	Josiah-Jordan James		36:33	2-8	0-2	2-2	0	9	9	0	2	6	5	3	0	3	- 1	20	FT%	1-2	509
23	Jordan Bowden	G	29:00	7-11	0-2	7-8	0	2	2	3	6	21	2	2	3	0	- 1	17	2nd FG%	16-24	66.79
25	Santiago Vescovi	G	24:45	2-6	1-3	0.0	0	4	4	3	1	5	2	5	0	0	0	14	3PT%	1-2	50.0%
35	Yves Pons	G	36:52	5-7	0.0	2-2	1	0	1	4	3	12	3	2	0	4	0	23	FT%	12-12	100%
21	Olivier Nkamhoua		12:26	2.2	0.0	0.0	2	2	4	2	0	4	0	2	0	0	0	8	GM FG%	26-49	53.1%
34	Uros Plavsic		09:46	2-3	0.0	0.0	1	0	1	3	1	4	0	1	1	0	0	1	3PT%	1-8	12.59
	Jalen Johnson		16:00	1-2	0-1	0-0	1	3	4	5	1	2	0	1	0	0	0	5	FT%	13-14	92.9%
3	Drew Pember		01:30	0.0	0.0	0-0	0	0	0	2	0	0	0	0	0	0	0	-2	Dead	Ball Rebi	ounds:0,
00	Davonte Gaines		02:09	0.0	0.0	0-0	0	0	0	0	0	0	0	0	0	0	0	2			
Tear	m		•	•			1	1	2			0		0							
												66	14	18							
	erbilt - 45		Re	cord: 8-	9 (0-4		7	28	35	25	16	_	T	echir	_			_	Phon	na Pu D	wad
and			Re		-	13-14 FT	Re		35 inds	Fo	uls m	TP			ical	Fou	_		Shooti	ng By P	
	ierbilt - 45	-		cord: 8-	9 (0-4 3P	FT	Re	ebou	ınds	Fo	uls	_	T	echir	ical	Fou	ls::N	ONE			22.2%
and	ierbilt - 45 Name Dylan Disu		Min	FG M-A	9 (0-4 3P M-A	FT M-A	Re	ebou	inds TOT	Fo pr	uls ro	TP 4	AS	TO 2	ST 1	Blo as 2	ls::N	+/- -21	1st FG%	6-27	22.2%
and	ierbilt - 45	F	Min 34:03	FG M-A 2-13	9 (0-4 3P M-A 0-8	FT MA 0-0	Re on	obou DR	inds TOT	Fo	uls	TP	AS 0	TO	ST	Blo	is::N	one	1# FG% 3PT%	6-27 0-10	22.2%
NO.	erbilt - 45 Name Dylan Disu Ejike Obinna	C	Min 34:03 26:22	FG M-A 2-13 1-1	3P M-A 0-8 0-0	FT M-A 0-0 0-2	Re on 0	DR 5	inds TOT 5	Fo pr 2 3	uls ro	TP	AS 0 0	TO 2	ST 1 3	Blo ps 2 0	is::N	+/+ -21 -8	1# FG% 3PT% FT%	6-27 0-10 8-11	22.2% 0.0% 72.7% 25.0%
NO. 1 50 2	erbilt - 45 Name Dylan Disu Ejike Obinna Scotty Pippen Jr.	G	Min 34:03 26:22 29:25	FG M-A 2-13 1-1 3-6	9 (0-4 3P M-A 0-8 0-0 0-2	FT M-A 0-0 0-2 10-10	0 2 1	bou 5 2	inds TOT 5 4 2	F0 pr 2 3 4	ro 1 2 9	TP 4 2 16	AS 0 0 1	TO 2 1 6	ST 1 3 2	Blo BS 2 0 0	is::N ncks na 1 0	+/- -21 -8 -15 -14	1 st FG% 3PT% FT% 2 nd FG%	6-27 0-10 8-11 6-24	22.2% 0.0% 72.7% 25.0%
NO. 1 50 2 3	Name Dylan Disu Ejike Obinna Scotty Pippen Jr. Maxwell Evans	G	Min 34:03 26:22 29:25 34:01	PG M-A 2-13 1-1 3-6 1-9	9 (0-4 3P M-A 0-8 0-0 0-2 0-5	FT M-A 0-0 0-2 10-10 1-2	0 2 1 2	5 2 1 5	nds TOT 5 4 2 7	F0 pr 2 3 4	uls ro 1 2 9	TP 4 2 16 3	AS 0 0 1 1 1	TO 2 1 6	ST 1 3 2 0	Blo BS 2 0 0	is::N ncks na 1 0 0	+/- -21 -8 -15	1# FG% 3PT% FT% 2 nd FG% 3PT%	6-27 0-10 8-11 6-24 0-15	22.2% 0.0% 72.7% 25.0% 0.0%
NO. 1 50 2 3 11	lerbilt - 45 Name Dylan Disu Ejike Obinna Scotty Pippen Jr. Maxwell Evans Bradee Albert	G	Min 34:03 26:22 29:25 34:01 13:48	FG MA 2:13 1:1 3:6 1:9 0:1	9 (0-4 3P M-A 0-8 0-0 0-2 0-5 0-1	FT MA 0-0 0-2 10-10 1-2 0-0	0 2 1 2 1	5 2 1 5 0	101 5 4 2 7	F0 pr 2 3 4 1	uls FD 1 2 9 1 0	TP 4 2 16 3 0	AS 0 0 1 1 1 0	TO 2 1 6 1 1	ST 1 3 2 0 0	Blo BS 2 0 0 0	ls::N ncks na 1 0 0 3 0	+/- -21 -8 -15 -14 -12	1 st FG% 3PT% FT% 2 nd FG% 3PT% FT%	6-27 0-10 8-11 6-24 0-15 13-15	22.2% 0.0% 72.7% 25.0% 0.0% 88.7% 23.5%
NO. 1 50 2 3 11 0 4	ierbilt - 45 Name Dylan Disu Ejike Obinna Scotty Pippen Jr. Maxwell Evans Braelee Albert Saben Lee	G	Min 34:03 26:22 29:25 34:01 13:48 32:40	FG MA 2-13 1-1 3-6 1-9 0-1 4-12	9 (0-4 3P M-A 0-8 0-0 0-2 0-5 0-1 0-5	FT M-A 0-0 0-2 10-10 1-2 0-0 6-7	Re OR 0 2 1 2 1 0	5 2 1 5 0	10T 5 4 2 7 1	Fo 2 3 4 1 2 1	uls 10 12 9 10 7	TP 4 2 16 3 0 14	AS 0 0 1 1 0 0 0	TO 2 1 6 1 1 2	ST 1 3 2 0 0 1	Blo BS 2 0 0 0 0	1 0 0 3 0 2	+/- -21 -8 -15 -14 -12 -16	1 st FG% 3PT% FT% 2 nd FG% 3PT% FT% GM FG%	6-27 0-10 8-11 6-24 0-15 13-15 12-51	22.2% 0.0% 72.7% 25.0% 0.0% 86.7% 23.5% 0.0%
NO. 1 50 2 3 11 0 4 13	erbilt - 45 Name Dylan Disu Ejike Obinna Scotty Pippen Jr. Maxwell Evans Braelee Albert Saben Lee Jordan Wight	G	Min 34:03 26:22 29:25 34:01 13:48 32:40 19:39	FG M-A 2-13 1-1 3-6 1-9 0-1 4-12 1-6	9 (0-4 3P M-A 0-8 0-0 0-2 0-5 0-1 0-5 0-3	FT MA 0-0 0-2 10-10 1-2 0-0 6-7 2-2	0 2 1 2 1 0 2	5 2 1 5 0 0	101 5 4 2 7 1 0	F0 pr 2 3 4 1 2 1 2	uls 1 2 9 1 0 7	TP 4 2 16 3 0 14 4	AS 0 0 1 1 0 0 1	TO 2 1 6 1 1 2 1	ST 1 3 2 0 0 1 0	Bic BS 2 0 0 0 0 0	1 0 0 3 0 2 1	+/- 21 -8 -15 -14 -12 -16 -10	1 st FO% 3PT% FT% 2 nd FO% 3PT% FT% GM FO% 3PT% FT%	6-27 0-10 8-11 6-24 0-15 13-15 12-51 0-25	22.2% 0.0% 72.7% 25.0% 0.0% 86.7% 23.5% 0.0% 80.8%
NO. 1 50 2 3 11 0 4 13 55	Name Dylan Disu Ejke Obinna Scotty Pippen Jr. Maxwell Evans Braelee Albert Saben Lee Jordan Wright Matthew Moyer Oton Jankovic	G	Min 34:03 26:22 29:25 34:01 13:48 32:40 19:39 04:35	FG MA 2-13 1-1 3-6 1-9 0-1 4-12 1-6 0-3	9 (0-4) 3P M-A 0-8 0-0 0-2 0-5 0-1 0-5 0-3 0-1	FT 8-A 0-0 0-2 10-10 1-2 0-0 6-7 2-2 0-0	Re 0 2 1 2 1 0 2 0	5 2 1 5 0 0 3 0	7 1 0 5 0	F0 pr 2 3 4 1 2 1 2	uls 1 2 9 1 0 7 2	TP 4 2 16 3 0 14 4 0	AS 0 0 1 1 0 0 1 0 0	TO 2 1 6 1 1 2 1 0	ST 1 3 2 0 0 1 0 0	Blc as 2 0 0 0 0 0 0 0 0	1 0 0 3 0 2 1 1	+/- 21 -8 -15 -14 -12 -16 -10 -4	1 st FO% 3PT% FT% 2 nd FO% 3PT% FT% GM FO% 3PT% FT%	6-27 0-10 8-11 6-24 0-15 13-15 12-51 0-25 21-26	22.2% 0.0% 72.7% 25.0% 0.0% 86.7% 23.5% 0.0% 80.8%
NO. 1 50 2 3 11 0 4 13 55 Tear	Name Dylan Disu Ejike Obinna Scotty Pippen Jr. Maxwell Evans Braslee Albert Saben Lee Jordan Wight Matthew Moyer Oton Jankovic m	G	Min 34:03 26:22 29:25 34:01 13:48 32:40 19:39 04:35	PG M-A 2-13 1-1 3-6 1-9 0-1 4-12 1-6 0-3 0-0	9 (0-4) 3P M-A 0-8 0-0 0-2 0-5 0-1 0-5 0-3 0-1 0-0	FT 8-A 0-0 0-2 10-10 1-2 0-0 6-7 2-2 0-0	Re 0 2 1 2 1 0 2 0 1	5 2 1 5 0 0 3 0 0 1	7 1 0 5 0 1	F0 pr 2 3 4 1 2 1 2 1 0	uls 1 2 9 1 0 7 2	TP 4 2 16 3 0 14 4 0 2	AS 0 0 1 1 0 0 1 0 0	TO 2 1 6 1 1 2 1 0 0	ST 1 3 2 0 0 1 0 0	Blc as 2 0 0 0 0 0 0 0 0	1 0 0 3 0 2 1 1	+/- 21 -8 -15 -14 -12 -16 -10 -4	1 st FO% 3PT% FT% 2 nd FO% 3PT% FT% GM FO% 3PT% FT%	6-27 0-10 8-11 6-24 0-15 13-15 12-51 0-25 21-26	22.2% 0.0% 72.7% 25.0% 0.0% 86.7% 23.5% 0.0% 80.8%
NO. 1 50 2 3 11 0 4 13 55 Tear	Name Dylan Disu Ejike Obinna Scotty Pippen Jr. Maxwell Evans Braslee Albert Saben Lee Jordan Wight Matthew Moyer Oton Jankovic m	G	Min 34:03 26:22 29:25 34:01 13:48 32:40 19:39 04:35	PG M-A 2-13 1-1 3-6 1-9 0-1 4-12 1-6 0-3 0-0	9 (0-4) 3P M-A 0-8 0-0 0-2 0-5 0-1 0-5 0-3 0-1 0-0	FT MA 0-0 0-2 10-10 1-2 0-0 6-7 2-2 0-0 2-3	Re OR 0 2 1 2 1 0 2 0 1 3	5 2 1 5 0 0 3 0 0 1	7 1 0 5 0 1 4 4	F0 pr 2 3 4 1 2 1 2 1 0	uls ro 1 2 9 1 0 7 2 0 3	TP 4 2 16 3 0 14 4 0 2 0	AS 0 0 1 1 0 0 1 0 0 3	TO 2 1 6 1 1 2 1 0 0 3 17	ST 1 3 2 0 0 1 0 0 0 7	Bic 12 0 0 0 0 0 0 0 0 0 0 0 0 0 0 0 0 0 0	1000 000 000 000 000 000 000 000 000 00	+/21 -8 -15 -14 -12 -16 -10 -4 -5	1 st FO% 3PT% FT% 2 nd FO% 3PT% FT% GM FO% 3PT% FT%	6-27 0-10 8-11 6-24 0-15 13-15 12-51 0-25 21-26	22.2% 0.0% 72.7% 25.0% 0.0% 86.7% 23.5% 0.0% 80.8%
NO. 1 50 2 3 11 0 4 13 55 Tear	Name Dylan Disu Ejike Obinna Scotty Pippen Jr. Maxwell Evans Braslee Albert Saben Lee Jordan Wight Matthew Moyer Oton Jankovic m	G G	Min 34:03 26:22 29:25 34:01 13:48 32:40 19:39 04:35	FG M-A 2-13 1-1 3-6 1-9 0-1 4-12 1-6 0-3 0-0	9 (0-4 3P M-A 0-8 0-0 0-2 0-5 0-1 0-5 0-3 0-1 0-0	FT M-A 0-0 0-2 10-10 1-2 0-0 6-7 2-2 0-0 2-3 21-26	Re OR 0 2 1 2 1 0 2 0 1 3	5 2 1 5 0 0 3 0 0	nds TOT 5 4 2 7 1 0 5 0 1 4 29	Fo pr 2 3 4 1 2 1 0 16	uls FD 1 2 9 1 0 7 2 0 3	TP 4 2 16 3 0 14 4 0 2 0 45	AS 0 0 1 1 0 0 0 1 1 0 0 0 3 Te	TO 2 1 6 1 1 2 1 0 0 3 17 schr	ST 1 3 2 0 0 1 0 0 0 7 lical	Bic as 2 0 0 0 0 0 0 0 0 0 0 0 0 0 0 0 0 0 0	Is::N Icks IA 1 0 0 3 0 2 1 1 0 8 Is::N	+/21 -8 -15 -14 -12 -16 -10 -4 -5	1 st FO% 3PT% FT% 2 nd FO% 3PT% FT% GM FO% 3PT% FT%	6-27 0-10 8-11 6-24 0-15 13-15 12-51 0-25 21-26	22.2% 0.0% 72.7% 25.0% 0.0% 86.7% 23.5% 0.0% 80.8%
7and NO. 1 50 2 3 11 0 4 13 55 Tear	erbilt - 45 Name Dyan Disu Ejiko Obinna Scotty Pippen ut. Maxwell Evans Bradeo Abert Saben Lee Jordan Wright Mathew Michyer Oten Jankovic TE TE	G G G	Min 34:03 26:22 29:25 34:01 13:48 32:40 19:39 04:35 05:27	PG MA 2-13 1-1 3-6 1-9 0-1 4-12 1-6 0-3 0-0	9 (0-4 3P MA 0-8 0-0 0-2 0-5 0-1 0-0 0-2 0-2 0-5 0-1 0-0 0-2 0-2 0-2 0-7 0-9 0-9 0-9 0-9 0-9 0-9 0-9 0-9	FT 8-A 0-0 0-2 10-10 1-2 0-0 6-7 2-2 0-0 2-3 21-26	Re OR 0 2 1 2 1 0 2 0 1 3	5 2 1 5 0 0 3 0 0 1 177	101 5 4 2 7 1 0 5 0 1 4 29	Fo pr 2 3 4 1 2 1 2 1 0	uls FD 1 2 9 1 0 7 2 0 3	TP 4 2 16 3 0 14 4 0 2 0 45	AS 0 0 1 1 0 0 0 1 1 0 0 0 To	TO 2 1 6 1 1 2 1 0 0 3 17 eschir	ST 1 3 2 0 0 1 0 0 7 ical	Bloomis 2 0 0 0 0 0 0 0 0 0 0 0 0 0 0 0 0 0 0	1 0 0 3 0 2 1 1 0 0 8 8 1s::N	+/21 -8 -15 -14 -12 -16 -10 -4 -5	1 st FO% 3PT% FT% 2 nd FO% 3PT% FT% GM FO% 3PT% FT%	6-27 0-10 8-11 6-24 0-15 13-15 12-51 0-25 21-26	22.2% 0.0% 72.7% 25.0% 0.0% 86.7% 23.5% 0.0% 80.8%
1 50 2 3 11 0 4 13 55 Tear	In Indian	C G G G	Min 34:03 26:22 29:25 34:01 13:48 32:40 19:39 04:35 05:27	PG M-A 2-13 1-1 3-6 1-9 0-1 4-12 1-6 0-3 0-0 12-51	9 (0-4 3P MA 0-8 0-0 0-2 0-5 0-1 0-0 0-2 0-2 0-5 0-1 0-0 0-2 0-2 0-2 0-7 0-9 0-9 0-9 0-9 0-9 0-9 0-9 0-9	FT 8-A 0-0 0-2 10-10 1-2 0-0 6-7 2-2 0-0 2-3 21-26 s from	Re OR 0 2 1 2 1 0 2 0 1 3	5 2 1 5 0 0 3 0 0	101 5 4 2 7 1 0 5 0 1 4 29 N V/	Fo pr 2 3 4 1 2 1 2 1 0	uls FD 1 2 9 1 0 7 2 0 3	TP 4 2 16 3 0 14 4 0 2 0 45	AS 0 0 0 1 1 0 0 0 1 0 0 0 0 0 0 0 0 0 0	TO 2 1 6 1 1 2 1 0 0 3 17 echir	ST 1 3 2 0 0 1 0 0 0 7 ical	Bic BS 2 0 0 0 0 0 0 0 0 TO	1 0 0 3 0 2 1 1 0 0 8 8 1s::N	+/21 -8 -15 -14 -12 -16 -10 -4 -5	1 st FO% 3PT% FT% 2 nd FO% 3PT% FT% GM FO% 3PT% FT%	6-27 0-10 8-11 6-24 0-15 13-15 12-51 0-25 21-26	22.2% 0.0% 72.7% 25.0% 0.0% 86.7% 23.5% 0.0% 80.8%
/and NO. 1 50 2 3 11 0 4 13 55 Tear Tota Bigg	In Indian	C G G G	Min 34:03 26:22 29:25 34:01 13:48 32:40 19:39 04:35 05:27	2-13 1-1 3-6 1-9 0-1 4-12 1-6 0-3 0-0 12-51	0 (0-4 3P MA 0-8 0-0 0-2 0-5 0-1 0-5 0-1 0-0 0-25 Point Turns Paint	FT 8-A 0-0 0-2 10-10 1-2 0-0 6-7 2-2 0-0 2-3 21-26 s from	Record 0 2 1 2 1 0 2 0 1 3 12	5 2 1 5 0 0 3 0 0 1 17	101 5 4 2 7 1 0 5 0 1 4 29 N V/	Fo pr 2 3 4 1 2 1 0 16	uls FD 1 2 9 1 0 7 2 0 3	TP 4 2 16 3 0 14 4 0 2 0 45	AS 0 0 1 1 0 0 0 1 1 0 0 0 To	TO 2 1 6 1 1 2 1 0 0 3 17 eschir	ST 1 3 2 0 0 1 0 0 0 7 ical	Bloomis 2 0 0 0 0 0 0 0 0 0 0 0 0 0 0 0 0 0 0	1 0 0 3 0 2 1 1 0 0 8 8 1s::N	+/21 -8 -15 -14 -12 -16 -10 -4 -5	1 st FO% 3PT% FT% 2 nd FO% 3PT% FT% GM FO% 3PT% FT%	6-27 0-10 8-11 6-24 0-15 13-15 12-51 0-25 21-26	22.2% 0.0% 72.7% 25.0% 0.0% 86.7% 23.5% 0.0% 80.8%
1 50 2 3 11 0 4 13 55 Tear Tota	lerbit - 45 Name Dylan Disu Ejike Obinna Scotty Pippen Ir. Maxwel Evans Bradee Albort Saben Lee Jordan Wight Mathew Moyer Otton Jankevic Tegest lead 22 (2 ^{nx} 15 Scoring Run 10(1 st	C G G G	Min 34:03 26:22 29:25 34:01 13:48 32:40 19:39 04:35 05:27	PG MA 2-13 1-1 3-6 1-9 0-1 14-12 0-3 0-0 12-51	0 (0-4 3P MA 0-8 0-0 0-2 0-5 0-1 0-5 0-1 0-0 0-25 Point Turns Paint Seco	FT 8-A 0-0 0-2 10-10 1-2 0-0 6-7 2-2 0-0 2-3 21-26	Record 0 2 1 2 1 0 2 0 1 3 12	5 2 1 5 0 0 3 0 0 1 177	100 5 4 2 2 7 1 0 5 0 1 4 2 2 9 NN V 2 2 2 2 2 2 1 1 1 2 2 2 2 2 1 1 1 2 2 2 2 2 2 1 1 1 1 2	Fo pr 2 3 4 1 2 1 0 16	uls ro 1 2 9 1 0 7 2 0 3	TP 4 2 16 3 0 14 4 0 2 0 45	AS 0 0 0 1 1 0 0 0 1 0 0 0 0 0 0 0 0 0 0	TO 2 1 6 1 1 2 1 0 0 3 17 echir	ST 1 3 2 0 0 1 0 0 0 7 ical	Bic BS 2 0 0 0 0 0 0 0 0 0 TO	1 0 0 3 0 2 1 1 0 0 8 1s::N	+/21 -8 -15 -14 -12 -16 -10 -4 -5	1 st FO% 3PT% FT% 2 nd FO% 3PT% FT% GM FO% 3PT% FT%	6-27 0-10 8-11 6-24 0-15 13-15 12-51 0-25 21-26	22.2% 0.0% 72.7% 25.0% 0.0% 86.7% 23.5% 0.0% 80.8%

- A dominant defensive effort and a 21-5 run to begin the second half allowed the Tennessee basketball team to push past Vanderbilt, 66-45, on Jan. 18, 2020, inside
- Remoral Gym.

 The Vols held Vanderbilt to an 0-25 night from 3-point range. It was the first time since the 3-point shot was introduced in the 1986-87 season (spanning 1,080 games) that the
- Commodores failed to knock down at least one 3-point attempt.

 Senior **Jordan Bowden** led the Tennessee offense, finishing with 21 points while shooting 7-of-11 from the field and 7-of-8 from the foul line.
- Juniors John Fulkerson and Yves Pons each added 12 points for the Vols
- Fulkerson also pulled down eight rebounds, while Pons rejected four shot attempts, marking his fifth consecutive multi-block game.
- Freshman Josiah-Jordan James also was tough on the boards for the Big Orange, grabbing a game-high nine rebounds. James also dished off a game-high five assists.

 • Both offenses started slow, with the squads shooting a combined 37 percent (7-of-19) from the field in the contest's opening eight minutes, good for a 9-9 score line.
- Shortly after the under-12 media timeout, Vanderbilt took a 13-11 lead. But over the next four minutes, the Vols locked down the Commodores defensively and used a 10-0 run to take a 21-13 lead with just more than six minutes remaining in the first half.

 • Vanderbilt responded to the Vols' run with a 7-0 spurt of its own to close the opening
- half. However, UT held onto a slim 21-20 lead heading into the locker room
- nam. Notweet, O'l neith of which a similar year lead neading into the locker footh.

 Out of the break, Tennessee broke things open with a 10-0 run, during which eight points came inside the paint, to increase its lead to 31-20.

 As the half wore on, the Vols continued to stretch their lead and their run to begin the
- second half, taking a 42-25 lead with 1224 remaining in the contest.

 During the game's final 10 minutes, Tennessee continued to stifle the Vanderbilt offense while maintaining its efficient shooting mark on the other side of the floor, increasing its lead to as many as 22 points.
- Tennessee's win gave Bowden—UT's lone active senior—a perfect 4-0 career record in Vanderbilt's Memorial Gym.
- With



- A dominant offensive performance, highlighted by John Fulkerson's double-double resulted in a Tennessee 73-48 victory over Ole Miss on Jan. 21, 2020, at Thompson-Boling Arena. The win marked **Rick Barnes**' 100th victory as Tennessee's head coach.

 • Fulkerson had a hot hand from the start Tuesday, scoring 16 points alone in the first
- half--giving him the highest-scoring half of his career. The Kingsport native finished with a career-high 18 points, and 10 rebounds gave him his third career double-double.

 Freshman Josiah-Jordan James surpassed his season scoring average and concluded
- the evening with 11 points and a game-high six assists.
- Tennessee was dominant during the first half. Ole Miss head coach **Kermit Davis** called two timeouts to try and squelch UT's momentum, but the Vols-aided by 11 points off turnovers-maintained a double-digit lead for the final 10 minutes of the half.
- The first half closed with Ole Miss scoreless for the final three minutes. After shooting
- just 23 percent, the Rebels trailed, 42-23, at the break.

 Recently granted eligibility by the NCAA, redshirt freshman big man **Uros Plavsic** received a warm welcome from a crowd of 17,031 in Thompson-Boling Arena. Plavsic netted four points in nearly 11 minutes off the bench in his home debut.



Despite a career-high 24 points from junior Yves Pons and a third double-double in five games from junior John Fulkerson, solid late free-throw shooting led third-ranked Kansas

1st 2nd TOT TEN 30 38 68

- games in in Junior Juni He finished the afternoon 8-of-14 from the field and 6-of-7 from the free-throw line
- Fullkerson's 12 rebounds were both a career-high and the most-ever by a Tennessee player against Kansas. He added 15 points to his ledger to finish with a double-double.
 Vols senior Jordan Bowden also had an effective evening for the Vols, scoring 19
- noints—all after halftime—to lead UT's second-half charge.
- Freshman **Santiago Vescovi** added nine points, five rebounds, three assists and no turnovers.
- A slow start for both squads through the opening 10 minutes saw the Javhawks build an early 11-9 advantage despite the teams combining for a 36-percent shooting mark from the field (9-of-25).
- Over the next two minutes, the Vols broke open a 12-2 run, knocking down four consecutive field goals—spearheaded by two 3-point baskets from Pons—to take a 20-13
- lead with 8:02 remaining in the opening half.

 The Jayhawks responded, outscoring UT 13-6 over the next four minutes to knot the score at 26-26.
- In the closing minutes of the opening frame. Kansas established its largest lead of the afternoon, holding a 37-30 advantage as the teams headed into the locker room.

 Out of the break, an evenly matched start to the second half saw Kansas hold on to its
- seven-point advantage as both squads went bucket-for-bucket to increase the score line
- 49-42, in favor of the Jayhawks at the under-16 media timeout.
 As the second half wore on, the Vols held steady against the Kansas attack, knocking their deficit to just six points as the Jayhawks led 62-56 with less than eight minutes.
- In the game's final minutes, the Vols fought incredibly hard, knocking KU's lead to as few as three points. However, solid free-throw shooting from Kansas cemented the outcome.

						01/282	O The	orpe	&M a co-Bale co-see	n An	TEX.	(norvi	le, Te	111				ome	als: Mie	Nance,	Atten	Duration: dance: 17 rut, Rob R
exa	* ASM - 63			Record:	10-9 (4	3)																
	Name		Mil	FG	3P M-A	FT		bou	nds TOT		unis FD	ΤP	AS	то	ST	Ble	icks PA	+/-	est p		ng By P 9-29	eriod 31.05
5	France Mile				0-1	3-7	4	8	12	0	5	7	0	3	2	0	3	1		PT%	3.13	23.19
	Josh Nebo				0-1	2.2	2	3	5	4	1	4	1	2	0	1	0	6		T%	4-7	57.19
1	Savion Flagg					3-5	2	4	6	4	4	7	3	2	0	ó	1	6	and p		8-27	29 63
	Wendel Mich					9.9	1	0	1	3	5	23	1	2	2	0	2	11	1 3	PT%	4-13	30.83
20	Andre Gordon				1-2	0-0	0	2	2	0	0	9	1	3	0	0	1	-5	l F	T%	18-22	81,81
3	Queston Jack		22:0		2.4	3.4	0	1	1	5	5	11	1	1	4	0	2	4	GM F		17-56	30.49
	Yayuz Gulteki		03:5		0-0	0-0	0	0	0	0	0	0	0	ò	0	ň	0	0	1 2	PT%	7-26	26,99
	Jonathan Aku		17:1		0-0	2-2	7	0	7	1	2	2	0	1	0	1	0	-1	F	T%	22-29	75.99
	Luke McGhee		01:2		0-0	0-0	0	0	ó	0	0	0	0	0	0	ó	0	0	_	Dead	Bed Reta	ounds: 5,
	Zach Walker		00-0		0-1	0-0	0	0	0	0	0	0	0	0	0	0	1	3				
Tear			102.0	3 0-1	10-1	100	7	5	12	0	0	0	0	0	0	0		3				
Tota				47.0	17.00	22-29	23	23		17	22	63	7	14	8	2	10	5				
	E)			17-0	0 7-20																	
					40.074					_		_	т	echr	ica	Fou	k: N	ONE				
Tenn	essee - 58			Record:	12-8 (4 3P	3) FT	Re	bou	inds	Fo	uis		_			Fou				hooti	ng By P	eriod
	essee - 58 . Name		Mir	FG			Re		inds TOT	Fo	uls FD	ΤP	_	TO				H/-			ng By P 10-20	
NO.		n I	Min	FG M-A	3P	FT						TP 15	_			Blo	cks		get p	G% PT%	10-20 3-11	50,09 27,39
NO.	Name		Mir 35.3	FG M-A 5 7-9	3P M-A	FT M-A	OR	DR	TOT	PF	RD		AS	то	ST	Blo	cks BA	+/-	gat p g	G% PT% T%	10-20	50,09 27,39 259
NO. 10 5	Name John Fulkerso	James C	Mir 35:3 23:1	FG M-A 5 7.9 3 3.5	3P M-A 0-0 1-3	FT M-A 1-2	OR 3	DR 4	TOT 7	PF 4	FD	15	1 2 2	TO 1 4 3	ST 0 2 1	Blo BS	cks BA	# 0 4 8	1 ⁹¹ F 2 nd F	G% PT% T% G%	10-20 3-11 1-4 11-25	50.09 27.39 259 44.09
10 5 23	Name John Fulkerso Josiah-Jordan	James C	Mir 35.3 23:1 35:4	FG M-A 5 7-9 3 3-5 7 4-12	3P M-A 0-0 1-3	FT M-A 1-2 0-0	0R 3 0	DR 4 3	7 3	9F 4 5	6 0	15	AS 1 2	TO 1 4	ST 0 2	Bio BS 1	CROS BA 0 0	0 4	2 nd F	G% PT% T% G% PT%	10-20 3-11 1-4 11-25 3-11	50.09 27.39 259 44.09 27.39
NO. 10 5 23 25	Name John Fulkerso Josiah-Jordan Jordan Bowde	James C	Min 35.3 23:1 35:4 36:3	FG M-A 5 7-9 3 3-5 7 4-12 8 2-9	3P M-A 0-0 1-3 1-7	1-2 0-0 4-7	0R 0 0	4 3 3	7 3 3	9F 4 5 3	6 0 5	15 7 13	1 2 2	TO 1 4 3	ST 0 2 1	Blo BS 1 1 0	CKS BA 0 0	# 0 4 8	2 nd F	G% PT% T% G% PT% PT%	10-20 3-11 1-4 11-25 3-11 9-11	50.09 27.39 259 44.09 27.39 81.89
NO. 10 5 23 25 35	Name John Fulkerso Josiah-Jordan Jordan Bowde Santiago Vesc	James C in C covi C	Min 35.3 23:1 35:4 36:3	FG M-A 5 7-9 3 3-5 7 4-12 8 2-9 4 4-8	3P M-A 0-0 1-3 1-7 1-6	FT MA 1-2 0-0 4-7 5-6	3 0 0	4 3 3 0	7 3 3 0	9F 4 5 3	6 0 5 4	15 7 13 10	1 2 2 6	TO 1 4 3 2	0 2 1 2	Bio BS 1 1 0 0	eks BA 0 0 0	# 0 4 8 3	1 st F 3 F 2 ^{std} F GM F	G% PT% T% G% PT% T% G%	10-20 3-11 1-4 11-25 3-11 9-11 21-45	50,09 27,39 259 44,09 27,39 81,89 46,79
10 5 23 25 35 13	John Fulkerso Josiah-Jordan Jordan Bowde Santiago Veso Yves Pons	James C in C covi C	Mic 35.3 23:1 35:4 35:4 36:3 35:5	FG M-A 8 7-9 3 3-5 7 4-12 8 2-9 4 4-8 0 1-2	3P M A 0 0 1 3 1 1 7 1 6 2 4	FT MA 1-2 0-0 4-7 5-6 0-0	0R 3 0 0 0	9 4 3 3 0 3	7 3 3 0 3	9F 4 5 3 3	6 0 5 4 2	15 7 13 10 10	1 2 2 6 3	TO 1 4 3 2	ST 0 2 1 2	Bio BS 1 1 0 0 2	0 0 0 2 0	0 4 8 3 13	S 1 ^{st F} 2 ^{st F} 2 ^{st F} GM F	G% PT% T% G% PT% T% G% PT%	10-20 3-11 1-4 11-25 3-11 9-11 21-45 6-22	50,09 27,39 259 44,09 27,39 81,89 46,79 27,39
NO. 10 5 23 25 35 13 21	John Fulkerso Josiah-Jordan Jordan Bowde Sentiago Vesc Yves Pons Jalen Johnson	James C in C covi C	Mis 35.3 23:1 35:4 36:3 36:3 22:1	FG 5 7-9 3 3-5 7 4-12 8 2-9 4 4-8 0 1-2 2 0-0	3P M-A 0-0 1-3 1-7 1-6 2-4 1-2	FT M-A 1-2 0-0 4-7 5-6 0-0 0-0	0R 3 0 0 0 0	9 4 3 3 0 3 1	7 3 3 0 3 1	9F 4 5 3 3 0 4	6 0 5 4 2	15 7 13 10 10 3	1 2 2 6 3 1	TO 1 4 3 2 1	0 2 1 2 0	Bio BS 1 1 0 0 2 3	0 0 0 2 0 0 0	1/ 0 4 8 3 13 6	S 1 st F 2 st F GM F 3 F	G% PT% T% G% PT% T% G% PT% T%	10-20 3-11 1-4 11-25 3-11 9-11 21-45 6-22 10-15	50,09 27,39 289 44,09 27,39 81,89 46,79 27,39 66,79
NO. 10 5 23 25 35 13 21 34	John Fulkerso Josiah-Jordan Jordan Bowde Santiago Vesc Yvas Pons Jalen Johnsor Olivier Nkamh Uros Plavsic	James C in C covi C	Mis 35.3 23.1 35.4 36.3 36.5 22.1 08.5	FG 5 7-9 3 3-5 7 4-12 8 2-9 4 4-8 0 1-2 2 0-0	3P 8HA 0-0 1-3 1-7 1-6 2-4 1-2 0-0	FT M-A 1-2 0-0 4-7 5-6 0-0 0-0 0-0	0R 0 0 0 0 0	9 3 3 0 3 1 2	7 3 3 0 3 1 2	9F 4 5 3 3 0 4	6 0 5 4 2 0	15 7 13 10 10 3 0	1 2 2 6 3 1 0	TO 1 4 3 2 1 1	ST 0 2 1 2 0 0 0	Blo BS 1 1 0 0 2 3 3 3	0 0 0 2 0 0 0 0 0	# 0 4 8 3 13 6	S 1 st F 2 st F GM F 3 F	G% PT% T% G% PT% T% G% PT% T%	10-20 3-11 1-4 11-25 3-11 9-11 21-45 6-22 10-15	50,09 27,39 289 44,09 27,39 81,89 46,79 27,39 66,79
NO. 10 5 23 25 35 13 21	John Fulkerso Josiah-Jordan Jordan Bowde Santiago Vesc Ywas Pons Jalen Johnson Cityler Nikamh Uros Plavsic	James C in C covi C	Mis 35.3 23.1 35.4 36.3 36.5 22.1 08.5	FG 5 7-9 3 3-5 7 4-12 8 2-9 4 4-8 0 1-2 2 0-0	3P M-A 0-0 1-3 1-7 1-6 2-4 1-2 0-0 0-0	FT M-A 1-2 0-0 4-7 5-6 0-0 0-0 0-0	0R 3 0 0 0 0 0 0	9 3 3 0 3 1 2 0	7 3 3 0 3 1 2 0	9F 4 5 3 3 0 4	80 6 0 5 4 2 0 0	15 7 13 10 10 3 0 0	1 2 2 6 3 1 0 0	TO 1 4 3 2 1 1 0 0 1	ST 0 2 1 2 0 0 0	Blo BS 1 1 0 0 2 3 3 3	0 0 0 2 0 0 0 0 0	# 0 4 8 3 13 6	S 1 st F 2 st F GM F 3 F	G% PT% T% G% PT% T% G% PT% T%	10-20 3-11 1-4 11-25 3-11 9-11 21-45 6-22 10-15	90,09 27,39 259 44,09 27,39 81,89 46,79 27,39 66,79 ounds: 1,
NO. 10 5 23 25 35 13 21 34 Tear	John Fulkerso Josiah-Jordan Jordan Bowde Santiago Vesc Ywas Pons Jalen Johnson Cityler Nikamh Uros Plavsic	James C in C covi C	Mir 35.3 23.1 35.4 36.3 36.5 22.1 08.5	FG MA 8 7-9 3 3-5 7 4-12 8 2-9 4 4-8 0 1-2 2 0-0 2 0-0	3P M-A 0-0 1-3 1-7 1-6 2-4 1-2 0-0 0-0	FT M-A 1-2 0-0 4-7 5-6 0-0 0-0 0-0	0R 3 0 0 0 0 0 0	9 3 3 0 3 1 2 0 1	7 3 3 0 3 1 2 0	9F 4 5 3 3 0 4 2 1	80 6 0 5 4 2 0 0	15 7 13 10 10 3 0 0	AS 1 2 2 6 3 1 0 0	TO 1 4 3 2 1 1 0 0 1	ST 0 2 1 2 0 0 0 0 0	Blo BS 1 1 0 0 2 3 3 0 10	0 0 0 0 0 0 0 0 0 0 0 0 0 0 0 0 0 0 0	0 4 8 3 13 6 1 0	S 1 st F 2 st F GM F 3 F	G% PT% T% G% PT% T% G% PT% T%	10-20 3-11 1-4 11-25 3-11 9-11 21-45 6-22 10-15	50,09 27,39 289 44,09 27,39 81,89 46,79 27,39 66,79
NO. 10 5 23 25 35 13 21 34 Tear	John Fulkerso Josiah-Jordan Jordan Bowde Santiago Vesc Ywas Pons Jalen Johnson Cityler Nikamh Uros Plavsic	James C in C covi C	Mir 35.3 23.1 35.4 36.3 36.5 22.1 08.5	FG MA 6 7-9 3 3-5 7 4-12 8 2-9 4 4-8 0 1-2 2 0-0 2 0-0	3P M-A 0-0 1-3 1-7 1-6 2-4 1-2 0-0 0-0 5 6-22	FT M-A 1-2 0-0 4-7 5-6 0-0 0-0 0-0 10-15	0R 3 0 0 0 0 0 0	0R 4 3 3 0 3 1 2 0 1 17	7 3 3 0 3 1 2 0 2 2	9F 4 5 3 3 0 4 2 1	80 6 0 5 4 2 0 0 0	15 7 13 10 10 3 0 0 0 58	AS 1 2 2 6 3 1 0 0	TO 1 4 3 2 1 1 0 0 1 13 echr	ST 0 2 1 2 0 0 0 0 5 ice	88 1 1 0 0 2 3 3 0 Four	0 0 0 0 2 0 0 0	0 4 8 3 13 6 1 0 ONE	S 1 st F 2 st F GM F 3 F	G% PT% T% G% PT% T% G% PT% T%	10-20 3-11 1-4 11-25 3-11 9-11 21-45 6-22 10-15	50,09 27,39 289 44,09 27,39 81,89 46,79 27,39 66,79
NO. 10 5 23 25 35 13 21 34 Tear	John Fulkerso Josiah-Jordan Jordan Bowde Santiago Vesc Ywas Pons Jalen Johnson Cityler Nikamh Uros Plavsic	James (in	Mir 35:3 23:1 35:4 36:3 36:5 22:1 08:5 01:5	FG M-A 6 7-9 3 3-5 7 4-12 8 2-9 4 4-8 0 1-2 2 0-0 2 0-0 21-4	3P M-A 0-0 1-3 1-7 1-6 2-4 1-2 0-0 0-0 F 6-22	FT M-A 1-2 0-0 4-7 5-6 0-0 0-0 0-0 10-15	0R 3 0 0 0 0 0 0	0R 4 3 3 0 3 1 2 0 1 17	7 3 3 0 3 1 2 0 2 21	9F 4 5 3 0 4 2 1	80 6 0 5 4 2 0 0 0	15 7 13 10 10 3 0 0 0 58	AS 1 2 2 6 3 1 0 0	1 4 3 2 1 1 0 0 1 13 echr	0 2 1 2 0 0 0 0 5 nice	88 1 1 0 0 2 3 3 3 0 Four Four	CKS BA 0 0 0 0 2 0 0 0 0 0	0 4 8 3 13 6 1 0 ONE	S 1 st F 2 st F GM F 3 F	G% PT% T% G% PT% T% G% PT% T%	10-20 3-11 1-4 11-25 3-11 9-11 21-45 6-22 10-15	50,09 27,39 289 44,09 27,39 81,89 46,79 27,39 66,79
NO- 10 5 23 25 35 13 21 34 Tear Tota	Name John Fulkerso Josiah-Jordan Bowde Santiago Veso Yves Pone Jalen Johnson Olivier Nicamh Uros Plaveic n	James (in Cook)	Miii 35.3 23.1 35.4 36.3 36.5 22.1 01.5	FG M-A	3P M-A 0-0 1-3 1-7 1-6 2-4 1-2 0-0 0-0 Foint Turn	FT M-A 1-2 0-0 4-7 5-6 0-0 0-0 0-0 10-15	0R 3 0 0 0 0 0 0	0R 4 3 3 0 3 1 2 0 1 17	7 3 3 3 0 3 1 2 0 2 21 MU 1 3	PF 4 5 3 3 0 4 2 1 1 22 EN 18	80 6 0 5 4 2 0 0 0	15 7 13 10 10 3 0 0 0 58	AS 1 2 2 8 3 1 0 0 Triod I	1 4 3 2 1 1 0 0 1 13 echr	0 2 1 2 0 0 0 0 5 iical	1 1 0 0 2 3 3 0 Four sd So	CROS BA 0 0 0 2 0 0 0 TOT	0 4 8 3 13 6 1 0 ONE	S 1 st F 2 st F GM F 3 F	G% PT% T% G% PT% T% G% PT% T%	10-20 3-11 1-4 11-25 3-11 9-11 21-45 6-22 10-15	50,09 27,39 289 44,09 27,39 81,89 46,79 27,39 66,79
NO. 10 5 23 25 35 13 21 34 Tear Tota	Name John Fulkerso Josish-Jordan Jordan Bowds Santiago Vess Yws Pons Jelen Johnsor Olivier Nkamh Lines Plavsic n	James (in	Miii 35.3 23.1 35.4 36.3 36.5 22.1 01.5	FG M-A	3P M-A 0-0 1-3 1-7 1-6 2-4 1-2 0-0 0-0 Foint Turn Paint	FT M-A 1-2 0-0 4-7 5-6 0-0 0-0 0-0 10-15	0R 3 0 0 0 0 0 0 1 4	0R 4 3 3 0 3 1 2 0 1 17	7 3 3 0 3 1 2 0 2 21 MU 1 3 8	9F 4 5 3 0 4 2 1	80 6 0 5 4 2 0 0 0	15 7 13 10 10 3 0 0 0 58	AS 1 2 2 6 3 1 0 0	1 4 3 2 1 1 0 0 1 13 echr	0 2 1 2 0 0 0 0 5 nice	1 1 0 0 2 3 3 0 Four sd So	CKS BA 0 0 0 0 2 0 0 0 0 0	0 4 8 3 13 6 1 0 ONE	S 1 st F 2 st F GM F 3 F	G% PT% T% G% PT% T% G% PT% T%	10-20 3-11 1-4 11-25 3-11 9-11 21-45 6-22 10-15	50,09 27,39 289 44,09 27,39 81,89 46,79 27,39 66,79
NO. 10 5 23 25 35 13 21 34 Tear Tota	John Fulkerso Josish-Jordan Josish-Jordan Jordan Bowde Santisgo Veso Ywas Pons Jalen Johnsor Olivier Nicamh Uros Plavsic n sest lead t Scoring Run	James (con) (co	Miii 35.3 23.1 35.4 36.3 36.5 22.1 01.5	FG M-A	3P M-A 0-0 1-3 1-7 1-6 2-4 1-2 0-0 0-0 Foint Turn Paint Seco	FT M-A 1-2 0-0 4-7 5-6 0-0 0-0 0-0 10-15	0R 3 0 0 0 0 0 0 1 4	0R 4 3 3 0 3 1 2 0 1 17	7 3 3 0 3 1 2 0 2 21 MU 1 3 8	9F 4 5 3 3 0 4 2 1 22 EN 18 30	80 6 0 5 4 2 0 0 0	15 7 13 10 10 3 0 0 0 58	AS 1 2 2 8 3 1 0 0 Triod I	1 4 3 2 1 1 0 0 1 13 echr	0 2 1 2 0 0 0 0 5 iical	8 8 8	CROS BA 0 0 0 2 0 0 0 TOT	0 4 8 3 13 6 1 0 ONE	S 1 st F 2 st F GM F 3 F	G% PT% T% G% PT% T% G% PT% T%	10-20 3-11 1-4 11-25 3-11 9-11 21-45 6-22 10-15	50,09 27,39 289 44,09 27,39 81,89 46,79 27,39 66,79

- Despite four Vols scoring in double figures, Tennessee fell to Texas A&M, 63-58, on Jan. 28, 2020, in Thompson-Boling Arena. The contest featured seven lead changes and 10 blocks by UT.
- Junior John Fulkerson led the Vols with 15 points and a team-high six rebounds. It
 marked the sixth time in seven games that Fulkerson has scored in double digits. Senior Jordan Bowden was right behind him with 13, followed by Yves Pons and Santiago
- Vescovi, who each scored 10.

 The Aggies were paced by freshman Wendell Mitchell, who recorded 23 points on the night. The Big Orange held Texas A&M to a 30.4 percent shooting percentage and forced
- 14 turnovers, but the Aggies' 46-21 advantage in rebounding and 16 second-chance points were enough for them to overcome any offensive shortcomings.

 Both teams started slow offensively, but Tennessee went on a 5-0 run to gain its largest lead of the opening half at 14-6. The Aggies then went on an 8-0 run to tie the game at 14-14, but the Vols responded with back-to-back dunks from Pons and James to put the
- Big Orange up by four, 18-14.

 But A&M closed the first half strong and managed to take a 25-24 lead into the break The Big Orange scored the first eight points of the second half with three free throws
- from Vescovi, a 3-pointer from Pons and a lay-in from Fulkerson to put Tennessee on top again, 32-25. Fulkerson scored the next seven points for UT, but the Aggies kept things close
- Texas A&M went on their second 8-0 run of the night later in the second half, taking the lead, 40-39, with slightly more than 10 minutes left to play. Bowden ended a UT scoring drought with a momentum-shifting dunk, giving Tennessee the lead back yet again.
- With less than a minute left in regulation, Bowden delivered a clutch 3-pointer, tying the game at 53-53.
- But the Aggies responded with a triple of their own when Mitchell hit from beyond the arc--a shot that proved to be the game-winner.



- Despite a season-high 16 points from freshman Uros Plavsic and a career-high 13 points from junior Jalen Johnson, Tennessee fell, 86-73, at Mississippi State on Feb. 1, 2020, in Starkville.
- · For the first time in program history, Tennessee started a lineup featuring four differ nationalities (American, French, Serbian and Uruguayan).

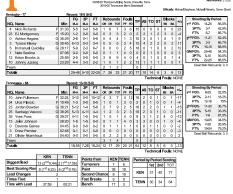
 The Bulldogs were paced by **Reggie Perry** and **D.J. Stewart Jr.** who finished with 24
- and 20 points respectively.
- The Vols were led by career-best scoring outputs from Plavsic and Johnson, along with freshman Santiago Vescovi, who scored 16 of his own.
 Tennessee senior Jordan Bowden scored all 12 of his points in the second half.

- A balanced opening 12 minutes that saw five different Vols (and five different nationalities) pen their names on the score sheet, and a 12-4 run spanning a period of five minutes gave UT a 21-17 lead at the under-eight media timeout.
- Mississippi State responded with six straight points before the Orange & White used a
- 13-5 run to close the half and head into the locker room with a 34-28 advantage.

 Out of the break, the Bulldogs came out firing, taking a 45-40 lead less than six minutes into the half. Their charge was spearheaded by a 10-0 run over two minutes.
- Over the next six minutes, MSU continued to control the game, stretching its lead to 63-52 with 7:50 remaining.

 • MSU stifled each of UT's late comeback bids, increasing its lead to as many as 17 points
- to cement the final score and close the afternoon

									verbal												BBC / 331 PN
									e at												ration: 2:02 lance: 0.113
W	24					02/0			hrey C				le, MS								
	,							2019-	JO SAGO	18.00	acce	cas					Off	irlalar C	at Adams, Olar	offic Donle 1	D D Chrom
enn	essee - 73		Re	cord: 12	9 (4-4)																
				FG	3P	FT	Re	bou	nds	Fo	uls			то		Blo	cks		Shooti	ng By Pe	riod
NO.	Name		Min	M-A	M-A	M-A	oR	DR	TOT	PF	FD	TP	AS	10	81	BS.	DA.	+/-	1st FG%	14-27	51.9%
10	John Fulkerso	in F	29:00	2.9	0-0	2.2	2	3	5	4	2	6	1	0	1	0	1	-5	3PT%	5-9	55.6%
	Uros Playsic	F	26:37	6-12	0-0	4-6	2	1	3	3	4	16	2	0	0	0	0	3	FT%	1-2	50%
23	Jordan Bowde	an G	33:54	5-8	1-3	1-2	0	2	2	3	0	12	2	2	0	0	1	-20	2 nd FG%	13-31	41.9%
25	Santiago Vesc	oovi G	30:53	6-14	4.9	0-1	1	3	4	3	2	16	5	3	1	0	1	-10	3PT%	5-13	38.5%
	Yves Pons	G	31:00	2-6	2-4	0.0	1	2	3	3	2	6	1	1	0	1	0	-17	FT%	8-11	72.7%
21	Olivier Nkamh	ioua	03:48	1-1	0-0	0.0	0	0	0	2	1	2	0	0	0	0	0	-8	GM FG%	27-58	46.6%
13	Jalen Johnson	1	28:58	4.7	3-6	2.2	1	2	3	3	2	13	5	0	4	0	0	-9	3PT%	10-22	45.5%
3	Drew Pember		08:43	1-1	0-0	0.0	1	0	1	0	1	2	1	0	0	0	0	-4	FT%	9-13	69.2%
00	Davonte Gaine	es	07:07	0-0	0-0	0.0	0	2	2	1	0	0	0	0	0	0	0	5	Dead	Ball Rebo	unds: 0, 0
ear	n						0	1	1			0		0							
ota	ıls			27-58	10-22	9-13	8	16	24	22	14	73	17	6	6	1	3	-13			
				FG	3P	FT		bou			uls	TP	AS	то	ST		ocks	+/-		ng By Pe	
	Name		Min	M-A	M-A	M-A		DR			FD		2			DS	BA		1st FG%	10-23	43.5%
1	Reggie Perry	F		6-12	0-1	12:15	2	10	12	3	10	24			0	1	0	22	3PT%	1-7	
	Abdul Ado																				14.3%
0				2-3	0.0	2.2	4	2	6	4	1	6	2	1	0	0	0	16	FT%	7-10	70%
	Nick Weathers	spoon G	34:37	4-5	1-2	2-2	1	7	8	4	3	6	9	1 2	0	1	0	13	2nd FG%	18-26	70% 69.2%
	D.J. Stewart J	spoon G Ir. G	34:37 38:16	4-5 6-9	1-2 4-5	2-2 4-4	1 2	7	8	4 4 2	3	6 11 20	9	2	1 0	1	0	13 16	2 nd FG% 3PT%	18-26 4-5	70% 69.2% 80.0%
	D.J. Stewart J Robert Wooda	spoon G Ir. G	34:37 38:16 34:19	4-5 6-9 7-10	1-2 4-5 0-1	2-2 4-4 0-1	1 2 0	7 2 2	8 4 2	4 2 0	3 4 1	6 11 20 14	9 1 0	2	0 1 0	1 0 1	0	13 16 17	2nd FG% 3PT% FT%	18-26 4-5 18-20	70% 69.2% 80.0% 90%
	D.J. Stewart J Robert Wooda Tyson Carter	spoon G Ir. G	34:37 38:16 34:19 24:45	4-5 6-9 7-10 2-8	1-2 4-5 0-1 0-3	2-2 4-4 0-1 4-4	1 2 0	7 2 2 3	8 4 2 3	4 4 2 0 1	3 4 1 2	6 11 20 14 8	9 1 0 2	2 0	0 1 0 1 0	1 0 1 0	0 0 0 1	13 16 17	2nd FG% 3PT% FT% GM FG%	18-26 4-5 18-20 28-49	70% 69.2% 80.0% 90% 57.1%
	D.J. Stewart J Robert Wooda Tyson Carter Prince Oduro	spoon G ir. G ard II G	34:37 38:16 34:19 24:45 05:12	4-5 6-9 7-10 2-8 0-1	1-2 4-5 0-1 0-3 0-0	2-2 4-4 0-1 4-4 0-0	1 2 0 0	7 2 2 3 0	8 4 2 3 0	4 2 0 1 0	3 4 1 2 0	6 11 20 14 8 0	2 9 1 0 2	2 0 0	0 1 0 1 0 0	1 0 1 0 0	0 0 1 0	13 16 17 1 -9	2nd FG% 3PT% FT% GM FG% 3PT%	18-26 4-5 18-20 28-49 5-12	70% 69.2% 80.0% 90% 57.1% 41.7%
5	D.J. Stewart J Robert Wooda Tyson Carter Prince Oduro Iverson Molina	spoon G Ir. G ard II G	34:37 38:16 34:19 24:45 05:12 05:35	4-5 6-9 7-10 2-8	1-2 4-5 0-1 0-3	2-2 4-4 0-1 4-4	1 2 0	7 2 2 3	8 4 2 3	4 4 2 0 1 0 0	3 4 1 2	6 11 20 14 8	9 1 0 2 0	2 0	0 1 0 1 0	1 0 1 0	0 0 0 1	13 16 17 1 -9	2nd FG% 3PT% FT% GM FG% 3PT% FT%	18-26 4-5 18-20 28-49 5-12 25-30	70% 69.2% 80.0% 90% 57.1% 41.7% 83.3%
5 22	D.J. Stewart J Robert Wooda Tyson Carter Prince Oduro	spoon G Ir. G ard II G	34:37 38:16 34:19 24:45 05:12	4-5 6-9 7-10 2-8 0-1 1-1	1-2 4-5 0-1 0-3 0-0	2-2 4-4 0-1 4-4 0-0 0-0	1 2 0 0 0 0	7 2 2 3 0	8 4 2 3 0	4 2 0 1 0	3 4 1 2 0	6 11 20 14 8 0 2	2 9 1 0 2	2 0 0 0	0 1 0 1 0 0	1 0 1 0 0	0 0 0 1 0 0	13 16 17 1 -9	2nd FG% 3PT% FT% GM FG% 3PT% FT%	18-26 4-5 18-20 28-49 5-12 25-30	70% 69.2% 80.0% 90% 57.1% 41.7%
5 22	D.J. Stewart J Robert Wooda Tyson Carter Prince Oduro Iverson Molina KeyShawn Fe Quinten Post	spoon G Ir. G ard II G	34:37 38:16 34:19 24:45 05:12 05:35 03:04	4-5 6-9 7-10 2-8 0-1 1-1 0-0	1-2 4-5 0-1 0-3 0-0 0-0	2-2 4-4 0-1 4-4 0-0 0-0 1-2	1 2 0 0 0 0 0	7 2 2 3 0 0	8 4 2 3 0 0	4 4 2 0 1 0 0 0	3 4 1 2 0 0	6 11 20 14 8 0 2	9 1 0 2 0 0	2 2 0 0 0	0 1 0 0 0 0	1 0 1 0 0 0 0	0 0 0 1 0 0	13 16 17 1 -9 -4	2nd FG% 3PT% FT% GM FG% 3PT% FT%	18-26 4-5 18-20 28-49 5-12 25-30	70% 69.2% 80.0% 90% 57.1% 41.7% 83.3%
5 22 32 ear	D.J. Stewart J Robert Wooda Tyson Carter Prince Oduro Iverson Molina KeyShawn Fe Quinten Post n	spoon G Ir. G ard II G	34:37 38:16 34:19 24:45 05:12 05:35 03:04	4-5 6-9 7-10 2-8 0-1 1-1 0-0	1-2 4-5 0-1 0-3 0-0 0-0 0-0	2-2 4-4 0-1 4-4 0-0 0-0 1-2 0-0	1 2 0 0 0 0 0 0	7 2 2 3 0 0 0	8 4 2 3 0 0 0	4 4 2 0 1 0 0 0 0	3 4 1 2 0 0	6 11 20 14 8 0 2 1	9 1 0 2 0 0	2 2 0 0 0 0 0	0 1 0 0 0 0	1 0 1 0 0 0 0	0 0 0 1 0 0	13 16 17 1 -9 -4	2nd FG% 3PT% FT% GM FG% 3PT% FT%	18-26 4-5 18-20 28-49 5-12 25-30	70% 69.2% 80.0% 90% 57.1% 41.7% 83.3%
5 22 32	D.J. Stewart J Robert Wooda Tyson Carter Prince Oduro Iverson Molina KeyShawn Fe Quinten Post n	spoon G Ir. G ard II G	34:37 38:16 34:19 24:45 05:12 05:35 03:04	4-5 6-9 7-10 2-8 0-1 1-1 0-0 0-0	1-2 4-5 0-1 0-3 0-0 0-0 0-0	2-2 4-4 0-1 4-4 0-0 0-0 1-2 0-0	1 2 0 0 0 0 0 0	7 2 2 3 0 0 0	8 4 2 3 0 0 0	4 4 2 0 1 0 0 0 0	3 4 1 2 0 0 1	6 11 20 14 8 0 2 1 0	2 9 1 0 2 0 0 0 0	2 2 0 0 0 0 0 0 8	0 1 0 0 0 0 0 0	1 0 1 0 0 0 0	0 0 0 0 0 0	13 16 17 1 -9 -4 -5 -2	2nd FG% 3PT% FT% GM FG% 3PT% FT%	18-26 4-5 18-20 28-49 5-12 25-30	70% 69.2% 80.0% 90% 57.1% 41.7% 83.3%
5 22 32 ear	D.J. Stewart J Robert Wooda Tyson Carter Prince Oduro Iverson Molina KeyShawn Fe Quinten Post n	spoon G Ir. G ard II G	34:37 38:16 34:19 24:45 05:12 05:35 03:04	4-5 6-9 7-10 2-8 0-1 1-1 0-0 0-0	1-2 4-5 0-1 0-3 0-0 0-0 0-0 5-12	2-2 4-4 0-1 4-4 0-0 0-0 1-2 0-0	1 2 0 0 0 0 0 0 0 9	7 2 2 3 0 0 0 1 27	8 4 2 3 0 0 0 1 36	4 4 2 0 1 0 0 0 0	3 4 1 2 0 0 1 0	6 11 20 14 8 0 2 1 0 0	2 9 1 0 2 0 0 0	2 0 0 0 0 0 8	0 1 0 1 0 0 0 0 0	1 0 1 0 0 0 0	0 0 0 1 0 0 0	13 16 17 1 -9 -4 -5 -2	2nd FG% 3PT% FT% GM FG% 3PT% FT%	18-26 4-5 18-20 28-49 5-12 25-30	70% 69.2% 80.0% 90% 57.1% 41.7% 83.3%
5 22 32 ear	D.J. Stewart J Robert Wooda Tyson Carter Prince Oduro Werson Molina Key Shawn Fe Quinten Post In	spoon G Ir. G ard II G ar ar azel	34:37 38:16 34:19 24:45 05:12 05:35 03:04 00:38	4-5 6-9 7-10 2-8 0-1 1-1 0-0 0-0 28-49	1-2 4-5 0-1 0-3 0-0 0-0 0-0 5-12	2-2 4-4 0-1 4-4 0-0 0-0 1-2 0-0 25-30	1 2 0 0 0 0 0 0 0 9	7 2 2 3 0 0 0 1 27	8 4 2 3 0 0 0 1 36	4 4 2 0 1 0 0 0 0	3 4 1 2 0 0 1 0	6 11 20 14 8 0 2 1 0 0	2 9 1 0 2 0 0 0 0 16 To	2 0 0 0 0 0 0 8 schn	0 1 0 1 0 0 0 0 0	1 0 1 0 0 0 0 0	0 0 0 1 0 0 0 0	13 16 17 1 -9 -4 -5 -2	2nd FG% 3PT% FT% GM FG% 3PT% FT%	18-26 4-5 18-20 28-49 5-12 25-30	70% 69.2% 80.0% 90% 57.1% 41.7% 83.3%
5 22 32 ear	D.J. Stewart J Robert Woods Tyson Carter Prince Oduro Iverson Molina Key Shawn Fe Quinten Post In Is	spoon G Ir. G Ir. G Ir	34:37 38:16 34:19 24:45 05:12 05:35 03:04 00:38	4-5 6-9 7-10 2-8 0-1 1-1 0-0 0-0 28-49	1-2 4-5 0-1 0-3 0-0 0-0 0-0 5-12 Point	2-2 4-4 0-1 4-4 0-0 0-0 1-2 0-0 25-30	1 2 0 0 0 0 0 0 0 9	7 2 2 3 0 0 0 0 1 27	8 4 2 3 0 0 0 0 1 36	4 4 2 0 1 0 0 0 0 1 14	3 4 1 2 0 0 1 0	6 11 20 14 8 0 2 1 0 0	2 9 1 0 2 0 0 0	2 0 0 0 0 0 0 8 schn	0 1 0 1 0 0 0 0 0	1 0 1 0 0 0 0	0 0 0 1 0 0 0 0	13 16 17 1 -9 -4 -5 -2	2nd FG% 3PT% FT% GM FG% 3PT% FT%	18-26 4-5 18-20 28-49 5-12 25-30	70% 69.2% 80.0% 90% 57.1% 41.7% 83.3%
5 22 32 ear ota	D.J. Stewart J Robert Wooda Tyson Carter Prince Oduro Werson Molina Key Shawn Fe Quinten Post In	spoon G Ir. G Ir. G Ir	34:37 38:16 34:19 24:45 05:12 05:35 03:04 00:38 MS 17 (2 rd	4-5 6-9 7-10 2-8 0-1 1-1 0-0 0-0 28-49	1-2 4-5 0-1 0-3 0-0 0-0 0-0 5-12 Point Turn Paint	2-2 4-4 0-1 4-4 0-0 0-0 1-2 0-0 25-30	1 2 0 0 0 0 0 0 0 9	7 2 2 3 0 0 0 0 1 27	8 4 2 3 0 0 0 0 1 36	4 4 2 0 1 0 0 0 0	3 4 1 2 0 0 1 0	6 11 20 14 8 0 2 1 0 0	2 9 1 0 2 0 0 0 0 16 To	2 0 0 0 0 0 8 echn	0 1 0 1 0 0 0 0 0	1 0 1 0 0 0 0 0	0 0 0 1 0 0 0 0 1 1 1s::N	13 16 17 1 -9 -4 -5 -2	2nd FG% 3PT% FT% GM FG% 3PT% FT%	18-26 4-5 18-20 28-49 5-12 25-30	70% 69.2% 80.0% 90% 57.1% 41.7% 83.3%



- Tennessee had no answer for 15th-ranked Kentucky on Feb. 8, 2020, falling to the Wildcats, 77-64, at Thompson-Boling Arena,
- In his first-ever taste of the heated border rivalry, freshman **Santiago Vescovi** led the Vols offensively, tying his career-high for points with 18.

 Senior **Jordan Bowden** and junior **John Fulkerson** both added 16 points for the Big
- Orange, as Bowden finished with a team-high nine rebounds.
- Tennessee junior Yves Pons finished the game with four blocks, extending his streak of consecutive games with at least one block to 23.
- Immanuel Quickley led Kentucky with 18 points.
- In the first half LIK went on an 8-0 run to build an 11-point lead. The Vols responded with
- If the first fiall, VK well off all 8-0 full to build all repoint lead. The vois responded with their own 5-0 scoring streak to make it a six-point game, 26-20.
 The Wildcats hung tough and built on their lead, but Fulkerson closed out the first half with a pair of free throws to cut Kentucky's halftime lead to seven, 37-30.
- **At the break, Fulkerson led the Vols with 12 points, eight of which came at the foul line.

 The junior also recorded four rebounds in the first 20 minutes.

 Coming out of the break, Fulkerson scored Tennessee's first three points of the second
- half, and Vescovi followed with one of his four 3-pointers of the afternoon
- With just more than nine minutes left in the contest, Vescovi hit his third triple of the half to bring the Vols within four points, but Kentucky had an answer for every charge Tennessee attempted to mount down the stretch.



- 20-point outputs from senior Jordan Bowden and junior John Fulkerson, along with junior Yves Pons' second career double-double, propelled the Tennessee basketball team past Alabama, 69-68, on Feb. 4, 2020, in Tuscaloosa.

 • The win ended Tennessee's three-game losing skid and was the first time the Vols
- overcame a 15-point deficit to win a game since knocking off Alabama in March of 2017 Coming into the game, Alabama was the SEC's highest-scoring offense. The Vols held the Crimson Tide under 70 points for just the second time during league play this year.
- The Vols were led by Fulkerson's career-high 22 points, with 14 coming in the first half.
- Fulkerson also added a season-high-tying three blocks.

 Bowden's 20 points were the third time he's reached 20 this season, with 16 coming in the second half. Bowden was also huge on the defensive end, nabbing a career-high
- six steals. Pons added 12 points and pulled in a career-high 14 rebounds. Eight of his 14 rebounds came on the offensive glass, helping to keep alive multiple key possessions in the second
- The contest was the first time the Vols had multiple 20-point scorers since last season's
- weet Sixteen showdown against Purdue.

 To get things going, the Crimson Tide knocked down six of their first 12 attempts from the field to take a 16-10 advantage at the 11:25 mark of the first half.
- As the half progressed, Alabama stretched its lead to as many as 15 points. However, a late run--spearheaded by six consecutive points from Fulkerson--meant the Crimson Tide took a 40-32 lead into the locker room.
- Out of the break, both squads went bucket-for-bucket, allowing Alabama to hold a
- 50-43 lead as the second frame neared its midpoint.

 Over the next three minutes, the Vols used an 11-3 run to take their first lead since the 18:44 mark of the first half, holding a slim 54-53 advantage with 8:22 remaining. The next four minutes saw the teams trade the lead four times, with the largest lead
- during that stretch being three points in favor of the Crimson Tide.

 In the final minutes, two timely buckets, steady free-throw shooting and a clutch rejection from Pons as time was expiring put a lid on the road triumph.

						02115	Ark 30 Th	ans	as at	t Te	nne	roni	e No, To	m							ndance:
4																		Officia	nls: Joe Lindso	r, Kelih Ki	tie, Wil
4rkar	nsas - 61		R	ecord: 1			_		_			_	_	_	_	_		_	_		
	Name		Min	FG	3P	FT		bou			uts RD	TΡ	AS	то	ST		cks	+/-	1 st FG%	ting By	Period 28
				M-A	M-A	M-A		(R								BS	BA		181 PG%		28
	Adrio Bailey	F		2-4	2-3	0-0	0	3	3	5	0	6	0	1	2	0	0	-3	ET%	6-7	85
	Reggie Chane			4-4	0-0	2-3	4	2	6	4	4	10	2	2	1	0	0	1	and FG%	8-24	33
3	Desi Sills	0		2-14	0.0	5-8	0	2	4 2	4	4		0	3	0	0	1	-16	2-103 3PT9		33
5	Jalen Harris			0-1		0-0						0			2		0		ET%	20-29	33
	Jimmy Whitt J	r. G		4-13	0-0	11-16	0	2	2	1	10	19	1	1	3	0	2	-21	GM EGS.	15-49	30
	Mason Jones		24:10	1-10	1-5	6-6	0	2	2	3	4	9	2	3	0	0	2	-17	3PTS		31
0	Jeantal Cylla		18:20	1-1	0-0	2-3	1	0	1	3	1	4	1	0	0	0	0	-5	ET%	26-36	72
	Ethan Henders	son	16:37	1-2	0-0	0-0	1	3	4	3	0	2	0	0	1	0	1	-19	Dee	1 Ball Re	work
	Jamario Bell		05:21	0-0	0-0	0-0	0	1	1	2	0	0	0	0	0	2	0	-4			
	Emeka Obuku	velu	01:50	0-0	0-0	0-0	1	1	2	0	0	0	0	0	0	0	0	-2			
	Ty Stevens		00:35	0-0	0-0	0-0	0	0	0	0	0	0	0	0	0	0	0	1	l.		
Tear							2	0	2			0	_	1							
	18			15-49	5-16	26-36	11	18	29	28	26	61	6	14	9	2	6	-21			
I ota																	183:1	ONE			
	essee - 82		R	ecord: 1			D.	har	male:	E.										ian Du	Dowland
Fenn	_			FG	3P	FT M44		bou			uis m	ΤP	AS	TO	ST		ocks	+/-		ting By	
Tenn NO.	Name		Min	FG M-A	3P M-A	FT M-A	OR	DR	TOT	PF	FD		AS	то	ST	B#	cks BA	+/-	Shoo	11-23	47
NO.	Name John Fulkerso		Min 27:43	FG M-A 4-6	3P M-A 0-1	FT M-A 6-8	OR 2	DR 6	TOT 8	4	FD 6	14		то	ST 1	B8 88	BA 0	*/-	Shoo 1st FG%	11-23	47 44
NO. 10	Name		Min 27:43 20:09	FG M-A	3P M-A	FT M-A	OR	DR	TOT	PF	FD		AS	TO 1 3	ST	B#	cks BA	+/-	Shoo 1 ⁵² FG% 3PT9	11-23	47 44 77
NO. 10 13 23	Name John Fulkerso Jalan Johnson Jordan Bowde	n G	Min 27:43 20:09 38:12	FG M A 4-8 1-3 7-18	3P M.A 0-1 0-2 2-7	6-8 2-2 0-0	2 0 0	6 3 6	8 3	# 4 5	6 0 1	14 4 18	0 1 3	10 1 3 2	ST 1 2 0	88 1 2 0	BA 0 0	+/- 22 12 20	Shoo 1 st FG% 3PT%	11-23 4-9 14-18 15-30	47 44 77 50
NO. 10 13 23 25	Name John Fulkerso Jelen Johnson Jordan Bowde Santiago Vaso	n G	Min 27:43 20:09 38:12 30:36	FG MA 4-6 1-3 7-16 6-10	3P MA 0-1 0-2 2-7 3-4	FT M-A 6-8 2-2 0-0 5-6	0R 0 0 0	6 3 6 1	8 3 6	4 5 1 5	6 0 1 5	14 4 18 20	0 1 3 8	10 1 3 2 3	ST 1 2 0 1	88 1 2 0 0	BA 0 0 0 0	+/- 22 12 20 15	Shoo 1 st FG% 3PT% FT% 2 nd FG%	11-23 4-9 14-18 15-30	47 44 77 50 28
NO. 10 13 23 25 35	Name John Fulkerso Jalan Johnson Jordan Bowde Santiago Veso Yves Pons	n G	Min 27:43 20:09 38:12 30:36 31:18	FG M-A 4-8 1-3 7-18 6-10 5-8	3P M.A 0-1 0-2 2-7	6-8 2-2 0-0	0 0 0 0 1	6 3 6 1 3	8 3 6	# 4 5 1 5 3	6 0 1 5 2	14 4 18 20 12	0 1 3 8 1	1 3 2 3	1 2 0 1	88 1 2 0	BA 0 0	22 12 20 15	Shoot 1st FG% 3PT% FT% 2nd FG% 3PT% FT% GM FG%	11-23 4-9 14-18 15-30 2-7 10-12 28-53	47 44 77 50 28 83 49
NO. 10 13 23 25 35	Name John Fulkerso Jelen Johnson Jordan Bowde Santiago Vaso	en G covi G coua	Min 27:43 20:09 38:12 30:36	FG MA 4-6 1-3 7-16 6-10	3P MA 0-1 0-2 2-7 3-4 1-1	68 2-2 0-0 5-6 1-1	0R 0 0 0	6 3 6 1	8 3 6 1 4	4 5 1 5	6 0 1 5	14 4 18 20	0 1 3 8	10 1 3 2 3	ST 1 2 0 1	88 1 2 0 0	0 0 0 0 0	+/- 22 12 20 15	Shoo 1st FG% 3PT% FT% 2nd FG% 3PT% FT% GM FG% 3PT%	11.23 4.9 14.18 15.30 2.7 10.12 26.53 6.16	47 44 77 50 28 83 49 37
NO. 10 13 23 25 35 21 0	John Fulkerso Jalan Johnson Jordan Bowde Santiago Veso Yves Pons Olivier Nikamh Davonte Gaine	en G covi G coua	Min 27:43 20:09 38:12 30:36 31:18 18:36	FG M-A 4-8 1-3 7-18 6-10 5-8 2-2	3P M-A 0-1 0-2 2-7 3-4 1-1 0-0	FT M-A 6-8 2-2 0-0 5-6 1-1 6-8	0R 2 0 0 0 1	6 3 6 1 3 3	8 3 6 1 4 6	9F 4 5 1 5 3 4	6 0 1 5 2	14 4 18 20 12 10	0 1 3 8 1 2	1 3 2 3 1 1	1 2 0 1 0 0 0 3	88 1 2 0 0 1 1	0 0 0 0 0 0	12 12 20 15 11 10 12	Shoo 1st FG% 3PT% FT% 2nd FG% 3PT% FT% GM FG% 3PT%	11.23 4.9 14.18 15.30 2.7 10.12 26.53 6.16 24.30	47 44 77 50 28 83 49 37 80
NO. 10 13 23 25 35 21 0	John Fulkerso Jalan Johnson Jordan Bowde Santiago Veso Yves Pons Olivier Nkamh	en G covi G coua	Min 27:43 20:09 38:12 30:36 31:18 18:36 25:42	FG MA 4-8 1-3 7-18 6-10 5-8 2-2 1-5	3P M-A 0-1 0-2 2-7 3-4 1-1 0-0 0-1	FT M-A 6-8 2-2 0-0 5-6 1-1 6-8 4-5	0R 0 0 0 1 3	BR 8 3 6 1 3 5	8 3 6 1 4 6 7	# 4 5 1 5 3 4 3	6 0 1 5 2 5 7	14 4 18 20 12 10 6	0 1 3 8 1 2	1 3 2 3 1 1	1 2 0 1 0 0 0	BB 1 2 0 0 1 1 1	0 0 0 0 0 0	+/- 22 12 20 15 11	Shoo 1st FG% 3PT% FT% 2nd FG% 3PT% FT% GM FG% 3PT%	11.23 4.9 14.18 15.30 2.7 10.12 26.53 6.16	47 44 77 50 28 83 49 37 80
NO. 10 13 23 25 35 21 0 34 3	Name John Fulkerso Jajan Johnson Jordan Bowde Santiago Veso Yves Pons Olivier Nixamh Davorite Gaine Uros Pjavsic	en G covi G G oua	Min 27:43 20:09 38:12 30:36 31:18 18:36 25:42 03:58 01:50	FG M-A 4-6 1-3 7-16 6-10 5-8 2-2 1-5 0-2	3P MA 0-1 0-2 2-7 3-4 1-1 0-0 0-1 0-0	FT M-A 6-8 2-2 0-0 5-6 1-1 6-8 4-5 0-0	0R 0 0 0 1 3 2 0	BR 8 3 6 1 3 3 5 1	8 3 6 1 4 6 7	5 1 5 3 4 3 0	FD 6 0 1 5 2 5 7 0	14 4 18 20 12 10 8 0	AS 0 1 3 8 1 2 1 0	1 3 2 3 1 1 0 0	1 2 0 1 0 0 3 0 0	88 1 2 0 0 1 1 1 1 0 0	0 0 0 0 0 0 0 0	+/- 22 12 20 15 11 10 12 2	Shoo 1st FG% 3PT% FT% 2nd FG% 3PT% FT% GM FG% 3PT%	11.23 4.9 14.18 15.30 2.7 10.12 26.53 6.16 24.30	47 44 77 50 28 83 49 37 80
NO. 10 13 23 25 35 21 0 34 3 4	Name John Fulkerso Jalan Johnson Jordan Bowde Santiago Visso Yves Pons Olivier Nisamh Dévorite Gáine Uros Plavsio Drew Pember	en G covi G G oua	Min 27:43 20:09 38:12 30:36 31:18 18:36 25:42 03:58	FG M-A 4-6 1-3 7-16 6-10 5-8 2-2 1-5 0-2 0-0	3P MA 0-1 0-2 2-7 3-4 1-1 0-0 0-1 0-0 0-0	FT M-A 6-8 2-2 0-0 5-6 1-1 6-8 4-5 0-0 0-0	0R 0 0 0 1 3 2	8 3 6 1 3 5 1 0	8 3 6 1 4 6 7 1	5 1 5 3 4 3 0	6 0 1 5 2 5 7 0 0	14 4 18 20 12 10 6 0	0 1 3 8 1 2 1 0 0	1 3 2 3 1 1 0 0 0	1 2 0 1 0 0 0 3 0	BB 1 2 0 0 1 1 1 0	0 0 0 0 0 0 0 0 0 0	12 12 20 15 11 10 12 2	Shoo 1st FG% 3PT% FT% 2nd FG% 3PT% FT% GM FG% 3PT%	11.23 4.9 14.18 15.30 2.7 10.12 26.53 6.16 24.30	47 44 77 50 28 83 49 37 80
NO. 10 13 23 25 35 21 0 34 3 4	Name John Fulkerso Jajan Johnson Jordan Bowde Santiago Veso Yves Pons Ojkier Niamh Davorte Gaine Uros Pjavsic Drew Pember Jacob Fleschr Brock Jancek	en G covi G G oua	Min 27:43 20:09 38:12 30:36 31:18 18:36 25:42 03:58 01:50 01:21	FG M-A 4-6 1-3 7-16 6-10 5-8 2-2 1-5 0-2 0-0 0-0	3P M-A 0-1 0-2 2-7 3-4 1-1 0-0 0-1 0-0 0-0 0-0	FT M-A 6-8 2-2 0-0 5-6 1-1 6-8 4-5 0-0 0-0 0-0	0R 0 0 0 1 3 2 0 0	6 3 6 1 3 3 5 1 0	8 3 6 1 4 6 7 1 0	5 1 5 3 4 3 0 0	80 0 1 5 2 5 7 0 0	14 4 18 20 12 10 6 0 0	AS 0 1 3 8 1 2 1 0 0 1 1	1 3 2 3 1 1 0 0 0 0 0	ST 1 2 0 1 0 0 3 0 0 0 0	BB 88 1 2 0 0 1 1 1 1 0 0 0 0	0 0 0 0 0 0 0 0 0 0 0 0 0 0 0 0 0 0 0	22 12 20 15 11 10 12 2 0	Shoo 1st FG% 3PT% FT% 2nd FG% 3PT% FT% GM FG% 3PT%	11.23 4.9 14.18 15.30 2.7 10.12 26.53 6.16 24.30	47 44 77 50 28 83 49 37 80
NO. 10 13 23 25 35 21 0 34 3 4 30	Name John Fulkerso John Fulkerso John Johnson Jordan Bowde Santiago Vesc Yves Pons Ojivier Nkamh Davorte Gaine Uros Pjavsic Drew Pember Jacob Fleschr Brock Jancek	en G covi G G oua	Min 27:43 20:09 38:12 30:36 31:18 18:36 25:42 03:58 01:50 01:21	FG M-A 4-6 1-3 7-16 6-10 5-8 2-2 1-5 0-2 0-0 0-0	3P M-A 0-1 0-2 2-7 3-4 1-1 0-0 0-1 0-0 0-0 0-0	FT M-A 6-8 2-2 0-0 5-6 1-1 6-8 4-5 0-0 0-0 0-0	2 0 0 0 1 3 2 0 0 1 1 3 1	6 3 6 1 3 5 1 0 0	8 3 6 1 4 6 7 1 0 1 1 1	# 4 5 1 5 3 4 3 0 0 1 0	80 0 1 5 2 5 7 0 0	14 4 18 20 12 10 6 0 0	AS 0 1 3 8 1 2 1 0 0 1 1	TO 1 3 2 3 1 1 0 0 0 0 0 0 0 0	ST 1 2 0 1 0 0 3 0 0 0 0	BB 88 1 2 0 0 1 1 1 1 0 0 0 0	0 0 0 0 0 0 0 0 0 0 0 0 0 0 0 0 0 0 0	22 12 20 15 11 10 12 2 0	Shoo 1st FG% 3PT% FT% 2nd FG% 3PT% FT% GM FG% 3PT%	11.23 4.9 14.18 15.30 2.7 10.12 26.53 6.16 24.30	47 44 77 50 28 83 49 37 80
NO. 10 13 23 25 35 21 0 34 30 Tear	Name John Fulkerso John Fulkerso John Johnson Jordan Bowde Santiago Vesc Yves Pons Ojivier Nkamh Davorte Gaine Uros Pjavsic Drew Pember Jacob Fleschr Brock Jancek	en G covi G G oua	Min 27:43 20:09 38:12 30:36 31:18 18:36 25:42 03:58 01:50 01:21	FG MA 4-8 1-3 7-18 6-10 5-8 2-2 1-5 0-2 0-0 0-0 0-1	3P M-A 0-1 0-2 2-7 3-4 1-1 0-0 0-1 0-0 0-0 0-0	FT M-A 6-8 2-2 0-0 5-6 1-1 6-8 4-5 0-0 0-0 0-0	0R 2 0 0 1 3 2 0 0 1 1 3 1	6 3 6 1 3 3 5 1 0 0	8 3 6 1 4 6 7 1 0 1 1 2	# 4 5 1 5 3 4 3 0 0 1 0	6 0 1 5 2 5 7 0 0 0 0	14 4 18 20 12 10 6 0 0 0	AS 0 1 3 8 1 2 1 0 0 1 1 0 17	TO 1 3 2 3 1 1 0 0 0 0 0 0 0 0 11	ST 1 2 0 1 0 0 3 0 0 0 0 0 7	88 1 2 0 0 0 1 1 1 1 0 0 0 0 0	0 0 0 0 0 0 0 0 0 0 0 0 0 0 0 0 0 0 0	+/- 22 12 20 15 11 10 12 2 2 0	Shoo 1st FGS 3PTS FTS 2nd FGS 3PTS FTS GM FGS 3PTS FTS	11.23 4.9 14.18 15.30 2.7 10.12 26.53 6.16 24.30	47 44 77 50 28 83 49 37 80
NO. 10 13 23 25 32 21 0 34 3 4 30 Tear	Name John Fulkerso Jalan Johnson Jordan Bowde Santiago Veso Santiago Veso Ojivier Niamh Devorte Gaine Uros Pjavsic Drew Pember Jacob Flescht Brock Jancek m	n G covi G coua es	Min 27:43 20:09 38:12 30:36 31:18 18:36 25:42 03:58 01:50 01:21 00:35	FG M-A 4-8 1-3 7-18 6-10 5-8 2-2 1-5 0-2 0-0 0-1 26-53	3P M-A 0-1 0-2 2-7 3-4 1-1 0-0 0-1 0-0 0-0 0-0	FT M-A 6-8 2-2 0-0 5-6 1-1 6-8 4-5 0-0 0-0 0-0	0R 2 0 0 1 3 2 0 0 1 1 1 1	6 3 6 1 3 3 5 1 0 0 0 1 29	8 3 6 1 4 6 7 1 0 1 1 2	#F 4 5 1 5 3 4 3 0 0 1 1 0 26	80 6 0 1 5 2 5 7 0 0 0 0	14 4 18 20 12 10 6 0 0 0 0 8 2	AS 0 1 3 8 1 2 1 0 0 1 1 0 T	TO 1 3 2 3 1 1 0 0 0 0 0 0 0 0 11	ST 1 2 0 1 0 0 0 0 0 0 0 0 0 0 0 0 0 0 0 0	88 1 2 0 0 0 1 1 1 1 0 0 0 0 Fot	0 0 0 0 0 0 0 0 0 0 0 0 0 0 0 0 0 0 0	122 122 20 15 11 10 12 2 2 0 1	Shoo 1st FGS 3PTS FTS 2nd FGS 3PTS FTS GM FGS 3PTS FTS	11.23 4.9 14.18 15.30 2.7 10.12 26.53 6.16 24.30	47 44 77 50 28 83 49 37 80
NO. 10 13 23 25 32 21 0 34 3 4 30 Tear	Name John Fulkerso Jalan Johnson Jordan Bowde Santiago Veso Santiago Veso Ojivier Niamh Devorte Gaine Uros Pjavsic Drew Pember Jacob Flescht Brock Jancek m	n G covi G coula cos	Min 27:43 20:09 38:12 30:36 31:18 18:36 25:42 03:58 01:50 01:21 00:35	FG M-A 4-8 1-3 7-18 6-10 5-8 2-2 1-5 0-2 0-0 0-1 26-53	3P M-A 0-1 0-2 2-7 3-4 1-1 0-0 0-1 0-0 0-0 0-0 0-0	FT M-A 6-8 2-2 0-0 5-6 1-1 6-8 4-5 0-0 0-0 0-0 0-0 0-0 0-0 0-0 0-0 0-0 0	0R 2 0 0 1 3 2 0 0 1 1 1 1	6 3 6 1 3 3 5 1 0 0 0 1 29	707 8 3 6 1 4 6 7 1 0 1 1 1 2 40	#F 4 5 1 5 3 4 3 0 0 1 1 0 26	80 6 0 1 5 2 5 7 0 0 0 0	14 4 18 20 12 10 6 0 0 0 0 8 2	AS 0 1 3 8 1 2 1 0 0 1 1 0 T	TO 1 3 2 3 1 1 0 0 0 0 0 0 0 0 0 0 0 0 0 0 0 0 0	ST 1 2 0 1 0 0 0 0 0 0 0 0 0 0 0 0 0 0 0 0	88 1 2 0 0 1 1 1 1 0 0 0 0 Fot	0 0 0 0 0 0 0 0 0 0 0 0 0 0 0 0 0 0 0	122 122 20 15 11 10 12 2 2 0 1	Shoo 1st FGS 3PTS FTS 2nd FGS 3PTS FTS GM FGS 3PTS FTS	11.23 4.9 14.18 15.30 2.7 10.12 26.53 6.16 24.30	47 44 77 50 28 83 49 37 80
NO. 10 13 23 25 35 21 0 34 3 4 30 Tear Tota	Name John Fukerso Jolkin Johnson Jolkin Johnson Jolkin Johnson Jolkin Johnson Jolkin Johnson J	n G covi G coua es	Min 27:43 20:09 38:12 30:36 31:18 18:36 25:42 03:58 01:50 01:21 00:35	FG M-A 4-8 1-3 7-18 6-10 5-8 2-2 1-5 0-2 0-0 0-1 26-53	3P M-A 0-1 0-2 2-7 3-4 1-1 0-0 0-0 0-0 0-0 0-0 0-0 0-0 0-0	FT M-A 6-8 2-2 0-0 5-6 1-1 6-8 4-5 0-0 0-0 0-0 0-0 0-0 0-0 0-0 0-0 0-0 0	0R 2 0 0 0 1 3 2 0 0 1 1 1 1	6 3 6 1 3 3 5 1 0 0 0 1 1 29 AF	TOF 8 3 6 1 4 6 7 1 0 1 1 2 40	#F 4 5 1 5 3 4 4 3 0 0 1 1 0 26	80 6 0 1 5 2 5 7 0 0 0 0	14 4 18 20 12 10 6 0 0 0 0 82	AS 0 1 3 8 1 2 1 0 0 1 7 Tod I	1 3 2 3 1 1 0 0 0 0 0 0 11 echi	ST 1 2 0 1 0 0 0 0 0 0 0 0 0 0 0 0 0 0 0 0	88 1 2 0 0 0 1 1 1 1 0 0 0 0 0 0 0 0 0 0 0	0 0 0 0 0 0 0 0 0 0 0 0 0 0 0 0 0 0 0	122 122 20 15 11 10 12 2 2 0 1	Shoo 1st FGS 3PTS FTS 2nd FGS 3PTS FTS GM FGS 3PTS FTS	11.23 4.9 14.18 15.30 2.7 10.12 26.53 6.16 24.30	47 44 77 50 28 83 49 37 80
NO. 10 13 23 25 35 21 0 34 30 Tear Tota	Name John Fukerso Jajan Johnson Jajan Johnson Jajan Johnson Jajan Johnson Jajan Johnson Jordan Bowde Santiago Visso Yives Pons Olylien Nisamin Dersorte Gaine Lucas Pjävsib Lucas Pjävsib Jacob Flaschr Berock Jancek m des set lead t Scorring Run d Changes	m G out out out out an an ARK 3 (1 ⁸¹ 19:34)	Min 27:43 20:09 38:12 30:36 31:18 18:36 25:42 03:58 01:50 01:21 00:35	FG M-A 4-8 1-3 7-18 6-10 5-8 2-2 1-5 0-2 0-0 0-1 26-53	3P M-A 0-1 0-2 2-7 3-4 1-1 0-0 0-0 0-0 0-0 0-0 0-0 0-0 0-0 0-0	FT M-A 6-8 2-2 0-0 5-6 1-1 6-8 4-5 0-0 0-0 0-0 0-0 0-0 0-0 0-0 0-0 0-0 0	0R 2 0 0 0 1 3 2 0 0 1 1 1 1	6 3 6 1 3 3 5 1 0 0 0 1 1 29 AF	TOT 8 3 6 1 4 6 7 1 0 1 1 2 40 RK T 0 6	#F 4 5 1 5 3 4 3 0 0 1 1 0 26 ENI 8	80 6 0 1 5 2 5 7 0 0 0 0	14 4 18 20 12 10 6 0 0 0 0 8 2	AS 0 1 3 8 1 2 1 0 0 1 7 Tod I	TO 1 3 2 3 1 1 0 0 0 0 0 0 0 0 0 0 0 0 0 0 0 0 0	ST 1 2 0 1 0 0 0 0 0 0 0 0 0 0 0 0 0 0 0 0	88 1 2 0 0 0 1 1 1 1 0 0 0 0 0 0 0 0 0 0 0	0 0 0 0 0 0 0 0 0 0 0 0 0 0 0 0 0 0 0	122 122 20 15 11 10 12 2 2 0 1	Shoo 1st FGS 3PTS FTS 2nd FGS 3PTS FTS GM FGS 3PTS FTS	11.23 4.9 14.18 15.30 2.7 10.12 26.53 6.16 24.30	47 44 77 50 28 83 49 37 80
NO. 10 13 23 25 35 21 0 34 30 Tear Tota	Name John Fukerso Jolkin Johnson Jolkin Johnson Jolkin Johnson Jolkin Johnson Jolkin Johnson J	n G cost G cusa es man	Min 27:43 20:09 38:12 30:36 31:18 18:36 25:42 03:58 01:50 01:21 00:35	FG M-A 4-8 1-3 7-18 6-10 5-8 2-2 1-5 0-2 0-0 0-1 26-53	3P M-A 0-1 0-2 2-7 3-4 1-1 0-0 0-0 0-0 0-0 0-0 0-0 0-0 0-0 0-0	FT M-A 6-8 2-2 0-0 5-6 1-1 6-8 4-5 0-0 0-0 0-0 0-0 0-0 0-0 0-0 0-0 0-0 0	0R 2 0 0 0 1 3 2 0 0 1 1 1 1	6 3 6 1 3 3 5 1 0 0 0 1 1 29 AF	**************************************	PF 4 5 1 5 3 4 4 3 0 0 1 1 0 26 ENI 8 40	80 6 0 1 5 2 5 7 0 0 0 0	14 4 18 20 12 10 6 0 0 0 0 82	AS 0 1 3 8 1 2 1 0 0 1 1 7 T I od I	1 3 2 3 1 1 0 0 0 0 0 0 11 echi	ST 1 2 0 1 0 0 0 0 0 0 0 0 0 0 0 0 0 0 0 0	88 1 2 0 0 1 1 1 1 0 0 0 0 Fou	0 0 0 0 0 0 0 0 0 0 0 0 0 0 0 0 0 0 0	122 122 20 15 11 10 12 2 2 0 1	Shoo 1st FGS 3PTS FTS 2nd FGS 3PTS FTS GM FGS 3PTS FTS	11.23 4.9 14.18 15.30 2.7 10.12 26.53 6.16 24.30	47 44 77 50 28 83 49 37 80

- Tennessee freshman Santiago Vescovi logged season-highs with 20 points and eight assists as the Vols limited Arkansas to its fewest points in SEC play this season and posted a convincing 82-61 victory on Feb. 11, 2020, in Thompson-Boling Arena.

 The bounce-back win for Tennessee saw five Vols score in double digits, with Jordan
- Bowden tallying 16 points, six rebounds and three assists.
- Jimmy Whitt Jr. led the Razorbacks with 19 points on the night
- Entering the clash, Arkansas averaged a conference-low 10 turnovers per game in SEC play. The Vols logged 14 takeaways in the victory. Prior to the game, Arkansas' seven losses on the season were by a combined 32 points
- The 21-point drubbing marked the Razorbacks' first double-digit loss of the year. They were one of nine teams in the nation to have not suffered a 10+ point loss coming into Tuesday night.
- The Big Orange lit up the nation's top 3-point defense, connecting on 37.5 percent of their 3-point attempts. It served as the best shooting percentage from the perimeter against the Hogs this season. The Razorbacks entered the game limiting opponents to just 24.6 percent from 3-point range.
- During an early 8-0 run by the Vols, highlighted by a nifty finger roll by Vescovi, the Razorbacks went nearly six first-half minutes without a point, turning the ball over six times in that span.
- Tennessee's suffocating defense surrendered a mere 23 first-half points to the
- Razorbacks, Arkansas' fewest points in a first half this season.

 Tennessee redshirt junior **Jalen Johnson** recorded his first career start in the win, his 63rd appearance in a Vol uniform. His steal and dunk early in the second half set the tone for the remainder of the contest.



Basketball Box Score -- Game Totals -- Fina Tennessee vs South Carolina

			Total	3-Ptr		Rel	ooun	ds .							
	Player		FG-FGA	FG-FGA	FT-FTA	Off	Def	Tot	PF	TP	A	TO	Blk	Stl	Min
10	John Fulkerson	f	8-12	0-0	9-14	4	5	9	4	25	1	6	1	1	35
35	Yves Pons	f	6-10	0-1	1-2	3	4	7	3	13	0	2	3	0	29
13	Jalen Johnson	g	0-1	0-1	0-0	0	1	1	2	0	1	0	0	0	13
23	Jordan Bowden	g	1-7	0-3	3-3	1	2	3	4	5	2	2	0	2	31
25	Santiago Vescovi	g	2-8	2-5	1-3	0	4	4	4	7	5	4	0	3	31
00	Davonte Gaines		0-0	0-0	2-4	0	1	1	4	2	1	2	0	1	15
03	Drew Pember		0-0	0-0	0-0	0	0	0	1	0	0	0	0	0	5
05	Josiah-Jordan James		3-8	2-3	1-2	1	2	3	3	9	5	1	2	1	30
21	Olivier Nkamhoua		0-1	0-1	0-0	0	2	2	1	0	0	0	0	0	9
34	Uros Plavsic		0-0	0-0	0-0	0	0	0	2	0	0	3	0	0	2
	Team					1	0	1							
	Totals		20-47	4-14	17-28	10	21	31	28	61	15	20	6	8	200
3FG	6 % 1st Half: 9-22 40.9% 6 % 1st Half: 2-9 22.2% F % 1st Half: 9-15 60.0%	2no		-25 44.0 -5 40.0 -13 61.5	9% Gan	ne: 2 ne: 1	4-14	28	.6% .6% .7%						eadball ebounds 5,2

So	uth Carolina 63 • 16-9	, 8	-4 SEC												
			Total	3-Ptr			ooun								
	Player		FG-FGA	FG-FGA	FT-FTA	Off	Def	Tot	PF	TP	Α	TO	Blk	Stl	Min
20	FRINK, Alanzo	f	0-1	0-0	0-2	1	1	2	4	0	0	1	0	0	5
21	KOTSAR, Maik	f	3-9	0-0	7-8	2	6	8	4	13	2	1	1	1	38
24	BRYANT, Keyshawn	f	1-4	0-0	0-0	0	4	4	3	9	0	2	3	2	19
00	LAWSON, AJ	g	3-8	1-4	2-4	1	1	2	0		0	2	0	0	33
05	COUISNARD, Jermaine	g	2-6	1-3	7-11	1	3	4	4	12	1	3	0	0	31
01	MOSS, TJ		0-1	0-1	0-0	0	0	0	1	0	0	1	0	0	5
04	MCCREARY, Jalyn		4-5	0-0	0-2	3	1	4	1	8	0	2	1	0	15
12	HANNIBAL, Trae		3-6	0-0	2-2	0	1	1	2	8	2	2	0	1	16
14	NELSON, Nathan		0-0	0-0	0-0	0	0	0	0	0	0	0	0	0	9
15	LEVEQUE, Wildens		1-2	0-0	1-3	2	0	2	4	3	0	0	0	1	8
52	BOLDEN, Jair		3-8	2-5	0-0	0	3	3	1	8	1	0	0	0	21
	Team					1	2	3							
	Totals		20-50	4-13	19-32	11	22	33	24	63	6	14	5	5	200
3F0	% 1st Half: 0-6 0.0%	2no		-21 42.9 -7 57.1 -16 68.8	% Gan	ne:	4-13	30	1.0% 1.8% 1.4%						Deadball ebounds 9,1

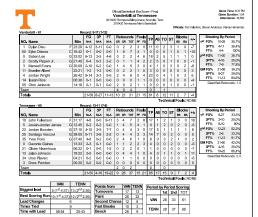
Officials: Pat Adams, Bart Lenox, Jerry Heater Technical fouls: Tennessee-None. South Carolina-None

Score by periods	1st	2nd	Total
Tennessee	29	32	61
South Carolina	30	33	63

Last FG - UT 2nd-01:15, SC 2nd-01:38. Largest lead - UT by 7 2nd-07:42, SC by 7 2nd-18:53. UT led for 23:47. SC led for 05:24. Game was tied for 10:47.

- In Off 2nd Fast
 Paint T/O Chance Break Bench
 28 16 3 4 11
 22 22 12 4 27
- A career-high 25 points from junior John Fulkerson wasn't enough to lead the Tennessee basketball team past South Carolina, as the Vols fell, 63-61, inside Colonial Life Arena on Feb. 15, 2020.
- Tennessee's 20 turnovers proved costly. The loss was the first for UT against South Carolina since the 2016-17 season.
- Fulkerson's 25 points came on a career-high eight made field goals. He also added a game-high nine rebounds.
 SEC Defensive Player of the Year Candidate Yves Pons added 13 points, seven boards.
- and three blocks
- South Carolina held a slim 30-29 advantage at halftime.
 Out of the break, two quick 3-pointers from the Gamecocks increased their lead to 36-29. less than two minutes in to the second half. The Vols followed up those two possessions with an 11-0 run over a 3:15 stretch, with five of those points coming from Fulkerson, to take back the lead to the tune of a 40-36 score line.
- South Carolina responded with a few timely baskets to knot the score at 44-44, before the Vols reeled off a 10-3 run to take their largest lead of the contest to that point, holding a 54-47 advantage.

 In the game's final eight minutes, the Gamecocks battled back and used multiple timely
- baskets and defensive stops to close out the victory.



- Tennessee defeated in-state rival Vanderbilt for the sixth consecutive time on Feb. 18 2020 65-61
- The Vols fended off a furious late push by the Commodores to secure the home victory.
 Senior Jordan Bowden and junior John Fulkerson led the Big Orange with 17 points each.
- Fulkerson, who recorded 16 of those points in the second half, also accounted for seven rebounds and three blocks, marking the third time this season that he has recorded three rejections, his season-high.
- Jordan Wright came off the bench to lead Vanderbilt in scoring, posting 23 points.
- Tennessee shot 42 percent from the field on the night.
 While both teams struggled early from the field, the Vols held a 9-2 advantage after six minutes of action. Along with strong defensive play, Josiah-Jordan James corralled four
- The game was tied, 28-28, after 20 minutes, with Bowden leading the Vols with 12 points at the break, SEC Defensive Player of the Year candidate **Yves Pons** was 3-5 from the field at the half.
- In a back-and-forth start to the second stanza, a Commodore basket six minutes into the half tied the game for the fifth time.
- Just prior to the under-12 media timeout, a Santiago Vescovi jumper snapped a 9-0 run by Vanderbilt.
- Midway through the second half, Bowden and Fulkerson converted three-point plays on consecutive possessions. Then, quick, scoring cuts to the basket by Jalen Johnson and Fulkerson allowed the Vols to maintain momentum.
- Fulkerson allowed the Vols to maintain momentum.

 Thompson-Boling Arena came alive after Tennessee blocks on two straight possessions and a nifty layup by Fulkerson off a feed from Vescovi. That series was followed by a 3-point make by Vescovi, giving Tennessee an eight-point lead.
- · Vescovi darted to the rim and finished with a finger roll with just over four minutes
- remaining. He finished the game with 14 points on 5-11 shooting in the victory.

 Tennessee clinched the victory on a pair of made free throws from Bowden in the closing seconds.

NC	ZAA					0	Te	nne	SSCI Aubur 20 Me	at n An	Aul	burn	1				_				ration: 2: ance: 9,1
	essee - 66			noud: 16	. 12 /2	41									OH	licials	: Terry	Ogles	by, Owen Short.	, Vladimir V	byard-Ta
******	***************************************			FG	3P	FT	Re	hou	nds	Fo	nls		ΔS	ΤO		Rio	inks		Shooti	na By Pe	riod
NO.	. Name		Min	M-A	M-A	M-A	OR	DR	TOT	pp	FD	TP	AS	то	ST	DS	DA	+,5-	1st FG%	13-25	52.01
10	John Fulkerson	F	22:54	2.6	0.0	2-2	0	2	2	2	3	6	1	4	0	1	0	-18	3PT%	5-12	41.75
5	Josiah-Jordan James	G	30:20	2.2	0.0	0.0	2	5	7	1	2	4	1	6	2	2	0	-12	FT%	10-11	90.95
23	Jordan Bowden	G	39:03	9-12	3-4	7-7	0	4	4	2	4	28	6	2	0	0	1	-6	ond FG%	9-24	37.55
25	Santiago Vescovi	G	18:19	3-10	1.5	3-3	1	0	1	4	4	10	3	5	2	0	1	-5	3PT%	1-5	20.01
35	Yves Pons	G	37:33	3-11	1-4	0-1	5	5	10	5	3	7	1	3	1	1	0	-7	FT%	6-6	1009
00	Davonte Gaines		19:44	1-4	0-1	2.2	2	4	6	4	2	4	1	1	0	0	0	6	GM FG%	22-49	44.95
21	Olivier Nkamhoua		09:53	0-0	0.0	0.0	0	1	1	0	0	0	1	0	1	0	0	11	3PT%	6-17	35.31
13	Jalen Johnson		16:35	2.4	1-3	2.2	2	2	4	1	1	7	0	1	1	1	0	-2	FT%	16-17	94.15
34	Uros Playsic		05:31	0.0	0.0	0.0	0	0	0	0	0	0	0	0	0	0	0	0	Dead	Ball Bahr	condu-1
3	Drew Pember		00:08	0.0	0.0	0.0	0	0	0	0	0	0	0	0	0	0	0	-2			
Tear	m						2	0	2			0		2	_						
Tota	ste																				
				22-49	6-17	16-17	14	23	37	20	19	66	14	24	7	5	2	-7			
	ım - 73		Re				14	23	37	20	19		14 hnic	-	-						
			Re	22-49 cord: 21					37	20 Fo		Tec	hnic	al Fo	uls	Ben	ch 1 ¹	8:21	Shooti	na By Pe	riod
lubu			Re	cord: 2	-4 (10	-4)	Re	bou			uls		hnic	-	uls		ch 1 ¹		Shooti	ng By Pe	
lubu	ım - 73	F		cord: 2	3P	4) FT	Re	bou	nds	Fo	uls	Tec	AS 2	TO 2	ST 3	Ben	ch 1º	8:21			34.51
ubu NO.	ım - 73 . Name	F	Min	FG M-A	3P M-A	FT M-A	Re	bou	nds TOT	Fo	uls FD	Tec	hnic	al Fo	uls:	Blo	ch 1 ¹ cks	*6.21	1st FG%	10-29	34.51 21.41
NO.	im - 73 Name Danjel Purlloy	G	Min 25:23 22:06 33:19	FG M-A 0-5 3-6 3-10	3P M-A 0-4 0-0 0-2	4) FT M-A 3-3 3-4 2-4	Re on	bou pr	nds TOT 1 7	Fo pr 3 1	uls ro	TP 3 9 8	AS 2 1 4	TO 2 3 1	ST 3 2 5	Blo ss 0	ch 1 ¹ cks	*/- 11	1st FG% 3PT%	10-29 3-14	34.51 21.41 71.41
NO.	nm - 73 Name Danjel Puritoy Austin Wiley	G	Min 25:23 22:06 33:19 37:27	FG M-A 0-5 3-6	3P M-A 0-4 0-0	4) FT M-A 3-3 3-4	Re or 0	DR 1	nds TOT 1	Fo pr 3	uls ro	TP 3 9 8 22	AS 2	TO 2 3	ST 3	Blo ss 0	ch 1 ³ cks nA 0	#/s #/s 11 -13	1# FG% 3PT% FT%	10-29 3-14 10-14	34.55 21.45 71.45 50.05
NO. 3 50 5 10 22	nm - 73 Name Danjel Puritoy Austin Wiley J'Von McCormick Samir Doughty Allen Flanigan	G	Min 25:23 22:06 33:19 37:27 17:49	FG M-A 0-5 3-6 3-10 7-16 2-2	3P M-A 0-4 0-0 0-2 3-5 1-1	4) FT M-A 3-3 3-4 2-4 5-8 0-0	0 4 1 3 0	DR 1 3 1 1	nds 101 7 2 4	Fo pr 3 1 2 3	uls FD 1 5 2 6	TP 3 9 8 22 5	AS 2 1 4 3	TO 2 3 1 1 0	ST 3 2 5 3 1	Blo ss 0 1 0 0	ch 1 ³ cks a 0 1 0 1	*/- 11 -13 3 9	1st FG% 3PT% FT% 2nd FG%	10-29 3-14 10-14 14-28	34.55 21.45 71.45 50.05 66.75
NO. 3 50 5	Name Darriel Puritoy Austin Wiley J'Von McCormick Samir Doughty	G	Min 25:23 22:06 33:19 37:27	PG M-A 0-5 3-6 3-10 7-16 2-2 2-5	3P M-A 0-4 0-0 0-2 3-5	4) FT M-A 3-3 3-4 2-4 5-8	Re or 0 4 1	DR 1 3 1	nds TOT 1 7 2 4	Fo pr 3 1 2 3	uls 10 5 2	TP 3 9 8 22	AS 2 1 4 3	TO 2 3 1 1	ST 3 2 5 3	Blo ss 0 1 0 0	ch 1 ¹ cks ax 0 1 0	+/- 11 -13 3 9	1 st FG% 3PT% FT% 2 nd FG% 3PT%	10-29 3-14 10-14 14-28 4-6	34.55 21.45 71.45 50.05 68.75 61.55
NO. 3 50 5 10 22	Name Darjel Purloy Austin Wiley J'Yon McCormick Samir Doughty Alien Flanigan Anfernee McLemore Devan Cambridge	G	Min 25:23 22:06 33:19 37:27 17:49 17:54 24:34	FG B-A 0-5 3-6 3-10 7-16 2-2 2-5 3-5	0-4 0-0 0-2 3-5 1-1 0-1 3-5	4) FT M-A 3-3 3-4 2-4 5-8 0-0 3-4 0-1	Re or 0 4 1 3 0 2	DR 1 3 1 1 1 3 3 3	nds TOT 1 7 2 4 1 5	F0 pr 3 1 2 3 3 3 1	uls FD 1 5 2 6 0 2	TP 3 9 8 22 5 7 9	AS 2 1 4 3 0 1 0	TO 2 3 1 1 0 1 1 1	ST 3 2 5 3 1 1 0	Blo ss 0 1 0 0	0 1 0 1 0 2 1	+/- 11 -13 3 9 -2 20 12	1# FG% 3PT% FT% 2nd FG% 3PT% FT%	10-29 3-14 10-14 14-28 4-6 8-13	34.51 21.41 71.41 50.01 66.71 61.51 42.11 35.01
NO. 3 50 5 10 22 24 35 2	m - 73 Name Darjel Puritoy Austin Wiley J'Yon McCormick Samir Doughty Alien Flanigan Anfernee McLemore Devan Cambridge Jaylin Williams	G	Min 25:23 22:06 33:19 37:27 17:49 17:54 24:34 14:37	FG B-A 0-5 3-6 3-10 7-16 2-2 2-5 3-5 4-7	3P M-A 0-4 0-0 0-2 3-5 1-1 0-1 3-5 0-1	4) FT M-A 3-3 3-4 2-4 5-8 0-0 3-4 0-1 0-0	Re or 0 4 1 3 0 2 3	1 3 1 1 3 3 0	nds 101 7 2 4 1 5 6	Fo pr 3 1 2 3 3 3 1 2	uls 1 5 2 6 0 2 1 0	TP 3 9 8 22 5 7 9 8	AS 2 1 4 3 0 1 0 2	TO 2 3 1 1 0 1 1 2	ST 3 2 5 3 1 1 0 3	Blo ss 0 1 0 0 0 1	0 1 0 2 1 0	#5 11 -13 3 9 -2 20 12 -4	3PT% FT% 2nd FG% 3PT% FT% GM FG%	10-29 3-14 10-14 14-28 4-6 8-13 24-57	34.51 21.41 71.41 50.01 66.71 61.51 42.11 35.01
NO. 3 50 5 10 22 24 35	Name Darjel Purloy Austin Wiley J'Yon McCormick Samir Doughty Alien Flanigan Anfernee McLemore Devan Cambridge	G	Min 25:23 22:06 33:19 37:27 17:49 17:54 24:34	FG B-A 0-5 3-6 3-10 7-16 2-2 2-5 3-5	0-4 0-0 0-2 3-5 1-1 0-1 3-5	4) FT M-A 3-3 3-4 2-4 5-8 0-0 3-4 0-1	Rec on 4 1 3 0 2 3 2 0	DR 1 3 1 1 1 3 3 0 0	nds 101 7 2 4 1 5 6 2	F0 pr 3 1 2 3 3 3 1	uls FD 1 5 2 6 0 2	TP 3 9 8 22 5 7 9 8 2	AS 2 1 4 3 0 1 0	TO 2 3 1 1 0 1 1 2 0	ST 3 2 5 3 1 1 0	Blo ss 0 1 0 0 0 1	0 1 0 1 0 2 1	+/- 11 -13 3 9 -2 20 12	1st FG% 3PT% FT% 2nd FG% 3PT% FT% GM FG% 3PT% FT%	10-29 3-14 10-14 14-28 4-6 8-13 24-57 7-20	34.51 21.41 71.41 50.01 66.71 61.51 42.11 35.01 66.71
NO. 3 50 5 10 22 24 35 2	m - 73 Name Darjel Purlfoy Austin Wiley J'Von McCormick Samir Doughty Alien Flanigan Anfennee McLemore Devan Cambridge Jayam Williams Jamal Johnson	G	Min 25:23 22:06 33:19 37:27 17:49 17:54 24:34 14:37	FG B-A 0-5 3-6 3-10 7-16 2-2 2-5 3-5 4-7	3P M-A 0-4 0-0 0-2 3-5 1-1 0-1 3-5 0-1	4) FT M-A 3-3 3-4 2-4 5-8 0-0 3-4 0-1 0-0	Re or 0 4 1 3 0 2 3	1 3 1 1 3 3 0	nds 101 7 2 4 1 5 6	Fo pr 3 1 2 3 3 3 1 2	uls 1 5 2 6 0 2 1 0	TP 3 9 8 22 5 7 9 8	AS 2 1 4 3 0 1 0 2	TO 2 3 1 1 0 1 1 2	ST 3 2 5 3 1 1 0 3	Blo ss 0 1 0 0 0 1	0 1 0 2 1 0	#5 11 -13 3 9 -2 20 12 -4	1st FG% 3PT% FT% 2nd FG% 3PT% FT% GM FG% 3PT% FT%	10-29 3-14 10-14 14-28 4-8 8-13 24-57 7-20 18-27	34.51 21.41 71.41 50.01 66.71 61.51 42.11 35.01 66.71

	UTK	AUB	Points from	штк	AUB	Period	L D.		
Biggest lead	17 (2 nd 14:31)	7 (2 nd 0:08)	Turnovers	15	27	Period		2nd	TOT
Best Scoring Run	9(111 15:26)	18(2nd 8:04)	Paint	22	32				
Lead Changes	8		Second Chance	7	15	UTK	41	25	66
Times Tied	5		Fast Breaks	7	11	AUB	33	40	73
Time with Lead	28:57	08:56	Bench	11	26	AUB	3	40	2

- A career-high 28 points from senior Jordan Bowden wasn't enough to push the Tennessee men's basketball team past 13th-ranked Auburn, as the Vols fell, 73-66, inside Auburn Area on Feb. 22, 2020.

 Bowden scored his 28 points on 9-of-12 shooting from the field, and he was 7-of-7
- from the foul line. He also added a game-high six assists to his already stuffed stat line.

 Junior **Yves Pons** was efficient on the boards, pulling in a game-high 10 rebounds, with five of them coming on the offensive glass.
- After a slow start from the Vols and three early baskets from Auburn. Tennessee ripped of a 15-6 run, during which UT held the Tigers without a field goal for more than five minutes of game action. The run gave the Vols an 18-14 lead at the under-12 media timeout.

 • As the half wore on, the Vols were balanced on offense and used timely stops to take a
- 41-33 lead into the halftime break, UT was propelled by 17 first-half points from Bowden.
- Out of the break, hot shooting from the Vols allowed them to increase their lead to as many as 17 points in the second half's opening six minutes.

 Auburn responded, cutting into the Vols' lead to bring the score to 54-47 in favor of the
- Orange & White at the period's midpoint.
- At the under-eight media timeout, the Tigers rode a 20-2 run to take a slim 57-56 lead, holding the Vols without a bucket for nearly seven minutes.

 With less than two minutes remaining and the score knotted at 64-64, a 9-2 run, pushed
- the Tigers past UT.

2019-20 Tennessee Basketball Tennessee Combined Team Statistics (as of Feb 22, 2020) All games



RECORD:	OVERALL	HOME	AWAY	NEUTRAL
ALL GAMES	15-12	10-5	3-6	2-1
CONFERENCE	7-7	4-3	3-4	0-0
NON-CONFERENCE	8-5	6-2	0-2	2-1

					Total		3-Poir	nt	F-Thro	W		Rebou	ınds									
##	Player	gp-gs	min	avg	fg-fga	fg%	3fg-fga	3fg%	ft-fta	ft%	off	def	tot	avg	pf	dq	a	to	blk	stl	pts	avg
23	Bowden, Jordan	27-27	920	34.1	121-317	.382	41-148	.277	84-101	.832	12	98	110	4.1	57	0	72	44	9	29	367	13.6
10	Fulkerson, John	27-27	795	29.4	126-203	.621	0-1	.000	91-120	.758	55	108	163	6.0	80	1	36	52	25	32	343	12.7
01	Turner,Lamonte	11-11	369	33.5	40-129	.310	11-47	.234	44-59	.746	7	32	39	3.5	21	0	78	42	2	20	135	12.3
25	Santiago Vescovi	15-15	439	29.3	52-140	.371	32-86	.372	34-42	.810	10	44	54	3.6	47	2	62	57	1	21	170	11.3
35	Pons, Yves	27-27	901	33.4	115-238	.483	26-80	.325	40-61	.656	48	94	142	5.3	70	1	28	43	67	12	296	11.0
05	James, Josiah-Jordan	23-22	687	29.9	58-155	.374	24-65	.369	29-36	.806	24	105	129	5.6	58	3	64	60	20	19	169	7.3
21	Nkamhoua, Olivier	27-0	335	12.4	39-70	.557	1-5	.200	17-29	.586	32	55	87	3.2	46	0	10	29	15	4	96	3.6
13	Johnson, Jalen	27-2	433	16.0	29-78	.372	18-57	.316	17-19	.895	13	47	60	2.2	41	2	29	16	13	10	93	3.4
34	Plavsic, Uros	12-3	105	8.8	14-36	.389	0-0	.000	6-11	.545	7	6	13	1.1	20	0	2	7	0	2	34	2.8
00	Gaines, Davonte	25-1	270	10.8	16-50	.320	3-18	.167	30-39	.769	12	37	49	2.0	32	0	13	10	5	20	65	2.6
33	Kent,Zach	2-0	10	5.0	1-2	.500	1-2	.500	0-0	.000	0	2	2	1.0	1	0	0	1	0	0	3	1.5
03	Pember, Drew	22-0	121	5.5	8-24	.333	3-15	.200	10-14	.714	10	12	22	1.0	14	0	5	5	2	1	29	1.3
04	Fleschman, Jacob	5-0	8	1.6	1-3	.333	1-3	.333	0-0	.000	1	0	1	0.2	1	0	2	1	0	0	3	0.6
30	Jancek, Brock	5-0	7	1.4	0-2	.000	0-0	.000	0-0	.000	1	0	1	0.2	0	0	0	0	0	0	0	0.0
_	Team										42	43	85					9				
	Total	27	5400		620-1447	.428	161-527	.306	402-531	.757	274	683	957	35.4	488	9	401	376	159	170	1803	66.8
	Opponents	27	5400		584-1491	.392	160-506	.316	360-518	.695	287	622	909	33.7	522	-	266	357	82	210	1688	62.5

TEAM STATISTICS	UT	OPP	_	Date	Opponent		Score	Att.
SCORING	1803	1688	_	11/05/19	UNC ASHEVILLE	W	78-63	19273
Points per game	66.8	62.5		11/12/19	MURRAY STATE	W	82-63	16913
Scoring margin	+4.3	-	1	11/16/19	vs Washington	W	75-62	6802
FIELD GOALS-ATT	620-1447	584-1491		11/20/19	ALABAMA STATE	W	76-41	18176
Field goal pct	.428	.392		11/25/19	CHATTANOOGA	W	58-46	18556
3 POINT FG-ATT	161-527	160-506	2	11/29/19	vs Florida State	L	57-60	2500
3-point FG pct	.306	.316	2	11/30/19	vs VCU	W	72-69	2500
3-pt FG made per game	6.0	5.9		12/04/19	FLORIDA A&M	W	72-43	17187
FREE THROWS-ATT	402-531	360-518		12/14/19	MEMPHIS	L	47-51	21868
Free throw pct	.757	.695		12/18/19	at Cincinnati	L	66-78	12012
F-Throws made per game	14.9	13.3		12/21/19	JACKSONVILLE STATE	W	75-53	18247
REBOUNDS	957	909		12/28/19	WISCONSIN	L	48-68	21678
Rebounds per game	35.4	33.7	*	01/04/20	LSU	L	64-78	18653
Rebounding margin	+1.8	-	*	01/07/20	at Missouri	W	69-59	8663
ASSISTS	401	266	*	01/11/20	SOUTH CAROLINA	W	56-55	19603
Assists per game	14.9	9.9	*	01/15/20	at Georgia	L	63-80	10313
TURNOVERS	376	357	*	01/18/20	at Vanderbilt	W	66-45	12693
Turnovers per game	13.9	13.2	*	01/21/20	OLE MISS	W	73-48	17031
Turnover margin	-0.7	-	3	01/25/20	at Kansas	L	68-74	16300
Assist/turnover ratio	1.1	0.7	*	01/28/20	TEXAS A&M	L	58-63	17722
STEALS	170	210	*	02/01/20	at Mississippi St.	L	73-86	8113
Steals per game	6.3	7.8	*	02/04/20	at Alabama	W	69-68	9651
BLOCKS	159	82	*	02/08/20	KENTUCKY	L	64-77	21232
Blocks per game	5.9	3.0	*	02/11/20	ARKANSAS	W	82-61	17222
ATTENDANCE	281923	113753	*	2/15/20	at South Carolina	L	61-63	15085
Home games-Avg/Game	15-18795	9-11328	*	02/18/20	VANDERBILT	W	65-61	18562
Neutral site-Avg/Game	-	3-3934	*	02/22/20	at Auburn	L	66-73	9121

Score by Periods	1st	2nd	Totals
Tennessee	858	945	1803
Opponents	804	884	1688

^{1 =} James Naismith Classic (Toronto, Ont.) 2 = Emerald Coast Classic (Niceville, Fla.) 3 = Big 12/SEC Challenge * = Southeastern Conference game

2019-20 Tennessee Basketball Tennessee Combined Team Statistics (as of Feb 22, 2020) Conference games only



RECORD:	OVERALL	HOME	AWAY	NEUTRAL
ALL GAMES	7-7	4-3	3-4	0-0
CONFERENCE	7-7	4-3	3-4	0-0
NON-CONFERENCE	0-0	0-0	0-0	0-0

					Total		3-Poi	nt	F-Thro	W		Rebou	nds									
##	Player	gp-gs	min	avg	fg-fga	fg%	3fg-fga	3fg%	ft-fta	ft%	off	def	tot	avg	pf	dq	a	to	blk	stl	pts	avg
23	Bowden, Jordan	14-14	494	35.3	62-166	.373	15-76	.197	54-66	.818	8	50	58	4.1	31	0	40	24	4	17	193	13.8
10	Fulkerson, John	14-14	429	30.6	63-109	.578	0-1	.000	63-79	.797	28	62	90	6.4	40	0	17	28	13	14	189	13.5
25	Santiago Vescovi	14-14	407	29.1	48-131	.366	31-81	.383	34-41	.829	10	39	49	3.5	42	1	59	57	1	20	161	11.5
35	Pons, Yves	14-14	478	34.1	56-125	.448	12-41	.293	14-25	.560	29	43	72	5.1	38	1	19	28	36	6	138	9.9
05	James, Josiah-Jordan	10-9	298	29.8	29-69	.420	15-33	.455	11-14	.786	8	42	50	5.0	27	2	28	24	13	11	84	8.4
13	Johnson, Jalen	14-2	278	19.9	18-48	.375	12-37	.324	13-14	.929	9	28	37	2.6	34	2	23	10	10	10	61	4.4
34	Plavsic, Uros	11-3	101	9.2	14-36	.389	0-0	.000	6-11	.545	7	6	13	1.2	19	0	2	7	0	2	34	3.1
21	Nkamhoua, Olivier	14-0	138	9.9	13-18	.722	0-1	.000	11-15	.733	8	20	28	2.0	19	0	6	12	8	1	37	2.6
00	Gaines, Davonte	13-0	124	9.5	6-20	.300	0-6	.000	8-13	.615	6	20	26	2.0	21	0	3	5	1	10	20	1.5
03	Pember, Drew	12-0	49	4.1	4-10	.400	2-7	.286	2-2	1.000	2	3	5	0.4	8	0	2	2	0	0	12	1.0
30	Jancek, Brock	2-0	2	1.0	0-2	.000	0-0	.000	0-0	.000	1	0	1	0.5	0	0	0	0	0	0	0	0.0
04	Fleschman, Jacob	2-0	2	1.0	0-0	.000	0-0	.000	0-0	.000	1	0	1	0.5	1	0	1	0	0	0	0	0.0
	Team										23	19	42					3				
	Total	14	2800		313-734	.426	87-283	.307	216-280	.771	140	332	472	33.7	280	6	200	200	86	91	929	66.4
	Opponents	14	2800		301-768	.392	88-283	.311	227-312	.728	171	311	482	34.4	280	-	136	184	42	116	917	65.5

TEAM STATISTICS	UT	OPP
SCORING	929	917
Points per game	66.4	65.5
Scoring margin	+0.9	-
FIELD GOALS-ATT	313-734	301-768
Field goal pct	.426	.392
3 POINT FG-ATT	87-283	88-283
3-point FG pct	.307	.311
3-pt FG made per game	6.2	6.3
FREE THROWS-ATT	216-280	227-312
Free throw pct	.771	.728
F-Throws made per game	15.4	16.2
REBOUNDS	472	482
Rebounds per game	33.7	34.4
Rebounding margin	-0.7	-
ASSISTS	200	136
Assists per game	14.3	9.7
TURNOVERS	200	184
Turnovers per game	14.3	13.1
Turnover margin	-1.1	-
Assist/turnover ratio	1.0	0.7
STEALS	91	116
Steals per game	6.5	8.3
BLOCKS	86	42
Blocks per game	6.1	3.0
ATTENDANCE	130025	73639
Home games-Avg/Game	7-18575	7-10520
Neutral site-Avg/Game	-	0-0

Score by Periods	1st	2nd	Totals
Tennessee	443	486	929
Opponents	426	491	917

	Date	Opponent		Score	Att.
*	01/04/20	LSU	L	64-78	18653
*	01/07/20	at Missouri	W	69-59	8663
*	01/11/20	SOUTH CAROLINA	W	56-55	19603
*	01/15/20	at Georgia	L	63-80	10313
*	01/18/20	at Vanderbilt	W	66-45	12693
*	01/21/20	OLE MISS	W	73-48	17031
*	01/28/20	TEXAS A&M	L	58-63	17722
*	02/01/20	at Mississippi St.	L	73-86	8113
*	02/04/20	at Alabama	W	69-68	9651
*	02/08/20	KENTUCKY	L	64-77	21232
*	02/11/20	ARKANSAS	W	82-61	17222
*	2/15/20	at South Carolina	L	61-63	15085
*	02/18/20	VANDERBILT	W	65-61	18562
*	02/22/20	at Auburn	L	66-73	9121

^{1 =} James Naismith Classic (Toronto, Ont.) 2 = Emerald Coast Classic (Niceville, Fla.) 3 = Big 12/SEC Challenge * = Southeastern Conference game





DAVONTE GAINES duh-VON-tav Fr. • G • 6-7 • 178 • Buffalo, N.Y./Hargrave Military Academy (Va.) GP/GS PPG APG RPG FG% 3FG% FT%

Career Highs Pts: 9 Reb: 7 Ast: 3 Stl: 3 Min: 26

- True freshman has appeared in all but two games thus far, averaging 10.8 minutes per game
- The coaching staff loves his effort and intensity level, particularly on the defensive end of the floor
- · Pulled in a season-high seven boards and nabbed a season-high-tying three steals vs. Arkansas (2/11/20) in a season-high-tying 26 minutes off the bench
- Earned his first career start and played 26 minutes against Wisconsin (12/28/19)
- Provided a huge spark off the bench at Alabama (2/4/20), recording two steals and a rebound.







	GP/GS	PPG	RPG	APG	FG%	3FG%	FT%
19-20	11/11	12.3	3.5	7.1	.310	.234	.746
Caree	106/36	10.2	2.9	3.3	.382	.341	.801
Caree	r Hiahs	Pts: 25	Reb: 9	Ast	: 14	Stl: 4	Min: 41

- Announced following UT's win on Dec. 21 that he was ending his UT career due to thoracic outlet syndrome
- At that time, his 7.1 apg ranked second in the SEC and 11th nationally
- Preseason All-SEC pick and Cousy Award candidate finished 12th in program history with 347 career assists
- His 171 career 3-pointers are tied for 11th-most in program history
- He is one of only five Vols ever to total 1,000 points, 300 rebounds and 300 assists in their career
- The 2018 SEC Co-Sixth Man of the Year graduated in May of 2019 with a degree in Communication Studies





DREW PEMBER • F • G-9 • 207 • Knovville Tenn /Rearden High Scho

11. 1	0 0 201	MIIUA	ville, le	iiii./ DGai	ucii iliy	11 0011001	
	GP/GS	PPG	RPG	APG	FG%	3FG%	FT%
19-20	22/0	1.3	1.0	0.2	.333	.200	.714

Career Highs Pts: 8 Reb: 5 Ast: 1 Stl: 1 Min: 15

True freshman from Knoxville	e has seen action in 21 games.	averaging 5.8 minutes off the bencl

- Played an effective 10 minutes off the bench against South Carolina (1/11/20), tallying five points and two rebounds
- Provided an instant impact against Memphis (12/14/19), logging four points, four rebounds and an assist
- Tallied first collegiate points (8), blocks (2) and assist (1), while also pulling in five rebounds in UT's victory over Alabama State (11/20/19)





JACOB FLESCHMAN

Jr. • G • 6-3 • 176 • Austin, Texas/Westlake High School

- (GP/GS	PPG	RPG	APG	FG%	3FG%	FT%
19-20	5/0	0.6	0.2	0.4	.333	.333	-
Career	12/0	0.5	0.2	0.3	.286	.333	-

- Career Highs Pts: 3 Reb: 1 Asst: 1 Stl: -
- Rick Barnes surprised him following the Vols' victory at Vanderbilt (1/18/20) by announcing to the team that he was being placed on scholarship
- Extremely accurate shooter is on track to complete his degree in Business Finance in May
- Scored three points in two minutes of action in UT's victory over Alabama State (11/20/19)
- After redshirting his first year in the program (2016-17), he has appeared in 11 career games
- Known to his teammates by his nickname, "Blackjack" (given to him as an 8-year-old by Kevin Durant)





JOSIAH-JORDAN JAMES

Fr • G • G-G • 208 • Charleston S C /Porter-Gaud School

0	0 0 20	o ona	1001011,	0.0.,. 0	or ouut		
	GP/GS	PPG	RPG	APG	FG%	3FG%	FT%
19-20	23/22	7.3	5.6	2.8	.374	.369	.806

Career Highs Pts: 15 Reb: 13 Ast: 6 Stl: 3 Min: 39

- Recently returned from a four-game injury absence (groin)
- Ranks second on the team in 3-point percentage (.369), rebounding (5.6 rpg) and assists (2.8 apg)
- · Ranks third on the team with 2.8 assists per game during SEC play
- At South Carolina (2/15/20), he tallied nine points and five assists in 30 minutes of action • Logged career-highs for points (15) and minutes (39) in his SEC debut vs. LSU (1/4/20)
- Has totaled 10+ rebounds twice this season, with a high of 13 vs. Alabama State (11/20/19)





JOHN FULKERSON

Jr. • F • 6-9 • 212 • Kingsport, Tenn./The Christ School (N.C.)

GP/GS	DDG	DDC				
	FFG	RPG	APG	SPG	FG%	FT%
27/27	12.7	6.0	1.3	1.2	.621	.758
03/34	5.4	3.4	0.8	0.7	.585	.720
			27/27 12.7 6.0 03/34 5.4 3.4			

Career Highs Pts: 25 Reb: 12 Asst: 5 Stl: 4 Min: 37

- On track to complete his degree in Recreation and Sport Management in May
- · Has started every game this season
- Averaging 16.7 ppg over the team's last six games, scoring 20+ twice and 15+ four times
- During SEC play, he leads the team in rebounding and ranks 13th in the SEC with 6.4 boards per game
- Ranks second on the Vols in scoring (12.7 ppg) and first in rebounding (6.0 rpg)
- Poured in a career-high 25 points at South Carolina (2/15/20) and added a game-high nine rebounds





JALEN JOHNSON

- Jr. G 6-6 196 Durham, N.C./Wesleyan Christian Academy GP/GS PPG RPG APG FG% 3FG% FT% 66/2 2.2 1.3 0.6 .415
- Career Highs Pts: 13 Reb: 6 Asst: 5 Blk: 3 Min: 29
- · Completed his degree in Communication Studies in December; now wears the "SEC Graduate" patch
- Earned his first career start in UT's home win over Arkansas (2/11/20)
- At Mississippi State (2/1/20), he recorded career-highs in points (13), assists (5) and steals (4)
- Is enrolled in UT's VOLeaders Academy, an intensive, year-long leadership curriculum
- Serves on UT's Student-Athlete Advisory Committee (SAAC), along with fellow team rep John Fulkerson





OLIVIER NKAMHOUA OH-liv-ee-AY KAHM-wuh Fr. • F • 6-8 • 224 • Helsinki, Finland/ishop Walsh School (Md.)

			,		- P		(
	GP/GS	PPG	RPG	APG	FG%	3FG%	FT%
19-20	27/0	3.6	3.2	0.4	.557	.200	.586

Career Highs Pts: 11 Reb: 13 Blk: 3 Stl: 1 Min: 23

- True freshman has been the first Vol off the bench in 13 games this season, averaging 12.4 mpg
- In limited action in a reserve role, he is shooting .722 (13-of-18) during SEC play
- Against Arkansas (2/11/20) he scored 10 points off the bench
- Scored 10 points, pulled in four rebounds and rejected two shot attempts against Ole Miss (1/21/20)
- Had 10 rebounds against Wisconsin (12/28/19), marking his second 10+ rebound effort of the season
- Recorded his first career double-double (11 pts, 13 rebs) in UT's win over Florida A&M (12/4/19)







JORDAN BOWDEN RAU-din

- Sr. G 6-5 193 Knoxville, Tenn./22 Feet Academy (S.C.) GP/GS PPG RPG APG FG% 3FG% FT% Career 128/95 10.2 3.5 1.9 .403 .340 .803
- Career Highs Pts: 28 Reb: 12 Asst: 7 Stl: 6 Min: 40
- SANTIAGO VESCOVI sahn-tee-AH-go vess-CO-vee Fr. • G • 6-3 • 188 • Montevideo, Uruguay/NBA Global Academy GP/GS PPG RPG APG FG% 3FG% FT% .371 .372
- Career Highs Pts: 20 Reb: 8 Ast: 8 Stl: 3 Min: 39

- On track to complete his degree in Africana Studies in May
- Ranks third among active SEC players in points (1,308) and fourth in steals (126) and 3-point makes (178)
- Ranks ninth in program history in 3-point makes (178)
- Leads the Vols in scoring and ranks 20th in the SEC during league play with 13.8 ppg
- Scored a career-high 28 points at Auburn (2/22/20), on a career-high nine made field goals
- Knoxville's Carter High School retired his No. 3 jersey on Dec. 19





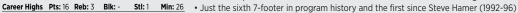
- A mid-year addition to the roster, the 18-year-old guard arrived in Knoxville on Dec. 28 • Leads the Vols and ranks fifth in the SEC in assists with 4.2 assists per game during league play
- Has dished out 5+ assists in six of the team's last eight games, averaging 5.1 per game during that stretch
- Ranks sixth in the SEC in 3-point makes during league play, with 31 (2.2 3FG per game)
- In the Arkansas win (2/11/20), he recorded season-highs in points (20) and assists (8)
- His six 3-pointers vs. LSU were the most makes ever by a Vol in his debut game





- UROŠ PLAVŠIĆ Ü-rōsh PLÄV-chich RS-Fr. • F • 7-0 • 240 • Fuveau, France/INSEP Academy GP/GS PPG RPG BPG FG% 3FG%
- Arizona State transfer was inactive for UT's first 15 games, as his NCAA waiver for immediate eligibility was denied; was finally ruled eligible by the NCAA's Committee for Legislative Relief on Jan. 14
- Earned his first career start at Mississippi State (2/1/20), scoring 16 points on 6-of-12 shooting from the field in a season-high 26 minutes • Tallied five points and three rebounds in 17 minutes of action in his collegiate debut at UGA (1/15/20)

• SEC Defensive Player of the Year candidate leads the SEC and ranks 20th in NCAA with 2.5 blocks per game



YVES PONS EEV PAHNS Jr. • G/F • 6-6 • 209 • Fuveau, France/INSEP Academy

	GP/GS	PPG	RPG	BPG	FG%	3FG%	FT%
19-20	27/27	11.0	5.3	2.5	.483	.325	.656
Career	86/40	4.5	2.5	1.0	.490	.324	.603

- Needs just seven blocks to break UT's single-season blocks record · Averaging 2.6 blocks per game in SEC play (36 total), which leads the league
- Has had 3+ blocks in 15 games this season and has recorded at least one block in every game
- Recorded a double-double at Alabama (2/4/20), tallying 14 points and a career-high 14 rebounds • Scored a career-high 24 points, pulled in seven boards and blocked three shots at #3 Kansas (1/25/20)





Career Highs Pts: 24 Reb: 14 Blk: 6 Stl: 2 Min: 40