# RAZORBA Mario Bravante | Associate Director of Communications E: bravante@uark.edu | Arkansas Razorbacks.com

# 2019-20 WOMEN'S BASKETBALL

# SCHEDULE

Date	Opponent	Time TV/RESULT
<u>0ct. 24</u>	Pittsburg State (Exh.)	
<u>0ct. 30</u>	Oklahoma City Univ. (Exh.)	
Nov. 8	New Orleans (Elem. Day) 10:	
Nov. 11	McNeese State	7 p.m.W, 101-58
Nov. 14	Oral Roberts	7 p.m. W, 96-64
Nov. 17	Stony Brook	1 p.m. W, 88-58
Nov. 20	Belmont	7 p.m. W, 91-60
Nov. 24	at California	4 p.m. L, 84-80
Nov. 29	Fordham!	3 p.m. W, 71-59
Nov. 30	Wisconsin!	6 p.m. W, 68-64
Dec.7	Kansas State#	2 p.m. W, 81-72
Dec.11	Tulsa	6 p.m. W, 91-41
Dec. 15	Northwestern State	2 p.m. W, 99-39
Dec. 21	Little Rock&	1 p.m. W, 86-53
Dec. 29	UT Martin	2 p.m. W, 96-46
Jan. 2	Texas A&M*	8 p.m. L. 84-77
Jan. 5	at Auburn*	1 p.m. W, 86-70
Jan. 9	at South Carolina*	6 p.m. L, 91-82
Jan. 12	Missouri*	2 p.m. W, 90-73
Jan. 19	at Vanderbilt*	5 p.m.W, 100-66
Jan. 23	Georgia*	6 p.m. L, 64-55
Jan. 26	Florida* (We Back Pat)	2 p.m. W, 79-57
Jan. 30	at Alabama*	7 p.m. W, 66-48
Feb. 2	at Missouri*	4 p.m. W, 85-81 (0T)
Feb. 6	South Carolina*	7:30 L, 86-65
Feb. 9	Kentucky* (Play4Kay)	3 p.m.W, 103-85
Feb. 16	at Ole Miss*	2 p.m.W, 108-64
Feb. 20	Tennessee*	6 p.m. W, 83-75
Feb. 23	at Florida*	3 p.m. L, 83-80
Feb. 27	at Mississippi State*	8 p.m. L, 92-83
March 1	LSU*	1 p.m. W, 75-71
March 5	XXX@	1:30 p.m.
	loopfest #-Big 12/SEC Challenge   &	
!-Bahamas F	looptest #-Big 12/SEC Challenge   &	<ul> <li>at Simmons Bank Arena</li> </ul>

\*-SEC Contest | @ SEC Tournament

@RAZORBACKWBB

All Times CT

#### FOLLOW. WATCH & LISTEN



# Broadcast: SEC Network

Razorback Sports Network from IMG (Radio)

Phil Elson – http://143.223.155.160/audio Fayetteville – KOSM-FM-92.1 /// KYNG-AM – 1590\* Fort Smith – KFPW-AM-1230 /// KHGG-AM-1580\* Rogers - KURM-AM-790 /// FM-100.3

# LAST GAME'S STARTERS



PPG FG APG 3PT 16.3 .435 2.0 .417

2



Jr | Arlington, Texas FG RPG BPG PPG 24 6.2 .576 6.8 0.6

# 25/RV ARKANSAS VS TBA | MARCH 5 | BON SECOURS WELLNESS ARENA

SERIES	
Overall	N/A
Fayetteville	N/A
Away	N/A
Neutral	N/A



ARKANSAS (22-7, 10-6)	VANDERBILT/AUBURN (TBA)
PTS / GAME 84.4	PTS / GAMEN/A
PTS ALLOWED / GAME66.9	PTS ALLOWED / GAMEN/A
FG451	FGN/A
FG DEFENSE385	FG DEFENSEN/A
3-PT FG389	3-PT FGN/A
3-PT FG DEFENSE249	3-PT FG DEFENSEN/A
REB / GAME38.0	REB / GAMEN/A
REB ALLOWED / GAME41.8	REB ALLOWED / GAMEN/A
LEADING SCORER Dungee, 17.0	LEADING SCORERN/A
LEADING REBOUNDER Thomas, 6.8	LEADING REBOUNDERN/A
LEADER IN ASSISTS Gaulden, 91	LEADER IN ASSISTSN/A
HEAD COACH Mike Neighbors	HEAD COACHN/A
ARKANSAS RECORD 57-40 (3)	SCHOOL RECORDN/A
CAREER RECORD 155-81 (7)	CAREER RECORDN/A

# **NEIGHBORHOOD WATCH**

 $\rightarrow$  No. 25 Arkansas split its final two SEC games in the regular season, falling to No. 10 Mississippi State before rebounding with a Senior Day win over LSU.

→ The Razorbacks reentered the AP Poll this week after dropping out, coming in at No. 25. The Hogs are still on the outside looking in in the Coaches Poll.

 $\rightarrow$  Arkansas' offense has been simply dominant so far this season, pouring in 84.4 points per game, the third-best mark in the NCAA, trailing only Oregon and DePaul.

 $\rightarrow$  With their win against LSU, the 2019–20 Hogs matched the program record for most SEC wins in

a single season, with 10. The only other team to do so was the 2011–12 Arkansas team.

 $\rightarrow$  It was only the third time ever Arkansas finished with a winning conference record since entering the SEC, joining the 2011-12 team (10-6) and the 1994-95 team (7-4).

 $\rightarrow$  Arkansas' 22 regular season wins in 2019–20 is the most for the program since 2012.

→ The Razorbacks were well represented on the All-SEC teams this season, as Alexis Tolefree was named to the First Team, while Chelsea Dungee was named to the Second Team.

- $\rightarrow$  For Tolefree, it was her first SEC honor, and the first First Team selection for Arkansas since 2016.
- $\rightarrow$  For Dungee, it was her second straight season garnering Second Team honors.

# Y'ALL REMEMBER LAST YEAR?

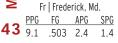
- $\rightarrow$  The last time Mike Neighbors and the Razorbacks rolled into Greenville, they made history.
- → Seeded 10th in last season's SEC Tournament, the Razorbacks advanced all the way to the Championship Game.

 $\rightarrow$  They became the first team in program history to advance to the final, while also becoming the first 10 seed to ever make a run to the championship.

→ Chelsea Dungee went supernova in the tournament, breaking the SEC Tournament record for most points, scoring 103 over the Hogs' four game run (25.8 PPG).

→ On their way to the final, the Hogs upset No. 12 South Carolina in the guarterfinals, before using a 17-0 run to erase a 16-point deficit vs. No. 15 Texas A&M in the semifinals.







RJr | San Antonio, Tx. <u>PPG FG 3PT APG</u> **23** 15.0 .452 .462 1.9



RJr | Sapulpa, Okla. PPG FG RPG FT **33** 17.0 .372 4.8 .773

# 2019–20 @RAZORBACKWBB

# NUMERICAL

NO.	NAME	POS	HT	CL	HOMETOWN/PREVIOUS SCHOOL	TWITTER
0	A'Tyanna Gaulden	G	5-7	RJr	Ocilla, Ga./Americus Sumter HS/Florida State	@AtyannaGaulden
1	Marquesha Davis	F	6-0	Fr	Springdale, Ark./Springdale HS	@MarqueshaDavis
2	Alexis Tolefree	G	5-8	Sr	Conway, Ark./Conway HS/Jones College	@a2smooth_
4	Erynn Barnum	F	6-2	RFr	Little Rock, Ark./LR Central HS	@erynnbee
10	Kiara Williams	F/C	6-1	Sr	Little Rock, Ark./LR Central HS	
13	Grayce Spangler	G	5-11	Jr	Fayetteville, Ark./Fayetteville HS	@grayce_1313
14	Jailyn Mason	G	5-9	Sr	Mason, Ohio⁄William Mason HS	@jaimason14
22	Avery Hughes	G	5-7	Fr	Bentonville, Ark./Bentonville HS	@averyhughes00
23	Amber Ramirez	G	5-9	RJr	San Antonio, Texas/Wagner HS/TCU	@yungram_
24	Taylah Thomas	F	6-1	Jr	Arlington, Texas/Mansfield Timberview HS	@hailtaylahh
25	Destinee Oberg	С	6-3	Fr	Burnsville, Minn./Academy of Holy Angles	@Destineeoberg
30	Macy Weaver	F	6-3	Jr	Davis Junction, III./Stillman Valley HS	@macyweaver528
33	Chelsea Dungee	G	5-11	RJr	Sapulpa, Okla./Sapulpa HS/Oklahoma	<pre>@chelsea_dungee</pre>
35	Ginger Reece	F	5-10	Fr	Lawton, Okla./Eisenhower HS	@ReeceGinger35
43	Makayla Daniels	G	5-8	Fr	Frederick, M.D./Frederick HS	@MakaylaDaniels5
52	Rokia Doumbia	G	5-9	So	Mali, Africa/IMG Academy	@23RokiaDoumbia

Title		Name			Year	Alma Mater	BY STATE Arkansas	
Head Co	ach	Mike Neig	hbors		3rd Season			Little Rock
Associat	Associate Head Coach		aefer		3rd Season	Thomas More College, 1995	Erynn Barnum Marquesha Davis	Springdale
Assistar	it Coach	Pauline L	ove		3rd Season	Southern Miss, 2010	Avery Hughes Grayce Spangler	Bentonville Fayetteville
Assistar	it Coach	Chantel O	sahor		1st Season	Washington, 2017	Alexis Tolefree	Conway
Director	of Operations	Amber Sh	nirev		26th Season	Arkansas, 1992	Kiara Williams	Little Rock
	of Video and Scouti		,		13th Season	Arkansas, 2010	GEORGIA	
	tudent–Athlete Deve		ketts		3rd Season	Arkansas, 2015	A'Tyanna Gaulden	Ocilla
							ILLINOIS Macy Weaver	Davis Junction
ELIGIBI	LITY	Juniors (6)			Sophomores (1)	Freshmen (6)	- MARYLAND	Duvis sulletion
Seniors		Chelsea Dunge	0		Rokia Doumbia	Erynn Barnum	Makayla Daniels	Frederick
Alexis To		A'Tyanna Gaulo				Makayla Daniels		
Jailyn M		Grayce Spangl				Marquesha Davis	MINNESOTA Destinee Oberg	Burnsville
Kiara Wi		Amber Ramier				Avery Hughes		
	IIIdills	Taylah Thomas				Destinee Oberg	OHIO Jailyn Mason	Mason
		/	<b>b</b>			<u> </u>	Sullyn Mason	muson
		Macy Weaver				Ginger Reece	OKLAHOMA	Convino
ALPHA	BETICAL						Chelsea Dungee Ginger Reece	Sapulpa Lawton
NO.	NAME	POS	HT	CL	HOMETOWN/	PREVIOUS SCHOOL		
4	Erynn Barnum	F	6-2	RFr	Little Rock,	Ark./LR Central HS	TEXAS Amber Ramirez	San Antonio
43	, Makayla Daniels	G	5-8	Fr	Frederick, M	.D./Frederick HS	Taylah Thomas	Arlington
1	, Marquesha Davis	F	6-0	Fr	Springdale,	Ark./Springdale HS	AFRICA	
52	Rokia Doumbia	G	5-9	So		IMG Academy	Rokia Doumbia	Mali
33	Chelsea Dungee	G	5-11	RJr	Sapulpa, Okl	a./Sapulpa HS/Oklahoma		
0	A'Tyanna Gaulden	G	5-7	RJr	Ocilla, Ga./A	mericus Sumter HS/Florida State		
22	Avery Hughes	G	5-7	Fr	Bentonville,	Ark.⁄Bentonville HS		
14	Jailyn Mason	G	5-9	Sr	Mason, Ohio	∕William Mason HS	FA-NETIK	
25	Destinee Oberg	С	6-3	Fr	Burnsville, M	linn./Academy of Holy Angles	PRONUNCIATION	IS
23	Amber Ramirez	G	5-9	RJr	San Antonio,	Texas/Wagner HS/TCU		H-tee-ah-nuh
35	Ginger Reece	F	5-10	Fr	Lawton, Okla	a./Eisenhower HS	,	lar-QWEE-Shuh
13	Grayce Spangler	G	5-11	Jr	Fayetteville,	Ark./Fayetteville HS	10 Kiara	KEY-AIR-uh
24	Taylah Thomas	F	6-1	Jr	Arlington, Te	exas/Mansfield Timberview	13 Grayce	GRACE
2	Alexis Tolefree	G	5-8	Sr	Conway, Ark	./Conway HS/Jones County JC	14 Jailyn	JAY-lyn
~ ~		_						<i>Si ij</i> !!

G F 2 30 Macy Weaver F/C 10 Kiara Williams

6-3

6-1

Jr

Sr

Springuale, Ark./ Springuale HS
Mali, Africa∕IMG Academy
Sapulpa, Okla./Sapulpa HS/Oklahoma
Ocilla, Ga./Americus Sumter HS/Florida State
Bentonville, Ark.⁄Bentonville HS
Mason, Ohio⁄William Mason HS
Burnsville, Minn./Academy of Holy Angles
San Antonio, Texas/Wagner HS/TCU
Lawton, Okla./Eisenhower HS
Fayetteville, Ark./Fayetteville HS
Arlington, Texas/Mansfield Timberview
Conway, Ark./Conway HS/Jones County JC
Davis Junction, III./Stillman Valley HS
Little Rock, Ark./Little Rock Central HS

0	A'Tyanna AH	-tee-ah-nuh
1	Marquesha Mar	QWEE-Shuh
10	Kiara	KEY-AIR-uh
13	Grayce	GRACE
14	Jailyn	JAY-lyn
23	Rokia Doumbia	ro-KEY-uh
		DOOM-b-uh
24	Taylah	TAY-luh

# THE SOUTHEASTERN CONFERENCE - FINAL STANDINGS

	Confe W-L	erence Pct.	н	Α	Over W-L	all Pct.	н	А	Ν	Strk		2019 SEC Preseason Iedia Poll		19 SEC Preseason ches' Poll
South Carolina ^	16-0	1.000	8-0	8-0	29-1	.967	15-0	12-0	2-1	W23	1	South Carolina	1.	Texas A&M
Mississippi State	13-3	.813	7-1	6-2	25-5	.833	12-2	9-2	4-1	W2	2	<ol> <li>Texas A&amp;M</li> <li>Mississippi State</li> </ol>	2. 3.	South Carolina Mississippi State
Kentucky	10-6	.625	6-2	4-4	21-7	.750	14-3	7-4	0-0	L1	4		3. 4.	Kentucky
Texas A&M	10-6	.625	6-2	4-4	22-7	.758	14-2	6-4	2-1	L2	5		5.	Arkansas
Arkansas	10-6	.625	5-3	5-3	22-7	.758	14-3	5-4	3-0	W1	6	5. Tennessee 7. Auburn	6. 7	LSU Tennessee
Tennessee	10-6	.625	6-2	4-4	20-9	.690	13-3	7-6	0-0	W3	8		8.	Auburn
LSU	9-7	.563	7-1	2-6	19-9	.679	12-2	5-7	2-0	L1	9		9.	Missouri
Alabama	8-8	.500	4-4	4-4	18-11	.621	10-6	7-4	1-1	W4		.O. Georgia .1. Alabama	10. 11.	Georgia Alabama
Georgia	7-9	.438	3-5	4-4	16-13	.552	10-8	4-5	2-0	W1	1	.2. Florida	12.	Vanderbilt
Florida	6-10	.375	3-5	3-5	15-14	.517	9-7	5-6	1-1	L2		.3. Ole Miss .4. Vanderbilt	13. 14.	
Missouri	5-11	.313	2-6	3-5	8-21	.276	5-10	3-9	0-2	L2		.4. Valluel Dill	14.	i ivi iua
Vanderbilt	4-12	.250	3-5	1-7	14-15	.483	10-6	3-7	1-2	W1				
Auburn	4-12	.250	3-5	1-7	10-17	.370	7-6	2-9	1-2	L1				
Ole Miss	0-16	.000	0-8	0-8	7-22	.241	6-11	0-10	1-1	L16				
^ SEC Champion														

^ SEC Champion

# THREE, FREE & CLEAN

→ Coach Neighbors' 2019–20 Hogs have been great offensively, and a lot of that has to do with their proficiency in three areas: Three–Point Shooting, Free Throw Shooting, and Lack of Turnovers.

 $\rightarrow$  Arkansas has gotten a lot of its offense from beyond the arc, where the Hogs have been elite. They are making 9.7 three-balls a game, the sixth-best mark in the NCAA. The Hogs are one of just 10 teams, and one of just two in the Power-5, making at least nine threes a game on average.

 $\rightarrow$  That volume paired with the team's efficiency from beyond (38.9 percent, fourth-best in the NCAA) has yielded great results this season for the Razorback attack.

 $\rightarrow$  Neighbors' bunch has also been elite from the charity stripe so far this season, as the Hogs are currently third in the NCAA in free throws made (473) and are 10th in free throw attempts (627).

 $\rightarrow$  The Hogs also play an incredibly efficient style, only turning the ball over 11.3 times a game on average. That is the sixth-best mark in the NCAA, and is the second best mark amongst Power-5 teams.

# **A BUDDING DEFENSE**

 $\rightarrow$  Though Neighbors' squads are not usually known for their defense, this team has been stifling in some important areas so far this season.

 $\rightarrow$  The Hogs are currently second in the country, and lead the Power 5, in three-point percentage defense. Opponents are shooting just 24.9 percent from deep against the Razorbacks.

 $\rightarrow$  Arkansas is also 22nd in the country in Turnover Margin (+5.14).

# LAST TIME OUT

 $\rightarrow$  Arkansas bounced back in a big way in the regular season finale, beating LSU, 75–71, on senior day.

 $\rightarrow$  Fittingly, Arkansas was led by its senior duo, as Alexis Tolefree went for a game-high 17 points, while Kiara Williams went for nine points and four rebounds, all of which came on the offensive glass.

 $\rightarrow$  Junior forward Taylah Thomas nearly double-doubled, going for 10 points and eight boards, while guards Chelsea Dungee and A'Tyanna Gaulden both reached double figures, going for 10 and 11 points, respectively.

- $\rightarrow$  Tolefree went for 15+ for the fifth time over the last six games.
- $\rightarrow$  Dungee had two big blocked shots in this game.
- $\rightarrow$  Williams' four offensive boards matched her season high.
- $\rightarrow$  Gaulden got into double-figures for the second straight game, and for the ninth time this season.

→ The Hogs and Tigers traded blows all day, as no team ever led by more than eight points. LSU made it close late in the fourth, pulling to within two on several occasions.

→ After two Tolefree free throws, LSU would hit two freebies of its own to bring it back to two, as the Hogs led 73–71 with 24 seconds to play. After a near turnover due to LSU's full court press, Dungee stepped to the line and calmly knocked down the decisive free throws.

# **#SIDEBYSIDE**

# 2020 SEC Women's Basketball Tournament March 4 - 8 • Greenville, S.C. • Bon Secours Wellness Arena

	Wed., March 4	Thurs., Mar	ch 5	Fri., March 6		Sat., March 7	Sun., Mare	ch 8
		9 Georgia Game 3		1				WOMEN'S
		Noon						TOURNAMENT
		8 Alabama		Game 7 Noon				20 20
		o Alaballia						
	13 Auburn			1 South Carolina		Como 11		
	Game 1					Game 11 5:00 p.m.		
	11:00 a.m.	Game 4		г		TEST I		
	12 Vanderbilt	25 minutes afte				•		
				Game 8 25 minutes after 6	Game 7			
		5 Arkansas						
				4 Texas A&M			Championsl	in Game
							2:00 p	
		10 Florida		1			ESP	72
		Game 5 6:00 p.m						
				Game 9				
		7 LSU		6:00 p.m.	_			
				2 Mississippi State				
	14 Ole Miss Game 2					Game 12 25 minutes after Game	11	
	25 minutes after Game 1							
	11 Missouri	Game 6 25 minutes afte						
		(D) ====		Game 10				
		6 Tennessee		25 minutes after 0	Jame 9			
				3 Kentucky				
				billing			All Tin	nes Eastern
<u>2 (Albany</u> round	<u>, Ga.) 11 Seed</u> I. Kentucky, 79–63		<u>2002 (N</u> First rou	<u>ashville, Tenn.) 7 Se</u> nd Ole M	<u>eed</u> liss, 78–68		<u>2012 (Nashville, Te</u> First round	enn.) <u>5 Seed</u> d. Ole Miss, 67–47
Touriu	1. Nelitucky, 17 05		Second r		South Carol		Second round	I. LSU, 41-40
<u>3 (Chatta</u>	nooga, Tenn.) 10 Seed		Semifina		nderbilt, 81			
round	l. Georgia, 84–73		2002 //				2013 (Duluth, Ga.)	
1 (Chatta	nooga, Tenn.) 9 Seed		<u>2003 (L</u> First rou	i <u>ttle Rock, Ark.) 7 Se</u> nd Alaba	<u>eea</u> ama, 53-48	3	First round Second round	bye I. Florida, 64–59 OT
round	I. Georgia, 84–62		Second r		SU 78-72	,	Second round	1. Hondu, 04 57 01
				<u>ashville, Tenn.) 9 Se</u>			<u>2014 (Duluth, Ga.)</u>	
	<u>anooga, Tenn.) 5 Seed</u> d. South Carolina, 80	70	First rou	nd I. Missis	ssippi State,	79-74	First round	I. Ole Miss, 62–63
round nd round			2005 (G	reenville, S.C.) 11 S	eed		2015 (Little Rock,	Ark.) 9 Seed
i i o u i o			First rou		ssippi State,	, 80-73	First round	bye
	nooga, Tenn.) 10 Seed		Second r	ound I. #20 \	Vanderbilt, 7	79-60	Second round	d. Ole Miss, 72–61
round	I. Ole Miss, 76-73		2004 //	ittle Rock, Ark.) 9 Se	bod		Quarterfinals	I. #3 South Carolina, 36–58
7 (Chatta	nooga, Tenn.) 7 Seed		First rou		iss, 94–64		2016 (Jacksonville	. Fla.) 10 Seed
round	d. Kentucky, 71–60						First round	bye
nd round	l. #7 Alabama, 85–6	3		uluth, Ga.) 10 See			Second round	I. Tennessee, 68–51
0 (Colum)	hua Ca)7 Sood		First rou	nd I. Kentu	cky, 72–57	,	2017 (Jacksonville	
<u>8 (Columi</u> round	bus, Ga.) 7 Seed d. Auburn, 59–43		2008 (N	ashville, Tenn.) 11 S	Seed		First round	I. Florida, 71–61
nd round		9	First rou		rn, 73–51		2018 (Nashville, Te	enn. ) 13 Seed
o	<b>_</b>		0.5.5.5				First round	d. Vanderbilt, 88–76
	nooga, Tenn.) 11 Seed	9_70		ittle Rock, Ark.) 8 Se			Second round	I. #15 Texas A&M, 82–52
	I. Mississippi State, 7	9-10	First rou	iiu I. Ule Mi	iss, 65-60		2019 (Greenville, S	SC ) 10 Seed
round	T 10 C		<u>201</u> 0 (D	uluth, Ga.) 12 See	d		First round	bye
	inooga, Tenn.) 10 Seed		First rou		erbilt, 65–6	4 OT	Second round	d. Georgia, 86–76
0 (Chatta	l. Florida, 96–86		11131100					
<u>O (Chatta</u> round	I. Florida, 96–86						Quarterfinals	d. #12 South Carolina, 95–89
round		04-76		ashville, Tenn.) 9 Se			Quarterfinals Semifinals Finals	d. #12 South Carolina, 95–89 d. #17 Texas A&M, 58–51 I. #5 Mississippi State, 101–70

# INDIVIDUAL

Points: 40, Shameka Christon (vs. Vandy, 3/2/02) Points by Opponent: 44, LaToya Thomas, MSU (3/1/01) Field Goals: 16, Shameka Christon (vs. Vandy, 3/2/02) Field Goal Att.: 23, Shameka Christon (vs. LSU, 3/7/03 & vs. Vandy, 3/2/02) Field Goal Pct.: .696, (16–23) Shameka Christon (vs. Vandy, 3/2/02) Three–Point Goals: 6, Lyndsay Harris (vs. Florida, 3/3/11) Three–Point Att.: 13, Kimberly Wilson (vs. Georgia, 3/4/94) Three-Point Pct.: .750 (3-4), Lyndsay Harris (Ole Miss, 3/1/12) Free Throws: 13, Chelsea Dungee (vs. #12 South Carolina, 3/8/19) Free Throw Att.: 13 Chelsea Dungee (vs. #12 South Carolina, 3/8/19) Free Throw Pct (min 10 att).: 1.000 (10-10), Christy Smith (vs. AL, 3/4/95): 13-13 Chelsea Dungee (vs. #12 South Carolina, 3/8/19) Rebounds: 12, Kristin Moore (vs. MSU, 3/4/04); Celia Anderson (MSU, 3/1/01); Karen Jones (UK, 2/28/97); Ashley Daniels (vs. LSU 3/2/12); Melissa Wolff (UT, 3/3/16) Rebounds by Opponent: 19, Jennifer Humphrey, Ky. (3/1/07) Assists: 12, Amy Wright (vs. Miss. State, 3/1/01) Blocked Shots: 4, Lauren Ervin (vs. Kentucky, 3/1/07) Turnovers: 7, Brittney Vaughn (vs. Kentucky, 3/1/07) Steals: 6, Shea Henderson (vs. Georgia, 3/4/94); C'eira Ricketts (vs. Florida, 3/3/11) Minutes Played: 45 Charity Ford (vs. Vandy, 3/4/10–0T) 40, Christy Smith (vs. USC, 3/3/95 and vs. Bama, 3/4/95); Dominique Washington (vs Kentucky, 3/1/07); Calli Berna (vs. Florida, 3/7/13); Calli Berna (vs. Ole Miss, 3/5/14); Calli Berna (vs. #3/3 South Carolina, 3-6-15); Calli Berna (vs. Ole Miss, 3–5–15); Kelsey Brooks (vs. #3/3 South Carolina, 3-6-15); Jailyn Mason (Vanderbilt, 2-28-18)

# TEAM

Points Game, High: 95 vs. #12 South Carolina, 3/8/19 Game, Low: 36, vs. #3/3 South Carolina, 3/6/15 Opponent High: 101, #5 Mississippi State, 3/10/19 Half, High: (2nd) 52 vs. VU, 3/2/02; vs. MSU, 3/1/01; vs. #12 South Carolina, 3/8/19 (1st) 48 vs. Florida, 3/2/00; (1st) 48 vs. Georgia, 3/7/19 Half, Low: 13 (1st) vs. Georgia, 3/3/01 Field Goals High: 39 vs. Miss. State, 3/1/01 Low: 11, vs. #3/3 South Carolina, 3/6/15 **Field Goal Attempts** High: 81 vs No. 15 Texas A&M, 3-1-18; 81 vs. Ole Miss, 3/2/06 Low: 41, vs. #3/3 South Carolina, 3/6/15 **Field Goal Percentage** High: .56.1 (32-57) vs. Georgia, 3/7/19 Low: .13 (11–57), vs. #3/3 South Carolina, 3/6/15 Opponent, High: .750 by Georgia, 3/5/93 Opponent, Low: .308 by Auburn, 2/27/98 Three-Point Goals High: 12 vs. Vanderbilt, 3/1/18 Low: 1 vs. Florida, 2/28/98 Three–Point Attempts High: 33 vs. Vanderbilt, 3/1/18

Low: 8 vs. Kentucky, 3/1/07; LSU, 3/7/03

Three–Point Percentage High: .500 (9-18), vs. Ole Miss, 3/2/12 .500 (11-22), (vs. #12 South Carolina, 3/8/19) Low: .070 vs. Florida, 2/27/98 Opponent, High: .750 by Georgia, 3/5/93 Opponent, Low: .100 (1-10), Ole Miss, 3/5/14 Free Throws High: 29 vs. USC, 3/3/95 Low: 3 vs. Florida, 3/7/13 Free Throw Attempts High: 35 vs. Ole Miss, 3/5/15 Low: 6 vs. Kentucky, 3/1/07; vs. Florida, 3/7/13 Free Throw Percentage High: .889 vs. Miss. State, 3/1/01 Low: .556 vs. Kentucky, 3/6/92; Ole Miss, 3/5/14) Opponent, High: 1.000 by USC, 3/3/95 Opponent, Low: 45.5 (5-11) Georgia, 3/7/19 Rebounds Rebounds, High: 49 vs. Ole Miss, 3/2/06 Rebounds, Low: 20 vs. Auburn, 3/6/08 Offensive, High: 18 vs. Ole Miss, 3/2/06 Offensive, Low: 6 vs. Florida, 3/7/13 Defensive, High: 31, Ole Miss, 3/2/06 Defensive, Low: 12 vs. Florida, 3/2/00 Opponent, High: 63, No. 15 Texas A&M, 3/1/18 Opponent, Low: 26, by Miss. State, 3/4/04 Assists High: 25 vs. Vanderbilt, 2/28/18 Low: 5, vs. LSU, 3/2/12 **Blocked Shots** High: 8 vs. Kentucky, 3/1/07 Low: 0 vs. Florida, 3/2/00; vs. LSU, 3/2/12 Steals High: 13 vs. Kentucky, 3/6/92 Low: 3 vs. Ole Miss, 3/1/96; UT, 3/3/16 Turnovers High: 22 vs. Miss. State, 3/4/04 Low: 4 vs. Vanderbilt, 3/2/02 Personal Fouls High: 27 vs. Kentucky, 3/6/92 Low: 11 vs. USC, 3/3/95 **RECORD AGAINST** 

Ole Miss	3-4
Florida	1-5
Mississippi State	2-3
South Carolina	3-1
Vanderbilt	1-3
Alabama	1-2
Kentucky	1-2
Georgia	1-3
Auburn	1-1
LSU	0-2
Tennessee	0-1
Texas A&M	1-1
Missouri	0-0
Total	15-28



**TOP 25** 

CITIZEN NAISMOTH TROPHY WATCH LIST

AWARD

**FIRST TEAM** 

TIE

LL OF FAME/WBC

THE BASKETBAL

# **#SIDEBYSIDE**

# CHELSEA DUNGEE: RECORD WATCH

1,497	CAREER POINTS (9TH MOST IN ARKANSAS HISTORY)						
1,253	POINTS IN HER ARKANSAS CAREER (18TH MOST IN ARKANSAS HISTORY)						
425	CAREER FREE THROWS MADE (4TH MOST IN ARKANSAS HISTORY)						
759	SINGLE-SEASON UA SCORING RECORD*						
229	SINGLE-SEASON UA FT RECORD*						
1227	SINGLE-SEASON UA MINUTES RECORD*						
41	MOST POINTS AGAINST A SEC OPPONENT						
32	MOST POINTS IN A HALF						
17	MOST POINTS IN A QUARTER						
30	20+ POINT GAMES AT UA						
8	30+ POINT GAMES AT UA						
26	STRAIGHT DOUBLE FIGURE GAMES (1/27/19-12/7/19)						
103	SEC TOURNAMENT SCORING RECORD*						
14.8	8TH SEC ONLY GAMES IN SCORING						
237	8TH SEC ONLY GAMES IN TOTAL POINTS						
32.9	15TH MINUTES PER GAME IN SEC CONTESTS						
	→ * Indicates Last Season						

RAZORBACK

→ Dungee's 17 made free throws against Auburn last season is tied for the second-most in a game in the SEC.
 → Her 229 free throws in a season is the second highest total in a single season in the SEC. Wendy Scholtens, VU, 1990, holds the record with 236 makes.

 $\rightarrow$  That free throw total was also the most by anyone in the Power-5 last season. It was also the second-most nationally.

Dungee's 41 points against Auburn was the most points ever scored in Bud Walton Arena.

### LEX LIGHTIN' IT UP

 $\rightarrow$  Senior guard Alexis Tolefree has been excellent for the Razorbacks so far this season.

→ She is averaging career-highs across the board, including points per game (16.3), field goal percentage (.435), three-point field goal percentage (.417), and assists per game (2.0).

 $\rightarrow$  Tolefree was simply unstoppable against Missouri, going for a career-high 35 points on 12 of 23 shooting.

 $\rightarrow$  She was also stellar against Kentucky at home, going for 30 points, including 25 in the second half.

 $\rightarrow$  She dropped another 30-piece on No. 10 Mississippi State.

 $\rightarrow$  Tolefree has scored in double-figures in 16 of her last 18 games. She has gone for 20+ in eight of those games and 30+ in three of them.

→ The senior guard was lethal in conference play, averaging 18.3 points per game, which was third best in conference play this season.

 $\rightarrow$  Tolefree also averaged 4.9 rebounds per game in SEC only games.

 $\rightarrow$  Tolefree also led the team in steals over the conference schedule, collecting 29 of them. That was the eighth most in the league.

### **REVAMPED RAMIREZ**

→ Redshirt junior guard Amber Ramirez has also been fantastic as of late.

 $\rightarrow$  Her 15.9 points per game in conference play was the sixth highest average in the league.

→ Ramirez also led the SEC in minutes played in conference only games, averaging 35.9 minutes per game in those contests.

→ The sharpshooter has scored 15+ in four of her last five games, going for 17 at Ole Miss, a season-high 29 against Tennessee, a team-high 17 points against Florida and 18 more at No. 10 Mississippi State.

 $\rightarrow$  Ramirez also scored 22 against Alabama, and then followed that up with a 24-point effort against Missouri.

→ She became the first Hog with back-toback SEC regular season 20+ point games since Chelsea Dungee did so last season (Ole Miss, 33, 2/24/19, Missouri, 25, 2/28/19).

### WALKING BUCKET

 $\rightarrow$  Chelsea Dungee continues to score with the best players in the country this season.

 $\rightarrow$  She is averaging 17.0 points per game so far this season, the fourth best mark in the SEC.

→ Because of her ability to score, Dungee is already starting to approach rarefied air in terms of career scoring numbers.

→ Her 1,497 total career points already has her in the Top-10 all-time, while her 1,253 point total from her one-year plus at Arkansas alone already has her in the Top-20 on the school's

# WHAT'S HE SAYIN?

Don't be alarmed if you don't understand what Head Coach Mike Neighbors is saying on the bench. He has a language all his own.

Coach Neighbors plays "Positionless Basketball". Instead of having guards, forwards and centers, he has Rabbits, Rackers, Locks and Dragons.



Rabbits run the floor and look to score quickly with a layup.



Rackers are the player with the ball – go to the rack.

Locks are the players who are trying to win the race to the corners



The Dragon is the last player down the court. Watch out for a long distance shot from this spot.

all-time scoring list.

 $\rightarrow$  Dungee has scored 20+ in 10 of Arkansas' 29 games so far this season.

 $\rightarrow$  Dungee has scored 20+ in 30 of her 66 games since arriving in Fayetteville. With her 38 against Mizzou, Dungee has now scored 30 or more in eight games wearing the Red & White.

# MAKIN' "IT" HAPPEN

 $\rightarrow$  Redshirt junior guard A'Tyanna "IT" Gaulden has been a super sub for the Razorbacks this season.

 $\rightarrow$  Gaulden has repeatedly given the Hogs a spark off the bench, but was at her best at Florida, when she went for a career-high 17 points.

 $\rightarrow$  Gaulden has provided double-digit scoring punch off the pine nine times so far this season.

 $\rightarrow$  However, the redshirt junior guard's largest impact so far this season has been her ability to get her teammates involved, as Gaulden leads the Hogs in assists this season, with 91.

 $\rightarrow$  That is the 20th-best single season total in program history.

 $\rightarrow$  Her 57 helpers in SEC only games was 13thbest in the league.

→ Gaulden is the only Razorbacks this season with multiple games with 6+ assists (four), including a career-best seven assist performance at South Carolina. She also went for six at Cal, against Northwestern State and at Vandy.

 $\rightarrow$  Gaulden finished fourth in the SEC in assist to turnover ratio in conference only games this season (2.2).

# OUR RECORD WHEN ...

Overall	
Home / Away / Neutral	15-3/5-3/2-0
SEC	
Home / Away	N/A
White Uniforms	
Cardinal Uniforms	
Anthracite Uniforms	

# LEADS/QUARTERS/HALFTIME/OT

Leading after the 1st quarter	
Leading after the 2nd quarter/Half	19-0
Leading after the 3rd guarter	19-0
Leading at the half, home	15-0
Leading at the half, road/neutral	
Tied at the half, home	0-1
Tied at the half, road/neutral	0-0
Games decided by 5 points or fewer	3-2
Games decided by 10 points or fewer	
Leading with 5:00 left	
Leading with 2:00 left	
Overtime games	

### <u>OFFENSE</u>

OTTERIOL	
Scoring less than 70 points	2-2
Scoring 70–79 points	3-1
Scoring 80–89 points	
Scoring 90–99 points	
Scoring 100+ points	
2 Players Or Less in Double Figures	
3 Players in Double Figures	
4 Players in Double Figures	
5 Players in Double Figures	
1 Player Scores 20+ Points	
2 Players Score 20+ Points	
When shooting 50 percent or higher	
When shooting less than 50 percent	

### REBOUNDING/TURNOVERS

When outrebounding opponent	11-0
When outrebounded	9-7
When rebounds are even	2-0
When grabbing 10+ offensive reb	16-2
When forcing 15+ turnovers	16-3
When committing less than 15 turnovers	21-4
When committing 15+ turnovers	1-3
· · · · · · · · · · · · · · · · · · ·	

### Top Scorers (Includes Ties)

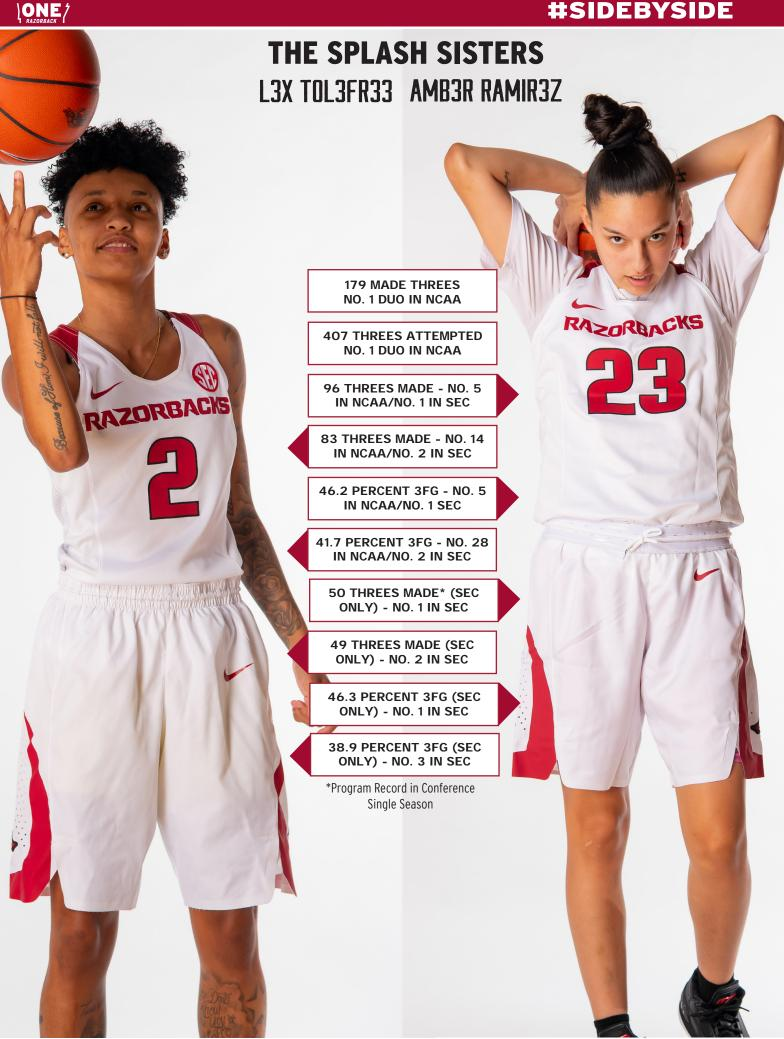
Dungee NO, MCS, Belmont, Cal, Fordham, Wisc, KS	
LR, TAMU, M	IZ, SC
Daniels ORU, Belmoi	
Ramirez Stony Brook, NWS, Auburn, Alabama,	Tenn,
	.@ UF
Tolefree Tulsa, LR, UTM, @ SC, Vandy, at MIZ, UK	(, OM,
at MS	S, LSU
Barnum	UGA
Gaulden	.@ UF

### Top Rebounders (Includes Ties)

Thomas NO, MCS, ORU, SB, Cal, Fordham, KState, UTM
MIZ, UF, at MIZ, UK, LSU
BarnumStony Brook, Belmont, Tulsa, NWS
Ramirez Wisconsin, KState
Doumbia Tulsa, TAMU, @ SC, Vandy, OM, @ UF
Dungee LR, SC, @ UF
Tolefree Auburn, UGA, Alabama, UK, Tenn, at MS

# Months

monting	
In November	7-1
In December	
In January	5-3
In February	4-3
In March	



## **RECORD BREAKIN' RAZORBACKS**

→ Arkansas' offense went on a historic offensive tear over its two-game stretch against Ole Miss and Kentucky. The Hogs scored 100+ against both Ole Miss (108) and against Kentucky (103).
 → The Razorbacks broke the program record for points in an SEC game in back-to-back weeks with those two performances. The previous record of 102 had stood at Arkansas since 1998.
 → Against Ole Miss, the Hogs also broke the program record for field goal percentage in an SEC game, shooting a sweltering 64.4 percent from the field (38-59). The previous record of 60.4 had stood at Arkansas since 1999.

→ The Razorbacks have now scored 100 or more on the road this season twice. Before this season, the last time they had done it even once was back in 1991 against Baylor.

 $\rightarrow$  Mike Neighbors' Hogs have now scored 100 or more three times during conference play. No. 1 South Carolina is the only other team to do so even once.

→ The Hogs also broke several other program records against then-No. 15 Kentucky, including best 3PT percentage in an SEC game (66.7, 14– 21, min. 15 attempts) and most points in a half (65) in an SEC game.

### **WELCOME TO KIARA'S BLOCK PARTY**

→ Senior Kiara Williams joined elite defensive this season, as she recorded her 100th career block against Tennessee.

 $\rightarrow$  Williams is now just one of 10 Razorbacks to ever block 100 or more shots over a career.

→ Williams reached the milestone despite only playing in 16 games so far this season.

→ Williams recorded one of the best single seasons in terms of defending the basket last season, racking up 54 blocks, which was the fourthbest total in a single-season in program history.

### **FREE THROW PHENOM**

→ Chelsea Dungee is once again among the nation's elite at the line, as Dungee is current-ly 10th among Power-5 players in free throws made (136). She is 20th in the nation in the category.

 $\rightarrow$  Dungee is 25th in FTA (176).

 $\rightarrow$  She shot 15 freebies against Missouri at home, making 10 of them. It was the ninth time in her Arkansas career where she has made 10+ free throws in a game.

 $\rightarrow$  She also made 10 (10–13) in the season opener against New Orleans.

→ Dungee recently became one of just four Hogs to ever make at least 400 freebies in a career, joining Arkansas legends Bettye Fiscus, Christy Smith and Delmonica DeHorney.

# CD1K

 $\rightarrow$  Chelsea Dungee made history against Little Rock, becoming the fastest Razorback in program history to score 1,000 points at Arkansas.

 $\rightarrow$  With her 21 points against the Trojans, Dungee reached exactly 1,000 points as a Razorback. It took her just 49 games in the Red & White to get there.

 $\rightarrow$  Dungee averaged 20.4 points per game over those 49 contests, the highest average in program history.

 $\rightarrow$  The previous fastest mark was held by Bettye Fiscus, who scored her 1,000th point in her 55th game as a Hog.

→ Fiscus is currently Arkansas' all-time leading scorer, holding the program record with 2,073 points. She is Arkansas' only 2,000-point scorer ever.

### **TWO OF A KIND**

 $\rightarrow$  The Razorbacks are getting excellent productivity out of their two lead guards so far this season.

→ That was especially true against the Gators in the first matchup between the two teams, as the Hogs leaned heavily on both Makayla Daniels and A'Tyanna Gaulden in order to beat Florida.

 $\rightarrow$  Gaulden got things started for the Hogs against Florida, scoring or assisting on nine straight points during Arkansas' 14–2 run that closed out the first period.

 $\rightarrow$  Daniels would finish this one off, as she would score the first 10 points of the fourth quarter for the Hogs.

 $\rightarrow$  In total, the lead guard duo combined for 31 points, as Daniels went for 19 while Gaulden went for 12. Daniel's 19 points were the most by a freshman in a SEC game since 2017.

 $\rightarrow$  Daniels has provided scoring and defense for the Hogs this season, as her 9.1 points per game are the fourth most on the team, while her 41 total steals are third most on the squad.

→ Gaulden, meanwhile, has provided a lift with her passing, as she leads the Hogs in helpers (91) despite coming off the bench for Coach Neighbors.

### **MAKING IT LOOK (E)ASY**

 $\rightarrow$  Redshirt freshman Erynn Barnum has flashed during her debut season on the Hill.

→ Barnum played the best game of her young career against Tulsa, going for 14 points and 12 rebounds, the first double-double of her career. → It was the first points-rebounds double-double by a freshman Razorback since Jessica Jackson went for 21 points and 11 rebounds against Ole Miss back in 2013.

 $\rightarrow$  It was the first double-double of any kind by a Hog freshman since Jailyn Mason had 10 points

and 10 assists against Ole Miss back in 2016. → Barnum followed up her first-career doubledouble with another 14-point showing against Northwestern State, matching her career-high.

 $\rightarrow$  Barnum led the Hogs with 14 against Georgia, once again matching her career-best.

→ The redshirt freshman also leads the Hogs in blocked shots, with 27 so far this season. She had a career-high four of them in her return to Little Rock, the first four-block game by a Hog freshman since 2017.

 $\rightarrow$  Barnum has nine multi-block performances this season, the most on the team.

### **ANOTHER ALL-TIME PERFORMANCE**

 $\rightarrow$  Chelsea Dungee continues to etch her name in the Hog history books.

 $\rightarrow$  Dungee was simply dominant against Missouri, going for 38 points against the Tigers in just 35 minutes played.

→ With her 38 points, Dungee is now the only Razorback ever to score 38+ in multiple games. She also had 41 points last season against Auburn (2/10/19).

→ Only Razorback legends Shelly Wallace (44, vs. ORU, 12/12/88), Shameka Christon (40, vs. No. 8 Vanderbilt, 3/2/02) and Delmonica DeHorney (39, vs. No. 2 Stanford, 3/24/90) ever scored 38+ in a game in the Red & White.

 $\rightarrow$  The redshirt junior guard put together her best shooting performance of the season against Mizzou, going 12 for 23 from the field, and four of eight from three.

 $\rightarrow$  Dungee also matched her season-high in free throws made while setting a new season-high in free throws attempted, going 10 of 15 from the free throw line.

→ To top it all off, Dungee added seven rebounds against Mizzou.

### **AN EIGHT POINT POSSESION? YUP**

 $\rightarrow$  The most explosive example of what this offense can do came against Wisconsin in the Bahamas Hoopfest finale.

 $\rightarrow$  With the Badgers leading by as much as eight in the fourth quarter, it looked like the Hogs might come up short. Then Alexis Tolefree took over.

→ Her first three points of the game would make it 54–51 Badgers. After a technical foul, and two free throws from Dungee, Tolefree hit another three from the opposite corner to put the Hogs up 56–54.

 $\rightarrow$  That explosive 8–0 run, one that only took 18 seconds of game time without a change in possession, turned the game on its head.

# OFFENSE

Scored 110+	110, vs. Providence (11-16-98)
Scored 100+ points at home	103, vs. No. 15 Kentucky (2-9-20)
Scored 100+ points on the road	108, at Ole Miss (2-16-20)   108, Baylor (3-6-91)
Scored 90–99 points	91 vs. Mizzou (1-12-20)
Scored 90+ points at home	91 vs. Mizzou (1-12-20)
Scored 90+ points on the road	91, (91–80 Win in 30T, 2–10–13, at Alabama)
Scored 80–89 points	83 at No. 10 Mississippi State (2-27-20)
Scored 80–89 points at home	83 vs. Tennessee (2-20-20)
Scored 80–89 points on the road	83, at No. 10 Mississippi State (2-27-20)
	55, vs. Georgia (1-23-20)
Was held to 49–40	42 at No. 9 South Carolina (1-25-18)
	34, at LSU, 2-7-19
	N/A
Made 30-39 field goals	30, at No. 10 Mississippi State (2–27–20)
Made 10–19 field goals	19 vs. Georgia (1-23-20)
Made 17+ three-point field goals	17, Oral Roberts (11-14-19)
Made 10+ three-point field goals	11 at No. 10 Mississippi State (2–27–20)
Did not make 3-pointer (since 1986)	0-10, at LSU, 2-7-19
Made 30 free throws	38 at Florida (38-54); (2-22-04)
Made 25 free throws	25 (25-28), at Ole Miss (2-16-20)
Shot 50-59 or better	59.3, 35–59, vs. No. 15 Kentucky (2–9–20)
	644 (38-59) at Ole Miss (2-16-20)
Held to less than 30	26.5 (13-49), at LSU, 2-7-19
Held to less than 20	182 (10–55) vs. No. 6/7 Tennessee (1–8–12; L, 38–69)
Had 20 or more assists in a game	27, Houston Baptist, 12-28-16

## DEFENSE

Allowed 80-99 points92, at No. 10 Mississippi State (2-27-20)         Allowed 70-79 points
Held opponent to 40–49 points       48, @ Alabama (1-30–20)         Held opponent to 39–30       36, Northwestern State, 12–18–16         Held an SEC opponent under 50 points in 3 cons. games       47, Auburn (1-29–15,
Held opponent to 39–30       36, Northwestern State, 12–18–16         Held an SEC opponent under 50 points in 3 cons. games       47, Auburn (1–29–15,
Held an SEC opponent under 50 points in 3 cons. games       47, Auburn (1-29-15,
Held opponent to 29 points or less       23, Binghamton, 11-30-13         Held an opponent under 15 points in a half       11, @ Alabama (1-30-20)         Held an opponent to 2 points in a quarter       2, vs. Tulsa (12-11-19)         Held opponent under 15 field goals       2, vs. Tulsa (12-11-19)         Held opponent to less than 30 percent shooting       26.3 (20-76), Stony Brook, 11-17-19         Held opponent to less than 20 percent shooting       19.7 (13-66), vs. Northwestern State (12-15-19)         Held opponent did not make a 3-point       74, Mississippi Valley State (11-24-89)         Had 60-69 rebounds       74, Mississippi Valley State (11-24-89)         Had 50-59 rebounds       52, Tulsa, 12-11-19         Had five or more blocked shots in a game       6, vs. Florida (1-26-20)         Had 15 or more steals in a game       20, ORU (11-13-13)         Had 15 or more steals in a game       20, ORU (11-13-13)
Held an opponent under 15 points in a half       11, @ Alabama (1-30-20)         Held an opponent to 2 points in a quarter       2, vs. Tulsa (12-11-19)         Held opponent under 15 field goals       14, Houston Baptist, 12-28-16         Held opponent to less than 30 percent shooting       26.3 (20-76), Stony Brook, 11-17-19         Held opponent under 15 percent from 3-point       19.7 (13-66), vs. Northwestern State (12-15-19)         Held opponent under 15 percent from 3-point       0, vs. Northwestern State (12-15-19)         Held opponent did not make a 3-pointer       0, Tulsa (12-11-19)         Had 60-69 rebounds       74, Mississippi Valley State (11-24-89)         Had 60-69 rebounds       52, Tulsa, 12-11-19         Had five or more blocked shots in a game       6, vs. Florida (1-26-20)         Had 20 or more steals in a game       20, ORU (11-13-13)         Had 15 or more steals in a game       20, ORU (11-13-13)
Held an opponent to 2 points in a quarter       2, vs. Tulsa (12-11-19)         Held opponent under 15 field goals
Held opponent under 15 field goals
Held opponent to less than 30 percent shooting       26.3 (20-76), Stony Brook, 11-17-19         Held opponent to less than 20 percent shooting       19.7 (13-66), vs. Northwestern State (12-15-19)         Held opponent under 15 percent from 3-point       19.7 (13-66), vs. Northwestern State (12-15-19)         Held opponent under 15 percent from 3-point       0, Tulsa (12-11-19)         Had 70+ rebounds       0, Tulsa (12-11-19)         Had 60-69 rebounds       64, Prairie View A&M (12-16-18)         Had 50-59 rebounds       52, Tulsa, 12-11-19         Had five or more blocked shots in a game       6, vs. Florida (1-26-20)         Had 20 or more steals in a game       20, ORU (11-13-13)         Had 15 or more steals in a game       18, vs. UT Martin (12-29-19)
Held opponent to less than 20 percent shooting19.7 (13-66), vs. Northwestern State (12-15-19)         Held opponent under 15 percent from 3-point19.7 (13-66), vs. Northwestern State (12-15-19)         Physical dial percent from 3-point
Held opponent under 15 percent from 3-point       14.3, vs. LSU (3-1-20)         Opponent did not make a 3-pointer       0, Tulsa (12-11-19)         Had 70+ rebounds       74, Mississippi Valley State (11-24-89)         Had 60-69 rebounds       6, Prairie View A&M (12-16-18)         Had 50-59 rebounds       52, Tulsa, 12-11-19         Had five or more blocked shots in a game       6, vs. Florida (1-26-20)         Had 20 or more steals in a game       20, ORU (11-13-13)         Had 15 or more steals in a game       18, vs. UT Martin (12-29-19)
Opponent did not make a 3-pointer
Had 70+ rebounds       74, Mississippi Valley State (11-24-89)         Had 60-69 rebounds       -64, Prairie View A&M (12-16-18)         Had 50-59 rebounds       -52, Tulsa, 12-11-19         Had five or more blocked shots in a game
Had 60-69 rebounds
Had 50-59 rebounds
Had five or more blocked shots in a game
Had 20 or more steals in a game 20, ORU (11-13-13)           Had 15 or more steals in a game 18, vs. UT Martin (12-29-19)
Had 15 or more steals in a game 18, vs. UT Martin (12-29-19)
5
Forced 20–25 Turnovers in a game 23, vs. Tennessee (2–20–20)
Forced 25+ Turnovers in a game 26, vs. UT Martin (12-29-19)

# OTHER

Won an overtime game 85-81, at Missouri, (2-2-20)
Lost an overtime game Florida (71-66), 1-28-16
Won a double overtime game73-72, vs. Florida (1-29-12)
Lost a double overtime game N/A
Won a triple overtime game       91-80 Win in 30T, 2-10-13, at Alabama
Played consecutive OT games1-24-16 at Auburn (lost); 1-28-16 vs Florida (lost)
Won regular season tournamentNugget Classic (Reno, Nev., Nov. 25-26, 2016)
Defeated ranked team vs. No. 15 Kentucky (2-9-20)
Defeated a ranked team on the road 57-53, at #19/18 LSU, 2-23-14; 77-76, #17/16 lowa (Las Vegas),
12-18-14
All-time SEC win streak 8 games (1-15-12: Auburn through 2-15-12: at Auburn)
All-time SEC home win streak 5 games (1-15-12: Auburn 2-9-12: S. Carolina)

# A RAZORBACK PLAYER .

A RAZORBACK PLAYER	
	22, Alexis Tolefree, vs. Tennessee (2-20-20)
	29, Amber Ramirez, vs. Tennessee (2-20-20)
	30, Alexis Tolefree, at No. 10 Mississippi State (2-27-20)
	41, Chelsea Dungee vs Auburn, 2-10-19
Scored 20+ points 10 times in a season	Chelsea Dungee (20x   2018-19)
	Chelsea Dungee(10x   2019-20)
	Alexis Tolefree (11x   2019-20)
Double figures in 15 cons games (Season)	Jessica Jackson, 11/11/16, LSU 1-8-17
	Chelsea Dungee, 26 games, (2018–19 & 2019–20)
	Chelsea Dungee (@ Cal, 24, vs. FU, 24, vs. Wisc., 27, 32 vs. KState)
Five players scored double figures in 1 game –	at Ole Miss (2–16–20)
	Tolefree 19, Dungee 18, Ramirez 17, Gaulden 13, Daniels 10
	New Orleans, 11-8-19
D	Dungee (22), Tolefree (11), Ramirez (12), Daniels (11), Thomas (10)
Seven players scored in double figures in 1 gan	ne vs. Northwestern State, 11-9-18
	(Tolefree, Gaulden, Monk, Thomas, Doumbia, Dungee, Williams)
	10, Alexis Tolefree, at No. 10 Mississippi State (2–27–20)
	20, Amber Ramirez, vs. Tennessee (2–20–20)
	11, Alexis Tolefree, at Ole Miss (2-16-20)
	7, Amber Ramirez at Auburn (1–5–20)
	10, Alexis Tolefree, at No. 10 Mississippi State (2-27-20)
	11, Rokia Doumbia at Ole Miss (2–16–20)
	21, Taylah Thomas, New Orleans, 11-8-19
	21, Taylah Thomas, New Orleans, 11-8-19
Had 10 offensive reb - Records go back to 05-	-0611, Melissa Wolff vs. New Orleans (1–30–15)
	vs. New Orleans (1-30-15) 5-06 10, Rokia Doumbia, (Tulsa) 12-11-19
	5-06 10, Kokia Doumbia, (luisa) 12-11-19 10, Malica Monk, Grambling State, 12-28-17
	Jailyn Mason (11 vs. HBU, 12–28–16 and 10 at Ole
	, Calli Berna (11 vs. No. 10/8 KY 2/7/13 and 11 at UA 2/10/13) 5, Kiara Williams vs. Houston, 3-21-19 (WNIT)
	9, Robyn Irwin vs. SMSU, 12-19-88 (school record)
	9, KOUYI II WIII VS. SMSU, 12-19-88 (School record) 5, Amber Ramirez, vs. UT Martin (12–29–19)
	- Taylah Thomas, New Orleans & McNeese State, 11–8/11–11–19
nau a double-double ill two colls gallies	- Idyidii Inollids, New Orleans & McNeese State, 11-6/11-11-19
	10 & 21/ 11 & 11 Kiara Williams (12 pts/16 reb) &
	Malica Monk (10 pts/10 reb)., Grambling State, 12-28-17
	Malica Molik (10 pts/ 10 feb), Grannbing State, 12-28-17
	(SnSO, OKO, NMSO, Clai., Tuisa, OM, AL) 2006-07, Lauren Ervin (14)
	14 pts, 13 reb, 12 asts, C'eira Ricketts vs. Auburn (1–18–09)
	14 pts, 15 ieu, 12 asts, c'ella Nicketts vs. Audulli (1-10-09)

# MORE ABOUT MIKE

Hometown: Greenwood, Ark. (Greenwood HS) Family: Daughter Abby; Son Alec Alma Mater: Arkansas, 1993

# **NEIGHBORS BY THE NUMBERS**

- 155 Wins (155-81, 7 seasons)
- 11 Players drafted in the WNBA
- 10 Signed McDonalds' All-Americans
- 7 Years as a head coach
- 4 Postseason appearances
- 1 **Final Four appearance**

# LEARN MORE

Sign up for Mike Neighbors' newsletter and listen to his podcasts at CoachNeighbors.com

# NABES FAVES

**TOP 10 MOVIES** 

- 1. A Few Good Men
- 2. The Hunt For Red October
- 3. The Silence Of The Lambs
- 4. Hoosiers
- 5. Pretty Woman
- 6. Moneyball
- 7. Top Gun
- JFK 8.
- 9. The Lion King
- Purple Rain 10.

See the entire list here: http://imdb. to/2royaE0

# **TOP 10 SONGS**

- 1. Sweet Child O' Mine (Guns N' Roses)
- 2. You Shook Me All Night Long (AC/DC)
- 3. Man In The Mirror (Michael Jackson)
- 4. Amarillo By Morning (George Strait)
- 5. Jessie's Girl (Rick Springfield)
- 6. Hysteria (Def Leppard)
- 7. Fishin' In The Dark (Nitty Gritty Dirt Band)
- 8. The Ballad of Curtis Loew (Lynyrd Skynyrd)
- 9. Wanted Dead Or Alive (Bon Jovi)
- 10.Let's Go Crazy (Prince)

# TOP 10 TV SHOWS

- West Wing (first three seasons) 1.
- 2. The Wire
- 3. **Breaking Bad**
- 4. Seinfeld
- 5. The Newsroom
- 6. Prison Break
- 7. Arrested Development
- 8. Game of Thrones
- 9. The Sopranos
- 10. The Goldbergs

Entire list: http://www.imdb.com/list/ ls009377912/



# **MIKE NEIGHBORS**

THE MOST INTERESTING COACH IN COLLEGE BASKETBALL Third Season | Career Record: 155-81 (7) | Arkansas Record: 57-40 (3)

## ROOKIE NOD TO NAISMITH NOMINEE

In four short years Mike Neighbors went from a Spalding Maggie Dixon Division I Rookie Coach of the Year nominee in 2014, to a Naismith Women's College Coach of the Year national semifinalist in 2017.

Neighbors guided UW to a historic campaign in 2016-17 leading the Huskies to 27 wins, its second most in program history, and he was just one shy of the alltime school record set in 1990 (28).

Picked to place third in the Pac-12 in the preseason poll, UW tied for second in the league with a 15-3record, its best conference finish since 2003. The Huskies' 15 conference wins tied for third most in program history. Washington, who entered conference play with the program-best 12 non-conference wins, clinched its first-ever bye in the first round of the Pac-12 Tournament. Washington put together an 11game win streak and a six-game win streak in Pac-12 PLAYER DEVELOPMENT play in 2016-17.

### TIMELINE

- → Bentonville HS Head Coach 1994-98 1998-99
- → Cabot HS Head Coach
- → Arkansas Director of Ops
- → Tulsa Univ. Assistant Coach
- → Univ. of Colorado Assistant Coach 2005-06
- → Univ. of Arkansas Assistant Coach 2006-07
- 2007-2011  $\rightarrow$ Xavier Assistant Coach
- → Univ. of Washington Assistant Coach 2011–13
- Univ. of Washington Head Coach 2013-17  $\rightarrow$
- Univ. of Arkansas Head Coach **→** 2017-present

COACHING AT MY ALMA MATER (SEC)

- → Mike Neighbors Arkansas, 1993
- Tennessee, 1999 → Kellie Harper

A couple of other coaches have SEC ties. Joni Taylor is the head coach at Georgia and a 2002 graduate of Alabama. Matthew Mitchell is a 1995 graduate of Mississippi State and is the head coach at Kentucky. Nikki Fargas graduated from Tennessee in 1994 and is the head coach at LSU. Vic Schaefer is the head coach at Mississippi State and a 1984 graduate of Texas A&M.

Year	of Washington Overall	Pac-12	Finish
	20-14 (.588)	10-8 (.556)	6
2014-15	23-10 (.697)	11-7 (.611)	5
2015-16	26-11 (.703)	11-7 (.611)	5
2016-17	29-6 (.829)	15-3 (.833)	T-2
UW	98-41 (.705)	47-25 (.662)	
University	of Arkansas		

University of Arkansas				
	Year	Overall	SEC	Finish
	2017-18	13-18 (.419)	3-13 (.188)	T-11
	2018-19	22-15 (.611)	6-10 (.375)	10
	2019-20	22-7 (.759)	10-6 (.625)	
	Ark	57-40 (.588)	19-29 (.396)	
	Totals	155-81 (.657)	66-54 (.550)	7 vrs

1999-01

2001-05

YEAR UNIVERSITY		ROUNE	OVERAL	L TEAM NOTE
2017	Washingt	onKelsey I	Plum	1
1 San Antonic	Spurs !	a		
Washington	Chantel (	)sahor 2	21	Chicago Sky ! @
2016	Washingt	onTalia Wa	alton3	29
Los Angeles Spar	ks!@			
2011	Xavier	Amber Ha	rris 1	4
Minnesota Lynx #	ŧ			
Xavier	Ta'Shia P	hillips 1	8	Atlanta Dream #
TAMU/UAFS	5	Tanisha Sr	mith2	22
Seattle Storm #				
Colorado	Brittany	Spears2	19P	hoenix Mercury *
2009	Arkansas	Shameka	Christor	n 1
5 New York Li	berty #			
2008	Arkansas	Lauren Er	rvin 3	37
Connecticut Sun :	#			
2006	Tulsa	Megan Mo	ody-	-
Houston Comets				
				Free Agent #
2003	Tulsa	Allison Cu	ırtin 1	12
Houston Comets	!#			
				Traded to Detroit
Shock				
Arkansas	Dana Che	erry 2	23	Charlotte Sting
		-		-
*-Recruited but (	did not co	bach		
!-At the school w	hen play	er was dra	fted	

@-Worked with player as a head coach

#-Worked with player as an assistant coach

\$-Worked with player as other (GA, etc)

### COACHING DEVELOPMENT

Coach	w/Nabes	Now
Fred Castro	'14, '15, '16	HC Eastern Michigan
Adia Barnes	'14, '15	HC Arizona
Adam Call	'14	AC Eastern Michigan
Morgan Valley	'16	AC Arizona
Todd Schaefer	'16	AHC Arkansas
Jasmine Lister	'16	AC DePaul

# 

# THE MOST INTERESTING MAN IN COLLEGE BASKETBALL

 $\rightarrow$  Grew up with a "Big Touk": Coach is lactose intolerant and often had Coke in his bottle.

→ Blueberry Please: When he got old enough to make his own breakfast, Pop Tarts were a regular. He liked the chocolate ones as a kid but prefers frosted blueberry now.

→ Movies: His expansive movie collection includes digital, disk and VHS copies. Did you know he used to work at BlockBuster?

 $\rightarrow$  Lunch Boxes: Coach collects tin lunch boxes and has them displayed in his home. His first lunch box had KISS on it. He got it in second grade.

 $\rightarrow$  Athens City Champion: Coach stumbled upon a dart tournament while on a trip to Athens, Georgia. He joined in and was one of the two-man winning team.

 $\rightarrow$  Lunchboxes are just one of the many things Coach collects. Ask him about shoes, music, movies, guitars, figurines – just about anything!



NEIGHBORS VERSUS		
Abilene Christian	2	0
Alabama	3	1
Arizona State	2	6
Arizona	6	0
Auburn	2	1
Delmont	1	0
Boise State	1	0
BYU	1	0
California	4	4
Charlotte	1	0
Colorado State	1	0
Colorado	9	0
CSUN	1	0
DePaul	0	1
Eastern Washington	1	0
Florida State	1	0
Florida	2	0 2
Fordham	1	0
Fresno State	2	0
Furman	1	0
Georgia	1	4
Grambling State	2	0
Grand Canyon	1	0
Hartford	1	0
<u>Hawai'i</u>	1	0

Houston	2	0
Idaho	1	0
Iowa State	0	1
Jackson State	1	0
Kansas	0	1
Kansas State	1	0
Kentucky	2	3
Little Rock	1	0 0 2 0
Louisiana-Monroe	1	0
LSU	1	2
McNeese State	1	
Maryland	1	0
Miami	0	1
<u>Mississippi State</u>	0	5
Missouri	3	4
Montana State	2	0
Nebraska	1	1 0
New Mexico State	1	0
New Orleans	1	0
Northwestern State	2	0
Notre Dame	0	 2
Oklahoma	1	2
Ole Miss	4	0
Oral Roberts	3	0
Oregon State	1	6
Oregon	5	3

Pennsylvania	1	0
Pittsburgh	1	1
Portland	3	1
Prairie View A&M	1	
Saint Mary's	0	1 0
Sam Houston State	1	
Samford	1	0
<u>San Diego State</u>	2	0
<u>San Diego</u>	1	0
<u>Santa Clara</u>	1	0
Savannah State	1	0
Seattle	4	0
South Carolina	1	4
<u>South Dakota</u>	2	0
<u>Stanford</u>	3	5 0 2 1 1 0
Stony Brook	1	0
Syracuse	0	2
TCU	0	1
Tennessee	2	1
Tennessee Martin	1	0
Tennessee State	1	0
Tennessee Tech	1	0 0 5
Texas A&M	2	5
Texas Tech	1	0
Tulsa	3	0
UAB	1	0

Ask him about shoes, music, movies, guitars, figurines –

UC Irvine

UCLA

USC

<u>Utah</u>

UTEP

<u>Vanderbilt</u>

Weber State

Wisconsin

Yale

TOTALS

UC Riverside

UT-Arlington

Washington State

0

0

73

0 2

0

1 0

4 2

6 0

2 0

3 1

5 3

3

155 81

# **#SIDEBYSIDE**



# IT'S BIGGER THAN THE GAME Mike Neighbors continued his support of breast cancer awareness this year serving as a Koman Ozarks Big Wig. He headlined a team tasked to raise both money and awareness for and of breast cancer.

Former Razorback India Lewis (1999–2003) lost her battle with breast cancer in August 2018. She was just 36 years old.





Replying to @RazorbackWBB While we will be fighting for all, #21 India Lewis, will never be forgotten by the Razorbacks.

8:20am · 5 Sep 2018 · Twitter for iPhone



# @RazorbackWBB STATISTICS AR Combined Team Statistics (as of Mar 01, 2020) All games



	RECO					ERA	LL		OME			WAY			NEUTRAL			-				
	ALL GA	-	_			22-7			15-3			5-4			2-0 0-0							
	CONFE NON-C			E		10-6 12-1			5-3 10-0			5-3 0-1				-0 -0						
	NON-C		RLINC	L		12-1		-	10-0			0-1			2	-0						
					Total		3-Poin	t	F-Thro	W		Rebou	unds									
##	Player	gp-gs	min	avg	fg-fga	fg%	3fg-fga	3fg%	ft-fta	ft%	off	def	tot	avg	pf	dq	а	to	blk	stl	pts	av
33	DUNGEE, Chelsea	29-29	933	32.2	157-422	.372	44-146	.301	136-176	.773	19	121	140	4.8	69	2	48	58	11	43	494	17.
02	TOLEFREE, Alexis	29-29	863	29.8	150-345	.435	83-199	.417	90-107	.841	19	104	123	4.2	45	0	58	47	11	47	473	16
23	RAMIREZ, Amber	29-29	959	33.1	151-334	.452	96-208	.462	36-39	.923	8	89	97	3.3	23	0	54	29	9	33	434	15
43	DANIELS, Makayla	29-29	650	22.4	96-191	.503	20-48	.417	53-69	.768	7	44	51	1.8	61	1	70	40	2	41	265	9
00	GAULDEN, A'Tyanna	29-0	487	16.8	73-153	.477	15-38	.395	43-57	.754	5	51	56	1.9	27	0	91	47	1	19	204	7
24	THOMAS, Taylah	29-29	673	23.2	68-118	.576	2-10	.200	43-53	.811	65	131	196	6.8	70	0	9	21	16	13	181	6
04	BARNUM, Erynn	24-0	294	12.3	48-94	.511	3-7	.429	31-52	.596	30	73	103	4.3	25	0	5	11	27	14	130	5
	WILLIAMS, Kiara	16-0	176	11.0	31-44	.705	0-0	.000	11-17	.647	22	15	37	2.3	20	0	2	9	15	6	73	4
	DOUMBIA, Rokia	29-0		15.9	38-87	.437	7-24	.292	13-26	.500	34	88	122	4.2	53	0	31	22	8	23	96	3
	REECE, Ginger	6-0	44	7.3	6-17	.353	4-11	.364	2-2	1.000	3	7	10	1.7	7	0	2	4	2	3	18	3
	DAVIS, Marquesha	16-0	146	9.1	16-44	.364	2-14	.143	9-20	.450	15	19	34	2.1	11	0	5	14	4	7	43	2
	HUGHES, Avery	12-0	47	3.9	8-15	.533	3-9	.333	1-1	1.000	0	0	0	0.0	7	0	2	7		0	20	1
	OBERG, Destinee	6-0	24	4.0	3-6	.500	0-0	.000	2-2	1.000	1	4	5	0.8	3	0	0	3	1	0	8	1
	SPANGLER, Grayce	15-0	67	4.5	2-10	.200	1-6	.167	3-6	.500	0	0	0	0.0	9	0	2	6	0	0	8	0
10	Team	10-0	07	т.0	2-10	.200	1-0	.107	0-0	.000	57	71	128	0.0	5	0	2	10	0	0	0	0
	Total	29	5825		847-1880	151	280-720	380	473-627	.754	285		1102	38.0	430	3	379	328	107	2/10	2447	84
		29	5826		742-1929		143-575		313-453	.691			1212		430 556	8	368	478				66
	Opponents	23	5020		742-1929	.505	145-575	.243	515-455	.091	415	199	1212	41.0	550	0	500	470	115	144	1940	00
TFA	AM STATISTICS			AR	OF	Ρ			Date	0	ppone	ent							Scor	е		Att.
	ORING			447	194				11/08/19		EW O		NS				W		82-5			801
Pc	ints per game		8	34.4	66	.9			11/11/19		CNEE						W		101-5			238
	oring margin			7.5		-			11/14/19	0	RAL F	ROBEI	RTS				W		96-6	4	1	430
	LD GOALS-ATT		847-18		742-192				11/17/19		TONY		OK				W		88-5	8	2	2045
	eld goal pct			451	.38				11/20/19		ELMO						W		91-6			669
	OINT FG-ATT point FG pct		280-	720 389	143-57 24.				11/24/19		Califo						L		80-8		1	032
	of FG made per game			9.7	.24				11/29/19		Ford						W		71-5			0
	EE THROWS-ATT		473-0		313-45				11/30/19 12/07/19		s Wisc ANSA						W		68-6 81-7		2	350 2168
	e throw pct			754	.69				12/11/19		JLSA	0.01.					Ŵ		91-4			357
F-	Throws made per game		1	6.3	10				12/15/19			WES	TERN	ST.			w		99-3			2945
REE	BOUNDS			102	121				12/21/19		TTLE						W		86-5			540
	bounds per game			8.0	41	.8			12/29/19	U	t maf	RTIN					W		96-4	6	3	8484
	bounding margin			-3.8		-			01/02/20		EXAS						L		77-8			243
	SISTS			379	36				01/05/20		Aubu		<u> </u>				W		86-7			702
	sists per game RNOVERS			3.1 328	12 47				01/09/20				Caroli	ina			L		82-9			234
	rnovers per game			1.3	16				01/12/20		ISSOL Vand						W		90-7 100-6			172
	rnover margin			·5.2	10	-			01/19/20 01/23/20		EORG						W L		55-6			2734 822
	sist/turnover ratio			1.2	0	.8			01/26/20								Ŵ		79-5			022
STE	ALS		:	249	14	4			01/30/20		Alaba						Ŵ		66-4			857
	eals per game			8.6		.0			2/2/20		Mizzo						Wo		85-8			3531
	OCKS			107	11			*	02/06/20	S	OUTH	CAR	OLINA	۱.			L		65-8	6	2	2452
	ocks per game			3.7		.9			02/09/20	K	ENTU	CKY					W		103-8			638
				449	3182				02/16/20		Ole N						W		108-6			383
	me games-Avg/Game		18-3	241	9-349 2-17				02/20/20		ENNE						W		83-7			3023
INE	auai ale-Avy/Game			-	2-17	5			02/23/20		Florid		C+				L		80-8 83 0			749
	na hu Davia da 1	ct Dou	d 3ro	d 4t	h OT	Totals	S		02/27/20 03/01/20		Missi SU	ssippi	3ι.				L W		83-9 75-7			256 402
Sco	re ov Perioas – L	51 710																				
<u>Sco</u> AR	re by Periods 1 58					244			03/01/20	L	50						vv		13-1	1	-	101



# **@RazorbackWBB STATISTICS** AR Combined Team Statistics (as of Mar 01, 2020) **Conference games only**



	RECO	RD:			ov	/ERA	LL	н	ОМЕ		A	WAY	,		NEU	TRA	٩L					
	ALL G					10-6			5-3			5-3				-0		_				
	CONF			_		10-6			5-3			5-3				-0						
	NON-C	CONFE	RENC	E		0-0			0-0			0-0			0	-0						
					Total		3-Poi	nt	F-Thro	W		Rebou	unds									
##	Player	qp-qs	min	avg	fg-fga	fg%	3fg-fga	3fq%	ft-fta	ft%	off	def	tot	avq	pf	dq	а	to	blk	stl	pts	avg
02	TOLEFREE, Alexis	16-16	528	33.0	91-219	.416	49-126	.389	67-80	.838	13	65	78	4.9	26	0	30	30	6	29	298	18.6
23	RAMIREZ, Amber	16-16	574	35.9	92-189	.487	50-108	.463	21-23	.913	3	44	47	2.9	17	0	27	15	3	14	255	15.9
33	DUNGEE, Chelsea	16-16	527	32.9	77-232	.332	21-67	.313	62-86	.721	11	56	67	4.2	39	2	28	37	5	24	237	14.8
43	DANIELS, Makayla	16-16	356	22.3	48-100	.480	12-24	.500	19-24	.792	4	30	34	2.1	41	1	40	23	1	20	127	7.9
00	GAULDEN, A'Tyanna	16-0		17.6	46-95	.484	9-25	.360	16-20	.800	2	25	27	1.7	20	0	57	26	0	12	117	7.3
24	THOMAS, Taylah	16-16		21.3	39-61	.639	1-7	.143	18-20	.900	25	56	81	5.1	39	0	6	12	6	6	97	6.1
10	WILLIAMS, Kiara	13-0			27-38	.711	0-0	.000	5-11	.455	18	10	28	2.2	16	0	2	5	9	3	59	4.5
04	BARNUM, Erynn	12-0		11.6	22-49	.449	3-7	.429	2-7	.286	11	25	36	3.0	13	0	2	9	11	6	49	4.1
52	DOUMBIA, Rokia	16-0		16.6	26-51	.510	6-13	.462	4-6	.667	18	54	72	4.5	29	0	18	13	3	16	62	3.9
25	OBERG, Destinee	5-0	20	4.0	3-6	.500	0-0	.000	2-2	1.000	1	4	5	1.0	2	0	0	2	0	0	8	1.6
01	DAVIS, Marquesha	5-0	24	4.8	1-5	.200	1-1	1.000	3-4	.750	4	2	6	1.2	2	0	1	3	0	0	6	1.2
22		3-0	8	2.7	1-2	.500	0-1	.000	0-0	.000	0	0	0	0.0	2	0	0	1	0	0	2	0.7
13	SPANGLER, Grayce	5-0	15	3.0	0-2	.000	0-1	.000	0-0	.000	0	0	0	0.0	2	0	0	4	0	0	0	0.0
	Team	00	10	0.0	02	.000	01	.000	00	.000	37	36	73	0.0	-	Ū	Ŭ	9	Ū	Ū	Ū	0.0
	Total	16	3225		473-1049	451	152-380	400	219-283	.774	147	407		34.6	248	3	211	189	44	130	1317	82.3
	Opponents	16	3226		454-1060		89-293		193-274	.704		450		42.2		4	223	254				74.4
	орронента	10	5220		434-1000	.420	03-235	.004	133-214	.704	225	400	015	42.2	211	7	225	204	10	00	1150	/4.4
TE	AM STATISTICS			AR	OF	D			Date	$\cap$	ppone	-nt							Scor	-		Att.
	CORING			317	119			*	01/02/20		EXAS						L		77-8			243
	oints per game			32.3	74				01/05/20		Aubu						W		86-7			702
S	Scoring margin			7.9		-			01/09/20		#4/5		Carol	ina			L		82-9			234
	ELD GOALS-ATT		473-1		454-106			*	01/12/20	Μ	ISSO	JRI					W		90-7	3	4	172
	ield goal pct			451	.42				01/19/20		Vand						W		100-6			734
	POINT FG-ATT		152-		89-29				01/23/20		EORC						L		55-6			822
	-point FG pct -pt FG made per game			400 9.5	.30	.6			01/26/20		LORIE						W		79-5			020
	REE THROWS-ATT		219-3		193-27				01/30/20 2/2/20		Alaba						W		66-4 85-8			857 531
	ree throw pct			774	.7(			*	02/06/20		: Mizzo OUTH						Wo L		00-0 65-8			452
	-Throws made per game			3.7	12			*	02/09/20		ENTU			`			W		103-8			638
	EBOUNDS			554	67				02/16/20								Ŵ		108-6			383
	Rebounds per game			84.6	42	.2			02/20/20	T	ENNE	SSEE					W		83-7			023
	Rebounding margin			-7.6		-		*	02/23/20	at	Floric	la					L		80-8	3	1	749
	SISTS			211	22			*	02/27/20	at	Missi	ssippi	St.				L		83-9			256
	ssists per game			3.2	13			*	03/01/20	LS	SU						W		75-7	1	4	402
_	JRNOVERS			189 1.8	2: 15	54			o (													
	urnovers per game urnover margin			-4.1	10	.9		^ <b>-</b>	Conference	ce gam	ie											
	ssist/turnover ratio			1.1	0	.9																
	EALS			130		36																
S	Steals per game			8.1	5	.4																
	OCKS			44	7	70																
	Blocks per game			2.8		.4																
	TENDANCE			772	3044																	
	lome games-Avg/Game		8-3	722	8-380																	
Ν	leutral site-Avg/Game			-	0	-0																
Sc	ore by Periods 1	lst 2n	d 3ra	d 4t	h OT	Totals	ŝ															
AR		00 29				1317																
Ор	ponents 3	01 24	6 316	3 32	0 7	1190	)															



# @RazorbackWBB STATISTICS AR Team Game-by-Game (as of Mar 02, 2020) All games



TEAM STATISTICS

				Total		3-Point	ers	Free thr	ows		Rebou	inds	ĺ							
Opponent	Date	Score		fg-fga	pct	3fg-fga	pct	ft-fta	pct	off	def	tot	avg	pf	а	t/o	blk	stl	pts	avg
NEW ORLEANS	11/08/19	82-52	W	26-69	.377	12-37	.324	18-25	.720	19	30	49	49.0	11	16	14	2	11	82	82.0
MCNEESE	11/11/19	101-58	W	39-69	.565	4-15	.267	19-31	.613	11	43	54	51.5	15	15	14	6	9	101	91.5
ORAL ROBERTS	11/14/19	96-64	W	31-67	.463	17-32	.531	17-28	.607	12	32	44	49.0	18	17	11	9	7	96	93.0
STONY BROOK	11/17/19	88-58	W	26-60	.433	9-24	.375	27-37	.730	10	39	49	49.0	16	14	11	3	5	88	91.8
BELMONT	11/20/19	91-60	W	29-64	.453	13-31	.419	20-26	.769	10	30	40	47.2	7	10	9	4	7	91	91.6
at California	11/24/19	80-84	L	31-69	.449	4-15	.267	14-15	.933	8	24	32	44.7	15	10	10	1	7	80	89.7
vs Fordham	11/29/19	71-59	W	21-58	.362	8-20	.400	21-29	.724	10	29	39	43.9	15	9	10	5	10	71	87.0
vs Wisconsin	11/30/19	68-64	W	22-58	.379	9-27	.333	15-21	.714	8	25	33	42.5	15	6	8	0	3	68	84.6
KANSAS ST.	12/07/19	81-72	W	25-61	.410	11-27	.407	20-24	.833	6	23	29	41.0	19	10	9	5	10	81	84.2
TULSA	12/11/19	91-41	W	34-77	.442	11-32	.344	12-18	.667	13	39	52	42.1	10	16	8	4	7	91	84.9
NORTHWESTERN ST.	12/15/19	99-39	W	33-61	.541	8-27	.296	25-32	.781	10	35	45	42.4	13	20	10	9	16	99	86.2
LITTLE ROCK	12/21/19	86-53	W	29-61	.475	9-21	.429	19-22	.864	10	31	41	42.2	15	11	12	9	9	86	86.2
UT MARTIN	12/29/19	96-46	W	28-57	.491	13-32	.406	27-36	.750	11	30	41	42.2	13	14	13	6	18	96	86.9
TEXAS A&M	01/02/20	77-84	L	28-68	.412	12-27	.444	9-13	.692	11	18	29	41.2	18	14	9	4	4	77	86.2
at Auburn	01/05/20	86-70	W	32-62	.516	12-27	.444	10-11	.909	10	26	36	40.9	12	16	18	1	13	86	86.2
at #4/5 South Carolina	01/09/20	82-91	L	30-79	.380	12-30	.400	10-12	.833	8	25	33	40.4	12	13	6	2	7	82	85.9
MISSOURI	01/12/20	90-73	W	32-73	.438	8-26	.308	18-29	.621	12	31	43	40.5	26	10	10	3	4	90	86.2
at Vanderbilt	01/19/20	100-66	W	39-74	.527	15-26	.577	7-10	.700	14	32	46	40.8	16	19	14	1	10	100	86.9
GEORGIA	01/23/20	55-64	L	19-59	.322	3-16	.188	14-19	.737	12	27	39	40.7	22	6	20	4	8	55	85.3
FLORIDA	01/26/20	79-57	W	32-56	.571	8-20	.400	7-12	.583	4	27	31	40.2	9	17	13	6	10	79	84.9
at Alabama	01/30/20	66-48	W	21-64	.328	8-30	.267	16-19	.842	11	31	42	40.3	15	10	11	1	12	66	84.0
at Mizzou	2/2/20	85-81	Wot	31-74	.419	10-31	.323	13-18	.722	8	22	30	39.9	19	8	6	0	8	85	84.1
SOUTH CAROLINA	02/06/20	65-86	L	26-73	.356	7-21	.333	6-7	.857	10	21	31	39.5	14	10	10	7	7	65	83.3
KENTUCKY	02/09/20	103-85	W	35-59	.593	14-21	.667	19-22	.864	6	31	37	39.4	18	19	14	3	4	103	84.1
at Ole Miss	02/16/20	108-64	W	38-59	.644	7-13	.538	25-28	.893	5	32	37	39.3	15	17	9	2	6	108	85.0
TENNESSEE	02/20/20	83-75	W	28-70	.400	11-29	.379	16-19	.842	10	21	31	39.0	12	14	11	2	12	83	85.0
at Florida	02/23/20	80-83	L	29-63	.460	8-22	.364	14-17	.824	8	24	32	38.7	10	12	16	3	8	80	84.8
at Mississippi St.	02/27/20	83-92	L	30-64	.469	11-28	.393	12-15	.800	5	20	25	38.2	14	12	13	2	10	83	84.7
LSU	03/01/20	75-71	W	23-52	.442	6-13	.462	23-32	.719	13	19	32	38.0	16	14	9	3	7	75	84.4
AR		2447		847-1880	.451	280-720	.389	473-627	.754	285	817	1102	38.0	430	379	328	107	249	2447	84.4
Opponents		1940		742-1929	.385	143-575	.249	313-453	.691	413	799	1212	41.8	556	368	478	113	144	1940	66.9

Games played: 29 Points/game: 84.4 FG Pct: 45.1 3FG Pct: 38.9 FT Pct: 75.4 Rebounds/game: 38.0 Assists/game: 13.1 Turnovers/game: 11.3 Assist/turnover ratio: 1.2 Steals/game: 8.6 Blocks/game: 3.7



# @RazorbackWBB STATISTICS AR Category Leaders (as of Mar 02, 2020) All games



Points	G	Pts	Pts/G
DUNGEE, Chelsea	29	494	17.0
TOLEFREE, Alexis	29	473	16.3
RAMIREZ, Amber	29	434	15.0
DANIELS, Makayla	29	265	9.1
GAULDEN, A'Tyanna	29	204	7.0
THOMAS, Taylah	29	181	6.2
BARNUM, Erynn	24	130	5.4
DOUMBIA, Rokia	29	96	3.3
WILLIAMS, Kiara	16	73	4.6
DAVIS, Marquesha	16	43	2.7
HUGHES, Avery	12	20	1.7
REECE, Ginger	6	18	3.0
FG Percentage	FG	Att	Pct
WILLIAMS, Kiara	31	44	.705
THOMAS, Taylah	68	118	.576
HUGHES, Avery	8	15	.533
BARNUM, Erynn	48	94	.511
DANIELS, Makayla	96	191	.503
OBERG, Destinee	3	6	.500
GAULDEN, A'Tyanna	73	153	.477
RAMIREZ, Amber	151	334	.452
DOUMBIA, Rokia	38	87	.437
TOLEFREE, Alexis	150	345	.435
DUNGEE, Chelsea	157	422	.372
DAVIS, Marquesha	16	44	.364
2 Doint Dorcontago	250	A ++	Det
3-Point Percentage	3FG	Att	Pct
RAMIREZ, Amber	96	208	.462
BARNUM, Erynn	3	7	.429
TOLEFREE, Alexis	83	199	.417
DANIELS, Makayla	20	48	.417
GAULDEN, A'Tyanna	15	38	.395
REECE, Ginger	4	11	.364
HUGHES, Avery	3	9	.333
DUNGEE, Chelsea	44	146	.301
DOUMBIA, Rokia			
	7	24	.292
THOMAS, Taylah	2	24 10	.200
SPANGLER, Grayce		10 6	.200 .167
· ·	2	10	.200
SPANGLER, Grayce	2 1	10 6	.200 .167
SPANGLER, Grayce DAVIS, Marquesha	2 1 2	10 6 14	.200 .167 .143
SPANGLER, Grayce DAVIS, Marquesha Free Throw Percent OBERG, Destinee	2 1 2 <b>FG</b>	10 6 14 <b>Att</b>	.200 .167 .143 <b>Pct</b>
SPANGLER, Grayce DAVIS, Marquesha Free Throw Percent OBERG, Destinee REECE, Ginger	2 1 2 <b>FG</b> 2	10 6 14 <b>Att</b> 2	.200 .167 .143 <b>Pct</b> 1.000
SPANGLER, Grayce DAVIS, Marquesha Free Throw Percent OBERG, Destinee REECE, Ginger HUGHES, Avery	2 1 2 <b>FG</b> 2 2	10 6 14 <b>Att</b> 2 2 1	.200 .167 .143 <b>Pct</b> 1.000 1.000 1.000
SPANGLER, Grayce DAVIS, Marquesha Free Throw Percent OBERG, Destinee REECE, Ginger HUGHES, Avery RAMIREZ, Amber	2 1 2 <b>FG</b> 2 1 36	10 6 14 <b>Att</b> 2 2 1 39	.200 .167 .143 <b>Pct</b> 1.000 1.000 1.000 .923
SPANGLER, Grayce DAVIS, Marquesha Free Throw Percent OBERG, Destinee REECE, Ginger HUGHES, Avery RAMIREZ, Amber TOLEFREE, Alexis	2 1 2 <b>FG</b> 2 1 36 90	10 6 14 <b>Att</b> 2 2 1 39 107	.200 .167 .143 <b>Pct</b> 1.000 1.000 1.000 .923 .841
SPANGLER, Grayce DAVIS, Marquesha Free Throw Percent OBERG, Destinee REECE, Ginger HUGHES, Avery RAMIREZ, Amber TOLEFREE, Alexis THOMAS, Taylah	2 1 2 <b>FG</b> 2 1 36 90 43	10 6 14 <b>Att</b> 2 2 1 39 107 53	.200 .167 .143 <b>Pct</b> 1.000 1.000 1.000 .923 .841 .811
SPANGLER, Grayce DAVIS, Marquesha Free Throw Percent OBERG, Destinee REECE, Ginger HUGHES, Avery RAMIREZ, Amber TOLEFREE, Alexis THOMAS, Taylah DUNGEE, Chelsea	2 1 2 <b>FG</b> 2 1 36 90 43 136	10 6 14 <b>Att</b> 2 2 1 39 107 53 176	.200 .167 .143 <b>Pct</b> 1.000 1.000 1.000 .923 .841 .811 .773
SPANGLER, Grayce DAVIS, Marquesha Free Throw Percent OBERG, Destinee REECE, Ginger HUGHES, Avery RAMIREZ, Amber TOLEFREE, Alexis THOMAS, Taylah DUNGEE, Chelsea DANIELS, Makayla	2 1 2 <b>FG</b> 2 1 36 90 43 136 53	10 6 14 2 2 1 39 107 53 176 69	.200 .167 .143 <b>Pct</b> 1.000 1.000 1.000 .923 .841 .811 .773 .768
SPANGLER, Grayce DAVIS, Marquesha Free Throw Percent OBERG, Destinee REECE, Ginger HUGHES, Avery RAMIREZ, Amber TOLEFREE, Alexis THOMAS, Taylah DUNGEE, Chelsea DANIELS, Makayla GAULDEN, A'Tyanna	2 1 2 <b>FG</b> 2 1 36 90 43 136 53 43	10 6 14 2 2 1 39 107 53 176 69 57	.200 .167 .143 <b>Pct</b> 1.000 1.000 1.000 .923 .841 .811 .773 .768 .754
SPANGLER, Grayce DAVIS, Marquesha <b>Free Throw Percent</b> OBERG, Destinee REECE, Ginger HUGHES, Avery RAMIREZ, Amber TOLEFREE, Alexis THOMAS, Taylah DUNGEE, Chelsea DANIELS, Makayla GAULDEN, A'Tyanna WILLIAMS, Kiara	2 1 2 2 1 36 90 43 136 53 43 11	10 6 14 2 2 1 39 107 53 176 69 57 17	.200 .167 .143 <b>Pct</b> 1.000 1.000 1.000 .923 .841 .811 .773 .768 .754 .647
SPANGLER, Grayce DAVIS, Marquesha <b>Free Throw Percent</b> OBERG, Destinee REECE, Ginger HUGHES, Avery RAMIREZ, Amber TOLEFREE, Alexis THOMAS, Taylah DUNGEE, Chelsea DANIELS, Makayla GAULDEN, A'Tyanna WILLIAMS, Kiara BARNUM, Erynn	2 1 2 2 1 36 90 43 136 53 43 11 31	10 6 14 2 2 1 39 107 53 176 69 57 17 52	.200 .167 .143 <b>Pct</b> 1.000 1.000 1.000 .923 .841 .811 .773 .768 .754 .647 .596
SPANGLER, Grayce DAVIS, Marquesha <b>Free Throw Percent</b> OBERG, Destinee REECE, Ginger HUGHES, Avery RAMIREZ, Amber TOLEFREE, Alexis THOMAS, Taylah DUNGEE, Chelsea DANIELS, Makayla GAULDEN, A'Tyanna WILLIAMS, Kiara	2 1 2 2 1 36 90 43 136 53 43 11	10 6 14 2 2 1 39 107 53 176 69 57 17	.200 .167 .143 <b>Pct</b> 1.000 1.000 1.000 .923 .841 .811 .773 .768 .754 .647

Scoring Average	G	Pts	Avg/G
DUNGEE, Chelsea	29	494	17.0
TOLEFREE, Alexis	29	473	16.3
RAMIREZ, Amber	29	434	15.0
DANIELS, Makayla	29	265	9.1
GAULDEN, A'Tyanna	29	204	7.0
THOMAS, Taylah	29	181	6.2
BARNUM, Erynn	24	130	5.4
WILLIAMS, Kiara	16	73	4.6
DOUMBIA, Rokia	29	96	3.3
REECE, Ginger	6	18	3.0
DAVIS, Marquesha	16	43	2.7
HUGHES, Avery	12	20	1.7
Field Goal Attempts	G	Att	Att/G
DUNGEE, Chelsea	29	422	14.6
TOLEFREE, Alexis	29	345	11.9
RAMIREZ, Amber	29	334	11.5
DANIELS, Makayla	29	191	6.6
GAULDEN, A'Tyanna	29	153	5.3
Field Goals Made	G		Made/G
DUNGEE, Chelsea	29	157	5.4
RAMIREZ, Amber	29	151	5.2
TOLEFREE, Alexis	29	150	5.2
DANIELS, Makayla	29	96	3.3
GAULDEN, A'Tyanna	29	73	2.5
3-Point FG Attempts	G	Att	Att/G
RAMIREZ, Amber	<b>G</b> 29	<b>Att</b> 208	7.2
RAMIREZ, Amber TOLEFREE, Alexis DUNGEE, Chelsea	29	208	7.2
RAMIREZ, Amber TOLEFREE, Alexis DUNGEE, Chelsea DANIELS, Makayla	29 29	208 199	7.2 6.9
RAMIREZ, Amber TOLEFREE, Alexis DUNGEE, Chelsea	29 29 29	208 199 146	7.2 6.9 5.0
RAMIREZ, Amber TOLEFREE, Alexis DUNGEE, Chelsea DANIELS, Makayla GAULDEN, A'Tyanna	29 29 29 29	208 199 146 48 38	7.2 6.9 5.0 1.7 1.3
RAMIREZ, Amber TOLEFREE, Alexis DUNGEE, Chelsea DANIELS, Makayla GAULDEN, A'Tyanna <b>3-Point FG Made</b>	29 29 29 29 29 29	208 199 146 48 38	7.2 6.9 5.0 1.7
RAMIREZ, Amber TOLEFREE, Alexis DUNGEE, Chelsea DANIELS, Makayla GAULDEN, A'Tyanna	29 29 29 29 29 29	208 199 146 48 38 <b>Made</b>	7.2 6.9 5.0 1.7 1.3 Made/G
RAMIREZ, Amber TOLEFREE, Alexis DUNGEE, Chelsea DANIELS, Makayla GAULDEN, A'Tyanna <b>3-Point FG Made</b> RAMIREZ, Amber	29 29 29 29 29 29 <b>G</b> 29	208 199 146 48 38 <b>Made</b> 96	7.2 6.9 5.0 1.7 1.3 Made/G 3.3
RAMIREZ, Amber TOLEFREE, Alexis DUNGEE, Chelsea DANIELS, Makayla GAULDEN, A'Tyanna <b>3-Point FG Made</b> RAMIREZ, Amber TOLEFREE, Alexis DUNGEE, Chelsea	29 29 29 29 29 <b>G</b> 29 29 29	208 199 146 48 38 <b>Made</b> 96 83	7.2 6.9 5.0 1.7 1.3 Made/G 3.3 2.9
RAMIREZ, Amber TOLEFREE, Alexis DUNGEE, Chelsea DANIELS, Makayla GAULDEN, A'Tyanna <b>3-Point FG Made</b> RAMIREZ, Amber TOLEFREE, Alexis	29 29 29 29 29 29 <b>G</b> 29 29 29	208 199 146 48 38 <b>Made</b> 96 83 44	7.2 6.9 5.0 1.7 1.3 <b>Made/G</b> 3.3 2.9 1.5
RAMIREZ, Amber TOLEFREE, Alexis DUNGEE, Chelsea DANIELS, Makayla GAULDEN, A'Tyanna <b>3-Point FG Made</b> RAMIREZ, Amber TOLEFREE, Alexis DUNGEE, Chelsea DANIELS, Makayla GAULDEN, A'Tyanna	29 29 29 29 29 29 29 29 29 29 29 29	208 199 146 48 38 <b>Made</b> 96 83 44 20 15	7.2 6.9 5.0 1.7 1.3 <b>Made/G</b> 3.3 2.9 1.5 0.7 0.5
RAMIREZ, Amber TOLEFREE, Alexis DUNGEE, Chelsea DANIELS, Makayla GAULDEN, A'Tyanna <b>3-Point FG Made</b> RAMIREZ, Amber TOLEFREE, Alexis DUNGEE, Chelsea DANIELS, Makayla GAULDEN, A'Tyanna <b>Free Throw Attempts</b>	29 29 29 29 29 29 29 29 29 29 29 29 29 2	208 199 146 48 38 <b>Made</b> 96 83 44 20 15 <b>Att</b>	7.2 6.9 5.0 1.7 1.3 Made/G 3.3 2.9 1.5 0.7 0.5 Att/G
RAMIREZ, Amber TOLEFREE, Alexis DUNGEE, Chelsea DANIELS, Makayla GAULDEN, A'Tyanna <b>3-Point FG Made</b> RAMIREZ, Amber TOLEFREE, Alexis DUNGEE, Chelsea DANIELS, Makayla GAULDEN, A'Tyanna <b>Free Throw Attempts</b> DUNGEE, Chelsea	29 29 29 29 29 29 29 29 29 29 29 29 29 2	208 199 146 48 38 <b>Made</b> 96 83 44 20 15 <b>Att</b> 176	7.2 6.9 5.0 1.7 1.3 Made/G 3.3 2.9 1.5 0.7 0.5 Att/G 6.1
RAMIREZ, Amber TOLEFREE, Alexis DUNGEE, Chelsea DANIELS, Makayla GAULDEN, A'Tyanna <b>3-Point FG Made</b> RAMIREZ, Amber TOLEFREE, Alexis DUNGEE, Chelsea DANIELS, Makayla GAULDEN, A'Tyanna <b>Free Throw Attempts</b> DUNGEE, Chelsea TOLEFREE, Alexis	29 29 29 29 29 29 29 29 29 29 29 29 29 2	208 199 146 48 38 <b>Made</b> 96 83 44 20 15 15 <b>Att</b> 176 107	7.2 6.9 5.0 1.7 1.3 <b>Made/G</b> 3.3 2.9 1.5 0.7 0.5 <b>Att/G</b> 6.1 3.7
RAMIREZ, Amber TOLEFREE, Alexis DUNGEE, Chelsea DANIELS, Makayla GAULDEN, A'Tyanna <b>3-Point FG Made</b> RAMIREZ, Amber TOLEFREE, Alexis DUNGEE, Chelsea DANIELS, Makayla GAULDEN, A'Tyanna <b>Free Throw Attempts</b> DUNGEE, Chelsea TOLEFREE, Alexis DUNGEE, Chelsea TOLEFREE, Alexis DANIELS, Makayla	29 29 29 29 29 29 29 29 29 29 29 29 29 2	208 199 146 48 38 <b>Made</b> 96 83 44 20 15 15 <b>Att</b> 176 107 69	7.2 6.9 5.0 1.7 1.3 <b>Made/G</b> 3.3 2.9 1.5 0.7 0.5 <b>Att/G</b> 6.1 3.7 2.4
RAMIREZ, Amber TOLEFREE, Alexis DUNGEE, Chelsea DANIELS, Makayla GAULDEN, A'Tyanna <b>3-Point FG Made</b> RAMIREZ, Amber TOLEFREE, Alexis DUNGEE, Chelsea DANIELS, Makayla GAULDEN, A'Tyanna <b>Free Throw Attempts</b> DUNGEE, Chelsea TOLEFREE, Alexis	29 29 29 29 29 29 29 29 29 29 29 29 29 2	208 199 146 48 38 <b>Made</b> 96 83 44 20 15 15 <b>Att</b> 176 107	7.2 6.9 5.0 1.7 1.3 <b>Made/G</b> 3.3 2.9 1.5 0.7 0.5 <b>Att/G</b> 6.1 3.7
RAMIREZ, Amber TOLEFREE, Alexis DUNGEE, Chelsea DANIELS, Makayla GAULDEN, A'Tyanna <b>3-Point FG Made</b> RAMIREZ, Amber TOLEFREE, Alexis DUNGEE, Chelsea DANIELS, Makayla GAULDEN, A'Tyanna <b>Free Throw Attempts</b> DUNGEE, Chelsea TOLEFREE, Alexis DANIELS, Makayla GAULDEN, A'Tyanna THOMAS, Taylah	29 29 29 29 29 29 29 29 29 29 29 29 29 2	208 199 146 48 38 <b>Made</b> 96 83 44 20 15 <b>Att</b> 176 107 69 57 53	7.2 6.9 5.0 1.7 1.3 <b>Made/G</b> 3.3 2.9 1.5 0.7 0.5 <b>Att/G</b> 6.1 3.7 2.4 2.0 1.8
RAMIREZ, Amber TOLEFREE, Alexis DUNGEE, Chelsea DANIELS, Makayla GAULDEN, A'Tyanna <b>3-Point FG Made</b> RAMIREZ, Amber TOLEFREE, Alexis DUNGEE, Chelsea DANIELS, Makayla GAULDEN, A'Tyanna <b>Free Throw Attempts</b> DUNGEE, Chelsea TOLEFREE, Alexis DANIELS, Makayla GAULDEN, A'Tyanna THOMAS, Taylah <b>Free Throws Made</b>	29 29 29 29 29 29 29 29 29 29 29 29 29 2	208 199 146 48 38 <b>Made</b> 96 83 44 20 15 <b>Att</b> 176 107 69 57 53 <b>Made</b>	7.2 6.9 5.0 1.7 1.3 <b>Made/G</b> 3.3 2.9 1.5 0.7 0.5 <b>Att/G</b> 6.1 3.7 2.4 2.0 1.8 <b>Made/G</b>
RAMIREZ, Amber TOLEFREE, Alexis DUNGEE, Chelsea DANIELS, Makayla GAULDEN, A'Tyanna <b>3-Point FG Made</b> RAMIREZ, Amber TOLEFREE, Alexis DUNGEE, Chelsea DANIELS, Makayla GAULDEN, A'Tyanna <b>Free Throw Attempts</b> DUNGEE, Chelsea TOLEFREE, Alexis DANIELS, Makayla GAULDEN, A'Tyanna THOMAS, Taylah <b>Free Throws Made</b> DUNGEE, Chelsea	29 29 29 29 29 29 29 29 29 29 29 29 29 2	208 199 146 48 38 <b>Made</b> 96 83 44 20 15 <b>Att</b> 176 107 69 57 53 <b>Made</b> 136	7.2 6.9 5.0 1.7 1.3 <b>Made/G</b> 3.3 2.9 1.5 0.7 0.5 <b>Att/G</b> 6.1 3.7 2.4 2.0 1.8 <b>Made/G</b> 4.7
RAMIREZ, Amber TOLEFREE, Alexis DUNGEE, Chelsea DANIELS, Makayla GAULDEN, A'Tyanna <b>3-Point FG Made</b> RAMIREZ, Amber TOLEFREE, Alexis DUNGEE, Chelsea DANIELS, Makayla GAULDEN, A'Tyanna <b>Free Throw Attempts</b> DUNGEE, Chelsea TOLEFREE, Alexis DANIELS, Makayla GAULDEN, A'Tyanna THOMAS, Taylah <b>Free Throws Made</b> DUNGEE, Chelsea TOLEFREE, Alexis	29 29 29 29 29 29 29 29 29 29 29 29 29 2	208 199 146 48 38 <b>Made</b> 96 83 44 20 15 <b>Att</b> 176 107 69 57 53 <b>Made</b> 136 90	7.2 6.9 5.0 1.7 1.3 Made/G 3.3 2.9 1.5 0.7 0.5 Att/G 6.1 3.7 2.4 2.0 1.8 Made/G 4.7 3.1
RAMIREZ, Amber TOLEFREE, Alexis DUNGEE, Chelsea DANIELS, Makayla GAULDEN, A'Tyanna <b>3-Point FG Made</b> RAMIREZ, Amber TOLEFREE, Alexis DUNGEE, Chelsea DANIELS, Makayla GAULDEN, A'Tyanna <b>Free Throw Attempts</b> DUNGEE, Chelsea TOLEFREE, Alexis DANIELS, Makayla GAULDEN, A'Tyanna THOMAS, Taylah <b>Free Throws Made</b> DUNGEE, Chelsea TOLEFREE, Alexis DANIELS, Makayla	29 29 29 29 29 29 29 29 29 29 29 29 29 2	208 199 146 48 38 <b>Made</b> 96 83 44 20 15 <b>Att</b> 176 107 69 57 53 <b>Made</b> 136 90 53	7.2 6.9 5.0 1.7 1.3 <b>Made/G</b> 3.3 2.9 1.5 0.7 0.5 <b>Att/G</b> 6.1 3.7 2.4 2.0 1.8 <b>Made/G</b> 4.7 3.1 1.8
RAMIREZ, Amber TOLEFREE, Alexis DUNGEE, Chelsea DANIELS, Makayla GAULDEN, A'Tyanna <b>3-Point FG Made</b> RAMIREZ, Amber TOLEFREE, Alexis DUNGEE, Chelsea DANIELS, Makayla GAULDEN, A'Tyanna <b>Free Throw Attempts</b> DUNGEE, Chelsea TOLEFREE, Alexis DANIELS, Makayla GAULDEN, A'Tyanna THOMAS, Taylah <b>Free Throws Made</b> DUNGEE, Chelsea TOLEFREE, Alexis	29 29 29 29 29 29 29 29 29 29 29 29 29 2	208 199 146 48 38 <b>Made</b> 96 83 44 20 15 <b>Att</b> 176 107 69 57 53 <b>Made</b> 136 90	7.2 6.9 5.0 1.7 1.3 Made/G 3.3 2.9 1.5 0.7 0.5 Att/G 6.1 3.7 2.4 2.0 1.8 Made/G 4.7 3.1



# **@RazorbackWBB STATISTICS** AR Category Leaders (as of Mar 02, 2020) All games

Rebounds	G	Reb	Reb/G
THOMAS, Taylah	29	196	6.8
DUNGEE, Chelsea	29	140	4.8
TOLEFREE, Alexis	29	123	4.2
DOUMBIA, Rokia	29	122	4.2
BARNUM, Erynn	24	103	4.3
Rebound Average	G	Reb	Avg/G
THOMAS, Taylah	29	196	6.8
DUNGEE, Chelsea	29	140	4.8
BARNUM, Erynn	24	103	4.3
TOLEFREE, Alexis	29	123	4.2
DOUMBIA, Rokia	29	122	4.2
Offensive Rebounds	G	No.	Avg/G
THOMAS, Taylah	29	65	2.2
DOUMBIA, Rokia	29	34	1.2
BARNUM, Erynn	24	30	1.3
WILLIAMS, Kiara	16	22	1.4
DUNGEE, Chelsea	29	19	0.7
TOLEFREE, Alexis	29	19	0.7
Defensive Rebounds	G	No.	Avg/G
THOMAS, Taylah	29	131	4.5
DUNGEE, Chelsea	29	121	4.2
TOLEFREE, Alexis	29	104	3.6
RAMIREZ, Amber	29	89	3.1
DOUMBIA, Rokia	29	88	3.0
Fouls	G	No.	Per/G
THOMAS, Taylah	29	70	2.4
DUNGEE, Chelsea	29	69	2.4
DANIELS, Makayla	29	61	2.1
DOUMBIA, Rokia	29	53	1.8
TOLEFREE, Alexis	29	45	1.6
Foulouts	G	No.	
DUNGEE, Chelsea	29	2	
DANIELS, Makayla	29	1	

Assists	G	No.	Ast/G
GAULDEN, A'Tyanna	29	91	3.1
DANIELS, Makayla	29	70	2.4
TOLEFREE, Alexis	29	58	2.0
RAMIREZ, Amber	29	54	1.9
DUNGEE, Chelsea	29	48	1.7
Steals	G	No.	Stl/G
TOLEFREE, Alexis	29	47	1.6
DUNGEE, Chelsea	29	43	1.5
DANIELS, Makayla	29	41	1.4
RAMIREZ, Amber	29	33	1.1
DOUMBIA, Rokia	29	23	0.8
Blocked Shots	G	No.	Blk/G
BARNUM, Erynn	24	27	1.1
THOMAS, Taylah	29	16	0.6
WILLIAMS, Kiara	16	15	0.9
TOLEFREE, Alexis	29	11	0.4
DUNGEE, Chelsea	29	11	0.4
Minutes	G	No.	Min/G
RAMIREZ, Amber	29	959	33.1
DUNGEE, Chelsea	29	933	32.2
TOLEFREE, Alexis	29	863	29.8
THOMAS, Taylah	29	673	23.2
DANIELS, Makayla	29	650	22.4
Turnovers	G	No.	TO/G
DUNGEE, Chelsea	29	58	2.0
TOLEFREE, Alexis	29	47	1.6
GAULDEN, A'Tyanna	29	47	1.6
DANIELS, Makayla	29	40	1.4
RAMIREZ, Amber	29	29	1.0





# @RazorbackWBB STATISTICS AR Points-Rebounds-Assists (as of Mar 02, 2020) All games



				00	02	04	10	23	24	33
Opponent	Date	Score		GAULDEN,A'	TOLEFREE,A	BARNUM, ERY	WILLIAMS,K	RAMIREZ,AM	THOMAS, TAY	DUNGEE,CHE
NEW ORLEANS	11/08/19	82-52	W	5-1-2	11-3-3	4-3-0	DNP	12-0-2	10-21-1	22-8-4
MCNEESE	11/11/19	101-58	W	2-2-1	9-3-3	11-6-0	DNP	13-3-2	11-11-0	19-6-1
ORAL ROBERTS	11/14/19	96-64	W	2-3-2	18-4-3	9-6-1	DNP	18-2-0	0-10-0	12-6-6
STONY BROOK	11/17/19	88-58	W	9-2-2	3-5-1	3-9-1	DNP	26-2-2	5-9-0	19-6-0
BELMONT	11/20/19	91-60	W	7-2-1	20-4-4	6-8-0	DNP	5-2-0	0-6-0	21-5-1
at California	11/24/19	80-84	L	2-0-6	11-6-2	4-1-0	DNP	15-5-1	16-8-0	24-5-1
vs Fordham	11/29/19	71-59	W	0-0-4	2-4-0	2-1-0	DNP	14-5-3	15-13-0	24-5-0
vs Wisconsin	11/30/19	68-64	W	6-3-3	12-3-1	DNP	DNP	15-9-1	4-7-0	27-6-0
KANSAS ST.	12/07/19	81-72	W	2-1-0	21-1-1	2-2-0	DNP	9-7-5	5-7-0	32-5-1
TULSA	12/11/19	91-41	W	14-2-4	20-2-1	14-12-1	DNP	5-4-4	6-4-0	8-6-0
NORTHWESTERN ST.	12/15/19	99-39	W	11-4-6	4-6-3	14-8-0	4-3-0	21-2-2	5-6-2	12-2-3
LITTLE ROCK	12/21/19	86-53	W	15-6-2	21-1-3	4-6-0	2-4-0	12-4-3	2-4-0	21-8-1
UT MARTIN	12/29/19	96-46	W	12-3-1	23-3-3	8-5-0	8-2-0	14-5-2	5-9-0	16-5-2
TEXAS A&M	01/02/20	77-84	L	3-0-3	18-4-3	DNP	11-4-0	14-2-2	6-4-1	20-3-3
at Auburn	01/05/20	86-70	W	0-0-5	11-8-1	0-5-0	8-3-0	25-4-1	8-1-1	19-4-3
at #4/5 South Carolina	01/09/20	82-91	L	2-0-7	22-4-0	5-3-1	2-2-0	20-2-0	0-3-0	14-3-2
MISSOURI	01/12/20	90-73	W	6-2-4	13-4-2	4-4-0	DNP	8-3-0	10-11-0	38-7-1
at Vanderbilt	01/19/20	100-66	W	6-3-6	25-5-4	9-5-1	DNP	18-2-2	4-6-0	12-4-1
GEORGIA	01/23/20	55-64	L	2-4-2	9-7-1	14-4-0	0-3-0	7-5-0	2-1-0	13-2-2
FLORIDA	01/26/20	79-57	W	12-3-5	10-5-4	6-1-0	0-1-0	12-4-4	13-7-0	7-3-1
at Alabama	01/30/20	66-48	W	8-2-2	17-7-1	4-4-0	DNP	22-2-0	2-6-1	8-6-1
at Mizzou	2/2/20	85-81	W	9-1-1	35-2-2	0-3-0	0-0-0	24-4-1	4-9-1	6-3-2
SOUTH CAROLINA	02/06/20	65-86	L	6-2-1	13-3-2	3-2-0	3-2-0	8-3-4	2-2-0	16-7-1
KENTUCKY	02/09/20	103-85	W	9-2-5	30-7-2	0-3-0	5-0-0	8-4-5	13-7-0	24-5-3
at Ole Miss	02/16/20	108-64	W	13-0-4	19-2-2	4-2-0	6-0-0	17-4-0	6-5-0	18-5-1
TENNESSEE	02/20/20	83-75	W	2-1-4	22-7-3	0-0-0	2-2-1	29-3-2	3-3-0	16-2-3
at Florida	02/23/20	80-83	L	17-3-4	7-5-1	DNP	9-4-1	17-1-1	7-4-0	12-7-1
at Mississippi St.	02/27/20	83-92	L	11-1-2	30-8-0	DNP	4-3-0	18-2-1	7-4-2	4-3-0
LSU	03/01/20	75-71	W	11-3-2	17-0-2	DNP	9-4-0	8-2-4	10-8-0	10-3-3

				10	FO
				43	52
Opponent	Date	Score		DANIELS,MA	DOUMBIA,RO
NEW ORLEANS	11/08/19	82-52	W	11-1-3	3-4-1
MCNEESE	11/11/19	101-58	W	11-1-4	7-8-2
ORAL ROBERTS	11/14/19	96-64	W	27-0-3	2-5-0
STONY BROOK	11/17/19	88-58	W	13-4-3	0-2-3
BELMONT	11/20/19	91-60	W	21-2-2	3-2-1
at California	11/24/19	80-84	L	8-2-0	0-1-0
vs Fordham	11/29/19	71-59	W	11-2-1	1-4-1
vs Wisconsin	11/30/19	68-64	W	4-1-1	0-2-0
KANSAS ST.	12/07/19	81-72	W	8-2-3	2-2-0
TULSA	12/11/19	91-41	W	6-1-1	4-12-4
NORTHWESTERN ST.	12/15/19	99-39	W	10-0-3	8-5-0
LITTLE ROCK	12/21/19	86-53	W	0-0-0	4-2-1
UT MARTIN	12/29/19	96-46	W	8-1-6	0-1-0
TEXAS A&M	01/02/20	77-84	L	5-2-1	0-5-1
at Auburn	01/05/20	86-70	W	13-2-4	2-0-1
at #4/5 South Carolina	01/09/20	82-91	L	9-2-2	8-6-1
MISSOURI	01/12/20	90-73	W	9-3-2	2-7-1
at Vanderbilt	01/19/20	100-66	W	6-1-3	13-10-1
GEORGIA	01/23/20	55-64	L	4-2-1	4-5-0
FLORIDA	01/26/20	79-57	W	19-1-2	0-2-1
at Alabama	01/30/20	66-48	W	2-6-4	3-4-1
at Mizzou	2/2/20	85-81	W	7-4-0	0-3-1
SOUTH CAROLINA	02/06/20	65-86	L	7-1-2	7-2-0
KENTUCKY	02/09/20	103-85	W	9-2-3	5-3-1
at Ole Miss	02/16/20	108-64	W	10-2-4	6-11-6
TENNESSEE	02/20/20	83-75	W	7-2-1	2-5-0
at Florida	02/23/20	80-83	L	4-0-3	7-7-1
at Mississippi St.	02/27/20	83-92	L	9-2-5	0-0-2
LSU	03/01/20	75-71	W	7-2-3	3-2-0



# @RazorbackWBB STATISTICS AR Player High/Low Analysis (as of Mar 02, 2020) All games



Points	38		DUNGEE, Chelsea vs Missouri (01/12/20)
	35		TOLEFREE, Alexis at Mizzou (2/2/20)
	32		DUNGEE, Chelsea vs Kansas St. (12/07/19)
	30		TOLEFREE, Alexis at Mississippi St. (02/27/20)
	30		TOLEFREE, Alexis vs Kentucky (02/09/20)
Field Goals Made	12		TOLEFREE, Alexis at Mizzou (2/2/20)
	12		DUNGEE, Chelsea vs Missouri (01/12/20)
Field Goal Att.	28		DUNGEE, Chelsea vs Kansas St. (12/07/19)
	25		DUNGEE, Chelsea vs South Carolina (02/06/20)
FG Pct (min 5 made)	1.000	(6-6)	RAMIREZ, Amber at Vanderbilt (01/19/20)
	.833	(5-6)	THOMAS, Taylah vs Kentucky (02/09/20)
	.833	(5-6)	DOUMBIA, Rokia at Vanderbilt (01/19/20)
	.833	(5-6)	DANIELS, Makayla vs Northwestern St. (12/15/19)
	.833	(5-6)	THOMAS, Taylah vs McNeese (11/11/19)
3-Point FG Made	.055	(50)	RAMIREZ, Amber at Auburn (01/05/20)
5-Foline FG Made	7		RAMIREZ, Amber vs Northwestern St. (12/15/19)
3-Point FG Att.	14		TOLEFREE, Alexis vs Tennessee (02/20/20)
5-POINT FG ALL.			RAMIREZ, Amber at Auburn (01/05/20)
2 Bt EC Bet (min 2 made)	14 1.000	(A A)	
3-Pt FG Pct (min 2 made)		(4-4)	DUNGEE, Chelsea vs Kentucky (02/09/20)
	1.000	(4-4)	RAMIREZ, Amber at Vanderbilt (01/19/20)
	1.000	(3-3)	DOUMBIA, Rokia at Vanderbilt (01/19/20)
	1.000	(2-2)	DUNGEE, Chelsea at Auburn (01/05/20)
	1.000	(2-2)	GAULDEN, A'Tyanna vs Belmont (11/20/19)
	1.000	(2-2)	HUGHES, Avery vs Oral Roberts (11/14/19)
	1.000	(2-2)	REECE, Ginger vs McNeese (11/11/19)
Free Throws Made	10		DUNGEE, Chelsea vs Missouri (01/12/20)
	10		DUNGEE, Chelsea vs New Orleans (11/08/19)
Free Throw Att.	15		DUNGEE, Chelsea vs Missouri (01/12/20)
	13		DUNGEE, Chelsea vs New Orleans (11/08/19)
FT Pct (min 3 made)	1.000	(9-9)	DUNGEE, Chelsea at California (11/24/19)
	1.000	(7-7)	TOLEFREE, Alexis vs Kentucky (02/09/20)
	1.000	(7-7)	GAULDEN, A'Tyanna vs Northwestern St. (12/15/19)
	1.000	(6-6)	TOLEFREE, Alexis at Mississippi St. (02/27/20)
	1.000	(6-6)	DUNGEE, Chelsea at Ole Miss (02/16/20)
	1.000	(6-6)	GAULDEN, A'Tyanna vs Little Rock (12/21/19)
	1.000	(5-5)	TOLEFREE, Alexis vs Georgia (01/23/20)
	1.000	(5-5)	TOLEFREE, Alexis at #4/5 South Carolina (01/09/20)
	1.000	(5-5)	DUNGEE, Chelsea at Auburn (01/05/20)
	1.000	(5-5)	TOLEFREE, Alexis vs Little Rock (12/21/19)
	1.000	(5-5)	TOLEFREE, Alexis vs Belmont (11/20/19)
	1.000	(4-4)	GAULDEN, A'Tyanna vs LSU (03/01/20)
	1.000	(4-4)	DANIELS, Makayla vs LSU (03/01/20)
	1.000	(4-4)	DUNGEE, Chelsea vs Kentucky (02/09/20)
	1.000	(4-4)	TOLEFREE, Alexis vs South Carolina (02/06/20)
	1.000	(4-4)	DUNGEE, Chelsea at #4/5 South Carolina (01/09/20)
	1.000	(4-4)	DANIELS, Makayla at Auburn (01/05/20)
	1.000	(4-4)	WILLIAMS, Kiara vs Northwestern St. (12/15/19)
	1.000	(4-4)	BARNUM, Erynn vs Northwestern St. (12/15/19)
	1.000	(4-4)	RAMIREZ, Amber vs Stony Brook (11/17/19)
	1.000	(4-4)	RAMIREZ, Amber vs McNeese (11/11/19)
	1.000	(4-4)	DUNGEE, Chelsea vs McNeese (11/11/19)
	1.000	(3-3)	THOMAS, Taylah vs Kentucky (02/09/20)
	1.000	(3-3)	RAMIREZ, Amber vs Texas A&M (01/02/20)
		. ,	

A A



# @RazorbackWBB STATISTICS AR Player High/Low Analysis (as of Mar 02, 2020) Conference games only



# **AR - INDIVIDUAL GAME HIGHS**

Points	38		DUNGEE, Chelsea vs Missouri (01/12/20)
	35		TOLEFREE, Alexis at Mizzou (2/2/20)
	30		TOLEFREE, Alexis at Mississippi St. (02/27/20)
	30		TOLEFREE, Alexis vs Kentucky (02/09/20)
	29		RAMIREZ, Amber vs Tennessee (02/20/20)
Field Goals Made	12		TOLEFREE, Alexis at Mizzou (2/2/20)
	12		DUNGEE, Chelsea vs Missouri (01/12/20)
Field Goal Att.	25		DUNGEE, Chelsea vs South Carolina (02/06/20)
Tield Goal Att.	23		TOLEFREE, Alexis at Mizzou (2/2/20)
	23		DUNGEE, Chelsea vs Missouri (01/12/20)
FG Pct (min 5 made)	1.000	(6-6)	RAMIREZ, Amber at Vanderbilt (01/12/20)
19 Pct (min 5 made)		(5-6)	THOMAS, Taylah vs Kentucky (02/09/20)
	.833 .833	. ,	
3-Point FG Made	.833	(5-6)	DOUMBIA, Rokia at Vanderbilt (01/19/20)
5-POINT FG Made	-		RAMIREZ, Amber at Auburn (01/05/20)
	6		RAMIREZ, Amber at Mississippi St. (02/27/20)
2 Delint EC Att	6		TOLEFREE, Alexis vs Texas A&M (01/02/20)
3-Point FG Att.	14		TOLEFREE, Alexis vs Tennessee (02/20/20)
	14	<i>( , , ,</i> )	RAMIREZ, Amber at Auburn (01/05/20)
3-Pt FG Pct (min 2 made)	1.000	(4-4)	DUNGEE, Chelsea vs Kentucky (02/09/20)
	1.000	(4-4)	RAMIREZ, Amber at Vanderbilt (01/19/20)
	1.000	(3-3)	DOUMBIA, Rokia at Vanderbilt (01/19/20)
	1.000	(2-2)	DUNGEE, Chelsea at Auburn (01/05/20)
Free Throws Made	10		DUNGEE, Chelsea vs Missouri (01/12/20)
	9		TOLEFREE, Alexis at Ole Miss (02/16/20)
Free Throw Att.	15		DUNGEE, Chelsea vs Missouri (01/12/20)
	10		TOLEFREE, Alexis at Ole Miss (02/16/20)
	10		TOLEFREE, Alexis at Mizzou (2/2/20)
	10		DUNGEE, Chelsea vs Georgia (01/23/20)
FT Pct (min 3 made)	1.000	(7-7)	TOLEFREE, Alexis vs Kentucky (02/09/20)
	1.000	(6-6)	TOLEFREE, Alexis at Mississippi St. (02/27/20)
	1.000	(6-6)	DUNGEE, Chelsea at Ole Miss (02/16/20)
	1.000	(5-5)	TOLEFREE, Alexis vs Georgia (01/23/20)
	1.000	(5-5)	TOLEFREE, Alexis at #4/5 South Carolina (01/09/20)
	1.000	(5-5)	DUNGEE, Chelsea at Auburn (01/05/20)
	1.000	(4-4)	GAULDEN, A'Tyanna vs LSU (03/01/20)
	1.000	(4-4)	DANIELS, Makayla vs LSU (03/01/20)
	1.000	(4-4)	DUNGEE, Chelsea vs Kentucky (02/09/20)
	1.000	(4-4)	TOLEFREE, Alexis vs South Carolina (02/06/20)
	1.000	(4-4)	DUNGEE, Chelsea at #4/5 South Carolina (01/09/20)
	1.000	(4-4)	DANIELS, Makayla at Auburn (01/05/20)
	1.000	(3-3)	THOMAS, Taylah vs Kentucky (02/09/20)
	1.000	(3-3)	RAMIREZ, Amber vs Texas A&M (01/02/20)
Rebounds	11	(00)	DOUMBIA, Rokia at Ole Miss (02/16/20)
Reboundo	11		THOMAS, Taylah vs Missouri (01/12/20)
Assists	7		GAULDEN, A'Tyanna at #4/5 South Carolina (01/09/20)
1001010	6		DOUMBIA, Rokia at Ole Miss (02/16/20)
	6		GAULDEN, A'Tyanna at Vanderbilt (01/19/20)
Steals	4		TOLEFREE, Alexis at Mississippi St. (02/27/20)
Steals	4		DANIELS, Makayla at Mississippi St. (02/27/20)
	4		DANIELS, Makayla at Mississippi St. (02/27/20) DANIELS, Makayla vs Florida (01/26/20)
	4		TOLEFREE, Alexis at #4/5 South Carolina (01/09/20)
	4		DUNGEE, Chelsea at Auburn (01/05/20)
Blocked Shots	4		BARNUM, Erynn vs Florida (01/26/20)
DIUCKEU JIIULS	3		U = U = U = U = U = U = U = U = U = U =

20 – Social | @RazorbackWBB



# ] A'Tyanna Gaulden | RJr. | 5–7 | G | Ocilla, Ga. (Americus Sumter HS) | Florida State

# SEASON HIGHS

CAREER HIGHS Points

FG Made

3FG Made

3FG Att.

FT Made

FT Att.

Off. Reb.

Def. Reb.

Assists

**Blocks** 

Steals

Stat Double Figure Pts

Minutes Most Recent

Double Figure Rebs

Double-Doubles

Led Team in Reb 20 + Points

5 + Assists

5 + Blocks

5 + Steals Led Team in Pts

Rebounds

FG Att.

17

6

2

5

7

7

3

6

6

7

1

2 24

SEASON | CAREER SUPERLATIVES

4

16

3L//30141110	110		
Points	17	@ Florida	2-23-20
FG Made	6	@ Florida	2-23-20*
FG Att.	10	Tulsa	12-11-19
3FG Made	2	@ Missouri	2-2-20*
3FG Att.	5	Florida	1-26-20
FT Made	7	vs NW State	12-15-19
FT Att.	7	vs NW State	12-15-19
Off. Reb.	2	Georgia	1-23-20
Def. Reb.	6	Little Rock	12-21-19
Rebounds	6	Little Rock	12-21-19
Assists	7	@ No.4 SC	1-9-20
Blocks	1	Stony Brook	11-17-19
Steals	2	vs Texas A&M	1-2-20*
Minutes	24	@ Florida	2-23-20

@ Florida

@ Florida

@ Missouri

vs NW State

vs NW State

Little Rock

Little Rock

@ No.4 SC

'18-'19 '19-20 Career

9

7

1

13

7

1

Florida

TTU

TTU

2-23-20

12-4-18

2-2-20\*

1-26-20

12-4-18

12-21-19

12-21-19

1-9-20

2-23-20\*

Stony Brook 11-17-19\*

vs Texas A&M 1-2-20\*

12-15-19

12-15-19\*

2-23-20\*

### NOTES

- → Went for a career-high 17 points @ Florida over a career-best 24 minutes played.
- $\rightarrow$  Dished a career-high seven assists at then-No. 4 South Carolina.
- → Scored 15 points against Little Rock.
- $\rightarrow$  Leads the team in assists with 87 on the season.
- $\rightarrow$  Played 13 minutes in the opener, scoring five points on two of four shooting.
- $\rightarrow$  Four games with double figure points a season ago.
- $\rightarrow$  Redshirted the 2017–18 season due to NCAA transfer rules.
- $\rightarrow$  Played in 21 games averaging 1.1 ppg, 0.6 rpg and 1.0 apg in 5.7 minutes per game at FSU.

				Tota	al	3-Poin	ters	Free th	rows		Rebour	nds								
Opponent	Date	gs	min	fg-fga	pct	3fg-fga	pct	ft-fta	pct	off	def	tot	avg	pf	а		blk	stl	pts	avg
NEW ORLEANS	11/08/19		13	2-4	.500	1-2	.500	0-0	.000	0	1	1	1.0	2	2	5	0	1	5	5.0
MCNEESE	11/11/19		14	0-3	.000	0-1	.000	2-4	.500	0	2	2	1.5	0	1	4	0	0	2	3.5
ORAL ROBERTS	11/14/19		16	0-5	.000	0-0	.000	2-2	1.000	1	2	3	2.0	0	2	1	0	0	2	3.0
STONY BROOK	11/17/19		16	3-6	.500	0-1	.000	3-6	.500	0	2	2	2.0	0	2	4	1	1	9	4.5
BELMONT	11/20/19		15	2-4	.500	2-2	1.000	1-2	.500	0	2	2	2.0	0	1	1	0	0	7	5.0
at California	11/24/19		21	1-5	.200	0-0	.000	0-0	.000	0	0	0	1.7	0	6	1	0	0	2	4.5
vs Fordham	11/29/19		16	0-4	.000	0-1	.000	0-0	.000	0	0	0	1.4	1	4	0	0	0	0	3.9
vs Wisconsin	11/30/19		15	2-3	.667	0-1	.000	2-4	.500	1	2	3	1.6	0	3	2	0	1	6	4.1
KANSAS ST.	12/07/19		3	1-1	1.000	0-0	.000	0-0	.000	0	1	1	1.6	1	0	0	0	0	2	3.9
TULSA	12/11/19		23	6-10	.600	2-3	.667	0-0	.000	0	2	2	1.6	0	4	0	0	1	14	4.9
NORTHWESTERN ST.	12/15/19		16	2-2	1.000	0-0	.000	7-7	1.000	1	3	4	1.8	1	6	1	0	2	11	5.5
LITTLE ROCK	12/21/19		20	4-6	.667	1-2	.500	6-6	1.000	0	6	6	2.2	2	2	1	0	1	15	6.3
UT MARTIN	12/29/19		17	4-5	.800	0-0	.000	4-6	.667	0	3	3	2.2	0	1	1	0	0	12	6.7
TEXAS A&M	01/02/20		17	1-2	.500	1-1	1.000	0-0	.000	0	0	0	2.1	1	3	1	0	2	3	6.4
at Auburn	01/05/20		13	0-2	.000	0-1	.000	0-0	.000	0	0	0	1.9	1	5	2	0	1	0	6.0
at #4/5 South Carolina	01/09/20		17	1-6	.167	0-1	.000	0-0	.000	0	0	0	1.8	1	7	0	0	0	2	5.8
MISSOURI	01/12/20		20	3-6	.500	0-1	.000	0-0	.000	0	2	2	1.8	3	4	0	0	0	6	5.8
at Vanderbilt	01/19/20		20	3-7	.429	0-1	.000	0-0	.000	0	3	3	1.9	2	6	3	0	1	6	5.8
GEORGIA	01/23/20		16	1-5	.200	0-2	.000	0-0	.000	2	2	4	2.0	0	2	3	0	0	2	5.6
FLORIDA	01/26/20		17	5-9	.556	2-5	.400	0-0	.000	0	3	3	2.1	1	5	2	0	1	12	5.9
at Alabama	01/30/20		20	3-6	.500	1-3	.333	1-1	1.000	0	2	2	2.0	1	2	1	0	1	8	6.0
at Mizzou	2/2/20		14	3-5	.600	2-3	.667	1-2	.500	0	1	1	2.0	1	1	1	0	1	9	6.1
SOUTH CAROLINA	02/06/20		21	3-6	.500	0-1	.000	0-0	.000	0	2	2	2.0	2	1	1	0	1	6	6.1
KENTUCKY	02/09/20		15	3-6	.500	1-1	1.000	2-3	.667	0	2	2	2.0	3	5	2	0	1	9	6.3
at Ole Miss	02/16/20		20	5-8	.625	1-1	1.000	2-2	1.000	0	0	0	1.9	1	4	3	0	1	13	6.5
TENNESSEE	02/20/20		13	1-5	.200	0-0	.000	0-0	.000	0	1	1	1.9	0	4	2	0	0	2	6.3
at Florida	02/23/20		24	6-9	.667	0-3	.000	5-6	.833	0	3	3	1.9	1	4	0	0	0	17	6.7
at Mississippi St.	02/27/20		18	5-8	.625	0-0	.000	1-2	.500	0	1	1	1.9	2	2	3	0	1	11	6.9
LSU	03/01/20		17	3-5	.600	1-1	1.000	4-4	1.000	0	3	3	1.9	0	2	2	0	1	11	7.0
Totals		0	487	73-153	.477	15-38	.395	43-57	.754	5	51	56	1.9	27	91	47	1	19	204	7.0

Games played: 29 Minutes/game: 16.8 Points/game: 7.0 FG Pct: 47.7 3FG Pct: 39.5 FT Pct: 75.4

Rebounds/game: 1.9 Assists/game: 3.1 Turnovers/game: 1.6 Assist/turnover ratio: 1.9 Steals/game: 0.7 Blocks/game: 0.0

					Total		3	3-Poir	nt	F	-Thro	W		Rebo	unds											
Year	GP-GS	Min	Avg	FG	FGA	Pct	FG	FGA	Pct	FT	FTA	Pct	Off	Def	Tot	Avo	) PF		FO	Ast	TO	В	lk	Stl	Pts	Avg
2015-1	16*21-0	119	5.7	7	15	.467	0	0	.000	9	14	.643	2	10	12	0.6	5 24	ł	1	22	15	(	)	13	23	1.1
*at Flori	ida State																									
Seas	son	gp-gs	min	/avg	fg	-fga	pct		fg-fga	р	ct	ft-fta	pct	off	def	tot	avg	pf	fo	ast	to	blk	stl	pts	avg	
201	8-19	30-0	391/	13.0	59-	151	.391		2-10	.20	0	29-37	.784	12	28	40	1.3	28	0	75	46	2	15	149	5.0	
	9-20	29-0	487/			153	.477		15-38	.39		43-57	.754	-	51	56	1.9	27	ñ	91	47	1	19	204	7.0	
														5					0			1				
101	TAL	59-0	878/	14.9	132-	304	.434		17-48	.35	4	72-94	.766	17	79	96	1.6	55	0	166	93	3	34	353	6.0	



# Marquesha Davis | Fr. | 6–0 | F | Springdale, Ark. (Springdale HS)

# SEASON HIGHS

CAREER HIGHS (Same as Season Highs)

02/10011110			
Points	8	vs NW State	12-15-19
FG Made	3	vs NW State	12-15-19*
FG Att.	8	Tulsa	12-11-19
3FG Made	1	@ Vanderbilt	1-19-20*
<u>3FG Att.</u>	3	UT Martin	12-29-19*
FT Made	3	@ Ole Miss	2-16-20
FT Att.	4	@ Ole Miss	2-16-20*
Off. Reb.	2	@ Vanderbilt	1-19-20*
Def. Reb.	5	McNeese State	11-11-19
Rebounds	5	vs NW State	12-15-19*
Assists	1	@ Vanderbilt	1-19-20*
Blocks	2	Oral Roberts	11-14-19
Steals	2	vs NW State	12-15-19*
Minutes	19	Tulsa	12-11-19

### NOTES

- → Posted a career-high eight points against Northwestern State.
- $\rightarrow$  Was solid against McNeese State, dropping seven points while grabbing five rebounds.
- $\rightarrow$  Played eight minutes during her Arkansas debut, recording a point and two rebounds.

→ Honored as a First-Team All-USA Arkansas Girls Basketball selection after averaging 21.3 points and 10 rebounds a game as a senior

 $\rightarrow$  Eclipsed 1,000 career points as a junior and broke Springdale High's single-season scoring and rebounding records in 2017-18

→ Named an Adidas Uprising All-American Camp selection in 2017-18

				Tota	al	3-Poir	ters	Free th	rows		Rebou	nds								
Opponent	Date	gs	min	fg-fga	pct	3fg-fga	pct	ft-fta	pct	off	def	tot	avg	pf	а	t/o	blk	stl	pts	avo
NEW ORLEANS	11/08/19		8	0-4	.000	0-1	.000	1-2	.500	1	1	2	2.0	0	0	1	0	0	1	1.0
MCNEESE	11/11/19		15	3-3	1.000	0-0	.000	1-4	.250	0	5	5	3.5	1	1	0	1	1	7	4.0
ORAL ROBERTS	11/14/19		16	0-3	.000	0-2	.000	0-2	.000	0	1	1	2.7	3	0	2	2	0	0	2.7
STONY BROOK	11/17/19		12	2-3	.667	0-0	.000	0-0	.000	2	2	4	3.0	1	1	3	0	0	4	3.0
BELMONT	11/20/19		10	1-6	.167	1-3	.333	1-2	.500	2	2	4	3.2	0	0	0	0	2	4	3.2
vs Fordham	11/29/19		5	1-1	1.000	0-0	.000	0-0	.000	0	0	0	2.7	1	0	1	0	1	2	3.0
vs Wisconsin	11/30/19		1	0-0	.000	0-0	.000	0-0	.000	0	0	0	2.3	0	0	1	0	0	0	2.6
TULSA	12/11/19		19	2-8	.250	0-3	.000	1-2	.500	2	1	3	2.4	1	1	0	0	1	5	2.9
NORTHWESTERN ST.	12/15/19		18	3-4	.750	0-1	.000	2-4	.500	2	3	5	2.7	1	0	3	1	2	8	3.4
LITTLE ROCK	12/21/19		6	2-2	1.000	0-0	.000	0-0	.000	1	1	2	2.6	0	1	0	0	0	4	3.5
UT MARTIN	12/29/19		12	1-5	.200	0-3	.000	0-0	.000	1	1	2	2.5	1	0	0	0	0	2	3.4
at Auburn	01/05/20		5	0-0	.000	0-0	.000	0-0	.000	1	0	1	2.4	1	0	2	0	0	0	3.1
MISSOURI	01/12/20		1	0-0	.000	0-0	.000	0-0	.000	0	0	0	2.2	0	0	0	0	0	0	2.8
at Vanderbilt	01/19/20		10	1-4	.250	1-1	1.000	0-0	.000	2	1	3	2.3	1	1	1	0	0	3	2.9
at Ole Miss	02/16/20		8	0-1	.000	0-0	.000	3-4	.750	1	1	2	2.3	0	0	0	0	0	3	2.9
at Florida	02/23/20		0	0-0	.000	0-0	.000	0-0	.000	0	0	0	2.1	0	0	0	0	0	0	2.7
Totals		0	146	16-44	364	2-14	143	9-20	450	15	19	34	21	11	5	14	4	7	43	27

Games played: 16
Minutes/game: 9.1
Points/game: 2.7
FG Pct: 36.4
3FG Pct: 14.3
FT Pct: 45.0

Rebounds/game: 2.1 Assists/game: 0.3 Turnovers/game: 0.9 Assist/turnover ratio: 0.4 Steals/game: 0.4 Blocks/game: 0.3

### SEASON | CAREER SUPERLATIVES

Stat'19-20CareerDouble Figure PtsDouble Figure RebsDouble-Doubles5 + Assists5 + Blocks5 + StealsLed Team in PtsLed Team in Reb20 + Points

Season gp	)-gs	min/avg	fg-fga	pct	fg-fga	pct	ft-fta	pct	off	def	tot	avg	pf	fo	ast	to	blk	stl	pts	avg
	6-0 6-0	146/9.1 146/9.1	16-44 16-44	.364 .364	2-14 2-14	-	9-20 9-20	.450 .450											43 43	





# 2 Alexis Tolefree | Sr. | 5–8 | G | Conway, Ark. (Conway HS) | Jones College

2-2-20

2-2-20

2-2-20\*

1-2-20\*

11-24-18

2-16-20

2-16-20\*

2-23-20\*

3-24-19

11-24-18

11-14-19\*

12-8-18

2-2-20

@ No. 10 MSU 2-27-20\*

# SEASON HIGHS

**CAREER HIGHS** Points

FG Made

**3FG Att.** 

FT Made

Off. Reb.

Def. Reb.

Assists

Blocks Steals

Minutes

Stat Double Figure Pts

\*Most Recent

Double Figure Rebs

Double-Doubles

5 + Assists

5 + Blocks

5 + Steals

Led Team in Pts

Led Team in Reb

20 + Points

30+ Points

Rebounds

FT Att.

3FG Made

FG Att.

35

12

23

16

10

6

9

2

8

8

5

3

5

39

SEASON | CAREER SUPERLATIVES

20

\_

\_

1

\_

3

7

2

2

JENJON INC	110		
Points	35	@ Missouri	2-2-20
FG Made	12	@ Missouri	2-2-20
FG Att.	23	@ Missouri	2-2-20
3FG Made	6	vs Texas A&M	1-2-20*
<u>3FG Att.</u>	14	Tennessee	2-20-20
FT Made	9	@ Ole Miss	2-16-20
FT Att.	10	@ Ole Miss	2-16-20*
Off. Reb.	2	@ No. 10 MSU	2-27-20*
Def. Reb.	7	No. 15 UK	2-9-20
Rebounds	8	@ No. 10 MSU	2-27-20*
Assists	4	Florida	1-26-20*
Blocks	3	Oral Roberts	11-14-19
Steals	4	@ No. 10 MSU	2-27-20*
Minutes	39	@ Missouri	2-2-20

@ Missouri

@ Missouri

@ Missouri

@ Ole Miss

@ Ole Miss

@ Florida

Oral Roberts

@ Missouri

'18-'19 '19-20 Career

23

10

6

11

3

43

\_

1

\_

3

17

8

13

3

Pitt

UAB

Pitt

at ACU

vs Texas A&M

### NOTES

- → Dropped her third 30-piece of the season on No. 10 MSU
- $\rightarrow$  Was electric against No. 15 Kentucky, going for 30 points, her second 30+ game this season.
- $\rightarrow$  Went supernova against Mizzou, going for a career-best 35 points on a career-high 12 makes.
- → Played a career-high 39 minutes at Mizzou.
- → Pulled down a career-best eight boards @ Auburn.
- → Scored 23 points against UT Martin on a career-best six made threes.
- $\rightarrow$  Dropped 18 points in the second half against Kansas State.
- → Scored 12 fourth-quarter points against Wisconsin.
- $\rightarrow$  Was fantastic against Oral Roberts, going for 18 points on 7 of 11 shooting.

				Total	I	3-Point	ers	Free th	rows		Rebou	nds								
Opponent	Date	gs	min	fg-fga	pct	3fg-fga	pct	ft-fta	pct	off	def	tot	avg	pf	а	t/o	blk	stl	pts	avg
NEW ORLEANS	11/08/19	*	26	4-13	.308	3-11	.273	0-0	.000	1	2	3	3.0	0	3	1	0	1	11	11.0
MCNEESE	11/11/19	*	20	3-4	.750	0-0	.000	3-3	1.000	0	3	3	3.0	0	3	1	0	0	9	10.0
ORAL ROBERTS	11/14/19	*	25	7-11	.636	4-6	.667	0-0	.000	0	4	4	3.3	0	3	0	3	1	18	12.7
STONY BROOK	11/17/19	*	20	1-6	.167	0-2	.000	1-2	.500	1	4	5	3.8	3	1	0	0	0	3	10.3
BELMONT	11/20/19	*	27	5-9	.556	5-8	.625	5-5	1.000	0	4	4	3.8	1	4	1	0	1	20	12.2
at California	11/24/19	*	30	5-11	.455	1-4	.250	0-0	.000	1	5	6	4.2	3	2	2	0	2	11	12.0
vs Fordham	11/29/19	*	21	1-8	.125	0-1	.000	0-0	.000	0	4	4	4.1	2	0	2	0	0	2	10.6
vs Wisconsin	11/30/19	*	29	3-6	.500	3-5	.600	3-4	.750	0	3	3	4.0	2	1	2	0	0	12	10.8
KANSAS ST.	12/07/19	*	38	7-11	.636	4-7	.571	3-4	.750	0	1	1	3.7	4	1	3	1	2	21	11.9
TULSA	12/11/19	*	21	7-12	.583	6-10	.600	0-0	.000	1	1	2	3.5	0	1	2	0	2	20	12.7
NORTHWESTERN ST.	12/15/19	*	22	2-10	.200	0-4	.000	0-0	.000	1	5	6	3.7	0	3	1	0	3	4	11.9
LITTLE ROCK	12/21/19	*	27	7-11	.636	2-3	.667	5-5	1.000	1	0	1	3.5	2	3	1	1	2	21	12.7
UT MARTIN	12/29/19	*	29	7-14	.500	6-12	.500	3-4	.750	0	3	3	3.5	2	3	1	0	4	23	13.5
TEXAS A&M	01/02/20	*	36	6-11	.545	6-8	.750	0-0	.000	0	4	4	3.5	2	3	2	0	0	18	13.8
at Auburn	01/05/20	*	31	4-13	.308	2-8	.250	1-2	.500	2	6	8	3.8	2	1	4	0	3	11	13.6
at #4/5 South Carolina	01/09/20	*	31	6-16	.375	5-10	.500	5-5	1.000	0	4	4	3.8	1	0	1	0	4	22	14.1
MISSOURI	01/12/20	*	31	4-15	.267	2-8	.250	3-6	.500	1	3	4	3.8	3	2	2	1	1	13	14.1
at Vanderbilt	01/19/20	*	28	9-14	.643	5-10	.500	2-3	.667	1	4	5	3.9	0	4	2	0	3	25	14.7
GEORGIA	01/23/20	*	31	2-9	.222	0-3	.000	5-5	1.000	2	5	7	4.1	2	1	3	0	1	9	14.4
FLORIDA	01/26/20	*	36	4-7	.571	2-4	.500	0-0	.000	0	5	5	4.1	1	4	1	2	3	10	14.2
at Alabama	01/30/20	*	35	4-15	.267	3-11	.273	6-7	.857	1	6	7	4.2	1	1	0	0	1	17	14.3
at Mizzou	2/2/20	*	39	12-23	.522	5-11	.455	6-10	.600	0	2	2	4.1	2	2	1	0	3	35	15.2
SOUTH CAROLINA	02/06/20	*	36	4-13	.308	1-6	.167	4-4	1.000	0	3	3	4.1	1	2	2	1	1	13	15.1
KENTUCKY	02/09/20	*	33	9-15	.600	5-10	.500	7-7	1.000	0	7	7	4.2	0	2	3	1	1	30	15.8
at Ole Miss	02/16/20	*	27	4-6	.667	2-3	.667	9-10	.900	0	2	2	4.1	2	2	0	0	0	19	15.9
TENNESSEE	02/20/20	*	36	6-22	.273	4-14	.286	6-7	.857	2	5	7	4.2	1	3	1	0	2	22	16.1
at Florida	02/23/20	*	29	2-7	.286	1-4	.250	2-2	1.000	2	3	5	4.3	3	1	4	0	1	7	15.8
at Mississippi St.	02/27/20	*	35	10-18	.556	4-10	.400	6-6	1.000	2	6	8	4.4	3	0	3	1	4	30	16.3
LSU	03/01/20	*	34	5-15	.333	2-6	.333	5-6	.833	0	0	0	4.2	2	2	1	0	1	17	16.3
Totals		29	863	150-345	.435	83-199	.417	90-107	.841	19	104	123	4.2	45	58	47	11	47	473	16.3

Games played: 29 Minutes/game: 29.8 Points/game: 16.3 FG Pct: 43.5 3FG Pct: 41.7 FT Pct: 84.1

Rebounds/game: 4.2 Assists/game: 2.0 Turnovers/game: 1.6 Assist/turnover ratio: 1.2 Steals/game: 1.6 Blocks/game: 0.4

Season	gp-gs	min/avg	fg-fga	pct	fg-fga	pct	ft-fta	pct	off	def	tot	avg	pf	fo	ast	to	blk	stl	pts av	vg
2019-20	37-36 29-29 66-65	891/24.1 863/29.8 1754/26.6	126-390 150-345 276-735	.323 .435 .376	77-268 83-199 160-467	.287 .417 .343	49-63 90-107 139-170	.778 .841 .818	19	101 104 205	116 123 239	3.1 4.2 3.6	61 45 106	0 0 0	37 58 95	49 47 96	13 11 24	52 47 99	378 10 473 16 851 12	5.3



# 4 Erynn Barnum | RFr. | 6-2 | F | Little Rock, Ark. (Little Rock Central HS)

# SEASON HIGHS

CAREER HIGHS Same As Season Highs

SLASON IIIC	113		
Points	14	Georgia	1-23-20*
FG Made	6	Georgia	1-23-20*
FG Att.	12	Georgia	1-23-20
3FG Made	1	No. 1 USC	2-6-20*
3FG Att.	2	Georgia	1-23-20*
FT Made	8	UT Martin	12-29-19
FT Att.	10	UT Martin	12-29-19
Off. Reb.	4	Tulsa	12-11-19
Def. Reb.	8	Tulsa	12-11-19
Rebounds	12	Tulsa	12-11-19
Assists	1	@ Vanderbilt	1-19-20*
Blocks	4	Little Rock	12-21-19*
Steals	2	@ Alabama	1-30-20*
Minutes	25	Tulsa	12-11-19

NOTES

Games played: 24

Minutes/game: 12.3

Points/game: 5.4 FG Pct: 51.1

3FG Pct: 42.9

FT Pct: 59.6

- $\rightarrow$  Matched her career-high against Georgia, going for 14 points.
- $\rightarrow$  Swatted a career-high four shots away against Little Rock.
- → Posted 14 more points against Northwestern State.
- → Had a career-night against Tulsa, collecting her first-career double-double.
- $\rightarrow$  Scored in double-figures for the first time against McNeese State, going for 11 points.
- $\rightarrow$  Scored four points on 50 percent shooting to go along with three rebounds in her debut.
- → Averaged 19.4 points, 7.4 rebounds, 2.2 steals and 1.8 assists per game in her final year

→ Honors include a pair of all-state selections in 2017 and 2018, all-conference selections in 2016 and 2017, all-tournament team at the Fayetteville Lady Bulldog Classic, M.V.P. honors at the Camden Fairview Holiday Classic, Channel 7 Full Court Nominee, The Downtown Tip Off Club Outstanding Player of The Month, participation in the Metro Classic Game, and selection to the Mike Conley Jr. All-Star Game.

				Tota		3-Poin		Free th			Rebou									
Opponent		gs	min	fg-fga	pct	3fg-fga	pct	ft-fta	pct	off	def	tot	avg	pf	а	t/o	blk	stl	pts	avg
NEW ORLEANS	11/08/19		6	1-2	.500	0-0	.000	2-4	.500	2	1	3	3.0	0	0	0	0	0	4	4.0
MCNEESE	11/11/19		16	5-9	.556	0-0	.000	1-2	.500	1	5	6	4.5	2	0	0	2	2	11	7.5
ORAL ROBERTS	11/14/19		17	2-4	.500	0-0	.000	5-9	.556	3	3	6	5.0	2	1	0	1	1	9	8.0
STONY BROOK	11/17/19		17	0-1	.000	0-0	.000	3-4	.750	1	8	9	6.0	0	1	0	0	1	3	6.8
BELMONT	11/20/19		14	3-3	1.000	0-0	.000	0-0	.000	3	5	8	6.4	1	0	1	2	0	6	6.6
at California	11/24/19		3	2-2	1.000	0-0	.000	0-1	.000	0	1	1	5.5	1	0	0	0	0	4	6.2
vs Fordham	11/29/19		7	1-1	1.000	0-0	.000	0-0	.000	0	1	1	4.9	0	0	0	0	1	2	5.6
KANSAS ST.	12/07/19		9	0-1	.000	0-0	.000	2-2	1.000	1	1	2	4.5	1	0	0	2	0	2	5.1
TULSA	12/11/19		25	6-9	.667	0-0	.000	2-6	.333	4	8	12	5.3	2	1	1	2	1	14	6.1
NORTHWESTERN ST.	12/15/19		13	5-7	.714	0-0	.000	4-4	1.000	2	6	8	5.6	1	0	0	2	0	14	6.9
LITTLE ROCK	12/21/19		14	1-4	.250	0-0	.000	2-3	.667	1	5	6	5.6	2	0	0	4	1	4	6.6
UT MARTIN	12/29/19		14	0-2	.000	0-0	.000	8-10	.800	1	4	5	5.6	0	0	0	1	1	8	6.8
at Auburn	01/05/20		7	0-2	.000	0-0	.000	0-0	.000	1	4	5	5.5	0	0	0	0	0	0	6.2
at #4/5 South Carolina	01/09/20		14	2-4	.500	1-2	.500	0-1	.000	1	2	3	5.4	2	1	1	1	1	5	6.1
MISSOURI	01/12/20		17	2-4	.500	0-1	.000	0-1	.000	0	4	4	5.3	2	0	0	1	1	4	6.0
at Vanderbilt	01/19/20		13	4-6	.667	0-0	.000	1-2	.500	3	2	5	5.3	2	1	1	1	0	9	6.2
GEORGIA	01/23/20		15	6-12	.500	1-2	.500	1-2	.500	2	2	4	5.2	1	0	2	2	1	14	6.6
FLORIDA	01/26/20		16	3-6	.500	0-1	.000	0-1	.000	0	1	1	4.9	0	0	1	3	0	6	6.6
at Alabama	01/30/20		12	2-5	.400	0-0	.000	0-0	.000	2	2	4	4.9	1	0	1	0	2	4	6.5
at Mizzou	2/2/20		17	0-1	.000	0-0	.000	0-0	.000	0	3	3	4.8	2	0	0	0	0	0	6.2
SOUTH CAROLINA	02/06/20		13	1-6	.167	1-1	1.000	0-0	.000	1	1	2	4.7	0	0	1	2	0	3	6.0
KENTUCKY	02/09/20		7	0-1	.000	0-0	.000	0-0	.000	1	2	3	4.6	0	0	1	1	0	0	5.7
at Ole Miss	02/16/20		6	2-2	1.000	0-0	.000	0-0	.000	0	2	2	4.5	1	0	0	0	0	4	5.7
TENNESSEE	02/20/20		2	0-0	.000	0-0	.000	0-0	.000	0	0	0	4.3	2	0	1	0	1	0	5.4
Totals		0	294	48-94	.511	3-7	.429	31-52	.596	30	73	103	4.3	25	5	11	27	14	130	5.4

Rebounds/game: 4.3

Assist/turnover ratio: 0.5

Assists/game: 0.2 Turnovers/game: 0.5

Steals/game: 0.6 Blocks/game: 1.1

### SEASON | CAREER SUPERLATIVES

Stat	'19-20	Career
Double Figure Pts	4	4
Double Figure Rebs	1	1
Double-Doubles	1	1
5 + Assists		
5 + Blocks		
5 + Steals		
Led Team in Pts	1	1
Led Team in Reb	4	4
20 + Points		

Season	gp-gs	min/avg	fg-fga	pct	fg-fga	pct	ft-fta	pct	off	def	tot	avg	pf	fo	ast	to	blk	stl	pts	avg
2019-20 TOTAL		294/12.3 294/12.3	48-94 48-94		3-7 3-7		31-52 31-52													

# 





# [] Kiara Williams | Sr. | 6–1 | F/C | Little Rock, Ark. (Little Rock Central HS)

# SEASON HIGHS

JEASON IIIC	115		
Points	11	Texas A&M	1-2-20
FG Made	5	Texas A&M	1-2-20
FG Att.	8	Texas A&M	1-2-20
3FG Made	N/A		
<u>3FG Att.</u>	N/A		
FT Made	4	vs NW State	12-15-19
FT Att.	4	LSU	3-1-20*
Off. Reb.	4	LSU	3-1-20*
Def. Reb.	2	Tennessee	2-20-20*
Rebounds	4	@ Florida	2-23-20*
Assists	1	Tennessee	2-20-20
Blocks	3	NW State	12-15-19
Steals	2	Little Rock	12-21-19
Minutes	23	Texas A&M	1-2-20

### CAREER HIGHS

OTTALENTING	/110		
Points	25	at Vanderbilt	2-28-18
FG Made	11	at Vanderbilt	2-28-18
FG Att.	13	at Vanderbilt	2-28-18
3FG Made	1	#5 Miss St.	1-4-18
3FG Att.	1	#5 Miss St.	1-4-18
FT Made	7	LSU	2-20-18
FT Att.	11	Charlotte	12-6-17
Off. Reb.	8	Grambling	12-18-17*
Def. Reb.	11	at Kansas	12-3-17
Rebounds	17	at No. 17 UK	2-17-19
Assists	2	TSU	11-23-18*
Blocks	5	TTU	12-4-18
Steals	5	Miss State	3-10-19*
Minutes	32	at No. 17 UK	2-17-19*
*Most Rece	nt		

### SEASON | CAREER SUPERLATIVES

'16'17	'17-'18	'18-'19	'19-20	Career
-	12	10	1	23
-	8	8		16
eb) -	4	3		7
-	2	2		4
-	4	-	4	4
13	16	29		58
-	1	1		2
	- - !b) - -	- 12 - 8 (b) - 4 - 2 - 4	$ \begin{array}{cccccccccccccccccccccccccccccccccccc$	- 8 8 - 4 3 - 2 2 - 4 - 4

# **CAREER STATISTICS**

			Total		3-Point		F-Throw	/S		Rebo	ounds								Scori	ng
Season	gp-gs	min/avg	fg-fga	pct	fg-fga	pct	ft-fta	pct	off	def	tot	avg	pf	fo	ast	to	blk	stl	pts	avg
2016-17	20-5	227/11.4	26-48	.542	0-0	.000	10-26	.385	24	31	55	2.8	34	1	3	15	5	9	62	3.1
2017-18	31-30	602/19.4	105-201	.522	1-3	.333	43-75	.573	92	119	211	6.8	68	1	7	28	29	33	254	8.2
2018-19	37-37	790/21.4	104-172	.605	0-0	.000	42-72	.583	103	140	243	6.6	88	1	20	33	54	40	250	6.8
2019-20	16-0	176/11.0	31-44	.705	0-0	.000	11-17	.647	22	15	37	2.3	20	0	2	9	15	6	73	4.6
TOTAL	104-72	1795/17.3	266-465	.572	1-3	.333	106-190	.558	241	305	546	5.3	210	3	32	85	103	88	639	6.1

### NOTES

- → Recorded her 100th career block against Tennessee
- $\rightarrow$  Played her best game of the season against Texas A&M, going for 11 points and four rebounds.
- → Returned to action in 2019–20 with four points and three blocks against Northwestern State
- $\rightarrow$  Career-best 17 rebounds and seven blocks at No. 17 Kentucky.
- $\rightarrow$  Season-best 15 points at Georgia and again versus Houston in WNIT.
- → Team-best five blocks vs Tennessee Tech leading team to a program record 13 blocks.
- → Twenty-two career games in double figure scoring and 15 career games with double digit rebounds.
- → Led Arkansas with a career-best 25 points in SEC Tournament win over Vanderbilt.
- Seven earear double, doubles (three as a junier)
- $\rightarrow~$  Seven career double-doubles (three as a junior).

				Tota	al	3-Point	ers	Free th	rows		Rebou	nds	- 1							
Opponent	Date	gs	min	fg-fga	pct	3fg-fga	pct	ft-fta	pct	off	def	tot	avg	pf	а	t/o	blk	stl	pts	avg
NORTHWESTERN ST.	12/15/19		9	0-1	.000	0-0	.000	4-4	1.000	1	2	3	3.0	1	0	1	3	1	4	4.0
LITTLE ROCK	12/21/19		11	1-2	.500	0-0	.000	0-0	.000	2	2	4	3.5	2	0	2	1	2	2	3.0
UT MARTIN	12/29/19		10	3-3	1.000	0-0	.000	2-2	1.000	1	1	2	3.0	1	0	1	2	0	8	4.7
TEXAS A&M	01/02/20		23	5-8	.625	0-0	.000	1-4	.250	4	0	4	3.3	4	0	1	2	0	11	6.3
at Auburn	01/05/20		12	4-4	1.000	0-0	.000	0-0	.000	2	1	3	3.2	1	0	0	0	1	8	6.6
at #4/5 South Carolina	01/09/20		12	1-2	.500	0-0	.000	0-0	.000	1	1	2	3.0	2	0	0	0	0	2	5.8
GEORGIA	01/23/20		12	0-1	.000	0-0	.000	0-0	.000	1	2	3	3.0	2	0	0	1	1	0	5.0
FLORIDA	01/26/20		3	0-1	.000	0-0	.000	0-0	.000	0	1	1	2.8	0	0	0	0	0	0	4.4
at Mizzou	2/2/20		1	0-0	.000	0-0	.000	0-0	.000	0	0	0	2.4	0	0	0	0	0	0	3.9
SOUTH CAROLINA	02/06/20		6	1-1	1.000	0-0	.000	1-1	1.000	1	1	2	2.4	0	0	0	1	0	3	3.8
KENTUCKY	02/09/20		8	2-2	1.000	0-0	.000	1-1	1.000	0	0	0	2.2	1	0	0	1	0	5	3.9
at Ole Miss	02/16/20		7	3-4	.750	0-0	.000	0-0	.000	0	0	0	2.0	0	0	0	0	0	6	4.1
TENNESSEE	02/20/20		13	1-1	1.000	0-0	.000	0-0	.000	0	2	2	2.0	1	1	0	1	0	2	3.9
at Florida	02/23/20		15	4-5	.800	0-0	.000	1-1	1.000	3	1	4	2.1	0	1	3	1	1	9	4.3
at Mississippi St.	02/27/20		16	2-2	1.000	0-0	.000	0-0	.000	2	1	3	2.2	1	0	0	1	0	4	4.3
LSU	03/01/20		18	4-7	.571	0-0	.000	1-4	.250	4	0	4	2.3	4	0	1	1	0	9	4.6
Totals		0	176	31-44	.705	0-0	.000	11-17	.647	22	15	37	2.3	20	2	9	15	6	73	4.6

Games played: 16 Minutes/game: 11.0 Points/game: 4.6 FG Pct: 70.5 FT Pct: 64.7 Rebounds/game: 2.3 Assists/game: 0.1 Turnovers/game: 0.6 Assist/turnover ratio: 0.2 Steals/game: 0.4 Blocks/game: 0.9



# 3 Grayce Spangler | Jr. | 5–11 | G | Fayetteville, Ark. (Fayetteville HS)

# SEASON HIGHS

JLAJON IIIC	115		
Points	4	Tulsa	12-11-19
FG Made	1	Tulsa	12-11-19*
FG Att.	3	vs NW State	12-15-19
3FG Made	1	Tulsa	12-11-19
<u>3FG Att.</u>	2	Tulsa	12-11-19
FT Made	1	Little Rock	12-21-19*
FT Att.	2	Little Rock	12-21-19*
Off. Reb.	N/A		
Def. Reb.	N/A		
Rebounds	N/A		
Assists	1	Belmont	11-20-19*
Blocks	N/A		
Steals	N/A		
Minutes	11	vs NW State	12-15-19

# CAREER HIGHS

O/IIICER IIIC	/110		
Points	9	UAB	3-24-19
FG Made	3	UAB	3-24-19
FG Att.	5	UAB	3-24-19
3FG Made	3	UAB	3-24-19
3FG Att.	5	UAB	3-24-19
FT Made	3	UTA	12-17-17
FT Att.	4	#13 Missouri	2-12-18
Off. Reb.	2	TTU	12-4-18
Def. Reb.	1	at ASU	12-21-17*
Rebounds	2	TTU	12-4-18
Assists	1	Belmont	11-20-19*
Blocks	1	Vanderbilt	1-13-19
Steals	1	Vanderbilt	1-13-19*
Minutes	9	at #9 SC	1-25-18
*Most Rece	nt		

# SEASON | CAREER SUPERLATIVES Stat '17-'18 '18-'19 '19-20 Career

Sldl		17-10	10-
Double Figure P	ts		
Double Figure R	ebs		
Double-Doubles	5		
5 + Assists			
5 + Blocks			
5 + Steals			
Led Team in Pts			
Led Team in Reb			
20 + Points			

# CAREER STATISTICS

	N0	TES
0		D

- → Dropped a season-high 4 points against Tulsa.
- $\rightarrow$  Season/career best with nine points in WNIT game versus UAB.
- → Arkansas Athletics Department Athletics Director's List (3.5–3.99 GPA) | Fall 2017, Spring 2018.
- $\rightarrow$  Arkansas Athletics Department Honor Roll (3.0–3.49 GPA) | Fall 2018.

 $\rightarrow$  Scored her first points as a Razorback going 3-for-3 from the line in a win over UTA as a freshman.

 $\rightarrow$  Arkansas Ties: Father Shannon lettered as a linebacker (1989) and mother, Stacy, was a member of the Pom Squad at Arkansas

				Tota	al	3-Point	ers	Free th	rows		Rebou	nds								
Opponent	Date	gs	min	fg-fga	pct	3fg-fga	pct	ft-fta	pct	off	def	tot	avg	pf	а	t/o	blk	stl	pts	avg
NEW ORLEANS	11/08/19		2	0-0	.000	0-0	.000	0-0	.000	0	0	0	0.0	0	0	0	0	0	0	0.0
MCNEESE	11/11/19		7	0-2	.000	0-2	.000	1-2	.500	0	0	0	0.0	1	1	1	0	0	1	0.5
ORAL ROBERTS	11/14/19		5	1-1	1.000	0-0	.000	0-0	.000	0	0	0	0.0	1	0	0	0	0	2	1.0
STONY BROOK	11/17/19		3	0-0	.000	0-0	.000	0-0	.000	0	0	0	0.0	1	0	0	0	0	0	0.8
BELMONT	11/20/19		6	0-0	.000	0-0	.000	0-0	.000	0	0	0	0.0	0	1	0	0	0	0	0.6
vs Fordham	11/29/19		0	0-0	.000	0-0	.000	0-0	.000	0	0	0	0.0	0	0	0	0	0	0	0.5
TULSA	12/11/19		7	1-2	.500	1-2	.500	1-2	.500	0	0	0	0.0	1	0	0	0	0	4	1.0
NORTHWESTERN ST.	12/15/19		11	0-3	.000	0-1	.000	0-0	.000	0	0	0	0.0	3	0	0	0	0	0	0.9
LITTLE ROCK	12/21/19		5	0-0	.000	0-0	.000	1-2	.500	0	0	0	0.0	0	0	1	0	0	1	0.9
UT MARTIN	12/29/19		6	0-0	.000	0-0	.000	0-0	.000	0	0	0	0.0	0	0	0	0	0	0	0.8
at Auburn	01/05/20		2	0-1	.000	0-0	.000	0-0	.000	0	0	0	0.0	0	0	1	0	0	0	0.7
MISSOURI	01/12/20		1	0-0	.000	0-0	.000	0-0	.000	0	0	0	0.0	0	0	0	0	0	0	0.7
at Vanderbilt	01/19/20		6	0-1	.000	0-1	.000	0-0	.000	0	0	0	0.0	2	0	1	0	0	0	0.6
KENTUCKY	02/09/20		1	0-0	.000	0-0	.000	0-0	.000	0	0	0	0.0	0	0	0	0	0	0	0.6
at Ole Miss	02/16/20		5	0-0	.000	0-0	.000	0-0	.000	0	0	0	0.0	0	0	2	0	0	0	0.5
Totals		0	67	2-10	.200	1-6	.167	3-6	.500	0	0	0	0.0	9	2	6	0	0	8	0.5

Games played: 15 Minutes/game: 4.5 Points/game: 0.5 FG Pct: 20.0 3FG Pct: 16.7 FT Pct: 50.0 Assists/game: 0.1 Turnovers/game: 0.4 Assist/turnover ratio: 0.3

Season	gp-gs	min/avg	fg-fga	pct	fg-fga	pct	ft-fta	pct	off	def	tot	avg	pf	fo	ast	to	blk	stl	pts	avg
2017-18	17-0	67/3.9	2-16	.125	0-6	.000	4-10	.400	1	4	5	0.3	13	0	1	5	0	1	8	0.5
2018-19	13-0	37/2.8	7-18	.389	7-14	.500	0-4	.000	3	0	3	0.2	9	0	0	3	1	1	21	1.6
2019-20	15-0	67/4.5	2-10	.200	1-6	.167	3-6	.500	0	0	0	0.0	9	0	2	6	0	0	8	0.5
TOTAL	45-0	171/3.8	11-44	.250	8-26	.308	7-20	.350	4	4	8	0.2	31	0	3	14	1	2	37	0.8





# 14 Jailyn Mason | Sr. | 5–9 | G | Mason, Ohio (William Mason HS)

# SEASON HIGHS

02/10011110		
Points	N/A	-
FG Made	N/A	
FG Att.	N/A	
3FG Made	N/A	
3FG Att.	N⁄A	ĉ
FT Made	N/A	-
FT Att.	N/A	-
Off. Reb.	N/A	
Def. Reb.	N⁄A	
Rebounds		
Assists	N⁄A	
Blocks	N⁄A	
Steals	N⁄A	
Minutes	N⁄A	

# CAREER HIGHS

••••••			
Points	19	ORU	12-21-16
FG Made	9	No. 11 Tenn.	2-8-18*
FG Att.	21	No. 11 Tenn.	2-8-18
3FG Made	4	South Carolina	3-8-19*
3FG Att.	9	Texas A&M	3-9-19
FT Made	4	#13 Missouri	2-12-18*
FT Att.	4	#13 Missouri	2-12-18*
Off. Reb.	4	Texas Tech	12-3-16
Def. Reb.	9	Alabama	1-24-19
Rebounds	9	Alabama	1-24-19*
Assists	11	HBU	12-28-16
Blocks	3	SHSU	11-10-17
Steals	5	at Georgia	1-11-18
Minutes	40	Houston 3-21	-19 (WNIT)*
*Most Rece	nt		

# SEASON | CAREER SUPERLATIVES

Stat	'16'17	'17-'18	'18-'19	'19-20	Career	
Double Figure Pts	10	19	14		43	
Double Figure Rebs	-	-	-		-	
Double-Doubles (pts/as	t) 2	-	-		2	
5 + Assists	6	5	3		14	
5 + Blocks	-	-	-		-	
5 + Steals	-	-	-		-	
Led Team in Pts	-	8	-		8	
Led Team in Reb	-	1	3		4	
20 + Points	-	-	-		-	

# CAREER STATISTICS

Season	gp-gs	min/avg	fg-fga	pct	fg-fga	pct	ft-fta	pct	off	def	tot	avg	pf	fo	ast	to	blk	stl	pts	avg
2016-17	30-29	894/29.8	100-256	.391	19-53	.358	7-11	.636	21	96	117	3.9	72	2	93	56	8	31	226	7.5
2017-18	31-31	1031/33.3	139-344	.404	47-130	.362	16-19	.842	17	111	128	4.1	56	1	92	67	14	34	341	11.0
2018-19	37-36	1111/30.0	114-277	.412	49-129	.380	17-23	.739	19	115	134	3.6	71	0	71	54	14	42	294	7.9
TOTAL	98-96	3036/31.0	353-877	.403	115-312	.369	40-53	.755	57	322	379	3.9	199	3	256	177	36	107	861	8.8

### NOTES

- $\rightarrow$  Fourteen games in double figure scoring last season 43 games in her career.
- $\rightarrow$  Finished last season off strong, scoring 11 and 1 7 against UAB and TCU.
- → Was excellent in the SEC Tournament, going for 12 against Georgia, 14 against South Carolina and 15 against Texas A&M.
  - → Member of the SEC WBB Leadership Council.
  - → SEC All-Freshman Team | 2017
  - → Two-time SEC Freshman of the Week | 2016-17



# 22 Avery Hughes | Fr. | 5–7 | G | Bentonville, Ark. (Bentonville HS)

# SEASON HIGHS

SEASON HIG	PH2		
Points	6	Oral Roberts	11-14-19
FG Made	2	Tulsa	12-11-19*
FG Att.	4	Tulsa	12-11-19
3FG Made	2	Oral Roberts	11-14-19
<u>3FG Att.</u>	3	Tulsa	12-11-19
FT Made	1	Stony Brook	11-17-19
FT Att.	1	Stony Brook	11-17-19
Off. Reb.	N/A		
Def. Reb.	N/A		
Rebounds	N/A		
Assists	1	vs NW State	12-15-19*
Blocks	N/A		
Steals	N/A		
Minutes	9	vs NW State	12-15-19

CAREER HIGHS	
Same as Season Highs	

### NOTES

- $\rightarrow$  Dropped a career-best six points on ORU on two made threes.
- $\rightarrow$  Scored her first-career points against McNeese State.

 $\rightarrow$  Finished her career as Bentonville's second leading scorer and set single game records for points (34) and free throws (20-for-22)

→ Two-time all-conference and all-state selection leading Bentonville to the 2019 conference title and a state runner-up finish

→ Honors include All-Arkansas Second-Team, All-Northwest Arkansas First-Team, Gatorade Player

- of the Week, two KURM Dream Team selections and team captain honors as a senior
  - $\rightarrow$  The first walk-on for Neighbors and his staff at Arkansas

				Tota	al	3-Poin	ters	Free th	IFOWS		Rebou	nds								
Opponent	Date	gs	min	fg-fga	pct	3fg-fga	pct	ft-fta	pct	off	def	tot	avg	pf	а	t/o	blk	stl	pts	avg
NEW ORLEANS	11/08/19		1	0-0	.000	0-0	.000	0-0	.000	0	0	0	0.0	0	0	0	0	0	0	0.0
MCNEESE	11/11/19		8	1-2	.500	0-0	.000	0-0	.000	0	0	0	0.0	1	0	3	0	0	2	1.0
ORAL ROBERTS	11/14/19		2	2-2	1.000	2-2	1.000	0-0	.000	0	0	0	0.0	0	1	0	0	0	6	2.7
STONY BROOK	11/17/19		4	1-2	.500	0-1	.000	1-1	1.000	0	0	0	0.0	1	0	0	0	0	3	2.8
BELMONT	11/20/19		3	0-0	.000	0-0	.000	0-0	.000	0	0	0	0.0	0	0	2	0	0	0	2.2
TULSA	12/11/19		8	2-4	.500	1-3	.333	0-0	.000	0	0	0	0.0	1	0	0	0	0	5	2.7
NORTHWESTERN ST.	12/15/19		9	1-3	.333	0-2	.000	0-0	.000	0	0	0	0.0	2	1	1	0	0	2	2.6
LITTLE ROCK	12/21/19		2	0-0	.000	0-0	.000	0-0	.000	0	0	0	0.0	0	0	0	0	0	0	2.3
UT MARTIN	12/29/19		2	0-0	.000	0-0	.000	0-0	.000	0	0	0	0.0	0	0	0	0	0	0	2.0
MISSOURI	01/12/20		1	0-0	.000	0-0	.000	0-0	.000	0	0	0	0.0	1	0	1	0	0	0	1.8
at Vanderbilt	01/19/20		4	0-1	.000	0-1	.000	0-0	.000	0	0	0	0.0	1	0	0	0	0	0	1.6
at Ole Miss	02/16/20		3	1-1	1.000	0-0	.000	0-0	.000	0	0	0	0.0	0	0	0	0	0	2	1.7
Totals		0	47	8-15	.533	3-9	.333	1-1	1.000	0	0	0	0.0	7	2	7	0	0	20	1.7

Games played: 12 Minutes/game: 3.9 Points/game: 1.7 FG Pct: 53.3 3FG Pct: 33.3 FT Pct: 100.0 Assists/game: 0.2 Turnovers/game: 0.6 Assist/turnover ratio: 0.3

### SEASON | CAREER SUPERLATIVES

'19-20 Career

Stat Double Figure Pts Double Figure Rebs Double-Doubles 5 + Assists 5 + Blocks 5 + Steals Led Team in Pts Led Team in Reb

Season	gp-gs	min/avg	fg-fga	pct	fg-fga	pct	ft-fta	pct	off	def	tot	avg	pf	fo	ast	to	blk	stl	pts	avg
2019-20 TOTAL	12-0 12-0	47/3.9 47/3.9	8-15 8-15	.533 .533	3-9 3-9	.333 .333		1.000 1.000			0 0				2 2			0 0	20 20	1.7 1.7



# 23 Amber Ramirez | RJr. | 5–9 | G | San Antonio, Texas (Wagner HS) | TCU

# SEASON HIGHS

JENSONIIIC	115		
Points	29	Tennessee	2-20-20
FG Made	11	Tennessee	2-20-20
FG Att.	20	Tennessee	2-20-20
3FG Made	7	@ Auburn	1-5-20*
3FG Att.	14	@ Auburn	1-5-20
FT Made	5	@ Alabama	1-30-20
FT Att.	6	@ Alabama	1-30-20
Off. Reb.	1	No. 1 USC	2-6-20*
Def. Reb.	8	Wisconsin	11-30-19
Rebounds	9	Wisconsin	11-30-19
Assists	5	No. 15 UK	2-9-20*
Blocks	3	Fordham	11-29-19
Steals	5	UT Martin	12-29-19
Minutes	45	@ Missouri	2-2-20

## NOTES

- $\rightarrow$  Scored a season-high 29 points against Tennessee.
- $\rightarrow$  Went wire-to-wire at Mizzou, playing all 45 minutes against the Tigers.
- $\rightarrow$  Was a perfect 6–6 against Vanderbilt.
- $\rightarrow$  Matched her season-high in threes-made against Auburn, going for seven.
- $\rightarrow$  Made seven threes against NWSU, the most by a Hog this season.
- $\rightarrow$  Dished a season-high five assists against Kansas State.
- $\rightarrow$  Had a breakout game against Stony Brook, torching the Seawolves for 26 points.

 $\rightarrow$  TCU career spanned two seasons where she played in 59 games and averaged 9.6 points per

game, including 10.4 ppg in 2017–18, helping the Horned Frogs reach the semifinals of the WNIT.

 $\rightarrow$  Shot 39.1 overall and 38.2 from beyond the arc.

CAREER HIGHS
--------------

ONNEENTING	/110		
Points	33	SE Louisiana	12-10-17
FG Made	11	Tennessee	2-20-20*
FG Att.	20	Tennessee	2-20-20
3FG Made	11	SE Louisiana	12-10-17
3FG Att.	17	SE Louisiana	12-10-17
FT Made	9	Oklahoma	3-3-18
FT Att.	10	Oklahoma	3-3-18
Off. Reb.	1	No. 1 USC	2-6-20*
Def. Reb.	8	Wisconsin	11-30-19
Rebounds	9	Wisconsin	11-30-19
Assists	7	at Kentucky	2-15-18
Blocks	1	Belmont	11-20-19*
Steals	5	UT Martin	12-29-19
Minutes	45	@ Missouri	2-2-20
*Most Rece	nt		

### SEASON | CAREER SUPERLATIVES

Stat	'16-17	'17-'18	'19-20	Career
Double Figure Pts	7	18	21	46
Double Figure Rebs	-	-	-	-
Double-Doubles	-	-	-	-
5 + Assists	2	7	2	11
5 + Blocks	-	-	-	-
5 + Steals	-	-	1	1
Led Ark in Pts	-	-	6	6
Led Ark in Reb	-	-	2	2
20 + Points	-	3	7	10

				Tota	i I	3-Poin	ters	Free th	rows		Reboui	nds								
Opponent	Date	gs	min	fg-fga	pct	3fg-fga	pct	ft-fta	pct	off	def	tot	avg	pf	а	t/o	blk	stl	pts	avg
NEW ORLEANS	11/08/19	*	30	4-10	.400	4-9	.444	0-0	.000	0	0	0	0.0	0	2	2	0	4	12	12.0
MCNEESE	11/11/19	*	23	4-11	.364	1-4	.250	4-4	1.000	0	3	3	1.5	0	2	1	0	1	13	12.5
ORAL ROBERTS	11/14/19	*	26	6-14	.429	5-11	.455	1-1	1.000	0	2	2	1.7	1	0	2	0	0	18	14.3
STONY BROOK	11/17/19	*	29	8-11	.727	6-9	.667	4-4	1.000	0	2	2	1.8	1	2	0	1	0	26	17.3
BELMONT	11/20/19	*	22	2-7	.286	1-4	.250	0-0	.000	0	2	2	1.8	0	0	0	1	0	5	14.8
at California	11/24/19	*	39	6-15	.400	2-6	.333	1-1	1.000	1	4	5	2.3	1	1	2	0	1	15	14.8
vs Fordham	11/29/19	*	37	4-16	.250	4-10	.400	2-2	1.000	0	5	5	2.7	0	3	3	3	2	14	14.7
vs Wisconsin	11/30/19	*	38	5-15	.333	5-10	.500	0-0	.000	1	8	9	3.5	1	1	0	0	0	15	14.8
KANSAS ST.	12/07/19	*	35	3-8	.375	2-5	.400	1-2	.500	0	7	7	3.9	1	5	2	0	1	9	14.1
TULSA	12/11/19	*	24	1-7	.143	1-5	.200	2-2	1.000	1	3	4	3.9	0	4	1	1	1	5	13.2
NORTHWESTERN ST.	12/15/19	*	23	7-12	.583	7-12	.583	0-0	.000	0	2	2	3.7	0	2	0	0	2	21	13.9
LITTLE ROCK	12/21/19	*	30	4-11	.364	4-8	.500	0-0	.000	0	4	4	3.8	1	3	1	0	2	12	13.8
UT MARTIN	12/29/19	*	29	5-8	.625	4-7	.571	0-0	.000	2	3	5	3.8	0	2	0	0	5	14	13.8
TEXAS A&M	01/02/20	*	35	4-16	.250	3-9	.333	3-3	1.000	0	2	2	3.7	1	2	0	0	1	14	13.8
at Auburn	01/05/20	*	34	9-18	.500	7-14	.500	0-0	.000	0	4	4	3.7	1	1	1	0	1	25	14.5
at #4/5 South Carolina	01/09/20	*	34	9-19	.474	2-7	.286	0-0	.000	0	2	2	3.6	1	0	0	0	0	20	14.9
MISSOURI	01/12/20	*	34	3-7	.429	2-5	.400	0-0	.000	0	3	3	3.6	2	0	0	0	1	8	14.5
at Vanderbilt	01/19/20	*	27	6-6	1.000	4-4	1.000	2-2	1.000	1	1	2	3.5	0	2	0	0	2	18	14.7
GEORGIA	01/23/20	*	39	2-11	.182	1-5	.200	2-2	1.000	0	5	5	3.6	2	0	3	1	0	7	14.3
FLORIDA	01/26/20	*	39	5-8	.625	1-2	.500	1-2	.500	0	4	4	3.6	1	4	1	0	0	12	14.2
at Alabama	01/30/20	*	39	7-16	.438	3-10	.300	5-6	.833	0	2	2	3.5	1	0	1	0	2	22	14.5
at Mizzou	2/2/20	*	45	10-18	.556	2-9	.222	2-2	1.000	1	3	4	3.5	0	1	1	0	1	24	15.0
SOUTH CAROLINA	02/06/20	*	36	3-11	.273	2-5	.400	0-0	.000	1	2	3	3.5	2	4	0	1	0	8	14.7
KENTUCKY	02/09/20	*	35	3-6	.500	2-4	.500	0-0	.000	0	4	4	3.5	2	5	1	0	1	8	14.4
at Ole Miss	02/16/20	*	34	6-8	.750	3-5	.600	2-2	1.000	0	4	4	3.6	2	0	1	0	1	17	14.5
TENNESSEE	02/20/20	*	38	11-20	.550	5-9	.556	2-2	1.000	0	3	3	3.5	1	2	0	0	3	29	15.0
at Florida	02/23/20	*	37	6-11	.545	5-7	.714	0-0	.000	0	1	1	3.4	0	1	3	1	0	17	15.1
at Mississippi St.	02/27/20	*	34	6-10	.600	6-10	.600	0-0	.000	0	2	2	3.4	0	1	1	0	0	18	15.2
LSU	03/01/20	*	34	2-4	.500	2-3	.667	2-2	1.000	0	2	2	3.3	1	4	2	0	1	8	15.0
Totals		29	959	151-334	.452	96-208	.462	36-39	.923	8	89	97	3.3	23	54	29	9	33	434	15.0
Games played: 29 Minutes/game: 33.1 Points/game: 15.0	ame: 33.1 Assists/game: 1.9 ne: 15.0 Turnovers/game: 1.0																			

Assist/turnover ratio: 1.9 Steals/game: 1.1

Blocks/game: 0.3

CAREER	R STATI	STIC	S		Total		3	3–Poir	nt		F–Thro	w		Rel	boun	ds										
Year	GP-GS	Min	Avg	FG	FGA	Pct	FG	FGA	Pct	FT	FTA	Pct	Off	De	f	Tot	Avg	PF	FO	Ast	: '	TO	Blk	Stl	Pts	Avg
2016-17	*23-5	559	24.3	67	196	.342	39	106	.368	17	20	.850	1	45	5	46	2.0	35	0	32	2	27	11	15	190	8.3
2017-18	*36-23	896	24.9	131	311	.421	65	166	.392	48	56	.857	5	63	3	68	1.9	21		103	3 5	57	4	30	375	10.4
TCU Stats*																										
Season	g	ip-gs	min/	'avg	fg	ı-fga	рс	t	fg-fga	£	oct	ft-fta	a p	oct	off	def	tot	avg	pf	fo	ast	to	blk	stl	pts	avg
2019-20	) 2	9-29	959/3	3.1	151-	334	.452	2 9	96-208	3.4	62	36-39	9.9	23	8	89	97	3.3	23	0	54	29	9	33	434	15.0
TOTAL	2	9-29	959/3	33.1	151-	334	.452	2 9	96-208	3.4	62	36-39	9. (	23	8	89	97	3.3	23	0	54	29	9	33	434	15.0

FG Pct: 45.2 3FG Pct: 46.2

FT Pct: 92.3



# 24 Taylah Thomas | Jr. | 6–1 | F | Arlington, Texas (Mansfield Timberview HS)

# SEASON HIGHS

CAREER HIGHS Points 1

FG Made FG Att.

3FG Made

3FG Att.

FT Made

Off. Reb.

Def. Reb.

Assists

Blocks

**Steals** 

<u>Stat</u>

Minutes

\*Most Recent

Double Figure Pts

Double Figure Rebs

Double-Doubles

Led Team in Reb

20 + Points

5 + Assists

5 + Blocks

5 + Steals Led Team in Pts

Rebounds

FT Att.

16 7

10

1

2

5

6

7

14

21

2

2

3

40

SEASON | CAREER SUPERLATIVES

1

1

7

SEASON HIG	H2		
Points	16	@ Cal	11-24-19
FG Made	7	@ Cal	11-24-19
FG Att.	9	@ Cal	11-24-19
3FG Made	1	@ No. 10 MSU	2-27-20*
<u>3FG Att.</u>	2	@ No. 10 MSU	2-27-20
FT Made	5	Kansas State	12-7-19
FT Att.	6	Kansas State	12-7-19
Off. Reb.	7	New Orleans	11-8-19
Def. Reb.	14	New Orleans	11-8-19
Rebounds	21	New Orleans	11-8-19
Assists	2	@ No. 10 MSU	2-27-20*
Blocks	2	Little Rock	12-21-19*
Steals	2	Fordham	11-29-19
Minutes	40	Wisconsin	11-30-19

@ Cal

@ Cal

Alabama

Kansas State

New Orleans

Little Rock

Georgia

<u>'17-'18 '18-'19 '19</u>-20

5

1

1

9

7

5

4

11

Wisconsin

11-24-19

1-24-19

12-7-19

11-8-19

12-21-19\*

1-21-19\*

11-30-19

11-24-19\*

@ No. 10 MSU 2-27-20\*

@ No. 10 MSU 2-27-20

Kansas State 12–7–19\*

New Orleans 11-8-19

New Orleans 11-8-19

@ No. 10 MSU 2-27-20\*

Career

13

7

4

1

27

### NOTES

- → Notched her first SEC double-double against Mizzou (10 & 11).
- $\rightarrow$  Recorded her third double-double of the season against Fordham (15 & 13).
- $\rightarrow$  Scored a career-high 16 points against Cal.
- $\rightarrow$  Recorded her second-straight double-double against McNeese State (11 points, 11 boards).

 $\rightarrow$  Nearly broke the Arkansas single-game rebounding record against New Orleans, pulling down 21 rebounds.

- → Recorded her first-career double-double against the Privateers (10 points, 21 rebounds).
- $\rightarrow$  Scored in double figures in five games last season.

				Tota	al	3-Poin	ters	Free th	rows		Rebou	inds								
Opponent	Date	gs	min	fg-fga	pct	3fg-fga	pct	ft-fta	pct	off	def	tot	avg	pf	а	t/o	blk	stl	pts	avg
NEW ORLEANS	11/08/19	*	35	4-7	.571	0-0	.000	2-2	1.000	7	14	21	21.0	2	1	5	0	0	10	10.0
MCNEESE	11/11/19	*	24	5-6	.833	0-1	.000	1-2	.500	3	8	11	16.0	2	0	0	2	0	11	10.5
ORAL ROBERTS	11/14/19	*	21	0-0	.000	0-0	.000	0-2	.000	3	7	10	14.0	3	0	1	1	1	0	7.0
STONY BROOK	11/17/19	*	23	2-5	.400	0-0	.000	1-2	.500	3	6	9	12.8	2	0	0	0	0	5	6.5
BELMONT	11/20/19	*	23	0-3	.000	0-0	.000	0-0	.000	2	4	6	11.4	3	0	0	1	0	0	5.2
at California	11/24/19	*	37	7-9	.778	0-0	.000	2-2	1.000	3	5	8	10.8	2	0	1	1	1	16	7.0
vs Fordham	11/29/19	*	33	5-9	.556	1-1	1.000	4-6	.667	6	7	13	11.1	2	0	1	1	2	15	8.1
vs Wisconsin	11/30/19	*	40	1-3	.333	0-1	.000	2-2	1.000	3	4	7	10.6	4	0	0	0	0	4	7.6
KANSAS ST.	12/07/19	*	31	0-4	.000	0-0	.000	5-6	.833	3	4	7	10.2	3	0	0	1	1	5	7.3
TULSA	12/11/19	*	15	2-6	.333	0-0	.000	2-2	1.000	2	2	4	9.6	1	0	0	0	0	6	7.2
NORTHWESTERN ST.	12/15/19	*	18	2-2	1.000	0-0	.000	1-1	1.000	2	4	6	9.3	1	2	0	1	1	5	7.0
LITTLE ROCK	12/21/19	*	16	0-2	.000	0-0	.000	2-2	1.000	1	3	4	8.8	3	0	1	2	0	2	6.6
UT MARTIN	12/29/19	*	16	1-1	1.000	0-0	.000	3-4	.750	2	7	9	8.8	3	0	0	0	1	5	6.5
TEXAS A&M	01/02/20	*	17	2-3	.667	0-0	.000	2-2	1.000	1	3	4	8.5	2	1	2	1	0	6	6.4
at Auburn	01/05/20	*	21	4-4	1.000	0-0	.000	0-0	.000	0	1	1	8.0	2	1	2	0	1	8	6.5
at #4/5 South Carolina	01/09/20	*	15	0-1	.000	0-1	.000	0-0	.000	0	3	3	7.7	2	0	1	0	0	0	6.1
MISSOURI	01/12/20	*	22	4-5	.800	0-0	.000	2-3	.667	6	5	11	7.9	4	0	1	1	0	10	6.4
at Vanderbilt	01/19/20	*	12	2-3	.667	0-0	.000	0-0	.000	1	5	6	7.8	3	0	0	0	1	4	6.2
GEORGIA	01/23/20	*	13	1-2	.500	0-1	.000	0-0	.000	0	1	1	7.4	3	0	1	0	0	2	6.0
FLORIDA	01/26/20	*	22	5-8	.625	0-1	.000	3-4	.750	2	5	7	7.4	3	0	0	0	1	13	6.4
at Alabama	01/30/20	*	28	1-2	.500	0-0	.000	0-0	.000	2	4	6	7.3	3	1	0	1	1	2	6.1
at Mizzou	2/2/20	*	28	1-2	.500	0-0	.000	2-2	1.000	4	5	9	7.4	2	1	0	0	1	4	6.0
SOUTH CAROLINA	02/06/20	*	21	1-1	1.000	0-0	.000	0-0	.000	1	1	2	7.2	3	0	1	1	0	2	5.9
KENTUCKY	02/09/20	*	25	5-6	.833	0-0	.000	3-3	1.000	2	5	7	7.2	2	0	1	0	0	13	6.2
at Ole Miss	02/16/20	*	21	3-4	.750	0-0	.000	0-0	.000	0	5	5	7.1	4	0	0	0	0	6	6.2
TENNESSEE	02/20/20	*	25	1-3	.333	0-1	.000	1-1	1.000	1	2	3	6.9	2	0	1	1	0	3	6.0
at Florida	02/23/20	*	25	3-5	.600	0-0	.000	1-1	1.000	2	2	4	6.8	1	0	0	1	1	7	6.1
at Mississippi St.	02/27/20	*	24	2-4	.500	1-2	.500	2-2	1.000	1	3	4	6.7	2	2	2	0	0	7	6.1
LSU	03/01/20	*	22	4-8	.500	0-1	.000	2-2	1.000	2	6	8	6.8	1	0	0	0	0	10	6.2
Totals		29	673	68-118	.576	2-10	.200	43-53	.811	65	131	196	6.8	70	9	21	16	13	181	6.2

Games played: 29 Minutes/game: 23.2 Points/game: 6.2 FG Pct: 57.6 3FG Pct: 20.0 FT Pct: 81.1

#### Rebounds/game: 6.8 Assists/game: 0.3 Turnovers/game: 0.7 Assist/turnover ratio: 0.4 Steals/game: 0.4 Blocks/game: 0.6

Season	gp-gs	min/avg	fg-fga	pct	fg-fga	pct	ft-fta	pct	off	def	tot	avg	pf	fo	ast	to	blk	stl	pts	avg
2017-18	31-2	527/17.0	44-100	.440	3-10	.300	25-42	.595	55	89	144	4.6	58	1	5	25	6	8	116	3.7
2018-19	37-0	632/17.1	51-101	.505	0-0	.000	31-52	.596	66	118	184	5.0	67	2	5	26	12	22	133	3.6
2019-20	29-29	673/23.2	68-118	.576	2-10	.200	43-53	.811	65	131	196	6.8	70	0	9	21	16	13	181	6.2
TOTAL	97-31	1832/18.9	163-319	.511	5-20	.250	99-147	.673	186	338	524	5.4	195	3	19	72	34	43	430	4.4



# 25 Destinee Oberg | Fr. | 6–3 | C | Burnsville, Minn. (Academy of Holy Angels)

# SEASON HIGHS

3L//30141110	/10		
Points	4	@ Ole Miss	2-16-20*
FG Made	2	@ Vanderbilt	1-19-20
FG Att.	3	@ Vanderbilt	1-19-20
3FG Made	N/A		
3FG Att.	N/A		
FT Made	2	@ Ole Miss	2-16-20
FT Att.	2	@ Ole Miss	2-16-20
Off. Reb.	1	@ Vanderbilt	1-19-20
Def. Reb.	3	@ Vanderbilt	1-19-20
Rebounds	4	@ Vanderbilt	1-19-20
Assists	N/A		
Blocks	1	UT Martin	12-29-19
Steals	N/A_		
Minutes	9	@ Vanderbilt	1-19-20

# CAREER HIGHS

Same As Season Highs

### NOTES

- $\rightarrow$  Matched her career-high against Ole Miss, going for four points.
- $\rightarrow$  Scored her first four collegiate points against Vanderbilt.
- → Made her collegiate debut against UT Martin, recording a block in her four minutes played.
   → Despite missing her junior season with injury, Prospects Nation rated Oberg as a 4.5-star pros-
- pect, the No. 6 post player and No. 38 overall recruit in the nation for the 2019 class.
- $\rightarrow$  As a sophomore, Oberg and the Academy of Holy Angels played to a third-place finish at the state tournament.
- $\rightarrow$  She averaged 16.6 points, 9.9 rebounds, 2.5 assists and 2.1 steals per game that season.

			Tota		3-Point	ers	Free th	nrows		Rebou	nds								
Opponent	Date gs	min	fg-fga	pct	3fg-fga	pct	ft-fta	pct	off	def	tot	avg	pf	а	t/o	blk	stl	pts	avg
UT MARTIN	12/29/19	4	0-0	.000	0-0	.000	0-0	.000	0	0	0	0.0	1	0	1	1	0	0	0.0
at Auburn	01/05/20	3	0-0	.000	0-0	.000	0-0	.000	0	0	0	0.0	0	0	0	0	0	0	0.0
MISSOURI	01/12/20	1	0-1	.000	0-0	.000	0-0	.000	0	0	0	0.0	1	0	1	0	0	0	0.0
at Vanderbilt	01/19/20	9	2-3	.667	0-0	.000	0-0	.000	1	3	4	1.0	1	0	1	0	0	4	1.0
KENTUCKY	02/09/20	1	0-0	.000	0-0	.000	0-0	.000	0	0	0	0.8	0	0	0	0	0	0	0.8
at Ole Miss	02/16/20	6	1-2	.500	0-0	.000	2-2	1.000	0	1	1	0.8	0	0	0	0	0	4	1.3
Totals	0	24	3-6	500	0_0	000	2-2	1 000	1	4	5	0.8	3	0	3	1	0	8	13

Games played: 6 Minutes/game: 4.0 Points/game: 1.3 FG Pct: 50.0 FT Pct: 100.0 Rebounds/game: 0.8 Turnovers/game: 0.5 Blocks/game: 0.2

# SEASON | CAREER SUPERLATIVES

 Stat
 '19–20
 Career

 Double Figure Pts
 Double Figure Rebs
 Double Figure Rebs

 Double –Doubles
 5
 + Assists

 5 + Assists
 5
 + Blocks

 5 + Steals
 Led Team in Pts
 Led Team in Reb

 20 + Points
 20
 + Points

AADEED STATISTICS

CAREER S	IAIISIIC	5																	
Season	gp-gs	min/avg	fg-fga	pct	fg-fga	pct	ft-fta p	ct off	def	tot	avg	pf	fo	ast	to	blk	stl	pts	avg
2019-20	6-0	24/4.0	3-6	.500	0-0	.000	2-2 1.00	)0 1	4	5	0.8	3	0	0	3	1	0	8	1.3
TOTAL	6-0	24/4.0	3-6	.500	0-0	.000	2-2 1.00	0 1	4	5	0.8	3	0	0	3	1	0	8	1.3



# 30 Macy Weaver | Jr. | 6–3 | F | Davis Junction, III. (Stillman Valley HS)

# SEASON HIGHS

JEAJON III	5115	
Points	N/A	-
FG Made	N⁄A	_
FG Att.	N/A	
3FG Made	NZA	
3FG Att.	N/A	-
FT Made	NZA	-
FT Att.	NZA	_
Off. Reb.	N/A	
Def. Reb.	NZA	
Rebounds	NZA	
Assists	NZA	
Blocks	NZA	
Steals	NZA	
Minutes	NZA	

# CAREER HIGHS

110		
7	#9/7 SC	1-25-18
3	#9/7 SC	1-25-18
4	#9/7 SC	1-25-18
-		
_		
3	#13 Missouri	2-12-18
6	#13 Missouri	2-12-18
3	Vanderbilt	1-13-19*
4	UTA	12-17-17
5	TSU	11-23-18*
1	PVAM	12-16-18*
4	TTU	12-4-18*
2	TTU	12-4-18*
19	UTEP	11-24-17
nt		
	7 3 4 - 3 6 3 4 5 1 4 2 19	7 #9/7 SC 3 #9/7 SC 4 #9/7 SC - - 3 #13 Missouri 6 #13 Missouri 3 Vanderbilt 4 UTA 5 TSU 1 PVAM 4 TTU 2 TTU 19 UTEP

# SEASON | CAREER SUPERLATIVES <sup>Chat</sup> '17-'18 '18-'19 '19-20 Career

Stat	17-18	18-19	19-20
Double Figure Pts			
Double Figure Rebs			
Double-Doubles			
5 + Assists			
5 + Blocks			
5 + Steals			
Led Team in Pts			
Led Team in Reb			
20 + Points			

# **CAREER STATISTICS**

Season	gp-gs	min/avg	fg-fga	pct	fg-fga	pct	ft-fta	pct	off	def	tot	avg	pf	fo	ast	to	blk	stl	pts	- avg
2017-18 2018-19 TOTAL	20-0 12-0 32-0	144/7.2 49/4.1 193/6.0	8-20 5-10 13-30	.400 .500 .433	0-0 0-0 0-0	.000 .000 .000	11-24 5-8 16-32	.458 .625 .500	9	11	34 20 54	1.7	8	0		3	9	3 2 5	15	1.4 1.3 1.3

NOTES

- → Tied career-best with four blocks in nine minutes versus Tennessee Tech.
- → Played in 20 games as a freshman.
- → Arkansas Athletics Department Athletic Director's List (3.5–3.99 GPA) | Fall 2017, Spring 2018.
- $\rightarrow$  Arkansas Athletics Department Academic Honor Roll (3.0–3.49 GPA) | Fall 2018.
- $\rightarrow$  Played 19 minutes with four blocks and solid defense at UTEP.
- → Career High seven points in 11 minutes vs South Carolina.



# 33 Chelsea Dungee | RJr. | 5–11 | G | Sapulpa, Okla. (Sapulpa HS) | University of Oklahoma

# SEASON HIGHS

02/100/11/10	/110		
Points	38	Missouri	1-12-20
FG Made	12	Missouri	1-12-20
FG Att.	28	Kansas State	12-7-19
3FG Made	5	Kansas State	12-7-19
3FG Att.	13	Kansas State	12-7-19
FT Made	10	Missouri	1-12-20*
FT Att.	15	Missouri	1-12-20
Off. Reb.	2	Missouri	1-12-20*
Def. Reb.	8	New Orleans	11-8-19
Rebounds	8	Little Rock	12-21-19*
Assists	6	Oral Roberts	11-14-19
Blocks	2	New Orleans	11-8-19
Steals	4	@ Auburn	1-5-20*
Minutes	40	@ Cal	11-24-19

### NOTES

- $\rightarrow$  Took over against Missouri at home, scoring a season-high 38 points.
- → Dropped 32 against Kansas State.
- → Played a career-high 40 minutes @ Cal.
- $\rightarrow$  Dished a career-high six assists against ORU.
- $\rightarrow$  Led Arkansas in scoring with 19 points against McNeese State.
- → All-SEC Second-Team & SEC All-Tournament Team | 2019

 $\rightarrow$  41 points versus Auburn with 17 points in 3Q and 15 in 4Q. That is a program record in an SEC game and three points shy of the all-time mark at Arkansas ... 41 points was the most scored by an SEC player last season.

→ Won a gold medal with USA Basketball ... All Big 12 freshman team in 2017 ... Oklahoma Gatorade Player of the Year in 2014 ... Won a gold medal with USA basketball ... At Oklahoma- Big 12 freshman of the year.

### **CAREER HIGHS**

O/ III E III III C			
Points	41	Auburn	2-7-19
FG Made	12	Missouri	1-12-20*
FG Att.	28	Kansas State	12-7-19
3FG Made	5	Kansas State	12-7-19*
3FG Att.	13	Kansas State	12-7-19
FT Made	17	Auburn	2-7-19
FT Att.	19	Auburn	2-7-19
Off. Reb.	2	Missouri	1-12-20*
Def. Reb.	8	New Orleans	11-8-19*
Rebounds	9	at Tulsa	12-20-18
Assists	6	Oral Roberts	11-14-19
Blocks	4	#7/6 MSU	1-3-19
Steals	7	JSU	12-30-18
Minutes	40	@ Cal	11-24-19*
*Most Rece	nt		

### SEASON | CAREER SUPERLATIVES

Stat	'16-17	'18-'19	'19-20	Career	
Double Figure Pts		34	24	58	
Double Figure Rebs					
Double-Doubles					
5 + Assists		1	1	2	
5 + Blocks					
5 + Steals					
Led Team in Pts		27	11	38	
Led Team in Reb		6	3	9	
20 + Points		20	10	30	
30+ Points		6	2	8	
40+ Points		1		1	

				Total		3-Poin	ters	Free thr	OWS		Rebou	nds								
Opponent	Date	gs	min	fg-fga	pct	3fg-fga	pct	ft-fta	pct	off	def	tot	avg	pf	а	t/o	blk	stl	pts	av
NEW ORLEANS	11/08/19	*	36	5-15	.333	2-9	.222	10-13	.769	0	8	8	8.0	2	4	0	2	1	22	22.
MCNEESE	11/11/19		26	7-11	.636	1-3	.333	4-4	1.000	1	5	6	7.0	2	1	1	0	2		
ORAL ROBERTS	11/14/19	*	29	4-13	.308	0-3	.000	4-6	.667	1	5	6	6.7	2	6	1	0	1	12	17.
STONY BROOK	11/17/19	*	32	5-12	.417	1-5	.200	8-9	.889	1	5	6	6.5	3	0	1	0	1	19	18.
BELMONT	11/20/19	*	29	8-13	.615	3-7	.429	2-2	1.000	0	5	5	6.2	1	1	2	0	1	21	18.
at California	11/24/19	*	40	7-18	.389	1-3	.333	9-9	1.000	0	5	5	6.0	4	1	0	0	1	24	19.
vs Fordham	11/29/19	*	31	6-11	.545	3-6	.500	9-10	.900	0	5	5	5.9	4	0	2	1	2	24	20.
vs Wisconsin	11/30/19	*	39	9-22	.409	1-7	.143	8-11	.727	1	5	6	5.9	3	0	2	0	0	27	21.
KANSAS ST.	12/07/19	*	39	10-28	.357	5-13	.385	7-8	.875	1	4	5	5.8	3	1	2	1	1	32	22.
TULSA	12/11/19	*	24	3-12	.250	0-5	.000	2-2	1.000	0	6	6	5.8	1	0	3	0	1	8	20.
NORTHWESTERN ST.	12/15/19	*	23	4-8	.500	1-5	.200	3-4	.750	0	2	2	5.5	0	3	2	1	4	12	20.
LITTLE ROCK	12/21/19	*	30	9-16	.563	2-5	.400	1-2	.500	2	6	8	5.7	2	1	2	1	1	21	20.
UT MARTIN	12/29/19	*	28	3-11	.273	3-8	.375	7-10	.700	1	4	5	5.6	3	2	3	0	3	16	19.
TEXAS A&M	01/02/20	*	38	8-22	.364	1-7	.143	3-4	.750	2	1	3	5.4	5	3	1	1	1	20	19.
at Auburn	01/05/20	*	33	6-10	.600	2-2	1.000	5-5	1.000	1	3	4	5.3	0	3	3	0	4	19	19.
at #4/5 South Carolina	01/09/20	*	36	4-18	.222	2-6	.333	4-4	1.000	0	3	3	5.2	2	2	2	0	0	14	19.
MISSOURI	01/12/20	*	35	12-23	.522	4-8	.500	10-15	.667	2	5	7	5.3	4	1	2	0	1	38	20.
at Vanderbilt	01/19/20	*	26	4-15	.267	2-5	.400	2-3	.667	1	3	4	5.2	1	1	0	0	1	12	20.
GEORGIA	01/23/20	*	33	3-11	.273	1-2	.500	6-10	.600	0	2	2	5.1	5	2	5	0	2	13	19.
FLORIDA	01/26/20	*	36	2-6	.333	0-2	.000	3-5	.600	0	3	3	5.0	2	1	2	1	1	7	19.
at Alabama	01/30/20	*	34	3-11	.273	1-5	.200	1-2	.500	0	6	6	5.0	2	1	5	0	3	8	18.
at Mizzou	2/2/20	*	38	2-18	.111	0-5	.000	2-2	1.000	1	2	3	4.9	4	2	3	0	1	6	17.
SOUTH CAROLINA	02/06/20	*	35	7-25	.280	2-6	.333	0-0	.000	1	6	7	5.0	3	1	2	1	3	16	17.
KENTUCKY	02/09/20	*	29	8-12	.667	4-4	1.000	4-4	1.000	1	4	5	5.0	3	3	3	0	0	24	18.
at Ole Miss	02/16/20	*	26	6-12	.500	0-2	.000	6-6	1.000	0	5	5	5.0	1	1	1	0	1	18	18.
TENNESSEE	02/20/20	*	32	4-12	.333	1-4	.250	7-9	.778	1	1	2	4.9	1	3	3	0	2	16	18.
at Florida	02/23/20	*	30	4-16	.250	1-4	.250	3-5	.600	0	7	7	5.0	3	1	3	0	1	12	17.
at Mississippi St.	02/27/20	*	32	1-13	.077	0-4	.000	2-4	.500	0	3	3	4.9	1	0	1	0	1	4	17.
LSU	03/01/20	*	34	3-8	.375	0-1	.000	4-8	.500	1	2	3	4.8	2	3	1	2	2	10	17.
Totals		29	933	157-422	.372	44-146	.301	136-176	.773	19	121	140	4.8	69	48	58	11	43	494	17.
Games played: 29							R	ebounds/g	game: 4.6	в										
Vinutes/game: 32.2							A	ssists/gan	ne: 1.7											

Assist/turnover ratio: 0.8

Steals/game: 1.5

Blocks/game: 0.4

### **CAREER STATISTICS**

					Total		3	-Poir	nt	I	-Thro	N		Rebou	inds										
Year	GP-GS	Min	Avg	FG	FGA	Pct	FG	FGA	Pct	FT	FTA	Pct	Off	Def	Tot	Avg	PF	FO	A	st	T0	Blk	Stl	Pts	Avg
2016-1	7*33-18	695	21.1	81	214	.379	22	65	.338	60	74	.811	18	66	84	2.5	62	0	2	6	51	5	19	244	7.4
Oklahom	ia Stats*																								
Seas	on	ap-as	min	/avg	fc	a-faa	nci	-	fa-faa	4	oct	ft-fta	a a	t off	def	tot	ava	nf	fo	ast	to	blk	stl	nts	ava
		31 31				1.1-	104											- P1	10	0.01	.0	0 III	40	750	
2018	-	37-37	1227/		232		.404		66-188		51	229-275		-		160	4.3	95	1	59	86	15	48	759	20.5
2019	-20	29-29	933/	32.2	157-	-422	.372	2	44-146	3.3	01	136-176	5.77	3 19	121	140	4.8	69	2	48	58	11	43	494	17.0
TOT	AL	66-66	2160/3	32.7	389-	-996	.391	1	10-334	1.3	29	365-451	.80	9 43	257	300	4.5	164	3	107	144	26	91	1253	19.0

FG Pct: 37.2

3FG Pct: 30.1

FT Pct: 77.3



# 35 Ginger Reece | Fr. | 5–11 | F | Lawton, Okla. (Eisenhower HS)

# SEASON HIGHS

02/10011110	/110	
Points	8	McNeese State 11–11–19
FG Made	3	McNeese State 11–11–19
FG Att.	6	Belmont 11-20-19
3FG Made	2	McNeese State 11–11–19
3FG Att.	3	Belmont 11-20-19
FT Made	2	Belmont 11-20-19
FT Att.	2	Belmont 11-20-19
Off. Reb.	2	Belmont 11-20-19
Def. Reb.	2	Stony Brook 11-17-19*
Rebounds	3	McNeese State 11–11–19
Assists	1	Stony Brook 11-17-19*
Blocks	1	Stony Brook 11-17-19*
Steals	2	McNeese State 11–11–19
Minutes	14	McNeese State 11–11–19

### NOTES

 $\rightarrow$  Was good in limited minutes against McNeese State, drilling both of her 3PT attempts en-route to a career-high eight points.

- $\rightarrow$  Scored three points in three minutes played in her Arkansas debut
- $\rightarrow$  Rated the No. 59 prospect in the nation when she committed
- → Honorable mention all-district selection as a sophomore and a second-team pick as a junior
- $\rightarrow$  Guided Eisenhower High School to back-to-back state tournament appearances

			Tota	al	3-Poin	ters	Free th	IFOWS		Rebou	nds								
Opponent	Date g	s min	fg-fga	pct	3fg-fga	pct	ft-fta	pct	off	def	tot	avg	pf	а	t/o	blk	stl	pts	avg
NEW ORLEANS	11/08/19	3	1-2	.500	1-2	.500	0-0	.000	0	1	1	1.0	1	0	0	0	0	3	3.0
MCNEESE	11/11/19	14	3-4	.750	2-2	1.000	0-0	.000	1	2	3	2.0	4	0	0	1	2	8	5.5
ORAL ROBERTS	11/14/19	8	0-1	.000	0-1	.000	0-0	.000	0	1	1	1.7	0	1	2	0	0	0	3.7
STONY BROOK	11/17/19	8	1-4	.250	1-3	.333	0-0	.000	0	2	2	1.8	2	1	1	1	1	3	3.5
BELMONT	11/20/19	11	1-6	.167	0-3	.000	2-2	1.000	2	0	2	1.8	0	0	1	0	0	4	3.6
vs Fordham	11/29/19	0	0-0	.000	0-0	.000	0-0	.000	0	1	1	1.7	0	0	0	0	0	0	3.0
Totals	(	) 44	6-17	.353	4-11	.364	2-2	1.000	3	7	10	1.7	7	2	4	2	3	18	3.0

Games played: 6 Minutes/game: 7.3 Points/game: 3.0 FG Pct: 35.3 3FG Pct: 36.4 FT Pct: 100.0 Rebounds/game: 1.7 Assists/game: 0.3 Turnovers/game: 0.7 Assist/turnover ratio: 0.5 Steals/game: 0.5 Blocks/game: 0.3

# <u>CAREER HIGHS</u> Same as Season Highs

### SEASON | CAREER SUPERLATIVES

'19-20 Career

Stat Double Figure Pts Double Figure Rebs Double-Doubles 5 + Assists 5 + Blocks 5 + Steals Led Team in Pts Led Team in Reb 20 + Points

Season	gp-gs	min/avg	fg-fga	pct	fg-fga	pct	ft-fta	pct	off	def	tot	avg	pf	fo	ast	to	blk	stl	pts	avg
2019-20 TOTAL	6-0 6-0	44/7.3 44/7.3	6-17 6-17	.353 .353		.364 .364					10 10									



# 43 Makayla Daniels | Fr. | 5–8 | G | Frederick, Md. (Frederick HS)

# SEASON HIGHS

02/10/011110	,,,,,,,,,,,,,,,,,,,,,,,,,,,,,,,,,,,,,,,		
Points	27	Oral Roberts	11-14-19
FG Made	8	Florida	1-26-20*
FG Att.	11	Oral Roberts	11-14-19
3FG Made	6	Oral Roberts	11-14-19
<u>3FG Att.</u>	7	Oral Roberts	11-14-19
FT Made	8	Belmont	11-20-19
FT Att.	10	Belmont	11-20-19
Off. Reb.	2	@ Alabama	1-30-20*
Def. Reb.	4	@ Missouri	2-2-20*
Rebounds	6	@ Alabama	1-30-20
Assists	6	UT Martin	12-29-19
Blocks	1	@ Ole Miss	2-16-20*
Steals	5	Kansas State	12-7-19
Minutes	37	Kansas State	12-7-19

### NOTES

- → Dished a career-best six assists against UT Martin.
- $\rightarrow$  Had a career-high five steals against Kansas State.
- $\rightarrow$  Dropped 21 against Belmont.

72

- $\rightarrow$  Named SEC Freshman of the Week after standout performances against ORU and SB (11/19).
- $\rightarrow$  Was sensational against ORU, going for a career-high 27 points.
- $\rightarrow$  Also made six threes on just seven attempts.
- $\rightarrow$  Scored 11 points in her Arkansas debut in 26 minutes played.
- → Named Maryland's Miss Basketball following her senior season at Frederick High School, averaging

- 21.4 points per game
- $\rightarrow$  All-time leading scorer (boy or girl) for the Cadets

CAREER	HIGHS	

Same as Season Highs

				Total		3-Poin	iters	Free th	rows		Rebou	nds								
Opponent	Date	gs	min	fg-fga	pct	3fg-fga	pct	ft-fta	pct	off	def	tot	avg	pf	а	t/o	blk	stl	pts	avg
NEW ORLEANS	11/08/19	*	26	4-9	.444	0-1	.000	3-4	.750	0	1	1	1.0	2	3	0	0	4	11	11.0
MCNEESE	11/11/19	*	18	5-8	.625	0-1	.000	1-1	1.000	0	1	1	1.0	2	4	3	0	1	11	11.0
ORAL ROBERTS	11/14/19	*	24	8-11	.727	6-7	.857	5-6	.833	0	0	0	0.7	2	3	0	1	2	27	16.3
STONY BROOK	11/17/19	*	20	3-6	.500	1-2	.500	6-9	.667	2	2	4	1.5	0	3	1	0	0	13	15.5
BELMONT	11/20/19	*	25	6-10	.600	1-3	.333	8-10	.800	0	2	2	1.6	1	2	1	0	1	21	16.6
at California	11/24/19	*	19	3-7	.429	0-1	.000	2-2	1.000	1	1	2	1.7	3	0	4	0	2	8	15.2
vs Fordham	11/29/19	*	27	3-7	.429	0-1	.000	5-9	.556	0	2	2	1.7	3	1	1	0	1	11	14.6
vs Wisconsin	11/30/19	*	25	2-7	.286	0-2	.000	0-0	.000	0	1	1	1.6	3	1	1	0	2	4	13.3
KANSAS ST.	12/07/19	*	37	3-6	.500	0-1	.000	2-2	1.000	0	2	2	1.7	3	3	1	0	5	8	12.7
TULSA	12/11/19	*	14	2-3	.667	0-0	.000	2-2	1.000	0	1	1	1.6	0	1	0	0	0	6	12.0
NORTHWESTERN ST.	12/15/19	*	18	5-6	.833	0-1	.000	0-0	.000	0	0	0	1.5	1	3	0	0	1	10	11.8
LITTLE ROCK	12/21/19	*	19	0-5	.000	0-3	.000	0-0	.000	0	0	0	1.3	0	0	0	0	0	0	10.8
UT MARTIN	12/29/19	*	22	4-6	.667	0-1	.000	0-0	.000	0	1	1	1.3	0	6	5	0	2	8	10.6
TEXAS A&M	01/02/20	*	23	2-5	.400	1-2	.500	0-0	.000	0	2	2	1.4	2	1	1	0	0	5	10.2
at Auburn	01/05/20	*	27	4-6	.667	1-2	.500	4-4	1.000	0	2	2	1.4	4	4	2	0	1	13	10.4
at #4/5 South Carolina	01/09/20	*	23	4-10	.400	1-2	.500	0-0	.000	0	2	2	1.4	1	2	0	0	0	9	10.3
MISSOURI	01/12/20	*	20	3-7	.429	0-2	.000	3-4	.750	0	3	3	1.5	3	2	0	0	0	9	10.2
at Vanderbilt	01/19/20	*	16	3-8	.375	0-0	.000	0-0	.000	0	1	1	1.5	2	3	3	0	0	6	10.0
GEORGIA	01/23/20	*	24	2-3	.667	0-0	.000	0-0	.000	0	2	2	1.5	3	1	2	0	0	4	9.7
FLORIDA	01/26/20	*	23	8-10	.800	3-4	.750	0-0	.000	0	1	1	1.5	1	2	2	0	4	19	10.2
at Alabama	01/30/20	*	20	0-5	.000	0-0	.000	2-2	1.000	2	4	6	1.7	4	4	0	0	2	2	9.8
at Mizzou	2/2/20	*	30	3-5	.600	1-2	.500	0-0	.000	0	4	4	1.8	5	0	0	0	1	7	9.6
SOUTH CAROLINA	02/06/20	*	19	3-5	.600	1-2	.500	0-1	.000	0	1	1	1.8	0	2	2	0	2	7	9.5
KENTUCKY	02/09/20	*	25	3-7	.429	1-1	1.000	2-4	.500	0	2	2	1.8	3	3	2	0	0	9	9.5
at Ole Miss	02/16/20	*	17	4-6	.667	1-2	.500	1-2	.500	0	2	2	1.8	4	4	2	1	1	10	9.5
TENNESSEE	02/20/20	*	27	3-6	.500	1-1	1.000	0-0	.000	1	1	2	1.8	2	1	1	0	2	7	9.4
at Florida	02/23/20	*	16	1-5	.200	0-1	.000	2-2	1.000	0	0	0	1.7	2	3	2	0	2	4	9.2
at Mississippi St.	02/27/20	*	22	4-9	.444	0-2	.000	1-1	1.000	0	2	2	1.8	3	5	2	0	4	9	9.2
LSU	03/01/20	*	24	1-3	.333	1-1	1.000	4-4	1.000	1	1	2	1.8	2	3	2	0	1	7	9.1
Totals		29	650	96-191	.503	20-48	.417	53-69	.768	7	44	51	1.8	61	70	40	2	41	265	9.1
Cames played: 20							P	boundo	aamo: 1 !	R										

SEASON   CARE	ER SUP 19-20	ERLATIVES Career
Double Figure Pts	10	10
Double Figure Rebs		
Double-Doubles		
5 + Assists	2	2
5 + Blocks		
5 + Steals	1	1
Led Team in Pts	3	3
Led Team in Reb		
20 + Points	2	2

CAREER STATISTICS

#### Games played: 29 Minutes/game: 22.4 Points/game: 9.1 FG Pct: 50.3 3FG Pct: 41.7 FT Pct: 76.8

#### Rebounds/game: 1.8 Assists/game: 2.4 Turnovers/game: 1.4 Assist/turnover ratio: 1.8 Steals/game: 1.4 Blocks/game: 0.1

Season	gp-gs	min/avg	fg-fga	pct	fg-fga	pct	ft-fta	pct	off	def	tot	avg	pf	fo	ast	to	blk	stl	pts	avg
2019-20 TOTAL		650/22.4 650/22.4		.503 .503		.417 .417		.768 .768		44 44	51 51		61 61						265 265	



#### Rokia Doumbia | So. | 5–9 | G | Mali, Africa | IMG Academy 52

1-19-20

1-19-20\*

1-19-20\*

1-19-20

1-19-20

12-15-19

12-15-19

11-8-19

12-11-19

12-11-19

12-29-19

2-16-20

1-23-20

1-19-20

# SFASON HIGHS

CAREER HIGHS Points

FG Made

3FG Made

FG Att.

3FG Att.

FT Made

Off. Reb.

Def. Reb.

Rebounds Assists

FT Att.

Blocks **Steals** 

Minutes

Stat Double Figure Pts

\*Most Recent

Double Figure Rebs

Double-Doubles

Led Team in Reb

20 + Points

5 + Assists

5 + Blocks

5 + Steals Led Team in Pts 13

5

6

3

3

4

8

4

10

12

6

2

3

29

SEASON | CAREER SUPERLATIVES

1

1

SLASON INC	///3		
Points	13	@ Vanderbilt	1-19-20
FG Made	5	@ Vanderbilt	1-19-20
FG Att.	6	@ Vanderbilt	1-19-20
3FG Made	3	@ Vanderbilt	1-19-20
<u>3FG Att.</u>	3	@ Vanderbilt	1-19-20
FT Made	4	vs NW State	12-15-19
FT Att.	8	vs NW State	12-15-19
Off. Reb.	4	New Orleans	11-8-19
Def. Reb.	10	Tulsa	12-11-19
Rebounds	12	Tulsa	12-11-19
Assists	6	@ Ole Miss	2-16-20
Blocks	2	UT Martin	12-29-19
Steals	3	Georgia	1-23-20
Minutes	29	@ Vanderbilt	1-19-20

@ Vanderbilt

Wanderbilt
 A
 A
 A
 A
 A
 A
 A
 A
 A
 A
 A
 A
 A
 A
 A
 A
 A
 A
 A
 A
 A
 A
 A
 A
 A
 A
 A
 A
 A
 A
 A
 A
 A
 A
 A
 A
 A
 A
 A
 A
 A
 A
 A
 A
 A
 A
 A
 A
 A
 A
 A
 A
 A
 A
 A
 A
 A
 A
 A
 A
 A
 A
 A
 A
 A
 A
 A
 A
 A
 A
 A
 A
 A
 A
 A
 A
 A
 A
 A
 A
 A
 A
 A
 A
 A
 A
 A
 A
 A
 A
 A
 A
 A
 A
 A
 A
 A
 A
 A
 A
 A
 A
 A
 A
 A
 A
 A
 A
 A
 A
 A
 A
 A
 A
 A
 A
 A
 A
 A
 A
 A
 A
 A
 A
 A
 A
 A
 A
 A
 A
 A
 A
 A
 A
 A
 A
 A
 A
 A
 A
 A
 A
 A
 A
 A
 A
 A
 A
 A
 A
 A
 A
 A
 A
 A
 A
 A
 A
 A
 A
 A
 A
 A
 A
 A
 A
 A
 A
 A
 A
 A
 A
 A
 A
 A
 A
 A
 A
 A
 A
 A
 A
 A
 A
 A
 A
 A
 A
 A
 A
 A
 A
 A
 A
 A
 A
 A
 A
 A
 A
 A
 A
 A
 A
 A
 A
 A
 A
 A
 A
 A
 A
 A
 A
 A
 A
 A
 A
 A
 A
 A
 A
 A
 A
 A
 A
 A
 A
 A
 A
 A
 A
 A
 A
 A
 A
 A
 A
 A
 A
 A
 A
 A
 A
 A
 A
 A
 A
 A
 A
 A
 A

A

A

A

A

A

A

A

A

A

A

A

A

A

A

A

A

A

A

A

A

A

A

A

A

A

A

A

A

A

A

A

A

A

A

A

A

A

A

A

A

A

A

A

A

A

A

A

A

A

A

A

A

A

A

A

A

A

A

A

A

A

A

A

A

A

A

A

A

A

A

A

A

A

A

A

A

A

A

A

A

A

A

A

A

A

A

@ Vanderbilt

@ Vanderbilt

@ Vanderbilt

vs NW State

vs NW State

New Orleans

@ Ole Miss

UT Martin

@ Vanderbilt

Georgia

'18-'19 '19-20 Career

1

3

1

1

6

2

3

1

1

7

Tulsa

Tulsa

### NOTES

- → Dished a career-high six assists at Ole Miss.
- $\rightarrow$  Recorded her first-career double-double against Vandy, going for 13 points and 10 boards.
- $\rightarrow$  Was great against Tulsa, going for a career-high 12 boards and four assists.
- → Swiped a career-best two steals against UT Martin.
- → Speaks three languages: French, English, Bambara.
- → Originally from Mali, Africa, and attended high school at IMG Academy in Bradenton, Florida
- $\rightarrow$  Four-star recruit and was a member of the U16 Mali (Africa) National Team in 2016 and 2017.
- $\rightarrow$  Was the MVP of the FIBA U16 Africa Championship in 2015.

			Tot	al	3-Poin	ters	Free th	rows		Rebou	nds								
Opponent		is min	fg-fga	pct	3fg-fga	pct	ft-fta	pct	off	def	tot	avg	pf	а	t/o	blk	stl	pts	avg
NEW ORLEANS	11/08/19	14	1-3	.333	1-2	.500	0-0	.000	4	0	4	4.0	2	1	0	0	0	3	3.0
MCNEESE	11/11/19	15	3-6	.500	0-1	.000	1-5	.200	3	5	8	6.0	0	2	0	0	0	7	5.0
ORAL ROBERTS	11/14/19	11	1-2	.500	0-0	.000	0-0	.000	2	3	5	5.7	4	0	1	1	1	2	4.0
STONY BROOK	11/17/19	16	0-4	.000	0-1	.000	0-0	.000	0	2	2	4.8	2	3	1	0	1	0	3.0
BELMONT	11/20/19	15	1-3	.333	0-1	.000	1-3	.333	0	2	2	4.2	0	1	0	0	2	3	3.0
at California	11/24/19	11	0-2	.000	0-1	.000	0-0	.000	0	1	1	3.7	1	0	0	0	0	0	2.5
vs Fordham	11/29/19	23	0-1	.000	0-0	.000	1-2	.500	1	3	4	3.7	2	1	0	0	1	1	2.3
vs Wisconsin	11/30/19	13	0-2	.000	0-1	.000	0-0	.000	2	0	2	3.5	2	0	0	0	0	0	2.0
KANSAS ST.	12/07/19	8	1-2	.500	0-1	.000	0-0	.000	1	1	2	3.3	3	0	1	0	0	2	2.0
TULSA	12/11/19	20	2-4	.500	0-1	.000	0-0	.000	2	10	12	4.2	3	4	1	1	0	4	2.2
NORTHWESTERN ST.	12/15/19	20	2-3	.667	0-1	.000	4-8	.500	0	5	5	4.3	2	0	1	1	0	8	2.7
LITTLE ROCK	12/21/19	20	1-2	.500	0-0	.000	2-2	1.000	0	2	2	4.1	1	1	3	0	0	4	2.8
UT MARTIN	12/29/19	11	0-2	.000	0-1	.000	0-0	.000	1	0	1	3.8	2	0	1	2	2	0	2.6
TEXAS A&M	01/02/20	11	0-1	.000	0-0	.000	0-0	.000	2	3	5	3.9	1	1	1	0	0	0	2.4
at Auburn	01/05/20	12	1-2	.500	0-0	.000	0-0	.000	0	0	0	3.7	0	1	0	1	1	2	2.4
at #4/5 South Carolina	01/09/20	18	3-3	1.000	1-1	1.000	1-2	.500	2	4	6	3.8	0	1	1	1	2	8	2.8
MISSOURI	01/12/20	17	1-5	.200	0-1	.000	0-0	.000	1	6	7	4.0	3	1	3	0	0	2	2.7
at Vanderbilt	01/19/20	29	5-6	.833	3-3	1.000	0-0	.000	2	8	10	4.3	1	1	0	0	2	13	3.3
GEORGIA	01/23/20	17	2-5	.400	0-1	.000	0-0	.000	1	4	5	4.4	4	0	1	0	3	4	3.3
FLORIDA	01/26/20	8	0-1	.000	0-1	.000	0-0	.000	1	1	2	4.3	0	1	3	0	0	0	3.2
at Alabama	01/30/20	12	1-4	.250	0-1	.000	1-1	1.000	1	3	4	4.2	2	1	1	0	0	3	3.1
at Mizzou	2/2/20	13	0-2	.000	0-1	.000	0-0	.000	1	2	3	4.2	3	1	0	0	0	0	3.0
SOUTH CAROLINA	02/06/20	13	3-5	.600	0-0	.000	1-1	1.000	1	1	2	4.1	3	0	0	0	0	7	3.2
KENTUCKY	02/09/20	21	2-4	.500	1-1	1.000	0-0	.000	0	3	3	4.0	4	1	0	0	1	5	3.3
at Ole Miss	02/16/20	20	3-5	.600	0-0	.000	0-0	.000	3	8	11	4.3	0	6	0	1	2	6	3.4
TENNESSEE	02/20/20	14	1-1	1.000	0-0	.000	0-0	.000	2	3	5	4.3	2	0	1	0	2	2	3.3
at Florida	02/23/20	24	3-5	.600	1-3	.333	0-0	.000	1	6	7	4.4	0	1	1	0	2	7	3.4
at Mississippi St.	02/27/20	19	0-0	.000	0-0	.000	0-0	.000	0	0	0	4.3	2	2	1	0	0	0	3.3
LSU	03/01/20	17	1-2	.500	0-0	.000	1-2	.500	0	2	2	4.2	4	0	0	0	1	3	3.3
Totals		0 462	38-87	.437	7-24	.292	13-26	.500	34	88	122	4.2	53	31	22	8	23	96	3.3

Games played: 29 Minutes/game: 15.9 Points/game: 3.3 FG Pct: 43.7 3FG Pct: 29.2 FT Pct: 50.0

Rebounds/game: 4.2 Assists/game: 1.1 Turnovers/game: 0.8 Assist/turnover ratio: 1.4 Steals/game: 0.8 Blocks/game: 0.3

Season	gp-gs	min/avg	fg-fga	pct	fg-fga	pct	ft-fta	pct	off	def	tot	avg	pf	fo	ast	to	blk	stl	pts	avg
2018-19	23-0	133/5.8	9-32	.281	2-13	.154	4-7	.571	9	15	24	1.0	22	1	10	20	2	4	24	1.0
2019-20	29-0	462/15.9	38-87	.437	7-24	.292	13-26	.500	34	88	122	4.2	53	0	31	22	8	23	96	3.3
TOTAL	52-0	595/11.4	47-119	.395	9-37	.243	17-33	.515	43	103	146	2.8	75	1	41	42	10	27	120	2.3

# 



A'Tyanna Gaulden RJr | 5-7 | G Ocilla, Georgia



Grayce Spangler Jr | 5-11 | G Fayetteville, Arkansas



**Destinee Oberg** Fr | 6-3 | C Burnsville, Minnesota

52

Rokia Doumbia

So | 5-9 | G

Mali, Africa

**Amber Shirey** 

Director of Operations



Marquesha Davis Fr | 6-0 | G Springdale, Arkansas



Jailyn Mason Sr | 5-9 | G Mason, Ohio



Macy Weaver Jr | 6-3 | F Davis Junction, Illinois



Head Coach



Director of SA Development



Alexis Tolefree Sr | 5-8 | G Conway, Arkansas



Avery Hughes Fr | 5-7 | G Bentonville, Arkansas



**Chelsea Dungee** RJr | 5-11 | G Sapulpa, Oklahoma





Erynn Barnum RFr | 6-2 | F Little Rock, Arkansas



Amber Ramirez RJr | 5-9 | G San Antonio, Texas



**Ginger Reece** Fr | 5-10 | F Lawton, Oklahoma



Pauline Love Assistant Coach Third Season



Natalie Trotter Athletic Trainer



Kiara Williams Sr | 6-1 | F/C Little Rock, Arkansas



Taylah Thomas Jr | 6-1 | F Arlington, Texas



Makayla Daniels Fr | 5-8 | G Frederick, Maryland



Chantel Osaho Assistant Coach First Season



Third Season













# \ONE/

# SED

### Official Basketball Box Score -- Game Totals -- Final Statistics New Orleans vs AR 11/08/19 10:30 am at



# **#SIDEBYSIDE**

- Carl

New Orleans 52 • 0-2,0-0 Southlan

Ne	w Orleans 52 • 0-2,0-0														
			Total	3-Ptr			oun								
¥#	Player			FG-FGA	FT-FTA				PF	TP	<u>A</u>		Blk		Min
31	Asia Woods	f	2-8	0-1	0-0	1	0	1	3	4	0	0	0	1	19
32	Whitley Larry	f	4-13	0-0	1-3	3	8	11	2	9	1	2	5	0	31
03	Rehema Franklin	g	2-5	1-2	1-4	1	1	2	2	6	0	2	0	1	13
04	Vaquela Pimpton	g	4-5	2-3	0-0	2	2	4	2	10	4	3	0	2	22
05	Traya Bruce	g	1-5	1-4	0-0	0	2	2	0	3	2	3	0	1	31
01	Jada Duncantell		0-4	0-1	0-2	1	3	4	0	0	1	1	0	1	15
11	Annalise Brisco		0-0	0-0	0-0	0	0	0	2	0	0	0	0	1	6
13	Kayla Thomas		0-1	0-0	0-0	0	1	1	3	0	0	2	1	0	6
21	Mia Deck		4-9	3-4	2-2	0	2	2	2	13	0	3	0	0	21
23	Dionjhae Thomas		0-2	0-0	0-0	0	1	1	1	0	2	0	0	1	15
25	Mary Delgado		2-2	1-1	0-0	0	0	0	1	5	1	0	0	0	3
34	Kyla Malone		1-3	0-0	0-0	0	4	4	2	2	0	3	0	0	18
	Team					1	1	2							
	Totals		20-57	8-16	4-11	9	25	34	20	52	11	19	6	8	200
	ET 94 · 0.2 0.094 0	1-2													
AR	FT%: 0-2 0.0% 0	)-2	0.0%	1-3	33.3%		3-4		5.0%		4-	11	36.4%		5
	82 • 1-0,0-0 SEC	)-2	Total	3-Ptr			oun	ds							
##	82 • 1-0,0-0 SEC		Total FG-FGA	3-Ptr FG-FGA	FT-FTA	Off	oun Def	ds Tot	PF	TP	A	то	Blk		Min
## 24	82 • 1-0,0-0 SEC Player THOMAS, Taylah	f	Total FG-FGA 4-7	3-Ptr FG-FGA 0-0	FT-FTA 2-2	Off 7	oun Def 14	ds Tot 21	PF 2	10	A 1	<u>то</u> 5	Blk 0	0	Min 35
## 24 02	82 • 1-0,0-0 SEC Player THOMAS, Taylah TOLEFREE, Alexis	f	Total FG-FGA 4-7 4-13	3-Ptr FG-FGA 0-0 3-11	FT-FTA 2-2 0-0	Off 7 1	oun Def 14 2	ds Tot 21 3	PF 2 0	10 11	A 1 3	<u>то</u> 5	Blk 0 0	0	Min 35 26
## 24 02 23	82 • 1-0,0-0 SEC Player THOMAS, Taylah TOLEFREE, Alexis RAMIREZ, Amber	f g	Total FG-FGA 4-7 4-13 4-10	3-Ptr FG-FGA 0-0 3-11 4-9	FT-FTA 2-2 0-0 0-0	Off 7 1 0	0000 000 14 2 0	ds Tot 21 3 0	PF 2 0	10 11 12	A 1 3 2	TO 5 1 2	Blk 0 0	0 1 4	Min 35 26 30
## 24 02 23 33	82 • 1-0,0-0 SEC Player THOMAS, Taylah TOLEFREE, Alexis RAMIREZ, Amber DUNGEE, Chelsea	f g g	Total FG-FGA 4-7 4-13 4-10 5-15	3-Ptr FG-FGA 0-0 3-11 4-9 2-9	FT-FTA 2-2 0-0 0-0 10-13	Off 7 1 0 0	0000 Def 14 2 0 8	ds Tot 21 3 0 8	PF 2 0 0 2	10 11 12 22	A 1 3 2 4	TO 5 1 2 0	Blk 0 0 0 2	0 1 4 1	Min 35 26 30 36
# # 24 02 23 33 43	82 • 1-0,0-0 SEC Player THOMAS, Taylah TOLEFREE, Alexis RAMIREZ, Amber DUNGEE, Chelsea DANIELS, Makayla	f g	Total FG-FGA 4-7 4-13 4-10 5-15 4-9	3-Ptr FG-FGA 0-0 3-11 4-9 2-9 0-1	FT-FTA 2-2 0-0 0-0 10-13 3-4	Off 7 1 0 0 0	0000 14 2 0 8 1	ds Tot 21 3 0 8 1	PF 2 0 0 2 2	10 11 12 22 11	A 1 3 2 4 3	TO 5 1 2 0	Blk 0 0 0 2 0	0 1 4 1 4	Min 35 26 30 36 26
## 24 02 23 33 43 00	82 • 1-0,0-0 SEC Player THOMAS, Taylah TOLEFREE, Alexis RAMIREZ, Amber DUNGEE, Chelsea DANIELS, Makayla GAULDEN, A'Tyanna	f g g	Total FG-FGA 4-7 4-13 4-10 5-15 4-9 2-4	3-Ptr FG-FGA 0-0 3-11 4-9 2-9 0-1 1-2	FT-FTA 2-2 0-0 10-13 3-4 0-0	Off 7 1 0 0 0 0	0000 14 2 0 8 1 1	1ds Tot 21 3 0 8 1 1	PF 2 0 0 2 2 2 2	10 11 12 22 11 5	A 1 3 2 4 3 2	TO 5 1 2 0 0 5	Blk 0 0 2 0 0	0 1 4 1 4 1	Min 35 26 30 36 26 13
# # 24 23 33 43 00 01	82 • 1-0,0-0 SEC Player THOMAS, Taylah TOLEFREE, Alexis RAMIREZ, Amber DUNGEE, Chelsea DANIELS, Makayla GAULDEN, A'Tyanna DAVIS, Marquesha	f g g	Total FG-FGA 4-7 4-13 4-10 5-15 4-9 2-4 0-4	3-Ptr FG-FGA 0-0 3-11 4-9 2-9 0-1 1-2 0-1	FT-FTA 2-2 0-0 10-13 3-4 0-0 1-2	Off 7 1 0 0 0 0 1	0000 14 2 0 8 1 1 1	ds Tot 21 3 0 8 1 1 2	PF 2 0 0 2 2 2 2 0	10 11 12 22 11 5 1	A 1 3 2 4 3 2 0	TO 5 1 2 0 0 5 1	Blk 0 0 2 0 0 0	0 1 4 1 4 1 0	Min 35 26 30 36 26 13 8
# # 24 23 33 43 00 01 01 04	82 • 1-0,0-0 SEC Player THOMAS, Taylah TOLEFREE, Alexis RAMIREZ, Amber DUNGEE, Chelsea DANIELS, Makayla GAULDEN, A'Tyanna DAVIS, Marquesha BARNUM, Erynn	f g g	Total FG-FGA 4-7 4-13 4-10 5-15 4-9 2-4 0-4 1-2	3-Ptr FG-FGA 0-0 3-11 4-9 2-9 0-1 1-2 0-1 0-0	FT-FTA 2-2 0-0 10-13 3-4 0-0 1-2 2-4	Off 7 1 0 0 0 0 1 2	Def 14 2 0 8 1 1 1	ds <u>Tot</u> 21 3 0 8 1 1 2 3	PF 2 0 2 2 2 2 0 0	10 11 12 22 11 5 1 4	A 1 3 2 4 3 2 0 0	TO 5 1 2 0 0 5 1 0	Blk 0 0 2 0 0 0 0 0	0 1 4 1 4 1 0 0	Min 35 26 30 36 26 13 8 6
## 24 02 23 33 43 00 01 01 04 13	82 • 1-0,0-0 SEC Player THOMAS, Taylah TOLEFREE, Alexis RAMIREZ, Amber DUNGEE, Chelsea DANIELS, Makayla GAULDEN, A'Tyanna DAVIS, Marquesha BARNUM, Erynn SPANGLER, Grayce	f g g	Total FG-FGA 4-7 4-13 4-10 5-15 4-9 2-4 0-4 1-2 0-0	3-Ptr FG-FGA 0-0 3-11 4-9 2-9 0-1 1-2 0-1 1-2 0-1 0-0 0-0	FT-FTA 2-2 0-0 10-13 3-4 0-0 1-2 2-4 0-0	Off 7 1 0 0 0 0 1 2 0	Def 14 2 0 8 1 1 1 1 0	ds <u>Tot</u> 21 3 0 8 1 1 2 3 0	PF 2 0 2 2 2 2 0 0 0 0	10 11 12 22 11 5 1 4 0	A 1 3 2 4 3 2 0 0 0	TO 5 1 2 0 0 5 1 0 0 0	Blk 0 0 2 0 0 0 0 0 0 0	0 1 4 1 4 1 0 0 0	Min 35 26 30 36 26 13 8 6 2
## 24 02 23 33 43 00 01 04 13 22	82 • 1-0,0-0 SEC Player THOMAS, Taylah TOLEFREE, Alexis RAMIREZ, Amber DUNGEE, Chelsea DANIELS, Makayla GAULDEN, A'Tyanna GAULDEN, A'Tyanna DAVIS, Marquesha BARNUM, Erynn SPANGLER, Grayce HUGHES, Avery	f g g	Total FG-FGA 4-7 4-13 4-10 5-15 4-9 2-4 0-4 1-2 0-0 0-0	3-Ptr FG-FGA 0-0 3-11 4-9 2-9 0-1 1-2 0-1 0-1 0-0 0-0 0-0	FT-FTA 2-2 0-0 10-13 3-4 0-0 1-2 2-4 0-0 0-0	Off 7 1 0 0 0 0 1 2 0 0 0	Def 14 2 0 8 1 1 1 1 0 0	Ids Tot 21 3 0 8 1 1 2 3 0 0 0	PF 2 0 2 2 2 2 0 0 0 0 0 0	10 11 12 22 11 5 1 4 0 0	A 1 3 2 4 3 2 0 0 0 0 0 0	TO 5 1 2 0 0 5 1 0 0 0 0 0	Blk 0 0 2 0 0 0 0 0 0 0 0 0	0 1 4 1 4 1 0 0 0 0 0	Min 35 26 30 36 26 13 8 6 2 2 1
## 24 02 23 33 43 00 01 04 13 22 35	82 • 1-0,0-0 SEC Player THOMAS, Taylah TOLEFREE, Alexis RAMIREZ, Amber DUNGEE, Chelsea DANIELS, Makayla GAULDEN, A'Tyanna DAVIS, Marquesha BARNUM, Erynn SPANGLER, Grayce HUGHES, Avery REECE, Ginger	f g g	Total FG-FGA 4-13 4-10 5-15 4-9 2-4 0-4 1-2 0-0 0-0 1-2	3-Ptr FG-FGA 0-0 3-11 4-9 2-9 0-1 1-2 0-1 0-0 0-0 0-0 0-0 1-2	FT-FTA 2-2 0-0 10-13 3-4 0-0 1-2 2-4 0-0 0-0 0-0 0-0	Off 7 1 0 0 0 0 1 2 0 0 0 0 0	Def 14 2 0 8 1 1 1 1 0 0 1	ds <u>Tot</u> 21 3 0 8 1 1 2 3 0 0 1 1 2 3 0 1 1 2 3 0 1 1 2 1 2 1 1 1 2 1 1 1 2 2 1 2 2 1 2 2 1 2 2 2 2 2 2 2 2 2 2 2 2 2	PF 2 0 2 2 2 0 0 0 0 0 0 1	10 11 12 22 11 5 1 4 0 0 3	A 1 3 2 4 3 2 0 0 0 0 0 0 0 0 0	TO 5 1 2 0 0 5 1 0 0 0 0 0 0	Blk 0 0 2 0 0 0 0 0 0 0 0 0	0 1 4 1 4 1 0 0 0 0 0 0	Min 35 26 30 36 26 13 8 6 2 1 3
## 24 02 23 33 43 00 01 04 13 22	82 • 1-0,0-0 SEC Player THOMAS, Taylah TOLEFREE, Alexis RAMIREZ, Amber DUNGEE, Chelsea DANIELS, Makayla GAULDEN, A'Tyanna DAVIS, Marquesha BARNUM, Erynn SPANGLER, Grayce HUGHES, Avery REECE, Ginger DOUMBIA, Rokia	f g g	Total FG-FGA 4-7 4-13 4-10 5-15 4-9 2-4 0-4 1-2 0-0 0-0	3-Ptr FG-FGA 0-0 3-11 4-9 2-9 0-1 1-2 0-1 0-1 0-0 0-0 0-0	FT-FTA 2-2 0-0 10-13 3-4 0-0 1-2 2-4 0-0 0-0	Off 7 1 0 0 0 0 1 2 0 0 0 0 0 4	Def 14 2 0 8 1 1 1 1 1 0 0 1 0	rds Tot 21 3 0 8 1 1 2 3 0 0 1 4	PF 2 0 2 2 2 2 0 0 0 0 0 0	10 11 12 22 11 5 1 4 0 0	A 1 3 2 4 3 2 0 0 0 0 0 0	TO 5 1 2 0 0 5 1 0 0 0 0 0	Blk 0 0 2 0 0 0 0 0 0 0 0 0	0 1 4 1 4 1 0 0 0 0 0	Min 35 26 30 36 26 13 8 6 2 2 1
## 24 02 23 33 43 00 01 04 13 22 35	82 • 1-0,0-0 SEC Player THOMAS, Taylah TOLEFREE, Alexis RAMIREZ, Amber DUNGEE, Chelsea DANIELS, Makayla GAULDEN, A'Tyanna DAVIS, Marquesha BARNUM, Erynn SPANGLER, Grayce HUGHES, Avery REECE, Ginger DOUMBIA, Rokia Team	f g g	Total FG-FGA 4-7 4-13 4-10 5-15 4-9 2-4 0-4 1-2 0-0 0-0 1-2 1-3	3-Ptr FG-FGA 0-0 3-11 4-9 2-9 0-1 1-2 0-1 0-0 0-0 0-0 0-0 1-2 1-2	FT-FTA 2-2 0-0 10-13 3-4 0-0 1-2 2-4 0-0 0-0 0-0 0-0 0-0	Off 7 1 0 0 0 1 2 0 0 0 0 0 4 4	Def 14 2 0 8 1 1 1 1 0 0 0 1 0 1	rds Tot 21 3 0 8 1 1 2 3 0 0 1 4 5	PF 2 0 0 2 2 2 0 0 0 0 0 0 1 2	10 11 12 22 11 5 1 4 0 0 3 3 3	A 1 3 2 4 3 2 0 0 0 0 0 0 0 1	TO 5 1 2 0 0 5 1 0 0 0 0 0 0 0	Blk 0 0 2 0 0 0 0 0 0 0 0 0 0 0 0	0 1 4 1 0 0 0 0 0 0 0 0	Min 35 26 30 36 26 13 8 6 2 1 3 14
## 24 02 23 33 43 00 01 04 13 22 35	82 • 1-0,0-0 SEC Player THOMAS, Taylah TOLEFREE, Alexis RAMIREZ, Amber DUNGEE, Chelsea DANIELS, Makayla GAULDEN, A'Tyanna DAVIS, Marquesha BARNUM, Erynn SPANGLER, Grayce HUGHES, Avery REECE, Ginger DOUMBIA, Rokia	f g g	Total FG-FGA 4-13 4-10 5-15 4-9 2-4 0-4 1-2 0-0 0-0 1-2	3-Ptr FG-FGA 0-0 3-11 4-9 2-9 0-1 1-2 0-1 0-0 0-0 0-0 0-0 1-2	FT-FTA 2-2 0-0 10-13 3-4 0-0 1-2 2-4 0-0 0-0 0-0 0-0	Off 7 1 0 0 0 0 1 2 0 0 0 0 0 4	Def 14 2 0 8 1 1 1 1 1 0 0 1 0	rds Tot 21 3 0 8 1 1 2 3 0 0 1 4	PF 2 0 0 2 2 2 0 0 0 0 0 0 1 2	10 11 12 22 11 5 1 4 0 0 3	A 1 3 2 4 3 2 0 0 0 0 0 0 0 0 0	TO 5 1 2 0 0 5 1 0 0 0 0 0 0	Blk 0 0 2 0 0 0 0 0 0 0 0 0	0 1 4 1 4 1 0 0 0 0 0 0	Min 35 26 30 36 26 13 8 6 2 1 3 14

Jiniciais. Kynie Gauloway, jorgai Einterinie, Mark Zeiniz Technical fouls: New Orleans-None. Ar-None. Attendance: 6801 2019-20 Women's Basketball. Round: 0. Arkansas vs New Orleans. Played at Bud W

Score by periods	1st	2nd	3rd	4th	Total
New Orleans	12	14	3	23	52
AR	26	14	17	25	82

Official Basketball Box Score Game Totals Final Statistics
Oral Roberts vs AR
11/14/19 7:00 pm at

Rebounds

#### Oral Roberts 64 • 3-1,0-0 Summit L Total 3-Ptr

						,									
##	Player		FG-FGA	FG-FGA	FT-FTA	Off	Def	Tot	PF	TP	Α	то	Blk	Stl	Min
24	Montserrat Brotons	с	1-8	0-0	1-2	3	5	8	3	3	1	1	2	1	19
21	Rylie Torrey	q	3-10	1-4	1-1	2	4	6	2	8	0	2	0	0	35
23	Macy Gore	g	1-6	0-1	0-0	0	0	0	2	2	1	2	0	0	11
32	Sarah Garvie	g	1-8	1-7	0-0	0	2	2	1	3	0	2	0	0	22
33	Keni Jo Lippe	g	9-20	0-5	6-8	2	7	9	1	24	1	4	0	0	30
01	Nena Taylor		1-1	0-0	2-2	0	1	1	2	4	1	1	0	0	10
03	Katie Kirkhart		2-7	0-1	0-0	0	0	0	4	4	0	1	0	0	17
11	Gem Summers		5-9	0-2	0-0	1	0	1	2	10	0	0	0	2	11
13	Rachel Skalnik		0-1	0-0	0-0	0	0	0	3	0	2	0	0	0	13
20	Regan Schumacher		1-1	0-0	0-0	2	2	4	2	2	0	0	0	0	18
22	Karly Gore		0-1	0-0	4-6	0	1	1	2	4	1	2	1	0	14
	Team					6	6	12							
	Totals		24-72	2-20	14-19	16	28	44	24	64	7	15	3	3	200
1st	- FG %: 4-17 23.5% 2nd: 3FG %: 0-4 0.0% FT %: 0-0 0.0%	6-14 1-7 7-10	42.9% 14.3% 70.0%	3rd: 4-21 0-3 1-2	19.0% 0.0% 50.0%	4th:	10-2 1-6 6-7	1	0.0% 5.7% 5.7%	Game	: 24- 2-2 14-	20 :	33.3% 10.0% 73.7%		Deadbal ebound 2,1

#### AR 96 • 3-0,0-0 SEC

			Total	3-Ptr		Reb	oun	ids .							
##	Player		FG-FGA	FG-FGA	FT-FTA	Off	Def	Tot	PF	TP	Α	то	Blk	Stl	Min
24	THOMAS, Taylah	f	0-0	0-0	0-2	3	7	10	3	0	0	1	1	1	21
02	TOLEFREE, Alexis	g	7-11	4-6	0-0	0	4	4	0	18	3	0	3	1	25
23	RAMIREZ, Amber	g	6-14	5-11	1-1	0	2	2	1	18	0	2	0	0	26
33	DUNGEE, Chelsea	g	4-13	0-3	4-6	1	5	6	2	12	6	1	0	1	29
43	DANIELS, Makayla	g	8-11	6-7	5-6	0	0	0	2	27	3	0	1	2	24
00	GAULDEN, A'Tyanna		0-5	0-0	2-2	1	2	3	0	2	2	1	0	0	16
01	DAVIS, Marquesha		0-3	0-2	0-2	0	1	1	3	0	0	2	2	0	16
04	BARNUM, Erynn		2-4	0-0	5-9	3	3	6	2	9	1	0	1	1	17
13	SPANGLER, Grayce		1-1	0-0	0-0	0	0	0	1	2	0	0	0	0	5
22	HUGHES, Avery		2-2	2-2	0-0	0	0	0	0	6	1	0	0	0	2
35	REECE, Ginger		0-1	0-1	0-0	0	1	1	0	0	1	2	0	0	8
52	DOUMBIA, Rokia		1-2	0-0	0-0	2	3	5	4	2	0	1	1	1	11
	Team					2	4	6				1			
	Totals		31-67	17-32	17-28	12	32	44	18	96	17	11	9	7	200
1st	- FG %: 9-21 42.9% 2nd: 3 3FG %: 6-14 42.9% FT %: 0-0 0.0%	7-17 4-6 5-9	41.2% 66.7% 55.6%	3rd: 8-15 2-5 7-11	53.3% 40.0% 63.6%	4th:	7-1- 5-7 5-8	7	0.0% 1.4% 2.5%	Gam	e: 31- 17- 17-	32 !	46.3% 53.1% 50.7%		Deadball ebounds 6,3

Officials: Blanca Burns,Roy Gulbeyan,Gina Cross Technical fouls: Oral Roberts-None. AR-None. Attendance: 1430 2019-20 Women's Basketball. Round: 0. Arkansas vs Oral Roberts. Played at Bud

Score by periods	1st	2nd	3rd	4th	Total
Oral Roberts	8	20	9	27	64
AR	24	23	25	24	96

Official Basketball Box Score Game Totals Final Statistics McNeese vs AR	
11/11/19 7:00 pm at	1200

#### McNeese 58 • 1-2,0-0 Southlan

			Total	3-Ptr		Reb	oun	ds							
##	Player		FG-FGA	FG-FGA	FT-FTA	Off	Def	Tot	PF	TP	А	то	Blk	Stl	Min
02	Bre'Ashlee Jones	f	1-8	0-0	1-2	2	0	2	3	3	0	0	0	0	16
30	Damilola Balogun	f	3-6	0-1	0-0	0	8	8	4	6	0	1	0	0	19
04	Rayah Haynes	q	0-5	0-2	0-0	1	2	3	4	0	3	3	0	1	27
22	Callie Maddox	q	7-14	1-5	0-0	1	1	2	2	15	1	1	2	0	23
25	Sky Jasper	q	2-6	0-0	0-0	2	2	4	4	4	1	1	0	1	15
00	Lizzy Ratcliff		0-3	0-2	0-0	0	0	0	1	0	0	0	0	0	8
01	Regan Bolton		2-13	1-11	1-2	0	2	2	4	6	2	1	0	2	25
03	Jahquell Robinson		0-0	0-0	0-0	0	0	0	0	0	0	1	0	0	1
12	Kyla Hamilton		1-2	0-1	0-0	0	1	1	2	2	2	2	0	2	12
14	Delilah Van Campen		2-7	0-0	3-4	1	4	5	3	7	0	1	0	1	20
20	Shaela Gardner		2-6	2-6	0-0	0	2	2	3	6	1	3	0	0	16
24	Divine Tanks		3-12	0-0	3-3	5	0	5	0	9	1	1	1	1	18
	Team					4	4	8							
	Totals		23-82	4-28	8-11	16	26	42	30	58	11	15	3	8	200
AR	3FG %: 0-5 0.0% FT %: 3-3 100.0% 101 ● 2-0,0-0 SEC	2-8 2-4	25.0% 50.0%	2-9 1-2	22.2% 50.0%		0-6 2-2		0.0% 0.0%		4-2 8-1		14.3% 72.7%	R	ebound 1
			Total	3-Ptr		Reb	oun	ds							
##	Player		FO FOA												
			IFG-FGA	IFG-FGA	FT-FTA	Off	Def	Tot	PF	TP	Α	то	Blk	Stl	Min
24		f	5-6	FG-FGA 0-1	FT-FTA 1-2					TP 11	A 0	то 0	Blk 2	Stl 0	Min 24
	THOMAS, Taylah		5-6	0-1	1-2	3	8	11	2	11	0	0	2	0	24
02	THOMAS, Taylah TOLEFREE, Alexis	g	5-6 3-4		1-2 3-3	3 0	8 3	11 3	2 0	11 9	0 3	0 1	2 0	0 0	24 20
02 23	THOMAS, Taylah TOLEFREE, Alexis RAMIREZ, Amber	g	5-6	0-1 0-0	1-2	3	8	11	2	11	0	0	2	0	24
02 23 33	THOMAS, Taylah TOLEFREE, Alexis RAMIREZ, Amber DUNGEE, Chelsea	g g g	5-6 3-4 4-11	0-1 0-0 1-4	1-2 3-3 4-4	3 0 0	8 3 3	11 3 3 6	2 0 0	11 9 13	0 3 2	0 1 1	2 0 0	0 0 1	24 20 23 26
02 23 33 43	THOMAS, Taylah TOLEFREE, Alexis RAMIREZ, Amber DUNGEE, Chelsea DANIELS, Makayla	g	5-6 3-4 4-11 7-11 5-8	0-1 0-0 1-4 1-3	1-2 3-3 4-4 4-4	3 0 0	8 3 3 5 1	11 3 6 1	2 0 0 2	11 9 13 19 11	0 3 2 1	0 1 1 1	2 0 0 0	0 0 1 2 1	24 20 23
02 23 33 43 00	THOMAS, Taylah TOLEFREE, Alexis RAMIREZ, Amber DUNGEE, Chelsea DANIELS, Makayla GAULDEN, A'Tyanna	g g g	5-6 3-4 4-11 7-11	0-1 0-0 1-4 1-3 0-1	1-2 3-3 4-4 4-4 1-1	3 0 0 1 0	8 3 5 1 2	11 3 6 1 2	2 0 2 2 0	11 9 13 19	0 3 2 1 4	0 1 1 1 3	2 0 0 0 0 0	0 1 2 1 0	24 20 23 26 18 14
02 23 33 43 00 01	THOMAS, Taylah TOLEFREE, Alexis RAMIREZ, Amber DUNGEE, Chelsea DANIELS, Makayla GAULDEN, A'Tyanna DAVIS, Marquesha	g g g	5-6 3-4 4-11 7-11 5-8 0-3	0-1 0-0 1-4 1-3 0-1 0-1	1-2 3-3 4-4 4-4 1-1 2-4	3 0 1 0 0	8 3 3 5 1	11 3 6 1	2 0 0 2 2	11 9 13 19 11 2	0 3 2 1 4 1	0 1 1 3 4	2 0 0 0	0 0 1 2 1	24 20 23 26 18
02 23 33 43 00 01 04	THOMAS, Taylah TOLEFREE, Alexis RAMIREZ, Amber DUNGEE, Chelsea DANIELS, Makayla GAULDEN, A'Tyanna DAVIS, Marquesha BARNUM, Erynn	g g g	5-6 3-4 4-11 7-11 5-8 0-3 3-3	0-1 0-0 1-4 1-3 0-1 0-1 0-0	1-2 3-3 4-4 4-4 1-1 2-4 1-4	3 0 1 0 0 0	8 3 5 1 2 5	11 3 6 1 2 5	2 0 2 2 0 1	11 9 13 19 11 2 7	0 3 2 1 4 1 1	0 1 1 3 4 0	2 0 0 0 0 0	0 1 2 1 0	24 20 23 26 18 14 15
24 02 23 33 43 00 01 04 13 22	THOMAS, Taylah TOLEFREE, Alexis RAMIREZ, Amber DUNGEE, Chelsea DANIELS, Makayla GAULDEN, A'Tyanna DAVIS, Marquesha BARNUM, Erynn SPANGLER, Grayce	g g g	5-6 3-4 4-11 7-11 5-8 0-3 3-3 5-9	0-1 0-0 1-4 1-3 0-1 0-1 0-0 0-0	1-2 3-3 4-4 4-4 1-1 2-4 1-4 1-2	3 0 1 0 0 0 0	8 3 5 1 2 5 5 5	11 3 6 1 2 5 6	2 0 2 2 0 1 2	11 9 13 19 11 2 7 11	0 3 2 1 4 1 1 0	0 1 1 3 4 0 0	2 0 0 0 0 0 1 2	0 1 2 1 0 1 2	24 20 23 26 18 14 15 16
02 23 43 00 01 04 13	THOMAS, Taylah TOLEFREE, Alexis RAMIREZ, Amber DUNGEE, Chelsea DANIELS, Makayla GAULDEN, A'Tyanna DAVIS, Marquesha BARNUM, Erynn SPANGLER, Grayce HUGHES, Avery	g g g	5-6 3-4 4-11 7-11 5-8 0-3 3-3 5-9 0-2	0-1 0-0 1-4 1-3 0-1 0-1 0-0 0-0 0-0 0-2	1-2 3-3 4-4 4-4 1-1 2-4 1-4 1-2 1-2	3 0 1 0 0 0 1 0	8 3 5 1 2 5 5 0	11 3 6 1 2 5 6 0	2 0 2 2 0 1 2 1	11 9 13 19 11 2 7 11 1	0 3 2 1 4 1 1 0 1	0 1 1 3 4 0 0 1	2 0 0 0 0 1 2 0	0 1 2 1 0 1 2 0	24 20 23 26 18 14 15 16 7
02 23 43 00 01 04 13 22	THOMAS, Taylah TOLEFREE, Alexis RAMIREZ, Amber DUNGEE, Chelsea DANIELS, Makayla GAULDEN, A'Tyanna DAVIS, Marquesha BARNUM, Erynn SPANGLER, Grayce HUGHES, Avery REECE, Ginger	g g g	5-6 3-4 4-11 7-11 5-8 0-3 3-3 5-9 0-2 1-2	0-1 0-0 1-4 1-3 0-1 0-1 0-0 0-0 0-0 0-2 0-0	1-2 3-3 4-4 1-1 2-4 1-4 1-2 1-2 1-2 0-0	3 0 1 0 0 0 1 0 0 1 0 0	8 3 5 1 2 5 5 0 0	11 3 6 1 2 5 6 0 0	2 0 2 2 0 1 2 1 1	11 9 13 19 11 2 7 11 11 1 2	0 3 2 1 4 1 1 0 1 0	0 1 1 3 4 0 0 1 3	2 0 0 0 0 1 2 0 0	0 1 2 1 0 1 2 0 0 0	24 20 23 26 18 14 15 16 7 8
02 23 43 00 01 04 13 22 35	THOMAS, Taylah TOLEFREE, Alexis RAMIREZ, Amber DUNGEE, Chelsea DANIELS, Makayla GAULDEN, A'Tyanna DAVIS, Marquesha BARNUM, Erynn SPANGLER, Grayce HUGHES, Avery	g g g	5-6 3-4 4-11 7-11 5-8 0-3 3-3 5-9 0-2 1-2 3-4	0-1 0-0 1-4 1-3 0-1 0-1 0-0 0-0 0-0 0-2 0-0 2-2	$ \begin{array}{r} 1-2 \\ 3-3 \\ 4-4 \\ 4-4 \\ 1-1 \\ 2-4 \\ 1-4 \\ 1-2 \\ 1-2 \\ 0-0 \\ 0-0 \\ 0-0 \\ \end{array} $	3 0 1 0 0 0 1 0 0 1 0 1	8 3 5 1 2 5 5 0 0 2	11 3 6 1 2 5 6 0 0 3	2 0 2 2 0 1 2 1 1 4	11 9 13 19 11 2 7 11 1 1 2 8	0 3 2 1 4 1 1 0 1 0 0 0	0 1 1 3 4 0 1 3 0	2 0 0 0 1 2 0 0 1	0 1 2 1 0 1 2 0 0 0 2	24 20 23 26 18 14 15 16 7 8 14
02 23 43 00 01 04 13 22 35	THOMAS, Taylah TOLEFREE, Alexis RAMIREZ, Amber DUNGEE, Chelsea DANIELS, Makayla GAULDEN, A'Tyanna DAVIS, Marquesha BARNUM, Erynn SPANGLER, Grayce HUGHES, Avery REECE, Ginger DOUMBIA, Rokia	g g g	5-6 3-4 4-11 7-11 5-8 0-3 3-3 5-9 0-2 1-2 3-4	0-1 0-0 1-4 1-3 0-1 0-1 0-0 0-0 0-0 0-2 0-0 2-2	$ \begin{array}{r} 1-2 \\ 3-3 \\ 4-4 \\ 4-4 \\ 1-1 \\ 2-4 \\ 1-4 \\ 1-2 \\ 1-2 \\ 0-0 \\ 0-0 \\ 0-0 \\ \end{array} $	3 0 1 0 0 0 1 0 0 1 3	8 3 5 1 2 5 5 0 0 2 5	11 3 6 1 2 5 6 0 0 3 8	2 0 2 2 0 1 2 1 1 4	11 9 13 19 11 2 7 11 1 1 2 8	0 3 2 1 4 1 1 0 1 0 0 0	0 1 1 3 4 0 1 3 0	2 0 0 0 1 2 0 0 1	0 1 2 1 0 1 2 0 0 0 2	24 20 23 26 18 14 15 16 7 8 14 15

Jindais: Stephalite Barksdale, ITO Winders, Deventy Roberts Technical Rouls: Rickeese-Rone, AR-None, Attendance: 1238 2019-20 Women's Basketball. Round: 0. Arkansas vs McNeese. Played at Bud Walto

Score by periods	1st	2nd	3rd	4th	Total
McNeese	15	12	19	12	58
AR	27	22	31	21	101

# Official Basketball Box Score -- Game Totals -- Final Statistics Stony Brook vs AR 11/17/19 1:00 pm at

### Stony Brook 58 • 3-1,0-0 America

- Carl

			Total	3-Ptr		Ret	ooun	ds .							
##	Player		FG-FGA	FG-FGA	FT-FTA	Off	Def	Tot	PF	TP	А	то	Blk	Stl	Min
02	Cheyenne Clark	f	2-7	0-0	3-3	5	2	7	4	7	0	0	0	0	15
24	Hailey Zeise	f	1-6	1-3	0-0	2	1	3	2	3	1	0	4	0	26
33	India Pagan	f	2-6	0-0	3-4	2	2	4	3	7	1	2	1	0	16
04	Anastasia Warren	g	5-11	2-3	3-5	1	1	2	2	15	0	2	0	0	17
15	Kaela Hilaire	g	3-8	0-2	2-3	0	3	3	4	8	2	2	0	0	24
00	Gigi Gonzalez		1-3	0-1	0-0	0	4	4	2	2	1	2	0	0	16
03	Oksana Gouchie-Prove		0-6	0-3	0-0	0	3	3	3	0	1	1	1	0	20
05	Jonae Cox		2-5	0-0	0-0	3	2	5	2	4	1	1	0	1	21
11	Victoria Johnson		2-16	0-7	4-6	1	1	2	0	8	1	0	0	1	20
12	Kina Smith		2-7	0-0	0-0	3	2	5	1	4	0	0	0	1	20
22	Mckenzie Bushee		0-1	0-0	0-2	0	0	0	1	0	0	0	0	0	5
	Team					4	3	7				2			
	Totals		20-76	3-19	15-23	21	24	45	24	58	8	12	6	3	200
1st	3FG %: 1-4 25.0%	-19 L-5 5-7	21.1% 20.0% 85.7%	3rd: 5-22 1-4 4-8	22.7% 25.0% 50.0%	4th:	5-1 0-6 3-6	i (	5.3% D.0% D.0%	Game	20- 3-: 15-	19 :	26.3% 15.8% 55.2%		Deadball ebounds 3

AR 88 • 4-0,0-0 SEC

AL	00 V 4-0,0-0 SEC														
			Total	3-Ptr		Re	boun	ds							
##	Player		FG-FGA	FG-FGA	FT-FTA	Off	Def	Tot	PF	TP	Α	то	Blk	Stl	Min
24	THOMAS, Taylah	f	2-5	0-0	1-2	3	6	9	2	5	0	0	0	0	23
02	TOLEFREE, Alexis	g	1-6	0-2	1-2	1	4	5	3	3	1	0	0	0	20
23	RAMIREZ, Amber	g	8-11	6-9	4-4	0	2	2	1	26	2	0	1	0	29
33	DUNGEE, Chelsea	g	5-12	1-5	8-9	1	5	6	3	19	0	1	0	1	32
43	DANIELS, Makayla	g	3-6	1-2	6-9	2	2	4	0	13	3	1	0	0	20
00	GAULDEN, A'Tyanna		3-6	0-1	3-6	0	2	2	0	9	2	4	1	1	16
01	DAVIS, Marquesha		2-3	0-0	0-0	2	2	4	1	4	1	3	0	0	12
04	BARNUM, Erynn		0-1	0-0	3-4	1	8	9	0	3	1	0	0	1	17
13	SPANGLER, Grayce		0-0	0-0	0-0	0	0	0	1	0	0	0	0	0	3
22	HUGHES, Avery		1-2	0-1	1-1	0	0	0	1	3	0	0	0	0	4
35	REECE, Ginger		1-4	1-3	0-0	0	2	2	2	3	1	1	1	1	8
52	DOUMBIA, Rokia		0-4	0-1	0-0	0	2	2	2	0	3	1	0	1	16
	Team					0	4	4							
	Totals		26-60	9-24	27-37	10	39	49	16	88	14	11	3	5	200
1st		)-17 5-9 2-4	58.8% 66.7% 50.0%	3rd: 6-19 1-6 10-11	31.6% 16.7% 90.9%	4th	: 4-1 1-5 5-7	2	6.4% 0.0% 1.4%	Gam	e: 26- 9-: 27-	24 3	43.3% 37.5% 73.0%		Deadball ebounds 10,1

Officials: Bill Larance,Carla Fountain,Kevin Pethtel Technical fouls: Stony Brook-None. AR-None. Attendance: 2045 2019-20 Women's Basketball. Round: 0. Arkansas vs Stony Brook. Played at Bud W

Score by periods	1st	2nd	3rd	4th	Total
Stony Brook	15	15	15	13	58
AR	23	28	23	14	88

Last FG - SBU 4th-04:47, AR 4th-01:22. Largest lead - SBU by 3 1st-09:24, AR by 31 4th-00:50.

In Points Paint SBU 30 AR 32 
 Off
 2nd
 Fast

 T/O
 Chance
 Break
 Bench

 12
 14
 7
 18

 9
 8
 30
 22
 Score tied - 2 times. Lead changed - 1 time.



# Belmont vs AR 11/20/19 7:00 pm at

Official Basketball Box Score -- Game Totals -- Final Statistics

Bel	mont 60 • 3-2,0-0 C	vc													
			Total	3-Ptr		Reb	oun	ds .							
##	Player		FG-FGA	FG-FGA	FT-FTA	Off	Def	Tot	PF	TP	Α	то	Blk	Stl	Min
20	Conley Chinn	f	0-6	0-3	0-0	3	2	5	4	0	3	3	0	1	23
30	Ellie Harmeyer	f	10-17	2-5	2-2	4	4	8	2	24	2	3	0	0	30
55	Maddie Wright	f	5-15	1-6	0-0	5	4	9	1	11	1	3	1	1	23
24	Kiki Britzmann	g	3-8	0-3	2-3	3	2	5	0	8	1	2	0	0	29
31	Maura Muensterman	g	1-9	1-7	0-0	0	0	0	3	3	5	2	0	0	30
04	Macie Culbertson		0-3	0-1	0-0	0	3	3	1	0	0	1	0	2	15
22	Maddie Cook		1-3	0-0	0-0	0	2	2	5	2	1	0	0	0	11
23	Nikki Baird		2-3	1-2	0-0	1	1	2	0	5	0	0	0	1	11
25	Grace Smith		1-4	0-3	0-0	0	2	2	3	2	0	0	0	0	16
34	Cam Browning		2-4	1-1	0-0	1	6	7	1	5	1	2	0	0	12
	Team					0	2	2				1			
	Totals		25-72	6-31	4-5	17	28	45	20	60	14	17	1	5	200
1st	- FG %: 5-17 29.4% 2nd: 3FG %: 1-10 10.0% FT %: 0-0 0.0%	5-18 1-7 0-0	27.8% 14.3% 0.0%	3rd: 9-19 2-5 4-5	47.4% 40.0% 80.0%	4th:	6-13 2-9 0-0	2	3.3% 2.2% 0.0%	Game	25- 6- 4-	31 :	34.7% 19.4% 30.0%		Deadbal ebound 0

#### AR 91 • 5-0,0-0 SEC

			Total	3-Ptr		Reb	oun	ds							
##	Player		FG-FGA	FG-FGA	FT-FTA	Off	Def	Tot	PF	TP	Α	то	Blk	Stl	Min
24	THOMAS, Taylah	f	0-3	0-0	0-0	2	4	6	3	0	0	0	1	0	23
02	TOLEFREE, Alexis	g	5-9	5-8	5-5	0	4	4	1	20	4	1	0	1	27
23	RAMIREZ, Amber	g	2-7	1-4	0-0	0	2	2	0	5	0	0	1	0	22
33	DUNGEE, Chelsea	g	8-13	3-7	2-2	0	5	5	1	21	1	2	0	1	29
43	DANIELS, Makayla	g	6-10	1-3	8-10	0	2	2	1	21	2	1	0	1	25
00	GAULDEN, A'Tyanna		2-4	2-2	1-2	0	2	2	0	7	1	1	0	0	15
01	DAVIS, Marquesha		1-6	1-3	1-2	2	2	4	0	4	0	0	0	2	10
04	BARNUM, Erynn		3-3	0-0	0-0	3	5	8	1	6	0	1	2	0	14
13	SPANGLER, Grayce		0-0	0-0	0-0	0	0	0	0	0	1	0	0	0	6
22	HUGHES, Avery		0-0	0-0	0-0	0	0	0	0	0	0	2	0	0	3
35	REECE, Ginger		1-6	0-3	2-2	2	0	2	0	4	0	1	0	0	11
52	DOUMBIA, Rokia		1-3	0-1	1-3	0	2	2	0	3	1	0	0	2	15
	Team					1	2	3							
	Totals		29-64	13-31	20-26	10	30	40	7	91	10	9	4	7	200
1	: - FG %: 10-16 62.5% 2nd:	0.16	56.3%	3rd: 6-17	35.3%		4-15		5.7%	Cam	e: 29-	<i>.</i>	45.3%		Deadball
15	3FG %: 5-8 62.5%	4-6	66.7%	1-8	12.5%	401.	3-9		3.3%	Game	13-		41.9%		ebounds
	FT %: 1-3 33.3%	7-8	87.5%	10-11	90.9%		2-4	51	0.0%		20-	26	76.9%		3,1
	cials: Pualani Spurlock,Eric B			ier											

Sinchais: Fobiali Spunick, En Deker Dek enninen Technical foul: Belmont-None, AR-None. Attendance: 1669 2019-20 Women's Basketball. Round: 0. Arkansas vs Belmont. Played at Bud Walto

 Score by periods
 1st
 2nd
 3rd
 4th
 Total

 Belmont
 11
 11
 24
 14
 60

 AR
 26
 29
 23
 13
 91

(1)

Last FG - BEL 4th-02:49, AR 4th-00:38. Largest lead - BEL None, AR by 36 3rd-08:59. BEL led for 00:00. AR led for 39:20. Game was tied for 00:11.

Official Basketball Box Score Game Totals Final Statistics	
Fordham vs AR	Test
11/29/19 3:00 pm at	

# Fordham 59 • 2-5,0-0 Atlantic

			Iotai	3-Ptr		. кес	oun	as .							
##	Player		FG-FGA	FG-FGA	FT-FTA	Off	Def	Tot	PF	TP	Α	то	Blk	Stl	Min
24	Kaitlyn Downey	f	6-11	1-5	0-0	1	4	5	3	13	1	3	1	1	31
02	Anna DeWolfe	g	4-13	3-7	1-2	0	4	4	3	12	3	3	0	0	32
10	Bre Cavanaugh	g	6-17	2-10	5-5	3	9	12	4	19	2	1	0	2	39
13	Sarah Karpell	g	1-6	0-3	0-0	1	4	5	2	2	2	3	0	1	36
20	Kendell Heremaia	g	2-6	0-1	0-0	0	5	5	3	4	2	3	0	0	28
00	Zara Jillings		0-0	0-0	3-4	1	1	2	2	3	1	1	0	0	12
03	Katie McLoughlin		0-0	0-0	0-0	0	0	0	1	0	0	1	0	0	1
14	Vilisi Tavui		1-1	0-0	0-0	0	0	0	0	2	0	0	0	0	1
43	Megan Jonassen		1-5	0-0	2-2	2	1	3	3	4	0	2	0	0	20
	Team					1	4	5							
	Totals		21-59	6-26	11-13	9	32	41	21	59	11	17	1	4	200
1st	- FG %: 4-15 26.7% 3FG %: 1-7 14.3% FT %: 0-0 0.0%	2nd: 4-15 1-8 5-6	26.7% 12.5% 83.3%	3rd: 5-13 1-4 4-5	38.5% 25.0% 80.0%	4th:	8-16 3-7 2-2	4	0.0% 2.9% 0.0%	Gam	e: 21- 6-1 11-	26 2	35.6% 23.1% 84.6%		eadba eboun 1

#### AR 71 • 6-1,0-0 SEC

			Total	3-Ptr		Reb	oun	ds							
##	Player		FG-FGA	FG-FGA	FT-FTA	Off	Def	Tot	PF	TP	А	то	Blk	Stl	Min
24	THOMAS, Taylah	f	5-9	1-1	4-6	6	7	13	2	15	0	1	1	2	33
02	TOLEFREE, Alexis	g	1-8	0-1	0-0	0	4	4	2	2	0	2	0	0	21
23	RAMIREZ, Amber	g	4-16	4-10	2-2	0	5	5	0	14	3	3	3	2	37
33	DUNGEE, Chelsea	g	6-11	3-6	9-10	0	5	5	4	24	0	2	1	2	31
43	DANIELS, Makayla	g	3-7	0-1	5-9	0	2	2	3	11	1	1	0	1	27
00	GAULDEN, A'Tyanna		0-4	0-1	0-0	0	0	0	1	0	4	0	0	0	16
01	DAVIS, Marquesha		1-1	0-0	0-0	0	0	0	1	2	0	1	0	1	5
04	BARNUM, Erynn		1-1	0-0	0-0	0	1	1	0	2	0	0	0	1	7
13	SPANGLER, Grayce		0-0	0-0	0-0	0	0	0	0	0	0	0	0	0	0+
35	REECE, Ginger		0-0	0-0	0-0	0	1	1	0	0	0	0	0	0	0+
52	DOUMBIA, Rokia		0-1	0-0	1-2	1	3	4	2	1	1	0	0	1	23
	Team					3	1	4							
	Totals		21-58	8-20	21-29	10	29	39	15	71	9	10	5	10	200
1s	t - FG %: 5-16 31.3% 2nd: 3		20.0%	3rd: 9-15		4th:	4-12		3.3%	Game:			36.2%	1	Deadball
		L-6 L-15	16.7% 73.3%	3-6	50.0% 0.0%		0-1		0.0% 5.7%		8-1 21-		40.0% 72.4%	R	ebound:
Offi	3FG %: 4-7 57.1%	L-6 L-15 ylor	16.7% 73.3% Michelle I	3-6 0-0	50.0%		0-1	. 1	0.0%		8-3	20 4	40.0%		

Technical fouls: Fordham-None. AR-None.

2019-20 Women's Basketball. Round: 0. Arkansas vs Fordham. Played at .

Score by periods	1st	2nd	3rd	4th	Total	I	In	Off	2nd	Fast	
Fordham	9	14	15	21	59	Points	Paint	T/0	Chance	Break	Bench
AR	16	18	21	16	71	FU AR	20 20	9 17	4 2	6 29	9 5
Last FG - FU 4th-00:44, AR 4th-03 Largest lead - FU by 3 1st-09:37, J		20 3rd-	02:16						- 1 time. ged - 3 ti		

Largest lead - FU by 3 1st-09:37, AR by 20 3rd-02:16. FU led for 05:48. AR led for 33:35. Game was tied for 00:37.

# Official Basketball Box Score -- Game Totals -- Final Statistics AR vs California 11/24/19 2:00 pm at

ONE

12

Bench 6 25

Test a

#### AR 80 • 5-1,0-0 SEC

			Total	3-Ptr		Ret	ooun	ds							
##	Player		FG-FGA	FG-FGA	FT-FTA	Off	Def	Tot	PF	TP	Α	то	Blk	Stl	Min
24	THOMAS, Taylah	f	7-9	0-0	2-2	3	5	8	2	16	0	1	1	1	37
02	TOLEFREE, Alexis	g	5-11	1-4	0-0	1	5	6	3	11	2	2	0	2	30
23	RAMIREZ, Amber	g	6-15	2-6	1-1	1	4	5	1	15	1	2	0	1	39
33	DUNGEE, Chelsea	g	7-18	1-3	9-9	0	5	5	4	24	1	0	0	1	40
43	DANIELS, Makayla	g	3-7	0-1	2-2	1	1	2	3	8	0	4	0	2	19
00	GAULDEN, A'Tyanna		1-5	0-0	0-0	0	0	0	0	2	6	1	0	0	21
04	BARNUM, Erynn		2-2	0-0	0-1	0	1	1	1	4	0	0	0	0	3
52	DOUMBIA, Rokia		0-2	0-1	0-0	0	1	1	1	0	0	0	0	0	11
	Team					2	2	4							
	Totals		31-69	4-15	14-15	8	24	32	15	80	10	10	1	7	200
1st		5-16 0-4 4-4	31.3% 0.0% 100.0%	3rd: 9-17 2-4 5-5	52.9% 50.0% 100.0%	4th:	7-16 0-2 2-3		3.8% 0.0% 5.7%	Gam	e: 31- 4- 14-	15 2	44.9% 26.7% 93.3%		eadball ebounds 0

### California 84 • 3-2,0-0 Pac-12

Ca	lifornia 84 • 3-2,0-0 Pac	-12											
		Total	3-Ptr		Rebo	ounds							
##	Player	FG-FGA	FG-FGA	FT-FTA	Off D	Def Tot	PF	TP	Α	то	Blk	Stl	Min
04	Alaysia Styles	3-6	0-1	2-2	2	1 3	2	8	2	0	1	0	19
30	CJ West	6-8	0-0	2-2	4	8 12	1	14	2	1	0	0	24
01	Leilani McIntosh	3-8	1-2	0-0	0	0 0	0	7	7	2	1	2	28
11	Sara Anastasieska	0-7	0-3	0-0	0	2 2		0	2	6	0	1	28
33	Jaelyn Brown	11-20	4-5	4-6	10	2 12	3	30	0	3	2	0	37
02	Cailyn Crocker	3-10	1-7	2-2	1	67	2	9	3	2	0	0	22
10	Jazlen Green	2-5	1-2	0-0	0	0 0	1	5	0	1	0	1	11
24	Evelien Lutje Schiph	5-10	0-0	1-2	2	8 10	2	11	4	0	2	1	31
	Team				0	3 3							
	Totals	33-74	7-20	11-14	19 3	30 49	13	84	20	15	6	5	200
1s	t - FG %: 8-13 61.5% 2nd: 11-2 3FG %: 2-3 66.7% 2-7 FT %: 2-2 100.0% 3-4	5 44.0% 28.6% 75.0%	3rd: 9-17 1-3 4-6	52.9% 33.3% 66.7%	4th:	2-7 2	26.3% 28.6% 00.0%	Game	2: 33- 7-: 11-	20 3	14.6% 35.0% 78.6%		Deadball ebounds 1,1

Score by periods

AR

 Off
 2nd
 Fast

 T/O
 Chance
 Break
 Bench

 5
 9
 2
 14

 18
 9
 20
 24

Score tied - 0 times. Lead changed - 0 times.

In Paint

36 32

Points BEL AR

Dehaunda

California

Officials: InFini Robinson,Michael Price,Brenda Pantoja Technical fouis: AR-None. California-None. Attendance: 1032 2019-20 Women's Basketball. Round: 0. Arkansas vs California. Played at Haas P

Last FG - AR 4th-00:38, CAL 4th-02:48. Largest lead - AR by 8 1st-05:16, CAL by 10 3rd-09:13. AR led for 16:39. CAL led for 22:22. Game was tied for 00:59.

	1st	2nd	3rd	4th	Total		In	Off	2nd	Fast	
	25	14	25	16	80	Points AR	Paint 52	T/O 12	Chance 8	Break 8	E
	20	27	23	14	84	CAL	46	6	19	5	
6, C		10 3rc e was			9.				- 1 time. ged - 5 ti	mes.	

### Official Basketball Box Score -- Game Totals -- Final Statistics Wisconsin vs AR 11/30/19 6:00 pm at

#### Wisconsin 64 • 5-2,0-0 Big Ten

			Total	3-Ptr		Reb	oun	ds							
##	Player		FG-FGA	FG-FGA	FT-FTA	Off	Def	Tot	PF	TP	Α	то	Blk	Stl	Min
14	Abby Laszewski	f	7-9	0-0	2-4	3	7	10	3	16	2	0	3	0	28
34	Imani Lewis	f	5-9	0-0	4-6	5	2	7	5	14	2	4	0	0	21
03	Suzanne Gilreath	g	2-7	2-7	0-0	0	2	2	1	6	1	0	0	0	19
05	Julie Pospisilova	g	1-7	0-2	0-0	2	2	4	5	2	2	1	0	0	24
10	Kendra Van Leeuwen	g	5-8	2-3	1-2	0	7	7	2	13	2	3	0	1	35
22	Niya Beverley		0-7	0-1	2-2	0	5	5	0	2	1	2	0	1	29
30	Sydney Hilliard		4-10	0-3	0-0	4	3	7	1	8	2	1	0	0	23
40	Tara Stauffacher		0-1	0-0	0-0	0	0	0	2	0	0	0	0	0	9
41	Sara Stapleton		1-2	0-0	1-2	1	3	4	1	3	0	1	2	0	6
44	Alex Luehring		0-4	0-3	0-0	0	0	0	1	0	0	0	0	0	6
	Team					2	2	4							
	Totals		25-64	4-19	10-16	17	33	50	21	64	12	12	5	2	200
1st	- FG %: 8-16 50.0% 2nd: 3FG %: 2-6 33.3% FT %: 5-8 62.5%	3-15 1-8 1-2	20.0% 12.5% 50.0%	3rd: 7-17 1-4 2-2	41.2% 25.0% 100.0%	4th:	7-10 0-1 2-4		3.8% 0.0% 0.0%	Gam	e: 25- 4- 10-	19 2	39.1% 21.1% 52.5%	R	Deadball ebounds

#### AR 68 • 7-1,0-0 SEC

			Total	3-Ptr		Reb	oun	ds							
##	Player		FG-FGA	FG-FGA	FT-FTA	Off	Def	Tot	PF	TP	Α	то	Blk	Stl	Min
24	THOMAS, Taylah	f	1-3	0-1	2-2	3	4	7	4	4	0	0	0	0	40
02	TOLEFREE, Alexis	g	3-6	3-5	3-4	0	3	3	2	12	1	2	0	0	29
23	RAMIREZ, Amber	g	5-15	5-10	0-0	1	8	9	1	15	1	0	0	0	38
33	DUNGEE, Chelsea	g	9-22	1-7	8-11	1	5	6	3	27	0	2	0	0	39
43	DANIELS, Makayla	g	2-7	0-2	0-0	0	1	1	3	4	1	1	0	2	25
00	GAULDEN, A'Tyanna		2-3	0-1	2-4	1	2	3	0	6	3	2	0	1	15
01	DAVIS, Marquesha		0-0	0-0	0-0	0	0	0	0	0	0	1	0	0	1
52	DOUMBIA, Rokia		0-2	0-1	0-0	2	0	2	2	0	0	0	0	0	13
	Team					0	2	2							
	Totals		22-58	9-27	15-21	8	25	33	15	68	6	8	0	3	200
1st	- FG %: 5-16 31.3% 2nd: 3FG %: 0-6 0.0% FT %: 5-7 71.4%	5-15 3-8 1-2	33.3% 37.5% 50.0%	3rd: 5-14 1-7 2-2	35.7% 14.3% 100.0%	4th:	7-1 5-6 7-1	8	3.8% 3.3% 0.0%	Game	e: 22- 9-1 15-	27 3	37.9% 33.3% 71.4%		Deadball ebounds 1

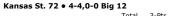
Officials: Michelle Kramer, Marcus Clayton, Troy Winders Technical fouls: Wisconsin-Imani Lewis. AR-None. Attendance: 350 2019-20 Women's Basketball. Round: 0. Arkansas vs Wisconsin. Played at .

Score by periods	1st	2nd	3rd	4th	Total	]	In	Off	2nd	Fast	
Wisconsin	23	8	17	16	64	Points	Paint	T/O	Chance	Break	Ben
AR	15	14	13	26	68	WISC AR	34 22	17	16 2	3 16	6
Last FG - WISC 4th-01:20, AR 4th-	02:19.						Sco	ore tied	- 1 time.		

Last FG - WISC 4th-01:20, AR 4th-02:19. Largest lead - WISC by 11 1st-05:55, AR by 5 4th-04:24. WISC led for 33:18. AR led for 06:15. Game was tied for 00:27.

nch 3 Lead changed - 1 time.

# Official Basketball Box Score -- Game Totals -- Final Statistics Kansas St. vs AR 12/07/19 2:00 pm at



Na	11303 31. 72 • 4-4	0-0 5	'ny	12												
				Total	3-Ptr		Reb	oun	ds							
##	Player			FG-FGA	FG-FGA	FT-FTA	Off	Def	Tot	PF	TP	А	то	Blk	Stl	Min
11	Peyton Williams		f	8-14	0-1	3-4	5	8	13	2	19	4	4	0	0	38
50	Ayoka Lee		с	7-16	0-0	1-3	5	9	14	4	15	0	3	1	0	29
03	Angela Harris		g	6-11	2-7	2-2	0	5	5	2	16	3	2	1	2	34
12	Rachel Ranke		g	3-11	0-5	2-3	1	2	3	2	8	3	1	0	2	26
43	Christianna Carr		g	0-7	0-6	2-2	1	1	2	3	2	1	3	0	0	31
02	Cymone Goodrich			2-4	0-2	0-0	1	1	2	2	4	0	2	0	1	15
13	Laura Macke			2-4	0-0	0-0	1	0	1	1	4	0	0	0	0	10
24	Emilee Ebert			0-1	0-1	0-0	1	1	2	0	0	0	0	0	0	2
25	Jasauen Beard			1-2	1-2	1-2	0	0	0	3	4	2	2	0	0	13
33	Ashley Ray			0-0	0-0	0-0	0	0	0	0	0	0	0	1	0	2
	Team						3	3	6							
	Totals			29-70	3-24	11-16	18	30	48	19	72	13	17	3	5	200
1st	- FG %: 7-16 43.8% 3FG %: 0-3 0.0% FT %: 0-0 0.0%		-17 -6 -6	35.3% 33.3% 83.3%	3rd: 8-21 0-7 1-3	38.1% 0.0% 33.3%	4th:	8-16 1-8 5-7	1	0.0% 2.5% 1.4%	Game	29- 3-1 11-	24 :	41.4% 12.5% 58.8%		Deadball Bebounds 4
AR	81 • 8-1.0-0 SEC															

#### AR 81 • 8-1,0-0 SEC

			Total	3-Ptr		Ret	ooun	ds							
##	Player		FG-FGA	FG-FGA	FT-FTA	Off	Def	Tot	PF	TP	Α	то	Blk	Stl	Min
24	THOMAS, Taylah	f	0-4	0-0	5-6	3	4	7	3	5	0	0	1	1	31
02	TOLEFREE, Alexis	g	7-11	4-7	3-4	0	1	1	4	21	1	3	1	2	38
23	RAMIREZ, Amber	g	3-8	2-5	1-2	0	7	7	1	9	5	2	0	1	35
33	DUNGEE, Chelsea	g	10-28	5-13	7-8	1	4	5	3	32	1	2	1	1	39
43	DANIELS, Makayla	g	3-6	0-1	2-2	0	2	2	3	8	3	1	0	5	37
00	GAULDEN, A'Tyanna		1-1	0-0	0-0	0	1	1	1	2	0	0	0	0	3
04	BARNUM, Erynn		0-1	0-0	2-2	1	1	2	1	2	0	0	2	0	9
52	DOUMBIA, Rokia		1-2	0-1	0-0	1	1	2	3	2	0	1	0	0	8
	Team					0	2	2							
	Totals		25-61	11-27	20-24	6	23	29	19	81	10	9	5	10	200
1st	- FG %: 6-17 35.3% 2nd: 3FG %: 4-10 40.0% FT %: 0-0 0.0%	7-17 3-7 4-4	41.2% 42.9% 100.0%	3rd: 7-13 3-6 7-8	53.8% 50.0% 87.5%	4th:	5-1- 1-4 9-1	2	5.7% 5.0% 5.0%	Game	25- 11- 20-	27 4	1.0% 0.7% 3.3%		Deadball ebounds
06	in the Device Could are a William C				07.5%		5-1.	2 /.	5.0 %		20	24 0	0.0.0		4,1

Officials: Roy Gulbeyan,William Smith,Beverly Roberts Technical fouls: Kansas St.-None. AR-None. Attendance: 2168 2019-20 Women's Basketball. Round: 0. Arkansas vs Kansas St.. Played at Bud Wa

Score by periods	1st	2nd	3rd	4th	Total		In	Off	2nd	Fast	
Kansas St.	14	19	17	22	72	Points	Paint	T/0	Chance	Break	Bench
AR	16	21	24	20	81	KSTATE AR	52 10	9 19	16 6	9 19	12 6
Last FG - KSTATE 4th-00:10, AR 4 Largest lead - KSTATE by 2 1st-09	37, AF	by 14							- 0 times ged - 3 ti		

KSTATE led for 00:43. AR led for 38:54. Game was tied for 00:23.

Official Basketball Box Score Game Totals Final Statistics
Northwestern St. vs AR
12/15/19 2:00 pm at

### Northwestern St. 39 • 3-5,0-0 Southlan

140	itilwestern St. 55	• 5	-3,0	-0 30u	unan											
				Total	3-Ptr		Reb	oun	ds							
##	Player			FG-FGA	FG-FGA	FT-FTA	Off	Def	Tot	PF	TP	Α	то	Blk	Stl	Min
04	Lacee Savage		f	0-1	0-0	0-0	0	3	3	2	0	0	1	0	1	13
13	Victoria Miller		f	2-11	0-1	1-2	3	3	6	1	5	2	2	0	0	34
15	Jasmyn Johnson		f	3-8	1-6	0-0	0	2	2	1	7	0	3	0	0	20
02	Tristen Washington		g	0-2	0-1	0-0	0	1	1	2	0	2	0	0	0	23
24	Kira Bonner		g	3-9	2-5	2-2	1	1	2	0	10	1	2	0	0	21
00	Anessa Dussette			0-2	0-2	0-0	0	0	0	0	0	1	1	0	0	6
01	Gabby Bell			0-1	0-1	1-2	1	1	2	4	1	1	2	0	1	17
03	Kalen Green			3-12	1-9	3-5	0	2	2	2	10	0	2	0	0	19
05	Julia Sion			0-2	0-0	0-0	1	1	2	3	0	0	1	0	0	5
11	Leilani Moncrease			0-4	0-0	2-4	0	1	1	3	2	0	2	0	0	11
14	Nakaylis Washington			1-10	0-2	0-0	4	1	5	1	2	0	1	0	0	11
22	Karyn Ford			0-2	0-0	0-0	1	1	2	3	0	0	0	0	0	6
23	Jocelyn Scott			1-2	0-1	0-0	2	1	3	4	2	1	3	0	0	14
	Team						5	1	6				1			
	Totals			13-66	4-28	9-15	18	19	37	26	39	8	21	0	2	200
1st	- FG %: 5-12 41.7% 3FG %: 3-7 42.9% FT %: 0-0 0.0%	2nd:	3-16 0-5 3-4	18.8% 0.0% 75.0%	3rd: 2-18 1-7 3-5	11.1% 14.3% 60.0%	4th:	3-20 0-9 3-6	i 1	5.0% 0.0% 0.0%	Game	: 13 4- 9-	28	19.7% 14.3% 60.0%		eadba eboun 3

### AR 99 • 10-1,0-0 SEC

			Total	3-Ptr		Reb	oun	ds							
##	Player		FG-FGA	FG-FGA	FT-FTA	Off	Def	Tot	PF	TP	Α	то	Blk	Stl	Min
24	THOMAS, Taylah	f	2-2	0-0	1-1	2	4	6	1	5	2	0	1	1	18
02	TOLEFREE, Alexis	g	2-10	0-4	0-0	1	5	6	0	4	3	1	0	3	22
23	RAMIREZ, Amber	g	7-12	7-12	0-0	0	2	2	0	21	2	0	0	2	23
33	DUNGEE, Chelsea	g	4-8	1-5	3-4	0	2	2	0	12	3	2	1	4	23
43	DANIELS, Makayla	g	5-6	0-1	0-0	0	0	0	1	10	3	0	0	1	18
00	GAULDEN, A'Tyanna		2-2	0-0	7-7	1	3	4	1	11	6	1	0	2	16
01	DAVIS, Marquesha		3-4	0-1	2-4	2	3	5	1	8	0	3	1	2	18
04	BARNUM, Erynn		5-7	0-0	4-4	2	6	8	1	14	0	0	2	0	13
10	WILLIAMS, Kiara		0-1	0-0	4-4	1	2	3	1	4	0	1	3	1	9
13	SPANGLER, Grayce		0-3	0-1	0-0	0	0	0	3	0	0	0	0	0	11
22	HUGHES, Avery		1-3	0-2	0-0	0	0	0	2	2	1	1	0	0	9
52	DOUMBIA, Rokia		2-3	0-1	4-8	0	5	5	2	8	0	1	1	0	20
	Team					1	3	4							
	Totals		33-61	8-27	25-32	10	35	45	13	99	20	10	9	16	200
1st		d: 8-13	61.5%	3rd: 13-17		4th:			7.3%	Game	e: 33		54.1%	0	Deadball
	3FG %: 4-11 36.4%	3-8	37.5%	1-2	50.0%		0-6		0.0%		8-		29.6%	R	ebounds
	FT %: 4-7 57.1%	4-6	66.7%	8-9	88.9%		9-10	J 9	0.0%		25	-32	78.1%		6,3
Offic	cials: Eric Baker,Katie Luka	nich,Fr	ank Stera	tore											

Ufficials: Enc Baker, Katle Lukanicn, Frank Steratore Technical fouls: Northwestern St.-None. AR-None. Attendance: 2945 2019-20 Women's Basketball. Round: 0. Arkansas vs Northwestern St.. Played at

Score by periods	1st	2nd	3rd	4th	Total	]	In	Off	2nd	Fast	
Northwestern St.	13	9	8	9	39	Points	Paint	T/O	Chance	Break	Bench
AR	26	23	35	15	99	NW AR	10 48	28	6 14	32	17 47
Last FG - NW 4th-01:19, AR 4th-01 Largest lead - NW None, AR by 60		:32.							- 3 times ged - 0 ti		

Largest lead - NW None, AR by 60 4th-00:32. NW led for 00:00. AR led for 38:00. Game was tied for 02:00.

40 - Social | @RazorbackWBB

- Car

#### Tulsa 41 • 3-7,0-0 AAC

-

			Total	3-Ptr		Re	ooun	ds							
##	Player		FG-FGA	FG-FGA	FT-FTA	Off	Def	Tot	PF	TP	А	то	Blk	Stl	Min
00	Kendrian Elliott	f	0-5	0-0	2-2	1	10	11	4	2	2	4	3	2	31
04	Addison Richards	f	4-9	0-1	1-2	2	2	4	1	9	0	2	0	1	31
10	Alexis Gaulden	g	1-6	0-4	0-0	0	0	0	4	2	1	1	0	0	18
11	Maddie Bittle	g	0-5	0-4	0-0	0	2	2	2	0	0	1	0	0	27
21	Rebecca Lescay	g	4-14	0-0	0-0	1	5	6	3	8	2	4	2	1	26
15	KK Rodriguez		4-8	0-2	1-4	0	4	4	0	9	4	6	0	1	24
20	Elin Hrafnkelsdottir		1-3	0-2	0-0	0	1	1	0	2	0	0	0	0	10
22	Morgan Brady		1-8	0-3	1-2	0	1	1	2	3	0	0	0	0	25
25	Emma Duerr		2-2	0-0	2-2	0	1	1	1	6	0	1	0	0	8
	Team					3	2	5							
	Totals		17-60	0-16	7-12	7	28	35	17	41	9	19	5	5	200
1s	t - FG %: 1-15 6.7% 2 3FG %: 0-3 0.0% FT %: 0-2 0.0%	nd: 7-16 0-5 0-0	43.8% 0.0% 0.0%	3rd: 4-15 0-4 3-4	26.7% 0.0% 75.0%	4th	5-1- 0-4 4-6		5.7% 0.0% 6.7%	Game	: 17 0- 7-	16	28.3% 0.0% 58.3%		Deadball ebounds 2.3

#### AR 91 • 9-1,0-0 SEC

			Total	3-Ptr		Rel	ooun	ds							
##	Player		FG-FGA	FG-FGA	FT-FTA	Off	Def	Tot	PF	TP	Α	то	Blk	Stl	Min
24	THOMAS, Taylah	f	2-6	0-0	2-2	2	2	4	1	6	0	0	0	0	15
02	TOLEFREE, Alexis	g	7-12	6-10	0-0	1	1	2	0	20	1	2	0	2	21
23	RAMIREZ, Amber	g	1-7	1-5	2-2	1	3	4	0	5	4	1	1	1	24
33	DUNGEE, Chelsea	g	3-12	0-5	2-2	0	6	6	1	8	0	3	0	1	24
43	DANIELS, Makayla	g	2-3	0-0	2-2	0	1	1	0	6	1	0	0	0	14
00	GAULDEN, A'Tyanna		6-10	2-3	0-0	0	2	2	0	14	4	0	0	1	23
01	DAVIS, Marquesha		2-8	0-3	1-2	2	1	3	1	5	1	0	0	1	19
04	BARNUM, Erynn		6-9	0-0	2-6	4	8	12	2	14	1	1	2	1	25
13	SPANGLER, Grayce		1-2	1-2	1-2	0	0	0	1	4	0	0	0	0	7
22	HUGHES, Avery		2-4	1-3	0-0	0	0	0	1	5	0	0	0	0	8
52	DOUMBIA, Rokia		2-4	0-1	0-0	2	10	12	3	4	4	1	1	0	20
	Team					1	5	6							
	Totals		34-77	11-32	12-18	13	39	52	10	91	16	8	4	7	200
1st		-19 -4 -5	57.9% 25.0% 80.0%	3rd: 8-21 5-12 4-4	38.1% 41.7% 100.0%	4th:	9-1 4-9 3-8	4	0.0% 4.4% 7.5%	Gam	e: 34- 11- 12-	32 3	44.2% 34.4% 56.7%		Deadball ebounds 5

3FG %: 1-7 14.3% FT %: 1-1 100.0% 1-4 25.0% 4-5 80.0% 5-12 41.7% 4-4 100.0% Officials: Laura Morris,Eric Brewton,Douglas Knight Technical fouis: Tuisa-None. AR-None. Attendance: 1357 2019-20 Women's Basketball. Round: 0. Arkansas vs Tuisa. Played at Bud Walton

Score by periods	1st	2nd	3rd	4th	Total		In	Off	2nd	Fast	
Tulsa	2	14	11	14	41	Points	Paint	T/0	Chance	Break	
AR	14	27	25	25	91	TULSA AR	28 42	4 21	6 14	9 12	20 46
Last FG - TULSA 4th-01:16, AR 4th-00:38. Score tied - 1 time. Largest lead - TULSA hone, AR by 53 4th-01:24. Lead changed - 0 times. TULSA let for 0:00.0 AR let for 75:58. Game was tied for 03:02.											

ri ed for 00:00. AR led for 36:58. Game was tied for 03:02

> Official Basketball Box Score -- Game Totals -- Final Statistics Little Rock vs AR 12/21/19 1:00 pm at

#### Little Rock 53 • 2-8,0-0 Sun Belt

			Total	3-Ptr		Rel	bour	ds							
##	Player		FG-FGA	FG-FGA	FT-FTA	Off	Def	Tot	PF	TP	Α	то	Blk	Stl	Min
34	Angelique Francis	f	4-10	0-0	7-10	3	3	6	2	15	1	3	1	0	40
35	Teal Battle	f	4-12	0-0	4-4	3	2	5	4	12	0	2	0	0	34
01	Skyla Knight	g	4-8	2-4	1-2	1	4	5	3	11	2	5	0	1	34
12	Sydney Chastain	q	1-2	1-2	0-0	0	3	3	4	3	4	1	0	0	22
23	Kyra Collier	g	4-16	0-2	0-0	0	3	3	1	8	2	3	0	1	36
02	Ky'lie Scott		1-1	0-0	0-0	0	0	0	0	2	1	0	0	1	5
05	Tori Lasker		0-3	0-2	0-0	1	3	4	4	0	1	0	0	0	15
10	Krystan Vornes		1-4	0-0	0-0	0	2	2	3	2	0	3	0	0	14
	Team					1	3	4				2			
	Totals		19-56	3-10	12-16	9	23	32	21	53	11	19	1	3	200
1st	- FG %: 5-18 27.8% 3FG %: 1-3 33.3% FT %: 0-0 0.0%	2nd: 5-10 1-2 5-7	50.0% 50.0% 71.4%	3rd: 4-13 0-2 4-5	30.8% 0.0% 80.0%	4th	5-1 1-3 3-4	3	3.3% 3.3% 5.0%	Game	2: 19- 3- 12-	10	33.9% 30.0% 75.0%		Deadball ebounds 1,1

Roboundo

In Off 2nd Fast Points Paint T/O Chance Break Bench LR 20 8 8 6 4 AR 34 20 8 15 30

Score tied - 0 times. Lead changed - 0 times.

#### AR 86 • 11-1.0-0 SEC

			Iotai	3-Ptr		кес	oun	as .							
##	Player		FG-FGA	FG-FGA	FT-FTA	Off	Def	Tot	PF	TP	Α	то	Blk	Stl	Min
24	THOMAS, Taylah	f	0-2	0-0	2-2	1	3	4	3	2	0	1	2	0	16
02	TOLEFREE, Alexis	g	7-11	2-3	5-5	1	0	1	2	21	3	1	1	2	27
23	RAMIREZ, Amber	g	4-11	4-8	0-0	0	4	4	1	12	3	1	0	2	30
33	DUNGEE, Chelsea	g	9-16	2-5	1-2	2	6	8	2	21	1	2	1	1	30
43	DANIELS, Makayla	g	0-5	0-3	0-0	0	0	0	0	0	0	0	0	0	19
00	GAULDEN, A'Tyanna		4-6	1-2	6-6	0	6	6	2	15	2	1	0	1	20
01	DAVIS, Marquesha		2-2	0-0	0-0	1	1	2	0	4	1	0	0	0	6
04	BARNUM, Erynn		1-4	0-0	2-3	1	5	6	2	4	0	0	4	1	14
10	WILLIAMS, Kiara		1-2	0-0	0-0	2	2	4	2	2	0	2	1	2	11
13	SPANGLER, Grayce		0-0	0-0	1-2	0	0	0	0	1	0	1	0	0	5
22	HUGHES, Avery		0-0	0-0	0-0	0	0	0	0	0	0	0	0	0	2
52	DOUMBIA, Rokia		1-2	0-0	2-2	0	2	2	1	4	1	3	0	0	20
	Team					2	2	4							
	Totals		29-61	9-21	19-22	10	31	41	15	86	11	12	9	9	200
15	- FG %: 7-14 50.0% 2nd: 3FG %: 5-11 45.5% FT %: 4-5 80.0%	7-16 1-4 3-3	43.8% 25.0% 100.0%	3rd: 7-18 1-3 5-6	38.9% 33.3% 83.3%	4th:	8-12 2-3 7-8	6	1.5% 6.7% 7.5%	Gam	e: 29- 9-2 19-	21 4	47.5% 42.9% 86.4%		Deadball ebounds 1

Officials: Karen Preato,Brian Hall,Jesse Dickerson Technical fouls: Little Rock-None. AR-None. Attendance: 5540 2019-20 Women's Basketball. Round: 0. Arkansas vs Little Rock. Played at Bud W

Total 2 Dtr

 
 Score by periods
 1st
 2nd
 3rd
 4th
 Total

 Little Rock
 11
 16
 12
 14
 53

 AR
 23
 18
 20
 25
 86
 Last FG - LR 4th-03:49, AR 4th-00:15. Largest lead - LR None, AR by 34 4th-00:50. LR led for 00:00. AR led for 39:39. Game was tied for 00:21.

# **#SIDEBYSIDE**

Official Basketball Box Score -- Game Totals -- Final Statistics Tulsa vs AR 12/11/19 6:00 pm at

Testa

Testa

Score tied - 0 times. Lead changed - 3 times.	
atistics	_



#### Score -- Game Totals -- Final Statistics Official Basketball Box UT Martin vs AR



12/29/19 2:00 pm at

						Rebounds									
##	Player		FG-FGA	FG-FGA	FT-FTA	Off	Def	Tot	PF	TP	Α	то	Blk	Stl	Min
20	Chelsey Perry	f	7-13	2-5	2-3	2	7	9	2	18	2	3	1	0	33
21	Maddie Waldrop	f	2-6	0-3	0-0	1	5	6	1	4	1	6	0	1	27
22	Damiah Griffin	f	4-14	1-4	1-1	1	0	1	4	10	2	3	1	2	25
33	Demi Burdick	f	0-1	0-1	0-0	0	3	3	1	0	0	0	1	1	21
31	Kyannah Grant	g	1-6	1-5	0-0	0	0	0	5	3	3	5	0	1	26
00	Emma Davis		1-1	0-0	0-0	1	0	1	0	2	0	1	0	0	4
02	Sade' Hudson		0-4	0-1	0-0	1	0	1	2	0	2	3	0	0	11
03	Macy Rippy		1-4	0-3	0-0	0	4	4	0	2	0	1	0	0	8
05	Anna Pierce		0-1	0-1	0-0	0	0	0	0	0	0	1	0	0	7
10	Raegan Johnson		2-4	0-0	0-0	2	1	3	1	4	0	1	0	0	7
11	Dasia Young		1-4	0-0	1-2	1	1	2	3	3	0	1	0	0	21
13	Tamiah Stanford		0-2	0-1	0-2	0	0	0	1	0	0	0	0	0	3
15	Brittni Moore		0-1	0-1	0-0	0	0	0	3	0	0	1	0	0	7
	Team					3	2	5							
	Totals		19-61	4-25	4-8	12	23	35	23	46	10	26	3	5	200
1st	- FG %: 5-17 29.4% 3FG %: 1-8 12.5% FT %: 0-0 0.0%	2nd: 6-12 3-6 0-0	50.0% 50.0% 0.0%	3rd: 4-15 0-4 3-4	26.7% 0.0% 75.0%	4th:	4-17 0-7 1-4	· (	3.5% 0.0% 5.0%	Gam	e: 19- 4-2 4-	25	31.1% 16.0% 50.0%		Deadball ebounds 4
AR	96 • 12-1,0-0 SI	C													

#### Total 3-Ptr Rehounds FG-FGA FG-FGA FT-FTA TΡ A TO Blk Stl Min Player THOMAS, Taylah Off Def Tot PF ## 24 1-1 0-0 0 0 0 16 3-4 3 2 0 3 0 0 1 5 1 02 TOLEFREE, Alexis 7-14 5-8 6-12 3-4 0-0 0 3 3 3 5 23 3 2 0 4 29 29 a 1 0 3 5 1 0 4-7 3-8 0-1 0-0 0-3 23 RAMIREZ, Amber 14 DUNGEE, Chelsea DANIELS, Makayla GAULDEN, A'Tyanna 3-11 4-6 4-5 1-5 7-10 0-0 4-6 0-0 28 22 17 12 33 43 00 1 0 0 0 0 0 0 0 4 5 16 2 6 1 0 3 2 0 0 1 3 8 12 q 3 2 01 04 10 13 DAVIS, Marquesha 1 1 2 BARNUM, Erynn WILLIAMS, Kiara SPANGLER, Grayce 0-2 3-3 0-0 0-0 0-0 0-0 0 0 0 1 2 0 8-10 1 4 5 0 8 0 1 14 2-2 0-0 0 10 1 0 7 2 0 1 0 1 0 0 0 8 0 1 6 2 22 HUGHES, Avery 0-0 0-0 0-0 0 0 0 0 0 0 0 0 25 52 OBERG, Destinee DOUMBIA, Rokia 0-0 0-0 0-1 0-0 0 0 1 0 0 1 0 1 0 11 Team 28-57 13-32 27-36 11 41 13 96 14 13 6 18 200 30 Totals 1st - FG %: 5-10 50.0% 3FG %: 3-7 42.9% FT %: 8-10 80.0% 47.4% 50.0% 50.0% 3rd: 6-15 3-10 6-7 40.0% 30.0% 85.7% 8-13 61.5% 1-3 33.3% 10-13 76.9% 28-57 13-32 27-36 Deadball 9-19 6-12 3-6 4th: Game: 49.1% 40.6% 75.0% Rebounds 4

Officials: Starr Jefferson,Brian Garland,Bryan Enterline Technical fouls: UT Martin-None. AR-None. Attendance: 3484 2019-20 Women's Basketball. Round: 0. Arkansas vs UT Martin. Played at Bud Wal

Total 3-Ptr

Total 3-Dtr

e Break	Benc
19	11 30
Le	2

Official Basketball Box	Score Game Totals Final Statistics	
Α	R vs Auburn	~
01/05	5/20 1:00 pm at	

Rebounds

Pebounde

#### AR 86 • 13-2,1-1 SEC

##	Player		FG-FGA	FG-FGA	FT-FTA	Off	Def	Tot	PF	TP	Α	то	Blk	Stl	Min
24	THOMAS, Taylah	f	4-4	0-0	0-0	0	1	1	2	8	1	2	0	1	21
02	TOLEFREE, Alexis	g	4-13	2-8	1-2	2	6	8	2	11	1	4	0	3	31
23	RAMIREZ, Amber	g	9-18	7-14	0-0	0	4	4	1	25	1	1	0	1	34
33	DUNGEE, Chelsea	g	6-10	2-2	5-5	1	3	4	0	19	3	3	0	4	33
43	DANIELS, Makayla	g	4-6	1-2	4-4	0	2	2	4	13	4	2	0	1	27
00	GAULDEN, A'Tyanna		0-2	0-1	0-0	0	0	0	1	0	5	2	0	1	13
01	DAVIS, Marquesha		0-0	0-0	0-0	1	0	1	1	0	0	2	0	0	5
04	BARNUM, Erynn		0-2	0-0	0-0	1	4	5	0	0	0	0	0	0	7
10	WILLIAMS, Kiara		4-4	0-0	0-0	2	1	3	1	8	0	0	0	1	12
13	SPANGLER, Grayce		0-1	0-0	0-0	0	0	0	0	0	0	1	0	0	2
25	OBERG, Destinee		0-0	0-0	0-0	0	0	0	0	0	0	0	0	0	3
52	DOUMBIA, Rokia		1-2	0-0	0-0	0	0	0	0	2	1	0	1	1	12
	Team					3	5	8				1			
	Totals		32-62	12-27	10-11	10	26	36	12	86	16	18	1	13	200
1st		-16 L-6 7-8	31.3% 16.7% 87.5%	3rd: 12-19 4-10 0-0		4th:	6-13 2-5 0-0	4	6.2% 0.0% 0.0%	Game	2: 32- 12- 10-	27	51.6% 44.4% 90.9%		Deadball ebounds 1

#### Auburn 70 • 6-7,0-2 SEC

			Total	JFU		. INC	Jour	ius .							
##	Player		FG-FGA	FG-FGA	FT-FTA	Off	Def	Tot	PF	TP	Α	то	Blk	Stl	Min
20	Unique Thompson	f	2-4	0-0	2-3	4	9	13	3	6	6	5	1	2	30
24	Erin Howard	f	2-9	0-5	0-0	2	5	7	1	4	0	1	0	2	26
00	Daisa Alexander	g	7-12	3-5	2-2	0	1	1	3	19	1	3	0	2	23
03	Annie Hughes	g	1-6	0-1	0-0	1	1	2	1	2	0	1	0	0	19
05	Brooke Moore	g	8-15	3-8	0-2	0	0	0	2	19	0	2	0	1	27
01	Robyn Benton		2-7	1-2	1-2	1	0	1	2	6	3	1	0	4	20
02	Sania Wells		0-0	0-0	0-0	0	0	0	0	0	1	0	0	0	1
10	Kiyae' White		1-3	0-0	2-4	3	3	6	1	4	0	2	0	0	18
13	Lauren Hansen		3-8	1-4	0-0	0	0	0	1	7	2	3	0	0	21
30	Morgan Robinson-Nwag		1-2	1-1	0-0	1	0	1	1	3	3	1	0	0	13
35	Natalie Kelly		0-0	0-0	0-0	0	0	0	0	0	0	0	0	0	2
	Team					3	1	4							
	Totals		27-66	9-26	7-13	15	20	35	15	70	16	19	1	11	200
1st		21 -6 -5	28.6% 16.7% 40.0%	3rd: 8-15 1-5 3-4	53.3% 20.0% 75.0%	4th	9-1 4-8 1-2	3 5	2.9% 0.0% 0.0%	Gam	e: 27- 9-: 7-	26 3	40.9% 34.6% 53.8%	R	Deadball Bebounds 4

Officials: Kevin Pethtel,Eric Brewton,Dee Kantner Technical fouls: AR-None. Auburn-None. Attendance: 1702 2019-20 Women's Basketball. Round: 0. Arkansas vs Auburn. Played at Auburn Are

Score by periods	1st	2nd	3rd	4th	Total		In	Off	2nd	Fast		
AR	26	18	28	14	86	Points	Paint	T/O	Chance		Bench	
Auburn	12	15	20	23	70	AR AUB	36 24	24 12	10 16	18 9	10 20	
Last FG - AR 4th-02:38, AUB 4th-00:11. Largest lead - AR by 27 4th-05:34, AUB by 7 1st-07:08. Lead changed - 1 time.												

Last FG - AR 4th-02:38, AUB 4th-00:11. Largest lead - AR by 27 4th-05:34, AUB by 7 1st-07:08. AR led for 35:10. AUB led for 03:29. Game was tied for 01:13.

### Texas A&M 84 • 13-1,1-0 SEC

			Total	3-Ptr		Ret	ooun	ds							
##	Player		FG-FGA	FG-FGA	FT-FTA	Off	Def	Tot	PF	TP	Α	то	Blk	Stl	Min
31	N'dea Jones	f	9-12	1-1	3-6	5	9	14	1	22	4	1	2	1	37
40	Ciera Johnson	с	4-9	0-0	3-4	5	5	10	1	11	0	0	0	1	32
03	Chennedy Carter	g	12-23	3-6	1-2	0	7	7	3	28	3	3	0	0	36
04	Shambria Washington	g	0-3	0-1	4-6	0	5	5	2	4	8	1	1	1	40
11	Kayla Wells	g	4-10	2-5	5-6	1	3	4	4	15	2	4	0	0	35
01	Aahliyah Jackson		1-1	0-0	0-0	1	0	1	1	2	0	0	0	0	5
02	Aaliyah Wilson		1-3	0-0	0-0	0	1	1	2	2	0	1	0	0	5
12	Cheah Rael-Whitsitt		0-1	0-0	0-0	1	0	1	2	0	0	1	0	0	10
	Team					1	1	2							
	Totals		31-62	6-13	16-24	14	31	45	16	84	17	11	3	3	200
1st	- FG %: 11-16 68.8% 2nd: 3FG %: 5-7 71.4% FT %: 0-2 0.0%	8-17 0-4 1-2	47.1% 0.0% 50.0%	3rd: 7-17 1-2 0-0	41.2% 50.0% 0.0%	4th:	5-1 0-0 15-2		1.7% 0.0% 5.0%	Gam	e: 31- 6- 16-	13	50.0% 46.2% 66.7%		Deadball ebounds 6
AR	AR 77 • 12-2,0-1 SEC														

Official Basketball Box Score -- Game Totals -- Final Statistics

Texas A&M vs AR

01/02/20 8:00 pm at

#### Total 3-Ptr Rebounds Player THOMAS, Taylah FG-FGA FG-FGA FT-FTA Off Def Tot PF TP A TO Blk Stl Min ## 24 2-3 0-0 3 2 6 1 3 2 1 0 17 2-2 1 4 2 3 2 TOLEFREE, Alexis RAMIREZ, Amber 6-8 3-9 18 36 35 02 6-11 0-0 0 4 0 2 2 0 4-16 3-3 14 0 23 c 0 1 1 DUNGEE, Chelsea DANIELS, Makayla 1-7 1-2 3-4 0-0 2 0 20 5 38 23 33 8-22 1 2 5 2 3 1 1 1 0 Ō 43 2-5 1 1 g 0-0 1-4 0-0 0 4 5 1 4 1 2 0 0 17 23 11 GAULDEN, A'Tyanna WILLIAMS, Kiara 1-2 5-8 0 4 2 3 0 00 1-1 0 0 3 11 1 0 0-0 1 10 2 0 52 DOUMBIA, Rokia 0-1 0-0 3 0 1 1 Team 28-68 12-27 4 200 9-13 11 18 29 18 77 14 9 4 Totals 1st - FG %: 6-16 37.5% 3FG %: 4-9 44.4% FT %: 2-4 50.0% 2nd: 6-16 37.5% 2-4 50.0% 0-0 0.0% Deadball Rebounds 2,1 3rd: 9-15 4-7 0-0 60.0% 57.1% 0.0% 7-21 33.3% 2-7 28.6% 7-9 77.8% 4th: 28-68 12-27 9-13 41.2% 44.4% 69.2%

Officials: Michael McConnell, Felicia Grinter, Mark Zentz Technical fouls: Texas A&M-None. AR-None. Attendance: 4243

Score by periods

2019-20 Women's Basketball. Round: 0. Arkansas vs Texas A&M. Played at Bud Wal

 
 1st
 2nd
 3rd
 4th
 Total

 27
 17
 15
 25
 84
 Points TA&M Texas A&M AR 18 14 22 23 77 AR Last FG - TA&M 4th-01:31, AR 4th-01:18. Largest lead - TA&M by 12 1st-03:16, AR by 2 1st-09:17. FA&M led for 38:18. AR led for 00:10. Game was tied for

as tied for 01:32

# Official Basketball Box Score -- Game Totals -- Final Statistics

#### AR vs #4/5 South Carolina 01/09/20 7 p.m. at Columbia, S.C./Colonial Life Arena

### AR 82 • 13-3 (1-2 SEC)

			Total	3-Ptr		Re	boun	Ids							
##	Player		FG-FGA	FG-FGA	FT-FTA	Off	Def	Tot	PF	TP	Α	то	Blk	Stl	Min
24	THOMAS, Taylah	f	0-1	0-1	0-0	0	3	3	2	0	0	1	0	0	15
02	TOLEFREE, Alexis	g	6-16	5-10	5-5	0	4	4	1	22	0	1	0	4	31
23	RAMIREZ, Amber	g	9-19	2-7	0-0	0	2	2	1	20	0	0	0	0	34
33	DUNGEE, Chelsea	g	4-18	2-6	4-4	0	3	3	2	14	2	2	0	0	36
43	DANIELS, Makayla	g	4-10	1-2	0-0	0	2	2	1	9	2	0	0	0	23
00	GAULDEN, A'Tyanna		1-6	0-1	0-0	0	0	0	1	2	7	0	0	0	17
04	BARNUM, Erynn		2-4	1-2	0-1	1	2	3	2	5	1	1	1	1	14
10	WILLIAMS, Kiara		1-2	0-0	0-0	1	1	2	2	2	0	0	0	0	12
52	DOUMBIA, Rokia		3-3	1-1	1-2	2	4	6	0	8	1	1	1	2	18
	Team					4	4	8							
	Totals		30-79	12-30	10-12	8	25	33	12	82	13	6	2	7	200
1st	3FG %: 1-5 20.0% 3-	15 10 -2	33.3% 30.0% 100.0%	3rd: 9-22 3-5 2-3	40.9% 60.0% 66.7%	4th	: 10-2 5-1 4-5	0 5	D.0% D.0% D.0%	Gam	e: 30- 12- 10-	30 4	38.0% 40.0% 33.3%		Deadball ebounds 2

#### #4/5 South Carolina 91 • 15-1 (3-0 SEC)

			Total	3-Ptr		Rel	ooun	ds							
##	Player		FG-FGA	FG-FGA	FT-FTA	Off	Def	Tot	PF	TP	Α	то	Blk	Stl	Min
04	BOSTON, Aliyah	f	7-14	0-0	5-6	10	15	25	2	19	0	0	5	1	30
21	HERBERT HARRIGAN,	f	4-13	2-2	3-4	0	6	6	1	13	3	2	1	0	32
01	COOKE, Zia	g	7-23	4-9	3-4	2	3	5	1	21	1	3	0	1	33
12	BEAL, Brea	g	2-6	0-1	0-1	6	6	12	2	4	1	2	0	0	25
52	HARRIS, Tyasha	g	5-10	1-2	2-2	0	5	5	1	13	7	2	0	1	32
03	HENDERSON, Destanni		2-6	1-3	0-0	0	1	1	1	5	1	3	0	0	15
05	SAXTON, Victaria		2-2	0-0	0-0	1	1	2	3	4	0	0	1	1	11
15	AMIHERE, Laeticia		2-3	0-0	0-0	1	1	2	0	4	0	1	0	0	7
24	GRISSETT, LeLe		2-2	0-0	4-4	3	1	4	1	8	1	1	0	0	15
	Team					0	1	1							
	Totals		33-79	8-17	17-21	23	40	63	12	91	14	14	7	4	200
1st		16 -5 -5	25.0% 40.0% 60.0%	3rd: 12-25 3-5 3-4	48.0% 60.0% 75.0%	4th:	5-1 0-3 7-8		9.4% 0.0% 7.5%	Gam	e: 33- 8- 17-	17 .	41.8% 47.1% 81.0%	R	Deadball ebounds 2,1

Officials: Brian Hall, Katie Lukanich, Bryan Enterline Technical fouls: AR-None. #4/5 South Carolina-None

At

Score by periods 1st 2nd 3rd 4th Total

Score by periods	150	2na	3ra	4th	lotai		IN	Off	2na	Fast	
AR	15	15	23	29	82	Points	Paint	T/0	Chance		Bench
#4/5 South Carolina	31	13	30	17	91	AR SC	20 42	2	29	24 13	21
Last FG - AR 4th-01:30, SC 4th-01 Largest lead - AR None, SC by 25 4	th-09:								- 0 times ged - 0 ti		

Largest lead - AR None, SC by 25 4th-09:01. AR led for 00:00. SC led for 39:21. Game was tied for 00:39.

Bench 4 14

- CO

In Paint 46 26 Off T/O 1 12 2nd Fast Chance Break 16 15 10 8

Score tied - 2 times. Lead changed - 1 time

Social | @RazorbackWBB - 41



12





Missouri 73 • 4-13

13 Hannah Schuchts

Team

## Player

11

23

24

33

10

12

22

43

#### Missouri vs AR 01/12/20 2:00 pm at

Official Basketball Box Score -- Game Totals -- Final Statistics

issouri 73 • 4-13,1-3	SEC													
		Total	3-Ptr		Re	boun	ds							
Player		FG-FGA	FG-FGA	FT-FTA	Off	Def	Tot	PF	TP	Α	то	Blk	Stl	Min
Hannah Schuchts	f	2-5	1-4	0-0	2	10	12	2	5	2	1	2	0	28
Haley Troup	g	2-8	0-4	9-10	0	8	8	0	13	6	1	0	0	38
Amber Smith	g	3-12	1-3	1-1	0	2	2	4	8	0	2	0	2	20
Jordan Chavis	g	2-5	2-3	0-0	1	4	5	4	6	0	3	0	0	17
Aijha Blackwell	g	5-15	1-2	7-8	3	4	7	4	18	5	7	0	1	33
Nadia Green		1-2	0-0	0-4	0	1	1	5	2	2	1	0	0	24
Elle Brown		0-2	0-0	0-0	1	0	1	3	0	0	0	0	0	9
Jordan Roundtree		0-2	0-2	2-2	0	0	0	1	2	0	0	0	0	15
Hayley Frank		8-12	2-4	1-2	1	4	5	5	19	0	1	1	0	16
Toom					2	0	2				2			

23-63 7-22 20-27 10 33 43 28 73 15 18 3 Totals 23.1% 0.0% 100.0% 1st - FG %: 6-11 54.5% 3FG %: 1-4 25.0% FT %: 9-12 75.0% 4th: 7-21 3-6 6-8 Game: 23-63 36.5% 7-22 31.8% 20-27 74.1% 2nd: 3-13 0-4 2-2 3rd: 7-18 3-8 3-5 38.9% 37.5% 60.0% 33.3% 50.0% 75.0% AR 90 • 14-3,2-2 SEC

#### Total 3-Ptr Rebounds Player FG-FGA FG-FGA FT-FTA Off Def Tot PF TΡ A TO Blk Stl Min ## THOMAS, Taylah TOLEFREE, Alexis 10 13 22 31 4-5 0-0 2-3 3-6 5 3 11 4 3 0 2 1 1 24 6 1 1 0 4-15 2-8 1 02 q RAMIREZ, Amber DUNGEE, Chelsea 3-7 0-0 ٦ 3 7 0 23 2-5 0 2 2 4 8 0 2 0 0 1 34 12-23 4-8 5 35 10-15 38 33 1 DANIELS, Makayla GAULDEN, A'Tyanna 3-7 3-6 20 20 43 0-2 3-4 0 3 3 3 9 2 0 0 0 0-1 0-0 0 2 2 3 4 0 0 0 00 6 0-0 0 01 DAVIS, Marquesha 0-0 0-0 0 0 0 0 0 0 0 1 BARNUM, Erynn 17 04 2-4 0-1 0-1 0 4 2 0 0 13 SPANGLER, Grayce 0-0 0-0 0-0 0 0 0 0 0 0 0 0 0 1 HUGHES, Avery 0-0 0-0 0-0 0 0 1 22 0 0 0 1 0 1 0 25 OBERG Destinee 0-1 0-0 0-0 0 0 7 1 0 0 1 0 0 1 DOUMBIA, Rokia 0-1 0-0 6 3 2 3 0 52 1-5 1 1 0 17 Team Totals 0 2 43 26 12 32-73 8-26 18-29 90 10 10 3 4 200 31 Deadball Rebounds 6,2 1st - FG %: 5-20 25.0% 3FG %: 0-6 0.0% FT %: 4-8 50.0% 2nd: 7-17 41.2% 3-8 37.5% 3-3 100.0% 3rd: 9-16 4-8 6-10 56.3% 50.0% 60.0% 4th: 11-20 1-4 5-8 55.0% 25.0% 62.5% 32-73 8-26 18-29 43.8% 30.8% 62.1%

# Officials: Luis Gonzalez, Dawn Marsh, Michael McConnell Technical fouls: Missouri-Nadia Green. AR-DUNGEE, Chelsea. Attendance: 4172

2019-20 Women's Basketball. Round: 0. Arkansas vs Missouri. Played at Bud Walt

 
 1st
 2nd
 3rd
 4th
 Total

 22
 8
 20
 23
 73

 14
 20
 28
 28
 90
 2nd Fast Chance Break 2 5 11 31 In Paint 28 36 Score by periods Off T/O Bench 23 12 Points MIZ AR Missouri AR 19 Last FG - MIZ 4th-00:15, AR 4th-02:32. Largest lead - MIZ by 12 1st-03:00, AR by 25 4th-01:20. MIZ led for 13:45. AR led for 24:11. Game was tied for 02:04 Score tied - 1 time. Lead changed - 1 time.

> Official Basketball Box Score -- Game Totals -- Final Statistics Georgia vs AR 01/23/20 6:00 pm at Fayetteville, AR

#### Georgia 64 • 12-7,3-3 SEC

oe	orgia 04 • 12-7,	-3 SEC													
			Total	3-Ptr		Ret	oun	ds							
##	Player		FG-FGA	FG-FGA	FT-FTA	Off	Def	Tot	PF	TP	Α	то	Blk	Stl	Min
03	Stephanie Paul	f	2-4	0-0	2-2	2	7	9	4	6	0	1	0	1	23
14	Jenna Staiti	с	2-6	0-1	0-0	0	3	3	1	4	0	0	4	0	16
02	Gabby Connally	g	7-12	3-7	1-3	0	5	5	4	18	2	5	0	1	32
11	Maya Caldwell	g	2-7	0-3	5-8	0	3	3	2	9	3	3	1	2	33
23	Que Morrison	g	4-7	0-1	3-4	1	2	3	3	11	0	1	0	0	25
01	Chloe Chapman		0-4	0-1	0-0	0	0	0	0	0	1	1	0	0	13
12	Kaila Hubbard		0-1	0-0	1-2	1	0	1	1	1	0	1	0	0	10
20	Jordan Isaacs		0-1	0-0	0-0	0	0	0	0	0	0	0	0	0	3
21	Shaniya Jones		4-12	2-6	0-0	3	2	5	3	10	2	3	0	2	20
22	Malury Bates		1-2	0-0	1-2	2	4	6	1	3	0	2	1	2	11
35	Javyn Nicholson		1-2	0-0	0-0	1	3	4	0	2	1	1	0	0	14
	Team					1	0	1							
	Totals		23-58	5-19	13-21	11	29	40	19	64	9	18	6	8	200
1st	- FG %: 4-17 23.5% 3FG %: 0-6 0.0% FT %: 2-2 100.0%	2nd: 7-16 3-4 2-3	43.8% 75.0% 66.7%	3rd: 6-11 2-5 1-2	54.5% 40.0% 50.0%	4th:	6-14 0-4 8-14		2.9% 0.0% 7.1%	Game		19	39.7% 26.3% 61.9%		Deadba ebound 4,1

AR 55 • 15-4,3-3 SEC

##	Player		FG-FGA	FG-FGA	FT-FTA	Off	Def	Tot	PF	TP	А	то	Blk	Stl	Min
24	THOMAS, Taylah	f	1-2	0-1	0-0	0	1	1	3	2	0	1	0	0	13
02	TOLEFREE, Alexis	g	2-9	0-3	5-5	2	5	7	2	9	1	3	0	1	31
23	RAMIREZ, Amber	g	2-11	1-5	2-2	0	5	5	2	7	0	3	1	0	39
33	DUNGEE, Chelsea	g	3-11	1-2	6-10	0	2	2	5	13	2	5	0	2	33
43	DANIELS, Makayla	g	2-3	0-0	0-0	0	2	2	3	4	1	2	0	0	24
00	GAULDEN, A'Tyanna		1-5	0-2	0-0	2	2	4	0	2	2	3	0	0	16
04	BARNUM, Erynn		6-12	1-2	1-2	2	2	4	1	14	0	2	2	1	15
10	WILLIAMS, Kiara		0-1	0-0	0-0	1	2	3	2	0	0	0	1	1	12
52	DOUMBIA, Rokia		2-5	0-1	0-0	1	4	5	4	4	0	1	0	3	17
	Team					4	2	6							
	Totals		19-59	3-16	14-19	12	27	39	22	55	6	20	4	8	200
1st	- FG %: 4-12 33.3% 2nd: 3FG %: 0-2 0.0% FT %: 5-6 83.3%	5-14 1-5 5-5	35.7% 20.0% 100.0%	3rd: 6-17 1-3 1-3	35.3% 33.3% 33.3%	4th:	4-16 1-6 3-5	1	5.0% 5.7% 0.0%	Game	19- 3- 14-	16 :	32.2% 18.8% 73.7%		Deadball ebounds 3,1

Rebounds

3-Ptr Total

Officials: Roy Gulbeyan, Pualani Spurlock, Joseph Vaszily

Technical fouls: Georgia-None. AR-None Attendance: 1822

2019-20 Women's Basketball, Round: 0, Arkansas vs Georgia, Plaved at Bud Walto

Score by periods	1st	2nd	3rd	4th	Total			In	Off	2nd	Fast	
Georgia	10	19	15	20	64		ints	Paint	T/0	Chance		Bench
AR	13	16	14	12	55	UG AR		32 24	15	8	16 5	16 20
Last FG - UGA 4th-02:54, J Largest lead - UGA by 10 4		ov 7 3r	d-03:1						- 6 times aed - 4 ti			

Largest lead - UGA by 10 4th-04:07, AR by 7 3rd-03:13. UGA led for 17:01. AR led for 19:08. Game was tied for 03:47.

AR Vanderbilt

Last FG - AR 4th-00:55, VANDY 4th-00:45. Largest lead - AR by 43 4th-08:06, VANDY by 2 1st-09:40. AR led for 38:32. VANDY led for 00:21. Game was tied for 01:07.

AR 100 • 15-3,3-2 SEC

THOMAS, Taylah

TOLEFREE, Alexis

RAMIREZ, Amber

DUNGEE, Chelsea

DANIELS Makavla

GAULDEN, A'Tyanna

DAVIS, Marquesha BARNUM, Erynn

SPANGLER, Gravce

HUGHES, Avery

OBERG, Destinee

DOUMBIA, Rokia

Vanderbilt 66 • 12-6.2-3 SEC

1st - FG %: 9-19 47.4% 3FG %: 0-5 0.0% FT %: 1-1 100.0%

Mariella Fasoula

Jordyn Cambridge

Demi Washington

LeaLea Carter

Kaylon Smith

1st - FG %: 6-19 31.6% 3FG %: 0-1 0.0% FT %: 0-0 0.0%

Kiara Pearl

Team Totals

Attendance: 2734

Score by periods

Yaubryon Chambers

Chelsie Hall

Team Totals

Player

23 Koi Love

## Player

24

02

23

33

43

00

01

04

13

22

25

52

##

34

02

03

12

05

30

33

50

3 200

Deadball Rebounds 4,1

Total

2-3

9-14

6-6 4-15

3-8

3-7

1-4

4-6

0-1

0-1

2-3 5-6

Total 3-Ptr

9-13

7-16

0-5

0-2

3-13

3-7 1-9

4-9

3-6

30-80

2019-20 Women's Basketball. Round: 0. Arkansas vs Vanderbilt. Played at Memori

2nd: 10-23 0-0 0-2 43.5% 0.0% 0.0%

Officials: Karlenna Tobin, Bryan Enterline, Gina Cross Technical fouls: AR-None. Vanderbilt-None.

2nd: 10-18 55.6% 6-7 85.7% 5-6 83.3%

3-Ptr

0-0

5-10

4-4 2-5

0-0

0-1

1 - 1

0-0

0-1

0-1

0-0

3-3

39-74 15-26 7-10

3rd: 14-23 5-7 0-1

0-1

0-0 0-2

0-0

0-0

0-0 0-0

1-4

0-0

1-7

3rd:

 1st
 2nd
 3rd
 4th
 Total

 19
 31
 33
 17
 100

 12
 20
 11
 23
 66

5-16 0-1 1-3 31.3% 0.0% 33.3%

FG-FGA FG-FGA FT-FTA Off Def Tot

0-0 2-3

2-2 1 1 2 0 18 2 0 0 2 27

2-3

0-0 0 1 1 2 6 3 3 0 0 16

0-0 0 3 3 2 6 6 3 0

0-0

1-2 3 2

0-0 0

0-0 0 0 0 1 0 0 0 0 Ő 4

0-0

0-0 2 8 10 1 13 1 0 0

60.9% 71.4%

FG-FGA FG-FGA FT-FTA Off Def Tot

2-4 6 3 9 7 2 20 1

0-0 3 4

0-0

1-4 0-0

1-1 0-0 2 0 0 2 2 2 3 2 7 2 0 0 0 0

1-2 1 3 0 1 8 0 0

0-0

5-11 21

Lead changed - 1 time

Points

AR VANDY

#### Official Basketball Box Score -- Game Totals -- Final Statistics Florida vs AR 01/26/20 2:00 pm at Fayetteville, AR

			Total												
##	Player		FG-FGA	FG-FGA	FT-FTA	Off	Def	Tot	PF	TP	А	то	Blk	Stl	Min
12	Zada Williams	f	2-3	0-0	0-0	1	1	2	0	4	0	0	0	0	20
01	Kiara Smith	g	4-13	1-5	1-2	0	1	1	3	10	1	4	0	2	40
03	Lavender Briggs	g	6-13	1-3	4-4	1	8	9	3	17	1	4	1	1	36
14	Kristina Moore	g	3-9	0-2	2-2	4	4	8	4	8	4	1	0	0	18
15	Nina Rickards	g	4-10	1-4	0-0	3	1	4	2	9	1	3	0	1	31
11	Emanuely de Oliveira		1-5	0-3	0-0	0	5	5	1	2	2	1	0	0	21
22	Brylee Bartram		0-1	0-1	0-0	0	0	0	0	0	0	1	0	0	3
25	Faith Dut		1-1	0-0	0-0	0	1	1	0	2	0	0	0	1	10
32	Ariel Johnson		1-5	1-3	2-2	0	2	2	2	5	0	2	0	1	21
	Team					1	1	2							
	Totals		22-60	4-21	9-10	10	24	34	15	57	9	16	1	6	200
1st	- FG %: 6-13 46.2% 2nd: 3FG %: 1-3 33.3% FT %: 0-0 0.0%	5-19 0-7 2-2	26.3% 0.0% 100.0%	3rd: 8-18 2-7 4-4	44.4% 28.6% 100.0%	4th:	3-10 1-4 3-4	2	0.0% 5.0% 5.0%	Game	22- 4- 9-	21 :	36.7% 19.0% 90.0%		Deadball ebounds 1

#### AR 79 • 16-4,4-3 SEC

			Total	3-Ptr		Reb	oun	ds							
##	Player		FG-FGA	FG-FGA	FT-FTA	Off [	Def	Tot	PF	TP	Α	то	Blk	Stl	Min
24	THOMAS, Taylah	f	5-8	0-1	3-4	2	5	7	3	13	0	0	0	1	22
02	TOLEFREE, Alexis	g	4-7	2-4	0-0	0	5	5	1	10	4	1	2	3	36
23	RAMIREZ, Amber	g	5-8	1-2	1-2	0	4	4	1	12	4	1	0	0	39
33	DUNGEE, Chelsea	g	2-6	0-2	3-5	0	3	3	2	7	1	2	1	1	36
43	DANIELS, Makayla	g	8-10	3-4	0-0	0	1	1	1	19	2	2	0	4	23
00	GAULDEN, A'Tyanna		5-9	2-5	0-0	0	3	3	1	12	5	2	0	1	17
04	BARNUM, Erynn		3-6	0-1	0-1	0	1	1	0	6	0	1	3	0	16
10	WILLIAMS, Kiara		0-1	0-0	0-0	0	1	1	0	0	0	0	0	0	3
52	DOUMBIA, Rokia		0-1	0-1	0-0	1	1	2	0	0	1	3	0	0	8
	Team					1	3	4				1			
	Totals		32-56	8-20	7-12	4	27	31	9	79	17	13	6	10	200
1st	- FG %: 11-16 68.8% 2nd: 3FG %: 4-7 57.1% FT %: 0-1 0.0%	3-15 1-7 1-2	20.0% 14.3% 50.0%	3rd: 8-12 0-2 4-4	66.7% 0.0% 100.0%	4th:	10-1 3-4 2-5	7	5.9% 5.0% 0.0%	Game	: 32- 8- 7-	20	57.1% 40.0% 58.3%	R	Deadball ebounds 1,1
Offic	ials: Laura Morris, Amy Bonr	ner,Ca	meron In	ouye											

Technical fouls: Florida-None, AR-TEAM.

Attendance: 4020 2019-20 Women's Basketball. Round: 0. Arkansas vs Florida. Played at Bud Walto

Score by periods	1st	2nd	3rd	4th	Total		In	Off	2nd	Fast	
Florida	13	12	22	10	57	Points	Paint	T/0	Chance	Break	Bench
AR	26	8	20	25	79	UF AR	28 44	19	12 2	25	18
Last FG - UF 4th-04:55, AR 4 Largest lead - UF by 3 1st-05	:05, AR by 2				- 1 time. ged - 2 ti						

Largest lead - UF by 3 1st-05:05, AR by 22 4th-00:46. UF led for 01:37. AR led for 37:25. Game was tied for 00:58.

Official Basketball Box Score -- Game Totals -- Final Statistics **AR vs Vanderbilt** 01/19/20 5:00 pm at Nashville, TN

> PF TΡ

0

1

2

1

PF

3 14 0 0

0 0 0

3 2

44 15

4 25 0 4 0 2

12 1 0

9

0 0 1 0 0 6

Rebounds

5 6 5 З

4

3 4

1 3 1 3

0 õ

3 Δ

4th: 6-14 42.9% 4-7 57.1% 1-2 50.0%

Rebounds

1

5

9-22 1-5 4-6 40.9% 20.0% 66.7%

0

3 5 8 3 1 6 6 6 0

0 3 5

1

2

14 32 46 16

**#SIDEBYSIDE** 



Min

12 28

26

20

10

9

29

Deadball

Rebounds

23

18

31

28

10 22

22

6 200

Deadball Rebounds 3

Test?

A TO BIK Stl

0

0

0

1 0

1 1 0 13

1

1

0

Game: 39-74 52.7% 15-26 57.7% 7-10 70.0%

A TO Blk

1 2 2

2 1

0 3

1 3 0

1 0 0 0 17

0

100 19 14

TΡ

10 6

66 11

Off T/O 24 7

Score tied - 2 times

Paint 48 40

1

0

0

1 10 200

Stl Min

2

0

1

0 0 29

0 0

4

2nd Fast Chance Break Bench 10 16 35 20 6 25

37.5% 14.3% 45.5%

	Florida 57 • 11	-9,2-5 SEC
1212		0
100 m		Officia



02

23

33

43

00

04

AR 66 • 17-4,5-3 SEC

TOLEFREE, Alexis

RAMIREZ, Amber

DUNGEE, Chelsea

BARNUM, Ervnn

52 DOUMBIA, Rokia

1st - FG %: 6-14 42.9% 3FG %: 2-7 28.6% FT %: 1-2 50.0%

Team

Totals

DANIELS, Makavla

GAULDEN, A'Tyanna

Alabama 48 • 12-9,2-6 SEC

## Player 24 THOMAS, Taylah

#### Official Basketball Box Score -- Game Totals -- Final Statistics AR vs Alabama 01/30/20 7:00 pm at Tuscaloosa, AL

FG-FGA FG-FGA FT-FTA Off Def Tot

0-0 6-7

5-6 0

1-2 2-2

1-1

0-0 2

1-1 1

 3
 2
 5

 21-64
 8-30
 16-19
 11
 31
 42
 15

3-4

1-3 1-2

1-2 0-1 0

Rebounds

6 2

4th: 6-15 40.0% 3-6 50.0% 3-4 75.0%

Rebounds

Off Def Tot

4 9 2 5 1

1 1 2 3 0 5 5 0 0 1 2

1

8 12 5 5

5 4 0

2 1 4

0 6 6 2 8

2

0

3

PF ΤР

3

1

1 22 0 1

4 1

1 2 4 0

PF ΤР

2 17 1 1

2

8

3 1

6 7 2

3-Ptr

0-0

3-11

3-10

1-5

0-0

1-3 0-0

0-1

3-Ptr

3rd: 4-20 20.0% 2-11 18.2% 5-5 100.0%

Total

1-2

4-15 7-16

3-11

0-5 3-6

2-5

1-4

33.3% 16.7% 87.5%

Total

g

g

g

2nd: 5-15 1-6 7-8



A TO Blk Stl Min

2 39

1 12 200

Deadball Rebounds

Stl Min

28 27

0 1 1 28

0 0 1 35

1 4 2

66 10 11

Game: 21-64 32.8% 8-30 26.7% 16-19 84.2%

А

0

8 0

1

TO Blk

2 0 21

0 0

0 0 1 1 14 14

1 6 2

#### Official Basketball Box Score -- Game Totals -- Final Statistics AR vs Mizzou 2/2/20 4 pm CT at Columbia, Mo. (Mizzou Arena)

# ONE

AR	85 • 18-4, 5-4 SEC														
			Total	3-Ptr		Reb	oun	ds							
##	Player		FG-FGA	FG-FGA	FT-FTA	Off	Def	Tot	PF	TP	А	то	Blk	Stl	Min
02	TOLEFREE, Alexis	*	12-23	5-11	6-10	0	2	2	2	35	2	1	0	3	39
23	RAMIREZ, Amber	*	10-18	2-9	2-2	1	3	4	0	24	1	1	0	1	45
24	THOMAS, Taylah	*	1-2	0-0	2-2	4	5	9	2	4	1	0	0	1	28
33	DUNGEE, Chelsea	*	2-18	0-5	2-2	1	2	3	4	6	2	3	0	1	38
43	DANIELS, Makayla	*	3-5	1-2	0-0	0	4	4	5	7	0	0	0	1	30
00	GAULDEN, A'Tyanna		3-5	2-3	1-2	0	1	1	1	9	1	1	0	1	14
04	BARNUM, Erynn		0-1	0-0	0-0	0	3	3	2	0	0	0	0	0	17
10	WILLIAMS, Kiara		0-0	0-0	0-0	0	0	0	0	0	0	0	0	0	1
52	DOUMBIA, Rokia		0-2	0-1	0-0	1	2	3	3	0	1	0	0	0	13
	Team					1	0	1							
	Totals		31-74	10-31	13-18	8	22	30	19	85	8	6	0	8	225
1st	- FG %: 4-14 28.6% 2nd: 3FG %: 2-7 28.6% FT %: 0-0 0.0%	6-16 3-7 2-2	37.5% 42.9% 100.0%	3rd: 9-17 2-6 4-6	52.9% 33.3% 66.7%	4th:	9-21 3-9 2-4	3	2.9% 3.3% 0.0%	Game	: 31- 10- 13-	31 3	41.9% 32.3% 72.2%		Deadball ebounds 4,2

#### Mizzou 81 • 5-17, 2-7 SEC

			Total	3-Ptr		Reb	oun	ds .							
##	Player		FG-FGA	FG-FGA	FT-FTA	Off	Def	Tot	PF	TP	Α	то	Blk	Stl	Min
13	Schuchts, Hannah	*	2-4	0-1	1-1	2	7	9	2	5	0	3	4	0	31
22	Roundtree, Jordan	*	2-9	0-3	2-2	1	8	9	3	6	3	2	0	1	41
23	Smith, Amber	*	8-13	1-2	5-6	3	6	9	1	22	3	1	0	0	36
24	Chavis, Jordan	*	2-4	2-4	2-2	0	0	0	5	8	3	0	0	1	14
33	Blackwell, Aijha	*	5-12	0-2	4-7	4	4	8	3	14	2	6	0	0	30
10	Green, Nadia		4-5	0-0	1-1	2	1	3	1	9	0	0	0	0	16
11	Troup, Haley		1-6	1-3	0-0	0	3	3	1	3	5	3	0	0	31
12	Brown, Elle		0-0	0-0	0-0	0	0	0	2	0	0	1	0	0	1
43	Frank, Hayley		5-9	2-4	2-2	0	4	4	1	14	0	3	0	1	26
	Team					0	2	2				1			
	Totals		29-62	6-19	17-21	12	35	47	19	81	16	20	4	3	226
1st	- FG %: 6-11 54.5% 2n 3FG %: 2-6 33.3% FT %: 5-5 100.0%	d: 5-16 2-5 4-4	31.3% 40.0% 100.0%	3rd: 10-14 1-3 3-5	71.4% 33.3% 60.0%	4th:	5-1: 1-2 4-5	5	5.5% 0.0% 0.0%	Game	e: 29- 6-: 17-	19	46.8% 31.6% 81.0%		Deadball ebounds 1,1

Officials: Felicia Grinter, Bryan Enterline, Bill Larance Technical fouls: AR-None. Mizzou-None. Attendance: 3531

Score by periods	1st	2nd	3rd	4th	ОТ	Total	1	In	Off	2nd	Fast		
AR	10	17	24	23	11	85	Points	Paint	T/0	Chance	Break	Bench	
Mizzou	19	16	24	15	7	81	AR MU-W	26 38	22 8	13	4	9 26	
Image: Non-W         Image: Non-W<													

Largest lead - AR by 4 OT-02:08, MU-W by 13 4th-05:35. AR led for 05:49, MU-W led for 35:53, Game was tied for 03:18.

### Official Basketball Box Score -- Game Totals -- Final Statistics Kentucky vs AR

### 02/09/20 3:00 pm at Fayetteville, AR

. .

# Kentucky 85 • 18-5,7-4 SEC

			Total	3-Ptr		Rel	ooun	ds							
##	Player		FG-FGA	FG-FGA	FT-FTA	Off	Def	Tot	PF	TP	Α	то	Blk	Stl	Min
03	KeKe McKinney	f	1-3	1-2	0-0	1	3	4	3	3	0	0	4	1	32
21	Ogechi Anyagaligbo	f	1-2	0-0	0-0	2	2	4	1	2	1	0	0	0	10
01	Sabrina Haines	g	2-7	2-4	0-0	1	0	1	1	6	2	1	0	2	33
10	Rhyne Howard	g	7-21	1-10	5-7	0	3	3	4	20	2	3	0	2	26
32	Jaida Roper	g	4-9	1-4	0-0	0	3	3	4	9	6	0	0	0	35
05	Blair Green		1-3	0-2	0-0	0	1	1	1	2	1	0	0	1	6
12	Amanda Paschal		1-2	1-1	2-2	0	0	0	3	5	0	0	0	0	19
14	Tatyana Wyatt		3-3	0-0	0-2	0	1	1	2	6	0	2	0	0	12
15	Chasity Patterson		11-18	5-7	5-5	1	3	4	4	32	1	1	0	1	27
	Team					2	0	2							
	Totals		31-68	11-30	12-16	7	16	23	23	85	13	7	4	7	200
1st	- FG %: 9-17 52.9% 2nd: 3FG %: 3-5 60.0% FT %: 0-0 0.0%	6-16 0-7 2-2	37.5% 0.0% 100.0%	3rd: 6-17 3-8 4-8	35.3% 37.5% 50.0%	4th	10-1 5-1 6-6	0 5	5.6% 0.0% 0.0%	Game	2: 31- 11- 12-	30 3	45.6% 36.7% 75.0%		Deadball ebounds 2,1

#### AR 103 • 19-5,7-4 SEC

			Total	3-Ptr		Reb	oun	ds							
##	Player		FG-FGA	FG-FGA	FT-FTA	Off	Def	Tot	PF	TP	Α	то	Blk	Stl	Min
24	THOMAS, Taylah	f	5-6	0-0	3-3	2	5	7	2	13	0	1	0	0	25
02	TOLEFREE, Alexis	g	9-15	5-10	7-7	0	7	7	0	30	2	3	1	1	33
23	RAMIREZ, Amber	g	3-6	2-4	0-0	0	4	4	2	8	5	1	0	1	35
33	DUNGEE, Chelsea	g	8-12	4-4	4-4	1	4	5	3	24	3	3	0	0	29
43	DANIELS, Makayla	g	3-7	1-1	2-4	0	2	2	3	9	3	2	0	0	25
00	GAULDEN, A'Tyanna		3-6	1-1	2-3	0	2	2	3	9	5	2	0	1	15
04	BARNUM, Erynn		0-1	0-0	0-0	1	2	3	0	0	0	1	1	0	7
10	WILLIAMS, Kiara		2-2	0-0	1-1	0	0	0	1	5	0	0	1	0	8
13	SPANGLER, Grayce		0-0	0-0	0-0	0	0	0	0	0	0	0	0	0	1
25	OBERG, Destinee		0-0	0-0	0-0	0	0	0	0	0	0	0	0	0	1
52	DOUMBIA, Rokia		2-4	1-1	0-0	0	3	3	4	5	1	0	0	1	21
	Team					2	2	4				1			
	Totals		35-59	14-21	19-22	6	31	37	18	103	19	14	3	4	200
1s		7-17 3-7 2-3	41.2% 42.9% 66.7%	3rd: 12-16 5-5 4-4	5 75.0% 100.0% 100.0%	4th:	8-13 3-5 13-1	61	6.7% 0.0% 6.7%	Gam	e: 35- 14- 19-	21	59.3% 66.7% 86.4%	R	Deadball ebounds 4,1

Officials: Laura Morris,Karen Preato,Dee Kantner Technical fouls: Kentucky-None. AR-None. Attendance: 5638 2019-20 Women's Basketball. Round: 0. Arkansas vs Kentucky. Played at Bud Walt

2019-20 Women's basketball.	lound	. U. AI	Kalisc	15 V 5 P	centucky.	Flayeu at buu v	rait		
Score by periods	1st	2nd	3rd	4th	Total	1	In	Off	2nd
Kentucky	21	14	19	31	85	Points	Paint	T/0	Chance
AR	19	19	33	32	103	UK AR	28 36	9 13	5 12



- ATA

Fast Break Bench 4 45 19 19

Score tied - 4 times. Lead changed - 5 times.

#### Player FG-FGA FG-FGA FT-FTA ## Ariyah Copeland 22 1-4 0-0 Jasmine Walker Megan Abrams 3-8 0-7 1-4 0-1 40 01 g g 2-4 2-8 0-0 1-3 02 Amber Richardson 03 Jordan Lewis g 0-2 1-6 0-2 04 Cierra Johnson Hannah Barber 05

03	Jordan Lewis		g	2-0	1 1.	- 5	0-1	1 1	T	- 21	0	5	υ		. <b>1</b>	1	14
04	Cierra Johnson			1-6	0-	-2	1-2	1	4	5	3	3	0	1	1	0	18
05	Hannah Barber			0-2	0-	-0	0-0	0	0	0	1	0	2	2	0	0	12
12	Allie Craig Cruce			0-2	0-	-2	0-0	0	1	1	0	0	0	2	0	0	7
23	Brittany Davis			3-6	1-	-4	2-2	0	1	1	2	9	1	2	0	0	24
24	De'Sha Benjamin			4-7	2-	-3	0-0	0	3	3	1	10	1	2	0	0	22
25	Ashley Knight			1-2	0-	-0	0-0	2	3	5	3	2	0	0	1	0	13
	Team							0	3	3							
	Totals			17-56	5-	19	9-16	13	34	47	17	48	7	21	5	1	200
	- FG %: 3-18 16.7% 3FG %: 1-6 16.7% FT %: 0-1 0.0%		1-13 0-4 2-4	7.7% 0.0% 50.0%		6-15 3-6 4-4	40.0% 50.0% 100.0%	4th:	7-10 1-3 3-7	3	0.0% 3.3% 2.9%	Game:	17- 5-: 9-:	19	30.4% 26.3% 56.3%		Deadball Lebounds 2
Offic	cials: Dawn Marsh, Billy	/ Smit	h,Dou	glas Knigł	nt												

Technical fouls: AR-None. Alabama-None.

Attendance: 1857 2019-20 Women's Basketball. Round: 0. Alabama vs Arkansas. Played at Coleman C

				In		Total	4th	3rd	2nd	1st	Score by periods
		Chance		Paint	Points	66	18	15	18	15	AR
14 15 2 24	2	6	25 4	20	AR BAMA	48	18	19	4	7	Alabama
		7 6	25 4	18 20	AR BAMA			19	4	7	-

AR led for 35:55. BAMA led for 03:06. Game was tied for 00:59.

### Official Basketball Box Score -- Game Totals -- Final Statistics South Carolina vs AR 02/06/20 7:30 pm at Fayetteville, AR

Pebounde

#### South Carolina 86 • 22-1,10-0 SEC Total 3-Dtr

			TOLAT	J-PU		, rer	Jouri	ius .							
##	Player		FG-FGA	FG-FGA	FT-FTA	Off	Def	Tot	PF	TP	Α	то	Blk	Stl	Min
04	Aliyah Boston	f	7-8	0-0	4-4	6	9	15	2	18	1	1	7	2	30
21	Mikiah Herbert Harri	f	11-19	1-3	2-2	3	6	9	2	25	3	2	1	0	32
01	Zia Cooke	g	5-14	0-4	4-5	0	6	6	0	14	3	3	0	0	31
12	Brea Beal	g	2-7	1-3	0-0	3	3	6	1	5	1	1	0	0	17
52	Tyasha Harris	g	3-10	2-5	1-1	0	5	5	2	9	5	5	0	0	38
03	Destanni Henderson		4-9	1-4	0-0	2	4	6	2	9	4	0	0	0	21
05	Victaria Saxton		1-5	0-0	2-3	3	1	4	4	4	1	0	0	2	18
24	Lele Grissett		1-2	0-0	0-0	0	0	0	1	2	0	1	1	0	13
	Team					2	4	6							
	Totals		34-74	5-19	13-15	19	38	57	14	86	18	13	9	4	200
1st	- FG %: 11-22 50.0% 2nd: 3FG %: 3-8 37.5% FT %: 1-1 100.0%	7-16 1-5 5-5	43.8% 20.0% 100.0%	3rd: 8-19 1-3 4-4	42.1% 33.3% 100.0%	4th:	8-13 0-3 3-5	: (	7.1% 0.0% 0.0%	Gam	e: 34- 5- 13-	19	45.9% 26.3% 36.7%	R	Deadball ebound: 1

#### AR 65 • 18-5,6-4 SEC

AL	05 • 10-5,0-4 36	L													
			Total	3-Ptr		Reb	oun	ds							
##	Player		FG-FGA	FG-FGA	FT-FTA	Off I	Def	Tot	PF	TP	Α	то	Blk	Stl	Min
24	THOMAS, Taylah	f	1-1	0-0	0-0	1	1	2	3	2	0	1	1	0	21
02	TOLEFREE, Alexis	g	4-13	1-6	4-4	0	3	3	1	13	2	2	1	1	36
23	RAMIREZ, Amber	g	3-11	2-5	0-0	1	2	3	2	8	4	0	1	0	36
33	DUNGEE, Chelsea	g	7-25	2-6	0-0	1	6	7	3	16	1	2	1	3	35
43	DANIELS, Makayla	g	3-5	1-2	0-1	0	1	1	0	7	2	2	0	2	19
00	GAULDEN, A'Tyann	a	3-6	0-1	0-0	0	2	2	2	6	1	1	0	1	21
04	BARNUM, Erynn		1-6	1-1	0-0	1	1	2	0	3	0	1	2	0	13
10	WILLIAMS, Kiara		1-1	0-0	1-1	1	1	2	0	3	0	0	1	0	6
52	DOUMBIA, Rokia		3-5	0-0	1-1	1	1	2	3	7	0	0	0	0	13
	Team					4	3	7				1			
	Totals		26-73	7-21	6-7	10	21	31	14	65	10	10	7	7	200
1st	- FG %: 7-19 36.8% 3FG %: 3-4 75.0% FT %: 0-0 0.0%	2nd: 7-14 2-5 0-1	50.0% 40.0% 0.0%	3rd: 6-25 1-6 3-3	24.0% 16.7% 100.0%	4th:	6-15 1-6 3-3	16	0.0% 5.7% 0.0%	Gam	e: 26- 7-: 6-	21 3	35.6% 33.3% 35.7%		Deadball ebounds 0,1

Officials: Roy Gulbeyan,Cameron Inouye,Tina Napier Technical fouis: South Carolina-Mikiah Herbert Harri. AR-DOUMBIA, Rokia. Attendance: 2452 2019-20 Women's Basketball. Round: 0. Arkansas vs South Carolina. Played at Bu

Score by periods	1st	2nd	3rd	4th	Total	1	In	Off	
Cauth Caualina	26	20	21	10	96	Points	Paint	T/O	

Score by periods	1st	2nd	3rd	4th	Total		In	Off	2nd	Fast	
South Carolina	26	20	21	19	86	Points	Paint	T/0	Chance	Break	Benc
AR	17	16	16	16	65	USC AR	50 28	14 15	24 9	11	15 19
Last FG - USC 4th-00:24, AR 4th-0 Largest lead - USC by 23 4th-09:00	ə, ar n								- 0 times ged - 0 ti		

JSC led for 39:10. AR led for 00:00. Game was tied for 00:50.

Last FG - UK 4th-00:55, AR 4th-00:45, Largest lead - UK by 3 1st-07:49, AR by 18 3rd-00:51. UK led for 08:27. AR led for 28:51. Game was tied for 02:32.

# ONE/



# Official Basketball Box Score -- Game Totals -- Final Statistics AR vs Ole Miss 02/16/20 2:00 pm at Oxford, MS

Rebounds



# **#SIDEBYSIDE**

### Official Basketball Box Score -- Game Totals -- Final Statistics Tennessee vs AR 02/20/20 6:00 pm at Fayetteville, AR



AR 108 • 20-5,8-4 SEC Total 3-Ptr FG-FGA FG-FGA FT-FTA Off Def Tot PF TP A TO Blk Stl Min ## Player

24	THOMAS, Taylah		f	3-4	0-0	0-0	0	5	5	4	6	0	0	0	0	21
02	TOLEFREE, Alexis		g	4-6	2-3	9-10	0	2	2	2	19	2	0	0	0	27
23	RAMIREZ, Amber		g	6-8	3-5	2-2	0	4	4	2	17	0	1	0	1	34
33	DUNGEE, Chelsea		g	6-12	0-2	6-6	0	5	5	1	18	1	1	0	1	26
43	DANIELS, Makayla		g	4-6	1-2	1-2	0	2	2	4	10	4	2	1	1	17
00	GAULDEN, A'Tyanr	na		5-8	1-1	2-2	0	0	0	1	13	4	3	0	1	20
01	DAVIS, Marquesha			0-1	0-0	3-4	1	1	2	0	3	0	0	0	0	8
04	BARNUM, Erynn			2-2	0-0	0-0	0	2	2	1	4	0	0	0	0	6
10	WILLIAMS, Kiara			3-4	0-0	0-0	0	0	0	0	6	0	0	0	0	7
13	SPANGLER, Grayce	Э		0-0	0-0	0-0	0	0	0	0	0	0	2	0	0	5
22	HUGHES, Avery			1-1	0-0	0-0	0	0	0	0	2	0	0	0	0	3
25	OBERG, Destinee			1-2	0-0	2-2	0	1	1	0	4	0	0	0	0	6
52	DOUMBIA, Rokia			3-5	0-0	0-0	3	8	11	0	6	6	0	1	2	20
	Team						1	2	3							
	Totals			38-59	7-13	25-28	5	32	37	15	108	17	9	2	6	200
Ole	e Miss 64 • 7-18,0	)-12	SEC		3-Ptr		Dak	ouno								-
				Total									-			
##	Player				FG-FGA			Def '		PF	TP			Blk		Min
32	Iyanla Kitchens		f	5-7	0-0	5-8	2	6	8	2	15	1	0	1	0	22
02	Mimi Reid		g	4-7	1-1	4-6	2	1	3	2	13	5	1	1	1	39
20	Jayla Alexander		g	3-12	0-4	1-2	0	3		2	7	5	1	0	1	38
21	Taylor Smith		g	7-10	2-2	1-2	2	0	2	5	17	1	4	0	0	27
31	Deja Cage		g	2-17	0-8	0-0	0	4		3	4			1	0	37
11	Tootie Rankin			0-0	0-0	0-0	0	0	0	3	0	0	0	0	0	11
13	Dominique Banks			4-10	0-0	0-0	1	2	3	2	8 0	0	1	1	0	18
25	Bryn Parker			0-0	0-0	0-0	0	-		-			0	0	0	4
44	Torri Lewis			0-0	0-0	0-0	0	0	0	0	0	0	2	0	0	4
_	Team			25-63	3-15		2	2	4	10		15	13	4	2	
						11-18	9	18	27	19	64	15				200
	Totals			23-05	5 15	11 10			- ' '		• •		10	4	2	
	IOTAIS - FG %: 10-14 71.4% 3FG %: 3-6 50.0% FT %: 0-0 0.0% cials:	2nd:	6-19 0-7 2-2	31.6% 0.0% 100.0%	3rd: 5-15 0-1 6-12	33.3% 0.0%	-	4-15 0-1 3-4	2	5.7% 0.0% 5.0%		e: 25- 3-:	63 15	+ 39.7% 20.0% 61.1%		Deadball ebounds 4

Technical fouls: AR-None. Ole Miss-None. Attendance: 1383 2019-20 Women's Basketball. Round: 0. Arkansas vs Ole Miss. Played at The Pavi

 Score by periods
 1st
 2nd
 3rd
 4th
 Total

 AR
 32
 26
 25
 25
 108

 Ole Miss
 23
 14
 16
 11
 64

Last FG - AR 4th-00:32, OM 4th-02:28. Largest lead - AR by 44 4th-00:32, OM None.

AR led for 38:33. 0	DM led for 00:00. Game	was tied for 01:27.

	$\mathbf{D}$			Box Scor AR v: 0 4:00 p	s Florid	a				CS				٩	
AR	80 • 21-6,9-5 SEC	2													
	Disusa		Total	3-Ptr FG-FGA	CT CTA		oun		PF	ТР		то	Blk	cul	Min
##	Player THOMAS, Tavlah	,	3-5	0-0	1-1	2	2	4	1	7	A	0	<u>DIK</u>	5u	25
24 02	TOLEFREE, Alexis	f	2-7	1-4	2-2	2	2	5	3	7	1	4	0	1	29
23	RAMIREZ, Amber	g	6-11	5-7	0-0	2	1	1	0	17	1	4	1	0	37
23 33	DUNGEE, Chelsea	g	4-16	1-4	3-5	0	7	7	3	12	1	3	0	1	30
33 43	DANIELS, Makayla	g	1-5	0-1	2-2	0	0	ó	2	4	3	2	0	2	16
00	GAULDEN, A'Tyann		6-9	0-3	5-6	0	3	3	1	17	4	0	0	0	24
01	DAVIS, Marquesha	4	0-0	0-0	0-0	Ő	0	0	0	0	0	0	0	0	0+
10	WILLIAMS, Kiara		4-5	0-0	1-1	3	1	4	0	9		3		1	15
52	DOUMBIA, Rokia		3-5	1-3	0-0	1	6	7	Ő	7	1	1	0	2	24
52	Team			10		0	1	1	Ū		-	-	Ū	-	
	Totals		29-63	8-22	14-17	8	24	32	10	80	12	16	3	8	200
1st	- FG %: 7-14 50.0% 2 3FG %: 0-2 0.0% FT %: 2-3 66.7%	nd: 10-20 2-7 2-2	50.0% 28.6% 100.0%	3rd: 5-12 2-6 4-4	41.7% 33.3% 100.0%	4th:	7-1 4-7 6-8	5	1.2% 7.1% 5.0%	Gam	e: 29 8- 14	22	46.0% 36.4% 82.4%		Deadball ebounds 2

### Florida 83 • 15-12,6-8 SEC

	///dd 05 0 15 12/0 0 0														
			Total	3-Ptr			oun								
##	Player		FG-FGA	FG-FGA	FT-FTA	Off	Def	Tot	PF	TP	Α	TO	Blk	Stl	Min
12	Zada Williams	f	6-10	0-0	0-0	2	8	10	0	12	0	0	0	0	28
01	Kiara Smith	g	10-18	0-3	6-6	2	1	3	0	26	4	2	1	5	35
03	Lavender Briggs	g	8-16	2-4	2-3	2	2	4	0	20	2	5	0	2	34
14	Kristina Moore	g	1-7	0-0	1-4	3	6	9	3	3	1	1	0	0	20
15	Nina Rickards	g	1-3	0-1	0-0	1	2	3	2	2	1	3	0	1	18
11	Emanuely de Oliveira		4-6	3-3	0-0	1	2	3	4	11	1	3	0	1	17
22	Brylee Bartram		0-3	0-3	0-0	0	0	0	2	0	1	0	0	1	10
25	Faith Dut		0-1	0-0	0-0	2	0	2	0	0	0	0	0	1	12
32	Ariel Johnson		4-9	1-3	0-0	1	5	6	3	9	3	3	0	1	26
	Team					4	1	5							
	Totals		34-73	6-17	9-13	18	27	45	14	83	13	17	1	12	200
1st	- FG %: 11-21 52.4% 2nd: 3FG %: 2-5 40.0%	8-19 2-5	42.1% 40.0%	3rd: 7-19	36.8% 25.0%	4th:			7.1%	Game			46.6%		Deadbal
	FT %: 2-3 66.7%	2-5 3-6	40.0% 50.0%	1-4 2-2	100.0%		1-3 2-2		3.3% D.0%		6- 9-		35.3% 69.2%		tebound 1
Offic	FT %: 2-3 66.7%				100.0%		2-2	10	0.0%		9-	13	69.2%		1

Officials: Frank Seratore,Katie Lukanich,Mark Zentz Technical fouls: AR-None. Florida-None. Attendance: 1749 2019-20 Women's Basketball. Round: 0. Arkansas vs Florida. Played at Exactech

Score by periods	1st	2nd	3rd	4th	Total		In	Off	2nd	Fast	
AR	16	24	16	24	80	Points	Paint	T/0	Chance		
Florida	26	21	17	19	83	AR UF	34 52	13 21	12	14 16	33 20
Last FG - AR 4th-01:15, UF 4t	h-00:55.				Sco	ore tied	- 0 times				

Last FG - AR 4th-01:15, UF 4th-00:55. Largest lead - AR None, UF by 14 1st-05:07. AR led for 00:00. UF led for 39:15. Game was tied for 00:45.

Lead changed - 0 times.

 Off
 2nd
 Fast

 T/O
 Chance
 Break

 23
 7
 10

 12
 8
 4

Score tied - 4 times. Lead changed - 0 times.

Bench 38 8

AR 83 • 21-7,9-6 SEC

In In Paint 42 30

Points AR OM

			Total	3-Ptr		Ret	ooun	ds							
##	Player		FG-FGA	FG-FGA	FT-FTA	Off	Def	Tot	PF	TP	Α	то	Blk	Stl	Min
00	Rennia Davis	f	8-21	1-6	1-1	3	5	8	2	18	3	3	0	1	38
12	Rae Burrell	f	8-13	1-2	4-5	3	6	9	4	21	3	5	0	0	32
21	Lou Brown	f	1-3	0-2	2-2	2	5	7	4	4	1	3	1	0	27
20	Tamari Key	с	3-8	0-0	0-0	3	0	3	0	6	0	2	2	0	20
13	Jazmine Massengill	g	3-5	0-1	0-0	0	5	5	1	6	3	4	2	1	25
05	Kamera Harris		0-1	0-0	0-0	0	0	0	0	0	1	0	0	1	4
10	Jessie Rennie		3-4	3-4	0-0	1	1	2	0	9	1	0	0	0	13
11	Kasiyahna Kushkituah		0-1	0-0	0-0	0	1	1	1	0	0	0	0	0	2
15	Jaiden McCoy		1-3	0-0	0-0	1	1	2	2	2	0	0	0	1	17
25	Jordan Horston		4-7	0-2	1-1	0	6	6	4	9	4	6	0	1	22
	Team					1	2	3							
	Totals		31-66	5-17	8-9	14	32	46	18	75	16	23	5	5	200
1st		-13 1-3 0-0	30.8% 33.3% 0.0%	3rd: 10-21 0-3 1-1	47.6% 0.0% 100.0%	4th:	11-2 4-9 3-4	4	5.0% 4.4% 5.0%	Gam	e: 31- 5- 8-	17 2	47.0% 29.4% 38.9%		Deadball ebounds 0,1

AR	AR 83 • 21-5,9-4 SEC Total 3-Ptr Rebounds														
			Total	3-Ptr		Reb	oun	ds .							
##	Player		FG-FGA	FG-FGA	FT-FTA	Off	Def	Tot	PF	TP	Α	то	Blk	Stl	Min
24	THOMAS, Taylah	f	1-3	0-1	1-1	1	2	3	2	3	0	1	1	0	25
02	TOLEFREE, Alexis	g	6-22	4-14	6-7	2	5	7	1	22	3	1	0	2	36
23	RAMIREZ, Amber	g	11-20	5-9	2-2	0	3	3	1	29	2	0	0	3	38
33	DUNGEE, Chelsea	g	4-12	1-4	7-9	1	1	2	1	16	3	3	0	2	32
43	DANIELS, Makayla	g	3-6	1-1	0-0	1	1	2	2	7	1	1	0	2	27
00	GAULDEN, A'Tyanna	э	1-5	0-0	0-0	0	1	1	0	2	4	2	0	0	13
04	BARNUM, Erynn		0-0	0-0	0-0	0	0	0	2	0	0	1	0	1	2
10	WILLIAMS, Kiara		1-1	0-0	0-0	0	2	2	1	2	1	0	1	0	13
52	DOUMBIA, Rokia		1-1	0-0	0-0	2	3	5	2	2	0	1	0	2	14
	Team					3	3	6				1			
	Totals		28-70	11-29	16-19	10	21	31	12	83	14	11	2	12	200
1st	- FG %: 7-17 41.2% 2 3FG %: 2-6 33.3% FT %: 2-3 66.7%	nd: 6-15 2-8 1-1	40.0% 25.0% 100.0%	3rd: 9-25 5-11 2-2		4th:	6-13 2-4 11-13	50	5.2% ).0% 1.6%	Game	11-	29	40.0% 37.9% 84.2%		Deadball ebounds 2,1

Officials: Roy Gulbeyan,Brian Hall,Felicia Grinter Technical fouls: Tennessee-None. AR-None. Attendance: 3023 2019-20 Women's Basketball. Round: 0. Arkansas vs Tennessee. Played at Bud Wal

Score by periods	1st	2nd	3rd	4th	Total		In	Off	2nd	Fast	
Tennessee	16	9	21	29	75	Points	Paint	T/0	Chance		Bench
AR	18	15	25	25	83	UT AR	42 18	10 26	8	14 15	20 6
Last FG - UT 4th-00:15, AR 4th-02	:43.					Sco	ore tied	- 3 times			

Largest lead - UT by 6 1st-08:05, AR 40102.43. UT led for 06:40. AR led for 30:02. Game was tied for 03:18.



# Official Basketball Box Score -- Game Totals -- Final Statistics AR vs Mississippi St. 02/27/20 8:00 pm at Starkville, MS

- ALA

AR 83 • 21-7,9-6 SEC														
		Total	3-Ptr		Reb	ound	ds							
## Player		FG-FGA	FG-FGA	FT-FTA	Off I	Def '	Tot	PF	TP	Α	то	Blk	Stl	Min
24 THOMAS, Taylah	f	2-4	1-2	2-2	1	3	4	2	7	2	2	0	0	24
02 TOLEFREE, Alexis	g	10-18	4-10	6-6	2	6	8	3	30	0	3	1	4	35
23 RAMIREZ, Amber	g	6-10	6-10	0-0	0	2	2	0	18	1	1	0	0	34
33 DUNGEE, Chelsea	g	1-13	0-4	2-4	0	3	3	1	4	0	1	0	1	32
43 DANIELS, Makayla	g	4-9	0-2	1-1	0	2	2	3	9	5	2	0	4	22
00 GAULDEN, A'Tyanna		5-8	0-0	1-2	0	1	1	2	11	2	3	0	1	18
10 WILLIAMS, Kiara		2-2	0-0	0-0	2	1	3	1	4	0	0	1	0	16
52 DOUMBIA, Rokia		0-0	0-0	0-0	0	0	0	2	0	2	1	0	0	19
Team					0	2	2							
Totals		30-64	11-28	12-15	5	20	25	14	83	12	13	2	10	200
1st - FG %: 11-20 55.0% 2nd: 3FG %: 3-6 50.0% FT %: 1-2 50.0%	7-18 3-7 0-0	38.9% 42.9% 0.0%	3rd: 5-14 3-8 2-4	35.7% 37.5% 50.0%	4th:	7-12 2-7 9-9	21	3.3% 3.6% 0.0%	Gam	e: 30- 11- 12-	28 3	46.9% 39.3% 30.0%		eadball ebounds 1
Mississippi St. 92 • 24-	5,12	-3 SEC	2.0											

			Total	3-Ptr		Reb	oun	ds .							
##	Player		FG-FGA	FG-FGA	FT-FTA	Off	Def	Tot	PF	TP	Α	то	Blk	Stl	Min
04	Jessika Carter	f	9-12	0-0	3-3	3	8	11	2	21	1	2	2	1	39
55	Chloe Bibby	f	5-8	1-4	0-0	1	5	6	2	11	2	1	2	1	26
01	Myah Taylor	g	1-2	0-0	1-1	1	2	3	2	3	7	3	0	3	24
03	Aliyah Matharu	g	7-14	4-9	0-0	0	7	7	3	18	4	2	0	0	38
24	Jordan Danberry	g	7-11	0-0	5-6	0	2	2	1	19	5	6	0	1	34
02	Andra Espinoza-Hunte		5-9	1-5	2-2	1	1	2	2	13	3	0	0	0	23
05	Rickea Jackson		3-8	0-0	1-1	1	3	4	1	7	0	1	0	0	16
11	Xaria Wiggins		0-0	0-0	0-0	0	0	0	0	0	0	0	0	0	0+
20	Yemiyah Morris		0-0	0-0	0-0	0	1	1	0	0	0	1	0	0	0+
	Team					0	2	2							
	Totals		37-64	6-18	12-13	7	31	38	13	92	22	16	4	6	200
1st	- FG %: 11-19 57.9% 2nd: : 3FG %: 2-8 25.0% FT %: 0-0 0.0%	11-17 2-5 3-3	64.7% 40.0% 100.0%	3rd: 10-18 1-3 5-6	3 55.6% 33.3% 83.3%	4th:	5-10 1-2 4-4	50	0.0% 0.0% 0.0%	Gam	e: 37- 6- 12-	18	57.8% 33.3% 92.3%		Deadball ebounds 1
Offic	cials: Metta Christensen, Billy	Smit	h.Dee Kar	ntner											

Officials: Metta Christensen,Billy Smith,Dee Kantner Technical fouls: AR-None. Mississippi St.-None. Attendance: 7256 2019-20 Women's Basketball. Round: 0. Arkansas vs Mississippi St.. Played at H

Score by periods	1st	2nd	3rd	4th	Total		In	Off	2nd	Fast	
AR	26	17	15	25	83	Points	Paint	T/0	Chance	Break	Bench
Mississippi St.	24	27	26	15	92	AR MSU	34 56	21 17	8 12	12	15 20
Last FG - AR 4th-01:42, MS		, 21 34	4-06-0	11					- 9 times		

AR led for 07:19. MSU led for 29:06. Game was tied for 03:35.

1	MSU	20	17	12	12	
			e tied - 9 change			



# Official Basketball Box Score -- Game Totals -- Final Statistics LSU vs AR 03/01/20 1:00 pm at Fayetteville, AR

### LSU 71 • 19-9,9-7 SEC

LS	0 /1 • 19-9,9-7 SEC													
			Total	3-Ptr		Rebo	ounds							
##	Player		FG-FGA	FG-FGA	FT-FTA	Off D	ef To	t PF	TP	Α	то	Blk	Stl	Min
00	Awa Trasi	f	6-11	0-4	1-2	5	3 8	3 4	13	1	2	0	1	32
24	Faustine Aifuwa	с	4-15	0-0	0-6	5	5 10	) 4	8	1	2	7	0	33
01	Jailin Cherry	g	8-15	0-3	0-2	6	4 10	2	16	2	2	0	1	40
03	Khayla Pointer	g	3-9	1-4	6-8	0	1 1	1 1	13	4	2	0	2	39
13	Jaelyn Richard-Harri	g	2-5	1-3	6-6	1	1 2	2 4	11	4	1	0	0	27
02	Tiara Young		0-2	0-0	0-0	0	1 1	L 0	0	0	1	0	0	9 5
12	Mercedes Brooks		2-3	0-0	2-2	3	1 4	1 2	6	0	0	0	0	5
21	Domonique Davis		1-3	0-0	0-0	0	0 0	0 1	2	0	0	1	1	6
23	Karli Seay		0-2	0-0	0-0	0	0 0	0 1	0	0	1	0	0	4
32	Jalaysha Thomas		1-1	0-0	0-0	0	2 2	2 1	2	0	0	1	0	5
	Team					2	1 3	3						
	Totals		27-66	2-14	15-26	22 1	L9 41	L 20	71	12	11	9	5	200
1st	- FG %: 4-13 30.8% 2nd: 3FG %: 0-2 0.0% FT %: 4-8 50.0%	7-19 1-7 2-2	36.8% 14.3% 100.0%	3rd: 7-15 0-2 6-8	46.7% 0.0% 75.0%	4th:	1-3	47.4% 33.3% 37.5%	Gam	e: 27- 2-: 15-	14 :	40.9% 14.3% 57.7%		Deadball ebounds 6,1
AR	75 • 22-7,10-6 SEC													

### AR 75 • 22-7,10-6 SEC

			Total	3-Ptr		Reb	oun	ds							
##	Player		FG-FGA	FG-FGA	FT-FTA	Off	Def	Tot	PF	TP	Α	то	Blk	Stl	Min
24	THOMAS, Taylah	f	4-8	0-1	2-2	2	6	8	1	10	0	0	0	0	22
02	TOLEFREE, Alexis	g	5-15	2-6	5-6	0	0	0	2	17	2	1	0	1	34
23	RAMIREZ, Amber	g	2-4	2-3	2-2	0	2	2	1	8	4	2	0	1	34
33	DUNGEE, Chelsea	g	3-8	0-1	4-8	1	2	3	2	10	3	1	2	2	34
43	DANIELS, Makayla	g	1-3	1-1	4-4	1	1	2	2	7	3	2	0	1	24
00	GAULDEN, A'Tyanna	3	3-5	1-1	4-4	0	3	3	0	11	2	2	0	1	17
10	WILLIAMS, Kiara		4-7	0-0	1-4	4	0	4	4	9	0	1	1	0	18
52	DOUMBIA, Rokia		1-2	0-0	1-2	0	2	2	4	3	0	0	0	1	17
	Team					5	3	8							
	Totals		23-52	6-13	23-32	13	19	32	16	75	14	9	3	7	200
1st	- FG %: 6-17 35.3% 2 3FG %: 2-5 40.0% FT %: 2-4 50.0%	nd: 7-12 2-4 4-4	58.3% 50.0% 100.0%	3rd: 5-11 1-2 9-12	50.0%	4th:	5-12 1-2 8-12	51	1.7% 0.0% 5.7%	Game	23 6- 23-	13 4	44.2% 46.2% 71.9%		Deadball lebounds 5,3

Officials: Carla Fountain,Luis Gonzalez,Karen Preato Technical fouls: LSU-None. AR-TOLEFREE, Alexis; TEAM. Attendance: 4402 2019-20 Women's Basketball. Round: 0. Arkansas vs LSU. Played at Bud Walton Ar

1st	2nd	3rd	4th	Total		In	Off	2nd	Fast	
12	17	20	22	71	Points	Paint	T/0		Break	Bench
16	20	20	19	75	AR	34 32	12	24 19	8 14	10 23
	12	12 17	12 17 20	12 17 20 22	12 17 20 22 <b>71</b>	12 17 20 22 71 Points LSU	12 17 20 22 71 Points Paint LSU 34	12 17 20 22 71 Points Paint T/O LSU 34 12	12 17 20 22 71 Points Paint T/O Chance LSU 34 12 24	12         17         20         22         71         Points         Paint         T/O         Chance         Break           16         20         20         10         75         Image: Second Se

Largest lead - LSU by 2 1st-09:41, AR by 8 3rd-05:29. LSU led for 02:46. AR led for 35:42. Game was tied for 01:32.

Lead changed - 5 times.

- ACA