NOVEMBER (All TIMES CT) MISSISSIPPI VALLEY STATE **SECN Plus** 6:30 pm **SECN Plus** 5:00 pm 28 **Sat NORTH TEXAS** Fayetteville, Ark. • Bud Walton Aren (All TIMES CT) **UT ARLINGTON SEC Network** 9:00 pm 5 Sat LIPSCOMB **SECN Plus** Fayetteville, Ark. TBA Tues at Tulsa 7:00 pm Tulsa, Okla. • Donald W. Reynolds Cente 12 **Sat CENTRAL ARKANSAS** *5:00 pm **SECN Plus** Favetteville, Ark. • Bud Walton Ark lan Richardson Court *-Tentative **ORAL ROBERTS SEC Network** 2:00 pm Fayetteville, Ark. • Bud Walton A 22 Tues **ABILENE CHRISTIAN SECN Plus** 7:00 pm TBA 30 Wed TRA Auburn Auburn, Ala. • Auburn Arena (All TIMES CT) MISSOURI * **TBA** TBA Sat 6 Sat at Tennessee * TBA TBA Knoxville, Tenn. • Thompson-Bolina Aren 9 GEORGIA* TBA TBA Sat. at LSU * TBA TBA Wed Baton Rouge, La. • Pete Maravich Assembly Center TBA TBA at Alabama TBA TBA AUBURN Favetteville Ark • Rud Walton A 23 Sat at Vanderbilt * TBA TBA Nashville Tenn • Memorial Gymnasi TBA TBA OLE MISS * Favetteville Ark • Rud Walton Are Richardson Court at Oklahoma State % TBA TBA tillwater, Okla. • Gallagher-Iba Arena , Sutton Court (All TIMES CT) MISSISSIPPI STATE ' TBA TBA Favetteville, Ark. • Bud Walton Al Richardson Court Sat Alm TEXAS A&M * TBA TBA Fayetteville, Ark. • Bud Walton Arena/Nolai Tues at Kentucky TBA TBA Lexington, Ky. • Rupp Arei 13 Sat TBA TBA at Missouri Columbia, Mo. • Mizzou Area TBA TBA 16 Tues FLORIDA Favetteville Ark • Rud Walto Richardson Court For Openers TBA 20 Sat at Texas A&M TBA ÁľM Bryan-College Station TBA TBA ALABAMA Fayetteville, Ark ichardson Court 27 Sat LSU * TBA Fayetteville, Ark. • Bud Walton A (All TIMES CT) TBA at South Carolina *

% – SEC/Big 12 Challenge *- SEC Game II HOME GAMES IN CAPS

SEC CHAMPIONSHIP

ARKANSAS BASKETBALI 1994 1995 **NATIONAL** NATIONAL **CHAMPION RUNNER-UP** FOURS EIGHTS

ARKANSA!

MISSISSIPPI VALLEY STATE DELTA DEVILS AT

Nov. 25, 2020 • Wednesday • 7:00 pm • Fayetteville, Ark. • Bud Walton Arena (19,200)/Nolan Richardson Court



ARKANSAS RAZORBACKS

Eric Musselman (San Diego '87)

Lindsey Hunter (Jackson State '93)

MISSISSIPPI VALLEY DELTA DEVILS

OVERALL 0-0 SEC 0-0

at UA: 20-12 (2nd) Collegiate: 130-46 (6th)

OVERALL O-O SWAC O-O at MVSU: 3-27 (2nd) Overall: Same

XM: 390 • Sirius: --

Online Channel: 980

4.767

75.8

69.6


+6.2

SEC NETWORK PLUS ESPT Brett Dolan (PxP) Manny Watkins (Analyst) SATELLITE RADIO

RAZORBACK LEARFIELD/IMG COLLEGE Chuck Barrett (PxP)

SiriusXM Matt Zimmerman (Analyst) LIVE STATS / WATCH SEC NETWORK ONLINE

www.Arkansas.StatBroadcast.com



2019-20 STAT

COMPARISON

Scorina Off.

Scoring Def.

Scoring Margin

68.3

89.7

-21.4

Versus MVSU

· This will be the sixth meeting between Arkansas and Mississippi Valley State all taking place in Fayetteville -and first since 2011-12. The Razorbacks own a 5-0 advantage in the series.

LAST TIME THEY MET - Nov. 30, 2011 - Fayetteville

- Mardracus Wade scored a career-high 20 points to lead Arkansas to a 97-64 victory over Mississippi Valley State at Bud Walton Arena.
- The Razorbacks led the whole way, making 59.3 percent of their field goal attempts, including 11 of 23 from beyond the arc.
- Wade scored 15 points by intermission, giving Arkansas a 47-30 halftime lead.
- Julysses Nobles added 16 points for the Razorbacks while Devonta Abron scored 13 and BJ Young and Rickey Scott each added 11.
- Terrence Joyner and Cor-J Cox each scored 15 points to lead the Delta Devils.
- · While the majority of their points came from its guards, the Razorbacks dominated int he interior and scored 34 points in the paint with 20 second-chance points.

Season 98 for Razorbacks

 Arkansas opens its 98th season of basketball in 2020-21 and the second under head coach Eric Musselman.

- Overall Record 1.708-967 (.639) · All-Time SFC Record 250-230 (.529) - Bud Walton Arena All-Time Record 373-89 (.807) • Bud Walton Arena All-Time SEC Record 158-66 (.705)

TBA

- Arkansas opens the second season of the Eric Musselman era by hosting Mississippi
- The Razorbacks have won 45 straight home openers, including a 27-0 record in openers inside Bud Walton Arena. Overall, the Razorbacks have won 46 of the last
- The Razorbacks had a streak of 23 consecutive season openers end two seasons ago with an overtime loss to Texas in the 2018 ESPN Armed Forces Classic in El Paso.
- Eric Musselman is 5-0 in both home and season openers. Over the last four seasons, his season opener was also his home opener. In his first year as a collegiate head coach. Nevada opened the season with a win in Hawaii and returned to Reno to win its home opener.

#5 Recruiting Class; 3 Top Grad Transfers

- Arkansas' 2020 recruiting class was a consensus top 10 haul. The group included four, four-stars and all are Arkansas natives.
- The ranking did not include three of the top 20 graduate transfers and two players among the nation's top 50 sit-out transfers.


www.ArkansasRazorbacks.com







Arkansas SID: Mike Cawood • tmcawood@uark.edu • 479-236-2090





PRESEASON COACHES ALL-SEC 2ND TEAM



NEEDS **10 POINTS** TO REACH 1,000



Jacksonville, Ark.

Previous School

Indiana Jacksonville

New Mexico

Jonesboro HS

Jacksonville HS

Montverde Acad.

Northside HS

Northern Kv.

UT Tyler

Stetson

California

Parkview HS

Obra D. Tompkins HS

Oak Hill Acad.

Miss. Valley St.

Pos. Yr. Ht. Wt. Hometown

Fr. 6-3 180

22 Abayomi "Baybe" Iviola F R-Jr. 6-9 230 Atlanta, Ga.

F Gr.Sr. 6-7 230 Buffalo Grove, III.

G R-Jr. 6-1 195 Covington, Ga.

F Gr.Sr. 6-9 238 Pasadena, Calif.

Jr. 6-1 202 Jonesboro, Ark.

Fr. 6-6 205 Little Rock, Ark.

Fr. 6-10 245 Fort Smith, Ark.

G Gr.Sr. 6-6 175 Pickerinaton, Ohio

Fr. 6-0 175 Little Rock, Ark.

Sr. 6-8 235 Plano, Texas

F Gr.Sr. 6-7 180 Indianola, Miss.

F R-So. 7-3 247 Little Rock, Ark.

F Fr. 6-8 160 Katv. Texas

Head Coach: Eric Musselman (San Diego, 1987)

Assistant Coach:Corey Williams (Oklahoma State, 2002) Director of Student-Athlete Development: Earl Bovkins (Eastern Michigan, 1998) Director of Recruiting:Michael Musselman (San Diego, 2018)

Recruiting Coordinator: Patrick Ackerman (Detroit Mercy, 2016)

Tyson Batiste (Central Connecticut State, 2019) • Jeremiah Bonsu (Dayton, 2017) • Caleb Cline (South Dakota, 2020) • Alex Dellett (Arkansas, 2018) • Colin Donnelly (Michigan State, 2019) • Raheem Martin (Greensboro College. 2016) •

Student Assistant: Khalil Garland

Desi Sills DEZ-ee Emeka ObukweluEh-MEH-kuh Oh-Boo-Quav-Lu #22 Abayomi Iviola.....ah-Bah-YUM-ee EE-EE-oh-la ^ goes by "Baybe"Bay-Bey Anthony Ruta......R00-tuh

Jr. 6-8 210 Little Rock, Ark.

TV/RADIO ROSTER



0 • Justin **SMITH** M.S. - Operations



1 • JD NOTAE Recreation and Snort Managemen



2 • Vance JACKSON Jr. M.Ed. - Adult & Lifelong Learning



NUMERICAL ROSTER

No. Name

3

5

0 Justin Smith

JD Notae

Desi Sills

2 Vance Jackson Jr.

Moses Moody

Jaylin Williams

12 Khalen "KK" Robinson

Emeka Obukwelu

Jalen Tate

14 Brandon Kimble

23 Connor Vanover

33 Bryson Morehead

COACHES/STAFF

Graduate Assistants:

PRONUNCIATION

ROSTER BY STATE

Atlanta

Covington

ARKANSAS (7)

Moses Moody

Desi Sills

Khalen Robinson

Connor Vanover

Jaylin Williams

CALIFORNIA (1)

Vance Jackson Jr.

GEORGIA (2)

Ahavomi Iviola

JD Notae

Davonte Davis Jackson

Ethan Henderson Little

Elijah Roth (Arizona, 2020)

Ethan Henderson

4 Davonte "Devo" Davis

3 • Desi SILLS **Recreation and Sport** Management



4 • Davonte "Devo" Recreation and Sport



5 • Moses



10 • Jaylin WILLIAM Recreation and Sport





M.Ed. - Adult & Lifelong Learning



12 • Khalen "KK" **ROBINSON Recreation and Sport**



13 • Emeka **OBUKWELU** Biology/Pre-Med



KIMBLE M.S. - Operations Managment



14 • Brandon 22 • Abayomi "Baybe" IYIOLA **Business Accounting**



23 • Connor VANOVER



24 • Ethan **HENDERSON** Recreation and Sport



33 • Bryson MOREHEAD Engineering



ERIC Head Coach



David Associate Head Coach



Clay **Assistant Coach**



Corey WILLIAMS **Assistant Coach**



Anthony Earl Dir.-S/A Devlop. Special Asst. to HC Dir.-Recruiting **Dir-Operations**



Hays



MUSSELMAN



Patrick Recruiting Coord.



Riley HALĹ Video Coord.

')	ILLINOIS (1)	1
Jacksonville	Justin Smith	Buffalo Gr
Little Rock Little Rock	MISSISSIPP	I (1)
Little Rock	Brandon Kimble	Indian
Jonesboro	TEXAS (2)	
Little Rock	Emeka Obukweli	ı Pla
Fort Smith	Bryson Morehea	d K

OHIO (1) Pasadena Jalen Tate

Justin Smith nola Jalen Tate SENIOR (1) lano

Pickerin

Nuty	
	JUNIO
gton	Abayom
	Ethan He
	JD Nota
	Doci Cill

SOPHOMORE (1) Connor Vanover (Redshirt)

FRESHMAN (5) Davonte Davis Moses Moody Bryson Morehead

ka Obukwelu		Khalen Robinson Jaylin Williams-
NIOR (4)		
yomi lyiola	(Redshirt)	
ın Henderson		
lotae	(Redshirt)	

ROSTER BY CLASS

GRADUATE SENIOR (4)

Vance Jackson Jr.

Brandon Kimble

ABOUT ARKANSA	S
Location	Fayetteville, Ark.
Enrollment	27,559
Founded	1871
Colors	
Nickname	Razorbacks
Conference	Southeastern (SEC)
System Pres	Dr. Donald R. Bobbitt (Arkansas, 1980)
Chancellor	Dr. Joseph E. Steinmetz (C. Michigan, 1977)
Vice Chancellor / AD	Hunter Yurachek (Guilford, 1990)
Faculty Representative	Gerald Jordan (Arkansas, 1970)
Arena (Capacity)	Bud Walton Arena (19,200)

HISTORY	
First Year of Basketball	1923-24
Seasons	98th
Overall Conference Championships	24 (2 SEC, 22 SWC)
NCAA Tournament Record / App	42-32 (.568) / 33
NIT Record / App	6-5 / 4
SEC Tournament Record	28-27

SEC TOUTHAMENT RECORD20-21						
MUSSELMAN	COACHING	G HISTOI	RY			
COLLEGIATE	6th Season	130-46	(7-4 Postseason)			
Nevada	4 years	110-34	7-4 Postseason			
Arkansas	2nd year	20-12				
PROFESSIONAL	14 Seasons	503-291	(50-39 Postseason *)			
СВА	7 years	270-122	(39-34 Postseason*)			
Rapid City	5 years	191-89	(27-25 Postseason *)			
Florida	2 years	79-33	(12-9 Postseason *)			
USBL	2 years	53-3	(4-0 Postseason *)			
Florida	2 years	53-3	(4-0 Postseason *)			
NBA	3 years	108-138				
Golden State	e 2 years	75-89				
Sacramento	1 year	33-49				
D-League	2 years	72-28	(7-5 Postseason *)			
Reno	1 year	34-16	(2-3 Postseason *)			
Los Angeles	1 year	28-12	(5-2 Postseason *)			
INTERNATIONAL	3 Years	24-14				
Dominican	1 years	5-1				
Venezuelan	2 years	19-13				
• - Nota professional l	haskothall doos no	t include nlavo	off recults in W-L record			

^{· -} Note, professional basketball does not include playoff results in W-L record

MISCELLANEOUS MEASURABLES

(AS OF JUNE 2020)

NAME	WINGSPAN	REACH	MAX VERT
Devo Davis	6-7.5"	8′ 5″	34"
Ethan Henderson	6' 11.5"	8' 8"	44"
Abayomi Iyiola	6′ 11.5″	8' 10.5"	28.5"
Vance Jackson	6′ 11″	8′ 9″	29.5"
Moses Moody	7′ 1″	8' 8.5"	30"
JD Notae	6' 6"	8′ 2″	39"
KK Robinson	6' 6"	8' 0"	37''
Desi Sills	6-6.5"	8′ 1.5″	37.5"
Justin Smith	6' 8.5"	8′ 6″	44"
Jalen Tate	6' 6"	8' 6.5"	35"
Connor Vanover	7′ 5″	9′ 8″	25.5"
Jaylin Williams	7′ 1.5″	8′ 11′′	32"

THE FOLLOWING IS A BREAKDOWN:

• 2020 RECRUITING CLASS

- 5th ESPN	8th 247Sports		11th	Rivals	
 Recruits 		ESPN	247 Comp	247	Rivals
Moses Moody	****	45th	45th	40th	56th
POSITION		10th SG	9th SG	8th SG	12th SF
KK Robinson	****	82nd	61st	39th	65th
POSITION		19th PG	11th PG	8th PG	14th PG
Devo Davis	****	89th	113th	153rd	129th
POSITION		19th SG	15th CG	20th SG	27th SG
Jaylin Williams	****	94th	80th	93rd	59th
POSITION		15th C	15th C	13th C	10th C



GRADUATE TRANSFERS

 Jalen Tate
 #5 (NBC Sports)
 #8 (247Sports)
 #10 (CBS AND Stadium)
 #15 (ESPN)

 Vance Jackson Jr.
 #8 (CBS)
 #18 (Stadium)
 #32 (ESPN)

 Justin Smith
 #11 (Stadium)
 #22 (ESPN)

• SIT-OUT TRANSFERS

JD Notae #29 (ESPN) Connor Vanover #44 (ESPN)

Sills Named Preseason All-SEC

- The Southeastern Conference unveiled its 17th annual men's basketball coaches preseason All-SEC team Thursday with Arkansas junior guard Desi Sills being named to the second team.
- The coaches' preseason All-SEC first and second teams consist of a minimum of eight players on each squad, voted on by the SEC basketball coaches. No ties were broken and no predicted order of finish was made.
- The Jonesboro product is one of three Razorbacks to play all 66 Arkansas games over the last two seasons (along with former Hogs Adrio Bailey and Jalen Harris). Sills showed great improvement from his freshman to his sophomore season as nearly all his numbers virtually doubled including his scoring (5.3 avg. to 10.6 avg.), his minutes (from 16.9 avg. to 31.2 avg.), 3-pointers made (29 to 47) and rebounds (1.3 avg. to 3.0 avg.).
- While Sills started 24 of 32 games last season, he came on strong over the final 14 games, six coming as a back-up to give much-needed firepower off the bench for the Razorbacks. He shot 32.9 percent from 3-pt for the season including a team-best 45.6 percent (31-of-68) from long range over the last 14 games. In coming off the bench the last six games, Sills poured in a then career-high 17 points in a win over Missouri, a career-high 21 points at Georgia and 20 points in the SEC tournament win versus Vanderbilt.

Another Tough Non-Con

· Arkansas will once again play a challenging non-conference schedule

- North Texas C-USA Preseason #2 2019-20 C-USA Regular-Season Champion Lipscomb A-Sun Preseason #1 2019-20 A-Sun Regular-Season Champion

- Tulsa AAC Preseason #6 2019-20 CAA Regular-Season Champion (picked #10 in preseason)

- Oral Roberts Summit Preseason #2 - UT Arlington Sun Belt Preseason #3 East

- Abilene Christian Southland Preseason #2 2019-20 Southland Regular-Season Runner-Up

LAST YEAR...

- Arkansas was 1-of-4 SEC teams and 1-of-10 teams nationally who have played two or fewer games against teams ranked above 200 in the NET.
- Arkansas' schedule was 40th on the NCAA Toughest Schedule Report as opponents' winning percentage was .589 (617-431).
- Here is a quick recap of Arkansas' 2019-20 non-conference season:
- ^ The NCAA NET had Arkansas' non-conference Strength of Schedule at 12th 2nd-best in the SEC (LSU is 8).
- ^ The NCAA NET had Arkansas' overall Strength of Schedule at 25th.
- ^ WarrenNolan.com had Arkansas' non-conference RPI as 4th and non-conference SOS is 11th.

Baybe to Out

- Redshirt junior Abayomi (Baybe) lyiola tore his right ACL in the summer (prior to team activities) and will be out until
 around the first part of January.
- Iyiola played his first two seasons at Stetson prior to transferring to Arkansas in the summer of 2019. He scored 656
 points (10.4 ppg) and grabbed 434 rebounds (6.9 rpg) for his two-year career.



- A group of Razorback student-athlete leaders launched an initiative in September to foster and work toward
 equality for all members of the Razorback family. The program and its mission were developed out of ongoing
 discussions by various student-athletes on a number of important topics impacting society.
- The initiative is committed to helping ensure that every individual, regardless of race, gender, religious beliefs or sexual orientation has an equal opportunity to make the most of their lives and talents.
- As part of the initiative, student-athletes on Razorback teams will wear an Equality patch on their uniforms and the word Equality will be included on numerous competition fields. In addition, public service announcements on the importance of equality will play at Razorback sporting events.
- The initiative was brought forward by the Razorback Athletics African-American Student-Athlete Leadership
 Council including freshman guard MOSES MOODY as part of continuing diversity and inclusion efforts as
 part of the department's Hogs UNITED program.

^{^ -} Musselman's pro record including playoffs is 553-330



2020-21 MISCELLANEOUS STATS **DOUBLE-FIGURE SCORING GAMES** 19-20 20-21 Career 18-19 23 16-17 14 Play<u>er</u> 17-18 NA Jackson 47 Notae NA 23 24 NA 46 Tate 25 16 Smith NA 13 14 35 33 Iviola NA 18 15 NΑ --22 Sills NA NA 5 17 Vanover NA NA NA Henderson NA NA **20+ POINT SCORING GAMES** <u>18-</u>19 19-20 16-17 17-18 20-21 Career 15 Player NA Notae 8 NA 4 8 Jackson 0 0* 0 Tate 6 NA Smith 4 Sills NA NA 0 Iviola NA MA 3 Vanover NA NA NA 30+/40+ POINT SCORING GAMES Career 2/0 19-20 20-21 <u>Player</u> Tate 16-17 0* 17-18 18-19 0 1/0 1/0 1/0 1/1 1/0 Notae 0/1 NA 0/0 1/0 0/0 Jackson NA 3+ THREE-POINTERS IN A GAME 19-20 20-21 Career 9 -- 25 <u>17</u>-18 18-19 Player <u>16-17</u> 6 NA Jackson 10 18 Notae NA 7 11 NA Sills NA NA 11 Smith 0 0 NA 1 Tate 0* 0 0 NA Vanover NA NA 5+ THREE-POINTERS IN A GAME 16-17 17-18 2 18-19 19-20 20-21 Career Player Notae NA NA 6 Jackson 0 NA 2 3 1 Sills NA NA 0 NA Vanover NA NA 1 **DOUBLE FIGURE REBOUNDING GAMES** 16-17 17-18 18-19 19-20 20-21 Career Plaver lviola NA 10 NA 14 8 0 NA Jackson 5 3 Notae NA 2 NA 5 Smith NA 0* 0 Tate **DOUBLE FIGURE ASSISTS GAMES** 17-18 18-19 19-20 20-21 Career Player 16-17 Notae 0 NA NA 0* 0 0 Tate **DOUBLE-DOUBLES** Player 16-17 17-18 18-19 19-20 20-21 Career 8 NA lyiola 12 Smith NA 1 3 5 Notae NA NA Jackson NA 8 0 3 0* Tate **TRIPLE-DOUBLES Player** 17-18 18-19 19-20 20-21 Career 16-17 Notae NA 0 NA 1 5+ ASSIST GAMES 17-18 18-19 Player 16-17 19-20 20-21 Career Tate 11 Notae Jackson NΑ 0 6 Sills NA 3+ STEALS IN A GAME <u>19-20 20-21 Career</u> NA -- 19 17-18 Player 16-17 11 Notae 8 Tate 0* 6 4 11 Smith --6 Sills 2 NA NA lyiola NA 2 NA **GAME** 3+ BLOCKS IN A 16-17 17-18 18-19 19-20 20-21 Career Player NA lyiola NA 5 NA 5 Vanove Notae NA NA 3 Tate 0*

School-Record 11 New Scholarship Players

- Arkansas has rebuilt its roster for the 2020-21 season.
- · Arkansas will have a school-record 11 new players on scholarship (four graduate transfers, three players on last year's roster that sat out and four freshmen) and 11 total.
- The previous record for most new players in one season was nine on scholarship, 10 total, in the 1995-96 season,

Nation's Most: 12 Total Newcomers

- Arkansas will feature 12 new players including:
- 4 graduate transfers.
- 3 sit-out transfers.
- 5 freshman (4 scholarship and a walk-on).
- · Arkansas is one of 10 schools in the country with double-digit newcomers on the 2020-21 roster.

Only 3 Lettermen Return; 2nd Fewest in NCAA

- Arkansas returns three lettermen from last year.
- Desi Sills32 gms / 340 pts / 997 min
- Ethan Henderson 20 gms / 31 pts / 184 min
- 6 gms / 0 pts / 6 min - Emeka Obukwelu
- · Only Kentucky with two returns fewer lettermen from last season. Georgia Tech, like Arkansas, returns three.

Four Nearing 1,000

· Although Arkansas only has one player – Desi Sills – returning from last year that has scored at least 500 career points (519), four players should eclipse the 1,000-point barrier for their careers this year if their career scoring average holds true.

		PROJECTED GMS
PLAYER	CAREER PTS	TO REACH
VANCE JACKSON .	JR 990	1 @ 10.8 ppg
JALEN TATE	950	4.9 @ 10.2 ppg
JD NOTAE	929	4.6 @ 15.5 ppg
JUSTIN SMITH	821	21.3 @ 8.4 ppg

Looking to Add to Strong Finish

- Arkansas only has two players returning that started a game last season Desi Sills with 24 and Ethan Henderson with six. However, both turned their respective games up as the season drew to a close.
- SILLS was the team's 4th leading scorer (10.6 ppg). and had a slow start shooting from 3-point range. However, over the last 14 games, Sills:
- BIG GAMES OVER THE LAST 14 GAMES 10 GAMES IN DOUBLE FIGURES.

^ 18 pts vs TCU 7-8 FG • 3-3 3PT with 2 steals ^ 14 pts vs Auburn 4-10 FG • 4-6 3PT with 4 steals ^ 15 pts vs Miss St Then SEC career high ^ 17 pts vs MIZZOU Then SEC career high, 4-of-6 from 3

^ 21 pts at UGA **Career high,** 6 reb (2nd-best career) ^ 13 pts vs LSU Sparked 55-point first half

^ 20 nts vs Vandy 6-of-8 FG • 5-of-6 3PT

Lopis vs varia, o or o ro o or o	011
LAST 14	FIRST 18
^ 12.4 ppg	9.2 ppg
^ 45.5% FG	40.3% FG
^ Team-best 45.6% 3PT FG	21.3 3PT FG
^ 32 9 min/am	29.8 min/am

- HENDERSON also came on strong to end the season, starting six of the last seven games:
- · His 1st 25 CAREER Games:
- 5.0 min/gm 10-20 FG 32 reb (1.3/gm) 7 Blks 22 pts
- ·His last 7 Games of 2019-20:
 - 15.7 min/gm 7-11 FG 26 reb (3.7/gm) 11 Blks 20 pts

Joe and Jones Get NBA Calls

- Isaiah Joe and Mason Jones both got calls from NBA teams on Nov. 18.
- Joe was selected by the Philadelphia 76ers in the second round (49th overall pick) in the 2020 NBA Draft.
- ^ Joe is the 39th Razorback to be drafted in the NBA and the 20th within the first two rounds.
- Jones, named All-America honorable mention and SEC co-Player of the Year by the Associated Press this past season, signed a two-way contract as a free agent with the Houston Rockets.
- $^{\wedge}$ ones was also tabbed consensus first team All-SEC (including unanimous by the media), both USBWA and NABC All-District, and a finalist for the Jerry West Award, presented to the nation's top shooting guard.
- ^ Jones not only ranked eighth in the NCAA in scoring but became the first Razorback to lead the SEC in scoring at 22.0 ppg. In league games, that average improved to a conference-best 23.6 ppg as he set a school record for points scored in SEC games (424).

Jones and Jones By the Numbers

•Other than obvious, losing i̇̃ts top two scorers with Mason Jones and Isaiah Joe declaring for the NBA Draft, Arkansas will be missing:

- ^ 1,122 points.....46.2% of scoring
- add Jimmy Whitt Jr.'s 449 points and Arkansas is missing 64.8% of its scoring from 2019-20
- ^ 162 3's Made66.7% of 3's made
- ^ 469 3's Att.....64.4% of 3's Att

^ 314 FT Made.....55.3% of FT made ^ 373 FT Att.....48.1% of FT Att

- add Jimmy Whitt Jr. being 87-of-123 at the line in 2019-20 and Arkansas is missing 70.7% of its free throws made.

Lost A lot, Gained A Lot

- With the departures of six prominent contributors Mason Jones, Isaiah Joe, Jimmy Whitt Jr., Adrio Bailey, Jalen Harris and Reggie Chaney, Arkansas is missing a lot but has plenty of experience on the 2020-21 squad.
- The following is a breakdown of what those six major contributors brought to last years team versus the Desi Sills plus Ethan Henderson from last year combined with incoming players' stats from last year for Jalen Tate, Justin Smith and Vance Jackson or last year played in the case of JD Notae, Connor Vanover and Baybe lyiola.

"The 6" from 2019-20	"The 8" of 2020-21	The Dif	
^ 2,026 of 2,426 pts - 83.5%	2,362	+336	
^ 746 of 1,009 rebs - 73.9%	1,086	+340	
^ 334 of 381 assists - 87.7%	315	-19	
^ 216 of 253 steals - 85.4%	223	+7	

OLD vs NEW Better Breakdown

• THE "6" RAZORBACKS LOST FROM 2019-20

Name	G/GS	PTS/PPG	REB/RPG	Assists	Steals
Mason Jones	31/30	683 / 22.0	169 / 5.5	106	50
Isaiah Joe	26/25	439 / 16.9	107 / 4.1	45	36
Jimmy Whitt Jr.	32/32	449 / 14.0	164 / 5.1	69	44
Adrio Bailey	32/30	202/6.3	141 / 4.4	37	39
Jalen Harris	35/5	135 / 4.2	68 / 2.1	76	28
Reggie Chaney	29/7	118 / 4.1	97 / 3.3	19	19
The "6" Totals		2,026	746	352	216

• THE "8" EXPERIENCED RAZORBACKS FOR 2020-21

Name		G/GS	PTS/PPG	REB/RPG	Assists	Steals
JD Notae	*	32 / 23	497 / 15.5	197 / 6.2	109	52
Jalen Tate	٨	22/20	305/13.9	118 / 5.4	79	41
Vance Jackson	٨	28 / 28	312 / 10.8	147 / 5.3	36	28
Baybe Iyiola	*	31/31	334 / 10.8	235 / 7.6	14	30
Desi Sills		32/24	340 / 10.6	95/3.0	39	30
Justin Smith	٨	32/32	334 / 10.4	165 / 5.2	29	31
Connor Vanover	*	28 / 15	209 / 7.5	83 / 3.0	5	7
Ethan Henderson	1	20/6	31/1.6	46 / 2.3	4	4
The "8" Totals			2,362	1,086	315	223

^{* =} Stats from 2018-19 season at previous school

Razorbacks Face Cowboys in SEC/Big 12 Challenge Game

• For the third time in seven seasons, Arkansas will face Oklahoma State in the annual SEC/Big 12 Challenge, the Southeastern Conference announced. The contest is set for Jan. 30, 2021, and will be played in Stillwater, Okla.

• The Razorbacks and Cowboys met in back-to-back years of the Challenge in 2017 and 2018. Oklahoma State won the first meeting, 99-71, in Stillwater and Arkansas won, 66-65, the following year in Bud Walton Arena.

 Overall, Oklahoma State owns a 37-15 advantage in the all-time series with the Razorbacks, including a 13-4 mark in Stilwater. Arkansas won the last meeting between the two schools, 66-65 in The Challenge, to snap a five game losing steak dating back to 1990.

This will be the eighth year of the SEC/Big
 Challenge and it will feature 10 games between two premier college basketball conferences

 In 2020, the two conferences shared the Challenge title with both leagues earning five wins, including Arkansas' 78-67

victory over TCU. Over the last four years of the Challenge, both conferences have won 20 games.

• FSPN FSPN2 and FSPNII will combine to televise the contests. Start times and network designation

• ESPN, ESPN2 and ESPNU will combine to televise the contests. Start times and network designations will be announced at a later date.

ARKANSAS IS PLAYING ITS SEVENTH CONSECUTIVE CHALLENGE AND IS 3-3 IN SUCH GAMES.

at	#20 Iowa State		L	77	95
	Texas Tech	(ot)	W	75	68
at	Oklahoma State		L	71	99
	Oklahoma State		W	66	65
at	#13 Texas Tech		L	64	67
	TCU		W	78	67
	at	oklahoma State Oklahoma State at #13 Texas Tech	Texas Tech (ot) at Oklahoma State Oklahoma State at #13 Texas Tech	Texas Tech (ot) W at Oklahoma State L Oklahoma State W at #13 Texas Tech L	Texas Tech (ot) W 75 at Oklahoma State L 71 Oklahoma State W 66 at #13 Texas Tech L 64



2020-21 MISCELLANEOUS STATS

LOUGH INICOLLEMNIE COO CINTO	
RECORD BREAKDOWN	
At Home	0-0
On The Road	0-0
Neutral	0-0
White Uniforms	0-0
White '94 Throwback Uniforms	0-0
White "Hog" Uniforms	0-0
Cardinal Uniforms	0-0
Anthracite Uniforms	0-0
GENERAL	
When Arkansas controls the tip	0-0
When opponent controls the tip	0-0
When Arkansas scores first	0-0
When opponent scores first	0-0
LEADS AND DEFICITS	
Leading at the half	0-0
home: 0-0 road: 0-0 neutr	al 1-0
Tied at the half	0-0
home: 0-0 road: 0-0 neutro	al 0-0
Trailing at the half	0-0

home: 0-0 | road: 0-0 | neutral: 0-0 Games decided by 5 points or fewer 0-0 Games decided by 10 points or fewer 0-0 With 5:00 left Leading: 0-0 | Trailing: 0-0 | Tied: 0-0 With 2:00 left Leading: 0-0 | Trailing: 0-0 | Tied: 0-0 Overtime games 0-0

OFFENSE

OFFENSE	
Scoring less than 70 points	0-0
Scoring 70-79 points	0-0
Scoring 80-89 points	0-0
Scoring 90-99 points	0-0
Scoring 100+ points	0-0
2 Players Or Less in Double Figures	0-0
3 Players in Double Figures	0-0
4 Players in Double Figures	0-0
5 Players in Double Figures	0-0
6 Players in Double Figures	0-0
1 Player Scores 20+ Points	0-0
2+ Players Score 20+ Points	0-0
When shooting 50 percent or higher	0-0
When shooting less than 50 percent	0-0

REBOUNDING/TURNOVERS

When out-rebounding opponent	0-0
When out-rebounded	0-0
When rebounds are even	0-0
When grabbing 10+ offensive reb	0-0
When forcing 15+ turnovers	0-0
When committing less than 15 turnovers	0-0
When committing 15+ turnovers	0-0
DV MONTH	

BY MONTH

ı	BY MUNIH	
	In November	0-0
	In December	0-0
	In January	0-0
	In February	0-0
	In March ´	0-0
н		

LED HIS TEAM IN SCORING

Player	16-17	17-18	18-19	19-20	20-21	Career
Notae	NA	15	16	NA		31
Jackson	2	NA	7	4		13
Tate	0	0	7	5		12
lyiola	NA	3	7	NA		10
Smith	NA	1	1	3		5
Sills	NA	NA	1	1		2
Vanover	NA	NΑ	1	NΑ		1

LED HIS TEAM IN REBOUNDING

Player	16-17	17-18	18-19	19-20	20-21	Caree
lyiola	NA	16	22	NA		38
Notae	NA	3	13	NA		16
Smith	NA	1	5	3		9
Kimble	NA	NA	NA	8		8
Tate	0	0	2	4		6
Vanover	NA	NA	3	NA		3
Jackson	1	NA	13	7		2
Sills	NA	NA	0	2		2
Henderson	NA	NA	0	2		2

^{^ =} Stats from 2019-20 season at previous school

HOGS #1 IN NCAA DEFENDING 3; Other Stats Among NCAA/SEC Leaders

- The Razorbacks held opponents to shooting 29 percent or worse from 3-point range 20 times last season. In SEC play, Arkansas held Texas A&M to 28.6% (1/4), LSU to 26.7% (1/8), Ole Miss to 23.1%, Vandy to 25%, Alabama to 25.8%, Auburn to 25.8%, Missouri to 18.3% (2/8). Missouri to 19.0% (2/22), Tennessee to 23.5% (2/26) and Vandy to 25% (3/11). ^ 27.2% 3-point defense: Led NCAA / Led SEC
- Arkansas only committed 11.5 turnovers/gm in 2019-20 and just 10.1 in SEC play both were the fewest in SEC - while forcing a league-best 16.0 turnovers/gm.
- + Overall, Arkansas committed single-digit turnovers 10 times: 8 vs South Dakota, 8 vs Tulsa, 9 versus Texas A&M, 7 at LSU, 7 vs Vandy, 7 at Mississippi State, 8 vs Mizzou, 7 vs Tennessee, 6 at Georgia and 5 vs LSU.
- + Opponents had five steals or less 21 times, including zero versus Vanderbilt (1/15).
- ^ +4.5 turnover margin: 9th in NCAA / 1st in SEC
- Arkansas had an **SEC-best** 253 steals last season and 128 in SEC games trailing South Carolina for the lead. Arkansas has double-digit steals eight times this year - 14 vs Rice, 13 vs Texas Southern, 11 vs North Texas, 11 vs Montana, 15 at Georgia Tech, 12 vs Tulsa, 11 at Alabama and 14 vs Auburn.
- ^ 253 total steals: 34th in NCAA / 1st in SEC
- ^ 7.9 steals per game: 38th in NCAA / 1st in SEC
- The Razorbacks forced at least 15 turnovers on 20 occasions last season, including a season-high 27 in the season opener versus Rice. TCU had 19. Auburn had 18 turnovers; Texas A&M (2x), Alabama and Missouri had 17 turnovers; Ole Miss, Vanderbilt, Kentucky, South Carolina and Miss State (2/15) each had 16 and Florida into 15.
- ^ 16.0 turnovers forced: 28th in NCAA / 1st in SEC
- Prior to having 16 turnovers in the regular-season finale at Texas A&M, Arkansas only committed 26 turnovers in its previous four games (8 vs Mizzou, 7 vs Tennessee, 6 at Georgia and 5 vs LSU). The Hogs committed just 10 turnovers at Alabama and versus Auburn. Overall, the Hogs committed 10 or less turnovers 15 times in 22019-20.
- ^ 11.5 turnovers committed: 47th in NCAA / 1st in SEC
- ^ 369 turnovers: 59th-fewest in NCAA / 1st in SEC

Non NCAA Stats

- Arkansas ranked 3rd in the nation in points per possession (0.976) according to Synergy Stats.
- ^ Top 2 were Oregon (1.054) and South Dakota (.980)
- Arkansas ranked 5th in the nation in FT Rate (42.5) while opponents were 320th (40.9) according to KenPom.com.

3-Ball Streak Continues

- On Feb. 9, 2019, Mason Jones made a 3-pointer at 18:43 of the first half at South Carolina to mark the 1,000th-straight game Arkansas made at least one triple.
- Arkansas fans were getting nervous the streak might end versus Texas Southern in 2019-20. The Razorbacks were 0-of-13 from distance in the first half. However, Isaiah Joe opened the second half with a triple and would make six in the period en route to 29 second-half points - 33 total.
- · Arkansas ranks fourth on the NCAA active list of teams that have made at least one 3-pointer.

1. UNLV 1,102 consecutive games 2. Duke 1,090 consecutive games 1,043 CONSECUTIVE GAMES 3. ARKANSAS

- 4. Western Kentucky 1,040 consecutive games
- UNLV and Princeton (959 straight games) have made a 3-pointer in every game since the NCAA adopted the rule in 1986-87. Kentucky and Vanderbilt are the only other teams to make a 3-pointer in over 1,000 straight games.
- ^ The Wildcats' streak ended March 2018 at 1,047 games (0-for-6 vs. Davidson in NCAA first round)
- ^ The Commodores' streak ended Jan. 15, 2020 at 1,080 games (0-for-25 vs. Tennessee).
- The last game Arkansas did not make a 3-pointer was when the Razorbacks went O-for-2 at Texas on Jan. 07, 1989.



FUTURE HOGS

Kamani Johnson 6-7, 215, forward Brooklyn, N.Y. / Arkansas-Little Rock

- Scheduled to join the program in mid-December, will be eligible to practice immediately and will become game eligible for the 2021-22 season.
- A third team All-Sun Belt pick in 2020 as he more than doubled his point output going from 5.1 ppg as a freshman to 11.0 ppg as a sophomore - and his rebounding improved from 4.8 per game to 6.7 per game, respectively. Also, his assists total went from 37 to 68 from his first year to his second while his free throw percentage improved from 50.8% to 72.7%.
- Led the Sun Belt and ranked 26th nationally in free throw attempts in 2019-20 and ranked 49th in the NCAA in free throws made (144). Overall, he played in 58 games with 43 starts in two seasons with the Trojans, scoring 479 points, grabbing 337 rebounds and dishing out 105 assists.
- As a Sophomore at UALR: Named hird team All-Sun Belt selection ... Two-time Sun Belt Conference Player of the Week (Jan. 6 and Feb. 4) ... Played in all 31 games with 28 starts for the Trojans, averaging 11.0 points, 6.7 rebounds and 2.2 assists per game ... Tied for fifth in the Sun Belt in rebounds per game and was second in offensive rebounds per game (3.0) ... His 144 free throws made ranked sixth in program history for a single season ... In the NCAA, ranked 26th in free throw attempts with a Sun Belt-best 198 and ranked 49th in free throws made (144) ... Had five double-doubles
- As a Sophomore at UALR: Played in 27 games with 15 starts as a true freshman ... Averaged 5.1 points and 4.8 rebounds in 19.2 minutes per game.
- High School/Personal: Spent two years at Montverde Academy in Florida, leading the Cougars to a state championship ... Played his senior season at Holy Spirit Prep School in Atlanta, averaging 17 points, nine rebounds, three assists and 1.5 blocks ... He is the younger brother of former Kentucky center Dakari Johnsonn.

Chance Moore 6-5, 195, G Brookhaven, Ga. / McEachern HS

- ESPN 4 star 44 national / 9 small forward / 3 in Ga. 4 star 85 national / 21 shooting guard / 5 in Ga. 247 Sports Composite
- · Participated in the Coach Wootten's Top 150 Showcase in October 2020 ... Transferred to McEachern mid-year as a junior and helped the squad reach the Georgia 7A semifinals ... Averaged 21.7 points and 5.8 rebounds.
- Came to McEachern from Holy Innocents Episcopal HS in Atlanta and Chamblee HS prior to that ... As a sophomore at Holy Innocents, named first team Class A Private All-State by HoopSeen.com and second team by the Atlanta Journal Constitution ... Was the Region 5-A North Player of the Year ... Tabbed the Class A Private Sophomore of the Year by HoopSeen.com ... Averaged 20.2 points and 7.0 rebounds.

Akol Mawein 6-9, 205, F

Sydney, Australia / Southwest Christian (Ark.) Acad. / Navarro College

- Name is pronounced "ah-Cole ma-Ween."
- 247Sports rates him the best JuCo power forward in the nation and the fourthbest overall prospect in the country ... Ranked the fourth-best Juco recruit in the nation by jucorecruiting.com ... Averaged 13.5 points and 5.0 rebounds as a freshman at Navarro ... Made 21-of-64 3-pointers ... Tallied two double-doubles while scoring 20-plus points in six of his last 14 games including a season-high 31 points versus Paniola.
- Attended Southwest Christian Academy in Little Rock as a junior and senior ... Originally committed to play at UC Riverside under then head coach David Patrick, the current Arkansas associate head coach ... Also played for the Woodz Elite program on the Nike EYBL circuit ... Named to the 2019 USA TODAY ALL-USA Arkansas Boys Basketball second team (along with first team pick Davonte Davis).
- Born in Sudan before moving to Egypt and then to Australia ... Came to the United States to play high school basketball.







All-Defensive Team Honors



CURRENT HOGS IN THE NBA



PATRICK BEVERLEY

- 9th Year in NBA
- 3x NBA All-Defensive Team
- 2009 2nd RD/42nd overall

CHICAGO DANIEL GAFFORD · 2nd Year in NBA

· 2019 - 2nd RD/38th overall



ISAIAH JOE

- · 1st Year in NBA
- 2020 2nd RD/49th overall



Jahril Durham

MASON JONES

- 1st Year in NBA
- · 2020 Free Agent
- · Two-Way Contract



BOBBY PORTIS

- · 6th Year in NBA
- · 2015 1st RD/22nd overall



Rolfius Mons-Hainaut

Selections

NBA Champions



Jani II Dul IIalii	Delling Molle-Light
Canada	
Olu Famutimi	Guelph
Marvell Waithe	Windsor Express
China	
Sonny Weems	Guangdong Southern
Czech Republic	
Delvon Johnson	Svitavy
France	
Dustin Thomas	BC Souffelweyersheim
Hungary	
Adrio Bailey	OSE Lions
Israel	
Coty Clarke	Bnei Hertzeliya
Rashad Madden	Netanya
Italy	
Marshawn Powell	Trapani
Charles Thomas	Scafati
France	
B.J. Young	Libertadores de Queretaro
Lebanon	_
Darian Townes	Al Riyadi

_ Larochette B

Galatasaray

Bilbao



Luxembourg

Michael Jones

Moses Kingsley

Daryl Macon

Spain

Turkey



14. VANDERBILT

2019-20 SEC STANDINGS **FINAL SEC** PCT. **HOME AWAY** OVERALL PCT. HOME ROAD NEUTRAL STRK .807 1. KENTUCKY 15-3 .833 8-1 7-2 25-6 16-2 8-2 1-2 W1 2. AUBURN 12-6 .667 4-5 25-6 .807 16-1 5-5 4-0 W1 8-1 LSU 12-6 .667 8-1 4-5 21-10 .677 15-2 5-6 1-2 W1 4. FLORIDA 11-7 7-2 4-5 19-12 11-4 4-7 4-1 .611 .613 L1 2-2 MISSISSIPPI STATE 11-7 .611 8-1 3-6 20-11 .645 14-2 4-7 W1 6. SOUTH CAROLINA 10-8 .556 7-2 3-6 18-13 .581 12-5 6-6 0-2 L1 TEXAS A&M 10-8 .556 5-4 5-4 16-14 .533 11-6 5-4 0 - 4W2 9-9 8. TENNESSEE .500 5-4 17-14 .548 11-6 2-1 4-5 4-7 L1 9. ALABAMA 8-10 .444 5-4 3-6 16-15 .516 10-5 4-8 2-2 L2 10. ARKANSAS .389 5-4 2-7 20-12 .625 14-4 4-8 W1 7-11 1-0 **MISSOURI** 7-11 .389 6-3 1-8 15-16 .484 12-4 2-10 1-2 W1 12. OLE MISS 6-12 .333 5-4 1-8 15-17 .469 12-5 1-10 2-1 L2 13. GEORGIA 5-13 .278 4-5 1-8 16-16 .500 12-5 2-9 1-2 W1

2-7

1-8

11-21

.344

10-10 1-9

	AP (PRESE	ASON)			COACHES (PR	ESEASOI	N)
1	Gonzaga (28)	0-0	1,541	1	Baylor	0-0	764
2	Baylor (24)	0-0	1,540	2	Gonzaga	0-0	762
3	Villanova (11)	0-0	1,501	3	Villanova	0-0	755
4	Virginia (1)	0-0	1,364	4	Virginia	0-0	666
5	lowa	0-0	1,273	5	Kansas	0-0	612
6	Kansas	0-0	1,221	6	Iowa	0-0	587
7	Wisconsin	0-0	1,150	7	Wisconsin	0-0	579
8	Illinois	0-0	1,105	8	Duke	0-0	555
9	Duke	0-0	1,073	9	KENTUCKY	0-0	541
10	KENTUCKY	0-0	1,038	10	Illinois	0-0	523
11	Creighton	0-0	922	11	Creighton	0-0	458
12	TENNESSEE	0-0	919	12	Michigan St	0-0	437
13	Michigan State	0-0	820	13	Texas Tech	0-0	420
14	Texas Tech	0-0	790	14	TENNESSEE	0-0	383
15	West Virginia	0-0	651	15	West Virginia	0-0	347
16	North Carolina	0-0	465	16	North Carolina	0-0	266
17	Houston	0-0	438	17	Arizona State	0-0	240
18	Arizona State	0-0	402	18	Houston	0-0	203
19	Texas	0-0	380		Florida State	0-0	203
20	Oregon	0-0	375	20	Oregon	0-0	193
21	Florida State	0-0	351	21	UCLA	0-0	145
22	UCLA	0-0	336	22	Texas	0-0	137
23	Ohio State	0-0	270	23	Rutgers	0-0	104
24	Rutgers	0-0	190	24	Ohio St.	0-0	102
25	Michigan	0-0	160	25	ALABAMA	0-0	62

3-15

.167

phis 69, FLORIDA 69, ALABAMA 50, Indiana 48, Louisville 41, Richmond St. 23; Dayton 23; Richmond 21; Maryland 40, Stanford 14, Providence 9, Saint 15; Indiana 14; Seton Hall 12; Memphis 12; Louis 8, AUBURN 8, San Diego State 6, Connecticut 6, BYU 4, Loyola Chicago 3, Seton Hall 2, UNC Greensboro 1, Northern Iowa 1.

)4)2 2 RECEIVING VOTES: LSU 146, Mem- RECEIVING VOTES: Louisville 55; FLORI-DA 52; Michigan 38; LSU 27; San Diego UConn 11; Stanford 10; OKLAHOMA STATE 9; Northern Iowa 8; Brigham Young 8; Syracuse 4; Providence 4; Purdue 3; AR-KANSAS 2; Western Kentucky 1; Stephen F. Austin 1; Saint Mary's 1; Loyola-Chicago 1; Georgia Tech 1.

HOGS IN THE POLLS WEEK AP COACH NET Preseason ARV (9) NA Nov. 11 Nov. 18 Nov. 25 Dec. 2 Dec. 9 Dec. 16 Dec. 23 Dec. 30 Jan. 6 Jan. 13 Jan. 20 Jan. 27 Feb. 3 Feb. 10 Feb. 17 Feb. 24 Mar. 2 Mar. 9 FINAL THE LAST TIME ARKANSAS Ranked on AP Poll Date Top 16-25: #22 01/01/18

0-1

L1

l ioh o io.	- 1		V I IIIGI I VII	
Top 2-5:	#		03/07/95	
No. 1:	#	l '94-95	Preseason	
• Vs.	Rank	ed Opp - Las t 52 (LAST W: at #19 L	: Win	
Top 25	: 98-1	52 (LAST W: at #19 L	SU 2019)	-
#25:	3-4	Vanderbilt	1/31/12	ŧ
#24:	1-3	Vanderbilt	2/23/00	i
#23:	3-7	vs Florida (SEC)	3/9/18	i
#22:			2/23/11	i
#21:	4-3	Texas A&M	2/17/18	i
#25: #24: #23: #22: #21: #20:	10-5	Michigan	1/21/12	i
#19:	7-3	at LSÚ	2/2/19	i
#18:	5-7	at Ole Miss	1/31/10	i
#19: #18: #17:	2-3	Nentucky (UI) Texas A&M Michigan at LSU at Ole Miss at Kentucky LSU Mississing State	1/31/12 2/23/00 3/9/18 2/23/11 2/17/18 1/21/12 2/2/19 1/31/10 2/27/14 1/20/07 1/7/12 2/27/18	i
#16: #15: #14:	3-7	LSU	1/20/07	i
#15:	3-5 5-7	Mississippi State	1/7/12	ı
#14:	5-7	Auburn	2/27/18	ı
l #13:	6-3	Kentucky (OT)	1/14/14	ŧ
#12:	6-8	Alabama	1/27/07	ŧ
#11:	5-8	Alabama Missouri	1/27/07 12/5/95	ı
#10:	4-4	at Tennessee	2/25/06	ı
#12: #11: #10: #9: #8 #7:	3-4	Tennessee (OT)	17/30/17	ŧ
#8	3-4	Alabama	1/6/07	ŧ
#7:	1-5 5-11	Texas	1/6/07 1/6/09	ı
#6:	5-11	Kentucky	2/20/99 1/27/16	ı
#6: #5: #4: #3: #2:	4-4	Texas A&M	1/27/16	
#4:	5-12	Oklahoma	12/30/08	ı
#3:	0-14			ı
#2:	6-8	Florida	2/5/13	ľ

1-11 vs. UNC (at PB)

2/12/84

Effort. Energy. Enthusiasm.

Wednesday, November 25	TV	Time (CT)
Coker at South Carolina	TBA	TBA
Central Arkansas at Ole Miss	SECN+	1:00 pm
LSU vs San Francisco (Lincoln, NE)		2:00 pm
Florida vs UMass Lowell (Uncasville, CT)		3:30 pm
Columbus State at Georgia	TBA	4:00 pm
Morehead State at Kentucky	SECN	5:00 pm
Oral Roberts at Missouri	SECN+	6:00 pm
MISS VALLEY ST AT ARKANSAS	SECN+	6:30 PM
Jacksonville State at Alabama	SECN+	6:30 pm
Clemson at Miss State (Melbourne, FL)	CBSSN	6:30 pm
Charlotte at Tennessee	SECN	7:00 pm

ARKANS	S & OPP	ONENTS II	N THE
NE	T/RPI RA	NKINGS	
Opponent (Then Rank)	ARK NET/RPI	WAS PLAYED OPP NET/RPI	CURRENT OPP NET/RPI
Mississippi Valley Sta	te/	/	/

Ranked By # - Last Time	 Last Time Beat I 	Ranked Opp.
as Top 25: 395-114	• HOME •	• ROAD •
6-2 W, lona 11/30/14	#25: Vandy 1/31/12	(0-0)
6-0 W, at Ole Miss 2/14/15	#24: Vandy 2/23/00	(0-0)
5-1 W. at Vanderbilt 1/10/15	#23: LSU 3/3/92	Texas 3/3/91
8-5 L, at Auburn 1/6/18	#23: LSU 3/3/92 #22: Kentucky 2/23/11	(0-1)
6-4 L, North Texas 12/5/00	#21: Texas A&M 2/17/18	S. Carolina 2/15/17
17-5 W, at LSU 1/2/99	#20: Michigan 1/21/12	Alabama 2/28/01
16-7 L, Ole Miss 1/17/15	#19: Auburn 3/5/00	LSU 2/2/19
18-8 L, LSU 3/7/15	#18: Vandy 3/1/08	Ole Miss 1/31/10
14-6 L, #21 Iowa (NCAA) 3/13/99	#17: Ole Miss 2/5/10	Kentucky 2/27/14
13-6 L, #7 Kentucky (SEC) 3/7/98	#16: LSU 1/20/07	(0-4)
16-3 L, Southern Miss 11/18/00	#15: Miss State 1/7/12	(Ö-2)
28-4 W. Vanderbilt 2/7/98	#14: Auburn 2/27/18	(0-3)
13-3 W, Centenary 12/18/97	#13: Kentucky 1/14/14	(0-1)
19-8 L, at Alabama 2/28/98	#12: Texas 2/6/82	(0-5)
20-6 W. South Carolina 2/15/92	#12. Texas 2/0/02 #11: Missouri 12/5/95	Texas 2/1/79
12-3 W, Ole Miss 2/18/95	#10: Florida 2/18/06	Tennessee 2/25/06
21-6 W, #5 Kentucky 1/29/95	#9: Tennessee 12/30/17	Arizona 12/6/92
8-9 W, Montevallo 2/25/95	#8 Alabama 1/6/07	Kentucky 1/25/92
18-2 W, Auburn 3/4/95	#7: Texas 1/6/09	(0-1)
21-3 L, UCLA (NCAA) 4/3/95	#6: Kentucky 2/20/99	(0-5)
13-8 L, #3 Kentucky (SEC) 3/12/95	#5: Texas A&M 1/27/16	(0-1) Kentucky 2/9/94
13-2 W, at Missouri 12/3/94	#4: Oklahoma 12/30/08	Kentucky 2/9/94
30-5 W, Tennessee 1/7/95	#3: (0-1)	(0-3)
38-4 W, Duke (NCAA) 4/4/94	#2: Florida 2/5/13	(0-5) (0-2)
16-4 W. #14 Georgetown 11/27/94	#1: (0-2)	(0-2)

Versus 2020-21 Opponents

NON-CONFERENCE

HON OUN EN						
SCH00L	GMS	SERIES RECORD	Н	Α	N	LAST MEETING
Abilene Christian		• FIRST MEETING •				
Central Arkansas	6	Arkansas Leads 6-0	3-0	3-0	0-0	H - W, 59-39 (02/01/47)
Lipscomb	1	Arkansas Leads, 1-0	1-0	0-0	0-0	H - W, 83-54 (12/20/04)
Miss Valley State	5	Arkansas Leads, 5-0	5-0	0-0	0-0	H - W, 97-64 (11/30/11)
North Texas	15	Arkansas Leads, 15-0	8-0	1-0	6-0	W - W, 66-43 (11/12/19)
Oklahoma State	52	Arkansas Trails, 15-37	10-9	4-13	1-15	H - W, 66-65 (12/07/18)
Oral Roberts	12	Arkansas Leads, 10-2	7-0	1-2	2-0	H - W, 104-69 (12/19/17)
Texas-Arlington	8	Arkansas Leads, 8-0	6-0	1-0	1-0	H - W, 78-60 (11/23/18)
Tulsa	61	Arkansas Leads, 37-24	25-8	9-15	3-1	H - W, 98-79 (12/14/19)

SOUTHEASTERN CONFERENCE

		•				
SCH00L	GMS	SERIES RECORD	Н	Α	N	LAST MEETING
Alabama	63	Arkansas Leads, 35-28	19-6	8-20	8-2	A - W, 82-78 (02/01/20)
• SEC Only	53	Arkansas Leads, 28-25	19-6	8-18	1-1	
Auburn	54	Arkansas Leads, 34-20	21-5	12-14	1-1	H - L, 76-79 ot (02/04/20)
• SEC Only	53	Arkansas Leads, 34-19	21-5	12-14	1-0	
Florida	38	Arkansas Trails, 12-26	8-7	2-14	2-5	A - L, 59-73 (02/18/20)
 SEC Only 	38	SAME		SAME		
Georgia	39	Arkansas Leads, 23-16	11-3	6-10	6-3	A - L, 89-99 (02/29/20)
• SEC Only	39	SAME		SAME		
Kentucky	44	Arkansas Trails, 11-33	7-8	3-15	1-10	H - L, 66-73 (01/18/20)
• SEC Only	39	Arkansas Trails, 11-28	7-8	3-13	1-8	
LSU	69	Arkansas Leads, 37-32	20-8	12-18	5-6	H - W, 99-90 (03/04/20)
• SEC Only	60	Arkansas Leads, 33-27	20-8	11-17	2-2	
Ole Miss	82	Arkansas Leads, 49-33	16-11	9-20	24-2	A - W, 76-72 (01/11/20)
• SEC Only	53	Series Tied. 27-27	16-10	9-18	1-0	
Mississippi State	64	Arkansas Leads, 33-31	21-8	7-22	5-1	H - L, 77-78 (02/15/20)
• SEC Only	55	Arkansas Leads, 28-27	20-7	6-20	2-0	
Missouri	53	Arkansas Leads, 28-25	17-9	10-16	1-0	H - W, 78-68 (02/22/20)
• SEC Only	16	Arkansas Leads. 9-7	7-1	2-6	0-0	
South Carolina	35	Arkansas Leads, 20-15	11-5	6-8	3-2	H - L, 77-79 (01/29/20)
• SEC Only	35	SAME		SAME		
Tennessee	43	Arkansas Trails, 21-22	11-4	4-13	6-5	H - W, 86-69 (02/26/20)
• SEC Only	39	Arkansas Trails, 18-21	11-4	4-13	3-4	
Texas A&M	160	Arkansas Leads, 103-57	58-15	38-38	7-4	A - L, 69-77 (03/07/20)
• SEC Only	14	Arkansas Leads 8-6	6-1	2-5	0-0	
Vanderbilt	40	Arkansas Leads, 28-12	16-3	7-8	5-1	N - W, 86-73 (03/11/20)
• SEC Only	38	Arkansas Leads 27-11	15-3	7-7	5-1	



ERIC MUSSELMAN LIVE RADIO SHOW

Once again, there will be 12 Arkansas basketball radio shows, all starting at 7 pm, at Sassy's BBQ and Grille in Fayetteville.

Monday, Nov. 23	Monday, Nov. 30
Sunday, Dec. 6	Monday, Dec. 14
Monday, Dec. 28	Monday, Jan. 4
Monday, Jan. 11	Monday, Jan. 18
Monday, Jan. 25	Sunday, Jan. 31
Monday, Feb. 22	Sunday, Feb. 28



COURTSIDE WITH ERIC MUSSELMAN

There will be 10, 30-minute television shows featuring head coach Eric Musselman and co-host Chuck Barrett. Each show will air on Sunday, Please check local listings for times and channels in your area.

Sunday, Jan. 3 Sunday, Jan. 17	Sunday, Jan. 10 Sunday, Jan. 24
Sunday, Jan. 31	Sunday, Feb. 7
Sunday, Feb. 14	Sunday, Feb. 21
Sunday, Feb. 28	Sunday, Mar. 7

RAZORBA

34

29

253

4.5

16

ARKANSAS IN THE 2019-20 NCAA/SEC 🦰

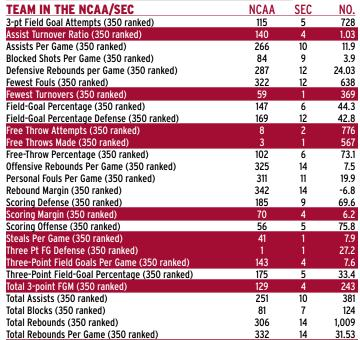
(Through Games of FINAL)

Total Steals (350 ranked)


Turnover Margin (346 ranked)

Turnovers Forced (350 ranked)

Turnovers Per Game (349 ranked)



Won-Lost Percentage (350 ranked)	89	5		62.5
RAZORBACKS IN THE NCAA/SEC	PLAYER	NCAA	SEC	NO.
3-pt Field Goal Attempts (247 ranked)	Isaiah Joe Mason Jones	9 130	1	275 194
Assist Turnover Ratio (250 ranked)				
Assists Per Game (250 ranked)	Mason Jones	226	10	3.4
Blocked Shots Per Game (249 ranked)	Adrio Bailey	104	6	1.41
Defensive Rebounds per Game (250 ranked)				
Double Doubles (247 ranked)				
Field-Goal Percentage (250 ranked)	Jimmy Whitt Jr.	105	7	48.7
	Mason Jones	157	11	45.3
Free Throw Attempts (246 ranked)	Mason Jones	1	1	282
Free Throws Made (249 ranked)	Mason Jones	1	1	233
Free-Throw Percentage (250 ranked)	Isaiah Joe	14	3	89
	Mason Jones	97		
Minutes Per Game (250 ranked)	Jimmy Whitt Jr.			37:02
	Isaiah Joe	41		36:04
0" : 5 5 0 (240 1)	Mason Jones	189	10	33:45
Offensive Rebounds Per Game (248 ranked)	 M I	•		
Points Per Game (250 ranked)	Mason Jones	8	1	22
Debeunde Den Come (240 marked)	Isaiah Joe	125	7	16.9
Rebounds Per Game (249 ranked)		110	,	1.11
Steals Per Game (246 ranked)	Mason Jones Isaiah Joe	119 227	6 10	1.61 1.42
Three-Point Field Goals Per Game (235 ranked)		4	10	3.62
Tillee-Pollit Field Godis Per Gdille (233 Idlikeu)	Mason Jones	168	_	2.19
Three-Point Field-Goal Percentage (90 ranked)	Isaiah Joe	82	4	34.2
Total 3-point FGM (245 ranked)	Isaiah Joe	18	1	94
lotal 5 point 1 om (245 fainceu)	Mason Jones	156	-	
Total Assists (245 ranked)	Mason Jones	217		
Total Blocks (244 ranked)	Adrio Bailey	88	6	45
Total Field Goal Attempts (247 ranked)	Mason Jones	103		422
	Jimmy Whitt Jr.	218		372
Total Field Goals Made (245 ranked)	Mason Jones	101	5	191
,	Jimmy Whitt Jr.	144	7	181
Total Minutes (250 ranked)	Jimmy Whitt Jr.	15	1	1185:13
	Mason Jones	199	12	1046:30
Total Points (246 ranked)	Mason Jones	11	1	683
Total Rebounds (250 ranked)				
Total Steals (246 ranked)	Mason Jones	109	6	50
	Jimmy Whitt Jr.	203	10	44



RIC MUSSELMAN RKANSAS HEAD COACH

130-46 • 6th year as collegiate head coach 503-291 • 14 seasons as professional head coach

COLLEGIATE HEAD COACHING RECORD

Year	Record	Conf	ference	Postseason
2015-16	24-14	10-8	MW (T4th)	CBI Champion
2016-17	28-7	14-4	MW (1st) ^ *	NCAA 1st Round
2017-18	29-8	15-3	MW (1st) ^	NCAA Sweet 16
2018-19	29-5	15-3	MW (1st) ^	NCAA 1st Round
2019-20	20-12	7-11	SEC (T10th)	Canceled
2020-21				

Totals 130-46 61-29

Eric Musselman was named Arkansas' 13th head men's basketball coach on April 7, 2019. He has over 30 years of coaching experience, including five as a collegiate head coach and 14 as a professional

In his five years as a collegiate head coach, Musselman has won at least 20 games each season (24, 28, 29, 29 and 20) to post a 130-46 record and .739 winning percentage - ninth-best among active Division I coaches. Prior to entering the collegiate head coaching ranks, Musselman was a head coach for seven professional teams, including two seasons with the Golden State Warriors (2002-04) and one with the Sacramento Kings (2006-07). He has won over 550 games as a professional head coach with a combined winning percentage of .626

Musselman is married to Danyelle Sargent Musselman who has worked at ESPN, Fox Sports and the NFL Network as a broadcaster. Musselman has two sons, Michael and Matthew, and the couple has a daughter, Mariah.

Musselman's father Bill was also an NBA head coach and they were the first father-son combination to become head coaches in the NBA.

MUSSELMAN'S CAREER AS HEAD COACH

NOTE: Profesional basketball DOES NOT count postseason toward season W-L record nor to head coach W-L record Ren Season

_							
Team	League	Record	Note for the Season	Div,/Conf. Finish	Postseason		
Rapid City	CBA	42-14	MOST WINS IN CBA	1st National Conf.	Finals (8-8) *		
Rapid City	CBA	37-19	2nd-most wins in CBA	1st National Conf.	Finals (9-7) *		
Rapid City	CBA	44-12	MOST WINS IN CBA	1st National Conf.	Conf. Finals (5-3) *		
Rapid City	CBA	37-19	MOST WINS IN CBA	1st National Conf.	Conf. Finals (5-5) *		
Rapid City	CBA	31-25	6th-most wins in CBA	5th National Conf.	Conf. 1st Rd (0-2) *		
Florida	CBA	41-15	MOST WINS IN CBA	1st National Conf.	Conf. Finals (5-3) *		
Florida	CBA	38-18	2nd-most wins in CBA	1st American Conf.	Finals (7-6) *		
Florida	USBL	25-2	MOST WINS IN USBL	1st Overall	Champion (1-0) *		
Florida	USBL	28-1	MOST WINS IN USBL	1st Southern Div.	Champion (3-0) *		
Golden State	NBA	38-44	6th Pacific Division	11th Western Conf.			
Golden State	NBA	37-45	T4th Pacific Division	11th Western Conf.			
Sacramento	NBA	33-49	5th Pacific Division	11th Western Conf.			
Reno	D-League	34-16	2nd-most wins in NBADL	1st Western Conf.	Semifinals (2-3) *		
Los Angeles	D-League	38-12	MOST WINS IN NBADL	1st Western Conf.	Finals (5-2) *		
Nevada	NCAA	24-14	Led NCAA in FT Made	T4th Mountain West	CBI Champion (5-1)		
Nevada	NCAA	28-7	T16th for Most wins NCAA	1st Mountain West	NCAA 1st Rd (0-1)		
Nevada	NCAA	29-8	2nd in NCAA in A-TO ratio	1st Mountain West	NCAA Sweet 16 (2-1)		
Nevada	NCAA	29-5	7th in NCAA in W-L%	1st Mountain West	NCAA 1st Rd (0-1)		
Arkansas	NCAA	20-12	Led NCAA in 3Pt% Def	T10th SEC	Canceled		
Dominican Tear	m	5-1	Silver Medal Centrobasket Ch	nampionship			
Venezuelan Tea	ım	12-9	5th FIBA Americas Champion	ship			
Venezuelan Tea	ım	7-4	Silver Medal FIBA South American Championship				
	Rapid City Rapid City Rapid City Rapid City Rapid City Rapid City Florida Florida Florida Golden State Golden State Sacramento Reno Los Angeles Nevada Nevada Nevada Arkansas Dominican Teal Venezuelan Teal	Rapid City CBA Florida CBA Florida CBA Florida USBL Florida USBL Golden State NBA Golden State NBA Sacramento NBA Reno D-League Los Angeles D-League Nevada NCAA Nevada NCAA Nevada NCAA	Rapid City CBA 42-14 Rapid City CBA 37-19 Rapid City CBA 44-12 Rapid City CBA 37-19 Rapid City CBA 31-25 Florida CBA 41-15 Florida CBA 38-18 Florida USBL 25-2 Florida USBL 28-1 Golden State NBA 38-44 Golden State NBA 33-49 Reno D-League 34-16 Los Angeles D-League 38-12 Nevada NCAA 24-14 Nevada NCAA 29-8 Nevada NCAA 29-5 Arkansas NCAA 20-12 Dominican Team 5-1 Venezuelan Team 12-9	Rapid City CBA 42-14 MOST WINS IN CBA Rapid City CBA 37-19 2nd-most wins in CBA Rapid City CBA 44-12 MOST WINS IN CBA Rapid City CBA 37-19 MOST WINS IN CBA Rapid City CBA 31-25 6th-most wins in CBA Rapid City CBA 31-25 6th-most wins in CBA Florida CBA 41-15 MOST WINS IN CBA Florida USBL 25-2 MOST WINS IN USBL Florida USBL 28-1 MOST WINS IN USBL Golden State NBA 38-44 6th Pacific Division Golden State NBA 37-45 T4th Pacific Division Sacramento NBA 33-49 5th Pacific Division Reno D-League 34-16 2nd-most wins in NBADL Los Angeles D-League 38-12 MOST WINS IN NBADL Nevada NCAA 24-14 Led NCAA in FT Made Nevada NCAA 24-14 Led NCAA in FT Made Nevada NCAA 29-8 2nd in NCAA in A-TO ratio Nevada NCAA 29-5 7th in NCAA in W-L% Arkansas NCAA 20-12 Led NCAA in 3Pt% Def Dominican Team Venezuelan Team 5-1 Silver Medal Centrobasket Cl	Rapid City CBA 37-19 2nd-most wins in CBA 1st National Conf. Rapid City CBA 37-19 2nd-most wins in CBA 1st National Conf. Rapid City CBA 37-19 MOST WINS IN CBA 1st National Conf. Rapid City CBA 37-19 MOST WINS IN CBA 1st National Conf. Rapid City CBA 31-25 6th-most wins in CBA 5th National Conf. Florida CBA 41-15 MOST WINS IN CBA 1st National Conf. Florida CBA 38-18 2nd-most wins in CBA 1st National Conf. Florida USBL 25-2 MOST WINS IN USBL 1st Overall 1st Southern Div. Golden State NBA 38-44 6th Pacific Division 11th Western Conf. Golden State NBA 37-45 T4th Pacific Division 11th Western Conf. Sacramento NBA 33-49 5th Pacific Division 11th Western Conf. Los Angeles D-League 38-12 MOST WINS IN NBADL 1st Western Conf. Nevada NCAA 28-7 T16th for Most wins NCAA 1st Mountain West Nevada NCAA 29-8 2nd in NCAA in A-TO ratio 1st Mountain West Nevada NCAA 29-5 7th in NCAA in Wel-% 1st Mountain West Nevada NCAA 29-5 7th in NCAA in Wel-% 1st Mountain West 1st National Conf. Sacramento NCAA 29-12 Led NCAA in 3Pt% Def T10th SEC Dominican Team 5-1 Silver Medal Centrobasket Championship 5th FIBA Americas Championship		

Effort. Energy. Enthusiasm.

MUSSELMAI	N VS A		UNEN	2T
		at	at	Last
Opponent Air Force	Overall 7-0	Nevada 7-0	Arkansas O-O	Meeting 03/05/19
-		1-0		
Akron	1-0		0-0	12/22/18
Alabama	1-0	0-0	1-0	02/01/20
Arizona State	1-0	1-0	0-0	12/07/18
Arkansas-Little Rock	1-0	1-0	0-0	11/16/18
Alabama	0-1	0-0	0-1	02/04/20
Austin Peay	1-0	0-0	1-0	11/12/19
Boise State	7-2	7-2	0-0	02/02/19
Bradley	1-0	1-0	0-0	12/03/16
Buffalo	1-0	1-0	0-0	11/25/16
BYU	1-0	1-0	0-0	11/06/18
Cal State Fullerton	0-1	0-1	0-0	11/28/15
California Baptist	1-0	1-0	0-0	11/19/18
Cincinnati	1-0	1-0	0-0	03/18/18
Coastal Carolina	1-0	1-0	0-0	11/13/15
Colorado State	7-1	7-1	0-0	02/02/19
Davidson	1-0	1-0	0-0	11/21/17
Drake	1-0	1-0	0-0	12/12/15
Eastern Washington	1-0	1-0	0-0	03/21/16
<u>Florida</u>	0-2	0-1	0-1	02/18/20
Fresno Pacific	1-0	1-0	0-0	12/09/15
Fresno State	6-3	6-3	0-0	02/23/19
LSU	1-1	0-0	1-1	03/05/20
Georgia Tech	1-0	0-0	1-0	11/25/19
Grand Canyon	1-0	1-0	0-0	12/09/18
Hawai'i	1-1	1-1	0-0	11/24/17
Holy Names	1-0	1-0	0-0	11/30/15
Idaho	1-0	1-0	0-0	11/10/17
Illinois State	1-0	1-0	0-0	11/29/17
Indiana	1-0	0-0	1-0	12/29/19
lona	1-1	1-1	0-0	11/26/16
Iowa State	0-1	0-1	0-0	03/16/17
Kentucky	0-1	0-0	0-1	01/19/20
LSU	0-1	0-0	0-1	01/08/20
Loyola-Chicago	1-1	1-1	0-0	11/28/18
Loyola Marymount	1-0	1-0	0-0	11/14/16
Ole Mis	1-0	0-0	1-0	01/11/20
Mississippi State	0-2	0-0	0-2	02/15/20
Missouri	1-1	0-0	1-1	02/21/20
Montana	2-0	1-0	1-0	11/16/19
Montana State	1-0	1-0	0-0	11/15/15
Morehead State	2-1	2-1	0-0	04/01/16
New Mexico	5-3	5-3	0-0	02/09/19
North Texas	1-0	0-0	1-0	11/12/19
Northern Kentucky	1-0	0-0	1-0	11/30/19
Oakland	1-0	1-0	0-0	11/23/16
Oregon State	1-1	1-1	0-0	11/18/16
Pacific Pacific	4-0	4-0	0-0	11/09/18
Portland State	1-0	1-0	0-0	11/25/15
- Ortiana otate				,, 13

^{^ -} Regular season champion / * - Tournament champion

Opponent Overall at nevada Arkansas Last Meeting Meeting Radford 1-0 1-0 0-0 12/17/17 Rhode Island 1-0 1-0 0-0 11/13/17 Rice 1-0 0-0 1-0 11/05/19 Saint Mary's 0-1 0-1 0-0 11/11/16 San Diego State 3-7 3-7 0-0 03/0/19 San Francisco 0-1 0-1 0-0 12/23/17 San Jose State 6-0 6-0 0-0 01/09/19 Santa Clara 2-0 2-0 0-0 11/15/17 South Dakota 1-0 0-0 0-1 01/29/20 South Dakota State 1-0 1-0 0-1 11/22/19 Southern Cal 1-0 1-0 0-0 12/15/18 Southern Illinois 1-0 1-0 0-0 12/22/17 Tennessee 1-1 0-0 1-1 02/26/20 Texas 1-0 1-0 0-0	MUSSELMA	IN VS. A	LL OPF	PONEN [®]	
Radford 1-0 1-0 0-0 12/17/17 Rhode Island 1-0 1-0 0-0 11/13/17 Rice 1-0 0-0 1-0 11/05/19 Saint Mary's 0-1 0-1 0-0 11/11/16 San Diego State 3-7 3-7 0-0 03/0/19 San Francisco 0-1 0-1 0-0 12/23/17 San Jose State 6-0 6-0 0-0 01/09/19 Santa Clara 2-0 2-0 0-0 11/15/17 South Carolina 0-1 0-0 0-1 01/29/20 South Dakota 1-0 0-0 1-0 11/22/19 South Dakota State 1-0 1-0 0-0 12/15/18 Southern Cal 1-0 1-0 0-0 12/21/18 Southern Illinois 1-0 1-0 0-0 12/22/17 Tennessee 1-1 0-0 1-1 02/26/20 Texas 1-0 1-0 0-0 03/1			at	at	Last
Rhode Island 1-0 1-0 0-0 11/13/17 Rice 1-0 0-0 1-0 11/05/19 Saint Mary's 0-1 0-1 0-0 11/11/16 San Diego State 3-7 3-7 0-0 03/01/19 San Francisco 0-1 0-1 0-0 12/23/17 San Jose State 6-0 6-0 0-0 01/09/19 Santa Clara 2-0 2-0 0-0 11/15/17 South Carolina 0-1 0-0 0-1 01/29/20 South Dakota 1-0 0-0 1-0 11/22/19 South Dakota State 1-0 1-0 0-1 12/15/18 Southern Cal 1-0 1-0 0-0 12/20/18 Southern Illinois 1-0 1-0 0-0 12/22/17 Tennessee 1-1 0-0 1-1 02/26/20 Texas 1-0 1-0 0-0 03/16/18 Texas Southern 1-0 0-0 1-1			1-0	0-0	-
Rice 1-0 0-0 1-0 11/05/19 Saint Mary's 0-1 0-1 0-0 11/11/16 San Diego State 3-7 3-7 0-0 03/0/19 San Francisco 0-1 0-1 0-0 12/23/17 San Jose State 6-0 6-0 0-0 01/09/19 Santa Clara 2-0 2-0 0-0 11/15/17 South Carolina 0-1 0-0 0-1 01/29/20 South Dakota 1-0 0-0 1-0 11/22/19 Southern Cal 1-0 1-0 0-0 12/15/18 Southern Cal 1-0 1-0 0-0 12/22/17 Tennessee 1-1 0-0 0-12/22/17 Tennessee 1-1 0-0 1-1 02/26/20 Texas 1-0 1-0 0-0 03/16/18 Texas A&M 1-1 0-0 1-1 03/07/20 Texas Southern 1-0 0-0 1-0 11/19/19	Rhode Island	1-0	1-0_	0-0	11/13/17
San Diego State 3-7 3-7 0-0 03/0/19 San Francisco 0-1 0-1 0-0 12/23/17 San Jose State 6-0 6-0 0-0 01/09/19 Santa Clara 2-0 2-0 0-0 11/15/17 South Carolina 0-1 0-0 0-1 01/29/20 South Dakota 1-0 0-0 1-0 11/22/19 South Dakota State 1-0 1-0 0-0 12/15/18 Southern Cal 1-0 1-0 0-0 12/15/18 Southern Illinois 1-0 1-0 0-0 12/22/17 Tennessee 1-1 0-0 1-1 02/26/20 Texas 1-0 1-0 0-0 12/22/17 Tennessee 1-1 0-0 1-1 02/26/20 Texas 1-0 1-0 0-0 03/16/18 Texas A&M 1-1 0-0 1-1 03/07/20 Texas Southern 1-0 0-0 12/19/19	Rice	1-0	0-0	1-0	11/05/19
San Francisco 0-1 0-1 0-0 12/23/17 San Jose State 6-0 6-0 0-0 01/09/19 Santa Clara 2-0 2-0 0-0 11/15/17 South Carolina 0-1 0-0 0-1 01/29/20 South Dakota 1-0 0-0 1-0 11/22/19 South Dakota State 1-0 1-0 0-0 12/15/18 Southern Cal 1-0 1-0 0-0 12/15/18 Southern Illinois 1-0 1-0 0-0 12/22/17 Tennessee 1-1 0-0 1-1 02/26/20 Texas 1-0 1-0 0-0 12/22/17 Tennessee 1-1 0-0 1-1 02/26/20 Texas 1-0 1-0 0-0 03/16/18 Texas A&M 1-1 0-0 1-1 03/07/20 TCU 1-1 0-1 1-0 01/25/20 Texas Southern 1-0 0-1 0-1 12/05/17	Saint Mary's	0-1	0-1	0-0	11/11/16
San Jose State 6-0 6-0 0-0 01/09/19 Santa Clara 2-0 2-0 0-0 11/15/17 South Carolina 0-1 0-0 0-1 01/29/20 South Dakota 1-0 0-0 1-0 11/22/19 South Dakota State 1-0 1-0 0-0 12/15/18 Southern Cal 1-0 1-0 0-0 12/21/18 Southern Illinois 1-0 1-0 0-0 12/22/17 Tennessee 1-1 0-0 1-1 02/26/20 Texas 1-0 1-0 0-0 12/22/17 Tennessee 1-1 0-0 1-1 02/26/20 Texas 1-0 1-0 0-0 03/16/18 Texas A&M 1-1 0-0 1-1 03/07/20 TCU 1-1 0-1 1-0 01/25/20 Texas Southern 1-0 0-0 1-0 11/19/19 Texas Southern 1-0 0-0 12/05/17	San Diego State	3-7	3-7	0-0	03/0/19
Santa Clara 2-0 2-0 0-0 11/15/17 South Carolina 0-1 0-0 0-1 01/29/20 South Dakota 1-0 0-0 1-0 11/22/19 South Dakota State 1-0 1-0 0-0 12/15/18 Southern Cal 1-0 1-0 0-0 12/15/18 Southern Illinois 1-0 1-0 0-0 12/22/17 Tennessee 1-1 0-0 1-1 02/26/20 Texas 1-0 1-0 0-0 03/16/18 Texas A&M 1-1 0-0 1-1 03/07/20 TCU 1-1 0-1 1-0 01/25/20 Texas Southern 1-0 0-0 1-0 11/19/19 Texas Tech 0-1 0-1 0-0 12/05/17 Towson 1-0 1-0 0-0 12/19/17 UC Davis 1-0 1-0 0-0 12/19/17 UC Ivvine 2-0 2-0 0-0 12/22/16 <td>San Francisco</td> <td>0-1</td> <td>0-1</td> <td>0-0</td> <td>12/23/17</td>	San Francisco	0-1	0-1	0-0	12/23/17
South Carolina 0-1 0-0 0-1 01/29/20 South Dakota 1-0 0-0 1-0 11/22/19 South Dakota State 1-0 1-0 0-0 12/15/18 Southern Cal 1-0 1-0 0-0 12/01/18 Southern Illinois 1-0 1-0 0-0 12/22/17 Tennessee 1-1 0-0 1-1 02/26/20 Texas 1-0 1-0 0-0 03/16/18 Texas A&M 1-1 0-0 1-1 03/07/20 TCU 1-1 0-1 1-0 01/25/20 Texas Southern 1-0 0-0 1-0 11/19/19 Texas Tech 0-1 0-1 0-0 12/05/17 Towson 1-0 1-0 0-0 12/19/19 UC Davis 1-0 1-0 0-0 12/19/17 UC Davis 1-0 1-0 0-0 12/19/17 UC Irvine 2-0 2-0 0-0 12/22/16	San Jose State	6-0	6-0	0-0	01/09/19
South Dakota 1-0 0-0 1-0 11/22/19 South Dakota State 1-0 1-0 0-0 12/15/18 Southern Cal 1-0 1-0 0-0 12/15/18 Southern Illinois 1-0 1-0 0-0 12/22/17 Tennessee 1-1 0-0 1-1 02/26/20 Texas 1-0 1-0 0-0 03/16/18 Texas A&M 1-1 0-0 1-1 03/07/20 TCU 1-1 0-1 1-0 01/25/20 Texas Southern 1-0 0-0 1-0 11/19/19 Texas Tech 0-1 0-1 0-0 12/05/17 Towson 1-0 1-0 0-0 12/19/17 UC Davis 1-0 1-0 0-0 12/14/19 UC Davis 1-0 1-0 0-0 12/19/17 UC Santa Barbara 1-0 1-0 0-0 12/22/16 UMass 1-0 1-0 0-0 12/22/16	Santa Clara	2-0	2-0	0-0	11/15/17
South Dakota State 1-0 1-0 0-0 12/15/18 Southern Cal 1-0 1-0 0-0 12/15/18 Southern Illinois 1-0 1-0 0-0 12/22/17 Tennessee 1-1 0-0 1-1 02/26/20 Texas 1-0 1-0 0-0 03/16/18 Texas A&M 1-1 0-0 1-1 03/07/20 TCU 1-1 0-1 1-0 01/25/20 Texas Southern 1-0 0-0 1-0 11/19/19 Texas Tech 0-1 0-1 0-0 12/05/17 Towson 1-0 1-0 0-0 12/21/16 Tulsa 2-0 1-0 1-0 12/21/16 UC Davis 1-0 1-0 0-0 12/19/17 UC Irvine 2-0 2-0 0-0 12/02/17 UC Santa Barbara 1-0 1-0 0-0 12/22/16 UMass 1-0 1-0 0-0 12/22/19	South Carolina	0-1	0-0	0-1	01/29/20
Southern Cal 1-0 1-0 0-0 12/01/18 Southern Illinois 1-0 1-0 0-0 12/22/17 Tennessee 1-1 0-0 1-1 02/26/20 Texas 1-0 1-0 0-0 03/16/18 Texas A&M 1-1 0-0 1-1 03/07/20 TCU 1-1 0-1 1-0 01/25/20 Texas Southern 1-0 0-0 1-0 01/25/20 Texas Southern 1-0 0-0 1-0 11/19/19 Texas Tech 0-1 0-1 0-0 12/05/17 Towson 1-0 1-0 0-0 12/14/19 UC Davis 1-0 1-0 0-0 12/14/19 UC Irvine 2-0 2-0 0-0 12/19/17 UC Santa Barbara 1-0 1-0 0-0 12/22/16 UMass 1-0 1-0 0-0 12/22/16 Utah 1-0 1-0 0-0 02/27/19	South Dakota	1-0	0-0	1-0	11/22/19
Southern Illinois 1-0 1-0 0-0 12/22/17 Tennessee 1-1 0-0 1-1 02/26/20 Texas 1-0 1-0 0-0 03/16/18 Texas A&M 1-1 0-0 1-1 03/07/20 TCU 1-1 0-1 1-0 01/25/20 Texas Southern 1-0 0-0 1-0 11/19/19 Texas Tech 0-1 0-1 0-0 12/05/17 Towson 1-0 1-0 0-0 12/05/17 Towson 1-0 1-0 0-0 12/14/19 UC Davis 1-0 1-0 1-0 12/14/19 UC Irvine 2-0 2-0 0-0 12/19/17 UC Santa Barbara 1-0 1-0 0-0 12/22/16 UMass 1-0 1-0 0-0 12/22/16 Utah 1-0 1-0 0-0 12/22/19 Utah 1-0 1-0 0-0 12/29/18 Utah Sta	South Dakota State	1-0	1-0	0-0	12/15/18
Tennessee 1-1 0-0 1-1 02/26/20 Texas 1-0 1-0 0-0 03/16/18 Texas A&M 1-1 0-0 1-1 03/07/20 TCU 1-1 0-1 1-0 01/25/20 Texas Southern 1-0 0-0 1-0 11/19/19 Texas Tech 0-1 0-1 0-0 12/05/17 Towson 1-0 1-0 0-0 12/21/16 Tulsa 2-0 1-0 1-0 12/14/19 UC Davis 1-0 1-0 0-0 12/19/17 UC Santa Barbara 1-0 1-0 0-0 12/22/16 UMass 1-0 1-0 0-0 12/22/16 UMass 1-0 1-0 0-0 12/22/16 Utah 1-0 1-0 0-0 12/22/16 Utah 1-0 1-0 0-0 12/22/19 Utah 1-0 1-0 0-0 02/27/19 Utah 1-0<	Southern Cal	1-0	1-0	0-0	12/01/18
Texas 1-0 1-0 0-0 03/16/18 Texas A&M 1-1 0-0 1-1 03/07/20 TCU 1-1 0-1 1-0 01/25/20 Texas Southern 1-0 0-0 1-0 11/19/19 Texas Tech 0-1 0-1 0-0 12/05/17 Towson 1-0 1-0 0-0 12/21/16 Tulsa 2-0 1-0 1-0 12/14/19 UC Davis 1-0 1-0 0-0 12/19/17 UC Irvine 2-0 2-0 0-0 12/02/17 UC Santa Barbara 1-0 1-0 0-0 12/22/16 UMass 1-0 1-0 0-0 12/22/16 Utah 1-0 1-0 0-0 12/22/16 Utah 1-0 1-0 0-0 12/29/18 Utah State 7-2 7-2 0-0 02/27/19 Valparaiso 1-0 0-0 1-0 12/21/19 Vanderbilt	Southern Illinois	1-0	1-0	0-0	12/22/17
Texas A&M 1-1 0-0 1-1 03/07/20 TCU 1-1 0-1 1-0 01/25/20 Texas Southern 1-0 0-0 1-0 11/19/19 Texas Tech 0-1 0-1 0-0 12/05/17 Towson 1-0 1-0 0-0 12/16/16 Tulsa 2-0 1-0 1-0 12/14/19 UC Davis 1-0 1-0 0-0 12/19/17 UC Irvine 2-0 2-0 0-0 12/02/17 UC Santa Barbara 1-0 1-0 0-0 12/22/16 UMass 1-0 1-0 0-0 12/22/16 UMah 1-0 1-0 0-0 11/23/18 UNLV 7-2 7-2 0-0 02/27/19 Utah 1-0 1-0 0-0 12/29/18 Utah State 7-2 7-2 0-0 03/02/19 Valparaiso 1-0 0-0 1-0 12/21/19 Vanderbilt	Tennessee	1-1	0-0	1-1	02/26/20
TCU 1-1 0-1 1-0 01/25/20 Texas Southern 1-0 0-0 1-0 11/19/19 Texas Tech 0-1 0-1 0-0 12/05/17 Towson 1-0 1-0 0-0 12/21/16 Tulsa 2-0 1-0 1-0 12/14/19 UC Davis 1-0 1-0 0-0 12/19/17 UC Irvine 2-0 2-0 0-0 12/02/17 UC Santa Barbara 1-0 1-0 0-0 12/22/16 UMass 1-0 1-0 0-0 12/22/16 Utah 1-0 1-0 0-0 11/23/18 UNLV 7-2 7-2 0-0 02/27/19 Utah 1-0 1-0 0-0 12/29/18 Utah State 7-2 7-2 0-0 03/02/19 Valparaiso 1-0 0-0 1-0 12/21/19 Vanderbilt 2-0 0-0 2-0 03/11/20 Vermont	Texas	1-0	1-0	0-0	03/16/18
Texas Southern 1-0 0-0 1-0 11/19/19 Texas Tech 0-1 0-1 0-0 12/05/17 Towson 1-0 1-0 0-0 12/21/16 Tulsa 2-0 1-0 1-0 12/14/19 UC Davis 1-0 1-0 0-0 12/19/17 UC Irvine 2-0 2-0 0-0 12/02/17 UC Santa Barbara 1-0 1-0 0-0 12/22/16 UMass 1-0 1-0 0-0 11/23/18 UNLV 7-2 7-2 0-0 02/27/19 Utah 1-0 1-0 0-0 12/29/18 Utah State 7-2 7-2 0-0 03/02/19 Valparaiso 1-0 0-0 1-0 12/21/19 Vanderbilt 2-0 0-0 2-0 03/11/20 Vermont 1-0 1-0 0-0 12/11/16 Western Kentucky 0-1 0-0 0-1 12/07/19 <td< td=""><td>Texas A&M</td><td>1-1</td><td>0-0</td><td>1-1</td><td>03/07/20</td></td<>	Texas A&M	1-1	0-0	1-1	03/07/20
Texas Tech 0-1 0-1 0-0 12/05/17 Towson 1-0 1-0 0-0 12/21/16 Tulsa 2-0 1-0 1-0 12/14/19 UC Davis 1-0 1-0 0-0 12/19/17 UC Irvine 2-0 2-0 0-0 12/02/17 UC Santa Barbara 1-0 1-0 0-0 12/22/16 UMass 1-0 1-0 0-0 11/23/18 UNLV 7-2 7-2 0-0 02/27/19 Utah 1-0 1-0 0-0 12/29/18 Utah State 7-2 7-2 0-0 03/02/19 Valparaiso 1-0 0-0 1-0 12/21/19 Vanderbilt 2-0 0-0 2-0 03/11/20 Vermont 1-0 1-0 0-0 03/23/16 Washington 1-0 0-0 0-1 12/07/19 Wichita State 0-1 0-1 0-0 0-1 12/20/15 <td>TCU</td> <td>1-1</td> <td>0-1</td> <td>1-0</td> <td>01/25/20</td>	TCU	1-1	0-1	1-0	01/25/20
Towson 1-0 1-0 0-0 12/21/16 Tulsa 2-0 1-0 1-0 12/14/19 UC Davis 1-0 1-0 0-0 12/19/17 UC Irvine 2-0 2-0 0-0 12/02/17 UC Santa Barbara 1-0 1-0 0-0 12/22/16 UMass 1-0 1-0 0-0 11/23/18 UNLV 7-2 7-2 0-0 02/27/19 Utah 1-0 1-0 0-0 12/29/18 Utah State 7-2 7-2 0-0 03/02/19 Valparaiso 1-0 0-0 1-0 12/21/19 Vanderbilt 2-0 0-0 2-0 03/11/20 Vermont 1-0 1-0 0-0 03/23/16 Washington 1-0 0-0 0-1 12/07/19 Wichita State 0-1 0-1 0-0 12/20/15	Texas Southern	1-0	0-0	1-0	11/19/19
Tulsa 2-0 1-0 1-0 12/14/19 UC Davis 1-0 1-0 0-0 12/19/17 UC Irvine 2-0 2-0 0-0 12/02/17 UC Santa Barbara 1-0 1-0 0-0 12/22/16 UMass 1-0 1-0 0-0 11/23/18 UNLV 7-2 7-2 0-0 02/27/19 Utah 1-0 1-0 0-0 12/29/18 Utah State 7-2 7-2 0-0 03/02/19 Valparaiso 1-0 0-0 1-0 12/21/19 Vanderbilt 2-0 0-0 2-0 03/11/20 Vermont 1-0 1-0 0-0 03/23/16 Washington 1-0 1-0 0-0 12/11/16 Western Kentucky 0-1 0-0 0-1 12/07/19 Wichita State 0-1 0-1 0-0 12/22/15	Texas Tech	0-1	0-1	0-0	12/05/17
UC Davis 1-0 1-0 0-0 12/19/17 UC Irvine 2-0 2-0 0-0 12/02/17 UC Santa Barbara 1-0 1-0 0-0 12/22/16 UMass 1-0 1-0 0-0 11/23/18 UNLV 7-2 7-2 0-0 02/27/19 Utah 1-0 1-0 0-0 12/29/18 Utah State 7-2 7-2 0-0 03/02/19 Valparaiso 1-0 0-0 1-0 12/21/19 Vanderbilt 2-0 0-0 2-0 03/11/20 Vermont 1-0 1-0 0-0 03/23/16 Washington 1-0 1-0 0-0 12/11/16 Western Kentucky 0-1 0-0 0-1 12/07/19 Wichita State 0-1 0-1 0-0 12/22/15	Towson	1-0	1-0	0-0	12/21/16
UC Irvine 2-0 2-0 0-0 12/02/17 UC Santa Barbara 1-0 1-0 0-0 12/22/16 UMass 1-0 1-0 0-0 11/23/18 UNLV 7-2 7-2 0-0 02/27/19 Utah 1-0 1-0 0-0 12/29/18 Utah State 7-2 7-2 0-0 03/02/19 Valparaiso 1-0 0-0 1-0 12/21/19 Vanderbilt 2-0 0-0 2-0 03/11/20 Vermont 1-0 1-0 0-0 03/23/16 Washington 1-0 1-0 0-0 12/11/16 Western Kentucky 0-1 0-0 0-1 12/07/19 Wichita State 0-1 0-1 0-0 12/22/15		2-0	1-0	1-0	12/14/19
UC Santa Barbara 1-0 1-0 0-0 12/22/16 UMass 1-0 1-0 0-0 11/23/18 UNLV 7-2 7-2 0-0 02/27/19 Utah 1-0 1-0 0-0 12/29/18 Utah State 7-2 7-2 0-0 03/02/19 Valparaiso 1-0 0-0 1-0 12/21/19 Vanderbilt 2-0 0-0 2-0 03/11/20 Vermont 1-0 1-0 0-0 03/23/16 Washington 1-0 1-0 0-0 12/11/16 Western Kentucky 0-1 0-0 0-1 12/07/19 Wichita State 0-1 0-1 0-0 12/22/15			1-0	0-0	12/19/17
UMass 1-0 1-0 0-0 11/23/18 UNLV 7-2 7-2 0-0 02/27/19 Utah 1-0 1-0 0-0 12/29/18 Utah State 7-2 7-2 0-0 03/02/19 Valparaiso 1-0 0-0 1-0 12/21/19 Vanderbilt 2-0 0-0 2-0 03/11/20 Vermont 1-0 1-0 0-0 03/23/16 Washington 1-0 1-0 0-0 12/11/16 Western Kentucky 0-1 0-0 0-1 12/07/19 Wichita State 0-1 0-1 0-0 12/22/15	UC Irvine	2-0	2-0	0-0	
UNLV 7-2 7-2 0-0 02/27/19 Utah 1-0 1-0 0-0 12/29/18 Utah State 7-2 7-2 0-0 03/02/19 Valparaiso 1-0 0-0 1-0 12/21/19 Vanderbilt 2-0 0-0 2-0 03/11/20 Vermont 1-0 1-0 0-0 03/23/16 Washington 1-0 1-0 0-0 12/11/16 Western Kentucky 0-1 0-0 0-1 12/07/19 Wichita State 0-1 0-1 0-0 12/22/15	UC Santa Barbara			0-0	
Utah 1-0 1-0 0-0 12/29/18 Utah State 7-2 7-2 0-0 03/02/19 Valparaiso 1-0 0-0 1-0 12/21/19 Vanderbilt 2-0 0-0 2-0 03/11/20 Vermont 1-0 1-0 0-0 03/23/16 Washington 1-0 1-0 0-0 12/11/16 Western Kentucky 0-1 0-0 0-1 12/07/19 Wichita State 0-1 0-1 0-0 12/22/15	UMass	1-0	1-0	0-0	
Utah State 7-2 7-2 0-0 03/02/19 Valparaiso 1-0 0-0 1-0 12/21/19 Vanderbilt 2-0 0-0 2-0 03/11/20 Vermont 1-0 1-0 0-0 03/23/16 Washington 1-0 1-0 0-0 12/11/16 Western Kentucky 0-1 0-0 0-1 12/07/19 Wichita State 0-1 0-1 0-0 12/22/15		7-2	7-2	0-0	02/27/19
Valparaiso 1-0 0-0 1-0 12/21/19 Vanderbilt 2-0 0-0 2-0 03/11/20 Vermont 1-0 1-0 0-0 03/23/16 Washington 1-0 1-0 0-0 12/11/16 Western Kentucky 0-1 0-0 0-1 12/07/19 Wichita State 0-1 0-1 0-0 12/22/15				0-0	
Vanderbilt 2-0 0-0 2-0 03/11/20 Vermont 1-0 1-0 0-0 03/23/16 Washington 1-0 1-0 0-0 12/11/16 Western Kentucky 0-1 0-0 0-1 12/07/19 Wichita State 0-1 0-1 0-0 12/22/15	Utah State		7-2	0-0	
Vermont 1-0 1-0 0-0 03/23/16 Washington 1-0 1-0 0-0 12/11/16 Western Kentucky 0-1 0-0 0-1 12/07/19 Wichita State 0-1 0-1 0-0 12/22/15	Valparaiso	1-0	0-0	1-0	12/21/19
Washington 1-0 1-0 0-0 12/11/16 Western Kentucky 0-1 0-0 0-1 12/07/19 Wichita State 0-1 0-1 0-0 12/22/15	Vanderbilt	2-0	0-0		
Western Kentucky 0-1 0-0 0-1 12/07/19 Wichita State 0-1 0-1 0-0 12/22/15					
Wichita State 0-1 0-1 0-0 12/22/15	Washington	1-0	1-0	0-0	12/11/16
		0-1	0-0	0-1	
Wyoming 5-1 5-1 0-0 02/16/19	Wichita State	0-1	0-1	0-0	
	Wyoming	5-1	5-1	0-0	02/16/19

MUSSELMA	N V	S. CONFERE	NCES		
American Athletic	3-0	CAA	1-0	Ohio Valley	3-1
American East	1-0	C-USA	2-1	Pac-12	5-1
ACC	1-0	Horizon League	2-0	Patriot League	0-0
Atlantic Sun	0-0	Ind./Non D1	2-0	SEC	8-12
Atlantic 10	3-0	lvy League	0-0	SoCon	0-0
Big East	0-0	MAAC	1-1	Southland	0-0
Big Sky	6-0	Mid-American	1-0	SWAC	1-0
Big South	2-0	MEAC	0-0	Summit League	2-0
Big Ten	1-0	Missouri Valley	6-2	Sun Belt	2-0
Big 12	2-3	Mountain West	60-21	WCC	8-2
Big West	5-2	Northeast	0-0	WAC	2-0

130-46 110-34 20-12

Totals

MUSSELMAN MILESTONE WINS

OVERALL

11/13/15 Coastal Carolina (Honolulu, Hawaii) 73-56 01/24/19 Colorado State (Reno. Nev.) 100-60

AT ARKANSAS

1 11/05/19 Rice (Fayetteville, Ark.) 91-43

MUSSELMAN COAHING HONORS

2003 NBA Coach of the Year Runner-Up

2012 NBA D-League Coach of the Year

Bleacher Report's Mountain West Coach of the Year

USBWA District VIII Coach of the Year

USBWA District VIII and NABC District 17 Coach of the Year Mountain West Coach of the Year

MUSSELMAN DID YOU KNOWS

- Named General Manager of CBA's Rapid City Thrillers at age of 22. The next year, became head coach of the Thrillers at he age of 23, the youngest coach in CBA history.
- From 1990-1997, had 24 players called up to the NBA, the highest number in the league during that span ... The only person in CBA history to coach in five league All-Star Games (1990, 1992, 1993, 1994,
- The first coach in professional basketball history to win 100 games by the age of 28.
- At the age of 37, named head coach of the Golden State Warriors and was the youngest head coach in the NBA at the time.
- He and his father, Bill, were first father-son combination to both become head coaches in NBA history.
- In 2003, was runner-up to San Antonio's Gregg Popovich for NBA Coach of the Year Award voting (231 points, including 26 first-place
- Only needed 130 games to win his 100th game as a collegiate head coach.
- Is the CBA's second all-time winningest coach (270-122 in seven seasons) and the most successful coach (54-3 in two seasons) in the history of the United States Basketball League.

BEST WINNING PERCENTAGE among active NCAA Division I head coaches (min 4 yrs)

(stats.NCAA.org/head_coaches • Thru 2019-20 Season)

1	Mark Few, Gonzaga	.828	599-124	22nd yr
2	Chris Jans, New Mexico State	.782	104-29	5th yr
3	Roy Williams, North Carolina	.778	885-253	33rd yr
4	John Calipari, Kentucky	.773	733-215	29th yr
5	Bill Self, Kansas	.768	708-214	28th yr
6	Mike Krzyzewski, Duke	.768	1157-350	46th yr
7	Rick Croy, Cal Baptist (2nd in DI)	.758	169-54	8th yr
8	Steve Forbes, Wake Forest	.751	130-43	6th yr
9	ERIC MUSSELMAN, ARKANSAS	.739	130-46	6th yr
10	Sean Miller, Arizona	.734	405-147	17th yr



MUSSELMAN RECORD • POINTS ALLOWED

	es Below 50 Points:	5-0
- At Arkansas	4-0	3-0
Home:	4-0	3-0 at Arkansas
	1-0	
	0-0	
	es 50-59 Points:	
- At Arkdiisds	15-1	4-0 at Arkaneae
Tionie	6-0	0-0 at Arkansas
Neutral:	1-0	0-0 at Arkansas
Onnonent Scor	es 60-69 Points:	52-6
- At Arkansas		S-0
Home.	31-0	6-0 at Arkansas
	12-2	
	9-4	
	es 70-79 Points:	
Home:	18-5	1-4 at Arkansas
Away:	12-10	2-3 at Arkansas
Neutral:	6-2	1-0 at Arkansas
Opponent Scor	es 80-89 Points:	13-13
- At Arkansas	•••••	0-3
	5-2	
	5-10	
	3-1	0-0 at Arkansas
	es 90-99 Points:	2-4
- At Arkansas	•••••	1-1
	2-2	
Away:	0-1	0-1 at Arkansas
	0-1	
Opponent Scor	es 100 or More Points	s: 1-2
- At Arkansas	•••••	0-0
	0-0	
Away:	1-2	0-0 at Arkansas

MUSSELMAN RECORD • POINTS SCORED

Scoring Belo		0-0		
- At Arkansas		0-0		
		0-0 at Arkansas		
		0-0 at Arkansas		
		0-0 at Arkansas		
Scoring 50-5	59 Points:	0-8		
 At Arkansas: 		0-0		
		0-0 at Arkansas		
		0-0 at Arkansas		
Neutral:	0-2	0-0 at Arkansas		
Scoring 60-6	69 Points:	14-14		
	•••••			
		5-1 at Arkansas		
Away:	3-8	1-2 at Arkansas		
Neutral:	3-3	0-0 at Arkansas		
Scoring 70-7	9 Points:	44-16		
- At Arkansas	•••••	7-5		
		4-2 at Arkansas		
Away:	14-9	2-3 at Arkansas		
Neutral:	6-3	1-0 at Arkansas		
Scoring 80-89 Points: 46-3 - At Arkansas				
- At Arkansas	•••••	4-1		
		2-0 at Arkansas		
		1-1 at Arkansas		
		1-0 at Arkansas		
Scoring 90-9	99 Points:	18-1		
		3-0 at Arkansas		
Away:	6-1	0-0 at Arkansas		
Neutral:	1-0	0-0 at Arkansas		
Scoring 100	or More Points:	8-1		
- At Arkansas	•••••	0-0		
		0-0 at Arkansas		
		0-0 at Arkansas		
Neutral:	1-0	0-0 at Arkansas		

..0-0...

Neutral:...

RAZORBACK		Ellui L. Ellelyy. Ellull
MUSSELMAN RECORD BREAKDOWN	PLAYER GAME HIGHS:	SEC Game: 15 Jimmy Whitt Jr. vs LSU 03/04/20
OVERALL: 130-46	MOST POINTS:	SEC Tourney: 7 Jimmy Whitt Jr. vs Vanderbilt 03/11/20 NCAA Tourney:
- AT ARKANSAS20-12	at Nevada: 45 Jordan Caroline at New Mexico 01/07/17	Bud Walton: 15 Jimmy Whitt Jr. vs LSU 03/04/20
Home:	40 Jordan Caroline at Colorado St 02/06/19	Road Game: 12 Jimmy Whitt Jr. at Western Ky 12/07/19
Away:4-8 at Arkansas	37 D.J. Fenner vs UNLV 02/08/17	Neutral Site: 9 Mason Jones vs Valpo 12/21/19 Ranked Opp: 7 Whitt and Bailey vs Auburn 02/04/20
Neutral:20-102-0 at Arkansas	34 Marqueze Coleman at Hawai'i 11/16/15 33 Caleb Martin at Utah 12/29/18	Frosh:
CONFERENCE GAMES: 61-29 - AT ARKANSAS7-11	33 Caleb Martin at Otah 12/29/18 32 Marcus Marshall at Wyoming 01/14/17	Soph: 11 (3x) Reggie Chaney (N. Ky, at Bama & at Mizz
Home:5-4 at Arkansas	32 Marcus Marshall at Washington 12/11/16	Junior: 12 Mason Jones vs South Carolina 01/29/20
Away:25-202-7 at Arkansas	32 Tyron Criswell vs Eeastern Washington 03/21/16	Senior 15 Jimmy Whitt Jr. vs LSU 03/04/20 Season Opener: 9 Adrio Bailey vs Rice 11/05/19
VS RANKED TEAMS: 2-5 AS RANKED TEAM: 38-12	30 4x at Arkansas: 41 Mason Jones vs Tulsa 12/14/19	SEC Opener 6 Mason Jones vs Texas A&M 01/04/20
- AT ARKANSAS0-2 - AT ARKANSAS0-0	40 Mason Jones vs Auburn 02/04/20	MOST OFFENSIVE REBOUND
Home:0-2 / 0-2 at Ark Home:18-1 / 0-0 at Ark	38 Mason Jones vs Miss State 02/15/20	at Nevada: 11 AJ West at Pacific 11/21/15
Away:14-6 / 0-0 at Ark Away:14-6 / 0-0 at Ark	37 Mason Jones vs Tennessee 02/26/20	8 Cameron Oliver vs Fresno State
Neutral:8-5 / 0-0 at Ark Neutral:8-5 / 0-0 at Ark	36 Mason Jones vs LSU 03/04/20 34 Mason Jones vs South Carolina 01/29/20	at Arkansas: 6 Reggie Chaney at Missouri 02/ 5 Reggie Chaney at Alabama 02/
RECORD BY MONTH:	34 Isaiah Joe at Ole Miss 01/11/20	5 Adrio Bailey vs Montana 11/16/1
November:32-47-0 at Arkansas	33 Isaiah Joe vs Texas Southern 11/19/19	MOST DEFENSIVE REBOUND
December:4-1 at Arkansas	32 Mason Jones vs Rice 11/05/19 30 Mason Jones at Texas A&M 03/07/20	at Nevada: 16 Cameron Oliver vs Fresno State
January:	30 Mason Jones at Alabama 02/01/20	14 Cameron Oliver vs Colorado Stat
March:25-12	30 Jimmy Whitt Jr. vs Vanderbilt 01/15/20	14 Cameron Oliver at Wyoming 0/14
April:1-01-0 at Arkansas	SEC Game: 40 Mason Jones vs Auburn 02/04/20	13 Cameron Oliver vs Colorado Stat 13 Cameron Oliver at Air Force 02/1
WHEN LEADING AT HALFTIME: 99-5	SEC Tourney: 22 Mason Jones vs Vanderbilt 03/11/20 NCAA Tourney:	at Arkansas: 14 Jimmy Whitt Jr. vs LSU 03/04/2
WHEN LEADING AT HALFTIME: 99-5 at Arkansas16-1	Bud Walton: 41 Mason Jones vs Tulsa 12/14/19	11 Mason Jones vs South Carolina
WHEN TRAILING AT HALFTIME: 29-40 at Arkansas4-11	Road Game: 34 Isaiah Joe at Ole Miss 01/11/20	9 Jimmy Whitt Jr. at Western Ky
at Arkansas4-11	Neutral Site: 22 Mason Jones vs Vanderbilt 03/11/20 Ranked Opp: 40 Mason Jones vs Auburn 02/04/20	9 Reggie Chaney vs Northern Ky 9 Isaiah Joe at Georgia Tech 11/2
WHEN TIED AT HALFTIME: 2-1	Frosh:	8 2x
at Arkansas0-0	Soph: 34 Isaiah Joe at Ole Miss 01/11/20	MOST ASSISTS:
OUT-REBOUNDING OPP: 74-10 at Arkansas4-0	Junior: 41 Mason Jones vs Tulsa 12/14//19	at Nevada: 11 Cody Martin vs BYU 11/06/18
at Arkansas4-0	Senior: 30 Jimmy Whitt Jr. vs Vanderbilt 01/15/20 Season Opener: 32 Mason Jones vs Rice 11/05/19	11 Cody Martin vs Colorado State 0
BEING OUT-REBOUNDED: 49-33 at Arkansas	SEC Opener 17 Isaiah Joe & Mason Jones vs TX A&M 01/04/20	11 Marqueze Coleman vs Holy Nam 10 Cody Martin vs Little Rock 11/16/1
REBOUNDS ARE EVEN: 7-2	MOST FIELD GOALS MADE:	10 Cody Martin vs Pacific 11/09/18
at Arkaneae 0-1	at Nevada: 17 Jordan Caroline at New Mexico 01/07/17	10 Marcus Marshall vs Colorado Sta
REBOUNDS ARE EVEN: 7-2 at Arkansas 0-1 WHEN SCORING FIRST: 75-20 at Arkansas 9-4	13 Cody Martin vs Utah State 02/17/18	at Arkansas: 9 Mason Jones at Ole Miss 01/11/
at Arkaneae 9-4	12 Jordan Caroline at UNLV 02/25/17 12 Cameron Oliver vs Eastern Washington 03/21/16	8 Mason Jones vs Vanderbilt 01/1 7 Isaiah Joe vs Rice 11/05/19
WHEN OPPONENT SCORES FIRST: 55-26	12 Caniel on Onver vs Eastern Washington 03/21/16	SEC Game: 9 Mason Jones at Ole Miss 01/11/20
at Arkansas11-8	at Arkansas: 14 Jimmy Whitt Jr. vs Vanderbilt 01/15/20	SEC Tourney: 6 Mason Jones vs Vanderbilt 03/11/20
	12 Mason Jones vs Auburn 02/04/20	NCAA Tourney: Bud Walton: 8 Mason Jones vs Vanderbilt 01/15/20
ONE-POSSESSION GAMES: 16-12 at Arkansas1-4	12 Mason Jones vs Tulsa 12/14/19 12 Mason Jones vs Rice 11/05/19	Road Game: 9 Mason Jones at Ole Miss 01/11/20
OVERTIME GAMES: 7-6	11 Mason Jones vs Tennessee 02/26/20	Neutral Site: 6 Mason Jones vs Vanderbilt 03/11/20
OVERTIME GAMES: 7-6 at Arkansas 1-3	11 Isaiah Joe at Ole Miss 01/11/20	Ranked Opp: 2 3x
GAMES DECIDED BY 1-5 PTS OR LESS: 28-19	11 Jimmy Whitt Jr. vs South Dakota 11/19/19	Frosh: Soph: 7 Isaiah Joe vs Rice 11/05/19
at Arkansas4-5	11 Jimmy Whitt Jr. at Alabama 02/01/20	Junior: 9 Mason Jones at Ole Miss 01/11/20
GAMES DECIDED BY 6-10 PTS: 21-13	MOST 3-POINTERS MADE:	Senior: 5 Jimmy Whitt Jr. vs Rice 11/05/19
at Arkansas 6-5	at Nevada: 8 Marcus Marshall at UNLV 02/25/17 7 6x	Season Opener: 7 Isaiah Joe vs Rice 11/05/19 SEC Opener 5 Jalen Harris vs Texas A&M 01/04/20
GAMES DECIDED BY 11-19 PTS: 38-9	at Arkansas: 8 Mason Jones at Texas A&M 03/07/20	
at Arkansas5-1	7 Isaiah Joe at Ole Miss 01/11/20	at Nevada: 5 Caleb Martin vs California Baptis
GAMES DECIDED BY 20-PLUS PTS: 33-5	6 Isaiah Joe at Texas A&M 03/07/20 6 Isaiah Joe at Indiana 12/29/19	5 Jordan Caroline at San Diego St
at Arkansas	6 Isaiah Joe vs Texas Southern 11/19/19	5 Marqueze Coleman at New Mexic
at Arkansas	MOST FREE THROWS MADE:	4 17x
SHOOTING PCT. BETTER THAN OPP: 105-8	at Nevada: 15 Marcus Marshall vs Boise State 02/22/17	at Arkansas: 5 Mason Jones at Georgia Tech 1' 5 Isaiah Joe vs Texas Southern 11
at Arkansas16-3	15 Marqueze Coleman vs UNLV 01/23/16	5 Mason Jones vs Rice 11/05/19
SHOOTING PCT. WORSE THAN OPP: 23-37	15 Marqueze Coleman at Hawai'i 11/16/15	4 7x
at Arkansas	14 Jordan Caroline vs Rhode Island 11/13/17 14 Marcus Marshall at Wyoming 01/14/17	SEC Game: 4 Jimmy Whitt Jr. at Alabama 02/01/20
SHOOTING PCT. SAME AS OPP: 1-1	at Arkansas: 18 Mason Jones vs Miss State 02/15/20	4 Desi Sills vs Auburn 02/04/20 SEC Tourney: 3 Mason Jones vs Vanderbilt 03/11/20
at Arkansas0-0	15 Mason Jones vs South Carolina 01/29/20	NCAA Tourney:
OUT-SCORING OPP BENCH: 61-2	12 Mason Jones vs LSU 03/04/20	Bud Walton: 5 Mason Jones vs Rice 11/05/19
at Arkansas8-1	12 Isaiah Joe vs Tennessee 02/26/20 12 Mason Jones vs Tulsa 12/14/19	Road Game: 5 Mason Jones at Georgia Tech 11/25/19
OUT-SCORED BY OPP BENCH: 64-35	12 Mason Jones vs Iulsa 12/14/19 11 Jimmy Whitt Jr. at Tennessee 02/11/20	Neutral Site: 3 3x Ranked Opp: 4 Desi Sills vs Auburn 02/04/20
at Arkansas11-11	11 Mason Jones at Missouri 02/08/20	Frosh:
BENCH SCORING EVEN: 5-0	11 Mason Jones vs Auburn 02/04/20	Soph: 5 Isaiah Joe vs Texas Southern 11/19/19
at Arkansas1-0	MOST REBOUNDS:	Junior: 5 Mason Jones (2x)
145	at Nevada: 24 Cameron Oliver vs Fresno State 02/1/16	Senior: 4 2x Season Opener: 5 Mason Jones vs Rice 11/05/19
	21 Cameron Oliver at UNLV 02/20/16 17 Cameron Oliver vs Colorado State 03/04/17	SEC Opener 3 Mason Jones vs Texas A&M 01/04/20
	17 Cameron Oliver vs Colorado State 03/04/17 16 6x	
	at Arkansas: 15 Jimmy Whitt Jr. vs.I SU 03/04/20	

nked Opp: 7 Whitt and Bailey vs Auburn 02/04/20 oh: 11 (3x) Reggie Chaney (N. Ky, at Bama & at Mizzou)

or opener o mason contes to restaurate on o 1,20				
	MOST	OFFENSIVE REBOUNDS:		
at Nevada:	11	AJ West at Pacific 11/21/15		
	8	Cameron Oliver vs Fresno State 02/1/16		
at Arkansas:	6	Reggie Chaney at Missouri 02/08/20		
	5	Reggie Chaney at Alabama 02/01/20		
	5	Adrio Bailey vs Montana 11/16/19		
	MOST	DEFENSIVE REBOUNDS:		

	5	Adrio Bailey vs Montana 11/16/19
	MOS	T DEFENSIVE REBOUNDS:
at Nevada:	16	Cameron Oliver vs Fresno State 02/1/16
	14	Cameron Oliver vs Colorado State 03/04/17
	14	Cameron Oliver at Wyoming 0/14/17
	13	Cameron Oliver vs Colorado State 03/11/17
	13	Cameron Oliver at Air Force 02/15/17
at Arkansas:	14	Jimmy Whitt Jr. vs LSU 03/04/20
	11	Mason Jones vs South Carolina 01/29/20
	9	Jimmy Whitt Jr. at Western Ky 12/07/19
	9	Reggie Chaney vs Northern Ky 11/30/19
	9	Isaiah Joe at Georgia Tech 11/25/19
	8	2x
		MOST ASSISTS:
at Nevada:	11	Cody Martin vs BYU 11/06/18
	11	Cody Martin vs Colorado State 02/25/18
	11	Marqueze Coleman vs Holy Names 11/30/15
	10	Cody Martin vs Little Rock 11/16/18
		0 1 11 11 11 11 11 11 11 11 11 11 11 11

		0 1 11 11 0 10 110 110			
	10	Cody Martin vs Pacific 11/09/18			
	10	Marcus Marshall vs Colorado State 03/04/17			
at Arkansas:	9	Mason Jones at Ole Miss 01/11/20			
	8	Mason Jones vs Vanderbilt 01/15/20			
	7	Isaiah Joe vs Rice 11/05/19			
SEC Game: 9 M	lason	Jones at Ole Miss 01/11/20			
SEC Tourney: 6	Maso	n Jones vs Vanderbilt 03/11/20			
NCAA Tourney:					
Bud Walton: 8 Mason Jones vs Vanderbilt 01/15/20					
Road Game: 9	Road Game: 9 Mason Jones at Ole Miss 01/11/20				
Neutral Site: 6 Mason Jones vs Vanderbilt 03/11/20					
Ranked Opp: 2 3x					
Frosh:					
Soph: 7 Isaiah	Joe v	s Rice 11/05/19			
Junior: 9 Maso	n Jon	es at 0le Miss 01/11/20			

Soph: 7 Isaiah Joe vs Rice 11/05/19
Junior: 9 Mason Jones at Ole Miss 01/11/20
Senior: 5 Jimmy Whitt Jr. vs Rice 11/05/19
Season Opener: 7 Isaiah Joe vs Rice 11/05/19
SEC Opener 5 Jalen Harris vs Texas A&M 01/04/20

SEC Opener 3 Salen Harris VS Texas Adm 01/04/20				
		MOST STEALS:		
at Nevada:	5	Caleb Martin vs California Baptist 11/19/18		
	5	Jordan Caroline at San Diego St 02/12/17		
	5	Marqueze Coleman at New Mexico 12/30/15		
	4	17x		
at Arkansas:	5	Mason Jones at Georgia Tech 11/25/19		
	5	Isaiah Joe vs Texas Southern 11/19/19		
	5	Mason Jones vs Rice 11/05/19		
	4	7x		
SEC Game: 4 J	immy	Whitt Jr. at Alabama 02/01/20		
4 De	esi Sil	ls vs Auburn 02/04/20		
SEC Tourney: 3	Maso	on Jones vs Vanderbilt 03/11/20		
NCAA Tourney:				
Bud Walton: 5 Mason Jones vs Rice 11/05/19				
Road Game: 5	Maso	n Jones at Georgia Tech 11/25/19		
Neutral Site: 3 3x				
Ranked Opp: 4 Desi Sills vs Auburn 02/04/20				
Frosh:				
Soph: 5 Isaiah Joe vs Texas Southern 11/19/19				
Junior: 5 Mason Jones (2x)				
Senior: 4 2x				

Jimmy Whitt Jr. vs LSU 03/04/20 Mason Jones vs South Carolina 01/29/20 Jimmy Whitt Jr. at Western Ky 12/07/19 Reggie Chaney at Missouri 02/08/20) Reggie Chaney at Alabama 02/01/20 Reggie Chaney vs Northern Ky 11/30/19 Adrio Bailey vs Montana 11/16/19

at Arkansas:

Effort Engray Enthusiasm

Elloit. Elleigy. Elltilusiasili.				
	M	OST BLOCKED SHOTS:		
at Nevada:	6	Cameron Oliver vs Morehead State 04/01/16		
	5	7x		
at Arkansas:	5	Adrio Bailey vs Valpo 12/21/19		
	5	Adrio Bailey vs Texas Southern 11/19/19		
	4	Adrio Bailey at LSU 01/07820		
	3	Ethan Henderson vs Vanderbilt 03/11/20		
	3	Reggie Chaney vs Vanderbilt 03/11/20		
	3	Ethan Henderson vs Tennessee 02/26/20		
	3	Reggie Chaney at Western Ky 12/07/19		
	3	Reggie Chaney vs South Dakota 11/22/19		

SEC Game: 4 Adrio Bailey at LSU 01/08/20

SEC Tourney: 3 Henderson & Chaney vs Vanderbilt 03/11/20

NCAA Tourney: --

Rud Walton: 5 Adrio Bailey vs Texas Southern 11/19/19 Road Game: 3 Reggie Chaney at Western Ky 12/07/19 Neutral Site: 5 Adrio Bailey vs Valpo 12/21/19

Ranked Opp: 2 Adrio Bailey & Jimmy Whitt Jr., vs Kentucky (01/18/20) Frosh: --

Soph: 3 3x

Junior: 2 Mason Jones vs Texas Southern 11/19/19

Senior: 5 Adrio Bailey 2x

Season Opener: 1 by 5 players SEC Opener 1 Adrio Bailey & Jimmy Whitt vs TX A&M 01/04/20

TEAM GAME HIGHS:

		MOST POINTS:	
at Nevada:	119	vs Fresno State	W, 119-70
	110	vs UMass 11/23/18	W, 110-87
	108	vs Holy Names 11/30/15	W, 108-57
	105	at New Mexico 01/07/17	W, 105-104 (OT)
	104	vs UNLV 02/08/17	W, 104-77
	103	at Wyoming 01/24/18	L, 103-104 (20T)
	102	vs Fresno State 01/31/18	W, 102-92
	101	at UNLV 02/28/18	W, 101-75
	100	vs Colordo State 01/23/19	W, 100-60
at Arkansas:	99	vs LSU 03/04/20	W, 99-90
	98	vs Tulsa 12/14/19	W, 98-79
	91	vs Rice 11/05/19	W, 91-43
	MO	ST FIELD GOALS MA	ADE:
at Nevada:	40	vs UMass 11/23/18	
	40	vs Fresno State 12/09/15	
	40	vs Holy Names 11/30/15	
	38	vs San Jose State 0/09/19	
	20	Va LIMI V 02/00/17	

MC	DST	FIELD GOALS ATTEMPTED:
	30	at Mississippi State 01/22/20
	31	vs Texas Southern 11/19/19
	31	vs South Dakota 11/22/19
	31	vs Vanderbilt 01/15/20
	34	vs Tulsa 12/14/19
at Arkansas	37	vs Rice 11/05/19
	38	vs UNLV 02/08/17
	38	vs San Jose State 0/09/19
	40	vs Holy Names 11/30/15
	40	vs Fresno State 12/09/15
at Nevada:	40	vs UMass 11/23/18

M	OST	FIELD GOALS ATTEMPTED:
at Nevada:	80	at UNLV 02/20/16
	77	vs Colorado State 02/25/18
	75	at New Mexico 01/07/17
	74	vs Wyoming 01/03/18
	74	at Wyoming 01/24/18
	74	at Pacific 11/21/15
at Arkansas	71	vs Texas Southern 11/19/19
	67	at Western Kentucky 12/07/19
	67	vs Rice 11/05/19
	66	vs South Dakota 11/22/19
	64	vs Vanderbilt 01/15/20
	63	at Mississippi State 01/22/20
	62	at Georgia 02/29/20
	62	at Missouri 02/08/20
	62	at Indiana 12/29/19
	60	vs Tulsa 12/14/19
	FCT	CICLO COAL DEDOCNITACE.

	DU VS IUISA	12/14/19				
BEST FIELD GOAL PERCENTAGE:						
at Nevada:	.615 (40-65)	vs UMass 11/23/18				
	.597 (40-67)	vs Fresno State 12/09/15				
	.597 (40-67)	vs Holy Names 11/30/15				
	.593 (32-54)	at Utah State 02/17/18				
	.589 (33-56)	vs Fresno State 01/31/18				
	.582 (32-55)	at Loyola-Chicago 11/27/18				
at Arkansas:	.567 (34-60)	vs Tulsa 12/14/19				
	.552 (37-67)	vs Rice 11/05/19				
	.540 (27-50)	vs TCU 01/25/20				
	.500 (28-56)	vs LSU 03/04/20				
	.490 (25-51)	vs Vanderbilt 03/11/20				
	.484 (31-64)	vs Vanderbilt 01/15/20				
	.481 (25-52)	vs Tennessee 02/26/20				
	.478 (22-46)	vs Austin Peay 12/03/19				
	.476 (30-63)	at Mississippi State 01/22/20				
	.475 (28-59)	at Alabama 02/01/20				

		IT FIELD GOALS MADE:
t Nevada:		ific 11/18/17 :ific 11/09/18
	15 at Air	Force 01/06/18
		uta Clara 11/15/17 v Mexico 01/07/17
Arkansas		(as A&M 03/07/20
	12 vs Va	nderbilt 03/11/20
		ssouri 02/22/20 Iiana 12/29/19
		sa 12/14/19
		burn 02/04/20
		as A&M 01/04/20 Iparaiso 12/21/19
		ce 11/05/19
		FIELD GOALS ATTEMPTED:
Nevada:		ıth Dakota State 12/15/18 no State 01/12/19
		1 Jose State 02/21/18
		1 Jose State 01/09/19
Arkansas		ific 11/18/17 kas A&M 03/07/20
711 11411545	31 at Ind	liana 12/29/19
		sa 12/14/19 storn Kontusky 13/07/19
		stern Kentucky 12/07/19 kas A&M 01/04/20
	28 vs Va	nderbilt 03/11/20
		lparaiso 12/21/19 uth Carolina 01/29/20
		ntucky 01/18/20
		kas Southern 11/19/19
BEST 3 Nevada:	-	FIELD GOAL PERCENTAGE: vs Morehead State 03/30/16
. Nevaua.	.600 (6-10) .588 (10-17)	
	.579 (11-19)	
	.550 (11/20) .542 (13-24)	
		at Air Force 02/15/17
Arkansas	.667 (6-9)	
	.480 (12-25	5) vs Missouri 02/22/20 2) at Texas A&M 03/07/20
	.429 (12-28	3) vs Vanderbilt 03/11/20
		5) vs Auburn 02/04/20 5) vs Rice 11/05/19
	.400 (10-2! .400 (8-20	
		EE THROWS MADE:
t Nevada:		rehead State 04/01/16
		ode Island 11/13/17 sa 11/22/18
		oming 01/14/17
Arkancac		oming 01/24/18 U 03/04/20
t Arkansas		ssouri 02/08/20
	27 vs Tei	nnessee 02/26/20
		nessee 02/11/20 uth Carolina 01/29/20
		nderbilt 03/11/20
		THROWS ATTEMPTED:
Nevada:		rehead State 04/01/16 ode Island 11/13/17
		ific 11/21/15
		sa 11/22/18
Arkansas	54 vs LS	U 03/04/20 uth Carolina 01/29/20
Arkansas	54 vs LS 40 vs So	U 03/04/20 uth Carolina 01/29/20 ssouri 02/08/20
Arkansas	54 vs LS 40 vs So 39 at Mis 36 at Ter	uth Carolina 01/29/20 ssouri 02/08/20 nnessee 02/11/20
Arkansas	54 vs LS 40 vs So 39 at Mis 36 at Ter 33 vs Ter	uth Carolina 01/29/20 ssouri 02/08/20 nnessee 02/11/20 nnessee 02/26/20
Arkansas	54 vs LS 40 vs So 39 at Mis 36 at Ter 33 vs Ter 31 vs Va 31 vs Va	uth Carolina 01/29/20 ssouri 02/08/20 nnessee 02/11/20 nnessee 02/26/20 nderbilt 03/11/20 lparaiso 12/21/19
	54 vs LS 40 vs So 39 at Mis 36 at Ter 33 vs Ter 31 vs Val 31 vs Val 30 vs Ke	uth Carolina 01/29/20 ssouri 02/08/20 nnessee 02/11/20 nnessee 02/26/20 nderbilt 03/11/20 Iparaiso 12/21/19 ntucky 01/18/20
BE	54 vs LS 40 vs So 39 at Mis 36 at Ter 33 vs Ter 31 vs Val 31 vs Val 30 vs Ke	uth Carolina 01/29/20 ssouri 02/08/20 nnessee 02/11/20 nnessee 02/26/20 nderbilt 03/11/20 lparaiso 12/21/19 ntucky 01/18/20
BE	54 vs LS 40 vs So 39 at Mis 36 at Ter 33 vs Ter 31 vs Val 31 vs Val 30 vs Ke	uth Carolina 01/29/20 ssouri 02/08/20 nnessee 02/11/20 nnessee 02/26/20 nderbilt 03/11/20 paraiso 12/21/19 ntucky 01/18/20 THROW PERCENTAGE: vs Loyola-Chicago 03/22/18
BE	54 vs LS 40 vs So 39 at Mis 36 at Ter 31 vs Val 31 vs Val 30 vs Ke ST FREE 929 (13-14) 900 (18-20)	uth Carolina 01/29/20 ssouri 02/08/20 nnessee 02/11/20 nnessee 02/26/20 nderbilt 03/11/20 lparaiso 12/21/19 ntucky 01/18/20 THROW PERCENTAGE: vs Loyola-Chicago 03/22/18 at Cal State Fulerton 11/28/15) at Pacific 11/18/17
BE: Nevada:	54 vs LS 40 vs So 39 at Mis 36 at Ter 31 vs Val 31 vs Val 30 vs Ke ST FREE 929 (13-14) 929 (18-14) 900 (18-20, 889 (16-18)	uth Carolina 01/29/20 ssouri 02/08/20 nnessee 02/11/20 nnessee 02/16/20 nderbilt 03/11/20 lparaiso 12/21/19 ntucky 01/18/20 THROW PERCENTAGE: vs Loyola-Chicago 03/22/18 at Cal State Fulerton 11/28/15 ot at Pacific 11/18/17 at Fresno State 12/27/17
BE	54 vs LS 40 vs So 39 at Mis 36 at Ter 31 vs Val 31 vs Val 30 vs Ke ST FREE 929 (13-14) 900 (18-20)	uth Carolina 01/29/20 ssouri 02/08/20 nnessee 02/11/20 nnessee 02/12/20 nderbilt 03/11/20 lparaiso 12/21/19 ntucky 01/18/20 THROW PERCENTAGE: vs Loyola-Chicago 03/22/18 at Cal State Fulerton 11/28/15 at Pacific 11/18/17 at Fresno State 12/27/17 vs Montana 03/16/16
BE Nevada:	54 vs LS 40 vs So 39 at Mir 33 vs Ter 31 vs Va 31 vs Va 30 vs Ke ST FREE 929 (13-14) 900 (18-20 .889 (16-18) .885 (23-26 .882 (15-17)	uth Carolina 01/29/20 ssouri 02/08/20 nnessee 02/11/20 nnessee 02/26/20 nderbilt 03/11/20 paraiso 12/21/19 ntucky 01/18/20 THROW PERCENTAGE: vs Loyola-Chicago 03/22/18 at Cal State Fulerton 11/28/15 at Pacific 11/18/17 at Fresno State 12/27/17) vs Montana 03/16/16) at Hawai'i 11/16/15 vs Utah State 03/09/17
BE Nevada:	54 vs LS 40 vs So 39 at Mis 31 vs Va 31 vs Va 30 vs Ke ST FREE 929 (13-14) 900 (18-20 .889 (16-18) .885 (23-26 .885 (23-26 .882 (15-17) .944 (17-18)	uth Carolina 01/29/20 ssouri 02/08/20 nnessee 02/11/20 nnessee 02/16/20 nderbilt 03/11/20 liparaiso 12/21/19 ntucky 01/18/20 THROW PERCENTAGE: vs Loyola-Chicago 03/22/18 at Cal State Fulerton 11/28/15 at Pacific 11/18/17 at Fresno State 12/27/17 vs Montana 03/16/16 at Hawai'i 11/16/15 vs Utah State 03/09/17 at LSU 01/08/20
BE	54 vs LS 40 vs So 39 at Min 36 at Ter 31 vs Va 31 vs Va 30 vs Ke ST FREE 929 (13-14) 929 (13-14) 929 (13-14) 929 (13-14) 929 (13-14) 940 (18-20 889 (16-18) 885 (23-26 885 (23-26 882 (15-17) 944 (17-18 947 (11-2) 889 (16-18	uth Carolina 01/29/20 ssouri 02/08/20 nnessee 02/11/20 nnessee 02/11/20 nnessee 02/16/20 nderbilt 03/11/20 lparaiso 12/21/19 ntucky 01/18/20 THROW PERCENTAGE: vs Loyola-Chicago 03/22/18 at Cal State Fulerton 11/28/15 at Pacific 11/18/17 at Fresno State 12/27/17) vs Montana 03/16/16 at Hawai'i 11/16/15 vs Utah State 03/09/17) at LSU 01/08/20 vs South Dakota 11/22/19

.833 (20-24) vs North Texas 11/12/19 .818 (27-33) vs Tennessee 02/26/20 .815 (22-27) at Ole Miss 01/11/20 .800 (16-20) vs Missouri 02/22/20



	1 RAZORBACK
	MOST REBOUNDS:
61	at Pacific 11/21/15
	vs Fresno Pacific 12/09/15 vs Fresno State 02/13/16
53	at UNLV 02/20/16
50	vs San Jose State 12/28/16
45	vs Rice 11/05/19
	vs Valparaiso 12/21/19 at Western Kentucky 12/07/19
38	vs Vanderbilt 01/15/20
37	vs Northern Kentucky 11/30/19
	vs Montana 11/16/19 vs South Carolina 01/29/20
	vs South Dakota 11/22/19
	vs Texas Southern 11/19/19
	vs LSU 03/04/20 at Missouri 02/08/20
35	at Indiana 12/29/19
10S1	OFFENSIVE REBOUNDS:
25	at Pacific 11/21/15
	vs Fresno Pacific 12/09/15 vs Fresno State 02/13/16
19	vs Florida 03/21/19
14	vs Montana 11/16/19
11	at Florida 02/18/20
11 11	at Tennessee 02/11/20 at Missouri 02/08/20
11	at Alabama 02/01/20
11	vs Texas Southern 11/19/19
	at Weswtern Ketucky 12/07/19
	T DEFENSIVE REBOUNDS: vs Fresno State 02/13/16
42	vs San Jose State 12/28/16
41	vs Fresno Pacific 12/09/15
	vs Little Rock 11/16/18 vs Mew Mexico 02/09/19
	vs Valparaiso 12/21/19
35	vs Rice 11/05/19
29	vs LSU 03/04/20
	vs South Carolina 01/29/20 at Western Kentucky 12/07/19
29	vs Northern Kentucky 11/30/19
	vs South Dakota 11/22/19
21	at Georgia Tech 11/25/19 MOST ASSISTS:
29	vs Holy Names 11/30/15
27	at Santa Clara 11/15/17
	vs Illinois State 11/29/17 at New Mexico 01/07/17
24	vs UC Davis 12/19/17
19	vs Vanderbilt 01/15/20
	vs Rice 11/05/19
	vs Tulsa 12/14/19 vs Northern Kentucky 11/30/19
17	vs Vanderbilt 03/11/20
14	vs LSU 03/04/20
	vs TCU 01/25/20 vs Valparaiso 12/21/19
14	at Georgia Tech 11/25/19
	MACT CTELL C
	MOST STEALS:
15	vs San Jose State 01/09/19
15 15 12	
15 12 13	vs San Jose State 01/09/19 vs Utah State 01/02/19 vs New Mexico 01/28/17 at New Mexico 12/30/15
15 12 13 11	vs San Jose State 01/09/19 vs Utah State 01/02/19 vs New Mexico 01/28/17 at New Mexico 12/30/15 4x
15 12 13 11	vs San Jose State 01/09/19 vs Utah State 01/02/19 vs New Mexico 01/28/17 at New Mexico 12/30/15 4x at Georgia Tech 11/25/19
15 12 13 11	vs San Jose State 01/09/19 vs Utah State 01/02/19 vs New Mexico 01/28/17 at New Mexico 12/30/15 4x at Georgia Tech 11/25/19 vs Auburn 02/04/20 vs Rice 11/05/19
15 12 13 11 15 14 14 13	vs San Jose State 01/09/19 vs Utah State 01/02/19 vs New Mexico 01/28/17 at New Mexico 12/30/15 4x at Georgia Tech 11/25/19 vs Auburn 02/04/20 vs Rice 11/05/19 vs Texas Southern 11/19/19
15 12 13 11 15 14 14	vs San Jose State 01/09/19 vs Utah State 01/02/19 vs New Mexico 01/28/17 at New Mexico 12/30/15 4x at Georgia Tech 11/25/19 vs Auburn 02/04/20 vs Rice 11/05/19
15 12 13 11 15 14 14 13 12 11	vs San Jose State 01/09/19 vs Utah State 01/02/19 vs New Mexico 01/28/17 at New Mexico 12/30/15 4x at Georgia Tech 11/25/19 vs Auburn 02/04/20 vs Rice 11/05/19 vs Texas Southern 11/19/19 vs Tulsa 12/14/19
15 12 13 11 15 14 14 13 12 11	vs San Jose State 01/09/19 vs Utah State 01/02/19 vs New Mexico 01/28/17 at New Mexico 12/30/15 4x at Georgia Tech 11/25/19 vs Auburn 02/04/20 vs Rice 11/05/19 vs Texas Southern 11/19/19 vs Tulsa 12/14/19 3x OST BLOCKED SHOTS: at Oregon State 12/05/15
15 12 13 11 15 14 14 13 12 11 M	vs San Jose State 01/09/19 vs Utah State 01/02/19 vs New Mexico 01/28/17 at New Mexico 12/30/15 4x at Georgia Tech 11/25/19 vs Auburn 02/04/20 vs Rice 11/05/19 vs Tulsa 12/14/19 3x OST BLOCKED SHOTS: at Oregon State 12/05/15 at Wyoming 01/20/16
15 12 13 11 15 14 14 13 12 11	vs San Jose State 01/09/19 vs Utah State 01/02/19 vs New Mexico 01/28/17 at New Mexico 12/30/15 4x at Georgia Tech 11/25/19 vs Auburn 02/04/20 vs Rice 11/05/19 vs Texas Southern 11/19/19 vs Tulsa 12/14/19 3x OST BLOCKED SHOTS: at Oregon State 12/05/15
15 12 13 11 15 14 14 13 12 11 M 11 10 9 9	vs San Jose State 01/09/19 vs Utah State 01/02/19 vs New Mexico 01/28/17 at New Mexico 12/30/15 4x at Georgia Tech 11/25/19 vs Auburn 02/04/20 vs Rice 11/05/19 vs Texas Southern 11/19/19 vs Tulsa 12/14/19 3x OST BLOCKED SHOTS: at Oregon State 12/05/15 at Wyoming 01/20/16 vs Holy Names 11/30/15 vs UNLV 03/08/18 at New Mexico 01/07/17
15 12 13 11 15 14 14 13 12 11 10 10 9 9 8	vs San Jose State 01/09/19 vs Utah State 01/02/19 vs New Mexico 01/28/17 at New Mexico 12/30/15 4x at Georgia Tech 11/25/19 vs Auburn 02/04/20 vs Rice 11/05/19 vs Texas Southern 11/19/19 vs Tulsa 12/14/19 3x OST BLOCKED SHOTS: at Oregon State 12/05/15 at Wyoming 01/20/16 vs Holy Names 11/30/15 vs UNLV 03/08/18 at New Mexico 01/07/17 3x
15 12 13 11 15 14 14 13 12 11 M 11 10 9 9	vs San Jose State 01/09/19 vs Utah State 01/02/19 vs New Mexico 01/28/17 at New Mexico 12/30/15 4x at Georgia Tech 11/25/19 vs Auburn 02/04/20 vs Rice 11/05/19 vs Texas Southern 11/19/19 ys Tulsa 12/14/19 3x OST BLOCKED SHOTS: at Oregon State 12/05/15 at Wyoming 01/20/16 vs Holy Names 11/30/15 vs UNLV 03/08/18 at New Mexico 01/07/17 3x vs Texas Southern 11/19/19
15 12 13 11 15 14 14 13 12 11 10 10 9 9 8 8	vs San Jose State 01/09/19 vs Utah State 01/02/19 vs New Mexico 01/28/17 at New Mexico 12/30/15 4x at Georgia Tech 11/25/19 vs Auburn 02/04/20 vs Rice 11/05/19 vs Tulsa 12/14/19 3x OST BLOCKED SHOTS: at Oregon State 12/05/15 at Wyoming 01/20/16 vs Holy Names 11/30/15 vs UNLV 03/08/18 at New Mexico 01/07/17 3x vs Texas Southern 11/19/19 at Texas A&M 03/07/20 vs Valparaiso 12/21/19
15 12 13 11 15 14 14 14 13 12 11 10 10 9 9 8 8 7	vs San Jose State 01/09/19 vs Utah State 01/02/19 vs New Mexico 01/28/17 at New Mexico 12/30/15 4x at Georgia Tech 11/25/19 vs Auburn 02/04/20 vs Rice 11/05/19 vs Texas Southern 11/19/19 vs Tulsa 12/14/19 3x OST BLOCKED SHOTS: at Oregon State 12/05/15 at Wyoming 01/20/16 vs Holy Names 11/30/15 vs UNLV 03/08/18 at New Mexico 01/07/17 3x vs Texas Southern 11/19/19 at Texas A&M 03/07/20 vs Valparaiso 12/21/19 vs Vanderbilt 03/11/20
15 12 13 11 15 14 14 13 12 11 10 10 9 9 8 8	vs San Jose State 01/09/19 vs Utah State 01/02/19 vs New Mexico 01/28/17 at New Mexico 12/30/15 4x at Georgia Tech 11/25/19 vs Auburn 02/04/20 vs Rice 11/05/19 vs Tulsa 12/14/19 3x OST BLOCKED SHOTS: at Oregon State 12/05/15 at Wyoming 01/20/16 vs Holy Names 11/30/15 vs UNLV 03/08/18 at New Mexico 01/07/17 3x vs Texas Southern 11/19/19 at Texas A&M 03/07/20 vs Valparaiso 12/21/19
	600 577 533 550 500 500 500 500 500 500 500 500



NAZUNDACN		
		MOST TURNOVERS:
at Nevada:	21	at Texas Tech 12/05/17
	21	vs Morehead State 03/30/16
	20	vs Fresno Pacific 12/09/15
	20	at San Diego State 03/11/16
	17	3x
at Arkansas	21	vs Rice 11/05/19
	20	vs AUstin Peay 12/03/19
	19	vs Valparaiso 12/21/19
	16	at Texas A&M 03/07/20
	16	vs South Carolina 01/29/20
	16	at Western Kentucky 12/07/19
		MOST FOULS:
at Nevada:	38	at Wichita State 12/22/15
	30	at New Mexico 01/07/17
	30	at New Mexico 12/30/15
	28	at Utah State 03/02/19
at Arkansas	32	at Missouri 02/08/20
	28	at Texas A&M 03/07/20
	26	at Tennessee 02/11/20
	23	vs South Carolina 01/29/20
	23	at Mississippi St. 01/22/20
	23	at Western Kentucky 12/07/19

IN FIVE YEARS AS A COLLEGIATE HEAD COACH

- » Led the NCAA in 3-pt FG Pct Defense (2020)
- » Led the NCAA in Free Throws Made (2016)
- » Ranked 1st (3x) or 2nd (2x) five times in the league in FT Made
- » Ranked 1st (3x) or 2nd (2x) five time in the league in FT Attempts
- » 5x Ranked among NCAA top 25 in FT Made **AND FT Attempts**
- » 4x Led the league in Fewest Turnovers (2017, '18, '19, '20)
- » 3x Led the league in Assist-To-TO Ratio (2017, '18, '19)
- » 3x Led the league in Scoring Margin (2017, '18, '19)
- » 3x Led the league in W-L Percentage (2017, '18, '19)
- » 3x In NCAA top 20 in 3PTFG% Defense (2017, '18, '20)

OTHER TEAM HIGHLIGHTS

- » 2nd in the NCAA in Assist-To-TO Ratio (2018)
- » 2nd in the NCAA in Total Rebounds (2016)
- » 3rd in the NCAA in Total Blocked Shots (2016)
- » 4th in the NCAA in Rebound Margin (2016)
- » 4th in the NCAA in Fewest TO Per Gm (2018)
- » 7th in the NCAA in Blocks Per Game (2016) » 9th in the NCAA in Scoring Margin (2019)
- » 9th in the NCAA in Turnover Margin (2020)
- » 10th in the NCAA in Total Assists (2018)

PLAYER HIGHLIGHTS

- » 5 Players in the NBA over past two years
- » 4x Player led his league in 3-PT FG Made **AND 3-PT FG Attempts**
- » 3x Player led his league in points scored
- » 3 All-American Honors
 - (Caleb Martin 2x, Mason Jones)
- » 2 Conference Players of the Year
- » 14 All-Conference Honors
- » 2 Conference Newcomers of the Year
- » 5 All-Defensive Team Honors
- » 1 Conference 6th Man Award
- » 1 Conference Defensive Player of the Year

OPPON	ENT GAME HIGHS (at Ark):
POINTS	99 at Georgia 02/29/20
	90 vs LSU 03/04/20
	86 at Western Kentucky 12/07/19
FG MADE	38 at Georgia 02/29/20
	31 vs LSU 03/04/20
FO 177511DTC	31 at Western Kentucky 12/07/19
FG ATTEMPTS	72 vs Valparaiso 12/21/19 70 vs LSU 03/04/20
	67 at Georgia 02/29/20
	67 at Western Kentucky 12/07/19
FG PCT	.588 (30-51) vs Mississippi State 02/15/20
	.567 (38-67) at Georgia 02/29/20
	.509 (28-55) vs South Carolina 01/29/20
	.500 (23-46) at Florida 02/18/20
3 PT MADE	11 vs LSU 03/04/20
	10 at Georgia 02/29/20
	8 at Texas A&M 03/07/20 8 vs Auburn 02/04/20
	8 at Alabama 02/01/20
	8 vs Northern Kentucky 11/30/19
3 PT ATT	31 vs Auburn 02/04/20
	31 at Alabama 02/01/20
	27 vs LSU 03/04/20
	25 vs Valparaiso 12/21/19
2 DT DOT	25 vs Rice 11/05/19
3 PT PCT	.435 (10-23) at Georgia 02/29/20 .429 (3-7) vs Mississippi State 02/15/20
	.407 (11-27) vs LSU 03/04/20
	.400 (8-20) at Texas A&M 03/07/20
FT MADE	34 at Missouri 02/08/20
	27 at Mississippi State 01/22/20
	25 at Ole Miss 01/11/20
FT ATTEMPTS	44 at Missouri 02/08/20
	33 vs South Carolina 01/29/20
	31 at Texas A&M 03/07/20
	31 at Mississippi State 01/22/20 30 at Tennessee 02/11/20
	30 vs Auburn 02/04/20
FT PCT	.962 (25-26) at Ole Miss 01/11/20
	.871 (27-31) at Mississippi State 01/22/20
	.846 (11-13) vs Austin Peay 12/03/19
	.840 (21-25) at Florida 02/18/20
REBOUNDS	53 at LSU 01/08/20
	52 at Missouri 02/08/20
	47 vs Kentucky 01/18/20 47 at Georgia Tech 11/25/19
	44 vs Auburn 02/04/20
	44 at Western Kentucky 12/07/19
OFF REB	23 at LSU 01/08/20
	16 at Missouri 02/08/20
	15 4x
DEF REB	37 at Georgia Tech 11/25/19
	35 vs Kentucky 01/18/20
	34 vs Valparaiso 12/21/19
	32 at Western Kentucky 12/07/19 31 vs South Carolina 01/29/20
ASSISTS	17 at Tennessee 02/11/20
A331313	15 at Texas A&M 03/07/20
	14 vs South Carolina 01/29/20
STEALS	10 vs Northern Kentucky 11/30/19
	9 vs Valparaiso 12/21/19
	9 vs Rice 11/05/19
	8 vs Vanderbilt 03/11/20
DI GOVE	8 at Missouri 02/08/20
BLOCKS	6 vs Mississippi State 02/15/20 6 at Tennessee 02/11/20
	6 at Alabama 02/01/20
	6 vs Texas Southern 11/19/19
	5 at Florida 02/18/20
	5 vs Kentucky 01/18/20
	5 at LSU 01/08/20
	5 vs Montana 11/16/19
TURNOVERS	27 vs Rice 11/05/19
	24 at Georgia Tech 11/25/19
	24 vs Texas Southern 11/19/19 23 vs Mantana 11/16/19
	23 vs Maiitalia 11/16/19 21 vs Austin Peay 12/03/19
FOULS	35 vs LSU 03/04/20
. 5020	33 vs South Carolina 01/29/20
	27 at Missouri 02/08/20
	27 vs Valparaiso 12/21/19

Effort. Energy. Enthusiasm.

ARKAN	<u>SA</u>	S TEAM GAME LOWS:
FEWEST PTS	59	at Florida 02/18/20
	61 62	at Tennessee 02/11/20 at Georgia Tech 11/25/19
	64	vs Montana 11/16/19
FEWEST FG	15 19	at Tennessee 02/11/20 vs Kentucky 01/18/20
	20	vs North Texas 11/12/19
	20	vs Montana 11/16/19
FEWEST FGA	45 46	vs North Texas 11/12/19 vs Austin Peay 12/03/19
	49	at Tennessee 02/11/20
LOWEST FG%		(15-49) at Tennessee 02/11/20 (19-57) vs Kentucky 01/18/20
		(20-54) vs Montana 11/16/19
FEWEST 3PT FG		(22-59) at Georgia Tech 11/25/19
LEMEST SELLO	3	vs Norhtern Kentucky 11/30/19 at Missouri 02/08/20
	3	at Florida 02/18/20
	4	vs Montana 11/16/19 vs South Dakota 11/22/19
	4	at Mississippi State 01/22/20
FEWEST 3 FGA	9 14	vs TCU 01/25/20 at Missouri 02/08/20
	16	4x
LOWEST 3 PT%		(3-18) vs Northern Kentucky 11/30/19
		(3-16) at Florida 02/18/20 (4-20) vs Montana 11/16/19
	.200	(4-20) vs South Dakota 11/22/19
FEWEST FT	.200	(4-20) at Mississippi State 01/22/20 at Mississippi State 01/22/20
TEMESTITI	7	vs Rice 11/05/19
	8 9	vs Vanderbilt 01/15/20
FEWEST FTA	11	at Indiana 12/29/19 vs RICE 11/05/19
	11	at Mississippi State 01/22/20
	12 12	vs South Dakota 11/22/19 at Indiana 12/29/19
LOWEST FT%	.533	(8-15) vs Vanderbilt 01/15/20
		(6-11) at Mississippi State 01/22/20 (16-26) vs Auburn 02/04/20
		(12-19) at Florida 02/18/20
FEWEST REBS	23	vs Missouri 02/22/20
	24 24	vs North Texas 11/12/19 at LSU 01/08/20
	25	at Texas A&M 03/07/20
FEWEST REBS	2	vs Missouri 02/22/20 at LSU 01/08/20
	3	at Georgia Tech 11/25/19
FEWERT DEE DED	4	vs North Texas 11/12/19 at Florida 02/18/20
FEWEST DEF REB	15 18	at Tennessee 02/11/20
	18	vs TCU 01/25/20
	19 19	vs Mississippi State 02/15/20 vs Texas A&M 01/04/20
FEWEST ASSISTS	6	at Tennessee 02/11/20
	7 8	at Alabama 02/01/20 4X
FEWEST STEALS	4	at Western Kentucky 12/07/19
	4	vs Mississippi State 02/15/20 vs LSU 03/04/20
	5	8x
FEWEST BLOCKS		vs Northern Kentucky 11/30/19
	1	vs South Carolina 01/29/20 vs Mississippi State 02/15/20
	1	at Florida 02/18/20
FEWEST TO	5	7x vs LSU 03/04/20
LEMEST IO	6	at Georgia 02/29/20
FOLLIC	7	4x
FOULS	14 14	vs Texas Southern 11/19/19 vs Norhtern Kentucky 11/30/19
	14	vs Valparaiso 12/21/19
	15 15	vs NorthTexas 11/12/19 vs LSU 03/04/20
	.5	

ONE /

<u>OPPONI</u>	EN	T GAME LOWS (at Ark):
FEWEST PTS	43	vs Rice 11/05/19
	43	vs North Texas 11/12/19
FEWEST FG	46 16	vs Montana 11/16/19 vs Rice 11/05/19
LEMES! LO	16 17	vs North Texas 11/12/19
	18	vs Montana 11/16/19
	19	vs Texas Southern 11/19/19
	19	vs Vanderbilt 01/15/20
FEWEST FGA	45	vs Texas A&M 01/04/20
	46	at Florida 02/18/20
LOWEST FG%	48	vs Vanderbilt 01/15/20 (16-56) vs Rice 11/05/19
LUWEST FU90		(18-56) VS Rice 11/05/19 (18-56) VS Montana 11/16/19
		(17-51) vs North Texas 11/12/19
FEWEST 3PT FG	2	vs Rice 11/05/19
	2	vs North Texas 11/12/19
	2	vs Montana 11/16/19
	2	vs Texas Southern 11/19/19 at Georgia Tech 11/25/19
	3	4X
FEWEST 3 FGA	7	vs Mississippi State 02/15/20
I EWEST STON	11	vs Texas Southern 11/19/19
	12	vs South Dakota 11/22/19
	12	at Georgia Tech 11/25/19
LOWEST 3 PT%		(2-25) vs Rice 11/05/19
		(2-17) vs North Texas(11/12/19
		(2-16) vs Montana 11/16/19 (2-12) at Georgia Tech 11/25/19
		(2-12) at Georgia Tech 11/25/19 (2-11) vs Texas Southern 11/19/19
		(3-16) at Missouri 02/08/20
		(4-21) vs Missouri 02/22/20
FEWEST FT	7	vs North Texas 11/12/19
	7	vs Valparaiso 12/21/19
	8	vs Montana 11/16/19
	9	3X
FEWEST FTA	11 12	vs Valparaiso 12/21/19 vs North Texas 11/12/19
	13	vs Austin Peay 12/03/19
	14	vs Montana 11/16/19
	14	vs South Dakota 11/22/19
LOWEST FT%	.500	(9-18) at Indiana 12/29/19
		(17-33) vs South Carolina 01/29/20
		(12-22) vs Vanderbilt 01/15/20
		(8-14) vs Montana 11/16/19 (11-19) vs Texas Southern 11/19/19
FEWEST REBS	27	vs Rice 11/05/19
TEWEST KEDS	28	vs Mississippi State 02/15/20
	30	vs South Dakota 11/22/19
	30	vs Austin Peay 12/03/19
	30	vs Vanderbilt 01/15/20
FEWEST OFF REBS	-	vs Mississippi State 02/15/20
	4	vs Vanderbilt 01/15/20
	5	vs South Carolina 01/29/20
	5 6	vs Northern Kentucky 11/30/19 vs South Dakota 11/22/19
	6	vs Rice 11/05/19
FEWEST DEF REBS	20	vs Tennessee 02/26/20
	20	vs Austin Peay 12/03/19
	21	vs TCU 01/25/20
	21	vs Rice 11/05/19
	22 23	vs Vanderbilt 03/11/20
FEWEST ASSISTS	_	vs North Texas 11/12/19 at Ole Miss 01/11/20
1 FMF31 W331313	6	at Missouri 02/08/20
	7	vs Rice 11/05/19
	7	at Georgia Tech 11/25/19
	7	at Florida 02/18/20
FEWEST STEALS		vs Vanderbilt 01/15/20
	1	at LSU 01/08/20
	2	at Georgia 02/29/20 5X
FEWEST BLOCKS		vs North Texas 11/12/19
I FMF31 DF0CV3	0	vs Austin Peay 12/03/19
	1	7X
FEWEST TO	9	at Mississippi State 01/22/20
•	10	at Georgia 02/29/20
	10	vs LSU 03/04/20
		0 11 0 1 1 11/00/10
FEWEST FOULS	15	vs South Dakota 11/22/19
FEWEST FOULS	15	vs Texas A&M 01/04/20
FEWEST FOULS		

MIICC TEAMC II	I TUE N		MEEDE	NCE CT	\TC
MUSS TEAMS II				NCE STA	
	2015-16	2016-17	2017-18	2018-19	2019-20
3-pt FG Att	176 / 8	37 / 2	29 / 2	51/2	115 / 5
A-Turnoyer Ratio	232 / 9	13 / 1	2/1	15 / 1	140 / 4
Assists/Gm	220 / 9	32 / 1	27 / 2	75 / 3	226 / 10
Blocks/Gm	7/1	64/3	74 / 2	100 / 2	84 / 9
Def Reb/Gm	19 / 1	31/2	92 / 6	31/2	287 / 12
Fewest Fouls	342 / 11	105 / 3	253 / 9	184 / 6	322 / 12
Fewest TO	335 / 11	59/1	24/1	21/1	59/1
FG Pct	251 / 9	146 / 5	60 / 3	68 / 4	147 / 6
FG Pct Defense	28 / 2	120 / 7	140 / 4	42 / 3	169 / 12
FT Attempts	2/1	13 / 1	16 / 2	16 / 1	8/2
FT Made	1/1	24 / 2	9/2	17 / 1	3/1
FT Pct	43 / 2	159 / 6	66 / 2	167 / 6	102 / 6
Off Reb/Gm	76 / 2	132 / 3	255 / 7	205 / 6	325 / 14
Fouls/Gm	275 / 8	35 / 1	95 / 1	126 / 3	311 / 11
Reb Margin	4/2	72 <i>/</i> 1	232 / 81	97 / 3	342 / 14
Scoring Defense	177 / 5	151 / 6	191 / 6	55 / 1	185 / 9
Scoring Margin	117 / 5	39 / 1	27/1	9/1	70 / 4
Scoring Offense	113 / 5	37 / 1	18 / 2	28/1	56/5
Steals/Gm	98 / 3	262 / 8	174 / 6	172 / 4	41/1
3 Pt FG Defense	59 / 2	18 / 2	20/1	113 / 3	1/1
3 PT FG/Game	323 / 11	33 / 2	31/3	74 / 3	143 / 4
3 PT FG Pct	314 / 11	42/1	26/2	155 / 6	175 / 5
3 PT FGM	251 / 9	22 / 2	15 <i>/</i> 2	59 / 2	129 / 4
Total Assists	112 / 2	30 / 2	10/1	69 / 2	251 / 10
Total Blocks	3/1	50/3	44/1	88 / 2	81 / 7
Total Rebounds	2/1	25/3	44 / 2	63 / 2	306 / 14
Total Rebs/Gm	18/1	41/1	171 / 6	72 / 4	322 / 14
Total Steals	40 / 3	208 / 9	85 / 2	157 / 4	34/1
Turnover Margin	184 / 5	169 / 7	22 / 2	22 / 1	9/1
Turnovers Forced	154 / 5	306 / 10	191 / 6	127 / 3	29/1
Fewest TO/Gm	208 / 7	26 / 2	4/1	13 / 1	47/1
W-L Pct	93 / 3	17/1	17/1	7/1	89 / 5
W L I GL	/J / J	11 / 1	11 / 1	1/1	U/ J











- Born: Mar. 1, 1999 in Highland Park, III.
- Parents: Edward and Lucy Smith
- Graduated in just 3 years from Indiana's Kelley School of Business (B.S.B.) Spring of 2020
- Pursuing his master's in operations management at the University of Arkansas.
- Favorite TV show is The Office and he binge-watched Ozark during the pandemic

Rated the	11th-best G	iraduate Tra	ansfer in the	e Nation by	TheStadium.com —	 22nd-best by ESPN.co
-----------	-------------	--------------	---------------	-------------	------------------	--

 Played in all of Indiana's 98 games (with 73 starts) over the past three years In his three-year career w 	th the
Hoosiers, scored 821 points with 419 rebounds, 64 assists, 60 steals and 35 blocked shots Earned 2019 Aca	demic
All-Big Ten.	

JUSTIN SMITH 2020-21 GAME STATS

GS Min FG FGA Pct 3FG 3A Pct FT FTA Pct 0 D Tot Avg PF FO A TO BIK Sti Pts Avg

DOUBLE-DOUB	LES (4	
FRESHMAN		(1)
11/12/17 • HOWARD	16 pts	12 reb
SOPHOMORE		(2)
01/22/19 • at Northwestern	10 pts	12 reb
02/02/19 • at Michigan St	13 pts	10 reb
JUNIOR		(1)
12/13/19 • NEBRASKA	16 pts	10 reb

• 179 pts to 1,000
• 81 rebs to 500
 Has led his team in PTS 5x & REBS 9x
• CAREER: Double-figure Pts:35
20-pt gms:4
Double-fugure Rebs 4
•

	PE	RSONAL BESTS
POIN	ITS	
Season:		
Career:	24 (2x)	last vs Western Illinois (11/052/19)
SEC:		
FG N	IADE	
Season:		
Career:	11	vs Western Illinois (11/05/19)
SEC:		
FG A	TTEN	MPTED
Season:		
Career:	19	vs Michigan State (03/02/19)
SEC:		•
3-PC	TNIC	FG MADE
Season:		
Career:	3	vs Michigan State (03/02/19)
SEC:		
3-P1	FG /	ATTEMPTS
Season:		
Career:	9	vs Michigan State (03/02/19)
SEC:		
FT M	IADE	
Season:		
Career:	6	vs Nebraska (12/13/19)
SEC:		
FT A	TTEN	APTED
Season:		
Career:	10	vs Nebraska (12/13/19)
SEC:		
REB	DUND)S
Season:		
Career:	12 (2x)	last vs Northwestern (01/22/19)
SEC:		
ASSI	STS	
Season:		
Career:	4	vs Ohio State (01/11/20)
SEC:		
STE/	ALS	
Season:		
Career:	3 (6x)	last vs Northwestern (01/08/20)
SEC:		
	CKED	SHOTS
Season:		
Career:	3	at Michigan State (02/02/19)
SEC:		
	JTES	
Season:		
Career:	40:17	vs Nebraska (12/13/19)
SEC:		

								J	USTIN	I SMIT	H CAI	REER	STATIS	STICS											
Year	GP	GS	Min	Avg	FG	FGA	Pct	3FG	3FGA	Pct	FT	FTA	Pct	Off	Def	Tot	Avg	PF	FO	Ast	ТО	Blk	Stl	Pts	Avg
2017-18 (IND)	31	9	463	14.9	82	149	.550	3	10	.300	33	49	.673	43	55	98	3.2	58	1	7	34	10	7	200	6.5
2018-19 (IND)	35	32	866	24.7	122	246	.496	7	32	.219	36	70	.514	61	95	156	4.5	84	1	28	65	15	22	287	8.2
2019-20 (IND)	32	32	971	30.3	127	258	.492	10	38	.263	70	104	.673	62	103	165	5.2	66	0	29	50	10	31	334	10.4
2020-21 (ARK)																									
TOTAL	98	73	2300	23.5	331	653	.507	20	80	.250	139	223	.623	166	253	419	4.3	208	2	64	149	35	60	821	8.4

Opponent Totals



14 pts 10 reb



Opponent

Totals

Date

@jdnotae

• Born: Oct. 27, 1998 in Covington, Ga. · Scored 929 points in two seasons at Jacksonville

· Mother: Stacy Notae

• 1st to contact Notae when entered transfer portal was Coach Muss at Nevada ... When Muss came Arkansas, Notae came on official visit, "I like what they had, a lot of togetherness."

• Rated the 29th-best "Sit-Out" Transfer in the Nation by ESPN.com for the 2020-21 season.

@dimebagnotae

Sat out the 2019-20 season at Arkansas due to NCAA transfer regulations.

• Played in 60 games in two seasons at Jacksonville, totaling 929 points (15.5 avg.), 328 rebounds (5.5 avg.), 163 assists (2.7 avg.) and 101 steals (1.7 avg.) ... Was second team All-ASUN as a sophomore and ASUN Freshman of the Year.

JD NOTAE 2020-21 GAME STATS
GS Min | FG | FGA | Pct | 3FG | 3A | Pct | FT | FTA | Pct | 0 | D | Tot | Avg | PF | FO | A | TO | Blk | Stl | Pts | Avg

TRIPLE-DOUB	LES.	(1)
		eb-Asst
01/09/19 • at Kennesaw State	15-	10-10
DOUBLE-DOUB	LES	(5)
SOPHOMORE		(3)
01/05/19 • Lipscomb ^	12 pts	13 reb
01/09/19 • at Kennesaw State ^*	15 pts	10 reb
01/30/19 • Stetson	16 pts	14 reb
^ - back-to-back games * - part	of a trij	ole doubl
FRESHMAN		(2)
11/26/17 • Gardner-Webb	17 pts	10 reb

71 pts to 1,000	
Has led his team in pts 31x & rbs 16	X
CAREER: Double-figure Pts:	
20-pt gms:	
Gms with a 3PT FG:	
Gms with 3+ 3PT FG:	

PERSONAL BESTS

12/09/17 • Florida National

POINTS

eason:		
Career:	40	vs Florida Memorial (11/21/18)
SEC:		
FG M	IADE	
Season:		
Career:	16	vs Florida Memorial (11/21/18)
0.50		

FU M		IMP I EV
Season:		
Career:	23	at NC State (12/22/17)
CEC.		

Season Career: 5 (6x) last vs FGCU (03/01/19) **3-PT FG ATTEMPTS**

Career: 14 vs FGCU (03/01/19) **FT MADE**

3-POINT FG MADE

FT ATTEMPTED

Season:

Career: 10

vs Bethune-Cookman (11/30/17) Career: 9

Career: 6 (5x) last at North Florida (01/24/19)

REBOUNDS Season: Career: 14 vs Stetson (01/30/19)

ASSISTS

STEALS Career: 5 (2x) at FGCU (02/02/19)

BLOCKED SHOTS

Season: Career: 3 (3x) last vs North Florida (02/20/19)

at Kennesaw State (01/09/19)

MINUTES Season: vs Gardner-Webb (11/26/17)

									JD N	OTAE	CARE	ER ST	ATISTI	CS											
Year	GP	GS	Min	Avg	FG	FGA	Pct	3FG	3FGA	Pct	FT	FTA	Pct	Off	Def	Tot	Avg	PF F	0	Ast	ТО	Blk	Stl	Pts	Avg
2017-18 (JACI	K) 28	28	879	31.4	159	388	.410	49	121	.405	65	93	.699	28	103	131	4.7	60	2	54	72	14	49	432	15.4
2018-19 (JACI	K) 32	23	932	29.1	177	415	.427	62	194	.320	81	111	.730	29	168	197	6.2	76	4	109	106	14	52	497	15.5
2019-20 - R	EDSHII	RTED																							
2020-21 (ARK))																								
TOTAL	60	51	1811	30.1	336	803	13.4	111	315	.352	146	204	.716	57	271	328	5.5	136	6	163	178	28	101	929	15.5



VANCE JACKSON Pasadena, Calif. | New Mexico



@ygvance

· Rated the 8th-best Graduate Transfer in the Nation by CBSSports.com — 18th-best by Stadium.com — 32nd-best

• Played his freshman season at UConn — where he was name to the AAC All-Rookie Team — before transferring to New Mexico ... Scored 990 points in three collegiate seasons (92 games with 65 starts), averaging 10.8 ppg for his career ... Has averaged

5.4 rebounds with 165 assists while shooting 35.3% from 3-point range (157-444) ... Has eight career double-doubles.

Effort. Energy. Enthusiasm.

• Born Aug. 20, 1997 in Pasadena, Calif.

Parents: Desiree Temple and Vance Jackson Sr.

- Graduated from New Mexico Spring of 2020, B.A. in interpersonal communication
- Pursuing his master's in adult and lifelong learning at the University of Arkansas.
- If he could have played with any former Razorback, it would have been Joe Johnson.

 10 pts to 1,0006 rebs to 500
 Has led his team in pts 13x & rbs 2x
• CAREER: Double-figure Pts:51
20-pt gms: 8
Gms with 3+ 3PT FG:25
Double-figure Rebs:5

DOUBLE-DOUBL	ES (8)
SOPHOMORE (5)		
11/13/18 • IONA	18 pts	12 reb
01/05/19 • NEVADA	18 pts	10 reb
01/12/19 • at Colorado State	18 pts	12 reb
01/19/19 • WYOMING	13 pts	10 reb
03/09/19 • at Wyoming	13 pts	11 reb
JUNIOR (3)		
01/01/20 • at San Jose State %	25 pts	13 reb
	29 pts	13 reb
03/04/20 • vs San Jose State	26 pts	12 reb

% - consecutive games

				V.	INC	E JA	CKS	ON	202	0-2	I GA	ME :	STA	TS										
Opponent	Date	GS	Min	FG	FGA	Pct	3FG	3A	Pct	FT	FTA	Pct	0	D	Tot	Avg	PF F	0	A	TO	Blk	StI	Pts	Avg
Totals																								

	PE	RSONAL BESTS
POIN	ITS	
Season:	••	
Career:	30	vs Fresno State (02/02/19)
SEC:		
	IADE	
Season:	0 (0)	1 1 0 1 01 (00/04/00)
Career: SEC:	9 (3x)	last vs San Jose St (03/04/20)
FG A	TTEN	/PTED
Season:		
Career: SEC:	16 (2x)	last vs San Jose St (03/04/20)
3-P0	TAIC	FG MADE
Season:		
Career:	6 (2x)	last vs Wyoming (02/08/20)
SEC:		
	FG /	ATTEMPTS
Season:	44 /0 :	1 1 1 1 5 (00/07/00)
Career:	11 (2x)	last at Air Force (02/26/20)
SEC:		
	IADE	
Season:	10	vo Franco Chata (02/02/10)
Career: SEC:	10	vs Fresno State (02/02/19)
FT A Season:	TTEN	IPTED
Career:	11	vs Fresno State (02/02/19)
SEC:		V3 11C3IIO State (OLJOL/17)
	DUND	S
		-
zeason.		
	13 (2x)	vs Fresno State (01/07/20)
Career:	13 (2x)	vs Fresno State (01/07/20)
Career: SEC:	, ,	vs Fresno State (01/07/20)
Career: SEC: ASSI	, ,	vs Fresno State (01/07/20)
Career: SEC: ASSI Season:	, ,	vs Fresno State (01/07/20) vs Nevada (01/05/19)
Career: SEC: ASSI Season: Career:	STS	
Career: SEC: ASSI Season: Career: SEC:	STS	
Career: SEC: ASSI Season: Career: SEC: STE	STS	
Career: SEC: ASSI Season: Career: SEC: STEA Season: Career:	STS	
Career: SEC: ASSI Season: Career: SEC: STEA Season: Career:	STS 7 ALS	vs Nevada (01/05/19)
Career: SEC: ASSI Season: Career: SEC: STEA Season: Career: SEC: BLO(STS 7 ALS	vs Nevada (01/05/19)
Career: SEC: ASSI Season: Career: SEC: STEA Season: Career: SEC: BLO(Season:	STS 7 ALS 4	vs Nevada (01/05/19) vs Wyoming (03/13/19) SHOTS
Career: SEC: ASSI Season: Career: SEC: STEA Season: Career: SEC: BLO Season: Career: Career: Career:	STS 7 ALS	vs Nevada (01/05/19) vs Wyoming (03/13/19)
Career: SEC: ASSI Season: Career: SEC: STEA Season: Career: SEC: BLO(Season: Career: SEC: SEC: SEC: SEC: SEC: SEC: SEC: SEC	7 ALS 4 CKED 2 (2x)	vs Nevada (01/05/19) vs Wyoming (03/13/19) SHOTS
Career: SEC: ASSI Season: Career: SEC: STEA Season: Career: SEC: BLO Season: Career: SEC: MINU	STS 7 ALS 4	vs Nevada (01/05/19) vs Wyoming (03/13/19) SHOTS
Season: Career: SEC:	7 ALS 4 CKED 2 (2x)	vs Nevada (01/05/19) vs Wyoming (03/13/19) SHOTS

								VA	NCE J	IACKS	ON C	AREE	R STAT	ISTIC	S										
Year	GP	GS	Min	Avg	FG	FGA	Pct	3FG	3FGA	Pct	FT	FTA	Pct	Off	Def	Tot	Avg	PF	FO	Ast	ТО	Blk	Stl	Pts	Avg
2016-17			835	26.1	79	193	.409	50	126	.397	50	74	.676	22	101	123	3.8	74	2	44	42	5	10	258	8.1
2017-18	- REDSHII	RTED																							
2018-19	(UNM) 32	16	887	27.8	137	338	.405	57	172	.331	89	137	.650	42	182	224	7.0	60	1	85	80	4	35	420	13.1
2019-20	(UNM) 28	28	756	27.1	101	224	.414	50	146	.342	60	84	.714	34	113	147	5.3	51	0	36	59	9	28	312	11.1
2020-21	(ARK)																								
TOTAL	92	65	2478	27.0	317	755	.420	157	444	.353	199	295	.675	98	396	494	5.4	185	3	165	181	18	73	990	10.8

Totals





 DESI SILLS 2020-21 GAME STATS

 6S
 Min
 FG
 FGA
 Pct
 3FG
 3A
 Pct
 FT
 FTA
 Pct
 0
 D
 Tot
 Avg
 PF
 FO
 A
 TO
 Blk
 Stl
 Pts
 Avg



· Voted Preseason All-SEC second team by the league's

• Born Dec. 29, 1998 in Jonesboro

• Parents: Desi and Shawna Sills

1 of 3 Hogs to play all 66 UA games over the last 2 yrs (w/ Adrio Bailey & Jalen Harris)

• "I have to be honest, I have to thank the guarantine because I fell out of love, the enjoyment of the game. I fell back in love with the game, the process and the grind."



SILLS STARTS SLOW ... ALWAYS HEATS UP

1st 26 GMs LAST 8 GMS 11-35 (.314) 18-28 (.643) NOTE: Started each of the last 8 games

NOTE: Although he did not have enough attempts for NCAA/SEC consideration, he led the team in 3PT FG% for the season (.460)

1st 18 GMs LAST 14 GMS 16-75 (.213) 31-67 (.456) SOPH NOTE: Came off the bench in 10 of the last 14 games NOTE: Scored in double figures in 10 of those final 14 games (15.4 ppg • 55.6 3PT% • 3 min/gm) and led the

team in 3PT% over the final 14 games

• Has led his team in pts 2x & rbs	2x
 CAREER: Double-figure Pts: 	22
20-pt gms:	
Gms with a 3PT FG:	37
Gms with 3+ 3PT FG:	[
Gms with 5+ Assists:	4

PERSONAL BESTS

POINTS

Season: at Georgia (02/29/20) Career: 23 at Georgia (02/29/20)

FG MADE

Season: Career: 8 at Georgia (02/29/20) at Georgia (02/29/20)

FG ATTEMPTED

 Career:
 15 (2x)
 last vs Northern Kentucky (11/30/19)

 SEC:
 14
 at Tennessee (02/11/20)

3-POINT FG MADE Season: Career: 5 vs Vanderbilt (03/11/20)

SEC: 4 (2x) last vs Mizzou (02/22/20) **3-PT FG ATTEMPTS**

Career: 8 (2x) last at Tennessee (02/11/20) at Tennessee (02/11/20)

FT MADE Season:

Career: 5 (3x) last at Tennessee (02/11/20)
SEC: 5 (3x) last at Tennessee (02/11/20)

FT ATTEMPTED

Career: 8 (4x) last vs LSU (03/041/20)
SEC: 8 (4x) last vs LSU (03/04/20)

REBOUNDS

Season:

Career: 7 vs Vanderbilt (01/15/20)

ASSISTS

Season:

vs FIU (12/01/18)

Career: 6

STEALS

Season

vs Auburn (02/04/20) vs Auburn (02/04/20)

BLOCKED SHOTS

Season

Career: 1 (4x) last vs Valpo (12/21/19)

MINUTES

Season:

Career: 40:50 vs Auburn (02/04/20) vs Auburn (02/04/20)

									DESI	SILLS	CARE	ER ST	ATIST	ICS										
Year	GP	GS	Min	Avg	FG	FGA	Pct	3FG	3FGA	Pct	FT	FTA	Pct	Off	Def	Tot	Avg	PF FO	Ast	ТО	Blk	Stl	Pts	Avg
2018-19	34	8	576	16.9	55	125	.440	29	63	.460	40	57	.702	12	31	43	1.3	68 2	58	53	0	21	179	5.3
2019-20	32	24	997	31.2	117	275	.425	47	143	.329	59	91	.648	20	75	95	3.0	96 4	39	44	5	30	340	10.6
2020-21																								
TOTAL	66	32	1573	23.8	172	400	.430	76	206	.369	99	148	.669	32	106	138	2.1	164 6	97	97	5	51	519	7.9

DAVONTE "DEVO" Jacksonville, Ark. | Jacksonville HS @devofor3



- Born Sept. 24, 2001 in Jacksonville Mother: Terrie Davis / Grandmother of Yvette Davis
- Consensus 4-star ... 2020 ADG Player of the Year ... 4x first team All-State
- @MrDevoBuckets Wants to open a zoo to educate people about animals ... biggest hobby is fishing.
 - His dream team: LeBron James, Paul George, Kevin Garnett and Giannis Antetokounmpo

				D)	AVO	NTE	D:V	/15	202	<u> 1741</u>	GA	ME S	$1/\Lambda$	5									
Opponent	Date	GS	Min	FG	FGA	Pct	3FG	3A	Pct	FT	FTA	Pct	0	D	Tot A	vq	PF FO	A	TO	Blk	StI	Pts	Avg
Totals																							

FG MADE Season: SEC: FG ATTEMPTED Season: SEC: 3-POINT FG MADE Season: SEC: 3-PT FG ATTEMPTS Season: SEC: FT MADE Season: SEC: FT ATTEMPTED Season: SEC: REBOUNDS Season: SEC: SEC: SEC: SEC: SEC: SEC: SEC: SEC		PERSONAL BESTS
SEC: FG MADE Season: SEC: FG ATTEMPTED Season: SEC: 3-POINT FG MADE Season: SEC: 3-PT FG ATTEMPTS Season: SEC: FT MADE Season: SEC: FT ATTEMPTED Season: SEC: SEC		'S
Season: SEC: FG ATTEMPTED Season: SEC: 3-POINT FG MADE Season: SEC: 3-PT FG ATTEMPTS Season: SEC: FT MADE Season: SEC: FT ATTEMPTED Season: SEC: REBOUNDS Season: SEC: SEC: SEC: SEC: SEBOUNDS SEC: SEC: SEC: SEC: SEC: SEC: SEC: SEC	SEC:	
SEC: FG ATTEMPTED Season: SEC: 3-POINT FG MADE Season: SEC: FT FG ATTEMPTS Season: SEC: FT MADE Season: SEC: FT ATTEMPTED Season: SEC: REBOUNDS Season: SEC: REBOUNDS Season: SEC: BLOCKED SHOTS SEASON: SEC: BNINUTES SEASON:		IDE
FG ATTEMPTED Season: SEC: 3-POINT FG MADE Season: SEC: 3-PT FG ATTEMPTS Season: SEC: FT MADE Season: SEC: FT ATTEMPTED Season: SEC: ASSISTS Season: SEC: STEALS Season: SEC: BLOCKED SHOTS SEASON:	Season:	
SEC: 3-POINT FG MADE Season: SEC: 3-PT FG ATTEMPTS Season: SEC: FT MADE Season: SEC: FT ATTEMPTED Season: SEC: REBOUNDS Season: SEC: SEC: STEALS Season: SEC: BLOCKED SHOTS Season: SEC: BLOCKED SHOTS Season: SEC: SEC: SEC: STEALS Season: SEC: SEC: SEC: SEC: SEC: STEALS Season: SEC: SEC: SEC: SEC: SEC: SEC: SEC: SEC		TEMPTED
3-POINT FG MADE Season: SEC: 3-PT FG ATTEMPTS Season: SEC: FT MADE Season: SEC: FT ATTEMPTED Season: SEC: REBOUNDS Season: SEC: SEC: SEC: SEC: BLOCKED SHOTS Season: SEC: BNINTES SEASON:	Season:	
Season: SEC: 3-PT FG ATTEMPTS Season: SEC: FT MADE Season: SEC: FT ATTEMPTED Season: SEC: REBOUNDS Season: SEC: SEC: SEC: SEC: SEC: BLOCKED SHOTS Season: SEC: BNINUTES SEASON:		NT FG MADE
3-PT FG ATTEMPTS Season: SEC: FT MADE Season: SEC: FT ATTEMPTED Season: SEC: REBOUNDS Season: SEC: SEC: STEALS Season: SEC: BLOCKED SHOTS Season: SEC: BLOCKED SHOTS Season: SEC: BLOCKED SHOTS Season: SEC: SEC: SEC: SEC: SEC: SEC: SEC: SEC	Season:	HI I O MADE
Season: SEC: FT MADE Season: SEC: FT ATTEMPTED Season: SEC: REBOUNDS Season: SEC: STEALS Season: SEC: BLOCKED SHOTS Season: SEC: BHOCKED SHOTS SEASON: SEC: BHOCKED SHOTS SEASON: SEC: BHOCKED SHOTS SEASON: SEC: SEC: SEC: SEC: SEC: SEC: SEC: SEC		
FT MADE Season: SEC: FT ATTEMPTED Season: SEC: REBOUNDS Season: SEC: ASSISTS Season: SEC: STEALS Season: SEC: BLOCKED SHOTS Season: SEC: MINUTES Season:	Season:	FG ALIEMPIS
Season: SEC: FT ATTEMPTED Season: SEC: REBOUNDS Season: SEC: ASSISTS Season: SEC: STEALS Season: SEC: BLOCKED SHOTS Season: SEC: MINUTES SEASON:	SEC:	
SEC: FT ATTEMPTED Season: SEC: REBOUNDS Season: SEC: ASSISTS Season: SEC: STEALS Season: SEC: BLOCKED SHOTS Season: SEC: BHOCKED SHOTS SEASON: SEC: BHOCKED SHOTS SEASON: SEC: SEC: SEC: SEC: SEC: SEC: SEC: SEC		IDE
Season: SEC: REBOUNDS Season: SEC: ASSISTS Season: SEC: STEALS Season: SEC: BLOCKED SHOTS Season: SEC: BHOCKED SHOTS SEC: MINUTES SEASON:	SEC:	
SEC: REBOUNDS Season: SEC: ASSISTS Season: SEC: STEALS Season: SEC: BLOCKED SHOTS Season: SEC: MINUTES SEASON:		TEMPTED
Season: SEC: ASSISTS Season: SEC: STEALS Season: SUC: BLOCKED SHOTS Season: SEC: BMINUTES SEASON: SECSION: SEC	SEC:	
SEC: ASSISTS Season: SEC: STEALS Season: SEC: BLOCKED SHOTS Season: SEC: MINUTES Season:		UNDS
ASSISTS Season: SEC: SEC: BLOCKED SHOTS Season: SEC: MINUTES Season:		
SEC: STEALS Season: SUC: BLOCKED SHOTS Season: SEC: MINUTES Season:		TS
STEALS Season: SEC: BLOCKED SHOTS Season: SEC: MINUTES Season:	Season:	
Season: SEC: BLOCKED SHOTS Season: SEC: MINUTES Season:		C
BLOCKED SHOTS Season: SEC: MINUTES Season:	Season:	
Season: SEC: MINUTES Season:		VED CHATC
MINUTES Season:	Season:	VED SHOLZ
Season:	SEC:	
		res
oco.	SEC:	

							DA	VONT	E DAV	IS CA	REER	STATI	STICS	5									
Year	GP	GS	Min	Avg	FG FGA	Pct	3FG	3FGA	Pct	FT	FTA	Pct	Off	Def	Tot	Avg	PF FO	Ast	TO	Blk	Stl	Pts	Avg
2020-21																							





 $@moses_moody3\\$

• Consensus 4-star ... MaxPreps HM All-American

• Among incoming Frosh: Rated 37th by 247Sports, 42nd by ESPN and 53rd by Rivals

• Serves on Arkansas Athletics' African American S-A Leadership Council and SAAC.

				M	IOS	ES N	1001	DY 2	2020	-21	GAN	AE S	TAT	S										
Opponent	Date	GS	Min	FG	FGA	Pct	3FG	3A	Pct	FT	FTA	Pct	0	D	Tot	Avg	PF	F0	A	T0	Blk	StI	Pts	Avg
Totals																								

PERSONAL BESTS	
POINTS	
Season: SFC·	
	_
FG MADE Season:	
SEC:	
FG ATTEMPTED	
Season:	
SEC:	
3-POINT FG MADE	
Season: SEC:	
3-PT FG ATTEMPTS	
Season:	
SEC:	
FT MADE	
Season:	
SEC:	_
FT ATTEMPTED Season:	
SEC:	
REBOUNDS	
Season:	
SEC:	
ASSISTS	
Season: SEC:	
STEALS	_
Season:	
SEC:	
BLOCKED SHOTS	
Season:	
SEC:	_
MINUTES Season:	
SEC:	

							MO	OSES	MOOI	DY CA	REER	STATI	STIC	5									
Year	GP	GS	Min	Avg	FG FGA	Pct	3FG	3FGA	Pct	FT	FTA	Pct	Off	Def	Tot	Avg	PF FO	Ast	TO	Blk	Stl	Pts	Avg
2020-21																							





- Born June 29, 2002 in Fort Smith
- Paents: Michael and Linda Williams
- Consensus 4-star ... 2020 Gatorade Arkansas Player of the Year ... Top state prospect by 247
- Among incoming Frosh: Rated 56th by Rivals, 85th by 24tSports and 91st by ESPN
- If he could play with any former Razorback it would be Patrick Beverley or Corliss Williamson

				JA	\mathbf{H}	N W	1447	AME	20	20-2	11 G/	AWE	STA	TE.										
Opponent	Date	GS	Min	FG	FGA	Pct	3FG	3A	Pct	FT	FTA	Pct	0	D	Tot	Avg	PF	F0	A	T0	Blk	Stl	Pts	Avg
Totals																								

	PERSONAL BESTS
POINTS	
Season:	
SEC:	
FG MAI	DE
Season: SEC:	
	EMPTED
Season: SEC:	
	T FG MADE
S-PUIN Season:	I FG MADE
SEC:	
	G ATTEMPTS
Season:	J AI IEMPIJ
SEC:	
FT MAI	F
Season:	,_
SEC:	
FT ATT	EMPTED
Season:	
SEC:	
REBOU	NDS
Season:	
SEC:	
ASSIST	S
Season:	
SEC:	
STEALS	3
Season:	
SEC:	
	ED SHOTS
Season: SEC:	
MINUTI Season:	:5
SEC:	
OLU.	

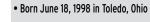
							JA	/LIN W	ILLIA	MS C	AREER	STAT	ISTIC	S									
Year	GP	GS	Min	Avg	FG FGA	Pct	3FG	3FGA	Pct	FT	FTA	Pct	Off	Def	Tot	Avg	PF FO	Ast	TO	Blk	Stl	Pts	Avg
2020-21																							





Pickerington, Ohio | Northern Kentucky 🔽 @jalen_tate11





• Parents: Jermaine and Jenice Tate

• Graduated from Northern Kentucky - Spring of 2020 - B.A. in organizational leadership

- Pursuing his master's in adult and lifelong learning at the University of Arkansas
- If he could play with any former Razorback it would be Patrick Beverley.

• Rated the 5th-best Graduate Transfer in the Nation by NBCSports.com — 8th-best by 247Sports.com — 10thbest by CBSSports.com and Stadium.com — 15th-best by ESPN.com.

• Scored 950 points at NKU — 37th in Norse history — and finished in the NKU top 20 for career assists (285), steals (129) and blocked shots (53) ... Horizon League Defensive Player of the Year (2020) — 3x Horizon League All-Defensive Team (2018, 2019, 2020) — All-Horizon League Third Team (2020) — Horizon League Tournament MVP (2020) — 2x Horizon League All-Tournament Team (2019, 2020) — Horizon League All-Freshman Team (2018).

DOUBLE-DOUBL	.ES (2	
SOPHOMORE		(1)
01/26/19 • MILWAUKEE	13 pts	10 rel
HINIOR		(1)
	17 pts	
		01/26/19 • MILWAUKEE 13 pts

• 50 pts to 1,000 58 rebs to 400 15 assists to 300
• Has led his team in pts 12x & rbs 6x
• CAREER: Double-figure Pts:46
20-pt gmś: 6
Gms with 5+ Assists:21
Gms with 3+ Steals:11

	JAKEN TATE 2020-21 GAME STATS																							
Opponent	Date	GS	Min	FG	FGA	Pct	3FG	3A	Pct	F	FTA	Pct	0	D	Tot	Avg	PF	F0	A	T0	Blk	StI	Pts	Avg
Totals																								

	PE	RSONAL BESTS
POIN	ITS	
Season:		
Career:	31	vs IUPUI (02/14/20)
SEC:		
FG N	IADE	
Season:		
Career:	11	at Green Bay (02/14/20)
SEC:		·
FG A	TTEN	IPTED
Season:		
Career:	19	at Green Bay (02/14/20)
SEC:		
3-P1	FG I	MADE
Season:		
Career:	4	at Green Bay (02/14/20)
SEC:		
3-P1	FG /	ATT
Season:		
Career:	5	at Green Bay (02/14/20)
SEC:	•	
	IADE	
Season:	MVE	
Season. Career:	10	vs Green Bay (03/09/20)
SEC:	10	43 OLECH DAY (03/07/20)
	TTE-	INTEN
Season:		IPTED
Season. Career:	15	vs Green Bay (03/09/20)
SEC:	IJ	43 OLECH DAY (03/07/20)
	AIINT	<u> </u>
	DUND	3
Season: Career:	12	at Croop Day (01/21/20)
SEC:	IZ.	at Green Bay (01/31/20)
ASSI	STS	
Season:	10	ve Detreit Herey (02/0//so)
Career:	10	vs Detroit Mercy (03/06/19)
SEC:		
STE/	ALS	
Season:		way too le class
Career:	6	vs IUPUI (02/14/20)
SEC:		
BL0(CKED	SHOTS
Season:		
Career:	3 (3x)	last at Detroit Mercy (01/05/19)
SEC:		
MIN	JTES	
Season:		
Career:	36 (3x)	last vs Texas Tech (03/22/19)
SEC:	22 (V M)	(00/22/10/

* - Granted	*- Granted medical redshirt in 2016-17 due to injury JALEN TATE CAREER STATISTICS																								
Year	GP	GS	Min	Avg	FG	FGA	Pct	3FG	3FGA	Pct	FT	FTA	Pct	Off	Def	Tot	Avg	PF I	- 0	Ast	ТО	Blk	Stl	Pts	Avg
2016-17	(NKU) * 8	8	150	18.8	14	34	.418	1	10	.100	8	24	.333	4	12	16	2.0	24	1	13	10	2	7	37	4.6
2017-18	(NKU) 32	31	731	22.8	71	151	.470	6	28	.214	35	55	.634	9	63	72	2.3	102	3	65	37	19	44	183	5.7
2018-19	(NKU) 31	23	837	27.0	159	295	.539	24	59	.407	83	136	.610	30	106	136	4.4	92	1	128	76	21	37	425	13.7
2019-20	(NKU) 22	20	666	30.3	112	231	.485	8	44	.182	73	108	.676	34	84	118	5.4	66	1	79	60	11	41	305	13.9
2020-21	(ARK)																								
TOTAL	93	82	2384	25.6	356	711	.501	39	141	.277	199	323	.616	77	265	342	3.7	284	6	285	183	53	129	950	10.2

ONE /

KHALEN "KK" Fr. | G | 6-0 | 175 Little Rock, Ark. | Oak Hill Academy



Effort. Energy. Enthusiasm.

- Born Aug. 7, 2001 in Little Rock
- Parents: Kelvin and Rheagan Robinson
- Consensus 4-star ... 3x first team All-State (2x in Ark. and once in Va.)
- Among incoming Frosh: Rated 36th by 247Sports, 62nd by Rivals and 79th by ESPN
- If he could play with any former Razorback it would be Daniel Gafford

				MiI	ALE	A RU	<u>dein</u>	50	N 20	<u> 20-</u>	21 G	4 W E	<u> 51/</u>	AE	•									
Opponent	Date	GS	Min	FG	FGA	Pct	3FG	3A	Pct	FT	FTA	Pct	0	D	Tot	Avg	PF	FO	A	T0	Blk	Stl	Pts	Avg
Totals																								

	PERSONAL BESTS
POIN1	rs
Season:	
SEC:	
FG M	ADE
Season: SEC:	
	TEMPER .
Season:	TEMPTED
SEC:	
	NT FG MADE
Season:	RIFU MAVE
SEC:	
3-PT	FG ATTEMPTS
Season:	
SEC:	
FT M/	ADE
Season:	
SEC:	
	TEMPTED
Season: SEC:	
REBO Season:	UNDS
SEC:	
ASSIS	TE
Season:	,19
SEC:	
STEA	LS
Season:	-
SEC:	
	KED SHOTS
Season:	
SEC:	
WINO.	TES
Season: SEC:	
JLU.	





• Parents: Emmanuel and Blessing Obukwelu

• 3rd-year walk-on, played two seasons at DII Texas-Tyler ... Had nine Double-Doubles

• Wants to visit Germany to watch his favorite team, Bayern Munich.

• Played 6 games with the Razorbacks in 2019-20, grabbed five boards in six total minutes

				ΕM	EK/A	OB	UKW	EU	J 20	20-	21 G	AME	ST	ATS	3								
Opponent	Date	GS	Min	FG	FGA	Pct	3FG	3A	Pct	F1	FTA	Pct	0	D	Tot	Avg	PF FO	A	T0	Blk	Stl	Pts	Avg
Totals																							

	PER	SONAL BESTS
POIN	ITS	
Career: SEC:	43	vs Rhodes (12/03/17)
FG M	ADE	
Career: SEC:	20	vs Rhodes (12/03/17)
	TTEL	/PTED
Career:	26	at LeTourneau (02/01/18)
SEC:	1	vs Tennessee (2/26/20)
	INT	FG MADE
Career:		
SEC:		
3-PT	FG /	ATTEMPTS
Career:	1 (3x)	last vs Tennessee (02/26/20)
SEC:	1	vs Tennessee (2/26/20)
FT M	ADE	
Career:	6 (2x)	last at Louisiana Coll. (02/17/18)
SEC:		(,,,
FT A	TTEN	IPTED
Career:	10	at Willamette (11/18/16)
SEC:		at minumette (11/10/10/
	DUND	<u> </u>
Career:	20 RL	vs Rhodes (12/03/17)
SEC:	2	at Tennessee (02/11/20)
		at rennessee (ot/11/to)
ASSI		-1 D1 (01/10/17)
Career:	4	at Rust (01/19/17)
SEC:		
STE/	\LS_	
Career:	2 (2x)	last at Louisiana Coll. (02/17/18)
SEC:		
BLO	CKED	SHOTS
Career:	4	vs Belhaven (01/13/18)
SEC:		,,,,,,
BAIRII	JTES	
MINL		
		vs Louisiana College (01/11/18)
Career: SEC:	42 1:50	vs Louisiana College (01/11/18) at Tennessee (02/11/20)





- Born: Sept. 29, 1997 in Indianola, Miss.
- Parents: Arthur and Betty Kimble
- Graduated from Mississippi Valley Summer of 2020 B.A. in general studies (social science)
- Is pursuing his master's degree in operations management at the University of Arkansas
- Led MVSU in rebounding 8x in 2019-20 Had 138 points (4.8 avg) & 171 rebounds (5.9)

	BRANDON KIMBLE 2020-21 GAME STATS																							
Opponent	Date	GS	Min	FG	FGA	Pct	3FG	3A	Pct	FT	FTA	Pct	0	D	Tot	Avg	PF	F0	A	T0	Blk	Stl	Pts	Avg
Totals																								

PERSONAL BESTS POINTS Career: 12 at Miami (0H) (12/15/19)

Career: 12 at Miami (OH) (12/15/19)
SEC:
FG MADE

Career: 5 (2x) last at Wright State (12/17/19)

FG ATTEMPTED
Career: 13 at Utah (11/08/19)
SEC:

3-POINT FG MADE
Career: 2 at lowa State (11/05/19)

3-PT FG ATTEMPTS
Career: 2 (4x) last vs Southern (01/20/20)

FT MADE Career: 3 at Southern (02/17/20)

FT ATTEMPTED
Career: 4 (3x) last at Southern (02/17/20)
SEC:

REBOUNDS Career: 13 at North Alabama (11/27/19)

Career: 3 at Alcorn State (02/15/20)
SEC:

STEALS
Career: 5 at Utah (11/08/19)
SEC:

BLOCKED SHOTS
Career: 2 (6x) last vs Texas Southern (02/22/20)
SEC:


MINUTES
Career: 38 vs Alcorn State (01/18/20)

ABAYOMI "BAYBE" R-Jr. | F | 6-9 | 230 Atlanta, Ga. | Stetson Univ. practicing with the team in January.Played two seasons at Stetson University, transferring to Arkan-



baybe_iyiola

- Had knee (right) surgery in the summer ... Is slated to begin
- sas for the 2019-20 season ... Originally from Nigeria but played all four years of high school at Greenforest Academy ... Led the Hatters in both scoring (10.8 avg.) and rebounding (7.6 avg.) in 2018-19 and was named to the 2018 ASUN All-Freshman team.



• Parents: Son of Lasisi and Alirat Iyiola

• Pronounced ah-BAH-yum-Mee EE-EE-oh-la ... Goes by Baybe (pronounced Bay-bey)

- In 2 yrs at Stetson, led the Hatters in scoring 10x and rebounding 38x
- Member of SAAC ... Had knee surgery in summer of 2020 and will be out until Jan. 2021

 66 rebs to 400 	
 Has led his team in pts 10x & rbs 	38x
 CAREER: Double-figure Pts: 	33
20-pt gms:	
Double-fiure Rebs:	
Gms with 3+ Blks:	

14 15 11 17 18 18 19 19 19 19 19 19	DOUBLE-DOUBLES (1	12)
11/23/18 • VMI		
11/26/18 • at Bethune-Cookman ^ 16 pts 10 reb 12/05/18 • Western Illinois 22 pts 11 reb 01/27/19 • Lipscomb 12 pts 10 reb 02/02/19 • Kennesaw State ^ 15 pts 11 reb 02/05/19 • at Liberty ^ 16 pts 12 reb 02/26/19 • at North Florida 16 pts 13 reb ^ - back-to-back games FRESHMAN (4) 11/10/17 • Webber International 01/13/18 • USC Upstate 02/10/18 • at NJIT 12 pts 11 reb		
12/05/18 • Western Illinois 01/27/19 • Lipscomb 02/02/19 • Kennesaw State 02/05/19 • at Liberty 02/26/19 • at North Florida • - back-to-back games FRESHMAN 11/10/17 • Webber International 01/13/18 • USC Upstate 02/10/18 • at NJIT 22 pts 11 reb 16 pts 13 reb 16 pts 13 reb 17 pts 13 reb 18 pts 11 reb 19 pts 11 reb 19 pts 11 reb 19 pts 11 reb 19 pts 11 reb	11/23/18 • VMI ^ 12 pt	s 13 reb
01/27/19 • Lipscomb 12 pts 10 reb 02/02/19 • Kennesaw State 02/05/19 • at Liberty 02/26/19 • at North Florida • back-to-back games FRESHMAN (4) 11/10/17 • Webber International 01/13/18 • USC Upstate 02/10/18 • at NJIT 12 pts 11 reb 02/10/18 • at NJIT 12 pts 11 reb	11/26/18 • at Bethune-Cookman ^ 16 pt	s 10 reb
02/02/19 • Kennesaw State		
02/05/19 • at Liberty	01/27/19 • Lipscomb 12 pt	s 10 reb
02/26/19 • at North Florida		s 11 reb
*- back-to-back games FRESHMAN 11/10/17 • Webber International 21 pts 13 reb 01/13/18 • USC Upstate 12 pts 11 reb 02/10/18 • at NJIT 12 pts 11 reb		s 12 reb
FRESHMAN (4) 11/10/17 • Webber International 21 pts 13 reb 01/13/18 • USC Upstate 12 pts 11 reb 02/10/18 • at NJIT 12 pts 11 reb	02/26/19 • at North Florida 16 pt	s 13 reb
11/10/17 • Webber International 21 pts 13 reb 01/13/18 • USC Upstate 12 pts 11 reb 02/10/18 • at NJIT 12 pts 11 reb	^ - back-to-back games	
01/13/18 • USC Upstate 12 pts 11 reb 02/10/18 • at NJIT 12 pts 11 reb	FRESHMAN	
02/10/18 • at NJÍT 12 pts 11 reb	11/10/17 • Webber International 21 pt	s 13 reb
		s 11 reb
02/26/18 • at Lipscomb 18 pts 10 reb	02/10/18 • at NJÍT 12 pt	s 11 reb
	02/26/18 • at Lipscomb 18 pt	s 10 reb

				A	BAY	OMI	IYIC	LA	202	0-2	1 GA	ME S	STAT	ľS										
Opponent	Date	GS	Min	FG	FGA	Pct	3FG	3A	Pct	FT	FTA	Pct	0	D	Tot	Avg	PF	F0	A	T0	Blk	StI	Pts	Avg
Totals																								

	PE	RSONAL BESTS
POIN	ITS	
Season:		
Career:	40	vs Florida Memorial (11/21/18)
SEC:		
FG N	IADE	
Season:		
Career:	16	vs Florida Memorial (11/21/18)
SEC:		
FG A	TTE	MPTED
Season:	••	1 110 01 1 100 100 100
Career:	23	at NC State (12/22/17)
SEC:		
	INT	FG MADE
Season:		
Career:	5 (6x)	last vs FGCU (03/01/19)
SEC:		
3-P1	FG /	ATTEMPTS
Season:		(los los los)
Career:	14	vs FGCU (03/01/19)
SEC:		
	IADE	
Season:		
Career:	6 (5x)	last at North Florida (01/24/19)
SEC:		
	TTER	MPTED
Season:		
Career:	9	vs Bethune-Cookman (11/30/17)
SEC:		
	DUNE)S
Season:		
Career:	14	vs Stetson (01/30/19)
SEC:		
ASSI	STS	
Season:	10	1 8 01 1 401 100 100
Career:	10	at Kennesaw State (01/09/19)
SEC:		
STE/	ALS	
Season:		t Took too loo kee
Career:	5 (2x)	at FGCU (02/02/19)
SEC:		
	CKED	SHOTS
Season:		
Career:	3 (3x)	last vs North Florida (02/20/19)
SEC:		
MINU	JTES	
Season:		
Career: SEC:	46	vs Gardner-Webb (11/26/17)

								AB	OYOM	I IYIO	LA C	AREE	R STAT	ISTIC	S										
Year	GP	GS	Min	Avg	FG	FGA	Pct	3FG	3FGA	Pct	FT	FTA	Pct	Off	Def	Tot	Avg	PF I	FO	Ast	ТО	Blk	Stl	Pts	Avg
2017-18 (616	19.3	139	268	.519	0	3	.000	44	65	.677	77	122	199	6.2	97	3	5	35	21	16		10.1
2018-19 (709	22.9	135	279	.484	1	8	.125	63	86	.733	85	150	235	7.6	88	3	14	40	37	30	334	10.8
2019-20 -		IRTED																							
2020-21 (ARK)																								
TOTAL	63	39	1325	21.0	274	547	.501	1	11	.091	107	151	.709	162	272	434	6.9	185	6	19	75	58	46	656	10.4



range (27-of-76).



• Rated the 44th-best "Sit-Out" Transfer in the Nation by ESPN.com for the 2020-21 season.

• Played one season at Cal ... Fnished freshman season strong, averaged 12.8 points and 5.0 rebounds over his final 10 games ... Included in the 10-game span was a career-high 24 points versus Stanford and eight boards against Southern California ... Led the team with 35 blocked shots and shot 35.5 percent from 3-point • Born: June 23, 1999 in Little Rock

• Parents: Chris and Robyn Vanover

• Mother played for UA women's basketball (1986-89) and led team in blocked shots 3x

- Has two older brothers, twins Brandon (7-0) and Justin (7-1)
- Rated the 44th-best "Sit-Out" Transfer in the Nation by ESPN.com

• Has led his team in pts 1x & rbs 3x
• CAREER: Double-figure Pts:9
20-pt gms:1
Gms with a 3 PT FG: 16
Gms with 3+ 3PT FG:1
Gms with 3+ Blks: 5

				CO	NNO	DR V	ANO	VE	20	20-	21 G	AME	ST	ITS	3									
Opponent	Date	GS	Min	FG	FGA	Pct	3FG	3A	Pct	FI	FTA	Pct	0	D	Tot	Avg	PF	F0	A	T0	Blk	StI	Pts	Avg
Totals																								

		RSONAL BESTS
POIN		***************************************
Season: Career:	24 24	at Stanford (03/07/19)
SEC:	88	at Mississippi State (08/88/88)
	IADE	
Season:	IAVE	
Career:	9	at Stanford (03/07/19)
SEC:	•	at stailled (vojviji)
	TTE	MPTED
Season:		
Career:	15	vs Washington (02/28/19)
SEC:		·
3-PC	INT	FG MADE
Season:	_	
Career:	5	at Stanford (03/07/19)
SEC:		
	FG	ATTEMPTS
Season:	7 /2v\	last vs Colorado (02/12/10)
Career: SEC:	7 (2x)	last vs Colorado (03/13/19)
	IAD=	
Season:	IADE	
Career:	3	at Oregon (02/06/19)
SEC:	•	2. J.
FT A	TTE	IPTED
Season:		
Career:	4 (2x)	last vs UCLA (02/13/19)
SEC:		
	DUNI)S
Season:		0 0-1 (00/1//40)
Career:		vs Southern Cal (02/16/19)
SEC.	8	V3 300tiletii Gai (02/10/17)
SEC:		VS SOUTHERN CAN (02/10/17)
ASSI		VS SOUCHERN CAN (VZ/10/17)
ASSI Season:	STS	
ASSI Season: Career:		vs Washington State (03/02/19)
ASSI Season: Career: SEC:	ists 2	
ASSI Season: Career: SEC: STE/	ists 2	
ASSI Season: Career: SEC: STE/ Season:	iSTS 2 ALS	vs Washington State (03/02/19)
ASSI Season: Career: SEC: STE/ Season: Career:	ists 2	
ASSI Season: Career: SEC: STE/ Season: Career: SEC:	2 ALS	vs Washington State (03/02/19) vs Arizona (01/12/19)
ASSI Season: Career: SEC: STE/ Season: Career: SEC: BLO	2 ALS	vs Washington State (03/02/19)
ASSI Season: Career: SEC: STE/ Season: Career: SEC:	2 ALS	vs Washington State (03/02/19) vs Arizona (01/12/19)
ASSI Season: Career: SEC: STE/ Season: Career: SEC: BLO(Season:	STS 2 ALS 2 CKED	vs Washington State (03/02/19) vs Arizona (01/12/19) SHOTS
ASSI Season: Career: SEC: STEA Season: Career: SEC: BLO Season: Career: SEC:	STS 2 ALS 2 CKED	vs Washington State (03/02/19) vs Arizona (01/12/19) SHOTS
ASSI Season: Career: SEC: STEA Season: Career: SEC: BLO Season: Career: SEC: MINU Season:	ISTS 2 ALS 2 CKED 6	vs Washington State (03/02/19) vs Arizona (01/12/19) SHOTS at Stanford (03/07/19)
Season: Career: SEC: STEA Season: Career: SEC: BLO Season: Career: SEC: MINU	ISTS 2 ALS 2 CKED	vs Washington State (03/02/19) vs Arizona (01/12/19) SHOTS

								CON	INOR '	VANO	VER C	AREE	R STAT	isti(CS										
Year	GP	GS	Min	Avg	FG	FGA	Pct	3FG	3FGA	Pct	FT	FTA	Pct	Off	Def	Tot	Avg	PF F	0	Ast	ТО	Blk	Stl	Pts	Avg
2018-19 (CA	L) 28	15	491	17.5	83	177	.469	27	76	.355	16	24	.667	21	62	83	3.0	38	2	5	18	35	7	209	7.5
2019-20 - R	REDSHI	RTED						l																	
2020-21 (AR	RK)																								
TOTAL	28	15	491	17.5	83	177	.469	27	76	.355	16	24	.667	21	62	83	3.0	38	2	5	18	35	7	209	7.5







- Born: Feb. 14, 2000 in Little Rock
- Parents: Eric and Eileen Henderson
- His ultimate pick-up game would be his team (with Kobe, LeBron, Shaql & Kyrie) vs. Stephen, Magic, Stockton, The Admiral & Kareem.
- If he could play with any former Razorback it would be Scottie Thurman.
- Came on strong at season's end in 2019-20, starting six of the last seven games.
- Of his 46 rebounds for the season, 33 came in the last eight games.

 Led Razorbacks in rebs 	.2x
 CAREER: Double-figure Pts: 	1

HENDERSON HEATS UP TO CLOSE 2019-20

1st 2	5 CAREER GMs	LAST 7 of '19-20
Min/Gm	5.0	15.7 *
Pts (Tot.)	22	20 *
FG	10-20	7-11 *
FT	2-6	6-14
Rebs (Avg)	32 (1.3)	26 (3.7) *
Assists (Tot.)	2	3
Blks (Tot.)	7	11

• - Includes one game he did not start (vs. Mizzou) & only played 1 minute (0-1 FG / 0 reb.) for the game

				311	IAN	HEN	IDE	250	N 20	20-	21 G	AMI	E ST	AT	5									
Opponent	Date	GS	Min	FG	FGA	Pct	3FG	3A	Pct	FT	FTA	Pct	0	D	Tot	Avg	PF	F0	A	T0	Blk	Stl	Pts	Avg
Totals																		\dashv						

POIN		ERSONAL BESTS
Season:	113	
Career:	10	vs LSU (03/04/20)
SEC:	10	vs LSU (03/04/20)
	IADE	
Season: Career:	3 (3x)	last vs LSU (03/04/20)
SEC:	3 (2x)	last vs LSU (03/04/20)
FG A	TTEN	MPTED
Season:		
Career: SEC:	6 4	at Providence (03/19/19) at Florida (02/18/20)
3-PC Career: -		FG MADE
3-P1	FG A	ATTEMPTS
Career: -		
FT M	IADE	
Season:		1011 100 10 1 100
Career: SEC:	4	vs LSU (03/04/20) vs LSU (03/04/20)
		4PTED
Season:		MPIED
Career:	9	vs LSU (03/04/20)
SEC:	9	vs LSU (03/04/20)
	DUNE)S
Season:	9	Tannasaa (02/2//20)
Career: SEC:	9	vs Tennessee (02/26/20) vs Tennessee (02/26/20)
ASSI	ETE	13 1011103300 (02/20/20/
Season:	J J	
Career:	2	at Texas A&M (03/07/20)
SEC:	2	at Texas A&M (03/07/20)
STE/	\LS	
Season: Career:	2	at Tennessee (01/15/19)
SEC:	2	at Tennessee (01/15/19)
	_	SHOTS
Season:	JAEV	, J.1.4 13
Career:	4	at Texas A&M (03/07/20)
SEC:	4	at Texas A&M (03/07/20)
	JTES	
Season: Career:	29:53	vs Tennessee (02/26/20)
		AN TERRESSEE COVIVOLOR

								ETH	AN HE	NDER	SON (CARE	R STA	TISTI	CS										
Year	GP	GS	Min	Avg	FG	FGA	Pct	3FG	3FGA	Pct	FT	FTA	Pct	Off	Def	Tot	Avg	PF F	O	Ast	ТО	Blk	Stl	Pts	Avg
2018-19	12	0	51	4.3	5	10	.500	0	0	.000	1	3	.333	3	9	12	1.0	6	0	1	3	2	3	11	0.9
2019-20	20	6	184	9.2	12	21	.571	0	0	.000	7	17	.412	16	30	46	2.3	32	1	4	2	16	4	31	1.6
2020-21																									
TOTAL	32	6	235	7.3	17	31	.548	0	0	.000	8	20	.400	19	39	58	1.8	38	1	5	5	18	7	42	1.3



2019-20 COMBINED REPORT

RECORD:	OVERALL	HOME	AWAY	NEUTRAL
ALL GAMES	20-12	14-4	4-8	2-0
CONFERENCE	7-11	5-4	2-7	0-0
NON-CONFERENCE	13-1	9-0	2-1	2-0

					•	TOTA	L •	•	3-P	TS •				• R	EBO	UND	S •								
## Playe	er G	P GS	Mi	n Av	g FG	FGA	Pct	3FG	FGA	Pct	FT	FTA	Pct	Off	Def	Tot	Avg	PF	FO	Α	TO	Blk	Stl	Pts	Avg
15 Maso	on Jones 3	31 30	104	6 33.	7 191	422	.453	68	194	.351	233	282	.826	22	147	169	5.5	101	5	106	99	6	50	683	22.0
1 Isaiah	n Joe 💮 💈	26 25	93	7 36.) 132	360	.367	94	275	.342	81	91	.890	14	93	107	4.1	48	1	45	45	7	36	439	16.9
33 Jimm	ny Whitt Jr. 3	32 32	118	4 37.	181	372	.487	0	1	.000	87	123	.707	41	123	164	5.1	74	1	69	44	13	44	449	14.0
3 Desi S	Sills 3	32 24	99	7 31.	2 117	275	.425	47	143	.329	59	91	.648	20	75	95	3.0	96	4	39	44	5	30	340	10.6
2 Adrio	Bailey 3	32 30	72	8 22.	8 76	157	.484	15	39	.385	35	67	.522	35	106	141	4.4	105	6	19	37	45	39	202	6.3
5 Jalen	Harris 3	32 5	77	7 24.	3 40	107	.374	17	61	.279	38	51	.745	10	58	68	2.1	81	3	76	47	8	28	135	4.2
35 Regg	ie Chaney 2	29 7	42	4 14.	6 49	73	.671	0	0	.000	20	38	.526	39	58	97	3.3	68	3	19	29	18	19	118	4.1
24 Ethan	Henderson 2	20 6	18	4 9.	2 12	21	.571	0	0	.000	7	17	.412	16	30	46	2.3	32	1	4	2	16	4	31	1.6
0 Jeans	tal Cylla 2	28 1	20	4 7.	3 10	35	.286	2	13	.154	7	13	.538	8	31	39	1.4	30	0	4	12	4	3	29	1.0
14 Jama	rio Bell	4 0		8 2.) (0	.000	0	0	.000	0	0	.000	0	2	2	0.5	3	0	0	0	3	0	0	0.0
12 Ty St	evens	6 0		5 0.	3 (1	.000	0	0	.000	0	3	.000	0	0	0	0.0	0	0	0	0	0	0	0	0.0
13 Emek	a Obukwelu	6 0		6 1.) (2	.000	0	2	.000	0	0	.000	2	3	5	0.8	0	0	0	0	0	0	0	0.0
TEAN	Л													33	43	76	2.5	0			9			0	
Arkan	ısas 3	32			808	1825	.443	243	728	.334	567	776	.731	240	769	1009	31.5	638	24	381	368	125	253	2426	75.8
Орро	onents 3	32			773	1808	.428	164	602	.272	518	739	.701	352	875	1227	38.3	687	-	324	512	95	160	2228	69.6

Team Statistics		ARK	OF	<u> Р</u>
SCORING		2426	22	28
Points per game		75.8	69	.6
Scoring margin		+6.2	-	
FIELD GOALS-ATT		808-1825	773-	1808
Field goal pct		.443	.42	28
3 POINT FG-ATT		243-728	164-	-602
3-point FG pct		.334	.27	72
3-pt FG made per game		7.6	5.	
FREE THROWS-ATT		567-776	518-	.739
Free throw pct		.731	.70	
F-Throws made per game		17.7	16	5.2
REBOUNDS		1009	12	
Rebounds per game		31.5	38	1.3
Rebounding margin		-6.8	-	
ASSISTS		381	32	24
Assists per game		11.9	10	1.1
TURNOVERS		368		12
Turnovers per game		11.5	16	0.0
Turnover margin		+4.5	-	
Assist/turnover ratio		1.0	0.	-
STEALS		253	16	
Steals per game		7.9	5.	-
BLOCKS		125	9	5
Blocks per game		3.9	3.	-
ATTENDANCE		278632		768
Home games-Avg/Game		18-15480		0012
Neutral site-Avg/Game		-	2-12	:796
SCORE BY PERIODS:	1et	2nd	OΤ	Total

SCORE BY PERIODS:	1st	2nd	ОТ	Total
Arkansas	1094	1304	28	2426
Opponents	1014	1173	41	2228

<u> </u>	7 700 1701	002 010 1221 0010 01	021 012	00 100 [
	Date	Opponent	Result	Score	Attend
	11/05/19	RICE	W	91-43	17274
	11/12/19	NORTH TEXAS	W	66-43	12001
+	11/16/19	MONTANA	W	64-46	13058
+	11/19/19	TEXAS SOUTHERN	W	82-51	11182
+	11/22/19	SOUTH DAKOTA	W	77-56	12581
	11/25/19	at Georgia Tech	WOT	62-61	6547
+	11/30/19	NORTHERN KENTUCKY		66-60	14080
	12/03/19	AUSTIN PEAY	W	69-61	11995
	12/07/19	at Western Kentucky	LOT	79-86	6862
	12/14/19	TULSA	W	98-79	15589
!	12/21/19	vs Valparaiso	W	72-68	15630
	12/29/19	at Indiana	W	71-64	14892
*	01/04/20	TEXAS A&M	W	69-59	19200
*	01/08/20	at LSU	L	77-79	8662
*	01/11/20	at Ole Miss	W	76-72	8233
*	01/15/20	VANDERBILT	W	75-55	14321
*	01/18/20	#10/12 KENTUCKY	L	66-73	19200
*	01/22/20	at Mississippi State	L	70-77	6337
%	01/25/20	TCU	W	78-67	19200
*	01/29/20	SOUTH CAROLINA	L	77-79	14085
*	02/01/20	at Alabama	W	82-78	12461
*	02/04/20	AUBURN	LOT	76-79	17196
*	02/08/20	at Missouri	LOT	79-83	11439
*	02/11/20	at Tennessee	L	61-82	17222
*	02/15/20	MISSISSIPPI ST.	L	77-78	19200
*	02/18/20	at Florida	L	59-73	9023
*	02/22/20	MISSOURI	W	78-68	19200
*	02/26/20	TENNESSEE	W	86-69	14101
*	02/29/20	at Georgia	L	89-99	10017
*	03/04/20	LSU	W	99-90	15169
*	03/07/20	at Texas A&M	L	69-77	8443
٨	03/11/20	vs Vanderbilt	W	86-73	9961
٨	03/12/20	vs South Carolina	•	CANCELE	D •

^{+ =} Collegiate Hoops Roadshow (Razorback Regional) ! = played at Simmons Bank Arena (North Little Rock, Ark.)

^{% =} Big 12/SEC Challenge ^ = SEC Tournament (Nashville, Tenn.) * = SEC game



2019-20 SEASON RESULTS & LEADERS

DATE TIME (CT) OPPONENT TV RESULT ATTEND RECORD (SEC) Hielf POINTS High REBOUNDS High REBOUNDS Proportion RICE SEC Network Plus W 91-43 17274 1-0 (32) Mason Jones (6) Mason Jones (7) March Bailey 11/9/19 7:00 pm NORTH TEXAS SEC Network Plus W 66-43 12001 2-0 (10) Mason Jones (10) March Bailey 11/9/19 7:00 pm FLAXS SOUTHERN SEC Network Plus W 82-51 1182 4-0 (33) Asiah Joe (10) Jimmy Whitt Jr. (7) Jimmy Whitt Jr. (8) Jimmy Whitt Jr. (8) Jimmy Whitt Jr. (8) Jimmy Whitt Jr. (9) Jimmy Whitt Jr.	ALL GAME CONFEREN NON-CONF	ICE		20-12 14-4 7-11 5-4 13-1 9-0	4-8 2-0 2-7 0-0 2-1 2-0	0								
17/12/19 7:00 pm NORTH TEXAS SEC Network Plus W 66-43 12:00 2-0 (16)Mason Jones (6)Mason Jones (10)Mason Jones (11)Mason Jones (12)Mason Jones (12)Mason Jones (12)Mason Jones (12)Mason Jones (12)Mason Jones (12)Mason Jones (13)Mason Jones (12)Mason Jones (13)Mason Jo	DATE	TIME (CT)		OPPONENT	TV		R	ESUL	T	ATTEND	RECORD	(SEC)	HIGH POINTS	HIGH REBOUNDS
	11/05/19	7:00 pm		RICE	SEC Network Plu	us	W	91-43		17274	1-0		(32)Mason Jones	(9)Adrio Bailey
11/19/19 7:00 pm + TEXAS SOUTHERN SEC Network Plus W 82-51 1182 4-0 (33)Isaiah Joe (10)Jimmy Whitt Jr. 11/12/19 8:00 pm + SOUTH DAROTA SEC Network W 77-56 1258 5-0 (24)Jimmy Whitt Jr. (7)Jimmy Whitt Jr. (8)Jimmy Whitt	11/12/19	7:00 pm		NORTH TEXAS	SEC Network Pl	us	W	66-43		12001	2-0			
11/22/79 8:00 pm * SOUTH DAKOTA SEC Network W 77-56 1258 5:0 (24) Jimmy Whitt Jr. (7) Jimmy Whitt Jr. (8) Isalah Joe 11/30/19 4:00 pm NORTHERN KEMTUCKY SEC Network Plus W 66-60 14:080 7:0 (24) Jimmy Whitt Jr. (1) Regele Chaney 12/07/19 5:30 pm AUSTIN PEAY SEC Network Plus W 69-61 11995 8:0 (17) Jimmy Whitt Jr. (1) Regele Chaney 12/07/19 12:30 pm TULSA ESPNU W 99-79 15:599 9-1 (4) Mason Jones (7) Regele Chaney 12/14/19 12:30 pm TULSA ESPNU W 99-79 15:599 9-1 (4) Mason Jones (7) Regele Chaney 12/14/19 12:30 pm 1 vs Valparaiso W 72-68 15:630 10-1 (24) Islain Joe (8) Mario Balley 10/14/20 6:00 pm at Indiana Big Ten Network W 71-64 14:892 11-1 (24) Islain Joe (8) Mason Jones 12/129/19 5:00 pm at Indiana Big Ten Network W 69-59 19200 12-1 1- (10) (17) Islain Joe (6) Mason Jones 10/14/20 5:00 pm at Indiana SEC Network W 75-72 E333 13-2 1- (24) Islain Joe (6) Mason Jones 10/14/20 5:00 pm at Indiana SEC Network W 75-72 E333 13-2 1- (24) Islain Joe (6) Mason Jones 10/14/20 3:00 pm at Indiana SEC Network W 75-72 E333 13-2 1- (24) Islain Joe (6) Mason Jones 10/14/20 3:00 pm at Indiana SEC Network W 75-75 14321 14-2 3-1 (30) Jimmy Whitt Jr. (7) Islain Joe 10/14/20 3:00 pm at Indiana SEC Network W 75-67 19200 14-3 3-2 (19) Mason Jones 10/14/20 3:00 pm at Indiana SEC Network W 75-67 19200 14-3 3-2 (19) Mason Jones 10/14/20 3:00 pm at Indiana SEC Network W 75-67 19200 14-3 3-2 (19) Mason Jones 10/14/20 3:00 pm 3 Indiana SEC Network W 75-67 19200 15-4 (20) Jimmy Whitt Jr. (7) Mason Jones 10/14/20 3:00 pm at Indiana SEC Network W 75-67 19200 15-4 (20) Jimmy Whitt Jr. (7) Mason Jon	11/16/19	4:00 pm	+	MONTANA	SEC Network Plu	us	W	64-46		13058	3-0		(19)Mason Jones	(11)Adrio Bailey
1725/19 6:00 pm	11/19/19	7:00 pm	+	TEXAS SOUTHERN	SEC Network Plu	us	W	82-51		11182	4-0		(33)Isaiah Joe	(10)Jimmy Whitt Jr.
1/30/19 4:00 pm + NORTHERN KENTUCKY SEC Network Plus W 66-60 14080 7-0 C24)Jimmy Whitt Jr. (19)Reggie Chaney 12/03/19 7:00 pm AUSTIN PEAY SEC Network Plus W 69-61 11995 8-0 (17)Jimmy Whitt Jr. (6)Isaiah Joe 19/14/19 12:30 pm TULSA ESPNU W 98-79 15589 9-1 (4)Mason Jones (12)Jimmy Whitt Jr. 12/14/19 12:30 pm TULSA ESPNU W 98-79 15589 9-1 (21)Jimah Joe (19)Mason Jones (17)Reggie Chaney 12/21/19 7:00 pm 1 tolidiana Big Ten Network W 77-68 15630 10-1 (21)Isaiah Joe (8)Mario Balley 01/04/20 6:00 pm TEXAS A&M SEC Network W 69-59 19200 12-1 1-0 (17)Isaiah Joe (6)Mason Jones (7)Mason Jones (6)Mason Jones (6)Mason Jones (7)Mason Jones (6)Mason Jones (7)Mason Jones (6)Mason Jones (6)Mason Jones (6)Mason Jones (6)Mason Jones (6)Mason Jones (7)Mason Jones (6)Mason Jones (7)Mason Jones (8)Mason Jones	11/22/19	8:00 pm	+	SOUTH DAKOTA	SEC Network		W	77-56		12581	5-0		(24)Jimmy Whitt Jr.	
12/03/19 7:00 pm	11/25/19	6:00 pm		at Georgia Tech	ACC Network		W (OT)	62-61		6547	6-0		(24)Mason Jones	(9)Isaiah Joe
12/07/19 6:30 pm	11/30/19	4:00 pm	+	NORTHERN KENTUCKY	SEC Network Plu	us	W	66-60		14080	7-0		(24)Jimmy Whitt Jr.	(11)Reggie Chaney
12/14/19 12:30 pm	12/03/19	7:00 pm		AUSTIN PEAY	SEC Network Plu	us	W	69-61		11995	8-0		(17)Jimmy Whitt Jr.	(6)Isaiah Joe
12/21/19 7:00 pm	12/07/19	6:30 pm		at Western Kentucky	CBS Sports Net	work		79-86	L (0T)	6862	8-1		(20)Desi Sills	(12)Jimmy Whitt Jr.
12/29/19 5:00 pm	12/14/19	12:30 pm		TULSA	ESPNU		W	98-79		15589	9-1		(41)Mason Jones	(7)Reggie Chaney
01/04/20 6:00 pm	12/21/19	7:00 pm	!	vs Valparaiso			W	72-68		15630	10-1		(21)Isaiah Joe	(9)Mason Jones
Commonwealth Comm	12/29/19	5:00 pm		at Indiana	Big Ten Network	k	W	71-64		14892	11-1		(24)Isaiah Joe	(8)Adrio Bailey
O1/11/20 5:00 pm * at O1e Miss SEC Network W 76-72 8233 13-2 2-1 (34) Isaiah Joe (6) Mason Jones O1/15/20 7:30 pm * VANDERBILT SEC Network W 75-55 14321 14-2 3-1 (30) Jimmy Whitt Jr. (8) Jimmy Whitt Jr. O1/18/20 3:00 pm * #10/12 KENTUCKY ESPN 66-73 L 19200 14-3 3-2 (19) Mason Jones (6) Mason Jones O1/22/20 6:00 pm * at Mississippi State SEC Network 70-77 L 6337 14-4 3-3 (20) Jimmy Whitt Jr. O1/25/20 3:00 pm * TCU ESPN2 W 78-67 19200 15-4 (20) Jimmy Whitt Jr. O1/29/20 7:30 pm * SOUTH CAROLINA SEC Network T7-79 L 14085 15-5 3-4 (34) Mason Jones O1/29/20 7:30 pm * SOUTH CAROLINA SEC Network W 82-78 12461 16-5 4-4 (30) Mason Jones O1/29/20 5:00 pm * at Alabama SEC Network SEC Network T6-79 L (07) 17196 16-6 4-5 (40) Mason Jones O2/04/20 6:00 pm * at Missouri SEC Network T7-88 L (07) 11439 16-7 4-6 (17) Mason Jones O2/08/20 2:30 pm * at Missouri SEC Network T7-78 L 19200 16-9 4-8 (38) Mason Jones O2/18/20 0:00 pm * at Florida ESPNU Sec Network T7-78 L 19200 16-9 4-8 (38) Mason Jones (6) Mason Jones O2/18/20 0:00 pm * at Florida ESPNU Sec Network T7-78 L 19200 16-9 4-9 (21) Mason Jones (6) Mason Jones O2/26/20 7:30 pm * TENNESSEE SEC Network W 78-68 19200 17-10 5-9 (21) Isaiah Joe (8) Mason Jones O2/26/20 7:30 pm * TENNESSEE SEC Network W 86-69 14101 18-10 6-9 (37) Mason Jones (9) Ethan Henderson O2/29/20 5:00 pm * at Texas A&M SEC Network W 99-90 15169 19-11 7-10 (36) Mason Jones (5) Jimmy Whitt Jr. O3/01/20 8:23 pm * at Texas A&M SEC Network W 86-73 9961 20-12 (22) Mason Jones (7) Jimmy Whitt Jr. O3/11/20 8:23 pm * at Texas A&M SEC Network W 86-73 9961 20-12 (22) Mason Jones (7) Jimmy Whitt Jr. O3/11/20 8:23 pm * at Texas A&M SEC Network W 86-73 9961 20-12 (22) Mason Jones (7) Jimmy Whitt Jr. O3/11/20 8:23 pm *	01/04/20	6:00 pm	*	TEXAS A&M	SEC Network		W	69-59	,	19200	12-1	1-0		(6)Mason Jones
01/15/20 7:30 pm * VANDERBILT SEC Network W 75-55 14321 14-2 3-1 (30)Jimmy Whitt Jr. (8)Jimmy Whitt Jr. 01/8/20 3:00 pm * #10/12 KENTUCKY ESPN 66-73 L 19200 14-3 3-2 (19)Mason Jones (6)Mason Jones 01/22/20 6:00 pm * at Mississippi State SEC Network 70-77 L 6337 14-4 3-3 (20)Jimmy Whitt Jr. (7)Mason Jones 01/25/20 3:00 pm * TCU ESPN2 W 78-67 19200 15-4 (20)Jimmy Whitt Jr. (7)Isaiah Joe 01/29/20 7:30 pm * SOUTH CAROLINA SEC Network 77-79 L 14085 15-5 3-4 (34)Mason Jones (12)Mason Jones (12)Mason Jones (11)Mason J	01/08/20	8:00 pm	*	at LSU	ESPNU			77-79	L	8662	12-2	1-1	(24)Mason Jones	(7)Adrio Bailey
01/18/20 3:00 pm * #10/12 KENTUCKY ESPN 66-73 L 19200 14-3 3-2 (19)Mason Jones (6)Mason Jones 01/22/20 6:00 pm * at Mississippi State SEC Network 70-77 L 6337 14-4 3-3 (20)Jimmy Whitt Jr. (20)Mason Jones (7)Isaiah Joe 01/25/20 3:00 pm % TCU ESPN2 W 78-67 19200 15-4 (20)Jimmy Whitt Jr. (20)Mason Jones (6)Adrio Bailey 01/29/20 7:30 pm * SOUTH CAROLINA SEC Network 77-79 L 14085 15-5 3-4 (34)Mason Jones (12)Mason Jones 02/01/20 5:00 pm * at Alabama SEC Network 76-79 L (0T) 17196 16-6 4-5 (40)Mason Jones (7)Jimmy Whitt Jr. (7)Adrio Bailey 02/08/20 2:30 pm * at Missouri SEC Network 79-83 L (0T) 17196 16-6 4-5 (40)Mason Jones (17)Mason Jones (18)Mason Jones (18)Mason Jones (19)Mason	01/11/20	5:00 pm	*	at Ole Miss	SEC Network		W	76-72		8233	13-2	2-1	(34)Isaiah Joe	(6)Mason Jones
O1/22/20 G:00 pm * at Mississippi State SEC Network T0-77 L G337 14-4 G20 G2	01/15/20	7:30 pm	*	VANDERBILT	SEC Network		W	75-55		14321	14-2	3-1	(30)Jimmy Whitt Jr.	(8)Jimmy Whitt Jr.
Company Comp	01/18/20	3:00 pm	*	#10/12 KENTUCKY	ESPN			66-73	L '	19200	14-3	3-2	(19)Mason Jones	(6)Mason Jones
Column C	01/22/20	6:00 pm	*	at Mississippi State	SEC Network			70-77	L	6337	14-4	3-3		
02/01/20 5:00 pm * at Alabama SEC Network W 82-78 12461 16-5 4-4 (30)Mason Jones (11)Reggie Chaney 02/04/20 6:00 pm * #10/11 AUBURN SEC Network 76-79 L (0T) 17196 16-6 4-5 (40)Mason Jones (7)Jimmy Whitt Jr. (7)Adrio Bailey 02/08/20 2:30 pm * at Missouri SEC Network 79-83 L (0T) 11439 16-7 4-6 (17)Mason Jones (17)Reggie Chaney 02/11/20 6:00 pm * at Tennessee SEC Network 61-82 L 17222 16-8 4-7 (19)Jimmy Whitt Jr. (6)Reggie Chaney 02/15/20 Noon * MISSISSIPPI STATE SEC Network 77-78 L 1920 16-9 4-8 (38)Mason Jones (6)Mason Jones (6)Jimmy Whitt Jr. 02/18/20 6:00 pm * at Florida ESPNU 59-73 L 9023 16-10 4-9 (21)Mason Jones (8)Adrio Bailey 02/22/20 Noon * MISSOURI SEC Network W 78-68 19200 17-10 5-9 (21)Isaiah Joe (8)Mason Jones 02/26/20 7:30 pm * TENNESSEE SEC Network W 86-69 14101 18-10 6-9 (37)Mason Jones (9)Ethan Henderson (5)Mason Jones 03/0	01/25/20	3:00 pm	%	TCU	ESPN2		W	78-67		19200	15-4			(6)Adrio Bailey
02/04/20 6:00 pm * #10/11 AUBURN SEC Network 76-79 L (0T) 17196 16-6 4-5 (40)Mason Jones (7)Jimmy Whitt Jr. (7)Adrio Bailey 02/08/20 2:30 pm * at Missouri SEC Network 79-83 L (0T) 11439 16-7 4-6 (17)Mason Jones (17)Reggie Chaney (11)Reggie Chaney 02/11/20 6:00 pm * at Tennessee SEC Network 61-82 L 17222 16-8 4-7 (19)Jimmy Whitt Jr. (6)Reggie Chaney 02/15/20 Noon * MISSISSIPPI STATE SEC Network 77-78 L 19200 16-9 4-8 (38)Mason Jones (6)Jimmy Whitt Jr. 02/18/20 6:00 pm * at Florida ESPNU 59-73 L 9023 16-10 4-9 (21)Mason Jones (8)Adrio Bailey 02/22/20 Noon * MISSOURI SEC Network W 78-68 19200 17-10 5-9 (21)Isaiah Joe (8)Mason Jones 02/26/20 7:30 pm * TENNESSEE SEC Network W 86-69 14101 18-10 6-9 (37)Mason Jones (9)Ethan Henderson 02/29/20 5:00 pm * at Georgia SEC Network 89-99 L 10017 18-11 6-10 (26)Mason Jones (26)Mason Jones (15)Jimmy Whitt Jr. 03/07/20 3:30 pm * at Texas A&M SEC Network W 99-90 15169 19-11 7-10 (36)Mason Jones (5)Adrio Bailey (5)Jimmy Whitt Jr. 03/11/20 8:23 pm ^ vs #14 Vanderbilt SEC Network W 86-73 9961 20-12 (22)Mason Jones (7)Jimmy Whitt Jr. <td>01/29/20</td> <td>7:30 pm</td> <td>*</td> <td>SOUTH CAROLINA</td> <td>SEC Network</td> <td></td> <td></td> <td>77-79</td> <td>L</td> <td>14085</td> <td>15-5</td> <td>3-4</td> <td>(34)Mason Jones</td> <td>(12)Mason Jones</td>	01/29/20	7:30 pm	*	SOUTH CAROLINA	SEC Network			77-79	L	14085	15-5	3-4	(34)Mason Jones	(12)Mason Jones
C2/08/20 2:30 pm * at Missouri SEC Network T9-83 L (0T) 11439 16-7 4-6 (17) Mason Jones (17) Reggie Chaney	02/01/20	5:00 pm	*	at Alabama	SEC Network		W	82-78		12461	16-5	4-4	(30)Mason Jones	(11)Reggie Chaney
Comparison of the color of th	02/04/20	6:00 pm	*	#10/11 AUBURN	SEC Network			76-79	L (0T)	17196	16-6	4-5	(40)Mason Jones	
02/15/20 Noon * MISSISSIPPI STATE SEC Network 77-78 L 19200 16-9 4-8 (38)Mason Jones (6)Jimmy Whitt Jr. 02/18/20 6:00 pm * at Florida ESPNU 59-73 L 9023 16-10 4-9 (21)Mason Jones (8)Adrio Bailey 02/22/20 Noon * MISSOURI SEC Network W 78-68 19200 17-10 5-9 (21)Isaiah Joe (8)Mason Jones 02/26/20 7:30 pm * TENNESSEE SEC Network W 86-69 14101 18-10 6-9 (37)Mason Jones (9)Ethan Henderson 02/29/20 5:00 pm * at Georgia SEC Network 89-99 L 10017 18-11 6-10 (26)Isaiah Joe (6)Desi Sills 03/04/20 6:00 pm * LSU SEC Network W 99-90 15169 19-11 7-10 (36)Mason Jones (15)Jimmy Whitt Jr. 03/07/20 3:30 pm * at Texas A&M SEC Network 69-77 L 8443 19-12 7-11 (30)Mason Jones (5)Ethan Henderson (5)A	02/08/20	2:30 pm	*	at Missouri	SEC Network			79-83	L (0T)	11439	16-7	4-6		(11)Reggie Chaney
Column			*	at Tennessee				61-82	L	17222	16-8	4-7	(19)Jimmy Whitt Jr.	(6)Reggie Chaney
02/22/20 Noon * MISSOURI SEC Network W 78-68 19200 17-10 5-9 (21)Isaiah Joe (8)Mason Jones 02/26/20 7:30 pm * TENNESSEE SEC Network W 86-69 14101 18-10 6-9 (37)Mason Jones (9)Ethan Henderson 02/29/20 5:00 pm * at Georgia SEC Network 89-99 L 10017 18-11 6-10 (26)Isaiah Joe (26)Mason Jones (6)Desi Sills 03/04/20 6:00 pm * LSU SEC Network W 99-90 15169 19-11 7-10 (36)Mason Jones (15)Jimmy Whitt Jr. 03/07/20 3:30 pm * at Texas A&M SEC Network 69-77 L 8443 19-12 7-11 (30)Mason Jones (5)Ethan Henderson (5)Adrio Bailey (5)Jimmy Whitt Jr. 03/11/20 8:23 pm ^ vs #14 Vanderbilt SEC Network W 86-73 9961 20-12 (22)Mason Jones (7)Jimmy Whitt Jr.	02/15/20	Noon	*	MISSISSIPPI STATE	SEC Network			77-78	L	19200	16-9	4-8	(38)Mason Jones	
02/26/20 7:30 pm * TENNESSEE SEC Network W 86-69 14101 18-10 6-9 (37)Mason Jones (9)Ethan Henderson 02/29/20 5:00 pm * at Georgia SEC Network 89-99 L 10017 18-11 6-10 (26)Isaiah Joe (26)Mason Jones (6)Desi Sills 03/04/20 6:00 pm * LSU SEC Network W 99-90 15169 19-11 7-10 (36)Mason Jones (15)Jimmy Whitt Jr. 03/07/20 3:30 pm * at Texas A&M SEC Network 69-77 L 8443 19-12 7-11 (30)Mason Jones (5)Ethan Henderson (5)Adrio Bailey (5)Jimmy Whitt Jr. 03/11/20 8:23 pm * vs #14 Vanderbilt SEC Network W 86-73 9961 20-12 (22)Mason Jones (7)Jimmy Whitt Jr.			*	at Florida	ESPNU			59-73	L	9023	16-10	4-9	(21)Mason Jones	(8)Adrio Bailey
02/29/20 5:00 pm * at Georgia SEC Network 89-99 L 10017 18-11 18-11 18-11 6-10 (26)Isaiah Joe (26)Mason Jones (6)Desi Sills 03/04/20 6:00 pm * LSU SEC Network W 99-90 15169 19-11 7-10 (36)Mason Jones (15)Jimmy Whitt Jr. 03/07/20 3:30 pm * at Texas A&M SEC Network 69-77 L 8443 19-12 7-11 (30)Mason Jones (5)Adrio Bailey (5)Jimmy Whitt Jr. 03/11/20 8:23 pm * vs #14 Vanderbilt SEC Network W 86-73 9961 20-12 (22)Mason Jones (7)Jimmy Whitt Jr.	02/22/20	Noon	*	MISSOURI	SEC Network		W	78-68		19200	17-10	5-9	(21)Isaiah Joe	(8)Mason Jones
Company Comp	02/26/20	7:30 pm	*	TENNESSEE	SEC Network		W	86-69		14101	18-10	6-9	(37)Mason Jones	(9)Ethan Henderson
03/07/20 3:30 pm * at Texas A&M SEC Network 69-77 L 8443 19-12 7-11 (30)Mason Jones (5)Ethan Henderson (5)Adrio Bailey (5)Jimmy Whitt Jr. 03/11/20 8:23 pm ^ vs #14 Vanderbilt SEC Network W 86-73 9961 20-12 (22)Mason Jones (7)Jimmy Whitt Jr.	02/29/20	5:00 pm	*	at Georgia	SEC Network			89-99	L	10017	18-11	6-10		(6)Desi Sills
(5) Adrio Bailey (5) Jimmy Whitt Jr. 03/11/20 8:23 pm ^ vs #14 Vanderbilt SEC Network W 86-73 9961 20-12 (22) Mason Jones (7) Jimmy Whitt Jr.	03/04/20	6:00 pm	*	LSU	SEC Network		W	99-90		15169	19-11	7-10	(36)Mason Jones	(15)Jimmy Whitt Jr.
	03/07/20	3:30 pm	*	at Texas A&M	SEC Network			69-77	L	8443	19-12	7-11	(30)Mason Jones	(5)Adrio Bailey
03/12/20 ^ vs #6 South Carolina SEC Network • CANCELED•	03/11/20	8:23 pm	٨	vs #14 Vanderbilt	SEC Network		W	86-73		9961	20-12		(22)Mason Jones	(7)Jimmy Whitt Jr.
	03/12/20		۸	vs #6 South Carolina	SEC Network		•	CANC	ELED•	•				

Home Games in CAPS | * - Southeastern Conference game | + = College Hoops Roadshow presented by AtmosAir - Razorback Regional ! - at Simmons Bank Arena (North Little Rock, Ark.) | % - Big 12/SEC Challenge | ^ - SEC Tournament (Nashville, Tenn. - Bridgestone Arena)

ATTENDANCE SUMMARY	GAMES	TOTALS	AVG/GAME
HOME	18	278632	15480
AWAY	12	120138	10012
NEUTRAL	2	25591	12796
TOTAL	32	424361	13261



ARKANSAS RAZORBACKS 2019-20 SEASON STATISTICS • ALL GAMES

OVERALL HOME AWAY NEUTRAL RECORD: **ALL GAMES** 20-12 14-4 4-8 2-0 5-4 0-0 CONFERENCE 7-11 2-7 NON-CONFERENCE 13-1 9-0 2-1 2-0

						• T	OTAI	•	• 3	3 - P T	S •				• R	EB0	UND	S •								
##	Player	GP	GS	Min	Avg	FG	FGA	Pct	3FG	FGA	Pct	FT	FTA	Pct	Off	Def	Tot	Avg	PF	FO	Α	T0	Blk	St	Pts	Avg
15	Mason Jones	31	30	1046	33.7	191	422	.453	68	194	.351	233	282	.826	22	147	169	5.5	101	5	106	99	6	50	683	22.0
1	Isaiah Joe	26	25	937	36.0	132	360	.367	94	275	.342	81	91	.890	14	93	107	4.1	48	1	45	45	7	36	439	16.9
33	Jimmy Whitt Jr.	32	32	1184	37.0	181	372	.487	0	1	.000	87	123	.707	41	123	164	5.1	74	1	69	44	13	44	449	14.0
3	Desi Sills	32	24	997	31.2	117	275	.425	47	143	.329	59	91	.648	20	75	95	3.0	96	4	39	44	5	30	340	10.6
2	Adrio Bailey	32	30	728	22.8	76	157	.484	15	39	.385	35	67	.522	35	106	141	4.4	105	6	19	37	45	39	202	6.3
5	Jalen Harris	32	5	777	24.3	40	107	.374	17	61	.279	38	51	.745	10	58	68	2.1	81	3	76	47	8	28	135	4.2
35	Reggie Chaney	29	7	424	14.6	49	73	.671	0	0	.000	20	38	.526	39	58	97	3.3	68	3	19	29	18	19	118	4.1
24	Ethan Henderson	20	6	184	9.2	12	21	.571	0	0	.000	7	17	.412	16	30	46	2.3	32	1	4	2	16	4	31	1.6
0	Jeantal Cylla	28	1	204	7.3	10	35	.286	2	13	.154	7	13	.538	8	31	39	1.4	30	0	4	12	4	3	29	1.0
14	Jamario Bell	4	0	8	2.0	0	0	.000	0	0	.000	0	0	.000	0	2	2	0.5	3	0	0	0	3	0	0	0.0
12	Ty Stevens	6	0	5	0.8	0	1	.000	0	0	.000	0	3	.000	0	0	0	0.0	0	0	0	0	0	0	0	0.0
13	Emeka Obukwelu	6	0	6	1.0	0	2	.000	0	2	.000	0	0	.000	2	3	5	0.8	0	0	0	0	0	0	0	0.0
	TEAM														33	43	76	2.5	0			9			0	
	ARKANSAS	32				808	1825	.443	243	728	.334	567	776	.731	240	769	1009	31.5	638	24	381	368	125	253	2426	75.8
	Opponents	32				773	1808	.428	164	602	.272	518	739	.701	352	875	1227	38.3	687	-	324	512	95	160	2228	69.6

SCORE BY PERIODS: 1st 2nd OT Total Arkansas 1094 1304 28 2426 Opponents 1014 1173 2228

OVERALL HOME AWAY

TOTAL DEADBALL REBOUNDS: OFF DEF 26 118 Arkansas Opponents 108 126

RECORD:

ARKANSAS RAZORBACKS

2019-20 STATISTICS • SEC GAMES ONLY

SEC ONLY • TOTAL • • 3-PTS REBOUNDS ## Player **GP GS** Min Avg FG FGA Pct 3FG FGA Pct FT FTA Pct Off Def Tot Avg PF FO Α TO Blk 15 Mason Jones 18 17 634 35.2 270 .437 42 119 .353 .793 10 80 90 5.0 63 4 66 53 118 146 184 13 12 457 35.2 .367 45 131 .344 43 45 .956 25 0 18 Isaiah Joe 62 169 4 42 46 3.5 17 213 684 38.0 0 .720 33 23 33 Jimmy Whitt Jr. 18 18 98 .4601 .000 59 82 24 64 88 4.9 42 0 3 Desi Sills 18 12 577 32.1 60 148 .405 27 77 .351 38 59 .644 13 43 56 3.1 54 3 21

459 1006

.456

104 340

20 0 14 185 10.3 394 21.9 11 29 .379 34 441 69 6 20 22 16 2 Adrio Bailey 18 17 42 88 .477 15 14 59 73 4.1 110 6.1 35 Reggie Chaney 6 247 13.7 30 .667 0 .000 26 .615 27 26 53 2.9 42 2 17 7 10 76 4.2 18 45 0 16 6 429 23.8 20 .333 33 .242 29 33 48 3 38 21 3.7 Jalen Harris 18 3 60 8 18 26 .692 4 1.8 3 14 66 9 16 25 3 24 Ethan Henderson 13 5 134 10.3 16 .563 0 0 .000 7 .438 12 19 31 2.4 1 3 8 25 1.9 .300 0 Jeantal Cylla 15 0 81 5.4 3 1 3 .333 5 9 .556 4 12 16 1.1 16 0 3 3 0 3 12 0.8 10 14 Jamario Bell 0 2.3 0 .000 0 .000 0 0 .000 0 2 2 0.7 2 0 2 0 0.0 3 0 0 0 0 0 12 Ty Stevens 3 0 2 0.7 0 .000 0 0 .000 0 0 .000 0 0 0 0.0 0 0 0 0 0 0 0 0.0 2 4 0 4 1.0 .000 .000 .000 1 0 0 0 13 Emeka Obukwelu 0 0 0 0 1 0.5 0 0 0 0 0.0 TEAM..... 19 21 40 2.4 0 RAZORBACKS......18 442 1020 .433 134 394 .340 347 481 .721 132 398 530 29.4 386 19 194 182 54 127 1365 75.8

.306

348 483

.720

201 509

SCORE BY PERIODS: 1st 2nd OT Total 740 1365 Arkansas 606 19 713 26 1370 Opponents

DEADBALL REBOUNDS: **OFF** DEF TOTAL Arkansas 59 15 74 79 68 11 Opponents

Opponents.....

710 39.4

403

- 191 259

Pts Avg

424 23.6

212 16.3

255 14.2

St

16

2 26

3

7 25

63

78 1370 76.1



2019-20 RAZORBACK GAME-BY-GAME STATISTICS

				• T(OTAL•		• 3-P	TRS)				•	REBO	OUNDS	•							
Opponent	Date	Score	W/L	FG	FGA	Pct	3FG	FGA	Pct	FT	FTA	Pct	Off	Def	Tot	Avg	PF	Α	T0	Blk	Stl	Pts	Avg
RICE	11/05/19	91-43	W	37	67	.552	10	25	.400	7	11	.636	10	35	45	45.0	16	19	21	5	14	91	91.0
NORTH TEXAS	11/12/19	66-43	W	20	45	.444	6	22	.273	20	24	.833	4	20	24	34.5	15	8	10	5	11	66	78.5
MONTANA	11/16/19	64-46	W	20	54	.370	4	20	.200	20	26	.769	14	23	37	35.3	18	9	13	2	11	64	73.7
TEXAS SOUTHERN	11/19/19	82-51	W	31	71	.437	6	26	.231	14	18	.778	11	25	36	35.5	14	13	10	10	13	82	75.8
SOUTH DAKOTA	11/22/19	77-56	W	31	66	.470	4	20	.200	11	12	.917	7	29	36	35.6	20	11	8	6	8	77	76.0
at Georgia Tech	11/25/19	62-61	Wot	22	59	.373	7	25	.280	11	16	.688	3	27	30	34.7	22	14	14	4	15	62	73.7
NORTHERN KY	11/30/19	66-60	W	23	55	.418	3	18	.167	17	22	.773	8	29	37	35.0	14	18	12	1	5	66	72.6
AUSTIN PEAY	12/03/19	69-61	W	22	46	.478	9	23	.391	16	18	.889	5	22	27	34.0	19	11	20	6	9	69	72.1
at Western Kentucky	12/07/19	79-86	Lot	28	67	.418	9	30	.300	14	20	.700	10	29	39	34.6	23	10	16	5	4	79	72.9
TULSA	12/14/19	98-79	W	34	60	.567	11	30	.367	19	29	.655	5	26	31	34.2	22	18	8	7	12	98	75.4
vs Valparaiso	12/21/19	72-68	W	21	52	.404	10	27	.370	20	31	.645	6	36	42	34.9	14	14	19	8	9	72	75.1
at Indiana	12/29/19	71-64	W	25	62	.403	12	31	.387	9	12	.750	9	26	35	34.9	18	11	11	3	5	71	74.8
TEXAS A&M	01/04/20	69-59	W	24	58	.414	10	29	.345	11	15	.733	8	19	27	34.3	17	12	9	2	9	69	74.3
at LSU	01/08/20	77-79	L	26	58	.448	8	25	.320	17	18	.944	3	21	24	33.6	22	9	7	4	8	77	74.5
at Ole Miss	01/11/20	76-72	W	23	56	.411	8	20	.400	22	27	.815	5	23	28	33.2	18	13	10	4	7	76	74.6
VANDERBILT	01/15/20	75-55	W	31	64	.484	5	20	.250	8	15	.533	9	29	38	33.5	19	19	7	3	5	75	74.6
KENTUCKY	01/18/20	66-73	L	19	57	.333	8	26	.308	20	30	.667	8	21	29	33.2	22	8	11	5	8	66	74.1
at Mississippi St.	01/22/20	70-77	L	30	63	.476	4	20	.200	6	11	.545	7	24	31	33.1	23	12	7	5	5	70	73.9
TCU	01/25/20	78-67	W	27	50	.540	6	9	.667	18	25	.720	8	18	26	32.7	16	14	12	2	5	78	74.1
SOUTH CAROLINA	01/29/20	77-79	L	22	54	.407	7	26	.269	26	40	.650	7	29	36	32.9	23	8	16	1	5	77	74.2
at Alabama	02/01/20	82-78	W	28	59	.475	6	16	.375	20	29	.690	11	23	34	33.0	19	7	10	2	11	82	74.6
AUBURN	02/04/20	76-79	Lot	25	59	.424	10	25	.400	16	26	.615	6	21	27	32.7	22	11	10	2	14	76	74.7
at Missouri	02/08/20	79-83	Lot	24	62	.387	3	14	.214	28	39	.718	11	24	35	32.8	32	8	14	3	8	79	74.9
at Tennessee	02/11/20	61-82	L	15	49	.306	5	16	.313	26	36	.722	11	18	29	32.6	26	6	14	2	9	61	74.3
MISSISSIPPI ST.	02/15/20	77-78	L	24	52	.462	6	16	.375	23	26	.885	7	19	26	32.4	18	10	13	1	4	77	74.4
at Florida	02/18/20	59-73	L	22	55	.400	3	16	.188	12	19	.632	11	15	26	32.1	22	9	12	1	6	59	73.8
MISSOURI	02/22/20	78-68	W	25	53	.472	12	25	.480	16	20	.800	2	21	23	31.8	17	13	8	2	6	78	74.0
TENNESSEE	02/26/20	86-69	W	25	52	.481	9	23	.391	27	33	.818	8	20	28	31.6	22	9	7	3	7	86	74.4
at Georgia	02/29/20	89-99	L	29	62	.468	9	24	.375	22	28	.786	7	22	29	31.6	21	13	6	3	5	89	74.9
LSU	03/04/20	99-90	W	28	56	.500	7	21	.333	36	54	.667	6	29	35	31.7	15	14	5	3	4	99	75.7
at Texas A&M	03/07/20	69-77	L	22	51	.431	14	32	.438	11	15	.733	5	20	25	31.5	28	13	16	8	6	69	75.5
vs Vanderbilt	03/11/20	86-73	W	25	51	.490	12	28	.429	24	31	.774	8	26	34	31.5	21	17	12	7	5	86	75.8
Arkansas		2426		808	1825	.443	243	728	.334	567	776	.731	240	769	1009	31.5	638	381	368	125	253	2426	75.8
Opponents		2228		773	1808	.428	164	602	.272	518	739	.701	352	875	1227	38.3	687	324	512	95	160	2228	69.6

Games played: 32 Points/game: 75.8 FG Pct: 44.3 3FG Pct: 33.4 FT Pct: 73.1

Rebounds/game: 31.5 Assists/game: 11.9 Turnovers/game: 11.5 Assist/turnover ratio: 1.0 Steals/game: 7.9

Blocks/game: 3.9



2019-20 OPPONENT GAME-BY-GAME STATISTICS

				•T(TAL•		• 3-P	TRS	,					REB(OUNDS	•							
Opponent	Date	Score	W/L	FG	FGA	Pct	3FG	FGA	Pct	FT	FTA	Pct	Off	Def	Tot	Avg	PF	Α	TO	Blk	Stl	Pts	Avg
RICE	11/05/19	91-43	W	16	56	.286	2	25	.080	9	15	.600	6	21	27	27.0	16	7	27	2	9	43	43.0
NORTH TEXAS	11/12/19	66-43	W	17	51	.333	2	17	.118	7	12	.583	14	23	37	32.0	22	8	18	0	3	43	43.0
MONTANA	11/16/19	64-46	W	18	56	.321	2	16	.125	8	14	.571	15	24	39	34.3	22	10	23	5	5	46	44.0
TEXAS SOUTHERN	11/19/19	82-51	W	19	55	.345	2	11	.182	11	19	.579	12	27	39	35.5	20	8	24	6	4	51	45.8
SOUTH DAKOTA	11/22/19	77-56	W	22	55	.400	3	12	.250	9	14	.643	6	24	30	34.4	15	11	13	1	5	56	47.8
at Georgia Tech	11/25/19	62-61	Wot	22	53	.415	2	12	.167	15	22	.682	10	37	47	36.5	16	7	24	1	6	61	50.0
NORTHERN KY	11/30/19	66-60	W	20	51	.392	8	24	.333	12	15	.800	5	27	32	35.9	19	9	12	4	10	60	51.4
AUSTIN PEAY	12/03/19	69-61	W	22	53	.415	6	19	.316	11	13	.846	10	20	30	35.1	21	8	21	0	4	61	52.6
at Western Kentucky	12/07/19	79-86	Lot	31	67	.463	5	19	.263	19	28	.679	12	32	44	36.1	19	11	15	4	7	86	56.3
TULSA	12/14/19	98-79	W	28	64	.438	4	18	.222	19	27	.704	14	25	39	36.4	23	10	13	1	5	79	58.6
vs Valparaiso	12/21/19	72-68	W	27	72	.375	7	25	.280	7	11	.636	9	34	43	37.0	27	13	16	1	9	68	59.5
at Indiana	12/29/19	71-64	W	25	59	.424	5	21	.238	9	18	.500	12	29	41	37.3	17	12	14	3	4	64	59.8
TEXAS A&M	01/04/20	69-59	W	21	45	.467	4	14	.286	13	20	.650	8	26	34	37.1	15	8	17	1	6	59	59.8
at LSU	01/08/20	77-79	L	27	66	.409	4	15	.267	21	28	.750	23	30	53	38.2	16	8	13	5	1	79	61.1
at Ole Miss	01/11/20	76-72	W	22	54	.407	3	13	.231	25	26	.962	10	30	40	38.3	24	6	16	4	5	72	61.9
VANDERBILT	01/15/20	75-55	W	19	48	.396	5	20	.250	12	22	.545	4	26	30	37.8	17	12	16	1	0	55	61.4
KENTUCKY	01/18/20	66-73	L	24	54	.444	5	14	.357	20	27	.741	12	35	47	38.4	24	12	16	5	5	73	62.1
at Mississippi St.	01/22/20	70-77	L	22	57	.386	6	19	.316	27	31	.871	11	30	41	38.5	15	12	9	4	4	77	62.9
TCU	01/25/20	78-67	W	24	50	.480	6	19	.316	13	20	.650	13	21	34	38.3	23	11	19	3	3	67	63.2
SOUTH CAROLINA	01/29/20	77-79	L	28	55	.509	6	20	.300	17	33	.515	5	31	36	38.2	33	14	16	2	4	79	64.0
at Alabama	02/01/20	82-78	W	27	60	.450	8	31	.258	16	24	.667	15	26	41	38.3	25	11	17	6	7	78	64.6
AUBURN	02/04/20	76-79	Lot	25	57	.439	8	31	.258	21	30	.700	15	29	44	38.5	23	11	18	4	3	79	65.3
at Missouri	02/08/20	79-83	Lot	23	60	.383	3	16	.188	34	44	.773	16	36	52	39.1	27	6	17	2	8	83	66.0
at Tennessee	02/11/20	61-82	L	26	53	.491	6	16	.375	24	30	.800	11	29	40	39.2	26	17	11	6	7	82	66.7
MISSISSIPPI ST.	02/15/20	77-78	L	30	51	.588	3	7	.429	15	22	.682	4	24	28	38.7	23	9	16	6	5	78	67.2
at Florida	02/18/20	59-73	L	23	46	.500	6	16	.375	21	25	.840	8	28	36	38.6	18	7	15	5	5	73	67.4
MISSOURI	02/22/20	78-68	W	24	56	.429	4	21	.190	16	20	.800	10	26	36	38.5	20	13	13	3	4	68	67.4
TENNESSEE	02/26/20	86-69	W	24	54	.444	4	17	.235	17	27	.630	11	20	31	38.2	24	8	12	2	3	69	67.5
at Georgia	02/29/20	89-99	L	38	67	.567	10	23	.435	13	20	.650	13	27	40	38.3	23	12	10	2	2	99	68.6
LSU	03/04/20	99-90	W	31	70	.443	11	27	.407	17	23	.739	10	30	40	38.4	35	10	10	3	3	90	69.3
at Texas A&M	03/07/20	69-77	L	25	53	.472	8	20	.400	19	31	.613	15	26	41	38.5	15	15	17	2	6	77	69.5
vs Vanderbilt	03/11/20	86-73	W	23	60	.383	6	24	.250	21	28	.750	13	22	35	38.3	24	8	14	1	8	73	69.6
Opponents		2228		773	1808	.428	164	602	.272	518	739	.701	352	875	1227	38.3	687	324	512	95	160	2228	69.6
Arkansas		2426		808	1825	.443	243	728	.334	567	776	.731	240	769	1009	31.5	638	381	368	125	253	2426	75.8

Games played: 32 Points/game: 69.6 FG Pct: 42.8 3FG Pct: 27.2 FT Pct: 70.1

Rebounds/game: 38.3 Assists/game: 10.1 Turnovers/game: 16.0 Assist/turnover ratio: 0.6 Steals/game: 5.0

Blocks/game: 3.0

2020-21 ARKANSAS BASKETBALL » RAZORBACKS 33



2019-20 GAME-BY-GAME POINTS-ASSISTS-REBOUNDS

				0	1	2	3	5	12	13	14	15	24	33	35
Opponent	Date	Score	WL	CYLLA	JOE	BAILEY	SILLS	HARRIS	STEVENS	OBUKWELU	BELL	JONES	HENDERSON	WHITT	CHANEY
RICE	11/05/19	91-43	W	5-6-0	24-5-7	8-9-1	8-1-2	10-4-1	0-0-0	0-3-0		32-7-3	2-3-0	2-4-5	DNP
N TX	11/12/19	66-43	W	2-2-0	16-3-2	8-5-0	9-6-1	2-0-1	DNP	DNP		16-6-2	DNP	13-1-2	DNP
MONT	11/16/19	64-46	W	0-2-0	9-5-2	12-11-1	5-3-0	5-1-0	DNP	DNP		19-5-4	DNP	14-7-2	DNP
TX SOU	11/19/19	82-51	W	2-1-0	33-4-1	4-4-3	10-2-2	2-5-5	0-0-0	DNP		6-2-1	2-2-0	17-10-1	6-2-0
SD	11/22/19	77-56	W	7-4-0	5-5-5	7-3-0	6-4-1	8-1-2	DNP	DNP		14-7-0	DNP	24-7-1	6-2-2
at GA TECH	11/25/19	62-61	WOT	0-1-0	13-9-1	8-3-3	11-5-4	0-0-1	DNP	DNP		24-6-3	DNP	6-4-2	0-1-0
NKU	11/30/19	66-60	W	0-0-0	10-0-4	4-3-1	17-4-1	5-4-5	DNP	DNP	DNP	DNP-Inj	DNP	24-9-2	6-11-5
APSU	12/03/19	69-61	W	0-0-0	16-6-1	4-2-2	8-1-1	6-4-3	DNP	DNP	DNP	16-4-2	2-4-0	17-2-1	0-2-1
at WKU	12/07/19	79-86	LOT	0-0-0	18-4-2	7-4-0	20-1-0	9-1-2	DNP	DNP	DNP	8-9-1	0-0-0	17-12-4	0-6-1
TULSA	12/14/19	98-79	W	0-0-0	20-3-1	8-3-0	9-0-3	4-3-3	0-0-0	0-0-0	0-0-0	41-6-4	0-3-1	11-5-4	5-7-2
vs VALPO	12/21/19	72-68	W	0-2-0	21-7-1	10-5-0	4-5-0	4-6-3	DNP	DNP	DNP	20-9-4	DNP	10-3-4	3-2-2
at IND	12/29/19	71-64	W	DNP	24-5-0	3-8-0	10-5-1	0-1-1	DNP	DNP	DNP	21-6-6	DNP	7-3-3	6-4-0
TX A&M	01/04/20	69-59	W	0-1-0	17-5-2	2-1-0	13-4-1	6-4-5	DNP	DNP	DNP	17-6-3	DNP	12-4-1	2-0-0
at LSU	01/08/20	77-79	L	DNP	13-3-1	8-7-0	8-2-1	2-1-2	DNP	DNP	DNP	24-5-4	0-0-0	22-3-0	0-0-1
at OM	01/11/20	76-72	W	1-5-0	34-4-2	8-5-1	9-3-0	0-2-1	DNP	DNP	DNP	13-6-9	DNP	11-3-0	0-0-0
VANDY	01/15/20	75-55	W	0-0-0	12-4-3	3-5-0	13-7-2	2-2-4	0-0-0	0-0-0	0-1-0	1-7-8	0-0-0	30-8-0	14-3-2
UK	01/18/20	66-73	L	DNP	13-5-0	6-5-2	4-2-1	6-2-1	DNP	DNP	DNP	19-6-2	DNP	14-5-2	4-3-0
at MSU	01/22/20	70-77	L	5-2-1	5-7-3	6-4-0	2-1-2	4-0-2	DNP	DNP	DNP	20-7-4	DNP	20-4-0	8-2-0
TCU	01/25/20	78-67	W	0-4-1	DNP-Inj	7-6-0	18-2-1	7-4-6	DNP	DNP	DNP	20-5-4	0-0-0	20-2-2	6-1-0
USC	01/29/20	77-79	L	0-0-0	16-1-0	4-2-0	9-3-1	4-5-3	DNP	DNP	DNP	34-12-4	0-0-0	7-3-0	3-7-0
at BAMA	02/01/20	82-78	W	0-2-0	0-1-0	0-1-0	7-1-2	11-2-2	DNP	DNP	DNP	30-5-1	DNP	26-4-2	8-11-0
AUB	02/04/20	76-79	LOT	0-0-0	DNP-Inj	11-7-1	14-1-2	7-2-2	DNP	DNP	DNP	40-3-5	0-1-0	0-7-1	4-6-0
at MIZ	02/08/20	79-83	LOT	0-2-1	DNP-Inj	10-3-1	12-4-1	7-4-4	0-0-0	DNP	DNP	17-5-1	1-0-0	15-3-0	17-11-0
at UT	02/11/20	61-82	L	4-1-1	DNP-Inj	6-3-0	11-4-0	0-2-0	0-0-0	0-2-0	0-1-0	9-2-2	2-4-0	19-2-1	10-6-2
MSU	02/15/20	77-78	L	0-1-0	DNP-Inj	10-4-1	15-3-2	0-1-2	DNP	DNP	0-0-0	38-6-2	2-3-0	8-6-3	4-2-0
at UF	02/18/20	59-73	L	2-2-0	DNP-Inj	16-8-0	0-3-0	3-2-2	DNP	0-0-0	DNP	21-3-5	7-3-0	10-3-2	0-1-0
MIZ	02/22/20	78-68	W	0-0-0	21-3-3	11-5-0	17-3-1	3-0-3	DNP	DNP	DNP	12-8-4	0-0-0	14-3-2	0-0-0
UT	02/26/20	86-69	W	0-0-0	22-3-1	2-2-0	13-4-0	4-0-1	DNP	0-0-0	DNP	37-2-3	2-9-0	6-6-4	0-0-0
at UGA	02/29/20	89-99	L	DNP	26-3-1	6-4-0	21-6-0	5-4-1	DNP	DNP	DNP	26-3-5	0-0-0	5-4-6	0-0-0
LSU	03/04/20	99-90	W	0-0-0	11-3-1	1-2-1	13-3-2	0-0-0	DNP	DNP	DNP	36-2-3	10-6-1	26-15-5	2-1-1
at TX A&M	03/07/20	69-77	L	0-0-0	22-4-0	0-5-0	4-2-3	2-0-3	DNP	DNP	DNP	30-2-1	1-5-2	10-5-4	0-0-0
vs VANDY	03/11/20	86-73	W	1-1-0	18-5-1	2-3-1	20-1-1	7-1-5	DNP	DNP	DNP	22-6-6	0-3-0	12-7-3	4-5-0

ARKANSAS RAZORBACKS

2019-20 STARTING LINEUPS

Date	Opponent						1st SUB	Outcome
Nov. 05	Rice	Whitt	Sills	Joe	Jones	Bailey	Cylla	W, 91-43
Nov. 12	North Texas	Whitt	Sills	Joe	Jones	Bailey	Harris	W, 66-43
Nov. 16	Montana	Whitt	Sills	Joe	Jones	Bailey	Cylla / Harris	W, 64-46
Nov. 19	Texas Southern	Whitt	Sills	Joe	Jones	Bailey	Harris	W, 82-51
Nov. 22	South Dakota	Whitt	Sills	Joe	Jones	Bailey	Cylla	W, 77-56
Nov. 25	@ Ga Tech	Whitt	Sills	Joe	Jones	Bailey	Chaney	W, 62-61 ot
Nov. 30	Northern Ky	Whitt	Sills	Joe	Cylla	Bailey	Chaney / Harris	W, 66-60
Dec. 03	Austin Peay	Whitt	Sills	Joe	Jones	Bailey	Chaney / Harris	W, 69-61
Dec. 07	@ Western Ky	Whitt	Sills	Joe	Jones	Bailey	Chaney	L, 79-86 ot
Dec. 14	Tulsa	Whitt	Sills	Joe	Jones	Bailey	Harris	W, 98-79
Dec. 22	vs Valpo	Whitt	Sills	Joe	Jones	Bailey	Harris	W, 72-68
Dec. 29	at Indiana	Whitt	Sills	Joe	Jones	Bailey	Chaney	W, 71-64
Jan. 04	Texas A&M	Whitt	Sills	Joe	Jones	Bailey	Harris	W, 69-59
Jan. 08	@ LSU	Whitt	Sills	Joe	Jones	Bailey	Chaney	L, 77-79
Jan. 11	@ Ole Miss	Whitt	Sills	Joe	Jones	Bailey	Cylla	W, 76-72
Jan. 15	Vanderbilt	Whitt	Sills	Joe	Jones	Bailey	Chaney	W, 75-55
Jan. 18	Kentucky	Whitt	Sills	Joe	Jones	Bailey	Chaney/Harris	L, 66-73
Jan. 22	@ Miss State	Whitt	Sills	Joe	Jones	Bailey	Harris	L, 70-77
Jan. 25	TCU	Whitt	Harris	Chaney	Jones	Bailey	Sills	W, 78-67
Jan. 29	South Carolina	Whitt	Harris	Chaney	Jones	Bailey	Joe	L, 77-79
Feb. 1	@ Alabama	Whitt	Sills	Joe	Jones	Chaney	Harris	W, 82-78
Feb. 4	Auburn	Whitt	Sills	Chaney	Jones	Bailey	Harris	L, 76-79 ot
Feb. 8	@ Missouri	Whitt	Sills	Chaney	Jones	Bailey	Harris	L, 79-83 ot
Feb. 11	@ Tennessee	Whitt	Sills	Chaney	Harris	Bailey	Jones	L, 61-82
Feb. 15	Mississippi State	Whitt	Sills	Chaney	Jones	Bailey	Cylla	L, 77-78
Feb. 18	@ Florida	Whitt	Sills	Henderson	Jone	Bailey	Cylla	L, 59-73
Feb. 21	Missouri	Whitt	Harris	Joe	Jones	Bailey	Sills/Chaney	W, 78-68
Feb. 26	Tennessee	Whitt	Henderson	Joe	Jones	Bailey	Sills	W, 86-69
Feb. 29	@ Georgia	Whitt	Henderson	Joe	Jones	Bailey	Sills	L, 89-99
Mar. 04	LSU	Whitt	Henderson	Joe	Jones	Bailey	Sills	W, 99-90
Mar. 07	@ Texas A&M	Whitt	Henderson	Joe	Jones	Bailey	Sills	L, 69-77
Mar. 11	vs Vanderbilt	Whitt	Henderson	Joe	Jones	Harris	Bailey	W, 86-73

RECORD I	BY LINEUP:					RECORD BY		SUB
Whitt	Joe	Sills	Jones	Bailey	13-4	Harris		9-4
Whitt	Joe	Sills	Cylla	Bailey	1-0	Chaney		6-3
Whitt	Harris	Chaney	Jones	Bailey	1-1	Cylla		4-2
Whitt	Joe	Sills	Jones	Chaney	1-0	Sills		4-2
Whitt	Chaney	Sills	Jones	Bailey	0-3	Joe		0-1
Whitt	Chaney	Sills	Harris	Bailey	0-1	Jones		0-1
Whitt	Henderson	Sills	Jones	Bailey	0-1	Bailey		1-0
Whitt	Joe	Harris	Jones	Bailey	1-0	•		
Whitt	Joe	Henderson	Jones	Bailey	2-2			
Whitt	Joe	Henderson	Jones	Harris	1-0			
						RECORD BY	STAR	TER
						Whitt		20-12
						Bailey	(30)	18-21
						Jones	(30)	19-11
						Sills	(24)	15-9
						Joe	(25)	19-6
						Chaney	(7)	2-5
						Harris	(5)	3-2
						Henderson	(6)	3-3
						Cylla	(1)	1-0
						Cylia	(1)	1 0



2019-20 SPECIALTY STATS (ARKANSAS/OPPONENT)

	Pts in	Pts Off	2nd	Fast			Lead				Best Ark				Best Opp	Ark	Орр	
Opponent	Paint	TO	Chance	Break	Bench	Ties	Chng	Ark L	argest Lea	ad	Run	Opp	Largest L	ead	Run	Led	Opp	Gm Tied
RICE	42 / 26	29 / 19	7/0	30 / 15	17 / 16	1	2	48	03:25	2nd	12 pts	2	16:57	1st	8 pts	37:35	0:45	1:40
NORTH TEXAS	20 / 28	22 / 7	7 / 12	14/9	4/7	0	0	23	0:03	2nd	9 pts (2x)			-	7 pts	38:41		1:19
MONTANA	26 / 28	23 / 12	16 / 11	14 / 6	5/10	1	0	20	1:35	2nd	8 pts				6 pts	38:30		1:30
TEXAS SOUTHERN	44 / 28	25 / 6	12 / 7	24 / 18	12 / 21	0	2	31	0:58	2nd	12 pts	1	17:44	1st	8 pts	38:13	0:18	1:29
SOUTH DAKOTA	44 / 32	12 / 12	16 / 11	11 / 9	21 / 7	0	0	23	3:04	2nd	13 pts (2x)			-	6 pts	39:42		0:18
@ Georgia Tech	20 / 34	18 / 11	0 / 12	19 / 12	0 / 10	5	9	9	16:07	2nd	11 pts	3	9:02	1st	7 pts	32:08	3:15	9:36
NORTHERN KY	38 / 18	19 / 11	7/5	15 / 7	11 / 0	1	2	12	8:49	2nd	10 pts	9	15:01	1st	8 pts	22:43	16:16	1:01
AUSTIN PEAY	24 / 24	21 / 18	9 / 17	14 / 7	8 / 11	5	5	13	2:42	2nd	9 pts	5	19:43	1st	6 pts	31:43	4:13	4:11
@ Western Ky	26 / 46	17 / 23	8 / 15	13 / 15	9 / 19	12	11	6	13:38	2nd	7 pts	7	19:34	2nd	9 pts	16:11	21:45	7:03
Tulsa	30 / 42	23 / 8	5/14	27 / 8	9 / 10	0	2	23	2:30	2nd	12 pts	1	17:40	1st	6 pts	38:48	0:15	0:57
vs Valpo	16 / 30	16 / 30	4/12	18 / 11	7 / 20	7	11	13	12:32	1st	8 pts	8	7:27	2nd	8 pts	22:10	14:53	2:57
at Indiana	20 / 34	9/6	12/9	15 / 4	6 / 14	5	12	7	0:27	2nd	9 pts	11	16:04	2nd	7 pts	7:09	28:26	4:25
TEXAS A&M	22 / 26	17 / 7	7/9	8/7	8/6	7	7	10	3x	2nd	6 pts	3	19:29	1st	4 pts	30:05	6:08	3:47
@ LSU	24 / 34	15 / 10	0 / 26	16 / 4	2/4	13	19	11	4:06	1st	12 pts	8	19:20	2nd	8 pts	18:46	16:28	4:57
@ Ole Miss	22 / 32	19 / 6	3/9	15 / 6	1/2	7	9	8	16:14	1st	10 pts	11	14:20	2nd	9 [ts	15:01	22:27	2:32
VANDERBILT	42 / 26	18 / 4	7/2	12 / 5	16 / 18	3	4	20	0:39	2nd	8 pts	3	11:02	1st	7 pts	34:41	3:39	1:40
KENTUCKY	22 / 32	11 / 8	9 / 14	10 / 12	10 / 18	4	4	4	16:23	1st	7 pts	12	1:57	2nd	15 pts	5:28	31:24	3:08
@ Miss State	46 / 24	9 / 10	8 / 11	17 / 15	17 / 18	3	6	5	9:37	1st	9 pts	11	2:21	2nd	9 pts	5:02	32:00	2:56
TCU	34 / 34	15 / 11	12 / 15	18 / 6	18 / 10	4	3	15	7:53	2nd	9 pts	4	18:51	1st	6 pts	33:11	4:02	2:47
SOUTH CAROLINA	28 / 36	11 / 8	9/7	5 / 17	25 / 37	1	0	-	•	•	9 pts	11	10:09	1st	6 pts	-	37:43	2:17
@ Alabama	28 / 36	27 / 13	11 / 17	16 / 6	11 / 5	3	11	7	8:35	2nd	9 pts	12	17:19	1st	12 pts	12:54	25:12	1:54
Auburn	28 / 34	20 / 14	6 / 16	15 / 16	7 / 16	11	12	11	5:59	2nd	10 pts	5	1:42	OT	11 pts	22:47	15:47	6:26
@ Mizzouri	32 / 38	24 / 14	11 / 16	8 / 4	19/8	7	8	3	4:44	2nd	9 pts	9	10:11	1st	9 pts	4:06	37:21	3:33
@ Tennessee	16 / 40	10/8	8 / 13	10 / 5	15 / 16	1	1	3	19:34	1st	8 pts	27	9:46	2nd	8 pts	0:23	37:55	1:42
MISSISSIPPI ST	28 / 36	18 / 13	7 / 12	15 / 26	2 / 34	5	7	5	18:45	1st	9 pts	17	14:37	2md	10 pts	8:58	28:37	2:25
@ Flordia	32 / 26	12 / 18	11 / 11	14 / 8	5 / 12	1	2	1	17:41	1st	10 pts	19	7:30	1st	10 pts	0:27	38:16	1:17
MISSOURI	24 / 30	19 / 7	2/5	10 / 6	17 / 11	1	1	10	12:59	2nd	10 pts	13	9:59	1st	8 pts	20:47	17:49	1:23
TENNESSEE	20 / 28	24/9	7 / 18	14 / 0	17 / 17	0	1	19	3:24	2nd	14 pts	1	19:17	1st	11 pts	37:57	1:20	0:43
@ Georgia	30 / 50	11 / 9	7 / 16	8 / 11	26 / 19	0	0	-			8 [ts	18	8:24	1st	14 pts		39:42	0:18
LSU	38 / 40	15 / 7	9 / 14	24 / 22	15 / 26	2	1	23	17:41	2nd	8 pts	2	17:48	1st	5 pts	35:55	2:24	1:41
@ Texas A&M	10 / 32	24 / 19	4 / 13	17 / 5	6 / 20	3	4	7	5:18	1st	6 pts	11	2:13	2nd	7 pts	9:48	25:56	4:16
vs Vandy	22 / 34	20 / 13	7/7	14 / 8	27 / 10	0	1	20	14:52	2nd	10 pts	3	19:10	1st	7 pts	36:42	2:28	0:50

DEFLECTIONS (Arkansas career Only)

Player	16-17	17-18	18-19	19-20	Career
Bailey	45	106	110	129	390
Bell	-	-	-	2	2
Chaney	-	-	115	67	182
Cylla	-	-	-	15	15
Harris	-	-	92	49	141
Henderson	-	-	7	30	37
Joe	-	-	110	61	171
Jones	-	-	84	100	184
Sills	-	-	60	82	142
Whitt	-	-	-	104	104

MOST IN A GAME 2019-20:

10 Jones (Montana)

9 Bailey (VAL ● AUB) || Henderson (UT)

8 Bailey (S DAK ● @LSU) || Henderson (@TAM)

7 Bailey (Rice ● TXSOU ● MIZ) || Jones (TAM1)

6 Chaney (TXSOU ● @MIZ ● @vVU) || Whitt (GT ● VAL ● @TAM) Bailey (WKU ● IND) || Jones (Tulsa) || Sills 6 (AUB)

CHARGES DRAWN (Arkansas career Only)

Player	16-17	17-18	18-19	19-20	Career
Bailey	4	4	3	4	33
Chaney	-	-	0	-	0
Cylla	-	-	-	-	0
Harris	-	-	4	5	9
Henderson	-	-	0	1	1
Joe	-	-	27*	18*	45
Jones	-	-	0	4	4
Sills	-	-	3	5	8
Whitt	-	-	-	6	6

^{* -} led team

DUNKS (Arkansas career Only)

Player	16-17	17-18	18-19	19-20	Career
Bailey	6	16	18	22	62
Chaney	-	-	17	13	30
Cylla	-	-	-	2	2
Harris	-	-	12	4	16
Henderson	-	-	2	7	9
Joe	-	-	2	3	5
Jones	-	-	0	1	1
Sills	-	-	1	2	3
Whitt	-	-	-	13	13



2019-20 GAME HIGHS IN...

Opponent	DATE	SCORE	RESULT	POINTS	REBOUNDS	ASSISTS	STEALS	BLOCKED SHOTS
RICE	11/05/19	91-43	W	32-Mason Jones	9-Adrio Bailey	7-Isaiah Joe	5-Mason Jones	1-Whitt • Bailey Cylla • Harris Henderson
NORTH TEXAS	11/12/19	66-43	W	16-Isaiah Joe	6-Mason Jones	2-Mason Jones Isaiah Joe	4-Adrio Bailey	1-Joe • Whitt Jr. Harris • Bailey • Sills
MONTANA	11/16/19	64-46	W	19-Mason Jones	11-Adrio Bailey	4-Mason Jones	4-Jalen Harris Mason Jones	1-Mason Jones Adrio Bailey
TEXAS SOUTHERN	11/19/19	82-51	W	33-Isaiah Joe	10-Jimmy Whitt Jr.	5-Jalen Harris	5-Isaiah Joe	5-Adrio Bailey
SOUTH DAKOTA	11/22/19	77-56	W	24-Jimmy Whitt Jr.	7-Mason Jones Jimmy Whitt Jr.	5-Isaiah Joe	3-Jimmy Whitt Jr. Adrio Bailey	3-Reggie Chaney
at Georgia Tech	11/25/19	62-61	W ot	24-Mason Jones	9-Isaiah Joe	4-Desi Sills	6-Isaiah Joe	2-Jimmy Whitt Jr.
NORTHERN KENTUCKY	11/30/19	66-60	W	24-Jimmy Whitt Jr.	11-Reggie Chaney	5-Jalen Harris Reggie Chaney	2-Desi Sills	1-Desi Sills
AUSTIN PEAY	12/03/19	69-61	W	17-Jimmy Whitt Jr.	6-Isaiah Joe	3-Jalen Harris	2-Joe • Bailey Sills • Chaney	3-Ethan Henderson
at Western Kentucky	12/07/19	79-86	L ot	20-Desi Sills	12-Jimmy Whitt Jr.	4-Jimmy Whitt Jr.	2-Desi Sills	3-Reggie Chaney
TULSA	12/14/19	98-79	W	41-Mason Jones	7-Reggie Chaney	4-Jimmy Whitt Jr. Mason Jones	4-Mason Jones	2-Adrio Bailey
vs Valparaiso	12/21/19	72-68	W	21-Isaiah Joe	9-Mason Jones	4-Jimmy Whitt Jr. Mason Jones	3-Adrio Bailey Jimmy Whitt Jr.	5-Adrio Bailey
at Indiana	12/29/19	71-64	W	24-Isaiah Joe	8-Adrio Bailey	6-Mason Jones	2-Jimmy Whitt Jr.	2-Adrio Bailey
TEXAS A&M	01/04/20	69-59	W	17-Mason Jones Isaiah Joe	6-Mason Jones	5-Jalen Harris	3-Mason Jones	1-Jimmy Whitt Jr. Adrio Bailey
at LSU	01/08/20	77-79	L	24-Mason Jones	7-Adrio Bailey	4-Mason Jones	2-Jones •Harris Joe	4-Adrio Bailey
at Ole Miss	01/11/20	76-72	W	34-Isaiah Joe	6-Mason Jones	9-Mason Jones	3-Mason Jones	2-Isaiah Joe Adrio Bailey
VANDERBILT	01/15/20	75-55	W	30-Jimmy Whitt Jr.	8-Jimmy Whitt Jr.	8-Mason Jones	2-Desi Sills	2-Jimmy Whitt Jr.
KENTUCKY	01/18/20	66-73	L	19-Mason Jones	6-Mason Jones	2-Whitt Jr. Bailey * Jones	3-Adrio Bailey	2-Adrio Bailey Jimmy Whitt Jr.
at Mississippi St.	01/22/20	70-77	L	20-Mason Jones Jimmy Whitt Jr.	7-Isaiah Joe Mason Jones	4-Mason Jones	1- Joe • Chaney Whitt • Harris Jones	1-Chaney • Harris Whitt • Bailey Jones
тси	01/25/20	78-67	W	20-Mason Jones Jimmy Whitt Jr.	6-Adrio Bailey	6-Jalen Harris	2-Desi Sills	1-Jeantal Cylla Adrio Bailey
SOUTH CAROLINA	01/29/20	77-79	L	34-Mason Jones	12-Mason Jones	4-Mason Jones	1-Cylla • Jones • Joe Whitt • Chaney	1-Adrio Bailey
at Alabama	02/01/20	82-78	W	30-Mason Jones	11-Reggie Chaney	2-Jalen Harris Desi Sills	4-Jimmy Whitt Jr.	2-Reggie Chaney
AUBURN	02/04/20	76-79	LOT	40-Mason Jones	7-Adrio Bailey Jimmy Whitt Jr.	5-Mason Jones	4-Desi Sills	1-Reggie Chaney Adrio Bailey
at Missouri	02/08/20	79-83	LOT	17-Reggie Chaney Mason Jones	11-Reggie Chaney	4-Jalen Harris	2- Bailey • Chaney Harris	2-Reggie Chaney
at Tennessee	02/11/20	61-82	L	19-Jimmy Whitt Jr.	6-Reggie Chaney	2-Reggie Chaney Mason Jones	3-Jimmy Whitt Jr.	2-Jamario Bell
MISSISSIPPI ST.	02/15/20	77-78	L	38-Mason Jones	6-Jimmy Whitt Jr. Mason Jones	3-Jimmy Whitt Jr.	1-Sills • Chaney Jones • Bailey	1-Adrio Bailey
at Florida	02/18/20	59-73	L	21-Mason Jones	8-Adrio Bailey	5-Mason Jones	3-Jimmy Whitt Jr.	1-Ethan Henderson
MISSOURI	02/22/20	78-68	W	21-Isaiah Joe	8-Mason Jones	4-Mason Jones	2-Adrio Bailey	1-Jalen Harris Adrio Bailey
TENNESSEE	02/26/20	86-69	W	37-Mason Jones	9-Ethan Henderson	4-Jimmy Whitt Jr.	2-Jimmy Whitt Jr. Isaiah Joe	3-Ethan Henderson
at Georgia	02/29/20	89-99	L	26-Mason Jones Isaiah Joe	6-Desi Sills	6-Jimmy Whitt Jr.	2-Isaiah Joe Jalen Harris	2-Adrio Bailey
LSU	03/04/20	99-90	W	36-Mason Jones	15-Jimmy Whitt Jr.	5-Jimmy Whitt Jr.	2-Mason Jones Jimmy Whitt Jr.	1-Jimmy Whitt Jr. Isaiah Joe • Adrio Bailey
at Texas A&M	03/07/20	69-77	L	30-Mason Jones	5-Whitt Jr. • Bailey Henderson	4-Jimmy Whitt Jr.	2-Mason Jones	4-Ethan Henderson
vs Vanderbilt	03/11/20	86-73	W	22-Mason Jones	7-Jimmy Whitt Jr.	6-Mason Jones	3-Mason Jones	3-Ethan Henderson Reggie Chaney

LED TEAM IN POINTS LED TEAM IN REBS		REBS	LED TEAM IN ASSISTS		LED TEAM IN STEALS		LED TEAM IN BLKS			
(including ties)		(including	ties)	(includi	(including ties)		(including ties)		(including ties)	
Jones	21	Jones	10	Jones	16	Jones	13	Bailey	19	
Joe	8	Whitt	9	Whitt	10	Whitt	10	Whitt	8	
Whitt	7	Bailey	8	Harris	7	Bailey	8	Chaney	6	
Sills	1	Chaney	5	Joe	3	Joe	8	Henderson	6	
Chaney	1	Joe	3	Sills	2	Sills	7	Harris	4	
		Sills	2	Chaney	2	Chaney	5	Joe	3	
		Henderson	2	Bailey	2	Harris	5	Sills	2	
						Cylla	1	Jones	2	
								Cylla	2	
								Bell	1	

179 points shy of 1.000 for his career ... 4 career Double-Doubles CAREER HIGHS JUSTIN SMITH · Rated the 11th-best Graduate Transfer in the Nation by TheStadium.com F • Gr.Sr. • 6-7 • 230 Buffalo Grove, III. PTS: 24 (2x) last vs Western Illinois (11/05/19) REB: 12 (2x) last Northwestern (01/22/19) GP GS Min Avg FG FGA Pct 3FG 3FGA Pct FT FTA Pct Off Def Tot Avg PF FO Ast TO Blk Stl Pts Avg Ast: 4 vs Ohio State (01/11/20) STL: 3 (6x) last vs Northwestern (01/08/20) CAREER 98 73 2300 23.5 331 653 .507 20 80 .250 139 223 .623 166 253 419 4.3 208 2 64 149 35 60 821 8.4 BLK: 3 at Michigan State (02/02/19) • 71 points shy of 1,000 for his career ... 5 career Double-Double including a Triple-Double Pronounced No-Tay CAREER HIGHS Rated the 29th-best "Sit-Out" Transfer in the Nation by ESPN.com for the 2020-21 season. G • R-Jr. • 6-1 • 195 Covington, Ga PTS: 40 VS Florida Memorial (11/21/18) **REB:** 14 Stetson (01/30/19) GP GS Min Avg FG FGA Pct 3FG 3FGA Pct FT FTA Pct Off Def Tot Avg PF FO Ast TO BIk Stl Pts Avg AST: 10 at Kennesaw State (01/09/19) STL: 5 (2x) last Florida Gulf Coast (02/02/19) 60 51 1811 30.1 336 803 13.4 111 315 .352 146 204 .716 57 271 328 5.5 136 6 163 178 28 101 929 15.5 BLK: 3 (3x) last at North Florida (02/20/19) • 10 points shy of 1,000 for his career ... 8 career Double-Doubles **CAREER HIGHS** VANCE JACKSON JR. · Rated the 8th-best Graduate Transfer in the Nation by CBSSports.com PTS: 30 vs Fresno State (02/02/19) F • Gr.Sr. • 6-9 • 238 Pasadena, Calif. REB: 13 (2x) last vs Fresno State (02/02/19) GP GS Min Avg FG FGA Pct 3FG 3FGA Pct FT FTA Pct Off Def Tot Avg PF FO Ast TO BIK StI Pts Avg **AST:** 7 vs Nevada (01/05/19) STL: 4 vs Wvoming (03/03/19) 92 65 2478 27.0 317 755 420 157 444 353 199 295 .675 98 396 494 5.4 185 3 165 181 18 73 990 10.8 BLK: 2 (2x) last vs Nevada (02/18/20) Voted preseason All-SEC second team by the coaches. **DESI SILLS CAREER HIGHS** PTS: 21 at Georgia (02/29/20) G • Jr. • 6-1 • 202 Jonesboro, Ark. REB: 7 vs Vanderbilt (01/15/20) GP GS Min Avg FG FGA Pct 3FG 3FGA Pct FT FTA Pct Off Def Tot Avg PF FO Ast TO BIk Stl Pts Avg Ast: 6 vs FIU(12/01/18) STL: 4 vs Auburn (02/04/20) CAREER 66 32 1573 23.8 172 400 .430 76 206 .369 99 148 .669 32 106 138 2.1 164 6 97 97 BLK: 1 (2x) last vs Northern Ky (11/25/19) • Rated the 86th-best incoming freshman in the nation and the 19th-best shooting guard by ESPN.com **CAREER HIGHS** DAVONTE "DEVO" DAVIS · 2020 Arkansas Democrat-Gazette Boys Player of the Year PTS: G • Fr. • 6-3 • 180 Jacksonville, Ark 4-time All-State, including 2-time Democrat-Gazette first team All-State (all divisions) REB: GP GS Min Avg FG FGA Pct 3FG 3FGA Pct FT FTA Pct Off Def Tot Avg PF FO Ast TO BIk Stl Pts Avg AST: 2020-21 STL: BLK: **CAREER HIGHS** Serves on Arkansas Athletics' African American Student-Athlete Leadership Council and SAAC. MOSES MOODY • Rated the 37th-best incoming freshman in the nation and the 8th-best combo guard by 247Sports.com PTS: G • Fr. • 6-6 • 205 Little Rock, Ark. MaxPreps All-American Honorable Mention (1 of 50 recognized nationally) RFR. FG FGA Pct 3FG 3FGA Pct FT FTA Pct Off Def Tot Avg PF FO Ast TO BIK Stl Pts Avg GP GS Min Avg AST: 2020-21 STL: BLK: Rated the 56th-best incoming freshman in the nation and the 9th-best center by Rivals.com **CAREER HIGHS** JAYLIN WILLIAMS • 2020 Gatorade Arkansas Player of the Year and listed as the top prospect in Arkansas by 247Sports PTS: 10 F • Fr. • 6-10 • 245 Fort Smith, Ark. • 2020 Hogville.net's the Arkansas Boys High School Co-Player of the Year REB: GP GS FGA Pct 3FG 3FGA Pct FT FTA Pct Off Def Tot Ava PF FO Ast AST: STL: BLK: 50 points shy of 1.000 for his career ... 2 career Double-Doubles **CAREER HIGHS** JALEN TATE Rated the 5th-best Graduate Transfer in the Nation by NBCSports com G • Gr.Sr. • 6-6 • 175 Pickerington, Ohio PTS: 31 vs IUPUI (02/14/20) REB: 12 at Green Bay (01/31/20) FG FGA Pct 3FG 3FGA Pct FT FTA Pct Off Def Tot Avg PF FO Ast TO BIK Stl Pts Avg AST: 10 vs Detroit Mercy (03/06/19) GP GS Min Avg STL: 6 vs IUPUI (02/14/20) 93 82 2384 25.6 356 711 .501 39 141 .277 199 323 .616 77 265 342 3.7 284 6 285 183 53 129 950 10.2 **BLK:** 3 (3x) last at Detroit Mercy (03/06/19) Rated the 36th-best incoming freshman in the nation and the 7th-best combo guard by 247Sports.com **CAREER HIGHS** KHALEN "KK" ROBINSON · 2020 MaxPreps Virginia All-State first team 12 G • Fr. • 6-0 • 175 Little Rock, Ark. PTS: 2-time Arkansas 7A All-State selection REB: Year GP GS Min Avg FG FGA Pct 3FG 3FGA Pct FT FTA Pct Off Def Tot Avg PF FO Ast TO BIK Stl Pts Avg AST: STL: BLK: Pronounced ah-BAH-vum-Mee EE-EE-oh-la ... Goes by Baybe (pronounced Bay-bey) **CAREER HIGHS ABAYOMI** "BAYBE" **IYIOLA** Had knee (right) surgery in the summer and slated to start practicing with the team in January **22** F • R-Jr. • 6-9 • 230 Atlanta, Ga. PTS: 26 at USF (11/28/18) • In his first year (2020-21) serving on Arkansas' Student-Athlete Advisory Committee REB: 13 (3x) last at North Florida (01/15/20) GP GS Min Avg FG FGA Pct 3FG 3FGA Pct FT FTA Pct Off Def Tot Avg PF FO Ast TO BIK Stl AST: 2 (2x) last at North Florida (02/26/19) STL: 4 at Jacksonville (02/13/19) CAREER 63 39 1325 21.0 274 547 .501 11 .091 107 151 .709 162 272 434 6.9 185 6 19 75 58 46 656 10.4 BLK: 2 (2x) last at North Florida (02/26/19) CONNOR VANOVER • Rated the 44th-best "Sit-Out" Transfer in the Nation by ESPN.com for the 2020-21 season. CAREER HIGHS F · R-So. · 7-3 · 247 Little Rock, Ark. PTS: 26 at USF (11/28/18) **REB:** 13 (3x) last at North Florida (01/15/20) FG FGA Pct 3FG 3FGA Pct FT FTA Pct Off Def Tot Avg PF FO AST: 2 (2x) last at North Florida (02/26/19) STL: 4 at Jacksonville (02/13/19) 7 209 7.5 BLK: 2 (2x) last at North Florida (02/26/19) 83 177 .469 27 76 .355 16 24 .667 21 62 83 3.0 38 2 CAREER 28 • Started the last 6 games of 2019-20 ... Averaged 15.7 min/gm (7-11 FG) with 26 rebs and 11 blocks CAREER HIGHS ETHAN HENDERSON PTS: 10 vs LSU (03/04/20) 24 F • Jr. • 6-8 • 210 Little Rock, Ark. REB: 9 vs Tennessee (02/26/20) GP GS Min Avg FG FGA Pct 3FG 3FGA Pct FT FTA Pct Off Def Tot Avg PF FO Ast TO BIK Stl AST: 1 UT Arlington (11/23/18) STL: 2 at Tennessee (01/15/19) 32 6 235 7.3 31 .548 0 .000 8 20 .400 19 39 58 1.8 38 1 18 BLK: 4 at Texas A&M (03/07/20) 5 0 As collegiate HC, players have earned 2 conference POY honors, 3 All-American honors and 14 all-confer-**ERIC MUSSELMAN** ence honors ... In 1st 5 years in college, won 20 games 5x & 3 conf. titles; played in 3 NCAA tourneys and University of Arkansas Head Coach won CBI championship ... Only needed 130 games as collegiate HC to record 100 wins ... In 20 seasons as a San Diego, 1987 HC, finished 1st in his conf./division 13 times ... In 14 seasons as a pro HC, led league in wins 7x (2nd-most wins 3x) ... 1st coach in pro basketball history to win 100 games by the age of 28 ... In 7 years as head coach As Collegiate Head Coach: 130-46 (6th yr) As Pro Head Coach: 503-291 (14 seasons) in CBA, a league-best 24 of his players were called up to the NBA and he coached five All-Star games.