# 2020-21 AUBURN MEN'S BASKETBALL

# SCHEDULE/RESULTS

Overall: 8-6 • Home: 5-2 • Away: 1-3 • Neutral: 2-1 SEC: 2-4 • Home: 1-2 • Away: 1-2

Nov. 26         ! vs. Saint Joseph's (FS1)         W, 96-91 (OT)           Nov. 27         ! vs. #1 Gonzaga (FOX)         L, 90-67           Nov. 30         at UCF (ESPN+)         L, 63-55           Dec. 4         South Alabama (SECN)         W, 90-81           Dec. 12         % vs. Memphis (ESPNU)         W, 74-71           Dec. 15         Texas Southern (SECN+)         W, 80-63           Dec. 19         Troy (SECN)         W, 77-41           Dec. 22         Appalachian State (SECN)         W, 67-53           Dec. 30         * Arkansas (ESPN2)         L, 97-85           Jan. 2         * at Texas A&M (SECN)         L, 68-66           Jan. 6         * at Ole Miss (SECN)         L, 72-61           Jan. 9         * Alabama (ESPN2)         L, 94-90           Jan. 13         * at Georgia (SECN)         W, 66-59           Jan. 13         * at Georgia (SECN)         W, 66-59           Jan. 20         * at Arkansas (SECN)         8:00 pm           Jan. 23         * at South Carolina (ESPN2)         11:00 am           Jan. 26         * Missouri (ESPN2)         8:00 pm
Nov. 30         at UCF (ESPN+)         L, 63-55           Dec. 4         South Alabama (SECN)         W, 90-81           Dec. 12         % vs. Memphis (ESPNU)         W, 74-71           Dec. 15         Texas Southern (SECN+)         W, 80-63           Dec. 19         Troy (SECN)         W, 77-41           Dec. 22         Appalachian State (SECN)         W, 67-53           Dec. 30         * Arkansas (ESPN2)         L, 97-85           Jan. 2         * at Texas A&M (SECN)         L, 68-66           Jan. 6         * at Ole Miss (SECN)         L, 72-61           Jan. 9         * Alabama (ESPN2)         L, 94-90           Jan. 13         * at Georgia (SECN)         W, 66-59           Jan. 20         * at Arkansas (SECN)         W, 66-59           Jan. 20         * at Arkansas (SECN)         8:00 pm           Jan. 23         * at South Carolina (ESPN2)         11:00 am
Dec. 4         South Alabama (SECN)         W, 90-81           Dec. 12         % vs. Memphis (ESPNU)         W, 74-71           Dec. 15         Texas Southern (SECN+)         W, 80-63           Dec. 19         Troy (SECN)         W, 77-41           Dec. 22         Appalachian State (SECN)         W, 67-53           Dec. 30         * Arkansas (ESPN2)         L, 97-85           Jan. 2         * at Texas A&M (SECN)         L, 68-66           Jan. 6         * at Ole Miss (SECN)         L, 72-61           Jan. 9         * Alabama (ESPN2)         L, 94-90           Jan. 13         * at Georgia (SECN)         W, 65-57           Jan. 20         * at Arkansas (SECN)         W, 66-59           Jan. 20         * at South Carolina (ESPN2)         11:00 am
Dec. 12         % vs. Memphis (ESPNU)         W, 74-71           Dec. 15         Texas Southern (SECN+)         W, 80-63           Dec. 19         Troy (SECN)         W, 77-41           Dec. 22         Appalachian State (SECN)         W, 67-53           Dec. 30         * Arkansas (ESPN2)         L, 97-85           Jan. 2         * at Texas A&M (SECN)         L, 68-66           Jan. 6         * at Ole Miss (SECN)         L, 72-61           Jan. 9         * Alabama (ESPN2)         L, 94-90           Jan. 13         * at Georgia (SECN)         W, 66-59           Jan. 20         * at Arkansas (SECN)         W, 66-59           Jan. 20         * at South Carolina (ESPN2)         11:00 am
Dec. 15         Texas Southern (SECN+)         W, 80-63           Dec. 19         Troy (SECN)         W, 77-41           Dec. 22         Appalachian State (SECN)         W, 67-53           Dec. 30         * Arkansas (ESPN2)         L, 97-85           Jan. 2         * at Texas A&M (SECN)         L, 68-66           Jan. 6         * at Ole Miss (SECN)         L, 72-61           Jan. 9         * Alabama (ESPN2)         L, 94-90           Jan. 13         * at Georgia (SECN)         W, 65-57           Jan. 20         * at Arkansas (SECN)         W, 66-59           Jan. 20         * at South Carolina (ESPN2)         11:00 am
Dec. 19         Troy (SECN)         W, 77-41           Dec. 22         Appalachian State (SECN)         W, 67-53           Dec. 30         * Arkansas (ESPN2)         L, 97-85           Jan. 2         * at Texas A&M (SECN)         L, 68-66           Jan. 6         * at Ole Miss (SECN)         L, 72-61           Jan. 9         * Alabama (ESPN2)         L, 94-90           Jan. 13         * at Georgia (SECN)         W, 95-77           Jan. 16         * Kentucky (ESPN)         W, 66-59           Jan. 20         * at Arkansas (SECN)         8:00 pm           Jan. 23         * at South Carolina (ESPN2)         11:00 am
Dec. 22         Appalachian State (SECN)         W, 67-53           Dec. 30         * Arkansas (ESPN2)         L, 97-85           Jan. 2         * at Texas A&M (SECN)         L, 68-66           Jan. 6         * at Ole Miss (SECN)         L, 72-61           Jan. 9         * Alabama (ESPN2)         L, 94-90           Jan. 13         * at Georgia (SECN)         W, 95-77           Jan. 16         * Kentucky (ESPN)         W, 66-59           Jan. 20         * at Arkansas (SECN)         8:00 pm           Jan. 23         * at South Carolina (ESPN2)         11:00 am
Dec. 30         * Arkansas (ESPN2)         L, 97-85           Jan. 2         * at Texas A&M (SECN)         L, 68-66           Jan. 6         * at Ole Miss (SECN)         L, 72-61           Jan. 9         * Alabama (ESPN2)         L, 94-90           Jan. 13         * at Georgia (SECN)         W, 95-77           Jan. 16         * Kentucky (ESPN)         W, 66-59           Jan. 20         * at Arkansas (SECN)         8:00 pm           Jan. 23         * at South Carolina (ESPN2)         11:00 am
Jan. 2         * at Texas A&M (SECN)         L, 68-66           Jan. 6         * at Ole Miss (SECN)         L, 72-61           Jan. 9         * Alabama (ESPN2)         L, 94-90           Jan. 13         * at Georgia (SECN)         W, 95-77           Jan. 16         * Kentucky (ESPN)         W, 66-59           Jan. 20         * at Arkansas (SECN)         8:00 pm           Jan. 23         * at South Carolina (ESPN2)         11:00 am
Jan. 6         * at Ole Miss (SECN)         L, 72-61           Jan. 9         * Alabama (ESPN2)         L, 94-90           Jan. 13         * at Georgia (SECN)         W, 95-77           Jan. 16         * Kentucky (ESPN)         W, 66-59           Jan. 20         * at Arkansas (SECN)         8:00 pm           Jan. 23         * at South Carolina (ESPN2)         11:00 am
Jan. 9         * Alabama (ESPN2)         L, 94-90           Jan. 13         * at Georgia (SECN)         W, 95-77           Jan. 16         * Kentucky (ESPN)         W, 66-59           Jan. 20         * at Arkansas (SECN)         8:00 pm           Jan. 23         * at South Carolina (ESPN2)         11:00 am
Jan. 13         * at Georgia (SECN)         W, 95-77           Jan. 16         * Kentucky (ESPN)         W, 66-59           Jan. 20         * at Arkansas (SECN)         8:00 pm           Jan. 23         * at South Carolina (ESPN2)         11:00 am
Jan. 16         * Kentucky (ÈSPN)         W, 66-59           Jan. 20         * at Arkansas (SECN)         8:00 pm           Jan. 23         * at South Carolina (ESPN2)         11:00 am
Jan. 20* at Arkansas (SECN)8:00 pmJan. 23* at South Carolina (ESPN2)11:00 am
Jan. 23 * at South Carolina (ÉSPN2) 11:00 am
Jan 26 * Missouri (ESPN2) 8:00 pm
0.00 pm
Jan. 30 ^ at Baylor (ESPN/2) 1:00/3:00 pm
Feb. 2* Georgia (SECN)6:00 pm
Feb. 6* Ole Miss (ESPN2)3:00 pm
Feb. 9 * at Vanderbilt (SECN) 7:30 pm
Feb. 13 * at Kentucky (CBS) 12:00 pm
Feb. 16 * Mississippi State (ESPNU) 8:00 pm
Feb. 20 * at LSU (ESPN/2) 3:00/5:00 pm
Feb. 23 * Florida (ESPN/2/U) 8:00 pm
Feb. 27* Tennessee (ESPN/2)11:00 am
Mar. 2 * at Alabama (ESPN/2/U) 6:00 pm

All times Central // Schedule subject to change

- \* Southeastern Conference Game
- ! Fort Myers Tip-Off (Fort Myers, Fla.)
- % Holiday Hoopsgiving (Atlanta, Ga.)

\$ - Big 12/SEC Challenge (Waco, Texas)



# MATCHUP

Auburn Tigers (8-6, 2-4 SEC)

📕 Head Coach: Bruce Pearl, 26th season (595-229), 7th season at AU (133-84)



### 📐 Arkansas Razorbacks (10-4, 2-4 SEC)

Head Coach: Eric Musselman, 6th season (140-49), 2nd season at AR (30-16)

Date / Time_ Site / Venue _	Jan. 20, 2021 / 8:00 pm CT Fayetteville, Ark. / Bud Walton Arena (19,200)	Series History
TV PxP	SEC Network Roy Philpott	Overall AR leads 34-20
Analyst Radio	Mark Wise	In Fayetteville AR leads 21-5
PxP	AU Sports Network / 93.9 FM / TuneIn Andy Burcham	Neutral Site Tied 1-1 Last Meeting AR, 97-85 (12/30/20)
Analyst Host	Sonny Smith Brad Law	Streak Arkansas W1

» Wednesday's matchup between Auburn and Arkansas is set to be the 55th in series history. The Razorbacks hold a 34-20 lead, but the Tigers have won four of the last seven, including three of the last five overall. In Fayetteville, the Tigers have won just five of the 26 meetings, but have won on two of their last three trips to Bud Walton Arena.

» In his first two career games, Sharife Cooper has scored or assisted on 129 of Auburn's 251 points (51.4 percent.). The Tigers have averaged 83.7 points on 47.3 percent from the floor in the two games with Cooper at point guard compared to 74.4 points on 44.4 from the field in the 11 games without him.

» Allen Flanigan has improved his scoring from 3.2 points per game last season to 14.3 points this season, the second-biggest improvement among SEC players. Flanigan has reached double figures in 12 of 14 games this season, including 10 of the last 11 games.

» Since moving to the sixth man role, Devan Cambridge has reached double figures in all three games en route to averaging 12.3 points per game. He's shooting 62.5 percent from the floor (15-of-24), including 42 percent from downtown (5-of-12).

» Auburn has had a player record a game of at least 26 points and nine assists three times this season (Sharife Cooper twice, Justin Powell once). The other 337 Division I teams that have played have combined for seven this season.

» In terms of experience, Auburn averages 0.75 years of experience, which ranks as the youngest team in the country to play a game this season.

# PROBABLE AUBURN STARTERS (BASED ON LAST GAME)

Pos.	No.	Name	Ht.	Wt.	CI.	Hometown (Last School)	PPG	RPG	APG	Blk	Stl	FG%	FT%
G	1	Jamal Johnson	6-4	195	Jr.	Birmingham, Ala. (Memphis)	10.1	2.2	0.9	2	11	.387	.714
G	2	Sharife Cooper	6-1	180	Fr.	Powder Springs, Ga. (McEachern HS)	21.7	4.0	9.7	0	6	.370	.750
F	10	JT Thor	6-10	205	Fr.	Anchorage, Alaska (Norcross HS (Ga.))	8.4	4.2	1.1	12	13	.435	.714
G	22	Allen Flanigan	6-6	215	So.	Little Rock, Ark. (Parkview Magnet HS)	14.3	5.4	2.9	4	10	.493	.784
F	23	Jaylin Williams	6-8	230	So.	Nahunta, Ga. (Brantley County HS)	10.6	4.1	2.5	20	15	.527	.500
F	4	Javon Franklin	6-7	220	Jr.	Little Rock, Ark. (Holmes CC)	0.4	1.1	0.3	3	1	.250	.000
F	5	Chris Moore	6-6	240	Fr.	West Memphis, Ark. (West Memphis HS)	2.9	2.0	0.3	2	5	.583	.667
С	13	Babatunde Akingbola	6-10	245	So.	Ogun, Nigeria (McEachern HS (Ga.))	2.7	2.4	0.3	15	5	.556	.438
G	24	Justin Powell	6-6	205	Fr.	Prospect, Ky. (North Oldham HS)	11.7	6.1	4.7	0	9	.429	.765
G	35	Devan Cambridge	6-6	215	So.	Nashville, Tenn. (Hillcrest Prep (Ariz.))	8.4	3.7	0.8	7	13	.384	.458
С	44	Dylan Cardwell	6-11	250	Fr.	Augusta, Ga. (McEachern HS)	3.7	4.4	0.5	11	8	.759	.533

# **PROBABLE ARKANSAS STARTERS (BASED ON LAST GAME)**

Pos.	No.	Name	Ht.	Wt.	Cl.	Hometown (Last School)	PPG	RPG	APG	Blk	Stl	FG%	FT%
F	0	Justin Smith	6-7	230	Gr.	Buffalo Grove, III. (Indiana)	10.9	6.5	1.0	6	11	.449	.559
G	3	Desi Sills	6-2	200	Jr.	Jonesboro, Ark. (Jonesboro HS)	11.3	3.9	1.9	4	22	.450	.696
G	5	Moses Moody	6-6	205	Fr.	Little Rock, Ark. (Montverde Academy (Fla.))	17.6	5.9	1.6	7	17	.443	.816
F	10	Jaylin Williams	6-10	245	Fr.	Fort Smith, Ark. (Fort Smith Northside HS)	3.3	4.4	0.6	10	6	.538	.800
G	11	Jalen Tate	6-6	175	Gr.	Pickerington, Ohio (Northern Kentucky)	10.4	3.9	4.4	3	14	.523	.692
G	1	JD Notae	6-1	195	R-Jr.	Covington, Ga. (Jacksonville)	15.1	3.1	2.1	7	18	.414	.759
F	2	Vance Jackson Jr.	6-9	238	Gr.	Pasadena, Calif. (New Mexico)	5.4	3.3	1.0	2	6	.347	.615
G	4	Davonte Davis	6-3	180	Fr.	Jacksonville, Ark. (Jacksonville HS)	5.2	3.1	1.4	1	13	.439	.714
F	23	Connor Vanover	7-3	247 F	R-So.	Little Rock, Ark. (Cal)	7.5	6.0	0.5	24	8	.435 1	1.000
F	24	Ethan Henderson	6-8	210	Jr.	Little Rock, Ark. (Parkview Magnet HS)	1.2	1.6	0.0	5	0	.714	.500

# **MEDIA SPOT CHART**

(probable starters in orange based on last game)

<u></u> 1	JAMAL JOHNSON           GP-GS PPG RPG APG FG% FT%           2020-20         14-4         10.1         2.2         0.9         .387         .714           Career         79-31         6.1         2.3         0.7         .362         .698	JR » G » 6-4 » 195 » Birmingham, Ala. » Memphis • 12.7 ppg in SEC play this season • Reached double-figures in 5 of last 6 games • Graduated in the fall from the School of Communication	Career-Highs           Pts         21           Reb         8 (2x)           Ast         3 (3x)           St1         3           Min         40
2	SHARIFE COOPER           GP-GS         PPG         APG         APG         FG%         FT%           2020-21         3-3         21.7         4.0         9.7         .370         .750           Career         3-3         21.7         4.0         9.7         .300         .750	FR » G » 6-1 » 180 » Powder Springs, Ga. » McEachern HS • 26 pts in debut tied for most in a freshman debut in AU history • Went 315 days between last HS game and Auburn debut vs. Alabama • 3rd McDonald's All-American at AU (F. Ford, 1983; K. Barber, 2005)	Career-Highs           Pts         28           Reb         5           Ast         12           Stl         3           Min         35
<b>9</b> 4	JAVON FRANKLIN           GP-GS         PPG         RPG         BPG         FG%         FT%           2020-21         11-0         0.4         1.1         0.3         250         .000           Career         16-0         0.3         0.8         0.2         .250         .000	JR » F » 6-7 » 220 » Little Rock, Ark. » Holmes CC • Seeing regular minutes after appearing in just 5 games last year • Recovered from serious leg injury suffered in final year of JUCO • 10.8 pts, 8.2 reb as a freshman at Holmes CC	Career-Highs           Pts         2 (2x)           Reb         4           Ast         2           Blk         1 (3x)           Min         10
5	CHRIS MOORE           GP-GS         PPG         RPG         SPG         FG%         FT%           2020-21         12-0         2.9         2.0         0.4         .583         .667           Career         12-0         2.9         2.0         0.4         .583         .667	FR » F » 6-6 » 240 » West Memphis, Ark. » West Memphis HS • Arkansas Player of the Year as a senior • 18.7 pts, 16.3 reb and led team to state title last season • Took dance class when he was younger	Career-Highs           Pts         8           Reb         6           Ast         2           Stl         3           Min         16 (3x)
10	GP-GS         PPG         RPG         APG         FG%         FT%           2020-21         14-14         8.4         4.2         1.1         .435         .714           Career         14-14         8.4         4.2         1.1         .435         .714	FR » F » 6-10 » 205 » Anchorage, Alaska » Norcross HS • 10.2 pts, 6.6 reb, 1.4 stl in last 5 games • Added 10 lbs of muscle since arriving in the summer • Was 5-star in 2021 class, reclassified to join this season	Career-Highs           Pts         15           Reb         9           Ast         4           Blk         4           Min         29
13	GP-GS         PPG         RPG         BPG         FG%         FT%           2020-21         14-0         2.7         2.4         1.1         .556         .438           Career         27-0         1.5         1.4         0.7         .516         .438	SO » C » 6-10 » 245 » Ogun, Nigeria » McEachern HS • Blocked a shot in 10 of team's 14 games • Elite defender and best communicator on the team • Has 4 siblings, all sisters	Career-Highs           Pts         7           Reb         8           Ast         2           Blk         3 (2x)           Min         26
<b>?</b> 22	ALLEN FLANIGAN           GP-GS         PPG         RPG         APG         FG%         FT%           2020-21         14-14         14.3         5.4         2.9         .493         .784           Career         45-17         6.7         3.5         1.1         .451         .648	SO » G » 6-6 » 215 » Little Rock, Ark. » Parkview Magnet HS • 2nd-most improved scorer in SEC from a season ago (3.2 to 14.3) • Added 15 lbs of muscle in the offseason • Son of assistant coach and former AU All-SEC guard Wes Flanigan	Career-Highs           Pts        21           Reb        10           Ast        6           St1        2 (4x)           Min        36
23	JAYLIN WILLIAMS           GP-GS         PPG         APG         PG%         FT%           2020-21         14-14         10.6         4.1         2.5         5.27         .500           Career         28-14         6.5         3.0         1.5         .529         .552	SO » F » 6-8 » 230 » Nahunta, Ga. » Brantley County HS • 1 of 3 in NCAA with 30 ast, 20 blk & 15 stl • 53% FG is 4th in SEC among those with at least 100 FG attempts • Played football in HS and was a WR	Career-Highs           Pts         24           Reb         11           Ast         8           Blk         5           Min         37
24	JUSTIN POWELL           GP-GS         PPG         RPG         APG         FG%         FT%           2020-21         10-7         11.7         6.1         4.7         .429         .765           Career         10-7         11.7         6.1         4.7         .429         .765	FR » G » 6-6 » 205 » Prospect, Ky. » North Oldham HS • Only freshman in NCAA to avg. 11 pts, 6 reb, 4 ast per game this year • Labeled as the top player from the state of Kentucky • Naturally left-handed, parents taught him everything right-handed	Career-Highs Pts26 (2x) Reb8 (2x) Ast2 (3x) Stl2 (3x) Min33 (2x)
35	DEVAN CAMBRIDGE           GP-GS         PPG         RPG         APG         FG%         FT%           2020-21         14-11         8.4         3.7         0.8         384         .458           Career         46-11         5.5         2.7         0.3         .405         .381	SO » G » 6-6 » 215 » Nashville, Tenn. » Hillcrest Prep • 12.3 ppg, 63% FG off the bench; 7.4 ppg, 32% FG as a starter • 26 pts vs. SC in 19-20, most by AU bench player since 2008 (Tolbert, 32) • Has 6 siblings; brother, Desmond, plays at Nevada	Career-Highs           Pts         26           Reb         10           Ast         2 (3x)           Blk         5           Min         32
<b>44</b>	DYLAN CARDWELL           GP-GS         PPG         RPG         BPG         FG%         FT%           2020-21         14-0         3.7         4.4         0.8         .759         .533           Career         14-0         3.7         4.4         0.8         .759         .533	FR » C » 6-11 » 250 » Augusta, Ga. » McEachern HS • 76% FG is 3rd in SEC among those with at least 25 FG attempts • First game of season was his first competitive game in over 500 days • Plays hip-hop songs on the piano	Career-Highs           Pts         8           Reb         8           Ast         3           Blk         2 (3x)           Min         26

# 2020-21 NUMERICAL ROSTER

Hometown (Last School)

Auburn, Ala. (Auburn HS)

Athens, Ala. (Athens HS)

Birmingham, Ala. (Memphis) Powder Springs, Ga. (McEachern HS) Little Rock, Ark. (Holmes CC)

West Memphis, Ark. (West Memphis HS) Anchorage, Alaska (Norcross HS (Ga.)) Birmingham, Ala. (Mountain Brook HS) Ogun, Nigeria (McEachern HS (Ga.))

Birmingham, Ala. (Mountain Brook HS) Greensboro, N.C. (Bishop McGuinness HS) Little Rock, Ark. (Parkview Magnet HS) Nahunta, Ga. (Brantley County HS) Prospect, Ky. (North Oldham HS)

Lakewood Ranch, Fla. (The Out-of-Door Academy) Nashville, Tenn. (Hillcrest Prep (Ariz.)) Augusta, Ga. (McEachern HS)

No.	Name	Pos.	Ht.	Wt.	CI.
1	Jamal Johnson	G	6-4	195	Jr.
2	Sharife Cooper	G	6-1	180	Fr.
4	Javon Franklin	F	6-7	220	Jr.
5	Chris Moore	F	6-6	240	Fr.
10	JT Thor	F	6-10	205	Fr.
12	Lior Berman	G	6-4	215	So.
13	Babatunde Akingbo	ola C	6-10	245	So.
14	Preston Cook	G	6-4	205	Jr.
20	Carter Sobera	G	6-5	187	Fr.
21	Ty Cressman	F	6-7	244	So.
22	Allen Flanigan	G	6-6	215	So.
23	Jaylin Williams	F	6-8	230	So.
24	Justin Powell	G	6-6	205	Fr.
25	Chandler Leopard	G	6-3	195	So.
33	Chase Maasdorp	G	6-0	175	R-So.
35	Devan Cambridge	G	6-6	215	So.
44	Dylan Cardwell	С	6-11	250	Fr.

Head Coach: Bruce Pearl (7th season) Assistant Coach: Ira Bowman (3rd season) Assistant Coach: Wes Flanigan (3rd season) Assistant Coach: Steven Pearl (7th season) Director of Operations: Chad Prewett (7th season) Assistant Director of Operations: Mike Burgomaster (5th season) Athletic Trainer: Clark Pearson (12th season) Strength & Conditioning Coach: Damon Davis (12th season) Director of Player Development: Marquis Daniels (3rd season) Video Coordinator: Ian Borders (3rd season)

# **2020-21 ALPHABETICAL ROSTER**

No.	Name	Pos.	Ht.	Wt.	CI.	Hometown (Last School)
13	Babatunde Akingbo	ola C	6-10	245	So.	Ogun, Nigeria (McEachern HS (Ga.))
12	Lior Berman	G	6-4	215	So.	Birmingham, Ala. (Mountain Brook HS)
35	Devan Cambridge	G	6-6	215	So.	Nashville, Tenn. (Hillcrest Prep (Ariz.))
44	Dylan Cardwell	С	6-11	250	Fr.	Augusta, Ga. (McEachern HS)
14	Preston Cook	G	6-4	205	Jr.	Auburn, Ala. (Auburn HS)
2	Sharife Cooper	G	6-1	180	Fr.	Powder Springs, Ga. (McEachern HS)
21	Ty Cressman	F	6-7	244	So.	Greensboro, N.C. (Bishop McGuinness HS)
22	Allen Flanigan	G	6-6	215	So.	Little Rock, Ark. (Parkview Magnet HS)
4	Javon Franklin	F	6-7	220	Jr.	Little Rock, Ark. (Holmes CC)
1	Jamal Johnson	G	6-4	195	Jr.	Birmingham, Ala. (Memphis)
25	Chandler Leopard	G	6-3	195	So.	Athens, Ala. (Athens HS)
33	Chase Maasdorp	G	6-0	175	R-So.	Lakewood Ranch, Fla. (The Out-of-Door Academy)
5	Chris Moore	F	6-6	240	Fr.	West Memphis, Ark. (West Memphis HS)
24	Justin Powell	G	6-6	205	Fr.	Prospect, Ky. (North Oldham HS)
20	Carter Sobera	G	6-5	187	Fr.	Birmingham, Ala. (Mountain Brook HS)
10	JT Thor	F	6-10	205	Fr.	Anchorage, Alaska (Norcross HS (Ga.))
23	Jaylin Williams	F	6-8	230	So.	Nahunta, Ga. (Brantley County HS)

# **ROSTER BY CLASS**

Freshmen (6) - Dylan Cardwell, Sharife Cooper, Chris Moore, Justin Powell, Carter Sobera, JT Thor

Sophomores (8) - Babatunde Akingbola, Lior Berman, Devan Cambridge, Ty Cressman, Allen Flanigan, Chandler Leopard, Chase Maasdorp, Jaylin Williams

Juniors (3) - Preston Cook, Javon Franklin, Jamal Johnson

# **PRONUNCIATION GUIDE**

#### **BABATUNDE AKINGBOLA**

bah-bah-TOON-day AH-king-boh-luh LIOR Berman LEE-oar **DEVAN** Cambridge DEV-in SHUH-reef SHARIFE Cooper JAVON Franklin JAY-vahn

# **QUICK FACTS**

#### UNIVERSITY INFORMATION

Location	Auburn, Ala.
Founded	1856
Enrollment _	30,700
Nickname	Tigers
Colors	Burnt Orange and Navy Blue
Conference	Southeastern (SEC)

#### **ADMINISTRATION**

President	Dr. Jay Gogue
Director of Athletics_	Allen Greene
Athletics Phone	855-282-2010

#### **BASKETBALL STAFF INFORMATION**

Head Coach	Bruce Pearl
Head Coach Alma Mater	_Boston College '82
Career Record	
Seasons	
Record at Auburn	133-84 (.613)
Seasons	
Assistant Coach	Ira Bowman
Alma Mater	
Assistant Coach	Wes Flanigan
Alma Mater	
Assistant Coach	
Alma Mater	Tennessee '10
Director of Operations	Chad Prewett
Alma Mater	
Assistant Director of Ops	
Alma Mater	
Athletic Trainer	Clark Pearson
Alma Mater	
Strength & Conditioning Co	
Alma Mater	
Director of Player Developme	
Alma Mater	
Video Coordinator	
Alma Mater	

#### **PROGRAM INFORMATION**

First Year of Basketball	1905-06
All-Time Record	1385-1202-1 (.535)
All-Time SEC Record	613-745 (.451)
SEC Championships	3 (1960, 1999, 2018)
SEC Tournament Titles	2 (1985, 2019)
NCAA Tournament Appeara	nces10
NCAA Tournament Record	
All-Americans	13
All-SEC Selections	93

#### **TEAM INFORMATION**

2019-20 Record	26-5
SEC Record / Finish	12-6 / 2nd
Home / Away / Neutral	16-1/5-5/4-0
Associated Press Final Ranking	20
USA Today Final Ranking	20
Letterwinners Returning / Lost	10 / 8
Starters Returning / Lost	0/5
Newcomers	

#### ATHLETICS COMMUNICATIONS

Associate A	DKirk Sampson
Associate D	irector (MBB Contact)Cody Voga
Cell	334-750-9023
Email_	voga@auburn.edu

#### SOCIAL MEDIA

@AuburnMBB

#WarEagle

Seniors (0)

#### **BRUCE PEARL**

Head Coach 7th year at Auburn • 133-84 26th year overall • 595-229



• 7 National Coach of the Year Awards, 2006 Basketball Times, CBSsportsline, Sporting News National Coach of the Year

 $\cdot$  2006 & 2008 AP SEC Coach of the Year, 2008 SEC Co-Coach of the Year

• 2008 Rupp Cup Co-winner

• Has advanced to postseason play in 20 of 25 years as a head coach. Following a second-place finish in the SEC with a 25-6 record, including 12-6 in league play, that would be 21 of 25 had the postseason not been canceled due to COVID

• Set single-season wins records at four different schools (29 at Southern Indiana in 1995; 26 at Wisconsin-Milwaukee in 2005; 31 at Tennessee in 2008; 30 at Auburn in 2019)

• Pearl has achieved a top-5 national ranking at Southern Indiana, Tennessee and Auburn. He has been in the top five in 10 seasons (1994-2001 at Southern Indiana, 2007-08 at Tennessee, 2019-20 at Auburn)

• Bruce Pearl's teams have led their conference in scoring 17 of the 25 years that he has been a head coach. His squads were the SEC's scoring champion in four of his six seasons at Tennessee, averaging 77.4 ppg while allowing 70.5 ppg

• One of 12 coaches to lead three different DI programs to the Sweet 16, joining Rick Barnes, Gene Bartow, John Calipari, Lon Kruger, Frank McGuire, Ralph Miller, Rick Pitino, Bill Self, Tubby Smith, Eddie Sutton and Bruce Weber. Including his stint at DII Southern Indiana, Pearl is one of only three coaches to take four programs (with three at the DI level) to the Sweet 16, joining Lon Kruger and Eddie Sutton

• With the win over Kentucky that sent Auburn to its first Final Four in program history, Pearl notched his 100th win as head coach of the Tigers. He is the first coach in Auburn history to have 100 wins in his first five seasons

• Bruce Pearl is the 11th coach in SEC history to win four conference crowns (overall or division) in a 10-year span. He is on the same list as Adolph Rupp (UK), Babe McCarthy (MSU), Billy Donovan (UF), Dale Brown (LSU), Joe Hall (UK), John Calipari (UK), Nolan Richardson (ARK), Rick Pitino (UK), Rick Stansbury (MSU) and Tubby Smith (UK)

• Auburn sold out of season tickets for the sixth straight time in 2019-20, all under Pearl, to continue the school record streak. Prior to Pearl, the only other time the Tigers sold out of season tickets came was 1999-2000

• In 25 full years as a head coach, Bruce Pearl's teams have finished either first or second in conference play 17 times

• At the Division I level, Pearl's teams have topped the 100-point mark 20 times, including a high of 124 in 2009 as well as 121 in the 2007 NCAA Tournament. In his second year as a coach at Southern Indiana the team averaged 101.7 ppg

• In the past four seasons, Auburn has the best non-conference record in the SEC during the regular season at 47-5 (.904), while scheduling regular NCAA Tournament teams in Arizona, Davidson, Dayton, Duke, Iowa State, Middle Tennessee, Murray State, Oklahoma, Texas Tech, UConn and Xavier

	HEAD COA	HEAD COACHING RECORD							
Year	School	Record	Postseason						
1992-93	Southern Indiana	22-7	NCAA Region 3rd Place						
1993-94	Southern Indiana	28-4	NCAA Runner-Up						
1994-95	Southern Indiana	29-4	NCAA Champions						
1995-96	Southern Indiana	25-4	NCAA Sweet 16						
1996-97	Southern Indiana	23-5	NCAA First Round						
1997-98	Southern Indiana	27-6	NCAA Sweet 16						
1998-99	Southern Indiana	26-6	NCAA Sweet 16						
1999-00	Southern Indiana	25-6	NCAA Sweet 16						
2000-01	Southern Indiana	26-4	NCAA First Round						
	Total	231-46							
2001-02	Milwaukee	16-13	-						
2002-03	Milwaukee	24-8	NCAA First Round						
2003-04	Milwaukee	20-11	NIT First Round						
2004-05	Milwaukee	26-6	NCAA Sweet 16						
	Total	86-38							
2005-06	Tennessee	22-8	NCAA Second Round						
2006-07	Tennessee	24-11	NCAA Sweet 16						
2007-08	Tennessee	31-5	NCAA Sweet 16						
2008-09	Tennessee	21-13	NCAA First Round						
2009-10	Tennessee	28-9	NCAA Elite Eight						
2010-11	Tennessee	19-15	-						
	Total	145-61							
2014-15	Auburn	15-20	-						
2015-16	Auburn	11-20	-						
2016-17	Auburn	18-14	-						
2017-18	Auburn	26-8	NCAA Second Round						
2018-19	Auburn	30-10	NCAA Final Four						
2019-20	Auburn	25-6	(Canceled)						
2020-21	Auburn	8-6							
	Total	133-84							
	Career	595-229							

• His teams have been just as successful off the court as Auburn has had 29 graduates in six years – the most in the SEC. In 2018, Auburn received an Academic Progress Rate Public Recognition Award marking the first time the Tigers have been honored since the award began tracking data in 2004. The NCAA annually honors teams earning multiyear Academic Progress Rates in the top 10 percent of all squads in each sport

• Auburn recently secured its fourth perfect APR score of 1,000 in mid-May, something that has never been accomplished in program history

• In the past five years, Auburn men's basketball has averaged an APR of 995 (out of 1,000). In the previous four seasons before Pearl and his staff arrived, Auburn's APR average score was 940

• Pearl started AUTLIVE at Auburn in 2015-16 to benefit cancer patients in the fight to beat cancer. AUTLIVE raises the awareness of cancer prevention and detection while t-shirt sales and donations raise money to benefit cancer patients. He initiated the OUTLIVE program in 2009 at Tennessee in recognition of former Vol Chris Lofton, who beat testicular cancer through early diagnosis and treatment and went on to play the entire 2007-08 season while recovering from his battle with the disease

• On Dec. 19, 2019, Children's Harbor in Birmingham, Ala. dedicated their on-site basketball court in honor of the charitible work done by Coach Pearl and the Pearl family over the last six years.

• Bruce Pearl has raised over \$1.2 million in only six golf tournaments at Auburn. Pearl and his wife, Brandy, have remarkably raised \$770,000 in the last three years benefitting Children's Harbor in Birmingham through the Bruce Pearl Fore the Children Golf Classic. The mission of Children's Harbor is to help children with serious illness and their families

• The Bruce Pearl Family Foundation in conjunction with L5 Foundation, an organization dedicated to addressing the essential and basic needs of cancer patients, donated \$20,000 to five charities in a ceremony in Knoxville in August 2015

• The Pearl family announced on Feb. 27, 2007, a \$100,000 donation to endow a scholarship in the name of former Tennessee player Dane Bradshaw. The Dane Bradshaw Athletic Scholarship Endowment is awarded to the male or female student-athlete at UT who best epitomizes the characteristics of the 2006-07 senior captain

# TOP PERFORMANCES UNDER PEARL AT AUBURN

### MOST POINTS TEAM

- 1. 119, vs. Northwestern State (Nov. 27, 2015)
- 119, vs. Winthrop (Nov. 24, 2017)
- 3. 117, vs. Coastal Carolina (Dec. 15, 2016)
- 4. 116, vs. CSUN (Nov. 15, 2019) 5. 105, vs. Louisiana (Nov. 21, 2014)
- 5. 105, vs. Louisiana (Nov. 21, 2014)

# MOST POINTS INDIVIDUAL

- 1. 34, Bryce Brown vs. Dayton (Dec. 8, 2018)
- 2. 33, Samir Doughty vs. CSUN (Nov. 15, 2019)
- 3. 32, Samir Doughty at Tennessee (Mar. 7, 2020)
   31. Bryce Brown vs. Norfolk State (Nov. 10, 2017)
- 31, Bryce Brown vs. Norfolk State (Nov. 10, 2017)
   31, Mustapha Heron vs. Winthrop (Nov. 24, 2017)
   31, Jared Harper at UAB (Dec. 15, 2018)

# MOST REBOUNDS TEAM

- 1. 66, vs. Mississippi College (Nov. 14, 2018)
- 2. 60, vs. Alabama (Feb. 12, 2020)
- 3. 56, vs. Saint Joseph's (Nov. 26, 2020)
- 4. 52, vs. Gardner-Webb (Dec. 6, 2017) 52, vs. CSUN (Nov. 15, 2019)

# MOST REBOUNDS INDIVIDUAL

- 1. 19, Cinmeon Bowers at Middle Tennessee (Dec. 12, 2015)
- 2. 18, Cinmeon Bowers vs. Alabama (Jan. 19, 2016)
- 18, Cinmeon Bowers vs. Ole Miss (Feb. 20, 2016)
- 17, Cinmeon Bowers vs. Milwaukee (Nov. 14, 2014)
   17, Cinmeon Bowers vs. Winthrop (Dec. 17, 2014)
   17, Cinmeon Bowers vs. Mississippi State (Jan. 21, 2015)
   17, Horace Spencer vs. Mississippi College (Nov. 14, 2018)
   17, Austin Wiley vs. Alabama (Feb. 12, 2020)

#### **MOST 3-POINTERS TEAM**

- 1. 22, vs. South Alabama (Dec. 4, 2020)
- 2. 21, vs. Coastal Carolina (Dec. 15, 2016)
- 3. 18, vs. South Alabama (Nov. 6, 2018)
- 18, vs. LSU (Feb. 8, 2020)
- 17, vs. Northwestern State (Nov. 27, 2015)
   17, vs. Vanderbilt (Feb. 3, 2018)
   17, vs. Arkansas (Feb. 20, 2019)
   17, vs. North Carolina (Mar. 29, 2019)
  - 17, vs. CSUN (Nov. 15, 2019)

### MOST 3-POINTERS INDIVIDUAL

- 9, Bryce Brown at Arkansas (Feb. 17, 2016)
   8, Kareem Canty at Middle Tennessee (Dec. 12, 2015)
   8, Bryce Brown vs. South Carolina (Mar. 3, 2018)
   8, Samir Doughty at Tennessee (Mar. 7, 2020)
- Samir Doughty at Tennessee (Mar. 7, 2020)
   7, KT Harrell vs. Coastal Carolina (Dec. 5, 2014)
   7, Bryce Brown at Ole Miss (Jan. 9, 2019)
   7, Bryce Brown vs. Kansas (Mar. 23, 2019)
   7, Justin Powell vs. South Alabama (Dec. 4, 2020)

### MOST FT MADE TEAM

- 1. 33, vs. Kentucky (Feb. 1, 2020)
- 2. 31, vs. Arkansas (Feb. 10, 2015)
- 31, at Arkansas Feb. 27, 2018)30, at South Carolina (Feb. 17, 2018)
  - 30, at Missouri (Feb. 15, 2020)

# MOST FT MADE INDIVIDUAL

1.

- 15, KT Harrell vs. Georgia (Mar. 3, 2015)
- 15, Jared Harper at UAB (Dec. 15, 2018)
- 3. 14, Jared Harper vs. Ole Miss (Jan. 7, 2017)
- 14, Samir Doughty vs. Kentucky (Feb. 1, 2020)
- 12, Desean Murray vs. Ole Miss (Jan. 9, 2018) 12, Jared Harper vs. South Carolina (Mar. 15, 2019)

# MOST FT ATTEMPTED TEAM

- 1. 46, at Missouri (Feb. 15, 2020)
- 2. 44, vs. Kentucky (Feb. 1, 2020)
- 3. 43, vs. Saint Joseph's (Nov. 26, 2020)
- 4. 42, vs. Eastern Kentucky (Nov. 17, 2016) 42, vs. Alabama (Jan. 21, 2017)

### MOST FT ATTEMPTED INDIVIDUAL

- 18, Cinmeon Bowers vs. Missouri (Jan. 10, 2015)
   18, KT Harrell vs. LSU (Mar. 13, 2015)
   18, Austin Wildows, Alabama (Jan. 21, 2017)
- 18, Austin Wiley vs. Alabama (Jan. 21, 2017)
   17, Jared Harper vs. Ole Miss (Jan. 7, 2017)
- 5. 16, Cinmeon Bowers vs. LSU (Feb. 2, 2016)
- 16, Jared Harper at UAB (Dec. 15, 2018)

#### MOST ASSISTS TEAM

- 1. 27, vs. CSUN (Nov. 15, 2019)
- 2. 25, vs. Saint Peter's (Nov. 28, 2018)
- 3. 24, vs. South Alabama (Nov. 6, 2018)
- 24, vs. South Alabama (Dec. 4, 2020)

   5.
   23, vs. Northwestern State (Nov. 27, 2015)
- 23, vs. USC Upstate (Nov. 29, 2016) 23, at TCU (Jan. 28, 2017) 23, vs. North Florida (Dec. 29, 2018)

# MOST ASSISTS INDIVIDUAL

- 1. 16, J'Von McCormick vs. CSUN (Nov. 15, 2019)
- 2. 14, Jared Harper vs. Vanderbilt (Feb. 3, 2018)
- 3. 13, Jared Harper vs. South Alabama (Nov. 6, 2018)
- 4. 13, Jared Harper vs. North Carolina (Mar. 29, 2019)
- 5. 12, Sharife Cooper at Georgia (Jan. 13, 2021) 6. 10. Kareem Canty vs. Northwestern State (Nov
- 10, Kareem Canty vs. Northwestern State (Nov. 27, 2015)
   10, Jared Harper vs. Gardner-Webb (Dec. 6, 2017)
   10, Jared Harper vs. Murray State (Dec. 22, 2018)
   10, Jared Harper vs. North Florida (Dec. 29, 2018)
   10, J'Von McCormick vs. Texas A&M (Mar. 4, 2020)

# MOST STEALS TEAM

- 1. 20, vs. North Florida (Dec. 29, 2018)
- 2. 18, vs. Tennessee (Feb. 22, 2020)
- 3. 16, vs. Saint Peter's (Nov. 28, 2018)
- 4. 14, vs. Georgia (Jan. 20, 2018)
  - 14, vs. Alabama (Feb. 21, 2018)
    - 14, vs. Mississippi College (Nov. 14, 2018) 14, vs. Florida (Mar. 16, 2019)
  - 14, vs. Tennessee (Mar. 17, 2019)
  - 14, vs. New Mexico (Nov. 25, 2019)

# MOST STEALS INDIVIDUAL

- 5, K.C. Ross-Miller vs. Oregon State (Nov. 26, 2014)
  - 5, K.C. Ross-Miller vs. Middle Tennessee (Dec. 29, 2014)
  - 5, Antoine Mason at LSU (Feb. 5, 2015)
  - 5, Malik Dunbar vs. UNC Asheville (Dec. 4, 2018)
  - 5, Chuma Okeke vs. Murray State (Dec. 22, 2018)
  - 5, Chuma Okeke vs. North Florida (Dec. 29, 2018)
  - 5, J'Von McCormick vs. Tennessee (Feb. 22, 2020)

# MOST BLOCKS TEAM

- 1. 14, at Georgia (Jan. 13, 2021)
- 2. 12, at Missouri (Jan. 10, 2017)
- 12, vs. UNC Asheville (Dec. 4, 2018)
- 4. 11, vs. Boston College (Dec. 12, 2016) 11, vs. CSUN (Nov. 15, 2019)

# MOST BLOCKS INDIVIDUAL

- 1. 7, Horace Spencer at Arkansas (Feb. 17, 2016)
- 2. 6, Horace Spencer vs. Oklahoma State (Jan. 30, 2016)
  - 6, Horace Spencer vs. Boston College (Dec. 12, 2016)
  - 6, Anfernee McLemore vs. Gardner-Webb (Dec. 6, 2017) 6, Anfernee McLemore at Missouri (Jan. 24, 2018)
  - 6, Anfernee McLemore vs. Lehigh (Dec. 21, 2019)
- 0, Americe Picceniore vs. Lenigh (D

#### **AUBURN VS. ARKANSAS SERIES**

» Wednesday's matchup between Auburn and Arkansas is set to be the 55th in series history. The Razorbacks hold a 34-20 lead, but the Tigers have won four of the last seven, including three of the last five overall.

» Arkansas won the first meeting this season in the SEC opener at Auburn Arena, 97-85. After the game was knotted up at 74-74 following a pair of free throws by Allen Flanigan, the Razorbacks used a 10-0 run to create separation and earn the reuslt. Jamal Johnson had a career-best 21 points on 7 of 11 from the field, including 5 of 7 from 3. Flanigan notched his first career double-double with 19 points and 10 rebounds.

» In Fayetteville, the Tigers have won just five of the 26 meetings, but have won on two of their last three trips to Bud Walton Arena, including last season in which the Tigers came back from down 11 in the second half and won 79-76 in overtime.

» The Tigers lost eight in a row in the series from 2011-15. In Coach Pearl's second season, Auburn earned a 90-86 victory in 2016, snapping the streak.

» Coach Pearl is 9-7 against the Razorbacks all-time. Pearl is 8-7 in his head coaching career against Arkansas. Last season, Pearl became the first coach in program history to win twice at Arkansas. Former head coaches Tommy Joe Eagles (1993), Cliff Ellis (2003) and Jeff Lebo (2009) each amassed just one win in Fayetteville at Auburn.

#### FROM ARKANSAS TO AUBURN

» Auburn boasts three players from the state of Arkansas in Allen Flanigan (Little Rock), Javon Franklin (Little Rock) and Chris Moore (West Memphis).

#### THERE'S A NEW SHARIFE IN TOWN

» Sharife Cooper made his highly-anticipated debut in an Auburn uniform vs. Alabama, and it will go down as one of the best debuts in program history by a freshman.

#### PLAYER TO WATCH: DEVAN CAMBRIDGE

Since moving to the sixth man role, Devan Cambridge has reached double figures in all three games en route to averaging 12.3 points per game. He's shooting 62.5 percent from the floor (15-of-24), including 42 percent from downtown (5-of-12). The sophomore has also tallied 11 rebounds (3.7 per game), seven blocks and five steals.



» The consensus 5-star signee had 26 points, nine assists, four rebounds and three steals in 33 minutes for the Tigers.

» Cooper's 26 points tied Eddie Johnson for the most points scored by a freshman in his first game in program history. Johnson had 26 points vs. Clemson on Nov. 30, 2973. Cooper is one of three freshmen in the Auburn record books to score at least 20 points in their debut, joining Johnson and Jay Heard, who had 20 points vs. Southeastern Louisiana on Nov. 13, 1998.

» Listed below are some of the best freshman debuts in program history.

Player	Year	Орр.	Stats
Eddie Johnson	1973	Clemson	26p/8r
Wesley Person	1990	Texas So.	14p/7r
Scott Pohlman	1997	Temple	14p/3r
Jay Heard	1998	SE Louisiana	20p/5r
David Hamilton	1998	SE Louisiana	11p/10r
Marquis Daniels	1999	PR-Mayaguez	16p/6r
Toney Douglas	2004	Temple	15p/9r
Justin Powell	2020	Saint Joe's	17p/7r
Sharife Cooper	2020	Alabama	26p/9a

» In addition, Cooper matched Justin Powell and Eddie Johnson for the most points scored by a freshman in their first home game. Cooper's nine dimes tied Powell for the record in a home debut by a freshman in program history.

» For his efforts, Cooper was named the SEC Freshman of the Week after competing in his first competitive basketball game in 315 days.

» Cooper followed up his first career game with a sensational performance at Georgia. The Powder Springs, Ga. native had 28 points and dished out 12 assists to go along with five boards and two steals.

» Cooper's 12 assists are tied for the 14th most in a game this season and are second most among all freshmen in the country, trailing only Eastern Kentucky's Wendell Green Jr. who had 15 vs. Tennessee Tech.

### **TALE OF THE TAPE**

		and the
Scoring Offense	76.4	85.2
Scoring Defense	72.9	70.6
Scoring Margin	+3.5	+14.6
FG Pct	451	.444
FG Pct. Defense	431	.411
3-pt. FG Pct	328	.342
3-pt. FG Pct. Defense	.301	.317
FT Pct	662	.740
Rebounds Per Game	38.7	42.5
Opp. Rebounds Per Game		35.8
Rebound Margin	+3.9	+6.7
Assists Per Game	15.4	14.9
Turnovers Per Game	17.2	12.9
Opp. Turnovers Per Game	15.1	15.1
Turnover Margin	2.1	+2.2
Assist/Turnover Ratio	0.9	1.2
Steals Per Game	7.2	8.4
Blocks Per Game	5.5	5.0

# LAST 10/SERIES HISTORY

Date	H/A/N	Result
Feb. 13, 2013	H	L, 83-75
Jan. 25, 2014	A	L, 86-67
Feb. 10, 2015	H	L, 101-87
Feb. 17, 2016	A	W, 90-86
Feb. 25, 2017	H	L, 79-68
Jan. 6, 2018	H	W, 88-77
Feb. 27, 2018	A	L, 91-82
Feb. 20, 2019	H	W, 79-56
Feb. 4, 2020	A	_ W, 79-76 (OT)
Dec. 30, 2020	H	L, 97-85

All Games: Arkansas leads 34-20 All Games at Auburn: Auburn leads 14-13 All Games at Auburn Arena: Arkansas leads 6-2 All Games at BEMC: Auburn leads 12-7 All Games at BEMC: Auburn leads 12-7 All Games at BWA: Arkansas leads 20-4 Bruce Pearl vs. Arkansas: 9-7 Eric Musselman vs. Auburn: 1-1 All Games at Neutral Sites: Series tied 1-1 SEC Tournament Games: Arkansas leads 1-0 Current Series Streak: 1 by Arkansas Longest Auburn Streak: 3 ('02-'03/'03-'04) Longest Arkansas Streak: 8 ('11-'15)

» Cooper is the first Auburn player with a points-assists double-double since Jared Harper had 12 points and 10 assists against Murray State on Dec. 22, 2018. He is the first Tiger with a 20-point, 10-assist game since Harper had 20 points and 13 assists against South Alabama on Nov. 6, 2018, in the 2018-19 season opener.

» In his first three career games, Cooper has scored or assisted on 129 of Auburn's 251 points (51.4 pct.).

» Auburn has averaged 83.7 points on 47.3 percent shooting in Cooper's three games in the lineup. The Tigers have recorded 15.7 assists per game and are 59-of-75 (78.7 percent) from the free-throw line in those contests. In the previous 11 games, Auburn averaged 74.4 points and 15.3 assists per game while shooting 139-of-224 (62.1 percent) from the charity stripe.

тАт 🦱

### AUBURN MEN'S BASKETBALL

#### THOR COMING INTO HIS OWN

» JT Thor has taken a big step forward in his game as of late. Over the last five games, the Anchorage, Alaska native has averaged 10.2 points and 6.6 rebounds while shooting at a 47.2 percent clip (17-of-36). On defense in those games, Thor has seven steals and five blocks.

» In the previous eight games - the first of his career - Thor averaged 7.6 points and 2.9 boards per contest and shot 42.2 percent from the floor (19-of-45) and contributed six steals and five blocks.

» A 5-star in the class of 2021, Thor should still be in high school as a senior at Norcross High School in Norcross, Ga., but decided to reclassify and join Auburn this previous summer.

### JOHNSON LEADING BY EXAMPLE

» As one of just two upperclassmen on the roster, junior Jamal Johnson has stepped up and provided a spark off the bench for the Tigers this season.

» Johnson is one of five Auburn players to average double figures this season at 10.2 points per game. He produced back-to-back 20-point outings with a career-best 21 vs. Arkansas and 20 at Texas A&M.

» Johnson is the first Auburn player to have consecutive 20-point games off the bench since Rasheem Barrett, who scored 28 vs. Jacksonville State on Dec. 31, 2005 and 21 vs. Southern Miss on Jan. 4, 2006.

» Johnson is one of 16 players in the nation to tout multiple games of at least 20 points off the bench so far this season. He is joined by Trey Diggs (Bowling Green), Noah Freidel (South Dakota State), DJ Funderburk (NC State), Myron Gordon (Samford), David Jean-Baptiste (Chattanooga), Emanuel Miller (Texas A&M), Amanze Ngumezi (Jacksonville State), Landers Nolley (Memphis), JD Notae (Arkansas), Quincy Olivari (Rice), Tafari Simms (Milwaukee), Derek St. Hilaire (New Orleans), E.J. Stephens (Lafayette), Deanthony Tipler (Coastal Carolina) and De'Torrion Ware (Morgan State).

» Against Ole Miss, Johnson earned his first start as an Auburn Tiger and his first since playing Cincinnati in the American Athletic Conference Tournament semifinals on March 10, 2018 as a member of the Memphis Tigers.

» Prior to the Kentucky game, Johnson had scored in double figures in six consecutive games to extend a career-best streak. His previous best streak was two games, which he accomplished twice in his freshman season at Memphis.

» Following an internship in the fall with 107.5 The Ticket, an ESPN affiliated radio station in Montgomery, Johnson earned bachelor's degree from the School of Communication and proudly wears an SEC Graduate patch. Johnson is now working towards a master's degree from the School of Communication.

### FLANIGAN ONE OF SEC'S MOST IMPROVED

» With the departure of the five seniors and Isaac Okoro, who went No. 5 in the 2020 NBA Draft, there was plenty of opportunity for those that returned. Enter: Allen Flanigan. The Little Rock, Ark. native is one of Auburn's top scorers at 14.3 points per game after averaging just 3.2 points per contest a season ago. Below is chart of the most improved players in the SEC, which also includes Jaylin Williams.

Player	20-21	19-20	Diff.
Iverson Molinar (MS)	18.4	5.9	+12.5
Allen Flanigan (AU)	14.3	3.2	+11.1
Tolu Smith (MS)	13.8	3.3*	+10.5
Emanuel Miller (AM)	15.9	6.4	+9.5
Jahvon Quinerly (UA)	12.5	3.2*	+9.3
Scottie Pippen Jr. (VU)	21.2	12.0	+9.2
D.J. Stewart Jr. (MS)	17.4	8.5	+8.9
Tre Mann (UF)	14.0	5.3	+8.7
Jaylin Williams (AU)	10.6	2.4	+8.2

\*2018-19 season (sat out 2019-20 due to transfer)

» Flanigan has reached double figures in 12 of 14 games this season, including 10 of the last 11 contests.

#### JAY-WILL SHOWCASING HIS TALENT

» In his second season in the program, Jaylin Williams is showcasing why he is one of the top talents in the Southeastern Conference.

» Williams is one of eight underclassmen forwards in the country to average 10 points, four rebounds and 2.5 assists per game this season.

» In addition, Williams is one of just three players in the country with 30 assists, 20 blocks and 15 steals, joining Neemias Queta (Utah State) and Anthony Tarke (Coppin State).

» Williams made a statement in his first collegiate start against Saint Joseph's on Nov. 26 when he had 18 points and 11 rebounds, good for his first career double-double. Most recently, Williams set a career-high with 24 points on 7-of-14 from the floor, including 6-of-10 from 3, and added four rebounds and four assists.

# KENPOM.COM

Adj	usted Efficiency M	argin
Value	SEC	NCAA
+11.8	11th	70th
	sted Offensive Effi	
Value	SEC	NCAA
108.5	8th	69th
	sted Defensive Effi s allowed per 100 poss	
Value	SEC	NCAA
96.6	10th	78th

#### CAMBRIDGE EMERGING IN NEW ROLE

» When Sharife Cooper was cleared to play, the Tigers had a logjam at the guard position. All three of Devan Cambridge, Allen Flanigan and Jamal Johnson offered to give up their spot in the starting lineup in order to allow Cooper to run the show at point guard. Ultimately, Cambridge got the honor being a former AAU teammate of Cooper and has flourished in his new role as the team's sixth man.

» In three games off the bench, Cambridge has reached double figures in all three games en route to averaging 12.3 points per game. He's shooting 62.5 percent from the floor (15-of-24), including 42 percent from downtown (5-of-12). Cambridge reached double figures three times in the 11 games prior to Cooper's arrival and averaged 7.4 points per contest while shooting 31.8 percent from the field (28-of-88), including 26.2 percent from behind the arc (16-of-61).

#### JP IS A UNICORN

» On Dec. 4, Auburn freshman Justin Powell made history with his performance against South Alabama. Powell had 26 points on 7-of-9 from the floor, with all of his shots behind the arc, and nine assists.

#### CLASS OF THE SEC: MOST GRADUATES SINCE 2014

When it comes to graduating players, nobody in the SEC has done it better than head coach Bruce Pearl and Auburn. Since 2014, the Tigers have had 31 student-athletes walk across the graduation stage and earn their degrees, which is the highest number in the SEC. Pictured below is recent graduate Anfernee McLemore, who earned two degrees in his four seasons with the Tigers.



### AUBURN MEN'S BASKETBALL

» Powell's 26 points vs. South Alabama tied Eddie Johnson for the Auburn record for most points in a home debut by a freshman, which was later tied by teammate Sharife Cooper. Johnson had 26 points vs. Western Carolina 47 years to the day of Powell (Dec. 4, 1973).

» His nine assists and seven 3s vs. South Alabama were the most by a freshman in his home debut in program history. Sharife Cooper matched his mark of nine assists in his first home game vs. Alabama.

» Powell is one of just six freshman in the country since 2010 to have nine assists and seven 3s in a game, joining Trae Young (Oklahoma), Ky Bowman (Boston College), Shamorie Ponds (St. John's), Jordan Bohannon (Iowa) and Braden Norris (Oakland).

» He followed up that performance with 26 points and eight rebounds vs. Memphis, and was later awarded SEC Freshman of the Week.

» Powell became one of two freshman guards in the country to have an outing of 26 points and eight rebounds this season joining Robert Ford of Idaho State.

» In addition, Powell is the only player in the country to have performances of 25 or more points with eight rebounds and 25 or more points with nine assists this season.

» In his first 10 games in an Auburn jersey, freshman Justin Powell has attacked the glass as well as anyone in his position. Powell is fourth in the country in rebounds per game among freshman guards.

Player	Team	RPG
Rayshon Harrison	Presbyterian	7.2
Cade Cunningham	Oklahoma State	6.2
Kobe Williamson	Seattle	6.2
Justin Powell	Auburn	6.1
Moses Moody	Arkansas	5.9
Earl Timberlake	Miami (Fla.)	5.7
Brandon Stroud	Kennesaw State	5.6
Ryan Rollins	Toledo	5.5

#### GAMEDAY EXPERIENCE: AUBURN ARENA

Built at a cost of \$86 million, Auburn Arena seats 9,121 fans for basketball games. Auburn Arena replaced the old Beard-Eaves Memorial Coliseum as the home of Tiger basketball for the 2010-11 season. The furthest seat in Auburn Arena is just 43 feet away from the court. Two-thirds of the seats are less than 27 feet in elevation from courtside offering a home environment that is unrivaled.



# **NEW BLOODS VS. BLUE BLOODS**

							Conf.	Tourn.	
	<b>'17-18</b>	<b>'18-19</b>	<b>'19-20</b>	<b>'20-21</b>	Overall	Trophies	Titles	Titles	vs. AU
Auburn	26-8	30-10	25-6	8-6	89-30	4	1	1	-
Kentucky	26-11	30-7	25-6	4-8	85-32	4	1	1	3-4
Kansas	31-8	26-10	28-3	10-3	95-24	6	2	1	0-1
North Carolina	26-11	29-7	14-18	8-5	75-41	1	1	0	0-1
Duke	29-8	32-6	25-6	5-3	91-23	3	0	1	1-0
Michigan State	30-5	32-7	22-9	8-4	92-25	7	3	1	0-0
-						Trophies,	titles and	vs. AU sind	e 2017-18:

» Powell is the only Tiger to pull down at least at least four rebounds in each game played this season. He has led Auburn in rebounding a teambest four times this season, despite missing the past four games due to injury.

» Powell has also been getting it done while playing out of position. Recruited as an off-theball guard, the freshman has had to take the reins and be the team's top point guard through his first 10 collegiate games. He is third in the SEC averaging 4.7 assists per game and is near the top in games with at least five assists.

Player	Team Games v	v/ 5+ Ast
Sahvir Wheeler	Georgia	11
Javonte Smart	LSU	6
Justin Powell	Auburn	5
Scotty Pippen	Vanderbilt	5
Jalen Tate	Arkansas	5
Justin Kier	Georgia	4
Sharife Cooper	Auburn	3

#### PLENTY OF BALANCE

» Auburn has seven players averaging at least eight points per game, including five in double figures through 14 games this season.

» The Tigers are the only SEC team to have four or more players with multiple 20-point games on the season as Sharife Cooper, Allen Flanigan, Jamal Johnson and Justin Powell have each reached the benchmark twice so far this season. LSU and Mississippi State are next on the list with three players racking up multiple 20-point games.

#### **BLOCK PARTY**

» At Georgia, Auburn blocked 14 shots, the most by a DI team this season and an Auburn record for an SEC game, led by five blocks apiece from Jaylin Williams and Devan Cambridge, a career high for both players. It is the most blocks by a Tiger since Austin Wiley blocked five shots against Alabama on Feb. 12 last season. It is the first time two Tigers blocked at least five shots in a game since Rob Chubb and Willy Kouassi each blocked five shots against Nicholls State on Nov. 25, 2011.

» With its 14 blocks at Georgia, Auburn recorded double-digit blocks for the first time this season with 10 blocks against Alabama. It is the first time the Tigers have recorded double-digit blocks in consecutive games since blocking 12 shots against Arkansas-Pine Bluff on Dec. 30, 2013, and blocking 10 shots vs. Florida A&M on Jan. 4, 2014.

» The Tiges are second in the country in total blocks with 77 on the season. Auburn is 11th in the nation averaging of 5.5 rejections per game.

#### LET IT FLY

3s

22

21

» Auburn set a program record with 22 3-pointers vs. South Alabama in the first home game of the season on Dec. 4. The Tigers are third in the SEC and are 37th in the nation at 9.4 makes from downtown per game.

» As Coach Pearl has said, "As long as the 3 is worth more than the 2, we'll continue to take them." Below are all the games Auburn has hit at least 15 3-pointers as a team.

All-Time Games with 15+	- 3-Pointers
Opponent	Date
South Alabama	Dec. 4, 2020
Coastal Carolina	Dec. 15, 2016
LSU	Feb. 8, 2020
South Alabama	Nov. 6, 2018
Temple	Nov. 19, 2004
CSUN	Nov. 15, 2019
North Carolina	March 29, 2019
Arkansas	Feb. 20, 2019
Vanderbilt	Feb. 3, 2018
Northwestern State	Nov. 27, 2015
LSU	Feb. 9, 2019
Missouri	Jan. 30, 2019
Arkansas	Dec. 30, 2020
Tennessee	March 17, 2019
Saint Peter's	Nov. 28, 2018
Alabama	Feb. 4, 2017
Arkansas	Feb. 17, 2016
Nicholls State	Nov. 24, 2004
Arkansas	Jan. 6, 1996
West Florida	Dec. 12, 1994

# SEC STANDINGS (AS OF JAN. 18)

	SEC	Pct.	н	Α	Overall	Pct.	н	Α	Ν	Strk
Alabama	6-0	1.000	3-0	3-0	11-3	.786	6-1	3-0	2-2	W7
LSU	5-1	.833	4-0	1-1	10-2	.833	7-0	1-2	1-0	W4
Tennessee	4-1	.800	2-1	2-0	10-1	.909	8-1	2-0	0-0	W3
Mississippi State	4-2	.667	2-2	2-0	9-5	.643	7-2	2-0	0-3	W1
Kentucky	3-2	.600	1-1	2-1	4-8	.333	2-3	2-2	0-3	L2
Florida	3-3	.500	2-1	1-2	6-4	.600	3-1	1-3	2-0	L1
Missouri	2-2	.500	0-1	2-1	8-2	.800	4-1	3-1	1-0	W1
South Carolina	1-1	.500	1-0	0-1	3-3	.500	2-0	0-2	1-1	L1
Arkansas	2-4	.333	1-1	1-3	10-4	.714	9-1	1-3	0-0	L2
Auburn	2-4	.333	1-2	1-2	8-6	.571	5-2	1-3	2-1	W2
Texas A&M	2-4	.333	1-2	1-2	7-5	.583	6-2	1-2	0-1	L1
Georgia	1-4	.200	0-2	1-2	8-4	.667	7-2	1-2	0-0	W1
Ole Miss	1-4	.200	1-2	0-2	6-6	.500	5-3	1-3	0-0	L3
Vanderbilt	0-4	.000	0-2	0-2	4-6	.400	4-3	0-3	0-0	L4

» Auburn has the most games of 15 or more 3s since Coach Pearl took over prior to the 2014-15 season. The Tigers have 16 games of 15 or more 3s since 2014-15, while the rest of the league has 43 combined (as of games through Jan. 18).

Games with 15+ 3-Pointers Since 2014-15 Team Games Auburn 16 Florida 10 Alabama 8 Mississippi State 3 3 Missouri South Carolina 3 2 Arkansas 2 LSU Ole Miss 1 Tennessee 1 Texas A&M 1 Vanderbilt 1 Georgia/Kentucky 0

» Auburn has two players in the top 10 in the SEC in total 3-pointers made so far this season. Jamal Johnson is second the league with 30, while Allen Flanigan is fourth with 28.

» Auburn has finished either first or second in the SEC in 3-pointers made in five of six seasons under Pearl, including setting a conference record with 454 in 2018-19 en route to a run to the Final Four. Last season, Auburn finished third in the league with 8.1 makes from behind the arc.

#### **KNOCKING DOWN THE FREEBIES**

» Auburn has improved tremendously over the last few games in its free throw shooting. In the last five games, the Tigers are shooting 78.5 percent (73-of-93) from the free throw line.

» In the first nine games of 2020-21, Auburn shot just 60.7 percent (125-of-206) from the charity stripe.

#### YOUNG SQUAD GAINING EXPERIENCE

» In terms of experience, the 2020-21 Auburn Tigers are the youngest team in head coach Bruce Pearl's career. The team averages 0.75 years of experience, which ranks as the youngest team in the country to play a game this season.

» Auburn has 24 starts combined by freshmen this season, which is sixth in the country behind only Kentucky (39), Kansas State (31), North Carolina (29), Washington State (29) and Montana (25).

#### **ROAD WARRIORS**

» While Auburn has taken care of business at home, the Tigers have also shown their grit on the road. Auburn owns a 38-24 (.613) mark away from home since the 2017-18 season, which is near the top in the league. Listed below are the best records away from home since 2017-18 in the SEC.

Team	Record
Tennessee	34-21 (.618)
Auburn	38-24 (.613)
Kentucky	34-24 (.586)
Florida	31-29 (.517)
LSU	25-26 (.490)
Alabama	27-34 (.443)
Miss. State	23-30 (.434)
Arkansas	21-31 (.404)
Texas A&M	20-31 (.392)
Missouri	20-33 (.377)
S. Carolina	19-32 (.373)
Georgia	15-35 (.300)
Ole Miss	15-35 (.300)
Vanderbilt	3-40 (.070)
(	stadthus ush law 10)

(as of games completed through Jan. 18)

#### THE REPLACEMENTS

» Auburn is having to replace over 84 percent of its scoring from last season. That mark stands as the fifth-highest in the country.

Team	Pct. of Pts Lost
Kentucky	94.0%
Rider	87.6%
Radford	85.7%
South Alabama	84.9%
Auburn	84.1%
Arkansas	83.5%
Tulane	82.3%
Utah Valley	79.8%
Central Michigar	ח 79.4%
Georgia Souther	n 79.1%

» Auburn and Kentucky are the only two SEC programs to not return a player that averaged five or more points per game from a season ago.

» The Tigers have to replace the winningest class in program history as the 2020 seniors amassed 99 wins, besting the previous mark of 88 set by the 2001 seniors.

» The 2020 class also hold the most wins in a 3-year span with 81, most in a 2-year span with 56 and most in a single year with 30 in 2019.

# **OKORO MAKES HISTORY**

Dreams became reality for former Auburn star Isaac Okoro Wednesday night when he was chosen with the No. 5 overall selection in the 2020 NBA Draft by the Cleveland Cavaliers.

Okoro's selection is tied for the third-highest selection in program history behind only Chris Morris (No. 4, 1988) and Chuck Person (No. 4, 1986). Charles Barkley was also chosen No. 5 in the 1984 NBA Draft.

The Powder Springs, Ga. native became the first one-and-done player in program history.

Okoro was just the sixth player in Southeastern Conference history to be named All-SEC, All-Defensive and All-Freshman in the same season.

Following Okoro's No. 5 selection and Chuma Okeke's No. 16 pick in the 2019 NBA Draft, Auburn has produced back-to-back first round draft picks for the first time in program history.

Okoro averaged 12.9 points, 4.4 rebounds, two assists, 0.9 steals and 0.9 blocks in 31.5 minutes per game while starting 28 games as a first-year player in senior-laden lineup. The Tigers posted a 25-6 record during the 2019-20 campaign.

Okoro scored in double figures 20 times and was named the SEC Freshman of the Week twice, becoming just the fourth freshman in program history to earn the conference distinction two times in a season.

Okoro is the second Tiger to be drafted by the Cavaliers, joining Mike Mitchell, who was taken with the 15th selection of the 1978 NBA Draft. Along with Mitchell (1978-82), former lettermen Eddie Johnson (1985-86) and Wesley Person (1997-2002) all played for the Cavs.

# Auburn NBA Draft Facts

» Auburn and Florida State are the only two programs in the country to have consecutive first round picks that have improved their ranking by at least 30

> Isaac Okoro 40 to 5 = 35 Chuma Okeke 50 to 16 = 34

Mfiondu Kabengele 243 to 27 = 243 Devin Vassell 200 to 11 = 189

» Auburn is one of seven programs to have back-to-back first round picks in the last two drafts (Auburn, Florida State, Kentucky, North Carolina, USC, Vanderbilt, Washington)

» Auburn is one of four SEC programs to have top-16 picks in back-to-back drafts (Auburn (2019-20), Florida (2007-08), Kentucky (1996-97 & 2010-19) and Vanderbilt (2019-20))

### AUBURN MEN'S BASKETBALL

#### WHOLE LOTTA HEIGHT

» Auburn boasts the ninth-tallest team in the country, averaging 78.7 inches per player - nearly 6-foot-7.

» Auburn's average height of 78.7 inches on the 2020-21 roster is the tallest the Tigers have had over the last 15 seasons.

» Since 2007, Auburn has boasted an average height of 77 inches or more just four times: 77.1 in 2010-11, 77.9 in 2015-16, 77.3 in 2019-20 and 78.7 in 2020-21.

» Auburn's average height over the last 15 seasons is ranked in the middle of the pack nationally (160.5). The Tigers have had a roster in the top 100 in the country in terms of height just three times since 2007: 93rd in 2010-11, 48th in 2015-16 and ninth in 2020-21.

#### **TIGERS IN OVERTIME**

» With a 96-91 win in overtime vs. Saint Joseph's, Auburn is 58-53 in overtime games alltime, including a 9-0 mark since the start of the 2018-19 season and 2-0 against Saint Joseph's.

» The Tigers are 12-2 in overtime under head coach Bruce Pearl, including a perfect 5-0 last season.

» Auburn's 9-game winning streak in overtime is currently the second-longest active winning streak behind Florida State (10). The all-time national record for consecutive overtime victories is 11 by Louisville (1968-75), UMass (1991-96) and Virginia (1991-96). Temple (seven) and Kansas (six) are next in the country in terms of longest active winning streaks in overtime.

#### HOME COOKIN'

» Auburn Arena has become one of the toughest environments to play in the country. The Tigers are 51-6 (.895) at home over the last three-plus seasons. Listed below are the best records at home since 2017-18.

Team	Record
Gonzaga	56-1 (.982)
South Dakota State	48-1 (.980)
Houston	56-3 (.949)
Prairie View A&M	34-2 (.944)
New Mexico State	44-3 (.936)
Florida State	51-4 (.927)
Murray State	48-4 (.923)
Kansas	50-5 (.909)
Virginia	50-5 (.909)
Belmont	45-5 (.900)
Auburn	51-6 (.895)
NC Central	34-4 (.895)
Purdue	48-6 (.889)
Oregon	52-7 (.881)
Michigan	52-7 (.881)
(as of games completed t	hrough Jan. 17)

» The Tigers have been especially good at home against non-conference competition on The Plains under Coach Pearl as they boast a 44-3 mark, good for a winning percentage of .936. Below are the records for all 14 SEC teams and how they've fared since 2014-15.

Team	Record
Arkansas	58-3 (.951)
Auburn	44-3 (.936)
Georgia	49-4 (.925)
LSU	48-4 (.923)
Tennessee	46-4 (.920)
Kentucky	51-5 (.911)
Texas A&M	45-5 (.900)
Miss. State	47-6 (.887)
Alabama	38-5 (.884)
Missouri	39-9 (.813)
Vanderbilt	46-11 (.807)
S. Carolina	37-10 (.787)
Florida	28-8 (.778)
Ole Miss	38-12 (.760)
(as of games complet	ed through Jan. 17)

» Auburn has won 33 straight regular season non-conference home games and holds perfect records over the last five seasons. Auburn is the only team in the SEC without a blemish at home against non-league foes since 2016-17.

#### NBA DEBUTS: CHUMA OKEKE AND ISAAC OKORO

Former Auburn standouts Chuma Okeke and Isaac Okoro made their professional debuts as the 2020-21 NBA season officially tipped off on Nov. 23. Okeke and Okoro become the 24th and 25th players in program history to play in the NBA. The duo became the first pair of former Tigers to play in the same season since Marquis Daniels (Indiana) and Pat Burke (Phoenix) in 2006-07.



# DOUBLE-DOUBLES

**#WAREAGLE** 

# Devan Cambridge (1)

13 pts, 10 reb vs. Saint Joseph's (Nov. 25)

Sharife Cooper (1) 28 pts, 12 ast at Georgia (Jan. 13)

#### Allen Flanigan (1) 19 pts, 10 reb vs. Arkansas (Dec. 30)

#### Jaylin Williams (1)

18 pts, 11 reb vs. Saint Joseph's (Nov. 25)

» The Tigers' streak of 33 straight regular season non-conference home wins is tops in the SEC, leading Arkansas (20) and Georgia (18). The last time Auburn lost at home to a non-conference foe was Jan. 30, 2016 vs. Oklahoma State in the Big 12/SEC Challenge, 74-63.

#### WELCOME TO THE JUNGLE

» Known as one of the best homecourt environments in all of college basketball, Auburn has fed off of its consistently-packed crowds inside Auburn Arena, or as ESPN's Tom Hart has called it, "The Cathedral of Chaos."

» The Tigers finished the 2019-20 season at 16-1 at home, marking the most wins in Auburn Arena history and the second-most home wins ever in program history, trailing only the 18 by the 2008-09 team at Beard-Eaves-Memorial Coliseum.

» Auburn's 19-game home winning streak was snapped in the final home game of the season to Texas A&M, ending what was the eighth-longest active streak in the country.

» Listed below are the biggest home winning streaks in program history:

Streal	k Began	Ended
36	Jan. 26, 1957	Jan. 7, 1961
30	Mar. 11, 1998	Mar. 1, 2000
19	Feb. 20, 2019	Mar. 4, 2020
17	3rd game of 1926	15th game of 1927
15	Feb. 27, 1974	Jan. 10, 1976
13	Mar. 4, 2017	Feb. 7, 2018
12	Feb. 14, 2018	Jan. 19, 2019
10	Jan. 7, 1963	Feb. 3, 1964
10	Mar. 2, 2011	Jan. 11, 2012

» The Tigers own a 50-6 record at home since the beginning of the 2017-18 season.

#### TOP OF THE PACK

» Auburn is at the top of the SEC in terms of non-conference wins. The Tigers were the only team in the league to have won at least 10 non-conference regular season games from 2016-20. Auburn's 47 non-league victories from 2016-2020 are a school record in a 4-year span.

Team	<b>'16-17</b>	<b>'17-18</b>	<b>′18-19</b> ′	'19-20 '	20-21	Total
AU	11-2	12-1	11-2	13-0	6-2	53-7
AR	11-2	11-2	9-4	12-1	8-0	51-9
MS	9-3	12-1	12-1	9-4	5-3	47-12
UT	8-5	10-2	12-1	8-5	6-0	44-13
GA	9-4	9-3	9-4	10-3	7-0	44-14
UK	10-3	11-2	11-2	10-3	1-6	43-16

#### **#WAREAGLE**

### AUBURN MEN'S BASKETBALL

LS	8-4	9-3	10-3	9-4	5-1 41-15	
OM	9-4	7-6	10-3	9-4	5-1 40-18	
UA	7-5	9-4	9-4	8-5	5-3 39-20	
UF	10-3	9-4	8-5	8-5	3-1 38-18	
MU	5-7	10-3	9-3	8-5	6-0 38-18	
AM	8-4	11-2	7-5	6-6	5-1 37-18	
VU	7-6	6-7	9-4	8-5	4-2 34-24	
SC	10-3	9-4	5-8	8-5	1-2 33-22	

» The Tigers have earned wins vs. notable opponents in Arizona, Dayton (twice), Davidson, Iowa State, Memphis, Middle Tennessee, Murray State (twice), NC State, Oklahoma, TCU, Texas Tech, UConn (twice), Washington and Xavier (twice).

#### CLASS OF THE SEC

» In the last three seasons, no team in the SEC has won more than Auburn as the Tigers are one of just three programs to amass 70 wins. Listed below are the records of all 14 SEC teams from the 2017-18 season until now.

Team Auburn	ʻ17-18 26-8	'18-19 30-10	′19-20 25-6	Total 81-24
Kentucky	26-11	30-7	25-6	81-24
Tennessee	26-9	31-6	17-14	74-29
Miss. State	25-12	23-11	20-11	68-34
LSU	18-15	28-7	21-10	67-32
Arkansas	23-12	18-16	20-12	61-40
Florida	21-13	20-16	19-12	60-41
Alabama	20-16	18-16	16-15	54-47
Texas A&M	22-13	14-18	16-14	52-45
S. Carolina	17-16	16-16	18-13	51-45
Missouri	20-13	15-17	15-16	50-46
Ole Miss	12-20	20-13	15-17	47-50
Georgia	18-15	11-21	16-16	45-52
Vanderbilt	12-20	9-23	11-21	32-64

#### ONE OF THE NATION'S BEST

» Auburn has won at the 12th-best rate in all of college basketball over the last three seasons.

Team	<b>'17-18</b>	<b>′18-19</b>	<b>′19-20</b>	Total Pct.
Gonzaga	32-5	33-4	31-2	96-11 .897
Virginia	31-3	35-3	23-7	89-13 .873
NMSU	28-6	30-5	25-6	83-17 .830
Duke	29-8	32-6	25-6	86-20 .811
Houston	27-8	33-4	23-8	83-20 .806
Villanova	36-4	26-10	24-7	86-21.804
Kansas	31-8	26-10	28-3	85-21 .802
Michigan St.	30-5	32-7	22-9	84-21.800
Murray State	26-6	28-5	23-9	77-20 .794
Vermont	27-8	27-7	26-7	80-22 .784
Cincinnati	31-5	28-7	20-10	79-22 .782
Auburn	26-8	30-10	25-6	81-24 .771
Kentucky	26-11	30-7	25-6	81-24 .771
UNCG	27-8	29-7	23-9	79-24 .767
Buffalo	27-9	32-4	20-12	79-25 .760

#### **ANOTHER 20-WIN SEASON**

» The Tigers have recorded three straight 20-win seasons for the second time all-time after first accomplishing the feat from 1983-84 to 1985-86. After a win against LSU last year, Auburn secured its third consecutive 21-win season, a first in program history for the Tigers.

» Bruce Pearl joins Cliff Ellis and Sonny Smith as the only head coaches to lead Auburn to three 20-win seasons.

» In the 25 seasons that Bruce Pearl has been a head coach, including the 2019-20 campaign, his teams have amassed 20 20-win seasons. In simple math, Coach Pearl has won at least 20 games in a season in 80 percent of his seasons as the head coach.

#### STABILITY ON THE BENCH

» Auburn head coach Bruce Pearl is in his seventh season on the bench for the Tigers. He currently sits as the third-longest-tenured coach in the league behind only Kentucky's John Calipari (12) and South Carolina's Frank Martin (nine).

» Pearl has won six titles in 12 full seasons in the SEC, which includes three division titles, two regular season championships and one league tournament crown.

» Since 2014-15, there have been 13 coaching changes among the 14 programs in the SEC. Only Auburn, Kentucky and South Carolina have kept the same head coach in the SEC.

» In the six seasons Pearl was at Tennessee (2005-11), there were nine coaching changes among the 12 teams in the SEC. Only Florida, Mississippi State, Tennessee and Vanderbilt had the same head coach from 2005-11.

#### **PEARL APPROACHING 600**

» Auburn head coach Bruce Pearl is just a few wins away from reaching 600 career wins. Pearl is 67th on the all-times wins list among Division I head coaches and is 21st among active head coaches.

#### By Victories (All-Time)

61.	Jay Wright	1994-P_	602
	Bob McKillop	1989-P_	602
63.	Slats Gill	1928-64 _	599
64.	Tom Davis	1977-2007 _	598
65.	Abe Lemons	1955-76_	597
66.	John Thompson	1972-99 _	596
67.	Bruce Pearl	1992-P _	595
68.	Guy Lewis	1956-86	592
69.	Joe Hutton	1931-65	591

#### By Victories (Active)

18.	Mark Few	1999-P	613
19.	Jay Wright	1994-P	602
	Bob McKillop	1989-P	602
21.	Bruce Pearl	1992-P	595
<b>21.</b> 22.	Bruce Pearl	<u></u> 1992-Р	<b> 595</b> 582

» Pearl became the sixth-fastest coach in NCAA history to reach 100 career wins (118 games), third-fastest to reach 200 career wins (240 games) and tied for the seventh-fastest to 300 career wins (382 games).

#### PEARL RISING IN SEC RECORD BOOK

» Through his tenures as head coach at two SEC schools - Auburn and Tennessee - Bruce Pearl has won a ton of games. Below is where he stands in the SEC coaching ranks all-time:

#### By Victories (SEC Schools Only)

11.	Rick Stansbury	MS	293
12.	Ray Mears	UT	278
	Roy Skinner	VU	278
	Bruce Pearl	AU/UT	278
15.	Wimp Sanderson	UA	265
	John Mauer	UK/UT/UF	265

### 2020-21 TEAM LEADERS

<b>Led Auburn in Scoring</b> Allen Flanigan Jamal Johnson Jaylin Williams Sharife Cooper Justin Powell	<b>Overall</b> 4 3 2 2	<b>SEC</b> 1 2 1 2 0
<b>Led Auburn in Rebounds</b> Justin Powell Allen Flanigan JT Thor Dylan Cardwell Jaylin Williams Devan Cambridge Chris Moore	Overall 4 3 3 3 3 1 1	SEC 0 3 2 1 0 1 0
<b>Led Auburn in Assists</b> Justin Powell Sharife Cooper Allen Flanigan Jaylin Williams Dylan Cardwell	<b>Overall</b> 6 3 3 3 1	<b>SEC</b> 1 3 1 1 0
<b>Led Auburn in Steals</b> Devan Cambridge Jaylin Williams JT Thor Justin Powell Babatunde Akingbola Allen Flanigan Dylan Cardwell Sharife Cooper Jamal Johnson Chris Moore	Overall 4 3 3 3 2 2 1 1 1 1	<b>SEC</b> 2 2 1 0 2 1 1 1 0
<b>Led Auburn in Blocks</b> Jaylin Williams Babtunde Akingbola JT Thor Dylan Cardwell Allen Flanigan Devan Cambridge Javon Franklin Jamal Johnson Chris Moore	Overall 7 5 3 2 1 1 1 1 1 1	<b>SEC</b> 2 3 1 0 1 1 1 1 0
<b>Led Auburn in FT Made</b> Allen Flanigan Justin Powell Sharife Cooper Jamal Johnson Jaylin Williams Babatunde Akingbola JT Thor	<b>Overall</b> 6 3 2 2 2 1 1	<b>SEC</b> 2 0 2 1 1 0 0

# **STAT RANKINGS**

	Value	SEC	NCAA
Winning Pct.		10th	151st
Scoring Offense	76.4	7th	95th
Scoring Defense	72.9	13th	236th
Scoring Margin	+3.5	10th	160th
Field Goal Pct	451	6th	138th
Field Goal Pct. Def.	431	10th	185th
3-pt. FG Per Game		3rd	37th
3-pt. FG Pct	328	9th	212th
3-pt. FG Pct. Def			
Free Throw Pct.	662	11th	263rd
Free Throw Made_	198	4th	49th
Free Throws Att	299	3rd	34th
Rebounds	38.7	6th	76th
Rebound Margin	+3.9	7th	95th
Off. Rebounds	12.3	8th	52nd
Def. Rebounds	26.4	7th	138th
Assists	15.4	3rd	73rd
Assist/Turnover	0.89	9th	231st
Turnover Margin	2.1	11th	_265th
Turnovers Forced	15.1	9th	93rd
Blocks	5.5	3rd	11th
Steals	7.2	9th	112th

### INDIVIDUAL

#### **3-Point FG Attempts**

Jamal Johnson	87	2nd	47th
Devan Cambridge	73	6th	123rd
Allen Flanigan	72	7th	132nd

#### 3-Point FG Per Game

Jamal Johnson	_ 2.1 _	7th	_199th
Allen Flanigan		11th	_236th
<b>Blocks Per Game</b> Jaylin Williams Babatunde Akingbola	_ 1.4 _	7th 13th	_100th _199th

#### **Total 3-Point FG Made**

Jamal Johnson	30	2nd	77th
Allen Flanigan	28	4th	114th
Devan Cambridg	e21	13th	291st

#### **Total Assists**

Justin Powell	47	5th_	128th
Allen Flanigan _	40	9th_	235th

#### Total Blocks

Jaylin Williams	_20 _	6th	55th
Babatunde Akingbola	_15 _	9th	_105th
JT Thor	_12 _	15th	_169th
Dylan Cardwell	11	16th	200th

#### **Total Minutes**

Allen Flanigan 420:36 4th 153rd

```
Total Points
```

Allen Flanigan	200	8th	124th

# WINS/LOSSES

Category	Wins	Losses
Scoring Offense	80.6	70.7
Scoring Defense	67.0	80.7
Scoring Margin	+13.6	-10.0
Field Goal Pct.	.483	.408
Field Goal Pct. Def.	.414	.452
3-pt. FG Per Game	8.6	10.3
3-pt. FG Pct.	.325	.330
3-pt. FG Pct. Def.	.294	.308
Free Throw Pct.	.656	.673
Free Throws Made	15.8	12.0
Opp. Free Throws Made	12.4	15.7
Rebounds	40.3	36.7
Rebound Margin	+8.1	-1.8
Off. Rebounds	13.0	11.3
Def. Rebounds	27.3	25.3
Assists	15.9	14.7
Assist/Turnover	1.0	0.8
Turnover Margin	-0.9	-3.7
Turnovers Forced	15.3	15.0
Steals	6.6	8.0
Blocks	5.6	5.3

# **CURRENT STREAKS**

Dec. 28

Jan. 4

Jan. 11

Jan. 18

Overall	Won 2
vs. Unranked	Won 2
vs. Ranked	
Home	Won 1
vs. SEC	Won 1
vs. Non-SEC	
vs. Ranked	Won 3
vs. Unranked	
Road	Won 1
vs. SEC	Won 1
vs. Non-SEC	Lost 1
vs. Ranked	
vs. Unranked	
Neutral	Won 1
vs. Ranked	Lost 2
vs. Unranked	Won 13

#### **CONSECUTIVE GAMES WITH A 3-POINTER**

Devan Cambridge	3
Allen Flanigan	3

#### **CONSECUTIVE GAMES WITH 10+ POINTS**

Devan Cambridge	3
Sharife Cooper	3
Allen Flanigan	3

#### **AUBURN IN THE RANKINGS** Date AP Coaches NET Preseason RV -Nov. 30 -Dec. 7 -\_ -Dec. 14 --Dec. 21 \_

\_

-

76

90

78

	AP F	POLL
° - I I		-

Rank	School	Record	Points
1	* Gonzaga (62)	14-0	1,598
2	* Baylor (2)	12-0	1,538
3	Villanova	8-1	1,445
4	lowa	12-2	1,420
5	Texas	11-2	1,289
6	* Tennessee	10-1	1,242
7	Michigan	11-1	1,197
8	Houston	11-1	1,155
9	Kansas	10-3	1,072
10	Wisconsin	11-3	939
11	Creighton	10-3	833
12	Texas Tech	11-4	792
13	Virginia	9-2	778
14	West Virginia	9-4	732
15	Ohio State	11-3	631
16	Virginia Tech	11-2	536
17	Minnesota	11-4	507
18	* Alabama	11-3	487
19	* Missouri	8-2	462
20	Clemson	9-2	354
21	Oregon	9-2	235
22	Illinois	9-5	232
23	UConn	7-1	209
24	UCLA	11-2	195
25	Saint Louis	7-1	172

Others receiving votes: Louisville 155, Colorado 148, Oklahoma State 119, Florida State 112, USC 74, Duke 43, Drake 42, \*LSU 20, Boise State 15, Xavier 7, Belmont 5, Michigan State 3, Winthrop 3, Toledo 2, Utah State 1, Purdue 1

\* - Auburn opponent

# USA TODAY COACHES POLL

Rank	School	Record	Points
1	* Gonzaga (28)	14-0	772
2	* Baylor (3)	12-0	747
3	Villanova	8-1	708
4	lowa	12-2	659
5	Texas	11-2	612
6	* Tennessee	10-1	598
7	Michigan	11-1	587
8	Houston	11-1	550
9	Kansas	10-3	490
10	Wisconsin	11-3	424
11	Creighton	10-3	372
12	Virginia	9-2	362
13	Texas Tech	11-4	327
14	Virginia Tech	11-2	274
15	West Virginia	9-4	272
16	* Alabama	11-3	264
17	Minnesota	11-4	257
18	Ohio State	11-3	234
19	* Missouri	8-2	228
20	UCLA	11-2	210
21	Oregon	9-2	189
22	Clemson	9-2	154
23	Colorado	11-3	111
24	Illinois	9-5	110
25	Florida State	7-2	85

Others receiving votes: Louisville 84, UConn 82, Saint Louis 66, USC 58, Oklahoma State 53, Duke 36, Boise State 28, Drake 20, Xavier 16, \*LSU 14, Richmond 9, Michigan State 4, San Diego State 3, Toledo 2, Belmont 2, Tulsa 1, Rutgers 1

i.

# AUBURN'S RECORD

Overall	8-6
Home	5-2
Away	
Neutral	2-1 2-4
Conference Home	
Away	
Non-Conference	6-2
Home	4-0
Away	0-1
Neutral Overtime	1 0
Ranked opponents	
Unranked opponents	01
Wearing white uniforms	6-2
Wearing navy uniforms	1-2
Wearing orange uniforms	
Leading at half	5-0 3-6
Trailing at half Tied at half	3-0
Leading with 5:00 remaining in second half	
Trailing with 5:00 remaining in second half	0-5
Tied with 5:00 remaining in second half	
Has more rebounds than opponent	7-2
Has fewer rebounds than opponent	
Same rebounds as opponent Commits more turnovers than opponent	
Causes more turnovers than opponent	
Same turnovers as opponent	1-0
Has more FT attempts than opponent	5-1
Has fewer FT attempts than opponent	3-5
Same FT attempts as opponent	0-0
Shoots 40% or better from field Shoots less than 40% from field	7-3
Opponent shoots 40% or better from field	1=5
Opponent shoots less than 40% from field	
Shoots better than opponent	5-2
Opponent shoots better	3-4
Same FG percentage	0-0
Auburn bench outscores opponent's bench Opponent's bench outscores Auburn bench	
Same points off the bench	
Auburn scores 100 or more	
Auburn scores between 90-99	3-1
Auburn scores between 80-89	1-1
Auburn scores between 70-79	2-0
Auburn scores between 60-69	2-3
Auburn scores less than 60 Opponent scores 100 or more	0-0
Opponent scores between 90-99	1-3
Opponent scores between 80-89	1-0
Opponent scores between 70-79	2-1
Opponent scores between 60-69	1-2
Opponent scores less than 60	3-0 0-0
On Sunday On Monday	
On Tuesday	0 1
On Wednesday	1-2
On Thursday	1-0
On Friday	1-1
On Saturday	3-2
In November In December	1-2 5-1
In January	
In February	0-0
In March	0-0
In April	0-0
Five-plus players score in double-figures	
Four players score in double figures Three players score in double figures	0-2 /_1_1
Two players score in double figures	
One player scores in double figures	0-1

# MISCELLANEOUS STATISTICS

Largest margin of victory Smallest margin of victory Largest margin of defeat Smallest margin of defeat Biggest rebound margin	
Biggest rebound deficit Average margin of victory/de Largest halftime lead Largest halftime lead blown	12, vs. #1 Gonzaga (11/27/20) feat+13.6/-10.0 33, vs. Troy (12/19/20)
Largest halftime deficit Largest halftime deficit overo Largest overall lead Largest overall lead blown Largest overall deficit Largest deficit overcome to w	38, vs. Troy (2H) (12/19/20) 4 vs. Alabama (2H) (1/9/21) 30, vs. #1 Gonzaga (2H) (11/27/20)

# TEAM EXTREMES

Marstan sinta a survel	0(
Most points scored	96, vs. Saint Joseph's (11/26/20)
Fewest points scored	55, at UCF (11/30/20)
Most rebounds	
Fewest rebounds	30, at Texas A&M (1/2/21)
Most assists	24, vs. South Alabama (12/4/20)
Fewest assists	
Most turnovers	22, at UCF (11/30/20)
	9, vs. Texas Southern (12/15/20)
Most steals	11, at Georgia (1/13/21)
Fewest steals	3, vs. Appalachian State (12/22/20)
	14, at Georgia (1/13/21)
	2 at Ole Miss (1/6/21)
	571 (28-49), vs. Troy (12/19/20)
Worst shooting percentage	323 (20-62), at UCF (11/30/20)
Best 3-pt. percentage	537 (22-41), vs. South Alabama (12/4/20)
Worst 3-pt. percentage	174 (4-23), vs. Texas Southern (12/15/20)
Best FT percentage	857 (24-28), vs. Alabama (1/9/21)
Worst FT percentage	364 (8-22), at UCF (11/30/20)
	47, vs. South Alabama (12/4/20)
Fewest points (1st half)	21 (2x), last vs. Kentucky (1/16/21)
	54 vs. Alabama (1/9/21)
	32, vs. #1 Gonzaga (11/27/20)
	12, vs. Saint Joseph's (11/26/20)
	12, vs. Saint Joseph's (11/26/20)
	, , ,

# STARTING LINEUPS

# Record when starting lineup is:

Cambridge, Flanigan, Jones, Thor, Williams	1-2
Cambridge, Flanigan, Johnson, Thor, Williams	0-1
Cambridge, Flanigan, Powell, Thor, Williams	5-2
Cooper, Flanigan, Johnson, Thor, Williams	2-1

# Record when starts (Career):

Devan Cambridge	6-5 (6-5)
Sharife Cooper	2-1 (2-1)
Allen Flanigan	8-6 (9-8)
Jamal Johnson	2-2 (2-2)
Justin Powell	5-2 (5-2)
JT Thor	8-6 (8-6)
Jaylin Williams	8-6 (8-6)

i

# AUBURN INDIVIDUAL GAME HIGHS

Deinte	29 Sharifa Cappar at Capraia (1/12/21)
	28, Sharife Cooper at Georgia (1/13/21) 26, Sharife Cooper vs. Alabama (1/9/21)
	26 Justin Dowelly's Memphis (12/12/20)
	26, Justin Powell vs. South Alabama (12/4/20)
	9, Sharife Cooper at Georgia (1/13/21)
	9, Justin Powell vs. Memphis (12/12/20)
Field Goal Att	
	19, Sharife Cooper vs. Alabama (1/9/21)
FG Pct 1000 (3-3)	(2x), last Dylan Cardwell, JT Thor at Georgia (1/13/21)
	7, Justin Powell vs. South Alabama (12/4/20)
	$_$ 6, Jaylin Williams at Ole Miss (1/6/21)
3-Point EG Att	14, Jamal Johnson at Texas A&M (1/2/21)
	12, Jamal Johnson at UCF (11/30/20)
3-Pt EG Pct 83	3 (5-6), Devan Cambridge vs. Arkansas (12/30/20)
	10, Sharife Cooper at Georgia (1/13/21)
	9, Sharife Cooper vs. Alabama (1/9/21)
	12, Sharife Cooper at Georgia (1/13/21)
	10, Sharife Cooper vs. Kentucky (1/16/21)
	10 Charifa Caanarus Alahama (1/0/21)
FT Pct.	10, Sharife Cooper vs. Alabama (1/9/21) _1.000 (8-8), Allen Flanigan vs. Kentucky (1/16/21)
	1.000 (7-7), JT Thor vs. #1 Gonzaga (11/27/20)
Rebounds	11, Jaylin Williams vs. Saint Joseph's (11/26/20)
	12, Sharife Cooper at Georgia (1/13/21)
	9, Justin Powell vs. Arkansas (12/30/20)
	9, Justin Powell vs. South Alabama (12/4/20)
Steals3 (8x), last Devi	an Cambridge, Dylan Cardwell at Georgia (1/13/21)
Blocked Shots	5, Devan Cambridge at Georgia (1/13/21)
	5, Jaylin Williams at Georgia (1/13/21)
Turnovers	8, Allen Flanigan at Ole Miss (1/6/21)
Fouls	5, JT Thor vs. Saint Joseph's (11/26/20) 37, Jaylin Williams vs. Saint Joseph's (11/26/20)
Minutes	37, Jaylin Williams vs. Saint Joseph's (11/26/20)

# **OPPONENT INDIVIDUAL GAME HIGHS**

Points	_29, Michael Flowers vs. South Alabama (12/4/20) 28, Drew Timme vs. #1 Gonzaga (11/27/20)
Field Goals Made	28, Taylor Funk vs. Saint Joseph's (11/26/20) 11, Michael Flowers vs. South Alabama (12/4/20) 11, Drew Timme vs. #1 Gonzaga (11/27/20)
Field Goal Att.	11, Taylor Funk vs. Saint Joseph's (11/26/20) _20, Michael Flowers vs. South Alabama (12/4/20) _20, Ryan Daly vs. Saint Joseph's (11/26/20)
FG Pct	.833 (5-6), Khadim Sy at Ole Miss (1/6/21)
	4 (5x), last Joshua Primo vs. Alabama (1/9/21)
3-Point FG Att9 (3x)	), last Kayo Goncalves vs. South Alabama (12/4/20)
3-Pt FG Pct.	1.000 (3-3), Khadim Sy at Ole Miss (1/6/21)
Free Throws Made	8, Joshua Primo vs. Alabama (1/9/21)
	13, Toumani Camara at Georgia (1/13/21)
FT Pct	1.000 (8-8), Joshua Primo vs. Alabama (1/9/21)
Rebounds	14, Moussa Cisse vs. Memphis (12/12/20)
Assists	10, Devontae Shuler at Ole Miss (1/6/21)
Steals	5, Herbert Jones vs. Alabama (1/9/21)
	2 (6x), last Isaiah Jackson vs. Kentucky (1/16/21)
Turnovers	6, John Walker III vs. Texas Southern (12/15/20)
Fouls	5 (8x), last Keion Brooks Jr. vs. Kentucky (1/16/21)
	42, Ryan Daly vs. Saint Joseph's (11/26/20)

# THE LAST TIME - TEAM

Defeated a ranked team at homevs. #18 LSU (2/8/20)
Defeated a ranked team on the roadat #23 Tennessee (1/2/18)
Defeated a ranked team at a neutral sitevs. #7 Kentucky (3/31/19)
Defeated a top-10 team at homevs. #5 Tennessee (3/9/19)
Defeated a top-10 team on the roadat #8 Arkansas (1/23/93)
Defeated a top-10 team at a neutral sitevs. #7 Kentucky (3/31/19)
Won in overtimevs. Saint Joseph's, 96-91 (OT) (11/26/20)
Lost in overtimevs. Missouri (SECT), 86-83 (OT) (3/8/17)
Won in double overtimeat Ole Miss, 83-82 (2OT) (1/28/20)
Lost in double overtimeat Arkansas, 88-80 (2OT) (1/16/13)
Played back-to-back overtime gamesat Arkansas, W 79-76 (OT) (2/5/20)
vs. LSU, W 91-90 (OT) (2/8/20)
vs. Alabama, W 95-91 (OT) (2/12/20)
Played in three straight overtime games _at Arkansas, W 79-76 (OT) (2/5/20)
vs. LSU, W 91-90 (OT) (2/8/20)
vs. Alabama, W 95-91 (OT) (2/12/20)
Played at least three overtimesvs. Georgia (SECT) (4OT) (3/1/79)
Shot 70% for a half75.0% (18-24) vs. Troy (1st) (12/19/20)
Shot 70% for a half (SEC)72.7% (16-22) at Ole Miss (2/22/03)
Shot 60% for a game61.8% (42-68) vs. Winthrop (11/24/17)
Shot 60% for a game (SEC) 61.1% (33-54) at Arkansas (2/17/16)
Shot less than 30% for game25.8% (17-66) vs. Clemson (3/18/18)
Shot 100% from the FT line 100% (6-6) vs. Long Beach State (12/23/11)
Shot 60% from 3-point line65.4% (17-26) vs. Vanderbilt (2/3/18)
Shot less than 30% in half24.2% (8-33) at Kentucky (1st) (1/16/21)
Shot less than 20% in half 18.2% (6-33) vs. Clemson (1st) (3/18/18)
Shot less than 10% in a half 8.3% (2-24) vs. LSU (1st) (1/8/11)
Attempted 50 free throws52 vs. Vanderbilt (2/6/54)
Attempted 40 free throws 43 vs. Saint Joseph's (11/26/20)
Attempted 30 free throws in half 30 at Missouri (2nd) (2/15/20)
Made 30 free throws33 vs. Kentucky (2/1/20)
Made 30 free throws (SEC)33 vs. Kentucky (2/1/20)
Made at least 10 3-point field goals10 at Ole Miss (1/6/21)
Made at least 15 3-point field goals 15 vs. Arkansas (12/30/20)
Failed to make 3-point field goalvs. Kentucky (0-15) (1/19/13)
Had at least 50 rebounds56 vs. Saint Joseph's (11/26/20)
Had less than 20 rebounds17 vs. Florida (3/16/19)
Had at least 25 assists27 vs. CSUN (11/15/19)
Had at least 20 assists24 vs. South Alabama (12/4/20)
Had at least 15 steals18 vs. Tennessee (2/22/20)
Had at least 10 blocks14 at Georgia (1/13/21)
Had at least 15 blocks17 vs. Nicholls State (11/25/11)
Had at least 25 lead changes 27 at Arkansas (1/16/13)
Scored 50 points in a half50 at Georgia (2nd) (1/13/21)
Scored 50 points in a half (SEC) 50 at Georgia (2nd) (1/13/21)
Scored 60 points in a half 66 vs. CSUN (1st) (11/15/19)
Scored 60 points in a half (SEC) 64 at Tennessee (2nd) (2/15/06)
Scored 70 points in a half72 vs. Northwestern State (2nd) (11/27/15)
Scored 100 points 116 vs. CSUN (11/15/19)
Scored 100 points (SEC)102 vs. Alabama (2/13/99)
Scored under 20 points in 1st half 19 vs. Clemson (3/18/18)
Scored under 20 points in 2nd half14 vs. Tulsa (11/24/14)
Scored under 10 points in a half6 vs. LSU (1st) (1/8/11)
Scored 35 or under points in a game 35 vs. Tulsa (11/24/14)
Scored under 50 points in game45 at Tennessee (2/9/16)
Scored under 50 points in game (SEC)45 at Tennessee (2/9/16)
, (11)

# THE LAST TIME - INDIVIDUAL

Scored at least 30 points	Samir Doughty (32) at Tennessee (3/7/20)
Scored at least 30 points	Jarnin Douginty (32) at remessee (37/20) Toney Douglas (38) vs. Nicholls State (11/24/04)
Scored at least 40 points	
Had two players with at least 20 points	Wesley Person (44) vs. UAB (12/16/93) Austin Wiley (22), J'Von McCormick (21) at Missouri (2/15/20) Samir Doughty (26), J'Von McCormick (23), Devan Cambridge (21) vs. LSU (2/8/20)
Had two players with at least 20 points	Austill Wiley (22), 5 Volt McCormick (21) at Missoull (2/15/20)
Had two players with 25 points	
Had two players with 25 points (SEC)	Bryce Brown (26), Jared Harper (25) vs. Xavier (OT) (11/19/18) Chris Danson (20), KT Harroll (26), vs. Micsiering State (2/14/14)
Flad two players with 25 points (SEC)	Chris Denson (30), KT Harrell (26) vs. Mississippi State (2/14/14)
Scored 20 points in a nan	Sharife Cooper (20, 2nd) at Georgia (1/13/21)
Scored 20 points in 1st half	Bryce Brown (20) at Texas A&M (1/16/19)
Scored 20 points in 2nd half	
Scored 25 points in a half	Bryce Brown (25, 2nd) vs. Kentucky (1/19/19)
	Sharife Cooper (26) vs. Alabama (1/9/21); (28) at Georgia (1/13/21)
A player had back-to-back 20-point SEC games	Sharife Cooper (26) vs. Alabama (1/9/21); (28) at Georgia (1/13/21)
A player had back-to-back 25-point SEC games	Sharife Cooper (26) vs. Alabama (1/9/21); (28) at Georgia (1/13/21)
A player had three straight 25-point SEC games	Chris Denson (29) at LSU (2/8/14); (26) vs. Kentucky (2/12/14); (30) vs. Mississippi State (2/15/14)
	(26) vs. Kentucky (2/12/14); (30) vs. Mississippi State (2/15/14)
A player had four straight 25-point SEC games	Chris Denson (25) at South Carolina (2/5/14); (29) at LSU (2/8/14);
	(26) vs. Kentucky (2/12/14); (30) vs. Mississippi State (2/15/14)
A player had five straight 25-point SEC games	Keenan Carpenter (44) vs. LSU (1/8/89); (28) vs. Mississippi State (2/11/89);
	(33) at Florida (2/15/89); (32) at Ole Miss (2/18/89); (29) vs. Kentucky (2/20/89)
A player had back-to-back 20-point games off the bench	Jamal Johnson (21) at Arkansas (12/30/20); (20) at Texas A&M (1/2/21)
Zero players scored in double figures	at Vanderbilt (1/7/12) Jamal Johnson (18) at UCF (11/30/20)
Only one player scored in double figures	Jamal Johnson (18) at UCF (11/30/20)
Five players scored in double figures	Sharife Cooper (28), Devan Cambridge (14), Allen Flanigan (11),
	JT Thor (11), Jaylin Williams (11), Jamal Johnson (10) at Georgia (1/13/21)
Five players scored in double figures (SEC)	Sharife Cooper (28), Devan Cambridge (14), Allen Flanigan (11),
	JT Thor (11), Jaylin Williams (11), Jamal Johnson (10) at Georgia (1/13/21)
All five starters scored in double figures	Sharife Cooper (28), Allen Flanigan (11),
	JT Thor (11), Jaylin Williams (11), Jamal Johnson (10) at Georgia (1/13/21)
Six players scored in double figures	Sharife Cooper (28), Devan Cambridge (14), Allen Flanigan (11),
	Sharife Cooper (28), Devan Cambridge (14), Allen Flanigan (11), JT Thor (11), Jaylin Williams (11), Jamal Johnson (10) at Georgia (1/13/21)
Six players scored in double lightes (SEC)	Shame Cooper (20), Devan Cambridge (14), Alien Plangan (11),
	JT Thor (11), Jaylin Williams (11), Jamal Johnson (10) at Georgia (1/13/21)
Had at least 15 rebounds	Austin Wiley (17) vs. Alabama (2/12/20)
Had at least 15 rebounds (SEC)	Austin Wiley (17) vs. Alabama (2/12/20)
Had at least 20 rebounds	Kelvin Ardister (20) vs. Tennessee (1/4/89)
Had at least 25 rebounds	Rex Frederick (25) at Ole Miss (1/6/58)
Had at least 20 pts & 20 reb	Kelvin Ardister (22 pts, 20 reb) vs. Tennessee (1/4/89)
Had two players with at least 10 rebounds	Kelvin Ardister (22 pts, 20 reb) vs. Tennessee (1/4/89) Jaylin Williams (11) and Devan Cambridge (10) vs. Saint Joseph's (11/26/20) Korvotney Barber (13), Quantez Robertson (10), Lucas Hargrove (10) at Virginia (12/20/08)
Had at least three players with 10 rebounds	Korvotney Barber (13), Quantez Robertson (10), Lucas Hargrove (10) at Virginia (12/20/08)
Had a double-double	Sharife Cooper (28 pts, 12 ast) at Georgia (1/13/21)
Had two straight double-doubles	Austin Wiley (15 pts, 11 reb) vs. Ole Miss (2/25/20); (10 pts, 12 reb) at Kentucky (2/29/20)
Had three straight double-doubles	Austin Wiley (10 pts, 13 reb) vs. LSU (2/8/20);
	(18 pts, 17 reb) vs. Alabama (2/12/20); (22 pts, 10 reb) at Missouri (2/15/20)
Had four straight double-doublesCinme	on Bowers (19 pts, 19 reb) vs. Middle Tennessee (12/12/20); (22 pts, 10 reb) vs. Mercer (12/15/15);
	(12 pts, 11 reb) at Xavier (12/19/15); (12 pts, 12 reb) vs. New Mexico (12/22/15)
Had five straight double-doubles	Jeff Moore (26 pts, 11 reb) vs. Ole Miss (3/2/88); (20 pts, 11 reb) at LSU (3/5/88);
(22 pts, 11 reb) vs	Georgia (3/11/88); (13 pts, 13 reb) vs. Bradley (3/17/88); (22 pts, 11 reb) vs. Oklahoma (3/19/88)
Had two players with a double-double De	evan Cambridge (13 pts. 10 reb) and Javlin Williams (18 pts. 11 reb) vs. Saint Joseph's (11/26/20)
Had a double-double with points and assists	Sharife Cooper (28 pts, 12 ast) at Georgia (1/13/21)
Had a triple-double	Kenny Gabriel (24 pts, 13 reb, 10 blk) vs. Bethune-Cookman (1/2/12)
Had 10 assists	
Had 15 assists	
Had two players with at least five blocks	Devan Cambridge (5) and Jaylin Williams (5) at Georgia (1/13/21)
Had 10 blocks	
Had five steals	J'Von McCormick (5) vs. Tennessee (2/22/20)
Had five steals (SEC)	J'Von McCormick (5) vs. Tennessee (2/22/20)
Made 25 straight free throws	
Hit buzzer-beater shot to win a game	
Played more than 40 minutes	Samir Doughty (41) vs. Alabama (2/12/20)

i

				TEAP	1 GAI	1E-BY-	GAM	E					
Opponent	PTS	FG-A	Pct.	3FG-A	Pct.	FT-A	Pct.	O-D-TOT	PF	Α	то	BLK	STL
Auburn	96	29-68	.426	9-32	.281	29-43	.674	21-35-56	25	16	18	5	5
vs. Saint Joseph's	91	32-74	.432	12-40	.300	15-23	.652	13-26-39	32	20	13	2	3
Auburn	67	22-59	.373	11-35	.314	12-15	.800	9-23-32	17	12	17	7	9
vs. #1 Gonzaga	90	36-68	.529	6-21	.286	12-17	.706	13-31-44	17	19	14	7	7
Auburn	55	20-62	.323	7-34	.206	8-22	.364	19-29-48	20	12	22	5	8
at UCF	63	21-57	.368	7-24	.292	14-19	.737	9-31-40	20	11	19	2	12
Auburn	90	30-54	.556	22-41	.537	8-14	.571	9-25-34	15	24	18	4	6
vs. South Alabama	81	30-58	.517	7-23	.304	14-18	.778	5-18-23	18	9	11	1	12
Auburn	74	27-60	.450	6-24	.250	14-26	.538	13-24-37	18	12	18	3	4
vs. Memphis	71	27-71	.380	6-21	.286	11-23	.478	24-23-47	25	14	18	1	12
Auburn	80	28-61	.459	4-23	.174	20-32	.625	15-22-37	11	9	9	6	8
vs. Texas Southern	63	25-51	.490	5-11	.455	8-9	.889	5-23-28	23	12	18	2	4
Auburn	77	28-49	.571	7-20	.350	14-20	.700	9-30-39	19	19	18	5	9
vs. Troy	41	15-47	.319	3-15	.200	8-16	.500	7-16-23	22	8	19	1	7
Auburn	67	25-52	.481	11-28	.393	6-10	.600	11-27-38	17	17	13	4	3
vs. Appalachian State	53	15-46	.326	6-23	.261	17-21	.810	5-16-21	15	6	7	0	5
Auburn	85	28-54	.519	15-29	.517	14-24	.583	11-23-34	20	18	19	5	6
vs. Arkansas	97	32-65	.492	9-28	.321	24-31	.774	13-21-34	16	13	10	4	13
Auburn	66	24-57	.421	11-33	.333	7-9	.778	8-22-30	14	16	18	3	9
at Texas A&M	68	25-56	.446	9-28	.321	9-11	.818	10-26-36	13	11	19	2	7
Auburn	61	22-61	.361	10-30	.333	7-9	.778	13-24-37	14	13	16	2	7
at Ole Miss	72	27-59	.458	7-23	.304	11-13	.846	8-27-35	14	13	10	5	11
	90	27-59	.456	8-27			.857	8-31-39	22	17	20	10	9
Auburn					.296	24-28							
vs. Alabama	94	30-73	.411	10-32	.313	24-29	.828	15-27-42	25	14	17	5	15
Auburn	95	35-62	.565	5-20	.250	20-26	.769	10-30-40	23	19	21	14	11
at Georgia	77	28-67	.418	4-10	.400	17-34	.500	17-21-38	25	8	18	3	13
Auburn	66	23-60	.383	5-24	.208	15-21	.714	16-25-41	19	11	14	4	7
vs. Kentucky	59	23-57	.404	4-17	.235	9-16	.563	15-23-38	20	7	18	6	10
Auburn													
at Arkansas													
Auburn													
at South Carolina													
Auburn													
vs. Missouri													
Auburn													
at Baylor													
Auburn													
vs. Georgia													
Auburn													
vs. Ole Miss													
Auburn													
at Vanderbilt													
Auburn													
at Kentucky													
Auburn													
vs. Mississippi State													
Auburn													
at LSU													
Auburn													
vs. Florida													
Auburn													
vs. Tennessee													
Auburn													

Ī.


# TEAM GAME-BY-GAME (SPECIALTY STATS)

Opponent	BENCH	PAINT	P.O.T.	2ND CH PTS	FTBRK	DUNKS	TIME LEADING	TIME TRAILING	TIME TIED
Auburn	35	40	19	30	19	6	34:16	6:15	4:29
vs. Saint Joseph's	19	34	21	16	12	2	6:15	34:16	4:29
Auburn	25	16	15	2	18	3	0:25	39:04	0:31
vs. #1 Gonzaga	14	52	22	19	23	3	39:04	0:25	0:31
Auburn	36	22	14	8	14	6	0:00	38:49	1:11
at UCF	26	20	14	8	17	1	38:49	0:00	1:11
Auburn	15	14	9	12	5	3	39:48	0:00	0:12
vs. South Alabama	18	42	18	8	18	1	0:00	39:48	0:12
Auburn	15	36	18	11	11	4	10:18	23:35	6:07
vs. Memphis	28	36	21	16	18	2	23:35	10:18	6:07
Auburn	17	40	21	22	12	5	35:44	3:00	1:16
vs. Texas Southern	21	34	13	6	9	3	3:00	35:44	1:16
Auburn	33	32	24	8	22	7	39:33	0:00	0:27
vs. Troy	10	20	8	6	6	3	0:00	39:33	0:27
Auburn	24	26	13	11	21	5	28:22	7:12	4:26
vs. Appalachian State	26	16	11	6	6	0	7:12	28:22	4:26
Auburn	29	20	11	14	20	4	0:19	38:33	1:08
vs. Arkansas	25	36	27	16	22	3	38:33	0:19	1:08
Auburn	26	22	18	14	10	4	2:15	33:25	4:20
at Texas A&M	25	22	17	12	10	1	33:25	2:15	4:20
Auburn	9	22	14	11	6	2	0:00	39:41	0:19
at Ole Miss	34	28	13	11	9	2	39:41	0:00	0:19
Auburn	16	38	13	9	10	8	4:09	31:15	4:36
vs. Alabama	12	40	21	16	14	3	31:15	4:09	4:36
Auburn	24	58	23	6	29	6	39:21	0:00	0:39
at Georgia	30	44	19	16	13	1	0:00	39:21	0:39
Auburn	17	32	20	12	8	4	13:02	19:45	7:13
vs. Kentucky	30	36	12	15	6	3	19:45	13:02	7:13
Auburn									
at Arkansas									
Auburn									
at South Carolina									
Auburn									
vs. Missouri									
Auburn									
at Baylor									
Auburn									
vs. Georgia									
Auburn									
vs. Ole Miss									
Auburn									
at Vanderbilt									
Auburn									
at Kentucky									
Auburn									
vs. Mississippi State									
Auburn									
at LSU									
Auburn									
vs. Florida									
Auburn									
vs. Tennessee									
Auburn									
at Alabama									

#### #WAREAGLE



6-4 • 195 Jr. • G Birmingham, Ala. (Memphis)



**2020-21 (Junior):** Started last four games after appearing in 10 games as first player off the bench ... posted back-to-back 20-point performances off the bench against Arkansas and Texas A&M to begin SEC play ... 21 points against Arkansas on Dec. 30 was a career high ... averaging 12.7 points per game in league play ... second in the SEC with 30 3-pointers made on the season ... knocked down three or more 3s in four of his last seven games and six games total ... made five 3s in a game three times this season ... reached double figures eight times, including five of six SEC games.

**2019-20 (Sophomore):** Averaged 3.5 points, 1.3 rebounds, 0.4 assists and 0.3 steals in 11.1 minutes per game ... appeared in all 31 games off the bench ... team's best 3-point shooter at 38.6 percent (27-of-70) ... knocked down a 3 in 14 games ... made multiple 3s eight times, including three SEC games ... team was 7-1 in those games ... reached double figures three times ... played double-digit minutes in 17 games ... pulled down a season-high five rebounds in the 2019-20 opener vs. Georgia Southern (Nov. 5) ... scored season-best 14 points at South Alabama (Nov. 12) and home against Lipscomb (Dec. 29) ... finished with 10 points on 3 of 5 shooting at Alabama (Jan. 15) in the same arena where his father, Buck, played.

**2018-19:** Took a redshirt and has three seasons of eligibility remaining after transferring from Memphis.

**BEFORE AUBURN:** Averaged 6.9 points and 3.3 rebounds in 34 games for the Memphis Tigers as a freshman during the 2017-18 season ... started 27 contests ... buried 47 3-pointers, good for second on the team ... drained 70 percent of his attempts from the charity stripe ... racked up 22 steals and 16 blocks ... reached double figures 11 times, including his first career game against Alabama ... team was 9-2 when he scored 10-plus points ... tabbed American Athletic Conference Freshman of the Week (Dec. 11) earned American Athletic Conference All-Academic Team honors ... made first career start vs. Bryant (Dec. 9) where he scored 18 points on six makes from downtown to go along with four rebounds and three assists in 33 minutes ... matched his season-high of 18 points in road tilts at USF (Jan. 31) and UConn (Feb. 25) during American Athletic Conference play ... nailed the game-winning 3-point play to take down Samford (Dec. 5) as time expired.

**HIGH SCHOOL AND PERSONAL:** Tabbed as the No. 8 combo guard in the country by 247Sports ... ranked No. 111 by Rivals and No. 151 by 247Sports ... named First Team All-State by the Alabama Sports Writers Association ... averaged 24.8 points, 7.1 rebounds, and 2.7 assists per game during senior season ... as a junior, averaged 18.1 points. 7.1 rebounds and 4.3 assists per contest ... tabbed Second Team All-State following junior season and was named an Alabama Boys Basketball North All-Star with All-Academic Team ... was also selected to the All-Area and All-Metro Team ... played with the Atlanta Xpress in the Under Armour Association before teaming with Team Carroll in the Adidas Gauntlet Circuit ... son of Alfonso "Buck" and Felicia Johnson ... has two siblings: Alfonso III and Trey Johnson ... father, Buck, was the 20th overall pick in the Houston Rockets and Washington Bullets ... enrolled in the College of Liberal Arts.

	CAREER HIGHS
Points	21 vs. Arkansas (12/30/20)
Rebounds	8 (2x) last at UConn (2/25/18)
Field Goals	7 vs. Arkansas (12/30/20)
Field Goals Att	16 at Texas A&M (1/2/21)
3-Pt. Field Goals	6 vs. Bryant (12/9/17)
3-Pt. Field Goals Att	14 at Texas A&M (1/2/21)
Free Throws	6 (2x) last at UConn (2/25/18)
Free Throws Att	8 (2x) last at UConn (2/25/18)
Assists	3 (3x) last vs. Houston (2/22/18)
Blocks	3 vs. Tulsa (1/6/18)
Steals	3 vs. Arkansas (12/30/20)
Minutes	40 vs. Cincinnati (3/10/18)

		2020	-21 J	OHNS	ON (	GAME-	BY-	GA	ME			
Opp. St	art	Min.	FG-A	3FG-A	FT-A	O-D-T	ΡF	А	ТО	BLK	STL	PTS
Saint Joe's		15	1-6	0-4	2-2	0-0-0	2	1	0	0	0	4
Gonzaga		22	4-12	3-11	0-0	0-2-2	1	1	1	0	0	11
UCF		29	6-14	5-12	1-3	2-3-5	4	2	0	0	0	18
S. Alabama		22	3-6	2-5	0-0	2-2-4	1	0	1	0	1	8
Memphis		22	0-4	0-2	1-4	0-3-3	2	1	1	0	0	1
Texas So.		21	1-5	0-2	4-5	0-0-0	0	1	0	0	1	6
Troy		22	1-3	0-2	2-3	1-2-3	0	1	0	0	1	4
App. State		25	5-9	3-6	1-1	0-2-2	4	1	2	0	0	14
Arkansas		23	7-11	5-7	2-2	0-1-1	3	0	0	0	3	21
Texas A&M		26	6-16	5-14	3-3	0-0-0	1	0	1	1	1	20
Ole Miss	*	34	4-14	3-9	0-0	1-3-4	2	1	0	0	1	11
Alabama	*	26	3-6	2-4	2-3	0-2-2	4	1	2	0	1	10
Georgia	*	34	3-6	2-5	2-2	1-3-4	2	2	1	1	2	10
Kentucky	*	29	2-7	0-4	0-0	0-1-1	1	0	0	0	0	4
Arkansas												
S. Carolina												
Missouri												
Baylor												
Georgia												
Ole Miss												
Vanderbilt												
Kentucky												
Miss. State												
LSU												
Florida												
Tennessee												
Alabama												

JOHNSON'S MISCELLANEOUS STATS										
	2017-18	2019-20	2020-21	Career						
Games with 10+ Pts	11	3	8	22						
Games with 20+ Pts	0	0	2	2						
Games 5+3s	1	0	3	4						
Games with 5+ Reb	7	1	1	9						
Games with 10+ Reb	0	0	0	0						
Games with 5+ Ast	0	0	0	0						
Games with 10+ Ast	0	0	0	0						
Games with 5+ Blk	0	0	0	0						
Games with 5+ Stl	0	0	0	0						
Double-Doubles	0	0	0	0						

#### JOHNSON'S CAREER STATISTICS

							511 5 6/1		//////00							
Year	GP-GS	Min-Avg	FG-FGA	Pct	3FG-A	Pct	FT-FTA	Pct	Off-Def-TotAvg	PF-FO	Ast	TO	Blk	Stl	Pts	Avg
2017-18	8* 34-27	901-26.5	70-200	.350	47-141	.333	46-66	.697	25-86-1113.3	65-0	35	32	16	22	233	6.9
2019-2	0 31-0	347-11.2	29-82	.354	27-70	.386	22-32	.688	15-24-391.3	35-0	11	13	2	9	107	3.5
2020-2	21 14-4	346-24.7	46-119	.387	30-87	.345	20-28	.714	7-24-312.2	27-0	12	9	2	11	142	10.1
TOTAL	79-31	1594-20.2	145-401	.362	104-298	.349	88-126	.698	47-134-1812.3	127-0	58	54	20	42	482	6.1
* while a	at Memph	nis														



### SHARIFE COOPER

6-1 • 180 Fr. • G Powder Springs, Ga. (McEachern HS)



**2020-21 (Freshman):** Played in and started three games ... leads team in points per game (21.7) and assists per game (9.7) ... tops in the SEC with 9.7 assists per game in league play ... 21.7 points per game in league play ranks third in the conference ... made Auburn debut against Alabama on Jan. 9 and finished with 26 points, nine assists, four rebounds and three steals in 33 minutes ... with 26 points, tied Eddie Johnson for the most points scored by a freshman in his first game in program history ... posted career highs in points (28), assists (12) and rebounds (5) at Georgia on Jan. 13 ... his 12 assists vs. Georgia are second most in a game by a freshman this season ... first Auburn player with a points-assist double-double since Jared Harper on Dec. 22, 2018 ... scored or assisted on 100 of team's 185 points in first two games ... dished out eight or more assists in all three games ... named SEC Freshman of the Week on Jan. 11.

HIGH SCHOOL AND PERSONAL: Consensus 5-star and top-20 prospect ... highest rated signee in program history, according to 247Sports ... ranked as the 19th player in the country by 247Sports and ESPN and 20th by Rivals ... tabbed as the No. 2 player in the state of Georgia by 247Sports and ESPN ... labeled as the No. 3 point guard nationally by 247Sports and the No. 5 floor general in the country by Rivals and ESPN ... became the third McDonald's All-American signee in program history, joining Frank Ford (1983) and Korvotney Barber (2005) ... tabbed a Sports Illustrated First Team All-American following his senior season ... also was a Third Team Naismith All-American ... played at McEachern High School ... averaged 30.6 points, 7.8 assists and 3.6 steals per game as a senior ... became McEachern High School's all-time leader scorer, eclipsing 2,000 career points on senior night ... guided team to second straight state Final Four ... voted First Team All-Metro ... as a junior, averaged 28.6 points, 8.7 assists, 6.0 rebounds and 4.1 steals per game ... named the 2018-19 USA Today National Player of the Year after leading McEachern to a 32-0 record and a state title his junior year ... was also named MaxPreps Basketball Player of the Year and Georgia Gatorade Player of the Year ... took part in the 2019 USA Basketball Men's Junior National Team July minicamp ... on the AAU circuit, played for Athletes of Tomorrow ... named the Offensive Player of the Year in the Nike EYBL ... averaged 25.3 points, 8.6 assists and 4.9 rebounds per game in Nike EYBL.

CAREER	lighs
Points	28 at Georgia (1/13/21)
Rebounds	5 at Georgia (1/13/21)
Field Goals	9 at Georgia (1/13/21)
Field Goals Att	22 at Georgia (1/13/21)
3-Pt. Field Goals	1 vs. Alabama (1/9/21)
3-Pt. Field Goals Att	7 vs. Alabama (1/9/21)
Free Throws	10 at Georgia (1/13/21)
Free Throws Att	12 at Georgia (1/13/21)
Assists	12 at Georgia (1/13/21)
Blocks	
Steals	3 vs. Alabama (1/9/21)
Minutes	35 at Georgia (1/13/21)

#### 2020-21 COOPER GAME-BY-GAME

					I EN C								
				A 3FG-	A FT-A	U-D	-[ ]	PF	Α	10	BLK	SfL	PTS
Saint Joe'	S	-dnp-											
Gonzaga		-dnp-											
UCF		-dnp-											
S. Alabam		-dnp-											
Memphis		-dnp-											
Texas So.		-dnp-											
Troy		-dnp-											
App. State	e	-dnp-											
Arkansas		-dnp-											
Texas A&I	М	-dnp-											
Ole Miss		-dnp-											
Alabama	4	55	8-19	7 1-	-7 9-10	1-3	-4	3	9	5	0	3	26
Georgia	,	55			410-12				12	5	0	2	28
Kentucky		<sup>°</sup> 34	3-13	3 0-	5 5-10	0-3	-3	0	8	4	0	1	11
Arkansas													
S. Carolin	а												
Missouri													
Baylor													
Georgia													
Ole Miss													
Vanderbil	-												
Kentucky													
Miss. Stat	е												
LSU													
Florida													
Tennesse	е												
Alabama													

COOPER'S MISCELLANEOUS	STATS	
	2020-21	Career
Games with 10+ Pts	3	3
Games with 20+ Pts	2	2
Games 5+3s	0	0
Games with 5+ Reb	1	1
Games with 10+ Reb	0	0
Games with 5+ Ast	3	3
Games with 10+ Ast	1	1
Games with 5+ Blk	0	0
Games with 5+ Stl	0	0
Double-Doubles	1	1

#### COOPER'S CAREER STATISTICS

Year	GP-GS	Min-Avg	FG-FGA	Pct	3FG-A	Pct	FT-FTA	Pct	Off-Def-TotAvg	PF-FO	Ast	TO	Blk	Stl	Pts	Avg
2020-2	1 3-3	100-33.3	20-54	.370	1-16	.063	24-32	.750	1-11-124.0	6-0	29	14	0	6	65	21.7
TOTAL	3-3	100-33.3	20-54	.370	1-16	.063	24-32	.750	1-11-124.0	6-0	29	14	0	6	65	21.7



#### JAVON FRANKLIN 6-7 • 220 Jr. • F Little Rock, Ark.

(Holmes CC)



**2020-21 (Junior):** Appeared in 11 games off the bench ... scored his first career points with a dunk against Gonzaga ... scored two points and pulled down a career-high four rebounds in five minutes of action vs. Memphis ... grabbed at least one board in eight of his 11 games.

**2019-20 (Sophomore):** Averaged 0.2 rebounds and 0.2 assists in 1.2 minutes per game ... appeared in five games off the bench ... first action in an Auburn uniform came against CSUN (Nov. 15) ... pulled down a rebound vs. Georgia (Jan. 11).

**BEFORE AUBURN:** Played one season at Holmes CC (Miss.) ... averaged 10.8 points and 8.2 rebounds as a freshman ... suffered season-ending leg injury one game into his sophomore season ... finished 19th in the country with a 63.2 field goal percentage in 2017-18 ... was 15th in the NJCAA with 72 blocks ... reached double figures in scoring 16 times and nine times in rebounds, while totaling seven double-doubles.

**HIGH SCHOOL AND PERSONAL DATA:** Labeled as a three-star by both Rivals and 247Sports ... chosen as the No. 23 JUCO player in the country by 247Sports ... also the No. 1 JUCO player from Arkansas ... attended Parkview Magnet High School where he averaged 16.0 points, 8.7 rebounds, 2.1 blocks, 1.9 assists and 1.8 steals as a senior in 2016-17 ... led team to 28-6 record and was named the 2017 Full Court Award Player of the Year ... tabbed the 6A McDonald's Arkansas Player of the Year and the state championship MVP ... son of Gavonna Washington ... enrolled in the College of Liberal Arts.

	CAREER HIGHS
Points	2 (2x) last vs. Memphis (12/12/20)
Rebounds	4 vs. Memphis (12/12/20)
Field Goals	1 (2x) last vs. Memphis (12/12/20)
Field Goals Att	2 (2x) last at Texas A&M (1/2/21)
3-Pt. Field Goals	
3-Pt. Field Goals Att	1 vs. Arkansas (12/30/20)
Free Throws	
Free Throws Att	2 vs. Arkansas (12/30/20)
Assists	2 vs. Arkansas (12/30/20)
Blocks	1 (3x) last at Texas A&M (1/2/21)
Steals	1 at UCF (11/30/20)
Minutes	10 vs. Troy (12/19/20)

	2020	-21 F	RANK	LIN	GAME-	-BY-	-G/	AME			
Opp. Star		FG-A	3FG-A	FT-A	O-D-T	ΡF	А	TO	BLK S	STL I	PTS
Saint Joe's	-dnp-										
Gonzaga	9	1-1	0-0	0-0	0-1-1	0	0	1	1	0	2
UCF	5	0-0	0-0	0-0	0-1-1	0	0	0	0	1	0
S. Alabama	-dnp-										
Memphis	5	1-2	0-0	0-0	2-2-4	1	0	0	0	0	2
Texas So.	1	0-0	0-0	0-0	0-0-0	1	0	0	0	0	0
Troy	10	0-0	0-0	0-1	0-1-1	2	1	0	1	0	0
App. State	-dnp-										
Arkansas	3	0-1	0-1	0-2	0-0-0	0	2	0	0	0	0
Texas A&M	9	0-2	0-0	0-0	0-1-1	0	0	0	1	0	0
Ole Miss	3	0-1	0-0	0-0	0-0-0	0	0	0	0	0	0
Alabama	6	0-1	0-0	0-0	0-1-1	0	0	0	0	0	0
Georgia	3	0-0	0-0	0-0	0-1-1	0	0	1	0	0	0
Kentucky	3	0-0	0-0	0-0	1-1-2	0	0	1	0	0	0
Arkansas											
S. Carolina											
Missouri											
Baylor											
Georgia											
Ole Miss											
Vanderbilt											
Kentucky											
Miss. State											
LSU											
Florida											
Tennessee											
Alabama											

FRANKLIN'S MISCELL	ANEOUS S	TATS	
	2019-20	2020-21	Career
Games with 10+ Pts	0	0	0
Games with 20+ Pts	0	0	0
Games 5+3s	0	0	0
Games with 5+ Reb	0	0	0
Games with 10+ Reb	0	0	0
Games with 5+ Ast	0	0	0
Games with 10+ Ast	0	0	0
Games with 5+ Blk	0	0	0
Games with 5+ Stl	0	0	0
Double-Doubles	0	0	0

#### FRANKLIN'S CAREER STATISTICS

									//////00							
Year	GP-GS	Min-Avg	FG-FGA	Pct	3FG-A	Pct	FT-FTA	Pct	Off-Def-TotAvg	PF-FO	Ast	TO	Blk	Stl	Pts	Avg
2019-2	0 5-0	5-1.0	0-0	.000	0-0	.000	0-0	.000	0-1-10.2	0-0	1	1	0	0	0	0.0
2020-2	21 11-0	52-4.7	2-8	.250	0-1	.000	0-3	.000	3-9-121.1	4-0	3	3	3	1	4	0.4
TOTAL	16-0	57-3.6	2-8	.250	0-1	.000	0-3	.000	3-10-130.8	4-0	4	4	3	1	4	0.3



#### CHRIS MOORE 6-6 • 240 Fr. • F West Memphis, Ark. (West Memphis HS)



**2020-21 (Freshman):** Appeared in 12 games off the bench ... second on the team with a 58.3 field-goal percentage (14-24) ... scored in nine of 12 games he's played in ... posted career highs in points (8) and rebounds (6) against Troy ... pulled down four-plus rebounds in three games.

HIGH SCHOOL AND PERSONAL: Labeled as a four-star prospect by Rivals and a three-star prospect by 247Sports and ESPN ... ranked as the 103rd player in the country by Rivals and 122nd by 247Sports ... tabbed as the No. 3 player out of the state of Arkansas by 247Sports and No. 5 by ESPN ... named the Arkansas Player of the Year following senior season ... played at West Memphis High School ... voted all-state four times, including a first team nod in his final campaign ... became the school's all-time leader in points and rebounds ... is the only player in school history to play four seasons on the varsity squad ... guided West Memphis to the Arkansas state championship game, averaging 18.7 points and 16.3 rebounds per game during the playoffs ... guided team to the No. 1 overall rank in Arkansas ... is a four-time all-conference player ... named the 5A East Player of the Year following junior season in which he averaged 17.2 points, 13 rebounds, 4.9 assists and 1.5 blocks per game while shooting 63 percent ... played for Woodz Elite in the Nike EYBL ... averaged 17.7 points, 6.1 rebounds, 1.3 assists and 1.1 blocks per game on the AAU circuit ... led team to No. 1 national ranking as a sophomore.

	CAREER HIGHS
Points	8 vs. Troy (12/19/20)
Rebounds	6 vs. Troy (12/19/20)
Field Goals	4 vs. Troy (12/19/20)
Field Goals Att.	5 vs. Troy (12/19/20)
3-Pt. Field Goals	1 vs. South Alabama (12/4/20)
3-Pt. Field Goals Att	2 vs. South Alabama (12/4/20)
Free Throws	3 vs. Saint Joseph's (11/26/20)
Free Throws Att	3 vs. Saint Joseph's (11/26/20)
Assists	2 vs. Saint Joseph's (11/26/20)
Blocks	1 (2x) last vs. Texas Southern (12/15/20)
Steals	3 vs. Troy (12/19/20)
Minutes	16 (3x) last at Ole Miss (1/6/21)

	202	0-21	MOOI	RE G	AME-E	3 <b>Y-</b> C	SAI	ME			
Opp. Star	t Min.	FG-A	3FG-A	FT-A	O-D-T	ΡF	А	ΤO	BLK	STL	PTS
Saint Joe's	13	2-2	0-0	3-3	2-0-2	1	2	1	0	0	7
Gonzaga	14	0-2	0-0	1-2	2-2-4	2	0	2	0	0	1
UCF	4	0-1	0-1	0-0	0-0-0	0	0	0	0	1	0
S. Alabama	13	2-4	1-2	0-0	2-3-5	1	0	3	1	1	5
Memphis	8	1-2	0-1	0-0	1-0-1	1	0	0	0	0	2
Texas So.	12	2-2	0-0	0-1	0-1-1	1	0	0	1	0	4
Troy	14	4-5	0-1	0-1	4-2-6	3	0	2	0	3	8
App. State	16	1-2	0-0	0-0	1-0-1	2	0	1	0	0	2
Arkansas	16	0-1	0-1	2-2	1-1-2	1	0	0	0	0	2
Texas A&M	12	0-1	0-0	0-0	0-0-0	1	0	0	0	0	0
Ole Miss	16	2-2	0-0	0-0	0-1-1	0	1	0	0	0	4
Alabama	3	0-0	0-0	0-0	0-1-1	0	0	2	0	0	0
Georgia	-dnp-										
Kentucky	-dnp-										
Arkansas											
S. Carolina											
Missouri											
Baylor											
Georgia											
Ole Miss											
Vanderbilt											
Kentucky											
Miss. State											
LSU											
Florida											
Tennessee											
Alabama											

MOORE'S MISCELLANEOUS S	TATS	
	2020-21	Career
Games with 10+ Pts	0	0
Games with 20+ Pts	0	0
Games 5+3s	0	0
Games with 5+ Reb	2	2
Games with 10+ Reb	0	0
Games with 5+ Ast	0	0
Games with 10+ Ast	0	0
Games with 5+ Blk	0	0
Games with 5+ Stl	0	0
Double-Doubles	0	0

#### **MOORE'S CAREER STATISTICS**


Year	GP-GS	Min-Avg	FG-FGA	Pct	3FG-A	Pct	FT-FTA	Pct	Off-Def-TotAvg	PF-FO	Ast	TO	Blk	Stl	Pts	Avg
2020-2	1 12-0	133-11.1	14-24	.583	1-6	.167	6-9	.667	13-11-242.0	13-0	3	11	2	5	35	2.9
TOTAL	12-0	133-11.1	14-24	.583	1-6	.167	6-9	.667	13-11-242.0	13-0	3	11	2	5	35	2.9

#### AUBURN MEN'S BASKETBALL

#WAREAGLE

10

JT THOR 6-10 • 205 Fr. • F Anchorage, Alaska (Norcross HS)



**2020-21 (Freshman):** Started all 14 games as a freshman ... posted career highs in points (15), rebounds (9) and blocks (4) against Alabama on Jan. 9 ... became just the third Division 1 player and only freshman to record 15 points, nine rebounds, four blocks, three assists and two assists in a game this season ... scored in double figures six times, including three times in SEC play ... averaging 10.2 points, 6.6 rebounds and 1.4 steals per game over his last five games ... second on the team and ranked 14th in the conference with 35 free throws made ... shooting 71.4 percent (35-49) from the charity stripe ... blocked a shot in six of his last nine games and has four games with two-plus blocks ... 12 total blocks is second among all SEC freshmen ... pulled down five-plus rebounds in six games this season, including five straight.

**HIGH SCHOOL AND PERSONAL:** Consensus four-star prospect ... ranked as the No. 45 player in the country by ESPN, No. 51 overall by 247Sports and No. 56 nationally by Rivals ... tabbed as the third-best player in the state of Georgia by ESPN and No. 4 by 247Sports ... labeled as the No. 8 power forward by 247Sports and ESPN and the No. 10 power forward by Rivals ... earned all-state honors from the Georgia Athletic Coaches Association and all-county honors from the Daily Post and the Gwinnett Tipoff Club ... played for Norcross High School and averaged a team-best 14.9 points per game to go along with 6.6 rebounds per contest ... was born in Nebraska, grew up in Alaska and played two seasons at Huntington Prep (W.Va.) before transferring to Norcross for final high school season ... averaged 8.6 points, 6.4 rebounds and 1.7 blocks between the Nike and adidas circuits ... didn't start playing basketball until the seventh grade.

CAREER HIGHS           Points         15 vs. Alabama (1/9/21)           Rebounds         9 (2x) last vs. Kentucky (1/16/21)           Field Goals         5 at Texas A&M (1/2/21)           Field Goals Att.         9 at Ole Miss (1/6/21)           3-Pt. Field Goals Att.         2 vs. South Alabama (12/4/20)           3-Pt. Field Goals Att.         4 (4x) last vs. Kentucky (1/16/21)           Free Throws         7 vs. Gonzaga (11/27/20)           Free Throws Att.         7 (2x) last vs. Alabama (1/9/21)           Assists         4 vs. South Alabama (1/2/420)           Blocks         4 vs. Alabama (1/9/21)           Steals         3 (2x) last vs. Alabama (1/9/21)									
Points	15 vs. Alabama (1/9/21)								
Rebounds	9 (2x) last vs. Kentucky (1/16/21)								
Field Goals	5 at Texas A&M (1/2/21)								
Field Goals Att	9 at Ole Miss (1/6/21)								
3-Pt. Field Goals	2 vs. South Alabama (12/4/20)								
3-Pt. Field Goals Att	4 (4x) last vs. Kentucky (1/16/21)								
Free Throws	7 vs. Gonzaga (11/27/20)								
Free Throws Att	7 (2x) last vs. Alabama (1/9/21)								
Assists	4 vs. South Alabama (12/4/20)								
Blocks	4 vs. Alabama (1/9/21)								
Steals	3 (2x) last vs. Alabama (1/9/21)								
Minutes	29 at Texas A&M (1/2/21)								

		20	20-2	1 THO	R GA	ME-B	/-G/	AM	E			
Opp. St	art	Min.	FG-A	3FG-A	FT-A	O-D-T	ΡF	А	ΤO	BLK	STL	PTS
Saint Joe's	*	16	2-6	1-4	2-4	1-0-1	5	0	3	0	0	7
Gonzaga	*	16	2-4	0-2	7-7	1-2-3	3	2	3	0	1	11
UCF	*	17	1-6	0-4	1-2	1-0-1	3	1	4	0	0	3
S. Alabama	*	27	3-6	2-4	2-2	1-3-4	1	4	1	0	1	10
Memphis	*	18	3-7	1-2	0-1	0-3-3	2	0	2	0	0	7
Texas So.	*	24	2-6	0-1	3-4	5-2-7	1	0	0	2	3	7
Troy	*	20	4-6	0-1	2-2	0-2-2	1	0	1	2	1	10
App. State	*	24	2-4	1-2	1-2	0-2-2	0	1	2	1	0	6
Arkansas	*	19	1-4	0-2	3-6	2-1-3	1	2	0	2	0	5
Texas A&M	*	29	5-8	0-1	0-0	2-3-5	2	1	2	0	1	10
Ole Miss	*	25	3-9	1-2	2-3	2-3-5	2	1	1	0	1	9
Alabama	*	24	4-7	1-3	6-7	1-8-9	3	2	0	4	3	15
Georgia	*	16	3-3	1-1	4-7	0-8-8	4	1	1	0	0	11
Kentucky	*	23	2-9	0-4	2-2	3-3-6	3	0	1	1	2	6
Arkansas												
S. Carolina												
Missouri												
Baylor												
Georgia												
Ole Miss												
Vanderbilt												
Kentucky												
Miss. State												
LSU												
Florida												

Tennessee Alabama

THOR'S MISCELLANEOUS	STATS	
	2020-21	Career
Games with 10+ Pts	6	6
Games with 20+ Pts	0	0
Games 5+3s	0	0
Games with 5+ Reb	6	6
Games with 10+ Reb	0	0
Games with 5+ Ast	0	0
Games with 10+ Ast	0	0
Games with 5+ Blk	0	0
Games with 5+ Stl	0	0
Double-Doubles	0	0


#### THOR'S CAREER STATISTICS

Year	GP-GS	Min-Avg	FG-FGA	Pct	3FG-A	Pct	FT-FTA	Pct	Off-Def-TotAvg	PF-FO	Ast	TO	Blk	Stl	Pts	Avg
2020-2	21 14-14	291-20.8	37-85	.435	8-33	.242	35-49	.714	19-40-594.2	31-1	15	21	12	13	117	8.4
TOTAL	14-14	291-20.8	37-85	.435	8-33	.242	35-49	.714	19-40-594.2	31-1	15	21	12	13	117	8.4



#### **BABATUNDE AKINGBOLA**

6-10 • 245 So. • C Ogun, Nigeria (McEachern HS)



**2020-21 (Sophomore):** Appeared in all 14 games off the bench ... ranks 13th in the SEC with 1.07 blocks per game ... blocked a shot in 10 of team's 14 games ... set career highs in points (7), rebounds (8), blocked shots (3) and minutes played (26) in season opener against St. Joseph's. on Nov. 26.

**2019-20 (Freshman):** Averaged 0.2 points, 0.3 rebounds and 0.4 blocks in 2.3 minutes per game ... appeared in 13 games off the bench, including five in SEC play ... blocked a pair of shots in the first minute his career minute at South Alabama (Nov. 12) ... pulled down a pair of rebounds in five minutes of action vs. New Mexico (Nov. 25) ... scored his first career points with a dunk against Lipscomb (Dec. 29) ... saw a career-high six minutes in regular-season finale at Tennessee (March 7) and blocked a shot.

HIGH SCHOOL AND PERSONAL DATA: Labeled as a four-star prospect by Rivals and a three-star by 247Sports and ESPN ... tabbed as the No. 15 player in Georgia by 247Sports and ESPN ... played at McEachern High School ... was a two-time all-state selection ... team made the Final Four ... averaged 6.0 points, 6.1 rebounds, 3.0 blocks and 1.1 assists per game ... competed with Athletes of Tomorrow on the Nike EYBL circuit ... had 70 rebounds to go along with 27 blocks and shot 56 percent from the floor in 10 games for AOT during Nike 17U circuit ... led team to third-place finish at the 45th annual City of Palms Classic ... son of Akintayo and Temitayo Akingbola ... has four sisters: Yinka, Laide, Kemi and Lola ... goes by the nickname "Stretch" ... enrolled in the Harbert College of Business.

	CAREER HIGHS
Points	7 vs. Saint Joseph's (11/26/20)
Rebounds	8 vs. Saint Joseph's (11/26/20)
Field Goals	2 (5x) last at Georgia (1/13/21)
Field Goals Att	4 at UCF (11/30/20)
3-Pt. Field Goals	1 vs. Saint Joseph's (11/26/20)
3-Pt. Field Goals Att	1 (4x) last at Georgia (1/13/21)
Free Throws	2 (3x) last vs. Memphis (12/12/20)
Free Throws Att	5 vs. Saint Joseph's (11/26/20)
Assists	2 vs. Appalachian State (12/22/20)
Blocks	3 (2x) last vs. Arkansas (12/30/20)
Steals	2 (2x) last vs. Memphis (12/12/20)
Minutes	26 vs. Saint Joseph's (11/26/20)

20	020-	-21 AI	KINGB	OLA	GAME	-ΒY	/-G	AM	E		
Opp. Start	Min.	FG-A	3FG-A	FT-A	O-D-T	PF	Α	TO	BLK	STL	PTS
Saint Joe's	26	2-3	1-1	2-5	5-3-8	4	1	1	3	2	7
Gonzaga	19	2-3	0-1	0-1	2-2-4	2	0	2	1	0	4
UCF	21	1-4	0-0	2-3	4-1-5	2	0	2	1	0	4
S. Alabama	12	1-1	0-0	0-0	0-0-0	1	0	0	1	0	2
Memphis	17	1-2	0-1	2-2	1-1-2	2	0	1	1	2	4
Texas So.	12	1-1	0-0	0-0	0-0-0	2	0	2	0	0	2
Troy	12	2-3	0-0	1-2	0-1-1	1	0	0	1	0	5
App. State	17	0-3	0-0	0-1	1-2-3	2	2	0	0	1	0
Arkansas	13	1-1	0-0	0-0	0-1-1	3	0	0	3	0	2
Texas A&M	13	2-2	0-0	0-2	1-0-1	0	0	1	1	0	4
Ole Miss	8	0-0	0-0	0-0	0-0-0	3	0	1	1	0	0
Alabama	5	0-1	0-0	0-0	0-2-2	2	0	0	0	0	0
Georgia	16	2-3	0-1	0-0	2-3-5	3	0	1	2	0	4
Kentucky	7	0-0	0-0	0-0	1-1-2	4	0	0	0	0	0
Arkansas											
S. Carolina											
Missouri											
Baylor											
Georgia											
Ole Miss											
Vanderbilt											
Kentucky											
Miss. State											
LSU											
Florida											
Tennessee											

Alabama

AKINGBOLA'S MISCELLANEOUS STATS											
	2019-20	2020-21	Career								
Games with 10+ Pts	0	0	0								
Games with 20+ Pts	0	0	0								
Games 5+3s	0	0	0								
Games with 5+ Reb	0	3	3								
Games with 10+ Reb	0	0	0								
Games with 5+ Ast	0	0	0								
Games with 10+ Ast	0	0	0								
Games with 5+ Blk	0	0	0								
Games with 5+ Stl	0	0	0								
Double-Doubles	0	0	0								


#### AKINGBOLA'S CAREER STATISTICS

					/				•							
Year	GP-GS	Min-Avg	FG-FGA	Pct	3FG-A	Pct	FT-FTA	Pct	Off-Def-TotAvg	PF-FO	Ast	TO	Blk	Stl	Pts	Avg
2019-2	0 13-0	30-2.3	1-4	.250	0-1	.000	0-0	.000	1-3-40.3	7-0	2	3	5	0	2	0.2
2020-2	21 14-0	192-13.7	15-27	.556	1-4	.250	7-16	.438	17-17-342.4	30-0	4	9	15	5	38	2.7
TOTAL	27-0	222-8.2	16-31	.516	1-5	.200	7-16	.438	18-20-381.4	37-0	6	12	20	5	40	1.5

#### #WAREAGLE



#### ALLEN FLANIGAN 6-6 • 215 So. • G Little Rock, Ark. (Parkview Magnet HS)



2020-21 (Sophomore): Started all 14 games and taken over as one of the team's primary scoring options ... arguably one of the most improved players in the SEC ... second on the team and 12th in the conference with 14.3 points per game ... scored in double figures in 12 of team's 14 games, including five games with 18 or more points ... put up a career-high 21 points with nine rebounds against Kentucky on Jan. 16 ... shooting 46.9 percent from the field in SEC play, sixth-best in the conference among those with 50 or more shot attempts ... posted first career double-double with 19 points and 10 rebounds vs. Arkansas on Dec. 28 ... ranks top 10 in the SEC in total points (200), field goals made (66) and assists (40) ... leads the team with 75 total rebounds ... pulled down six-plus rebounds in eight of team's 15 games ... 40 assists is second on the team ... knocked down 28 3-pointers, fourth-most in the SEC ... shooting 38.8 percent (28-72) from deep on the season ... leads the team and ranks top 12 in the conference in free throws made (40) and free throw percentage (78.4) ... made 15 of 16 free throw attempts over his last three games.

**2019-20 (Freshman):** Averaged 3.2 points, 2.7 rebounds, 0.4 assists and 0.3 steals in 13.7 minutes per game ... appeared in all 31 games ... earned first career start at Missouri (Feb. 15) ... third-best rebounding guard on the team at 2.7 boards per contest ... pulled down at least four rebounds 10 times, including seven times in SEC play ... was a perfect 4-for-4 and scored eight points in 12 minutes vs. Furman (Dec. 5) ... recorded career-highs in points (12) and rebounds (6) against Georgia (Jan. 11) ... matched career high with six boards in home win vs. Alabama (Feb. 12) ... followed up with six rebounds and hit season-best five free throws at Missouri (Feb. 15) ... posted nine points and five rebounds in 22 minutes at Tennessee (March 7).

**HIGH SCHOOL AND PERSONAL DATA:** Labeled as a four-star by ESPN and a three-star by Rivals and 247Sports ... selected as the No. 1 player in Arkansas by ESPN and No. 3 by 247Sports ... attended Parkview Magnet High School where he played for his grandfather and local legend Alfred Flanigan ... won two state championships ... named the 5A Gatorade Arkansas Player of the Year ... also chosen as the district's top athlete ... played for the Joe Johnson Hawks in the adidas Gauntlet circuit, averaging 8.4 points, 3.6 rebounds and 1.2 assists per game ... led Hawks to 21-5 record and age division title in the Real Deal in the Rock ... son of Wes and Katrina Flanigan ... has two siblings: Collin and Mike ... father, Wes, was a four-year starter at point guard at Auburn from 1993-97 and is in the top 25 in program history with 1,228 career points ... father, Wes, was also an All-SEC selection in 1996 and is currently an assistant coach at Auburn ... enrolled in the College of Education.

	CAREER HIGHS
Points	21 vs. Kentucky (1/16/21)
Rebounds	10 vs. Arkansas (12/30/20)
Field Goals	7 vs. Gonzaga (11/27/20)
Field Goals Att	14 vs. Kentucky (1/16/21)
3-Pt. Field Goals	4 (3x) last at Texas A&M (1/2/21)
3-Pt. Field Goals Att	7 (3x) last at Texas A&M (1/2/21)
Free Throws	8 vs. Kentucky (1/16/21)
Free Throws Att	8 (2x) last vs. Kentucky (1/16/21)
Assists	6 vs. Appalachian State (12/22/20)
Blocks	1 (7x) last vs. Alabama (1/9/21)
Steals	2 (4x) last at Texas A&M (1/2/21)
Minutes	36 at Texas A&M (1/2/21)

	2	2020	-21 F	LANIC	GAN (	GAME	-BY	-G/	١ME			
Opp. Sta	art	Min.	FG-A		FT-A	O-D-T	ΡF	А	ТО	BLK	STL	PTS
Saint Joe's	*	35	3-8	0-2	6-7	3-2-5	4	2	1	0	0	12
Gonzaga	*	30	7-11	4-7	2-3	1-4-5	0	1	1	0	1	20
UCF	*	31	1-6	1-5	0-1	1-6-7	2	3	3	0	1	3
S. Alabama	*	23	5-8	4-6	0-0	1-1-2	1	2	2	0	2	14
Memphis	*	32	5-10	1-5	5-8	1-3-4	0	1	0	0	1	16
Texas So.	*	25	6-12	2-6	4-7	1-2-3	2	0	0	0	2	18
Troy	*	26	4-7	1-4	5-5	0-3-3	3	4	7	1	0	14
App. State	*	31	5-8	3-6	0-0	1-5-6	2	6	1	0	0	13
Arkansas	*	30	6-11	3-7	4-5	3-7-10	3	3	5	0	0	19
Texas A&M	*	36	6-11	4-7	0-0	0-3-3	1	4	6	0	2	16
Ole Miss	*	35	2-8	0-4	0-0	1-5-6	1	5	8	1	2	4
Alabama	*	35	6-12	3-6	4-5	3-5-8	2	4	3	1	1	19
Georgia	*	26	4-8	1-4	2-2	0-4-4	4	3	1	0	0	11
Kentucky	*	32	6-14	1-3	8-8	3-6-9	2	1	2	0	0	21
Arkansas												
S. Carolina												
Missouri												
Baylor												
Georgia												
Ole Miss												
Vanderbilt												
Kentucky												
Miss. State												
LSU												
Florida												
Tennessee												
Alabama												


FLANIGAN'S MISCELLANEOUS STATS											
	2019-20	2020-21	Career								
Games with 10+ Pts	1	11	12								
Games with 20+ Pts	0	2	2								
Games 5+ 3s	0	0	0								
Games with 5+ Reb	6	8	14								
Games with 10+ Reb	0	1	1								
Games with 5+ Ast	0	2	2								
Games with 10+ Ast	0	0	0								
Games with 5+ Blk	0	0	0								
Games with 5+ Stl	0	0	0								
Double-Doubles	0	1	1								

#### FLANIGAN'S CAREER STATISTICS

Year	GP-GS	Min-Avg	FG-FGA	Pct	3FG-A	Pct	FT-FTA	Pct	Off-Def-TotAvg	PF-FO	Ast	TO	Blk	Stl	Pts	Avg
2019-2	0 31-3	429-13.8	39-99	.394	5-35	.143	17-37	.459	24-59-832.7	52-0	11	25	4	8	100	3.2
2020-2	21 14-14	419-29.9	66-134	.493	28-72	.389	40-51	.784	19-56-755.4	30-0	40	41	4	10	200	14.3
TOTAL	45-17	848-18.8	105-233	.451	33-107	.308	57-88	.648	43-115-1583.5	82-0	51	66	8	18	300	6.7



#### JAYLIN WILLIAMS 6-8 • 230 So. • F Nahunta, Ga. (Brantley County HS)



**2020-21 (Sophomore):** Joined the starting lineup this year, starting all 14 games ... fourth on the team averaging 10.6 points per game ... scored a career-high 24 points against Ole Miss, making 6 of 10 from deep ... scored in double figures in eight of team's 14 games ... posted first career double-double with 18 points and 11 rebounds against St. Joseph's on Nov. 26 ... 11 rebounds was a career high ... shooting 52.7 percent from the field, which ranks fourth in the SEC among players who have attempted 100 or more shots ... leads the team in blocks (20) and steals (15) ... has a block or steal in 13 of 14 games ... one of only three players in the country with at least 30 assists, 20 blocks and 15 steals ... blocked five shots against Georgia on Jan. 13, a new career high ... ranks sixth in the SEC with 20 blocks and seventh with 1.43 blocks per game ... 35 assists is third on the team and 14th in the conference.

**2019-20 (Freshman):** Averaged 2.4 points, 1.8 rebounds, 0.4 assists, 0.4 blocks and 0.4 assists in 7.1 minutes per game ... appeared in 14 games off the bench, including eight in SEC play ... was top contributor off the bench in the final five games of the season, averaging 4.2 points and three rebounds per game while shooting at 53 percent clip in 13 minutes per contest ... recorded first career block in first career game vs. Colgate (Nov. 18) ... made career-long outing with 16 minutes and pulled down six rebounds to go along with two steals and an assist at Georgia (Feb. 19) ... scored career-high eight points and added three steals vs. Tennessee (Feb. 22) ... knocked down first career 3-pointer at Kentucky (Feb. 29).

**HIGH SCHOOL AND PERSONAL DATA:** Labeled as a four-star by both Rivals and 247Sports ... tabbed as the No. 109 prospect nationally by Rivals and No. 120 by 247Sports ... selected as the No. 4 player in the state of Georgia by 247Sports ... played for Brantley County High School where he was a First Team All-State selection as a junior and a senior ... averaged 25 points and 14 rebounds per game ... also played football as a wide receiver ... played for Game Elite on the adidas circuit, averaging 11.9 points, 4.9 rebounds and 1.9 assists while shooting 63 percent from the floor ... produced stat lines of 31 points, 14 assists and 11 rebounds, as well as 27 points, 13 rebounds and four blocks for Game Elite ... son of Shantel Williams ... is an only child ... enrolled in the College of Education.

	CAREER HIGHS
Points	24 at Ole Miss (1/6/21)
Rebounds	11 vs. Saint Joseph's (11/26/20)
Field Goals	8 vs. Saint Joseph's (11/26/20)
Field Goals Att	14 at Ole Miss (1/6/21)
3-Pt. Field Goals	6 at Ole Miss (1/6/21)
3-Pt. Field Goals Att	10 at Ole Miss (1/6/21)
Free Throws	4 at Ole Miss (1/6/21)
Free Throws Att	4 (3x) last at Ole Miss (1/6/21)
Assists	8 vs. Memphis (12/12/20)
Blocks	5 at Georgia (1/13/21)
Steals	3 vs. Tennessee (2/22/20)
Minutes	37 vs. Saint Joseph's (11/26/20)

	-	2020	-21 V	VILLIA	MS (	GAME-	BY-	GA	ME			
Opp. Sta				3FG-A		O-D-T	ΡF	А	ТО	BLK :	STL	PTS
Saint Joe's	*	37	8-13	1-3	1-3	3-8-11	1	3	5	1	2	18
Gonzaga	*	21	0-3	0-1	0-0	1-1-2	4	0	1	2	1	0
UCF	*	24	3-5	0-1	2-4	2-6-8	2	2	1	2	1	8
S. Alabama	*	31	5-8	2-3	1-4	0-4-4	4	4	2	1	1	13
Memphis	*	27	3-8	0-2	0-0	1-2-3	4	8	1	2	0	6
Texas So.	*	27	6-12	0-4	3-4	2-4-6	0	0	2	2	2	15
Troy	*	17	5-6	1-2	0-0	0-6-6	3	2	3	0	2	11
App. State	*	24	6-12	3-8	0-1	1-3-4	2	1	0	1	0	15
Arkansas	*	30	5-8	2-2	1-4	1-1-2	2	2	5	0	0	13
Texas A&M	*	20	1-3	1-3	0-0	1-1-2	3	7	2	0	2	3
Ole Miss	*	30	7-14	6-10	4-4	1-3-4	3	4	3	0	2	24
Alabama	*	21	2-6	0-4	0-0	0-1-1	4	0	4	2	0	4
Georgia	*	33	5-7	0-1	1-2	1-3-4	2	0	2	5	1	11
Kentucky	*	27	3-7	1-3	0-0	0-1-1	3	2	2	2	1	7
Arkansas												
S. Carolina												
Missouri												
Baylor												
Georgia												
Ole Miss												

WILLIAMS' MISCELLANEOUS STATS 2019-20 2020-21 Career Games with 10+ Pts 0 8 8 Games with 20+ Pts 0 1 Games 5+3s 0 Games with 5+ Reb Δ Games with 10+ Reb 0 1 Games with 5+ Ast 0 2 Games with 10+ Ast 0 0 Games with 5+ Blk 1 Games with 5+ Stl 0 0 0 Double-Doubles 0 1

### WILLIAMS' CAREER STATISTICS

Vanderbilt

Kentucky

Miss. State LSU

Tennessee

Alabama

Florida

						•		IND CAP	LEK 3	AUSTICS							
Yea	r	GP-GS	Min-Avg	FG-FGA	Pct	3FG-A	Pct	FT-FTA	Pct	Off-Def-TotAvg	PF-FO	Ast	TO	Blk	Stl	Pts	Avg
201	9-20	14-0	100-7.1	15-28	.536	1-9	.111	3-3	1.000	8-17-251.8	12-0	6	6	5	6	34	2.4
202	20-21	14-14	362-25.9	59-112	.527	17-47	.362	13-26	.500	14-44-584.1	37-0	35	33	20	15	148	10.6
TOT	ΓAL	28-14	462-16.5	74-140	.529	18-56	.321	16-29	.552	22-61-833.0	49-0	41	39	25	21	182	6.5



#### JUSTIN POWELL 6-6 • 205 Fr. • G Prospect, Ky. (North Oldham HS)



**2020-21 (Freshman):** Joined the starting lineup after appearing in three games off the bench ... has seven starts on the season ... tied Auburn record with 26 points in his home debut against South Alabama on Dec. 4 ... scored 26 in back-to-back games vs. South Alabama and Memphis ... one of three freshmen in the SEC to score 20 or more points in a game twice this season ... currently third on the team with 11.7 points per game ... leads the team in rebounds per game (6.1) and total assists (47) ... pulled down six or more re bounds in seven of 10 games he's played in ... among SEC freshmen, ranks second in rebounds per game (6.1) and first in defensive rebounds per game (5.2) ... his 4.7 assists per game is third in the SEC and tied for sixth nationally among freshmen ... ranks fourth in the SEC with a 1.81 assist-to-turnover ratio ... third in the SEC and ninth among all freshmen in assist rate (32.2) ... second on the team with a 76.5 percent clip (26-34) from the free throw line.

**HIGH SCHOOL AND PERSONAL:** Labeled as a four-star prospect by ESPN and a three-star prospect by 247Sports and Rivals ... tabbed as the No. 76 player in the country by ESPN and No. 151 by 247Sports ... selected as the top player from the state of Kentucky by ESPN and the second ranked by 247Sports ... tabbed all-state and all-league as a senior after averaging 24.7 points and 8.7 rebounds per game ... also shot 59 percent from the floor ... was named MVP of King of Bluegrass Holiday Classic ... played two years at Trinity High School in Louisville before transferring to Montverde Academy in Florida ... played with Indy Heat in the Nike EYBL circuit ... averaged 13.2 points and shot 50 percent from the floor including 55 percent from 3 ... also averaged 2.8 rebounds and 2.6 assists.

	CAREER HIGHS
Points	26 (2x) last vs. Memphis (12/12/20)
Rebounds	8 (2x) last vs. Appalachian State (12/22/20)
Field Goals	9 vs. Memphis (12/12/20)
Field Goals Att	13 vs. Memphis (12/12/20)
3-Pt. Field Goals	7 vs. South Alabama (12/4/20)
3-Pt. Field Goals Att	9 vs. South Alabama (12/4/20)
Free Throws	6 vs. Saint Joseph's (11/26/20)
Free Throws Att	6 (3x) last vs. Memphis (12/12/20)
Assists	9 (2x) last vs. Arkansas (12/30/20)
Blocks	
Steals	2 (3x) last at Texas A&M (1/2/21)
Minutes	33 (2x) last vs. Arkansas (12/30/20)

		202	0-21 F	OWE	LL G	AME-I	BY-0	GA	ME			
Opp. Sta	rt	Min.	FG-A	3FG-A	FT-A	O-D-T	ΡF	А	ΤO	BLK :	STL	PTS
Saint Joe's		28	4-10	3-5	6-6	1-6-7	1	0	0	0	0	17
Gonzaga		22	3-8	1-3	0-0	1-5-6	0	3	2	0	1	7
UCF		24	3-11	1-7	1-4	0-7-7		3	3	0	2	8
S. Alabama	*	31	7-9	7-9	5-6	0-4-4	2	9	1	0	0	26
Memphis	*	33	9-13	4-6	4-6	1-7-8	0	2	5	0	1	26
Texas So.	*	32	6-11	1-4	2-2	2-5-7	1	6	3	0	0	15
Troy	*	23	1-4	1-1	0-0	0-4-4	1	8	1	0	0	3
App. State	*	32	2-5	1-2	4-5	1-7-8	0	5	3	0	1	9
Arkansas	*	33	1-8	0-3	2-3	2-4-6	2	9	7	0	2	4
Texas A&M	*	21	0-5	0-3	2-2	1-3-4	0	2	1	0	2	2
Ole Miss	-0	dnp-										
Alabama	-(	dnp-										
Georgia	-0	dnp-										
Kentucky	-(	dnp-										
Arkansas												
S. Carolina												
Missouri												
Baylor												
Georgia												
Ole Miss												
Vanderbilt												
Kentucky												
Miss. State												
LSU												
Florida												
Tennessee												
Alabama												

POWELL'S MISCELLANEOUS STATS									
. <u> </u>	2020-21	Career							
Games with 10+ Pts	4	4							
Games with 20+ Pts	2	2							
Games 5+ 3s	1	1							
Games with 5+ Reb	7	7							
Games with 10+ Reb	0	0							
Games with 5+ Ast	5	5							
Games with 10+ Ast	0	0							
Games with 5+ Blk	0	0							
Games with 5+ Stl	0	0							
Double-Doubles	0	0							

#### **POWELL'S CAREER STATISTICS**


Year	GP-GS	Min-Avg	FG-FGA	Pct	3FG-A	Pct	FT-FTA	Pct	Off-Def-TotAvg	PF-FO	Ast	ТО	Blk	Stl	Pts	Avg
2020-2	1 10-7	275-27.5	36-84	.429	19-43	.442	26-34	.765	9-52-616.1	11-0	47	26	0	9	117	11.7
TOTAL	10-7	275-27.5	36-84	.429	19-43	.442	26-34	.765	9-52-616.1	11-0	47	26	0	9	117	11.7

### #WAREAGLE



### **DEVAN CAMBRIDGE**

6-6 • 215 So. • G Nashville, Tenn. (Hillcrest Prep)



**2020-21 (Sophomore):** Started team's first 11 games ... first player off the bench the last three games ... averaging 12.3 points per game in three games off the bench ... posted first career double-double with 13 points and a career-high 10 rebounds against St. Joseph's on Nov. 26 ... scored in double figures in six games, including four in SEC play ... third on the team with 21 3-pointers made ... shooting 42.1 percent from 3 and 45.8 percent from the field in Auburn Arena ... blocked a career-high five shots in win over Georgia on Jan. 13 ... with Jaylin Williams, only set of teammates in Division I to block at least five shots in the same game this season ... tied for second on the team with 13 steals.

**2019-20 (Freshman):** Averaged 4.2 points, 2.3 rebounds, 0.4 blocks and 0.4 steals in 13.2 minutes per game ... played in all 31 games off the bench ... led team in blocks and steals three times and scoring once ... played 10-plus minutes 17 times ... was team's second-best three-point shooter at 37 percent (27-of-73) ... scored career-high 26 points on 10-of-14 shooting vs. South Carolina (Jan. 22) ... 26 points were the most points scored by an Auburn freshman since Danjel Purifoy scored 27 points in back-to-back games in 2016 ... knocked down career-high seven 3-pointers en route to 21 points against LSU (Feb. 8) ... scored four or more points in 12 games and had at least eight points in four of his last eight games ... pulled down four or more rebounds in seven games with five heading into SEC play ... racked up a block or a steal 15 times ... named to AD Honor Roll after maintaining a 3.5 or higher combined GPA for the previous spring and fall semesters.

**HIGH SCHOOL AND PERSONAL DATA:** Labeled as a three-star by both Rivals and 247Sports ... tabbed as the No. 8 player in the state of Arizona by 247Sports ... averaged 13 points, 6.5 rebounds, 2.3 blocks and 1.7 steals in 22 games during senior season for Hillcrest Prep in Phoenix, Ariz ... Shot 49 percent from the field, including 38 percent from three ... played on the Nike EYBL circuit with Athletes of Tomorrow, averaging 15.1 points, 5.1 rebounds, 1.3 assists and 1.3 blocks per game in 13 games ... son of Desmond Cambridge and Teon Cotton ... has six siblings: Desmond Jr., Jalon, Jaloni, Jasiah, Jordyn and Kennedy ... father, Desmond Sr., was an all-conference player at Alabama A&M where he set the NCAA record for steals in a season with 160 – a record that still stands after the 2018-19 season – while also averaging 20.7 points per game ... brother, Desmond Jr., is a junior on the basketball team at Nevada ... enrolled in the College of Education.

	CAREER HIGHS
Points	26 vs. South Carolina (1/22/20)
Rebounds	10 vs. Saint Joseph's (11/26/20)
Field Goals	10 vs. South Carolina (1/22/20)
Field Goals Att	14 vs. South Carolina (1/22/20)
3-Pt. Field Goals	7 vs. LSU (2/8/20)
3-Pt. Field Goals Att	11 vs. South Alabama (12/4/20)
Free Throws	4 vs. Saint Joseph's (11/26/20)
Free Throws Att	8 vs. Saint Joseph's (11/26/20)
Assists	2 (3x) last at Texas A&M (1/2/21)
Blocks	5 at Georgia (1/13/21)
Steals	3 (2x) last at Georgia (1/13/21)
Minutes	32 at Ole Miss (1/6/21)

	2	020-	21 C A	MBRI	DGE	GAME	E-B\	<b>/-</b> G	AM	E		
Opp. Sta	rt	Min.	FG-A	3FG-A	FT-A	O-D-T	ΡF	А	ΤO	BLK	STL I	PTS
Saint Joe's	*	30	4-12	1-9	4-8	2-8-10	2	2	2	0	0	13
Gonzaga	*	21	2-8	2-5	0-0	0-1-1	1	1	3	0	3	6
UCF	*	18	2-9	0-3	0-2	2-2-4	0	1	2	0	0	4
S. Alabama	*	23	4-11	4-11	0-2	1-1-2	1	2	2	0	2	12
Memphis	*	21	2-7	0-4	0-1	1-0-1	2	0	1	0	0	4
Texas So.	*	26	2-7	1-5	3-7	0-3-3	2	0	0	0	0	8
Troy	*	19	2-6	2-4	0-0	0-1-1	1	0	1	0	0	6
App. State	*	15	0-4	0-4	0-0	2-2-4	1	0	1	0	0	0
Arkansas	*	21	5-6	5-6	0-0	0-4-4	3	0	0	0	1	15
Texas A&M	*	28	3-8	1-5	2-2	0-6-6	3	2	2	0	1	9
Ole Miss	*	32	2-10	0-5	0-0	2-3-5	2	1	2	0	1	4
Alabama		25	4-6	1-3	1-1	0-2-2	3	1	2	1	0	10
Georgia		26	6-10	1-4	1-1	2-2-4	1	1	4	5	3	14
Kentucky		26	5-8	3-5	0-0	2-3-5	3	0	1	1	2	13
Arkansas												
S. Carolina												
Missouri												
Baylor												
Georgia												
Ole Miss												
Vanderbilt												
Kentucky												
Miss. State												
LSU												
Florida												

Tennessee Alabama


CAMBRIDGE'S MISCELLANEOUS STATS													
	2019-20	2020-21	Career										
Games with 10+ Pts	4	6	10										
Games with 20+ Pts	2	0	2										
Games 5+ 3s	2	1	3										
Games with 5+ Reb	3	4	7										
Games with 10+ Reb	0	1	1										
Games with 5+ Ast	0	0	0										
Games with 10+ Ast	0	0	0										
Games with 5+ Blk	0	1	1										
Games with 5+ Stl	0	0	0										
Double-Doubles	0	1	1										

#### CAMBRIDGE'S CAREER STATISTICS

					• • •				•							
Year	GP-GS	Min-Avg	FG-FGA	Pct	3FG-A	Pct	FT-FTA	Pct	Off-Def-TotAvg	PF-FO	Ast	TO	Blk	Stl	Pts	Avg
2019-2	0 31-0	408-13.2	49-115	.426	27-79	.342	5-18	.278	20-51-712.3	34-0	4	22	11	12	130	4.2
2020-2	1 14-11	325-23.2	43-112	.384	21-73	.288	11-24	.458	14-38-523.7	25-0	11	23	7	13	118	8.4
TOTAL	45-11	733-16.3	92-227	.405	48-152	.316	16-42	.381	34-89-1232.7	59-0	15	45	18	25	248	5.5



#### DYLAN CARDWELL 6-11 • 250 Fr. • C Augusta, Ga. (McEachern HS)



**2020-21 (Freshman):** Appeared in all 14 games off the bench ... shooting 75.9 percent (22-29) from the field, which leads the team and is third in the SEC among players who have attempted at least 20 shots ... scored a career-high eight points in win over Troy on Dec. 19 ... third on the team with 4.4 rebounds per game ... his 28 offensive rebounds is a team high ... pulled down four-plus rebounds in 11 of team's 14 games, including a career-high eight boards against Kentucky on Jan. 16 ... ranks third among SEC freshmen with 11 blocks ... recorded career-high three steals last time vs. Georgia on Jan. 13.

**HIGH SCHOOL AND PERSONAL:** Tabbed as a 4-star prospect by Rivals and a 3-star prospect by 247Sports and ESPN ... ranked 125th overall in the 2020 class by Rivals and 151st by 247Sports ... chosen as a top-15 player in the state of Georgia by 247Sports (13) and ESPN (14) ... listed as the No. 15 center by Rivals and the No. 25 center by 247Sports ... tabbed as the 56thbest player in his region by ESPN ... played two seasons at Oak Hill Academy (Va.) before transferring back to McEachern High School (Ga.) for senior season ... averaged 3.8 points and 3.8 rebounds, while shooting 68 percent from the floor as a junior ... on the AAU circuit, played for Athletes of Tomorrow ... averaged 6.7 points, 8.7 rebounds and 2.2 blocks per game on the Nike EYBL circuit ... at the 2019 Peach Jam, averaged 5.2 points, seven rebounds and 2.5 blocks per contest ... is the nephew of Auburn football's associate head coach and defensive line coach Rodney Garner.

	CAREER HIGHS
Points	8 vs. Troy (12/19/20)
Rebounds	8 vs. Kentucky (1/16/21)
Field Goals	3 (3x) last at Georgia (1/13/21)
Field Goals Att.	4 (3x) last vs. Alabama (1/9/21)
3-Pt. Field Goals	<u> </u>
3-Pt. Field Goals Att	
Free Throws	4 vs. Troy (12/19/20)
Free Throws Att	6 vs. Troy (12/19/20)
Assists	3 vs. Saint Joseph's (11/26/20)
Blocks	2 (4x) last vs. Alabama (1/9/21)
Steals	3 at Georgia (1/13/21)
Minutes	26 vs. Alabama (1/9/21)

	2	020-	-21 C/		/FLI	GAME	-BV	-G	ΔΜΙ	-		
Opp.	Start			3FG-A		O-D-T		A	ТО	BLK	STL	PTS
Saint Jo		11	0-0	0-0	0-0	3-1-4	3	3	3	1	0	0
Gonzac		14	0-0	0-0	0-0	1-3-4	2	1	1	2	1	0
UCF		15	3-4	0-0	0-0	1-0-1	3	0	4	2	0	6
S. Alaba	ama	11	0-0	0-0	0-0	1-5-6	0	1	2	0	0	0
Memph	nis	15	1-2	0-0	0-2	4-1-5	2	0	1	0	0	2
Texas S	0.	18	1-2	0-0	1-2	4-3-7	1	1	1	1	0	3
Troy		21	2-2	0-0	4-6	0-1-1	0	0	0	0	1	8
App. St	ate	16	3-4	0-0	0-0	3-2-5	4	1	1	2	1	6
Arkansa	as	16	2-3	0-0	0-0	1-3-4	2	0	1	0	0	4
Texas A	&M	11	1-1	0-0	0-0	3-3-6	3	0	1	0	0	2
Ole Mis	SS	16	2-2	0-0	1-2	1-4-5	1	0	1	0	0	5
Alabam	าล	26	2-4	0-0	2-2	1-3-4	1	0	2	2	1	6
Georgia	а	14	3-3	0-0	0-0	1-0-1	4	0	4	1	3	6
Kentuc	ky	22	2-2	0-0	0-1	4-4-8	3	0	2	0	1	4
Arkansa	as											
S. Caro	lina											
Missou	ri											
Baylor												
Georgia	а											
Ole Mis	SS											
Vander	bilt											
Kentuc	ky											

Miss. State LSU Florida

Tennessee

Alabama

CARDWELL'S MISCELLANEOUS	S STATS	
	2020-21	Career
Games with 10+ Pts	0	0
Games with 20+ Pts	0	0
Games 5+3s	0	0
Games with 5+ Reb	7	7
Games with 10+ Reb	0	0
Games with 5+ Ast	0	0
Games with 10+ Ast	0	0
Games with 5+ Blk	0	0
Games with 5+ Stl	0	0
Double-Doubles	0	0

#### CARDWELL'S CAREER STATISTICS

					0,				01/1101100							
Year	GP-GS	Min-Avg	FG-FGA	Pct	3FG-A	Pct	FT-FTA	Pct	Off-Def-TotAvg	PF-FO	Ast	TO	Blk	Stl	Pts	Avg
2020-2	21 14-0	222-15.9	22-29	.759	0-0	.000	8-15	.533	28-33-614.4	29-0	7	24	11	8	52	3.7
TOTAL	14-0	222-15.9	22-29	.759	0-0	.000	8-15	.533	28-33-614.4	29-0	7	24	11	8	52	3.7

# **SEASON STATS**



### 2020-21 Auburn Men's Basketball **Combined Team Statistics** All games

### Page 1/1 as of Jan 17, 2021

Game Records				_ Score by Periods							
Record	Overall	Home	Away	Neutral	Team	1st	2nd	ОТ	тот		
ALL GAMES	8-6	5-2	1-3	2-1		494	563	12	-		
CONFERENCE	2-4	1-2	1-2	0-0	Auburn			12	1069		
NON-CONFERENCE	6-2	4-0	0-1	2-1	Opponents	485	528	7	1020		

#### **Team Box Score** Total 3-Point **F-Throw** Rebounds No. Player GP-GS MIN AVG FG-FGA FG% 3FG-FGA 3FG% FT-FTA FT% OFF DEF TOT AVG PF DQ A TO BLK STL PTS AVG 2 COOPER, Sharife 3-3 101:25 33.8 20-54 .370 1-16 24-32 .750 11 12 4.0 6 0 29 14 0 6 65 21.7 .063 1 22 FLANIGAN, Allen 14-14 420:36 30.0 66-134 .493 28-72 .389 40-51 .784 19 56 75 5.4 30 0 40 41 4 10 200 14.3 24 POWELL, Justin 10-7 275:11 27.5 36-84 .429 19-43 .442 26-34 .765 9 52 61 6.1 11 0 47 26 0 9 117 11.7 14-14 362:13 25.9 23 WILLIAMS, Jaylin 59-112 .527 17-47 .362 13-26 .500 14 44 58 4.1 37 0 35 33 20 15 148 10.6 1 JOHNSON, Jamal 14-4 343:54 24.6 46-119 .387 30-87 .345 20-28 .714 7 24 31 2.2 27 0 12 9 2 11 142 10.1 14-11 325:39 23.3 35 CAMBRIDGE, Devan 43-112 .384 21-73 .288 11-24 .458 14 38 52 3.7 25 0 11 23 7 13 118 8.4 14-14 291:52 20.8 10 THOR, JT 37-85 .435 8-33 .242 35-49 .714 19 40 59 4.2 31 1 15 21 12 13 117 8.4 44 CARDWELL, Dylan 14-0 221:13 15.8 22-29 28 33 .759 0-0 .000 8-15 .533 61 4.4 29 0 7 24 11 8 52 3.7 0 JONES, Tyrell 7-3 79:56 11.4 6-24 .250 3-13 .231 8-12 .667 0 9 9 1.3 9 0 8 14 1 4 23 3.3 13 5 MOORE, Chris 12-0 134:56 11.2 14-24 .583 1-6 .167 6-9 .667 11 24 2.0 13 0 3 11 2 5 35 2.9 13 AKINGBOLA, Babatunde 191:19 13.7 .250 30 38 14-0 15-27 .556 1-4 7-16 .438 17 17 34 2.4 0 4 9 15 5 2.7 25 LEOPARD, Chandler 04:18 1.4 .500 1-2 .500 .000 1 0.3 0 0 0 0 0 3 1.0 3-0 1-2 0-0 1 0 0 12 BERMAN, Lior 12:06 .250 333 0 0.0 0.8 4-0 3.0 1-4 1-3 0-0 .000 0 0 0 0 0 0 0 0 3 33 MAASDORP, Chase 3-0 03:12 1.1 1-1 1.000 0-0 .000 0-0 .000 0 2 2 0.7 0 0 1 0 0 0 2 0.7 14 COOK, Preston 3-0 05:02 1.7 1-2 500 0-0 .000 0-0 .000 0 1 1 0.3 1 0 0 1 0 1 2 0.7 4 FRANKLIN, Javon .250 3 11-0 52:09 4.7 2-8 0-1 .000 0-3 .000 9 12 1.1 4 0 3 3 3 1 4 0.4 Team 27 23 50 12 .662 172 370 542 38.7 253 1 215 241 77 101 1069 76.4 Total 14 2825 370-821 .451 131-400 .328 198-299 2825 366-849 .431 95-316 .301 193-280 .689 159 329 488 34.9 286 10 169 212 38 131 1020 72.9 Opponents 14

### Toom Statistics

Neutral site-Avg/Game

	AUB	OPP	Date	Opponent		Score	Att
Scoring	1069	1020	11/26/2020	vs Saint Joseph's	Wot	96-91	198
Points per game	76.4	72.9	11/27/2020	vs Gonzaga	L	67-90	288
Scoring margin	+3.5	-	11/30/2020	at UCF	L	55-63	1944
Field goals-att	370-821	366-849	12/04/2020	South Alabama	W	90-81	1824
Field goal pct	.451	.431	12/12/2020	vs Memphis	W	74-71	C
3 point fg-att	131-400	95-316	12/15/2020	Texas Southern	W	80-63	1824
3-point FG pct	.328	.301	12/19/2020	Troy	W	77-41	1824
3-pt FG made per game	9.4	6.8	12/22/2020	Appalachian St.	W	67-53	1824
Free throws-att	198-299	193-280	12/30/2020	Arkansas	L	85-97	1824
Free throw pct	.662	.689	01/02/2021	at Texas A&M	L	66-68	907
F-Throws made per game	14.1	13.8	01/06/2021	at Ole Miss	L	61-72	853
Rebounds	542	488	01/09/2021	Alabama	L	90-94	1824
Rebounds per game	38.7	34.9	01/13/2021	at Georgia	W	95-77	1638
Rebounding margin	+3.9	-	01/16/2021	Kentucky	W	66-59	1824
Assists	215	169					
Assists per game	15.4	12.1					
Turnovers	241	212					
Turnovers per game	17.2	15.1					
Turnover margin	-2.1	-					
Assist/turnover ratio	0.9	0.8					
Steals	101	131					
Steals per game	7.2	9.4					
Blocks	77	38					
Blocks per game	5.5	2.7					
Winning streak	2	-					
Home win streak	1	-					
Attendance	12768	5342					
Home games-Avg/Game	7-1824	4-1336					

3-162

- |

# **SEC STATS**



1

# 2020-21 Auburn Men's Basketball Combined Team Statistics In Conference games

### Page 1/1 as of Jan 17, 2021

Game Records					Score by Periods							
Record	Overall	Home	Away	Neutral	Team	1st	2nd	ОТ	тот			
ALL GAMES	2-4	1-2	1-2	0-0		194	269	0	463			
CONFERENCE	2-4	1-2	1-2	0-0	Auburn			0				
NON-CONFERENCE	0-0	0-0	0-0	0-0	Opponents	219	248	0	467			

Теа	m Box Score																					
No	Player				Total		3-Point		F-Throw		Rebounds			5								
NO.	Flayer	GP-GS	MIN	AVG	FG-FGA	FG%	3FG-FGA	3FG%	FT-FTA	FT%	OFF	DEF	тот	AVG	PF	DQ	Α	то	BLK	STL	PTS	AVG
2	COOPER, Sharife	3-3	101:25	33.8	20-54	.370	1-16	.063	24-32	.750	1	11	12	4.0	6	0	29	14	0	6	65	21.7
22	FLANIGAN, Allen	6-6	191:53	32.0	30-64	.469	12-31	.387	18-20	.900	10	30	40	6.7	13	0	20	25	2	5	90	15.0
1	JOHNSON, Jamal	6-4	169:25	28.2	25-60	.417	17-43	.395	9-10	.900	2	10	12	2.0	13	0	4	4	2	8	76	12.7
35	CAMBRIDGE, Devan	6-3	155:52	26.0	25-48	.521	11-28	.393	4-4	1.000	6	20	26	4.3	15	0	5	11	7	8	65	10.8
23	WILLIAMS, Jaylin	6-6	158:24	26.4	23-45	.511	10-23	.435	6-10	.600	4	10	14	2.3	17	0	15	18	9	6	62	10.3
10	THOR, JT	6-6	133:04	22.2	18-40	.450	3-13	.231	17-25	.680	10	26	36	6.0	15	0	7	5	7	7	56	9.3
44	CARDWELL, Dylan	6-0	104:10	17.4	12-15	.800	0-0	.000	3-5	.600	11	17	28	4.7	14	0	0	11	3	5	27	4.5
24	POWELL, Justin	2-2	53:18	26.7	1-13	.077	0-6	.000	4-5	.800	3	7	10	5.0	2	0	11	8	0	4	6	3.0
13	AKINGBOLA, Babatunde	6-0	59:36	9.9	5-7	.714	0-1	.000	0-2	.000	4	7	11	1.8	15	0	0	3	7	0	10	1.7
5	MOORE, Chris	4-0	44:10	11.0	2-4	.500	0-1	.000	2-2	1.000	1	3	4	1.0	2	0	1	2	0	0	6	1.5
12	BERMAN, Lior	1-0	04:25	4.4	0-1	.000	0-0	.000	0-0	.000	0	0	0	0.0	0	0	0	0	0	0	0	0.0
4	FRANKLIN, Javon	6-0	24:18	4.0	0-5	.000	0-1	.000	0-2	.000	1	4	5	0.8	0	0	2	2	1	0	0	0.0
Теа	im										13	10	23					5				
To	al	6	1200		161-356	.452	54-163	.331	87-117	.744	66	155	221	36.8	112	0	94	108	38	49	463	77.2
Op	ponents	6	1200		165-377	.438	43-138	.312	94-134	.701	78	145	223	37.2	114	5	70	93	25	69	467	77.8

### **Team Statistics**

Attendance

Home games-Avg/Game Neutral site-Avg/Game **Team Results** 

	AUB	OPP	Date	Opponent		Score	
Scoring	463	467	12/30/2020	Arkansas	L	85-97	
Points per game	77.2	77.8	01/02/2021	at Texas A&M	L	66-68	
Scoring margin	-0.7	-	01/06/2021	at Ole Miss	L	61-72	
Field goals-att	161-356	165-377	01/09/2021	Alabama	L	90-94	
Field goal pct	.452	.438	01/13/2021	at Georgia	W	95-77	
3 point fg-att	54-163	43-138	01/16/2021	Kentucky	W	66-59	
3-point FG pct	.331	.312					
3-pt FG made per game	9.0	7.2					
Free throws-att	87-117	94-134					
Free throw pct	.744	.701					
F-Throws made per game	14.5	15.7					
Rebounds	221	223					
Rebounds per game	36.8	37.2					
Rebounding margin	-0.3	-					
Assists	94	70					
Assists per game	15.7	11.7					
Turnovers	108	93					
Turnovers per game	18.0	15.5					
Turnover margin	-2.5	-					
Assist/turnover ratio	0.9	0.8					
Steals	49	69					
Steals per game	8.2	11.5					
Blocks	38	25					
Blocks per game	6.3	4.2					
Winning streak	2	-					
Home win streak	1	-					

3398

3-1133

0-0

5472

3-1824

# LAST 5 GAMES



i

# 2020-21 Auburn Men's Basketball **Combined Team Statistics Specific games**

# Page 1/1 as of Jan 17, 2021

Game Records				Score by Periods					
Record	Overall	Home	Away	Neutral	Team	1st	2nd	ОТ	тот
ALL GAMES	2-3	1-1	1-2	0-0	Auburn	153	225	0	378
CONFERENCE	2-3	1-1	1-2	0-0	Auburn		-	0	
NON-CONFERENCE	0-0	0-0	0-0	0-0	Opponents	172	198	0	370

Теа	m Box Score																							
No	. Player						Tota	l I	3-Po	int	F-Th	row		Reb	ounds	5								
NO.	Flayer	GP-GS	MIN	AVG	FG-FGA	FG%	3FG-FGA	3FG%	FT-FTA	FT%	OFF	DEF	тот	AVG	PF	DQ	Α	то	BLK	STL	PTS	AVG		
2	COOPER, Sharife	3-3	101:25	33.8	20-54	.370	1-16	.063	24-32	.750	1	11	12	4.0	6	0	29	14	0	6	65	21.7		
22	FLANIGAN, Allen	5-5	162:17	32.5	24-53	.453	9-24	.375	14-15	.933	7	23	30	6.0	10	0	17	20	2	5	71	14.2		
1	JOHNSON, Jamal	5-4	146:53	29.4	18-49	.367	12-36	.333	7-8	.875	2	9	11	2.2	10	0	4	4	2	5	55	11.0		
10	THOR, JT	5-5	114:36	22.9	17-36	.472	3-11	.273	14-19	.737	8	25	33	6.6	14	0	5	5	5	7	51	10.2		
35	CAMBRIDGE, Devan	5-2	135:12	27.0	20-42	.476	6-22	.273	4-4	1.000	6	16	22	4.4	12	0	5	11	7	7	50	10.0		
23	WILLIAMS, Jaylin	5-5	128:50	25.8	18-37	.486	8-21	.381	5-6	.833	3	9	12	2.4	15	0	13	13	9	6	49	9.8		
44	CARDWELL, Dylan	5-0	88:16	17.7	10-12	.833	0-0	.000	3-5	.600	10	14	24	4.8	12	0	0	10	3	5	23	4.6		
24	POWELL, Justin	1-1	20:47	20.8	0-5	.000	0-3	.000	2-2	1.000	1	3	4	4.0	0	0	2	1	0	2	2	2.0		
13	AKINGBOLA, Babatunde	5-0	46:48	9.4	4-6	.667	0-1	.000	0-2	.000	4	6	10	2.0	12	0	0	3	4	0	8	1.6		
5	MOORE, Chris	3-0	29:01	9.7	2-3	.667	0-0	.000	0-0	.000	0	2	2	0.7	1	0	1	2	0	0	4	1.3		
12	BERMAN, Lior	1-0	04:25	4.4	0-1	.000	0-0	.000	0-0	.000	0	0	0	0.0	0	0	0	0	0	0	0	0.0		
4	FRANKLIN, Javon	5-0	21:30	4.3	0-4	.000	0-0	.000	0-0	.000	1	4	5	1.0	0	0	0	2	1	0	0	0.0		
Теа	im										12	10	22					4						
Tot	tal	5	1000		133-302	.440	39-134	.291	73-93	.785	55	132	187	37.4	92	0	76	89	33	43	378	75.6		
Op	ponents	5	1000		133-312	.426	34-110	.309	70-103	.680	65	124	189	37.8	98	5	57	83	21	56	370	74.0		

# Team Statistics

	AUB	OPP
Scoring	378	370
Points per game	75.6	74.0
Scoring margin	+1.6	-
Field goals-att	133-302	133-312
Field goal pct	.440	.426
3 point fg-att	39-134	34-110
3-point FG pct	.291	.309
3-pt FG made per game	7.8	6.8
Free throws-att	73-93	70-103
Free throw pct	.785	.680
F-Throws made per game	14.6	14.0
Rebounds	187	189
Rebounds per game	37.4	37.8
Rebounding margin	-0.4	-
Assists	76	57
Assists per game	15.2	11.4
Turnovers	89	83
Turnovers per game	17.8	16.6
Turnover margin	-1.2	-
Assist/turnover ratio	0.9	0.7
Steals	43	56
Steals per game	8.6	11.2
Blocks	33	21
Blocks per game	6.6	4.2
Winning streak	2	-
Home win streak	1	-
Attendance	3648	3398
Home games-Avg/Game	2-1824	3-1133
Neutral site-Avg/Game	-	0-0

Team Results													
Date	Opponent		Score	Att.									
01/02/2021	at Texas A&M	L	66-68	907									
01/06/2021	at Ole Miss	L	61-72	853									
01/09/2021	Alabama	L	90-94	1824									
01/13/2021	at Georgia	w	95-77	1638									
01/16/2021	Kentucky	w	66-59	1824									