SCHEDULE/RESULTS

Overall: 6-2 • Home: 4-0 • Away: 0-1 • Neutral: 2-1 SEC: 0-0 • Home: 0-0 • Away: 0-0

DATE	OPPONENT	TIME/RESULT
Nov. 26	! vs. Saint Joseph's (FS1)	W, 96-91 (OT)
Nov. 27	! vs. #1 Gonzaga (FOX)	L, 90-67
Nov. 30	at UCF (ESPN+)	L, 63-55
Dec. 4	South Alabama (SECN)	W, 90-81
Dec. 12	% vs. Memphis (ESPNU)	W, 74-71
Dec. 15	Texas Southern (SECN+)	W, 80-63
Dec. 19	Troy (SECN)	W, 77-41
Dec. 22	Appalachian State (SECN)	W, 67-53
Dec. 30	* Arkansas (ESPN2)	6:00 pm
Jan. 2	* at Texas A&M (SECN)	7:30 pm
Jan. 6	* at Ole Miss (SECN)	8:00 pm
Jan. 9	* Alabama (ESPN/2/U)	11:00 am/1:00 pm
Jan. 13	* at Georgia (SECN)	6:00 pm
Jan. 16	* Kentucky (ESPN)	1:00 pm
Jan. 20	* at Arkansas (SECN)	8:00 pm
Jan. 23	* at South Carolina (ESPN/2	2) 11:00 am
Jan. 26	* Missouri (ESPNU)	8:00 pm
Jan. 30	^ at Baylor (ESPN/2/U)	TBA
Feb.2	* Georgia (SECN)	6:00 pm
Feb. 6	* Ole Miss (ESPN2)	3:00 pm
Feb. 9	* at Vanderbilt (SECN)	7:30 pm
Feb. 13	* at Kentucky (CBS)	12:00 pm
Feb.16	* Mississippi State (ESPNU)	8:00 pm
Feb.20	* at LSU (ESPN/2)	3:00/5:00 pm
Feb. 23	* Florida (ESPN/2/U)	8:00 pm
Feb. 27	* Tennessee (ESPN/2)	11:00 am
Mar. 2	* at Alabama (ESPN/2/U)	6:00 pm

All times Central // Schedule subject to change

- * Southeastern Conference Game
- ! Fort Myers Tip-Off (Fort Myers, Fla.)
- % Holiday Hoopsgiving (Atlanta, Ga.)
- \$ Big 12/SEC Challenge (Waco, Texas)



MATCHUP

Auburn Tigers (6-2, 0-0 SEC)

📕 Head Coach: Bruce Pearl, 26th season (593-225), 7th season at AU (131-80)



📐 Arkansas Razorbacks (8-0, 0-0 SEC)

Head Coach: Eric Musselman, 6th season (138-45), 2nd season at AR (28-12)

Date / Time Site / Venue	Dec. 30, 2020 / 6:00 pm CT Auburn, Ala. / Auburn Arena (9,121)	Series History
TV PxP Radio PxP Analyst Host	ESPN2 Karl Ravech Jimmy Dykes AU Sports Network / 93.9 FM / TuneIn Andy Burcham Sonny Smith Brad Law	OverallAR leads 33-20In AuburnAU leads 14-12In FayettevilleAR leads 21-5Neutral SiteTied 1-1Last MeetingAU, 79-76 (2/4/20)StreakAuburn W2

» Auburn begins SEC play by welcoming Arkansas to The Plains. The Razorbacks hold a 33-20 lead, but the Tigers have won four of the last six, including three of the last four overall. Auburn has beaten Arkansas three straight times just once in program history, earning two wins in 2003 and one in 2004. The Tigers lost eight in a row in the series from 2011-15. In head coach Bruce Pearl's second season, Auburn earned a 90-86 victory in 2016, snapping the streak.

» Auburn is 39-48 (.448) in SEC openers since the league's first season in 1932-33, including 3-3 under head coach Bruce Pearl. The Tigers are 20-17 when opening SEC play at home, including 1-1 under Pearl. Pearl is 8-4 as a head coach in SEC openers. Pearl won five of six SEC openers at Tennessee and is 3-3 at Auburn.

» Auburn boasts three players from the state of Arkansas in Allen Flanigan (Little Rock), Javon Franklin (Little Rock) and Chris Moore (West Memphis).

 $\,$ » The Tigers recently secured the best regular season non-conference record in the SEC, improving their mark to 53-7 over the last five years.

» Justin Powell is on pace to be one of just six freshmen in the last 25 seasons to average 14 points, six rebounds and four assists per game, joining R.J. Barrett (Duke), Ben Simmons (LSU), Chauncey Billups (Colorado), Curtis Stinson (Iowa State) and Lonzo Ball (UCLA).

» The Tigers have without a doubt one of the youngest rosters in college basketball with 15 underclassmen - six freshman and nine sophomores. Auburn and UC Irvine have the fewest upperclassmen on their respective rosters with two each.

PROBABLE AUBURN STARTERS

Pos.	No.	Name	Ht.	Wt.	Cl.	Hometown (Last School)	PPG	RPG	APG	Blk	Stl	FG%	FT%
F	10	JT Thor	6-10	205	Fr.	Anchorage, Alaska (Norcross HS (Ga.))	7.6	2.9	1.0	5	6	.422	.750
G	22	Allen Flanigan	6-6	215	So.	Little Rock, Ark. (Parkview Magnet HS)	13.8	4.4	2.5	2	5	.514	.710
F	23	Jaylin Williams	6-8	230	So.	Nahunta, Ga. (Brantley County HS)	10.8	5.5	2.5	11	9	.537	.438
G	24	Justin Powell	6-6	205	Fr.	Prospect, Ky. (North Oldham HS)	13.9	6.4	4.5	0	5	.493	.759
G	35	Devan Cambridge	6-6	215	So.	Nashville, Tenn. (Hillcrest Prep (Ariz.))	6.6	3.3	0.8	0	5	.281	.350
G	1	Jamal Johnson	6-4	195	Jr.	Birmingham, Ala. (Memphis)	8.3	2.4	1.0	0	3	.356	.611
F	4	Javon Franklin	6-7	220	Jr.	Little Rock, Ark. (Holmes CC)	0.8	1.4	0.2	2	1	.667	.000
F	5	Chris Moore	6-6	240	Fr.	West Memphis, Ark. (West Memphis HS)	3.6	2.5	0.3	2	5	.600	.571
С	13	Babatunde Akingbola	6-10	245	So.	Ogun, Nigeria (McEachern HS (Ga.))	3.5	2.9	0.5	8	5	.500	.500
С	44	Dylan Cardwell	6-11	250	Fr.	Augusta, Ga. (McEachern HS)	3.1	4.1	0.9	8	3	.714	.500

PROBABLE ARKANSAS STARTERS

Pos.	No.	Name	Ht.	Wt.	Cl.	Hometown (Last School)	PPG	RPG	APG	Blk	Stl	FG%	FT%
F	0	Justin Smith	6-7	230	Gr.	Buffalo Grove, III. (Indiana)	12.5	7.5	1.0	6	10	.440	.600
G	3	Desi Sills	6-2	200	Jr.	Jonesboro, Ark. (Jonesboro HS)	13.0	3.9	2.5	3	15	.529	.679
G	5	Moses Moody	6-6	205	Fr.	Little Rock, Ark. (Montverde Academy (Fla.))	16.9	5.6	1.9	6	10	.512	.791
G	11	Jalen Tate	6-6	175	Gr.	Pickerington, Ohio (Northern Kentucky)	9.9	4.6	4.6	3	8	.508	.667
F	23	Connor Vanover	7-3	247 F	R-So.	Little Rock, Ark. (Cal)	8.6	7.6	0.6	20	5	.510 1	.000
G	1	JD Notae	6-1	195	R-Jr.	Covington, Ga. (Jacksonville)	14.3	3.5	2.8	4	7	.413	.759
F	2	Vance Jackson Jr.	6-9	238	Gr.	Pasadena, Calif. (New Mexico)	5.5	3.0	1.1	2	2	.366	.714
F	10	Jaylin Williams	6-10	245	Fr.	Fort Smith, Ark. (Fort Smith Northside HS)	2.8	4.2	0.3	4	1	.455	.667
G	12	Khalen Robinson	6-0	175	Fr.	Little Rock, Ark. (Oak Hill Academy (Va.))	3.6	1.0	1.3	1	3	.429	.750

ľ

MEDIA SPOT CHART

(probable starters in orange)

1	JAMAL JOHNSON GP-GS PPG APG APG FG% FT% 2020-20 8-0 8.3 2.4 1.0 .356 .611 Career 73-27 5.6 2.3 0.7 .352 .681	JR » G » 6-4 » 195 » Birmingham, Ala. » Memphis • Graduated in fall from the School of Communication • Interned with 107.5 FM The Ticket in Montgomery during fall • Son of 7-year NBA veteran Alfonso "Buck" Johnson	Career-Highs Pts18 (4x) Reb8 (2x) Ast3 (3x) Stl2 (8x) Min40
2	SHARIFE COOPER GP-GS PPG RPG BPG FG% FT% 2020-21	FR » G » 6-1 » 180 » Powder Springs, Ga. » McEachern HS • 3rd McDonald's All-American at AU (F. Ford, 1983; K. Barber, 2005) • 2018-19 USA Today National Player of the Year as a junior • Consensus 5-star and 2nd-highest signee ever (Jabari Smith, 2020)	Career-Highs Pts Reb Ast Blk Min
9 4	JAVON FRANKLIN GP-GS PPG RPG BPG FG% FT% 2020-21 5-0 0.8 1.4 0.4 .667 .000 Career 10-0 0.4 0.8 0.2 .667 .000	JR » F » 6-7 » 220 » Little Rock, Ark. » Holmes CC • Appeared in 5 games off the bench last season • Recovering from serious leg injury suffered in final year of JUCO • 10.8 pts, 8.2 reb as a freshman at Holmes CC	Career-Highs Pts 2 (2x) Reb 4 Ast 1 (2x) Blk 1 (2x) Min 10
5	GP-GS PPG APG FG% FT% 2020-21 8-0 3.6 2.5 0.3 .600 .571 Career 8-0 3.6 2.5 0.3 .600 .571	FR » F » 6-6 » 240 » West Memphis, Ark. » West Memphis HS • Arkansas Player of the Year as a senior • 18.7 pts, 16.3 reb and led team to state title last season • Took dance class when he was younger	Career-Highs Pts 8 Reb 6 Ast 2 Stl 3 Min 16
10	JTTHOR RPG RPG RPG FG% FT% 2020-21 8-8 7.6 2.9 1.0 .422 .750 Career 8-8 7.6 2.9 1.0 .422 .750	FR » F » 6-10 » 205 » Anchorage, Alaska » Norcross HS • Was 5-star in 2021 class, reclassified to join this season • Born in Neb., grew up in Alaska, played 2 years in W. Va. and 1 in Ga. • Big fan of Marvel's Thor because they can "both drop the hammer"	Career-Highs Pts 11 Reb 7 Ast 4 StI 3 Min 27
13	GP-GS PPG RPG BPG FG% FT% 2020-21 8-0 3.5 2.9 1.0 .500 .500 Career 21-0 1.4 1.3 0.6 .458 .500	SO » C » 6-10 » 245 » Ogun, Nigeria » McEachern HS • Saw action in 13 games as a freshman • Elite defender and best communicator on the team • Has 4 siblings, all sisters	Career-Highs Pts 7 Reb 8 Ast 2 Blk 3 Min 26
22	GP-GS PPG RPG APG FG% FT% 2020-21 8-8 13.8 4.4 2.5 .514 .710 Career 39-11 5.4 3.0 0.8 .444 .574	SO » G » 6-6 » 215 » Little Rock, Ark. » Parkview Magnet HS • Added 15 lbs of muscle in the offseason • Started 3 games in absence of Isaac Okoro (1st start at Missouri 2/15) • Son of assistant coach and former AU All-SEC guard Wes Flanigan	Career-Highs Pts 20 Reb 6 (3x) Ast 6 StI 2 (2x) Min 35
23	JAYLIN WILLIAMS GP-GS PPG APG FG% FT% 2020-21 8-8 10.8 5.5 2.5 5.37 .438 Career 22-8 5.5 3.1 1.2 .537 .526	SO » F » 6-8 » 23O » Nahunta, Ga. » Brantley County HS • 4.2 pts, 3.0 reb, 53% FG in final 5 games last season • Career-high 8 pts and had 3 stl vs. Tennessee (2/22) • Played football in HS and was a WR	Career-Highs Pts 18 Reb 11 Ast 8 Blk 2 (6x) Min 37
24	JUSTIN POWELL GP-GS PPG RPG APG FG% FT% 2020-21 8-5 13.9 6.4 4.5 .493 .759 Career 8-5 13.9 6.4 4.5 .493 .759	FR » G » 6-6 » 205 » Prospect, Ky. » North Oldham HS • Labeled as the top player from the state of Kentucky • In 1st basketball game ever, hit half-court shot to win (he was 4) • Naturally left-handed, parents taught him everything right-handed	Career-Highs Pts26 (2x) Reb8 (2x) Ast9 Stl2 Min33
35	DEVAN CAMBRIDGE GP-GS PPG RPG APG FG% FT% 2020-21 8-8 6.6 3.3 0.8 .281 .350 Career 39-8 4.7 2.5 0.3 .374 .316	SO » G » 6-6 » 215 » Nashville, Tenn. » Hillcrest Prep • Played in all 31 games off the bench as a freshman • 26 pts vs. SC, most by AU bench player since 2008 (F. Tolbert 32 at VU) • Has 6 siblings; brother, Desmond, plays at Nevada	Career-Highs Pts 26 Reb 10 Ast 2 (2x) St1 3 Min 30 (2x)
9 44	DYLAN CARDWELL GP-GS PPG RPG BPG FG% FT% 2020-21 8-0 3.1 4.1 1.0 .714 .500 Career 8-0 3.1 4.1 1.0 .714 .500	FR » C » 6-11 » 250 » Augusta, Ga. » McEachern HS • Played 2 seasons at Oak Hill Academy, transferred to McEachern • Nephew of Auburn football associate head coach Rodney Garner • Plays hip-hop songs on the piano	Career-Highs Pts 8 Reb 7 Ast 3 Blk 2 (2x) Min 21

2020-21 NUMERICAL ROSTER

Hometown (Last School)

Auburn, Ala. (Auburn HS)

Athens, Ala. (Athens HS)

Birmingham, Ala. (Memphis) Powder Springs, Ga. (McEachern HS) Little Rock, Ark. (Holmes CC)

West Memphis, Ark. (West Memphis HS) Anchorage, Alaska (Norcross HS (Ga.)) Birmingham, Ala. (Mountain Brook HS) Ogun, Nigeria (McEachern HS (Ga.))

Birmingham, Ala. (Mountain Brook HS) Greensboro, N.C. (Bishop McGuinness HS) Little Rock, Ark. (Parkview Magnet HS) Nahunta, Ga. (Brantley County HS) Prospect, Ky. (North Oldham HS)

Lakewood Ranch, Fla. (The Out-of-Door Academy) Nashville, Tenn. (Hillcrest Prep (Ariz.)) Augusta, Ga. (McEachern HS)

No.	Name	Pos.	Ht.	Wt.	CI.
1	Jamal Johnson	G	6-4	195	Jr.
2	Sharife Cooper	G	6-1	180	Fr.
4	Javon Franklin	F	6-7	220	Jr.
5	Chris Moore	F	6-6	240	Fr.
10	JT Thor	F	6-10	205	Fr.
12	Lior Berman	G	6-4	215	So.
13	Babatunde Akingbo	ola C	6-10	245	So.
14	Preston Cook	G	6-4	205	Jr.
20	Carter Sobera	G	6-5	187	Fr.
21	Ty Cressman	F	6-7	244	So.
22	Allen Flanigan	G	6-6	215	So.
23	Jaylin Williams	F	6-8	230	So.
24	Justin Powell	G	6-6	205	Fr.
25	Chandler Leopard	G	6-3	195	So.
33	Chase Maasdorp	G	6-0	175	R-So.
35	Devan Cambridge	G	6-6	215	So.
44	Dylan Cardwell	С	6-11	250	Fr.

Head Coach: Bruce Pearl (7th season) Assistant Coach: Ira Bowman (3rd season) Assistant Coach: Wes Flanigan (3rd season) Assistant Coach: Steven Pearl (7th season) Director of Operations: Chad Prewett (7th season) Assistant Director of Operations: Mike Burgomaster (5th season) Athletic Trainer: Clark Pearson (12th season) Strength & Conditioning Coach: Damon Davis (12th season) Director of Player Development: Marquis Daniels (3rd season) Video Coordinator: Ian Borders (3rd season)

2020-21 ALPHABETICAL ROSTER

No.	Name	Pos.	Ht.	Wt.	CI.	Hometown (Last School)
13	Babatunde Akingbo	ola C	6-10	245	So.	Ogun, Nigeria (McEachern HS (Ga.))
12	Lior Berman	G	6-4	215	So.	Birmingham, Ala. (Mountain Brook HS)
35	Devan Cambridge	G	6-6	215	So.	Nashville, Tenn. (Hillcrest Prep (Ariz.))
44	Dylan Cardwell	С	6-11	250	Fr.	Augusta, Ga. (McEachern HS)
14	Preston Cook	G	6-4	205	Jr.	Auburn, Ala. (Auburn HS)
2	Sharife Cooper	G	6-1	180	Fr.	Powder Springs, Ga. (McEachern HS)
21	Ty Cressman	F	6-7	244	So.	Greensboro, N.C. (Bishop McGuinness HS)
22	Allen Flanigan	G	6-6	215	So.	Little Rock, Ark. (Parkview Magnet HS)
4	Javon Franklin	F	6-7	220	Jr.	Little Rock, Ark. (Holmes CC)
1	Jamal Johnson	G	6-4	195	Jr.	Birmingham, Ala. (Memphis)
25	Chandler Leopard	G	6-3	195	So.	Athens, Ala. (Athens HS)
33	Chase Maasdorp	G	6-0	175	R-So.	Lakewood Ranch, Fla. (The Out-of-Door Academy)
5	Chris Moore	F	6-6	240	Fr.	West Memphis, Ark. (West Memphis HS)
24	Justin Powell	G	6-6	205	Fr.	Prospect, Ky. (North Oldham HS)
20	Carter Sobera	G	6-5	187	Fr.	Birmingham, Ala. (Mountain Brook HS)
10	JT Thor	F	6-10	205	Fr.	Anchorage, Alaska (Norcross HS (Ga.))
23	Jaylin Williams	F	6-8	230	So.	Nahunta, Ga. (Brantley County HS)

ROSTER BY CLASS

Freshmen (6) - Dylan Cardwell, Sharife Cooper, Chris Moore, Justin Powell, Carter Sobera, JT Thor

Sophomores (8) - Babatunde Akingbola, Lior Berman, Devan Cambridge, Ty Cressman, Allen Flanigan, Chandler Leopard, Chase Maasdorp, Jaylin Williams

Juniors (3) - Preston Cook, Javon Franklin, Jamal Johnson

PRONUNCIATION GUIDE

BABATUNDE AKINGBOLA

bah-bah-TOON-day AH-king-boh-luh LIOR Berman LEE-oar **DEVAN** Cambridge DEV-in SHUH-reef SHARIFE Cooper JAVON Franklin JAY-vahn

QUICK FACTS

UNIVERSITY INFORMATION

Location	Auburn, Ala.
Founded	1856
Enrollment _	30,700
Nickname	Tigers
Colors	Burnt Orange and Navy Blue
Conference	Southeastern (SEC)

ADMINISTRATION

President	Dr. Jay Gogue
Director of Athletic	sAllen Greene
Athletics Phone	855-282-2010

BASKETBALL STAFF INFORMATION

Head Coach	Bruce Pearl
Head Coach Alma Mater	Boston College '82
Career Record	
Seasons	
Record at Auburn	131-80 (.621)
Seasons	6
Assistant Coach	Ira Bowman
Alma Mater	
Assistant Coach	
Alma Mater	
Assistant Coach	Steven Pearl
Alma Mater	Tennessee '10
Director of Operations	
Alma Mater	
Assistant Director of Ops	_Mike Burgomaster
Alma Mater	Miami '16
Athletic Trainer	Clark Pearson
Alma Mater	
Strength & Conditioning Co	
Alma Mater	_Western Illinois '03
Director of Player Developme	
Alma Mater	Auburn '03
Video Coordinator	lan Borders
Alma Mater	

PROGRAM INFORMATION

First Year of Basketball	1905-06
All-Time Record	1383-1198-1 (.536)
All-Time SEC Record	611-741 (.452)
SEC Championships	3 (1960, 1999, 2018)
SEC Tournament Titles	2 (1985, 2019)
NCAA Tournament Appeara	ances 10
NCAA Tournament Record	17-10
All-Americans	13
All-SEC Selections	93

TEAM INFORMATION

2019-20 Record	26-5
SEC Record / Finish	12-6 / 2nd
Home / Away / Neutral	_16-1/5-5/4-0
Associated Press Final Ranking_	20
USA Today Final Ranking	20
Letterwinners Returning / Lost _	10 / 8
Starters Returning / Lost	0/5
Newcomers	8

ATHLETICS COMMUNICATIONS

Associate A	DKirk Sampson
Associate D	irector (MBB Contact)Cody Voga
Cell	334-750-9023
Email_	voga@auburn.edu

SOCIAL MEDIA

@AuburnMBB

#WarEagle

Seniors (0)

BRUCE PEARL

Head Coach 7th year at Auburn • 131-80 26th year overall • 593-225



• 7 National Coach of the Year Awards, 2006 Basketball Times, CBSsportsline, Sporting News National Coach of the Year

 \cdot 2006 & 2008 AP SEC Coach of the Year, 2008 SEC Co-Coach of the Year

• 2008 Rupp Cup Co-winner

• Has advanced to postseason play in 20 of 25 years as a head coach. Following a second-place finish in the SEC with a 25-6 record, including 12-6 in league play, that would be 21 of 25 had the postseason not been canceled due to COVID

• Set single-season wins records at four different schools (29 at Southern Indiana in 1995; 26 at Wisconsin-Milwaukee in 2005; 31 at Tennessee in 2008; 30 at Auburn in 2019)

• Pearl has achieved a top-5 national ranking at Southern Indiana, Tennessee and Auburn. He has been in the top five in 10 seasons (1994-2001 at Southern Indiana, 2007-08 at Tennessee, 2019-20 at Auburn)

• Bruce Pearl's teams have led their conference in scoring 17 of the 25 years that he has been a head coach. His squads were the SEC's scoring champion in four of his six seasons at Tennessee, averaging 77.4 ppg while allowing 70.5 ppg

• One of 12 coaches to lead three different DI programs to the Sweet 16, joining Rick Barnes, Gene Bartow, John Calipari, Lon Kruger, Frank McGuire, Ralph Miller, Rick Pitino, Bill Self, Tubby Smith, Eddie Sutton and Bruce Weber. Including his stint at DII Southern Indiana, Pearl is one of only three coaches to take four programs (with three at the DI level) to the Sweet 16, joining Lon Kruger and Eddie Sutton

• With the win over Kentucky that sent Auburn to its first Final Four in program history, Pearl notched his 100th win as head coach of the Tigers. He is the first coach in Auburn history to have 100 wins in his first five seasons

• Bruce Pearl is the 11th coach in SEC history to win four conference crowns (overall or division) in a 10-year span. He is on the same list as Adolph Rupp (UK), Babe McCarthy (MSU), Billy Donovan (UF), Dale Brown (LSU), Joe Hall (UK), John Calipari (UK), Nolan Richardson (ARK), Rick Pitino (UK), Rick Stansbury (MSU) and Tubby Smith (UK)

• Auburn sold out of season tickets for the sixth straight time in 2019-20, all under Pearl, to continue the school record streak. Prior to Pearl, the only other time the Tigers sold out of season tickets came was 1999-2000

• In 25 full years as a head coach, Bruce Pearl's teams have finished either first or second in conference play 17 times

• At the Division I level, Pearl's teams have topped the 100-point mark 20 times, including a high of 124 in 2009 as well as 121 in the 2007 NCAA Tournament. In his second year as a coach at Southern Indiana the team averaged 101.7 ppg

• In the past four seasons, Auburn has the best non-conference record in the SEC during the regular season at 47-5 (.904), while scheduling regular NCAA Tournament teams in Arizona, Davidson, Dayton, Duke, Iowa State, Middle Tennessee, Murray State, Oklahoma, Texas Tech, UConn and Xavier

HEAD COACHING RECORD			
Year	School	Record	Postseason
1992-93	Southern Indiana	22-7	NCAA Region 3rd Place
1993-94	Southern Indiana	28-4	NCAA Runner-Up
1994-95	Southern Indiana	29-4	NCAA Champions
1995-96	Southern Indiana	25-4	NCAA Sweet 16
1996-97	Southern Indiana	23-5	NCAA First Round
1997-98	Southern Indiana	27-6	NCAA Sweet 16
1998-99	Southern Indiana	26-6	NCAA Sweet 16
1999-00	Southern Indiana	25-6	NCAA Sweet 16
2000-01	Southern Indiana	26-4	NCAA First Round
	Total	231-46	
2001-02	Milwaukee	16-13	_
2002-03	Milwaukee	24-8	NCAA First Round
2003-04	Milwaukee	20-11	NIT First Round
2004-05	Milwaukee	26-6	NCAA Sweet 16
	Total	86-38	
2005-06	Tennessee	22-8	NCAA Second Round
2006-07	Tennessee	24-11	NCAA Sweet 16
2007-08	Tennessee	31-5	NCAA Sweet 16
2008-09	Tennessee	21-13	NCAA First Round
2009-10	Tennessee	28-9	NCAA Elite Eight
2010-11	Tennessee	19-15	-
	Total	145-61	
2014-15	Auburn	15-20	-
2015-16	Auburn	11-20	-
2016-17	Auburn	18-14	-
2017-18	Auburn	26-8	NCAA Second Round
2018-19	Auburn	30-10	NCAA Final Four
2019-20	Auburn	25-6	(Canceled)
2020-21	Auburn	6-2	
	Total	131-80	
	Career	593-225	

• His teams have been just as successful off the court as Auburn has had 29 graduates in six years – the most in the SEC. In 2018, Auburn received an Academic Progress Rate Public Recognition Award marking the first time the Tigers have been honored since the award began tracking data in 2004. The NCAA annually honors teams earning multiyear Academic Progress Rates in the top 10 percent of all squads in each sport

• Auburn recently secured its fourth perfect APR score of 1,000 in mid-May, something that has never been accomplished in program history

• In the past five years, Auburn men's basketball has averaged an APR of 995 (out of 1,000). In the previous four seasons before Pearl and his staff arrived, Auburn's APR average score was 940

• Pearl started AUTLIVE at Auburn in 2015-16 to benefit cancer patients in the fight to beat cancer. AUTLIVE raises the awareness of cancer prevention and detection while t-shirt sales and donations raise money to benefit cancer patients. He initiated the OUTLIVE program in 2009 at Tennessee in recognition of former Vol Chris Lofton, who beat testicular cancer through early diagnosis and treatment and went on to play the entire 2007-08 season while recovering from his battle with the disease

• On Dec. 19, 2019, Children's Harbor in Birmingham, Ala. dedicated their on-site basketball court in honor of the charitible work done by Coach Pearl and the Pearl family over the last six years.

• Bruce Pearl has raised over \$1.2 million in only six golf tournaments at Auburn. Pearl and his wife, Brandy, have remarkably raised \$770,000 in the last three years benefitting Children's Harbor in Birmingham through the Bruce Pearl Fore the Children Golf Classic. The mission of Children's Harbor is to help children with serious illness and their families

• The Bruce Pearl Family Foundation in conjunction with L5 Foundation, an organization dedicated to addressing the essential and basic needs of cancer patients, donated \$20,000 to five charities in a ceremony in Knoxville in August 2015

• The Pearl family announced on Feb. 27, 2007, a \$100,000 donation to endow a scholarship in the name of former Tennessee player Dane Bradshaw. The Dane Bradshaw Athletic Scholarship Endowment is awarded to the male or female student-athlete at UT who best epitomizes the characteristics of the 2006-07 senior captain

TOP PERFORMANCES UNDER PEARL AT AUBURN

MOST POINTS TEAM

- 119, vs. Northwestern State (Nov. 27, 2015)
- 119, vs. Winthrop (Nov. 24, 2017)
- 117, vs. Coastal Carolina (Dec. 15, 2016) 3
- 116, vs. CSUN (Nov. 15, 2019) 4 5
- 105, vs. Louisiana (Nov. 21, 2014)

MOST POINTS INDIVIDUAL

- 34, Bryce Brown vs. Dayton (Dec. 8, 2018)
- 33, Samir Doughty vs. CSUN (Nov. 15, 2019) 2
- 32, Samir Doughty at Tennessee (Mar. 7, 2020) 3. 4.
- 31, Bryce Brown vs. Norfolk State (Nov. 10, 2017) 31, Mustapha Heron vs. Winthrop (Nov. 24, 2017) 31, Jared Harper at UAB (Dec. 15, 2018)

MOST REBOUNDS TEAM

- 66, vs. Mississippi College (Nov. 14, 2018)
- 60, vs. Alabama (Feb. 12, 2020) 2
- 56, vs. Saint Joseph's (Nov. 26, 2020) 3.
- 4. 52, vs. Gardner-Webb (Dec. 6, 2017) 52, vs. CSUN (Nov. 15, 2019)

MOST REBOUNDS INDIVIDUAL

- 19, Cinmeon Bowers at Middle Tennessee (Dec. 12, 2015)
- 18, Cinmeon Bowers vs. Alabama (Jan. 19, 2016) 2
- 18, Cinmeon Bowers vs. Ole Miss (Feb. 20, 2016)
- 17, Cinmeon Bowers vs. Milwaukee (Nov. 14, 2014) 4. 17, Cinmeon Bowers vs. Winthrop (Dec. 17, 2014) 17, Cinmeon Bowers vs. Mississippi State (Jan. 21, 2015) 17, Horace Spencer vs. Mississippi College (Nov. 14, 2018) 17, Austin Wiley vs. Alabama (Feb. 12, 2020)

MOST 3-POINTERS TEAM

- 22, vs. South Alabama (Dec. 4, 2020) 1.
- 21, vs. Coastal Carolina (Dec. 15, 2016) 2
- 18, vs. South Alabama (Nov. 6, 2018) 3.
- 18, vs. LSU (Feb. 8, 2020)
- 17, vs. Northwestern State (Nov. 27, 2015) 5. 17, vs. Vanderbilt (Feb. 3, 2018) 17, vs. Arkansas (Feb. 20, 2019) 17, vs. North Carolina (Mar. 29, 2019)
 - 17, vs. CSUN (Nov. 15, 2019)

MOST 3-POINTERS INDIVIDUAL

- 9, Bryce Brown at Arkansas (Feb. 17, 2016) 8, Kareem Canty at Middle Tennessee (Dec. 12, 2015) 2 8, Bryce Brown vs. South Carolina (Mar. 3, 2018)
- 8, Samir Doughty at Tennessee (Mar. 7, 2020) 7, KT Harrell vs. Coastal Carolina (Dec. 5, 2014) 5. 7, Bryce Brown at Ole Miss (Jan. 9, 2019) 7, Bryce Brown vs. Kansas (Mar. 23, 2019) 7, Justin Powell vs. South Alabama (Dec. 4, 2020)

MOST FT MADE TEAM

- 33, vs. Kentucky (Feb. 1, 2020)
- 31, vs. Arkansas (Feb. 10, 2015) 2
- 31, at Arkansas Feb. 27, 2018) 4.
- 30, at South Carolina (Feb. 17, 2018) 30, at Missouri (Feb. 15, 2020)

MOST FT MADE INDIVIDUAL

1.

- 15, KT Harrell vs. Georgia (Mar. 3, 2015)
- 15, Jared Harper at UAB (Dec. 15, 2018)
- 3. 14, Jared Harper vs. Ole Miss (Jan. 7, 2017)
- 14, Samir Doughty vs. Kentucky (Feb. 1, 2020)
- 5. 12, Desean Murray vs. Ole Miss (Jan. 9, 2018) 12, Jared Harper vs. South Carolina (Mar. 15, 2019)

MOST FT ATTEMPTED TEAM

- 46, at Missouri (Feb. 15, 2020)
- 44, vs. Kentucky (Feb. 1, 2020) 2
- 3. 43, vs. Saint Joseph's (Nov. 26, 2020) 4.
- 42, vs. Eastern Kentucky (Nov. 17, 2016) 42, vs. Alabama (Jan. 21, 2017)

MOST FT ATTEMPTED INDIVIDUAL

- 18, Cinmeon Bowers vs. Missouri (Jan. 10, 2015) 18, KT Harrell vs. LSU (Mar. 13, 2015) 18, Austin Wiley vs. Alabama (Jan. 21, 2017)
- 17, Jared Harper vs. Ole Miss (Jan. 7, 2017) 4.
- 5. 16, Cinmeon Bowers vs. LSU (Feb. 2, 2016)
- 16, Jared Harper at UAB (Dec. 15, 2018)

MOST ASSISTS TEAM

- 27, vs. CSUN (Nov. 15, 2019)
- 25, vs. Saint Peter's (Nov. 28, 2018) 2.
- 24, vs. South Alabama (Nov. 6, 2018) 3.
- 24, vs. South Alabama (Dec. 4, 2020) 23, vs. Northwestern State (Nov. 27, 2015) 5. 23, vs. USC Upstate (Nov. 29, 2016)
- 23, at TCU (Jan. 28, 2017) 23, vs. North Florida (Dec. 29, 2018)

MOST ASSISTS INDIVIDUAL

- 16, J'Von McCormick vs. CSUN (Nov. 15, 2019)
- 14, Jared Harper vs. Vanderbilt (Feb. 3, 2018) 2
- 3. 13, Jared Harper vs. South Alabama (Nov. 6, 2018)
- 4. 13, Jared Harper vs. North Carolina (Mar. 29, 2019)
- 5. 10, Kareem Canty vs. Northwestern State (Nov. 27, 2015) 10, Jared Harper vs. Gardner-Webb (Dec. 6, 2017) 10, Jared Harper vs. Murray State (Dec. 22, 2018) 10, Jared Harper vs. North Florida (Dec. 29, 2018) 10, J'Von McCormick vs. Texas A&M (Mar. 4, 2020)

MOST STEALS TEAM

- 20, vs. North Florida (Dec. 29, 2018)
- 18, vs. Tennessee (Feb. 22, 2020) 2
- 16, vs. Saint Peter's (Nov. 28, 2018) 3.
- 4. 14, vs. Georgia (Jan. 20, 2018)
 - 14, vs. Alabama (Feb. 21, 2018) 14, vs. Mississippi College (Nov. 14, 2018)
 - 14, vs. Florida (Mar. 16, 2019)
 - 14, vs. Tennessee (Mar. 17, 2019)
 - 14, vs. New Mexico (Nov. 25, 2019)

MOST STEALS INDIVIDUAL

- 5, K.C. Ross-Miller vs. Oregon State (Nov. 26, 2014) 5, K.C. Ross-Miller vs. Middle Tennessee (Dec. 29, 2014) 5, Antoine Mason at LSU (Feb. 5, 2015) 5, Malik Dunbar vs. UNC Asheville (Dec. 4, 2018)
 - 5, Chuma Okeke vs. Murray State (Dec. 22, 2018)
 - 5, Chuma Okeke vs. North Florida (Dec. 29, 2018)
 - 5, J'Von McCormick vs. Tennessee (Feb. 22, 2020)

MOST BLOCKS TEAM

- 12, at Missouri (Jan. 10, 2017) 1.
- 12, vs. UNC Asheville (Dec. 4, 2018)
- 11, vs. Boston College (Dec. 12, 2016) 3. 11, vs. CSUN (Nov. 15, 2019)
- 10, vs. Gardner-Webb (Dec. 6, 2017) 5. 10, at Murray St. (Dec. 19, 2017)
 - 10, vs. Cornell (Dec. 30, 2017)

MOST BLOCKS INDIVIDUAL

- 7, Horace Spencer at Arkansas (Feb. 17, 2016) 2.
 - 6, Horace Spencer vs. Oklahoma State (Jan. 30, 2016)
 - 6, Horace Spencer vs. Boston College (Dec. 12, 2016)
 - 6, Anfernee McLemore vs. Gardner-Webb (Dec. 6, 2017) 6, Anfernee McLemore at Missouri (Jan. 24, 2018)
 - 6, Anfernee McLemore vs. Lehigh (Dec. 21, 2019)

AUBURN VS. ARKANSAS SERIES

» Wednesday's matchup between Auburn and Arkansas is set to be the 54th in series history. The Razorbacks hold a 33-20 lead, but the Tigers have won four of the last six, including three of the last four overall.

» Auburn has beaten Arkansas three straight times just once in program history, earning two wins in 2003 and one in 2004.

» The Tigers lost eight in a row in the series from 2011-15. In head coach Bruce Pearl's second season, Auburn earned a 90-86 victory in 2016, snapping the streak.

» In last season's battle in Fayetteville, the Tigers came back from down 11 in the second half and won 79-76 in overtime. Only three players between the two teams return for this year's matchup in Auburn's Devan Cambridge and Jamal Johnson and Arkansas' Desi Sills.

» Coach Pearl is 9-6 against the Razorbacks all-time. Pearl is 8-6 in his head coaching career against Arkansas, including 4-3 at Auburn. Last season, Pearl became the first coach in program history to win twice at Arkansas. Former head coaches Tommy Joe Eagles (1993), Cliff Ellis (2003) and Jeff Lebo (2009) each amassed just one win in Fayetteville at Auburn.

SEC OPENERS

» Auburn is 39-48 (.448) in SEC openers since the league's first season in 1932-33, including 3-3 under head coach Bruce Pearl. The Tigers are 20-17 when opening SEC play at home, including 1-1 under Pearl.

» After opening SEC play on the road each of the last three seasons, Auburn begins league play inside Auburn Arena for the first time since 2016-17 vs. Georgia. The Tigers have tipped off league play at home just twice and on the road four times under Coach Pearl.

» Pearl is 8-4 as a head coach in SEC openers. Pearl won five of six SEC openers at Tennessee and is 3-3 at Auburn.

PLAYER TO WATCH: ALLEN FLANIGAN

One of the most improved players in the SEC, Allen Flanigan has asserted himself as one of, if not the, top option on offense. After averaging 3.2 points per game in 31 games last season as a freshman, Flanigan has raised his scoring output to 13.8 points per tilt. In fact, Flanigan has already scored more points this season (110) than he did in his entire first season on The Plains (100).



FROM ARKANSAS TO AUBURN

» Auburn boasts three players from the state of Arkansas in Allen Flanigan (Little Rock), Javon Franklin (Little Rock) and Chris Moore (West Memphis).

TOP OF THE PACK

» Auburn is at the top of the SEC in terms of non-conference wins over the last four-plus years, including the 2020-21 season. The Tigers are the only team in the league to have won at least 10 non-conference regular season games over the last four seasons. Auburn's 47 nonleague victories over the last four seasons are a school record in a 4-year span.

Team	ʻ16-17	'17-18	′18-19	ʻ19-20	'20-21	Total
AU	11-2	12-1	11-2	13-0	6-2	53-7
AR	11-2	11-2	9-4	12-1	8-0	51-9
MS	9-3	12-1	12-1	9-4	5-3	47-12
UT	8-5	10-2	12-1	8-5	6-0	44-13
GA	9-4	9-3	9-4	10-3	7-0	44-14
UK	10-3	11-2	11-2	10-3	1-6	43-16
LS	8-4	9-3	10-3	9-4	5-1	41-15
ОМ	9-4	7-6	10-3	9-4	5-1	40-18
UA	7-5	9-4	9-4	8-5	5-3	39-20
UF	10-3	9-4	8-5	8-5	3-1	38-18
MU	5-7	10-3	9-3	8-5	6-0	38-18
AM	8-4	11-2	7-5	6-6	5-1	37-18
VU	7-6	6-7	9-4	8-5	4-2	34-24
SC	10-3	9-4	5-8	8-5	1-2	33-22

» The Tigers have earned wins vs. notable opponents in Arizona, Dayton (twice), Davidson, Iowa State, Memphis, Middle Tennessee, Murray State (twice), NC State, Oklahoma, TCU, Texas Tech, UConn (twice), Washington and Xavier (twice).

HOME COOKIN'

» Auburn Arena has become one of the toughest environments to play in the country. The Tigers have been especially good at home against non-conference competition on The Plains under Coach Pearl as they boast a 44-3 mark, good for a winning percentage of .936. Below are the records for all 14 SEC teams and how they've fared since 2014-15.

TALE OF THE TAPE

		1 and the second
Scoring Offense	_75.8	90.0
Scoring Defense	_ 69.1	61.6
Scoring Margin	_+6.6	+28.4
FG Pct	449	.469
FG Pct. Defense	426	.362
3-pt. FG Pct	325	.349
	292	.275
FT Pct.	610	.728
Rebounds Per Game	_ 40.1	46.6
Opp. Rebounds Per Game	33.1	33.4
Rebound Margin	_ +7.0	+13.3
Assists Per Game	15.1	17.0
Turnovers Per Game	_ 16.6	11.8
Opp. Turnovers Per Game	_ 14.9	13.9
Turnover Margin	1.8	+2.1
Assist/Turnover Ratio	0.9	1.4
Steals Per Game	6.5	8.0
Blocks Per Game	7.8	6.4

LAST 10/SERIES HISTORY

Date	H/A/N	Result
Jan. 16, 2013	A	_L, 88-80 (20T)
Feb. 13, 2013	H	L, 83-75
Jan. 25, 2014	A	L, 86-67
Feb. 10, 2015	H	L, 101-87
Feb. 17, 2016	A	W, 90-86
Feb. 25, 2017	H	L, 79-68
Jan. 6, 2018	H	W, 88-77
Feb. 27, 2018	A	L, 91-82
Feb. 20, 2019	H	W, 79-56
Feb. 4, 2020	A	W, 79-76 (OT)

All Games: Arkansas leads 33-20 All Games at Auburn: Auburn leads 14-12 All Games at Auburn Arena: Arkansas leads 5-2 All Games at BEMC: Auburn leads 12-7 All Games at BEMC: Auburn leads 12-7 All Games at BWA: Arkansas leads 20-4 Bruce Pearl vs. Arkansas: 9-6 Eric Musselman vs. Auburn: 0-1 All Games at Neutral Sites: Series tied 1-1 SEC Tournament Games: Arkansas leads 1-0 Current Series Streak: 2 by Auburn Longest Auburn Streak: 3 ('02-'03/'03-'04) Longest Arkansas Streak: 8 ('11-'15)

Team	Record
Arkansas	58-3 (.951)
Auburn	44-3 (.936)
Georgia	49-4 (.925)
LSU	48-4 (.923)
Tennessee	46-4 (.920)
Kentucky	51-5 (.911)
Texas A&M	45-5 (.900)
Miss. State	47-6 (.887)
Alabama	38-5 (.884)
Missouri	39-9 (.813)
Vanderbilt	46-11 (.807)
S. Carolina	36-10 (.783)
Florida	28-8 (.778)
Ole Miss	38-11 (.776)
(as of games comple	ted through Dec. 28)

» Auburn has won 33 straight regular season non-conference home games and holds perfect records over the last five seasons. Auburn is the only team in the SEC without a blemish at home against non-league foes since 2016-17.

» The Tigers' streak of 33 straight regular season non-conference home wins is tops in the SEC, leading Arkansas (20) and Georgia (18). The last time Auburn lost at home to a non-conference foe was Jan. 30, 2016 vs. Oklahoma State in the Big 12/SEC Challenge, 74-63.

JP IS A UNICORN

» On Dec. 4, Auburn freshman Justin Powell made history with his performance against South Alabama. Powell had 26 points on 7-of-9 from the floor, with all of his shots behind the arc, and nine assists.

» Powell's 26 points vs. South Alabama tied Eddie Johnson for the Auburn record for most points in a home debut by a freshman. Johnson had 26 points vs. Western Carolina 47 years to the day of Powell (Dec. 4, 1973).

» His nine assists and seven 3s vs. South Alabama were the most by a freshman in his home debut in program history.

» Powell is one of six freshman in the country since 2010 to have nine assists and seven 3s in a game, joining Trae Young (Oklahoma), Ky Bowman (Boston College), Shamorie Ponds (St. John's), Jordan Bohannon (Iowa) and Braden Norris (Oakland).

» He followed up that performance with 26 points and eight rebounds vs. Memphis, and was later awarded SEC Freshman of the Week.

» Powell became one of two freshman guards in the country to have an outing of 26 points and eight rebounds this season, joining Robert Ford of Idaho State.

» In addition, Powell is the only player in the country to have performances of 25 or more points with eight rebounds and 25 or more points with nine assists this season.

» Powell is on pace to be one of just six freshmen in the last 25 seasons to average 14 points, six rebounds and four assists per game. That list includes R.J. Barrett (Duke), Ben Simmons (LSU), Chauncey Billups (Colorado), Curtis Stinson (Iowa State) and Lonzo Ball (UCLA).

» Powell can score with the best in his class, as he is averaging the 14th-most points by any freshman in the country.

Player	Team	PPG
Cam Thomas	LSU	22.8
Cade Cunningham	Oklahoma State	19.4
Rayshon Harrison	Presbyterian	18.0
Marcus Williams	Wyoming	17.9
Evan Mobley	USC	17.6
Josh Christopher	Arizona State	16.9
Moses Moody	Arkansas	16.9
Hunter Dickinson	Michigan	15.3
Essam Mostafa	Coastal Carolina	15.3
Jalen Suggs	Gonzaga	15.1
Mike Miles	TCU	14.9
Chris Youngblood	Kennesaw State	14.3
Brandon Boston	Kentucky	14.0
Justin Powell	Auburn	13.9

» In his first eight games in an Auburn jersey, freshman Justin Powell has attacked the glass as well as anyone in his position. Powell is tied for third in the country in rebounds per game among freshman guards.

Player	Team	RPG
Rayshon Harrison	Presbyterian	8.0
Kobe Williamson	Seattle	6.7
Justin Powell	Auburn	6.4
Brandon Boston	Kentucky	6.4
Ryan Rollins	Toledo	6.0

» Powell is the only Tiger to pull down at least at least four rebounds in each game this season. He has led Auburn in rebounding in four of eight games this campaign.

POWELL NAMED SEC FOTW

» Justin Powell was selected as the SEC Freshman of the Week following his second consecutive 26-point performance, which matched a career high, in Auburn's 74-71 win vs. Memphis. He went 9 of 13 from the floor, including 4 of 6 from deep, in the victory.

» The Prospect, Ky. native scored the Tigers' first 11 points of the game and then had 15 of Auburn's 37 second-half points to lead a comefrom-behind win in which the Tigers trailed by as many as eight.

LET IT FLY

» Auburn set a program record with 22 3-pointers vs. South Alabama in the first home game of the season on Dec. 4. The Tigers are third in the SEC and are 35th in the nation at 9.8 makes from downtown per game.

» As Coach Pearl has said, "As long as the 3 is worth more than the 2, we'll continue to take them." Below are all the games Auburn has hit at least 15 3-pointers as a team.

All-Time Games with 15+ 3-Pointers			
3s	Opponent	Date	
22	South Alabama	Dec. 4, 2020	
21	Coastal Carolina	Dec. 15, 2016	
18	LSU	Feb. 8, 2020	
18	South Alabama	Nov. 6, 2018	

CLASS OF THE SEC: MOST GRADUATES SINCE 2014

When it comes to graduating players, nobody in the SEC has done it better than head coach Bruce Pearl and Auburn. Since 2014, the Tigers have had 31 student-athletes walk across the graduation stage and earn their degrees, which is the highest number in the SEC. Pictured below is recent graduate Anfernee McLemore, who earned two degrees in his four seasons with the Tigers.

18

17 17

17

17

17 16

16

15

15

15

15 15

15

15



KENPOM.COM

Adjusted Efficiency Margin		
Value	SEC	NCAA
+12.12	10th	65th
	Offensive E	
	ored per 100 pc	
Value	SEC	NCAA
107.0	8th	70th
A altreate a		H istory av
	Defensive E wed per 100 p	
Value	SEC	NCAA
		70th
		, our
Temple		Nov. 19, 2004
CSUN		Nov. 15, 2019
North C	Carolina	March 29, 2019
Arkansa	IS	Feb. 20, 2019
Vanderl	oilt	Feb. 3, 2018
Northw	estern State	Nov. 27, 2015
LSU		Feb. 9, 2019
Missour	·i	Jan. 30, 2019
Tenness		
	see	March 17, 2019
Saint Pe		March 17, 2019 Nov. 28, 2018
Saint Pe Alabam	eter's	
	eter's a	Nov. 28, 2018
Alabam	eter's a as	Nov. 28, 2018 Feb. 4, 2017

» Auburn has the most games of 15 or more 3s since Coach Pearl took over prior to the 2014-15 season. The Tigers have 15 games of 15 or more 3s since 2014-15, while the rest of the league has 41 combined (as of games completed through Dec. 27).

Dec. 12, 1994

West Florida

Games with 15+ 3-Pointers Since 2014-15		
Team	Games	
Auburn	15	
Florida	10	
Alabama	7	
Mississippi State	3	
Missouri	3	
South Carolina	3	
Arkansas	2	

LSU 2 Ole Miss 1 Tennessee 1 Texas A&M 1 Georgia 0 Kentucky 0 Vanderbilt 0

THE REPLACEMENTS

» Auburn is having to replace over 84 percent of its scoring from last season. That mark stands as the fifth-highest in the country.

Team	Pct. of Pts Lost
Kentucky	94.0%
Rider	87.6%
Radford	85.7%
South Alabama	84.9%
Auburn	84.1%
Arkansas	83.5%
Tulane	82.3%
Utah Valley	79.8%
Central Michiga	n 79.4%
Georgia Souther	rn 79.1%

» Auburn and Kentucky are the only two SEC programs to not return a player that averaged five or more points per game from a season ago.

» The Tigers have to replace the winningest class in program history as the 2020 seniors amassed 99 wins, besting the previous mark of 88 set by the 2001 seniors.

» The 2020 class also hold the most wins in a 3-year span with 81, most in a 2-year span with 56 and most in a single year with 30, which was accomplished during Auburn's run to the Final Four in 2019.

WHOLE LOTTA HEIGHT

» Auburn boasts the ninth-tallest team in the country, averaging 78.7 inches per player - nearly 6-foot-7.

» Auburn's average height of 78.7 inches on the 2020-21 roster is the tallest the Tigers have had over the last 15 seasons.

GAMEDAY EXPERIENCE: AUBURN ARENA

Built at a cost of \$86 million, Auburn Arena seats 9,121 fans for basketball games. Auburn Arena replaced the old Beard-Eaves Memorial Coliseum as the home of Tiger basketball for the 2010-11 season. The furthest seat in Auburn Arena is just 43 feet away from the court. Two-thirds of the seats are less than 27 feet in elevation from courtside offering a home environment that is unrivaled.



#WAREAGLE

NEW BLOODS VS. BLUE BLOODS

						Conf.	Tourn.		
	'17-18	'18-19	'19-20	'20-21	Overall	Trophies	Titles	Titles	vs. AU
Auburn	26-8	30-10	25-6	6-2	87-26	4	1	1	-
Kentucky	26-11	30-7	25-6	1-6	82-30	4	1	1	3-3
Kansas	31-8	26-10	28-3	8-1	93-22	6	2	1	0-1
North Carolina	26-11	29-7	14-18	5-3	72-39	1	1	0	0-1
Duke	29-8	32-6	25-6	3-2	89-22	3	0	1	1-0
Michigan State	30-5	32-7	22-9	6-2	90-23	7	3	1	0-0
-						Trophies	, titles and	vs. AU sind	ce 2017-18

» Since 2007, Auburn has boasted an average height of 77 inches or more just four times: 77.1 in 2010-11, 77.9 in 2015-16, 77.3 in 2019-20 and 78.7 in 2020-21.

» Auburn's average height over the last 15 seasons is ranked in the middle of the pack nationally (160.5). The Tigers have had a roster in the top 100 in the country in terms of height just three times since 2007: 93rd in 2010-11, 48th in 2015-16 and ninth in 2020-21.

TIGERS IN OVERTIME

» With a 96-91 win in overtime vs. Saint Joseph's, Auburn is 58-53 in overtime games alltime, including a 9-0 mark since the start of the 2018-19 season and 2-0 against Saint Joseph's.

» The Tigers are 12-2 in overtime under head coach Bruce Pearl, including a perfect 5-0 last season.

» Auburn's 9-game winning streak in overtime is currently the second-longet active winning streak behind Florida State (10). The all-time national record for consecutive overtime victories is 11 by Louisville (1968-75), UMass (1991-96) and Virginia (1991-96). Temple (seven) and Kansas (six) are next in the country in terms of longest active winning streaks in overtime.

WELCOME TO THE JUNGLE

» Known as one of the best homecourt environments in all of college basketball, Auburn has fed off of its consistently-packed crowds inside Auburn Arena, or as ESPN's Tom Hart has called it, "The Cathedral of Chaos." » The Tigers finished the 2019-20 season at 16-1 at home, marking the most wins in Auburn Arena history and the second-most home wins ever in program history, trailing only the 18 by the 2008-09 team at Beard-Eaves-Memorial Coliseum.

» Auburn's 19-game home winning streak was snapped in the final home game of the season to Texas A&M, ending what was the eighth-longest active streak in the country.

» Listed below are the biggest home winning streaks in program history:

Streak	Began	Ended
36	Jan. 26, 1957	Jan. 7, 1961
30	Mar. 11, 1998	Mar. 1, 2000
19	Feb. 20, 2019	Mar. 4, 2020
17	3rd game of 1926	15th game of 1927
15	Feb. 27, 1974	Jan. 10, 1976
13	Mar. 4, 2017	Feb. 7, 2018
12	Feb. 14, 2018	Jan. 19, 2019
10	Jan. 7, 1963	Feb. 3, 1964
10	Mar. 2, 2011	Jan. 11, 2012

» The Tigers own a 49-4 record at home since the beginning of the 2017-18 season.

CLASS OF THE SEC

» In the last three seasons, no team in the SEC has won more than Auburn as the Tigers are one of just three programs to amass 70 wins. Listed below are the records of all 14 SEC teams from the 2017-18 season until now.

Team Auburn	'17-18 26-8	'18-19 30-10	ʻ19-20 25-6	Total 81-24
Kentucky	26-11	30-7	25-6	81-24
Tennessee	26-9	31-6	17-14	74-29
Miss. State	25-12	23-11	20-11	68-34
LSU	18-15	28-7	21-10	67-32
Arkansas	23-12	18-16	20-12	61-40
Florida	21-13	20-16	19-12	60-41
Alabama	20-16	18-16	16-15	54-47
Texas A&M	22-13	14-18	16-14	52-45
S. Carolina	17-16	16-16	18-13	51-45
Missouri	20-13	15-17	15-16	50-46
Ole Miss	12-20	20-13	15-17	47-50
Georgia	18-15	11-21	16-16	45-52
Vanderbilt	12-20	9-23	11-21	32-64

ONE OF THE NATION'S BEST

» Auburn has won at the 12th-best rate in all of college basketball over the last three seasons.

Team	'17-18	′18-19 '	19-20	Total Pct.
Gonzaga	32-5	33-4	31-2	96-11 .897
Virginia	31-3	35-3	23-7	89-13 .873
NMSU	28-6	30-5	25-6	83-17 .830
Duke	29-8	32-6	25-6	86-20 .811
Houston	27-8	33-4	23-8	83-20 .806

SEC STANDINGS (AS OF DEC. 27)

	SEC	Pct.	н	Α	Overall	Pct.	н	Α	N	Strk
Arkansas	0-0	.000	0-0	0-0	8-0	1.000	8-0	0-0	0-0	W8
Georgia	0-0	.000	0-0	0-0	7-0	1.000	7-0	0-0	0-0	W7
Missouri	0-0	.000	0-0	0-0	6-0	1.000	4-0	1-0	1-0	W6
Tennessee	0-0	.000	0-0	0-0	6-0	1.000	6-0	0-0	0-0	W6
LSU	0-0	.000	0-0	0-0	5-1	.833	3-0	0-1	1-0	W3
Ole Miss	0-0	.000	0-0	0-0	5-1	.833	4-0	1-1	0-0	W1
Texas A&M	0-0	.000	0-0	0-0	5-1	.833	5-0	0-0	0-1	W2
Auburn	0-0	.000	0-0	0-0	6-2	.750	4-0	0-1	2-1	W5
Florida	0-0	.000	0-0	0-0	3-1	.750	1-0	0-1	2-0	L1
Vanderbilt	0-0	.000	0-0	0-0	4-2	.667	4-1	0-1	0-0	W1
Alabama	0-0	.000	0-0	0-0	5-3	.625	3-1	0-0	2-2	W1
Mississippi State	0-0	.000	0-0	0-0	5-3	.625	5-0	0-0	0-3	W2
South Carolina	0-0	.000	0-0	0-0	1-2	.333	0-0	0-1	1-1	L1
Kentucky	0-0	.000.	0-0	0-0	1-6	.143	1-2	0-1	0-3	L6

Villanova Kansas Michigan St. Murray State Vermont Cincinnati	31-8 30-5 26-6 27-8		26-7	86-21.804 85-21.802 84-21.800 77-20.794 80-22.784 79-22.782
Vermont Cincinnati	31-5	28-7	20-10	79-22 .782
Auburn Kentucky UNCG Buffalo	26-8 26-11 27-8 27-9	30-7 29-7	25-6 25-6 23-9 20-12	

ANOTHER 20-WIN SEASON

» The Tigers have recorded three straight 20-win seasons for the second time all-time after first accomplishing the feat from 1983-84 to 1985-86. After a win against LSU last year, Auburn secured its third consecutive 21-win season, a first in program history for the Tigers.

» Bruce Pearl joins Cliff Ellis and Sonny Smith as the only head coaches to lead Auburn to three 20-win seasons.

» In the 25 seasons that Bruce Pearl has been a head coach, including the 2019-20 campaign, his teams have amassed 20 20-win seasons. In simple math, Coach Pearl has won at least 20 games in a season in 80 percent of his seasons as the head coach.

PEARL APPROACHING 600

» Auburn head coach Bruce Pearl is just a few wins away from reaching 600 career wins. Pearl is 67th on the all-times wins list among Division I head coaches and is 21st among active head coaches.

By Victories (All-Time)

61.	Jay Wright	1994-P	_602
62.	Bob McKillop	1989-P	599
	Slats Gill	1928-64	599
64.	Tom Davis	1977-2007	598
65.	Abe Lemons	1955-76	597
66.	John Thompson	1972-99	596
67.	Bruce Pearl	1992-P	_ 593
68.	Guy Lewis	1956-86	592
69.	Joe Hutton	1931-65	591

By Victories (Active)

	By victories (Active)					
18.	Mark Few	1999-P	606			
19.	Jay Wright	1994-P	602			
20.	Bob McKillop	1989-P	599			
21.	Bruce Pearl	1992-P	593			
	Bruce Pearl	1992-Р 1990-Р	 593 577			
22.						

PEARL ON AUBURN ALL-TIME WINS LIST

» In his seventh season on The Plains, head coach Bruce Pearl is among the greatest to ever toe the bench area in program history.

Head Coach	Years	Record
Joel Eaves	1949-63	213-100
Cliff Ellis	1994-2004	186-125
Sonny Smith	1978-89	173-154
Bruce Pearl	2014-P	131-80
Bill Lynn	1963-73	130-124
Jeff Lebo	2004-10	96-93

PEARL COACHES IN 200TH GAME AT AU

» Against Ole Miss on Feb. 25 last season, head coach Bruce Pearl coached his 200th game at Auburn. Below are the best records through 200 games in Auburn history:

Head Coach	Years	Record
Cliff Ellis	1994-2000	128-72
Bruce Pearl	2014-P	124-76
Joel Eaves	1949-1958	122-78
Bill Lynn	1963-1971	113-87
Sonny Smith	1978-1985	101-99

PEARL RISING IN SEC RECORD BOOK

» Through his tenures as head coach at two SEC schools - Auburn and Tennessee - Bruce Pearl has won a ton of games. Below is where he stands in the SEC coaching ranks all-time:

By Victories (SEC Schools Only)

11.	Rick Stansbury	MS	293
12.	Ray Mears	UT	278
	Roy Skinner	VU	278
14.	Bruce Pearl	AU/UT	277
15.	Wimp Sanderson	UA	265
	John Mauer	UK/UT/UF	265
17.	Hank Crisp	UA	264
18.	Nolan Richardson	AR	249

SEC Regular Season Games

SEC Regular Season Games						
14.	Norm Sloan	UK	126			
15.	Joel Eaves	AU	124			
16.	Rick Stansbury	MS	122			
17.	Bruce Pearl	AU/UT	117			
18.	Hank Crisp	UA	112			
19.	Don DeVoe	UT/UF	110			
20.	Nolan Richardson	AR	109			

OKORO MAKES HISTORY

Dreams became reality for former Auburn star Isaac Okoro Wednesday night when he was chosen with the No. 5 overall selection in the 2020 NBA Draft by the Cleveland Cavaliers.

Okoro's selection is tied for the third-highest selection in program history behind only Chris Morris (No. 4, 1988) and Chuck Person (No. 4, 1986). Charles Barkley was also chosen No. 5 in the 1984 NBA Draft.

The Powder Springs, Ga. native became the first one-and-done player in program history.

Okoro was just the sixth player in Southeastern Conference history to be named All-SEC, All-Defensive and All-Freshman in the same season.

Following Okoro's No. 5 selection and Chuma Okeke's No. 16 pick in the 2019 NBA Draft, Auburn has produced back-to-back first round draft picks for the first time in program history.

Okoro averaged 12.9 points, 4.4 rebounds, two assists, 0.9 steals and 0.9 blocks in 31.5 minutes per game while starting 28 games as a first-year player in senior-laden lineup. The Tigers posted a 25-6 record during the 2019-20 campaign.

Okoro scored in double figures 20 times and was named the SEC Freshman of the Week twice, becoming just the fourth freshman in program history to earn the conference distinction two times in a season.

Okoro is the second Tiger to be drafted by the Cavaliers, joining Mike Mitchell, who was taken with the 15th selection of the 1978 NBA Draft. Along with Mitchell (1978-82), former lettermen Eddie Johnson (1985-86) and Wesley Person (1997-2002) all played for the Cavs.

Auburn NBA Draft Facts

» Auburn and Florida State are the only two programs in the country to have consecutive first round picks that have improved their ranking by at least 30

> Isaac Okoro 40 to 5 = 35 Chuma Okeke 50 to 16 = 34

Mfiondu Kabengele 243 to 27 = 243 Devin Vassell 200 to 11 = 189

» Auburn is one of seven programs to have back-to-back first round picks in the last two drafts (Auburn, Florida State, Kentucky, North Carolina, USC, Vanderbilt, Washington)

» Auburn is one of four SEC programs to have top-16 picks in back-to-back drafts (Auburn (2019-20), Florida (2007-08), Kentucky (1996-97 & 2010-19) and Vanderbilt (2019-20))

RPI IMPROVEMENT

» In the four seasons before 2014-15, the Tigers held an average final RPI of 202. Since that point, Auburn has averaged a final RPI of 71.8, including 19 over the last three seasons. Here are the final RPI/NET rankings in the last nine seasons.

2010-11	253	
2011-12	145	
2012-13	250	
2013-14	160	
2014-15	132	(Under Coach Pearl)
2015-16	160	(Under Coach Pearl)
2016-17	82	(Under Coach Pearl)
2017-18	16	(Under Coach Pearl)
2018-19	14	(Under Coach Pearl)
2019-20	27	(Under Coach Pearl)

DROUGHT BUSTERS

» Under head coach Bruce Pearl, Auburn has snapped a significant streak held by nearly every team in the SEC.

Team	Streak	Ended
UA	L, 7 at Alabama	W, 82-77 (2/4/17)
ARK	L, 8 overall	W, 90-86 (2/17/16)
UF	L, 11, 21 of 22 overall	W, 76-62 (2/5/19)
UGA	L, 6 of 7 at Georgia	W, 69-68 (2/14/15)
UK	L, 18, 32 of 33 overall	W, 75-70 (1/16/16)
MSU	L, 6 at Miss. St.	W, 76-68 (1/13/18)
MIS	L, 3 at Missouri	W, 77-72 (1/10/17)
OM	L, 8 at Ole Miss	W, 79-70 (1/30/18)
UT	L, 10 at Tennessee	W, 94-84 (1/2/18)
VU	L, 13 overall	W, 93-81 (2/3/18)

AUBURN VS. TOP-25 OPPONENTS

» Auburn is 70-214 against teams from the AP Top 25 all-time. In 2018-19, the Tigers set a program record by defeating six top-25 teams, including five in a row from the SEC Tournament title to a trip to the Final Four.

» The Tigers have won two of their matchups against top-25 competition last season, taking down No. 13 Kentucky (75-66) and No. 18 LSU (91-90 in OT) in a span of seven days. Auburn lost its most recent top-25 battle at No. 8 Kentucky, 73-66. » Auburn has won seven of its last eight games against the AP Top 25, which is the best stretch in program history by far. The next-closest similar streak was when the Tigers defeated six of nine ranked foes between the 1984-85 and 1985-86 seasons.

» Auburn is 14-23 as a ranked team vs. a ranked opponent all-time, but has won seven of the last nine occurrences.

MAKE ROOM IN THE TROPHY CASE

» Since the 2017-18 season, Auburn has won four trophies: 2018 SEC title, 2019 SEC Tournament crown, 2019 NCAA Midwest Regional championship and the 2019 Legends Classic.

» The Tigers lead the SEC in trophies in the last two-plus seasons. As a whole, the league has amassed 11 trophies through league championships, conference tournament championships, NCAA regional championships and in-season tournament championships. Auburn has four and Kentucky has three, while Florida, LSU, Tennessee and Texas A&M have all won one.

BURCHAM ON THE CALL

» Andy Burcham assumed his new role as Voice of the Auburn Tigers last season, taking the lead as the play-by-play radio broadcaster for the Auburn men's basketball, football and baseball programs. Burcham took over as Auburn's lead announcer this fall following the death in May of his best friend and baseball broadcast partner, Rod Bramblett.

» After calling Auburn women's basketball games for 31 seasons, Burcham made his debut as the primary men's basketball announcer in the season-opening win vs. Georgia Southern on Nov. 5 - what would have been Bramblett's 54th birthday.

» Over the years, Burcham handled playby-play for a few men's basketball games when Bramblett was unavailable, most recently the season opener in 2013.

NBA DEBUTS: CHUMA OKEKE AND ISAAC OKORO

Former Auburn standouts Chuma Okeke and Isaac Okoro made their professional debuts as the 2020-21 NBA season officially tipped off on Nov. 23. Okeke and Okoro become the 24th and 25th players in program history to play in the NBA. The duo became the first pair of former Tigers to play in the same season since Marquis Daniels (Indiana) and Pat Burke (Phoenix) in 2006-07.



DOUBLE-DOUBLES

Devan Cambridge (1)

13 pts, 10 reb vs. Saint Joseph's (Nov. 25)

Jaylin Williams (1)

18 pts, 11 reb vs. Saint Joseph's (Nov. 25)

» Burcham is joined on the call with former Auburn head coach Sonny Smith. Smith was the head coach for 11 seasons from 1978-89 and led the Tigers to a 173-154 record in that span that included five straight NCAA Tournament appearances from 1984-88.

AUBURN TO FORGO 2021 POSTSEASON

» The Auburn men's basketball program will forgo postseason competition for the upcoming 2020-2021 season. The NCAA and the SEC have been notified.

» The athletics department and university administration, in conjunction with Coach Bruce Pearl, made the decision after careful deliberation and in light of the ongoing matter that surfaced in fall 2017 regarding former assistant coach Chuck Person. Auburn has cooperated with the NCAA and will continue to do so.

» We regret the impact this decision has on our student-athletes, yet it was made in the best long-term interest of the program. Because of the ongoing matter, we will not comment further but hope for swift consideration and resolution of the matter.

Bruce Pearl Statement

» "This was a difficult decision but the right decision. I hate it for our current players. They lost the opportunity for the postseason last year because of COVID, and now they will miss the postseason again. It's a two-year postseason penalty for them. However, we need to take this penalty now to put it behind us."

STAT RANKINGS

	Value	SEC	NCAA
Winning Pct.			82nd
Scoring Offense	75.8	7th	128th
Scoring Defense	69.1_	12th_	159th
Scoring Margin	+6.6 _	11th_	135th
Field Goal Pct.	449 _	9th_	144th
Field Goal Pct. Def.	426	12th_	184th
3-pt. FG Per Game	9.6 _	2nd_	39th
3-pt. FG Pct	325 _	8th_	199th
3-pt. FG Pct. Def	292	7th_	75th
Free Throw Pct.	610 _	13th_	310th
Free Throw Made_			
Free Throws Att	182 _	1st_	47th
Rebounds	40.1 _	5th_	71st
Rebound Margin	+7.0 _		
Off. Rebounds	13.3 _		
Def. Rebounds	26.9 _	9th_	141st
Assists	15.1 _	5th_	95th
Assist/Turnover	0.91_	10th_	213th
Turnover Margin	1.8	12th_	242nd
Turnovers Forced	14.9 _	8th_	140th
Blocks	4.9 _	5th_	42nd
Steals	6.5 _	11th_	183rd

INDIVIDUAL

3-Point FG Attempts	
Deview Complexisters.	45

Devan Cambridge	45	5th	141st
Jamal Johnson	44	6th	151st
Allen Flanigan	41	7th	191st

3-Point FG Per Game

Justin Powell	2.4	_5th	_158th
Justin Powell Allen Flanigan	2.0	9th	_238th
Assists Per Game			
Justin Powell	_4.5	_6th	_108th
Blocks Per Game			
Blocks Per Game Jaylin Williams	1.4	_8th	117th
Defensive Rebounds	Per Game	•	
Justin Powell	_5.6	_5th	_115th
Total 3-Point FG Mad	e		
Justin Powell	19	1st	89th
Justin Powell Allen Flanigan	_16	_5th	_173rd
Total Assists			
Justin Powell	_ 36	_3rd	70th
Total Blocks			
	11	4th	75th
Jaylin Williams Babatunde Akingbola	8	8th	156th

Dylan Cardwell	8	8th_	156th
Total Points			
Justin Powell	111	7th_	215th
Allen Flanigan	110	9th	228th

Total Rebounds

Justin Powell	51	7th	199th

WINS/LOSSES

Category	Wins	Losses
Scoring Offense	80.7	61.0
Scoring Defense	66.7	76.5
Scoring Margin	+14.0	-15.5
Field Goal Pct.	.485	.347
Field Goal Pct. Def.	.415	.456
3-pt. FG Per Game	9.8	9.0
3-pt. FG Pct.	.351	.261
3-pt. FG Pct. Def.	.293	.289
Free Throw Pct.	.628	.541
Free Throws Made	15.2	10.0
Opp. Free Throws Made	12.2	13.0
Rebounds	40.2	40.0
Rebound Margin	+10.0	-2.0
Off. Rebounds	13.0	14.0
Def. Rebounds	27.2	26.0
Assists	16.2	12.0
Assist/Turnover	1.0	0.6
Turnover Margin	-1.3	-3.0
Turnovers Forced	14.3	16.5
Steals	5.8	8.5
Blocks	4.5	6.0

CURRENT STREAKS

Overall	Won 5
vs. Unranked	Won 5
vs. Ranked	
Home	Won 4
vs. SEC	Lost 1
vs. Non-SEC	Won 33
vs. Ranked	
vs. Unranked	
Road	Lost 1
vs. SEC	
vs. Non-SEC	
vs. Ranked	Lost 4
vs. Unranked	Lost 1
Neutral	Won 1
vs. Ranked	Lost 2
vs. Unranked	Won 13

CONSECUTIVE GAMES WITH A 3-POINTER

Justin Powell_	8
Allen Flanigan	7
Jaylin Williams	2

CONSECUTIVE GAMES WITH 10+ POINTS 5

Allen Flanigan	5
Jaylin Williams	3

AUBURN IN THE RANKINGS

Date	AP	Coaches	NET
Preseason	RV	-	-
Nov. 30	-	-	-
Dec. 7	-	-	-
Dec. 14	-	-	-
Dec. 21	-	-	-
Dec. 28	-	-	-

AP POLL

Rank	School	Record	Points
1	* Gonzaga (62)	7-0	1,598
2	* Baylor (2)	6-0	1,537
3	Kansas	8-1	1,458
4	Villanova	8-1	1,370
5	Houston	7-0	1,313
6	Wisconsin	8-1	1,249
7	* Tennessee	6-0	1,217
8	Texas	7-1	1,109
9	West Virginia	7-2	1,080
10	lowa	7-2	1,008
11	Creighton	7-2	926
12	* Missouri	6-0	888
13	Texas Tech	7-2	821
14	Rutgers	6-1	659
15	Illinois	7-3	650
16	Michigan	7-0	582
17	Michigan State	6-2	431
18	Florida State	5-1	377
19	Northwestern	6-1	350
20	Duke	3-2	290
T-21	Oregon	6-1	252
T-21	Minnesota	8-1	252
23	Virginia	4-2	238
24	Virginia Tech	7-1	230
25	Ohio State	7-2	216

Others receiving votes: Xavier 178, San Diego State 172, North Carolina 57, *Arkansas 55, Clemson 50, Colorado 50, Saint Louis 49, *Florida 20, Louisville 18, BYU 12, *Georgia 10, NC State 8, UCLA 4, Indiana 4, Richmond 3, *UCF 2, Western Kentucky 2, Boise State 2, SMU 1, Chattanooga 1, Drake 1

* - Auburn opponent

USA TODAY COACHES POLL

Rank	School	Record	Points
1	* Gonzaga (29)	7-0	797
2	* Baylor (3)	6-0	771
3	Villanova	8-1	698
4	Kansas	8-1	674
5	Houston	7-0	636
6	* Tennessee	6-0	612
7	Wisconsin	8-1	576
8	West Virginia	7-2	543
9	Texas	7-1	526
10	Creighton	7-2	462
11	lowa	7-2	442
12	* Missouri	6-0	407
13	Rutgers	6-1	359
14	Texas Tech	7-2	347
15	Michigan	7-0	338
16	Illinois	7-3	320
17	Oregon	6-1	194
18	Michigan State	6-2	182
19	Florida State	5-1	178
20	Xavier	8-1	164
20	Ohio State	7-2	164
22	Northwestern	6-1	117
23	San Diego State	6-1	112
T-24	Virginia	4-2	107
T-24	Minnesota	8-1	107

Others receiving votes: Virginia Tech 95, Duke 87, North Carolina 76, Colorado 58, Clemson 57, *Arkansas 48, Saint Louis 26, UCLA 25, Richmond 17, Louisville 17, *Florida 8, Stanford 7, NC State 6, *LSU 6, SMU 5, Drake 5, UConn 5, *UCF 5, Boise State 5, Purdue 4, Oklahoma State 3, Saint Mary's 2

i

AUBURN'S RECORD

Overall	6-2
Home	4-0
Away	
Neutral	2-1
Conference	0-0
Home	0-0
Away Non-Conference	
Home	4-0
Away	0-1
Neutral	
Overtime	1-0
Ranked opponents	0-1
Unranked opponents	6-1 5-0
Wearing white uniforms Wearing navy uniforms	
Wearing orange uniforms	1-1
Leading at half	4-0
Trailing at half	2-2
Tied at half	0-0
Leading with 5:00 remaining in second half	
Trailing with 5:00 remaining in second half	
Tied with 5:00 remaining in second half	1-0
Has more rebounds than opponent Has fewer rebounds than opponent	5-1
Same rebounds as opponent	
Commits more turnovers than opponent	
Causes more turnovers than opponent	
Same turnovers as opponent	1-0
Has more FT attempts than opponent	4-1
Has fewer FT attempts than opponent	2-1
Same FT attempts as opponent	0-0
Shoots 40% or better from field	6-0
Shoots less than 40% from field	0-2
Opponent shoots 40% or better from field Opponent shoots less than 40% from field	
Shoots better than opponent	4-0
Opponent shoots better	2-2
Same FG percentage	0-0
Auburn bench outscores opponent's bench	2-2
Opponent's bench outscores Auburn bench	4-0
Same points off the bench	0-0
Auburn scores 100 or more	2 0
Auburn scores between 90-99 Auburn scores between 80-89	2-0 1-0
Auburn scores between 70-79	2-0
Auburn scores between 60-69	1-1
Auburn scores less than 60	
Opponent scores 100 or more	0-0
Opponent scores between 90-99	1-1
Opponent scores between 80-89	
Opponent scores between 70-79	
Opponent scores between 60-69	
Opponent scores less than 60	2-0
On Sunday On Monday	
On Tuesday	0
On Wednesday	
On Thursday	1-0
On Friday	1-1
On Saturday	2-0
In November	1-2
	5-0 0-0
In December	
In January	
In January In February	0-0
In January In February In March In April	0-0 0-0 0-0
In January In February In March In April Five-plus players score in double-figures	0-0 0-0 0-0 2-0
In January In February In March In April Five-plus players score in double-figures Four players score in double figures	0-0 0-0 0-0 2-0 0-0
In January In February In March In April Five-plus players score in double-figures Four players score in double figures Three players score in double figures	0-0 0-0 2-0 0-0 3-0
In January In February In March In April Five-plus players score in double-figures Four players score in double figures	0-0 0-0 2-0 0-0 3-0 1-1

MISCELLANEOUS STATISTICS

Largest margin of victory	36, vs. Troy (12/19/20)
Smallest margin of victory	3, vs. Memphis (12/12/20)
Largest margin of defeat	23, vs. #1 Gonzaga (11/27/20)
Smallest margin of defeat	8, at UCF (11/30/20)
Biggest rebound margin +17 (2	x), last vs. Appalachian State (12/22/20)
Biggest rebound deficit	12, vs. #1 Gonzaga (11/27/20)
Average margin of victory/defeat	+14.0/-16.5
Largest halftime lead	33, vs. Troy (12/19/20)
Largest halftime lead blown	14, vs. #1 Gonzaga (11/27/20)
Largest halftime deficit	n1(2x), last vs. Texas Southern (12/15/20)
Largest halftime deficit overcome to win	38, vs. Troy (2H) (12/19/20)
Largest overall lead	1, vs. #1 Gonzaga (1H) (11/27/20)
Largest overall lead blown	30, vs. #1 Gonzaga (2H) (11/27/20)
Largest overall deficit	9, vs. Appalachian State (1H) (12/22/20)

TEAM EXTREMES

Most points scored	96, vs. Saint Joseph's (11/26/20)
Fewest points scored	55, at UCF (11/30/20)
Most rebounds	56, vs. Saint Joseph's (11/26/20)
Fewest rebounds	
Most assists	24, vs. South Alabama (12/4/20)
Fewest assists	
Most turnovers	22, at UCF (11/30/20)
	9, vs. Texas Southern (12/15/20)
Most steals	
Fewest steals	3, vs. Appalachian State (12/22/20)
	7, vs. #1 Gonzaga (11/27/20)
Fewest blocks	3, vs. Memphis (12/12/20)
	571 (28-49), vs. Troy (12/19/20)
Worst shooting percentage	323 (20-62), at UCF (11/30/20)
Best 3-pt. percentage	537 (22-41), vs. South Alabama (12/4/20)
Worst 3-pt. percentage	174 (4-23), vs. Texas Southern (12/15/20)
Best FT percentage	.800 (12-15), vs. #1 Gonzaga (11/27/20)
Worst FT percentage	364 (8-22), at UCF (11/30/20)
	47, vs. South Alabama (12/4/20)
Fewest points (1st half)	21, at UCF (11/30/20)
	43, vs. South Alabama (12/4/20)
Fewest points (2nd half)	32, vs. #1 Gonzaga (11/27/20)
Most points (OT)	12, vs. Saint Joseph's (11/26/20)
Fewest points (OT)	12, vs. Saint Joseph's (11/26/20)

STARTING LINEUPS

Record when starting lineup is:

Cambridge, Flanigan, Jones, Thor, Williams	1-2
Cambridge, Flanigan, Powell, Thor, Williams	5-0

Record when starts (Career):

Devan Cambridge	6-2 (6-2)
Allen Flanigan	6-2 (7-4)
Tyrell Jones	1-2 (1-2)
Justin Powell	5-0 (5-0)
JT Thor	6-2 (6-2)
Jaylin Williams	6-2 (6-2)

i.

AUBURN INDIVIDUAL GAME HIGHS

Deinte	24 Justic Drug II. (12/12/20)
Points	26, Justin Powell vs. Memphis (12/12/20)
	26, Justin Powell vs. South Alabama (12/4/20)
	20, Allen Flanigan vs. #1 Gonzaga (11/27/20)
Field Goals Made_	
	8, Jaylin Williams vs. Saint Joseph's (11/26/20)
Field Goal Att	
	13, Justin Powell vs. Memphis (12/12/20)
	13, Jaylin Williams vs. Saint Joseph's (11/26/20)
FG Pct	1.000 (2-2), Dylan Cardwell vs. Troy (12/19/20)
	_1.000 (2-2), Chris Moore vs. Texas Southern (12/15/20)
	_1.000 (2-2), Chris Moore vs. Saint Joseph's (11/26/20)
3-Point FG Made _	7, Justin Powell vs. South Alabama (12/4/20)
	5, Jamal Johnson at UCF (11/30/20)
3-Point FG Att.	12, Jamal Johnson at UCF (11/30/20)
	11, Jamal Johnson vs. #1 Gonzaga (11/27/20)
	11, Devan Cambridge vs. South Alabama (12/4/20)
3-Pt FG Pct.	.778 (7-9), Justin Powell vs. South Alabama (12/4/20)
	7, JT Thor vs. #1 Gonzaga (11/27/20)
	6, Allen Flanigan vs. Saint Joseph's (11/26/20)
	6, Justin Powell vs. Saint Joseph's (11/26/20)
Free Throw Att	8, Allen Flanigan vs. Memphis (12/12/20)
	8, Devan Cambridge vs. Saint Joseph's (11/26/20)
FT Pct.	1.000 (7-7), JT Thor vs. #1 Gonzaga (11/27/20)
	1.000 (6-6), Justin Powell vs. Saint Joseph's (11/26/20)
	11, Jaylin Williams vs. Saint Joseph's (11/26/20)
	9, Justin Powell vs. South Alabama (12/4/20)
	8, Justin Powell vs. Troy (12/19/20)
	8, Jaylin Williams vs. Memphis (12/12/20)
Steals	
	3, JT Thor vs. Texas Southern (12/15/20)
	3, Devan Cambridge vs. #1 Gonzaga (11/27/20)
Blocked Shots	3, Babatunde Akingbola vs. Saint Joseph's (11/26/20)
Turnovers	
Fouls	5, JT Thor vs. Saint Joseph's (11/26/20)
Minutes	37, Jaylin Williams vs. Saint Joseph's (1/26/20)
	(1,20,20)

OPPONENT INDIVIDUAL GAME HIGHS

Points	29, Michael Flowers vs. South Alabama (12/4/20)
F 01113	28, Drew Timme vs. #1 Gonzaga (11/27/20)
	28, Taylor Funk vs. Saint Joseph's (11/26/20)
Field Goals Made	11, Drew Timme vs. #1 Gonzaga (11/27/20)
	11, Taylor Funk vs. Saint Joseph's (11/26/20)
	11, Michael Flowers vs. South Alabama (12/4/20)
Field Goal Att	20, Ryan Daly vs. Saint Joseph's (11/26/20)
	20, Michael Flowers vs. South Alabama (12/4/20)
FG Pct.	
	.688 (11-16), Taylor Funk vs. Saint Joseph's (11/26/20)
	4 (3x), last Corey Kispert vs. #1 Gonzaga (11/27/20)
	9 (3x), last Kayo Goncalves vs. South Alabama (12/4/20)
3-Pt FG Pct.	.571 (4-7), vs. Saint Joseph's (11/26/20)
Free Throws Mad	e6, Dre Fuller Jr. at UCF (11/30/20)
	10, Ryan Daly vs. Saint Joseph's (11/26/20)
	_1.000 (5-5), Tyreke Locure vs. South Alabama (12/4/20)
Rebounds	14, Moussa Cisse vs. Memphis (12/12/20)
	7 (2x), last Dahmir Bishop vs. Saint Joseph's (11/26/20)
Steals	4, Tyreke Locure vs. South Alabama (12/4/20)
	2, Taylor Funk vs. Saint Joseph's (11/26/20)
Turnovers	6, John Walker III vs. Texas Southern (12/15/20)
Fouls	5 (5x), last John Pettway vs. South Alabama (12/4/20)
Minutes	42, Ryan Daly vs. Saint Joseph's (11/26/20)

THE LAST TIME - TEAM

Defeated a ranked team at home	vs. #18 LSU (2/8/20)
Defeated a ranked team on the road	
Defeated a ranked team at a neutral sit	evs. #7 Kentucky (3/31/19)
Defeated a top-10 team at home	vs. #5 Tennessee (3/9/19)
Defeated a top-10 team on the road	at #8 Arkansas (1/23/93)
Defeated a top-10 team at a neutral site	evs. #7 Kentucky (3/31/19)
Won in overtimevs. S	Saint Joseph's, 96-91 (OT) (11/26/20)
Lost in overtimevs. N	Missouri (SECT), 86-83 (OT) (3/8/17)
Won in double overtime	_at Ole Miss, 83-82 (20T) (1/28/20)
Lost in double overtime	at Arkansas, 88-80 (20T) (1/16/13)
Played back-to-back overtime games	_at Arkansas, W 79-76 (OT) (2/5/20)
	vs. LSU, W 91-90 (OT) (2/8/20)
	vs. Alabama, W 95-91 (OT) (2/12/20)
Played in three straight overtime games _	
	vs. LSU, W 91-90 (OT) (2/8/20)
	vs. Alabama, W 95-91 (OT) (2/12/20)
Played at least three overtimes	vs. Georgia (SECT) (40T) (3/1/79)
	75.0% (18-24) vs. Troy (1st) (12/19/20)
Shot 70% for a half (SEC)	_72.7% (16-22) at Ole Miss (2/22/03)
Shot 60% for a game6	
Shot 60% for a game (SEC)	
	_25.8% (17-66) vs. Clemson (3/18/18)
Shot 100% from the FT line 100%	
Shot 60% from 3-point line	
	25.0% (8-32) at UCF (1st) (11/30/20)
Shot less than 20% in half18.	
Shot less than 10% in a half	8.3% (2-24) vs. LSU (1st) (1/8/11)
Attempted 50 free throws	
Attempted 40 free throws	43 vs. Saint Joseph s (11/26/20)
Attempted 30 free throws in half	
Made 30 free throws	33 VS. Kentucky (2/1/20)
Made 30 free throws (SEC)	33 vs. Kentucky (2/1/20)
Made at least 10 3-point field goals	$_11$ vs. Appalachian State (12/22/20)
Failed to make 3-point field goal Had at least 50 rebounds	Vs. Kentucky (0-15) (1/19/13) 56 vs. Saint Joseph's (11/26/20)
Had less than 20 rebounds Had at least 25 assists	17 vs. Florida (3/16/17) 27 vs. CSUN (11/15/19)
Had at least 20 assists	24 vs. South Alabama (12/4/20)
Had at least 15 steals	18 vs. Tennessee (2/22/20)
Had at least 10 blocks	10 vs. termessee (2/22/20)
Had at least 15 blocks	
Had at least 15 blocks	
Scored 50 points in a half	
Scored 50 points in a half (SEC)	
Scored 60 points in a half	66 vs. CSUN (1st) (11/15/19)
Scored 60 points in a half (SEC)	64 at Tennessee (2nd) (2/15/06)
Scored 70 points in a half72 vs.	Northwestern State (2nd) (11/27/15)
Scored 100 points	116 vs. CSUN (11/15/19)
Scored 100 points (SEC)	102 vs. Alabama (2/13/99)
Scored under 20 points in 1st half	19 vs. Clemson (3/18/18)
Scored under 20 points in 2nd half	
Scored under 10 points in a half	6 vs. LSU (1st) (1/8/11)
Scored 35 or under points in a game	35 vs. Tulsa (11/24/14)
Scored under 50 points in game	45 at Tennessee (2/9/16)
Scored under 50 points in game (SEC)	

ľ

THE LAST TIME - INDIVIDUAL

Scored at least 30 points	Samir Doughty (32) at Tennessee (3/7/20)
Scored at least 35 points	Samir Doughty (32) at Tennessee (3/7/20) Toney Douglas (38) vs. Nicholls State (11/24/04) Wesley Person (44) vs. UAB (12/16/93)
Scored at least 40 points	Washey Designal (2014) vs. Hite (11/24/04)
Had three players with at least 20 points	Austin Wiley (22), J'Von McCormick (21) at Missouri (2/15/20) Samir Doughty (26), J'Von McCormick (23), Devan Cambridge (21) vs. LSU (2/8/20)
Had two players with 25 points	Samin Doughty (20), 5 von the continue (25), Devan Cambridge (21) vs. LSO (270/20)
Had two players with 25 points	Bryce Brown (26), Jared Harper (25) vs. Xavier (OT) (11/19/18) Chris Denson (30), KT Harrell (26) vs. Mississippi State (2/14/14)
Flad two players with 25 points (SEC)	
Scored 20 points in a hair	J'Von McCormick (20, 2nd) at Mississippi State (1/4/20)
Scored 20 points in 1st half	Bryce Brown (20) at Texas A&M (1/16/19)
Scored 20 points in 2nd half	J'Von McCormick (20) at Mississippi State (1/4/20)
Scored 25 points in a half	Bryce Brown (25, 2nd) vs. Kentucky (1/19/19)
A player had back-to-back 20-point games	Justin Powell (26) vs. South Alabama (12/4/20); (26) vs. Memphis (12/12/20)
	Samir Doughty (25) vs. Texas A&M (3/4/20); (32) at Tennesse (3/7/20)
A player had three straight 25-point SEC games	Chris Denson (29) at LSU (2/8/14);
	(26) vs. Kentucky (2/12/14); (30) vs. Mississippi State (2/15/14)
A player had four straight 25-point SEC games	Chris Denson (25) at South Carolina (2/5/14); (29) at LSU (2/8/14);
	(26) vs. Kentucky (2/12/14); (30) vs. Mississippi State (2/15/14) Keenan Carpenter (44) vs. LSU (1/8/89); (28) vs. Mississippi State (2/11/89);
A player had five straight 25-point SEC games	Keenan Carpenter (44) vs. LSU (1/8/89); (28) vs. Mississippi State (2/11/89);
	(33) at Florida (2/15/89); (32) at Ole Miss (2/18/89); (29) vs. Kentucky (2/20/89)
Zero players scored in double figures	at Vanderbilt (1/7/12) Jamal Johnson (18) at UCF (11/30/20)
Only one player scored in double figures	Jamal Johnson (18) at UCF (11/30/20)
Five players scored in double figures	Justin Powell (26), Allen Flanigan (14),
	Jaylin Williams (13), Devan Cambridge (12), JT Thor (10) vs. South Alabama (12/4/20)
Five players scored in double figures (SEC)	Isaac Okoro (19), Samir Doughty (18),
	Austin Wiley (18), Anfernee McLemore (13), Devan Cambridge (10) vs. Alabama (2/12/20)
All five starters scored in double figures	Adstin Wiley (10), Alternee McLeniole (13), Devan Cambridge (10) vs. Alabama (2/12/20) Justin Powell (26), Allen Flanigan (14), Jaylin Williams (13), Devan Cambridge (12), JT Thor (10) vs. South Alabama (12/4/20) Samir Doughty (33), Isaac Okoro (17), Danjel Purifoy (16),
Circular and in should be firming	
Six players scored in double figures	Samir Doughty (33), isaac Okoro (17), Danjel Puritoy (16), Devan Cambridge (10), Anfernee McLemore (10) and Austin Wiley (10) vs. CSUN (11/15/19)
Six players seared in double figures (SEC)	Devan Cambridge (10), Anternee Michemore (10) and Adstin Wiley (10) vs. CSUN (11/15/19)
Six players scored in double lightes (SEC)	Desean Murray (16), Mustapha Heron (15), Bryce Brown (13), Anfernee McLemore (13), Jared Harper (12), Horace Spencer (12) vs. Ole Miss (1/9/18)
Had at least 15 rebounds	Allemee McLemore (13), Jared Harper (12), Horace Spencer (12) vs. Ole Miss (1/9/16)
Had at least 15 rebounds (SEC)	Austin Wiley (17) vs. Alabama (2/12/20) Austin Wiley (17) vs. Alabama (2/12/20)
Had at least 20 rebounds	Kelvin Ardister (20) vs. Tennessee (1/4/89)
Had at least 20 rebounds	Rex Frederick (25) at Ole Miss (1/6/58)
Had at least 20 pts & 20 red	Kelvin Ardister (22 pts, 20 reb) vs. Tennessee (1/4/89) Jaylin Williams (11) and Devan Cambridge (10) vs. Saint Joseph's (11/26/20) Korvotney Barber (13), Quantez Robertson (10), Lucas Hargrove (10) at Virginia (12/20/08)
Had two players with at least 10 rebounds	
Had at least three players with 10 rebounds	Korvotney Barber (13), Quantez Robertson (10), Lucas Hargrove (10) at Virginia (12/20/08)
Had a double-double	Devan Cambridge (13 pts, 10 reb) and Jaylin Williams (18 pts, 11 reb) vs. Saint Joseph's (11/26/20)
Had two straight double-doubles	Austin Wiley (15 pts, 11 reb) vs. Ole Miss (2/25/20); (10 pts, 12 reb) at Kentucky (2/29/20)
Had three straight double-doubles	Austin Wiley (10 pts, 13 reb) vs. LSU (2/8/20);
	(18 pts, 17 reb) vs. Alabama (2/12/20); (22 pts, 10 reb) at Missouri (2/15/20) Cinmeon Bowers (19 pts, 19 reb) vs. Middle Tennessee (12/12/15); (13 pts, 12 reb) vs. Mercer (12/15/15);
Had four straight double-doubles	$_$ Cinmeon Bowers (19 pts, 19 reb) vs. Middle lennessee (12/12/15); (13 pts, 12 reb) vs. Mercer (12/15/15);
	(12 pts, I1 reb) at Xavier (12/19/15); (12 pts, I2 reb) vs. New Mexico (12/22/15)
Had five straight double-doubles	Cinmeon Bowers (19 pts, 19 reb) vs. Middle Tennessee (12/12/15); (13 pts, 12 reb) vs. Mercer (12/15/15); (12 pts, 11 reb) at Xavier (12/19/15); (12 pts, 12 reb) vs. New Mexico (12/22/15) Jeff Moore (26 pts, 11 reb) vs. Ole Miss (3/2/88); (20 pts, 11 reb) at LSU (3/5/88); (20 pts, 11 reb) (12 pts) (1
(22 pts,	(3/17/66); (22 pts, 11/66); (13 pts, 13 reb) vs. bradley (3/17/66); (22 pts, 11 reb) vs. Oklahoma (3/19/66)
Had two players with a double-double	Devan Cambridge (13 pts, 10 reb) and Jaylin Williams (18 pts, 11 reb) vs. Saint Joseph's (11/26/20)
Had a double-double with points and assists	Jared Harper (12 pts, 10 ast) vs. Murry State (12/22/18)
Had a triple-double	Kenny Gabriel (24 pts, 13 reb, 10 blk) vs. Bethune-Cookman (1/2/12)
	J'Von McCormick (10) vs. Texas A&M (3/4/20)
Had 15 assists	J'Von McCormick (16) vs. CSUN (11/15/19)
Had two players with at least five blocks	Rob Chubb (5), Willy Kouassi (5) vs. Nicholls State (11/25/11)
Had 10 blocks	Kenny Gabriel (10) vs. Bethune-Cookman (1/2/12)
Had five steals	J'Von McCormick (5) vs. Tennessee (2/22/20)
Had five steals (SEC)	J'Von McCormick (5) vs. Tennessee (2/22/20)
Made 25 straight free throws	Danjel Purifoy (27) (11/23/16-12/18/16)
Played more than 40 minutes	Samir Doughty (41) vs. Alabama (2/12/20)

TEAM GAME-BY-GAME													
Opponent	PTS	FG-A	Pct.	3FG-A	Pct.	FT-A	Pct.	O-D-TOT	PF	А	то	BLK	STL
Auburn	96	29-68	.426	9-32	.281	29-43	.674	21-35-56	25	16	18	5	5
vs. Saint Joseph's	91	32-74	.432	12-40	.300	15-23	.652	13-26-39	32	20	13	2	3
Auburn	67	22-59	.373	11-35	.314	12-15	.800	9-23-32	17	12	17	7	9
vs. #1 Gonzaga	90	36-68	.529	6-21	.286	12-17	.706	13-31-44	17	19	14	7	7
Auburn	55	20-62	.323	7-34	.206	8-22	.364	19-29-48	20	12	22	5	8
at UCF	63	21-57	.368	7-24	.292	14-19	.737	9-31-40	20	11	19	2	12
Auburn	90	30-54	.556	22-41	.537	8-14	.571	9-25-34	15	24	18	4	6
vs. South Alabama	81	30-58	.517	7-23	.304	14-18	.778	5-18-23	18	9	11	1	12
Auburn	74	27-60	.450	6-24	.250	14-26	.538	13-24-37	18	12	18	3	4
vs. Memphis	71	27-71	.380	6-21	.286	11-23	.478	24-23-47	25	14	18	1	12
Auburn	80	28-61	.459	4-23	.174	20-32	.625	15-22-37	11	9	9	6	8
vs. Texas Southern	63	25-51	.490	5-11	.455	8-9	.889	5-23-28	23	12	18	2	4
Auburn	77	28-49	.571	7-20	.350	14-20	.700	9-30-39	19	19	18	5	9
vs. Troy	41	15-47	.319	3-15	.200	8-16	.500	7-16-23	22	8	19	1	7
Auburn	67	25-52	.481	11-28	.393	6-10	.600	11-27-38	17	17	13	4	3
vs. Appalachian State	53	15-46	.326	6-23	.261	17-21	.810	5-16-21	15	6	7	0	5
Auburn													
vs. Arkansas													
Auburn													
at Texas A&M													
Auburn													
at Ole Miss													
Auburn													
vs. Alabama													
Auburn													
at Georgia													
Auburn													
vs. Kentucky													
Auburn													
at Arkansas													
Auburn													
at South Carolina													
Auburn													
vs. Missouri													
Auburn													
at Baylor													
Auburn													
vs. Georgia													
Auburn													
vs. Ole Miss													
Auburn													
at Vanderbilt													
Auburn													
at Kentucky													
Auburn													
vs. Mississippi State													
Auburn													
at LSU													
Auburn													
vs. Florida													
Auburn													
vs. Tennessee													
Auburn													
at Alabama													

Ī.

TEAM GAME-BY-GAME (SPECIALTY STATS)

Opponent	BENCH	PAINT	P.O.T.	2ND CH PTS	FTBRK	DUNKS	TIME LEADING	TIME TRAILING	TIME TIED
Auburn	35	40	19	30	19	6	34:16	6:15	4:29
vs. Saint Joseph's	19	34	21	16	12	2	6:15	34:16	4:29
Auburn	25	16	15	2	18	3	0:25	39:04	0:31
vs. #1 Gonzaga	14	52	22	19	23	3	39:04	0:25	0:31
Auburn	36	22	14	8	14	6	0:00	38:49	1:11
at UCF	26	20	14	8	17	1	38:49	0:00	1:11
Auburn	15	14	9	12	5	3	39:48	0:00	0:12
vs. South Alabama	18	42	18	8	18	1	0:00	39:48	0:12
Auburn	15	36	18	11	11	4	10:18	23:35	6:07
vs. Memphis	28	36	21	16	18	2	23:35	10:18	6:07
Auburn	17	40	21	22	12	5	35:44	3:00	1:16
vs. Texas Southern	21	34	13	6	9	3	3:00	35:44	1:16
Auburn	33	32	24	8	22	7	39:33	0:00	0:27
vs. Troy	10	20	8	6	6	3	0:00	39:33	0:27
Auburn	24	26	13	11	21	5	28:22	7:12	4:26
vs. Appalachian State	26	16	11	6	6	0	7:12	28:22	4:26
Auburn				-					
vs. Arkansas									
Auburn									
at Texas A&M									
Auburn									
at Ole Miss									
Auburn									
vs. Alabama									
Auburn									
at Georgia									
Auburn									
vs. Kentucky									
Auburn									
at Arkansas									
Auburn									
at South Carolina									
Auburn									
vs. Missouri									
Auburn									
at Baylor									
Auburn									
vs. Georgia									
Auburn									
vs. Ole Miss									
Auburn									
at Vanderbilt									
Auburn									
<u>at Kentucky</u> Auburn									
vs. Mississippi State									
Auburn									
at LSU									
Auburn									
vs. Florida									
Auburn									
vs. Tennessee									
Auburn									
at Alabama									

#WAREAGLE



6-4 • 195 Jr. • G Birmingham, Ala. (Memphis)



2019-20 (Sophomore): Averaged 3.5 points, 1.3 rebounds, 0.4 assists and 0.3 steals in 11.1 minutes per game ... appeared in all 31 games off the bench ... team's best 3-point shooter at 38.6 percent (27-of-70) ... knocked down a 3 in 14 games ... made multiple 3s eight times, including three SEC games ... team was 7-1 in those games ... reached double figures three times ... played double-digit minutes in 17 games ... pulled down a season-high five rebounds in the 2019-20 opener vs. Georgia Southern (Nov. 5) ... scored season-best 14 points at South Alabama (Nov. 12) and home against Lipscomb (Dec. 29) ... finished with 10 points on 3 of 5 shooting at Alabama (Jan. 15) in the same arena where his father, Buck, played.

2018-19: Took a redshirt and has three seasons of eligibility remaining after transferring from Memphis.

BEFORE AUBURN: Averaged 6.9 points and 3.3 rebounds in 34 games for the Memphis Tigers as a freshman during the 2017-18 season ... started 27 contests ... buried 47 3-pointers, good for second on the team ... drained 70 percent of his attempts from the charity stripe ... racked up 22 steals and 16 blocks ... reached double figures 11 times, including his first career game against Alabama ... team was 9-2 when he scored 10-plus points ... tabbed American Athletic Conference Freshman of the Week (Dec. 11) earned American Athletic Conference All-Academic Team honors ... make first career start vs. Bryant (Dec. 9) where he scored 18 points on six makes from downtown to go along with four rebounds and three assists in 33 minutes ... matched his season-high of 18 points in road tilts at USF (Jan. 31) and UConn (Feb. 25) during American Athletic Conference Play to take down Samford (Dec. 5) as time expired.

HIGH SCHOOL AND PERSONAL: Tabbed as the No. 8 combo guard in the country by 247Sports ... ranked No. 111 by Rivals and No. 151 by 247Sports ... named First Team All-State by the Alabama Sports Writers Association ... averaged 24.8 points, 7.1 rebounds, and 2.7 assists per game during senior season ... as a junior, averaged 18.1 points. 7.1 rebounds and 4.3 assists per contest ... tabbed Second Team All-State following junior season and was named an Alabama Boys Basketball North All-Star with All-Academic Team ... was also selected to the All-Area and All-Metro Team ... played with the Atlanta Xpress in the Under Armour Association before teaming with Team Carroll in the Adidas Gauntlet Circuit ... son of Alfonso "Buck" and Felicia Johnson ... has two siblings: Alfonso III and Trey Johnson ... father, Buck, was the 20th overall pick in the 1986 NBA Draft and played seven seasons in the professional ranks with the Houston Rockets and Washington Bullets ... enrolled in the College of Liberal Arts.

	CAREER HIGHS
Points	18 (4x) last at UCF (11/30/20)
Rebounds	8 (2x) last at UConn (2/25/18)
Field Goals	6 (2x) last at UCF (11/30/20)
Field Goals Att	14 at UCF (11/30/20)
3-Pt. Field Goals	6 vs. Bryant (12/9/17)
3-Pt. Field Goals Att	12 at UCF (11/30/20)
Free Throws	6 (2x) last at UConn (2/25/18)
Free Throws Att	8 (2x) last at UConn (2/25/18)
Assists	3 (3x) last vs. Houston (2/22/18)
Blocks	3 vs. Tulsa (1/6/18)
Steals	2 (8x) last at Mississippi State (1/4/20)
Minutes	40 vs. Cincinnati (3/10/18)

	2020	-21 J	OHNS	ON (GAME-	BY-	GA	ME			
					O-D-T				BLK S	STLF	PTS
Saint Joe's	15	1-6	0-4	2-2	0-0-0	2	1	0	0	0	4
Gonzaga	22	4-12	3-11	0-0	0-2-2	1	1	1	0	0	11
UCF	29	6-14	5-12	1-3	2-3-5	4	2	0	0	0	18
S. Alabama	22	3-6	2-5	0-0	2-2-4	1	0	1	0	1	8
Memphis	22	0-4	0-2	1-4	0-3-3	2	1	1	0	0	1
Texas So.	21	1-5	0-2	4-5	0-0-0	0	1	0	0	1	6
Troy	22	1-3	0-2	2-3	1-2-3	0	1	0	0	1	4
App. State	25	5-9	3-6	1-1	0-2-2	4	1	2	0	0	14
Arkansas											
Texas A&M											
Ole Miss											
Alabama											
Georgia											
Kentucky											
Arkansas											
S. Carolina											
Missouri											
Baylor											
Georgia											
Ole Miss											
Vanderbilt											
Kentucky											
Miss. State											
LSU											
Florida											
Tennessee											
Alabama											

JOHNSON'S MISCELLANEOUS STATS											
	2017-18	2019-20	2020-21	Career							
Games with 10+ Pts	11	3	3	17							
Games with 20+ Pts	0	0	0	0							
Games 5+3s	1	0	1	2							
Games with 5+ Reb	7	1	1	9							
Games with 10+ Reb	0	0	0	0							
Games with 5+ Ast	0	0	0	0							
Games with 10+ Ast	0	0	0	0							
Games with 5+ Blk	0	0	0	0							
Games with 5+ Stl	0	0	0	0							
Double-Doubles	0	0	0	0							

JOHNSON'S CAREER STATISTICS

					50				Alistics							
Year	GP-GS	Min-Avg	FG-FGA	Pct	3FG-A	Pct	FT-FTA	Pct	Off-Def-TotAvg	PF-FO	Ast	TO	Blk	Stl	Pts	Avg
2017-	8* 34-27	901-26.5	70-200	.350	47-141	.333	46-66	.697	25-86-1113.3	65-0	35	32	16	22	233	6.9
2019-	20 31-0	347-11.2	29-82	.354	27-70	.386	22-32	.688	15-24-391.3	35-0	11	13	2	9	107	3.5
2020-	-21 8-0	175-21.9	21-59	.356	13-44	.295	11-18	.611	5-14-192.4	14-0	8	5	0	3	66	8.3
TOTA	_ 73-27	1423-19.5	120-341	.352	87-255	.341	79-116	.681	45-124-1692.3	114-0	54	50	18	34	406	5.6
* while	at Memph	is														



SHARIFE COOPER

6-1 • 180 Fr. • G Powder Springs, Ga. (McEachern HS)



HIGH SCHOOL AND PERSONAL: Consensus 5-star and top-20 prospect ... highest rated signee in program history, according to 247Sports ... ranked as the 19th player in the country by 247Sports and ESPN and 20th by Rivals ... tabbed as the No. 2 player in the state of Georgia by 247Sports and ESPN ... labeled as the No. 3 point guard nationally by 247Sports and the No. 5 floor general in the country by Rivals and ESPN ... became the third McDonald's All-American signee in program history, joining Frank Ford (1983) and Korvotney Barber (2005) ... tabbed a Sports Illustrated First Team All-American following his senior season ... also was a Third Team Naismith All-American ... played at McEachern High School ... averaged 30.6 points, 7.8 assists and 3.6 steals per game as a senior ... became McEachern High School's all-time leader scorer, eclipsing 2,000 career points on senior night ... guided team to second straight state Final Four ... voted First Team All-Metro ... as a junior, averaged 28.6 points, 8.7 assists, 6.0 rebounds and 4.1 steals per game ... named the 2018-19 USA Today National Player of the Year after leading McEachern to a 32-0 record and a state title his junior year ... was also named MaxPreps Basketball Player of the Year and Georgia Gatorade Player of the Year ... took part in the 2019 USA Basketball Men's Junior National Team July minicamp ... on the AAU circuit, played for Athletes of Tomorrow ... named the Offensive Player of the Year in the Nike EYBL ... averaged 25.3 points, 8.6 assists and 4.9 rebounds per game in Nike EYBL.

CAREER HIGHS	
Points	-
Rebounds	-
Field Goals	-
Field Goals Att	-
3-Pt. Field Goals	-
3-Pt. Field Goals Att.	-
Free Throws	-
Free Throws Att	-
Assists	-
Blocks	-
Steals	-
Minutes	-

2020-21 COOPER GAME-BY-GAME

	202	0-2100			51-0	JAPIL		
Opp. Sta	rt Min.	FG-A3FC	6-A FT-A	O-D-T	PF	Α ΤΟ	BLK STL	PTS
Saint Joe's	-dnp-							
Gonzaga	-dnp-							
UCF	-dnp-							
S. Alabama	-dnp-							
Memphis	-dnp-							
Texas So.	-dnp-							
Troy	-dnp-							
App. State	-dnp-							
Arkansas								
Texas A&M								
Ole Miss								
Alabama								
Georgia								
Kentucky								
Arkansas								
S. Carolina								
Missouri								
Baylor								
Georgia								
Ole Miss								
Vanderbilt								
Kentucky								
Miss. State								
LSU								
Florida								
Tennessee								
Alabama								

COOPER'S MISCELLANEOUS S	TATS	
	2020-21	Career
Games with 10+ Pts	0	0
Games with 20+ Pts	0	0
Games 5+3s	0	0
Games with 5+ Reb	0	0
Games with 10+ Reb	0	0
Games with 5+ Ast	0	0
Games with 10+ Ast	0	0
Games with 5+ Blk	0	0
Games with 5+ Stl	0	0
Double-Doubles	0	0


COOPER'S CAREER STATISTICS

Year	GP-GS	Min-Avg	FG-FGA	Pct	3FG-A	Pct	FT-FTA	Pct C	Off-Def-TotAvg	PF-FO	Ast	TO	Blk	Stl	Pts	Avg
2020-2	21 -	-	-	-	-	-	-	-	-	-	-	-	-	-	-	-
TOTAL	-	-	-	-	-	-	-	-	-	-	-	-	-	-	-	-



JAVON FRANKLIN 6-7 • 220 Jr. • F

Little Rock, Ark. (Holmes CC)



2019-20 (Sophomore): Averaged 0.2 rebounds and 0.2 assists in 1.2 minutes per game ... appeared in five games off the bench ... first action in an Auburn uniform came against CSUN (Nov. 15) ... pulled down a rebound vs. Georgia (Jan. 11).

BEFORE AUBURN: Played one season at Holmes CC (Miss.) ... averaged 10.8 points and 8.2 rebounds as a freshman ... suffered season-ending leg injury one game into his sophomore season ... finished 19th in the country with a 63.2 field goal percentage in 2017-18 ... was 15th in the NJCAA with 72 blocks ... reached double figures in scoring 16 times and nine times in rebounds, while totaling seven double-doubles.

HIGH SCHOOL AND PERSONAL DATA: Labeled as a three-star by both Rivals and 247Sports ... chosen as the No. 23 JUCO player in the country by 247Sports ... also the No. 1 JUCO player from Arkansas ... attended Parkview Magnet High School where he averaged 16.0 points, 8.7 rebounds, 2.1 blocks, 1.9 assists and 1.8 steals as a senior in 2016-17 ... led team to 28-6 record and was named the 2017 Full Court Award Player of the Year ... tabbed the 6A McDonald's Arkansas Player of the Year and the state championship MVP ... son of Gavonna Washington ... enrolled in the College of Liberal Arts.

	CAREER HIGHS
Points	2 (2x) last vs. Memphis (12/12/20)
Rebounds	4 vs. Memphis (12/12/20)
Field Goals	1 (2x) last vs. Memphis (12/12/20)
Field Goals Att	2 vs. Memphis (12/12/20)
3-Pt. Field Goals	
3-Pt. Field Goals Att	
Free Throws	
Free Throws Att	1 vs. Troy (12/19/20)
Assists	1 (2x) last vs. Troy (12/19/20)
Blocks	1 (2x) last vs. Troy (12/19/20)
Steals	1 at UCF (11/30/20)
Minutes	10 vs. Troy (12/19/20)

	2020	-21 FI	λυκ		GAME-	.RV-	G	ME			
Opp. Star	rt Min. I							TO E	אוגי	TI F	PTS
Saint Joe's	-dnp-	0 // 0			001		7.				15
Gonzaga	9	1-1	0-0	0-0	0-1-1	0	0	1	1	0	2
UCF	5	0-0	0-0	0-0	0-1-1	0	0	0	0	1	0
S. Alabama	-dnp-										
Memphis	5	1-2	0-0	0-0	2-2-4	1	0	0	0	0	2
Texas So.	1	0-0	0-0	0-0	0-0-0	1	0	0	0	0	0
Troy	10	0-0	0-0	0-1	0-1-1	2	1	0	1	0	0
App. State	-dnp-										
Arkansas											
Texas A&M											
Ole Miss											
Alabama											
Georgia											
Kentucky											
Arkansas											
S. Carolina											
Missouri											
Baylor											
Georgia											
Ole Miss											
Vanderbilt											_
Kentucky											
Miss. State											_
LSU											
Florida											
Tennessee											
Alabama											

FRANKLIN'S MISCELL	ANEOUS S	TATS	
	2019-20	2020-21	Career
Games with 10+ Pts	0	0	0
Games with 20+ Pts	0	0	0
Games 5+3s	0	0	0
Games with 5+ Reb	0	0	0
Games with 10+ Reb	0	0	0
Games with 5+ Ast	0	0	0
Games with 10+ Ast	0	0	0
Games with 5+ Blk	0	0	0
Games with 5+ Stl	0	0	0
Double-Doubles	0	0	0

FRANKLIN'S CAREER STATISTICS

Year	GP-GS	Min-Avg	FG-FGA	Pct	3FG-A	Pct	FT-FTA	Pct	Off-Def-TotAvg	PF-FO	Ast	TO	Blk	Stl	Pts	Avg
2019-2	0 5-0	5-1.0	0-0	.000	0-0	.000	0-0	.000	0-1-10.2	0-0	1	1	0	0	0	0.0
2020-2	21 5-0	27-5.4	2-3	.667	0-0	.000	0-1	.000	2-5-71.4	4-0	1	1	2	1	4	0.8
TOTAL	10-0	32-3.2	2-3	.667	0-0	.000	0-1	.000	2-6-80.8	4-0	2	2	2	1	4	0.4

#WAREAGLE



CHRIS MOORE 6-6 • 240 Fr. • F West Memphis, Ark. (West Memphis HS)



HIGH SCHOOL AND PERSONAL: Labeled as a four-star prospect by Rivals and a three-star prospect by 247Sports and ESPN ... ranked as the 103rd player in the country by Rivals and 122nd by 247Sports ... tabbed as the No. 3 player out of the state of Arkansas by 247Sports and No. 5 by ESPN ... named the Arkansas Player of the Year following senior season ... played at West Memphis High School ... voted all-state four times, including a first team nod in his final campaign ... became the school's all-time leader in points and rebounds ... is the only player in school history to play four seasons on the varsity squad ... guided West Memphis to the Arkansas state championship game, averaging 18.7 points and 16.3 rebounds per game during the playoffs ... guided team to the No. 1 overall rank in Arkansas ... is a four-time all-conference player ... named the 5A East Player of the Year following junior season in which he averaged 17.2 points, 13 rebounds, 4.9 assists and 1.5 blocks per game while shooting 63 percent ... played for Woodz Elite in the Nike EYBL ... averaged 17.7 points, 6.1 rebounds, 1.3 assists and 1.1 blocks per game on the AAU circuit ... led team to No. 1 national ranking as a sophomore.

	CAREER HIGHS
Points	8 vs. Troy (12/19/20)
Rebounds	6 vs. Troy (12/19/20)
Field Goals	4 vs. Troy (12/19/20)
Field Goals Att	5 vs. Troy (12/19/20)
3-Pt. Field Goals	1 vs. South Alabama (12/4/20)
3-Pt. Field Goals Att	2 vs. South Alabama (12/4/20)
Free Throws	3 vs. Saint Joseph's (11/26/20)
Free Throws Att	3 vs. Saint Joseph's (11/26/20)
Assists	2 vs. Saint Joseph's (11/26/20)
Blocks	1 (2x) last vs. Texas Southern (12/15/20)
Steals	3 vs. Troy (12/19/20)
Minutes	16 vs. Appalachian State (12/22/20)

	202	0-21	MOO	RE G	AME-E	8 Y- 0	SAI	ME			
Opp. Start	Min.	FG-A	3FG-A	FT-A	O-D-T	ΡF	А	ΤO	BLK	STL	PTS
Saint Joe's	13	2-2	0-0	3-3	2-0-2	1	2	1	0	0	7
Gonzaga	14	0-2	0-0	1-2	2-2-4	2	0	2	0	0	1
UCF	4	0-1	0-1	0-0	0-0-0	0	0	0	0	1	0
S. Alabama	13	2-4	1-2	0-0	2-3-5	1	0	3	1	1	5
Memphis	8	1-2	0-1	0-0	1-0-1	1	0	0	0	0	2
Texas So.	12	2-2	0-0	0-1	0-1-1	1	0	0	1	0	4
Troy	14	4-5	0-1	0-1	4-2-6	3	0	2	0	3	8
App. State	16	1-2	0-0	0-0	1-0-1	2	0	1	0	0	2
Arkansas											
Texas A&M											
Ole Miss											
Alabama											
Georgia											
Kentucky											
Arkansas											
S. Carolina											
Missouri											
Baylor											
Georgia											
Ole Miss											
Vanderbilt											
Kentucky											
Miss. State											
LSU											
Florida											
Tennessee											
Alabama											

MOORE'S MISCELLANEOUS S	TATS	
	2020-21	Career
Games with 10+ Pts	0	0
Games with 20+ Pts	0	0
Games 5+3s	0	0
Games with 5+ Reb	2	2
Games with 10+ Reb	0	0
Games with 5+ Ast	0	0
Games with 10+ Ast	0	0
Games with 5+ Blk	0	0
Games with 5+ Stl	0	0
Double-Doubles	0	0

MOORE'S CAREER STATISTICS

Year	GP-GS	Min-Avg	FG-FGA	Pct	3FG-A	Pct	FT-FTA	Pct	Off-Def-TotAvg	PF-FO	Ast	TO	Blk	Stl	Pts	Avg
2020-2	1 8-0	89-11.1	12-20	.600	1-5	.200	4-7	.571	12-8-202.5	11-0	2	9	2	5	29	3.6
TOTAL	8-0	89-11.1	12-20	.600	1-5	.200	4-7	.571	12-8-202.5	11-0	2	9	2	5	29	3.6

#WAREAGLE

10

JT THOR 6-10 • 205 Fr. • F Anchorage, Alaska (Norcross HS)



HIGH SCHOOL AND PERSONAL: Consensus four-star prospect ... ranked as the No. 45 player in the country by ESPN, No. 51 overall by 247Sports and No. 56 nationally by Rivals ... tabbed as the third-best player in the state of Georgia by ESPN and No. 4 by 247Sports ... labeled as the No. 8 power forward by 247Sports and ESPN and the No. 10 power forward by Rivals ... earned all-state honors from the Georgia Athletic Coaches Association and all-county honors from the Daily Post and the Gwinnett Tipoff Club ... played for Norcross High School and averaged a team-best 14.9 points per game to go along with 6.6 rebounds per contest ... was born in Nebraska, grew up in Alaska and played two seasons at Huntington Prep (W.Va.) before transferring to Norcross for final high school season ... averaged 8.6 points, 6.4 rebounds and 1.7 blocks between the Nike and adidas circuits ... didn't start playing basketball until the seventh grade.

	CAREER HIGHS
Points	11 vs. Gonzaga (11/27/20)
Rebounds	7 vs. Texas Southern (12/15/20)
Field Goals	4 vs. Troy (12/19/20)
Field Goals Att.	7 vs. Memphis (12/12/20)
3-Pt. Field Goals	2 vs. South Alabama (12/4/20)
3-Pt. Field Goals Att	4 (3x) last vs. South Alabama (12/4/20)
Free Throws	7 vs. Gonzaga (11/27/20)
Free Throws Att	7 vs. Gonzaga (11/27/20)
Assists	4 vs. South Alabama (12/4/20)
Blocks	2 (2x) last vs. Troy (12/19/20)
Steals	3 vs. Texas Southern (12/15/20)
Minutes	27 vs. South Alabama (12/4/20)

		20	20-21	тно	GA	ME-B\	/-G	۸M	F -			
Opp. Sta	rt					O-D-T			TO	BLK		этс
Saint Joe's	*	16	2-6	1-4	2-4	1-0-1	5	0	3	0	0	7
Gonzaga	*	16	2-4	0-2	7-7	1-2-3	3	2	3	0	1	11
UCF	*	17	1-6	0-4	1-2	1-0-1	3	1	4	0	0	3
S. Alabama	*	27	3-6	2-4	2-2	1-3-4	1	4	1	0	1	10
Memphis	*	18	3-7	1-2	0-1	0-3-3	2	0	2	0	0	7
Texas So.	*	24	2-6	0-1	3-4	5-2-7	1	0	0	2	3	7
Troy	*	20	4-6	0-1	2-2	0-2-2	1	0	1	2	1	10
App. State	*	24	2-4	1-2	1-2	0-2-2	0	1	2	1	0	6
Arkansas												-
Texas A&M												
Ole Miss												
Alabama												
Georgia												
Kentucky												
Arkansas												
S. Carolina												
Missouri												
Baylor												
Georgia												
Ole Miss												
Vanderbilt												
Kentucky												
Miss. State												
LSU												
Florida												
Tennessee												
Alabama												

THOR'S MISCELLANEOUS ST	ATS	
	2020-21	Career
Games with 10+ Pts	3	3
Games with 20+ Pts	0	0
Games 5+3s	0	0
Games with 5+ Reb	1	1
Games with 10+ Reb	0	0
Games with 5+ Ast	0	0
Games with 10+ Ast	0	0
Games with 5+ Blk	0	0
Games with 5+ Stl	0	0
Double-Doubles	0	0

THOR'S CAREER STATISTICS


Year	GP-GS	Min-Avg	FG-FGA	Pct	3FG-A	Pct	FT-FTA	Pct	Off-Def-TotAvg	PF-FO	Ast	TO	Blk	Stl	Pts	Avg
2020-2	21 8-8	158-19.8	19-45	.422	5-20	.250	18-24	.750	9-14-232.9	16-1	8	16	5	6	61	7.6
TOTAL	8-8	158-19.8	19-45	.422	5-20	.250	18-24	.750	9-14-232.9	16-1	8	16	5	6	61	7.6

#WAREAGLE



BABATUNDE AKINGBOLA

6-10 • 245 So. • C Ogun, Nigeria (McEachern HS)



2019-20 (Freshman): Averaged 0.2 points, 0.3 rebounds and 0.4 blocks in 2.3 minutes per game ... appeared in 13 games off the bench, including five in SEC play ... blocked a pair of shots in the first minute his career minute at South Alabama (Nov. 12) ... pulled down a pair of rebounds in five minutes of action vs. New Mexico (Nov. 25) ... scored his first career points with a dunk against Lipscomb (Dec. 29) ... saw a career-high six minutes in regular-season finale at Tennessee (March 7) and blocked a shot.

HIGH SCHOOL AND PERSONAL DATA: Labeled as a four-star prospect by Rivals and a three-star by 247Sports and ESPN ... tabbed as the No. 15 player in Georgia by 247Sports and ESPN ... played at McEachern High School ... was a two-time all-state selection ... team made the Final Four ... averaged 6.0 points, 6.1 rebounds, 3.0 blocks and 1.1 assists per game ... competed with Athletes of Tomorrow on the Nike EYBL circuit ... had 70 rebounds to go along with 27 blocks and shot 56 percent from the floor in 10 games for AOT during Nike 17U circuit ... led team to third-place finish at the 45th annual City of Palms Classic ... son of Akintayo and Temitayo Akingbola ... has four sisters: Yinka, Laide, Kemi and Lola ... goes by the nickname "Stretch" ... enrolled in the Harbert College of Business.

	CAREER HIGHS
Points	7 vs. Saint Joseph's (11/26/20)
Rebounds	8 vs. Saint Joseph's (11/26/20)
Field Goals	2 (3x) last vs. Troy (12/19/20)
Field Goals Att	4 at UCF (11/30/20)
3-Pt. Field Goals	1 vs. Saint Joseph's (11/26/20)
3-Pt. Field Goals Att	1 (3x) last vs. Memphis (12/12/20)
Free Throws	2 (3x) last vs. Memphis (12/12/20)
Free Throws Att	5 vs. Saint Joseph's (11/26/20)
Assists	2 vs. Appalachian State (12/22/20)
Blocks	3 vs. Saint Joseph's (11/26/20)
Steals	2 (2x) last vs. Memphis (12/12/20)
Minutes	26 vs. Saint Joseph's (11/26/20)

2	020-	-21 AK	INGB	OLA	GAME	-BY	′-G	AM	E		
Opp. Start	Min.	FG-A	3FG-A	FT-A	O-D-T	ΡF	А	ТО	BLK S	STL F	٢S
Saint Joe's	26	2-3	1-1	2-5	5-3-8	4	1	1	3	2	7
Gonzaga	19	2-3	0-1	0-1	2-2-4	2	0	2	1	0	4
UCF	21	1-4	0-0	2-3	4-1-5	2	0	2	1	0	4
S. Alabama	12	1-1	0-0	0-0	0-0-0	1	0	0	1	0	2
Memphis	17	1-2	0-1	2-2	1-1-2	2	0	1	1	2	4
Texas So.	12	1-1	0-0	0-0	0-0-0	2	0	2	0	0	2
Troy	12	2-3	0-0	1-2	0-1-1	1	0	0	1	0	5
App. State	17	0-3	0-0	0-1	1-2-3	2	2	0	0	1	0
Arkansas											
Texas A&M											
Ole Miss											
Alabama											
Georgia											
Kentucky											
Arkansas											
S. Carolina											
Missouri											
Baylor											
Georgia											
Ole Miss											
Vanderbilt											
Kentucky											
Miss. State											
LSU											
Florida											
Tennessee											
Alabama											

AKINGBOLA'S MISCELI		STATS	
	2019-20	2020-21	Career
Games with 10+ Pts	0	0	0
Games with 20+ Pts	0	0	0
Games 5+3s	0	0	0
Games with 5+ Reb	0	1	1
Games with 10+ Reb	0	0	0
Games with 5+ Ast	0	0	0
Games with 10+ Ast	0	0	0
Games with 5+ Blk	0	0	0
Games with 5+ Stl	0	0	0
Double-Doubles	0	0	0


AKINGBOLA'S CAREER STATISTICS

									•							
Year	GP-GS	Min-Avg	FG-FGA	Pct	3FG-A	Pct	FT-FTA	Pct	Off-Def-TotAvg	PF-FO	Ast	TO	Blk	Stl	Pts	Avg
2019-2	0 13-0	30-2.3	1-4	.250	0-1	.000	0-0	.000	1-3-40.3	7-0	2	3	5	0	2	0.2
2020-2	21 8-0	133-16.6	10-20	.500	1-3	.333	7-14	.500	13-10-232.9	15-0	4	6	8	5	28	3.5
TOTAL	21-0	163-7.8	11-24	.458	1-4	.250	7-14	.500	14-13-271.3	22-0	6	9	13	5	30	1.4

#WAREAGLE



ALLEN FLANIGAN 6-6 • 215 So. • G Little Rock, Ark. (Parkview Magnet HS)



2019-20 (Freshman): Averaged 3.2 points, 2.7 rebounds, 0.4 assists and 0.3 steals in 13.7 minutes per game ... appeared in all 31 games ... earned first career start at Missouri (Feb. 15) ... third-best rebounding guard on the team at 2.7 boards per contest ... pulled down at least four rebounds 10 times, including seven times in SEC play ... was a perfect 4-for-4 and scored eight points in 12 minutes vs. Furman (Dec. 5) ... recorded career-highs in points (12) and rebounds (6) against Georgia (Jan. 11) ... matched career high with six boards in home win vs. Alabama (Feb. 12) ... followed up with six rebounds and hit season-best five free throws at Missouri (Feb. 15) ... posted nine points and five rebounds in 22 minutes at Tennessee (March 7).

HIGH SCHOOL AND PERSONAL DATA: Labeled as a four-star by ESPN and a three-star by Rivals and 247Sports ... selected as the No. 1 player in Arkansas by ESPN and No. 3 by 247Sports ... attended Parkview Magnet High School where he played for his grandfather and local legend Alfred Flanigan ... won two state championships ... named the 5A Gatorade Arkansas Player of the Year ... also chosen as the district's top athlete ... played for the Joe Johnson Hawks in the adidas Gauntlet circuit, averaging 8.4 points, 3.6 rebounds and 1.2 assists per game ... led Hawks to 21-5 record and age division title in the Real Deal in the Rock ... son of Wes and Katrina Flanigan ... has two siblings: Collin and Mike ... father, Wes, was a four-year starter at point guard at Auburn from 1993-97 and is in the top 25 in program history with 1,228 career points ... father, Wes, was also an All-SEC selection in 1996 and is currently an assistant coach at Auburn ... enrolled in the College of Education.

	CAREER HIGHS
Points	20 vs. Gonzaga (11/27/20)
Rebounds	7 at UCF (11/30/20)
Field Goals	7 vs. Gonzaga (11/27/20)
Field Goals Att	12 vs. Texas Southern (12/15/20)
3-Pt. Field Goals	4 (2x) last vs. South Alabama (12/4/20)
3-Pt. Field Goals Att.	7 vs. Gonzaga (11/27/20)
Free Throws	6 vs. Saint Joseph's (11/26/20)
Free Throws Att	8 vs. Memphis (12/12/20)
Assists	6 vs. Appalachian State (12/22/20)
Blocks	1 (5x) last vs. Troy (12/19/20)
Steals	2 (3x) last vs. Texas Southern (12/15/20)
Minutes	35 vs. Saint Joseph's (11/26/20)

Gonzaga * 30 7-11 4-7 2-3 1-4-5 0 1 1 0 1 2 UCF * 31 1-6 1-5 0-1 1-6-7 2 3 3 0 1 2 2 0 2 2 Memphis * 23 5-8 4-6 0-0 1-12 1 2 2 0 2 2 Memphis * 32 5-10 1-5 5-8 1-3-4 0 1 0 0 1 1 0 1 1 0 1 1 0 1 1 0 1 1 0 1 1 0 1 1 0 1 1 0 1 1 0 1 1 0 1 1 0 1 1 0 1 1 0 1 1 0 1 1 0 1 1 0 1 1 0 1 1 0 1 1 0 1		2	2020	-21 F	LANIG	SAN (GAME	-BY-	-G/	AME			
Gonzaga * 30 7-11 4-7 2-3 1-4-5 0 1 1 0 1 2 UCF * 31 1-6 1-5 0-1 1-6-7 2 3 3 0 1 2 2 0 2 2 Memphis * 23 5-8 4-6 0-0 1-12 1 2 2 0 2 2 Memphis * 32 5-10 1-5 5-8 1-3-4 0 1 0 0 1 1 0 1 1 0 1 1 0 1 1 0 1 1 0 1 1 0 1 1 0 1 1 0 1 1 0 1 1 0 1 1 0 1 1 0 1 1 0 1 1 0 1 1 0 1 1 0 1 1 0 1 1 0 1 1 0 1	Opp. Sta	rt	Min.	FG-A	3FG-A	FT-A	O-D-T	ΡF	А	TO I	BLK S	STL I	PTS
UCF * 31 1-6 1-5 0-1 1-6-7 2 3 3 0 1 S. Alabama * 23 5-8 4-6 0-0 1-1-2 1 2 2 0 2 Memphis * 32 5-10 1-5 5-8 1-3-4 0 1 0 0 1 Texas So. * 25 6-12 2-6 4-7 1-2-3 2 0 0 0 2 2 Troy * 26 4-7 1-4 5-5 0-3-3 3 4 7 1 0 App. State * 31 5-8 3-6 0-0 1-5-6 2 6 1 0 0 Arkansas Texas A&M Ole Miss Alabama Georgia Georgia S. Carolina Missouri Baylor Georgia Ole Miss Vanderbilt Kentucky Miss. State LSU	Saint Joe's	*	35	3-8	0-2	6-7	3-2-5	4	2	1	0	0	12
S. Alabama * 23 5-8 4-6 0-0 1-1-2 1 2 2 0 2 1 Memphis * 32 5-10 1-5 5-8 1-3-4 0 1 0 0 1 1 2 2 0 2 1	Gonzaga	*	30	7-11	4-7	2-3	1-4-5	0	1	1	0	1	20
Memphis * 32 5-10 1-5 5-8 1-3-4 0 1 0 0 1 1 Texas So. * 25 6-12 2-6 4-7 1-2-3 2 0 0 0 2 1 Troy * 26 4-7 1-4 5-5 0-3-3 3 4 7 1 0 0 1 App. State * 31 5-8 3-6 0-0 1-5-6 2 6 1 0 0 1 Arkansas Texas A&M Ole Miss Alabama 6 6-00 1-5-6 2 6 1 0 0 1 Georgia Georgia Kentucky -	UCF	*	31	1-6	1-5	0-1	1-6-7	2	3	3	0	1	3
Texas So. * 25 6-12 2-6 4-7 1-2-3 2 0 0 0 2 Troy * 26 4-7 1-4 5-5 0-3-3 3 4 7 1 0 App. State * 31 5-8 3-6 0-0 1-5-6 2 6 1 0 0 2 Arkansas Texas A&M Ole Miss Alabama Georgia Value V	S. Alabama	*	23	5-8	4-6	0-0	1-1-2	1	2	2	0	2	14
Troy * 26 4-7 1-4 5-5 0-3-3 3 4 7 1 0 App. State * 31 5-8 3-6 0-0 1-5-6 2 6 1 0 0 Arkansas Texas A&M Ole Miss Alabama 5 5 5 5 5 5 5 5 5 6 1 0 0 7 1 0 0 7 7 1 0 0 7 1 0 0 7 1 0 0 7 1 0 0 7 1 0 0 7 1 0 0 7 1 0 0 7 1 0 0 7 3 3 4 7 1 0 0 7 3 3 4 7 1 0 0 7 3 3 4 7 1 0 0 7 3 3 4 7 1 0 0 7 3 3	Memphis	*	32	5-10	1-5	5-8	1-3-4	0	1	0	0	1	16
App. State * 31 5-8 3-6 0-0 1-5-6 2 6 1 0 0 Arkansas Texas A&M Ole Miss Alabama 6 6 1 0 0 1 Alabama Georgia Kentucky Arkansas 5 5 5 1 0 0 1 Alabama Georgia Kentucky 4 1 1 1 1 1 0 0 1 Arkansas S. Carolina Nissouri 8 1 </td <td>Texas So.</td> <td>*</td> <td>25</td> <td>6-12</td> <td>2-6</td> <td>4-7</td> <td>1-2-3</td> <td>2</td> <td>0</td> <td>0</td> <td>0</td> <td>2</td> <td>18</td>	Texas So.	*	25	6-12	2-6	4-7	1-2-3	2	0	0	0	2	18
Arkansas Texas A&M Ole Miss Alabama Georgia Kentucky Arkansas S. Carolina Missouri Baylor Georgia Ole Miss Vanderbilt Kentucky Miss. State LSU	Troy	*	26	4-7	1-4	5-5	0-3-3	3	4	7	1	0	14
Texas A&M Ole Miss Alabama Georgia Kentucky Arkansas S. Carolina Missouri Baylor Georgia Ole Miss Vanderbilt Kentucky Miss. State LSU	App. State	*	31	5-8	3-6	0-0	1-5-6	2	6	1	0	0	13
Ole Miss Alabama Georgia Kentucky Arkansas S. Carolina Missouri Baylor Georgia Ole Miss Vanderbilt Kentucky Miss. State LSU	Arkansas												
Alabama Georgia Kentucky Arkansas S. Carolina Missouri Baylor Georgia Ole Miss Vanderbilt Kentucky Miss. State LSU	Texas A&M												
Georgia Kentucky Arkansas S. Carolina Missouri Baylor Georgia Ole Miss Vanderbilt Kentucky Miss. State LSU	Ole Miss												
Kentucky Arkansas S. Carolina Missouri Baylor Georgia Ole Miss Vanderbilt Kentucky Miss. State LSU	Alabama												
Arkansas S. Carolina Missouri Baylor Georgia Ole Miss Vanderbilt Kentucky Miss. State LSU	Georgia												
S. Carolina Missouri Baylor Georgia Ole Miss Vanderbilt Kentucky Miss. State LSU	Kentucky												
Missouri Baylor Georgia Ole Miss Vanderbilt Kentucky Miss. State LSU	Arkansas												
Baylor Georgia Ole Miss Vanderbilt Kentucky Miss. State LSU	S. Carolina												
Georgia Ole Miss Vanderbilt Kentucky Miss. State LSU	Missouri												
Ole Miss Vanderbilt Kentucky Miss. State LSU	Baylor												
Vanderbilt Kentucky Miss. State LSU													
Kentucky Miss. State LSU	Ole Miss												
Miss. State LSU	Vanderbilt												
LSU	Kentucky												
	Miss. State												
	LSU												
Florida	Florida												
Tennessee	Tennessee												
Alabama	Alabama												

FLANIGAN'S MISCELL	ANEOUS S	TATS	
	2019-20	2020-21	Career
Games with 10+ Pts	1	6	7
Games with 20+ Pts	0	1	1
Games 5+3s	0	0	0
Games with 5+ Reb	6	4	10
Games with 10+ Reb	0	0	0
Games with 5+ Ast	0	1	1
Games with 10+ Ast	0	0	0
Games with 5+ Blk	0	0	0
Games with 5+ Stl	0	0	0
Double-Doubles	0	0	0

FLANIGAN'S CAREER STATISTICS

Year	GP-GS	Min-Avg	FG-FGA	Pct	3FG-A	Pct	FT-FTA	Pct	Off-Def-TotAvg	PF-FO	Ast	TO	Blk	Stl	Pts	Avg
2019-2	0 31-3	429-13.8	39-99	.394	5-35	.143	17-37	.459	24-59-832.7	52-0	11	25	4	8	100	3.2
2020-2	21 8-8	228-28.5	36-70	.514	16-41	.390	22-31	.710	9-26-354.4	17-0	20	16	2	5	110	13.8
TOTAL	39-11	657-16.8	75-169	.444	21-76	.276	39-68	.574	33-85-1183.0	69-0	31	41	6	13	210	5.4



JAYLIN WILLIAMS 6-8 • 230 So. • F Nahunta, Ga. (Brantley County HS)



2019-20 (Freshman): Averaged 2.4 points, 1.8 rebounds, 0.4 assists, 0.4 blocks and 0.4 assists in 7.1 minutes per game ... appeared in 14 games off the bench, including eight in SEC play ... was top contributor off the bench in the final five games of the season, averaging 4.2 points and three rebounds per game while shooting at 53 percent clip in 13 minutes per contest ... recorded first career block in first career game vs. Colgate (Nov. 18) ... made career-long outing with 16 minutes and pulled down six rebounds to go along with two steals and an assist at Georgia (Feb. 19) ... scored career-high eight points and added three steals vs. Tennessee (Feb. 22) ... knocked down first career 3-pointer at Kentucky (Feb. 29).

HIGH SCHOOL AND PERSONAL DATA: Labeled as a four-star by both Rivals and 247Sports ... tabbed as the No. 109 prospect nationally by Rivals and No. 120 by 247Sports ... selected as the No. 4 player in the state of Georgia by 247Sports ... played for Brantley County High School where he was a First Team All-State selection as a junior and a senior ... averaged 25 points and 14 rebounds per game ... also played football as a wide receiver ... played for Game Elite on the adidas circuit, averaging 11.9 points, 4.9 rebounds and 1.9 assists while shooting 63 percent from the floor ... produced stat lines of 31 points, 14 assists and 11 rebounds, as well as 27 points, 13 rebounds and four blocks for Game Elite ... son of Shantel Williams ... is an only child ... enrolled in the College of Education.

	CAREER HIGHS
Points	18 vs. Saint Joseph's (11/26/20)
Rebounds	11 vs. Saint Joseph's (11/26/20)
Field Goals	8 vs. Saint Joseph's (11/26/20)
Field Goals Att	13 vs. Saint Joseph's (11/26/20)
3-Pt. Field Goals	3 vs. Appalachian State (12/22/20)
3-Pt. Field Goals Att	8 vs. Appalachian State (12/22/20)
Free Throws	3 (2x) last vs. Texas Southern (12/15/20)
Free Throws Att	4 (2x) last vs. Texas Southern (12/15/20)
Assists	8 vs. Memphis (12/12/20)
Blocks	2 (5x) last vs. Texas Southern (12/15/20)
Steals	3 vs. Tennessee (2/22/20)
Minutes	37 vs. Saint Joseph's (11/26/20)

		2020	_21 \/		MS (GAME-	BV.	G	ME			
Opp. Sta						O-D-T		A		BLK	сті	סדר
<u>Opp.</u> Sta Saint Joe's	۱۲L *	<u>37</u>	8-13	<u>1-3</u>	1-3	3-8-11	<u>РГ</u> 1	3	5	<u>DLR</u>	2	18
Gonzaga	*	21	0-3	0-1	0-0	1-1-2	4	0	1	2	2	0
UCF	*	24	3-5	0-1	2-4	2-6-8	2	2	1	2	1	8
S. Alabama	*	31	5-8	2-3	1-4	0-4-4	4	4	2	1	1	13
Memphis	*	27	3-8	0-2	0-0	1-2-3	4	8	1	2	0	6
Texas So.	*	27	6-12	0-2	3-4		0	0	2	2	2	15
Troy	*	17	5-6	1-2	0-0	0-6-6	-	2	3	0	2	11
App. State	*	24	6-12	3-8	0-1	1-3-4	2	1	0	1	0	15
Arkansas		24	0 12	5.0		134	~		0		0	10
Texas A&M												
Ole Miss												
Alabama												
Georgia												
Kentucky												
Arkansas												
S. Carolina												
Missouri												
Baylor												
Georgia												
Ole Miss												
Vanderbilt												
Kentucky												
Miss. State												
LSU												
Florida												
Tennessee												
A												

Alabama

WILLIAMS' MISCELLA	NEOUS ST	ATS	
	2019-20	2020-21	Career
Games with 10+ Pts	0	5	5
Games with 20+ Pts	0	0	0
Games 5+3s	0	0	0
Games with 5+ Reb	2	4	6
Games with 10+ Reb	0	1	1
Games with 5+ Ast	0	1	1
Games with 10+ Ast	0	0	0
Games with 5+ Blk	0	0	0
Games with 5+ Stl	0	0	0
Double-Doubles	0	1	1

WILLIAMS' CAREER STATISTICS

Year	GP-GS	Min-Avg	FG-FGA	Pct	3FG-A	Pct	FT-FTA	Pct	Off-Def-TotAvg	PF-FO	Ast	TO	Blk	Stl	Pts	Avg
2019-2	0 14-0	100-7.1	15-28	.536	1-9	.111	3-3	1.000	8-17-251.8	12-0	6	6	5	6	34	2.4
2020-2	21 8-8	203-25.4	36-67	.537	7-24	.292	7-16	.438	10-34-445.5	20-0	20	15	11	9	86	10.8
TOTAL	22-8	303-13.8	51-95	.537	8-33	.242	10-19	.526	18-51-693.1	32-0	26	21	16	15	120	5.5



JUSTIN POWELL 6-6 • 205 Fr. • G Prospect, Ky. (North Oldham HS)



HIGH SCHOOL AND PERSONAL: Labeled as a four-star prospect by ESPN and a three-star prospect by 247Sports and Rivals ... tabbed as the No. 76 player in the country by ESPN and No. 151 by 247Sports ... selected as the top player from the state of Kentucky by ESPN and the second ranked by 247Sports ... tabbed all-state and all-league as a senior after averaging 24.7 points and 8.7 rebounds per game ... also shot 59 percent from the floor ... was named MVP of King of Bluegrass Holiday Classic ... played two years at Trinity High School in Louisville before transferring to Montverde Academy in Florida ... played with Indy Heat in the Nike EYBL circuit ... averaged 13.2 points and shot 50 percent from the floor including 55 percent from 3 ... also averaged 2.8 rebounds and 2.6 assists.

	CAREER HIGHS
Points	26 (2x) last vs. Memphis (12/12/20)
Rebounds	8 (2x) last vs. Appalachian State (12/22/20)
Field Goals	9 vs. Memphis (12/12/20)
Field Goals Att	13 vs. Memphis (12/12/20)
3-Pt. Field Goals	7 vs. South Alabama (12/4/20)
3-Pt. Field Goals Att	9 vs. South Alabama (12/4/20)
Free Throws	6 vs. Saint Joseph's (11/26/20)
Free Throws Att	6 (3x) last vs. Memphis (12/12/20)
Assists	9 vs. South Alabama (12/4/20)
Blocks	
Steals	2 at UCF (11/30/20)
Minutes	33 vs. Memphis (12/12/20)

	202)-21 F	POWE	LL G	AME-I	BY-(GA	ME			
Opp. Start					O-D-T			ТО	BLK	STL	PTS
Saint Joe's	28	4-10	3-5	6-6	1-6-7	1	0	0	0	0	17
Gonzaga	22	3-8	1-3	0-0	1-5-6	0	3	2	0	1	7
UCF	24	3-11	1-7	1-4	0-7-7		3	3	0	2	8
S. Alabama 🛛 *	31	7-9	7-9	5-6	0-4-4	2	9	1	0	0	26
Memphis *	33	9-13	4-6	4-6	1-7-8	0	2	5	0	1	26
Texas So. *	32	6-11	1-4	2-2	2-5-7	1	6	3	0	0	15
Troy *	23	1-4	1-1	0-0	0-4-4	1	8	1	0	0	3
App. State *	32	2-5	1-2	4-5	1-7-8	0	5	3	0	1	9
Arkansas											
Texas A&M											
Ole Miss											
Alabama											
Georgia											
Kentucky											
Arkansas											
S. Carolina											
Missouri											
Baylor											
Georgia											
Ole Miss											
Vanderbilt											
Kentucky											
Miss. State											
LSU											
Florida											
Tennessee											
Alabama											

POWELL'S MISCELLANEOUS S	STATS	
	2020-21	Career
Games with 10+ Pts	4	4
Games with 20+ Pts	2	2
Games 5+3s	1	1
Games with 5+ Reb	6	6
Games with 10+ Reb	0	0
Games with 5+ Ast	4	4
Games with 10+ Ast	0	0
Games with 5+ Blk	0	0
Games with 5+ Stl	0	0
Double-Doubles	0	0


POWELL'S CAREER STATISTICS

Year	GP-GS	Min-Avg	FG-FGA	Pct	3FG-A	Pct	FT-FTA	Pct	Off-Def-TotAvg	PF-FO	Ast	TO	Blk	Stl	Pts	Avg
2020-2	1 8-5	222-27.8	35-71	.493	19-37	.514	22-29	.759	6-45-516.4	9-0	36	18	0	5	111	13.9
TOTAL	8-5	222-27.8	35-71	.493	19-37	.514	22-29	.759	6-45-516.4	9-0	36	18	0	5	111	13.9



DEVAN CAMBRIDGE

6-6 • 215 So. • G Nashville, Tenn. (Hillcrest Prep)



2019-20 (Freshman): Averaged 4.2 points, 2.3 rebounds, 0.4 blocks and 0.4 steals in 13.2 minutes per game ... played in all 31 games off the bench ... led team in blocks and steals three times and scoring once ... played 10-plus minutes 17 times ... was team's second-best three-point shooter at 37 percent (27-of-73) ... scored career-high 26 points on 10-of-14 shooting vs. South Carolina (Jan. 22) ... 26 points were the most points scored by an Auburn freshman since Danjel Purifoy scored 27 points in back-to-back games in 2016 ... knocked down career-high seven 3-pointers en route to 21 points against LSU (Feb. 8) ... scored four or more points in 12 games and had at least eight points in four of his last eight games ... pulled down four or more rebounds in seven games with five heading into SEC play ... racked up a block or a steal 15 times ... named to AD Honor Roll after maintaining a 3.5 or higher combined GPA for the previous spring and fall semesters.

HIGH SCHOOL AND PERSONAL DATA: Labeled as a three-star by both Rivals and 247Sports ... tabbed as the No. 8 player in the state of Arizona by 247Sports ... averaged 13 points, 6.5 rebounds, 2.3 blocks and 1.7 steals in 22 games during senior season for Hillcrest Prep in Phoenix, Ariz ... Shot 49 percent from the field, including 38 percent from three ... played on the Nike EYBL circuit with Athletes of Tomorrow, averaging 15.1 points, 5.1 rebounds, 1.3 assists and 1.3 blocks per game in 13 games ... son of Desmond Cambridge and Teon Cotton ... has six siblings: Desmond Jr., Jalon, Jaloni, Jasiah, Jordyn and Kennedy ... father, Desmond Sr., was an all-conference player at Alabama A&M where he set the NCAA record for steals in a season with 160 – a record that still stands after the 2018-19 season – while also averaging 20.7 points per game ... brother, Desmond Jr., is a junior on the basketball team at Nevada ... enrolled in the College of Education.

	CAREER HIGHS
Points	26 vs. South Carolina (1/22/20)
Rebounds	10 vs. Saint Joseph's (11/26/20)
Field Goals	10 vs. South Carolina (1/22/20)
Field Goals Att	14 vs. South Carolina (1/22/20)
3-Pt. Field Goals	7 vs. LSU (2/8/20)
3-Pt. Field Goals Att	11 vs. South Alabama (12/4/20)
Free Throws	4 vs. Saint Joseph's (11/26/20)
Free Throws Att	8 vs. Saint Joseph's (11/26/20)
Assists	2 (2x) last vs. South Alabama (12/4/20)
Blocks	2 vs. Alabama (2/12/20)
Steals	3 vs. Gonzaga (11/27/20)
Minutes	30 (2x) last vs. Saint Joseph's (11/26/20)

	2	020-	21 C/	MBRI	DGE	GAME	E-B\	/- G	AM	E	_	_
Opp. Sta	art	Min.	FG-A	3FG-A	FT-A	O-D-T	ΡF	А	TO	BLK S	STL F	PTS
Saint Joe's	*	30	4-12	1-9	4-8	2-8-10	2	2	2	0	0	13
Gonzaga	*	21	2-8	2-5	0-0	0-1-1	1	1	3	0	3	6
UCF	*	18	2-9	0-3	0-2	2-2-4	0	1	2	0	0	4
S. Alabama	*	23	4-11	4-11	0-2	1-1-2	1	2	2	0	2	12
Memphis	*	21	2-7	0-4	0-1	1-0-1	2	0	1	0	0	4
Texas So.	*	26	2-7	1-5	3-7	0-3-3	2	0	0	0	0	8
Troy	*	19	2-6	2-4	0-0	0-1-1	1	0	1	0	0	6
App. State	*	15	0-4	0-4	0-0	2-2-4	1	0	1	0	0	0
Arkansas												
Texas A&M												
Ole Miss												
Alabama												
Georgia												
Kentucky												
Arkansas												
S. Carolina												
Missouri												
Baylor												
Georgia												
Ole Miss												
Vanderbilt												
Kentucky												
Miss. State												
LSU												
Florida												
Tennessee												
Alabama												


CAMBRIDGE'S MISCEL	LANEOUS	STATS	
	2019-20	2020-21	Career
Games with 10+ Pts	4	2	6
Games with 20+ Pts	2	0	2
Games 5+3s	2	0	2
Games with 5+ Reb	3	1	4
Games with 10+ Reb	0	1	1
Games with 5+ Ast	0	0	0
Games with 10+ Ast	0	0	0
Games with 5+ Blk	0	0	0
Games with 5+ Stl	0	0	0
Double-Doubles	0	1	1

CAMBRIDGE'S CAREER STATISTICS

									•							
Year	GP-GS	Min-Avg	FG-FGA	Pct	3FG-A	Pct	FT-FTA	Pct	Off-Def-TotAvg	PF-FO	Ast	TO	Blk	Stl	Pts	Avg
2019-2	0 31-0	408-13.2	49-115	.426	27-79	.342	5-18	.278	20-51-712.3	34-0	4	22	11	12	130	4.2
2020-2	21 8-8	170-21.3	18-64	.281	10-45	.222	7-20	.350	8-18-263.3	10-0	6	12	0	5	53	6.6
TOTAL	39-8	578-14.8	67-179	.374	37-124	.298	12-38	.316	28-69-972.5	44-0	10	34	11	17	183	4.7



DYLAN CARDWELL 6-11 • 250 Fr. • C Augusta, Ga. (McEachern HS)



HIGH SCHOOL AND PERSONAL: Tabbed as a 4-star prospect by Rivals and a 3-star prospect by 247Sports and ESPN ... ranked 125th overall in the 2020 class by Rivals and 151st by 247Sports ... chosen as a top-15 player in the state of Georgia by 247Sports (13) and ESPN (14) ... listed as the No. 15 center by Rivals and the No. 25 center by 247Sports ... tabbed as the 56thbest player in his region by ESPN ... played two seasons at Oak Hill Academy (Va.) before transferring back to McEachern High School (Ga.) for senior season ... averaged 3.8 points and 3.8 rebounds, while shooting 68 percent from the floor as a junior ... on the AAU circuit, played for Athletes of Tomorrow ... averaged 6.7 points, 8.7 rebounds and 2.2 blocks per game on the Nike EYBL circuit ... at the 2019 Peach Jam, averaged 5.2 points, seven rebounds and 2.5 blocks per contest ... is the nephew of Auburn football's associate head coach and defensive line coach Rodney Garner.

	CAREER HIGHS
Points	8 vs. Troy (12/19/20)
Rebounds	7 vs. Texas Southern (12/15/20)
Field Goals	3 (2x) last vs. Appalachian State (12/22/20)
Field Goals Att	4 (2x) last vs. Appalachian State (12/22/20)
3-Pt. Field Goals	
3-Pt. Field Goals Att	-
Free Throws	4 vs. Troy (12/19/20)
Free Throws Att	6 vs. Troy (12/19/20)
Assists	3 vs. Saint Joseph's (11/26/20)
Blocks	2 (3x) last vs. Appalachian State (12/22/20)
Steals	1 (2x) last vs. Troy (12/19/20)
Minutes	21 vs. Troy (12/19/20)

	020-	.21 C.4			GAME	-BV	-6-				
					O-D-T			TO I		сті п	тс
Saint Joe's	11	0-0	0-0	0-0	3-1-4	3	3	3	<u>JLR .</u> 1	0	0
Gonzaga	14	0-0	0-0	0-0	1-3-4	2	1	1	2	1	0
UCF	14	3-4	0-0	0-0	1-0-1	2	0	4	2	0	6
S. Alabama	11	0-0	0-0	0-0	1-5-6	0	1	2	0	0	0
Memphis	15	1-2	0-0	0-2	4-1-5	2	0	2	0	0	2
Texas So.	18	1-2	0-0	1-2	4-3-7	1	1	1	1	0	3
Troy	21	2-2	0-0	4-6	0-1-1	0	0	0	0	1	8
App. State	16	3-4	0-0	0-0	3-2-5	4	1	1	2	1	6
Arkansas	10	5-4	0-0	0-0	J-Z-J	4	1		2		0
Texas A&M											
Ole Miss											
Alabama											
Georgia											
Kentucky											
Arkansas											
S. Carolina											
Missouri											
Baylor											
Georgia											
Ole Miss											
Vanderbilt											
Kentucky											
Miss. State											
LSU											
Florida											
Tennessee											
Alabama											

CARDWELL'S MISCELLANEOUS	S STATS	
	2020-21	Career
Games with 10+ Pts	0	0
Games with 20+ Pts	0	0
Games 5+3s	0	0
Games with 5+ Reb	4	4
Games with 10+ Reb	0	0
Games with 5+ Ast	0	0
Games with 10+ Ast	0	0
Games with 5+ Blk	0	0
Games with 5+ Stl	0	0
Double-Doubles	0	0

CARDWELL'S CAREER STATISTICS

					•											
Year	GP-GS	Min-Avg	FG-FGA	Pct	3FG-A	Pct	FT-FTA	Pct	Off-Def-TotAvg	PF-FO	Ast	TO	Blk	Stl	Pts	Avg
2020-2	21 8-0	117-14.6	10-14	.714	0-0	.000	5-10	.500	17-16-334.1	15-0	7	13	8	3	25	3.1
TOTAL	8-0	117-14.6	10-14	.714	0-0	.000	5-10	.500	17-16-334.1	15-0	7	13	8	3	25	3.1

SEASON STATS



1

2020-21 Auburn Men's Basketball Combined Team Statistics All games

Page 1/1 as of Dec 27, 2020

Game Records					Score by Periods				
Record	Overall	Home	Away	Neutral	Team	1st	2nd	ОТ	тот
ALL GAMES	6-2	4-0	0-1	2-1	Auburn	300		12	606
CONFERENCE	0-0	0-0	0-0	0-0	Aubuin			12	
NON-CONFERENCE	6-2	4-0	0-1	2-1	Opponents	266	280	7	553

Теа	eam Box Score																					
No	Player				Tota	al 🛛	3-Poi	int	F-Thr	ow		Rebo	ounds	6								
NO.	Flayer	GP-GS	MIN	AVG	FG-FGA	FG%	3FG-FGA	3FG%	FT-FTA	FT%	OFF	DEF	тот	AVG	PF	DQ	Α	то	BLK	STL	PTS	AVG
24	POWELL, Justin	8-5	221:53	27.7	35-71	.493	19-37	.514	22-29	.759	6	45	51	6.4	9	0	36	18	0	5	111	13.9
22	FLANIGAN, Allen	8-8	228:43	28.6	36-70	.514	16-41	.390	22-31	.710	9	26	35	4.4	17	0	20	16	2	5	110	13.8
23	WILLIAMS, Jaylin	8-8	203:49	25.5	36-67	.537	7-24	.292	7-16	.438	10	34	44	5.5	20	0	20	15	11	9	86	10.8
1	JOHNSON, Jamal	8-0	174:29	21.8	21-59	.356	13-44	.295	11-18	.611	5	14	19	2.4	14	0	8	5	0	3	66	8.3
10	THOR, JT	8-8	158:48	19.8	19-45	.422	5-20	.250	18-24	.750	9	14	23	2.9	16	1	8	16	5	6	61	7.6
35	CAMBRIDGE, Devan	8-8	169:47	21.2	18-64	.281	10-45	.222	7-20	.350	8	18	26	3.3	10	0	6	12	0	5	53	6.6
5	MOORE, Chris	8-0	90:46	11.3	12-20	.600	1-5	.200	4-7	.571	12	8	20	2.5	11	0	2	9	2	5	29	3.6
13	AKINGBOLA, Babatunde	8-0	131:44	16.5	10-20	.500	1-3	.333	7-14	.500	13	10	23	2.9	15	0	4	6	8	5	28	3.5
0	JONES, Tyrell	7-3	79:56	11.4	6-24	.250	3-13	.231	8-12	.667	0	9	9	1.3	9	0	8	14	1	4	23	3.3
44	CARDWELL, Dylan	8-0	117:03	14.6	10-14	.714	0-0	.000	5-10	.500	17	16	33	4.1	15	0	7	13	8	3	25	3.1
12	BERMAN, Lior	3-0	07:41	2.6	1-3	.333	1-3	.333	0-0	.000	0	0	0	0.0	0	0	0	0	0	0	3	1.0
25	LEOPARD, Chandler	3-0	04:18	1.4	1-2	.500	1-2	.500	0-0	.000	1	0	1	0.3	0	0	0	0	0	0	3	1.0
4	FRANKLIN, Javon	5-0	27:51	5.6	2-3	.667	0-0	.000	0-1	.000	2	5	7	1.4	4	0	1	1	2	1	4	0.8
33	MAASDORP, Chase	3-0	03:12	1.1	1-1	1.000	0-0	.000	0-0	.000	0	2	2	0.7	0	0	1	0	0	0	2	0.7
14	COOK, Preston	3-0	05:02	1.7	1-2	.500	0-0	.000	0-0	.000	0	1	1	0.3	1	0	0	1	0	1	2	0.7
Tea	im		- - - - - - - - -								14	13	27					7				
Tot	tal	8	1625		209-465	.449	77-237	.325	111-182	.610	106	215	321	40.1	141	1	121	133	39	52	606	75.8
Ор	ponents	8	1625		201-472	.426	52-178	.292	99-146	.678	81	184	265	33.1	172	5	99	119	13	62	553	69.1

Team Statistics

	AUB	OPP
Scoring	606	553
Points per game	75.8	69.1
Scoring margin	+6.6	-
Field goals-att	209-465	201-472
Field goal pct	.449	.426
3 point fg-att	77-237	52-178
3-point FG pct	.325	.292
3-pt FG made per game	9.6	6.5
Free throws-att	111-182	99-146
Free throw pct	.610	.678
F-Throws made per game	13.9	12.4
Rebounds	321	265
Rebounds per game	40.1	33.1
Rebounding margin	+7.0	-
Assists	121	99
Assists per game	15.1	12.4
Turnovers	133	119
Turnovers per game	16.6	14.9
Turnover margin	-1.8	-
Assist/turnover ratio	0.9	0.8
Steals	52	62
Steals per game	6.5	7.8
Blocks	39	13
Blocks per game	4.9	1.6
Winning streak	5	-
Home win streak	4	-
Attendance	7296	1944
Home games-Avg/Game	4-1824	1-1944
Neutral site-Avg/Game	-	3-162

Team Results

ream Results				
Date	Opponent		Score	Att.
11/26/2020	vs Saint Joseph's	Wot	96-91	198
11/27/2020	vs Gonzaga	L	67-90	288
11/30/2020	at UCF	L	55-63	1944
12/04/2020	South Alabama	W	90-81	1824
12/12/2020	vs Memphis	W	74-71	0
12/15/2020	Texas Southern	W	80-63	1824
12/19/2020	Troy	W	77-41	1824
12/22/2020	Appalachian St.	W	67-53	1824

LAST 5 GAMES



1

2020-21 Auburn Men's Basketball Combined Team Statistics Specific games

Page 1/1 as of Dec 28, 2020

Game Records					Score by Periods				
Record	Overall	Home	Away	Neutral	Team	1st	2nd	ОТ	тот
ALL GAMES	5-0	4-0	0-0	1-0		200	-	0	388
CONFERENCE	0-0	0-0	0-0	0-0	Auburn			0	
NON-CONFERENCE	5-0	4-0	0-0	1-0	Opponents	151	158	0	309

Теа	m Box Score																					
No	Player				Tota	al	3-Po	int	F-Th	ow		Rebo	ounds	5								
NO.	Player	GP-GS	MIN	AVG	FG-FGA	FG%	3FG-FGA	3FG%	FT-FTA	FT%	OFF	DEF	тот	AVG	PF	DQ	Α	то	BLK	STL	PTS	AVG
24	POWELL, Justin	5-5	149:19	29.9	25-42	.595	14-22	.636	15-19	.789	4	27	31	6.2	4	0	30	13	0	2	79	15.8
22	FLANIGAN, Allen	5-5	134:29	26.9	25-45	.556	11-27	.407	14-20	.700	4	14	18	3.6	11	0	14	11	2	3	75	15.0
23	WILLIAMS, Jaylin	5-5	123:22	24.7	25-46	.543	6-19	.316	4-9	.444	4	19	23	4.6	13	0	15	8	6	5	60	12.0
10	THOR, JT	5-5	111:07	22.2	14-29	.483	4-10	.400	8-11	.727	6	12	18	3.6	5	0	5	6	5	5	40	8.0
1	JOHNSON, Jamal	5-0	110:06	22.0	10-27	.370	5-17	.294	8-13	.615	3	9	12	2.4	7	0	4	4	0	3	33	6.6
35	CAMBRIDGE, Devan	5-5	101:59	20.4	10-35	.286	7-28	.250	3-10	.300	4	7	11	2.2	7	0	2	5	0	2	30	6.0
5	MOORE, Chris	5-0	61:27	12.3	10-15	.667	1-4	.250	0-2	.000	8	6	14	2.8	8	0	0	6	2	4	21	4.2
44	CARDWELL, Dylan	5-0	78:18	15.7	7-10	.700	0-0	.000	5-10	.500	12	12	24	4.8	7	0	3	5	3	2	19	3.8
13	AKINGBOLA, Babatunde	5-0	67:35	13.5	5-10	.500	0-1	.000	3-5	.600	2	4	6	1.2	8	0	2	3	3	3	13	2.6
0	JONES, Tyrell	4-0	27:30	6.9	2-7	.286	0-3	.000	2-2	1.000	0	4	4	1.0	4	0	4	8	0	0	6	1.5
12	BERMAN, Lior	3-0	07:41	2.6	1-3	.333	1-3	.333	0-0	.000	0	0	0	0.0	0	0	0	0	0	0	3	1.0
25	LEOPARD, Chandler	3-0	04:18	1.4	1-2	.500	1-2	.500	0-0	.000	1	0	1	0.3	0	0	0	0	0	0	3	1.0
33	MAASDORP, Chase	3-0	03:12	1.1	1-1	1.000	0-0	.000	0-0	.000	0	2	2	0.7	0	0	1	0	0	0	2	0.7
14	COOK, Preston	3-0	05:02	1.7	1-2	.500	0-0	.000	0-0	.000	0	1	1	0.3	1	0	0	1	0	1	2	0.7
4	FRANKLIN, Javon	3-0	14:37	4.9	1-2	.500	0-0	.000	0-1	.000	2	3	5	1.7	4	0	1	0	1	0	2	0.7
Tea	im										7	8	15					6				
Tot	tal	5	1000		138-276	.500	50-136	.368	62-102	.608	57	128	185	37.0	79	0	81	76	22	30	388	77.6
Op	ponents	5	1000		112-273	.410	27-93	.290	58-87	.667	46	96	142	28.4	103	1	49	73	5	40	309	61.8

Team Statistics

	AUB	OPP
Scoring	388	309
Points per game	77.6	61.8
Scoring margin	+15.8	-
Field goals-att	138-276	112-273
Field goal pct	.500	.410
3 point fg-att	50-136	27-93
3-point FG pct	.368	.290
3-pt FG made per game	10.0	5.4
Free throws-att	62-102	58-87
Free throw pct	.608	.667
F-Throws made per game	12.4	11.6
Rebounds	185	142
Rebounds per game	37.0	28.4
Rebounding margin	+8.6	-
Assists	81	49
Assists per game	16.2	9.8
Turnovers	76	73
Turnovers per game	15.2	14.6
Turnover margin	-0.6	-
Assist/turnover ratio	1.1	0.7
Steals	30	40
Steals per game	6.0	8.0
Blocks	22	5
Blocks per game	4.4	1.0
Winning streak	5	-
Home win streak	4	-
Attendance	7296	0
Home games-Avg/Game	4-1824	0-0
Neutral site-Avg/Game	-	1-0

Team Results

ream Results				
Date	Opponent		Score	Att.
12/04/2020	South Alabama	W	90-81	1824
12/12/2020	vs Memphis	W	74-71	0
12/15/2020	Texas Southern	W	80-63	1824
12/19/2020	Troy	w	77-41	1824
12/22/2020	Appalachian St.	W	67-53	1824