

# 2020-21 COUEDINE / DECINTO

20	20-21 SCHEDULE	/ RESU	LT	S		
NOVEM	BER				2-0	
25 Wed	MISSISSIPPI VALLEY STATE Fayetteville, Ark. • Bud Walton Arena/Nolan N	SECN Plus Pichardson Court	W	142	62	
28_Sat	NORTH TEXAS Fayetteville, Ark. • Bud Walton Arena/Nolan N	SECN Plus Richardson Court	W	69	54	
DECEME					7-0	
2 Wed	UT Arlington Fayetteville, Ark. • Bud Walton Arena/Nolan N	SEC Network	W	72	60	4
5 Sat	LIPSCOMB Fayetteville, Ark. • Bud Walton Arena/Nolan N	SECN Plus	W	86	50	
8 Tues	at Tulsa	ESPN+		ncele		
9 Wed	Tulsa, Okla. • Donald W. Reynolds Center SOUTHERN	SECN Plus	W	do COVI. <b>79</b>	<u>44</u>	i
12 <u>Sat</u>	Fayetteville, Ark. • Bud Walton Arena/Nolan k CENTRAL ARKANSAS	SECN AIt.	W	100	75	
20 Sun	Fayetteville, Ark. • Bud Walton Arena/Nolan k ORAL ROBERTS	SEC Network	W	87	76	
22 Tues	Fayetteville, Ark. • Bud Walton Arena/Nolan k ABILENE CHRISTIAN	Richardson Court SEC Network	W	85	72	
30 Wed	Fayetteville, Ark. • Bud Walton Arena/Nolan k Auburn	Richardson Court ESPN2	W	97	85	
<b>IAI</b>	Auburn, Ala. • Auburn Arena		11 7	MEG	0.T.\	
JANUAR 2 Sat		•	-	MES		
2 Sat	#12/12 MISSOURI * Fayetteville, Ark. • Bud Walton Arena/Nolan N	CBS Richardson Court	L	68	81	
6 Sat	at #9/8 Tennessee * Knoxville, Tenn. • Thompson-Boling Arena	ESPN2	L	74	79	•
9 Sat.	GEORGIA * Fayetteville, Ark. • Bud Walton Arena/Nolan k	SEC Network	W	99	69	
13 Wed	at LSU * Baton Rouge, La. • Pete Maravich Assembly Cen	ESPN2	L	76	92	٠
16 Sat	at #RV/24 Alabama * Tuscaloosa, Ala. • Coleman Coliseum	SEC Network	L	59	90	I
20 Wed	AUBURN * Fayetteville, Ark. • Bud Walton Arena/Nolan k	SEC Network	W	75	73	•
23 <u>S</u> at	at Vanderbilt * Nashville, Tenn Memorial Gymnasium	SEC Network	W	92	71	•
27 Wed	OLE MISS * Fayetteville, Ark. • Bud Walton Arena/Nolan h	SEC Network	7	′:30 p	m	
30 Sat	at Oklahoma State  Stillwater, Okla. • Gallagher-Iba Arena /Eddie St	ESPN2	3:	:00 p	m	•
FEBRUA			VI TI	MES	CT)	
2 Tues	MISSISSIPPI STATE * Fayetteville, Ark. • Bud Walton Arena/Nolan k	SEC Network		3:00 p		٠
6 Sat	TEXAS A&M * Fayetteville, Ark. • Bud Walton Arena/Nolan k	SEC Network	6	i:00 j	m	
9 Tues	at Kentucky Lexington, Ky. • Rupp Arena	ESPN/2	6	i:00 j	m	
13 Sat	at Missouri Columbia, Mo Mizzou Arena	ESPN2/U	3	3:00 J	om	
16 Tues	FLORIDA * Fayetteville, Ark. • Bud Walton Arena/Nolan k	ESPN/2	6	:00 j	m	
20 Sat	at Texas A&M Bryan-College Station, Texas - Reed Arena	SEC Network	7	′:30 p	m	Į
24 Wed	ALABAMA * Fayetteville, Ark. • Bud Walton Arena/Nolan k	ESPN2/U	8	3:00 p	m	•
27 Sat	LSU * Fayetteville, Ark. • Bud Walton Arena/Nolan k	ESPN/2	1	:00 p	m	•
MARCH	representative, nen. Dan matter Archa/Melali N		JI III	MES	CT)	•
2_Tues	at South Carolina *	SEC Network		i:30 p	_ •	
10-14	Columbia, S.C. · Colonial Life Arena SEC CHAMPIONSHIP			TBA		•
10-14	SEC CHAMLIONSUIL			IID/A		-

\*- SEC Game || HOME GAMES IN CAPS

Nashville, Tenn. • Bridgestone Aren



# GAME 17: OLE MISS AT

Jan. 27, 2021 • Wednesday • 7:30 pm • Fayetteville, Ark. • Bud Walton Arena (19,200/4,400)/Nolan Richardson Court



# **ARKANSAS RAZORBACKS**

Eric Musselman (San Diego '87)

OVERALL 12-4 SEC 4-4 SERIES INFO: at UA: 32-16 (2nd) Collegiate: 142-50 (6th)

# **OLE MISS REBELS**

**SEC NETWORK** 

Roy Philpott (PxP)

Mark Wise (Analyst)

Chuck Barrett (PxP)

Kermit Davis (Mississippi State '82)

OVERALL 8-6 SEC 3-4 at OM: 43-36 (3rd) Overall: 512-299 (26th)

> ESFT NETWORK

RAZORBACK SPORTS NETWORK (SiriusXM) Matt Zimmerman (Analyst)

SATELLITE RADIO XM: 190 • Sirius: --Online Channel: 961

01/11/20 +171

MUSI	KEC	ĿΝ	I KES	ULIS:	ı
3/05/14		W	110-80	Н	
)1/17/15	19/-	L	96-82	Н	
)2/14/15	24/-	W	71-70	A	ı
)2/13/16		L	76-60	A	ı
)2/18/17		W	98-80	Н	
)3/10/17		W	73-72	N (Nashville)	
01/20/18		W	97-93	H	ı
)2/13/18		W	75-64	A	ı
)1/19/19	-/18	L	84-67	A	
3/02/19		W	74-73	Н	
)1/11/20		W	76-72	A	

. ARK Leads.....

9-20

24-2 . 27-27

ARK Trails.

.. ARK Leads...

OVERALL ...... ARK Leads.

Home:...

Neutral:

Away:

# Versus Ole Miss

• This will be the 83rd meeting between Arkansas and Ole Miss. The rebels are Arkansas' second-most common opponent among the SEC teams, trailing only Texas A&M (the Hogs' most common opponent all-time). Arkansas leads the alltime series, 49-33 including wins in eight of the last 11.

www.espn.com/watch/player?id=fc5b36a4-62f1-48e4-a2e7-07e722d3af0c

Arkansas leads 16-11 in games played in Favetteville and the series is tied 27-27 since the Razorbacks joined the SEC.

#### LAST YEAR - ARK 76 • OM 72 (Jan. 11, 2020 @ OXFORD, Miss.)

LIVE STATS / WATCH SEC NETWORK ONLINE www.Arkansas.StatBroadcast.com

- Isaiah Joe tied a career high with 34 points and had two steals inside the final 2:20 to lead Arkansas to a 76-72 come-from-behind win at Ole Miss.
- The Razorbacks were down 11 (49-38) with 14:20 left with play in the game.
- · Arkansas used a 7-0 run to get within four points. However, Ole Miss worked its advantage back up to nine on two occasions over the next five minutes. The Rebels' last significant lead was eight points after two free throws with seven minutes left.
- From that point, Joe sank back-to-back 3-pointers. On the second trey, Adrio Bailey was fouled and sank both free throws for a 5-point possession to tie the game, 64-64, at the 5:33 mark.
- Neither team did much offensively over next five minutes.
- Joe came through with his second big steal with 18 seconds left. The Rebels fouled Joe and he sank both free throws to go up four. Breein Tyree guickly made a layup to make the score 74-72 with 18 ticks left on the clock. Jimmy Whitt Jr., was fouled on the ensuing inbounds play and he drained both free throws with eight seconds left to secure the four-point win.
- Tyree led all scorers with 27 points while KJ Buffen (12 points and 11 rebounds) and Devontae Shular (10 points and 11 rebounds) each had double-doubles.

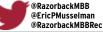
# Hoas #33 in NCAA NET

- The NCAA released its first NET ranking on Jan. 4 and the Razorbacks came in at #24. After the losses to #12 Missouri at #9/8 Tennessee. Arkansas dropped to #29.
- The Razorbacks climbed nine spots to #20 after the 30-point win over Georgia but dropped back to #35 after road losses at LSU and Alabama.
- Ironically, after a home win versus Auburn, Arkansas fell three spots to #38 but jumped five spots to #33 with a road win at Vanderbilt.

### Tough Schedule To Start

- Not that there is ever an easy SEC game .... Arkansas schedule to start the SEC season is particularly tough.
- Arkansas was the only team in the SEC to play four of its first six conference games on the road and joins Auburn as the only teams to play five league road games so far. By contrast, LSU has played five of its first eight at home.
- ^ opened at Auburn the Tigers were 34-3 at home over two-plus years prior to
- ^ then hosted then #12 Missouri and traveled to then #8 Tennessee for back-toback games (without Justin Smith for either game)

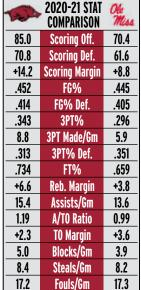
### www.ArkansasRazorbacks.com







Arkansas SID: Mike Cawood • tmcawood@uark.edu • 479-236-2090





& 7TH IN SEC IN SCORING 17.3 PPG 15TH IN THE SEC IN REBS. 10TH IN FG%





MIISSEI MAN PLAYERS IN THE NBA CALEB MARTIN CODY MARTIN JALEN HARRIS ISAIAH JOE



**Previous School** 

# TV/RADIO ROSTER



0 • Justin **SMITH** M.S. - Operations Managment



1 • JD NOTAE **Recreation and Sport** Management



2 • Vance JACKSON Jr. M.Ed. - Adult & Lifelong Learning



**NUMERICAL ROSTER** 

No. Name

3 • Desi **Recreation and Sport** Management



4 • Davonte "Devo" DAVIS **Recreation and Sport** 



5 • Moses MOODY



10 • Jaylin WILLIAMS **Recreation and Sport** 



11 • Jalen M.Ed. - Adult & **Lifelong Learning** 



12 • Khalen "KK" **ROBINSON Recreation and Sport** 



13 • Emeka **OBUKWELU** Biology/Pre-Med



20 • Kamani **JOHNSON** 



22 • Abayomi "Baybe" IYIOLA **Business Accounting** 



23 • Connor **VANOVER** 



24 • Ethan **HENDERSON** Recreation and Sport Management



33 • Bryson Morehead Engineering



**ERIC** MUSSELMAN **Head Coach** 



David **PATRICK Associate Head Coach** 



Clay MOSER **Assistant Coach** 



Corey WILLIAMS **Assistant Coach** 



**Anthony** Earl Dir-Operations Dir.-S/A Devlop. Special Asst. to HC Dir.-Recruiting Recruiting Coord.



Hays



MUSSELMAN

Michael



**Patrick ACKERMAN** 



Riley HALL Video Coord.

0	Justin Smith	F	Gr.Sr.	6-7	230	Buffalo Grove, III.	Indiana
1	JD Notae	G	R-Jr.	6-1	195	Covington, Ga.	Jacksonville
2	Vance Jackson Jr.	F	Gr.Sr.	6-9	238	Pasadena, Calif.	New Mexico
3	Desi Sills	G	Jr.	6-2	200	Jonesboro, Ark.	Jonesboro HS
4	Davonte "Devo" Davis	G	Fr.	6-3	180	Jacksonville, Ark.	Jacksonville HS
5	Moses Moody	G	Fr.	6-6	205	Little Rock, Ark.	Montverde Acad.
10	Jaylin Williams	F	Fr.	6-10	245	Fort Smith, Ark.	Northside HS
11	Jalen Tate	G	Gr.Sr.	6-6	175	Pickerington, Ohio	Northern Ky.
12	Khalen "KK" Robinson	G	Fr.	6-0	175	Little Rock, Ark.	Oak Hill Acad.
13	Emeka Obukwelu	F	Sr.	6-8	235	Plano, Texas	UT Tyler
20	Kamani Johnson	F	Jr.	6-7	215	Brooklyn, N.Y.	Little Rock
22	Abayomi "Baybe" lyiola	F	R-Jr.	6-9	230	Atlanta, Ga.	Stetson
23	Connor Vanover	F	R-So.	7-3	247	Little Rock, Ark.	California
24	Ethan Henderson	F	Jr.	6-8	210	Little Rock, Ark.	Parkview HS
33	Bryson Morehead	F	Fr.	6-8	160	Katy, Texas Obr	a D. Tompkins HS
CO	ACHES/STAFF						
Head Coach: Eric Musselman (San Diego, 1987)							
	Associate Head Coach:						
Ass	Assistant Coach:						

Pos. Yr. Ht. Wt. Hometown

UUNUIILU/UINI I	
Head Coach:	Eric Musselman (San Diego, 1987)
Associate Head Coach:	David Patrick (UL Lafeyette, 2000)
Assistant Coach:	Clay Moser (Wisconsin-La Crosse, 1987)
Assistant Coach:	Corey Williams (Oklahoma State, 2002)
Director of Operations:	Anthony Ruta (Arizona State, 2012)
Special Assistant to Head Coach:	Hays Myers (LSU, 2016)
Director of Student-Athlete Development:	Earl Boykins (Eastern Michigan, 1998)
Video Coordinator:	Riley Hall (Arkansas, 2016)
Director of Recruiting:	Michael Musselman (San Diego, 2018)
Recruiting Coordinator:	Patrick Ackerman (Detroit Mercy, 2016)
Head Strength Coach:	Dave Richardson (Louisiana-Monroe, 1989)
Graduate Assistants:	
	1 00101 1 1 1 1 1 1 1

Tyson Batiste (Central Connecticut State, 2019) • Jeremiah Bonsu (Dayton, 2017) • Caleb Cline (South Dakota, 2020) • Alex Dellett (Arkansas, 2018) • Colin Donnelly (Michigan State, 2019) • Raheem Martin (Greensboro College, 2016) • Elijah Roth (Arizona, 2020)

Student Assistant:

PRO	NUNCIATION	
		No-Tay
#3	Desi Sills	DEZ-ee
#12	Khalen Robinson	Kay-lin
#13	Emeka Obukwelu	Eh-MEH-kuh Oh-Boo-Quay-Lu
#22	Abayomi lyiola	ah-Bah-YUM-ee EE-EE-oh-la
	^ goes by "Baybe"	Bay-Bey
		RoÓ-tuĥ

# **ROSTER BY STATI**

<u>ARKANSAS (</u>	7)
Davonte Davis	Jacksonville
Ethan Henderson	Little Rock
Moses Moody	Little Rock
Khalen Robinson	Little Rock
Desi Sills	Jonesboro
Connor Vanover	Little Rock
Jaylin Williams	Fort Smith

CALIFORNIA (1)			
Vance Jackson Jr.	Pasadena		

EORGIA (2)	
bayomi Iyiola	Atlanta
D Notae	Covingtor

# **ROSTER BY CLASS**

ILLINOIS (1) Justin Smith Buffalo Grove  NEW YORK (1) Kamani Johnson Brooklyn	<b>GRADUATE SENIOR (4)</b> Vance Jackson Jr. Justin Smith Jalen Tate
Kamani Johnson Brooklyn  TEXAS (2)  Emeka Obukwelu Plano	SENIOR (1) Emeka Obukwelu
Bryson Morehead Katy	JUNIOR (4)
OHIO (1) Jalen Tate Pickerington	Abayomi Iyiola (Redshirt) Ethan Henderson Kamani Johnson


JD Notae

Desi Sills

(Redshirt)

-	SOPHOMORE Connor Vanover	·/
	FRESHMAN (	5)
	Davonte Davis	
	Moses Moody	
	Bryson Morehead	
	Khalen Robinson	
	Jaylin Williams-	





26g20U2			98tn
Overall Conference	Championships		24 (2 SEC, 22 SWC)
			42-32 (.568) / 33
			6-5 / 4
SEC Tournament Rec	cord		28-27
MUSSELMAN	COACHING	G HISTO	RY
COLLEGIATE	<b>6th Season</b>	142-50	(7-4 Postseason)
Nevada	4 years	110-34	7-4 Postseason
Arkansas	2nd year	32-16	
<b>PROFESSIONAL</b>	14 Seasons	503-291	(50-39 Postseason *)
CBA	7 years	270-122	(39-34 Postseason*)
Rapid City	5 years	191-89	(27-25 Postseason *)
Florida	2 years	79-33	(12-9 Postseason *)
USBL	2 years	53-3	(4-0 Postseason *)
Florida	2 years	53-3	(4-0 Postseason *)
NBA	3 years	108-138	
Golden State	2 years	75-89	
Sacramento	1 year	33-49	
D-League	2 years	72-28	(7-5 Postseason *)
Reno	1 year	34-16	(2-3 Postseason *)
Los Angeles	1 vear	28-12	(5-2 Postseason *)

· - Note, professional basketball does not include playoff results in W-L record

5-1

19-13

**INTERNATIONAL 3 Years** 

Dominican 1 years Venezuelan 2 years

# MISCELLANEOUS MEASURABLES (AS OF JUNE 2020)

NAME	WINGSPAN	REACH	MAX VERT
Devo Davis	6-7.5"	8′ 5″	34"
Ethan Henderson	6' 11.5"	8' 8"	44"
Abayomi lyiola	6′ 11.5″	8' 10.5"	28.5"
Vance Jackson	6′ 11′′	8′ 9″	29.5"
Moses Moody	7′ 1″	8' 8.5"	30"
JD Notae	6' 6"	8′ 2″	39"
KK Robinson	6' 6"	8' 0"	37"
Desi Sills	6-6.5"	8′ 1.5″	37.5"
Justin Smith	6' 8.5"	8′ 6″	48"
Jalen Tate	6' 6"	8' 6.5"	35"
Connor Vanover	7′ 5″	9′ 8″	25.5"
Jaylin Williams	7′ 1.5″	8′ 11″	32"





# COACHES VS CANCER

- · This week is COACHES VS CANCER week across the nation. Coach Musselman and his wife Danyelle are heavily involved in this, not only this week, but yeararound. In fact, Coach Muss serves Coaches vs. Cancer Council. Over the years, the council has helped guide, enhance, and expand the program.
- Coaches vs. Cancer Suits And Sneakers Week is a nationwide event when basketball coaches across the country unite for a common cause - saving lives from cancer! Coaches and their staff across the nation wear sneakers with their suits during games to raise awareness. This fundraiser supports childhood cancer awareness through our Gold Together campaign which raises funds to support childhood cancer research, services and awareness, and cancer prevention efforts targeting children.
- To raise funds within Northwest Arkansas during the week of your game, visit www.suitsandsneakers.org or to purchase the Suits and Sneakers shirt:

www.b-unlimited.com/products/coaches-vs-cancer-suits-sneakers-red

- ^ after hosting Georgia, Arkansas played at LSU (then #19 NCAA NET) and at then 24th-ranked Alabama.
- ^ with its game at Vanderbilt Saturday, Arkansas opened SEC play with five of its first eight on the road.
- ^ with Oklahoma State (SEC/Big 12 Challenge) on Saturday, the Hogs are in the midst of playing six of 10 games on the road.

# J Tate Was Great

- · Jalen Tate had his best game of the season at Vanderbilt with 25 points, 8 assists, 5 rebounds, 4 steals and 1 turnovers. - his best career game was vs IUPUI last season at NKU with 31 points, 7 assists, 5 rebounds, 6 steals and 3 turnovers.
- It was the third time this year Tate had at least eight assists with one or fewer turnovers.
  - ^ had 11 assists with zero turnovers vs Central Arkansas (with 17 points)
  - ^ had 10 assists with one turnover vs Georgia (with 15 points)
  - ^ in the three games leading into Vanderbilt, Tate had a combined 15 turnovers
- ^ he had nine games this year with two or fewer turnovers, including five with one or fewer
- In Arkansas' back-to-back wins. Tate has started to play his best basketball of the year.
- Vs Auburn 6-10 FG 2-4 3PT 4 rebs 5 assists 4 steals 3-5 3PT 5 rebs at Vandy 9-15 FG 8 assists 1 TO 1 BLK 4 steals 15-25 (60%) 5-9 (55.6%) 9 rebs TOTALS 13 assists 6 TO 2 BLK 8 steals
- ^ Tate made five triples in two games ... he only made eight 3-pointers last season
- Tate ranks 3rd in the SEC in assists per game (4.7) and third in assist-to-turnover ratio (1.67).
- In SEC games, Tate ranks fifth in the league in field goal percentage (.562) and fifth in steals (1.8).

# Tate's Play Also....

- Jalen Tate's shooting and passing helped Arkansas to have one of its best offensive games of the year.
  - ^ Arkansas scored 92 points, the fifth time Arkansas has scored 90-plus this year
- ^ Arkansas shot a season-best 57.1 percent (36-63) from the field THE BEST IN MUSSELMAN ERA AT ARKANSAS
- ^ Arkansas shot 43.1 percent (8-19) from 3-point range the fourth-best percentage this season
- ^ Arkansas dished out 22 assists the fourth time Arkansas had 20-plus assists in a game this season

# RARE AIR – #3 IN NCAA IN SCORING AMONG FROSH

- Only three NCAA freshmen are averaging over 17 points per game this season.
- 1. Cameron Thomas (LSU) 21.7 2. Cade Cunningham (OK St) 17.9 3. Moses Moody (ARK) 17.3
- Only six NCAA freshmen are averaging over 15.0 points and 5.0 rebounds per game this season.
- Moses Moody is 1 of 3 players in the SEC to average at least 15.0 points and 5.0 rebounds
- ^ Moses Moody (ARK) 6-6, G, Fr. 17.3 ppg (7th in SEC) 5.9 rpg (15th in SEC) ^ Trendon Watford (LSU) 6-9, F, So. 18.7 ppg (3rd in SEC) 7.3 rpg (7th in SEC)
- ^ Emanuel Miler (A&M) 16.1 ppg (8th in SEC) 8.2 rpg (3rd in SEC) 6-7 F So.
- ^ THEY ARE THE ONLY THREE PLAYERS to rank among the SEC top 15 in BOTH scoring AND rebounding
- MOODY IS THE ONLY PLAYER IN THE SEC to rank among the top 15 in the following four categories: ^ Scoring (7th) ^ FG% (10th) ^ FT% (4th) ^ Rebounds (15th).
- MOODY IS THE ONLY PLAYER IN THE SEC SHOOTING AT LEAST 40% FG 80% FT 36% 3PT

## Moses Leads and in Owns the Arc

- Razorback freshman Moses Moody leads the team and ranks seventh in the SEC in scoring (17.3 ppg) and he leads the team making 29 3-pointers. He was also the only Hog to make a 3-pointer in each of the first 14 games before going 0-of-4 in game 15 vs Auburn. He ranks sixth in the SEC in 3-'s made (28).
- Only five freshmen have led UA in points per game during a season (HogStats.com):
- ^ Scotty Thurman (17.4 1992-93) ^ George Kok (18.7 in 1944-45) ^ Joe Johnson (16.0 1999-00)
  - ^ Jonathon Modica (11.5 in 2002-03) ^ Patrick Beverley (13.9 2006-07)
- Moody ranks sixth in the SEC first among SEC freshmen in minutes played per game (32.46). However, he ranks second in the league in total minutes played (524:12).
- ^ In eight league games, Moody is second in the SEC in minutes per game at 36.4 (leader is D.J. Stewart of Miss State at 36.5).
- Moody has consecutive free throw streaks of 15, 13 and 12 this season. After making each of his last six, he now ranks fourth in the SEC in free throw percentage (.819).
- ^ Moody is 23rd in the NCAA / 2nd in the SEC in free throws made (68).
- ^ Moody is 38th in the NCAA / 3rd in the SEC in free throws attempts (83).

<sup>^ -</sup> Musselman's pro record including playoffs is 553-330



Davis	2020-21 N	MISC <u>el</u>	LAN <u>E</u> O	US ST	ATS		
Davis						20.21	_
Henderson NA NA - 1 0 1 0 1						<u> 20-21</u> 3	Career 3
Jáckson         14         NA         23         14         4         55           Moody         NA         NA         NA         NA         NA         12         55           Robinson         NA         NA         NA         NA         12         55           Smith         NA         NA         NA         NA         NA         14         8         43         14         8         43         14         8         43         14         8         43         14         8         43         14         8         43         14         8         43         14         8         43         14         8         43         14         8         14         8         13         14         8         14         14         8         14<	Henderson	NA	NA	-	1		1
Moody         NA         NA         NA         14         14           Notae         NA         NA         NA         NA         NA         17         9         33           Smith         NA         NA         NA         NA         NA         17         9         33           Smith         NA         NA         NA         NA         NA         NA         14         8         44           Yanover         NA         NA         NA         NA         NA         0         0           Zotaco         Point         Scoring         GABES         Selection         16         17         18         18-19         19-20         20-21         Care           Davis         NA         NA         NA         NA         NA         1         2         1         2         2         2-21         Care         2						 1	33
Robinson							14
Silis NA NA 5 17 9 3 3 14 8 4 1	Notae						59
Smith							
Vanover		NA		13			43
							56
Post							
Davis							•
							Career
Jackson							
Notae				4			
Sills NA NA 0 3 2 5 5 6 mith NA 1 1 2 1 5 5 6 1 1 1 2 1 5 5 6 1 1 1 2 1 5 5 6 1 1 1 2 1 5 5 6 1 1 1 2 1 5 5 6 1 1 1 2 1 5 5 6 1 1 1 2 1 5 5 6 1 1 1 2 1 5 5 6 1 1 1 1 2 1 5 5 6 1 1 1 1 2 1 5 5 6 1 1 1 1 1 1 1 1 1 1 1 1 1 1 1 1						5	5
Smith	Sills					2	
NA		NA	1	1		1	5
Sobject   Sobj							
						•	_
Notate	layer	16-17	17-18	18-19	19-20	20-21	Career
### THREE-POINTERS IN A GAME Player 16-17 17-18 18-19 19-20 20-21 Care Moody NA NA NA NA NA A 4 4 Motae NA 7 11 NA 3 2 Mobinson NA NA NA NA NA 1 1 Mills NA NA NA NA 1 1 0 0 0 1 Mills NA NA NA 1 1 0 0 0 1 Mills NA NA NA NA 1 1 0 0 0 1 Mills NA NA NA 1 NA 1 2 Manover NA NA NA 1 NA 1 2 Manover NA NA NA 1 NA 1 2 Manover NA NA 1 NA 1 2 Malackson 1 NA 0 1 0 0 2 3 Manover NA NA 1 NA 6 Malackson 1 NA 0 2 3 Manover NA NA 1 NA 1 Malackson 1 NA 0 2 3 Manover NA NA 1 NA 1 Malackson 1 NA 0 1 1 Malackson 1 NA 0 1 1 Malackson 0 NA 5 3 8 Mayer 16-17 17-18 18-19 19-20 20-21 Care Moody NA NA NA NA 1 1 2 Manover NA NA 1 NA 1 1 1 Malackson 0 NA 5 3 8 Moody NA NA NA NA 1 1 1 1 Malackson 0 NA 5 3 8 Moody NA NA NA NA 1 1 1 1 1 1 1 1 1 1 1 1 1 1							1/0
S+ THREE-POINTERS   IN A GAME   Player   16-17   17-18   18-19   19-20   20-21   Cardiackson   6				1/0			1/1 2/0
Tackson	3+ THREE-	POINT	ERS IN	A GAN	/E		
Noody							Career
Notae							28 4
NA	lotae	NA	7	11	NA	3	21
Table						1	
Tate						0	
The part   The part		0*	0	1	0	2	3
Player   16-17   17-18   18-19   19-20   20-21   Care						1	2
Notae NA 2 4 NA 6 (ackson 1 NA 0 2 3 (ackson 1 NA 0 1 1 (anover NA NA 1 NA NA NA 1 NA 1 NA 1 NA 1 NA NA NA 1 NA						20-21	Career
Sills			2	4			
Vanover							3
DOUBLE FIGURE REBOUNDING GAMES							
Viola				-		S	•
Jackson							Career
Notae NA 2 3 NA 5 Moody NA NA NA NA 1 1 Sills NA NA 0 0 0 1 1 Smith NA 1 2 1 2 6 Iate 0* 0 1 1 2 Manover NA NA NA NA 2 2 Williams NA NA NA NA 2 2  Player 16-17 17-18 18-19 19-20 20-21 Care Notae NA 0 1 NA 1 Moody NA NA NA NA 1 1 Moody NA NA NA NA NA NA 1 1 Moody NA NA NA NA NA NA 1 1 Moody NA NA NA NA NA NA 1 1 Moody NA NA NA NA NA NA 1 1 Moody NA NA NA NA NA NA 1 1 Moody NA NA NA NA NA NA 1 1 Moody NA NA NA NA NA NA 1 1 Moody NA NA NA NA NA NA NA 1 1 Moody NA NA NA NA NA NA NA NA 1 1 Moody NA							
Sills ' NA NA 0 0 1 1 1 1 1 1 1 1 1 1 1 1 1 1 1 1 1		NA	2		NA		5
Smith							
Table							
DOUBLE FIGURE ASSISTS GAMES   Player   16-17   17-18   18-19   19-20   20-21   Care   Notae   NA   0   1   NA     1   NA     1   NA   NA   NA   NA   NA   NA   NA	Tate			1			2
DOUBLE FIGURE ASSISTS GAMES   Player   16-17   17-18   18-19   19-20   20-21   Care   Notae   NA   0   1   NA     1   NA     1   NA   NA   NA   NA   NA   NA   NA						2	2
Player   16-17   17-18   18-19   19-20   20-21   Care						_	
Tate 0* 0 1 0 2 3    DOUBLE-DOUBLES   17-18   18-19   19-20   20-21   Care     Viola	Player	16-17	17-18		19-20	20-21	Career
DOUBLE-DOUBLES				1			1
Player					U	۷.	3
Vackson		16-17		18-19	19-20	20-21	Career
Moody NA NA NA NA 1 1 1 1 1 1 1 1 1 1 1 1 1 1				8			12
Moody				3			5
Imith	loody	NA	NA	NA	NA		1
Tate 0* 0 1 1 2 4  FRIPLE-DOUBLES  Player 16-17 17-18 18-19 19-20 20-21 Care  Notae NA 0 1 NA 1  5+ ASSIST GAMES  Player 16-17 17-18 18-19 19-20 20-21 Care  Notae NA NA NA NA NA 1 1 1  Nackson 1 NA 5 0 6  Notae NA 2 9 NA 2 13  Sills NA NA 4 0 1 5 5  Sills NA NA 4 0 1 5  Sills NA NA 4 0 1 5  Sale 0* 4 11 7 6 21  Sales STEALS IN A GAME  Player 16-17 17-18 18-19 19-20 20-21 Care  Notae NA NA NA NA NA 1 1 1  Notae NA NA NA NA NA 1 1 1  Notae NA NA NA NA NA 1 1 1  Notae NA NA NA NA NA 1 1 1  Notae NA NA NA NA NA 1 1 1  Notae NA NA NA NA NA 1 1 1  Notae NA NA NA NA NA 1 1 1  Notae NA NA NA NA NA 1 1 1  Notae NA NA NA NA NA NA 1 1 1  Notae NA NA NA NA NA NA 1 1 1  Notae NA NA NA NA NA NA 1 1 1  Notae NA NA NA NA NA NA 1 1 1  Notae NA NA NA NA NA 1 1 1 4 6  Notae NA NA NA NA NA 1 1 1 4 6  Notae NA NA NA NA NA 1 1 1 4 6  Notae NA NA NA NA 1 1 1 4 6  Notae NA NA NA NA 1 1 1 4 6  Notae NA NA NA NA 1 1 1 4 6  Notae NA NA NA NA 1 1 1 4 6  Notae NA NA NA 1 1 1 4 6  Notae NA NA NA 1 1 1 4 6  Notae NA NA NA 1 1 1 1 1 4 6  Notae NA NA NA 1 1 1 1 1 1 1 1 1 1 1 1 1 1 1				0			
TRIPLE-DOUBLES   Player   16-17   17-18   18-19   19-20   20-21   Care   NA   0   1   NA     1   NA   NA   NA   NA   NA   NA   NA							
Notae	<b>TRIPLE-DO</b>	<b>UBLES</b>					
5+ ASSIST GAMES Player 16-17 17-18 18-19 19-20 20-21 Care Davis NA NA NA NA 1 1 1 Dackson 1 NA 5 0 6 Notae NA 2 9 NA 2 13 Datis NA NA 4 0 1 5 5 Davis NA NA 4 0 1 5 Davis NA NA 4 0 1 5 Davis NA NA NA 1 1 7 6 21  B+ STEALS IN A GAME Player 16-17 17-18 18-19 19-20 20-21 Care Davis NA NA NA NA 1 1 1 1 4 6 Davis NA NA NA 1 1 1 4 6 Davis NA NA NA 1 1 1 4 6 Davis NA NA NA 1 1 1 4 6 Davis NA NA NA 1 1 1 4 6 Davis NA NA NA 1 1 1 4 6 Davis NA NA NA 1 1 1 1 4 6 Davis NA NA NA 1 1 1 1 4 6 Davis NA NA NA 1 1 1 1 1 1 1 1 1 1 1 1 1 1 1						20-21	Career
Player 16-17 17-18 18-19 19-20 20-21 Care lavis NA NA NA NA 1 1 1 NA 5 0 6 Notae NA 2 9 NA 2 13 ills NA NA NA 4 0 1 5 Sills NA NA NA 1 1 7 6 Zills NA NA NA NA 1 1 NA NA NA NA 1 1 NA NA NA NA NA 1 1 NA				ı	NΑ		1
Davis         NA         NA         NA         NA         1         1           Jackson         1         NA         5         0          6         0          6         0         1         5         0          6         0         1         1         5         0          2         13         1         1         1         1         1         1         5         1         1         1         5         1         1         5         1         1         7         6         2         2         1         7         6         2         2         1         3         5         1         1         3         4         1         1         7         6         2         3         3         5         1         1         4         4         2         2         3         3         1         1         4         6         3         3 <td></td> <td></td> <td></td> <td>18-19</td> <td>19-20</td> <td>20-21</td> <td>Career</td>				18-19	19-20	20-21	Career
Notae NA 2 9 NA 2 13 Sills NA NA 4 0 1 5 Tarte 0* 4 11 7 6 27  3+ STEALS IN A GAME Player 16-17 17-18 18-19 19-20 20-21 Care Davis NA NA NA NA 1 1 Jackson 1 NA 3 5 1 16 Moody NA NA NA NA 2 2 Jackson 1 NA NA NA 2 2 Jackson 1 NA NA NA NA 2 2 Jackson 1 NA NA NA 2 2 Jackson 1 NA NA NA NA 2 2 Jackson 1 NA NA NA NA 2 2 Jackson 1 NA NA NA NA 2 3 Jackson 1 NA NA NA NA 2 2 Jackson 1 NA NA NA NA 2 3 Jackson 1 NA NA NA NA 2 2 Jackson 1 NA NA NA NA 3 3 Jackson 1 NA NA NA NA 3 3 Jackson 1 NA NA NA NA 3 3 Jackson 1 NA NA NA NA 1 1 4 6 Jackson 1 NA NA 1 1 4 6 Jackson 1 NA NA 1 1 4 6 Jackson 1 NA NA 1 1 1 4 6 Jackson 1 NA NA 1 1 1 4 6 Jackson 1 NA NA 1 1 1 4 6 Jackson 1 NA NA 1 1 1 4 6 Jackson 1 NA NA 1 1 1 1 4 6 Jackson 1 NA NA 1 1 1 1 4 6 Jackson 1 NA NA 1 1 1 1 1 1 1 1 1 1 1 1 1 1 1 1	Davis	NA	NA	NA	NA	1	1
Sills NA NA 4 0 1 5 5 late    **A ** **A ** **A ** **A **A **A **A				5			
3+ STEALS IN A GAME   Player   16-17   17-18   18-19   19-20   20-21   Care   Player   18-18		NA		4			
Player         16-17         17-18         18-19         19-20         20-21         Care laws           Javis         NA         NA         NA         NA         NA         NA         1 <td></td> <td>0*</td> <td>4</td> <td></td> <td>7</td> <td></td> <td>27</td>		0*	4		7		27
Davis         NA         NA         NA         NA         1         1           yiola         NA         0         2         NA          2           Jackson         1         NA         3         5         1         10           Moody         NA         NA         NA         2         2           Notae         NA         11         8         NA         3         22           Sills         NA         NA         1         1         4         6           mith         NA         0         1         5         2         8           late         0*         6         1         4         2         13           ranover         NA         0         NA         1         1           Player         16-17         17-18         18-19         19-20         20-21         Care           viola         NA         2         5         NA          7				10_10	10-20	20-21	Caraa
yiola NA 0 2 NA 2 Jackson 1 NA 3 5 1 10 Moody NA NA NA NA 2 2 Notae NA 11 8 NA 3 27 Sills NA NA 1 1 4 6 Smith NA 0 1 5 2 8 Jate 0* 6 1 4 2 13 Janover NA NA 0 NA 1 1  3+ BLOCKS IN A GAME Player 16-17 17-18 18-19 19-20 20-21 Care Viola NA 2 5 NA 7							<u>Career</u> 1
Moody         NA         NA         NA         NA         2         2           Votae         NA         11         8         NA         3         22           Sills         NA         NA         1         1         4         6           Imith         NA         0         1         5         2         8           Iate         0*         6         1         4         2         13           Amover         NA         0         NA         1         1           3+ BLOCKS IN A GAME         2         16-17         17-18         18-19         19-20         20-21         Care           Viola         NA         2         5         NA          7	yiola	NA	0	2	NA		2
Sills NA NA 1 1 4 6 mith NA 0 1 5 2 8 late 0* 6 1 4 2 13 /anover NA NA 0 NA 1 1 3+ BLOCKS IN A GAME Player 16-17 17-18 18-19 19-20 20-21 Care viola NA 2 5 NA 7							10
Sills NA NA 1 1 4 6 mith NA 0 1 5 2 8 late 0* 6 1 4 2 13 /anover NA NA 0 NA 1 1 3+ BLOCKS IN A GAME Player 16-17 17-18 18-19 19-20 20-21 Care viola NA 2 5 NA 7						3	27
/anover NA NA 0 NA 1 1 <b>3+ BLOCKS IN A GAME</b> Player 16-17 17-18 18-19 19-20 20-21 Care viola NA 2 5 NA 7	Sills	NA	NA	1	1	4	6
/anover NA NA 0 NA 1 1 <b>3+ BLOCKS IN A GAME</b> Player 16-17 17-18 18-19 19-20 20-21 Care viola NA 2 5 NA 7	imith Tato					2	8 12
<b>3+ BLOCKS IN A GAME</b> Player 16-17 17-18 18-19 19-20 20-21 Care viola NA 2 5 NA 7							
Player 16-17 17-18 18-19 19-20 20-21 Care viola NA 2 5 NA 7					···A	•	•
yioia NA 2 5 NA 7 Votae NA 1 2 NA 1 4 Smith NA 0 2 0 2 Tate 0* 2 1 0 3 /anover NA NA 5 NA 4 9	Player	16-17	17-18				Career
Tarte 0* 2 1 0 2 1 7 An 4 An 4 An 4 An 5 An 5			2	5			7
Fate 0* 2 1 0 3 /anover NA NA 5 NA 4 9		NA	0	2			2
vanover na na 5 na 4 9	Tate .	0*	2	1	0		3
	vanover	NΑ	ΝA	5	NΑ	4	9



- · A group of Razorback student-athlete leaders launched an initiative in September to foster and work toward equality for all members of the Razorback family. The program and its mission were developed out of ongoing discussions by various student-athletes on a number of important topics impacting society.
- The initiative is committed to helping ensure that every individual, regardless of race, gender, religious beliefs or sexual orientation has an equal opportunity to make the most of their lives and talents.
- The initiative was brought forward by the Razorback Athletics African-American Student-Athlete Leadership Council - including freshman guard MOSES MOODY - as part of continuing diversity and inclusion efforts as part of the department's Hogs UNITED program.

# Moses Has Been Moody the Last Three Games

- Moses Moody has been a little up-and-down scoring wise the last three games, but has made an impact in all three. ALABAMA
- · Moses Moody scored 28 points at Alabama the most by a Razorback this season on 10-of-25 shooting from the field.
- The 25 shot attempts in a game are:
- ^ the most by a player in the SEC this season.
- ^ the most by a Razorback is 11 years almost to the day when Courtney Fortson was 9-of-26 at Mississippi State on Jan. 14, 2010.
- ^ ties for the fourth-most by a Razorback in an SEC game (Scotty Thurman had 25 FGA vs Ole Miss in 1993.

### AUBURN

- · Moses Moody was just 2-of-9 from the field and had his first game without a 3-pointer, going 0-of-4. However, he did have five rebounds - including two clutch ones late - and scored all five of his points inside the final nine minutes.
- ^ With the game tied at 56 with nine minutes to play, Moody's 1st points came off a missed Razorback free throw. Moody gathered the rebound and laid it in for a 58-56 lead – Arkansas would not trail the rest of the game.
- ^ With four minutes left and Arkansas up three, Moody threw down a big dunk for a 70-75 lead.
- ^ Inside the final five seconds and Arkansas clinging to a one-point lead, Moody battled for an defensive rebound. He was fouled and made 1-of-2 at the line to provide the 75-73 final.

Moses Moody scored a game-high 26 points – 13 in each half –on 10-of-16 shooting with eight rebounds.

# Smith Next for 1,000

- Although Arkansas' roster has a lot of new faces, the roster brings a lot of experience to the 2020-21 season.
- Vance Jackson Jr., drained four 3-pointers during a 28-0 run in the first half of the season opener. With is fourth triple, Jackson eclipsed the 1.000-point plateau. He also grabbed his 500th career rebound in the game.
- Jalen Tate scored his 1,000th career point versus Central Arkansas and dished out his 300th career assist versus Lipscomb. With four boards in the Auburn win (1/20, he grabbed his for 400th career rebound.
- JD Notae scored his 1,000th career point in just his 66th career game (vs Central Arkansas).
- Up next is Justin Smith. The graduate transfer only needs 48 points for 1,000 and 4 rebounds for 500.

PLAYER	CAREER PTS	TO REACH_
VANCE JACKSON J	R 1,075	Scored 1,000th career pt vs MVSU
JALEN TATE	1,134	Scored 1,000th career pt vs UCA
JD NOTAE	1,148	Scored 1,000th career pt vs UCA
JUSTIN SMITH	952	48 pts to 1,000



**NEEDS 48 PTS FOR** 1.000 & 4 **REBS FOR** 500

### Freebies

- Arkansas ranks 21st in the NCAA / 2nd in the SEC in free throws made (248)
- Arkansas ranks 31st in the NCAA / 3rd in the SEC in free throw attempts (338).
  - ^ In 2016, Eric Musselman's Nevada squad led the NCAA in FT made (73) and were 2nd in FT attempts (992).
  - ^ In 2020, Mason Jones led the NCAA in both FT made (233) and FT attempts (282).
  - ^ In his first five years as a college coach, Musselman's teams have ranked 1st (3x) or 2nd (2x) five times in the ir respective league in free throws made.
- Connor Vanover is a perfect 17-of-17 at the free throw line this season, including 6-of-6 at Auburn.
- Moses Moody has consecutive free throw streaks of 15, 13 and 12 this season. He ranks fourth in the SEC in FT% this season (.819)

# **Impressive Rebound ... Of 350 NCAA DI Schools**

LAST YEAR in NCAA / SEC THIS YEAR in NCAA / SEC Arkansas was **342nd** in rebound margin / 14th SEC -6.8 **32nd** in rebound margin / 2nd SEC +6.6 **332nd** in rebounds per game / 14th SEC 31.53 **9th** in rebounds per game / 1st SEC 41.88 **325th** in offensive rebounds / 14th SEC 7.5 **17th** in offensive rebounds / 2nd SEC 13.38 288th in defensive rebounds / 12th SEC 24.03 **34th** in defensive rebounds / 1st SEC **28.50** 

- This year, Arkansas has produced 7 of the top 9 rebounding efforts in the Musselman era
- This year, Arkansas has produced 10 of the top 11 offensive rebounding efforts in Musselman era
- This year, Arkansas has produced 4 of the top 6 defensive rebounding efforts in Musselman era
- Arkansas leads the SEC in defensive rebound percentage, grabbing 75.4% of opponents' misses.
- Justin Smith's 17 boards vs Oral Roberts ties for the most by an SEC player this season.

# OTHER REBOUND NOTES

- Arkansas had 58 rebounds versus both Oral Roberts and Mississippi Valley the most by Arkansas under Musselman and 3rd-most by a Musselman-coached college team.
- Arkansas had 44 defensive rebounds versus Lipscomb THE MOST by a Musselman-coached college team
- Arkansas' 24 offensive rebounds versus Oral Roberts are the most by Arkansas under Musselman and the second-most by a Musselman-coached college team.

- TENNESSEE MISSED 33 SHOTS FROM THE FIELD AND ARKANSAS HAD 31 DEFENSIVE REBOUNDS.
- GEORGIA MISSED 36 SHOTS FROM THE FIELD AND ARKANSAS HAD 29 DEFENSIVE REBOUNDS.

### TWO NEGATIVES ... KINDA

- The only time this season Arkansas was out-rebounded was by Central Arkansas, 37-35.
- ^ It also marked the first time Arkansas did not grab at least 10 offensive rebounds. **HOWEVER**, fewer rebounds were available as Arkansas did shoot .526 from the field (40-76) its 3rd-best shooting percentage of the year.
- Arkansas grabbed a season-low six offensive rebounds at Tennessee. HOWEVER, Arkansas shot 52.7 percent from the
  field its 2nd-best shooting percentage of the year (Arkansas shot .558 versus Mississippi Valley State).

# **More Offensive Rebounds**

- Arkansas has pulled down double-digit rebounds in 14 of 16 games this season and ranks 17th in the NCAA in the category (13.38).
- ^ The only games Arkansas did not have double-digit offensive boards were Central Arkansas (7) and Tennessee (6) .... games Arkansas shot over 52% from the field each game.
- · Arkansas only had double-digit, offensive rebounds eight times all of last season.
- Justin Smith, who had five offensive boards at Vanderbilt, averages 3.42 offensive rebounds rank second in the SEC and 20th in the NCAA. Smith has grabbed at least three offensive boards in eight of his 12 games.
- Moses Moody ranks 10th in the SEC in offensive rebounds (2.44).

# Half a Hundred; 9th in NCAA in Scoring

### •Arkansas has scored 90-plus five times this season, including three of its four wins in SEC play.

- Arkansas scored 56 second-half points in the win over Georgia. It was the most by Arkansas in the second half of an SEC game since scoring 60 at Alabama on Jan 30, 2002 - a 109-94 final (HogStats.com).
- Arkansas has scored at least 50 points in a half five times this season.

^ Mississippi Valley State 61 in the first half AND 81 in the second half ^ Central Arkansas 59 in the second half

^ Central Arkansas 59 in the second half ^ Oral Roberts 57 in the second half ^ Georgia 56 in the second half

- Despité its struggles at LSU and Alabama, Arkansas still scored 45 and 40 second-half points, respectively.
- Arkansas outscored Auburn 44-30 to complete a come-from-behind win and has at least 40 points in a half 18 times in 16 games.
- Thanks to these totals, Arkansas ranks 13th in the NCAA / 2nd in the SEC in scoring at 84.5 ppg.

# **Making Runs**

- Arkansas has had at least one run in double digits in 10 of its 12 wins this season.
- · Ironically, Arkansas has not had a double-digit run in its last two wins.
- ^ HOWEVER: In the home win over Auburn (1/20) Arkansas did go on an impressive 18-4 run to start the second half to take a 47-45 lead). The Hogs' best run was 8-0 in that 18-4 spurt.
- ^ When Vanderbilt got to within nine (46-55 with 15:28 left), Arkansas used a 13-5 run to push its lead to 17 and led by at least 15 the rest of the way.
- LSU and Alabama are the only opponents to have a double-digit runs this season. LSU went on an 18-0 run early in the first half as part of a 40-6 run to lead by 31. Alabama used a 14-0 early in the game to race out to a 17-point lead.

  ^ Previously, opponents' best run this season is 9-0 on two occasions.
- · Below is a breakdown of Arkansas' best runs this season.

<ul> <li>Mississippi Valley St</li> </ul>	1st Half	28-0 run (held MVSU scoreless for 7:25)
		<u> </u>
<ul> <li>North Texas</li> </ul>	1st Half	Broke 19-19 tie with a <b>10-0 run</b>
• UT Arlington	2nd Half	Used a <b>13-0 run (holding UTA scoreless for 4:38)</b> to lead by 21 with 13:05 left
<ul> <li>Lipscomb</li> </ul>	1st Half	Opened with an 8-0 run and ultimately raced out to a 20-2 lead
	2nd Half	Opened with an 10-0 run over the first 3:09 to lead 56-24
<ul> <li>Southern</li> </ul>	1st Half	Used a <b>17-0 run, holding the Jaguars scoreless for 6:30</b> to take a 40-13 lead
<ul> <li>Central Arkansas</li> </ul>	1st Half	Down 10, Arkansas used a 26-6 run over 3:26 (with runs of 12-0 and 10-0 during
		span) to go up 10
	2nd Half	<b>Up 6 w/ 9:35 left, went on 21-4 run</b> to go up 23,
<ul> <li>Oral Roberts</li> </ul>	2nd Half	Down 12 to start the 2nd half, went on 19-6 run (including a 10-0 run) to go up 1
<ul> <li>Abilene Christian</li> </ul>	1st Half	Down 1 to start the game, <b>used an 11-0 run to go up 11-1 and never looked back</b>
• at Auburn	2nd Half	With the game tied at 74 with 7:30 left, <b>used a 10-0 run</b>
• Georgia	2nd Half	Up 6 at the break, opened the 2nd half with a 24-10 run, (including a 12-0 run) to
		lead by 20. After a UGA basket, Arkansas went on a <b>21-4 run</b> to lead by 35
• at LSU	1st Half	Went on a 12-0 run
• Auburn	2nd Half	Down 12 at half time, went on <b>an 18-4 run</b> to take its first lead (47-45)

## **Balancing Act**

- Arkansas has five players averaging double digits Moses Moody (17.3), JD Notae (13.7), Desi Sills (11.7), Jalen Tate (11.5) and Justin Smith (10.9).
- · ARKANSAS HAS HAD A SIX DIFFERENT PLAYERS LEAD THE TEAM IN SCORING THIS SEASON.
- ^ Moses Moody has led the team in scoring six times and JD Notae four times.
- ALSO, ARKANSAS HAS HAD SIX DIFFERENT PLAYERS LEAD THE TEAM IN REBOUNDING.
- Arkansas is the only SEC team to three players among the SEC top 20 in rebounding.

# **Sharing the Wealth; 2nd in SEC in Assists**

- After 24 assists versus Georgia and 22 at Vanderbilt, Arkansas ranks second in the SEC in assists per game (15.4).
- · Much like its scoring, Arkansas has numerous players contribute to its assist totals.
- ^Jalen Tate had eight assists (one turnover) at Vandy and ranks third in the SEC in at 4.7 assists/gm.
- ^ Seven different players Tate, Notae, Sills, Vanover, Robinson, Moody and Davis have led Arkansas in assists in a game this year.



	RAZORBAC	к
	2020-21 MISCELLANEOUS STATS	
	RECORD BREAKDOWN	
	At Home	10-1
	On The Road	2-3
	Neutral	0-0
	White Uniforms	6-0
	White '94 Throwback Uniforms	4-1
	White "Hog" Uniforms	0-0
	Cardinal Uniforms Anthracite Uniforms	2-3 0-0
		0-0
	GENERAL When Arkansas controls the tip	8-2
	When opponent controls the tip	4-2
	When Arkansas scores first	8-3
	When opponent scores first	4-1
	LEADS AND DEFICITS	
	The state of the s	10-1
	home: 8-0   road: 2-1   neutral	
	The state of the s	2-3
	home: 2-1   road: 0-2   neutral: <b>Tied at the half</b>	0-0 <b>0-0</b>
	home: 0-0   road: 0-0   neutral	
	Games decided by 1-to-5 points	1-1
	Games decided by 6-to-10 points	0-0
	With 5:00 left Leading: 12-0   Trailing: 0-4   Tied:	
	With 2:00 left Leading: 12-0   Trailing: 0-4   Tied: Overtime games	0-0
	OFFENSE	0 0
	Scoring less than 70 points	1-2
	Scoring 70-79 points	3-2
	Scoring 80-89 points	3-0
	Scoring 90-99 points	3-0
	Scoring 100+ points	2-0
	1 or 2 Players in Double Figures	0-2 3-1
	3 Players in Double Figures 4 Players in Double Figures	3-1 4-1
	5-7 Players in Double Figures	4-0
	8 Players in Double Figures	1-0
	At least 1 Player Scores 20+ Points	7-2
	When 2+ Players Score 20+ Points	3-0
	When shooting at least 50 percent FG When shooting at least 33 percent 3FG	5-1 7-1
	REBOUNDING/TURNOVERS	' '
	When out-rebounding opponent	10-1
	When out-rebounded	1-3
	When rebounds are even	1-0
	When grabbing 10+ offensive reb	11-3
	When forcing 15+ turnovers	7-2
	When committing less than 15 turnovers	9-1
	BY MONTH In November	2-0
	In November In December	Z-0 7-0
	In January	4-3
	In February	0-0
	In March	0-0
	LED HIS TEAM IN SCORING (includes ties)	
	Player 16-17 17-18 18-19 19-20 20-21 Ca Davis NA NA NA NA 1	areer 1
	lyiola NA 3 7 NA O	10 13
	Moody NA NA NA 5	5
	Notae NA 15 16 NA 4 Tate 0 0 7 5 0	35 12
	Sills NA NA 1 1 2	4
	Smith NA 1 1 3 2 Vanover NA NA 1 NA 1	7
	LED HIS TEAM IN REBOUNDING (includes ties)	
	Player 16-17 17-18 18-19 19-20 20-21 Ca	<u>areer</u>
	Henderson NA NA O 2 O Iyiola NA 16 22 NA	2 38 22
	Jackson 1 NA 13 7 1	22
	Moody NA NA NA 4	8 4
L	Notae NA 3 13 NA O	17

O NA

Sills Smith

Vanover





^ Four Razorback - Tate, Moody, Sills, Notae and Davis - have at least 20 assists this

# Block Party: 8th in NCAA in Total; 21st in Average

- Arkansas has blocked five shots in each of the last three games and RANKS EIGHTH IN THE NCAA in total blocked shots (80) and ranks 21st in the nation in blocks per
- Connor Vanover ranks 6th in the SEC in blocks per game (1.56) and ranks 40th nationally in total blocked shots (25).
- · Jaylin Williams has 12 blocked shots but averages ranks 2.3 blocks per 40 minutes. He is 19th in the SEC with 0.86 avg.
- Moses Moody (9), JD Notae (8) and Justin Smith (7) each have at least seven.

# Comeback Kids

- Arkansas dug a 19-point deficit with 4:17 left in the first half versus Auburn.
- ^ Arkansas went on a 13-4 run to get to within 10 (41-31) before Sharife Cooper hit two free throws with 13 seconds left to provide the halftime score (43-31).
- ^ To start the second half, Arkansas went on an 18-4 run to grab its first lead (47-45 at the 13:26 mark)
- ^ The lead went back and forth over the next four minutes with game being tied at 56 with nine minutes left.
- ^ Moses Moody gathered an offensive rebound and converted the layup to start a 6-0 run and Arkansas led the rest of the game.
- With the win, Arkansas snapped a 42-game losing streak when trailing by 12-plus points at halftime dating back to a 72-69 win at Georgia on Feb. 3, 2010 (HogStats.com). Arkansas trailed Georgia 37-22 at halftime back in 2010.
- · Arkansas is now 3-78 when trailing by 12-plus points since January 1995 and just 11-108 since January 1970 (HogStats.com).
- · As a collegiate head coach, Eric Musselman is now 31-43 when trailing at halftime, including a 6-14 mark at Arkansas.

# **#5 Recruiting Class; 3 Top Grad Transfers**

- · Arkansas' 2020 recruiting class was a consensus top 10 haul. The group included four, four-stars and all are Arkansas natives.
- The ranking did not include three of the top 20 graduate transfers and two players among the nation's top 50 sit-out transfers.

### THE FOLLOWING IS A BREAKDOWN:

### • 2020 RECRUITING CLASS

- 5th ESPN	8	th 2479	11th	Rivals	
<ul> <li>Recruits</li> </ul>		ESPN	247 Comp	247	Rivals
Moses Moody	****	45th	45th	40th	56th
POSITION		10th SG	9th SG	8th SG	12th SF
KK Robinson	****	82nd	61st	39th	65th
POSITION		19th PG	11th PG	8th PG	14th PG
Devo Davis	****	89th	113th	153rd	129th
POSITION		19th SG	15th CG	20th SG	27th SG
Jaylin Williams	****	94th	80th	93rd	59th
POSITION		15th C	15th C	13th C	10th C

### • GRADUATE TRANSFERS

#8 (247Sports) #10 (CBS AND Stadium) Jalen Tate #5 (NBC Sports) Vance Jackson Jr. #8 (CBS) #18 (Stadium) #32 (ESPN) #11 (Stadium) #22 (ESPN) Justin Smith

# • SIT-OUT TRANSFERS

JD Notae #29 (ESPN) Connor Vanover #44 (ESPN)

# Moody Honored Dec. 7

- · Arkansas guard Moses Moody was named the SEC Freshman of the Week and College Sports Madness SEC Player of the Week
- Moody averaged 21 points, 8.5 rebounds and two assists in wins over UT Arlington and Lipscomb. He made 70 percent of his shots from the field (14-of-20) - including 4-of-6 from 3-point range - while going 10-of-13 at the free throw line.
- The Little Rock product had game highs with 24 points and nine rebounds versus UTA to become the first Razorback freshman since Booby Portis in 2014 to have at least

# **MOCKING MOODY**

**MOODY IN 2021 NBA MOCK DRAFTS** 

PippenAintEasy.com (1/20) 7th pick (1st SEC Player) NBADraft.net (1/18) 8th pick (1st SEC Player) CBSSports.com (1/14) 8th pick (1st SEC Player) TankAThon.com (NA) 8th pick (1st SEC Player) USAToday.com (1/22) 8th pick (2nd SEC Player) NBADraftRoom.com (NA) 10th pick (1st SEC Player) NBCSports.com (1/5) **10th pick (2nd SEC Player)** BleacherReport.com (12/24) **10th pick (2nd SEC Player)** Stadium.com (1/4) **12th pick (2nd SEC Player)** The Athletics.com (1/8) 13th pick (2nd SEC Player) Sl.com (1/20) 14th pick (1st SEC Player) **Yahoo.com (1/11)** 16h pick (4th SEC Player) ESPN.com (1/22) 19th pick (5th SEC Player)

24 and nine in a game. He followed that with an 18-point, eight-rebound performance versus Lipscomb. Moody made 7-of-his-8 shots, including 2-of-3 from 3-point range, while adding three assists in just 24 minutes played.

Moody is the only Razorback to score in double figures in all eight games this season.

• Moody is 1 of 4 players in the SEC to average at least 15.0 points and 5.0 rebounds to date this season.

# Razorbacks Face Cowboys in SEC/Big 12 Challenge Game

- For the third time in seven seasons, Arkansas will face Oklahoma State in the annual SEC/Big 12 Challenge, the Southeastern Conference announced. The contest is set for Jan. 30, 2021, and will be played in Stillwater, Okla.
- This will be the eighth year of the SEC/Big 12 Challenge and it will feature 10 games between two premier college basketball conferences.
- In 2020, the two conferences shared the Challenge title with both leagues earning five wins, including Arkansas' 78-67 victory over TCU. Over the last four years of the Challenge, both conferences have won 20 games.

### ARKANSAS IS PLAYING ITS 7TH CONSECUTIVE CHALLENGE

- 12/04/14	at	#20 Iowa State		L	77	95
- 01/30/16		Texas Tech	(ot)	W	75	68
- 01/28/17	at	Oklahoma State		L	71	99
- 01/27/18		Oklahoma State		W	66	65
- 01/26/19	at	#13 Texas Tech		L	64	67
- 01/25/20		TCU		W	78	67

# 3-Ball Streak Continues

- On Feb. 9, 2019, Mason Jones made a 3-pointer at 18:43 of the first half at South Carolina to mark the 1,000th-straight game Arkansas made at least one triple.
- · Arkansas fans were getting nervous the streak might end versus Texas Southern in 2019-20. The Razorbacks were 0-of-13 from distance in the first half. However, Isaiah Joe opened the second half with a triple and would make six in the period en route to 29 second-half points - 33 total.
- Arkansas ranks third on the NCAA active list of teams that have made at least one 3-pointer.

1. UNLV 1,113 consecutive games (thru 1/21, next 1/25) 2. Duke 1,100 consecutive games (thru 1/23, next 1/26) 1,059 CONSECUTIVE GAMES (THRU 1/23)

4. Western Kentucky 1,057 consecutive games (thru 1/24, next 1/29 and 1/30)

- UNLV and Princeton (959 straight games) have made a 3-pointer in every game since the NCAA adopted the rule in 1986-87..
- The last game Arkansas did not make a 3-pointer was when the Razorbacks went 0-for-2 at Texas on Jan. 07, 1989.

# **NEW HOG**

# **#20 KAMANI JOHNSON** 6-7, 215, forward Brooklyn, N.Y. / Arkansas-Little Rock

- Signed Oct. 26 ... Joined the program on December 19, eligible to practice immediately and will become game eligible for the 2021-22 season.
- A third team All-Sun Belt pick in 2020 as he more than doubled his point output going from 5.1 ppg as a freshman to 11.0 ppg as a sophomore - and his rebounding improved from 4.8 per game to 6.7 per game, respectively. Also, his assists total went from 37 to 68 from his first year to his second while his free throw percentage improved from 50.8% to 72.7%.
- Led the Sun Belt and ranked 26th nationally in free throw attempts in 2019-20 and ranked 49th in the NCAA in free throws made (144). Overall, he played in 58 games with 43 starts in two seasons with the Trojans, scoring 479 points, grabbing 337 rebounds and dishing out 105 assists.
- As a Sophomore at UALR: Named hird team All-Sun Belt selection ... Two-time Sun Belt Conference Player of the Week (Jan. 6 and Feb. 4) ... Played in all 31 games with 28 starts for the Trojans, averaging 11.0 points, 6.7 rebounds and 2.2 assists per game ... Tied for fifth in the Sun Belt in rebounds per game and was second in offensive rebounds per game (3.0) ... His 144 free throws made ranked sixth in program history for a single season ... In the NCAA, ranked 26th in free throw attempts with a Sun Belt-best 198 and ranked 49th in free throws made (144) ... Had
- As a Sophomore at UALR: Played in 27 games with 15 starts as a true freshman ... Averaged 5.1 points and 4.8 rebounds in 19.2 minutes per game.
- High School/Personal: Spent two years at Montverde Academy in Florida, leading the Cougars to a state championship ... Played his senior season at Holy Spirit Prep School in Atlanta, averaging 17 points, nine rebounds, three assists and 1.5 blocks ... He is the younger brother of former Kentucky center Dakari Johnson.

# FUTURE HOGS

# **CHANCE MOORE** 6-5. 195. G

Brookhaven, Ga. / McEachern HS

- 44 national / 9 small forward / 3 in Ga.
- 247 Sports Composite 4 star 85 national / 21 shooting guard / 5 in Ga.
- · Participated in the Coach Wootten's Top 150 Showcase in October 2020 ... Transferred to McEachern mid-year as a junior and helped the squad reach the Georgia 7A semifinals ... Averaged 21.7 points and 5.8 rebounds.
- Came to McEachern from Holy Innocents Episcopal HS in Atlanta and Chamblee HS prior to that ... As a sophomore at Holy Innocents, named first team Class A Private All-State by HoopSeen.com and second team by the Atlanta Journal Constitution ... Was the Region 5-A North Player of the Year ... Tabbed the Class A Private Sophomore of the Year by HoopSeen.com ... Averaged 20.2 points and 7.0 rebounds.

# **AKOL MAWEIN** 6-9, 205, F

## Sydney, Australia / Southwest Christian (Ark.) Acad. / Navarro College

- · Name is pronounced "ah-Cole ma-Ween."
- 247Sports rates him the best JuCo power forward in the nation and the fourth-best overall prospect in the country ... Ranked the fourth-best Juco recruit in the nation by jucorecruiting.com ... Averaged 13.5 points and 5.0 rebounds as a freshman at Navarro ... Made 21-of-64 3-pointers ... Tallied two double-doubles while scoring 20-plus points in six of his last 14 games including a season-high 31 points versus Paniola.
- Attended Southwest Christian Academy in Little Rock as a junior and senior ... Originally committed to play at UC Riverside under then head coach David Patrick, the current Arkansas associate head coach ... Also played for the Woodz Elite program on the Nike EYBL circuit ... Named to the 2019 USA TODAY ALL-USA Arkansas Boys Basketball second team (along with first team pick Davonte Davis).
- Born in Sudan before moving to Egypt and then to Australia ... Came to the United States to play high school basketball.





**All-Defensive Team Honors** 

# **CURRENT HOGS** IN THE NBA



# PATRICK BEVERLEY

- 9th Year in NBA
- 3x NBA All-Defensive Team
- · 2009 2nd RD/42nd overall

### CHICAGO DANIEL GAFFORD (BULLS)

- · 2nd Year in NBA
- · 2019 2nd RD/38th overall

# **ISAIAH JOE**

- 1st Year in NBA
- · 2020 2nd RD/49th overall



# **MASON JONES**

- · 1st Year in NBA
- 2020 Free Agent
- · Two-Way Contract



# **BOBBY PORTIS**

- · 6th Year in NBA
- 2015 1st RD/22nd overall







NBA Champions



#### **BELGIUM** Jabril Durham Belfius Mons-Hainaut CANADA • Olu Famutimi Guelph Marvell Waithe Windsor Express CHINA Sonny Weems **Guangdong Southern CZECH REPUBLIC** Delvon Johnson Svitavy **EGYPT** Jaylen Barford Al Ettehad FRANCE Dustin Thomas BC Souffelweyersheim GREECE Dusty Hannahs Kolossos HH HUNGARY Adrio Bailey **OSE Lions** ISRAEL Coty Clarke Bnei Hertzeliya • Rashad Madden Netanya ITALY Marshawn Powell Trapani

Scafati

Al Riyadi

Bilbao

Galatasarav

Larochette B





Charles Thomas

Darian Townes

LUXEMBOURG

Michael Jones

Moses Kingsley

LEBANON

MEXICO B.J. Young

SPAIN

TURKEY Darvi Macon



# **2020-21 SEC STANDINGS**

THROUGH SATURDAY - Jan 23, 2021

	SEC	PCT.	HOME	AWAY	OVERALL	PCT.	HOME	ROAD	NEUTRAL	STRK
ALABAMA	8-0	1.000	4-0	4-0	13-3	.813	7-1	4-0	2-2	W9
MISSOURI	4-2	.667	1-1	3-1	10-2	.833	5-1	4-1	1-0	W3
FLORIDA	5-3	.625	3-1	2-2	8-4	.667	4-1	2-3	2-0	W2
LSU	5-3	.625	4-1	1-2	10-4	.714	8-1	1-3	1-0	L2
KENTUCKY	4-3	.571	3-1	2-2	5-9	.357	3-3	2-3	0-3	W1
TENNESSEE	4-3	.577	2-2	2-1	10-3	.769	8-2	2-1	0-0	L2
ARKANSAS	4-4	.500	2-1	2-3	12-4	.750	10-1	2-3	0-0	W2
MISSISSIPPI STATE	4-4	.500	2-3	2-1	9-7	.563	7-3	2-1	0-3	L2
OLE MISS	3-4	.429	2-2	1-2	8-6	.571	6-3	2-3	0-0	W2
AUBURN	3-5	.375	1-2	2-3	9-7	.563	5-2	2-4	2-1	W1
GEORGIA	2-5	.286	1-3	1-2	9-5	.643	8-3	1-2	0-0	L1
TEXAS A&M	2-5	.286	1-2	1-3	7-6	.539	6-2	1-3	0-1	L2
SOUTH CAROLINA	1-3	.250	1-1	0-2	3-5	.375	2-1	0-3	1-1	L3
VANDERBILT	0-5	.000	0-3	0-2	4-7	.400	4-4	0-3	0-0	L5

	AP (Jan	. 25)			COACHES (	Jan. 25)	
1	Gonzaga (61)	15-0	1,597	1	Gonzaga	15-0	797
2	Baylor (3)	14-0	1,539	2	Baylor	14-0	771
3	Villanova	10-1	1,459	3	Villanova	10-1	735
4	Michigan	13-1	1,376	4	Michigan	13-1	666
5	Texas	11-2	1,341	5	Texas	11-2	665
6	Houston	13-1	1,281	6	Houston	13-1	635
7	lowa	12-3	1,214	7	lowa	12-3	555
8	Virginia	10-2	1,067	8	Virginia	10-2	527
9	ALABAMA	13-3	1,039	8	ALABAMA	13-3	527
10	Texas Tech	11-4	954	10	Texas Tech	11-4	439
11	West Virginia	10-4	869	11	West Virginia	10-4	408
12	MISSOURI	10-2	833	12	MISSOURI	10-2	406
13	Ohio State	12-4	810	13	Wisconsin	12-4	360
14	Wisconsin	12-4	757	14	Creighton	11-4	359
15	Kansas	10-5	665	15	Ohio St.	12-4	340
16	Florida State	9-2	656	16	Florida State	9-2	334
17	Creighton	11-4	640	17	TENNESSEE	10-3	320
18	TENNESSEE	10-3	638	18	Kansas	10-5	296
19	Illinois	10-5	415	19	Virginia Tech	11-3	225
20	Virginia Tech	11-3	242	20	Minnesota	11-5	152
21	Minnesota	11-5	223	21	UCLA	12-3	150
22	Saint Louis	7-1	218	22	Illinois	10-5	138
23	UCLA	12-3	157	23	Louisville	10-3	88
24	Oklahoma	9-4	151	24	Saint Louis	7-1	73
25	Louisville	10-3	117	25	Oregon	9-3	66

RECEIVING VOTES: Boise State 108, Drake 75, Colorado 59, USC 50, OKLAHOMA STATE 49, Oregon 49, FLORIDA 37, Connecticut 20, Winthrop 16, Xavier 14, Loyola Chicago 12, BYU 11, Purdue 11, Belmont 9, Clemson 8, St. Bonaventure 6, Toledo 4, Arizona 4

RECEIVING VOTES: Oklahoma 65; Boise St. 60; Southern California 51; Colorado 40; OKLAHOMA STATE 37; Xavier 22; Loyola-Chicago 21; Drake 17; Clemson 15; FLORIDA 14; Purdue 7; Connecticut 5; ARKANSAS 4; St. Bonaventure 3; San Diego St. 3; Michigan St 3; Winthrop 1.

#### HOGS IN THE POLLS WEEK AP COACH

Preseason RV (2) Nov. 30 RV (2) NA NA Dec. 7 RV (11) NA Dec. 14 RV (4) RV (4) Dec. 21 RV (54) RV (32) Dec. 28 RV (55) RV (48) NA Jan. 4 RV (14) RV (13) 24 Jan. 11 RV (24) RV (8) 20 Jan. 18 35 Jan. 25 RV (4) 33 Feb. 1 Feb. 8 Feb. 15 Feb. 22 Mar. 1 Mar. 8 FINAL

THE LAST TIME ARKANSAS
Ranked on AP Poll Date
Top 16-25: #22 01/01/18 Top 11-15: #15 11/14/00 Top 6-10: #6 1995 Final Poll Top 2-5: #5 03/07/95
Top 6-10: #6 1995 Final Poll
Top 2-5: #5 03/07/95
No. 1: #1 '94-95 Preseason
• Vs. Ranked Opp - Last Win
Ton 25: 98-152 (LAST W: at #19 LSH 2019)
#25: 3-4 Vanderbilt 1/31/12
#24: 1-3 Vanderbilt 2/23/00
#25: 3-4 Vanderbilt 1/31/12 #24: 1-3 Vanderbilt 2/23/00 #23: 3-7 vs Florida (EC) 3/9/18 #22: 4-2 Kentucky (EC) 3/9/18 #20: 10-5 Michigan 1/21/12 #19: 7-3 at 15/9/19
#22: 4-2 Kentucky (OT) 2/23/11
#21: 4-3 Texas A&M 2/17/18
#20: 10-5 Michigan 1/21/12
#19: 7-3 at LSU 2/2/19
#17: 2-3 at Kentucky 2/27/14
#16: 3-7 LSU 1/20/07 #15: 3-5 Mississippi State 1/7/12
#15: 3-5 Mississippi State 1/7/12 #14: 5-7 Auburn 2/27/18
#14: 5-7 Audurn 2/21/16 #13: 6-3 Kentucky (OT) 1/14/14
#13: 6-3 Kentucky (OT) 1/14/14 #12: 6-8 Alabama 1/27/07
#13: 6-3 Kentucky (OT) 1/14/14 #12: 6-8 Alabama 1/27/07 #11: 5-8 Missouri 12/5/95
#10: 4-4 at Tennessee 2/25/06
#9- 3-4 Tennessee (OT) 12/30/17
#8 3-4 Alabama 1/6/07
#7: 1-5 Texas 1/6/09
#6: 5-11 Kentucky 2/20/99
#5: 4-4 Texas A&M 1/27/16
#4: 5-12 Oklahoma 12/30/08
#3: 0-14
#2: 6-8 Florida 2/5/13

# **Effort. Energy. Enthusiasm.**

Tuesday, January 26		Time (CT)
Kentucky at Alabama	ESPN/2	6:00 pm
Mississippi State at Tennessee	SECN	6:00 pm
Missouri at Auburn	ESPN2	8:00 pm
LSU at Texas A&M	SECN	8:00 pm
Wednesday, January 27	TV 1	Time (CT)
Vanderbilt at Florida	SECN	5:30 pm
Georgia at South Carolina	ESPN2	6:00 pm
OLE MISS AT ARKANSAS	SECN	7:30 PM
Saturday, January 30		<u> (CT)</u>
Alabama at Oklahoma	ESPN2	11:00 am
Texas A&M at Kansas State	ESPNU	11:00 am
Florida at West Virginia	ESPN/2	1:00 pm
Texas Tech at LSU	ESPN/2	1:00 pm
TCU at Missouri	ESPNU	1:00 pm
Auburn at Baylor	ESPN	3:00 pm
ARKANSAS AT OKLAHOMA STATE	ESPN2	3:00 PM
Iowa State at Mississippi State	ESPN2	5:00 pm
Ole Miss at Georgia	SECN	5:00 pm
Kansas at Tennessee	ESPN	5:00 pm
Texas at Kentucky	ESPN	7:00 pm
South Carolina at Vanderbilt	SECN	7:30 pm

As	Ranke	d By # - Last	Time	• L	ast Tim	e Beat I	Ranked C	pp.
		Top 25: 395-114			• HOM	E•	• ROAL	) <b>•</b>
25:	6-2	W, Iona	11/30/14	#25:	Vandy	1/31/12	-	(0-
24:	6-0	W, at Ole Miss	2/14/15	#24:	Vandý	2/23/00	-	(0-1
23:	5-1	W, at Vanderbilt	1/10/15	#23:	LSU '	3/3/92	Texas	3 3
22:		L, at Auburn	1/6/18	#22:	Kentucky	2/23/11	-	(0-
22: 21:	6-4	L, North Texas	12/5/00		Texas A&M		S. Carolina	2/15/
20:		W, at LSU	1/2/99		Michigan	1/21/12	Alabama	2/28/
19:		L, Ole Miss	1/17/15		Auburn	3/5/00	LSU	2/2/
18:	18-8	L, LSU	3/7/15	#18:	Vandy	3/1/08	Ole Miss	1/31/
17:	14-6	L, #21 Iowa (NCAA)			Ole Miss	2/5/10	Kentucky	2/27/
16:		L, #7 Kentucky (SEC)		#16:		1/20/07	- "	(0-
15:	16-3	L, Southern Miss	11/18/00	#15:	Miss State			(0-
14:	28-4	W. Vanderbilt	2/7/98	#14:	Auburn	2/27/18	-	
13:	13-3	W, Centenary	12/18/97	#13:	Kentucky			(0+ (0+ (-0)
12:	19-8	L, at Alabama	2/28/98	#12:	Texas	2/6/82		(0-
11:	20-6	W, South Carolina	2/15/92	#11:	Missouri	12/5/95	Texas	2/1/
10:	12-3	W, Ole Miss	2/18/95		Florida	2/18/06	Tennessee	2/25/0
	21-6	W, #5 Kentucky	1/29/95	#9:	Tennessee		Arizona	12/6/9
8	8-9	W, Montevallo '	2/25/95	#8	Alabama	1/6/07	Kentucky	1/25/9
19: 18 17:	18-2	W, Auburn	3/4/95	#7:	Texas	1/6/09	- '	(Ó-
6:	21-3	L, UCLA (NCAA)	4/3/95	#6:	Kentucky	2/20/99		(0-
6: 5:	13-8	L, #3 Kentucky (SEC)	3/12/95	#5:	Texas A&M			(0-
4:	13-2	W, at Missouri	12/3/94	#4:	Oklahoma	12/30/08	Kentucky	(0· 2/9/
4: 3:	30-5	W, Tennessee	1/7/95	#3:		(0-1)	-	(0-
19.	20.4	W Dules (MOLA)	Alaloa	ща.	Plantile	aleka		10

# Versus 2020-21 Opponents

# NON-CONFERENCE

SCH00L	GMS	SERIES RECORD	Н	Α	N	LAST MEETING
Abilene Christian	1	Arkansas Leads, 1-0	1-0	0-0	0-0	H - W, 85-72 (12/20/20)
Central Arkansas	7	Arkansas Leads, 7-0	4-0	3-0	0-0	H - W, 100-75 (12/12/20)
Lipscomb	2	Arkansas Leads, 2-0	2-0	0-0	0-0	H - W, 86-50 (12/05/20)
Miss Valley State	6	Arkansas Leads, 6-0	6-0	0-0	0-0	H - W, 142-62 (11/25/20)
North Texas	16	Arkansas Leads, 16-0	9-0	1-0	6-0	H - W, 69-54 (11/28/20)
Oklahoma State	52	Arkansas Trails, 15-37	10-9	4-13	1-15	H - W, 66-65 (12/07/18)
Oral Roberts	13	Arkansas Leads, 11-2	8-0	1-2	2-0	H - W, 87-76 (12/20/20)
Southern	3	Arkansas Leads, 3-0	2-0	0-0	1-0	H - W, 79-44 (12/09/20)
Texas-Arlington	9	Arkansas Leads, 9-0	7-0	1-0	1-0	H - W, 72-60 (12/02/20)

## SOUTHEASTERN CONFERENCE

SCH00L	GMS	SERIES RECORD	Н	Α	N	LAST MEETING
Alabama	64	Arkansas Leads, 35-29	19-6	8-21	8-2	A - L, 59-90 (01/16/21)
• SEC Only	54	Arkansas Leads, 28-26	19-6	8-19	1-1	
Auburn	56	Arkansas Leads, 36-20	22-5	13-14	1-1	H - W, 75-73 (01/20/21)
• SEC Only	55	Arkansas Leads, 36-19	22-5	13-14	1-0	
Florida	38	Arkansas Trails, 12-26	8-7	2-14	2-5	A - L, 59-73 (02/18/20)
• SEC Only	38	SAME		SAME		
Georgia	40	Arkansas Leads, 24-16	12-3	6-10	6-3	H - W, 99-69 (01/09/21)
• SEC Only	40	SAME		SAME		
Kentucky	44	Arkansas Trails, 11-33	7-8	3-15	1-10	H - L, 66-73 (01/18/20)
• SEC Only	39	Arkansas Trails, 11-28	7-8	3-13	1-8	
LSU	70	Arkansas Leads, 37-33	20-8	12-19	5-6	A - L, 92-76 (01/13/21)
• SEC Only	61	Arkansas Leads, 33-28	20-8	11-18	2-2	
Ole Miss	82	Arkansas Leads, 49-33	16-11	9-20	24-2	A - W, 76-72 (01/11/20)
• SEC Only	53	Series Tied. 27-27	16-10	9-18	1-0	
Mississippi State	64	Arkansas Leads, 33-31	21-8	7-22	5-1	H - L, 77-78 (02/15/20)
• SEC Only	55	Arkansas Leads, 28-27	20-7	6-20	2-0	
Missouri	54	Arkansas Leads, 28-26	17-10	10-16	1-0	H - L, 68-81 (01/02/21)
• SEC Only	17	Arkansas Leads. 9-8	7-2	2-6	0-0	
South Carolina	35	Arkansas Leads, 20-15	11-5	6-8	3-2	H - L, 77-79 (01/29/20)
• SEC Only	35	SAME		SAME		
Tennessee	44	Arkansas Trails, 21-23	11-4	4-14	6-5	A - L, 79-74 (01/06/21)
• SEC Only	40	Arkansas Trails, 18-22	11-4	4-14	3-4	
Texas A&M	160	Arkansas Leads, 103-57	58-15	38-38	7-4	A - L, 69-77 (03/07/20)
• SEC Only	14	Arkansas Leads 8-6	6-1	2-5	0-0	
Vanderbilt	41	Arkansas Leads, 29-12	16-3	8-8	5-1	H - W, 92-71 (01/23/21)
• SEC Only	39	Arkansas Leads 28-11	15-3	8-7	5-1	



# **ERIC MUSSELMAN LIVE RADIO SHOW**

Once again, there will be 12 Arkansas basketball radio shows, all starting at 7 pm, at Sassy's BBQ and Grille in Fayetteville.

> Sunday, Jan. 31 Monday, Feb. 22 Sunday, Feb. 28



# **COURTSIDE WITH ERIC MUSSELMAN**

There will be 10, 30-minute television shows featuring head coach Eric Musselman and co-host Chuck Barrett. Each show will air on Sunday, Please check local listings for times and channels in your area.

Sunday, Jan. 31 Sunday, Feb. 7 Sunday, Feb. 14 Sunday, Feb. 21 Sunday, Feb. 28 Sunday, Mar. 7





,			
TEAM IN THE NCAA/SEC	NCAA	SEC	NO.
3-pt Field Goal Attempts (340 ranked)	20	3	408
Assist Turnover Ratio (340 ranked)	75	2	1.19
Assists Per Game (340 ranked)	70	2	15.4
Blocked Shots Per Game (340 ranked)	21	5	5
Defensive Rebounds per Game (339 ranked)	33	1	28.5
Fewest Fouls (340 ranked)	296	12	276
Fewest Turnovers (340 ranked)	259	8	207
Field-Goal Percentage (340 ranked)	118	7	45.2
Field-Goal Percentage Defense (340 ranked)	99	7	41.4
Free Throw Attempts (340 ranked)	27	3	338
Free Throws Made (340 ranked)	20	2	248
Free-Throw Percentage (340 ranked)	88	4	73.4
Offensive Rebounds Per Game (340 ranked)	17	2	13.38
Personal Fouls Per Game (340 ranked)	130	4	17.2
Rebound Margin (340 ranked)	34	2	6.6
Scoring Defense (340 ranked)	192	9	70.8
Scoring Margin (340 ranked)	24	2	14.2
Scoring Offense (340 ranked)	9	1	85
Steals Per Game (340 ranked)	38	4	8.4
Three Pt FG Defense (340 ranked)	93	7	31.3
Three-Point Field Goals Per Game (340 ranked)	61	4	8.8
Three-Point Field-Goal Percentage (340 ranked)	142	4	34.3
Total 3-point FGM (340 ranked)	26	3	140
Total Assists (340 ranked)	25	1	246
Total Blocks (339 ranked)	8	3	80
Total Rebounds (340 ranked)	2	1	670
Total Rebounds Per Game (340 ranked)	9	1	41.88
Total Steals (340 ranked)	12	2	135
Turnover Margin (335 ranked)	73	3	2.3
Turnovers Forced (340 ranked)	76	8	15.25
Turnovers Per Game (340 ranked)	123	3	12.9
Won-Lost Percentage (335 ranked)	46	4	75

Won-Lost Percentage (335 ranked)	46	4		75
RAZORBACKS IN THE NCAA/SEC	PLAYER	NCAA	SEC	NO.
3-pt Field Goal Attempts (336 ranked)	JD Notae	82	4	90
	Moses Moody	137	9	80
Assist Turnover Ratio (350 ranked)	Jalen Tate	196	3	1.67
Assists Per Game (350 ranked)	Jalen Tate	76	3	4.7
Blocked Shots Per Game (345 ranked)	Connor Vanover	82	6	1.56
Defensive Rebounds per Game (349 ranked)	Connor Vanover	314	11	4.5
Double Doubles (300 ranked)	Jalen Tate	149	9	2
	Moses Moody	300	14	1
	Desi Sills	300	14	1
	Justin Smith	300	14	1
Field-Goal Percentage (333 ranked)	Moses Moody	228		44.8
Free Throw Attempts (332 ranked)	Moses Moody	33	3	83
	JD Notae	166	13	60
	Desi Sills	189	16	58
Free Throws Made (326 ranked)	Moses Moody	21	2	68
	JD Notae	147	11	46
	Desi Sills	214	14	41
Free-Throw Percentage (347 ranked)	Moses Moody	128	4	81.9
	JD Notae	252	14	76.7
Minutes Per Game (350 ranked)	Moses Moody	227	6	32:46
Offensive Rebounds Per Game (344 ranked)	Justin Smith	21	2	3.42
	Moses Moody	135	10	2.44
Points Per Game (350 ranked)	Moses Moody	118	7	17.3
Rebounds Per Game (334 ranked)	Justin Smith	266	11	6.4
Steals Per Game (348 ranked)	Desi Sills	211	12	1.5
	Jalen Tate	291	17	1.38
Three-Point Field Goals Per Game (347 ranked)	Moses Moody	332	13	1.81
	JD Notae	332	13	1.81
Total 3-point FGM (311 ranked)	Moses Moody	162	8	29
	JD Notae	162	8	29
Total Assists (345 ranked)	Jalen Tate	31	2	75
Total Blocks (307 ranked)	Connor Vanover	37	4	25
	Jaylin Williams	214	17	12
Total Field Goal Attempts (349 ranked)	Moses Moody	44	3	201
	JD Notae	75	5	184
Total Field Goals Made (344 ranked)	Moses Moody	57	3	90
	Jalen Tate	185	9	73
	JD Notae	195	11	72
Total Minutes (350 ranked)	Moses Moody	36	2	524:12
	Inlan Taka			

**Moses Moody** 

Moses Moody

Connor Vanover

Jalen Tate

JD Notae

Desi Sills

Jalen Tate

JD Notae

Moses Moody

Total Points (349 ranked)

Total Rebounds (335 ranked)

Total Steals (333 ranked)

6

450:07

18

206

29

131

147

198

83

107

187



# RIC MUSSELMAN RKANSAS HEAD COACH

142-50 • 6th year as collegiate head coach 503-291 • 14 seasons as professional head coach

# COLLEGIATE HEAD COACHING RECORD

Year	Record	Conf	erence	Postseason
2015-16	24-14	10-8	MW (T4th)	CBI Champion
2016-17	28-7	14-4	MW (1st) ^ *	NCAA 1st Round
2017-18	29-8	15-3	MW (1st) ^	NCAA Sweet 16
2018-19	29-5	15-3	MW (1st) ^	NCAA 1st Round
2019-20	20-12	7-11	SEC (T10th)	Canceled
2020-21	12-4	4-4	SEC	
Totals	142-50	65-33		

<sup>^ -</sup> Regular season champion / \* - Tournament champion

Eric Musselman was named Arkansas' 13th head men's basketball coach on April 7, 2019. He has over 30 years of coaching experience, including five as a collegiate head coach and 14 as a professional

In his five years as a collegiate head coach, Musselman has won at least 20 games each season (24, 28, 29, 29 and 20) to post a 130-46 record and .739 winning percentage - ninth-best among active Division I coaches. Prior to entering the collegiate head coaching ranks, Musselman was a head coach for seven professional teams, including two seasons with the Golden State Warriors (2002-04) and one with the Sacramento Kings (2006-07). He has won over 550 games as a professional head coach with a combined winning percentage of .626

Musselman is married to Danyelle Sargent Musselman who has worked at ESPN, Fox Sports and the NFL Network as a broadcaster. Musselman has two sons, Michael and Matthew, and the couple has a daughter, Mariah.

Musselman's father Bill was also an NBA head coach and they were the first father-son combination to become head coaches in the NBA.

# **MUSSELMAN'S CAREER AS HEAD COACH**

NOTE: Professional basketball DOES NOT count postseason toward season W-L record nor to head coach W-L record

					Reg. Season		
Year	Team	League	Record	Note for the Season	Div,/Conf. Finish	Postseason	
1989-90	Rapid City	CBA	42-14	MOST WINS IN CBA	<b>1st</b> National Conf.	Finals (8-8) *	
1991-92	Rapid City	CBA	37-19	2nd-most wins in CBA	<b>1st</b> National Conf.	Finals (9-7) *	
1992-93	Rapid City	CBA	44-12	MOST WINS IN CBA	<b>1st</b> National Conf.	Conf. Finals (5-3) *	
1993-94	Rapid City	CBA	37-19	MOST WINS IN CBA	<b>1st</b> National Conf.	Conf. Finals (5-5) *	
1994-95	Rapid City	CBA	31-25	6th-most wins in CBA	5th National Conf.	Conf. 1st Rd (0-2) *	
1995-96	Florida	CBA	41-15	MOST WINS IN CBA	<b>1st</b> National Conf.	Conf. Finals (5-3) *	
1996-97	Florida	CBA	38-18	2nd-most wins in CBA	<b>1st</b> American Conf.	Finals (7-6) *	
1995	Florida	USBL	25-2	MOST WINS IN USBL	1st Overall	Champion (1-0) *	
1996	Florida	USBL	28-1	MOST WINS IN USBL	<b>1st</b> Southern Div.	Champion (3-0) *	
2002-03	Golden State	NBA	38-44	6th Pacific Division	11th Western Conf.		
2003-04	Golden State	NBA	37-45	T4th Pacific Division	11th Western Conf.		
2006-07	Sacramento	NBA	33-49	5th Pacific Division	11th Western Conf.		
2010-11	Reno	D-League	34-16	2nd-most wins in NBADL	1st Western Conf.	Semifinals (2-3) *	
2011-12	Los Angeles	D-League	38-12	MOST WINS IN NBADL	<b>1st</b> Western Conf.	Finals (5-2) *	
2015-16	Nevada	NCAA	24-14	Led NCAA in FT Made	T4th Mountain West	CBI Champion (5-1)	
2016-17	Nevada	NCAA	28-7	T16th for Most wins NCAA	<b>1st</b> Mountain West	NCAA 1st Rd (0-1)	
2017-18	Nevada	NCAA	29-8	2nd in NCAA in A-TO ratio	<b>1st</b> Mountain West	NCAA Sweet 16 (2-1)	
2018-19	Nevada	NCAA	29-5	7th in NCAA in W-L%	<b>1st</b> Mountain West	NCAA 1st Rd (0-1)	
2019-20	Arkansas	NCAA	20-12	Led NCAA in 3Pt% Def	T10th SEC	Canceled	
2020-21	Arkansas	NCAA	12-4				
2010	Dominican Tea	ım	5-1	Silver Medal Centrobasket C	hampionship		
2011	Venezuelan Te	am	12-9	5th FIBA Americas Championship			
2012	Venezuelan Te	am	7-4	Silver Medal FIBA South American Championship			

# **Effort. Energy. Enthusiasm.**

MUSSELMAN VS. ALL OPPONENTS           Opponent         Overall         at Nevada Arkansas         Last Meeting           Abilene Christian         1-0         0-0         1-0         12/20/20           Air Force         7-0         7-0         0-0         03/05/19           Akron         1-0         1-0         0-0         12/22/18           Alabama         1-1         0-0         1-1         01/16/21           Arizona State         1-0         1-0         0-0         12/07/18
Abilene Christian         1-0         0-0         1-0         12/20/20           Air Force         7-0         7-0         0-0         03/05/19           Akron         1-0         1-0         0-0         12/22/18           Alabama         1-1         0-0         1-1         01/16/21
Air Force       7-0       7-0       0-0       03/05/19         Akron       1-0       1-0       0-0       12/22/18         Alabama       1-1       0-0       1-1       01/16/21
Akron 1-0 1-0 0-0 12/22/18 Alabama 1-1 0-0 1-1 01/16/21
Alabama 1-1 0-0 1-1 01/16/21
-
Al 12011d State 1-0 1-0 0-0 12/01/10
Arkansas-Little Rock 1-0 1-0 0-0 11/16/18 <b>Auburn</b> 2-1 0-0 2-1 01/20/2
Austin Peay 1-0 0-0 1-0 11/12/19
Boise State 7-2 7-2 0-0 02/02/19
Bradley 1-0 1-0 0-0 12/03/16
Buffalo 1-0 1-0 0-0 11/25/16
BYU 1-0 1-0 0-0 11/06/18
Cal State Fullerton 0-1 0-0 11/28/15
California Baptist 1-0 1-0 0-0 11/19/18
Central Arkansas 1-0 0-0 1-0 12/20/20
Cincinnati 1-0 1-0 0-0 03/18/18
Coastal Carolina 1-0 1-0 0-0 11/13/15
Colorado State 7-1 7-1 0-0 02/02/19
Davidson 1-0 1-0 0-0 11/21/17
Drake 1-0 1-0 0-0 12/12/15
Eastern Washington 1-0 1-0 0-0 03/21/16
Florida 0-2 0-1 0-1 02/18/20
Fresno Pacific 1-0 1-0 0-0 12/09/15
Fresno State 6-3 6-3 0-0 02/23/19
LSU 1-1 0-0 1-1 03/05/20
Georgia 1-1 0-0 1-1 01/09/2:
Georgia Tech 1-0 0-0 1-0 11/25/19
Grand Canyon 1-0 1-0 0-0 12/09/18
Hawai'i 1-1 1-1 0-0 11/24/17
Holy Names 1-0 1-0 0-0 11/30/15
Idaho 1-0 1-0 0-0 11/10/17
Illinois State 1-0 1-0 0-0 11/29/17
Indiana 1-0 0-0 1-0 12/29/19
Iona 1-1 1-1 0-0 11/26/16
Iowa State 0-1 0-1 0-0 03/16/17
Kentucky 0-1 0-0 0-1 01/19/20
Lipscomb 1-0 0-0 1-0 12/05/20
LSU 1-2 0-0 1-2 01/13/21
Loyola-Chicago 1-1 1-1 0-0 11/28/18
Loyola Marymount 1-0 1-0 0-0 11/14/16
Ole Mis 1-0 0-0 1-0 01/11/20
Massachusetts 1-0 1-0 0-0 11/23/18
Mississippi State 0-2 0-0 0-2 02/15/20
Mississippi State 0-2 0-0 0-2 02/15/20  Mississippi Valley 0-0 1-0 1-0 11/25/20
Montana State 1-0 1-0 0-0 11/15/15 Morehead State 2-1 2-1 0-0 04/01/16
· · · · · · · · · · · · · · · · · · ·
New Mexico 5-3 5-3 0-0 02/09/19
North Texas 2-0 0-0 2-0 11/29/20
Northern Kentucky 1-0 0-0 1-0 11/30/19
Oakland 1-0 1-0 0-0 11/23/16
Oral Roberts 1-0 0-0 1-0 12/20/20

MUSSELM		II ADI	ONEN	TC
		at	at	Last
<u>Opponent</u>	Overall		Arkansas	
Oregon State	1-1	1-1	0-0	11/18/16
Pacific	4-0	4-0	0-0	11/09/18
Portland State	1-0	1-0	0-0	11/25/15
Radford	1-0	1-0	0-0	12/17/17
Rhode Island	1-0	1-0	0-0	11/13/17
Rice	1-0	0-0	1-0	11/05/19
Saint Mary's	0-1	0-1	0-0	11/11/16
San Diego State	3-7	3-7	0-0	03/0/19
San Francisco	0-1	0-1	0-0	12/23/17
San Jose State	6-0	6-0	0-0	01/09/19
Santa Clara	2-0	2-0	0-0	11/15/17
South Carolina	0-1	0-0	0-1	01/29/20
South Dakota	1-0	0-0	1-0	11/22/19
South Dakota State	1-0	1-0	0-0	12/15/18
Southern	1-0	0-0	1-0	1209/20
Southern Cal	1-0	1-0	0-0	12/01/18
Southern Illinois	1-0	1-0	0-0	12/22/17
Tennessee	1-2	0-0	1-2	01/06/21
Texas	1-0	1-0	0-0	03/16/18
Texas A&M	1-1	0-0	1-1	03/07/20
TCU	1-1	0-1	1-0	01/25/20
Texas Southern	1-0	0-0	1-0	11/19/19
Texas Tech	0-1	0-1	0-0	12/05/17
Towson	1-0	1-0	0-0	12/21/16
Tulsa	2-0	1-0	1-0	12/14/19
UC Davis	1-0	1-0	0-0	12/19/17
UC Irvine	2-0	2-0	0-0	12/02/17
UC Santa Barbara	1-0	1-0	0-0	12/22/16
UNLV	7-2	7-2	0-0	02/27/19
UT Arlington	1-0	0-0	1-0	12/02/20
Utah	1-0	1-0	0-0	12/29/18
Utah State	7-2	7-2	0-0	03/02/19
Valparaiso	1-0	0-0	1-0	12/21/19
Vanderbilt	3-0	0-0	3-0	01/23/21
Vermont	1-0	1-0	0-0	03/23/16
Washington	1-0	1-0	0-0	12/11/16
Western Kentucky	0-1	0-0	0-1	12/07/19
Wichita State	0-1	0-1	0-0	12/22/15
Wyoming	5-1	5-1	0-0	02/16/19
Totals	142-50	110-34	32-16	JL/ 10/ 17
iviais	17L JU	110 34	JL 10	

MUSSELMA	N V	S. CONFERE	NCES	3	
American Athletic	3-0	CAA	1-0	Ohio Valley	3-1
American East	1-0	C-USA	3-1	Pac-12	5-1
ACC	1-0	Horizon League	2-0	Patriot League	0-0
Atlantic Sun	1-0	Ind./Non D1	2-0	SEC	12-15
Atlantic 10	3-0	lvy League	0-0	SoCon	0-0
Big East	0-0	MAAC	1-1	Southland	2-0
Big Sky	6-0	Mid-American	1-0	SWAC	3-0
Big South	2-0	MEAC	0-0	Summit League	3-0
Big Ten	1-0	Missouri Valley	6-2	Sun Belt	3-0
Big 12	2-3	Mountain West	60-21	WCC	8-2
Big West	5-2	Northeast	0-0	WAC	2-0
		1			

# **MUSSELMAN MILESTONE WINS**

### OVERALL

11/13/15 Coastal Carolina (Honolulu, Hawaii) 73-56 01/24/19 Colorado State (Reno. Nev.) 100-60

### AT ARKANSAS

1 11/05/19 Rice (Fayetteville, Ark.)

# 91-43

# **MUSSELMAN COAHING HONORS**

1996 USBL Coach of the Year

2003 NBA Coach of the Year Runner-Up

2012 NBA D-League Coach of the Year

Bleacher Report's Mountain West Coach of the Year

2017 USBWA District VIII Coach of the Year

USBWA District VIII and NABC District 17 Coach of the Year

# Mountain West Coach of the Year MUSSELMAN DID YOU KNOWS.

- Named General Manager of CBA's Rapid City Thrillers at age of 22. The next year, became head coach of the Thrillers at he age of 23, the youngest coach in CBA history.
- From 1990-1997, had 26 players called up to the NBA, the highest number in the league during that span ... The only person in CBA history to coach in five league All-Star Games (1990, 1992, 1993, 1994, 1997)
- The first coach in professional basketball history to win 100 games by the age of 28.
- At the age of 37, named head coach of the Golden State Warriors and was the youngest head coach in the NBA at the time.
- He and his father, Bill, were first father-son combination to both become head coaches in NBA history.
- In 2003, was runner-up to San Antonio's Gregg Popovich for NBA Coach of the Year Award voting (231 points, including 26 first-place
- Only needed 130 games to win his 100th game as a collegiate head coach.
- · Is the CBA's third all-time winningest coach (270-122 in seven seasons) and the most successful coach (54-3 in two seasons) in the history of the United States Basketball League.
- Led CBA in scoring (116.7 ppg) in 192-93 -2nd in NBA in scoring (102.4 ppg) in 2002-03.

**MUSSELMAN RECORD • POINTS SCORED** 

0-0

..0-0..

.0-6.

0-2

.3-3.

... 6-3.

...13-2

8-1

. 8-1..

..1-0..

2-1

.1-0..

Scoring Below 50 Points:

Scoring 50-59 Points: - At Arkansas: ...... Home:....

Scoring 60-69 Points: - At Arkansas ......

Scoring 70-79 Points: - At Arkansas ..... Home:...

Scoring 80-89 Points: - At Arkansas ..... Home:....

Scoring 90-99 Points: · At Arkansas ......

- At Arkansas ......

Scoring 100 or More Points:

· At Arkansas ......

Home:.....

Awav:..

Away:

Neutral:

Home. Awav:

Neutral:.....

Neutral:..

Away:

Neutral:

Home:...

Neutral:

Home:..

Neutral:.

Awav:

Awav:

Neutral:.

# **BEST WINNING PERCENTAGE**

# among active NCAA Division I head coaches

(min 5 yrs as a Division I Head Coach) (stats.NCAA.org/head\_coaches • Thru Jan 23, 2021)

1	Mark Few, Gonzaga	.832	614-124	22nd yr
2	Chris Jans, New Mexico State	.779	106-30	5th yr
3	Roy Williams, North Carolina	.776	895-258	33rd yr
4	John Calipari, Kentucky	.767	738-224	29th yr
5	Bill Self, Kansas	.766	718-219	28th yr
6	Mike Krzyzewski, Duke	.766	1162-355	46th yr
7	EDIC MIICCELMAN ADVANCAC	740	142_E0	Chh um

# 7 ERIC MUSSELMAN, ARKANSAS .740 142-50 6th yr

Ŏ	Sean Miller, Arizona	.135	416-150	rith yr
9	Steve Forbes, Wake Forest	.732	134-49	6th yr
10	Tony Bennett, Virginia	.731	356-131	15th yr



## **MUSSELMAN RECORD • POINTS ALLOWED**

Opponent Scor	es Below 50 Points:	6-0
- At Arkaneae	es Delow So Follits.	
Home.	5-0	4-0 at Arkansas
Away:	1-0	0-0 at Arkansas
	0-0	
	es 50-59 Points:	24-1
- At Arkansas		6-0
Home:	17-1	6-0 at Arkansas
Away:	6-0	0-0 at Arkansas
Neutral:	1-0	0-0 at Arkansas
Opponent Scor	es 60-69 Points:	55-6
<ul> <li>At Arkansas</li> </ul>		11-0
	34-0	
	12-2	
Neutral:	9-4	1-0 at Arkansas
Opponent Scor	es 70-79 Points:	41-18
- At Arkansas	22-5	9-8
	13-11	
	6-2	
	es 80-89 Points:	
<ul><li>At Arkansas</li></ul>		1-4
	5-3	
	6-10	
Neutral:	3-1	
Opponent Scor	es 90-99 Points:	2-6
<ul><li>At Arkansas</li></ul>	•••••	1-3
Home:	2-2	1-0 at Arkansas
Away:	0-3	0-3 at Arkansas
	0-1	
Opponent Scor	es 100 or More Points	s: 1-2
- At Arkansas	•••••	0-0
Home:	0-0	0-0 at Arkansas
Away:	1-2	0-0 at Arkansas

. O O ut Al Rullaus	1101110
. 0-0 at Arkansas	Away:
. 0-0 at Arkansas	Neutral:.
0-9	Oppone
0-1	- At Ark
. 0-0 at Arkansas	Home:
0-1 at Arkansas	Awav:
. 0-0 at Arkansas	Neutral:.
15-15	Oppone
7-4	- At Ark
6-2 at Arkansas	Home:
1-2 at Arkansas	Away:
. 0-0 at Arkansas	Neutral:.
47-18	Oppone
9-7	- At Ark
8-2 at Arkansas	Home:
2-5 at Arkansas	Away:
1-0 at Arkansas	Neutral:.
49-3	Oppone
7-1	- At Ark
5-0 at Arkansas	Home:
1-1 at Arkansas	Away:
1-0 at Arkansas	Neutral:.
21-1	Oppone
6-0	- At Ark
4-0 at Arkansas	Home:
2-0 at Arkansas	Away:
. 0-0 at Arkansas	Neutral:.
10-1	Oppone
2-0	- At Ark
2-0 at Arkansas	Home:

Neutral:..

0-0

..0-0

0-0 at Arkansas

0-0 at Arkansas

.0-0 at Arkansas

..0-0...

MUSSELMA	N KECUKU	BKEAKU	UWN	142-50
OVERALL: - AT ARKANS	4.0			142-50
- AT ARKANS Home:				
поппе Away:				
Neutral:				
CONFERENC	E GAMES:			65-33
- AT ARKANS	AS	•••••		11-15
Home:	38-10		7-	5 at Arkansas
Away:	27-23		4-1	0 at Arkansas
VS RANKED TEA - AT ARKANSA	MS:2-7	AS RAN	KED TEAI	d: 38-12
- AT ARKANSA	50-4	- AT AR	RKANSAS	<b>0-0</b>
Home:0-3	7 / O-1 at Ark	Home:		18-1 / U-U at Ark 18-6 / O-O at Ark
Home:0-3 Away:0-1 Neutral:2-2	/ 0-0 at Ark	Neutral:	I	4 6 / 0 0 dt Ark 8-5 / 0-0 at Ark
	RECORD	BY MON	TH:	0 0 7 0 0 00 00 10 10 10
November:	34-4		9-	0 at Arkansas
December:	32-8		11	1 at Arkansas
January:				
February: March:	25-12		-33	6 at Arkansas
MdICII Anril:	10⁻1∠ 1-∩		ے -n	¹I dl AIKdIISdS N at ∆rkancac
April: WHEN LEAD	ING AT HAI	FTIMF.		109-6
at ∆rk	ansas			26-2
<b>WHEN TRAII</b>	ING AT HAL	FTIME:		31-43
at Ark	ansas			6-14
WHEN TIED	AT HALFTIM	IE:		2-1
OUT-REBOU	ansas	•••••	•••••	0-0
OU I-KEBUU at Ark	NDING OPP: ansas			84-11 14-1
BEING OUT-	REBOUNDED	):		50-36
at Ark	ansas			17-14
REBOUNDS .	ARE EVEN:			8-2
at Ark	ansas	•••••	•••••	1-1
WHEN SCOR	ING FIRST: ansas			83-23
WHEN OPPO	NENT SCOR	FS FIRS	 T•	59-27
at Ark	ansas	LJ I INJ		15-9
ONE-POSSES at Ark	SSION GAME	S:		17-12
at Ark	ansas			2-4
OVERTIME G at Ark	AMES:			7-6
at Ark	ansas	DTC OD	I FCC.	1-3
GAMES DEC	INEN BY 1-3 ansas			
GAMES DEC	DED BY 6-1	O PTS:		21-13
at Ark	ansas			6-5
GAMES DEC				
GAMES DEC	ansas	DI IIC D	 TC•	10-3 20-6
at Ark	ansas			11-2
SHOOTING 5	O PERCENT	OR BET	TER:	47-2
at Ark	ansas			9-1
SHOOTING F				
at Ark SHOOTING P	ansas	TUAN O		26-4 25-40
at Ark	ansas	I HAN U	PP:	25 <b>-40</b> 5-12
SHOOTING P	CT. SAME A	S OPP:		1-1
at Ark	ansas			0-0
<b>OUT-SCORIN</b>	IG OPP BEN	CH:		68-5
at Ark	ansas		•••••	15-4
OUT-SCORE	O BY OPP BI	ENCH:		68-36 15-12
BENCH SCO	RING FVFN:	••••••	••••••	6-0
at Ark	ansas		•••••	2-0
	INTS BY A			
NOTE: MISSIN	IG RESULTS FROM RA	PID CITY (CB	A) AND FLOR	IDA (USBL)
142 Arkansas	Mississippi Val	ley State	11/25/20	W, 142-62
138 LA D-Fenders	Erie BayHawks		02/06/12	W, 138-107
135 LA D-Fenders 135 Sacramento	Stockton Kings Charlotto Pobe	ate	11/28/11 02/29/07	W, 135-103 W 135-120
	Orlando Magic	als	UZ/ZO/U/ 11/16/02	W, 133*120 W 135-92
135 Golden State	— orientao magic	Rucke	03/08/03	L, 133-138 (OT)
135 Golden State 133 Golden State	at Milwaukee I	Jucka		
135 Golden State 133 Golden State 132 LA D-Fenders	at Milwaukee E Rio Grande Val	ley Vipers	12/05/11	W, 132-126
135 Golden State 133 Golden State 132 LA D-Fenders 128 Sacramento	at Milwaukee E Rio Grande Val Los Angeles La	ley Vipers kers	12/05/11 12/29/06	W, 132-126 L, 128-132 (OT)
135 Golden State 133 Golden State 132 LA D-Fenders 128 Sacramento 128 Golden State	at Milwaukee E Rio Grande Val Los Angeles La Utah Jazz Canton Charge	ley Vipers kers	12/05/11 12/29/06 04/08/03	W, 132-126 L, 128-132 (0T) W, 128-102 W 127-97
135 Golden State 133 Golden State 132 LA D-Fender: 128 Sacramento 128 Golden State 127 LA D-Fender: 127 Reno	Mississippi Val Mississippi Val Erie BayHawks Stockton Kings Charlotte Bobd orlando Magic at Milwaukee Rio Grande Val Los Angeles La Utah Jazz Canton Charge Idaho Stamped Rio Grande Val	ley Vipers kers	12/05/11 12/29/06 04/08/03 01/30/12 12/01/10	W, 132-126 L, 128-132 (0T) W, 128-102 W, 127-87 W, 127-117

# PLAYER GAME HIGHS:

LLAII	-1/	OAME IIIOIIS.			
		MOST POINTS:			
at Nevada:	45	Jordan Caroline at New Mexico 01/07/17			
	40	Jordan Caroline at Colorado St 02/06/19			
	37	D.J. Fenner vs UNLV 02/08/17			
	34	Marqueze Coleman at Hawai'i 11/16/15			
	33	Caleb Martin at Utah 12/29/18			
	32	Marcus Marshall at Wyoming 01/14/17			
	32	Marcus Marshall at Washington 12/11/16			
	32	Tyron Criswell vs Eeastern Washington 03/21/16			
	30	4x			
at Arkansas:	41	Mason Jones vs Tulsa 12/14/19			
	40	Mason Jones vs Auburn 02/04/20			
	38	Mason Jones vs Miss State 02/15/20			
	37	Mason Jones vs Tennessee 02/26/20			
	36	Mason Jones vs LSU 03/04/20			
	34	Mason Jones vs South Carolina 01/29/20			
	34	Isaiah Joe at Ole Miss 01/11/20			
	33	Isaiah Joe vs Texas Southern 11/19/19			
	32	Mason Jones vs Rice 11/05/19			
	30				
	30	Mason Jones at Alabama 02/01/20			
	30	Jimmy Whitt Jr. vs Vanderbilt 01/15/20			
		Jones vs Auburn 02/04/20			
		on Jones vs Vanderbilt 03/11/20			
NCAA Tourney:		- contrato			
Bud Walton: 41 Mason Jones vs Tulsa 12/14/19					
Road Game: 34 Isaiah Joe at Ole Miss 01/11/20					
Neutral Site: 22 Mason Jones vs Vanderbilt 03/11/20					
		n Jones vs Auburn 02/04/20			
Frosh: 28 Moses Moody at Alabama 01/16/21					
Soph: 34 Isaiah Joe at Ole Miss 01/11/20					
Junior: 41 Mason Jones vs Tulsa 12/14//19					
		itt Jr. vs Vanderbilt 01/15/20			
		ason Jones vs Rice 11/05/19			
2FC Obeuer 1/	isalan	Joe & Mason Jones vs TX A&M 01/04/20			
MOST FIELD GOALS MADE:					
at Nevada:		Jordan Caroline at New Mexico 01/07/17			

	MU	SI FIELD GUALS MADE:
at Nevada:	17	Jordan Caroline at New Mexico 01/07/17
	13	Cody Martin vs Utah State 02/17/18
	12	Jordan Caroline at UNLV 02/25/17
	12	Cameron Oliver vs Eastern Washington 03/21/16
	12	D.J. Fenner v UNLV 02/08/17
at Arkansas:	14	Jimmy Whitt Jr. vs Vanderbilt 01/15/20
	12	Mason Jones vs Auburn 02/04/20
	12	Mason Jones vs Tulsa 12/14/19
	12	Mason Jones vs Rice 11/05/19
	- 11	Mason Jones vs Tennessee 02/26/20
	- 11	Isaiah Joe at Ole Miss 01/11/20
	11	Jimmy Whitt Jr. vs South Dakota 11/19/19
	11	Jimmy Whitt Jr. at Alabama 02/01/20
	М	OCT 2-DOINTEDC MADE.

MOST 3-POINTERS MADE:				
at Nevada:	8	Marcus Marshall at UNLV 02/25/17		
	7	6x		
at Arkansas:	8	Mason Jones at Texas A&M 03/07/20		
	7	Isaiah Joe at Ole Miss 01/11/20		
	6	Isaiah Joe at Texas A&M 03/07/20		
	6	Isaiah Joe at Indiana 12/29/19		
	6	Isaiah Joe vs Texas Southern 11/19/19		
	MOST EDEE TUDOWS MADE.			

	1110	I I KLL IIIKOWS MADL.
at Nevada:	15	Marcus Marshall vs Boise State 02/22/17
	15	Marqueze Coleman vs UNLV 01/23/16
	15	Marqueze Coleman at Hawai'i 11/16/15
	14	Jordan Caroline vs Rhode Island 11/13/17
	14	Marcus Marshall at Wyoming 01/14/17
at Arkansas:	18	Mason Jones vs Miss State 02/15/20
	15	Mason Jones vs South Carolina 01/29/20
	12	Mason Jones vs LSU 03/04/20
	12	Isaiah Joe vs Tennessee 02/26/20
	12	Mason Jones vs Tulsa 12/14/19
	11	Jimmy Whitt Jr. at Tennessee 02/11/20
	11	Mason Jones at Missouri 02/08/20
	11	Mason Jones vs Auburn 02/04/20
		MOST REBOUNDS:
at Nevada:	24	Cameron Oliver vs Fresno State 02/1/16

at Arkansas:	17	Justin Smith vs Oral Roberts 12/20/20
	16	6x
	17	Cameron Oliver vs Colorado State 03/04/17
	21	Cameron Oliver at UNLV 02/20/16
at Nevada:	24	Cameron Oliver vs Fresno State 02/1/16

Connor Vanover vs North Texas 11/28/20 Jimmy Whitt Jr. vs LSU 03/04/20 Mason Jones vs South Carolina 01/29/20 Jimmy Whitt Jr. at Western Ky 12/07/19 Reggie Chaney at Missouri 02/08/20) Reggie Chaney at Alabama 02/01/20 Reggie Chaney vs Northern Ky 11/30/19 Adrio Bailey vs Montana 11/16/19 11 SEC Game: 15 Jimmy Whitt Jr. vs LSU 03/04/20

SEC Tourney: 7 Jimmy Whitt Jr. vs Vanderbilt 03/11/20 Bud Walton: 17 Justin Smith vs Oral Roberts 12/20/20

Road Game: 12 Jimmy Whitt Jr. at Western Ky 12/07/19 Neutral Site: 9 Mason Jones vs Valpo 12/21/19 Ranked Opp: 9 Vance Jackson Jr. at Tennessee 01/06/21 Frosh: 10 (3x) last by Jaylin Williams at LSU 01/13/21

# Effort. Energy. Enthusiasm.

Soph: 16 Connor Vanover vs North Texas 11/28/20 Junior: 12 Mason Jones vs South Carolina 01/29/20 Senior 17 Justin Smith vs Oral Roberts 12/20/20 Season Opener: 10 Jaylin Williams vs Miss Valley 11/25/20 SEC Opener 6 Mason Jones vs Texas A&M 01/04/20

oro obcurr c	mason	Jones vs Texas ham one ne
	MOST	OFFENSIVE REBOUNDS:
at Nevada:	11	AJ West at Pacific 11/21/15
	8	Cameron Oliver vs Fresno State 02/1/16
at Arkansas:	10	Justin Smith vs Oral Roberts 12/12/20
	6	Justin Smith vs UT Arlington 12/02/20
	6	Reggie Chaney at Missouri 02/08/20
	5	Moses Moody at LSU 01/13/21
	5	Jalen Tate vs Abilene Christian 12/20/20
	5	Reggie Chaney at Alabama 02/01/20
	5	Adrio Bailey vs Montana 11/16/19
	MOST	DEFENSIVE REBOUNDS:
at Moyada:	16	Campron Oliver ve Freene State 02/1/16

	MOST	DEFENSIVE REBOUNDS:
at Nevada:	16	Cameron Oliver vs Fresno State 02/1/16
	14	Cameron Oliver vs Colorado State 03/04/17
	14	Cameron Oliver at Wyoming 0/14/17
	13	Cameron Oliver vs Colorado State 03/11/17
	13	Cameron Oliver at Air Force 02/15/17
at Arkansas:	14	Connor Vanover vs North Texas 11/28/20
	14	Jimmy Whitt Jr. vs LSU 03/04/20
	- 11	Mason Jones vs South Carolina 01/29/20
	9	Connor Vanover vs UCA 12/12/12
	9	Connor Vanover vs Southern 12/09/20
	9	Connor Vanover vs Lipscomb 12/05/20
	9	Jimmy Whitt Jr. at Western Ky 12/07/19
	9	Reggie Chaney vs Northern Ky 11/30/19
	9	Isaiah Joe at Georgia Tech 11/25/19
		MOST ASSISTS:
at Nevada:	11	Cody Martin vs BYU 11/06/18
	11	Cody Martin vs Colorado State 02/25/18

	11	Marqueze Coleman vs noty Names 11/30/13
	10	Cody Martin vs Little Rock 11/16/18
	10	Cody Martin vs Pacific 11/09/18
	10	Marcus Marshall vs Colorado State 03/04/17
at Arkansas:	11	Jalen Tate vs UCA 12/12/12
	10	Jalen Tate vs Georgia 01/09/21
	9	Mason Jones at Ole Miss 01/11/20
	8	Jalen Tate at Vanderbilt 01/23/21
	8	Mason Jones vs Vanderbilt 01/15/20

SEC Game: 10 Jalen Mason vs Georgia 01/09/21 SEC Tourney: 6 Mason Jones vs Vanderbilt 03/11/20 NCAA Tourney:

Bud Walton: 11 Jalen Tate vs Central Arkansas 12/12/12 Road Game: 9 Mason Jones at Ole Miss 01/11/20 Neutral Site: 6 Mason Jones vs Vanderbilt 03/11/20 Ranked Opp: 6 by Jalen Tate at Tennessee 01/06/21

Frosh: 6 Davonte Davis vs Georgia 01/09/21 Soph: 7 Isaiah Joe vs Rice 11/05/19 Junior: 9 Mason Jones at Ole Miss 01/11/20

Senior: 11 Jalen Tate vs Central Arkansas 12/12/12 Season Opener: 7 Isaiah Joe vs Rice 11/05/19 SEC Opener 5 Jalen Harris vs Texas A&M 01/04/20

		MOST STEALS:
at Nevada:	5	Caleb Martin vs California Baptist 11/19/18
	5	Jordan Caroline at San Diego St 02/12/17
	5	Marqueze Coleman at New Mexico 12/30/15
	4	17x
at Arkansas:	5	Mason Jones at Georgia Tech 11/25/19
	5	Isaiah Joe vs Texas Southern 11/19/19
	5	Mason Jones vs Rice 11/05/19

4 10x last Jalen Tate vs AUB 01/20/21 SEC Game: 4 (4x) last Jalen Tate vs AUB 01/20/21 SEC Tourney: 3 Mason Jones vs Vanderbilt 03/11/20

NCAA Tourney: --

Bud Walton: 5 Mason Jones vs Rice 11/05/19 Road Game: 5 Mason Jones at Georgia Tech 11/25/19 Neutral Site: 3 3x

Ranked Opp: 4 Desi Sills vs Auburn 02/04/20

Frosh: 3 (4x) last by Davonte Davis 01/02/21 Soph: 5 Isaiah Joe vs Texas Southern 11/19/19

Junior: 5 Mason Jones (2x)

Season Opener: 5 Mason Jones vs Rice 11/05/19

SEC Obeuer 3 M	ason .	Jones vs Texas A&M 01/04/20
	М	OST BLOCKED SHOTS:
at Nevada:	6	Cameron Oliver vs Morehead State 04/01/16
	5	7x
at Arkansas:	6	Connor Vanover vs North Texas 11/28/20
	5	Adrio Bailey vs Valpo 12/21/19
	5	Adrio Bailey vs Texas Southern 11/19/19
	4	Connor Vanover vs Lipscomb 12/05/20
	4	Adrio Bailey at LSU 01/07820
SEC Game: 4 Ad	rio Ba	iley at LSU 01/08/20
SEC Tourney: 3 I	Hende	erson & Chaney vs Vanderbilt 03/11/20
NCAA Tourney: -	-	,
		or Vanover vs North Texas 11/28/20

Road Game: 3 Reggie Chaney at Western Ky 12/07/19 Neutral Site: 5 Adrio Bailey vs Valpo 12/21/19 Ranked Opp: 2 Adrio Bailey & Jimmy Whitt Jr., vs Kentucky (01/18/20) Frosh: 2 Jaylin Williams (2x) last vs Mizzou 01/02/21

Soph: 6 Connor Vanover vs North Texas 11/28/20 Junior: 3 JD Notae vs Oral Roberts 12/20/20

Senior: 5 Adrio Bailey 2x Season Opener: 3 Connor Vanover vs Miss Valley 11/25/20 SEC Opener 1 Adrio Bailey & Jimmy Whitt vs TX A&M 01/04/20

# **TEAM GAME HIGHS:**

ILAM	U	AME MIGHS.	
		MOST POINTS:	
at Nevada:	119	vs Fresno State 12/09/15	W, 119-70
	110	vs UMass 11/23/18	W, 110-87
	108	vs Holy Names 11/30/15	W, 108-57
		at New Mexico 01/07/17	W, 105-104 (OT)
		vs UNLV 02/08/17	W, 104-77
	103		L, 103-104 (20T)
	102		W, 102-92
	101		W, 101-75
	100	vs Colorado State 01/23/19	W, 100-60
at Arkansas:		vs Mississippi Valley 11/25/20	
		vs UCA 12/12/12	W, 100-75
	99		W, 99-69
	99		W, 99-90
		vs Tulsa 12/14/19	W, 98-79
		at Auburn 12/30/20	W, 97-89
	92		W, 92-71
	91		W, 91-43
		ST FIELD GOALS MADE:	
at Nevada:	40	vs UMass 11/23/18	
	40	vs Fresno State 12/09/15	
	40	vs Holy Names 11/30/15	
	38	vs San Jose State 0/09/19	
	38	vs UNLV 02/08/17	
at Arkansas	48		
	40		U
	37		
	36 36		
	34		
	34 33		
	32	at Auburn 12/30/20	
		FIELD GOALS ATTEMPT	ED:
at Nevada:	80	at UNLV 02/20/16	

T	FIELD GOALS ATTEMPTED:
30	at UNLV 02/20/16
77	vs Colorado State 02/25/18
75	at New Mexico 01/07/17
74	vs Wyoming 01/03/18
74	at Wyoming 01/24/18
74	at Pacific 11/21/15
B6	vs Mississippi Valley 11/25/20
77	vs Oral Roberts 12/20/20
76	at LSU 01/13/21
76	vs Central Arkansas 12/12/20
71	vs Missouri 01/02/21
71	vs Texas Southern 11/19/19
	860 17 15 14 14 14 14 17 16 16 17 17

BI	EST FIELD GOAL PERCENTAGE:	
at Nevada:	.615 (40-65) vs UMass 11/23/18	
	.597 (40-67) vs Fresno State 12/09/15	
	.597 (40-67) vs Holy Names 11/30/15	
	.593 (32-54) at Utah State 02/17/18	
	.589 (33-56) vs Fresno State 01/31/18	
	.582 (32-55) at Loyola-Chicago 11/27/18	
at Arkansas:	.571 (36-63) at Vanderbilt 01/23/21	
	.567 (34-60) vs Tulsa 12/14/19	
	.558 (48-86) vs Mississippi Valley 11/25/20	
	.552 (37-67) vs Rice 11/05/19	
	.540 (27-50) vs TCU 01/25/20	
	.527 (29-55) at Tennessee 01/06/21	
	.526(40-76) vs Central Arkansas 12/12/20	
	.522(36-69) vs Georgia 01/09/21	
	.500 (33-66) vs Lipscomb 12/05/20	
	.500 (28-56) vs LSU 03/04/20	
MOS	ST 3-POINT FIELD GOALS MADE:	
at Novada:	17 at Dacific 11/19/17	

MO	ST 3	-POINT FIELD GOALS MADE:
at Nevada:	17	at Pacific 11/18/17
	15	vs Pacific 11/09/18
	15	at Air Force 01/06/18
	15	at Santa Clara 11/15/17
	15	at New Mexico 01/07/17
at Arkansas	20	vs Mississippi Valley 11/25/20
	14	at Texas A&M 03/07/20
	12	vs Georgia 01/09/21
	12	vs Central Arkansas 12/12/20
	12	vs Vanderbilt 03/11/20
	12	vs Missouri 02/22/20
	12	at Indiana 12/29/19
	- 11	vs Southern 12/09/20
	- 11	vs Lipscomb 12/05/20
	- 11	vs Tulsa 12/14/19
MOST	3-P0	OINT FIELD GOALS ATTEMPTED:
	•	0 11 0 1 1 01 1 40 45 40

MOST	3-POINT	FIELD	GOALS	ATTEMP	TED

111001	•		MINI I ILLED OURLS AT I LIMIT	ı Lv.
at Nevada:		39	vs South Dakota State 12/15/18	
		37	at Fesno State 01/12/19	
		37	vs San Jose State 02/21/18	
		34	vs San Jose State 01/09/19	
		34	at Pacific 11/18/17	

at Arkansas	34 33	vs Mississippi Valley 11/25/20 vs Lipscomb 12/05/20 vs Southern 12/09/20 at Texas A&M 03/07/20 at LSU 01/13/21 at Indiana 12/29/19 vs Central Arkansas 12/12/20 vs Tulsa 12/14/19 at Western Kentucky 12/07/19
DECT		INT FIFI D COAL DEDCENTA

	oo at nest	CITI NOREGORY IL/OI/17
BEST 3	B-POINT FI	ELD GOAL PERCENTAGE:
at Nevada:	.600 (6-10)	
	.588 (10-17)	at Fresno State 12/27/17
	.579 (11-19)	vs Southern Ilinois 12/22/17
	.550 (11/20)	vs Oakland 11/23/16
	.542 (13-24)	at UNLV 02/28/18
	.542 (13-24)	at Air Force 02/15/17
at Arkansas	.667 (6-9)	vs TCU 01/25/20
	<b>.571</b> (12-21)	vs Georgia 01/09/21
	<b>.500</b> (20-40)	vs Mississippi Valley 11/25/20
	.480 (12-25)	vs Missouri 02/22/20
	.438 (14-32)	at Texas A&M 03/07/20
	.429 (12-28)	vs Vanderbilt 03/11/20
	<b>.421</b> (8-19)	at Vanderbilt 01/23/21
	<b>.400</b> (8-20)	
	<b>.400</b> (12-30)	vs Central Arkansas 12/12/20
	.400 (10-25)	vs Auburn 02/04/20
	.400 (10-25)	vs Rice 11/05/19
	.400 (8-20)	at Ole Miss 01/11/20
	MOST FRE	F THROWS MADE:

at Nevada:	39 36 35 31	vs Morehead State 04/01/16 vs Rhode Island 11/13/17 vs Tulsa 11/22/18 at Wyoming 01/14/17
	30	at Wyoming 01/24/18
at Arkansas	36	vs LSU 03/04/20
	28	at Missouri 02/08/20
	27	vs Tennessee 02/26/20
	26	vs Mississippi Valley 11/25/20
	26	at Tennessee 02/11/20
	26	vs South Carolina 01/29/20
MC	ST F	REE THROWS ATTEMPTED:

M	OST F	REE THROWS ATTEM
at Nevada:	45	vs Morehead State 04/01/16
	44	vs Rhode Island 11/13/17
	43	at Pacific 11/21/15
	42	vs Tulsa 11/22/18
at Arkansas	54	vs LSU 03/04/20
	40	vs South Carolina 01/29/20
	39	at Missouri 02/08/20
	36	at Tennessee 02/11/20

34	vs Missouri 01/02/21
33	vs Mississippi Valley 11/25/20
33	vs Tennessee 02/26/20
31	at Auburn 12/30/20

BES	ST FREE TI	HROW PERCENTAGE:
at Nevada:	.929 (13-14)	vs Loyola-Chicago 03/22/18
	.929 (13-14)	at Cal State Fulerton 11/28/15
	.900 (18-20)	at Pacific 11/18/17
	.889 (16-18)	at Fresno State 12/27/17
	.885 (23-26)	vs Montana 03/16/16
	.885 (23-26)	at Hawai'i 11/16/15
at Arkansas	.944 (17-18)	at LSU 01/08/20
	.917 (11-12)	vs South Dakota 11/22/19
	.889 (16-18)	vs Austin Peay 12/03/19
	.885 (23-26)	vs Mississippi State 02/15/20
	.833 (20-24)	vs North Texas 11/12/19
	.818 (27-33)	vs Tennessee 02/26/20
	.815 (22-27)	at Ole Miss 01/11/20
	<b>.800</b> (24-30)	vs Abilene Christian 12/20/20
	.800 (16-20)	vs Missouri 02/22/20

		<u> </u>
		MOST REBOUNDS:
at Nevada:	61	at Pacific 11/21/15
	60	vs Fresno Pacific 12/09/15
	57	vs Fresno State 02/13/16
	53	at UNLV 02/20/16
	50	vs San Jose State 12/28/16
at Arkansas		Oral Roberts 12/20/20
	58	vs Mississippi Valley 11/25/20
	54	
	46	vs Southern 12/09/20
	45	vs Rice 11/05/19
	43	vs UT Arlington 12/02/20
	42	vs Valparaiso 12/21/19
	40	vs Georgia 01/09/21
	40	vs North Texas 11/28/20
	MOST	OFFENSIVE REBOUNDS:
at Nevada:	25	at Pacific 11/21/15
	19	vs Fresno Pacific 12/09/15
	19	vs Fresno State 02/13/16
	10	ua Flarida 02/21/10

vs Florida 03/21/19



		RAZORBACK
at Arkansas	24	vs Oral Roberts 12/20/20
	20 17	vs Mississippi Valley 11/25/20 at LSU 01/13/21
	17	vs UT Arlington 12/02/20
	16	vs Missouri 01/02/21
	<b>14</b> 14	vs Abilene Christian 12/20/20 vs Montana 11/16/19
	13	vs Auburn 01/20/21
	13 13	at Auburn 12/30/20 vs Southern 12/09/20
	MOST	DEFENSIVE REBOUNDS:
at Nevada:	43	vs Fresno State 02/13/16
	42 41	vs San Jose State 12/28/16 vs Fresno Pacific 12/09/15
	40	vs Little Rock 11/16/18
at Arkansas	38 <b>44</b>	vs Mew Mexico 02/09/19 vs Lipscomb 12/05/20
	38	vs Mississippi Valley 11/25/20
	36 35	vs Valparaiso 12/21/19 vs Rice 11/05/19
	34	vs Oral Roberts 12/20/20
	33	vs Southern 12/09/20
at Nevada:	29	MOST ASSISTS: vs Holy Names 11/30/15
	27 25	at Santa Clara 11/15/17 vs Illinois State 11/29/17
	25	at New Mexico 01/07/17
at Arkanasa	24	vs UC Davis 12/19/17
at Arkansas	26 26	vs Central Arkansas 12/12/20 vs Mississippi Valley 11/25/20
	22 21	at Vanderbilt 01/23/21
	19	<b>vs Georgia 01/09/21</b> vs Vanderbilt 01/15/20
	19	vs Rice 11/05/19
at Nevada:	15	ws San Jose State 01/09/19
at nevada.	15	vs Utah State 01/02/19
	12 13	vs New Mexico 01/28/17 at New Mexico 12/30/15
	11	4x
at Arkansas	15 14	at Georgia Tech 11/25/19 vs Auburn 02/04/20
	14	vs Rice 11/05/19
	13 13	Missouri 01/02/21 at Auburn 12/30/20
	13	vs Texas Southern 11/19/19
	12 11	vs Tulsa 12/14/19 4x
	М	OST BLOCKED SHOTS:
at Nevada:	11	at Oregon State 12/05/15
	10 10	at Wyoming 01/20/16 vs Holy Names 11/30/15
	9	vs UNLV 03/08/18
	9 8	at New Mexico 01/07/17 3x
at Arkansas	10	vs Texas Southern 11/19/19
	8 8	vs Central Arkansas 12/12/20 vs Southern 12/09/20
	8	vs North Texas 11/28/20
	8 8	at Texas A&M 03/07/20 vs Valparaiso 12/21/19
	7	vs Oral Roberts 12/20/20
	<b>7</b> 7	vs Lipscomb 12/05/20 vs Vanderbilt 03/11/20
	7	vs Tulsa 12/14/19
at Navadar	21	MOST TURNOVERS:
at Nevada:	21 21	at Texas Tech 12/05/17 vs Morehead State 03/30/16
	20 20	vs Fresno Pacific 12/09/15
	17	at San Diego State 03/11/16 3x
at Arkansas	21 <b>20</b>	vs Rice 11/05/19 at Tennessee 01/06/21
	20	vs Austin Peay 12/03/19
	19 <b>18</b>	vs Valparaiso 12/21/19 at Alabama 01/16/21
	16	5x last vs Auburn 01/20/21
		MOST FOULS:
at Nevada:	38 30	at Wichita State 12/22/15 at New Mexico 01/07/17
	30	at New Mexico 12/30/15
at Arkanaa	28 32	at Utah State 03/02/19 at Missouri 02/08/20
at Arkansas	28	Missouri 01/02/21
	28 26	at Texas A&M 03/07/20 at Tennessee 02/11/20
	23	vs South Carolina 01/29/20
	23 23	at Mississippi St. 01/22/20 at Western Kentucky 12/07/19
		OF WESTERN BEHANDAY IC (UII 17



#### **OPPONENT GAME HIGHS (at Ark):** 99 at Georgia 02/29/20 92 at LSU 01/13/21 90 at Alabama 01/16/21 vs LSU 03/04/20 at Western Kentucky 12/07/19 86 85 at Auburn 12/30/20 at Georgia 02/29/20 FG MADE 34 at LSU 01/13/21 at Alabama 01/16/21 vs LSU 03/04/20 at Western Kentucky 12/07/19 FG ATTEMPTS 72 vs Mississippi Valley 11/25/20 vs Valparaiso 12/21/19 vs LSU 03/04/20 vs Georgia 01/09/21 at Georgia 02/29/20 at Western Kentucky 12/07/19 FG PCT .588 (30-51) vs Mississippi State 02/15/20 .567 (38-67) at Georgia 02/29/20 .523 (34-65) at LSU 01/13/21 .519 (28-54) at Auburn 12/30/20 .509 (28-55) vs South Carolina 01/29/20 .500 (23-46) at Florida 02/18/20 3 PT MADE 15 at Alabama 01/16/21 at Auburn 12/30/20 vs Mississippi Valley 11/25/20 vs LSU 03/04/20 13 at Georgia 02/29/20 3 PT ATT 39 vs Mississippi Valley 11/25/20 vs Auburn 02/04/20 31 at Alabama 02/01/20 29 at Auburn 12/30/20 vs Oral Roberts 12/20/20 29 vs LSU 03/04/20

# N FIVE YEARS AS A COLLEGIATE HEAD COACH

» Led the NCAA in 3-pt FG Pct Defense (2020)

vs Central Arkansas 12/12/20

- » Led the NCAA in Free Throws Made (2016)
- » Ranked 1st (3x) or 2nd (2x) five times in the league in FT Made
- » Ranked 1st (3x) or 2nd (2x) five time in the league in FT Attempts
- » 5x Ranked among NCAA top 25 in FT Made **AND FT Attempts**
- » 4x Led the league in Fewest Turnovers (2017, '18, '19, '20)
- » 3x Led the league in Assist-To-TO Ratio (2017, '18, '19)
- » 3x Led the league in Scoring Margin (2017, '18, '19)
- » 3x Led the league in W-L Percentage (2017, '18, '19)
- » 3x In NCAA top 20 in 3PTFG% Defense (2017, '18, '20)

# OTHER TEAM HIGHLIGHTS

- » 2nd in the NCAA in Assist-To-TO Ratio (2018)
- » 2nd in the NCAA in Total Rebounds (2016)
- » 3rd in the NCAA in Total Blocked Shots (2016)
- » 4th in the NCAA in Rebound Margin (2016)
- » 4th in the NCAA in Fewest TO Per Gm (2018)
- » 7th in the NCAA in Blocks Per Game (2016)
- » 9th in the NCAA in Scoring Margin (2019)
- » 9th in the NCAA in Turnover Margin (2020)
- » 10th in the NCAA in Total Assists (2018)

### PLAYER HIGHLIGHTS

- » 5 Players in the NBA over past two years
- » 4x Player led his league in 3-PT FG Made **AND 3-PT FG Attempts**
- » 3x Player led his league in points scored
- » 3 All-American Honors
  - (Caleb Martin 2x, Mason Jones)
- » 2 Conference Players of the Year
- » 14 All-Conference Honors
- » 2 Conference Newcomers of the Year
- » 5 All-Defensive Team Honors
- » 1 Conference 6th Man Award
- » 1 Conference Defensive Player of the Year

3 PT PCT	<b>.517</b> (15-29) <b>at Auburn 12/30/20</b> .435 (10-23) at Georgia 02/29/20
	.417 (15-36) at Alabama 01/16/21
	.407 (11-27) vs LSU 03/04/20
FT MADE	.400 (8-20) at Texas A&M 03/07/20 34 at Missouri 02/08/20
TT MADE	28 vs Missouri 01/02/21
	27 at Mississippi State 01/22/20 25 at Ole Miss 01/11/20
FT ATTEMPTS	25 at Ole Miss 01/11/20 44 at Missouri 02/08/20
	39 vs Missouri 01/02/21
	33 vs South Carolina 01/29/20 31 at Texas A&M 03/07/20
	31 at Mississippi State 01/22/20
	30 at Tennessee 02/11/20
FT PCT	30 vs Auburn 02/04/20 .962 (25-26) at Ole Miss 01/11/20
rirui	.871 (27-31) at Mississippi State 01/22/20
	.846 (11-13) vs Austin Peay 12/03/19
REBOUNDS	.840 (21-25) at Florida 02/18/20 53 at LSU 01/08/20
KEDOUNDS	52 at Missouri 02/08/20
	51 vs Missouri 01/02/21
	<b>48 at LSU 01/13/21</b> 47 vs Kentucky 01/18/20
	47 at Georgia Tech 11/25/19
OFF REB	23 at LSU 01/08/20
	16 at Missouri 02/08/20 15 4x
DEF REB	41 vs Missouri 01/02/21
	37 at Georgia Tech 11/25/19
	35 vs Kentücky 01/18/20 <b>34 at Alabama 01/16/21</b>
	34 at LSU 01/13/21
	34 vs Valparaiso 12/21/19 32 at Western Kentucky 12/07/19
ASSISTS	18 at Alabama 01/16/21
	17 at Tennessee 02/11/20
	15 at Texas A&M 03/07/20 14 vs Missouri 01/02/21
	14 vs South Carolina 01/29/20
STEALS	12 at Alabama 01/16/21
	10 at Tennessee 01/06/21 10 vs Northern Kentucky 11/30/19
	9 vs Valparaiso 12/21/19
	9 vs Rice 11/05/19
	8 vs Vanderbilt 03/11/20 8 at Missouri 02/08/20
BLOCKS	9 vs Auburn 01/20/21
	9 at Tennessee 01/06/21 7 vs Oral Roberts 12/20/20
	6 vs Mississippi Valley 11/25/20
	6 vs Mississippi State 02/15/20
	6 at Tennessee 02/11/20 6 at Alabama 02/01/20
	6 vs Texas Southern 11/19/19
TURNOVERS	27 vs Rice 11/05/19
	24 at Georgia Tech 11/25/19 24 vs Texas Southern 11/19/19
	23 vs Mantana 11/16/19
	21 vs Georgia 01/09/21
	21 vs Missouri 01/02/21 21 vs Austin Peay 12/03/19
FOULS	35 vs LSU 03/04/20
	33 vs South Carolina 01/29/20
	<b>29 vs Missouri 01/02/21</b> 27 at Missouri 02/08/20
	27 vs Valparaiso 12/21/19

### ARKANSAS TFAM GAMF LOWS:

ANNAN	Jr	3 ILAM CAME LONG.
FEWEST PTS	59	at Alabama 01/16/21
	59	at Florida 02/18/20
	61	at Tennessee 02/11/20
	62	at Georgia Tech 11/25/19
	64	vs Montana 11/16/19
FEWEST FG	15	at Tennessee 02/11/20
	19	vs Missouri 01/02/21
	19	vs Kentucky 01/18/20
	20	vs North Texas 11/12/19
	20	vs Montana 11/16/19
FEWEST FGA	45	vs North Texas 11/12/19
	46	vs Austin Peay 12/03/19
	49	at Tennessee 02/11/20
LOWEST FG%	.26	8 (19-71) vs Missouri 01/02/21
	.306	(15-49) at Tennessee 02/11/20
	.33	3 (21-63) at Alabama 01/16/21
	.333	(19-57) vs Kentucky 01/18/20
	.34	<b>2</b> (26-79) <b>at LSU 01/13/21</b>
	.370	(20-54) vs Montana 11/16/19
	.373	(22-59) at Georgia Tech 11/25/19
FEWEST 3PT FG	3	vs Northern Kentucky 11/30/19
	3	at Missouri 02/08/20
	3	at Florida 02/18/20

vs Auburn 01/20/21

# Effort, Energy, Enthusiasm.

EIIO	II.	. Energy. Enthusiasm.
	4	at Alabama 01/16/21
	4	vs Oral Roberts 12/20/20
	4	vs Montana 11/16/19
	4	vs South Dakota 11/22/19 at Mississippi State 01/22/20
FEWEST 3 FGA	9	vs TCU 01/25/20
TENEST STOR	14	at Missouri 02/08/20
	16	4x
LOWEST 3 PT%	.167	(4-24) vs Oral Roberts 12/20/20
		3-18) vs Northern Kentucky 11/30/19
		(3-16) at Florida 02/18/20
		(4-20) vs Montana 11/16/19 (4-20) vs South Dakota 11/22/19
		(4-20) at Mississippi State 01/22/20
FEWEST FT	6	at Mississippi State 01/22/20
	7	vs Rice 11/05/19
	8	at Tennessee 01/06/21
	8	vs Central Arkansas 12/12/20 vs Southern 12/09/20
	8	vs Vanderbilt 01/15/20
	9	vs Lipscomb 12/05/20
	9	at Indiana 12/29/19
FEWEST FTA	8	vs Central Arkansas 12/12/20
	10	at Tennessee 01/06/21
	11 11	vs Rice 11/05/19 at Mississippi State 01/22/20
	12	vs Lipscomb 12/05/20
	12	vs South Dakota 11/22/19
	12	at Indiana 12/29/19
LOWEST FT%		(8-17) vs Southern 12/09/20
		(8-15) vs Vanderbilt 01/15/20
		(6-11) at Mississippi State 01/22/20 (16-26) vs Auburn 02/04/20
FEWEST REBS	23	vs Missouri 02/22/20
TEMEST REDS	24	vs North Texas 11/12/19
	24	at LSU 01/08/20
	25	at Texas A&M 03/07/20
FEWEST OFF REB	2	vs Missouri 02/22/20
	3	at LSU 01/08/20 at Georgia Tech 11/25/19
	4	vs North Texas 11/12/19
FEWEST DEF REB	15	at Florida 02/18/20
	18	at Tennessee 02/11/20
	18	vs TCU 01/25/20
	19	vs Mississippi State 02/15/20
FEWEST ASSISTS	19 6	vs Texas A&M 01/04/20 at Tennessee 02/11/20
LEMES! WOOIDID	7	vs Missouri 01/02/21
	7	at Alabama 02/01/20
	8	6x - last at Alabama 01/16/21
FEWEST STEALS	2	at Tennessee 01/06/21
	4	at Western Kentucky 12/07/19
	4	vs Mississippi State 02/15/20 vs LSU 03/04/20
	5	8x
FEWEST BLOCKS	1	vs Georgia 01/09/21
	1	vs Northern Kentucky 11/30/19
	1	vs South Carolina 01/29/20
	1	vs Mississippi State 02/15/20
	1	at Florida 02/18/20 8x last <b>at Tennessee 01/06/21</b>
FEWEST TO	5	vs LSU 03/04/20
	6	at Georgia 02/29/20
	7	5x
FOULS	10	vs Southern 12/09.20
	12	vs Mississippi Valley 11/25/20
	<b>14</b> 14	vs North Texas 11/28/20 vs Texas Southern 11/19/19
	14	vs Norhtern Kentucky 11/30/19
	14	vs Valparaiso 12/21/19
		* * * * * * * * * * * * * * * * * * * *

<u>OPPON</u>	ENT GAME LOWS (at Ark):
FEWEST PTS	43 vs Rice 11/05/19
	43 vs North Texas 11/12/19
	44 vs Southern 12/09/20
	46 vs Montana 11/16/19
FEWEST FG	15 vs Lipscomb 12/05/20
	16 vs Rice 11/05/19
	17 vs North Texas 11/12/19
	18 vs Southern 12/09/20
	18 vs Montana 11/16/19
FEWEST FGA	45 vs Texas A&M 01/04/20
	46 at Florida 02/18/20
	48 vs Vanderbilt 01/15/20
LOWEST FG%	.254 (15-59) vs Lipscomb 12/05/20
	.286 (18-63) vs Southern 12/09/20
	.286 (16-56) vs Rice 11/05/19
	.321 (18-56) vs Montana 11/16/19
FEWEST 3PT FG	1 vs Southern 12/09/20
	2 vs North Texas 11/28/20
	2 vs Rice 11/05/19
	2 vs North Texas 11/12/19
	2 vs Montana 11/16/19
	2 vs Texas Southern 11/19/19
	2 at Coordia Toch 11/25/10

1	0	N	E	7
	RAZ	ORBA	<i>ICK</i>	ш

<b>Effort.</b>	En	ergy. Enthusiasm.
FEWEST 3 FGA	7	vs Mississippi State 02/15/20
	11 12	vs Texas Southern 11/19/19 vs South Dakota 11/22/19
	12	at Georgia Tech 11/25/19
LOWEST 3 PT%		<b>7</b> (1-13) <b>vs Southern 12/09/20</b> (2-25) vs Rice 11/05/19
	.118	(2-17) vs North Texas 11/12/19
		(2-16) vs Montana 11/16/19 4 (2-13) vs North Texas 11/28/20
		(2-12) at Georgia Tech 11/25/19
FEWEST FT	3	vs Mississippi Valley 11/25/20
	<b>7</b> 7	vs Southern 12/09/20 vs North Texas 11/12/19
	7	vs Valparaiso 12/21/19
FEWEST FTA	8 <b>6</b>	vs Montana 11/16/19 vs Mississippi Valley 11/25/20
1211201111	10	vs Southern 12/09/20
	11 13	vs Valparaiso 12/21/19 vs Georgia 01/09/21
	12	vs Central Arkansas 12/12/20
LOWEST FTO/	12	vs North Texas 11/12/19
LOWEST FT%		) (9-18) at Indiana 12/29/19 (17-33) vs South Carolina 01/29/20
	.545	(12-22) vs Vanderbilt 01/15/20
		(8-14) vs Montana 11/16/19 (11-19) vs Texas Southern 11/19/19
FEWEST REBS	27	vs Rice 11/05/19
	28 28	at Tennessee 01/06/21 vs Abilene Christian 12/20/20
	28	vs Mississippi State 02/15/20
	29 30	at Vanderbilt 01/23/21 vs Georgia 01/09/21
	30	vs UT Arlington 12/02/20
	30	vs South Dakota 11/22/19
	30 30	vs Austin Peay 12/03/19 vs Vanderbilt 01/15/20
FEWEST OFF REBS	4	vs Mississippi State 02/15/20
	4 5	vs Vanderbilt 01/15/20 vs South Carolina 01/29/20
	5	vs Northern Kentucky 11/30/19
FEWEST DEF REBS	20 20	vs Abilene Christian 12/20/20 vs UT Arlington 12/02/20
	20	vs Tennessee 02/26/20
	20 <b>21</b>	vs Austin Peay 12/03/19 at Vanderbilt 01/23/21
	21	vs TCU 01/25/20
	21 <b>22</b>	vs Rice 11/05/19 at Tennessee 01/06/21
	22	vs Mississippi Valley 11/25/20
FEWECT ACCIETE	22 <b>5</b>	vs Vanderbilt 03/11/20
FEWEST ASSISTS	<b>5</b>	<b>Southern 12/09/20</b> at Ole Miss 01/11/20
	6	at Missouri 02/08/20
	7 7	vs Rice 11/05/19 at Georgia Tech 11/25/19
	7	at Florida 02/18/20
FEWEST STEALS	0	vs Vanderbilt 01/15/20 at LSU 01/08/20
	2	at Georgia 02/29/20
FEWERT DI AAVA	3	8x last Missouri 01/02/21
FEWEST BLOCKS	0	<b>vs Georgia 01/09/21</b> Southern 12/09/20
	0	vs North Texas 11/12/19
	0 <b>1</b>	vs Austin Peay 12/03/19 9x last vs Missouri 01/02/21
FEWEST TO	5	at Tennessee 01/06/21
	<b>7</b> 9	vs Lipscomb 12/05/20 at Mississippi State 01/22/20
	10	at Georgia 02/29/20
FEWEST FOULS	10 12	vs LSU 03/04/20
I EMESI FUULS	12	at Tennessee 01/06/21 vs Central Arkansas 12/12/20
	15	vs South Dakota 11/22/19
	15 15	vs Texas A&M 01/04/20 at Mississippi State 01/22/20
	15	at Texas A&M 03/07/20
	16	3x

<b>MUSS TEAMS I</b>	NTHEN		NFFRF	NCE STA	27/
MOOD ILAMO	2015-16	2016-17	2017-18	2018-19	2019-20
3-pt FG Att	176 / 8	37/2	29 / 2	51/2	115 / 5
A-Turnover Ratio	232 / 9	13 / 1	2/1	15/1	140 / 4
Assists/Gm	220 / 9	32 / 1	27 / 2	75 / 3	226 / 10
Blocks/Gm	7/1	64/3	74 / 2	100 / 2	84 / 9
Def Reb/Gm	19/1	31/2	92/6	31/2	287 / 12
Fewest Fouls	342 / 11	105 / 3	253 / 9	184 / 6	322 / 12
Fewest TO	335 / 11	<b>59 /</b> 1	24 / 1	21/1	<b>59/1</b>
FG Pct	251 / 9	146 / 5	60 / 3	68 / 4	147 / 6
FG Pct Defense	28 / 2	120 / 7	140 / 4	42 / 3	169 / 12
FT Attempts	2/1	13 / 1	16 / 2	16 / 1	8/2
FT Made	1/1	24 / 2	9/2	17 / 1	3/1
FT Pct	43 / 2	159 / 6	66 / 2	167 / 6	102 / 6
Off Reb/Gm	76 / 2	132 / 3	255 / 7	205 / 6	325 / 14
Fouls/Gm	275 <sub>_</sub> / 8	<b>35 /</b> 1	<b>95 /</b> 1	126 / 3	311 / 11
Reb Margin	4/2	<b>72 /</b> 1	232 / 81	97 / 3	342 / 14
Scoring Defense	177 <i> </i> 5	151 / 6	191 / 6	<b>55 / 1</b>	185 / 9
Scoring Margin	117 / 5	<b>39 / 1</b>	<b>27 /</b> 1	9/1	70 / 4
Scoring Offense	113 / 5	37 / 1	18 / 2	28/1	56 / 5
Steals/Gm	98 / 3	262 / 8	174 / 6	172 / 4	41/1
3 Pt FG Defense	59 / 2	18 / 2	20 / 1	113 / 3	1/1
3 PT FG/Game	323 / 11	33 / 2	31/3	74 / 3	143 / 4
3 PT FG Pct	314 / 11	42 / 1	26 / 2	155 / 6	175 / 5
3 PT FGM	251 / 9	22 / 2	15/2	<b>59 / 2</b>	129 / 4
Total Assists	112 / 2	30 / 2	10/1	69 / 2	251 / 10
Total Blocks	3/1	50 / 3	44 / 1	88 / 2	81 / 7
Total Rebounds	2/1	25/3	44 / 2	63 / 2	306 / 14
Total Rebs/Gm	18 / 1	41/1	171 / 6	72 / 4	322 / 14
Total Steals	40/3	208 / 9	85 / 2	157 / 4	34/1
Turnover Margin	184 / 5	169 / 7	22 / 2	22/1	9/1
Turnovers Forced	154 / 5	306 / 10	191 / 6	127 / 3	29 / 1
Fewest TO/Gm	208 / 7	26/2	4/1	13 / 1	47 / 1
W-L Pct	93 / 3	17/1	17 / 1	7/1	89 / 5



@justinsmith3\_ Buffalo Grove, III. | Indiana Univ. | @justinsmith3\_

• Born: Mar. 1, 1999 in Highland Park, III.

• Parents: Edward and Lucy Smith

Graduated in just 3 years from Indiana's Kelley School of Business (B.S.B.) - Spring of 2020

- Pursuing his master's in operations management at the University of Arkansas.
- Favorite TV show is The Office and he binge-watched Ozark during the pandemic

# MADE THE AD'S HONOR ROLL (GPA BETWEEN 3.5-3.99) FOR FALL 2020

Rated the 11th-best Graduate Transfer in the Nation by TheStadium.com.

• Played in all of Indiana's 98 games (with 73 starts) over the previous three years ... Led the team in minutes and steals in 2019-20 ... Earned 2019 Academic All-Big Ten.

• Injured his right ankle in the first half at Auburn (Dec. 30) ... While he returned in the first half, he did not play the second half ... Had surgery Jan. 1 ... Missed the Mizzou, Tennessee, Georgia and LSU games ... Returned to the lineup 15 days later to start at Alabama but was still limited.

LAST TWO GAMES: 11 ppg — 6 rebs/gm ( 9 of 12 total rebs on offense)

Leads the team in rebounding (6.4 avg.) ... 111th in the SEC in rebounding.

• Pulled down a career-high 17 rebounds vs Oral Roberts, which ties for the most by an SEC player this year ... • Had 10 off rebs vs ORU ... Averages 3.42 offensive boards — to rank 20th in the NCAA and 2nd in the SEC.

• Second on the team with Plus-Minus of +184 AND has a team-best +23:90 per 40 minutes.

- Scored Arkansas' first points of the 2020-21 season ... Finished with 13 with 3 dunks versus Mississippi Valley and tied career high with three steals.
- · Led the Razorbacks with 18 points versus North Texas, making 2-of-3 from 3-point range, while adding six rebounds and three steals.
- Tied for the team lead with nine rebounds, including six offensive boards.
- $\bullet$  Had two dunk versus Southern Both making ESPN's Top 10 Plays.
- Posted Double-Double versus Oral Roberts ... Led all players with 22 points and a career-high 17 rebounds, including 10 offensive boards ... first Razorback with at least 22 points and 17 rebounds since Nick Davis had 22 points and 23 boards on Nov. 21, 1997 versus Jackson State.... Most rebounds by a Razorback since Mike Washington had 18 versus Florida in the 2009 SEC Tournament.
- Followed that with a 10-rebound performance versus Abilene Christian.
- Only played 11:47 in the first half at Auburn due to injury but had four points, four rebounds and an assist before exiting.
- In his first fully-healthy game since the surgery; had 12 points and seven rebounds at Vanderbilt .. Had five offensive boards (team had 11).

Opponent	Date	GS Min	FG	FGA	Pct	3FG	3A	Pct	FT	FTA	Pct	0	D	Tot	Avg	PF	F0	Α	T0	Blk	Stl	Pts	Avg
MISSISSIPPI VALLEY	11/25/20	* 20	6	9	.667	0	0	.000	1	3	.333	3	1	4	4.0	0	0	2	0	0	3	13	13.0
NORTH TEXAS	11/28/20	* 36	7	13	.538	2	3	.667	2	6	.333	3	3	6	5.0	2	0	1	2	1	3	18	15.5
UT ARLINGTON	12/02/20	* 35	4	15	.267	0	2	.000	3	4	.750	6	3	9	6.3	3	0	2	2	0	1	11	14.0
LIPSCOMB	12/05/20	* 18	3	5	.600	0	1	.000	3	4	.750	1	5	6	6.3	1	0	0	2	- 1	0	9	12.8
SOUTHERN U.	12/09/20	* 27	4	9	.444	0	1	.000	3	6	.500	3	1	4	5.8	1	0	2	2	- 1	0	11	12.4
CENTRAL ARKANSAS	12/12/20	* 27	6	14	.429	0	3	.000	0	0	.000	1	3	4	5.5	4	0	1	2	2	0	12	12.3
ORAL ROBERTS	12/20/20	* 39	9	20	.450	0	3	.000	4	5	.800	10	7	17	7.1	2	0	0	3	- 1	2	22	13.7
ABILENE CHRISTIAN	12/22/20	* 25	1	6	.167	0	0	.000	2	2	1.000	3	7	10	7.5	3	0	0	- 1	0	1	4	12.5
at Auburn	12/30/20	* 12	2	3	.667	0	0	.000	0	2	.000	1	3	4	7.1	1	0	- 1	1	0	0	4	11.6
MISSOURI	01/02/21	DNP-Inj																					
at Tennessee	01/06/21	DNP-Inj																					
GEORGIA	01/09/21	DNP-Inj																					
at LSU	01/13/21	DNO-Inj																					
at Alabama	01/16/21	* 18	2	4	.500	0	0	.000	1	2	.500	1	0	- 1	6.5	2	0	1	3	0	1	5	10.9
AUBURN	01/20/21	* 27	5	11	.455	0	0	.000	0	0	.000	4	- 1	5	6.4	2	0	2	1	0	0	10	10.8
at Vanderbilt	01/23/21	* 26	5	8	.625	0	0	.000	2	3	.667	5	2	7	6.4	2	0	2	1	1	1	12	10.9
Totals		12 310	54	117	.462	2	13	.154	21	37	.568	41	36	77	6.4	23	0	14	20	7	12	131	10.9

**JUSTIN SMITH 2020-21 GAME STATS** 

DOUBLE-DOUBL	<b>ES (5</b>	)
FRESHMAN		(1)
11/12/17 • HOWARD	16 pts	12 reb
SOPHOMORE		(2)
01/22/19 • at Northwestern	10 pts	
01/22/19 • at Northwestern 02/02/19 • at Michigan St	13 pts	10 reb
JUNIOR		(1)
12/13/19 • NEBRASKA	16 pts	10 reb
SENIOR		(1)
12/20/20 • ORAL ROBERTS	22 pts	17 reb

• 148 pts to 1,000 • 4 rebs to 500	
• Led his team in Pts:	
<ul><li>Led his team in Rebs:</li></ul>	12
CAREER: Double-figure Pts:	.41
20-pt gms:	5
Double-figure Rebs	

Led his team in Pts:     Led his team in Rebs:     CAREER: Double-figure Pts:	12 41
20-pt gms: Double-figure Rebs	5 7
PERSONAL BESTS	

Season:	22	vs Oral Roberts (12/20/20)
	24 (2x)	last vs Western Illinois (11/052/19)
SEC:	12	at Vanderbilt (01/23/21)
EG M	ADE	

Season:		vs Oral Roberts (12/20/20)
Career: SEC:	11 5 (2x)	vs Western Illinois (11/05/19) at Vanderbilt (01/23/21)
EG A	TTE	MDTFN

Season:	20	vs Oral Roberts (12/20/20)
Career:	20	vs Oral Roberts (12/20/20 vs Auburn (01/20/21)
SEC:	11	vs Auburn (01/20/21)

Season:	2	vs North Texas (11/28/20)
Career:	3	vs Michigan State (03/02/19)
SEC:	-	

3-PT	FG	ATTEMPTS
Season:	3(3x)	last vs Oral Roberts (12/20/20)
Career:	9	vs Michigan State (03/02/19)
SEU.	-	•

-	,_,,		
Ī	FT M	ADE	
5	Season:	4	vs Oral Roberts (12/20/20) vs Nebraska (12/13/19)
(	Career:	6	vs Nebraska (12/13/19)

Career:	6	vs Nebraska (12/13/19)	
SEC:	2	at Vanderbilt (01/23/21)	
FT A	TT	EMPTED	

Season:	6	vs North Texas (11/28/20)
Career:	10	vs Nebraska (12/13/19)
SEC:	3	at Vanderbilt (01/23/21)

REB(	DU	
Season:	17	vs Oral Roberts (12/20/20)
Career:	17	vs Oral Roberts (12/20/20)
CEC.	7	at Vandarhilt (01/22/21)

ULU.		at fallacibilit (Ol/Lo/Li)
ASS	ISTS	
Season:	2 (5x)	last at Vanderbilt (01/23/21)
Career:	4	vs Ohio State (01/11/20) at Vanderbilt (01/23/21)
SEC:	2 (2x)	at Vanderbilt (01/23/21)

STE/ Season:	3 (2x)	last vs North Texas (11/28/20)
Career: SEC:	3 (8X) 1 (2x)	at Vanderbilt (01/23/21)
		SHOTS
Season:	2	vs Central Arkansas (12/20/20)

Career: SEC:	<b>3</b>	at Michigan State (02/02/19) at Vanderbilt (01/23/21)
MINU	JTES	

MIRU	ILS	
Season:	38:40	vs North Texas (11/28/20)
Career:	40:17	vs Nebraska (12/13/19)
SEC:	26:59	vs Auburn (01/20/21)

								J	USTIN	SMIT	H CAI	REER	STATI:	STICS											
Year	GP	GS	Min	Avg	FG	FGA	Pct	3FG	3FGA	Pct	FT	FTA	Pct	Off	Def	Tot	Avg	PF F	0	Ast	TO	Blk	Stl	Pts	Avg
2017-18 (IND)	31	9	463	14.9	82	149	.550	3	10	.300	33	49	.673	43	55	98	3.2	58	1	7	34	10	7	200	6.5
2018-19 (IND)	35	32	866	24.7	122	246	.496	7	32	.219	36	70	.514	61	95	156	4.5	84	1	28	65	15	22	287	8.2
2019-20 (IND)	32	32	971	30.3	127	258	.492	10	38	.263	70	104	.673	62	103	165	5.2	66	0	29	50	10	31	334	10.4
2020-21 (ARK)	12	12	310	25.8	54	117	.462	2	13	.154	21	37	.568	41	36	77	6.4	23	0	14	20	7	12	131	10.9
TOTAL	110	85	2610	23.7	385	770	.500	22	93	.237	160	260	.615	207	289	496	4.5	231	2	78	169	42	72	952	8.7







• Born: Oct. 27, 1998 in Covington, Ga.

· Mother: Stacy Notae

· Scored 929 points in two seasons at Jacksonville

• 1st to contact Notae when entered transfer portal was Coach Muss at Nevada ... When Muss came Arkansas, Notae came on official visit, "I like what they had, a lot of togetherness."



Rated the 29th-best "Sit-Out" Transfer in the Nation by ESPN.com for the 2020-21 season.

Sat out the 2019-20 season at Arkansas due to NCAA transfer regulations.

· Played in 60 games in two seasons at Jacksonville, totaling 929 points ... Was second team All-ASUN as a sophomore and ASUN Freshman of the Year.

• 17th in the SEC in scoring (13.7 ppg)

- Scored in double figures in 12 of 16 games
- Lone start for the season came at home vs Auburn (1/20).

### 2020-21 HIGHLIGHTS:

- · Had a game-high seven assists with five rebounds in the season opener,
- · Had 16 points and six rebounds versus North Texas, hitting a 3-pointer from the Razorback snout near mid-court.
- Scored his 1,000th career point (5:09 of 2nd half) versus Central Arkansas ... Had a game-high 22 points, including 17 in the second half, adding three steals and six assists with just one turnover. · Did not make a 3-pointer versus Oral Roberts but finished with 15 pts, 5 rebs, three assists and tied career-high with three

blocked shots ... Made a career-high seven free throws (7-of-8) .. Started the second half and had a Plus-Minus of +16 for the game (was -7 in the first half).

- Scored 19 in the win over Abilene Christian, including 17 in the second half ... Made two key 3-pointers —one to put Arkansas up 12 with 3:05 left another to seal the win 1:23 left.
- Scored 21 in the win at Auburn, including 19 in the second half ... Made a career-high seven free throws and had a season-high four assists.
- · Led the team with 19 points at Tennessee (season-best 63.6% shooting 7-of-11 FG) ... Added four rebounds and three assists.
- · Led Arkansas an tied a season-high with 22 points at LSU, including 14 in the first half ... Scored nine points during a 12-0 run for the Hogs.

Opponent	Date	GS	Min	FG	FGA	Pct	3FG	3A	Pct	FT	FTA	Pct	0	D	Tot	Avg	PF	FO	A	T0	Blk	Stl	Pts	Avg
MISSISSIPPI VALLEY	11/25/20		24	3	7	.429	2	5	.400	5	8 .0	625	2	3	5	5.0	4	0	7	1	0	0	13	13.0
NORTH TEXAS	11/28/20		24	6	14	.429	2	8	.250	2	4 .5	500	2	4	6	5.5	2	0	3	3	0	1	16	14.5
UT ARLINGTON	12/02/20		12	1	5	.200	1	3	.333	2	2 1.0	000	0	2	2	4.3	0	0	1	1	0	0	5	11.3
LIPSCOMB	12/05/20		22	5	12	.417	2	7	.286	0	0 .0	000	1	3	4	4.3	5	1	1	3	0	0	12	11.5
SOUTHERN U.	12/09/20		15	5	11	.455	2	8	.250	0	1 .0	000	0	2	2	3.8	1	0	0	0	0	1	12	11.6
CENTRAL ARKANSAS	12/12/20		27	8	18	.444	4	10	.400	2	2 1.0	000	0	2	2	3.5	1	0	6	- 1	- 1	3	22	13.3
ORAL ROBERTS	12/20/20		30	4	13	.308	0	6	.000	7	8 .8	875	0	5	5	3.7	2	0	3	2	3	1	15	13.6
ABILENE CHRISTIAN	12/22/20		21	6	12	.500	3	6	.500	4	4 1.0	000	0	2	2	3.5	3	0	1	3	0	1	19	14.3
at Auburn	12/30/20		27	6	12	.500	2	6	.333	7	9 .	778	0	3	3	3.4	- 1	0	2	2	2	4	21	15.0
MISSOURI	01/02/21		31	6	18	.333	1	4	.250	6	7 .8	857	1	2	3	3.4	4	0	1	4	0	2	19	15.4
at Tennessee	01/06/21		28	7	11	.636	2	4	.500	3	3 1.0	000	0	4	4	3.5	1	0	3	4	0	0	19	15.7
GEORGIA	01/09/21		16	3	9	.333	3	4	.750	3	4 .7	750	0	0	0	3.2	- 1	0	0	2	0	0	12	15.4
at LSU	01/13/21		26	8	20	.400	3	10	.300	3	4 .7	750	3	2	5	3.3	3	0	- 1	2	0	3	22	15.9
at Alabama	01/16/21		18	2	7	.286	1	3	.333	0	2 .0	000	0	1	1	3.1	0	0	0	3	1	2	5	15.1
AUBURN	01/20/21	*	10	0	5	.000	0	2	.000	2	2 1.0	000	0	1	1	3.0	0	0	0	2	1	1	2	14.3
at Vanderbilt	01/23/21		22	2	10	.200	1	4	.250	0		000	0	5	5	3.1	2	0	2	1	0	0	5	13.7
Totals		1	353	72	184	.391	29	90	.322	46	60 .	767	9	41	50	3.1	30	1	31	34	8	19	219	13.7

JD NOTAE 2020-21 GAME STATS

TRIPLE-DOUB	<b>BI</b>		(1) eb-Asst
01/09/19 • at Kennesaw State		15-1	10-10
<b>DOUBLE-DOUB</b>	BL	ES	(5)
SOPHOMORE			(3)
01/05/19 • Lipscomb '	٨	12 pts	13 reb
01/09/19 • at Kennesaw State	۸*	15 pts	10 reb
01/30/19 • Stetson		16 pts	14 reb
^ - back-to-back games * - pa			ole double
FRESHMAN			(2)
11/26/17 • Gardner-Webb		17 pts	10 reb
12/09/17 • Florida National			10 reb

• Scored 1,000th Point vs UCA (12/20/20) • Led his team in Pts:35								
• Led his team in Rebs: 16								
• CAREER: Double-figure Pts:59								
20-pt gms: 18								
Gms with a 3PT FG:62								
Gms with 3+ 3PT FG:22								

	PE	RSONAL BESTS
POIN	TS	
Season:	22 (2x)	last at LSU (01/12/21)
Career:	40	vs Florida Memorial (11/21/18)
SEC:	21	at LSU (01/12/21)

F9 10	MUE	
Season:	8 (2x)	last at LSU (01/12/21)
Career:	16	vs Florida Memorial (11/21/18)
SEC:	8	at LSII (01/12/21)

Season:	20	last at LSU (01/12/21)
Career:	23	at NC State (12/22/17)
SEC:	20	at LSU (01/12/21)
3-P(	THIC	FG MADE

		last vs FGCU (03/01/19)
SEC:	3 (2x)	last at LSU (01/12/21)
3-PT	FG	ATTEMPTS

Season:         10 (2x)         last at LSU           Career:         14         vs FGCU (0           SEC:         10         at LSU (01/	(01/12/21) <b>13/01/19)</b> (12/21)

	MUE	
Season:	7 (2x)	last at Auburn (12/30/20)
Career:	7 (2x)	last at Auburn (12/30/20)
SEC:	7	at Auburn (12/30/20)

FT A	ITEN	IPTED
Season:	9	at Auburn (12/30/20)
Career:	9 (2x)	last at Auburn (12/30/20)
SFC:	9	at Auburn (12/30/20)

REB	DU	NDS
Season:	6	vs North Texas (11/28/20)
Career:	14	vs Stetson (01/30/19)
SEC:	5	at Vanderbilt (01/23/21)

ASSISTS	
Season: 7	vs Mississippi Valley State (11/25/20 at Kennesaw State (01/09/19)
Career: 10	at Kennesaw State (01/09/19)

Career:	10	at Kennesaw State (UI/U9/19)
SEC:	3	vs Missouri (01/02/21)
STE/	ALS	
Season:	4	at Auburn (12/30/20)
ocuson.		at nabarii (ilijoojilo)

BLO	CKED	SHOTS
SEC:	4	at Auburn (12/30/20)
Career:	5 (2x)	at FGCU (02/02/19)
SedSoll.	4	dl AUDUIII (IZ/3V/ZV)

Season: Career: SFC:	3 3 (4x)	vs Oral Roberts (12/20/20) last vs Oral Roberts (12/20/20) at Auburn (12/30/20)
020.	ITFS	at Auburn (12/30/20)

Season:	31:23	vs Missouri (01/02/21)
	46	vs Gardner-Webb (11/26/17)
SEC:	31:23	vs Missouri (01/02/21)

									JD N	OTAE	CARE	er st	ATIST	ICS											
Year	GP	GS	Min	Avg	FG	FGA	Pct	3FG	3FGA	Pct	FT	FTA	Pct	Off	Def	Tot	Avg	PF F	0	Ast	TO	Blk	Stl	Pts	Avg
2017-18	(JACK) 28	28	879	31.4	159	388	.410	49	121	.405	65	93	.699	28	103	131	4.7	60	2	54	72	14	49	432	15.4
2018-19	(JACK) 32	23	932	29.1	177	415	.427	62	194	.320	81	111	.730	29	168	197	6.2	76	4	109	106	14	52	497	15.5
2019-20	- REDSHI	RTED A	T ARK (TR	ANSFER)																					
2020-21	(ARK) 16	1	353	22.1	72	184	.391	29	90	.322	46	60	.767	9	41	50	3.1	30	1	31	34	8	19	219	13.7
TOTAL	76	52	2164	28.5	408	987	.413	140	405	.346	192	264	.727	66	312	378	5.0	166	7	194	212	36	120	1148	15.1

VANCE JACKSON Gr.Sr. | F | 6-9 | 238

• Born Aug. 20, 1997 in Pasadena, Calif.

Parents: Desiree Temple and Vance Jackson Sr.

- Graduated from New Mexico Spring of 2020, B.A. in interpersonal communication
- Pursuing his master's in adult and lifelong learning at the University of Arkansas.
- If he could have played with any former Razorback, it would have been Joe Johnson.

Rated the 8th-best Grad Transfer in the Nation by CBSSports.com — 18th-best by Stadium.com — 32nd-best by ESPN.com Played his freshman season at UConn — on AAC All-Rookie Team — before transferring to New Mexico ... Scored 990 points in his first three collegiate seasons (92 games with 65 starts)

@ygvance

For his career has scored 1,075 points and grabbed 543 rebounds.

Pasadena, Calif. | New Mexico

• Eclipsed 1,000 career points and 500 career rebounds, getting 15 and seven respectively, in season-opening win vs Mississippi Valley ... Made four treys during a 28-0 run in the first half ... Finished 4-of-6 from 3PT.

· After back-to-back games with no points, scored 10 in the win versus Lipscomb, making a pair of 3-pointers.

- Played 22 minutes versus Abilene Christian (22; high of 23 vs Lipscomb) .. Had two assists and his first two blocked shots of the season.
- · Had a breakout game at Tennessee ... Played a season-high 33 minutes ... Scored 14 points (2nd-best of the season) with a season-best nine rebounds (all defensive) ... Made 3-of-6 from 3-point range and added nine rebounds.
- Followed that by scoring 15 points —making 4-of-5 from 3-point range in the win over Georgia.
- Entered the Alabama game with three steals in 13 games but had three alone versus the Crimson Tide.
- Only played 4:44 in the home win vs Auburn, but sank a key 3-pointer late in the first half to start Arkansas' comeback from 19 points down.
- Was effective in his 17 minutes at Vanderbilt, going 2-of-2 from the field (both 3's) and grabbing three rebounds.

Opponent	Date	GS	Min	FG	FGA	Pct	3FG	3A	Pct	FT	FTA	Pct	0	D	Tot	Avg	PF	F0	A	T0	Blk	Stl	Pts	Avg
MISSISSIPPI VALLEY	11/25/20	*	15	5	9	.556	4	6	.667	1	1	1.000	2	5	7	7.0	0	0	0	1	0	0	15	15.0
NORTH TEXAS	11/28/20		9	0	2	.000	0	2	.000	0	0	.000	0	0	0	3.5	0	0	0	0	0	0	0	7.5
UT ARLINGTON	12/02/20		20	0	5	.000	0	3	.000	0	0	.000	1	4	5	4.0	0	0	1	3	0	0	0	5.0
LIPSCOMB	12/05/20		23	3	9	.333	2	7	.286	2	2	1.000	0	3	3	3.8	0	0	1	1	0	0	10	6.3
SOUTHERN U.	12/09/20		14	1	4	.250	1	4	.250	0	0	.000	2	0	2	3.4	2	0	2	1_	0	0	3	5.6
CENTRAL ARKANSAS	12/12/20		13	3	4	.750	0	0	.000	0	0	.000	0	0	0	2.8	3	0	1	0	0	1	6	5.7
ORAL ROBERTS	12/20/20		10	- 1	3	.333	1	3	.333	2	4	.500	1	3	4	3.0	1	0	2	0	0	1	5	5.6
ABILENE CHRISTIAN	12/22/20		22	2	5	.400	1	4	.250	0	0	.000	0	3	3	3.0	1	0	2	0	2	0	5	5.5
at Auburn	12/30/20		12	0	2	.000	0	2	.000	0	0	.000	0	2	2	2.9	1	0	1	0	0	0	0	4.9
MISSOURI	01/02/21		1	0	0	.000	0	0	.000	0	0	.000	0	0	0	2.6	0	0	0	0	0	0	0	4.4
at Tennessee	01/06/21		33	5	10	.500	3	6	.500	1	2	.500	0	9	9	3.2	2	0	1	0	0	0	14	5.3
GEORGIA	01/09/21	*	25	5	10	.500	4	5	.800	1	2	.500	0	2	2	3.1	3	0	2	2	0	0	15	6.1
at LSU	01/13/21	*	22	1	8	.125	0	4	.000	0	0	.000	3	4	7	3.4	1	0	1	1	0	1	2	5.8
at Alabama	01/16/21		14	0	4	.000	0	2	.000	1	2	.500	0	2	2	3.3	0	0	0	1	0	3	1	5.4
AUBURN	01/20/21		5	1	2	.500	1	2	.500	0	0	.000	0	0	0	3.1	0	0	1	0	0	0	3	5.3
at Vanderbilt	01/23/21		17	2	2 1	.000	2	2	1.000	0	1	.000	1	2	3	3.1	1	0	1	1	0	1	6	5.3
Totals		3	255	29	79	.367	19	52	.365	8	14	.571	10	39	49	3.1	15	0	16	11	2	7	85	5.3

**VANCE JACKSON 2020-21 GAME STATS** 

#### **DOUBLE-DOUBLES (8)** SOPHOMORE (5) 11/13/18 • IONA 18 pts 12 reb 18 pts 10 reb 01/05/19 • NEVADA 01/12/19 • at Colorado State 18 pts 12 reb 01/19/19 • WYOMING 13 pts 10 reb 03/09/19 • at Wyoming 13 pts 11 reb JUNIOR (3) 01/01/20 • at San Jose State % 25 pts 13 reb 01/07/20 • FRESNO STATE % 29 pts 13 reb 03/04/20 • vs San Jose State 26 pts 12 reb % - consecutive games

<ul> <li>Scored 1,000th Pt and Grabbed 500th Reb vs Miss Valley State (12/25/20)</li> </ul>							
• Led his team in Pts:							
• Led his team in Rebs:3							
<ul> <li>CAREER: Double-figure Pts:54</li> </ul>							
20-pt gms:8							
Gms with 3+ 3PT FG:28							
Double-figure Rebs:5							

# PERSONAL BESTS

POIN	TS	
Season:	15 (2x)	last vs Georgia (01/09/21)
Career:	30	vs Fresno State (02/02/19)
SEC:	15	vs Georgia (01/09/21)

#### **FG MADE**

Season: 6 vs Georgia (01/09/21)
Career: 9 (3x) last vs San Jose St (03/04/20) 6 vs Georgia (01/09/21)

## **FG ATTEMPTED**

Season: 10 (2x) last vs Georgia (01/09/21)
Career: 16 (2x) last vs San Jose St (03/04/20) 10 (2x) last vs Georgia (01/09/21)

### **3-POINT FG MADE**

Season:	4 (2x)	vs Georgia (01/09/21)
Career:	6 (2x)	last vs Wyoming (02/08/20)
CEU.	4	vs Georgia (01/09/21)

# 3-PT FG ATTEMPTS

ocasuli.	U (LA)	at iciliic33cc (01/00/L1)
Career:	11 (2x)	last at Air Force (02/26/20)
ouicci.	11 ( - / /	
SEC:	6	at Tennessee (01/06/21)
ULU.	•	

## **FT MADE**

Season:	2 (2x)	last vs Oral Roberts (12/20/20)
Career:	10	vs Fresno State (02/02/19)
SEC:	1 (2x)	last vs Georgia (01/09/21)

# FT ATTEMPTED

Season:	4	vs urai koderts (12/20/20)
Career:	11	vs Fresno State (02/02/19)
SEC:	2 (2x)	last vs Georgia (01/09/21)

### **REBOUNDS**

Season: 9 at Tennessee (01/06/21)
Career: 13 (2x) vs Fresno State (01/07/20) at Tennessee (01/06/21)

### ASSISTS

last vs Georgia (01/09/21) vs Nevada (01/05/19) Career: 7 SEC: vs Georgia (01/09/21)

### **STEALS**

at Alabama (01/16/21) vs Wyoming (03/13/19) at Alabama (01/16/21) Season Career: 4

### BLOCKED SHOTS

Season: 2 vs Abilene Christian (12/22/20)
Career: 2 (3x) last vs Abilene Christian (12/20/20)

### **MINUTES**

Season:	33:25	at lennessee (UI/U6/ZI)
Career:	37:30	vs Utah State (03/05/20)
SEC:	33:25	at Tennessee (01/06/21)

								VANC	E JA	CKSOI	I JR.	CARE	ER ST/	ATIST	ics										
Year	GP	GS	Min	Avg	FG	FGA	Pct	3FG	3FGA	Pct	FT	FTA	Pct	Off	Def	Tot	Avg	PF F	<b>O</b>	Ast	TO	Blk	Stl	Pts	Avg
2016-17 <sub>(UC</sub>	onn) 32	21	835	26.1	79	193	.409	50	126	.397	50	74	.676	22	101	123	3.8	74	2	44	42	5	10	258	8.1
2017-18 -	REDSHIR	TED																							
2018-19 (U	<b>NM</b> ) 32	16	887	27.8	137	338	.405	57	172	.331	89	137	.650	42	182	224	7.0	60	1	85	80	4	35	420	13.1
2019-20 (UI	<b>NM)</b> 28	28	756	27.1	101	224	.414	50	146	.342	60	84	.714	34	113	147	5.3	51	0	36	59	9	28	312	11.1
2020-21 (AI	rk) 16	3	255	15.9	29	79	.367	19	52	.365	8	14	.571	10	39	49	3.1	15	0	16	11	2	7	85	5.3
TOTAL	108	68	2733	25.3	346	834	.415	176	496	.355	207	309	.670	108	435	543	5.0	200	3	181	192	20	80	1075	10.0

Date 11/25/20

11/28/20

12/05/20 12/09/20

12/12/20

12/20/20 12/22/20

12/30/20 01/02/21

01/06/2

01/09/21 01/13/21

01/16/21

01/20/21 01/23/21

Opponent MISSISSIPPI VALLEY

CENTRAL ARKANSAS

ORAL ROBERTS
ABILENE CHRISTIAN

NORTH TEXAS

UT ARLINGTON

LIPSCOMB SOUTHERN U.

at Auburn

GFORGIA

AUBURN

at Vanderbilt **Totals** 

at LSU at Alabama

MISSOURI at Tennessee Min 19 36

30

35 37 18

23

FGA

10 .800

15

Pct | 3FG

.500 .571

.583

.462 .455

.533 .100 .000

.375 .500

.125







@desisills3

@desisills3

• Born Dec. 29, 1998 in Jonesboro

• Parents: Desi and Shawna Sills

Only Hog to play all 82 UA games over the last 2-plus years

• "I have to be honest, I have to thank the guarantine because I fell out of love, the enjoyment of the game. I fell back in love with the game, the process and the grind."

# MADE THE DEPARTMENT'S HONOR ROLL (GPA BETWEEN 3.0-3.49) FOR FALL 2020

Voted Preseason All-SEC second team by the league's coaches

- Leads the team in steals (24) ... 12th in the SEC in steals per game (1.5)
- Leads the team in deflections with 80 including 10 each versus Texas-Arlington and Central Arkansas and nine each versus Mississippi Valley State and at Auburn.
  - In two wins against Auburn this year had career-high 23 pts on the road and 22 pts at home.

### 2020-21 HIGHLIGHTS:

- Scored 19 in the season opener, tying career high for FG made, going 8-of-10 from the field (2-of-3 3PT) ... Scored 12 in the second half, including seven to start the period as Arkansas out-scored MVSU 16-0 over the first 2:56 minutes.
- Had 14 versus North Texas, going 5-of-8 at the free throw line.
- Tied a career high with four steals versus UT Arlington.
- · Had his best career assist-to-turnover game versus Southern with five helpers and zero turnovers ... Added 11 points (3-of-5 from 3-point range).
- Posted his first career Double-Double versus Oral Roberts with 16 points and a career-high 10 rebounds ... Added two assists, a steal and a blocked shot ... Led the team in Plus/Minus (+18).
- · Had 18 versus Abilene Christian, including 16 in the first half as Arkansas raced out to a 22-point lead in the period ... Added two assists and two steals.
- Scored a career-high 23 points at Aubum, making 4-of-5 from 3-point range ... Also led th team (tied) with six rebounds, including four on offense.
- Broke a mini slump by scoring 14 at LSU, including 12 in the second half to help Arkansas outscore the Tigers in the period.
- · Led Arkansas to win vs Auburn (1/20) ... Scored 22 points (2nd-best career effort) including 14 in the second half to help Arkansas erase a 12-ponit halftime deficit ... Made and attempted career-highs for free throws (8-of-10) and was 7-of-12 from the field (seven FG made was 2nd-best career effort).

**DESI SILLS 2020-21 GAME STATS** 

Pct

.667 .333

.500 .600

.333

.250 .333 .571

.000

.000

.500

.400 .000

.000

Pct

.500 .000

.667

.857

.500 .667 .000

1 1.000 4 1.000 1 1.000

10

3.0

4.1

4.0

0 0

0

0

0 3 2

2 0

1 1.000



<b>DOUBLE-DOUB</b>	<b>LES (1</b> )	)
JUNIOR		(1)
12/201/20 • ORAL ROBERTS	16 pts	10 reb

rbacks in Pts:	4
uble-figure Pts:	30
-pt gmś:	5
ıs with a 3PT FG:	45
ıs with 3+ 3PT FG:	13
ıs with 5+ Assists:	
ıs with Double-Digit F	lebs1
	ıs with 3+ 3PT FG:

**PERSONAL BESTS** 

		Season:	23	at Auburn (12/30/20)
		Career:	23	at Auburn (12/30/20)
		SEC:	23	at Auburn (12/30/20)
		FG M	IADE	
		Season:	8 (2x)	at Auburn (12/30/20)
		Career:	8 (3x)	last at Auburn (12/30/20)
		SEC:	8 (2x)	last at Auburn (12/30/20)
		FG A	TTEN	1PTED
		Season:	15	at Auburn (12/30/20)
		Career:	15 (3x)	last at Auburn (12/30/20)
Pts	Avg	SEC:	15	at Auburn (12/30/20)
19	19.0	3-P0	INT	FG MADE
14	16.5	Season:	4	at Auburn (12/30/20)
3	12.0	Career:	5	vs Vanderbilt (03/11/20)
6	10.5	SEC:	4 (3x)	last at Auburn (12/30/20)
11	10.6	3-PT		ATTEMPTS
17	11.7	Season:	7	at Auburn (12/30/20)
16	12.3	Career:	8 (2x)	last at Tennessee (02/11/20)
18	13.0	SEC:	8	at Tennessee (02/11/20)
23	14.1	FT M	ADE	
6	13.3	Season:	8	vs Auburn (01/20/21)
0	12.1	Career:	8	vs Auburn (01/20/21)
8	11.8	SEC:	8	vs Auburn (01/20/21)
14	11.9	FT A	TTEN	IPTED
3	11.3	Season:	10	vs Auburn (01/20/21)
22	12.0	Career:	10	vs Auburn (01/20/21)
7	11.7	SEC:	10	vs Auburn (01/20/21)
187	11.7		DUND	
		Season:	10	vs Oral Roberts (12/20/20)
		Career:	10	vs Oral Roberts (12/20/20))
		SEC:	7	vs Vanderbilt (01/15/20)
		ASSI	STS	
		Season:	5	Southern (12/09/20)

vs FIU (12/01/18) vs LSU (01/12/19) Career: 6

STEALS

vs UT Arlington (12/02/20) last vs UT Arlington (12/02/20) vs Auburn (02/04/20) Season: Career: 4 (2x) SEC: 4

**BLOCKED SHOTS** 

last at Auburn (12/30/20) last at Auburn (12/30/20) at Auburn (12/30/20) Season: 1 (4x)

Career: 1 (8x)

**MINUTES** 

SedSoll.	31.20	VS MISSOUTT (UT/UZ/ZT)
Career:	40:50	vs Auburn (02/04/20)
SEC:	40:50	vs Auburn (02/04/20)

									DESI	SILLS	CARE	ER ST	<b>TATIST</b>	'ICS											
Year	GP	GS	Min	Avg	FG	FGA	Pct	3FG	3FGA	Pct	FT	FTA	Pct	Off	Def	Tot	Avg	PF F	)   <i>F</i>	\st	TO	Blk	Stl	Pts	Avg
2018-19	34	8	576	16.9	55	125	.440	29	63	.460	40	57	.702	12	31	43	1.3	68	2	58	53	0	21	179	5.3
2019-20	32	24	997	31.2	117	275	.425	47	143	.329	59	91	.648	20	75	95	3.0	96	4	39	44	5	30	340	10.6
2020-21	16	13	431	26.9	64	138	.464	18	54	.333	41	58	.707	16	44	60	3.8	35	ו	33	21	4	24	187	11.7
TOTAL	82	45	2004	24.4	236	538	.439	94	260	.362	140	206	.680	48	150	198	2.4	199	3 1	30	118	9	75	706	8.6



1

RAZORBACKS

# **Effort. Energy. Enthusiasm.**

**DAVONTE** "DEVO"



• Born Sept. 24, 2001 in Jacksonville

• Mother: Terrie Davis / Grandmother Yvette Davis

Consensus 4-star ... 2020 ADG Player of the Year ... 4x first team All-State

@MrDevoBuckets • Wants to open a zoo to educate people about animals ... biggest hobby is fishing.

• His dream team: LeBron James, Paul George, Kevin Garnett and Giannis Antetokounmpo

Jacksonville. Ark. | Jacksonville HS 🏻 🔀 @devofor3

MADE THE DEPARTMENT'S HONOR ROLL (GPA BETWEEN 3.0-3.49) FOR FALL 2020

· Won the dunk contest during the team's Red-White game

· High energy guy ... Praised for his ability to get loose balls and offensive rebound ... Has a knack for scoring in the lane and off the bounce.

· After a strong performance at Auburn (combined with the injury to Justin Smith), earned his first career start versus Missouri ... Also started versus Georgia.

· Led the team with 10 deflections at Auburn, nine versus Missouri and nine at LSU ... Added 10 vs Georgia.

#### 2020-21 HIGHLIGHTS

· Scored five points with three rebounds and two assists in his collegiate debut vs Mississippi Valley State. • Added four points and three boards versus Lipscomb.

· Led the team with 14 points versus Southern, adding seven rebounds in 16:20 minutes played ... Made his first career triple and was 3-of-3 at the free throw line.

Sparked Arkansas with his play off the bench versus Oral Roberts ... 1 of 4 players with a Plus-Minus in double figures (+10). Saw playing time increase at Auburn due to Justin Smith injury ... Made four "game-winning" plays during a decisive 10-0 run to help secure win: PLAY 1: With Arkansas up two, 76-74, tipped a loose rebound to Connor Vanover that led to two free throws by Moses Moody ... PLAY 2: With Arkansas up four, 78-74, got the offensive rebound off Desi Sills FT miss that led to a JD Notae layup ... PLAY 3: With Arkansas now up six, 80-74, made a steal in what ESPN analyst Jimmy Dykes called "the best defensive play of the year." The steal led to a fastbreak and two made free throws by Connor Vanover ... PLAY

4: With Arkansas now up eight, 82-74, sank a jumper from the left elbow as the shot clock was winding down to cap the 10-0 run.

• In his first career start (vs Missouri Jan. 2), had four rebounds and a career-high three steals.

• Was impressive on both ends of the floor in the win over Georgia ... Scored a season-high 20 points with seven rebounds, six assists and two steals ... Also did a good job quarding UGA point guard Sahvir Wheeler ... Had 10 deflections and tied Moses Moody with a Plus-Minus of +33 for the game.

• Scored 10 points — all in the second half — in the win over Auburn (1/20) to help Arkansas erase a 12-point halftime deficit.

Led the Razorbacks in Pts:1     Led the Razorbacks in Rebs:
• CAREER: Double-figure Pts:
Gms with a 3PT FG:2 Gms with 3+ 3PT FG:
Gms with 5+ Rebs:2

Opponent	Date	GS	Min	FG	FGA	Pct	3FG	3A	Pct	FT	FTA	Pct	0	D	Tot	Avq	PF	F0	A	T0	Blk	StI	Pts	Avg
MISSISSIPPI VALLEY	11/25/20		12	2	5.	400	0	1	.000	1	1	1.000	1	2	3	3.Ó	1	0	2	1	0	0	5	5.0
NORTH TEXAS	1/28/20		DNP																					
UT ARLINGTON	12/02/20		DNP																					
LIPSCOMB	12/05/20		15	2	2 1.	.000	0	0	.000	0	0	.000	2	1	3	3.0	2	0	1	- 1	0	1	4	4.5
SOUTHERN U.	12/09/20		16	5	8.	.625	1	1	1.000	3	3	1.000	3	4	7	4.3	1	0	2	1	0	0	14	7.7
CENTRAL ARKANSAS	12/12/20		7	0	1.	.000	0	0	.000	0	0	.000	0	1	1	3.5	0	0	0	0	0	0	0	5.8
ORAL ROBERTS	12/20/20		9	0	1.	.000	0	0	.000	0	0	.000	0	1	1	3.0	3	0	2	1	0	1	0	4.6
ABILENE CHRISTIAN	12/22/20		5	0	1.	.000	0	0	.000	0	0	.000	0	1	- 1	2.7	2	0	0	- 1	0	1	0	3.8
at Auburn	12/30/20		13	2	3.	.667	0	0	.000	0	0	.000	1	0	1	2.4	0	0	1	0	0	2	4	3.9
MISSOURI	01/02/21	*	20	2	6.	.333	0	0	.000	0	2	.000	3	1	4	2.6	4	0	0	1	0	3	4	3.9
at Tennessee	01/06/21		5	1	2.	500	0	0	.000	0	0	.000	0	0	0	2.3	1	0	0	1	0	1	2	3.7
GEORGIA	01/09/21	*	37	9	14 .	.643	1	2	.500	1	1	1.000	1	6	7	2.8	4	0	6	3	0	2	20	5.3
at LSU	01/13/21	*	27	1	- 11 .	.091	0	- 1	.000	2	3	.667	1	2	3	2.8	1	0	2	2	1	2	4	5.2
at Alabama	01/16/21		28	1	3.	.333	0	0	.000	3	4	.750	1	5	6	3.1	3	0	1	0	0	0	5	5.2
AUBURN	01/20/21		20	5	9.	.556	0	0	.000	0	0	.000	2	2	4	3.2	4	0	2	3	0	0	10	5.5
at Vanderbilt	01/23/21		13	3	3 1.	000	0	0	.000	0	1	.000	0	2	2	3.1	2	0	1	2	1	1	6	5.6
Totals		3	227	33	69 .	478	2	5	.400	10	15	.667	15	28	43	3.1	28	0	20	17	2	14	78	5.6

**DAVONTE DAVIS 2020-21 GAME STATS** 

	PE	RSONAL BESTS
POIN	ŢS	0 : (01/00/01)
Season: <b>SEC:</b>	20 <b>20</b>	vs Georgia (01/09/21) vs Georgia (01/09/21)
	ADE	
Season:	9	vs Georgia (01/09/21)
SEC:	9	vs Georgia (01/09/21)
FG A Season:	TTEI 14	<b>MPTED</b> vs Georgia (01/09/21)
SEC:	14	vs Georgia (01/09/21)
3-P0		FG MADE
Season: <b>SEC:</b>	1 (2x)	vs Georgia (01/09/21) vs Georgia (01/09/21)
эгь. <b>З-РТ</b>	•	ATTEMPTS
Season:	2	vs Georgia (01/09/21)
SEC:	2	vs Georgia (01/09/21)
FT M		1 1 1 1 1 1 1 1 1 1 1 1 1 1 1 1 1 1 1 1
Season: <b>SEC:</b>	3 (2x)	last at Alabama (01/13/21) at Alabama (01/13/21)
FT A		APTED
Season:	4	at Alabama (01/16/21)
SEC:	4	at Alabama (01/16/21)
REBO		
Season: SEC:	7 (2x) <b>7</b>	last vs Georgia (01/09/21) vs Georgia (01/09/21)
ASSI	STS	
Season:	6	vs Georgia (01/09/21)
SEC:	6	vs Georgia (01/09/21)
STE <i>l</i> Season:	\LS	vs Missouri (01/02/21)
SEC:	3	vs Missouri (01/02/21)
BLO	KED	
Season:	1 (2x)	last at Vanderbilt (01/23/21)
SEC:	1 (2x)	last at Vanderbilt (01/23/21)
MINU Season:	JTES 36:26	vs Georgia (01/09/21)
	JU.40	V3 UCUIQIO (UI/U7/LI)

								DA	VONT	TE DAV	IS CA	REER	STATI	STIC	5									
Year																		PF FO						
2020-21	14	3	227	16.2	33	69	.478	2	5	.400	10	15	.667	15	28	43	3.1	28 0	20	17	2	14	78	5.6



G | Fr. | 6-6 | 205





. Born May 31, 2002 in Little Rock

Parents: Kareem and Rona Moody

Consensus 4-star ... MaxPreps HM All-American

Among incoming Frosh: Rated 37th by 247Sports, 42nd by ESPN and 53rd by Rivals

Serves on Arkansas Athletics' African American S-A Leadership Council and SAAC.

### MADE THE AD'S HONOR ROLL (GPA BETWEEN 3.5-3.99) FOR FALL 2020

# • Leads the team, ranks 7th in the SEC and 3rd among NCAA freshmen in scoring (17.3 ppg) •

- One of only six NCAA freshmen to average over 15.0 points and 5.0 rebounds per game this season Has consecutive free throws made streaks of 15, 13 and 12 consecutive this season Current streak: 6
- Ranks 23rd in the NCAA / 2nd in the SEC in FT Made (68) and 38th NCAA / 3rd SEC in FT Att (83) ... 4th in FT% (.819)
- Scored in double figures in 14 of 16 games (only had 6 pts at UT and 5 vs AUB)
- Led the team in scoring 6x, led the team in rebounding 5x and led the team in scoring & rebounding in the same game 3x.
- Named SEC Freshman of the Week and College Sports Madness SEC Player of the Week (Dec. 7).
- Leads the team in Plus-Minus at +200.

Little Rock, Ark. | Montverde (Fla.) Academy

#### 2020-21 HIGHLIGHTS

- Scored 19 in his collegiate debut making 9-of-10 from the free throw line ... Added three steals.
- Went 6-of-6 at the free throw line to score 11 points, adding three steals, versus North Texas.
- Named SEC Freshman of the Week / College Sports Madness SEC Player of the Week (Dec. 7) ... Averaged 21 points and 8.5 rebounds in wins over UT Arlington and Lipscomb ... Was 14-fof-20 from the field – including 4-of-6 from 3-point range – while going 10-of-13 at the free throw line ... Had game highs with 24 points and nine rebounds versus UTA to become the first Razorback freshman since Bobby Portis in 2014 to have at least 24 and nine in a game ... Followed that

with an 18-point, eight-rebound performance versus Lipscomb. Moody made 7-of-his-8 shots, including 2-of-3 from 3-point range.

- Stuffed the stat sheet versus Central Arkansas with 15 points, seven rebounds, three assists, two steals and a blocked shot.
- Led all scorers with 21 points in the Abilene Christian win.
- Tied for the team lead with six rebounds at Auburn ... Scored 16 points, including two early 3-pointers to set the tone in the win.
- Recorded his first career double-double versus Mizzou (1/2) with 18 points and season-high 10 rebounds ... Made a season-high four 3-pointers.
- · Bounced back from Tennessee game (six points) to score 25 points in the win over Georgia ... Had a team-best and season-best 11 deflections.
- · Had 18 points at LSU, including 13 in the second half to help Arkansas outscore the Tigers in the period ... Added six rebounds (four offensive).
- Led the team in both points season-high 28 and rebounds season's second-best nine at Alabama ... Scored 14 of Arkansas' first 15 points ... His 25 field goal attempts were the most by a Razorback since 2010 and ties for fourth-most by a Razorback in an SEC game.
- Only scored five points in the win over Auburn and was 0-of-4 from 3-point range ... However, all five came in the final nine minutes of the game ... With the game tied at 56, got an offensive rebound and put-back to give Arkansas a lead it would not relinquish ... With 4:01 left, threw down a dunk for a 5-point lead ... Inside five seconds left, grabbed a defensive rebound, was fouled and he made 1-of-2 at the line to provide the 75-73 final.
- Scored a game-high 26 points (13 in each half) at Vanderbilt with a team-best eight rebounds.

## MOODY IN THE SEC

2nd in FT Made (68) 2nd in Total Minutes (524:12) 3rd in Total Points (277)-3rd in Total FG Made (90) 3rd in Total FG Att (201) 3rd in FT Att (83)

4th in FT % (.819) 6th in Minutes/Gm (32:46) 6th in Total Reb. (95) 7th in Scoring (17.3) 8th in Total 3's Made (29) 9th in 3PT FG Att (80)

10th in Off Rebs (2.44) 10th in FG% (.448) 13th in 3's Made/GM (1.81) 14th in Double-Doubles (1) 15th in Rehs/Gm (5.9) 16th in Total Steals (18)

<b>TOP SCORING FROSH I</b>	N NCAA
1. Cameron Thomas - LSU	21.7 ppg
2. Cade Cunningham - Oklahoma S	it. 17.8 ppg
3. MOSES MOODY - ARKANSAS	17.3 ppg
4. Marcus Williams - Wyoming	16.9 ppg
5. Josh Christopher - Arizona St.	16.6 ppg

					TO S	E9 N	<u> </u>	1	<u>4040</u>	-41	UAII.	IE 3	11:1	2										
Opponent	Date	GS	Min	FG	FGA	Pct	3FG	3A	Pct	FT	FTA	Pct	0	D	Tot	Avg	PF	F0	A	T0	Blk	Stl	Pts	Avg
MISSISSIPPI VALLEY	11/25/20	*	24	3	12	.250	1	6	.167	9	10	.900	2	1	3	3.0	3	0	2	0	0	3	16	16.0
NORTH TEXAS	11/28/20	*	29	2	9	.222	1	4	.250	6	6 1	1.000	1	- 1	2	2.5	1	0	1	1	1	3	11	13.5
UT ARLINGTON	12/02/20	*	32	7	12	.583	2	3	.667	8	10	.800	3	6	9	4.7	3	0	1	2	0	0	24	17.0
LIPSCOMB	12/05/20	*	24	7	8	.875	2	3	.667	2	3	.667	3	5	8	5.5	2	0	3	1	0	1	18	17.3
SOUTHERN U.	12/09/20	*	26	5	10	.500	2	4	.500	0	0	.000	3	2	5	5.4	1	0	2	2	1	0	12	16.2
CENTRAL ARKANSAS	12/12/20	*	35	6	11	.545	3	7	.429	0	0	.000	0	7	7	5.7	1	0	3	1	-1	2	15	16.0
ORAL ROBERTS	12/20/20	*	28	7	12	.583	1	4	.250	3	6	.500	4	3	7	5.9	1	0	1	2	1	1	18	16.3
ABILENE CHRISTIAN	12/22/20	*	37	6	10	.600	3	5	.600	6	8	.750	3	1	4	5.6	1	0	2	0	2	0	21	16.9
at Auburn	12/30/20	*	39	4	11	.364	2	6	.333	6	6 1	1.000	2	4	6	5.7	2	0	1	2	0	2	16	16.8
MISSOURI	01/02/21	*	39	4	15	.267	4	8	.500	6	10	.600	4	6	10	6.1	4	0	1	1	1	2	18	16.9
at Tennessee	01/06/21	*	37	1	8	.125	1	4	.250	3	3 1	1.000	0	2	2	5.7	4	0	1	0	0	0	6	15.9
GEORGIA	01/09/21	*	38	9	15	.600	2	6	.333	5	5 1	1.000	2	2	4	5.6	2	0	2	1	0	1	25	16.7
at LSU	01/13/21	*	36	7	18	.389	1	5	.200	3	4	.750	5	- 1	6	5.6	4	0	2	3	0	2	18	16.8
at Alabama	01/16/21	*	35	10	25	.400	3	7	.429	5	5 1	1.000	3	6	9	5.9	2	0	1	2	0	0	28	17.6
AUBURN	01/20/21	*	32	2	9	.222	0	4	.000	1	2	.500	1	4	5	5.8	2	0	2	2	1	1	5	16.7
at Vanderbilt	01/23/21	*	35	10	16	.625	1	4	.250	5	5 1	1.000	3	5	8	5.9	2	0	2	2	1	0	26	17.3
Totals		16	526	90	201	.448	29	80	.363	68	83	.819	39	56	95	5.9	35	0	27	22	9	18	277	17.3

INCES MAARY 2020-21 GAME STAT

# **MOODY IN 2021 NBA MOCK DRAFTS**

PippenAintEasy.com (1/20) 7th pick (1st SEC Player) NBADraft.net (1/18) 8th pick (1st SEC Player) CBSSports.com (1/14) 8th pick (1st SEC Player) TankAThon.com 8th pick (1st SEC Player) USAToday.com (1/22) 8th pick (2nd SEC Player) NBADraftRoom.com (NA) 10th pick (1st SEC Player) NBCSports.com (1/5) 10th pick (2nd SEC Player) BleacherReport.com (12/24) 10th pick (2nd SEC Player) Stadium.com (1/4) 12th pick (2nd SEC Player) The Athletics.com (1/8) 13th pick (2nd SEC Player) Sl.com (1/20) 14th pick (1st SEC Player) 16h pick (4th SEC Player) Yahoo.com (1/11) ESPN.com (1/22) 19th pick (5th SEC Player)

# **DOUBLE-DOUBLES (1)**

01/03/21 • MISSOURI 18 pts 10 reb

• Led the R	azorbacks in Pts:	6
<ul> <li>Led the R</li> </ul>	azorbacks in Rebs:	5
<ul> <li>Led Razor</li> </ul>	rbacks in Pts & Rebs:	3
	Double-figure Pts:	
	Double-figure Rebs:	
	20-pt gms:	5
	Gms with a 3PT FG:	15
	Gms with 3+ 3PT FG:	4
	Gms with 3+ Steals:	
	Gms with 5+ Rebs:	

# "He Beat the Streets"

An except from an original poem by Moses Moody first performed for his senior speech at Montverde Academy Feb. 20, 2020.

When you see me, what's your first impression?

Are you willing to learn this lesson or are you distracted by my complexion?

An impoverished black male making his way out of the streets

Is the equivalent to a flower blooming through the concrete.

### Full video:

https://www.youtube.com/watch?v=oUSnmc7XhNM

#### **PERSONAL BESTS** POINTS at Alabama (01/16/21) at Alabama (01/16/21) Season: SEC: 28 **28 FG MADE**

Season: 10 (2x) last at Vanderbilt (01/23/21) SEC: 10 (2x) last at Vanderbilt (01/23/21) **FG ATTEMPTED** 

at Alabama (01/16/21) at Alabama (01/16/21) 25 **25 3-POINT FG MADE** 

vs Missouri (01/02/21) 3-PT FG ATTEMPTS Season: 8 vs Missouri (01/02 vs Missouri (01/02/21)

**FT MADE** 

Season: 9 vs Mississippi Valley State (11/25/20)
SEC: 6 (2x) last vs Missouri (01/02/21)

FT ATTEMPTED

Season: 10 (3x) last vs Missouri (01/02/21) SEC: 10 vs Missouri (01/02/21) REBOUNDS

Season: 10

vs Missouri (01/02/21) vs Missouri (01/02/21) SEC: 10 ASSISTS

Season: 3 (2x) SEC: 2 (3x) SEC:

last vs Central Arkansas (12/12/20) last at Vanderbilt (01/23/21)) **STEALS** 

eason: 3 (2x) last vs North Texas (11/28/20) EC: 2 (3x) last at LSU (01/13/21) SEC:

**BLOCKED SHOTS** 

vs Abilene Christian (12/20/20) last at Vanderbilt (01/23/21) 2 1 (3x)

vs Missouri (01/02/21) vs Missouri (01/02/21) 38:29 **38:29** 

								W.C	USES	MOOD	Y CA	REER	<u>STATIS</u>	STICS										
Year	GP	GS	Min	Avg	FG	FGA	Pct	3FG	3FGA	Pct	FT	FTA	Pct	Off	Def	Tot	Avg	PF FO	Ast	TO	Blk	Stl	Pts	Avg
2020-21	16	16	526	32.9	90	201	.448	29	80	.363	68	83	.819	39	56	95	5.9	35 0	27	22	9	18	277	17.3

@Jay\_MWilliams\_



• Born June 29, 2002 in Fort Smith

• Paents: Michael and Linda Williams

Consensus 4-star ... 2020 Gatorade Arkansas Player of the Year ... Top state prospect by 247

Among incoming Frosh: Rated 56th by Rivals, 85th by 24tSports and 91st by ESPN

• If he could play with any former Razorback it would be Patrick Beverley or Corliss Williamson

Fort Smith, Ark. | Northside HS @thejaylinwilliams\_

# MADE THE DEPARTMENT'S HONOR ROLL (GPA BETWEEN 3.0-3.49) FOR FALL 2020

Leads the team by taking 10 of the team's 28 charges this season, including two each versus UT Arlington, Georgia, LSU (1/13) and Auburn (1/20).

- Earned his first career start at Tennessee. Also started at Alabama
- On a per 40-minute basis, averages 11.7 rebounds, 9.0 points and 2.3 blocked shots.

#### 2020-21 HIGHLIGHTS

- Had a game-high 10 rebounds, including eight defensively ... Just missed a double-double, scoring nine points (2-5 FG • 2-4 3PT).
- · Scored six points with seven rebounds, including six on the defensive end, versus Lipscomb..
- Had two rebounds and an assist in 4:20 played at Auburn.
- Saw extended time versus Missouri and responded with eight points and two blocked shots.
- Earned his first career start at Tennessee ... Scored six points on 3-of-3 shooting
- Came off the bench versus Georgia ... Only scored two points but impacted the game in other areas ... Led the team with nine rebounds (four offensive), took two charges and had two assists with a steal and a blocked shot.
- Tied a season-high by pulling down 10 rebounds at LSU, scored seven points and added two steals ... Took two charges.
- Had a breakout game in the win over Auburn (1/20) ... Scored seven points (including a 3-pointer) with seven rebounds,

two assists, two blocked shots and a steal ... Played all 20 minutes of the second half in the come-from-behind win ... Grabbed an offensive rebound in midair and threw it down for his first career dunk to cap a 18-4 run and give Arkansas its first lead (47-45).

Opponent	Date	GS	Min	FG	FGA	Pct	3FG	3A	Pct	FT	FTA	Pct	0	D	Tot	Avg	PF	F0	A	T0	Blk	Stl	Pts	Avg
MISSISSIPPI VALLEY	11/25/20		20	3	5	.600	2	4	.500	1	1	1.000	2	8	10	10.0	0	0	1	1	0	0	9	9.0
NORTH TEXAS	1/28/20		DNP																					
UT ARLINGTON	12/02/20		12	0	0	.000	0	0	.000	0	0	.000	1	2	3	6.5	0	0	0	- 1	1	- 1	0	4.5
LIPSCOMB	12/05/20		18	2	5	.400	1	3	.333	1	1	1.000	1	6	7	6.7	4	0	1	2	0	0	6	5.0
SOUTHERN U.	12/09/20		13	0	1	.000	0	1	.000	0	2	.000	0	2	2	5.5	1	0	0	1	2	0	0	3.8
CENTRAL ARKANSAS	12/12/20		2	0	0	.000	0	0	.000	2	2	1.000	2	0	2	4.8	0	0	0	0	0	0	2	3.4
ORAL ROBERTS	12/20/20		DNP																					
ABILENE CHRISTIAN	12/22/20		4	0	0	.000	0	0	.000	0	0	.000	0	1	1	4.2	0	0	0	0	1	0	0	2.8
at Auburn	12/30/20		4	0	0	.000	0	0	.000	0	0	.000	1	1	2	3.9	2	0	1	0	0	0	0	2.4
MISSOURI	01/02/21		17	3	6	.500	1	4	.250	1	1	1.000	1	2	3	3.8	2	0	0	0	2	1	8	3.1
at Tennessee	01/06/21	*	14	3	3	1.000	0	0	.000	0	0	.000	0	2	2	3.6	2	0	0	4	1	0	6	3.4
GEORGIA	01/09/21		20	1	2	.500	0	0	.000	0	0	.000	4	5	9	4.1	3	0	2	3	1	1	2	3.3
at LSU	01/13/21		28	2	3	.667	0	0	.000	3	3	1.000	4	6	10	4.6	5	1	1	3	1	2	7	3.6
at Alabama	01/16/21	*	18	0	1	.000	0	0	.000	0	0	.000	0	2	2	4.4	1	0	1	0	1	1	0	3.3
AUBURN	01/20/21		29	3	4	.750	1	1	1.000	0	0	.000	2	5	7	4.6	3	0	2	1	2	1	7	3.6
at Vanderbilt	01/23/21		9	0	0	.000	0	0	.000	0	0	.000	0	1	1	4.4	0	0	1	1	0	1	0	3.4
Totals		2	208	17	30	.567	5	13	.385	8	10	.800	18	43	61	4.4	23	1	10	17	12	8	47	3.4

**JAYLIN WILLIAMS 2020-21 GAME STATS** 

	PE	RSONAL BESTS
POIN Season: SEC:	<b>TS</b> 9 8	vs Mississippi Valley State (11/25/20) vs Missouri (01/02/21)
FG M Season: SEC:	3 (4x) 3 (3x)	last vs Auburn (01/20/21) last vs Auburn (01/20/21)
FG A Season: SEC:	TTEN 6 6	NPTED vs Missouri (01/02/21) vs Missouri (01/02/21)
3-PO Season: SEC:	2 1 (2x)	FG MADE vs Mississippi Valley State (11/25/20) vs Auburn (01/20/21)
3-PT Season: SEC:	FG 4 (2x) 4	ATTEMPTS  ast vs Missouri (01/02/21)  vs Missouri (01/02/21)
FT M Season: SEC:	<b>ADE</b> 3 3	at LSU (01/13/21) at LSU (01/13/21)
FT A Season: SEC:	TTEN 3 3	IPTED at LSU (01/13/21) at LSU (01/13/21)
REBO Season: SEC:	10 (2x) 10	last at LSU (01/13/21) at LSU (01/13/21)
ASSI Season: SEC:	<b>STS</b> 2 (2x) <b>2 (2x)</b>	vs Auburn (01/20/21) <b>vs Auburn (01/20/21)</b>
STE <i>l</i> Season: SEC:	LS 2 2	at LSU (01/13/21) <b>at LSU (01/13/21)</b>
BLOC Season: SEC:	2 (2x) 2	SHOTS last vs Missouri (01/02/21) vs Missouri (01/02/21)
MINU Season: SEC:	28:26 <b>28:26</b>	vs Auburn (01/20/21) <b>vs Auburn (01/20/21)</b>
ULU.	LU.LU	13 AUDUIN (OI) LOJ LI)

								JAY	LIN V	VILLIA	MS C	AREE	R STAT	ISTIC	S									
Year																		PF FO						
2020-21	14	2	208	14.9	17	30	.567	5	13	.385	8	10	.800	18	43	61	4.4	23 1	10	17	12	8	47	3.4











- Born June 18, 1998 in Toledo, Ohio
- Parents: Jermaine and Jenice Tate
- Graduated from Northern Kentucky Spring of 2020 B.A. in organizational leadership
- Pursuing his master's in adult and lifelong learning at the University of Arkansas
- If he could play with any former Razorback it would be Patrick Beverley.

# Rated the 5th-best Graduate Transfer in the Nation by NBCSports.com — 8th-best by 247Sports.com.

Scored 950 points at NKU and finished in the NKU top 20 for career assists (285), steals (129) and blocked shots (53) ... Horizon League Defensive Player of the Year (2020) — 3x Horizon League All-Defensive Team (2018, 2019, 2020) — All-Horizon League Third Team (2020) — Horizon League Tournament MVP (2020) — 2x Horizon League All-Tournament Team (2019, 2020) — Horizon League All-Freshman Team (2018).

· Praised by Coach Musselman for his leadership on the floor and in huddles ... Usually assigned to defend the opponent's best offensive player.

Second on the team by taking five charges this season.

Ranks 3rd in the SEC in assists (4.7) and 3rd in assist-turnover ratio (1.67)

In SEC games only, ranks 5th in FG% (.562)

• Has 1,000-plus career points — 400-plus career rebounds — 300-plus career assists

• Has two double-doubles this year (UCA and UGA) ... He had a combined 21 assists with one turnover in the two games. • Has made more 3's this year (16) than he did all of last season (8 • only made 39 in his career prior to this season).

• In addition to strong offensive efforts, had 18 deflections in back-to-back wins over Auburn (9) and at Vanderbilt (9).

#### 2020-21 HIGHLIGHTS:

- Only played 17 minutes in the opener, but had 12 points, six assists, five rebounds and a steal.
- · Scored just two points versus North Texas, but was praised by Coach Muss for his play in the win ... Namely, shutdown reigning C-USA Player of the Year Javiion Hamlet to just 1-of-4 shooting from the field (0-0 from 3-point range) in 30 minutes.
- Stuffed the stat sheet versus UTA with 14 points, six rebounds, four assists, a steal and a blocked shot ... Also had the team's best plus/minus at +17.
- Tallied his third career double-double first in points and assist versus Central Arkansas with 17 points and a career-high 11 assists .. Had zero
- Only played 27 minutes versus Abilene Christian, missing the final 10 minutes due to an ankle injury ... Had seven rebounds and five assists before exiting.
- · Scored 12 at Auburn (5-of-8 FG) with three rebounds and four assists.
- Had 15 points (7-of-11 shooting), six assists and five rebounds at Tennessee
- For the second-straight game, had 15 points but added 10 assists versus Georgia for his second double-double of the year ... Only committed one turnover in his 35 minutes played with two steals and four rebounds.
- Kept Arkansas in the game vs Auburn (1/20) by scoring 10 of his 14 points in the first half, including a 3-pointer to trim a 16-point deficit with 2:06 left (Arkansas would trail by 12 at the break and won the game) ... Added five assists and a season-high four steals.
- · Had his best game as a Razorback (and second-best career game overall) ... Scored a season-high 25 points (9-of-15 FG and 3-of-5 3PT) with eight assists, one turnover, five rebounds and tied season-high with four steals.

					JA	(EN	TAT	E 2	020-	21 G	AME	ST	ATS											
Opponent	Date	GS	Min	FG	FGA	Pct	3FG	3A	Pct	FT	FTA	Pct	0	D	Tot	Avg	PF	F0	A	T0	Blk	Stl	Pts	Avg
MISSISSIPPI VALLEY	11/25/20	*	17	4	7	.571	2	3	.667	2	3	.667	1	4	5	5.0	3	0	6	2	0	1	12	12.0
NORTH TEXAS	11/28/20	*	26	1	5	.200	0	0	.000	0	0.	.000	2	2	4	4.5	4	0	2	3	0	1	2	7.0
UT ARLINGTON	12/02/20	*	33	6	12	.500	1	3	.333	1	1 1.	.000	3	3	6	5.0	2	0	4	1	1	1	14	9.3
LIPSCOMB	12/05/20	*	13	3	4	.750	0	0	.000	0	0.	.000	1	3	4	4.8	3	0	3	2	1	0	6	8.5
SOUTHERN U.	12/09/20	*	25	5	9	.556	1	4	.250	1	2.	.500	0	4	4	4.6	1	0	2	2	0	2	12	9.2
CENTRAL ARKANSAS	12/12/20	*	30	6	8	.750	3	5	.600	2	2 1.	.000	0	1	1	4.0	1	0	11	0	1	1	17	10.5
ORAL ROBERTS	12/20/20	*	39	4	10	.400	0	- 1	.000	0	0.	.000	3	3	6	4.3	4	0	4	5	0	1	8	10.1
ABILENE CHRISTIAN	12/22/20	*	26	3	8	.375	0	2	.000	2	4.	.500	5	2	7	4.6	2	0	5	4	0	1	8	9.9
at Auburn	12/30/20	*	29	5	8	.625	0	1	.000	2	2 1.	.000	0	3	3	4.4	4	0	4	2	0	2	12	10.1
MISSOURI	01/02/21	*	30	3	5	.600	1	3	.333	1	2.	.500	0	- 1	- 1	4.1	5	1	1	1	0	0	8	9.9
at Tennessee	01/06/21	*	30	7	11	.636	1	2	.500	0	1.	.000	0	5	5	4.2	4	0	6	6	0	1	15	10.4
GEORGIA	01/09/21	*	35	5	10	.500	1	2	.500	4	5.	.800	1	3	4	4.2	2	0	10	1	0	2	15	10.8
at LSU	01/13/21	*	21	2	5	.400	1	4	.250	1	2.	.500	0	1	- 1	3.9	2	0	1	4	0	0	6	10.4
at Alabama	01/16/21	*	29	4	9	.444	0	2	.000	2	2 1.	.000	0	4	4	3.9	3	0	3	6	0	1	10	10.4
AUBURN	01/20/21	*	34	6	10	.600	2	4	.500	0	1.	.000	1	3	4	3.9	5	1	5	5	1	4	14	10.6
at Vanderbilt	01/23/21	*	37	9	15	.600	3	5	.600	4		.571	2	3	5	4.0	2	0	8	1	1	4	25	11.5
Totals		16	454	73	136	.537	16	41	.390	22	34 .	.647	19	45	64	4.0	47	2	75	45	5	22	184	11.5

#### **DOUBLE-DOUBLES (4)** 01/26/19 • MILWAUKEE 13 pts 10 reb JUNIOR 01/31/20 • at Green Bay 17 pts 12 reb 12/20/20 • CENTRAL ARKANSAS 17 pts 11 ast 01/09/21 • GEORGIA 15 pts 10 ast

<ul> <li>Dished 300th career assist vs LIP (12/05/20)</li> <li>Scored 1,000th career point vs UCA (12/20)</li> <li>Grabbed 400th career rebound vs AUB (1/20)</li> </ul>
• Led his team in Pts:12
• Led his team in Rebs:6
• CAREER: Double-figure Pts:55
20-pt gms:6
Gms with 5+ Assists:26
Gms with 3+ Steals: 12

	PE	RSONAL BESTS
POIN	TS	
Season:	25	at Vanderhilt (01/23/21)
Career:	31	at Vanderbilt (01/23/21) vs IUPUI (02/14/20)
SEC:	25	at Vanderbilt (01/23/21)
FG M	ADE	
	APE	- L VI J L:IL (01/20/21)
Season:	9	at Vanderbilt (01/23/21)
Career:	11	at Green Bay (02/14/20)
SEC:	9	at Green Bay (02/14/20) at Vanderbilt (01/23/21)

FG A	TT	EMPTED
Season:	15	at Vanderbilt (01/23/21)
Career:	19	<b>at Green Bay (02/14/20)</b> at Vanderbilt (01/23/21)
SEC:	15	at Vanderbilf (01/23/21)
2-DT	· E4	2 MADE

Season:		last at Vanderbilt (01/23/21) at Green Bay (02/14/20) at Vanderbilt (01/23/21)
Career:	4	at Green Bay (02/14/20)
SEC:	3	at Vanderbilt (01/23/21)

3-PT	· FG /	
Season:	5 (2s)	last at Vanderbilt (01/23/21)
Career:	5 (3x)	last at Vanderbilt (01/23/21)
SEC:	5	at Vanderbilt (01/23/21)
FT M	ADE	

Career:	10	vs Green Bay (03/09/20) last at Vanderbilt (01/23/21)
SEC:	4 (2x)	last at Vanderbilt (01/23/21)
FT A	TTE	APTED

at Vanderbilt (01/23/2 Season: vs Green Bay (03/09/20) at Vanderbilt (01/23/21) Career: 15 SEC: 7

**REBOUNDS** vs Abilene Christian (12/22/20) at Green Bay (01/31/20) at Tennessee (01/06/21) Season: Career: 12

ASSISTS vs Central Arkansas (12/20/20) **vs Central Arkansas (12/20/20)** vs Georgia (01/09/21) Season: Career: 11 SEC: 10 **STEALS** 

vs Auburn (01/20/21) vs IUPUI (02/14/20) vs Auburn (01/20/21) Career: 6 **BLOCKED SHOTS** 
 Season:
 1 (5x)
 last at Vanderbilt (01/23/21)

 Career:
 3 (3x)
 last at Detroit Mercy (01/05/19)

 SEC:
 1 (2x)
 last at Vanderbilt (01/23/21)

**MINUTES** at Vanderbilt (01/23/21) at Vanderbilt (01/23/21) Season: 36:41 Career: 36:41 at Vanderbilt (01/23/21)

* - Granted	d medical red	dshirt in	2016-17 du	e to injury	•			•	JALEN	TATE	CAR	EER S	TATIST	ics											
Year	GP	GS	Min	Avg	FG	FGA	Pct	3FG	3FGA	Pct	FT	FTA	Pct	Off	Def	Tot	Avg	PF I	FO	Ast	TO	Blk	Stl	Pts	Avg
2016-17	(NKU) * 8	8	150	18.8	14	34	.418	1	10	.100	8	24	.333	4	12	16	2.0	24	1	13	10	2	7	37	4.6
2017-18	(NKU) 32	31	731	22.8	71	151	.470	6	28	.214	35	55	.634	9	63	72	2.3	102	3	65	37	19	44	183	5.7
2018-19	(NKU) 31	23	837	27.0	159	295	.539	24	59	.407	83	136	.610	30	106	136	4.4	92	1	128	76	21	37	425	13.7
2019-20	(NKU) 22	20	666	30.3	112	231	.485	8	44	.182	73	108	.676	34	84	118	5.4	66	1	79	60	11	41	305	13.9
2020-21	(ARK) 16	16	454	28.4	73	136	.537	16	41	.390	22	34	.647	19	45	64	4.0	47	2	75	45	5	22	184	11.5
TOTAL	109	98	2838	26.0	429	847	.506	55	182	.302	221	357	.619	96	310	406	3.7	331	8	360	228	58	151	1134	10.4



• Born Aug. 7, 2001 in Little Rock

• Parents: Kelvin and Rheagan Robinson

• Consensus 4-star ... 3x first team All-State (2x in Ark. and once in Va.)

• Among incoming Frosh: Rated 36th by 247Sports, 62nd by Rivals and 79th by ESPN

• If he could play with any former Razorback it would be Daniel Gafford

Fr. | G | 6-0 | 175 Little Rock, Ark. | Oak Hill Academy (%) @khal2n

MADE THE DEPARTMENT'S HONOR ROLL (GPA BETWEEN 3.0-3.49) FOR FALL 2020

Had surgery to repair a one fracture on his right foot on Jan. 10, 2021 ... Will be out for rest of the season (at least four months)

• Scored 15 in collegiate debut (5-8 FG • 3-5 3PT) with three assists, three rebounds and a steal.

• CAREER:	Double-figure Pts:1 20-pt gms:
	Gms with a 3PT FG:2 Gms with 3+ 3PT FG:1 Gms with 3+ Assists:1

			KH	ALE	N RO	BIN	SO	N 20	20-2	21 G	AME	ST	ATS	5								
Opponent	Date	GS Min	FG	FGA	Pct	3FG	3A	Pct	FT	FTA	Pct	0	D	Tot	Avg	PF FO	A	T0	Blk	Stl	Pts	Avg
MISSISSIPPI VALLEY	11/25/20	18	5	8	.625	3	5	.600	2	2	1.000	0	2	2	2.0	0 0	3	1	0	1	15	15.0
NORTH TEXAS	11/28/20	6	0	1	.000	0	1	.000	2	2	1.000	0	0	0	1.0	1 0	0	0	0	0	2	8.5
UT ARLINGTON	12/02/20	13	1	1	1.000	1	- 1	1.000	0	0	.000	0	0	0	0.7	5 1	1	0	0	0	3	6.7
LIPSCOMB	12/05/20	21	2	6	.333	1	3	.333	0	0	.000	0	2	2	1.0	3 0	4	0	0	1	5	6.3
SOUTHERN U.	12/09/20	14	0	4	.000	0	2	.000	1	2	.500	0	2	2	1.2	1 0	1	2	0	1	1	5.2
CENTRAL ARKANSAS	12/12/20	2	0	0	.000	0	0	.000	0	0	.000	0	0	0	1.0	0 0	0	1	0	0	0	4.3
ORAL ROBERTS	12/20/20	2	0	0	.000	0	0	.000	0	0	.000	0	1	1	1.0	2 0	0	0	1	0	0	3.7
ABILENE CHRISTIAN	12/22/20	7	1	1	1.000	0	0	.000	1	2	.500	0	- 1	- 1	1.0	0 0	1	1	0	0	3	3.6
at Auburn	12/30/20	2	0	0	.000	0	0	.000	0	0	.000	0	0	0	0.9	1 0	0	0	0	0	0	3.2
MISSOURI	01/02/21	2	0	0	.000	0	0	.000	0	0	.000	0	0	0	0.8	1 0	0	0	0	0	0	2.9
at Tennessee	01/06/21	5	0	0	.000	0	0	.000	0	0	.000	0	2	2	0.9	2 0	1	1	0	0	0	2.6
GEORGIA	01/09/21	DNP-Inj																				
at LSU	01/13/21	DNP-Inj																				
at Alabama	01/16/21	DNP-Inj																				
AUBURN	01/20/21	DNP-Inj																				
at Vanderbilt	01/23/21	DNP-INJ																				
Totals		0 92	9	21	.429	5	12	.417	6	8	.750	0	10	10	0.9	16 1	11	6	1	3	29	2.6

POIN Season: SEC:	15 •	vs Mississippi Valley State (11/25/20)
FG M Season: SEC:	5 -	vs Mississippi Valley State (11/25/20)
FG A Season: SEC:	TTEN 8 -	VS Mississippi Valley State (11/25/20)
3-PO Season: SEC:	3 -	FG MADE vs Mississippi Valley State (11/25/20)
<b>3-PT</b> Season: <b>SEC:</b>	FG / 5 -	ATTEMPTS vs Mississippi Valley State (11/25/20)
Season: SEC:	2 (2x)	last vs North Texas (11/28/20)
FT A' Season: SEC:	2 (3x) -	IPTED last vs Southern (12/098/20)
REBO Season: SEC:	SUND 3 2	vs Mississippi Valley State (11/25/20) at Tennessee (01/06/21)
ASSI Season: SEC:	<b>STS</b> 4 1	vs Lipscomb (12/05/20) at Tennessee (01/06/21)
STEA Season: SEC:	LS 1	vs Mississippi Valley State (11/25/20)
BLOC Season: SEC:	KED	SHOTS vs Oral Roberts (12/20/20)
MINU Season: SEC:	20:36 <b>4:52</b>	vs Mississippi Valley State (11/25/20) at Tennessee (01/06/21)

**PERSONAL BESTS** 

								KHA	LEN	ROBIN:	SON C	AREE	R STA	TISTI	CS									
Year																		PF FO						
2020-21	11	0	92	8.4	9	21	.429	5	12	.417	6	8	.750	0	10	10	0.9	16 1	11	6	1	3	29	2.6





**ABAYOMI** "BAYBE"

@abosticall R-Jr. | F | 6-9 | 230 Atlanta, Ga. | Stetson Univ. baybe\_iyiola

Had knee (right) surgery in the summer ... Began practicing with the team on Dec. 26.

Played two seasons at Stetson University, transferring to Arkansas for the 2019-20 season ... Originally from Nigeria but played all four years of high school at Greenforest Academy ... Led the Hatters in both scoring (10.8 avg.) and rebounding (7.6 avg.) in 2018-19 and was named to the 2018 ASUN All-Freshman team.

• Born:	lan	20	1000	in	Ihadan	Nigoria	
<ul><li>ROLU:</li></ul>	Jan.	ZU.	טעעו	ın	ipagan.	Mideria	

• Parents: Son of Lasisi and Alirat Iyiola

• Pronounced ah-BAH-yum-Mee EE-EE-oh-la ... Goes by Baybe (pronounced Bay-bey)

- In 2 yrs at Stetson, led the Hatters in scoring 10x and rebounding 38x
- Member of SAAC ... Had knee surgery in summer of 2020 and will be out until Jan. 2021

20-pt gms: ..... Double-figure Rebs: Games with 3+ Blks:.

DOUBLE-DOUBLE	S (12	<b>2)</b>
SOPHOMORE		(8)
11/11/18 • at Missouri State	14 pts	11 reb
11/23/18 • VMI ^	12 pts	13 reb
11/26/18 • at Bethune-Cookman ^	16 pts	10 reb
12/05/18 • Western Illinois	22 pts	11 reb
01/27/19 • Lipscomb	12 pts	10 reb
	15 pts	11 reb
	16 pts	12 reb
02/26/19 • at North Florida	16 pts	13 reb
^ - back-to-back games		
FRESHMAN		(4)
11/10/17 • Webber International	21 pts	13 reb
01/13/18 • USC Upstate	12 pts	11 reb
02/10/18 • at NJÍT	12 pts	11 reb
02/26/18 • at Lipscomb	18 pts	10 reb

			A	BAY	DMI	IYLO	LA	202	0-21	GA	ME	STA	TS										
Opponent	Date	GS Min	FG	FGA	Pct	3FG	3A	Pct	FT	FTA	Pct	0	D	Tot	Avg	PF	F0	A	T0	Blk	StI	Pts	Avg
MISSISSIPPI VALLEY	11/25/20	DNP-Inj																					
NORTH TEXAS	1/28/20	DNP-Inj																					
UT ARLINGTON	12/02/20	DNP-Inj																					
LIPSCOMB	12/05/20	DNP-Inj																					
SOUTHERN U.	12/09/20	DNP-Inj																					
CENTRAL ARKANSAS	12/12/20	DNP-Inj																					
ORAL ROBERTS	12/20/20	DNP-Inj																					
ABILENE CHRISTIAN	12/22/20	DNP-Inj																					
at Auburn	12/30/20	DNP-Inj																					
MISSOURI	01/02/21	DNP-Inj																					
at Tennessee	01/06/21	DNP-Inj																					
GEORGIA	01/09/21	DNP-Inj																					
at LSU	01/13/21	DNP-Inj																					
at Alabama	01/16/21	DNP-Inj																					
AUBURN	01/20/21	DNP-Inj																					
at Vanderbilt	01/23/21	DNP-INJ																					

POINTS	
eason:	••
Career: 40 vs Florida Memorial (11/21/1	8)
SEC:	
FG MADE	
Season:	
Career: 16 vs Florida Memorial (11/21/1	8)
SEC:	
FG ATTEMPTED	
Season:	
Career: 23 at NC State (12/22/17)	
SEC:	
3-POINT FG MADE	
Season:	
Career: 5 (6x) last vs FGCU (03/01/19)	
SEC:	
3-PT FG ATTEMPTS	
Season:	
Career: 14 vs FGCU (03/01/19)	
SEC:	
FT MADE	
Season:	
	401
Career: 6 (5x) last at North Florida (01/24/	(19)
Career: 6 (5x) last at North Florida (01/24/ SEC:	(19)
Career: 6 (5x) last at North Florida (01/24) SEC: FT ATTEMPTED	(19)
Career: 6 (5x) last at North Florida (01/24/ SEC: FT ATTEMPTED Season:	
Career: 6 (5x) last at North Florida (01/24/ SEC: FT ATTEMPTED Season: Career: 9 vs Bethune-Cookman (11/30/	
Career: 6 (5x) last at North Florida (01/24/ SEC:  FT ATTEMPTED  Season: Career: 9 vs Bethune-Cookman (11/30/ SEC:	
Career: 6 (5x) last at North Florida (01/24/ SEC: FT ATTEMPTED Season: Career: 9 vs Bethune-Cookman (11/30/ SEC: REBOUNDS	
Career: 6 (5x) last at North Florida (01/24/ SEC: FT ATTEMPTED Season: Career: 9 vs Bethune-Cookman (11/30/ SEC: REBOUNDS Season:	
Career: 6 (5x) last at North Florida (01/24/ SEC: FT ATTEMPTED Season: Career: 9 vs Bethune-Cookman (11/30/ SEC: REBOUNDS Season: Career: 14 vs Stetson (01/30/19)	
Career: 6 (5x) last at North Florida (01/24/ SEC:  FT ATTEMPTED  Season: Career: 9 vs Bethune-Cookman (11/30/ SEC:  REBOUNDS  Season: Career: 14 vs Stetson (01/30/19)  SEC:	
Career: 6 (5x) last at North Florida (01/24/ SEC:  FT ATTEMPTED  Season: Career: 9 vs Bethune-Cookman (11/30/ SEC:  REBOUNDS  Season: Career: 14 vs Stetson (01/30/19)  SEC:  ASSISTS	
Career: 6 (5x) last at North Florida (01/24/ SEC:  FT ATTEMPTED Season: Career: 9 vs Bethune-Cookman (11/30/ SEC:  REBOUNDS Season: Career: 14 vs Stetson (01/30/19) SEC: ASSISTS Season:	717)
Career: 6 (5x) last at North Florida (01/24/ SEC: FT ATTEMPTED Season: Career: 9 vs Bethune-Cookman (11/30/ SEC: REBOUNDS Season: Career: 14 vs Stetson (01/30/19) SEC: ASSISTS Season: Career: 10 at Kennesaw State (01/09/19	717)
Career: 6 (5x) last at North Florida (01/24/ SEC:  FT ATTEMPTED Season: Career: 9 vs Bethune-Cookman (11/30/ SEC:  REBOUNDS Season: Career: 14 vs Stetson (01/30/19) SEC:  ASSISTS Season: Career: 10 at Kennesaw State (01/09/19) SEC:	717)
Career: 6 (5x) last at North Florida (01/24/ SEC:  FT ATTEMPTED Season: Career: 9 vs Bethune-Cookman (11/30/ SEC:  REBOUNDS Season: Career: 14 vs Stetson (01/30/19) SEC:  ASSISTS Season: Career: 10 at Kennesaw State (01/09/19 SEC:  STEALS	717)
Career: 6 (5x) last at North Florida (01/24/ SEC:  FT ATTEMPTED Season: Career: 9 vs Bethune-Cookman (11/30/ SEC: Career: 14 vs Stetson (01/30/19) SEC: CASSISTS Season: Career: 10 at Kennesaw State (01/09/19 SEC: SEC: SEC: STEALS Season:	717)
Career: 6 (5x) last at North Florida (01/24/ SEC:  FT ATTEMPTED Season: Career: 9 vs Bethune-Cookman (11/30/ SEC:  REBOUNDS Season: Career: 14 vs Stetson (01/30/19) SEC:  ASSISTS Season: Career: 10 at Kennesaw State (01/09/19) SEC:  STEALS Season: Career: 5 (2x) at FGCU (02/02/19)	717)
Career: 6 (5x) last at North Florida (01/24/ SEC:  FT ATTEMPTED Season: Career: 9 vs Bethune-Cookman (11/30/ SEC:  REBOUNDS Season: Career: 14 vs Stetson (01/30/19) SEC:  ASSISTS Season: Career: 10 at Kennesaw State (01/09/19) SEC:  STEALS Season: Career: 5 (2x) at FGCU (02/02/19) SEC:	717)
Career: 6 (5x) last at North Florida (01/24/SEC:  FT ATTEMPTED Season: Career: 9 vs Bethune-Cookman (11/30/SEC:  REBOUNDS Season: Career: 14 vs Stetson (01/30/19) SEC:  ASSISTS Season: Career: 10 at Kennesaw State (01/09/15/SEC:  STEALS Season: Career: 5 (2x) at FGCU (02/02/19) SEC:  BLOCKED SHOTS	717)
Career: 6 (5x) last at North Florida (01/24/ SEC:  FT ATTEMPTED  Season: Career: 9 vs Bethune-Cookman (11/30/ SEC:  REBOUNDS  Season: Career: 14 vs Stetson (01/30/19) SEC:  ASSISTS  Season: Career: 10 at Kennesaw State (01/09/19 SEC:  STEALS  Season: Career: 5 (2x) at FGCU (02/02/19) SEC:  BLOCKED SHOTS  Season: Season: Career: 5 (2x) at FGCU (02/02/19) SEC:	(17) (1)
Career: 6 (5x) last at North Florida (01/24/ SEC:  FT ATTEMPTED Season: Career: 9 vs Bethune-Cookman (11/30/ SEC:  REBOUNDS Season: Career: 14 vs Stetson (01/30/19) SEC:  Career: 10 at Kennesaw State (01/09/19) SEC: STEALS Season: Career: 5 (2x) at FGCU (02/02/19) SEC:  BLOCKED SHOTS Career: 3 (3x) last vs North Florida (02/20)	(17) (1)
Career: 6 (5x) last at North Florida (01/24/ SEC:  FT ATTEMPTED Season: Career: 9 vs Bethune-Cookman (11/30/ SEC:  REBOUNDS Season: Career: 14 vs Stetson (01/30/19) SEC:  ASSISTS Season: Career: 10 at Kennesaw State (01/09/19) SEC:  STEALS Season: Career: 5 (2x) at FGCU (02/02/19) SEC:  BLOCKED SHOTS Season: Career: 3 (3x) last vs North Florida (02/20) SEC:	(17) (1)
Career: 6 (5x) last at North Florida (01/24/SEC:  FT ATTEMPTED Season: Career: 9 vs Bethune-Cookman (11/30/SEC:  REBOUNDS Season: Career: 14 vs Stetson (01/30/19) SEC:  ASSISTS Season: Career: 10 at Kennesaw State (01/09/19/SEC:  STEALS Season: Career: 5 (2x) at FGCU (02/02/19) SEC:  BLOCKED SHOTS Season: Career: 3 (3x) last vs North Florida (02/20/SEC:  MINUTES	(17) (1)
Career: 6 (5x) last at North Florida (01/24/SEC:  FT ATTEMPTED Season: Career: 9 vs Bethune-Cookman (11/30/SEC:  REBOUNDS Season: Career: 14 vs Stetson (01/30/19) SEC: ASSISTS Season: Career: 10 at Kennesaw State (01/09/19 SEC: STEALS Season: Career: 5 (2x) at FGCU (02/02/19) SEC: BLOCKED SHOTS Season: Career: 3 (3x) last vs North Florida (02/20 SEC: MINUTES Season: Career: 3 (3x) last vs North Florida (02/20 SEC:	(17) (1)
Career: 6 (5x) last at North Florida (01/24/SEC:  FT ATTEMPTED Season: Career: 9 vs Bethune-Cookman (11/30/SEC:  REBOUNDS Season: Career: 14 vs Stetson (01/30/19) SEC: ASSISTS Season: Career: 10 at Kennesaw State (01/09/19 SEC: STEALS Season: Career: 5 (2x) at FGCU (02/02/19) SEC: BLOCKED SHOTS Season: Career: 3 (3x) last vs North Florida (02/20 SEC: MINUTES Season:	(17) (1)

								AR	DYOM	IIVIO	LA CA	\REE:	STAT	STIC	S										
Year (	€P	GS	Min	Avq	FG	FGA	Pct		3FGA		FT	FTA	Pct	Off	Def	Tot	Avg	PF	FO I	Ast	ТО	Blk	Stl	Pts	Avq
2017-18 (STET)		8	616	19.3	139	268	.519	0	3	.000	44	65	.677	77	122	199	6.2	97	3	5	35	21	16	322	
2018-19 (STET)		31	709	22.9	135	279	.484	1	8	.125	63	86	.733	85	150	235	7.6	88	3	14	40	37	30		10.8
2019-20 - RED		RTED										-													
2020-21 (ARK)																									
TOTAL	<del>6</del> 3	39	1325	21.0	274	547	.501	1	11	.091	107	151	.709	162	272	434	6.9	185	6	19	75	58	46	656	10.4

CONNOR R-So. | F | 7-3 | 247 Little Rock, Ark. | California



· Born: June 23, 1999 in Little Rock

• Parents: Chris and Robyn Vanover

Mother played for UA women's basketball (1986-89) and led team in blocked shots 3x

- Has two older brothers, twins Brandon (7-0) and Justin (7-1)

Rated the 44th-best "Sit-Out" Transfer in the Nation by ESPN.com

Rated the 44th-best "Sit-Out" Transfer in the Nation by ESPN.com for the 2020-21 season.

• Played one season at Cal ... Averaged 12.8 points and 5.0 rebounds over his final 10 games ... Included in the 10-game span was a career-high 24 points versus Stanford and eight boards against Southern California ... Led the team with 35 blocked shots and shot 35.5 percent from 3-point range (27-of-76).

Coach Musselman said his play at Auburn was "his best overall game."

Was just 6-of-6 at the free throw line through eight games but was 6-of-6 at the line in game nine alone (at Auburn).

@cv\_23

^ Is perfect 17-of-17 at the line this season

6th SEC in blocked shots (1.56).

^ On a per 40 minute basis, averages 16.3 pts • 13.1 rebounds • 3.6 blocks

• Third on the team with Plus-Minus of +180 AND has team's second--best +22:76 per 40 minutes.

#### 2020-21 HIGHLIGHTS:

• Had a game-high 23 points — one shy of his career high — and tied a then career-high with eight rebounds ... Drained 4-of-5 from 3-point range and added three blocked shots ... 23 pts ties for 3rd-best production by a Razorback in his debut since 1980. •Only scored six points, but had a career-high 16 rebounds and tied his career-high with six blocked shots ... Only Razorback

on record to have as many as 16 rebounds and six blocked shots in a game ... Only SEC player to have 16 and 6 since in a game since Kentucky's Anthony Davis had 16 and 6 (ironically with just six points too) in the 2012 national championship game.

• Scored 12 points in just 12 minutes versus UT Arlington, making 5-of-6 shots, including 2-of-3 from 3-point range.

• Was just 2-of-8 from the field (all 3-pointers) versus Lipscomb but had a game-high nine rebounds with four blocked shots in just 15 minutes played.

• Only scored three points vs Southern (a 3-pointer) but had nine rebounds (all defensive) with three blocked shots and a career-high three steals.

· Had his second carer double-digit rebound game with 10 versus Central Arkansas (nine defensive) ... Added nine points and two blocked shots.

• Pumped in 17 points, making 6-of-6 from the free throw line, at Auburn with five rebounds.

• Contributed 12 points and seven rebounds at Tennessee, making 5-of-9 FG and 1-of-3 3PT.

	eam in Pts:2 eam in Rebs:7
<ul><li>CAREER:</li></ul>	Double-figure Pts:11
	Double-figure rebs:2
	20-pt gms:2
	Gms with a 3 PT FG:22
	Gms with 3+ 3PT FG:2
	Gms with 3+ Blks:9

				GU	MMUK	1:11	JVEK ZL	)ZU-/	ZI GAMI	: 31	ALS						
Opponent	Date	GS	Min	FG	FGA Pc	3FG	3A Pct	FT	FTA Pct	0	D	Tot Avg	PF FO	A	TO BIK S	tl	Pts Avg
MISSISSIPPI VALLEY	11/25/20		19	8	11 .727	4	5 .800	3	3 1.000	3	5	8 8.0	0 0	0	0 3	0	23 23.0
NORTH TEXAS	11/28/20	*	34	3	4 .750	0	1 .000	0	0 .000	2	14	16 12.0	2 0	2	26	0	6 14.5
UT ARLINGTON	12/02/20	*	12	5	6 .833	2	3 .667	0	0 .000	1	- 1	2 8.7	1 0	0	0 2	1	12 13.7
LIPSCOMB	12/05/20	*	15	2	8 .250	2	8 .250	0	0 .000	0	9	9 8.8	0 0	1	0 4	1	6 11.8
SOUTHERN U.	12/09/20	*	20	1	4 .250	1	3 .333	0	0 .000	0	9	9 8.8	1 0	0	0 3	3	3 10.0
CENTRAL ARKANSAS	12/12/20	*	27	4	8 .500	1	2 .500	0	0 .000	1	9	10 9.0	1 0	0	1 2	0	9 9.8
ORAL ROBERTS	12/20/20	*	9	1	5 .200	1	3 .333	0	0 .000	1	2	3 8.1	0 0	0	0 0	0	3 8.9
ABILENE CHRISTIAN	12/22/20	*	26	2	5 .400	0	2 .000	3	3 1.000	1	3	4 7.6	2 0	2	1 0	0	7 8.6
at Auburn	12/30/20	*	26	5	11 .455	1	6 .167	6	6 1.000	3	2	5 7.3	3 0	0	0 1	1	17 9.6
MISSOURI	01/02/21	*	20	0	11 .000	0	5 .000	4	4 1.000	2	5	7 7.3	3 0	2	0 2	2	4 9.0
at Tennessee	01/06/21	*	27	5	9 .556	1	3 .333	1	1 1.000	2	5	7 7.3	4 0	0	0 1	0	12 9.3
GEORGIA	01/09/21	*	3	0	0 .000	0	0 .000	0	0 .000	1	1	2 6.8	0 0	0	1 0	0	0 8.5
at LSU	01/13/21	*	8	1	3 .333	1	2 .500	0	0 .000	1	1	2 6.5	1 0	0	0 0	0	3 8.1
at Alabama	01/16/21		2	0	0 .000	0	0 .000	0	0 .000	0	0	0 6.0	0 0	0	0 0	0	0 7.5
AUBURN	01/20/21	*	9	1	3 .333	0	1 .000	0	0 .000	0	3	3 5.8	0 0	0	0 0	0	2 7.1
at Vanderbilt	01/23/21	*	18	2	3 .667	1	2 .500	0	0 .000	0	3	3 5.6	0 0	1	1 1	0	5 7.0
Totals		14	275	40	91 .440	15	46 .326	17	17 1.000	18	72	90 5.6	18 0	8	6 25	8	112 7.0

	PE	KSUNAL BESIS
<b>POIN</b>	TS	
Season:	23	vs Mississippi Valley State (11/25/20)
Career:	24	at Stanford (03/07/19)
SEC:	17	at Auburn (12/30/20)
		ut nabarn (injudjed)
FG M		W
Season:	8	vs Mississippi Valley State (11/25/20)
Career:	9	at Stanford (03/07/19)
SEC:	5	at Auburn (12/30/20)
EG A	TTEN	IPTED
Season:	11 (3x)	last vs Missouri (01/02/21)
Career:	15	vs Washington (02/28/19)
SEC:	11 (2x)	last vs Missouri (01/02/21)
3-P0	INT	FG MADE
Season:	4	vs Mississippi Valley State (11/25/20)
Career:	5	at Stanford (03/07/19)
SEC:	1	at Auburn (12/30/20)
3-PT	FG /	ATTEMPTS
Season:	8 -	vs Lipscomb (12/055/20)
Career:	8	vs Lipscomb (12/05/20)
SEC:	6	at Auburn (12/30/20)
	-	ut nubuili (IL/30/L0/
FT M	ADE	
Season:	6	at Auburn (12/30/20)
Career:	6	at Auburn (12/30/20)
SEC:	6	at Auburn (12/30/20)
		, , , , ,
		IPTED
Season:	6	at Auburn (12/30/20)
Career:	6	at Auburn (12/30/20)
SEC:	6	at Auburn (12/30/20)
REBO	HIND	<u> </u>
Season:	16	vs North Texas (11/28/20)
Career:	16	vs North Texas (11/28/20)
SEC:	5	at Auburn (12/30/20)
ASSI:	STS	
Season:	2 -	vs North Texas (11/28/20)
Career:	2 (2x)	:ast vs North Texas (11/28/20)
SEC:	- (-/	Just to Hotel loads (HJEOJEO)
STEA		
Season:	3	vs Southern (12/09/20)
Career:	3	vs Southern (12/19/20)
SEC:	Ž	vs Missouri (01/02/21)
BLOC		
Season:	6	vs North Texas (11/28/20)
Career:	6 (2x)	last vs North Texas (11/28/20)
SEC:	2	vs Missouri (01/02/21)
мімі	TEC	
	TES	us North Taxes (11/20/20)
SEC:	26:13	at Auburn (12/30/20)
Season: Career: SEC:	34:05 <b>34:05</b> <b>26:13</b>	vs North Texas (11/28/20) vs North Texas (11/28/20) at Auburn (12/30/20)

DEPSONAL RESTS

								CON	NOR '	VANO	VER C	AREE	R STAT	(ISTI	CS									
Year	GP	GS	Min	Avg	FG	FGA	Pct	3FG	3FGA	Pct	FT	FTA	Pct	Off	Def	Tot	Avg	PF FO	Ast	TO	Blk	Stl	Pts	Avg
2018-19 (CAL)	28	15	491	17.5	83	177	.469	27	76	.355	16	24	.667	21	62	83	3.0	38 2	5	18	35	7	209	7.5
2019-20 - RE	DSHI	RTED																						
2020-21 (ARK	) 16	14	275	17.2	40	91	.440	15	46	.326	17	17	1.000	18	72	90	5.6	18 0	8	6	25	8	112	7.0
TOTAL	44	29	766	17.4	123	268	.459	42	122	.344	33	41	.805	39	134	173	3.9	56 2	13	24	60	15	321	7.3





• Has been productive in his limited playing time.

Little Rock. Ark. | Parkview Magnet HS

• On a per 40-minute basis, averages 10.2 rebounds and 3.6 blocked shots.
• Of his five field goals made, three are dunks.





- Born: Feb. 14, 2000 in Little Rock
- Parents: Eric and Eileen Henderson
- His ultimate pick-up game would be his team (with Kobe, LeBron, Shaql & Kyrie) vs. Stephen, Magic, Stockton, The Admiral & Kareem.
- If he could play with any former Razorback it would be Scottie Thurman.

 Led the Razorbacks in Rebs: .. Double-figure Pts: .....

2020-21 HIGHLIGHTS:

• Had a productive 1531 minutes played at Alabama with four rebounds and a season-high three blocked shots.

				<u> 316</u>	AN E	137	DE	150	N 20	20-	<u> 21 (</u>	<b>7</b> .1 W.	E ST	AT	5									
Opponent	Date	GS	Min	FG	FGA I	Pct	3FG	3A	Pct	FT	FTA	Pct	0	D	Tot	Avg	PF	F0	A	T0	Blk	StI	Pts	Avg
MISSISSIPPI VALLEY	11/25/20		7	1	1 1.0	000	0	0	.000	0	0	.000	2	- 1	3	3.0	1	0	0	0	1	0	2	2.0
NORTH TEXAS	1/28/20		DNP																					
UT ARLINGTON	12/02/20		DNP																					
LIPSCOMB	12/05/20		14	2	3 .6	667	0	0	.000	0	0	.000	1	3	4	3.5	1	0	0	0	1	0	4	3.0
SOUTHERN U.	12/09/20		5	0	0.0	000	0	0	.000	0	0	.000	1	1	2	3.0	0	0	0	0	0	0	0	2.0
CENTRAL ARKANSAS	12/12/20		DNP																					
ORAL ROBERTS	12/20/20		DNP																					
ABILENE CHRISTIAN	12/22/20		DNP																					
at Auburn	12/30/20		1	0	0.0	000	0	0	.000	0	0	.000	0	0	0	2.3	1	0	0	0	0	0	0	1.5
MISSOURI	01/02/21		3	0	0 .0	000	0	0	.000	1	2	.500	0	0	0	1.8	0	0	0	0	0	0	1	1.4
at Tennessee	01/06/21		3	0	0.0	000	0	0	.000	0	0	.000	0	0	0	1.5	0	0	0	1	0	0	0	1.2
GEORGIA	01/09/21		2	1	1 1.0	000	0	0	.000	0	0	.000	1	0	- 1	1.4	0	0	0	0	0	0	2	1.3
at LSU	01/13/21		3	0	0.0	000	0	0	.000	0	0	.000	0	0	0	1.3	1	0	0	0	0	0	0	1.1
at Alabama	01/16/21		15	1	2.5	500	0	0	.000	0	0	.000	2	2	4	1.6	1	0	0	1	3	0	2	1.2
AUBURN	01/20/21		2	0	0.0	000	0	0	.000	0	0	.000	0	0	0	1.4	1	0	0	0	0	0	0	1.1
at Vanderbilt	01/23/21		DNP																					
Totals		0	55	5	7 .7	714	0	0	.000	1	2	.500	7	7	14	1.4	6	0	0	2	5	0	11	1.1

	PE	RSONAL BESTS
POIN		us Linesemb (12/05/20)
Season: Career:	4 10	vs Lipscomb (12/05/20) vs LSU (03/04/20)
SEC:	10	vs LSU (03/04/20)
FG M		1. 1. (10/05/00)
Season: Career:	2 3 (3x)	vs Lipscomb (12/05/20) last vs LSU (03/04/20)
SEC:	3 (2x)	last vs LSU (03/04/20)
FG A	TTEN	APTED
Season: Career:	3 6	vs Lipscomb (12/05/20) at Providence (03/19/19)
SEC:	4	at Florida (02/18/20)
3-P0	INT	FG MADE
Career: -		
		ATTEMPTS
Career: -		
FT M Season:	ADE 1	vs Missouri (01/02/21)
Career:	4	vs LSU (03/04/20)
SEC:	4	vs LSU (03/04/20)
FT A' Season:	TTEN 3	NPTED vs Missouri_(01/02/21)
Career:	9	vs LSU (03/04/20)
SEC:	9	vs LSU (03/04/20)
Season: Career:	4 (2x) <b>9</b>	last at Alabama (01/16/21) vs Tennessee (02/26/20)
SEC:	9	vs Tennessee (02/26/20)
ASSI	STS	
Season: Career:	2	at Texas A&M (03/07/20)
SEC:	2	at Texas A&M (03/07/20)
STE/	\LS	<u> </u>
Season:	2	at Tannassas (01/15/10)
Career: SEC:	2	<b>at Tennessee (01/15/19)</b> at Tennessee (01/15/19)
	KED	
Season:	3	at Alabama (01/16/21)
Career: SEC:	4	at Texas A&M (03/07/20) at Texas A&M (03/07/20)
MINL		at ichas nam (os/oi/Lo)
Season:	15:31	at Alabama (01/16/21)
Career:	29:53	vs Tennessee (02/26/20)
SEC:	29:53	vs Tennessee (02/26/20)

								ETH	AN HE	NDER	SON (	CARE	R STA	TISTI	CS									
Year	GP	GS	Min	Avg	FG	FGA	Pct	3FG	3FGA	Pct	FT	FTA	Pct	Off	Def	Tot	Avg	PF FO	Ast	TO	Blk	Stl	Pts	Avg
2018-19	12	0	51	4.3	5	10	.500	0	0	.000	1	3	.333	3	9	12	1.0	6 0	1	3	2	3	11	0.9
2019-20	20	6	184	9.2	12	21	.571	0	0	.000	7	17	.412	16	30	46	2.3	32 1	4	2	16	4	31	1.6
2020-21	10	0	55	5.5	5	7	.714	0	0	.000	1	2	.500	7	7	14	1.4	6 0	0	2	5	0	11	1.1
TOTAL	42	6	290	6.9	22	38	.579	0	0	.000	9	22	.409	26	46	72	1.7	44 1	5	7	23	7	53	1.3



# **ARKANSAS RAZORBACKS**

# **2020-21 COMBINED REPORT**

RECORD:	OVERALL	HOME	AWAY	NEUTRAL
ALL GAMES	12-4	10-1	2-3	0-0
CONFERENCE	4-4	2-1	2-3	0-0
NON-CONFERENCE	8-0	8-0	0-0	0-0

				• T	OTA	L •	•	3-P1	ΓS •				• R	EB0	UND	S •								
## Player	GP GS	Min	Avg	FG	FGA	Pct	3FG	FGA	Pct	FT	FTA	Pct	Off	Def	Tot	Avg	PF	FO	Α	TO	Blk	Stl	Pts	<u>Avg</u>
5 Moses Moody	16 16	526	32.9	90	201	.448	29	80	.363	68	83	.819	39	56	95	5.9	35	0	27	22	9	18	277	17.3
1 JD Notae	16 1	353	22.1	72	184	.391	29	90	.322	46	60	.767	9	41	50	3.1	30	1	31	34	8	19	219	13.7
3 Desi Sills	16 13	431	26.9	64	138	.464	18	54	.333	41	58	.707	16	44	60	3.8	35	0	33	21	4	24	187	11.7
11 Jalen Tate	16 16	454	28.4	73	136	.537	16	41	.390	22	34	.647	19	45	64	4.0	47	2	75	45	5	22	184	11.5
0 Justin Smith	12 12	310	25.8	54	117	.462	2	13	.154	21	37	.568	41	36	77	6.4	23	0	14	20	7	12	131	10.9
23 Connor Vanover	16 14	275	17.2	40	91	.440	15	46	.326	17	17	1.000	18	72	90	5.6	18	0	8	6	25	8	112	7.0
4 Davonte Davis	14 3	227	16.2	33	69	.478	2	5	.400	10	15	.667	15	28	43	3.1	28	0	20	17	2	14	78	5.6
2 Vance Jackson Jr.	16 3	255	15.9	29	79	.367	19	52	.365	8	14	.571	10	39	49	3.1	15	0	16	11	2	7	85	5.3
10 Jaylin Williams	14 2	208	14.9	17	30	.567	5	13	.385	8	10	.800	18	43	61	4.4	23	1	10	17	12	8	47	3.4
12 Khalen Robinson	11 0	92	8.4	9	21	.429	5	12	.417	6	8	.750	0	10	10	0.9	16	1	11	6	1	3	29	2.6
24 Ethan Henderson	10 0	55	5.5	5	7	.714	0	0	.000	1	2	.500	7	7	14	1.4	6	0	0	2	5	0	11	1.1
33 Bryson Morehead	3 0	2	0.7	0	1	.000	0	1	.000	0	0	.000	0	0	0	0.0	0	0	0	0	0	0	0	0.0
13 Emeka Obukwelu	4 0	7	1.8	0	1	.000	0	1	.000	0	0	.000	0	1	1	0.3	0	0	1	0	0	0	0	0.0
14 Brandon Kimble	4 0	5	1.3	0	0	.000	0	0	.000	0	0	.000	0	1	1	0.3	0	0	0	1	0	0	0	0.0
TEAM													22	33	<u>55</u>	3.4	0			5			0	
The Razorbacks	16			486	1075	.452	140	408	.343	248	338	.734	214	456	670	41.9	276	5	246	207	80	135		85.0
Opponents	16			402	970	.414	115	367	.313	214	309	.693	148	416	564	35.2	295	4	186	243	56	105	1133	70.8

Team Statistics		ARK	Ol	PP
SCORING		1360	11	33
Points per game		85.0	70	8.0
Scoring margin		+14.2		-
FIELD GOALS-ATT		486-1075	402	-970
Field goal pct		.452	.4	14
3 POINT FG-ATT		140-408	115	-367
3-point FG pct		.343		13
3-pt FG made per game		8.8		.2
FREE THROWS-ATT		248-338		-309
Free throw pct		.734		93
F-Throws made per game		15.5		3.4
REBOUNDS		670		64
Rebounds per game		41.9	35	5.2
Rebounding margin		+6.6	-	-
ASSISTS		246		36
Assists per game		15.4		.6
TURNOVERS		207		<b>43</b>
Turnovers per game		12.9	15	5.2
Turnover margin		+2.3		-
Assist/turnover ratio		1.2		.8
STEALS		135		05
Steals per game		8.4	-	.6
BLOCKS		80	-	6
Blocks per game		5.0		.5
ATTENDANCE		46422		693
Home games-Avg/Game		11-4220		139
Neutral site-Avg/Game		-	0-	-0
SCORE BY PERIODS:	1st	2nd	OT	Total

Date	е	Opponent	Result	Score	Attend
11/2	25/20	MİSSISSIPPI VALLEY	W	142-62	# 4400
11/2	28/20	NORTH TEXAS	W	69-54	# 4400
12/0	2/20	UT ARLINGTON	W	72-60	# 4400
12/0	)5/20	LIPSCOMB	W	86-50	4266
12/0	9/20	SOUTHERN U.	W	79-44	3256
12/1	2/20	CENTRAL ARKANSAS	W	100-75	4189
12/2	20/20	ORAL ROBERTS	W	87-76	4201
12/2	22/20	ABILENE CHRISTIAN	W	85-72	4110
* 12/3	30/20	at Auburn	W	97-85	1824
* 01/0	2/21	MISSOURI	L	68-81	# 4400
* 01/0	)6/21	at Tennessee	L	74-79	4191
* 01/0	9/21	GEORGIA	W	99-69	# 4400
* 01/1	3/21	at LSU	L	76-92	2540
* 01/1	6/21	at Alabama	L	59-90	2055
* 01/2	20/21	AUBURN	W	75-73	# 4400
* 01/2	23/21	at Vanderbilt	W	92-71	83

<sup>\* =</sup> SEC game % = SEC/Big 12 Challenge \* = SEC Tournament (Nashville, Tenn.)

# **FALL ACADEMIC HONORS**

Justin Smith Moses Moody

AD's Honor Roll (3.50-3.99) Departmental Honor Roll (3.00-3.49) Brandon Kimble Emeka Obukwelu Davonte Davis Jaylin Williams Desi Sills Khalen Robinson

**Arkansas** 

**Opponents** 

1360

1133

725

578

635

555

<sup># -</sup> Sellout



# **ARKANSAS RAZORBACKS**

# **2020-21 SEASON RESULTS & LEADERS**

RECORD:	OVERALL	HOME	AWAY	NEUTRAL
ALL GAMES	12-4	10-1	2-3	0-0
CONFERENCE	4-4	2-1	2-3	0-0
NON-CONFERENCE	8-0	8-0	0-0	0-0

DATE	TIME (0=)		ODDONENT	<b>T</b> 1/	_		ATTEND	DECODE	(CEO)	IIIOU DOINTS	III OII DEDOUNDO
DATE	TIME (CT)		OPPONENT	TV		RESULT	ATTEND	RECORD	(SEC)	HIGH POINTS	HIGH REBOUNDS
11/25/20	6:30 pm		MISSISSIPPI VALLEY	SEC Network Plus	W	142-62	# 4400	1-0		(23)Connor Vanover	(10)Jaylin Williams
11/28/20	6:30 pm		NORTH TEXAS	SEC Network Plus	W	69-54	# 4400	2-0		(18) Justin Smith	(16)Connor Vanover
12/02/20	8:00 pm		UT ARLINGTON	SEC Network	W	72-60	# 4400	3-0		(24)Moses Moody	(9)Moses Moody (9)Justin Smith
12/05/20	4:00 pm		LIPSCOMB	SEC Network	W	86-50	4266	4-0		(18)Moses Moody	(9)Connor Vanover
12/09/20	7:00 pm	+	SOUTHERN U.	SEC Network Plus	W	79-44	3256	5-0		(14)Davonte Davis	(9)Connor Vanover
12/12/20	7:00 pm		CENTRAL ARKANSAS	SEC Network Alternate	W	100-75	4189	6-0		(22)JD Notae	(10)Connor Vanover
12/20/20	1:00 pm		ORAL ROBERTS	SEC Network	W	87-76	4201	7-0		(22)Justin Smith	(17) Justin Smith
12/22/20	4:00 pm		ABILENE CHRISTIAN	SEC Network	W	85-72	4110	8-0		(21)Moses Moody	(10)Justin Smith
12/30/20	6:00 pm	*	at Auburn	ESPN2	W	97-85	1824	9-0	1-0	(23)Desi Sills	(6)Desi Sills (6)Moses Moody
01/02/21	11:00 am	*	#12/12 MISSOURI	CBS		68-81 L	# 4400	9-1	1-1	(19)JD Notae	(10)Moses Moody
01/06/21	7:00 pm	*	at #9/8 Tennessee	ESPN2		74-79 L	4191	9-2	1-2	(19)JD Notae	(9)Vance Jackson Jr.
01/09/21	2:30 pm	*	GEORGIA	SEC Network	W	99-69	# 4400	10-2	2-2	(25)Moses Moody	(9)Jaylin Williams
01/13/21	6:00 pm	*	at LSU	ESPN2		76-92 L	2540	10-3	2-3	(22)JD Notae	(10)Jaylin Williams
01/16/21	2:30 pm	*	at Alabama	SEC Network		59-90 L	2055	10-4	2-4	(28)Moses Moody	(9)Moses Moody
01/20/21	8:00 pm	*	AUBURN	SEC Network	W	75-73	# 4400	11-4	3-4	(22)Desi Sills	(7)Jaylin Williams
01/23/21	12:00 pm	*	at Vanderbilt	SEC Network	W	92-71	83	12-4	4-4	(26)Moses Moody	(8)Moses Moody

Home Games in CAPS | \* - Southeastern Conference game | % - Big 12/SEC Challenge | ^ - SEC Tournament (Nashville, Tenn. - Bridgestone Arena) + - game was added after Tulsa game (Dec. 10) was canceled due to Tulsa's COVID-19 protocols # - sellout due COVID-19 protocols, arena has limited capacity requirements

ATTENDANCE SUMMARY	GAMES	TOTALS	AVG/GAME
HHOME	11	46422	4220
AWAY	5	10693	2139
NEUTRAL	0	0	0
TOTAL	16	57115	3570



# **ARKANSAS RAZORBACKS** 2020-21 SEASON STATISTICS • ALL GAMES

RECORD:	OVERALL	HOME	AWAY	<b>NEUTRAL</b>
ALL GAMES	12-4	10-1	2-3	0-0
CONFERENCE	4-4	2-1	2-3	0-0
NON-CONFERENCE	8-0	8-0	0-0	0-0

				• 1	OTAI	L •	• 3	-PT	S •				• R	EB0	UND	S •								
##	Player	GP GS	Min Avg	FG	FGA	Pct		FGA	Pct	FT	FTA	Pct	Off	Def	Tot	Avg	PF F	0	Α	TO	Blk	St	Pts	Avg
5	Moses Moody	16 16	526 32.9	90	201	.448	29	80	.363	68	83	.819	39	56	95	5.9	35	0	27	22	9	18	277	17.3
1	JD Notae	16 1	353 22.1	72	184	.391	29	90	.322	46	60	.767	9	41	50	3.1	30	1	31	34	8	19	219	13.7
3	Desi Sills	16 13	431 26.9	64	138	.464	18	54	.333	41	58	.707	16	44	60	3.8	35	0	33	21	4	24	187	11.7
11	Jalen Tate	16 16	454 28.4	73	136	.537	16	41	.390	22	34	.647	19	45	64	4.0	47	2	75	45	5	22	184	11.5
0	Justin Smith	12 12	310 25.8	54	117	.462	2	13	.154	21	37	.568	41	36	77	6.4	23	0	14	20	7	12	131	10.9
23	Connor Vanover	16 14	275 17.2	40	91	.440	15	46	.326	17	17	1.000	18	72	90	5.6	18	0	8	6	25	8	112	7.0
4	Davonte Davis	14 3	227 16.2	33	69	.478	2	5	.400	10	15	.667	15	28	43	3.1	28	0	20	17	2	14	78	5.6
2	Vance Jackson Jr.	16 3	255 15.9	29	79	.367	19	52	.365	8	14	.571	10	39	49	3.1	15	0	16	11	2	7	85	5.3
10	Jaylin Williams	14 2	208 14.9	17	30	.567	5	13	.385	8	10	.800	18	43	61	4.4	23	1	10	17	12	8	47	3.4
12	Khalen Robinson	11 0	92 8.4	9	21	.429	5	12	.417	6	8	.750	0	10	10	0.9	16	1	11	6	1	3	29	2.6
24	Ethan Henderson	10 0	55 5.5	5	7	.714	0	0	.000	1	2	.500	7	7	14	1.4	6	0	0	2	5	0	11	1.1
33	Bryson Morehead	3 0	2 0.7	0	1	.000	0	1	.000	0	0	.000	0	0	0	0.0	0	0	0	0	0	0	0	0.0
13	Emeka Obukwelu	4 0	7 1.8	0	1	.000	0	1	.000	0	0	.000	0	1	1	0.3	0	0	1	0	0	0	0	0.0
14	Brandon Kimble	4 0	5 1.3	0	0	.000	0	0	.000	0	0	.000	0	1	1	0.3	0	0	0	1	0	0	0	0.0
	TEAM												22	33	55	3.4	0			5			0	
	Arkansas	16		486	1075	.452	140	408	.343	248	338	.734	214	456	670	41.9	276	5	246	207	80	135	1360	85.0
	Opponents	16		402	970	.414	115	367	.313	214	309	.693	148	416	564	35.2	295	4	186	243	56	105	1133	70.8

SCORE BY PERIODS: 1st 2nd Total 725 Arkansas 635 1360 Opponents 555 578 1133 TOTAL DEADBALL REBOUNDS: OFF DEF 12 8 53 55 Arkansas 41 Opponents

# **ARKANSAS RAZORBACKS**

# 2020-21 STATISTICS • SEC GAMES ONLY

RECORD: OVERALL HOME AWAY SEC ONLY 4-4 2-1

						• T	OTAI	•	• 3	-PT	S •				• R	EB0	UND	S •								
##	Player	GP GS	i 1	Min A	λvg	FG	FGA	Pct	3FG	FGA	Pct	FT	FTA	Pct	Off	Def	Tot	Avg	PF I	FO	Α	T0	Blk	St	Pts	Avg
5	Moses Moody	8 8	3 2	291 3	6.4	47	117	.402	14	44	.318	34	40	.850	20	30	50	6.3	22	0	12	13	3	8	142	17.8
1	JD Notae	8 1	•	178 2	2.3	34	92	.370	13	37	.351	24	31	.774	4	18	22	2.8	12	0	9	20	4	12	105	13.1
11	Jalen Tate	8 8	3 2	245 3	0.6	41	73	.562	9	23	.391	14	22	.636	4	23	27	3.4	27	2	38	26	2	14	105	13.1
3	Desi Sills	8 5	j 2	220 2	7.5	27	68	.397	7	25	.280	22	30	.733	8	21	29	3.6	20	0	13	10	1	9	83	10.4
0	Justin Smith	4 4		83 2	8.0	14	26	.538	0	0	.000	3	7	.429	11	6	17	4.3	7	0	6	6	1	2	31	7.8
4	Davonte Davis	8 3	} '	163 2	0.4	24	51	.471	1	3	.333	6	11	.545	9	18	27	3.4	19	0	13	12	2	11	55	6.9
23	Connor Vanover	8 7	'	113 1	4.1	14	40	.350	4	19	.211	11	11	1.000	9	20	29	3.6	11	0	3	2	5	3	43	5.4
2	Vance Jackson Jr.	8 2	2	129 1	6.1	14	38	.368	10	23	.435	3	7	.429	4	21	25	3.1	8	0	7	5	0	5	41	5.1
10	Jaylin Williams	8 2	2	139 1	7.4	12	19	.632	2	5	.400	4	4	1.000	12	24	36	4.5	18	1	8	12	8	7	30	3.8
24	Ethan Henderson	7 (	)	29	4.1	2	3	.667	0	0	.000	1	2	.500	3	2	5	0.7	4	0	0	2	3	0	5	0.7
12	Khalen Robinson	3 (	)	9	3.0	0	0	.000	0	0	.000	0	0	.000	0	2	2	0.7	4	0	1	1	0	0	0	0.0
33	Bryson Morehead	1 (	)	0	0.0	0	0	.000	0	0	.000	0	0	.000	0	0	0	0.0	0	0	0	0	0	0	0	0.0
13	Emeka Obukwelu	1 (	)	0	0.0	0	0	.000	0	0	.000	0	0	.000	0	0	0	0.0	0	0	0	0	0	0	0	0.0
14	Brandon Kimble	1 (	)	1	1.0	0	0	.000	0	0	.000	0	0	.000	0	0	0	0.0	0	0	0	0	0	0	0	0.0
	TEAM														13	15	28	3.5	0			4			0	
	Razorbacks	8				229	<b>527</b>	.435	60	179	.335	122	165	.739	97	200	297	37.1	152	3	110	113	29	71	640	80.0
	Opponents	8				222	473	.469	65	185	.351	131	186	.704	76	221	297	37.1	149	1	105	132	33	59	640	80.0

**SCORE BY PERIODS:** 1st 2nd Total 354 325 640 640 Arkansas 286 315 Opponents DEADBALL REBOUNDS: OFF TOTAL DEF 20 27 23 30 3 3 Arkansas Opponents



# **2020-21 RAZORBACK GAME-BY-GAME STATISTICS**

				• TC	TAL•		• 3-P	TRS •	)				•	<b>REBO</b>	UNDS	•							
<u>Opponent</u>	Date	Score	W/L	FG	FGA	Pct	3FG	FGA	Pct	FT	FTA	Pct	Off	Def	Tot	Avg	PF	Α	T0	Blk	Stl	Pts	Avg
MISSISSIPPI VALLEY	11/25/20	142-62	W	48	86	.558	20	40	.500	26	33	.788	20	38	58	58.0	12	26	7	4	11	142	142.0
NORTH TEXAS	11/28/20	69-54	W	23	55	.418	6	22	.273	17	26	.654	12	28	40	49.0	14	10	16	8	9	69	105.5
UT ARLINGTON	12/02/20	72-60	W	25	62	.403	7	21	.333	15	19	.789	17	26	43	47.0	16	12	11	4	8	72	94.3
LIPSCOMB	12/05/20	86-50	W	33	66	.500	11	34	.324	9	12	.750	10	44	54	48.8	21	17	12	7	4	86	92.2
SOUTHERN U.	12/09/20	79-44	W	30	67	.448	11	33	.333	8	17	.471	13	33	46	48.2	10	16	12	8	8	79	89.6
CENTRAL ARKANSAS	12/12/20	100-75	W	40	76	.526	12	30	.400	8	9	.889	7	28	35	46.0	15	26	8	8	10	100	91.3
ORAL ROBERTS	12/20/20	87-76	W	32	77	.416	4	24	.167	19	27	.704	24	34	58	47.7	18	14	15	7	8	87	90.7
ABILENE CHRISTIAN	12/22/20	85-72	W	26	59	.441	9	25	.360	24	30	.800	14	25	39	46.6	18	15	13	5	6	85	90.0
at Auburn	12/30/20	97-85	W	32	65	.492	9	28	.321	24	31	.774	13	21	34	45.2	16	13	10	4	13	97	90.8
MISSOURI	01/02/21	68-81	L	19	71	.268	7	28	.250	23	34	.676	16	20	36	44.3	26	7	9	5	13	68	88.5
at Tennessee	01/06/21	74-79	L	29	55	.527	8	20	.400	8	10	.800	6	31	37	43.6	22	12	20	2	2	74	87.2
GEORGIA	01/09/21	99-69	W	36	69	.522	12	21	.571	15	18	.833	11	29	40	43.3	18	24	14	1	7	99	88.2
at LSU	01/13/21	76-92	L	26	76	.342	8	31	.258	16	20	.800	17	22	39	43.0	20	8	15	2	10	76	87.2
at Alabama	01/16/21	59-90	L	21	63	.333	4	17	.235	13	18	.722	10	26	36	42.5	15	8	18	5	9	59	85.2
AUBURN	01/20/21	75-73	W	30	65	.462	4	15	.267	11	15	.733	13	23	36	42.1	20	16	16	5	8	75	84.5
at Vanderbilt	01/23/21	92-71	W	36	63	.571	8	19	.421	12	19	.632	11	28	39	41.9	15	22	11	5	9	92	85.0
Arkansas		1360		486	1075	.452	140	408	.343	248	338	.734	214	456	670	41.9	276	246	207	80	135	1360	85.0
Opponents		1133		402	970	.414	115	367	.313	214	309	.693	148	416	564	35.2	295	186	243	56	105	1133	70.8

Games played: 16 Points/game: 85.0 FG Pct: 45.2 3FG Pct: 34.3 FT Pct: 73.4

Rebounds/game: 41.9 Assists/game: 15.4 Turnovers/game: 12.9 Assist/turnover ratio: 1.2 Steals/game: 8.4 Blocks/game: 5.0



# **2020-21 OPPONENT GAME-BY-GAME STATISTICS**

				• TC	TAL•		• 3-P	TRS	,				•	REBO	UNDS	•							
Opponent	Date	Score	W/L	FG	FGA	Pct	3FG	FGA	Pct	FT	FTA	Pct	Off	Def	Tot	Avg	PF	Α	T0	Blk	Stl	Pts	Avg
MISSISSIPPI VALLEY	11/25/20	142-62	W	23	72	.319	13	39	.333	3	6	.500	11	22	33	33.0	26	12	21	6	3	62	62.0
NORTH TEXAS	11/28/20	69-54	W	21	58	.362	2	13	.154	10	13	.769	10	26	36	34.5	17	10	16	2	5	54	58.0
UT ARLINGTON	12/02/20	72-60	W	21	54	.389	7	19	.368	11	16	.688	10	20	30	33.0	18	7	13	3	7	60	58.7
LIPSCOMB	12/05/20	86-50	W	15	59	.254	5	21	.238	15	27	.556	8	24	32	32.8	11	9	7	0	7	50	56.5
SOUTHERN U.	12/09/20	79-44	W	18	63	.286	1	13	.077	7	10	.700	10	29	39	34.0	21	5	15	0	6	44	54.0
CENTRAL ARKANSAS	12/12/20	100-75	W	28	66	.424	9	26	.346	10	12	.833	8	29	37	34.5	12	14	14	1	5	75	57.5
ORAL ROBERTS	12/20/20	87-76	W	25	64	.391	8	29	.276	18	24	.750	7	25	32	34.1	22	11	13	7	10	76	60.1
ABILENE CHRISTIAN	12/22/20	85-72	W	29	61	.475	5	22	.227	9	15	.600	8	20	28	33.4	19	13	12	4	3	72	61.6
at Auburn	12/30/20	97-85	W	28	54	.519	15	29	.517	14	24	.583	11	23	34	33.4	20	18	19	5	6	85	64.2
MISSOURI	01/02/21	68-81	L	24	51	.471	5	19	.263	28	39	.718	10	41	51	35.2	29	14	21	1	3	81	65.9
at Tennessee	01/06/21	74-79	L	27	60	.450	5	18	.278	20	26	.769	6	22	28	34.5	12	13	5	9	10	79	67.1
GEORGIA	01/09/21	99-69	W	27	63	.429	5	19	.263	10	13	.769	7	23	30	34.2	19	11	21	0	5	69	67.2
at LSU	01/13/21	76-92	L	34	65	.523	7	19	.368	17	24	.708	14	34	48	35.2	20	10	19	3	7	92	69.2
at Alabama	01/16/21	59-90	L	31	64	.484	15	36	.417	13	17	.765	9	34	43	35.8	16	18	14	4	12	90	70.6
AUBURN	01/20/21	75-73	W	25	58	.431	7	23	.304	16	24	.667	11	23	34	35.7	18	10	17	9	7	73	70.8
at Vanderbilt	01/23/21	92-71	W	26	58	.448	6	22	.273	13	19	.684	8	21	29	35.2	15	11	16	2	9	71	70.8
Opponents		1133		402	970	.414	115	367	.313	214	309	.693	148	416	564	35.2	295	186	243	56	105	1133	70.8
Arkansas		1360		486	1075	.452	140	408	.343	248	338	.734	214	456	670	41.9	276	246	207	80	135	1360	85.0

Games played: 16 Points/game: 70.8 FG Pct: 41.4 3FG Pct: 31.3 FT Pct: 69.3

Rebounds/game: 35.2 Assists/game: 11.6 Turnovers/game: 15.2 Assist/turnover ratio: 0.8

Steals/game: 6.6 Blocks/game: 3.5



# **ARKANSAS RAZORBACKS**

# 2020-21 GAME-BY-GAME POINTS-ASSISTS-REBOUNDS

				0	1	2	3	4	5	10	11	12	13	14	22	23	24	33
Opponent	Date	Score	WL	Smith	Notae	Jackson	Sills	Davis	Moody	Williams	Tate	Robinson	Obukwelu	Kimble	lyiola	Vanover	Henderson	Morehead
MVSU	11/25/20	142-62	W	13-4-2	13-5-7	15-7-0	19-2-2	5-3-2	16-3-2	9-10-1	12-5-6	15-2-3	0-1-1	0-1-0	DNP-Inj	23-8-0	2-3-0	0-0-0
UNT	11/28/20	69-54	W	18-6-1	16-6-3	0-0-0	14-3-1	DNP	11-2-1	DNP	2-4-2	2-0-0	DNP	DNP	DNP-Inj	6-16-2	DNP	DNP
UTA	12/02/20	72-60	W	11-9-2	5-2-1	0-5-1	3-3-2	DNP	24-9-1	0-3-0	14-6-4	3-0-1	DNP	DNP	DNP-Inj	12-2-0	DNP	DNP
LIPS	12/05/20	86-50	W	9-6-0	12-4-1	10-3-1	6-4-2	4-3-1	18-8-3	6-7-1	6-4-3	5-2-4	0-0-0	0-0-0	DNP-Inj	6-9-1	4-4-0	DNP
SU	12/09/20	79-44	W	11-4-2	12-2-0	3-2-2	11-3-5	14-7-2	12-5-2	0-2-0	12-4-2	1-2-1	0-0-0	0-0-0	DNP-Inj	3-9-0	0-2-0	0-0-0
UCA	12/12/20	100-75	W	12-4-1	22-2-6	6-0-1	17-3-4	0-1-0	15-7-3	2-2-0	17-1-11	0-0-0	DNP	DNP	DNP-Inj	9-10-0	DNP	DNP
ORU	12/20/20	87-76	W	22-17-0	15-5-3	5-4-2	16-10-2	0-1-2	18-7-1	DNP	8-6-4	0-1-0	DNP	DNP	DNP-Inj	3-3-0	DNP	DNP
ACU	12/22/20	85-72	W	4-10-0	19-2-1	5-3-2	18-3-2	0-1-0	21-4-2	0-1-0	8-7-5	3-1-1	DNP	DNP	DNP-Inj	7-4-2	DNP	DNP
at AUB	12/30/20	97-85	W	4-4-1	21-3-2	0-2-1	23-6-2	4-1-1	16-6-1	0-2-1	12-3-4	0-0-0	DNP	DNP	DNP-Inj	17-5-0	0-0-0	DNP
MIZZOU	01/02/21	68-81	L	DNP-Inj	19-3-1	0-0-0	6-4-2	4-4-0	18-10-1	8-3-0	8-1-1	0-0-0	DNP	DNP	DNP-Inj	4-7-2	1-0-0	DNP
at UT	01/06/21	74-79	L	DNP-Inj	19-4-3	14-9-1	0-2-0	2-0-0	6-2-1	6-2-0	15-5-6	0-2-1	DNP	DNP	DNP-Inj	12-7-0	0-0-0	DNP
UGA	01/09/21	99-69	W	DNP-Inj	12-0-0	15-2-2	8-5-2	20-7-6	25-4-2	2-9-2	15-4-10	DNP-Inj	0-0-0	0-0-0	DNP-Inj	0-2-0	2-1-0	0-0-0
at LSU	01/13/21	76-92	L	DNP-Inj	22-5-1	2-7-1	14-4-0	4-3-2	18-6-2	7-10-1	6-1-1	DNP-Inj	DNP	DNP	DNP-Inj	3-2-0	0-0-0	DNP
at BAMA	01/16/21	59-90	L	5-1-1	5-1-0	1-2-0	3-2-1	5-6-1	28-9-1	0-2-1	10-4-3	DNP-Inj	DNP	DNP	DNP-Inj	0-0-0	2-4-0	DNP
AUB	01/20/21	75-73	W	10-5-2	2-1-0	3-0-1	22-3-2	10-4-2	5-5-2	7-7-2	14-4-5	DNP-Inj	DNP	DNP	DNP-Inj	2-3-0	0-0-0	DNP
at VANDY	01/23/21	92-71	W	12-7-2	5-5-2	6-3-1	7-3-4	6-2-1	26-8-2	0-1-1	25-5-8	DNP-Inj	DNP	DNP	DNP-Inj	5-3-1	DNP	DNP

# **ARKANSAS RAZORBACKS**

# **2020-21 STARTING LINEUPS**

Date	Opponent						1st SUB(S)	Outcome
Nov. 25	Miss Valley St	Tate	Sills	Moody	Smith	Jackson	Notae / Williams	W, 142-62
Nov. 28	North Texas	Tate	Sills	Moody	Smith	Vanover	Robinson	W, 69-54
Dec. 2	UT Arlington	Tate	Sills	Moody	Smith	Vanover	Jackson	W, 72-60
Dec. 5	Lipscomb	Tate	Sills	Moody	Smith	Vanover	Williams	W, 86-50
Dec. 9	Southern	Tate	Sills	Moody	Smith	Vanover	Notae	W, 79-44
Dec. 12	Central Arkansas	Tate	Sills	Moody	Smith	Vanover	Notae	W, 100-75
Dec. 20	Oral Roberts	Tate	Sills	Moody	Smith	Vanover	Notae	W, 87-76
Dec. 22	Abilene Christian	Tate	Sills	Moody	Smith	Vanover	Notae	W, 85-72
Dec. 30	at Auburn	Tate	Sills	Moody	Smith	Vanover	Notae	W, 97-85
Jan. 2	Missouri	Tate	Sills	Moody	Davis	Vanover	Notae / Williams	L, 68-81
Jan. 6	at Tennessee	Tate	Sills	Moody	Williams	Vanover	Jackson	L, 74-79
Jan 9	Georgia	Tate	Davis	Moody	Jackson	Vanover	Williams	W, 99-69
Jan. 13	at LSU	Tate	Davis	Moody	Jackson	Vanover	Sills	L, 76-92
Jan. 16	at Alabama	Tate	Sills	Moody	Smith	Williams	Jackson	L, 59-90
Jan. 20	Auburn	Tate	Notae	Moody	Smith	Vanover	Davis	W, 75-73
Jan. 23	at Vanderbilt	Tate	Sills	Moody	Smith	Vanover	Williams / Davis	W, 92-71

RECORD B	BY LINEUP:					RECORD BY	STAF	RTER
Tate	Sills	Moody	Smith	Jackson	1-0	Tate	16	12-4
Tate	Sills	Moody	Smith	Vanover	9-0	Sills	13	10-3
Tate	Sills	Moody	Davis	Vanover	0-1	Moody	16	12-4
Tate	Sills	Moody	Williams	Vanover	0-1	Smith	12	11-1
Tate	Davis	Moody	Jackson	Vanover	2-0	Vanover	14	11-3
Tate	Sills	Moody	Smith	Williams	0-1	Jackson	4	2-2
Tate	Notae	Moody	Smith	Vanover	1-0	Davis	2	1-1
						Williams	2	0-2
						Notae	1	1-0
						RECORD BY	/ 1ST S	SUB
						(includ	ing tie	s)_
						Notae	7	6-1
						Williams	5	4-1
						Jackson	3	1-2
						Davis	2	2-0
						Sills	1	0-1
						Robinson	1	1-0



# **ARKANSAS RAZORBACKS**

# **2020-21 SPECIALTY STATS (ARKANSAS/OPPONENT)**

	Pts in	Pts Off	2nd	Fast			Lead		Best Ark		Best Opp	Ark	Орр	
<u>Opponent</u>	Paint	TO	Chance	Break	Bench	Ties	Chng	Ark Largest Lead	Run	Opp Largest Lead	Run	Led	Led	Gm Tied
MISS VALLEY ST	56 / 16	43 / 5	32/9	24 / 15	67 / 17	0	2	80 2:08 2nd	28-0	1 19:20 1st	8-0	37:56	1:54	0:10
NORTH TEXAS	26 / 34	20 / 11	14 / 4	14 / 12	18 / 18	3	0	20 16:11 2nd	10-0		9-0	36:51	•	3:09
UT ARLINGTON	28 / 14	20 / 10	21 / 6	11 / 4	8 / 18	4	2	21 13:05 2nd	13-0	3 17:25 1st	6-0	35:30	2:27	2:03
LIPSCOMB	38 / 16	7/7	20 / 10	18 / 4	41 / 24	0	0	42 6:30 2nd	12-0		9-0	39:47		0:13
SOUTHERN	32 / 26	21 / 11	21 / 6	16 / 8	30 / 19	0	0	35 0:18 2nd	17-0		6-0	39:40		0:20
CENTRAL ARK.	54 / 32	13 / 11	6/10	24 / 19	30 / 29	1	1	26 1:30 2nd	12-0	10 11:35 1st	7-0	27:18	11:20	1:22
ORAL ROBERTS	56 / 22	19 / 21	22/6	15 / 11	20 / 15	2	6	11 0:37 2nd	10-0	12 19:43 2nd	8-0	17:17	20:20	2:23
ABILENE CHRISTIAN	24 / 40	10 / 10	15/9	11 / 8	27 / 35	0	1	22 3:33 1st	11-0	1 19:30 1st	6-0	39:16	0:14	
at Auburn	36 / 20	27 / 11	16 / 14	22 / 20	25 / 29	2	2	12 0:01 2nd	10-0	1 16:00 1st	8-0	38:33	0:19	1:08
MISSOURI	22 / 34	15/9	11 / 9	13 / 9	28 / 10	3	2	2 9:16 1st	8-0	18 3:24 2nd	6-0	0:14	38:10	1:36
at Tennessee	36 / 36	4 / 19	2/6	8/9	35 / 22	5	5	7 9:23 1st	7-0	8 3:56 2nd	7-0	24:35	11:27	3:58
GEORGIA	34 / 38	25 / 8	9/6	29 / 18	24 / 18	3	7	35 6:00 2nd	12-0	5 18:33 1st	8-0	34:40	3:56	1:24
at LSU	34 / 48	18 / 18	21 / 25	14 / 12	43 / 10	1	1	4 18:53 1st	12-0	31 6:10 1st	18-0	2:49	36:34	0:37
at Alabama	30 / 28	6 / 16	11 / 12	8 / 20	13 / 38	1	1	2 19:42 1st	7-0	36 10:25 2nd	14-0	0:44	38:41	0:35
AUBURN	48 / 32	20 / 21	12 / 12	15 / 12	42 / 18	4	5	8 2:40 2nd	8-0	19 4:17 1st	9-0	10:47	25:17	3:56
at Vanderbilt	48 / 34	18 / 14	16/9	13 / 6	17 / 26	0	0	21 0:10 2nd	9-0		7-0	39:06		0:56

# **DEFLECTIONS** (Arkansas career Only)

Player	18-19	19-20	20-21	Career
Davis	-	-	63	63
Henderson	7	30	9	46
lyiola	-	-	-	-
<b>J</b> ackson	-	-	23	23
Moody	-	-	69	69
Notae	-	-	53	53
Robinson	-	-	4	4
Sills	60	82	80	222
Smith	-	-	52	52
Tate	-	-	54	54
Vanover	-	-	54	54
Williams	-	-	46	46

# MOST IN A GAME 2020-21:

- 14 Smith (UNT)
- 11 Moody (UGA) 10 Vanover (UNT SOU) Sills (UTA UCA) Davis (@AUB • UGA)
- 9 Sills (MVSU @AUB) = Davis (MIZ @ LSU) Williams (AUB) - Tate (AUB • @ VAN) - Vanover (LIP)

# CHARGES DRAWN (Arkansas career Only)

Player	18-19	19-20	20-21	Career
Davis	-	-	0	0
Henderson	0	1	0	1
lyiola	-	-	-	-
<b>Jackson</b>	-	-	2	2
Moody	-	-	2	2
Notae	-	-	1	1
Robinson	-	-	2	2
Sills	3	5	3	11
Smith	-	-	1	1
Tate	-	-	5	5
Vanover	-	-	0	0
Williams	-	-	10	10

# **DUNKS** (Arkansas career Only)

Player	18-19	19-20	20-21	Career
Davis	-	-	0	0
Henderson	2	7	3	12
lyiola	-	-	-	-
<b>Jackson</b>	-	-	1	1
Moody	-	-	6	6
Notae	-	-	1	1
Robinson	-	•	0	0
Sills	1	2	3	6
Smith	-	-	15	15
Tate	-	-	3	3
Vanover	-	•	8	8
Williams	-	-	1	1



# **ARKANSAS RAZORBACKS**

# **2020-21 GAME HIGHS IN...**

Opponent	DATE	SCORE	RESULT	POINTS	REBOUNDS	ASSISTS	STEALS	BLOCKED SHOTS
MISSISSIPPI VALLEY	11/25/20	142-62	W	23-Connor Vanover	10-Jaylin Williams	7-JD Notae	3-Desi Sills Moses Moody Justin Smith	3-Connor Vanover
NORTH TEXAS	11/28/20	69-54	W	18-Justin Smith	16-Connor Vanover	3-JD Notae	3-Justin Smith Moses Moody	6-Connor Vanover
UT ARLINGTON	12/02/20	72-60	W	24-Moses Moody	9-Justin Smith Moses Moody	4-Jalen Tate	4-Desi Sills	2-Connor Vanover
LIPSCOMB	12/05/20	86-50	W	18-Moses Moody	9-Connor Vanover	4-Khalen Robinson	1-Connor Vanover Khalen Robinson Moses Moody Davonte Davis	4-Connor Vanover
SOUTHERN U.	12/09/20	79-44	W	14-Davonte Davis	9-Connor Vanover	5-Desi Sills	3-Connor Vanover	3-Connor Vanover
CENTRAL ARKANSAS	12/12/20	100-75	W	22-JD Notae	10-Connor Vanover	11-Jalen Tate	3-JD Notae Desi Sills	2-Justin Smith Connor Vanover
ORAL ROBERTS	12/20/20	87-76	W	22-Justin Smith	17-Justin Smith	4-Jalen Tate	2-Justin Smith	3-JD Notae
ABILENE CHRISTIAN	12/22/20	85-72	W	21-Moses Moody	10-Justin Smith	5-Jalen Tate	2-Desi Sills	2-Vance Jackson Jr. Moses Moody
at Auburn	12/30/20	97-85	W	23-Desi Sills	6-Moses Moody Desi Sills	4-Jalen Tate	4-JD Notae	2-JD Notae
MISSOURI	01/02/21	68-81	L	19-JD Notae	10-Moses Moody	2-Desi Sills Connor Vanover	3-Davonte Davis Desi Sills	2-Jaylin Williams Connor Vanover
at Tennessee	01/06/21	74-79	L	19-JD Notae	9-Vance Jackson Jr.	6-Jalen Tate	1-Jalen Tate Davonte Davis	1-Connor Vanover Jaylin Williams
GEORGIA	01/09/21	99-69	W	25-Moses Moody	9-Jaylin Williams	10-Jalen Tate	2-Davonte Davis Jalen Tate	1-Jaylin Williams
at LSU	01/13/21	76-92	L	22-JD Notae	10-Jaylin Williams	2-Davonte Davis Moses Moody	3-JD Notae	1-Davonte Davis Jaylin Williams
at Alabama	01/16/21	59-90	L	28-Moses Moody	9-Moses Moody	3-Jalen Tate	3-Vance Jackson Jr.	3-Ethan Henderson
AUBURN	01/20/21	75-73	W	22-Desi Sills	7-Jaylin Williams	5-Jalen Tate	4-Jalen Tate	2-Jaylin Williams
at Vanderbilt	01/23/21	92-71	W	26-Moses Moody	8-Moses Moody	8-Jalen Tate	4-Jalen Tate	1-Davonte Davis Connor Vanover Justin Smith Moses Moody Jalen Tate

LED TEAM IN		LED TEAM II (including			(including ties)		<u>1 STEALS</u> g ties)	LED TEAM IN (including	
Moody	6	Moody	5	Tate	10	Sills	6	Vanover	9
Notae	4	Vanover	4	Notae	2	Davis	4	Williams	5
Smith	2	Williams	4	Sills	2	Tate	4	Notae	2
Sills	2	Smith	3	Vanover	1	Moody	3	Smith	2
Davis	1	Jackson	1	Robinson	1	Smith	3	Moody	2
Vanover	1	Sills	1	Moody	1	Notae	3	Davis	2
				Davis	1	Vanover	2	Tate	1
						Jackson	1	Jackson	1
						Robinson	1	Henderson	1





62 Mississippi ARKANSAS

Mississippi Valley State 30 32 61 81 Nov. 26, 2020 • Fayetteville, Ark. • Bud Walton Arena





	т														
			Total	3-Ptr		Re	boun	ds							
##	Player		FG-FGA	FG-FGA	FT-FTA	Off	Def	Tot	PF	TP	Α	TO	Blk	Stl	Min
13	Ronald Williams	f	0-1	0-0	0-0	1	3	4	5	0	0	2	0	0	11
00	Treylan Smith	g	3-9	1-3	0-0	1	1	2	4	7	1	3	2	0	15
02	Kam'Ron Cunningham	g	5-17	3-9	0-2	1	1	2	1	13	2	5	0	0	37
03	Caleb Hunter	g	3-9	3-5	1-2	2	1	3	4	10	1	2	1	0	28
11	Terry Collins	g	6-18	3-12	0-0	1	1	2	2	15	3	6	1	2	36
01	Alexander Perry		2-7	1-4	2-2	1	4	5	2	7	3	1	1	0	26
10	Devin Gordon		4-9	2-6	0-0	2	2	4	4	10	0	1	0	0	23
21	Quoiren Walden		0-1	0-0	0-0	1	1	2	1	0	1	0	1	1	9
23	Donalson Fanord		0-1	0-0	0-0	1	4	5	3	0	1	1	0	0	15
	Team					0	4	4							
	Totals		23-72	13-39	3-6	11	22	33	26	62	12	21	6	3	200
	3FG % 1st Half: 8-22 36	5.4% 2	nd half: 5	-17 29	.4% Ga	me:	23-72 13-39	3	31.9% 33.3%						Deadball Rebounds
	FT % 1st Half: 0-1 (	0.0% 2	nd half:	3-5 60	.0% Ga	me:	3-6	-	0.0%						-

Arkoncoc	142	_	1	^

			Total	3-Ptr		Re	boun	ds							
##	Player		FG-FGA	FG-FGA	FT-FTA	Off	Def	Tot	PF	TP	Α	TO	Blk	Stl	Min
00	Justin Smith	f	6-9	0-0	1-3	3	1	4	0	13	2	0	0	3	20
02	Vance Jackson Jr.	f	5-9	4-6	1-1	2	5	7	0	15	0	1	0	0	15
11	Jalen Tate	f	4-7	2-3	2-3	1	4	5	3	12	6	2	0	1	17
03	Desi Sills	g	8-10	2-3	1-1	1	1	2	0	19	2	0	0	3	19
05	Moses Moody	g	3-12	1-6	9-10	2	1	3	3	16	2	0	0	3	24
01	JD Notae		3-7	2-5	5-8	2	3	5	4	13	7	1	0	0	24
04	Davonte Davis		2-5	0-1	1-1	1	2	3	1	5	2	1	0	0	12
10	Jaylin Williams		3-5	2-4	1-1	2	8	10	0	9	1	1	0	0	20
12	Khalen Robinson		5-8	3-5	2-2	0	2	2	0	15	3	1	0	1	18
13	Emeka Obukwelu		0-1	0-1	0-0	0	1	1	0	0	1	0	0	0	3
14	Brandon Kimble		0-0	0-0	0-0	0	1	1	0	0	0	0	0	0	1
23	Connor Vanover		8-11	4-5	3-3	3	5	8	0	23	0	0	3	0	19
24	Ethan Henderson		1-1	0-0	0-0	2	1	3	1	2	0	0	1	0	7
33	Bryson Morehead		0-1	0-1	0-0	0	0	0	0	0	0	0	0	0	1
	Team					1	3	4							
	Totals		48-86	20-40	26-33	20	38	58	12	142	26	7	4	11	200
	FG % 1st Half: 22-39 56.4% 3FG % 1st Half: 12-19 63.2% FT % 1st Half: 5-10 50.0%	21	nd half: 8	-21 38.	1% Ga	me:	48-86 20-40 26-33	5	5.8% 0.0% 8.8%						Deadball Rebounds 3,2

Officials: Michael Swaboda, Matt Jarman, K.B. Burdette Jr Technical fouls: Mississippi Valley-None. Arkansas-None Attendance: 4400

Score by periods	1st	2nd	Total
Mississippi Valley	30	32	62
Arkansas	61	81	142

Last FG - MVSU 2nd-01:37, ARK 2nd-01:03. Largest lead - MVSU by 1 1st-19:20, ARK by 80 2nd-02:08. MVSU led for 01:54. ARK led for 37:56. Game was tied for 00:10

**GAME 3** 

Score tied - 0 times. Lead changed - 2 times.

44 28





Mississippi Valley State 33 27 ARKANSAS

60 72















7-19 11-16 FG % 1st Half: 12-31 3FG % 1st Half: 3-9 FT % 1st Half: 6-9 39.1% 40.0% 71.4% 21-54 7-19 11-16 38.9% 36.8% 68.8% 2nd half: 2nd half: 3FG % 1st Half: FT % 1st Half:

### Arkansas 72 • 3-0

		Total	3-Ptr		Re	boun	as .							
##	Player	FG-FGA	FG-FGA	FT-FTA	Off	Def	Tot	PF	TP	Α	TO	Blk	Stl	Min
00	Justin Smith f	4-15	0-2	3-4	6	3	9	3	11	2	2	0	1	35
11	Jalen Tate f	6-12	1-3	1-1	3	3	6	2	14	4	1	1	1	33
23	Connor Vanover f	5-6	2-3	0-0	1	1	2	1	12	0	0	2	1	12
03	Desi Sills g	1-6	0-3	1-2	1	2	3	2	3	2	1	0	4	31
05	Moses Moody g	7-12	2-3	8-10	3	6	9	3	24	1	2	0	0	32
01	JD Notae	1-5	1-3	2-2	0	2	2	0	5	1	1	0	0	12
02	Vance Jackson Jr.	0-5	0-3	0-0	1	4	5	0	0	1	3	0	0	20
10	Jaylin Williams	0-0	0-0	0-0	1	2	3	0	0	0	1	1	1	12
12	Khalen Robinson	1-1	1-1	0-0	0	0	0	5	3	1	0	0	0	13
	Team				1	3	4							
	Totals	25-62	7-21	15-19	17	26	43	16	72	12	11	4	8	200

FG % 1st Half: 15-32 3FG % 1st Half: 6-14 FT % 1st Half: 8-10 42.9% 80.0%

Officials: Hunter Allen, Brian O'Connell, Don Daily Technical fouls: UT Arlington-TEAM. Arkansas-None Attendance: 4400

Score by periods	1st	2nd	Total
UT Arlington	33	27	60
Arkansas	44	28	72

Last FG - UTA 2nd-00:18, ARK 2nd-00:39. Largest lead - UTA by 3 1st-17:25, ARK by 21 2nd-13:05. UTA led for 02:27. ARK led for 35:30. Game was tied for 02:03.

Off T/O 10 20

Score tied - 4 times. Lead changed - 2 times.

16.7%

2nd half:

Nov. 28, 2020 • Fayetteville, Ark. • Bud Walton Arena

27 27 38

2-13 10-13

Game:

Effort. Energy. Enthusiasm.



North Texas 54 • 1-1

			rotai	3-Ptr		Kebounas									
##	Player		FG-FGA	FG-FGA	FT-FTA	Off	Def	Tot	PF	TP	Α	TO	Blk	Stl	Min
13	Thomas Bell	f	4-8	0-1	0-0	0	3	3	2	8	1	3	0	0	17
24	Zachary Simmons	f	5-10	0-1	0-0	1	6	7	3	10	2	3	1	0	28
00	James Reese	g	2-12	1-5	0-0	2	3	5	0	5	1	1	0	0	33
01	Mardrez McBride	g	2-6	0-2	4-4	1	6	7	1	8	1	2	1	0	30
03	Javion Hamlet	g	1-4	0-0	3-4	1	2	3	3	5	4	2	0	1	30
04	Jalen Jackson		3-6	0-1	0-0	0	2	2	0	6	1	1	0	0	16
11	JJ Murray		0-0	0-0	0-0	0	0	0	0	0	0	0	0	0	1
15	Rubin Jones		0-3	0-2	0-2	2	0	2	4	0	0	3	0	1	22
22	Larry Wise		0-2	0-0	0-0	1	1	2	2	0	0	1	0	0	8
34	Terence Lewis II		4-7	1-1	3-3	2	2	4	2	12	0	0	0	3	15
	Team					0	1	1							
	Totals		21-58	2-13	10-13	10	26	36	17	54	10	16	2	5	200
	FG % 1st Half: 11-30 36.7%	2r	nd half: 10	)-28 35.	.7% Ga	me:	21-58	3	6.2%					1	Deadball

14.3%

# 3FG % 1st Half: Arkansas 69 • 2-0

3FG % 1st Half: 1-6 FT % 1st Half: 4-4

			Total	3-Ptr		Re	boun	ds							
##	Player		FG-FGA	FG-FGA	FT-FTA	Off	Def	Tot	PF	TP	Α	TO	Blk	Stl	Min
00	Justin Smith	f	7-13	2-3	2-6	3	3	6	2	18	1	2	1	3	36
11	Jalen Tate	f	1-5	0-0	0-0	2	2	4	4	2	2	3	0	1	26
23	Connor Vanover	f	3-4	0-1	0-0	2	14	16	2	6	2	2	6	0	34
03	Desi Sills	g	4-7	1-3	5-8	0	3	3	2	14	1	5	0	1	36
05	Moses Moody	g	2-9	1-4	6-6	1	1	2	1	11	1	1	1	3	29
01	JD Notae		6-14	2-8	2-4	2	4	6	2	16	3	3	0	1	24
02	Vance Jackson Jr.		0-2	0-2	0-0	0	0	0	0	0	0	0	0	0	9
12	Khalen Robinson		0-1	0-1	2-2	0	0	0	1	2	0	0	0	0	6
	Team					2	1	3							
	Totals		23-55	6-22	17-26	12	28	40	14	69	10	16	8	9	200
	FG % 1st Half: 12-29	41.4% 2	nd half: 1:	1-26 42.	3% Ga	me:	23-55	4	1.8%						Deadball
	3FG % 1st Half: 3-13					me:	6-22		7.3%					F	Rebounds
	FT % 1st Half: 11-15	73.3% 21	nd half: 6	-11 54.	.5% Ga	me:	17-26	6	5.4%						3

Officials: Randy Heimerman, Jason Baker, Tony Greene Technical fouls: North Texas-TEAM, Arkansas-None Attendance: 4400

Score by periods	1st	2nd	Total
North Texas	27	27	54
Δrkansas	38	31	69

Last FG - UNT 2nd-00:30, ARK 2nd-03:47. Largest lead - UNT None, ARK by 20 2nd-16:11. UNT led for 00:00. ARK led for 36:51. Game was tied for 03:09.

Lead changed - 0 times.





50.0% 2nd half: 10-17

50 Lipscomb ARKANSAS

24 26 46 40

86 50 86



Lipscomb 50 • 1-3

			Total	3-Ptr		Re	boun	ds							
**	Player		FG-FGA	FG-FGA	FT-FTA	Off	Def	Tot	PF	TP	Α	TO	Blk	Stl	Min
23	Ahsan Asadullah	С	4-11	0-0	2-4	3	3	6	2	10	2	1	0	0	24
01	Greg Jones	g	1-6	1-5	1-2	0	1	1	1	4	1	0	0	0	24
03	Romeao Ferguson	g	0-5	0-0	2-4	0	1	1	0	2	1	2	0	2	18
10	Jake Wolfe	g	1-7	1-2	2-3	0	2	2	3	5	0	3	0	1	19
25	Miles Miller	g	2-8	1-4	0-2	0	3	3	1	5	2	0	0	1	24
04	Tanner Shulman		0-3	0-3	0-0	0	1	1	0	0	0	0	0	1	10
05	Kaleb Coleman		2-5	1-2	3-4	2	3	5	2	8	1	0	0	1	14
11	Alex Jones		1-3	1-1	0-0	0	0	0	0	3	1	0	0	0	16
12	Carson Cary		3-6	0-2	0-0	0	2	2	0	6	0	1	0	0	21
13	Parker Hazen		1-5	0-2	4-6	3	7	10	2	6	1	0	0	1	27
22	Jacob Hobbs		0-0	0-0	1-2	0	0	0	0	1	0	0	0	0	3
	Team					0	1	1							
	Totals		15-59	5-21	15-27	8	24	32	11	50	9	7	0	7	200
	FG % 1st Half: 8-27 29.6% 2nd half: 7-32 21.9% Game: 15-59 25.4% Deadball 3FG % 1st Half: 3-8 37.5% 2nd half: 2-13 15.4% Game: 5-21 23.8% Rebounds														

58.8%

Game: 15-27

### Arkansas 86 • 4-0

FT % 1st Half: 5-10

			Total	3-Ptr		ds									
##	Player		FG-FGA	FG-FGA	FT-FTA	Off	Def	Tot	PF	TP	Α	TO	Blk	Stl	Min
00	Justin Smith	f	3-5	0-1	3-4	1	5	6	1	9	0	2	1	0	18
11	Jalen Tate	f	3-4	0-0	0-0	1	3	4	3	6	3	2	1	0	13
23	Connor Vanover	f	2-8	2-8	0-0	0	9	9	0	6	1	0	4	1	15
03	Desi Sills	g	2-4	1-2	1-2	0	4	4	0	6	2	0	0	0	13
05	Moses Moody	g	7-8	2-3	2-3	3	5	8	2	18	3	1	0	1	24
01	JD Notae		5-12	2-7	0-0	1	3	4	5	12	1	3	0	0	22
02	Vance Jackson Jr.		3-9	2-7	2-2	0	3	3	0	10	1	1	0	0	23
04	Davonte Davis		2-2	0-0	0-0	2	1	3	2	4	1	1	0	1	15
10	Jaylin Williams		2-5	1-3	1-1	1	6	7	4	6	1	2	0	0	18
12	Khalen Robinson		2-6	1-3	0-0	0	2	2	3	5	4	0	0	1	21
13	Emeka Obukwelu		0-0	0-0	0-0	0	0	0	0	0	0	0	0	0	3
14	Brandon Kimble		0-0	0-0	0-0	0	0	0	0	0	0	0	0	0	1
24	Ethan Henderson		2-3	0-0	0-0	1	3	4	1	4	0	0	1	0	14
	Team					0	0	0							
	Totals		33-66	11-34	9-12	10	44	54	21	86	17	12	7	4	200
	Totals		33-66	11-34	9-12	10	44	54	21	86	17	12	7	4	2

FG % 1st Half: 17-35 3FG % 1st Half: 7-20 FT % 1st Half: 5-6 Officials: Jerry Heater, Olandis Poole, Terry Oglesby Technical fouls: Lipscomb-Ahsan Asadullah. Arkansas-None Attendance: 4266

Score by periods Lipscomb

Last FG - LIPS 2nd-01:18, ARK 2nd-00:00. Largest lead - LIPS None, ARK by 42 2nd-06:30. LIPS led for 00:00. ARK led for 39:47. Game was tied for 00:13.





44 SOUTHERN ARKANGAG ARKANSAS

44 **79** 20 24 37

42



100



			Total	3-Ptr		Rel	bound	ds							
nn	Player		FG-FGA	FG-FGA	FT-FTA		Def	Tot	PF	TP	Α	TO	Blk	Stl	Min
40	Damiree Burns	f	4-11	0-1	0-0	2	3	5	1	8	0	1	0	0	21
35	Kirk Parker	c	0-4	0-0	0-0	2	2	4	0	0	0	1	0	0	12
01	Ahsante Shivers	g	0-9	0-5	0-0	1	3	4	1	0	0	1	0	2	29
05	Jayden Saddler	g	4-8	1-1	0-0	1	5	6	2	9	1	4	0	1	31
20	Lamarcus Lee	g	4-9	0-4	0-0	1	2	3	1	8	0	2	0	1	27
00	Terrell Williams		0-0	0-0	0-0	0	1	1	0	0	0	0	0	0	7
02	Harrison Henderson		0-1	0-0	0-0	0	1	1	1	0	0	0	0	0	4
04	Isaiah Rollins		0-0	0-0	0-0	0	0	0	0	0	1	1	0	0	4
10	Delor Johnson		2-5	0-0	4-4	0	2	2	0	8	0	0	0	1	13
11	DeSean Woods		0-2	0-2	0-0	0	1	1	5	0	2	2	0	0	9
13	Micah Bradford		0-1	0-0	0-0	0	0	0	2	0	0	0	0	0	2
22	Andre Allen		3-5	0-0	1-2	1	2	3	4	7	0	1	0	1	12
23	James Edwards		0-0	0-0	0-0	0	1	1	1	0	0	1	0	0	2
24	Andre Toure		0-2	0-0	0-0	0	0	0	1	0	1	0	0	0	5
25	Samkelo Cele		0-3	0-0	0-0	0	4	4	0	0	0	0	0	0	13
32	Jamarcus Jones		1-3	0-0	2-4	0	0	0	2	4	0	0	0	0	9
	Team					2	2	4				1			
	Totals		18-63	1-13	7-10	10	29	39	21	44	5	15	0	6	200
	FG % 1st Half: 9-33 27	7.3% 2r	nd half: 9	-30 30.	0% Ga	me:	18-63	2	8.6%						Deadball
	3FG % 1st Half: 1-8 12	2.5% 2r	nd half: 0	)-5 0.	0% Ga	me:	1-13		7.7%					R	ebounds
	FT % 1st Half: 1-2 50	0.0% 2r	nd half: 6	7-10	7	0.0%						3			

Arkansas	79	•	5-0

			Total	3-Ptr			boun	ds .							
nn	Player		FG-FGA	FG-FGA	FT-FTA	Off	Def	Tot	PF	TP	Α	TO	Blk	Stl	Min
00	Justin Smith	f	4-9	0-1	3-6	3	1	4	1	11	2	2	1	0	27
11	Jalen Tate	f	5-9	1-4	1-2	0	4	4	1	12	2	2	0	2	25
23	Connor Vanover	f	1-4	1-3	0-0	0	9	9	1	3	0	0	3	3	20
03	Desi Sills	g	4-7	3-5	0-1	0	3	3	0	11	5	0	1	1	21
05	Moses Moody	g	5-10	2-4	0-0	3	2	5	1	12	2	2	1	0	26
01	JD Notae		5-11	2-8	0-1	0	2	2	1	12	0	0	0	1	15
02	Vance Jackson Jr.		1-4	1-4	0-0	2	0	2	2	3	2	1	0	0	14
04	Davonte Davis		5-8	1-1	3-3	3	4	7	1	14	2	1	0	0	16
10	Jaylin Williams		0-1	0-1	0-2	0	2	2	1	0	0	1	2	0	13
12	Khalen Robinson		0-4	0-2	1-2	0	2	2	1	1	1	2	0	1	14
13	Emeka Obukwelu		0-0	0-0	0-0	0	0	0	0	0	0	0	0	0	1
14	Brandon Kimble		0-0	0-0	0-0	0	0	0	0	0	0	1	0	0	2
24	Ethan Henderson		0-0	0-0	0-0	1	1	2	0	0	0	0	0	0	5
33	Bryson Morehead		0-0	0-0	0-0	0	0	0	0	0	0	0	0	0	1
	Team					1	3	4							
	Totals		30-67	11-33	8-17	13	33	46	10	79	16	12	8	8	200
	FG % 1st Half: 17-36	47.2% 2r	nd half: 13	3-31 41.	.9% Ga	me:	30-67	4	4.8%						Deadball
	3FG % 1st Half: 4-16	FG % 1st Half: 4-16 25.0% 2nd				me:	11-33	3	3.3%					F	Rebounds
	FT % 1st Half: 4-7	57.1% 2r	nd half: 4	-10 40	0% Ga	me:	8-17	4	7.1%						4.2

Officials: Errol Lewis,Randy Heimerman,Jason Baker Technical fouls: Southern U.-None. Arkansas-None. Attendance: 3256

Score by periods	1st	2nd	Total
Southern U.	20	24	44
Arkansas	42	37	79

Last FG - SU 2nd-04:03, ARK 2nd-00:18. Largest lead - SU None, ARK by 35 2nd-00:18. SU led for 00:00. ARK led for 39:40. Game was tied for 00:20.

	44	4	Points	Paint	T/O	Chance	Break								
	79	9	SU	26	11	6	8								
			ARK	32	22	22	16								
				Score tied - 0 times.											
			Lead changed - 0 times.												
_															





Oral Roberts ARKANSAS

40 36 30 57 87

Off







### Oral Roberts 76 • 3-5

			Total	3-Ptr	rtr Rebounds										
##	Player		FG-FGA	FG-FGA	FT-FTA	Off	Def	Tot	PF	TP	Α	TO	Blk	Stl	Min
00	Kevin Obanor	f	7-12	0-1	7-8	2	8	10	2	21	0	2	1	1	36
22	Francis Lĕcis	f	0-4	0-2	2-3	2	1	3	3	2	0	1	2	1	19
02	Kareem Thompson	g	5-14	3-6	0-0	2	4	6	2	13	3	2	1	0	34
03	Max Abmas	g	4-11	1-6	2-3	0	0	0	4	11	4	2	0	3	33
10	RJ Glasper	g	5-13	1-6	3-4	0	4	4	4	14	2	2	0	0	33
11	Carlos Jürgens		0-2	0-1	4-6	0	1	1	2	4	1	2	0	3	18
14	DeShang Weaver		4-7	3-6	0-0	0	5	5	5	11	1	1	3	1	24
23	Sheldon Stevens		0-1	0-1	0-0	0	0	0	0	0	0	0	0	1	3
	Team					1	2	3				1			
	Totals		25-64	8-29	18-24	7	25	32	22	76	11	13	7	10	200
	FG % 1st Half: 14-35	40.0% 2	nd half: 1:	1-29 37.	9% Ga	me:	25-64	3	9.1%						Deadball
	3FG % 1st Half: 4-15	26.7% 2	nd half: 4	l-14 28.	.6% Ga	me:	8-29	2	7.6%					F	Rebounds
	FT % 1st Half: 8-11	72.7% 2	nd half: 10	0-13 76.	.9% Ga	me:	18-24	7	75.0%						3,1

# Arkansas 87 • 7-0

		Total	3-Ptr											
##	Player	FG-FGA	FG-FGA	FT-FTA	Off	Def	Tot	PF	TP	Α	TO	Blk	Stl	Min
00	Justin Smith	9-20	0-3	4-5	10	7	17	2	22	0	3	1	2	39
11	Jalen Tate	4-10	0-1	0-0	3	3	6	4	8	4	5	0	1	39
23	Connor Vanover	1-5	1-3	0-0	1	2	3	0	3	0	0	0	0	9
03	Desi Sills	6-13	1-4	3-4	4	6	10	3	16	2	1	1	1	34
05	Moses Moody	7-12	1-4	3-6	4	3	7	1	18	1	2	1	1	28
01	JD Notae	4-13	0-6	7-8	0	5	5	2	15	3	2	3	1	30
02	Vance Jackson Jr.	1-3	1-3	2-4	1	3	4	1	5	2	0	0	1	10
04	Davonte Davis	0-1	0-0	0-0	0	1	1	3	0	2	1	0	1	9
12	Khalen Robinson	0-0	0-0	0-0	0	1	1	2	0	0	0	1	0	2
	Team				1	3	4				1			
	Totals	32-77	4-24	19-27	24	34	58	18	87	14	15	7	8	200

FG % 1st Half: 12-40 3FG % 1st Half: 2-16 FT % 1st Half: 4-7 30.0% 12.5% 57.1% 54.1% 25.0% 75.0% Game: 32-77 Game: 4-24 Game: 19-27 2nd half: 20-37 2-8 15-20

Officials: Michael Roberts, James Breeding, Doug Shows Technical fouls: Oral Roberts-None. Arkansas-TEAM. Attendance: 4201

Score by periods	1st	2nd	Total
Oral Roberts	40	36	76
Arkansas	30	57	87

Last FG - ORU 2nd-02:19, ARK 2nd-00:58. Largest lead - ORU by 12 1st-04:53, ARK by 11 2nd-00:37. ORU led for 20:20. ARK led for 17:17. Game was tied for 02:23.

2nd Fast Chance Break 6 11 23 15 Off T/O 21 19





75 CENTRAL ARKANSAS

41 59 Dec. 12, 2020 • Fayetteville, Ark. • Bud Walton Arena



			Total	3-Ptr		Re	boun	ds							
##	Player		FG-FGA	FG-FGA	FT-FTA	Off	Def	Tot	PF	TP	Α	TO	Blk	Stl	Min
23	Samson George	f	3-11	0-3	0-0	1	3	4	0	6	1	0	0	0	20
24	Jared Chatham	f	5-9	0-0	0-0	2	8	10	1	10	0	3	0	0	25
01	Rylan Bergersen	g	4-12	1-5	4-4	0	3	3	1	13	4	3	0	0	35
04	Khaleem Bennett	g	1-4	0-1	2-4	1	3	4	1	4	0	0	0	1	22
55	Deandre Jones	g	4-11	3-8	2-2	0	2	2	3	13	7	3	0	3	35
00	SK Shittu		4-4	1-1	2-2	3	5	8	0	11	0	3	1	0	13
05	Masai Olowokere		0-0	0-0	0-0	0	0	0	0	0	0	0	0	0	2
10	Kragen Bradley		0-0	0-0	0-0	0	0	0	0	0	1	0	0	0	1
12	Trey South		0-0	0-0	0-0	0	0	0	0	0	0	0	0	0	1
13	Eddy Kayouloud		3-7	1-2	0-0	0	3	3	1	7	1	1	0	0	23
20	Brendan Simmons		1-1	1-1	0-0	0	0	0	1	3	0	0	0	0	1
21	Jonas Munson		0-0	0-0	0-0	0	0	0	1	0	0	0	0	0	1
32	Churchilll Bounds		0-0	0-0	0-0	0	0	0	1	0	0	0	0	0	2
34	Jaxson Baker		3-7	2-5	0-0	1	0	1	2	8	0	1	0	1	19
	Team					0	2	2							
	Totals		28-66	9-26	10-12	8	29	37	12	75	14	14	1	5	200
	FG % 1st Half: 15-32 3FG % 1st Half: 5-13 FT % 1st Half: 0-0	38.5% 2	nd half: 4	-13 30.	.8% Ga	me:	28-66 9-26 10-12	3	12.4% 84.6% 83.3%						Deadball Rebound: 1,1

Ar	kansas 100 • 6-0														
			Total	3-Ptr		Re	boun	ds							
##	Player		FG-FGA	FG-FGA	FT-FTA	Off	Def	Tot	PF	TP	Α	TO	Blk	StI	Min
00	Justin Smith	f	6-14	0-3	0-0	1	3	4	4	12	1	2	2	0	27
11	Jalen Tate	f	6-8	3-5	2-2	0	1	1	1	17	11	0	1	1	30
23	Connor Vanover	f	4-8	1-2	0-0	1	9	10	1	9	0	1	2	0	27
03	Desi Sills	g	7-12	1-3	2-3	2	1	3	4	17	4	2	1	3	30
05	Moses Moody	g	6-11	3-7	0-0	0	7	7	1	15	3	1	1	2	35
01	JD Notae		8-18	4-10	2-2	0	2	2	1	22	6	1	1	3	27
02	Vance Jackson Jr.		3-4	0-0	0-0	0	0	0	3	6	1	0	0	1	13
04	Davonte Davis		0-1	0-0	0-0	0	1	1	0	0	0	0	0	0	7
10	Jaylin Williams		0-0	0-0	2-2	2	0	2	0	2	0	0	0	0	2
12	Khalen Robinson		0-0	0-0	0-0	0	0	0	0	0	0	1	0	0	2
	Team					1	4	5							
	Totals		40-76	12-30	8-9	7	28	35	15	100	26	8	8	10	200
	FG % 1st Half: 17-38	44.7% 2	nd half: 23	3-38 60.	5% Ga	me:	40-76	5	2.6%						Deadball
	3FG % 1st Half: 6-17					me:	12-30		0.0%					F	Rebounds
	FT % 1st Half: 1-2	50.0% 2	nd half: 7	7-7 100.	.0% Ga	me:	8-9	8	8.9%						0,3

Officials: Garrick Shannon, Keith Patterson, Wil Howard Technical fouls: Central Arkansas-None. Arkansas-None Attendance: 4189

Score by periods	1st	2nd	Total	1	In	Off
Central Arkansas	35	40	75	Points UCA	Paint 32	T/O
Arkansas	41	59	100	ARK	54	11 13

Last FG - UCA 2nd-00:24. ARK 2nd-01:30. Largest lead - UCA by 10 1st-11:35, ARK by 26 2nd-01:30. UCA led for 11:20. ARK led for 27:18. Game was tied for 01:22. Score tied - 1 time. Lead changed - 1 time.

72 Abilene Chris Abilene Christian 31 41 47 38

72 **85** 85



Abilene Christian 72 • 7-2

**GAME 8** 

			Total	3-Ptr		Rebounds									
##	Player		FG-FGA	FG-FGA	FT-FTA	Off	Def	Tot	PF	TP	Α	TO	Blk	Stl	Min
32	Joe Pleasant	f	4-8	0-2	2-4	0	3	3	1	10	0	0	1	1	20
34	Kolton Kohl	c	5-9	0-1	1-3	4	0	4	0	11	0	1	0	0	15
04	Damien Daniels	g	0-2	0-1	0-0	0	2	2	4	0	1	0	0	0	22
10	Reggie Miller	g	2-5	0-2	0-0	2	4	6	4	4	3	2	0	0	21
20	Coryon Mason	g	5-12	0-3	2-4	0	2	2	2	12	4	0	0	1	33
01	Logan McLaughlin		0-1	0-1	0-0	0	1	1	0	0	0	1	0	0	6
03	Airion Simmons		4-9	1-3	0-0	1	4	5	1	9	0	2	0	0	18
05	Cameron Steele		0-0	0-0	0-0	0	0	0	0	0	0	0	0	0	0+
11	Tobias Cameron		0-0	0-0	0-0	0	0	0	0	0	1	0	0	0	5
12	Mahki Morris		2-4	0-1	2-2	1	0	1	4	6	1	2	0	0	13
15	Immanuel Allen		1-2	0-1	0-0	0	1	1	2	2	2	3	2	0	24
42	Clay Gayman		6-9	4-7	2-2	0	0	0	1	18	1	1	1	1	23
	Team					0	3	3							
	Totals		29-61	5-22	9-15	8	20	28	19	72	13	12	4	3	200
	FG % 1st Half: 13-33					me:	29-61		17.5%						Deadball
	3FG % 1st Half: 1-11 FT % 1st Half: 4-7					ime: ime:	5-22 9-15		22.7% 50.0%						Rebounds 4,1

Dec. 20, 2020 • Fayetteville, Ark. • Bud Walton Arena

### Arkansas 85 • 8-0

			Total	3-Ptr		Re	bound	ds .							
##	Player		FG-FGA	FG-FGA	FT-FTA	Off	Def	Tot	PF	TP	Α	TO	Blk	Stl	Min
00	Justin Smith	f	1-6	0-0	2-2	3	7	10	3	4	0	1	0	1	25
11	Jalen Tate	f	3-8	0-2	2-4	5	2	7	2	8	5	4	0	1	26
23	Connor Vanover	f	2-5	0-2	3-3	1	3	4	2	7	2	1	0	0	26
03	Desi Sills	g	5-11	2-6	6-7	0	3	3	4	18	2	2	0	2	27
05	Moses Moody	g	6-10	3-5	6-8	3	1	4	1	21	2	0	2	0	37
01	JD Notae		6-12	3-6	4-4	0	2	2	3	19	1	3	0	1	21
02	Vance Jackson Jr.		2-5	1-4	0-0	0	3	3	1	5	2	0	2	0	22
04	Davonte Davis		0-1	0-0	0-0	0	1	1	2	0	0	1	0	1	5
10	Jaylin Williams		0-0	0-0	0-0	0	1	1	0	0	0	0	1	0	4
12	Khalen Robinson		1-1	0-0	1-2	0	1	1	0	3	1	1	0	0	7
	Team					2	1	3							
	Totals		26-59	9-25	24-30	14	25	39	18	85	15	13	5	6	200
	FG % 1st Half: 14-26 3FG % 1st Half: 4-11 FT % 1st Half: 15-20	36.4% 2	nd half: 5	-14 35	.7% Ga	me:	26-59 9-25 24-30	3	4.1% 6.0% 0.0%						Deadball tebounds 4,1

Officials: Chris Ford,R.B. Clyburn,John Hampton Technical fouls: Abilene Christian-None. Arkansas-None Attendance: 4110

Score by periods	1st	2nd	Total
Abilene Christian	31	41	72
Arkansas	47	38	85

Last FG - ACU 2nd-01:03, ARK 2nd-01:23. Largest lead - ACU by 1 1st-19:30, ARK by 22 1st-03:33. ACU led for 00:14. ARK led for 39:16. Game was tied for 00:30.

Score tied - 0 times. Lead changed - 1 time.







ARKANSAS Aub<u>urn</u>

41 44

Dec. 30, 2020 • Auburn, Ala. • Auburn Arena





#12/12 Missouri ARKANSAS

33 48 30

**Effort. Energy. Enthusiasm.** 

## CBS Jan. 2, 2021 • Fayetteville, Ark. • Bud Walton Arena

Missouri 81 • 7-1,1-1 SEC

		Total	3-Ptr		Re	boun	ds							
##	Player	FG-FGA	FG-FGA	FT-FTA	Off	Def	Tot	PF	TP	Α	TO	Blk	Stl	Min
23	Jeremiah Tilmon	9-13	0-0	7-10	3	8	11	3	25	0	1	0	0	27
24	Kobe Brown	3-4	0-0	0-0	1	5	6	4	6	0	0	0	0	14
01	Xavier Pinson	5-11	1-4	12-15	1	4	5	3	23	4	2	0	0	32
12	Dru Smith	2-4	2-2	0-0	0	3	3	4	6	1	6	1	2	27
13	Mark Smith	3-7	2-6	3-5	1	8	9	4	11	0	8	0	1	35
00	Torrence Watson	0-2	0-2	0-2	1	1	2	0	0	0	0	0	0	7
02	Drew Buggs	0-1	0-0	3-4	0	4	4	3	3	4	2	0	0	13
04	Javon Pickett	2-6	0-3	1-1	0	3	3	4	5	4	2	0	0	24
05	Mitchell Smith	0-3	0-2	2-2	0	3	3	4	2	1	0	0	0	21
	Team				3	2	5							
	Totals	24-51	5-19	28-39	10	41	51	29	81	14	21	1	3	200
	EG W 1ct Half: 12 27 44 49/	and half: 1			mo:	24 51	,	7 10/						Doodball

36.4% 83.3% 3FG % 1st Half: 12.5%

Arkansas 68 • 9-1,1-1 SEC

			Total	3-Ptr		Re	bound	ds							
##	Player		FG-FGA	FG-FGA	FT-FTA	Off	Def	Tot	PF	TP	Α	TO	Blk	Stl	Min
11	Jalen Tate	f	3-5	1-3	1-2	0	1	1	5	8	1	1	0	0	30
23	Connor Vanover	f	0-11	0-5	4-4	2	5	7	3	4	2	0	2	2	20
03	Desi Sills	g	1-10	0-4	4-6	1	3	4	3	6	2	0	0	3	37
04	Davonte Davis	g	2-6	0-0	0-2	3	1	4	4	4	0	1	0	3	20
05	Moses Moody	g	4-15	4-8	6-10	4	6	10	4	18	1	1	1	2	39
01	JD Notae		6-18	1-4	6-7	1	2	3	4	19	1	4	0	2	31
02	Vance Jackson Jr.		0-0	0-0	0-0	0	0	0	0	0	0	0	0	0	1
10	Jaylin Williams		3-6	1-4	1-1	1	2	3	2	8	0	0	2	1	17
12	Khalen Robinson		0-0	0-0	0-0	0	0	0	1	0	0	0	0	0	2
24	Ethan Henderson		0-0	0-0	1-2	0	0	0	0	1	0	0	0	0	3
	Team					4	0	4				2			
	Totals		19-71	7-28	23-34	16	20	36	26	68	7	9	5	13	200
	FG % 1st Half: 8-33						19-71		26.8%						Deadbal
	3FG % 1st Half: 4-15					me:	7-28		25.0%					F	Rebound
	FT % 1st Half: 10-14	71.4% 2	nd half: 13	3-20 65	.0% Ga	me:	23-34	6	57.6%						5,1

Officials: Gerald Williams, Terry Wymer, Doug Shows Technical fouls: Missouri-None. Arkansas-TEAM 2. Attendance: 4400

1st 2nd Total 33 48 **81** Score by periods 30 38 68 Arkansas

Score tied - 3 times. Lead changed - 2 times.

Arkansas 97 • 9-0.1-0 SEC

			Total	3-Ptr		Re	bound	ds							
uu	Player		FG-FGA	FG-FGA	FT-FTA	Off	Def	Tot	PF	TP	Α	TO	Blk	Stl	Min
00	Justin Smith	f	2-3	0-0	0-2	1	3	4	1	4	1	1	0	0	12
23	Connor Vanover	f	5-11	1-6	6-6	3	2	5	3	17	0	0	1	1	26
03	Desi Sills	g	8-15	4-7	3-6	4	2	6	0	23	2	2	1	2	35
05	Moses Moody	g	4-11	2-6	6-6	2	4	6	2	16	1	2	0	2	39
11	Jalen Tate	g	5-8	0-1	2-2	0	3	3	4	12	4	2	0	2	29
01	JD Notae		6-12	2-6	7-9	0	3	3	1	21	2	2	2	4	27
02	Vance Jackson Jr.		0-2	0-2	0-0	0	2	2	1	0	1	0	0	0	12
04	Davonte Davis		2-3	0-0	0-0	1	0	1	0	4	1	0	0	2	13
10	Jaylin Williams		0-0	0-0	0-0	1	1	2	2	0	1	0	0	0	4
12	Khalen Robinson		0-0	0-0	0-0	0	0	0	1	0	0	0	0	0	2
24	Ethan Henderson		0-0	0-0	0-0	0	0	0	1	0	0	0	0	0	1
	Team					1	1	2				1			
	Totals		32-65	9-28	24-31	13	21	34	16	97	13	10	4	13	200
	FG % 1st Half: 18-32 56.3%	21	nd half: 14	1-33 42.	.4% Ga	me:	32-65	4	19.2%						Deadball
	3FG % 1st Half: 7-17 41.2%						9-28		32.1%					F	Rebounds
	ET % 1ct Half: 4-6 66.7%	2	nd half: 20	1.25 90	0% Ga	ma:	24-21	7	77 /19/						4

#### Auburn 85 • 6-3,0-1 SEC

			Total	3-Ptr		Re	boun	ds							
uu	Player		FG-FGA	FG-FGA	FT-FTA	Off	Def	Tot	PF	TP	Α	TO	Blk	Stl	Min
10	JT Thor	f	1-4	0-2	3-6	2	1	3	1	5	2	0	2	0	19
23	Jaylin Williams	f	5-8	2-2	1-4	1	1	2	2	13	2	5	0	0	30
22	Allen Flanigan	g	6-11	3-7	4-5	3	7	10	3	19	3	5	0	0	29
24	Justin Powell	g	1-8	0-3	2-3	2	4	6	2	4	9	7	0	2	32
35	Devan Cambridge	g	5-6	5-6	0-0	0	4	4	3	15	0	0	0	1	21
01	Jamal Johnson		7-11	5-7	2-2	0	1	1	3	21	0	0	0	3	23
04	Javon Franklin		0-1	0-1	0-2	0	0	0	0	0	2	0	0	0	3
05	Chris Moore		0-1	0-1	2-2	1	1	2	1	2	0	0	0	0	15
13	Babatunde Akingbola		1-1	0-0	0-0	0	1	1	3	2	0	0	3	0	12
44	Dylan Cardwell		2-3	0-0	0-0	1	3	4	2	4	0	1	0	0	16
	Team					1	0	1				1			
	Totals		28-54	15-29	14-24	11	23	34	20	85	18	19	5	6	200
	FG % 1st Half: 15-28 53.6% 3FG % 1st Half: 9-17 52.9%						28-54 15-29		1.9%						Deadball Rebounds

80.0%

Game: 14-24

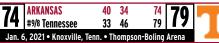
Officials: Rob Rorke, Vladimir Voyard-Tadal, Terry Oglesby Technical fouls: Arkansas-None. Auburn-None. Attendance: 1824

Score by periods	1st	2nd	Total
Arkansas	47	50	97
Auburn	41	44	85

FT % 1st Half: 2-9 22.2% 2nd half: 12-15

Off T/O 27 11 Fast Break 22 20

Last FG - ARK 2nd-00:00, AUB 2nd-00:11. Largest lead - ARK by 12 2nd-00:00, AUB by 1 1st-16:00. ARK led for 38:33. AUB led for 00:19. Game was tied for 01:08 Score tied - 2 times. Lead changed - 2 times.



# Arkansas 74 • 9-2,1-2 SEC

**GAME 11** 

~	Kulisus / 4 - 5 2,1 2 52	-													
			Total	3-Ptr		Rel	bound	ds							
##	Player		FG-FGA	FG-FGA	FT-FTA	Off	Def	Tot	PF	TP	Α	TO	Blk	Stl	Min
10	Jaylin Williams	f	3-3	0-0	0-0	0	2	2	2	6	0	4	1	0	14
11	Jalen Tate	f	7-11	1-2	0-1	0	5	5	4	15	6	6	0	1	30
23	Connor Vanover	f	5-9	1-3	1-1	2	5	7	4	12	0	0	1	0	27
03	Desi Sills	g	0-1	0-1	0-0	2	0	2	2	0	0	3	0	0	18
05	Moses Moody	g	1-8	1-4	3-3	0	2	2	4	6	1	0	0	0	37
01	JD Notae		7-11	2-4	3-3	0	4	4	1	19	3	4	0	0	28
02	Vance Jackson Jr.		5-10	3-6	1-2	0	9	9	2	14	1	0	0	0	33
04	Davonte Davis		1-2	0-0	0-0	0	0	0	1	2	0	1	0	1	5
12	Khalen Robinson		0-0	0-0	0-0	0	2	2	2	0	1	1	0	0	5
24	Ethan Henderson		0-0	0-0	0-0	0	0	0	0	0	0	1	0	0	3
	Team					2	2	4							
	Totals		29-55	8-20	8-10	6	31	37	22	74	12	20	2	2	200
	FG % 1st Half: 16-28						29-55		2.7%						Deadball Rebounds
	3FG % 1st Half: 5-11 FT % 1st Half: 3-3						8-20 8-10		0.0%					,	0

### Tennessee 79 • 8-1,2-1 SEC

			Total	3-Ptr		Re	bound	ds							
##	Player		FG-FGA	FG-FGA	FT-FTA	Off	Def	Tot	PF	TP	Α	TO	Blk	Stl	Min
10	John Fulkerson	f	6-11	0-0	4-6	0	8	8	0	16	3	0	3	0	33
35	Yves Pons	f	3-6	0-2	0-0	2	1	3	0	6	1	0	4	0	33
05	Josiah-Jordan James	g	6-12	2-6	3-5	1	8	9	3	17	1	0	1	3	36
25	Santiago Vescovi	g	1-7	0-4	2-2	0	2	2	3	4	3	2	0	3	24
45	Keon Johnson	g	4-8	0-1	6-6	0	2	2	0	14	1	1	0	1	24
11	Jaden Springer		2-7	1-2	0-1	0	0	0	2	5	3	1	0	2	21
12	Victor Bailey Jr.		5-9	2-3	5-6	0	1	1	3	17	0	0	1	1	23
33	Uros Plavsic		0-0	0-0	0-0	0	0	0	0	0	0	0	0	0	2
55	E.J. Anosike		0-0	0-0	0-0	0	0	0	1	0	1	0	0	0	4
	Team					3	0	3				1			
	Totals		27-60	5-18	20-26	6	22	28	12	79	13	5	9	10	200
	3FG % 1st Half: 2-10	20.0% 2	nd half: 3	3-8 37.	5% Ga	me:	27-60 5-18	2	5.0%						Deadball tebounds
	FT % 1st Half: 3-5	50.0% 2	nd half: 17	7-21 81.	.0% Ga	me:	20-26	/	6.9%						2

Officials: Jason Baker. Olandis Poole. Vladimir Vovard-Tadal Technical fouls: Arkansas-None. Tennessee-None Attendance: 4191

Score by periods	1st	2nd	Total
Arkansas	40	34	74
	22	4.0	70
Tennessee	33	46	79

Last FG - ARK 2nd-00:26, UT 2nd-04:50. Largest lead - ARK by 7 1st-09:23, UT by 8 2nd-03:56. ARK led for 24:35. UT led for 11:27. Game was tied for 03:58.

Score tied - 5 times. Lead changed - 5 times.

Largest lead - MIZZOU by 18 2nd-03:24, ARK by 2 1st-09:16.
MIZZOU led for 38:10. ARK led for 00:14. Game was tied for 01:36.

Last FG - MIZZOU 2nd-00:48, ARK 2nd-00:24.

69 Georgia ARKANSAS Jan. 9, 2021 • Fayetteville, Ark. • Bud Walton Arena

37 32 43 56

99 69 99



# Georgia 69 • 7-3,0-3 SEC

			Total	3-Ptr		Re	boun	ds							
##	Player		FG-FGA	FG-FGA	FT-FTA	Off	Def	Tot	PF	TP	Α	TO	Blk	StI	Min
24	P.J. Horne	f	4-6	2-4	0-0	0	5	5	2	10	0	0	0	1	36
05	Justin Kier	g	1-5	0-2	3-3	1	1	2	1	5	2	4	0	0	34
14	Tye Fagan	g	3-7	0-2	1-1	0	2	2	0	7	2	0	0	1	24
02	Sahvir Wheeler		6-14	0-1	2-4	1	3	4	2	14	5	5	0	2	30
10	Toumani Camara		6-13	3-6	0-0	0	0	0	5	15	0	2	0	0	16
03	Christian Brown		0-4	0-2	1-2	0	0	0	2	1	0	2	0	1	16
04	Andrew Garcia		6-8	0-0	3-3	3	8	11	4	15	1	4	0	0	19
11	Jaxon Etter		0-0	0-0	0-0	0	0	0	0	0	0	0	0	0	2
12	Josh Taylor		0-0	0-0	0-0	0	0	0	0	0	0	0	0	0	1
13	Jonathan Ned		0-2	0-2	0-0	0	1	1	0	0	0	1	0	0	6
23	Mikal Starks		1-3	0-0	0-0	1	1	2	3	2	1	0	0	0	14
25	Tyron McMillan		0-1	0-0	0-0	0	0	0	0	0	0	2	0	0	2
	Team					1	2	3				1			
	Totals		27-63	5-19	10-13	7	23	30	19	69	11	21	0	5	200
	FG % 1st Half: 14-29						27-63		2.9%						Deadball
	3FG % 1st Half: 3-10					me:	5-19		6.3%					F	tebounds 2
	FT % 1st Half: 6-6	100.0% 2	nd half: 4	l-7 57.	.1% Ga	me:	10-13	7	6.9%						-

### Arkansas 99 • 10-2.2-2 SEC

		Total	3-Ptr		Re	boun	ds							
##	Player	FG-FGA	FG-FGA	FT-FTA	Off	Def	Tot	PF	TP	Α	TO	Blk	StI	Min
02	Vance Jackson Jr.	5-10	4-5	1-2	0	2	2	3	15	2	2	0	0	25
23	Connor Vanover	0-0	0-0	0-0	1	1	2	0	0	0	1	0	0	3
04	Davonte Davis	9-14	1-2	1-1	1	6	7	4	20	6	3	0	2	37
05	Moses Moody	9-15	2-6	5-5	2	2	4	2	25	2	1	0	1	38
11	Jalen Tate	5-10	1-2	4-5	1	3	4	2	15	10	1	0	2	35
01	JD Notae	3-9	3-4	3-4	0	0	0	1	12	0	2	0	0	16
03	Desi Sills	3-8	1-2	1-1	0	5	5	3	8	2	1	0	1	23
10	Jaylin Williams	1-2	0-0	0-0	4	5	9	3	2	2	3	1	1	20
13	Emeka Obukwelu	0-0	0-0	0-0	0	0	0	0	0	0	0	0	0	0+
14	Brandon Kimble	0-0	0-0	0-0	0	0	0	0	0	0	0	0	0	1
24	Ethan Henderson	1-1	0-0	0-0	1	0	1	0	2	0	0	0	0	2
33	Bryson Morehead	0-0	0-0	0-0	0	0	0	0	0	0	0	0	0	0+
	Team				1	5	6							i
	Totals	36-69	12-21	15-18	11	29	40	18	99	24	14	1	7	200
	EC 9/ 1et Holfs 1E 24 44 19/	and halfe a	1 25 60	09/ Ca		26 60		2 20/						D

Score by periods	1st	2nd	Total
Georgia	37	32	69
Arkansas	43	56	99

Last FG - UGA 2nd-00:18, ARK 2nd-00:34. Largest lead - UGA by 5 1st-18:33, ARK by 35 2nd-06:00. UGA led for 03:56. ARK led for 34:40. Game was tied for 01:24.







76 ARKANSAS

31 45 41 51

76 92 **92** 

LSU

Jan. 13, 2021 • Baton, Rouge, La. • Maravich Center

0-1----

Arkansas	76	•	10-3	.2-3	SEC

		Total	3-Ptr		Re	boun	ds .							
##	Player	FG-FGA	FG-FGA	FT-FTA	Off	Def	Tot	PF	TP	Α	TO	Blk	Stl	Min
02	Vance Jackson Jr. f	1-8	0-4	0-0	3	4	7	1	2	1	1	0	1	22
23	Connor Vanover f	1-3	1-2	0-0	1	1	2	1	3	0	0	0	0	8
04	Davonte Davis g	1-11	0-1	2-3	1	2	3	1	4	2	2	1	2	27
05	Moses Moody g	7-18	1-5	3-4	5	1	6	4	18	2	3	0	2	36
11	Jalen Tate g	2-5	1-4	1-2	0	1	1	2	6	1	4	0	0	21
01	JD Notae	8-20	3-10	3-4	3	2	5	3	22	1	2	0	3	26
03	Desi Sills	4-8	2-5	4-4	0	4	4	2	14	0	0	0	0	29
10	Jaylin Williams	2-3	0-0	3-3	4	6	10	5	7	1	3	1	2	28
24	Ethan Henderson	0-0	0-0	0-0	0	0	0	1	0	0	0	0	0	3
	Team				0	1	1							
	Totals	26-76	8-31	16-20	17	22	39	20	76	8	15	2	10	200

FG % 1st Half: 12-34 33.3% Game: 26-76 Deadball Rebounds 3FG % 1st Half: BFG % 1st Half: 4-14 FT % 1st Half: 3-3 28.6% 2nd half: 4-17 23.5% Game: 8-31 25.8% 2nd half: 13-17 76.5% 16-20

#### LSU 92 • 9-2,4-1 SEC

		rotai	3-Ptr		ке	poun	as							
##	Player	FG-FGA	FG-FGA	FT-FTA	Off	Def	Tot	PF	TP	Α	TO	Blk	Stl	Min
00	Mwani Wilkinson	4-4	1-1	2-2	2	4	6	3	11	1	0	0	2	28
02	Trendon Watford	9-16	1-2	4-4	2	8	10	3	23	0	6	0	0	33
04	Darius Days	8-10	2-4	0-0	5	8	13	2	18	0	2	1	2	30
01	Javonte Smart	4-13	1-3	4-7	1	2	3	2	13	5	2	0	0	35
24	Cameron Thomas	5-15	1-7	6-8	0	4	4	2	17	3	3	0	1	32
03	Jalen Cook	0-0	0-0	0-0	0	1	1	2	0	0	1	0	0	3
11	Josh LeBlanc	1-2	0-0	0-0	1	2	3	2	2	0	0	2	0	15
15	Aundre Hyatt	2-3	1-1	0-0	1	3	4	1	5	0	0	0	1	11
25	Eric Gaines	1-2	0-1	1-3	0	1	1	3	3	1	4	0	1	13
	Team				2	1	3				1			
	Totals	34-65	7-19	17-24	14	34	48	20	92	10	19	3	7	200
		-												

20.0%

Game: 7-19

Officials: Rob Rorke,Todd Austin,Don Daily Technical fouls: Arkansas-None. LSU-None. Attendance: 2540

3FG % 1st Half: 6-14

FT % 1st Half: 9-11

Score by periods	1st	2nd	Total
Arkansas	31	45	76
LSU	51	41	92

42.9%

81.8%

2nd half:

2nd half: 8-13

Last FG - ARK 2nd-00:52, LSU 2nd-01:48. Largest lead - ARK by 4 1st-18:53, LSU by 31 1st-06:10. ARK led for 02:49. LSU led for 36:34. Game was tied for

	In	Off	2nd	Fast	
Points	Paint	T/O	Chance	Break	Bench
ARK	34	18	21	14	43
LSU	48	18	25	12	10





43 30 31 44

73 75





### Auburn 73 • 8-7.2-5 SEC

			Total	3-Ptr		Re	boun	ds							
nn	Player		FG-FGA	FG-FGA	FT-FTA	Off	Def	Tot	PF	TP	Α	TO	Blk	Stl	Min
10	JT Thor		f 3-8	1-3	5-6	2	3	5	2	12	0	3	2	3	24
23	Jaylin Williams		f 1-5	0-2	0-0	1	3	4	2	2	2	0	2	0	24
01	Jamal Johnson		3-6	2-3	1-2	1	2	3	4	9	0	0	0	0	24
02	Sharife Cooper		9-19	2-6	5-6	1	3	4	2	25	4	4	0	0	37
22	Allen Flanigan		2-7	0-4	3-4	0	4	4	4	7	1	4	0	4	24
04	Javon Franklin		3-4	2-2	0-0	1	3	4	1	8	0	1	2	0	11
05	Chris Moore		1-3	0-0	1-3	2	1	3	0	3	1	0	0	0	12
13	Babatunde Akingbola		1-1	0-0	0-1	2	2	4	0	2	0	1	2	0	9
35	Devan Cambridge		0-3	0-3	1-2	0	1	1	1	1	2	1	0	0	23
44	Dylan Cardwell		2-2	0-0	0-0	1	0	1	2	4	0	2	1	0	12
	Team					0	1	1				1			
	Totals		25-58	7-23	16-24	11	23	34	18	73	10	17	9	7	200
		59.3%					25-58		3.1%						Deadball
		44.4%				me:	7-23		80.4%					-	Rebounds 6.2
	FT % 1st Half: 7-9	77.8%	2nd half:	9-15 60	).0% Ga	me:	16-24	6	6.7%						0,2

### Arkansas 75 • 11-4,3-4 SEC

			Total	3-Ptr		Re	bound	ds .							
nn	Player		FG-FGA	FG-FGA	FT-FTA	Off	Def	Tot	PF	TP	Α	TO	Blk	Stl	Min
00	Justin Smith	f	5-11	0-0	0-0	4	1	5	2	10	2	1	0	0	27
23	Connor Vanover	f	1-3	0-1	0-0	0	3	3	0	2	0	0	0	0	9
01	JD Notae	g	0-5	0-2	2-2	0	1	1	0	2	0	2	1	1	10
05	Moses Moody	g	2-9	0-4	1-2	1	4	5	2	5	2	2	1	1	32
11	Jalen Tate	g	6-10	2-4	0-1	1	3	4	5	14	5	5	1	4	34
02	Vance Jackson Jr.		1-2	1-2	0-0	0	0	0	0	3	1	0	0	0	5
03	Desi Sills		7-12	0-1	8-10	0	3	3	3	22	2	1	0	1	32
04	Davonte Davis		5-9	0-0	0-0	2	2	4	4	10	2	3	0	0	20
10	Jaylin Williams		3-4	1-1	0-0	2	5	7	3	7	2	1	2	1	29
24	Ethan Henderson		0-0	0-0	0-0	0	0	0	1	0	0	0	0	0	2
	Team					3	1	4				1			
	Totals		30-65	4-15	11-15	13	23	36	20	75	16	16	5	8	200
	FG % 1st Half: 12-31 3FG % 1st Half: 3-10	-				me: me:	30-65 4-15		6.2%						Deadball tebounds
	FT % 1st Half: 4-5						11-15		3.3%						1,1

Officials: Gerry Pollard, Chuck Jones, Mike Nance Technical fouls: Auburn-None. Arkansas-None. Attendance: 4400

Score by periods	1st	2nd	Total
Auburn	43	30	73
Arkansas	31	44	75

Last FG - AUB 2nd-01:03, ARK 2nd-03:29. Largest lead - AUB by 19 1st-04:17, ARK by 8 2nd-02:40. AUB led for 25:17. ARK led for 10:47. Game was tied for 03:56.

Score tied - 4 times. Lead changed - 5 times.





59 ARKANSAS #--/24 Alaha #--/24 Alabama

42 48 Jan. 16, 2021 • Tuscaloosa. Ala. • Coleman Coliseum

90



Arkansas 59 • 10-4,2-4 SEC

			Total	3-Ptr		Re	bound	ds							
##	Player		FG-FGA	FG-FGA	FT-FTA	Off	Def	Tot	PF	TP	Α	TO	Blk	Stl	Min
00	Justin Smith	f	2-4	0-0	1-2	1	0	1	2	5	1	3	0	1	18
10	Jaylin Williams	f	0-1	0-0	0-0	0	2	2	1	0	1	0	1	1	18
03	Desi Sills	g	1-8	0-3	1-1	1	1	2	3	3	1	2	0	1	23
05	Moses Moody	g	10-25	3-7	5-5	3	6	9	2	28	1	2	0	0	35
11	Jalen Tate	g	4-9	0-2	2-2	0	4	4	3	10	3	6	0	1	29
01	JD Notae		2-7	1-3	0-2	0	1	1	0	5	0	3	1	2	18
02	Vance Jackson Jr.		0-4	0-2	1-2	0	2	2	0	1	0	1	0	3	14
04	Davonte Davis		1-3	0-0	3-4	1	5	6	3	5	1	0	0	0	28
23	Connor Vanover		0-0	0-0	0-0	0	0	0	0	0	0	0	0	0	2
24	Ethan Henderson		1-2	0-0	0-0	2	2	4	1	2	0	1	3	0	15
	Team					2	3	5							
-	Totals		21-63	4-17	13-18	10	26	36	15	59	8	18	5	9	200
	FG % 1st Half: 6-26					me:	21-63		33.3%						Deadba
	3FG % 1st Half: 1-7	14.3% 21	nd half: 3	-10 30	0% Ga	me:	4-17	- 2	23.5%						Rebound
	FT % 1st Half: 6-7	85.7% 2r	nd half: 7	-11 63	6% Ga	me:	13-18	7	72.2%						3

			Total	3-Ptr		Re	boun	ds							
##	Player		FG-FGA	FG-FGA	FT-FTA	Off	Def	Tot	PF	TP	Α	TO	Blk	Stl	Min
03	Alex Reese	f	1-5	1-4	0-0	0	3	3	0	3	1	1	0	3	14
01	Herbert Jones	g	3-4	0-1	7-8	1	3	4	1	13	2	3	1	2	23
05	Jaden Shackelford	g	6-11	4-7	0-0	0	1	1	2	16	3	1	0	0	24
11	Joshua Primo	g	1-6	0-3	1-2	2	3	5	0	3	3	1	0	0	24
23	John Petty Jr.	g	6-10	5-9	0-0	1	3	4	0	17	1	1	0	1	25
04	Juwan Gary		4-4	1-1	0-0	0	3	3	2	9	0	0	3	1	7
12	Darius Miles		3-4	2-3	0-0	0	1	1	2	8	0	2	0	0	13
13	Jahvon Quinerly		2-8	0-4	3-4	0	4	4	1	7	4	1	0	1	21
14	Keon Ellis		2-4	1-3	2-3	0	2	2	2	7	2	1	0	1	20
15	Tyler Barnes		0-0	0-0	0-0	0	1	1	0	0	0	0	0	1	3
21	Britton Johnson		1-1	1-1	0-0	0	0	0	0	3	1	0	0	0	2
22	Keon Ambrose-Hylton		2-4	0-0	0-0	1	3	4	0	4	0	1	0	0	10
30	Kendall Wall		0-2	0-0	0-0	0	0	0	2	0	1	0	0	2	5
33	James Rojas		0-1	0-0	0-0	0	3	3	4	0	0	2	0	0	9
	Team					4	4	8							
	Totals		31-64	15-36	13-17	9	34	43	16	90	18	14	4	12	200
	FG % 1st Half: 15-34 44.1%	2	nd half: 16	5-30 53	.3% Ga	me:	31-64	4	18.4%						Deadball
	3FG % 1st Half: 7-21 33.3%						15-36		1.7%						Rebounds 2
	FT % 1st Half: 5-6 83.3%	2	nd half: 8	-11 72	.7% Ga	me:	13-17	- 7	76.5%						2

Officials: Olandis Poole, Vladimir Voyard-Tadal, Bart Lenox Technical fouls: Arkansas-None. Alabama-None. Attendance: 2055

Score by periods	1st	2nd	Total
Arkansas	19	40	59
Alabama	42	48	90

Last FG - ARK 2nd-01:09, BAMA 2nd-00:56 Largest lead - ARK by 2 1st-19:42, BAMA by 36 2nd-10:25. ARK led for 00:44. BAMA led for 38:41. Game was tied for 00:35 Score tied - 1 time. Lead changed - 1 time.





ARKANSAS Vanderbilt

45 47 35 36 92 71



Arkansas 92 • 12-4,4-4 SEC

			Total	3-Ptr		Re	boun	ds							
##	Player		FG-FGA	FG-FGA	FT-FTA	Off	Def	Tot	PF	TP	Α	TO	Blk	Stl	Min
00	Justin Smith	f	5-8	0-0	2-3	5	2	7	2	12	2	1	1	1	26
23	Connor Vanover	f	2-3	1-2	0-0	0	3	3	0	5	1	1	1	0	18
03	Desi Sills	g	3-6	0-2	1-2	0	3	3	4	7	4	1	0	1	23
05	Moses Moody	g	10-16	1-4	5-5	3	5	8	2	26	2	2	1	0	35
11	Jalen Tate	g	9-15	3-5	4-7	2	3	5	2	25	8	1	1	4	37
01	JD Notae		2-10	1-4	0-0	0	5	5	2	5	2	1	0	0	22
02	Vance Jackson Jr.		2-2	2-2	0-1	1	2	3	1	6	1	1	0	1	17
04	Davonte Davis		3-3	0-0	0-1	0	2	2	2	6	1	2	1	1	13
10	Jaylin Williams		0-0	0-0	0-0	0	1	1	0	0	1	1	0	1	9
	Team					0	2	2							
	Totals		36-63	8-19	12-19	11	28	39	15	92	22	11	5	9	200
	FG % 1st Half: 17-33 51.5% 2nd half: 19-30 63.3% Game: 36-63 57.1% Deadball 3FG % 1st Half: 6-14 42.9% 2nd half: 2-5 40.0% Game: 8-19 42.1% Rebounds														

55.6% 2nd half: 7-10 70.0% Game: 12-19 63.2%

### FT % 1st Half: 5-9 Vanderbilt 71 • 4-7,0-5 SEC

			Total	3-Ptr		Re	boun	ds							
##	Player		FG-FGA	FG-FGA	FT-FTA	Off	Def	Tot	PF	TP	Α	TO	Blk	Stl	Min
10	Myles Stute	f	1-3	0-2	2-3	0	0	0	0	4	0	1	0	1	14
15	Clevon Brown	f	2-4	0-1	0-1	1	1	2	4	4	0	2	0	0	23
02	Scotty Pippen Jr.	g	6-14	0-2	3-4	1	2	3	1	15	5	4	0	1	30
04	Jordan Wright	g	2-6	0-2	2-2	1	4	5	2	6	1	2	1	1	27
05	D.J. Harvey	g	6-10	3-6	1-1	0	4	4	3	16	0	3	0	1	29
03	Maxwell Evans		5-8	2-5	2-3	1	4	5	1	14	1	0	0	2	20
12	Trey Thomas		1-5	1-4	0-0	0	1	1	2	3	1	3	0	2	24
13	Issac McBride		1-3	0-0	1-3	0	0	0	0	3	3	0	1	1	16
50	Ejike Obinna		2-5	0-0	2-2	4	3	7	2	6	0	1	0	0	17
	Team					0	2	2							
	Totals		26-58	6-22	13-19	8	21	29	15	71	11	16	2	9	200
	FG % 1st Half: 12-27 3FG % 1st Half: 3-9 FT % 1st Half: 8-13	33.3% 2	nd half: 3	-13 23.	1% Ga	me:	26-58 6-22 13-19	2	4.8% 7.3% 8.4%						Deadball Rebounds 2

Officials: Wil Howard,K.B. Burdett Jr.,Anthony Jordan Technical fouls: Arkansas-None, Vanderbilt-None Attendance: 83

Score by periods	1st	2nd	Total
Arkansas	45	47	92
Vanderbilt	35	36	71

# ST TIME AN ARKANSAS PLAYER...

## • SCORING •

Scored 25 Points: 26 Moses Moody AND 25 Jalen Tate at Vandy (01/23/21) Scored 30 Points: 30 Mason Jones at Texas A&M (03/07/20)

Scored 40 Points: 40 Mason Jones vs Auburn (02/04/20) Scored 50 Points: 51 Rotnei Clarke vs. Alcorn State (11/13/09)

RECORD: 51 Rotnei Clarke vs. Alcorn State (11/13/09)

# • FIELD GOALS MADE •

Made 15 Field Goals: 15 (15-21) Rotnei Clarke vs. Alcorn State (11/13/09) Made 20 Field Goals: 20 (2-30) Dean Tolson vs. Texas A&M (03/02/74) RECORD: 20 (20-30) Dean Tolson vs. Texas A&M (03/02/74)

# FIELD GOALS ATTEMPTED •

Attempted 20 Field Goals: 20 (8-20) JD Notae at LSU (01/13/21) Attempted 25 Field Goals: 25 (10-25) Moses Moody at Alabama (01/16/21) RECORD: 30 (20-30) Dean Tolson vs. Texas A&M (03/02/74)

# FIELD GOAL PERCENTAGE

Shot 100% FG (Min. 7 att): Daniel Gafford (7-7) at Texas Tech (01/26/19) RECORD (min 8 att): 100% 8x - Best: Daryll Saulsberry (10-10) 1975

# • 3-POINTERS MADE •

Made 7 3-pointers: 8 (8-11) Mason JOnes at Texas A&M (03/07/20) Made 10 3-pointers: 10 (10-13) by Isaiah Joe vs. FIU (12/01/18) Made 11-Plus 3-pointers: 13 (13-17) by Rotnei Clarke vs. Alcorn State (11/13/09)

RECORD: 13 (13-17) by Rotnei Clarke vs. Alcorn State (11/13/09) (SEC record)

### 3-POINTERS ATTEMPTED •

Attempted 15 3-Pointers: 15 (6-15) Isaiah Joe at Texas A&M (03/07/20) Attempted 20 3-Pointers: 24 (10-24) Pat Bradley vs. North Texas (12/30/98) RECORD: 24 (10-24) Pat Bradley vs. North Texas (12/30/98) (SEC record)

## • FREE THROWS MADE •

Made 10 Free Throws: 12 Mason Jones (12-14) vs LSU (03/04/20) Made 15 Free Throws: 18 (18-21) Mason Jones vs Mississippi State (02/15/20) Made 20 Plus Free Throws: 22 (22-24) Martin Terry vs. Texas A&M (01/22/72) RECORD: 22 (22-24) by Martin Terry vs. Texas A&M (01/22/72)

# • FREE THROWS ATTEMPTED •

Attempted 15 Free Throws: 15 (12-15) Mason Jones vs Tennessee (02/26/20) Attempted 20 Free Throws: 21 (18-21) Mason Jones vs Miss State (02/15/20) Attempted 24 Plus Free Throws: 24 (22-24) Martin Terry vs. Texas A&M (01/22/72) RECORD: 24 (22-24) Martin Terry vs. Texas A&M (01/22/72)

# • FREE THROW PERCENTAGE •

Shot 100% FT (min 10 att): 12-12 Isaiah Joe vs Tennessee (02/26/20) RECORD (min. 11 att): 9x - Best: Tommy Boyer (18-18) in 1963

# • REBOUNDS •

Grabbed 10-14 Rebounds: 10 Jaylin Williams at LSU (01/13/21) Grabbed 15-20 Rebounds: 17 Justin Smith vs Oral Roberts (12/20/20) Grabbed 20-Plus Rebounds: 23 Nick Davis vs. Jackson State (11/21/97)

RECORD: 23 by Nick Davis vs. Jackson State (11/21/97)

- Grabbed 10 Offensive Rebounds: 10 Justin Smith vs Oral Roberts (12/20/20)
- Grabbed 14 Defensive Rebounds: 14 Connor Vanover vs North Texas (11/28/20)

### ASSISTS

Had 10 Assists: 10 by Jalen Tate vs Georgia (01/09/21)

Had 15 Assists: 15 by Dontell Jefferson vs. Portland State (11/18/05) RECORD: 15 by Dontell Jefferson vs. Portland State (11/18/05)

## STEALS •

Had 5 Steals: 5 Isaiah Joe vs Texas Southern (11/19/19) Had 6-7 Steals: 6 Isaiah Joe at Georgia Tech (11/25/19) Had 8-9 Steals: 9 Robert Shepard at Arizona (12/06/92) RECORD: 9 by Robert Shepard at Arizona (12/06/92)

# BLOCKED SHOTS •

Had 5 Blocks: 5 Adrio Bailey vs Valpo (12/21/19)

Had 6-9 Blocks: 6 Connor Vanover vs North Texas (11/28/20)

Had 10 Blocks: 10 Steven Hill vs. Texas State (12/06/05)

RECORD: 10 Steven Hill vs. Texas St. (12/06/05) & Oliver Miller vs. Texas (02/04/90)

### • TURNOVERS •

Committed 5-9 Turnovers: 5 Jalen Tate vs Auburn (01/20/21)

Committed 10 Plus Turnovers: 10 Courtney Fortson at South Carolina (02/21/09)

# • MINUTES PLAYED •

38 Minutes (Regulation): 38:29 Moses Moody (01/02/21)

39 Minutes (Regulation): 39:31 Isaiah Joe at Georgia (02/29/20) 40 Minutes (Regulation): Jimmy Whitt Jr. at LSU (01/08/20) & vs TCU (01/25/20)

40 Minutes (OT): 40:00 Jimmy Whitt Jr., at Missouri (02/08/20)

45 Plus Minutes: 47 by BJ Young vs. Auburn (01/16/13)

40

# • MISCELLANEOUS •

**Effort. Energy. Enthusiasm.** 

2 Players Scored 20+ Pts In Same Game: Moses Moody (25) & Davonte Davis (20) vs Georgia (01/09/21)

3 Players Scored 20+ Pts in Same Game: at Georgia (02/29/20) Mason Jones (26), Isaiah Joe (26) & Desi Sills (21)

2 Players Scored 20+ Pts In Back-To-Back Gms: Jones (37/26) & Joe (22/26)

vs. Tennessee (02/26/20) and at Georgia (02/29/20) 2 Players Scored 20+ Pts In 3 Straight: Jones (41/20/21) & Joe (20/21/24)

vs Tulsa (12/14/19), Valpo (12/21/19) and Indiana (12/29/19)

8 Players Scored in Double Digits: Mississippi Valley State (11/25/20) Vanover (25), Sills (19), Moody (16), Jackson (15), Robinson (15), Smith (13), Notae (13), Tate 12)

Scored 20 or More Points in Five-Plus Consecutive Games: (5) by Mason Jones 37. 26. 36. 30. 22 (02/26/20 to 03/11/20)

Scored 20 or More Points in 10-Plus Consecutive Games: (11) by Todd Day

Scored 20 or More Points in 10-Plus Consecutive Games: (11) by Todd Day 20, 23, 26, 26, 22, 31, 23, 21, 27, 21, 20 (12/01/90 to 01/12/91)
Scored 30 or More Points in 3 Straight Games: Mason Jones (only Razorback)
34 vs. S. Carolina (01/29/20), 30 at Alabama (02/01/20), 40 vs Auburn (02/04/20)
Most Points in Back-To-Back Games: 82 by Martin Terry
35 at TCU (02/20/73) and 47 vs. SMU (02/24/73)
Consecutive Free Throws Made: 48 by Ricky Medlock (20 gms; 12/21/74 to 03/04/75)
Double-Double: Pts/Rebs: Moses Moody (18 & 10) vs Missouri (01/02/21)
Double-Double: Pts/Rebs:sts: Jalen Tate (15 & 10) vs Georgia (01/09/21)
Two Players with Double-Double in Same Game: vs Oral Roberts (12/20/20)
Justin Smith (22 pts, 17 rebs) and Desi Sills (16 pts, 10 rebs)
Three Players with Double-Double in Same Game: vs Alabama (01/16/10) – Marshawn Powell
18 pts, 10 rebs), Mike Washington (17 pts, 13 rebs) and Courtney Fortson (12 pts, 10 assists)
Had 5-Plus Assists in 5-Plus Consecutive Games: (6) by Jalen Harris
11, 6, 10, 12, 7, 10 (11/21/81 thru 12/15/18)
Had 10 or More Assists in Back-to-Back Games: Jalen Harris

More Assists in Back-to-Back Games: Jalen Harris 10 vs. FIU (12/01/18) and 12 at Colorado State (12/05/18)

Three-Plus Players with 5-Plus Assists in a Game: vs. Montana State (11/21/18)

Jalen Harris (11), Isaiah Joe (5) and Desi Sills (5) Had 5 or More Steals in Back-to-Back Games: Ronnie Brewer

5 vs. Western Illinois (01/01/06) and 5 vs. Mississippi State (01/07/06)

# AST TIME AN OPPONENT PLAYER...

### SCORING •

Scored 30 Points: 30 Saben Lee vs Vanderbilt (03/11/20) Scored 40 Points: 45 Jodie Meeks vs. Kentucky (02/14/09)

Scored 50 Points: 56 Oscar Robertson vs. Cincinnati (03/15/58) (on record)

### FIELD GOALS MADE

Made 15 Field Goals: 17 (17-24) Jodie Meeks vs. Kentucky (02/14/09)

Made 20 Field Goals: 21 Oscar Robertson vs. Cincinnati (03/15/58) (on record)

### FIELD GOALS ATTEMPTED •

Attempted 20 Field Goals: 22 (11-22) Braden Shackelford at Alabama (02/01/20) Attempted 25 Field Goals: 28 (11-28) Devan Downey vs. South Carolina (02/17/10)

## • FIELD GOAL PERCENTAGE •

Shot 100% FG (Min. 7 att): Adam Wing (8-8) vs. Evansville (12/08/15)

# 3-POINTERS MADE

Made 7 3-pointers: 7 (7-15) Tyler Hall vs. Montana State (11/21/18) Made 10 3-pointers: 10 (10-19) Lance Weems at Auburn (01/06/96)

## 3-POINTERS ATTEMPTED •

Attempted 15 3-pointers: 15 (7-15) Tyler Hall vs. Montana State (11/21/18) Attempted 20 3-pointers: 22 (5-22) Jeff Fryer vs. Loyola Marymount (03/16/89)

## • FREE THROWS MADE •

Made 10 Free Throws: 12 (12-15) Xavier Pinson (01/02/21) Made 15 Free Throws: 15 (15-17) Keyontae Johnson at Florida (02/18/20)

## FREE THROWS ATTEMPTED •

Attempted 15 Free Throws: 15 (12-15) Xavier Pinson (01/02/21) Attempted 20 Free Throws: 24 (18-24) Frank Williams vs. Illinois (12/08/01)

### FREE THROW PERCENTAGE

Shot 100% FT (min 10 att): 14-14 Grant Williams at Tennessee (01/15/19)

REBOUNDS • Grabbed 15-19 Rebounds: 18 Kevin Samuel vs TCU (01/25/20)

Grabbed 20 Rebounds: 20 Antonio McDyess vs. Alabama (03/11/95) • Grabbed 10 Offensive Rebounds: 11 Tyler Davis at Texas A&M (01/30/18)

• Grabbed 10 Defensive Rebounds: 11 Kevin Samuel vs TCU (01/25/20)

Had 10 Assists: 11 Tremont Waters vs. LSU (01/12/19)

Had 13 Assists: 13 Chuck Evans at Mississippi State (01/27/93) (on record)

Had 5 Steals: 6 Alpha Diallo at Providence (03/19/19) Had 8 Steals: 8 Terry Conerway vs. Texas State (12/21/02)

# BLOCKED SHOTS

Had 6-9 Blocks: 7 Stefan Moody at Ole Miss (02/13/16) Had 10 Plus Blocks: 10 P.J. Roberson vs. Grambling State (11/26/11)

# • TURNOVERS •

Committed 5-9 Turnovers: 6 Trendon Watford at LSU (01/13/21) Committed 10 Plus Turnovers: 12 Devin Gibson vs. UTSA (12/12/07)

# LAST TIME ARKANSAS HIGHS...

Scored 100-119 Points: 104 vs. Oral Roberts (12/19/17)

Scored 120-Plus Points: 142 vs. Mississippi Valley State (11/25/20)

Scored 50 Points in 1st Half: 61 vs Miss Valley State (11/25/20)

Scored 50 Points in 2nd Half: 56 vs Georgia (01/09/21)

Scored 60 or More Points in a Half: 61 (1st) vs. Miss Valley State (11/25/20)

Scored 70 or More Points in a Half: 71 (1st) vs. Alcorn (11/13/09)

Scored 80 or More Points in a Half: 81 (2nd) vs. Miss Valley State (11/2520)

Most Points in a Half: 88 (2nd) vs. U.S. International (12/09/89)

### FIELD GOALS MADE

Made 40 Field Goals: 40 (40-76) vs Central Arkansas (12/12/20)

Made 50 Field Goals: 57 (57-99) vs. Troy (12/10/96)

RECORD: 68 (68-101) vs. U.S. International (12/09/89)

### FIELD GOALS ATTEMPTED •

Attempted 80 Field Goals: 86 (48-86) vs Miss Valley State (11/25/20)

Attempted 90 Field Goals: 99 (57-99) vs. Troy (12/10/96)

Attempted 100 Field Goals: 101 (68-101) vs. US International (12/09/89)

RECORD: 101 (68-101) vs. U.S. International (12/09/89)

### • FIELD GOAL PERCENTAGE •

Shot 60% FG: 60.9 (42-69) vs. FIU (12/01/18) Shot 70% or Better FG: 72.7 (32-44) vs. Alabama State (12/21/83)

RECORD: 79.4 (27-34) vs. Texas Tech (1979)

## • 3-POINTERS MADE •

Made 15 3-pointers: 16 (16-24) vs. Mississippi State (01/09/16)

Made 20 3-pointers: 20 (20-40) vs Miss Valley State (11/25/20)

RECORD: 21 (21-37) vs. Troy (12/10/96)

### • 3-POINTERS ATTEMPTED •

Attempted 30 3-pointers: 31 (8-31) at LSU (01/13/21)

Attempted 40 3-pointers: 40 (20-40) vs Miss Valley State (11/25/20)

RECORD: 54 (19-54) vs. North Texas (12/30/98)

# • 3-POINT PERCENTAGE •

**Shot 50% 3PT FG (min. 15 att): 57.1 (12-21) vs Georgia (01/09/21)** Shot 60% or Better 3PT FG (min. 15 att): 61.1 (11-18) at Vanderbilt (03/06/19)

RECORD (min. 15 att): 66.7 (16-24) vs. Mississippi State (01/09/16)

# • FREE THROWS MADE •

Made 20 Free Throws: 23 (23-34) vs Missouri (01/02/21)

Made 30 Free Throws: 36 (36-54) vs LSU (03/04/20)

Made 40 Free Throws: 41 (41-49) at Kentucky (01/25/92)

RECORD: 48 (48-53) vs. Ole Miss (01/17/04)

### FREE THROW ATTEMPTS

Attempted 40 Free Throws: 40 (26-40) vs South Carolina (01/29/20)

Attempted 50 Free Throws: 54 (36-54) vs LSU (03/04/20)

Attempted 60 Free Throws: 65 vs. TCU (1955)

RECORD: 65 vs. TCU (1955)

### FREE THROW PERCENTAGE

Shot 80% FT (min. 10 att): 80.0 (24-30) vs Abilene Christian (12/22/20)

Shot 90% or Better FT (min. 10 att): 94.4 (17-18) at LSU (01/08/20)

RECORD (min 10 att): 100 3x - Best 16-16 at Kentucky (02/27/14)

# REBOUNDS •

Grabbed 40 Rebounds: 40 vs Georgia (01/09/21)

Grabbed 50 Rebounds: 54 vs Lipscomb (12/05/20)

Grabbed 55-Plus Rebounds: 58 vs Oral Roberts (12/20/20)

RECORD: 77 vs. Jackson State (01/22/02)

Had 25 Assists: 26 vs Central Arkansas (12/12/20)

Had 30 Assists: 32 vs. Jackson State (11/22/96)

Had 40 Assists: 40 vs. Troy (12/10/96)

RECORD: 47 vs. U.S. International (12/09/89)

# • STEALS •

Had 15 Steals: 15 at Georgia Tech (11/25/19)

Had 20 Steals: 24 vs. Maryland-Eastern Shore (01/02/01)

Had 25 Steals: 26 vs. Louisiana-Monroe (11/25/00)

RECORD: 26 vs. Louisiana-Monroe (11/25/00)

# BLOCKED SHOTS

Had 10 Blocks: 10 vs Texas Southern (11/19/19)

Had 13 Blocks: 14 vs. Georgia (01/29/19)

Had 15 Blocks: 15 vs. South Alabama (12/30/91)

RECORD: 18 vs. Missouri (12/05/95)

### MOST TURNOVERS

Had 25 Turnovers: 25 at South Carolina (02/21/09)

Had 30 Turnovers: 32 vs. Providence (11/16/07)

RECORD: 32 vs. Providence (11/16/07)

Committed 25 Fouls: 28 vs Missouri (01/02/21)

Committed 30 Fouls: 32 at Missouri (02/08/20)

RECORD: 38 vs. Missouri (12/04/61)

# .AST TIME ARKANSAS LOWS...

## • SCORING •

Held to 40-45 Points: 43 at Florida (01/22/11)

Held to 46-49 Points: 46 at Mississippi State (02/09/16)

Held to 50-55 Points: 50 vs. Florida (03/14/19)

Held to 56-59 Points: 59 at Alabama (01/16/21)

Held to 19 Points or Less in a Half: 19 (1st half) at Alabama (01/16/21)

#### • FIELD GOALS •

Held to Below 20 Field Goals Made: 15 (15-49) at Tennessee (02/11/20)

### FIELD GOAL PERCENTAGE

Held to 20-29% FG: 26.8 (19-71) vs Missouri (01/02/2

Held to 30-35% FG: .333 (19-57) vs Kentucky (01/18/20)

### • 3-POINTERS •

Did not Make a 3-pointer: 0 (0-2) at Texas (01/07/89)

Held to 1-4 3-PT FG Made: 4 (4-17) at Alabama (01/16/21)

Attempted Single-Digit 3-pointers: 9 (6-9) vs TCU (01//25/20)

# • 3-POINT PERCENTAGE •

Shot 10% or Worse 3PT FG: 10.0 (1-10) at Mississippi State (02/09/16) Shot 11-19% 3PT FG: 16.7 (3-18) vs Northern Kentucky (11/29/19)

## • FREE THROWS •

Made Single Digit Free Throws: 8 (8-10) at Tennessee (01/06/21)

Attempted Single Digit Free Throws: 9 (8-9) vs Central Arkansas (12/12/20)

# • FREE THROW PERCENTAGE •

Shot 40-49% FT: 47.1 (8-17) vs Southern (12/09/20)

Shot Below 40% FT: 26.7 (4-15) at Texas A&M (01/09/13)

### REBOUNDING

Had 19 or Fewer Rebounds: 19 at Missouri (03/05/13) Had 20-25 Rebounds: 25 at Texas A&M (03/07/20)

ASSISTS • Held to 6 Assists or less: 6 at Tennessee (02/11/20)

# STEALS •

Had No Steals: None on record

Had 1 Steal: 1 vs Florida (03/09/18)

Had 2-4 Steals: 2 at Tennessee (01/06/21)

### BLOCKED SHOTS

Had No Blocked Shots: 0 vs Missouri (1/23/19)

### FEWEST TURNOVERS

Had 1-4 Turnovers: 4 vs Georgia (01/29/19)

Had 5-9 Turnovers: 9 vs Missouri (01/02/21)

Had Single Digit Fouls: 9 vs LSU (02/17/07)

# ARKANSAS MISCELLANEOUS...

Played in an O	game:	<b>02/08/20 at Missouri</b>	<b>L, 79-83 (0T)</b>
Played in a 201		01/23/18 at Georgia	W, 80-77 (2 0T)
Played in a 301		02/09/80 vs. Houston	L, 90-84 (3 0T)
Beat AP team r Beat AP Top 25 Beat AP Top 10	anked 16-20: anked 11-15: anked 6-9: anked 2-5: anked #1: team on road:	03/09/18 vs. #23 Florida (SEC) 02/02/19 at #19 LSU 02/27/18 vs. #14 Auburn 12/30/17 vs. #9 Tennessee 01/27/16 vs. #5 Texas A&M 02/12/84 vs. #1 North Carolina (PB) 02/02/19 at #19 LSU 02/09/94 at #4 Kentucky	W, 80-72 W, 90-89 W, 91-82 W, 95-93 (OT) W, 74-71 W, 65-64 W, 90-89 W, 90-82



# AST TIME AN OPPONENT HIGHS...

## • SCORING •

Scored 100 Points: 106 at Tennessee (01/15/19) Scored 110 Points: 117 at Ole Miss (12/10/73

Scored 50 Points in 1st Half: 55 at Tennessee (01/15/19) Scored 50 Points in 2nd Half: 56 vs LSU (03/04/20)

Scored 60 or More Points in a Half: 60 (1st half) vs. Alabama (0228/96)

## • FIELD GOALS MADE •

Made 30 Field Goals: 31 (31-64) at Alabama (01/16/21)

Made 40 Field Goals: 40 (40-68) by Texas (01/05/10) Made 45 Field Goals: 45 (45-80) vs. Pittsburgh (12/29/86)

## • FIELD GOALS ATTEMPTED •

Attempted 70 Field Goals: 70 (31-70) vs LSU (03/04/20) Attempted 80 Field Goals: 83 (31-83) by FIU (12/01/018)

# • FIELD GOAL PERCENTAGE •

Shot 60% FG: 61.1 (15-23) vs. Auburn (02/17/16) Shot 65% FG: 67.7 (4-65) vs. North Carolina (03/23/08) Shot 69% FG: 69.8 (37-53) at Auburn (01/14/95)

### • 3-POINTERS MADE •

Made 15 3-pointers: 15 (15-36) at Alabama (01/16/21)

Made 17 3-pointers: 17 (17-33) at Auburn (02/20/19)

## • 3-POINTERS ATTEMPTED •

Attempted 25 3-pointers: 29 (15-29) at Auburn (12/30/20) Attempted 30 3-pointers: 31 (8-31) vs Auburn (02/04/20)

Attempted 35 3-pointers: 36 (15-36) at Alabama (01/16/21)

### 3-POINT PERCENTAGE

Shot 50% 3PT FG (min 15 att): 51.7 (15-29) at Auburn (12/30/19)

Shot 60% or Better 3PT FG (min 15 att): 62.7 (10-15) at South Carolina (02/09/19)

## • FREE THROWS •

Made 20 Free Throws: 20 (20-26) at Tennessee (01/06/21)

Made 30 Free Throws: 34 (34-44) at Missouri (02/08/19) Made 40 Free Throws: 40 (40-50) vs. UMass (11/25/94)

## • FREE THROW ATTEMPTS •

Attempted 35 Free Throws: 39 (26-39) vs Missouri (01/02/21)

Attempted 40 Free Throws: 44 (34-44) at Missouri (02/08/18) Attempted 50 Free Throws: 50 (39-50) vs. South Carolina (03/11/04)

# • FREE THROW PERCENTAGE •

Shot 80% FT (min. 10 att): .840 (21-25) at Florida (02/18/20)

Shot 90% or Better FT (min. 10 att): .962 (25-26) at Ole Miss (01/11/20)

# REBOUNDING

Grabbed 45 Rebounds: 48 at LSU (01/13/21)

Grabbed 50 Rebounds: 51 vs Missouri (01/02/21)

Grabbed 55-Plus Rebounds: 56 vs. Georgia (01/29/19)

Grabbed 20 Offensive Rebounds: 23 at LSU (01/08/20)

Had 25 Assists: 25 vs. Louisville (11/17/09)

Had 30 Assists: 30 at UAB (01/27/90)

STEALS •

Had 15 Steals: 15 at LSU (02/24/10)

Had 18 Steals: 18 vs. Alcorn State (12/02/95)

### BLOCKED SHOTS •

Had 10 Blocks: 10 at Tennessee (01/22/14)

Had 13 Blocks: 13 at Mississippi State (01/14/10)

### MOST TURNOVERS

Had 20 Turnovers: 21 vs Georgia (01/09/21)

Had 25 Turnovers: 27 vs Rice (11/05/19)

Had 30 Turnovers: 30 vs. Louisiana-Monroe (12/31/04)

### FOULS

Committed 30-plus Fouls: 35 vs LSU (03/04/20) RECORD: 36 vs. Centenary (12/04/82)

# LAST TIME AN OPPONENT LOWS

# • SCORING •

Held to 30-39 Points: 33 vs. Vanderbilt (01/12/13) Held to 40-45 Points: 44 vs Southern (12/09/20)

Held to 46-49 Points: 46 vs Montana (11/16/19) Held to 50-55 Points: 50 vs Lipscomb (12/05/20)

Held to 56-59 Points: 55 vs Vanderbilt (01/15/20)

Held to 19 Points or Less in a Half: 18 vs Montana (11/16/19)

### FIELD GOAL PERCENTAGE

Held to 21% or Worse FG: .2097 (13-62) vs. Jackson State (11/22/02) Held to 20-29% FG: .286 (18-63) vs Southern (12/09/19)

Held to 30-35% FG: .319 (23-72) vs Miss Valley State (11/25/20)

## • 3-POINTERS •

Did not Make a 3-pointer: 0 (0-10) by Mississippi State (02/07/15) Held to 1 3-PT FG Made: 1 (1-13) vs Southern (12/09/20) Held to 2-4 3-PT FG Made: 4 (4-17) vs Tennessee (02/26/20) Held to 5-7 3-PT FG Made: 5 (7-19) at LSU (01/13/21)

## • 3-POINT PERCENTAGE •

Shot 10% or Worse 3PT FG: 7.7 (1-13) vs Southern (12/09/20) Shot 11-19% 3PT FG: 15.4 (2-13) vs North Texas (11/28/20)

# FREE THROWS

Made 1-5 Free Throws: 3 (3-6) vs Miss Valley State (11/25/20) Made 6-9 Free Throws: 7 (7-10) vs Southern (12/09/20)

### FREE THROW ATTEMPTS

Attempted Single Digit Free Throws: 7 (3-6) vs Miss Valley State (11/25/20)

### FREE THROW PERCENTAGE

Shot 40-49% FT: 47.4 (9-19) vs. Auburn (02/17/16) Shot Below 40% FT: 38.1 (8-21) vs. Texas State (12/22/18)

# • REBOUNDING •

Had 19 or Fewer Rebounds: 19 vs. Missouri-Kansas City (12/02/06)

Had 20-25 Rebounds: 25 at Texas Tech (01/26/19)

### • ASSISTS •

Held to Single Digit Assists: 5 vs Southern (12/09/20)

Had No Steals: 0 vs Vanderbilt (01/15/20) Had 1 Steal: 1 at Florida (01/17/18)

Had 2-4 Steals: 3 vs Missouri (01/02/21)

## BLOCKED SHOTS

Had No Blocked Shots: 0 (3x in 2020-21) vs Lipscomb / Southern / Georgia

# FEWEST TURNOVERS

Had Single Digit Turnovers: 5 at Tennessee (01/06/21)

### • FOULS •

Had Single Digit Fouls: 8 at Michigan (12/08/12)

Committed 10-14 Fouls: 12 vs Central Arkansas (12/12/20)

#### Injured ankle at Auburn (12/30), surgery (1/1), returned at Bama (1/16) .... 48 points shy of 1,000 - 4 rebs CAREER HIGHS JUSTIN SMITH shy of 500 ... 20th in NCAA in off rebs (3.42) ... 5 career Double-Doubles ... Double-Double vs ORU w/ 22 pts F • Gr.Sr. • 6-7 • 230 & career-high 17 rebs ... Added 10-reb vs ACU ... Allows Hog defense to show many looks with his versatility REB: 17 vs Oral Roberts (12/20/20) AVQ AST: 4 vs Ohio State (01/11/20) 131 10.9 STL: 3 (7x) last vs Miss Valley (11/25/20) 37 .568 41 36 77 260 .615 207 289 496 .462 .500 14 20 78 169 110 85 2610 23.7 160 260 **952 8.7 BLK:** 3 at Michigan State (02/02/19) 42 72 770 Scored 1,000th career point vs UCA, scoring a game-high 22 points with 6 assists, 3 steals, 1 TO ... 5 career CAREER HIGHS Pronounced No-Tay Double-Doubles including a Triple-Double ... Has led team in scoring 4x ... 12th in the SEC in scoring ... SEC G • R-Jr. • 6-1 • 195 PTS: 40 vs Florida Memorial (11/21/18) Rank: 6th in total 3's made, 8th in total FG Made, 8th in FT made. **REB:** 14 Stetson (01/30/19) Pct 3FG 3FGA Pct FT FTA Pct Off Def Tot Avg PF FO Ast TO BIK Stl Pts **AST:** 10 at Kennesaw State (01/09/19) GP GS STL: 5 (2x) last Florida Gulf Coast (02/02/19) 15.1 BLK: 3 (4x) last at Oral Roberts (12/20/20) Scored 1,000th career point and grabbed his 500th career rebound in season opener vs Miss Valley with CAREER HIGHS VANCE JACKSON JR. 15 (4-6 3PT) ... 8 career Double-Doubles ... Had nine rebs at UT and seven at LSU ... Rated the 8th-best PTS: 30 vs Fresno State (02/02/19) Graduate Transfer in the Nation by CBSSports.com **REB:** 13 (2x) last vs Fresno State (02/02/19) GP GS Min Avg FG FGA Pct 3FG 3FGA Pct FT FTA Pct Off Def Tot Avg PF FO Ast TO BIK Sti Pts Av AST: 7 vs Nevada (01/05/19) 4 vs Wvoming (03/03/19) STL: 8 14 .571 10 39 49 3.1 207 309 .670 108 435 543 5.0 68 2733 25.3 346 834 .415 176 496 20 80 1075 10 0 BLK: 2 (2x) last vs Nevada (02/18/20) **DESI SILLS** Preseason All-SEC second team by the coaches ... 1st career Double-Double vs ORU (16 pts and career-high **CAREER HIGHS** 10 rebs) ... Led Hogs to sweep vs Auburn: 1st - Career-high 23 points and six rebounds on the road ... 2nd PTS: 23 at Auburn (12/30/20) G • Jr. • 6-2 • 200 Jonesboro, Ark. - Had 22 pts in home win ... 14th in the SEC in FT Made. 21st in the FG Made REB: 10 vs Oral Roberts (12/20/20) AST: 6 vs FILL (12/01/18) FG FGA Pct 3FG 3FGA Pct STL: 4 (2x) last vs UT Arlington (12/02/20) 16 13 431 26.9 82 45 2004 24.4 18 54 94 **260** 41 58 .707 140 206 .680 16 44 48 150 60 3.8 198 2.4 35 0 199 6 538 .439 706 8.6 BLK: 1 (9x) last at Auburn (12/30/20) Led team w/ 14 pts & added 7 rebs in 16 min vs Southern ... Made 4 "game-winning" plays during 10-0 run CAREER HIGHS DAVONTE "DEVO" DAVIS at Auburn, including FG to cap the run ... Also keyed a win vs Auburn at home with 10 pts ... 1st career start PTS: 20 vs Georgia (01/09/21) G • Fr. • 6-3 • 180 4 vs Mizzou (1/2) ... Started vs UGA & had 20 pts, 7 reb and 6 assists. REB: 7 (2x) vs Georgia (01/09/21) GP GS Min Avg FG FGA Pct 3FG 3FGA Pct FT FTA Pct Off Def Tot Avg PF FO Ast TO BIK Stl Pts Avg AST: 6 vs Georgia (01/09/21) STL: 3 vs Missouri (01/02/21) 2020-21 14 3 227 16.2 <u>33 69 .478</u> BLK: 1 (2x) at Vanderhilt (01/23/21) On Athletics' African American Student-Athlete Leadership Council and SAAC ... SEC Frosh of the Week (12/7) CAREER HIGHS MOSES MOODY Leads team and ranks 7th in the SEC in scoring ... 2nd in the SEC in FT made ... 1st career double-double vs Miz-PTS: 28 at Alabama (01/16/21) zou (1/2) ... Had 25 vs UGA, 28 at Bama and 26 at Vandy ... Projected top 10 2021 NBA pick by five publications. Little Rock, Ark. REB: 10 vs Missouri (01/02/21) FGA PCt F1 F1A PCt Off Def Tot Avg PF F0 Ast T0 Blk St1 80 .363 68 83 .819 39 56 95 5.9 35 0 27 22 9 18 Year GP GS Min Avg 2020-21 16 16 526 32.9 AST: 3 vs Lipscomb (12/05/20) STL: 3 (2x) last vs North Texas (11/28/20) 201 .448 29 9 18 277 17.3 BLK: 2 vs Abilene Christian (12/22/20) Leads team with 10 charges taken ... 1st career start at Tennessee and was 3-of-3 FG ... Led Arkansas with CAREER HIGHS JAYLIN WILLIAMS 10 rebounds vs MVSU and 10 at LSU, added 9 vs UGA ... Break-out game in home win vs Auburn with 7 pts, PTS: 9 vs Mississippi Valley State (11/25/20) F · Fr. · 6-10 · 245 Fort Smith, Ark. 7 rebs and took 2 charges ... Had blocked shot in 4 straight games. REB: 10 (2x) last at LSU (01/13/21) FG FGA Pct 3FG 3FGA Pct FT FTA Pct Off Def Tot Avg PF FO Ast TO BIK Stl Pts Avg GP GS Min AST: 2 (2x) last vs Auburn (01/20/21) 8 10 .800 18 43 61 4.4 STL: 2 at LSU (01/13/21) BLK: 2 (3x) last at LSU (01/13/21) 1,000th career pt vs UCA • 400th career reb vs Auburn (1/20) • 300th career assist vs Lipscomb ... 4 career **CAREER HIGHS** JALEN TATE Double-Doubles (2 at ARK: 17 pts and career-high 11 assists vs UCA - 15 & 10 vs UGA) ... 3rd in the SEC in PTS: 31 vs IUPUI (02/14/20) assists/gm ... At Vandy: 25 pts, 8 assists, 1 TO and 4 steals ... Has 4-plus rebounds in 13 of 16 games REB: 12 at Green Bay (01/31/20) AST: 11 vs Central Arkansas (12/20/20) STL: 6 vs IUPUI (02/14/20) 98 2838 26.0 55 182 .302 221 357 .619 **58 151 1134 10.4 BLK:** 3 (3x) last at Detroit Mercy (03/06/19) Had surgery on his right foot on Jan. 10 and will miss the rest of the 2020-21 season. CAREER HIGHS "KK' " ROBINSON G • Fr. • 6-0 • 175 Rated the 36th-best incoming freshman in the nation and the 7th-best combo guard by 247Sports.com PTS: 15 vs Mississippi Valley State (11/25/20) 2020 MaxPreps Virginia All-State first team REB: 2 vs Mississippi Valley State (11/25/20) GP GS Min Avg FG FGA Pct 3FG 3FGA Pct FT FTA Pct Off Def Tot Avg PF FO Ast TO BIK Sti **AST:** 4 vs Lipscomb (12/05/20) STL: 1 vs Mississippi Valley State (11/25/20) 2020-21 11 0 92 8.4 5 12 .417 6 8 .750 0 10 10 0.9 16 1 BLK: • Pronounced ah-BAH-yum-Mee .... EE-EE-oh-la ... Goes by Baybe (pronounced Bay-bey) **CAREER HIGHS ABAYOMI** "BAYBE" **IYIOLA** · Had knee (right) surgery in the summer and started practicing with the team in Dec. 26 **22** F • R-Jr. • 6-9 • 230 Atlanta, Ga. PTS: 26 at USF (11/28/18) • Serves on Arkansas' Student-Athlete Advisory Committee **REB:** 13 (3x) last at North Florida (01/15/20) GP GS Min Avg FG FGA Pct 3FG 3FGA Pct FT FTA Pct Off Def Tot Avg PF FO Ast TO BIK Stl Pts Avg **AST:** 2 (2x) last at North Florida (02/26/19) STL: 4 at Jacksonville (02/13/19) 19 75 58 46 656 10.4 BLK: 2 (2x) last at North Florida (02/26/19) CAREER 63 39 1325 21.0 274 547 .501 11 .091 107 151 .709 162 272 434 6.9 185 6 Has had at least seven rebounds in seven games this year ... 6th SEC in BLKS (1.56), 11th in SEC in def rebs CONNOR VANOVER CAREER HIGHS (4.50) ... Game-high 23 pts (4-of-5 3PT FG) w/ 8 reb & 3 BLK vs MVSU ... Career-high 16 boards and 6 blocks PTS: 24 at Stanford (03/07/19) vs North Texas ... Had 10 rebs vs UCA ... Had 17 in win at Auburn, going 6-of-6 at FT line. Little Rock Ark REB: 16 vs North Texas (11/28/20) FT FTA PCt Off Def Tot Avg PF FO Ast TO Blk Stl Pts Avg 17 17 1.000 18 72 90 5.6 18 0 8 6 25 8 112 7.0 GP GS Min AST: 2 vs Washington State (03/02/19) STL: 3 vs Southern (12/09/20) 44 29 766 17.4 123 268 .459 122 .344 33 41 .805 39 134 173 3.9 BLK: 6 (2x) last vs North Texas (11/28/20) CAREER 24 60 15 321 7.3 56 2 Played a season-high 15:31 at Alabama and recorded four rebonds with three blocked shots CAREER HIGHS ETHAN HENDERSON In 55 minutes this season has recorded 14 rebounds and five blocked shots PTS: 10 vs LSU (03/04/20) Little Rock, Ark · On 40-minute basis, averages 10.2 rebounds and 3.3 blocked shots REB: 9 vs Tennessee (02/26/20) AST: 1 UT Arlington (11/23/18) STL: 2 at Tennessee (01/15/19) 38 .579 0 .000 1.3 BLK: 4 at Texas A&M (03/07/20) As collegiate HC, players have earned 2 conference POY honors, 3 All-American honors and 14 all-confer-**ERIC MUSSELMAN** ence honors ... In 1st 5 years in college, won 20 games 5x & 3 conf. titles; played in 3 NCAA tourneys and University of Arkansas Head Coach won CBI championship ... Only needed 130 games as collegiate HC to record 100 wins ... In 20 seasons as a San Diego, 1987 HC, finished 1st in his conf./division 13 times ... In 14 seasons as a pro HC, led league in wins 7x (2nd-most As ARKANSAS Head Coach: 32-16 (2nd vr) wins 3x) ... 1st coach in pro basketball history to win 100 games by the age of 28 ... In 7 years as head coach As Collegiate Head Coach: 142-50 (6th yr) As Pro Head Coach: 503-291 (14 seasons) in CBA, a league-best 24 of his players were called up to the NBA and he coached five All-Star games