

PROBABLE STARTERS

1,642

36

POSTSEASON

APPEARANCES

NCAA TOURNAMENT VICTORIES IN 114 FIRST-TEAM

27

APPEARANCES

CONFERENCE

CHAMPIONSHIPS

72

SEASONS ALL-CONF. PLAYERS SELECTIONS

21

PLAYERS

45

NBA DRAFT

8

OF THE YEAR

ALL-AMERICAN CONFERENCE PLAYERS

| # | POS | TIGERS | YR | PPG | RPG | APG | MPG |
|----|-----|-----------------|-------|------|-----|-----|------|
| 01 | G | Xavier Pinson | Jr. | 14.2 | 3.1 | 3.2 | 26.1 |
| 23 | F | Jeremiah Tilmon | Sr. | 12.8 | 7.8 | 0.9 | 27.8 |
| 13 | G | Mark Smith | Sr. | 10.1 | 2.4 | 1.1 | 30.1 |
| 12 | G | Dru Smith | R-Sr. | 14.2 | 3.8 | 3.2 | 32.7 |
| 24 | F | Kobe Brown | So. | 6.8 | 5.8 | 0.7 | 19.5 |
| | | | | | | | |

| # | POS | RAZORBACKS | YR | PPG | RPG | APG | MPG |
|----|-----|----------------|-------|------|-----|-----|------|
| 04 | G | Davonte Davis | Fr. | 6.6 | 3.5 | 1.5 | 18.4 |
| 05 | G | Moses Moody | Fr. | 16.3 | 5.7 | 1.6 | 32.2 |
| 11 | G | Jalen Tate | Sr. | 10.9 | 3.7 | 4.4 | 29.1 |
| 0 | F | Justin Smith | Sr. | 11.1 | 6.5 | 1.5 | 27.9 |
| 23 | F | Connor Vanover | R-So. | 7.7 | 5.7 | 0.6 | 18.8 |

PRONUNCIATIONS

Pro-nun-SEE-A-shun GUIDE

| Parker Braun | BROWN |
|-----------------|----------|
| Cuonzo Martin _ | KHAN-zo |
| Javon Pickett | JUH-von |
| Xavier Pinson_ | EX-avier |

QUICK FACTS

| Columbia, Mo. |
|-----------------------|
| 1839 |
| 30,870 (Fall 2020) |
| Tigers |
| Old Gold and Black |
| Mizzou Arena (15,061) |
| Southeastern |
| 4/1 |
| |
| |

MIZZOU BASKETBALL

| POSTION | NAME (YEAR AT MIZZOU) |
|------------------------------|------------------------------|
| Head Coach | Cuonzo Martin (4th) |
| | Purdue, 2000 |
| Overall Record | 249-171 / .593 (13th season) |
| Assistant Coaches | Cornell Mann (4th) |
| | Chris Hollender (4th) |
| | Marco Harris-Stevens (4th) |
| Athletic Performance | Nicodemus Christopher (4th) |
| Dir. of Basketball Operation | s Paul Rorvig (7th) |
| Assistant to the Head Coac | n John Poettgen (12th) |
| Graduate Assistants | Quinn Peterson (2nd) |
| | Tarrance Crump (1st) |

MIZZOU ADMINISTRATION

| President | Dr. Mun Y. Choi (Illinois, '87) |
|-----------------------|---------------------------------|
| Faculty Athletics Rep | _Pamela Hinton (Wisconsin, '91) |
| Director of Athletics | Jim Sterk |
| | (Western Washington, '80) |
| Department Phone | 573-882-6501 |
| Ticket Office Phone | 573-884-7297 |
| | 800-228-7297 |

STRATEGIC COMMUNICATIONS

| Deputy Athletics Director | Nick Joos |
|----------------------------|------------------------|
| Office Phone | 573-289-1451 |
| E-Mail | joosn@missouri.edu |
| Men's Basketball Contact | R.J. Layton |
| Phone | 765-491-5348 |
| E-Mail | _ laytonr@missouri.edu |
| Secondary Contact | Nick Joos |
| E-Mail | _ joosn@missouri.edu |
| Sr. Associate Director | Kate Lakin |
| Associate Director | Andrew Melroe |
| Assistant Director | Andy Oldenburg |
| Assistant AD | Ali Fisher |
| Digital Media Assistant | Holly Weber |
| Director of Photography | Zach Bland |
| Photgraphy Assistant | Hunter Dyke |
| Twitter/Instagram/Facebook | @MizzouHoops |
| Website: | mutigers.com |
| | |



THE CUONZO MARTIN FILE

PERSONAL

Birthdate: Sept. 23, 1971 Birthplace: Saint Louis, Mo. Hometown: Fast Saint Louis, III. Family: Wife, Roberta; Sons, Josh and Chase, Daughter; Addison

EDUCATION

College: Purdue, 2000

SOCIAL MEDIA

Twitter: @CuonzoMartin Instagram: @CoachCuonzo

PLAYING EXPERIENCE 1

| COACHING EXPERIENCE | | | | |
|---------------------|--|--|--|--|
| 1995-96 1996-97 | Vancouver Grizzlies/Grand Rapids Hoops Milwuakee Bucks/Grand Rapids Hoops/Felize Scandone (Italy) | | | |
| 1992-95 | Purdue | | | |

C

| 1999-00 | West Lafayette HS (Asst.) | | | |
|------------|---------------------------------|--|--|--|
| 2000-07 | Purdue (Asst.) | | | |
| 2007-08 | Purdue (Assoc. HC) | | | |
| 2008-11 | Missouri State | | | |
| 2011-14 | Tennessee | | | |
| 2014-17 | California | | | |
| 2017-Pres. | Mizzou | | | |
| HONORS | | | | |
| - BCA Coa | ch of the Week (March 31, 2010) | | | |

- 2011 Missouri Valley Conference Coach of the Year
- 2011 Ben Jobe National Coach of the Year
- 2011 Hugh Durham National
- Coach of the Year Finalist
- 2012 Blue Ribbon SEC Co-Coach of the Year
- 2013 Ben Jobe National Coach of the Year Finalist
- 2018-Present: Appointed to NABC Board of Directors
- 2018-Present: Appointed to NCAA Oversight Committee

MARTIN YEAR-BY-YEAR

| YEAR | TEAM | OVERALL | CONF | POSTSEASON |
|----------------------|----------------|--------------|---------|--------------|
| 08-09 | Missouri State | 11-20 | 3-15 | |
| 09-10 | Missouri State | 24-12 | 8-10 | CIT Champ |
| <u>10-11</u> | Missouri State | 26-9 | 15-3 | NIT 2nd Rd. |
| Missouri State Total | | 61-41 | 26-28 | |
| | | .598 | .481 | |
| 11-12 | Tennessee | 19-15 | 10-6 | NIT 2nd Rd. |
| 12-13 | Tennessee | 20-13 | 11-7 | NIT 1st Rd. |
| <u>13-14</u> | Tennessee | 24-13 | 11-7 | NCAA S16 |
| Tennes | see Total | 63-41 | 32-20 | |
| | | .606 | .615 | |
| 14-15 | California | 18-15 | 7-11 | |
| 15-16 | California | 23-11 | 12-6 | NCAA 1st Rd. |
| 16-17 | California | 21-13 | 10-8 | NIT 1st Rd. |
| Califor | nia Total | 62-39 | 28-24 | |
| | | .614 | .538 | |
| <u>17-18</u> | Missouri | 20-13 | 10-8 | NCAA 1st Rd. |
| 18-19 | Missouri | 15-17 | 5-13 | |
| 19-20 | Missouri | 15-16 | 7-11 | |
| 20-21 | Missouri | 13-4 | 6-4 | |
| Missou | ıri Total | 63-50 (.558) | 28-36 | |
| Career Total | | 249-171 | 114-108 | |
| | | .593 | .514 | |

@MIZZOUHOOPS

MARTIN ALL-TIME HEAD TO HEAD SCHOOL WL SCHOOL Air Force 1 0 Northern Kentucky 5 5 Oakland Alabama Alcorn State 2 0 Oklahoma Arizona 1 6 Oklahoma State Arizona State 4 2 Ole Miss Arkansas 75 Oral Roberts 4 0 Arkansas State Oregon Arkansas-Little Rock 3 0 Oregon State Auburn 6 5 Pacific Austin Peav 0 1 Pepperdine Bradley 4 3 Pittsburgh 0 1 <u>Butler</u> Presbyterian Cal Poly 2 0 Princeton 1 0 Central Arkansas Rice Central Michigan 1 0 Richmond Chaminade 1 0 Sam Houston State 1_ San Diego State Chicago State 0 College of Charleston 0 1 Savannah State Charleston Southern 0 1 Seton Hall 1 0 Chattanooga Seattle The Citadel 3 0 South Carolina 2 South Dakota State Colorado 3 1 0 UConn Southeastern Louisiana Coppin State 1_0 Southern Illinois 5 3 Southern Indiana Creighton Cal-State Bakersfield 02 Saint Louis 0 St. John's (N.Y.) <u>Davidson</u> 1 Drake 4 2 Saint Mary's (Calif. 0 1 Duke Stanford 1 0 Stephen F. Austin East Carolina Eastern Michigan 1 0 Syracuse Eastern Washington 0 1 TCU East Tennessee State 1 0 Temple 5 2 Evansville Tennessee Tennessee State Florida 4 5 Florida State 0 1 Tennessee Tech Fresno State 0 1 Texas 0 Texas A&M Georgetown 1 <u>Georgia</u> 6 4 Tulsa 0 1 UC Davis Hawaii Illinois 3 1 UC Irvine 3 Illinois State UC Santa Barbara 3 2 Incarnate Word 0 UCF 2 UCLA 5 Indiana State 0 UNC Asheville 1 lowa Iowa State UNC Greensboro 1 1 0 Upper Iowa Kansas State 1 Kennesaw State 3 0 USC 3 6 USC Update Kentucky UT Arlington Liberty 1 0 Long Beach State 1 0 UT Martin Louisiana Tech 2 0 Utah Louisiana-Monroe 1 0 UTEP 3 3 LSU Valparaiso Maryland Eastern Shore 1 0 Vanderbilt Massachusetts 1 0 Virginia 0 3 Memphis Wagner Mercer 1 1 Wake Forest 0 1 Miami (FL) Washington Miami (OH) 1 0 Washington State Michigan 0 1 West Virginia Middle Tennessee Western Carolina 2 1 4 Mississippi State 6 Wichita State 2 Missouri 1 Wisconsin Montana 1 0 Wisconsin-Green Bay Morehead State 3 0 Wofford Murray State 0 1 Wvomina NC State 0 1 Xavier 2 0 Nevada Norfolk State 1 0 North Florida 1 0 1 5 Northern Iowa



GAME 18 - ARKANSAS

WL

1

0 1 2

0

2

7

3 8

3 0

1 0

0 1 0

1 0

0 1

1 0

0

1

0

0

0

4

0

0

1

1 0

1 0

8 2

0 2

0

1

1 0

5 3

1

2 0

1

1 0

2

1

1

2 5

0

4 6

1 2

1

2

2

1

3 1

1 0

2 0

0

0

2

2 0

1 0

1 0

1 0

2 0

3 6

0 1

72

1 3

1 0

4 0

5 0

0 1 0

1 0

1 0

3 0

32

6 0 1

1

4

1 0

0 1

0

1 0

1 0

1

1

2 0

5

1 2_0

0 1

1

RELEVANT RECORDS & STATS

MIZZOU SINGLE-SEASON TEAM FT PCT.

| | YEAR | FT-FTA | Pct. |
|----|---------|---------|------|
| 1. | 2019-20 | 476-610 | .780 |
| 2. | 2011-12 | 599-730 | .766 |
| 3. | 1996-97 | 583-769 | .758 |
| 4. | 1971-72 | 589-788 | .748 |
| 5. | 2012-13 | 525-706 | .744 |
| 6. | 1981-82 | 571-769 | .743 |

MIZZOU CAREER STEALS PER GAME

| IVIIZZOU GANEEN 3TEALS FEN GAIVIE | | | | | |
|-----------------------------------|------------|--------|--|--|--|
| Player | STEALS | Avg./G | | | |
| 1. Štefhon Hannah | 2006-08 | 2.2 | | | |
| 2. Dru Smith | 2019-Pres. | 2.0 | | | |
| 3. Phil Pressey | 2011-13 | 2.0 | | | |
| 4. Lynn Hardy | 1984-88 | 1.8 | | | |
| 5. Anthony Peeler | 1988-92 | 1.7 | | | |
| 6. Brian Grawer | 1999-02 | 1.6 | | | |
| Zaire Taylor | 2008-10 | 1.6 | | | |
| 8. Byron Irvin | 1987-98 | 1.5 | | | |
| Jeff Haver | 1990-94 | 1.5 | | | |
| 10. Doug Smith | 1987-91 | 1.4 | | | |
| | | | | | |

MIZZOU CAREER FIELD GOAL PERCENTAGE

| | | INGL |
|---------------------|-----------|---------|
| Name | Years | FG pct. |
| 1. Ricardo Ratliffe | 2011-12 | .635 |
| 2. Jeff Warren | 1990-93 | .614 |
| 3. Ricky Frazier | 1980-82 | .594 |
| 4. Jeremiah Tilmon | 2017-Pres | .574 |
| 5. Gary Leonard | 1986-89 | .560 |
| 6. Curtis Berry | 1978-81 | .556 |
| 7. DeMarre Carroll | 2008-09 | .549 |
| Mark Dressler | 1979-83 | .549 |
| 9. Greg Cavener | 1982-85 | .548 |
| 10. Laurence Bowers | 2009-13 | .543 |
| | | |

MIZZOU CAREER BLOCKS

| Years | Blocks | | | | | | | |
|------------|---|--|--|--|--|--|--|--|
| 2001-04 | 245 | | | | | | | |
| 2009-13 | 157 | | | | | | | |
| 1980-83 | 149 | | | | | | | |
| 1988-91 | 129 | | | | | | | |
| 2001-04 | 119 | | | | | | | |
| 1991-94 | 116 | | | | | | | |
| 2008-12 | 105 | | | | | | | |
| 2017-Pres. | 102 | | | | | | | |
| 1986-89 | 95 | | | | | | | |
| 1990-94 | 89 | | | | | | | |
| | 2001-04 2009-13 1980-83 1988-91 2001-04 1991-94 2008-12 2017-Pres. 1986-89 | | | | | | | |

MIZZOU ACTIVE CAREER POINTS LEADERS

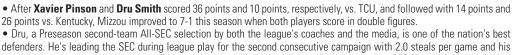
| | | | | 10 |
|----|-----------------|-----|-------|------|
| Na | ime | G | TOT | AVG |
| 1. | Dru Smith^ | 98 | 1,085 | 11.1 |
| 2. | Jeremiah Tilmon | 98 | 941 | 9.6 |
| 3. | Drew Buggs@ | 108 | 819 | 7.6 |
| 4. | Mark Smith* | 91 | 807 | 8.9 |
| 5. | Xavier Pinson | 79 | 790 | 10.0 |
| 6. | Javon Pickett | 79 | 572 | 7.2 |
| 7. | Torrence Watson | 77 | 381 | 4.9 |
| 8. | Mitchell Smith | 89 | 328 | 3.7 |
| | | | | |

^ Began his playing career at Evansville

* Began his playing career at Illinois

@ Began his playing career at Hawaii

DYNAMIC POINT GUARD DUO



GAME 18 - ARKANSAS

2.1 steals per game over his time as a Tiger ranks second all-time at Mizzou. He is a three-time SEC Player of the Week after earning the award on Feb. 8 after adding 16 points and a season-high eight rebounds vs. No. 10 Alabama.
His nine-game double-figure scoring streak, after posting 17 points on a career-high five 3-pointers at Ole Miss, is the longest since Jordan Geist's nine-game streak during the 2018-19 season. A 10th straight game Saturday would be the

Iongest since Jordan Geist's nine-game streak during the 2018-19 season. A 10th straight game Saturday would be the longest since Kassius Robertson scored 10+ in 10 straight games in 2017-18. Mizzou is 7-0 this season when he dishes at least four assists. He's the only Tiger with an assist in every game.
 Dru exploded for a season high 26 points beload by 12 of 14 free through up. Kasturday He fisished with 20 points beload by 12 of 14 free through up.

• Dru exploded for a season-high 26 points, helped by 12-of-14 free throws, vs. Kentucky. He finished with 26 points, seven rebounds, and five assists vs. the Wildcats, the first Tiger to reach all those numbers in the same game since DeMarre Carroll posted 31 points, nine boards and five dimes vs. Iowa State in 2009.

• Dru surpassed the 1,000-career point plateau with a season-best 21 points at Auburn. Dru leads Mizzou during 2020-21 with 14 double-figure scoring games. Since Feb. 8, 2020, Dru has scored in double figures in 21 of the last 26 games. Mizzou is 18-8 in that stretch which includes just four games against non-Power Conference teams.

• Dru tallied 16 points, six boards, six assists and four steals in one of the best all-around performances of his Tiger career at Texas A&M. He is the only Tiger in the last decade to hit all those marks in the same game. Dru followed with 16 on just six shots vs. South Carolina on Jan. 18. Only Dru, Jordan Geist, Keith Shamburger, Alex Oriakhi and Kim English have done that in a Mizzou uniform in the last decade. He chipped in 18 points and had zero turnovers at No. 6 Tennessee.

• In SEC play, Dru ranks sixth in free throw percentage (.853), first in steals (2.0) and 13th in scoring (15.2).

The redshirt senior point guard finished his first season as a Tiger in 2019-20 with 393 points, 131 boards, 121 assists and 64 steals. The last two SEC players to reach those marks in each category in the same campaign: Ben Simmons and John Wall.
In his 98-game career, Dru has only gone one game without recording an assist (Dec. 3, 2016), giving him a dime in 89 of the last 90 games. He's posted 88 multi-assist outings in his last 92 games. Dru has started 70-straight games including all 48 of his Mizzou career. Dru's 87.7 percent clip from the free throw line ranks 19th nationally among all active players.

• An electric playmaker, **Xavier Pinson** has averaged 15.7 points over his last 24 games while producing 17 double-figure scoring games in that span, seven of which have been 20-point or better efforts, after a career-high 36 points vs. TCU, a 22-point outburst vs. No. 21 Oregon, 23 points at Arkansas and 27 points at No. 6 Tennessee. The 27 points marked the most scored by an individual player against Tennessee all season. He scored his 23 points at Arkansas on just 11 field goal attempts, just the 10th different Tiger to do so in a game since 2010.

• Mizzou is 9-2 when Pinson scores in double figures and 10-2 when he dishes 2+ assists. In Mizzou's wins, Pinson is averaging 15.3 points and 3.1 assists.

• Pinson became just the 26th player nationally to score 36+ in a game this season. It's the most by any SEC player in 2020-21 and the most by any Tiger since Thomas Gardner dropped 40 on Kansas, on Jan. 16, 2006. Pinson hit a Mizzou Arena record-tying eight 3-pointers en route to the 36 points, including the game-tying three at the end of regulation. Pinson and Tilmon became the third SEC duo over the last 25 seasons with 30 points in the same game, joining Maxwell Evans and Saben Lee (Vanderbilt) in 2020 vs. LSU and Jodie Meeks and Patrick Patterson (Kentucky) in 2008 vs. Tennessee State.

• Pinson's ability to attack the rim, get fouled and convert at the foul line has been a weapon for Mizzou. Pinson has made 81 trips to the foul line, 19 more than any other Tiger guard. He's made 81.5 percent of his attempts this season. Pinson made 12-of-15 free throws at Arkansas, the most in a game by a Tiger this season. When Pinson has earned 10+ trips to the free throw line in a game in his career, Mizzou is 6-0.

JEREMIAH TILMON: THE BEST BIG IN THE SEC

• Senior **Jeremiah Tilmon**, **Jr.**, has solidifed himself as arguably the SEC's best center and one of nation's toughest matchups in the paint. During league play, he leads all SEC players in field goal percentage with a scalding .627 clip, leads all SEC centers in scoring at 13.6 PPG, ranks fourth in rebounds (7.5) and fifth in blocked shots (1.9).

• Defensively, Tilmon is a menace. Over the last eight games he has 21 blocks (2.8 per game), with 2+ blocks six times. The last Tiger to post multiple blocks in five straight games was Laurence Bowers, who did so in seven straight games during the 2010-11 campaign. Tilmon had a career-high six blocks at Auburn, the most by a Tiger since Ricardo Ratliffe on Jan. 22, 2011 vs. Iowa State. Tilmon is just the third Tiger since 2010 with six blocks in a single game.

• Offensively, Tilmon's career 57.4 percent clip is on pace for fourth all-time at Mizzou and his 62.7 percent clip this season ranks 10th in a single campaign in program history. The record is held by Ratliffe, who shot 69.3 percent in 2011-12.

• Tilmon returned for a fourth season in Columbia after testing the NBA Draft waters over the summer. The seasoned big man has made 91 starts, played in 98 games and netted 941 points as a Tiger. Tilmon had scored 16+ points just eight times in three seasons before this year. He did so five times in January.

• Tilmon put together a ridiculous performance vs. TCU on Jan. 30 in which he racked up a career-high 33 points on 13-of-16 shooting, 11 rebounds and three blocks. The 13 field goal makes marked the most by a Tiger since Michael Dixon's 13 field goals vs. William & Mary on Dec. 18, 2011. Tilmon is one of two players nationally this season with at least 33 points, 11 boards and three blocks in a single game alongside Kent State's Danny Pippen.

• Tilmon entered his senior campaign with six career double-doubles. He has six in the past 12 games after a 14-point, 10-rebound, three-block performance at Texas A&M, a 19-point, 10-rebound, three-block outing vs. South Carolina and a 21-point, 10-rebound, six-block output at Auburn. He is one of four players nationally with at least 21 points, 10 boards and six blocks in a game this season, and the only one in that group who also had multiple steals.

• Tilmon ranks eighth all-time in program history with 102 blocks.

@MIZZOUHOOPS

Tilmon went 8-for-11 vs. South Carolina. He added a career-best three steals during the dominant outing, becoming just the fourth Tiger with 18 points, three steals and three blocks in a game (Steve Stipanovich, Doug Smith twice & Ricky Frazier).
Tilmon's six double-doubles is a career-high for him in a season, matching the most by a Tiger in a campaign since Jonathan Williams III had six double-doubles in 2014-15.

• Tilmon's team-best 7.8 rebounds per game clip ranks third in the SEC for all games and is the highest by a Tiger since Alex Oriakhi in 2012-13 (8.4). In his 22 career games with at least eight rebounds, Mizzou is 19-3. Mizzou is 12-2 this season when Tilmon grabs 5+ rebounds and 6-1 when he grabs 10+ boards.

• He's on pace to become the first Mizzou player in more than 30 years to shoot at least 54 percent in all four seasons.

• When Jeremiah scores at least 13 points, Mizzou is 19-6 in his career. When he reaches 16 points, Mizzou is 12-1.



PAGE 3



DEEP ROTATION

• A key to Mizzou's success has been experience. Martin's squad features one of the most experienced rosters in all of college basketball, returning 88.13 percent of its scoring from a season ago, which ranks third among all Power 5 conference teams, trailing only Texas and UCLA. The returners are responsible for 98.0 percent of Mizzou's points through 17 games. Seven Tigers are averaging 19.5 minutes or more thru 17 games, with six contributing at least 6.8 points and four posting at least 10.1 points on the season. Four different Tigers have led Mizzou in scoring in a game this season.

• The roster features five players with 700+ career points (Dru, Jeremiah, Drew, Mark and Xavier) and six with 500+ career points (Smith, Tilmon, Buggs, Xavier Pinson, Mark Smith and Javon Pickett). Mizzou's 12-man roster features 10 players with at least junior (or redshirt sophomore) eligibility standing, making Mizzou the SEC's oldest team.

- Mizzou also has three players in Drew Buggs, Dru Smith and Xavier Pinson who have 200+ career assists.
- The Tigers also boast three players in the league's Top 11 in free throw percentage (Pinson, Dru Smith and Mark Smith).

 Sophomore Kobe Brown - the youngest rotation player Mizzou has - turned 21 on New Year's Day. Brown has been outstanding of late, grabbing a career-high 13 rebounds vs. TCU. That's the most rebounds by a Tiger this season and the most since Jontav Porter grabbed 13 at Ole Miss on Feb. 6. 2018. Brown ranks 17th in the SEC in rebounding with 5.8 boards per game in just 19.6 minutes per game. Kobe has 6+ rebounds in a game 15 times thus far during his career, and Mizzou is 11-4 in those games. Brown added 13 points and nine boards in 23 minutes vs. No. 10 Alabama. Mizzou is 3-0 this season when Brown scores in double figures and 9-1 when he grabs 6+ boards. Mizzou had four players with 8+ rebounds vs. Alabama, led by Brown. The last time the Tigers had four players with 8+ boards in the same game was 2004 vs. No. 21 UNLV.

• Coach Martin bolstered his backcourt in the offseason with the addition of Hawaii transfer Drew Buggs, who set the Rainbow Warriors' all-time career assists record with 437 dimes. Buggs dished a season-high five assists with just one turnover vs. Liberty and had four assists at Arkansas, becoming just the 16th active Division I player with 450+ assists. His 472 career assists rank 21st among all active players. Buggs scored a season-high six points in the Tigers' outing vs. South Carolina. His assist-to-turnover ratio is 3.6 (36 assists, 10 turnovers). Buggs has at least one assist in 15 of 17 games and 2+ dimes in 12 outings. Mizzou is 9-3 in those games.

 After starting 62 games through his first two campaigns, junior Javon Pickett made his first start of the season on Jan. 30 vs. TCU, scoring 11 points. Pickett, well-known for his relentless work ethic, has plays whatever role asked of him, becoming Mizzou's fifth-leading scorer with 7.5 points per game. Pickett trails only Tilmon on the team in field goal percentage, making 51.9 percent of his attempts, including a 46-for-83 (.556) effort from 2-point range. Since starting the campaing 1-for-11, he's made seven of his last 10 3-point attempts. He scored 10 points at Ole Miss & had 13 points at Auburn. Mizzou is 12-3 when he reaches double figures over the last two seasons. He finished with 14 points, on 6-of-8 shooting, vs. No. 6 Illinois. In three career games vs. the Illini. he's 3-0 while averaging 15.7 points and 5.0 rebounds and shooting 68.9 percent (20-of-29 FGs). Thru 16 games. Pickett has produced six double-figure scoring efforts. Pickett had 11 points in 20 minutes vs. ORU in the season-opener, then netted 13 in 21 minutes against No. 21 Oregon before the season-high 14 points vs. Illinois.

• Fifth-year senior Mitchell Smith has also embraced coming off the bench, playing the fifth-most minutes on the team. He's chipping in 4.2 points and 4.9 rebounds (the third-most on the squad). Smith is the energy guy, who brings the emotion and has the ability to guard all five positions at 6-foot-10. He posted a career-high 12 rebound performance vs. Kentucky. He is the third different Tiger to snag 12+ boards in game alongside Tilmon and Brown. Then he followed with a game-winning block vs. No. 10 Alabama and finished with six points, eight boards and two blocks. Mizzou is 8-1 when he grabs 5+ rebounds this season and 7-1 when he contributes 5+ points.

THE CUONZO MARTIN ERA

• In the previous three seasons before Cuonzo's arrival, Mizzou won 27 total games, 0 against ranked teams and 0 true road games. Seventeen games into his fourth season on campus, Martin has won 63 total games, eight against ranked opponents and racked up 13 true road wins. He is one win why of 250 for his career.

• He and the Tigers are being recognized nationally this season. Thus far, Martin was named National Coach of the Week, Mizzou was named National Team of the Week and Mark Smith and Dru Smith have earned four combined SEC Player of the Week awards (Dru 3, Mark 1) The squad nabbed two straight SEC weekly honors for the first time since Feb. 2018. • Cuonzo was of 10 coaches named to the NCAA's Midseason National Coach of the Year Watch List on Jan. 25.

Cuonzo's squad hasn't lost two consecutive games since February of last season and hasn't lost a game decided by two possessions or less since last season.

Mizzou improved to 27-0 in the Cuonzo Martin era when holding opponents to 59 or fewer points after limiting Texas A&M to a season-low 52 points on Jan. 16.

 Mizzou is continuing its reputation of tough, hard-nosed defense under Martin. Through 17 games, Mizzou opponents are making just 6.5 3-pointers per game the fewest among the 12 SEC teams that have played at least 17 games.

 Mizzou held Arkansas to season-lows for points scored (68) and field goal percentage (.268); the Tigers have held five opponents to a season-low point total (ORU, at Wichita State, Liberty, at Arkansas, at Texas A&M) and their defense has held the opponent to a season-low shooting from the floor four times (at WSU, Liberty, at Arkansas, Alabama).

• The Tigers have held their foe to 79 or fewer points in 21 of the last 24 games & in 43 of its last 48 overall. LSU (82), Alabama (88). Auburn (88), TCU (98) and Ole Miss (80) are the only teams to score more than 79 points against the Tigers in the last 48 games, and everyone but TCU did so on their home floors.

• Mizzou held Arkansas to its worst shooting game ever at Bud Walton Arena at 26.8 percent in the Tigers' 81-68 win on Jan. 2. It marked the worst shooting game for a Tiger opponent in a conference game since Georgia shot just 25.5 percent from the floor in a 64-39 Mizzou win at Athens, March 6, 2019.

• Mizzou is also cleaning up on the glass, thanks in large part to Jeremiah Tilmon, Jr. Mizzou is 10-0 this season and 49 of the Tigers' 63 wins during the Martin-era have come when they have won the rebounding battle

2020-21 MIZZOU BASKETBALL ROSTER

| # | NAME | HT | WT | POS | CL | CAREER PLAN | HOMETOWN / HIGH SCHOOL | PREVIOUS SCHOOL |
|----|----------------------|------|-----|-----|------|-----------------------|---|----------------------------|
| 0 | Torrence Watson | 6-5 | 205 | G | Jr. | Entrepreneur | Saint Louis, Mo. / Whitfield School | |
| 1 | Xavier Pinson | 6-2 | 170 | G | Jr. | Broadcaster | Chicago, III. / Simeon Academy | |
| 2 | Drew Buggs | 6-3 | 195 | G | RSr. | Coaching | Long Beach, Calif. / Long Beach Poly HS | Hawaii |
| 4 | Javon Pickett | 6-5 | 220 | G | Jr. | Cyber Security | Belleville, III. / Belleville East HS | |
| 5 | Mitchell Smith | 6-10 | 221 | F | RSr. | Radio Broadcasting | Van Buren, Ark. / Van Buren HS | |
| 11 | Ed Chang | 6-8 | 215 | F | Jr. | Fashion Design | Papillion, Neb. / Garfield HS | San Diego St./Salt Lake CC |
| 12 | Dru Smith | 6-3 | 203 | G | RSr. | Wealth Management | Evansville, Ind. / Evansville Reitz HS | Evansville |
| 13 | Mark Smith | 6-5 | 220 | G | Sr. | Coach | Edwardsville, III. / Edwardsville HS | Illinois |
| 23 | Jeremiah Tilmon, Jr. | 6-10 | 260 | F | Sr. | Real Estate | East St. Louis, III. / East St. Louis HS | |
| 24 | Kobe Brown | 6-7 | 240 | F | So. | Own a Company | Huntsville, Ala. / Lee HS | |
| 32 | Jordan Wilmore | 7-3 | 275 | F | Fr. | Work For a Non-Profit | Laurel, Md. / Skills Factory Prep | |
| 42 | Parker Braun | 6-8 | 217 | F | RSo. | Market a Company | Overland Park, Kan. / Blue Valley Northwest H | S |

COACHING & SUPPORT STAFF Cuonzo Martin

Cornell Mann

Paul Rorvig

John Poettgen

Pat Beckmann

Quinn Peterson

Head Coach Assistant Coach Chris Hollender Assistant Coach Marco Harris- Stevens Assistant Coach Director of Athletic Performance for Men's Basketball Nicodemus Christopher Director of Basketball Operations Assistant to the Head Coach Athletic Trainer Graduate Assistant Tarrance Crump Graduate Assistant





|) | F |
|---|---|
| | |

| 2020-21 RECOR | RD TRE | NDS | |
|---|---------------------------------|--|--|
| | 2020 | -21 | MARTIN |
| At home On road Neutral site | ALL 8-1 4-3 1-0 | SEC 3-1 3-3 0-0 | ERA 42-15 13-27 8-8 |
| Games decided by 5 or fewer points Games decided by 6-9 points Games decided by 10-19 points Games decided by 20+ points | 3-1 4-1 | 2-0 1-1 3-1 0-2 | 17-13 11-7 25-22 10-8 |
| OT games | 1-0 | 0-0 | 4-3 |
| Leading or tied at halftime Trailing at halftime | 11-1 2-3 | 6-1 0-3 | 56-12 7-38 |
| Shoot 50% or higher Shoot lower than 50% Shoot higher FG% than opponent Shoot lower FG % than opponent Opponent shoots lower than 50% Opponent shoots higher than 50% | 10-4 10-0 3-4 11-1 | 1-0 5-4 5-0 1-4 6-1 0-3 | 17-2 46-48 52-12 11-38 61-37 2-13 |
| Score 59 or fewer points Score 60-69 points Score 70-79 points Score 80-89 points Score 90-99 points Score 100 or more points | 3-1 3-0 4-1 1-0 | 0-2 2-1 2-0 2-1 0-0 0-0 | 3-18 20-21 21-8 13-3 6-0 2-0 |
| Opponent scores 59 or fewer points Opponent scores 60-69 points Opponent scores 70-79 points Opponent scores 80-89 points Opponent scores 90-99 points Opponent scores 100 or more points | 6-0 4-2 0-2 1-0 | 1-0 3-0 2-2 0-2 0-0 0-0 | 27-0 22-16 9-20 3-11 1-3 0-0 |
| Outrebound opponent Equal/fewer rebounds than opponent | 10-0 3-4 | 5-0 1-4 | 49-24 14-26 |
| Fewer turnovers than opponent Equal/more turnovers than opponent Positive or equal A:TO ratio | 8-2 | 3-2 3-2 3-0 | 29-10 34-40 37-11 |
| Make 10+ 3-pointers Opponent makes 10+ 3-pointers | 2-0 0-0 | 0-0 0-0 | 22-11 5-10 |
| Games following a loss Games following a win | 3-0 10-4 | 2-0 5-4 | 29-22 35-28 |
| White jerseys Black jerseys Gold jerseys Anthracite jerseys | 5-3 2-0 | 2-1 3-3 1-0 0-0 | 38-17 16-24 8-8 1-1 |
| Playing in November Playing in December Playing in January Playing in February Playing in March | 5-2 2-1 | 0-0 0-1 4-2 2-1 0-0 | 14-8 19-3 12-19 13-15 5-5 |
| Games as AP ranked team Games vs. AP ranked opponent | 7-3 4-1 | 6-3 2-1 | 7-3 8-6 |

| 20 |)20-21 | START | ING LIN | EUPS | | |
|----------------------------|--------|-------|-----------|----------|--------|--------|
| GAME | F | F | G | G | G | Record |
| Oral Roberts (Nov.25) | Tilmon | Brown | Ma. Smith | D. Smith | Pinson | 1-0 |
| Oregon (Dec. 2) | Tilmon | Brown | Ma. Smith | D. Smith | Pinson | 2-0 |
| Wichita State (Dec. 6) | Tilmon | Brown | Ma. Smith | D. Smith | Pinson | 3-0 |
| Liberty (Dec. 9) | Tilmon | Brown | Ma. Smith | D. Smith | Pinson | 4-0 |
| Illinois (Dec. 12) | Tilmon | Brown | Ma. Smith | D. Smith | Pinson | 5-0 |
| Bradley (Dec. 22) | Tilmon | Brown | Ma. Smith | D. Smith | Pinson | 6-0 |
| Tennessee (Dec. 30) | Tilmon | Brown | Ma. Smith | D. Smith | Pinson | 6-1 |
| Arkansas (Jan. 2) | Tilmon | Brown | Ma. Smith | D. Smith | Pinson | 7-1 |
| Mississippi State (Jan. 5) | Tilmon | Brown | Ma. Smith | D. Smith | Pinson | 7-2 |
| Texas A&M (Jan. 16) | Tilmon | Brown | Ma. Smith | D. Smith | Pinson | 8-2 |
| South Carolina (Jan. 19) | Tilmon | Brown | Ma. Smith | D. Smith | Pinson | 9-2 |
| Tennessee (Jan. 23) | Tilmon | Brown | Ma. Smith | D. Smith | Pinson | 10-2 |
| Auburn (Jan. 26) | Tilmon | Brown | Ma. Smith | D. Smith | Pinson | 10-3 |
| TCU (Jan. 30) | Tilmon | Brown | Pickett | D. Smith | Pinson | 1-0 |
| Kentucky (Feb. 2) | Tilmon | Brown | Pickett | D. Smith | Pinson | 2-0 |
| Alabama (Feb. 6) | Tilmon | Brown | Ma. Smith | D. Smith | Pinson | 11-3 |
| Ole Miss (Feb. 10) | Tilmon | Brown | Ma. Smith | D. Smith | Pinson | 11-4 |
| Arkansas (Feb. 13) | | | | | | |
| Georgia (Feb. 16) | | | | | | |
| South Carolina (Feb. 20) | | | | | | |
| Ole Miss (Feb. 23) | | | | | | |
| Texas A&M (Feb. 27) | | | | | | |
| Florida (March 3) | | | | | | |

| CAREER DOU | BLE-DOUBLES | | 20+ PO | INTS | IN 2020-21 | 7 |
|---------------------------------|--------------------|--------------|----------------|---------|---------------|------|
| PLAYER / GAME | Double Double | Career Total | Player | Date | | Pts. |
| Jeremiah Tilmon | | | Xavier Pinson | 12/2 | No. 21 Oregon | 22 |
| Green Bay (Dec. 9, 2017) | 12 points 11 rebou | nds 1st | Jeremiah Tilmo | on 1/2 | Arkansas | 25 |
| Ole Miss (Feb. 20, 2018) | 12 points 12 rebou | nds 2nd | Xavier Pinson | 1/2 | Arkansas | 23 |
| Temple (Nov. 27, 2018) | 14 points 10 rebou | nds 3rd | Xavier Pinson | 1/23 | Tennessee | 27 |
| UT Arlington (Dec. 4, 2018) | 10 points 12 rebou | nds 4th | Jeremiah Tilmo | on 1/26 | Auburn | 21 |
| Xavier (Dec. 18, 2018) | 23 points 10 rebou | nds 5th | Dru Smith | 1/26 | Auburn | 21 |
| Illinois (Dec. 22, 2018) | 16 points 12 rebou | nds 6th | Xavier Pinson | 1/30 | TCU | 36 |
| Bradley (Dec. 22, 2020) | 12 points 10 rebou | nds 7th | Jeremiah Tilmo | on 1/30 | TCU | 33 |
| Arkansas (Jan. 2, 2021) | 25 points 11 rebou | nds 8th | Dru Smith | 2/3 | Kentucky | 26 |
| Texas A&M (Jan. 16, 2021) | 14 points 10 rebou | nds 9th | | | | |
| South Carolina (Jan. 19, 2021) | 19 points 10 rebou | nds 10th | | | | |
| Auburn (Jan. 26, 2021) | 21 points 10 rebou | nds 11th | | | | |
| TCU (Jan. 30, 2021) | 33 points 11 rebou | nds 12th | | | | |
| Mark Smith | | | | | | |
| Central Arkansas (Nov. 6, 2018) | 19 points 10 rebou | nds 1st | | | | |
| Dru Smith | | | | | | |
| Xavier (Nov. 12, 2019) | 22 points 10 rebou | nds 1st | | | | |
| Kobe Brown | | | | | | |
| Arkansas (Feb. 22, 2020) | 17 points 10 rebou | nds 1st | | | | |
| | | | I | | | |

MIZZOU MADE IN THE NBA

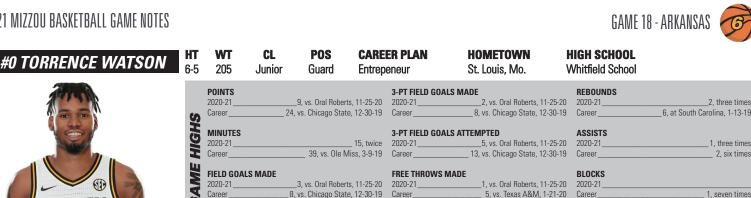
• In June of 2018, Michael Porter, Jr., was selected 14th overall by the Denver Nuggets, becoming the Tigers' first NBA First-Round selection since DeMarre Carroll was taken 27th overall in 2009. Porter, Jr., was Mizzou's highest NBA Draft pick since Keyon Dooling was selected 10th by the Orlando Magic in 2000.

• Jordan Clarkson is averaging 14.8 points per game over his career, the highest average of any former Mizzou player. Clarkson put up 15.6 points per game in 2019-20 with the Utah Jazz. he's averaging 17.8 per game this season, which is the highest among any 6th man in the Western Conference. Clarkson also surpassed the 7,000-career point mark this season. Former All-SEC forward Jontay Porter, who played for Cuonzo Martin, recently inked a 3-year, 6-million dollar deal with the Memphis Grizzlies, giving Mizzou three NBA pros.

 Mizzou also has a host of former Tigers overseas, including a trio of recent graduates under Martin - Jordan Barnett, Jordan Geist and Kassius Robertson. Barnett and Geist are both in Germany and Robertson is a standout in Spain.







| 9 | | | | | | | | | | | | | | | | | |
|---------|-----------|--------|----------|---------------|----------|----------|---------|--------|-------------|-----------|-------------|------|----|----------|----------|---------|----------|
| FIELD |) GOALS A | TTEMPT | ED | | | FREE TH | ROWS AT | TEMPTE | D | | STE | ALS | | | | | |
| 2020-3 | 21 | | 6, vs. 0 | Dral Roberts, | 11-25-20 | 2020-21_ | | | 2, at . | Arkansas, | 1-2-21 202 |)-21 | | | | 1 | l, twice |
| Caree | er | | | 13, thr | ee times | Career | | | 5, vs. Texa | as A&M, 1 | -21-20 Care | er | | | 3, at OI | e Miss, | 3-4-20 |
| SEASON | G-GS | MIN | MPG | FG-A | FG% | 3FG-A | 3FG% | FT-A | FT% | 0 D | REB / AV | G PF | FO | AST / TO | BS/S | TP | AVG |
| 2018-19 | 32-4 | 731 | 22.8 | 73-200 | .365 | 53-147 | .361 | 27-39 | .692 | 10 39 | 49/1.5 | 52 | 0 | 17 / 27 | 3/6 | 226 | 7.1 |
| 2019-20 | 31-1 | 523 | 16.9 | 44-154 | .286 | 34-121 | .281 | 21-24 | .875 | 6 35 | 41 / 1.3 | 40 | 0 | 10 / 35 | 4/8 | 143 | 4.6 |
| 2020-21 | 14-0 | 84 | 6.0 | 4-15 | .267 | 3-13 | .231 | 1-3 | .333 | 34 | 7 / 0.5 | 7 | 0 | 3/1 | 0/2 | 12 | 0.9 |
| TOTAL | 77-5 | 1338 | 17.4 | 121-369 | .328 | 90-281 | .320 | 49-66 | .742 | 19 78 | 97 / 1.3 | 99 | 0 | 30 / 63 | 7/16 | 381 | 4.9 |

2020-21 (JUNIOR):

 Has played in all but three games of his Mizzou career, snapping a streak of 71 appearances at Mississippi State.

Collected a steal in 12 minutes at Ole Miss (Feb. 10).

D

MIZZOU

- Dished an assist in two minutes vs. TCU (Jan. 30).
- Tallied two boards & an assist at Texas A&M (Jan. 16).
- Snatched a season-best two boards at Arkansas (Jan. 2).
- Drained a triple and played 15 minutes vs. Tennessee (Dec. 30) Hit a pair of 3s and finished with nine points, an assist and a
- steal in 15 active minutes vs. Oral Roberts (Nov. 25).

2019-20 (SOPHOMORE):

Made an appearance in all 31 games of the 2019-2020 season. playing an average of 16.9 minutes per game with one start.

- Finished the season with 143 points, 41 rebounds and eight steals in 523 minutes.
- Had the third-highest free throw shooting percentage of any Tiger in 2019-20, making 87.5 percent of his attempts.

His 34 triples were the second-most on the team and he's drained 87 3s through 63 career games.

Drilled at least one triple in 19 games & scored in 20 outings.

Erupted for a career-high 24 points vs. Chicago State (Dec. 30) behind a Mizzou Arena single-game record eight 3-pointers. The eight triples were the most 3s made by a Tiger in a single game since Thomas Gardner vs. Davidson in 2005.

- Poured in 19 points, making five 3s at No. 14 West Virginia.
- Scored 11 points (5-for-5 FTs) vs. Texas A&M (Jan. 21)
- Nailed three triples and wound up with a then-season high 11 points and three rebounds vs. Oklahoma (Nov. 26).

2018-19 (FRESHMAN):

Played in all 32 games as a freshman, making four starts and logging 22.8 minutes per game largely off the bench.

■ Averaged 7.1 points per game and finished with 226 total points, 49 rebounds, 17 assists and 73 made field goals.

- Set a new Mizzou freshman record for single-season made 3s with 53 triples, passing Kareem Rush (46 in 1999-00).
- Made 24 of those 53 3-pointers over the final seven games of
- the season and averaged 13.7 points per game during that stretch.
- Increased his scoring average to 7.9 points per game in league play, making 1.8 treys per game against SEC opponents.
- Reached double figures 10 times.
- Hit at least one triple in 25 of Mizzou's 32 games.

PERSONAL:

Son of Terrence and Kimberly Watson was born on Nov. 18, 1999, in St. Louis.

- Was known as "Smiley" during his childhood.
- Volunteered time and was involved at Peoples Community Christian Church in St. Louis throughout his childhood.

TORRENCE WATSON - 2020-21 GAME-BY-GAME

2020-21 SEASON

vs Texas A&M (2/27)

at Florida (3/3)

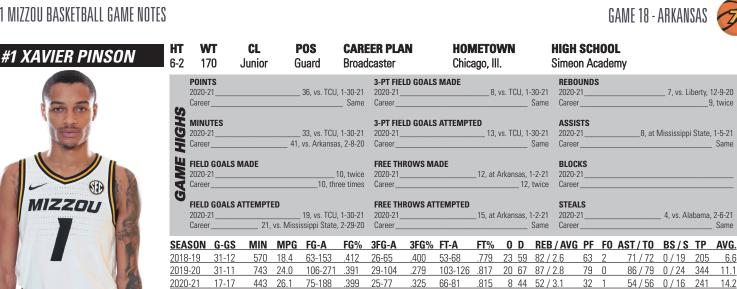
| Opponent | Min | FG-A | 3FG-A | FT-A | Reb | PF | Α | T0 | BLK | STL | Pts |
|--------------------------|-----|------|-------|------|----------|----------|------|-----------|-----|-----|-----|
| vs Oral Roberts (11/25) | 15 | 3-6 | 2-5 | 1-1 | 0 | 1 | 0 | 0 | 0 | 0 | 9 |
| vs Oregon (12/2) | 3 | 0-0 | 0-0 | 0-0 | 2 | 1 | 0 | 0 | 0 | 0 | 0 |
| at Wichita State (12/6) | 3 | 0-0 | 0-0 | 0-0 | 0 | 0 | 0 | 0 | 0 | 0 | 0 |
| vs. Liberty (12/9) | 2 | 0-0 | 0-0 | 0-0 | 0 | 0 | 0 | 0 | 0 | 0 | 0 |
| vs Illinois (12/12) | 1 | 0-0 | 0-0 | 0-0 | 0 | 1 | 0 | 0 | 0 | 0 | 0 |
| vs Bradley (12/22) | 2 | 0-0 | 0-0 | 0-0 | 0 | 0 | 0 | 0 | 0 | 0 | 0 |
| vs Tennessee (12/30) | 15 | 1-2 | 1-2 | 0-0 | 1 | 0 | 0 | 0 | 0 | 0 | 3 |
| at Arkansas (1/2) | 7 | 0-2 | 0-2 | 0-2 | 2 | 0 | 0 | 0 | 0 | 0 | 0 |
| at Mississippi St. (1/5) | | | | DNP | - COACHE | ES DECIS | SION | | | | |
| at Texas A&M (1/16) | 5 | 0-3 | 0-2 | 0-0 | 2 | 0 | 1 | 0 | 0 | 0 | 0 |
| vs S. Carolina (1/19) | 8 | 0-0 | 0-0 | 0-0 | 0 | 0 | 0 | 0 | 0 | 0 | 0 |
| at Tennessee (1/23) | | | | DNP | - COACHE | ES DECIS | SION | | | | |
| at Auburn (1/26) | 5 | 0-2 | 0-2 | 0-0 | 0 | 1 | 0 | 0 | 0 | 0 | 0 |
| vs TCU (1/30) | 2 | 0-0 | 0-0 | 0-0 | 0 | 1 | 1 | 0 | 0 | 0 | 0 |
| vs. Kentucky (2/2) | | | | DNP | - COACHE | ES DECIS | SION | | | | |
| vs Alabama (2/6) | 4 | 0-0 | 0-0 | 0-0 | 0 | 2 | 0 | 0 | 0 | 0 | 0 |
| at Ole Miss (2/10) | 12 | 0-0 | 0-0 | 0-0 | 0 | 0 | 0 | 1 | 0 | 1 | 0 |
| vs Arkansas (2/13) | | | | | | | | | | | |
| at Georgia (2/16) | | | | | | | | | | | |
| at S. Carolina (2/20) | | | | | | | | | | | |
| vs Ole Miss (2/23) | | | | | | | | | | | |

PRODUCTIVITY & STREAKS

| ACHIEVEMENT | 18-19 | 19-20 | 20-21 | CAREER |
|--------------------|-------|-------|-------|--------|
| Scored 10+ points | 10 | 3 | | 13 |
| Scored 15+ points | 3 | 1 | | 4 |
| Scored 20+ points | 2 | 1 | | 3 |
| Hit 2+ 3-pointers | 11 | 5 | 1 | 17 |
| Grabbed 3+ reb. | 5 | 3 | | 8 |
| Grabbed 5+ reb. | | | | |
| Dished 3+ assists | | | | |
| Dished 5+ assists | | | | |
| Multiple steals | 1 | 1 | | 1 |
| Played 20+ minutes | 17 | 9 | | 26 |
| Played 30+ minutes | 5 | | | 5 |
| | | | | |

| CAREER STREAK | GAMES | FROM WHEN TO |
|--------------------|-------|--------------------|
| Scored 10+ points | 4 | 2-26-19 to 03-9-19 |
| Hit 1+ 3-pointer | 12 | 1-30-19 to 03-9-19 |
| Grabbed 4+ rebound | ds 1 | |
| Played 20+ minutes | 6 | 1-18-20 to 2-4-20 |
| Played 30+ minutes | 3 | 3-2-19 to 3-14-10 |





2020-21 (JUNIOR):

Tallied 14 points & four dimes vs. Kentucky (Feb. 3).

Hit a Mizzou Arena record-tying eight 3-pointers, including a game-tying three in regulation, and finished with a career-high 36 points - the most by any SEC player this season - vs. TCU (Jan. 30). Has scored in double figures in 11 of Mizzou's 16 games and

2020-21

TOTAL

17-17

79-40

443 26.1

1756 22.2

in 17 of the Tigers' last 23 games.

Erupted for 27 points on 10-of-14 shooting at No. 6 Tennessee

- (Jan. 23) the most points by any player vs. Tennessee in 2020-21. Scored 13 points and dished a career-high eight assists at Mississippi State (Jan. 5).
- Erupted for 23 points at Arkansas (Jan. 2), converting a career-best 12 free throws, and added five boards & four assists.
- Led Mizzou in scoring for the second straight game and the
- third time this season with 11 points vs. Tennessee (Dec. 30).
- Poured in a game-high 15 minutes vs. Bradlev (Dec. 22).
- Drained the game-clinching floater in the final seconds vs.
- No. 6 Illinois (Dec. 12) and finished with 17 points.
- Finished with 12 points, seven rebounds, three assists and two steals in an all-around effort vs. Liberty (Dec. 9).
- Scored 19 second-half points and finished with a team-high
- 22 points, four boards and three dimes vs. No. 21 Oregon (Dec. 2).
- Netted 17 points on 7-of-12 shooting vs. ORU (Nov. 25).

2019-20 (SOPHOMORE):

- Appeared in all 31 games, making 11 starts.
- Averaged 11.1 points, 2.8 assists & 2.8 rebounds and finished with 344 points, 86 dimes, 87 boards and 24 steals.

■ Was electric in SEC play, elevating his averages to 13.3 points and 3.1 rebounds per contest while shooting 38.7 percent from the field and 83.7 percent at the free throw line.

Had a historic nine-game stretch to end the season in which he scored 170 points, averaging 18.9 points per game from Feb. 8 to March 7. In that span, he scored at least 20 points four times, highlighted by a 32-point outburst. The 170 points were the most by a Tiger in a nine-game stretch since 2014.

2018-19 (FRESHMAN):

Played in 31 of Mizzou's 32 games as a freshman, averaging 6.6 points, 2.6 rebounds and 2.3 assists per contest.

Became just the third Tiger freshman in program history to shoot at least 40 percent from the field, 40 percent from 3 and 75 percent from the free throw line in the same campaign.

PERSONAL:

- Son of Jacqueline and Lamont Pinson.
- Born June 23, 2000, in Chicago



XAVIER PINSON - 2020-21 GAME-BY-GAME

3FG-A

1-5

66-81

222-275 .807

.815

FT-A

2-3

8 44 52/3.1

51 170 221 / 2.8

Reb

3

PF

0

1

TO

5 Λ

174 3

4

54/56

211/207 0/59

BLK STI

0/16

1

241

790

Pts

17

14.2

10.0

325

.325

Opponent Min FG-A vs Oral Roberts (11/25)* 21 7-12

.399

25-77

80-246

75-188

2020-21 SEASON

244-612 .399

| vs Oregon (12/2)* | 27 | 5-11 | 3-7 | 9-10 | 4 | 0 | 3 | 2 | 0 | 0 | 22 |
|---------------------------|----|-------|------|-------|---|---|---|---|---|---|----|
| at Wichita State (12/6)* | 29 | 1-13 | 0-7 | 1-2 | 5 | 1 | 6 | 3 | 0 | 1 | 3 |
| vs. Liberty (12/9)* | 24 | 5-11 | 0-3 | 2-2 | 7 | 3 | 3 | 6 | 0 | 2 | 12 |
| vs Illinois (12/12)* | 31 | 6-13 | 1-4 | 4-5 | 2 | 1 | 5 | 1 | 0 | 0 | 17 |
| vs Bradley (12/22)* | 25 | 4-13 | 3-7 | 4-4 | 4 | 4 | 1 | 4 | 0 | 0 | 15 |
| vs Tennessee (12/30)* | 22 | 2-7 | 1-4 | 6-9 | 0 | 2 | 0 | 2 | 0 | 0 | 11 |
| at Arkansas (1/2) * | 33 | 5-11 | 1-4 | 12-15 | 5 | 3 | 4 | 2 | 0 | 0 | 23 |
| at Mississippi St. (1/5)* | 28 | 4-13 | 1-3 | 4-4 | 3 | 3 | 8 | 2 | 0 | 0 | 13 |
| at Texas A&M (1/16)* | 19 | 3-6 | 1-3 | 0-0 | 1 | 1 | 1 | 4 | 0 | 0 | 7 |
| vs S. Carolina (1/19)* | 19 | 0-3 | 0-0 | 2-4 | 2 | 2 | 2 | 5 | 0 | 0 | 2 |
| at Tennessee (1/23)* | 30 | 10-14 | 3-3 | 4-4 | 4 | 2 | 2 | 5 | 0 | 3 | 27 |
| at Auburn (1/26)* | 23 | 2-11 | 0-4 | 3-4 | 6 | 5 | 4 | 3 | 0 | 0 | 7 |
| vs TCU (1/30)* | 33 | 10-19 | 8-13 | 8-9 | 1 | 0 | 4 | 2 | 0 | 1 | 36 |
| vs. Kentucky (2/2)* | 32 | 5-14 | 2-3 | 2-3 | 0 | 2 | 4 | 3 | 0 | 3 | 14 |
| vs Alabama (2/6)* | 24 | 3-6 | 0-2 | 3-3 | 5 | 3 | 1 | 3 | 0 | 4 | 9 |
| at Ole Miss (2/10)* | 24 | 3-11 | 0-5 | 0-0 | 0 | 0 | 2 | 4 | 0 | 1 | 6 |
| vs Arkansas (2/13) | | | | | | | | | | | |
| at Georgia (2/16) | | | | | | | | | | | |
| at S. Carolina (2/20) | | | | | | | | | | | |
| vs Ole Miss (2/23) | | | | | | | | | | | |
| vs Texas A&M (2/27) | | | | | | | | | | | |
| at Florida (3/3) | | | | | | | | | | | |

PRODUCTIVITY & STREAKS

| ACHIEVEMENT | 18-19 | 19-20 | 20-21 | CAREER |
|--------------------|-------|-------|-------|--------|
| Scored 10+ points | 9 | 14 | 11 | 34 |
| Scored 15+ points | 2 | 9 | 7 | 18 |
| Scored 20+ points | 1 | 4 | 4 | 9 |
| Hit 2+ 3-pointers | 6 | 8 | 5 | 19 |
| Grabbed 3+ reb. | 13 | 16 | 10 | 39 |
| Grabbed 5+ reb. | 4 | 6 | 5 | 15 |
| Dished 3+ assists | 11 | 14 | 10 | 35 |
| Dished 5+ assists | 4 | 6 | 3 | 13 |
| Multiple steals | 5 | 6 | 4 | 15 |
| Played 20+ minutes | 14 | 24 | 15 | 53 |
| Played 30+ minutes | 2 | 8 | 5 | 18 |

| CAREER STREAK | GAMES | FROM WHEN TO |
|--------------------|-------|----------------------|
| Scored 10+ points | 6 | 12-9-20 to 1-5-21 |
| Hit 1+ 3-pointer | 7 | 12-7-19 to 1-11-19 |
| Dished 3+ assists | 5 | 11-25-20 to 12-12-20 |
| Grabbed 4+ rebound | ls 6 | 2-18-20 to 3-7-20 |
| Played 20+ minutes | 20 | 2-1-20 to 1-5-21 |
| Played 30+ minutes | 6 | 2-8-20 to 2-22-20 |
| | | |

CL

31-31

30-30

17-0

914

1047

218

108-87 3027

29.5

34.9

12.8

28.0

104-223

109-301

305-765 .399

7-29

.466

.362

241

WT

POS

CAREER PLAN





| 6-3 | 215 | RS S | Senior | Guard | l Coa | ching | | Lo | Long Beach, Calif. I | | | ch Poly | | | |
|--------------------|---------|----------------------|-------------------|-----------------|-------------------------------------|--------------------|-----------------------|---------------------|----------------------|--------------------------------|--------------------------------|-----------------------------|-------------------------|---------------|--------------------|
| S | | | | | arolina, 1-19-21 cisco, 11-29-19 | 2020 | | | | 3, tw | | S | | | |
| HOIH | | | | | iberty, 12-9-20 Cal Poly, 2-8-20 | 2020 | | | | 2, three tin shington, 2-27 | | | | | |
| AME | 2020-21 | | | | 1, five times cisco, 11-29-19 | 2020 | | 4 | | Carolina, 1-19- 6, tw | | 2, a | | | twice 21-19 |
| G | 2020-21 | | | | adley, 12-22-20 cisco, 11-29-19 | 2020 | | 5 | , vs. South | Carolina, 1-19 ew A&M, 12-6 | | 2 | | | |
| SEA 2017 | | G-GS 30-27 | MIN 850 | MPG 28.3 | FG-A 85-212 | FG% .401 | 3FG-A 20-62 | 3FG% .323 | FT-A 53-81 | FT% .654 | REB / AVG. 111 / 3.7 | AST / TO 108 / 64 | BS / S 4 / 46 | TP 243 | AVG. 8.1 |

50-68

36-50

7-11

146-210 .695

.735

.720

.636

133 / 4.3

136 / 4.5

20/2.1

400 / 3.7

8/28

5/28

2/7

168 / 71

161 / 82

36 / 10

472 / 227

274 8.8

281 9.4

21 1.2

19/109 819 7.6

HONORS:

- 2019-20 All-Big West honorable mention.
- 2018-19 All-Big West honorable mention.
- Hawaii's all-time assists leader.

2020-21 (RS SENIOR, MIZZOU):

- Dished three assists in just 12 minutes at Ole Miss (Feb. 10).
- Tallied two dimes & his first block as a Tiger vs. TCU (Jan. 30).

Became just the 16th active Division I player with 450+ careeer assists after dishing four more at Arkansas (Jan. 2).

Recorded a season-high six points, four assists and a season-

- best two steals in 19 great minutes vs. South Carolina (Jan. 19).
 Contributed a season-high three points, season-high four
- boards and four assists in 13 active minutes at Arkansas.
- Tallied two assists, a steal & a board vs. Tennessee (Dec. 30).
- Posted two points, two boards & a steal vs. Bradley (Dec. 22).

Scored the first bucket of his Mizzou career and recorded an assist vs. No. 6 Illinois (Dec. 12).

■ Tallied a season-best five assists in a season-high 24 minutes, finishing +8 vs. Liberty (Dec. 9).

■ Dished two assists in his Mizzou debut vs. ORU (Nov. 25) and followed with two more dimes vs. No. 21 Oregon (Dec. 2).

2019-20 (RS JUNIOR, HAWAII):

Set Hawaii's career assists record with 437 dimes.

Led the Big West Conference in assists for two consecutive seasons in 2018-19 and 2019-20, including 161 as a junior.

- Started 88 of 91 games with the Rainbow Warriors.
- Averaged 9.4 points, 5.4 assists and 4.2 rebounds as a junior.

2018-19 (RS SOPHOMORE, HAWAII):

Started all 31 games, averaging 8.8 ppg, 5.4 apg and 4.3 rpg.

Set a new single-season record for most assists by a Hawaii sophomore with a career-best 168 dimes.

2017-18 (RS FRESHMAN, HAWAII):

- Started 27 games, leading team in assists (108) & steals (46).
- Averaged 13.7 points, 3.5 rebounds, 4.6 assists & 2.0 steals.

PERSONAL:

Born in Long Beach, Calif. - the third Long Beach native to play hoops at Mizzou since 2000, alongside current Brooklyn Nets assistant coach Travon Bryant and former guard Wesley Stokes.

- Earned his bachelor's degree in communications from Hawaii.
- Son of Andrew and the late Mary Buggs, and has two younger sisters and one younger brother.

DREW BUGGS - 2020-21 GAME-BY-GAME

16-60

0-10

27-103 .262

63-235 .268

.267

.000

| ZUZU-ZI SEASUN | | | | | | | | | | | |
|--------------------------|-----|------|-------|------|-----|----|---|-----------|-----|-----|-----|
| Opponent | Min | FG-A | 3FG-A | FT-A | Reb | PF | Α | TO | BLK | STL | Pts |
| vs Oral Roberts (11/25) | 13 | 0-3 | 0-2 | 0-0 | 1 | 2 | 2 | 1 | 0 | 1 | 0 |
| vs Oregon (12/2) | 9 | 0-1 | 0-1 | 0-0 | 1 | 1 | 2 | 0 | 0 | 0 | 0 |
| at Wichita State (12/6) | 8 | 0-1 | 0-1 | 0-0 | 1 | 0 | 0 | 0 | 0 | 0 | 0 |
| vs. Liberty (12/9) | 24 | 0-0 | 0-0 | 0-2 | 2 | 3 | 5 | 1 | 0 | 0 | 0 |
| vs Illinois (12/12) | 9 | 1-3 | 0-2 | 0-0 | 0 | 2 | 1 | 0 | 0 | 0 | 2 |
| vs Bradley (12/22) | 19 | 1-5 | 0-2 | 0-0 | 2 | 0 | 0 | 0 | 0 | 1 | 2 |
| vs Tennessee (12/30) | 17 | 0-2 | 0-0 | 0-0 | 1 | 1 | 2 | 0 | 0 | 1 | 0 |
| at Arkansas (1/2) | 13 | 0-1 | 0-0 | 3-4 | 4 | 3 | 4 | 2 | 0 | 0 | 3 |
| at Mississippi St. (1/5) | 10 | 0-1 | 0-0 | 0-0 | 1 | 0 | 2 | 0 | 0 | 1 | 0 |
| at Texas A&M (1/16) | 19 | 1-2 | 0-1 | 0-0 | 3 | 2 | 2 | 1 | 0 | 1 | 0 |
| vs S. Carolina (1/19) | 19 | 1-2 | 0-0 | 4-5 | 1 | 4 | 4 | 2 | 0 | 2 | 6 |
| at Tennessee (1/23) | 7 | 0-1 | 0-0 | 0-0 | 0 | 0 | 3 | 0 | 0 | 0 | 0 |
| at Auburn (1/26) | 4 | 1-3 | 0-0 | 0-0 | 0 | 1 | 1 | 0 | 0 | 0 | 2 |
| vs TCU (1/30) | 11 | 0-0 | 0-0 | 0-0 | 0 | 0 | 2 | 0 | 1 | 0 | 0 |
| vs. Kentucky (2/2) | 8 | 1-2 | 0-1 | 0-0 | 1 | 0 | 1 | 1 | 0 | 0 | 2 |
| vs Alabama (2/6) | 18 | 1-2 | 0-0 | 0-0 | 1 | 0 | 2 | 1 | 1 | 0 | 2 |
| at Ole Miss (2/10) | 12 | 0-0 | 0-0 | 0-0 | 1 | 1 | 3 | 1 | 0 | 0 | 0 |
| vs Arkansas (2/13) | | | | | | | | | | | |
| at Georgia (2/16) | | | | | | | | | | | |
| at S. Carolina (2/20) | | | | | | | | | | | |
| vs Ole Miss (2/23) | | | | | | | | | | | |
| vs Texas A&M (2/27) | | | | | | | | | | | |
| at Florida (3/3) | | | | | | | | | | | |

PRODUCTIVITY & STREAKS

| ACHIEVEMENT | 17-18 | 18-19 | 19-20 | 20-21 | CAREER |
|--------------------|-------|-------|-------|-------|--------|
| Scored 10+ points | 11 | 12 | 11 | | 34 |
| Hit 2+ 3-pointers | 3 | 4 | 5 | | 12 |
| Grabbed 3+ reb. | 22 | 24 | 26 | 2 | 74 |
| Grabbed 5+ reb. | 12 | 13 | 13 | | 38 |
| Dished 3+ assists | 18 | 25 | 26 | 6 | 72 |
| Dished 5+ assists | 11 | 19 | 17 | 1 | 48 |
| Multiple steals | 14 | 7 | 7 | 1 | 29 |
| Played 20+ minutes | 27 | 30 | 30 | 1 | 87 |
| Played 30+ minutes | 16 | 17 | 26 | | 59 |
| | | | | | |

| CAREER STREAK GAMES | FROM WHEN TO |
|---------------------|--------------|
| Scored 10+ points | |
| Hit 1+ 3-pointer | |
| Grabbed 4+ rebounds | |
| Played 20+ minutes | |
| Played 30+ minutes | |





5, at Auburn, 1-26-21

10. at Vanderbilt, 2-26-20

4. at Arkansas, 1-2-21

2. Oral Roberts, 12-7-18

_3, at Florida, 2-23-19

2<u>40</u>

205 6.6

127 7.5

7.7

7.2

2, vs. Oral Roberts, 11-25-20

46/48 3/23

5/7

3/4

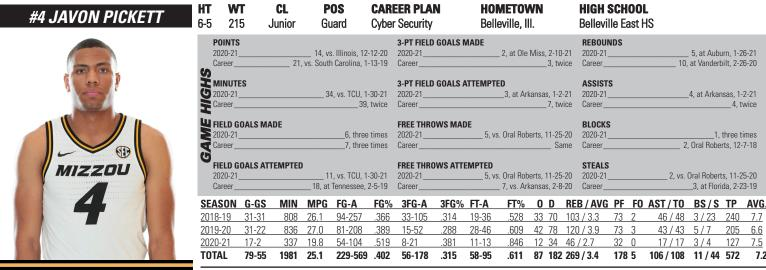
106/108 11/44 572

43 / 43

17 / 17

4. twice

1, three times



HONORS:

Named to the 2018-19 SEC First-Year Honor Roll after posting a 4.0 GPA.

2020-21 (JUNIOR):

- Shooting 51.9 percent, the best of any Mizzou guard this season, including a 55.4 percent effort from 2-point range.
- Shooting 63.6 percent from beyond the arc over the last nine games after making 1-of-11 to start the season.
- Scored 10 points off the bench, draining a season-best two triples at Ole Miss (Feb. 10).
- Started and scored 11 points vs. TCU (Jan. 30).
- Scored an SEC-play high 13 points on 6-of-10 FGs and added five rebounds at Auburn (Jan. 26).
- Added eight points on 4-of-7 FGs vs. South Carolina (Jan. 19). Scored 12 points on 5-of-8 shooting and added two boards
- and three assists as a spark off the bench at Texas A&M (Jan. 16).
- Scored seven points (3-of-5) at Mississippi State (Jan. 5).
- Continued his dominance in Braggin' Rights games with 14 points on 6-of-8 shooting vs. the Illini (Dec. 12).
- Scored 13 key points, on 6-of-10 shooting, to fuel the win over No. 21 Oregon (Dec. 2).
- Chipped in 11 points and added two assists, two boards & two steals vs. Oral Roberts (Nov. 25).
- Mizzou is 12-3 in his last 15 double figure-scoring games.

2019-20 (SOPHOMORE):

Played in all 31 of Mizzou's games, starting 22 contests.

In Mizzou's wins, averaged 9.6 points, 5.6 rebounds and 1.6 assists while shooting 45 percent from the field and 40 percent from 3-point range.

Averaged 6.6 points and 3.9 rebounds in 27.0 minutes per game and finished the season with 205 points, 120 rebounds, 43 assists and 17 steals.

Scored at least seven points 17 times and grabbed at least five boards on 11 occasions.

Played a career-high 39 minutes, posting 14 points and six rebounds, in a win over Arkansas (Feb. 8)

2018-19 (FRESHMAN):

Played in 31 of Mizzou's 32 games, starting all 31 of those contests as a freshman.

Averaged 7.7 points per game, the most by any Tiger freshmen, and totaled 103 rebounds, 46 assists and 23 steals.

A consistent presence, reached double figures 10 times and scored at least seven points 19 times as a freshman.

PERSONAL:

Son of Jeff and Chrissie Pickett born Sept. 22, 1998, and has three brothers, Jeff, Jalen and Jordan. n Cyber Security at Mizzou

JAVON PICKETT - 2020-21 GAME-BY-GAME

| 2020-21 SEASON | | | | | | | | | | | |
|--------------------------|-----|------|-------|------|-----|----|---|-----------|-----|-----|-----|
| Opponent | Min | FG-A | 3FG-A | FT-A | Reb | PF | Α | T0 | BLK | STL | Pts |
| vs Oral Roberts (11/25) | 20 | 3-7 | 0-2 | 5-5 | 3 | 2 | 2 | 2 | 0 | 2 | 11 |
| vs Oregon (12/2) | 21 | 6-10 | 1-4 | 0-0 | 3 | 1 | 1 | 1 | 0 | 1 | 13 |
| at Wichita State (12/6) | 17 | 1-2 | 0-1 | 0-0 | 4 | 3 | 0 | 1 | 0 | 0 | 2 |
| vs. Liberty (12/9) | 14 | 4-5 | 0-0 | 0-0 | 3 | 0 | 0 | 0 | 0 | 0 | 8 |
| vs Illinois (12/12) | 24 | 6-8 | 0-0 | 2-2 | 5 | 1 | 0 | 0 | 0 | 0 | 14 |
| vs Bradley (12/22) | 23 | 0-5 | 0-1 | 0-0 | 1 | 1 | 3 | 0 | 0 | 0 | 0 |
| vs Tennessee (12/30) | 16 | 1-4 | 0-0 | 2-4 | 4 | 4 | 0 | 1 | 0 | 0 | 4 |
| at Arkansas (1/2) | 24 | 2-6 | 0-3 | 1-1 | 3 | 4 | 4 | 2 | 0 | 0 | 5 |
| at Mississippi St. (1/5) | 16 | 3-5 | 1-1 | 0-0 | 1 | 2 | 0 | 1 | 1 | 0 | 7 |
| at Texas A&M (1/16) | 27 | 5-8 | 1-2 | 1-1 | 2 | 2 | 2 | 3 | 0 | 0 | 12 |
| vs S. Carolina (1/19) | 18 | 4-7 | 0-1 | 0-0 | 3 | 3 | 1 | 2 | 0 | 0 | 8 |
| at Tennessee (1/23) | 24 | 2-5 | 1-1 | 0-0 | 4 | 1 | 1 | 2 | 0 | 0 | 5 |
| at Auburn (1/26) | 26 | 6-10 | 1-2 | 0-0 | 5 | 4 | 1 | 0 | 0 | 0 | 13 |
| vs TCU (1/30)* | 34 | 5-11 | 1-1 | 0-0 | 2 | 2 | 1 | 2 | 1 | 1 | 11 |
| vs. Kentucky (2/2) | 18 | 2-5 | 0-0 | 0-0 | 3 | 0 | 0 | 0 | 0 | 0 | 4 |
| vs Alabama (2/6) | 2 | 0-0 | 0-0 | 0-0 | 0 | 1 | 0 | 0 | 0 | 0 | 0 |
| at Ole Miss (2/10) | 18 | 4-6 | 2-2 | 0-0 | 0 | 1 | 1 | 0 | 1 | 0 | 10 |
| vs Arkansas (2/13) | | | | | | | | | | | |
| at Georgia (2/16) | | | | | | | | | | | |
| at S. Carolina (2/20) | | | | | | | | | | | |
| vs Ole Miss (2/23) | | | | | | | | | | | |
| vs Texas A&M (2/27) | | | | | | | | | | | |
| | | | | | | | | | | | |

at Florida (3/3)

PRODUCTIVITY & STREAKS

| ACHIEVEMENT | 18-19 | 19-20 | 20-21 | CAREER |
|--------------------|-------|-------|-------|--------|
| Scored 10+ points | 10 | 8 | 7 | 25 |
| Scored 15+ points | 4 | 2 | | 6 |
| Scored 20+ points | 2 | | | 2 |
| Hit 2+ 3-pointers | 9 | 4 | 1 | 14 |
| Grabbed 3+ reb. | 19 | 17 | 10 | 46 |
| Grabbed 5+ reb. | 6 | 10 | 2 | 18 |
| Dished 3+ assists | 6 | 5 | 2 | 13 |
| Dished 5+ assists | | | | |
| Multiple steals | 3 | 1 | 1 | 5 |
| Played 20+ minutes | 25 | 27 | 9 | 61 |
| Played 30+ minutes | 11 | 14 | 1 | 26 |

| CAREER STREAK | GAMES | FROM WHEN TO |
|--------------------|-------|--------------------|
| Scored 10+ points | 3 | 2-2-19 to 2-9-19 |
| Hit 1+ 3-pointer | 9 | 2-2-19 to 3-2-19 |
| Grabbed 4+ rebound | s 5 | 2-23-19 to 11-8-19 |
| Played 20+ minutes | 23 | 12-3-19 to 1-11-20 |
| Played 30+ minutes | 4 | 2-8-20 to 2-18-20 |





| HT 6-10 | W 220 | - | CL S Senior | - | OS ward | | ER PLA broadca | | | NETO\ Buren, | | | | l IGH : 'an Bu | | | • | | | | |
|-------------------|--------------------|-------|-----------------------|-----------|---------------------------------|---------|--------------------|---------|---------|------------------------|---------|--------|------|--------------------------|--------|----|---------|------|------|------|-------------------|
| | POINT | - | | | | | | D GOALS | | | | | | REBOL | | | | | | | |
| | | | | | vs. Illinois, 1 vs. Georgia, | | | | | | | | | | | | | | | ' | |
| HS | MINUT | ΈS | | | | | 3.PT FIFI | | ATTEMPT | FD | | | | ASSIS | rs | | | | | | |
| | | | | 28. | vs. Kentucky | (2-3-21 | | | | | Centuck | v. 2-3 | | | | | | | | | 7. twice |
| | | | | | 3 | | | | | | | | | | | | | | | | n times |
| GAM | 2020-21 Career_ | | | | 4, fi | | 2020-21_ Career | | | | | | vice | Career | 1 | | | | | | 2-22-20 _ Same |
| : | 2020-21 | | | , at Miss | issippi State | | 2020-21_ | | TEMPTED | | | | 2-20 | | - 1 | | 2, | | | | |
| SEAS | SON | G-GS | MIN | MPG | FG-A | FG% | 3FG-A | 3FG% | FT-A | FT% | 0 1 | D | REB | / AVG | PF | FO | AST / T | 0 | BS/ | S TP | AVG. |
| 2016 | -17 | 11-0 | 83 | 7.5 | 10-17 | .588 | 0-0 | .000 | 6-14 | .429 | 3 ′ | 16 | 19/1 | .7 | 16 | 0 | 2 / | 7 | 4/3 | 26 | 2.4 |
| 2017 | '-18 | | RED | SHIRT | | | | | | | | | | | | | | | | | |
| 2018 | 3-19 | 31-1 | 363 | 11.7 | 27-60 | .450 | 10-24 | .417 | 14-21 | .667 | 23 | 54 | 77 / | 2.5 | 41 | 1 | 15/2 | 22 | 5/10 | 78 | 2.5 |
| 2019 | -20 | 30-13 | 657 | 21.9 | 49-140 | .350 | 20-68 | .294 | 35-41 | .854 | 41 | 105 | 146 | / 4.9 | 87 | 3 | 20 / | 17 9 | 3/21 | 153 | 5.1 |
| 2020 | 1 21 | 17-0 | 344 | 20.2 | 24-57 | .421 | 5-27 | .185 | 18-21 | .857 | 20 | 64 | 84 / | 4.9 | 41 | 0 | 9/ | 14 1 | 0/7 | 71 | 4.2 |

1447 16.3 110-274 .401 35-119 .294 73-97 .753 87 239 326 / 3.7 185 4

MITCHELL SMITH - 2020-21 GAME-BY-GAME

2020-21 (RS SENIOR):

Posted eight points and six points and had the game-winning block vs. No. 10 Alabama (Feb. 6).

TOTAL

89-14

■ Matched his career-high with 12 rebounds and scored five points vs. Kentucky (Feb. 3).

Finished with five points, four boards, a block and a steal in 16 minutes at Auburn (Jan. 26).

Recorded six points on 2-of-3 FGs at Texas A&M (Jan. 16).

■ Posted a career-high three blocks, a season-high nine rebounds and four points vs. Bradley (Dec. 22).

■ Was vital off the bench vs. No. 6 Illinois (Dec. 12), finishing with eight points (6-of-6 FTs) and seven rebounds in 25 minutes.

Tallied seven boards & six points vs. Liberty (Dec. 9).

• Chipped in five points and five boards at Wichita St. (Dec. 6).

Contributed six points & four rebounds and was a menace defensively in 25 stout minutes vs. No. 21 Oregon (Dec. 2).

Hit a three and grabbed two boards vs. ORU (Nov. 25).

2019-20 (RS JUNIOR):

■ Was a perfect 4-of-4 from the field en route to 10 points off the bench and three boards in 27 minutes vs. Alabama (March 7).

Tallied 10 points on 4-of-5 FGs vs. Mississippi St. (Feb. 29).

Finished with a career-high 12 rebounds (the most by a

Mizzou player in 2019-20) and scored six points at Vandy (Feb. 26). Posted 10 points and six boards at No. 25 LSU (Feb. 11).

Snagged 11 rebounds for the second consecutive game and
 Identified and the second consecutive game and

added eight points in 35 minutes in a win over Arkansas (Feb. 8). Led the Tigers on the glass in league play with 6.3 rebounds

per game, including 55 boards over the last six games (7.9 RPG).

■ Led Mizzou with a team-high nine points and grabbed a career-high tying 11 boards at Texas A&M (Feb. 4).

Tallied a season-high 11 points and led Mizzou with seven rebounds in a come-from-behind win over Georgia (Jan. 28).

- Grabbed a career-high 11 boards vs. Texas A&M (Jan. 21).
- Scored 10 points on a perfect 3-of-3 FGs vs. Florida (Jan. 11).

2018-19 (RS SOPHOMORE):

Returned to the court for the first time since Jan. 4, 2017, and averaged 2.5 points and 2.5 rebounds as a redshirt sophomore.

■ Hit 10 3-pointers during the season, shooting 41.7 percent.

PERSONAL:

Grew up focusing on baseball, but switched to basketball

- exclusively heading into high school as a 6-7 freshman-to-be.
- Son of Selvin Smith and was born Oct. 28, 1997.

Min FG-A 3FG-A FT-A Reb PF TO BLK STL Pts Opponent Α vs Oral Roberts (11/25) 1-2 1-1 0-0 3 0 0 0 Ο 3 11 2 25 0-2 vs Oregon (12/2) 3-5 0-0 4 3 1 Ο 0 6 1 at Wichita State (12/6) 25 2-3 1-2 0-0 5 0 2 2 1 0 5 24 2-3 0-0 2-2 7 0 0 vs. Liberty (12/9) 4 1 0 6 vs Illinois (12/12) 25 1-2 7 0 2 0-1 6-6 4 1 1 8 <u>0-3</u> vs Bradley (12/22) 25 2-6 9 2 0 3 0 4 0-1 1 vs Tennessee (12/30) 16 1-5 1-3 1-2 6 2 0 2 0 4 0 at Arkansas (1/2) 20 0-3 0-2 2-2 3 4 1 Ο 0 0 2 at Mississippi St. (1/5) 22 2-7 0-4 0-0 3 2 0 1 1 2 4 at Texas A&M (1/16) 16 2-3 0-0 2-2 2 0 0 6 1 0 0 vs S. Carolina (1/19) 18 1-1 0-0 2-2 5 2 0 4 0 0 1 at Tennessee (1/23) 25 0-1 0-0 0-0 5 0 0 0 0 1 1 at Auburn (1/26) 16 2-5 1-3 0-0 4 2 0 0 5 1 1 vs TCU (1/30) 11 0-0 0-0 0-0 3 3 1 0 0 0 0 vs. Kentucky (2/3) 28 1-7 1-6 2-2 12 3 2 2 0 5 1 vs Alabama (2/6) 21 3-3 0-0 0-0 8 3 0 2 2 Ο 6 at Ole Miss (2/10) 15 1-1 0-0 1-2 Ο 1 2 1 0 Ο 3 vs Arkansas (2/13) at Georgia (2/16)

at S. Carolina (2/20)

2020-21 SEASON

<u>vs Ole Miss (2/23)</u>

<u>vs Texas A&M (2/27)</u>

at Florida (3/3)

PRODUCTIVITY & STREAKS

| ACHIEVEMENT | 16-17 | 18-19 | 19-20 | 20-21 | CAREER |
|--------------------|-------|-------|-------|-------|--------|
| Scored 5+ points | 3 | 5 | 12 | 8 | 28 |
| Grabbed 5+ reb. | 1 | 7 | 12 | 9 | 29 |
| Played 10+ minutes | 4 | 15 | 28 | 17 | 64 |

| CAREER STREAK G | AMES | FROM WHEN TO |
|---------------------|------|---------------------|
| Played 10+ minutes | 41 | 11-25-19 to present |
| Hit 1+ 3-pointer | 3 | 11-27-18 to 12-4-18 |
| Grabbed 4+ rebounds | 6 | 12-2-20 to 12-30-20 |

@MIZZOUHOOPS



46 / 60 28 / 41 328

3.7

GAME 18 - ARKANSAS

PAGE 11

2020-21 MIZZOU BASKETBALL GAME NOTES

| #11 ED CHANG | HT 6-8 | WT 210 | CL Junior | POS Forward | | EER PLAI ion Design | - | | DMETO pillion, N | | | iH SCHO field HS | OL | | | |
|--------------|-----------------------|--------------------------|---------------------|-----------------------------|--------------------|--|--------------|--------------------|----------------------------|-------------------|---------------------------|----------------------------|------------------------|-------------|-------------------|--------------------|
| | _ 2 | POINTS 2020-21 | | 4. vs. San Jose S | tato 3 2 10 | 3-PT FIELD 2020-21 Career | | | | 1.6 | 202 | | | | | . twice |
| | Ň | MINUTES | | 4, vs. 3ai 3036 3 | | 3-PT FIELD | GOALS | ATTEM | PTED | | AS | SISTS | | | 0 | , twice |
| | | FIELD GOA | LS MADE | | | FREE THRO | WS M/ | ADE | | | 12-18 Car BL I | | | | _ 1, fou | r times |
| | | | | | | 2020-21 Career | | | _ 2, at New | Mexico, 2 | | :0-21 eer | | Jackson | State, 11 | -27-18 |
| MIZZOU | 2 | 2020-21 | | D t. Domingguez Hil | | | | | | 2 | 202 | EALS 20-21 | | 1 10 14 | homing | 1 0 10 |
| | | SION I ST | | . Domingguez mi | 15, 12-12-10 | Galeel | | | | Z, | IWILE Gai | eei | | _ 1, vs. vi | yunniy, | 1-0-13 |
| | <u>SEAS</u> 2018- | <u>SON G-0</u> -19 13 | | MPG FG-A 4.1 6-17 | FG% .353 | 3FG-A 6-16 | 3FG% .375 | FT-A 3-4 | FT% .750 | 0 D 2 7 | REB / A 9 / 0.7 | VG PF FC 2 0 | <u>) AST/TO</u> 4/5 | | <u>s tp</u> 21 | AVG. 1.6 |
| | <u>2019-</u> 2020- | -20 | | PLAYED T | HE 2019-2 | 20 SEASON | AT SA | ALT LAKE | ECOMM | JNITY C | DLLEGE | | | | | |
| | TOTA | | -0 363 | 4.1 6-17 | .353 | 6-16 | .375 | 3-4 | .750 | 27 | 9/0.7 | 20 | 4/5 | 2/1 | 21 | 1.6 |

2019-20 (SOPHOMORE, SALT LAKE CC):

Helped lead a deep squad to a 29-4 record, a perfect Scenic West Conference mark, a Scenic West Conference title and a No. 4 overall seed in the NJCAA Tournament that was cancelled due to the COVID-19 pandemic.

One of seven SLCC teammates to land at Division I programs in the spring of 2020.

Shot 41.4 percent from 3-point range and 42.8 percent from the floor, averaging 8.2 points and 3.6 rebounds per game.

Reached double figures 10 times, including a 23-point outburst against Colorado Northwest, in which he drained six 3-pointers on 12 attempts.

2018-19 (FRESHMAN, SAN DIEGO STATE):

Appeared in 13 games, all off the bench, averaging 1.6 points and 0.7 rebounds in 4.1 minutes per game.

Added four assists, two blocks and a steal in 53 total minutes of action

■ For the season shot 35.3 percent overall and 37.5 percent from 3-point range.

HIGH SCHOOL:

Did not play basketball as a senior at Seattle's Garfield High School.

■ Was the No. 1 player in the state of Nebraska as a high school junior before relocating to the Evergreen State.

Tabbed a four-star recruit by ESPN after earning back-to-back All-Nebraska selections.

Averaged 18.1 points, 7.7 rebounds, 4.0 blocks and 1.2 steals as a junior at Papillion-La Vista.

During his junior season, reached the 1,000-point mark for his career and led his team to a Class A runner-up state finish.

Averaged 15.9 points and 9.5 rebounds as a sophomore en route to Omaha World-Herald All-Metro honors and became the first sophomore to land on the all-state team in some five seasons.

PERSONAL:

His family is orignally from South Sudan, and he's lived in Germany, the Netherlands, Omaha, Neb., and Seattle.

Loves embroidery and has his own fashion line.

ED CHANG - 2020-21 GAME-BY-GAME

| 2020-21 SEASON | | | | | | | | | | | |
|--------------------------------|-----|------|-------|------|------------|-----------------|-----|-----------|-----|-----|-----|
| <u>Opponent</u> | Min | FG-A | 3FG-A | FT-A | Reb | PF | Α | T0 | BLK | STL | Pts |
| vs Oral Roberts (11/25) | | | | DI | NP - ILLNE | SS | | | | | |
| vs Oregon (12/2) | | | | DNP | - COACHE | S DECIS | ION | | | | |
| at Wichita State (12/6) | | | | DNP | - COACHE | S DECIS | ION | | | | |
| vs. Liberty (12/9) | | | | DNP | - COACHE | S DECIS | ION | | | | |
| vs Illinois (12/12) | | | | DNP | - COACHE | ES DECIS | ION | | | | |
| vs Bradley (12/22) | | | | DNP | - COACHE | ES DECIS | ION | | | | |
| vs Tennessee (12/30) | | | | DNP | - COACHE | S DECIS | ION | | | | |
| at Arkansas (1/2) | | | | DNP | - COACHE | S DECIS | ION | | | | |
| at Mississippi St. (1/5) | | | | DNP | - COACHE | S DECIS | ION | | | | |
| <u>vs. LSU (1/9)</u> | | | | DNP | - COACHE | <u>es decis</u> | ION | | | | |
| vs Vanderbilt (1/12) | | | | DNP | - COACHE | S DECIS | ION | | | | |
| <u>at Texas A&M (1/16)</u> | | | | DNP | - COACHE | S DECIS | ION | | | | |
| <u>vs S. Carolina (1/19)</u> | | | | | - COACHE | | | | | | |
| at Tennessee (1/23) | | | | DNP | - COACHE | S DECIS | ION | | | | |
| at Auburn (1/26) | | | | | - COACHE | | | | | | |
| <u>vs TCU (1/30)</u> | | | | | - COACHE | | | | | | |
| vs. Kentucky (2/3) | | | | DNP | - COACHE | S DECIS | ION | | | | |
| vs Alabama (2/6) | | | | DNP | - COACHE | S DECIS | ION | | | | |
| <u>at Ole Miss (2/10)</u> | | | | DNP | - COACHE | S DECIS | ION | | | | |
| vs Arkansas (2/13) | | | | | | | | | | | |
| <u>at Georgia (2/16)</u> | | | | | | | | | | | |
| at S. Carolina (2/20) | | | | | | | | | | | |
| <u>vs Ole Miss (2/23)</u> | | | | | | | | | | | |
| <u>vs Texas A&M (2/27)</u> | | | | | | | | | | | |
| at Florida (3/3) | | | | | | | | | | | |

PRODUCTIVITY & STREAKS

| ACHIEVEMENT 18 Scored 5+ points | -19 | 20-21 | CAREER | CAREER STREAK GA Played 10+ minutes | MES | FROM WHEN TO |
|------------------------------------|-----|-------|--------|--|-----|--------------|
| Grabbed 3+ reb. | 1 | | 1 | Hit 1+ 3-pointer | 1 | 3-2-19 |
| Played 10+ minutes | | | | Grabbed 4+ rebounds | 1 | 1-8-19 |



@MIZZOUHOOPS



| HT 6-3 | WT 203 | - | CL Senior | _ | | | R PLA /wealth r | - | HOM ent Evans | IETOV sville, | | | - | IIGH S Vansvi | | | | PREV. Evansv | | 00L |
|------------------|------------------|------|---------------------|--------|--------------------------------|-----------|---------------------------|---------|------------------|-------------------------|-------|-------|-------|------------------|-----|----|---------------|------------------------|--------|------|
| S | | | | | , vs. Kentuck , vs. Auburn, | | 2020-21_ | | MADE | | | | | | 21 | | | | | |
| HIGH | | | | | vs. Illinois, ' vs. Arkansa | | 2020-21_ | | ATTEMPT | | | | | | 21 | | 11, vs. North | | | |
| GAME | 2020-21_ | | | | wling Green, | | 2020-21_ | | ADE | | | · · · | | | 21 | | | | · · · | |
| Ĭ | 2020-21_ | | | 19 | , vs. Alabama | a, 2-6-21 | 2020-21_ | | TEMPTED | 14, vs. | Kentu | | -3-21 | | 21 | | 7, | | | |
| SEAS | SON G | -GS | MIN | MPG | FG-A | FG% | BFG-A | 3FG% | FT-A | FT% | 0 | D | REB | / AVG | PF | FO | AST / TO | BS/S | ТР | AVG. |
| <u>2016</u> | -17 28 | 3-8 | 630 | 22.5 | 53-119 | .445 | 16-49 | .327 | 27-33 | .818 | 7 | 67 | 74/2 | 2.4 | 85 | 5 | 81 / 33 | 12 / 23 | 149 | 5.3 |
| 2017 | -18 22 | 2-22 | 665 | 30.2 | 100-173 | .578 | 27-56 | .482 | 75-87 | .862 | 10 | 67 | 71/3 | 3.0 | 60 | 1 | 101 / 70 | 10 / 45 | 302 | 13.7 |
| 2018 | -19 | | | SAT OL | JT THE SEA | ASON DI | JE TO NO | AA TRAN | NSFER RU | ILES | | | | | | | | | | |
| 2019 | -20 3 | 1-31 | 1019 | 32.9 | 122-296 | .412 | 25-85 | .294 | 124-138 | .899 | 40 | 91 | 131 / | 4.2 | 94 | 3 | 121 / 86 | 12 / 64 | 393 | 12.7 |
| 2020 | -21 1 | 7-17 | 556 | 32.7 | 81-181 | .448 | 27-68 | .397 | 52-62 | .839 | 7 | 57 | 64/3 | 3.8 | 55 | 1 | 55 / 38 | 7/31 | 241 | 14.2 |
| TOT/ | AL 98 | 8-78 | 2868 | 29.3 | 356-769 | .463 | 95-258 | .368 | 278-320 | .869 | 64 | 282 | 346 / | 3.5 | 294 | 10 | 358 / 227 | 41 / 16 | 3 1085 | 11.1 |

HONORS:

- 3-time SEC Player of the Week (Dec. 14, Jan. 25, Feb. 8).
- 2020-21 Coaches and Media Preseason All-SEC.
- 2019-20 Winter SEC Academic Honor Roll.
- 2018-19 SEC First-Year Honor Roll.
- 2018-19 NABC Honors Court.
- 2017-18 MVC Most Improved.
- 2016-17 MVC All-Freshman.

2020-21 (RS SENIOR, MIZZOU):

 Has reached double figures in nine consecutive games (16.6 PPG) after scoring 17 points on a career-high five 3-pointers at Ole Miss (Feb. 10).

■ Posted a season-high 26 points and seven boards, five assists and two steals vs. Kentucky (Feb. 2) and tallied 16 points & eight boards vs. No. 10 Alabama (Feb. 6).

Surpassed 1,000 career points with a then-season-high 21 behind an 8-for-8 effort from the foul line at Auburn (Jan. 26).

- Notched 16 points on just six shots vs. South Carolina (Jan.
- 19) and 18 points with zero turnovers at No. 6 Tennessee (Jan. 23).
- Poured in 18 points vs. No. 6 Illinois (Dec. 12), 14 points vs. Liberty (Dec. 9) and 15 points at Texas A&M (Jan. 16).
- Surpassed 150 career steals with four more at Texas A&M, and leads the SEC with 2.1 steals per game.
- Became the first Tiger in more than a decade with 15 points,

six boards, six dimes & four steals in a game, doing so at A&M.

■ Contributed 14 points, four assists, three boards and two steals at Wichita State (Dec. 6).

- Tallied 11 points, three steals & four assists vs. Oregon (12/2)
- Racked up 16 points, six assists, five boards and four steals vs. ORU (Nov. 25), becoming the first Tiger since Phil Pressey in 2012 to hit those marks in the same game.

2019-20 (RS JUNIOR, MIZZOU):

• Averaged a team-high 12.7 points, 4.2 rebounds, 3.9 assists and 2.1 steals while shooting 41.2 percent from the field and 89.9 percent from the free throw line.

■ Led the SEC in steals with 64, which ranked 20th nationally and tied for sixth on Mizzou's single-season list.

PERSONAL:

- Son of Kendra Giles and Leonard Smith born Dec. 30, 1997.
- Has two brothers, Jaxon and Daveon.

DRU SMITH - 2020-21 GAME-BY-GAME

2020-21 SEASON

| Opponent | Min | FG-A | 3FG-A | FT-A | Reb | PF | Α | TO | BLK | STL | Pts |
|---------------------------|-----|------|-------|-------|-----|----|---|-----------|-----|-----|-----|
| vs Oral Roberts (11/25)* | 32 | 5-9 | 1-2 | 5-6 | 5 | 2 | 6 | 3 | 1 | 4 | 16 |
| vs Oregon (12/2)* | 31 | 5-11 | 1-5 | 0-1 | 4 | 4 | 4 | 1 | 0 | 3 | 11 |
| at Wichita State (12/6)* | 36 | 5-7 | 2-2 | 2-2 | 3 | 4 | 4 | 1 | 0 | 1 | 14 |
| vs. Liberty (12/9)* | 34 | 4-11 | 1-3 | 5-5 | 2 | 4 | 1 | 1 | 2 | 0 | 14 |
| vs Illinois (12/12)* | 39 | 5-11 | 1-5 | 7-8 | 3 | 3 | 3 | 4 | 0 | 2 | 18 |
| vs Bradley (12/22)* | 23 | 2-9 | 0-1 | 2-2 | 3 | 4 | 1 | 4 | 0 | 0 | 6 |
| vs Tennessee (12/30)* | 29 | 2-6 | 0-2 | 2-2 | 3 | 3 | 2 | 5 | 0 | 3 | 6 |
| at Arkansas (1/2) * | 27 | 2-4 | 2-2 | 0-0 | 3 | 4 | 1 | 6 | 1 | 2 | 6 |
| at Mississippi St. (1/5)* | 37 | 5-9 | 1-2 | 0-0 | 2 | 3 | 2 | 0 | 0 | 1 | 11 |
| at Texas A&M (1/16)* | 37 | 6-14 | 2-6 | 1-2 | 6 | 1 | 6 | 1 | 1 | 4 | 15 |
| vs S. Carolina (1/19)* | 25 | 5-6 | 2-3 | 4-4 | 4 | 3 | 3 | 2 | 1 | 0 | 16 |
| at Tennessee (1/23)* | 35 | 7-18 | 3-9 | 1-2 | 4 | 3 | 2 | 0 | 0 | 1 | 18 |
| at Auburn (1/26)* | 34 | 5-13 | 3-4 | 8-8 | 4 | 5 | 3 | 2 | 0 | 3 | 21 |
| vs TCU (1/30)* | 31 | 4-8 | 0-4 | 2-4 | 1 | 4 | 5 | 2 | 0 | 0 | 10 |
| vs. Kentucky (2/3)* | 38 | 6-11 | 2-3 | 12-14 | 7 | 3 | 5 | 1 | 0 | 2 | 26 |
| vs Alabama (2/6)* | 37 | 7-19 | 1-6 | 1-2 | 8 | 3 | 4 | 6 | 0 | 1 | 16 |
| at Ole Miss (2/10)* | 33 | 6-15 | 5-9 | 0-0 | 2 | 2 | 3 | 1 | 0 | 3 | 17 |
| vs Arkansas (2/13) | | | | | | | | | | | |
| at Georgia (2/16) | | | | | | | | | | | |
| at S. Carolina (2/20) | | | | | | | | | | | |
| vs Ole Miss (2/23) | | | | | | | | | | | |
| vs Texas A&M (2/27) | | | | | | | | | | | |
| at Florida (3/3) | | | | | | | | | | | |

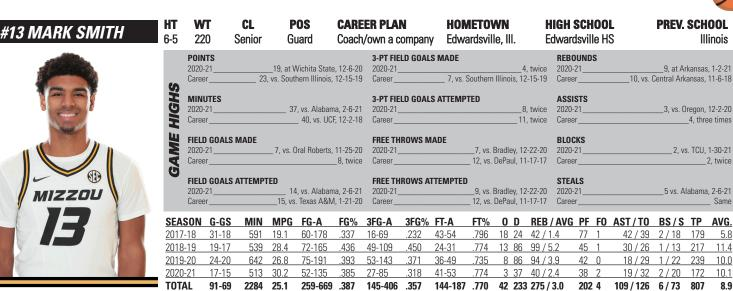
PRODUCTIVITY & STREAKS

| ACHIEVEMENT | 16-17 | 17-18 | 19-20 | 20-21 | CAREER |
|--------------------|-------|-------|-------|-------|--------|
| Scored 10+ points | 4 | 17 | 18 | 14 | 53 |
| Scored 15+ points | 1 | 8 | 12 | 9 | 30 |
| Scored 20+ points | 1 | 4 | 4 | 2 | 11 |
| Hit 2+ 3-pointers | 4 | 8 | 7 | 7 | 26 |
| Grabbed 5+ reb. | 2 | 6 | 12 | 4 | 24 |
| Dished 3+ assists | 11 | 17 | 20 | 12 | 60 |
| Dished 5+ assists | 6 | 9 | 9 | 4 | 28 |
| Multiple steals | 6 | 10 | 17 | 10 | 43 |
| Played 20+ minutes | 19 | 22 | 30 | 17 | 88 |
| Played 30+ minutes | 5 | 10 | 22 | 13 | 50 |

| CAREER STREAK | GAMES | FROM WHEN TO |
|--------------------|-------|---------------------|
| Scored 10+ points | 9 | 1-5-21 to present |
| Hit 1+ 3-pointer | 6 | 1-2-21 to 1-26-21 |
| Dished 3+ assists | 8 | 1-3-18 to 1-27-18 |
| Recorded 3+ steals | 3 | 11-11-20 to 1-18-20 |
| Grabbed 4+ rebound | s 5 | 12-3-19 to 12-30-19 |
| Played 20+ minutes | 68 | 3-3-17 to present |
| Played 30+ minutes | 17 | 1-28-20 to 12-12-20 |
| | | |







HONORS:

SEC Player of the Week (Dec. 7).

2020-21 (SENIOR):

- Mizzou is 8-0 when he scores in double figures this season.
- Had 12 points & ta career-high five steals vs. Alabama (Feb. 6)
- Chipped in 11 points on 3-of-5 from three vs. Kentucky (Feb. 3)
- Hit three 3-pointers and finished with an SEC-play-high 18 points in 36 minutes vs. South Carolina (Jan. 19).
- Scored 11 points, draining two trifectas, and added a seasonhigh nine boards at Arkansas (Jan. 2).
- Led Mizzou in scoring for the second straight game, erupting for 17 points on four threes vs. Liberty (Dec. 9).
- Scored a season-high 19 points on 6-of-11 shooting and collected six boards in 34 minutes at Wichita State (Dec. 6).
- Named SEC Player of the Week on Dec. 7.
- Hit three 3-pointers and finished with 15 points while dishing three assists vs. No. 21 Oregon (Dec. 2).
- Scored a game-high 18 points vs. ORU (Nov. 25) on 7-of-10 shooting, including a dunk later featured on Sportscenter's Top 10.

2019-20 (JUNIOR):

- Hit three treys & scored 13 points vs. Alabama (March 7).
 Baturned from a back injury that aidelined him for an
- Returned from a back injury that sidelined him for seven are and exercised five points in 14 minutes at Vandy (Tab. 26)
- games and scored five points in 14 minutes at Vandy (Feb. 26).
- Made at least five 3-pointers for the second time this season en route to 19 points vs. Texas A&M (Jan. 21).
- Scored a career-best 23 points and matched a Mizzou Arena single-game record with seven 3-pointers vs. SIU (Dec. 15).
- Torched Morehead State with a then-season-best 21 points on 7-of-9 shooting and grabbed eight rebounds (Nov. 20).

2018-19 (SOPHOMORE):

- Played in 19 games in his first season in a Mizzou uniform,
- but was limited and sidelined down the stretch with a foot injury.
- Started 17 games, averaging 11.4 points, 5.2 rebounds and 1.6 assists after putting up 5.8 points, 1.4 rebounds and 1.4 assists as a freshman at Illinois.
- Shot a blistering 45 percent from 3-point range, the highest percentage in the SEC (min. 100 attempts) and the fourth-highest by a sophomore in Mizzou history.

PERSONAL:

- Son of Antony and Yvonne Smith, who played collegiately at
- SIU-Carbondale and SIU-Edwardsville, respectively.
- Born Aug. 16, 1999, in Decatur, III.
- Two siblings, AJ & Maria (plays softball at Southern Miss).

MARK SMITH - 2020-21 GAME-BY-GAME

2020-21 SEASON

| ZUZU-ZI SLASUN | | | | | | | | | | | |
|---------------------------|-----|------|-------|------|-----|----|---|-----------|-----|-----|-----|
| Opponent | Min | FG-A | 3FG-A | FT-A | Reb | PF | Α | TO | BLK | STL | Pts |
| vs Oral Roberts (11/25)* | 29 | 7-10 | 4-6 | 0-0 | 3 | 0 | 2 | 2 | 0 | 0 | 18 |
| vs. Oregon (12/2)* | 30 | 4-8 | 3-6 | 4-4 | 1 | 4 | 4 | 1 | 0 | 0 | 15 |
| at Wichita State (12/6)* | 34 | 6-11 | 2-6 | 6-6 | 6 | 1 | 1 | 1 | 0 | 1 | 19 |
| vs. Liberty (12/9)* | 36 | 5-12 | 4-8 | 3-4 | 4 | 0 | 0 | 3 | 0 | 1 | 17 |
| vs Illinois (12/12)* | 22 | 1-6 | 1-4 | 2-2 | 2 | 5 | 0 | 3 | 0 | 0 | 5 |
| vs Bradley (12/22)* | 32 | 1-6 | 0-3 | 7-9 | 0 | 1 | 1 | 1 | 0 | 2 | 9 |
| vs Tennessee (12/30)* | 27 | 2-2 | 0-0 | 2-3 | 1 | 2 | 0 | 3 | 0 | 1 | 6 |
| at Arkansas (1/2) * | 35 | 3-7 | 2-6 | 3-5 | 9 | 4 | 0 | 8 | 0 | 1 | 11 |
| at Mississippi St. (1/5)* | 32 | 2-7 | 1-5 | 2-2 | 0 | 2 | 2 | 0 | 0 | 1 | 7 |
| at Texas A&M (1/16)* | 19 | 1-8 | 1-7 | 0-0 | 2 | 1 | 1 | 2 | 0 | 1 | 3 |
| vs S. Carolina (1/19)* | 36 | 5-9 | 3-7 | 5-6 | 2 | 3 | 1 | 3 | 0 | 1 | 18 |
| at Tennessee (1/23)* | 28 | 2-8 | 0-4 | 2-2 | 2 | 3 | 1 | 1 | 0 | 3 | 6 |
| at Auburn (1/26)* | 30 | 2-11 | 1-6 | 2-2 | 2 | 5 | 0 | 1 | 0 | 1 | 7 |
| vs TCU (1/30) | 29 | 1-4 | 1-4 | 2-3 | 1 | 2 | 2 | 1 | 2 | 0 | 5 |
| vs. Kentucky (2/3) | 26 | 4-10 | 3-5 | 0-0 | 2 | 0 | 2 | 0 | 0 | 1 | 11 |
| vs Alabama (2/6)* | 37 | 5-14 | 1-8 | 1-3 | 2 | 1 | 2 | 2 | 0 | 5 | 12 |
| at Ole Miss (2/10)* | 29 | 1-2 | 0-1 | 1-3 | 1 | 4 | 2 | 0 | 0 | 1 | 3 |
| vs Arkansas (2/13) | | | | | | | | | | | |
| at Georgia (2/16) | | | | | | | | | | | |
| at S. Carolina (2/20) | | | | | | | | | | | |
| vs Ole Miss (2/23) | | | | | | | | | | | |
| vs Texas A&M (2/27) | | | | | | | | | | | |
| at Florida (3/3) | | | | | | | | | | | |

at Florida (3/3)

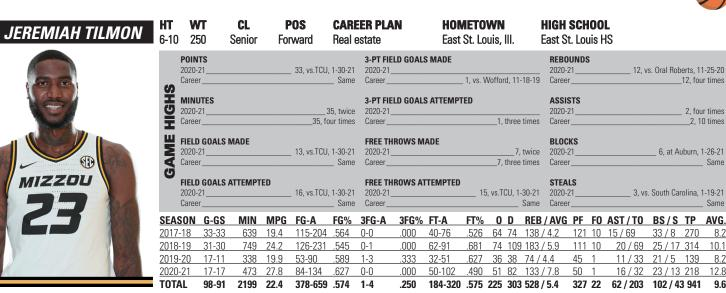
PRODUCTIVITY & STREAKS

| ACHIEVEMENT | 17-18 | 18-19 | 19-20 | 20-21 | CAREER |
|--------------------|-------|-------|-------|-------|--------|
| Scored 10+ points | 6 | 11 | 10 | 8 | 35 |
| Scored 15+ points | 2 | 5 | 7 | 5 | 19 |
| Scored 20+ points | 1 | 2 | 2 | | 5 |
| Hit 2+ 3-pointers | 4 | 14 | 14 | 7 | 35 |
| Grabbed 3+ reb. | 4 | 17 | 16 | 4 | 41 |
| Grabbed 5+ reb. | - | 11 | 7 | 2 | 20 |
| Dished 3+ assists | 2 | 3 | | 1 | 6 |
| Dished 5+ assists | - | | | | |
| Multiple steals | 3 | 1 | 5 | 3 | 12 |
| Played 20+ minutes | 16 | 16 | 20 | 17 | 69 |
| Played 30+ minutes | 1 | 10 | 12 | 10 | 33 |

| CAREER STREAK | GAMES | FROM WHEN TO |
|--------------------|-------|---------------------|
| Scored 10+ points | 5 | 3-7-20 to 12-9-20 |
| Hit 1+ 3-pointer | 18 | 11-6-18 to 2-16-19 |
| Grabbed 4+ rebound | s 10 | 12-7-18 to 2-16-19 |
| Played 20+ minutes | 19 | 11-6-19 to 1-25-20 |
| Played 30+ minutes | 4 | 11-25-19 to 12-7-19 |

GAME 18 - ARKANSAS





HONORS:

#23

2019-20 Kareem Abdul Jabbar Center of the Year Award Watch List.

- 2019 Preseason Second-Team All-SEC (Coaches).
- SEC Player of the Week (Dec. 24, 2018).

2020-21 (SENIOR):

Over the last 10 games, is averaging 16.2 points, 8.2 boards & 2.2 blocks per game.

Dominated TCU (Jan. 30) with a career-high 33 points & 11 boards on 13-of-16 shooting.

Posted his fifth double-double in the last eight games with 21

points, 10 boards and a career-high six blocks at Auburn (Jan. 26). Scored a game-high 19 points on 8-of-11 shooting and grabbed 10 boards for his fourth double-double of the season to along with three steals vs. South Carolina (Jan. 19).

Nabbed his third double-double in five games with 14 points, 10 boards and a season-high three blocks at Texas A&M (Jan. 16).

Went 8-for-10 from the field and finished with 16 points and eight boards at Mississippi State (Jan. 5).

Nabbed his second double-double in three games with a career-high 25 points and 11 rebounds on 9-of-13 shooting in one of the best performances of his career at Arkansas (Jan. 2).

Secured his seventh career double-double with a seasonbest 12 points and 10 boards vs. Bradley (Dec. 22), converting the game-winning 3-point play with 1.0 second left.

Recorded eight points and a game-high nine boards with two assists vs. Liberty (Dec. 9).

Scored a season-best 11 points and grabbed nine rebounds in 30 strong minutes vs. No. 21 Oregon (Dec. 2).

Matched his career-high with 12 boards and scored eight points on 4-of-5 FGs in 28 minutes vs. Oral Roberts (Nov. 25).

2019-20 (JUNIOR):

Appeared in just 17 games while dealing with a foot injury.

Shot 58.9 percent as a junior and now shooting 56 percent for his career, which is on pace to put him at fourth on Mizzou's all-time career field goal percentage list.

2018-19 (SOPHOMORE):

Played in 31 games and started 30 as a sophomore.

Averaged 10.1 points and 5.9 rebounds, finishing with 314 total points, 183 rebounds, a team-high 25 blocked shots.

PERSONAL:

- Son of April Lewis and Jeremiah Tilmon, Sr.
- Has a son, who is also named Jeremiah.
- Born Nov. 25, 1998.

JEREMIAHTILMON - 2020-21 GAME-BY-GAME

2020-21 SEASON

| Opponent | Min | FG-A | 3FG-A | FT-A | Reb | PF | Α | T0 | BLK | STL | Pts |
|---------------------------|-----|-------|-------|------|-----|----|---|-----------|-----|-----|-----|
| vs Oral Roberts (11/25)* | 27 | 4-5 | 0-0 | 0-2 | 12 | 1 | 1 | 3 | 0 | 2 | 8 |
| vs Oregon (12/2)* | 30 | 5-10 | 0-0 | 1-2 | 9 | 3 | 2 | 0 | 1 | 0 | 11 |
| at Wichita State (12/6)* | 18 | 3-4 | 0-0 | 1-5 | 5 | 3 | 1 | 1 | 0 | 0 | 7 |
| vs. Liberty (12/9)* | 23 | 3-3 | 0-0 | 2-6 | 9 | 2 | 2 | 1 | 0 | 0 | 8 |
| vs Illinois (12/12)* | 18 | 0-2 | 0-0 | 3-4 | 3 | 5 | 0 | 4 | 0 | 1 | 3 |
| vs Bradley (12/22)* | 27 | 3-8 | 0-0 | 6-9 | 10 | 3 | 0 | 1 | 0 | 1 | 12 |
| vs Tennessee (12/30)* | 27 | 3-5 | 0-0 | 3-6 | 4 | 3 | 0 | 2 | 1 | 1 | 9 |
| at Arkansas (1/2)* | 28 | 9-13 | 0-0 | 7-10 | 11 | 3 | 0 | 1 | 0 | 0 | 25 |
| at Mississippi St. (1/5)* | 29 | 8-10 | 0-0 | 0-0 | 6 | 4 | 0 | 1 | 0 | 1 | 16 |
| at Texas A&M (1/16) * | 33 | 5-6 | 0-0 | 4-5 | 10 | 1 | 1 | 2 | 3 | 1 | 14 |
| vs S. Carolina (1/19)* | 32 | 8-11 | 0-0 | 3-5 | 10 | 3 | 2 | 2 | 3 | 3 | 19 |
| at Tennessee (1/23)* | 30 | 3-8 | 0-0 | 3-6 | 5 | 4 | 1 | 1 | 2 | 1 | 9 |
| at Auburn (1/26)* | 35 | 9-14 | 0-0 | 3-11 | 10 | 3 | 1 | 3 | 6 | 2 | 21 |
| vs TCU (1/30)* | 35 | 13-16 | 0-0 | 7-15 | 11 | 3 | 1 | 3 | 3 | 0 | 33 |
| vs. Kentucky (2/3)* | 29 | 3-8 | 0-0 | 2-7 | 5 | 3 | 0 | 3 | 1 | 0 | 7 |
| vs Alabama (2/6)* | 27 | 3-7 | 0-0 | 3-3 | 8 | 3 | 2 | 1 | 2 | 0 | 9 |
| at Ole Miss (2/10)* | 25 | 2-4 | 0-0 | 2-6 | 6 | 3 | 2 | 3 | 1 | 0 | 6 |
| vs Arkansas (2/13) | | | | | | | | | | | |
| at Georgia (2/16) | | | | | | | | | | | |
| at S. Carolina (2/20) | | | | | | | | | | | |
| vs Ole Miss (2/23) | | | | | | | | | | | |
| vs Texas A&M (2/27) | | | | | | | | | | | |
| at Florida (3/3) | | | | | | | | | | | |

PRODUCTIVITY & STREAKS

| ACHIEVEMENT | 17-18 | 18-19 | 19-20 | 20-21 | CAREER |
|--------------------|-------|-------|-------|-------|--------|
| Double-double | 2 | 4 | | 6 | 12 |
| Scored 10+ points | 12 | 15 | 6 | 8 | 41 |
| Scored 15+ points | 1 | 7 | 3 | 5 | 16 |
| Hit 5+ FGs | 11 | 10 | 5 | 7 | 33 |
| Attempted 5+ FGs | 23 | 22 | 12 | 13 | 70 |
| Grabbed 5+ reb. | 15 | 23 | 8 | 15 | 61 |
| Grabbed 10+reb. | 2 | 5 | | 7 | 14 |
| Multiple blocks | 9 | 6 | 4 | 6 | 25 |
| Played 20+ minutes | 18 | 24 | 11 | 15 | 68 |
| Played 30+ minutes | 1 | 7 | | 6 | 14 |
| | | | | | |

| CAREER STREAK | GAMES | FROM WHEN TO |
|--------------------|-------|----------------------|
| Scored 10+ points | 6 | 11-27-18 to 12-22-18 |
| Grabbed 5+ rebound | ds 10 | 1-2-21 to present |
| Multiple blocks | 5 | 1-16-21 to 1-30-21 |
| Played 20+ minutes | 11 | 12-22-20 to present |

@MIZZOUHOOPS





2. 10 times

Same

Same

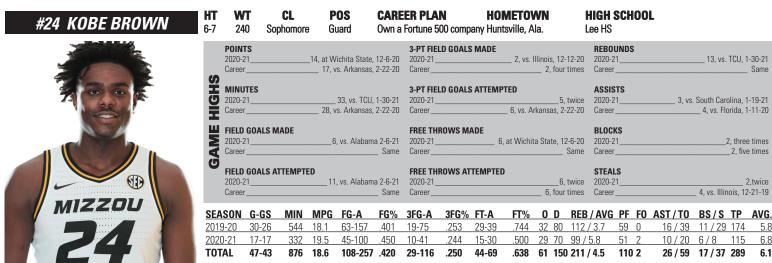
8.2

10.1

8.2

12.8

9.6



HONORS:

2019-20 SEC Winter Academic Honor Roll.

2020-21 (SOPHOMORE):

Shot 4-of-6 en route to nine points at Ole Miss (Feb. 10).
 Made a career-high six field goals en route to 13 points and

- nine boards in 23 minutes vs. No. 10 Alabama (Feb. 6).
- Played a career-high 33 minutes, finishing with a career-best
 13 boards and seven points as the unsung hero vs. TCU (Jan. 30).
- Tallied eight points, a team-high seven boards and a seasonhigh two steals in 20 strong minutes at Tennessee (Jan. 23).
- Dished a season-high three assists & added eight points and four boards in 26 minutes vs. South Carolina (Jan. 19).
- Played 24 minutes at Texas A&M (Jan. 16), finishing with nine points, five boards & a season-best two blocks.

After grabbing 6+ boards five times in 30 games as a freshman, has already done so six times in 10 games this season.
 Tossed in 12 points and grabbed a season-best best eight

boards, including the game-clincher, vs. No. 6 Illinois (Dec. 12).
 Scored a season-high 14 points on a career-best six free

throws and snagged seven boards at Wichita State (Dec. 6).

Posted eight boards & five points vs. Oral Roberts (Nov. 25).

2019-20 (FRESHMAN):

Became just the third Mizzou freshmen with 150+ points, 100+ boards, 25+ steals and 10+ blocks since 2000, joining Jontay Porter and Arthur Johnson.

■ His 29 steals were the fourth-most among all SEC freshmen in 2019-20 and the most by a Tiger freshman since 2015-16.

■ Shot 40.1 percent from the field and 74.4 percent from the free throw line, becoming the 10th Mizzou freshman since 1995 to shoot at least 40 percent overall and 74 percent at the charity stripe (min. 100 FG attempts).

 Averaged 5.8 points, 3.7 rebounds and nearly 1.0 steals in 18.1 minutes per game.

HIGH SCHOOL:

- Rated a four-star recruit by ESPN.com.
- Poured in 24.1 points per game while racking up 12.0 rebounds and 8.0 assists per game as a senior at Lee High School.
- 2019 Alabama Sportswriters Association first-team all-state.

PERSONAL:

- Son of Greg and Sheryll Brown.
- Born on New Year's Day in 2000.
- His brother, Kaleb, is a Mizzou signee in the class of 2021.

KOBE BROWN - 2020-21 GAME-BY-GAME

| 2020-21 SEASON | | | | | | | | | | | |
|---------------------------|-----|------|-------|------|-----|----|---|-----------|-----|-----|-----|
| Opponent | Min | FG-A | 3FG-A | FT-A | Reb | PF | Α | TO | BLK | STL | Pts |
| vs Oral Roberts (11/25)* | 19 | 2-6 | 1-2 | 0-1 | 8 | 3 | 0 | 1 | 0 | 0 | 5 |
| vs Oregon (12/2)* | 15 | 2-7 | 1-5 | 0-0 | 6 | 2 | 0 | 2 | 0 | 0 | 5 |
| at Wichita State (12/6)* | 17 | 4-7 | 0-0 | 6-6 | 7 | 5 | 0 | 1 | 0 | 0 | 14 |
| vs. Liberty (12/9)* | 15 | 1-3 | 0-2 | 0-0 | 2 | 3 | 1 | 1 | 0 | 0 | 2 |
| vs Illinois (12/12)* | 22 | 5-8 | 2-5 | 0-2 | 8 | 3 | 0 | 3 | 0 | 0 | 12 |
| vs Bradley (12/22)* | 15 | 2-7 | 0-2 | 0-1 | 6 | 1 | 0 | 0 | 0 | 0 | 4 |
| vs Tennessee (12/30)* | 16 | 2-8 | 0-4 | 0-0 | 5 | 3 | 0 | 4 | 2 | 0 | 4 |
| at Arkansas (1/2)* | 16 | 3-4 | 0-0 | 0-0 | 6 | 4 | 0 | 0 | 0 | 0 | 6 |
| at Mississippi St. (1/5)* | 17 | 2-6 | 1-3 | 0-0 | 2 | 2 | 0 | 0 | 0 | 0 | 5 |
| at Texas A&M (1/16)* | 24 | 4-5 | 1-1 | 0-1 | 5 | 4 | 1 | 1 | 2 | 1 | 9 |
| vs S. Carolina (1/19)* | 26 | 4-9 | 0-2 | 0-4 | 4 | 2 | 3 | 2 | 0 | 1 | 8 |
| at Tennessee (1/23)* | 20 | 1-2 | 1-2 | 5-6 | 7 | 5 | 1 | 1 | 0 | 2 | 8 |
| at Auburn (1/26)* | 23 | 1-6 | 0-4 | 2-2 | 8 | 4 | 2 | 0 | 0 | 0 | 4 |
| vs TCU (1/30)* | 33 | 2-3 | 1-1 | 2-4 | 13 | 1 | 2 | 1 | 0 | 2 | 7 |
| vs. Kentucky (2/3)* | 10 | 0-2 | 0-2 | 0-0 | 0 | 4 | 0 | 1 | 0 | 1 | 0 |
| vs Alabama (2/6)* | 23 | 6-11 | 1-4 | 0-1 | 9 | 2 | 0 | 1 | 2 | 1 | 13 |
| at Ole Miss (2/10)* | 24 | 4-6 | 1-2 | 0-2 | 3 | 3 | 0 | 1 | 0 | 0 | 9 |
| vs Arkansas (2/13) | | | | | | | | | | | |
| at Georgia (2/16) | | | | | | | | | | | |
| at S. Carolina (2/20) | | | | | | | | | | | |
| vs Ole Miss (2/23) | | | | | | | | | | | |
| vs Texas A&M (2/27) | | | | | | | | | | | |
| at Florida (3/3) | | | | | | | | | | | |

PRODUCTIVITY & STREAKS

| ACHIEVEMENT | 19-20 | 20-21 | CAREER |
|--------------------|-------|-------|--------|
| Scored 10+ points | 5 | 3 | 8 |
| Scored 15+ points | 1 | | 1 |
| Scored 20+ points | | | |
| Hit 2+ 3-pointers | 3 | 1 | 4 |
| Grabbed 3+ reb. | 19 | 11 | 30 |
| Grabbed 5+ reb. | 9 | 9 | 18 |
| Dished 3+ assists | 1 | 1 | 2 |
| Dished 5+ assists | | | |
| Multiple blocks | 2 | 3 | 5 |
| Multiple steals | 7 | 2 | 9 |
| Played 20+ minutes | 12 | 8 | 20 |
| Played 30+ minutes | | 1 | 1 |

| CAREER STREAK | GAMES | FROM WHEN TO |
|--------------------|-------|----------------------|
| Scored 10+ points | 2 | 1-14-20 to 1-18-20 |
| Hit 2+ 3-pointer | 1 | 11-6-19 |
| Grabbed 5+ rebound | ls 4 | 12-12-20 to 1-2-21 |
| Recorded 1+ block | 1 | |
| Multiple steals | 3 | 12-15-19 to 12-30-19 |
| Played 20+ minutes | 5 | 1-16-21 to 1-30-21 |
| | | |







| HT 7-3 | W 27 | - | CL reshman | - | OS ward | | ER PLA | | | METOV rel, Md. | | | GH S ills Fa | | | | | | | |
|--------------------|----------------|--------------------|------------------|-------------------|--------------------|------------|---------------------|------|-------------|--------------------------|-------------------|--------------|------------------------------|---|-----------|-----|-------------|--------------------|-----------|-------------------|
| 40 | | 1 | | | | | | | | | | | | | | | | | | , twice Same |
| HIGHS | | 1 | | | | | | | | | | : | | | | | | vs. Tenne | | 2-30-20 . Same |
| AME | 2020-2 | | MADE | | | | | | | | | : | | | | | | | | |
| G | 2020-2 | 1 | ATTEMPTE | 3, vs. Or | | | | | | | | : | STEALS 2020-21 Career_ | | | | | | | |
| <u>SEA</u> 2020 | | G-GS 5-0 | MIN 22 | MPG 4.4 | FG-A 2-4 | FG% | 3FG-A 0-0 | 3FG% | FT-A | FT% | 0 D 1 5 | REB / | | | FO | AST | / TO | BS/S 0/0 | TP | AVG . |
| <u>T07</u> | | 5-0 | | 4.4 | 2-4 2-4 | .500 | 0-0 | .000 | 0-0 | .000 | 1 5 | 6/1.2 | | 6 | <u> </u> | | 1/2 | 0/0 | 4 | 0.8 |

2020-21 (FRESHMAN):

Threw down a dunk in seven minutes at Auburn (Jan. 26).

Corralled three rebounds and dished his first career assist in a career-high nine minutes vs. No. 7 Tennesse (Jan. 23)

■ Played three minutes vs No. 6 Illinois, playing stout defense against the Illini's standout center, Kofi Cockburn (Dec. 12).

■ In his Mizzou debut, grabbed three rebounds and scored his first career bucket with a putback vs. ORU (Nov. 25).

PREP CAREER:

■ Helped steer Whitehaven High School in Memphis, Tenn., to a 25-8 record and a 2019 District championship under coach Faragi Phillips, who is now an assistant at Vanderbilt

His senior campaign was highlighted by a 28-point outburst on 12-of-14 shooting vs. Oakhaven.

• Averaged more than eight points and three blocks and grabbed nearly 10 rebounds per game at Whitehaven.

■ En route to the District 16 AAA championship, his squad defeated Memphis East and the nation's top 2019 prospect, James Wiseman, in the title game.

■ After graduating with Shelby County Schools Honors with an Above Exemplary Diploma, Wilmore opted to spend a year developing his game at Atlanta's Skills Factory Prep School.

PERSONAL:

■ Son of Brenda Wilmore, and has two brothers, Troy Wilmore and Kendale Thomas.

Loves volunteering and enjoys being with his family in his spare time.

Most notably been involved with the Feed the Homeless initiative, and the Foster Care Program, along with his mother.

■ After his playing career, hopes to run a business feeding and helping the homeless, and one that helps the foster care system establish improved screening programs to aid children find good, forever homes

JORDAN WILMORE - 2020-21 GAME-BY-GAME

| 2020-21 SEASON | | | | | | | | | | | |
|--------------------------------|-----|------|-------|----------|-----------|----|---|-----------|-----|-----|-----|
| Opponent | Min | FG-A | 3FG-A | FT-A | Reb | PF | Α | TO | BLK | STL | Pts |
| vs Oral Roberts (11/25) | 6 | 1-3 | 0-0 | 0-0 | 3 | 1 | 0 | 0 | 0 | 0 | 2 |
| vs. Oregon (12/2) | 1 | 0-0 | 0-0 | 0-0 | 0 | 0 | 0 | 0 | 0 | 0 | 0 |
| at Wichita State (12/6) | | | DNP | - COACHE | S DECISIO | ON | | | | | |
| vs. Liberty (12/9) | | | DNP | - COACHE | S DECISIO | ON | | | | | |
| vs Illinois (12/12) | 3 | 0-0 | 0-0 | 0-0 | 0 | 1 | 0 | 1 | 0 | 0 | 0 |
| vs Bradley (12/22) | | | DNP | - COACHE | S DECISIO | ON | | | | | |
| vs Tennessee (12/30) | 9 | 0-0 | 0-0 | 0-0 | 3 | 3 | 1 | 1 | 0 | 0 | 0 |
| at Arkansas (1/2) | | | DNP | - COACHE | S DECISIO | ON | | | | | |
| at Mississippi St. (1/5) | | | DNP | - COACHE | S DECISIO | ON | | | | | |
| <u>at Texas A&M (1/16)</u> | | | DNP | - COACHE | S DECISIO | ON | | | | | |
| <u>vs S. Carolina (1/19)</u> | | | | - COACHE | | | | | | | |
| at Tennessee (1/23) | | | DNP | - COAHCE | S DECISIO | ON | | | | | |
| at Auburn (1/26) | 3 | 1-1 | 0-0 | 0-0 | 0 | 1 | 0 | 0 | 0 | 0 | 0 |
| vs TCU (1/30) | | | DNP | - COACHE | S DECISIO | ON | | | | | |
| vs. Kentucky (2/3) | | | DNP | - COACHE | S DECISIO | ON | | | | | |
| vs Alabama (2/6) | | | | - COACHE | | | | | | | |
| <u>at Ole Miss (2/10)</u> | | | DNP | - COACHE | S DECISIO | ON | | | | | |
| <u>vs Arkansas (2/13)</u> | | | | | | | | | | | |
| at Georgia (2/16) | | | | | | | | | | | |
| <u>at S. Carolina (2/20)</u> | | | | | | | | | | | |
| vs Ole Miss (2/23) | | | | | | | | | | | |
| <u>vs Texas A&M (2/27)</u> | | | | | | | | | | | |
| at Florida (3/3) | | | | | | | | | | | |

PRODUCTIVITY & STREAKS

| ACHIEVEMENT | 20-21 | CAREER |
|--------------------|-------|--------|
| Scored 10+ points | | |
| Scored 15+ points | | |
| Scored 20+ points | | |
| Hit 2+ 3-pointers | | |
| Grabbed 3+ reb. | 2 | 2 |
| Grabbed 5+ reb. | | |
| Dished 3+ assists | | |
| Dished 5+ assists | | |
| Multiple steals | | |
| Multiple blocks | | |
| Played 20+ minutes | | |
| Played 30+ minutes | | |

| I | CAREER STREAK | GAMES | FROM WHEN TO |
|---|----------------------|-------|--------------|
| L | Scored 10+ points | | |
| L | Grabbed 5+ reboun | ds | |
| L | Recorded 1+ block | | |
| L | Played 20+ minutes | ; | |
| | | | |











| HT 6-8 | W 21 | - | - | CL phomo | - | 0S ward | | ER PL et a con | | | METO Perland Pa | | Kan | | HIGH Blue V | | | L thwest | HS | | | |
|---------------------|----------------|-----------------|---|--------------------|-------------------|------------------------------|--------------|--------------------------|---------------------|------------------------|---------------------------|-----|-----|------------|-----------------------|---------|--------|-------------|----|-------------------------|-----------------|---------------------|
| | | 21 | | | | ichita State | | 2020-2 | | | | | | | | 21 | | | | i, vs. Bra , vs. Ole | | |
| HIGHS | | 21 | | | | ichita State vs. Ole Miss | | 2020-2 | | 2 | PTED 2, at Wichit | | | | | 21 | | | | | | , twice 2, twice |
| AME | 2020-2 | 21 | | | | ïchita State, | | 2020-2 | | | 2, vs. I | | | | | 21 | | | | | | e times 2-18-20 |
| G | 2020-2 | 21 | | | | 4, thr | | 2020-2 | | | D 4, vs. Tenr | | | | | 21 | | | | | 1, fou | ur times |
| | SON | G- | | | MPG | FG-A | FG% | 3FG-A | | FT-A | FT% | 0 | D | | 3 / AVG | | | AST / T | | BS/S | | |
| <u>2019</u> 2020 | | <u>24</u> 13 | - | | <u>5.9</u> 7.9 | <u>15-20</u> 12-19 | .750 .632 | <u>0-1</u> 2-7 | <u>.000</u> .286 | <u>3-8</u> 7-12 | .375 .583 | / 8 | 17 | 24 21 / | / 1.0 / 1.6 | 20 6 | 0 0 | <u> </u> | - | <u>13 / 4</u> 8 / 0 | <u>33</u> 33 | <u> </u> |

HONORS

2019-20 Winter SEC Academic Honor Roll.

2020-21 (RS SOPHOMORE):

Contributed five points on 2-of-2 FGs at Ole Miss (Feb. 10).

Scored five points on 2-of-2 FGs, hitting his second career triple and added three boards & two blocks vs. Kentucky (Feb. 3).

TOTAL

37-0

245 6.6

27-39

.692 2-8

Chipped in six points, two boards & a block vs. UT (Dec. 30).

Grabbed a season-high five boards and scored two points in eight active minutes vs. Bradley (Dec. 22).

 Scored a career-high eight points and added three boards in 13 minutes at Wichita State (Dec. 6).

Recorded two blocks, a board & an assist vs. Oregon (Dec. 2)

Tallied two points & a board in six minutes vs. ORU (Nov. 25).

2019-20 (RS FRESHMAN):

Played in 24 of Mizzou's 31 games.

• Shot 75 percent from the field (15-of-20) and finished the season with 33 points, 24 boards and 13 blocked shots.

His 13 blocked shots were the most by a Tiger freshman since Jontay Porter (2017-18). He is the 16th Tiger freshman to record 13 swats in a season since 1992 and the only one in that span to do so in fewer than 200 minutes.

Scored in nine games and Mizzou went 6-3 in those contests.
 In those nine games, he only missed four total shots.

Recorded at least one blocked shot in nine different games.

Played a career-high 24 minutes vs. Ole Miss, finishing with career-highs in blocks (4), boards (7) and points (6).

2018-19 (FRESHMAN):

Redshirted as a walk-on during his first campaign at Mizzou.

Earned a scholarship in May of 2019.

BLUE VALLEY NORTHWEST HIGH SCHOOL:

Averaged 11.6 points, 7.0 rebounds and 2.3 blocked shots per game as a senior at Blue Valley Northwest High School.

• Chose to walk-on at Mizzou over scholarship offers from LSU, Nebraska and Illinois, among others.

PERSONAL:

The son of Lisa and Donny Braun born Jan. 25, 2000.

■ Mother (Lisa), uncle (Mike) and aunt (Lori) all played collegiate basketball at Mizzou. Has two brothers, Christian & Landon, who both play basketball. Christian is currently playing for Kansas.

PARKER BRAUN - 2020-21 GAME-BY-GAME

10-20

| 2020-21 SEASON | | | | | | | | | | | |
|--------------------------|-----|------|-------|----------|-----------|----|---|-----------|-----|-----|-----|
| Opponent | Min | FG-A | 3FG-A | FT-A | Reb | PF | Α | TO | BLK | STL | Pts |
| vs Oral Roberts (11/25) | 7 | 1-1 | 0-0 | 0-0 | 1 | 0 | 0 | 0 | 0 | 0 | 2 |
| vs. Oregon (12/2) | 9 | 0-2 | 0-1 | 0-0 | 1 | 1 | 1 | 0 | 2 | 0 | 0 |
| at Wichita State (12/6) | 13 | 3-4 | 1-2 | 1-2 | 3 | 0 | 1 | 1 | 0 | 0 | 8 |
| vs. Liberty (12/9) | 5 | 1-1 | 0-0 | 0-0 | 0 | 0 | 0 | 0 | 0 | 0 | 2 |
| vs Illinois (12/12) | 5 | 0-0 | 0-0 | 2-2 | 2 | 1 | 0 | 1 | 0 | 0 | 2 |
| vs Bradley (12/22) | 8 | 1-4 | 0-2 | 0-0 | 5 | 1 | 0 | 1 | 0 | 0 | 2 |
| vs Tennessee (12/30) | 9 | 2-3 | 0-1 | 2-4 | 2 | 1 | 0 | 0 | 0 | 0 | 6 |
| at Arkansas (1/2) | | | DNP | - COACHE | ES DECISI | ON | | | | | |
| at Mississippi St. (1/5) | 9 | 0-0 | 0-0 | 0-0 | 0 | 1 | 0 | 0 | 1 | 0 | 0 |
| at Texas A&M (1/16) | 2 | 0-0 | 0-0 | 0-0 | 0 | 1 | 0 | 0 | 0 | 0 | 0 |
| vs S. Carolina (1/19) | | | DNP | - COACHE | S DECISIO | NC | | | | | |
| at Tennessee (1/23) | | | DNP | - COACHE | S DECISIO | NC | | | | | |
| at Auburn (1/26) | | | DNP | - COACHE | S DECISIO | NC | | | | | |
| vs TCU (1/30) | 6 | 0-0 | 0-0 | 0-0 | 1 | 0 | 0 | 0 | 0 | 0 | 0 |
| vs. Kentucky (2/3) | 12 | 2-2 | 1-1 | 0-0 | 3 | 1 | 0 | 1 | 2 | 0 | 5 |
| vs Alabama (2/6) | 8 | 0-0 | 0-0 | 1-2 | 1 | 0 | 0 | 0 | 2 | 0 | 1 |
| at Ole Miss (2/10) | 11 | 2-2 | 0-0 | 1-2 | 2 | 0 | 0 | 0 | 0 | 0 | 5 |
| vs Arkansas (2/13) | | | | | | | | | | | |
| at Georgia (2/16) | | | | | | | | | | | |
| at S. Carolina (2/20) | | | | | | | | | | | |
| vs Ole Miss (2/23) | | | | | | | | | | | |
| vs Texas A&M (2/27) | | | | | | | | | | | |
| at Florida (3/3) | | | | | | | | | | | |

.500 15 30 45/1.2

26 0

PRODUCTIVITY & STREAKS

| ACHIEVEMENT | 19-20 | 20-21 | CAREER |
|--------------------|-------|-------|--------|
| Scored 10+ points | | | |
| Scored 15+ points | | | |
| Scored 20+ points | | | |
| Hit 2+ 3-pointers | | | |
| Grabbed 3+ reb. | 3 | 3 | 6 |
| Grabbed 5+ reb. | 1 | 1 | 2 |
| Dished 3+ assists | | | |
| Dished 5+ assists | | | |
| Multiple steals | | | |
| Multiple blocks | 2 | 3 | 5 |
| Played 20+ minutes | 1 | | 1 |
| Played 30+ minutes | | | |

| ROM WHEN TO |
|--------------------|
| |
| |
| 2-11-20 to 2-26-20 |
| |
| |

TO THE REPORT

@MIZZOUHOOPS



1.8

8/12 21/4 66



2020-21 SEASON STATISTICS



2020-21 Missouri Men's Basketball Combined Team Statistics All games

Page 1/1 as of Feb 11, 2021

| Game Records | | | | | Score by Periods | | | | |
|----------------|---------|------|------|---------|------------------|-----|-----|----|------|
| Record | Overall | Home | Away | Neutral | Team | 1st | 2nd | ОТ | тот |
| ALL GAMES | 13-4 | 8-1 | 4-3 | 1-0 | Missouri | 619 | 623 | 12 | 1255 |
| CONFERENCE | 6-4 | 3-1 | 3-3 | 0-0 | | | | 15 | |
| NON-CONFERENCE | 7-0 | 5-0 | 1-0 | 1-0 | Opponents | 551 | 638 | 9 | 1198 |

| Теа | m Box Score | | | | | | | | | | | | | | | | | | | | | |
|-----|------------------|-------|--------|------|----------|------|---------|------|---------|------|-----|------|-------|------|-----|----|-----|-----|-----|-----|------|------|
| No | Player | | | | Tota | l | 3-Poi | nt | F-Thre | w | | Rebo | ounds | 6 | | | | | | | | |
| NU. | Flayer | GP-GS | MIN | AVG | FG-FGA | FG% | 3FG-FGA | 3FG% | FT-FTA | FT% | OFF | DEF | тот | AVG | PF | DQ | Α | то | BLK | STL | PTS | AVG |
| 12 | SMITH, Dru | 17-17 | 556:07 | 32.7 | 81-181 | .448 | 27-68 | .397 | 52-62 | .839 | 7 | 57 | 64 | 3.8 | 55 | 1 | 55 | 38 | 7 | 31 | 241 | 14.2 |
| 1 | PINSON, Xavier | 17-17 | 444:13 | 26.1 | 75-188 | .399 | 25-77 | .325 | 66-81 | .815 | 8 | 44 | 52 | 3.1 | 32 | 1 | 54 | 56 | 0 | 16 | 241 | 14.2 |
| 23 | TILMON, Jeremiah | 17-17 | 472:10 | 27.8 | 84-134 | .627 | 0-0 | .000 | 50-102 | .490 | 51 | 82 | 133 | 7.8 | 50 | 1 | 16 | 32 | 23 | 13 | 218 | 12.8 |
| 13 | SMITH, Mark | 17-15 | 511:34 | 30.1 | 52-135 | .385 | 27-85 | .318 | 41-53 | .774 | 3 | 37 | 40 | 2.4 | 38 | 2 | 19 | 32 | 2 | 20 | 172 | 10.1 |
| 4 | PICKETT, Javon | 17-2 | 338:53 | 19.9 | 54-104 | .519 | 8-21 | .381 | 11-13 | .846 | 12 | 34 | 46 | 2.7 | 32 | 0 | 17 | 17 | 3 | 4 | 127 | 7.5 |
| 24 | BROWN, Kobe | 17-17 | 331:09 | 19.5 | 45-100 | .450 | 10-41 | .244 | 15-30 | .500 | 29 | 70 | 99 | 5.8 | 51 | 2 | 10 | 20 | 6 | 8 | 115 | 6.8 |
| 5 | SMITH, Mitchell | 17-0 | 341:51 | 20.1 | 24-57 | .421 | 5-27 | .185 | 18-21 | .857 | 20 | 64 | 84 | 4.9 | 41 | 0 | 9 | 14 | 10 | 7 | 71 | 4.2 |
| 42 | BRAUN, Parker | 13-0 | 104:32 | 8.0 | 12-19 | .632 | 2-7 | .286 | 7-12 | .583 | 8 | 13 | 21 | 1.6 | 6 | 0 | 2 | 4 | 8 | 0 | 33 | 2.5 |
| 2 | BUGGS, Drew | 17-0 | 220:04 | 12.9 | 7-29 | .241 | 0-10 | .000 | 7-11 | .636 | 1 | 19 | 20 | 1.2 | 20 | 0 | 36 | 10 | 2 | 7 | 21 | 1.2 |
| 0 | WATSON, Torrence | 14-0 | 83:42 | 6.0 | 4-15 | .267 | 3-13 | .231 | 1-3 | .333 | 3 | 4 | 7 | 0.5 | 7 | 0 | 3 | 1 | 0 | 2 | 12 | 0.9 |
| 32 | WILMORE, Jordan | 5-0 | 20:45 | 4.1 | 2-4 | .500 | 0-0 | .000 | 0-0 | .000 | 1 | 5 | 6 | 1.2 | 6 | 0 | 1 | 2 | 0 | 0 | 4 | 0.8 |
| Теа | m | | | | | | | | | | 25 | 26 | 51 | | | | | 3 | | | | |
| Tot | al | 17 | 3425 | | 440-966 | .455 | 107-349 | .307 | 268-388 | .691 | 168 | 455 | 623 | 36.6 | 338 | 7 | 222 | 229 | 61 | 108 | 1255 | 73.8 |
| Ор | ponents | 17 | 3425 | | 421-1010 | .417 | 110-351 | .313 | 246-358 | .687 | 189 | 414 | 603 | 35.5 | 337 | 6 | 190 | 214 | 73 | 112 | 1198 | 70.5 |

Team Statistics

Team Results

| | MIZZOU | OPP | Date | Opponent | | Score | Att. |
|------------------------|---------|----------|------------|--------------------|-----|--------|------|
| Scoring | 1255 | 1198 | 11/25/2020 | Oral Roberts | W | 91-64 | 0 |
| Points per game | 73.8 | 70.5 | 12/02/2020 | vs Oregon | W | 83-75 | 89 |
| Scoring margin | +3.4 | - | 12/06/2020 | at Wichita St. | W | 72-62 | 0 |
| Field goals-att | 440-966 | 421-1010 | 12/09/2020 | Liberty | W | 69-60 | 0 |
| Field goal pct | .455 | .417 | 12/12/2020 | Illinois | W | 81-78 | 578 |
| 3 point fg-att | 107-349 | 110-351 | 12/22/2020 | Bradley | W | 54-53 | 2956 |
| 3-point FG pct | .307 | .313 | 12/30/2020 | Tennessee | L | 53-73 | 3164 |
| 3-pt FG made per game | 6.3 | 6.5 | 01/02/2021 | at Arkansas | W | 81-68 | 4400 |
| Free throws-att | 268-388 | 246-358 | 01/05/2021 | at Mississippi St. | L | 63-78 | 1000 |
| Free throw pct | .691 | .687 | 01/16/2021 | at Texas A&M | W | 68-52 | 1548 |
| F-Throws made per game | 15.8 | 14.5 | 01/19/2021 | South Carolina | W | 81-70 | 0 |
| Rebounds | 623 | 603 | 01/23/2021 | at Tennessee | W | 73-64 | 4191 |
| Rebounds per game | 36.6 | 35.5 | 01/26/2021 | at Auburn | L | 82-88 | 1824 |
| Rebounding margin | +1.2 | - | 01/30/2021 | TCU | Wot | 102-98 | 3063 |
| Assists | 222 | 190 | 02/03/2021 | Kentucky | W | 75-70 | 3033 |
| Assists per game | 13.1 | 11.2 | 02/06/2021 | Alabama | W | 68-65 | 3113 |
| Turnovers | 229 | 214 | 02/10/2021 | at Ole Miss | L | 59-80 | 895 |
| Turnovers per game | 13.5 | 12.6 | | | | | |
| Turnover margin | -0.9 | - | | | | | |
| Assist/turnover ratio | 1.0 | 0.9 | | | | | |
| Steals | 108 | 112 | | | | | |
| Steals per game | 6.4 | 6.6 | | | | | |
| Blocks | 61 | 73 | | | | | |
| Blocks per game | 3.6 | 4.3 | | | | | |
| Winning streak | 0 | - | | | | | |
| Home win streak | 4 | - | | | | | |
| Attendance | 15907 | 13858 | | | | | |
| Home games-Avg/Game | 9-1767 | 7-1980 | | | | | |
| | 1 1 | | | | | | |

1-89



Neutral site-Avg/Game



2020-21 SEC ONLY STATISTICS



2020-21 Missouri Men's Basketball Combined Team Statistics In Conference games

Page 1/1 as of Feb 11, 2021

| Game Records | | | | | Score by Periods | | | | |
|----------------|---------|------|------|---------|------------------|-----|-----|----|-----|
| Record | Overall | Home | Away | Neutral | Team | 1st | 2nd | ОТ | тот |
| ALL GAMES | 6-4 | 3-1 | 3-3 | 0-0 | Missouri | 365 | 338 | 0 | 703 |
| CONFERENCE | 6-4 | 3-1 | 3-3 | 0-0 | MISSOUTI | | | 0 | |
| NON-CONFERENCE | 0-0 | 0-0 | 0-0 | 0-0 | Opponents | 323 | 385 | 0 | 708 |

| Теа | m Box Score | | | | | | | | | | | | | | | | | | | | | |
|------|------------------|-------|--------|------|---------|-------|---------|------|---------|------|-----|------|-------|------|-----|----|-----|-----|-----|-----|-----|------|
| No | Player | | | | Tota | al | 3-Poi | nt | F-Thre | w | | Rebo | ounds | | | | | | | | | |
| 140. | Player | GP-GS | MIN | AVG | FG-FGA | FG% | 3FG-FGA | 3FG% | FT-FTA | FT% | OFF | DEF | тот | AVG | PF | DQ | Α | то | BLK | STL | PTS | AVG |
| 12 | SMITH, Dru | 10-10 | 331:01 | 33.1 | 51-115 | .443 | 21-46 | .457 | 29-34 | .853 | 3 | 40 | 43 | 4.3 | 30 | 1 | 32 | 26 | 3 | 20 | 152 | 15.2 |
| 23 | TILMON, Jeremiah | 10-10 | 292:51 | 29.3 | 53-86 | .616 | 0-0 | .000 | 30-59 | .508 | 29 | 46 | 75 | 7.5 | 30 | 0 | 9 | 19 | 19 | 9 | 136 | 13.6 |
| 1 | PINSON, Xavier | 10-10 | 253:44 | 25.4 | 37-96 | .385 | 9-31 | .290 | 36-46 | .783 | 6 | 20 | 26 | 2.6 | 23 | 1 | 28 | 33 | 0 | 11 | 119 | 11.9 |
| 13 | SMITH, Mark | 10-9 | 299:48 | 30.0 | 27-78 | .346 | 12-49 | .245 | 18-26 | .692 | 2 | 21 | 23 | 2.3 | 25 | 1 | 10 | 20 | 0 | 16 | 84 | 8.4 |
| 4 | PICKETT, Javon | 10-1 | 186:18 | 18.6 | 29-56 | .518 | 6-12 | .500 | 4-6 | .667 | 5 | 20 | 25 | 2.5 | 22 | 0 | 10 | 11 | 2 | 0 | 68 | 6.8 |
| 24 | BROWN, Kobe | 10-10 | 194:57 | 19.5 | 27-59 | .458 | 5-24 | .208 | 7-16 | .438 | 13 | 36 | 49 | 4.9 | 33 | 1 | 7 | 11 | 6 | 6 | 66 | 6.6 |
| 5 | SMITH, Mitchell | 10-0 | 196:19 | 19.6 | 13-36 | .361 | 3-18 | .167 | 10-12 | .833 | 15 | 32 | 47 | 4.7 | 22 | 0 | 5 | 9 | 4 | 5 | 39 | 3.9 |
| 42 | BRAUN, Parker | 6-0 | 50:37 | 8.4 | 6-7 | .857 | 1-2 | .500 | 4-8 | .500 | 2 | 6 | 8 | 1.3 | 3 | 0 | 0 | 1 | 6 | 0 | 17 | 2.8 |
| 2 | BUGGS, Drew | 10-0 | 127:19 | 12.7 | 5-16 | .313 | 0-2 | .000 | 7-9 | .778 | 0 | 13 | 13 | 1.3 | 12 | 0 | 24 | 8 | 1 | 5 | 17 | 1.7 |
| 32 | WILMORE, Jordan | 2-0 | 11:54 | 6.0 | 1-1 | 1.000 | 0-0 | .000 | 0-0 | .000 | 0 | 3 | 3 | 1.5 | 4 | 0 | 1 | 1 | 0 | 0 | 2 | 1.0 |
| 0 | WATSON, Torrence | 7-0 | 55:12 | 7.9 | 1-9 | .111 | 1-8 | .125 | 0-2 | .000 | 2 | 3 | 5 | 0.7 | 3 | 0 | 1 | 1 | 0 | 1 | 3 | 0.4 |
| Теа | im | | | | | | | | | | 14 | 20 | 34 | | | | | 3 | | | | |
| Tot | al | 10 | 2000 | | 250-559 | .447 | 58-192 | .302 | 145-218 | .665 | 91 | 260 | 351 | 35.1 | 207 | 4 | 127 | 143 | 41 | 73 | 703 | 70.3 |
| Op | ponents | 10 | 2000 | | 241-576 | .418 | 70-198 | .354 | 156-230 | .678 | 113 | 255 | 368 | 36.8 | 194 | 3 | 118 | 136 | 51 | 71 | 708 | 70.8 |

| | MIZZOU | OPF |
|------------------------|---------|---------|
| Scoring | 703 | 708 |
| Points per game | 70.3 | 70.8 |
| Scoring margin | -0.5 | - |
| Field goals-att | 250-559 | 241-576 |
| Field goal pct | .447 | .418 |
| 3 point fg-att | 58-192 | 70-198 |
| 3-point FG pct | .302 | .354 |
| 3-pt FG made per game | 5.8 | 7.0 |
| Free throws-att | 145-218 | 156-230 |
| Free throw pct | .665 | .678 |
| F-Throws made per game | 14.5 | 15.6 |
| Rebounds | 351 | 368 |
| Rebounds per game | 35.1 | 36.8 |
| Rebounding margin | -1.7 | - |
| Assists | 127 | 118 |
| Assists per game | 12.7 | 11.8 |
| Turnovers | 143 | 136 |
| Turnovers per game | 14.3 | 13.6 |
| Turnover margin | -0.7 | - |
| Assist/turnover ratio | 0.9 | 0.9 |
| Steals | 73 | 71 |
| Steals per game | 7.3 | 7.1 |
| Blocks | 41 | 51 |
| Blocks per game | 4.1 | 5.1 |
| Winning streak | 0 | - |
| Home win streak | 3 | - |
| Attendance | 9310 | 13858 |
| Home games-Avg/Game | 4-2328 | 6-2310 |
| Neutral site-Avg/Game | - | 0-0 |

| Date | Opponent | | Score | Att. |
|------------|--------------------|---|-------|------|
| 12/30/2020 | Tennessee | L | 53-73 | 3164 |
| 01/02/2021 | at Arkansas | W | 81-68 | 4400 |
| 01/05/2021 | at Mississippi St. | L | 63-78 | 1000 |
| 01/16/2021 | at Texas A&M | W | 68-52 | 1548 |
| 01/19/2021 | South Carolina | W | 81-70 | 0 |
| 01/23/2021 | at Tennessee | W | 73-64 | 4191 |
| 01/26/2021 | at Auburn | L | 82-88 | 1824 |
| 02/03/2021 | Kentucky | W | 75-70 | 3033 |
| 02/06/2021 | Alabama | W | 68-65 | 3113 |
| 02/10/2021 | at Ole Miss | L | 59-80 | 895 |





2020-21 GAME-BY-GAME STATS

MIZZOU

| | | | | Total | | 3-Pointe | ers | Free thr | OWS | | Rebou | nds | | | | | | | | |
|--------------------|----------|--------|-----|----------|------|----------|------|----------|-------|-----|-------|-----|------|-----|-----|-----|-----|-----|------|------|
| Opponent | Date | Score | | fg-fga | pct | 3fg-fga | pct | ft-fta | pct | Off | def | tot | avg | pf | а | t/o | blk | stl | pts | avg |
| ORAL ROBERTS | 11/25/20 | 91-64 | W | 34-64 | .531 | 10-25 | .400 | 13-18 | .722 | 14 | 30 | 44 | 44.0 | 16 | 18 | 17 | 1 | 11 | 91 | 91.0 |
| vs Oregon | 12/02/20 | 83-75 | W | 30-65 | .462 | 9-31 | .290 | 14-17 | .824 | 9 | 27 | 36 | 40.0 | 19 | 17 | 7 | 3 | 5 | 83 | 87.0 |
| at Wichita St. | 12/06/20 | 72-62 | W | 25-52 | .481 | 6-20 | .300 | 16-22 | .727 | 8 | 31 | 39 | 39.7 | 17 | 15 | 11 | 2 | 4 | 72 | 82.0 |
| LIBERTY | 12/09/20 | 69-60 | W | 25-49 | .510 | 5-16 | .313 | 14-21 | .667 | 10 | 29 | 39 | 39.5 | 19 | 12 | 14 | 2 | 3 | 69 | 78.8 |
| ILLINOIS | 12/12/20 | 81-78 | W | 25-53 | .472 | 5-21 | .238 | 26-31 | .839 | 9 | 26 | 35 | 38.6 | 27 | 9 | 18 | 2 | 4 | 81 | 79.2 |
| BRADLEY | 12/22/20 | 54-53 | W | 16-63 | .254 | 3-21 | .143 | 19-26 | .731 | 16 | 27 | 43 | 39.3 | 17 | 5 | 8 | 3 | 4 | 54 | 75.0 |
| TENNESSEE | 12/30/20 | 53-73 | L | 16-44 | .364 | 3-16 | .188 | 18-30 | .600 | 8 | 25 | 33 | 38.4 | 24 | 5 | 21 | 4 | 6 | 53 | 71.9 |
| at Arkansas | 01/02/21 | 81-68 | W | 24-51 | .471 | 5-19 | .263 | 28-39 | .718 | 10 | 41 | 51 | 40.0 | 29 | 14 | 21 | 1 | 3 | 81 | 73.0 |
| at Mississippi St. | 01/05/21 | 63-78 | L | 26-58 | .448 | 5-18 | .278 | 6-6 | 1.000 | 5 | 17 | 22 | 38.0 | 19 | 15 | 8 | 3 | 6 | 63 | 71.9 |
| at Texas A&M | 01/16/21 | 68-52 | W | 27-55 | .491 | 6-22 | .273 | 8-11 | .727 | 9 | 25 | 34 | 37.6 | 14 | 15 | 14 | 6 | 8 | 68 | 71.5 |
| SOUTH CAROLINA | 01/19/21 | 81-70 | W | 28-48 | .583 | 5-13 | .385 | 20-30 | .667 | 9 | 28 | 37 | 37.5 | 22 | 16 | 19 | 4 | 8 | 81 | 72.4 |
| at Tennessee | 01/23/21 | 73-64 | W | 25-57 | .439 | 8-19 | .421 | 15-20 | .750 | 12 | 22 | 34 | 37.2 | 19 | 11 | 11 | 2 | 10 | 73 | 72.4 |
| at Auburn | 01/26/21 | 82-88 | L | 29-76 | .382 | 6-25 | .240 | 18-27 | .667 | 14 | 25 | 39 | 37.4 | 31 | 12 | 9 | 7 | 7 | 82 | 73.2 |
| TCU | 01/30/21 | 102-98 | Wot | 35-61 | .574 | 11-23 | .478 | 21-35 | .600 | 11 | 25 | 36 | 37.3 | 16 | 19 | 11 | 7 | 4 | 102 | 75.2 |
| KENTUCKY | 02/03/21 | 75-70 | W | 24-61 | .393 | 9-21 | .429 | 18-26 | .692 | 10 | 27 | 37 | 37.3 | 16 | 13 | 12 | 3 | 8 | 75 | 75.2 |
| ALABAMA | 02/06/21 | 68-65 | W | 28-62 | .452 | 3-20 | .150 | 9-14 | .643 | 9 | 36 | 45 | 37.8 | 18 | 11 | 16 | 9 | 11 | 68 | 74.8 |
| at Ole Miss | 02/10/21 | 59-80 | L | 23-47 | .489 | 8-19 | .421 | 5-15 | .333 | 5 | 14 | 19 | 36.6 | 15 | 15 | 12 | 2 | 6 | 59 | 73.8 |
| Mizzou | | 1255 | | 440-966 | .455 | 107-349 | .307 | 268-388 | .691 | 168 | 455 | 623 | 36.6 | 338 | 222 | 229 | 61 | 108 | 1255 | 73.8 |
| Opponents | | 1198 | | 421-1010 | .417 | 110-351 | .313 | 246-358 | .687 | 189 | 414 | 603 | 35.5 | 337 | 190 | 214 | 73 | 112 | 1198 | 70.5 |

Games played: 17 Points/game: 73.8 FG Pct: 45.5 3FG Pct: 30.7 FT Pct: 69.1 Rebounds/game: 36.6 Assists/game: 13.1 Turnovers/game: 13.5 Assist/turnover ratio: 1.0 Steals/game: 6.4 Blocks/game: 3.6

OPPONENT

| | | | | Total | | 3-Pointe | ers | Free thr | ows | | Reboui | nds | | | | | | | | |
|--------------------|----------|--------|-----|----------|------|----------|------|----------|------|-----|--------|-----|------|-----|-----|-----|-----|-----|------|------|
| Opponent | Date | Score | | fg-fga | pct | 3fg-fga | pct | ft-fta | pct | off | def | tot | avg | pf | а | t/o | blk | stl | pts | avg |
| ORAL ROBERTS | 11/25/20 | 91-64 | W | 23-66 | .348 | 7-35 | .200 | 11-12 | .917 | 13 | 19 | 32 | 32.0 | 20 | 10 | 15 | 3 | 7 | 64 | 64.0 |
| vs Oregon | 12/02/20 | 83-75 | W | 26-63 | .413 | 7-21 | .333 | 16-21 | .762 | 12 | 27 | 39 | 35.5 | 17 | 12 | 10 | 4 | 5 | 75 | 69.5 |
| at Wichita St. | 12/06/20 | 72-62 | W | 22-66 | .333 | 7-25 | .280 | 11-18 | .611 | 15 | 21 | 36 | 35.7 | 14 | 8 | 10 | 5 | 4 | 62 | 67.0 |
| LIBERTY | 12/09/20 | 69-60 | W | 18-50 | .360 | 7-25 | .280 | 17-22 | .773 | 6 | 17 | 23 | 32.5 | 22 | 10 | 7 | 1 | 5 | 60 | 65.2 |
| ILLINOIS | 12/12/20 | 81-78 | W | 29-55 | .527 | 3-13 | .231 | 17-28 | .607 | 6 | 20 | 26 | 31.2 | 25 | 10 | 13 | 2 | 9 | 78 | 67.8 |
| BRADLEY | 12/22/20 | 54-53 | W | 23-63 | .365 | 2-18 | .111 | 5-10 | .500 | 14 | 34 | 48 | 34.0 | 22 | 10 | 15 | 6 | 3 | 53 | 65.3 |
| TENNESSEE | 12/30/20 | 53-73 | L | 27-54 | .500 | 5-7 | .714 | 14-24 | .583 | 10 | 26 | 36 | 34.3 | 24 | 9 | 14 | 5 | 8 | 73 | 66.4 |
| at Arkansas | 01/02/21 | 81-68 | W | 19-71 | .268 | 7-28 | .250 | 23-34 | .676 | 16 | 20 | 36 | 34.5 | 26 | 7 | 9 | 5 | 13 | 68 | 66.6 |
| at Mississippi St. | 01/05/21 | 63-78 | L | 28-54 | .519 | 3-6 | .500 | 19-21 | .905 | 10 | 27 | 37 | 34.8 | 10 | 11 | 11 | 5 | 6 | 78 | 67.9 |
| at Texas A&M | 01/16/21 | 68-52 | W | 19-52 | .365 | 6-20 | .300 | 8-13 | .615 | 11 | 22 | 33 | 34.6 | 13 | 10 | 17 | 1 | 6 | 52 | 66.3 |
| SOUTH CAROLINA | 01/19/21 | 81-70 | W | 27-70 | .386 | 8-28 | .286 | 8-19 | .421 | 20 | 15 | 35 | 34.6 | 23 | 15 | 13 | 3 | 5 | 70 | 66.6 |
| at Tennessee | 01/23/21 | 73-64 | W | 21-48 | .438 | 9-22 | .409 | 13-21 | .619 | 10 | 19 | 29 | 34.2 | 20 | 12 | 18 | 4 | 4 | 64 | 66.4 |
| at Auburn | 01/26/21 | 82-88 | L | 23-55 | .418 | 6-21 | .286 | 36-44 | .818 | 8 | 38 | 46 | 35.1 | 21 | 14 | 12 | 14 | 2 | 88 | 68.1 |
| TCU | 01/30/21 | 102-98 | Wot | 39-71 | .549 | 7-16 | .438 | 13-17 | .765 | 10 | 21 | 31 | 34.8 | 23 | 12 | 8 | 1 | 8 | 98 | 70.2 |
| KENTUCKY | 02/03/21 | 75-70 | W | 26-55 | .473 | 9-20 | .450 | 9-16 | .563 | 6 | 33 | 39 | 35.1 | 24 | 13 | 17 | 9 | 7 | 70 | 70.2 |
| ALABAMA | 02/06/21 | 68-65 | W | 22-66 | .333 | 9-25 | .360 | 12-21 | .571 | 13 | 30 | 43 | 35.6 | 17 | 6 | 13 | 2 | 11 | 65 | 69.9 |
| at Ole Miss | 02/10/21 | 59-80 | L | 29-51 | .569 | 8-21 | .381 | 14-17 | .824 | 9 | 25 | 34 | 35.5 | 16 | 21 | 12 | 3 | 9 | 80 | 70.5 |
| Opponents | | 1198 | | 421-1010 | .417 | 110-351 | .313 | 246-358 | .687 | 189 | 414 | 603 | 35.5 | 337 | 190 | 214 | 73 | 112 | 1198 | 70.5 |
| Mizzou | | 1255 | | 440-966 | .455 | 107-349 | .307 | 268-388 | .691 | 168 | 455 | 623 | 36.6 | 338 | 222 | 229 | 61 | 108 | 1255 | 73.8 |

Games played: 17 Points/game: 70.5 FG Pct: 41.7 3FG Pct: 31.3 FT Pct: 68.7 Rebounds/game: 35.5 Assists/game: 11.2 Turnovers/game: 12.6 Assist/turnover ratio: 0.9 Steals/game: 6.6 Blocks/game: 4.3



GAME 1 vs. ORAL ROBERTS

| | Noberte - 64 | | | poord: 4 | | _ | | | | | | _ | _ | _ | _ | | | _ | | _ | |
|------|-----------------|---------------------------|---------|----------|-------|----------|-----|-----|------|-----|-----|------|------|-------------|------|------|-------|-----|---------------------|---------------|----------------|
| | | | | FG | 3P | FT | Ret | | | Fou | | TP | AS | то | ST | Blo | | +/- | | ng By Pe | |
| | Name | | Min | M-A | M-A | M-A | | | TOT | PF | | | . – | | | BS | BA | | 1 st FG% | 12-35 | 34.39 |
| 0 | Kevin Obanor | 1 | | | 1-6 | 6-6 | | 7 | 9 | 3 | 5 | 17 | 0 | 3 | 1 | 0 | 0 | -12 | 3PT% | 5-17 | 29.49 759 |
| 22 | Francis Lācis | 1 | | 1-5 | 0-3 | 1-2 | 3 | 2 | 5 | 4 | 3 | 3 | 1 | 1 | 0 | 1 | 0 | -18 | FT% | 34 | |
| 2 | Kareem Thom | | | 4-7 | 1-1 | 0-0 | 1 | 3 | 4 | 1 | 0 | 9 | 1 | 4 | 1 | 0 | 0 | -19 | 2nd FG% | 11-31 | 35.59 |
| 3 | Max Abmas | (| | | 2-9 | 4-4 | 0 | 2 | 2 | 1 | 5 | 18 | 5 | 1 | 2 | 1 | 0 | -19 | 3PT% | 2-18 | 11.19 |
| 10 | RJ Glasper | | | 2-8 | 1-4 | 0-0 | 2 | 2 | 4 | 2 | 3 | 5 | 1 | 1 | 1 | 0 | 0 | -28 | FT% | 8-8 | 1009 |
| 14 | DeShang Wea | | 20:49 | | 1-7 | 0-0 | 1 | 1 | 2 | 3 | 0 | 5 | 0 | 1 | 0 | 0 | 0 | -9 | GM FG% 3PT% | 23-66 7-35 | 34.89 20.09 |
| 11 | Carlos Jürgen | s | 09:17 | 0-1 | 0-1 | 0-0 | 0 | 1 | 1 | 2 | 0 | 0 | 0 | 1 | 0 | 1 | 0 | -2 | 3P1% FT% | 11-12 | 91.7% |
| 13 | Nate Clover III | | 10:42 | | 0-0 | 0-0 | 1 | 0 | 1 | 2 | 0 | 2 | 1 | 2 | 1 | 0 | 0 | -15 | | Dell Rebo | |
| 23 | Sheldon Steve | ins | 16:32 | 2-7 | 1-4 | 0-0 | 1 | 0 | 1 | 1 | 0 | 5 | 1 | 1 | 1 | 0 | 1 | -11 | Deed | | UNDE 1. |
| 5 | D'Mauria Jone | s | 02:08 | 0-0 | 0-0 | 0-0 | 0 | 0 | 0 | 1 | 0 | 0 | 0 | 0 | 0 | 0 | 0 | -2 | | | |
| Tear | n | | | | | | 2 | 1 | 3 | | | 0 | | 0 | | | | | | | |
| Tota | ls | | | 23-66 | 7-35 | 11-12 | 13 | 19 | 32 | 20 | 16 | 64 | 10 | 15 | 7 | 3 | 1 | -27 | | | |
| | | | | | | | | | | | | | T | echr | icei | Pou | ine N | ONE | | | |
| | uri -#1 | | | noord: 1 | 10 | | | | | | | | - | | | | | | | | |
| | | | 1 | FG | 3P | FT | Re | bou | inds | Fo | uls | | | | | Blo | ocks | | Shooti | ng By Pe | eriod |
| NO. | Name | | Min | M-A | M-A | M-A | OR | DR | TOT | | FD | | AS | то | ST | BS | BA | +/- | 1 st FG% | 14-31 | 45.2% |
| 23 | Jeremiah Tilm | on F | 27:28 | 4-5 | 0-0 | 0-2 | 4 | 8 | 12 | 1 | 3 | 8 | 1 | 3 | 2 | 0 | 0 | 26 | 3PT% | 4-12 | 33.3% |
| 24 | Kobe Brown | F | 18:41 | 2-6 | 1-2 | 0-1 | 3 | 5 | 8 | 3 | 2 | 5 | 0 | 1 | 0 | 0 | 1 | 21 | FT% | 10-14 | 71.4% |
| 1 | Xavier Pinson | Ċ | | 7-12 | 1-5 | 2-3 | 0 | 3 | 3 | 0 | 1 | 17 | 4 | 5 | 1 | 0 | 0 | 31 | 2nd FG% | 20-33 | 60.6% |
| | Dru Smith | Ċ | | 5-9 | 1-2 | 5-6 | 1 | 4 | 5 | 2 | 7 | 16 | 6 | 3 | 4 | 1 | 1 | 20 | 3PT% | 6-13 | 46.2% |
| 13 | Mark Smith | č | | | 4-6 | 0-0 | 0 | 3 | 3 | õ | 0 | 18 | 2 | 2 | 0 | 0 | 0 | 25 | FT% | 3-4 | 75% |
| 4 | Javon Pickett | | 20:05 | 3-7 | 0-2 | 5.5 | 2 | 1 | 3 | 2 | 4 | 11 | 2 | 2 | 2 | 0 | 0 | 13 | GM FG% | 34-64 | 53.1% |
| 5 | Mitchell Smith | | 10:36 | 1-2 | 1-1 | 0-0 | ō | 2 | 2 | 3 | 1 | 3 | ō | 0 | ō | Ő | 0 | 2 | 3PT% | 10-25 | 40.0% |
| 2 | Drew Buggs | | 13:21 | 0-3 | 0-2 | 0-0 | 0 | 1 | 1 | 2 | 0 | 0 | 2 | 1 | 1 | 0 | 1 | -4 | FT% | 13-18 | 72.2% |
| 42 | Parker Braun | | 06:48 | 1-1 | 0-0 | 0-0 | 1 | 0 | 1 | õ | 1 | 2 | õ | 0 | 0 | 0 | 0 | -5 | Deed | Dell Rebo | undi: 2, i |
| 0 | Torrence Wate | | 14:55 | 3-6 | 2-5 | 1-1 | 0 | 0 | 0 | 2 | 1 | 9 | 4 | 0 | 1 | 0 | 0 | 9 | | | |
| 32 | Jordan Wilmor | | 05:41 | 1-3 | 0.0 | 0-0 | 1 | 2 | 3 | 1 | 0 | 2 | 0 | 0 | 0 | 0 | 0 | -3 | | | |
| Tear | | 0 | 00:41 | 1.3 | 0.0 | 0.0 | 2 | 1 | 3 | Ľ | | 0 | | 0 | | 10 | 0 | -0 | | | |
| Tota | | | | 34-64 | 10-25 | 13-18 | - | | 44 | 16 | 20 | - | 18 | 17 | 11 | 1 | 3 | 27 | | | |
| 100 | 15 | | | 34-04 | 10-20 | 13-10 | 14 | 30 | 44 | 10 | 20 | 91 | | | | | | ONE | | | |
| | | | | _ | | | | | | | | | D. | PCIN | | HOU | | UNE | | | |
| | | ORU | M | _ | Poir | nts from | n | 0 | RU | MIZ | 11 | Peri | od H | IV Pe | rior | 1500 | oring | | | | |
| | | 0 (1 ⁴¹ 20:00) | | | Terr | novere | | 1 | 5 | 14 | 1 | | | 101 | | | от | | | | |
| | Scoring Nun | 8 (1 ⁰¹ 1557) | 11.0710 | 13:221 | Peir | * | | 12 | u. | 46 | 11 | | - | | | | | 1 | | | |
| Lee | Changes | | 0 | | | and Ci | | | | 16 | 11 | OR | ມ | 32 | 32 | 2 | 64 | | | | |
| | e Tied | | 1 | | 1.777 | i breek | | 11 | 2 | 22 | 1 | | _ + | - | 46 | | 91 | 1 | | | |
| | | | | | | | | | | | | 100 | | 42 | | | | | | | |

Mizzou took down Oral Roberts, 91-64, improving to 4-0 in season-openers under head coach Cuonzo Martin.

Mizzou outrebounded Oral Roberts 41-29 and forced 15 turnovers. The Tigers scorched the nets offensively, shooting 53.1 percent from the field and 40 percent from 3-point range.

Senior Mark Smith led four Tigers in double figures with 18 points on 7-of-10 shooting. He drained four of the Tigers' 10 triples. Dru Smith added 16 points, six assists and five boards in an all-around effort. Xavier Pinson tossed in 17 points and Javon Pickett added 11.

| | (| GAMI | E 3 a | at V | VIC | HIT | ΓΑ | \$ | TA | Τl | Ē | | | | | | | | |
|---------------|---|--------------------------------|-------|--------------|----------------------|---------|----|--------|-----------|------------------------|----|------|------------|-----------|----------|-------------|---------|-----|---------------------------------|
| | eri - 72 | | De | eord: 3- | 0 | | | | | | | | | | | | | | |
| | | | | FG | 3P | FT | | ebou | | Fo | | TP | AS | то | ST | Blo | | +/- | Shooting By Period |
| | Name | | Min | M-A | M-A | M-A | | DR | | | FD | | | | | B\$ | BA | | 1 st FG% 13-29 44.8 |
| | Jeremiah Tilmon | F | | 3-4 | 0-0 | 1-5 | 1 | 4 | 5 | 3 | 3 | 7 | 1 | 1 | 0 | 0 | 0 | 13 | 3PT% 3-12 25.0 |
| | Kobe Brown | F | 17:15 | 4-7 | 0-0 | 6-6 | 2 | 5 | 7 | 5 | 3 | 14 | 0 | 1 | 0 | 0 | 1 | 4 | FT% 5-7 71.4 |
| - | Xavier Pinson | G | 28:33 | 1-13 | 0-7 | 1-2 | 1 | 4 | 5 | 1 | 1 | 3 | 6 | 3 | 1 | 0 | 3 | 6 | 2 nd FG% 12-23 52.21 |
| | Dru Smith | G | | 5-7 | 2-2 | 2-2 | 0 | 3 | 3 | 4 | 2 | 14 | 4 | 1 | 2 | 1 | 0 | 11 | 3PT% 3-8 37.5 |
| 13 | Mark Smith | G | 33:44 | 6-11 | 2-5 | 5-5 | 1 | 5 | 6 | 1 | 4 | 19 | 1 | 1 | 1 | 0 | 1 | 15 | FT% 11-15 73.3 |
| 5 | Mitchell Smith | | 24:49 | 2-3 | 1-2 | 0-0 | 1 | 4 | 5 | 0 | 0 | 5 | 2 | 2 | 0 | 1 | 0 | 8 | GM FG% 25-52 48.11 |
| 4 | Javon Pickett | | 16:43 | 1-2 | 0-1 | 0-0 | 1 | 3 | 4 | 3 | 0 | 2 | 0 | 1 | 0 | 0 | 0 | -1 | 3PT% 6-20 30.0 |
| 0 | Torrence Watson | 1 | 03:43 | 0-0 | 0-0 | 0-0 | 0 | 0 | 0 | 0 | 0 | 0 | 0 | 0 | 0 | 0 | 0 | -2 | FT% 16-22 72.7 |
| 2 | Drew Buggs | | 07:56 | 0-1 | 0-1 | 0-0 | 0 | 1 | 1 | 0 | 0 | 0 | 0 | 0 | 0 | 0 | 0 | 2 | Deed Bell Pebeunder 3 |
| 42 | Parker Braun | | 13:23 | 3-4 | 1-2 | 1-2 | 1 | 2 | 3 | 0 | 1 | 8 | 1 | 1 | 0 | 0 | 0 | -6 | |
| Теал | n | | | | | | 0 | 0 | 0 | - | | Ō | | 0 | - | | | | |
| Tota | | | | 25-52 | 6-20 | 16-22 | 8 | 31 | 39 | 17 | 14 | 72 | 15 | 11 | 4 | 2 | 5 | 10 | |
| | h 86 - 49 | | | eorai: 1- | | _ | _ | | | _ | | _ | | | | | | | |
| | | | | FG | 3P | FT | | bou | | Fo | | TP | AS | то | ST | Blog | | +/- | Shooting By Period |
| | Name | | Min | M-A | M-A | M-A | | DR | | | FD | | | | ÷. | | BA | | 1 st FG% 13-33 39.4 |
| | Trey Wade | F | 26:38 | 1-5 | 0-3 | 0-0 | 0 | 2 | 2 | 1 | 0 | 2 | 0 | 0 | 0 | 0 | 0 | -10 | 3PT% 2-10 20.0 |
| | Morris Udeze | F | 22:01 | 2-7 | 0-1 | 0-0 | 1 | 2 | 3 | 5 | 1 | 4 | 0 | 1 | 2 | 1 | 0 | -10 | FT% 2-3 66.7 |
| | Dexter Dennis | G | 30:48 | 3-11 | 3-5 | 0-0 | 3 | 4 | 7 | 1 | 1 | 9 | 0 | 0 | 1 | 2 | 0 | -12 | 2nd FG% 9-33 27.3 |
| | Tyson Etienne | G | 32:19 | 3-12 | 2-8 | 6-6 | 1 | 1 | 2 | 0 | 4 | 14 | 2 | 2 | 0 | 1 | 1 | -15 | 3PT% 5-15 33.3 |
| | Alterique Gilbert | G | 32:15 | 5-16 | 2-5 | 1-2 | 1 | 4 | 5 | 3 | 3 | 13 | 6 | 2 | 1 | 0 | 1 | -13 | FT% 9-15 60 |
| 25 | Clarence Jackson | n | 21:29 | 6-10 | 0-2 | 2-4 | 4 | з | 7 | 0 | 4 | 14 | 0 | 3 | 0 | 1 | 0 | -2 | GM FG% 22-66 33.3 |
| 44 | Isaiah Poor Bear- | Chandler | 12:02 | 0-1 | 0-0 | 0-0 | 2 | 0 | 2 | 4 | 0 | 0 | 0 | 1 | 0 | 0 | 0 | 2 | 3PT% 7-25 28.0 |
| 12 | Trevin Wade | | 11:21 | 1-2 | 0-1 | 1-2 | 0 | 0 | 0 | 0 | 1 | 3 | 0 | 0 | 0 | 0 | 0 | 1 | FT% 11-18 61.19 |
| 4 | Ricky Council IV | | 10:33 | 1-2 | 0-0 | 1-4 | 0 | 4 | 4 | 0 | 3 | 3 | 0 | 0 | 0 | 0 | 0 | 8 | Deed Bell Rebeynder 8 |
| 14 | Jacob Herrs | | 00:34 | 0-0 | 0-0 | 0-0 | 0 | 0 | 0 | 0 | 0 | 0 | 0 | 0 | 0 | 0 | 0 | 1 | |
| | | | | | | | 3 | 1 | 4 | | | 0 | | 1 | <u> </u> | | | | |
| | 11 | | | | | | | | _ | | _ | _ | - | | | - | - | | |
| Теал | | | | 22-66 | 7-25 | 11-18 | 15 | 21 | 36 | 114 | 17 | 62 | 8 | 10 | 4 | | 2 | -10 | |
| Теал | | | | 22-66 | 7-25 | 11-18 | 15 | 21 | 36 | 14 | 17 | 62 | 8 | 10 | 4 | 5 | 2 | -10 | |
| Tean Tota | is | MIZ | W | 30 | | | | | | | | | R | | icel | Foul | 6c;14 | | |
| Tean Tota | is | MIZ (2 nd 11:14) | | 30 | Poin | ts from | | м | IZ W | /SU | | | TR d by | Peri | od S | cori | ng | | |
| Tean Tota | is reat lead 17 | (2 nd 11:14) | 2(1#1 | 3U 18:34) | Poin | ts from | | | IZ W | | P | erio | TR d by | Peri | od S | corii TO | ng T | | |
| Tean Total | is rest lead 17 : Cooring Run 11(| (2 nd 11:14) | 2(1#1 | 3U 18:34) | Poin Turn Pein | ts from | 1 | M S | IZ W 9 | / <u>SU</u> 9 28 | P | | TR d by | Peri | od S | cori | ng T | | |
| Tean Total | is reat lead 17 | (2 nd 11:14) | 2(1#1 | 3U 18:34) | Poin Tum Pein | ts from | 1 | M S | IZ W 9 | /SU | P | erio | TR d by | Peri 4 | od S | corii TO | ng T | | |

Mizzou grinded out an impressive road victory on Sunday, beating Wichita State, 72-62, on Sunday afternoon. The Tigers improved to 3-0 to start a campaign for the first time since 2013-14. Senior guard Mark Smith led all scorers with 19 points on 6-of-11 shooting. Mizzuo shot 48 percent from the field, finished with 38 points in the paint and dished 15 assists. The Tigers smothered Wichita State defensively, holding the Shockers to 33 percent shooting from the floor and 28 percent shooting from beyond the arc.

| less d | -44 | | _ | 201 | | | | | nds | | | _ | | | _ | - | | _ | _ | N | ng By Po | |
|---|--|-------------|--|---|---|--|---|---|---|---|--|---|---|---|--|---|--|--|--|---|--|--|
| NO. Na | | | Min | FG M-A | 3P M-A | FT M-A | | DR | TOT | FO | uls RD | TΡ | AS | то | ST | BIC | PA BA | +/- | | shooti FG% | 17-38 | eriod 44.75 |
| | arre aremiah Tilmon | F | 30:14 | 5-10 | 0-0 | 1-2 | 4 | 5 | 9 | 3 | 3 | 11 | 2 | 0 | 0 | 1 | 2 | -2 | | SPT% | 6-21 | 28.69 |
| | obe Brown | F | 30:14 | 2-7 | 1-5 | 0-0 | 4 | 6 | 6 | | 0 | 5 | 0 | | | 0 | | | | FT% | 2.2 | 1009 |
| | obe Brown avier Pinson | G | 14:33 26:51 | 5-11 | 1-5 3-7 | 9-10 | 0 | 4 | 4 | 2 | 6 | 5 22 | 3 | 2 | 0 | 0 | 1 | -1 | and | | 13-27 | 48.19 |
| | avier Prinson ru Smith | G | 31:06 | 5-11 | 1-5 | 0-1 | 1 | 3 | 4 | 4 | 1 | 11 | 4 | 1 | 3 | 0 | 0 | 2 | | SPT% | 3-10 | 30.0 |
| | ark Smith | 9 | 29:35 | 5-11 4-8 | 3-6 | 4-4 | ò | 1 | 1 | 4 | 2 | 15 | 4 | 1 | 0 | 0 | 0 | 10 | | FT% | 12-15 | 809 |
| | | G | | 4-8 0-1 | | | | | | | | | | | | | | | GM | | 30-65 | 46.25 |
| | rew Buggs | | 09:02 | | 0-1 | 0-0 | 0 | 1 | 1 | 1 | 2 | 0 | 2 | 0 | 0 | 0 | 0 | 3 | | SPT% | 9-31 | 29.05 |
| | itchell Smith | | 25:27 | 3-5 | 0-2 | 0-0 | 0 | | - | 3 | 1 | 6 | 1 | 0 | 1 | 0 | 0 | 9 | 1 | FT% | 14-17 | 82.49 |
| | arker Braun won Pickett | | 09:03 | 0-2 | 0-1 | 0-0 | 1 | 0 | 1 | 1 | 0 | 0 | 1 | 0 | 0 | 2 | 0 | 11 | | Deed | Call Rebo | |
| | | | | | 1-4 | 0-0 | 1 | 2 | 3 | 1 | 1 | | 1 | 1 | 1 | 0 | | 7 | | | | |
| | orrence Watson | | 02:50 | 0-0 | 0-0 | 0-0 | 1 | 1 | 2 | 0 | 1 | 0 | 0 | 0 | 0 | 0 | 0 | 7 | | | | |
| | ordan Wilmore | | 00:32 | 0-0 | 0-0 | 0-0 | 0 | 0 | 0 | 0 | 0 | 0 | 0 | 0 | 0 | 0 | 0 | -2 | | | | |
| Team | | | | | | | 1 | 0 | 1 | | | 0 | | 0 | | _ | | | | | | |
| Totals | | | | 30-65 | 9-31 | 14-17 | 9 | 27 | 36 | 19 | 17 | 83 | 17 | 7 | 5 | 3 | 4 | 8 | | | | |
| | | | | | | | | | | | | | . ' | | | FOU | | ONE | | | | |
| el Grag | aan - 76 | | | FG | | FT | Re | bou | nde | Fo | ule | | | | _ | | | | | Shooti | na By Pi | eriod |
| | | | Min | FG M-A | 3P M-A | FT M-A | | | nds TOT | | uls FD | ΤР | | то | _ | | cks BA | +/- | | Shooti FG% | ng By P 12-29 | |
| NO. Na | ame | F | | FG | 3P M-A | | | | TOT | | | TP | | то | ST | Blo | cks | +/- | 1st | | | 41.49 |
| NO. Na 2 Eu | | F | Min | FG M-A | 3P | M-A | OR | DR | | PF | FD | | AS | | _ | Blo BS | cks BA | +/- | 1 st | FG% | 12-29 | 41.49 45.59 66.79 |
| NO. Na 2 Eu 50 Eri | ame ugene Omoruyi ric Williams Jr. | F | Min 33:57 | FG M-A 10-19 | 3P M-A 2-6 | M-A 9-11 | OR 7 | DR 4 | тот 11 | PF 3 | FD 7 | 31 13 | AS | TO 3 | ST 0 | Blo BS | cks BA | +/- -2 -7 | 1 st | FG% 3PT% FT% | 12-29 5-11 | 41.49 45.59 66.79 |
| NO. Na 2 Eu 50 Eri 1 N'f | ame ugene Omoruyi ric Williams Jr. 'Faly Dante | F | Min 33:57 36:21 21:50 | FG M-A 10-19 5-11 1-5 | 3P M-A 2-6 1-2 0-0 | M-A 9-11 2-4 | 0R 7 1 | DR 4 8 | тот 11 9 | 9F 3 3 | FD 7 2 0 | 31 13 2 | AS 1 1 0 | TO 3 1 0 | ST 0 3 | Blo BS 1 0 3 | cks BA 1 1 0 | +/- -2 -7 2 | 1 st 2 nd | FG% 3PT% FT% | 12-29 5-11 2-3 | 41.49 45.59 66.79 41.29 20.09 |
| NO. Na 2 Eu 50 Eri 1 N'f 5 Ch | ame ugene Omoruyi ric Williams Jr. | F | Min 33:57 36:21 | FG M-A 10-19 5-11 | 3P M-A 2-6 1-2 | M-A 9-11 2-4 0-0 | 0R 7 1 | DR 4 8 4 | тот 11 9 5 | PF 3 3 | FD 7 2 | 31 13 | AS 1 | то 3 1 | ST 0 0 | Blo BS 1 | cks BA 1 | +/- -2 -7 | 1 st 2 nd | FG% 3PT% FT% FG% 3PT% FT% | 12-29 5-11 2-3 14-34 2-10 14-18 | 41.49 45.59 66.79 41.29 20.09 77.89 |
| NO. Na 2 Eu 50 Eri 1 Nf 5 Ch 11 An | ame ugene Omoruyi ric Williams Jr. Faly Dante hris Duarte | F | Min 33:57 36:21 21:50 38:07 | FG M-A 10-19 5-11 1-5 7-12 | 3P M-A 2-6 1-2 0-0 4-7 | M-A 9-11 2-4 0-0 4-4 | 0R 7 1 1 0 | DR 4 8 4 4 | 11 9 5 4 | PF 3 3 1 | FD 7 2 0 7 | 31 13 2 22 | AS 1 1 3 | TO 3 1 0 1 | 0 0 3 2 | Blo BS 1 0 3 0 | cks BA 1 1 0 0 | +/- -2 -7 2 -3 | 2 nd I GM | FG% 3PT% FT% FG% 3PT% FT% FG% | 12-29 5-11 2-3 14-34 2-10 14-18 26-63 | 41.49 45.59 66.79 41.29 20.09 77.89 41.39 |
| NO. Na 2 Eu 50 Eri 1 Nf 5 Ch 11 An 13 Ch | ame ugene Omoruyi ric Williams Jr. 'Faly Dante hris Duarte mauri Hardy handler Lawson | F | Min 33:57 36:21 21:50 38:07 28:33 | FG M-A 10-19 5-11 1-5 7-12 1-4 | 3P M-A 2-6 1-2 0-0 4-7 0-2 | M-A 9-11 2-4 0-0 4-4 1-2 | 0R 7 1 1 0 0 | DR 4 8 4 4 2 | TOT 11 9 5 4 2 | PF 3 3 1 1 4 | FD 7 2 0 7 2 | 31 13 2 22 | AS 1 1 3 5 | TO 3 1 0 1 4 | 0 0 3 2 0 | Blo BS 1 0 3 0 0 | cks BA 1 1 0 0 0 | +/- -2 -7 2 -3 -3 | 1 st 2 nd GM | FG% 3PT% FG% 3PT% FT% FG% 3PT% | 12-29 5-11 2-3 14-34 2-10 14-18 26-63 7-21 | 41.49 45.59 66.79 20.09 77.89 41.39 33.39 |
| NO. Na 2 Eu 50 Eri 1 Nf 5 Ch 11 An 13 Ch 3 Ja | ame ugene Omoruyi ric Williams Jr. 'Faly Dante hris Duarte mauri Hardy | F | Min 33:57 36:21 21:50 38:07 28:33 19:30 | FG M-A 10-19 5-11 1-5 7-12 1-4 2-5 | 3P M-A 2-6 1-2 0-0 4-7 0-2 0-0 | M-A 9-11 2-4 0-0 4-4 1-2 0-0 | 0R 7 1 1 0 0 | DR 4 4 4 2 3 | TOT 11 9 5 4 2 4 | PF 3 3 1 1 4 1 | FD 7 2 0 7 2 1 | 31 13 2 22 3 4 | AS 1 0 3 5 0 | TO 3 1 0 1 4 1 | ST 0 3 2 0 0 | Blo BS 1 0 3 0 0 0 0 | cks BA 1 1 0 0 0 | +* -2 -7 2 -3 -3 -4 | 1 st 2 nd GM | FG% 3PT% FG% 3PT% FT% FG% 3PT% FT% | 12-29 5-11 2-3 14-34 2-10 14-18 26-63 7-21 16-21 | 41.49 45.59 66.79 20.09 77.89 41.39 33.39 76.29 |
| NO. Na 2 Eu 50 Eri 1 N ⁴ 5 Ch 11 An 13 Ch 3 Jai 10 Ga | ame ugene Omoruyi ric Williams Jr. 'Faly Dante hris Duarte mauri Hardy handler Lawson alen Terry | F | Min 33:57 36:21 21:50 38:07 28:33 19:30 16:32 | FG MA 10-19 5-11 1-5 7-12 1-4 2-5 0-4 | 3P M-A 2-6 1-2 0-0 4-7 0-2 0-0 0-2 | M-A 9-11 2-4 0-0 4-4 1-2 0-0 0-0 | OR 7 1 1 0 0 1 0 | DR 4 8 4 2 3 1 | TOT 11 9 5 4 2 4 2 4 1 | PF 3 3 1 1 4 1 3 | FD 7 2 0 7 2 1 0 | 31 13 2 22 3 4 0 | AS 1 1 3 5 0 | TO 3 1 0 1 4 1 0 | ST 0 3 2 0 0 0 | Blo BS 1 0 3 0 0 0 0 0 | cks BA 1 1 0 0 0 1 0 | +/- -2 -7 2 -3 -3 -3 -3 -11 | 1 st 2 nd GM | FG% 3PT% FG% 3PT% FT% FG% 3PT% FT% | 12-29 5-11 2-3 14-34 2-10 14-18 26-63 7-21 | 41.49 45.59 66.79 20.09 77.89 41.39 33.39 76.29 |
| NO. Na 2 Eu 50 Eri 1 N ⁴ 5 Ch 11 An 13 Ch 3 Jai 10 Ga | ame ugene Omoruyi ric Williams Jr. 'Faly Dante hris Duarte mauri Hardy handler Lawson alen Terry abe Reichle | F | Min 33:57 36:21 21:50 38:07 28:33 19:30 16:32 00:27 | FG M-A 10-19 5-11 1-5 7-12 1-4 2-5 0-4 0-0 | 3P M-A 2-6 1-2 0-0 4-7 0-2 0-0 0-2 0-0 | M-A 9-11 2-4 0-0 4-4 1-2 0-0 0-0 0-0 0-0 | OR 7 1 1 0 0 1 0 0 | DR 4 4 4 2 3 1 0 | TOT 11 9 5 4 2 4 1 0 | PF 3 3 1 1 4 1 3 1 | FD 7 2 0 7 2 1 0 0 0 0 | 31 13 2 22 3 4 0 0 | AS 1 1 0 3 5 0 1 0 | TO 3 1 0 1 4 1 0 0 | ST 0 3 2 0 0 0 0 | Blo BS 1 0 3 0 0 0 0 0 0 0 | cks BA 1 0 0 0 1 0 0 | +/- -2 -7 2 -3 -3 -3 -3 -3 -11 0 | 1 st 2 nd GM | FG% 3PT% FG% 3PT% FT% FG% 3PT% FT% | 12-29 5-11 2-3 14-34 2-10 14-18 26-63 7-21 16-21 | 41.49 45.59 66.79 20.09 77.89 41.39 33.39 76.29 |
| NO. Na 2 Eu 50 Er 1 Nf 5 Ch 11 An 13 Ch 3 Jai 10 Ga 15 Lo Team | ame ugene Omoruyi ric Williams Jr. 'Faly Dante hris Duarte mauri Hardy handler Lawson alen Terry abe Reichle | F | Min 33:57 36:21 21:50 38:07 28:33 19:30 16:32 00:27 | FG M-A 10-19 5-11 1-5 7-12 1-4 2-5 0-4 0-0 0-3 | 3P M-A 2-6 1-2 0-0 4-7 0-2 0-0 0-2 0-0 0-2 | M-A 9-11 2-4 0-0 4-4 1-2 0-0 0-0 0-0 0-0 0-0 | OR 7 1 1 0 0 1 0 0 1 | DR 4 8 4 2 3 1 0 0 0 | TOT 11 9 5 4 2 4 1 0 1 | PF 3 3 1 1 4 1 3 1 0 | FD 7 2 0 7 2 1 0 0 0 0 | 31 13 2 22 3 4 0 0 0 0 | AS 1 1 0 3 5 0 1 0 | TO 3 1 0 1 4 1 0 0 0 | ST 0 3 2 0 0 0 0 | Blo BS 1 0 3 0 0 0 0 0 0 0 | cks BA 1 0 0 0 1 0 0 | +/- -2 -7 2 -3 -3 -3 -3 -3 -11 0 | 1 st 2 nd GM | FG% 3PT% FG% 3PT% FT% FG% 3PT% FT% | 12-29 5-11 2-3 14-34 2-10 14-18 26-63 7-21 16-21 | 41.49 45.59 66.79 20.09 77.89 41.39 33.39 76.29 |
| 50 Eri 1 N/5 5 Ch 11 An 13 Ch 3 Jai 10 Ga 15 Lo | ame ugene Omoruyi ric Williams Jr. 'Faly Dante hris Duarte mauri Hardy handler Lawson alen Terry abe Reichle | F | Min 33:57 36:21 21:50 38:07 28:33 19:30 16:32 00:27 | FG M-A 10-19 5-11 1-5 7-12 1-4 2-5 0-4 0-0 0-3 | 3P M-A 2-6 1-2 0-0 4-7 0-2 0-0 0-2 0-0 0-2 | M-A 9-11 2-4 0-0 4-4 1-2 0-0 0-0 0-0 0-0 0-0 | OR 7 1 1 0 0 1 0 1 0 1 1 | DR 4 8 4 2 3 1 0 0 0 | TOT 11 9 5 4 2 4 1 0 1 2 | PF 3 3 1 1 4 1 3 1 0 | FD 7 2 0 7 2 1 0 0 0 0 0 | 31 13 2 22 3 4 0 0 0 0 | AS 1 1 0 3 5 0 1 0 1 1 12 | TO 3 1 0 1 4 1 0 0 0 0 1 1 1 1 1 1 1 1 1 1 1 1 1 | ST 0 3 2 0 0 0 0 0 0 0 | Blo BS 1 0 3 0 0 0 0 0 0 0 0 0 4 | cks BA 1 1 0 0 0 1 0 0 0 0 0 3 | +/- -2 -7 2 -3 -3 -4 -11 0 -12 | 1 st 2 nd GM | FG% 3PT% FG% 3PT% FT% FG% 3PT% FT% | 12-29 5-11 2-3 14-34 2-10 14-18 26-63 7-21 16-21 | 41.49 45.59 66.79 20.09 77.89 41.39 33.39 76.29 |
| NO. Na 2 Eu 50 Er 1 Nf 5 Ch 11 An 13 Ch 3 Jai 10 Ga 15 Lo Team | ame ugene Omoruyi ric Williams Jr. Faly Dante hrils Duarte mauri Hardy handler Lawson aben Terry abe Reichle ak Wur | F | Min 33:57 36:21 21:50 38:07 28:33 19:30 16:32 00:27 | FG MA 10-19 5-11 1-5 7-12 1-4 2-5 0-4 0-0 0-3 26-63 | 3P M-A 2-6 1-2 0-0 4-7 0-2 0-0 0-2 0-0 0-2 7-21 | M-A 9-11 2-4 0-0 4-4 1-2 0-0 0-0 0-0 0-0 0-0 16-21 | 08 7 1 1 0 0 1 0 1 1 1 1 2 | DR 4 8 4 4 2 3 1 0 0 0 1 27 | TOT 11 9 5 4 2 4 1 0 1 2 39 | PF 3 3 1 1 4 1 3 1 0 17 | PD 7 2 0 7 2 1 0 0 0 0 19 | 31 13 2 22 3 4 0 0 0 0 75 | AS 1 1 1 0 3 5 0 1 0 1 1 12 | TO 3 1 0 1 4 1 0 0 0 0 0 10 10 | ST 0 3 2 0 0 0 0 0 0 0 5 | Bio BS 1 0 3 0 0 0 0 0 0 0 0 0 0 0 0 0 0 0 0 0 | cks BA 1 1 0 0 0 0 0 0 0 0 0 0 0 0 0 0 0 0 0 | +/- -2 -7 2 -3 -3 -3 -3 -3 -3 -3 -11 0 -12 -8 ONE | 2 nd | FG% 3PT% FG% 3PT% FT% FG% 3PT% FT% | 12-29 5-11 2-3 14-34 2-10 14-18 26-63 7-21 16-21 | 41.49 45.59 66.79 20.09 77.89 41.39 33.39 76.29 |
| NO. Na 2 Eu 50 Er 1 Nf 5 Ch 11 An 13 Ch 3 Jai 10 Ga 15 Lo Team | ame ugene Omoruyi ric Williams Jr. Faly Dante hris Duarte mauri Hardy handfer Lawson alen Terry abe Reichle ak Wur | F C G | Min 33:57 36:21 21:50 38:07 28:33 19:30 16:32 00:27 04:43 00:27 04:43 | FG M-A 10-19 5-11 1-5 7-12 1-4 2-5 0-4 0-0 0-3 26-63 26-63 | 3P M-A 2-6 1-2 0-0 4-7 0-2 0-0 0-2 0-0 0-2 7-21 Poi | M-A 9-11 2-4 0-0 4-4 1-2 0-0 0-0 0-0 0-0 0-0 0-0 16-21 | 0R 7 1 1 0 0 1 0 1 1 1 1 12 m | DR 4 8 4 4 2 3 1 0 0 0 1 27 | TOT 11 9 5 4 2 4 1 0 1 2 39 | PF 3 3 1 1 4 1 3 1 0 17 | PD 7 2 0 7 2 1 0 0 0 0 19 | 31 13 2 22 3 4 0 0 0 0 75 | AS 1 1 1 0 3 5 0 1 0 1 1 12 | TO 3 1 0 1 4 1 0 0 0 0 0 10 10 | ST 0 3 2 0 0 0 0 0 0 5 | Blo BS 1 0 3 0 0 0 0 0 0 0 0 0 0 0 0 0 0 0 0 0 | cks BA 1 1 0 0 0 1 0 0 0 3 d Sc | +/- -2 -7 2 -3 -3 -3 -3 -3 -3 -3 -3 -3 -3 -3 -3 -3 | 2 nd | FG% 3PT% FG% 3PT% FT% FG% 3PT% FT% | 12-29 5-11 2-3 14-34 2-10 14-18 26-63 7-21 16-21 | 41.49 45.59 66.79 20.09 77.89 41.39 33.39 76.29 |
| NO. Na 2 Eu 50 Eri 1 Nf 5 Ch 11 An 13 Ch 3 Jai 10 Ga 15 Lo Team Totals | ame ugene Omoruyi hc Williams Jr. Faly Dante hris Duarte mauri Hardy handler Lawson abe Reichte ak Wur Murited 17 (17 (17 (17 (17 (17 (17 (17 (17 (17 | izzou | Min 33:57 36:21 21:50 38:07 28:33 19:30 16:32 00:27 04:43 00:27 04:43 | FG MA 10-19 5-11 1-5 7-12 1-4 2-5 0-4 0-0 0-3 26-63 26-63 | 3P M-A 2-6 1-2 0-0 4-7 0-2 0-0 0-2 0-0 0-2 0-0 0-2 7-21 Poi | M-A 9-11 2-4 0-0 4-4 1-2 0-0 0-0 0-0 0-0 0-0 0-0 16-21 | 0R 7 1 1 0 0 1 0 1 1 1 1 12 m | DR 4 8 4 4 2 3 1 0 0 0 1 27 | TOT 11 9 5 4 2 4 1 0 1 2 39 Iizzo 14 | PF 3 3 1 1 4 1 3 1 0 17 | PD 7 2 0 7 2 1 0 0 0 0 19 19 | 31 13 2 22 3 4 0 0 0 0 75 | AS 1 1 0 3 5 0 1 0 1 12 Per | TO 3 1 0 1 4 1 0 0 0 0 0 10 ector | ST 0 3 2 0 0 0 0 0 0 0 0 0 0 0 0 0 0 0 0 0 | Bio BS 1 0 3 0 0 0 0 0 0 0 0 0 0 0 0 0 | cks BA 1 1 0 0 0 1 0 0 0 0 0 0 0 0 0 0 0 0 0 | +/- -2 -7 2 -3 -3 -3 -3 -3 -3 -3 -11 0 -12 -8 ONE | 2 nd | FG% 3PT% FG% 3PT% FT% FG% 3PT% FT% | 12-29 5-11 2-3 14-34 2-10 14-18 26-63 7-21 16-21 | 41.49 45.59 66.79 20.09 77.89 41.39 33.39 76.29 |
| NO. Na 2 Eu 50 Eri 1 Nf 5 Ch 11 An 13 Ch 3 Jai 10 Ge 15 Lo Toam Totals | ame ugene Omoruyi ric Williams Jr. Faly Dante hinis Duarte mauri Hardy handler Lawson abe Reichle ak Wur <u>Mat Band</u> 17 (coring Run 13 (| izzou | Min 33:57 36:21 21:50 38:07 28:33 19:30 16:32 00:27 04:43 00:27 04:43 00:27 04:43 00:27 04:43 00:27 04:43 | FG MA 10-19 5-11 1-5 7-12 1-4 2-5 0-4 0-0 0-3 26-63 26-63 | 3P MA 2-6 1-2 0-0 0-2 0-0 0-2 0-0 0-2 7-21 7-21 Poi | M-A 9-11 2-4 0-0 4-4 1-2 0-0 0-0 0-0 0-0 0-0 16-21 | OR 7 1 1 0 0 1 1 0 0 1 1 1 1 2 0 | DR 4 8 4 4 2 3 1 0 0 0 1 27 | TOT 11 9 5 4 2 4 1 0 1 2 39 | PF 3 3 1 1 4 1 3 1 0 17 | PD 7 2 0 7 2 1 0 0 0 0 19 | 31 13 2 22 3 4 0 0 0 0 75 | AS 1 1 0 3 5 0 1 0 1 12 Per | TO 3 1 0 1 4 1 0 0 0 0 0 10 10 | ST 0 3 2 0 0 0 0 0 0 0 0 0 0 0 0 0 0 0 0 0 | Bio BS 1 0 3 0 0 0 0 0 0 0 0 0 0 0 0 0 | cks BA 1 1 0 0 0 1 0 0 0 3 d Sc | +/- -2 -7 2 -3 -3 -3 -3 -3 -3 -3 -3 -3 -3 -3 -3 -3 | 2 nd | FG% 3PT% FG% 3PT% FT% FG% 3PT% FT% | 12-29 5-11 2-3 14-34 2-10 14-18 26-63 7-21 16-21 | 41.49 45.59 66.79 20.09 77.89 41.39 33.39 76.29 |
| NO. Na 2 Eu 50 Er 1 NF 5 Ch 11 An 13 Ch 3 Jai 10 Ge 15 Lo Team Totals | ame ugene Omoruyi ric Williams Jr. Faly Dante hris Duarte hris Duarte handfer Lawson alen Terry abe Reichle sk Wur N t land 17 (coring Pun 13 (hungee | izzou | Min 33:57 36:21 21:50 38:07 28:33 19:30 16:32 00:27 04:43 04:43 04:43 07reg | FG MA 10-19 5-11 1-5 7-12 1-4 2-5 0-4 0-0 0-3 26-63 26-63 | 3P MA 2-6 1-2 0-0 0-2 0-0 0-2 0-0 0-2 7-21 7-21 Poin Terr Pain Sec | M-A 9-11 2-4 0-0 4-4 1-2 0-0 0-0 0-0 0-0 0-0 0-0 16-21 | 0R 7 1 1 0 0 1 0 1 1 1 1 1 2 12 | DR 4 8 4 4 2 3 1 0 0 0 1 27 | TOT 11 9 5 4 2 4 1 0 1 2 39 lizzo 14 34 | PF 3 3 1 1 4 1 3 1 0 17 | PD 7 2 0 7 2 1 0 0 0 0 19 19 19 32 | 31 13 2 22 3 4 0 0 0 0 75 | AS 1 1 0 3 5 0 1 0 1 12 Per | TO 3 1 0 1 4 1 0 0 0 0 0 10 ector | ST 0 3 2 0 0 0 0 0 0 0 0 0 0 0 0 0 0 0 0 0 | Bio Bio Bio Bio Bio Bio Bio Comparison Bio Bio Bio Bio Bio Bio Bio Bio | cks BA 1 1 0 0 0 1 0 0 0 0 0 0 0 0 0 0 0 0 0 | +/- -2 -7 2 -3 -3 -3 -3 -11 0 -12 -12 -8 ONE oring | 2 nd | FG% 3PT% FG% 3PT% FT% FG% 3PT% FT% | 12-29 5-11 2-3 14-34 2-10 14-18 26-63 7-21 16-21 | 41.49 45.59 66.79 20.09 77.89 41.39 33.39 76.29 |

GAME 2 vs. OREGON

Mizzou upended No. 21 Oregon, 83-75, in Omaha, improving to 2-0 on the season. The Tigers earned their first win away from home over a ranked opponent since a Braggin' Rights win over Illinois on Dec. 22, 2012.

Junior Xavier Pinson scored 19 of his team-high 22 points in the second half to lead five Tigers in double figures. Mizzou shot 46.2 percent from the field and committed just seven turnovers on an efficient night offensively.

Senior Mark Smith scored 15 points on four 3-pointers while Javon Pickett chipped in 13 points on 6-of-10 shooting and Dru Smith added 11 points, four assists and three steals.

| | | GA | ME | 4 | / s . | LIB | EI | RT | Y | | | | | | | | | | | |
|--|--|--|--|--|--|--|--|--|--|--|---|--|--|--|--|---|---|--|---------------------------------------|---|
| | ¥-00 | | De | eord: 4 | • | | | | | | | | | | | | | | | |
| | | | | FG | 3P | FT | Re | bour | nds | Fou | в п | AS | то | ет | Blo | cks | +/- | Shooti | ng By Po | boing |
| NO. | Name | | Min | M-A | M-A | M-A | OR | DR | TOT | PF F | o " | ~~~ | 10 | 91 | BS | BA | +/* | 1 st FG% | 11-27 | 40.7 |
| 22 | Kyle Rode | F | 28:35 | 3-5 | 2-2 | 2-2 | 0 | 2 | 2 | 2 | 2 10 |) 1 | 0 | 0 | 1 | 0 | -2 | 3PT% | 5-12 | 41.7 |
| 24 | Micalah Abli | F | 06:40 | 1-4 | 0-2 | 0-0 | 0 | 0 | 0 | 2 | 0 2 | | 0 | 1 | 0 | 0 | 6 | FT% | 5-6 | 83.3 |
| 1 | Chris Parker | G | 37:17 | 2-8 | 1-4 | 0-0 | 0 | 1 | 1 | 3 | 1 5 | 5 | 3 | 2 | 0 | 0 | -14 | 2 nd FG% | 7-23 | 30.4 |
| 2 | Darius McGhee | G | 31:47 | 1-9 | 1-8 | 6-6 | 2 | 3 | 5 | 3 | 3 9 | 1 | 0 | 0 | 0 | 1 | -7 | 3PT% | 2-13 | 15.4 |
| 10 | Elijah Cuffee | G | 24:08 | 3-7 | 2-4 | 2-3 | 0 | 2 | 2 | 3 | 3 10 | 0 0 | 1 | 0 | 0 | 0 | -13 | FT% | 12-16 | 75 |
| 20 | Keegan McDowell | 1 | 28:00 | 1-3 | 1-3 | 0-0 | 0 | 2 | 2 | 1 | 1 3 | 1 | 0 | 1 | 0 | 1 | 5 | GM FG% | 18-50 | 36.0 |
| 32 | Blake Preston | | 14:17 | 4-7 | 0-0 | 4-8 | 3 | 2 | 5 | 4 | 5 1: | 2 0 | 2 | 0 | 0 | 0 | -18 | 3PT% | 7-25 | 28.0 |
| 33 | Shiloh Robinson | | 20:15 | 2-4 | 0-2 | 1-1 | 0 | 4 | 4 | 4 | 3 5 | 1 | 1 | 1 | 0 | 0 | -3 | FT% | 17-22 | 77.3 |
| 0 | Drake Dobbs | | 08:02 | 1-3 | 0-0 | 2-2 | 0 | 1 | 1 | 0 | 1 4 | 0 | 0 | 0 | 0 | 0 | -1 | Deed | Dail Flate | wide 2 |
| 3 | Isiah Warfield | | 00:59 | 0-0 | 0-0 | 0-0 | 0 | 0 | 0 | 0 | 0 0 | 0 | 0 | 0 | 0 | 0 | 2 | | | |
| Tear | n | | | | | | 1 | 0 | 1 | - | 0 | | 0 | Ľ | | - | | | | |
| Tota | als. | | | 18-50 | 7-25 | 17-22 | 6 | 17 | 23 | 22 1 | 9 6 | 0 10 | 7 | 5 | 1 | 2 | -9 | | | |
| | - - - | | | eord: 4 | | | | | | | | 1 | | | Fou | | | | | |
| | | | | FG | 3P | FT | Re | ebour | nds | Fou | IS T | | то | | . Blo | ocks | +/- | Shooti | ng By Po | boine |
| NO. | Name | | Min | M-A | M-A | M-A | OR | DR | TOT | PF I | •D * | ~ | | | 88 | BA | 41- | 1 st FG% | 9-21 | 42.9 |
| 23 | Jeremiah Tilmon | F | | 3-3 | 0-0 | 2-6 | 4 | 5 | 9 | | 8 8 | | 1 | 0 | 0 | 0 | 3 | 3PT% | 1-9 | 11.1 |
| 24 | Kobe Brown | F | | 1-3 | 0-2 | 0-0 | 0 | 2 | 2 | 3 | 1 2 | 1 | 1 | 0 | 0 | 0 | 1 | FT% | 9-11 | 81.8 |
| | | | | | | | | | | | | | | | | | | | | 57.1 |
| 1 | Xavier Pinson | G | | 5-11 | 0-3 | 2-2 | 1 | 6 | 7 | 3 | 2 1 | | 6 | 2 | 0 | 1 | 5 | 2 nd FG% | 16-28 | 57.1 |
| 1 12 | Xavier Pinson Dru Smith | G | | 4-11 | 0-3 1-3 | | | | 7 2 | 3 4 | 5 1 | 4 1 | 1 | 2 0 | 2 | 1 | 5 11 | 2 nd FG% 3PT% | 16-28 4-7 | |
| | | | 33:46 36:15 | 4-11 5-12 | 1-3 4-8 | 2-2 5-5 3-4 | 1 1 0 | 6 1 4 | 2 | 3 4 0 | 5 1 4 1 | 4 1 7 0 | 1 | 0 1 | 2 | 0 | 11 12 | | | 57.1 |
| 12 | Dru Smith | G | 33:46 | 4-11 | 1-3 | 2-2 5-5 | 1 | 6 | 2 4 2 | 3 4 0 | 5 1 | 4 1 7 0 | 1 | 0 | 2 | 0 | 11 | 3PT% | 4-7 | 57.1 50 |
| 12 13 | Dru Smith Mark Smith | G | 33:46 36:15 23:45 23:50 | 4-11 5-12 | 1-3 4-8 | 2-2 5-5 3-4 | 1 1 0 | 6 1 4 | 2 | 3 4 0 3 | 5 1 4 1 1 0 1 6 | 4 1 7 0 5 5 | 1 | 0 1 | 2 | 0 | 11 12 8 13 | 3PT% FT% | 4-7 5-10 | 57.1 50 51.0 |
| 12 13 2 | Dru Smith Mark Smith Drew Buggs | G | 33:46 36:15 23:45 | 4-11 5-12 0-0 | 1-3 4-8 0-0 | 2-2 5-5 3-4 0-2 | 1 1 0 0 | 6 1 4 2 | 2 4 2 | 3 4 0 3 4 | 5 1 4 1 1 (| 4 1 7 0 5 5 | 1 3 1 | 0 1 0 | 2 0 0 | 0 | 11 12 8 | 3PT% FT% GM FG% | 4-7 5-10 25-49 | 57.14 50 51.0 31.3 |
| 12 13 2 5 | Dru Smith Mark Smith Drew Buggs Mitchell Smith | G | 33:46 36:15 23:45 23:50 | 4-11 5-12 0-0 2-3 | 1-3 4-8 0-0 0-0 | 2-2 5-5 3-4 0-2 2-2 | 1 1 0 1 | 6 1 4 2 6 | 2 4 2 7 | 3 4 0 3 4 0 | 5 1 4 1 1 0 1 6 | 4 1 7 0 5 0 6 0 | 1 3 1 | 0 1 0 0 | 2 0 0 | 0 0 0 | 11 12 8 13 -2 1 | 3PT% FT% GM FG% 3PT% FT% | 4-7 5-10 25-49 5-16 | 57.1 ⁴ 50 ⁴ 51.0 ⁴ 31.3 ⁴ 66.7 ⁴ |
| 12 13 2 5 4 | Dru Smith Mark Smith Drew Buggs Mitchell Smith Javon Pickett | G | 33:46 36:15 23:45 23:50 14:24 | 4-11 5-12 0-0 2-3 4-5 | 1-3 4-8 0-0 0-0 0-0 | 2-2 5-5 3-4 0-2 2-2 0-0 | 1 0 0 1 1 0 0 | 6 1 4 2 6 2 | 2 4 2 7 3 0 0 | 3 4 0 3 4 0 0 | 5 1 4 1 1 0 1 6 0 8 | 4 1 7 0 5 0 8 0 8 0 | 1 3 1 1 0 | 0 1 0 0 | 2 0 0 0 0 | 0 0 0 0 0 0 | 11 12 8 13 -2 | 3PT% FT% GM FG% 3PT% FT% | 4-7 5-10 25-49 5-16 14-21 | 57.1 ⁴ 50 ⁴ 51.0 ⁴ 31.3 ⁴ 66.7 ⁴ |
| 12 13 2 5 4 42 0 | Dru Smith Mark Smith Drew Buggs Mitchell Smith Javon Pickett Parker Braun Torrence Watson | G | 33:46 36:15 23:45 23:50 14:24 04:46 | 4-11 5-12 0-0 2-3 4-5 1-1 0-0 | 1-3 4-8 0-0 0-0 0-0 0-0 0-0 0-0 | 2-2 5-5 3-4 0-2 2-2 0-0 0-0 0-0 0-0 | 1 1 0 1 1 0 0 2 | 6 1 4 2 6 2 0 0 | 2 4 2 7 3 0 | 3 4 0 3 4 0 0 | 5 1 4 1 1 0 1 6 0 8 0 2 | 4 1 7 0 5 0 8 0 2 0 0 0 | 1 3 1 1 0 0 | 0 1 0 0 0 | 2 0 0 0 0 0 | 000000000000000000000000000000000000000 | 11 12 8 13 -2 1 | 3PT% FT% GM FG% 3PT% FT% | 4-7 5-10 25-49 5-16 14-21 | 57.1 ⁴ 50 ⁴ 51.0 ⁴ 31.3 ⁴ 66.7 ⁴ |
| 12 13 2 5 4 42 0 Tear | Dru Smith Mark Smith Drew Buggs Mitchell Smith Javon Pickett Parker Braun Torrence Watson m | G | 33:46 36:15 23:45 23:50 14:24 04:46 | 4-11 5-12 0-0 2-3 4-5 1-1 0-0 | 1-3 4-8 0-0 0-0 0-0 0-0 0-0 0-0 | 2-2 5-5 3-4 0-2 2-2 0-0 0-0 | 1 1 0 1 1 0 0 2 | 6 1 4 2 6 2 0 0 | 2 4 2 7 3 0 0 | 3 4 0 3 4 0 0 | 5 1 4 1 1 0 1 6 0 8 0 2 0 0 | 4 1 7 0 5 0 8 0 8 0 9 0 0 0 | 1 3 1 1 0 0 0 0 | 0 1 0 0 0 | 2 0 0 0 0 0 | 000000000000000000000000000000000000000 | 11 12 8 13 -2 1 | 3PT% FT% GM FG% 3PT% FT% | 4-7 5-10 25-49 5-16 14-21 | 57.1 50 51.0 31.3 66.7 |
| 12 13 2 5 4 42 0 | Dru Smith Mark Smith Drew Buggs Mitchell Smith Javon Pickett Parker Braun Torrence Watson m | G | 33:46 36:15 23:45 23:50 14:24 04:46 01:47 | 4-11 5-12 0-0 2-3 4-5 1-1 0-0 25-49 | 1-3 4-8 0-0 0-0 0-0 0-0 0-0 0-0 | 2-2 5-5 3-4 0-2 2-2 0-0 0-0 0-0 0-0 | 1 1 0 1 1 0 0 2 | 6 1 4 2 6 2 0 0 | 2 4 2 7 3 0 0 3 | 3 4 0 3 4 0 0 0 | 5 1 4 1 1 0 1 6 0 8 0 2 0 0 | 4 1 7 0 5 0 5 0 8 0 9 0 9 12 | 1 3 1 0 0 0 0 14 | 0 1 0 0 0 0 0 3 | 2 0 0 0 0 0 0 0 0 | 000000000000000000000000000000000000000 | 11 12 8 13 -2 1 -7 | 3PT% FT% GM FG% 3PT% FT% Deed | 4-7 5-10 25-49 5-16 14-21 | 57.1 ⁴ 50 ⁴ 51.0 ⁴ 31.3 ⁴ 66.7 ⁴ |
| 12 13 2 5 4 42 0 Tear Tota | Dru Smith Mark Smith Drew Buggs Mitchell Smith Javon Pickett Parker Braun Torrence Watson m | G | 33:46 36:15 23:45 23:50 14:24 04:46 01:47 MIZ | 4-11 5-12 0-0 2-3 4-5 1-1 0-0 25-49 | 1-3 4-8 0-0 0-0 0-0 0-0 0-0 5-16 | 2-2 5-5 3-4 0-2 2-2 0-0 0-0 0-0 0-0 | 1 1 0 1 1 0 0 2 10 | 6 1 4 2 6 2 0 0 | 2 4 2 7 3 0 0 3 39 | 3 4 0 3 4 0 0 0 19 | 5 1 4 1 1 0 1 6 0 2 0 0 2 2 6 | 4 1 7 0 5 5 6 0 8 0 9 12 | 1 3 1 0 0 0 0 14 | 0 1 0 0 0 0 3 | 2 0 0 0 0 0 0 0 2 7 | 0 0 0 0 0 0 1 1 | 11 12 8 13 -2 1 -7 9 | 3PT% FT% GM FG% 3PT% FT% Deed | 4-7 5-10 25-49 5-16 14-21 | 57.1 ⁴ 50 ⁴ 51.0 ⁴ 31.3 ⁴ 66.7 ⁴ |
| 12 13 2 5 4 42 0 Tear | Dru Smith Mark Smith Drew Buggs Mitchell Smith Javon Pickett Parker Braun Torrence Watson m | G | 33:46 36:15 23:45 23:50 14:24 04:46 01:47 MIZ | 4-11 5-12 0-0 2-3 4-5 1-1 0-0 25-49 | 1-3 4-8 0-0 0-0 0-0 0-0 0-0 5-16 | 2-2 5-5 3-4 0-2 2-2 0-0 0-0 0-0 14-21 | 1 1 0 1 1 0 0 2 10 | 6 1 4 2 6 2 0 0 1 29 | 2 4 2 7 3 0 0 3 39 | 3 4 0 3 4 0 0 0 19 | 5 1 4 1 1 0 1 6 0 2 0 0 2 2 6 | 4 1 7 0 5 0 5 0 9 0 9 12 7 | 1 3 1 0 0 0 0 14 Peri | 0 1 0 0 0 0 0 3 | 2 0 0 0 0 0 0 0 0 0 0 0 0 0 0 0 0 0 0 0 | 0 0 0 0 0 0 1 1 | 11 12 8 13 -2 1 -7 9 | 3PT% FT% GM FG% 3PT% FT% Deed | 4-7 5-10 25-49 5-16 14-21 | 57.1 ⁴ 50 ⁴ 51.0 ⁴ 31.3 ⁴ 66.7 ⁴ |
| 12 13 2 5 4 42 0 Tear Tota | Dru Smith Mark Smith Drew Buggs Mitchell Smith Javon Pickett Parker Braun Torrence Watson m | G G LIB 1 ¹⁴ 6 (13) | 33:46 36:15 23:45 23:50 14:24 04:46 01:47 MIZ | 4-11 5-12 0-0 2-3 4-5 1-1 0-0 25-49 25-49 | 1-3 4-8 0-0 0-0 0-0 0-0 5-16 | 2-2 5-5 3-4 0-2 2-2 0-0 0-0 0-0 14-21 | 1 1 0 1 1 0 0 2 10 | 6 1 4 2 6 2 0 0 1 29 | 2 4 2 7 3 0 0 3 3 39 8 M | 3 4 0 3 4 0 0 0 19 2 | 5 1 4 1 1 0 8 0 2 0 0 22 6 Perio | 4 1 7 0 5 5 6 0 2 0 0 0 9 12 9 12 9 12 | 1 3 1 0 0 0 14 Peri | 0 1 0 0 0 0 0 0 0 0 0 0 0 0 0 0 0 0 0 0 | 2 0 0 0 0 0 0 0 0 0 0 0 0 0 0 0 0 0 0 0 | | 11 12 8 13 -2 1 -7 9 | 3PT% FT% GM FG% 3PT% FT% Deed | 4-7 5-10 25-49 5-16 14-21 | 57.1 50 51.0 31.3 66.7 |
| 12 13 2 5 4 42 0 Tear Tota | Dru Smith Mark Smith Drew Buggs Mitchell Smith Javon Pickett Parker Braun Torrence Walson n is Seet lead 111 (Beorthy Ruh 20 anges | G G LIB 1 ¹⁴ 6 (13) | 33:46 36:15 23:45 23:50 14:24 04:46 01:47 MIZ 3 (2 nd) | 4-11 5-12 0-0 2-3 4-5 1-1 0-0 25-49 25-49 | 1-3 4-8 0-0 0-0 0-0 0-0 0-0 0-0 0-0 0-0 0-0 0 | 2-2 5-5 3-4 0-2 2-2 0-0 0-0 0-0 0-0 14-21 strom | 1 1 0 1 1 0 0 2 10 | 6 1 4 2 6 2 0 0 1 2 9 1 2 9 1 3 20 | 2 4 2 7 3 0 0 3 3 9 3 9 | 3 4 0 3 4 0 0 0 0 19 2 | 5 1 4 1 1 0 1 6 0 2 0 0 2 2 6 | 4 1 7 0 5 5 6 0 2 0 0 0 9 12 9 12 9 12 | 1 3 1 0 0 0 14 Peri | 0 1 0 0 0 0 0 3 | 2 0 0 0 0 0 0 0 0 0 0 0 0 0 0 0 0 0 0 0 | | 11 12 8 13 -2 1 -7 9 | 3PT% FT% GM FG% 3PT% FT% Deed | 4-7 5-10 25-49 5-16 14-21 | 57.1 50 51.0 31.3 66.7 |
| 12 13 2 5 4 42 0 Tear Tota | Dru Smith Mark Smith Drew Buggs Mitchell Smith Javon Picket Javon Picket Parker Braun Tomence Walson m seet leed 11 [@oorting Fanh 8(1 ⁴ 5 Changes be Ted | G G I ¹⁴ (\$:13) 1 ⁴¹ (18:30) 1 | 33:46 36:15 23:45 23:50 14:24 04:46 01:47 MIZ 3 g2 nd 3 g2 nd | 4-11 5-12 0-0 2-3 4-5 1-1 0-0 25-49 25-49 3-299 | 1-3 4-8 0-0 0-0 0-0 0-0 0-0 0-0 0-0 0-0 0-0 0 | 2-2 5-5 3-4 0-2 2-2 0-0 0-0 0-0 14-21 s from 5-4-5 5-5 3-4 0-2 0-2 0-0 0-0 0-0 0-0 0-0 0-0 0-0 0-0 | 1 1 0 1 1 0 0 2 10 | 6 1 4 2 6 2 0 0 1 29 1 9 29 | 2 4 2 7 3 0 0 3 3 9 3 9 8 M | 3 4 0 3 4 0 0 0 19 2 5 5 6 | 5 1 4 1 1 0 8 0 2 0 0 22 6 Perio | 4 1 7 0 5 0 5 0 8 0 9 0 9 122 7 0 0 0 7 7 0 0 9 122 7 0 0 0 7 7 0 0 0 7 7 7 0 0 0 7 7 0 0 7 7 0 7 7 0 7 7 0 7 7 0 7 7 0 7 7 7 0 7 7 7 7 0 7 | 1 3 1 1 0 0 0 0 0 0 0 0 0 0 0 0 0 0 0 0 | 0 1 0 0 0 0 0 0 0 0 0 0 0 0 0 0 0 0 0 0 | 2 0 0 0 0 0 0 0 0 0 0 0 0 0 0 0 0 0 0 0 | | 11 12 8 13 -2 1 -7 9 | 3PT% FT% GM FG% 3PT% FT% Deed | 4-7 5-10 25-49 5-16 14-21 | 57.1 50 51.0 31.3 66.7 |

Mizzou used a hot second half to down a stingy Liberty squad, 69-60. Mizzou outpaced the Flames, 41-28, in the second half and used a dominant 19-4 run midway through the frame to pull ahead by 13. Liberty couldn't pull within fewer than nine the rest of the way as Mizzou's defense shut down the Flames in the final minutes.

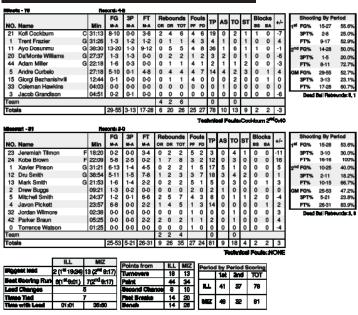
Senior guards Mark Smith and Dru Smith led Mizzou with 31 combined points. Mark led all scorers with 17 points on 5-of-12 shooting.





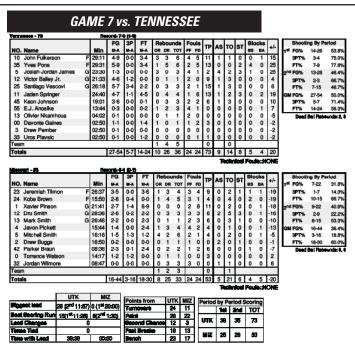


GAME 5 vs. ILLINOIS



Mizzou claimed a third consecutive Braggin' Rights win, downing No. 6 Illinois, 81-78. The Tigers earned their first victory over a Top 10 team since beating No. 5 Florida in 2014.

Redshirt senior Dru Smith scored a team-high 18 points in 39 minutes to lead four Tigers in double figures. He finished with two steals and took a pair of key charges down the stretch to seal the win. Junior Xavier Pinson posted 17 points and a team-high 5 assists, going 6-for-13 from the floor and shooting 80 percent from the charity stripe. Junior guard Javon Pickett added 14 points while sophomore Kobe Brown tallied 12 points and had a game-high of eight rebounds.



Mizzou fell, 73-53, to Tennessee in its SEC-opener. Tennessee was fueled by a hot shooting performance, finishing 53.8 percent from the floor and 71.4 percent from beyond the arc. Mizzou got down early, but clawed back to within 13 at halftime after trailing by 19. Tennessee responded though, starting the second half on a run and never looked back. Mizzou was led by junior guard Xavier Pinson, who scored 11 points on the night, six of which came from the charity stripe. Senior forward Jeremiah Tilmon contributed nine points on 3-of-5 shooting.



| | ley-63 | | . Net | ionii: 44 | | | | | | | | | | | | | | _ | | | |
|---|---|--|--|---|---|---|---|---|---|--|--|---|--|---|--|---|--|---|---|---|--|
| | | | | FG | 3P | Ц | | bou | | For | | TP | 49 | то | ST | | cks | +/- | | ng By Pe | |
| | . Name | | Min | M-A | M-A | M-A | | DR | | PF | | | | | | BS | BA | 41- | 1 st FG% | 8-36 | 22.2 |
| 10 | | F | | 6-14 | 0-2 | 1-1 | 3 | 7 | 10 | 4 | 2 | 13 | 2 | 2 | 0 | 3 | 0 | 1 | 3PT% | 0-12 | 0.0 |
| 22 | | | 31:55 | 3-7 | 0-1 | 2-2 | 1 | 3 | 4 | 2 | 4 | 8 | 0 | 2 | 0 | 0 | 0 | -4 | FT% | 3-5 | 60 |
| 1 | Ari Boya | C | | 2-2 | 0-0 | 1-3 | 0 | 5 | 5 | 4 | 3 | 5 | 0 | 2 | 0 | 1 | 0 | 1 | 2 nd FG% | 15-27 | 55.6 |
| 5 | Sean East II | G | | 2-7 | 0-1 | 0-0 | 0 | 3 | 3 | 3 | 1 | 4 | 2 | 1 | 0 | 0 | 0 | -9 | 3PT% | 2-6 | 33.3 |
| 23 | Ville Tahvanair | nen G | | 2-9 | 1-5 | 0-0 | 1 | 3 | 4 | 3 | 1 | 5 | 2 | 2 | 2 | 1 | 2 | 2 | FT% | 2-5 | 40 |
| 51 | Rienk Mast | | 11:34 | 0-5 | 0-2 | 0-0 | 4 | 1 | 5 | 1 | 0 | 0 | 2 | 1 | 1 | 0 | 1 | -8 | GM FG% | 23-63 | 36.5 |
| 00 | Danya Kingsby | | 15:36 | 1-6 | 0-2 | 0-0 | 1 | з | 4 | 0 | 1 | 2 | 0 | 1 | 0 | 0 | 0 | 2 | 3PT% | 2-18 | 11.1 |
| 21 | Kevin McAdoo | | 15:23 | 1-4 | 0-2 | 1-2 | 0 | 2 | 2 | 1 | 1 | 3 | 1 | 1 | 0 | 0 | 0 | 4 | FT% | 5-10 | 50.0 |
| 35 | Darlus Hannah | 1 | 06:10 | 1-1 | 0-0 | 0-1 | 1 | 2 | 3 | 1 | 1 | 2 | 0 | 0 | 0 | 1 | 0 | 1 | Deed | Dail Rabi | Nundia: |
| 20 | Jayson Kent | | 14:36 | 5-8 | 1-3 | 0-1 | 2 | 3 | 5 | 3 | 3 | 11 | 1 | 1 | 0 | 0 | 0 | 5 | | | |
| Tear | m | | | | | | 1 | 2 | 3 | | | 0 | | 2 | | | | | | | |
| Tota | als | | | 23-63 | 2-18 | 5-10 | 14 | 34 | 48 | 22 | 17 | 53 | 10 | 15 | 3 | 6 | 3 | -1 | | | |
| | | | | | | | | | | | | | R | - | | Fe al | | ONE | | | |
| | - H- | | Ber | ioni: 44 | • | | | | | | | | | | | | | | | | |
| | | | | | | | | | | | | | | | | | | | | | |
| | | | | FG | 3P | FT | R | ebou | nds | Fo | uls | _ | | | | Blo | cks | | Shooti | ng By Pe | boing |
| NO. | . Name | | Min | FG M-A | 3P M-A | FT M-A | | DR | nds TOT | F0 PF | uls FD | TP | AS | то | ST | Blo BS | BA | +/- | Shooti 1 st FG% | ng By Pe 7-34 | eriod 20.6 |
| NO. 23 | . Name Jeremiah Tilmo | on F | | | | | | | | 1 | | TP | AS 0 | TO | ST | | | +/- | | | 20.6 |
| | | on F F | | M-A | M-A | M-A | OR | DR | тот | PF | FD | | | 1 0 | | 88 | BA | +/- 1 -9 | 1 st FG% | 7-34 | 20.6 |
| 23 | Jeremiah Tilmo | | 27:27 | M-A 3-8 | M-A 0-0 | M-A 6-9 | OR 4 | DR 6 | тот 10 | PF 3 | FD 6 | 12 | 0 | 1 | 1 | 88 0 | BA O | | 1 st FG% 3PT% | 7-34 2-12 | 20.6 16.7 55.6 |
| 23 24 | Jeremiah Tilmo Kobe Brown | F | 27:27 15:09 | M-A 3-8 2-7 | M-A 0-0 0-2 | M-A 6-9 0-1 | 0R 4 5 | DR 6 | тот 10 6 | рғ 3 | FD 6 | 12 | 0 | 1 | 1 | 88 0 0 | ва 0 2 | -9 | 1 st FG% 3PT% FT% | 7-34 2-12 5-9 | 20.6 16.7 55.6 31.0 |
| 23 24 1 | Jeremiah Tilmo Kobe Brown Xavier Pinson | F G G | 27:27 15:09 25:11 | M-A 3-8 2-7 4-13 | M-A 0-0 0-2 3-7 | M-A 6-9 0-1 4-4 | 0R 4 5 0 | DR 6 1 4 | 10 6 4 | PF 3 1 4 | FD 6 1 4 | 12 4 15 | 0 0 1 | 1 0 4 | 1 0 0 | 88 0 0 0 | BA 0 2 0 | -9 -3 | 1 st FG% 3PT% FT% 2 nd FG% | 7-34 2-12 5-9 9-29 | 20.6 16.7 55.6 31.0 11.1 |
| 23 24 1 12 | Jeremiah Tilmo Kobe Brown Xavier Pinson Dru Smith | F G G | 27:27 15:09 25:11 23:06 | M-A 3-8 2-7 4-13 2-9 | M-A 0-0 0-2 3-7 0-1 | M-A 6-9 0-1 4-4 2-2 | 08 4 5 0 0 | DR 6 1 4 3 | 10 6 4 3 | PF 3 1 4 4 | FD 6 1 4 3 | 12 4 15 6 | 0 0 1 0 | 1 0 4 0 | 1 0 0 | 88 0 0 0 0 | BA 0 2 0 2 | -9 -3 8 | 1 st FG% 3PT% FT% 2 nd FG% 3PT% | 7-34 2-12 5-9 9-29 1-9 | 20.6 16.7 55.6 31.0 11.1 82.4 |
| 23 24 1 12 13 | Jeremiah Tilmo Kobe Brown Xavier Pinson Dru Smith Mark Smith | F G G | 27:27 15:09 25:11 23:06 31:48 | M-A 3-8 2-7 4-13 2-9 1-6 | M-A 0-0 0-2 3-7 0-1 0-3 | M-A 6-9 0-1 4-4 2-2 7-9 | 0R 4 5 0 0 0 | DR 6 1 4 3 0 | TOT 10 6 4 3 0 | PF 3 1 4 4 1 | FD 6 1 4 3 5 | 12 4 15 6 9 | 0 0 1 0 | 1 0 4 0 1 | 1 0 0 2 | 88 0 0 0 0 0 | BA 0 2 0 2 0 | -9 -3 8 -6 | 1 st FG% 3PT% FT% 2 nd FG% 3PT% FT% | 7-34 2-12 5-9 9-29 1-9 14-17 | 20.6 16.7 55.6 31.0 11.1 82.4 25.4 |
| 23 24 1 12 13 | Jeremlah Tilmo Kobe Brown Xavier Pinson Dru Smith Mark Smith Mitchell Smith | F G G | 27:27 15:09 25:11 23:06 31:48 25:15 | M-A 3-8 2-7 4-13 2-9 1-6 2-6 | HA 0-0 0-2 3-7 0-1 0-3 0-3 | M-A 6-9 0-1 4-4 2-2 7-9 0-1 | 0R 4 5 0 0 0 1 | DR 6 1 4 3 0 8 | TOT 10 6 4 3 0 9 | PF 3 1 4 4 1 2 | FD 6 1 4 3 5 1 | 12 4 15 6 9 4 | 0 0 1 0 1 0 | 1 0 4 0 1 1 | 1 0 0 2 0 | 85 0 0 0 0 0 3 | BA 0 2 0 2 0 1 | -9 -3 8 -6 11 | 1 st FG% 3PT% FT% 2 nd FG% 3PT% FT% GM FG% | 7-34 2-12 5-9 9-29 1-9 14-17 16-63 | 20.6 16.7 55.6 31.0 11.1 82.4 25.4 14.3 |
| 23 24 1 12 13 5 4 | Jeremlah Tilmo Kobe Brown Xavier Pinson Dru Smith Mark Smith Mitchell Smith Javon Pickett | F G G | 27:27 15:09 25:11 23:06 31:48 25:15 23:04 | M-A 3-8 2-7 4-13 2-9 1-6 2-6 0-5 | MA 0-0 0-2 3-7 0-1 0-3 0-3 0-3 | MA 6-9 0-1 4-4 2-2 7-9 0-1 0-0 | 08 4 5 0 0 0 1 1 | DR 6 1 4 3 0 8 0 | TOT 10 6 4 3 0 9 1 | PF 3 1 4 4 1 2 1 | FD 6 1 4 3 5 1 0 | 12 4 15 6 9 4 0 | 0 0 1 0 1 0 3 | 1 0 4 0 1 1 | 1 0 0 2 0 0 | 85 0 0 0 0 0 3 0 | BA 0 2 0 2 0 1 0 | -9 -3 8 -6 11 -2 | 1 st FG% 3PT% FT% 2 nd FG% 3PT% FT% GM FG% 3PT% FT% | 7-34 2-12 5-9 9-29 1-9 14-17 16-63 3-21 | 20.6 16.7 55.6 31.0 11.1 82.4 25.4 14.3 73.1 |
| 23 24 1 12 13 5 4 42 | Jeremiah Tilm Kobe Brown Xavier Pinson Dru Smith Mark Smith Mitchell Smith Javon Pickett Parker Braun | F G G | 27:27 15:09 25:11 23:06 31:48 25:15 23:04 08:23 | M-A 3-8 2-7 4-13 2-9 1-6 2-6 0-5 1-4 | MA 0-0 0-2 3-7 0-1 0-3 0-3 0-3 0-1 0-2 | MA 6-9 0-1 4-4 2-2 7-9 0-1 0-0 0-0 | 08 4 5 0 0 0 1 1 1 1 | DR 6 1 4 3 0 8 0 8 0 4 | TOT 10 6 4 3 0 9 1 5 | PF 3 1 4 4 1 2 1 1 | FD 6 1 4 3 5 1 0 0 | 12 4 15 6 9 4 0 2 | 0 0 1 0 1 0 3 0 | 1 0 4 0 1 1 0 1 | 1 0 0 2 0 0 0 0 | 88 0 0 0 0 0 3 0 0 0 | BA 0 2 0 2 0 1 0 1 0 0 | -9 -3 8 -6 11 -2 5 | 1 st FG% 3PT% FT% 2 nd FG% 3PT% FT% GM FG% 3PT% FT% | 7-34 2-12 5-9 9-29 1-9 14-17 16-63 3-21 19-26 | 20.6 16.7 55.6 31.0 11.1 82.4 25.4 14.3 73.1 |
| 23 24 1 12 13 5 4 42 2 | Jeremiah Tilme Kobe Brown Xavier Pinson Dru Smith Mark Smith Mitchell Smith Javon Pickett Parker Braun Drew Buggs Torrence Wats | F G G | 27:27 15:09 25:11 23:06 31:48 25:15 23:04 08:23 18:47 | M-A 3-8 2-7 4-13 2-9 1-6 2-6 0-5 1-4 1-5 | MA 0-0 0-2 3-7 0-1 0-3 0-3 0-3 0-1 0-2 0-2 | MA 6-9 0-1 4-4 2-2 7-9 0-1 0-0 0-0 0-0 0-0 | 0R 4 5 0 0 0 1 1 1 1 1 | DR 6 1 4 3 0 8 0 4 1 | TOT 10 6 4 3 0 9 1 5 2 | PF 3 1 4 4 1 2 1 1 0 | FD 6 1 4 3 5 1 0 0 2 | 12 4 15 6 9 4 0 2 2 | 0 0 1 0 1 0 3 0 0 | 1 0 4 0 1 1 0 1 0 | 1 0 0 2 0 0 0 1 | 88 0 0 0 0 0 3 0 0 0 0 | BA 0 2 0 2 0 1 0 0 1 0 | -9 -3 8 -6 11 -2 5 | 1 st FG% 3PT% FT% 2 nd FG% 3PT% FT% GM FG% 3PT% FT% | 7-34 2-12 5-9 9-29 1-9 14-17 16-63 3-21 19-26 | 20.6 16.7 55.6 31.0 11.1 82.4 25.4 14.3 73.1 |
| 23 24 1 12 13 5 4 42 2 0 | Jeremiah Tilme Kobe Brown Xavler Pinson Dru Smith Mark Smith Mitchell Smith Javon Pickett Parker Braun Drew Buggs Torrence Wats m | F G G | 27:27 15:09 25:11 23:06 31:48 25:15 23:04 08:23 18:47 | M-A 3-8 2-7 4-13 2-9 1-6 2-6 0-5 1-4 1-5 | M+A 0-0 0-2 3-7 0-1 0-3 0-3 0-3 0-3 0-1 0-2 0-2 0-2 0-0 | M-A 6-9 0-1 4-4 2-2 7-9 0-1 0-0 0-0 0-0 0-0 0-0 | OR 4 5 0 0 0 1 1 1 1 1 0 3 | DR 6 1 4 3 0 8 0 4 1 0 0 | TOT 10 6 4 3 0 9 1 5 2 0 | PF 3 1 4 4 1 2 1 1 0 | FD 6 1 4 3 5 1 0 0 2 | 12 4 15 6 9 4 0 2 2 0 | 0 0 1 0 1 0 3 0 0 | 1 0 4 0 1 1 0 1 0 0 | 1 0 0 2 0 0 0 1 | 88 0 0 0 0 0 3 0 0 0 0 | BA 0 2 0 2 0 1 0 0 1 0 | -9 -3 8 -6 11 -2 5 | 1 st FG% 3PT% FT% 2 nd FG% 3PT% FT% GM FG% 3PT% FT% | 7-34 2-12 5-9 9-29 1-9 14-17 16-63 3-21 19-26 | 20.6 16.7 55.6 31.0 11.1 82.4 25.4 14.3 73.1 |
| 23 24 1 12 13 5 4 4 2 0 Tear | Jeremiah Tilme Kobe Brown Xavler Pinson Dru Smith Mark Smith Mitchell Smith Javon Pickett Parker Braun Drew Buggs Torrence Wats m | F G G | 27:27 15:09 25:11 23:06 31:48 25:15 23:04 08:23 18:47 | M-A 3-8 2-7 4-13 2-9 1-6 2-6 0-5 1-4 1-5 0-0 | M+A 0-0 0-2 3-7 0-1 0-3 0-3 0-3 0-3 0-1 0-2 0-2 0-2 0-0 | M-A 6-9 0-1 4-4 2-2 7-9 0-1 0-0 0-0 0-0 0-0 0-0 | OR 4 5 0 0 0 1 1 1 1 1 0 3 | DR 6 1 4 3 0 8 0 4 1 0 0 | TOT 10 6 4 3 0 9 1 5 2 0 3 | PF 3 1 4 4 1 2 1 1 0 0 | FD 6 1 4 3 5 1 0 0 2 0 | 12 4 15 6 9 4 0 2 2 0 0 | 0 0 1 0 1 0 3 0 0 0 0 5 | 1 0 4 0 1 1 0 1 0 0 0 8 | 1 0 0 2 0 0 0 0 1 0 4 | 88 0 0 0 0 0 3 0 0 0 0 0 0 0 0 | BA 0 2 0 2 0 1 0 1 0 1 0 0 | -9 -3 8 -6 11 -2 5 -1 1 | 1 st FG% 3PT% FT% 2 nd FG% 3PT% FT% GM FG% 3PT% FT% | 7-34 2-12 5-9 9-29 1-9 14-17 16-63 3-21 19-26 | 20.6 16.7 55.6 31.0 11.1 82.4 25.4 14.3 73.1 |
| 23 24 1 12 13 5 4 42 2 0 Tear | Jeremiah Tilme Kobe Brown Xavler Pinson Dru Smith Mark Smith Mitchell Smith Javon Pickett Parker Braun Drew Buggs Torrence Wats m | F G G G | 27:27 15:09 25:11 23:06 31:48 25:15 23:04 08:23 18:47 01:50 | M-A 3-8 2-7 4-13 2-9 1-6 2-6 0-5 1-4 1-5 0-0 16-63 | M-A 0-0 0-2 3-7 0-1 0-3 0-3 0-3 0-1 0-2 0-2 0-0 3-21 | M-A 6-9 0-1 4-4 2-2 7-9 0-1 0-0 0-0 0-0 0-0 0-0 19-26 | 08 4 5 0 0 1 1 1 1 1 1 3 16 | DR 6 1 4 3 0 8 0 4 1 0 0 27 | TOT 10 6 4 3 0 9 1 5 2 0 3 43 | PF 3 1 4 4 1 2 1 1 0 0 17 | FD 6 1 4 3 5 1 0 0 2 0 | 12 4 15 6 9 4 0 2 2 0 0 | 0 0 1 0 1 0 3 0 0 0 0 5 | 1 0 4 0 1 1 0 1 0 0 0 8 | 1 0 0 2 0 0 0 0 1 0 4 | 88 0 0 0 0 0 3 0 0 0 0 0 0 0 0 | BA 0 2 0 2 0 1 0 1 0 1 0 | -9 -3 8 -6 11 -2 5 -1 1 | 1 st FG% 3PT% FT% 2 nd FG% 3PT% FT% GM FG% 3PT% FT% | 7-34 2-12 5-9 9-29 1-9 14-17 16-63 3-21 19-26 | 20.6 16.7 55.6 31.0 11.1 82.4 25.4 14.3 73.1 |
| 23 24 1 12 13 5 4 42 2 0 Tear Tota | Jeremiah Tilmo Kobe Brown Xavier Pinson Dru Smith Mark Smith Mitcheil Smith Javon Pickett Javon Pickett Parker Braun Drew Buggs Torrence Wats m | on BRD | 27:27 15:09 25:11 23:06 31:48 25:15 23:04 08:23 18:47 01:50 | M-A 3-8 2-7 4-13 2-9 1-6 2-6 0-5 1-4 1-5 0-0 16-63 | M-A 0-0 0-2 3-7 0-1 0-3 0-3 0-3 0-3 0-1 0-2 0-2 0-0 3-21 Point | M-A 6-9 0-1 4-4 2-2 7-9 0-1 0-0 0-0 0-0 0-0 0-0 19-26 s from | 08 4 5 0 0 1 1 1 1 1 1 3 16 | DR 6 1 4 3 0 8 0 4 1 0 0 27 | TOT 10 6 4 3 0 9 1 5 2 0 3 43 D | PF 3 1 4 4 1 2 1 1 0 0 17 IZ | FD 6 1 4 3 5 1 0 0 2 0 22 | 12 4 15 6 9 4 0 2 2 0 0 54 | 0 0 1 0 1 0 3 0 0 0 0 5 | 1 0 4 0 1 1 0 1 0 0 0 8 8 | 1 0 0 2 0 0 0 1 0 4 | 88 0 0 0 0 0 3 0 0 0 0 0 0 0 0 | BA 0 2 0 2 0 1 0 0 1 0 0 1 0 0 1 0 0 | -9 -3 8 -6 11 -2 5 -1 1 | 1 st FG% 3PT% FT% 2 nd FG% 3PT% FT% GM FG% 3PT% FT% | 7-34 2-12 5-9 9-29 1-9 14-17 16-63 3-21 19-26 | 20.6 16.7 55.6 31.0 11.1 82.4 25.4 14.2 73.1 |
| 23 24 1 12 13 5 4 42 2 0 Tear Tota | Jeremiah Tilmo Kobe Brown Xavier Pinson Dru Smith Mark Smith Mitchell Smith Javon Pickett Parker Braun Drew Buggs Torrence Wats m als | F G G G B B B C B RD B (2 ²⁴⁴ 3749) | 27:27 15:09 25:11 23:06 31:48 25:15 23:04 08:23 18:47 01:50 MI2 7 (T#1 | н-А 3-8 2-7 4-13 2-9 1-6 2-6 0-5 1-4 1-5 0-0 16-63 2 0-00 16-63 | 8-A 0-0 0-2 3-7 0-1 0-3 0-3 0-3 0-1 0-2 0-2 0-0 3-21 3-21 | M-A 6-9 0-1 4-4 2-2 7-9 0-1 0-0 0-0 0-0 0-0 0-0 19-26 s from | 08 4 5 0 0 1 1 1 1 1 1 3 16 | DR 6 1 4 3 0 8 0 4 1 0 0 4 1 0 0 27 BR | TOT 10 6 4 3 0 9 1 5 2 0 3 43 D N | PF 3 1 4 4 1 2 1 1 0 0 17 | FD 6 1 4 3 5 1 0 0 2 0 22 | 12 4 15 6 9 4 0 2 2 0 0 54 | 0 0 1 0 1 0 3 0 0 0 0 5 | 1 0 4 0 1 1 0 1 0 0 0 8 8 | 1 0 0 2 0 0 0 1 0 4 | 88 0 0 0 0 0 3 0 0 0 0 0 0 0 0 0 0 0 0 0 | BA 0 2 0 2 0 1 0 0 1 0 0 1 0 0 1 0 0 1 0 0 1 0 0 1 0 0 1 0 0 2 0 0 2 0 0 2 0 0 2 0 0 2 0 0 2 0 0 2 0 0 2 0 0 1 0 0 0 0 | -9 -3 8 -6 11 -2 5 -1 1 | 1 st FG% 3PT% FT% 2 nd FG% 3PT% FT% GM FG% 3PT% FT% | 7-34 2-12 5-9 9-29 1-9 14-17 16-63 3-21 19-26 | 20.6 16.7 55.6 31.0 11.1 82.4 25.4 14.3 73.1 |
| 23 24 1 12 13 5 4 42 2 0 Tear Tota | Jeremiah Tilme Kobe Brown Xavier Pinson Dru Smith Mark Smith Mitchell Smith Javon Pickett Parker Braun Drew Buggs Torrence Wats m als peet lead t Booring Run | F G G G B B 2 ²⁴¹ 3749 10(2 ¹⁴ 17;14) | 27:27 15:09 25:11 23:06 31:48 25:15 23:04 08:23 18:47 01:50 MI2 7 (14.1) 0(14.1) | M-A 3-8 2-7 4-13 2-9 1-6 2-6 0-5 1-4 1-5 0-0 16-63 2 2 2009 2009 2009 | MA 0-0 0-2 3-7 0-1 0-3 0-3 0-1 0-2 0-2 0-2 0-2 0-0 3-21 3-21 Point Turns Paint | M-A 6-9 0-1 4-4 2-2 7-9 0-1 0-0 0-0 0-0 0-0 0-0 19-26 19-26 s from | 08 4 5 0 0 0 1 1 1 1 1 1 3 3 16 | DR 6 1 4 3 0 8 0 4 1 0 0 4 1 0 0 27 BR 4 9 | TOT 10 6 4 3 0 9 1 5 2 0 3 43 D M | PF 3 1 4 4 1 2 1 1 0 0 1 17 | FD 6 1 4 3 5 1 0 0 2 0 22 Pe | 12 4 15 6 9 4 0 2 2 0 0 54 | 0 0 1 0 1 0 0 0 0 0 0 0 0 0 0 0 0 0 0 0 | 1 0 4 0 1 1 0 0 0 8 8 0 8 8 9 9 9 9 9 9 9 9 9 9 9 9 | 1 0 0 2 0 0 1 0 1 0 4 | 85 0 0 0 0 0 0 0 0 0 0 0 0 0 0 0 0 0 0 0 | BA 0 2 0 2 0 2 0 1 0 0 1 0 0 1 0 0 1 0 0 1 0 0 1 0 0 1 0 0 2 0 2 | -9 -3 8 -6 11 -2 5 -1 1 | 1 st FG% 3PT% FT% 2 nd FG% 3PT% FT% GM FG% 3PT% FT% | 7-34 2-12 5-9 9-29 1-9 14-17 16-63 3-21 19-26 | 20.6 16.7 55.6 31.0 11.1 82.4 25.4 14.2 73.1 |
| 23 24 1 12 13 5 4 4 2 0 Tear Tota | Jeremiah Tilme Kobe Brown Xavier Pinson Dru Smith Mark Smith Mitchell Smith Javon Pickett Parker Braun Drew Buggs Torrence Wats m ais seet lead t Georing Ruh S Changes | F G G G B B B B C 2 ^{ml} 3749 | 27:27 15:09 25:11 23:06 31:48 25:15 23:04 08:23 18:47 01:50 MI2 7 (14.1) 0(14.1) | MA 3-8 2-7 4-13 2-9 1-6 2-6 0-5 1-4 1-5 0-0 16-63 Z DO05 X005 X005 | H-A 0-0 0-2 3-7 0-1 0-3 0-3 0-1 0-2 0-2 0-0 3-21 Point Turns Paint Bate | M-A 6-9 0-1 4-4 2-2 7-9 0-1 0-0 0-0 0-0 0-0 0-0 19-26 19-26 5 from Feats | 08 4 5 0 0 0 1 1 1 1 1 1 1 1 1 1 1 1 1 1 1 1 | DR 6 1 4 3 0 8 0 4 1 0 0 4 1 0 0 27 BR 4 9 | TOT 10 6 4 3 0 9 1 5 2 0 3 43 D M | PF 3 1 4 4 1 2 1 1 0 0 17 | FD 6 1 4 3 5 1 0 0 2 0 22 Pe | 12 4 15 6 9 4 0 2 2 0 0 54 | 0 0 1 0 1 0 3 0 0 0 0 5 | 1 0 4 0 1 1 0 0 0 8 8 0 8 8 9 9 9 9 9 9 9 9 9 9 9 9 | 1 0 0 2 0 0 0 1 0 1 0 4 | 88 0 0 0 0 0 0 0 0 0 0 0 0 0 0 0 0 0 0 | BA 0 2 0 2 0 2 0 1 0 0 1 0 0 1 0 0 1 0 0 1 0 0 1 0 0 1 0 0 2 0 2 | -9 -3 8 -6 11 -2 5 -1 1 | 1 st FG% 3PT% FT% 2 nd FG% 3PT% FT% GM FG% 3PT% FT% | 7-34 2-12 5-9 9-29 1-9 14-17 16-63 3-21 19-26 | 20.6 16.7 55.6 31.0 11.1 82.4 25.4 14.2 73.1 |
| 23 24 1 12 13 5 4 4 2 0 Tear Tota | Jeremiah Tilme Kobe Brown Xavier Pinson Dru Smith Mark Smith Mitchell Smith Javon Pickett Parker Braun Drew Buggs Torrence Wats m als peet lead t Booring Run | F G G G B B 2 ²⁴¹ 3749 10(2 ¹⁴ 17;14) | 27:27 15:09 25:11 23:06 31:48 25:15 23:04 08:23 18:47 01:50 ME 7 (T ^{#1} 10 | MA 3-8 2-7 4-13 2-9 1-6 2-6 0-5 1-4 1-5 0-0 16-63 2 2 2 2 2 2 2 3 2 3 2 9 1-6 2-6 0-5 1-4 1-5 0-0 1 2 3 3 3 2 3 3 3 3 3 2 3 3 3 3 3 3 3 3 3 3 3 3 3 | H-A 0-0 0-2 3-7 0-1 0-3 0-3 0-1 0-2 0-2 0-0 3-21 Point Turns Paint Bate | M-A 6-9 0-1 4-4 2-2 7-9 0-1 0-0 0-0 0-0 0-0 0-0 19-26 19-26 s from | 08 4 5 0 0 0 1 1 1 1 1 1 1 1 1 1 1 1 1 1 1 1 | DR 6 1 4 3 0 8 0 4 1 0 0 4 1 0 0 27 BR 4 9 | TOT 10 6 4 3 0 9 1 5 2 0 3 43 D N 1 1 1 1 1 1 1 1 1 1 1 1 1 | PF 3 1 4 4 1 2 1 1 0 0 1 17 | FD 6 1 4 3 5 1 0 0 2 0 22 | 12 4 15 6 9 4 0 2 2 0 0 54 | 0 0 1 0 1 0 0 0 0 0 0 0 0 0 0 0 0 0 0 0 | 1 0 4 0 1 1 0 0 0 0 8 8 0 8 8 0 0 0 8 8 0 0 0 8 8 0 0 0 0 8 8 1 1 0 0 0 0 | 1 0 0 2 0 0 1 0 1 0 4 | 85 0 0 0 0 0 0 0 0 0 0 0 0 0 0 0 0 0 0 0 | BA 0 2 0 2 0 2 0 1 0 0 1 0 0 1 0 0 1 0 0 1 0 0 1 0 0 1 0 0 2 0 1 0 0 2 0 0 2 0 0 2 0 0 2 0 0 2 0 0 2 0 0 1 1 0 0 0 0 | -9 -3 8 -6 11 -2 5 -1 1 | 1 st FG% 3PT% FT% 2 nd FG% 3PT% FT% GM FG% 3PT% FT% | 7-34 2-12 5-9 9-29 1-9 14-17 16-63 3-21 19-26 | 20.6 16.7 55.6 31.0 11.1 82.4 25.4 14.2 73.1 |

GAME 6 vs RRADIEV

game-winning 3-point play with 1.0 second left lifted the Tigers to their seventh consecutive win.

A defensive slugfest in the first half saw the Tigers up 21-19 at the break. The Tigers held Bradley to just 19 first-half points. Bradley stormed in front by as many as eight, but Mizzou closed the game on a clutch 12-4 run to nab the 1-point victory.

Junior guard Xavier Pinson led the team offensively with 15 points, including three 3-pointers. Tilmon followed suit with 12 points, 11 of which came in the second half, and 10 rebounds.

| | | GAI | ИЕ а | 8 at | Ał | RKA | N | SA | S | | | | | | | | | | | | |
|-------------------------------|--|---|---|----------------------------|---|---|------------------------|---|--|---|-------------------|-------------------------------|----------------------------------|---|---------------------------|---|---|-----------------------------|---------------------|---------------|-------------------|
| | uri - #I | | B | words 7 | | , | | | | | | | | | | _ | | | | | |
| | | | | FG | 3P | FT | | bou | | Fo | | TP | 45 | то | ST | | ocks | +/- | | ng By P | |
| | Name | | Min | M-A | M-A | M-A | | DR | | ** | FD | | . – | | | BS | BA | | 1 st FG% | 12-27 | 44.4 |
| 23 | Jeremiah Tilmo | | | 9-13 | 0-0 | 7-10 | 3 | 8 | 11 | 3 | 7 | 25 | 0 | 1 | 0 | 0 | 2 | 4 | 3PT% | 1-8 | 12.5 |
| 24 | Kobe Brown | F | | 3-4 | 0-0 | 0-0 | 1 | 5 | 6 | 4 | 1 | 6 | 0 | 0 | 0 | 0 | 1 | 3 | FT% | 8-15 | 53.3 |
| 1 | Xavier Pinson | G | | 5-11 | 1-4 | 12-15 | 1 | 4 | 5 | 3 | 6 | 23 | 4 | 2 | 0 | 0 | 1 | 7 | 2 nd FG% | 12-24 | 50.0 |
| 12 | Dru Smith | G | | 2-4 | 2-2 | 0-0 | 0 | 3 | 3 | 4 | 2 | 6 | 1 | 6 | 2 | 1 | 0 | 10 | 3PT% | 4-11 | 36.4 |
| 13 | Mark Smith | G | | 3-7 | 2-6 | 3-5 | 1 | 8 | 9 | 4 | 3 | 11 | 0 | 8 | 1 | 0 | 0 | 12 | FT% | 20-24 | 83.3 |
| 4 | Javon Pickett | | 23:42 | 2-6 | 0-3 | 1-1 | 0 | 3 | 3 | 4 | 2 | 5 | 4 | 2 | 0 | 0 | 0 | 10 | GM FG% | 24-51 | 47.1 |
| 5 | Mitchell Smith | | 20:33 | 0-3 | 0-2 | 2-2 | 0 | 3 | 3 | 4 | 1 | 2 | 1 | 0 | 0 | 0 | 1 | 17 | 3PT% FT% | 5-19 28-39 | 26.3 71.8 |
| 2 | Drew Buggs | | 13:03 | 0-1 | 0-0 | 3-4 | 0 | 4 | 4 | 3 | 3 | 3 | 4 | 2 | 0 | 0 | 0 | 7 | | | |
| 0 | Torrence Wats | ion | 07:03 | 0-2 | 0-2 | 0-2 | 1 | 1 | 2 | 0 | 1 | 0 | 0 | 0 | 0 | 0 | 0 | -5 | Deed | Dell Petr | Jundit, T |
| Tear | n | | | | | | 3 | 2 | 5 | | | 0 | | 0 | | | | | | | |
| Tota | ls | | | 24-51 | 5-19 | 28-39 | 10 | 41 | 51 | 29 | 26 | 81 | 14 | 21 | 3 | 1 | 5 | 13 | | | |
| | | | | | | | | | _ | | | | T | e che | icel | For | dec N | ONE | | | |
| vi. | - 46 | | R. | econd: 4 | мн |) | | | | | | | | | | | | | | | |
| | | | | FG | 3P | FT | Re | bou | nds | For | uls | ΤР | 40 | то | | Blo | cks | +/- | Shooti | ng By P | eriod |
| NO. | Name | | Min | M-A | M-A | M-A | OR | DR | TOT | PF | FD | IP | AS | 10 | 51 | BS | BA | +/- | 1 st FG% | 8-33 | 24.2 |
| 11 | Jalen Tate | F | 29:48 | 3-5 | 1-3 | 1-2 | 0 | 1 | 1 | 5 | 2 | 8 | 1 | 1 | 0 | 0 | 0 | -9 | 3PT% | 4-15 | 26.7 |
| 23 | Connor Vanow | er F | 20:15 | 0-11 | 0-5 | 4-4 | 2 | 5 | 7 | 3 | 2 | 4 | 2 | 0 | 2 | 2 | 0 | 0 | FT% | 10-14 | 71.4 |
| 3 | Desi Sills | G | 37:26 | 1-10 | 0-4 | 4-6 | 1 | 3 | 4 | 3 | 4 | 6 | 2 | 0 | 3 | 0 | 0 | -12 | 2nd FG% | 11-38 | 28.9 |
| 4 | Davonte Davis | G | 19:36 | 2-6 | 0-0 | 0-2 | 3 | 1 | 4 | 4 | 1 | 4 | 0 | 1 | 3 | 0 | 0 | -10 | 3PT% | 3-13 | 23.1 |
| 5 | Moses Moody | G | 38:29 | 4-15 | 4-8 | 6-10 | 4 | 6 | 10 | 4 | 9 | 18 | 1 | 1 | 2 | 1 | 1 | -11 | FT% | 13-20 | 65 |
| 1 | JD Notae | | 31:23 | 6-18 | 1-4 | 6-7 | 1 | - | | | | | | | 2 | 0 | 0 | -9 | GM FG% | 19-71 | 26.8 |
| 10 | Javlin Williams | | 17.05 | | | | | 2 | 3 | 4 | 6 | 19 | 1 | 4 | 2 | | . 0 | | | | 25.0 |
| 10 | | | 17:25 | 3-6 | 1-4 | 1-1 | 1 | 2 | 3 | 4 | 6 4 | 19 8 | 1 | 4 | 1 | 2 | 0 | -10 | 3PT% | 7-28 | |
| 2 | Vance Jackson | | 17:25 | 3-6 0-0 | 1-4 0-0 | | | | | | | | | | | | | | FT% | 23-34 | |
| | | 1 | | | | 1-1 | 1 | 2 | 3 | 2 | 4 | 8 | 0 | 0 | 1 | 2 | 0 | -10 | FT% | | |
| 2 | Vance Jackson | n on | 01:28 | 0-0 | 0-0 | 1-1 0-0 | 1 0 | 2 0 | 3 0 | 2 | 4 | 8 0 | 0 | 0 | 1 0 | 2 | 0 | -10 -2 | FT% | 23-34 | |
| 2 12 | Vance Jackson Khalen Robins Ethan Henders | n on | 01:28 01:50 | 0-0 0-0 0-0 | 0-0 0-0 0-0 | 1-1 0-0 0-0 1-2 | 1 0 0 0 4 | 2 0 0 0 | 3 0 0 | 2 0 1 | 4 0 0 | 8 0 0 | 0 0 0 | 0 0 0 | 1 0 0 | 2 0 0 | 0 0 0 | -10 -2 1 | FT% | 23-34 | |
| 2 12 24 | Vance Jacksor Khalen Robins Ethan Henders n | n on | 01:28 01:50 | 0-0 0-0 0-0 | 0-0 0-0 0-0 | 1-1 0-0 0-0 | 1 0 0 0 4 | 2 0 0 0 | 3 0 0 0 | 2 0 1 | 4 0 0 1 | 8 0 0 | 0 0 0 | 0 0 0 | 1 0 0 | 2 0 0 | 0 0 0 | -10 -2 1 | FT% | 23-34 | 67.6' Cundic 6 |
| 2 12 24 Tear | Vance Jacksor Khalen Robins Ethan Henders n | n on | 01:28 01:50 | 0-0 0-0 0-0 | 0-0 0-0 0-0 | 1-1 0-0 0-0 1-2 | 1 0 0 4 16 | 2 0 0 0 20 | 3 0 0 0 4 36 | 2 0 1 0 28 | 4 0 1 29 | 8 0 1 0 68 | 0 0 0 0 7 | 000029 | 1 0 0 13 | 2 0 0 0 | 0000 | -10 -2 1 -3 -13 | FT% | 23-34 | |
| 2 12 24 Tear | Vance Jacksor Khalen Robins Ethan Henders n | n on kon | 01:28 01:50 02:20 | 0-0 0-0 0-0 19-71 | 0-0 0-0 0-0 | 1-1 0-0 0-0 1-2 | 1 0 0 4 16 | 2 0 0 0 | 3 0 0 0 4 36 | 2 0 1 0 28 | 4 0 1 29 | 8 0 1 0 68 | 0 0 0 0 7 | 000029 | 1 0 0 13 | 2 0 0 0 | 0000 | -10 -2 1 -3 -13 | FT% | 23-34 | |
| 2 12 24 Tear | Vance Jacksor Khalen Robins Ethan Henders n IIs | n on ion MIZ | 01:28 01:50 02:20 | 0-0 0-0 0-0 19-71 | 0-0 0-0 0-0 7-28 | 1-1 0-0 0-0 1-2 | 1 0 0 4 16 | 2 0 0 0 20 Tech | 3 0 0 0 4 36 | 2 0 1 28 | 4 0 1 29 | 8 0 1 0 68 | 0 0 0 7 | 0 0 0 2 9 | 1 0 0 13 | 2 0 0 5 | 0 0 0 1 1 | -10 -2 1 -3 -13 | FT% | 23-34 | |
| 2 12 24 Tear Tota | Vance Jacksor Khalen Robins Ethan Henders n lis | n on kon MIZ 16 (2#4 3:24) | 01:28 01:50 02:20 ARI | 0-0 0-0 0-0 19-71 | 0-0 0-0 0-0 7-28 Point | 1-1 0-0 0-0 1-2 23-34 | 1 0 0 4 16 | 2 0 0 20 Tech 8 | 3 0 0 4 36 7 2 4 36 | 2 0 1 28 | 4 0 1 29 | 8 0 1 0 68 | 0 0 0 7 ch 2 | 0 0 2 9 nd 3 | 1 0 0 13 | 2 0 0 5 | 0 0 0 1 1 1 1 | -10 -2 1 -3 -13 | FT% | 23-34 | |
| 2 12 24 Tear Tota | Vance Jacksor Khalen Robins Ethan Henders n ils wet lead Scoring Run | n on kon MIZ 16 (2#4 3:24) | 01:28 01:50 02:20 ARI | 0-0 0-0 0-0 19-71 | 0-0 0-0 0-0 7-28 Point Turn Point | 1-1 0-0 0-0 1-2 23-34 s from | 1 0 0 4 16 | 2 0 0 20 Tech 8 34 | 3 0 0 4 36 7 2 4 36 7 2 4 7 2 | 2 0 1 28 28 | 4 0 1 29 | 8 0 1 0 68 Cos | 0 0 0 7 ch 2 d by | 0 0 2 9 nd 3 Peri | 1 0 0 13 51 C | 2 0 0 5 5 6 6 6 6 7 7 | 0 0 0 1 h 2 ^{nc} ing | -10 -2 1 -3 -13 | FT% | 23-34 | |
| 2 12 24 Tear Tota | Vance Jacksor Khalen Robins Ethan Henders n ils ext lend Scoring Run Changes | n on MIZ 16 (2 ^{#1} 3:24) 6 (1 ^{#1} 11:55) 2 | 01:28 01:50 02:20 ARI 2 (1 ¹⁴ 8 6 (2 ¹⁶¹ 1 | 0-0 0-0 0-0 19-71 | 0-0 0-0 0-0 7-28 Point Turn Point | 1-1 0-0 0-0 1-2 23-34 s from | 1 0 0 4 16 | 2 0 0 20 Tech 8 34 | 3 0 0 4 36 7 2 4 36 7 1 2 4 7 1 1 | 2 0 1 28 28 70 70 70 70 | 4 0 1 29 | 8 0 1 0 68 | 0 0 0 7 ch 2 | 0 0 2 9 nd 3 Peri | 1 0 0 13 51 C | 2 0 0 5 6000 | 0 0 0 1 h 2 ^{nc} ing | -10 -2 1 -3 -13 | FT% | 23-34 | |
| 2 12 24 Tear Tota | Vance Jacksor Khalen Robins Ethan Henders n ils wet lead Scoring Run | n on MIZ 16 (2 ⁴¹ 3:24) 6 (1 ⁴¹ 11:55) | 01:28 01:50 02:20 ARI 2 (1 ¹⁴ 8 6 (2 ¹⁶¹ 1 | 0-0 0-0 0-0 19-71 | 0-0 0-0 0-0 7-28 Point Turn Point | 1-1 0-0 0-0 1-2 23-34 s from wore | 1 0 0 4 16 | 2 0 0 20 Tech 8 34 | 3 0 0 4 36 7 2 4 36 7 1 2 1 1 1 | 2 0 1 28 28 | 4 0 1 29 | 8 0 1 0 68 Cos | 0 0 0 7 ch 3 | 0 0 2 9 0 2 9 0 2 9 0 2 9 0 2 9 0 2 9 0 2 9 0 2 9 0 2 9 0 2 9 0 3 | 1 0 0 13 51 C | 2 0 0 5 5 6 6 6 6 7 7 | 0 0 0 1 h 2 ^{nc} ing 7T 1 | -10 -2 1 -3 -13 | FT% | 23-34 | |

Senior Jeremiah Tilmon, Jr., erupted for a career-high 25 points as Mizzou downed Arkansas, 81-68, on the road. The Tigers picked up just their second victory in Fayetteville since 1991, and the largest victory over Arkansas on the road since Dec. 2, 1967 (74-58). Mizzou pounded Arkansas 48-38 in the second half and outpaced the Razorbacks 51-36 on the glass despite head coach Eric Musselman's squad entering the game 10th nationally in rebound margin.



23

GAME 9 at MISSISSIPPI STATE

| B ees | nari - 45 | | ne. | eord: 74 | (H-10) | | | | | | | | | | | | | | | | |
|--------------|----------------------------------|-------|-----------------------|--------------|--------|--------|----|------|------|-----|------------|------|-------|------|------------|-------|----------|-------|---------------------|----------|------------|
| | | | | FG | 3P | FT | Re | bou | inds | Fo | uls | ΤР | AS | то | 6 T | Blo | cks | +/- | Shooti | ng By P | boine |
| NO. | Name | | Min | M-A | M-A | M-A | ÓR | DR | TOT | PŦ | FD | 110 | ~3 | | эı | 88 | BA | */- | 1 st FG% | 15-30 | 50.0% |
| 23 | Jeremlah Tilmon | F | 28:31 | 8-10 | 0-0 | 0-0 | 3 | 3 | 6 | 4 | 1 | 16 | 0 | 1 | 1 | 0 | 0 | -13 | 3PT% | 3-9 | 33.3% |
| 24 | Kobe Brown | F | 16:47 | 2-6 | 1-3 | 0-0 | 1 | 1 | 2 | 2 | 0 | 5 | 0 | 0 | 0 | 0 | 0 | -10 | FT% | 6-6 | 100% |
| 1 | Xavier Pinson | G | 28:28 | 4-13 | 1-3 | 4-4 | 0 | 3 | 3 | 3 | 3 | 13 | 8 | 2 | 0 | 0 | 2 | -16 | 2 nd FG% | 11-28 | 39.3% |
| 12 | Dru Smith | G | 37:13 | 5-9 | 1-2 | 0-0 | 0 | 2 | 2 | 3 | 2 | 11 | 3 | 2 | 1 | 0 | 1 | -15 | 3PT% | 2-9 | 22.2% |
| 13 | Mark Smith | G | 32:09 | 2-7 | 1-5 | 2-2 | 0 | 0 | 0 | 2 | 3 | 7 | 2 | 0 | 1 | 0 | 1 | -22 | FT% | 0-0 | 0% |
| 5 | Mitchell Smith | | 21:33 | 2-7 | 0-4 | 0-0 | 0 | 3 | 3 | 2 | 0 | 4 | 0 | 1 | 2 | 1 | 1 | -3 | GM FG% | 26-58 | 44.8% |
| 2 | Drew Buggs | | 10:11 | 0-1 | 0-0 | 0-0 | 0 | 1 | 1 | 0 | 0 | 0 | 2 | 0 | 1 | 0 | 0 | 6 | 3PT% | 5-18 | 27.8% |
| 4 | Javon Pickett | | 15:33 | 3-5 | 1-1 | 0-0 | 0 | 1 | 1 | 2 | 0 | 7 | 0 | 1 | 0 | 1 | 0 | -1 | FT% | 6-6 | 100.0% |
| 42 | Parker Braun | | 09:35 | 0-0 | 0-0 | 0-0 | 0 | 0 | 0 | 1 | 1 | 0 | 0 | 0 | 0 | 1 | 0 | -1 | Deed | Buil Reb | wide: 0, 0 |
| Tear | n | | | | | | 1 | 3 | 4 | | | 0 | | 1 | | | | | | | |
| Tota | ls | | | 26-58 | 5-18 | 6-6 | 5 | 17 | 22 | 19 | 10 | 63 | 15 | 8 | 6 | 3 | 5 | -15 | | | |
| | | | | | | | | | | · · | | | 1 | | - | Fite | . | | | | |
| | alaal Biala - 70 | | | ioni: 7- | | | | | | | | | | | | | | | | | |
| | | | | FG | 3P | FT | B | ebo | unds | 1B | ouls | | 1 | 1 | 1 | Bk | ocks | | Shooti | ng By P | boing |
| NO | Name | | Min | H-A | MA | M-A | | t DF | | | | TP | AS | то | ST | BS | BA | +/- | 1 st FG% | 9-26 | 34.6% |
| 24 | Abdul Ado | F | 33:09 | 1-4 | 0-0 | 4-4 | 2 | | 7 | 1 | 3 | 6 | 1 | 0 | 0 | 3 | 1 | 11 | 3PT% | 2-4 | 50.0% |
| 35 | Tolu Smith | Ē | 32:22 | 5-7 | 0-0 | 5-6 | 4 | 5 | 9 | 2 | 4 | 15 | | 1 i | 1 1 | 1 | 0 | 17 | FT% | 7-8 | 87.5% |
| 0 | Jalen Johnson | ġ | 21:54 | 1-2 | 1-2 | 0-0 | 1 | 1 | 2 | 10 | 0 | 3 | 0 | 0 | 0 | ò | 1 | 3 | 2nd FG% | 19-28 | 67.9% |
| 1 | Iverson Molinar | G | 33:43 | 7-16 | 1-1 | 5-5 | 0 | 3 | 3 | 1 | 3 | 20 | 2 | 2 | Ō | ŏ | 0 | 16 | 3PT% | 1-2 | 50.0% |
| 3 | D.J. Stewart Jr. | G | 36:55 | 10-14 | 0-1 | 4-4 | 0 | | 3 | 0 | 6 | 24 | | 4 | 3 | 0 | 0 | 19 | FT% | 12-13 | 92.3% |
| 5 | Delvon Smith | | 24:07 | 2-7 | 1-1 | 1-2 | 0 | 4 | 4 | 2 | 2 | 6 | 3 | 0 | 2 | 0 | 0 | 13 | GM FG% | 28-54 | 51.9% |
| 32 | Quinten Post | | 05:43 | 0-2 | 0-1 | 0-0 | 0 | 1 | 1 | 3 | 1 | ō | ō | 2 | 0 | ŏ | 1 | -9 | 3PT% | 3-6 | 50.0% |
| 4 | Cameron Matthews | | 12:07 | 2-2 | 0-0 | 0-0 | 1 | 2 | 3 | 1 | 0 | 4 | 0 | 0 | 0 | 1 | 0 | 5 | FT% | 19-21 | 90.5% |
| Tear | n | | | | | | 2 | 3 | 5 | F | | 0 | 1 · | 2 | - | | | | Deed | Bail Bab | wide 1. C |
| Tota | is. | | | 28-54 | 3-6 | 19-21 | 10 |) 27 | 37 | 10 | 19 | 78 | 11 | 11 | 6 | 5 | 3 | 15 | | | |
| | | | | | | | | | | | | | | | | | - | ONE | | | |
| | | _ | | | | | | | | | | | | | | | | NAME: | | | |
| _ | MIZ | _ | MSU | | Point | s froi | m | | | MSU | | ario | d by | Pari | od S | loori | 00 | | | | |
| - 94 | petieed 14 (1 ^{el} 5 | 18) 1 | 16 (2 nd : | k149 | Terris | | | - | 15 | 19 | 1 F | 0110 | | | | π | | | | | |
| lee | Booring Run 12(1 ^H 6: | 460 1 | 6(2 ^{/H} 1 | | Paint | | | | | 30 | 1 H | _ | ÷ | | | | ÷ | | | | |
| | Changes | 0 | / | | - | M Ci | | | 4 | 17 | 11 | . ' | : 8 | 8. | 24 | • | 1 | | | | |
| | e Tied | 5 | | | | | | | 14 | 8 | 1 H | _ | + | - | | - | - | | | | |
| | with Lond 22:20 | | 154 | , | Bend | | | | 11 | 10 | 11 | | 1 2 | 7 | 51 | 7 | 1 | | | | |
| | | | | - | | | _ | _ | •• | | | _ | _ | _ | _ | | | | | | |

Mizzou fell on the road to Mississippi State, 78-63. It was a tale of two halves as Mizzou got off to a hot start in the opening half, shooting 50 percent from the field while holding Mississippi State to just 35 percent shooting. Mizzou had 10 assists at the break and led by 12.

Mississippi State surged back and stormed in front on the back of D.J. Stewart, Jr., who drained 10-of-14 shots en route to 24 points. The Bulldogs made 19-of-28 field goals in the second half. Mississippi State outrebounded Mizzou, 37-22, and got to the line 15 more times than the Tigers, cashing in 19-of-21 at the charity stripe to polish off its strong second half.

GAME 11 vs. SOUTH CAROLINA 0: Carolina - 70 39.41 30.81 57.11 37.81 NO. Name 10 Justin Minaya 13-33 4-13 4-7 14-37 4-15 4-12 3PT% FT% FG% 36:39 4-11 2-6 0-2 11 Wildens Leveque AJ Lawson Jermaine Coulsr 2-6 0-0 1-6 1-6 0-2 1-4 2-9 2-12 1-5 0-0 0-1 1-3 0-0 3 0 2 1 1 4 2 3 12:05 0 0 0 1 1 0 -16 -12 -13 1 -1 -9 0 0 5 3 24:48 31:50 16:36 1 6 2 3 3PT% FT% FG% 3PT% FT% 26.7% Seventh Woods 0-5 8-12 2-3 7-9 27-70 8-28 8-19 38.6% 28.6% 42.1% 12 Trae Hannibal 15:40 0-1 0-1 2-3 3-4 2 3 0 2 5 0 3 3 020 Hannibal Keyshawn Bryan TJ Moss 0 27:57 Trey Anderso ent - 21 19-31 4-10 3-3 9-17 1-3 17-27 10 4 2 4 2 1 Kobe Brown Kobe Brown Xavier Pinson Dru Smith Mark Smith Dru Sere 31:56 25:42 19:03 24:58 36:32 18:38 8-11 4-9 0-3 5-6 5-9 1-2 3-5 0-4 2-4 4-4 5-6 4-5 2-2 0-0 3PT% FT% FG% 3PT% FT% 40.0% 100% 52.9% 33.3% 63% 0-0 0-2 0-0 2-3 3-7 0-0 2 8 2 2 1 1 0 4 0 2 0 1 2 3 0 3 3 6 2 2 3 4 3 3 4 3 2 2 3 0 19 8 2 16 18 6 4 2 3 2 3 1 4 0 2 2 5 2 3 2 0 2 3 1 0 1 2 3 0 1 0 0 0 0 0 02000000 12 3 14 6 5 FG% 3PT% FT% Drew Buggs 28-48 5-13 58.3% 38.5% Mitchell Smith 7:38 0-0 5 3 Javon Pickett 7:50 Torrence Wa 28-48 5-13 20-30 9 28 37 22 23 81 16 19 8 4 3 11

| Hoceet lead | | Interest of a | Points from | USC | MIZZOU | Period by | Peri | od So | oring |
|--------------------|-----------|---------------------------|---------------|-----|--------|-----------|------|-------|-------|
| | | 18 (2 ⁴⁴ 8:08) | | 18 | 23 | | 14 | 244 | ποτ |
| | 7(1#8,56) | 10(1 [#] 18:54) | Paint | 32 | 40 | | | | |
| Lord Charges | | 0 | Becond Chance | 16 | 9 | UNC | 34 | 38 | 70 |
| Times Tied | | 0 | Paet Breaks | 7 | 20 | | | - | 81 |
| Time with Lond | 00:00 | 38:07 | Bench | 46 | 18 | 1022000 | -0 | 30 | 01 |

No. 19 IVIZZOU SNOT A SEASON-DEST 58.3 percent from the noor and beat South Carolina, 81-70. Mizzou dished 16 assists as a team and finished with 40 points in the paint and 20 fast break points as the offense buzzed for all 40 minutes. Mizzou set the tone with a 10-0 run to start the game and led for more than 39 minutes.

Senior Jeremiah Tilmon, Jr. continued his torrid stretch, finishing with 19 points, 10 rebounds, three blocked shots, and two assists. Tilmon has four double-doubles in his last six games. Senior guard Mark Smith sunk three 3-pointers en route to 18 points.

| 23 24 1 2 12 13 0 1 2 13 0 1 2 4 5 42 7 eam Totals | s ANN - 23 Name | F G G | 23:05 18:31 37:02 19:03 05:25 19:20 26:45 15:42 02:11 | FG H-A 5-6 4-5 3-6 6-14 1-8 0-3 1-2 5-8 2-3 0-0 27-55 FG | | FT M-A 4-5 0-1 0-0 1-2 0-0 0-0 0-0 1-1 2-2 0-0 8-11 | Re or 0 1 1 0 1 0 1 0 0 0 9 | bou DR 5 5 5 0 5 2 1 3 1 1 0 2 25 | nds TOT 10 5 1 6 2 3 2 3 2 1 0 2 34 | Fo PF 1 4 1 1 1 2 2 2 0 14 14 | 4 2 0 3 0 0 0 1 2 1 | 14 9 7 15 3 0 2 12 6 0 0 | AS 1 1 1 6 1 2 2 0 0 | TO 2 1 4 1 2 0 1 3 0 0 0 | ST 1 1 0 4 1 0 1 0 0 0 0 | Bio 88 3 2 0 1 0 0 0 0 0 0 0 0 0 0 | Cks BA 0 0 0 0 0 1 0 0 0 0 0 0 0 0 | +4 23 11 +8 14 5 15 18 4 4 2 | ſ | FG% 3PT% FT% FG% 3PT% FT% FG% 3PT% FT% | ng By Pe 11-25 3-9 2-2 16-30 3-13 6-9 27-55 6-22 8-11 Bull Pable | 44.0 33.3 100 53.3 23.1 66.7 49.1 27.3 72.7 |
|---|---|---------------------------|--|---|---|--|---|---|---|---|--|---|---|--|---|---|---|---|-----------------|--|--|---|
| 23 24 1 2 12 13 0 1 2 13 0 1 2 4 5 42 7 eam Totals | Jeremiah Tilmo Kobe Brown Xavier Pinson Dru Smith Mark Smith Torrence Watts Drew Buggs Javon Pickett Mitchell Smith Parker Braun 1 8 AMM - St Name | F G G | 32:56 23:05 18:31 37:02 19:03 05:25 19:20 26:45 15:42 02:11 | 5-6 4-5 3-6 6-14 1-8 0-3 1-2 5-8 2-3 0-0 27-55 | 0-0 1-1 1-3 2-6 1-7 0-2 0-1 1-2 0-0 0-0 0-0 6-22 | 4-5 0-1 0-0 1-2 0-0 0-0 1-1 2-2 0-0 | 5 0 1 1 0 1 0 1 0 0 0 | 5 0 5 2 1 3 1 1 0 2 | 10 5 1 6 2 2 3 2 1 0 2 | 1 4 1 1 1 2 2 2 0 | 4 2 0 3 0 0 0 1 2 1 | 14 9 7 15 3 0 2 12 6 0 | 1 1 1 6 1 1 2 2 0 | 2 1 4 1 2 0 1 3 0 0 | 1 1 0 4 1 0 1 0 | 3 2 0 1 0 0 0 0 0 0 | 0 0 0 0 1 0 0 0 | 11 -8 14 5 15 18 4 -4 2 | 2 nd | 3PT% FT% FG% 3PT% FT% FT% 3PT% FT% | 3-9 2-2 16-30 3-13 6-9 27-55 6-22 8-11 | 33.3 100 53.3 23.1 66.7 49.1 27.3 72.7 |
| 24 1 1 2 1 12 1 13 1 13 1 13 1 2 1 4 5 1 42 1 7 eam Totals | Kobe Brown Xavier Pinson Dru Smith Mark Smith Torrence Wats Drew Buggs Javon Pickett Mitcheil Smith Parker Braun B AMA - E2 Name | F G G | 23:05 18:31 37:02 19:03 05:25 19:20 26:45 15:42 02:11 | 4-5 3-6 6-14 1-8 0-3 1-2 5-8 2-3 0-0 27-55 | 1-1 1-3 2-6 1-7 0-2 0-1 1-2 0-0 0-0 0-0 6-22 | 0-1 0-0 1-2 0-0 0-0 0-0 1-1 2-2 0-0 | 0 1 1 0 1 0 1 0 0 0 0 | 5 0 5 2 1 3 1 1 0 2 | 5 1 6 2 3 2 3 2 1 0 2 | 4 1 1 1 2 2 2 0 | 2 0 3 0 0 0 1 2 1 | 9 7 15 3 0 2 12 6 0 0 | 1 1 6 1 1 2 2 0 | 1 4 1 2 0 1 3 0 0 | 1 0 4 1 0 1 0 | 2 0 1 0 0 0 0 0 | 0 0 0 1 0 0 | 11 -8 14 5 15 18 4 -4 2 | ſ | FT% FG% 3PT% FT% FT% 3PT% FT% | 2-2 16-30 3-13 6-9 27-55 6-22 8-11 | 100 53.3 23.1 66.7 49.1 27.3 72.7 |
| 1 2 12 1 13 1 2 1 4 5 5 1 42 1 6 6 7 6 7 6 7 6 7 7 7 7 7 7 7 7 7 7 7 | Xavler Pinson Dru Smith Mark Smith Torrence Wats Drew Buggs Javon Pickett Mitchell Smith Parker Braun s AMM - 32 Name | G | 18:31 37:02 19:03 05:25 19:20 26:45 15:42 02:11 | 3-6 6-14 1-8 0-3 1-2 5-8 2-3 0-0 27-55 | 1-3 2-6 1-7 0-2 0-1 1-2 0-0 0-0 0-0 6-22 | 0-0 1-2 0-0 0-0 1-1 2-2 0-0 | 1 1 0 1 0 1 0 0 0 | 0 5 2 1 3 1 1 0 2 | 1 6 2 3 2 3 2 1 0 2 | 1 1 2 2 2 0 | 0 3 0 0 1 2 1 | 7 15 3 0 2 12 6 0 | 1 6 1 1 2 2 0 | 2 0 1 3 0 0 | 4 1 0 1 0 0 | 0 1 0 0 0 0 0 | 0 0 1 0 0 | -8 14 5 15 15 18 4 -4 2 | ſ | FG% 3PT% FT% FG% 3PT% FT% | 16-30 3-13 6-9 27-55 6-22 8-11 | 53.3 23.1 66.7 49.1 27.3 72.7 |
| 12 1 13 1 2 1 4 5 5 1 42 1 6 am | Dru Smith Mark Smith Torrence Wats Drew Buggs Javon Pickett Mitchell Smith Parker Braun s AMM - J2 Name | G | 37:02 19:03 05:25 19:20 26:45 15:42 02:11 | 6-14 1-8 0-3 1-2 5-8 2-3 0-0 27-55 | 2-6 1-7 0-2 0-1 1-2 0-0 0-0 0-0 | 1-2 0-0 0-0 1-1 2-2 0-0 | 1 0 1 0 1 0 0 0 | 5 2 1 3 1 1 0 2 | 6 2 3 2 1 0 2 | 1 1 2 2 2 0 | 3 0 0 1 2 1 | 15 3 0 2 12 6 0 | 6 1 1 2 2 0 | 2 0 1 3 0 0 | 4 1 0 1 0 0 | 1 0 0 0 0 0 | 0 0 1 0 0 0 0 0 0 | 14 5 15 18 4 -4 2 | ſ | 3PT% FT% FG% 3PT% FT% | 3-13 6-9 27-55 6-22 8-11 | 23.1 66.7 49.1 27.3 72.7 |
| 13 0 2 0 4 5 5 0 42 0 7 | Mark Smith Torrence Wats Drew Buggs Javon Pickett Mitchell Smith Parker Braun s Abm - J2 Name | G | 19:03 05:25 19:20 26:45 15:42 02:11 | 1-8 0-3 1-2 5-8 2-3 0-0 27-55 | 1-7 0-2 0-1 1-2 0-0 0-0 6-22 | 0-0 0-0 1-1 2-2 0-0 | 0 1 0 1 0 0 0 | 2 1 3 1 1 0 2 | 2 2 3 2 1 0 2 | 1 0 2 2 2 0 | 0 0 1 2 1 | 3 0 2 12 6 0 | 1 1 2 2 0 | 2 0 1 3 0 0 | 1 0 1 0 | 000000 | 0 1 0 0 | 5 15 18 4 -4 2 | GM | FT% FG% 3PT% FT% | 6-9 27-55 6-22 8-11 | 66.7 49.1 27.1 72.7 |
| 0 1 2 1 4 5 5 1 42 1 6 am fotals | Torrence Wats Drew Buggs Javon Pickett Mitchell Smith Parker Braun s ABM - 32 Name | - | 05:25 19:20 26:45 15:42 02:11 | 0-3 1-2 5-8 2-3 0-0 27-55 | 0-2 0-1 1-2 0-0 0-0 6-22 | 0-0 0-0 1-1 2-2 0-0 | 1 0 1 0 0 | 1 3 1 1 0 2 | 2 3 2 1 0 2 | 02220 | 0 0 1 2 1 | 0 2 12 6 0 | 1 2 2 0 | 0 1 3 0 0 | 0 1 0 0 | 0 0 0 0 0 | 1 0 0 | 15 18 4 -4 2 | GIK. | A FG% 3PT% FT% | 27-55 6-22 8-11 | 49.1 27.3 72.7 |
| 2 4 5 5 42 7eam Totals | Drew Buggs Javon Pickett Mitchell Smith Parker Braun s s Auto - R Name | n | 19:20 26:45 15:42 02:11 | 1-2 5-8 2-3 0-0 27-55 | 0-1 1-2 0-0 0-0 6-22 | 0-0 1-1 2-2 0-0 | 0 1 0 0 | 3 1 1 0 2 | 3 2 1 0 2 | 2 2 2 0 | 0 1 2 1 | 2 12 6 0 | 2 2 0 | 1 3 0 0 | 1 0 0 | 0000 | 0 | 18 4 -4 2 | GN | 3PT% FT% | 6-22 8-11 | 27.1 72.7 |
| 4 . 5 . 1 42 . 1 feam fotals | Javon Pickett Mitchell Smith Parker Braun s AMI - E Name | | 26:45 15:42 02:11 | 5-8 2-3 0-0 27-55 | 1-2 0-0 0-0 6-22 | 1-1 2-2 0-0 | 1 0 0 | 1 1 0 2 | 2 1 0 2 | 2 2 0 | 1 2 1 | 12 6 0 | 2 0 | 3 0 0 | 0 | 0 | 0 | 4 -4 2 | | FT% | 8-11 | 72.7 |
| 5 F 42 F eam fotals | Mitchell Smith Parker Braun I S AUX - 22 Name | | 15:42 02:11 | 2-3 0-0 27-55 | 0-0 0-0 6-22 | 2-2 0-0 | 0000 | 1 0 2 | 1 0 2 | 2 0 | 2 | 6 0 | 0 | 0 | 0 | 0 | 0 | -4 2 | L | | | |
| 42 l eam fotals | Parker Braun s ABM - 22 Name | | 02:11 | 0-0 27-55 | 0-0 6-22 | 0-0 | 0 | 0 | 0 | 0 | 1 | 0 | | 0 | | | | - | | Deed | Bell Pace | vndic |
| 'eam 'otale | s AMI-AC Name | | | 27-55 | 6-22 | | Ō | 2 | 2 | Ť | | 0 | 0 | | 0 | 0 | 0 | - | | | | |
| iotale | s ANN - 23 Name | | . Ne | eord: 74 | | 8-11 | | - | - | 14 | 19 | | | 0 | | | | | | | | |
| NO. 1 | AM - 12 Name | | | eord: 74 | | 8-11 | 9 | 25 | 34 | 14 | 12 | | | | | | | | | | | |
| NO. 1 | Name | | De | | 504 | | | | | | | 68 | 15 | 14 | 8 | 6 | 1 | 16 | | | | |
| NO. 1 | Name | | | | 504 | | | | | | | | T | - | | Find | in: N | CNE | | | | |
| NO. 1 | Name | | | | | | | | | | | | | | | | | | | | | |
| | | | | | 3P | FT | D/ | bou | ada | Fo | -le | | | | | Blo | aka | | | Cheel | ng By Pe | ded |
| | | | Min | MA | JP M-A | H-A | OR | | TOT | | FD | TP | AS | то | ST | BS | BA | +/- | | Snoot FG% | 10-32 | moa 31.1 |
| | Emanuel Miller | F | | 4-7 | 0-1 | 1-2 | 4 | 5 | 9 | 1 | 3 | 9 | 1 | 5 | 0 | 0 | 2 | -16 | 1. | 3PT% | 4-12 | 31.4 |
| | Jonathan Aku | F | | 0-1 | 0-0 | 0-0 | · · | 2 | 2 | i. | 0 | 0 | 0 | 0 | 0 | õ | 0 | -10 | | SP1% | 4-12 | 33.1 |
| | Hayden Hefner | G | | 0-0 | 0-0 | 0-0 | 0 | 0 | 0 | i. | 0 | 0 | 0 | 1 | 0 | 0 | ŏ | -1 | | | | 45.0 |
| | | | | 1-6 | 0-0 | 0-0 | ŏ | 1 | 1 | 2 | 0 | 2 | 1 | | 0 | õ | ŏ | -11 | 200 | d FG% | 9-20 | |
| | Hassan Diarra Andre Gordon | G | | 7-12 | 3-3 | 2-2 | 0 | 1 | 1 | 2 | 2 | 19 | 4 | 2 | 1 | 0 | 2 | -11 | | 3PT% | 2-8 | 25. |
| | | - | | | | | 0 | 2 | 2 | | | | | 1 | | 0 | | | | FT% | 8-12 | 66. |
| | Jay Jay Chand | er | 27:49 | 4-12 | 2-8 | 1-2 | | | | 3 | 2 | 11 | 0 | 3 | 1 | | 1 | -8 | GM | FG% | 19-52 | 36. |
| | Zach Walker | | 03:41 | 0-0 | 0-0 | 0-0 | 0 | 1 | 1 | 1 | | 0 | 0 | 0 | 0 | 0 | 0 | 5 | | 3PT% | 6-20 | 30.0 |
| | Savion Flagg | | 24:46 | 3-6 | 1-4 | 2-5 | 1 | 2 | 3 | 0 | 5 | 9 | 1 | 2 | 0 | 0 | 0 | -12 | L | FT% | 8-13 | 61.5 |
| | Quenton Jacks | n | 17:15 | 0-7 | 0-2 | 2-2 | 0 | 1 | 1 | 2 | 1 | 2 | 2 | 1 | 1 | 0 | 1 | -6 | | Deed | Ball Rabe | undic |
| | Kevin Marfo | | 12:02 | 0-1 | 0-0 | 0-0 | 3 | 2 | 5 | 1 | 0 | 0 | 0 | 2 | 1 | 1 | 0 | -11 | | | | |
| | Jaxson Robins | n | 07:05 | 0-0 | 0-0 | 0-0 | 0 | 0 | 0 | 0 | 0 | 0 | 1 | 0 | 0 | 0 | 0 | 0 | | | | |
| | Luke McGhee | | 03:34 | 0-0 | 0-0 | 0-0 | 2 | 0 | 2 | 0 | 0 | | U | | Ų | 0 | 0 | -1 | | | | |
| 'eam | - | | | | | | 1 | 1 | 2 | | | 0 | | 0 | | | _ | _ | | | | |
| otals | \$ | | | 19-52 | 6-20 | 8-13 | 11 | 22 | 33 | 13 | 14 | 52 | 10 | 17 | 6 | 1 | 6 | -16 | | | | |
| | | | | | | | | | | | | | TR. | | | Féu | 1 | ONE | | | | |
| | | MIZ | TAN | NU I | | | | 1 | | | a | | | | | | _ | | | | | |
| 0.00 | net head in | 8 ge nd 10:36) | 7084 | | Points | | 1 | 13 | | AMU | 4 4 | Perio | | | | | | | | | | |
| | | | | | Tume | | | | | 13 | 11 | | | ١ĸ | 211 | Π | π | | | | | |
| | Gooring Run | | | 72400 | Peint | | | 3 | | 16 | 41 | | . | 27 | 41 | | A | | | | | |
| | Changes | 6 | | | | ud Ch | | 8 | _ | 7 | 11 | _ | - | | 41 | Ľ | ~ | | | | | |
| | a Tied with Lond | 2221 | 18:1 | | Past I Signal | hidu | ł | 10 | | 0 | 41 | TAB | | 24 | 28 | 1. | 2 | | | | | |

CAME 10 of TEVAS ASM

The Tigers' stifling defense held the Aggies to their lowest scoring output of the season as Mizzou forced 17 turnovers and collected eight steals.

Senior forward Jeremiah Tilmon, Jr., continued his dominant play in SEC action, posting his third double-double in the last five games with 14 points, 10 rebounds and three blocked shots. Tilmon shot 5-of-6 from the field and is now shooting 74 percent from the field during league play. Redshirt senior Dru Smith tallied 16 points, a season-high six boards, six assists and four steals in a stellar all-around performance. Junior Javon Pickett added 12 points off the bench.

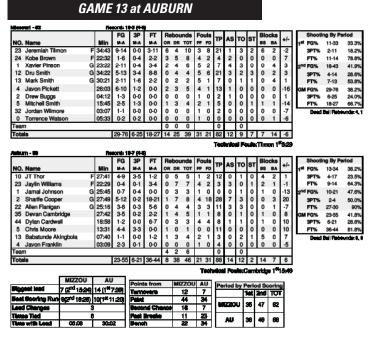
GAME 12 at No. 6 TENNESSEE

| 11350 | uri - 73 | | 100 | FG | 0-2 (4- | | D. | le e c | a al a | Fo | | _ | | | _ | DL | | | Chart | D - D | al a al |
|------------|--------------------------------|---------------------------|----------------------|----------------|---------------|------------|--------|-----------|--------|----------|-----------|---------|------|---------|-------|-----|-----------|---------|---------------------|-------------------|---------|
| | Name | | Min | FG M-A | 3P M-A | FT M-A | | bou DR | | PF | UIS FD | ΤР | AS | то | ST | BS | BA | +/ | 1 st FG% | ng By Pe 16-30 | 53.3 |
| | Jeremiah Tilm | | | 3-8 | 0-0 | | | | 5 | _ | | | | | | | | | 3PT% | 6-12 | 50.0 |
| | Kobe Brown | on F | 30:03 19:56 | 3-8 1-2 | 1-2 | 3-6 5-6 | 3 3 | 2 4 | 5 7 | 4 | 6 3 | 9 8 | 1 | 1 | 1 | 2 | 1 | 11 4 | FT% | 2-3 | 66.7 |
| 1 | Xavier Pinson | G | | 10-14 | 3.3 | 5=0 4=4 | 3 | 4 | 4 | 2 | 3 | 0 27 | 2 | 5 | 2 | 0 | 0 | 4 | 2nd FG% | 9-27 | 33.3 |
| | Dru Smith | G | | 7-18 | 3-3 | 4-4 1-2 | 0 | 4 | 4 | 2 | 4 | 18 | 2 | 0 | 3 | 0 | 1 | 5 | 3PT% | 2-7 | 28.6 |
| | Mark Smith | G | | 2-8 | 0-4 | 2-2 | 1 | 4 | 4 | 3 | 4 | 6 | 2 | 1 | 3 | 0 | 0 | 5 11 | FT% | 13-17 | 76.5 |
| 2 | Drew Buggs | 6 | 07:12 | 0-1 | 0-0 | 0-0 | 0 | 0 | 0 | 0 | 2 | 0 | 3 | 0 | 0 | 0 | 1 | 2 | GM FG% | 25-57 | 43.9 |
| 5 | Mitchell Smith | | 25:29 | 0-1 | 0-0 | 0-0 | 1 | 4 | 5 | 1 | 2 | 0 | 0 | 1 | 0 | 0 | 1 | 3 | 3PT% | 8-19 | 42.1 |
| 4 | Javon Pickett | | 23:45 | 2-5 | 1-1 | 0-0 | 1 | 3 | 4 | 1 | 0 | 5 | 1 | 2 | 0 | 0 | 0 | 4 | FT% | 15-20 | 75.0 |
| Tear | | | 20.40 | 2-0 | 1-1 | 0-0 | 2 | 1 | 3 | | v | 0 | | 2 | 0 | 0 | v | 4 | Dead | Ball Rebo | unds: 3 |
| Tota | | | | 25-57 | 0.40 | 15-20 | | 22 | 34 | 19 | 20 | 73 | 11 | 11 | 10 | 2 | 4 | 9 | | | |
| TOLA | 5 | | | 20=07 | 0-19 | 13-20 | 12 | 44 | 34 | 19 | 20 | 15 | | | | - | | - | | | |
| | | | | | | | | | | | | | 10 | echr | nical | Fou | IS: N | ONE | | | |
| enne | essee - 64 | | Re | ecord: 1 FG | 0-3 (4- 3P | | - | | | - | | _ | | _ | | - | | _ | | | |
| | Name | | Min | | | FT | | bou DR | | Fo PF | | ΤР | AS | то | ST | Blo | BA | +/- | 1 st FG% | ng By Pe 11-22 | 50.0 |
| | | | | M-A | M-A | M-A | | | | | FD | - | - | - | - | BS | | | 151 FG% 3PT% | 5-11 | 45.5 |
| | John Fulkerso | | 25:59 | 3-7 | 0-0 | 1-1 | 2 | 4 | 6 | 3 | 3 | 7 | 0 | 5 | 0 | 0 | 1 | -11 | 5P1% | 7-11 | 45.0 |
| | Yves Pons | F | 34:58 | 6-11 | 3-8 | 5-5 | 2 | 3 | 5 | 4 | 4 | 20 | 0 | 1 | 0 | 2 | 0 | -5 | 2nd FG% | 10-26 | 38.5 |
| 5 | Josiah-Jordan | | | 4-12 | 2-5 | 2-3 | 2 | 3 | 5 | 4 | 2 | 12 | 1 | 1 | 1 | 1 | 0 | 1 | 3PT% | 4-11 | 36.4 |
| | Santiago Vesc Keon Johnson | | | 1-3 3-5 | 1-1 1-3 | 0-4 1-2 | 1 | 2 | 3 | 1 | 3 | 3 | 4 | 4 | 1 | 0 | 1 | -12 | FT% | 6-10 | 60 |
| 45 | | | | 3-0 4-7 | 2-3 | 2-2 | 2 | 0 | 2 | 3 | 2 | 8 12 | 3 | 3 | 0 | 0 | 0 | -10 | GM FG% | 21-48 | 43.8 |
| | Victor Bailey J | | 32:21 07:47 | 4=/ 0=1 | 2.3 | 2-2 | 0 | 1 | 1 | 2 | 2 | 12 | | | 2 | 1 | - | -5 | 3PT% | 9-22 | 40.9 |
| 0 | Davonte Gaine Olivier Nkamh | | 01:36 | 0-1 | 0-0 | 2=4 | 0 | 1 | 1 | 2 | 0 | 2 | 0 | 0 | 0 | 0 | 0 | -2 | FT% | 13-21 | 61.9 |
| 13 | E.J. Anosike | oua | 03:42 | 0-1 | 0-0 | 0-0 | 0 | 1 | 1 | 1 | 0 | 0 | 0 | 0 | 0 | 0 | 0 | -2 | Dead | Ball Rebo | unds: 3 |
| 3 | Drew Pember | | 02:32 | 0-0 | 0-0 | 0-0 | 0 | 0 | 0 | 0 | 0 | 0 | 1 | 0 | 0 | 0 | 0 | 4 | | | |
| ্য Tear | | | 02.32 | 0-1 | 0-1 | 0-0 | 1 | 3 | 4 | U | U | 0 | | 2 | U | U | U | 4 | | | |
| Tota | | | | 04.40 | 0.00 | 13-21 | | - | 29 | 20 | 10 | - | 12 | 2 18 | 4 | 4 | 2 | -9 | | | |
| TOLd | 5 | | | 21=40 | 9-22 | 13-21 | 10 | 19 | 29 | 20 | 19 | 04 | | | | | ∠ Is:N | | | | |
| | | | | | | | | | | | | | - 10 | ecnr | nical | Fou | IS: N | UNE | | | |
| | | MIZZ | TEN | | Point | ts from | | M | ZT | ENM | 4 | Peri | od b | N Po | riod | Sco | vrina | 1 | | | |
| Bigg | est lead | 14 (2 nd 5:14) | 0 (1 st 2 | 0:00) | Turn | overs | | 1 | | 16 | - | 1 611 | ou b | 1st | 2n | | TOT | | | | |
| Best | Scoring Run | 7 (1 st 14:56) | 8 (1 st 6 | 3:09) | Paint | | | 2 | | 20 | 1 | | _ | | 1 | | | | | | |
| | Changes | 0 | | | Seco | nd Cha | ance | | | 15 | 1 | ML | ZZ | 40 | - 33 | 3 | 73 | | | | |
| | s Tied | 0 | | | Fast | Breaks | | 8 | | 4 | 1 | | | | + | - | | | | | |
| | | | | | | | | | | | | TE | | 34 | 30 | | 64 | | | | |

No. 19 Mizzou downed No. 6 Tennessee on the road, 73-64. It marked the third ranked win of the season for Mizzou and gave the Tigers a pair of wins over Top-6 teams for the first time since the 2011-12 team. The win marked Mizzou's first in Knoxville since 1972. Mizzou forced 18 Volunteer turnovers and outscored Tennessee 28-20 in the paint.

Junior guard Xavier Pinson dominated with a season-high 27 points, the most by a Tiger this season and the most Tennessee has allowed to an individual player this season. Pinson drained three 3-pointers and finished 10-of-14 from the floor.





Playing in its fifth road game in the past six outings, No. 12 Mizzou lost a high-scoring affair to Auburn, 88-82. Mizzou fell to 10-3 on the season. Auburn used 44 trips to the free throw line and a 28-point effort from Sharife Cooper to hold off Mizzou in the high-octane matchup.

Redshirt senior Dru Smith surpassed the 1,000-career point plateau with a seasonhigh 21 points. He went 8-for-8 from the free throw line and added three steals and three assists. Senior Jeremiah Tilmon secured his fifth double-double in the last eight games with 21 points, 10 boards and a career-high six blocks.

| | G | 4 <i>N</i> | 1E 1 | 5 v: | s. k | (EN | Π | UC | : K | Y | | | | | | | | | | | | |
|--|---|--|--|--|---|---|--|--|--|--|--|---|---|---|---|---|---|---|----------------------|--|--|--|
| ineri) | usiy - 19 | | | eord: J- | (1 (H | • | | | | | | | | | | | | | | | | |
| NO | . Name | | Min | FG MA | 3P M-A | FT M-A | | bou DR | | For PF | | Ę | AS | то | ST | Blo BS | CKS BA | +/- | 18 | Shooti FG% | ng By Pe 10-28 | ariod 35.7% |
| 23 | Isalah Jackson | F | 34:00 | 3-6 | 0-0 | 2-4 | 0 | 10 | 10 | 3 | 4 | 8 | 2 | 2 | 3 | 4 | 0 | 0 | Ľ | 3PT% | 3-10 | 30.0% |
| 30 | Olivier Sarr | F | 11:44 | 4-6 | 1-1 | 0-0 | 1 | 1 | 2 | 5 | 2 | 9 | 2 | 2 | 1 | 0 | 1 | 1 | | FT% | 4-8 | 50% |
| 2 | Devin Askew | G | 31:41 | 2-8 | 0-1 | 3-5 | 0 | з | 3 | 4 | 4 | 7 | 4 | 2 | 0 | 1 | 1 | -12 | 2 ⁿ | FG% | 16-27 | 59.3% |
| 3 | Brandon Boston Jr. | G | 29:16 | 4-9 | 2-3 | 0-0 | 1 | 2 | 3 | 5 | 1 | 10 | 2 | 0 | 1 | 0 | 1 | 0 | | 3PT% | 6-10 | 60.0% |
| 10 | Davion Mintz | G | 33:23 | 6-12 | 4-9 | 2-3 | 0 | 2 | 2 | 2 | 2 | 18 | 2 | 3 | 2 | 1 | 0 | -3 | | FT% | 5-8 | 62.5% |
| 55 | Lance Ware | | 28:38 | 3-4 | 0-0 | 2-4 | 2 | 8 | 10 | 4 | 3 | 8 | 0 | 3 | 0 | 3 | 0 | -7 | GI | I FG% | 26-55 | 47.3% |
| 12 | Keion Brooks Jr. | | 23:07 | 4-8 | 2-4 | 0-0 | 1 | 5 | 6 | 1 | 0 | 10 | 1 | 4 | 0 | 0 | 0 | 7 | | 3PT% | 9-20 | 45.0% |
| 11 | Dontale Allen | | 07:05 | 0-2 | 0-2 | 0-0 | 1 | 0 | 1 | 0 | 0 | 0 | 0 | 1 | 0 | 0 | 0 | -8 | | FT% | 9-16 | 56.3% |
| 21 | Cam'Ron Fletcher | | 01:06 | 0-0 | 0-0 | 0-0 | 0 | 0 | 0 | 0 | 0 | 0 | 0 | 0 | 0 | 0 | 0 | -3 | - | Dead | Bail Rabi | undică, l |
| Tea | м | | | | | | 0 | 2 | 2 | | | 0 | | 0 | | | | | | | | |
| Tot | als | | | 26-55 | 9-20 | 9-16 | 6 | 33 | 39 | 24 | 16 | 70 | 13 | 17 | 7 | 9 | 3 | -5 | | | | |
| NO | Name | | Min | FG M-A | 3P M-A | FT | 1 ** | R DR | TOT | PF | FD | TP | AS | то | ST | BS | RA | +/- | | FG% | 16-37 | |
| 23 | | F | 28:50 | 3-8 | 0-0 | | | | | | | | | | | | | | | | | 43.2% |
| | | | | | | 2.7 | | 3 | 5 | 3 | 6 | 8 | 0 | 3 | n | | 3 | 8 | 1. | | | 43.2% |
| 24 | Kobe Brown | F | 09:50 | 0-2 | 0-0 | 2-7 0-0 | 2 | | 5 | 3 | 6 0 | 8 0 | 0 | 3 | 0 | 1 | 3 | 8 -5 | 1* | 3PT% FT% | 7-11 1-4 | 43.2% 63.6% 25% |
| 24 1 | Kobe Brown Xavier Pinson | F | | | | | | 0 | | | | | | 3 1 3 | 013 | 1 | | | ľ | 3PT% | 7-11 | 63.6% |
| _ | | | 31:46 | 0-2 | 0-2 | 0-0 | 0 | 0 | 0 | 4 | 0 | 0 | | 1 | 1 | 1 0 | 1 | -5 | ľ | 3PT% FT% | 7-11 1-4 | 63.6% 25% |
| _ | Xavier Pinson Javon Pickett | G | 31:46 17:37 | 0-2 5-14 | 0-2 2-3 | 0-0 2-3 | 0 | 0 | 0 | 4 | 0 | 0 14 | 04 | 1 3 | 13 | 1 0 0 | 1 | -5 2 | ľ | 3PT% FT% | 7-11 1-4 8-24 | 63.6% 25% 33.3% 20.0% |
| 1 4 | Xavier Pinson Javon Pickett | G | 31:46 17:37 | 0-2 5-14 2-5 | 0-2 2-3 0-0 | 0-0 2-3 0-0 | 0 | 0 3 5 | 0 0 3 | 4 2 0 | 0 1 0 | 0 14 4 26 5 | 040 | 1 3 0 | 1 3 0 | 1 0 0 | 1 2 0 | -5 2 7 | 2 ⁿ | 3PT% FT% FG% 3PT% | 7-11 1-4 8-24 2-10 | 63.6% 25% 33.3% |
| 1 4 12 | Xavier Pinson Javon Pickett Dru Smith Mitchell Smith Mark Smith | G | 31:46 17:37 37:24 28:25 26:08 | 0-2 5-14 2-5 6-11 1-7 4-10 | 0-2 2-3 0-0 2-3 1-6 3-5 | 0-0 2-3 0-0 12-14 2-2 0-0 | 000230 | 0 0 3 5 9 2 | 0 0 3 7 12 2 | 4 2 0 3 3 0 | 0 1 0 10 | 0 14 4 26 5 11 | 0 4 0 5 | 1 3 0 1 | 1 3 0 2 1 | 1 0 0 0 0 0 0 0 | 1 2 0 1 0 2 | -5 2 7 2 3 4 | 2 ⁿ | 3PT% FT% FG% 3PT% FT% | 7-11 1-4 8-24 2-10 17-22 | 63.6% 25% 33.3% 20.0% 77.3% |
| 1 4 12 5 13 2 | Xavier Pinson Javon Pickett Dru Smith Mitchell Smith Mark Smith Drew Buggs | G | 31:46 17:37 37:24 28:25 26:08 08:23 | 0-2 5-14 2-5 6-11 1-7 4-10 1-2 | 0-2 2-3 0-0 2-3 1-6 3-5 0-1 | 0-0 2-3 0-0 12-14 2-2 0-0 0-0 | 0 0 2 3 0 0 | 0 3 5 9 2 | 0 0 3 7 12 2 1 | 4 2 0 3 3 0 0 | 0 1 0 10 3 0 0 | 0 14 4 26 5 11 2 | 0 4 0 5 2 1 1 | 1 3 0 1 2 | 1 3 0 2 1 1 0 | 1 0 0 0 0 0 0 0 0 0 | 1 2 0 1 0 2 0 | -5 2 7 2 3 4 3 | 2 ⁿ | 3PT% FT% FG% 3PT% FT% | 7-11 1-4 8-24 2-10 17-22 24-61 | 63.6% 25% 33.3% 20.0% 77.3% 39.3% |
| 1 4 12 5 13 2 42 | Xavier Pinson Javon Pickett Dru Smith Mitchell Smith Mark Smith Drew Buggs Parker Braun | G | 31:46 17:37 37:24 28:25 26:08 | 0-2 5-14 2-5 6-11 1-7 4-10 | 0-2 2-3 0-0 2-3 1-6 3-5 | 0-0 2-3 0-0 12-14 2-2 0-0 | 0 0 2 3 0 0 1 | 0 3 5 9 2 1 2 | 0 0 3 7 12 2 1 3 | 4 2 0 3 3 0 | 0 1 0 10 3 0 | 0 14 4 26 5 11 2 5 | 04052 | 1 3 0 1 2 0 1 1 | 1 3 0 2 1 | 1 0 0 0 0 0 0 0 | 1 2 0 1 0 2 | -5 2 7 2 3 4 | 2 ⁿ | 3PT% FT% 3PT% FT% FT% 3PT% FT% | 7-11 1-4 8-24 2-10 17-22 24-61 9-21 18-26 | 63.6% 25% 33.3% 20.0% 77.3% 39.3% 42.9% 69.2% |
| 1 4 12 5 13 2 42 Tea | Xavier Pinson Javon Pickett Dru Smith Mitchell Smith Mark Smith Drew Buggs Parker Braun m | G | 31:46 17:37 37:24 28:25 26:08 08:23 | 0-2 5-14 2-5 6-11 1-7 4-10 1-2 2-2 | 0-2 2-3 0-0 2-3 1-6 3-5 0-1 1-1 | 0-0 2-3 0-0 12-14 2-2 0-0 0-0 0-0 | 0 0 2 3 0 1 2 | 0 3 5 9 2 1 2 | 0 0 3 7 12 2 1 3 4 | 4 2 0 3 0 0 1 | 0 1 0 10 3 0 0 3 | 0 14 4 26 5 11 2 5 0 | 0 4 0 5 2 1 1 0 | 1 3 0 1 2 0 1 1 1 0 | 1 3 0 2 1 1 0 0 | 1 0 0 0 0 0 0 0 0 2 | 1 2 0 1 0 2 0 0 | -5 2 7 2 3 4 3 1 | 2 ⁿ | 3PT% FT% 3PT% FT% FT% 3PT% FT% | 7-11 1-4 8-24 2-10 17-22 24-61 9-21 18-26 | 63.6% 25% 33.3% 20.0% 77.3% 39.3% 42.9% 69.2% |
| 1 4 12 5 13 2 42 Tea | Xavier Pinson Javon Pickett Dru Smith Mitchell Smith Mark Smith Drew Buggs Parker Braun m | G | 31:46 17:37 37:24 28:25 26:08 08:23 | 0-2 5-14 2-5 6-11 1-7 4-10 1-2 2-2 | 0-2 2-3 0-0 2-3 1-6 3-5 0-1 | 0-0 2-3 0-0 12-14 2-2 0-0 0-0 0-0 | 0 0 2 3 0 1 2 | 0 3 5 9 2 1 2 | 0 0 3 7 12 2 1 3 | 4 2 0 3 0 0 1 | 0 1 0 10 3 0 0 | 0 14 4 26 5 11 2 5 | 0 4 0 5 2 1 1 0 13 | 1 3 0 1 2 0 1 1 0 1 2 0 1 1 2 0 1 1 2 0 1 1 2 0 1 1 2 0 1 1 2 0 1 1 2 0 1 1 2 0 1 1 2 0 1 1 1 2 0 1 1 1 1 | 1 3 0 2 1 1 0 0 8 | 1 0 0 0 0 0 0 2 | 1 2 0 1 0 2 0 0 9 | -5 2 7 2 3 4 3 1 | 2 ⁿ GI | 3PT% FT% 3PT% FT% FT% 3PT% FT% | 7-11 1-4 8-24 2-10 17-22 24-61 9-21 18-26 | 63.6% 25% 33.3% 20.0% 77.3% 39.3% 42.9% |
| 1 4 12 5 13 2 42 Tea | Xavier Pinson Javon Pickett Dru Smith Mitchell Smith Mark Smith Drew Buggs Parker Braun m als | G | 31:46 17:37 37:24 28:25 26:08 08:23 11:37 | 0-2 5-14 2-5 6-11 1-7 4-10 1-2 2-2 24-61 | 0-2 2-3 0-0 2-3 1-6 3-5 0-1 1-1 | 0-0 2-3 0-0 12-14 2-2 0-0 0-0 0-0 | 0 0 2 3 0 1 2 | 0 3 5 9 2 1 2 | 0 0 3 7 12 2 1 3 4 | 4 2 0 3 0 0 1 | 0 1 0 10 3 0 0 3 | 0 14 4 26 5 11 2 5 0 | 0 4 0 5 2 1 1 0 13 | 1 3 0 1 2 0 1 1 0 1 2 0 1 1 2 0 1 1 2 0 1 1 2 0 1 1 2 0 1 1 2 0 1 1 2 0 1 1 2 0 1 1 2 0 1 1 1 2 0 1 1 1 1 | 1 3 0 2 1 1 0 0 8 | 1 0 0 0 0 0 0 0 0 2 | 1 2 0 1 0 2 0 0 9 | -5 2 7 2 3 4 3 1 | 2 ⁿ GI | 3PT% FT% 3PT% FT% FT% 3PT% FT% | 7-11 1-4 8-24 2-10 17-22 24-61 9-21 18-26 | 63.6% 25% 33.3% 20.0% 77.3% 39.3% 42.9% 69.2% |
| 1 4 12 5 13 2 42 Tea Tot | Xavler Pinson Javon Pickett Dru Smith Mitchell Smith Mark Smith Drew Buggs Parker Braun m Atker Braun | G G | 31:46 17:37 37:24 28:25 26:08 08:23 11:37 MIZZO | 0-2 5-14 2-5 6-11 1-7 4-10 1-2 2-2 24-61 | 0-2 2-3 0-0 2-3 1-6 3-5 0-1 1-1 | 0-0 2-3 0-0 12-14 2-2 0-0 0-0 0-0 0-0 18-26 | 0 0 2 3 0 1 2 | 0 3 5 9 2 1 2 2 0 27 | 0 0 3 7 12 2 1 3 4 | 4 2 0 3 0 0 1 16 | 0 1 0 10 3 0 3 23 | 0 14 26 5 11 2 5 0 75 | 0 4 0 5 2 1 1 0 13 | 1 3 0 1 2 0 1 1 1 0 12 | 1 3 0 2 1 1 0 0 8 8 | 1 0 0 0 0 0 0 2 | 1 2 0 1 0 2 0 0 9 | -5 2 7 2 3 4 3 1 5 | 2 ⁿ GI | 3PT% FT% 3PT% FT% FT% 3PT% FT% | 7-11 1-4 8-24 2-10 17-22 24-61 9-21 18-26 | 63.6% 25% 33.3% 20.0% 77.3% 39.3% 42.9% 69.2% |
| 1 4 12 5 13 2 42 Tea Tot | Xavier Pinson Javon Pickett Dru Smith Mitchell Smith Drew Buggs Parker Braun m als KEIN gest lead 0 (1 ⁴² 20 | G G G | 31:46 17:37 37:24 28:25 26:08 08:23 11:37 MIZZO 8 (1#0 | 0-2 5-14 2-5 6-11 1-7 4-10 1-2 2-2 24-61 | 0-2 2-3 0-0 2-3 1-6 3-5 0-1 1-1 9-21 | 0-0 2-3 0-0 12-14 2-2 0-0 0-0 0-0 18-26 | 0 0 2 3 0 1 2 | 0 3 5 9 2 1 2 2 0 27 | 0 3 7 12 2 1 3 4 37 | 4 2 0 3 0 0 1 16 | 0 1 0 10 3 0 3 23 | 0 14 26 5 11 2 5 0 75 | 0 4 0 5 2 1 1 0 13 | 1 3 0 1 2 0 1 1 1 0 12 12 by P | 1 3 0 2 1 1 1 0 0 8 | 1 0 0 0 0 0 0 2 3 for | 1 2 0 1 0 2 0 0 9 | -5 2 7 2 3 4 3 1 5 ONE | 2 ⁿ GI | 3PT% FT% 3PT% FT% FT% 3PT% FT% | 7-11 1-4 8-24 2-10 17-22 24-61 9-21 18-26 | 63.6% 25% 33.3% 20.0% 77.3% 39.3% 42.9% 69.2% |
| 1 4 12 5 13 2 42 Tea Tot | Xavier Pinson Javon Pickett Dru Smith Mitchell Smith Mark Smith Drew Buggs Parker Braun als KEN geet lead 0 (1 ⁴² 20 K Coorting Rhuhgg2 ⁴¹ (8 | G G G | 31:46 17:37 37:24 28:25 26:08 08:23 11:37 MIZZO 8 (1#0 | 0-2 5-14 2-5 6-11 1-7 4-10 1-2 2-2 24-61 | 0-2 2-3 0-0 2-3 1-6 3-5 0-1 1-1 1-1 9-21 | 0-0 2-3 0-0 12-14 2-2 0-0 0-0 0-0 18-26 | 0 0 2 3 0 0 1 2 10 | 0 0 3 5 9 2 1 2 2 2 7 8 | 0 0 3 7 12 2 1 3 4 37 4 37 | 4 2 3 3 0 1 16 | 0 1 0 10 3 0 3 23 | 0 14 4 26 5 11 2 5 0 75 Per | 0 4 0 5 2 1 1 1 0 13 | 1 3 0 1 2 0 1 1 1 1 0 12 by P | 1 3 0 2 1 1 0 0 0 8 8 0 0 0 8 8 0 0 0 0 0 0 0 0 | 1 0 0 0 0 0 2 3 Fou and | 1 2 0 1 0 2 0 0 0 9 9 8 8 8 8 8 7 0 7 0 7 | -5 2 7 2 3 4 3 1 5 ONE | 2 ⁿ GI | 3PT% FT% 3PT% FT% FT% 3PT% FT% | 7-11 1-4 8-24 2-10 17-22 24-61 9-21 18-26 | 63.6% 25% 33.3% 20.0% 77.3% 39.3% 42.9% 69.2% |
| 1 4 12 5 13 2 42 Tea Tot | Xavier Pinson Javon Pickett Dru Smith Mitchell Smith Drew Buggs Parker Braun m als KEIN gest lead 0 (1 ⁴² 20 | G G G | 31:46 17:37 37:24 28:25 26:08 08:23 11:37 MIZZO 8 (1#0 | 0-2 5-14 2-5 6-11 1-7 4-10 1-2 2-2 24-61 | 0-2 2-3 0-0 2-3 1-6 3-5 0-1 1-1 1-1 9-21 | 0-0 2-3 0-0 12-14 2-2 0-0 0-0 0-0 18-26 | 0 0 2 3 0 0 1 2 10 | 0 0 3 5 9 2 1 2 2 0 27 | 0 0 3 7 12 2 1 3 4 37 8 7 | 4 2 0 3 3 0 0 1 1 16 | 0 1 0 10 3 0 3 23 | 0 14 4 26 5 11 2 5 0 75 Per | 0 4 0 5 2 1 1 0 13 | 1 3 0 1 2 0 1 1 1 1 0 12 by P | 1 3 0 2 1 1 1 0 0 8 | 1 0 0 0 0 0 0 2 3 for | 1 2 0 1 0 2 0 0 0 9 9 | -5 2 7 2 3 4 3 1 5 ONE | 2 ⁿ GI | 3PT% FT% 3PT% FT% FT% 3PT% FT% | 7-11 1-4 8-24 2-10 17-22 24-61 9-21 18-26 | 63.6% 25% 33.3% 20.0% 77.3% 39.3% 42.9% 69.2% |
| 1 4 12 5 13 2 42 Tea Tot | Xavier Pinson Javon Pickett Dru Smith Mitchell Smith Mark Smith Drew Buggs Parker Braun als KEN geet lead 0 (1 ⁴² 20 K Coorting Rhuhgg2 ⁴¹ (8 | G G G S S S S S S S S S S S S S S S S S | 31:46 17:37 37:24 28:25 26:08 08:23 11:37 MIZZO 8 (1#0 | 0-2 5-14 2-5 6-11 1-7 4-10 1-2 2-2 24-61 | 0-2 2-3 0-0 2-3 1-6 3-5 0-1 1-1 1-1 9-21 | 0-0 2-3 0-0 12-14 2-2 0-0 0-0 0-0 18-26 from | 0 0 2 3 0 0 1 2 10 | 0 0 3 5 9 2 1 2 2 2 7 7 80 | 0 0 3 7 12 2 1 3 4 37 NT M | 4 2 0 3 3 0 0 1 16 16 28 | 0 1 0 10 3 0 3 23 | 0 14 26 5 11 2 5 0 75 | 0 4 0 5 2 1 1 1 0 13 | 1 3 0 1 2 0 1 1 1 0 12 12 by P | 1 3 0 2 1 1 1 0 0 8 8 8 9 9 9 9 9 9 9 9 9 9 9 9 9 9 9 | 1 0 0 0 0 0 2 3 Fou and | 1 2 0 1 0 2 0 0 0 9 9 8 8 8 8 8 7 0 7 0 7 | -5 2 7 2 3 4 3 1 5 ONE | 2 ⁿ GI | 3PT% FT% 3PT% FT% FT% 3PT% FT% | 7-11 1-4 8-24 2-10 17-22 24-61 9-21 18-26 | 63.6% 25% 33.3% 20.0% 77.3% 39.3% 42.9% 69.2% |

Mizzou never trailed for 40 minutes and downed Kentucky, 75-70. The Tigers earned their second win over Kentucky in program history, with both coming during the Cuonzo Martin era.

Redshirt senior Dru Smith led all scorers with a season-high 26 points, including two 3-pointers and five assists. Mitchell Smith grabbed a season-high 12 boards to go along with five points and two assists. Mizzou outpaced Kentucky, 11-2, in second-chance points. Senior Mark Smith tossed in 11 points with three 3-pointers, hitting key shots in the second half to stave off a Kentucky comeback.

@MIZZOUHOOPS



| | | | GAI | ΛE | 14 | vs. | ΤC | :บ | | | | | | | | | | | | | |
|------------|--------------------|---------------------------|--------|----------|---------------|---------|----|-----|------|-----|--------|----------|------|------|-----------|-----------|-------------------|-------------------|---------------------|-----------|--------------|
| Mees | -42 | | De | eorei: 1 | 1 4 (H | | | | | | | | | | | | | | | | |
| | | | | FG | 3P | FT | Re | bou | inds | Fo | uls | TP | AS | то | ST | Blo | ocks | | Shoot | ing By Po | boine |
| NO. | Name | | Min | M-A | M-A | M-A | OR | DR | тот | PF | FD | ۱P | AS | 10 | s | 88 | BA | +/- | 1 st FG% | 11-33 | 33.3% |
| 23 | Jeremiah Tilm | non F | | 9-14 | 0-0 | 3-11 | 6 | 4 | 10 | 3 | 8 | 21 | 1 | 3 | 2 | 6 | 2 | -2 | 3PT% | 2-11 | 18.2% |
| 24 | Kobe Brown | F | 22:32 | 1-6 | 0-4 | 2-2 | 3 | 5 | 8 | 4 | 2 | 4 | 2 | 0 | 0 | 0 | 0 | 7 | FT% | 11-14 | 78.6% |
| 1 | Xavier Pinsor | | | 2-11 | 0-4 | 3-4 | 2 | 4 | 6 | 5 | 2 | 7 | 4 | 3 | 0 | 0 | 4 | 3 | 2 nd FG% | 18-43 | 41.9% |
| 12 | Dru Smith | G | 34:22 | 5-13 | 3-4 | 8-8 | 0 | 4 | 4 | 5 | 6 | 21 | 3 | 2 | 3 | 0 | 2 | 3 | 3PT% | 4-14 | 28.6% |
| 13 | Mark Smith | G | 30:21 | 2-11 | 1-6 | 2-2 | 0 | 2 | 2 | 5 | 1 | 7 | 0 | 1 | 1 | 0 | 4 | 1 | FT% | 7-13 | 53.8% |
| 4 | Javon Pickett | t | 26:03 | 6-10 | 1-2 | 0-0 | 2 | 3 | 5 | 4 | 1 | 13 | 1 | 0 | 0 | 0 | 0 | -16 | GM FG% | 29-76 | 38.2% |
| 2 | Drew Buggs | | 04:12 | 1-3 | 0-0 | 0-0 | 0 | 0 | 0 | 1 | 0 | 2 | 1 | 0 | 0 | 0 | 0 | 1 | 3PT% | 6-25 | 24.0% |
| 5 | Mitchell Smith | 1 | 15:45 | 2-5 | 1-3 | 0-0 | 1 | 3 | 4 | 2 | 1 | 5 | 0 | 0 | 1 | 1 | 1 | -14 | FT% | 18-27 | 66.7% |
| 32 | Jordan Wilmo | ene | 03:07 | 1-1 | 0-0 | 0-0 | 0 | 0 | 0 | 1 | 0 | 2 | 0 | 0 | 0 | 0 | 0 | -7 | Dead | Ball Pabr | Nundic 4, 1 |
| 0 | Torrence Wat | tson | 05:33 | 0-2 | 0-2 | 0-0 | 0 | 0 | 0 | 1 | 0 | 0 | 0 | 0 | 0 | 0 | 1 | -6 | | | |
| Tear | n | | | | | | 0 | 0 | 0 | | | 0 | | 0 | | | | | 1 | | |
| Tota | is | | | 29-76 | 6-25 | 18-27 | 14 | 25 | 39 | 31 | 21 | 82 | 12 | 9 | 7 | 7 | 14 | -6 | 1 | | |
| | | | | | | | | | | | | Tec | inio | d R | u ite | The | on 1 ¹ | ⁴ 5-25 | | | |
| Antes | m-90 | | 5 | eorei: 1 | 87 (H | 8 | | | | | | | | | | | | | | | |
| | | | | FG | 3P | ы | Re | bou | inds | Fo | uls | TP | AS | то | ST | Bk | ocks | +/- | Shoot | ing By Pe | bohe |
| NO. | Name | | Min | M-A | M-A | M-A | OR | DR | TOT | PF | FD | 115 | ~3 | 10 | 91 | 88 | BA | +/- | 1 st FG% | 13-34 | 38.2% |
| 10 | JT Thor | F | | 4-9 | 3-5 | 1-2 | 0 | 5 | 5 | 1 | 2 | 12 | 0 | 1 | 0 | 4 | 2 | 1 | 3PT% | 4-17 | 23.5% |
| 23 | Jaylin William | is F | 22:29 | 0-4 | 0-1 | 3-4 | 0 | 7 | 7 | 4 | 2 | 3 | 3 | 0 | 1 | 2 | 1 | -1 | FT% | 9-14 | 64.3% |
| 1 | Jamal Johnso | | | 0-7 | 0-4 | 0-0 | 0 | 3 | 3 | 1 | 0 | 0 | 0 | 1 | 0 | 1 | 0 | -13 | 2 nd FG% | 10-21 | 47.6% |
| 2 | Sharife Coope | er G | 27:49 | 5-12 | 0-2 | 18-21 | 1 | 7 | 8 | 4 | 18 | 28 | 7 | 3 | 0 | 0 | 3 | 20 | 3PT% | 2-4 | 50.0% |
| 22 | Allen Flanigar | | 25:16 | 3-8 | 0-3 | 5-6 | 0 | 4 | 4 | 3 | 3 | 11 | 3 | 3 | 0 | 0 | 1 | -7 | FT% | 27-30 | 90% |
| 35 | Devan Camb | | 27:42 | 3-5 | 0-2 | 2-2 | 1 | 4 | 5 | 1 | 1 | 8 | 0 | 1 | 0 | 1 | 0 | 8 | GM FG% | 23-55 | 41.8% |
| 44 | Dylan Cardwe | ell | 18:58 | 1-2 | 0-0 | 6-7 | 0 | 3 | 3 | 4 | 4 | 8 | 1 | 1 | 0 | 1 | 0 | 10 | 3PT% | 6-21 | 28.6% |
| 5 | Chris Moore | | 13:31 | 4-4 | 3-3 | 0-0 | 1 | 0 | 1 | 0 | 0 | 11 | 0 | 0 | 0 | 0 | 0 | 10 | FT% | 36-44 | 81.8% |
| 13 | Babatunde Al- | kingbola | 07:40 | 1-1 | 0-0 | 1-2 | 1 | 3 | 4 | 2 | 1 | 3 | 0 | 2 | 1 | 5 | 0 | 7 | Dead | Dell Reb- | windle: 0, 0 |
| 4 | Javon Frankli | n | 03:09 | 2-3 | 0-1 | 0-0 | 0 | 0 | 0 | 1 | 0 | 4 | 0 | 0 | 0 | 0 | 0 | -5 | | | |
| Tear | n | | | | | | 4 | 2 | 6 | | | 0 | | 0 | | | | | | | |
| Tota | ils | | | 23-55 | 6-21 | 36-44 | 8 | 38 | 46 | 21 | 31 | 88 | 14 | 12 | 2 | 14 | 7 | 6 | | | |
| | | | | | | | | | | т | e o fi | 100 | i Po | 10.0 | in ni | bilde | n 1 ** | 18/18 | • | | |
| | | MIZZOU | AL | | Poin | ts from | | M | 7701 | I A | U | D. | des. | h | | | and - | | | | |
| | peet lead | 7 (2 nd 15:29) | 14 (14 | 7:38) | | | | | 12 | | ž | Pe | nod | | | a s 10 | corin | | | | |
| Bee | Booring Run | 902** 18:280 | 10(1#1 | 1:20 | | | _ | | 44 | | | \vdash | | - | - | | | - | | | |
| | Changes | 1040 10400/ | | | | nd Chi | | | 18 | | 7 | 1. | 24 Q | N | 36 | 47 | 62 | | | | |
| | e Tied | 1 |) | | | Breaks | | | 11 | | 3 | F | АШ | | 38 | 48 | 88 | 1 | | | |
| The | with Load | 05,08 | 304 | 22 | Here | h | | | 22 | 1 8 | | 1 | w, | – P | 38 | 46 | 69 | 1 | | | |

No. 12 Mizzou won a hard-fought contest against TCU, 102-98 in overtime. The Tigers capitalized on shooting 57.5 percent from the field and a season-high 47.8 percent clip from beyond the arc to move to 3-0 in games decided by less than five points.

Junior Xavier Pinson scored a career-high 36 points, including a Mizzou Arena recordtying eight 3-pointers. Pinson's performance was in tandem with senior Jeremiah Tilmon, who scored a career-high 33 points and grabbed 11 rebounds, finishing with his second consecutive double-double and sixth in the last nine games. Pinson and Tilmon become the first duo to score 30 or more points in a single game since Clarence Gilbert and Kareem Rush.

GAME 16 vs. No. 10 ALABAMA me - 44 FG 3P M-A 1-5 1-1 1-4 0-0 3-6 1-2 0-0 2-4 0-3 NO. Name FG% 3PT% FT% FG% M-A 10-32 4-12 4-9 12-34 1-7 3-7 4-12 0-0 4-12 4-7 33.3% 44.4% 35.3% 38.5% 66.7% 33.3% 36.0% 57.1% 0-0 0-2 6-7 0-1 0-0 3-4 3-4 0-0 0-3 0-3 0-0 2 5 4 5 6 5 4 1 6 Alex Heese Herbert Jones Jaden Shacke Joshua Primo John Petty Jr. 0 0 2 0 9 -4 -15 -1 001 5 Jaden Sha 11 Joshua Pri 23 John Petty 14 Keon Ellis 5-13 8-12 22-66 9-25 12-21 3PT% FT% G 32:23 FG% 3PT% FT% 22:20 4 2 5 0 032 4 13 Juwan Gary Jahvon Quir 09:56 0-2 5-13 0 12:38 1-5 0 6 13 11 2 9 -3 22-66 9-25 12-21 13 30 43 17 18 ng By I 19-35 2-10 4-7 9-27 FG% 3PT9 FT% FG% 54.3 Jeremiah Tilm Kobe Brown Xavier Pinson Dru Smith Mark Smith Mitchell Smith 20.0% 57.1% 33.3% 10.0% 71.4% 45.2% 15.0% 64.3% 23 24 1 12 13 0-0 1-4 0-2 1-6 1-8 0-0 0-0 0-0 0-0 3-3 0-1 3-3 1-2 1-3 0-0 1-2 0-0 0-0 0 1 0 1 0 0 0 0 0 26:43 22:51 24:08 36:47 37:20 3-7 6-11 3-6 7-19 5-14 20002210 8 5 8 2 4 004000 5 8 2 8 2322 3130 3 6 2 2 0 1 0 3PT% FT% FG% 3PT% FT% 1-10 5-7 28-62 3-20 9-14 20020 3-3 0-0 1-2 0-0 0:30 42 2 4 Parker Brau 08:03 Drew Buggs Javon Picke 18:02 01:50 11 16 11 9 2 3 BAMA MIZZOU 11 46 10 12 12 22 12 4 (14 18:08 22 (2** 18:05 1et 2ed TOT ooring R an 12(2nd 1:11) 6(1st 6:46) **BANKA** 26 37 65 Land Ci 21 29 20 9 **HEZOU 44 24** 68

Mizzou handed No.10 Alabama its first SEC loss of the season with a wild 68-65 win. Mizzou now has three wins over Top 10 teams this season, its most since 2011-12.

Redshirt senior Dru Smith paved the way on offense as he totaled 16 points, eight rebounds, and four assists. Senior Mark Smith added 12 points and a career high five steals. Sophomore Kobe Brown contributed 13 points along with nine rebounds.

The Tigers held the Crimson Tide to their second-worst shooting game of the season at 33 percent. Mizzou was relentless defensively, tallying nine blocks and 11 steals.

PAGE 24





| Misso | ouri - 59 | Re | cord: 13 | -4 (6-4 |) | | | | | | | | | | | | | | | | |
|-------|----------------------------|-----------------------|----------|---------|----------|------|------|-----|-----|----------|-------|------|------|-------|------|-------|------|-----------------|--------|-----------|------------|
| | | | FG | 3P | FT | Rel | boun | ds | For | ıls | ΤР | AS | то | ST | Blo | cks | +/- | | Shooti | ng By Pe | riod |
| NO. | Name | Min | M-A | M-A | M-A | OR | DR 1 | тот | PF | FD | | AS | 10 | 31 | BS | BA | +/- | 1 st | FG% | 14-26 | 53.8% |
| 23 | Jeremiah Tilmon F | 24:58 | 2-4 | 0-0 | 2-6 | 1 | 5 | 6 | 3 | 5 | 6 | 2 | 3 | 0 | 1 | 1 | -13 | | 3PT% | 6-12 | 50.0% |
| 24 | Kobe Brown F | 24:24 | 4-6 | 1-2 | 0-2 | 1 | 2 | 3 | 3 | 1 | 9 | 0 | 1 | 0 | 0 | 0 | -10 | | FT% | 3-6 | 50% |
| 1 | Xavier Pinson G | 23:59 | 3-11 | 0-5 | 0-0 | 0 | 0 | 0 | 0 | 1 | 6 | 2 | 4 | 1 | 0 | 1 | -14 | 2nd | FG% | 9-21 | 42.9% |
| 12 | Dru Smith G | 32:29 | 6-15 | 5-9 | 0-0 | 0 | 2 | 2 | 2 | 2 | 17 | 3 | 1 | 3 | 0 | 0 | -17 | | 3PT% | 2-7 | 28.6% |
| 13 | Mark Smith G | 28:45 | 1-2 | 0-1 | 1-3 | 0 | 1 | 1 | 4 | 4 | з | 2 | 0 | 1 | 0 | 0 | -21 | | FT% | 2-9 | 22.2% |
| 5 | Mitchell Smith | 14:28 | 1-1 | 0-0 | 1-2 | 0 | 0 | 0 | 1 | 1 | 3 | 2 | 1 | 0 | 0 | 0 | -14 | GM | FG% | 23-47 | 48.9% |
| 2 | Drew Buggs | 11:28 | 0-0 | 0-0 | 0-0 | 0 | 1 | 1 | 1 | 0 | 0 | з | 1 | 0 | 0 | 0 | 2 | | 3PT% | 8-19 | 42.1% |
| 4 | Javon Pickett | 17:29 | 4-6 | 2-2 | 0-0 | 0 | 0 | 0 | 1 | 0 | 10 | 1 | 0 | 0 | 1 | 1 | -13 | | FT% | 5-15 | 33.3% |
| 42 | Parker Braun | 10:35 | 2-2 | 0-0 | 1-2 | 1 | 1 | 2 | 0 | 1 | 5 | 0 | 0 | 0 | 0 | 0 | -2 | _ | Dead | Ball Rebo | unds: 4, 0 |
| 0 | Torrence Watson | 11:25 | 0-0 | 0-0 | 0-0 | 0 | 0 | 0 | 0 | 1 | 0 | 0 | 1 | 1 | 0 | 0 | -3 | | | | |
| Tear | n | | | | | 2 | 2 | 4 | | | 0 | | 0 | | | | | | | | |
| Tota | ls | | 23-47 | 8-19 | 5-15 | 5 | 14 | 19 | 15 | 16 | 59 | 15 | 12 | 6 | 2 | 3 | -21 | | | | |
| | | | | | | | | | | | | Т | echr | nical | Fou | ls::N | IONE | | | | |
| | liss - 80 | Re | cord: 11 | -8 (6-6 | ` | | | | | | | | | | | | | | | | |
| | | | FG | 3P | FT | Re | apon | ehn | Ec | uls | 1 | 1 | 1 | 1 | Bl | ocks | | | Shooti | ng By Pe | riod |
| NO. | Name | Min | M-A | M-A | M-A | OR | DR | тот | | FD | TP | AS | то | ST | BS | BA | +/- | 1st | FG% | 16-26 | 61.5% |
| 0 | Romello White F | 11:39 | 3-4 | 0-0 | 0-0 | 0 | 2 | 2 | 4 | 1 | 6 | 2 | 2 | 1 | 0 | 1 | 2 | T. | 3PT% | 4-12 | 33.3% |
| 21 | Robert Allen F | 27:10 | 0-1 | 0-1 | 5-6 | 2 | 4 | 6 | 0 | 4 | 5 | 4 | 1 | 1 | 0 | 0 | 17 | | FT% | 6-7 | 85.7% |
| 2 | Devontae Shuler G | 35:41 | 5-12 | 5-9 | 0-0 | 0 | 2 | 2 | 3 | 3 | 15 | 3 | 3 | 1 | 0 | 1 | 21 | ond | FG% | 13-25 | 52.0% |
| 15 | Luis Rodriguez G | 30:21 | 6-7 | 1-2 | 2-2 | 1 | 5 | 6 | 3 | 1 | 15 | 1 | 0 | 1 | 0 | 0 | 15 | - | 3PT% | 4-9 | 44.4% |
| 24 | Jarkel Joiner G | 36:37 | 8-14 | 1-4 | 4-4 | 1 | 2 | 3 | 0 | 2 | 21 | 3 | 2 | 0 | 0 | 0 | 19 | | FT% | 8-10 | 80% |
| 5 | KJ Buffen | 25:40 | 3-4 | 0-0 | 3-5 | 2 | 4 | 6 | 4 | 3 | 9 | 4 | 2 | 3 | 2 | 0 | 17 | GM | FG% | 29-51 | 56.9% |
| 11 | Matthew Murrell | 15:43 | 2-5 | 1-3 | 0-0 | 0 | 3 | 3 | 0 | 1 | 5 | 3 | 1 | 0 | 0 | 0 | 8 | | 3PT% | 8-21 | 38.1% |
| 23 | Sammy Hunter | 15:31 | 2-4 | 0-2 | 0-0 | 1 | 2 | 3 | 2 | 0 | 4 | 1 | 0 | 1 | 1 | 0 | 6 | | FT% | 14-17 | 82.4% |
| 1 | Austin Crowley | 01:38 | 0-0 | 0-0 | 0-0 | 0 | 0 | 0 | 0 | 0 | 0 | 0 | 0 | 1 | 0 | 0 | 0 | | Dead | Ball Rebr | unds: 2.0 |
| Tear | n , | | | | | 2 | 1 | 3 | | | 0 | | 1 | | | | | | | | |
| Tota | ls | | 29-51 | 8-21 | 14-17 | 9 | 25 | 34 | 16 | 15 | 80 | 21 | 12 | 9 | 3 | 2 | 21 | | | | |
| | | | | | | ÷ | | | | | | | | nical | Fou | | IONE | | | | |
| | L | | | | | | | | | | | | buin | ncai | 100 | 13 | | | | | |
| | MIZ | OLE | | Point | s from | 1 | MD | z o | LE | D | orior | d by | Dori | od S | cori | na | | | | | |
| Bigg | est lead 7 (1st 16:01) 2 | 24 (2 nd : | 2:51) | Turno | vers | | 9 | | 9 | ÷ | enior | 15 | | nd | TO | | | | | | |
| Best | Scoring Run 7(1st 17:51) 1 | 3(2 nd 1 | 7:23) | Paint | | | 18 | | 28 | \vdash | | | | | | - | | | | | |
| | Changes 6 | | | Seco | nd Cha | ince | 8 | | 12 | | MIZ | 37 | 1 | 22 | 59 | 9 | | | | | |
| | s Tied 6 | | | | Breaks | | 0 | _ | 4 | \vdash | | + | + | | - | - | | | | | |
| | with Lead 06:06 | 30:4 | | Benc | | | 18 | _ | 18 | 0 | DLE | 42 | | 38 | 80 |) | | | | | |
| | 00.00 | 30.4 | | 20110 | | | 1 10 | _ | | L | | | | | | | | | | | |

Mizzou fell on the road at Ole Miss, 80-59. The Tigers suffered just their fourth loss of the season and fell to 13-4 on the campaign.

Redshirt senior Dru Smith led Mizzou with 17 points, three assists and three steals, draining a season-high five 3-pointers behind 5-of-9 shooting beyond the arc. Smith has now scored double figures in nine consecutive games, the longest streak by a Tiger since Jordan Geist in 2018-19.

Javon Pickett added 10 points off the bench. Smith and Pickett were the lone Tigers in double figures.







INDIVIDUAL LAST TIME...

| INDIVIDUAL LAST TIM | IE |
|---|--|
| Player score 25 points | Dru Smith (26) vs. Kentucky; Feb. 3, 2021 |
| Player score 30 points | Xavier Pinson (36) vs. TCU; Jan. 30, 2021 |
| Player score 35 points | Xavier Pinson (36) vs. TCU; Jan. 30, 2021 |
| Player score 40 points | Thomas Gardner (40) vs. Kansas; Jan. 16, 2006 |
| Player grab 15 rebounds Johna | than Williams III (15) vs. Texas A&M March 14, 2014 |
| Player grab 20 rebounds | Curtis Berry (20) vs. Kansas; Jan. 9, 1980 |
| Player record a double-double Two players record a double-double TenTen | Jeremiah Tilmon vs. TCU; Jan. 30, 2021 (33 p, 11 r) Russell Woods (13 p, 11 r) rrence Phillips (10 p, 10 a) vs. Ole Miss; Jan. 21, 2017 |
| Player record a triple-double Greg | r Cavener vs. Green Bay; Jan. 4, 1984 (16 p, 10 r, 10 a) |
| Player score 20+ points in back-to-bac | k games Jeremiah Tilmon (21) Auburn, Jan. 26, 2021; (33) TCU, Jan. 30, 2021 |
| | k-to-back games Kassius Robertson ssissippi State, Jan. 27, 2018; (22) at Alabama, Jan. 31, 2018 |
| Player dish out 10 assists | Terrence Phillips (10) vs. Ole Miss; Jan. 21, 2017 |
| Player collect five steals | Mark Smith (5) vs. Alabama; Feb. 6, 2021 |
| Player hit five three-point baskets | Dru Smith (5) at Ole Miss; Feb. 10, 2021 |
| Player record five blocks | Jeremiah Tilmon, Jr, (6), vs. Auburn; Jan. 26, 2021 |
| Two players hit five 3-point baskets | Jordan Barnett (5), Jordan Geist (5) vs. Green Bay, Dec. 9, 2017 |
| Player make 10 free throws | Dru Smith (12-14) vs. Kentucky; Feb. 3, 2021 |
| Two players score 20 points in a game_ | Xavier Pinson (36) Jeremiah Tilmon (33), TCU; Jan. 30, 2021 |
| | e Frankie Hughes (24) Kevin Puryear (22) Terrence Phillips (21) vs. Xavier; Nov. 17, 2016 |
| Two players grab 10 rebounds in a gam | Mitchell Smith (11)Reed Nikko (11) vs. Arkansas; Feb. 8, 2020 |
| Three players grab 10 rebounds in a ga | meNegus Webster-Chan (11) Earnest Ross (10) Alex Oriakhi (10) vs. Alcorn State; Nov. 13, 2012 |
| | Xavier Pinson (22) Mark Smith (15) Javon Pickett (13) Dru Smith (12) Jeremiah Tilmon (11), Oregon, Dec, 2, 2020 |
| Six players score in double figures | Mark Smith (14) Jordan Geist (12) Jeremiah Tilmon (12) Torrence Watson (12) |
| | Kevin Puryear (12) Xavier Pinson (11) vs. Oral Roberts; Dec. 7, 2018 Kim English (20) Justin Stafford (16) Laurence Bowers (16) Marcus Denmon (12) Natt Proserv (10) |
| | Matt Pressey (10) Michael Dixon Jr. (10) |

_____ Michael Dixon Jr. (10) _ Ricky Kreklow (10) vs. North Alabama; Jan. 5, 2011

TEAM LAST TIME...

| Scored 100 points or more | Jan. 30, 2021; Mizzou 102, TCU 98 | | | |
|--|--|--|--|--|
| Scored less than 50 points | _Jan. 14, 2019, Mississippi State 72, Mizzou 45 | | | |
| Scored less than 50 points and won | Nov. 14, 1997; Mizzou 45, DePaul 42 | | | |
| Allowed 100 points or more | Feb. 7, 2011; Kansas 103, Mizzou 86 | | | |
| Held an opponent to less than 40 points | Dec. 30, 2019; Mizzou 91, Chicago State 33 | | | |
| Held an opponent to less than 50 points | Dec. 30, 2019; Mizzou 91, Chicago State 33 | | | |
| Had 50 rebounds | Feb. 8, 2020, vs. Arkansas (52) | | | |
| Had 20 assists | Nov. 24, 2017, vs. St. John's (20) | | | |
| Had 30 assists | Dec. 18, 2010, vs. Central Arkansas (33) | | | |
| Had 10 steals | Feb. 6, 2021, vs. Alabama (11) | | | |
| Forced 20 turnovers | Dec. 4, 2018, vs. UT Arlington (21) | | | |
| Held opponent to less than 25 percent shoo | ting Dec. 29, 2015, Arkansas-Pine Bluff (15.4) | | | |
| Shot better than 60 percent from the field | Jan. 11, 2020, vs. Florida (.615) | | | |
| Shot better than 70 percent from the field | Dec. 6, 1989, vs. Hawaii Loa (.752) | | | |
| Shot under 30 percent from the field | Jan. 25, 2020, vs. West Virginia (.283) | | | |
| Shot better than 90 percent from the free throw line January 21, 2020 vs. Texas A&M (25-for-26, .962) | | | | |
| | Feb. 8, 2020, vs. Arkansas (44) | | | |
| - | Nov. 25, 2020, vs. Oral Roberts (10-for-25) | | | |
| - | Dec. 30, 2019, vs. Chicago State (16-for-31) | | | |
| - | Dec. 9, 2017, Green Bay (14-for-35) | | | |
| | Jan. 30, 2021, vs. TCU; Mizzou 102, TCU 98 (OT) | | | |
| | 2019, at No. 21 Xavier; Xavier 63, Mizzou 58 (OT) | | | |
| Played a double-OT game | March 14, 2014; Mizzou 91, Texas A&M 83 | | | |
| Played a triple-overtime game | Jan. 13, 2001; Mizzou 112, Iowa State 109 (40T) | | | |
| Defeated an AP Top 25 team | | | | |
| Had a 20-point win | Nov. 25, 2020; Mizzou 91, Oral Roberts 64 | | | |
| Had a 30-point win | Dec. 16, 2017; Mizzou 85, North Florida 51 | | | |
| Had a 40-point win | Nov. 6, 2019; Mizzou 82, Incarnate Word 42 | | | |
| Had a 50-point win | Dec. 30, 2019; Mizzou 91, Chicago State 33 | | | |
| Won back-to-back road games | Jan. 16, 2021 at Texas A&M (68-52) Jan. 23, 2021 at Tennessee (73-64) | | | |

Won by double digits over an SEC team (11) January 19, 2021; Mizzou 81, South Carolina 70





2020-21 INDIVIDUAL SUPERLATIVES

| CATEGORY | MIZZOU | OPPONENT | |
|----------------------------------|--|--|--|
| Points Scored | 36, Xavier Pinson vs. TCU (1/30) | 36, Ayo Dosunmu vs. Illinois (12/12) | |
| Field Goals Made | 10, Xavier Pinson at Tennessee (1/23) | 13, Ayo Dosunmu vs. Illinois (12/12) | |
| FGs Attempted | 19, Dru Smith vs. Alabama (2/6) | 20, Ayo Dosunmu vs. Illinois (12/12) | |
| <u>Highest FG % (min 5 made)</u> | .833 (5-6), Jeremiah Tilmon at Texas A&M (1/16) | .857 (6-7) Luis Rodriguez vs. Ole Miss (2/10) | |
| <u>3-Point FGs Made</u> | 8, Xavier Pinson vs. TCU (1/30) 5, Devontae Shuler vs. Ole Miss (2/10) | | |
| 3-Point FGs Attempted | 13, Xavier Pinson vs. TCU (1/30) 9, three times | | |
| <u>3-Point FG % (min 5 att)</u> | .667 (4-6), vs. Oral Roberts (11/25) .600 (3-5) at Wichita State (12/6) | | |
| Free Throws Made | 12, Xavier Pinson at Arkansas (1/2) 18, Sharife Cooper vs. Auburn (1/26) | | |
| | 12, Dru Smith vs. Kentucky (2/3) | | |
| Free Throws Attempted | 15, Xavier Pinson at Arkansas (1/2) | 21, Sharife Cooper vs. Auburn (1/26) | |
| Free Throw % (min 6 att) | 1.000 (6-6), Kobe Brown at Wichita State (12/6) | 1.000 (6-6), Kevin Obanor vs. Oral Roberts (11/25) | |
| | 1.000 (6-6), Mitchell Smith vs. Illinois (12/12) | 1.000 (6-6), Tyson Etienne at Wichita State (12/6) | |
| Offensive Rebounds | ounds 6, Jeremiah Tilmon vs. Auburn (1/26) 7, Eugene Omoruyi vs. Oregon (12/2) | | |
| Defensive Rebounds | 9, Mitchell Smith vs. Kentucky (2/3) 10, Isaiah Jackson vs. Kentucky (2/3) | | |
| Total Rebounds | 13, Kobe Brown vs. TCU (1/30) | 11, Eugene Omoruyi vs. Oregon (12/2) | |
| | | 11, Justin Minaya vs. South Carolina (1/19) | |
| Assists | 8, Xavier Pinson vs. Mississippi State (1/2) | 7, Sharife Cooper vs. Auburn (1/26) | |
| Turnovers | 8, Mark Smith at Arkansas (1/2) | 5, Emanuel Miller at Texas A&M (1/16) | |
| Blocked Shots | 6, Jeremiah Tilmon vs. Auburn (1/26) | 4, 3 times | |
| Steals | 5, Mark Smith vs. Alabama (2/6) | 4, John Petty, Jr. vs. Alabama (2/6) | |
| <u>Minutes</u> | 39, Dru Smith vs. Illinois (12/12) | 41, Mike Miles vs. TCU (1/30) | |

| 2020-21 TEAM SUPERLATIVES | | | | |
|-------------------------------------|-------------------------------|-----------------------|------------------------------|-------------------------------------|
| MIZZOU HIGH | MIZZOU LOW | CATEGORY | OPPONENT HIGH | OPPONENT LOW |
| 102, vs. TCU (1/30) | 53 vs. Tennessee (12/30) | Points Scored | 98 vs. TCU (1/30) | 53 vs. Bradley (12/22) |
| <u>49, vs. Illinois (12/12)</u> | 21 vs. Bradley (12/22) | Points, First Half | 43 vs. TCU (1/30) | 19 vs. Bradley (12/22) |
| <u>51 vs. TCU (1/30)</u> | 22 vs. Ole Miss (2/10) | Points, Second Half | 51 vs. Miss. State (1/5) | 28 twice |
| <u>13 vs. TCU (1/30)</u> | 13 vs. TCU (1/30) | Points/OT | 9 vs. TCU (1/30) | 9 vs. TCU (1/30) |
| <u>35 vs. TCU (1/30)</u> | 16 twice | Field Goals Made | 39 vs. TCU (1/30) | 18 vs. Liberty (12/9) |
| <u>76 vs Auburn (1/26)</u> | 44 vs. Tennessee (12/30) | Field Goal Attempts | 71 twice | 50 vs. Liberty (12/9) |
| <u>.583 (28-48) vs. SC (1/19)</u> | .254 (16-63) vs. BRAD (12/22) | FG Percentage | .561 (29-51) vs. OM (2/10) | .268 (19-71) at ARK (1/2) |
| <u>11 vs. TCU (1/30)</u> | 3 three times | 3-Point FGs Made | 9 vs. Kentucky (2/3) | 2, vs. Bradley (12/22) |
| <u>31 vs. Oregon (12/2)</u> | 16 twice | 3-Point FG Attempts | 35, vs. Oral Roberts (11/25) | 6 vs. Miss. State (1/5) |
| <u>.478 (11-23) vs. TCU (1/30).</u> | 143 (3-21) vs. BRAD (12/22) | 3-Point FG Percentage | .714 (5-7) vs. TENN (12/30) | <u>.111 (2-18) vs. BRAD (12/22)</u> |
| <u>28 at Arkansas (1/2)</u> | 5 vs. Ole Miss (2/10) | Free Throws Made | 36 vs Auburn (1/26) | 5 vs. Bradley (12/22) |
| <u>39 at Arkansas (1/2)</u> | 6 vs. Miss. State (1/5) | Free Throw Attempts | 44 vs Auburn (1/26) | 10 vs. Bradley (12/22) |
| <u>.839 (26-31) vs. ILL (12/12)</u> | .333 (5-15) vs. OM (2/10) | Free Throw Percentage | .917 (11-12) vs. ORU (11/25) | .421 (8-19) vs. SC (1/19) |
| <u>16 vs. Bradley (12/22)</u> | 5 twice | Offensive Rebounds | 20 vs. SC (1/19) | 6 three times |
| <u>41 at Arkansas (1/2)</u> | 17 vs. Miss. State (1/5) | Defensive Rebounds | 34 vs. Bradley (12/22) | 15 vs. SC (1/19) |
| <u>51 at Arkansas (1/2)</u> | 22 vs. Miss. State (1/5) | Total Rebounds | 48 vs. Bradley (12/22) | 23 vs. Liberty (12/9) |
| <u>19 vs. TCU (1/30)</u> | 9 vs. Illinois (12/12) | Assists | 15 vs. SC (1/19) | 6 vs. Alabama (2/6) |
| 21 twice | 7 vs. Oregon (12/2) | Turnovers | 18 vs. Tennessee (1/23) | 8 vs. TCU (1/30) |
| <u>9 vs. Alabama (2/6)</u> | 1 twice | Blocked Shots | 14 vs Auburn (1/26) | 1 three times |
| 11 twice | 3 twice | Steals | 13 at Arkansas (1/2) | 2 vs Auburn (1/26) |
| <u>31 vs Auburn (1/26)</u> | 14 at Texas A&M (1/16) | Fouls | 31 vs Auburn (1/26) | 10 vs. Miss. State (1/5) |



| QUICK SHE | EET vs. ARKANSAS - Feb | . 13 No. 10 MIZZOU (13-4, 6-4) vs ARKANSAS (15-5, 7-4) Saturday, Feb. 13; 3 p.m. CT; Mizzou Arena KENPOM: 40 KENPOM: 24 SERIES: 24-28 LAST MEETING: Mizzou 81, Arkansas 68; January 2, 2021 (Fayetteville, Ark.) 18 |
|------------|---|---|
| | TORRENCE WATSON | LAST GAME (OLE MISS/2-10) Snagged two boards and dished an assist in fve minutes at Texas A&M. 1 STL, 12 MIN Played 15 minutes vs. No. 7 Tennessee, hitting a 3-pointer and grabbing one board. Hit a pair of triples and finished with nine points in the season-opening win over Oral Roberts. Made an appearance in all 31 games of the 2019-20 season. |
| | G = JR = 6-5 = 205 St. Louis, Mo. | MIN PPG RPG APG FG% 3PT% FT% Finished the season with 143 points, 41 rebounds and eight steals in 523 minutes. |
| | Career Plan: Entrepreneur | SEA 6.0 0.9 0.5 0.2 .267 .231 .333 CAR 17.4 4.9 1.3 0.4 .328 .320 .742 game record with eight 3-pointers in the best shooting performance in building history. |
| | XAVIER PINSON | Poured in 36 points, a new-career high and the most by any SEC player in a single-game this season, hitting a Mizzou Arena record-tying eight 3-pointers vs. TCU. Erupted for a then-season-high 27 points to the key win at No. 6 Tennessee. Scored 13 points and dished a career-high eight assists at Mississippi State. |
| | G = JR = 6-2 = 170 Chicago, III. | MIN PPG RPG APG FG% 3PT% FT% SEA 26.1 14.2 3.1 3.2 .399 .325 .815 |
| | Career Plan: Broadcaster | SEA 20. 14.2 3.1 5.2 59 52 .013 CAR 22.2 10.0 2.8 2.7 .399 325 .807 807 Poured in 17 points on 7-of-12 shooting in 21 mintues vs. Oral Roberts. |
| 2 | DREW BUGGS G = R-SR = 6-3 = 195 | LAST GAME (OLE MISS/2-10) 1 REB, 3 AST, 12 MIN Scored two points and dished an assist in nine minutes vs. Kentucky. Had three assists at No. 6 Tennessee and boasts a +4.0 assist-to-turnover ratio this season. Scored a season-high six points and dished four assists vs. South Carolina. Is just the 16th active Div. I player with 450+ assists after dishing four more at Arkansas. |
| | Long Beach, Calif. | SEA 12.8 1.2 1.2 2.1 .241 .000 .636 Scored the first bucket of his Mizzou career and tallied an assist vs. No. 6 Illinois. |
| | Career Plan: Coaching | CAR 28.0 7.6 3.7 4.4 .399 .268 .695 CAR 28.0 7.6 3.7 4.4 .399 .268 .695 Set Hawaii's career assists record in just three campaigns with 437 dimes. |
| 4 | JAVON PICKETT G = JR = 6-5 = 220 Belleville, III. Career Plan: Cyber Secruity | LAST GAME (OLE MISS/2:10) UUH-vahn) 10 PTS, 1 BLK, 17 MIN (JUH-vahn) MIN PTS REB AST FG% SEA 19.8 7.5 2.7 1.0 .519 .381 .846 CAR 25.1 7.2 3.4 1.3 .402 .315 .611 |
| | | Had the game-winning block and finished with six points & eight boards vs. No. 10 Alabama. |
| | MITCHELL SMITH | LAST EAME (DLE MISSZ-10) And the game withing block and added five points & eight boards with the Hadbana. 3 PTS, 2 AST, 15 MIN Matched his career-high with 12 boards and added five points vs. Kentucky. Had sign and added five points with the Hadbana. Hadbana. |
| | F = R-SR = 6-10 = 221 | MIN PTS REB AST FG% 3PT% FT% Posted a career-high three blocks, a season-high nine boards and four points vs. Bradley. Was crucial to the win over No. 6 Illinois, recording eight points (6-of-6 FTs) and seven boards. |
| | Van Buren, Ark. Career Plan: Radio Broadcasting | SEA 20.2 4.2 4.9 0.5 421 .185 .85/ Was a spark off the bench vs. Liberty, tallying seven boards and six points in 24 minutes. |
| | Caroon Frank Hadio Broaddading | CAR 16.3 3.7 3.7 0.5 .401 .294 .753 E Recorded five points and five boards in 25 stout defensive minutes at Wichita State. |
| 12 | DRU SMITH G = R-SR = 6-3 = 203 | A three-time SEC Player of the Week after winning the award again on Feb. 8. Tallied 16 points, a season-high eight boards & four dimes vs. No. 10 Alabama. Made 12-of-14 free throws en route to a season-high 26 points vs. Kentucky. Scored 21 points and collected three steals at Auburn. |
| | Evansville, Ind. | SEA 32.7 14.2 3.8 3.2 448 .397 .839 Had 18 points on 3 threes & zero turnovers while playing stifling defense at No. 6 Tennessee. |
| | Career Plan: Wealth Management | CAR 29.3 11.1 3.5 3.7 .463 .368 .869 |
| 10 🕋 | MARK SMITH G = SR = 6-5 = 220 | LAST GAME (OLE MISS/2-10) Named SEC Player of the Week for the first time in his career on Dec. 7. 3 PTS, 2 AST, 29 MIN Posted 12 points and a career-high five steals vs. No. 10 Alabama. Contributed 11 points and a season-best nine rebounds at Arkansas. Vite of the steal st |
| 15 | Edwardsville, III. | MIN PTS REB AST FG% 3PT% FT% SEA 30.2 10.1 2.4 1.1 .385 .318 .774 |
| | Career Plan: Coaching | CAR 25.1 8.9 3.0 1.2 .387 .357 .770 Hit three 3-pointers and finished with 15 points and three assists vs. No. 21 Oregon. Scored a team-high 18 points vs. ORU, including a dunk that made Sportscenter's Top 10. |
| a a | JEREMIAH TILMON | LAST GAME (OLE MISS/2-10) Shooting 63.1 percent in 2020-21 & 57.6 percent for his career (4th all-time at Mizzou). 6 PTS, 6 REB, 25 MIN Scored a career-high 33 points and grabbed 11 boards in a dominant outing vs. TCU. Has 18 blocks in the last six games and six double-doubles in his last 10 games. |
| Z3 🛒 | F = SR = 6-10 = 260 East St. Louis, III. | MIN PTS REB AST FG% 3PT% FT% Finished with 21 points, 10 rebounds and a career-high six blocks at Auburn. SEA 27.8 12.8 7.8 0.9 .627 .000 .490 Image: August and a season-high three blocks at Faxas A&M. |
| | Career Plan: Real Estate | CAR 22.4 9.6 5.4 0.6 .574 .250 .575 Image: Solution of the state of t |
| | KOBE BROWN | Image: Instant State St |
| | F ■ SO ■ 6-7 ■ 240 | MIN DTC DED AST EC9/ 2DT9/ ET9/ Posted six boards & six points at Arkansas. |
| | Huntsville, Ala. Career Plan: Own a Company | Second 12 points and snatched a team-high eight boards to key the win over No. 6 Illinois. SEA 19.5 6.8 5.8 0.6 .450 .244 .500 CAR 18.6 6.1 4.5 0.6 .420 .250 .638 .638 .638 .638 |
| | · · · · F · J | |
| | PARKER BRAUN | LAST GAME (OLE MISS/2-10) 5 PTS, 2 REB, 11 MIN (BROWN) (BROWN) Contributed five points and two boards in 11 minutes at 01e Miss. Tallied two blocks, a point and a rebound in eight minutes vs. No. 10 Alabama. |
| 42 1 | F = R-SO = 6-8 = 217 | MIN PTS BEB AST FC% 3PT% FT% |
| | Overland Park, Kan. Career Plan: Market a Company | SEA 7.9 2.5 1.6 0.2 .632 .286 .583 Scored a career-high eight points and grabbed three boards in 13 minutes at Wichita State. |
| | CALECT I TAIL IVIAINEL & CUITIPALLY | CAR 6.6 1.8 1.2 0.2 .692 .250 .500 His 13 blocked shots last year were the most by a Tiger freshman since Jontay Porter. |
| HC 🌒 | CUONZO MARTIN Born: Sept. 23, 1971 (St. Louis, Mo. Hometown: East St. Louis, III. Alma Mater: Purdue, 2000 | Seven 20-win seasons in 12 campaigns as head coach. Purdue Career #s (1991-95): 13.1 PPG, 33 RP-, 45.1% 3PT. Assection 45.1% 3PT. GAs: Quinn Peterson, Tarrance Crump |
| | Anna Mater. Furdue, 2000 | 1995 first-team All-Big Ten; 57th pick in 1995 NBA Draft. Cornell Mann Chris Hollender Marco Harris-Stevens |