
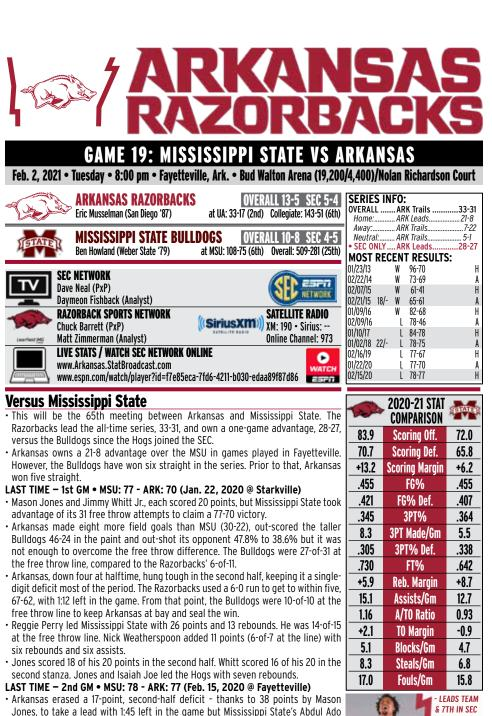


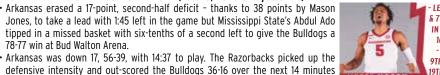
2020-21 SCHEDULE / RESULTS

	ZU-ZI JGNEDULI	. / NEJU			
NOVEME					2-0
25 Wed	MISSISSIPPI VALLEY STATE Fayetteville, Ark. • Bud Walton Arena/Nolan	SECN Plus	W	142	62
28 Sat	NORTH TEXAS	SECN Plus	W	69	54
DECEMB	Fayetteville, Ark. • Bud Walton Arena/Nolan	Richardson Court		7	'-0
2 Wed		SEC Network	W		60
	UT Arlington Fayetteville, Ark. • Bud Walton Arena/Nolan		W	12	00
5 <u>S</u> at	LIPSCOMB	SECN Plus	W	86	50
<u>L</u>	Fayetteville, Ark. • Bud Walton Arena/Nolan		Cana		_
8 Tues	at Tulsa Tulsa, Okla. • Donald W. Reynolds Center	ESPN+	Canc Due do		,
9 Wed	SOUTHERN	SECN Plus	W		44
12 Sat	Fayetteville, Ark. • Bud Walton Arena/Nolan CENTRAL ARKANSAS	SECN Alt.	W	100	75
AST.	Fayetteville, Ark. • Bud Walton Arena/Nolan			100	10
20 Sun	ORAL ROBERTS	SEC Network	W	87	76
22 Tues	Fayetteville, Ark. • Bud Walton Arena/Nolan ABILENE CHRISTIAN	SEC Network	W	85	72
43	Fayetteville, Ark. • Bud Walton Arena/Nolan	Richardson Court			
30 Wed	Auburn	ESPN2	W	97	85
JANUAR	Auburn, Ala. • Auburn Arena			5	-4
2 Sat	#12/12 MISSOURI *	CBS	L	68	81
	Fayetteville, Ark. • Bud Walton Arena/Nolan			74	70
6 Sat	at #9/8 Tennessee * Knoxville, Tenn. • Thompson-Boling Arena	ESPN2	L	74	79
9 Sat.	GEORGIA *	SEC Network	W	99	69
G	Fayetteville, Ark. • Bud Walton Arena/Nolan			7/	00
13 Wed	at LSU * Baton Rouge, La. • Pete Maravich Assembly Co	ESPN2 enter	L	76	92
16 Sat	at #RV/24 Alabama * Tuscaloosa, Ala. • Coleman Coliseum	SEC Network	L	59	90
20 Wed	AUBURN *	SEC Network	W	75	73
23 Sat	Fayetteville, Ark. • Bud Walton Arena/Nolan at Vanderbilt *	Richardson Court SEC Network	W	92	71
Ŵ	Nashville, Tenn. • Memorial Gymnasium				
27 Wed	OLE MISS *	SEC Network	W	74	59
	Favattavilla Ark • Rud Walton Arona/Nolan	Richardson Court	W	14	
30 Sat	Fayetteville, Ark. • Bud Walton Arena/Nolan at Oklahoma State	Richardson Court ESPN2	" L	77	81
<u>es</u>	at Oklahoma State stillwater, Okla. · Gallagher-Iba Arena /Eddie	ESPN2 Sutton Court	L	77	81
FEBRUA	at Oklahoma State Stillwater, Okla Gallagher-Iba Arena /Eddie RY	ESPN2 Sutton Court	L (All Til	77 Mes (81 (T)
FEBRUA 2 Tues	at Oklahoma State Stillwater, Okla Gallagher-Iba Arena /Eddie RY MISSISSIPPI STATE *	ESPN2 Sutton Court SEC Network	L (All Til	77	81 (T)
FEBRUA	at Oklahoma State Stillwater, Okla Gallagher-Iba Arena /Eddie RY	ESPN2 Sutton Court SEC Network	L (All Til {	77 Mes (3:00 j	81 :T) pm
FEBRUA 2 Tues 6 Sat	at Oklahoma State States Stillwater, Okla Gallagher-Iba Arena /Eddie RY MISSISSIPPI STATE * Fayetteville, Ark Bud Walton Arena/Nolan TEXAS A&M * Fayetteville, Ark Bud Walton Arena/Nolan	ESPN2 Sutton Court SEC Network Richardson Court SEC Network Richardson Court	L (All Til {	77 MES (3:00 5:00	81 27) pm
FEBRUA 2 Tues 6 Sat	at Oklahoma State States Stillwater, Okla Gallagher-Iba Arena /Eddie RY MISSISSIPPI STATE * Fayettevile, Ark Bud Walton Arena/Nolan TEXAS A&M * Fayettevile, Ark Bud Walton Arena/Nolan at Kentucky	ESPN2 Sutton Court SEC Network Richardson Court SEC Network	L (All Til {	77 Mes (3:00 j	81 27) pm
FEBRUA 2 Tues 6 Sat 9 Tues 13 Sat	at Oklahoma State States Stillwater, Okla Gallagher-Iba Arena /Eddie RY MISSISSIPPI STATE * Fayetteville, Ark Bud Walton Arena/Nolan TEXAS A&M * Fayetteville, Ark Bud Walton Arena/Nolan at Kentucky Lexington, Ky Rupp Arena at Missouri	ESPN2 Sutton Court SEC Network Richardson Court SEC Network Richardson Court	L (AII TII E	77 MES (3:00 5:00	81 (T) pm pm
FEBRUA 2 Tues 6 Sat 9 Tues 13 Sat 16 Tues	at Oklahoma State States Stillwater, Okla Gallagher-Iba Arena /Eddie RY MISSISSIPPI STATE * Fayetteville, Ark Bud Walton Arena/Nolan TEXAS A&M * Fayetteville, Ark Bud Walton Arena/Nolan at Kentucky Lexington, Ky Rupp Arena at Missouri Columbia, Mo Mizou Arena FLORIDA *	ESPN2 Sutton Court SEC Network Richardson Court SEC Network Richardson Court ESPN/2 ESPN2/U ESPN/2	L (All Til (((77 MES (3:00 5:00	81 (T) pm pm pm
FEBRUA 2 Tues 6 Sat 9 Tues 13 Sat 16 Tues	at Oklahoma State States Stillwater, Okla Gallagher-Iba Arena /Eddie RY MISSISSIPPI STATE * Fayetteville, Ark Bud Walton Arena/Nolan at Kentucky Lexington, Ky Rupp Arena at Kensouri Columbia, M. o. Mizzou Arena FLORIDA * Fayetteville, Ark Bud Walton Arena/Nolan	ESPN2 Sutton Court SEC Network Richardson Court SEC Network Richardson Court ESPN/2 ESPN2/U ESPN/2 Richardson Court	L (All TII (((77 MES (3:00 5:00 5:00 3:00	81 (T) pm pm pm
FEBRUA 2 Tues 6 Sat 9 Tues 13 Sat 16 Tues	at Oklahoma State States Stillwater, Okla Gallagher-Iba Arena /Eddie RY MISSISSIPPI STATE * Fayetteville, Ark Bud Walton Arena/Nolan TEXAS A&M * Fayetteville, Ark Bud Walton Arena/Nolan at Kentucky Lexington, Ky Rupp Arena at Missouri Columbia, Mo Mizou Arena FLORIDA *	ESPN2 Sutton Court SEC Network Richardson Court SEC Network Richardson Court ESPN/2 ESPN2/U ESPN/2	L (All TII (((77 MES (0 3:00 5:00 5:00 3:00	81 (T) pm pm pm
FEBRUA 2 Tues 6 Sat 9 Tues 13 Sat 16 Tues 20 Sat 21 Med	at Oklahoma State States Stillwater, Okla Gallagher-Iba Arena /Eddie RY MISSISSIPPI STATE * Fayetteville, Ark Bud Walton Arena/Nolan TEXAS A&M * Fayetteville, Ark Bud Walton Arena/Nolan at Kentucky Lexington, Ky Rupp Arena at Missouri Columbia, Mo Mizzou Arena Texas A&M Bryan-College Station, Texas - Reed Arena ALABAMA *	ESPN2 Sutton Court SEC Network Richardson Court SEC Network Richardson Court ESPN/2 ESPN2/U ESPN/2 Richardson Court SEC Network ESPN2/U	L (All TII 8 (6 (7	77 MES (3:00 5:00 5:00 3:00	81 20) pm pm pm pm pm
FEBRUA 2 Tues 6 Sat 9 Tues 13 Sat 16 Tues 20 Sat 21 Sat 24 Wed 23 Sat	at Oklahoma State States Stillwater, Okla Gallagher-Iba Arena /Eddie RY MISSISSIPPI STATE * Fayetteville, Ark Bud Walton Arena/Nolan at Kentucky Lexington, Ky Rupp Arena at Kentucky Arena At Kentucky At Kentucky A	ESPN2 Sutton Court SEC Network Richardson Court SEC Network Richardson Court ESPN/2 Richardson Court SEC Network ESPN2/U Richardson Court SEC Network ESPN2/U Richardson Court ESPN/2	L (AII TII { ((((((((((((((((((77 MES (3:00 5:00 5:00 5:00 7:30	81 50) pm pm pm pm pm
FEBRUA 2 Tues 6 Sat 9 Tues 13 Sat 16 Tues 20 Sat 24 Wed 27 Sat	at Oklahoma State States Stillwater, Okla Gallagher-Iba Arena /Eddie RY MISSISSIPPI STATE * Fayetteville, Ark Bud Walton Arena/Nolan TEXAS A&M * Fayetteville, Ark Bud Walton Arena/Nolan at Kentucky Lexingion, Ky Rupp Arena at Kentucky Lexingion, Ky Rupp Arena Columbia, Ma Mizzou Arena FLORIDA * Fayetteville, Ark Bud Walton Arena/Nolan at Texas A&M Bryan-College Station, Texas - Reed Arena ALABAMA * Fayetteville, Ark Bud Walton Arena/Nolan	ESPN2 Sutton Court SEC Network Richardson Court SEC Network ESPN/2 ESPN/2 Richardson Court SEC Network ESPN2/U Richardson Court ESPN/2 Richardson Court Richardson Court Richardson Court	L (AII TII { (AII TII { ((((((((((((((((((77 MES (3:00 5:00 5:00 5:00 7:30 3:00	81 cm pm pm pm pm pm pm pm pm
FEBRUA 2 Tues 6 Sat 9 Tues 13 Sat 16 Tues 20 Sat 21 Sat 24 Wed 27 Sat	at Oklahoma State States Stillwater, Okla Gallagher-Iba Arena /Eddie RY MISSISSIPPI STATE * Fayetteville, Ark Bud Walton Arena/Nolan TEXAS A&M * Fayetteville, Ark Bud Walton Arena/Nolan at Kentucky Lexington, Ky Rupp Arena at Kentucky Editor, Ky Rupp Arena At Kentucky At Kentucky	ESPN2 Sutton Court SEC Network Richardson Court SEC Network ESPN/2 ESPN/2 Richardson Court SEC Network ESPN2/U Richardson Court ESPN/2 Richardson Court ESPN/2 Richardson Court	L (AII TII 8 (6 (7 7 7 7 8 8 7 7 7 7 8 8 1 1 1 1 1 1 1 1	77 MES (3:00 5:00 5:00 7:30 7:30 7:30 1:00 1:00 1:00	81 CT) pm pm pm pm pm pm pm
FEBRUA 2 Tues 6 Sat 9 Tues 13 Sat 16 Tues 20 Sat 24 Wed 27 Sat	at Oklahoma State States Stillwater, Okla Gallagher-Iba Arena /Eddie RY MISSISSIPPI STATE * Fayetteville, Ark Bud Walton Arena/Nolan at Kentucky Lexington, Ky Rupp Arena at Kentucky Arena At Kentucky At Kentucky A	ESPN2 Sutton Court SEC Network Richardson Court SEC Network ESPN/2 ESPN/2 Richardson Court SEC Network ESPN2/U Richardson Court ESPN/2 Richardson Court Richardson Court Richardson Court	L (AII TII 8 (6 (7 7 7 7 8 8 7 7 7 7 8 8 1 1 1 1 1 1 1 1	77 MES (3:00 5:00 5:00 5:00 7:30 3:00	81 CT) pm pm pm pm pm pm pm
FEBRUA 2 Tues 6 Sat 9 Tues 13 Sat 16 Tues 20 Sat 21 Sat 24 Wed 27 Sat	at Oklahoma State States Stillwater, Okla Gallagher-Iba Arena /Eddie RY MISSISSIPPI STATE * Fayetteville, Ark Bud Walton Arena/Nolan at Kentucky Lexington, Ky Rupp Arena at Texas A&M Bryan-College Station, Texas - Reed Arena ALABAMA * Fayetteville, Ark Bud Walton Arena/Nolan ESU * Fayetteville, Ark Bud Walton Arena/Nolan ESU *	ESPN2 Sutton Court SEC Network Richardson Court SEC Network ESPN/2 ESPN/2 Richardson Court SEC Network ESPN2/U Richardson Court ESPN/2 Richardson Court ESPN/2 Richardson Court	L (AII TII 8 (6 (7 7 7 7 8 8 7 7 7 7 8 8 1 1 1 1 1 1 1 1	77 MES (3:00 5:00 5:00 7:30 7:30 7:30 1:00 1:00 1:00	81 CT) pm pm pm pm pm pm pm

*- SEC Game || HOME GAMES IN CAPS







IN SCORING 16 6 PPG - IN SEC: 9TH IN FG% **19TH IN REBS**

(6.4)







CALEB MARTIN CODY MARTIN JALEN HARRIS ISAIAH JOE Mason Jones

www.ArkansasRazorbacks.com @PazorhackMRR @RazorbackMBB /RazorbackMBB @EricPMusselman @ericpmusselman @RazorbackMBBRec

Arkansas SID: Mike Cawood • tmcawood@uark.edu • 479-236-2090

to lead by three, 75-72, on a Desi Sills 3-pointer. The Bulldogs ran off four straight

points to regain the advantage, 76-75. Jones drew a foul with 59 seconds left and

On the ensuing possession, Arkansas got a stop on the defensive end. The

Razorbacks could not capitalize, and Mississippi State had the ball with nine

seconds remaining. MSU's Tyson Carter drove the ball to the basket and missed a

Jones was 18-of-21 at the free throw line. Sills added 15 for the Razorbacks and

Don't Forget ... Arkansas is on 3-Game SEC Win Streak

•Even though Arkansas lost at Oklahoma State Saturday, Arkansas is riding a three-

layup with one second left. Ado came in and tipped the ball in for win.

Carter paced the Bulldogs with 26 points with Reggie Perry adding 17.

78-77 win at Bud Walton Arena.

Adrio Bailey had 10.

game SEC win streak.

sank both attempts to put the Hogs up one, 77-76.

TV/RADIO ROSTER



0 • Justin SMITH M.S. - Operations Managment

1• JD

NOTAE

Recreation and Sport

Management

5 • Moses

MOODY

Undecided

13 • Emeka

OBUKWELU

Æ

JACKSON Jr. M.Ed. - Adult &

Lifelong Learning

10 • Jaylin

Recreation and Sport

20 • Kamani

JOHNSON

Communications

24 • Ethan

HENDERSON Recreation and Sport

Manad

WILLIAM

Manao



4 • Davonte "Devo" DAVIS **Recreation and Sport** Management



12 • Khalen "KK" ROBINSON **Recreation and Sport** Management



23 • Connor VANOVER Communications



ERIC MUSSELMAN **Head Coach**















SILLS **Recreation and Sport** Management



11 • Jalen TATE M.Ed. - Adult & Lifelong Learning



22 • Abayomi "Baybe" IVIOLA **Business Accounting**

MOREHEAD Enaineerina





Riley ACKERMAN HALL Recruiting Coord. Video Coord.

Covington

NUMERICAL ROSTER



COACHES/STAFF

Head Coach:	Eric Musselman (San Diego, 1987)
Associate Head Coach:	David Patrick (UL Lafeyette, 2000)
Assistant Coach:	Clay Moser (Wisconsin-La Crosse, 1987)
Assistant Coach:	Corey Williams (Oklahoma State, 2002)
Director of Operations:	Anthony Ruta (Arizona State, 2012)
Special Assistant to Head Coach:	Hays Myers (LSU, 2016)
Director of Student-Athlete Development:.	Earl Boykins (Eastern Michigan, 1998)
Video Coordinator:	Riley Hall (Arkansas, 2016)
Director of Recruiting:	Michael Musselman (San Diego, 2018)
Recruiting Coordinator:	Patrick Ackerman (Detroit Mercy, 2016)
Head Strength Coach:	.Dave Richardson (Louisiana-Monroe, 1989)
Graduate Assistants:	
Tyson Batiste (Central Connecticut Sta	te 2019) • Jeremiah Bonsu (Davton

IYSON BATISTE (CENTRAL CONNECTICUT STATE, 2019) • JEREMIAN BONSU (DAYTON, 2017) • Caleb Cline (South Dakota, 2020) • Alex Dellett (Arkansas, 2018) • Colin Donnelly (Michigan State, 2019) • Raheem Martin (Greensboro College, 2016) • Elijah Roth (Arizona, 2020)

Student Assistant: Khalil Garland

PRO	DNUNCIATION	
		No-Tay
#3	Desi Sills	DEZ-ee
		Kay-lin
#13	Emeka Obukwelu	Eh-MEH-kuh Oh-Boo-Quay-Lu
		ah-Bah-YUM-ee EE-EE-oh-la
		Bay-Bey
		ROÓ-tuĥ

ROSTER BY STATE	ROSTER BY CLAS	S	
ARKANSAS (7) Davonte Davis Jacksonville Ethan Henderson Little Rock Moses Moody Little Rock Khalen Robinson Little Rock Desi Sills Jonesboro Connor Vanover Little Rock Jaylin Williams Fort Smith	ILLINOIS (1) Justin Smith Buffalo Grove NEW YORK (1) Kamani Johnson Kamani Johnson Brooklyn TEXAS (2) Emeka Obukwelu Plano Bryson Morehead	GRADUATE SENIOR (4) Vance Jackson Jr. Justin Smith Jalen Tate SENIOR (1) Emeka Obukwelu JUNIOR (4)	SOI Cont FRI Dave Mos Brys Khal
CALIFORNIA (1) Vance Jackson Jr. Pasadena GEORGIA (2) Abayomi Iyiola Atlanta	OHIO (1) Jalen Tate Pickerington	Abayomi Iyiola (Redshirt) Ethan Henderson Kamani Johnson JD Notae (Redshirt) Desi Sills	Jayl
		JD Notae (Redshirt)	

)PHO<u>MORE (1)</u> nnor Vanover (Redshirt) ESHMAN (5) vonte Davis ses Moody vson Morehead alen Robinson ylin Williams-

Effort. Energy. Enthusiasm.

2

RUTA



ABUUT AKKANSA	5
Location	Fayetteville, Ark.
Enrollment	
Founded	
Colors	Cardinal (PMS 201) and White
Nickname	Razorbacks
Conference	Southeastern (SEC)
System Pres	Dr. Donald R. Bobbitt (Arkansas, 1980)
Chancellor	Dr. Joseph E. Steinmetz (C. Michigan, 1977)
	Hunter Yurachek (Guilford, 1990)
Faculty Representative	Gerald Jordan (Arkansas, 1970)
Arena (Capacity)	Bud Walton Arena (19,200)

HISTORY	
First Year of Basketball	
Seasons	
Overall Conference Championships	
NCAA Tournament Record / App	
NIT Record / App	6-5 / 4
SEC Tournament Record	

MUSSELMAN COACHING HISTORY

<u>MUJJELMAN</u>	LUALHIN	<u>e hisini</u>	KY
COLLEGIATE	6th Season	143-51	(7-4 Postseason)
Nevada	4 years	110-34	7-4 Postseason
Arkansas	2nd year	33-17	
PROFESSIONAL	14 Seasons	503-291	(50-39 Postseason *)
CBA	7 years	270-122	(39-34 Postseason*)
Rapid City	5 years	191-89	(27-25 Postseason *)
Florida	2 years	79-33	(12-9 Postseason *)
USBL	2 years	53-3	(4-0 Postseason *)
Florida	2 years	53-3	(4-0 Postseason *)
NBA	3 years	108-138	
Golden State	e 2 years	75-89	
Sacramento	1 year	33-49	
D-League	2 years	72-28	(7-5 Postseason *)
Reno	1 year	34-16	(2-3 Postseason *)
Los Angeles	1 year	28-12	(5-2 Postseason *)
INTERNATIONAL	3 Years	24-14	
Dominican	1 years	5-1	
Venezuelan	2 years	19-13	
			<i></i>

- Note, professional basketball does not include playoff results in W-L record

^ - Musselman's pro record including playoffs is 553-330

MISCELLANEOUS MEASURABLES (AS OF JUNE 2020)

NAME	WINGSPAN	REACH	MAX VERT
Devo Davis	6-7.5″	8′ 5″	34''
Ethan Henderson	6' 11.5''	8' 8''	44"
Abayomi lyiola	6' 11.5''	8' 10.5''	28.5″
Vance Jackson	6′ 11″	8' 9''	29.5″
Moses Moody	7' 1"	8' 8.5"	30″
JD Notae	6' 6''	8' 2''	39''
KK Robinson	6' 6''	8' 0''	37''
Desi Sills	6-6.5″	8′ 1.5″	37.5"
Justin Smith	6' 8.5''	8' 6''	48″
Jalen Tate	6' 6''	8' 6.5''	35″
Connor Vanover	7' 5"	9' 8"	25.5″
Jaylin Williams	7′ 1.5″	8′ 11″	32″

- Arkansas sits at 5-4 with second place Florida and LSU at 6-3.
- Arkansas' 13 overall wins are second most in the SEC, trailing only Alabama's 14.

High FG% Last 4 Games

- The last four games, Arkansas has shot over 46 each time and combined for 50% (126-252) over the span.
- ^ 46.2% vs Auburn
- ^ 57.1% at Vanderbilt
- ^ 48.1% vs Ole Miss
- ^ 48.6% at Oklahoma State.

Coin Flip

- Arkansas lost 81-77 at Oklahoma State, but who would win the game was a basically a coin flip.
- ^ Oklahoma State opened the game with an eight-point, 12-4 lead .. the largest lead of the game.
 - ^ Arkansas tied the game at 19-19 one of 13 ties in the game ... 11 in the second half.
 - ^ Arkansas only led once in the first half, 21-19, and were down four after Oklahoma State scored with 0.6 seconds left before halftime.
 - ^ Arkansas built two, 5-point leads in the second half 62-57 with 9:30 left and 64-59 with 8:08 left.
 - ^ The game was tied six times inside the final seven minutes, including 77-77 after a Davonte Davis bucket with 1:18 left.
 ^ Oklahoma State missed two shots, but the offensive rebound each time and Cade Cunningham sank a jumper wth 21 seconds left for a 2-point lead. Arkansas had a good look at a potential game-winning 3-pointer by Connor Vanover with five seconds left, but came up empty. Cunningham got the rebound, was fouled and made two free throws with two seconds left to provide the 81-77 final.

Hogs #32 in NCAA NET

- The NCAA released its first NET ranking on Jan. 4 and the Razorbacks came in at #24. After the losses to #12 Missouri at #9/8 Tennessee, Arkansas dropped to #29.
- The Razorbacks climbed nine spots to #20 after the 30-point win over Georgia but dropped back to #35 after road losses at LSU and Alabama.
- Ironically, after a home win versus Auburn, Arkansas fell three spots to #38 but jumped five spots to #33 with a road win at Vanderbilt and five more spots to 28th with a home win over Ole Miss.
- Arkansas fell three spots to 32nd after a close loss at Oklahoma State as part of the SEC-Big 12 Challenge
- Arkansas (combined 12-0 vs Quad 2-3-4 teams) is 1 of 15 teams in the NCAA NET top 40 to be undefeated vs Quad 2, 3 and 4 opponents.
- ^ 18 teams ahead of Arkansas in the NET has at least one loss versus Quad 2 or 3 teams.

Tough Schedule To Start ... Favorable 2nd Half

- Not that there is ever an easy SEC game Arkansas schedule to start the SEC season is particularly tough.
- Arkansas was the only team in the SEC to play four of its first six conference games on the road and is one
 of four teams to play five conference road games.
- ^ opened at Auburn the Tigers were 34-3 at home over two-plus years prior to Arkansas' win
- ^ then hosted then #12 Missouri and traveled to then #8 Tennessee for back-to-back games (without Justin Smith for either game)
- ^ after hosting Georgia, Arkansas played at LSU (then #19 NCAA NET) and at then 24th-ranked Alabama.
- ^ with its game at Vanderbilt Saturday, Arkansas opened SEC play with five of its first eight on the road.
- ^ with Oklahoma State (SEC/Big 12 Challenge) on Saturday, the Hogs are in the midst of playing six of 10 games on the road.
- The good news is Arkansas plays back-to-back home games this week (Mississippi State and Texas A&M) and is playing five of its next eight at home.

"Zero" Coincidence

- There is "zero" coincidence that Arkansas has won three straight SEC games thanks to #0 a healthy Justin Smith.
 Smith was injured in the first half in the SEC season-opening win at Auburn and had ankle surgery the next day (Jan. 1).
- Smith was injured in the first hair in the SEC season-opening win at Auburn and had ankle surgery the next day (Jan. I).
 Arkansas lost three of four games with Smith sidelined and made dropped a decision at Alabama with a limited Smith back in the lineup 14 days after his surgery.
- * Since that Alabama game and Smith near 100% Arkansas has won three straight SEC games and nearly won at Oklahoma State. The Hogs are 12-2 with Smith in the starting lineup. Smith is one of the top offensive rebounders in the nation and brings a cerebral approach with his experience. Also, **his versatility allows Arkansas' defense to be very multiple**.
- Over the last four, Smith is averaging 12.5 ppg and 6.3 rpg (14 of his 25 rebounds on offense) with 10 assists.
- At Oklahoma State, Smith led the team in scoring (18), rebounds (7) and assists, tying his career-high.

5 SEC Wins		4 SEC Losses	
 5 players avg. doubl 	e digits (led by Moody 15.4 ppg)	 2 players avg. doub 	le digits (led by Moody at 17.5 ppg)
• 87.4 ppg	allowed 71.4 ppg	• 69.2 ppg	allowed 85.5 ppg
• 50.6 FG%	allowed 45.2 FG%	• 35.8 FG%	allowed 48.3 FG%
• 40.0 3PT%	allowed 31.2 3PT%	• 28.1 3PT%	allowed 34.8 3PT%
• 37.2 rpg	allowed 31.2 rpg	• 37.0 rpg	allowed 42.5 rpg
• 87 assists	63 turnovers	 35 assists 	62 turnovers
 21 blocked shots 	43 steals	 14 blocked shots 	34 steals

Don't Call It a Comeback ... He's Been Here a Year

Three times this season, Moses Moody has been held to single digits. However, Arkansas won two (vs Auburn and vs Ole Miss) and nearly pulled out an upset win at Tennessee.

- ^ Lost at Tenn: 6 pts (1-8 FG 1-4 3PT 5-5 FT)
- ^ Beat Auburn: 5 pts (2-9 FG 0-4 3PT 1-2 FT)

<u>^ Beat Ole Miss: 5 pts (1-3 FG • 0-1 3 PT • 3-5 FT)</u>
 <u>NEX</u>
 AVERAGES 5.3 ppg / 20% FG / 11% 3PT / 75% FT

NEXT GAME: Beat Georgia: 25 pts (9-15 FG • 2-6 3PT • 5-5 FT) NEXT GAME: Won at Vandy: 26 pts (10-16 FG • 1-4 3 pT • 5-5 FT) NEXT GAME: Lost at OK St.: 17 pts (8-13 FG • 1-3 3 pT • 0-1 FT) AVERAGES 22.6 ppg / 61% FG / 31% 3PT / 91% FT

2020-21 ARKANSAS BASKETBALL » RAZORBACKS 3





Vanover

2020-21 MIS **DOUBLE-FIG**

RAZORBACK	7						
2020-21	MISCELI	ANEO	US ST/	ATS			10 M
DOUBLE-F							1 1 1 1 1 1 1 1 1 1 1 1 1 1 1 1 1 1 1
Player	16-17	17-18	18-19	19-20	20-21	Career	
Davis	NA	NA	NA	NA	5	5	EOU
Henderson	NA	NA	-	1	Ő	1	
lyiola	NA	18	15	NA		33	
Jackson	14	NA	23	14	4	55	• A group of R
Moody	NA	NA	NA	NA	15	15	equality for a
Notae	N A N A	23 NA	24 N A	N A N A	14 1	61 1	discussions b
Robinson Sills	NA	NA	5	17	9	31	
Smith	NA	8	13	14	10	45	• The initiativ
Tate	2*	3	25	16	10	56	beliefs or se
Vanover	NA	ŇĂ	9	NA	4	13	The initiative
Williams	NA	NA	NA	NA	0	0	Council – inc
20+ POIN1	SCORI	NG GA	MES				as part of the
Player	16-17	17-18	18-19	19-20	20-21	Career	us part of the
Davis	NA	NA	NA	NA	1	1	
lyiola	NA	1	2	MA		3	Block Party
Jackson	0	NA	4	4	0 F	8	Arkansas has has has has has has has has has
Moody Notae	N A N A	N A 7	N A 8	N A N A	5 3	5 18	blocked shots (
Sills	NA	NA	Ő	3	2		
Smith	NA	1	ĭ	2	1	5	 Connor Vanov
Tate	0*	ò	2	4	1	5 5 7	^ Vanover had
Vanover	ŇA	NA	1	NA	1	2	^ He ranks 3rd
30+/40+ F	POINT S	CORIN	G GAM	IES			(35).
Player	16-17	17-18	18-19	19-20	20-21	Career	OTHER LEADERS
Jackson	0/0	NA	1/0	0/0		1/0	OTTER LEADERS
Notae	NA	1/0	0/1	NA		1/1	
Tate	0*	0	1/0	1/0		2/0	RARE AIR
3+ THREE							 MOSES MOOD
Player	16-17	17-18	18-19	19-20	20-21	Career	1. Car
Jackson	6	NA	10	9	3	28	2. Ca
Moody Notae	N A N A	N A 7	NA 11	N A N A	4	4 22	3. M
Robinson	NA	NA	NA	NA	1	1	
Sills	NA	NA	4	7	3	14	4. Ev
Smith	NA	0	1	Ó	0	1	5. Ma
Tate	0*	0	1	0	2	3	 MOSES MOOD
Vanover	NA	NA	1	NA	1	2	Cade
5+ THREE							Mos
Player	16-17	17-18	18-19		20-21	Career	Evan
Notae	NA	2 NA	4	NA		6	
Jackson Sills	NA	NA	0	2		3	Hunt
Vanover	NA	NA	1	NA		1	 MOSES MOOD
DOUBLE F							Mos
Player	16-17	17-18	18-19	19-20		Career	Treno
lyiola	NA	4	10	NA		14	MOSES MOOD
Jackson	0	NA	5	3		8	
Notae	NA	2	3	NA		5	500
Moody	NA	NA	NA	NA	1	1	 MOSES MOOD
Sills	NA	NA	0	0	1	1	Mos
Smith	NA	1	2	1	2	6	Scot
Tate	0*	0	1	1		2	lvers
Vanover	N A N A	N A N A	0 NA	N A N A	2	2 2 2	Dru S
Williams DOUBLE F					2	4	
Playor	16-17	17-18	18-19	19-20	20-21	Career	Allen
<u>Player</u> Notae	NA	0	1	NA			
Tate	0*	ŏ	i	0	2	3	Moses Deliv
DOUBLE-D		-		v	-	Ū	Razorback fres
Player	16-17	17-18	18-19	19-20	20-21	Career	He was also the
lyiola	NA	4	8	NA		12	
Jackson	0	NA	5	3		8	and he was 0-o
Notae	NA	2	3	NA		5	 Only five fresh
Moody	NA	NA	NA	NA	1	1	^ George Kok (1
Sills	NA	NA	0	0	1	1	^ Jor
Smith	N A 0*	1	2	1	 2	4	• Moody ranks e
		0	1	I	2	4	

TRIPLE-DOUBLES

-20 20-21 Career 16-17 NA 18-19 Player 17-18 Notae 0 NA **5+ ASSIST GAMES** 19-20 20-21 18

18-19 NA 5 9 <u>Player</u> Davis 16-17 NA Career NA Jackson NA 0 6 13 5 27 NA NA 0* NA 0 7 Notae Sills 2 NA 4 11 Tate

3+ STEALS IN A GAME

16-17 NA 17-18 NA <u>19-20</u> NA Player 18-19 <u>20-21</u> 2 Career 2 ŇÁ Davis lyiola NA 0 NA 2 2 10 2 22 6 8 Jackson N A N A ŇĂ NA Moody NA 2 Notae NA 11 NA 8 Sills Smith NA NA NA 0 15 0* Tate 13 NA Vanover NA NA 0 **3+ BLOCKS IN A** GAME <u>18-19</u> 5 2 2 <u>Player</u> Iyiola <u>16-17</u> NA 9-20 17-18 20-21 Career N A N A NA Ńotae 1 Smith Tate NA 0* 0 2 3 11 0 0 15 ---

2 NA

ŇA

Effort. Energy. Enthusiasm.

<u>er</u>	EQUALITY.
<u>er</u>	 A group of Razorback student-athlete leaders launched an initiative in September to foster and work toward equality for all members of the Razorback family. The program and its mission were developed out of ongoing discussions by various student-athletes on a number of important topics impacting society. The initiative is committed to helping ensure that every individual, regardless of race, gender, religious beliefs or sexual orientation has an equal opportunity to make the most of their lives and talents. The initiative was brought forward by the Razorback Athletics African-American Student-Athlete Leadership Council – including freshman guard MOSES MOODY – as part of continuing diversity and inclusion efforts as part of the department's Hogs UNITED program.
	Block Party: 3rd in NCAA in Total; 18th in Average
	 Arkansas has blocked at least five shots in each of the last five games and RANKS THIRD IN THE NCAA in total blocked shots (91) and ranks 18th in the nation in blocks per game (5.1). Connor Vanover has 10 blocked shots over his last two games – 5 vs Ole Miss and 5 at Oklahoma State. ^ Vanover had six blocked shot vs North Texas earlier this season. ^ He ranks 3rd in the SEC / 36th in the NCAA in blocks per game (1.94) and ranks 19th nationally in total blocked shots (35).
<u>er</u>	• OTHER LEADERS: Jaylin Williams has 12 blocked shots, Moses Moody (10) and JD Notae (8)).
	RARE AIR – #3 IN NCAA IN SCORING AMONG FROSH
	• MOSES MOODY IS 1 OF ONLY 5 NCAA FRESHMEN AVERAGING OVER 16 POINTS PER GAME.
<u>er</u>	1. Cameron Thomas (LSU) 22.3 ppg
	2. Cade Cunningham (OK St) 18.1 ppg 3. Moses Moody (ARK) 16.6 ppg
	4. Evan Mobley (Southern Cal) 16.4 ppg
21	5. Marcus Williams (Wyoming) 16.3 ppg
- 1	MOSES MOODY IS 1 OF ONLY 3 NCAA FRESHMEN AVERAGING OVER 15.0 POINTS AND 5.5 REBOUNDS.
	Cade Cunningham (OK St) 18.1 ppg 6.23 rpg
	Moses Moody (ARK) 16.6 ppg 5.56 rpg
<u>er</u>	Evan Mobley (Southern Cal) 16.4 ppg 8.88 rpg
	Hunter Dickinson (Michigan) 15.1 ppg 7.21 rpg
	• MOSES MOODY IS 1 OF 2 PLAYERS IN THE SEC to average at least 15.0 points and 5.0 rebounds
1	Moses Moody (ARK) 16.6 ppg (7th in SEC) 5.6 rpg (19th in SEC)
<u>er</u>	Trendon Watford (LSU) 17.3 ppg (5th in SEC) 7.1 rpg (7th in SEC)
1	MOSES MOODY IS THE ONLY PLAYER IN THE SEC to rank among the league's top 20 in the following:
1	 ^ Scoring (7th) ^ FG% (9th) ^ FT% (10th) ^ Rebounds (19th). • MOSES MOODY IS 1 OF 5 PLAYERS IN THE SEC shooting at least: 45% FG, 35% 3PT AND 79% FT.
1	Moses Moody (ARK) 45.6 FG% 35.7 3PT% 79.8 FT%
	Scotty Pippen Jr. (VAN) 46.4 FG% 38.0 3PT% 83.0 FT%
	Iverson Molinar (MSU) 47.8 FG% 51.1 3PT% 81.1 FT%
	Dru Smith (MIZ) 45.6 FG% 38.0 3PT% 84.8 FT%
	Allen Flanigan (AUB) 46.3 FG% 36.3 3PT% 79.5 FT%
<u>er</u>	
	Moses Delivers
	Bazorback freshman Moses Moody leads the team - and ranks seventh in the SEC in scoring (16.6 npg)

- shman Moses Moody leads the team and ranks **seventh in the SEC in scoring** (16.6 ppg).
- e only Hog to make a 3-pointer in each of the first 14 games before going 0-of-4 in game 15 vs Auburn of-1 from deep in game 17 vs Ole Miss. He ranks 10th in the SEC in 3-'s made (30).
- men have led UA in points per game during a season (HogStats.com):
- ^ Scotty Thurman (17.4 1992-93) ^ Joe Johnson (16.0 1999-00) (18.7 in 1944-45) ^ Patrick Beverley (13.9 2006-07) onathon Modica (11.5 in 2002-03)
- Moody ranks eighth in the SEC first among SEC freshmen in minutes played per game (31:57).
- Moody has consecutive free throw streaks of 15, 13 and 12 this season. He now ranks 10th in the SEC in free throw percentage (.798).
- Moody is 29th in the NCAA / 4th in the SEC in free throws made (71).
- ^ Moody is 41sth in the NCAA / 4th in the SEC in free throws attempts (89).

Smith Next for 1,000

Although Arkansas' roster has a lot of new faces, the roster brings a lot of experience to the 2020-21 season.

- Vance Jackson Jr., drained four 3-pointers during a 28-0 run in the first half of the season opener. With is fourth triple, Jackson eclipsed the 1,000-point plateau. He also grabbed his 500th career rebound in the game.
- Jalen Tate scored his 1,000th career point versus Central Arkansas and dished out his 300th career assist versus Lipscomb. With four boards in the Auburn win (1/20, he grabbed his for 400th career rebound.
- JD Notae scored his 1,000th career point in just his 66th career game (vs Central Arkansas).
- Up next is Justin Smith. The graduate transfer only needs 20 points for 1,000. With six rebounds vs Ole Miss, he eclipsed the 500-rebound plateau for his career.

PI AYFR CARFER PTS TO REACH

FLATEN	CANLENTIS	IU KLACII
VANCE JACKSON JF	R 1,075	Scored 1,000th career pt vs MVSU
JALEN TATE	1,146	Scored 1,000th career pt vs UCA
JD NOTAE	1,180	Scored 1,000th career pt vs UCA
JUSTIN SMITH	980	20 pts to 1,000



NA

Freebies 2020-21 MISCELLANEOUS STATS In two of Arkansas' closest losses, the Razorbacks made single-digit free throws, **RECORD BREAKDOWN** 8-of-10 in 5-point loss at Tennessee (UT was 20-of-26) 11-1 At Home 4-of-7 in 4-point loss at Oklahoma State (OSU was 12-of-15) On The Road 2-4 Those two games were not indicative of the Razorbacks' success getting the charity stripe this season. 0-0 Neutral • Arkansas ranks 18th in the NCAA / 3rd in the SEC in free throws made (267) White Uniforms 6-0 • Arkansas ranks 27th in the NCAA / 4th in the SEC in free throw attempts (366). White '94 Throwback Uniforms 4-1 In 2016, Eric Musselman's Nevada squad led the NCAA in FT made (730) and were 2nd in FT attempts (992). White "Hog" Uniforms 1-0 ^ In 2020, Mason Jones led the NCAA in both FT made (233) and FT attempts (282). Cardinal Uniforms 2-4 ^ In his first five years as a college coach, Musselman's teams have ranked 1st (3x) or 2nd (2x) five times in the ir Anthracite Uniforms 0-0 respective league in free throws made. GENERAL • Connor Vanover is a perfect 17-of-17 at the free throw line this season, including 6-of-6 at Auburn. Moses Moody has consecutive free throw streaks of 15. 13 and 12 this season. He ranks eighth in the SEC in FT% When Arkansas controls the tip 8-2 When opponent controls the tip 5-3 this season (.807) while JD Notae is 12th in the SEC in FT% (.783) and Desi Sills is 23rd (.717). When Arkansas scores first 9-3 Impressive Rebound ... Of 350 NCAA DI Schools When opponent scores first 4-2 LAST YEAR in NCAA / SEC THIS YEAR in NCAA / SEC LEADS AND DEFICITS 342nd in rebound margin / 14th SEC 43rd in rebound margin / 2nd SEC +5.9 Arkansas was -6.8 11-1 Leading at the half 332nd in rebounds per game / 14th SEC 31.53 41.06 **14th** in rebounds per game / **1st SEC** home: 9-0 | road: 2-1 | neutral 0-0 325th in offensive rebounds / 14th SEC 7.5 21st in offensive rebounds / 4th SEC 13.17 Trailing at the half 2-4 288th in defensive rebounds / 12th SEC 24.03 44th in defensive rebounds / 2nd SEC 27.89 home: 2-1 | road: 0-3 | neutral: 0-0 • This year, Arkansas has produced 7 of the top 9 rebounding efforts in the Musselman era Tied at the half 0-0 • This year. Arkansas has produced 12 of the top 14 offensive rebounding efforts in Musselman era home: 0-0 | road: 0-0 | neutral 0-0 • This year, Arkansas has produced 5 of the top 7 defensive rebounding efforts in Musselman era Games decided by 1-to-5 points 1-2 • Arkansas leads the SEC in defensive rebound percentage, grabbing 74.9% of opponents' misses. Games decided by 6-to-10 points 0-0 • Justin Smith's 17 boards vs Oral Roberts ties for the most by an SEC player this season. With 5:00 left Leading: 13-0 | Trailing: 0-4 | Tied: 0-1 **OTHER REBOUND NOTES** With 2:00 left Leading: 13-0 | Trailing: 0-4 | Tied: 0-1 Arkansas had 58 rebounds versus both Oral Roberts and Mississippi Valley – the most by Arkansas under Musselman Overtime games 0-0 and 3rd-most by a Musselman-coached college team. OFFENSE Arkansas had 44 defensive rebounds versus Lipscomb - THE MOST by a Musselman-coached college team Scoring less than 70 points 1-2 Arkansas' 24 offensive rebounds versus Oral Roberts are the most by Arkansas under Musselman and the second-most Scoring 70-79 points 4-3 by a Musselman-coached college team. • TENNESSEE MISSED 33 SHOTS FROM THE FIELD AND ARKANSAS HAD 31 DEFENSIVE REBOUNDS. Scoring 80-89 points 3-0 GEORGIA MISSED 36 SHOTS FROM THE FIELD AND ARKANSAS HAD 29 DEFENSIVE REBOUNDS. Scoring 90-99 points 3-0 Scoring 100+ points 2-0 More Offensive Rebounds 1 or 2 Players in Double Figures 0-2 Arkansas has pulled down double-digit rebounds in 16 of 18 games this season and ranks 21st in the NCAA in the 3 Players in Double Figures 4-1 category (13.17). 4 Players in Double Figures 4-2 ^ The only two games Arkansas did not have double-digit offensive boards were Central Arkansas (7) and Tennessee 5-7 Players in Double Figures 4-0 (6) games Arkansas shot over 52% from the field each game. 8 Players in Double Figures 1-0 Arkansas only had double-digit, offensive rebounds eight times all of last season. At least 1 Player Scores 20+ Points 7-2 Justin Smith averages 3.29 offensive rebounds rank 2nd in the SEC and 30th in the NCAA. Smith has grabbed When 2+ Players Score 20+ Points 3-0 at least three offensive boards in 9 of his 14 games. When shooting at least 50 percent FG 5-1 Moses Moody ranks 13th in the SEC in offensive rebounds (2.22). When shooting at least 33 percent 3FG 8-2 **REBOUNDING/TURNOVERS** Half a Hundred; 8th in NCAA/1st in SEC in Scoring When out-rebounding opponent 11-1 •Arkansas has scored 90-plus points five times this season, including three of its four wins in SEC play. When out-rebounded 1-4 • Arkansas scored 56 second-half points in the win over Georgia. It was the most by Arkansas in the second half of an When rebounds are even 1-0 SEC game since scoring 60 at Alabama on Jan 30, 2002 - a 109-94 final (HogStats.com). When grabbing 10+ offensive reb 12-4 Arkansas has scored at least 50 points in a half five times this season. When forcing 15+ turnovers 7-3 ^ Mississippi Valley State 61 in the first half AND 81 in the second half When committing less than 15 turnovers 10-1 ^ Central Arkansas 59 in the second half 57 in the second half BY MONTH ^ Oral Roberts 2-0 56 in the second half In November ^ Georgia Despite its struggles at LSU and Alabama, Arkansas still scored 45 and 40 second-half points, respectively. In December 7-0 Arkansas outscored Auburn 44-30 to complete a come-from-behind win and has at least 40 points in a half 19 In January 5-4 times in 18 games. In February 0-0 Thanks to these totals, Arkansas ranks 8th in the NCAA / 1st in the SEC in scoring at 83.9 ppg. 0-0 In March LED HIS TEAM IN SCORING (includes ties) **Comeback Kids** 16-17 NA <u>18-19</u> <u>Player</u> Davis 17-18 19-20 20-21 Career ŇĀ NA • Arkansas dug a 19-point deficit with 4:17 left in the first half versus Auburn. NA NA 10 13 lyiola 3 N A NA 0 ^ Arkansas went on a 13-4 run to get to within 10 (41-31) before Sharife Cooper hit two free throws with 13 seconds left 7 Jackson 0 to provide the halftime score (43-31). Moody NA NA 15 0 NA NA NA 6 5 6 36 Notae Tate ^ To start the second half, Arkansas went on an 18-4 run to grab its first lead (47-45 at the 13:26 mark). NA NA 16 0 5 0 12 ^ The lead went back and forth over the next four minutes with game being tied at 56 with nine minutes left. NA Sills 4 8 2 ^ Moses Moody gathered an offensive rebound and converted the layup to start a 6-0 run and Arkansas led the rest of Smith Vanover NA 1 NA ŇΔ the game. NA • With the win, Arkansas snapped a 42-game losing streak when trailing by 12-plus points at halftime LED HIS TEAM IN REBOUNDING (includes ties) dating back to a 72-69 win at Georgia on Feb. 3, 2010 (HogStats.com). Arkansas trailed Georgia 37-22 at halftime back Player Henderson 16-17 NA 19-20 20-21 17-18 18-19 Career N A 16 0 22 0 in 2010 NA 38 22 8 lyiola NA · Arkansas is now 3-78 when trailing by 12-plus points since January 1995 and just 11-108 since 13 NA NA Jackson NA 1 NA January 1970 (HogStats.com). Kimble Moody N A N A 8 0 NA As a collegiate head coach, Eric Musselman is now 31-43 when trailing at halftime, including a 6-14 mark at Arkansas. 3 NA Notae NA 13 NA 0 17

NA

NA

0 NA

1

NA

0

3

ŇĂ

3

NA

5

13

6

Sills Smith

Tate

Vanover

Williams







NATION'S #5 RECRUITING CLASS Moses Moody • KK Robsinson • Jaylin Williams • Devo Davis

#5 Recruiting Class; 3 Top Grad Transfers

 Arkansas' 2020 recruiting class was a consensus top 10 haul. The group included four, four-stars and all are Arkansas natives.

• The ranking did not include three of the top 20 graduate transfers and two players among the nation's top 50 sit-out transfers.

THE FOLLOWING IS A BREAKDOWN: 2020 DECOULTING OF ACC

• 2020 RI	LCKUI	IING	LLASS		
- 5th ESPN	8	th 2475	Sports	11th	Rivals
 Recruits 		ESPN	247 Comp	247	Rivals
Moses Moody	****	45th	45th	40th	56th
POSITION		10th SG	9th SG	8th SG	12th SF
KK Robinson	****	82nd	61st	39th	65th
POSITION		19th PG	11th PG	8th PG	14th PG
Devo Davis	****	89th	113th	153rd	129th
POSITION		19th SG	15th CG	20th SG	27th SG
Jaylin Williams	****	94th	80th	93rd	59th
POSITION		15th C	15th C	13th C	10th C

• GRADUATE TRANSFERS

#5 (NBC Sports) #8 (247Sports) #10 (CBS AND Stadium) Jalen Tate Vance Jackson Jr. #8 (CBS) #18 (Stadium) Justin Smith #11 (Stadium) #22 (ESPN) • SIT-OUT TRANSFERS

JD Notae #29 (ESPN) Connor Vanover #44 (ESPN)

Moody Honored Dec. 7

 Arkansas guard Moses Moody was named the SEC Freshman of the Week and College Sports Madness SEC Player of the Week

#32 (ESPN)

- · Moody averaged 21 points, 8.5 rebounds and two assists in wins over UT Arlington and Lipscomb. He made 70 percent of his shots from the field (14-of-20) - including 4-of-6 from 3-point range - while going 10-of-13 at the free throw line.
- The Little Rock product had game highs with 24 points and nine rebounds versus UTA to become the first Razorback freshman since Booby Portis in 2014 to have at least 24 and nine in a game. He followed that with an 18-point, eight-rebound performance versus Lipscomb. Moody made 7-of-his-8 shots, including 2-of-3 from 3-point range, while adding three assists in just 24 minutes played.

• Moody is the only Razorback to score in double figures in all eight games this season. • Moody is 1 of 4 players in the SEC to average at least 15.0 points and 5.0 rebounds to date this season.

3-Ball Streak Continues

- On Feb. 9, 2019, Mason Jones made a 3-pointer at 18:43 of the first half at South Carolina to mark the 1,000th-straight game Arkansas made at least one triple.
- Arkansas fans were getting nervous the streak might end versus Texas Southern in 2019-20. The Razorbacks were 0-of-13 from distance in the first half. However, Isaiah Joe opened the second half with a triple and would make six in the period en route to 29 second-half points - 33 total.
- Arkansas ranks third on the NCAA active list of teams that have made at least one 3-pointer.
- 1. UNLV 1.116 consecutive games (thru 1/31, next 2/2)
- 2. Duke 1,102 consecutive games (thru 1/30, next 2/1)
- **3. ARKANSAS** 1,061 CONSECUTIVE GAMES (THRU 1/30)
- 4. Western Kentucky 1,057 consecutive games (thru 1/24, next 2/5 and 2/6)

• UNLV and Princeton (959 straight games) have made a 3-pointer in every game since the NCAA adopted the rule in 1986-87..

• The last game Arkansas did not make a 3-pointer was when the Razorbacks went 0-for-2 at Texas on Jan. 07, 1989.

MOCKING MOODY MOODY IN 2021 NBA MOCK DRAFTS

PippenAintEasy.com (1/20) NBADraft.net (1/18) CBSSports.com (1/14) TankAThon.com (NA) USAToday.com (1/22) NBADraftRoom.com (NA) NBCSports.com (1/5) BleacherReport.com (12/24) Stadium.com (1/4) The Athletics.com (1/8) SI.com (1/20) Yahoo.com (1/11) ESPN.com (1/22)

7th pick (1st SEC Player) 8th pick (2nd SEC Player) **10th pick (1st SEC Plaver) 10th pick (2nd SEC Player) 10th pick (2nd SEC Player)** 12th pick (2nd SEC Player) 13th pick (2nd SEC Player) 14th pick (1st SEC Player) 16h pick (4th SEC Player) **19th pick (5th SEC Player)**

NEW HOG

#20 KAMANI JOHNSON

6-7, 215, forward Brooklyn, N.Y. / Arkansas-Little Rock

• Signed Oct. 26 ... Joined the program on December 19, eligible to practice immediately and will become game eligible for the 2021-22 season.

- A third team All-Sun Belt pick in 2020 as he more than doubled his point output going from 5.1 ppg as a freshman to 11.0 ppg as a sophomore - and his rebounding improved from 4.8 per game to 6.7 per game, respectively. Also, his assists total went from 37 to 68 from his first year to his second while his free throw percentage improved from 50.8% to 72.7%.
- Led the Sun Belt and ranked 26th nationally in free throw attempts in 2019-20 and ranked 49th in the NCAA in free throws made (144). Overall, he played in 58 games with 43 starts in two seasons with the Trojans, scoring 479 points, grabbing 337 rebounds and dishing out 105 assists.
- As a Sophomore at UALR: Named hird team All-Sun Belt selection ... Two-time Sun Belt Conference Player of the Week (Jan. 6 and Feb. 4) ... Played in all 31 games with 28 starts for the Trojans, averaging 11.0 points, 6.7 rebounds and 2.2 assists per game ... Tied for fifth in the Sun Belt in rebounds per game and was second in offensive rebounds per game (3.0) ... His 144 free throws made ranked sixth in program history for a single season ... In the NCAA, ranked 26th in free throw attempts with a Sun Belt-best 198 and ranked 49th in free throws made (144) ... Had five double-doubles
- As a Sophomore at UALR: Played in 27 games with 15 starts as a true freshman ... Averaged 5.1 points and 4.8 rebounds in 19.2 minutes per game.
- High School/Personal: Spent two years at Montverde Academy in Florida, leading the Cougars to a state championship ... Played his senior season at Holy Spirit Prep School in Atlanta, averaging 17 points, nine rebounds, three assists and 1.5 blocks ... He is the younger brother of former Kentucky center Dakari Johnson.

FUTURE HOGS

CHANCE MOORE 6-5, 195, G Brookhaven, Ga. / McEachern HS

- ESPN
- N 4 star
- 44 national / 9 small forward / 3 in Ga.
- 247 Sports Composite 4 star 85 national / 21 shooting guard / 5 in Ga.
 Participated in the Coach Wootten's Top 150 Showcase in October 2020 ... Transferred to McEachern mid-year as a junior and helped the squad reach the Georgia 7A semifinals ... Averaged 21.7 points and 5.8 rebounds.
- Came to McEachern from Holy Innocents Episcopal HS in Atlanta and Chamblee HS prior to that ... As a sophomore at Holy Innocents, named first team Class A Private All-State by HoopSeen.com and second team by the Atlanta Journal Constitution ... Was the Region 5-A North Player of the Year ... Tabbed the Class A Private Sophomore of the Year by HoopSeen.com ... Averaged 20.2 points and 7.0 rebounds.

AKOL MAWEIN

6-9, 205, F

Sydney, Australia / Southwest Christian (Ark.) Acad. / Navarro College

- Name is pronounced "ah-Cole ma-Ween."
- 247Sports rates him the best JuCo power forward in the nation and the fourth-best overall prospect in the country ... Ranked the fourth-best Juco recruit in the nation by jucorecruiting.com ... Averaged 13.5 points and 5.0 rebounds as a freshman at Navarro ... Made 21-of-64 3-pointers ... Tallied two double-doubles while scoring 20-plus points in six of his last 14 games including a season-high 31 points versus Paniola.
- Attended Southwest Christian Academy in Little Rock as a junior and senior ... Originally committed to play at UC Riverside under then head coach David Patrick, the current Arkansas associate head coach ... Also played for the Woodz Elite program on the Nike EYBL circuit ... Named to the 2019 USA TODAY ALL-USA Arkansas Boys Basketball second team (along with first team pick Davonte Davis).
 Born in Sudan before moving to Egypt and then to Australia ... Came to the United States to play high school basketball.





2020-21 SEC STANDINGS THEOLICH CATHERAY - Inn 20 2021

	T	HROUG	<u>h satu</u>	RDAY	- Jan 30,	2021				5
-	SEC	PCT.	HOME	AWAY	OVERALL	PCT.	HOME	ROAD	NEUTRAL	STR
ALABAMA	9-0	1.000	5-0	4-0	14-4	.778	8-1	4-1	2-2	L1
FLORIDA	6-3	.667	4-1	2-2	10-4	.714	5-1	3-3	2-0	W4
LSU	6-3	.667	4-1	2-2	11-5	.688	8-2	2-3	1-0	L1
TENNESSEE	5-3	.625	3-2	2-1	12-3	.800	10-2	2-1	0-0	W2
MISSOURI	4-3	.571	1-1	3-2	11-3	.786	6-1	4-2	1-0	W1
ARKANSAS	5-4	.556	3-1	2-3	13-5	.722	11-1	2-4	0-0	L1
KENTUCKY	4-4	.500	3-1	2-3	5-10	.333	3-3	2-4	0-3	L1
AUBURN	4-5	.444	2-2	2-3	10-8	.556	6-2	2-5	2-1	L1
MISSISSIPPI STATE	4-5	.444	2-3	2-2	10-8	.556	8-3	2-2	0-3	W1
GEORGIA	3-6	.333	2-3	1-3	10-6	.625	9-3	1-3	0-0	W1
OLE MISS	3-6	.333	2-2	1-4	8-8	.500	6-3	2-5	0-0	L2
SOUTH CAROLINA	2-4	.333	2-1	0-3	4-6	.400	3-1	0-4	1-1	L1
TEXAS A&M	2-6	.250	1-3	1-3	8-7	.533	6-3	2-3	0-1	W1
VANDERBILT	1-6	.143	1-3	0-3	5-8	.385	5-4	0-4	0-0	W1

	AP (I	Feb. 1)			COACHES	5 (Feb. 1)		HOGS	IN TH	E
1	Gonzaga (61)	17-0	1,597	1	Gonzaga	17-0	796	WEEK	AP	CO
2	Baylor (3)	16-0	1,539	2	Baylor	16-0	772	Preseason	 DV (2)	RV
3	Villanova	11-1	1,458	3	Villanova	11-1	735	Nov. 30 Dec. 7	RV (2) 	N RV
4	Michigan	13-1	1,402	4	Michigan	13-1	690	Dec. 14	RV (4)	RV
5	Houston	15-1	1,348	5	Houston	15-1	660	Dec. 21	RV (54)	
6	Texas	11-3	1,228	6	Texas	11-3	610	Dec. 28	RV (55)	
7	Ohio State	14-4	1,133	7	ALABAMA	14-4	495	Jan. 4	RV (14)	RV
8	lowa	12-4	1,079	8	lowa	12-4	490	Jan. 11	RV (24)	RV
9	Oklahoma	11-4	966	9	Ohio St.	14-4	478	Jan. 18		-
10	ALABAMA	14-4	958	10	TENNESSEE	12-3	446	Jan. 25		RV
11	TENNESSEE	12-3	869	11	Texas Tech	12-5	422	Feb. 1		
12	Illinois	11-5	850	12	Creighton	13-4	396	Feb. 8 Feb. 15		
13	Texas Tech	12-5	797	13	Illinois	11-5	382	Feb. 22		
14	Virginia	11-3	752	14	Oklahoma	11-4	379	Mar. 1		
15	Creighton	13-4	732	15	Virginia	11-3	368	Mar. 8		
16	Virginia Tech	13-3	718	16	Virginia Tech	13-3	357	FINAL		
17	West Virginia	11-5	669	17	MISSOURI	11-3	343	THE LAS	T TIME	AR
18	MISSOURI	11-3	589	18	West Virginia	11-5	277	 Ranked 	on AP	
19	Wisconsin	13-5	452	19	Florida State	10-3	237	Top 11-15:	#22 #15	
	Florida State	10-3	393	20	Wisconsin	13-5	212		#6 #5	1
21	UCLA	13-3	260	21	UCLA	13-3	165	No. 1:	#1	'94
22	2 FLORIDA	10-4	196	22	Kansas	11-6	112	 Vs. Ran Top 25: 98- 	kea opp 1 52 (last w	- La : at #1
	Kansas	11-6	171		FLORIDA	10-4	90	Top 25: 98 #25: 3-4 #24: 1-3	Vanderb Vanderb	ilt ilt
	Purdue	12-6	130	24	OKLAHOMA S	TATE 11-4	88	#23: 3-7	🖉 vs Floric	da (SEI
25	Drake	16-0	117	25	Drake	16-0	67	#22: 4-2 #21: 4-3 #20: 10-5 #19: 7-3 #18: 5-7 #17: 2-3 #16: 3-5 #15: 3-5 #14: 5-7 #13: 6-3 #12: 6-8	Texas Aa Michiga	ÉM 🗌
								#20. 10-3 #19: 7-3 #18: 5-7	at LSU	
	CEIVING VOT		HOMA		CEIVING VOTES: M			#18: 5-7 #17: 2-3	at Ole M at Kentu	
	TATE 111, USC 5		-		Southern Califor			#16: 3-7 #15: 3-5 #14: 5-7	LSU Mississi	ppi Sta
	, Minnesota 42				43; Oregon 39;			#14: 5-7	Auburn Kentuck	
	ate 23, St. Bon				St. Bonaventure			#13: 6-3 #12: 6-8 #11: 5-8	Alabama	1
	uis 11, Belmont		-		7; LSU 6 ; San D			#10: 4-4	at Tenne	essee
-	on 8, Colorado 8				lmont 3; Rutgers			#9: 3-4 #8 3-4	Alabama	
	Connecticut 5,			WI	nthrop 1; Saint Lou	uis I; Georgia	iecn I.	#7: 1-5 #6: 5-11	Texas Kentuck	v
Ca	irolina 3, Georgi	a Tech 2, Ru	tgers 1					#11: 5-8 #10: 4-4 #9: 3-4 #8 3-4 #7: 1-5 #6: 5-11 #5: 4-4 #4: 5-12 #3: 0-14 #2: 6-8	Texas Al	iM na
								#3: 0-14 #2: 6-8	-	
								#1: 1-11		(at Pl

Effort Enorgy Enthusiasm

		Effort. Energy. Er	ıthusiasm.
6		Tuesday, February 2 Georgia at Auburn Tennessee at Ole Miss	SECN 6:00 pm ESPN2 6:00 pm
NEUTRAL	STRK	MISSISSIPPI STATE AT ARKANSAS Kentucky at Missouri	SECN 8:00 PM ESPN/2 8:00 pm
2-2	L1		
2-0	W4	Wednesday, February 3 South Carolina at Florida	TV Time (CT) SECN 5:30 pm
1-0	 	LSU at Alabama	ESPN2 6:00 pm
0-0	W2	Vanderbilt at Texas A&M	SECN 7:30 pm
1-0	W1	<u>Saturday, February 6</u>	TV Time (CT)
0-0	 L1	Alabama at Missouri Vanderbilt at Georgia	ESPN 11:00 am SECN 12:00 pm
0-3	L1	Florida at LSU	ESPN/2 1:00 pm
2-1		Mississippi State at South Carolina Ole Miss at Auburn	SECN 2:30 pm ESPN2 3:00 pm
0-3	W1	TEXAS A&M AT ARKANSAS	SECN 5:00 PM
0-0	W1	Tennessee at Kentucky	ESPN 7:00 pm
0-0		Tuesday, February 9	TV Time (CT)
<u> </u>	 	Alabama at South Carolina ARKANSAS AT KENTUCKY	SECN 5:30 pm ESPN/2 6:00 PM
0-1	W1	Auburn at Vanderbilt	SECN 7:30 pm
-		We do a s down Follower 10	
0-0	W1	<u>Wednesday, February 10</u> Georgia at Texas A&M	TV Time (CT) SECN 6:00 pm
IN THE	POLLS	Florida at Tennessee	ESPN2 7:00 pm
	ACH NET	Missouri at Ole Miss LSU at Mississippi State	SECN 8:00 pm ESPNU 8:00 pm
1 RV	(2) NA		
.,	NA NA	2020-21 SEC PRESEASON I	MEDIA POLL
	(11) NA (4) NA	1. Tennessee 2. Kentucky	
RV (4) RV RV (54) RV	• •	3. LSU	
RV (55) RV		4. Florida	
RV (14) RV		5. Alabama	
• •	(8) 20	6. ARKANSAS	
	35 (4) 33	7. Auburn	
	33	8. South Carolina 9. Ole Miss	£
		9. Ole Miss 10. Missouri	
		11. Texas A&M	
		12. Mississippi St	ate
		13. Georgia	
		14. Vanderbilt	
ST TIME AR	<u>KANSAS</u>	• As Ranked By # - Last Time • Last Tim	e Beat Ranked Opp.
d on AP Pol #22	01/01/18	as Top 25: 395-114 + HOM #25: 6-2 W, Iona 11/30/14 #25: Vandy	E • • ROAD • 1/31/12 ·· (0-0)
#15 #6	11/14/00 1995 Final Poll	#24: 6-0 W, at Ole Miss 2/14/15 #24: Vandy	2/23/00 (0-0)
#5	03/07/95 95 Preseason	#23: 5-1 W, at Vanderbilt 1/10/15 #23: LSU #22: 8-5 L, at Auburn 1/6/18 #22: Kentucky	3/3/92 Texas 3/3/91 2/23/11 (0-1)
n <mark>ked Opp - L</mark> a	ist Win	#21: 6-4 L, North Texas 12/5/00 #21: Texas A&M	2/17/18 S. Carolina 2/15/17
8-152 (LAST W: at #1 -4 Vanderbilt -3 Vanderbilt	1/31/12	#20: 17-5 Ŵ, at LSU 1/2/99 #20: Michigan #19: 16-7 L, Ole Miss 1/17/15 #19: Auburn	1/21/12 Alabama 2/28/01 3/5/00 LSU 2/2/19
-7 vs Florida (SE	1/31/12 2/23/00 C) 3/9/18) 2/23/11 2/17/18	#18: 18-8 L, LSU 3/7/15 #18: Vandy	3/1/08 Ole Miss 1/31/10
-2 Kentucky (OT) -3 Texas A&M) 2/23/11 2/17/18	#17: 14-6 L, #21 Iowa (NCAA) 3/13/99 #17: Ole Miss #16: 13-6 L, #7 Kentucky (SEC) 3/7/98 #16: LSU	2/5/10 Kentucky 2/27/14 1/20/07 (0-4)
-5 Michigan -3 at LSU -7 at Ole Miss	1/21/12 2/2/19 1/31/10	#15: 16-3 L, Southern Miss 11/18/00 #15: Miss State	1/7/12 (0-2)
-7 at Ole Miss -3 at Kentucky	2/27/14	#14: 28-4 W, Vanderbilt 2/7/98 #14: Auburn #13: 13-3 W, Centenary 12/18/97 #13: Kentucky	2/27/18 (0-3) 1/14/14 (0-1)
-7 LSU -5 Mississippi St	1/20/07 ate 1/7/12	#12: 19-8 L, at Alabama 2/28/98 #12: Texas	2/6/82 (0-5)
-7 Auburn -3 Kentucky (OT)	2/27/18	#11: 20-6 W, South Carolina 2/15/92 #11: Missouri #10: 12-3 W, Ole Miss 2/18/95 #10: Florida	12/5/95 Texas 2/1/79 2/18/06 Tennessee 2/25/06
-8 Alabama -8 Missouri	1/27/07	#9: 21-6 W, #5 Kentucky 1/29/95 #9: Tennessee	12/30/17 Arizona 12/6/92
-4 at Tennessee -4 Tennessee (0	12/5/95 2/25/06 1) 12/30/17	#8 8-9 W, Montevallo 2/25/95 #8 Alabama #7: 18-2 W, Auburn 3/4/95 #7: Texas	1/6/07 Kentucky 1/25/92 1/6/09 (0-1)
-4 Alabama -5 Texas	1/6/07	#6: 21-3 L, UCLA (NCAA) 4/3/95 #6: Kentucky	2/20/99 (0-5)
11 Kentucky -4 Texas A&M	1/6/09 2/20/99 1/27/16	#5: 13-8 L, #3 Kentucky (SEC) 3/12/95 #5: Texas A&M #4: 13-2 W, at Missouri 12/ <u>3/</u> 94 #4: Oklahoma	
12 Oklahoma 14	12/30/08	#3: 30-5 W, Tennessee 1/7/95 #3:	(0-1) (0-3)
-8 Florida 11 vs. UNC (at P	2/5/13 B) 2/12/84	#2: 38-4 W, Duke (NCAA) 4/4/94 #2: Florida #1: 16-4 W, #14 Georgetown 11/27/94 #1:	2/5/13 (0-5) (0-2) (0-2)

8

Effort. Energy. Enthusiasm. Versus 2020-21 Opponents

NON-CONFERENCE

GMS	SERIES RECORD	H	A	N	LAST MEETING
1	Arkansas Leads, 1-0	1-0	0-0	0-0	H - W, 85-72 (12/20/20)
7	Arkansas Leads, 7-0	4-0	3-0	0-0	H - W, 100-75 (12/12/20)
2	Arkansas Leads, 2-0	2-0	0-0	0-0	H - W, 86-50 (12/05/20)
6	Arkansas Leads, 6-0	6-0	0-0	0-0	H - W, 142-62 (11/25/20)
16	Arkansas Leads, 16-0	9-0	1-0	6-0	H - W, 69-54 (11/28/20)
53	Arkansas Trails, 15-38	10-9	4-14	1-15	A - L, 77-81 (01/30/21)
13	Arkansas Leads, 11-2	8-0	1-2	2-0	H - W, 87-76 (12/20/20)
3	Arkansas Leads, 3-0	2-0	0-0	1-0	H - W, 79-44 (12/09/20)
9	Arkansas Leads, 9-0	7-0	1-0	1-0	H - W, 72-60 (12/02/20)
	1 7 2 6 16 53 13 3	1 Arkansas Leads, 1-0 7 Arkansas Leads, 7-0 2 Arkansas Leads, 2-0 6 Arkansas Leads, 6-0 16 Arkansas Leads, 16-0 53 Arkansas Trails, 15-38 13 Arkansas Leads, 3-0	1 Arkansas Leads, 1-0 1-0 7 Arkansas Leads, 7-0 4-0 2 Arkansas Leads, 2-0 2-0 6 Arkansas Leads, 6-0 6-0 16 Arkansas Leads, 16-0 9-0 53 Arkansas Trails, 15-38 10-9 13 Arkansas Leads, 3-0 2-0 3 Arkansas Leads, 3-0 2-0	1 Arkansas Leads, 1-0 1-0 0-0 7 Arkansas Leads, 7-0 4-0 3-0 2 Arkansas Leads, 7-0 2-0 0-0 6 Arkansas Leads, 2-0 2-0 0-0 6 Arkansas Leads, 6-0 6-0 0-0 16 Arkansas Leads, 16-0 9-0 1-0 53 Arkansas Trails, 15-38 10-9 4-14 13 Arkansas Leads, 3-0 2-0 0-0	1 Arkansas Leads, 1-0 1-0 0-0 0-0 7 Arkansas Leads, 7-0 4-0 3-0 0-0 2 Arkansas Leads, 2-0 2-0 0-0 0-0 6 Arkansas Leads, 6-0 6-0 0-0 0-0 16 Arkansas Leads, 16-0 9-0 1-0 6-0 53 Arkansas Trails, 15-38 10-9 4-14 1-15 13 Arkansas Leads, 3-0 2-0 0-0 1-0 3 Arkansas Leads, 3-0 2-0 0-0 1-0

SOUTHEASTERN CONFERENCE

		•••••				
SCHOOL	GMS	SERIES RECORD	Н	A	N	LAST MEETING
Alabama	64	Arkansas Leads, 35-29	19-6	8-21	8-2	A - L, 59-90 (01/16/21)
SEC Only	54	Arkansas Leads, 28-26	19-6	8-19	1-1	
Auburn	56	Arkansas Leads, 36-20	22-5	13-14	1-1	H - W, 75-73 (01/20/21)
SEC Only	55	Arkansas Leads, 36-19	22-5	13-14	1-0	
Florida	38	Arkansas Trails, 12-26	8-7	2-14	2-5	A - L, 59-73 (02/18/20)
SEC Only	38	SAME		SAME		
Georgia	40	Arkansas Leads, 24-16	12-3	6-10	6-3	H - W, 99-69 (01/09/21)
• SEC Only	40	SAME		SAME		
Kentucky	44	Arkansas Trails, 11-33	7-8	3-15	1-10	H - L, 66-73 (01/18/20)
• SEC Only	39	Arkansas Trails, 11-28	7-8	3-13	1-8	
LSU	70	Arkansas Leads, 37-33	20-8	12-19	5-6	A - L, 92-76 (01/13/21)
SEC Only	61	Arkansas Leads, 33-28	20-8	11-18	2-2	
Ole Miss	83	Arkansas Leads, 50-33	17-11	9-20	24-2	H - W, 74-59 (01/27/21)
SEC Only	54	Arkansas Leads. 28-27	17-10	9-18	1-0	
Mississippi State	64	Arkansas Leads, 33-31	21-8	7-22	5-1	H - L, 77-78 (02/15/20)
SEC Only	55	Arkansas Leads, 28-27	20-7	6-20	2-0	
Missouri	54	Arkansas Leads, 28-26	17-10	10-16	1-0	H - L, 68-81 (01/02/21)
SEC Only	17	Arkansas Leads. 9-8	7-2	2-6	0-0	
South Carolina	35	Arkansas Leads, 20-15	11-5	6-8	3-2	H - L, 77-79 (01/29/20)
SEC Only	35	SAME		SAME		
Tennessee	44	Arkansas Trails, 21-23	11-4	4-14	6-5	A - L, 79-74 (01/06/21)
SEC Only	40	Arkansas Trails, 18-22	11-4	4-14	3-4	
Texas A&M	160	Arkansas Leads, 103-57	58-15	38-38	7-4	A - L, 69-77 (03/07/20)
SEC Only	14	Arkansas Leads 8-6	6-1	2-5	0-0	
Vanderbilt	41	Arkansas Leads, 29-12	16-3	8-8	5-1	H - W, 92-71 (01/23/21)
SEC Only	39	Arkansas Leads 28-11	15-3	8-7	5-1	



ERIC MUSSELMAN LIVE RADIO SHOW

Once again, there will be 12 Arkansas basketball radio shows, all starting at 7 pm, at Sassy's BBQ and Grille in Fayetteville.

> Monday, Feb. 22 Sunday, Feb. 28



COURTSIDE WITH ERIC MUSSELMAN

There will be 10, 30-minute television shows featuring head coach Eric Musselman and co-host Chuck Barrett. Each show will air on Sunday, Please check local listings for times and channels in your area.

Sunday, Feb. 7 Sunday, Feb. 14 Sunday, Feb. 21 Sunday, Feb. 28 Sunday, Mar. 7





TEAM IN THE NCAA/SEC	NCAA	SEC	NO.
3-pt Field Goal Attempts (340 ranked)	22	3	440
Assist Turnover Ratio (340 ranked)	84	2	1.16
Assists Per Game (340 ranked)	77	4	15.1
Blocked Shots Per Game (340 ranked)	18	4	5.1
Defensive Rebounds per Game (340 ranked)	44	2	27.89
Fewest Fouls (340 ranked)	299	12	306
Fewest Turnovers (340 ranked)	280	10	234
Field-Goal Percentage (340 ranked)	105	6	45.5
Field-Goal Percentage Defense (340 ranked)	131	8	42.1
Free Throw Attempts (340 ranked)	27	4	366
Free Throws Made (340 ranked)	18	3	267
Free-Throw Percentage (340 ranked)	96	4	73
Offensive Rebounds Per Game (340 ranked)	21	4	13.17
Personal Fouls Per Game (340 ranked)	117	4	17
Rebound Margin (340 ranked)	43	2	5.9
Scoring Defense (340 ranked)	190	8	70.7
Scoring Margin (340 ranked)	29	2	13.2
Scoring Offense (340 ranked)	8	1	83.9
Steals Per Game (340 ranked)	42	5	8.3
Three Pt FG Defense (340 ranked)	70	6	30.5
Three-Point Field Goals Per Game (340 ranked)	78	4	8.4
Three-Point Field-Goal Percentage (340 ranked)	127	4	34.5
Total 3-point FGM (340 ranked)	28	3	152
Total Assists (340 ranked)	27	2 2	271
Total Blocks (340 ranked)	3		91
Total Rebounds (340 ranked)	3	1	739
Total Rebounds Per Game (340 ranked)	14	1	41.06
Total Steals (340 ranked)	13	2	149
Turnover Margin (336 ranked)	78	3	2.1
Turnovers Forced (340 ranked)	82	8	15.11
Turnovers Per Game (340 ranked)	124	3	13
Won-Lost Percentage (335 ranked)	60	4	72.2

Non Lost i creentage (oos rannea)			•	
RAZORBACKS IN THE NCAA/SEC 3-pt Field Goal Attempts (345 ranked)	PLAYER JD Notae	NCAA 72	SEC 3	NO. 102
5-pt rielu doar Attempts (345 rankeu)	Moses Moody	176		84
Assist Turnover Ratio (350 ranked)	Jalen Tate	234		1.54
Assists Per Game (349 ranked)	Jalen Tate	234 91		4.4
Blocked Shots Per Game (349 ranked)	Connor Vanover			1.94
Defensive Rebounds per Game (348 ranked)	Connor Vanover		-	4.44
Double Doubles (340 ranked)	Jalen Tate	173		4.44
Double Doubles (340 railkeu)	Moses Moody	340	-	1
	Desi Sills	340	14	1
	Justin Smith	340		1
Field-Goal Percentage (339 ranked)	Moses Moody	208	9	45.6
Free Throw Attempts (337 ranked)	Moses Moody	41	4	45.0
riee milow Attempts (557 Tankeu)	JD Notae	113	11	73
Free Throws Made (343 ranked)	Moses Moody	29		
riee fillows made (345 failteu)	JD Notae	96		57
Free-Throw Percentage (347 ranked)	Moses Moody	183	10	79.8
riee-fillow Fercentage (547 failkeu)	JD Notae	215	14	78.1
Minutes Per Game (350 ranked)	Moses Moody	305		31:57
Offensive Rebounds Per Game (345 ranked)	Justin Smith	303	2	3.29
offensive Rebounds Fer Game (345 fankeu)	Moses Moody	190		2.22
Points Per Game (350 ranked)	Moses Moody	146	7	16.6
	JD Notae	350	-	13.9
Rebounds Per Game (336 ranked)	Justin Smith	258	12	6.4
Steals Per Game (348 ranked)	Desi Sills	224		1.44
Stears i er Gaille (546 fallkeu)	Jalen Tate	281		1.39
Three-Point Field Goals Per Game (350 ranked)	JD Notae	295		1.89
Total 3-point FGM (334 ranked)	JD Notae	121	5	34
lotal 5 point 1 om (334 faintea)	Moses Moody	204		30
Total Assists (342 ranked)	Jalen Tate	32	2	80
Total Blocks (317 ranked)	Connor Vanover			35
	Jaylin Williams	271		12
Total Field Goal Attempts (347 ranked)	Moses Moody	50	3	
····	JD Notae	67	5	207
Total Field Goals Made (343 ranked)	Moses Moody	57	3	99
, ,	JD Notae	193	11	80
	Jalen Tate	239	15	77
Total Minutes (350 ranked)	Moses Moody	49	2	575:03
	Jalen Tate	175	9	511:11
	Desi Sills	316	17	474:07
Total Points (350 ranked)	Moses Moody	34	3	299
	JD Notae	109	8	251
Total Rebounds (348 ranked)	Connor Vanover	178	11	101
	Moses Moody	190	12	100
	Justin Smith	290	15	90
Total Steals (338 ranked)	Desi Sills	78	5	26
	Jalen Tate	90	6	25
	JD Notae	150	9	22





RIC MUSSELMAN RKANSAS HEAD COACH

143-51 • 6th year as collegiate head coach 503-291 • 14 seasons as professional head coach

COLLEGIATE HEAD COACHING RECORD

Year	Record	Confe	erence	Postseason
2015-16	24-14	10-8	MW (T4th)	CBI Champion
2016-17	28-7	14-4	MW (1st) ^ *	NCAA 1st Round
2017-18	29-8	15-3	MW (1st) ^	NCAA Sweet 16
2018-19	29-5	15-3	MW (1st) ^	NCAA 1st Round
2019-20	20-12	7-11	SEC (T10th)	Canceled
2020-21	13-5	5-4	SEC	
Totals	143-51	66-33		

^ - Regular season champion / * - Tournament champion

Eric Musselman was named Arkansas' 13th head men's basketball coach on April 7, 2019. He has over 30 years of coaching experience, including five as a collegiate head coach and 14 as a professional head coach.

In his five years as a collegiate head coach, Musselman has won at least 20 games each season (24, 28, 29, 29 and 20) to post a 130-46 record and .739 winning percentage - ninth-best among active Division I coaches. Prior to entering the collegiate head coaching ranks, Musselman was a head coach for seven professional teams, including two seasons with the Golden State Warriors (2002-04) and one with the Sacramento Kings (2006-07). He has won over 550 games as a professional head coach with a combined winning percentage of .626 (553-330).

Musselman is married to Danyelle Sargent Musselman who has worked at ESPN, Fox Sports and the NFL Network as a broadcaster. Musselman has two sons, Michael and Matthew, and the couple has a daughter, Mariah.

Musselman's father Bill was also an NBA head coach and they were the first father-son combination to become head coaches in the NBA.

MUSSELMAN'S CAREER AS HEAD COACH

NOTE: Professional basketball DOES NOT count postseason toward season W-L record nor to head coach W-L record

			020 1101	count posiseason toward season	Reg. Season					
Year	Team	League	Record	Note for the Season	Div,/Conf. Finish	Postseason				
1989-90	Rapid City	CBA	42-14	MOST WINS IN CBA	1st National Conf.	Finals (8-8) *				
1991-92	Rapid City	CBA	37-19	2nd-most wins in CBA	1st National Conf.	Finals (9-7) *				
1992-93	Rapid City	CBA	44-12	MOST WINS IN CBA	1st National Conf.	Conf. Finals (5-3) *				
1993-94	Rapid City	CBA	37-19	MOST WINS IN CBA	MOST WINS IN CBA 1st National Conf. Conf. Finals (5-5) *					
1994-95	Rapid City	CBA	31-25	6th-most wins in CBA	6th-most wins in CBA 5th National Conf. Conf. 1st Rd (0-2) *					
1995-96	Florida	CBA	41-15	MOST WINS IN CBA	1st National Conf.	Conf. Finals (5-3) *				
1996-97	Florida	CBA	38-18	2nd-most wins in CBA	1st American Conf.	Finals (7-6) *				
1995	Florida	USBL	25-2	MOST WINS IN USBL	1st Overall	Champion (1-0) *				
1996	Florida	USBL	28-1	MOST WINS IN USBL	1st Southern Div.	Champion (3-0) *				
2002-03	Golden State	NBA	38-44	6th Pacific Division	11th Western Conf.					
2003-04	Golden State	NBA	37-45	T4th Pacific Division	11th Western Conf.					
2006-07	Sacramento	NBA	33-49	5th Pacific Division 11th Western Conf						
2010-11	Reno	D-League	34-16	2nd-most wins in NBADL 1st Western Conf. Semifinals (2-3) *						
2011-12	Los Angeles	D-League	38-12	MOST WINS IN NBADL	1st Western Conf.	Finals (5-2) *				
2015-16	Nevada	NCAA	24-14	Led NCAA in FT Made	T4th Mountain West	CBI Champion (5-1)				
2016-17	Nevada	NCAA	28-7	T16th for Most wins NCAA	1st Mountain West	NCAA 1st Rd (0-1)				
2017-18	Nevada	NCAA	29-8	2nd in NCAA in A-TO ratio	1st Mountain West	NCAA Sweet 16 (2-1)				
2018-19	Nevada	NCAA	29-5	7th in NCAA in W-L% 1st Mountain West		NCAA 1st Rd (0-1)				
2019-20	Arkansas	NCAA	20-12	Led NCAA in 3Pt% Def	T10th SEC	Canceled				
2020-21	Arkansas	NCAA	13-5							
2010	D Dominican Team 5-1 Silver Medal Centrobasket Championship									
2011	Venezuelan Te	am	12-9	9 5th FIBA Americas Championship						
2012	Venezuelan Te	am	7-4	Silver Medal FIBA South American Championship						

Effort. Energy. Enthusiasm.

MUSSELMAN VS. ALL OPPONENTS add addd add add		liciy			2192111.
Opponent Overall Nevada Arkansas Meeting Abilene Christian 1-0 0-0 1-0 12/20/20 Air Force 7-0 7-0 0-0 03/05/19 Akron 1-0 1-0 0-0 12/22/18 Alabama 1-1 0-0 1-1 01/16/21 Arizona State 1-0 1-0 0-0 11/20/18 Arkansas-Little Rock 1-0 0-0 11/16/18 Auburn 2-1 0-0 2-1 01/20/21 Austin Peay 1-0 0-0 10 11/12/19 Boise State 7-2 7-2 0-0 02/02/19 Bradley 1-0 1-0 0-0 11/25/16 BYU 1-0 1-0 0-0 11/28/15 California Baptist 1-0 1-0 0-1 11/28/15 Colorado State 7-1 7-1 0-0 02/02/19 Davidson 1-0 1-0 01/11/31/5 Colorado State	MUSSELMA	N VS. A	<u>ILL OPP</u>	ONEN	TS
Air Force 7-0 7-0 0-0 03/05/19 Akron 1-0 1-0 0-0 12/22/18 Alabama 1-1 0-0 1-1 01/16/21 Arizona State 1-0 1-0 0-0 12/07/18 Arkansas-Little Rock 1-0 1-0 0-0 11/12/19 Boise State 7-2 7-2 0-0 02/02/19 Bradley 1-0 1-0 0-0 11/25/16 BYU 1-0 1-0 0-0 11/26/18 Cal State Fullerton 0-1 0-1 0-0 11/28/15 California Baptist 1-0 1-0 0-0 11/18/18 Coastal Carolina 1-0 1-0 0-0 03/18/18 Colorado State 7-1 7-1 0-0 02/02/19 Davidson 1-0 1-0 0-0 11/21/17 Drake 1-0 1-0 0-0 12/21/15 Eastern Washington 1-0 1-0 0-0/21/21/16 <th>Opponent</th> <th>Overall</th> <th>Nevada</th> <th>arkansa:</th> <th>s Meeting</th>	Opponent	Overall	Nevada	arkansa:	s Meeting
Akron I-0 I-0 O-0 I2/22/18 Alabama I-1 O-0 I-1 OI/16/21 Arizona State I-0 I-0 O-0 I2/07/18 Arkansas-Little Rock I-0 I-0 O-0 II/12/19 Boise State 7-2 7-2 O-0 O2/02/19 Bradley I-0 I-0 II/12/19 Boise State 7-2 7-2 O-0 O2/02/19 Bradley I-0 I-0 II/12/19 Boise State T-2 T-2 O-0 O2/02/19 Bradley I-0 I-0 II/12/19 D Buffalo I-0 I-0 II/12/19 D California Baptist I-0 I-0 II/12/18 California Baptist I-0 I-0 O II/13/15 Colorado State T-1 I-0 O II/12/17 Drake I-0 I-0 II/21/17 Drake I-0 I-0 <th< td=""><td>Abilene Christian</td><td>1-0</td><td>0-0</td><td>1-0</td><td>12/20/20</td></th<>	Abilene Christian	1-0	0-0	1-0	12/20/20
Alabama 1-1 0-0 1-1 01/16/21 Arizona State 1-0 1-0 0-0 12/07/18 Arkansas-Little Rock 1-0 1-0 0-0 11/16/18 Auburn 2-1 0-0 2-1 01/20/21 Austin Peay 1-0 0-0 1-0 11/12/19 Boise State 7-2 7-2 0-0 02/02/19 Bradley 1-0 1-0 0-0 11/25/16 BYU 1-0 1-0 0-0 11/25/16 BYU 1-0 1-0 0-0 11/28/15 California Baptist 1-0 1-0 0-1 11/28/15 California Baptist 1-0 1-0 0-3/18/18 Coastal Carolina 1-0 1-0 0-1/11/3/15 Colorado State 7-1 7-1 0-0 02/02/19 Davidson 1-0 1-0 0-1/21/2/17 Drake 1-0 10 0/202/19 Eastern Washington 1-0 1-0	Air Force	7-0	7-0	0-0	03/05/19
Arizona State 1-0 1-0 0-0 12/07/18 Arkansas-Little Rock 1-0 1-0 0-0 11/16/18 Auburn 2-1 0-0 2-1 01/20/21 Austin Peay 1-0 0-0 1-0 11/12/19 Boise State 7-2 7-2 0-0 02/02/19 Bradley 1-0 1-0 0-0 11/25/16 BYU 1-0 1-0 0-0 11/25/16 BYU 1-0 1-0 0-0 11/26/18 Cal State Fullerton 0-1 0-0 11/28/15 California Baptist 1-0 0-0 11/28/15 Californiati 1-0 0-0 11/28/15 Costal Carolina 1-0 1-0 0-0 11/21/17 Davidson 1-0 1-0 0-0 11/21/17 Drake 1-0 1-0 0-0 12/21/15 Eastern Washington 1-0 1-0 0-0 12/21/15 Fesno State 6-3 6-3 0-0 02/18/20 <td>Akron</td> <td>1-0</td> <td>1-0</td> <td>0-0</td> <td>12/22/18</td>	Akron	1-0	1-0	0-0	12/22/18
Arizona State 1-0 1-0 0-0 12/07/18 Arkansas-Little Rock 1-0 1-0 0-0 11/16/18 Auburn 2-1 0-0 2-1 01/20/21 Austin Peay 1-0 0-0 1-0 11/12/19 Boise State 7-2 7-2 0-0 02/02/19 Bradley 1-0 1-0 0-0 11/25/16 BYU 1-0 1-0 0-0 11/25/16 BYU 1-0 1-0 0-0 11/12/17 California Baptist 1-0 1-0 0-0 11/13/15 Colorado State 7-1 7-1 0-0 02/02/19 Davidson 1-0 1-0 11/13/15 Colorado State 7-1 7-1 0-0 02/02/19 Davidson 1-0 1-0 0-0 11/13/15 Colorado State 7-1 7-1 0-0 03/18/18 Coastal Carolina 1-0 1-0 0-0 12/12/15 Eastern Washington 1-0	Alabama	1-1	0-0	1-1	01/16/21
Arkansas-Little Rock 1-0 1-0 0-0 11/16/18 Auburn 2-1 0-0 2-1 01/20/21 Austin Peay 1-0 0-0 1-0 11/12/19 Boise State 7-2 7-2 0-0 02/02/19 Bradley 1-0 1-0 0-0 11/25/16 BYU 1-0 1-0 0-0 11/26/18 California Baptist 1-0 1-0 0-0 11/18/15 Colorado State 7-1 7-1 0-0 02/02/19 Davidson 1-0 1-0 0-0 12/17 Drake 1-0 1-0 0-0 12/12/15 Eastern Washington 1-0 1-0 0-0 12/21/16 Fre	Arizona State	1-0	1-0	0-0	
Auburn 2-1 0-0 2-1 01/20/21 Austin Peay 1-0 0-0 10 11/12/19 Boise State 7-2 7-2 0-0 02/02/19 Bradley 1-0 1-0 0-0 12/03/16 Buffalo 1-0 1-0 0-0 11/25/16 BYU 1-0 1-0 0-0 11/06/18 Cal State Fullerton 0-1 0-1 0-10 11/08/15 California Baptist 1-0 1-0 0-0 11/19/18 Central Arkansas 1-0 0-0 11/13/15 Colorado State 7-1 7-1 0-0 02/02/19 Davidson 1-0 1-0 0-0 11/12/17 Drake 1-0 10 0-0 03/21/16 Florida 0-2 0-1 0-1 02/18/20 Fresno State 6-3 6-3 0-0 02/23/19 LSU 1-1 0-0 1-0 12/09/15 Fresno State 6-3 6-3 0-0			1-0	0-0	
Austin Peay 1-0 0-0 1-0 11/12/19 Boise State 7-2 7-2 0-0 02/02/19 Bradley 1-0 1-0 0-0 11/25/16 BYU 1-0 1-0 0-0 11/25/16 BYU 1-0 1-0 0-0 11/25/16 Cal State Fullerton 0-1 0-1 0-10 11/26/15 California Baptist 1-0 0-0 11/12/17 Central Arkansas 1-0 0-0 11/12/17 Coastal Carolina 1-0 1-0 0-0 11/12/17 Davidson 1-0 1-0 0-0 11/21/17 Drake 1-0 1-0 0-0 12/12/15 Eastern Washington 1-0 1-0 0-0 12/12/15 Eastern Washington 1-0 1-0 0-0 12/20/15 Fresno State 6-3 6-3 0-0 02/23/19 LSU 1-1 0-0 11 03/05/20 Georgia		2-1			
Boise State 7-2 7-2 0-0 02/02/19 Bradley 1-0 1-0 0-0 11/25/16 BVU 1-0 1-0 0-0 11/25/16 BYU 1-0 1-0 0-0 11/25/16 BYU 1-0 1-0 0-0 11/28/15 Cal State Fullerton 0-1 0-1 0-0 11/19/18 Central Arkansas 1-0 0-0 10 12/20/20 Cincinnati 1-0 1-0 0-0 11/13/15 Colorado State 7-1 7-1 0-0 02/02/19 Davidson 1-0 1-0 0-0 11/121/17 Drake 1-0 1-0 0-0 12/12/15 Eastern Washington 1-0 1-0 0-0 12/12/15 Eastern Washington 1-0 1-0 0-0 12/09/15 Fresno State 6-3 6-3 0-0 02/23/19 LSU 1-1 0-0 11 03/05/20 <					
Bradley 1-0 1-0 0-0 12/03/16 Buffalo 1-0 1-0 0-0 11/25/16 BYU 1-0 1-0 0-0 11/25/16 Gal State Fullerton 0-1 0-1 0-0 11/28/15 California Baptist 1-0 1-0 0-0 11/19/18 Central Arkansas 1-0 0-0 10 12/20/20 Cincinnati 1-0 1-0 0-0 11/13/15 Colorado State 7-1 7-1 0-0 02/02/19 Davidson 1-0 1-0 0-0 11/121/17 Drake 1-0 1-0 0-0 12/12/15 Eastern Washington 1-0 1-0 0-0 12/12/15 Eastern Washington 1-0 1-0 0-0 12/09/15 Fresno State 6-3 6-3 0-0 02/23/19 LSU 1-1 0-0 1-1 01/09/21 Georgia 1-1 0-0 1-1 01/09/21					
Buffalo 1-0 1-0 0-0 11/25/16 BYU 1-0 1-0 0-0 11/06/18 Cal State Fullerton 0-1 0-1 0-0 11/28/15 California Baptist 1-0 1-0 0-0 11/128/15 California Baptist 1-0 0-0 10 12/20/20 Cincinnati 1-0 1-0 0-0 11/13/15 Colorado State 7-1 7-1 0-0 02/02/19 Davidson 1-0 1-0 0-0 11/13/15 Colorado State 7-1 7-1 0-0 02/02/19 Davidson 1-0 1-0 0-0 12/12/15 Eastern Washington 1-0 1-0 0-0 12/12/15 Eastern Washington 1-0 1-0 0-0 12/02/15 Fresno State 6-3 6-3 0-0 02/23/19 LSU 1-1 0-0 1-0 11/25/19 Grand Canyon 1-0 0-0 11/26/16					
BYU 1-0 1-0 0-0 11/06/18 Cal State Fullerton 0-1 0-1 0-0 11/28/15 California Baptist 1-0 1-0 0-0 11/19/18 Central Arkansas 1-0 0-0 1-0 12/20/20 Cincinnati 1-0 1-0 0-0 3/18/18 Coastal Carolina 1-0 1-0 0-0 11/13/15 Colorado State 7-1 7-1 0-0 02/02/19 Davidson 1-0 1-0 0-0 11/21/17 Drake 1-0 1-0 0-0 12/12/15 Eastern Washington 1-0 1-0 0-0 3/21/16 Florida 0-2 0-1 02/18/20 Fresno State 6-3 6-3 0-0 02/23/19 LSU 1-1 0-0 1-1 03/05/20 Georgia Georgia 1-1 0-0 11/26/17 Georgia Tech 1-0 0-0 11/22/17 Holy Names 1-0 0-0					
Cal State Fullerton 0-1 0-1 0-0 11/28/15 California Baptist 1-0 1-0 0-0 11/19/18 Central Arkansas 1-0 0-0 1-0 12/20/20 Cincinnati 1-0 1-0 0-0 11/19/18 Coastal Carolina 1-0 1-0 0-0 11/13/15 Colorado State 7-1 7-1 0-0 02/02/19 Davidson 1-0 1-0 0-0 11/21/17 Drake 1-0 1-0 0-0 12/12/15 Eastern Washington 1-0 1-0 0-0 12/12/15 Eastern Washington 1-0 1-0 0-0 12/12/15 Eastern Washington 1-0 1-0 0-0 12/29/15 Fresno Pacific 1-0 1-0 0-0 12/29/15 Fresno State 6-3 6-3 0-0 02/23/19 LSU 1-1 0-0 1 0.20/97/18 Grand Canyon 1-0 0-0 <t< td=""><td></td><td></td><td></td><td></td><td></td></t<>					
California Baptist 1-0 1-0 0-0 11/19/18 Central Arkansas 1-0 0-0 1-0 12/20/20 Cincinnati 1-0 1-0 0-0 03/18/18 Coastal Carolina 1-0 1-0 0-0 11/13/15 Colorado State 7-1 7-1 0-0 02/02/19 Davidson 1-0 1-0 0-0 11/21/17 Drake 1-0 1-0 0-0 12/12/15 Eastern Washington 1-0 1-0 0-0 3/21/16 Florida 0-2 0-1 02/18/20 Fresno State 6-3 6-3 0-0 02/23/19 LSU 1-1 0-0 1-1 03/05/20 Georgia 1-1 0-0 1-1 01/09/21 Georgia Tech 1-0 0-0 1/24/17 Holy Names 1-0 1-0 0-0 11/29/17 Indiana 1-0 0-0 11/29/17 Indiana 1-0					
Central Arkansas 1-0 0-0 1-0 12/20/20 Cincinnati 1-0 1-0 0-0 03/18/18 Coastal Carolina 1-0 1-0 0-0 11/13/15 Colorado State 7-1 7-1 0-0 02/02/19 Davidson 1-0 1-0 0-0 11/21/17 Drake 1-0 1-0 0-0 03/21/16 Florida 0-2 0-1 0-1 02/02/19 Davidson 1-0 1-0 0-0 12/12/15 Eastern Washington 1-0 1-0 0-0 12/12/15 Eastern Washington 1-0 1-0 0-0 12/09/15 Fresno Pacific 1-0 1-0 0-0 12/09/15 Fresno State 6-3 6-3 0-0 02/23/19 LSU 1-1 0-0 1 03/05/20 Georgia 1-1 0-0 1 1/20/9/18 Hawai'i 1-1 1-1 0-0 11/23/17					
Cincinnati 1-0 1-0 0-0 03/18/18 Coastal Carolina 1-0 1-0 0-0 11/13/15 Colorado State 7-1 7-1 0-0 02/02/19 Davidson 1-0 1-0 0-0 11/21/17 Drake 1-0 1-0 0-0 12/12/15 Eastern Washington 1-0 1-0 0-0 03/21/16 Florida 0-2 0-1 02/18/20 Fresno Pacific 1-0 1-0 0-0 12/09/15 Fresno State 6-3 6-3 0-0 02/23/19 LSU 1-1 0-0 1-1 03/05/20 Georgia 1-1 0-0 1-1 03/05/20 Georgia Tech 1-0 0-0 11/25/19 Grand Canyon 1-0 1-0 11/24/17 Holy Names 1-0 1-0 0-0 11/30/15 Idaho 1-0 10 11/29/17 Indiana 1-0 1-0 0-0 11/29/17	· · · · ·	-			
Coastal Carolina 1-0 1-0 0-0 11/13/15 Colorado State 7-1 7-1 0-0 02/02/19 Davidson 1-0 1-0 0-0 11/13/15 Colorado State 7-1 7-1 0-0 02/02/19 Davidson 1-0 1-0 0-0 11/11/17 Drake 1-0 1-0 0-0 03/21/16 Florida 0-2 0-1 0-1 02/18/20 Fresno Pacific 1-0 1-0 0-0 12/09/15 Fresno State 6-3 6-3 0-0 02/23/19 LSU 1-1 0-0 1-1 03/05/20 Georgia 1-1 0-0 1-1 01/09/21 Georgia Tech 1-0 0-0 12/09/18 Hawai'i 1-1 1-1 0-0 11/24/17 Holy Names 1-0 1-0 0-11/20/17 Illinois State 1-0 1-0 0-1/129/17 Indiana 1-0		-			
Colorado State 7-1 7-1 0-0 02/02/19 Davidson 1-0 1-0 0-0 11/21/17 Drake 1-0 1-0 0-0 12/12/15 Eastern Washington 1-0 1-0 0-0 03/21/16 Florida 0-2 0-1 0-1 02/18/20 Fresno Pacific 1-0 1-0 0-0 02/23/19 LSU 1-1 0-0 1-1 03/05/20 Georgia 1-1 0-0 1-1 01/09/21 Georgia Tech 1-0 0-0 11/24/17 Holy Names 1-0 1-0 0-1 11/24/17 Holy Names 1-0 1-0 0-1 11/26/16 Idaho 1-0 1-0 0-0 11/29/17 Indiana 1-0 0-0 11/26/16 Iowa State 0-1 0 03/16/17 Kentucky 0-1 0-0 01/12/20 I_128/18 Ioyala-Chicago 1-1 1-0 01/27/21 <					
Davidson 1-0 1-0 0-0 11/21/17 Drake 1-0 1-0 0-0 12/12/15 Eastern Washington 1-0 1-0 0-0 03/21/16 Florida 0-2 0-1 0-1 02/18/20 Fresno Pacific 1-0 1-0 0-0 12/09/15 Fresno State 6-3 6-3 0-0 02/23/19 LSU 1-1 0-0 1-1 03/05/20 Georgia 1-1 0-0 1-1 01/09/21 Georgia Tech 1-0 0-0 1-2/09/18 Hawai'i 1-1 1-1 0-0 11/24/17 Holy Names 1-0 1-0 0-1 11/24/17 Holy Names 1-0 1-0 0-1 11/24/17 Indiana 1-0 0-0 11/29/17 Indiana 1-0 0-1 11/29/17 Indiana 1-0 0-0 11/26/16 Iowa State 0-1 0-0 03/16/17 Kentu					
Drake 1-0 1-0 0-0 12/12/15 Eastern Washington 1-0 1-0 0-0 03/21/16 Florida 0-2 0-1 0-1 02/18/20 Fresno Pacific 1-0 1-0 0-0 12/09/15 Fresno State 6-3 6-3 0-0 02/23/19 LSU 1-1 0-0 1-1 03/05/20 Georgia 1-1 0-0 1-1 01/09/21 Georgia Tech 1-0 0-0 1-0 11/25/19 Grand Canyon 1-0 1-0 0-0 11/24/17 Holy Names 1-0 1-0 0-0 11/30/15 Idaho 1-0 1-0 0-0 11/29/17 Indiana 1-0 0-0 11/29/17 Indiana 1-0 0-0 11/29/17 Indiana 1-0 0-0 11/29/17 Indiana 1-0 0-0 10/19/20 Lipscomb 1-0 0-0 11/26/16					
Eastern Washington 1-0 1-0 0-0 03/21/16 Florida 0-2 0-1 0-1 02/18/20 Fresno Pacific 1-0 1-0 0-0 12/09/15 Fresno State 6-3 6-3 0-0 02/23/19 LSU 1-1 0-0 1-1 03/05/20 Georgia 1-1 0-0 1-1 01/09/21 Georgia Tech 1-0 0-0 1-0 11/25/19 Grand Canyon 1-0 1-0 0-0 11/24/17 Holy Names 1-0 1-0 0-0 11/29/17 Indiana 1-0 0-0 11/29/17 Indiana 1-0 0-0 11/29/17 Indiana 1-0 0-0 11/29/17 Indiana 1-0 0-0 11/29/17 Indiana 1-0 0-0 10 0-0 11/29/17 Indiana 1-0 0-1 0-1 0-2/29/19 Iona 1-1 Indiana 1-0 0-1					
Florida 0-2 0-1 0-1 02/18/20 Fresno Pacific 1-0 1-0 0-0 12/09/15 Fresno State 6-3 6-3 0-0 02/23/19 LSU 1-1 0-0 1-1 03/05/20 Georgia 1-1 0-0 1-1 01/09/21 Georgia Tech 1-0 0-0 1-0 11/25/19 Grand Canyon 1-0 1-0 0-0 12/09/18 Hawai'i 1-1 1-1 0-0 11/24/17 Holy Names 1-0 1-0 0-0 11/29/17 Indaho 1-0 1-0 0-0 11/29/17 Indiana 1-0 0-0 10 12/29/19 Iona 1-1 1-1 0-0 03/16/17 Kentucky 0-1 0-0 03/16/17 Kentucky 0-1 0-0 01/19/20 Lipscomb 1-0 0-0 11/28/18 Loyola Arymount 1-0 1-0 <					
Fresno Pacific 1-0 1-0 0-0 12/09/15 Fresno State 6-3 6-3 0-0 02/23/19 LSU 1-1 0-0 1-1 03/05/20 Georgia 1-1 0-0 1-1 01/09/21 Georgia Tech 1-0 0-0 1-0 11/25/19 Grand Canyon 1-0 1-0 0-0 12/09/18 Hawai'i 1-1 1-1 0-0 11/24/17 Holy Names 1-0 1-0 0-0 11/24/17 Holy Names 1-0 1-0 0-0 11/29/17 Indiana 1-0 0-0 11/29/17 Indiana 1-0 0-0 10 12/29/19 Iona 1-1 1-1 0-0 11/26/16 Iowa State 0-1 0-0 0-1 01/19/20 Lipscomb 1-0 0-0 11/28/18 Loyola-Chicago 1-1 1-0 01/128/18 Loyola Marymount 1-0 1-0 0-					
Fresno State 6-3 6-3 0-0 02/23/19 LSU 1-1 0-0 1-1 03/05/20 Georgia 1-1 0-0 1-1 01/09/21 Georgia 1-0 0-0 1-0 11/25/19 Grand Canyon 1-0 1-0 0-0 12/09/18 Hawai'i 1-1 1-1 0-0 11/24/17 Holy Names 1-0 1-0 0-0 11/29/17 Idaho 1-0 1-0 0-0 11/29/17 Indiana 1-0 0-0 11/29/17 Indiana 1-0 0-0 11/26/16 Iowa State 0-1 0-0 03/16/17 Kentucky 0-1 0-0 01/19/20 Lipscomb 1-0 0-0 11/28/18 Loyola-Chicago 1-1 1-1 0-0 11/28/18 Loyola-Chicago 1-1 1-0 01/27/21 Massachusetts 1-0 0 11/28/18 Loyola Marymount <					
LSU 1-1 0-0 1-1 03/05/20 Georgia 1-1 0-0 1-1 01/09/21 Georgia Tech 1-0 0-0 1-0 11/25/19 Grand Canyon 1-0 1-0 0-0 12/09/18 Hawai'i 1-1 1-1 0-0 11/24/17 Holy Names 1-0 1-0 0-0 11/24/17 Holy Names 1-0 1-0 0-0 11/24/17 Idaho 1-0 1-0 0-0 11/24/17 Illinois State 1-0 1-0 0-0 11/29/17 Indiana 1-0 0-0 11/29/17 Indiana 1-0 0-0 11/26/16 Iowa State 0-1 0-0 03/16/17 Kentucky 0-1 0-0 0.1/19/20 Lipscomb 1-0 0-1 1/26/18 Loyola-Chicago 1-1 1-1 0-0 11/28/18 Loyola Marymount 1-0 1-0 0-1/27/21	-				
Georgia1-10-01-101/09/21Georgia Tech1-00-01-011/25/19Grand Canyon1-01-00-012/09/18Hawai'i1-11-10-011/24/17Holy Names1-01-00-011/30/15Idaho1-01-00-011/10/17Illinois State1-01-00-011/29/17Indiana1-00-01-012/29/19Iona1-11-10-003/16/17Kentucky0-10-00-101/19/20Lipscomb1-00-01-012/05/20LSU1-20-01-201/13/21Loyala-Chicago1-11-10-011/28/18Loyala-Chicago1-11-10-011/23/18Mississippi State0-20-00-202/15/20Mississippi State0-20-00-202/15/20Missouri1-20-01-011/23/18Montana2-01-01-011/25/20Missouri1-20-01-201/02/21Montana State1-01-00-011/15/15Morehead State2-12-10-004/01/16North Texas2-00-22-011/29/20Northern Kentucky1-00-011/23/18					
Georgia Tech 1-0 0-0 1-0 11/25/19 Grand Canyon 1-0 1-0 0-0 12/09/18 Hawai'i 1-1 1-1 0-0 11/24/17 Holy Names 1-0 1-0 0-0 11/24/17 Holy Names 1-0 1-0 0-0 11/10/17 Illinois State 1-0 1-0 0-0 11/29/17 Indiana 1-0 0-0 10 12/29/19 Iona 1-1 1-1 0-0 11/26/16 Iowa State 0-1 0-0 0-1 01/19/20 Lipscomb 1-0 0-0 1-0 12/05/20 LSU 1-2 0-0 1-2 01/13/21 Loyola-Chicago 1-1 1-1 0-0 11/28/18 Loyola Marymount 1-0 1-0 0-1/27/21 Massachusetts Massachusetts 1-0 1-0 0-1/23/18 Mississippi State 0-2 0-2 02/15/20 Mississippi Valley					
Grand Canyon 1-0 1-0 0-0 12/09/18 Hawai'i 1-1 1-1 0-0 11/24/17 Holy Names 1-0 1-0 0-0 11/30/15 Idaho 1-0 1-0 0-0 11/10/17 Illinois State 1-0 1-0 0-0 11/29/17 Indiana 1-0 0-0 10 12/29/19 Iona 1-1 1-1 0-0 11/26/16 Iowa State 0-1 0-1 0-0 03/16/17 Kentucky 0-1 0-0 0-1 01/19/20 Lipscomb 1-0 0-0 1-0 12/05/20 LSU 1-2 0-0 1-2 01/13/21 Loyola-Chicago 1-1 1-1 0-0 11/28/18 Loyola Marymount 1-0 1-0 0-1/27/21 Massachusetts Mississippi State 0-2 0-0 0-2 02/15/20 Mississippi Valley 0-0 1-0 11/23/18					
Hawai'i1-11-10-011/24/17Holy Names1-01-00-011/30/15Idaho1-01-00-011/10/17Illinois State1-01-00-011/29/17Indiana1-00-01-012/29/19Iona1-11-10-011/26/16Iowa State0-10-10-003/16/17Kentucky0-10-01-012/05/20Lipscomb1-00-01-012/05/20LSU1-20-01-201/13/21Loyola-Chicago1-11-10-011/28/18Loyola Marymount1-01-00-011/23/18Mississippi State0-20-01-202/15/20Mississippi Valley0-01-01-011/25/20Missouri1-20-01-201/02/21Montana2-01-01-011/16/19Montana State1-01-00-011/15/15Morehead State2-12-10-004/01/16New Mexico5-35-30-002/09/19North Texas2-00-01-011/29/20Northren Kentucky1-00-011/23/16					
Holy Names1-01-00-011/30/15Idaho1-01-00-011/10/17Illinois State1-01-00-011/29/17Indiana1-00-01-012/29/19Iona1-11-10-011/26/16Iowa State0-10-10-003/16/17Kentucky0-10-00-101/19/20Lipscomb1-00-01-012/05/20LSU1-20-01-201/13/21Loyola-Chicago1-11-10-011/28/18Loyola Marymount1-01-00-011/23/18Mississippi State0-20-00-202/15/20Mississippi Valley0-01-01-011/25/20Missouri1-20-01-201/02/21Montana2-01-01-011/16/19Morehead State2-12-10-004/01/16New Mexico5-35-30-002/09/19North Texas2-00-02-011/29/20Northern Kentucky1-00-011/23/16	Grand Canyon			0-0	
Idaho 1-0 1-0 0-0 11/10/17 Illinois State 1-0 1-0 0-0 11/29/17 Indiana 1-0 0-0 1-0 12/29/19 Iona 1-1 1-1 0-0 11/26/16 Iowa State 0-1 0-1 0-0 03/16/17 Kentucky 0-1 0-0 0-1 01/19/20 Lipscomb 1-0 0-0 1-0 12/05/20 LSU 1-2 0-0 1-2 01/13/21 Loyola-Chicago 1-1 1-1 0-0 11/28/18 Loyola-Chicago 1-1 1-0 0-0 11/28/18 Loyola Marymount 1-0 1-0 0-1 11/23/18 Mississippi State 0-2 0-0 0-2 02/15/20 Mississippi Valley 0-0 1-0 11/25/20 Mississippi Valley 0-0 1-0 11/25/20 Missouri 1-2 0-0 1-2 01/02/21 Montana 2-0 1-2			1-1	0-0	
Illinois State 1-0 1-0 0-0 11/29/17 Indiana 1-0 0-0 1-0 12/29/19 Iona 1-1 1-1 0-0 12/29/19 Iona 1-1 1-1 0-0 11/26/16 Iowa State 0-1 0-1 0-0 03/16/17 Kentucky 0-1 0-0 0-1 01/19/20 Lipscomb 1-0 0-0 1-0 12/05/20 LSU 1-2 0-0 1-2 01/13/21 Loyola-Chicago 1-1 1-1 0-0 11/28/18 Loyola Marymount 1-0 1-0 0-1 01/27/21 Massachusetts 1-0 1-0 0-1 01/27/21 Massachusetts 1-0 1-0 0-1/27/21 Massachusetts Mississippi State 0-2 0-0 0-2 02/15/20 Mississippi Valley 0-0 1-0 11/25/20 Mississupi Valley 0-0 1-0 11/26/19 <t< td=""><td></td><td>1-0</td><td>1-0</td><td>0-0</td><td></td></t<>		1-0	1-0	0-0	
Indiana 1-0 0-0 1-0 12/29/19 Iona 1-1 1-1 0-0 11/26/16 Iowa State 0-1 0-1 0-0 03/16/17 Kentucky 0-1 0-0 0-1 01/19/20 Lipscomb 1-0 0-0 1-0 12/05/20 LSU 1-2 0-0 1-2 01/13/21 Loyola-Chicago 1-1 1-1 0-0 11/28/18 Loyola Marymount 1-0 1-0 0-0 11/28/18 Loyola Marymount 1-0 0-0 1-0 01/27/21 Massachusetts 1-0 0-0 11/23/18 Mississippi State 0-2 0-0 0-2 02/15/20 Mississippi Valley 0-0 1-0 11/25/20 Mississippi Valley 0-0 1-0 11/25/20 Missouri 1-2 0-0 1-0 11/25/20 Mississippi Valley 0-0 1-0 11/25/20 Missouri 1-2 0-0 1-0	Idaho	1-0	1-0	0-0	11/10/17
Iona 1-1 1-1 0-0 11/26/16 Iowa State 0-1 0-1 0-0 03/16/17 Kentucky 0-1 0-0 0-1 01/19/20 Lipscomb 1-0 0-0 1-1 01/19/20 Lipscomb 1-0 0-0 1-0 12/05/20 LSU 1-2 0-0 1-2 01/13/21 Loyola-Chicago 1-1 1-1 0-0 11/28/18 Loyola Marymount 1-0 1-0 0-0 11/14/16 Ole Miss 1-0 0-0 1-0 01/27/21 Massachusetts 1-0 1-0 0-1 01/23/18 Mississippi State 0-2 0-0 0-2 02/15/20 Mississippi Valley 0-0 1-0 11/23/18 Missouri 1-2 0-0 1-2 01/02/21 Montana 2-0 1-0 11/25/20 Mississipi Valley 0-0 1-0 11/16/19 Montana 2-0 1-0	Illinois State	1-0	1-0	0-0	11/29/17
Iowa State 0-1 0-1 0-0 03/16/17 Kentucky 0-1 0-0 0-1 01/19/20 Lipscomb 1-0 0-0 1-0 12/05/20 LSU 1-2 0-0 1-2 01/13/21 Loyola-Chicago 1-1 1-1 0-0 11/28/18 Loyola Marymount 1-0 1-0 0-0 11/27/21 Massachusetts 1-0 0-0 1-0 01/27/21 Massachusetts 1-0 0-0 11/23/18 Mississippi State 0-2 0-0 0-2 02/15/20 Mississippi Valley 0-0 1-0 1-0 11/25/20 Missouri 1-2 0-0 1-2 01/02/21 Montana 2-0 1-2 01/02/21 Montana 2-0 1-0 11/16/19 Montana State 1-0 1-0 0-0 11/15/15 Morehead State 2-1 2-1 0-0 04/01/16 New Mexico <th< td=""><td>Indiana</td><td>1-0</td><td>0-0</td><td>1-0</td><td>12/29/19</td></th<>	Indiana	1-0	0-0	1-0	12/29/19
Kentucky0-10-00-101/19/20Lipscomb1-00-01-012/05/20LSU1-20-01-201/13/21Loyola-Chicago1-11-10-011/28/18Loyola Marymount1-01-00-011/14/16Ole Miss1-00-01-001/27/21Massachusetts1-01-00-011/23/18Mississippi State0-20-01-001/25/20Mississippi Valley0-01-01-011/25/20Missouri1-20-01-201/02/21Montana2-01-01-011/16/19Montana State1-01-00-011/15/15Morehead State2-12-10-004/01/16New Mexico5-35-30-002/09/19North Texas2-00-01-011/30/19Oakland1-01-00-011/23/16	lona	1-1	1-1	0-0	11/26/16
Lipscomb1-00-01-012/05/20LSU1-20-01-201/13/21Loyola-Chicago1-11-10-011/28/18Loyola Marymount1-01-00-011/14/16Ole Miss1-00-01-001/27/21Massachusetts1-01-00-011/23/18Mississippi State0-20-00-202/15/20Mississippi Valley0-01-01-011/25/20Missouri1-20-01-201/02/21Montana2-01-01-011/16/19Montana State1-01-00-011/15/15Morehead State2-12-10-004/01/16New Mexico5-35-30-002/09/19North Texas2-00-01-011/20/19Oakland1-01-00-011/23/16	Iowa State	0-1	0-1	0-0	03/16/17
LSU 1-2 0-0 1-2 01/13/21 Loyola-Chicago 1-1 1-1 0-0 11/28/18 Loyola Marymount 1-0 1-0 0-0 11/14/16 Ole Miss 1-0 0-0 1-0 01/27/21 Massachusetts 1-0 1-0 0-0 11/23/18 Mississippi State 0-2 0-0 0-2 02/15/20 Mississippi Valley 0-0 1-0 1-0 11/25/20 Missouri 1-2 0-0 1-2 01/02/21 Montana 2-0 1-0 11/25/20 Montana State 1-0 1-0 0-0 11/15/15 Morehead State 2-1 2-1 0-0 04/01/16 New Mexico 5-3 5-3 0-0 02/09/19 North Texas 2-0 0-0 1-0 11/29/20 Northern Kentucky 1-0 0-0 10 11/30/19	Kentucky	0-1	0-0	0-1	01/19/20
Loyola-Chicago 1-1 1-1 0-0 11/28/18 Loyola Marymount 1-0 1-0 0-0 11/14/16 Ole Miss 1-0 0-0 1-0 01/27/21 Massachusetts 1-0 1-0 0-0 11/23/18 Mississippi State 0-2 0-0 0-2 02/15/20 Mississippi Valley 0-0 1-0 11/25/20 Missouri 1-2 0-0 1-2 01/02/21 Montana 2-0 1-0 11/16/19 Montana State 1-0 1-0 0-0 11/15/15 Morehead State 2-1 2-1 0-0 04/01/16 New Mexico 5-3 5-3 0-0 02/09/19 North Texas 2-0 0-0 2-0 11/29/20 Northern Kentucky 1-0 0-0 11/30/19 0akland	Lipscomb	1-0	0-0	1-0	12/05/20
Loyola-Chicago 1-1 1-1 0-0 11/28/18 Loyola Marymount 1-0 1-0 0-0 11/14/16 Ole Miss 1-0 0-0 1-0 01/27/21 Massachusetts 1-0 1-0 0-0 11/23/18 Mississippi State 0-2 0-0 0-2 02/15/20 Mississippi Valley 0-0 1-0 11/25/20 Missouri 1-2 0-0 1-2 01/02/21 Montana 2-0 1-0 11/16/19 Montana State 1-0 1-0 0-0 11/15/15 Morehead State 2-1 2-1 0-0 04/01/16 New Mexico 5-3 5-3 0-0 02/09/19 North Texas 2-0 0-0 2-0 11/29/20 Northern Kentucky 1-0 0-0 11/30/19 0akland		1-2	0-0	1-2	
Loyola Marymount 1-0 1-0 0-0 11/14/16 Ole Miss 1-0 0-0 1-0 01/27/21 Massachusetts 1-0 1-0 0-0 11/23/18 Mississippi State 0-2 0-0 0-2 02/15/20 Mississippi Valley 0-0 1-0 1-0 11/25/20 Missouri 1-2 0-0 1-2 01/02/21 Montana 2-0 1-0 1-0 11/16/19 Montana State 1-0 1-0 0-0 11/15/15 Morehead State 2-1 2-1 0-0 04/01/16 New Mexico 5-3 5-3 0-0 02/09/19 North Texas 2-0 0-0 1-0 11/20/19 Oakland 1-0 0-0 10 11/30/19			1-1		
Ole Miss 1-0 0-0 1-0 01/27/21 Massachusetts 1-0 1-0 0-0 11/23/18 Mississippi State 0-2 0-0 0-2 02/15/20 Mississippi Valley 0-0 1-0 1-0 11/25/20 Mississippi Valley 0-0 1-0 1-0 11/25/20 Missouri 1-2 0-0 1-2 01/02/21 Montana 2-0 1-0 1-0 11/16/19 Montana State 1-0 1-0 0-0 11/15/15 Morehead State 2-1 2-1 0-0 04/01/16 New Mexico 5-3 5-3 0-0 02/09/19 North Texas 2-0 0-0 1-0 11/20/19 Oakland 1-0 0-0 10 11/30/19					
Massachusetts 1-0 1-0 0-0 11/23/18 Mississippi State 0-2 0-0 0-2 02/15/20 Mississippi Valley 0-0 1-0 1-0 11/25/20 Missouri 1-2 0-0 1-2 01/02/21 Montana 2-0 1-0 1-0 11/16/19 Montana State 1-0 1-0 0-0 11/15/15 Morehead State 2-1 2-1 0-0 04/01/16 New Mexico 5-3 5-3 0-0 02/09/19 North Texas 2-0 0-0 1-0 11/29/20 Northern Kentucky 1-0 0-0 1-0 11/30/19 Oakland 1-0 1-0 0-0 11/23/16					
Mississippi State 0-2 0-0 0-2 02/15/20 Mississippi Valley 0-0 1-0 1-0 11/25/20 Missouri 1-2 0-0 1-2 01/02/21 Montana 2-0 1-0 1-0 11/16/19 Montana State 1-0 1-0 0-0 11/15/15 Morehead State 2-1 2-1 0-0 04/01/16 New Mexico 5-3 5-3 0-0 02/09/19 North Texas 2-0 0-0 1-0 11/30/19 Oakland 1-0 1-0 0-0 11/23/16					
Mississippi Valley0-01-01-011/25/20Missouri1-20-01-201/02/21Montana2-01-01-011/16/19Montana State1-01-00-011/15/15Morehead State2-12-10-004/01/16New Mexico5-35-30-002/09/19North Texas2-00-02-011/29/20Northern Kentucky1-00-01-011/30/19Oakland1-01-00-011/23/16					
Missouri 1-2 0-0 1-2 01/02/21 Montana 2-0 1-0 1-0 11/16/19 Montana State 1-0 1-0 0-0 11/15/15 Morehead State 2-1 2-1 0-0 04/01/16 New Mexico 5-3 5-3 0-0 02/09/19 North Texas 2-0 0-0 2-0 11/29/20 Northern Kentucky 1-0 0-0 1-0 11/30/19 Oakland 1-0 1-0 0-0 11/23/16					
Montana 2-0 1-0 1-0 11/16/19 Montana State 1-0 1-0 0-0 11/15/15 Morehead State 2-1 2-1 0-0 04/01/16 New Mexico 5-3 5-3 0-0 02/09/19 North Texas 2-0 0-0 2-0 11/29/20 Northern Kentucky 1-0 0-0 1-0 11/30/19 Oakland 1-0 1-0 0-0 11/23/16					
Montana State 1-0 1-0 0-0 11/15/15 Morehead State 2-1 2-1 0-0 04/01/16 New Mexico 5-3 5-3 0-0 02/09/19 North Texas 2-0 0-0 2-0 11/29/20 Northern Kentucky 1-0 0-0 1-0 11/30/19 Oakland 1-0 1-0 0-0 11/23/16					
Morehead State 2-1 2-1 0-0 04/01/16 New Mexico 5-3 5-3 0-0 02/09/19 North Texas 2-0 0-0 2-0 11/29/20 Northern Kentucky 1-0 0-0 1-0 11/30/19 Oakland 1-0 1-0 0-0 11/23/16	-				
New Mexico 5-3 5-3 0-0 02/09/19 North Texas 2-0 0-0 2-0 11/29/20 Northern Kentucky 1-0 0-0 1-0 11/30/19 Oakland 1-0 1-0 0-0 11/23/16					
North Texas2-00-02-011/29/20Northern Kentucky1-00-01-011/30/19Oakland1-01-00-011/23/16					
Northern Kentucky 1-0 0-0 1-0 11/30/19 Oakland 1-0 1-0 0-0 11/23/16					
Oakland 1-0 1-0 0-0 11/23/16					
UKIANOMA STATE U-U U-1 0-1 01/30/21					
	ukianoma State	U-U	U-1	0-1	01/30/21

ARKANSAS » 2020-21 RAZORBACK BASKETBALL 10

MUSSELM			PONEN	21
		at	at Arkansas	Last
Opponent Oral Roberts	Overall 1-0	Nevada 0-0	Arkansas 1-0	<u>s Meeting</u> 12/20/20
Oregon State	1-0 1-1	<u>1-1</u>	0-0	11/18/16
Pacific	4-0	4-0	0-0	11/09/18
Portland State	<u>4-0</u> 1-0	1-0	0-0	11/25/15
Radford	1-0	1-0	0-0	12/17/17
Rhode Island	1-0	1-0	0-0	11/13/17
Rice	1-0	0-0	1-0	11/05/19
Saint Mary's	0-1	0-0	0-0	11/11/16
San Diego State	3-7	3-7	0-0	03/0/19
San Francisco	<u> </u>	<u> </u>	0-0	12/23/17
San Francisco San Jose State	<u>0-1</u> 6-0	<u>0-1</u> 6-0	0-0	01/09/19
	2-0	2-0		
Santa Clara			0-0	11/15/17
South Carolina	0-1	0-0	0-1	01/29/20
South Dakota	1-0	0-0	1-0	11/22/19
South Dakota State	1-0	1-0	0-0	12/15/18
Southern Col	1-0	0-0	1-0	12/01/10
Southern Cal	1-0	1-0	0-0	12/01/18
Southern Illinois	1-0	1-0	0-0	12/22/17
Tennessee	1-2	0-0	1-2	01/06/21
Texas	1-0	1-0	0-0	03/16/18
Texas A&M	1-1	0-0	1-1	03/07/20
TCU	1-1	0-1	1-0	01/25/20
Texas Southern	1-0	0-0	1-0	11/19/19
Texas Tech	0-1	0-1	0-0	12/05/17
Towson	1-0	1-0	0-0	12/21/16
Tulsa	2-0	1-0	1-0	12/14/19
UC Davis	1-0	1-0	0-0	12/19/17
UC Irvine	2-0	2-0	0-0	12/02/17
UC Santa Barbara	1-0	1-0	0-0	12/22/16
UNLV	7-2	7-2	0-0	02/27/19
UT Arlington	1-0	0-0	1-0	12/02/20
Utah	1-0	1-0	0-0	12/29/18
Utah State	7-2	7-2	0-0	03/02/19
Valparaiso	1-0	0-0	1-0	12/21/19
Vanderbilt	3-0	0-0	3-0	01/23/21
Vermont	1-0	1-0	0-0	03/23/16
Washington	1-0	1-0	0-0	12/11/16
Western Kentucky	0-1	0-0	0-1	12/07/19
Wichita State	0-1	0-1	0-0	12/22/15
Wyoming	5-1	5-1	0-0	02/16/19
Totals	143-51	110-34	33-17	

MUSSELMA	N V	S. CONFERE		5	
American Athletic	3-0	CAA	1-0	Ohio Valley	3-1
American East	1-0	C-USA	3-1	Pac-12	5-1
ACC	1-0	Horizon League	2-0	Patriot League	0-0
Atlantic Sun	1-0	Ind./Non D1	2-0	SEC	12-15
Atlantic 10	3-0	lvy League	0-0	SoCon	0-0
Big East	0-0	MAAC	1-1	Southland	2-0
Big Sky	6-0	Mid-American	1-0	SWAC	3-0
Big South	2-0	MEAC	0-0	Summit League	3-0
Big Ten	1-0	Missouri Valley	6-2	Sun Belt	3-0
Big 12	2-4	Mountain West	60-21	WCC	8-2
Big West	5-2	Northeast	0-0	WAC	2-0

MU	SSELM/	AN MILESTONE WINS	
	RALL		
1	11/13/15	Coastal Carolina (Honolulu, Hawaii)	73-56
100	01/24/19	Colorado State (Reno, Nev.)	100-60
100	01/21/17		100 00
AT A	RKANS	AS	
1	11/05/19	Rice (Fayetteville, Ark.)	91-43
MII		AN COAHING HONORS	
		ach of the Year	
1996			
2003		ch of the Year Runner-Up	
2012		eague Coach of the Year	
2016		Report's Mountain West Coach of the Yea	ſ
2017		istrict VIII Coach of the Year	
2018		istrict VIII and NABC District 17 Coach of t	he Year
	Mountair	n West Coach of the Year	
		AN DID YOU KNOWS	
• Nam	ned Genera	I Manager of CBA's Rapid City Thrillers at a	ige of 22. The
		came head coach of the Thrillers at he a	
		ch in CBA history.	
		97, had 26 players called up to the NBA, the	hiahest num-
		gue during that span The only person in C	
		league All-Star Games (1990, 1992, 1993, 199	
		ch in professional basketball history to wi	
	the age of		100 yunicə
	,	37, named head coach of the Golden State	Warriors and
		gest head coach in the NBA at the time.	warning allu
		ather, Bill, were first father-son combina	ition to hoth
		coaches in NBA history.	ונוטוו נט 1001
		runner-up to San Antonio's Gregg Popo	vich for NRA
		Year Award voting (231 points, including 2	
	es).	real Awaru voting (251 points, including 2	to mist-higre
	.62).		
	v poodod 17	O games to win his 100th game as a collegiat	a haad aaaah
• Onl		10 games to win his 100th game as a collegiat	
• Onle • Is ti	he CBA's tl	hird all-time winningest coach (270-122 i	n seven sea-
• Onle • Is the sone	he CBA's the cBA	hird all-time winningest coach (270-122 i e most successful coach (54-3 in two sea	n seven sea-
• Onl • Is ti son his	he CBA's the cBA	hird all-time winningest coach (270-122 i e most successful coach (54-3 in two sea United States Basketball League.	n seven sea- asons) in the
 Only Is the solution of the solution	he CBA's the ns) and the tory of the 1 CBA in sci	hird all-time winningest coach (270-122 i e most successful coach (54-3 in two sea United States Basketball League. oring (116.7 ppg) in 192-93 –2nd in NBA in s	n seven sea- asons) in the
 Only Is the son hist Led ppg 	he CBA's thes hes) and the tory of the 1 CBA in sco g) in 2002-	hird all-time winningest coach (270-122 i e most successful coach (54-3 in two sea United States Basketball League. oring (116.7 ppg) in 192-93 -2nd in NBA in s 03.	n seven sea- asons) in the scoring (102.4
 Onli Is ti son hisi Led ppg 	he CBA's thes hes) and the tory of the 1 CBA in sco g) in 2002-	hird all-time winningest coach (270-122 i e most successful coach (54-3 in two sea United States Basketball League. oring (116.7 ppg) in 192-93 –2nd in NBA in s	n seven sea- asons) in the scoring (102.4
 Only Is the son hist Led ppg MU 	he CBA's the CBA's the CBA's the cBA's the constant of the tory of the tory of the tory of the tory of the constant of the con	hird all-time winningest coach (270-122 i e most successful coach (54-3 in two sea United States Basketball League. oring (116.7 ppg) in 192-93 –2nd in NBA in s 03. AN RECORD • POINTS SCORE	n seven sea- asons) in the accoring (102.4 D
 Only Is the son hist Led ppg MU Score 	he CBA's the ns) and the tory of the 1 CBA in sco g) in 2002- SSELM/ ring Bel	hird all-time winningest coach (270-122 i e most successful coach (54-3 in two sea United States Basketball League. oring (116.7 ppg) in 192-93 –2nd in NBA in s 03. AN RECORD • POINTS SCORE ow 50 Points:	n seven sea- asons) in the scoring (102.4
 Online Is the solution of the soluti	he CBA's thes and the tory of the CBA in sco by in 2002- SSELMA ring Bell Arkansas	hird all-time winningest coach (270-122 i e most successful coach (54-3 in two sea United States Basketball League. oring (116.7 ppg) in 192-93 –2nd in NBA in s 03. AN RECORD • POINTS SCORE ow 50 Points:	n seven sea- asons) in the ccoring (102.4 D O-0 0-0
 Online Is till som hist Led ppg MU Scort At Home 	he CBA's the ns) and the tory of the 1 CBA in sco 3) in 2002- SSELM/ ring Bel Arkansas e:	hird all-time winningest coach (270-122 i e most successful coach (54-3 in two sea United States Basketball League. oring (116.7 ppg) in 192-93 –2nd in NBA in s 03. AN RECORD • POINTS SCORE ow 50 Points:	n seven sea- asons) in the scoring (102.4) 0-0 o-0 at Arkansas
 Online Is the son hist Led ppg MUL Score At Home Away Neut 	he CBA's ti is) and the tory of the I CBA in sco J) in 2002- SSELM/ ring Bel Arkansa: e:	hird all-time winningest coach (270-t22 i e most successful coach (54-3 in two sea United States Basketball League. oring (116.7 ppg) in 192-93 –2nd in NBA in s 03. AN RECORD • POINTS SCORE ow 50 Points: s	n seven sea- asons) in the accring (102.4 () () () () () () () () () () () () ()
 Online Is the son hist Led ppg MU Score At Home Away Neut Score 	he CBA's ti is) and the tory of the I CBA in sco J) in 2002- SSELM/ ring Bel Arkansa: e:	hird all-time winningest coach (270-122 i e most successful coach (54-3 in two sea United States Basketball League. oring (116.7 ppg) in 192-93 –2nd in NBA in s 03. AN RECORD • POINTS SCORE ow 50 Points: s	n seven sea- asons) in the accoring (102.4 D O-O o-O at Arkansas at Arkansas O-9
 Online Is the son hist Led ppg MUX Sconting At Home Away Neut Sconting At 	he CBA's ti hs) and the tory of the d CBA in sco g) in 2002- SSELM/ ring Bel- Arkansa: e:	hird all-time winningest coach (270-122 i e most successful coach (54-3 in two sea United States Basketball League. oring (116.7 ppg) in 192-93 –2nd in NBA in s 03. AN RECORD • POINTS SCORE ow 50 Points: 5	n seven sea- asons) in the scoring (102.4 D O-O o-O at Arkansas at Arkansas at Arkansas O-9 O-0
 Online Is til sonn hists Led ppg MUU Scolor At Homma Away Neut Scolor At Homma Away Homma Away Neut 	he CBA's til hs) and the tory of the d CBA in sco g) in 2002- SSELM/ ring Bel- Arkansa: e: 	hird all-time winningest coach (270-122 i e most successful coach (54-3 in two sea United States Basketball League. oring (116.7 ppg) in 192-93 –2nd in NBA in s 03. AN RECORD • POINTS SCORE ow 50 Points: s	n seven sea- asons) in the coring (102.4 D O-O o-O at Arkansas at Arkansas at Arkansas O-9 O-1 at Arkansas
 Online Is til som hist Led ppg MU2 Scoor - At Hom Away Neut Scoor - At Hom Away 	he CBA's ti hs) and the tory of the d CBA in sco g) in 2002- SSELM/ ring Bel Arkansa: e: y: ring 50- Arkansa: e: w: ring 50- Arkansa: e: w: y:	hird all-time winningest coach (270-122 i e most successful coach (54-3 in two sea United States Basketball League. oring (116.7 ppg) in 192-93 –2nd in NBA in s 03. AN RECORD • POINTS SCORE ow 50 Points: s	n seven sea- asons) in the acoring (102.4 D 0-0 0-0 at Arkansas at Arkansas at Arkansas 0-9 0-1 at Arkansas at Arkansas
 Online is the second sec	he CBA's ti hs) and the tory of the d CBA in sco g) in 2002- SSELM/ ring Bel Arkansa: e: y: rran g Arkansa: e: y: rran g Arkansa: e: y: rran g Arkansa: g arkansa: a	hird all-time winningest coach (270-122 i e most successful coach (54-3 in two sea United States Basketball League. oring (116.7 ppg) in 192-93 -2nd in NBA in s 03. AN RECORD • POINTS SCORE ow 50 Points: s	n seven sea- asons) in the acoring (102.4 D 0-0 0-0 at Arkansas at Arkansas at Arkansas o-9 0-1 at Arkansas at Arkansas at Arkansas
 Online Is till sonn hist Led ppg MUU Scoor - At Horm Away Neut Scoor - At Hom Away Neut Scoor - At Scoor - At 	he CBA's ti hs) and the tory of the d CBA in sco g) in 2002- SSELM/ ring Bel Arkansa: e:	hird all-time winningest coach (270-122 i e most successful coach (54-3 in two sea United States Basketball League. oring (116.7 ppg) in 192-93 -2nd in NBA in s 03. AN RECORD • POINTS SCORE ow 50 Points: s	n seven sea- asons) in the accring (102.4 (1) 0-0 0-0 at Arkansas at Arkansas 0-9 0-1 at Arkansas at Arkansas at Arkansas at Arkansas 15-15
 Online Is till sonn hist Led ppg MUU Scoor - At Horm Away Neut Scoor - At Hom Away Neut Scoor - At Scoor - At 	he CBA's ti hs) and the tory of the d CBA in sco g) in 2002- SSELM/ ring Bel Arkansa: e:	hird all-time winningest coach (270-122 i e most successful coach (54-3 in two sea United States Basketball League. oring (116.7 ppg) in 192-93 -2nd in NBA in s 03. AN RECORD • POINTS SCORE ow 50 Points: s	n seven sea- asons) in the accring (102.4 (1) 0-0 0-0 at Arkansas at Arkansas 0-9 0-1 at Arkansas at Arkansas at Arkansas at Arkansas 15-15
 Online is till som hist Is till som hist Led ppg MUU Scool - At Hom Awaya Neut Scool - At Hom Neut Scool - At Hom 	he CBA's ti hs) and the tory of the d CBA in scr g) in 2002- SSELM/ ring Bel- Arkansa: e: 	hird all-time winningest coach (270-122 i e most successful coach (54-3 in two seat United States Basketball League. oring (116.7 ppg) in 192-93 -2nd in NBA in s 03. AN RECORD • POINTS SCORE ow 50 Points: 5. 0-0. 0-1. 0-2. 0-0. 0-1. 0-2. 0-0. 0-2. 0-0. 0-1. 0-2. 0-0. 0-1. 0-2. 0-2. 0-3. 9-4.	n seven sea- asons) in the asoring (102.4 D 0-0 at Arkansas at Arkansas at Arkansas at Arkansas at Arkansas at Arkansas at Arkansas at Arkansas at Arkansas
 Online is till som hist som hist som hist i bed ppg Led ppg MUU Scool - At Hom Away Neut Scool - At Hom Away Hom Away 	he CBA's ti hs) and the tory of the d CBA in scr g) in 2002- SSELM/ ring Bel- Arkansa: e: 	hird all-time winningest coach (270-122 i e most successful coach (54-3 in two seat United States Basketball League. oring (116.7 ppg) in 192-93 –2nd in NBA in s 03. AN RECORD • POINTS SCORE ow 50 Points: s. 0-0. 0-1. 0-2. 0-0. 0-2. 0-0. 0-2. 0-0. 0-2. 0-3. 0-4. 0-5. 0-6. 0-7. 0-8. 0-9. 0-1. 0-2.	n seven sea- asons) in the asons) in the coring (102.4 D 0-0 at Arkansas at Arkansas at Arkansas at Arkansas at Arkansas at Arkansas 15-15 15-7-4 at Arkansas at Arkansas
 Online Is til som hist Led ppg MUU Scoor - At Hommaway Neut Scoor - At Hommaway Neut Scoor - At Hommaway Neut 	he CBA's ti hs) and the tory of the d CBA in scr g) in 2002- SSELM/ ring Bel- Arkansa: e: y: rral: ring 50- Arkansa: e: y: rral: ring 60- arkansa: e: y: rral: ring 60- arkansa: e: y: rral:	hird all-time winningest coach (270-122 i e most successful coach (54-3 in two seaters and the seaters asketball League. oring (116.7 ppg) in 192-93 - 2nd in NBA in some seaters asketball League. Oring (116.7 ppg) in 192-93 - 2nd in NBA in some seaters asketball League. Ow 50 Points: 5. 0-0. 0-0 are seaters asketball League. 0-0. 0-0 are seaters asketball. 5. 0-0. 0-0 are seaters asketball. 5. 0-0. 0-0 are seaters are seaters asketball. 5. 0-0. 0-0 are seaters are seaters asketball. 6. 0-1. 0-0 are seaters are seaters are seaters asketball. 6. 0-1. 0-0 are seaters are	n seven sea- asons) in the asons) in the asoring (102.4 D O-O o-O at Arkansas at Arkansas
 Online Is til som hist Led ppgg MUU Scoor - At Horm Away Neut Scoor - At Hom Away Neut Scoor - At Hom Away Neut 	he CBA's ti hs) and the tory of the d CBA in sco g) in 2002- SSELM/ ring Bel- Arkansa: e: y: rral: ring 50- Arkansa: e: y: rral: ring 60- Arkansa: e: y: rral: ring 70-	hird all-time winningest coach (270-122 i e most successful coach (54-3 in two see United States Basketball League. oring (116.7 ppg) in 192-93 -2nd in NBA in s 03. AN RECORD • POINTS SCORE ow 50 Points: 5. 0-0. 0-0 a 0-0. 0-0 a 0-0. 0-0 a 0-0. 0-0 a 59 Points: 5. 0-1. 0-0 a 0-0 a	n seven sea- asons) in the coring (102.4 D 0-0 0-0 at Arkansas at Arkansas at Arkansas at Arkansas at Arkansas at Arkansas 15-15
 Online Is til sonn hissi Led ppg Scool - At Homma Awayy Neut Scool - At 	he CBA's ti hs) and the tory of the d CBA in sco g) in 2002- SSELM/ ring Bel- Arkansa: e: y: rral: ring 50- Arkansa: e: y: rral: ring 60- Arkansa: e: y: rral: ring 70- Arkansa:	hird all-time winningest coach (270-122 i e most successful coach (54-3 in two see United States Basketball League. oring (116.7 ppg) in 192-93 -2nd in NBA in s 03. AN RECORD • POINTS SCORE ow 50 Points: 5. 0-0. 0-0 a 0-0 0-0 a 0-0 0-0 a 0-0 0-0 a 59 Points: 5. 0-1. 0-0 a 0-0	n seven sea- asons) in the coring (102.4 D 0-0 0-0 at Arkansas at Arkansas at Arkansas at Arkansas at Arkansas at Arkansas 15-15
 Online Is ti son hists son hists Led ppg MUU Scool - At Homma Awayy Neut 	he CBA's ti hs) and the tory of the d CBA in sco g) in 2002- SSELM/ ring Bel- Arkansa: e: y: rral: ring 50- Arkansa: e: y: rral: ring 60- Arkansa: e: y: rral: ring 60- Arkansa: e: rral: ring 70- Arkansa: e: y:	hird all-time winningest coach (270-122 i e most successful coach (54-3 in two see United States Basketball League. oring (116.7 ppg) in 192-93 -2nd in NBA in s 03. AN RECORD • POINTS SCORE ow 50 Points: 5. 0-0. 0-0 a 0-0. 0-0 a 0-0. 0-0 a 0-0. 0-0 a 0-0 a 0-0. 0-0 a 0-0 a 0-	n seven sea- asons) in the asons) in the coring (102.4 D 0-0 o-0 at Arkansas at Arkansas
 Online Is ti son hisis Led ppg MUU Scoor - At Homma Away Neut 	he CBA's til hs) and the tory of the d CBA in sco g) in 2002- SSELM/ ring Bel- Arkansa: e: y: rral: rring 50- Arkansa: e: y: rral: rring 60- Arkansa: e: y: rral: rring 70- Arkansa: e: y: rral: rring 70- Arkansa: e: y: y: rral: rring 70- Arkansa: y: y: rral: y: y: rral: y: y: rral: y: y: rral: y: y: y: y: y: y: y: y: y: y: y: y: y:	hird all-time winningest coach (270-122 i e most successful coach (54-3 in two sea United States Basketball League. oring (116.7 ppg) in 192-93 -2nd in NBA in s 03. AN RECORD • POINTS SCORE ow 50 Points: 5	n seven sea- asons) in the coring (102.4 D 0-0 0-0 at Arkansas at Arkansas
 Online Is til som hissi Led ppg MUU Scoor - At Hom Away Neutt 	he CBA's til hs) and the tory of the d CBA in sci g) in 2002- SSELM/ ring Bel Arkansa: e: y: rral: rring 50- Arkansa: e: y: rral: rring 60- Arkansa: e: y: rral: rring 70- Arkansa: e: y: rral: rring 70- Arkansa: e: y: rral: rring 70- Arkansa: e: y: rral: rring 70- Arkansa: e: y: rral:	hird all-time winningest coach (270-122 i e most successful coach (54-3 in two sea United States Basketball League. oring (116.7 ppg) in 192-93 -2nd in NBA in s 03. AN RECORD - POINTS SCORE ow 50 Points: 5	n seven sea- asons) in the coring (102.4 D 0-0 0-0 at Arkansas at Arkansas
 Online Is til som hissi Led ppg MUU Scoor - At Horm Away Neut Scoor - At Hom Away Neut Scoor - At Hom Away Neut 	he CBA's ti hs) and the tory of the d CBA in scr g) in 2002- SSELM/ ring Bell Arkansa: e: 	hird all-time winningest coach (270-122 i e most successful coach (54-3 in two sea United States Basketball League. oring (116.7 ppg) in 192-93 -2nd in NBA in s 03. AN RECORD • POINTS SCORE ow 50 Points: 5	n seven sea- asons) in the asons) in the coring (102.4 D 0-0 at Arkansas at Arkansas
 Online Is til sonn hissi Led ppg MUU Scoor - At Hom: Away Neut 	he CBA's ti hs) and the tory of the d CBA in scr g) in 2002- SSELM/ ring Bel- Arkansa: e: y: rral: ring 50- Arkansa: e: y: rral: ring 60- Arkansa: e: y: rral: ring 70- Arkansa: e: y: rral: rral: rral: rral: rral: rral: rral: rrag 80- Arkansa: e: y: rral: e: rral: rral: rral: rral: e: rral: rra	hird all-time winningest coach (270-122 i e most successful coach (54-3 in two sea United States Basketball League. oring (116.7 ppg) in 192-93 -2nd in NBA in s 03. AN RECORD • POINTS SCORE ow 50 Points: 5	n seven sea- asons) in the asons) in the coring (102.4 D 0-0 0-0 at Arkansas at Arkansas
 Online Is ti sonn histi bisti sonn histi bisti sonn - At Hom Away Neut Scool - At Hom Away Neut 	he CBA's ti hs) and the tory of the d CBA in sco g) in 2002- SSELM/ ring Bel- Arkansa: e:	hird all-time winningest coach (270-122 i e most successful coach (54-3 in two see United States Basketball League. oring (116.7 ppg) in 192-93 -2nd in NBA in s 03. AN RECORD • POINTS SCORE ow 50 Points: 5	n seven sea- asons) in the coring (102.4 D 0-0 0-0 at Arkansas at Arkansas
 Online Is til sonn hissi Led ppg Scool - At Homma Awayy Neut 	he CBA's til he CBA's til he CBA in scu of the i CBA in scu o	hird all-time winningest coach (270-122 i e most successful coach (54-3 in two see United States Basketball League. oring (116.7 ppg) in 192-93 -2nd in NBA in s 03. AN RECORD • POINTS SCORE ow 50 Points: 5. 0-0. 0-0 a 0-0. 0-0 a 0-0 a 0-0. 0-0 a 0-0 a 0-0. 0-0 a 0-0	n seven sea- asons) in the asons) in the coring (102.4 D 0-0 0-0 at Arkansas at Arkansas
 Online Is ti son hisis Led ppg MUU Scool - At Homma Awayy Neut 	he CBA's til he CBA's til he CBA in sci construction of the d CBA in sci g) in 2002- SSELM/ ring Bel- Arkansa: e: y: ring 50- Arkansa: e: y: ring 60- Arkansa: e: y: ring 60- Arkansa: e: y: ring 70- Arkansa: e: y: ring 70- Arkansa: e: y: ring 80- Arkansa: e: y: ring 80- Arkansa: e: y: ring 80- Arkansa: e: y: ring 80- Arkansa: e: y: ring 80- Arkansa: e: y: ring 80- Arkansa: e: y: ring 80- Arkansa: e: y: ring 90- Arkansa: e: y: ring 90- Arkansa: e: P: P: P: P: P: P: P: P: P: P	hird all-time winningest coach (270-122 i e most successful coach (54-3 in two see United States Basketball League. oring (116.7 ppg) in 192-93 -2nd in NBA in s 03. AN RECORD • POINTS SCORE ow 50 Points: 5. 0-0. 0-0 a .0-0. 0-0 a .0-0 a .0-0. 0-0 a .0-0 a .0	n seven sea- asons) in the coring (102.4 D 0-0 o-0 at Arkansas at Arkansas
 Online Is til sonn hissi Led ppg MUU Scool - At Homma Awayy Neut Scool - At Scool - At Homma Awayy Neut 	he CBA's til he CBA's til he CBA in sci tory of the CBA in sci CBA in sci SSELM/ ring Bel- Arkansa: e: y: ring 50- Arkansa: e: y: ring 60- Arkansa: e: y: ring 70- Arkansa: e: y: ring 70- Arkansa: e: y: ring 80- Arkansa: e: y: ring 80- Arkansa: e: y: ring 80- Arkansa: e: y: ring 90- Arkansa: hereitatione hereitatione her	hird all-time winningest coach (270-122 i e most successful coach (54-3 in two see United States Basketball League. oring (116.7 ppg) in 192-93 -2nd in NBA in s 03. AN RECORD • POINTS SCORE ow 50 Points: 5. 0-0. 0-0 a 0-0. 0-0 a 0-0. 0-0 a 0-0. 0-0 a 0-0. 0-0 a 0-0. 0-0 a 0-0. 0-0 a 0-0 a 0-0. 0-0 a 0-0 a 0-0. 0-0 a 0-0 a	n seven sea- asons) in the asons) in the coring (102.4 D 0-0 at Arkansas at Arkansas
 Online Is ti son hisis Led ppg MUU Scool - At Homma Awayy Neut 	he CBA's til he CBA's til he CBA in scr of the I CBA in scr o	hird all-time winningest coach (270-122 i e most successful coach (54-3 in two sea United States Basketball League. oring (116.7 ppg) in 192-93 –2nd in NBA in s 03. AN RECORD • POINTS SCORE ow 50 Points: 5	n seven sea- asons) in the asons) in the coring (102.4 D 0-0 at Arkansas at Arkansas
 Online Is til som histi som hi	he CBA's til he CBA's til he CBA in scr of the i CBA in scr of the i CBA in scr of the i CBA in scr of the i CBA in scr of the SSELM ring Bel Arkansa: e: y: rral: ring 60- Arkansa: e: y: rral: ring 70- Arkansa: e: y: rral: ring 70- Arkansa: e: y: rral: ring 80- Arkansa: e: y: rral: ring 80- Arkansa: e: y: rral: ring 80- Arkansa: e: y: rral: ring 90- Arkansa: e: y: y: rral: ring 90- Arkansa: e: y: y: rral: ring 90- Arkansa: e: y: y: rral: ring 90- Arkansa: e: y: y: rral: ring 90- Arkansa: e: y: y: rral: ring 90- Arkansa: e: y: y: rral: ring 90- Arkansa: e: y: y: rral: ring 90- Arkansa: e: y: y: y: y: rral: ring 90- Arkansa: e: y: y: y: y: y: y: y: y: y: y	hird all-time winningest coach (270-122 i e most successful coach (54-3 in two sea United States Basketball League. oring (116.7 ppg) in 192-93 -2nd in NBA in s 03. AN RECORD • POINTS SCORE ow 50 Points: 5. 0-0. 0-0 a 0-0 0-0 a 0-0 0-0 a 0-0 0-0 a 0-0 0-0 a 0-0 a 0-0 0-0 a 0-0 a 0-	n seven sea- asons) in the asons) in the coring (102.4 D 0-0 o-0 at Arkansas at Arkansas
 Online Is til som hissi Led ppg MUU Scoor - At Hom. Away Neut 	he CBA's til he CBA's til he CBA in scr of the i CBA in scr of the i CBA in scr of the i CBA in scr of the i CBA in scr of the in scr of the in scr of the in scr of the in scr of the in scr of the in scr of the i cal: i c	hird all-time winningest coach (270-122 i e most successful coach (54-3 in two sea United States Basketball League. oring (116.7 ppg) in 192-93 –2nd in NBA in s 03. AN RECORD • POINTS SCORE ow 50 Points: 5	n seven sea- asons) in the asons) in the coring (102.4 D 0-0 at Arkansas at Arkansas
 Online Is til sonn hissi Led ppg Scool - At Homma Awayy Neut 	he CBA's til he CBA's til he CBA in sci tory of the i CBA in sci g) in 2002- SSELM/ ring Bel- Arkansa: e: y: ring 50- Arkansa: e: y: ring 60- Arkansa: e: y: ring 70- Arkansa: e: y: ring 70- Arkansa: e: y: ring 80- Arkansa: e: y: ring 90- Arkansa: e: y: ring 70- Arkansa: e: y: ring 90- Arkansa: e: y: ring 70- Arkansa: e: y: ring 90- Arkansa: e: y: ring 70- Arkansa: e: y: ring 70- Arkansa: e: y: ring 70- Arkansa: e: y: ring 70- Arkansa: e: y: ring 70- Arkansa: e: y: ring 70- Arkansa: e: y: ring 70- Arkansa: e: y: ring 70- Arkansa: e: y: y: ring 70- Arkansa: e: y: y: ring 70- Arkansa: e: y: y: ring 70- Arkansa: e: y: y: ring 70- Arkansa: e: y: y: ring 70- Arkansa: e: y: y: ring 70- Arkansa: e: y: y: Arkansa: e: y: y: Arkansa: e: y: y: Arkansa: e: y: y: Arkansa: e: y: y: Arkansa: y: y: Arkansa: y: Arkansa: y: y: Arkansa: y: y: y: Arkansa: y: y: y: y: y: y: y: y: y: y	hird all-time winningest coach (270-122 i e most successful coach (54-3 in two see United States Basketball League. oring (116.7 ppg) in 192-93 - 2nd in NBA in s 03. AN RECORD • POINTS SCORE ow 50 Points: 5 0^{-0} 0^{-1} 0^{-2} 0^{-1} 0^{-2} 0^{-1} 0^{-2} 0^{-1} 0^{-1} 0^{-1} 0^{-1} 0^{-2} 0^{-1} 0^{-1} 0^{-1} <t< td=""><td>n seven sea- asons) in the coring (102.4 D 0-0 o-0 at Arkansas at Arkansas</td></t<>	n seven sea- asons) in the coring (102.4 D 0-0 o-0 at Arkansas at Arkansas
 Online Is til som hissi Led ppg Scoor - At Horm Away Neut Scoor - At Hom Away Neut Scoor - At Scoor - At Hom Away Neut Scoor - At Scoor - At Hom Away Neut 	he CBA's til he CBA's til he CBA in sci construction of the is CBA in sci go in 2002- SSELM/ ring Bel- Arkansa: e: y: ring 50- Arkansa: e: y: ral: ring 60- Arkansa: e: y: ral: ring 70- Arkansa: e: y: ral: ring 80- Arkansa: e: y: ral: ring 90- Arkansa: e: y: ring 90- Arkansa: e: y: ring 100 Arkansa: e: y: ral: ring 100	hird all-time winningest coach (270-122 i e most successful coach (54-3 in two see United States Basketball League. oring (116.7 ppg) in 192-93 - 2nd in NBA in s 03. AN RECORD • POINTS SCORE ow 50 Points: 5	n seven sea- asons) in the coring (102.4 D 0-0 0-0 at Arkansas at Arkansas
 Online Is til sonn hissi Led ppg Scool - At Hommaway Neut 	he CBA's til he CBA's til he CBA in sci tory of the i CBA in sci g) in 2002- SSELM/ ring Bel- Arkansa: e: y: rral: ring 50- Arkansa: e: y: rral: ring 60- Arkansa: e: y: rral: ring 70- Arkansa: e: y: rral: ring 80- Arkansa: e: y: rral: ring 90- Arkansa: e: y: rral: ring 90- Arkansa: e: y: rral: ring 100 Arkansa: e: y: rral: ring 100 Arkansa: e: y: rral: ring 100 Arkansa: e: y: rral: ring 100	hird all-time winningest coach (270-122 i e most successful coach (54-3 in two see United States Basketball League. oring (116.7 ppg) in 192-93 - 2nd in NBA in s 03. AN RECORD • POINTS SCORE ow 50 Points: 5 0-0. 0-0. 0-0. 0-0. 0-0. 0-0. 0-0. 0-0. 0-0. 0-0. 0-0. 0-0. 0-0. 0-0. 0-1. 0-2. 0-3. 69 Points: 5. 28-0. 3-3. 0-0. 6-3. 12-0. 4-14-12. 28-0. 5-0 13-2. 14-12. 28-0. 5-0 13-2. 14-12. 28-0. 5-0 13-2. 14-12. 28-0. 5-0	n seven sea- asons) in the coring (102.4 D 0-0 0-0 at Arkansas at Arkansas
 Online Is til sonn hisis Led ppg Scool - At Homma Awayy Neut Homma Awayy Neut 	he CBA's til he CBA's til he CBA's til he CBA in scr of the i CBA in scr of the i CBA in scr of the i CBA in scr SSELM/ ring Bel- Arkansa: e: y: rral: ring 50- Arkansa: e: y: rral: ring 60- Arkansa: e: y: rral: ring 70- Arkansa: e: y: rral: ring 70- Arkansa: e: y: rral: ring 70- Arkansa: e: y: rral: ring 90- Arkansa: e: y: rral: ring 90- Arkansa: e: y: rral: ring 100 Arkansa: e: y: rral: ring 100	hird all-time winningest coach (270-122 i e most successful coach (54-3 in two see United States Basketball League. oring (116.7 ppg) in 192-93 - 2nd in NBA in s 03. AN RECORD • POINTS SCORE ow 50 Points: 5	n seven sea- asons) in the coring (102.4 D 0-0 o-0 at Arkansas at Arkansas

ONE/

BEST WINNING PERCENTAGE among active NCAA Division I head coaches (min 5 yrs as a Division I Head Coach) (stats.NCAA.org/head_coaches • Thru Jan 30, 2021)

1	Mark Few, Gonzaga	.832	616-124	22nd yr
2	Roy Williams, North Carolina	.776	896-258	33rd yr
3	Chris Jans, New Mexico State	.770	107-32	5th yr
4	John Calipari, Kentucky	.766	738-225	29th yr
5	Mike Krzyzewski, Duke	.766	1164-355	46th yr
6	Bill Self, Kansas	.766	718-220	28th yr
7	ERIC MUSSELMAN, ARKANSAS	.737	143-51	6th yr
8	Sean Miller, Arizona	.735	418-151	17th yr
9	Tony Bennett, Virginia	.730	357-132	15th yr
10	Eric Olsen, US San Diego	.730	162-60	8th yr



MUSSELMAN RECORD • POINTS ALLOWED

Opponent So	cores Below 50 Points:	6-0
- At Arkansas		4-0
	5-0	
	1-0	
	0-0	0-0 at Arkansas
Opponent So	cores 50-59 Points:	25-1
 At Arkansas 		7-0
Home:		7-0 at Arkansas
	6-0	
Neutral:	1-0	0-0 at Arkansas
Opponent So	cores 60-69 Points:	55-6
- At Arkansas		11-0
Home:		9-0 at Arkansas
Neutral:	9-4	1-0 at Arkansas
Opponent So	cores 70-79 Points:	41-18
- At Arkansas		9-8
Home:		
Neutral:		1-0 at Arkansas
Opponent So	cores 80-89 Points:	13-15
Home [.]		0-1 at Arkansas
	cores 90-99 Points:	
	.2-2	
	0-3	
	0-1	
Opponent Sc	cores 100 or More Point	ts: 1-2
	0-0	



MUSSELMAN RECORD BREAKDOWN **OVERALL:** 143-51 - AT ARKANSAS... 33-17 Home:.... 83-10.... 25-5 at Arkansas . 40-31.. ..6-12 at Arkansas Away:.

		6-12	
Neutral:		2-0	al Arkansas
CONFERENCE	GAMES:		66-33
- AI ARKANSAS	20.10	^ F	12-15
ноте:	39-10 27-22		at Arkansas
Away:			at Arkansas
VS RANKED TEAM	5:2-7	AS RANKED TEAM: - AT ARKANSAS	38-12
- AT ARKANSAS.	0-4	- AT ARKANSAS	0-0
Away: 0-2 /	0-I at Ark	Away:14 Neutral:	6 / U-U at Ark
weutral:		Neutral:8-	5 / U-U at Ark
	RECORD B	Y MONTH:	
		9-0	
January:		8-9	at Arkansas
February:			at Arkansas
March:	10-12	2-1	at Arkansas
Aprii:			at Arkansas
WHEN LEADIN	NG AT HALF	TIME:	110-6
at Arkan	ISAS		
WHEN IRAILI	NG AT HAL	TIME: FTIME:	31-44
	1303	F •	
WILN HEU A		E:	2-1
			0E_11
OUI-KEBUUN			00-11
		•	50-27
at Arkan		:	30"37 17-15
	DE EVEN.		
at Arkan			0-2
WHEN SCOPI	NC FIDET.		84-23
when Scorin			04-23 18-7
	ENT SCODE	ES FIRST:	50-28
at Arkan	IENT JUURI	LƏ FINƏI.	J9-20 15-10
		•-	17 10
UNE-PUSSESS	SIUN GAME	S:	1/-12
	1303		7-6
UVERTIME GA	MES:		/-0
	1020		1-2
	ISAS		1-3
GAMES DECID	ED BY 1-5	PTS OR LESS:	1-3 29-21
at Arkan	isas		5-7
at Arkan	isas		5-7
at Arkan GAMES DECID at Arkan	15as 150 BY 6-10 15as) PTS:	5-7 21-13 6-5
at Arkan GAMES DECID at Arkan	15as 150 BY 6-10 15as) PTS:	5-7 21-13 6-5
at Arkan GAMES DECID at Arkan GAMES DECID at Arkan GAMES DECID	ISAS DED BY 6-10 ISAS DED BY 11-19 ISAS) PTS:) PTS: DI IIS PTS:	21-13 6-5 44-11 11-3 39-6
at Arkan GAMES DECID at Arkan GAMES DECID at Arkan GAMES DECID at Arkan	ISAS DED BY 6-10 ISAS DED BY 11-19 ISAS DED BY 20-1 ISAS) PTS:) PTS: PLUS PTS:	
at Arkan GAMES DECID at Arkan GAMES DECID at Arkan GAMES DECID at Arkan	ISAS DED BY 6-10 ISAS DED BY 11-19 ISAS DED BY 20-1 ISAS) PTS:) PTS: PLUS PTS:	
at Arkan GAMES DECID at Arkan GAMES DECID at Arkan GAMES DECID at Arkan SHOOTING 50	ISAS DED BY 6-10 ISAS DED BY 11-19 ISAS DED BY 20-1 ISAS) PTS: 9 PTS: PLUS PTS: 0R BETTER:	5-7 21-13 6-5 44-11 11-3 39-6 11-2 47-2
at Arkan GAMES DECID at Arkan GAMES DECID at Arkan GAMES DECID at Arkan SHOOTING 50 at Arkan	ISAS DED BY 6-10 ISAS DED BY 11-19 ISAS DED BY 20-1 ISAS DERCENT) PTS: 9 PTS: PLUS PTS: OR BETTER:	5-7 21-13 6-5 44-11
at Arkan GAMES DECID at Arkan GAMES DECID at Arkan GAMES DECID at Arkan SHOOTING 50 at Arkan SHOOTING PC at Arkan	ISAS DED BY 6-10 DED BY 11-19 DED BY 20-1 ISAS D PERCENT ISAS T. BETTER ISAS) PTS:) PTS: PLUS PTS: OR BETTER: THAN OPP:	5-7 21-13 6-5 44-11
at Arkan GAMES DECID at Arkan GAMES DECID at Arkan GAMES DECID at Arkan SHOOTING 50 at Arkan SHOOTING PC at Arkan	ISAS DED BY 6-10 DED BY 11-19 DED BY 20-1 ISAS D PERCENT ISAS T. BETTER ISAS) PTS: PTS: PLUS PTS: OR BETTER: THAN OPP:	5-7 21-13 6-5 44-11
at Arkan GAMES DECID at Arkan GAMES DECID at Arkan GAMES DECID at Arkan SHOOTING 50 at Arkan SHOOTING PC at Arkan	ISAS DED BY 6-10 ISAS DED BY 11-19 ISAS DED BY 20-1 ISAS DERCENT ISAS T. BETTER ISAS T. WORSE T ISAS) PTS:) PTS: PLUS PTS: OR BETTER: THAN OPP: [HAN OPP:	5-7 21-13 6-5 44-11
at Arkan GAMES DECID at Arkan GAMES DECID at Arkan GAMES DECID at Arkan SHOOTING PC at Arkan SHOOTING PC at Arkan SHOOTING PC	ISAS DED BY 6-10 ISAS DED BY 11-19 ISAS DED BY 20-1 ISAS DERCENT ISAS T. BETTER ISAS T. SAME AS T. SAME AS	9 PTS: 9 PTS: PLUS PTS: OR BETTER: THAN OPP: THAN OPP: 5 OPP:	5-7 21-13 6-5 44-11 .11-3 39-6 11-2 47-2 9-1 116-9
at Arkan GAMES DECID at Arkan GAMES DECID at Arkan GAMES DECID at Arkan SHOOTING PC at Arkan SHOOTING PC at Arkan SHOOTING PC	ISAS DED BY 6-10 ISAS DED BY 11-19 ISAS DED BY 20-1 ISAS DERCENT ISAS T. BETTER ISAS T. SAME AS T. SAME AS	9 PTS: 9 PTS: PLUS PTS: OR BETTER: THAN OPP: THAN OPP: 5 OPP:	5-7 21-13 6-5 44-11 .11-3 39-6 11-2 47-2 9-1 116-9
at Arkan GAMES DECID at Arkan GAMES DECID at Arkan GAMES DECID at Arkan SHOOTING PC at Arkan SHOOTING PC at Arkan SHOOTING PC at Arkan SHOOTING PC at Arkan OUT-SCORING	ISAS DED BY 6-10 ISAS DED BY 11-19 ISAS DED BY 20-1 ISAS DERCENT ISAS T. BETTER ISAS T. SAME AS ISAS DERCENT ISAS SAME AS ISAS	9 PTS: 9 PTS: PLUS PTS: OR BETTER: THAN OPP: THAN OPP: 5 OPP: TH:	5-7 21-13 6-5 44-11 .11-3 39-6 .11-2 47-2 9-1 116-9 27-4 25-41 5-13 1-1 .0-0 69-5
at Arkan GAMES DECID at Arkan GAMES DECID at Arkan GAMES DECID at Arkan SHOOTING 50 at Arkan SHOOTING PC at Arkan SHOOTING PC at Arkan SHOOTING PC at Arkan OUT-SCORING at Arkan	ISAS DED BY 6-10 ISAS DED BY 11-19 ISAS DED BY 20-1 ISAS D PERCENT ISAS T. BETTER ISAS T. WORSE T ISAS CT. SAME AS ISAS OPP BENC	9 PTS: 9 PTS: PLUS PTS: OR BETTER: THAN OPP: THAN OPP: 5 OPP: H:	5-7 21-13 6-5 44-11 .11-3 39-6 .11-2 47-2 9-1 116-9 .27-4 25-41 5-13 1-1 .0-0 69-5 .16-4
at Arkan GAMES DECID at Arkan GAMES DECID at Arkan GAMES DECID at Arkan SHOOTING FOC at Arkan SHOOTING PC at Arkan SHOOTING PC at Arkan OUT-SCORING at Arkan OUT-SCORED	ISAS DED BY 6-10 ISAS DED BY 11-19 ISAS DED BY 20-1 ISAS DEC BY 20-1 ISAS	9 PTS: 9 PTS: PLUS PTS: OR BETTER: THAN OPP: THAN OPP: 5 OPP: H: NCH:	5-7 21-13 6-5 44-11 11-3 39-6 11-2 47-2 9-1 116-9 27-4 25-41 5-13 1-1 1-1 0-0 69-5 16-4 68-37
at Arkan GAMES DECID at Arkan GAMES DECID at Arkan GAMES DECID at Arkan SHOOTING 50 at Arkan SHOOTING PC at Arkan SHOOTING PC at Arkan SHOOTING PC at Arkan OUT-SCORING at Arkan OUT-SCORED at Arkan	ISAS DED BY 6-10 ISAS DED BY 11-19 ISAS DED BY 20- ISAS D PERCENT ISAS T. BETTER ISAS T. WORSE 1 ISAS T. SAME AS ISAS BY OPP BENC ISAS	O PTS: PTS: PLUS PTS: OR BETTER: THAN OPP: (HAN OPP: S OPP: H: NCH:	5-7 21-13
at Arkan GAMES DECID at Arkan GAMES DECID at Arkan GAMES DECID at Arkan SHOOTING 50 at Arkan SHOOTING PC at Arkan SHOOTING PC at Arkan OUT-SCORING at Arkan OUT-SCORED at Arkan BENCH SCORI	ISAS DED BY 6-10 ISAS DED BY 11-19 ISAS DED BY 20-1 ISAS DED BY 20-1 ISAS DED BY 20-1 ISAS T. BETTER ISAS T. BETTER ISAS CT. SAME AS ISAS CT. SAME AS ISAS DPP BENC ISAS BY OPP BE ISAS	O PTS: PTS: PLUS PTS: OR BETTER: THAN OPP: THAN OPP: S OPP: H: NCH:	5-7 21-13 6-5 44-11 11-3 39-6 11-2 47-2 9-1 116-9 27-4 25-41 5-13 1-1 0-0 69-5 16-4 68-37 15-13 6-0
at Arkan GAMES DECID at Arkan GAMES DECID at Arkan GAMES DECID at Arkan SHOOTING 50 at Arkan SHOOTING PC at Arkan SHOOTING PC at Arkan OUT-SCORING at Arkan OUT-SCORED at Arkan BENCH SCOR	ISAS DED BY 6-10 ISAS DED BY 11-19 DED BY 20-1 ISAS DED BY 20-1 ISAS DED BY 20-1 ISAS DED BY 20-1 ISAS T. BETER ISAS T. WORSE 1 ISAS ISAS T. SAME AS ISAS	9 PTS: 9 PTS: PLUS PTS: OR BETTER: THAN OPP: THAN OPP: S OPP: H: NCH:	5-7 21-13 6-5 44-11 11-3 39-6 11-2 47-2 9-1 116-9 27-4 25-41 5-13 1-1 0-0 69-5 16-4 68-37 15-13 6-0 2-0
at Arkan GAMES DECID at Arkan GAMES DECID at Arkan GAMES DECID at Arkan SHOOTING 50 at Arkan SHOOTING PC at Arkan SHOOTING PC at Arkan OUT-SCORING at Arkan OUT-SCORED at Arkan BENCH SCOR	ISAS DED BY 6-10 ISAS DED BY 11-19 DED BY 20-1 ISAS T. BETTER ISAS T. WORSE 1 ISAS ISAS T. SAME AS ISAS	9 PTS: 9 PTS: PLUS PTS: OR BETTER: THAN OPP: THAN OPP: S OPP: H: NCH:	5-7 21-13 6-5 44-11 11-3 39-6 11-2 47-2 9-1 116-9 27-4 25-41 5-13 1-1 0-0 69-5 16-4 68-37 15-13 6-0 2-0
at Arkan GAMES DECID at Arkan GAMES DECID at Arkan GAMES DECID at Arkan SHOOTING 50 at Arkan SHOOTING PC at Arkan SHOOTING PC at Arkan OUT-SCORING at Arkan OUT-SCORED at Arkan BENCH SCORI at Arkan	ISAS DED BY 6-10 ISAS DED BY 11-19 ISAS DED BY 20-1 ISAS DERCENT ISAS T. BETTER ISAS T. WORSE 1 ISAS T. SAME AS ISAS CT. SAME AS ISAS BY OPP BENC ISAS BY OPP BENC ISAS ISAS BY OPP BENC ISAS ISAS ISAS BY OPP BENC ISAS ISAS ISAS ISAS ISAS ISAS ISAS ISA	D PTS: D PTS: PLUS PTS: OR BETTER: THAN OPP: THAN OPP: S OPP: H: NCH: MUSSELMAI TO CITY (CBA) AND FIORIT	5-7 21-13 6-5 44-11 11-3 39-6 11-2 47-2 9-1 116-9 27-4 25-41 5-13 1-1 0-0 69-5 16-4 68-37 15-13 6-0 2-0 N TEAM A (USBL)
at Arkan GAMES DECID at Arkan GAMES DECID at Arkan GAMES DECID at Arkan SHOOTING 50 at Arkan SHOOTING PC at Arkan SHOOTING PC at Arkan OUT-SCORED at Arkan BENCH SCORI at Arkan BENCH SCORI	ISAS DED BY 6-10 ISAS DED BY 11-19 ISAS DED BY 20-1 ISAS DERCENT ISAS T. BETTER ISAS T. WORSE 1 ISAS T. SAME AS ISAS CT. SAME AS ISAS BY OPP BENC ISAS BY OPP BENC ISAS ISAS BY OPP BENC ISAS ISAS ISAS BY OPP BENC ISAS ISAS ISAS ISAS ISAS ISAS ISAS ISA	PTS: PTS: PLUS PTS: PLUS PTS: OR BETTER: THAN OPP: THAN OPP: S OPP: CH: NCH: MUSSELMAT	5-7 21-13 6-5 44-11 11-3 39-6 11-2 47-2 9-1 116-9 27-4 25-41 5-13 1-1 0-0 69-5 16-4 68-37 15-13 6-0 2-0 N TEAM A (USBL)
at Arkan GAMES DECID at Arkan GAMES DECID at Arkan GAMES DECID at Arkan SHOOTING FO at Arkan SHOOTING PC at Arkan SHOOTING PC at Arkan OUT-SCORING at Arkan OUT-SCORING at Arkan OUT-SCORING at Arkan BENCH SCORI at Arkan SHOOTING PC at ARAN AT AR	ISAS DED BY 6-10 ISAS DED BY 11-19 ISAS DED BY 20-1 ISAS DERCENT ISAS T. BETTER ISAS T. WORSE 1 ISAS T. SAME AS ISAS CT. SAME AS ISAS BY OPP BENC ISAS BY OPP BENC ISAS ISAS BY OPP BENC ISAS ISAS ISAS BY OPP BENC ISAS ISAS ISAS ISAS ISAS ISAS ISAS ISA	D PTS: D PTS: D PTS: PLUS PTS: OR BETTER: THAN OPP: THAN OPP: S OPP: H: NCH: MUSSELMAN PD CITY (CBA) AND FLORID PJ State 11/25/20 PJ 6/12	
at Arkan GAMES DECID at Arkan GAMES DECID at Arkan GAMES DECID at Arkan SHOOTING 50 at Arkan SHOOTING PC at Arkan SHOOTING PC at Arkan OUT-SCORING at Arkan OUT-SCORING at Arkan BENCH SCORING at Arkan BENCH SCORING at Arkan BENCH SCORED at Arkan BENCH SCORED	ISAS DED BY 6-10 ISAS DED BY 11-19 ISAS DED BY 20 ISAS DED BY 20 ISASS DED BY 20 ISAS DED BY 20 ISASS DED BY 20 ISAS DED BY 20 ISAS DED BY 20 ISAS DED BY 20 ISAS DED BY 20 ISASS DED BY 20 ISAS DED BY 20 ISASS DED BY 20 ISAS DED BY 20 I	D PTS: D PTS: D PTS: PLUS PTS: OR BETTER: THAN OPP: THAN OPP: S OPP: H: NCH: MUSSELMAN PD CITY (CBA) AND FLORID PJ State 11/25/20 PJ 6/12	
at Arkan GAMES DECID at Arkan GAMES DECID at Arkan GAMES DECID at Arkan SHOOTING 50 at Arkan SHOOTING PC at Arkan SHOOTING PC at Arkan OUT-SCORED at Arkan OUT-SCORED at Arkan BENCH SCORED at Arkan BENCH SCORED	ISAS DED BY 6-10 ISAS DED BY 11-19 ISAS DED BY 20-1 ISAS DED BY 20-1 ISAS	PTS: PTS: PTS: PLUS PTS: OR BETTER: THAN OPP: THAN OPP: S OPP: SH: NCH: WUSSELMAN Plotty (CBA) AND FURIL ey State 11/25/12 11/28/11 hts 02/28/07	
at Arkan GAMES DECID at Arkan GAMES DECID at Arkan GAMES DECID at Arkan SHOOTING 50 at Arkan SHOOTING PC at Arkan SHOOTING PC at Arkan OUT-SCORING at Arkan OUT-SCORING at Arkan OUT-SCORING at Arkan BENCH SCORI BENCH SCORI at Arkan BENCH SCORI 31 Arkan BENCH SCORI 31 Arkan BENCH SCORI 32 Arkansas 33 LA D-Fenders 35 Sacramento 35 Sacramento	ISAS DED BY 6-10 ISAS DED BY 11-19 ISAS DED BY 20-1 ISAS DED BY 20-1 ISAS DERCENT ISAS T. BETTER ISAS T. SAME AS ISAS T. SAME AS ISAS CT. SAME AS ISAS DPP BENC ISAS BY OPP BENC ISAS ISAS ISAS ISAS ISAS ISAS ISAS ISA	PTS: PTS: PLUS PTS: OR BETTER: THAN OPP: (HAN OPP: (HAN OPP: 5 OPP: SH: NCH: PUSSELMAN MUSSELMAN PUCITY (CBA) AND FLORID ey State 11/25/20 02/06/12 11/28/11 ths 02/28/07 11/16/02	
at Arkan GAMES DECID at Arkan GAMES DECID at Arkan GAMES DECID at Arkan SHOOTING 50 at Arkan SHOOTING PC at Arkan SHOOTING PC at Arkan OUT-SCORING at Arkan OUT-SCORING at Arkan OUT-SCORING at Arkan BENCH SCORI BENCH SCORI at Arkan BENCH SCORI 31 Arkan BENCH SCORI 31 Arkan BENCH SCORI 32 Arkansas 33 LA D-Fenders 35 Sacramento 35 Sacramento	ISAS DED BY 6-10 ISAS DED BY 11-19 ISAS DED BY 20-1 ISAS DED BY 20-1 ISAS DERCENT ISAS T. BETTER ISAS T. SAME AS ISAS T. SAME AS ISAS CT. SAME AS ISAS DPP BENC ISAS BY OPP BENC ISAS ISAS ISAS ISAS ISAS ISAS ISAS ISA	PTS: PTS: PLUS PTS: OR BETTER: THAN OPP: (HAN OPP: (HAN OPP: 5 OPP: SH: NCH: PUSSELMAN MUSSELMAN PUCITY (CBA) AND FLORID ey State 11/25/20 02/06/12 11/28/11 ths 02/28/07 11/16/02	5-7 21-13 6-5 44-11 11-3 39-6 11-2 47-2 9-1 116-9 27-4 25-41 5-13 1-1 0-0 69-5 16-4 68-37 16-4 68-37 16-4 68-37 16-4 68-37 15-13 15-13 15-13 15-13 15-10 15-
at Arkan GAMES DECID at Arkan GAMES DECID at Arkan GAMES DECID at Arkan SHOOTING 50 at Arkan SHOOTING PC at Arkan SHOOTING PC at Arkan OUT-SCORING at Arkan OUT-SCORING at Arkan BENCH SCORING at Arkan BENCH SCORING at Arkan SHOOTING PC at AR	ISAS DED BY 6-10 ISAS DED BY 11-19 DED BY 20-1 ISAS DED BY 20-1 ISAS DED BY 20-1 ISAS DED BY 20-1 ISAS T. BETTER ISAS T. BETTER ISAS T. WORSE 1 ISAS CT. WORSE 1 ISAS CT. SAME AS ISAS CT. SAME AS ISAS DPP BENC ISAS BY OPP BENC ISAS BY OPP BENC ISAS STASE BY A MISSISSIPI VAII Erie BayHawks Stockton Kings Charlotte Bobcc Orlando Magic Charlotte Bobcc Orlando Magic Charlotte Bobcc Orlando Magic Rio Grande Valle	PTS: PTS: PLUS PTS: OR BETTER: THAN OPP: IHAN OPP: FHAN OPP: S OPP: S: PUCS SELMAN OUTY (CBA) AND FLORID PUD CITY (CBA) AND FLORID Py State 11/25/20 02/06/12 11/28/11 rts 02/28/07 11/16/02 Jucks 03/08/03 Py Vipers 12/05/11	
at Arkan GAMES DECID at Arkan GAMES DECID at Arkan GAMES DECID at Arkan SHOOTING FO at Arkan SHOOTING PC at Arkan SHOOTING PC at Arkan OUT-SCORING at Arkan OUT-SCORING at Arkan OUT-SCORING at Arkan BENCH SCORING at Arkan SHOOTING PC at ARAN SHOOTING PC A	ISAS DED BY 6-10 ISAS DED BY 11-19 ISAS DED BY 20-1 ISAS DED BY 20-1 ISAS DED BY 20-1 ISAS T. BETTER ISAS T. BETTER ISAS T. WORSE 1 ISAS ISAS CT. WORSE 1 ISAS CT. SAME AS ISAS COPP BENC ISAS BY OPP BENC ISAS ISAS COPP BENC ISAS ISAS BY OPP BENC ISAS ISAS COPP BENC ISAS ISAS ISAS ISAS COPP BENC ISAS ISAS ISAS ISAS ISAS ISAS ISAS ISA	PTS: PTS: PLUS PTS: PLUS PTS: OR BETTER: THAN OPP: THAN OPP: THAN OPP: S OPP: S: H: NCH: PUD CITY (CBA) AND FLORID ey State 11/25/20 11/25/20 11/25/20 11/26/11 tts 02/06/12 11/16/02 11/16/02 11/16/02 12/29/06	
at Arkan GAMES DECID at Arkan GAMES DECID at Arkan GAMES DECID at Arkan SHOOTING FO at Arkan SHOOTING PC at Arkan SHOOTING PC at Arkan OUT-SCORID at Arkan OUT-SCORED at Arkan BENCH SCORED at ARAN BENCH SCORED AT AR	ISAS DED BY 6-10 ISAS DED BY 11-19 ISAS DED BY 20-1 ISAS DED BY 20-1 ISAS	PTS: PTS: PLUS PTS: PLUS PTS: OR BETTER: THAN OPP: THAN OPP: THAN OPP: S OPP: S: PUCITY (CBA) AND FLORID ey State 11/25/20 02/06/12 11/28/11 tts 02/28/07 11/16/02 12/05/11 ters 12/29/06 04/08/03	
at Arkan GAMES DECID at Arkan GAMES DECID at Arkan GAMES DECID at Arkan SHOOTING 50 at Arkan SHOOTING PC at Arkan SHOOTING PC at Arkan OUT-SCORING at Arkan OUT-SCORING at Arkan OUT-SCORED at Arkan BENCH SCORED at Arkan BENCH SCORED at Arkan SHOOTING PC at Arkan OUT-SCORED at Arkan BENCH SCORED at Arkan SI A D-Fenders 135 Golden State 132 Golden State 132 Golden State 132 Golden State 132 Golden State 132 Golden State	ISAS DED BY 6-10 ISAS DED BY 11-19 DED BY 11-19 ISAS DED BY 20-1 ISAS DED	PTS: PTS: PTS: PLUS PTS: OR BETTER: THAN OPP: THAN OPP: S OPP: S: WUS SEL MAN Plo CITY (CBA) AND FLORID Plo CITY (CBA) AND FLORID ey State 11/25/10 11/16/02 scks 03/08/03 ey Vipers 12/05/11 ers 12/29/06 04/08/03 01/30/12	
at Arkan GAMES DECID at Arkan GAMES DECID at Arkan GAMES DECID at Arkan SHOOTING 50 at Arkan SHOOTING PC at Arkan SHOOTING PC at Arkan OUT-SCORED at Arkan OUT-SCORED at Arkan BENCH SCOR BENCH SCOR 135 IA D-Fenders 135 IA D-Fenders 135 Golden State 132 Golden State 132 Golden State 132 Golden State 132 Golden State 133 Golden State 134 Golden State 135 Golden State 137 IA D-Fenders 128 Golden State 137 IA D-Fenders 127 Reno	ISAS DED BY 6-10 ISAS DED BY 11-19 ISAS DED BY 20-1 ISAS DED BY 20-1 ISAS DERCENT ISAS T. BETTER ISAS T. WORSE 1 ISAS T. SAME AS ISAS CT. SAME AS ISAS DPP BENC ISAS BY OPP BENC ISAS BY OPP BENC ISAS ISAS BY OPP BENC ISAS ISAS BY OPP BENC ISAS ISAS ISAS ISAS Stockton Kings Charlotte Bobca Charlotte Bobca Charlotte C	PTS: PTS: PLUS PTS: OR BETTER: THAN OPP: FHAN OPP: FHAN OPP: S OPP: S OPP: SH: NCH: Plo CITY (CBA) AND FLORID CITY (CBA) AND FLORID ey State 11/25/20 02/06/12 11/28/17 This of the component of the	5-7 21-13 39-6 11-2 47-2 9-1 116-9 27-4 25-41 5-13 1-1 0-0 69-5 16-4 68-37 16-4 68-37 15-13 16-4 68-37 15-13 16-4 (USBL) N, 125-103 N, 135-103 N,
at Arkan GAMES DECID at Arkan GAMES DECID at Arkan GAMES DECID at Arkan SHOOTING 50 at Arkan SHOOTING PC at Arkan SHOOTING PC at Arkan OUT-SCORING at Arkan OUT-SCORING at Arkan OUT-SCORING at Arkan BENCH SCORED at Arkan BENCH SCORED at Arkan SHOOTING PC at Arkan OUT-SCORED at Arkan BENCH SCORED at Arkan BENCH SCORED at Arkan BENCH SCORED at Arkan SI A D-Fenders 135 Golden State 132 LA D-Fenders 128 Golden State 128 Golden State 128 Golden State	ISAS DED BY 6-10 ISAS DED BY 11-19 ISAS DED BY 20-1 ISAS DED BY 20-1 ISAS DERCENT ISAS T. BETTER ISAS T. WORSE 1 ISAS T. SAME AS ISAS CT. SAME AS ISAS DPP BENC ISAS BY OPP BENC ISAS BY OPP BENC ISAS ISAS BY OPP BENC ISAS ISAS BY OPP BENC ISAS ISAS ISAS ISAS Stockton Kings Charlotte Bobca Charlotte Bobca Charlotte C	PTS: PTS: PTS: PLUS PTS: OR BETTER: THAN OPP: THAN OPP: S OPP: S: WUS SEL MAN Plo CITY (CBA) AND FLORID Plo CITY (CBA) AND FLORID ey State 11/25/10 11/16/02 scks 03/08/03 ey Vipers 12/05/11 ers 12/29/06 04/08/03 01/30/12	5-7 21-13 39-6 11-2 47-2 9-1 116-9 27-4 25-41 5-13 1-1 0-0 69-5 16-4 68-37 16-4 68-37 15-13 16-4 68-37 15-13 16-4 (USBL) N, 125-103 N, 135-103 N,

12

PLAYER GAME HIGHS:

FLAT	-1	UAME INUIS.
		MOST POINTS:
at Nevada:	45 40	Jordan Caroline at New Mexico 01/07/17 Jordan Caroline at Colorado St 02/06/19
	37	D.J. Fenner vs UNLV 02/08/17
	34	Marqueze Coleman at Hawai'i 11/16/15
	33 32	Caleb Martin at Utah 12/29/18 Marcus Marshall at Wyoming 01/14/17
	32	Marcus Marshall at Washington 12/11/16
	32	Tyron Criswell vs Eeastern Washington 03/21/16
at Arkansas:	30 41	4x Mason Jones vs Tulsa 12/14/19
at Ai Kalibas.	40	Mason Jones vs Auburn 02/04/20
	38	Mason Jones vs Miss State 02/15/20
	37 36	Mason Jones vs Tennessee 02/26/20 Mason Jones vs LSU 03/04/20
	34	Mason Jones vs South Carolina 01/29/20
	34 33	Isaiah Joe at Ole Miss 01/11/20 Isaiah Joe vs Texas Southern 11/19/19
	32	Mason Jones vs Rice 11/05/19
	30	Mason Jones at Texas A&M 03/07/20
	30 30	Mason Jones at Alabama 02/01/20 Jimmy Whitt Jr. vs Vanderbilt 01/15/20
		Jones vs Auburn 02/04/20
NCAA Tourney: 2		on Jones vs Vanderbilt 03/11/20
Bud Walton: 41	Mason	Jones vs Tulsa 12/14/19
		ı Joe at Ole Miss 01/11/20 n Jones vs Vanderbilt 03/11/20
		n Jones vs Auburn 02/04/20
		oody at Alabama 01/16/21
		t Ole Miss 01/11/20 es vs Tulsa 12/14//19
Senior: 30 Jim	ny Wh	itt Jr. vs Vanderbilt 01/15/20
		ason Jones vs Rice 11/05/19 Joe & Mason Jones vs TX A&M 01/04/20
at Nevada:	MU 17	ST FIELD GOALS MADE: Jordan Caroline at New Mexico 01/07/17
ut norudu.	13	Cody Martin vs Utah State 02/17/18
	12 12	Jordan Caroline at UNLV 02/25/17 Cameron Oliver vs Eastern Washington 03/21/16
	12	D.J. Fenner v UNLV 02/08/17
at Arkansas:	14	Jimmy Whitt Jr. vs Vanderbilt 01/15/20
	12 12	Mason Jones vs Auburn 02/04/20 Mason Jones vs Tulsa 12/14/19
	12	Mason Jones vs Rice 11/05/19
	11	Mason Jones vs Tennessee 02/26/20
	11 11	Isaiah Joe at Ole Miss 01/11/20 Jimmy Whitt Jr. vs South Dakota 11/19/19
	11	Jimmy Whitt Jr. at Alabama 02/01/20
	MO	ST 3-POINTERS MADE:
at Nevada:	8	Marcus Marshall at UNLV 02/25/17
at Arkansas:	7 8	6x Mason Jones at Texas A&M 03/07/20
at minarious.	7	Isaiah Joe at Ole Miss 01/11/20
	6 6	Isaiah Joe at Texas A&M 03/07/20 Isaiah Joe at Indiana 12/29/19
	6	Isaiah Joe vs Texas Southern 11/19/19
	MOS	ST FREE THROWS MADE:
at Nevada:	15	Marcus Marshall vs Boise State 02/22/17
	15 15	Marqueze Coleman vs UNLV 01/23/16 Marqueze Coleman at Hawai'i 11/16/15
	14	Jordan Caroline vs Rhode Island 11/13/17
	14	Marcus Marshall at Wyoming 01/14/17
at Arkansas:	18 15	Mason Jones vs Miss State 02/15/20 Mason Jones vs South Carolina 01/29/20
	12	Mason Jones vs LSU 03/04/20
	12 12	Isaiah Joe vs Tennessee 02/26/20 Mason Jones vs Tulsa 12/14/19
	11	Jimmy Whitt Jr. at Tennessee 02/11/20
	11	Mason Jones at Missouri 02/08/20
	11	Mason Jones vs Auburn 02/04/20
at Novada:	24	MOST REBOUNDS:
at Nevada:	24 21	Cameron Oliver vs Fresno State 02/1/16 Cameron Oliver at UNLV 02/20/16
	17	Cameron Oliver vs Colorado State 03/04/17
at Arkansas:	16 17	6x Justin Smith vs Oral Roberts 12/20/20
at ATRU1303.	16	Connor Vanover vs North Texas 11/28/20
	15 12	Jimmy Whitt Jr. vs LSU 03/04/20
	12 12	Mason Jones vs South Carolina 01/29/20 Jimmy Whitt Jr. at Western Ky 12/07/19
	11	Reggié Chaney at Missouri 02/08/20)
	11 11	Reggie Chaney at Alabama 02/01/20 Reggie Chaney vs Northern Ky 11/30/19
	11	Adrio Bailey vs Montana 11/16/19
		Whitt Jr. vs LŚU 03/04/20
SEC Tourney: 7 NCAA Tourney:		y Whitt Jr. vs Vanderbilt 03/11/20
Bud Walton: 1	7 Jus	tin Smith vs Oral Roberts 12/20/20
Road Game: 12 Neutral Site: 9	Jimmy Mason	/ Whitt Jr. at Western Ky 12/07/19 Jones vs Valpo 12/21/19
Ranked Opp: 9	9 Van	ce Jackson Jr. at Tennessee 01/06/21
		by Jaylin Williams at LSU 01/13/21

Effort. Energy. Enthusiasm.

Aligned State
I) West at Pacific 11/21/15 Imeron Oliver vs Fresno State 02/1/16 ustin Smith vs Oral Roberts 12/12/20 ustin Smith vs UT Arlington 12/02/20 eggie Chaney at Missouri 02/08/20 loses Moody at LSU 01/13/21 alen Tate vs Abliene Christian 12/20/20 drio Bailey vs Montana 11/16/19 DEFENSIVE REBOUNDS: Imeron Oliver vs Fresno State 02/1/16 Imeron Oliver vs Colorado State 03/04/17 Imeron Oliver vs Colorado State 03/11/17 Imeron Oliver vs Southern 12/05/20 Immy Whitt Jr. vs LSU 03/04/20 ason Jones vs South Carolina 01/29/20 onnor Vanover vs Lipscomb 12/05/20 Immy Whitt Jr. at Western ky 11/30/19 aiah Joe at Georgia Tech 11/25/19 MOST ASSISTS: dy Martin vs BVU 11/06/18 dy Martin vs Colorado State 03/04/17 alen Tate vs Georgia 01/09/21 ason Jones at Ole Miss 01/11/20 alen Tate vs Georgia 01/09/21 ason Jones vs Vanderbilt 01/15/20 ason Jones vs Vanderbilt 01/15/20 ason Jones vs Vanderbilt 01/15/20 ason Jones ks Ole Miss 01/11/20 ate vs Central Arkansas 12/12/12 nes vs Vanderbilt 03/11/20
Imeron Oliver vs Fresno State 02/1/16 ustin Smith vs Oral Roberts 12/12/20 ustin Smith vs Oral Roberts 12/12/20 oggie Chaney at Missouri 02/08/20 loses Moody at LSU 01/13/21 alen Tate vs Abilene Christian 12/20/20 drio Bailey vs Montana 11/16/19 PEFENSIVE REBOUNDS: Imeron Oliver vs Fresno State 02/1/16 Imeron Oliver vs Colorado State 03/04/17 Imeron Oliver vs Colorado State 03/11/17 Imeron Oliver vs Colorado State 03/11/17 Imeron Oliver vs Colorado State 03/11/17 Imeron Oliver vs Volorado State 03/11/17 Imeron Oliver vs VoltCarolina 01/29/20 onnor Vanover vs Lipscomb 12/05/20 Immy Whit Jr. vs LSU 03/04/20 ason Jones vs Southern Ky 11/30/19 aiah Joe at Georgia Tech 11/25/19 MOST ASSISTS: doty Martin vs BVU 11/06/18 druguez Coleman vs Holy Names 11/30/15 doty Martin vs Colorado State 03/04/17 alen Tate vs Georgia 01/09/21 ason Jones at Ole Miss 01/11/20 alen Tate vs Georgia 01/09/21 ason Jones vs Vanderbilt 01/15/20 ason Jones vs Vanderbilt 01/15/20 ason Jones vs Vanderbilt 01/15/20 ason Jones vs Vanderbilt 01/12/3/21 nes vs Vanderbilt 03/11/20 Exter vs Central Arkansas 12/12/12 les at Ole Miss 01/11/20 Anter vs Ucal Arkansas 12/12/12 les vanderbilt 03/11/20 Anter vs Ucal Arkansas 12/12/12 ason Jones vs Vanderbilt 03/11/20 Anter vs Ucal Arkansas 12/12/12 Bate Vs Central Arkansas 12/12/12 Bate Vs Centra
ustin Smith vs Oral Roberts 12/12/20 ustin Smith vs UT Arlington 12/02/20 eggie Chaney at Missouri 02/08/20 oses Moody at LSU 01/13/21 alen Tate vs Abilene Christian 12/20/20 eggie Chaney at Alabama 02/01/20 drio Bailey vs Montana 11/16/19 DEFENSIVE REBOUNDS: mmeron Oliver vs Colorado State 02/1/16 immeron Oliver vs Colorado State 03/04/17 immeron Oliver at Wyoming 0/14/17 immeron Oliver at Wyoming 0/14/17 immeron Oliver vs Colorado State 03/04/17 mmeron Oliver vs Colorado State 03/04/17 moron Vanover vs North Texas 11/28/20 onnor Vanover vs South Carolina 01/29/20 onnor Vanover vs Southern 12/09/20 onnor Vanover vs Southern 12/09/20 onnor Vanover vs Southern 12/09/20 onnor Vanover vs Lipscomb 12/05/20 onnor Vanover vs Lipscomb 12/05/20 onnor Vanover vs Holy Names 11/30/19 aiah Joe at Georgia Tech 11/25/19 MOST ASSISTS: dy Martin vs Little Rock 11/16/18 dy Martin vs Colorado State 03/04/17 alen Tate vs Georgia 01/09/21 ason Jones vs Vanderbilt 01/15/20 ason vs Vanderbilt 01/15/20 ason vs Vanderbilt 01/15/20 ason vs Vanderbilt 01/123/21 es at Ole Miss 01/11/20 bes vs Vanderbilt 03/11/20 alet vs Central Arkansas 12/12/12 alen Souther Markansa 12/12/12 alen Souther Markansa 12/12/12 alen Souther Souther 12/09/21 ason Jones vs Vanderbilt 01/23/21 ason Jones vs Vanderbilt 02/11/20 ason vanderbilt 03/11/20
eggie Chaney at Missouri 02/08/20 loses Moody at LSU 01/13/21 alen Tate vs Ablene Christian 12/20/20 eggie Chaney at Alabama 02/01/20 drio Bailey vs Montana 11/16/19 DEFENSIVE REBOUNDS: meron Oliver vs Chorado State 03/04/17 imeron Oliver at Wyoming 0/14/17 imeron Oliver vs Colorado State 03/11/17 imeron Oliver vs North Texas 11/28/20 mmy Whitt Jr. vs LSU 03/04/20 ason Jones vs South Carolina 01/29/20 onnor Vanover vs Lipscomb 12/05/20 immy Whitt Jr. at Western ky 12/07/19 eggie Chaney vs Northern ky 11/30/19 aiah Joe at Georgia Tech 11/25/19 MOST ASSISTS: ddy Martin vs BVU 11/06/18 ddy Martin vs Colorado State 02/25/18 arqueze Coleman vs Holy Namest 11/30/15 ddy Martin vs Colorado State 03/04/17 alen Tate vs Georgia 01/09/21 ason Jones at Ole Miss 01/11/20 alen Tate vs Georgia 01/09/21 anon Jones vs Vanderbilt 01/15/20 ason Jones vs Vanderbilt 01/15/20 ason Jones vs Vanderbilt 03/11/20 es vs Vanderbilt 03/11/20
alen Tate vs Abilene Christian 12/20/20 eggie Chaney at Alabama 02/01/20 drio Bailey vs Montana 11/16/19 DEFENSIVE REBOUNDS: mmeron Oliver vs Colorado State 03/04/17 immeron Oliver vs Colorado State 03/04/17 immeron Oliver at Wyoming 0/14/17 immeron Oliver at Wyoming 0/14/17 immeron Oliver at Bill Contrado State 03/04/17 mmeron Oliver at Bill Contrado State 03/04/17 moron Vanover vs North Texas 11/28/20 mmy Whitt Jr. vs LSU 03/04/20 ason Jones vs Souther 12/05/20 onnor Vanover vs Southern 12/05/20 onnor Vanover vs Southern 12/05/20 onnor Vanover vs Southern 12/05/20 onnor Vanover vs Southern Ky 11/30/19 aiah Joe at Georgia Tech 11/25/19 MOST ASSISTS: dry Martin vs BYU 11/06/18 dry Martin vs Colorado State 02/25/18 arqueze Coleman vs Holy Names 11/30/15 dry Martin vs Colorado State 03/04/17 alen Tate vs Georgia 01/09/21 ason Jones vs Vanderbilt 01/15/20 ason vs Svanderbilt 01/15/20 ason vs Svanderbilt 01/15/20 ason vs Vanderbilt 01/12/21 aton Jones vs Vanderbilt 01/23/21 ason Jones do Holiss 01/11/20 ato vs Central Arkansas 12/12/12 nes vs Vanderbilt 03/11/20
eggie Chaney at Alabama 02/01/20 drio Bailey vs Montana 11/16/19 DEFENSIVE REBOUNDS: immeron Oliver vs Gresno State 03/04/17 immeron Oliver vs Colorado State 03/04/17 immeron Oliver vs Colorado State 03/01/17 immeron Oliver vs North Texas 11/28/20 immy Whitt Jr. vs LSU 03/04/20 ason Jones vs South Carolina 01/29/20 onnor Vanover vs Loscomb 12/05/20 immy Whitt Jr. at Western Ky 12/07/19 eggie Chaney vs Northern Ky 11/30/19 aiah Joe at Georgia Tech 11/25/19 MOST ASSISTS: dy Martin vs BVU 11/06/18 ody Martin vs Colorado State 02/25/18 arqueze Coleman vs Holy Names 11/30/15 dy Martin vs Colorado State 03/04/17 alen Tate vs Georgia 01/09/21 ason Jones at Ole Miss 01/11/20 alen Tate vs Georgia 01/09/21 ason Jones at Ole Miss 01/11/20 ason Jones vs Vanderbilt 01/15/20 ason Jones vs Vanderbilt 01/15/20 ason vs Georgia 01/09/21 ines vs Vanderbilt 03/11/20
EFENSIVE REBOUNDS: Imeron Oliver vs Fresno State 02/1/16 Imeron Oliver vs Colorado State 03/04/17 Imeron Oliver at Wyoming 0/14/17 Imeron Oliver at Wyoming 0/14/17 Imeron Oliver at Air Force 02/15/17 onnor Vanover vs North Texas 11/28/20 Immy Whitt Jr. vs LSU 03/04/20 onnor Vanover vs Ucka 12/12/12 onnor Vanover vs Southern 12/05/20 onnor Vanover vs Lipscomb 12/05/20 onnor Vanover vs Lipscomb 12/05/20 omnor Vanover vs Lipscomb 12/05/20 and State Georgia Tech 11/25/19 MOST ASSISTS: bdy Martin vs BYU 11/06/18 ddy Martin vs Colorado State 02/25/18 arqueze Coleman vs Holy Names 11/30/15 addy Martin vs Colorado State 03/04/17 alen Tate vs Georgia 01/09/21 ason Jones vs Vanderbilt 01/15/20 ason vs Georgia 01/09/21 ason Jones vs Vanderbilt 01/15/20 ason vs Georgia 01/09/21 ason Jones vs Vanderbilt 01/15/20 ason vs Central Arkansas 12/12/12 tes at Ole Miss 01/11/20 here vs Central Arkansas 12/12/12 here so Vanderbilt 03/11/20
Imeron Oliver vs Fresno State 02/1/16 Imeron Oliver vs Colorado State 03/04/17 Imeron Oliver at Wyoming 0/14/17 Imeron Oliver at Wyoming 0/14/17 Imeron Oliver at Air Force 02/15/17 Immoron Oliver at Air Force 02/15/17 Immoron Oliver at Air Force 02/15/17 Immoron Vanover vs North Texas 11/28/20 Immy Whitt Jr. vs LSU 03/04/20 ason Jones vs South Carolina 01/29/20 Immy Whitt Jr. vs LSU 03/04/20 Immy Whitt Jr. at Western Ky 12/07/19 eggic Chaney vs Northern 12/09/20 Immy Whitt Jr. at Western Ky 12/07/19 eggic Chaney vs Northern Ky 11/30/19 aiah Joe at Georgia Tech 11/25/19 Immore Names II/106/18 Ddy Martin vs Colorado State 02/25/18 arqueze Coleman vs Holy Names 11/30/15 Ddy Martin vs Datite Rock 11/16/18 Ddy Martin vs Datite 11/09/18 arcus Marshall vs Colorado State 03/04/17 alen Tate vs Georgia 01/09/21 ason Jones at Olie Miss 01/11/20 alen Tate vs Georgia 01/09/21 anon Jones vs Vanderbilt 01/15/20 ason vs Georgia 01/09/21 unes vs Vanderbilt 03/11/20
Imeron Oliver at Wyoming 0/14/17 Imeron Oliver vs Colorado State 03/11/17 Immeron Oliver vs Colorado State 03/11/17 Immeron Oliver vs North Texas 11/28/20 Immy Whitt Jr. vs LSU 03/04/20 ason Jones vs South Carolina 01/29/20 onnor Vanover vs UCA 12/12/12 onnor Vanover vs UCA 12/12/12 onnor Vanover vs Lipscomh 12/05/20 Immy Whitt Jr. at Western Ky 11/30/19 aiah Joe at Georgia Tech 11/25/19 MOST ASSISTS: dy Martin vs BYU 11/06/18 dy Martin vs BYU 11/06/18 dy Martin vs Little Rock 11/16/18 dy Martin vs Georgia 01/09/21 alen Tate vs Georgia 01/09/21 alen Tate vs Georgia 01/09/21 anon Jones at Ole Miss 01/11/20 alen Tate vs Catar 12/12/12 alen Tate vs Georgia 01/09/21 anes vs Vanderbilt 01/15/20 ason Jones ks Vanderbilt 01/15/20 ason Jones vs Vanderbilt 01/12/21/21 es at Ole Miss 01/11/20
Imeron Oliver vs Coloradó State 03/11/17 Imeron Oliver at Air Force 02/15/17 onnor Vanover vs North Texas 11/28/20 mmy Whitt Jr. vs LSU 03/04/20 ason Jones vs South Carolina 01/29/20 onnor Vanover vs Lipscomb 12/05/20 onnor Vanover vs Lipscomb 12/05/20 mmy Whitt Jr. at Western Ky 12/07/19 eggie Chaney vs Northern Ky 11/30/19 aiah Joe at Georgia Tech 11/25/19 MOST ASSISTS: bdy Martin vs Colorado State 02/25/18 arqueze Coleman vs Holy Names 11/30/15 bdy Martin vs Dacific 11/09/18 arcus Marshall vs Colorado State 03/04/17 alen Tate vs Georgia 01/09/21 ason Jones at Ole Miss 01/11/20 alen Tate vs Georgia 01/09/21 ason Jones vs Vanderbilt 01/15/20 ason Jones x Vanderbilt 01/15/20 ason Jones x Vanderbilt 01/15/20 ason Jones vs Vanderbilt 01/15/20 ason Jones vs Vanderbilt 01/15/20 ason Jones vs Vanderbilt 01/15/20 ason Jones vs Vanderbilt 03/11/20 bdy Martin 05/11/20 ate vs Central Arkansas 12/12/12 nes vs Vanderbilt 03/11/20
onnor Vanover vs North Texas 11/28/20 mmy Whitt Jr. vs LSU 03/04/20 ason Jones vs South Carolina 01/29/20 onnor Vanover vs UCA 12/12/12 onnor Vanover vs Lipscomb 12/05/20 onnor Vanover vs Lipscomb 12/05/20 mmy Whitt Jr. at Western Ky 12/07/19 eggie Chaney vs Northern Ky 11/30/19 aiah Joe at Georgia Tech 11/25/19 MOST ASSISTS: dy Martin vs BYU 11/06/18 dy Martin vs Colorado State 02/25/18 arqueze Coleman vs Holy Names 11/30/15 dy Martin vs Little Rock 11/16/18 dy Martin vs Little Rock 11/16/18 dy Martin vs Little Rock 11/16/18 alen Tate vs Georgia 01/09/21 alen Tate vs Georgia 01/09/21 ason Jones vs Vanderbilt 01/15/20 ason Jones vs Vanderbilt 01/15/20 ason Jones do Leins 12/12/12 alen Tate vs Georgia 01/09/21 nes vs Vanderbilt 03/11/20 inte vs Central Arkansas 12/12/12 nes vs Vanderbilt 03/11/20
ason Jones vs South Carolina 01/29/20 onnor Vanover vs UCA 12/12/12 onnor Vanover vs UCA 12/12/12 onnor Vanover vs Lipscomh 12/05/20 mmy Whitt Jr. at Western Ky 12/07/19 eggie Chaney vs Northern Ky 11/30/19 aiah Joe at Georgia Tech 11/25/19 MOST ASSISTS: MOY Martin vs Colorado State 02/25/18 arqueze Coleman vs Holy Names 11/30/15 bdy Martin vs Colorado State 02/25/18 arqueze Coleman vs Holy Names 11/30/15 bdy Martin vs Darific 11/09/18 arcus Marshall vs Colorado State 03/04/17 alen Tate vs UCA 12/12/12 alen Tate vs UCA 12/12/12 alen Tate vs UCA 12/12/12 alen Tate vs Georgia 01/09/21 ason Jones at Ole Miss 01/11/20 ason vs Georgia 01/09/21 ines vs Vanderbilt 03/11/20 res at Ole Miss 01/11/20 hes vs Vanderbilt 03/11/20
onnor Vanover vs UCA 12/12/12 onnor Vanover vs Southern 12/09/20 onnor Vanover vs Southern 12/09/20 mmy Whitt Jr. at Western Ky 12/07/19 eggie Chaney vs Northern Ky 11/30/19 aiah Joe at Georgia Tech 11/25/19 MOST ASSISTS: bdy Martin vs Colorado State 02/25/18 arqueze Coleman vs Holy Names 11/30/15 ddy Martin vs Colorado State 02/25/18 arqueze Coleman vs Holy Names 11/30/15 ddy Martin vs Little Rock 11/16/18 ddy Martin vs Colorado State 03/04/17 alen Tate vs Georgia 01/09/21 ason Jones at Ole Miss 01/11/20 alen Tate at Vanderbilt 01/15/20 ason vs Georgia 01/09/21 ason Jones vs Vanderbilt 03/11/20 ate vs Central Arkansas 12/12/12 ates at Ole Miss 01/11/20 hes vs Vanderbilt 03/11/20
onnor Vanover vs. Lipscomb 12/05/20 mmy Whitt Jr. at Western Ky 12/07/19 eggic Chaney vs. Northern Ky 11/30/19 aiah Joe at Georgia Tech 11/25/19 MOST ASSISTS: bdy Martin vs. Colorado State 02/25/18 arqueze Coleman vs. Holy Names 11/30/15 bdy Martin vs. Little Rock 11/16/18 bdy Martin vs. Dittle Rock 11/16/18 bdy Martin vs. Pacific 11/09/18 arcus Marshall vs. Colorado State 03/04/17 alen Tate vs. Georgia 01/09/21 ason Jones at Ole Miss 01/11/20 alen Tate vs. VGA 12/12/12 alen Tate vs. Georgia 01/09/21 ason Jones at Ole Miss 01/11/20 ason Jones vs. Vanderbilt 01/15/20 ason vs. Georgia 01/09/21 unes vs. Vanderbilt 03/11/20 tes at Ole Miss 01/11/20 bes vs. Vanderbilt 03/11/20
Immy Whitt Jr. at Western Ky 12/07/19 eggie Chaney vs Northern Ky 11/30/19 aiah Joe at Georgia Tech 11/25/19 MOST ASSISTS: bdy Martin vs BYU 11/06/18 dy Martin vs Colorado State 02/25/18 arqueze Coleman vs Holy Names 11/30/15 dy Martin vs Pacific 11/09/18 arcus Marshall vs Colorado State 03/04/17 alen Tate vs Georgia 01/09/21 ason Jones at Ole Miss 01/11/20 alen Tate at Vanderbilt 01/15/20 ason vs Georgia 01/09/21 nes vs Vanderbilt 03/11/20 ate vs Central Arkansa 12/12/12 tes at Ole Miss 01/11/20 hes vs Vanderbilt 03/11/20
aiah Joe at Georgia Tech 11/25/19 MOST ASSISTS: bdy Martin vs BVU 11/06/18 vdy Martin vs Colorado State 02/25/18 arqueze Coleman vs Holy Names 11/30/15 vdy Martin vs Little Rock 11/16/18 dy Martin vs Pacific 11/09/18 arcus Marshall vs Colorado State 03/04/17 alen Tate vs Georgia 01/09/21 ason Jones at 01e Miss 01/11/20 alen Tate at Vanderbilt 01/15/20 ason Jones vs Vanderbilt 01/15/20 ason Jones vs Vanderbilt 01/15/20 ason Jones vs Vanderbilt 01/15/20 ason s Georgia 01/09/21 ines vs Vanderbilt 03/11/20 inte vs Central Arkansas 12/12/12 nes vs Vanderbilt 03/11/20
bdy Martin vs BYU 11/06/18 dy Martin vs Colorado State 02/25/18 arqueze Coleman vs Holy Names 11/30/15 bdy Martin vs Little Rock 11/16/18 dy Martin vs Pacific 11/09/18 arcus Marshall vs Colorado State 03/04/17 alen Tate vs Georgia 01/09/21 alen Tate vs Georgia 01/09/21 ason Jones at 01e Miss 01/11/20 alen Tate at Vanderbilt 01/15/20 ason Jones vs Vanderbilt 01/15/20 ason Jones vs Vanderbilt 01/15/20 ason s Georgia 01/09/21 unes vs Vanderbilt 03/11/20 bes at Ole Miss 01/11/20 bes vs Vanderbilt 03/11/20 bes vs Vanderbilt 03/11/20
bdy Martin vs BYU 11/06/18 dy Martin vs Colorado State 02/25/18 arqueze Coleman vs Holy Names 11/30/15 bdy Martin vs Little Rock 11/16/18 dy Martin vs Pacific 11/09/18 arcus Marshall vs Colorado State 03/04/17 alen Tate vs Georgia 01/09/21 alen Tate vs Georgia 01/09/21 ason Jones at 01e Miss 01/11/20 alen Tate at Vanderbilt 01/15/20 ason Jones vs Vanderbilt 01/15/20 ason Jones vs Vanderbilt 01/15/20 ason s Georgia 01/09/21 unes vs Vanderbilt 03/11/20 bes at Ole Miss 01/11/20 bes vs Vanderbilt 03/11/20 bes vs Vanderbilt 03/11/20
arqueze Coleman vs Holy Names 11/30/15 dy Martin vs Little Rock 11/16/18 dy Martin vs Pacific 11/09/18 arcus Marshall vs Colorado State 03/04/17 alen Tate vs Georgia 01/09/21 ason Jones at Ole Miss 01/11/20 alen Tate at Vanderbilt 01/15/20 ason vs Georgia 01/09/21 nes vs Vanderbilt 03/11/20 'ate vs Central Arkansas 12/12/12 nes at Ole Miss 01/11/20 nes vs Vanderbilt 03/11/20
dý Martin vs Pacific 11/09/18 arcus Marshall vs Colorado State 03/04/17 alen Tate vs UCA 12/12/12 alen Tate vs Georgia 01/09/21 ason Jones at Ole Miss 01/11/20 alen Tate at Vanderbilt 01/15/20 ason vs Georgia 01/09/21 mes vs Vanderbilt 03/11/20 ate vs Central Arkansa 12/12/12 nes at Ole Miss 01/11/20 nes vs Vanderbilt 03/11/20
alen Tate vs UCA 12/12/12 alen Tate vs Georgia 01/09/21 ason Jones at 01e Miss 01/11/20 alen Tate at Vanderbilt 01/23/21 ason Jones vs Vanderbilt 01/15/20 ason vs Georgia 01/09/21 innes vs Vanderbilt 03/11/20 ate vs Central Arkansas 12/12/12 nes vs Vanderbilt 03/11/20 es vs Vanderbilt 03/11/20
alen Tate vs Georgia 01/09/21 ason Jones at Ole Miss 01/11/20 alen Tate at Vanderbilt 01/23/21 ason Jones vs Vanderbilt 01/15/20 ason vs Georgia 01/09/21 ines vs Vanderbilt 03/11/20 iate vs Central Arkansas 12/12/12 nes vs Vanderbilt 03/11/20 nes vs Vanderbilt 03/11/20
alen Tate at Vanderbilt 01/23/21 ason Jones vs Vanderbilt 01/15/20 ason vs Georgia 01/09/21 ines vs Vanderbilt 03/11/20 ate vs Central Arkansas 12/12/12 res at Ole Miss 01/11/20 nes vs Vanderbilt 03/11/20
ason Jones vs Vanderbilt 01/15/20 ason vs Georgia 01/09/21 ines vs Vanderbilt 03/11/20 ate vs Central Arkansas 12/12/12 ies at Ole Miss 01/11/20 nes vs Vanderbilt 03/11/20
ines vs Vanderbilt 03/11/20 ate vs Central Arkansas 12/12/12 ies at Ole Miss 01/11/20 nes vs Vanderbilt 03/11/20
nes at Ole Miss 01/11/20 nes vs Vanderbilt 03/11/20
e 11/05/19 t Ole Miss 01/11/20 's Central Arkansas 12/12/12 Joe vs Rice 11/05/19
is vs Texas A&M 01/04/20
MOST STEALS: aleb Martin vs California Baptist 11/19/18
ordan Caroline at San Diego St 02/12/17
arqueze Coleman at New Mexico 12/30/15 x
ason Jones at Georgia Tech 11/25/19
aiah Joe vs Texas Southern 11/19/19 ason Jones vs Rice 11/05/19
X last Jalen Tate vs AUB 01/20/21 Jalen Tate vs AUB 01/20/21
nes vs Vanderbilt 03/11/20
nes vs Rice 11/05/19 nes at Georgia Tech 11/25/19
vs Auburn 02/04/20 Davonte Davis 01/02/21
tas Southern 11/19/19 2x)
Jones vs Rice 11/05/19
es vs Texas A&M 01/04/20
T BLOCKED SHOTS:
ameron Oliver vs Morehead State 04/01/16
onnor Vanover vs North Texas 11/28/20
onnor Vanover at Oklahoma St. 01/30/2
onnor Vanover at Oklahoma St. 01/30/2 onnor Vanover vs Ole Miss 01/27/21 drio Bailey vs Valpo 12/21/19
onnor Vanover at Oklahoma St. 01/30/2 onnor Vanover vs Ole Miss 01/27/21 drio Bailey vs Valpo 12/21/19 drio Bailey vs Texas Southern 11/19/19 onnor Vanover vs Lipscomb 12/05/20
onnor Vanover at Oklahoma St. 01/30/z onnor Vanover vs Ole Miss 01/27/21 drio Bailey vs Valpo 12/21/19 drio Bailey vs Texas Southern 11/19/19 onnor Vanover vs Lipscomb 12/05/20 drio Bailey at LSU 01/07820_
onnor Vanover at Oklahoma St. 01/30/ onnor Vanover vs Ole Miss 01/27/21 drio Bailey vs Valpo 12/21/19 drio Bailey vs Texas Southern 11/19/19 onnor Vanover vs Lipscomb 12/05/20

ARKANSAS » 2020-21 RAZORBACK BASKETBALL

Soph: 6 Connor Vanover vs North Texas 11/28/20 Junior: 3 JD Notae vs Oral Roberts 12/20/20 Senior: 5 Adrio Bailey 2x Season Opener: 3 Connor Vanover vs Miss Valley 11/25/20 SEC Opener 1 Adrio Bailey & Jimmy Whitt vs TX A&M 01/04/20

TEAM GAME HIGHS:

		MOCT DOINTS	
at Novada:	119	wost points: vs Fresno State 12/09/15	W 110-70
at Nevada:	119	vs UMass 11/23/18	W, 119-70 W, 110-87
	108	vs Holy Names 11/30/15	W, 108-57
	105	at New Mexico 01/07/17	W, 105-104 (OT)
	104 103	vs UNLV 02/08/17 at Wyoming 01/24/18	W, 104-77 L, 103-104 (20T)
	102	vs Fresno State 01/31/18	W, 102-92
	101	at UNLV 02/28/18	W, 101-75
at Arkansas:		vs Colorado State 01/23/19 vs Mississippi Valley 11/25/20	W, 100-60
at Arkansas:		vs Wississippi valley 11/25/20 vs UCA 12/12/12	W, 142-62 W, 100-75
	99	vs Georgia 01/09/21	W, 99-69
	99	vs LSU 03/04/20	W, 99-90
	98 97	vs Tulsa 12/14/19 at Auburn 12/30/20	W, 98-79 W, 97-89
	92	at Vanderbilt 01/23/21	W, 92-71
	91	vs Rice 11/05/19	W, 91-43
		ST FIELD GOALS MADE	•
at Nevada:	40 40	vs UMass 11/23/18 vs Fresno State 12/09/15	
	40	vs Holy Names 11/30/15	
	38	vs San Jose State 0/09/19	
	38	vs UNLV 02/08/17	
at Arkansas	48 40	vs Mississippi Valley 11/25/2 vs Central Arkansas 12/12/2	20
	37	vs Rice 11/05/19	.0
	36	at Vanderbilt 01/23/21	
	36 34	vs Georgia 01/09/21	
	34 33	vs Tulsa 12/14/19 vs Lipscomb 12/05/20	
	32	at Auburn 12/30/20	
	OST F	FIELD GOALS ATTEMP	TED:
at Nevada:	80	at UNLV 02/20/16	
	77 75	vs Colorado State 02/25/18 at New Mexico 01/07/17	
	74	vs Wyoming 01/03/18	
	74	at Wyoming 01/24/18	
at Arkanasa	74	at Pacific 11/21/15	
at Arkansas	86 77	vs Mississippi Valley 11/25/2 vs Oral Roberts 12/20/20	20
	76	at LSU 01/13/21	
	76	vs Central Arkansas 12/12/2	:0
		vs Central Arkansas 12/12/2 vs Missouri 01/02/21	20
В	76 71 71	vs Central Arkansas 12/12/2	
B at Nevada:	76 71 71 EST F .615	vs Central Arkansas 12/12/2 vs Missouri 01/02/21 vs Texas Southern 11/19/19 TELD GOAL PERCENTA (40-65) vs UMass 11/23/18	GE:
	76 71 71 EST F .615 .597	vs Central Arkansas 12/12/2 vs Missouri O1/02/21 vs Texas Southern 11/19/19 TIELD GOAL PERCENTA (40-65) vs UMass 11/23/18 (40-67) vs Fresno State 12/09/	IGE: 15
	76 71 71 EST F .615 .597 .597	vs Central Arkansas 12/12/2 vs Missouri 01/02/21 vs Texas Southern 11/19/19 TELD GOAL PERCENTA (40-65) vs UMass 11/23/18 (40-67) vs Fresno State 12/09/ vs Holy Names 11/30/11	IGE: 15
	76 71 71 EST F .615 .597 .597 .593	vs Central Arkansas 12/12/2 vs Missouri O1/02/21 vs Texas Southern 11/19/19 TIELD GOAL PERCENTA (40-65) vs UMass 11/23/18 (40-67) vs Fresno State 12/09/	IGE: 15
at Nevada:	76 71 71 EST F .615 .597 .593 .589 .582	vs Central Arkansas 12/12/2 vs Missouri 01/02/21 vs Texas Southern 11/19/19 TELD GOAL PERCENTA (40-65) vs UMass 11/23/18 (40-67) vs Fresno State 12/09/ (40-67) vs Holy Names 11/30/11 (32-54) at Utah State 02/17/18 (33-56) vs Fresno State 01/31/ (32-55) at Loyola-Chicago 11/2	GE: 15 5 18 7/18
	76 71 71 EST F .597 .597 .593 .589 .582 .582	vs Central Arkansas 12/12/2 vs Missouri 01/02/21 vs Texas Southern 11/19/19 TELD GOAL PERCENTA (40-65) vs UMass 11/23/18 (40-67) vs Fresno State 12/09/ (40-67) vs Holy Names 11/30/19 (32-54) at Utah State 02/17/18 (32-55) at Loyola-Chicago 11/2 (36-63) at Vanderbilt 01/23,	GE: 15 5 18 7/18
at Nevada:	76 71 71 EST F .615 .597 .593 .589 .582 .582 .582 .567	vs Central Arkansas 12/12/2 vs Missouri O1/02/21 vs Texas Southern 11/19/19 TIELD GOAL PERCENTA (40-65) vs UMass 11/23/18 (40-67) vs Fresno State 12/09/ (40-67) vs Holy Names 11/30/1 (32-54) at Utah State 02/17/18 (33-56) vs Fresno State 01/31/ (32-53) at Loyola-Chicago 11/2 (36-63) at Vanderbil 17/22 (36-63) at Ualsa 12/14/19	IGE: 15 5 18 7/18 7/18
at Nevada:	76 71 71 EST F .615 .597 .593 .589 .582 .589 .582 .567 .567 .558	vs Central Arkansas 12/12/2 vs Missouri O1/02/21 vs Texas Southern 11/19/19 TELD GOAL PERCENTA (40-65) vs UMass 11/23/18 (40-67) vs Fresno State 12/09/ (40-67) vs Holy Names 11/30/11 (32-54) at Utah State 02/17/18 (33-56) vs Fresno State 01/31/ (32-55) at Loyola-Chicago 11/2 (36-63) at Vanderbilt 01/23, (34-60) vs Tulsa 12/14/19 (37-67) vs Rice 11/05/19	IGE: 15 5 18 7/18 7/18
at Nevada:	76 71 71 EST F .615 .597 .593 .589 .582 .589 .582 .571 .567 .558 .552 .552 .540	vs Central Arkansas 12/12/2 vs Missouri O1/02/21 vs Texas Southern 11/19/19 TIELD GOAL PERCENTA (40-65) vs UMass 11/23/18 (40-67) vs Fresno State 12/09/ (40-67) vs Holy Names 11/30/1 (32-54) at Utah State 02/17/18 (33-56) vs Fresno State 01/31/ (32-55) at Loyola-Chicago 11/2 (36-63) at Vanderbit 01/23 (34-60) vs Tulsa 12/14/19 8 (48-86) vs Mississippi Valley (37-67) vs Rice 11/05/19	GE: 15 5 18 7/18 /21 y 11/25/20
at Nevada:	76 71 71 EST F .615 .597 .593 .589 .582 .589 .582 .571 .567 .552 .552 .540 .527	vs Central Arkansas 12/12/2 vs Missouri O1/02/21 vs Texas Southern 11/19/19 IELD GOAL PERCENTA (40-67) vs UMass 11/23/18 (40-67) vs Fresno State 12/09/ (40-67) vs Holy Names 11/30/11 (32-54) at Utah State 02/17/18 (33-56) vs Fresno State 01/31/ (32-55) at Loyola-Chicago 11/2 (36-63) at Vanderbit 01/25 (34-60) vs Tulsa 12/14/19 8 (48-86) vs Mississippi Valley (37-67) vs Rice 11/05/19 (27-50) vs TCU 01/25/20	GE: 15 5 18 7/18 /21 y 11/25/20 /21
at Nevada:	76 71 71 EST F .615 .597 .593 .589 .582 .589 .582 .571 .567 .552 .552 .540 .527 .526	vs Central Arkansas 12/12/2 vs Missouri O1/02/21 vs Texas Southern 11/19/19 TIELD GOAL PERCENTA (40-65) vs UMass 11/23/18 (40-67) vs Fresno State 12/09/ (40-67) vs Holy Names 11/30/1 (32-54) at Utah State 02/17/18 (33-56) vs Fresno State 01/31/ (32-55) at Loyola-Chicago 11/2 (36-63) at Vanderbit 01/23 (34-60) vs Tulsa 12/14/19 8 (48-86) vs Mississippi Valley (37-67) vs Rice 11/05/19	GE: 15 5 7/18 /21 y 11/25/20 /21 12/12/20
at Nevada:	76 71 71 EST F .597 .593 .589 .582 .589 .582 .567 .552 .540 .552 .522 .520 .522 .520	vs Central Arkansas 12/12/2 vs Missouri O1/02/21 vs Texas Southern 11/19/19 TELD GOAL PERCENTA (40-65) vs UMass 11/23/18 (40-67) vs Fresno State 12/09/ (40-67) vs Holy Names 11/30/1 (32-54) at Utah State 02/17/18 (33-56) vs Fresno State 01/31/ (32-54) at Utah State 02/17/18 (33-63) at Vanderbit 01/23 (36-63) at Vanderbit 01/23 (34-60) vs Tulsa 12/14/19 8 (48-86) vs Mississippi Valley (37-67) vs Rice 11/05/19 (34-60) vs Cub 12/25/20 (29-55) at Tennessee 01/06, (30-66) vs Central Arkansas (36-69) vs Central Arkansas (36-69) vs Central Arkansas (36-69) vs Lipscomb 12/05/	GE: 15 7/18 7/18 7/21 7 11/25/20 721 12/12/20
at Nevada: at Arkansas:	76 71 71 EST F .615 .597 .597 .597 .589 .589 .589 .582 .571 .567 .552 .552 .552 .552 .522 .520 .522 .520 .522 .520 .520	vs Central Arkansas 12/12/2 vs Missouri 01/02/21 vs Texas Southern 11/19/19 TIELD GOAL PERCENTA (40-65) vs UMass 11/23/18 (40-67) vs Fresno State 12/09/ (40-67) vs Holy Names 11/30/1 (32-54) at Utah State 02/17/18 (33-56) vs Fresno State 01/31/ (32-54) at Loyola-Chicago 11/2 (36-63) at Vanderbit 01/23, (34-60) vs Tulsa 12/14/19 8 (48-86) vs Mississippi Valley (37-67) vs Rice 11/05/19 (34-68) vs Kice 11/05/19 (27-50) vs Teutral Arkansas (36-69) vs Central Arkansas (36-69) vs Lipscomb 12/05/ (28-56) vs LSU 03/04/20	GE: 15 5 7/18 /21 11/25/20 /21 12/12/20 20
at Nevada: at Arkansas: MO	76 71 71 6615 597 599 589 589 582 552 552 552 552 522 522 500 500 500 551	vs Central Arkansas 12/12/2 vs Missouri O1/02/21 vs Texas Southern 11/19/19 TELD GOAL PERCENTA (40-65) vs UMass 11/23/18 (40-67) vs Fresno State 12/09/ (40-67) vs Holy Names 11/30/1 (32-54) at Utah State 02/17/18 (33-56) vs Fresno State 01/31/ (32-55) at Loyola-Chicago 11/2 (36-63) at Vanderbit 01/25/ (34-60) vs Tulsa 12/14/19 8 (48-86) vs Mississippi Valley (37-67) vs Rice 11/05/19 (27-50) vs Cut 01/25/20 (29-55) at Tennessee 01/06, (40-76) vs Central Arkansas (36-69) vs Georgia 01/09/21 (33-60) vs Lipscomb 12/05/ (28-56) vs LSU 03/04/20 POINT FIELD GOALS M	GE: 15 5 7/18 /21 11/25/20 /21 12/12/20 20
at Nevada: at Arkansas:	76 71 71 597 597 598 589 589 589 582 577 555 552 552 552 552 552 552 552 55	vs Central Arkansas 12/12/2 vs Missouri O1/02/21 vs Texas Southern 11/19/19 TELD GOAL PERCENTA (40-67) vs UMass 11/23/18 (40-67) vs Fresno State 12/09/ (40-67) vs Holy Names 11/30/11 (32-54) at Utah State 02/17/18 (32-54) at Utah State 02/17/18 (32-55) at Loyola-Chicago 11/2 (36-63) at Vanderbit 01/23, (36-60) vs Fresno State 01/31/1 (32-55) at Loyola-Chicago 11/2 (36-63) at Vanderbit 01/23, (36-60) vs Rice 11/05/19 (27-50) vs TCU 10/25/20 (29-55) at Tennessee 01/06, (40-76) vs Central Arkansas (36-69) vs Georgia 01/09/21) (33-66) vs LSU 03/04/20 POINT FIELD GOALS M at Pacific 11/18/17	GE: 15 5 7/18 /21 11/25/20 /21 12/12/20 20
at Nevada: at Arkansas: MO	76 71 71 6615 597 599 589 589 582 552 552 552 552 522 522 500 500 500 551	vs Central Arkansas 12/12/2 vs Missouri 01/02/21 vs Texas Southern 11/19/19 TELD GOAL PERCENTA (40-65) vs UMass 11/23/18 (40-67) vs Fresno State 12/09/ (40-67) vs Holy Names 11/30/1 (32-54) at Utah State 02/17/18 (33-56) vs Fresno State 01/31/ (32-54) at Utah State 02/17/18 (33-63) at Vanderbit 01/23 (36-63) at Vanderbit 01/23/ (34-60) vs Tulsa 12/14/19 8 (48-86) vs Mississippi Valley (37-67) vs Rice 11/05/19 8 (48-86) vs Georgia 01/09/27 (29-55) at Tennessee 01/06, (40-76) vs Central Arkansas (36-69) vs Georgia 01/09/27 (28-56) vs LSU 03/04/20 POINT FIELD GOALS N at Air Force 01/06/18	GE: 15 5 7/18 /21 11/25/20 /21 12/12/20 20
at Nevada: at Arkansas: MO	76 71 71 85T F 597 598 582 552 552 552 552 552 552 552 552 55	vs Central Arkansas 12/12/2 vs Missouri O1/02/21 vs Texas Southern 11/19/19 IELD GOAL PERCENTA (40-67) vs UMass 11/23/18 (40-67) vs Fresno State 12/09/ (40-67) vs Holy Names 11/30/11 (32-54) at Utah State 02/17/18 (33-66) vs Fresno State 01/31/ (32-55) at Loyola-Chicago 11/2 (36-63) at Vanderbit 01/25/20 (34-60) vs Gueral Arkansas (34-60) vs Gentral Arkansas (36-67) vs Central Arkansas (36-67) vs Central Arkansas (36-67) vs Central Arkansas (36-67) vs Lips 01/25/20 (27-50) vs Lips 01/25/20 (28-56) vs Lips 001/2/20 (28-56) vs Lips 001/2/20 POINT FIELD GOALS M at Air Force 01/06/18 at Santa Clara 11/15/17	GE: 15 5 7/18 /21 11/25/20 /21 12/12/20 20
at Nevada: at Arkansas: MO: at Nevada:	76 71 71 85T F 597 593 582 571 552 552 522 520 500 500 87 3- 17 15 15 15	vs Central Arkansas 12/12/2 vs Missouri 01/02/21 vs Texas Southern 11/19/19 TELD GOAL PERCENTA (40-65) vs UMass 11/23/18 (40-67) vs Fresno State 12/09/ (40-67) vs Holy Names 11/30/11 (32-54) at Utah State 02/17/18 (32-54) at Utah State 02/17/18 (32-55) at Loyola-Chicago 11/2 (36-63) at Vanderbilt 01/23, (34-60) vs Fresno State 01/31/ (34-63) vs Tulsa 12/14/19 3 (48-86) vs Mississippi Valleg (37-67) vs Rice 11/05/19 (27-50) vs TcU 10/25/20 (29-55) at Tennessee 01/06, (40-76) vs Central Arkansas (36-69) vs Georgia 01/09/21) 0 (33-66) vs Lipscomb 12/05/ 0 (33-66) vs Lipscomb 12/05/ 17 st Pacific 11/09/18 at Air Force 01/06/18 at Santa Clara 11/15/17 at New Mexico 01/07/17	GE: 15 7/18 7/18 721 11/25/20 721 12/12/20 20 1ADE:
at Nevada: at Arkansas: MO	76 71 71 EST F .597 .597 .597 .589 .589 .589 .589 .589 .582 .597 .577 .577 .577 .577 .577 .577 .577	vs Central Arkansas 12/12/2 vs Missouri 01/02/21 vs Texas Southern 11/19/19 TELD GOAL PERCENTA (40-65) vs UMass 11/23/18 (40-67) vs Fresno State 12/09/ (40-67) vs Fresno State 12/09/ (32-54) at Utah State 02/17/18 (33-56) vs Fresno State 01/31/ (32-54) at Uvah State 02/17/18 (33-56) vs Fresno State 01/31/ (34-60) vs Tulsa 12/14/19 8 (48-86) vs Mississippi Valley (37-67) vs Rice 11/05/19 (27-50) vs TCU 01/25/20 (29-55) at Tennessee 01/06, (40-76) vs Georgia 01/09/21 (29-55) at Tennessee 01/06, (20-69) vs Georgia 01/09/22 (20-69) vs Georgia 01/09/20 (20-56) vs LSU 03/04/20 POINT FIELD GOALS N at Pacific 11/09/18 at Air Force 01/06/18 at Santa Clara 11/15/17 at New Mexico 01/07/17 vs Mississippi Valley 11/25/27	GE: 15 7/18 7/18 721 11/25/20 721 12/12/20 20 1ADE:
at Nevada: at Arkansas: MO: at Nevada:	76 71 71 EST F .597 .597 .589 .589 .589 .589 .589 .589 .589 .589	vs Central Arkansas 12/12/2 vs Missouri 01/02/21 vs Texas Southern 11/19/19 TELD GOAL PERCENTA (40-67) vs UMass 11/23/18 (40-67) vs Fresno State 12/09/ vs Holy Names 11/30/11 (32-54) at Utah State 02/17/18 (32-55) at Loyola-Chicago 11/2 (36-63) at Vanderbit 01/23, (36-63) at Vanderbit 01/23, (36-63) at Vanderbit 01/25/20 (37-67) vs Rice 11/05/19 (40-76) vs Central Arkansas (36-69) vs Georgia 01/09/25/ (33-66) vs LSU 03/04/20 POINT FIELD GOALS M at Pacific 11/19/18 at Air Force 01/06/18 at Santa Clara 11/15/17 at New Mexico 01/07/17 vs Georgia 01/09/21	GE: 15 7/18 7/18 7/18 7/18 7/18 7/19 7/1
at Nevada: at Arkansas: MO: at Nevada:	76 71 71 EST F 597 597 589 589 589 589 589 587 552 567 552 552 540 540 522 540 522 540 522 540 522 540 522 540 522 540 522 540 522 540 522 540 522 540 522 540 542 540 542 542 542 542 542 542 542 542 542 542	vs Central Arkansas 12/12/2 vs Missouri 01/02/21 vs Texas Southern 11/19/19 TELD GOAL PERCENTA (40-65) vs UMass 11/23/18 (40-67) vs Fresno State 12/09/ (40-67) vs Fresno State 12/09/ (40-67) vs Holy Names 11/30/1 (32-54) at Utah State 02/17/18 (33-56) vs Fresno State 01/31/ (32-53) at Loyola-Chicago 11/2 (36-63) at Vanderbil 10/23 (34-60) vs Mississippi Valley (37-67) vs Rice 11/05/19 (27-50) vs TCL 01/25/20 (29-55) at Tennessee 01/06 (40-76) vs Central Arkansas (36-69) vs Lipscomb 12/05/2 (28-56) vs LSU 03/04/20 POINT FIELD GOALS N at Pacific 11/18/17 vs Pacific 11/09/18 at Air Force 01/06/18 at Santa Clara 11/15/17 at New Mexico 01/07/17 vs Mississippi Valley 11/25/2 at Texas A&M 03/07/20 vs Georgia 01/09/21 vs Central Arkansas 12/12/2	GE: 15 7/18 7/18 7/18 7/18 7/18 7/19 7/1
at Nevada: at Arkansas: MO: at Nevada:	76 71 71 85T F 597 593 589 589 589 589 589 589 589 582 552 552 552 552 520 500 500 500 500 50	vs Central Arkansas 12/12/2 vs Missouri 01/02/21 vs Texas Southern 11/19/19 TELD GOAL PERCENTA (40-65) vs UMass 11/23/18 (40-67) vs Fresno State 12/09/ (40-67) vs Holy Names 11/30/1 (32-54) at Utah State 02/17/18 (33-56) vs Fresno State 01/31/ (32-54) at Utah State 02/17/18 (33-56) vs Fresno State 01/31/ (36-63) at Vanderbit 01/22 (36-63) at Vanderbit 01/23/ (34-60) vs Mississippi Valley (37-67) vs Rice 11/05/19 (34-86) vs Kice 11/05/19 (27-50) vs Ceorgia 01/09/21 (29-55) at Tennessee 01/06, (30-67) vs Ceintral Arkansas (36-69) vs Ceorgia 01/09/21 (28-56) vs LSU 03/04/20 POINT FIELD GOALS N at Pacific 11/18/17 vs Pacific 11/09/18 at Air Force 01/06/18 at Santa Clara 11/15/17 at New Mexico 01/07/17 vs Mississippi Valley 11/25/2 at Texas A&M 03/07/20 vs Ceorgia 01/09/21 vs Central Arkansas 12/12/2	GE: 15 7/18 7/18 7/18 7/18 7/18 7/19 7/1
at Nevada: at Arkansas: MO: at Nevada:	76 71 71 EST F 597 597 589 589 589 589 589 587 552 567 552 552 540 540 522 540 522 540 522 540 522 540 522 540 522 540 522 540 522 540 522 540 522 540 522 540 542 540 542 542 542 542 542 542 542 542 542 542	vs Central Arkansas 12/12/2 vs Missouri 01/02/21 vs Texas Southern 11/19/19 IELD GOAL PERCENTA (40-67) vs UMass 11/23/18 (40-67) vs Fresno State 12/09/ (40-67) vs Holy Names 11/30/11 (32-54) at Utah State 02/17/18 (33-56) vs Fresno State 01/31/ (32-55) at Loyola-Chicago 11/2 (36-63) at Vanderbit 01/25/20 (34-60) vs Tulsa 12/14/19 8 (48-86) vs Mississippi Valley (37-67) vs Rice 11/05/19 8 (48-86) vs Georgia 01/09/20 (27-50) vs Contral Arkansas (36-69) vs Georgia 01/09/20 (28-56) vs LSU 03/04/20 POINT FIELD GOALS M at Air Force 01/06/18 at Santa Clara 11/15/17 at New Mexico 01/07/17 vs Mississippi Valley 11/25/2 at Texas A&M 03/07/20 vs Georgia 01/09/21 vs Central Arkansas 12/12/2 vs Vanderbit 03/11/20 vs Missouri 02/22/20	GE: 15 7/18 7/18 7/18 7/18 7/18 7/19 7/1
at Nevada: at Arkansas: MO: at Nevada:	76 71 71 EST F .597 .597 .597 .589 .589 .589 .582 .540 .540 .540 .540 .540 .500 .500 .500	vs Central Arkansas 12/12/2 vs Missouri 01/02/21 vs Texas Southern 11/19/19 TELD GOAL PERCENTA (40-65) vs UMass 11/23/18 (40-67) vs Fresno State 12/09/ (40-67) vs Fresno State 12/09/ (32-54) at Utah State 02/17/18 (33-56) vs Fresno State 01/31/ (32-54) at Utah State 02/17/18 (33-56) vs Fresno State 01/31/ (36-63) at Vanderbitt 01/2/ (36-63) at Vanderbitt 01/2/ (36-63) at Vanderbitt 01/2/ (36-63) vs Mississippi Valley (37-67) vs Rice 11/05/19 (27-50) vs TCU 01/25/20 (29-55) at Tennessee 01/06, (30-67) vs Central Arkansas (36-69) vs Ceorgia 01/09/21 vs Pacific 11/09/18 at Air Force 01/06/18 at Santa Clara 11/15/17 at New Mexico 01/07/17 vs Georgia 01/09/21 vs Central Arkansas 12/12/2 vs Vanderbitt 03/11/20 vs Wanderbitt 03/11/20 vs Missouri 02/22/20 at Indiana 12/29/19 vs Southern 12/09/20	GE: 15 7/18 7/18 7/18 7/18 7/18 7/19 7/1
at Nevada: at Arkansas: MO: at Nevada:	76 71 71 85T F 597 593 589 589 589 589 589 589 589 589 589 552 552 500 500 500 500 500 500 500 500	vs Central Arkansas 12/12/2 vs Texas Southern 11/19/19 TELD GOAL PERCENTA (40-65) vs UMass 11/23/18 (40-67) vs Fresno State 12/09/ (40-67) vs Holy Names 11/30/1 (32-54) at Utah State 02/17/18 (33-56) vs Fresno State 01/31/ (32-54) at Utah State 02/17/18 (33-66) vs Fresno State 01/31/ (36-63) at Vanderbit 01/25/ (34-60) vs Tulsa 12/14/19 8 (48-86) vs Mississippi Valley (37-67) vs Rice 11/05/19 8 (48-86) vs Georgia 01/09/21 (29-55) at Tennessee 01/06, (40-76) vs Central Arkansas (36-69) vs Georgia 01/09/21 (28-56) vs LSU 03/04/20 POINT FIELD GOALS N at Air Force 01/06/18 at Santa Clara 11/15/17 at New Mexico 01/07/17 vs Mississippi Valley 11/25/2 at Texas A&M 03/07/20 vs Georgia 01/09/21 vs Central Arkansas 12/12/2 vs Vanderbilt 03/11/20 vs Missouri 02/22/20 at Indiana 12/29/19 vs Southern 12/09/20 vs Lipscomb 12/05/20	GE: 15 7/18 7/18 7/18 7/18 7/18 7/19 7/1
at Nevada: at Arkansas: MO at Nevada: at Arkansas	76 71 71 EST F .597 .599 .589 .589 .589 .589 .589 .589 .589	vs Central Arkansas 12/12/2 vs Missouri 01/02/21 vs Texas Southern 11/19/19 TELD GOAL PERCENTA (40-65) vs UMass 11/23/18 (40-67) vs Fresno State 12/09/ (40-67) vs Holy Names 11/30/1 (32-54) at Utah State 02/17/18 (33-56) vs Fresno State 01/31/ (32-53) at Loyola-Chicago 11/2 (36-63) at Vanderbit 01/25/20 (34-60) vs Tulsa 12/14/19 8 (48-86) vs Mississippi Valley (37-67) vs Rice 11/05/19 8 (48-86) vs Georgia 01/09/21 (29-55) at Tennessee 01/06, (40-67) vs Central Arkansas (36-69) vs Georgia 01/09/21 (28-56) vs LSU 03/04/20 POINT FIELD GOALS N at Pacific 11/18/17 vs Pacific 11/09/18 at Air Force 01/06/18 at Santa Clara 11/15/17 at Texas A&M 03/07/20 vs Georgia 01/09/21 vs Central Arkansas 12/22/20 at Indiana 12/29/19 vs Southern 12/09/20 vs Lipscomb 12/05/20 vs Tulsa 12/14/19	GE: 15 7/18 7/18 7/21 (11/25/20 /21 12/12/20 20 IADE: 20 20
at Nevada: at Arkansas: at Nevada: at Arkansas MOST	76 71 71 EST F 597 593 589 582 577 552 552 552 552 552 552 552 552 55	vs Central Arkansas 12/12/2 vs Missouri 01/02/21 vs Texas Southern 11/19/19 TIELD GOAL PERCENTA (40-65) vs UMass 11/23/18 (40-67) vs Fresno State 12/09/ (40-67) vs Fresno State 12/09/ (40-67) vs Holy Names 11/30/1 (32-55) at Loyola-Chicago 11/3/ (32-55) at Loyola-Chicago 11/3/ (32-55) at Loyola-Chicago 11/3/ (32-56) vs Fresno State 01/31/ (32-55) at Loyola-Chicago 11/2 (36-63) at Vanderbilt 01/23, (34-60) vs Tulsa 12/14/19 8 (48-86) vs Mississippi Valley (27-50) vs Rice 11/05/19 (27-50) vs Rice 11/05/19 (27-50) vs Central Arkansas (36-69) vs Central Arkansas (36-69) vs Central Arkansas (36-69) vs Central Arkansas (36-69) vs Lipscomb 12/05// (28-56) vs LSU 03/04/20 POINT FIELD GOALS N at Pacific 11/8/17 vs Georgia 01/09/21 vs Georgia 01/	GE: 15 7/18 7/18 7/21 (11/25/20 /21 12/12/20 20 IADE: 20 20
at Nevada: at Arkansas: MO at Nevada: at Arkansas	76 71 71 EST F .597 .599 .589 .589 .589 .589 .589 .589 .589	vs Central Arkansas 12/12/2 vs Missouri 01/02/21 vs Texas Southern 11/19/19 TELD GOAL PERCENTA (40-65) vs UMass 11/23/18 (40-67) vs Fresno State 12/09/ (40-67) vs Holy Names 11/30/1 (32-54) at Utah State 02/17/18 (33-56) vs Fresno State 01/31/ (32-53) at Loyola-Chicago 11/2 (36-63) at Vanderbit 01/25/20 (34-60) vs Tulsa 12/14/19 8 (48-86) vs Mississippi Valley (37-67) vs Rice 11/05/19 8 (48-86) vs Georgia 01/09/21 (29-55) at Tennessee 01/06, (40-67) vs Central Arkansas (36-69) vs Georgia 01/09/21 (28-56) vs LSU 03/04/20 POINT FIELD GOALS N at Pacific 11/18/17 vs Pacific 11/09/18 at Air Force 01/06/18 at Santa Clara 11/15/17 at Texas A&M 03/07/20 vs Georgia 01/09/21 vs Central Arkansas 12/22/20 at Indiana 12/29/19 vs Southern 12/09/20 vs Lipscomb 12/05/20 vs Tulsa 12/14/19	GE: 15 7/18 7/18 7/21 (11/25/20 /21 12/12/20 20 IADE: 20 20
at Nevada: at Arkansas: at Arkansas at Arkansas at Arkansas	76 71 71 EST F 597 593 589 589 589 589 589 589 589 589 589 552 552 552 552 552 552 552 552 552 55	vs Central Arkansas 12/12/2 vs Missouri 01/02/21 vs Texas Southern 11/19/19 TELD GOAL PERCENTA (40-65) vs UMass 11/23/18 (40-67) vs Fresno State 12/09/ (40-67) vs Holy Names 11/30/1 (32-54) at Utah State 02/17/18 (33-56) vs Fresno State 01/31/ (32-53) at Loyola-Chicago 11/2 (36-63) at Vanderbit 01/25/ (34-60) vs Tulsa 12/14/19 8 (48-86) vs Mississippi Valley (37-67) vs Rice 11/05/19 8 (48-86) vs Georgia 01/09/21 (29-55) at Tennessee 01/06, (40-76) vs Central Arkansas (36-69) vs Georgia 01/09/21 (28-56) vs LSU 03/04/20 POINT FIELD GOALS N at Air Force 01/06/18 at Santa Clara 11/15/17 at Texas A&M 03/07/20 vs Georgia 01/09/21 vs Central Arkansa 12/12/27 vs Vanderbit 03/11/20 vs Missouri 02/22/20 at Indiana 12/29/19 vs Souther 12/09/20 vs Lipscomb 12/05/20 vs Tulsa 12/14/19 INT FIELD GOALS ATTI NS South Dakota State 12/15/18 at Fesno State 01/2/19 vs San Jose State 02/21/18	GE: 15 7/18 7/18 7/21 (11/25/20 /21 12/12/20 20 IADE: 20 20
at Nevada: at Arkansas: MO at Nevada: at Arkansas	76 71 71 EST F .597 .597 .598 .589 .589 .589 .589 .589 .589 .589	vs Central Arkansas 12/12/2 vs Missouri 01/02/21 vs Texas Southern 11/19/19 TELD GOAL PERCENTA (40-65) vs UMass 11/23/18 (40-67) vs Fresno State 12/09/ (40-67) vs Holy Names 11/30/1 (32-54) at Utah State 02/17/18 (33-56) vs Fresno State 01/31/ (32-54) at Utah State 02/17/18 (33-56) vs Fresno State 01/31/ (36-63) at Vanderbit 01/25/ (34-60) vs Tulsa 12/14/19 8 (48-86) vs Mississippi Valley (37-67) vs Rice 11/05/19 (27-50) vs Ceorgia 01/09/21 (27-50) vs Ceorgia 01/09/21 (28-56) vs LSU 03/04/20 POINT FIELD GOALS N at Pacific 11/18/17 vs Pacific 11/09/18 at Air Force 01/06/18 at Santa Clara 11/15/17 at New Mexico 01/07/17 vs Mississippi Valley 11/25/2 at Texas A&M 03/07/20 vs Ceorgia 01/09/21 vs Central Arkansas 12/12/2 vs Southern 12/09/20 vs Lipscomb 12/05/20 vs Lipscomb 12/05/20 vs Lipscomb 12/05/20 vs Lipscomb 12/05/20 vs Suth Dakota State 12/15/18 at Fesno State 01/12/19	GE: 15 7/18 7/18 7/21 (11/25/20 /21 12/12/20 20 IADE: 20 20

	33 vs Southern 12/09/20 32 at Texas A&M 03/07/20
	31 at LSU 01/13/21 31 at Indiana 12/29/19
	30 vs Central Arkansas 12/12/20
	30 vs Tulsa 12/14/19 30 at Western Kentucky 12/07/19
	3-POINT FIELD GOAL PERCENTAGE:
at Nevada:	.600 (6-10) vs Morehead State 03/30/16 .588 (10-17) at Fresno State 12/27/17
	.579 (11-19) vs Southern Ilinois 12/22/17
	.542 (13-24) at UNLV 02/28/18
it Arkansas	.542 (13-24) at Air Force 02/15/17 .667 (6-9) vs TCU 01/25/20
IL AI KUIISUS	.571 (12-21) vs Georgia 01/09/21
	.500 (20-40) vs Mississippi Valley 11/25/20 .480 (12-25) vs Missouri 02/22/20
	.438 (14-32) at Texas A&M 03/07/20 .429 (12-28) vs Vanderbilt 03/11/20
	.421 (8-19) at Vanderbilt 01/23/21
	.412 (7-17) vs Ole Miss 01/27/21 .400 (8-20) at Tennessee 01/06/21
	.400 (12-30) vs Central Arkansas 12/12/20 .400 (10-25) vs Auburn 02/04/20
	.400 (10-25) vs Rice 11/05/19
	.400 (8-20) at Ole Miss 01/11/20
t Nevada:	39 vs Morehead State 04/01/16
	36 vs Rhode Island 11/13/17 35 vs Tulsa 11/22/18
	31 at Wyoming 01/14/17
it Arkansas	30 at Wyoming 01/24/18 36 vs LSU 03/04/20
IL AI KUIISUS	28 at Missouri 02/08/20
	 27 vs Tennessee 02/26/20 26 vs Mississippi Valley 11/25/20
	26 at Tennessee 02/11/20 26 vs South Carolina 01/29/20
м	DST FREE THROWS ATTEMPTED:
t Nevada:	45 vs Morehead State 04/01/16
	44 vs Rhode Island 11/13/17 43 at Pacific 11/21/15
	42 vs Tulsa 11/22/18
it Arkansas	54 vs LSU 03/04/20 40 vs South Carolina 01/29/20
	39 at Missouri 02/08/20 36 at Tennessee 02/11/20
	34 vs Missouri 01/02/21
	 33 vs Mississippi Valley 11/25/20 33 vs Tennessee 02/26/20
	31 at Auburn 12/30/20
It Nevada:	ST FREE THROW PERCENTAGE: .929 (13-14) vs Loyola-Chicago 03/22/18
	.929 (13-14) at Cal State Fulerton 11/28/15 .900 (18-20) at Pacific 11/18/17
	.889 (16-18) at Fresno State 12/27/17
	.885 (23-26) vs Montana 03/16/16 .885 (23-26) at Hawai'i 11/16/15
t Arkansas	.944 (17-18) at LSU 01/08/20
	.917 (11-12) vs South Dakota 11/22/19 .889 (16-18) vs Austin Peay 12/03/19
	.885 (23-26) vs Mississippi State 02/15/20 .833 (20-24) vs North Texas 11/12/19
	.818 (27-33) vs Tennessee 02/26/20
	.815 (22-27) at Ole Miss 01/11/20 .800 (24-30) vs Abilene Christian 12/20/20
	.800 (16-20) vs Missouri 02/22/20
t Nevada:	MOST REBOUNDS: at Pacific 11/21/15
it incraud.	60 vs Fresno Pacific 12/09/15
	57 vs Fresno State 02/13/16 53 at UNLV 02/20/16
	50 vs San Jose State 12/28/16
t Arkansas	58 Oral Roberts 12/20/20 58 vs Mississippi Valley 11/25/20
	54 vs Lipscomb 12/05/20
	46 vs Southern 12/09/20 45 vs Rice 11/05/19
	43 vs UT Arlington 12/02/20 42 vs Valparaiso 12/21/19
	40 vs Georgia 01/09/21
	40 vs North Texas 11/28/20
t Nevada:	25 at Pacific 11/21/15
	19 vs Fresno Pacific 12/09/15 19 vs Fresno State 02/13/16
	12 VSTIESHU SLOLE UL/13/10



	RAZORBACK
24	vs Oral Roberts 12/20/20
	vs Mississippi Valley 11/25/20 at LSU 01/13/21
17	vs UT Arlington 12/02/20
	vs Missouri 01/02/21 vs Abilene Christian 12/20/20
14	vs Montana 11/16/19
	vs Auburn 01/20/21 at Auburn 12/30/20
13	vs Southern 12/09/20
MOST	DEFENSIVE REBOUNDS:
43	vs Fresno State 02/13/16
	vs San Jose State 12/28/16 vs Fresno Pacific 12/09/15
40	vs Little Rock 11/16/18
38	vs Mew Mexico 02/09/19
38	vs Lipscomb 12/05/20 vs Mississippi Valley 11/25/20
36	vs Valparaiso 12/21/19
	vs Rice 11/05/19 vs Oral Roberts 12/20/20
33	vs Southern 12/09/20
	MOST ASSISTS:
	vs Holy Names 11/30/15 at Santa Clara 11/15/17
25	vs Illinois State 11/29/17
	at New Mexico 01/07/17 vs UC Davis 12/19/17
24	vs Central Arkansas 12/12/20
26	vs Mississippi Valley 11/25/20
22	at Vanderbilt 01/23/21 vs Georgia 01/09/21
19	vs Vanderbilt 01/15/20
19	vs Rice 11/05/19
15	MOST STEALS: vs San Jose State 01/09/19
15	vs Utah State 01/02/19
	vs New Mexico 01/28/17 at New Mexico 12/30/15
11	4x
15	at Georgia Tech 11/25/19
14	vs Auburn 02/04/20 vs Rice 11/05/19
13	Missouri 01/02/21
	at Auburn 12/30/20 vs Texas Southern 11/19/19
12	vs Tulsa 12/14/19
	4x
	ost BLOCKED SHOTS: at Oregon State 12/05/15
10	at Wyoming 01/20/16
10	vs Holy Names 11/30/15 vs UNLV 03/08/18
9	at New Mexico 01/07/17
8	3x
8	vs Texas Southern 11/19/19 vs Central Arkansas 12/12/20
8	vs Southern 12/09/20
	vs North Texas 11/28/20 at Texas A&M 03/07/20
8	vs Valparaiso 12/21/19
	vs Oral Roberts 12/20/20 vs Lipscomb 12/05/20
7	vs Vanderbilt 03/11/20
7	vs Tulsa 12/14/19
21	MOST TURNOVERS:
21	at Texas Tech 12/05/17 vs Morehead State 03/30/16
20	vs Fresno Pacific 12/09/15
20 17	at San Diego State 03/11/16 3x
21	vs Rice 11/05/19
21 20	at Tennessee 01/06/21
21 20 20 19	at Tennessee 01/06/21 vs Austin Peay 12/03/19 vs Valparaiso 12/21/19
21 20 20 19 18	at Tennessee 01/06/21 vs Austin Peay 12/03/19 vs Valparaiso 12/21/19 at Alabama 01/16/21
21 20 20 19	at Tennessee 01/06/21 vs Austin Peay 12/03/19 vs Valparaiso 12/21/19 at Alabama 01/16/21 5x last vs Auburn 01/20/21
21 20 20 19 18 16	at Tennessee 01/06/21 vs Austin Peay 12/03/19 vs Valparaiso 12/21/19 at Alabama 01/16/21 5x last vs Auburn 01/20/21 MOST FOULS:
21 20 19 18 16 38 30	at Tennessee 01/06/21 vs Austin Peay 12/03/19 vs Valparaiso 12/21/19 at Alabama 01/16/21 5x last vs Auburn 01/20/21 MOST FOULS: at Wichita State 12/22/15 at New Mexico 01/07/17
21 20 19 18 16 38 30 30	at Tennessee 01/06/21 vs Austin Peay 12/03/19 vs Valparaiso 12/21/19 at Alabama 01/16/21 5x last vs Auburn 01/20/21 MOST FOULS: at Wichita State 12/22/15 at New Mexico 01/07/17 at New Mexico 01/30/15
21 20 19 18 16 38 30	at Tennessee 01/06/21 vs Austin Peay 12/03/19 vs Valparaiso 12/21/19 at Alabama 01/16/21 5x last vs Auburn 01/20/21 MOST FOULS: at Wichita State 12/22/15 at New Mexico 01/07/17
21 20 19 18 16 38 30 30 28 32 28	at Tennessee 01/06/21 vs Austin Peay 12/03/19 vs Valparaiso 12/21/19 at Alabama 01/16/21 5x last vs Auburn 01/20/21 MOST FOULS: at Wichita State 12/22/15 at New Mexico 01/07/17 at New Mexico 01/07/17 at New Mexico 12/30/15 at Utah State 03/02/19 at Missouri 01/02/21
21 20 19 18 16 38 30 30 28 32	at Tennessee 01/06/21 vs Austin Peay 12/03/19 vs Valparaiso 12/21/19 at Alabama 01/16/21 5x last vs Auburn 01/20/21 MOST FOULS: at Wichita State 12/22/15 at New Mexico 01/07/17 at New Mexico 01/07/17 at Utah State 03/02/19 at Utah State 03/02/19 at Missouri 02/08/20 Missouri 02/08/20
21 20 19 18 16 38 30 30 28 32 28 28 28	at Tennessee 01/06/21 vs Austin Peay 12/03/19 vs Valparaiso 12/21/19 at Alabama 01/16/21 5x last vs Auburn 01/20/21 MOST FOULS: at Wichita State 12/22/15 at Wex Mexico 01/07/17 at New Mexico 01/07/17 at New Mexico 12/30/15 at Utah State 03/02/19 at Missouri 01/02/21
	20 177 17 16 14 13 13 13 13 13 13 13 13 13 13 13 13 13

I



FG MADE FG ATTEMPTS	2 at LSU 01/13/21 0 at Alabama 01/16/2 0 vs LSU 03/04/20 6 at Western Kentucky' 5 at Auburn 12/30/22 8 at Georgia 02/29/20 4 at LSU 01/13/21 1 at Oklahoma State 1 at Alabama 01/16/2 vs LSU 03/04/20 9 vs SLSU 03/04/20 9 vs Georgia 01/09/2 7 at Georgia 02/29/20 7 at Georgia 02/29/20 7 at Georgia 02/29/20 7 at Western Kentucky' 88 (30-51) vs Mississipi	2/07/19 01/31/21 1 12/07/19 y 11/25/20 1 2/07/19
FG MADE	0 vs LSU 03/04/20 6 at Western Kentucky 5 at Auburn 12/30/20 8 at Georgia 02/29/20 4 at LSU 01/13/21 1 at Oklahoma State 1 at Alabama 01/16/2 vs LSU 03/04/20 at Western Kentucky 2 vs Mississippi Valle 2 vs Valparaiso 12/21/19 9 vs LSU 03/04/20 9 vs Georgia 01/09/2 7 at Georgia 02/29/20 7 at Georgia 02/29/20 7 at Western Kentucky 88 (30-51) vs Mississipi	2/07/19 01/31/21 1 12/07/19 y 11/25/20 1 2/07/19
FG MADE FG ATTEMPTS	6 at Western Kentucky' 5 at Auburn 12/30/20 8 at Georgia 02/29/20 4 at LSU 01/13/21 1 at Oklahoma State 1 at Alabama 01/16/2 1 at SL30/30/4/20 at Western Kentucky' vs ISU 03/04/20 2 vs Mississippi Valle 2 vs Mississippi Valle 2 vs Japaraiso 12/21/19 vs LSU 03/04/20 vs Georgia 01/09/2 7 at Georgia 02/29/20 7 at Western Kentucky' 88 (30-51) vs Mississipi	0 1/31/21 1 2/07/19 y 11/25/20 1 2/07/19
FG MADE FG ATTEMPTS FG PCT	5 at Auburn 12/30/20 8 at Georgia 02/29/20 4 at LSU 01/13/21 1 at Okiahoma State 1 at Western Kentucky; 2 vs LSU 03/04/20 3 western Kentucky; 9 vs LSU 03/04/20 9 vs Georgia 01/09/2 7 at Georgia 02/29/20; 7 at Georgia 02/29/20; 7 at Western Kentucky; 88 (30-51) vs Mississip	0 1/31/21 1 2/07/19 y 11/25/20 1 2/07/19
FG ATTEMPTS	 at Georgia 02/29/20 at LSU 01/13/21 at Oklahoma State at Alabama 01/16/2 vs LSU 03/04/20 at Western Kentucky vs Mississippi Valle vs Valparaiso 12/21/19 vs LSU 03/04/20 steorgia 01/09/2 at Georgia 02/29/20 at Georgia 02/29/20 ws Mississipi valiesian (20/20) 	01/31/21 1 12/07/19 y 11/25/20 I 12/07/19
FG ATTEMPTS	4 at LSU 01/13/21 1 at Oklahoma State 1 at Alabama 01/16/2 vs LSU 03/04/20 1 at Western Kentucky 2 vs Mississippi Valle 2 vs Valparaiso 12/21/19 y vs LSU 03/04/20 9 vs Georgia 01/09/2 7 at Georgia 02/29/20 3 at Western Kentucky 88 (30-51) vs Mississip 10 vs Mississipi 88 (30-51) vs Mississip	1 2/07/19 y 11/25/20 I 2/07/19
FG ATTEMPTS	1 at Alabama 01/16/2 vs LSU 03/04/20 at Western Kentucky v vs Valparaiso 12/21/19 vs LSU 03/04/20 9 vs Georgia 01/09/2 7 at Georgia 02/29/20 7 at Western Kentucky 88 (30-51) vs Mississio	1 2/07/19 y 11/25/20 I 2/07/19
FG ATTEMPTS	vs LSU 03/04/20 at Western Kentucky vs Mississippi Valle vs Valparaiso 12/21/19 vs LSU 03/04/20 vs Georgia 01/09/2 at Georgia 02/29/20 at Western Kentucky 88 (30-51) vs Mississip	2/07/19 y 11/25/20 I 2/07/19
FG ATTEMPTS	at Western Kentucky vs Mississippi Valle vs Valparaiso 12/21/19 vs LSU 03/04/20 9 vs Georgia 01/09/2 7 at Georgia 02/29/20 7 at Western Kentucky 188 (30-51) vs Mississip	y 11/25/20 1 2/07/19
FG ATTEMPTS	 vs Mississippi Valle vs Valparaiso 12/21/19 vs LSU 03/04/20 vs Georgia 01/09/2 at Georgia 02/29/20 at Western Kentucky i88 (30-51) vs Mississip 	y 11/25/20 1 2/07/19
FG PCT	2 vs Valparaiso 12/21/19 vs LSU 03/04/20 9 vs Georgia 01/09/2 7 at Georgia 02/29/20 7 at Western Kentucky 88 (30-51) vs Mississip	1 2/07/19
FG PCT	0 vs LSÚ 03/04/20 9 vs Georgia 01/09/2 7 at Georgia 02/29/20 7 at Western Kentucky 188 (30-51) vs Mississip	2/07/19
FG PCT	9 vs Georgia 01/09/2 7 at Georgia 02/29/20 7 at Western Kentucky 88 (30-51) vs Mississip	2/07/19
FG PCT	7 at Georgia 02/29/20 7 at Western Kentucky 88 (30-51) vs Mississip	2/07/19
FG PCT	7 at Western Kentucky 88 (30-51) vs Mississip	
FG PCT	i88 (30-51) vs Mississip	
0101	00 (00 01) 13 mississip	ni State 02/15/20
	67 (38-67) at Georgia (12/29/20
	67 (38-67) at Georgia (523 (34-65) at LSU 01/	13/21
	519 (28-54) at Auburn	12/30/20
	i09 (28-55) vs South Ca	
		na State 01/31/21
	i00 (23-46) at Florida 0	
	5 at Alabama 01/16/2	
	5 at Auburn 12/30/2	
	3 vs Mississippi Valle	y 11/25/20
	vs LSU 03/04/20 at Georgia 02/29/20	
	9 vs Mississippi Valle	v 11/2E/20
	vs Auburn 02/04/20	y 11/25/20
	at Alabama 02/01/20	
	9 at Auburn 12/30/20	
	9 vs Oral Roberts 12/	
	7 vs LSU 03/04/20	
IN FIVE Y	EARS AS A CO	LLEGIAIE
HEAD CO	1 CU	
» Led the l	CAA in 3-pt FG Pc	t Defense (2020)

- league in FT Made » Ranked 1st (3x) or 2nd (2x) five time in the league in FT Attempts
- » 5x Ranked among NCAA top 25 in FT Made AND FT Attempts
- » 4x Led the league in Fewest Turnovers (2017, '18, '19, '20)
- » 3x Led the league in Assist-To-TO Ratio (2017, '18, '19)
- » 3x Led the league in Scoring Margin (2017, '18, '19)
- » 3x Led the league in W-L Percentage (2017, '18, '19)
- » 3x In NCAA top 20 in 3PTFG% Defense (2017, '18, '20)

OTHER TEAM HIGHLIGHTS

- » 2nd in the NCAA in Assist-To-TO Ratio (2018)
- » 2nd in the NCAA in Total Rebounds (2016)
- » 3rd in the NCAA in Total Blocked Shots (2016)
- » 4th in the NCAA in Rebound Margin (2016)
- » 4th in the NCAA in Fewest TO Per Gm (2018)
- » 7th in the NCAA in Blocks Per Game (2016)
- » 9th in the NCAA in Scoring Margin (2019)
- » 9th in the NCAA in Turnover Margin (2020)
- » 10th in the NCAA in Total Assists (2018)

PLAYER HIGHLIGHTS

- > 5 Players in the NBA over past two years
 > 4x Player led his league in 3-PT FG Made AND 3-PT FG Attempts
- » 3x Player led his league in points scored
 » 3 All-American Honors
- (Caleb Martin 2x, Mason Jones)
- » 2 Conference Players of the Year
- » 14 All-Conference Honors
- » 2 Conference Newcomers of the Year
- » 5 All-Defensive Team Honors

14

- » 1 Conference 6th Man Award
- » 1 Conference Defensive Player of the Year

3 PT PCT		7 (15-29) at Auburn 12/30/20
		5 (10-23) at Georgia 02/29/20
		7 (15-36) at Alabama 01/16/21 7 (11-27) vs LSU 03/04/20
		0 (8-20) at Texas A&M 03/07/20
FT MADE	34	at Missouri 02/08/20
	28	vs Missouri 01/02/21
	27	at Mississippi State 01/22/20
	25	at Ole Miss 01/11/20
FT ATTEMPTS	44	at Missouri 02/08/20
	39	vs Missouri 01/02/21
	33	vs South Carolina 01/29/20
	31	at Texas A&M 03/07/20
	31	at Mississippi State 01/22/20
	30	at Tennessee 02/11/20
ET DOT	30	vs Auburn 02/04/20 2 (25-26) at Ole Miss 01/11/20
FT PCT		
		l (27-31) at Mississippi State 01/22/20 6 (11-13) vs Austin Peay 12/03/19
		0 (21-25) at Florida 02/18/20
REBOUNDS	53	at LSU 01/08/20
	52	at Missouri 02/08/20
	51	vs Missouri 01/02/21
	48	at LSU 01/13/21
	47	vs Kentucky 01/18/20
	47	at Georgia Tech 11/25/19
OFF REB	23	at LSU 01/08/20
	16	at Missouri 02/08/20
	15	4x
DEF REB	41	vs Missouri 01/02/21
	37	at Georgia Tech 11/25/19
	35 34	vs Kentucky 01/18/20
	34	at Alabama 01/16/21 at LSU 01/13/21
	34	vs Valparaiso 12/21/19
	32	at Western Kentucky 12/07/19
ASSISTS	18	at Alabama 01/16/21
	17	at Tennessee 02/11/20
	15	at Texas A&M 03/07/20
	14	vs Missouri 01/02/21
	14	vs South Carolina 01/29/20
STEALS	12	at Alabama 01/16/21
	10	at Oklahoma State 01/30/21
	10 10	at Tennessee 01/06/21
	9	vs Northern Kentucky 11/30/19 vs Valparaiso 12/21/19
	9	vs Rice 11/05/19
	8	vs Ole Miss 01/27/21
	8	vs Vanderbilt 03/11/20
	8	at Missouri 02/08/20
BLOCKS	9	vs Auburn 01/20/21
	9	at Tennessee 01/06/21
	7	at Oklahoma State 01/30/21
	7	vs Oral Roberts 12/20/20
	6	vs Ole Miss 01/27/21
	6	vs Mississippi Valley 11/25/20
	6	vs Mississippi State 02/15/20
	6	
	6	at Tennessee 02/11/20 at Alabama 02/01/20
	6	at Alabama 02/01/20
TURNOVERS	6 6	at Alabama 02/01/20 vs Texas Southern 11/19/19
TURNOVERS	6 6 27	at Alabama 02/01/20 vs Texas Southern 11/19/19 vs Rice 11/05/19
TURNOVERS	6 6	at Alabama 02/01/20 vs Texas Southern 11/19/19
TURNOVERS	6 6 27 24	at Alabama 02/01/20 vs Texas Southern 11/19/19 vs Rice 11/05/19 at Georgia Tech 11/25/19
TURNOVERS	6 6 27 24 24	at Alabama 02/01/20 vs Texas Southern 11/19/19 vs Rice 11/05/19 at Georgia Tech 11/25/19 vs Texas Southern 11/19/19
TURNOVERS	6 6 27 24 24 23 21 21 21	at Alabama 02/01/20 vs Texas Southern 11/19/19 vs Rice 11/05/19 at Georgia Tech 11/25/19 vs Texas Southern 11/19/19 vs Mantana 11/16/19
	6 6 27 24 24 23 21 21 21	at Alabama 02/01/20 vs Texas Southern 11/19/19 vs Rice 11/05/19 at Georgia Tech 11/25/19 vs Texas Southern 11/19/19 vs Mantana 11/16/19 vs Georgia 01/09/21 vs Missouri 01/02/21 vs Austin Peay 12/03/19
	6 6 27 24 24 23 21 21 21 35	at Alabama 02/01/20 vs Texas Southern 11/19/19 vs Rice 11/05/19 at Georgia Tech 11/25/19 vs Texas Southern 11/19/19 vs Mantana 11/16/19 vs Georgia 01/09/21 vs Missouri 01/02/21 vs Austin Peay 12/03/19 vs LSU 03/04/20
	6 6 27 24 23 21 21 21 35 33	at Alabama 02/01/20 vs Texas Southern 11/19/19 vs Rice 11/05/19 at Georgia Tech 11/25/19 vs Mantana 11/16/19 vs Georgia 01/09/21 vs Austin Peay 12/03/19 vs LSU 03/04/20 vs South Carolina 01/29/20
TURNOVERS FOULS	6 6 27 24 23 21 21 21 35 33 29	at Alabama 02/01/20 vs Texas Southern 11/19/19 vs Rice 11/05/19 at Georgia Tech 11/25/19 vs Texas Southern 11/19/19 vs Mantana 11/16/19 vs Georgia 01/09/21 vs Missouri 01/02/21 vs Austin Peay 12/03/19 vs LSU 03/04/20 vs South Carolina 01/29/20 vs Missouri 01/02/21
TURNOVERS FOULS	6 6 27 24 23 21 21 21 35 33	at Alabama 02/01/20 vs Texas Southern 11/19/19 vs Rice 11/05/19 at Georgia Tech 11/25/19 vs Mantana 11/16/19 vs Georgia 01/09/21 vs Austin Peay 12/03/19 vs LSU 03/04/20 vs South Carolina 01/29/20

517 (15-20) at Auburn 12/30/20

3 DT DCT

ARKANSAS TEAM GAME LOWS:

02/18/20 see 02/11/20 Tech 11/25/19 a 11/16/19 see 02/11/20 rri 01/02/21 sy 01/18/20 exas 11/12/19
Tech 11/25/19 a 11/16/19 we 02/11/20 wri 01/02/21 y 01/18/20 exas 11/12/19
a 11/16/19 see 02/11/20 rri 01/02/21 cy 01/18/20 exas 11/12/19
see 02/11/20 I ri 01/02/21 ky 01/18/20 exas 11/12/19
rri 01/02/21 cy 01/18/20 exas 11/12/19
(y 01/18/20 exas 11/12/19
exas 11/12/19
a 11/16/19
exas 11/12/19
Peay 12/03/19
see 02/11/20
s Missouri 01/02/21
t Tennessee 02/11/20
t Alabama 01/16/21
s Kentucky 01/18/20
t LSU 01/13/21
s Montana 11/16/19
t Georgia Tech 11/25/19

Effort. Energy. Enthusiasm.

ı.

LIIU		Energy. Enthusiusin.
FEWEST 3PT FG	3	vs Northern Kentucky 11/30/19
	3	at Missouri 02/08/20
	3	at Florida 02/18/20
	4	vs Auburn 01/20/21
	4	at Alabama 01/16/21
	4	vs Oral Roberts 12/20/20
	4 4	vs Montana 11/16/19 vs South Dakota 11/22/19
	4	at Mississippi State 01/22/20
FEWEST 3 FGA	9	vs TCU 01/25/20
TEMESTOTOR	14	at Missouri 02/08/20
	15	at Oklahoma State 01/31/21
	16	4x
LOWEST 3 PT%	.167	(4-24) vs Oral Roberts 12/20/20
		3-18) vs Northern Kentucky 11/30/19
		(3-16) at Florida 02/18/20
		(4-20) vs Montana 11/16/19
		(4-20) vs South Dakota 11/22/19 (4-20) at Mississippi State 01/22/20
FEWEST FT	4	at Oklahoma State 01/30/21
TENESTIT	6	at Mississippi State 01/22/20
	7	vs Rice 11/05/19
	8	at Tennessee 01/06/21
	8	vs Central Arkansas 12/12/20
	8	vs Southern 12/09/20
	8	vs Vanderbilt 01/15/20
	9 9	vs Lipscomb 12/05/20 at Indiana 12/29/19
FEWEST FTA	7	at Oklahoma State 01/30/21
FEWESTFIA	8	vs Central Arkansas 12/12/20
	10	at Tennessee 01/06/21
	11	vs Rice 11/05/19
	11	at Mississippi State 01/22/20
	12	vs Lipscomb 12/05/20
	12	vs South Dakota 11/22/19
	12	at Indiana 12/29/19
LOWEST FT%		(8-17) vs Southern 12/09/20
		(8-15) vs Vanderbilt 01/15/20 (6-11) at Mississippi State 01/22/20
		(16-26) vs Auburn 02/04/20
FEWEST REBS	23	vs Missouri 02/22/20
	24	vs North Texas 11/12/19
	24	at LSU 01/08/20
	25	at Texas A&M 03/07/20
FEWEST OFF REB	2	vs Missouri 02/22/20
	3	at LSU 01/08/20
	3	at Georgia Tech 11/25/19
FEWEST DEF REB	4 15	vs North Texas 11/12/19
LEMEST DEL KED	15 18	at Florida 02/18/20 at Tennessee 02/11/20
	18	vs TCU 01/25/20
	19	vs Mississippi State 02/15/20
	19	vs Texas A&M 01/04/20
FEWEST ASSISTS	6	at Tennessee 02/11/20
	7	vs Missouri 01/02/21
	7	at Alabama 02/01/20
FEWERT CTEALS	8	6x - last at Alabama 01/16/21
FEWEST STEALS	2 4	at Tennessee 01/06/21 at Western Kentucky 12/07/19
	4	at Western Kentucky 12/07/19 vs Mississippi State 02/15/20
	4	vs LSU 03/04/20
	5	8x
FEWEST BLOCKS	1	vs Georgia 01/09/21
	1	vs Northern Kentucky 11/30/19
	1	vs South Carolina 01/29/20
	1	vs Mississippi State 02/15/20
	1	at Florida 02/18/20
FEWERT TO	2	8x last at Tennessee 01/06/21
FEWEST TO	5 6	vs LSU 03/04/20 at Georgia 02/29/20
	0 7	at Georgia 02/29/20 5x
FOULS	10	vs Southern 12/09.20
	12	vs Mississippi Valley 11/25/20
	14	vs North Texas 11/28/20
	14	vs Texas Southern 11/19/19
	14	vs Norhtern Kentucky 11/30/19
	14	vs Valparaiso 12/21/19

OPPONENT GAME LOWS (at Ark):

FEWEST PTS	43	vs Rice 11/05/19								
	43	vs North Texas 11/12/19								
	44	vs Southern 12/09/20								
	46	vs Montana 11/16/19								
FEWEST FG	15	vs Lipscomb 12/05/20								
	16	vs Rice 11/05/19								
	17	vs North Texas 11/12/19								
	18	vs Southern 12/09/20								
	18	vs Montana 11/16/19								
FEWEST FGA	45	vs Texas A&M 01/04/20								
	46	at Florida 02/18/20								
	48	vs Vanderbilt 01/15/20								
LOWEST FG%		4 (15-59) vs Lipscomb 12/05/20								
	.28	6 (18-63) vs Southern 12/09/20								
	.286	5 (16-56) vs Rice 11/05/19								
	.321	(18-56) vs Montana 11/16/19								

ARKANSAS » 2020-21 RAZORBACK BASKETBALL

Effort. Energy. Enthusiasm. FEWEST 3PT FG 1 vs Ole Miss 01/27/21

FEWEST STEALS 0

FEWEST BLOCKS 0

FEWEST TO

2 3

0 Ō

0 1

5 7

vs Vanderbilt 01/15/20 at LSU 01/08/20 at Georgia 02/29/20 8x last Missouri 01/02/21

vs Georgia 01/09/21 Southern 12/09/20 vs North Texas 11/12/19

vs Austin Peay 12/03/19 9x last vs Missouri 01/02/21 at Tennessee 01/06/21 vs Lipscomb 12/05/20

vs Lipscomb 12/05/20 vs Ole Miss 01/27/21 at Mississippi State 01/22/20 at Georgia 02/29/20 vs LSU 03/04/20

 10
 vs LSU 03/04/20

 FEWEST FOULS
 12
 at Tennessee 01/06/21

 12
 vs Central Arkansas 12/12/20

 14
 at Oklahoma State 01/30/21

 15
 vs South Dakota 11/22/19

 15
 vs Rexas A&M 01/04/20

 15
 at Mississippi State 01/22/20

 15
 at Ress A&M 03/07/20



FEWEST 3PT FG	1 vs Ole Miss 01/27/21 1 vs Southern 12/09/20	MUSS TEAMS			NEEDE	NCE ST	PT
	2 vs North Texas 11/28/20 2 vs Rice 11/05/19	MUJJ ILAMJI					
	2 vs North Texas 11/12/19 2 vs Montana 11/16/19	2 -1 FO AH	2015-16	2016-17	2017-18	2018-19	2019-20
	2 vs Texas Southern 11/19/19 2 at Georgia Tech 11/25/19	3-pt FG Att	176 / 8	37/2	29/2	51/2	115 / 5
FEWEST 3 FGA	7 vs Mississippi State 02/15/20	A-Turnover Ratio	232 / 9	13/1	Z/1	15/1	140 / 4
	11 vs Texas Southern 11/19/19 12 vs South Dakota 11/22/19	Assists/Gm	220 <u>/</u> 9	32/1	27 / 2	75/3	226 / 10
LOWEST 3 PT%	12 at Georgia Tech 11/25/19 .063 (1-116) vs Ole Miss 01/27/21	Blocks/Gm	7/1	64 / 3	74 / 2	100 / 2	84/9
LOWEDT STT70	.077 (1-13) vs Southern 12/09/20	Def Reb/Gm	19 / 1	31/2	92 / 6	31/2	287 / 12
	.080 (2-25) vs Rice 11/05/19 .118 (2-17) vs North Texas 11/12/19	Fewest Fouls	342 / 11	105 / 3	253 / 9	184 / 6	322 / 12
	.125 (2-16) vs Montana 11/16/19 .154 (2-13) vs North Texas 11/28/20	Fewest TO	335 / 11	59/1	24/1	21/1	59/1
FEWEST FT	.167 (2-12) at Georgia Tech 11/25/19 3 vs Mississippi Valley 11/25/20	FG Pct	251/9	146 / 5	60/3	68 / 4	147 / 6
	7 vs Southern 12/09/20 7 vs North Texas 11/12/19	FG Pct Defense	28 / 2	120 / 7	140 / 4	42/3	169 / 12
	7 vs Valparaiso 12/21/19	FT Attempts	2/1	13 / 1	16 / 2	16/1	8/2
	8 vs Ole Miss 01/27/21 8 vs Montana 11/16/19	FT Made	1/1	24/2	9/2	17/1	2/1
FEWEST FTA	6 vs Mississippi Valley 11/25/20 10 vs Southern 12/09/20	FT Pct	43 / 2	159 / 6	66 / 2	167 / 6	102 / 6
	11 vs Valparaiso 12/21/19 13 vs Georgia 01/09/21				255 / 7	205/6	
	12 vs Ole Miss 01/27/21 12 vs Central Arkansas 12/12/20	Off Reb/Gm	76/2	132 / 3			325 / 14
	12 vs North Texas 11/12/19	Fouls/Gm	275 / 8	37 1	95/1	126 / 3	311 / 11
LOWEST FT%	.500 (9-18) at Indiana 12/29/19 .515 (17-33) vs South Carolina 01/29/20	Reb Margin	4 / Z	72/1	232 / 81	97 / 3	342 / 14
	.545 (12-22) vs Vanderbilt 01/15/20 .571 (8-14) vs Montana 11/16/19	Scoring Defense	177 / 5	151 / 6	191 / 6	55/1	185 / 9
FEWEST REBS	.579 (11-19) vs Texas Southern 11/19/19 27 vs Rice 11/05/19	Scoring Margin	117 / 5	39/1	27 / 1	9/1	70 / 4
LEMESI KEDS	28 at Tennessee 01/06/21	Scoring Offense	113 / 5	37/1	18 / 2	28 / 1	56 / 5
	 28 vs Abilene Christian 12/20/20 28 vs Mississippi State 02/15/20 	Steals/Gm	98 / 3	262 / 8	174 / 6	172 / 4	41/1
	29 vs Ole Miss 01/27/21 29 at Vanderbilt 01/23/21	3 Pt FG Defense	59 / 2	18 / 2	20/1	113 / 3	1/1
	30 vs Georgia 01/09/21 30 vs UT Arlington 12/02/20	3 PT FG/Game	323 / 11	33 / 2	31/3	74/3	143 / 4
	30 vs South Dakota 11/22/19 30 vs Austin Peay 12/03/19	3 PT FG Pct	314 / 11	42/1	26/2	155 / 6	175 / 5
	30 vs Vanderbilt 01/15/20	3 PT FGM	251/9	22/2	15/2	59/2	129 / 4
FEWEST OFF REBS	4 vs Mississippi State 02/15/20 4 vs Vanderbilt 01/15/20	Total Assists	112 / 2	30/2	10/1	69 / 2	251 / 10
	5 vs South Carolina 01/29/20 5 vs Northern Kentucky 11/30/19	Total Blocks	3/1	50/3	44/1	88/2	81 / 7
FEWEST DEF REBS	20 vs Abilene Christian 12/20/20	Total Rebounds	2/1	25/2	44 / 2	63 / 2	306 / 14
	20 vs Tennessee 02/26/20	Total Rebs/Gm	10/1		171/6	72/4	322 / 14
	20 vs Austin Peay 12/03/19 21 vs Ole Miss 01/27/21						JLL / 14
	21 at Vanderbilt 01/23/21 21 vs TCU 01/25/20	Total Steals	40/3	208 / 9	85 / 2	157 / 4	34/1
	21 vs Rice 11/05/19 22 at Tennessee 01/06/21	Turnover Margin	184 / 5	169 / 7	22 / 2	22/1	9/1
	22 vs Mississippi Valley 11/25/20	Turnovers Forced	154 / 5	306 / 10	191 / 6	127 / 3	Z9/1
FEWEST ASSISTS	5 Southern 12/09/20	Fewest TO/Gm	208 / 7	26 / 2	4/1	13 / 1	47/1
	6 at Ole Miss 01/11/20 6 at Missouri 02/08/20	W-L Pct	93 / 3	17/1	17/1	7/1	89 / 5
	7 vs Rice 11/05/19 7 at Georgia Tech 11/25/19						
FEWEGT STEALS	7 at Florida 02/18/20	100		ARGE			





Gr.Sr. | F | 6-7 | 230



- Born: Mar. 1, 1999 in Highland Park, Ill.
- Graduated in just 3 years from Indiana's Kelley School of Business (B.S.B.) Spring of 2020
- Pursuing his master's in operations management at the University of Arkansas.
- Favorite TV show is The Office and he binge-watched Ozark during the pandemic

MADE THE AD'S HONOR ROLL (GPA BETWEEN 3.5-3.99) FOR FALL 2020

Rated the 11th-best Graduate Transfer in the Nation by TheStadium.com.

• Played in all of Indiana's 98 games (with 73 starts) over the previous three years ... Led the team in minutes and steals in 2019-20 ... Earned 2019 Academic All-Big Ten.

Injured his right ankle in the first half at Auburn (Dec. 30) ... While he returned in the first half, he did not play the second half ... Had surgery Jan. 1 ... Missed the Mizzou, Tennessee, Georgia and LSU games ... Returned to the lineup 15 days later to start at Alabama but was still limited.

- LAST FOUR GAMES: 12.5 ppg 6.3 rebs/gm (14 of 25 total rebs on offense) Leads the team in rebounding (6.4 avg.) ... 12th in the SEC in rebounding.

• Pulled down a career-high 17 rebounds vs Oral Roberts, which ties for the most by an SEC player this year • Had 10 off rebs vs ORU ... Averages 3.239 offensive boards - to rank 30th in the NCAA and 2nd in the SEC. • Second on the team with Plus-Minus of +180 AND has a team-best +19:19 per 40 minutes.

2020-21 HIGHLIGHTS:

16

- Scored Arkansas' first points of the 2020-21 season ... Finished with 13 with 3 dunks versus Mississippi Valley and tied career high with three steals.
- Led the Razorbacks with 18 points versus North Texas, making 2-of-3 from 3-point range, while adding six rebounds and three steals.

Buffalo Grove, III. | Indiana Univ. 🔽 @justinsmith3_

- Tied for the team lead with nine rebounds, including six offensive boards.

Hed for the team read with third reading, including we describe beauty
Had two dunk versus Southern — Both making ESPN's Top 10 Plays.
Posted Double-Double versus Oral Roberts ... Led all players with 22 points and a career-high 17 rebounds, including 10 offensive boards ... first Razorback with at least 22 points and 17 rebounds since Nick Davis had 22 points and 23 boards on Nov. 21, 1997 versus Jackson State.... Most rebounds by a Razorback since Mike Washington had 18 versus Florida in the 2009 SEC Tournament.

- · Followed that with a 10-rebound performance versus Abilene Christian.
- Only played 11:47 in the first half at Auburn due to injury but had four points, four rebounds and an assist before exiting.
- In his first fully-healthy game since the surgery; had 12 points and seven rebounds at Vanderbilt .. Had five offensive boards (team had 11).
- Drained his third 3-pointer of the year vs Ole Miss (his irst since making two in game two vs North Texas).
- . Led Arkansas in points (18), rebounds (7) and assists (4) at Oklahoma .. tied career-high with four assists.

				JUS	TIN	SMI		2020	-21	GAI	ME S	TAT	S										
Opponent	Date	GS Mi	in FG	FGA	Pct	3FG	3A	Pct	FT	FTA	Pct	0	D	Tot	Avg	PF	F0	A	TO	Blk	Stl	Pts	Avg
MISSISSIPPI VALLEY	11/25/20	* 2	20 6	i 9	.667	0	0	.000	1	3	.333	3	1	4	4.0	0	0	2	0	0	3	13	13.0
NORTH TEXAS	11/28/20	* 3	6 7	/ 13	.538	2	3	.667	2	6	.333	3	3	6	5.0	2	0	1	2	1	3	18	15.5
UT ARLINGTON	12/02/20	* 3	5 4	15	.267	0	2	.000	3	4	.750	6	3	9	6.3	3	0	2	2	0	1	11	14.0
LIPSCOMB	12/05/20	* 1	8 3	5	.600	0	1	.000	3	4	.750	1	5	6	6.3	1	0	0	2	1	0	9	12.8
SOUTHERN U.	12/09/20	* 2	27 4	9	.444	0	1	.000	3	6	.500	3	1	4	5.8	1	0	2	2	1	0	11	12.4
CENTRAL ARKANSAS	12/12/20	* 2	27 6	i 14	.429	0	3	.000	0	0	.000	1	3	4	5.5	4	0	1	2	2	0	12	12.3
ORAL ROBERTS	12/20/20	* 3	9 9	20	.450	0	3	.000	4	5	.800	10	7	17	7.1	2	0	0	3	1	2	22	13.7
ABILENE CHRISTIAN	12/22/20	* 2	5 1	6	.167	0	0	.000	2	2	1.000	3	7	10	7.5	3	0	0	1	0	1	4	12.5
at Auburn	12/30/20	* 1	2 2	2 3	.667	0	0	.000	0	2	.000	1	3	4	7.1	1	0	1	1	0	0	4	11.6
MISSOURI	01/02/21	DNP-I	nj																				
at Tennessee	01/06/21	DNP-II	nj																				
GEORGIA	01/09/21	DNP-I	nj																				
at LSU	01/13/21	DNO-I	nj																				
at Alabama	01/16/21	* 1	8 2	2 4	.500	0	0	.000	1	2	.500	1	0	1	6.5	2	0	1	3	0	1	5	10.9
AUBURN	01/20/21	* 2	27 5	i 11	.455	0	0	.000	0	0	.000	4	1	5	6.4	2	0	2	1	0	0	10	10.8
at Vanderbilt	01/23/21	* 2	6 5	i 8	.625	0	0	.000	2	3	.667	5	2	7	6.4	2	0	2	1	1	1	12	10.9
OLE MISS	01/27/21	* 3	0 4	8	.500	1	1	1.000	1	1	1.000	1	5	6	6.4	1	0	2	1	0	0	10	10.8
at Oklahoma State	01/30/21	* 3	7 9	14	.643	0	0	.000	0	0	.000	4	3	7	6.4	3	0	4	4	0	0	18	11.4
Totals		14 37	7 67	130	482	2	14	214	22	38	570	16	11	90	64	27	0	20	25	7	12	150	11 4

DAIIRI F-DAIIRI FS (5)

• Parents: Edward and Lucy Smith

Effort. Energy. Enthusiasm.

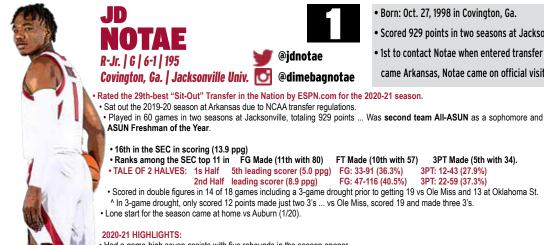
DAADTE DAADT	FO (A	,
FRESHMAN		(1)
11/12/17 • HOWARD	16 pts	12 reb
SOPHOMORE		(2)
01/22/19 • at Northwestern	10 pts	12 reb
02/02/19 • at Michigan St	13 pts	10 reb
JUNIOR		(1)
12/13/19 • NEBRASKA	16 pts	10 reb
SENIOR		(1)
12/20/20 • ORAL ROBERTS	22 pts	17 reb

• 20 pts to 1,000
 Grabbed 500th career rebound vs OM (1/27)
 Led his team in Pts:7
• Led his team in Rebs: 13
CAREER: Double-figure Pts:43
20-pt gms:5
Double-figure Rebs7

PERSONAL BESTS

POIN		
Season:	22	vs Oral Roberts (12/20/20)
Career: SEC:	24 (2x)	last vs Western Illinois (11/052/19 at Vanderbilt (01/23/21)
		vs Oral Roberts (12/20/20)
Season: Career:	11	vs Western Illinois (11/05/19)
SEC:	5 (2x)	at Vanderbilt (01/23/21)
		IPTED
Season:	20	vs Oral Roberts (12/20/20)
Career:	20	vs Oral Roberts (12/20/20)
SEC:	11	vs Auburn (01/20/21)
3-P0		FG MADE
Season:	2	vs North Texas (11/28/20)
Career: SEC:	3	vs Michigan State (03/02/19) vs Ole Miss (01/27/21)
	·	
3-PT Season:	FG / 3 (3x)	ATTEMPTS last vs Oral Roberts (12/20/20)
Career:	9	vs Michigan State (03/02/19)
SEC:	1	vs Ole Miss (01/27/21)
FT M	ADE	
Season:	4	vs Oral Roberts (12/20/20)
Career:	6	vs Nebraska (12/13/19)
SEC:	2	at Vanderbilt (01/23/21)
FT A		
Season:	6 10	vs North Texas (11/28/20)
Career: SEC:	3	vs Nebraska (12/13/19) at Vanderbilt (01/23/21)
	OUND	
Season:	17	vs Oral Roberts (12/20/20)
Career:	17	vs Oral Roberts (12/20/20)
SEC:	7	at Vanderbilt (01/23/21)
ASSI	STS	
Season:	4	at Oklahoma State (01/30/21)
Career:	4 (2x)	last at Oklahoma State (01/30/21)
SEC:	4	at Oklahoma State (01/30/21)
STE/		last us North Toxas (11/20/20)
Season: Career:	3 (2x) 3 (8x)	last vs North Texas (11/28/20) last vs North Texas (11/28/20)
SEC:	1 (2x)	at Vanderbilt (01/23/21)
	CKED	
Season:	2	vs Central Arkansas (12/20/20)
Career:	3	at Michigan State (02/02/19)
SEC:	1	at Vanderbilt (01/23/21)
	JTES	
Season:	38:40	vs North Texas (11/28/20)
Career: SEC:	40:17 30:02	vs Nebraska (12/13/19) vs Ole Miss (01/27/21)
316.	JU.UL	vs vic miss (vi/Li/Li)
FO	Ast	TO Blk Stl Pts Av

								J	JSTIN	SMIT	'H CAI	REER	STATIS	STICS	;										
Year	GP	GS	Min	Avg	FG	FGA	Pct	3FG	3FGA	Pct	FT	FTA	Pct	Off	Def	Tot	Avg	PF	FO	Ast	TO	Blk	Stl	Pts	Avg
2017-18 (IND)	31	9	463	14.9	82	149	.550	3	10	.300	33	49	.673	43	55	98	3.2	58	1	7	34	10	7	200	6.5
2018-19 (IND)	35	32	866	24.7	122	246	.496	7	32	.219	36	70	.514	61	95	156	4.5	84	1	28	65	15	22	287	8.2
2019-20 (IND)	32	32	971	30.3	127	258	.492	10	38	.263	70	104	.673	62	103	165	5.2	66	0	29	50	10	31	334	10.4
2020-21 (ARK) 14	14	377	26.9	67	139	.482	3	14	.214	22	38	.579	46	44	90	6.4	27	0	20	25	7	12	159	11.4
TOTAL	112	87	2677	23.9	398	792	.503	23	94	.245	161	261	.617	212	297	509	4.5	235	2	84	174	42	72	980	8.8



· Had a game-high seven assists with five rebounds in the season opener,

· Had 16 points and six rebounds versus North Texas, hitting a 3-pointer from the Razorback shout near mid-court.

• Scored his 1,000th career point (5:09 of 2nd half) versus Central Arkansas ... Had a game-high 22 points, including 17 in the second half, adding three stea and six assists with just one turnover.

• Did not make a 3-pointer versus Oral Roberts but finished with 15 pts, 5 rebs, three assists and tied career-high with three blocked shots ... Made a career-hig seven free throws (7-of-8) .. Started the second half and had a Plus-Minus of +16 for the game (was -7 in the first half).

 Scored 19 in the win over Abilene Christian, including 17 in the second half ... Made two key 3-pointers —one to put Arkansas up 12 with 3:05 left another seal the win 1.23 left

Scored 21 in the win at Auburn, including 19 in the second half ... Made a career-high seven free throws and had a season-high four assists.

Led the team with 19 points at Tennessee (season-best 63.6% shooting 7-of-11 FG) ... Added four rebounds and three assists.
 Led Arkansas an tied a season-high with 22 points at LSU, including 14 in the first half ... Scored nine points during a 12-0 run for the Hogs.

· Broke out of a three-game slump by leading the team with 19 points vs Ole Miss - 14 in the second half ... Only made four shots form the field but three wer 3's ... Had career-highs for free throws made (8) and free throws attempted - tied (9) ... Added five rebounds for the second straight game.

					J) NO	TA E	20	20-2	1 GA	ME S	14.)	TS									
Opponent	Date	GS	Min	FG	FGA	Pct	3FG	3A	Pct	FT	FTA P	ct	0	D	Tot Avg	PF FO	A	TO	Blk	Stl	Pts	Avg
MISSISSIPPI VALLEY	11/25/20		24	3	7	.429	2	5	.400	5	8.6	25	2	3	5 5.0	4 0	7	1	0	0	13	13.0
NORTH TEXAS	11/28/20		24	6	14	.429	2	8	.250	2	4.5	00	2	4	6 5.5	20	3	3	0	1	16	14.5
UT ARLINGTON	12/02/20		12	1	5	.200	1	3	.333	2	2 1.0	D0	0	2	2 4.3	0 0	1	1	0	0	5	11.3
LIPSCOMB	12/05/20		22	5	12	.417	2	7	.286	0	0.0	00	1	3	4 4.3	51	1	3	0	0	12	11.5
SOUTHERN U.	12/09/20		15	5	11	.455	2	8	.250	0	1.0	D0	0	2	2 3.8	10	0	0	0	1	12	11.6
CENTRAL ARKANSAS	12/12/20		27	8	18	.444	4	10	.400	2	2 1.0	D0	0	2	2 3.5	10	6	1	1	3	22	13.3
ORAL ROBERTS	12/20/20		30	4	13	.308	0	6	.000	7	8.8	75	0	5	5 3.7	20	3	2	3	1	15	13.6
ABILENE CHRISTIAN	12/22/20		21	6	12	.500	3	6	.500	4	4 1.0	D0	0	2	2 3.5	30	1	3	0	1	19	14.3
at Auburn	12/30/20		27	6	12	.500	2	6	.333	7	9.7	78	0	3	3 3.4	10	2	2	2	4	21	15.0
MISSOURI	01/02/21		31	6	18	.333	1	4	.250	6	7.8	57	1	2	3 3.4	4 0	1	4	0	2	19	15.4
at Tennessee	01/06/21		28	7	11	.636	2	4	.500	3	3 1.0)0	0	4	4 3.5	10	3	4	0	0	19	15.7
GEORGIA	01/09/21		16	3	9	.333	3	4	.750	3	4.7	50	0	0	0 3.2	10	0	2	0	0	12	15.4
at LSU	01/13/21		26	8	20	.400	3	10	.300	3	4.7	50	3	2	5 3.3	30	1	2	0	3	22	15.9
at Alabama	01/16/21		18	2	7	.286	1	3	.333	0	2.0)0	0	1	1 3.1	0 0	0	3	1	2	5	15.1
AUBURN	01/20/21	*	10	0	5	.000	0	2	.000	2	2 1.0)0	0	1	1 3.0	0 0	0	2	1	1	2	14.3
at Vanderbilt	01/23/21		22	2	10	.200	1	4	.250	0	0.0)0	0	5	5 3.1	20	2	1	0	0	5	13.7
OLE MISS	01/27/21		25	4	11	.364	3	6	.500	8	9.8	B9	0	5	5 3.2	0 0	2	1	0	1	19	14.0
at Oklahoma State	01/30/21		28	4	12	.333	2	6	.333	3	4.7	50	1	2	3 3.2	0 0	2	2	0	2	13	13.9
Totals		1	406	80	207	.386	34	102	.333	57	73.7	81	10	48	58 3.2	30 1	35	37	8	22	251	13.9

• Born: Oct. 27, 1998 in Covington, Ga.

3PT: 12-43 (27.9%) 3PT: 22-59 (37.3%)

Scored 929 points in two seasons at Jacksonville

• 1st to contact Notae when entered transfer portal was Coach Muss at Nevada ... When Muss

came Arkansas, Notae came on official visit, "I like what they had, a lot of togetherness."

01/09/	'19 • Lip '19 • at I	scomb
	'19 • Ste	
^ - bac	k-to-bac	k games * - part of a triple double
FRESH	MAN	(2)
		dner-Webb 17 pts 10 reb
		rida National 14 pts 10 reb
	11000	Ath Deint 1101 (12/20/20)
 Provide Provide	ia 1,000)th Point vs UCA (12/20/20) 1 in Pts:
• Leu II	is ledili ie toom	in Pts:
• CARE	IS LEAIN FD· No	puble-figure Pts:61
" UANL)-pt gms:
	Gn	ns with a 3PT FG:64
	Gn	ns with 3+ 3PT FG:23
		RSONAL BESTS
POIN Season:	22 (2x)	last at LSU (01/12/21)
Career:	40	vs Florida Memorial (11/21/18)
SEC:	21	at LSU (01/12/21)
FG N Season:	1ADE 8 (2x)	last at LSU (01/12/21)
Career:	16	vs Florida Memorial (11/21/18)
SEC:	8	at LSU (01/12/21)
FG A Season:	20	MPTED last at LSU (01/12/21)
Career:	23	at NC State (12/22/17)
SEC:	20	at LSU (01/12/21)
3-PC Season:	4	FG MADE vs Central Arkansas (12/12/20)
Career:	5 (6x)	vs Central Arkansas (12/12/20) last vs FGCU (03/01/19) last vs Ola Mice (01/27/21)
SEC:	3 (3x) ' FG /	last vs Ole Miss (01/27/21) ATTEMPTS
3-PT Season:	10 (2x)	last at LSU (01/12/21)
Career:	14	last at LSU (01/12/21) vs FGCU (03/01/19) at LSU (01/12/21)
SEC: Ft m		at LSU (01/12/21)
Season:	8 8	vs Ole Miss (01/27/21)
Career:	8	vs Ole Miss (01/27/21)
SEC:	8 TTEN	vs Ole Miss (01/27/21) MPTED
Season:	9 (2x)	last vs Ole Miss (01/27/21)
Career: SEC:	9 (3x) 9 (2x)	last vs Ole Miss (01/27/21) last vs Ole Miss (01/27/21)
Season:	6	vs North Texas (11/28/20)
Career: SEC:	14 5 (2x)	vs Stetson (01/30/19) last vs Ole Miss (01/27/21)
ASSI		1031 43 010 1133 (01/21/21)
Season:	7	vs Mississippi Valley State (11/25/20)
Career: SEC:	10 3	vs Mississippi Valley State (11/25/20) at Kennesaw State (01/09/19) vs Missouri (01/02/21)
STE/		v3 m1330U11 (01/02/21)
Season:	4	at Auburn (12/30/20)
Career: SEC:	5 (2x) 4	at FGCU (02/02/19) at Auburn (12/30/20)
Season:	3	vs Oral Roberts (12/20/20)
Career: SEC:	3 (4x)	last vs Oral Roberts (12/20/20) at Auburn (12/30/20)
VH.		

MINUTES

Season

26920US	31:23	VS MISSOUFI (UI/UZ/ZI)
Career:	46	vs Gardner-Webb (11/26/17)
SEC:	31:23	vs Missouri (01/02/21)

									JD N	OTAE	CADE	ED ST	ATIST	2.9											
											0.1115														
Year	GP	GS	Min	Avg	FG	FGA	Pct	3FG	3FGA	Pct	FT FT	FTA	Pct	Off	Def	Tot	Avg	PF	FO	Ast	ΤO	Blk	Stl	Pts	Avg
2017-1	8 (JACK) 28	28	879	31.4	159	388	.410	49	121	.405	65	93	.699	28	103	131	4.7	60	2	54	72	14	49	432	15.4
2018-19	9 (JACK) 32	23	932	29.1	177	415	.427	62	194	.320	81	111	.730	29	168	197	6.2	76	4	109	106	14	52	497	15.5
2019-2	0 - REDSHI	RTED A	T ARK (TR	ANSFER)																					
2020-2	1 (ARK) 18	1	406	22.6	80	207	.386	34	102	.333	57	73	.781	10	48	58	3.2	30	1	35	37	8	22	251	13.9
TOTAL	- 78	52	2217	28.4	416	1010	.412	145	417	.348	203	277	.733	67	319	386	4.9	166	7	198	215	36	123	1180	15.1

2020-21 ARKANSAS BASKETBALL » RAZORBACKS 17

Pts-Reb-Asst

15-10-10

TRIPLE-DOUBLES (1)

DOUBLE-DOUBLES (5)

01/09/19 • at Kennesaw State

SOPHOMORE

Effort. Energy. Enthusiasm.

• Born Aug. 20, 1997 in Pasadena, Calif. Parents: Desiree Temple and Vance Jackson Sr.

DOUBLE-DOUBLES (8)

18 pts 12 reb

SOPHOMORE (5)

11/13/18 · IONA

- Graduated from New Mexico Spring of 2020, B.A. in interpersonal communication
- Pursuing his master's in adult and lifelong learning at the University of Arkansas.
- If he could have played with any former Razorback, it would have been Joe Johnson.

Rated the 8th-best Grad Transfer in the Nation by CBSSports.com — 18th-best by Stadium.com — 32nd-best by ESPN.com
 Played his freshman season at UConn — on AAC All-Rookie Team — before transferring to New Mexico ... Scored 990 points
 in his first three collegiate seasons (92 games with 65 starts)

@YGVance2

@ygvance

O

• For his career has scored 1,075 points and grabbed 543 rebounds.

2020-21 HIGHLIGHTS:

VANCE

Gr. Sr. | F | 6-9 | 238

JACKSON

Pasadena, Calif. | New Mexico

• Eclipsed 1,000 career points and 500 career rebounds, getting 15 and seven respectively, in season-opening win vs Mississippi Valley ... Made four treys during a 28-0 run in the first half ... Finished 4-of-6 from 3PT.

After back-to-back games with no points, scored 10 in the win versus Lipscomb, making a pair of 3-pointers.
Played 22 minutes versus Abilene Christian (22; high of 23 vs Lipscomb) .. Had two assists and his first two blocked shots of the season.

Had a breakout game at Tennessee ... Played a season-high 33 minutes ... Scored 14 points (2nd-best of the season) with a season-best nine rebounds (all defensive) ... Made 3-of-6 from 3-point range and added nine rebounds.
 Followed that by scoring 15 points —making 4-of-5 from 3-point range — in the win over Georaia.

- Entered the Alabama game with three steals in 13 games but had three alone versus the Crimson Tide.
- Only played 4:44 in the home win vs Auburn, but sank a key 3-pointer late in the first half to start Arkansas' comeback from 19 points down.
- Was effective in his 17 minutes at Vanderbilt, going 2-of-2 from the field (both 3's) and grabbing three rebounds.

		(WA	NCE IA	PK G		202	0-21	GAME	STA	TR									
Opponent	Date	GS	Min I		FGA Pct	3FG	34	Pct	FT	FTA Pct		D	Tot Ava	PF	F0	Δ	TO	Bík	Stl	Pts	Ava
MISSISSIPPI VALLEY	11/25/20	*	15	5	9.556	4	6	.667	1	1 1.000	2	5	7 7.0	0	0	Ö	1	0	0	15	15.0
NORTH TEXAS	11/28/20		9	Ō	2 .000	Ö	2	.000	Ö	0 .000	Ō	Ō	0 3.5	Ō	Ō	0	Ö	Ō	Õ	0	7.5
UT ARLINGTON	12/02/20		20	0	5 .000	Ō	3	.000	Ō	0 .000	1	4	5 4.0	Ō	0	1	3	0	0	0	5.0
LIPSCOMB	12/05/20		23	3	9.333	2	7	.286	2	2 1.000	0	3	3 3.8	0	0	1	1	0	0	10	6.3
SOUTHERN U.	12/09/20		14	1	4 .250	1	4	.250	0	0 .000	2	0	2 3.4	2	0	2	1	0	0	3	5.6
CENTRAL ARKANSAS	12/12/20		13	3	4 .750	0	0.	.000	0	0 .000	0	0	0 2.8	3	0	1	0	0	1	6	5.7
ORAL ROBERTS	12/20/20		10	1	3.333	1	3	.333	2	4 .500	1	3	4 3.0	1	0	2	0	0	1	5	5.6
ABILENE CHRISTIAN	12/22/20		22	2	5.400	1	4	.250	0	0 .000	0	3	3 3.0	1	0	2	0	2	0	5	5.5
at Auburn	12/30/20		12	0	2 .000	0	2	.000	0	0 .000	0	2	2 2.9	1	0	1	0	0	0	0	4.9
MISSOURI	01/02/21		1	0	0 .000	0		.000	0	0 .000	0	0	0 2.6	0	0	0	0	0	0	0	4.4
at Tennessee	01/06/21		33	5	10 .500	3		.500	1	2 .500	0	9	9 3.2	2	0	1	0	0	0	14	5.3
GEORGIA	01/09/21	*	25	5	10 .500	4		.800	1	2 .500	0	2	2 3.1	3	0	2	2	0	0	15	6.1
at LSU	01/13/21	*	22	1	8.125	0		.000	0	0 .000	3	4	7 3.4	1	0	1	1	0	1	2	5.8
at Alabama	01/16/21		14	0	4 .000	0		.000	1	2 .500	0	2	2 3.3	0	0	0	1	0	3	1	5.4
AUBURN	01/20/21		5	1	2 .500	1		.500	0	0 .000	0	0	0 3.1	0	0	1	0	0	0	3	5.3
at Vanderbilt	01/23/21		17	2	2 1.000	2		.000	0	1 .000	1	2	3 3.1		0	1	1	0	1	6	5.3
OLE MISS	01/27/21		4	0	1 .000	0		.000	0	0 .000	0	0	0 2.9		0	0	0	0	0	0	5.0
at Oklahoma State	01/30/21		3	0	0 .000	0		.000	0	0 .000	0	0	0 2.7	2	0	0	0	0	0	0	4.7
Totals		3	262	29	80 .363	19	52.	.365	8	14 .571	10	39	49 2.7	17	0	16	11	2	7	85	4.7

18 pts 10 reb 01/05/19 • NEVADA 18 pts 12 reb 01/12/19 • at Colorado State 01/19/19 • WYOMING 13 pts 10 reb 03/09/19 • at Wyoming 13 pts 11 reb JUNIOR (3) 01/01/20 • at San Jose State % 25 pts 13 reb 01/07/20 • FRESNO STATE % 29 pts 13 reb 03/04/20 • vs San Jose State 26 pts 12 reb % - consecutive games Scored 1,000th Pt and Grabbed 500th Reb vs Miss Valley State (12/25/20) Led his team in Pts:.. 13 Led his team in Rebs:..... CAREER: Double-figure Pts:. 5/ 20-pt gms: Gms with 3+ 3PT FG: . Double-figure Rebs:... 28 **PERSONAL BESTS** POINTS Season: 15 (2x) Career: 30 last vs Georgia (01/09/21) vs Fresno State (02/02/19) SEC: 15 vs Georgia (01/09/21) FG MADE Season: 6 vs Georgia (01/09/21) Career: 9 (3x) last vs San Jose St (03/04/20) SEC: 6 vs Georgia (01/09/21) **FG ATTEMPTED** eason: 10 (2x) last vs Georgia (01/09/21) career: 16 (2x) last vs San Jose St (03/04/20) Season 10 (2x) last vs Georgia (01/09/21) FC **3-POINT FG MADE** eason: 4 (2x) vs Georgia (01/09/21) Career: 6 (2x) last vs Wyoming (02/08/20) EC: 4 vs Georgia (01/09/21) **3-PT FG ATTEMPTS** at Tennessee (01/06 leason: areer: 11 (2x) last at Air Force (02/26/20) FC 6 at Tennessee (01/06/21) FT MADE ceason: 2 (2x) Career: 10 last vs Oral Roberts (12/20/20) **vs Fresno State (02/02/19)** last vs Georgia (01/09/21) 1 (2x) FT ATTEMPTED vs Oral Roberts (12/20/20) vs Fresno State (02/02/19) last vs Georgia (01/09/21) eason areer: 11 EC: 2 (2x) REBOUNDS Season: 9 at Tennessee (01/06/21) Career: 13 (2x) vs Fresno State (01/07/20) SEC: 9 at Tennessee (01/06/21) ASSISTS last vs Georgia (01/09/21) **vs Nevada (01/05/19)** vs Georgia (01/09/21) Season: Season: 2 Career: 7 (4x) SEC:

 STEALS
 at Alabama (01/16/21)

 Career:
 4
 vs Wyoming (03/13/19)

 SEC:
 3
 at Alabama (01/16/21)

 BLOCKED
 SHOTS
 season:

 ys Abilene Christian (12/22/20)
 Career:
 2 (2/22/20)

 Career:
 2 (3)
 last vs Abilene Christian (12/20/20)

Career: 2 (3x) last vs Abilene Christian (12/20/ SEC: MINUTES

Season: 33:25 at Tennessee (01/06/21) Career: 37:30 vs Utah State (03/05/20) SEC: 33:25 at Tennessee (01/06/21)

												0000													
								VANC	E JA	FISU	JR.	CARE	ER ST/	II ST	ICS										
Year	GP	GS	Min	Avg	FG	FGA	Pct	3FG	3FGA	Pct	FT	FTA	Pct	Off	Def	Tot	Avg	PF F	0	Ast	TO	Blk	Stl	Pts	Avg
2016-17(UConn) 32	21	835	26.1	79	193	.409	50	126	.397	50	74	.676	22	101	123	3.8	74	2	44	42	5	10	258	8.1
2017-18	- REDSHIR	TED																							
2018-19	(UNM) 32	16	887	27.8	137	338	.405	57	172	.331	89	137	.650	42	182	224	7.0	60	1	85	80	4	35	420	13.1
2019-20		28	756	27.1	101	224	.414	50	146	.342	60	84	.714	34	113	147	5.3	51	0	36	59	9	28	312	11.1
2020-21 ((ARK) 18	3	262	14.6	29	80	.363	19	52	.365	8	14	.571	10	39	49	2.7	17	0	16	11	2	7	85	4.7
TOTAL	110	68	2740	24.9	346	835	.414	176	496	.355	207	309	.670	108	435	543	4.9	202	3	181	192	20	80	1075	9.8

Year

2018-19

2019-20

2020-21

TOTAL

GP GS

24

34 8

32

18 15

84 47

Min

576

997

470

2043

Avg

16.9

31.2

26.1

24.3

FG FGA Pct

.440

.425

.463

439

55 125

117 275

241 549

69 149





• Born Dec. 29, 1998 in Jonesboro

• Parents: Desi and Shawna Sills

ONF

Only Hog to play all 82 UA games over the last 2-plus years

- "I have to be honest, I have to thank the guarantine because I fell out of love, the enjoyment
- of the game. I fell back in love with the game, the process and the grind."



@desisills3

@desisills3

Leads the team in steals (26) ... 9th in the SEC in steals per game (1.44)

Jonesboro, Ark | Jonesboro HS 🜄

• Leads the team in deflections with 81 — including 10 each versus UT Arlington and Central Arkansas and nine each versus Mississippi Valley State and at Auburn.

• In two wins against Auburn this year had career-high 23 pts on the road and 22 pts at home.

2020-21 HIGHLIGHTS:

• Scored 19 in the season opener, tying career high for FG made, going 8-of-10 from the field (2-of-3 3PT) ... Scored 12 in the second half, including seven to start the period as Arkansas out-scored MVSU 16-0 over the first 2:56 minutes.

- Had 14 versus North Texas, going 5-of-8 at the free throw line.
- Tied a career high with four steals versus UT Arlington.
- Had his best career assist-to-turnover game versus Southern with five helpers and zero turnovers ... Added 11 points (3-of-5 from 3-point range).

Posted his first career Double-Double versus Oral Roberts with 16 points and a career-high 10 rebounds ... Added two assists, a steal and a blocked shot
 ... Led the team in Plus/Minus (+18).

- Had 18 versus Abilene Christian, including 16 in the first half as Arkansas raced out to a 22-point lead in the period ... Added two assists and two steals.
- Scored a career-high 23 points at Auburn, making 4-of-5 from 3-point range ... Also led th team (tied) with six rebounds, including four on offense.
- Broke a mini slump by scoring 14 at LSU, including 12 in the second half to help Arkansas outscore the Tigers in the period.

• Led Arkansas to win vs Auburn (1/20) ... Scored 22 points (2nd-best career effort) including 14 in the second half to help Arkansas erase a 12-ponit halftime deficit ... Made and attempted career-highs for free throws (8-of-10) and was 7-of-12 from the field (seven FG made was 2nd-best career effort).



DOUBLE-DOUBL	. ES (1))
JUNIOR		(1)
2/201/20 • ORAL ROBERTS	16 pts	10 reb

	azorbacks in Pts: azorbacks in Rebs:	
• CAREER:	Double-figure Pts:	30
	20-pt gms:	5
	Gms with a 3PT FG:	46
	Gms with 3+ 3PT FG:	13
	Gms with 5+ Assists:	
	Gms with Double-Digit Rebs	1

	P	ERSO	NAL	BES	TS	
	NTS		(10	100100		
Seaso Caree	n: 23		burn (12	/30/20) 2/30/20)		
SEC:	r: 23 23			2/30/20)		
-	MADE		barn (n			
Seaso			burn (12	/30/20)		
Caree				rn (12/3	0/20)	
SEC:	8 (2x)	last a	it Aubui	rn (12/30	/20)	
FG	ATTE					
Seaso		at Au	burn (12	/30/20)	1201	
Caree SEC:	r: 15 (3x) 15			r <mark>n (12/3</mark> 2/30/20)		
-						
Seaso			burn (12			
Caree				t (03/11/	20)	
SEC:	4 (3x)			rn (12/30		
3-P	T FG	ATT	EMP	TS		
Seaso			burn (12			
Caree				ssee (02 (02/11/2)		
SEC:	8		III62266	(02/11/2)	J)	
Seaso	MADE 1: 8		burn (O	1/20/21)		
Caree				1/20/21)		
SEC:	8	vs Au	burn (O	1/20/21)		
FT	ATTE					
Seaso	n: 10	vs Au	burn (Oʻ			
Caree				1/20/21)		
SEC:	10		burn (O	1/20/21)		
	BOUNI 1: 10			+~ (12/20	/201	
Seasor Caree				ts (12/20 rts (12/20		
SEC:	7			(01/15/2		
ASS	SISTS					
Seaso	n: 5		ern (12/			
Caree			J (12/01			
SEC:	5	A2 F2	J (01/12	(19)		
STE		ue IIT	Arlinat	on /12/01	(20)	
Seasor Caree		last	ATTINUL IS IIT A	on (12/02 rlington	(12/02/	20)
SEC:	4	vs Au	burn (O	2/04/20)		20/
	CKE		OTS			
Seaso	n: 1 (4x)	last a	t Aubur	n (12/30/		
Caree	r: 1 (8x)	last i	at Aubu	rn (12/3		
SEC:	1		burn (12	/30/20)		
	IUTES			01/00/01		
Seaso Caree		VS MI	ssouri (hurn <i>(</i> a	01/02/21) 2/04/20)	
SEC:	40:50	vs Au	burn (O	2/04/20)		
F FO	Ast	TO	Blk	Stl	Pts	Avg
82	58	53	0	21	179	5.3
64	39	44	5	30	340	10.6
80	35	21	4	26	201	11.2
2 6	422	110	0	77	720	0.6

					DE	SI S	ILLS	20	20-2	21 G <i>i</i>	ME ST/	TS									
Opponent	Date	GS	Min	FG	FGA	Pct	3FG	3A	Pct	FT	FTA Pct	0	D	Tot Avg	PF FO	A	TO	Blk	Stl	Pts	Avg
MISSISSIPPI VALLEY	11/25/20	*	19	8	10	.800	2	3	.667	1	1 1.000	1	1	2 2.0	0 0	2	0	0	3	19	19.0
NORTH TEXAS	11/28/20	*	36	4	7	.571	1	3	.333	5	8 .625	0	3	3 2.5	20	1	5	0	1	14	16.5
UT ARLINGTON	12/02/20	*	31	1	6	.167	0	3	.000	1	2 .500	1	2	3 2.7	20	2	1	0	4	3	12.0
LIPSCOMB	12/05/20	*	13	2	4	.500	1	2	.500	1	2 .500	0	4	4 3.0	0 0	2	0	0	0	6	10.5
SOUTHERN U.	12/09/20	*	21	4	7	.571	3	5	.600	0	1 .000	0	3	3 3.0	0 0	5	0	1	1	11	10.6
CENTRAL ARKANSAS	12/12/20	*	30	7	12	.583	1	3	.333	2	3.667	2	1	3 3.0	4 0	4	2	1	3	17	11.7
ORAL ROBERTS	12/20/20	*	34	6	13	.462	1	4	.250	3	4 .750	4	6	10 4.0	30	2	1	1	1	16	12.3
ABILENE CHRISTIAN	12/22/20	*	27	5	11	.455	2	6	.333	6	7.857	0	3	3 3.9	4 0	2	2	0	2	18	13.0
at Auburn	12/30/20	*	35	8	15	.533	4	7	.571	3	6 .500	4	2	6 4.1	0 0	2	2	1	2	23	14.1
MISSOURI	01/02/21	*	37	1	10	.100	0	4	.000	4	6 .667	1	3	4 4.1	30	2	0	0	3	6	13.3
at Tennessee	01/06/21	*	18	0	1	.000	0	1	.000	0	0 .000	2	0	2 3.9	20	0	3	0	0	0	12.1
GEORGIA	01/09/21		23	3	8	.375	1	2	.500	1	1 1.000	0	5	5 4.0	30	2	1	0	1	8	11.8
at LSU	01/13/21		29	4	8	.500	2	5	.400	4	4 1.000	0	4	4 4.0	20	0	0	0	0	14	11.9
at Alabama	01/16/21	*	23	1	8	.125	0	3	.000	1	1 1.000	1	1	2 3.9	30	1	2	0	1	3	11.3
AUBURN	01/20/21		32	7	12	.583	0	1	.000	8	10 .800	0	3	3 3.8	30	2	1	0	1	22	12.0
at Vanderbilt	01/23/21	*	23	3	6	.500	0	2	.000	1	2 .500	0	3	3 3.8	40	4	1	0	1	7	11.7
OLE MISS	01/27/21	*	24	3	7	.429	1	3	.333	2	2 1.000	0	0	0 3.5	20	0	0	0	1	9	11.5
at Oklahoma State	01/30/21	*	15	2	4	.500	1	2	.500	0	0 .000	2	2	4 3.6	10	2	0	0	1	5	11.2
Totals		15	470	69	149	.463	20	59	.339	43	60 .717	18	46	64 3.6	38 0	35	21	4	26	201	11.2

DESI SILLS CAREER STATISTICS

40 57

59 91

43 60

142 208

FT FTA

Pct Off

.702

.648

.717

683

Def Tot Avg

75 95 3.0

46 64 3.6

12 31 43 1.3

20

18

50 152 202

3FG 3FGA Pct

.460

.329

.339

29 63

47 143

20 59

96 265 362

2020-21 ARKANSAS BASKETBALL	19

2.4 202

6 132 118

9 77 720 8.6





Born Sept. 24, 2001 in Jacksonville
 Mother: Terrie Davis / Grandmother Yvette Davis

• Consensus 4-star ... 2020 ADG Player of the Year ... 4x first team All-State

@MrDevoBuckets • Wants to open a zoo to educate people about animals ... biggest hobby is fishing.

• His dream team: LeBron James, Paul George, Kevin Garnett and Giannis Antetokounmpo

MADE THE DEPARTMENT'S HONOR ROLL (GPA BETWEEN 3.0-3.49) FOR FALL 2020

Won the dunk contest during the team's Red-White game.
High energy guy ... Praised for his ability to get loose balls and offensive rebound ... Has a knack for scoring in the lane and off the bounce.

• After a strong performance at Auburn (combined with the injury to Justin Smith), earned his first career start versus Missouri ... Also started versus Georgia and at LSU.

. Led the team with 10 deflections at Auburn, nine versus Missouri and nine at LSU ... Added 10 vs Georgia. LAST TWO GAMES OLE MIS 7-9 FG 6 rebs 2 steals 14 pts at OK ST 6-12 FG 4 reb 3 steals 12 pts TOTALS 13-21 FG 10 Rebs 5 steals 26 pts AVERAGES 61.9 FG% 5.0 rpg 2.5 spg 13. ppg

2020-21 HIGHLIGHTS

DAVONTE "DEVO"

IS

0

RAZORBACKS

G | Fr. | 6-3 | 180

· Scored five points with three rebounds and two assists in his collegiate debut vs Mississippi Valley State.

Added four points and three boards versus Lipscomb.

Jacksonville, Ark. | Jacksonville HS 🛛 💽 @devofor3

Led the team with 14 points versus Southern, adding seven rebounds in 16:20 minutes played ... Made his first career triple and was 3-of-3 at the free throw line.

• Sparked Arkansas with his play off the bench versus Oral Roberts ... 1 of 4 players with a Plus-Minus in double figures (+10).

• Saw playing time increase at Auburn due to Justin Smith injury ... Made four "game-winning" plays during a decisive 10-0 run to help secure win: PLAY 1: With Arkansas up two, 76-74, tipped a loose rebound to Connor Vanover that led to two free throws by Moses Moody ... PLAY 2: With Arkansas up four, 78-74, got the offensive rebound off Desi Sills FT miss that led to a JD Notae layup ... PLAY 3: With Arkansas now up six, 80-74, made a steal in what ESPN analyst Jimmy Dykes called "the best defensive play of the year" at the time ... The steal led to ta fastbreak and two made free throws by Connor Vanover ... PLAY 4: With Arkansas now up eight, 82-74, sank a jumper from the left elbow as the shot clock was winding down to cap the 10-0 run.

• In his first career start (vs Missouri Jan. 2), had four rebounds and a career-high three steals.

• Was impressive on both ends of the floor in the win over Georgia ... Scored a **season-high 20 points** with seven rebounds, six assists and two steals ... Also did a good job guarding UGA point guard Sahvir Wheeler ... Had 10 deflections and tied Moses Moody with a Plus-Minus of +33 for the game.

• Scored 10 points — all in the second half — in the win over Auburn (1/20) to help Arkansas erase a 12-point halftime deficit.

• Came off the bench vs Ole Miss to provide a huge spark at the time as he made his first four shots with two steals that led to layups... Finished with 14 points (7-of-9 shooting) and six rebounds.

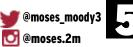
NANTE DAVIS 2020-21 CAME

• Sparked Arkansas in the first half at Oklahoma State, scoring 8 of his 13 points and getting all three of his steals.

Sississiper Valley 1/25/20 1/2 2 5.400 0 1 1000 1 2 3.30 10 2 1 0 0 5.55 Field Million 1/20/20 DMP DMP <thd< th=""><th></th><th></th><th></th><th></th><th></th><th></th><th></th><th></th><th></th><th>GAMES</th><th>1/1</th><th>IS I</th><th></th><th></th><th></th><th></th><th></th><th>PERSONAL BESTS</th></thd<>										GAMES	1/1	IS I						PERSONAL BESTS
ORTH TEAS 1/24/20 DHP Image: Constraint of the state of the s	Opponent		GS	Min	FG F		3FG		FT		0			A	TO BIK	Stl		
TABLINGTON 12/02/20 DBP C O	MISSISSIPPI VALLEY	11/25/20		12	2	5.400	0	1 .000	1	1 1.000	1	2 3 3.) 10	2	1 0	0	5 5.	D Season: 20 vs Georgia (01/09/21)
Differential 12/09/20 15 2 2 1000 0 0.00 0 0.00 2 1 3 1 1 1 4 45 5 5 2 1 100 1 4 45 15 5 5 6 1000 0 0.00 0	NORTH TEXAS	1/28/20		DNP														SEC: 20 vs Georgia (01/09/21)
Differition 12/09/20 15 2 2 1000 0 0.000 2 1 3 2 0 1 0 1 4 4 5 CHTRAL MAXMASS 12/09/20 16 5 6 625 1 1000 0 0.000 0 0.000 0 1 13.0 3.0 2 0 1 0 1 4.45 5 5 0 1.000 0 0.000 0 1 1.3.0 3.0 2 0 1 0 1 4.45 5 6 6.67 0 1.000 0 0.000 0 <t< td=""><td>UT ARLINGTON</td><td>12/02/20</td><td></td><td>DNP</td><td></td><td></td><td></td><td></td><td></td><td></td><td></td><td></td><td></td><td></td><td></td><td></td><td></td><td></td></t<>	UT ARLINGTON	12/02/20		DNP														
OUTHER U. 12/09/20 16 5 8.425 1 1.000 3 3 1.001 3 4 7 1 1.00 1 1.35 0 <th0< th=""> 0 0</th0<>	LIPSCOMB	12/05/20		15	2	2 1.000	0	0 .000	0	0 .000	2	1 3 3.) 20	1	1 0	1	4 4.	
EHRAL ARXARS. 12/12/20 7 0 1 000 0 <td>SOUTHERN U.</td> <td>12/09/20</td> <td></td> <td>16</td> <td>5</td> <td>8 .625</td> <td>1</td> <td>1 1.000</td> <td>3</td> <td>3 1.000</td> <td>3</td> <td>4 7 4.3</td> <td>3 1 0</td> <td>2</td> <td>1 0</td> <td>0</td> <td>14 7.</td> <td></td>	SOUTHERN U.	12/09/20		16	5	8 .625	1	1 1.000	3	3 1.000	3	4 7 4.3	3 1 0	2	1 0	0	14 7.	
Date Work 13: Date Work 13: <thdate 13:<="" th="" work=""> <thdate 13:<="" t<="" td="" work=""><td>CENTRAL ARKANSAS</td><td>12/12/20</td><td></td><td>7</td><td>0</td><td>1 .000</td><td>0</td><td>0 .000</td><td>0</td><td>0 .000</td><td>0</td><td>1 1 3.</td><td>5 0 0</td><td>0</td><td>0 0</td><td>0</td><td>0 5.</td><td></td></thdate></thdate>	CENTRAL ARKANSAS	12/12/20		7	0	1 .000	0	0 .000	0	0 .000	0	1 1 3.	5 0 0	0	0 0	0	0 5.	
BILHE UNITIAN L/2/2/20 3 0 1.000 0 0.000 0 1.22 2.00 0 1.00 0 2.20 2.00 3.000 0 1.22 2.00 1.00 1.00 1.00 1.00 0.00 2.000 1.00 <th< td=""><td>ORAL ROBERTS</td><td>12/20/20</td><td></td><td>9</td><td>0</td><td>1 .000</td><td>0</td><td>0 .000</td><td>0</td><td>0 .000</td><td>0</td><td>1 1 3.</td><td>) 30</td><td>2</td><td>1 0</td><td>1</td><td>04.</td><td></td></th<>	ORAL ROBERTS	12/20/20		9	0	1 .000	0	0 .000	0	0 .000	0	1 1 3.) 30	2	1 0	1	04.	
Caddwin 2/34/20 13 2 3 66/1 0 0.00 0 0.00 1 0 1 0 1 2 4 3.5 String 01/02/21 2 6 33 0 0.00 0 <	ABILENE CHRISTIAN	12/22/20		5	0	1 .000	0	0 .000	0	0 .000	0	1 1 2.	7 20	0	1 0	1	0 3.	
Tennessee 0/0/2/2 5 2 500 0	at Auburn			13	2	3 .667	0	0 .000	0	0 .000	1	0 1 2.4	1 0 0	1	0 0	2		9 SEC. 14 VS GEOLUIA (01/09/21)
1 temessee 0/06/21 5 1 2.500 0 0.000 0 0.00 1 0 1 2 3.7 Season. 1/(2x) vs feorgia (0//09/21) 1 LSU 0/13/21 2.7 1 11 0.00 1 6 7.2 1 2 3.33 0 0.000 2 3.607 1 2 3.2 4 0 1 2 4.3 3.0 0 0.000 2 3.607 1 2 3.0 0 0 5 5.2 1 5 6.30 2 2 4.3 2 4.0 0 5 5.2 5 5.6 0 0.000 2 2 3.4 4.0 1 1<0	MISSOURI		*		2	6 .333	0	0 .000	0	2 .000	3	1 4 2.	5 4 0	0	1 0	3	4 3.	
E0R61A 0/09/21 * 37 9 14 643 1 2.00 1 1.000 1 2.3 667 1 2.3 2.8 1.0 2 2 4.52 3.2 2.2 2.4 4.52 3.2 2.2 4.52 3.2 2.4 5.2 3.2 5.5 0.0 0.00 3.4 6.7 1 2.3 6.67 1 2.3 6.67 1 2.3 0.0 1.0 0.0 0.5 5.2 3.2 5.6 0.0 0.00 0.000 0.000 0.2 2.4 4.0 2.3 0.0 1.0 0.5 5.2 5.2 5.2 7.9 7.7 0.0 0.00 0.000 0.000 2.2 4.6 3.3 1.0 1.3 0.2 1.4 6.1 5.00 3.4 1.0 1.3 0.2 1.4 6.1 5.50 3.4 1.0 1.3 1.0 1.4 6.5 5.3 3.3 3.3 0.2 2.2 1.2 1.0 1.4 6.7 5.0 5.6 0.0 0.0	at Tennessee			5	1	2 .500	0	0 .000	0	0 .000	0	0 0 2.3	3 1 0	0	1 0	1	2 3.	
LSU 0/1/3/21 * 27 1 1.091 0 1.000 2 3.667 1 2 3.28 1 0 2 2 1 2 2 1 2 2 1 2 2 1 2 2 1 2 2 1 2 2 1 2 2 1 2 2 1 2 3 3 0 1 0 0 0 5 52 3 56 0 0 000 2 2 4 3.2 4 0 1 0 0 1 0 <th0< th=""> 0 0</th0<>	GEORGIA		*		9		1		1		1			6	3 0	2		
L Alabama O'I/O/21 28 1 3 333 0 0.000 3 4 750 1 5 6 31 3 0 <th0< th=""> 0<</th0<>	at LSU		*		1		0		2		1							
UBUBN 0/20/21 20 5 6 0 0.00 0 0.00 2 2 4 0 2 3 0 10 5.5 UBUBN 0//23/21 13 3 3.000 0 0.000 0 1.000 2 2 3.1 2 0 1 2 1 1 6 5.6 USUSA 0.01/21/21 28 6 12 7 9 7.78 0 0.000 0 1.000 2 2 3.3 1 1 5.6 5.6 5.6 5.6 0.000 0 0.000 2 2 4.3.3 4.0 1 1 0 3 12 1.5 1.6 5.6 5.6 5.6 0.01/13/21 3.7 3.3 3.3 3.3 3.3 3.3 3.2 2.2 2.1 1 1 6.5 5.6 6.6 7.2 1.3 3.3 3.3 3.3 3.3 3.3 3.2 2.2 2.1 1 1.0 5.6 5.6 5.6 5.7 </td <td>at Alabama</td> <td></td> <td></td> <td></td> <td>1</td> <td></td> <td>-</td> <td></td> <td></td> <td></td> <td>1</td> <td></td> <td></td> <td>1</td> <td></td> <td></td> <td></td> <td></td>	at Alabama				1		-				1			1				
tvanderbilt 01/23/21 13 3 1.000 0 0.000 0 1.000 0 2 2 3.1 2 1 1 6 5.6 LE MISS 01/21/21 25 7 9 .778 0 0 0.000 0 1.000 2 4 6.3.3 1 0 1.3 0 2 1.4 6.5 1.6 5.6 7 vs.8 6.07(10/10/21) 5.6 7 vs.8 6.6 7 vs.8 6.6 7 vs.8 6.6	AUBURN				5				-		2			2				
LE MISS 01/Zi/Zi 25 7 9 778 0 0 000 2 4 6 3.3 1 0 1 3 0 2 14 6.1 t 0klahoma State 01/30/Z1 28 6 12 500 0 0.000 2 2 4 3.3 1 1 1 0 3 12 6.5 3 280 46 90 .511 2 5 400 10 16 .625 19 34 53 3.3 3 0 22 21 2 19 104 6.5 5 3 280 46 90 .511 2 5 400 10 16 .625 19 34 53 3.3 3 0 22 21 2 19 104 6.5 5 5 3620 .4 Abbama (01/16/Z1) SEt .4 Abbama (01/16/Z1) SEt .5 7 vs Georgia (01/09/Z1) SEt .6 vs Georgia (01/09/Z1) .5 SEt	at Vanderbilt						-		-					1		-		
Coldationa State O(/36/21 28 G 12 Solid O(/36/21 Colspan="6">Colspan="6">Colspan="6">Colspan="6"Colspa="Colspan="6"Colspan="6"Colspan="6"Colspan="6"Colspan="6	OLE MISS				-		-		-		-			1		· ·		- FI MAVE
3 280 46 90 .511 2 5 .400 10 16 .625 19 34 53 3.3 33 0 22 21 2 19 104 6.51 Getains 3 280 46 90 .511 2 5 .400 10 16 .625 19 34 53 3.3 33 0 22 21 2 19 104 6.57 Getains					<u> </u>									1				
FTATTEMPTED Season: 4 at Alabama (01/16/21) SEE: 4 at Alabama (01/16/21) REBOUNDS Season: 7 (2x) last vis Georgia (01/09/21) SEE: 7 vis Georgia (01/09/21) SEE: 6 vis Georgia (01/09/21) SEE: 7 vis Georgia (01/09/21) SEE: 8 vis Georgia (01/09/21) </td <td>Totals</td> <td>01/30/21</td> <td>3</td> <td></td> <td></td> <td></td> <td></td> <td></td> <td>-</td> <td></td> <td></td> <td></td> <td></td> <td>22</td> <td></td> <td></td> <td></td> <td>5 UCO. 0 UC Alubuliu (01/10/21/</td>	Totals	01/30/21	3						-					22				5 UCO. 0 UC Alubuliu (01/10/21/
DAVONTE DAVIS CAREER STATISTICS Year GP GS Min Avg FG FGA Pct 3FG 3FGA Pct FT FTA Pct Off Def Tot Avg PF FO Ast TO Blk Stl Pts Ave																		REBOUNDS Season: 7 (2x) last vs Georgia (01/09/21) SEC: 7 vs Georgia (01/09/21) ASSISTS Season: 6 Season: 6 vs Georgia (01/09/21) SEC: 3 (2x) last at 0klahoma State (01/30/21) SEC: 3 (2x) last at 0klahoma State (01/30/21) BLOCKED SHOTS Season: 1 (2x) last at Vanderbilt (01/23/21) SEC: 1 (2x) last at Vanderbilt (01/23/21) SEC: 1 (2x) last at Vanderbilt (01/23/21) Season: 36:26 vs Georgia (01/09/21)
Year GP GS Min Avg FG FGA Pct 3FG 3FGA Pct FT FTA Pct Off Def Tot Avg PF FO Ast TO Blk Stl Pts Avg								DA	VON	TE DAV	15 C	ADEED	STATIS	TIC	2			
	V		Min	A		0 504										Tet		
2020-21 16 3 280 17.5 46 90 .511 2 5 .400 10 16 .625 19 34 53 3.3 33 0 22 21 2 19 104 6.4									3FG		_							
	2020-21 1	63	280	17.5	4	6 90	.511	2	5	.400	10) 16	.625	19	34	53	3.3	33 0 22 21 2 19 104 6.5
					•													1 1 1 1 1 1

 Led the Razorbacks in Pts: Led the Razorbacks in Rebs: CAREER: Double-figure Pts: 20-pt gms: Gms with a 3PT FG: Gms with 3+ 3PT FG: Gms with 5+ Rebs: Gms with 5+ Rebs:





- Born May 31, 2002 in Little Rock
- Consensus 4-star ... MaxPreps HM All-American
- Among incoming Frosh: Rated 37th by 247Sports, 42nd by ESPN and 53rd by Rivals
- Serves on Arkansas Athletics' African American S-A Leadership Council and SAAC.

Little Rock, Ark. | Montverde (Fla.) Academy

MADE THE AD'S HONOR ROLL (GPA BETWEEN 3.5-3.99) FOR FALL 2020 • Leads the team, ranks 7th in the SEC and 3RD AMONG NCAA FRESHMEN in scoring (16.6 ppg) • • 1 OF 5 NCAA FRESHMEN AVERAGING OVER 16 POINTS PER GAME

- 1 OF 3 NCAA FRESHMEN AVERAGING OVER 15.0 POINTS AND 5.5 REBOUNDS.
- 1 OF 2 PLAYERS IN THE SEC to average at least 15.0 points and 5.0 rebounds
- THE ONLY PLAYER IN THE SEC to rank among the league's top 20 in : PPG (7th) FG% (9th) FT% (10th) RPG (19th). 1 OF 5 PLAYERS IN THE SEC shooting at least: 45% FG, 35% 3PT AND 79% FT.
- · Has consecutive free throws made streaks of 15, 13 and 12 consecutive this season Current streak: -
- Ranks 29th in the NCAA in FT Made (68) 10th in the SEC FT% (.798)
- · Scored in double figures in 15 of 18 games (6 pts at UT, 5 vs AUB and 5 vs Ole Miss)

. Led the team in scoring 6x, led the team in rebounding 5x and led the team in scoring & rebounding in the same game 3x. • Named SEC Freshman of the Week and College Sports Madness SEC Player of the Week (Dec. 7). · Leads the team in Plus-Minus at +196.

2020-21 HIGHLIGHTS

Scored 19 in his collegiate debut — making 9-of-10 from the free throw line ... Added three steals.

 Named SEC Freshman of the Week / College Sports Madness SEC Player of the Week (Dec. 7) ... Averaged 21 points and 8.5 rebounds in wins over UT Arlington and Lipscomb ... Was 14-for-20 from the field - including 4-of-6 from 3-point range - while going 10-of-13 at the free throw line ... Had game highs with 24 points and nine rebounds versus UTA (first Hog frosh since Bobby Portis in 2014 to have at least 24 and nine in a game ... Followed that with an 18-point, eight-rebound performance versus Lipscomb. Moody made 7-of-his-8 shots, including 2-of-3 from 3-point range. Stuffed the stat sheet versus Central Arkansas with 15 points, seven rebounds, three assists, two steals and a blocked shot.

- · Led all scorers with 21 points in the Abilene Christian win.

• Tied for the team lead with six rebounds at Auburn ... Scored 16 points, including two early 3-pointers to set the tone in the win. • Recorded his first career double-double versus Mizzou (1/2) with 18 points and season-high 10 rebounds ... Made a season-high four 3-pointers.

- Scored 25 points in the win over Georgia ... Had a team-best and season-best 11 deflections.
- Had 18 points at LSU, including 13 in the second half to help Arkansas outscore the Tigers in the period ... Added six rebounds (four offensive).

• Led the team in both points - season-high 28 - and rebounds - season's second-best nine - at Alabama ... Scored 14 of Arkansas' first 15 points ... His 25 field goal attempts were the most by a Razorback since 2010 and ties for fourth-most by a Razorback in an SEC game.

• Only scored five points in the win over Auburn and was 0-of-4 from 3-point range ... However, all five came in the final nine minutes of the game ... With the game tied at 56, got an offensive rebound and put-back to give Arkansas a lead it would not relinquish ... Sealed win with a defensive rebound with three seconds left. • Scored a game-high 26 points (13 in each half) at Vanderbilt with a team-best eight rebounds.

Made 8-of-13 shots for 17 points (11 in the second half) at Oklahoma State.

MOODY IN THE SEC 13th in Off Rebs (2.22)

CBSS Tank USAT NBAD NBCS Blead Stadi The A SI.co Yaho ESPN

- 2nd in Total Minutes (575:03) 7th in Scoring (16.6) - 3rd in Total Points (299) 3rd in Total FG Made (99) - 3rd in Total FG Att (217)
- 4th in FT Made (71) - 4th in FT Att (89)
- 14th in Double-Doubles (1) - 9th in FG% (.456) - 10th in FT % (.798) - 12th in Total Reb. (100) - 8th in Minutes/Gm (31:57) - 19th in Rebs/Gm (5.6) - 10th in Total 3's Made (30) - 25th in Total Steals (18) - 10th in 3PT FG Att (84)

TOP SCORING FROSH IN NCAA 1. Cameron Thomas - LSU 22.3 ppg 2. Cade Cunningham - Oklahoma St. 18.1 ppg 3. MOSES MOODY - ARKANSAS 16.6 ppg4 4. Evan Mobley - Southern Cal 16.4 ppg 5. Marcus Williams - Wyoming 16.3 ppg

																			-				
				M	10 S	ES M	100	DY 2	2020	-21	GA	ME S	TAT	'S									
Opponent	Date	GS	Min	FG	FGA	Pct	3FG	3A	Pct	FT	FTA	Pct	0	D	Tot A	vg	PF FO	A	TO	Blk	Stl	Pts	Avg
MISSISSIPPI VALLEY	11/25/20	*	24	3	12	.250	1	6	.167	9	10	.900	2	1	3 3	3.0	30	2	0	0	3	16	16.0
NORTH TEXAS	11/28/20	*	29	2	9	.222	1	4	.250	6	6	1.000	1	1	2 1	2.5	10	1	1	1	3	11	13.5
UT ARLINGTON	12/02/20	*	32	7	12	.583	2	3	.667	8	10	.800	3	6	9	4.7	30	1	2	0	0	24	17.0
LIPSCOMB	12/05/20	*	24	7	8	.875	2	3	.667	2	3	.667	3	5	8 !	i.5	20	3	1	0	1	18	17.3
SOUTHERN U.	12/09/20	*	26	5	10	.500	2	4	.500	0	0	.000	3	2	5 !	5.4	1 0	2	2	1	0	12	16.2
CENTRAL ARKANSAS	12/12/20	*	35	6	11	.545	3	7	.429	0	0	.000	0	7	7	5.7	10	3	1	1	2	15	16.0
ORAL ROBERTS	12/20/20	*	28	7	12	.583	1	4	.250	3	6	.500	4	3	7 !	5.9	10	1	2	1	1	18	16.3
ABILENE CHRISTIAN	12/22/20	*	37	6	10	.600	3	5	.600	6	8	.750	3	1	4 !	i.6	10	2	0	2	0	21	16.9
at Auburn	12/30/20	*	39	4	11	.364	2	6	.333	6	6	1.000	2	4	6	5.7	20	1	2	0	2	16	16.8
MISSOURI	01/02/21	*	39	4	15	.267	4	8	.500	6	10	.600	4	6	10	6.1	40	1	1	1	2	18	16.9
at Tennessee	01/06/21	*	37	1	8	.125	1	4	.250	3	3	1.000	0	2	2	5.7	40	1	0	0	0	6	15.9
GEORGIA	01/09/21	*	38	9	15	.600	2	6	.333	5	5	1.000	2	2	4 !	i.6	20	2	1	0	1	25	16.7
at LSU	01/13/21	*	36	7	18	.389	1	5	.200	3	4	.750	5	1	6 5	i.6	40	2	3	0	2	18	16.8
at Alabama	01/16/21	*	35	10	25	.400	3	7	.429	5	5	1.000	3	6	9 !	5.9	20	1	2	0	0	28	17.6
AUBURN	01/20/21	*	32	2	9	.222	0	4	.000	1	2	.500	1	4	5 5	j.8	20	2	2	1	1	5	16.7
at Vanderbilt	01/23/21	*	35	10	16	.625	1	4	.250	5	5	1.000	3	5	8 !	j.9	20	2	2	1	0	26	17.3
OLE MISS	01/27/21	*	19	1	3	.333	0	1	.000	3	5	.600	1	0	1 5	i.6	30	2	3	1	0	5	16.6
at Oklahoma State	01/30/21	*	32	8	13	.615	1	3	.333	0	1	.000	0	4	4 !	i.6	0 0	1	1	0	0	17	16.6
Totals		18	577	99	217	.456	30	84	.357	71	89	.798	40	60	100 5	i.6	38 O	30	26	10	18	299	16.6

MOODY IN 2021 NBA MOCK DRAFTS Pippe NBAD

enAintEasy.com (1/20)	7th pick (1st SEC Player)
)raft.net (1/18)	8th pick (1st SEC Player)
ports.com (1/14)	8th pick (1st SEC Player)
AThon.com	8th pick (1st SEC Player)
oday.com (1/22)	8th pick (2nd SEC Player
)raftRoom.com (NA)	10th pick (1st SEC Player)
ports.com (1/5)	10th pick (2nd SEC Playe
herReport.com (12/24)	10th pick (2nd SEC Playe
um.com (1/4)	12th pick (2nd SEC Playe
Athletics.com (1/8)	13th pick (2nd SEC Playe
m (1/20)	14th pick (1st SEC Player)
o.com (1/11)	16h pick (4th SEC Player)
.com (1/22)	19th pick (5th SEC Player

	MOSES MOODY CAREER STATISTICS																						
Year					FG FGA																		
2020-21	18	18	577	32.1	99 217	.456	30	84	.357	71	89	.798	40	60	100	5.6	38 O	30	26	10	18	299	16.6

DOUBLE-DOUBLES (1) FROSH 01/03/21 • MISSOUR

Parents: Kareem and Rona Moody

01/03/21 • MISSOURI	18 pts	10 reb
• Led the Razorbacks in Pts:		
 Led the Razorbacks in Rebs: Led Razorbacks in Pts & Rebs 	s Same Gm	:3
 CAREER: Double-figure Pts: Double-figure Reb: 		
20-pt gms: Gms with a 3PT FG		5
Gms with 3+ 3PT F Gms with 3+ Steal	•G:	4
Gms with 5+ Rebs	5	2 7

"He Beat the Streets"

An except from an original poem by Moses Moody first performed for his senior speech at Montverde Academy Feb. 20, 2020.

- When you see me, what's your first impression?
- Are you willing to learn this lesson or are you distracted by my complexion?
- An impoverished black male making his way out of the streets
- Is the equivalent to a flower blooming through the concrete.

Full video:

https://www.youtube.com/watch?v=oUSnmc7XhNM

		RSONAL BESTS
POIN Season: SEC:	28 28 28	at Alabama (01/16/21) at Alabama (01/16/21)
FG N Season: SEC:	10 (2x) 10 (2x)	last at Vanderbilt (01/23/21) last at Vanderbilt (01/23/21)
FG A Season: SEC:	25 25 25	APTED at Alabama (01/16/21) at Alabama (01/16/21)
3-PC Season: SEC:	4 4	FG MADE vs Missouri (01/02/21) vs Missouri (01/02/21)
3-PT Season: SEC:	FG /	ATTEMPTS vs Missouri (01/02/21) vs Missouri (01/02/21)
FT M Season: SEC:	9 6 (2x)	vs Mississippi Valley State (11/25/20) last vs Missouri (01/02/21)
FT A Season: SEC:		IPTED last vs Missouri (01/02/21) vs Missouri (01/02/21)
REB Season: SEC:	DUND 10 10	S vs Missouri (01/02/21) vs Missouri (01/02/21)
ASSI Season: SEC:	STS 3 (2x) 2 (3x)	last vs Central Arkansas (12/12/20) last at Vanderbilt (01/23/21))
STE/ Season: SEC:	ALS 3 (2x) 2 (3x)	last vs North Texas (11/28/20) last at LSU (01/13/21)
BLO Season: SEC:	2 1 (3x)	SHOTS vs Abilene Christian (12/20/20) last at Vanderbilt (01/23/21)
MINU Season: SEC:	JTES 38:29 38:29	vs Missouri (01/02/21) vs Missouri (01/02/21)



RAZURBACK			
-	JAYLIN	• Born June 29, 2002 in Fort Smith	• Paents: Michael and Linda Williams
		• Consensus 4-star 2020 Gatorade Arkansas	Player of the Year Top state prospect by 247
TOR SE	Fr. F 6-10 245	• Among incoming Frosh: Rated 56th by Rivals,	85th by 24tSports and 91st by ESPN
	Fort Smith, Ark. Northside HS 🖸 @thejaylinwilliams_	• If he could play with any former Razorback it	would be Patrick Beverley or Corliss Williamson
Reasonand Provide Action of the second secon	 MADE THE DEPARTMENT'S HONOR ROLL (GPA BETW Leads the team by taking 11 of the team's 34 charges this season, includit (1/13) and Auburn (1/20). Earned his first career start at Tennessee. Also started at Alabama Injured his right knee in the first half at Oklahoma State Missee • On a per 40-minute basis, averages 11.7 rebounds, 9,0 points and 1. 2020-21 HIGHLIGHTS Had a game-high 10 rebounds, including eight defensively Just m • 2-4 3PT). Scored six points with seven rebounds, including six on the defensive e Had two rebounds and an assist in 4:20 played at Auburn. Saw extended time versus Missouri and responded with eight points an • Earned his first career start at Tennessee Scored six points on 3-of • Came off the bench versus Georgia Only scored two points but impr nine rebounds (four offensive), took two charces and had two assists were start at Tennessee. 	ing two each versus UT Arlington, Georgia, LSU d the second half and did not practice Sunday. 7 blocked shots. issed a double-double, scoring nine points (2-5 FG and, versus Lipscomb nd two blocked shots. 3 shooting bacted the game in other areas Led the team with	 Led Razorbacks in Pts:

offensive), took tw rebounds (four charges ar

 Had a breakout game in the win over Auburn (1/20) ... Scored seven points (including a 3-pointer) with seven rebounds, two assists, two blocked shots and a steal ... Played all 20 minutes of the second half in the come-from-behind win ... Grabbed an offensive rebound in midair and threw it down for his first career dunk to cap a 18-4 run and give Arkansas its first lead (47-45).

				JA	YLIN	WI	LLIAM	IS 202	20-21	GAME	ST/	TS								PE	RSON	AL I	JEST	5	
Opponent	Date	GS	Min	FG		Pct				FTA Pct		D Tot	Avg PF	FO	A TO B	k Stl	Pts Av	/g	POINT	5					
MISSISSIPPI VALLEY	11/25/20		20	3	5	.600	2	4 .500	1	1 1.000	2	8 10 1		0	1 1	0 0	99	.Ó	Season: 9		vs Missi	ssippi V	alley Sta	te (11/25/2	20)
NORTH TEXAS	1/28/20		DNP																SEC: 8		vs Miss	our'i (01	/02/21)		
UT ARLINGTON	12/02/20		12	0		.000		0 .000	0	0 .000	1	23		0	01	1 1	04		FG MA	DE					
LIPSCOMB	12/05/20		18	2	5	.400	1	3.333	1	1 1.000	1	67	6.7 4	0	12	0 0	65		Season: 3 (last vs l	Auhurn (01/20/21		
SOUTHERN U.	12/09/20		13	0	1	.000		1 .000	0	2 .000	0	22		0	01	20	03	.8					(01/20/2		
CENTRAL ARKANSAS	12/12/20		2	0	0	.000	0	0 .000	2	2 1.000	2	02	4.8 0	0	00	0 0	23	.4	FG ATT					.,	
ORAL ROBERTS	12/20/20		DNP																Season: 6		vs Misso		02/21)		
ABILENE CHRISTIAN	12/22/20		4	0		.000		000.0	0	0 .000	0	1 1		0	0 0	1 0	02	.ŏ	SEC: 6		vs Miss				
at Auburn	12/30/20		4	0		.000		000.0	0	0 .000	1	12		0		00	02	.4							_
MISSOURI	01/02/21		17	3		.500		4 .250	1	1 1.000	1	23		0	0 0	21	83		3-POIN					. /11/05/	201
at Tennessee	01/06/21	*	14	3		.000		0 .000	0	0 .000	0	22		0	04	1 0	63		Season: 2	2.1	VS MISSI	SSIPPI V	alley Sta	te (11/25/1	20)
GEORGIA	01/09/21		20	1		.500		000.0	0	0 .000	4	59		0	23	1 1	2 3				vs Aubu				
at LSU	01/13/21		28	2		.667		000.0	3	3 1.000	4	6 10		1	1 3	12	7 3		3-PT F						
at Alabama	01/16/21	*	18	0		.000		0 .000	0	0 .000	0	22		0	1 0	1 1	03.		Season: 4 ((01/02/2	1)	_
AUBURN	01/20/21		29	3		.750		1 1.000	0	0 .000	2	57		0	2 1	21	73		SEC: 4		vs Miss	ouri (01	/02/21)		
at Vanderbilt	01/23/21		9	0		.000		0.000	0	0 .000	0	1 1		0	1 1	0 1	0 3		FT MA	DE					
OLE MISS	01/27/21		7	0		.000		0.000	0	0 .000	0	3 3		0		0 0		.1	Season: 3		at LSU (
at Oklahoma State	01/30/21		7	0		.000		000.0	0	0 .000	1	3 4		0		0 0	0 2		SEC: 3		at LSU ((01/13/2	1)		
Totals		2	222	17	31 .	.548	5 1	3.385	8	10 .800	19	49 68	4.3 28	1	12 17 1	28	472	.9	FT AT1	ſEM	DTE	D			
																			Season: 3		at LSU ()		
																			SEC: 3		at LSU (
																			REBOU				•		_
																			Season: 10		s last at L	SII (01/1	3/21)		
																			SEC: 10		at LSU (
																					ut 100 ((01/10/2	' /		_
																			ASSIST		ua Aubu	rn (01/2	0/21)		
																			Season: 2 (SEC: 2 (vs Aubu				
																					vs Aubu	III (UI//	.0/21)		
																			STEAL						
																			Season: 2		at LSU (
																			SEC: 2		at LSU ((01/13/2	1)		
																			BLOCK						
																			Season: 2 ((2x)			(01/02/2	1)	
																			SEC: 2		vs Miss	ouri (01	/02/21)		
																			MINUT	ES					
																			Season: 28		vs Aubu	rn (01/2	0/21)		
																					vs Aubu				
																							_	_	
										WILLIA	MS (2 .111-1-	R STA												
Year GP	GS	Min	Avg	3	FG I	FGA	Pct	3FG	3FG/	A Pct	F1	FTA	Pct	0	ff Def	Tot	Avg	PF	FO A	st	TO E	3lk S	Stl	Pts /	Avg
2020-21 16	2	222	13.9		17	31	.548	5	13	.385	8	3 10	.800	1	9 49	68	4.3	28	1 1	2	17	12	8	47	2.9
	- 1			1	••		1040	i v	10			, 10	.500		U 70	50	1.0	20		-	••		~ I		2.0

22 ARKANSAS » 2020-21 RAZORBACK BASKETBALL

2020-21 HIGHLIGHTS:



Rated the 5th-best Graduate Transfer in the Nation by NBCSports.com - 8th-best by 247Sports.com.

nament Team (2019, 2020) - Horizon League All-Freshman Team (2018).

Has 1,000-plus career points — 400-plus career rebounds — 300-plus career assists

Scored 950 points at NKU and finished in the NKU top 20 for career assists (285), steals (129) and blocked shots (53) ... Horizon League Defensive Player of the Year (2020) - 3x Horizon League All-Defensive Team (2018, 2019, 2020) -All-Horizon League Third Team (2020) - Horizon League Tournament MVP (2020) - 2x Horizon League All-Tour-

• Praised by Coach Musselman for his leadership on the floor and in huddles ... Usually assigned to defend the oppo-

 Has two double-doubles this year (UCA and UGA)... He had a combined 21 assists with one turnover in the two games.
 Has made more 3's this year (18) than he did all of last season (8 • only made 39 in his career prior to this season). In addition to strong offensive efforts in wins over Auburn and Vandy, had 18 deflections — nine in each game.

- Born June 18, 1998 in Toledo, Ohio
- Graduated from Northern Kentucky Spring of 2020 B.A. in organizational leadership
- Pursuing his master's in adult and lifelong learning at the University of Arkansas
- If he could play with any former Razorback it would be Patrick Beverley.

DOUBLE-DOUBL	ES (4)
SOPHOMORE		(1)
01/26/19 • MILWAUKEE	13 pts	10 reb
JUNIOR		(1)
01/31/20 • at Green Bay	17 pts	12 reb
SENIOR		(2)
12/20/20 • CENTRAL ARKANSAS	17 pts	11 ast
01/09/21 • GEORGIA	15 pts	10 ast

	career assist vs LIP h career point vs U(
	1 career rebound vs	
 Led his team i 	n Pts:	12
 Led his team i 	n Rebs:	6
 CAREER: Dou 	ble-figure Pts:	55
	pt gmś:	
	with 5+ Assists:	
	with 3+ Steals	

	DE	DEGNAL DESTS
POIN	ITC	RSONAL BESTS
Season:	25	at Vanderbilt (01/23/21)
Career:	31	vs IUPUI (02/14/20)
SEC:	25	at Vanderbilt (01/23/21)
FG M	IADE	
Season:	9	at Vanderbilt (01/23/21)
Career:	11	at Green Bay (02/14/20)
SEC:	9	at Vanderbilt (01/23/21)
FG A	TTE	APTED
Season:	15	at Vanderbilt (01/23/21)
Career:	19	at Green Bay (02/14/20)
SEC:	15	at Vanderbilt (01/23/21)
3-PT		MADE
Season:	3 (2x)	last at Vanderbilt (01/23/21)
Career:	4	at Green Bay (02/14/20)
SEC:	3	at Vanderbilt (01/23/21)
3-PT		
Season:	5 (2s)	last at Vanderbilt (01/23/21)
Career: SEC:	5 (3x)	last at Vanderbilt (01/23/21) at Vanderbilt (01/23/21)
	IADE	1+ -+ V+-+ (+ (01/02/01)
Season:	4 (2x)	last at Vanderbilt (01/23/21)
Career: SEC:	10 4 (2x)	vs Green Bay (03/09/20) last at Vanderbilt (01/23/21)
	TTEN	
FT A Season:	7	APTED at Vanderbilt (01/23/21)
Career:	15	vs Green Bay (03/09/20)
SEC:	7	at Vanderbilt (01/23/21)
REB	OUNE	
Season:	7	vs Abilene Christian (12/22/20)
Career:	12	at Green Bay (01/31/20)
SEC:	5	at Tennessee (01/06/21)
ASS	STS	
Season:	11	vs Central Arkansas (12/20/20)
Career:	11	vs Central Arkansas (12/20/20)
SEC:	10	vs Georgia (01/09/21)
STE/	ALS	
Season:	5	vs Auburn (01/20/21)
Career:	6	vs IUPUI (02/14/20)
SEC:	5	vs Auburn (01/20/21)
	CKED	
Season:	1(5x)	last at Vanderbilt (01/23/21)
Career:	3 (3x)	last at Detroit Mercy (01/05/19)
SEC:	1 (2x)	last at Vanderbilt (01/23/21)
MINU	JTES	-+ V
Season:	36:41	at Vanderbilt (01/23/21)
Career: SEC:	36:41 36:41	at Vanderbilt (01/23/21) at Vanderbilt (01/23/21)
JLU.	JU. 1 1	
_		
FO	Ast	TO Blk Stl Pts Avg
-0-	ASI	TO Blk Stl Pts Avg

JALEN

Gr.Sr. | G | 6-6 | 175

Pickerington, Ohio /

Northern Kentucky

nent's best offensive player.

• Only played 17 minutes in the opener, but had 12 points, six assists, five rebounds and a steal.

Ranks 3rd in the SEC in assists (4.4)

Second on the team by taking seven charges this season.

• In Arkansas' current 3-game SEC win streak: 16.0 ppg - 7-of-13 3PT - 5.3 assists ---- 3.3 steals - 8.0 deflections

 Scored just two poi Javion Hamlet to just Stuffed the stat shee Tallied his third car turnovers. Only played 27 minu 	nts versus No t 1-of-4 shooti et versus UTA reer double- utes versus Al	orth Te ng froi with 7 double bilene	xas, bu m the fi I4 poin e — fir Christi	ut wa ield (ts, si st in an, m	is prai 0-0 fro x rebo points	ised by om 3-p ounds, s and g the fi	y Coad oint ra four a assist nal 10	ch Muss fo nge) in 30 ssists, a s — versus minutes o	or his p) minute teal and s Centra	ilay in es. d a blo al Arka	the w ocked ansas	shot . with	Als 17 p	o hac oints	the and	team's a care	s bes er-h	t plu igh	is/mi 11 a	inus a assis	át+1 ts	7. Had zer	• CARE	ER:	Double 20-pt (Gms w	lebs: Figure gms: ith 5+ A ith 3+ Si	Pts: ssis
Scored 12 at Auburr																									JEP	ONAL	R
 Had 15 points (7-of- For the second-strai 									ia far h		أم امتد م	امدياها		. اما .	- f 4 h .			بامر			d		, POIN		Ene		
in his 35 minutes play							sis ver	sus Georg	aiorn	iis sec	cona a	IOUDI	e-ao	uble	ortine	e year	(ліу	COLL	mille	a on	e lumove	" Season:	25	at	/anderbilt	(01
Kept Arkansas in the							s 14 nr	oints in the	first h:	alf inc	ludina	a 3.n	ointe	er to tr	im a	16-noi	int de	ficit	with	2.06	loft	(Arkansa	Career: s SEC:		VS	IUPUI (02	/14/
would trail by 12 at th													onne	/ 10 11	mu	10 00	in ac	mon	witu	12.00	ion	(/ 11/01/50	020.	25		/anderbilt	(01/
 Had his best game a 													point	s (9-c	of-15	FG an	d 3-c	of-5 3	3PT)) with	eiah	t assists	FG N			/anderbilt	(01
one turnover, five re								,						- (,				' Season: Career:		at	Green Bay	(0)
,,																							SEC:	9		/anderbilt	
																							FG A	TTF	MP	ΓED	_
																							Season:	15	at	/anderbilt	
						KEN		E 2020	-21 (CAM	F \$1												Career:			Green Bay	
Opponent	Date	GS	Min	FG	FGA	Pct	I 3FG			FTA				Tot	∆va ∣	PF F	0	Δ	TO I	Blk S	ti I	Pts Avo	SEC:	15		/anderbilt	(01/
MISSISSIPPI VALLEY	11/25/20	*	17	4	7	.571	2	3 .667			.667	1	4	5		3 (6	2	0	1	12 12.0	- 3-PT				-1:11
NORTH TEXAS	11/28/20	*	26	1	5	.200	0	0 .000			.000	2	2		4.5	4 (2	3	Û	1	2 7.0				t at Vande Green Bay	
UT ARLINGTON	12/02/20	*	33	6	12	.500	1	3.333			1.000	3	3	6	5.0	2 ()	4	1	1	1	14 9.3	SEC	3		landerbilt	
LIPSCOMB	12/05/20	*	13	3		.750	0	0 .000	0	0	.000	1	3		4.8	3 (3	2		0	6 8.5					(01)
SOUTHERN U.	12/09/20	*	25	5	9	.556	1	4 .250			.500	0	4		4.6	1 (2	2		2	12 9.2	C			∎ t at Vande	rhilf
CENTRAL ARKANSAS	12/12/20	*	30	6		.750	3	5 .600			1.000	0	1		4.0	10		11	0		1	17 10.5	Caroort			t at Vande	
ORAL ROBERTS Abilene Christian	12/20/20 12/22/20	*	39 26	4	10	.400 .375	0	1 .000			.000 .500	3	3	7	4.3	4 (4	5 4	0	1	8 10.1 8 9.9	SEC-	5	at	/anderbilt	(01/
at Auburn	12/22/20	*	20	5	8	.625	0	1 .000			1.000	0	3		4.0	4 (J /	2	-	2	12 10.1					_
MISSOURI	01/02/21	*	30	3		.600	1	3 .333			.500	Ö	1		4.1	5 1		1	1		0	8 9.9				t at Vande	rbill
at Tennessee	01/06/21	*	30	7	11	.636	1	2 .500			.000	Ō	5	5		4 (6	6	Õ	1	15 10.4	Career:		VS	Green Bay	(03
GEORGIA	01/09/21	*	35	5	10	.500	1	2 .500		5	.800	1	3		4.2	2 ()	10	1	0	2	15 10.8	SEC:	4 (2x)) las	t at Vande	rbili
at LSU	01/13/21	*	21	2	5	.400	1	4 .250			.500	0	1		3.9	2 (1	4		0	6 10.4		TTE			
at Alabama	01/16/21	*	29	4		.444	0	2 .000			1.000	0	4	4		3 (3	6		1	10 10.4				/anderbilt	
AUBURN	01/20/21	*	34	6	10	.600	2	4 .500			.000	1	3	4		5 1		5	5		4	14 10.6		15	VS	Green Bay	(0:
at Vanderbilt	01/23/21	*	37 37	9	15	.600	3	5 .600			.571	2	3	5 2		2 (8	1		4	25 11.5		1		/anderbilť	(01/
OLE MISS at Oklahoma State	01/27/21 01/30/21	*	24	1	5	.429	2	4 .500 0 .000	1		.333 .500	0	0	0		3 (3	3		2	9 11.4 3 10.9				AL:1 01	
Totals	01/30/21	18	515	77		.520	18	45 .400					46	66		51 2		30 I				196 10.9				Abilene Ch Green Bav	
IVIUIS			010		140			10.100	1 67		.010	1 20	-10		V.I							170 10.7	SEC:	5		fennessee	
																							ASS	-		CHINCSSEE	(01)
																							Season:			Central Ar	kans
																							Career:			Central A	
																							SEC:	10		Georgia (O	
																							STE/	ALS			-
																							Season:		VS	Auburn (O	1/20
																							Career:			IUPUI (Ò2,	

JALEN TATE CAREER STATISTICS Year GP GS Min Avg FG FGA Pct 3FG 3FGA Pct FT **FTA** Pct Off Def Tot Avg PF .333 2016-17 (NKU) * 8 150 .418 .100 12 2.0 18.8 14 34 24 16 24 10 2 7 37 4.6 8 10 8 4 13 1 1 2017-18 (NKU) 32 31 731 22.8 71 151 .470 6 28 .214 35 55 .634 9 63 72 2.3 102 3 65 37 19 44 183 5.7 .407 2018-19 (NKU) 31 23 837 27.0 159 295 .539 24 59 83 136 .610 30 106 136 4.4 92 1 128 76 21 37 425 13.7 20 .485 2019-20 (NKU) 22 666 30.3 112 231 8 44 .182 73 108 .676 34 84 118 5.4 66 1 79 60 11 41 305 13.9 2020-21 (ARK) 18 18 515 28.6 77 148 .520 18 45 .400 24 39 .615 20 46 66 3.7 51 2 80 52 5 25 196 10.9 1146 10.3 TOTAL 111 100 26.1 433 859 .504 57 186 .306 223 362 .616 97 311 408 3.7 335 8 365 235 58 154

2020-21 ARKANSAS BASKETBALL » RAZORBACKS 23

ONE

• Parents: Jermaine and Jenice Tate

ONE/


Effort. Energy. Enthusiasm.

• Parents: Kelvin and Rheagan Robinson

• Consensus 4-star ... 3x first team All-State (2x in Ark. and once in Va.)

• Born Aug. 7, 2001 in Little Rock

- Among incoming Frosh: Rated 36th by 247Sports, 62nd by Rivals and 79th by ESPN
- If he could play with any former Razorback it would be Daniel Gafford



MADE THE DEPARTMENT'S HONOR ROLL (GPA BETWEEN 3.0-3.49) FOR FALL 2020

🔰 @onekrob2

🔀 @khal2n

Had surgery to repair a one fracture on his right foot on Jan. 10, 2021 ... Will be out for rest of the season (at least four months)

• CAREER:	Double-figure Pts:	1
	20-pt gms:	
	Gms with a 3PT FG:	2
	Gms with 3+ 3PT FG:	
	Gms with 3+ Assists:	

2020-21 HIGHLIGHTS

Khalen "KK"

BINSON

• Scored 15 in collegiate debut (5-8 FG • 3-5 3PT) with three assists, three rebounds and a steal.

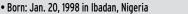
				ALEN RO	UBIN	SUN 2	U2U-	74	GAME	SI/	TS									- 2	ERSUNA	L BESTS
pponent	Date	GS Min	FG	FGA Pct	3FG	3A Pct	FT			0	D Tot /		PF FO	A	TO BIK	Stl		vg	POII	ITS		
ISSISSIPPI VALLEY	11/25/20	18	5	8.625	3	5 .600	2		2 1.000	0	22		00	3	10	1	15 1		Season:	15	vs Mississ	ippi Valley State (11/25/2
ORTH TEXAS	11/28/20	6	0	1 .000	0	1 .000	2		2 1.000	0	0 0		10	0	0 0	0		3.5	SEC:	-		
T ARLINGTON	12/02/20	13	1	1 1.000	1	1 1.000	0		000. C	0			51	1	00	0		6.7	FG I	ADE		
IPSCOMB	12/05/20	21	2	6.333	1	3.333	0		000. C	0			30	4	0 0	1		5.3	Season:			ippi Valley State (11/25/2
OUTHERN U.	12/09/20	14	0	4 .000	0	2 .000	1		2 .500	0			10	1	20	1		5.2	SEC:	-	10 11100100	.pp: railof oraco (11/20/2
ENTRAL ARKANSAS	12/12/20	2	0	0 .000	0	0 .000	0		000. C	0			0 0	0	1 0	0	0	1.3		TTE	MPTED	
RAL ROBERTS	12/20/20	2	0	0 .000	0	0 .000	0) (000. C	0			20	0	01	0		3.7	Season:			ippi Valley State (11/25/2
BILENE CHRISTIAN	12/22/20	7	1	1 1.000	0	0 .000	1		2 .500	0			0 0	1	1 0	0		3.6	SEC:	-	A2 M122122	ippi valley state (11/23/2
t Auburn	12/30/20	2	0	0 .000	0	0 .000	0		000. 0	0	00		10	0	0 0	0		3.2				
ISSOURI	01/02/21	2	0	0 .000	0	0 .000	0		000. 0	0		0.8	10	0	0 0	0		2.9			FG MA	
t Tennessee	01/06/21	5	0	0 .000	0	0 .000	0) (000. 0	0	22	0.9	20	1	1 0	0	0	2.6	Season:	3	VS MISSISS	ippi Valley State (11/25/2
EORGIA	01/09/21	DNP-Inj																	SEC:	•		
t LSU	01/13/21	DNP-Inj																			ATTEM	
t Alabama	01/16/21	DNP-Inj																	Season:	5	vs Mississ	ippi Valley State (11/25/2
UBURN	01/20/21	DNP-Inj																	SEC:	-		
t Vanderbilt	01/23/21	DNP-Inj																	FT N	IADE		
LE MISS	01/27/21	DNP-Inj																		2 (2x)	last vs Nor	rth Texas (11/28/20)
t Oklahoma State	01/30/21	DNP-Inj																	SEC:	-	1000 10 110	(11/20/20)
otals		0 92	9	21 .429	5	12 .417	6	i 8	8.750	0	10 10	0.9 1	6 1	11	6 1	3	29	2.6			MPTED	
																			Season: SEC: REB	2 (3x) - OUN	last vs Sou DS	11/2098/20)
																			Season: SEC: REB Season: SEC: ASS Season: SEC: STE, Season:	2 (3x) - OUN 3 2 ISTS 4 1 ALS 1	last vs Sol vs Mississi at Tennes : vs Lipscom at Tennes :	uthern (12/098/20) ippi Valley State (11/25/2 see (01/06/21) ib (12/05/20) see (01/06/21) ippi Valley State (11/25/2
																			Season: SEC: REB Season: SEC: SEC: SEC: SEC: BLO Season: SEC: BLO Season: SEC: MIN	2 (3x) - OUN 3 2 ISTS 4 1 ALS 1 - CKEI 1 - UTES	last vs Sou Vs Mississ at Tennes: vs Lipscon at Tennes: vs Mississ SHOT vs Oral Ro	ippi Valley State (11/25/2 See (01/06/21) hb (12/05/20) see (01/06/21) ippi Valley State (11/25/2 S berts (12/20/20)
						КН	ALEN	I R	DBINS	50N (CAREE	R S	74715	STIC	S				Season: SEC: REB Season: SEC: SEC: SEC: SEC: BLO Season: SEC: SEC:	2 (3x) - OUN 3 2 ISTS 4 1 ALS - - CKEI - UTES	last vs Sou vs Mississ at Tennes: vs Lipscon at Tennes: vs Mississ D SHOT vs Oral Ro vs Mississ	ippi Valley State (11/25/2 see (01/06/21) bb (12/05/20) see (01/06/21) ippi Valley State (11/25/2 S berts (12/20/20)
Year _GP	GS I	Min Ave		FG FGA	P											Tot	Ανα		Season: SEC: REB Season: SEC: SEC: SEC: SEC: BLO Season: SEC: MINU Season: SEC:	2 (3x) - OUN 3 2 ISTS 4 1 ALS 1 - CKEI 1 - UTES 20:36 4:52	last vs Sou Vs Mississ at Tennes: vs Lipscon at Tennes: vs Mississ D SHOT vs Oral Ro st Tennes:	ippi Valley State (11/25/2 see (01/06/21) b (12/05/20) see (01/06/21) ippi Valley State (11/25/2 Serts (12/20/20) ippi Valley State (11/25/2 see (01/06/21)
Year GP 2020-21 11		Min Avg 92 8.4		FG FGA 9 21	P(ct 3FG	3F(GA	DBINS Pct .417	<mark>50N (</mark> FT 6	FTA	ER S1 Pc .75	t (S Def 10	Tot 10	Avg 0.9	PI 1	Season: SEC: REB Season: SEC: SEC: SEC: SEC: BLO Season: SEC: MINN Season: SEC: MINN Season: SEC: SEC: FO	2 (3x) - OUN 3 2 ISTS 4 1 ALS 1 - CKEI 1 - UTES 20:36	last vs Sou vs Mississ at Tennes: vs Lipscon at Tennes: vs Mississ D SHOT vs Oral Ro vs Mississ	ippi Valley State (11/25/2 see (01/06/21) 1b (12/05/20) see (01/06/21) ippi Valley State (11/25/2 Serts (12/20/20) ippi Valley State (11/25/2 see (01/06/21)

0

CYCE



18 pts 10 reb



• Pronounced ah-BAH-yum-Mee EE-EE-oh-la ... Goes by Baybe (pronounced Bay-bey)

• In 2 yrs at Stetson, led the Hatters in scoring 10x and rebounding 38x

Member of SAAC ... Had knee surgery in summer of 2020 and will be out until Jan. 2021

11

33

Had knee (right) surgery in the summer ... Began practicing with the team on Dec. 26.

O

@abosticall

baybe_iyiola

ABAYOMI "BAYBE

Atlanta, Ga. | Stetson Univ.

R-Jr. | F | 6-9 | 230

 Played two seasons at Stetson University, transferring to Arkansas for the 2019-20 season ... Originally from Nigeria but played all four years of high school at Greenforest Academy ... Led the Hatters in both scoring (10.8 avg.) and rebounding (7.6 avg.) in 2018-19 and was named to the 2018 ASUN All-Freshman team. 66 rebs to 400
Led his team in Pts:
Led his team in Rebs:
CAREER: Double-figure Pts:
20-pt gms:
Double-figure Rebs:
Games with 3+ Blks:

DOUBLE-DOUBLE	IS (12	2)
SOPHOMORE		(8)
11/11/18 • at Missouri State	14 pts	11 reb
11/23/18 • VMI ^	12 pts	13 reb
11/26/18 • at Bethune-Cookman ^	10 pt3	10 reb
12/05/18 • Western Illinois	22 pts	11 reb
01/27/19 • Lipscomb	12 pts	10 reb
	15 pts	11 reb
02/05/19 • at Liberty ^	16 pts	12 reb
02/26/19 • at North Florida	16 pts	13 reb
^ - back-to-back games		
FRESHMAN		(4)
11/10/17 • Webber International	21 pts	13 reb
01/13/18 • USC Upstate	12 pts	11 reb
02/10/18 • at NJÍT	12 pts	11 reb

• Parents: Son of Lasisi and Alirat Iyiola

				AB	AYO		IYIO	LA	202	0-21	I GA	ME	STA	TS									
Opponent	Date		Min	FG F	GA	Pct	3FG	3A	Pct	FT	FTA	Pct	0	D	Tot	Avg	PF FO	A	TO	Blk	Stl	Pts	Avg
MISSISSIPPI VALLEY	11/25/20	DNP-	-Inj 🛛																				
NORTH TEXAS	1/28/20	DNP-	-Inj																				
UT ARLINGTON	12/02/20	DNP-	-Inj 🛛																				
LIPSCOMB	12/05/20	DNP-																					
SOUTHERN U.	12/09/20	DNP-	-Inj 🛛																				
CENTRAL ARKANSAS	12/12/20	DNP-	-Inj 🛛																				
ORAL ROBERTS	12/20/20	DNP-	-Inj																				
ABILENE CHRISTIAN	12/22/20	DNP-	-Inj																				
at Auburn	12/30/20	DNP-																					
MISSOURI	01/02/21	DNP-																					
at Tennessee	01/06/21	DNP-	-Inj																				
GEORGIA	01/09/21	DNP-	-Inj 🛛																				
at LSU	01/13/21	DNP-	-Inj																				
at Alabama	01/16/21	DNP-	-Inj																				
AUBURN	01/20/21	DNP-	-Inj																				
at Vanderbilt	01/23/21	DNP-																					
DLE MISS	01/27/21	DNP-	-Inj																				
at Oklahoma State	01/30/21	DNP-	-Inj																				
Totals																							

PERSONAL BESTS POINTS

Season: Career: 40 vs Florida Memorial (11/21/18) SEC:

FG MADE

Season: Career: 16 vs Florida Memorial (11/21/18) SEC:

FG ATTEMPTED

02/26/18 • at Lipscomb

Season: Career: 23 at NC State (12/22/17) SEC:

3-POINT FG MADE

Season: Career: 5 (6x) last vs FGCU (03/01/19) SEC:

3-PT FG ATTEMPTS

Season: Career: 14 vs FGCU (03/01/19)

FT MADE

Season: Career: 6 (5x) last at North Florida (01/24/19) SEC:

FT ATTEMPTED

Season: Career: 9 vs Bethune-Cookman (11/30/17) SEC:

REBOUNDS

Season: Career: 14 vs Stetson (01/30/19) SEC:

ASSISTS Season:

Career: 10 at Kennesaw State (01/09/19)

SEC: STEALS

Career: 5 (2x) at FGCU (02/02/19) SEC:

BLOCKED SHOTS

Season: Career: 3 (3x) last vs North Florida (02/20/19) SEC:

MINUTES

Career: 46 vs Gardner-Webb (11/26/17) SEC:

								AB	OYOM	II IYIO	LA C/	REER	STAT	ISTIC	S										
Year	GP	GS	Min	Avg	FG	FGA	Pct	3FG	3FGA	Pct	FT FT	FTA	Pct	Off	Def	Tot	Avg	PF	FO	Ast	то	Blk	Stl	Pts	Avg
2017-18 (STE	et) 32	8	616	19.3	139	268	.519	0	3	.000	44	65	.677	77	122	199	6.2	97	3	5	35	21	16	322	10.1
2018-19 (STE	et) 31	31	709	22.9	135	279	.484	1	8	.125	63	86	.733	85	150	235	7.6	88	3	14	40	37	30	334	10.8
2019-20 - R	EDSHI	RTED																							
2020-21 (ARI	K)																								
ΤΟΤΔΙ	63	39	1325	21.0	274	547	501	1	11	091	107	151	709	162	272	434	69	185	6	19	75	58	46	656	10.4





Little Rock, Ark. | California



Born: June 23, 1999 in Little Rock

• Parents: Chris and Robyn Vanover

Effort. Energy. Enthusiasm.

- Mother played for UA women's basketball (1986-89) and led team in blocked shots 3x
- Has two older brothers, twins Brandon (7-0) and Justin (7-1)
- Rated the 44th-best "Sit-Out" Transfer in the Nation by ESPN.com

Led his team in Pts: Led his team in Rebs CAREER: Double-figure Pts:... Double-figure rebs: 20-pt gms: Gms with a 3 PT FG: 22 Gms with 3+ 3PT FG: Gms with 3+ Blks:

PERSONAL BESTS

a career-high 24 points versus Stanford and eight boards against Southern California ... Led the team with 35 blocked shots and shot 35.5 percent from 3-point range (27-of-76). Coach Musselman said his play at Auburn in the SEC opener was "his best overall game" ... Also praised for his effort in the win

• Played one season at Cal ... Averaged 12.8 points and 5.0 rebounds over his final 10 games ... Included in the 10-game span was

- over Ole Miss • Was just 6-of-6 at the free throw line through eight games but was 6-of-6 at the line in game nine alone (at Auburn).
- ^ Is perfect 17-of-17 at the line this season
- Had six blocks vs North Texas In Back-to-back games, had 5 vs Ole Miss & 5 at Oklahoma State
- ^ 3rd SEC / 36th NCAA in blocked shots (1.94) 19th in NCAA/2nd SEC in total blocked shots (35) ^ On a per 40 minute basis, averages 15.7 pts • 10.9 rebounds • 5.6 blocks
- 10th in the SEC in defensive rebounds (4.44) and 18th in the SEC in overall rebounding (5.6).

O

Rated the 44th-best "Sit-Out" Transfer in the Nation by ESPN.com for the 2020-21 season.

@cv 23

• Third on the team with Plus-Minus of +173 AND has the team's second-best +18:69 per 40 minutes.

2020-21 HIGHLIGHTS:

• Had a game-high 23 points — one shy of his career high — and tied a then career-high with eight rebounds ... Drained 4-of-5 from 3-point range and added three blocked shots ... 23 pts ties for 3rd-best production by a Razorback in his debut since 1980.

•Only scored six points, but had a career-high 16 rebounds and tied his career-high with six blocked shots ... Only Razorback on record to have as many as 16 rebounds and six blocked shots in a game ... Only SEC player to have 16 and 6 since in a game since Kentucky's Anthony Davis had 16 and 6 (ironically with just six points too) in the 2012 national championship game.

- · Scored 12 points in just 12 minutes versus UT Arlington, making 5-of-6 shots, including 2-of-3 from 3-point range.
- Was just 2-of-8 from the field (all 3-pointers) versus Lipscomb but had a game-high nine rebounds with four blocked shots in just 15 minutes played.
- Only scored three points vs Southern (a 3-pointer) but had nine rebounds (all defensive) with three blocked shots and a career-high three steals.
- Had his second carer double-digit rebound game with 10 versus Central Arkansas (nine defensive) ... Added nine points and two blocked shots.
- Pumped in 17 points, making 6-of-6 from the free throw line, at Auburn with five rebounds.
- Contributed 12 points and seven rebounds at Tennessee, making 5-of-9 FG and 1-of-3 3PT.

• In the win vs Ole Miss, only scored eight points, but effected the game in may ways ... Had a team-best seven rebounds (only had 10 in previous five games) and blocked five shots (only had five in his previous 10 games) ... Played all 20 minutes of the second half and 28:45 for the game (only played 40 total minutes his previous five games including 18 at Vandy). • For the second straight game, had five blocked shots (all in the second half) at Oklahoma State.

				CO	NN(DR V	ANO	ΕV	R 20	20-2	21 G	AME	ST/	16	3								
Opponent	Date	GS	Min	FG	FGA	Pct	3FG	3A	Pct	FT	FTA	Pct	0	D	Tot Avg	PF	FO	A	TO	Blk	Stl	Pts	Avg
MISSISSIPPI VALLEY	11/25/20		19	8	11	.727	4	5	.800	3	3	1.000	3	5	8 8.0	0	0	0	0	3	0	23	23.0
NORTH TEXAS	11/28/20	*	34	3	4	.750	0	1	.000	0	0	.000	2	14	16 12.0	2	0	2	2	6	0	6	14.5
UT ARLINGTON	12/02/20	*	12	5	6	.833	2	3	.667	0	0	.000	1	1	2 8.7	1	0	0	0	2	1	12	13.7
LIPSCOMB	12/05/20	*	15	2	8	.250	2	8	.250	0	0	.000	0	9	9 8.8	0	0	1	0	4	1	6	11.8
SOUTHERN U.	12/09/20	*	20	1	4	.250	1	3	.333	0	0	.000	0	9	9 8.8	1	0	0	0	3	3	3	10.0
CENTRAL ARKANSAS	12/12/20	*	27	4	8	.500	1	2	.500	0	0	.000	1	9	10 9.0	1	0	0	1	2	0	9	9.8
ORAL ROBERTS	12/20/20	*	9	1	5	.200	1	3	.333	0	0	.000	1	2	3 8.1	0	0	0	0	0	0	3	8.9
ABILENE CHRISTIAN	12/22/20	*	26	2	5	.400	0	2	.000	3	3	1.000	1	3	4 7.6	2	0	2	1	0	0	7	8.6
at Auburn	12/30/20	*	26	5	11	.455	1	6	.167	6	6	1.000	3	2	5 7.3	3	0	0	0	1	1	17	9.6
MISSOURI	01/02/21	*	20	0	11	.000	0	5	.000	4	4	1.000	2	5	7 7.3	3	0	2	0	2	2	4	9.0
at Tennessee	01/06/21	*	27	5	9	.556	1	3	.333	1	1	1.000	2	5	7 7.3	4	0	0	0	1	0	12	9.3
GEORGIA	01/09/21	*	3	0	0	.000	0	0	.000	0	0	.000	1	1	2 6.8	0	0	0	1	0	0	0	8.5
at LSU	01/13/21	*	8	1	3	.333	1	2	.500	0	0	.000	1	1	2 6.5	1	0	0	0	0	0	3	8.1
at Alabama	01/16/21		2	0	0	.000	0	0	.000	0	0	.000	0	0	0 6.0	0	0	0	0	0	0	0	7.5
AUBURN	01/20/21	*	9	1	3	.333	0	1	.000	0	0	.000	0	3	3 5.8	0	0	0	0	0	0	2	7.1
at Vanderbilt	01/23/21	*	18	2	3	.667	1	2	.500	0	0	.000	0	3	3 5.6	0	0	1	1	1	0	5	7.0
OLE MISS	01/27/21	*	29	4	8	.500	0	2	.000	0	0	.000	2	5	7 5.7	3	0	1	1	5	0	8	7.1
at Oklahoma State	01/30/21	*	26	4	9	.444	1	4	.250	0	0	.000	1	3	4 5.6	1	0	0	3	5	1	9	7.2
Totals		16	330	48	108	AAA	16	52	308	17	17	1 000	21	80	101 5 6	22	0	0	10	25	0	120	72

Season:	1 TS 23	vs Mississippi Valley State (11/25/20)
Career:	24	at Stanford (03/07/19)
SEC:	17	at Auburn (12/30/20)
FG M	IADE	
Season:	8	vs Mississippi Valley State (11/25/20)
Career:	9	at Stanford (03/07/19)
SEC:	5	at Auburn (12/30/20)
Season:	11 (3x)	last vs Missouri (01/02/21)
Career: SEC:	15 11 (2x)	vs Washington (02/28/19) last vs Missouri (01/02/21)
3-P0		
Season:	4	vs Mississippi Valley State (11/25/20)
Career:	5	at Stanford (03/07/19)
SEC:	Ĩ	at Auburn (12/30/20)
3-PT	FG	ATTEMPTS
Season:	8	vs Lipscomb (12/055/20)
Career:	8	vs Lipscomb (12/05/20)
SEC:	6	at Auburn (12/30/20)
FT M		
Season:	6	at Auburn (12/30/20)
Career: SEC:	6 6	at Auburn (12/30/20)
1	-	at Auburn (12/30/20)
FT A		
Season: Career:	6	at Auburn (12/30/20) at Auburn (12/30/20)
SEC:	6	at Auburn (12/30/20)
	OUNE	
Season:	16	vs North Texas (11/28/20)
Career:	16	vs North Texas (11/28/20)
SEC:	7	vs Ole Miss (01/27/21)
ASS	STS	
Season:	2	vs North Texas (11/28/20)
Career:	2 (2x)	last vs North Texas (11/28/20)
	1	vs Ole Miss (01/27/21)
SEC:		
STE/	ALS	
STE / Season:	ALS 3	vs Southern (12/09/20)
STE/ Season: Career:	ALS 3 3	vs Southern (12/09/20) vs Southern (12/19/20)
STE Season: Career: SEC:	ALS 3 3 2	vs Southern (12/09/20) vs Southern (12/19/20) vs Missouri (01/02/21)
STE/ Season: Career: SEC: BLOO	ALS 3 2 CKED	vs Southern (12/09/20) vs Southern (12/19/20) vs Missouri (01/02/21) • SHOTS
STE/ Season: Career: SEC: BLO Season:	ALS 3 3 2	vs Southern (12/09/20) vs Southern (12/19/20) vs Missouri (01/02/21) SHOTS vs North Texas (11/28/20)
STE/ Season: Career: SEC: BLOO	ALS 3 2 CKED 6	vs Southern (12/09/20) vs Southern (12/19/20) vs Missouri (01/02/21) • SHOTS
STE/ Season: Career: SEC: BLO Season: Career: SEC:	ALS 3 2 CKED 6 (2x)	vs Southern (12/09/20) vs Southern (12/19/20) vs Missouri (01/02/21) SHOTS vs North Texas (11/28/20) last vs North Texas (11/28/20)
STEA Season: Career: SEC: BLOO Season: Career: SEC: MINU Season:	ALS 3 2 CKED 6 6 6 (2x) 5 JTES 34:05	vs Southern (12/09/20) vs Southern (12/19/20) vs Missouri (01/22/1) SHOTS vs North Texas (11/28/20) last vs North Texas (11/28/20) vs Ole Miss (01/27/21) vs North Texas (11/28/20)
STE/ Season: Career: SEC: BLOO Season: Career: SEC: MINU Season: Career:	ALS 3 2 CKED 6 6 6 (2x) 5 JTES 34:05 34:05	vs Southern (12/09/20) vs Southern (12/19/20) vs Missouri (01/02/21) SHOTS vs North Texas (11/28/20) last vs North Texas (11/28/20) vs North Texas (11/28/20) vs North Texas (11/28/20) vs North Texas (11/28/20)
STEA Season: Career: SEC: BLOO Season: Career: SEC: MINU Season:	ALS 3 2 CKED 6 6 6 (2x) 5 JTES 34:05	vs Southern (12/09/20) vs Southern (12/19/20) vs Missouri (01/22/1) SHOTS vs North Texas (11/28/20) last vs North Texas (11/28/20) vs Ole Miss (01/27/21) vs North Texas (11/28/20)
STE/ Season: Career: SEC: BLOO Season: Career: SEC: MINU Season: Career:	ALS 3 2 CKED 6 6 6 (2x) 5 JTES 34:05 34:05	vs Southern (12/09/20) vs Southern (12/19/20) vs Missouri (01/02/21) SHOTS vs North Texas (11/28/20) last vs North Texas (11/28/20) vs North Texas (11/28/20) vs North Texas (11/28/20) vs North Texas (11/28/20)
STEA Season: SEC: BLOO Season: Career: SEC: MINU Season: Career: SEC:	ALS 3 2 CKED 6 6 (2x) 5 JTES 34:05 34:05 34:05 28:45	vs Southern (12/09/20) vs Southern (12/19/20) vs Missouri (01/02/21) SHOTS vs North Texas (11/28/20) last vs North Texas (11/28/20) vs Ole Miss (01/21/21) vs North Texas (11/28/20) vs North Texas (11/28/20) at Auburn (12/30/20)
STE/ Season: Career: SEC: BLOO Season: Career: SEC: MINU Season: Career:	ALS 3 2 CKED 6 6 6 (2x) 5 JTES 34:05 34:05	vs Southern (12/09/20) vs Southern (12/19/20) vs Missouri (01/02/21) SHOTS vs North Texas (11/28/20) last vs North Texas (11/28/20) vs North Texas (11/28/20) vs North Texas (11/28/20) vs North Texas (11/28/20)

						-		
			CONNOR VANOVER	R CAREER STATI	STICS			
Year GP GS	Min Av	g FG FGA Pct	3FG 3FGA Pct F	FT FTA Pct	Off Def Tot Avg	PF FO Ast	TO Blk Stl	Pts Avg
2018-19 (CAL) 28 15		5 83 177 .469	27 76 .355 1	16 24 .667	21 62 83 3.0	38 2 5	18 35 7	209 7.5
2019-20 - REDSHIRTED								
2020-21 (ARK) 18 16	330 18	3 48 108 .444	16 52 .308 1	17 17 1.000	21 80 101 5.6	22 0 9	10 35 9	129 7.2
TOTAL 46 31	821 17.	8 131 285 .460	43 128 .336 33	33 41 .805	42 142 184 4.0	60 2 14	28 70 16	338 7.3

26 ARKANSAS » 2020-21 RAZORBACK BASKETBALL

ETHAN

F

Jr. | F | 6-8 | 210





• Born: Feb. 14, 2000 in Little Rock

Parents: Eric and Eileen Henderson

ONE

• His ultimate pick-up game would be his team (with Kobe, LeBron, Shaql & Kyrie) vs. Stephen,

Magic, Stockton, The Admiral & Kareem.

• If he could play with any former Razorback it would be Scottie Thurman.

Led the Razorbacks in Rebs:
 Double-figure Pts:

Little Rock. Ark. | Parkview Magnet HS
• Has been productive in his limited playing time.

On a per 40-minute basis, averages 10.2 rebounds and 3.6 blocked shots.
 Of his five field goals made, three are dunks.

2020-21 HIGHLIGHTS:

• Had a productive 1531 minutes played at Alabama with four rebounds and a season-high three blocked shots.

				316	AN	H E N	DER	150	N 20	20-2	21 (JAM	e St		5									
Opponent	Date	GS	Min	FG	FGA	Pct	3FG	3A	Pct	FT	FTA	Pct	0	D	Tot	Avg	PF	FO	A	TO	Blk	Stl	Pts	Avo
MISSISSIPPI VALLEY	11/25/20		7	1	1	1.000	0	0	.000	0	0	.000	2	1	3	3.0	1	0	0	0	1	0	2	2.0
NORTH TEXAS	1/28/20		DNP																					
UT ARLINGTON	12/02/20		DNP																					
LIPSCOMB	12/05/20		14	2	3	.667	0	0	.000	0	0	.000	1	3	4	3.5	1	0	0	0	1	0	4	3.0
SOUTHERN U.	12/09/20		5	0	0	.000	0	0	.000	0	0	.000	1	1	2	3.0	0	0	0	0	0	0	0	2.0
CENTRAL ARKANSAS	12/12/20		DNP																					
ORAL ROBERTS	12/20/20		DNP																					
ABILENE CHRISTIAN	12/22/20		DNP																					
at Auburn	12/30/20		1	0	0	.000	0	0	.000	0	0	.000	0	0	0	2.3	1	0	0	0	0	0	0	1.5
MISSOURI	01/02/21		3	0	0	.000	0	0	.000	1	2	.500	0	0	0	1.8	0	0	0	0	0	0	1	1.4
at Tennessee	01/06/21		3	0	0	.000	0	0	.000	0	0	.000	0	0	0	1.5	0	0	0	1	0	0	0	1.2
GEORGIA	01/09/21		2	1	1	1.000	0	0	.000	0	0	.000	1	0	1	1.4	0	0	0	0	0	0	2	- 1.3
at LSU	01/13/21		3	0	0	.000	0	0	.000	0	0	.000	0	0	0	1.3	1	0	0	0	0	0	0	1.
at Alabama	01/16/21		15	1	2	.500	0	0	.000	0	0	.000	2	2	4	1.6	1	0	0	1	3	0	2	1.2
AUBURN	01/20/21		2	0	0	.000	0	0	.000	0	0	.000	0	0	0	1.4	1	0	0	0	0	0	0	1.
at Vanderbilt	01/23/21		DNP																					
OLE MISS	01/27/21		DNP																					
at Oklahoma State	01/30/21		DNP																					
Totals		0	55	5	7	.714	0	0	.000	1	2	.500	7	7	14	1.4	6	0	0	2	5	0	11	1.

	- PE	ERSUNAL BESTS	l
POIN			
Season:	4	vs Lipscomb (12/05/20)	
Career:	10	vs LSU (03/04/20)	
SEC:	10	vs LSU (03/04/20)	
FG M			
Season:	2	vs Lipscomb (12/05/20)	
Career:	3 (3x)	last vs LSU (03/04/20)	
SEC:	3 (2x)	last vs LSU (03/04/20)	
FG A	TTE	MPTED	
Season:	3	vs Lipscomb (12/05/20)	
Career:	6	at Providence (03/19/19)	
SEC:	4	at Florida (02/18/20)	
3-P0	INT	FG MADE	
Career: -			
		ATTEMPTS	
Career: -		ri i l'mp 13	
Season:	1	vs Missouri (01/02/21)	
Career:	4	vs LSU (03/04/20)	
SEC:		vs LSU (03/04/20)	
FT A			
Season:	3	vs Missouri (01/02/21)	
Career:	9	vs LSU (03/04/20)	
SEC:	9	vs LSU (03/04/20)	
REB	DUNE		
Season:	4 (2x)	last at Alabama (01/16/21)	
Career:	9	vs Tennessee (02/26/20)	
SEC:	9	vs Tennessee (02/26/20)	
ASS	STS		
Season:	-		
Career:	2	at Texas A&M (03/07/20)	
SEC:	2	at Texas A&M (03/07/20)	
STE/	ALS		
Season:			
Career:	2	at Tennessee (01/15/19)	
SEC:	2	at Tennessee (01/15/19)	
BLO	CKED	SHOTS	
Season:	3	at Alabama (01/16/21)	
Career:	4	at Texas A&M (03/07/20)	
SEC:	4	at Texas A&M (03/07/20)	
	JTES		
Season:	15:31	at Alabama (01/16/21)	
Career:	29:53	vs Tennessee (02/26/20)	
SEC:	29:53	vs Tennessee (02/26/20)	
020.	27.00	13 TELEUISSEE (0E/E0/E0/	
	_		
50			

PERSONAL RESTS

								ETH/	AN HE	NDER	SON (CAREE	R STA	TISTI	CS									
Year	GP	GS	Min	Avg	FG	FGA	Pct	3FG	3FGA	Pct	FT	FTA	Pct	Off	Def	Tot	Avg	PF FO	Ast	TO	Blk	Stl	Pts	Avg
2018-19	12	0	51	4.3	5	10	.500	0	0	.000	1	3	.333	3	9	12	1.0	60	1	3	2	3	11	0.9
2019-20	20	6	184	9.2	12	21	.571	0	0	.000	7	17	.412	16	30	46	2.3	32 1	4	2	16	4	31	1.6
2020-21	10	0	55	5.5	5	7	.714	0	0	.000	1	2	.500	7	7	14	1.4	60	0	2	5	0	11	1.1
TOTAL	42	6	290	6.9	22	38	.579	0	0	.000	9	22	.409	26	46	72	1.7	44 1	5	7	23	7	53	1.3

2020-21 ARKANSAS BASKETBALL » RAZORBACKS 27

ARKANSAS RAZORBACKS 2020-21 COMBINED REPORT

			20	020)=2		50	ŅЕ	BIK	1 - 4 1	ע E	11:	$-\mathbf{U}$	КL									
	RECOR						RALL			HOME			AWAY	,		UTRA	L						
	ALL G						3-5			11-1			2-4			0-0							
						-	5-4			3-1			2-3			0-0							
	NON-C	ONFERE					8-1			8-0		1	0-1			0-0					-		
				TOTA			3-P		_		_			UND				_				_	
## Player	GP GS	Min Av			Pct			Pct	FT	FTA	Pct	Off	Def	Tot	<u>Avg</u>	PF			<u>T0</u>		Stl	<u>Pts</u>	
5 Moses Moody	18 18	577 32.			.456	30	84	.357	71	89	.798	40	60	100	5.6	38	0	30	26	10	18	299	
1 JD Notae	18 1	406 22.			.386	34		.333	57	73	.781	10	48	58	3.2	30	1	35	37	8	22	251	
0 Justin Smith 3 Desi Sills	14 14 18 15	377 26. 470 26.			.482 .463	3 20	14 59	.214 .339	22 43	38 60	.579 .717	46 18	44 46	90 64	6.4 3.6	27 38	0 0	20 35	25 21	4	12 26	159 201	11.4 11.2
11 Jalen Tate	18 18	470 20. 515 28.		149	.403	18	- 	.339	24	39	.615	20	40	66	3.0 3.7	50	2	35 80	Z 1 52	4 5	20 25	196	
23 Connor Vanover	18 16	330 18.			.444	16	52	.308	17		1.000	21	80	101	5.6	22	0	9	10	35	9	129	7.2
4 Davonte Davis	16 3	280 17.		90	.511	2	5	.400	10	16	.625	19	34	53	3.3	33	ŏ	22	21	2	19	104	6.5
2 Vance Jackson Jr.	18 3	262 14.		80	.363	19	52	.365	8	14	.571	10	39	49	2.7	17	Õ	16	11	2	7	85	4.7
10 Jaylin Williams	16 2	222 13.		31	.548	5	13	.385	8	10	.800	19	49	68	4.3	28	1	12	17	12	8	47	2.9
12 Khalen Robinson	11 0	92 8.4		21	.429	5	12	.417	6	8	.750	0	10	10	0.9	16	1	11	6	1	3	29	
24 Ethan Henderson	10 0	55 5.	5 5	7	.714	0	0	.000	1	2	.500	7	7	14	1.4	6	0	0	2	5	0	11	1.1
33 Bryson Morehead	30	2 0.			.000	0	1	.000	0	0	.000	0	0	0	0.0	0	0	0	0	0	0	0	
13 Emeka Obukwelu	4 0	7 1.			.000	0	1	.000	0	0	.000	0	1	1	0.3	0	0	1	0	0	0	0	0.0
14 Brandon Kimble	40	5 1.3	3 0	0	.000	0	0	.000	0	0	.000	0	1	1	0.3	0	0	0	1	0	0	0	0.0
TEAM	40			4400	400	400	110	0/7	007	000	700	27	37	64	3.6	0	-	074 4	5	04	4.40	0	00.0
The Razorbacks	18		546		.455	152	440	.345	267	366	.730		502	739	41.1	306		271 2		91		1511	
Opponents	18			1088	.421	123	403	.305	234	336	.696	168	464	632	35.1	328		209 2				1273	
Team Statistics				ARK			PP			Date	00	Oppo				,		Resu	ılt		ore	Att	end
SCORING				1511			273			1/25/ 1/28/		NOR			ALLEY	ſ		W			2-62 -54		400 400
Points per game				83.9		7	0.7			2/02		UT A						W			-54 -60		400
Scoring margin				+13.2			-			12/05		LIPS			•			Ŵ			-50		266
FIELD GOALS-ATT			54	6-119	99	458	-1088	B		2/09/	20	SOUT	THER	NU.				W			-44		3256
Field goal pct				.455		.4	121			2/12					ANSA	S		W)-75		189
3 POINT FG-ATT			1	52-44	0	123	3-403			2/20		ORAL						W			-76		201
3-point FG pct				.345		.3	305			2/22 2/30		at Au			STIAN	N		W			-72 -85		1110 824
3-pt FG made per g	ame			8.4		6	6.8)1/02		MISS		I				L			-81		400
FREE THROWS-AT			2	67-36	6	234	I-336	;)1/06		at Tei						L			-79		191
Free throw pct				.730		.6	696)1/09/		GEO						W			-69		400
F-Throws made per	aame			14.8			3.0)1/13		at LS						L			-92		2540
REBOUNDS	3			739			32)1/16/)1/20/		at Ala		а				L			-90		2055 1400
Rebounds per game	e e			41.1			5.1)1/23		at Va		nilt				W			-73 -71	#4	83
Rebounding margin				+5.9		0	-)1/27/		OLE						Ŵ			-59	#4	400
ASSISTS				271		2	209)1/30		at Ok			tate			L			-81		350
Assists per game				15.1			1.6																
TURNOVERS				234			71																
Turnovers per game	2			13.0			5.1		* = S	EC gar	ne	% = SF	C/Bin	12 Ch	allenge	•							
Turnover margin	,			+2.1		1.	-		^ = S	EC To		ent (Na											
Assist/turnover ratio				1.2		ſ	-).8		# - Se	ellout													
STEALS				1.Z			23																
				1 49 8.3			23 5.8																
Steals per game BLOCKS				8.3 91			69																
Blocks per game				5.1			8.8																
) a m -			50822			043					F		AC	ADE	MIC		N	NP	\$			
Home games-Avg/0 Neutral site-Avg/Ga			1	2-423 -	C		2340)-0							AG	AUL								
			ct	ار مرو		Ωт	т	atal				<u>Roll (</u>	3.50-	3.99)								0-3.4	<u>9)</u>
SCORE BY PERIODS: Arkansas			<u>st</u> 06	<u>2nd</u> 805		<u>от</u>		<u>otal</u> 511			Smith Mood [,]					andon vonte				neka (Iylin W			
			~~	000		-									- Du	Tomte	-D-G VI		- 00	أنكلتهم	mul		1 کی
Opponents			18	655		-	13	273							De	si Sills	5		Kh	, ialen l	Robir	ison	



ARKANSAS RAZORBACKS 2020-21 SEASON RESULTS & LEADERS

RECORD:	OVERALL	HOME	AWAY	NEUTRAL
ALL GAMES	13-5	11-1	2-4	0-0
CONFERENCE	5-4	3-1	2-3	0-0
NON-CONFERENCE	8-1	8-0	0-1	0-0

DATE	TIME (CT)	OPPONENT	TV	R	ESULT	ATTEND	RECORD	(SEC)	HIGH POINTS	HIGH REBOUNDS
11/25/20	6:30 pm	MISSISSIPPI VALLEY	SEC Network Plus	W	142-62	# 4400	1-0		(23)Connor Vanover	(10)Jaylin Williams
11/28/20	6:30 pm	NORTH TEXAS	SEC Network Plus	W	69-54	# 4400	2-0		(18)Justin Smith	(16)Connor Vanover
12/02/20	8:00 pm	UT ARLINGTON	SEC Network	W	72-60	# 4400	3-0		(24)Moses Moody	(9)Moses Moody (9)Justin Smith
12/05/20	4:00 pm	LIPSCOMB	SEC Network	W	86-50	4266	4-0		(18)Moses Moody	(9)Connor Vanover
12/09/20	7:00 pm	+ SOUTHERN U.	SEC Network Plus	W	79-44	3256	5-0		(14)Davonte Davis	(9)Connor Vanover
12/12/20	7:00 pm	CENTRAL ARKANSAS	SEC Network Alternate	W	100-75	4189	6-0		(22)JD Notae	(10)Connor Vanover
12/20/20	1:00 pm	ORAL ROBERTS	SEC Network	W	87-76	4201	7-0		(22)Justin Smith	(17) Justin Smith
12/22/20	4:00 pm	ABILENE CHRISTIAN	SEC Network	W	85-72	4110	8-0		(21)Moses Moody	(10)Justin Smith
12/30/20	6:00 pm	* at Auburn	ESPN2	W	97-85	1824	9-0	1-0	(23)Desi Sills	(6)Desi Sills (6)Moses Moody
01/02/21	11:00 am	* #12/12 MISSOURI	CBS		68-81 L	# 4400	9-1	1-1	(19)JD Notae	(10)Moses Moody
01/06/21	7:00 pm	* at #9/8 Tennessee	ESPN2		74-79 L	4191	9-2	1-2	(19)JD Notae	(9)Vance Jackson Jr.
01/09/21	2:30 pm	* GEORGIA	SEC Network	W	99-69	# 4400	10-2	2-2	(25)Moses Moody	(9)Jaylin Williams
01/13/21	6:00 pm	* at LSU	ESPN2		76-92 L	2540	10-3	2-3	(22)JD Notae	(10)Jaylin Williams
01/16/21	2:30 pm	* at Alabama	SEC Network		59-90 L	2055	10-4	2-4	(28)Moses Moody	(9)Moses Moody
01/20/21	8:00 pm	* AUBURN	SEC Network	W	75-73	# 4400	11-4	3-4	(22)Desi Sills	(7)Jaylin Williams
01/23/21	12:00 pm	* at Vanderbilt	SEC Network	W	92-71	83	12-4	4-4	(26)Moses Moody	(8)Moses Moody
01/27/21	7:30 pm	* OLE MISS	SEC Network	W	74-59	# 4400	13-4	5-4	(19)JD Notae	(7)Connor Vanover
01/30/21										

Home Games in CAPS | * - Southeastern Conference game | % - Big 12/SEC Challenge | ^ - SEC Tournament (Nashville, Tenn. - Bridgestone Arena) + - game was added after Tulsa game (Dec. 10) was canceled due to Tulsa's COVID-19 protocols # - sellout due COVID-19 protocols, arena has limited capacity requirements

ATTENDANCE SUMMARY	GAMES	TOTALS	AVG/GAME
HOME	12	50822	4235
AWAY	6	14043	2340
NEUTRAL	0	0	0
TOTAL	18	64865	3604



ARKANSAS RAZORBACKS 2020-21 SEASON STATISTICS • ALL GAMES

RECORD: 0 ALL GAMES CONFERENCE NON-CONFERENCE	OVERALL 13-5 5-4 8-1	HOME 11-1 3-1 8-0	AWAY 2-4 2-3 0-1	NEUT 0- 0- 0-	0 0																			
				• 1	OTAI	•	• 3	3 - P T	S •				• R	EBO	UND	S •								
## Player	GP GS	Mir	Avg	FG	FGA	Pct	3FG	FGA	Pct	FT	FTA	Pct	Off	Def	Tot	Avg	PFF	0	Α	T0	Blk	St	Pts	Avg
5 Moses Moody	18 18	577	32.1	99	217	.456	30	84	.357	71	89	.798	40	60	100	5.6	38	0	30	26	10	18	299	16.6
1 JD Notae	18 1	406	5 22.6	80	207	.386	34	102	.333	57	73	.781	10	48	58	3.2	30	1	35	37	8	22	251	13.9
0 Justin Smith	14 14	-	26.9	67	139	.482	3	14	.214	22	38	.579	46	44	90	6.4	27	0	20	25	7	12	159	11.4
3 Desi Sills	18 15	470	26.1	69	149	.463	20	59	.339	43	60	.717	18	46	64	3.6	38	0	35	21	4	26	201	11.2
11 Jalen Tate	18 18	515	5 28.6	77	148	.520	18	45	.400	24	39	.615	20	46	66	3.7	51	2	80	52	5	25	196	10.9
23 Connor Vanover	18 16	330) 18.3	48	108	.444	16	52	.308	17	17	1.000	21	80	101	5.6	22	0	9	10	35	9	129	7.2
4 Davonte Davis	16 3		-	46	90	.511	2	5	.400	10	16	.625	19	34	53	3.3	33	0	22	21	2	19	104	6.5
2 Vance Jackson J			2 14.6	29	80	.363	19	52	.365	8	14	.571	10	39	49	2.7	17	0	16	11	2	7	85	4.7
10 Jaylin Williams	16 2	222	2 13.9	17	31	.548	5	13	.385	8	10	.800	19	49	68	4.3	28	1	12	17	12	8	47	2.9
12 Khalen Robinson				9	21	.429	5	12	.417	6	8	.750	0	10	10	0.9	16	1	11	6	1	3	29	2.6
24 Ethan Henderson	<u>10</u> 0	55	5 5.5	5	7	.714	0	0	.000	1	2	.500	7	7	14	1.4	6	0	0	2	5	0	11	1.1
33 Bryson Morehead	130	1	2 0.7	0	1	.000	0	1	.000	0	0	.000	0	0	0	0.0	0	0	0	0	0	0	0	0.0
13 Emeka Obukwelu	<u> </u>			0	1	.000	0	1	.000	0	0	.000	0	1	1	0.3	0	0	1	0	0	0	0	0.0
14 Brandon Kimble	4 0	ļ	5 1.3	0	0	.000	0	0	.000	0	0	.000	0	1	1	0.3	0	0	0	1	0	0	0	0.0
TEAM													27	37	64	3.6	0			5			0	
Arkansas	18			546	1199	.455	152	440	.345	267	366	.730	237	502	739	41.1	306			234		149	<u>1511</u>	83.9
Opponents	18			458	1088	.421	123	403	.305	234	336	.696	168	464	632	35.1	328	5	209	271	69	123	1273	70.7
SCORE BY PERIODS: Arkansas Opponents	1st 706 618	2nd 805 655	Total 1511 1273																					
DEADBALL REBOUNDS Arkansas Opponents	OFF 43 50	DEF 12 8	TOTAL 55 58																					

ARKANSAS RAZORBACKS 2020-21 STATISTICS • SEC GAMES ONLY

RECORD: SEC ONLY	OVERALI 5-4	∟ HO 3.																						
				•	ΙΟΤΑ	•	• 3	3 - P T	S •				• R	EBO	UND	S •								
## Player	GP G	S I	Min Avç	FG	FGA	Pct	3FG	FGA	Pct	FT	FTA	Pct	Off	Def	Tot	Avg	PFF	F0	Α	T0	Blk	St	Pts	Avg
5 Moses Moody	9	9 3	310 34.4	48	120	.400	14	45	.311	37	45	.822	21	30	51	5.7	25	0	14	16	4	8	147	16.3
1 JD Notae	9	1 2	203 22.6	38	103	.369	16	43	.372	32	40	.800	4	23	27	3.0	12	0	11	21	4	13	124	13.8
11 Jalen Tate	9	9 2	282 31.3	44	80	.550	11	27	.407	15	25	.600	5	24	29	3.2	30	2	41	29	2	16	114	12.7
3 Desi Sills	9	6 2	244 27.′	30	75	.400	8	28	.286	24	32	.750	8	21	29	3.2	22	0	13	10	1	10	92	10.2
0 Justin Smith	5	5 [•]	113 22.0	i 18	34	.529	1	1	1.000	4	8	.500	12	11	23	4.6	8	0	8	7	1	2	41	8.2
4 Davonte Davis	9	3 ′	188 20.9) 31	60	.517	1	3	.333	6	12	.500	11	22	33	3.7	20	0	14	15	2	13	69	7.7
23 Connor Vanover	• 9	8 ′	142 15.8	8 18	48	.375	4	21	.190	11	11	1.000	11	25	36	4.0	14	0	4	3	10	3	51	5.7
2 Vance Jackson	Jr. 9	2 ′	133 14.8	3 14	39	.359	10	23	.435	3	7	.429	4	21	25	2.8	8	0	7	5	0	5	41	4.6
10 Jaylin Williams	9	2 ′	146 16.2	2 12	19	.632	2	5	.400	4	4	1.000	12	27	39	4.3	21	1	9	12	8	7	30	3.3
24 Ethan Henderso	n 7	0	29 4.1	2	3	.667	0	0	.000	1	2	.500	3	2	5	0.7	4	0	0	2	3	0	5	0.7
12 Khalen Robinso	n 3	0	93.) 0	0	.000	0	0	.000	0	0	.000	0	2	2	0.7	4	0	1	1	0	0	0	0.0
33 Bryson Morehea	ad 1	0	0 0.) 0	0	.000	0	0	.000	0	0	.000	0	0	0	0.0	0	0	0	0	0	0	0	0.0
13 Emeka Obukwel	u 1	0	0 0.) 0	0	.000	0	0	.000	0	0	.000	0	0	0	0.0	0	0	0	0	0	0	0	0.0
14 Brandon Kimble	e 1	0	1 1.) 0	0	.000	0	0	.000	0	0	.000	0	0	0	0.0	0	0	0	0	0	0	0	0.0
TEAM													17	18	35	3.9	0			4			0	
Razorbacks	9			255	581	.439	67	196	.342	137	186	.737	108	226	334	37.1	168	3	122	125	35	77	714	79.3
Opponents	9			247	530	.466	66	201	.328	139	198	.702	84	242	326	36.2	168	1	114	141	39	67	699	77.7
SCORE BY PERIODS:	1st	2r	nd Tot	al																				
Arkansas	323	39	91 71	4																				
Opponents	340	35	59 69	9																				
DEADBALL REBOUND	S: OFF	D	EF TOT	AL																				
Arkansas	22		3 25																					
Opponents	29		3 32																					

30 ARKANSAS » 2020-21 RAZORBACK BASKETBALL

Effort. Energy. Enthusiasm. 2020-21 RAZORBACK GAME-BY-GAME STATISTICS

				• T()TAL •		• 3-P	TRS •	,				•	REBO	UNDS	•							
Opponent	Date	Score	W/L	FG	FGA	Pct	3FG	FGA	Pct	FT	FTA	Pct	Off	Def	Tot	Avg	PF	A	T0	Blk	Stl	Pts	Avg
MISSISSIPPI VALLEY	11/25/20	142-62	W	48	86	.558	20	40	.500	26	33	.788	20	38	58	58.0	12	26	7	4	11	142	142.0
NORTH TEXAS	11/28/20	69-54	W	23	55	.418	6	22	.273	17	26	.654	12	28	40	49.0	14	10	16	8	9	69	105.5
UT ARLINGTON	12/02/20	72-60	W	25	62	.403	7	21	.333	15	19	.789	17	26	43	47.0	16	12	11	4	8	72	94.3
LIPSCOMB	12/05/20	86-50	W	33	66	.500	11	34	.324	9	12	.750	10	44	54	48.8	21	17	12	7	4	86	92.2
SOUTHERN U.	12/09/20	79-44	W	30	67	.448	11	33	.333	8	17	.471	13	33	46	48.2	10	16	12	8	8	79	89.6
CENTRAL ARKANSAS	12/12/20	100-75	W	40	76	.526	12	30	.400	8	9	.889	7	28	35	46.0	15	26	8	8	10	100	91.3
ORAL ROBERTS	12/20/20	87-76	W	32	77	.416	4	24	.167	19	27	.704	24	34	58	47.7	18	14	15	7	8	87	90.7
ABILENE CHRISTIAN	12/22/20	85-72	W	26	59	.441	9	25	.360	24	30	.800	14	25	39	46.6	18	15	13	5	6	85	90.0
at Auburn	12/30/20	97-85	W	32	65	.492	9	28	.321	24	31	.774	13	21	34	45.2	16	13	10	4	13	97	90.8
MISSOURI	01/02/21	68-81	L	19	71	.268	7	28	.250	23	34	.676	16	20	36	44.3	26	7	9	5	13	68	88.5
at Tennessee	01/06/21	74-79	L	29	55	.527	8	20	.400	8	10	.800	6	31	37	43.6	22	12	20	2	2	74	87.2
GEORGIA	01/09/21	99-69	W	36	69	.522	12	21	.571	15	18	.833	11	29	40	43.3	18	24	14	1	7	99	88.2
at LSU	01/13/21	76-92	L	26	76	.342	8	31	.258	16	20	.800	17	22	39	43.0	20	8	15	2	10	76	87.2
at Alabama	01/16/21	59-90	L	21	63	.333	4	17	.235	13	18	.722	10	26	36	42.5	15	8	18	5	9	59	85.2
AUBURN	01/20/21	75-73	W	30	65	.462	4	15	.267	11	15	.733	13	23	36	42.1	20	16	16	5	8	75	84.5
at Vanderbilt	01/23/21	92-71	W	36	63	.571	8	19	.421	12	19	.632	11	28	39	41.9	15	22	11	5	9	92	85.0
OLE MISS	01/27/21	74-59	W	26	54	.481	7	17	.412	15	21	.714	11	26	37	41.6	16	12	12	6	6	74	84.4
at Oklahoma State	01/30/21	77-81	L	34	70	.486	5	15	.333	4	7	.571	12	20	32	41.1	14	13	15	5	8	77	83.9
Arkansas		1511		546	1199	.455	152	440	.345	267	366	.730	237	502	739	41.1	306	271	234	91	149	1511	83.9
Opponents		1273		458	1088	.421	123	403	.305	234	336	.696	168	464	632	35.1	328	209	271	69	123	1273	70.7

Games played: 18 Points/game: 83.9 FG Pct: 45.5 3FG Pct: 34.5 FT Pct: 73.0

Rebounds/game: 41.1 Assists/game: 15.1 Turnovers/game: 13.0 Assist/turnover ratio: 1.2 Steals/game: 8.3 Blocks/game: 5.1 ONE/



2020-21 OPPONENT GAME-BY-GAME STATISTICS

				• TC)TAL •		• 3-P	TRS •					•	REBO	UNDS	•							
Opponent	Date	Score	W/L	FG	FGA	Pct	3FG	FGA	Pct	FT	FTA	Pct	Off	Def	Tot	Avg	PF	A	T0	Blk	Stl	Pts	Avg
MISSISSIPPI VALLEY	11/25/20	142-62	W	23	72	.319	13	39	.333	3	6	.500	11	22	33	33.0	26	12	21	6	3	62	62.0
NORTH TEXAS	11/28/20	69-54	W	21	58	.362	2	13	.154	10	13	.769	10	26	36	34.5	17	10	16	2	5	54	58.0
UT ARLINGTON	12/02/20	72-60	W	21	54	.389	7	19	.368	11	16	.688	10	20	30	33.0	18	7	13	3	7	60	58.7
LIPSCOMB	12/05/20	86-50	W	15	59	.254	5	21	.238	15	27	.556	8	24	32	32.8	11	9	7	0	7	50	56.5
SOUTHERN U.	12/09/20	79-44	W	18	63	.286	1	13	.077	7	10	.700	10	29	39	34.0	21	5	15	0	6	44	54.0
CENTRAL ARKANSAS	12/12/20	100-75	W	28	66	.424	9	26	.346	10	12	.833	8	29	37	34.5	12	14	14	1	5	75	57.5
ORAL ROBERTS	12/20/20	87-76	W	25	64	.391	8	29	.276	18	24	.750	7	25	32	34.1	22	11	13	7	10	76	60.1
ABILENE CHRISTIAN	12/22/20	85-72	W	29	61	.475	5	22	.227	9	15	.600	8	20	28	33.4	19	13	12	4	3	72	61.6
at Auburn	12/30/20	97-85	W	28	54	.519	15	29	.517	14	24	.583	11	23	34	33.4	20	18	19	5	6	85	64.2
MISSOURI	01/02/21	68-81	L	24	51	.471	5	19	.263	28	39	.718	10	41	51	35.2	29	14	21	1	3	81	65.9
at Tennessee	01/06/21	74-79	L	27	60	.450	5	18	.278	20	26	.769	6	22	28	34.5	12	13	5	9	10	79	67.1
GEORGIA	01/09/21	99-69	W	27	63	.429	5	19	.263	10	13	.769	7	23	30	34.2	19	11	21	0	5	69	67.2
at LSU	01/13/21	76-92	L	34	65	.523	7	19	.368	17	24	.708	14	34	48	35.2	20	10	19	3	7	92	69.2
at Alabama	01/16/21	59-90	L	31	64	.484	15	36	.417	13	17	.765	9	34	43	35.8	16	18	14	4	12	90	70.6
AUBURN	01/20/21	75-73	W	25	58	.431	7	23	.304	16	24	.667	11	23	34	35.7	18	10	17	9	7	73	70.8
at Vanderbilt	01/23/21	92- 71	W	26	58	.448	6	22	.273	13	19	.684	8	21	29	35.2	15	11	16	2	9	71	70.8
OLE MISS	01/27/21	74-59	W	25	57	.439	1	16	.063	8	12	.667	8	21	29	34.9	19	9	9	6	8	59	70.1
at Oklahoma State	01/30/21	77-81	L	31	61	.508	7	20	.350	12	15	.800	12	27	39	35.1	14	14	19	7	10	81	70.7
Opponents		1273		458	1088	.421	123	403	.305	234	336	.696	168	464	632	35.1	328	209	271	69	123	1273	70.7
Arkansas		1511		546	1199	.455	152	440	.345	267	366	.730	237	502	739	41.1	306	271	234	91	149	1511	83.9

Games played: 18 Points/game: 70.7 FG Pct: 42.1 3FG Pct: 30.5 FT Pct: 69.6

Rebounds/game: 35.1 Assists/game: 11.6 Turnovers/game: 15.1 Assist/turnover ratio: 0.8 Steals/game: 6.8 Blocks/game: 3.8



ONE/

2020-21 GAME-BY-GAME POINTS-ASSISTS-REBOUNDS

				0	1	2	3	4	5	10	11	12	13	14	22	23	24	33
Opponent	Date	Score	WL	Smith	Notae	Jackson	Sills	Davis	Moody	Williams	Tate	Robinson	Obukwelu	Kimble	lyiola	Vanover	Henderson	Morehead
MVSU	11/25/20	142-62	W	13-4-2	13-5-7	15-7-0	19-2-2	5-3-2	16-3-2	9-10-1	12-5-6	15-2-3	0-1-1	0-1-0	DNP-Inj	23-8-0	2-3-0	0-0-0
UNT	11/28/20	69-54	W	18-6-1	16-6-3	0-0-0	14-3-1	DNP	11-2-1	DNP	2-4-2	2-0-0	DNP	DNP	DNP-Inj	6-16-2	DNP	DNP
UTA	12/02/20	72-60	W	11-9-2	5-2-1	0-5-1	3-3-2	DNP	24-9-1	0-3-0	14-6-4	3-0-1	DNP	DNP	DNP-Inj	12-2-0	DNP	DNP
LIPS	12/05/20	86-50	W	9-6-0	12-4-1	10-3-1	6-4-2	4-3-1	18-8-3	6-7-1	6-4-3	5-2-4	0-0-0	0-0-0	DNP-Inj	6-9-1	4-4-0	DNP
SU	12/09/20	79-44	W	11-4-2	12-2-0	3-2-2	11-3-5	14-7-2	12-5-2	0-2-0	12-4-2	1-2-1	0-0-0	0-0-0	DNP-Inj	3-9-0	0-2-0	0-0-0
UCA	12/12/20	100-75	W	12-4-1	22-2-6	6-0-1	17-3-4	0-1-0	15-7-3	2-2-0	17-1-11	0-0-0	DNP	DNP	DNP-Inj	9-10-0	DNP	DNP
ORU	12/20/20	87-76	W	22-17-0	15-5-3	5-4-2	16-10-2	0-1-2	18-7-1	DNP	8-6-4	0-1-0	DNP	DNP	DNP-Inj	3-3-0	DNP	DNP
ACU	12/22/20	85-72	W	4-10-0	19-2-1	5-3-2	18-3-2	0-1-0	21-4-2	0-1-0	8-7-5	3-1-1	DNP	DNP	DNP-Inj	7-4-2	DNP	DNP
at AUB	12/30/20	97-85	W	4-4-1	21-3-2	0-2-1	23-6-2	4-1-1	16-6-1	0-2-1	12-3-4	0-0-0	DNP	DNP	DNP-Inj	17-5-0	0-0-0	DNP
MIZZOU	01/02/21	68-81	L	DNP-Inj	19-3-1	0-0-0	6-4-2	4-4-0	18-10-1	8-3-0	8-1-1	0-0-0	DNP	DNP	DNP-Inj	4-7-2	1-0-0	DNP
at UT	01/06/21	74-79	L	DNP-Inj	19-4-3	14-9-1	0-2-0	2-0-0	6-2-1	6-2-0	15-5-6	0-2-1	DNP	DNP	DNP-Inj	12-7-0	0-0-0	DNP
UGA	01/09/21	99-69	W	DNP-Inj	12-0-0	15-2-2	8-5-2	20-7-6	25-4-2	2-9-2	15-4-10	DNP-Inj	0-0-0	0-0-0	DNP-Inj	0-2-0	2-1-0	0-0-0
at LSU	01/13/21	76-92	L	DNP-Inj	22-5-1	2-7-1	14-4-0	4-3-2	18-6-2	7-10-1	6-1-1	DNP-Inj	DNP	DNP	DNP-Inj	3-2-0	0-0-0	DNP
at BAMA	01/16/21	59-90	L	5-1-1	5-1-0	1-2-0	3-2-1	5-6-1	28-9-1	0-2-1	10-4-3	DNP-Inj	DNP	DNP	DNP-Inj	0-0-0	2-4-0	DNP
AUB	01/20/21	75-73	W	10-5-2	2-1-0	3-0-1	22-3-2	10-4-2	5-5-2	7-7-2	14-4-5	DNP-Inj	DNP	DNP	DNP-Inj	2-3-0	0-0-0	DNP
at VANDY	01/23/21	92-71	W	12-7-2	5-5-2	6-3-1	7-3-4	6-2-1	26-8-2	0-1-1	25-5-8	DNP-Inj	DNP	DNP	DNP-Inj	5-3-1	DNP	DNP
OM	01/27/21	74-59	W	10-6-2	19-5-2	0-0-0	9-0-0	14-6-1	5-1-2	0-3-1	9-2-3	DNP-Inj	DNP	_	DNP-Inj	8-7-1	DNP	DNP
at OSU	01/30/21	77-81	L	18-7-4	13-3-2	0-0-0	5-4-2	12-4-1	17-4-1	0-4-1	3-0-2	DNP-Inj	DNP	_	DNP-Inj	9-4-0	DNP	DNP

ARKANSAS RAZORBACKS 2020-21 STARTING LINEUPS

Date	Opponent						1st SUB(S)	Outcome	RECORD	BY LINEUP:					RECORD BY	STAR	TER
Nov. 25	Miss Valley St	Tate	Sills	Moody	Smith	Jackson	Notae / Williams	W, 142-62	Tate	Sills	Moody	Smith	Jackson	1-0	Tate	18	13-5
Nov. 28	North Texas	Tate	Sills	Moody	Smith	Vanover	Robinson	W, 69-54	Tate	Sills	Moody	Smith	Vanover	10-1	Sills	15	11-4
Dec. 2	UT Arlington	Tate	Sills	Moody	Smith	Vanover	Jackson	W, 72-60	Tate	Sills	Moody	Davis	Vanover	0-1	Moody	18	13-5
Dec. 5	Lipscomb	Tate	Sills	Moody	Smith	Vanover	Williams	W, 86-50	Tate	Sills	Moody	Williams	Vanover	0-1	Smith	14	12-2
Dec. 9	Southern	Tate	Sills	Moody	Smith	Vanover	Notae	W, 79-44	Tate	Davis	Moody	Jackson	Vanover	2-0	Vanover	16	12-4
Dec. 12	Central Arkansas	Tate	Sills	Moody	Smith	Vanover	Notae	W, 100-75	Tate	Sills	Moody	Smith	Williams	0-1	Jackson	4	2-2
Dec. 20	Oral Roberts	Tate	Sills	Moody	Smith	Vanover	Notae	W, 87-76	Tate	Notae	Moody	Smith	Vanover	1-0	Davis	2	1-1
Dec. 22	Abilene Christian	Tate	Sills	Moody	Smith	Vanover	Notae	W, 85-72							Williams	2	0-2
Dec. 30	at Auburn	Tate	Sills	Moody	Smith	Vanover	Notae	W, 97-85							Notae	1	1-0
Jan. 2	Missouri	Tate	Sills	Moody	Davis	Vanover	Notae / Williams	L, 68-81									
Jan. 6	at Tennessee	Tate	Sills	Moody	Williams	Vanover	Jackson	L, 74-79							RECORD BY	1ST S	UB
Jan 9	Georgia	Tate	Davis	Moody	Jackson	Vanover	Williams	W, 99-69							(includi	ng ties	.)
Jan. 13	at LSU	Tate	Davis	Moody	Jackson	Vanover	Sills	L, 76-92							Notae	7	6-1
Jan. 16	at Alabama	Tate	Sills	Moody	Smith	Williams	Jackson	L, 59-90							Williams	6	5-1
Jan. 20	Auburn	Tate	Notae	Moody	Smith	Vanover	Davis	W, 75-73							Davis	4	3-1
Jan. 23	at Vanderbilt	Tate	Sills	Moody	Smith	Vanover	Williams / Davis	W, 92-71							Jackson	3	1-2
Jan. 27	Ole Miss	Tate	Sills	Moody	Smith	Vanover	Davis / Williams	W, 74-59							Sills	1	0-1
Jan. 30	at Oklahoma St.	Tate	Sills	Moody	Smith	Vanover	Davis	L, 77-81							Robinson	1	1-0



ARKANSAS RAZORBACKS

2020-21 SPECIALTY STATS (ARKANSAS/OPPONENT)

	Pts in	Pts Off	2nd	Fast			Lead		Best Ark		Best Opp	Ark	Орр	
Opponent	Paint	TO	Chance	Break	Bench	Ties	Chng	Ark Largest Lead	Run	Opp Largest Lead	Run	Led	Led	Gm Tied
MISS VALLEY ST	56 / 16	43 / 5	32 / 9	24 / 15	67 / 17	0	2	80 2:08 2nd	28-0	1 19:20 1st	8-0	37:56	1:54	0:10
NORTH TEXAS	26/34	20 / 11	14 / 4	14 / 12	18 / 18	3	0	20 16:11 2nd	10-0		9-0	36:51	-	3:09
UT ARLINGTON	28 / 14	20 / 10	21/6	11 / 4	8/18	4	2	21 13:05 2nd	13-0	3 17:25 1st	6-0	35:30	2:27	2:03
LIPSCOMB	38 / 16	7/7	20 / 10	18 / 4	41 / 24	0	0	42 6:30 2nd	12-0		9-0	39:47		0:13
SOUTHERN	32 / 26	21 / 11	21/6	16 / 8	30 / 19	0	0	35 0:18 2nd	17-0		6-0	39:40		0:20
CENTRAL ARK.	54 / 32	13 / 11	6/10	24 / 19	30 / 29	1	1	26 1:30 2nd	12-0	10 11:35 1st	7-0	27:18	11:20	1:22
ORAL ROBERTS	56 / 22	19 / 21	22 / 6	15 / 11	20 / 15	2	6	11 0:37 2nd	10-0	12 19:43 2nd	8-0	17:17	20:20	2:23
ABILENE CHRISTIAN	24 / 40	10 / 10	15/9	11 / 8	27 / 35	0	1	22 3:33 1st	11-0	1 19:30 1st	6-0	39:16	0:14	
at Auburn	36 / 20	27 / 11	16/14	22 / 20	25 / 29	2	2	12 0:01 2nd	10-0	1 16:00 1st	8-0	38:33	0:19	1:08
MISSOURI	22/34	15/9	11/9	13 / 9	28 / 10	3	2	2 9:16 1st	8-0	18 3:24 2nd	6-0	0:14	38:10	1:36
at Tennessee	36 / 36	4 / 19	2/6	8/9	35 / 22	5	5	7 9:23 1st	7-0	8 3:56 2nd	7-0	24:35	11:27	3:58
GEORGIA	34 / 38	25/8	9/6	29 / 18	24 / 18	3	7	35 6:00 2nd	12-0	5 18:33 1st	8-0	34:40	3:56	1:24
at LSU	34 / 48	18 / 18	21/25	14 / 12	43 / 10	1	1	4 18:53 1st	12-0	31 6:10 1st	18-0	2:49	36:34	0:37
at Alabama	30 / 28	6/16	11 / 12	8 / 20	13 / 38	1	1	2 19:42 1st	7-0	36 10:25 2nd	14-0	0:44	38:41	0:35
AUBURN	48 / 32	20 / 21	12/12	15/12	42 / 18	4	5	8 2:40 2nd	8-0	19 4:17 1st	9-0	10:47	25:17	3:56
at Vanderbilt	48 / 34	18 / 14	16/9	13 / 6	17 / 26	0	0	21 0:10 2nd	9-0		7-0	39:06		0:56
OLE MISS	34 / 24	15 / 15	14 / 11	10 / 8	33 / 11	3	2	20 10:06 2nd	9-0	4 15:54 1st	7-0	34:24	1:45	3:51
at Oklahoma St.	46 / 42	22 / 20	12 / 13	13 / 24	25/28	13	6	5 8:08 2nd	8-0	8 16:03 1st	8-0	5:38	25:46	8:32

DEFLECTIONS (Arkansas career Only)

18-19	19-20	20-21	Career
-	-	69	69
7	30	9	46
-	-	-	-
-	-	23	23
-	•	70	70
-	-	57	57
-	•	4	4
60	82	81	223
-	•	52	52
-	-	60	60
-	•	59	59
-	-	46	46
	- 7 - - -	 7 30 	$\begin{array}{cccccccccccccccccccccccccccccccccccc$

MOST IN A GAME 2020-21:

14 Smith (UNT)

34

- 11 Moody (UGA) 10 Vanover (UNT SOU) Sills (UTA UCA)
- Davis (@AUB UGA)
- 9 Sills (MVSU @AUB) Davis (MIZ @ LSU) Williams (AUB) - Tate (AUB • @ VAN) - Vanover (LIP)

CHARGES DRAWN (Arkansas career Only)

Player	18-19	19-20	20-21	Career
Davis	-	-	1	1
Henderson	0	1	0	1
lyiola	-	•	-	-
Jackson	-	-	2	2
Moody	-	•	3	3
Notae	-	-	1	1
Robinson	-	-	2	2
Sills	3	5	4	12
Smith	-	•	1	1
Tate	-	-	7	7
Vanover	-	-	0	0
Williams	-	-	11	11

DUNKS (Arkansas career Only)

Player	18-19	19-20	20-21	Career
Davis	-	-	0	0
Henderson	2	7	3	12
lyiola	•	-	-	-
Jackson	-	-	1	1
Moody	•	-	8	8
Notae	-	-	1	1
Robinson	•	-	0	0
Sills	1	2	4	7
Smith	-	•	17	17
Tate	-	-	3	3
Vanover	-	-	11	11
Williams	-	-	1	1





2020-21 GAME HIGHS IN ...

Opponent	DATE	SCORE	RESULT	POINTS	REBOUNDS	ASSISTS	STEALS	BLOCKED SHOTS
MISSISSIPPI VALLEY	11/25/20	142-62	W	23-Connor Vanover	10-Jaylin Williams	7-JD Notae	3-Desi Sills Moses Moody Justin Smith	3-Connor Vanover
NORTH TEXAS	11/28/20	69-54	w	18-Justin Smith	16-Connor Vanover	3-JD Notae	3-Justin Smith Moses Moody	6-Connor Vanover
UT ARLINGTON	12/02/20	72-60	w	24-Moses Moody	9-Justin Smith Moses Moody	4-Jalen Tate	4-Desi Sills	2-Connor Vanover
LIPSCOMB	12/05/20	86-50	W	18-Moses Moody	9-Connor Vanover	4-Khalen Robinson	1-Connor Vanover Khalen Robinson Moses Moody Davonte Davis	4-Connor Vanover
SOUTHERN U.	12/09/20	79-44	W	14-Davonte Davis	9-Connor Vanover	5-Desi Sills	3-Connor Vanover	3-Connor Vanover
CENTRAL ARKANSAS	12/12/20	100-75	w	22-JD Notae	10-Connor Vanover	11-Jalen Tate	3-JD Notae Desi Sills	2-Justin Smith Connor Vanover
ORAL ROBERTS	12/20/20	87-76	W	22-Justin Smith	17-Justin Smith	4-Jalen Tate	2-Justin Smith	3-JD Notae
ABILENE CHRISTIAN	12/22/20	85-72	w	21-Moses Moody	10-Justin Smith	5-Jalen Tate	2-Desi Sills	2-Vance Jackson Jr. Moses Moody
at Auburn	12/30/20	97-85	w	23-Desi Sills	6-Moses Moody Desi Sills	4-Jalen Tate	4-JD Notae	2-JD Notae
MISSOURI	01/02/21	68-81	L	19-JD Notae	10-Moses Moody	2-Desi Sills Connor Vanover	3-Davonte Davis Desi Sills	2-Jaylin Williams Connor Vanover
at Tennessee	01/06/21	74-79	L	19-JD Notae	9-Vance Jackson Jr.	6-Jalen Tate	1-Jalen Tate Davonte Davis	1-Connor Vanover Jaylin Williams
GEORGIA	01/09/21	99-69	W	25-Moses Moody	9-Jaylin Williams	10-Jalen Tate	2-Davonte Davis Jalen Tate	1-Jaylin Williams
at LSU	01/13/21	76-92	L	22-JD Notae	10-Jaylin Williams	2-Davonte Davis Moses Moody	3-JD Notae	1-Davonte Davis Jaylin Williams
at Alabama	01/16/21	59-90	L	28-Moses Moody	9-Moses Moody	3-Jalen Tate	3-Vance Jackson Jr.	3-Ethan Henderson
AUBURN	01/20/21	75-73	W	22-Desi Sills	7-Jaylin Williams	5-Jalen Tate	4-Jalen Tate	2-Jaylin Williams
at Vanderbilt	01/23/21	92-71	W	26-Moses Moody	8-Moses Moody	8-Jalen Tate	4-Jalen Tate	1-Davonte Davis Connor Vanover Justin Smith Moses Moody Jalen Tate
OLE MISS	01/27/21	74-59	W	19-JD Notae	7-Connor Vanover	3-Jalen Tate	2-Davonte Davis Jalen Tate	5-Connor Vanover
at Oklahoma St.	01/30/21	77-81	L	18-Justin Smith	7-Justin Smith	4-Justin Smith	3-Davonte Davis	5-Connor Vanover

LED TEAM IN _(includin		LED TEAM I _(includin		LED TEAM IN _(includin		LED TEAM II _(includin		LED TEAM IN _(including	
Moody	6	Moody	5	Tate	11	Sills	6	Vanover	11
Notae	5	Vanover	5	Notae	2	Davis	6	Williams	5
Smith	3	Williams	4	Sills	2	Tate	5	Notae	2
Sills	2	Smith	4	Smith	1	Moody	3	Smith	2
Davis	1	Jackson	1	Vanover	1	Smith	3	Moody	2
Vanover	1	Sills	1	Robinson	1	Notae	3	Davis	2
				Moody	1	Vanover	2	Tate	1
				Davis	1	Jackson	1	Jackson	1
						Robinson	1	Henderson	1



03	Caleb Hunter	g	3-9	3-5	1-2	2	1	3	4	10	1	2	1	0	28
11	Terry Collins	g	6-18	3-12	0-0	1	1	2	2	15	3	6	1	2	36
01	Alexander Perry		2-7	1-4	2-2	1	4	5	2	7	3	1	1	0	26
10	Devin Gordon		4-9	2-6	0-0	2	2	4	4	10	0	1	0	0	23
21	Quoiren Walden		0-1	0-0	0-0	1	1	2	1	0	1	0	1	1	9
23	Donalson Fanord		0-1	0-0	0-0	1	4	5	3	0	1	1	0	0	15
	Team					0	4	4							
	Totals		23-72	13-39	3-6	11	22	33	26	62	12	21	6	3	200
	FG % 1st Half: 11-38	28.9%	2nd half: 1	2-34 35.	3% Ga	me:	23-72	3	1.9%						Deadball
	3FG % 1st Half: 8-22	36.4%	2nd half: 5	-17 29.	.4% Ga	me:	13-39	3	3.3%					F	tebounds
	FT % 1st Half: 0-1	0.0%	2nd half:	3-5 60.	.0% Ga	me:	3-6	5	0.0%						1

Arkansas 142 • 1-0

~	kansas 142 • 1-0															
				Total	3-Ptr		Re	eboun	ds							
##	Player			FG-FGA	FG-FGA	FT-FTA	Off	Def	Tot	PF	TP	Α	то	Blk	Stl	Min
00	Justin Smith		f	6-9	0-0	1-3	3	1	4	0	13	2	0	0	3	20
02	Vance Jackson Jr.		f	5-9	4-6	1-1	2	5	7	0	15	0	1	0	0	15
11	Jalen Tate		f	4-7	2-3	2-3	1	4	5	3	12	6	2	0	1	17
03	Desi Sills		g	8-10	2-3	1-1	1	1	2	0	19	2	0	0	3	19
05	Moses Moody		g	3-12	1-6	9-10	2	1	3	3	16	2	0	0	3	24
01	JD Notae			3-7	2-5	5-8	2	3	5	4	13	7	1	0	0	24
04	Davonte Davis			2-5	0-1	1-1	1	2	3	1	5	2	1	0	0	12
10	Jaylin Williams			3-5	2-4	1-1	2	8	10	0	9	1	1	0	0	20
12	Khalen Robinson			5-8	3-5	2-2	0	2	2	0	15	3	1	0	1	18
13	Emeka Obukwelu			0-1	0-1	0-0	0	1	1	0	0	1	0	0	0	3
14	Brandon Kimble			0-0	0-0	0-0	0	1	1	0	0	0	0	0	0	1
23	Connor Vanover			8-11	4-5	3-3	3	5	8	0	23	0	0	3	0	19
24	Ethan Henderson			1-1	0-0	0-0	2	1	3	1	2	0	0	1	0	7
33	Bryson Morehead			0-1	0-1	0-0	0	0	0	0	0	0	0	0	0	1
	Team						1	3	4							
	Totals			48-86	20-40	26-33	20	38	58	12	142	26	7	4	11	200
	FG % 1st Half: 22-39	56.4%					Game:	48-86		5.8%						Deadball
	3FG % 1st Half: 12-19	63.2%					Game:	20-40		50.0%					F	Rebounds
	FT % 1st Half: 5-10	50.0%	21	nd half: 21	L-23 9	L.3% C	Game:	26-33	7	8.8%						3,2

Officials: Michael Swaboda, Matt Jarman, K.B. Burdette Jr.

Technical fouls: Mississippi Valley-None. Arkansas-None Attendance: 4400

Score by periods	1st	2nd	Total
Mississippi Valley	30	32	62
	61	81	142
Arkansas	01	81	142

Score tied - 0 times. Lead changed - 2 times.

Last FG - MVSU 2nd-01:37, ARK 2nd-01:03. Largest lead - MVSU by 1 1st-19:20, ARK by 80 2nd-02:08. MVSU led for 01:54. ARK led for 37:56. Game was tied for 00:10.

	GAME 3	10	60	Mississi	ippi Valle	/ Stat	ie 33		7	6	-	77		1	Êt.
	CD assess	5	UU	ARKAN	SAS		44	2	8	7	2			0	10
	ALL REMER	MAVERICKS	Dec. 2	2, 2020	 Fayett 	eville	e, Ar	'k. •	Bud	Walte	on A	ren	а	Y	3
UΤ	Arlington 60 • 1-3														
			Total	3-Ptr		Re	bound	ds							
nn	Player		FG-FGA	FG-FGA	FT-FTA	Off	Def	Tot	PF	TP	А	то	Blk	Stl	Min
10	Fredelin De La Cruz	f f	5-8	1-1	0-1	4	2	6	1	11	0	2	1	1	14
23	Patrick Mwamba	f	0-4	0-2	0-0	1	3	4	2	0	0	0	1	1	16
04	David Azore	g	2-4	1-1	0-0	0	1	1	3	5	0	1	0	1	16
13	Shahada Wells	g	6-11	3-4	2-4	1	2	3	2	17	3	3	0	1	28
20	Nicolas Elame	g	4-14	0-1	1-2	0	0	0	1	9	3	2	0	1	33
01	Sam Griffin		2-5	0-2	4-4	0	2	2	0	8	0	1	0	1	18
02	Jordan Phillips		1-1	1-1	0-0	0	0	0	2	3	1	1	0	1	11
03	Carson Bischoff		1-4	1-4	0-0	0	2	2	1	3	0	0	0	0	12
05	Brandyn Talbot		0-2	0-2	0-1	0	1	1	1	0	0	0	0	0	9
12	Lazaro Rojas		0-0	0-0	2-2	0	1	1	2	2	0	0	0	0	8
14	Davis Steelman		0-0	0-0	0-0	1	2	3	1	0	0	0	0	0	7
21	Tre Jones		0-0	0-0	0-0	0	1	1	1	0	0	1	1	0	11
33	McKade Marquis		0-0	0-0	0-0	0	0	0	0	0	0	0	0	0	1
35	Grayson Carter		0-1	0-1	2-2	2	0	2	1	2	0	1	0	0	16
	Team					1	3	4				1			
	Totals		21-54	7-19	11-16	10	20	30	18	60	7	13	3	7	200
	FG % 1st Half: 12-31	38.7% 2	nd half: 9			me:	21-54		8.9%						Deadbal
	3FG % 1st Half: 3-9						7-19		6.8%						Rebound
	FT % 1st Half: 6-9	66.7% 2	nd half:	5-7 71	.4% Ga	me:	11-16	6	8.8%						2,1
Arl	ansas 72 • 3-0														

Total 3-Ptr Rehounds TP A TO Blk Stl Min FG-FGA FG-FGA FT-FTA Off Def Tot PF ## Player A TO Bik Sur 2 2 0 1 4 1 1 1 0 0 2 1 2 1 0 4 1 2 0 0 1 1 0 0 1 1 0 0 1 1 0 0 1 1 0 0 Justin Smith 3-4 35 00 4-15 0-2 6 3 9 3 11 2 14 1 12 2 3 3 3 6 11 Jalen Tate 6-12 1-3 1-1 33 3 3 6 1 1 2 1 2 3 3 6 9 0 2 2 23 Connor Vanover 5-6 2-3 0-0 12 31 1-6 0-3 1-2 2 3 3 24 0 5 03 Desi Sills Moses Moody JD Notae 7-12 1-5 2-3 1-3 8-10 2-2 32 12 05 01 0-5 0-0 0-3 0-0 0-0 0-0 5 3 0 0 0 5 0 0 3 1 0 3 0 1 1 0 0 0 1 0 20 12 02 Vance Jackson Jr. 1 1 4 2 Jaylin Williams 10 0 12 , Khalen Robinson 1-1 1-1 0-0 0 1 13 Team 1 3 4 25-62 7-21 15-19 17 26 43 16 8 200 Totals 72 12 11 4 FG % 1st Half: 15-32 3FG % 1st Half: 6-14 FT % 1st Half: 8-10 2nd half: 10-30 2nd half: 1-7 2nd half: 7-9 33.3% 14.3% 77.8% Game: 25-62 Game: 7-21 Game: 15-19 40.3% 33.3% 78.9% 46.9% Deadball Rebounds 3 42.9% 80.0% Officials: Hunter Allen, Brian O'Connell, Don Daily Technical fouls: UT Arlington-TEAM. Arkansas-None. Attendance: 4400 2-4 5-60 2nd Total 04


Score by periods	1st	Znd	Iotal		In	Ott	2nd	Fast	
UT Arlington	33	27	60	Points	Paint	T/O	Chance	Break	Bench
Arkansas	44	28	72	UTA ARK	14 28	10 20	21	4	18 8
Last FG - UTA 2nd-00:18, ARK 2nd-00 Largest lead - UTA by 3 1st-17:25, AF		05.				re tied - 4 d change	l times. d - 2 times.		

Largest lead - UTA by 3 1st-17:25, ARK by 21 2nd-13:05. UTA led for 02:27. ARK led for 35:30. Game was tied for 02:03.

36



Effort. Energy. Enthusiasm.



	The second secon	~	5	Nov. 2	8, 2020	 rayet 	teville, Ark	. • Bua	Wall			ч.		
Nor	th Texas 54 • 1-1													
##	Player			Total FG-FGA	3-Ptr FG-FGA	FT-FTA	Rebounds Off Def To	ot PF	тр	A	то	Blk	Stl	Min
## 13	Thomas Bell		f	4-8	0-1	0-0		3 2	8	1	3	0	0	17
24	Zachary Simmons		f	5-10	0-1	0-0		7 3	10	2	3	1	0	28
00	James Reese		g	2-12	1-5	0-0		5 0	5	1	1	0	0	33
01	Mardrez McBride		g	2-6	0-2	4-4	1 6	7 1	8	1	2	1	0	30
03	Javion Hamlet		g	1-4	0-0	3-4		3 3	5	4	2	0	1	30
04	Jalen Jackson			3-6	0-1	0-0		2 0	6	1	1	0	0	16
11	JJ Murray			0-0	0-0	0-0		0 0	0	0	0	0	0	1
15 22	Rubin Jones			0-3 0-2	0-2	0-2 0-0		2 4 2 2	0	0	3 1	0	1	22
22 34	Larry Wise Terence Lewis II			4-7	1-1	3-3		4 2	12	0	0	0	3	15
34	Team			47		55		1	12	0	U	0	5	15
	Totals			21-58	2-13	10-13		6 17	54	10	16	2	5	200
	FG % 1st Half: 11-30	36.7%		10 110111. 10)-28 35.		me: 21-58	36.2%						eadba
	3FG % 1st Half: 1-6 FT % 1st Half: 4-4	16.7% 100.0%			L-7 14. 5-9 66.		me: 2-13 me: 10-13	15.4% 76.9%					Re	boun 2
		100.070	21			//0 00	ine. 10-15	10.5%						
Ark	ansas 69 • 2-0			Tetel	2.04-		Debeurede							
	Diavor			Total	3-Ptr		Rebounds	+ DF	тр		то	DIL	c+1	Min
##	Player Justin Smith			FG-FGA	FG-FGA	FT-FTA	Off Def To		TP 18	A 1	TO 2	Blk 1	Stl 3	Min
00 11	Justin Smith Jalen Tate		f	7-13 1-5	2-3 0-0	2-6 0-0		6 2 4 4	18 2	1	2	1 0	3	36
11 23	Connor Vanover		f	3-4	0-0	0-0		4 4 6 2	2	2	3	6	0	34
23 03	Desi Sills		g	4-7	1-3	5-8		3 2	14	1	5	0	1	36
05	Moses Moody		Б g	2-9	1-4	6-6		2 1	11	1	1	1	3	29
01	JD Notae		-	6-14	2-8	2-4		6 2	16	3	3	0	1	24
02	Vance Jackson Jr.			0-2	0-2	0-0		0 0	0	0	0	0	0	9
12	Khalen Robinson			0-1	0-1	2-2		0 1	2	0	0	0	0	6
	Team							3						
	Totals			23-55	6-22	17-26	12 28 4	0 14	69	10	16	8	9	200
	FG % 1st Half: 12-29	41.4%			L-26 42.		me: 23-55	41.8%						adba
	3FG % 1st Half: 3-13	23.1%			3-9 33.		me: 6-22	27.3%					Re	boun 3
	FT % 1st Half: 11-15	73.3%	21	nd half: 6	-11 54.	5% Ga	me: 17-26	65.4%						5
	nical fouls: North Texas-T ndance: 4400	EAM. Arka	nsas-N	lone.										
	e by periods		1st		otal		Points	In Paint	Of T/C		2nd hance	Fa Bre		ench
	h Texas		27	27	54									
Arka ast F arge	insas G - UNT 2nd-00:30, ARK 2nd st lead - UNT None, ARK by 2 ed for 00:00. ARK led for 36:	0 2nd-16:11		31	69		UNT ARK		11 20 core tied ead chan) - 3 tim		1		18 18
Arka .ast F .arge	G - UNT 2nd-00:30, ARK 2nd st lead - UNT None, ARK by 2	0 2nd-16:11		31				26 Sc	20 ore tied:	- 3 tim ged - 0	14 ies.	1		
Arka .ast F .arge	G - UNT 2nd-00:30, ARK 2nd st lead - UNT None, ARK by 2	0 2nd-16:11		31 for 03:09.	Lipscom	SAS	ark 24 46	26 Le 26 40	20 core tied ead chan 5 8	- 3 tim ged - 0	14 1es. 1 times.	1		
Arka ast F arge JNT I	G - UNT 2nd-00:30, ARK 2nd st lead - UNT None, ARK by 2	0 2nd-16:11		31 (for 03:09.	Lipscom ARKANS 5, 2020	SAS	24 24 46 eville, Ark.	26 Le 26 40	20 core tied ead chan 5 8	- 3 tim ged - 0	14 1es. 1 times.	1		
Arka ast F arge JNT I	G - UNT 2nd-00:30, ARK 2nd st lead - UNT None, ARK by 3 ed for 00:00. ARK led for 36: CAME 4 (COMP 4) (COMP 5) (COMP 5)	0 2nd-16:11		31 (for 03:09. 50 Dec. 5 Total	Lipscom ARKANS 5, 2020	SAS • Fayett	ARK 24 46 eville, Ark. Rebounds	26 So Le 40 • Bud	20 core tied cad chan 5 8 Walto	0 9 0 0 0 0 0 0 0 0	14 Ies. I times. 86 rena	1		18
Arka ast F arge JNT I	G - UNT 2nd-00-30, ARK 2nd st lead - UNT None, ARK by 3 ed for 00:00. ARK led for 36: CAME 4 COMP 4 COMP 50 • 1-3 Player	0 2nd-16:11	as tied	51 for 03:09. 50 Dec. 5 Total FG-FGA	Lipscom ARKANS 5, 2020 3-Ptr FG-FGA	FT-FTA	ARK 24 46 eville, Ark. Rebounds Off Def To	26 Sc Le 40 • Bud	20 core tied ead chan 5 8 Walto TP	- 3 tim aged - 0 0 6 0 A	14 Ies. I times. 86 Tena	Blk	sti	18
Arka ast F arge JNT I	G - UNT 2nd-00-30, ARK 2nd st lead - UNT None, ARK by 3 ed for 00:00. ARK led for 36: CAME 4 () () () () () () () () () ()	0 2nd-16:11	- as tied	31 for 03:09. 50 Dec. 9 Total FG-FGA 4-11	Lipscom ARKANS 5, 2020 s ^{3-Ptr} FG-FGA 0-0	FT-FTA 2-4	ARK 24 46 eville, Ark. Rebounds Off Def To 3 3	26 Sc Le 40 • Bud ot PF 6 2	20 core tied ead chan 5 8 Walto TP 10	- 3 tim ged - 0 6 0 A A 2	14 nes. 1 times. 86 rena TO 1	Blk	stl	18 Min 24
Arka .ast F .arge JNT I	G - UNT 2nd-00-30, ARK 2nd st lead - UNT None, ARK by 3 ed for 00:00. ARK led for 36: CAME 4 COMP 4 COMP 50 • 1-3 Player	0 2nd-16:11	as tied	51 for 03:09. 50 Dec. 5 Total FG-FGA	Lipscom ARKANS 5, 2020 3-Ptr FG-FGA	FT-FTA	ARK 24 46 eville, Ark. Rebounds Off Def To 3 3 0 1	26 Sc Le 40 • Bud	20 core tied ead chan 5 8 Walto TP	- 3 tim aged - 0 0 6 0 1 6 0 1 A	14 Ies. I times. 86 Tena	Blk	sti	
Arka ast F arge JNT I Lips ## 23 01	G-UNT 2nd-00-30, ARK 2nd st lead-UNT None, ARK by ed for 00:00. ARK led for 36: CAME 4 COMME 4	0 2nd-16:11	- as tied	31 for 03:09. 500 Dec. 9 Total FG-FGA 4-11 1-6 0-5 1-7	69 Lipscom ARKANS 5, 2020 3-Ptr FG-FGA 0-0 1-5 0-0 1-2	FT-FTA 2-4 1-2 2-4 2-3	ARK 24 46 eville, Ark. Off Def Tc 3 3 0 1 0 1 0 2	26 So Le 40 • Bud • Bud 1 1 1 0 2 3	20 core tied cad chan 5 8 Walt TP 10 4 2 5	0 - 3 tim gged - 0 6 - 0 7 - 0 7 7 - 0 7 7 7 - 0 7 7 - 0 7 7 7 - 0 7 7 - 0 7 7 7 7 - 0 7 7 7 7 7 7 7 7 7 7 7 7 7 7 7 7 7 7 7	14 Hes. Himes. Tena TO 1 0 2 3	1. Blk 0 0 0 0	stl 0 2 1	18 Min 24 24 18 19
Arka ast F arge JNT I Lips ## 23 01 03 10 25	G - UNT 2nd-00:30, ARX 2nd st lead - UNT None, ARX by 2 ed for 00:00. ARX led for 36: CAME 4 Second 50 • 1-3 Player Ahsan Asadullah Greg Jones Romeao Ferguson Jake Wolfe Miles Miller	0 2nd-16:11	as tied	31 for 03:09. 50 Dec. 5 FG-FGA 4-11 1-6 0-5 1-7 2-8	69 Lipscom ARKANS 5, 2020 3-Ptr FG-FGA 0-0 1-5 0-0 1-2 1-4	FT-FTA 2-4 1-2 2-4 2-3 0-2	ARK 24 46 eville, Ark. Rebounds Off Def TC 3 3 0 1 0 1 0 2 0 3	26 So Le 40 • Bud • Bud • C 5 5 6 2 1 1 1 0 2 3 3 1	20 core tied ead chan 5 8 Walto TP 10 4 2 5 5	0 - 3 tim gged - 0 6 - 0 7 - 0 7 7 - 0 7 7 7 - 0 7 7 - 0 7 7 7 - 0 7 7 - 0 7 7 7 - 0 7 7 - 0 7 7 7 7 7 7 7 7 7 7 7 7 7 7 7 7 7 7 7	14 Hes. Himes. TO 1 0 2 3 0	1. Blk 0 0 0 0 0 0	4 Stl 0 0 2 1 1 1	18 Min 24 24 18 19 24
Arka ast F arge INT I Lips 	G - UNT 2nd-00-30, ARK 2nd st lead - UNT None, ARK by 2 ed for 00:00. ARK leaf for 36: CAME 4 COMPARIANCE COMPARIANCE COMPARIANCE COMPARIANCE Player Ahsan Asadullah Greg Jones Romeao Ferguson Jake Wolfe Milles Miller Tanner Shulman	0 2nd-16:11	as tied	31 for 03:09.	69 Lipscom ARKANS 5, 2020 3-Ptr FG-FGA 0-0 1-5 0-0 1-5 1-2 1-4 0-3	FT-FTA 2-4 1-2 2-4 2-3 0-2 0-0	24 46 eville, Ark. Rebounds Off Def TC 3 3 0 1 0 1 0 2 0 3 0 1	26 Sc 40 • Bud ot PF 6 2 1 1 1 0 2 3 3 1 1 0	20 core tied ead chan 5 8 Walto 10 4 2 5 5 0	A 2 0 0 0 0 0 0 0 0 0 0 0 0 0 0 0 0 0 0	14 times. times. TO 1 0 2 3 0 0 0	1. Blk 0 0 0 0 0 0 0 0 0	stil 0 0 2 1 1 1 1	18 Mir 24 24 18 19 24 10
Arka ast F arge JNT I Lips ## 23 01 03 10 25 04 05	G - UNT 2nd-00:30, ARX 2nd st lead - UNT None, ARX by 2 ed for 00:00. ARX led for 36: CAME 4 Second 50 • 1-3 Player Ahsan Asadullah Greg Jones Romeao Ferguson Jake Wolfe Miles Miller	0 2nd-16:11	as tied	31 for 03:09. 50 Dec. 5 FG-FGA 4-11 1-6 0-5 1-7 2-8	69 Lipscom ARKANS 5, 2020 3-Ptr FG-FGA 0-0 1-5 0-0 1-2 1-4	FT-FTA 2-4 1-2 2-4 2-3 0-2	24 46 eville, Ark. Rebounds Off Def Tc 3 3 0 1 0 1 0 2 0 3 0 1 2 3	26 So Le 40 • Bud • Bud • C 5 5 6 2 1 1 1 0 2 3 3 1	20 core tied ead chan 5 8 Walto TP 10 4 2 5 5	0 - 3 tim gged - 0 6 - 0 7 - 0 7 7 - 0 7 7 7 - 0 7 7 - 0 7 7 7 - 0 7 7 - 0 7 7 7 - 0 7 7 - 0 7 7 7 7 7 7 7 7 7 7 7 7 7 7 7 7 7 7 7	14 Hes. Himes. TO 1 0 2 3 0	1. Blk 0 0 0 0 0 0	4 Stl 0 0 2 1 1 1	18 Mir 24 24 18 19 24 10 14
Arka ast F arge JNT I Lips ## 23 01 03 10 25 04 05	G - UNT 2nd-00:30, ARK 2nd st lead - UNT None, ARK by 2 ed for 0000. ARK led for 36: CAME 4 Source 1 CAME 4 Source 1	0 2nd-16:11	as tied	31 for 03:09.	69 Lipscom ARKANS 5, 2020 3-Ptr FG-FGA 0-0 1-5 0-0 1-2 1-4 0-3 1-2	FT-FTA 2-4 1-2 2-4 2-3 0-2 0-0 3-4	24 46 eville, Ark. Rebounds Off Def To 3 3 0 1 0 2 0 3 0 1 2 3 0 0	26 50 40 • Bud • bud • bud 1 1 1 0 2 3 3 1 1 0 5 2	20 core tied ead chan 5 8 Walt 0 4 2 5 5 0 8	0 1-3 tim gged - 0 0 1 6 1 0 1 0 1 1 0 2 0 1	14 times. times. TO 1 0 2 3 0 0 0 0	1. Blk 0 0 0 0 0 0 0 0 0 0 0 0	stil 0 0 2 1 1 1 1 1	18 Min 24 24 18 19 24 10 14
Arka ast F arge JNT I Lips +# 23 01 03 10 25 04 05 11 12 13	G - UNT 2nd-00:30, ARK 2nd st lead - UNT None, ARK by 2 ed for 0000. ARK led for 36: Comb 50 • 1-3 Player Ahsan Asadullah Greg Jones Romeao Ferguson Jake Wolfe Miles Miller Tanner Shulman Kaleb Coleman Alex Jones Carson Cary Parker Hazen	0 2nd-16:11	as tied	31 for 03:09. 500 Dec. 9 Total FG-FGA 4-11 1-6 -5 1-7 2-8 0-3 2-5 1-3 3-6 1-5	69 Lipscom ARKANS 5, 2020 3-Ptr FG-FGA 0-0 1-5 0-0 1-2 1-4 0-3 1-2 1-1 0-2 0-2	FT-FTA 2-4 1-2 2-4 2-3 0-2 0-0 3-4 0-0 0-0 4-6	24 46 eville, Ark. Off Def Tc 3 3 0 1 0 1 0 3 0 1 0 3 0 1 2 3 0 1 2 3 0 2 0 3 0 2 3 7 1	26 50 40 • Bud • Bud • Content of the second s	20 core tied aad chan 5 8 8 Walt 10 4 2 5 5 0 8 8 3 6 6 6	0 0 0 0 0 0 0 0 0 0 0 1 0 1 0 1	14 14 14 14 14 16 16 16 16 17 10 1 10 2 3 0 0 0 0 1 0 1 0 1 0 0 0 0 0 0 0 0 0 0 0 0 0	1. Blk 0 0 0 0 0 0 0 0 0 0 0 0 0 0 0 0 0 0 0	stil 0 0 2 1 1 1 1 1 1 0 0 0 1	18 Min 24 24 18 19 24 10 14 16 21 27
Arka ast F arge INT I Lips H 23 01 03 10 25 04 05 11 12 13	G - UNT 2nd-00:30, ARK 2nd st lead - UNT None, ARK by 2 ed for 00:00. ARK led for 36: Comb 50 • 1-3 Player Ahsan Asadullah Greg Jones Romeao Ferguson Jake Wolfe Miles Miller Tanner Shulman Kaleb Coleman Alex Jones Carson Cary Parker Hazen Jacob Hobbs	0 2nd-16:11	as tied	31 for 03:09. 500 Dec. 9 Total FG-FGA 4-11 1-6 0-5 1-7 2-8 0-3 2-5 1-3 3-6	Lipscom ARKAN 5, 2020 3 -Ptr FG-FG0 1-5 0-0 1-5 1-2 1-4 0-3 1-2 1-1 0-2	FT-FTA 2-4 1-2 2-4 2-3 0-2 0-0 3-4 0-0 0-0	24 46 eville, Ark. 0 ff Def Tc 3 3 0 1 0 2 0 1 2 3 0 1 2 3 0 0 1 2 3 0 0 2 3 7 1 0 0 0 0	26 50 40 • Bud • Bud 1 0 2 3 1 1 0 2 3 1 1 0 5 2 0 0 2 0 0 0 0 0	20 core tied acad chan 5 8 Waltc 10 4 2 5 5 0 8 8 3 6	A 2 1 1 0 2 0 1 1 0 0	14 14 14 14 14 14 14 14 14 14	1. Bik 0 0 0 0 0 0 0 0 0 0 0 0 0	stl 0 0 2 1 1 1 1 0 0 0	18 Mir 24 24 18 19 24 10 14 10 14 10 21 27
Arka ast F arge JNT I Lips +# 23 01 03 10 25 04 05 11 12 13	G - UNT 2nd-00:30, ARK 2nd st lead - UNT None, ARK by 2 ed for 0000. ARK led for 36: Comb 50 • 1-3 Player Ahsan Asadullah Greg Jones Romeao Ferguson Jake Wolfe Miles Miller Tanner Shulman Kaleb Coleman Alex Jones Carson Cary Parker Hazen	0 2nd-16:11	as tied	31 for 03:09. 500 Dec. 9 Total FG-FGA 4-11 1-6 -5 1-7 2-8 0-3 2-5 1-3 3-6 1-5	69 Lipscom ARKANS 5, 2020 3-Ptr FG-FGA 0-0 1-5 0-0 1-2 1-4 0-3 1-2 1-1 0-2 0-2	FT-FTA 2-4 1-2 2-4 2-3 0-2 0-0 3-4 0-0 0-0 4-6	24 46 eville, Ark. Rebounds Off Def To 3 3 0 1 0 2 0 1 2 3 0 1 0 2 3 3 0 1 0 2 3 0 1 2 3 0 1 2 3 0 2 3 7 1 0 2 3 7 1 0 1 <td< td=""><td>26 50 40 • Bud • Bud • Content of the second s</td><td>20 core tied aad chan 5 8 8 Walt 10 4 2 5 5 0 8 8 3 6 6 6</td><td>0 0 0 0 0 0 0 0 0 0 0 1 0 1 0 1</td><td>14 14 14 14 14 16 16 16 16 17 10 1 10 2 3 0 0 0 0 1 0 1 0 1 0 0 0 0 0 0 0 0 0 0 0 0 0</td><td>1. Blk 0 0 0 0 0 0 0 0 0 0 0 0 0 0 0 0 0 0 0</td><td>stil 0 0 2 1 1 1 1 1 1 0 0 0 1</td><td>18 Min 24 19 24 10 14 16 21 27 3</td></td<>	26 50 40 • Bud • Bud • Content of the second s	20 core tied aad chan 5 8 8 Walt 10 4 2 5 5 0 8 8 3 6 6 6	0 0 0 0 0 0 0 0 0 0 0 1 0 1 0 1	14 14 14 14 14 16 16 16 16 17 10 1 10 2 3 0 0 0 0 1 0 1 0 1 0 0 0 0 0 0 0 0 0 0 0 0 0	1. Blk 0 0 0 0 0 0 0 0 0 0 0 0 0 0 0 0 0 0 0	stil 0 0 2 1 1 1 1 1 1 0 0 0 1	18 Min 24 19 24 10 14 16 21 27 3
Arka ast F arge INT I Lips H 23 01 03 10 25 04 05 11 12 13	G - UNT 2nd-00:30, ARK 2nd st lead - UNT None, ARK by 2 ed for 0000. ARK lead for 36: CAME 4 COMME 4 C	0 2nd-16:11	c stied	31 for 03:09. 50 Dec. 5 50 Dec. 5 Total FG-FGA 4-11 1-6 0-5 1-7 2-8 0-3 2-5 1-3 3-6 6 3-6 1-5 0-0 15-59 md half: 7	69 Lipscom ARKANS 5, 2020 3-Ptr FG-FG0 1-5 0-0 1-2 1-4 0-3 1-2 1-2 1-2 1-2 1-2 1-2 1-2 1-2 1-2 1-2	Fayett FT-FTA 2-4 1-2 2-4 2-3 0-2 3-4 0-0 3-4 0-0 3-4 1-2 15-27 9% Ga 4% Ga	24 46 eville, Ark. Rebounds Off Def To 3 3 0 1 0 2 0 1 2 3 0 1 0 2 3 3 0 1 0 2 3 0 1 2 3 0 1 2 3 0 2 3 7 1 0 2 3 7 1 0 1 <td< td=""><td>26 26 40 • Bud • Bud 1 1 1 0 5 2 3 1 1 0 5 2 0 0 2 0 0 0 2 0 0 1</td><td>20 core tied ead chan 5 8 Waltc 10 4 2 5 5 0 8 3 6 6 6 6 1</td><td>A 2 0 0 0 0 0 0 0 0 0 0 0 1 1 0 0 1 1 0 0</td><td>14 tes. times. TO 1 0 2 3 0 0 0 0 0 0 0 0 0 0 0 0 0 0 0 0 0</td><td>1. Blk 0 0 0 0 0 0 0 0 0 0 0 0 0</td><td>sti 0 2 1 1 1 1 1 0 0 7 7</td><td>18 Mir 24 24 16 24 16 27 3 200 200</td></td<>	26 26 40 • Bud • Bud 1 1 1 0 5 2 3 1 1 0 5 2 0 0 2 0 0 0 2 0 0 1	20 core tied ead chan 5 8 Waltc 10 4 2 5 5 0 8 3 6 6 6 6 1	A 2 0 0 0 0 0 0 0 0 0 0 0 1 1 0 0 1 1 0 0	14 tes. times. TO 1 0 2 3 0 0 0 0 0 0 0 0 0 0 0 0 0 0 0 0 0	1. Blk 0 0 0 0 0 0 0 0 0 0 0 0 0	sti 0 2 1 1 1 1 1 0 0 7 7	18 Mir 24 24 16 24 16 27 3 200 200
Arka ast F arge JNT I Lips 4// 23 01 03 10 25 04 05 11 12 22	G- UNT 2nd-00:30, ARK hd st lead - UNT None, ARK by 2 ed for 0000. ARK lead for 36: CAME 4 Second 50 e 1-3 Player Ahsan Asadullah Greg Jones Romeao Ferguson Jake Wolfe Miles Miller Tanner Shulman Kaleb Coleman Alex Jones Carson Cary Parker Hazen Jacob Hobbs Team Totals FG% 1st Half: 8-27 36% 1st Half: 3-8	29.6% 37.5%	c stied	31 for 03:09. Dec. 9 FG-FGA 4-11 1-6 0-5 1-7 2-8 0-3 2-5 1-3 3-6 1-5 9 -0 15-59 nd half: 7 dhalf: 2 dhalf: 1	69 Lipscom ARKANS 5, 2020 3-Ptr FG-FG0 1-5 0-0 1-2 1-4 0-3 1-2 1-2 1-2 1-2 1-2 1-2 1-2 1-2 1-2 1-2	Fayett FT-FTA 2-4 1-2 2-4 2-3 0-2 3-4 0-0 3-4 0-0 3-4 1-2 15-27 9% Ga 4% Ga	24 46 eville, Ark. Rebounds Off Def TC 3 3 0 1 0 1 0 1 0 3 0 0 1 2 3 7 1 0 0 0 1 0 0 1 5 9 1 5 9 1 5 9 1 5 9 1 5 9 1 5 9 1 5 9 1 5 9 1 5 9 1 5 9 1 5 9 1 5 9 1 5 9 1 5 9 1 5 9 1 5 9 1 5 9 1 5 9 1 5 5 1 5 5 5 1 5 5 5 5 5 5 5 5 5 5 5 5 5	26 50 40 50 50 50 50 50 50 50 50 50 5	20 core tied ead chan 5 8 Waltc 10 4 2 5 5 0 8 3 6 6 6 6 1	A 2 0 0 0 0 0 0 0 0 0 0 0 1 1 0 0 1 1 0 0	14 tes. times. TO 1 0 2 3 0 0 0 0 0 0 0 0 0 0 0 0 0 0 0 0 0	1. Blk 0 0 0 0 0 0 0 0 0 0 0 0 0	sti 0 2 1 1 1 1 1 0 0 7 7	18 Min 24 24 18 29 24 10 14 16 21 27 3 200 200 200
Arka ast F arge JNT I Lips 4 4 23 01 03 10 25 04 05 11 12 13 22 24 Ark	G-UNT 2nd-00-30, ARK hdy st lead - UNT None, ARK hy de for 00:00. ARK led for 36: CAME 4 COME	29.6% 37.5%	c s stied	31 for 03:09. 500 Dec. E Total FG-FGA 4-11 1-6 0-5 1-7 2-8 3-6 1-5 0-0 1-5 0-0 1-5 0-0 1-5 0-0 1-5 0-0 1-5 0-5 9 1-5 1-5 1-5 1-5 1-5 1-5 1-5 1-5 1-5 1-5	69 Lipscom ARKANS 5, 2020 3-Ptr FG-FGA 0-0 1-5 0-0 1-2 1-4 0-3 1-2 1-1 0-2 0-0 1-2 1-4 0-3 1-2 1-1 5-21 -32 21.1 1517 58.	Fayett FT-FTA 2-4 1-2 2-4 2-3 0-2 3-4 0-0 3-4 0-0 3-4 1-2 15-27 9% Ga 4% Ga	24 46 eville, Ark. Off Def To 3 3 0 1 0 1 0 2 0 3 0 1 2 3 0 0 1 2 3 0 0 1 2 3 0 0 1 2 3 0 0 0 1 2 3 0 0 1 2 3 0 0 1 2 3 0 0 1 2 3 0 0 1 2 3 0 1 2 3 3 0 0 1 0 1 2 3 3 0 0 1 0 1 2 3 3 0 0 1 1 2 3 3 0 0 1 2 3 3 0 0 1 1 2 3 3 0 0 1 1 2 3 3 0 0 1 1 2 3 3 0 0 1 1 2 3 3 0 0 1 2 3 3 0 0 1 2 3 3 0 0 1 1 2 3 3 0 0 1 2 3 3 0 1 2 3 3 0 1 2 3 3 0 1 2 5 5 9 1 1 2 5 5 9 1 1 2 5 5 9 1 1 2 5 5 9 1 1 2 5 1 3 1 1 2 5 1 1 1 1 2 5 1 1 1 1 1 1 1 1 1 1 1 1 1 1 1 1 1 1 1	26 50 40 50 50 50 50 50 50 50 50 50 5	20 core tied ead chan 5 8 Waltc 10 4 2 5 5 0 8 3 6 6 6 6 1	A 2 1 - 3 tim 0 6 0 1 1 0 1 0 1 0 1 0	14 tes. times. TO 1 0 2 3 0 0 0 0 0 0 0 0 0 0 0 0 0 0 0 0 0	1. Blk 0 0 0 0 0 0 0 0 0 0 0 0 0	sti 0 2 1 1 1 1 1 0 0 7 7	18 Min 24 24 18 29 24 10 14 16 21 27 3 200 200 200
Arka ast F arge INT I Lips 	G - UNT 2nd-00:30, ARK hd st lead - UNT None, ARK by 2 ed for 0000. ARK led for 36: CAME 4 Secomb 50 • 1-3 Player Ahsan Asadullah Greg Jones Romeao Ferguson Miles Miller Tanner Shulman Kaleb Coleman Alex Jones Carson Cary Parker Hazen Jacob Hobbs Team Totals F6 % 1st Half: 8-27 JF6 % 1st Half: 8-28 F7 % 1st Half: 8-20 ansas 86 • 4-0 Player Justin Smith	29.6% 37.5%	c s stied	31 for 03:09. Dec. 9 FG-FGA 4-11 1-6 0-5 1-7 2-7 2-7 2-7 2-7 2-8 0-3 2-5 1-3 3-6 1-3 3-6 1-3 3-6 1-5 9 0-0 15-59 nd half: 7 nd half: 2 nd half: 1 FG-FGA 3-5	69 Lipscom ARKANS 5, 2020 3-Ptr FG-FGA 0-0 1-5 0-0 1-2 1-4 0-3 1-2 1-1 0-2 0-0 1-4 0-3 1-2 1-1 0-2 0-0 5-21 -32 21. -13 15. -17 58. 3-Ptr FG-FGA 0-0	Fayett FT-FTA 2-4 1-2 2-4 2-3 0-2 3-4 0-0 4-6 1-2 15-27 9% Ga 8% Ga FT-FTA 3-4	24 46 eville, Ark. Rebounds Off Def Tc 3 3 0 1 0 1 0 2 0 0 1 2 3 7 1 0 0 1 0 2 0 0 0 1 2 3 7 1 8 24 3 0 0 0 1 8 24 3 0 0 0 1 8 24 3 0 1 0 1 0 1 0 2 0 0 0 1 0 1 2 3 7 1 8 24 5-21 me: 15-59 me: 15-59 Rebounds Cff Def Tc 1 5-59 The for the formation of the formation of the formation of the formation of the formation of the formation of the formati	26 50 40 50 50 50 50 50 50 50 50 50 5	20 core tied characterized 5 8 Waltc TP 10 4 2 5 5 0 8 3 6 6 6 1 5 5 9 7 9 9	A 0	14 ess. Trenta TO 1 0 0 0 0 0 0 0 0 7 TO 2 2 7	1. Blk 0 0 0 0 0 0 0 0 0 0 0 0 0	sti 0 0 2 1 1 1 1 0 0 0 7 7 0 0 0 0 0 0 0 0 0 0 0	18 Min 24 24 19 24 10 14 16 21 27 3 200 24 10 14 16 21 27 3 200 24 10 14 16 21 27 3 200 24 10 14 16 21 24 24 24 24 24 24 24 24 24 24 24 24 24
Arka ast F arge JNT I Lips 44 23 20 10 25 04 05 11 12 13 22 22 Ark 44 44 00 11	G-UNT 2nd-00-30, ARK 2nd st lead-UNT None, ARK by ed for 0000. ARK led for 36: CAME 4 Second Second Second Second Comb 50 • 1-3 Player Ahsan Asadullah Greg Jones Romeao Ferguson Jake Wolfe Miles Miller Tanner Shulman Kaleb Coleman Alex Jones Carson Cary Parker Hazen Jacob Hobbs Team Totals FG % 1st Half: 8-27 3rG % 1st Hal	29.6% 37.5%	c c g g g g g g g g g g g g g g g g g g	31 for 03:09. Joec. 9 Total FG-FGA 3-6 1-5 9-0 15-59 nd half: 2 nd half: 2 nd half: 10 FG-FGA 3-3 3-4	69 Lipscom ARKANS 5, ZO2DO 3-Ptr FG-FGA 0-0 1-2 1-4 0-3 1-2 1-2 1-2 1-4 0-3 1-2 1-2 1-2 1-2 1-2 1-2 1-5 1-5 1-5 1-5 1-5 1-5 1-5 1-5	Fayett FT-FTA 2-4 1-2 2-4 2-3 0-0 3-4 0-0 4-6 1-2 15-27 9% 6a 8% 6a FT-FTA 3-4 0-0	ARK 24 46 eville, Ark. Rebounds Off Def Tc 3 3 0 1 0 2 0 1 0 2 0 1 0 2 3 0 1 0 0 2 3 0 1 2 3 0 1 0 0 2 3 0 1 1 0 2 0 0 1 2 3 0 1 0 0 2 3 0 1 0 0 2 3 0 1 1 0 0 2 3 0 1 0 0 1 1 0 0 2 3 0 1 0 0 1 1 0 0 2 3 0 0 1 1 0 0 0 0 0 1 0 0 0 1 0 0 0 1 0 0 0 1 0 0 0 1 0 0 0 1 0 0 0 0	26 50 40 50 50 50 50 50 50 50 50 50 5	200 core tied ad chan 5 8 8 Walt 7 7 9 6 6 6 6 6 6 1 50	A 0 3	14 ess. 10 times. 10 times. 10 times. 10 times. 10 times. 10 times. 10 times. 11 times. 12 times. 11 times. 12 times. 11 times	1. Blk 0 0 0 0 0 0 0 0 0 0 0 0 0	sti 0 0 2 1 1 1 1 1 1 0 0 7 7 7 7 7 7 8 8 8 8 8 8 8 8 8 8 8 8	18 Min 24 18 24 19 24 10 14 16 21 27 3 200 eadba boun 4,1
Arka ast F arge JNT I Lips 4# 23 10 25 04 05 11 12 22 22 Ark 4# 00 11 22 22 Ark	G - UNT 2nd-00:30, ARK hd st lead - UNT None, ARK by 2 ed for 0000. ARK lead or 36: CAME 4 Second 50 • 1-3 Player Ahsan Asadullah Greg Jones Romeao Ferguson Jake Wolfe Miles Miller Tanner Shulman Kaleb Coleman Alex Jones Carson Cary Parker Hazen Jacob Hobbs Team Totals FG % 1st Half: 8-27 JG % 1st Half: 3-8 FT % 1st Half: 5-10 ansas 86 • 4-0 Player Justin Smith Jalen Tate Connor Vanover	29.6% 37.5%	c c g g g g g g g g g g g g g g g g g g	31 for 03:09. 500 Dec. 5 Total FG-FGA 4-11 1-6 0-5 1-7 2-8 0-0 1-7 2-8 0-0 1-7 2-8 0-0 1-7 2-5 1-3 3-6 1-5 0-0 1-7 2-5 1-3 3-6 1-5 0-0 1-7 2-5 1-7 2-5 1-7 2-5 1-7 2-5 1-7 2-5 1-7 2-5 1-7 2-5 1-7 2-5 1-7 2-5 1-7 2-5 1-7 2-5 1-7 2-5 1-7 2-5 1-7 2-5 1-7 2-5 1-7 2-5 1-7 2-5 1-7 2-5 1-7 2-5 1-7 2-5 1-7 2-5 1-7 2-5 1-7 2-5 1-7 2-5 1-7 2-5 1-7 2-5 1-7 1-7 2-5 1-7 1-7 2-5 1-7 1-7 1-7 1-7 1-7 1-7 1-7 1-7 1-7 1-7 1-7 1-7 1-7 1-7 1-7 1-7 1-7 1-7 1-7 1-7 1-7 1-7 1-7 1-7 1-7 1-7 1-7 1-7 1-7 1-7 1-7 1-7 1-7 1-7 1-7 1-7 1-7 1-7 1-7 1-7 1-7 1-7 1-7 1-7 1-7 1-7 1-7 1-7 1-1 1-7 1-7 1-7 1-7 1-7 1-7 1-7 1-7 1-7 1-7 1-7 1-1 1-7 1-7 1-7 1-7 1-7 1-7 1-7 1-7 1-7 1-7 1-7 1-7 1-7 1-7 1-7 1-7 1-7 1-7 1-7 1-7 1-7 1-7 1-7 1-7 1-7 1-7 1-7 1-7 1-7 1-7 1-7 1-7 1-7 1-7 1-7 1-7 1-7 1-7 1-7 1-7 1-7 1-7 1-7 1-7 1-7 1-7 1-7 1-7 1-7 1-7 1-7 1-7 1-7 1-7 1-7 1-7 1-7 1-7 1-7 1-7 1-7 1-7 1-7 1-7 1-7 1-7 1-7 1-7 1-7 1-7 1-7 1-7 1-7 1-7 1-7 1-7 1-7 1-7 1-7 1-7 1-7 1-7 1-7 1-7 1-7 1-7 1-7 1-7 1-7 1-7 1-7 1-7 1-7 1-7 1-7 1-7 1-7 1-7 1-7 1-7 1-7 1-7 1-7 1-7 1-7 1-7 1-7 1-7 1-7 1-7 1-7 1-7 1-7 1-7 1-7 1-7 1-7 1-7 1-7 1-7 1-7 1-7 1-7 1-7 1-7 1-7 1-7 1-7 1-7 1-7 1-7 1-7 1-7 1-7 1-7 1-7 1-7 1-7 1-7 1-7 1-7 1-7 1-7 1-7 1-7 1-7 1-7 1-7 1-7 1-7 1-7 1-7 1-7 1-7 1-7 1-7 1-7 1-7 1-7 1-7 1-7 1-7 1-7 1-7 1-7 1-7 1-7 1-7 1-7 1-7 1-7 1-7 1-7 1-7 1-7 1-7 1-7 1-7 1-7 1-7 1-7 1-7 1-7 1111111111111	69 Lipscom ARKANS 5, 2020 3-Ptr FG-FGA 0-0 1-5 0-0 1-2 1-4 1-2 1-2 1-2 1-2 1-2 1-2 1-2 1-2 1-2 1-2	FT-FTA 2-4 1-2 2-4 2-3 0-2 0-0 3-4 0-0 4-6 9% 6-8 8% 6-1-2 15-27 9% 6-8 6-1-2 FT-FTA 3-4 0-0 0-0	24 46 eville, Ark. Rebounds Off Def Tc 3 3 0 1 0 1 0 3 0 1 0 0 1 2 3 7 1 0 0 1 8 24 3 0 0 1 8 25 1 8 24 3 0 0 1 8 25 1 8 3 1 8 25 1 8 3 1 8 3 1 1 1 1 1 1 1 1 1 1 1 1 1	26 Sc 40 •	200 core tied 5 8 8 Walt TP 10 4 2 5 5 0 8 3 6 6 1 5 5 0 8 7 7 9 6 6 6 6 6 1	A 0 0 0 0 0 0 0 0 0 0 0 1 0 0 1 0 0 1 0 0 1 0 0 1 0 0 0 1 0 0 0 1 0 0 0 1 0 0 0 0 0 0 0 0 0 0 0 0 0	14 ess. Trenta TO 1 0 0 0 0 0 0 0 0 0 0 0 7 7	1. Bik 0 0 0 0 0 0 0 0 0 0 0 0 0	Stil 0 0 1 1 1 0 0 0 0 0 0 0 0 0 0 0 1 1 0 0 0 1 1 1 0 0 0 1 1 1 0 0 0 1 1 1 1 0 0 0 0 1 1 1 1 1 0 0 0 0 0 1 1 1 1 1 0 0 0 0 1 1 1 1 1 1 1 1 1 1 1 1 1	18 Min 24 24 19 24 10 14 16 21 24 10 14 16 21 24 10 14 16 24 10 14 16 24 10 14 16 24 10 14 16 24 10 14 16 24 10 14 16 24 10 14 16 24 10 14 16 24 10 14 16 16 24 16 16 16 16 16 16 16 16 16 16 16 16 16
Arka ast F arge JNT I Lips UNT I 23 00 25 04 05 11 12 13 22 04 05 11 12 13 22 04 05 11 12 13 22 04 05 11 12 13 22 04 05 11 12 13 22 04 05 11 12 13 22 04 05 11 12 13 22 04 05 11 12 13 22 04 13 22 05 11 12 13 22 14 14 15 15 15 15 15 15 15 15 15 15 15 15 15	G - UNT 2nd-00:30, ARK hd st lead - UNT None, ARK by 2 ed for 0000. ARK led for 36: CAME 4 Second 50 • 1-3 Player Ahsan Asadullah Greg Jones Romeao Ferguson Jake Wolfe Miles Miller Tanner Shulman Kaleb Coleman Alex Jones Carson Cary Darker Hazen Jacob Hobbs Team Totals FG %1 st Half: 8-27 FF %1 st Half: 3-8 FF %1 st Half: 5-10 ansas 86 • 4-0 Player Justin Smith Jalen Tate Conro Vanover Desi Sills	29.6% 37.5%	c g g g g g g f f f f f f f f g g	31 for 03:09. Joec. 5 Joec. 6 FG-FGA 4-11 1-6 0-5 1-7 2-5 1-7 2-5 1-7 2-5 1-7 2-5 1-7 3-6 1-5 1-7 2-5 9-0 15-59 nd half: 7 nd half: 2 nd half: 2 nd half: 1 FG-FGA 3-5 3-4 2-3 3-4 2-4	69 Lipscom ARKANS 5, 2020 3-Ptr FG-FGA 0-0 1-5 0-0 1-2 1-4 0-2 0-0 1-2 1-1 1-2 1-1 0-2 0-0 5-21 -32 21. -13 15. -17 58. 3-Ptr FG-FGA 0-0 5-21 -32 21. -13 15. -17 58.	FT-FTA 2-4 2-4 2-3 0-2 0-0 3-4 0-0 3-4 0-1-2 15-27 9% 6% 6% 6% 6% 6% 6% 6% 6% 7% 7% 6% 6% 6% 6% 6% 6% 6% 7% <td>24 46 eville, Ark. Rebounds Off Def Tc 3 3 0 1 0 2 0 0 2 3 0 1 2 3 0 0 1 2 3 7 1 0 0 2 0 0 0 2 3 7 7 1 0 0 0 0 1 3 0 0 0 1 2 3 7 7 1 0 0 0 0 0 1 2 3 7 7 1 0 0 2 0 0 0 0 1 2 3 7 7 1 0 0 2 0 0 0 0 1 2 3 7 7 1 0 0 2 0 0 0 0 1 2 3 7 1 0 0 2 0 0 0 0 0 1 2 3 7 1 1 5 5 9 me: 5-21 me: 5-21 me: 5-21 me: 5-21 me: 5-21 me: 5-21 1 5 5 1 1 3 0 0 9 0 9 0 9 0 9 0 9 0 9 0 9 0 9 0 9 0</td> <td>26 50 26 40 • Bud • Bud • Bud 1 1 0 2 3 1 1 0 2 3 1 1 0 2 3 1 1 0 2 3 1 1 0 2 3 1 1 2 3 1 1 0 2 3 1 1 2 3 1 1 0 2 3 1 1 2 1 2 1 1 0 2 3 1 1 2 1 1 0 2 3 1 1 2 1 2 1 1 0 2 2 1 1 2 1 2 1 1 0 2 2 1 1 1 0 2 2 1 1 1 0 2 2 1 1 1 0 2 2 1 1 1 0 2 2 1 1 1 0 2 2 1 1 1 0 2 2 1 1 2 1 1 0 2 2 1 1 2 1 1 0 2 2 1 1 2 2 1 2 1 2 1 2 1 2 1 2 1 2 1 2 1 2 1 2 1 2 1 2 1 2 2 1 1 2 2 1 1 2 2 1 1 2 2 1 1 2 2 1 1 2 2 1 1 2 2 1 1 2 2 1 1 2 2 1 1 2 2 1 1 2 2 1 1 2 2 1 1 2 1 1 1 2 2 1 1 1 2 1 1 1 2 1 1 1 1 1 1 1 1 1 1 1 1 1</td> <td>200 core tied ad chan 5 8 8 Walt 7 7 9 6 6 6 6 1 1 5 5 0 8 3 3 6 6 1 1 5 5 0 8 7 7 8 8 7 8 8 7 8 8 7 8 8 7 8 8 8 8</td> <td>A 0 0 0 0 0 0 0 0 0 0 0 0 0</td> <td>14 es. times. terms. TO 1 0 2 3 0 0 0 0 0 0 1 0 0 0 7 TO 2 2 0 0 0 0 0 0 0 0 0 0 0 0 0</td> <td>1. Blk 0 0 0 0 0 0 0 0 0 0 0 0 0</td> <td>Stil 0 0 1 1 1 1 1 0 0 1 0 0 1 0 0 1 0 0 1 0 0 1 0</td> <td>18 Min 24 24 19 24 10 14 16 21 27 3 200 24 0 24 10 14 16 21 27 3 200 8 20 8 20 8 20 20 8 20 8 20 8 20 8 20 20 20 20 20 20 8 20 10 20 20 20 20 20 20 20 20 20 20 20 20 20</td>	24 46 eville, Ark. Rebounds Off Def Tc 3 3 0 1 0 2 0 0 2 3 0 1 2 3 0 0 1 2 3 7 1 0 0 2 0 0 0 2 3 7 7 1 0 0 0 0 1 3 0 0 0 1 2 3 7 7 1 0 0 0 0 0 1 2 3 7 7 1 0 0 2 0 0 0 0 1 2 3 7 7 1 0 0 2 0 0 0 0 1 2 3 7 7 1 0 0 2 0 0 0 0 1 2 3 7 1 0 0 2 0 0 0 0 0 1 2 3 7 1 1 5 5 9 me: 5-21 me: 5-21 me: 5-21 me: 5-21 me: 5-21 me: 5-21 1 5 5 1 1 3 0 0 9 0 9 0 9 0 9 0 9 0 9 0 9 0 9 0 9 0	26 50 26 40 • Bud • Bud • Bud 1 1 0 2 3 1 1 0 2 3 1 1 0 2 3 1 1 0 2 3 1 1 0 2 3 1 1 2 3 1 1 0 2 3 1 1 2 3 1 1 0 2 3 1 1 2 1 2 1 1 0 2 3 1 1 2 1 1 0 2 3 1 1 2 1 2 1 1 0 2 2 1 1 2 1 2 1 1 0 2 2 1 1 1 0 2 2 1 1 1 0 2 2 1 1 1 0 2 2 1 1 1 0 2 2 1 1 1 0 2 2 1 1 1 0 2 2 1 1 2 1 1 0 2 2 1 1 2 1 1 0 2 2 1 1 2 2 1 2 1 2 1 2 1 2 1 2 1 2 1 2 1 2 1 2 1 2 1 2 1 2 2 1 1 2 2 1 1 2 2 1 1 2 2 1 1 2 2 1 1 2 2 1 1 2 2 1 1 2 2 1 1 2 2 1 1 2 2 1 1 2 2 1 1 2 2 1 1 2 1 1 1 2 2 1 1 1 2 1 1 1 2 1 1 1 1 1 1 1 1 1 1 1 1 1	200 core tied ad chan 5 8 8 Walt 7 7 9 6 6 6 6 1 1 5 5 0 8 3 3 6 6 1 1 5 5 0 8 7 7 8 8 7 8 8 7 8 8 7 8 8 7 8 8 8 8	A 0 0 0 0 0 0 0 0 0 0 0 0 0	14 es. times. terms. TO 1 0 2 3 0 0 0 0 0 0 1 0 0 0 7 TO 2 2 0 0 0 0 0 0 0 0 0 0 0 0 0	1. Blk 0 0 0 0 0 0 0 0 0 0 0 0 0	Stil 0 0 1 1 1 1 1 0 0 1 0 0 1 0 0 1 0 0 1 0 0 1 0	18 Min 24 24 19 24 10 14 16 21 27 3 200 24 0 24 10 14 16 21 27 3 200 8 20 8 20 8 20 20 8 20 8 20 8 20 8 20 20 20 20 20 20 8 20 10 20 20 20 20 20 20 20 20 20 20 20 20 20
Arka ast F arge JNT I Lips UNT I 23 00 25 04 05 11 12 13 22 04 05 11 12 13 22 04 05 11 12 13 22 04 05 11 12 13 22 05 11 12 13 22 00 10 25 00 10 25 00 10 25 00 10 25 00 10 25 00 10 10 25 00 10 10 25 00 10 25 00 10 10 25 00 10 25 00 10 10 25 00 10 10 25 00 10 10 10 25 00 10 10 10 25 00 10 10 10 10 10 10 10 10 10 10 10 10	G - UNT 2nd-00:30, ARK hd st lead - UNT None, ARK by 2 ed for 0000. ARK lead or 36: CAME 4 Second 50 • 1-3 Player Ahsan Asadullah Greg Jones Romeao Ferguson Jake Wolfe Miles Miller Tanner Shulman Kaleb Coleman Alex Jones Carson Cary Parker Hazen Jacob Hobbs Team Totals FG % 1st Half: 8-27 JG % 1st Half: 3-8 FT % 1st Half: 5-10 ansas 86 • 4-0 Player Justin Smith Jalen Tate Connor Vanover	29.6% 37.5%	c c g g g g g g g g g g g g g g g g g g	31 for 03:09. 500 Dec. 5 Total FG-FGA 4-11 1-6 0-5 1-7 2-8 0-0 1-7 2-8 0-0 1-7 2-8 0-0 1-7 2-5 1-3 3-6 1-5 0-0 1-7 2-5 1-3 3-6 1-5 0-0 1-7 2-5 1-7 2-5 1-7 2-5 1-7 2-5 1-7 2-5 1-7 2-5 1-7 2-5 1-7 2-5 1-7 2-5 1-7 2-5 1-7 2-5 1-7 2-5 1-7 2-5 1-7 2-5 1-7 2-5 1-7 2-5 1-7 2-5 1-7 2-5 1-7 2-5 1-7 2-5 1-7 2-5 1-7 2-5 1-7 2-5 1-7 2-5 1-7 2-5 1-7 2-5 1-7 1-7 2-5 1-7 1-7 2-5 1-7 1-7 1-7 1-7 1-7 1-7 1-7 1-7 1-7 1-7 1-7 1-7 1-7 1-7 1-7 1-7 1-7 1-7 1-7 1-7 1-7 1-7 1-7 1-7 1-7 1-7 1-7 1-7 1-7 1-7 1-7 1-7 1-7 1-7 1-7 1-7 1-7 1-7 1-7 1-7 1-7 1-7 1-7 1-7 1-7 1-7 1-7 1-7 1-1 1-7 1-7 1-7 1-7 1-7 1-7 1-7 1-7 1-7 1-7 1-7 1-1 1-7 1-7 1-7 1-7 1-7 1-7 1-7 1-7 1-7 1-7 1-7 1-7 1-7 1-7 1-7 1-7 1-7 1-7 1-7 1-7 1-7 1-7 1-7 1-7 1-7 1-7 1-7 1-7 1-7 1-7 1-7 1-7 1-7 1-7 1-7 1-7 1-7 1-7 1-7 1-7 1-7 1-7 1-7 1-7 1-7 1-7 1-7 1-7 1-7 1-7 1-7 1-7 1-7 1-7 1-7 1-7 1-7 1-7 1-7 1-7 1-7 1-7 1-7 1-7 1-7 1-7 1-7 1-7 1-7 1-7 1-7 1-7 1-7 1-7 1-7 1-7 1-7 1-7 1-7 1-7 1-7 1-7 1-7 1-7 1-7 1-7 1-7 1-7 1-7 1-7 1-7 1-7 1-7 1-7 1-7 1-7 1-7 1-7 1-7 1-7 1-7 1-7 1-7 1-7 1-7 1-7 1-7 1-7 1-7 1-7 1-7 1-7 1-7 1-7 1-7 1-7 1-7 1-7 1-7 1-7 1-7 1-7 1-7 1-7 1-7 1-7 1-7 1-7 1-7 1-7 1-7 1-7 1-7 1-7 1-7 1-7 1-7 1-7 1-7 1-7 1-7 1-7 1-7 1-7 1-7 1-7 1-7 1-7 1-7 1-7 1-7 1-7 1-7 1-7 1-7 1-7 1-7 1-7 1-7 1-7 1-7 1-7 1-7 1-7 1-7 1-7 1-7 1-7 1-7 1-7 1-7 1-7 1-7 1-7 1-7 1-7 1-7 1-7 1-7 1-7 1-7 1-7 1-7 1111111111111	69 Lipscom ARKANS 5, 2020 3-Ptr FG-FGA 0-0 1-5 0-0 1-2 1-4 1-2 1-2 1-2 1-2 1-2 1-2 1-2 1-2 1-2 1-2	FT-FTA 2-4 1-2 2-4 2-3 0-2 0-0 3-4 0-0 4-6 9% 6-8 8% 6-1-2 15-27 9% 6-8 6-1-2 FT-FTA 3-4 0-0 0-0	ARK 24 46 eville, Ark. Rebounds Off Def TC 3 3 0 1 0 2 0 3 0 1 0 0 0 2 0 3 7 1 0 0 0 0 1 0 0 0 1 0 0 1 0 0 0 1 0 8 24 3 0 1 1 5 21 me: 5 21 0 5 1 3 0 9 0 0 0 4 3 0 9 0 0 4 3 0 9 0 0 0 4 3 0 9 0 0 0 4 3 0 9 0 0 0 4 3 5 1 3 0 9 0 0 4 3 5 1 3 0 9 0 0 4 3 5 1 3 0 9 0 0 4 3 5 1 3 0 9 0 0 4 3 5 1 3 0 9 0 0 4 3 5 1 3 0 9 0 0 4 3 5 1 3 1 3 1 3 1 3 1 1 3 1 1 3 1 3 0 9 0 0 4 3 5 1 3 1 3 1 3 1 3 1 3 1 3 1 3 1 3 1 3 1 3 1 1 3 1 1 3 1 3 1 1 3 1 1 1 1 1 3 1 1 1 1 1 1 1 1 1 1 1 1 1	26 Sc 40 •	200 core tied 5 8 8 Walt TP 10 4 2 5 5 0 8 3 6 6 1 5 5 0 8 7 7 9 9 6 6 6 6 6 6 6 7 7 8 8 8 8 8 8 8 8 8 8 8 8 8	A 0 0 0 0 0 0 0 0 0 0 0 1 0 0 1 0 0 1 0 0 1 0 0 1 0 0 0 1 0 0 0 1 0 0 0 1 0 0 0 0 0 0 0 0 0 0 0 0 0	14 ess. Trenta TO 1 0 0 0 0 0 0 0 0 0 0 0 7 7	1. Bik 0 0 0 0 0 0 0 0 0 0 0 0 0	Stil 0 0 1 1 1 0 0 0 0 0 0 0 0 0 0 0 1 1 0 0 0 1 1 1 0 0 0 1 1 1 0 0 0 1 1 1 1 0 0 0 0 1 1 1 1 1 0 0 0 0 0 1 1 1 1 1 0 0 0 0 1 1 1 1 1 1 1 1 1 1 1 1 1	18 Min 24 24 18 24 19 24 10 14 20 200 200 200 200 200 200 200 200 200
Arka ast F arge JNT I Lips UNT I 23 01 03 10 25 04 05 11 12 13 22 24 Ark ## 00 11 12 13 22 00 10 25 04 05 11 11 22 05 01 03 00 05 01	G-UNT 2nd-00-30, ARK 2nd st lead-UNT None, ARK by ed for 00:00. ARK led for 36: CAME 4 Comb 50 • 1-3 Player Ahsan Asadullah Greg Jones Romeao Ferguson Jake Wolfe Miles Miller Tanner Shulman Kaleb Coleman Alex Jones Carson Cary Parker Hazen Jacob Hobbs Team Totals FG % 1st Half: 8-27 Jacob Hobbs Team Totals FG % 1st Half: 8-27 BG % 1st Half: 3-8 FT % 1st Half: 5-10 Player Player Justin Smith Jalen Tate Connor Vanover Desi Sills Moses Moody	29.6% 37.5%	c g g g g g g f f f f f f f f g g	31 for 03:09. 500 Dec. 5 Total FG-FGA 3-6 1-5 0-0 15-59 nd half: 2 16 15 50 17 17 2-5 1-7 2-5 1-7 2-5 1-7 2-5 1-7 2-5 1-7 2-5 1-7 2-5 1-7 2-5 1-7 2-5 1-7 2-5 1-7 2-5 1-7 2-5 1-7 2-5 1-7 2-5 1-7 2-5 1-7 2-5 1-7 2-5 1-7 2-5 1-7 2-5 1-7 2-5 1-7 2-5 1-7 2-5 1-7 2-5 1-7 2-5 1-7 2-5 1-7 2-5 1-7 2-5 1-7 2-5 1-7 2-5 1-7 2-5 1-7 2-5 1-7 2-5 1-7 1-7 2-5 1-7 1-5 0-0 15 -59 nd half: 2 16 17 17 17 17 17 17 17 17	69 Lipscom ARKANS 5, 2020 3-Ptr FG-FGA 0-0 1-2 1-4 0-3 1-2 1-2 1-2 1-2 1-2 1-2 1-2 1-2	FT-FTA 2-4 2-2 2-4 2-2 2-4 2-2 0-0 3-4 15-27 9% 63%	ABK 24 46 orille, Ark. Off Def Tc 3 0 1 0 2 3 0 1 0 2 3 0 1 0 3 0 1 2 3 0 1 5 1 3 0 0 1 5 1 3 0 1 3 0 1 3 0 1 3 0 1 3 0 1 3 0 1 3 <td>26 50 50 50 50 50 50 50 50 50 50</td> <td>200 core tied 8 8 Waltc 7 7 9 4 2 5 5 0 8 8 3 3 6 6 6 1 1 50 7 7 9 9 6 6 6 6 18</td> <td>A 0 0 0 0 0 0 0 0 0 0 0 0 0</td> <td>14 es. times. TO 1 0 0 0 0 0 0 0 0 0 0 0 0 1 1 7 TO 2 2 0 0 0 1 1 0 0 0 1 1 1 1 1 1 1 1 1 1 1 1 1</td> <td>1. Blk 0 0 0 0 0 0 0 0 0 0 0 0 0</td> <td>Stil 0 2 1 1 1 1 0 0 7 7 7 7 0 0 0 1 0 0 1 0</td> <td>18 Min 24 24 18 24 10 14 16 21 200 adba boun 4,1 18 13 15 13 24 22 200 adba boun 4,1</td>	26 50 50 50 50 50 50 50 50 50 50	200 core tied 8 8 Waltc 7 7 9 4 2 5 5 0 8 8 3 3 6 6 6 1 1 50 7 7 9 9 6 6 6 6 18	A 0 0 0 0 0 0 0 0 0 0 0 0 0	14 es. times. TO 1 0 0 0 0 0 0 0 0 0 0 0 0 1 1 7 TO 2 2 0 0 0 1 1 0 0 0 1 1 1 1 1 1 1 1 1 1 1 1 1	1. Blk 0 0 0 0 0 0 0 0 0 0 0 0 0	Stil 0 2 1 1 1 1 0 0 7 7 7 7 0 0 0 1 0 0 1 0	18 Min 24 24 18 24 10 14 16 21 200 adba boun 4,1 18 13 15 13 24 22 200 adba boun 4,1
Arka ast F Arka ast F Arka ast F Arka ast F Arka ast F Arka ast F Arka Arka Arka Arka ast F Arka ast F Arka ast F Arka ast F Arka ast F Arka ast F Arka Arka ast F Arka ast F Arka Arka ast F Arka ast F Arka Arka Arka Arka Arka Arka Arka Arka	G-UNT 2nd-00-30, ARK hd st lead-UNT None, ARK hd de for 00000. ARK led for 36: CAME 4 Second Second	29.6% 37.5%	c g g g g g g f f f f f f f f g g	31 for 03:09. 500 Dec. 5 Total FG-FGA 4-11 1-6 0-3 2-5 1-3 2-5 1-3 3-6 1-5 9 0-0 0-0 15-59 md half: 2 d half: 2 d half: 1 Total FG-FGA 3-5 3-5 3-5 3-5 3-5 3-5 3-5 3-5 3-5 3-5	69 Lipscom ARKANS 5, 2020 3-Ptr FG-FGA 0-0 1-2 1-4 0-3 1-2 1-2 1-2 1-2 1-2 1-2 1-2 1-2	FT-FTA 2-4 2-7 2-4 1-2 2-4 2-3 0-2 0-0 3-4 0-0 4-6 1-2 15-27 9% 6a 8% 6a 0-0 0-1 2-2 0-0 15-27 9% 6a 0-0 1-2 15-27 9% 6a 0-0 1-2 15-27 9% 6a 0-0 1-2 2-3 0-0 1-2 2-3 0-0 2-2 0-0 2-2 0-0	ARK 24 46 eville, Ark. Off Def TC 3 0 1 0 2 3 0 1 0 2 3 0 1 2 3 0 1 8 24 0 8 24 0 1 8 0 1 8 0 0 1 8 0 1 5 1 3 0 4 5 1 3 0 1 3 0 1 3	26 Sc. 26 40 • Bud • 1 0 2 3 11 0 0 2 2 3 1 2 0 0 0 2 0 0 2 1 1 - 2 1 2 2 3 1 1 0 0 2 0 0 2 2 3 1 1 - 0 0 2 1 1 - 2 1 1 - 2 1 1 - 4 5 3 0	200 core tied ead chan TP 10 4 2 5 5 0 8 8 3 6 6 6 1 1 5 0 8 3 3 6 6 6 1 1 5 0 8 8 3 3 6 6 6 1 1 1 5 0 8 8 3 3 6 6 6 1 1 1 1 1 1 1 1 1 1 1 1 1 1 1	A 0 0 0 0 0 0 0 0 0 0 0 0 0	14 tes. trimes. B66 Felfe TO 1 0 0 0 0 0 0 0 0 0 0 0 0 0	1 Blk 0 0 0 0 0 0 0 0 0 0 0 0 0	stil 0 2 1 1 1 1 0 0 2 1 1 1 0 0 7 7 0 0 0 1 0 0 1 0 0 1 0 0 1 1 0 0 1 1 0 0 1 1 0 0 1 1 0 0 1 0 1 0 1 0 1 0 1 0 1 0 0 0 1 1 0 1 0 1 0 1 0 1 0 1 1 0 1 0 1 0 1 0 1	18 Mir 24 16 21 27 3 200 200 200 200 200 200 200 200 200 2
Arka st F arge arge www. Arka 23 01 00 25 01 00 25 04 00 01 12 23 03 00 02 20 04 10 00 11 12 23 03 03 05 01 10 02 20 04 10 02 20 04 10 20 20 20 20 20 20 20 20 20 20 20 20 20	G - UNT 2nd-00:30, ARK 2nd st lead - UNT None, ARK by 2 ed for 0000. ARK led for 36: Comb 50 • 1-3 Player Ahsan Asadullah Greg Jones Romeao Ferguson Jake Wolfe Miles Miller Tanner Shulman Kaleb Coleman Alex Jones Carson Cary Parker Hazen Jacob Hobbs Team Totals FG % 1st Half: 8-27 FG % 1st Half: 3-8 FT % 1st Half: 3-8 FT % 1st Half: 3-8 FT % 1st Half: 5-10 ansas 86 • 4-0 Player Justin Smith Jalen Tate Connor Vanover Desi Sills Moses Moody JD Notae Vance Jackson Jr. Davonte Davis	29.6% 37.5%	c g g g g g g f f f f f f f f g g	31 for 03:09. Dec. 9 Total FG-FGA 4-11 1-6 0-5 1-7 2-5 2-5 0-0 15-59 nd half: 7 a-6 1-5 5 0-0 15-59 nd half: 2 nd half: 2 nd half: 2 a-6 1-5 3-6 1-5 3-6 1-5 3-6 1-5 3-6 1-5 3-6 1-5 3-6 1-5 3-6 1-5 3-6 1-5 3-6 1-5 3-6 1-5 3-6 1-5 3-6 1-5 3-6 1-5 3-6 1-5 3-6 1-7 1-7 1-7 1-7 1-7 1-7 1-7 1-7 1-7 1-7	69 Lipscom ARKANS 5, 2020 3-Ptr FG-FGA 0-0 1-5 0-0 1-2 0-0 1-4 0-3 1-2 0-0 1-4 0-3 1-2 0-0 1-4 0-2 0-0 5-21 -32 21. -13 15- -17 58. 3-Ptr FG-FGA 0-0 1-5 22. 3-Ptr FG-FGA 0-0 1-4 0-2 0-0 1-4 0-2 0-0 1-4 0-2 0-0 1-4 0-2 0-0 1-4 1-4 0-2 0-0 1-5 22. 1-4 0-2 0-0 1-4 1-4 0-2 0-0 1-4 1-4 0-2 0-0 1-4 1-4 0-2 0-0 1-4 1-4 1-1 0-2 0-0 1-4 1-4 1-1 0-2 0-0 1-2 2.1 1-1 1-5 1-7 1-7 1-7 1-7 1-7 1-7 1-7 1-7	FT-FTA 2-4 2-2 2-4 2-2 0-0 3-4 0-0 0-0 3-4 0-0 3-4 0-0 3-4 0-0 9% Ga 4% Ga 9% Ga 4% Ga 0-0 15-27 9% Ga 6-1-2 15-27 9% Ga 0-0 1-2 15-27 9% Ga 9% Ga 15-27 9% Ga 12 2-3 0-0 2-2 0-0 2-2 0-0 2-2 0-0 1-1 <td>24 46 eville, Ark. Rebounds Off Def TC 3 3 0 1 0 2 0 0 0 1 2 3 0 0 0 1 2 3 3 0 0 1 0 2 0 0 0 1 2 3 3 0 0 1 0 2 0 0 0 1 2 3 3 7 1 2 3 7 1 2 3 7 0 0 0 1 0 2 0 0 0 0 0 1 0 2 0 0 0 1 0 2 0 0 0 1 0 2 0 0 0 1 0 2 0 0 0 1 0 2 1 3 0 0 0 0 0 1 0 2 0 0 0 1 0 2 1 3 7 1 0 0 0 0 0 1 0 2 0 0 0 0 0 1 0 2 1 5-21 me: 15-59 me: 15-59 1 3 0 0 0 4 3 5 1 3 0 3 1 3 0 0 0 1 1 5-59 1 3 0 0 0 4 3 5 1 3 0 3 2 1 1 5 1 3 0 0 0 4 3 5 1 3 0 3 2 1 1 5 1 3 0 3 1 1 0 3 0 3 1 1 1 5 1 3 0 9 0 4 3 5 1 1 1 5 1 1 1 5 1 1 1 1 1 1 1</td> <td>26 50 26 40 50 50 50 50 50 50 50 50 50 5</td> <td>200 core tied chan 5 8 8 Walt 7 7 9 6 6 6 6 6 6 6 6 8 1 1 50</td> <td>A 0 1 - 3 tim 0 0 0 0 0 1 1 0 1 0 1 0 1 0 1 0 1 0 1 0 1 1 0 1 0 1 1 0 1 1 0 0 1 1 1 0 1 1 1 0 1 1 1 1 1 1 1 1 1 1 1 1 1</td> <td>14 res. trimes. B 6 7 1 0 1 0 1 1 0 2 3 0 0 0 1 1 0 1 1 0 2 3 0 0 0 1 1 0 1 1 1 1 1 1 1 1</td> <td>Bik 0 0 0 0 0 0 0 0 0 0 0 0 0 0 0 0 0 0 0</td> <td>sti 0 0 1 1 1 1 1 0 0 7 7 7 7 7 7 7 0 0 1 0 0 1 0 0 1 0 0 1 0 0 1 0 0 1 0 0 1 1 0 0 0 1 1 1 1 0 0 0 0 2 1 1 1 1</td> <td>18 Mir 24 14 19 24 16 19 24 16 19 24 16 20 20 20 20 20 20 20 20 20 20</td>	24 46 eville, Ark. Rebounds Off Def TC 3 3 0 1 0 2 0 0 0 1 2 3 0 0 0 1 2 3 3 0 0 1 0 2 0 0 0 1 2 3 3 0 0 1 0 2 0 0 0 1 2 3 3 7 1 2 3 7 1 2 3 7 0 0 0 1 0 2 0 0 0 0 0 1 0 2 0 0 0 1 0 2 0 0 0 1 0 2 0 0 0 1 0 2 0 0 0 1 0 2 1 3 0 0 0 0 0 1 0 2 0 0 0 1 0 2 1 3 7 1 0 0 0 0 0 1 0 2 0 0 0 0 0 1 0 2 1 5-21 me: 15-59 me: 15-59 1 3 0 0 0 4 3 5 1 3 0 3 1 3 0 0 0 1 1 5-59 1 3 0 0 0 4 3 5 1 3 0 3 2 1 1 5 1 3 0 0 0 4 3 5 1 3 0 3 2 1 1 5 1 3 0 3 1 1 0 3 0 3 1 1 1 5 1 3 0 9 0 4 3 5 1 1 1 5 1 1 1 5 1 1 1 1 1 1 1	26 50 26 40 50 50 50 50 50 50 50 50 50 5	200 core tied chan 5 8 8 Walt 7 7 9 6 6 6 6 6 6 6 6 8 1 1 50	A 0 1 - 3 tim 0 0 0 0 0 1 1 0 1 0 1 0 1 0 1 0 1 0 1 0 1 1 0 1 0 1 1 0 1 1 0 0 1 1 1 0 1 1 1 0 1 1 1 1 1 1 1 1 1 1 1 1 1	14 res. trimes. B 6 7 1 0 1 0 1 1 0 2 3 0 0 0 1 1 0 1 1 0 2 3 0 0 0 1 1 0 1 1 1 1 1 1 1 1	Bik 0 0 0 0 0 0 0 0 0 0 0 0 0 0 0 0 0 0 0	sti 0 0 1 1 1 1 1 0 0 7 7 7 7 7 7 7 0 0 1 0 0 1 0 0 1 0 0 1 0 0 1 0 0 1 0 0 1 1 0 0 0 1 1 1 1 0 0 0 0 2 1 1 1 1	18 Mir 24 14 19 24 16 19 24 16 19 24 16 20 20 20 20 20 20 20 20 20 20
Arka st F Arka s	G-UNT 2nd-00-30, ARK 2nd st lead-UNT None, ARK by ed for 0000. ARK led for 36: COMME 4 COMME 4 COMME 4 COMME 4 COMME 4 Ahsan Asadullah Greg Jones Romeao Ferguson Jake Wolfe Miles Miller Tanner Shulman Kaleb Coleman Alex Jones Carson Cary Parker Hazen Jacob Hobbs Team Totals FG % 1st Half: 8-27 JFG % 1st Half: 8-28 FT % 1st Half: 5-10 ansas 86 • 4-0 Player Justin Smith Jalen Tate Connor Vanover Desi Sills Moses Moody JD Notae Vance Jackson Jr. Davote Davis Jaylin Williams	29.6% 37.5%	c g g g g g g f f f f f f f f g g	31 for 03:09.	Lipscom ARKANS 5, 2020 3-Ptr FG-FGA 0-0 1-2 1-4 0-2 0-3 1-2 1-4 0-2 0-0 5-21 -32 -13 3-Ptr FG-FGA 0-1 0-2 0-3 -17 3-Ptr FG-FGA 0-1 0-2 2-3 2-7 0-0 1-3	FT-FTA 2-4 2-4 2-3 0-0 3-4 1-2 2-4 2-3 0-0 0-12 15-27 9% Ga 6-1-2 15-27 9% Ga 0-0 0-0 0-1-2 2-3 0-0 1-2 2-3 0-0 1-1 0-0 1-1 0-2 0-0	ARK 24 46 eville, Ark. Off Def Tc 3 0 1 0 1 0 1 0 0 1 0 0 0 0 0 0 0 0 0 0 0 0 1 0 0 0 0 0 0 0 0 0 0 0 0 0 1 1 0 2 1 0 1 0 2 1 1 0 <t< td=""><td>26 Sc 40 •</td><td>200 core tiede ead chan TP 10 4 4 2 5 5 0 8 8 3 6 6 6 1 1 50 50 50 7 7 7 9 6 6 6 6 18 12 10 10 4 4 6 5 5 50</td><td>A 0 0 0 0 0 0 0 0 0 0 0 0 0</td><td>14 res. trimes. TO 1 0 1 0 0 0 0 0 0 0 0 0 0 0 0 0</td><td>Blk 0 0 0 0 0 0 0 0 0 0 0 0 0 0 0 0 0 0 0</td><td>Stil Stil Stil Stil Stil C C C C C C C C C C C C C</td><td>18 Mir 24 16 19 24 16 19 24 16 19 24 16 19 24 16 19 24 16 19 24 16 19 24 16 19 24 16 19 24 16 19 24 16 19 24 16 19 24 16 19 24 16 19 24 16 16 19 24 16 16 16 16 16 16 16 16 16 16</td></t<>	26 Sc 40 •	200 core tiede ead chan TP 10 4 4 2 5 5 0 8 8 3 6 6 6 1 1 50 50 50 7 7 7 9 6 6 6 6 18 12 10 10 4 4 6 5 5 50	A 0 0 0 0 0 0 0 0 0 0 0 0 0	14 res. trimes. TO 1 0 1 0 0 0 0 0 0 0 0 0 0 0 0 0	Blk 0 0 0 0 0 0 0 0 0 0 0 0 0 0 0 0 0 0 0	Stil Stil Stil Stil Stil C C C C C C C C C C C C C	18 Mir 24 16 19 24 16 19 24 16 19 24 16 19 24 16 19 24 16 19 24 16 19 24 16 19 24 16 19 24 16 19 24 16 19 24 16 19 24 16 19 24 16 19 24 16 16 19 24 16 16 16 16 16 16 16 16 16 16
Arka karka k	G - UNT 2nd-00:30, ARK 2nd st lead - UNT None, ARK by 2 ed for 0000. ARK led for 36: Comb 50 • 1-3 Player Ahsan Asadullah Greg Jones Romeao Ferguson Jake Wolfe Miles Miller Tanner Shulman Kaleb Coleman Alex Jones Carson Cary Parker Hazen Jacob Hobbs Team Totals FG % 1st Half: 8-27 FG % 1st Half: 3-8 FT % 1st Half: 3-8 FT % 1st Half: 3-8 FT % 1st Half: 5-10 ansas 86 • 4-0 Player Justin Smith Jalen Tate Connor Vanover Desi Sills Moses Moody JD Notae Vance Jackson Jr. Davonte Davis	29.6% 37.5%	c g g g g g g f f f f f f f f g g	31 for 03:09. Dec. 9 Total FG-FGA 4-11 1-6 0-5 1-7 2-5 2-5 0-0 15-59 nd half: 7 a-6 1-5 5 0-0 15-59 nd half: 2 nd half: 2 nd half: 2 a-6 1-5 3-6 1-5 3-6 1-5 3-6 1-5 3-6 1-5 3-6 1-5 3-6 1-5 3-6 1-5 3-6 1-5 3-6 1-5 3-6 1-5 3-6 1-5 3-6 1-5 3-6 1-5 3-6 1-5 3-6 1-7 1-7 1-7 1-7 1-7 1-7 1-7 1-7 1-7 1-7	69 Lipscom ARKANS 5, 2020 3-Ptr FG-FGA 0-0 1-5 0-0 1-2 0-0 1-4 0-3 1-2 0-0 1-4 0-3 1-2 0-0 1-4 0-2 0-0 5-21 -32 21. -13 15- -17 58. 3-Ptr FG-FGA 0-0 1-5 22. 3-Ptr FG-FGA 0-0 1-4 0-2 0-0 1-4 0-2 0-0 1-4 0-2 0-0 1-4 0-2 0-0 1-4 1-4 0-2 0-0 1-5 22. 1-4 0-2 0-0 1-4 1-4 0-2 0-0 1-4 1-4 0-2 0-0 1-4 1-4 0-2 0-0 1-4 1-4 1-1 0-2 0-0 1-4 1-4 1-1 0-2 0-0 1-2 2.1 1-1 1-5 1-7 1-7 1-7 1-7 1-7 1-7 1-7 1-7	FT-FTA 2-4 2-2 2-4 2-2 0-0 3-4 0-0 0-0 3-4 0-0 3-4 0-0 3-4 0-0 9% Ga 4% Ga 9% Ga 4% Ga 0-0 15-27 9% Ga 6-1-2 15-27 9% Ga 0-0 1-2 15-27 9% Ga 9% Ga 15-27 9% Ga 12 2-3 0-0 2-2 0-0 2-2 0-0 2-2 0-0 1-1 <td>24 46 eville, Ark. Rebounds Off Def Tc 3 3 0 1 0 1 0 2 0 3 0 1 2 3 0 0 1 2 2 3 0 0 1 2 3 7 1 0 0 1 2 3 7 1 0 0 1 1 2 3 0 0 1 1 0 3 0 1 1 0 0 1 0 0 1 0 0 0 1 0 0 0 1 1 0 0 1 0 0 0 1 0 0 1 0 0 1 0 0 0 1 0 0 0 1 0 0 0 1 0 0 1 0 0 1 1 0 0 1 0 0 0 1 0 0 0 0</td> <td>26 50 26 40 50 50 50 50 50 50 50 50 50 5</td> <td>200 core tied chan 5 8 8 Walt 7 7 9 6 6 6 6 6 6 6 6 8 1 1 50</td> <td>A 0 1 - 3 tim 0 0 0 0 0 1 1 0 1 0 1 0 1 0 1 0 1 0 1 1 0 1 1 0 1 1 0 1 1 0 0 1 1 0 0 1 1 0 0 1 1 0 0 1 1 0 0 1 1 0 0 1 1 0 0 1 1 0 0 1 1 0 0 1 1 1 0 1 1 1 0 1 1 1 1 1 1 1 1 1 1 1 1 1</td> <td>14 res. trimes. B 6 7 1 0 1 0 1 1 0 2 3 0 0 0 1 1 0 1 1 0 2 3 0 0 0 1 1 0 1 1 1 1 1 1 1 1</td> <td>Bik 0 0 0 0 0 0 0 0 0 0 0 0 0 0 0 0 0 0 0</td> <td>sti 0 0 1 1 1 1 1 0 0 7 7 7 7 7 7 7 0 0 1 0 0 1 0 0 1 0 0 1 0 0 1 0 0 1 0 0 1 1 0 0 0 1 1 1 1 0 0 0 0 2 1 1 1 1</td> <td>18 Mir 24 24 16 24 16 24 16 27 3 200 200 200 200 200 200 200</td>	24 46 eville, Ark. Rebounds Off Def Tc 3 3 0 1 0 1 0 2 0 3 0 1 2 3 0 0 1 2 2 3 0 0 1 2 3 7 1 0 0 1 2 3 7 1 0 0 1 1 2 3 0 0 1 1 0 3 0 1 1 0 0 1 0 0 1 0 0 0 1 0 0 0 1 1 0 0 1 0 0 0 1 0 0 1 0 0 1 0 0 0 1 0 0 0 1 0 0 0 1 0 0 1 0 0 1 1 0 0 1 0 0 0 1 0 0 0 0	26 50 26 40 50 50 50 50 50 50 50 50 50 5	200 core tied chan 5 8 8 Walt 7 7 9 6 6 6 6 6 6 6 6 8 1 1 50	A 0 1 - 3 tim 0 0 0 0 0 1 1 0 1 0 1 0 1 0 1 0 1 0 1 1 0 1 1 0 1 1 0 1 1 0 0 1 1 0 0 1 1 0 0 1 1 0 0 1 1 0 0 1 1 0 0 1 1 0 0 1 1 0 0 1 1 0 0 1 1 1 0 1 1 1 0 1 1 1 1 1 1 1 1 1 1 1 1 1	14 res. trimes. B 6 7 1 0 1 0 1 1 0 2 3 0 0 0 1 1 0 1 1 0 2 3 0 0 0 1 1 0 1 1 1 1 1 1 1 1	Bik 0 0 0 0 0 0 0 0 0 0 0 0 0 0 0 0 0 0 0	sti 0 0 1 1 1 1 1 0 0 7 7 7 7 7 7 7 0 0 1 0 0 1 0 0 1 0 0 1 0 0 1 0 0 1 0 0 1 1 0 0 0 1 1 1 1 0 0 0 0 2 1 1 1 1	18 Mir 24 24 16 24 16 24 16 27 3 200 200 200 200 200 200 200
Arka karka k	G-UNT 2nd-00:30, ARK hd st lead-UNT Mone, ARK hd de for 00:00. ARK led for 36: CAME 4 Second Second	29.6% 37.5%	c g g g g g g f f f f f f f f g g	$\begin{array}{c c} 31 & \\ \hline \\ for 03:09. \\ \hline \\ $	Lipscom ARKANS 7, 2020 3-Ptr FG-FGA 0-0 1-5 0-0 1-2 1-1 0-2 0-0 1-2 1-1 0-2 0-0 5-21 -32 1-1 0-2 0-0 5-21 -32 1-1 0-2 0-0 5-21 -32 1-1 0-2 0-1 0-2 2-3 2-7 2-7 2-7 2-7 2-7 2-7 2-7 2-7 2-7 2-7 2-7 2-7 2-7 1-3 1-3 1-3 0-0	FT-FTA 2-4 2-7 2-4 1-2 2-4 2-3 0-2 0-0 0-3-4 0-0 0-0 0-1-2 15-27 9% 66 1-2 15-27 9% 64 1-2 15-27 9% 63 9% 63 9% 63 9% 63 9% 63 9% 63 9% 63 9% 63 9% 63 9% 9% 9% 9% 9% 9% 9% 9% 9% 9% 9% 9%<	ARK 24 46 eville, Ark. Off Def TC 3 0 1 0 1 0 2 3 0 1 0 3 0 1 0 3 0 1 8 0 8 24 3 0 1 8 0 1 8 0 0 1 8 0 1 5 1 4 4 4 6 7 1 6 7 1 1 2	26 Sc. t PF 6 1 1 0 2 3 1 1 0 2 3 3 1 1 0 0 2 2 3 3 1 1 0 0 2 0 <td>200 core tiede sad chan 5 8 8 Walt 7 7 9 6 6 6 6 6 1 1 50 7 7 9 9 6 6 6 6 8 8 3 3 6 6 6 1 1 7 7 9 9 6 6 6 6 8 8 3 3 6 6 6 1 1 9 7 9 9 6 6 6 9 1 9 9 9 6 6 9 1 9 1 9 9 9 6 6 9 1 9 1</td> <td>A 0 0 0 0 0 0 0 0 0 0 0 0 0</td> <td>14 nes. trimes. TO 1 1 0 2 3 0 0 0 0 0 0 0 0 0 0 0 7 7 7 7 7 7 7 7</td> <td>Bik 0 0 0 0 0 0 0 0 0 0 0 0 0 0 0 0 0 0 0</td> <td>stil 0 0 2 1 1 1 1 0 0 1 0 0 1 0 0 1 0 0 1 0 0 1 0 0 1 0 0 1 0 0 1 0 0 1 0 0 1 0 0 0 0 1 1 1 0</td> <td>18 Mir 24 24 16 24 16 24 16 24 16 24 16 20 200 200 200 200 200 200 200</td>	200 core tiede sad chan 5 8 8 Walt 7 7 9 6 6 6 6 6 1 1 50 7 7 9 9 6 6 6 6 8 8 3 3 6 6 6 1 1 7 7 9 9 6 6 6 6 8 8 3 3 6 6 6 1 1 9 7 9 9 6 6 6 9 1 9 9 9 6 6 9 1 9 1 9 9 9 6 6 9 1 9 1	A 0 0 0 0 0 0 0 0 0 0 0 0 0	14 nes. trimes. TO 1 1 0 2 3 0 0 0 0 0 0 0 0 0 0 0 7 7 7 7 7 7 7 7	Bik 0 0 0 0 0 0 0 0 0 0 0 0 0 0 0 0 0 0 0	stil 0 0 2 1 1 1 1 0 0 1 0 0 1 0 0 1 0 0 1 0 0 1 0 0 1 0 0 1 0 0 1 0 0 1 0 0 1 0 0 0 0 1 1 1 0	18 Mir 24 24 16 24 16 24 16 24 16 24 16 20 200 200 200 200 200 200 200
Arka karka k	G - UNT 2x4-00-30, ARX hd st lead - UNT None, ARX hy z ed for 0000. ARX lead for 36: CAME 4 Secomb 50 • 1-3 Player Ahsan Asadullah Greg Jones Romeao Ferguson Alex Jones Carson Cary Parker Hazen Jacob Hobbs Team Totals FG % 1st Half: 8-27 FG % 1st Half: 3-8 FT % 1st Half: 3-8 FT % 1st Half: 3-8 FT % 1st Half: 3-10 ansas 86 • 4-0 Player Justin Smith Jalen Tate Connor Vanover Des Moody JD Notae Vance Jackson Jr. Davonte Davis Jaylin Williams Khalen Robinson Emeka Obukwelu Brandon Kimble Ethan Henderson	29.6% 37.5%	c g g g g g g f f f f f f f f g g	31 for 03:09. Dec. 9 FG-FGA 4-11 1-6 0-5 1-7 2-8 0-3 2-5 1-3 3-6 1-5 1-7 3-6 1-5 1-7 1-7 1-7 1-7 1-7 1-7 1-7 1-7 1-7 1-7	69 Lipscom ARKANS 5, 2020 3-Ptr FG-FGA 0-0 1-5 0-0 1-2 1-4 0-3 1-2 1-4 0-3 1-2 1-4 0-2 0-0 1-5-21 -32 21. 1-3 15. -17 58. 3-Ptr FG-FGA 0-0 1-5 22. 1-4 0-0 1-5 22. 1-4 0-0 1-5 22. 1-4 0-0 1-5 22. 1-4 0-0 1-5 22. 1-4 0-0 1-5 22. 1-4 0-0 1-5 22. 1-4 0-0 1-5 22. 1-4 0-0 1-5 22. 1-4 0-0 1-5 22. 1-4 0-0 1-5 22. 1-4 0-0 1-5 22. 1-4 0-0 1-5 22. 1-4 0-0 1-5 22. 1-4 0-0 1-5 22. 1-4 1-1 0-2 0-0 1-5 22. 1-7 1-5 1-7 22. 1-7 1-7 2-7 2-7 0-0 1-3 2-7 2-7 0-0 1-3 1-2 2-7 0-0 1-3 1-2 2-7 1-3 1-3 1-2 2-7 1-3 1-3 1-3 1-3 1-2 2-7 1-3 1-3 1-3 1-2 2-7 1-3 1-3 1-3 1-3 1-3 1-7 1-7 1-7 1-7 1-7 1-7 1-7 1-7	FT-FTA 2-4 2-2 2-4 2-3 0-2 0-0 0-3 4-6 1-2 15-27 % Ga %% Ga %% Ga %% Ga 0-0 0-1-2 2-3 0-0 0-2 0-0 0-0 0-1-1 0-0 0-2 0-0 0-0 0-0 0-0 0-0	ABK 24 46 orille, Ark. Off Def To 3 0 1 0 2 3 0 1 2 3 0 1 2 3 0 1 2 3 0 1 5 1 3 0 4 5 1 3 0 1 3 0 4 3 0 4 3 4 3 4 3 1 6 0 1 6 1 6 <t< td=""><td>26 St. PF 6 2 1 0 2 3 11 0 2 3 1 0 2 3 1 0 2 3 1 0 2 3 1 1 2 3 1 1 2 1 1 1 2 3 3 1 1 1 2 3 3 2 3 2 3 2 7 4 2 3 0 0 0 0 0 0</td><td>200 corrected end and channel 5 8 8 WWalto 7 7 9 6 6 6 6 1 1 5 5 7 7 9 9 6 6 6 6 8 8 3 3 6 6 1 1 1 5 9 6 6 6 6 1 1 1 5 9 6 6 6 6 1 1 1 1 1 1 1 1 1 1 1 1 1 1 1</td><td>A A C C C C C C C C C C C C C</td><td>14 tes. times. TO 1 0 2 3 0 0 0 0 0 0 0 0 0 0 0 0 0</td><td>Blk 0 0 0 0 0 0 0 0 0 0 0 0 0 0 0 0 0 0 0</td><td>Stil 0 2 1 1 1 1 1 0 0 1 0 0 1 0 0 1 0 0 1 0 0 1 0 0 0 0 0 0 0 0 0 0 0 0 0</td><td>18 Mirr 22 22 22 22 22 22 22 22 22 2</td></t<>	26 St. PF 6 2 1 0 2 3 11 0 2 3 1 0 2 3 1 0 2 3 1 0 2 3 1 1 2 3 1 1 2 1 1 1 2 3 3 1 1 1 2 3 3 2 3 2 3 2 7 4 2 3 0 0 0 0 0 0	200 corrected end and channel 5 8 8 WWalto 7 7 9 6 6 6 6 1 1 5 5 7 7 9 9 6 6 6 6 8 8 3 3 6 6 1 1 1 5 9 6 6 6 6 1 1 1 5 9 6 6 6 6 1 1 1 1 1 1 1 1 1 1 1 1 1 1 1	A A C C C C C C C C C C C C C	14 tes. times. TO 1 0 2 3 0 0 0 0 0 0 0 0 0 0 0 0 0	Blk 0 0 0 0 0 0 0 0 0 0 0 0 0 0 0 0 0 0 0	Stil 0 2 1 1 1 1 1 0 0 1 0 0 1 0 0 1 0 0 1 0 0 1 0 0 0 0 0 0 0 0 0 0 0 0 0	18 Mirr 22 22 22 22 22 22 22 22 22 2
Arka ast F arge JNT I Lips 10 25 04 05 11 12 13 22	G - UNT 2nd-00:30, ARK hd st lead - UNT None, ARK by 2 ed for 0000. ARK led for 36: CAME 4 Player Ahsan Asadullah Greg Jones Romeao Ferguson Ake Nolfe Miles Miller Tanner Shulman Kaleb Coleman Alex Jones Carson Cary Parker Hazen Jacob Hobbs Team Totals FG % 1st Half: 3-8 FG % 1st Half:	29.6% 31.54 Game w 29.6% 37.5% 50.0%	- as tied	31 for 03:09. Total FG-FGA 4-11 1-6 0-5 1-7 2-8 0-3 2-5 1-7 3-6 1-5 1-7 3-6 1-5 1-7 1-7 1-7 4-11 1-6 0-5 1-7 1-7 1-7 1-7 1-7 1-7 1-7 1-7 1-7 1-7	69 Lipscom ARKANS 7, 2020 3-Ptr FG-FGA 0-0 1-2 0-1 1-2 0-0 1-2 0-0 5-21 -32 -13 15-17 3-Ptr FG-FGA 0-1 0-2 2-3 2-7 2-7 0-0 1-3 1-3 0-0 1-3 1-3 0-0 1-3 1-3 0-0 1-3 1-3 1-3 1-3 1-3 1-3 1-3 1-3 1-3 1-3 1-3 1-3 1-3 1-3 1-3 1-3 1-3	FT-FTA 2-4 2-2 2-4 2-2 0-0 3-4 0-0 0-0 0-1-2 15-27 9% Ga 4% Ga 4% Ga 0-0 0-0 0-1-2 15-27 9% Ga 6-1-2 15-27 9% Ga 0-0 0-0 0-0 0-1-2 2-3 3-4 0-0 0-0 0-0 0-0 0-1-2 2-3 0-1-2 2-3 0-0 0-0 0-0 0-0 0-0 0-0 0-0 0-0 0-0 0-0	ARK 24 46 orille, Ark. Off Def TG 3 0 1 0 2 3 0 1 2 3 0 1 2 3 0 1 2 3 0 0 1 5 1 3 0 4 3 6 6 7 1 3 0 4 3 0 2 1 6 2 1 6 2 0 0 0 1 0 <t< td=""><td>26 St. PF 6 2 1 0 2 3 1 0 2 3 1 0 2 3 1 0 2 3 1 0 2 0 2 0 2 1 2 1 2 1 2 1 2 1 2 1 2 3 4 0 8 2 4 0 8 2 4 0 3 0 3 2 3 0 3 2 4 0 0 0 0 0 0 0 0 0</td><td>200 core tiede tead chan 5 8 8 Walt 2 5 5 0 4 2 5 0 8 8 3 3 6 6 6 1 1 50 7 7 9 9 6 6 6 6 18 12 100 4 6 5 5 0 0 0 0 0 0 0 0 0 0 0 0 0 0 0 0 0</td><td>A A A A C C C C C C C C C C C C C</td><td>14 mes. trimes. TO 1 0 2 3 0 0 0 0 0 1 0 0 0 0 0 7 7 7 7 7 7 7 7 7</td><td>Blk 0 0 0 0 0 0 0 0 0 0 0 0 0 0 0 0 0 0 0</td><td>stil 0 2 1 1 1 1 1 1 0 0 0 1 0 0 0 1 0 0 0 1 0 0 0 1 0 0 0 1 0 0 0 1 0</td><td>18 Min 24 24 16 24 16 24 16 24 16 24 24 10 14 16 21 27 3 200 200 200 200 200 200 200</td></t<>	26 St. PF 6 2 1 0 2 3 1 0 2 3 1 0 2 3 1 0 2 3 1 0 2 0 2 0 2 1 2 1 2 1 2 1 2 1 2 1 2 3 4 0 8 2 4 0 8 2 4 0 3 0 3 2 3 0 3 2 4 0 0 0 0 0 0 0 0 0	200 core tiede tead chan 5 8 8 Walt 2 5 5 0 4 2 5 0 8 8 3 3 6 6 6 1 1 50 7 7 9 9 6 6 6 6 18 12 100 4 6 5 5 0 0 0 0 0 0 0 0 0 0 0 0 0 0 0 0 0	A A A A C C C C C C C C C C C C C	14 mes. trimes. TO 1 0 2 3 0 0 0 0 0 1 0 0 0 0 0 7 7 7 7 7 7 7 7 7	Blk 0 0 0 0 0 0 0 0 0 0 0 0 0 0 0 0 0 0 0	stil 0 2 1 1 1 1 1 1 0 0 0 1 0 0 0 1 0 0 0 1 0 0 0 1 0 0 0 1 0 0 0 1 0	18 Min 24 24 16 24 16 24 16 24 16 24 24 10 14 16 21 27 3 200 200 200 200 200 200 200
Arka karka k	G - UNT 2x4-00-30, ARX hd st lead - UNT None, ARX hy z ed for 0000. ARX lead for 36: CAME 4 Secomb 50 • 1-3 Player Ahsan Asadullah Greg Jones Romeao Ferguson Alex Jones Carson Cary Parker Hazen Jacob Hobbs Team Totals FG % 1st Half: 8-27 FG % 1st Half: 3-8 FT % 1st Half: 3-8 FT % 1st Half: 3-8 FT % 1st Half: 3-10 ansas 86 • 4-0 Player Justin Smith Jalen Tate Connor Vanover Des Moody JD Notae Vance Jackson Jr. Davonte Davis Jaylin Williams Khalen Robinson Emeka Obukwelu Brandon Kimble Ethan Henderson	29.6% 37.5%	- as tied	31 for 03:09. Job Constant FG-FGA 4-11 1-6 0-5 1-7 2-5 2-5 3-6 1-5 -59 nd half: 7 -6 1-5 -59 nd half: 7 -6 1-5 -59 nd half: 7 -7 -7 -7 -7 -7 -7 -7 -7 -7 -	69 Lipscom ARKANS 5, 2020 3-Ptr FG-FGA 0-0 1-5 0-0 1-2 1-4 0-3 1-2 1-4 0-3 1-2 1-4 0-2 0-0 1-5-21 -32 21. 1-3 15. -17 58. 3-Ptr FG-FGA 0-0 1-5 22. 1-4 0-0 1-5 22. 1-4 0-0 1-5 22. 1-4 0-0 1-5 22. 1-4 0-0 1-5 22. 1-4 0-0 1-5 22. 1-4 0-0 1-5 22. 1-4 0-0 1-5 22. 1-4 0-0 1-5 22. 1-4 0-0 1-5 22. 1-4 0-0 1-5 22. 1-4 0-0 1-5 22. 1-4 0-0 1-5 22. 1-4 0-0 1-5 22. 1-4 0-0 1-5 22. 1-4 1-1 0-2 0-0 1-5 22. 1-7 1-5 1-7 22. 1-7 1-7 2-7 2-7 0-0 1-3 2-7 2-7 0-0 1-3 1-2 2-7 0-0 1-3 1-2 2-7 1-3 1-3 1-2 2-7 1-3 1-3 1-3 1-3 1-2 2-7 1-3 1-3 1-3 1-2 2-7 1-3 1-3 1-3 1-3 1-3 1-7 1-7 1-7 1-7 1-7 1-7 1-7 1-7	FT-FTA 2-4 2-2 0-0 3-4 0-2 0-0 0-1 12-2 3-4 0-0 0-0 0-1 15-27 9% Ga 4% Ga </td <td>ABK 24 46 orille, Ark. Off Def To 3 0 1 0 2 3 0 1 2 3 0 1 2 3 0 1 2 3 0 1 5 1 3 0 4 5 1 3 0 1 3 0 4 3 0 4 3 4 3 4 3 1 6 0 1 6 1 6 <t< td=""><td>26 St. PF 6 2 1 0 2 3 11 0 2 3 1 0 2 3 1 0 2 3 1 0 2 3 1 1 2 3 1 1 2 1 1 1 2 3 3 1 1 1 2 3 3 2 3 2 3 2 7 4 2 3 0 0 0 0 0 0</td><td>200 corrected end and channel 5 8 8 WWalto 7 7 9 6 6 6 6 1 1 5 5 7 7 9 9 6 6 6 6 8 8 3 3 6 6 1 1 1 5 9 6 6 6 6 1 1 1 5 9 6 6 6 6 1 1 1 1 1 1 1 1 1 1 1 1 1 1 1</td><td>A A C C C C C C C C C C C C C</td><td>14 tes. times. TO 1 0 2 3 0 0 0 0 0 0 0 0 0 0 0 0 0</td><td>Blk 0 0 0 0 0 0 0 0 0 0 0 0 0 0 0 0 0 0 0</td><td>Stil 0 2 1 1 1 0 0 0 0 1 0 0 0 1 0 0 1 0 0 1 0 0 0 1 0 0 0 0 0 0 0 0 0 0 0 0 0</td><td>18 Min 24 24 19 24 19 24 14 16 21 200 adba boun 4,1 18 13 15 13 24 21 200 adba boun 4,1 19 21 200 adba 19 200 14 15 13 24 200 14 15 15 15 15 15 15 15 15 15 15</td></t<></td>	ABK 24 46 orille, Ark. Off Def To 3 0 1 0 2 3 0 1 2 3 0 1 2 3 0 1 2 3 0 1 5 1 3 0 4 5 1 3 0 1 3 0 4 3 0 4 3 4 3 4 3 1 6 0 1 6 1 6 <t< td=""><td>26 St. PF 6 2 1 0 2 3 11 0 2 3 1 0 2 3 1 0 2 3 1 0 2 3 1 1 2 3 1 1 2 1 1 1 2 3 3 1 1 1 2 3 3 2 3 2 3 2 7 4 2 3 0 0 0 0 0 0</td><td>200 corrected end and channel 5 8 8 WWalto 7 7 9 6 6 6 6 1 1 5 5 7 7 9 9 6 6 6 6 8 8 3 3 6 6 1 1 1 5 9 6 6 6 6 1 1 1 5 9 6 6 6 6 1 1 1 1 1 1 1 1 1 1 1 1 1 1 1</td><td>A A C C C C C C C C C C C C C</td><td>14 tes. times. TO 1 0 2 3 0 0 0 0 0 0 0 0 0 0 0 0 0</td><td>Blk 0 0 0 0 0 0 0 0 0 0 0 0 0 0 0 0 0 0 0</td><td>Stil 0 2 1 1 1 0 0 0 0 1 0 0 0 1 0 0 1 0 0 1 0 0 0 1 0 0 0 0 0 0 0 0 0 0 0 0 0</td><td>18 Min 24 24 19 24 19 24 14 16 21 200 adba boun 4,1 18 13 15 13 24 21 200 adba boun 4,1 19 21 200 adba 19 200 14 15 13 24 200 14 15 15 15 15 15 15 15 15 15 15</td></t<>	26 St. PF 6 2 1 0 2 3 11 0 2 3 1 0 2 3 1 0 2 3 1 0 2 3 1 1 2 3 1 1 2 1 1 1 2 3 3 1 1 1 2 3 3 2 3 2 3 2 7 4 2 3 0 0 0 0 0 0	200 corrected end and channel 5 8 8 WWalto 7 7 9 6 6 6 6 1 1 5 5 7 7 9 9 6 6 6 6 8 8 3 3 6 6 1 1 1 5 9 6 6 6 6 1 1 1 5 9 6 6 6 6 1 1 1 1 1 1 1 1 1 1 1 1 1 1 1	A A C C C C C C C C C C C C C	14 tes. times. TO 1 0 2 3 0 0 0 0 0 0 0 0 0 0 0 0 0	Blk 0 0 0 0 0 0 0 0 0 0 0 0 0 0 0 0 0 0 0	Stil 0 2 1 1 1 0 0 0 0 1 0 0 0 1 0 0 1 0 0 1 0 0 0 1 0 0 0 0 0 0 0 0 0 0 0 0 0	18 Min 24 24 19 24 19 24 14 16 21 200 adba boun 4,1 18 13 15 13 24 21 200 adba boun 4,1 19 21 200 adba 19 200 14 15 13 24 200 14 15 15 15 15 15 15 15 15 15 15

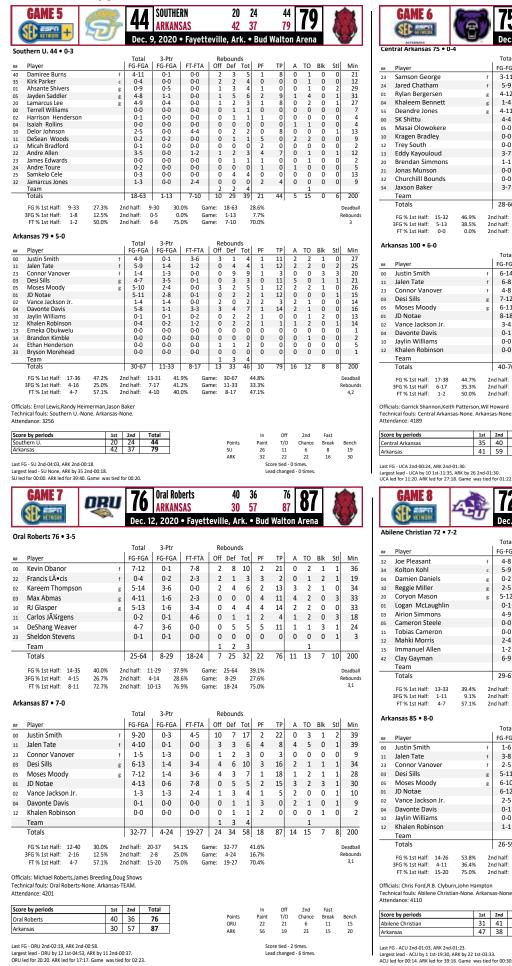
Score by periods 1st 2nd 24 26 Total 50
 Off
 2nd
 Fast

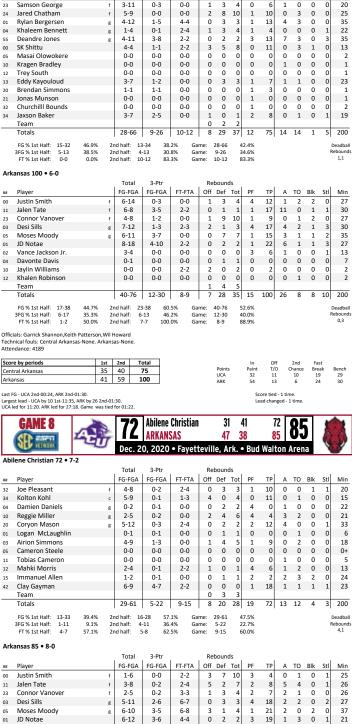
 T/O
 Chance
 Break

 7
 10
 4

 7
 20
 18
 Points LIPS ARK Paint 16 38 Lipscomb Arkansas 46 40 86 Last FG - LIPS 2nd-01:18, ARK 2nd-00:00. Largest lead - LIPS None, ARK by 42 2nd-06:30. LIPS led for 00:00. ARK led for 39:47. Game was tied for 00:13. Score tied - 0 times. Lead changed - 0 times.

Bench 24 41





75

Total

FG-FGA

3-11

0

CENTRAL ARKANSAS

FT-FTA

0-0

ARKANSAS

3-Ptr

FG-FGA

0-3

35 40

41 59

PF ΤР

0

Dec. 12, 2020 • Fayetteville, Ark. • Bud Walton Arena

Rebounds

Off Def Tot

57

100

TO BII

0

ONE

Mir

20

2-5

0-1

0-0

1-1

26-59

53.8%

36.4% 75.0%

2nd half: 12-33 2nd half: 5-14 2nd half: 9-10

1st 2nd Total

85

31 41 47 38

1-4

0-0

0-0

0-0

9-25

36.4% 35.7% 90.0%

0-0 0

0-0 0

0-0 0 1

1-2 0

24-30

3 1

2

0

44.1% 36.0% 80.0%

Paint 40 24

3

1 1

25 39 18

Points ACU ARK

14

Game: Game: Game: 26-59 9-25 24-30 2 0 2 0 1 22

0

1

1 0

0 1 0 Δ

1 0

2nd Chance 9 15 Off T/O 10 10

Score tied - 0 times. Lead changed - 1 time.

5

7

200

Deadball Rebounds

4,1

6

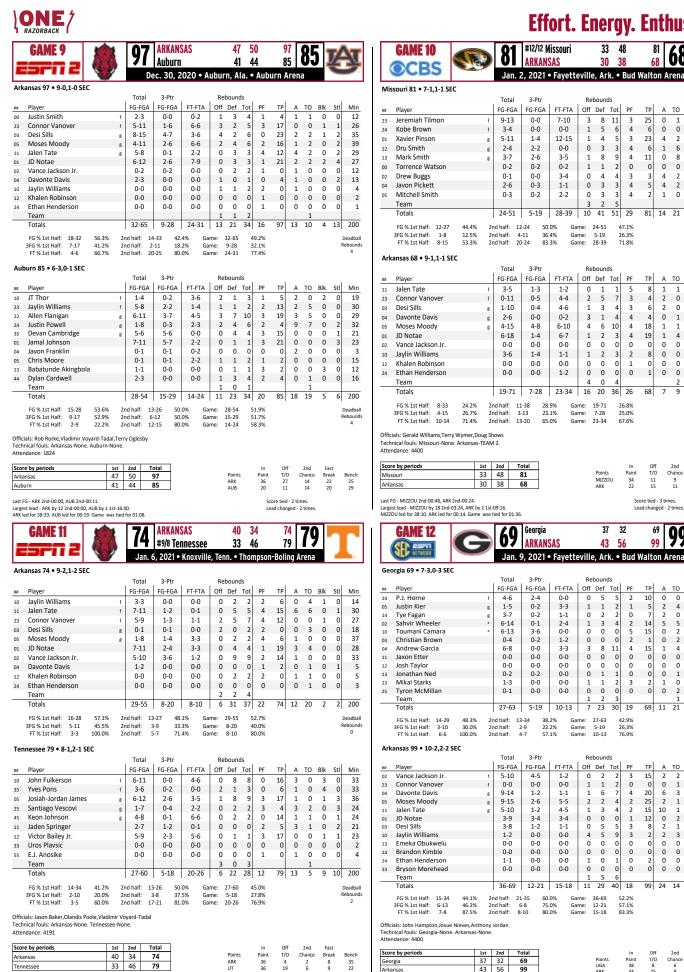
5

Fast Break 8 11

5 0

0

85 15 13



81

68

Stl Min

0

0

2

1

0 0 13

0

27

14

32

27

35

7

24

21

3 200

Deadball

Rebounds 7,1

Stl Min

0 2

3 20

2 2 39 31

0

1 17

0

Off T/O 11 15 2nd

Score tied - 3 times

Lead changed - 2 times.

Chance 9 11 Break 9 13

Paint 34 22

Points MIZZOU ARK

30

20

37

1

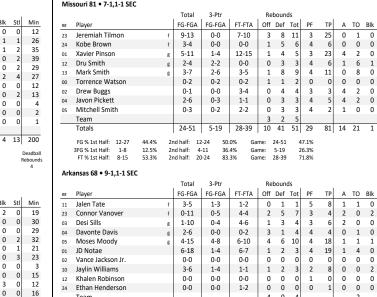
2

10 28

Bench 18 24

33 48

30 28



ARKANSAS

24	Ethan Hende	rson			0-0	0-	0	1-2	0	0	0	0	1	0	0	0	0	3
	Team								4	0	4				2			
	Totals				19-71	7-2	28	23-34	16	20	36	26	68	7	9	5	13	200
	FG % 1st Half: 3FG % 1st Half: FT % 1st Half:	8-33 4-15 10-14	24.2% 26.7% 71.4%	2r		11-38 3-13 13-20	28. 23. 65.	1% Ga	me:	19-71 7-28 23-34	2	6.8% 5.0% 7.6%						Deadball Rebounds 5,1

GAME 12	C	69 Jan. 9	Georgia <mark>ARKANSAS</mark> 9, 2021 • Fayett	37 <mark>43</mark> teville, Ark.	32 56 • Bud	69 99 I Walton A	99	
Georgia 69 • 7-3,0-3 SEC		Total	3-Ptr	Rehounds				

			Total	3-Ptr		Re	boun	ds							
##	Player		FG-FGA	FG-FGA	FT-FTA	Off	Def	Tot	PF	TP	А	то	Blk	Stl	Min
24	P.J. Horne	f	4-6	2-4	0-0	0	5	5	2	10	0	0	0	1	36
05	Justin Kier	g	1-5	0-2	3-3	1	1	2	1	5	2	4	0	0	34
14	Tye Fagan	g	3-7	0-2	1-1	0	2	2	0	7	2	0	0	1	24
02	Sahvir Wheeler		6-14	0-1	2-4	1	3	4	2	14	5	5	0	2	30
10	Toumani Camara	•	6-13	3-6	0-0	0	0	0	5	15	0	2	0	0	16
03	Christian Brown		0-4	0-2	1-2	0	0	0	2	1	0	2	0	1	16
04	Andrew Garcia		6-8	0-0	3-3	3	8	11	4	15	1	4	0	0	19
11	Jaxon Etter		0-0	0-0	0-0	0	0	0	0	0	0	0	0	0	2
12	Josh Taylor		0-0	0-0	0-0	0	0	0	0	0	0	0	0	0	1
13	Jonathan Ned		0-2	0-2	0-0	0	1	1	0	0	0	1	0	0	6
23	Mikal Starks		1-3	0-0	0-0	1	1	2	3	2	1	0	0	0	14
25	Tyron McMillan		0-1	0-0	0-0	0	0	0	0	0	0	2	0	0	2
	Team					1	2	3				1			
	Totals		27-63	5-19	10-13	7	23	30	19	69	11	21	0	5	200
	FG % 1st Half: 14-29						27-63		2.9%						Deadball
	3FG % 1st Half: 3-10					me:	5-19		6.3%					F	tebounds 2
	FT % 1st Half: 6-6	100.0% 2	nd half: 4	I-7 57.	.1% Ga	me:	10-13	7	6.9%						4

			Total	3-Ptr		Re	bound	ds							
##	Player		FG-FGA	FG-FGA	FT-FTA	Off	Def	Tot	PF	TP	Α	то	Blk	Stl	Min
02	Vance Jackson Jr.	1	5-10	4-5	1-2	0	2	2	3	15	2	2	0	0	25
23	Connor Vanover	1	0-0	0-0	0-0	1	1	2	0	0	0	1	0	0	3
04	Davonte Davis	6	9-14	1-2	1-1	1	6	7	4	20	6	3	0	2	37
05	Moses Moody	6	9-15	2-6	5-5	2	2	4	2	25	2	1	0	1	38
11	Jalen Tate	6	5-10	1-2	4-5	1	3	4	2	15	10	1	0	2	35
01	JD Notae		3-9	3-4	3-4	0	0	0	1	12	0	2	0	0	16
03	Desi Sills		3-8	1-2	1-1	0	5	5	3	8	2	1	0	1	23
10	Jaylin Williams		1-2	0-0	0-0	4	5	9	3	2	2	3	1	1	20
13	Emeka Obukwelu		0-0	0-0	0-0	0	0	0	0	0	0	0	0	0	0+
14	Brandon Kimble		0-0	0-0	0-0	0	0	0	0	0	0	0	0	0	1
24	Ethan Henderson		1-1	0-0	0-0	1	0	1	0	2	0	0	0	0	2
33	Bryson Morehead		0-0	0-0	0-0	0	0	0	0	0	0	0	0	0	0+
	Team					1	5	6							
	Totals		36-69	12-21	15-18	11	29	40	18	99	24	14	1	7	200
	FG % 1st Half: 15-34	44.1%	2nd half: 2:	L-35 60.	.0% Ga	me:	36-69	5	2.2%						Deadball
	3FG % 1st Half: 6-13	46.2%	2nd half: 6	5-8 75.	.0% Ga	me:	12-21	5	7.1%					F	Rebounds
	FT % 1st Half: 7-8	87.5%	2nd half: 8	-10 80.	.0% Ga	me:	15-18	8	3.3%						2,1
Tech	ials: John Hampton,Josue Ni nical fouls: Georgia-None. A ndance: 4400														

Fast Break 18 29 Off T/O 8 25 Paint 38 34 Chance 6 9 Points UGA ARK 43 Last FG - UGA 2nd-00:18, ARK 2nd-00:34. Largest lead - UGA by 5 1st-18:33, ARK by 35 2nd-06:00. UGA led for 03:56. ARK led for 34:40. Game was tied for 01:24 Score tied - 3 times. Lead changed - 7 times.

Last FG - ARK 2nd-00:26, UT 2nd-04:50. Largest lead - ARK by 7 1st-09:23, UT by 8 2nd-03:56. ARK led for 24:35. UT led for 11:27. Game was tied for 03:58.

Score tied - 5 times. Lead changed - 5 times.



			Total	3-Ptr		Re	boun	ds .							
##	Player		FG-FGA	FG-FGA	FT-FTA	Off	Def	Tot	PF	TP	Α	TO	Blk	Stl	Min
02	Vance Jackson Jr.	1	1-8	0-4	0-0	3	4	7	1	2	1	1	0	1	22
23	Connor Vanover	1	1-3	1-2	0-0	1	1	2	1	3	0	0	0	0	8
04	Davonte Davis	é	1-11	0-1	2-3	1	2	3	1	4	2	2	1	2	27
05	Moses Moody	é	7-18	1-5	3-4	5	1	6	4	18	2	3	0	2	36
11	Jalen Tate	é	2-5	1-4	1-2	0	1	1	2	6	1	4	0	0	21
01	JD Notae		8-20	3-10	3-4	3	2	5	3	22	1	2	0	3	26
03	Desi Sills		4-8	2-5	4-4	0	4	4	2	14	0	0	0	0	29
10	Jaylin Williams		2-3	0-0	3-3	4	6	10	5	7	1	3	1	2	28
24	Ethan Henderson		0-0	0-0	0-0	0	0	0	1	0	0	0	0	0	3
	Team					0	1	1							
	Totals		26-76	8-31	16-20	17	22	39	20	76	8	15	2	10	200
	FG % 1st Half: 12-34	35.3%	2nd half: 1-	4-42 33	.3% Ga	me:	26-76	з	34.2%						Deadball
	3FG % 1st Half: 4-14					me:	8-31		25.8%					8	Rebounds
	FT % 1st Half: 3-3	100.0%	2nd half: 1	3-17 76	.5% Ga	me:	16-20	8	30.0%						3

LSU 92 • 9-2,4-1 SEC

				Total	3-Ptr		Re	boun	ds							
##	Player			FG-FGA	FG-FGA	FT-FTA	Off	Def	Tot	PF	ΤР	Α	TO	Blk	Stl	Min
00	Mwani Wilkinson		f	4-4	1-1	2-2	2	4	6	3	11	1	0	0	2	28
02	Trendon Watford		f	9-16	1-2	4-4	2	8	10	3	23	0	6	0	0	33
04	Darius Days		f	8-10	2-4	0-0	5	8	13	2	18	0	2	1	2	30
01	Javonte Smart		g	4-13	1-3	4-7	1	2	3	2	13	5	2	0	0	35
24	Cameron Thomas		g	5-15	1-7	6-8	0	4	4	2	17	3	3	0	1	32
03	Jalen Cook			0-0	0-0	0-0	0	1	1	2	0	0	1	0	0	3
11	Josh LeBlanc			1-2	0-0	0-0	1	2	3	2	2	0	0	2	0	15
15	Aundre Hyatt			2-3	1-1	0-0	1	3	4	1	5	0	0	0	1	11
25	Eric Gaines			1-2	0-1	1-3	0	1	1	3	3	1	4	0	1	13
	Team						2	1	3				1			
	Totals			34-65	7-19	17-24	14	34	48	20	92	10	19	3	7	200
	FG % 1st Half: 18-36	50.0%	2nd	d half: 16	i-29 55	.2% Ga	ime:	34-65	5	2.3%						Deadball
	3FG % 1st Half: 6-14	42.9%	2nd	d half: 1	-5 20	.0% Ga	ime:	7-19	3	6.8%					F	Rebounds
	FT % 1st Half: 9-11	81.8%	2nd	d half: 8	-13 61	.5% Ga	ime:	17-24	7	0.8%						2
<u></u>	siele. Deb Derke Tedd Austin	Dee Deile														

Officials: Rob Rorke, Todd Austin, Don Daily Technical fouls: Arkansas-None. LSU-None. Attendance: 2540

Score by periods	1st	2nd	Total		In	Off	2nd	Fast	
Arkansas	31	45	76	Points	Paint	T/O	Chance	Break	Bench
LSU	51	41	92	ARK LSU	34 48	18 18	21 25	14 12	43 10

Score tied - 1 time. Lead changed - 1 time.

Score tied - 4 times. Lead changed - 5 times.

Last FG - ARK 2nd-00:52, LSU 2nd-01:48. Largest lead - ARK by 4 1st-18:53, LSU by 31 1st-06:10. ARK led for 02:49. LSU led for 36:34. Game was tied for was tied for 00:37

(GAME 15	Ç	73 Jan. 2	Auburn ARKANS 0, 2021		evill	43 31 e, A1	4	30 4 Bud	1	73 7 <mark>5</mark> ton /	7£	a		3
Aul	burn 73 • 8-7,2-5 SEC														
##	Player		Total FG-FGA	3-Ptr FG-FGA	FT-FTA	ке Off	boun Def	as Tot	PF	тр	А	то	Blk	Stl	Min
10	IT Thor	f	3-8	1-3	5-6	2	3	5	2	12	0	3	2	3	24
23	Jaylin Williams	f	1-5	0-2	0-0	1	3	4	2	2	2	0	2	0	24
01	Jamal Johnson	g	3-6	2-3	1-2	1	2	3	4	9	0	0	0	0	24
02	Sharife Cooper	g	9-19	2-6	5-6	1	3	4	2	25	4	4	0	0	37
22	Allen Flanigan	g	2-7	0-4	3-4	0	4	4	4	7	1	4	0	4	24
04	Javon Franklin	0	3-4	2-2	0-0	1	3	4	1	8	0	1	2	0	11
05	Chris Moore		1-3	0-0	1-3	2	1	3	0	3	1	0	0	0	12
13	Babatunde Akingbola		1-1	0-0	0-1	2	2	4	0	2	0	1	2	0	9
35	Devan Cambridge		0-3	0-3	1-2	0	1	1	1	1	2	1	0	0	23
44	Dylan Cardwell		2-2	0-0	0-0	1	0	1	2	4	0	2	1	0	12
	Team					0	1	1				1			
	Totals		25-58	7-23	16-24	11	23	34	18	73	10	17	9	7	200
	FG % 1st Half: 16-27 59.3% 3FG % 1st Half: 4-9 44.4% FT % 1st Half: 7-9 77.8%	21	nd half: 3	-31 29. -14 21. -15 60.	4% Ga	me:	25-58 7-23 16-24	3	13.1% 10.4% 56.7%						Deadball Rebounds 6,2

Arkansas 75 • 11-4,3-4 SEC

				Total		3-Ptr		Re	boun	ds							
**	Player			FG-FGA	4	FG-FGA	FT-FTA	Off	Def	Tot	PF	ΤР	A	то	Blk	Stl	Min
00	Justin Smith		f	5-11	+	0-0	0-0	4	1	5	2	10	2	1	0	0	27
23	Connor Vanover		f	1-3		0-1	0-0	0	3	3	0	2	0	0	0	0	9
01	JD Notae		g	0-5		0-2	2-2	0	1	1	0	2	0	2	1	1	10
05	Moses Moody		g	2-9		0-4	1-2	1	4	5	2	5	2	2	1	1	32
11	Jalen Tate		g	6-10		2-4	0-1	1	3	4	5	14	5	5	1	4	34
02	Vance Jackson Jr.			1-2		1-2	0-0	0	0	0	0	3	1	0	0	0	5
03	Desi Sills			7-12		0-1	8-10	0	3	3	3	22	2	1	0	1	32
04	Davonte Davis			5-9		0-0	0-0	2	2	4	4	10	2	3	0	0	20
10	Jaylin Williams			3-4		1-1	0-0	2	5	7	3	7	2	1	2	1	29
24	Ethan Henderson			0-0		0-0	0-0	0	0	0	1	0	0	0	0	0	2
	Team							3	1	4				1			
	Totals			30-65		4-15	11-15	13	23	36	20	75	16	16	5	8	200
	FG % 1st Half: 12-31	38.7%	2n	d half:	18-3	4 52	9% Ga	me:	30-65	4	6.2%						Deadba
	3FG % 1st Half: 3-10	30.0%		d half:	1-5			me:	4-15		6.7%					F	Rebound
	FT % 1st Half: 4-5	80.0%	2n	d half:	7-10	D 70.	0% Ga	me:	11-15	7	3.3%						1,1
Гech	ials: Gerry Pollard,Chuck Jor nical fouls: Auburn-None. A ndance: 4400																
Scor	re by periods	15	-	2nd	Tota						In	0		2nd	Fa		
Aub	urn	43	-	30	73	· · · · · · · · · · · · · · · · · · ·			Point AUB	s	Paint 32	T/ 2		Chance 9	Bre 1		Bench 18
	ansas	3	• T	44	75	. 1			ARK		48	2		12	1		42

Last FG - AUB 2nd-01:03, ARK 2nd-03:29. Largest lead - AUB by 19 1st-04:17, ARK by 8 2nd-02:40. AUB led for 25:17. ARK led for 10:47. Game was tied for 03:56.

GAME 14 SE -----





Arka

4 0

-

Are	ansas 59 • 10-4,2-4 SE	C														
				Total	3-Ptr		Re	boun	ds							
##	Player			FG-FGA	FG-FGA	FT-FTA	Off	Def	Tot	PF	TP	Α	то	Blk	Stl	Min
00	Justin Smith		f	2-4	0-0	1-2	1	0	1	2	5	1	3	0	1	18
10	Jaylin Williams		f	0-1	0-0	0-0	0	2	2	1	0	1	0	1	1	18
03	Desi Sills		g	1-8	0-3	1-1	1	1	2	3	3	1	2	0	1	23
05	Moses Moody		g	10-25	3-7	5-5	3	6	9	2	28	1	2	0	0	35
11	Jalen Tate		g	4-9	0-2	2-2	0	4	4	3	10	3	6	0	1	29
01	JD Notae			2-7	1-3	0-2	0	1	1	0	5	0	3	1	2	18
02	Vance Jackson Jr.			0-4	0-2	1-2	0	2	2	0	1	0	1	0	3	14
04	Davonte Davis			1-3	0-0	3-4	1	5	6	3	5	1	0	0	0	28
23	Connor Vanover			0-0	0-0	0-0	0	0	0	0	0	0	0	0	0	2
24	Ethan Henderson			1-2	0-0	0-0	2	2	4	1	2	0	1	3	0	15
	Team						2	3	5							
	Totals			21-63	4-17	13-18	10	26	36	15	59	8	18	5	9	200
	FG % 1st Half: 6-26	23.1%	21	nd half: 1	5-37 40	.5% Ga	me:	21-63	з	3.3%						Deadball
	3FG % 1st Half: 1-7	14.3%	21	nd half: 3	3-10 30	.0% Ga	me:	4-17	2	3.5%					F	Rebounds
	FT % 1st Half: 6-7	85.7%	21	nd half: 7	-11 63	.6% Ga	me:	13-18	7	2.2%						3
Ala	bama 90 • 11-3,6-0 SE	с														

19 40

42 48

59 Q

90 7

 Off
 2nd
 Fast

 T/O
 Chance
 Break

 6
 11
 8

 16
 12
 20

Score tied - 1 time. Lead changed - 1 time.

Bench 13

			Total	3-Ptr		Re	boun	ds							
##	Player		FG-FGA	FG-FGA	FT-FTA	Off	Def	Tot	PF	TP	А	то	Blk	Stl	Min
03	Alex Reese	f	1-5	1-4	0-0	0	3	3	0	3	1	1	0	3	14
01	Herbert Jones	g	3-4	0-1	7-8	1	3	4	1	13	2	3	1	2	23
05	Jaden Shackelford	g	6-11	4-7	0-0	0	1	1	2	16	3	1	0	0	24
11	Joshua Primo	g	1-6	0-3	1-2	2	3	5	0	3	3	1	0	0	24
23	John Petty Jr.	g	6-10	5-9	0-0	1	3	4	0	17	1	1	0	1	25
04	Juwan Gary		4-4	1-1	0-0	0	3	3	2	9	0	0	3	1	7
12	Darius Miles		3-4	2-3	0-0	0	1	1	2	8	0	2	0	0	13
13	Jahvon Quinerly		2-8	0-4	3-4	0	4	4	1	7	4	1	0	1	21
14	Keon Ellis		2-4	1-3	2-3	0	2	2	2	7	2	1	0	1	20
15	Tyler Barnes		0-0	0-0	0-0	0	1	1	0	0	0	0	0	1	3
21	Britton Johnson		1-1	1-1	0-0	0	0	0	0	3	1	0	0	0	2
22	Keon Ambrose-Hylton		2-4	0-0	0-0	1	3	4	0	4	0	1	0	0	10
30	Kendall Wall		0-2	0-0	0-0	0	0	0	2	0	1	0	0	2	5
33	James Rojas		0-1	0-0	0-0	0	3	3	4	0	0	2	0	0	9
	Team					4	4	8							
	Totals		31-64	15-36	13-17	9	34	43	16	90	18	14	4	12	200
	FG % 1st Half: 15-34 44.1% 3FG % 1st Half: 7-21 33.3% FT % 1st Half: 5-6 83.3%	21	nd half: 8	-30 53. -15 53. -11 72.	3% Gai	me:	31-64 15-36 13-17	4	8.4% 1.7% 6.5%						Deadball Rebounds 2

Officials: Olandis Poole, Vladimir Voyard-Tadal, Bart Lenox Technical fouls: Arkansas-None. Alabama-None. Attendance: 2055

 1st
 2nd
 Total

 19
 40
 59

 42
 48
 90
 Score by periods Arkansas Alabama

Last FG - ARK 2nd-01:09, BAMA 2nd-00:56. Largest lead - ARK by 2 1st-19:42, BAMA by 36 2nd-10:25.

ARK led for 00:44. BAMA led for	38:41. Game was tie	ed for 00:35.						
GAME 16		92	ARKANSAS Vanderbilt	45 35	47 36	<mark>92</mark> 71	71	*
ALP HILMER	V	Jan. 23	, 2021 • Nashvi	lle, Tenn. •	Memo	orial Gym	inasium	

Points ARK BAMA Paint 30 28

Arkansas 92 • 12-4,4-4 SEC

An	(ansas 92 • 12-4,4-4 5E	-													
			Total	3-Ptr		Re	bound	ds							
##	Player		FG-FGA	FG-FGA	FT-FTA	Off	Def	Tot	PF	TP	Α	TO	Blk	Stl	Min
00	Justin Smith	f	5-8	0-0	2-3	5	2	7	2	12	2	1	1	1	26
23	Connor Vanover	f	2-3	1-2	0-0	0	3	3	0	5	1	1	1	0	18
03	Desi Sills	g	3-6	0-2	1-2	0	3	3	4	7	4	1	0	1	23
05	Moses Moody	g	10-16	1-4	5-5	3	5	8	2	26	2	2	1	0	35
11	Jalen Tate	g	9-15	3-5	4-7	2	3	5	2	25	8	1	1	4	37
01	JD Notae		2-10	1-4	0-0	0	5	5	2	5	2	1	0	0	22
02	Vance Jackson Jr.		2-2	2-2	0-1	1	2	3	1	6	1	1	0	1	17
04	Davonte Davis		3-3	0-0	0-1	0	2	2	2	6	1	2	1	1	13
10	Jaylin Williams		0-0	0-0	0-0	0	1	1	0	0	1	1	0	1	9
	Team					0	2	2							
	Totals		36-63	8-19	12-19	11	28	39	15	92	22	11	5	9	200
	FG % 1st Half: 17-33	51.5%	2nd half: 19	9-30 63.	.3% Ga	me:	36-63	5	57.1%						Deadball
	3FG % 1st Half: 6-14					me:	8-19		2.1%					F	tebounds
	FT % 1st Half: 5-9	55.6%	2nd half: 7	-10 70.	.0% Ga	me:	12-19	e	53.2%						2

Vanderbilt 71 • 4-7,0-5 SEC

				Total	3-Ptr		Re	boun	ds							
##	Player			FG-FGA	FG-FGA	FT-FTA	Off	Def	Tot	PF	TP	Α	TO	Blk	Stl	Min
10	Myles Stute		f	1-3	0-2	2-3	0	0	0	0	4	0	1	0	1	14
15	Clevon Brown		f	2-4	0-1	0-1	1	1	2	4	4	0	2	0	0	23
02	Scotty Pippen Jr	r.	g	6-14	0-2	3-4	1	2	3	1	15	5	4	0	1	30
04	Jordan Wright		g	2-6	0-2	2-2	1	4	5	2	6	1	2	1	1	27
05	D.J. Harvey		g	6-10	3-6	1-1	0	4	4	3	16	0	3	0	1	29
03	Maxwell Evans			5-8	2-5	2-3	1	4	5	1	14	1	0	0	2	20
12	Trey Thomas			1-5	1-4	0-0	0	1	1	2	3	1	3	0	2	24
13	Issac McBride			1-3	0-0	1-3	0	0	0	0	3	3	0	1	1	16
50	Ejike Obinna			2-5	0-0	2-2	4	3	7	2	6	0	1	0	0	17
	Team						0	2	2							
	Totals			26-58	6-22	13-19	8	21	29	15	71	11	16	2	9	200
	FG % 1st Half: 12	-27 44.49	6 2	nd half: 1	4-31 45	.2% Ga	me:	26-58	4	4.8%						Deadball
	3FG % 1st Half: 3	-9 33.35	6 2	nd half: 3	-13 23	.1% Ga	me:	6-22	2	27.3%					F	Rebounds
	FT % 1st Half: 8-	-13 61.55	62	nd half:	5-6 83	.3% Ga	me:	13-19	e	58.4%						2
Offic	ials: Wil Howard,K.B.	Rurdatt Ir Ar	thony	lordan												
	nical fouls: Arkansas-															
Atte	ndance: 83															
Sco	re by periods		1st	2nd T	otal					In	0	ff	2nd	Fa	st	
Ark	ansas		45	47	92			Point	s	Paint	Т/	0	Chance	Bre	ak	Bench

Arkansas 45 47 **92** 35 36 Vanderbilt 71 Last FG - ARK 2nd-00:10, VANDY 2nd-01:48. Largest lead - ARK by 21 2nd-00:10, VANDY None. ARK led for 39:06. VANDY led for 00:00. Game was tied for 00:54.

	In	Off	2nd	Fast	
Points	Paint	т/о	Chance	Break	Bench
ARK	48	18	16	13	17
VANDY	34	16	9	6	26
		re tied - C d change	times. d - 0 times.		



			Total	3-Ptr		Re	boun	ds .							
**	Player		FG-FGA	FG-FGA	FT-FTA	Off	Def	Tot	PF	TP	Α	то	Blk	Stl	Min
00	Romello White	f	1-5	0-0	1-1	3	5	8	3	3	1	0	1	1	29
05	KJ Buffen	f	2-7	0-0	1-2	1	2	3	4	5	0	1	0	0	24
02	Devontae Shuler	g	9-12	0-3	1-2	0	3	3	3	19	1	1	0	1	29
15	Luis Rodriguez	g	4-6	0-1	2-2	2	1	3	2	10	2	2	0	2	24
24	Jarkel Joiner	g	5-12	0-4	1-2	0	1	1	3	11	1	1	0	1	34
01	Austin Crowley		0-3	0-1	0-0	0	2	2	0	0	1	0	0	0	9
03	Khadim Sy		1-3	0-2	0-0	0	1	1	1	2	0	0	2	0	10
11	Matthew Murrell		1-4	1-2	0-0	0	1	1	0	3	2	2	1	0	18
14	Dimencio Vaughn		1-2	0-1	0-1	0	0	0	2	2	0	2	1	1	8
21	Robert Allen		0-1	0-1	2-2	0	2	2	0	2	1	0	0	2	7
23	Sammy Hunter		1-2	0-1	0-0	1	0	1	1	2	0	0	1	0	8
	Team					1	3	4							
_	Totals		25-57	1-16	8-12	8	21	29	19	59	9	9	6	8	200
	FG % 1st Half: 11-27 3FG % 1st Half: 0-9 FT % 1st Half: 3-4	0.0% 2	nd half:	L-7 14.	3% Ga	me: me: me:	25-57 1-16 8-12		3.9% 6.3% 6.7%						Deadball tebounds 2

Arkansas 74 • 13-4,5-4 SEC

				Total	3-Ptr		Re	boun	ds							
**	Player			FG-FGA	FG-FGA	FT-FTA	Off	Def	Tot	PF	TP	А	то	Blk	Stl	Min
00	Justin Smith		f	4-8	1-1	1-1	1	5	6	1	10	2	1	0	0	30
23	Connor Vanover		f	4-8	0-2	0-0	2	5	7	3	8	1	1	5	0	29
03	Desi Sills		g	3-7	1-3	2-2	0	0	0	2	9	0	0	0	1	24
05	Moses Moody		g	1-3	0-1	3-5	1	0	1	3	5	2	3	1	0	19
11	Jalen Tate		g	3-7	2-4	1-3	1	1	2	3	9	3	3	0	2	37
01	JD Notae			4-11	3-6	8-9	0	5	5	0	19	2	1	0	1	25
02	Vance Jackson Jr.			0-1	0-0	0-0	0	0	0	0	0	0	0	0	0	4
04	Davonte Davis			7-9	0-0	0-1	2	4	6	1	14	1	3	0	2	25
10	Jaylin Williams			0-0	0-0	0-0	0	3	3	3	0	1	0	0	0	7
	Team						4	3	7							
	Totals			26-54	7-17	15-21	11	26	37	16	74	12	12	6	6	200
	FG % 1st Half: 13-28	46.4%	21	nd half: 13	-26 50	0% Ga	me:	26-54	4	8.1%						Deadba
	3FG % 1st Half: 3-7	42.9%	21	nd half: 4	-10 40.	0% Ga	me:	7-17	4	1.2%					F	Rebound
	FT % 1st Half: 8-10	80.0%	21	nd half: 7	-11 63.	6% Ga	me:	15-21	7	1.4%						2

Officials: Rob `Rorke,Ron Groover,Vladimir Voyard-Tadal Technical fouls: Ole Miss-None. Arkansas-None. Attendance: 4400

1st	2nd	Total		In	Off	2nd	Fast
25	34	59	Points	Paint	T/0	Chance	Break
37	37	74	OM ARK	24 34	15 17	11 14	8 10
	25	25 34	25 34 59	25 34 59 Points OM	25 34 59 Points Paint 27 27 74 OM 24	25 34 59 Points Paint T/O OM 24 15	25 34 59 Points Paint T/O Chance 27 27 27 74 0M 24 15 11

Last FG - OM 2nd-01:19, ARK 2nd-01:30. Largest lead - OM by 4 1st-15:54, ARK by 20 2nd-10:06. OM led for 01:45. ARK led for 34:24. Game was tied for 03:51.

GAME 18 Srii 2

Effort. Energy. Enthusiasm.



Arkansas	77	•	13-5

			Total	3-Ptr		Re	bound	ls							
##	Player		FG-FGA	FG-FGA	FT-FTA	Off	Def	Tot	PF	TP	А	TO	Blk	Stl	Min
00	Justin Smith	f	9-14	0-0	0-0	4	3	7	3	18	4	4	0	0	37
23	Connor Vanover	f	4-9	1-4	0-0	1	3	4	1	9	0	3	5	1	26
03	Desi Sills	g	2-4	1-2	0-0	2	2	4	1	5	2	0	0	1	15
05	Moses Moody	g	8-13	1-3	0-1	0	4	4	0	17	1	1	0	0	32
11	Jalen Tate	g	1-5	0-0	1-2	0	0	0	1	3	2	4	0	1	24
01	JD Notae		4-12	2-6	3-4	1	2	3	0	13	2	2	0	2	28
02	Vance Jackson Jr.		0-0	0-0	0-0	0	0	0	2	0	0	0	0	0	3
04	Davonte Davis		6-12	0-0	0-0	2	2	4	4	12	1	1	0	3	28
10	Jaylin Williams		0-1	0-0	0-0	1	3	4	2	0	1	0	0	0	7
	Team					1	1	2							
	Totals		34-70	5-15	4-7	12	20	32	14	77	13	15	5	8	200
	FG % 1st Half: 16-39 3FG % 1st Half: 1-6 FT % 1st Half: 1-4	16.7% 2	nd half: 4	8-31 58. I-9 44. 8-3 100.	4% Ga		34-70 5-15 4-7	3	8.6% 3.3% 7.1%						Deadball ebounds 0

Oklahoma St. 81 • 11-4

			Total	3-Ptr		Re	boun	ds							
##	Player		FG-FGA	FG-FGA	FT-FTA	Off	Def	Tot	PF	TP	А	TO	Blk	Stl	Min
12	Matthew-Alexander Mo	f	4-10	0-0	3-6	3	3	6	2	11	2	5	1	2	32
22	Kalib Boone	f	8-11	0-0	0-0	6	6	12	1	16	0	0	3	1	31
00	Avery Anderson, III	g	5-7	3-4	0-0	0	2	2	3	13	0	3	0	0	21
13	Isaac Likekele	g	3-8	1-3	0-0	0	4	4	5	7	5	5	0	3	32
14	Bryce Williams	g	2-4	0-2	2-2	0	2	2	1	6	2	0	2	0	24
02	Cade Cunningham		7-13	2-5	5-5	0	7	7	1	21	5	4	0	3	31
05	Rondel Walker		2-7	1-5	2-2	1	2	3	1	7	0	2	1	1	27
20	Keylan Boone		0-1	0-1	0-0	0	0	0	0	0	0	0	0	0	1
25	Bernard Kouma		0-0	0-0	0-0	0	0	0	0	0	0	0	0	0	1
	Team					2	1	3							
	Totals		31-61	7-20	12-15	12	27	39	14	81	14	19	7	10	200
	FG % 1st Half: 16-29 55.29 3FG % 1st Half: 3-9 33.39 FT % 1st Half: 3-6 50.09	6 2r	nd half: 4		4% Ga	me:	31-61 7-20 12-15	3	0.8% 5.0% 0.0%						Deadball Rebounds 1

Officials: Brooks Wells,Bret Smith,Kipp Kissinger Technical fouls: Arkansas-None. Oklahoma St.-None.

Attendance: 3350

 1st
 2nd
 Total

 34
 43
 77

 38
 43
 81
 Score by periods Arkansas Oklahoma St.

Last FG - ARK 2nd-01:18, OSU 2nd-00:21. Largest lead - ARK by 5 2nd-09:30, OSU by 8 1st-16:03. ARK led for 05:38. OSU led for 25:49. Game was tied for 08:32.

 Off
 2nd

 T/O
 Chance

 22
 12

 18
 13
 Score tied - 13 times. Lead changed - 6 times.

Fast Break 13 24 Bench 25 28

In Paint 46 42

Points ARK OSU

Effort. Energy. Enthusiasm. AST TIME AN ARKANSAS PLAYER...

SCORING •

Scored 25 Points: 26 Moses Moody AND 25 Jalen Tate at Vandy (01/23/21) Scored 30 Points: 30 Mason Jones at Texas A&M (03/07/20) Scored 40 Points: 40 Mason Jones vs Auburn (02/04/20) Scored 50 Points: 51 Rotnei Clarke vs. Alcorn State (11/13/09) RECORD: 51 Rotnei Clarke vs. Alcorn State (11/13/09)

• FIELD GOALS MADE •

Made 15 Field Goals: 15 (15-21) Rotnei Clarke vs. Alcorn State (11/13/09) Made 20 Field Goals: 20 (2-30) Dean Tolson vs. Texas A&M (03/02/74) RECORD: 20 (20-30) Dean Tolson vs. Texas A&M (03/02/74)

• FIELD GOALS ATTEMPTED •

Attempted 20 Field Goals: 20 (8-20) JD Notae at LSU (01/13/21) Attempted 25 Field Goals: 25 (10-25) Moses Moody at Alabama (01/16/21) RECORD: 30 (20-30) Dean Tolson vs. Texas A&M (03/02/74)

• FIELD GOAL PERCENTAGE •

Shot 100% FG (Min. 7 att): Daniel Gafford (7-7) at Texas Tech (01/26/19) RECORD (min 8 att): 100% 8x - Best: Daryll Saulsberry (10-10) 1975

• 3-POINTERS MADE •

Made 7 3-pointers: 8 (8-11) Mason JOnes at Texas A&M (03/07/20) Made 10 3-pointers: 10 (10-13) by Isaiah Joe vs. FIU (12/01/18) Made 11-Plus 3-pointers: 13 (13-17) by Rotnei Clarke vs. Alcorn State (11/13/09) RECORD: 13 (13-17) by Rotnei Clarke vs. Alcorn State (11/13/09) (SEC record)

3-POINTERS ATTEMPTED •

Attempted 15 3-Pointers: 15 (6-15) Isaiah Joe at Texas A&M (03/07/20) Attempted 20 3-Pointers: 24 (10-24) Pat Bradley vs. North Texas (12/30/98) RECORD: 24 (10-24) Pat Bradley vs. North Texas (12/30/98) (SEC record)

• FREE THROWS MADE •

Made 10 Free Throws: 12 Mason Jones (12-14) vs LSU (03/04/20) Made 15 Free Throws: 18 (18-21) Mason Jones vs Mississippi State (02/15/20) Made 20 Plus Free Throws: 22 (22-24) Martin Terry vs. Texas A&M (01/22/72) RECORD: 22 (22-24) by Martin Terry vs. Texas A&M (01/22/72)

• FREE THROWS ATTEMPTED •

Attempted 15 Free Throws: 15 (12-15) Mason Jones vs Tennessee (02/26/20) Attempted 20 Free Throws: 21 (18-21) Mason Jones vs Miss State (02/15/20) Attempted 24 Plus Free Throws: 24 (22-24) Martin Terry vs. Texas A&M (01/22/72) RECORD: 24 (22-24) Martin Terry vs. Texas A&M (01/22/72)

• FREE THROW PERCENTAGE •

Shot 100% FT (min 10 att): 12-12 Isaiah Joe vs Tennessee (02/26/20) RECORD (min. 11 att): 9x - Best: Tommy Boyer (18-18) in 1963

• REBOUNDS •

Grabbed 10-14 Rebounds: 10 Jaylin Williams at LSU (01/13/21) Grabbed 15-20 Rebounds: 17 Justin Smith vs Oral Roberts (12/20/20) Grabbed 20-Plus Rebounds: 23 Nick Davis vs. Jackson State (11/21/97) RECORD: 23 by Nick Davis vs. Jackson State (11/21/97) • Grabbed 10 Offensive Rebounds: 10 Justin Smith vs Oral Roberts (12/20/20) Grabbed 14 Defensive Rebounds: 14 Connor Vanover vs North Texas (11/28/20)

• ASSISTS •

Had 10 Assists: 10 by Jalen Tate vs Georgia (01/09/21) Had 15 Assists: 15 by Dontell Jefferson vs. Portland State (11/18/05) RECORD: 15 by Dontell Jefferson vs. Portland State (11/18/05)

• STEALS •

Had 5 Steals: 5 Isaiah Joe vs Texas Southern (11/19/19) Had 6-7 Steals: 6 Isaiah Joe at Georgia Tech (11/25/19) Had 8-9 Steals: 9 Robert Shepard at Arizona (12/06/92) RECORD: 9 by Robert Shepard at Arizona (12/06/92)

• BLOCKED SHOTS •

Had 5 Blocks: 5 Connor Vanover at Oklahoma State (01/30/21) Had 6-9 Blocks: 6 Connor Vanover vs North Texas (11/28/20) Had 10 Blocks: 10 Steven Hill vs. Texas State (12/06/05) RECORD: 10 Steven Hill vs. Texas St. (12/06/05) & Oliver Miller vs. Texas (02/04/90)

• TURNOVERS •

Committed 5-9 Turnovers: 5 Jalen Tate vs Auburn (01/20/21) Committed 10 Plus Turnovers: 10 Courtney Fortson at South Carolina (02/21/09)

• MINUTES PLAYED •

38 Minutes (Regulation): 38:29 Moses Moody (01/02/21) 39 Minutes (Regulation): 39:31 Isaiah Joe at Georgia (02/29/20) 40 Minutes (Regulation): Jimmy Whitt Jr. at LSU (01/08/20) & vs TCU (01/25/20) 40 Minutes (OT): 40:00 Jimmy Whitt Jr., at Missouri (02/08/20) 45 Plus Minutes: 47 by BJ Young vs. Auburn (01/16/13)

 MISCELLANEOUS • 2 Players Scored 20+ Pts In Same Game: Moses Moody (25) & Davonte Davis (20)

vs Georgia (01/09/21) 3 Players Scored 20+ Pts in Same Game: at Georgia (02/29/20) Mason Jones (26), Isaiah Joe (26) & Desi Sills (21)

2 Players Scored 20+ Pts In Back-To-Back Gms: Jones (37/26) & Joe (22/26) vs. Tennessee (02/26/20) and at Georgia (02/29/20) 2 Players Scored 20+ Pts In 3 Straight: Jones (41/20/21) & Joe (20/21/24)

vs Tulsa (12/14/19), Valpo (12/21/19) and Indiana (12/29/19)

8 Players Scored in Double Digits: Mississippi Valley State (11/25/20) Vanover (25), Sills (19), Moody (16), Jackson (15), Robinson (15), Smith (13), Notae (13), Tate 12)

Scored 20 or More Points in Five-Plus Consecutive Games: (5) by Mason Jones 37. 26. 36. 30. 22 (02/26/20 to 03/11/20)

Scored 20 or More Points in 10-Plus Consecutive Games: (11) by Todd Day

Scored 20 or More Points in 10-Plus Consecutive Games: (11) by Todd Day 20, 23, 26, 26, 22, 31, 23, 21, 27, 21, 20 (12/01/90 to 01/12/91) Scored 30 or More Points in 3 Straight Games: Mason Jones (only Razorback) 34 vs. S. Carolina (01/29/20), 30 at Alabama (02/01/20), 40 vs Auburn (02/04/20) Most Points in Back-To-Back Games: 82 by Martin Terry 35 at TCU (02/20/73) and 47 vs. SMU (02/24/73) Consecutive Free Throws Made: 48 by Ricky Medlock (20 gms; 12/21/74 to 03/04/75) Double-Double: Pts/Rebs: Moses Moody (18 & 10) vs Missouri (01/02/21) Two Players with Double-Double in Same Game: vs Oral Roberts (12/20/20) Justin Smith (22 pts, 17 rebs) and Desi Sills (16 pts, 10 rebs) Three Players with Double-Double in Same Game: vs Alabama (01/16/10) – Marshawn Powell 18 pts, 10 rebs), Mike Washington (17 pts, 13 rebs) and Courtney Fortson (12 pts, 10 assists) Had 5-Plus Assists in 5-Plus Consecutive Games: (6) by Jalen Harris 11, 6, 10, 12, 7, 10 (11/21/81 thru 12/15/18) Had 10 or More Assists in Back-to-Back Games: Jalen Harris

Had 10 or More Assists in Back-to-Back Games: Jalen Harris 10 vs. FIU (12/01/18) and 12 at Colorado State (12/05/18)

Three-Plus Players with 5-Plus Assists in a Game: vs. Montana State (11/21/18) Jalen Harris (11), Isaiah Joe (5) and Desi Sills (5)

Had 5 or More Steals in Back-to-Back Games: Ronnie Brewer 5 vs. Western Illinois (01/01/06) and 5 vs. Mississippi State (01/07/06)

AST TIME AN OPPONENT PLAYER...

• SCORING •

Scored 30 Points: 30 Saben Lee vs Vanderbilt (03/11/20) Scored 40 Points: 45 Jodie Meeks vs. Kentucky (02/14/09) Scored 50 Points: 56 Oscar Robertson vs. Cincinnati (03/15/58) (on record)

• FIELD GOALS MADE •

Made 15 Field Goals: 17 (17-24) Jodie Meeks vs. Kentucky (02/14/09) Made 20 Field Goals: 21 Oscar Robertson vs. Cincinnati (03/15/58) (on record)

FIELD GOALS ATTEMPTED •

Attempted 20 Field Goals: 22 (11-22) Braden Shackelford at Alabama (02/01/20) Attempted 25 Field Goals: 28 (11-28) Devan Downey vs. South Carolina (02/17/10)

• FIELD GOAL PERCENTAGE •

Shot 100% FG (Min. 7 att): Adam Wing (8-8) vs. Evansville (12/08/15)

• 3-POINTERS MADE •

Made 7 3-pointers: 7 (7-15) Tyler Hall vs. Montana State (11/21/18) Made 10 3-pointers: 10 (10-19) Lance Weems at Auburn (01/06/96)

3-POINTERS ATTEMPTED •

Attempted 15 3-pointers: 15 (7-15) Tyler Hall vs. Montana State (11/21/18) Attempted 20 3-pointers: 22 (5-22) Jeff Fryer vs. Loyola Marymount (03/16/89)

• FREE THROWS MADE •

Made 10 Free Throws: 12 (12-15) Xavier Pinson (01/02/21) Made 15 Free Throws: 15 (15-17) Keyontae Johnson at Florida (02/18/20)

• FREE THROWS ATTEMPTED •

Attempted 15 Free Throws: 15 (12-15) Xavier Pinson (01/02/21) Attempted 20 Free Throws: 24 (18-24) Frank Williams vs. Illinois (12/08/01)

• FREE THROW PERCENTAGE •

Shot 100% FT (min 10 att): 14-14 Grant Williams at Tennessee (01/15/19)

REBOUNDS •

Grabbed 15-19 Rebounds: 18 Kevin Samuel vs TCU (01/25/20) Grabbed 20 Rebounds: 20 Antonio McDyess vs. Alabama (03/11/95)

Grabbed 10 Offensive Rebounds: 11 Tyler Davis at Texas A&M (01/30/18)

• Grabbed 10 Defensive Rebounds: 11 Kevin Samuel vs TCU (01/25/20)

ASSISTS •

Had 10 Assists: 11 Tremont Waters vs. LSU (01/12/19) Had 13 Assists: 13 Chuck Evans at Mississippi State (01/27/93) (on record)

STEALS •

Had 5 Steals: 6 Alpha Diallo at Providence (03/19/19) Had 8 Steals: 8 Terry Conerway vs. Texas State (12/21/02)

BLOCKED SHOTS •

Had 6-9 Blocks: 7 Stefan Moody at Ole Miss (02/13/16) Had 10 Plus Blocks: 10 P.J. Roberson vs. Grambling State (11/26/11)





• TURNOVERS •

Committed 5-9 Turnovers: 6 Trendon Watford at LSU (01/13/21) Committed 10 Plus Turnovers: 12 Devin Gibson vs. UTSA (12/12/07)

<u>LAST TIME ARKANSAS HIGHS...</u>

SCORING
 Scored 100-119 Points: 104 vs. Oral Roberts (12/19/17)
 Scored 120-Plus Points: 142 vs. Mississippi Valley State (11/25/20)
 Scored 50 Points in 1st Half: 61 vs Miss Valley State (11/25/20)
 Scored 50 Points in 2nd Half: 56 vs Georgia (01/09/21)
 Scored 60 or More Points in a Half: 61 (1st) vs. Alsorn (11/13/09)
 Scored 80 or More Points in a Half: 81 (2nd) vs. Miss Valley State (11/2520)
 Most Points in a Half: 88 (2nd) vs. U.S. International (12/09/89)

• FIELD GOALS MADE •

Made 40 Field Goals: 40 (40-76) vs Central Arkansas (12/12/20) Made 50 Field Goals: 57 (57-99) vs. Troy (12/10/96) RECORD: 68 (68-101) vs. U.S. International (12/09/89)

• FIELD GOALS ATTEMPTED •

Attempted 80 Field Goals: 86 (48-86) vs Miss Valley State (11/25/20) Attempted 90 Field Goals: 99 (57-99) vs. Troy (12/10/96) Attempted 100 Field Goals: 101 (68-101) vs. US International (12/09/89) RECORD: 101 (68-101) vs. U.S. International (12/09/89)

• FIELD GOAL PERCENTAGE •

Shot 60% FG: 60.9 (42-69) vs. FIU (12/01/18) Shot 70% or Better FG: 72.7 (32-44) vs. Alabama State (12/21/83) RECORD: 79.4 (27-34) vs. Texas Tech (1979)

• 3-POINTERS MADE •

Made 15 3-pointers: 16 (16-24) vs. Mississippi State (01/09/16) Made 20 3-pointers: 20 (20-40) vs Miss Valley State (11/25/20) RECORD: 21 (21-37) vs. Troy (12/10/96)

• 3-POINTERS ATTEMPTED •
Attempted 30 3-pointers: 31 (8-31) at LSU (01/13/21)
Attempted 40 3-pointers: 40 (20-40) vs Miss Valley State (11/25/20)

RECORD: 54 (19-54) vs. North Texas (12/30/98) • 3-POINT PERCENTAGE •

Shot 50% 3PT FG (min. 15 att): 57.1 (12-21) vs Georgia (01/09/21) Shot 60% or Better 3PT FG (min. 15 att): 61.1 (11-18) at Vanderbilt (03/06/19) RECORD (min. 15 att): 66.7 (16-24) vs. Mississippi State (01/09/16)

• FREE THROWS MADE •

Made 20 Free Throws: 23 (23-34) vs Missouri (01/02/21) Made 30 Free Throws: 36 (36-54) vs LSU (03/04/20) Made 40 Free Throws: 41 (41-49) at Kentucky (01/25/92) RECORD: 48 (48-53) vs. Ole Miss (01/17/04)

• FREE THROW ATTEMPTS •

Attempted 40 Free Throws: 40 (26-40) vs South Carolina (01/29/20) Attempted 50 Free Throws: 54 (36-54) vs LSU (03/04/20) Attempted 60 Free Throws: 65 vs. TCU (1955) **RECORD: 65 vs. TCU (1955)**

• FREE THROW PERCENTAGE •

Shot 80% FT (min. 10 att): 80.0 (24-30) vs Abilene Christian (12/22/20) Shot 90% or Better FT (min. 10 att): 94.4 (17-18) at LSU (01/08/20) RECORD (min 10 att): 100 3x - Best 16-16 at Kentucky (02/27/14)

REBOUNDS •

Grabbed 40 Rebounds: 40 vs Georgia (01/09/21) Grabbed 50 Rebounds: 54 vs Lipscomb (12/05/20) Grabbed 55-Plus Rebounds: 58 vs Oral Roberts (12/20/20) RECORD: 77 vs. Jackson State (01/22/02)

• ASSISTS •

Had 25 Assists: 26 vs Central Arkansas (12/12/20) Had 30 Assists: 32 vs. Jackson State (11/22/96) Had 40 Assists: 40 vs. Troy (12/10/96) RECORD: 47 vs. U.S. International (12/09/89)

• STEALS •

Had 15 Steals: 15 at Georgia Tech (11/25/19) Had 20 Steals: 24 vs. Maryland-Eastern Shore (01/02/01) Had 25 Steals: 26 vs. Louisiana-Monroe (11/25/00) **RECORD: 26 vs. Louisiana-Monroe (11/25/00)**

Effort. Energy. Enthusiasm.

• BLOCKED SHOTS •

Had 10 Blocks: 10 vs Texas Southern (11/19/19) Had 13 Blocks: 14 vs. Georgia (01/29/19) Had 15 Blocks: 15 vs. South Alabama (12/30/91) **RECORD: 18 vs. Missouri (12/05/95)**

MOST TURNOVERS •

Had 25 Turnovers: 25 at South Carolina (02/21/09) Had 30 Turnovers: 32 vs. Providence (11/16/07) **RECORD: 32 vs. Providence (11/16/07)**

• FOULS •

Committed 25 Fouls: 28 vs Missouri (01/02/21) Committed 30 Fouls: 32 at Missouri (02/08/20) RECORD: 38 vs. Missouri (12/04/61)

LAST TIME ARKANSAS LOWS...

• SCORING •

Held to 40-45 Points: 43 at Florida (01/22/11) Held to 46-49 Points: 46 at Mississippi State (02/09/16) Held to 50-55 Points: 50 vs. Florida (03/14/19) Held to 56-59 Points: 59 at Alabama (01/16/21) Held to 19 Points or Less in a Half: 19 (1st half) at Alabama (01/16/21)

• FIELD GOALS •

Held to Below 20 Field Goals Made: 15 (15-49) at Tennessee (02/11/20)

• FIELD GOAL PERCENTAGE •

Held to 20-29% FG: 26.8 (19-71) vs Missouri (01/02/21) Held to 30-35% FG: .333 (19-57) vs Kentucky (01/18/20)

3-POINTERS

Did not Make a 3-pointer: 0 (0-2) at Texas (01/07/89) Held to 1-4 3-PT FG Made: 4 (4-17) at Alabama (01/16/21) Attempted Single-Digit 3-pointers: 9 (6-9) vs TCU (01//25/20)

• 3-POINT PERCENTAGE •

Shot 10% or Worse 3PT FG: 10.0 (1-10) at Mississippi State (02/09/16) Shot 11-19% 3PT FG: 16.7 (3-18) vs Northern Kentucky (11/29/19)

• FREE THROWS •

Made Single Digit Free Throws: 4 (4-7) at Oklahoma State (01/30/21) Attempted Single Digit Free Throws: 7 (4-7) at Oklahoma State (01/30/21)

• FREE THROW PERCENTAGE •

Shot 40-49% FT: 47.1 (8-17) vs Southern (12/09/20) Shot Below 40% FT: 26.7 (4-15) at Texas A&M (01/09/13)

• REBOUNDING •

Had 19 or Fewer Rebounds: 19 at Missouri (03/05/13) Had 20-25 Rebounds: 25 at Texas A&M (03/07/20)

• ASSISTS •

Held to 6 Assists or less: 6 at Tennessee (02/11/20)

• STEALS •

Had No Steals: *None on record* Had 1 Steal: 1 vs Florida (03/09/18) Had 2-4 Steals: 2 at Tennessee (01/06/21)

BLOCKED SHOTS •

Had No Blocked Shots: 0 vs Missouri (1/23/19)

• FEWEST TURNOVERS •

Had 1-4 Turnovers: 4 vs Georgia (01/29/19) Had 5-9 Turnovers: 9 vs Missouri (01/02/21)

• FOULS •

Had Single Digit Fouls: 9 vs LSU (02/17/07)

ARKANSAS MISCELLANEOUS...

Played in an OT game: 02/08/20 at Missouri L, 79-83 (OT) Played in a 20T game: 01/23/18 at Georgia W. 80-77 (2 OT) 02/09/80 vs. Houston L, 90-84 (3 OT) Played in a 30T game: Beat AP team ranked 21-25: 03/09/18 vs. #23 Florida (SEC) W, 80-72 Beat AP team ranked 16-20: 02/02/19 at #19 LSU W. 90-89 Beat AP team ranked 11-15: 02/27/18 vs. #14 Auburn W. 91-82 Beat AP team ranked 6-9: 12/30/17 vs. #9 Tennessee W, 95-93 (OT) Beat AP team ranked 2-5: 01/27/16 vs. #5 Texas A&M W. 74-71 Beat AP team ranked #1: 02/12/84 vs. #1 North Carolina (PB) W, 65-64 Beat AP Top 25 team on road: 02/02/19 at #19 LSU W, 90-89 Beat AP Top 10 team on road: 02/09/94 at #4 Kentuckv W. 90-82

LAST TIME AN OPPONENT HIGHS...

• SCORING •

Scored 100 Points: 106 at Tennessee (01/15/19) Scored 110 Points: 117 at Ole Miss (12/10/73 Scored 50 Points in 1st Half: 55 at Tennessee (01/15/19) Scored 50 Points in 2nd Half: 56 vs LSU (03/04/20) Scored 60 or More Points in a Half: 60 (1st half) vs. Alabama (0228/96)

• FIELD GOALS MADE •

Made 30 Field Goals: 31 (31-61) at Oklahoma State (01/30/21) Made 40 Field Goals: 40 (40-68) by Texas (01/05/10) Made 45 Field Goals: 45 (45-80) vs. Pittsburgh (12/29/86)

FIELD GOALS ATTEMPTED
 Attempted 70 Field Goals: 70 (31-70) vs LSU (03/04/20)
 Attempted 90 Field Coals: 92 (21.92) by FIU (22/04/20)

Attempted 80 Field Goals: 83 (31-83) by FIU (12/01/018) • FIELD GOAL PERCENTAGE •

Shot 60% FG: 61.1 (15-23) vs. Auburn (02/17/16) Shot 65% FG: 67.7 (4-65) vs. North Carolina (03/23/08) Shot 69% FG: 69.8 (37-53) at Auburn (01/14/95)

• 3-POINTERS MADE •

Made 15 3-pointers: 15 (15-36) at Alabama (01/16/21) Made 17 3-pointers: 17 (17-33) at Auburn (02/20/19)

• 3-POINTERS ATTEMPTED •

Attempted 25 3-pointers: 29 (15-29) at Auburn (12/30/20) Attempted 30 3-pointers: 31 (8-31) vs Auburn (02/04/20) Attempted 35 3-pointers: 36 (15-36) at Alabama (01/16/21)

• 3-POINT PERCENTAGE •

Shot 50% 3PT FG (min 15 att): 51.7 (15-29) at Auburn (12/30/19) Shot 60% or Better 3PT FG (min 15 att): 62.7 (10-15) at South Carolina (02/09/19)

• FREE THROWS •

Made 20 Free Throws: 20 (20-26) at Tennessee (01/06/21) Made 30 Free Throws: 34 (34-44) at Missouri (02/08/19) Made 40 Free Throws: 40 (40-50) vs. UMass (11/25/94)

• FREE THROW ATTEMPTS •

Attempted 35 Free Throws: 39 (26-39) vs Missouri (01/02/21) Attempted 40 Free Throws: 44 (34-44) at Missouri (02/08/18) Attempted 50 Free Throws: 50 (39-50) vs. South Carolina (03/11/04)

• FREE THROW PERCENTAGE •

Shot 80% FT (min. 10 att): .840 (21-25) at Florida (02/18/20) Shot 90% or Better FT (min. 10 att): .962 (25-26) at Ole Miss (01/11/20)

• REBOUNDING •

Grabbed 45 Rebounds: 48 at LSU (01/13/21) Grabbed 50 Rebounds: 51 vs Missouri (01/02/21) Grabbed 55-Plus Rebounds: 56 vs. Georgia (01/29/19) • Grabbed 20 Offensive Rebounds: 23 at LSU (01/08/20)

• ASSISTS •

Had 25 Assists: 25 vs. Louisville (11/17/09) Had 30 Assists: 30 at UAB (01/27/90)

• STEALS •

Had 15 Steals: 15 at LSU (02/24/10) Had 18 Steals: 18 vs. Alcorn State (12/02/95)

• BLOCKED SHOTS •

Had 10 Blocks: 10 at Tennessee (01/22/14) Had 13 Blocks: 13 at Mississippi State (01/14/10)

MOST TURNOVERS •

Had 20 Turnovers: 21 vs Georgia (01/09/21) Had 25 Turnovers: 27 vs Rice (11/05/19)

Had 30 Turnovers: 30 vs. Louisiana-Monroe (12/31/04)

• FOULS •

Committed 30-plus Fouls: 35 vs LSU (03/04/20) RECORD: 36 vs. Centenary (12/04/82)

LAST TIME AN OPPONENT LOWS

• SCORING •

Held to 30-39 Points: 33 vs. Vanderbilt (01/12/13) Held to 40-45 Points: 44 vs Southern (12/09/20) Held to 46-49 Points: 46 vs Montana (11/16/19) Held to 50-55 Points: 50 vs Lipscomb (12/05/20) Held to 56-59 Points: 55 vs Vanderbilt (01/15/20) Held to 19 Points or Less in a Half: 18 vs Montana (11/16/19)

• FIELD GOAL PERCENTAGE •

Held to 21% or Worse FG: .2097 (13-62) vs. Jackson State (11/22/02) Held to 20-29% FG: .286 (18-63) vs Southern (12/09/19) Held to 30-35% FG: .319 (23-72) vs Miss Valley State (11/25/20)

• 3-POINTERS •

Did not Make a 3-pointer: 0 (0-10) by Mississippi State (02/07/15) Held to 1 3-PT FG Made: 1 (1-13) vs Southern (12/09/20) Held to 2-4 3-PT FG Made: 4 (4-17) vs Tennessee (02/26/20) Held to 5-7 3-PT FG Made: 5 (7-19) at LSU (01/13/21)

• 3-POINT PERCENTAGE •

Shot 10% or Worse 3PT FG: 6.3 (1-16) vs Ole Miss (01/27/21) Shot 11-19% 3PT FG: 15.4 (2-13) vs North Texas (11/28/20)

• FREE THROWS •

Made 1-5 Free Throws: 3 (3-6) vs Miss Valley State (11/25/20) Made 6-9 Free Throws: 8 (8-12) Ole Miss (01/27/21)

• FREE THROW ATTEMPTS •

Attempted Single Digit Free Throws: 7 (3-6) vs Miss Valley State (11/25/20)

• FREE THROW PERCENTAGE •

Shot 40-49% FT: 47.4 (9-19) vs. Auburn (02/17/16) Shot Below 40% FT: 38.1 (8-21) vs. Texas State (12/22/18)

• **REBOUNDING** •

Had 19 or Fewer Rebounds: 19 vs, Missouri-Kansas City (12/02/06) Had 20-25 Rebounds: 25 at Texas Tech (01/26/19)

• ASSISTS •

Held 5 Assists or Fewer: 5 vs Southern (12/09/20)

• STEALS •

Had No Steals: 0 vs Vanderbilt (01/15/20) Had 1 Steal: 1 at Florida (01/17/18)

Had 2-4 Steals: 3 vs Missouri (01/02/21)

BLOCKED SHOTS •

Had No Blocked Shots: 0 (3x in 2020-21) vs Lipscomb / Southern / Georgia

• FEWEST TURNOVERS •

Had 0-5 Turnovers: 5 at Tennessee (01/06/21) Had 6-9 Turnovers: 9 vs Ole Miss (01/27/21)

• FOULS •

Had Single Digit Fouls: 8 at Michigan (12/08/12) Committed 10-14 Fouls: 14 at Oklahoma State (01/30/21)

RAZ	ORBACK SPEED CHART	
JUSTIN SMITH	t Auburn (12/30), surgery (1/1), returned at Bama (1/16) 20 points shy of 1,000 – Grabbed rerebound vs Ole Miss 30th in NCAA/2nd SEC in off rebs (3.29) 5 career Double-Doubles Ne vs OPLI w/ 22 nts & carear-binb 17 rebs Lad ABK in Pts Reh and Assists at OSL	CAREER HIGHS
O F • 6r.Sr. • 6r7 • 230 Im 5 300 fr 6 a feet Year CP 65 Min Avg FG FGA Pct 356 Year CP 65 Min Avg FG FGA Pct 356 Z020-21 14 14 377 26.9 67 139 482 3 CAREER 112 87 2677 23.9 398 792 503 23	3FGA PEC AND IN 125 III COLSPAN 3FGA PEC AND IN 125 III COLSPAN <	11: 24 (2X) last vs Western IIIInois (II/U5/19) IEB: 17 vs Oral Roberts (12/20/20) ST: 4 (2X) last at Okla State (01/30/21) TL: 3 (7x) last vs Miss Valley (II/25/20) ILK: 3 at Michigan State (02/02/19)
JD NOTAE Pronounced No-Tay Scored 1,000th Double-Doubles Rank: 5th in tot	career point vs UCA, scoring a game-high 22 points with 6 assists, 3 steals, 1 TO 5 career s including a Triple-Double Has led team in scoring 5x 16th in the SEC in scoring SEC tal 3's made (34), 10th in FT made (57), 11th in total FG Made (80)	CAREER HIGHS TS: 40 vs Florida Memorial (11/21/18) EB: 14 Stetson (01/30/19)
2020-21 18 1 406 22.6 80 207 .386 34 CAREER 78 52 2217 28.4 416 1010 .412 145	102 .333 57 73 .781 10 48 58 3.2 30 1 35 37 8 22 251 13.9 s 417 .348 203 277 .733 .67 319 386 4.9 166 7 198 215 36 123 1180 15.1 E career point and grabbed bis 500th career rebound in season opener vs Miss Valley with 500th career rebound in season opener vs Miss Valley with 166 198 215 36 123 1180 15.1 E	ST: 10 at Kennesaw State (01/09/19) TL: 5 (2x) last Florida Gulf Coast (02/02/19) LK: 3 (4x) last at Oral Roberts (12/20/20) CAREER HIGHS
TANCE SACHJUN JN. (15 pts (4-6 3PT)) and 7 rebs 8 career Double-Doubles Had nine rebs at UT and seven at LSU Scored F Georgia Rated the 8th-best Graduate Transfer in the Nation by CBSSports.com 3FGA Pct FT FTA Pct Off Def Tot Avg PFFO Ast TO Blk Stl Pts Avg A	TS: 30 vs Fresno State (02/02/19) EB: 13 (2x) last vs Fresno State (02/02/19) ST: 7 vs Nevada (01/05/19) TL: 4 vs Wyoming (03/03/19)
CAREER 110 68 2740 24.9 346 835 .414 176 DESI SILLS Preseason All-S 10 rebs) Led H	496 .355 207 309 .670 108 435 543 4.9 202 3 181 192 20 80 1075 9.8 F SEC second team by the coaches 1st career Double-Double vs ORU (16 pts and career-high rooms to sweep vs Auburn: 1st - Career-high 23 points & six rebounds on the road 2nd - Had	CADEED HIGHS
Year GP GS Min Avg FG FGA Pct 3FG 20 2020-21 18 15 470 26.1 69 149 .463 20	Win Leads the team in stears (20) Has made is of last 18 F1, including 8-0F10 VS A0B 3FGA Pct F1 F1A Pct Off Def Tot Avg PF F0 Ast T0 Blk Stl Pts Avg A 59 339 43 60 .717 18 46 64 3.6 38 0 35 21 4 26 201 11.2 5	EB: 10 vs Oral Roberts (12/20/20) ST: 6 vs FIU (12/01/8) TL: 4 (2x) last vs UT Arlington (12/02/20) LK: 1 (9x) last at Auburn (12/30/20)
DAVONTE "DEVO" DAVIS Led team w/ 14 4 6 • Fr. • 6·3 • 180 Led team w/ 14 Jacksonville, Ark. Led team w/ 14 Led team w/ 14	pts & added 7 rebs in 16 min vs Southern Made 4 "game-winning" plays during 10-0 run uding FG to cap the run Also keyed a win vs Auburn at home with 10 pts Started vs UGA reb and 6 assists Sparked UA off the bench in Ole Miss win 12 pts and 3 steals at OSU	CAREER HIGHS TS: 20 vs Georgia (01/09/21) IEB: 7 (2x) vs Georgia (01/09/21)
Year GP GS Min Avg FG FGA Pct 3FG 2020-21 16 3 280 17.5 46 90 .511 2	5 .400 10 16 .625 19 34 53 3.3 33 0 22 21 2 19 104 6.5 s	ST: 6 vs Georgia (01/09/21) TL: 3 vs Missouri (01/02/21) LK: 1 (2x) at Vanderbilt (01/23/21)
MUGLO MUUDI 7th in the SEC	C in scoring/3rd among NCAA Frosh 29th in NCAA in FT made 1st career double-double vs ive 20-pt games (3 in SEC) Projected top 10 2021 NBA pick by five publications. 3FGA Pct FT FTA Pct Off Def Tot Avg PF FO Ast TO Blk St Pts Avg A 84 .357 71 89 .798 40 60 100 5.6 38 0 30 26 10 18 299 16.6 S	CARLEX MODIS TS: 28 at Alabama (01/16/21) EB: 10 vs Missouri (01/02/21) ST: 3 vs Lipscomb (12/05/20) TL: 3 (2x) last vs North Texas (11/28/20) LK: 2 vs Abilene Christian (12/22/20)
10 rebounds vs 10 F• ft 6-10 • 245 7 rebs and took Year GP GS Min Avg FG FGA Pct 3FG	r charges in 29 minutes. 3FGA Pct FT FTA Pct Off Def Tot Avg PF FO Ast TO Blk Sti Pts Avg A	CAREER HIGHS TS: 9 vs Mississippi Valley State (11/25/20) EB: 10 (2x) last at LSU (01/13/21) SI: 2 (2x) last vs Auburn (01/20/21) T1: 2 at LSU (01/21)
JALEN TATE 0 0 0 0 0 0 0 0 0 0 0 0 0 0 0 0 0 0 0	pt vs UCA • 400th career reb vs Auburn (1/20) • 300th career assist vs Lipscomb 4 career s (2 at ARK: 17 pts and career-high 11 assists vs UCA – 15 & 10 vs UGA) 3rd in the SEC in t Vander 25 pts 8 assists 1 TO and 4 stople. Has Angle rebounde in 2 arms	CAREER HIGHS CAREER HIGHS TS: 31 vs IUPUI (02/14/20)
Year CS Min Avg F6 FGA Pct 3F6 2020-21 18 18 515 28.6 77 148 .520 18 CAREER 111 100 2899 26.1 433 859 .504 57	3FGA Pct Dff Def Tot Avg PF F0 Ast T0 Bik Sti Pts Avg 45 .400 .24 .39 .615 .20 .46 .66 .3.7 .51 .2 .80 .52 .5 .25 .196 .10.9 .316 .306 .223 .362 .616 .97 .311 .408 .3.7 .335 .8 .365 .235 .58 .154 .1146 .10.3 .2	LK: 3 (3x) last at Detroit Mercy (03/06/19)
• Rated the 36t • 2020 MaxPrep	s virginia An-state first team 3FGA Pct FT FTA Pct Off Def Tot Avg PF FO Ast TO Blk Stl Pts Avg 12 .417 6 8 .750 0 10 10 0.9 16 1 11 6 1 3 29 2.6 s	CAREER HIGHS TS: 15 vs Mississippi Valley State (11/25/20) LB: 2 vs Mississippi Valley State (11/25/20) SI: 4 vs Lipscomb (12/05/20) TL: 1 vs Mississippi Valley State (11/25/20) LK: -
Had knee (rigi 22) F* R-Jr. 6-9-230 F* R-Jr. 6-9-230 F* R-Jr. 6-9-230 Serves on Ark Year GP GS Min Avg FG FGA Pct 3FG 2020-21	ansas Student-Athlete Advisory Committee 3FGA Pct FT FTA Pct Off Def Tot Avg PF FO Ast TO Bik Sti Pts Avg A	CAREER HIGHS TS: 26 at USF (11/28/18) LB: 13 (33) last at North Florida (01/15/20) ST: 2 (2x) last at North Florida (02/26/19) TL: 4 at Jacksonville (02/13/19) C: 2 (2x) last at North Florida (02/26/19) TL: 4 at Jacksonville (02/13/19)
in BLKS (1.94), 1	h of last 2 gms (Ole Miss and OK State) At least seven rebounds in 8x this year 3rd SEC 10th in SEC in def rebs (4.4) Game-high 23 pts (4-of-5 3PT FG) w/ 8 reb & 3 BLK vs MVSU 16 baarde and 6 blocks vs North Tayse Had 10 rebs vs UCA Had 17 ret in win at Auburn	LK: 2 (2x) last at North Florida (02/26/19) CAREER HIGHS TS: 24 at Stanford (03/07/19) LB: 16 vs North Texas (11/28/20)
Year GP GS Min Avg FG FGA Pct 3FG 2FG 2020-21 18 16 330 18.3 48 108 .444 16 16 2020-21 18 16 330 18.3 48 108 .444 16 16 230 18.3 48 108 .444 16 2020-21 18 16 330 18.3 48 108 .444 16 2020-21 18 16 330 18.3 48 108 .444 16 2020-21 18 16 330 17.8 131 285 .460 43	3FGA Pct FT FTA Pct Off Def Tot Avg PFFO Ast TO Blk Stl Pts Avg A 52 .308 17 17 1.000 21 80 101 5.6 22 0 9 10 35 9 129 7.2 s 128 .336 33 41 .805 42 142 184 4.0 60 2 14 28 70 16 338 7.3 E	ST: 2 vs Washington State (03/02/19) TL: 3 vs Southern (12/09/20) LK: 6 (2x) last vs North Texas (11/28/20)
• In 55 minutes	e basis, averages 10.2 rebounds and 3.3 blocked shots. 3FGA Pct FT FTA Pct Off Def Tot Avg PF FO Ast TO Blk StI Pts Avg A 0 .000 1 2 .500 7 7 14 1.4 6 0 0 2 5 0 11 1.1 s	CAREER HIGHS TS: 10 vs LSU (03/04/20) LB: 9 vs Tennessee (02/26/20) ST: 1 UT Arlington (11/23/18) TL: 2 at Tennessee (01/15/19) LK: 4 at Texas A&M (03/07/20)
ERIC MUSSELMAN University of Arkansas Head Coach San Diego, 1987 As ARKANSAS Head Coach: 33-17 (2nd yr) As Collegiate Head Coach: 33-17 (2nd yr) Childrei Head Coach: 143-51 (6th yr)	C, players have earned 2 conference POY honors, 3 All-American honors and 14 all-confer- In 1st 5 years in college, won 20 games 5x & 3 conf. titles; played in 3 NCAA tourneys and ionship Only needed 130 games as collegiate HC to record 100 wins In 20 seasons as a in his conf./division 13 times In 14 seasons as a pro HC, led league in wins 7x (2nd-most oach in pro basketball history to win 100 games by the age of 28 In 7 years as head coach e-best 24 of his players were called up to the NBA and he coached five All-Star games.	💒 🔮 🎇 🌰 🛹 🗣 🖉 👹 🆓 🕰

44 ARKANSAS » 2020-21 RAZORBACK BASKETBALL