GAME 16: COLGATE VS #10 ARKANSAS | NGAA TOURNAMENT FIRST ROUND | FRIDAY, MARCH 19 | 12:45 PM | BANKERS LIFE FIELDHOUSE | INDIANAPOLIS, IND.

GAMEDAY INFORMATION



COLGATE RAIDERS 14-1 OVERALL | 11-1 PATRIOT LEAGUE

#10 ARKANSAS RAZORBACKS 22-6 OVERALL | 13-4 SEC



TEAM INFORMATION		TEAM INFORMA	TION
Team Name	Raiders	Team NameRazorb	acks
Head Coach	Matt Langel	Head CoachEric Musse	lman
Record Overall	153-152	Record Overall15	2-52
Record at Colgate	153-152	Record at Arkansas4	2-18
NET Ranking	9	NET Ranking	14
KenPom Ranking	84	KenPom Ranking	
Current Streak			

GAME COVERAGE

National TV: truTV | PxP: Spero Dedes | Analyst: Brendan Haywood | Reporter: Lauren Shehadi National Radio: Westwood One | PxP: Kevin Kugler | Analyst: P.J. Carlesimo Live Stats: StatBroadcast.com | GoColgateRaiders.com

LAST GAME STARTERS



#O NELLY CUMMINGS

Jr. | G | 6-0 | 180 | Midland, Pa.

RPG MPG PPG APG 12.3 2.8 1.1 26.4 NOTES: Only junior to earn Second Team All-Patriot honors...matched career high with 24 points in seasonopening win over Army (1/2)...went 9-13 from the field and 4-6 from downtown...leading scorer with 19 points on 7-11 from the field in victory over Holy Cross (1/31).



#1 JORDAN BURNS

Sr. | G | 6-0 | 175 | San Antonio, Texas

PPG RPG APG MPG 17.0 4.4 5.4 29.2 NOTES: Patriot League Player of the Year...program's alltime assists leader...fourth player in PL history to earn tournament MVP honors twice...netted a season-high 26 points at Boston U (1/9)...scored all of Colgate's 13 overtime points in win at Holy Cross (1/30).



#4 RYAN MOFFATT

So. | F | 6-6 | 220 | Lancaster, Pa.

PPG RPG **APG MPG** 5.6 3.3 0.5 22.3 NOTES: Scored career-high 14 points on 6-9 shooting from the field in win over Holy Cross (1/16)...back-to-back games with three steals against Army (2/14) and Boston U (2/20)...tied for second on team in steals with 15... shooting over 53% from the field in 2021.



#14 KEEGAN RECORDS

So. | F | 6-10 | 245 | South Kingstown, R.I.

PPG RPG APG MPG 9.3 6.9 1.3 22.6 NOTES: Two double-doubles...leads the PL in field goal percentage, connecting on over 66%...scored 16 points, grabbed 13 rebounds, and tallied five blocked shots at Holy Cross (1/30)...poured in career-high 21 points in PL semifinal win against Bucknell (3/10).



#15 TUCKER RICHARDSON

Jr. | G | 6-5 | 205 | Flemington, N.J.

RPG APG MPG 11.7 5.9 4.2 30.4 NOTES: Third Team All-Patriot and Academic All-League honoree...leads the team with three double-doubles... finished just shy of a triple-double against Boston U (2/20) with 17 points, 10 rebounds, and eight assists...+15 efficiency per game this season.

RAIDER RESERVES							
Name	Pos.	Ht.	Wt.	PPG	RPG	APG	MPG
Zach Light	G	6-3	195	1.2	0.8	0.0	4.0
David Maynard	G	6-4	190	2.5	1.1	0.4	9.1
Nicholas Evtimov	F	6-7	215	2.0	1.0	0.0	4.0
Jack Ferguson	G	6-3	175	12.6	4.5	1.0	20.8
Sam Thomson	F	6-9	220	2.7	1.6	0.5	8.7
Oliver Lynch-Daniels	G	6-2	190	4.0	2.1	1.1	14.1
Alex Capitano	G	6-4	195	2.5	0.7	0.2	3.7
Blake Henry	F	6-8	220	0.0	0.0	0.0	1.0
Jeff Woodward	F	6-11	265	7.8	4.5	2.1	16.4
	Zach Light David Maynard Nicholas Evtimov Jack Ferguson Sam Thomson Oliver Lynch-Daniels Alex Capitano Blake Henry	Name Pos. Zach Light G David Maynard G Nicholas Evtimov F Jack Ferguson G Sam Thomson F Oliver Lynch-Daniels G Alex Capitano G Blake Henry F	Name Pos. Ht. Zach Light G 6-3 David Maynard G 6-4 Nicholas Evtimov F 6-7 Jack Ferguson G 6-3 Sam Thomson F 6-9 Oliver Lynch-Daniels G 6-2 Alex Capitano G 6-4 Blake Henry F 6-8	Name Pos. Ht. Wt. Zach Light G 6-3 195 David Maynard G 6-4 190 Nicholas Evtimov F 6-7 215 Jack Ferguson G 6-3 175 Sam Thomson F 6-9 220 Oliver Lynch-Daniels G 6-2 190 Alex Capitano G 6-4 195 Blake Henry F 6-8 220	Name Pos. Ht. Wt. PPG Zach Light G 6-3 195 1.2 David Maynard G 6-4 190 2.5 Nicholas Evtimov F 6-7 215 2.0 Jack Ferguson G 6-3 175 12.6 Sam Thomson F 6-9 220 2.7 Oliver Lynch-Daniels G 6-2 190 4.0 Alex Capitano G 6-4 195 2.5 Blake Henry F 6-8 220 0.0	Name Pos. Ht. Wt. PPG RPG Zach Light G 6-3 195 1.2 0.8 David Maynard G 6-4 190 2.5 1.1 Nicholas Evtimov F 6-7 215 2.0 1.0 Jack Ferguson G 6-3 175 12.6 4.5 Sam Thomson F 6-9 220 2.7 1.6 Oliver Lynch-Daniels G 6-2 190 4.0 2.1 Alex Capitano G 6-4 195 2.5 0.7 Blake Henry F 6-8 220 0.0 0.0	Name Pos. Ht. Wt. PPG RPG APG Zach Light G 6-3 195 1.2 0.8 0.0 David Maynard G 6-4 190 2.5 1.1 0.4 Nicholas Evtimov F 6-7 215 2.0 1.0 0.0 Jack Ferguson G 6-3 175 12.6 4.5 1.0 Sam Thomson F 6-9 220 2.7 1.6 0.5 Oliver Lynch-Daniels G 6-2 190 4.0 2.1 1.1 Alex Capitano G 6-4 195 2.5 0.7 0.2 Blake Henry F 6-8 220 0.0 0.0 0.0

2020-21 SCHEDULE

HOME: 8-1 || AWAY: 6-0 || NEUTRAL: 0-0

Date	Opponent (Network)	Time/Result
<u>J2</u>	ARMY * (ESPN+)	W, 101-57
<u>J3</u>	ARMY * (ESPN+)	L, 73-75
<u>J9</u>	at Boston University * (ESPN+)	W, 86-79
<u>J10</u>	at Boston University *(CBSSN)	W, 89-45
J16	HOLY CROSS * (ESPN+)	W, 95-55
J17	HOLY CROSS * (ESPN+)	W, 96-87
J30	at Holy Cross * (ESPN+)	(OT) W, 74-63
J31	at Holy Cross * (CBSSN)	W, 78-60
	. ,	,
F13	at Army * (ESPN+)	W, 84-74
F14	at Army * (CBSSN)	W, 92-83
F20	BOSTON UNIVERSITY * (CBSSN)	W, 82-72
F21	BOSTON UNIVERSITY * (ESPN+)	W, 78-63
		•
M6	BOSTON UNIVERSITY % (ESPN+)	W, 77-69
M10	BUCKNELL % (CBSSN)	W, 105-75
M14	LOYOLA % (CBSSN)	W, 85-72
M19	Arkansas ! (truTV)	12:45 PM

* Patriot League Games % Patriot League Tournament ! NCAA Tournament **HOME GAMES IN BOLD** All Times Eastern

TALE OF THE TAPE





\ <u>\</u>	

30.3	~~
58.6	<<
-17.7	<<

	MARG
<<	FIELD G PCT
<<	FIELD G

<<	3FIFU%
<<	3PT FG% DEFENSE
	3PT MADE

<<	PER GAME	
	FREE THROW PERCENTAGE	

0AL

REBOUNDS PER GAME	>>
DEDOLINDS DED	

<<	REBOUNDS PER GAME ALLOWED
	REBOUND

	MAIIGH	
<	ASSISTS PER GAME	
	THEMOVEDS	

<<	PER GAME
AS	SSIST-TURNOVER
<<	RATIO

	_ 、	_
8	2.	4

C =K
82 .
70
+11
45
41.
33.
33. 32. 7.9 73.
7.
73
40
35
+4
15.





PATRIOT LEAGUE CHAMPS



RAIDERS HEADED TO NCAA TOURNAMENT FOURTH TIME IN PROGRAM HISTORY

Colgate Men's Basketball is in the midst of its best stretch in program history. The Raiders are the first team in Patriot League history to reach four straight championship games and punched their ticket to their second NCAA tournament in three years with an 85-72 win over Loyola in the title game. The win marked Colgate's 13th straight, a program record for longest winning streak in school history. Head Coach Matt Langel became the first coach in Patriot League history to win three consecutive Coach of the Year awards in 2019 after guiding the Raiders to a program-record 25 wins and second consecutive regular season title. Over the last four years, Langel and the Raiders have a +47 in win/loss differential.

SINCE 2017: 82-35 OVERALL, 50-16 PL

2017-18: 19-14, 12-6 PL | 2018-19: 24-11, 13-5 PL | 2019-20: 25-9, 14-4 PL | 2020-21: 14-1, 11-1 PL





JORDAN BURNS PLAYER OF THE YEAR



BURNS AMONG THE PROGRAM'S BEST

SCI	DRING		AS:	SISTS		3-F	POINTERS MADE		STI	EALS	
RK.	NAME	POINTS	RK.	NAME	ASSISTS	RK.	NAME	3FGM	RK.	NAME	STEALS
1.	TUCKER NEALE	2,075	1.	JORDAN BURNS	499	1.	KYLE ROEMER	267	1.	PAT CAMPOLIETA	193
2.	WILL RAYMAN	1,836	2.	HASAN BROWN	484	2.	SETH SCHAEFFER	266	2.	MIKE BOSWELL	186
3.	ADONAL FOYLE	1,766	3.	AUSTIN TILLOTSON	422	3.	WILL RAYMAN	249	3.	DARREN BROWN	168
4.	MIKE FERRARA	1,763	4.	MITCH ROLLS	365	4.	TUCKER NEALE	248	4.	BOB BAMFORD	165
5.	JORDAN BURNS	1,654	5.	DAVE HARDY	355	5.	JORDAN BURNS	235	5.	MIKE FERRARA	157
6.	KYLE ROEMER	1,640	6.	LUKE ROH	339	6.	JORDAN SWOPSHIRE	206	6.	TAD BROWN	148
7.	PAT CAMPOLIETA	1,616	7.	SEAN O'BRIEN	335	7.	MIKE VENEZIA	196	7.	HASAN BROWN	144
8.	BOB DUFFY	1,591	8.	ALVIN REED	323	8.	PAT MOORE	188	8.	JORDAN BURNS	143
9.	JONATHAN STONE	1,511	9.	MIKE BOSWELL	280	9.	JON SIMON	185	9.	MARK LINEBAUGH	142
10.	JACK NICHOLS	1,411	10.	JOSH FARRELL	272	10.	SEAN O'BRIEN	179	10.	TUCKER NEALE	139

©COLGATEMBB ©COLGATEMBB



BURNS COLGATE'S SECOND PLAYER OF THE YEAR IN THREE YEARS

Jordan Burns is the second payer in Patriot League history with 1,600 points and 400 assists. He is Colgate's second Player of the Year in the last three years (Ivanauskas, 2019). The San Antonio sharpshooter has quite the collection of hardware, starting with All-Rookie honors and second team recognition as a sophomore. Backto-back first team selections were topped off with this year's top honor. And don't forget his Patriot League tournament MVP trophy after blitzing Bucknell with 35 points in the 2018-19 championship.



CUMMINGS ONLY JUNIOR TO LAND ALL-LEAGUE SECOND TEAM HONORS

Cummings was named to the second team with eight games in double figures this season. He matched his career high in the season opener with 24 points against Army on Jan. 2, connecting on 9-of-13 from the floor with four made 3-pointers. This is the first postseason honor for Cummings, who came to Colgate in 2018-19 after spending his freshman year at Bowling Green. The junior guard is hitting on 51% of his shots from the field en route to 13.0 points per game. Cummings has paced Colgate in scoring four times this season.



2018-19 ROOKIE OF THE YEAR RETURNS TO ALL-PATRIOT LEAGUE HONORS

Tucker Richardson returned to All-Patriot League form with third team laurels. The 2018-19 Rookie of the Year leads the team with a +18 efficiency rating per game and is averaging 11 points and six rebounds per game. He has posted three double-doubles with eight games in double-figure scoring. Richardson ranks third in the Patriot League in assists per game (4.3). The Flemington, New Jersey product was just shy of a triple-double in Colgate's win over Boston U (2/20), finishing with a season-high 17 points, 10 rebounds, and 10 assists.



WOODWARD RISES TO ALL-ROOKIE TEAM

Jeff Woodward becomes Colgate's sixth straight All-Rookie selection under 10th year head coach Matt Langel. The 6-11 big man has shined off the bench this season, averaging over eight points, four rebounds, and two assists per contest. Woodward turned it on down the stretch of the regular season, reaching double figures in each of the last five games. Woodward posted a season-high 15 points against Boston University (2/20) to earn Patriot League Rookie of the Week honors. The Audubon, Pennsylvania native joins Malcolm Regisford, Will Rayman, Jordan Burns, Tucker Richardson, and Keegan Records on the list of consecutive All-Rookie Raiders.



ALL-PATRIOT MAJOR AWARDS

COACH OF THE YEAR Ed DeChellis, Navv

PLAYER OF THE YEAR Jordan Burns, COLGATE

DEFENSIVE PLAYER OF THE YEARJosh Caldwell, Army

ROOKIE OF THE YEARJohnny O'Neil, American

FIRST TEAM ALL-PATRIOT

Jamir Harris, American, Sr., G Jordan Burns, Colgate, Sr., G Justin Jaworski, Lafayette, Sr., G Santi Aldama, Loyola Maryland, So., F Cam Davis, Navy, Sr., G

SECOND TEAM ALL-PATRIOT

Lonnie Grayson, Army West Point, Sr., G Javante McCoy, Boston University, Sr., G Nelly Cummings, Colgate, Jr., G Austin Butler, Holy Cross, Sr., G E.J. Stephens, Lafayette, Sr., G

THIRD TEAM ALL-PATRIOT

Walter Whyte, Boston University, Jr. F John Meeks, Bucknell, Sr., F **Tucker Richardson, Colgate, Jr., G** Gerrale Gates, Holy Cross, Jr., F Marques Wilson, Lehigh, Sr., G

ALL-DEFENSIVE TEAM

Stacy Beckton Jr., American, Sr., G Josh Caldwell, Army West Point, Jr. G Jonas Harper, Boston University, Jr., G Sukhmail Mathon, Boston University, Sr., F Richard Njoku, Navy, Jr., F

ALL-ROOKIE TEAM

Johnny O'Neil, American, Fr., F Jalen Rucker, Army West Point, Fr., G Jeff Woodward, Colgate, Fr., C R.J. Johnson, Holy Cross, Fr., G Kyle Jenkins, Lafayette, Fr., F

ACADEMIC ALL-LEAGUE TEAM

SCHOLAR-ATHLETE OF THE YEAR Justin Jaworski, Lafayette, Sr., G

ACADEMIC ALL-LEAGUE TEAM

Connor Nelson, American, Jr., F Andrew Funk, Bucknell, Jr., G **Tucker Richardson, Colgate, Jr., G** Justin Jaworski, Lafayette, Sr., G Santi Aldama, Loyola Maryland, So., F Cam Davis, Navy, Sr., G



SETTING THE SCENE

The 14th-seeded Colgate Raiders make their fourth NCAA tournament appearance when they tussle with #10 Arkansas in the first round on Friday. Colgate is the first team in Patriot League history to reach four consecutive championship games and punched their ticket to their second title in the last three years with an 85-72 win over Loyola on Sunday. Colgate carries a 13-game winning streak into the Big Dance, good for the third-longest win streak in the country. The Razorbacks had won nine in a row before falling to LSU in the SEC semifinals. Friday's first round bout is the first meeting between the two programs.

WE SEE THE SEC

Colgate is dancing for the second time in three years, and once again the Raiders face an SEC foe in the first round of the NCAA tournament. In 2019, the 15th-seeded Raiders took Tennessee to the limit in a narrow 77-70 decision. Jordan Burns earned a CBS Shining Moment after connecting on eight treys and pouring in 32 against the Vols. The Raiders are 3-7 all-time against the SEC, with two of those wins against Tennessee. Colgate's last win over an SEC foe came in 1995, a 53-51 victory over Ole Miss. The Patriot League is 1-4 in five March Madness meetings against SEC opponents. Bucknell defeated Arkansas 59-55 in the first round of the 2006 tournament.

EVERYBODY'S NET DARLING

Colgate has turned a lot of heads with its NET ranking, checking in at No. 9 this week. The Raiders were posted up at a season-best eighth before Selection Sunday. Colgate has been ranked in the top 20 all season. The NET rankings, introduced in 2018-19, are determined by using a formula that takes into account who teams beat and lose to, where those games take place (home, away, neutral location) and how well teams play against given opponents.

RED-HOT RAIDERS

The Raiders roll into Indy with the third-longest win streak in the country. Since its only loss of the season on Jan. 2, Colgate rattled off 13 straight wins, breaking the 2018-19 squad's 11-game winning streak that carried into the NCAA tournament first round matchup with Tennessee. Only Gonzaga (21) and San Diego State (14) enter the tournament with longer winning streaks. Colgate connected on 50% (96-191) from the field in the Patriot League tournament and set a tournament scoring record with 105 points in the semifinal win over Bucknell, breaking its own record of 104 against Army in 1997.

14 CAN BE LUCKY, TOO

It's well known that Colgate's lucky number is 13. The Raiders' 13th straight win was a 13-point victory over Loyola in the championship last Sunday. But can 14 be the lucky number this time? The 14th seed is the highest in four trips to the Dance for the Raiders, who look to become the first 14-3 upset since Stephen F. Austin over West Virginia in 2016. The longest drought without a 14-3 upset since the tournament expanded in 1985 is four years (2000-04). Oddly enough, it was a PL team to end that gap with Bucknell's 64-63 stunner over Kansas in 2005. No. 14 seeds are 21-119 all-time in the tournament.

SCORING IN BUNCHES

Colgate storms into the NCAA tournament ranked 2nd in the country in scoring (86.3). The Raiders broke their own Patriot League tournament scoring record with 105 points in this year's semifinal victory over Bucknell. The previous record was 104 in the Raiders' first round win over Army in 1997. Colgate's +17.7 scoring margin is 4th best in the land.

DEFENSE WINS CHAMPIONSHIPS

Paired with one of the best offensive units in the country, Colgate's defense has been just as good. The Raiders' 26.1 3-point field goal percentage defense is tops in the country and they rank 3rd nationally in defensive rebounds, averaging 30.0 per game.

40-POINT BURSTS

Colgate has beaten three teams by 40 points or more this season - all three opponents in the Patriot League North Division. The Raiders bested Army and Boston U by 44 points each, and then topped Holy Cross by 40 in Hamilton. All three margins were Colgate's largest ever against each opponent.

BEASTS ON THE BACKCOURT

It's no surprise that Colgate's strengths are built on its veteran backcourt. All three All-Patriot League guards in Jordan Burns, Nelly Cummings, and Tucker Richardson are averaging double-figures, led by Player of the Year Burns' 17.0 points per game. Plus Jack Ferguson comes off the bench and sits second on the team in scoring (12.6). Those same four players all rank inside the top 30 in the Patriot League in scoring. Each player has been Colgate's leading scorer in at least one game this season.

DISHING THE ROCK

Colgate ranks 7th in the nation in assists per game (17.7), racking up double-digit dimes in all but two games this season, including five games with at least 20. The Raiders had four total games with 20 or more assists in 2019-20. Colgate's 1.75 assist-turnover ratio is 2nd best in the country behind lowa's 2.1 clip.

BURNS CLIMBING THE CHARTS

Jordan Burns is already Colgate's all-time assists leader and is the only player to rank in the top 10 in scoring, assists and steals. He sits fifth in scoring, first in assists, fifth in 3-point field goals made, and eighth in steals. Burns is the second player in Patriot League history with 1,500 points and 400 assists.

RICHARDSON FILLS STAT SHEETS

It's clear Tucker Richardson makes the team better when he's on the court. He leads the squad with a +198 rating this year. That's an average of +15 per game. Richardson leads the squad with three double-doubles and was just shy of a triple-double against Boston U (2/20), finishing with a season-high 17 points, 10 rebounds, and eight assists.

SPREADING THE WEALTH

Colgate has had six different leading scorers in a game this season. The Raiders carried their way through the Patriot League tournament with a different leading scorer in each round, including Keegan Records' career-high 21 in the semifinals.

3-POINT TRACKER

vs Army	12
vs Army	8
at Boston U	10
at Boston U	8
vs Holy Cross	14
vs Holy Cross	11
at Holy Cross	3
at Holy Cross	6
at Army	13
at Army	7
vs Boston U	8
vs Boston U	6
vs Boston U	5
vs Bucknell	1
vs Loyola	14

+/- TRACKER

	DI 41/ED	0=10011	****
#	PLAYER	SEASON	AVG.
0	Cummings	+160	+11
1	Burns	+190	+13
2	Light	-5	+0
4	Moffatt	+124	+8
5	Maynard	+52	+3
12	Evtimov	-2	+0
13	Ferguson	+152	+10
14	Records	+202	+13
15	Richardson	+229	+15
30	Thomson	+47	+3
33	Lynch-Daniels	+108	+7
34	Capitano	-5	+0
35	Henry	-3	+0
55	Woodward	+113	+8

WEEKLY AWARDS

Patriot League Rookie of the Week Jeff Woodward, Feb. 23

PRESEASON ALL-LEAGUE

RK.	TEAM	POINTS
1.	Boston U.	148 (10)
2.	Colgate	142 (8)
3.	Loyola	122 (1)
4.	Navy	114
5.	Lafayette	98 (1)
6.	Bucknell	77
7.	Army	70
8.	American	63
9.	Lehigh	48
10.	Holy Cross	18

PRESEASON PLAYER OF THE YEAR

Jordan Burns, COLGATE

PRESEASON ALL-LEAGUE TEAM

Santi Aldama, Loyola Jordan Burns, COLGATE Cam Davis, Navy Justin Jaworski, Lafayette Walter Whyte, Boston University



THE LANGEL EFFECT

Head Coach Matt Langel has the Raiders in the midst of their best run in 121 years of Colgate Basketball. Langel in 2020 became the first coach in Patriot League history to earn three straight Coach of the Year awards. The 10th-year head coach guided Colgate to program-record win totals in three consecutive seasons from 2017-20, including the program's first two 20-win campaigns in 2018-19 and 2019-20. Over the last three seasons, Langel and the Raiders have a +47 win differential.

ROAD WARRIORS

Colgate posted a perfect 6-0 record away from home this season. The Raiders are one of three teams in the nation to be perfect with at least six tries on the road. In those road games, Colgate averaged 84 points per game with a 16.5 scoring margin.

HOME IS WHERE THE HEART IS

It's clear that Colgate enjoys the friendly confines of Cotterell Court. The Raiders are 8-1 in Hamilton this season, averaging 88.4 points per game with a +19.3 scoring margin in the eight home games. Over the last three seasons, Colgate is 38-4 at home.

RECORDS ON THE RISE

Keegan Records shined in the Patriot League tournament, averaging 13.3 points and 6.3 rebounds per game. The sophomore big man poured in a career-high 21 points in Colgate's 105-75 win over Bucknell in the semifinals last Wednesday.

BURNS STRIKES LUCKY NO. 13 IN OT

Jordan Burns shined when the lights were brightest, scoring all of Colgate's 13 points in overtime at Holy Cross on Jan. 30. He outscored the Crusaders 13-2 himself to lead Colgate to a 74-63 road victory. This came after Holy Cross scored the last six points in regulation, including the game-tying layup that sent the game to overtime with two seconds left.

FERGUSON HAS BIG DAY AGAINST CRUSADERS

Jack Ferguson scored 21 of his career-high 24 points in the second half to help lead Colgate to a 96-87 victory over Holy Cross on Jan. 17. Ferguson's 24 points came on 6 of 9 shooting from the field and 4 of 6 from behind the arc. The senior guard stuffed the stat sheet, adding four rebounds, three assists, two steals and two blocks.

CUMMINGS MATCHES CAREER HIGH VS ARMY

Nelly Cummings matched his career high with 24 points in Colgate's season-opening 101-57 win over Army on Jan. 2. He was 9 of 13 from the field and 4 of 6 from downtown in the triumph. Cummings has posted 24 points twice in a Raider uniform, both times against Army.

LANGEL LAUDED WITH HONORS

Head Coach Matt Langel was named one of the Top 40 Rising Head Coaches by Silver Waves Media. No head coach in Patriot League men's basketball history had won three consecutive Coach of the Year honors until Langel was recognized with the league's top honor in 2020.

ASSISTANT RECOGNITION

Assistant Coach Dave Klatsky was tabbed by Silver Waves Media as one of the top 50 low-major assistant coaches in 2020. Klatsky, in his 10th season at Colgate, was also voted by his peers as the top assistant in the Patriot League this past season in a report by Stadium analyst Jeff Goodman.

THE PENN PIPELINE

Colgate has three members of its coaching staff from Penn. Langel (2000), Dave Klatsky (2003) and Trice (1995) are all former standouts. Langel and Klasky led the 1999-2000 Quakers to a perfect 14-0 league record, an Ivy League title and NCAA Tournament appearance. Trice played a key part in three straight undefeated Ivy League seasons from 1992-95.

2020-21 PATRIOT LEAGUE FORMAT

The 10 Patriot League teams are divided into three regional mini-conferences, with teams playing four games against each regional opponent. Colgate's mini-conference is made up of Army, Boston U, and Holy Cross, meaning the Raiders play four games (two home, two away) against those opponents.

COLGATE'S LUCKY NUMBER 13

Unlike the common stigma, Colgate considers 13 to be its lucky number. Colgate was founded by 13 men on \$13 with 13 articles and 13 prayers. The University celebrates Colgate Day every Friday the 13th. The 13 stripes pay homage to those student-athletes who have come before us, and who earned their stripes competing for championships.

CHANGE MORE THAN JUST THE GAME

All Colgate players will wear black shooting shirts during warm-ups and on the bench this season to represent their unity against racial injustice and the need for change. The shooting shirts on the front read "Change More than Just the Game" and on the back read "United Against Racial Injustice."

ABOUT COLGATE UNIVERSITY

Colgate is a distinctive, leading American university known for its intellectual rigor, world-class professors, campus of stunning beauty, and alumni famously loyal to their alma mater. Through its curriculum, the engagement of the faculty, and life on the campus, Colgate challenges students to be enlightened thinkers and prepares them to be global citizens who will thrive in life and in work.

THE PATRIOT LEAGUE

The Patriot League is in its fourth decade of academic and athletic achievement, continually demonstrating that student-athletes can excel at both academics and athletics without sacrificing high standards. Participation in athletics at Patriot League institutions is viewed as an important component of a well-rounded education.

ACADEMIC SUCCESS

Colgate University is one of three schools in this year's NCAA men's basketball tournament field sporting an overall NCAA Graduation Success Rate of 98 or better. Colgate and Gonzaga are both at 98, just behind Loyola Chicago's 99 rating.

QUICK FACTS

UNIVERSITY INFORMATION

Location	Hamilton, N.Y.
Founded	1819
Enrollment	2,927
Nickname	Raiders
School Colors	Maroon, Gray, and White
President	Brian W. Casey
VP, Director of Athletics	Nicki Moore
Men's Basketball Administ	ratorLaura Sgrecci
Home Arena (Capacity)	Cotterell Court (1,750)
Conference	Patriot League
Athletic Dept. Phone	(315) 228-7611
Ticket Office Phone	(315) 228-7600

BASKETBALL STAFF

Head CoachMatt	Langel (Penn	'00)
Assistant Coach Dave I	Klatsky (Penn	'03)
Assistant Coach Shaw	n Trice (Penn	'95)
Assistant Coach Pat Me	oore (Colgate	'15)
Director of Operations Pat Stas	siak (Cortland	'17)
Athletic Trainer Leslie Cowen	(Michigan St.	'06)
Strength CoachPaul Hel	sel (Alabama	'94)

PROGRAM HISTORY

Affiliation	NCAA Division I
Conference	Patriot League
First Season of Basketball	1900
Total Seasons	120
NCAA Tournament Appearances	3 (1995, 1996, 2019)
PL Regular Season Titles 5 (1994, 19	995, 1996, 2019, 2020)
PL Tournament Titles3	(1995, 1996, 2019)
All-Americans	

Walter Runge, Leon Campbell, Emil Schradieck, Howard Boilerman, Ernest Vandeweghe, Bob Duffy, Mike Ferrara, Adonal Foyle

TEAM INFORMATION

2019-20 Record25-9
Patriot League Record/Finish14-4, 1st
Starters Returning3
Burns, Cummings, Richardson
Starters Lost2
Letterwinners Returning13
Letterwinners Lost3
Ivanauskas, Rayman, Williams
Newcomers3
Capitano, Thomson, Woodward

FOLLOW THE RAIDERS

Website	GoColgateRaiders.com
Twitter	@ColgateMBB
Instagram	@ColgateMBB
Facebook	Colgate Raiders Men's Basketball
Hashtag	#GoGate

ATHLETIC COMMUNICATIONS

Asst. Director/MBB Contact	Jordan Doroshenko
Office	(315) 228-7860
Cell Phone	(315) 750-6105
Email	. jdoroshenko@colgate.edu



COLGATE ALL-TIME IN PATRIOT LEAGUE TOURNAMENT

1990-91

Quarterfinals | #3 Holy Cross 92, #6 Colgate 74

1991-92

Quarterfinals | #4 Lehigh 86, #5 Colgate 71

1992-93

Quarterfinals | #4 Colgate 84, #5 Navy 80 Semifinals | #1 Bucknell 75, #4 Colgate 73

1993-94

Quarterfinals | #3 Colgate 87, #6 Lehigh 80 Semifinals | #3 Colgate 76, #7 Lafayette 73 Championship | #1 Navy 78, #3 Colgate 76

1994-95

Quarterfinals | #1 Colgate 87, #8 Lafayette 67 Semifinals | #1 Colgate 75, #5 Fordham 68 Championship | #1 Colgate 68, #3 Navy 63

1995-96

Quarterfinals | Bye

Semifinals | #1 Colgate 67, #4 Bucknell 61 Championship | #1 Colgate 74, #3 Holy Cross 65

1996-97

Quarterfinals | #3 Colgate 104, #6 Navy 79 Semifinals | #2 Bucknell 71, #3 Colgate 58

1997-98

Quarterfinals | #4 Colgate 84, #5 Lehigh 83 Semifinals | #1 Lafayette 83, #4 Colgate 77

1998-99

Quarterfinals | #4 Colgate 77, #5 Army 56 Semifinals | #1 Lafayette 73, #4 Colgate 71

1999-00

Quarterfinals | #4 Colgate 68, # 5 Holy Cross 49 Semifinals | #1 Navy 82, #4 Colgate 56

2000-01

Quarterfinals | #6 Bucknell 75, #3 Colgate 68

2001-02

Quarterfinals | #5 Lafayette 74, #4 Colgate 71

2002-03

Quarterfinals | #6 Lafayette 89, #3 Colgate 76

2003-04

Quarterfinals | #6 Colgate 67, #3 Lafayette 66 (OT) Semifinals | #2 American 65, #6 Colgate 55

2004-05

Quarterfinals | #4 Lehigh 77, #5 Colgate 60

2005-06

Quarterfinals | #3 Lehigh 48, #6 Colgate 44

2006-07

Quarterfinals | #4 American 59, #5 Colgate 44

2007-08

Quarterfinals | #3 Colgate 76, #6 Lafayette 74 Semifinals | #3 Colgate 54, #7 Bucknell 40 Championship | #1 American 52, #3 Colgate 46

2008-09

Quarterfinals | #6 Colgate 64, #3 Navy 59 (OT) Semifinals | #2 Holy Cross 61, #6 Colgate 44

2009-10

Quarterfinals | #3 Lafayette 73, #6 Colgate 65

2010-11

Quarterfinals | #2 American 69, #7 Colgate 53

2011-12

Quarterfinals | #2 Lehigh 70, #7 Colgate 57

2012-13

Quarterfinals | #3 Lehigh 71, #6 Colgate 64

2013-14

First Round | #7 Colgate 57, #10 Navy 51 Quarterfinals | #2 American 59, #7 Colgate 50

2014-15

Quarterfinals | #2 Colgate 72, #7 Navy 62 Semifinals | #6 American 73, #2 Colgate 62

2015-16

Quarterfinals | #4 Army 79, #5 Colgate 72

2016-17

Quarterfinals | #3 Lehigh 77, #6 Colgate 72

2017-18

Quarterfinals | #2 Colgate 76, #7 Lafayette 54 Semifinals | #2 Colgate 62, #6 Holy Cross 55 Championship | #1 Bucknell 83, #2 Colgate 54

2018-19

Quarterfinals | #1 Colgate 81, #8 Boston U 69 Semifinals | #1 Colgate 80, #5 Navy 70 Championship | #1 Colgate 94, #2 Bucknell 80

2019-20

Quarterfinals | #1 Colgate 83, #8 Lehigh 70 Semifinals | #1 Colgate 89, #5 Lafayette 64 Championship | #2 Boston U 64, #1 Colgate 61

2020-21

Quarterfinals | #2 Colgate 77, #7 Boston U 69 Semifinals | #2 Colgate 105, #6 Bucknell 75 Championship | #2 Colgate 85, #9 Loyola 72

RECORD VS EACH OPPONENT

Opponent	Record	Last Mtg.	Result
American	0-6	3.8.15	L, 62-73
Army	2-1	3.3.16	L, 72-79
Boston Univ.	2-1	3.6.21	W, 77-69
Bucknell	4-4	3.10.21	W, 105-75
Fordham	1-0	3.5.95	W, 75-68
Holy Cross	3-2	3.4.18	W, 62-55
Lafayette	6-5	3.8.20	W, 89-64
Lehigh	3-6	3.5.20	W, 83-70
Loyola	1-0	3.14.21	W, 85-72
Navy	6-2	3.10.19	W, 80-70

RECORD BY ROUND

 First Rounds
 1-0

 Quarterfinals
 15-15

 Semifinals
 8-8

 Championships
 4-4

 Overall Record
 28-27 (.509)

PL REGULAR SEASON TITLES

1993-94 | Co-Champion, #3 seed 1994-95 | Co-Champion, #1 seed 1995-96 | Co-Champion, #1 seed 2018-19 | Co-Champion, #1 seed 2019-20 | Outright Champion, #1 see

PL TOURNAMENT CHAMPIONSHIPS

1994-95 | 17-13, 11-3 PL 1995-96 | 15-15, 9-3 PL 2018-19 | 24-10, 13-5 PL 2020-21 | 14-1, 11-1 PL

NCAA TOURNAMENTS

1994-95

Round of 64 | #1 Kansas 82, #16 Colgate 68

1995-96

Round of 64 | #1 Connecticut 68, #16 Colgate 59

2018-19

Round of 64 | #2 Tennessee 77, #15 Colgate 70

CHAMPIONSHIP RECAP VS. LOYOLA [FEB. 16. 2021]

HAMILTON - Colgate captured its second Patriot League Men's Basketball Championship in the last three seasons with an 85-72 victory over Loyola here Sunday afternoon.

The Raiders with their 13th consecutive victory improved to 14-1 on this Covid-shortened season and head to Indianapolis for the NCAA Men's Basketball Championship, which begins Friday. All 67 games of this year's tournament are taking place in Indianapolis, and the Raiders departed immediately after the game.

Jordan Burns scored 14 of his 16 points in the second half en route to MVP honors of this event for the second time in his career. Tucker Richardson paced Colgate with 17 points and Jack Ferguson added 16, with Ryan Moffatt scoring 11 and Nelly Cummings 10.

Colgate never trailed in the game after Richardson struck for a pair of threes and a 6-0 cushion. But Santi Aldama's answer from long range and then a three-point-play from Jaylin Andrews pulled Loyola within 9-8 at the first media timeout.

Ferguson's 3-pointer pushed the Raiders to an 18-10 lead before Isaiah Hart halted a three-minute Loyola drought with a jumper.

Then it was Colgate's turn for a mini-drought, this one covering nearly three minutes in return before Ferguson finally swished it to a close with a 3-ball from top of the key that kept the Raiders in front 21-17.

Consecutive driving layups from Richardson and Jeff Woodward lifted Colgate back to a 29-21 advantage. Then when Richardson swished from the left corner, Colgate had its largest lead of the half at 32-23 with 3:28 showing.

After Burns scored his first points of the night on a driving layup inside the final minute, Loyola sank three free throws to pull within 38-33 at intermission.

All that was missing were more contributions from Burns and Cummings, and as if on cue those came right out of the break.

First Cummings cashed a pair from long range and then Burns did the same - both buckets their first treys of the night - and Colgate went in front 52-41 with 15:32 showing for its first double-digit advantage of the game.

Moffatt's 3-pointer from the corner handed Colgate a 65-48 cushion with 10:47 remaining, but Loyola kept fighting. It wasn't until Cummings swished a fast-break 3-pointer, was fouled and sank the free throw that Colgate led 78-62 with 4:52 and finally had some breathing room.

Burns found Records for a contested layup and the Colgate margin was 80-62 with 3:14 until the finish.

The Raiders maintained their composure, milked the clock and rode off toward their 13th straight victory and second Patriot League championship in the last three seasons.



Loyo	a Maryland - 72	R	ecord: 6	-11																
			FG	3P	FT	Re	bοι	ınds	Fo	uls	TD	•	τ0	от.	Blo	cks	+/-	Shootii	ng By Pe	eriod
NO.	Name	Min	M-A	M-A	M-A	OR	DR	TOT	PF	FD	IP	AS	то	51	BS	BA	+/-	1st FG%	11-27	40.7%
10	Golden Dike F	21:02	2-3	0-0	0-4	2	4	6	1	3	4	0	1	0	0	0	-12	3PT%	3-11	27.3%
34	Santi Aldama F	38:50	5-13	1-5	2-2	2	5	7	1	6	13	3	3	0	1	0	-15	FT%	8-15	53.3%
2	Jaylin Andrews G	39:05	9-12	1-3	1-1	3	1	4	2	1	20	1	3	0	0	0	-16	2 nd FG%	18-35	51.4%
12	Cam Spencer G	19:04	1-6	1-3	1-2	0	2	2	5	0	4	2	2	0	0	0	-6	3PT%	2-11	18.2%
25	Kenneth Jones G	24:22	1-3	1-3	2-2	0	4	4	2	1	5	2	2	0	0	0	-17	FT%	1-1	100%
14	Alonso Faure	17:10	4-7	0-2	1-1	3	2	5	1	1	9	1	0	0	0	0	-7	GM FG%	29-62	46.8%
4	Isaiah Hart	32:32	4-15	1-6	2-4	1	1	2	0	2	11	0	1	1	0	1	-5	3PT%	5-22	22.7%
3	Luke Johnson	05:23	1-1	0-0	0-0	1	0	1	0	1	2	2	0	1	0	0	6	FT%	9-16	56.3%
1	Wade Jackson	00:01	0-0	0-0	0-0	0	0	0	0	0	0	0	0	0	0	0	1	Dead	Ball Rebo	ounds: 3, 0
23	Brent Holcombe	01:36	1-1	0-0	0-0	0	0	0	1	0	2	1	0	0	0	0	3			
21	Ethan Norton	00:55	1-1	0-0	0-0	0	0	0	0	0	2	0	0	0	0	0	3			
Tear	n	,	,			2	3	5			0		0							
Tota	als		29-62	5-22	9-16	14	22	36	13	15	72	12	12	2	1	1	-13			
												_	och	nica	Eo	de: N	IONE			

Colga	ate - 85		Re	ecord: 1	4-1														
				FG	3P	FT	Re	bou	ınds	Fo	uls	ΤP	46	то	ет	Blo	cks	+/-	SI
NO.	Name		Min	M-A	M-A	M-A	OR	DR	TOT	PF	FD	11	~	.0	31	BS	BA	+/-	1 st F
4	Ryan Moffatt	F	32:28	4-4	2-2	1-2	1	1	2	3	3	11	1	0	3	0	0	16	3F
14	Keegan Records	F	21:39	4-7	0-0	0-0	3	1	4	3	1	8	2	0	0	0	0	13	F
0	Nelly Cummings	G	28:37	3-10	3-5	1-1	0	4	4	1	2	10	3	1	0	0	0	7	2nd F
1	Jordan Burns	G	30:00	6-11	2-4	2-2	0	3	3	1	2	16	4	5	2	0	1	3	3F
15	Tucker Richardson	G	32:37	6-12	4-6	1-2	1	4	5	2	1	17	4	1	1	0	0	13	F
13	Jack Ferguson		23:23	5-8	3-4	3-5	0	3	3	1	3	16	1	0	3	0	0	15	GM F
55	Jeff Woodward		18:07	2-4	0-0	1-2	1	3	4	3	1	5	1	1	0	1	0	2	3F
30	Sam Thomson		03:47	0-1	0-1	0-0	0	0	0	0	0	0	0	0	0	0	0	-3	F
33	Oliver Lynch-Daniels		06:14	0-0	0-0	0-0	0	0	0	0	0	0	2	0	0	0	0	-2	
5	David Maynard		03:08	1-2	0-1	0-0	0	1	1	1	0	2	0	0	0	0	0	1	
Tear	m .						0	3	3			0		0					
Tota	als			31-59	14-23	9-14	6	23	29	15	13	85	18	8	9	1	1	13	
													т	ochr	nical	Fou	le · N	ONE	

	LOY	COL	Point
Biggest lead	0 (1 st 20:00)	18 (2 nd 3:17)	Turn
Best Scoring Run	7 (1 st 9:25)	7 (2 nd 10:27)	Paint
Lead Changes		Seco	
Times Tied		Fast	
Time with Lead	00:00	39:41	Bend

Points from	LOY	COL	Pε
Turnovers	9	15	П
Paint	34	30	
Second Chance	21	5	L
Fast Breaks	2	9	c
Bench	26	23	·

Period	by Pe	eriod S	coring
	1st	2nd	TOT
LOY	33	39	72
COL	38	47	85

SECTION 8 COLGATE DLGATE OLGATE DLGATE





COLGATE WHEN	
Played at home	8-1
Played on the road	6-0
Played at a neutral location	0-0
Led at the half	12-0
Trailed at the half	1-1
Was tied at the half	1-0
Went to overtime	0-0
Went to double overtime	0-0
Scored 90 or more points	5-0
Scored 80-89 points	5-0
Scored 70-79 points	4-1
Scored 60-69 points	0-0
Scored 50-59 points	0-0
Scored fewer than 50 points	0-0
Allowed 90 or more points	0-0
Allowed 80-89	2-0
Allowed 70-79	5-1
Allowed 60-69	4-0
Allowed 50-59	2-0
Allowed fewer than 50 points	1-0
Shot 50% or better	7-0
Shot 40-49%	6-1
Shot 30-39%	1-0
Shot under 30%	0-0
Allowed 50% or better	0-0
Allowed 40-49%	11-1
Allowed 30-39%	2-0
Allowed under 30%	1-0
Shot better from the field	13-1
Shot same/worse from the field	2-0
Shot better from the FT line	7-1
Shot same/worse from the FT line	7-0
Outrebounded Opponents	9-0
Was Outrebounded	9-0 4-1
Tied opponent in rebounding	1-0
Tion opponent in repounding	1-0
Committed fewer turnovers	9-1
Committed more turnovers	4-0
Turnovers are even	1-0
Games decided by 1-4 points	0-1
Games decided by 5-9 points	4-0
Games decided by 10+ points	10-0

RAIDERS	
By Month	
January	7-1
February	4-0
March	3-0
By Day	
Sunday	5-1
Monday	0-0
Tuesday	0-0
Wednesday	1-0
Thursday	0-0
Friday	0-0
Saturday	8-0

MISCELLANEOUS SEASON HIGHS...

Points in First Half58
3/10/21 vs Bucknell

Points in Second Half.....59

1/17/21 vs Holy Cross

Points in Overtime13
1/30/21 at Holy Cross

Lead at Halftime 50-27, 58-35 (23 pts)
1/2/21 vs Army and 3/10/21 vs Bucknell

Delicit at Halltille40-35 (11 pts)
1/3/21 vs Army
•

Margin of Victory 101-57, 89-45 (44 pts)
1/2/21 vs Army and 1/10/21 at Boston U

Margin of Defeat	75-73 (2pts)
1/3/21 vs Army	

2020-21 PATRIOT LEAGUE STANDINGS

	DIVISION		OVEF	RALL
NORTH	W-L	PCT.	W-L	PCT.
Colgate	11-1	.917	14-1	.933
Army	6-6	.500	12-9	.571
Holy Cross	5-9	.357	5-11	.313
Boston Univ.	4-10	.286	7-11	.389
CENTRAL				
Lafayette	5-1	.833	9-6	.600
Bucknell	4-2	.667	5-7	.417
Lehigh	1-7	.125	4-11	.267
SOUTH				
Navy	7-0	1.00	15-3	.833
American	2-5	.286	4-6	.400
Loyola	1-5	.167	6-11	.352



COLLEGE INSIDER MID-MAJOR TOP 25

#	TEAM	RECORD	POINTS	LAST	CONFERENCE
1	Gonzaga (31)	26-0	775	1	West Coast
2	Loyola Chicago	24-4	743	2	Missouri Valley
3	Winthrop	23-1	686	3	Big South
4	BYU	20-6	655	4	West Coast
5	Drake	25-4	652	5	Missouri Valley
6	Liberty	23-5	600	6	ASUN
7	Morehead State	23-7	530	7	Ohio Valley
8	UCSB	22-4	523	13	Big West
9	Abilene Christian	23-4	516	11	Southland
10	Belmont	26-4	454	10	Ohio Valley
11	UNCG	21-8	415	15	Southern
12	Eastern Wash.	16-7	379	16	Big Sky
13	Colgate	14-1	374	20	Patriot
14	Toledo	21-8	364	9	Mid-American
15	Southern Utah	20-4	311	8	Big Sky
16	Cleveland State	19-7	302	NR	Horizon
17	Ohio	16-7	266	NR	Mid-American
18	Georgia State	16-6	226	12	Sun Belt
19	Buffalo	16-8	209	19	Mid-American
20	Sam Houston	19-9	146	14	Southland
21	Wright State	18-6	130	17	Horizon
22	Grand Canyon	17-6	127	NR	Western Athletic
23	Texas State	18-7	110	21	Sun Belt
24	Eastern Kentucky	22-7	104	22	Ohio Valley
25	South Dakota St.	16-7	71	18	Summit
1					

OTHERS RECEIVING VOTES:

Missouri State 64, Akron 48, Furman 38, Saint Mary's 36, Appalachian State 26, Norfolk State 22, Drexel 14, Pepperdine 14, Iona 13, Navy 13, Loyola Marymount 12, Oral Roberts 11, UC Irvine 11, Texas Southern 10, Stephen F. Austin 9, Prairie View 8, Vermont 7, Hartford 5, Mount St. Mary's 5, Nicholls 5, Louisiana 4, Mercer 3, UC Riverside 3, Weber State 3, Wofford 3, Elon 2, Kent State 1.



SINGLE GAME RECORDS
POINTS Jonathan Stone52 March 2, 1992 vs Brooklyn
REBOUNDS 2 players - most recently Jack Nichols26 Dec. 8, 1956 vs. Cornell
ASSISTS 4 players - most recently Joe Hoban13 Jan. 2, 2011 vs Longwood
STEALS Mike Boswell10 Jan. 10, 1987 vs Niagara
BLOCKS Adonal Foyle12 Feb. 5, 1997 vs Navy
FG MADE Don Ward
FG ATT. 2 players - most recently Bob Duffy39 Feb. 27, 1962 vs Niagara
FG% [MIN. 10 ATTEMPTS] Chris Fagan
3FG MADE Tucker Neale9 Feb. 2, 1994 vs Bucknell
3FG ATT. Kyle Roemer17 Feb. 24, 2010 vs Holy Cross
FT MADE Rich Lebel20 Jan. 29, 1972 vs Bucknell
FT ATT. Rich Lebel23 Jan. 29, 1972 vs Bucknell

THE LAST TIME...

A Colgate Team...

SCORED 100 OR MORE POINTS

3/10/21 vs Bucknell Colgate wins, 105-75

ALLOWED 100 OR MORE POINTS

12/2/16 at The Citadel The Citadel wins, 108-101

SCORED 90 OR MORE POINTS

3/10/21 vs Bucknell Colgate wins, 105-75

ALLOWED 90 OR MORE POINTS

12/8/19 at Niagara Niagara wins, 93-82

WON IN OVERTIME

1/30/21 at Holy Cross Colgate wins, 74-63

LOST IN OVERTIME

12/8/19 at Niagara Niagara wins, 93-82

PLAYED TWO OVERTIMES

11/13/15 vs Cornell Cornell wins, 101-98

PLAYED THREE OVERTIMES

2/22/15 at Loyola Loyola wins, 80-78

SHOT 60 PERCENT OR BETTER FROM THE FIELD

1/2/21 vs Army (65%) Colgate wins, 101-57

MADE MORE THAN 35 FIELD GOALS IN A GAME

3/10/21 vs Bucknell (41) Colgate wins, 105-75

MADE MORE THAN 40 FIELD GOALS IN A GAME

3/10/21 vs Bucknell (41) Colgate wins, 105-75

HAD FIVE PLAYERS IN DOUBLE FIGURES

3/14/21 vs Loyola (Colgate wins, 85-72) Burns, Cummings, Ferguson, Moffatt, Richardson

THE LAST TIME...

A Colgate Player...

SCORED AT LEAST 20 POINTS IN A GAME

Keegan Records (21) 3/10/21 vs Bucknell

SCORED AT LEAST 25 POINTS IN A GAME

Jordan Burns (26) 1/9/21 at Boston University

SCORED AT LEAST 30 POINTS IN A GAME

Jordan Burns (40) 11/26/19 at Green Bay

SCORED AT LEAST 35 POINTS IN A GAME

Jordan Burns (40) 11/26/19 at Green Bay

SCORED AT LEAST 40 POINTS IN A GAME

Jordan Burns (40) 11/26/19 at Green Bay

SCORED AT LEAST 50 POINTS IN A GAME

Jonathan Stone (52) 3/2/92 vs Brooklyn

RECORDED AT LEAST 15 REBOUNDS IN A GAME

Will Rayman (16) 1/25/20 at American

RECORDED AT LEAST 20 REBOUNDS IN A GAME

Adonal Foyle (22) 1/25/95 vs Army

HAD A DOUBLE-DOUBLE

Tucker Richardson (17 pts, 10 rebs) 2/20/21 vs Boston U

HAD A TRIPLE-DOUBLE

Adonal Foyle (34 pts., 15 reb., 10 blk.) 2/12/97 vs Army



GAMES LED IN SCORING * Burns 8 Cummings 4 Ferguson 2 Moffatt 1 Richardson 3 GAMES LED IN REBOUNDING * 8 Burns 1 Ferguson 2 Moffatt 1 Records 6 Richardson 3 Thomson 1 Woodward 3 GAMES LED IN ASSISTS * Burns 10 Maynard 1 Richardson 6 Woodward 1 GAMES SCORING IN DOUBLE FIGURES Burns 12 Cummings 9 Ferguson 9 Lynch-Daniels 1 Moffatt 2 Records 4 Richardson 9 Woodward 6 GAMES WITH 20 OR MORE POINTS Burns 4 Cummings 1 GAMES WITH 30 OR MORE POINTS GAMES WITH 30 OR MORE POINTS GAMES WITH 30 OR MORE POINTS	MISCELLANEOUS LEADERS
Cummings 4 Ferguson 2 Moffatt 1 Richardson 3 GAMES LED IN REBOUNDING * 8 Burns 1 Ferguson 2 Moffatt 1 Records 6 Richardson 3 Thomson 1 Woodward 1 Maynard 1 Richardson 6 Woodward 1 GAMES SCORING IN DOUBLE FIGURES Burns 12 Cummings 9 Ferguson 9 Lynch-Daniels 1 Moffatt 2 Records 4 Richardson 9 Woodward 6 GAMES WITH 20 OR MORE POINTS Burns 4 Cummings 1 GAMES WITH 10 OR MORE REBOUNDS Records 4 Richardson 3 DOUBLE-DOUBLES [THIS SEASON] Records 2 Richardson 3	
Ferguson 2 Moffatt 1 Richardson 3 GAMES LED IN REBOUNDING * 8 Burns 1 Ferguson 2 Moffatt 1 Records 6 Richardson 3 Thomson 1 Woodward 3 GAMES LED IN ASSISTS * 8 Burns 10 Maynard 1 Richardson 6 Woodward 1 GAMES SCORING IN DOUBLE FIGURES Burns 12 Cummings 9 Ferguson 9 Lynch-Daniels 1 Moffatt 2 Records 4 Richardson 9 Woodward 6 GAMES WITH 20 OR MORE POINTS Burns 4 Cummings 1 GAMES WITH 30 OR MORE POINTS GAMES WITH 10 OR MORE REBOUNDS Records 4 Rich	Burns
Moffatt 1 Richardson 3 GAMES LED IN REBOUNDING * 1 Burns 1 Ferguson 2 Moffatt 1 Records 6 Richardson 3 Thomson 1 Woodward 3 GAMES LED IN ASSISTS * 8 Burns 10 Maynard 1 Richardson 6 Woodward 1 GAMES SCORING IN DOUBLE FIGURES Burns 12 Cummings 9 Ferguson 9 Ferguson 9 Lynch-Daniels 1 Moffatt 2 Records 4 Richardson 9 Woodward 6 GAMES WITH 20 OR MORE POINTS Burns 4 Cummings 1 GAMES WITH 30 OR MORE REBOUNDS Records 4 Richardson 3 DOU	Cummings
Richardson 3 GAMES LED IN REBOUNDING * Burns 1 Ferguson 2 Moffatt 1 Records 6 6 Richardson 3 3 Thomson 1 1 Woodward 3 1 GAMES LED IN ASSISTS * Burns 10 Maynard 1 1 Richardson 6 6 Woodward 1 1 GAMES SCORING IN DOUBLE FIGURES Burns 12 Cummings 9 9 Lynch-Daniels 1 1 Moffatt 2 2 Records 4 4 Richardson 9 9 Woodward 6 6 GAMES WITH 20 OR MORE POINTS 3 GAMES WITH 30 OR MORE POINTS 4 GAMES WITH 10 OR MORE REBOUNDS 4 Records 4 Richardson 3 DOUBLE-DOUBLES (THIS SEASON) 8 Records 2 Richardson 3	Ferguson
GAMES LED IN REBOUNDING * Burns	
Burns	Richardson
Ferguson 2 Moffatt 1 Records 6 Richardson 3 Thomson 1 Woodward 3 GAMES LED IN ASSISTS * Burns 10 Maynard 1 Richardson 6 Woodward 1 GAMES SCORING IN DOUBLE FIGURES Burns 12 Cummings 9 Ferguson 9 Lynch-Daniels 1 Moffatt 2 Records 4 Richardson 9 Woodward 6 GAMES WITH 20 OR MORE POINTS Burns 4 Cummings 1 GAMES WITH 10 OR MORE REBOUNDS Records 4 Richardson 3 DOUBLE-DOUBLES (THIS SEASON) Records 2 Richardson 3	GAMES LED IN REROUNDING *
Moffatt 1 Records 6 Richardson 3 Thomson 1 Woodward 3 GAMES LED IN ASSISTS * Burns 10 Maynard 1 Richardson 6 Woodward 1 GAMES SCORING IN DOUBLE FIGURES Burns 12 Cummings 9 Ferguson 9 Lynch-Daniels 1 Moffatt 2 Records 4 Richardson 9 Woodward 6 GAMES WITH 20 OR MORE POINTS Burns 4 Cummings 1 GAMES WITH 10 OR MORE REBOUNDS Records 4 Richardson 3 DOUBLE-DOUBLES (THIS SEASON) Records 2 Richardson 3 DOUBLE-DOUBLES (CAREER) Burns 2 Records 2 Records 2 Reco	Burns
Records 6 Richardson 3 Thomson 1 Woodward 3 GAMES LED IN ASSISTS * Burns Burns 10 Maynard 1 Richardson 6 Woodward 1 GAMES SCORING IN DOUBLE FIGURES Burns 12 Cummings 9 Ferguson 9 Lynch-Daniels 1 Moffatt 2 Records 4 Richardson 9 Woodward 6 GAMES WITH 20 OR MORE POINTS Burns 4 Cummings 1 GAMES WITH 10 OR MORE REBOUNDS Records 4 Richardson 3 DOUBLE-DOUBLES (THIS SEASON) Records 2 Richardson 3 DOUBLE-DOUBLES (GAREER) Burns 2 Records 2 Records 2	Ferguson
Richardson	Moffatt
Thomson	Records
Thomson	Richardson
### STATE ST	
Burns	
Burns	04MF0 FD N 40010T0 +
Maynard 1 Richardson 6 Woodward 1 GAMES SCORING IN DOUBLE FIGURES Burns 12 Cummings 9 Ferguson 9 Lynch-Daniels 1 Moffatt 2 Records 4 Richardson 9 Woodward 6 GAMES WITH 20 OR MORE POINTS Burns 4 Cummings 1 GAMES WITH 10 OR MORE REBOUNDS Records 4 Richardson 3 DOUBLE-DOUBLES [THIS SEASON] Records 2 Richardson 3 DOUBLE-DOUBLES [GAREER] Burns 2 Records 2 Records 2 Records 2	
Richardson 6 Woodward 1 GAMES SCORING IN DOUBLE FIGURES 12 Burns 12 Cummings 9 Ferguson 9 Lynch-Daniels 1 Moffatt 2 Records 4 Richardson 9 Woodward 6 GAMES WITH 20 OR MORE POINTS Burns 4 Cummings 1 GAMES WITH 10 OR MORE REBOUNDS Records 4 Richardson 3 DOUBLE-DOUBLES [THIS SEASON] Records 2 Richardson 3 DOUBLE-DOUBLES [CAREER] Burns 2 Records 2 Records 2	
### SCORING IN DOUBLE FIGURES	• • • •
### ### ### ### ### ### ### ### ### ##	
Burns	Noodward
Cummings 9 Ferguson 9 Lynch-Daniels 1 Moffatt 2 Records 4 Richardson 9 Woodward 6 GAMES WITH 20 OR MORE POINTS Burns 4 Cummings 1 GAMES WITH 30 OR MORE POINTS GAMES WITH 10 OR MORE REBOUNDS Records 4 Richardson 3 DOUBLE-DOUBLES [THIS SEASON] Richardson 3 DOUBLE-DOUBLES [GAREER] Burns 2 Records 2 Records 2 Records 2	GAMES SCORING IN DOUBLE FIGURES
Cummings 9 Ferguson 9 Lynch-Daniels 1 Moffatt 2 Records 4 Richardson 9 Woodward 6 GAMES WITH 20 OR MORE POINTS Burns 4 Cummings 1 GAMES WITH 30 OR MORE POINTS GAMES WITH 10 OR MORE REBOUNDS Records 4 Richardson 3 DOUBLE-DOUBLES [THIS SEASON] Richardson 3 DOUBLE-DOUBLES [GAREER] Burns 2 Records 2 Records 2 Records 2	Burns
Ferguson 9 Lynch-Daniels 1 Moffatt 2 Records 4 Richardson 9 Woodward 6 GAMES WITH 20 OR MORE POINTS Burns 4 Cummings 1 GAMES WITH 30 OR MORE POINTS GAMES WITH 10 OR MORE REBOUNDS Records 4 Richardson 3 DOUBLE-DOUBLES [THIS SEASON] Richardson 3 DOUBLE-DOUBLES [GAREER] Burns 2 Records 2 Records 2 Records 2	
Approximate	· ·
Moffatt	3
Records 4 Richardson 9 Woodward 6 GAMES WITH 20 OR MORE POINTS Burns 4 Cummings 1 GAMES WITH 30 OR MORE POINTS GAMES WITH 10 OR MORE REBOUNDS Records 4 Richardson 3 DOUBLE-DOUBLES [THIS SEASON] Richardson 3 DOUBLE-DOUBLES [GAREER] Burns 2 Records 2 Records 2 Records 2 Records 2	•
Seconds	
### Moodward ### ### ### ### ### ### ### ### ### #	
GAMES WITH 20 OR MORE POINTS Burns	
Burns	
GAMES WITH 30 OR MORE POINTS GAMES WITH 10 OR MORE REBOUNDS Records 4 Richardson 3 DOUBLE-DOUBLES (THIS SEASON) Records 2 Richardson 3 DOUBLE-DOUBLES (GAREER) Burns 2 Records 2 Records 2	
GAMES WITH 30 OR MORE POINTS GAMES WITH 10 OR MORE REBOUNDS Records	
GAMES WITH 10 OR MORE REBOUNDS Records 4 Richardson 3 DOUBLE-DOUBLES (THIS SEASON) Records 2 Richardson 3 DOUBLE-DOUBLES (CAREER) Burns 2 Records 2 Records 2	Cummings
GAMES WITH 10 OR MORE REBOUNDS Records 4 Richardson 3 DOUBLE-DOUBLES (THIS SEASON) Records 2 Richardson 3 DOUBLE-DOUBLES (CAREER) Burns 2 Records 2 Records 2	
GAMES WITH 10 OR MORE REBOUNDS Records 4 Richardson 3 DOUBLE-DOUBLES (THIS SEASON) Records 2 Richardson 3 DOUBLE-DOUBLES (CAREER) Burns 2 Records 2 Records 2	
Records 4 Richardson 3 DOUBLE-DOUBLES [THIS SEASON] 2 Richardson 2 Bichardson 3 DOUBLE-DOUBLES [CAREER] 8 Burns 2 Records 2	GAMES WITH 30 OR MORE POINTS
Records 4 Richardson 3 DOUBLE-DOUBLES [THIS SEASON] Records 2 Richardson 3 DOUBLE-DOUBLES [CAREER] Burns 2 Records 2	
Richardson 3 DOUBLE-DOUBLES (THIS SEASON) 2 Records 2 Richardson 3 DOUBLE-DOUBLES (CAREER) 2 Burns 2 Records 2	
DOUBLE-DOUBLES (THIS SEASON) Records 2 Richardson 3 DOUBLE-DOUBLES (CAREER) Burns 2 Records 2	
Records 2 Richardson 3 DOUBLE-DOUBLES [GAREER] Burns 2 Records 2	Richardson
Records 2 Richardson 3 DOUBLE-DOUBLES [GAREER] Burns 2 Records 2	
DOUBLE-DOUBLES (CAREER) Burns	DOUBLE-DOUBLES (THIS SEASON)
DOUBLE-DOUBLES (CAREER) Burns	Records
Burns2 Records	Richardson
Burns2 Records	
Records2	
niciiai usuii 4	
	niciiaiusuii

DATE	INT I	I EVGIII	: CTATIC	TICAL	LEADERS
-A I R		LEAUUI	: JIAIIJ		LEAUERS

TEAM CATEGORIES	FREE THROW PERCENTAGE 1. Justin Jaworski, Lafayette
SCORING OFFENSE	3. Jack Ferguson, COLGATE
1. COLGATE	4. Jordan Burns, COLGATE 89.6
2. Lafayette	ASSISTS PER GAME
SCORING DEFENSE	1. Jordan Burns, COLGATE
1. Navy	2. R.J. Johnson, Holy Cross
2. COLGATE	3. Tucker Richardson, COLGATE4.2
SCORING MARGIN	ASSIST-TO-TURNOVER RATIO
1. COLGATE+17.7 2. Navy+4.5	1. Neal Quinn, Lafayette
•	3. Tucker Richardson, COLGATE
FIELD GOAL PERCENTAGE 1. COLGATE	•
1. GOLGATE 49.8 2. Loyola 46.5	STEALS 1. Conner Nolcon American
•	1. Connor Nelson, American
FIELD GOAL PERCENTAGE DEFENSE 1. COLGATE	12. Tucker Richardson, COLGATE
2. Loyola	MINUTES
·	1. Jamir Harris, American
FREE THROW PERCENTAGE 1. Lafayette	18. Tucker Richardson, COLGATE
4. COLGATE	20. Jordan Burns, COLGATE29.2
3-POINT FIELD GOAL PERCENTAGE	
1. COLGATE	NCAA STATISTICAL LEADERS
2. American	TEAM CATEGORIES
3-POINT FIELD GOAL PCT. DEFENSE	(RANKED IN TOP 50)
1. COLGATE	(MARKED IN 101 00)
2. American	SCORING OFFENSE
3-POINT FIELD GOALS MADE	1. Gonzaga
1. American	2. COLGATE
3. COLGATE8.5	SCORING MARGIN
REBOUNDING MARGIN	1. Gonzaga
1. COLGATE+4.7	4. COLGATE
2. Loyola+3.9	FIELD GOAL PERCENTAGE
TURNOVER MARGIN	1. Gonzaga55.1
1. Navy+2.9	7. COLGATE
2. COLGATE+2.0	FIELD GOAL PERCENTAGE DEFENSE
ASSISTS PER GAME	1. Houston
1. COLGATE17.7	42. COLGATE
2. Lafayette	3-POINT FIELD GOAL PERCENTAGE
ASSIST-TO-TURNOVER RATIO	1. Baylor42.1
1. COLGATE 1.8	3. COLGATE
2. Lafayette	3-POINT FIELD GOAL DEFENSE
STEALS	1. COLGATE
1. Navy	2. Memphis
4. COLGATE	REBOUNDS PER GAME
BLOCKED SHOTS	1. Buffalo43.9
1. American	19. COLGATE39.7
3. COLGATE	DEFENSIVE REBOUNDS PER GAME
	1. Wright State30.5
INDIVIDUAL CATEGORIES	3. COLGATE
SCORING	ASSISTS PER GAME
1. Justin Jaworski, Lafayette21.5	1. lowa19.1
5. Jordan Burns, COLGATE	7. COLGATE17.7
16. Jack Ferguson, COLGATE	TURNOVERS PER GAME
20. Richardson, COLGATE	1. Wisconsin
	8. COLGATE
REBOUNDING 1. Santi Aldama, Loyola	ASSIST-TO-TURNOVER RATIO
6. Keegan Records, COLGATE	1. lowa
14. Tucker Richardson, COLGATE	2. COLGATE
FIELD GOAL PERCENTAGE	
1. Richard Njoku, Navy	
2. Jeff Woodward, COLGATE	INDIVIDUAL CATEGORIES
3. Keegan Records, COLGATE61.6	(RANKED IN TOP 50)
13. Jack Ferguson, COLGATE 50.4	ASSISTS PER GAME
3-POINT FIELD GOAL PERCENTAGE	1. Jalen Moore, Oakland
1. Jack Ferguson, COLGATE	32. Jordan Burns, COLGATE
2. Ethan Brittain-Watts, Boston U	
7. Jordan Burns, COLGATE41.5	ASSIST-TO-TURNOVER RATIO 1. Jon Williams, Robert Morris
3-POINT FIELD GOALS MADE	38. Jordan Burns, COLGATE
1. Jamir Harris, American	
4. Jack Ferguson, COLGATE	FREE THROW PERCENTAGE
8. Jordan Burns, COLGATE 1.8	1. CJ Walker, Ohio State

FREE THROW PERCENTAGE	
1. Justin Jaworski, Lafayette	3
3. Jack Ferguson, COLGATE90	
4. Jordan Burns, COLGATE89	.6
ASSISTS PER GAME	
1. Jordan Burns, COLGATE 5	.4
2. R.J. Johnson, Holy Cross	
3. Tucker Richardson, COLGATE4	2
ASSIST-TO-TURNOVER RATIO	
1. Neal Quinn, Lafayette2	ç
3. Tucker Richardson, COLGATE2	.4
4. Jordan Burns, COLGATE1	
STEALS	
1. Connor Nelson, American	3
4. Jordan Burns, COLGATE1	
12. Tucker Richardson, COLGATE 1	
MINUTES	
1. Jamir Harris, American	.0
18. Tucker Richardson, COLGATE30	
20. Jordan Burns, COLGATE29	

NCAA STATISTICAL LEADERS **TEAM CATEGORIES** (RANKED IN TOP 50)

2. COLGATE	86.3
SCORING MARGIN I. GONZAGA	23.0
FIELD GOAL PERCENTAGE	
I. Gonzaga	. 55.1 . 49.8
FIELD GOAL PERCENTAGE DEFENSE	37.0
12. COLGATE	
3-POINT FIELD GOAL PERCENTAGE 1. Baylor	42.1
3. COLGATE	. 40.0
I. COLGATE 2. Memphis	
REBOUNDS PER GAME	42.0
19. COLGATE	
DEFENSIVE REBOUNDS PER GAME 1. Wright State	
3. COLGATE	30.0
I. Iowa	
TURNOVERS PER GAME	0.0
I. WISCONSIN	
ASSIST-TO-TURNOVER RATIO	
P. COLGATE	1.8

INDIVIDUAL CATEGORIES (RANKED IN TOP 50)

ASSISTS PER GAME
1. Jalen Moore, Oakland8.4
32. Jordan Burns, COLGATE
,
ASSIST-TO-TURNOVER RATIO
1. Jon Williams, Robert Morris4,0
38. Jordan Burns, COLGATE
,
FREE THROW PERCENTAGE
1. CJ Walker. Ohio State
14. Jordan Burns, COLGATE89.6

MATT LANGEL

- $^{
 m w}$ $\,$ 3x Patriot League coach of the Year (2018, 2019, 2020)
- **» 2019 ECAC COACH OF THE YEAR**
- » 2019 NABC DISTRICT 13 COACH OF THE YEAR

BUILDING A WINNING CULTURE

Matt Langel continues to establish a winning tradition for a Colgate Basketball program that is competing for Patriot League championships.

Since arriving in Hamilton in 2011, Langel has mentored two Patriot League Players of the Year, two Patriot League Defensive Players of the Year, two Patriot League Rookies of the Year, 20 All-Patriot League picks, six Patriot League All-Rookie selections, four All-District honorees, and an AP All-American honorable mention.

Entering his 10th season as the head coach of the Raiders in 2020-21, Langel is already the second winningest head coach in Colgate men's basketball history. With his recent accomplishments, Langel has elevated to uncharted territory in Colgate men's basketball history.

INSPIRING GREATNESS

No head coach in Patriot League men's basketball history had earned three consecutive Coach of the Year awards until Langel was honored with the league's top honor for the third year in a row in 2020. That came on the heels of another historic season, which saw Colgate set program records in total wins (25), league wins (14), and home victories (15).

Colgate is 68-34 (.667) over the last three seasons, including a 39-15 record (.722) in Patriot League play. The Raiders have finished in the top two of the Patriot League standings in four of the last six seasons, including back-to-back first place productions in 2018-19 and 2019-20 and two-second place postings.

Since 2017, Colgate ranks No. 1 in the Patriot League in total wins (68), Patriot League wins (39), Patriot League championship appearances (3) and regular season titles (2). The Raiders during that time have set school records for wins, league victories, and home triumphs in three straight seasons.

Colgate rewarded head coach Matt Langel with back-to-back contract extensions in 2018 and 2019 and he is now under contract through the 2026-27 season.

NEXT LEVEL PREPARATION

The success has continued beyond collegiate basketball, evident by the development of nearly 20 professional players, including recent graduates Will Rayman '20, Francisco Amiel '19, Jordan Swopshire '18, Jordan Robertson '18 and Sean O'Brien '18.

BEYOND THE COURT

Colgate's long tradition as one of the top academic universities in the countries is proven year after year with the NCAA unveiling of Graduation Success Rates (GSR) and Academic Progress Rates (APR). Colgate's GSR is annually over 95%, ranking alongside the top schools in the nation. In 2019-20, Colgate's APR rating of 86% placed second nationally. Men's basketball was one of 19 programs to earn public recognition for its multiyear APR scores.

COLLEGE PLAYING CAREER

A 2000 graduate of Penn's Wharton School of Business, Langel helped lead the Quakers to two lvy League titles and NCAA Tournament appearances during his four-year playing career (1996-2000). The Quakers went 27-1 in lvy League action in his junior and senior campaigns and sported a 42-14 overall record. Langel was named lvy League and Big Five Player of the Week numerous times and received the Big Five's Most Improved Player Award.

Langel etched his name in the Penn record books in several different categories. He is a member of the 1,000-point club with 1,191 points in a Red and Blue uniform. He stands second all-time in Penn basketball history in three-pointers made in a game with eight, is eighth in three-pointers made in a season with 70, and fourth in career three-pointers made with 201.

PROFESSIONAL PLAYING CAREER

Langel after graduation was drafted by Atlantic City of the USBL in 2000 and worked out in the Seattle SuperSonics camp. He then went overseas to play professionally in Europe, for Chene BC in Switzerland and ALM Evreux Basket in France.

The Moorestown, N.J., native participated in the Philadelphia 76ers summer camp in 2001, but returned to Europe to play for the MBC and Hagan in German Bundesliga I. His last professional stop before returning to Penn as an assistant coach was with the Eiffel Towers in Holland.

THE LANGEL FAMILY



THE LANGEL FILE

Born: Nov. 21, 1977 Hometown: Morrestown, N.J. Wife: Tara Langel

Children: Logan, Luke, Jackson High School: Moorestown High School College: University of Pennsylvania, 2000 Bachelor's Degree in Business

COACHING EXPERIENCE

Assistant Coach: Penn (2004-06), 40-18 record Assistant Coach: Temple (2006-11), 113-57 record Head Coach: Colgate (2011-pr.)

HEAD COACHING RECORD

(10th season)

YEAR	OVERALL	PL
2011-12	8-22	2-12
2012-13	11-21	5-9
2013-14	13-18	6-12
2014-15	16-17	12-6
2015-16	13-17	9-9
2016-17	10-22	8-10
2017-18	19-14	12-6
2018-19	24-11	13-5
2019-20	25-9	14-4
2020-21	14-1	11-1
TOTAL	153-152	92-74

PLAYING EXPERIENCE

College

Pennsylvania (1996-2000)

Professional

Chene BC in Switzerland (2000-01) ALM Evreux Basket in France Pro A (2000-01) MBC and Hagan in German Bundesliga (2001-02) Eiffel Towers in Holland (2002-04)



COLGATE RAIDERS

2020-21 MEN'S BASKETBALL RADIO/TV ROSTER




Nelly Cummings Jr. | G | 6-0 | 180 Midland, Pa.



Jordan Burns Sr. | G | 6-0 | 175 San Antonio, Texas



Zach Light Jr. | G | 6-3 | 195 New York, N.Y.



Pearson Parker So. | G | 6-1 | 185 Los Angeles, Calif.



Ryan Moffatt So. | F | 6-6 | 220 Lancaster, Pa.



David Maynard Sr. | G | 6-4 | 205 Herriman, Utah



Nicholas Evtimov So. | F | 6-7 | 215 King, N.C.



Jack Ferguson Sr. | G | 6-3 | 180 Fort Wayne, Ind.



Keegan Records So. | F | 6-10 | 245 South Kingstown, R.I.



Tucker Richardson Jr. | G | 6-5 | 205 Flemington, N.J.



Malcolm Bailey So. | F | 6-10 | 210 Stratford, Ontario



Sam Thomson Fr. | F | 6-9 | 220 Kitchener-Waterloo, Ontario



Oliver Lynch-Daniels Jr. | G | 6-2 | 190 Chapel Hill, N.C.



Alex Capitano Fr. | G | 6-4 | 195 Malvern, Pa.



Blake Henry Jr. | F | 6-8 | 225 Menlo Park, Calif.



Jeff Woodward Fr. | C | 6-11 | 265 Audubon, Pa.

COACHING STAFF



Matt Langel Head Coach 10th season Penn '00



Dave Klatsky Assistant Coach 10th season Penn '03



Shawn Trice Assistant Coach First season Penn '95



Pat Moore Assistant Coach Third season Colgate '15



Patrick Stasiak Director of Operations Third season Cortland '17



Leslie Cowen Athletic Trainer 11th season Michigan St. '06

1

5

13

0

2

SENIORS (3)

JUNIORS (5)

BY CLASS

G

G

G

G

G

Jordan Burns

David Maynard

Jack Ferguson

Nelly Cummings Zach Light



			NUME	RICAL F	OSTER	
NO.	NAME	YR.	POS.	HT.	WT.	HOMETOWN (PREVIOUS)
0	Nelly Cummings	Jr.	G	6-0	180	Midland, Pa. (Bowling Green)
1	Jordan Burns	Sr.	G	6-0	175	San Antonio, Texas
2	Zach Light	Jr.	G	6-3	195	New York, N.Y.
3	Pearson Parker	So.	G	6-1	185	Los Angeles, Calif.
4	Ryan Moffatt	So.	F	6-6	210	Lancaster, Pa.
5	David Maynard	Sr.	G	6-4	190	Herriman, Utah
12	Nicholas Evtimov	So.	G	6-7	215	King, N.C. (Western Carolina)
13	Jack Ferguson	Sr.	G	6-3	175	Fort Wayne, Ind.
14	Keegan Records	So.	F	6-10	235	South Kingstown, R.I.
15	Tucker Richardson	Jr.	G	6-5	205	Flemington, N.J.
22	Malcolm Bailey	So.	F	6-10	200	Stratford, Ontario
30	Sam Thomson	Fr.	F	6-9	220	Kitchener-Waterloo, Ontario
33	Oliver Lynch-Daniels	Jr.	G	6-2	190	Chapel Hill, N.C. (Houston Baptist)
34	Alex Capitano	Fr.	G	6-4	195	Malvern, Pa.
35	Blake Henry	Jr.	F	6-8	225	Menlo Park, Calif. (Foothill College)
55	Jeff Woodward	Fr.	С	6-11	265	Audubon, Pa.

YR. WT. **HOMETOWN (PREVIOUS)** NO. NAME POS. HT. 22 F 200 Stratford, Ontario Malcolm Bailey So. 6 - 101 Jordan Burns Sr. G 6-0 175 San Antonio, Texas 34 Alex Capitano Fr. G 6-4 195 Malvern, Pa. 0 G 180 **Nelly Cummings** Jr. 6-0 Midland, Pa. (Bowling Green) 12 Nicholas Evtimov So. G 6-7 215 King, N.C. (Western Carolina) G 13 6-3 175 Jack Ferguson Sr. Fort Wayne, Ind. 35 **Blake Henry** Jr. F 6-8 225 Menlo Park, Calif. (Foothill College) 2 **Zach Light** G 6-3 195 New York, N.Y. Jr. 33 190 Oliver Lynch-Daniels Jr. G 6-2 Chapel Hill, N.C. (Houston Baptist) **David Maynard** Sr. G 190 Herriman, Utah 5 6-4 4 Ryan Moffatt So. 6-6 210 Lancaster, Pa. 3 **Pearson Parker** So. G 6-1 185 Los Angeles, Calif. 14 Keegan Records So. F 6-10 235 South Kingstown, R.I. 15 **Tucker Richardson** Jr. G 6-5 205 Flemington, N.J. 30 F 220 Sam Thomson Fr. 6-9 Kitchener-Waterloo, Ontario 55 Jeff Woodward C 6-11 265 Audubon, Pa. Fr.

ALPHABETICAL ROSTER

COACHING/SUPPORT STAFF

Name (Alma Mater)	Title, Experience
Matt Langel (Penn '00)	Head Coach, 10th season
Dave Klatsky (Penn '03)	Assistant Coach, 10th season
Shawn Trice (Penn '95)	Assistant Coach, first season
Pat Moore (Colgate '15)	Assistant Coach, third season
Pat Stasiak (Cortland '17)	Director of Operations, third season
Leslie Cowen (Michigan State '06)	Athletic Trainer, 10th season
Paul Helsel (Alabama '94)	Strength and Conditioning Coach
Jordan Doroshenko (St. John Fisher '14)	Assistant Director of Athletic Communications

PRONUNCIATIONS

Alex Capitano	cap-ih-TAH-no
Nicholas Evtimov	EV-tih-mawv
David Maynard	MAY-nerd
Ryan Moffatt	MAH-fit
Matt Langel	LANG-gull
David Klatsky	KLAT-skee
Pat Stasiak	STAY-zee-ack

^{*} Audio pronunciations available on website roster

15 33 35	Tucker Richardson Oliver Lynch-Daniel Blake Henry	G S G F
SUBH	OMORES (5)	
3	Pearson Parker	G
4	Ryan Moffatt	F
12	Nicholas Evtimov	F
14	Keegan Records	F
22	Malcolm Bailey	F
FRES	HMEN (3)	
30	Sam Thomson	F
34	Alex Capitano	G
55	Jeff Woodward	F
	BY HEIGHT	Γ
55	Jeff Woodward	6-11
14	Keegan Records	6-10
22	Malcolm Bailley	6-10
30	Sam Thomson	6-9
35	Blake Henry	6-8
12	Nicholas Evtimov	6-7
4	Ryan Moffatt	6-6
15	Tucker Richardson	6-5
5	David Maynard	6-4
34	Alex Capitano	6-4
2	Zach Light	6-3
13	Jack Ferguson	6-3
33	Oliver Lynch-Daniels	6-2
3	Pearson Parker	6-1
0	Nelly Cummings	6-0
1	Jordan Burns	6-0
В	Y STATE/COU	NTRY
	SYLVANIA (4)	
	Capitano	Malvern
	Cummings	Midland
Kyan	Moffatt	Lancaster
Jett M	loodward	Audubon
CALIF	ORNIA (2)	Marila Darila

Nicholas Evtimov Lynch-Daniels ONTARIO (2)

Chapel Hill

King

Menlo Park

Los Angeles

Blake Henry

Pearson Parker

NORTH CAROLINA (2)

Malcolm Bailey Stratford Sam Thomson Kitchener-Waterloo

INDIANA (1)

Jack Ferguson Fort Wayne

NEW JERSEY (1)

Tucker Richardson Flemington

NEW YORK (1)

New York Zach Light

RHODE ISLAND (1)

South Kingstown **Keegan Records**

TEXAS (1)

Jordan Burns San Antonio

UTAH (1)

David Maynard Herriman



#O | NELLY CUMMINGS

JUNIOR | GUARD | 6-0 | 180 MIDLAND, PA. | LINCOLN PARK (BOWLING GREEN) MAJOR: ECONOMICS

BEFORE COLGATE: Saw action in 30 games as a freshman at Bowling Green in 2017-18...Tallied 109 points (3.6 ppg), 34 rebounds, 29 assists and 20 steals as a Falcon...graduated from Lincoln Park in 2017 as a three-time All-State and three-time All-WPIAL selection...Ranked as a three-star prospect by ESPN.com coming out of high school... Finished fifth on his conference's (WPIAL) all-time scoring list with 2,411 career points...Scored 37 points in his final career game to surpass T.J. McConnell of the Philadelphia 76ers...Averaged 30 points and five assists during senior season. PERSONAL: Son of Renell Cummings and Brandi Gomez...has one brother.

SEASON HIGHLIGHTS

Second Team All-Patriot League honors...matched career high with 24 points and four 3-pointers in season-opening 101-57 win over Army (1/2)...finished 9-of-13 from the field and 4-of-6 from beyond the arc in the victory...finished with team-leading 19 points on 7-of-11 from the field in victory over Holy Cross (1/31/21)...led the Raiders with 16 points on 6-of-10 from the field at Army (2/13)...scored 17 points and grabbed season-high six rebounds in win over Boston U (2/20/21).

2020-21 GAME-BY-GAME STATISTICS

#0 CUMMINGS, Nelly

				Tota	al	3-Pointe	ers	Free ti	nrows	I	Rebo	und	5							
Opponent	Date	GS	MIN	FG-FGA	PCT	3FG-3FGA	PCT	FT-FTA	PCT	OFF	DEF	тот	AVG	PF	Α	T/O	BLK	STL	PTS	AVG
Army West Point	01/02/2021	*	23:40	9-13	.692	4-6	.667	2-2	1.000	1	3	4	4.0	1	1	2	0	0	24	24.0
Army West Point	01/03/2021	*	31:15	4-7	.571	1-4	.250	2-2	1.000	0	1	1	2.5	3	1	3	1	0	11	17.5
at Boston U.	01/09/2021	*	25:42	5-14	.357	1-6	.167	3-5	.600	0	2	2	2.3	4	0	2	0	1	14	16.3
at Boston U.	01/10/2021	*	22:29	3-6	.500	1-2	.500	2-2	1.000	1	1	2	2.3	0	0	0	0	0	9	14.5
Holy Cross	01/16/2021	*	22:18	4-7	.571	2-4	.500	1-1	1.000	0	1	1	2.0	2	0	0	0	2	11	13.8
Holy Cross	01/17/2021	*	27:07	3-6	.500	1-2	.500	1-4	.250	1	0	1	1.8	4	4	1	0	0	8	12.8
at Holy Cross	01/30/2021	*	32:54	3-9	.333	0-4	.000	1-2	.500	0	1	1	1.7	1	0	0	0	0	7	12.0
at Holy Cross	01/31/2021	*	26:21	7-11	.636	1-4	.250	4-5	.800	1	0	1	1.6	1	0	0	0	0	19	12.9
at Army West Point	02/13/2021	*	27:28	6-10	.600	3-7	.429	1-1	1.000	0	5	5	2.0	4	3	0	0	1	16	13.2
at Army West Point	02/14/2021	*	30:54	2-8	.250	2-6	.333	3-4	.750	2	1	3	2.1	1	1	3	0	2	9	12.8
Boston U.	02/20/2021	*	28:40	6-12	.500	3-7	.429	2-2	1.000	0	6	6	2.5	1	0	0	1	0	17	13.2
Boston U.	02/21/2021	*	25:01	4-7	.571	0-2	.000	3-4	.750	1	3	4	2.6	1	2	1	0	1	11	13.0
Boston U.	03/06/2021	*	23:09	0-6	.000	0-3	.000	4-6	.667	0	2	2	2.5	1	1	0	0	1	4	12.3
Bucknell	03/10/2021	*	21:58	5-8	.625	2-3	.667	2-2	1.000	2	3	5	2.7	1	1	2	0	1	14	12.4
Loyola Maryland	03/14/2021	*	28:37	3-10	.300	3-5	.600	1-1	1.000	0	4	4	2.8	1	3	1	0	0	10	12.3
Totals		15	397:33	64-134	.478	24-65	.369	32-43	.744	9	33	42	2.8	26	17	15	2	9	184	12.3

Player Averages

Games Played	Minutes/ game	Points/ game	FG Pct	3FG Pct	FT Pct	Rebounds/ game	Assists/ game	Turnovers/ game	Assist/Turnover ratio	Steals/ game	Blocks/ game
15	26.5	12.3	47.8	36.9	74.4	2.8	1.1	1.0	1.1	0.6	0.1

SEASON/CAREER HIGHS

PUINIS	
Season	24 vs Army (1/2/21)
Career	24 twicé

REBOUNDS

Season 6 vs Boston U (2/20/21) Career 6 -- twice

ASSISTS

Season 4 vs Holy Cross (1/17/21) Career 6 at Clemson (11/10/19)

STEALS

Season 2 -- twice Career 5 vs Lake Erie (11/20/17)

BLOCKS

Season 1 -- twice Career 1 -- 4 times

FIELD GOALS MADE

Season 9 vs Army (1/2/21) Career 9 vs Army (1/2/21)

3-POINT FG MADE

Season 4 vs Army (1/2/21) Career 4 -- 4 times

FREE THROWS MADE

Season 4 -- twice Career 6 -- 5 times

MINUTES

Season 33 at Holy Cross (1/31/21) Career 37 vs Boston U (1/18/20)

CAREER STATISTICS

CUMMINGS, Nelly

					oals	3-Poi	3-Point		ws		Rebo	unds							Sco	ring
SEASON	TEAM	GP-GS	MIN/AVG	FG-FGA	FG%	3FG-FGA	3FG%	FT-FTA	FT%	OFF	DEF	TOT	AVG	PF-FO	AST	то	BLK	STL	PTS	AVG
2017-18	BGSU	30-1	396/13.2	41-108	.380	10-40	.250	17-28	.607	7	27	34	1.1	31-0	29	19	2	20	109	3.6
2019-20	Colg	31-30	927/29.9	110-252	.437	49-132	.371	67-80	.838	11	55	66	2.1	68-2	55	42	0	34	336	10.8
2020-21	Colg	15-15	398/26.5	64-134	.478	24-65	.369	32-43	.744	9	33	42	2.8	26-0	17	15	2	9	184	12.3
TOTAL FO	R Colg	46-45	1324/28.8	174-386	.451	73-197	.371	99-123	.805	20	88	108	2.3	94-2	72	57	2	43	520	11.3
тот	AL	76-46	1720/22.6	215-494	.435	83-237	.350	116-151	.768	27	115	142	1.9	125-2	101	76	4	63	629	8.3



#1 I JORDAN BURNS

SENIOR I GUARD I 6-0 I 175 SAN ANTONIO, TEXAS I JOHN MARSHALL MAJOR: SOCIOLOGY

BEFORE COLGATE: Named 2017 Co-MVP of the NEPSAC Founders League after averaging 19 points, 5.0 rebounds and 4.0 assists per game at the Kent School..Guided the Kent Lions to a 2017 Founders League Championship...Prior to his year at prep school, was a four-year captain at John Marshall High School and led the squad to a 2015 Seguin Tournament Championship...Voted as a four-time All-District selection in high school and named All-Area and All-Region in 2016... Two-time team MVP and the 2016 Male Athlete of the Year at Marshall High School...Also ran track in high school. PERSONAL: Son of Eroy and Arenda Burns...has two brothers.

SEASON HIGHLIGHTS

Patriot League Player of the Year...program's all-time assists leader...broke Hasan Brown's record, which stood since 1994...fourth player in Patriot League history to be named the tournament MVP twice...only player in Colgate history to rank in the top 10 in scoring, assists, and steals....scored 20 points and added eight assists in season-opening win over Army (1/2)...scored 26 points on 9-of-17 from the floor and 4-of-9 from beyond the arc in win over Boston U (1/9)...scored 21 points, including all of Colgate's 13 in overtime, to lead the Raiders to a 74-63 win over the Crusaders (1/30)...tallied 16 points on 4-of-5 shooting from behind the arc in Colgate's win at Army (2/13)...poured in 22 points, including 17 in the second half, to lead the Raiders past Army (2/14)...scored 16 points in Patriot League quarterfinal victory over Boston U (3/6)...posted 16 points on 4-for-5 from downtown with seven assists in Patriot League semifinal win over Bucknell (3/10).

2020-21 GAME-BY-GAME STATISTICS

#1 BURNS, Jordan

				Tota			ers	Free t	hrows	-	Rebo	und	5							
Opponent	Date	GS	MIN	FG-FGA	PCT	3FG-3FGA	PCT	FT-FTA	PCT	OFF	DEF	тот	AVG	PF	Α	T/O	BLK	STL	PTS	AVG
Army West Point	01/02/2021	*	22:38	7-13	.538	3-5	.600	3-3	1.000	0	1	1	1.0	1	8	3	0	2	20	20.0
Army West Point	01/03/2021	*	34:16	5-16	.313	2-6	.333	7-8	.875	0	3	3	2.0	3	4	3	1	3	19	19.5
at Boston U.	01/09/2021	*	32:49	9-18	.500	4-9	.444	4-5	.800	3	4	7	3.7	2	6	1	0	0	26	21.7
at Boston U.	01/10/2021	*	26:39	7-12	.583	3-6	.500	0-0	.000	1	5	6	4.3	1	7	5	1	1	17	20.5
Holy Cross	01/16/2021	*	22:47	3-8	.375	0-2	.000	0-0	.000	0	5	5	4.4	3	8	0	0	1	6	17.6
Holy Cross	01/17/2021	*	30:37	1-13	.077	0-2	.000	12-13	.923	1	4	5	4.5	1	5	6	0	4	14	17.0
at Holy Cross	01/30/2021	*	35:13	6-17	.353	1-4	.250	8-10	.800	2	3	5	4.6	3	5	3	0	1	21	17.6
at Holy Cross	01/31/2021	*	29:09	7-19	.368	0-1	.000	4-5	.800	1	4	5	4.6	2	2	1	0	2	18	17.6
at Army West Point	02/13/2021	*	28:07	5-10	.500	4-5	.800	2-2	1.000	0	4	4	4.6	3	4	2	0	1	16	17.4
at Army West Point	02/14/2021	*	31:27	8-17	.471	0-2	.000	6-6	1.000	0	3	3	4.4	2	4	2	1	2	22	17.9
Boston U.	02/20/2021	*	30:45	4-14	.286	1-5	.200	2-2	1.000	0	4	4	4.4	1	7	4	0	2	11	17.3
Boston U.	02/21/2021	*	27:33	4-11	.364	2-3	.667	5-5	1.000	1	5	6	4.5	2	7	5	0	1	15	17.1
Boston U.	03/06/2021	*	32:50	5-13	.385	1-6	.167	5-6	.833	0	6	6	4.6	3	3	3	0	2	16	17.0
Bucknell	03/10/2021	*	25:01	7-14	.500	4-5	.800	0-0	.000	0	3	3	4.5	0	7	0	0	0	18	17.1
Loyola Maryland	03/14/2021	*	30:00	6-11	.545	2-4	.500	2-2	1.000	0	3	3	4.4	1	4	5	0	2	16	17.0
Totals		15	439:51	84-206	.408	27-65	.415	60-67	.896	9	57	66	4.4	28	81	43	3	24	255	17.0

Player Averages

Games Played	Minutes/ game	Points/ game	FG Pct	3FG Pct	FT Pct	Rebounds/ game	Assists/ game	Turnovers/ game	Assist/Turnover ratio	Steals/ game	Blocks/ game
15	29.3	17.0	40.8	41.5	89.6	4.4	5.4	2.9	1.9	1.6	0.2

SEASON/CAREER HIGHS

	n	П	n	u	т	C
г	u	Ш	II)	u	ш	J

Season 26 at Boston U (1/9/21) Career 40 at Green Bay (11/26/19)

REBOUNDS

Season 7 at Boston U (1/9/21) Career 9 vs Bucknell (1/9/18)

ASSISTS

Season 8 -- twice Career 12 -- twice

STEALS

Season 4 vs Holy Cross (1/17/21) Career 5 at Boston U (2/10/20)

BLOCKS

Season 1 -- 3 times Career 1 -- 13 times

FIELD GOALS MADE

Season 9 at Boston U (1/9/21) Career 14 at Green Bay (11/26/19)

3-POINT FG MADE

Season 4 -- 3 times 8 -- twice

FREE THROWS MADE

Season 12 vs Holy Cross (1/17/21) Career 12 vs Holy Cross (1/17/21)

MINUTES

Season 36 at Holy Cross (1/30/21) Career 39 at Niagara (12/8/19)

CAREER STATISTICS

BURNS, Jordan

			Field Go	oals	3-Point		F-Throws			Rebo	unds	3						Scoring		
SEASON TE	AM GP-G	MIN/AVG	FG-FGA	FG%	3FG-FGA	3FG%	FT-FTA	FT%	OFF	DEF	тот	AVG	PF-FO	AST	то	BLK	STL	PTS	AVG	
2017-18 C	olg 31-19	846/27.3	135-313	.431	42-115	.365	58-76	.763	14	68	82	2.6	43-0	93	79	3	25	370	11.9	
2018-19 C	olg 30-30	988/32.9	167-381	.438	78-198	.394	78-95	.821	13	78	91	3.0	51-1	171	94	3	36	490	16.3	
2019-20 C	olg 34-34	1107/32.6	183-453	.404	88-245	.359	84-107	.785	17	90	107	3.1	55-1	154	80	5	58	538	15.8	
2020-21 C	olg 15-15	440/29.3	84-206	.408	27-65	.415	60-67	.896	9	57	66	4.4	28-0	81	43	3	24	255	17.0	
TOTAL	110-9	3381/30.7	569-1353	.421	235-623	.377	280-345	.812	53	293	346	3.1	177-2	499	296	14	143	1653	15.0	





#2 | ZACH LIGHT

JUNIOR | GUARD | 6-3 | 195 NEW YORK, N.Y. | NORTHFIELD MOUNT HERMON MAJOR: POLITICAL SCIENCE

BEFORE COLGATE: Helped lead Northfield Mount Hermon Prep School to a pair of NEPSAC AAA Championships in 2016 and 2018...One of only five players in school history to win over 80 games and play in three straight New England Championship Finals...As a freshman led Riverdale Country School to NYSAIS State Finals...As a sophomore was named captain and received 2015 NYC Ivy Prep League Honorable Mention...Led the Ivy League Prep Conference in rebounds while guiding Falcons to second straight state tournament appearance and named to the All-Conference Tournament Team. PERSONAL: Son of David and Jill Light...has one brother and one sister.

SEASON HIGHLIGHTS

Scored five points on 2-of-6 shooting from the field in win over Holy Cross (1/16).

2020-21 GAME-BY-GAME STATISTICS

#2 LIGHT. Zach

,	-																			
				Tota	al	3-Pointe	ers	Free th	rows	1	Rebo	unds	5							
Opponent	Date	GS	MIN	FG-FGA	PCT	3FG-3FGA	PCT	FT-FTA	PCT	OFF	DEF	тот	AVG	PF	Α	T/O	BLK	STL	PTS	AVG
Army West Point	01/02/2021		04:04	0-1	.000	0-1	.000	0-0	.000	0	1	1	1.0	1	0	0	0	0	0	0.0
at Boston U.	01/10/2021		07:29	1-2	.500	0-0	.000	0-0	.000	0	1	1	1.0	1	0	1	0	0	2	1.0
Holy Cross	01/16/2021		07:24	2-6	.333	1-2	.500	0-0	.000	1	0	1	1.0	0	0	0	0	1	5	2.3
at Holy Cross	01/31/2021		01:00	0-0	.000	0-0	.000	0-0	.000	0	0	0	0.8	0	0	0	0	0	0	1.8
at Army West Point	02/13/2021		00:39	0-0	.000	0-0	.000	0-0	.000	1	0	1	0.8	0	0	0	0	0	0	1.4
Bucknell	03/10/2021		03:06	0-0	.000	0-0	.000	0-0	.000	0	1	1	0.8	0	0	0	0	0	0	1.2
Totals		0	23:42	3-9	.333	1-3	.333	0-0	.000	2	3	5	0.8	2	0	1	0	1	7	1.2

Player Averages

	Games Played	Minutes/ game	Points/ game	FG Pct	3FG Pct	FT Pct	Rebounds/ game	Assists/ game	Turnovers/ game	Assist/Turnover ratio	Steals/ game	Blocks/ game
ĺ	6	4.0	1.2	33.3	33.3	0.0	0.8	0.0	0.2	0.0	0.2	0.0

SEASON/CAREER HIGHS

P	0	Ш	N	T	5	
c	^	2	_	^	n	

Season 5 vs Holy Cross (1/16/21) Career 9 vs Army (1/30/19)

REBOUNDS

Season 1 -- 4 times Career 3 -- twice

ASSISTS

Season -- Career 2 -- twice

STEALS

Season 1 vs Holy Cross (1/16/21) Career 2 vs Cortland (11/21/19)

BLOCKS

Season ---Career ---

FIELD GOALS MADE

Season 2 vs Holy Cross (1/16/21) Career 3 vs Army (1/30/19)

3-POINT FG MADE

Season 1 vs Holy Cross (1/16/21) Career 1 vs Army (1/30/19)

FREE THROWS MADE

Season Career

Career 2 vs Army (1/30/19)

MINUTES

Season 8 -- twice Career 15 vs Army (1/30/19)

CAREER STATISTICS

LIGHT, Zach

				Field G	ioals	3-Poi	nt	F-Thr	ows		Rebo	und	5						Sco	ring
SEASON	TEAM	GP-GS	MIN/AVG	FG-FGA	FG%	3FG-FGA	3FG%	FT-FTA	FT%	OFF	DEF	тот	AVG	PF-FO	AST	то	BLK	STL	PTS	AVG
2018-19	Colg	15-0	43/2.9	6-12	.500	1-5	.200	3-4	.750	3	9	12	0.8	6-0	3	5	0	1	16	1.1
2019-20	Colg	13-0	42/3.2	5-7	.714	0-0	.000	2-3	.667	1	6	7	0.5	2-0	4	2	0	3	12	0.9
2020-21	Colg	6-0	24/4.0	3-9	.333	1-3	.333	0-0	.000	2	3	5	8.0	2-0	0	1	0	1	7	1.2
тот	AL	34-0	109/3.2	14-28	.500	2-8	.250	5-7	.714	6	18	24	0.7	10-0	7	8	0	5	35	1.0





#3 | PEARSON PARKER

SOPHOMORE | GUARD | 6-1 | 185 LOS ANGELES, CALIF. | PHILLIPS EXETER MAJOR: UNDECLARED

BEFORE COLGATE: Spent one postgraduate year at Phillips Exeter Academy, where he led his team to a New England Preparatory School Athletic Council (NEPSAC) title and was named Most Valuable Player in the championship game. He averaged 15 points and six assists per game while earning All-NEPSAC honorable mention at Exeter. Parker was named First Team All-Trinity League and earned Second Team All-State honors his senior season at Santa Margarita High School. PERSONAL: Son of Randy and Marcellis Parker...has two sisters...father played basketball at TCU.

SEASON HIGHLIGHTS

2020-21 GAME-BY-GAME STATISTICS

SEASON/CAREER HIGHS

POINTS	
Season	
Career	
REBOUNDS	
Season	
Career	
ASSISTS	
Season	
Career	
STEALS	
Season	
Career	
BLOCKS	
Season	
Career	
Oarco	
FIELD GOALS MADE	
Season	
Career	
3-POINT FG MADE	
Season	
Career	
FREE THROWS MADE	
Season	
Career	
MINUTES	
Season	
Career	

CAREER STATISTICS

©COLGATEMBB ©COLGATEMBB



RYAN MOFFATT

MAH-fit

SOPHOMORE | FORWARD | 6-6 | 220 LANCASTER, PA. I HEMPFIELD **MAJOR: UNDECLARED**

BEFORE COLGATE: Attended Hempfield High School in Lancaster, Pa., where he graduated in 2018 averaging 17 points per game during his junior and senior years. A two-year varsity captain, Moffatt earned first team Lancaster-Lebanon League honors in 2017 and 2018. He was also a PennLive First Team selection during his senior campaign. Moffatt spent the 2018-19 year in prep school at The Hill School and landed first team All-Mid-Atlantic Prep League accolades. Mofatt, a member of National Honor Society in high school, was named Team MVP his junior and senior year at Hempfield. PERSONAL: Son of Daren and Lisa Moffatt...has one brother and one sister.

SEASON HIGHLIGHTS

Made first collegiate start in season opener against Army (1/2)...scored five points on 2-for-2 from the field in the win...racked up 14 points on 6-of-8 shooting from the field against Holy Cross (1/16)...grabbed career-best seven rebounds at Holy Cross (1/30)...posted three steals in back-to-back games against Army (2/14) and Boston U (2/20)...matched career high with seven rebounds, sank career-best four free throws and played a career-high 31 minutes in Patriot League quarterfinal victory over Boston U (3/6)...tallied three steals and knocked down two 3-pointers (2-for-2) on his way to 11 points in PL championship win over Loyola (3/14).

2020-21 GAME-BY-GAME STATISTICS

#4 MOFFATT, Ryan

				Tot	al	3-Point	ers	Free t	hrows	-	Rebo	unds	5							
Opponent	Date	GS	MIN	FG-FGA	PCT	3FG-3FGA	PCT	FT-FTA	PCT	OFF	DEF	тот	AVG	PF	Α	T/O	BLK	STL	PTS	AVG
Army West Point	01/02/2021	*	19:52	2-2	1.000	1-1	1.000	0-0	.000	1	1	2	2.0	2	0	0	0	0	5	5.0
Army West Point	01/03/2021	*	10:39	1-3	.333	1-2	.500	0-0	.000	0	0	0	1.0	0	0	0	0	0	3	4.0
at Boston U.	01/09/2021	*	19:56	1-2	.500	0-1	.000	2-2	1.000	1	1	2	1.3	2	0	1	0	1	4	4.0
at Boston U.	01/10/2021	*	13:43	0-1	.000	0-0	.000	0-0	.000	1	2	3	1.8	4	0	0	0	1	0	3.0
Holy Cross	01/16/2021	*	13:53	6-8	.750	1-3	.333	1-1	1.000	0	2	2	1.8	2	2	1	0	1	14	5.2
Holy Cross	01/17/2021	*	23:05	3-6	.500	1-3	.333	0-1	.000	0	4	4	2.2	3	0	0	0	0	7	5.5
at Holy Cross	01/30/2021	*	28:05	2-3	.667	0-1	.000	0-0	.000	1	6	7	2.9	1	0	1	0	1	4	5.3
at Holy Cross	01/31/2021	*	23:40	0-5	.000	0-3	.000	2-2	1.000	0	5	5	3.1	1	0	0	0	3	2	4.9
at Army West Point	02/13/2021	*	25:07	4-6	.667	1-3	.333	0-0	.000	0	3	3	3.1	0	0	0	0	0	9	5.3
at Army West Point	02/14/2021	*	18:56	2-4	.500	0-1	.000	0-0	.000	1	2	3	3.1	2	0	1	0	3	4	5.2
Boston U.	02/20/2021	*	25:38	2-3	.667	1-2	.500	0-1	.000	1	2	3	3.1	0	0	1	1	3	5	5.2
Boston U.	02/21/2021	*	25:22	1-2	.500	0-0	.000	0-1	.000	0	4	4	3.2	2	1	0	0	1	2	4.9
Boston U.	03/06/2021	*	30:01	1-2	.500	0-0	.000	4-7	.571	4	3	7	3.5	1	1	0	0	1	6	5.0
Bucknell	03/10/2021	*	24:35	3-5	.600	0-0	.000	2-2	1.000	1	2	3	3.4	1	2	1	0	1	8	5.2
Loyola Maryland	03/14/2021	*	32:28	4-4	1.000	2-2	1.000	1-2	.500	1	1	2	3.3	3	1	0	0	3	11	5.6
Totals		15	335:00	32-56	.571	8-22	.364	12-19	.632	12	38	50	3.3	24	7	6	1	19	84	5.6

Player Averages

Games Played	Minutes/ game	Points/ game	FG Pct	3FG Pct	FT Pct	Rebounds/ game	Assists/ game	Turnovers/ game	Assist/Turnover ratio	Steals/ game	Blocks/ game
15	22.3	5.6	57.1	36.4	63.2	3.3	0.5	0.4	1.2	1.3	0.1

SEASON/CAREER HIGHS

PUINIS		
Season	14 vs Holy	Cross

(1/16/21)Career 14 vs Holy Cross (1/16/21)

REBOUNDS

Season 7 -- twice Career 7 -- twice

ASSISTS

Season 2 -- twice 2 -- twice Career

STEALS

Season 3 -- 4 times 3 -- 4 times Career

BLOCKS

Season 1 vs Boston U (2/20/21) Career 1 vs Boston U (2/20/21)

FIELD GOALS MADE

6 vs Holy Cross (1/16/21) Season Career 6 vs Holy Cross (1/16/21)

3-POINT FG MADE

Season 2 vs Loyola (3/14/21) Career 2 vs Loyola (3/14/21)

FREE THROWS MADE

4 vs Boston U (3/6/21) Season 4 vs Boston U (3/6/21) Career

MINUTES

Season 31 vs Boston U (3/6/21) 31 vs Boston U (3/6/21) Career

CAREER STATISTICS

MOFFATT. Rvan

					Field G	ioals	3-Poi	nt	F-Thr	ows		Rebo	unds	5						Sco	ring
SEAS	ON	TEAM	GP-GS	MIN/AVG	FG-FGA	FG%	3FG-FGA	3FG%	FT-FTA	FT%	OFF	DEF	тот	AVG	PF-FO	AST	то	BLK	STL	PTS	AVG
2019	-20	Colg	17-0	110/6.5	8-18	.444	0-3	.000	2-5	.400	7	12	19	1.1	12-0	4	6	0	3	18	1.1
2020)-21	Colg	14-14	303/21.6	28-52	.538	6-20	.300	11-17	.647	11	37	48	3.4	21-0	6	6	1	16	73	5.2
1	TOTA	\L	31-14	413/13.3	36-70	.514	6-23	.261	13-22	.591	18	49	67	2.2	33-0	10	12	1	19	91	2.9



#5 | DAVID MAYNARD

MAY-nerd

SENIOR | GUARD | 6-4 | 205 HERRRIMAN. UTAH I HERRIMAN **MAJORS: MOLECULAR BIOLOGY & SPANISH**

BEFORE COLGATE: Named first team All-State as a senior after averaging 23.4 points, 5.5 rebounds, 1.5 assists and 2.5 steals per game at Herriman High School ... Finished career as a two-time All-State honoree after garnering second team honors as a sophomore ... Two-time team captain who wrapped up high school career with career marks of 16.4 points and 4.7 rebounds per game ... Named a Utah 5A All-Star as a senior. PERSONAL: Son of Mike and Julianna Maynard ... has two brothers and four sisters.

SEASON HIGHLIGHTS

Scored career-high nine points in back-to-back games against Boston U (1/10) and Holy Cross (1/16)...knocked down three 3-pointers in the win over Holy Cross.

2020-21 GAME-BY-GAME STATISTICS

#5 MAYNARD, David

				Tot	al	3-Point	ers	Free tl	nrows	F	Rebo	unds	5							
Opponent	Date	GS	MIN	FG-FGA	PCT	3FG-3FGA	PCT	FT-FTA	PCT	OFF	DEF	тот	AVG	PF	Α	T/O	BLK	STL	PTS	AVG
Army West Point	01/02/2021		12:53	0-2	.000	0-2	.000	0-0	.000	0	0	0	0.0	0	1	1	0	1	0	0.0
Army West Point	01/03/2021		03:37	0-1	.000	0-0	.000	0-0	.000	0	2	2	1.0	2	0	1	0	0	0	0.0
at Boston U.	01/09/2021		08:37	0-3	.000	0-2	.000	0-0	.000	0	0	0	0.7	2	0	0	0	0	0	0.0
at Boston U.	01/10/2021		15:43	3-4	.750	1-1	1.000	2-2	1.000	0	2	2	1.0	1	0	0	0	0	9	2.3
Holy Cross	01/16/2021		16:36	3-5	.600	3-4	.750	0-0	.000	0	4	4	1.6	2	2	0	0	1	9	3.6
Holy Cross	01/17/2021		07:16	2-2	1.000	2-2	1.000	0-0	.000	0	0	0	1.3	1	0	0	0	1	6	4.0
at Holy Cross	01/30/2021		12:12	2-4	.500	0-1	.000	1-1	1.000	1	0	1	1.3	1	0	1	0	2	5	4.1
at Holy Cross	01/31/2021		10:23	0-3	.000	0-2	.000	0-0	.000	0	4	4	1.6	0	3	0	0	1	0	3.6
at Army West Point	02/13/2021		08:01	1-4	.250	0-2	.000	0-0	.000	1	0	1	1.6	2	0	1	0	0	2	3.4
at Army West Point	02/14/2021		06:00	0-2	.000	0-1	.000	0-0	.000	0	0	0	1.4	1	0	1	0	1	0	3.1
Boston U.	02/20/2021		06:45	0-0	.000	0-0	.000	0-0	.000	0	0	0	1.3	0	0	0	0	0	0	2.8
Boston U.	02/21/2021		03:59	0-0	.000	0-0	.000	0-2	.000	0	0	0	1.2	0	0	0	0	0	0	2.6
Boston U.	03/06/2021		06:40	1-2	.500	0-1	.000	0-0	.000	1	0	1	1.2	0	0	1	0	0	2	2.5
Bucknell	03/10/2021		07:28	1-2	.500	0-0	.000	0-0	.000	0	0	0	1.1	0	0	0	0	0	2	2.5
Loyola Maryland	03/14/2021		03:08	1-2	.500	0-1	.000	0-0	.000	0	1	1	1.1	1	0	0	0	0	2	2.5
Totals		0	129:18	14-36	.389	6-19	.316	3-5	.600	3	13	16	1.1	13	6	6	0	7	37	2.5

Player Averages

Games Played	Minutes/ game	Points/ game	FG Pct	3FG Pct	FT Pct	Rebounds/ game	Assists/ game	Turnovers/ game	Assist/Turnover ratio	Steals/ game	Blocks/ game
15	8.6	2.5	38.9	31.6	60.0	1.1	0.4	0.4	1.0	0.5	0.0

SEASON/CAREER HIGHS

REBOUNDS	
Career	9 twice
Season	9 twice
PUINIO	

Season 4 -- twice 4 -- 3 times Career

ASSISTS

Season 2 vs Holy Cross (1/16/21) 2 -- 3 times Career

STEALS

2 at Holy Cross (1/30/21) Season 2 at Holy Cross (1/30/21) Career

BLOCKS

Season Career 1 at Army (1/6/20)

FIELD GOALS MADE

Season 3 -- twice Career 3 -- 5 times

3-POINT FG MADE

3 vs Holy Cross (1/16/21) Season Career 3 vs Holy Cross (1/16/21)

FREE THROWS MADE

2 at Boston U (1/10/21) Season Career 2 - 4 times

MINUTES

17 vs Holy Cross (1/16/21) Season

Career 23 vs Holy Cross (2/23/20)

CAREER STATISTICS

MAYNARD, David

				Field G	ioals	3-Poi	int	F-Thr	ows		Rebo	und	5						Sco	ring
SEASON	TEAM	GP-GS	MIN/AVG	FG-FGA	FG%	3FG-FGA	3FG%	FT-FTA	FT%	OFF	DEF	тот	AVG	PF-FO	AST	то	BLK	STL	PTS	AVG
2017-18	Colg	7-0	44/6.3	7-9	.778	4-4	1.000	2-2	1.000	2	4	6	0.9	3-0	0	2	0	2	20	2.9
2019-20	Colg	29-0	265/9.2	21-48	.438	15-37	.405	2-5	.400	7	15	22	8.0	24-0	8	5	1	4	59	2.0
2020-21	Colg	14-0	126/9.0	13-34	.382	6-18	.333	3-5	.600	3	12	15	1.1	12-0	6	6	0	7	35	2.5
тот	AL	50-0	436/8.7	41-91	.451	25-59	.424	7-12	.583	12	31	43	0.9	39-0	14	13	1	13	114	2.3



#12 | NICHOLAS EVTIMOV

EV-tih-mawv

SOPHOMORE | FORWARD | 6-7 | 225 KING, N.C. I GREENSBORO DAY (WESTERN CAROLINA) **MAJOR: UNDECLARED**

BEFORE COLGATE: Transferred to Colgate in spring 2020 after spending one semester at Western Carolina... attended Greensboro Day School playing for longtime head coach Freddy Johnson...was a member of a Greensboro Day squad that claimed its third consecutive NCISAA 4-A state championship and averaged 11.2 points and 6.2 rebounds during his senior season...in addition to earning All-Piedmont Triad Conference honors, Evtimov was named to HSXTRA.com All-Area Second Team and was selected to play in the Triad High School All-Star Classic. PERSONAL: Son of Daren and Lisa Moffatt...has one brother and one sister.

SEASON HIGHLIGHTS

Saw first collegiate action in season opener against Army (1/2/21)...tallied four points on 2-of-3 from the field.

2020-21 GAME-BY-GAME STATISTICS

#12 EVTIMOV. Nicholas

	,	_																		
				Tota		3-Pointe		Free th			Rebo		-							
Opponent	Date	GS	MIN	FG-FGA	PCT	3FG-3FGA	PCT	FT-FTA	PCT	OFF	DEF	тот	AVG	PF	Α	T/O	BLK	STL	PTS	AVG
Army West Point	01/02/2021		04:04	2-3	.667	0-0	.000	0-0	.000	0	1	1	1.0	1	0	0	0	0	4	4.0
Bucknell	03/10/2021		00:51	0-1	.000	0-0	.000	0-0	.000	0	1	1	1.0	1	0	0	0	0	0	2.0
Totals		0	04:55	2-4	.500	0-0	.000	0-0	.000	0	2	2	1.0	2	0	0	0	0	4	2.0

Player Averages

Games Played	Minutes/ game	Points/ game	FG Pct	3FG Pct	FT Pct	Rebounds/ game	Assists/ game	Turnovers/ game	Assist/Turnover ratio	Steals/ game	Blocks/ game
2	2.5	2.0	50.0	0.0	0.0	1.0	0.0	0.0	0.0	0.0	0.0

SEASON/CAREER HIGHS

POINTS	
Season	4 vs Army (1/2/21)
Career	4 vs Army (1/2/21)
REBOUNDS	
Season	1 vs Army (1/2/21)
Career	1 vs Army (1/2/21)
ASSISTS	
Season	
Career	
STEALS	
Season	
Career	
BLOCKS	
Season	
Career	
FIELD GOALS	MADE
Season	2 vs Army (1/2/21)
Career	2 vs Army (1/2/21)
3-POINT FG I	MAUE

-PUINI FG MADE

Season Career

FREE THROWS MADE

Season Career

MINUTES

5 vs Army (1/2/21) Season Career 5 vs Army (1/2/21)

CAREER STATISTICS

EVTIMOV. Nicholas

			Field G	ioals	3-Po	int	F-Thr	ows	F	Rebo	unds	5						Scoi	ring
SEASON TE	AM GP-GS	MIN/AVG	FG-FGA	FG%	3FG-FGA	3FG%	FT-FTA	FT%	OFF	DEF	TOT	AVG	PF-FO	AST	то	BLK	STL	PTS	AVG
2020-21 Cd	lg 2-0	5/2.5	2-4	.500	0-0	.000	0-0	.000	0	2	2	1.0	2-0	0	0	0	0	4	2.0
TOTAL	2-0	5/2.5	2-4	.500	0-0	.000	0-0	.000	0	2	2	1.0	2-0	0	0	0	0	4	2.0



#13 | JACK FERGUSON

SENIOR | GUARD | 6-3 | 180 FORT WAYNE, IND. I HOMESTEAD **MAJOR: SOCIOLOGY**

BEFORE COLGATE: Averaged 18.7 points, 5.1 rebounds, 3.1 assists and 2.1 steals per game as a senior at Homestead High School, the same high school that former teammate Dana Batt '19 attended...Guided the Spartans to back-to-back championships as a junior and senior...Garnered All-State, All-Area and All-Conference during his time at Homestead...Also played golf and ran cross country in high school. PERSONAL: Son of John and Leslie Ferguson...middle name is Naismith...has one brother and sister.

SEASON HIGHLIGHTS

Reached double figures with 10 points on 4-of-7 from the field in season debut against Army (1/2)...connected on 3-of-4 from beyond the arc and went perfect 6-for-6 from the free throw line en route to 14 points in a win at Boston University (1/10)...set a new career high with 24 points on 6-of-9 from the field and 4-of-6 from downtown against Holy Cross (1/17)...21 of his 24 points came in the second half...also finished that game 8-for-8 from the free throw line...netted 15 points on 3-of-5 from downtown against Army (2/13)...hauled in a career-high nine rebounds and scored 18 points one day later against the Black Knights (2/14)... connected on three 3-pointers and finished with 16 points in Patriot League quarterfinal victory over Boston U (3/6)...netted 16 points and knocked down three 3-pointers in PL championship win over Loyola (3/14).

2020-21 GAME-BY-GAME STATISTICS

#13 FERGUSON, lack

				Tota	al	3-Pointe	ers	Free tl	hrows	ı	Rebo	unds	6							
Opponent	Date	GS	MIN	FG-FGA	PCT	3FG-3FGA	PCT	FT-FTA	PCT	OFF	DEF	тот	AVG	PF	Α	T/O	BLK	STL	PTS	AVG
Army West Point	01/02/2021		19:58	4-7	.571	2-5	.400	0-0	.000	0	1	1	1.0	2	1	1	0	0	10	10.0
Army West Point	01/03/2021		25:57	3-7	.429	1-4	.250	1-1	1.000	0	5	5	3.0	0	0	1	1	0	8	9.0
at Boston U.	01/09/2021		17:57	2-4	.500	2-3	.667	6-6	1.000	0	4	4	3.3	1	2	0	0	0	12	10.0
at Boston U.	01/10/2021		13:07	4-8	.500	3-5	.600	3-3	1.000	0	3	3	3.3	0	0	0	0	0	14	11.0
Holy Cross	01/16/2021		18:19	4-7	.571	3-5	.600	2-2	1.000	0	3	3	3.2	2	2	0	0	1	13	11.4
Holy Cross	01/17/2021		21:28	6-9	.667	4-6	.667	8-8	1.000	1	3	4	3.3	1	3	0	2	2	24	13.5
at Holy Cross	01/30/2021		17:48	2-8	.250	1-6	.167	0-0	.000	1	3	4	3.4	3	0	0	0	1	5	12.3
at Holy Cross	01/31/2021		20:45	4-6	.667	3-4	.750	1-1	1.000	1	4	5	3.6	1	0	0	0	0	12	12.3
at Army West Point	02/13/2021		22:23	5-10	.500	3-5	.600	2-3	.667	0	5	5	3.8	0	1	0	1	0	15	12.6
at Army West Point	02/14/2021		26:44	4-7	.571	3-5	.600	7-8	.875	2	7	9	4.3	0	2	0	1	1	18	13.1
Boston U.	02/20/2021		18:54	3-9	.333	0-4	.000	0-0	.000	1	4	5	4.4	1	0	0	0	0	6	12.5
Boston U.	02/21/2021		23:01	3-7	.429	2-4	.500	0-0	.000	2	4	6	4.5	1	2	2	0	0	8	12.1
Boston U.	03/06/2021		20:04	6-10	.600	3-5	.600	1-1	1.000	1	4	5	4.5	0	0	0	0	0	16	12.4
Bucknell	03/10/2021		20:55	4-10	.400	2-4	.500	2-2	1.000	2	3	5	4.6	0	1	1	0	0	12	12.4
Loyola Maryland	03/14/2021		23:23	5-8	.625	3-4	.750	3-5	.600	0	3	3	4.5	1	1	0	0	3	16	12.6
Totals		0	310:43	59-117	.504	35-69	.507	36-40	.900	11	56	67	4.5	13	15	5	5	8	189	12.6

Player Averages

Games Played	Minutes/ game	Points/ game	FG Pct	3FG Pct	FT Pct	Rebounds/ game	Assists/ game	Turnovers/ game	Assist/Turnover ratio	Steals/ game	Blocks/ game
15	20.7	12.6	50.4	50.7	90.0	4.5	1.0	0.3	3.0	0.5	0.3

SEASON/CAREER HIGHS

POINTS	
Season	24 vs Holy Cross

(1/17/21)24 vs Holy Cross (1/17/21) Career

REBOUNDS

9 at Army (2/14/21) Season 9 at Army (2/14/21) Career

ASSISTS

3 vs Holy Cross (1/17/21) Season 4 vs Loyola (1/8/20) Career

STEALS

2 vs Holy Cross (1/17/21) Season Career 3 -- 3 times

BLOCKS

Season 2 vs Holy Cross (1/17/21) 2 vs Holy Cross (1/17/21) Career

FIELD GOALS MADE

Season 6 -- twice Career 6 -- 4 times

3-POINT FG MADE

4 vs Holy Cross (1/17/21) Season 6 at Syracuse (12/9/17) Career

FREE THROWS MADE

8 vs Holy Cross (1/17/21) Season Career 9 at Siena (11/24/18)

MINUTES

27 at Army (2/14/21) Season Career 36 vs Lafayette (1/29/20)

CAREER STATISTICS

FERGUSON, Jack

				Field G	oals	3-Poi	nt	F-Thro	ws		Rebo	unds							Sco	ring
SEASON	TEAM	GP-GS	MIN/AVG	FG-FGA	FG%	3FG-FGA	3FG%	FT-FTA	FT%	OFF	DEF	TOT	AVG	PF-FO	AST	то	BLK	STL	PTS	AVG
2017-18	Colg	30-0	290/9.7	38-116	.328	31-97	.320	21-29	.724	6	20	26	0.9	35-0	17	8	2	12	128	4.3
2018-19	Colg	35-0	619/17.7	78-184	.424	56-137	.409	39-50	.780	13	55	68	1.9	43-0	34	30	5	23	251	7.2
2019-20	Colg	34-3	644/18.9	83-193	.430	45-126	.357	28-35	.800	10	72	82	2.4	35-0	25	25	3	15	239	7.0
2020-21	Colg	15-0	311/20.7	59-117	.504	35-69	.507	36-40	.900	11	56	67	4.5	13-0	15	5	5	8	189	12.6
тот	AL	114-3	1864/16.4	258-610	.423	167-429	.389	124-154	.805	40	203	243	2.1	126-0	91	68	15	58	807	7.1



#14 | KEEGAN RECORDS

SOPHOMORE | FORWARD | 6-10 | 245 SOUTH KINGSTOWN, R.I. | ST. ANDREWS MAJOR: UNDECLARED

BEFORE COLGATE: Attended St. Andrews Prep School in Barrington, R.I...helped lead his team to a New England Preparatory School Athletic Council (NEPSAC) Class AA championship in 2018-19 on his way to earning All-NEPSAC honorable mention...three-time All-League honoree and two-year All-State selection in high school... wrapped up his career at South Kingstown averaging 17 points and 15 rebounds per game as a two-year captain. PERSONAL: Son of Robert and Lori Records...has one sister.

SEASON HIGHLIGHTS

Posted first collegiate double-double in first career start with 12 points and 12 rebounds in win over Army (1/2)...perfect 6-for-6 from the field in the victory..big day at Holy Cross (1/30), finishing with 16 points, 13 rebounds, and five blocked shots in Colgate's 74-63 overtime victory...tallied 11 points with seven rebounds and three blocked shots in Patriot League quarterfinal victory over Boston U (3/6)...posted career-high 21 points in Patriot League semifinal victory over Bucknell (3/10).

2020-21 GAME-BY-GAME STATISTICS

#14 RECORDS, Keegan

				Tot	al	3-Point	ers	Free tl	nrows		Reb	ound	5							
Opponent	Date	GS	MIN	FG-FGA	PCT	3FG-3FGA	PCT	FT-FTA	PCT	OFF	DEF	тот	AVG	PF	Α	T/O	BLK	STL	PTS	AVG
Army West Point	01/02/2021	*	16:26	6-6	1.000	0-0	.000	0-0	.000	2	10	12	12.0	3	0	1	0	0	12	12.0
Army West Point	01/03/2021	*	26:45	4-7	.571	0-0	.000	0-0	.000	0	12	12	12.0	3	1	0	1	0	8	10.0
at Boston U.	01/09/2021	*	28:43	3-4	.750	0-0	.000	1-4	.250	1	10	11	11.7	1	0	0	0	0	7	9.0
at Boston U.	01/10/2021	*	12:39	4-5	.800	0-0	.000	1-3	.333	2	3	5	10.0	2	1	0	0	0	9	9.0
Holy Cross	01/16/2021	*	18:57	5-9	.556	0-0	.000	2-2	1.000	2	2	4	8.8	1	0	1	0	0	12	9.6
Holy Cross	01/17/2021	*	19:36	3-3	1.000	0-0	.000	1-3	.333	1	5	6	8.3	4	4	1	0	0	7	9.2
at Holy Cross	01/30/2021	*	33:15	7-9	.778	0-0	.000	2-2	1.000	5	8	13	9.0	1	2	2	5	0	16	10.1
at Holy Cross	01/31/2021	*	21:23	2-4	.500	0-0	.000	0-0	.000	2	2	4	8.4	2	1	1	2	1	4	9.4
at Army West Point	02/13/2021	*	21:23	2-3	.667	0-0	.000	0-0	.000	2	3	5	8.0	1	2	2	2	2	4	8.8
at Army West Point	02/14/2021	*	19:23	2-4	.500	0-0	.000	2-3	.667	2	1	3	7.5	3	1	0	1	0	6	8.5
Boston U.	02/20/2021	*	17:11	2-3	.667	0-0	.000	0-2	.000	3	2	5	7.3	4	3	1	1	0	4	8.1
Boston U.	02/21/2021	*	26:45	5-11	.455	0-0	.000	0-0	.000	1	3	4	7.0	3	1	1	2	1	10	8.3
Boston U.	03/06/2021	*	28:53	4-6	.667	0-0	.000	3-9	.333	1	6	7	7.0	4	0	0	3	0	11	8.5
Bucknell	03/10/2021	*	22:38	8-18	.444	0-0	.000	5-6	.833	7	1	8	7.1	1	1	1	1	1	21	9.4
Loyola Maryland	03/14/2021	*	21:39	4-7	.571	0-0	.000	0-0	.000	3	1	4	6.9	3	2	0	0	0	8	9.3
Totals		15	335:35	61-99	.616	0-0	.000	17-34	.500	34	69	103	6.9	36	19	11	18	5	139	9.3

Player Averages

Games Played	Minutes/ game	Points/ game	FG Pct	3FG Pct	FT Pct	Rebounds/ game	Assists/ game	Turnovers/ game	Assist/Turnover ratio	Steals/ game	Blocks/ game
15	22.4	9.3	61.6	0.0	50.0	6.9	1.3	0.7	1.7	0.3	1.2

SEASON/CAREER HIGHS

P	0	N	Ţ	S
_				

Season 21 vs Bucknell (3/10/21) Career 21 vs Bucknell (3/10/21)

REBOUNDS

Season 13 at Holy Cross (1/30/21) Career 13 at Holy Cross (1/30/21)

ASSISTS

Season 4 vs Holy Cross (1/17/21) Career 4 vs Holy Cross (1/17/21)

STEALS

Season 2 at Army (2/13/21) Career 2 -- twice

BLOCKS

Season 5 at Holy Cross (1/30/21) Career 5 at Holy Cross (1/30/21)

FIELD GOALS MADE

Season 8 vs Bucknell (3/10/21) Career 8 vs Bucknell (3/10/21)

3-POINT FG MADE

Season --- Career 1 vs Army (2/9/20)

FREE THROWS MADE

Season 5 vs Bucknell (3/10/21) Career 5 vs Bucknell (3/10/21)

MINUTES

Season 34 at Holy Cross (1/30/21) Career 34 at Holy Cross (1/30/21)

CAREER STATISTICS

RECORDS, Keegan

				Field G	oals	3-Poi	nt	F-Thr	ows		Rebo	unds							Sco	ring
SEASO	V TEAM	GP-GS	MIN/AVG	FG-FGA	FG%	3FG-FGA	3FG%	FT-FTA	FT%	OFF	DEF	TOT	AVG	PF-FO	AST	то	BLK	STL	PTS	AVG
2019-20) Colg	33-0	439/13.3	67-106	.632	1-2	.500	13-20	.650	59	63	122	3.7	55-0	12	16	22	6	148	4.5
2020-23	L Colg	15-15	336/22.4	61-99	.616	0-0	.000	17-34	.500	34	69	103	6.9	36-0	19	11	18	5	139	9.3
TO	ΓAL	48-15	775/16.1	128-205	.624	1-2	.500	30-54	.556	93	132	225	4.7	91-0	31	27	40	11	287	6.0



#15 | TUCKER RICHARDSON

JUNIOR | GUARD | 6-5 | 205 FLEMINGTON, N.J. | HUNTERDON CENTRAL MAJOR: SOCIOLOGY

BEFORE COLGATE: Led Blair Academy team to a 2018 MAPL Conference Championship while averaging 14 points, 6 rebounds and 5 assists per game...named First Team Prep All-State at Blair Academy...guided Hunterdon Central to back-to-back Skyland Conference Championships in 2016 and 2017...was a two-time County Player of the Year (2016, 2017) and the 2017 Central New Jersey Player of the Year...three-time first team All-Conference pick at Hunterdon and two-time team MVP...Averaged 17 points, 7 rebounds, and 5 assists per game. PERSONAL: Son of Will and Wendy Richardson...has one sister.

SEASON HIGHLIGHTS

Named Third Team All-Patriot League and earned Academic All-League honors...scored 13 points and dished out seven assists to go with five rebounds against Army (1/3)...netted 14 points on 5-of-9 from the field and 3-of-4 from the field at Boston University (1/9)...posted second double-double of the season with 12 points and 11 rebounds to go with six assists against Army (2/13)...posted 16 points on 7-of-11 from the field and grabbed eight rebounds at Army (2/14)... registered season-high 17 points to go with 10 rebounds and eight assists, finishing just shy of a triple-double in win over Boston U (2/20)...tied for the team lead with 16 points and added six boards in Patriot League quarterfinal win over Boston U (3/6)...tied his season high with 17 points with four 3-pointers, five rebounds, and four assists in PL championship win over Loyola (3/14).

2020-21 GAME-BY-GAME STATISTICS

#15 RICHARDSON, Tucker

				Tota	al	3-Point	ers	Free tl	nrows		Rebo	unds	5							
Opponent	Date	GS	MIN	FG-FGA	PCT	3FG-3FGA	PCT	FT-FTA	PCT	OFF	DEF	тот	AVG	PF	Α	T/O	BLK	STL	PTS	AVG
Army West Point	01/02/2021	*	22:16	5-5	1.000	2-2	1.000	1-1	1.000	0	5	5	5.0	3	6	4	0	0	13	13.0
Army West Point	01/03/2021	*	37:13	4-10	.400	3-9	.333	2-2	1.000	0	5	5	5.0	4	7	1	1	1	13	13.0
at Boston U.	01/09/2021	*	32:06	5-9	.556	3-4	.750	1-2	.500	0	1	1	3.7	1	4	0	0	4	14	13.3
at Boston U.	01/10/2021	*	25:02	3-9	.333	0-5	.000	0-0	.000	0	1	1	3.0	0	2	1	1	1	6	11.5
Holy Cross	01/16/2021	*	24:49	2-9	.222	1-4	.250	0-0	.000	4	2	6	3.6	1	2	1	0	0	5	10.2
Holy Cross	01/17/2021	*	33:48	3-7	.429	2-5	.400	3-6	.500	1	3	4	3.7	2	4	2	0	2	11	10.3
at Holy Cross	01/30/2021	*	38:03	5-12	.417	1-2	.500	0-0	.000	0	10	10	4.6	1	5	1	1	3	11	10.4
at Holy Cross	01/31/2021	*	29:43	2-7	.286	2-6	.333	2-2	1.000	0	4	4	4.5	1	2	2	0	1	8	10.1
at Army West Point	02/13/2021	*	31:46	4-9	.444	2-6	.333	2-2	1.000	0	11	11	5.2	2	6	3	0	1	12	10.3
at Army West Point	02/14/2021	*	31:13	7-11	.636	2-5	.400	0-1	.000	0	8	8	5.5	0	1	1	0	0	16	10.9
Boston U.	02/20/2021	*	31:00	5-13	.385	2-6	.333	5-6	.833	1	9	10	5.9	1	8	2	1	1	17	11.5
Boston U.	02/21/2021	*	29:03	3-4	.750	0-1	.000	0-0	.000	1	3	4	5.8	0	4	4	0	1	6	11.0
Boston U.	03/06/2021	*	33:42	4-8	.500	1-4	.250	7-10	.700	1	5	6	5.8	4	3	2	1	0	16	11.4
Bucknell	03/10/2021	*	27:29	5-9	.556	1-4	.250	0-0	.000	1	8	9	6.0	1	5	1	0	3	11	11.4
Loyola Maryland	03/14/2021	*	32:37	6-12	.500	4-6	.667	1-2	.500	1	4	5	5.9	2	4	1	0	1	17	11.7
Totals		15	459:50	63-134	.470	26-69	.377	24-34	.706	10	79	89	5.9	23	63	26	5	19	176	11.7

Player Averages

Games Played	Minutes/ game	Points/ game	FG Pct	3FG Pct	FT Pct	Rebounds/ game	Assists/ game	Turnovers/ game	Assist/Turnover ratio	Steals/ game	Blocks/ game
15	30.7	11.7	47.0	37.7	70.6	5.9	4.2	1.7	2.4	1.3	0.3

SEASON/CAREER HIGHS

PUINIS	
Season	17 vs Boston U (2/20/21)
Career	23 at Niagara (12/8/19)

REBOUNDS

Season 11 at Army (2/13/21) Career 11 -- twice

ASSISTS

Season 8 vs Boston U (2/20/21) Career 9 -- twice

STEALS

Season 4 at Boston U (1/9/21) Career 4 at Boston U (1/9/21)

BLOCKS

Season 1 --5 times Career 3 at Holy Cross (2/1/20)

FIELD GOALS MADE

Season 7 at Army (2/14/21) Career 10 at Niagara (12/8/19)

3-POINT FG MADE

Season 3 -- twice Career 5 vs Lehigh (1/12/19)

FREE THROWS MADE

Season 7 vs Boston U (3/6/21) Career 7 vs Boston U (3/6/21)

MINUTES

Season 39 at Holy Cross (1/30/21) Career 44 at Niagara (12/8/19)

CAREER STATISTICS

RICHARDSON, Tucker

					Field G	oals	3-Poi	nt	F-Thro	ows		Rebo	unds	;						Sco	ring
SEASO	ои т	EAM	GP-GS	MIN/AVG	FG-FGA	FG%	3FG-FGA	3FG%	FT-FTA	FT%	OFF	DEF	TOT	AVG	PF-FO	AST	то	BLK	STL	PTS	AVG
2018-	19	Colg	35-32	1149/32.8	100-232	.431	53-144	.368	29-40	.725	29	119	148	4.2	82-1	132	73	9	44	282	8.1
2019-	20	Colg	34-34	1143/33.6	126-254	.496	60-148	.405	37-48	.771	31	130	161	4.7	69-1	96	58	15	36	349	10.3
2020-	21	Colg	15-15	460/30.7	63-134	.470	26-69	.377	24-34	.706	10	79	89	5.9	23-0	63	26	5	19	176	11.7
TO	OTAI	L	84-81	2752/32.8	289-620	.466	139-361	.385	90-122	.738	70	328	398	4.7	174-2	291	157	29	99	807	9.6



#22 | MALCOLM BAILEY

SOPHOMORE | FORWARD | 6-10 | 210 STRATFORD, ONTARIO | RIDLEY COLLEGE MAJOR: UNDECLARED

BEFORE COLGATE: Spent two seasons (2017-18 and 2018-19) playing for Ridley College, a Prep School in the Ontario Scholastic Basketball Association (OSBA)...helped lead his squad to a pair of postseason appearances, including a championship showing as a team captain in 2018-19...Bailey attended high school at Stratford Central Secondary School, where he averaged a double-double at 12 points and 10 rebounds per game his senior season...Bailey while at Stratford also competed in track and field and volleyball. **PERSONAL:** Son of Hainsley Bailey and Karen Garratt...has three brothers and one sister.

SEASON HIGHLIGHTS

2020-21 GAME-BY-GAME STATISTICS

SEASON/CAREER HIGHS

POINTS	
Season	
Career	
- Ca. 661	
REBOUNDS	
Season	
Career	
ASSISTS	
Season	
Career	
STEALS	
Season	
Career	
BLOCKS	
Season	
Career	
FIELD GOALS MADE	
Season	
Career	
3-POINT FG MADE	
Season	
Career	
Jarcoi	
FREE THROWS MADE	
Season	
Career	
MINUTES	
MINUTES	
Season	
Career	

CAREER STATISTICS

©COLGATEMBB ©COLGATEMBB



#30 | SAM THOMSON

FRESHMAN | FORWARD | 6-9 | 220 KITCHENER-WATERLOO, ONTARIO | BROOKS SCHOOL MAJOR: UNDECLARED

BEFORE COLGATE: Thomson garnered back-to-back ISL First Team honors after leading Brooks School to a pair of championships in 2019 and 2020. Thomson averaged a double-double (10 pts, 10 rebs) as a senior captain to haul in New England Preparatory School Athletic Council (NEPSAC) First Team honors. He averaged 15 points, 10 rebounds, and two assists during his high school career at Brooks School as a two-time All-ISL and All-NESPAC selection. Ontario Basketball named Thomson the 2018 James Rose Award winner, which recognizes standout student-athletes in their pursuit of athletic excellence. PERSONAL: Son of Scott and Darlene Thomson...has one brother David and a sister Julianna.

SEASON HIGHLIGHTS

Played 19 minutes and posted five points, three rebounds and three assists in collegiate debut against Army (1/2)...scored seven points and grabbed seven boards in win at Boston University (1/10)...tallied season-high eight points in 10 strong minutes off the bench in win over Boston U (2/21)...12 strong minutes in Patriot League quarterfinals against Boston U (3/6), finishing with six points and two rebounds.

2020-21 GAME-BY-GAME STATISTICS

#30 THOMSON, Sam

				Tot	al	3-Point	ers	Free th	rows		Rebo	unds	5							
Opponent	Date	GS	MIN	FG-FGA	PCT	3FG-3FGA	PCT	FT-FTA	PCT	OFF	DEF	тот	AVG	PF	Α	T/O	BLK	STL	PTS	AVG
Army West Point	01/02/2021		18:07	2-3	.667	0-1	.000	1-2	.500	0	3	3	3.0	2	3	2	1	0	5	5.0
Army West Point	01/03/2021		04:46	1-3	.333	0-1	.000	0-0	.000	1	0	1	2.0	1	0	0	0	0	2	3.5
at Boston U.	01/09/2021		10:28	1-2	.500	0-1	.000	0-0	.000	0	1	1	1.7	2	0	0	0	0	2	3.0
at Boston U.	01/10/2021		19:25	2-3	.667	0-0	.000	3-5	.600	3	4	7	3.0	3	0	0	0	0	7	4.0
Holy Cross	01/16/2021		13:00	2-5	.400	0-0	.000	0-4	.000	2	3	5	3.4	1	2	2	0	0	4	4.0
Holy Cross	01/17/2021		03:46	0-0	.000	0-0	.000	0-0	.000	0	1	1	3.0	0	0	0	0	0	0	3.3
at Holy Cross	01/30/2021		02:57	0-0	.000	0-0	.000	1-2	.500	1	0	1	2.7	0	0	2	0	0	1	3.0
at Holy Cross	01/31/2021		05:13	0-0	.000	0-0	.000	1-2	.500	0	0	0	2.4	1	0	0	0	0	1	2.8
at Army West Point	02/13/2021		04:43	0-2	.000	0-0	.000	0-0	.000	0	1	1	2.2	0	0	0	0	0	0	2.4
at Army West Point	02/14/2021		04:42	1-1	1.000	0-0	.000	0-0	.000	0	0	0	2.0	0	0	0	0	0	2	2.4
Boston U.	02/20/2021		07:30	0-1	.000	0-1	.000	0-0	.000	0	0	0	1.8	0	0	1	1	0	0	2.2
Boston U.	02/21/2021		09:59	4-4	1.000	0-0	.000	0-0	.000	1	1	2	1.8	0	2	1	0	0	8	2.7
Boston U.	03/06/2021		11:07	3-6	.500	0-0	.000	0-0	.000	1	1	2	1.8	2	0	0	0	0	6	2.9
Bucknell	03/10/2021		09:48	1-1	1.000	0-0	.000	0-0	.000	0	0	0	1.7	1	1	0	0	0	2	2.9
Loyola Maryland	03/14/2021		03:47	0-1	.000	0-1	.000	0-0	.000	0	0	0	1.6	0	0	0	0	0	0	2.7
Totals		0	129:19	17-32	.531	0-5	.000	6-15	.400	9	15	24	1.6	13	8	8	2	0	40	2.7

Player Averages

Games Played	Minutes/ game	Points/ game	FG Pct	3FG Pct	FT Pct	Rebounds/ game	Assists/ game	Turnovers/ game	Assist/Turnover ratio	Steals/ game	Blocks/ game
15	8.6	2.7	53.1	0.0	40.0	1.6	0.5	0.5	1.0	0.0	0.1

SEASON/CAREER HIGHS

POINTS Season Career	8 vs Boston U (2/21/21) 8 vs Boston U (2/21/21)
REBOUNDS	

Season 7 at Boston U (1/10/21) Career 7 at Boston U (1/10/21)

ASSISTS

STEALS

Season 3 vs Army (1/2/21) Career 3 vs Army (1/2/21)

Season Career

BLOCKS Season

Season 1 -- twice Career 1 -- twice

FIELD GOALS MADE

Season 4 vs Boston U (2/21/21) Career 4 vs Boston U (2/21/21)

3-POINT FG MADE

Season -- Career --

FREE THROWS MADE

Season 3 at Boston U (1/10/21) Career 3 at Boston U (1/10/21)

MINUTES

Season 19 -- twice Career 19 -- twice

CAREER STATISTICS

THOMSON. Sam

			Field G	ioals	3-Poi	nt	F-Thr	ows	Rebo	ounds				Scor	ing
SEASON TEAM	GP-GS	MIN/AVG	FG-FGA	FG%	3FG-FGA	3FG%	FT-FTA	FT%	OFF DEF	TOT AVG	PF-FO	AST TO I	BLK STL	PTS A	4VG
2020-21 Colg	15-0	129/8.6	17-32	.531	0-5	.000	6-15	.400	9 15	24 1.6	13-0	8 8	2 0	40	2.7
TOTAL	15-0	129/8.6	17-32	.531	0-5	.000	6-15	.400	9 15	24 1.6	13-0	8 8	2 0	40	2.7



#33 | OLIVER LYNCH-DANIELS

JUNIOR | GUARD | 6-2 | 190 CHAPEL HILL, N.C. | OAK HILL ACADEMY (HOUSTON BAPTIST) MAJOR: EDUCATIONAL STUDIES

BEFORE COLGATE: Played two years at Division I Houston Baptist...saw action in 59 games...averaged seven points and two assists per game... made 17 starts in 2018-19 and scored a season-high 24 points at Sam Houston State (2/23/19)...named Academic All-Southland Conference in 2019...appeared in 30 games as a freshman, averaging 16.5 minutes off the bench...three-year starter in high school at Oak Hill Academy...won back-to-back National Association of Christian Athletics national titles as a junior and senior...member of National Honor Society. **PERSONAL:** Son of Julianne Lynch-Daniels and Jim Daniels...has two sisters.

SEASON HIGHLIGHTS

Scored five points in 13 minutes off the bench in Colgate's win over Boston University (1/9)...provided a spark off the bench against Holy Cross (1/16), scoring 11 points on a perfect 3-for-3 from behind the arc in the win.

2020-21 GAME-BY-GAME STATISTICS

#33 LYNCH-DANIELS, Oliver

				Tot	al	3-Point	ers	Free th	irows		Rebo	unds	5							
Opponent	Date	GS	MIN	FG-FGA	PCT	3FG-3FGA	PCT	FT-FTA	PCT	OFF	DEF	тот	AVG	PF	Α	T/O	BLK	STL	PTS	AVG
Army West Point	01/02/2021		16:31	1-2	.500	0-1	.000	0-0	.000	0	4	4	4.0	2	2	0	0	1	2	2.0
Army West Point	01/03/2021		12:21	0-1	.000	0-1	.000	0-0	.000	0	0	0	2.0	3	0	1	0	1	0	1.0
at Boston U.	01/09/2021		12:54	2-3	.667	0-1	.000	1-2	.500	0	1	1	1.7	0	1	0	0	0	5	2.3
at Boston U.	01/10/2021		17:31	1-3	.333	0-0	.000	0-0	.000	0	3	3	2.0	2	1	1	0	2	2	2.3
Holy Cross	01/16/2021		17:40	3-3	1.000	3-3	1.000	2-2	1.000	1	1	2	2.0	1	2	0	0	2	11	4.0
Holy Cross	01/17/2021		12:53	2-2	1.000	1-1	1.000	2-2	1.000	0	0	0	1.7	0	1	0	0	0	7	4.5
at Holy Cross	01/30/2021		12:48	0-3	.000	0-2	.000	0-0	.000	0	2	2	1.7	1	1	0	0	0	0	3.9
at Holy Cross	01/31/2021		13:39	2-4	.500	0-1	.000	0-0	.000	0	2	2	1.8	0	0	0	0	1	4	3.9
at Army West Point	02/13/2021		11:59	0-0	.000	0-0	.000	0-0	.000	0	1	1	1.7	2	1	2	0	0	0	3.4
at Army West Point	02/14/2021		10:60	2-4	.500	0-2	.000	1-1	1.000	0	2	2	1.7	3	1	1	0	0	5	3.6
Boston U.	02/20/2021		14:26	3-3	1.000	1-1	1.000	0-0	.000	0	1	1	1.6	0	0	0	0	1	7	3.9
Boston U.	02/21/2021		16:02	3-3	1.000	2-2	1.000	0-0	.000	0	4	4	1.8	0	2	0	0	0	8	4.3
Boston U.	03/06/2021		13:34	0-1	.000	0-1	.000	0-0	.000	1	2	3	1.9	2	1	0	0	0	0	3.9
Bucknell	03/10/2021		14:01	2-2	1.000	1-1	1.000	0-0	.000	0	5	5	2.1	2	3	1	0	1	5	4.0
Loyola Maryland	03/14/2021		06:14	0-0	.000	0-0	.000	0-0	.000	0	0	0	2.0	0	2	0	0	0	0	3.7
Totals		0	203:33	21-34	.618	8-17	.471	6-7	.857	2	28	30	2.0	18	18	6	0	9	56	3.7

Player Averages

Games Played	Minutes/ game	Points/ game	FG Pct	3FG Pct	FT Pct	Rebounds/ game	Assists/ game	Turnovers/ game	Assist/Turnover ratio	Steals/ game	Blocks/ game
15	13.6	3.7	61.8	47.1	85.7	2.0	1.2	0.4	3.0	0.6	0.0

SEASON/CAREER HIGHS

۲	U	I	N	ı	5
_					

Season 11 vs Holy Cross (1/16/21) Career 24 at Sam Houston St. (2/23/19)

REBOUNDS

Season 5 vs Bucknell (3/10/21) Career 7 at Louisiana Tech (12/1/18)

ASSISTS

Season 3 vs Bucknell (3/10/21) Career 5 -- 6 times

STEALS

Season 2 -- twice 2 -- 10 times

BLOCKS

Season --- Career 1 - 8 times

FIELD GOALS MADE

Season 3 -- 3 times Career 10 at Sam Houston St. (2/23/19)

3-POINT FG MADE

Season 3 vs Holy Cross (1/16/21) Career 6 at Sam Houston St. (1/13/18)

FREE THROWS MADE

Season 2 -- twice Career 8 vs Sam Houston St. (1/19/19)

MINUTES

Season 18 -- twice Career 36 vs Lamar (1/2/19)

CAREER STATISTICS

LYNCH-DANIELS, Oliver

				Field G	oals	3-Poi	nt	F-Thr	ows		Rebo	unds							Sco	ring
SEASON	TEAM	GP-GS	MIN/AVG	FG-FGA	FG%	3FG-FGA	3FG%	FT-FTA	FT%	OFF	DEF	TOT	AVG	PF-FO	AST	то	BLK	STL	PTS	AVG
2017-18	HBU	30-0	494/16.5	58-154	.377	24-67	.358	22-30	.733	24	30	54	1.8	60-1	52	34	6	16	162	5.4
2018-19	HBU	30-17	703/23.4	89-229	.389	37-117	.316	39-62	.629	18	76	94	3.1	66-1	61	57	2	17	254	8.5
2020-21	Colg	15-0	204/13.6	21-34	.618	8-17	.471	6-7	.857	2	28	30	2.0	18-0	18	6	0	9	56	3.7
TOTAL FO	R Colg	15-0	204/13.6	21-34	.618	8-17	.471	6-7	.857	2	28	30	2.0	18-0	18	6	0	9	56	3.7
TOTA	AL.	75-17	1401/18.7	168-417	.403	69-201	.343	67-99	.677	44	134	178	2.4	144-2	131	97	8	42	472	6.3



#34 | ALEX CAPITANO

cap-ih-TAH-no

FRESHMAN | GUARD | 6-4 | 195 MALVERN, PA. | EPISCOPAL ACADEMY MAJOR: UNDECLARED

BEFORE COLGATE: Capitano graduated from Episcopal Academy in 2020 as a two-time All Inter-AC selection under head coach Brian Shanahan...wrapped up his high school career with 1,502 points for the Churchmen... garnered All-Inter AC and All-Delaware County First Team honors after leading his team averaging 19 points per game as a senior captain...named to the Mercer Invitational All-Tournament Team three times (2018, 2019, 2020) and earned placement on the All-Tournament Team as a standout in the Donofrio Classic in 2019. PERSONAL: Son of Dante and Johnna Capitano...has two sisters Samantha and Victoria.

SEASON HIGHLIGHTS

Tallied six points on 1-of-2 from the field and went perfect 4-for-4 from the free throw line in six minutes off the bench at Boston University (1/10)...scored seven points on perfect 3-for-3 from the field in Patriot League semifinal victory over Bucknell (3/10).

2020-21 GAME-BY-GAME STATISTICS

#34 CAPITANO, Alex

" 37 CAI II AIIO	A CAI ITAITO, AICX																			
				Tot	al	3-Point	ers	Free th	irows	ı	Rebo	unds	5							
Opponent	Date	GS	MIN	FG-FGA	PCT	3FG-3FGA	PCT	FT-FTA	PCT	OFF	DEF	тот	AVG	PF	Α	T/O	BLK	STL	PTS	AVG
Army West Point	01/02/2021		04:04	0-1	.000	0-1	.000	0-0	.000	0	0	0	0.0	0	0	1	0	0	0	0.0
at Boston U.	01/10/2021		05:47	1-2	.500	0-1	.000	4-4	1.000	0	1	1	0.5	0	0	1	0	0	6	3.0
Holy Cross	01/16/2021		07:24	1-4	.250	0-2	.000	0-0	.000	2	1	3	1.3	1	1	0	0	0	2	2.7
at Holy Cross	01/31/2021		01:00	0-1	.000	0-0	.000	0-0	.000	0	0	0	1.0	0	0	0	0	0	0	2.0
at Army West Point	02/13/2021		00:39	0-0	.000	0-0	.000	0-0	.000	0	0	0	0.8	0	0	0	0	0	0	1.6
Bucknell	03/10/2021		02:33	3-3	1.000	1-1	1.000	0-1	.000	0	0	0	0.7	0	0	1	0	0	7	2.5
Totals		0	21:27	5-11	.455	1-5	.200	4-5	.800	2	2	4	0.7	1	1	3	0	0	15	2.5

Player Averages

Games Played	Minutes/ game	Points/ game	FG Pct	3FG Pct	FT Pct	Rebounds/ game	Assists/ game	Turnovers/ game	Assist/Turnover ratio	Steals/ game	Blocks/ game	
6	3.6	2.5	45.5	20.0	80.0	0.7	0.2	0.5	0.3	0.0	0.0	

SEASON/CAREER HIGHS

PUINIO	
Season	7 vs Bucknell (3/10/21)
Career	7 vs Bucknell (3/10/21)

REBOUNDS

Season 1 at Boston U (1/10/21) Career 1 at Boston U (1/10/21)

ASSISTS

Season 1 vs Holy Cross (1/16/21) Career 1 vs Holy Cross (1/16/21)

STEALS

Season - Career -

BLOCKS

Season --- Career ---

FIELD GOALS MADE

Season 3 vs Bucknell (3/10/21) Career 3 vs Bucknell (3/10/21)

3-POINT FG MADE

Season 1 vs Bucknell (3/10/21) Career 1 vs Bucknell (3/10/21)

FREE THROWS MADE

Season 4 at Boston U (1/10/21) Career 4 at Boston U (1/10/21)

MINUTES

Season 8 vs Holy Cross (1/16/21) Career 8 vs Holy Cross (1/16/21)

CAREER STATISTICS

CAPITANO, Alex

			Field G	ioals	3-Poi	nt	F-Thr	ows	R	ebou	ınds				Sc	oring
SEASON TEAM	GP-GS	MIN/AVG	FG-FGA	FG%	3FG-FGA	3FG%	FT-FTA	FT%	OFF D	DEF T	OT AVG	PF-FO	AST TO	BLK S1	L PT	S AVG
2020-21 Colg	6-0	21/3.6	5-11	.455	1-5	.200	4-5	.800	2	2	4 0.7	1-0	1 3	0	0 1	5 2.5
TOTAL	6-0	21/3.6	5-11	.455	1-5	.200	4-5	.800	2	2	4 0.7	1-0	1 3	0	0 1	5 2.5



#35 | BLAKE HENRY

JUNIOR | FORWARD | 6-8 | 225 MENLO PARK, CALIF. | MENLO-ATHERTON (FOOTHILL COLLEGE) MAJOR: ECONOMICS

BEFORE COLGATE: Spent two years in junior college at Foothill College...red-shirted last season with the Raiders...during his sophomore campaign at Foothill posted 14 points and nine rebounds per game while shooting nearly 48% from the field on his way to earning First Team All-Conference Coast laurels. A second-team All-League student-athlete for Menlo-Antherton High School, Henry helped lead his squad to a Peninsula Athletic League championship and Division I Northern California runner-up finish in 2016. PERSONAL: Son of Reed and Cara Henry...has one brother and one sister.

SEASON HIGHLIGHTS

Saw first action in a Raider uniform against Holy Cross (1/31)...saw action in Colgate's win at Army (2/13)...played season-high three minutes in Patriot League semifinal victory over Bucknell (3/10).

2020-21 GAME-BY-GAME STATISTICS

#35 HENRY, Blake

				Tota	al	3-Pointe	ers	Free th	rows	Re	bound	s						
Opponent	Date	GS	MIN	FG-FGA	PCT	3FG-3FGA	PCT	FT-FTA	PCT	OFF DI	F TO	AVG	PF	A T/C	BLK	STL	PTS A	۷G
at Holy Cross	01/31/2021		00:45	0-1	.000	0-0	.000	0-0	.000	0	0 0	0.0	0	0 0	0	0	0 0	0.0
at Army West Point	02/13/2021		00:39	0-0	.000	0-0	.000	0-0	.000	0	0 0	0.0	0	0 0	0	0	0 0	0.0
Bucknell	03/10/2021		02:15	0-1	.000	0-1	.000	0-0	.000	0	0 0	0.0	1	1 0	0	0	0 0	0.0
Totals		0	03:39	0-2	.000	0-1	.000	0-0	.000	0	0 0	0.0	1	1 0	0	0	0 0	0.0

Player Averages

Games Played	Minutes/ game	Points/ game	FG Pct	3FG Pct	FT Pct	Rebounds/ game	Assists/ game	Turnovers/ game	Assist/Turnover ratio	Steals/ game	Blocks/ game
3	1.2	0.0	0.0	0.0	0.0	0.0	0.3	0.0	1.0	0.0	0.0

SEASON/CAREER HIGHS

POINTS		
Season		
Career		
REBOUNDS		
Season		
Career		
ASSISTS		
Season		
Career		
ourour		
STEALS		
Season		
Career		
DI 001/0		
BLOCKS		
Season		
Career		
FIELD GOALS	MADE	
Season	ITABL	
Career		
ourco		
3-POINT FG	MADE	
Season		
Career		
FREE THROW	/S MADE	
Season		
Career		
MINUTES		
Season	3 vs Bucknell (3/10/2	11
Career	3 vs Bucknell (3/10/2	11
oai eei	o vo Ducklicii (3/ 10/2	. 1)

CAREER STATISTICS

©COLGATEMBB ©COLGATEMBB



#55 | JEFF WOODWARD

FRESHMAN | FORWARD | 6-11 | 265 AUDUBON, PA. | METHACTON SENIOR HIGH SCHOOL MAJOR: UNDECLARED

BEFORE COLGATE: Woodward was a three-time Pioneer Athletic Conference champion at Methacton High School, where he racked up 1,450 points, 1,140 rebounds, and 262 blocks in his career – all school records. Woodward guided his team to a PIAA 6A District 1 championship in 2020 after averaging 13.7 points, 10.8 rebounds, and 2.0 blocks per game on his way to being named the Times Herald All-Area Player of the Year. The 6-10 forward was a four-year All-PAC selection, including First Team honors in each of the last three seasons. As a junior, Woodward garnered Pottstown Mercury All-Area Player of the Year and hauled in All-State laurels. He was named the team's defensive MVP in three consecutive seasons. PERSONAL: Son of Kevin and Maggi Woodward...has one brother Greg and a sister Rebecca.

SEASON HIGHLIGHTS

Garnered All-Rookie Team honors...scored six points and grabbed eight rebounds in first collegiate game against Army (1/2)...finished with nine points on a perfect 4-for-4 from the field against Army (1/3)...tallied 12 points with six rebounds, two assists and two blocks in win over Holy Cross (1/17)...scored 10 points in 17 minutes off the bench at Army (2/13)...posted career-high three blocks and scored 10 points in win at Army (2/14)...posted five straight games in double-figure scoring, including collegiate-best 15 points in win over Boston U (2/20) to earn Rookie of the Week honors...posted a career-high four blocked shots in Patriot League semifinal win over Bucknell (3/10).

2020-21 GAME-BY-GAME STATISTICS

#55 WOODWARD, Jeff

				Tot	al	3-Point	ers	Free th	irows		Rebo	unds	5							
Opponent	Date	GS	MIN	FG-FGA	PCT	3FG-3FGA	PCT	FT-FTA	PCT	OFF	DEF	тот	AVG	PF	Α	T/O	BLK :	STL	PTS	AVG
Army West Point	01/02/2021		15:27	3-5	.600	0-0	.000	0-0	.000	2	6	8	8.0	1	2	0	0	0	6	6.0
Army West Point	01/03/2021		13:11	4-4	1.000	0-0	.000	1-1	1.000	1	3	4	6.0	3	2	1	1	2	9	7.5
at Boston U.	01/09/2021		10:48	1-1	1.000	0-0	.000	0-0	.000	0	1	1	4.3	4	0	0	0	0	2	5.7
at Boston U.	01/10/2021		20:26	3-4	.750	0-0	.000	2-3	.667	1	3	4	4.3	2	2	1	1	2	8	6.3
Holy Cross	01/16/2021		16:53	1-4	.250	0-0	.000	1-2	.500	4	3	7	4.8	0	5	0	1	0	3	5.6
Holy Cross	01/17/2021		20:24	5-10	.500	0-0	.000	2-3	.667	2	4	6	5.0	4	2	2	1	1	12	6.7
at Holy Cross	01/30/2021		11:45	2-2	1.000	0-0	.000	0-0	.000	0	1	1	4.4	1	1	3	0	0	4	6.3
at Holy Cross	01/31/2021		16:59	3-7	.429	0-0	.000	4-5	.800	7	2	9	5.0	3	1	3	3	0	10	6.8
at Army West Point	02/13/2021		17:06	4-6	.667	0-0	.000	2-4	.500	0	1	1	4.6	1	1	2	1	0	10	7.1
at Army West Point	02/14/2021		19:41	5-6	.833	0-0	.000	0-2	.000	0	4	4	4.5	3	4	1	3	0	10	7.4
Boston U.	02/20/2021		19:11	7-11	.636	0-0	.000	1-1	1.000	5	1	6	4.6	4	3	2	0	2	15	8.1
Boston U.	02/21/2021		13:15	5-5	1.000	0-0	.000	0-0	.000	0	0	0	4.3	4	2	0	1	0	10	8.3
Bucknell	03/10/2021		17:22	2-4	.500	0-0	.000	1-2	.500	4	4	8	4.5	2	3	1	4	0	5	8.0
Loyola Maryland	03/14/2021		18:07	2-4	.500	0-0	.000	1-2	.500	1	3	4	4.5	3	1	1	1	0	5	7.8
Totals		0	230:35	47-73	.644	0-0	.000	15-25	.600	27	36	63	4.5	35	29	17	17	7	109	7.8

Player Averages

Games Played	Minutes/ game	Points/ game	FG Pct	3FG Pct	FT Pct	Rebounds/ game	Assists/ game	Turnovers/ game	Assist/Turnover ratio	Steals/ game	Blocks/ game
14	16.5	7.8	64.4	0.0	60.0	4.5	2.1	1.2	1.7	0.5	1.2

SEASON/CAREER HIGHS

LOIMID	
Season	15 vs Boston U (2/21/21)
Career	15 vs Roston II (2/21/21)

REBOUNDS

Season 9 at Holy Cross (1/31/21) Career 9 at Holy Cross (1/31/21)

ASSISTS

Season 5 vs Holy Cross (1/16/21) Career 5 vs Holy Cross (1/16/21)

STEALS

Season 2 -- 3 times Career 2 -- 3 times

BLOCKS

Season 4 vs Bucknell (3/10/21) Career 4 vs Bucknell (3/10/21)

FIELD GOALS MADE

Season 7 vs Boston U (2/20/21) Career 7 vs Boston U (2/20/21)

3-POINT FG MADE

Season --- Career ---

FREE THROWS MADE

Season 4 at Holy Cross (1/31/21) Career 4 at Holy Cross (1/31/21)

MINUTES

Season 21 -- twice Career 21 -- twice

CAREER STATISTICS

WOODWARD, leff

				Field G	ioals	3-Poi	nt	F-Thr	ows	I	Rebo	unds	5						Sco	ring
SEASON	TEAM	GP-GS	MIN/AVG	FG-FGA	FG%	3FG-FGA	3FG%	FT-FTA	FT%	OFF	DEF	тот	AVG	PF-FO	AST	то	BLK	STL	PTS	AVG
2020-21	Colg	14-0	231/16.5	47-73	.644	0-0	.000	15-25	.600	27	36	63	4.5	35-0	29	17	17	7	109	7.8
TOT	٩L	14-0	231/16.5	47-73	.644	0-0	.000	15-25	.600	27	36	63	4.5	35-0	29	17	17	7	109	7.8



SEASON SCHEDULE/RESULTS & LEADERS

Game Records

Record	Overall	Home	Away	Neutral
ALL GAMES	14-1	8-1	6-0	0-0
CONFERENCE	11-1	5-1	6-0	0-0
NON-CONFERENCE	3-0	3-0	0-0	0-0

Team Results

Date	Opponent		Score	Att.	High Points	High Rebounds
01/02/2021	Army West Point	W	101-57	0	(24) CUMMINGS, Nelly	(12) RECORDS, Keegan
01/03/2021	Army West Point	L	73-75	0	(19) BURNS, Jordan	(12) RECORDS, Keegan
01/09/2021	at Boston U.	W	86-79	0	(26) BURNS, Jordan	(11) RECORDS, Keegan
01/10/2021	at Boston U.	W	89-45	0	(17) BURNS, Jordan	(7) THOMSON, Sam
01/16/2021	Holy Cross	W	95-55	0	(14) MOFFATT, Ryan	(7) WOODWARD, Jeff
01/17/2021	Holy Cross	W	96-87	0	(24) FERGUSON, Jack	(6) RECORDS, Keegan
						(6) WOODWARD, Jeff
01/30/2021	at Holy Cross	Wot	74-63	0	(21) BURNS, Jordan	(13) RECORDS, Keegan
01/31/2021	at Holy Cross	W	78-60	0	(19) CUMMINGS, Nelly	(9) WOODWARD, Jeff
02/13/2021	at Army West Point	W	84-74	0	(16) CUMMINGS, Nelly	(11) RICHARDSON, Tucker
					(16) BURNS, Jordan	
02/14/2021	at Army West Point	W	92-83	0	(22) BURNS, Jordan	(9) FERGUSON, Jack
02/20/2021	Boston U.	W	82-72	0	(17) CUMMINGS, Nelly	(10) RICHARDSON, Tucker
					(17) RICHARDSON, Tucker	
02/21/2021	Boston U.	W	78-63	0	(15) BURNS, Jordan	(6) FERGUSON, Jack
						(6) BURNS, Jordan
03/06/2021	Boston U.	W	77-69	0	(16) FERGUSON, Jack	(7) MOFFATT, Ryan
					(16) RICHARDSON, Tucker	(7) RECORDS, Keegan
					(16) BURNS, Jordan	
03/10/2021	Bucknell	W	105-75	0	(21) RECORDS, Keegan	(9) RICHARDSON, Tucker
03/14/2021	Loyola Maryland	W	85-72	0	(17) RICHARDSON, Tucker	(5) RICHARDSON, Tucker

Attendance Summary

	Games	Attend	Avg/Game
Home	9	0	0
Away	6	0	0
Neutral	0	0	0
Total	15	0	0

TEAM GAME HIGH/LOW ANALYSIS

Opponent - Game Lows

Colgate - Game Highs	105	i	Bucknell (03/10/2021)
	101		Army West Point (01/02/2021)
	96		Holy Cross (01/17/2021)
	95		Holy Cross (01/16/2021)
	92		at Army West Point (02/14/2021)
FIELD GOALS MADE	41		Bucknell (03/10/2021)
	41		Army West Point (01/02/2021)
FIELD GOAL ATTEMPTS	78		Bucknell (03/10/2021)
	75		Holy Cross (01/16/2021)
FIELD GOAL PERCENTAGE	.651	(41-63)	
	.593	(32-54)	Boston U. (02/21/2021)
3 PT FG MADE	14	,	Loyola Maryland (03/14/2021)
	14		Holy Cross (01/16/2021)
3 PT FG ATTEMPTS	29		Holy Cross (01/16/2021)
	28		at Army West Point (02/13/2021)
3 PT FG PERCENTAGE	.609	(14-23)	
	.579	(11-19)	
FREE THROWS MADE	29		Holy Cross (01/17/2021)
	24		Boston U. (03/06/2021)
FREE THROW ATTEMPTS	40		Holy Cross (01/17/2021)
	39		Boston U. (03/06/2021)
FREE THROW PERCENTAGE	.929	(13-14)	Army West Point (01/03/2021)
	.875	(7-8)	Army West Point (01/02/2021)
REBOUNDS	50		Bucknell (03/10/2021)
	48		at Holy Cross (01/30/2021)
ASSISTS	26		Holy Cross (01/16/2021)
	25		Bucknell (03/10/2021)
STEALS	10		Holy Cross (01/17/2021)
	9		Loyola Maryland (03/14/2021)
	9		Boston U. (02/20/2021)
	9		at Army West Point (02/14/2021)
	9		at Holy Cross (01/31/2021)
	9		Holy Cross (01/16/2021)
BLOCKED SHOTS	6		at Army West Point (02/14/2021)
	6		at Holy Cross (01/30/2021)
	6		Army West Point (01/03/2021)
TURNOVERS	15		Boston U. (02/21/2021)
	15		Army West Point (01/02/2021)
FOULS	22		Army West Point (01/03/2021)
	20		Holy Cross (01/17/2021)

POINTS	87		Holy Cross (01/17/2021)
	83		at Army West Point (02/14/2021)
	79		at Boston U. (01/09/2021)
	75		Bucknell (03/10/2021)
	75		Army West Point (01/03/2021)
FIELD GOALS MADE	31		at Army West Point (02/14/2021)
	30		Holy Cross (01/17/2021)
	30		at Boston U. (01/09/2021)
FIELD GOAL ATTEMPTS	72		at Holy Cross (01/30/2021)
	70		at Army West Point (02/14/2021)
FIELD GOAL PERCENTAGE	.492	(30-61)	Holy Cross (01/17/2021)
	.446	(29-65)	
3 PT FG MADE	13		Army West Point (01/03/2021)
	10		at Army West Point (02/13/2021)
3 PT FG ATTEMPTS	35		Army West Point (01/03/2021)
	29		at Boston U. (01/10/2021)
3 PT FG PERCENTAGE	.417	(5-12)	Holy Cross (01/17/2021)
	.371	(13-35)	
FREE THROWS MADE	22		Holy Cross (01/17/2021)
	14		Boston U. (03/06/2021)
	14		at Boston U. (01/10/2021)
FREE THROW ATTEMPTS	30		Holy Cross (01/17/2021)
	21		Army West Point (01/03/2021)
FREE THROW PERCENTAGE	1.000		
	.875	(14-16)	at Boston U. (01/10/2021)
REBOUNDS	43		at Boston U. (01/09/2021)
	41		at Holy Cross (01/30/2021)
ASSISTS	18		Army West Point (01/03/2021)
	17		Holy Cross (01/16/2021)
STEALS	8		Boston U. (02/21/2021)
	8		Holy Cross (01/17/2021)
BLOCKED SHOTS	11		at Holy Cross (01/31/2021)
	6		Bucknell (03/10/2021)
	6		Holy Cross (01/16/2021)
TURNOVERS	15		Boston U. (02/20/2021)
	15		Holy Cross (01/17/2021)
	15		Holy Cross (01/16/2021)
FOULS	28		Holy Cross (01/17/2021)
	27		Boston U. (03/06/2021)

Colgate - Game Lows			
POINTS	73		Army West Point (01/03/2021)
	74		at Holy Cross (01/30/2021)
	77		Boston U. (03/06/2021)
	78		Boston U. (02/21/2021)
	78		at Holy Cross (01/31/2021)
FIELD GOALS MADE	24		Boston U. (03/06/2021)
	26		Army West Point (01/03/2021)
FIELD GOAL ATTEMPTS	54		Boston U. (03/06/2021)
	54		Boston U. (02/21/2021)
FIELD GOAL PERCENTAGE	.397	(27-68)	at Holy Cross (01/31/2021)
	.433	(29-67)	at Holy Cross (01/30/2021)
3 PT FG MADE	3		at Holy Cross (01/30/2021)
	5		Boston U. (03/06/2021)
3 PT FG ATTEMPTS	12		Boston U. (02/21/2021)
	19		Bucknell (03/10/2021)
3 PT FG PERCENTAGE	.150	(3-20)	at Holy Cross (01/30/2021)
	.250	(5-20)	Boston U. (03/06/2021)
FREE THROWS MADE	7		Army West Point (01/02/2021)
	8		Boston U. (02/21/2021)
FREE THROW ATTEMPTS	8		Army West Point (01/02/2021)
	12		Boston U. (02/21/2021)
	12		at Army West Point (02/13/2021)
FREE THROW PERCENTAGE	.615	(24-39)	
	.643	(9-14)	Holy Cross (01/16/2021)
REBOUNDS	31		at Boston U. (01/09/2021)
	32		Holy Cross (01/17/2021)
ASSISTS	9		Boston U. (03/06/2021)
	9		at Holy Cross (01/31/2021)
STEALS	4		Boston U. (03/06/2021)
	4		Army West Point (01/02/2021)
BLOCKED SHOTS	0		at Boston U. (01/09/2021)
	1		Holy Cross (01/16/2021)
	1		Army West Point (01/02/2021)
TURNOVERS	4		at Boston U. (01/09/2021)
	5		Holy Cross (01/16/2021)
FOULS	11		Bucknell (03/10/2021)
	12		Boston U. (02/20/2021)
	12		at Holy Cross (01/31/2021)

POINTS	45		at Boston U. (01/10/2021)
	55		Holy Cross (01/16/2021)
	57		Army West Point (01/02/2021)
	60		at Holy Cross (01/31/2021)
	63		Boston U. (02/21/2021)
	63		at Holy Cross (01/30/2021)
FIELD GOALS MADE	15		at Boston U. (01/10/2021)
	21		Army West Point (01/02/2021)
FIELD GOAL ATTEMPTS	55		Holy Cross (01/16/2021)
	59		at Holy Cross (01/31/2021)
FIELD GOAL PERCENTAGE	.246	(15-61)	at Boston U. (01/10/2021)
	.347	(25-72)	at Holy Cross (01/30/2021)
3 PT FG MADE	1		at Boston U. (01/10/2021)
	2		Holy Cross (01/16/2021)
3 PT FG ATTEMPTS	12		Holy Cross (01/17/2021)
	16		at Holy Cross (01/31/2021)
3 PT FG PERCENTAGE	.034	(1-29)	at Boston U. (01/10/2021)
	.111	(2-18)	Holy Cross (01/16/2021)
FREE THROWS MADE	7		at Holy Cross (01/31/2021)
	7		Holy Cross (01/16/2021)
FREE THROW ATTEMPTS	10		Boston U. (02/20/2021)
	10		at Holy Cross (01/31/2021)
FREE THROW PERCENTAGE	.476	(10-21)	Army West Point (01/03/2021)
	.500	(9-18)	Army West Point (01/02/2021)
REBOUNDS	23		Army West Point (01/02/2021)
	28		Bucknell (03/10/2021)
	28		Boston U. (02/21/2021)
ASSISTS	2		at Boston U. (01/10/2021)
	8		at Army West Point (02/14/2021)
	8		at Boston U. (01/09/2021)
STEALS	2		at Boston U. (01/09/2021)
	3		at Holy Cross (01/31/2021)
	3		Holy Cross (01/16/2021)
BLOCKED SHOTS	0		at Army West Point (02/14/2021)
	0		Army West Point (01/02/2021)
TURNOVERS	8		Boston U. (03/06/2021)
	10		Bucknell (03/10/2021)
	10		Boston U. (02/21/2021)
	10		at Army West Point (02/13/2021)
FOULS	11		Army West Point (01/02/2021)
	13		Boston U. (02/21/2021)
	13		at Army West Point (02/13/2021)

INDIVIDUAL GAME HIGH/LOW ANALYSIS

Colgate - Individual Game Highs			
POINTS	26		Jordan Burns at Boston U. (01/09/2021)
	24		Jack Ferguson vs Holy Cross (01/17/2021)
	24		Nelly Cummings vs Army West Point (01/02/2021)
	22		Jordan Burns at Army West Point (02/14/2021)
	21		Keegan Records vs Bucknell (03/10/2021)
	21		Jordan Burns at Holy Cross (01/30/2021)
FIELD GOALS MADE	9		Jordan Burns at Boston U. (01/09/2021)
	9		Nelly Cummings vs Army West Point (01/02/2021)
FIELD GOAL ATTEMPTS	19		Jordan Burns at Holy Cross (01/31/2021)
	18		Keegan Records vs Bucknell (03/10/2021)
	18		Jordan Burns at Boston U. (01/09/2021)
FIELD GOAL PERCENTAGE (min 5 made)	1.000	(6-6)	Keegan Records vs Army West Point (01/02/2021)
	1.000	(5-5)	Jeff Woodward vs Boston U. (02/21/2021)
	1.000	(5-5)	Tucker Richardson vs Army West Point (01/02/2021)
3 PT FG MADE	4	(/	Tucker Richardson vs Loyola Maryland (03/14/2021)
	4		Jordan Burns vs Bucknell (03/10/2021)
	4		Jordan Burns at Army West Point (02/13/2021)
	4		Jack Ferguson vs Holy Cross (01/17/2021)
	4		Jordan Burns at Boston U. (01/09/2021)
	4		Nelly Cummings vs Army West Point (01/02/2021)
3 PT FG ATTEMPTS	9		Jordan Burns at Boston U. (01/09/2021)
31110711211110	9		Tucker Richardson vs Army West Point (01/03/2021)
3 PT FG PERCENTAGE (min 2 made)	1.000	(3-3)	Oliver Lynch-Daniels vs Holy Cross (01/16/2021)
STITE TERESTITAGE (IIIII E III.GG)	1.000	(2-2)	Ryan Moffatt vs Loyola Maryland (03/14/2021)
	1.000	(2-2)	Oliver Lynch-Daniels vs Boston U. (02/21/2021)
	1.000	(2-2)	David Maynard vs Holy Cross (01/17/2021)
	1.000	(2-2)	Tucker Richardson vs Army West Point (01/02/2021)
FREE THROWS MADE	12	(2 2)	Jordan Burns vs Holy Cross (01/17/2021)
THE THOUST PAGE	8		Jordan Burns at Holy Cross (01/30/2021)
	8		Jack Ferguson vs Holy Cross (01/17/2021)
FREE THROW ATTEMPTS	13		lordan Burns vs Holy Cross (01/17/2021)
THE THINGS AT LINE OF	10		Tucker Richardson vs Boston U. (03/06/2021)
	10		Jordan Burns at Holy Cross (01/30/2021)
FREE THROW PERCENTAGE (min 3 made)	1.000	(8-8)	Jack Ferguson vs Holy Cross (01/17/2021)
TREE TIMOW PERCENTAGE (IIIII 5 IIIaue)	1.000	(6-6)	lordan Burns at Army West Point (02/14/2021)
	1.000	(6-6)	lack Ferguson at Boston U. (01/09/2021)
	1.000	(5-5)	Jordan Burns vs Boston U. (02/21/2021)
	1.000	(4-4)	Alex Capitano at Boston U. (01/10/2021)
	1.000	(3-3)	Jack Ferguson at Boston U. (01/10/2021)
	1.000	(3-3)	Jordan Burns vs Army West Point (01/02/2021)
REBOUNDS	13	(5 5)	Keegan Records at Holy Cross (01/30/2021)
	12		Keegan Records vs Army West Point (01/03/2021)
	12		Keegan Records vs Army West Point (01/03/2021)
ASSISTS	8		Tucker Richardson vs Boston U. (02/20/2021)
	8		Jordan Burns vs Holy Cross (01/16/2021)
	8		Jordan Burns vs Army West Point (01/02/2021)
STEALS	4		Jordan Burns vs Holy Cross (01/17/2021)
= : =================================	4		Tucker Richardson at Boston U. (01/09/2021)
BLOCKED SHOTS	5		Keegan Records at Holy Cross (01/30/2021)
DECCRED SHOTS	4		Jeff Woodward vs Bucknell (03/10/2021)
TURNOVERS	6		Jordan Burns vs Holy Cross (01/17/2021)
TORROTERS	5		Jordan Burns vs Holy Cross (01/17/2021) Jordan Burns vs Loyola Maryland (03/14/2021)
	5		Jordan Burns vs Boston U. (02/21/2021)
	5		Jordan Burns vs Boston U. (02/21/2021) Jordan Burns at Boston U. (01/10/2021)
I .	5		Jordan punis di BOSION U. (01/10/2021)

POINTS	27		Javante McCoy vs Boston U. (03/06/2021)
Oners	24		Gerrale Gates at Holy Cross (01/30/2021)
	23		John Meeks vs Bucknell (03/10/2021)
	22		Gerrale Gates vs Holy Cross (01/17/2021)
	20		lavlin Andrews vs Lovola Marvland (03/14/2021)
	20		Matt Faw vs Holy Cross (01/17/2021)
ELD GOALS MADE	12		Gerrale Gates at Holy Cross (01/30/2021)
LED GOALS MADE	11		Javante McCoy vs Boston U. (03/06/2021)
ELD GOAL ATTEMPTS	25		Gerrale Gates at Holy Cross (01/30/2021)
LED GOAL ATTEMPTS	20		John Meeks vs Bucknell (03/10/2021)
	20		Javante McCoy vs Boston U. (03/06/2021)
ELD GOAL PERCENTAGE (min 5 made)	1.000	(5-5)	Fletcher Tynen vs Boston U. (02/20/2021)
ELD GOAL PERCENTAGE (IIIII 5 IIIaue)	.750	(9-12)	Jaylin Andrews vs Loyola Maryland (03/14/2021)
PT FG MADE	./30	(3-12)	Lonnie Gravson at Army West Point (03/14/2021)
71 FG MADE	4		Tucker Blackwell vs Army West Point (02/14/2021)
PT FG ATTEMPTS	12		Lonnie Gravson vs Army West Point (01/03/2021)
TOATILAFIS	6		Isaiah Hart vs Loyola Maryland (03/14/2021)
	6		John Meeks vs Bucknell (03/10/2021)
	6		Walter Ellis vs Bucknell (03/10/2021)
	6		Javante McCoy vs Boston U. (02/20/2021)
	6		Lonnie Gravson at Army West Point (02/14/2021)
	6		Jalen Rucker at Army West Point (02/14/2021)
	6		Alex King at Army West Point (02/14/2021)
	6		Lonnie Grayson at Army West Point (02/13/2021)
	6		Walter Whyte at Boston U. (01/10/2021)
	6		lack Hemphill at Boston U. (01/10/2021)
	6		Jalen Rucker vs Army West Point (01/03/2021)
	6		Tucker Blackwell vs Army West Point (01/03/2021)
PT FG PERCENTAGE (min 2 made)	1.000	(3-3)	Jared Cross at Army West Point (02/14/2021)
TTO PERCENTAGE (IIIII 2 IIIade)	1.000	(3-3)	Daman Tate at Boston U. (01/09/2021)
	1.000	(2-2)	Fletcher Tynen vs Boston U. (02/20/2021)
EE THROWS MADE	1.000	(L-L)	Gerrale Gates vs Holy Cross (01/17/2021)
LE TIMONS MADE	6		Jalen Rucker at Army West Point (02/14/2021)
EE THROW ATTEMPTS	13		Gerrale Gates vs Holy Cross (01/17/2021)
EL TIMOW ATTEMPTS	7		Walter Whyte at Boston U. (01/09/2021)
EE THROW PERCENTAGE (min 3 made)	1,000	(6-6)	lalen Rucker at Army West Point (02/14/2021)
LE TIMOW PERCENTAGE (IIIII 3 IIIade)	1.000	(5-5)	Walter Whyte vs Boston U. (03/06/2021)
	1.000	(5-5)	Sukhmail Mathon at Boston U. (01/10/2021)
	1.000	(4-4)	Sukhmail Mathon vs Boston U. (03/06/2021)
	1.000	(4-4)	Sukhmail Mathon vs Boston U. (02/21/2021)
	1.000	(3-3)	Javante McCoy vs Boston U. (03/06/2021)
BOUNDS	15	(5 5)	Austin Butler vs Holy Cross (01/17/2021)
BOOKES	14		Sukhmail Mathon vs Boston U. (03/06/2021)
SISTS	7		lalen Rucker vs Army West Point (01/03/2021)
	6		Walter Ellis vs Bucknell (03/10/2021)
EALS	4		losh Caldwell at Army West Point (02/14/2021)
EMLJ	4 3		Gerrale Gates vs Holy Cross (01/17/2021)
OCKED SHOTS	8		Matt Faw at Holy Cross (01/31/2021)
OCKED SHOTS			Sukhmail Mathon vs Boston U. (03/06/2021)
	4 4		Matt Faw vs Holy Cross (01/16/2021)
IRNOVERS	7		Josh Caldwell at Army West Point (02/14/2021)
NINOVERS	6		Gerrale Gates at Holy Cross (01/31/2021)
	6		R.I. Johnson vs Holy Cross (01/17/2021)

2021 GAME BOX SCORES

101

57



COLGATE ARMY

COTTERELL COURT | HAMILTON, N.Y. | JAN. 2, 2021

				FG	3P	FT	Re	bou	ınds	Fo	uls	TP	40	то	ОТ	Blo	cks	+/-
NO.	Name		Min	M-A	M-A	M-A	OR	DR	TOT	PF	FD	IP	AS	10	51	BS	BA	+/-
34	Charlie Peterson	F	11:53	2-2	0-0	3-4	0	1	1	0	3	7	0	1	0	0	0	-21
35	Alex King	F	23:34	2-6	0-3	2-4	0	2	2	2	2	6	2	2	0	0	0	-25
0	Josh Caldwell	G	18:45	1-5	0-1	1-2	2	0	2	2	3	3	1	1	2	0	0	-32
1	Jalen Rucker	G	19:30	3-13	0-3	0-0	0	1	1	2	0	6	1	3	0	0	1	-34
13	Lonnie Grayson	G	24:37	3-5	3-4	0-0	0	3	3	1	2	9	2	1	1	0	0	-29
12	Nick Finke		15:39	2-6	0-0	0-0	2	0	2	0	0	4	1	1	1	0	0	-13
23	Aaron Duhart		14:16	2-6	1-5	0-0	0	0	0	0	1	5	3	0	0	0	0	-12
24	Jared Cross		15:02	1-3	1-3	0-2	1	1	2	1	2	3	0	0	0	0	0	-14
25	Jordan Coleman		08:15	0-1	0-0	0-1	0	2	2	1	1	0	3	0	0	0	0	-1
10	Tucker Blackwell		16:50	2-4	1-1	2-2	0	1	1	0	3	7	0	1	0	0	0	-23
44	Matt Dove		09:24	1-3	0-0	0-0	0	0	0	1	0	2	0	1	0	0	0	-6
5	Mark Madden		06:57	0-0	0-0	0-1	0	1	1	0	1	0	0	0	0	0	0	-3
33	Kwabena Davis		08:10	0-3	0-2	0-0	0	1	1	1	0	0	0	0	0	0	0	-6
30	Ben Kinker		03:04	1-2	0-0	0-0	0	1	1	0	0	2	0	0	0	0	0	-4
4	Chris Mann		04:04	1-1	0-0	1-2	0	2	2	0	1	3	0	0	0	0	0	3
Tear	n						1	1	2			0		0				
Tota	ls			21-60	6-22	9-18	6	17	23	11	19	57	13	11	4	0	1	-44

	Chooti	ng By Pe	wind
. st	FG%		35.5%
	3PT%	3-11	27.3%
	FT%	2-6	33.3%
-nd	FG%	10-29	34.5%
-	3PT%	3-11	27.3%
	3P1% FT%	7-12	27.3% 58.3%
~	FG%		35.0%
	3PT%	6-22	27.3%
	SP1%	9-18	50.0%
		Ball Rebo	

Colga	ite - 101		Re	cord: 1-	0 (1-0)													
				FG	3P	FT	Re	bou	nds	Fo	uls	TP	40	то	от	Blo	cks	+/-
NO.	Name		Min	M-A	M-A	M-A	OR	DR	TOT	PF	FD	II-	АЗ	10	31	BS	BA	+/-
4	Ryan Moffatt	F	19:52	2-2	1-1	0-0	1	1	2	2	0	5	0	0	0	0	0	25
14	Keegan Records	F	16:26	6-6	0-0	0-0	2	10	12	3	1	12	0	1	0	0	0	26
0	Nelly Cummings	G	23:40	9-13	4-6	2-2	1	3	4	1	5	24	1	2	0	0	0	25
1	Jordan Burns	G	22:38	7-13	3-5	3-3	0	1	1	1	1	20	8	3	2	0	0	34
15	Tucker Richardson	G	22:16	5-5	2-2	1-1	0	5	5	3	1	13	6	4	0	0	0	30
13	Jack Ferguson		19:58	4-7	2-5	0-0	0	1	1	2	1	10	1	1	0	0	0	31
5	David Maynard		12:53	0-2	0-2	0-0	0	0	0	0	0	0	1	1	1	0	0	8
55	Jeff Woodward		15:27	3-5	0-0	0-0	2	6	8	1	0	6	2	0	0	0	0	27
30	Sam Thomson		18:07	2-3	0-1	1-2	0	3	3	2	2	5	3	2	0	1	0	0
33	Oliver Lynch-Daniels		16:31	1-2	0-1	0-0	0	4	4	2	0	2	2	0	1	0	0	23
2	Zach Light		04:04	0-1	0-1	0-0	0	1	1	1	0	0	0	0	0	0	0	-3
12	Nicholas Evtimov		04:04	2-3	0-0	0-0	0	1	1	1	0	4	0	0	0	0	0	-3
34	Alex Capitano		04:04	0-1	0-1	0-0	0	0	0	0	0	0	0	1	0	0	0	-3
Tear	n						0	2	2			0		0				
Tota	ls			41-63	12-25	7-8	6	38	44	19	11	101	24	15	4	1	0	44
				•									T/	ochn	leal	Foul	eN/	ONE

	ing By Pe	
1 st FG%	20-29	69.0%
3PT%	7-12	58.3%
FT%	3-3	100%
2 nd FG%	21-34	61.8%
3PT%	5-13	38.5%
FT%	4-5	80%
GM FG%	41-63	65.1%
3PT%	12-25	48.0%
FT%	7-8	87.5%

	AWP	COL	Points from	۸WD	COL				
Biggest lead	0 (481 00:00)	49 (2 nd 3:03)		~ 111		Period	by Pe	erioa S	coring
	,	49 (2 3:03)	Turnovers	11	15		1st	2nd	TOT
Best Scoring Run	8(1 st 4:44)	9(1st 11:31)	Paint	22	52				
Lead Changes		0	Second Chance	8	10	AWP	27	30	57
Times Tied		0	Fast Breaks	5	9	COL	50	51	101
Time with Lead	00:00	39:14	Bench	26	27	COL	30	31	101

GAME COLGATE **ARMY**

73 75

COTTERELL COURT | HAMILTON, N.Y. | JAN. 3, 2021

				FG	3P	FT	Re	bou	nds	Fo	uls					Blo	cks	Π.
NO.	Name		Min	M-A	M-A	M-A	OR	DR	тот	PF	FD	TP	AS	то	SI	BS	ВА	+/
34	Charlie Peterson	F	10:52	0-1	0-0	1-2	0	0	0	4	1	1	1	2	2	0	0	-2
35	Alex King	F	23:50	3-7	1-4	1-3	1	2	3	2	2	8	1	1	0	1	1	5
0	Josh Caldwell	G	30:29	3-12	1-3	2-4	5	4	9	1	5	9	1	0	2	0	2	-1
1	Jalen Rucker	G	23:44	4-10	2-6	1-3	0	3	3	2	3	11	7	4	0	0	2	-3
13	Lonnie Grayson	G	34:07	5-15	3-12	0-0	0	8	8	1	3	13	3	0	2	0	1	6
12	Nick Finke		26:34	3-3	0-0	2-4	4	7	11	1	2	8	2	2	1	0	0	4
23	Aaron Duhart		16:17	3-6	1-2	2-3	0	3	3	2	3	9	2	1	0	0	0	5
10	Tucker Blackwell		14:10	4-7	4-6	0-0	0	1	1	1	1	12	1	0	0	0	0	-1
24	Jared Cross		18:09	1-2	1-2	0-0	0	0	0	1	1	3	0	0	0	0	0	-4
44	Matt Dove		01:48	0-0	0-0	1-2	0	0	0	2	1	1	0	0	0	0	0	1
Tear	n						0	1	1			0		2				_
Tota	ls			26-63	13-35	10-21	10	29	39	17	22	75	18	12	7	1	6	2

/-	Shooti	ing By Pe	riod
	1 st FG%	16-34	47.1%
2	3PT%	9-23	39.1%
5	FT%	5-7	71.4%
1	2 nd FG%	10-29	34.5%
3	3PT%	4-12	33.3%
3	FT%	5-14	35.7%
1	GM FG%	26-63	41.3%
5	3PT%	13-35	37.1%
1	FT%	10-21	47.6%
4	Dead	Ball Rebo	unds: 4, 0
1			

Colga	ite - 73		Re	cord: 1-	1 (1-1)													
				FG	3P	FT	Re	ebou	ınds	Fo	uls	TD	AS	Τ0	СТ	Blo	cks	+/-
NO.	Name		Min	M-A	M-A	M-A	OR	DR	TOT	PF	FD	IP	AS	10	31	BS	ВА	+/-
4	Ryan Moffatt	Ŧ	10:39	1-3	1-2	0-0	0	0	0	0	0	3	0	0	0	0	0	-10
14	Keegan Records	F	26:45	4-7	0-0	0-0	0	12	12	3	0	8	1	0	0	1	0	-16
0	Nelly Cummings	G	31:15	4-7	1-4	2-2	0	1	1	3	2	11	1	3	0	1	0	-5
1	Jordan Burns	G	34:16	5-16	2-6	7-8	0	3	3	3	7	19	4	3	3	1	1	-3
15	Tucker Richardson	G	37:13	4-10	3-9	2-2	0	5	5	4	2	13	7	1	1	1	0	0
13	Jack Ferguson		25:57	3-7	1-4	1-1	0	5	5	0	5	8	0	1	0	1	0	9
33	Oliver Lynch-Daniels		12:21	0-1	0-1	0-0	0	0	0	3	0	0	0	1	1	0	0	4
55	Jeff Woodward		13:11	4-4	0-0	1-1	1	3	4	3	1	9	2	1	2	1	0	14
5	David Maynard		03:37	0-1	0-0	0-0	0	2	2	2	0	0	0	1	0	0	0	-1
30	Sam Thomson		04:46	1-3	0-1	0-0	1	0	1	1	0	2	0	0	0	0	0	-2
Tear	n						2	3	5			0		0				
Tota	ls			26-59	8-27	13-14	4	34	38	22	17	73	15	11	7	6	1	-2
													Te	echn	ical	Fou	ls::N	ONE

	Shooti	ng By Pe	riod
1 st	FG%	12-28	42.9%
	3PT%	3-13	23.1%
	FT%	8-9	88.9%
2 nd	FG%	14-31	45.2%
	3PT%	5-14	35.7%
	FT%	5-5	100%
GM	FG%	26-59	44.1%
	3PT%	8-27	29.6%
	FT%	13-14	92.9%
	Dead	Ball Rebo	unds: 1, 0

	AWP	COL							
			Points from	AWP	COL	Period	by Pe	eriod S	corina
iggest lead	14 (2 nd 14:58)	2 (1 st 19:28)	Turnovers	10	17		1st	2nd	TOT
est Scoring Run	11(1st 16:23)	10(2 nd 10:58)	Paint	26	36				
ead Changes	1		Second Chance	7	4	AWP	46	29	75
imes Tied	3	3	Fast Breaks	6	10	COL	35	38	73
ime with Lead	36:36	00:20	Bench	33	19	COL	35	30	/3

GAME

COLGATE BOSTON UNIVERSITY

GAME 86 **79**

NO. Name
4 Ryan Moffatt
14 Keegan Records
0 Nelly Cummings

1 Jordan Burns

34 Alex Capitano

Tucker Bichardson

15 Tucker Hichardson
13 Jack Ferguson
55 Jeff Woodward
30 Sam Thomson
33 Oliver Lynch-Daniels
5 David Maynard
2 Zach Light
4 May Cogistons

COLGATE **BOSTON UNIVERSITY**

FG 3P M-A M-A 0-1 0-0 4-5 0-0 3-6 1-2 7-12 3-5

3-9 4-7 3-4 2-3 1-3 3-4 1-2

F 13:43 F 12:39

G 26:39

G 25:02

13:07 13:07 20:26 18:38 17:31 16:30 07:29 M-A 0-0 1-3 2-2

0-0 0-0 3-3 2-3 3-5 0-0 2-2 0-0

89 45

46.4% 27.3% 77.8%

63.3%

19-30 5-7 10-13 32-58 8-18 17-22

CASE GYMNASIUM | BOSTON, MASS. | JAN. 10, 2021

FG 3P M-A M-A FT | Rebounds | Fouls | TP | AS | TO | ST | Blocks | +/- | Shooting By Period | 1st FG% | 17-28 | 60.7% NO. Name

4 Ryan Moffatt

14 Keegan Records

0 Nelly Cummings 0-1 0-0 1-6 4-9 3-4 F 19:54 F 28:36 G 25:35 G 32:49 G 32:06 2-2 1-4 3-5 4-5 1-2 1-2 3-4 5-14 9-17 5-9 2-4 1-1 1-2 2-3 Nelly Cummings
 Jordan Burns
 Tucker Richardson 13 Jack Ferguson 55 Jeff Woodward 30 Sam Thomson 33 Oliver Lynch-Daniels 18:05 10:55 10:29 12:54 2-3 0-0 0-1 0-1 6-6 0-0 0-0 1-2 5 David Maynard 2 7

CASE GYMNASIUM | BOSTON, MASS. | JAN. 9, 2021

	1º4 FG%	17-28	60.7%
Ī	3PT%	7-13	53.8%
	FT%	12-18	66.7%
	2 nd FG%	12-31	38.7%
	3PT%	3-14	21.4%
	FT%	6-8	75%
	GM FG%	29-59	49.2%
	3PT%	10-27	37.0%
	FT%	18-26	69.2%
	Dead	Ball Rebo	unds: 4, 0
	l		

			29-59	10-27	10-20	3	20	20	19	22	00	٥	4	/	U	2	- /
												Te	chn	ical	Foul	s::N	NC
)		Re	cord: 1-	2 (1-2)													
			FG	3P	FT	Re	bou	nds	Fo	uls	TD	5	то	CT	Blo	cks	
		Min	M-A	M-A	M-A	OR	DR	TOT	PF	FD	IP	AS	10	31	BS	BA	+/
Whyte	F	35:26	5-15	0-5	5-7	4	7	11	0	6	15	0	1	1	2	0	-
er Tynen	F	14:33	2-2	0-0	2-2	4	3	7	3	3	6	0	3	0	0	0	2
ail Mathon	F	28:49	5-8	0-0	3-4	3	3	6	2	2	13	0	1	0	0	0	C
NAME OF TAXABLE	_	00.00	0.0	40	0.0		•	•			_					•	

			FG	3P	FT	Re	bou	nds	Fo	uls	тр	AS	то	ет	Blo	cks	+/-
NO.	Name	Min	M-A	M-A	M-A	OR	DR	тот	PF	FD	IP	AS	10	31	BS	BA	+/-
5	Walter Whyte F	35:26	5-15	0-5	5-7	4	7	11	0	6	15	0	1	1	2	0	-1
35	Fletcher Tynen F	14:33	2-2	0-0	2-2	4	3	7	3	3	6	0	3	0	0	0	2
41	Sukhmail Mathon F	28:49	5-8	0-0	3-4	3	3	6	2	2	13	0	1	0	0	0	0
00	Ethan Brittain-Watts G	20:38	2-6	1-2	0-0	0	3	3	4	1	5	1	0	0	0	0	-6
30	Javante McCoy G	28:17	7-12	1-4	1-2	0	2	2	4	5	16	1	3	0	0	0	4
13	Daman Tate	20:19	4-7	3-3	0-0	0	2	2	3	0	11	1	0	0	0	0	-7
14	Andrew Petcash	18:19	2-4	1-2	0-0	2	1	3	0	0	5	0	2	0	0	0	-9
24	Miles Brewster	06:57	0-2	0-2	0-0	0	1	1	2	0	0	0	1	0	0	0	-1
32	Jack Hemphill	17:15	2-8	1-6	1-2	1	2	3	3	2	6	1	0	0	0	0	-9
2	Caelan Jones	03:30	0-0	0-0	0-0	0	0	0	0	0	0	0	0	0	0	0	6
22	Anthony Morales	05:57	1-4	0-2	0-0	0	1	1	1	0	2	0	1	0	0	0	-6
Tear	n		•	•		1	6	7			0		0				
Tota	ls		30-68	7-26	12-17	15	31	46	22	19	79	4	12	1	2	0	-7
												Te	chn	ical	Foul	s::N	ONE

Shooti	ng By Pe	riod
1 st FG%	16-33	48.5%
3PT%	3-10	30.0%
FT%	7-9	77.8%
2 nd FG%	14-35	40.0%
3PT%	4-16	25.0%
FT%	5-8	62.5%
GM FG%	30-68	44.1%
3PT%	7-26	26.9%
FT%	12-17	70.6%
Dead	Ball Rebo	unds: 2, 0

	Shooti	ng By Pe	riod
1 st	FG%	16-33	48.5%
	3PT%	3-10	30.0%
	FT%	7-9	77.8%
2 nd	FG%	14-35	40.0%
	3PT%	4-16	25.0%
	FT%	5-8	62.5%
GM	FG%	30-68	44.1%
	3PT%	7-26	26.9%
	FT%	12-17	70.6%
	Dead	Ball Rebo	unds: 2, 0

11		Shooti	ng By Pe	riod
	1 st	FG%	16-33	48.5%
Ш		3PT%	3-10	30.0%
П		FT%	7-9	77.8%
П	2 nd	FG%	14-35	40.0%
П		3PT%	4-16	25.0%
Ш		FT%	5-8	62.5%
	GM	FG%	30-68	44.1%
П		3PT%	7-26	26.9%
П		FT%	12-17	70.6%
Г		Dead	Ball Rebo	unds: 2, 0

													Te	echn	ıcal	Fou	ls::ľ
Bosto	on U 45		Re	cord: 1-	3 (1-3)												
				FG	3P	FT	Re	bou	ınds	Fo	uls	TP	•	то		Blo	cks
NO.	Name		Min	M-A	M-A	M-A	OR	DR	TOT	PF	FD	IP	AS	10	31	BS	ВА
5	Walter Whyte	F	30:52	4-15	0-6	2-3	3	2	5	0	2	10	0	0	2	0	0
35	Fletcher Tynen	F	12:26	1-3	0-1	2-2	0	1	1	2	1	4	0	3	0	0	0
41	Sukhmail Mathon	F	27:48	4-7	0-0	5-5	4	7	11	1	5	13	0	1	1	1	1
00	Ethan Brittain-Watts	G	27:23	0-6	0-4	2-2	0	0	0	1	2	2	1	0	1	0	1
13	Daman Tate	G	20:14	1-5	0-1	0-0	0	2	2	2	0	2	0	3	0	0	0
14	Andrew Petcash		22:44	2-5	0-3	0-0	0	0	0	0	1	4	0	0	0	0	0
32	Jack Hemphill		18:42	2-6	1-3	1-2	0	6	6	4	2	6	0	3	1	0	0
22	Anthony Morales		14:14	1-7	0-5	0-0	0	1	-1	3	0	2	0	1	1	0	0
24	Miles Brewster		12:58	0-4	0-4	2-2	0	0	0	2	3	2	0	0	0	0	0
2	Caelan Jones		09:06	0-2	0-2	0-0	0	0	0	3	0	0	0	0	0	0	0
20	Tarkan Taboglu		01:11	0-0	0-0	0-0	0	0	0	0	0	0	0	0	0	0	0
31	Michael Quinn		01:11	0-0	0-0	0-0	0	0	0	1	0	0	0	0	0	0	0
34	Tim Uzoegbu		01:11	0-0	0-0	0-0	0	0	0	0	0	0	0	0	0	0	0

ß			Shooti	ng By Pe	eriod
Α	+/-	1 st	FG%	8-28	28.6%
0	-34		3PT%	1-13	7.7%
0	-19		FT%	7-7	100%
1	-24	2 nd	FG%	7-32	21.9%
1	-26		3PT%	0-16	0.0%
0	-39		FT%	7-9	77.8%
0	-8	GM	IFG%	15-60	25.0%
0	-20		3РТ%	1-29	3.4%
0	-11		FT%	14-16	87.5%
0	-19		Dead	Ball Rebo	unds: 2, 0
0	-23				
0	1				
0					

FG% 3PT% FT%

2nd FG% 3PT% FT% GM FG% 3PT% FT%

39 10 10 7 2 1 44

	CITILO	ii i ouis.	
	eriod S	Scoring	
4-4	A1	TOT	1

0-1	DII							
		Points from	Col	BU	Perior	d by P	eriod 9	Scoring
3 (2 nd 9:35)	2 (1st 19:38)	Turnovers	18	2				TOT
0(1st 1:19)	8(2 nd 15:33)	Paint	34	46				
1	,	Second Chance	2	20	Col	53	33	86
2		Fast Breaks	17	5	ъ.,	40	07	79
37:35	00:56	Bench	21	24	BU	42	3/	79
	0(1 st 1:19) 1	2 (2 nd 9:35) 2 (1 st 19:38) 0(1 st 1:19) 8(2 nd 15:33) 1 2	(2 nd 9:35) 2 (1 st 19:38) D(1 st 1:19) 8(2 nd 15:33) Turnovers Paint Second Chance Fast Breaks	(2 nd 9:35) 2 (1 st 19:38) Turnovers 18 0(1 st 1:19) 8(2 nd 15:33) Paint 34 1	(2 nd 9:35) 2 (1 st 19:38) Turnovers 18 2 0(1 st 1:19) 8(2 nd 15:33) 1 3 4 46 2 2 4 5 3 4 46 3 4 6 5 6 6 4 7 7 7 5 7 7 7 6 7 7 7 7 7 7 8 7 7 8 7 7 9 7 7 10 7 11 7 12 7 13 7 14 7 15 7 15 7 16 7 17 7 17 7 18 7 18 7 19 7	C(2 rd 9.35) 2 (1 st 19.38) Points from CO 8U Perior CO (1 st 1.19) 8(2 rd 15.33) Paint 34 46 Second Chance 2 20 2 Fast Breaks 17 5 BILL		

COL BU 45 (2nd 7:36) 0 (1st 20:00) Best Scoring Run 16(2nd 8:49) 9(1st 12:59) Lead Changes Times Tied

Points from	COL	BU	Period	by P	eriod S	Scoring
Turnovers	13	8		1st	2nd	TOT
Paint	46	26				
Second Chance	10	12	COL	36	53	89
Fast Breaks	13	6	BU	24	21	45
Bench	48	14	BO	24	21	45

Biggest lead

OCOLGATEMBB

2021 GAME BOX SCORES



95 **55**

COTTERELL COURT | HAMILTON, N.Y. | JAN. 16, 2021

Holy (oly Cross - 55 Record: 2-3 (2-3)																
			FG	3P	FT	Re	bou	nds	Fo	uls	ΤP	۸۵	то	ет	Blo	cks	+/-
NO.	Name	Min	M-A	M-A	M-A	œ	DR	TOT	PF	FD	-	?	2	5	BS	BA	+/-
10	Gerrale Gates F	27:34	5-9	0-0	1-2	1	1	2	0	2	11	1	3	1	0	0	-34
15	Matt Faw F	33:28	7-14	0-3	0-0	3	8	11	4	6	14	3	0	1	4	0	-37
33	Judson Martindale F	21:06	2-7	0-2	0-1	0	1	1	3	1	4	1	3	0	0	0	-28
1	R.J. Johnson G	24:40	0-3	0-2	1-2	0	2	2	0	2	1	5	2	0	0	1	-27
4	Austin Butler G	27:01	3-6	1-3	2-4	1	3	4	2	1	9	2	3	0	0	0	-27
0	Ryan Wade	19:34	0-4	0-3	0-0	0	4	4	1	0	0	2	2	0	0	0	-20
2	Bo Montgomery	19:13	3-7	1-3	2-3	1	1	2	3	3	9	1	1	1	1	0	-18
3	DáJion Humphrey	14:53	1-3	0-2	1-1	0	0	0	2	1	3	1	0	0	1	0	-16
12	Malcolm Townsel	08:13	2-2	0-0	0-0	0	0	0	1	0	4	0	1	0	0	0	0
11	Joey Reilly	03:23	0-0	0-0	0-0	0	1	1	1	0	0	1	0	0	0	0	3
24	D.J. Hart	00:55	0-0	0-0	0-0	0	1	1	0	0	0	0	0	0	0	0	4
Tear	n					2	0	2			0		0				
Tota	ıls		23-55	2-18	7-13	8	22	30	17	16	55	17	15	3	6	1	-40
												T	ech	nical	Fou	ls: N	ONE

Shooti	ng By Pe	eriod
1st FG%	11-25	44.0%
3PT%	0-8	0.0%
FT%	6-9	66.7%
2 nd FG%	12-30	40.0%
3PT%	2-10	20.0%
FT%	1-4	25%
GM FG%	23-55	41.8%
3PT%	2-18	11.1%
FT%	7-13	53.8%
Dead	Ball Rebo	unds: 3, (

Colga	nte - 95		R	ecord: 4	-1 (4-1)													
				FG	3P	FT	Re	bou	ınds	Fo	uls	ΤP	۸6	то	ет	Blo	cks	+/-
NO.	Name		Min	M-A	M-A	M-A	OR	DR	TOT	PF	FD	11	AS	10	31	BS	BA	T/-
4	Ryan Moffatt	F	13:53	6-8	1-3	1-1	0	2	2	2	1	14	2	1	1	0	0	19
14	Keegan Records	F	18:57	5-9	0-0	2-2	2	2	4	1	2	12	0	1	0	0	1	17
0	Nelly Cummings	G	22:18	4-7	2-4	1-1	0	1	1	2	4	11	0	0	2	0	0	27
1	Jordan Burns	G	22:47	3-8	0-2	0-0	0	5	5	3	0	6	8	0	1	0	1	26
15	Tucker Richardson	G	24:49	2-9	1-4	0-0	4	2	6	1	1	5	2	1	0	0	1	26
13	Jack Ferguson		18:19	4-7	3-5	2-2	0	3	3	2	1	13	2	0	1	0	0	23
55	Jeff Woodward		16:53	1-4	0-0	1-2	4	3	7	0	3	3	5	0	0	1	0	20
30	Sam Thomson		13:00	2-5	0-0	0-4	2	3	5	1	2	4	2	2	0	0	1	0
5	David Maynard		16:36	3-5	3-4	0-0	0	4	4	2	1	9	2	0	1	0	1	23
33	Oliver Lynch-Daniels		17:40	3-3	3-3	2-2	1	1	2	1	2	11	2	0	2	0	0	15
2	Zach Light		07:24	2-6	1-2	0-0	1	0	1	0	0	5	0	0	1	0	1	2
34	Alex Capitano		07:24	1-4	0-2	0-0	2	1	3	1	0	2	1	0	0	0	0	2
Tear	n			•	•		3	0	3			0		0		•		
Tota	als			36-75	14-29	9-14	19	27	46	16	17	95	26	5	9	1	6	40
													Т	echr	nical	Fou	ls: N	ONE
	HO	1	CO	1														

Shooti	ng By Po	eriod
1st FG%	17-39	43.6%
3PT%	9-17	52.9%
FT%	1-1	100%
2 nd FG%	19-36	52.8%
3PT%	5-12	41.7%
FT%	8-13	61.5%
GM FG%	36-75	48.0%
3PT%	14-29	48.3%
FT%	9-14	64.3%
Dead	Ball Rebo	unds: 3,

	HOL	COL	ı
Biggest lead	0 (1 st 20:00)	45 (2 nd 4:42)	
Best Scoring Run	5 (1st 3:38)	15 (2 nd 13:50)	
Lead Changes		0	
Times Tied		1	
Time with Lead	00:00	38:27	

oints from	HOL	COL	Period	by Pe	eriod S	coring
urnovers	4	19		1st	2nd	TOT
aint	40	44	HOL			
econd Chance	4	28	HOL	28	27	55
ast Breaks	4	8	COL	44	51	95
ench	16	47	COL	44	51	95

GAME COLGATE **HOLY CROSS**

96 **87**

COTTERELL COURT | HAMILTON, N.Y. | JAN. 17, 2021

loly	Cross - 87		Re	cord: 2-	4 (2-4)													
				FG	3P	FT	Re	bou	nds	Fo	uls	ΤP	46	то	СТ	Blo	cks	+/-
NO.	Name		Min	M-A	M-A	M-A	OR	DR	TOT	PF	FD	IP	AS	10	31	BS	BA	+/-
10	Gerrale Gates	F	31:04	6-13	0-0	10-13	6	5	11	3	9	22	3	4	3	0	0	-15
15	Matt Faw	F	20:07	7-10	1-1	5-6	1	3	4	4	3	20	1	0	0	2	0	0
33	Judson Martindale	F	15:12	3-5	2-3	0-0	0	0	0	2	0	8	1	1	0	1	0	-14
1	R.J. Johnson	G	27:02	2-4	0-1	3-4	0	0	0	4	3	7	4	6	2	0	0	-21
4	Austin Butler	G	35:39	5-14	0-2	0-2	1	14	15	5	2	10	3	0	1	0	2	-2
0	Ryan Wade		26:46	1-4	1-3	0-0	0	2	2	4	0	3	2	0	1	0	0	-5
2	Bo Montgomery		23:02	3-6	1-2	2-3	1	1	2	3	2	9	1	2	1	0	0	6
3	DáJion Humphrey		21:08	3-5	0-0	2-2	0	1	1	3	1	8	0	2	0	0	1	6
Tear	n			•			0	1	1			0		0				
Tota	ls			30-61	5-12	22-30	9	27	36	28	20	87	15	15	8	3	3	-9
													T	ochr	ical	Four	le··N	ON

,	Shootii	ng By Pe	riod
•	1st FG%	16-33	48.5%
5	3PT%	3-7	42.9%
)	FT%	5-7	71.4%
4	2 nd FG%	14-28	50.0%
1	3PT%	2-5	40.0%
5	FT%	17-23	73.9%
5	GM FG%	30-61	49.2%
	3PT%	5-12	41.7%
;	FT%	22-30	73.3%
	Dead	Ball Rebo	unds: 6, 0
,			

Colga	te - 96	_	He	cord: 5-														_
				FG	3P	FT	Re	bou	nds	Fo	uls	TP	۸.	то	ет	Blo	cks	+/-
NO.	Name		Min	M-A	M-A	M-A	OR	DR	TOT	PF	FD	11-	AS	10	31	BS	BA	+/-
4	Ryan Moffatt	H	23:05	3-6	1-3	0-1	0	4	4	3	2	7	0	0	0	0	0	-2
14	Keegan Records	F	19:36	3-3	0-0	1-3	1	5	6	4	2	7	4	1	0	0	0	16
0	Nelly Cummings	G	27:07	3-6	1-2	1-4	1	0	1	4	3	8	4	1	0	0	1	-9
1	Jordan Burns	G	30:37	1-13	0-2	12-13	1	4	5	1	7	14	5	6	4	0	1	-2
15	Tucker Richardson	G	33:48	3-7	2-5	3-6	1	3	4	2	5	11	4	2	2	0	1	14
13	Jack Ferguson		21:28	6-9	4-6	8-8	1	3	4	1	4	24	3	0	2	2	0	3
55	Jeff Woodward		20:24	5-10	0-0	2-3	2	4	6	4	3	12	2	2	1	1	0	-7
30	Sam Thomson		03:46	0-0	0-0	0-0	0	1	1	0	0	0	0	0	0	0	0	6
33	Oliver Lynch-Daniels		12:53	2-2	1-1	2-2	0	0	0	0	1	7	1	0	0	0	0	18
5	David Maynard		07:16	2-2	2-2	0-0	0	0	0	1	1	6	0	0	1	0	0	8
Tear	n						1	0	1			0		0				
Tota	Totals 28-58 11-21 29-40 8 24 32 20 28 96 23 12 10 3 3 9																	
										_			Te	chni	cal	Foul	s::N0	NC

S	hooti	ng By P	eriod								
1 st F	G%	11-31	35.5%								
3	PT%	5-11	45.5%								
F	T%	10-14	71.4%								
2 nd F	G%	17-27	63.0%								
3	PT%	6-10	60.0%								
F	T%	19-26	73.1%								
GM F	G%	28-58	48.3%								
3	PT%	11-21	52.4%								
F	T%	29-40	72.5%								
	Dead Ball Rebounds: 6, 0										

	HOL	COL
Biggest lead	5 (1 st 10:57)	15 (2 nd 3:52)
Best Scoring Run	13(1 st 10:57)	8(1 st 8:45)
Lead Changes		4
Times Tied		6
Time with Lead	04:19	32:34

ints from	HOL	COL	Period	bv Pe	eriod S	corina
rnovers	9	19		1st	2nd	TOT
int	50	32			-	
cond Chance	8	8	HOL	40	47	87
st Breaks	13	22	COL	37	59	96
nch	20	49	COL	3/	59	96

GAME **COLGATE HOLY CROSS**

63

74

HART CENTER | WORCESTER, MASS. | JAN. 30. 2021

Colga	nte - 74		Re	cord: 6-	1 (6-1)																	
				FG	3P	FT	Re	bou	nds	Fo	uls	ΤP	۸.	то	ет	Blo	cks	+/-		Shooti	ng By P	eriod
NO.	Name		Min	M-A	M-A	M-A	OR	DR	TOT	PF	FD	11-	AS	10	31	BS	BA	+/-	1 st	FG%	13-32	40.6%
4	Ryan Moffatt	F	28:04	2-3	0-1	0-0	1	6	7	1	0	4	0	1	1	0	0	9		3PT%	2-12	16.7%
15	Tucker Richardson	F	38:03	5-12	1-2	0-0	0	10	10	1	1	11	5	1	3	1	1	22		FT%	8-11	72.7%
14	Keegan Records	С	33:15	7-9	0-0	2-2	5	8	13	1	1	16	2	2	0	5	1	17	2 ^{nc}	FG%	12-29	41.4%
0	Nelly Cummings	G	32:54	3-9	0-4	1-2	0	1	1	1	2	7	0	0	0	0	0	15		3PT%	0-7	0.0%
1	Jordan Burns	G	35:13	6-17	1-4	8-10	2	3	5	3	8	21	5	3	1	0	0	8		FT%	1-2	50%
13	Jack Ferguson		17:49	2-8	1-6	0-0	1	3	4	3	1	5	0	0	1	0	0	-8	:01	rFG%	4-6	66.7%
55	Jeff Woodward		11:45	2-2	0-0	0-0	0	1	1	1	0	4	1	3	0	0	0	-6		3PT%	1-1	100.0%
30	Sam Thomson		02:57	0-0	0-0	1-2	1	0	1	0	1	1	0	2	0	0	0	-4		FT%	4-4	100%
33	Oliver Lynch-Daniels		12:48	0-3	0-2	0-0	0	2	2	1	0	0	1	0	0	0	0	-2	GM	IFG%	29-67	43.3%
5	David Maynard		12:12	2-4	0-1	1-1	1	0	1	1	2	5	0	1	2	0	0	4		3PT%	3-20	15.0%
Tear	n						1	2	3			0		0						FT%	13-17	76.5%
Tota	ls			29-67	3-20	13-17	12	36	48	13	16	74	14	13	8	6	2	11		Dead	Ball Rebo	ounds: 2, 0
	•												Te	echn	ical	Foul	s::N	ONE				

													CCIIII	iicai	····	11314	OIVE			
loly (Cross - 63	P	lecord: 2-	7 (2-7)																
			FG	3P	FT	Re	bou	ınds	Fou	uls	TP	40	то	СТ	Blo	ocks		Shooti	ng By Pe	riod
NO.	. Name	Min	M-A	M-A	M-A	OR	DR	TOT	PF	FD	IP	AS	10	51	BS	BA	+/-	1 st FG%	11-37	29.7%
4	Austin Butler	F 38:2	7 4-12	1-2	2-3	3	10	13	2	4	11	2	1	1	1	1	-14	3PT%	2-9	22.2%
10	Gerrale Gates	F 39:5	7 12-25	0-0	0-0	6	5	11	1	1	24	2	3	1	0	2	-16	FT%	2-3	66.7%
15	Matt Faw 0	C 33:34	4 1-7	0-3	0-0	2	6	8	2	1	2	1	3	1	1	0	-12	2 nd FG%	13-29	44.8%
1	R.J. Johnson	G 38:08	8 4-9	1-3	4-5	0	1	1	2	3	13	1	4	1	0	2	-19	3PT%	2-7	28.6%
2	Bo Montgomery C	G 25:00	0 2-7	1-3	0-1	0	1	1	2	1	5	3	0	0	0	1	-6	FT%	7-9	77.8%
0	Ryan Wade	24:54	4 2-5	1-3	0-0	1	1	2	4	0	5	0	1	2	0	0	9	:OTFG%	1-6	16.7%
3	DáJion Humphrey	07:58	B 0-1	0-1	2-2	0	0	0	3	2	2	0	0	0	0	0	5	3PT%	0-2	0.0%
33	Judson Martindale	14:4	1 0-5	0-3	1-2	0	1	1	0	1	1	0	0	0	0	0	3	FT%	0-1	0%
12	Malcolm Townsel	02:2	1 0-1	0-0	0-0	0	0	0	0	0	0	0	0	0	0	0	-5	GM FG%	25-72	34.7%
Tear	n					2	2	4			0		0					3PT%	4-18	22.2%
Tota	ale		25-72	4-18	9-13	14	27	41	16	13	63	q	12	6	2	6	-11	FT%	9-13	69.2%

	COL	HC	١.
Biggest lead	15 (2 nd 17:15)	0 (1 st 20:00)	•
Best Scoring Run	11(1 st 16:58)	6(1 st 9:29)	
Lead Changes	0		
Times Tied	2		1
Time with Load	41.19	00-00	

Points from	COL	НС	Perio	d by	Peri	od Sc	oring
Turnovers	13	14		1st	2nd	OT1	TOT
Paint	48	38		-			
Second Chance	9	11	COL	36	25	13	74
Fast Breaks	11	4	нс	26	25	2	63
Bench	15	8	nic.	20	33		03

GAME COLGATE **HOLY CROSS**

HART CENTER | WORCESTER, MASS. | JAN. 31, 2021

Colga	ite - 78		Re	cord: 7-	1 (7-1)													
				FG	3P	FT	Re	bou	ınds	Fo	uls	ΤP	AS	то	ет	Blo	cks	+/-
NO.	Name		Min	M-A	M-A	M-A	OR	DR	TOT	PF	FD	ır	AS	10	31	BS	BA	+/*
4	Ryan Moffatt	F	23:40	0-5	0-3	2-2	0	5	5	1	3	2	0	0	3	0	0	9
14	Keegan Records	F	21:23	2-4	0-0	0-0	2	2	4	2	0	4	1	1	1	2	1	10
0	Nelly Cummings	G	26:21	7-11	1-4	4-5	1	0	1	1	2	19	0	0	0	0	1	9
1	Jordan Burns	G	29:09	7-19	0-1	4-5	1	4	5	2	4	18	2	1	2	0	4	12
15	Tucker Richardson	G	29:43	2-7	2-6	2-2	0	4	4	1	1	8	2	2	1	0	2	19
13	Jack Ferguson		20:45	4-6	3-4	1-1	1	4	5	1	1	12	0	0	0	0	1	13
30	Sam Thomson		05:13	0-0	0-0	1-2	0	0	0	1	1	1	0	0	0	0	0	-2
55	Jeff Woodward		16:59	3-7	0-0	4-5	7	2	9	3	4	10	1	3	0	3	1	10
33	Oliver Lynch-Daniels		13:39	2-4	0-1	0-0	0	2	2	0	0	4	0	0	1	0	0	9
5	David Maynard		10:23	0-3	0-2	0-0	0	4	4	0	0	0	3	0	1	0	0	4
2	Zach Light		01:00	0-0	0-0	0-0	0	0	0	0	0	0	0	0	0	0	0	-1
34	Alex Capitano		01:00	0-1	0-0	0-0	0	0	0	0	0	0	0	0	0	0	1	-2
35	Blake Henry		00:45	0-1	0-0	0-0	0	0	0	0	0	0	0	0	0	0	0	0
Tear	n						4	0	4			0		1				
Tota	ls			27-68	6-21	18-22	16	27	43	12	16	78	9	8	9	5	11	18

11		Shooti	ng By Pe	eriod
Ш	1 st	FG%	15-35	42.9%
Ш		3PT%	3-11	27.3%
П		FT%	3-4	75%
	2 nd	FG%	12-33	36.4%
П		3PT%	3-10	30.0%
П		FT%	15-18	83.3%
П	GM	FG%	27-68	39.7%
П		3PT%	6-21	28.6%
П		FT%	18-22	81.8%
Г		Dead	Ball Rebo	unds: 1, 0
ı				
ĺ				

78

60

HOIY	Cross - 60		He	cora: 2-	8 (2-8)													
				FG	3P	FT	Re	bou	nds	Fo	uls	TP	4.0	то	СТ	Blo	cks	+/-
NO.	Name		Min	M-A	M-A	M-A	OR	DR	TOT	PF	FD	IP	AS	10	31	BS	ВА	+/-
10	Gerrale Gates	F	33:05	7-15	0-0	3-4	2	8	10	1	3	17	0	6	0	0	2	-15
15	Matt Faw	F	25:50	1-7	0-2	1-2	3	6	9	2	2	3	1	1	1	8	0	-13
1	R.J. Johnson	G	32:08	5-8	0-2	2-2	0	1	1	1	4	12	4	1	0	1	0	-6
2	Bo Montgomery	G	19:02	0-4	0-2	0-0	0	2	2	2	0	0	1	3	0	0	1	-17
4	Austin Butler	G	27:15	3-11	1-3	1-2	2	3	5	2	2	8	2	1	0	0	1	-11
0	Ryan Wade		19:47	1-5	1-3	0-0	1	2	3	1	0	3	1	2	1	0	0	-19
3	DáJion Humphrey		11:40	2-3	1-1	0-0	0	0	0	3	0	5	0	0	0	0	1	-2
33	Judson Martindale		24:47	4-5	2-3	0-0	0	4	4	2	1	10	1	0	1	2	0	-3
44	Louth-M Coulibaly		04:11	1-1	0-0	0-0	1	0	1	1	0	2	1	0	0	0	0	-5
12	Malcolm Townsel		02:15	0-0	0-0	0-0	0	0	0	1	0	0	0	0	0	0	0	1
Tear	n			•		•	1	2	3			0		0				
Tota	ıls			24-59	5-16	7-10	10	28	38	16	12	60	11	14	3	11	5	-18

3PT% 2-5 40.0% FT% 2-2 100% 2 nd FG% 10-28 35.7% 3PT% 3-11 27.3%	Shootii	ng By Pe	eriod
FT% 2-2 100% 2 nd FG% 10-28 35.7% 3PT% 3-11 27.3% FT% 5-8 62.5% GM FG% 24-59 40.7% 3PT% 5-16 31.3% FT% 7-10 70.0%	1 st FG%	14-31	45.2%
2nd FG% 10-28 35.7% 3PT% 3-11 27.3% FT% 5-8 62.5% GM FG% 24-59 40.7% 3PT% 5-16 31.3% FT% 7-10 70.0%	3PT%	2-5	40.0%
3PT% 3-11 27.3% FT% 5-8 62.5% GM FG% 24-59 40.7% 3PT% 5-16 31.3% FT% 7-10 70.0%	FT%	2-2	100%
FT% 5-8 62.5% GM FG% 24-59 40.7% 3PT% 5-16 31.3% FT% 7-10 70.0%	2 nd FG%	10-28	35.7%
GM FG% 24-59 40.7% 3PT% 5-16 31.3% FT% 7-10 70.0%	3PT%	3-11	27.3%
3PT% 5-16 31.3% FT% 7-10 70.0%	FT%	5-8	62.5%
FT% 7-10 70.0%	GM FG%	24-59	40.7%
	3PT%	5-16	31.3%
Dead Ball Rebounds: 1, 0	FT%	7-10	70.0%
	Dead	Ball Rebo	unds: 1, 0

	COL	HC	Points 1
Biggest lead	21 (2 nd 1:38)	2 (1 st 12:16)	Turnov
Best Scoring Run	10(1st 6:52)	6(1st 5:23)	Paint
Lead Changes	2	2	Second
Times Tied	7	,	Fast Br
Time with I ead	3/1:18	00-35	Rench

Points from	COL	НС	Period	by Pe	eriod S	Scoring
Turnovers	15	7		1st	2nd	TOT
Paint	34	24	001			70
Second Chance	12	10	COL	36	42	78
Fast Breaks	9	3	нс	32	28	60
Bench	27	20	пс	32	26	60

©COLGATEMBB

CHRISTL ARENA | WEST POINT, N.Y. | FEB. 14, 2021

2021 GAME BOX SCORES

GAME



Army West Point - 74

34 Charlie Peterson 35 Alex King 0 Josh Caldwell 1 Jalen Rucker

13 Lonnie Grayson 10 Tucker Blackwell

12 Nick Finke 55 Noah Jager 24 Jared Cross 5 Mark Madden 44 Matt Dove

Totals

Biggest lead

COLGATE ARMY

84 **74** **COLGATE ARMY**

92

83

CHRISTL ARENA | WEST POINT, N.Y. | FEB. 13, 2021

Colga	ite - 84		Re	cord: 8-	1 (8-1)													
				FG	3P	FT	Re	bou	ınds	Fo	uls	тв	AS	то	ςт	Blo	cks	+/-
NO.	Name		Min	M-A	M-A	M-A	OR	DR	TOT	PF	FD		70		٥.	BS	BA	T/-
4	Ryan Moffatt	F	25:07	4-6	1-3	0-0	0	3	3	0	0	9	0	0	0	0	0	8
14	Keegan Records	F	21:23	2-3	0-0	0-0	2	3	5	1	1	4	2	2	2	2	0	8
0	Nelly Cummings	G	27:28	6-10	3-7	1-1	0	5	5	4	2	16	3	0	1	0	0	11
1	Jordan Burns	G	28:07	5-10	4-5	2-2	0	4	4	3	4	16	4	2	1	0	0	12
15	Tucker Richardson	G	31:46	4-9	2-6	2-2	0	11	11	2	1	12	6	3	1	0	0	8
13	Jack Ferguson		22:23	5-10	3-5	2-3	0	5	5	0	3	15	1	0	0	1	0	9
55	Jeff Woodward		17:06	4-6	0-0	2-4	0	1	1	1	2	10	1	2	0	1	0	7
30	Sam Thomson		04:43	0-2	0-0	0-0	0	1	1	0	0	0	0	0	0	0	0	4
33	Oliver Lynch-Daniels		11:59	0-0	0-0	0-0	0	1	1	2	0	0	1	2	0	0	0	-2
5	David Maynard		08:01	1-4	0-2	0-0	1	0	1	2	0	2	0	1	0	0	1	-3
2	Zach Light		00:39	0-0	0-0	0-0	1	0	1	0	0	0	0	0	0	0	0	-4
34	Alex Capitano		00:39	0-0	0-0	0-0	0	0	0	0	0	0	0	0	0	0	0	-4
35	Blake Henry		00:39	0-0	0-0	0-0	0	0	0	0	0	0	0	0	0	0	0	-4
Tean	n						0	1	1			0		0				
Tota	ls			31-60	13-28	9-12	4	35	39	15	13	84	18	12	5	4	1	10

Shooting By Period 1st FG% 14-30 7-14 2-3 17-30 6-14 7-9 31-60 13-28 9-12 46.7 3PT% FT% d FG% 3PT% FT% 50.0% 66.7% 56.7% 42.9% 77.8% 51.7% 46.4% 75.0% GM FG% 3PT% FT%

FG M-A 2-4 3P M-A NO. Name Min OR DR TOT PF FD BS BA 0 1 3 1 0 0 1 3 2 4 2 2 1 1 0 2 0 1 4 1 0 0 0 0 1 1 0 4 Ryan Moffatt 14 Keegan Records 0 Nelly Cummings 1 Jordan Burns F 18:56 F 19:23 G 30:54 G 31:27 0-0 2-3 3-4 6-6 0-1 7-8 0-2 0-0 1-1 0-1 0-0 2-6 0-2 2-4 2-8 8-17 3 2 1 6 2 4 0 2 0 6 3 1 0 0 3 1 3 8 9 4 0 2 8 7 4 Tucker Richardson G 31:13 7-11 4-7 5-6 1-1 2-4 2-5 3-5 0-0 0-0 0-2 0 2 0 0 13 Jack Ferguson 55 Jeff Woodward 30 Sam Thomson 33 Oliver Lynch-Daniels 26:44 19:41 04:42 11:00 5 David Maynard 06:00 0-2 0-1 0-0 0 0 33-64 7-22 19-25 9 29 38 15 23 92 14 10 9 6 0 9 Totals

1st FG% 16-35 45.7 3PT% FT% FG% 5-14 9-12 35.79 75% 58.6% 17-29 3PT% FT% 2-8 10-13 25.0% 76.9% IFG% 3PT% FT% 33-64 7-22 19-25 51.6% 31.8% 76.0%

Shooti	ng By Pe	eriod
1 st FG%	11-32	34.4%
3PT%	3-12	25.0%
FT%	3-4	75%
2 nd FG%	16-33	48.5%
3PT%	7-15	46.7%
FT%	7-15	46.7%
GM FG%	27-65	41.5%
3PT%	10-27	37.0%
FT%	10-19	52.6%
Dead	Ball Rebo	unds: 3,

			FG	3P	FT	Re	bou	ınds	Fo	uls	ΤP	AS	то	ет	Blo	cks	+/-
NO.	Name	Min	M-A	M-A	M-A	OR	DR	TOT	PF	FD	IP	AS	10	31	BS	BA	+/-
34	Charlie Peterson	11:54	2-3	0-0	1-1	1	1	2	4	1	5	1	0	0	0	0	5
35	Alex King	34:41	3-13	1-5	0-1	1	3	4	4	1	7	1	1	0	0	1	-4
0	Josh Caldwell (31:27	6-14	1-5	2-2	1	0	1	5	3	15	0	7	4	0	0	-3
1	Jalen Rucker (31:19	6-19	0-6	6-6	1	0	1	2	3	18	2	3	1	0	3	-8
13	Lonnie Grayson (33:35	6-11	4-6	2-2	1	10	11	3	3	18	0	0	0	0	1	-3
12	Nick Finke	28:18	4-6	0-0	1-3	3	6	9	1	2	9	3	2	1	0	1	-12
10	Tucker Blackwell	07:27	0-0	0-0	0-0	1	0	1	1	2	0	1	1	0	0	0	-10
24	Jared Cross	20:48	4-4	3-3	0-0	0	3	3	3	0	11	0	0	0	0	0	-9
5	Mark Madden	00:31	0-0	0-0	0-0	0	0	0	0	0	0	0	0	0	0	0	-1
Tear	n					4	3	7			0		0				
Tota	ls		31-70	9-25	12-15	13	26	39	23	15	83	8	14	6	0	6	-9
												T	echn	ical	Fou	ls::N	ONE

FG% 3PT% FT% 15-35 5-14 2-5 42.99 35.79 409 45.7% 36.4% 100% 44.3% 36.0% d FG% 16-35 4-11 10-10 31-70 9-25 3PT% FT% M FG% 3PT% FT% 12-15

Shooting By Period

0 2

COLG	ARMY	De
13 (1 st 1:43)	5 (1 st 18:53)	Tu
11(1 st 5:50)	7(1st 13:39)	Pa
1	9	Se
	7	Fa
29:45	07:08	В
	13 (1 st 1:43) 11(1 st 5:50) 1	13 (1 st 1:43) 5 (1 st 18:53) 11(1 st 5:50) 7(1 st 13:39) 19 7

oints from	COLG	ARMY	Period b	y Per	iod S	coring
ırnovers	13	11			2nd	
aint	46	38	0010	40	46	-00
econd Chance	15	16	COLG	46	46	92
st Breaks	13	6	ARMY	27	46	83
ench	35	20	Anwit	3/	46	03

Lead Changes

Best Scoring Run 8(1st 10:10) 7(2nd 8:58)

Colg ARMY 12 16 34 30 1st 2nd TOT Paint 37 47 Second Chance Fast Breaks Bench Colg 84 3 8 19 12 27 23 28 46

27-65 10-27 10-19 9 26 35 13 15 74 12 10 5 1 4 -10

TP AS TO ST Blocks

Technical Fouls::NONE

-14 -6 -4 -1 -11 -6 1 -9 1 -1 0

GAME

COLGATE BOSTON UNIVERSITY

FG M-A 0-0 5-12 4-10 4-12 5-13

M-A 0-0 3-6 2-5 1-5 1-6 1-2 1-1 0-0 1-2 0-0 0-0

0-2 1-2 0-2 4-6 3-4

2-2 0-0 0-1 0-0 0-0 0-0

Min F 11:27 F 30:57

G 28:24 G 30:09

G 35:04 13:28 2-6 5-7 1-2 1-2 0-0 0-1

21:48 09:51 12:44 01:38 04:30

Colg ARMY

18 (2nd 10:00) 0 (1st 20:00)

GAME **82 72**

COLGATE **BOSTON UNIVERSITY** **78** 63

COTTERELL COURT | HAMILTON, N.Y. | FEB. 21, 2021

 cont.57 (6-7)
 FG
 3P
 FT
 Rebounds
 Fouls
 N

 HA
 MA
 MA
 N DR
 NTO
 PF FD

 4-8
 1-3
 2-2
 1
 3
 4
 2

 7-712
 0-1
 56
 5
 7
 1
 1
 4

 2-8
 2-4
 0-0
 1
 0
 1
 3
 4
 2

 6-6
 2-6
 1-1
 1
 3
 4
 0
 1
 3
 4
 2

 1-4
 1-2
 0-0
 0
 3
 3
 2
 0
 0
 3
 3
 2
 0

 0-2
 0-2
 0-0
 0
 0
 3
 3
 2
 0
 0
 1
 4
 1
 0
 0
 0
 0
 0
 0
 0
 0
 0
 0
 0
 0
 0
 0
 0
 0
 0
 0
 0
 0
 0
 0
 NO. Name

5 Walter Whyte

41 Sukhmail Mathon

0 Ethan Brittain-Watts BS BA 14-32 43.8 3PT% FT% FG% 4-12 2-3 14-35 33.3% 66.7% 40.0% F 29:26 F 24:32 G 25:08 G 27:54 G 33:02 0 2 1 1 2 0 3 2 5 1 0 1 2 2 2 2 1 1 1 0 0 0 0 2 0 0 0 0 0 0 2 1 0 2 0 0 0 Ethan Brittain-W 15 Jonas Harper 30 Javante McCoy 4-15 6-7 28-67 8-27 8-10 26.7% 85.7% 41.8% 29.6% 80.0% 3PT% FT% 1 Garrett Pascoe 13 Daman Tate 32 Jack Hemphill 35 Fletcher Tynen 09:08 12:49 15:28 FT% JFG% JPT% FT%

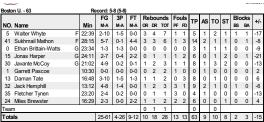
COTTERELL COURT | HAMILTON, N.Y. | FEB. 20, 2021

Colg	ate - 82		Re	cord: 10	0-1 (10-	1)															
				FG	3P	FT	Re	bou	ınds	Fo	uls	TP	AS	Τ0	СТ	Blo	cks		Shooti	ng By Pe	eriod
NO	. Name		Min	M-A	M-A	M-A	OR	DR	TOT	PF	FD	IP	AS	10	31	BS	BA	+/-	1st FG%	16-39	41.0%
4	Ryan Moffatt	F	25:39	2-3	1-2	0-1	1	2	3	0	2	5	0	1	3	1	0	15	3PT%	6-17	35.3%
14	Keegan Records	F	17:11	2-3	0-0	0-2	3	2	5	4	1	4	3	1	0	1	0	-2	FT%	2-4	50%
0	Nelly Cummings	G	28:40	6-12	3-7	2-2	0	6	6	1	2	17	0	0	0	1	0	24	2 nd FG%	16-30	53.3%
1	Jordan Burns	G	30:45	4-14	1-5	2-2	0	4	4	1	4	11	7	4	2	0	1	15	3PT%	2-9	22.2%
15	Tucker Richardson	G	31:00	5-13	2-6	5-6	1	9	10	1	5	17	8	2	1	1	0	12	FT%	8-10	80%
55	Jeff Woodward		19:10	7-11	0-0	1-1	5	1	6	4	1	15	3	2	2	0	0	15	GM FG%	32-69	46.4%
13	Jack Ferguson		18:54	3-9	0-4	0-0	1	4	5	1	1	6	0	0	0	0	1	-14	3PT%	8-26	30.8%
33	Oliver Lynch-Daniels		14:26	3-3	1-1	0-0	0	1	1	0	1	7	0	0	1	0	0	-6	FT%	10-14	71.4%
30	Sam Thomson		07:31	0-1	0-1	0-0	0	0	0	0	0	0	0	1	0	1	0	-8	Dead	Ball Rebo	unds: 1,
5	David Maynard		06:44	0-0	0-0	0-0	0	0	0	0	1	0	0	0	0	0	0	-1			

			FG	3P	FT	Re	bou	ınds	Fo	uls	TP	46	то	C.T.	Blo	cks			Shooti	ng By Pe	riod
١.	Name	Min	M-A	M-A	M-A	OR	DR	TOT	PF	FD	IP	AS	10	31	BS	BA	+/-	1	st FG%	16-39	41.0%
	Ryan Moffatt F	25:39	2-3	1-2	0-1	1	2	3	0	2	5	0	1	3	1	0	15		3PT%	6-17	35.3%
ŀ	Keegan Records F	17:11	2-3	0-0	0-2	3	2	5	4	1	4	3	1	0	1	0	-2		FT%	2-4	50%
	Nelly Cummings G	28:40	6-12	3-7	2-2	0	6	6	1	2	17	0	0	0	1	0	24	2	nd FG%	16-30	53.3%
	Jordan Burns G	30:45	4-14	1-5	2-2	0	4	4	1	4	11	7	4	2	0	1	15		3PT%	2-9	22.2%
,	Tucker Richardson G	31:00	5-13	2-6	5-6	1	9	10	1	5	17	8	2	1	1	0	12		FT%	8-10	80%
,	Jeff Woodward	19:10	7-11	0-0	1-1	5	1	6	4	1	15	3	2	2	0	0	15	G	M FG%	32-69	46.4%
	Jack Ferguson	18:54	3-9	0-4	0-0	1	4	5	1	1	6	0	0	0	0	1	-14		3PT%	8-26	30.8%
	Oliver Lynch-Daniels	14:26	3-3	1-1	0-0	0	1	1	0	1	7	0	0	1	0	0	-6		FT%	10-14	71.4%
)	Sam Thomson	07:31	0-1	0-1	0-0	0	0	0	0	0	0	0	1	0	1	0	-8		Dead	Ball Rebo	unds: 1, 0
	David Maynard	06:44	0-0	0-0	0-0	0	0	0	0	1	0	0	0	0	0	0	-1				
an	n					0	0	0			0		1								
a	ls		32-69	8-26	10-14	11	29	40	12	18	82	21	12	9	5	2	10				

•	BOSTON	GATE	Г
Biggest lead	8 (1 st 4:14)	12 (2 nd 0:43)	ŀ
Best Scoring Run	8(2 nd 11:20)	13(2 nd 18:56)	İ
Lead Changes		8	
Times Tied		2	Ī
Time with Lead	08:50	29:08	Ī

oints from	BOSTON	GATE	Period by F	eric	d Sc	oring
urnovers	12	16		1st	2nd	TOT
aint	36	48	DOOTON		-00	70
econd Chance	9	13	BOSTON	34	38	72
ast Breaks	8	19	GATE	40	42	82
Bench	21	28	GAIL	40	42	02



FG% FT% FFG% 14-38 2-16 5-5 11-23 36.8% 12.5% 100% 47.8% 20.0% 57.1% 2-10 4-7 25-61 4-26 9-12 3PT% FT% 41.0% 15.4% 75.0% SM FG% 3PT% FT%

Technical Fouls: Tynen 2nd 0:3⁴

Colga	nte - 78		Re	cord: 1	1-1 (11	-1)												
				FG	3P	FT	Re	bou	ınds	Fo	uls	TP	40	то	СТ	Blo	cks	+/-
NO.	Name		Min	M-A	M-A	M-A	OR	DR	TOT	PF	FD	11	AS	10	31	BS	BA	- /-
4	Ryan Moffatt	F	25:22	1-2	0-0	0-1	0	4	4	2	3	2	1	0	1	0	0	0
14	Keegan Records	F	26:45	5-11	0-0	0-0	1	3	4	3	0	10	1	1	1	2	1	22
0	Nelly Cummings	G	25:01	4-7	0-2	3-4	1	3	4	1	2	11	2	1	1	0	0	-3
1	Jordan Burns	G	27:33	4-11	2-3	5-5	1	5	6	2	2	15	7	5	1	0	0	7
15	Tucker Richardson	G	29:03	3-4	0-1	0-0	1	3	4	0	2	6	4	4	1	0	0	8
13	Jack Ferguson		23:01	3-7	2-4	0-0	2	4	6	1	0	8	2	2	0	0	1	18
55	Jeff Woodward		13:15	5-5	0-0	0-0	0	0	0	4	1	10	2	0	0	1	0	-7
30	Sam Thomson		09:59	4-4	0-0	0-0	1	1	2	0	0	8	2	1	0	0	0	15
33	Oliver Lynch-Daniels		16:02	3-3	2-2	0-0	0	4	4	0	1	8	2	0	0	0	0	15
5	David Maynard		03:59	0-0	0-0	0-2	0	0	0	0	1	0	0	0	0	0	0	0
Tear	n						0	1	1			0		1				
Tota	ıls			32-54	6-12	8-12	7	28	35	13	12	78	23	15	5	3	2	15

FT%	8-12	66.7%
Dead	Ball Reb	ounds: 1,

16-30 3-8 0-3 16-24 3-4 8-9 32-54 6-12 53.3% 37.5% 0% 66.7% 75.0% 88.9% 59.3% 50.0%

3PT% FT% nd FG% 3PT% FT% M FG% 3PT%

							Technic	al Fo
	BOSTON	GATE	Points from	BOSTON	GATE	ſ	Period by I	Dorid
Biggest lead	0 (1 st 20:00)	19 (2 nd 6:25)	Turnovers	12	12		renou by i	1st
Best Scoring Run	8 (1 st 0:44)	9 (1 st 6:59)	Paint	34	48	ĺ		
Lead Changes		0	Second Chance	10	10		BOSTON	35
Times Tied		1	Fast Breaks	6	12		GATE	35
Time with Lead	00:00	38:05	Bench	27	34	ĺ	GALE	33



acolgatembb acolgatembb

2021 GAME BOX SCORES

GAME

GAME **COLGATE BOSTON UNIVERSITY**

77 **69** **COLGATE BUCKNELL** 105 **75**

43.8% 15.4% 83.3% 45.5% 40.0% 50% 44.6% 28.6% 64.3%

57.9% 60.0% 80% 47.5% 55.6% 80% 52.6% 57.9%

COTTERELL COURT | HAMILTON, N.Y. | MARCH 6, 2021

Bosto	in U 69	K	ecord: /	-11													
			FG	3P	FT	Re	bou	ınds	Fo	uls	тв	۸۵	то	ет	Blo	cks	+/-
NO.	Name	Min	M-A	M-A	M-A	OR	DR	TOT	PF	FD	11	~	10	31	BS	BA	+/-
5	Walter Whyte F	36:28	3-14	1-4	5-5	0	5	5	2	4	12	0	3	1	0	0	-4
35	Fletcher Tynen F	20:39	2-6	1-4	0-0	0	3	3	5	1	5	1	0	0	0	1	1
41	Sukhmail Mathon F	31:24	5-9	0-0	4-4	4	10	14	3	5	14	2	0	1	4	1	-5
15	Jonas Harper G	32:36	4-10	1-5	0-0	1	5	6	4	2	9	2	1	2	0	0	2
30	Javante McCoy G	37:37	11-20	2-5	3-3	0	1	1	3	3	27	1	2	0	0	2	-9
1	Garrett Pascoe	14:07	0-1	0-1	0-0	0	2	2	4	0	0	0	1	0	0	0	-9
32	Jack Hemphill	10:41	0-1	0-1	0-0	0	3	3	3	0	0	2	1	0	0	0	-4
24	Miles Brewster	09:21	0-1	0-1	2-2	0	1	1	1	2	2	0	0	0	0	0	-6
13	Daman Tate	04:36	0-1	0-0	0-0	1	0	1	0	0	0	1	0	0	0	0	-2
14	Andrew Petcash	02:31	0-0	0-0	0-0	0	0	0	2	0	0	0	0	0	0	0	-4
Tear	n					1	0	1	1 -	Ξ	0		0				П
Tota	als		25-63	5-21	14-14	7	30	37	27	17	69	9	8	4	4	4	-8

Shooting By Period 1st FG% 10-31 32.3% 3PT% 2-11 18.2% FT% 4-4 100% 2nd FG% 15-32 46.5% 3PT% 3-10 30.0% FT% 10-10 100% GM FG% 25-63 39.7% 3PT% 5-21 23.3% FT% 14-14 100.0% Dead Ball Rebounds: 0 46.9% 30.0% 100% 39.7% 23.8% 100.0%

				FG	3P	FT	Re	bοι	ınds	Fo	uls	TD	46	то	ет	Blo	cks	+/-
NO.	Name		Min	M-A	M-A	M-A	OR	DR	TOT	PF	FD	11	AS	10	31	BS	BA	T/-
4	Ryan Moffatt	F	30:01	1-2	0-0	4-7	4	3	7	1	4	6	1	0	1	0	0	-2
14	Keegan Records	F	28:53	4-6	0-0	3-9	1	6	7	4	5	11	0	0	0	3	2	6
0	Nelly Cummings	G	23:09	0-6	0-3	4-6	0	2	2	1	2	4	1	0	1	0	1	-3
1	Jordan Burns	G	32:50	5-13	1-6	5-6	0	6	6	3	4	16	3	3	2	0	0	4
15	Tucker Richardson	G	33:42	4-8	1-4	7-10	1	5	6	4	6	16	3	2	0	1	0	2
13	Jack Ferguson		20:04	6-10	3-5	1-1	1	4	5	0	3	16	0	0	0	0	1	12
30	Sam Thomson		11:07	3-6	0-0	0-0	1	1	2	2	0	6	0	0	0	0	0	2
5	David Maynard		06:40	1-2	0-1	0-0	1	0	1	0	0	2	0	1	0	0	0	10
33	Oliver Lynch-Daniels		13:34	0-1	0-1	0-0	1	2	3	2	3	0	1	0	0	0	0	9
Tear	n						0	2	2			0		0				
Tota	nls			24-54	5-20	24-39	10	31	41	17	27	77	9	6	4	4	4	8
													Т	echr	nical	Foul	s: N	ONE
			_															

44.8% 20.0% 46.2% st FG% 3PT% FT% st FG% 13-29
3PT% 2-10
FT% 6-13
and FG% 11-25
3PT% 3-10
FT% 18-26
SM FG% 24-54
3PT% 5-20
FT% 24-39 44.0% 30.0% 69.2% 44.4% 25.0% 61.5%

Biggest lead 4 (1 st 12:55) 10 (2 nd 0:44) Best Scoring Run 8 (2 nd 17:20) 8 (1 st 9:53) Lead Changes Times Tied

Time with Lead 04:14 29:39

Points from	DUS	COL		
Turnovers	8	12		ŀ
Paint	28	36	['	ŀ
Second Chance	8	13		
Fast Breaks	4	16		I
Bench	2	24		

BOS 26 43 69 34 43

Period by Period Scoring
1st 2nd TOT

COTTERELL COURT | HAMILTON, N.Y. | MARCH 10, 2021

NO. Name

12 John Meeks
0 Paul Newman
2 Water Ellis
10 Andrew Fink
11 Xander Rice
23 Andre Screen
24 Jake van der Heljden
40 Alex Timmern
11 Josh Adon
1 Melach Rhodes
5 Joddan Sechan Shooting By Po 1st FG% 14-32 3PT% 2-13 FT% 5-6 2nd FG% 15-33 F 34:19 C 13:45 G 32:24 G 31:00 G 24:50 21:20 21:38 07:33 02:22 03:06 03:06 02:33 3PT% 6-15 FT% 4-8 SM FG% 29-65 3PT% 8-28 FT% 9-14 0 0 0 0 0

Colg	ate - 105		Record	: 13-1															
			FG		FT			unds			TP	ΔS	то	ST		cks	+/-		ing By Per
NO.	Name	N	lin M-A	M-A	M-A	OR	DR	TOT	PF	FD		.~		٠.	BS	BA	٠,	1st FG%	22-38
4	Ryan Moffatt	F 24	:35 3-5	0-0	2-2	1	2	3	1	1	8	2	1	1	0	0	22	3PT%	
14	Keegan Records	F 22	:38 8-1	0-0	5-6	7	1	8	1	5	21	1	1	1	1	2	15	FT%	8-10
0	Nelly Cummings	G 21	:58 5-8	2-3	2-2	2	3	5	1	0	14	1	2	1	0	0	24	2 nd FG%	19-40
1	Jordan Burns	G 25	:01 7-1	4-5	0-0	0	3	3	0	1	18	7	0	0	0	2	28	3PT%	
15	Tucker Richardson	G 27	:29 5-9	1-4	0-0	1	8	9	1	1	11	5	1	3	0	0	18	FT%	4-5
13	Jack Ferguson	20	:55 4-1	2-4	2-2	2	3	5	0	2	12	1	1	0	0	1	13	GM FG%	41-78
55	Jeff Woodward	17	:22 2-4	0-0	1-2	4	4	8	2	2	5	3	1	0	4	1	15	3PT%	
30	Sam Thomson	09	:48 1-1	0-0	0-0	0	0	0	1	0	2	1	0	0	0	0	7	FT%	12-15
33	Oliver Lynch-Daniels	14	:01 2-2	1-1	0-0	0	5	5	2	1	5	3	1	1	0	0	4	Dead	Ball Rebou
5	David Maynard	07	:28 1-2	0-0	0-0	0	0	0	0	0	2	0	0	0	0	0	-2		
2	Zach Light	03	:06 0-0	0-0	0-0	0	1	-1	0	0	0	0	0	0	0	0	2		
12	Nicholas Evtimov	00	:51 0-1	0-0	0-0	0	1	1	1	0	0	0	0	0	0	0	1		
34	Alex Capitano	02	:33 3-3	1-1	0-1	0	0	0	0	1	7	0	1	0	0	0	2		
35	Blake Henry	02	:15 0-1	0-1	0-0	0	0	0	1	0	0	1	0	0	0	0	1		
Tea	n					2	0	2			0		1						
Tota	als		41-7	8 11-19	12-15	19	31	50	11	14	105	25	10	7	5	6	30		
												Te	echn	ical	Fou	ls: N	ONE		

						- 1	echn	10
	BKN	COL	Points from	BKN	COL	Period	L D	-
Biggest lead	2 (1 st 19:41)	31 (2 nd 17:01)	Turnovers	8	17	Period	1st	
Best Scoring Run	5 (1 st 5:34)	11 (1 st 16:28)		38	58			-
Lead Changes	0 (1 0.01)	1	Second Chance		20	BKN	35	
Times Tied		1	Fast Breaks	5	15			1
Time with Lead	00:22	38:28	Bench	23	33	COL	58	

40

GAME **COLGATE** LOYOLA

85 **72**

COTTERELL COURT | HAMILTON, N.Y. | MARCH 14, 2021

Loyol	a Maryland - 72		Re	ecord: 6	-11														
NO.	Name		Min	FG M-A	3P M-A	FT M-A			nds TOT	Fo PF		TP	AS	то	ST	Blo BS	cks BA	+/-	Sh 1 st FG
10	Golden Dike	F	21:02	2-3	0-0	0-4	2	4	6	1	3	4	0	1	0	0	0	-12	3P
34	Santi Aldama	F	38:50	5-13	1-5	2-2	2	5	7	1	6	13	3	3	0	1	0	-15	FT
2	Jaylin Andrews	G	39:05	9-12	1-3	1-1	3	1	4	2	1	20	1	3	0	0	0	-16	2 nd FG
12	Cam Spencer	G	19:04	1-6	1-3	1-2	0	2	2	5	0	4	2	2	0	0	0	-6	3P'
25	Kenneth Jones	G	24:22	1-3	1-3	2-2	0	4	4	2	1	5	2	2	0	0	0	-17	FT
14	Alonso Faure		17:10	4-7	0-2	1-1	3	2	5	1	1	9	1	0	0	0	0	-7	GM FG
4	Isaiah Hart		32:32	4-15	1-6	2-4	1	1	2	0	2	11	0	1	1	0	1	-5	3P
3	Luke Johnson		05:23	1-1	0-0	0-0	1	0	1	0	1	2	2	0	1	0	0	6	FT
1	Wade Jackson		00:01	0-0	0-0	0-0	0	0	0	0	0	0	0	0	0	0	0	1	D
23	Brent Holcombe		01:36	1-1	0-0	0-0	0	0	0	1	0	2	1	0	0	0	0	3	
21	Ethan Norton		00:55	1-1	0-0	0-0	0	0	0	0	0	2	0	0	0	0	0	3	
Tear	n						2	3	5			0		0					
Tota	ls			29-62	5-22	9-16	14	22	36	13	15	72	12	12	2	1	1	-13	
										•			1	ech	nica	Fou	ıls: N	ONE	

Shooti	ng By Pe	eriod
1st FG%	11-27	40.7%
3PT% FT%	3-11 8-15	27.3% 53.3%
2 nd FG%	18-35	51.4%
3PT%	2-11	18.2%
FT%	1-1	100%
GM FG%	29-62	46.8%
3PT%	5-22	22.7%
FT%	9-16	56.3%
Dead	Ball Rebo	unds: 3, 0

Colga	Colgate - 85 Record: 14-1																	
				FG	3P	FT	Re	bou	ınds	Fo	uls	ΤP	40	то	от	Blo	cks	+/-
NO.	Name		Min	M-A	M-A	M-A	OR	DR	TOT	PF	FD	11	11 1	10	31	BS	BA	-/-
4	Ryan Moffatt	F	32:28	4-4	2-2	1-2	1	1	2	3	3	11	1	0	3	0	0	16
14	Keegan Records	F	21:39	4-7	0-0	0-0	3	1	4	3	1	8	2	0	0	0	0	13
0	Nelly Cummings	G	28:37	3-10	3-5	1-1	0	4	4	1	2	10	3	1	0	0	0	7
1	Jordan Burns	G	30:00	6-11	2-4	2-2	0	3	3	1	2	16	4	5	2	0	1	3
15	Tucker Richardson	G	32:37	6-12	4-6	1-2	1	4	5	2	1	17	4	1	1	0	0	13
13	Jack Ferguson		23:23	5-8	3-4	3-5	0	3	3	1	3	16	1	0	3	0	0	15
55	Jeff Woodward		18:07	2-4	0-0	1-2	1	3	4	3	1	5	1	1	0	1	0	2
30	Sam Thomson		03:47	0-1	0-1	0-0	0	0	0	0	0	0	0	0	0	0	0	-3
33	Oliver Lynch-Daniels		06:14	0-0	0-0	0-0	0	0	0	0	0	0	2	0	0	0	0	-2
5	David Maynard		03:08	1-2	0-1	0-0	0	1	1	1	0	2	0	0	0	0	0	1
Tear	n		0	3	3			0		0								
Tota	als			31-59	14-23	9-14	6	23	29	15	13	85	18	8	9	1	1	13
													Т	echr	ical	Fou	ls: N	ONE

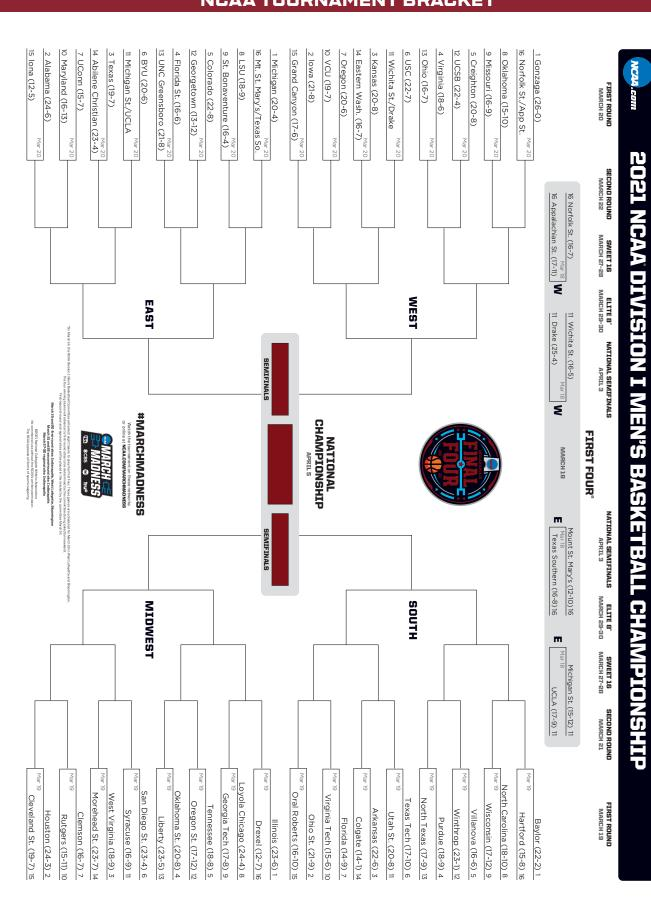
+/-	Shootii	ng By Po	riod
T/-	1st FG%	14-32	43.8%
16	3PT%	7-14	50.0%
13	FT%	3-6	50%
7	2 nd FG%	17-27	63.0%
3	3PT%	7-9	77.8%
13	FT%	6-8	75%
15	GM FG%	31-59	52.5%
2	3PT%		60.9%
-3	FT%	9-14	64.3%
-2	Dead	Ball Rebo	unds: 5, 0

	LOY	COL
Biggest lead	0 (1 st 20:00)	18 (2 nd 3:17)
Best Scoring Run	7 (1 st 9:25)	7 (2 nd 10:27)
Lead Changes		0
Times Tied		0
Time with Lead	00:00	39:41

Points from	LOY	COL	
Turnovers	9	15	
Paint	34	30	
Second Chance	21	5	
Fast Breaks	2	9	
Bench	26	23	

	eciii	iicai i	ouis. IV									
Period by Period Scoring												
	1st	2nd	TOT									
LOY	33	39	72									
COL	38	47	85									

NCAA TOURNAMENT BRACKET





Game Records

Guille Records				
Record	Overall	Home	Away	Neutral
ALL GAMES	11-1	5-1	6-0	0-0
CONFERENCE	11-1	5-1	6-0	0-0
NON-CONFERENCE	0-0	0-0	0-0	0-0

Score by Periods

Team	1st	2nd	ОТ	тот
Colgate	485	530	13	1028
Opponents	399	412	2	813

Team Box Score

No	Player				Tota	I	3-Poi	nt	F-Thr	ow		Rebo	ounds	,								
NO.	Player	GP-GS	MIN	AVG	FG-FGA	FG%	3FG-FGA	3FG%	FT-FTA	FT%	OFF	DEF	TOT	AVG	PF	DQ	Α	то	BLK	STL	PTS	AVG
1	BURNS, Jordan	12-12	351:60	29.3	66-168	.393	20-50	.400	53-59	.898	9	45	54	4.5	24	0	67	35	3	20	205	17.1
0	CUMMINGS, Nelly	12-12	323:49	27.0	56-110	.509	19-54	.352	25-34	.735	7	24	31	2.6	23	0	12	12	2	7	156	13.0
13	FERGUSON, Jack	12-0	246:21	20.5	44-89	.494	27-56	.482	30-32	.938	8	46	54	4.5	12	0	13	4	5	5	145	12.1
15	RICHARDSON, Tucker	12-12	366:02	30.5	48-105	.457	20-55	.364	16-22	.727	7	62	69	5.8	16	0	51	22	4	15	132	11.0
14	RECORDS, Keegan	12-12	262:25	21.9	45-68	.662	0-0	.000	9-19	.474	23	61	84	7.0	28	0	16	10	14	4	99	8.3
55	WOODWARD, Jeff	12-0	195:06	16.3	43-65	.662	0-0	.000	13-21	.619	22	29	51	4.3	30	0	25	15	12	7	99	8.3
4	MOFFATT, Ryan	12-12	247:56	20.7	24-45	.533	6-20	.300	5-8	.625	6	32	38	3.2	19	0	3	5	1	14	59	4.9
33	LYNCH-DANIELS, Oliver	12-0	169:44	14.1	19-31	.613	7-15	.467	6-7	.857	1	21	22	1.8	14	0	12	5	0	8	51	4.3
12	EVTIMOV, Nicholas	1-0	04:04	4.1	2-3	.667	0-0	.000	0-0	.000	0	1	1	1.0	1	0	0	0	0	0	4	4.0
30	THOMSON, Sam	12-0	104:37	8.7	13-24	.542	0-4	.000	6-15	.400	8	14	22	1.8	10	0	7	8	2	0	32	2.7
5	MAYNARD, David	12-0	112:02	9.3	11-30	.367	6-17	.353	3-5	.600	2	12	14	1.2	12	0	6	5	0	7	31	2.6
34	CAPITANO, Alex	5-0	18:54	3.8	2-8	.250	0-4	.000	4-4	1.000	2	2	4	0.8	1	0	1	2	0	0	8	1.6
2	LIGHT, Zach	5-0	20:36	4.1	3-9	.333	1-3	.333	0-0	.000	2	2	4	0.8	2	0	0	1	0	1	7	1.4
35	HENRY, Blake	2-0	01:24	0.7	0-1	.000	0-0	.000	0-0	.000	0	0	0	0.0	0	0	0	0	0	0	0	0.0
Tea	m										14	14	28					3				
Tot	al	12	2425		376-756	.497	106-278	.381	170-226	.752	111	365	476	39.7	192	0	213	127	43	88	1028	85.7
Op	ponents	12	2425		305-762	.400	74-281	.263	129-194	.665	125	299	424	35.3	213	2	134	151	32	63	813	67.8

Team Statistics

	COLG	OPF
Scoring	1028	813
Points per game	85.7	67.8
Scoring margin	+17.9	-
Field goals-att	376-756	305-762
Field goal pct	.497	.400
3 point fg-att	106-278	74-281
3-point FG pct	.381	.263
3-pt FG made per game	8.8	6.2
Free throws-att	170-226	129-194
Free throw pct	.752	.665
F-Throws made per game	14.2	10.8
Rebounds	476	424
Rebounds per game	39.7	35.3
Rebounding margin	+4.3	-
Assists	213	134
Assists per game	17.8	11.2
Turnovers	127	151
Turnovers per game	10.6	12.6
Turnover margin	+2.0	-
Assist/turnover ratio	1.7	0.9
Steals	88	63
Steals per game	7.3	5.3
Blocks	43	32
Blocks per game	3.6	2.7
Winning streak	10	-
Home win streak	4	
Attendance	0	0
Home games-Avg/Game	6-0	6-0
Neutral site-Avg/Game	-	0-0

Team Results

Date	Opponent		Score	Att.
01/02/2021	Army West Point	W	101-57	0
01/03/2021	Army West Point	L	73-75	0
01/09/2021	at Boston U.	w	86-79	0
01/10/2021	at Boston U.	W	89-45	0
01/16/2021	Holy Cross	w	95-55	0
01/17/2021	Holy Cross	w	96-87	0
01/30/2021	at Holy Cross	Wot	74-63	0
01/31/2021	at Holy Cross	w	78-60	0
02/13/2021	at Army West Point	w	84-74	0
02/14/2021	at Army West Point	W	92-83	0
02/20/2021	Boston U.	W	82-72	0
02/21/2021	Boston U.	W	78-63	0



2020-21 COMBINED TEAM STATISTICS

Game Records Home Record Overall Away 8-1 5-1 6-0 6-0 ALL GAMES 14-1

11-1

3-0

3-0

0-0

Neutral 0-0 0-0 0-0

Score by Periods				
Team	1st	2nd	ОТ	тот
Colgate	615	667	13	1295
Opponents	493	534	2	1029

NON-CONFERENCE **Team Box Score**

CONFERENCE

NI -	DI				Tota	ı	3-Poi	nt	F-Thre	ow		Rebo	unds	;								
NO.	Player	GP-GS	MIN	AVG	FG-FGA	FG%	3FG-FGA	3FG%	FT-FTA	FT%	OFF	DEF	тот	AVG	PF	DQ	Α	то	BLK	STL	PTS	AVG
1	BURNS, Jordan	15-15	439:51	29.3	84-206	.408	27-65	.415	60-67	.896	9	57	66	4.4	28	0	81	43	3	24	255	17.0
13	FERGUSON, Jack	15-0	310:43	20.7	59-117	.504	35-69	.507	36-40	.900	11	56	67	4.5	13	0	15	5	5	8	189	12.6
0	CUMMINGS, Nelly	15-15	397:33	26.5	64-134	.478	24-65	.369	32-43	.744	9	33	42	2.8	26	0	17	15	2	9	184	12.3
15	RICHARDSON, Tucker	15-15	459:50	30.7	63-134	.470	26-69	.377	24-34	.706	10	79	89	5.9	23	0	63	26	5	19	176	11.7
14	RECORDS, Keegan	15-15	335:35	22.4	61-99	.616	0-0	.000	17-34	.500	34	69	103	6.9	36	0	19	11	18	5	139	9.3
55	WOODWARD, Jeff	14-0	230:35	16.5	47-73	.644	0-0	.000	15-25	.600	27	36	63	4.5	35	0	29	17	17	7	109	7.8
4	MOFFATT, Ryan	15-15	335:00	22.3	32-56	.571	8-22	.364	12-19	.632	12	38	50	3.3	24	0	7	6	1	19	84	5.6
33	LYNCH-DANIELS, Oliver	15-0	203:33	13.6	21-34	.618	8-17	.471	6-7	.857	2	28	30	2.0	18	0	18	6	0	9	56	3.7
30	THOMSON, Sam	15-0	129:19	8.6	17-32	.531	0-5	.000	6-15	.400	9	15	24	1.6	13	0	8	8	2	0	40	2.7
34	CAPITANO, Alex	6-0	21:27	3.6	5-11	.455	1-5	.200	4-5	.800	2	2	4	0.7	1	0	1	3	0	0	15	2.5
5	MAYNARD, David	15-0	129:18	8.6	14-36	.389	6-19	.316	3-5	.600	3	13	16	1.1	13	0	6	6	0	7	37	2.5
12	EVTIMOV, Nicholas	2-0	04:55	2.5	2-4	.500	0-0	.000	0-0	.000	0	2	2	1.0	2	0	0	0	0	0	4	2.0
2	LIGHT, Zach	6-0	23:42	4.0	3-9	.333	1-3	.333	0-0	.000	2	3	5	0.8	2	0	0	1	0	1	7	1.2
35	HENRY, Blake	3-0	03:39	1.2	0-2	.000	0-1	.000	0-0	.000	0	0	0	0.0	1	0	1	0	0	0	0	0.0
Tea	am										16	19	35					4				
Tot	tal	15	3025		472-947	.498	136-340	.400	215-294	.731	146	450	596	39.7	235	0	265	151	53	108	1295	86.3
Op	ponents	15	3025		388-952	.408	92-352	.261	161-238	.676	153	372	525	35.0	267	4	167	181	43	75	1029	68.6

Team Statistics

	COLG	OPF
Scoring	1295	1029
Points per game	86.3	68.6
Scoring margin	+17.7	-
Field goals-att	472-947	388-952
Field goal pct	.498	.408
3 point fg-att	136-340	92-352
3-point FG pct	.400	.261
3-pt FG made per game	9.1	6.1
Free throws-att	215-294	161-238
Free throw pct	.731	.676
F-Throws made per game	14.3	10.7
Rebounds	596	525
Rebounds per game	39.7	35.0
Rebounding margin	+4.7	-
Assists	265	167
Assists per game	17.7	11.1
Turnovers	151	181
Turnovers per game	10.1	12.1
Turnover margin	+2.0	-
Assist/turnover ratio	1.8	0.9
Steals	108	75
Steals per game	7.2	5.0
Blocks	53	43
Blocks per game	3.5	2.9
Winning streak	13	-
Home win streak	7	-
Attendance	0	0
Home games-Avg/Game	9-0	6-0
Neutral site-Avg/Game	-	0-0

Team Results

Date Opponent		Score	Att.	
01/02/2021	Army West Point	W	101-57	0
01/03/2021	Army West Point	L	73-75	0
01/09/2021	at Boston U.	W	86-79	0
01/10/2021	at Boston U.	W	89-45	0
01/16/2021	Holy Cross	W	95-55	0
01/17/2021	Holy Cross	W	96-87	0
01/30/2021	at Holy Cross	Wot	74-63	0
01/31/2021	at Holy Cross	W	78-60	0
02/13/2021	at Army West Point	W	84-74	0
02/14/2021	at Army West Point	W	92-83	0
02/20/2021	Boston U.	W	82-72	0
02/21/2021	Boston U.	W	78-63	0
03/06/2021	Boston U.	W	77-69	0
03/10/2021	Bucknell	W	105-75	0
03/14/2021	Loyola Maryland	W	85-72	0

